

Penn State Athletic Communications: 101D Bryce Jordan Center, University Park, PA 16802 Office: 814-865-1757 Fax: 814-863-3165 Women's Basketball Contact: Kristina Petersen Twitter: @ladylionsid Website: www.GoPSUSports.com Email: kap18@psu.edu Cell: 814-883-4581 Office: 814-865-1757

SCHEDULE/RESULTS

	OCTOBER							
Sun.	27	LOCK HAVEN (ex.) W, 102-51						
		NOVEMBER						
Fri.	8	ST. FRANCIS (PA.) W, 117-77						
Sun.	10	FORDHAM						
Sun.	17							
Wed.	20	BUCKNELL (BTDN)						
	Junkanoo Jam (Grand Island, Bahamas)							
Fri.	29	vs. Oregon State W, 61-56						
Sat.	30	vs. Illinois StateW, 72-60						
		DECEMBER						
		Big Ten/ACC Challenge						
Wed.	4	#5/4 NOTRE DAME (BTN) L, 67-77						
Sun.	8	at Georgetown W, 77-68						
Wed.	11	at South Dakota StateL, 79-83						
Sun.	15	#20/24 TEXAS A&M (BTDN) W, 66-58						
Sun.	22	ALCORN STATE W, 85-62						
Sun.	29	HARTFORD (BTDN) W, 70-56						
<u>oun.</u>	LJ	JANUARY						
Sun.	5	at #23/22 Iowa * W, 87-71						
Thurs.	9	at Illinois * (BTN)						
Sun.	12	#20/21 PURDUE * (ESPN) L, 74-84						
Thurs.	16	OHIO STATE * (BTN) W, 66-42						
Sun.	19	at Michigan State * (ESPN2)5 p.m.						
Wed.	22	INDIANA * (BTDN)						
Sun.	26	MINNESOTA * (CBS) 1 p.m.						
Thurs.	30	at Purdue * (BTN)6 p.m.						
111015.	50	FEBRUARY						
Sun.	2	at Northwestern * (BTDN)2 p.m.						
Thurs.	6	IOWA * (BTN)						
Sun.	9	at Ohio State * (ESPN2)2 p.m.						
Thurs.	13	at Indiana * (BTDN)7 p.m.						
	-	h Annual Pink Zone at Penn State						
Sun.	16	WISCONSIN * (ESPN2) 1 p.m.						
Thurs.	20	NORTHWESTERN * (BTN)7 p.m.						
Mon.	24	at Nebraska * (ESPN2)7 p.m.						
	24	MARCH						
Sat.	1	MICHIGAN * (BTN)						
	-	Big Ten Tournament (Indianapolis, Ind.)						
		25NCAA Tourn. 1st & 2nd Round						
3a10.	22-							
	20	(University Park, Pa.)						
SaTu.	29-	Apr. 1NCAA Tournament Regionals APRIL						
Su./Tu.	6/8	NCAA Final Four (Nashville, Tenn.)						
		PS indicates home game.						
		Big Ten game.						
		e Eastern Time.						
BTN - E	3ig T	en Network						
		TenNetwork.com						
		subject to change. Please visit www.						
GoPSL	lspc	orts.com for up-to-date tip times.						

	9 → 5 p.m. → Breslin Center → East L	
		SETTIN
	ASSU	The Mich
R		Series: Penr
		Last Meeting

Penn State Lady Lions

Record: 12-4, 3-1 Big Ten Last Game: PSU 66, Ohio State 42 (1/16) Head Coach: Coquese Washington Career Record: 130-77 (7th yr.) Record at PSU: 130-77 (7th yr.) Statistical Leaders

Points Maggie Lucas (21.2) Rebounds Talia East (7.1) Assists Dara Taylor (4.4)



Game #17: #17/16 Penn State at Michigan State

Record: 12-5, 4-0 Big Ten Last Game: MSU 88, Iowa 72 (1/16) Head Coach: Suzy Merchant Career Record: 353-187 (18th yr.) Record at MSU: 152-67 (6th yr.)

Statistical Leaders Points Aerial Powers (14.0) Rebounds Aerial Powers (8.0) Assists Kianna Johnson (6.2)

MSU 54, PSU 46 (3/9/13) Streak: Michigan State - 1 win Television: ESPN2 -Brenda Van Lengen & Carolyn Peck

SETTING THE SCENE The Michigan State Game Series: Penn State leads 26-14

Radio: The game is on the Penn State Sports Network and WRSC 1390 locally with Jerry Fisher and Julia Trogele calling the action. The audio feed is available at www.GoPSUsports.com.

Webstream: ESPN3.com

Last Meeting:

Live Stats: GoPSUsports.com

GAME DAY INFORMATION

SCOUTING MICHIGAN STATE

The Spartans are 12-5 on the season and the lone unbeaten in Big Ten play with a 4-0 record. MSU is on a roll, having won their last six games, dating back to Dec. 20. Redshirt freshman Aerial Powers has been solid for the Spartans, leading team in scoring (14.0), rebounding (8.0), steals (2.0) and field goal percentage (.508). Annalise Pickrel ranks behind Powers in scoring (13.8) and rebounding (7.1).

ALL-TIME VERSUS THE SPARTANS

The Lady Lions are 26-14 all-time against Michigan State, have lost eight of their last 11 against the Spartans. PSU is 9-8 in games played in East Lansing, including a 76-55 win last season. The Lady Lions won both regular season games between the teams last season with a 76-55 win in East Lansing and a 71-56 win at home. However, the Spartans claimed a 54-46 victory in the Big Ten Tournament.

LAST TIME VERSUS MSU

The Lady Lions struggled from the field with a 22.4% shooting effort en route to a 54-46 loss to Michigan State in the Big Ten Tournament semifinals. Maggie Lucas connected on seven of her 13 three-point attempts en route to 23 points. She also pulled in nine rebounds. Alex Bentley added eight points, three assists and two steals.

STORYLINES

- Penn State tied the school record with 14 team blocks against Purdue, equalling the mark set against Boston University (1/22/82) and Delaware (2/15/80).
- Ariel Edwards had her second double-double in the last three games with 13 points and 10 rebounds against Ohio State (1/16).
- 10 Penn State players scored against OSU for the sixth time this season and the Lions are 6-0 in those games.
- Senior guard Maggie Lucas moved into third place in Penn State history and 11th place in Big Ten history in scoring with 2,177 career points.
- Lucas is among players named to the "Wade Watch" list for the State Farm® Wade Trophy, the Wooden Award Top 30 and the Naismith Early Season Watch List.
- The Lady Lions are 16th in the Jan. 13 AP and 17th in the Jan. 14 USA Today Sports/ESPN Coaches' poll.

UP NEXT

The Lady Lions are back in the BJC to host Indiana on Wednesday, Jan. 22 at 7 p.m. It's Dollar Dog Night and Centre County Women's Resource Center Day. Fans that bring items from the CCWRC needed item list and receive a \$5 ticket. It's also another Dollar Dog Night, as well as Greek Night for Penn State students.



Nine-Time Big Ten Champions + Two-Time Big Ten Tournament Champions + 2000 NCAA Final Four + 24 NCAA Tournament

Penn State Lady Lion Basketball Game #17: #17/16 Penn State at Michigan State + Sun., Jan. 19, 2014

2013-14 ROSTERS

PENN STATE LADY LIONS

No.	Name	Pos.	CI./Elg.	Ht.	Hometown/High School/Previous School)
1	Candice Agee *	С	So./So.	6-6	Victorville, Calif./Silverado
2	Dara Taylor *	G	5th/Sr.	5-8	Wilmington, Del./Caravel Academy (Maryland)
5	Talia East ***	F/C	Sr./Sr.	6-3	Philadelphia, Pa./Friends' Central School
10	Keke Sevillian	G	Fr./Fr.	5-7	Goodrich, Mich./Goodrich
11	Alex Harris	F	Fr./Fr.	6-3	Lorain, Ohio/Lorain
12	Lindsey Spann	G	Fr./Fr.	5-6	Laurel, Md./Good Counsel
15	Kaliyah Mitchell	G/F	Fr./Fr.	6-2	Stone Mountain, Ga./Stephenson
23	Ariel Edwards ***	G/F	Sr./Sr.	6-3	Elmont, N.Y./Christ the King
25	Peyton Whitted	G/F	Fr./Fr.	6-3	Suwanee, Ga./North Gwinnett
33	Maggie Lucas ***	G	Sr./Sr.	5-10	Narberth, Pa./Germantown Academy
35	Sierra Moore	G	So./^	5-11	Hanover, Pa./Delone Catholic (Duke)
41	Jenny DeGraaf	G/F	Fr./Fr.	6-1	Springboro, Ohio/Springboro
44	Tori Waldner **	F	Jr./Jr.	6-5	Milton, Ga./Milton

Head Coach: Coguese Washington/Notre Dame '92) Assistant Coaches: Fred Chmiel, Kia Damon, Maren Walseth Captains: Talia East, Ariel Edwards, Maggie Lucas, Dara Taylor

* Indicates letters earned

No.	Name	Pos.	CI.	Ht.	Hometown/High School (Previous School)				
0	Kiana Johnson	G	Jr.	5-7	Chicago, III./Whitney Young				
1	Tori Jankoska	G	Fr.	5-8	Freeland, Mich./Freeland				
0Kiana JohnsonGJr.5-7Chicago, III./Whitney Young1Tori JankoskaGFr.5-8Freeland, Mich./Freeland2Cara MillerGSo.6-1Farmington Hills, Mich./Divine Child4Jasmine HinesCJr.6-3Central Lake, Mich./Central Lake10Branndais AgeeGRS-Fr.5-11Detroit, Mich./Cass Technical11Annalise PickrelFSr.6-3Grand Rapids, Mich./Grand Rapids Cath. Central13Taylor HengesbachGFr.5-10Saginaw, Mich./Nouvel Catholic Central14Anna MorrisseyGJr.5-10Lincolnshire, III./Stevenson21Klarissa BellGSr.5-11East Lansing, Mich./East Lansing23Aerial PowersGRS-Fr.6-0Detroit, Mich./Detroit Country Day25Kendra LumpkinFJr.5-11Bolingbrook, III./Plainfield North40Madison WilliamsCRS-Jr.6-7Berkley, Mich./Detroit Country Day									
No.NamePos.Cl.Ht.Hometown/High School (Previous School)0Kiana JohnsonGJr.5-7Chicago, III./Whitney Young1Tori JankoskaGFr.5-8Freeland, Mich./Freeland2Cara MillerGSo.6-1Farmington Hills, Mich./Divine Child4Jasmine HinesCJr.6-3Central Lake, Mich./Central Lake10Branndais AgeeGRS-Fr. 5-11Detroit, Mich./Cass Technical11Annalise PickrelFSr.6-3Grand Rapids, Mich./Grand Rapids Cath. Central13Taylor HengesbachGFr.5-10Saginaw, Mich./Nouvel Catholic Central14Anna MorrisseyGJr.5-10Lincolnshire, III./Stevenson21Klarissa BellGSr.5-11East Lansing, Mich./East Lansing23Aerial PowersGRS-Fr. 6-0Detroit, Mich./Detroit Country Day									
10	Branndais Agee	G	RS-Fr.	5-11	Detroit, Mich./Cass Technical				
11	Annalise Pickrel	F	Sr.	6-3	Grand Rapids, Mich./Grand Rapids Cath. Cent.				
13	Taylor Hengesbach	G	Fr.	5-10	Saginaw, Mich./Nouvel Catholic Central				
14	Anna Morrissey	G	Jr.	5-10	Lincolnshire, III./Stevenson				
21	Klarissa Bell	G	Sr.	5-11	East Lansing, Mich./East Lansing				
23	Aerial Powers	G	RS-Fr.	6-0	Detroit, Mich./Detroit Country Day				
25	Kendra Lumpkin	F	Jr.	5-11	Bolingbrook, III./Plainfield North				
40	Madison Williams	С	RS-Jr.	6-7	Berkley, Mich./Detroit Country Day				
52	Becca Mills	F	Jr.	6-4	Midland, Mich./Midland Dow				

Head Coach: Suzy Merchant

Assistant Coaches: Amaka Agugua, NcKell Copeland, Mark Simons

TE	AM COMPARISO	ON	SERIES HISTORY
PENN STATE Lucas (21.2) East (7.1) Taylor (4.4) Taylor (2.9) East/Waldner (1.5) 76.6 65.7 +10.9 46.4 +7.4 12.8 9.0 .415 .349 .280 .303	Scoring Leader Rebounding Leader Assist Leader Steals Leader Blocks Leader Scoring Offense Scoring Defense Scoring Margin Rebounds Per Game Rebound Margin Assists Per Game Steals Per Game Field Goal Pct. FG Defense Pct. 3-pt. FG Pct. Def.	MICHIGAN STATE Powers (14.0) Powers (8.0) Johnson (6.2) Powers (2.0) Pickrel (1.1) 77.2 64.6 +12.6 42.4 +7.0 17.5 7.0 .455 .380 .368 .329	SERIES HISTURY Overall: PSU leads 26-14 Last meeting: Mar. 9, 2013 Last result: MSU, 54-46 Current streak: MSU - 1 win Last 10: MSU, 7-3 Last 10 meetings: 12/21/08 12/21/08 MSU, 60-67 1/18/09 A VAU S9-70 1/17/10 H PSU, 68-60 2/4/10 A 1/7/12 H MSU, 49-60 1/7/12 A 1/29/12 A 1/6/13 A
.793 0.7 Won 1	Free Throw Pct. Assist/Turnover W/L Streak	.711 1.1 Won 6	2/10/13 H PSU, 71-56 3/9/13 N MSU, 46-54

OUICK FACTS

THE UNIVERSITY

Location: University Park, Pa. Founded: 1855 Enrollment: 42,294 Colors: Blue & White Nickname: Lady Lions Conference: Big Ten President: Dr. Rodney Erickson Director of Athletics: Dr. David Joyner Senior Woman Administrator: Charmelle Green Facility (cap.): Bryce Jordan Center (15,104) All-Time Record at BJC: 208-52 (19 seasons)

ATHLETIC COMMUNICATIONS

WBB Contact: Kristina Petersen Phone/Fax: (814) 865-1757/(814) 863-3165 E-mail: kap18@psu.edu Press Row Phone: 814-863-3294 Website: www.GoPSUsports.com Twitter: @ladylionsid

TEAM INFORMATION

2013-14 Record: 12-4 Home: 7-3 Away: 3-1 Neutral: 2-0 Big Ten Record (finish): 3-1 Home: 1-1 Away: 2-0 Letterwinners Returning/Lost: 6/5 Starters Returning/Lost: 2/3 Big Ten Tournament: Semifinals Postseason: NCAA Second Round

THE HISTORY

First Year of Women's Basketball: 1965 All-Time Record: 869-390 (50 seasons) All-Time Big Ten Rec.: 234-120 (22 seasons) NCAA Tournament Appearances: 24 NCAA Tournament Record: 30-24

WOMEN'S BASKETBALL

Head Coach: Coquese Washington Alma Mater: Notre Dame '92 Overall Record: 130-77 (seventh season) School Record: 130-77 (seventh season) Twitter: @coguesewashing Best Time To Reach Coach: Through SID Assistant Coaches (Alma Mater): Fred Chmiel (Excelsior College) Kia Damon (Millersville '97) Maren Walseth (Penn State '02) Twitter: @pennstatewbb Facebook: facebook.com/pennstateladylions YouTube: YouTube.com/pennstateladylions Instagram: @pennstatewbb

PRC	NUNCIATIONS
Coquese	ko-KWEES
Chmiel	shuh-MEAL
Maren Walseth	MARR-en WALL-seth
Talia	tah-LEE-uh
Ariel	AIR-e-I
Dara	DAR-uh
Agee	AYE-gee
Kaliyah	kah-LEE-uh
Sevillian	civilian
Whitted	WIT-tid



日	31(G
		тм

STANDINGS (as of 1/16)

Big Ten Overall										
Team	W L Pct.			W	L	Pct.				
Michigan State	4	0	1.000	12	5	.706				
Nebraska	3	1	.750	13	3	.812				
PENN STATE	3	1	.750	12	4	.750				
Michigan	3	1	.750	12	5	.706				
Ohio State	2	2	.500	12	8	.600				
Wisconsin	2	2	.500	9		.562				
lowa	2	2 3 .400 14		5	.737					
Indiana	1 2 .		.333	14	2	.875				
Purdue	1	3	.250	11	5	.688				
Minnesota	1	3	.250	12	6	.667				
Northwestern	1	3	.250	11	6	.647				
Illinois	1	3	.250	8	9	.471				

BIG TEN SCHEDULE

JANUARY 15

Illinois 76, at Northwestern 74 at Wisconsin 65, Indiana 60 Michigan 65, at Purdue 49

JANUARY 16

Michigan State 88, at Iowa 72 at Nebraska 88, Minnesota 85 (OT) at Penn State 66, Ohio State 42

JANUARY 17

Indiana at Purdue

JANUARY 18

Wisconsin at Northwestern Illinois at Michigan

3 p.m.

Noon

5 p.m.

2 p.m.

3 p.m.

5 p.m.

7 p.m.

JANUARY 19

Purdue at Nebraska	
Minnesota at Indiana	
Iowa at Ohio State	
Penn State at Michigan State	

JANUARY 22

Indiana at Penn St	ate
--------------------	-----

All times are Eastern

2 DARA TAYLOR Sr., 5-8, Wilmington, Del. 11.9 ppg, 4.4 apg, 2.9 spg, .776	G FT%	Notes: Nabbed six steals against Ohio State (1/16) Had 13 pts., 6 assists vs. Purdue (1/12) Was 6-for-11 from the field for 17 points at Illinois (1/9) Registered 17 points & 4 assts. at Iowa (1/5).
5 TALIA EAST Sr., 6-3, Philadelphia, Pa. 6.4 ppg, 7.1 rpg, 1.5 bpg, .880 F	F/C T%	Notes: Had 8 pts. & 9 rebs. against Ohio State (1/16) Tied her career-high and posted the third-best total in school history with 7 blocks vs. Purdue (1/12) Ranks 13th at PSU in blocks (81).
23 ARIEL EDWARDS Sr., 6-3, Elmont, N.Y. 13.8 ppg, 5.3 rpg, .442 FG%, .8	G/F 62 FT%	Notes: Posted her 2nd double-double with 13 pts. & 10 rebs. vs. OSU (1/16) Earned 2nd career double-double with 20 pts. & 11 rebs. at Illinois (1/9) Had 15 pts. & 7 rebounds versus Hartford (12/29).
33 MAGGIE LUCAS Sr., 5-10, Narberth, Pa. 21.2 ppg, 3.9 rpg, .337 3FG%, .9	G 71 FT%	Notes: Had 24 pts. via a 10-for-10 effort from the free throw line at Illinois (1/9) Scored 27 points in a 13-min. stretch at Iowa (1/5) 3rd on PSU's career scoring list (2,177) 2nd in PSU & Big Ten history in 3s (326).
44 TORI WALDNER Jr., 6-5, Milton, Ga. 5.3 ppg, 6.1 rpg, 1.5 bpg	F/C	Notes: Had 8 pts. & 8 rebs. against Purdue (1/12) Notched 10 pts. & 8 rebs. at Iowa (1/5) Had 10 rebs. & 4 blocks vs. Alcorn State Ranks 16th on PSU's all-time blocks list (74).

PROJECTED STARTERS

LAST TIME OUT

- The Lady Lions put on a defensive clinic in their 66-42 win over Ohio State Thursday.
- The 42 points are the fewest the Lady Lions have allowed since Jan. 17, 2013 against Wisconsin (40).
- Penn State held the Buckeyes to just 29.6% shooting and forced 22 turnovers in the victory.
- · Offensively the Lady Lions were led by senior guard Maggie Lucas, who scored 18 points to go along with five assists, five rebounds and three steals.
- · Senior guard/forward Ariel Edwards made a major impact on the game, finishing with her second doubledouble in the last three games and third of her Lady Lion career.
- · Edwards accounted for 13 points and led the team on the glass with 10 rebounds.
- Talia East nearly posted her second career double-double with eight points and nine rebounds, while Dara Taylor paced the defensive effort with a game-high six steals.

SCOUTING MICHIGAN STATE

- The Spartans are 12-5 on the season and the lone unbeaten in Big Ten play with a 4-0 record.
- MSU is on a roll, having won their last six games, dating back to Dec. 20.
- · Redshirt freshman Aerial Powers has been solid for the Spartans, leading team in scoring (14.0), rebounding (8.0), steals (2.0) and field goal percentage (.508).
- Annalise Pickrel ranks behind Powers in scoring (13.8) and rebounding (7.1), while Tori Jankoska is the third MSU player averaging double figures at an 11.5 per LAST TIME VS. MICHIGAN STATE game clip.

MAR. 9, 2013 • HOFFMAN ESTATES, ILL.

1-1 7-13 1-7 8-18 0-0 2-5 1-5 1-4 0-0 0-0 1-2 2-3 3-6 0-0 4-4

0-3 2-4 1-6 0-1 0-2 0-0

20-52 4-17 10-15

Bell, Klarissa Pickrel, Annalise

Team

• Becca Mills (9.3) and Kianna Johnson (9.1) have also Michigan State 54 • 24-7 been key components of an offense that scores 77.2
 ##
 Player

 24
 Schiffauer, Courtney

 52
 Mills, Becca

 0
 Johnson, Kiana

 1
 Thomas, Jasmine
 points per game.

WHAT'S AT STAKE

A Penn State Win Would:

- Make PSU 13-4 on the season and 4-1 in Big Ten play.
- Improve the Lions 27-14 all-time against Michigan State.
- · Give Penn State back-to-back wins in East Lansing for the first time since 2003 and 2004.
- Make the Lions 10-8 in road games against the Spartans.
- Be the program's 870th win.

									- · · · ·				
FG % 1st Half: 5-27 18.59		i half: 15			ne: 2	20-52							Deadball
3FG % 1st Half: 1-8 12.5%			-9 33.3			4-17		.5%				R	ebounds
FT % 1st Half: 6-8 75.09	6 2ni	i half: 4	-7 57.1	% Gan	ne: 1	10-15	66	.7%					1
Penn State 46 • 25-5													
		Total	3-Ptr			bound							
## Player				FT-FTA						A TO			
24 Nickson, Mia	f	1-10	0-0	2-4	1	6	7	0		2 0	0	2	31
54 Greene, Nikki	C	2-8	0-0	0-0	1	3	4	3		0 1	1	1	22
2 Taylor, Dara	q	1-6	0-3	0-0	2	2	4	3		2 0	0	0	26
20 Bentley, Alex	q	3-15	2-6	0-0	0	3	3	4	8	3 2	0	2	36
33 Lucas, Maggie	ā	7-22	7-13	2-2	1	8	9	2	23	0 2	0	1	35
1 Agee, Candice		0-0	0-0	1-2	0	1	1	0	1	0 0	0	1	10
23 Edwards, Ariel		0-3	0-0	2-2	0	0	0	3	2	0 1	0	0	17
25 Studevent, Gizelle		0-2	0-1	0-0	0	0	0	0		0 0	0	2	5
44 Waldner, Tori		1-1	0-0	0-0	0	0	0	2	2	0 1	1	0	2
s East, Talia		0-0	0-0	0-0	2	1	3	2	õ	1 1	0	1	16
Team		00	00		4	3	7	~	° I		0	-	10
Totals	_	15-67	9-23	7-10	11		20	19	46	8 8	2	10	200
Totala		113-07	5-25	/-10	1 1 1	27	50	19	401	0 0	2	10	200
FG % 1st Half: 6-30 20.0%			37 24.3			15-67							Deadball
3FG % 1st Half: 2-8 25.09			15 46.7			9-23		.1%				R	ebounds 1
FT % 1st Half: 5-8 62.5%	6 2ni	i half: 2	-2 100	0.0 Gar	ne:	7-10	/0	.0%					1
Officials: Tina Napier, Mark Zen	tz. Mie	hael McCi	onnell										
Technical fouls: Michigan State-													
Attendance:													
											-		
Score by periods	1st 17		otal			Point		In Paint	Off T/O	2nd Chance	Fa		Bench
Michigan State			54			MSU	-	18	5	8	6		10
Penn State	19	27	16			PSU		10	6	13	0	0	5
Last FG - MSU 2nd-00:40. PSU 2nd	00.24							c.		i - 1 time			
Largest lead - MSU by 11 2nd-04:0			12-41							roed - 3 t			
	-,	-,											
										100	1	`	

200

PRESS CONFERENCE SCHEDULE

Coquese Washington will hold a weekly press conference and the Lady Lions will have media availability on a weekly basis throughout the season. All press conferences will begin at 2:30 p.m. (unless otherwise noted) and go for approximately 15-20 minutes, followed by a 15-minute open media session prior to practice. Press conference will be held in the Media Room at the Bryce Jordan Center (unless otherwise noted).

Press Conference Dates

Tuesday, Jan. 21	Wednesday, Feb. 19
Wednesday, Jan. 29	Wednesday, Feb. 26
Wednesday, Feb. 5	Tuesday, March 4 or Wednesday,
Wednesday, Feb. 12	March 5 (pending BTT travel plans)

ALL-TIME VERSUS THE SPARTANS

- · The Lady Lions are 26-14 all-time against Michigan State, have lost eight of their last 11 against the Spartans.
- PSU is 9-8 in games played in East Lansing, including a 76-55 win last season.
- · The Lady Lions won both regular season games between the teams last season with a 76-55 win in East Lansing and a 71-56 win at home. However, the Spartans claimed a 54-46 victory in the Big Ten Tournament.

LAST TIME VERSUS MSU

- The Lady Lions struggled from the field with a 22.4% shooting effort en route to a 54-46 loss to Michigan State in the Big Ten Tournament semifinals on March 9.2013.
- The shooting effort marked the first time since Dec. 19, 1996 that Penn State shot below 25% since shooting 23% at Alabama.
- Maggie Lucas connected on seven of her 13 three-point attempts en route to • 23 points. She also pulled in nine rebounds and had one steal.
- Alex Bentley added eight points, three assists and two steals.

HOMECOMING - TIMES TWO

- · The Michigan State game will mark a homecoming of sorts for Lady Lion head coach Coquese Washington and freshman guard Keke Sevillian.
- Washington and her husband, Raynell Brown, are both natives of Flint, Mich., and expect to have a healthy contingent of family and friends on hand.
- Sevillian is a native of Goodrich, Mich. and will also have a solid turnout of family and friends.
- Washington and Sevillian's mother, Arteka, were close friends growing up in Flint and attended elementary and middle school togethe

STELLA

ne-Time Big Ten Champions + Two-Time Big Ten Tournament Champions + 2000 NCAA Final Four + 24 NCAA Tournament Appearances

- Penn S 29.6% Jan. 16
- Ohio St oppone
- The 24 defeate Illinois
- The 42 by the Jan. 17

BOUNCE

- Penn S Lions h to the 2
- The La Feb. 24 consec
- PSU is

LADY LIONS GET SOCIAL: The Lady Lions are on several social media sites, including Twitter, Instagram and Facebook. Follow the Lady Lions and assistant coaches (@pennstatewbb), head coach Coquese Washington (@ coquesewashing) and sports information contact Kris Petersen (@ladylionsid) on Twitter to get the inside scoop. The Lady Lions are also on Instagram (@ pennstatewbb) and Facebook at www.facebook.com/pennstateladylions.







NEWBIES CONTRIBUTE IN WIN

- · Penn State's five freshmen all contributed to a 66-42 win over Ohio State on Jan. 16
- The group combined for 19 points, 24 rebounds, two assists and four steals.
- · Kaliyah Mitchell led the scoring effort for the newbies with seven points to go along with two assists, two steals and three rebounds off of the bench.
- · Jenny DeGraaf tied her career high with five points, including a three-pointer, in just three minutes of action, while Alex Harris hauled in eight rebounds.

LUCAS NAMED TO WOODEN MIDSEASON LIST

- · Senior guard Maggie Lucas has been named to the John R. Wooden Award Midseason Top 20 list for the National Player of the Year.
- Lucas, who was one of 15 finalists for the award last year, is one of three representatives from the Big Ten.

LUCAS RISES ON BIG TEN SCORING LIST

- Maggie Lucas became the 18th player in Big Ten history to reach 2,000 points at Georgetown on Dec. 8.
- With 18 tallies against Ohio State on Jan. 16, Lucas moved into 11th place on the Big Ten's career scoring list with 2,177 points.
- · Lucas passed Illinois' Jenna Smith (2,160; 2007-10) for the 11th slot in conference history.
- · Lucas needs five points to move into a 10th place tie with Purdue's Stephanie White (2,182; 1996-99).

PENN STATE'S OVERALL/BIG TEN YEAR-BY-YEAR REVIEW

her.	Year	Overall	Big Ten	Home	BT Home	Road	BT Road	Neutral
	1992-93	22-6	14-4	12-2	9-0	9-4	5-4	0-0
AR "D"	1993-94	28-3	16-2	14-0	9-0	11-2	7-2	3-1
State forced 22 turnovers and held Ohio State to just	1994-95	26-5	13-3	14-2	8-0	9-3	5-3	3-0
6 shooting from the field on the way to a 66-42 win on	1995-96*	27-7	13-3	14-2	8-0	8-4	5-3	5-1
16.	1996-97	15-12	8-8	9-3	5-3	5-6	3-5	1-3
State's 21 points in the first half and 42 for the game are	1997-98	21-13	8-8	10-5	4-4	6-6	4-4	5-2
nent lows for the season.	1998-99	22-8	12-4	9-2	6-2	9-4	6-2	4-2
24-point victory marks the first time that Penn State has	1999-00	30-5	15-1	14-0	8-0	9-2	7-1	7-3
ted a Big Ten opponent by at least 20 points since topping	2000-01	19-10	11-5	11-2	7-1	6-5	4-4	2-3
s (33; 2/20/13), 95-62.	2001-02	23-12	11-5	10-4	6-2	9-5	5-3	4-3
2 points scored by the Buckeyes are the fewest allowed	2002-03	26-9	13-3	16-0	8-0	7-7	5-3	2-2
e Lady Lions since giving up 40 tallies to Wisconsin on	2003-04	28-6	15-1	12-1	8-0	9-3	7-1	6-2
17, 2013.	2004-05	19-11	13-3	12-0	8-0	6-9	5-3	1-2
	2005-06	13-16	6-10	8-6	5-3	3-8	1-7	2-2
CEBACK-ABILITY	2006-07	15-16	7-9	12-1	7-1	2-12	0-7	1-3
State has shown that it is resilient after a loss. The Lady	2007-08	13-18	4-14	10-6	3-6	3-11	1-8	0-1
have won their last 19 games following a loss, dating back	2008-09	11-18	6-12	8-6	4-5	2-9	2-7	1-3
2010-11 season.	2009-10	17-14	8-10	9-6	5-4	5-7	3-6	3-1
ady Lions last lost consecutive games on Feb. 17 and	2010-11	25-10	11-5	14-4	6-2	7-4	5-3	4-2
24, 2011, which is the only time this season class has lost	2011-12	26-7	13-3	12-2	6-2	11-3	7-1	3-2
ecutive games in their career.	2012-13	26-6	14-2	14-0	8-0	9-5	6-2	3-1
is 4-0 in games after a loss this season.	2013-14	12-4	3-1	7-3	1-1	3-1	2-0	2-0
	* First seas	son at the B	ryce Jordan	Center				
	1		•					



Game #17: #17/16 Penn State at Michigan State + Sun., Jan. 19, 2014

NCAA STATS

TEAM				
Scoring Offense	44th (76.6)			
Scoring Margin	48th (+10.9)			
Field Goal Percentage Defense	21st (.349)			
Free Throw Percentage	5th (.793)			
Rebounding Margin	39th (+7.4)			
Win-Loss Percentage	51st (.750)			
Blocked Shots	12th (5.8)			
Steals	95th (9.0)			
Attendance	15th (5,198)			

INDIVIDUAL				
Scoring				
FT Percentage	1st - Maggie Lucas (.971)			
	53rd - Ariel Edwards (.862)			
Steals	15th - Dara Taylor (2.94)			

DUO BLOCKING THE LANE

• Senior center **Talia East** and junior center **Tori Waldner** have made it tough for opponents to find success in the lane as the pair have moved into the Top 20 in school history in blocks.

NCAA Statistics as of 1/16

- East moved into a tie for 13th place in program history with one rejection versus Ohio State on Jan. 16 to bring her career total to 81.
- With her performance against the Buckeyes, East to move into a tie for 13th place with Kahadeejah Herbert (81; 1982-85).
- East needs five rejections to move into a tie for 11th spot with Reicina Russell (87; 2003-04) and Vicki Link (87; 1984-87).
- With one block against Hartford on Dec. 29, Waldner moved into sole possession of 16th place on the PSU chart, passing Kelly Mazzante (68; 2001-04).
- With 74 career rejections, Waldner needs one rejection to tie Tyra Grant (75; 2007-10) for 14th spot.

BJC BLOCK PARTY

- One game after being shutout in the blocks column, the Lady Lions did something that it hadn't done in more than 30 years and tied the school record with 14 rejections against Purdue on Jan. 12.
- The effort ties the Penn State record set previously against Boston University (1/22/82) and Delaware (2/15/80).
- The 14 blocks are also the third-most in Big Ten history (17 Wisconsin vs. Iowa, 12/23/83 and 16 Michigan State vs. New Mexico State, 12/3/99) and second-most in a Big Ten game in conference history.
- Senior **Talia East** tied her career high with seven blocked shots against the Boilers, equaling the mark set at South Carolina (11/23/11).
- The seven blocks are the third-highest single-game total in school history, which has occurred 10 times.

EDWARDS & TAYLOR INCREASE PRODUCTION

- With the graduation of a strong senior class a year ago, **Dara Taylor** and **Ariel Edwards** have stepped in to fill the gaps as both have significantly increased their offensive production from a year ago.
- Taylor is averaging 11.9 points, 4.4 assists and 2.9 steals per game this season, which is up from 7.7 points, 3.7 assists and 2.4 steals a year ago.
- She has also increased her free throw percentage from .613 to .776 as a senior.
- Edwards has also turned in a impressive jump in production, improving her scoring average by five points (8.7 to 13.8) and rebounding average by nearly one board a game (4.1 to 5.3).

ARI'S DOUBLE VISION

- Senior guard/forward Ariel Edwards posted her second career double-double with 20 points and 11 rebounds at Illinois on Jan. 9.
- She is the first Lady Lion with a 20 & 10 game since Nikki Greene had 23 points and 14 rebounds against Wisconsin on Jan. 17, 2013.
- · Edwards' first double-double came against Iowa on Jan. 22, 2012 with 17 points and 11 rebounds.

PENN STATE'S RECORD WH	EN
Playing at home	7-3
Playing on the road	3-1
Playing at a neutral site	2-0
vs. Top 10 teams	0-2
vs. Top 25 teams	2-3
Games decided by 3 points or less	0-0 4-3
Games decided by 4-10 points Games decided by 11-19 points	4-3 4-1
Games decided by 11-16 points Games decided by 20 points or more	4-0
Leading at the half	10-0
Tied at the half	0-0
Trailing at the half	2-4
Leading with 5:00 remaining	12-0
Trailing with 5:00 remaining	0-4
Tied with 5:00 remaining	0-0
In overtime	0-0
PSU scores 40-49 points PSU scores 50-59 points	0-0 0-1
PSU scores 60-69 points	3-1
PSU scores 70-79 points	4-2
PSU scores 80 points or more	5-0
PSU shoots 45% or better	5-0
PSU shoots less than 45%	7-4
PSU shoots better than opponent	12-3
Opponent shoots better than PSU or tied	0-1
Opponent scores less than 39 points	0-0
Opponent scores 40-49 points Opponent scores 50-59 points	2-0 2-0
Opponent scores 60-69 points	2-0 5-0
Opponent scores more than 70 points	3-4
Opponent shoots better than 45%	0-0
Opponent shoots less than 45%	12-4
PSU outrebounds opponent	11-1
Opponent outrebounds PSU or tied PSU commits 14 or less turnovers	1-3 3-1
PSU commits 14 of less turnovers	9-3
PSU makes at least 5 3-pointers	4-1
PSU makes four 3-pointers or less	8-3
Recording 7 or more steals	8-3
Recording 6 or less steals	4-1
Wearing white uniforms	9-3
Wearing blue uniforms	3-1 0-0
Wearing white and pink uniforms Penn State wins the tip	0-0 9-3
Penn State loses the tip	3-1
Penn State scores first	8-4
Opponent scores first	4-0
Playing during the day (before 5 p.m.)	8-2
Playing at night	4-2
On Monday	0-0
On Tuesday	0-0
On Wednesday On Thursday	1-2 2-0
On Friday	2-0
On Saturday	1-0
On Sunday	6-2
In November	5-1
In December	4-2
In January	3-1 0-0
In February In March	0-0 0-0
	0.0

5

LIONS IN THE BIG TEN STATS

A breakdown of where Penn State ranks in the Big Ten's overall statistical categories. Through games of Jan. 16.

TEAM

Scoring Defense9th (65.7)

Scoring Margin5th (+10.9)

Free Throw Percentage......2nd (.793)

FG Percentage 10th (.415)

FG Percentage Defense......2nd (.349) 3-point FG Percentage12th (.280)

Rebounding Offense...... 1st (46.4)

Offensive Rebounds 1st (15.2)

Defensive Rebounds 2nd (31.2)

Turnover Margin5th (+0.5)

Assist to Turnover Ratio 12th (0.7)

INDIVIDUAL

Rebounding 11th - Talia East (7.1)

Assists 6th - Dara Taylor (4.4)

FT Percentage..... 1st - Maggie Lucas (.971)

Steals..... 1st - Dara Taylor (2.9)

3FG Made.....7th - Maggie Lucas (2.1)

Blocked Shots...... T-8th - Tori Waldner (1.5)

Assist-to-TO Ratio 15th - Dara Taylor (1.1)

Off. Reb.4th - Talia East (2.8)

Def. Reb.14th - Tori Waldner (4.6)

RALLY AGAINST THE ILLINI

The Lady Lions rallied from a 12-point deficit in the first half to claim an 82-76 win at Illinois on Jan. 9.
It was the first time that Penn State has rallied from 10 or more points down for the win since Jan. 27, 2013 when the Lions erased an 11-point second-half deficit for a 71-56 win over Ohio State.

WHITTED GREAT START TO B1G PLAY

- Freshman guard/forward **Peyton Whitted** turned in a career performance in each of her first two Big Ten games.
- In the win at Illinois, Whitted established career highs in both points (9) and rebounds (10) for the secondstraight game.
- She was 2-for-3 from the field and a perfect 5-for-5 from the free throw line against the Illini.
- In her Big Ten debut, Whitted was 4-for-6 from the field en route to a then-personal-best eight points and pulled in a then-career-high six rebounds at Iowa on Jan. 5.

POLLING AROUND

- The Lady Lions dropped two spots to 17th in the Jan. 14 USA Today Sports Coaches' Poll.
- Penn State slid two positions in the Jan. 13 Associated Press Poll to 16th in the country.
 - This is the third-straight season that the Lady Lions have started the season ranked.

TAKING ADVANTAGE OF THE FREEBIES

- Whether it is a effect of the new rules in college basketball or a change in style for the Lady Lions, Penn State has shot 54 more free throws in 16 games (311-392) this season than it did in the first 16 games last year (251-338).
- The Lions have also improved on their stroke from the charity stripe, knocking down 79.3% of their shots, which is second in the Big Ten and is fifth in the country.
- One of the main reasons for PSU's success at the free throw line is senior Maggie Lucas, who is second in NCAA Division I in free throw percentage at a 97.1% clip (99-102).
- Through 16 games this season, Lucas has attempted 22 more shots from the line and made 30 more freebies as compared to last season.
- In 2013-14, Lucas is 99-102 from the free throw line, while in 2012-13, Lucas was 69-80 from the charity stripe through 16 games.

TALIA DOUBLES DOWN

- Senior center **Talia East** posted her first career double-double with 10 points and 10 rebounds at lowa on Jan. 5.
- East, who was 4-for-6 from the field, scored all 10 of her points in the second half and snagged nine of her 10 boards after the break.
- The performance was East's third double-digit scoring output and third game with 10 or more rebounds on the season.
- East's 10 points are the most for her in a Big Ten game, besting her previous best of nine points which she scored twice before in her career (Purdue, 2/4/13 and Indiana, 2/2/12).
- That was the first double-double performance for a Lady Lion this season.

LUCAS HITS 200 THEFTS

- With a pair of steals at Iowa on Jan. 5, **Maggie Lucas** became the 14th player in school history to swipe 200 career steals.
- Against Alcorn State on Dec. 22, Lucas moved into sole possession of 14th place, passing Brianne O'Rourke (196; 2006-09) with 206 career thefts.
- She also needs nine steals to move into a tie for 13th with Sue Martin (215; 1976-80).
- Lucas is the third player in school history to amass 2,000 points and 200 steals, joining Kelly Mazzante (2001-04; 2,919 points, 289 steals) and Kahadeejah Herbert (1982-85; 2,025 points, 224 steals).

LUCAS LOADING UP THE FREE THROW RECORD BOOKS

- In addition to her scoring and three-point prowess, senior guard Maggie Lucas has also etched her name into several free throw career charts for the Lady Lions.
- The Narberth, Pa. native sits atop the career free throw percentage list with an .904 mark.
- · Her free throw percentage also ranks first in Big Ten history and eighth in NCAA history.
- Lucas is also fifth in program history in free throws made with 461 shots made from the charity stripe.
- With three free throws against Ohio State, Lucas passed Kelly Mazzante (460; 2001-04) for fifth spot.
- She needs 17 makes from the free throw line to tie Helen Darling (478; 1997-00) for fourth place.



THE LAST TIME PENN STATE...

SCORING Player scored 20 points: at Illinois (24, Maggie Lucas; 20, Ariel Edwards), 1/9/14 Player scored 25 points: at lowa (27, Maggie Lucas), 1/5/14 Player scored 30 points: at Georgetown (30, Maggie Lucas), 1/5/14 Player scored 35 points: at Georgetown (30, Maggie Lucas), 12/8/13 Player scored 40 points: vs. Georgetown (39, Maggie Lucas), 12/8/01 Two players scored 20 points: at Illinois (24, Maggie Lucas), 12/28/01 Two players scored 20 points: at Illinois (24, Maggie Lucas), 2/28/01 Two players scored 20 points: at Illinois (24, Maggie Lucas), 2/28/01 Two players scored 20 points: at Illinois (24, Maggie Lucas), 20, Antel Edwards), 1/9/14 Three players scored 20 pts.: at Nevada (26, Maggie Lucas; 23, Alex Bentley; 21, Zhaque Gray), 11/26/11 Two players scored 25 points: at Boston College (28, Alex Bentley; 28, Maggie Lucas), 12/2/10 Player scored 25 points: at Boston College (28, Alex Bentley; 28, Maggie Lucas), 12/2/10 Player scored 25 points/3 consecutive games: Kelly Mazzante (31, vs. Baylor, 12/9/03; 31, vs. Pittsburgh, 12/14/03; 29, Louisiana Tech, 12/21/03) Five in double figures: at Iowa (27, Maggie Lucas; 17, Dara Taylor; 11, Ariel Edwards; 10, Talia East; 10, Tori Waldner), 1/5/14 No. 104 Waldel, 105 Her State Sta Lucas; 10, Mia Nickson; 10, Gizelle Studevent; 10, Julia Trogele), 11/18/10 PSU scored 50 points in a haff: at Illinois (51, second half), 1/9/14 PSU scored 50 points in both halves: vs. St. Francis (Pa.) (55, first half; 62, second half), 11/8/13 PSU scored 55 points in a half: vs. St. Francis (Pa.) (55, first half; 62, second half), 11/8/13 PSU scored 100 points: vs. St. Francis (Pa.) (62, second half), 11/8/13 PSU scored 100 points: vs. St. Francis (Pa.) (62, second half), 11/8/13 PSU scored 100 points: vs. St. Francis (Pa.) (W, 117-77), 11/8/13 PSU scored 100 points in a bing Ten game: vs. Illinois (W, 101-80), 2/15/01 PSU scored 100 points in a half: vs. St. Francis (Pa.) (W, 117-77), 11/8/13 PSU scored fewer than 15 points in a half: vs. Wisconsin (13, first half), 2/25/10 PSU scored fewer than 20 points in a game: vs. Wisconsin (L, 39-71), 2/25/10 PSU scored fewer than 50 points in a game: vs. Michigan State (14, 45-64), 3/9/13 PSU scored fewer than 50 points in a game: vs. Purdue (L, 49-60), 2/24/11 PSU scored fewer than 30 points in a Big Ten game: vs. Michigan State (L, 40-34), 31/3 PSU scored 50 points in a half: at South Dakota State (55, first half), 12/11/13 OPP scored 100 points: at Boston College (Lot, 113-104), 12/2/10 OPP scored fewer than 20 points in a game: at Dickinson (W, 57-16), 3/6/71 OPP scored fewer than 30 points in a game: vs. Virginia Tech (W, 66-28), 12/6/11 OPP scored fewer than 40 points in a game: vs. Wisconsin (W, 84-40), 1/17/13 OPP scored fewer than 50 points in a game: vs. Ohio State (W, 66-42), 1/16/14 OPP scored fewer than 50 points in a Big Ten game: vs. Ohio State (W, 66-42), 1/16/14

FIELD GOAL SHOOTING

Player made every shot from the field (min. 7): vs. Michigan St. (Amanda Brown, 8-8), 1/25/07 PSU shot 55% in a game: vs. Illinois (.611), 2/20/13 PSU shot 55% in consecutive games: vs. Northwestern (.682), 3/2/96; vs. Ohio St. (.585), 3/3/96 PSU shot 60% in a game: vs. Illinois (.611), 2/20/13 PSU shot below 25% in a game: vs. Michigan State (.224), 3/9/13 PSU shot below 30% in a game: vs. Michigan State (.224), 3/9/13 PSU shot below 30% in a game: vs. Michigan State (.224), 3/9/13 PSU shot below 35% in a game and won: vs. Ohio State (.347), 1/16/14 PSU shot below 30% in a game and won: vs. Northwestern (.299), 1/3/13 PSU shot 55% in a half: at Illinois (.630, second half), 1/9/14 PSU shot 60% in a half: at Illinois (.630, second half), 1/9/14 PSU shot 60% in a half: at Georgetown (.680, second half), 12/8/13 PSU shot 70% in a half: vs. Virginia Tech (.714, second half), 12/8/13 PSU shot 70% in a half: vs. Virginia Tech (.714, second half), 12/6/11 PSU shot 55% in both halves: vs. Illinois (.586, first half; .640, second half), 2/20/13 PSU shot 20% or below in a half: vs. Michigan State (.200, first half), 3/9/13 PSU shot below 25% in a half: at Georgetown (.206, first half), 12/8/13 THREE-POINT SHOOTING

Player made every shot from the field (min. 4): at Bucknell (4-4, Maggie Lucas), 12/21/11 Player made 4 three-pointers in a half: vs. Connecticut (4 in the second, Maggie Lucas), 11/17/13 Player made 5 three-pointers in a half: vs. Michigan State (5 in the second, Maggie Lucas), 3/9/13 Player made 6 three-pointers in a half: vs. Michigan State (5 in the second, Maggie Lucas), 3/9/13 Player made 5 three-pointers in a game: at Georgetown (5, Maggie Lucas), 12/8/13 Player made 6 three-pointers in a game: w. Michigan State (7, Maggie Lucas), 3/9/13 Player made 7 three-pointers in a game: vs. Michigan State (7, Maggie Lucas), 3/9/13 Player made 8 three-pointers in a game: at Nebraska (8, Maggie Lucas), 3/3/13 Player made of infee-pointers in a game: at Nebraska (o, Maggie Lucas), 3/3/13 Player attempted 10 three-pointers in a game: at Illinois (11, Maggie Lucas), 1/9/14 PSU made 10 three-pointers: vs. North Carolina (14), 11/30/11 PSU did not make a three-pointers: vs. Hartford (0-8), 12/29/13 PSU attempted 20 three-pointers: vs. Connecticut (21), 11/17/13 PSU shot 60% 3FG (min. 5 att.): vs. Illinois (.667; 6-9), 2/20/13

FREE THROW SHOOTING

Player made every shot from FT line (min. 10): at Illinois (10-10, Maggie Lucas), 1/9/14 PSU shot 90% (min. 10 att.): vs. Notre Dame (20-22, .909), 12/4/13 PSU shot below 50% (min. 10 att.): vs. Holy Cross (9-20, .450), 11/28/09 PSU made 30 free throws: vs. St. Francis (Pa.) (37), 11/8/13 PSU made fewer than five FTs: at Michigan (3), 2/3/11 PSU attempted 40 free throws: vs. St. Francis (Pa.) (43), 11/8/13 PSU attempted fewer than five FTs: at Michigan (4), 2/3/11

REBOUNDS

Player had 15 rebounds: at LSU (16, Nikki Greene), 3/26/13 Player had 20 rebounds: at Cal State Northridge (20, Nikki Greene), 11/24/12 Two players with double-digit rebs.: at Illinois (11, Ariel Edwards; 10, Peyton Whitted), 1/9/14 Three players had double-digit rebounds: vs. Ohio State (15, Nikki Greene; 15, Mia Nickson; 10, Maggie Lucas), 2/20/12 PSU had 60 rebounds: vs. Ohio State (60), 2/20/12 PSU had 50 rebounds: vs. Ohio State (54), 1/16/14 PSU had 50 rebounds: vs. Ohio State (54), 1/16/14 PSU had 20 or fewer rebounds: vs. Michigan State (20), 1/19/03 OPP had 20 or fewer rebounds: vs. Ohio State (20), 1/16/14 PSU had 20 offensive rebounds: vs. Ohio State (20), 1/16/14

PSU had 25 offensive rebounds: vs. Ohio State (29), 2/20/12

Player had 10 assists: vs. North Carolina (15, Alex Bentley), 11/30/11 Player had 10 assists/consecutive games: Helen Darling (12 at LaSalle, 12/8/99; 11 vs. Auburn, 12/11/99; 10 vs. Clemson, 12/19/99) Player had 15 assists: vs. North Carolina (15, Alex Bentley), 11/30/11 PSU had 30 assists: vs. St. Francis (Pa.) (32), 12/2/99 PSU had fewer than 10 assists: at Illinois (9), 1/9/14 PSU had fewer than 5 assists: at Michigan State (4), 2/4/10

BLOCKED SHOTS

Player blocked 5 shots: vs. Purdue (7, Talia East), 1/12/14 Player blocked 6 shots: vs. Purdue (7, Talia East), 1/12/14 PSU blocked 10 shots: vs. Purdue (14), 1/12/14 PSU blocked 0 shots: at Illinois. 1/9/14

Player had 7 steals: vs. Alcorn State (7, Dara Taylor), 12/22/13 Player had 8 steals: vs. NJIT (8, Alex Bentley), 12/23/12 PSU had 20 steals: vs. Bucknell (21), 12/28/10

TURNOVERS

PSU committed 25 or more: at Illinois (27), 1/9/14 PSU committed 25 or more and won: at Illinois (27), 1/9/14 PSU committed 10 or fewer: vs. Michigan State (8), 3/9/13

PSU committed 10 or fewer in consecutive games: vs. Minnesota (9), 1/22/04; at Ohio St. (9), 1/25/04 OPP committed 25 or more: vs. Oregon State (26), 11/30/13

DOUBLE-DOUBLES

Points & rebounds: vs. Ohio State (Ariel Edwards, 13 points, 10 rebounds), 1/16/14 Points & rebounds/consecutive games: Nikki Greene (12 points, 10 rebounds vs. Ohio State, 1/30/11; 16 points, 14 rebounds at Illinois, 1/27/11)

Points & rebounds/3 consecutive games: Amanda Brown (19 pts., 17 rebs. at Northwestern, 2/11/07; 14 pts., 10 rebs. vs. Minnesota, 2/15/07; 14 pts., 11 rebs. at Iowa, 2/18/07) Points & rebounds/4 consecutive games: Angie Potthoff (vs. Northwestern, 1/31/97; at Illinois, 2/2/97; vs. Michigan, 2/7/97; vs. Indiana, 2/9/97; vs. Iowa, 2/16/97; vs. Michigan State, 2/21/97)

Weinigan, 21/97, vs. Indiana, 219/97, vs. Iowa, 21/097, vs. Indiagan State, 21/97)
 Points & rebounds/5 consecutive games: Angie Potthoff (vs. Northwestern, 1/31/97, at Illinois, 2/2/97; vs. Michigan, 217/97); vs. Indiana, 2/9/97; vs. vs. 21/6/97; vs. Michigan State, 2/21/97)
 Points & assists: vs. North Carolina (Alex Bentley; 15 points, 15 assists), 11/30/11
 Points & assists/consecutive games: Helen Darling (12 pts., 12 assts. at La Salle, 12/8/99; 10 pts., 11

assts. vs. Auburn, 12/11/99)

Two players had double-doubles: vs. Ohio State (Nikki Greene, 25 pts., 15 rebs.; Mia Nickson, 18 pts., 15 rebs.; Maggie Lucas, 12 pts., 10 rebs.), 2/20/12
 Three players had double-doubles: vs. Ohio State (Nikki Greene, 25 pts., 15 rebs.; Mia Nickson, 18 pts., 15 rebs.; Maggie Lucas, 12 pts., 10 rebs.), 2/20/12
 Ts points & 15 rebounds: at LSU (Nikki Greene, 16 pts., 16 rebs), 3/26/13

20 points and 10 rebounds: at Illinois (Ariel Edwards, 20 pts., 11 rebs.), 1/9/14

MARGIN OF VICTORY

PSU won by 20-30 points: vs. Ohio State (24), 1/16/14 PSU won by 20-30 points in a Big Ten game: vs. Ohio State (24), 1/16/14 PSU won consecutive Big Ten games by 20+ pts.: vs. Wisconsin (44), 1/17/13; vs. Nebraska (22), 1/13/13; at Michigan St. (21), 1/6/13 PSU won by 31-40 points: vs. Bucknell (43), 11/20/13 PSU won by 41-50 points: vs. Bucknell (43), 11/20/13 PSU won by \$1-\$ op bints: vs. Buckheid (43), 11/2/13 PSU won by \$1+\$ points: vs. Fairleigh Dickinson (57), 12/2/12 PSU lost by 20-30 points: at Ohio State (22), 2/17/11 PSU lost by 20-30 points in a Big Ten game: at Ohio State (22), 2/17/11 PSU lost by 31+ points: vs. Wisconsin (32), 2/25/10

MISCELLANEOUS

Histochart in points/rebounds/assists: Tyra Grant vs. Michigan (25 pts., 9 rebs., 4 asst.), 2/18/10 Hit "final seconds" (under 10 seconds) game-winning shot: Julia Trogele at Illinois (9 sec.), 1/27/11 Hit "final minute" game-winning shot: Alex Bentley at Minnesota (3-ptr. with :38.9 remaining), 2/5/12 Player played every minute: vs. Purdue (Maggie Lucas), 1/12/14 Player played more than 40 min .: at Dayton (Alex Bentley, 46; Zhaque Gray, 44; Mia Nickson, 41), 11/12/10 Committed 10 or fewer fouls: vs. Virginia Tech (9), 12/6/11 Committed 30 or more fouls: vs. Iowa State (32), 11/25/11 PSU rallied from a 10-pt. deficit to win: at Illinois (down by 12 at 12:46 in 1st half, won 82-76), 1/9/14 PSU rallied from a 15-pt. deficit to win: at CS-Northridge (down by 17 at 5:52 in 1st half, won 85-73), 11/24/12 PSU had a 5-game winning streak: 5 games, 12/15/13 - 1/9/14 PSU had a 10-game winning streak: 11 games, 12/9/12 - 1/27/13 PSU had a 5-game losing streak: 6 games, 1/28/10 – 2/14/10 PSU went undefeated at home: 2012-13 season

PSU sold out the BJC: Purdue, 2/29/04

OVERTIME

PSU played an OT game: at Boston College (L, 113-104), 12/2/10 PSU won an OT game: at Oakland (96-89), 11/18/10 PSU lost an OT game: at Boston College (L, 113-104), 12/2/10 PSU played two or more OT games in a season: 2010-11 season (three) PSU won two or more OT games in a season: 2010-11 season (two)

RANKINGS

Played the No. 1 team in the AP poll: vs. Connecticut (L, 71-52), 11/17/13 Played the No. 1 team in the Coaches poll: vs. Connecticut (L, 71-52), 11/17/13 Defeated the No. 1 team in the AP poll: at Virginia (73-71), 1/3/91 Defeated Top 10 opponent: vs. #8/11 Ohio State (84-66), 2/20/12 Defeated Top 10 opponent: vs. #8/11 Ohio State (84-66), 2/20/12 Defeated Top 10 opponent on the road: at #7 Purdue (47-42), 1/2/04 Defeated Top 10 opponent by double digits: vs. #8/11 Ohio State (84-66), 2/20/12 Played consecutive Top 10 teams: at #2/3 Texas 11/14/04, at #6/6 Duke 11/19/04 Defeated Top 25 opponent: at #23/22 Iowa (87-71), 1/5/14 Defeated Top 25 opponent on the road: at #23/22 Iowa (87-71), 1/5/14 Defeated Top 25 opponent by double digits: at #23/22 Iowa (87-71), 1/5/14 Big Ten Champions + Two-Time Big

Tournament Champions ◆ 2000 NCAA Final Four ◆ 24 NCAA Tournament Appearar

Nine-

Time

Ten

Penn State Lady Lion Basketball

Game #17: #17/16 Penn State at Michigan State + Sun., Jan. 19, 2014

- · Fans will once again get a behind the scenes look at the Lady Lion Basketball program with a Penn State Lady Lion Basketball Courtside Special that will air via several outlets in PA throughout January.
- The special will also be available on BTN2GO and Comcast Video On-Demand in the State College area.
- The Penn State Lady Lion Basketball Courtside Special can also be viewed at www.LadyLions. com.

LADY LION BASKETBALL COURTSIDE SPECIAL AIR DATES WVIA (Wilkes-Barre/Scranton Public Television) Saturday, January 25 - 9 p.m.

OF NOTE

- The Lady Lions are 6-0 in games in which at least 10 Penn State players have scored.
- · The loss to Purdue on Jan. 12 marks the first Big Ten home loss for the Lady Lions since Jan. 7, 2012 against Michigan State, a string of 14 games.
- · The Lady Lions did not have a blocked shot against Illinois on Jan. 9, marking the first time since Feb. 19, 2009 against Purdue that Penn State has been shutout on the rejections front.
- Penn State starts the Big Ten slate 2-0 for the second-straight season and just the second time in the last nine years.
- · Senior Dara Taylor surpassed the 600-point mark for her collegiate career with eight tallies against Hartford on Dec. 29.
- · Senior Ariel Edwards scored 10 points against Alcorn State on Dec. 22 to surpass 700 points in her career.
- · Lady Lion head coach Coquese Washington claimed her 125th career win against then-#20/24 Texas A&M on Dec. 15.
- Senior guard Dara Taylor surpassed the 300-point mark fro her Penn State career with 12 tallies at Georgetown on Dec. 8.
- · Senior forward/center Talia East was 4-for-5 from the field a perfect 4-for-4 from the free throw line en route to a career-high 12 points against #5/4 Notre Dame on Dec. 4. She passes her previous career mark of 11 set against Fairleigh Dickinson on Dec. 2, 2012.
- · Sophomore Candice Agee doubled her career high with 16 points in the win over Bucknell Nov. 20. She surpassed her previous career mark of eight, which she accomplished four times in her career.
- The Lady Lions had five players with double figures (17, Maggie Lucas; 16, Candice Agee; 14, Ariel Edwards; 14, Kaliyah Mitchell; 10, Tori Waldner) against Bucknell Nov. 20 for the first time since the win over Fairleigh Dickinson on Dec. 2, 2012 when Lucas (24), Edwards (18), Dara Taylor (15), Talia East (11) and Nikki Greene (10) each scored more than 10 points.
- The Lady Lions have started the season 2-0 for each of the last eight seasons.
- · Penn State is 7-0 in season openers under head coach Coquese Washington.
- · Junior forward/center Tori Waldner had a career-high 11 points on 4-of-7 shooting against #1 UConn Nov. 17, surpassing her previous career mark of seven points set against Fairleigh Dickinson on Dec. 2, 2012.
- Agee and Waldner made their first career starts in the season opener against St. Francis (Pa.) on Nov. 8.
- The Lady Lions found themselves at the free throw line frequently against the Red Flash (11/8). PSU was 37-for-43 from the line, marking the first time since Nov. 11, 2007 against Pitt that the Lady Lions have made 30 or more free throws and attempted 40 or more freebies in a game.
- Penn State's 117 points scored against St. Francis (Pa.) (11/8) were the most points scored in a Division I game on opening night (123 games).

BIG D

- The Lady Lions have been stellar on defense thus far, holding opponents to a .349 shooting percentage.
- That .349 mark is on pace to break the school record for lowest opponent field goal percentage in a season, which is currently .358 set during the 2011-12 season.
- Should the Lady Lions set the school record for lowest opponent field goal percentage this season, it will be the third time in four years, which coincides with the addition of defensive coordinator Fred Chmiel to the staff, to breaks the mark.
- Among the Lady Lions' success on defense is the fact that no team has shot better than 45% this season and the only team to shoot better than 41% is top-ranked UConn, which connected on 43.9% of its shots.

MILESTONE WATCH

300 rebounds

300 rebounds

300 3-pointers

200 points

1,900 points

Ariel Edwards

Maggie Lucas

Maggie Lucas

Talia East

Talia East

WILLESTUNE WATCH					
Milestone Watch					
Milestone	Player	Current Total			
2,200 points	Maggie Lucas	2,177			
800 points	Ariel Edwards	772			
700 points	Dara Taylor (career)	656			
500 points	Dara Taylor (PSU)	414			
300 points	Talia East	296			
200 points	Tori Waldner	193			
	Candice Agee	124			
500 rebounds	Maggie Lucas	468			
	Talia East	402			
400 rebounds	Ariel Edwards	374			
300 rebounds	Dara Taylor (career)	294			
	Tori Waldner	249			
100 rebounds	Candice Agee	99			
500 assists	Dara Taylor (career)	421			
250 assists	Maggie Lucas	245			
200 assists	Dara Taylor (PSU)	179			
150 assists	Ariel Edwards	109			
250 steals	Maggie Lucas	207			
200 steals	Dara Taylor (career)	199			
150 steals	Dara Taylor (PSU)	124			
100 steals	Ariel Edwards	59			
100 blocks	Talia East	81			
75 blocks	Tori Waldner	74			
350 3-pointers	Maggie Lucas	326			
50 3-pointers	Ariel Edwards	33			
	Ailestone Reached				
Milestone	Player	Reached			
400 rebounds	Ariel Edwards	1/16			
400 points	Dara Taylor (PSU)	1/12			
75 blocks	Talia East	1/12			
100 assists	Ariel Edwards	1/9			
2,100 points	Maggie Lucas	1/5			
200 steals	Maggie Lucas	1/5			
600 points	Dara Taylor (career)	12/29			
700 points	Ariel Edwards	12/22			
400 assists	Dara Taylor (career)	12/22			
100 points	Candice Agee	12/15			
200 rebounds	Tori Waldner	12/11			
2,000 points	Maggie Lucas	12/8			
300 points	Dara Taylor (PSU)	12/8			
100 steals	Dara Taylor (PSU)	12/4			
50 steals	Ariel Edwards	12/4			
600 points	Ariel Edwards	11/20			
500 points	Dara Taylor (career)	11/20			
300 roboundo	Arial Edwarda	11/20			

11/20

11/17

11/17

11/17

11/8

RECORD BOOK CAREER BLOCKS

Kim Calhoun, 1993-96

Nikki Greene, 2010-13

Mary Donovan, 1977-81

Andrea Garner, 1997-00

Amanda Brown, 2004-07

Rashana Barnes, 1999-02

1. 268

2. 215

3. 192

4. 189

5. 185

6. 172

CAREER SCORING

		CAREER SCORING
1.	2,919	Kelly Mazzante, 2001-04
2.	2,253	Susan Robinson, 1989-92
3.	2,177	Maggie Lucas, 2011-pres.
4.	2,044	Tyra Grant, 2007-10
5.	2,025	Kahadeejah Herbert, 1982-85
6.	1,995	Tanisha Wright, 2002-05
7.	1,897	Suzie McConnell, 1985-88
8.	1,786	Alex Bentley, 2010-13
9.	1,725	Angie Potthoff, 1993-97
10.	1,663	Lisa Shepherd, 1998-01
11.	1,619	Andrea Garner, 1997-00
12.	1,538	Tanya Garner, 1988-91
13.	1,514	Vicki Link, 1984-87
14.	1,466	Jess Strom, 2002-05
15.	1,463	Katina Mack, 1992-96
16.	1,428	Jen Bednarek, 1977-80
17.	1,328	Maren Walseth, 1998-01
18.	1,320	Cheryl Ellison, 1980-83
19.	1,295	Kathy Phillips, 1989-92
20.	1,294	Helen Darling, 1997-00
21.	1,288	Carol Walderman, 1981-83
22.	1,280	Louise Leimkuhler, 1980-82
23.	1,240	Tina Nicholson, 1993-96
24.	1,238	Kam Gissendanner, 2006-08
25.	1,233	Amanda Brown, 2004-07
		R 3-POINT FIELD GOALS MADE
1.	357	Kelly Mazzante, 2001-04
2.	326	Maggie Lucas, 2011-pres.
3.		Lisa Shepherd, 1998-01
4.	191	Jess Strom, 2002-05
5.	179	Tyra Grant, 2007-10
-		ER 3-POINT FGS ATTEMPTED
1.	1,019	Kelly Mazzante, 2001-04
2.	776	Maggie Lucas, 2011-pres.
3.	583	Lisa Shepherd, 1998-01
4.	531	Tyra Grant, 2007-10

4.	231	Tyra Grant, 2007-10
5.	525	Jess Strom, 2002-05

0.	172	Amanua Diuwii, 2004-07
7.	140	Tina Henry, 1990-93
8.	94	Jess Brungo, 2001-04
9.	92	Bethany Collins, 1985-88
10.	89	Kathy Phillips, 1989-92
11.	87	Reicina Russell, 2003-04
	87	Vicki Link, 1984-87
13.	81	Talia East, 2011-pres.
	81	Kahadeejah Herbert, 1982-85
15.	75	Tyra Grant, 2007-10
16.	74	Tori Waldner, 2012-pres.
	CA	REER FIELD GOALS MADE
1.	1,051	Kelly Mazzante, 2001-04
2.	866	Susan Robinson, 1989-92
3.	771	Tanisha Wright, 2002-05
4.	757	Kahadeejah Herbert, 1982-85
5.	729	Suzie McConnell, 1985-88
6.	725	Alex Bentley, 2010-13
7.	709	Angie Potthoff, 1993-97
8.	695	Maggie Lucas, 2011-pres.
9.	687	Tyra Grant, 2007-10
10.	668	Jen Bednarek, 1977-80
	CARE	ER FIELD GOALS ATTEMPTED
1.	2,430	Kelly Mazzante, 2001-04
2.	1,755	Tyra Grant, 2007-10
3.	1,685	Alex Bentley, 2010-13
4.	1,672	Susan Robinson, 1989-92
5.	1,667	Tanisha Wright, 2002-05
6.	1,639	Maggie Lucas, 2011-pres.
7.	1,526	Suzie McConnell, 1985-88
8.	1,365	Andrea Garner, 1997-00
-		

1.	1,520	
8.	1,365	Andrea Garner, 1997-00
9.	1,347	Kahadeejah Herbert, 1982-85

10. 1,329 Jen Bednarek, 1977-80

CAREER FREE THROWS MADE								
1.	512	Kahadeejah Herbert, 1982-85						
2.	491	Tyra Grant, 2007-10						
3.	487	Susan Robinson, 1989-92						
4.	478	Helen Darling, 1997-00						
5.	461	Maggie Lucas, 2011-pres.						
6.	460	Kelly Mazzante, 2001-04						
7.	439	Tanisha Wright, 2002-05						
	CAR	EER FREE THROW ATTEMPTS						
1.	720	Kahadeejah Herbert, 1982-85						
2.	661	Tyra Grant, 2007-10						
3.	658	Helen Darling, 1997-00						
4.	562	Kelly Mazzante, 2001-04						
5.	557	Susan Robinson, 1989-92						
6.	552	Tanisha Wright, 2002-05						
7.	510	Maggie Lucas, 2011-pres.						
8.	501	Maren Walseth, 1998-01						
9.	482	Suzie McConnell, 1985-88						
10.	480	Amanda Brown, 2004-07						
	480	Lisa Shepherd, 1998-01						
	CAREER STEALS							
1.	507	Suzie McConnell, 1985-88						
2.	325	Alex Bentley, 2010-13						
3.	314	Helen Darling, 1997-00						
4.	310	Jess Strom, 2002-05						
5.	293	Tina Nicholson, 1993-96						
6.	289	Kelly Mazzante, 2001-04						
7.	267	Tanisha Wright, 2002-05						
8.	257	Nancy Kuhl, 1975-79						
9.	247	Corinne Gulas, 1980-81						
10.	224	Kahadeejah Herbert, 1982-85						
11.	223	Tanya Garner, 1978-91						
12.	217	Carol Walderman, 1981-83						
13.		Sue Martin, 1976-80						
14.	206	Maggie Lucas, 2011-pres.						
15.	196	Brianne O'Rourke, 2006-09						

as of Jan. 16, 2014

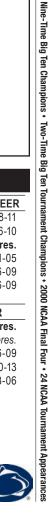
SCORING - CARE	ER
-----------------------	----

		SCORING - CAREER	
1.	2,919	Kelly Mazzante, PSU	2001-04
2.	2,818	Jantel Lavender, OSU	2008-11
3.	2,578	Katie Smith, OSU	1993-96
4.	2,405	MaChelle Joseph, PUR	1989-92
5.	2,312	Jolene Anderson, WIS	2005-08
6.	2,307	Anucha Browne, NU	1982-85
7.	2,303	Jessica Davenport, OSU	2004-07
8.	2,285	Lindsay Whalen, MINN	2001-04
9.	2,251	Shereka Wright, PUR	2001-04
10.	2,182	Stephanie White, PUR	1996-99
11.	2,177	Maggie Lucas, PSU	2011-pres.
12.	2,160	Jenna Smith, ILL	2007-10
13.	2,097	Carol Ann Shudlick, MINN	1991-94
14.	2,089	Ashley Berggren, ILL	1995-98
15.	2,044	Laura Coenen, MINN	1982-85
	2,044	Tyra Grant, PSU	2007-10

BIG TEN CAREER RECORDS

TH	IREE-F	OINT FIELD GOALS MAD	DE - CAREER
1.	357	Kelly Mazzante, PSU	2001-04
2.	326	MAGGIE LUCAS, PSU	2011-pres.
3.	294	Lindsay Bowen, MSU	2003-06
4.	270	Caity Matter, OSU	2001-05
5.	261	Lindsey Meder, IOWA	1999-02
	THRE	E-POINT FG ATTEMPTS	CAREER
1.		Kelly Mazzante, PSU	CAREER 2001-04
1. 2.			
	1,019	Kelly Mazzante, PSU	2001-04
2.	1,019 776	Kelly Mazzante, PSU MAGGIE LUCAS, PSU	2001-04 2011-pres.

3-P	POINT P	FIELD GOAL PERCENTAG	E - CAREER
1.	.428	Brittany Johnson, OSU	2008-11
2.	.425	Jodi Howell, PUR	2006-10
3.	.420	MAGGIE LUCAS, PSU	2011-pres.
4.	.411	Caity Matter, OSU	2001-05
5.	.407	Wendy Ausdemore, IOWA	2006-09
		Kristi Smith, IOWA	2006-09
	FREE	THROW PERCENTAGE - C	AREER
1.	.904	MAGGIE LUCAS, PSU	2011-pres.
2.	.899	Courtney Moses, PUR	2011-pres.
3.	.892	Wendy Ausdemore, IOWA	2006-09
4.	.890	Jamie Printy, IOWA	2010-13
5.	.881	Cyndi Valentin, IND	2003-06



Penn State Lady Lion Basketball Game #17: #17/16 Penn State at Michigan State + Sun., Jan. 19, 2014

NATIONAL POLLS

No.	ASSOCIATED PR Team (1st)	ESS (Rec.	JAN. 13) Pts.	LW
1.	Connecticut (36)	17-0	900	1
2.	Notre Dame	15-0	841	2
3.	Duke	16-1	828	3
4.	Stanford	15-1	811	4
5.	Louisville	16-1	736	5
6.	Maryland	14-1	723	6
7.	Baylor	14-1	696	7
8.	South Carolina	16-1	647	10
9.	North Carolina	14-3	571	13
10.	Kentucky	14-3	540	9
11.	Oklahoma State	14-1	539	15
12.	Tennessee	13-3	522	8
13.	Iowa State	14-1	453	11
14.	LSU	13-3	404	12
15.	California	12-3	330	19
16.	PENN STATE	11-4	302	14
17.	Florida State	14-2	301	18
18.	Nebraska	12-3	246	16
19.	Arizona State	14-2	230	23
20.	North Carolina State	15-2	183	20
21.	Colorado	11-4	179	17
22.	Purdue	11-4	172	21
23.	Rutgers	13-2	101	NR
24.	Vanderbilt	14-3	96	NR
25.	Texas A&M	13-4	95	NR

Others Receiving Votes: West Virginia 83; Indiana 61; Gonzaga 39; Michigan State 17; Middle Tennessee 15; Syracuse 10; Oklahoma 9; Florida 9; Iowa 8; San Diego 1; Michigan 1; Saint Joseph's 1.

USA TODAY COACHES' TOP 25 (JAN. 14)

Team (1st)	Rec.	Pts.	LW
Connecticut (32)	18-0	800	1
Notre Dame	15-0	760	2
Duke	16-1	733	3
Stanford	15-1	713	4
Louisville	16-1	669	5
Maryland	14-1	638	6
Baylor	14-2	578	7
South Carolina	16-1	571	11
North Carolina	14-3	506	12
Tennessee	13-3	491	8
Iowa State	14-1	478	9
Kentucky	14-3	467	10
Oklahoma State	14-1	432	16
LSU	13-3	354	13
California	12-3	333	19
Nebraska	12-3	300	14
PENN STATE	11-4	275	15
Florida State	14-2	267	17
Purdue	11-4	183	20
Colorado	11-4	150	18
North Carolina State	15-2	107	23
Texas A&M	13-4	107	NR
Gonzaga	14-3	96	NR
Arizona State	14-2	91	NR
Vanderbilt	14-3	64	NR
	Team (1st) Connecticut (32) Notre Dame Duke Stanford Louisville Maryland Baylor South Carolina North Carolina Tennessee Iowa State Kentucky Oklahoma State LSU California Nebraska PENN STATE Florida State Purdue Colorado North Carolina State Purdue Colorado North Carolina State Texas A&M Gonzaga Arizona State	Connecticut (32) 18-0 Notre Dame 15-0 Duke 16-1 Stanford 15-1 Louisville 16-1 Maryland 14-1 Baylor 14-2 South Carolina 16-1 North Carolina 14-3 North Carolina 14-3 Iowa State 14-1 LSU 13-3 California 12-3 Nebraska 12-3 PENN STATE 11-4 Florida State 14-2 Oklahoma State 14-1 LSU 13-3 California 12-3 PENSTATE 11-4 Florida State 14-2 Purdue 11-4 Colorado 11-4 Morth Carolina State 15-2 Texas A&M 13-4 Gonzaga 14-3 Arizona State 14-3	Team (1st) Rec. Pts. Connecticut (32) 18-0 800 Notre Dame 15-0 760 Duke 16-1 733 Stanford 15-1 713 Louisville 16-1 669 Maryland 14-1 638 Baylor 14-2 578 South Carolina 16-1 506 Tennessee 13-3 491 Iowa State 14-1 478 Kentucky 14-3 506 Oklahoma State 14-1 478 Kentucky 14-3 304 Oklahoma State 14-1 432 LSU 13-3 354 California 12-3 333 Nebraska 12-3 300 PENN STATE 11-4 275 Florida State 14-2 267 Purdue 11-4 183 Colorado 11-4 150 North Carolina State 15-2

Others Receiving Votes: Oklahoma 61, West Virginia 39, Rutgers 34, Syracuse 21, Middle Tennessee 15, Florida 14, Indiana 12, Dayton 11, Bowling Green 8, Georgia 7, Michigan State 6, Texas 5, Iowa 2, Marist 1, Brigham Young 1.

* Bold type indicates 2013-14 Penn State opponent

FEELING CHARITABLE

- Senior guard Maggie Lucas had streaks of 25, 30, 30 (dating back to 2013) consecutive free throws made at various points this season.
- Lucas was 10-for-10 from the free throw line at Illinois for her third for her second perfect performance from the free throw line with 10 or more attempts this season (16-for-16 vs. St. Francis; 11-for-11 vs. Alcorn State), making her the first player in school history to accomplish the feat.
- She is hitting on 97.1% of her shots from the free throw line, which leads NCAA Division I.
- · Lucas has made 108 of her last 111 attempts from the charity stripe.
- · She is also the NCAA's active career free throw percentage leader for all divisions with an .904 mark.
- · Lucas is just the eighth player in school history with 500 career free throw attempts.
- Lucas tied the school record for free throw percentage in a game (min. 15 attempts) with a perfect 16-for-16 mark from the line against St. Francis (Pa.) in the home opener Nov. 8.
- She equaled the mark also held by Jess Strom (15-15; Minnesota, 1/30/05) and Brianne O'Rourke (15-15; Duke, 12/2/07).
- Lucas' 16 freebies are a Bryce Jordan Center record, breaking the record of 15 held by Strom and O'Rourke.

MAGGIE MARCHING UP CAREER SCORING LIST

- Senior guard Maggie Lucas moved into third place on Penn State's all-time scoring chart with her 26-point afternoon against Texas A&M on Dec. 15.
- With 2,177 points, Lucas moved past Tyra Grant (2,044; 2007-10) for third place.
- Lucas needs 76 points to tie Susan Robinson (2,253; 1989-92) for second spot.
- With 30 tallies at Georgetown on Dec. 8, Lucas moved into a tie for second place with Herbert on Penn State's all-time 30-point games chart with her sixth career contest with 30 or more tallies.

LUCAS LOOKING FOR LONG RANGE RECORD

- Senior guard Maggie Lucas ranks second in Big Ten and Penn State history in three-point field goals made.
- Lucas has 326 triples in her collegiate career, trailing only Kelly Mazzante's Big Ten and Penn State record of 357 three-pointers.
- Lucas is just the second player in Big Ten history and 45th player in NCAA Division I history with 300 career three-pointers.
- With four triples against Fordham on Nov. 10, Lucas passed Michigan State's Lindsey Bowen (294) for second place on the Big Ten's career chart.
- Last season, Lucas tied the NCAA record for consecutive games with a made three-pointer in a season with 32.
- Lucas had her streak of consecutive games with a three-pointer made snapped against Alcorn State on Dec. 22 at 45 games, which was a school record.
- For her career, Lucas has connected on 42.0% of her shots from downtown, which ranks third in school history overall and second among Lady Lions with 75 or more career attempts.

TOPPING A RANKED FOE

- With an 87-71 win at Iowa on Jan. 5, the Lady Lions posted their second win over a ranked opponent this season.
- Penn State previously topped #20/24 Texas A&M on Dec. 15, 66-58.
- The Lady Lions have defeated at least two ranked foes in each of the last five seasons.
- · Additionally, the Lady Lions have at least one win over a ranked foe in 24 of the last 25 seasons.
- The Lady Lions are 116-162 all-time against ranked opponents, but are 68-36 in home games against ranked foes.
- Penn State is 2-2 against ranked opponents this season with losses to then-#1/1 Connecticut and then-#4/5 Notre Dame.

SHUTOUT FROM LONG RANGE

- The Lady Lions did not connect on a three-pointer in their win over Hartford on Dec. 29, marking the first time that Penn State was held without a triple since November 30, 2011 at South Carolina, a string of 73 games.
- Additionally, Maggie Lucas was held without a three-pointer for the second-straight game for the first time in her career.
- Lucas had her school record of 45 consecutive games with a threepointer snapped against Alcorn State on Dec. 22.

PSU IN	IHE	PULLS
Week of	AP	Coaches
Preseason	13	15
Nov. 11	13	15
Nov. 18	14	15
Nov. 25	13	14
Dec. 2	10	11
Dec. 9	12	12
Dec. 16	17	18
Dec. 23	15	17
Dec. 30	15	17
Jan. 6	14	15
Jan. 13	16	17



ne-Time Big Ten Champions + Two-Time Big Ten Tournament Champions + 2000 NCAA Final Four + 24 NCAA Tournament Appearances

NINE NON-CON WINS With a 70-56 win over Hartford on Dec. 29, the Lady Lion closed 		2013-14 GAN	IE-BY-G	AME S	TARTING	LINEU	PS
out their non-conference schedule with a 9-3 record.	Date	Opponent	Pt Guard	Guard	Guard	Forward	Center
This is the fourth consecutive season that the Lady Lions have	11/8	ST. FRANCIS (PA.)	Taylor	Lucas	Edwards	Waldner	Agee
touted at least nine non-conference wins.	11/10	FORDHAM	Taylor	Lucas	Edwards	Waldner	Agee
Penn State had 11 non-conference wins in 2010-11 and 10	11/17	CONNECTICUT	Taylor	Lucas	Edwards	Waldner	Agee
victories in both 2011-12 and 2012-13.	11/20	BUCKNELL	Taylor	Lucas	Edwards	Waldner	East
	11/29	vs. Oregon State	Taylor	Lucas	Edwards	Waldner	East
DARA'S BIG DAY	11/30	vs. Illinois State	Taylor	Lucas	Edwards	Waldner	East
Senior guard Dara Taylor had a stellar outing against Alcorn	12/4	NOTRE DAME	Taylor	Lucas	Edwards	Waldner	East
State on Dec. 22 as she eclipsed her career-high with 20 points	12/8	at Georgetown	Taylor	Lucas	Edwards	Waldner	East
and tied her career-high with seven steals.	12/11	at South Dakota State	Taylor	Lucas	Edwards	Waldner	East
 Taylor's previous high was 19 points at South Dakota State on 	12/15	TEXAS A&M	Taylor	Lucas	Edwards	Waldner	East
Dec. 11, 2013.	12/22	ALCORN STATE	Taylor	Lucas	Edwards	Waldner	East
• She also nabbed seven steals against Northwestern on Jan. 3,	12/29	HARTFORD	Taylor	Lucas	Edwards	Waldner	East
2013.	1/5	at Iowa	Taylor	Lucas	Edwards	Waldner	East
Additionally, Taylor had four assists against the Lady Braves to	1/9	at Illinois	Taylor	Lucas	Edwards	Waldner	East
surpass 400 in her career.	1/12	PURDUE	Taylor	Lucas	Edwards	Waldner	East
	1/16	OHIO STATE	Taylor	Lucas	Edwards	Waldner	East

SENIOR DUO HAS CAREER NIGHT

- Seniors Ariel Edwards and Dara Taylor each turned in career nights at South Dakota State on Dec. 11.
- Edwards tied her career mark with 24 points on 9-for-12 shooting against the Jacks. She also had 24 points against Detroit on Nov. 23, 2012 in the Cal State Northridge Tournament.
- Edwards also had personal bests in blocks (4) and steals (4). Her previous career mark in blocks was two, which has occurred three times. Edwards' previous career high in steals was three against St. Francis (Pa.) this season and Texas Tech in 2011.
- Taylor tallied a then-career-best 19 points on 8-of-14 shooting to surpass her previous high of 18 points set at Michigan State on Jan. 6, 2013.
- The senior guard trio of Edwards, Taylor and Maggie Lucas led the Lady Lion comeback at SDSU as the trio combined for 39 of Penn State's 44 second-half points.

NEWEST 2,000-POINT CLUBBER

- Senior Maggie Lucas became the fifth player in Penn State history to score 2,000 career points with a 30-point performance at Georgetown on Dec. 8.
- Lucas joins Kelly Mazzante (2,919; 2001-04), Susan Robinson (2,253; 1989-92), Tyra Grant (2,044; 2007-10) and Kahadeejah Herbert (2,025; 1982-85) in the program's 2,000-point club.
- The Narberth, Pa. native is the second 2,000-point scorer in Penn State history to play under Coquese Washington (Grant).

SOLID ON THE BOARDS IN DC

- The Lady lions were solid on the glass in the win at Georgetown on Dec. 8, outrebounding the Hoyas, 46-41.
- Junior forward/center Tori Waldner tied her career high with 10 rebounds, matching her previous personal best set against Wagner as a freshman on Dec. 18, 2011.
- All five starters had at least five rebounds against the Hoyas, marking the first time since Nov. 18, 2012 against Lafayette that Penn State has accomplished that feat.

LIONS CLAIM TOURNEY TITLE

- The Lady Lions won the Freeport Division of the Junkanoo Jam with wins over Oregon State (61-56) and Illinois State (72-60).
- It is the second Junkanoo Jam title for the Lady Lions with the first coming in 2003.
- Maggie Lucas was selected as the Tournament MVP and Dara Taylor was named to the All-Tournament team.
- Lucas had 17 points and five rebounds against the Beavers and 25 points, three assists and two steals against the Redbirds.
- Taylor accounted for 10 points, six assists and three steals versus OSU and followed that up with 12 points, three assists and three steals against ISU.

DEFENSE SOLID VS. #1

- The Lady Lion defense had a solid showing against top-ranked UConn on Nov. 17.
- Penn State held the Huskies to their fourth-lowest post total of the season (71) and forced a season-high 17 UConn turnovers.
- Additionally, the 11 steals by the Lady Lions totaled more steals than UConn opponents had combined in the first three games of the season (8 Hartford, 2; Stanford, 2; Maryland, 4).

BJC STREAK SNAPPED

- The Lady Lions had their 22 game home court winning streak snapped at the hands of #1 Connecticut on Nov. 17. At the time of the loss, the winning streak was tied for the thirdlongest active streak in NCAA Division I, behind Baylor and Tennessee-Chattanooga.
- The loss marked Penn State's first home loss since Jan. 7, 2012 to Michigan State.
- The 22-game home court win streak is tied for the fourth-longest in school history.
- Additionally, Penn State had won its last 15 non-conference home games, dating back to Dec. 28, 2010, which was tied for the second-longest string in program history.

REMEMBERING MARY JO HAVERBECK: The Penn State Lady Lion basketball program mourns the passing of former associate sports information director Mary Jo Haverbeck, who died on Monday, Jan. 6 in State College. She was 74. Haverbeck was a trailblazer for women in the field of athletic communications, earning several lifetime achievement honors from the College Sports Information Directors of America (CoSIDA). She was the first woman inducted into the CoSIDA Hall of Fame in 1995 and was the first recipient of the organization's Trailblazer Award in 2001. Additionally, she was the first female earn the Arch Ward Award, in 2000, which is presented to a member who has made an outstanding contribution to the field of college sports information or has brought dignity and prestige to the profession. She continued to cover the Lady Lions in retirement for Blue-White Illustrated and the Lady Lion Cager Club.



Nine-Time

Big Ten Champions + Two-Time Big Ten Tournament Champions + 2000

NCAA Final Four + 24 NCAA Tournament Appeara

2013-14 SINGLE GAME HIGHS & LOWS

Team Superlatives

Penn State High Penn State Low 117, vs. St. Francis (Pa.) (11/8) 62, vs. St. Francis (Pa.) (11/8) 39, vs. St. Francis (Pa.) (11/8) 79, vs. Purdue (1/12) 48, at Illinois (1/9) .534, vs. St. Francis (Pa.) (11/8) 8, vs. Fordham (11/10) 21, vs. Connecticut (11/17) .500, vs. Fordham (11/10) 37, vs. St. Francis (Pa.) (11/8) 43, vs. St. Francis (Pa.) (11/8) .909, vs. Notre Dame (12/4) 57, vs. St. Francis (Pa.) (11/8) 20, vs. Bucknell (11/20) 19, vs. St. Francis (Pa.) (11/8) 3, at Illinois (1/9) 14, vs. Purdue (1/12) 0, at Illinois (1/9) 27, twice (MR: at Illinois, 1/9) 26, vs. Bucknell (11/20)

52, vs. Connecticut (11/17) 22, vs. Connecticut (11/17) 18, vs. Connecticut (11/17) .300, vs. Connecticut (11/17) 0, vs. Hartford (12/29) 5, Alcorn State (12/22) .000, vs. Hartford (12/29) 10, vs. Connecticut (11/17) 13, vs. Connecticut (11/17) .692, vs. Illinois State (11/30) 36, vs. Notre Dame (12/4) 6, vs. Hartford (12/29) 11, twice (MR: vs. Hartford, 12/29) 16, vs. Ohio State (1/16)

Category Points/Game Points/Half **Field Goals Made Field Goal Attempts FG** Percentage 3-pt. FG Made 3-pt. FG Attempts 3-pt. FG Percentage Free Throws Made Free Throw Attempts Free Throw Percentage Rebounds Assists Steals **Blocked Shots** Turnovers Fouls

Opponent High

84, Purdue (1/12) 55, South Dakota State (12/11) 27, twice (MR: Illinois, 1/9) 75, St. Francis (Pa.) (11/8) .439, Connecticut (11/17) 10, twice (MR: Illinois, 1/9) 42, St. Francis (Pa.) (11/8) .471, Purdue (1/12) 24, Purdue (1/12) 33, South Dakota State (12/11) .864, Notre Dame (12/4) 53, South Dakota State (12/11) 17, 3x (MR: Illinois, 1/9) 15, Illinois (1/9) 11, Ohio State (1/16) 30, St. Francis (Pa.) (11/8) 32, St. Francis (Pa.) (11/8)

Opponent Low

42, Ohio State (1/16) 21, Ohio State (1/16); twice 14, Bucknell (11/20) 54, Ohio State (1/16) .255, Bucknell (11/20) 2, Alcorn State (12/22) 11, twice (MR: Alcorn St., 12/22) .182, twice (MR: Alcorn St., 12/22) 5, Ohio State (1/16) 8, Ohio State (1/16) .542, Illinois State (11/30) 25, Illinois (1/9) 3, Alcorn State (12/22) 5, Hartford (12/29) 1, 3x (MR: Illinois, 1/9) 12, Hartford (12/29) 13, Connecticut (11/17)

Individual Superlatives

Tournament Appearances 24 NCAA Four Final NCAA Champions + 2000

Points Field Goals Made **Field Goal Attempts** Field Goal Pct. (min. 5 made) 3-pt. Field Goals Made 3-pt. Field Goal Attempts 3-pt. Field Goal Pct. (min. 2 made) Free Throws Made Free Throw Attempts Free Throw Percentage (min. 3 made) Rebounds Assists Steals **Blocked Shots** Turnovers

Penn State

33, Maggie Lucas vs. St. Francis (Pa.) (11/8) 10, twice (MR: Maggie Lucas vs. Texas A&M, 12/15) 22, Maggie Lucas vs. Hartford (12/29) .833, Tori Waldner vs. Bucknell (11/20) 5, Maggie Lucas at Georgetown (12/8) 12, Maggie Lucas at Georgetown (12/8) .667, twice (MR: Keke Sevillian vs. Ohio State, 1/16) 16, Maggie Lucas vs. St. Francis (Pa.) (11/8) 16, Maggie Lucas vs. St. Francis (Pa.) (11/8) 1.000, 26x (MR: Maggie Lucas vs. Ohio State, 1/16) 11, 5x (MR: Ariel Edwards at Illinois, 1/9) 7, Dara Taylor vs. Bucknell (11/20) 7, Dara Taylor vs. Alcorn State (12/22) 7, Talia East vs. Purdue (1/12) 11, Dara Taylor at Illinois (1/9)

Opponent

29, twice (MR: Tierro Frost, Alcorn State, 12/22) 10, twice (MR: Tierro Frost, Alcorn State, 12/22) 26, Tierro Frost, Alcorn State (12/22) .833, Samiah Bethel, St. Francis (Pa.) (11/8) 6, 3x (MR: Courtney Moses, Purdue, 1/12) 13, twice (MR: Amber Moore, Illinois, 1/9) 1.000, Bridget Murphy, St. Francis (Pa.) (11/8) 8, Erin Rooney, Fordham (11/10) 11, twice (MR: Mariah Clarin, South Dakota St., 12/11) 1.000, 12x (MR: Ameryst Alston, Ohio State, 1/16) 14, Whitney Bays, Purdue (1/12) 12, Samantha Logic, Iowa (1/5) 7, Andrea White, Georgetown (12/8) 5, twice (MR: Ashley Adams, Ohio State, 1/16) 8, Erin Blaine, St. Francis (Pa.) (11/8)



ne-Time Big Ten Champions + Two-Time Big Ten Tournament

MISCELLANEOUS STATS 20-POINT SCORING GAMES

2

0

2

0

0

1

0

2

34

25

9

8

6

5

2

2

1

1

5

5

3

3

1

1

1

_		
	BENCH POINTS	
13	Penn State	295 (18.4 ppg)
8	Opponents	275 (17.2 ppg)
9 3 1	JUMP BALLS CO Penn State Opponents	NTROLLED 12 4

FIRST SCORE OF GAME

Penn State	12
Opponents	4
Dara Taylor	5
Ariel Edwards	3
Maggie Lucas	2
Tori Waldner	1
Talia East	

RUNS OF 10-0 OR BETTER

Penn State	5
Opponents	3

LARGEST HALFTIME LEAD 30, vs. Bucknell (53-23) (11/20)

LARGEST HALFTIME DEFICIT 20, at South Dakota St. (55-35) (12/11)

LARGEST LEAD

44, Bucknell (11/20)

LARGEST DEFICIT

LARGEST DEFICIT OVERCOME TO WIN

23, twice (MR: at at S. Dakota St., 12/11)

12, at Illinois (12:46 in 1st half) (1/9)

LARGEST LEAD GIVEN UP IN LOSS

7, vs. Purdue (17:30 in 1st half) (1/12)

LARGEST WIN 43, vs. Bucknell (92-49) (11/20)

LARGEST DEFEAT

19, vs. Connecticut (71-52) (11/17)

MOST CONSECUTIVE POINTS 13, vs. Bucknell (15:02 to 11:59) (11/20)

MOST CONSECUTIVE POINTS BY OPP

12, twice (MR: Illinois (2:00 to 0:23 second half), 1/9)

LONGEST WINNING STREAK 5, 12/15-1/9

LONGEST LOSING STREAK

1, 3x (MR: 12/11)

CLUTCH FREE THROWS (FINAL 5 MIN. & OT)

Keke Sevillian	6-6	1.000
Peyton Whitted	2-2	1.000
Dara Taylor	11-13	.846
Maggie Lucas	15-16	.938
Kaliyah Mitchell	6-7	.857
Ariel Edwards	15-20	.750
Tori Waldner	3-4	.750
Candice Agee	1-4	.250
Alex Harris	1-4	.250

NOTE: Totals may not add up to games played due to ties.

3 Ariel Edwards Tori Waldner 3 1 Kaliyah Mitchell LEADER IN BLOCKS Tori Waldner 8 Talia East Candice Agee Alex Harris Dara Taylor Peyton Whitted

LEADING SCORER

LEADING REBOUNDER

13

2

1

6

4

3

3

1

11

3

2

1

10

7

Penn State

Opponents

Maggie Lucas

Ariel Edwards

30-POINT SCORING GAMES

Dara Taylor

Penn State

Opponents

Penn State

Opponents

Penn State

Opponents

Maggie Lucas

Penn State

Opponents

Maggie Lucas

TECHNICAL FOULS

FOUR-POINT PLAYS

THREE-POINT PLAYS

Maggie Lucas

Ariel Edwards

Dara Taylor

Talia East

Tori Waldner

Ariel Edwards

Candice Agee

Dara Taylor

Maggie Lucas

Ariel Edwards

Tori Waldner

Dara Taylor

Maggie Lucas

LEADER IN ASSISTS

LEADER IN STEALS

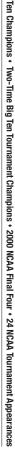
Alex Harris

Ariel Edwards Kaliyah Mitchell GAMES STARTED

16 Ariel Edwards Maggie Lucas 16 16 Dara Taylor Tori Waldner 16 13 Talia East 3 Candice Agee

Maggie Lucas 8 Ariel Edwards 5 Dara Taylor 4 Talia East 1 Alex Harris 1 Kaliyah Mitchell 1 Candice Agee 1 Peyton Whitted **PSU'S FIRST SUBSTITUTION** Candice Agee Kaliyah Mitchell Talia East Alex Harris Keke Sevillian Jenny DeGraaf Peyton Whitted

TS (PSI	J/OPP)									
Paint	Off TO	2nd	FastBr	Bench		Paint	Off TO	2nd	FastBr	Bench
66/24	31/21	19/8	24/12	37/30	Hartford	40/14	16/9	14/5	14/0	20/23
22/16	17/13	13/9	11/4	16/15	lowa	38/32	12/13	16/1	6/4	12/9
20/24	6/19	15/5	5/10	12/18	Illinois	28/18	9/35	3/8	2/6	16/9
48/20	25/4	25/4	16/2	45/15	Purdue	40/24	12/17	25/14	8/8	15/27
26/16	18/20	11/10	6/2	12/25	Ohio State	34/18	17/4	18/3	18/2	19/12
34/18	17/18	12/7	8/2	25/0						
28/38	17/13	12/20	8/10	9/21						
28/20	19/19	13/14	14/2	9/18						
40/30	22/12	10/21	24/4	8/23						
30/18	19/16	6/6	8/6	8/23						
46/18	29/19	18/10	19/4	32/16						
	Paint 66/24 22/16 20/24 48/20 26/16 34/18 28/38 28/20 40/30 30/18	66/2431/2122/1617/1320/246/1948/2025/426/1618/2034/1817/1828/3817/1328/2019/1940/3022/1230/1819/16	Paint Off TÓ 2nd 66/24 31/21 19/8 22/16 17/13 13/9 20/24 6/19 15/5 48/20 25/4 25/4 26/16 18/20 11/10 34/18 17/13 12/7 28/38 17/13 12/20 28/20 19/19 13/14 40/30 22/12 10/21 30/18 19/16 6/6	Paint Off TO 2nd FastBr 66/24 31/21 19/8 24/12 22/16 17/13 13/9 11/4 20/24 6/19 15/5 5/10 48/20 25/4 25/4 16/2 26/16 18/20 11/10 6/2 34/18 17/18 12/7 8/2 28/38 17/13 12/20 8/10 28/20 19/19 13/14 14/2 40/30 22/12 10/21 24/4 30/18 19/16 6/6 8/6	PaintOff TO2ndFastBrBench66/2431/2119/824/1237/3022/1617/1313/911/416/1520/246/1915/55/1012/1848/2025/425/416/245/1526/1618/2011/106/212/2534/1817/1812/78/225/028/3817/1312/208/109/2128/2019/1913/1414/29/1840/3022/1210/2124/48/2330/1819/166/68/68/23	Paint Off TO 2nd FastBr Bench 66/24 31/21 19/8 24/12 37/30 Hartford 22/16 17/13 13/9 11/4 16/15 Iowa 20/24 6/19 15/5 5/10 12/18 Illinois 48/20 25/4 25/4 16/2 45/15 Purdue 26/16 18/20 11/10 6/2 12/25 Ohio State 34/18 17/13 12/20 8/10 9/21 28/20 19/19 13/14 14/2 9/18 40/30 22/12 10/21 24/4 8/23 30/18 19/16 6/6 8/6 8/23	Paint Off TO 2nd FastBr Bench Paint 66/24 31/21 19/8 24/12 37/30 Hartford 40/14 22/16 17/13 13/9 11/4 16/15 Iowa 38/32 20/24 6/19 15/5 5/10 12/18 Illinois 28/18 48/20 25/4 25/4 16/2 45/15 Purdue 40/24 26/16 18/20 11/10 6/2 12/25 Ohio State 34/18 34/18 17/13 12/20 8/10 9/21 28/20 19/19 13/14 14/2 9/18 40/30 22/12 10/21 24/4 8/23 30/18 19/16 6/6 8/6 8/23	Paint Off TÓ 2nd FastBr Bench Paint Off TO 66/24 31/21 19/8 24/12 37/30 Hartford 40/14 16/9 22/16 17/13 13/9 11/4 16/15 lowa 38/32 12/13 20/24 6/19 15/5 5/10 12/18 Illinois 28/18 9/35 48/20 25/4 25/4 16/2 45/15 Purdue 40/24 12/17 26/16 18/20 11/10 6/2 12/25 Ohio State 34/18 17/4 34/18 17/13 12/20 8/10 9/21 28/20 19/19 13/14 14/2 9/18 40/30 22/12 10/21 24/4 8/23 30/18 19/16 6/6 8/6 8/23	Paint Off TÓ 2nd FastBr Bench Paint Off TO 2nd 66/24 31/21 19/8 24/12 37/30 Hartford 40/14 16/9 14/5 22/16 17/13 13/9 11/4 16/15 Iowa 38/32 12/13 16/1 20/24 6/19 15/5 5/10 12/18 Illinois 28/18 9/35 3/8 48/20 25/4 25/4 16/2 45/15 Purdue 40/24 12/17 25/14 26/16 18/20 11/10 6/2 12/25 Ohio State 34/18 17/4 18/3 34/18 17/13 12/20 8/10 9/21 28/20 19/19 13/14 14/2 9/18 40/30 22/12 10/21 24/4 8/23 30/18 19/16 6/6 8/6 8/23	Paint Off TÓ 2nd FastBr Bench Paint Off TO 2nd FastBr 66/24 31/21 19/8 24/12 37/30 Hartford 40/14 16/9 14/5 14/0 22/16 17/13 13/9 11/4 16/15 Iowa 38/32 12/13 16/1 6/4 20/24 6/19 15/5 5/10 12/18 Illinois 28/18 9/35 3/8 2/6 48/20 25/4 25/4 16/2 45/15 Purdue 40/24 12/17 25/14 8/8 26/16 18/20 11/10 6/2 12/25 Ohio State 34/18 17/4 18/3 18/2 34/18 17/13 12/20 8/10 9/21 25/0 28/38 17/13 12/20 8/10 9/21 28/20 19/19 13/14 14/2 9/18 4/0/30 22/12 10/21 24/4 8/23 30/18 19/16 6/6



Nine-Time

Big

#2 DARA TAYLOR

CAREER HIGHS

#1 CANDICE AGEE

CAREER HIGHS Points
Points
Rebs
Assists 1 (7x) last at Illinois (1/9/14)
Steals
Blocks
BIOCKS
Minutes 21 vs. Bucknell (11/20/13)
FGM7 vs. Bucknell (11/20/13)
FGA 10 vs. Bucknell (11/20/13)
FG%
last at Illinois (2-2) (1/9/14)
3FGMn/a
3FGAn/a
3PT %
FTM4 vs. Illinois (2/20/13)
FTA8 vs. Illinois (2/20/13)
FT % 1.000 (4x)
last vs. Oregon State (2-2) (11/29/13)
Career Double-Doubles
Career 20-point games
Career 20-point games
SEASON HIGHS Points
Points
Rebs
Assists 1 (5x) last at Illinois (1/9/14)
Steals
Blocks2 (3x) last vs. Illinois State (11/30/13)
Minutes
FGM
FGIVI
FGA 10 vs. Bucknell (11/20/13)
FG%1.000 (2-2) at Illinois (1/9/14)
1.000 (1-1) vs. Hartford (12/29/13)
3FGMn/a
3FGA n/a
3PT%n/a
FTM3 vs. Purdue (1/12/14)
FTA6 vs. Purdue (1/12/14)
6 vs. Fordham (11/10/13)
FT%1.000 (3x)
FT% 1.000 (3x) last vs. Oregon State (2-2) (11/29/13)
Double-Doublesn/a
20-point gamesn/a
BIG TEN CONFERENCE CAREER HIGHS
BIG TEN CONFERENCE CAREER HIGHS Points8 vs. Illinois (2/20/13)
Poho 3 at Iowa (1/5/1/1)
Rebs
Assists 1 at Illinois (1/9/14)
1 at Iowa (1/5/14)
Steals1 vs. Purdue (1/12/14)
Blocks
Minutes
EGM $2(A_x)$ last at Illinois (2/20/10)
FGM
FOA
FG%
1,000,(1,1) at Obio State $(1/27/13)$

FGM	2 (4x) last at Illinois (1/9/14)
FGA	.4 (4x) last vs. Purdue (1/12/14)
FG%	1.000 (2-2) at Illinois (1/9/14)
	000 (1-1) àt Ohio State (1/27/13)
3FGM	n/a
	n/a
3PT%	n/a
FTM	
FTA	8 vs. Illinois (2/20/13)
FT%	500 (4-8) vs. Illinois (2/20/13)
Double-Doubles.	n/á

11 at Virginia (1/11/10)
Steals / Vs. Alcorn State (12/22/13)
7 vs. Northwestern (1/3/13)
Blocks 1 (9x) last vs. Purdue (1/12/14)
Minutes
FGM9 vs. Alcorn State (12/22/13)
FGA 15 vs. Notre Dame (12/4/13)
FG%1.000 (3x) last vs. N.C. State (2-2) (2/6/11)
3FGM
3FGA6 at Virginia Tech (12/12/12)
3PT %
last vs. Alcorn State (1-1) (12/22/13)
FTM7 at Wake Forest (2/11/10)
FTA 10 at Wake Forest (2/11/10)
FT % 1.000 (17x)
last vs. Hartford (2-2) (12/29/13)
Career Double-Doubles
Career 20-point games

SEASON HIGHS

Rebs	
Assists	
Steals	
	1 (3x) last vs. Purdue (1/12/14)
	0 (9-12) vs. Alcorn State (12/22/13)
	5 vs. Purdue (1/12/14)
	00 (1-1) vs. Alcorn State (12/22/13)
FTM	
	6 vs. St. Francis (Pa.) (11/8/13)
	8 vs. St. Francis (Pa.) (11/8/13)
	last vs. Hartford (2-2) (12/29/13)
	esn/a
20-point game	s1

BIG TEN CONFERENCE CAREER HIGHS

Rebs	
Steals	
Minutes	s
FGA	
FG%	
3FGM	
3FGA	
	1.000 (4x) last at Iowa (1-1) (2/14/13)
FTM	
FTA	6 at Iowa (1/5/14)
FT%1	.000 (3x) last at Ohio State (1-1) (1/27/13)
	-Doublesn/a
	t gamesn/a

#5 TALIA EAST

CAREER HIGHS

	VAREENTIONO
Points	
Rebs	
Assists	
	last vs. Ohio State (1/16/14)
	.2 (7x) last vs. Connecticut (11/17/13)
Blocks	
	29 (4x) last vs. Ohio State (1/16/14)
	10 vs. Fairleigh Dickinson (12/2/14)
FG%	
25014	last at Nebraska (1-1) (3/3/13)
	n/a
3PT %	
	5 vs. Purdue (2/4/13)
	7 vs. Purdue (2/4/13)
	1.000 (16x)
	last vs. Purdue (1-1) (1/12/14)
Career Doub	le-Doubles1
Career 20-po	pint gamesn/a

SEASON HIGHS

Rebs	
Assists	2 (3x) last vs. Ohio State (1/16/14)
Steals	2 vs. Connecticut (11/17/13)
Blocks	7 vs. Purdue (1/12/14)
Minutes	.29 (3x) last vs. Ohio State (1/16/14)
FGM	
FGA	
FG%	800 (4-5) vs. Notre Dame (12/4/13)
3FGM	
	n/a
3PT%	n/a
FTM	
FTA	5 vs. Ohio State (1/16/14)
FT%	
	last vs. Purdue (1-1) (1/12/14)
Double-Doub	les
	esn/a

BIG TEN CONFERENCE CAREER HIGHS

BIO TEILOG	
	10 at Iowa (1/5/14)
Rebs.	10 (3x) last vs. Purdue (1/12/14)
Assists	
	2 (3x) last at Indiana (2/7/13)
	4 (3x) last vs. Purdue (1/12/14)
	0 (11x) at Nebraska (1-1) (3/3/13)
	n/a
	n/a
	n/a
	7 vs. Purdue (2/4/13)
	6x) last vs. Purdue (1-1) (1/12/14)
	s
	n/a
gamee	



#10 KEKE SEVILLIAN

CAREER HIGHS

CAREER HIGHS
Points8 vs. St. Francis (Pa.) (11/8/13)
Rebs
Assists1 (4x) last vs. Illinois State (11/30/13)
Steals4 vs. St. Francis (Pa.) (11/8/13)
Blocksn/a
Minutes
FGM 2 vs. Illinois State (11/30/13)
2 vs. St. Francis (Pa.) (11/8/13)
FGA6 vs. St. Francis (Pa.) (11/8/13)
FG% 1.000 (2-2) at Georgetown (10/8/13)
3FGM1 (4x) last vs. Ohio State (1/16/14)
3FGA
3PT%1.000 (1-1) vs. Illinois State (11/30/13)
FTM4 vs. St. Francis (Pa.) (11/8/13)
FTA4 vs. St. Francis (Pa.) (11/8/13)
FT%1.000 (4x)
last vs. Hartford (2-2) (12/29/13)
Double-Doublesn/a
20-point gamesn/a

SEASON HIGHS

SLASON HIGHS
Points
Rebs
Assists1 (4x) last vs. Illinois State (11/30/13)
Steals4 vs. St. Francis (Pa.) (11/8/13)
Blocksn/a
Minutes
FGM 2 vs. Illinois State (11/30/13)
2 vs. St. Francis (Pa.) (11/8/13
FGA6 vs. St. Francis (Pa.) (11/8/13)
FG%1.000 (2-2) at Georgetown (10/8/13)
3FGM1 (4x) last vs. Ohio State (1/16/14)
3FGA3 (3x) last vs. Ohio State (1/16/14)
3PT%1.000 (1-1) vs. Illinois State (11/30/13)
FTM4 vs. St. Francis (Pa.) (11/8/13)
FTA4 vs. St. Francis (Pa.) (11/8/13)
FT%1.000 (4x
last vs. Hartford (2-2) (12/29/13
Double-Doublesn/a
20-point gamesn/a

BIG TEN CONFERENCE CAREER HIGHS

Points	3 vs. Ohio State (1/16/14)
Rebs	1 vs. Ohio State (1/16/14)
Assists	n/a
Steals	n/a
Blocks	n/a
Minutes	8 vs. Ohio State (1/16/14)
FGM	1 vs. Ohio State (1/16/14)
FGA	4 vs. Ohio State (1/16/14)
FG%250 (1-4) vs. Ohio State (1/16/14)
3FGM	1 vs. Ohio State (1/16/14)
3FGA	3 vs. Ohio State (1/16/14)
3PT%	1-3) vs. Ohio State (1/16/14)
FTM	
FTA	n/a
FT%	n/a
Double-Doubles	n/a
	n/a

#11 ALEX HARRIS

CAREER HIGHS

CAREER HIGHS	
Points	
Rebs	
11 vs. Bucknell (11/20/13)	
Assists 2 vs. Illinois State (11/30/13)	
Steals1 (4x) last vs. Texas A&M (12/15/13)	
Blocks	
Minutes	
FGM	
FGA	
FG% 1.000 (3x)	
last vs. Hartford (2-2) (12/29/13)	
3FGMn/a	
3FGA n/a	
3PT%n/a	
FTM	
FTA5 vs. Bucknell (11/20/13)	
FT%	
last vs. Alcorn State (1-1) (12/22/13)	
Double-Doublesn/a	
20-point gamesn/a	

SEASON HIGHS

	SLASON HIGHS
Points	
Rebs	
	11 vs. Bucknell (11/20/13)
Assists	
Steals	.1 (4x) last vs. Texas A&M (12/15/13)
Blocks	
Minutes	
FGM	
	5 vs. Purdue (1/12/14)
	last vs. Hartford (2-2) (12/29/13)
	n/a
	n/a
	n/a
	. 2 (5x) last vs. Notre Dame (12/4/13)
	.last vs. Alcorn State (1-1) (12/22/13)
	plesn/a
	nes n/a

BIG TEN CONFERENCE CAREER HIGHS

Delate	A
	4 vs. Purdue (1/12/14)
Rebs	
Assists	n/a
Steals	n/a
Blocks	1 vs. Purdue (1/12/14)
	15 vs. Ohio State (1/16/14)
FGM	
FGA	
FG%	400 (2-5) vs. Purdue (1/12/14)
3FGM	n/a
	n/a
3PT%	n/a
FTA	
	n/á
20-point games	n/a

#15 KALIYAH MITCHELL

CAREER HIGHS

OAREER HIGHO
Points14 vs. Bucknell (11/20/13)
Rebs
Assists 2 vs. Ohio State (1/16/14)
Steals
Blocks
Minutes
FGM5 vs. St. Francis (Pa.) (11/8/13)
FGA8 vs. St. Francis (Pa.) (11/8/13)
FG%
3FGM 1 vs. Illinois State (11/30/13)
3FGA 1 vs. Illinois State (11/30/13)
3PT%1.000 (1-1) vs. Illinois State (11/30/13)
FTM6 vs. Bucknell (11/20/13)
FTA
FT%
last vs. Texas A&M (4-4) (12/15/13)
Double-Doublesn/a
20-point gamesn/a

SEASON HIGHS

Points 14 vs. Bucknell (11/20/1	3)
Rebs	3)
Assists 2 vs. Ohio State (1/16/1	4)
Steals 3 vs. Notre Dame (12/4/1	
Blocks 2 at Iowa (1/5/1	
Minutes 24 at Iowa (1/5/1	4)
FGM5 vs. St. Francis (Pa.) (11/8/1	
FGA8 vs. St. Francis (Pa.) (11/8/1	3)
FG% 1.000 (2-2) vs. Illinois State (11/30/1	
3FGM 1 vs. Illinois State (11/30/1	
3FGA 1 vs. Illinois State (11/30/1	3)
3PT%1.000 (1-1) vs. Illinois State (11/30/1	
FTM6 vs. Bucknell (11/20/1	3)
FTA 7 vs. Alcorn State (12/22/1	3)
7 vs. Bucknell (11/20/1	
FT%	
last vs. Texas A&M (4-4) (12/15/1	3)
Double-Doublesn	
20-point gamesn	/a

BIG TEN CONFERENCE CAREER HIGHS

Points	7 vs. Ohio State (1/16/14)
Rebs	6 vs Purdue (1/12/14)
	6 at Iowa (1/5/14)
Assists	2 vs. Ohio State (1/16/14)
Steals	2 vs. Ohio State (1/16/14)
Blocks	2 at Iowa (1/5/14)
Minutes	
FGM	
FGA	5 vs. Purdue (1/12/14)
FG%60	00 (3-5) vs. Purdue (1/12/14)
3FGM	n/a
3FGA	n/a
3PT%	n/a
FTM	5 vs. Ohio State (1/16/14)
FTA	6 vs. Ohio State (1/16/14)
	5-6) vs. Ohio State (1/16/14)
	n/a

Nine-Time Big Ten Champions + Two-Time Big Ten Tournament Champions + 2000 NCAA Final Four + 24 NCAA Tournament Appearan

#33 MAGGIE LUCAS

CAREER HIGHS		
Points		
Rebs		
Assists	8 vs. Minnesota (2/26/12)	
Steals	6 vs. Georgetown (12/9/12)	
Minutes		
FGM		
FG%	778 (7-9) at Virginia Tech (12/12/12)	
3FGM	8 at Nebraska (3/3/13)	
3FGA		
	last vs. Michigan State (3/9/13)	
3PT %	1.000 (3-3) vs. Michigan St. (2/10/13)	
	1.000 (4-4) at Bucknell (12/21/11)	
FTM		
FTA		
FT %		
	last vs. Ohio State (3-3) (1/16/14)	
Career Dou	Ible-Doubles1	
Career 20-	point games56	
Career 30-	point games6	

SEASON HIGHS

	OLAOON IIIOIIO
Rebs	
Assists	
	1 vs. Purdue (1/12/14)
ECA	
FGA	.500 (10-20) vs. Texas A&M (12/15/13)
FG%	500(10-20) vs. Texas Adivi (12/15/15) E00(7,14) vs. Fordhom (11/10/12)
25014	500 (7-14) vs. Fordham (11/10/13)
F I M	
	1.000 (12x)
	last vs. Ohio State (3-3) (1/16/14)
Double-Do	ublesn/a
20-point ga	mes9
30-point ga	mes2

BIG TEN CONFERENCE CAREER HIGHS

BIG TEN CONFERENCE CAREER HIGHS		
Points	3)	
Rebs 10 vs. Ohio State (2/20/12	2)	
Assists8 vs. Minnesota (2/26/12	2)	
Steals5 vs. Northwestern (1/3/13		
3locks	3)	
Vinutes	1)	
-GM11 at Nebraska (3/3/13	3)	
-GA 24 at Minnesota (2/28/13	3)	
-G%	2)	
3FGM	3)	
3FGA	3)	
13 vs. Michigan State (1/7/12	2)	
3PT%1.000 (3-3) vs. Michigan State (2/10/13	3)	
TM 9 vs. Northwestern (1/3/13	3)	
-TA 12 vs. Northwestern (1/3/13	3)	
-T%1.000 (23x) last vs. Ohio St. (3-3) (1/16/14		
Double-Doubles.	1	
20-point games2	2	
30-point games		

#25 PEYTON WHITTED

CAREER HIGHS

CAREER HIGHS		
Points		
Rebs		
Assists		
Steals		
Blocks	3 at South Dakota State (12/11/13)	
Minutes		
FGM		
FGA		
FG%		
3FGM	n/a	
3FGA		
FTM		
FT%	1.000 (5-5) at Illinois (1/9/14)	
1	.000 (2-2) at Georgetown (12/8/13)	
	esn/a	
20-point game	esn/a	

SEASON HIGHS

Points	
Rebs	
Assists	
Steals	
Blocks	3 at South Dakota State (12/11/13)
FGA	
FG%	
	n/a
3FGA	
FTM	
	1.000 (2-2) at Georgetown (12/8/13)
Double-Doub	lesn/a
	esn/a

BIG TEN CONFERENCE CAREER HIGHS

	RENCE CAREER HIGHS
Rebs	
Assists	
	2 vs. Ohio State (1/16/14)
	n/a
Minutes	
	4 at Iowa (1/5/14)
	6 at Iowa (1/5/14)
	667 (2-3) at Illinois (1/9/14)
	667 (4-6) at Iowa (1/5/14)
	n/a
3FGA	1 vs. Ohio State (1/16/14)
	1 at Iowa (1/5/14)
	n/a
	500 (5-5) at Illinois (1/9/14)
	n/a
	n/a

#23 ARIEL EDWARDS

	CAREER HIGHS
Points	24 at South Dakota State (12/11/13)
Rebs	
Assists	
Steals	4 at South Dakota State (12/11/13)
Blocks	4 at South Dakota State (12/11/13)
Minutes	
FGM	
	1.000 (3x) last DePaul (1-1) (3/21/11)
3FGM	2 (3x) last at Michigan State (1/6/13)
3FGA	4 vs. Army (12/8/10)
3PT %	
	last vs. St. Francis (Pa.) (1-1) (11/8/13)
 M	
	10 vs. Iowa (1/22/12)
	last vs. Ohio State (1-1) (1/16/14)
	ouble-Doubles
Career 20)-point games4

SEASON HIGHS

OLAGON MIGHO
Points
Rebs 11 at Illinios (1/9/14)
Assists
Steals
Blocks
Minutes
FGM9 at South Dakota State (12/11/13)
FGA
FG%818 (9-11) vs. St. Francis (Pa.) (11/8/13)
3FGM 1 (3x) last vs. Notre Dame (12/4/13)
3FGA
3PT%1.000 (1-1) vs. St. Francis (Pa.) (11/8/13)
FTM
FTA
FT%1.000 (9x)
last vs. Ohio State (1-1) (1/16/14)
Double-Doubles
20-point games
20 point guines

	NCE CAREER HIGHS
Points	20 at Illinios (1/9/14)
Rebs	11 at Illinios (1/9/14)
	11 vs. Iowa (1/22/12)
Assists 4 (3x)	last vs. Purdue (1/12/14)
Steals	vs. Nebraska (12/30/11)
	2 vs. Indiana (1/23/11)
Blocks	
	2 vs. Nebraska (1/13/13)
Minutes	37 at Illinios (1/9/14)
FGM	
FGA	
FG%1.000 (5x) last vs.	Michigan (2-2) (2/24/13)
3FGM	
	t Michigan Štate (1/6/13)
3FGA	
3PT%.1.000 (5x) last vs.	Michigan (2-2) (2/24/13)
FTM	
FTA	
FT% 1.000 (11x) last vs	. Ohio St. (1-1) (1/16/14)
Double-Doubles	
20-point games	



LADY LIONS **BY THE NUMBERS**

DOUBLE FIGURE PERFORMANCES

Maggie Lucas - 15 Ariel Edwards - 14 Dara Taylor - 11 Talia East - 3 Tori Waldner - 3 Kaliyah Mitchell - 2 Candice Agee - 1

20-POINT PERFORMANCES

Maggie Lucas - 8 Ariel Edwards - 3 Dara Taylor - 1

30-POINT PERFORMANCES

Maggie Lucas - 2

DOUBLE-DOUBLE PERFORMANCES

Ariel Edwards - 2 Talia East - 1

DOUBLE-DIGIT REBOUNDING

PERFORMANCES

Talia East - 4 Alex Harris - 3

- Tori Waldner 3
- Ariel Edwards 2

Peyton Whitted - 1

#44 TORI WALDNER

CAREER HIGHS

	CAREER HIGHS
Rebs	
Assists	
Steals	3 vs. Michigan State (2/10/13)
Blocks	5 vs. Minnesota (1/24/13)
Minutes	
FGM	
FGA	
FG%	
	last at Illinois (1-1) (1/9/14)
3FGM	1 vs. Connecticut (11/17/13)
3FGA	2 vs. Connecticut (11/17/13)
3PT %5	500 (2-2) vs. Connecticut (11/17/13)
	6 vs. Howard (11/11/12)
FTA	6 vs. Howard (11/11/12)
FT %	
	last vs. Purdue (2-2) (1/12/14)
Career Double	-Doublesn/a
Career 20-poin	t gamesn/a
	•

SEASON HIGHS

SLASON HIGHS
Points11 vs. Connecticut (11/17/13)
Rebs 11 vs. Texas A&M (12/15/13)
Assists 5 vs. Illinois State (11/30/13)
Steals 2 at Iowa (1/5/14)
2 vs. Texas A&M (12/15/13)
Blocks
Minutes
FGM 5 at Iowa (1/5/14)
FGA 8 at South Dakota State (12/11/13)
FG%1.000 (1-1) at Illinois (1/9/14)
1.000 (1-1) vs. Alcorn State (12/22/13)
3FGM1 vs. Connecticut (11/17/13)
3FGA2 vs. Connecticut (11/17/13)
3PT%
FTM2 (3x) last vs. Purdue (1/12/14)
FTA5 vs. Texas A&M (12/15/13)
FT%1.000 (2-2) vs. Purdue (2-2) (1/12/14)
1.000 (2-2) at South Dakota St. (12/11/13)
Double-Doublesn/a
20-point gamesn/a
BIG TEN CONFERENCE CAREER HIGHS

Points	
Rebs	
Assists	
Steals	
Blocks	
Minutes	
FGA	
FG%	1.000 (7x) last at Illinois (1-1) (1/9/14)
	n/a
3FGA	1 vs. Ohio State (1/16/14)
	1 vs. Wisconsin (1/17/13)
	n/á
FT%	1.000 (4x) last vs. Purdue (2-2) (1/12/14)
Double-D	
20-point of	gamesn/a
	,

#41 JENNY DeGRAAF

	CAREER HIGHS
Points	5 vs. Ohio State (1/16/14)
Rebs	
Assists	
Steals	
Blocks	
Minutes	
FGM	
FGA	3 (3x) last vs. Ohio State (1/16/14)
FG%	
	667 (2-3) vs. Alcorn State (12/22/13)
3FGM	1 vs. Ohio State (1/16/14)
	1 vs. Alcorn State (12/22/13)
3FGA	
3PT%	1.000 (1-1) vs. Ohio State (1/16/14)
	1.000 (1-1) vs. Alcorn State (12/22/13)
	n/á
FTA	n/a
	n/a
	ublesn/a
20-point ga	mesn/a
	054001110110

SEASON HIGHS

SEASUN RIGRS	
Points 5 vs. Ohio State (1/1	
5 vs. Alcorn State (12/2	
Rebs 2 vs. Fordham (11/1	0/13)
2 vs. St. Francis (Pa.) (11/	
Assists 2 vs. Bucknell (11/2	0/13)
2 vs. St. Francis (Pa.) (11/	8/13)
Steals1 vs. Alcorn State (12/2	2/13)
Blocks	
Minutes 12 vs. Alcorn State (12/2	2/13)
FGM 2 vs. Ohio State (1/1	
2 vs. Alcorn State (12/2	2/13)
FGA3 (3x) last vs. Ohio State (1/1	6/14)
FG%667 (2-3) vs. Ohio State (1/1	
	2/13)
3FGM 1 vs. Ohio State (1/1	6/14)
1 vs. Alcorn State (12/2	2/13)
3FGA2 vs. Bucknell (11/2	.0/13)
3PT%1.000 (1-1) vs. Ohio State (1/1	6/14)
1.000 (1-1) vs. Alcorn State (12/2	2/13)
FTM	n/a
FTA	n/a
FT%	n/a
Double-Doubles	n/a
20-point games	n/a

BIG TEN CONFERENCE CAREER HIGHS
Points 5 vs. Ohio State (1/16/14)
Rebsn/a
Assists n/a
Stealsn/a
Blocks n/a
Minutes
FGM 2 vs. Ohio State (1/16/14)
FGA 3 vs. Ohio State (1/16/14)
FG%
3FGM 1 vs. Ohio State (1/16/14)
3FGA 1 vs. Ohio State (1/16/14)
3PT%1.000 (1-1) vs. Ohio State (1/16/14)
FTM n/a
FTAn/a
FT%n/a
Double-Doublesn/a
20-point gamesn/a



COQUESE WASHINGTON

Head Coach 7th Season

PENN STATE LADY LION BASKETBALL

Coquese Washington was introduced as the fifth head coach of the Penn State women's basketball program on April 23, 2007. Washington is the first female African-American head coach in Penn State history.

The Lady Lions continued their return to the national spotlight in 2012-13 as they collected their second-straight Big Ten regular-season title and seventh overall with a 26-6 overall record and 14-2 mark in conference play. In each of Washington's first six years, Penn State has improved their Big Ten win total. The Lady Lions posted their third consecutive 25-win season, joining the 1993-94, 1994-95 and 1995-96 squads as the only teams in program history to accomplish the feat. Penn State also advanced to the second round of the NCAA Tournament with a win over Cal Poly. The Lady Lions were consistently ranked in the Top 10 for most of the season and finished eighth in the Associated Press Top 25 and 12th in the USA Today Sports Coaches' Poll.

Weshington's Cosching Decord vs. One

Washington's (Coaching	Record vs. Opponents
Alcorn State	1-0	Michigan9-3
Arizona		Michigan State4-8
Army	1-0	Middle Tennessee 1-0
Boston College	0-1	Minnesota6-7
Bucknell	6-0	Mississippi1-0
Buffalo	1-0	Monmouth1-0
Cal Poly		Nebraska3-1
CS-Northridge	1-0	Nevada1-0
Charlotte		NJIT2-0
Connecticut		North Carolina1-0
Coppin State		Notre Dame0-1
Dayton	2-1	Northwestern7-1
Delaware		Oakland2-0
DePaul		Ohio State 5-6
Detroit		Old Dominion0-1
Drexel	2-1	Oregon State1-0
Duke		Pittsburgh2-1
Fair. Dickinson		Prairie View A&M1-0
Fordham		Purdue3-9
Florida State		Rider1-0
Georgetown	3-0	St. Francis (Pa.)1-0
Georgia Tech		South Carolina4-1
Hartford		South Dakota St 1-1
Hofstra		Stony Brook1-0
Holy Cross		Syracuse0-1
Howard		Texas A&M 2-1
Illinois		UTEP1-0
Illinois State		Texas Tech 1-1
Indiana		Utah1-0
lowa		Virginia Tech2-0
Iowa State		Wagner1-0
Lafayette		Washington State 1-0
LSU	1-1	Wisconsin 5-6

UW-Green Bay.....0-1

Xavier0-1

With another stellar campaign, the accolades continued to roll in for the Lady Lions. Washington was selected as the Big Ten Coach of the Year by the media for the secondstraight season and became just the fifth mentor in Big Ten history to win back-to-back Coach of the Year accolades. She was also the WBCA Region 6 Coach of the Year and a finalist for WBCA National Coach of the Year for the secondstraight season. The awards also piled up for Penn State's dynamic backcourt of Maggie Lucas and Alex Bentley. Lucas was selected as the Big Ten Player of the Year, was a Wade Trophy Finalist and was an All-America choice by four outlets, including the WBCA (honorable mention), Associated Press (second team), USBWA (first team) and Full Court (second team). She is just the third Lady Lion in program history to win Big Ten Player of the Year honors, joining Helen Darling and Kelly Mazzante. Bentley earned her third-straight first team All-Big Ten award and honorable mention All-America bids from the WBCA and Associated Press. She was also selected as the 2013 recipient of the Frances Pomeroy Naismith Award, which is presented to the nation's outstanding female collegian 5-8 and under. Bentley is the third Lady Lion to win the honor, joining Darling and Suzie McConnell. Nikki Greene also capped a stellar career for the Lady Lions with third team All-Big Ten accolades. She also became the first player in school history to accumulate 1,000 points, 900 rebounds and 200 blocks.

Both Bentley and Greene heard their names called on WNBA Draft night. Bentley was selected with the 13th overall pick by the Atlanta Dream to become the highest draft pick for the Lady Lions since Tanisha Wright (12th) in 2005. Greene was the 26th overall selection by the Phoenix Mercury to give Penn State two draft picks for the first time since 2004 (Mazzante, Jess Brungo).

With five graduating seniors in 2012-13, Penn State was stout on the recruiting trail, bringing in a seven-member class that was ranked 14th by ESPN/HoopGurlz. The Lady Lions also added transfer Sierra Moore from Duke to complete the eight-player class. The addition of Moore gives the Lady Lions four McDonald's All-Americans on the roster heading into the 2013-14 campaign, joining Dara Taylor (2009), Lucas (2010) and Candice Agee (2012).

Washington returned the Lady Lions to Big Ten prominence in her fifth season as she guided Penn State to the Big Ten regular-season title with a 13-3 record in conference play. Additionally, the Lady Lions advanced to the NCAA Tournament Sweet Sixteen with wins over UTEP and LSU en route to a 26-7 overall record. The Lady Lions posted back-to-back 20-win seasons for the first time since 2002-03 and 2003-04. It was also the first Big Ten crown and Sweet Sixteen berth for the Lady Lions since 2003-04. The Lady Lions were ranked throughout the season and finished ninth in the ESPN/USA Today Coaches' Poll and 11th in the Associated Press Top 25.

For her efforts in rebuilding the Penn State program, Washington was honored as the Big Ten Coach of the Year and the WBCA Region 6 Coach of the Year, making

THE WASHINGTON FILE

COACHING RESUME

2007-pres. - Head Coach, Penn State 2013 - Asst. Coach, USA Basketball World U. Games 2013-pres. - Vice President/President-Elect, WBCA 2012-pres. - Kay Yow Cancer Fund Board of Directors 2011-pres. - NCAA WBB Issues Committee 2010-13 - Treasurer, WBCA Executive Committee 2008-pres. - WBCA Board of Directors 2009-12 - USA Basketball Women's Jr. National Committee 2005-07 - Associate Head Coach, Notre Dame 1999-05 - Assistant Coach, Notre Dame

PLAYING EXPERIENCE

2002-03 - WNBA's Indiana Fever 2000-02 - WNBA's Houston Comets 1998-99 - WNBA's New York Liberty 1997-98 - ABL's Portland Power 1989-93 - University of Notre Dame

EDUCATION

Notre Dame '92, B.A. History Notre Dame Law School '97, Juris Doctorate

AWARDS

- ✤ 2012, 2013 Big Ten Coach of the Year
- ✤ 2012, 2013 WBCA Region 6 Coach of the Year
- 2012, 2013 WBCA National Coach of the Year Finalist
- ✤ 2011, 2013 BCA Female Coach of the Year
- ✤ 2009 Greater Flint Hall of Fame Inductee
- ✤ 2008 WBCA "Rising Star" Award Winner

FAMILY

Husband: Raynell Brown Children: Quenton (8), Rhaiyna (4)

her a finalist for WBCA National Coach of the Year. The accolades were not just limited to Washington; all five Lady Lion starters earned All-Big Ten recognition, including first team bids for Bentley and Lucas. Both Bentley and Lucas also garnered honorable mention All-America honors from the WBCA and Associated Press, respectively. Lucas joined the 1,000-point club in 2011-12, becoming just the third sophomore in program history to accomplish the feat.

On the recruiting trail, the Lady Lions' 2012 class earned a Top 20 class from Dan Olson's Collegiate Girls Basketball Report. The class included transfer Taylor, who sat out the 2011-12 season due to NCAA transfer rules, and McDonald's High School All-American Agee from California. Additionally, Agee earned a gold medal with the USA Basketball U18 National Team Trials at the 2012 FIBA Americas Championship in August.

Washington came to Happy Valley after eight seasons as an associate head coach and assistant coach under Muffet McGraw at Notre Dame, her alma mater. During Washington's eight years on the bench, Notre Dame amassed a 188-69 record with eight NCAA Tournament appearances, including four Sweet Sixteen runs and a National Championship in 2001.

Washington was a four-year starting point guard for Notre Dame under McGraw and was the team captain on Notre Dame's first-ever NCAA Tournament team. She was a twotime All-Midwestern Collegiate Conference (MCC) selection and led Notre Dame to three MCC Tournament titles.

The epitome of a student-athlete, Washington graduated from Notre Dame in 1992, a full year ahead of schedule, with a bachelor's degree in history. She went on to attain "Double Domer" status in 1997 after earning her Juris Doctorate from the Notre Dame Law School.

A native of Flint, Mich., Washington and her husband, Raynell Brown, have a son, Quenton (8), and a daughter, Rhaiyna (4). They reside in Port Matilda, Pa.



Maine.....1-0

UMES.....1-0

Miami (Fla.)0-1



#1 Candice Agee So. * F/C * 6-6 * Victorville, Calif./Silverado

2013-14 Season Highlights:

 Made her first career start in the season-opener against St. Francis (Pa.) (11/8).

2013-14 Season Notes:

- Scored five points and added a block, an assist and a rebound versus Purdue (1/12).
- Went 2-for-2 from the field and knocked down two free throws to finish with six points and added two rebounds and an assist in the win over Illinois (1/9).
- · Chipped in three points and six rebounds against Hartford (12/29).
- Had nine points on 4-of-7 shooting to go along with five rebounds in the win over Alcorn State (12/22).
- Recorded six points, four rebounds and two blocks in the Junkanoo Jam title game win over Illinois State (11/30).
- Notched six points and five rebounds in 16 minutes against Oregon State (11/29).
- Registered a career-high 16 points to go along with six rebounds and two blocks versus Bucknell (11/20).
- Tallied two points, two rebounds and two blocks against top-ranked Connecticut (11/17).
- Had eight points to go along with seven rebounds in 15 minutes against Fordham (11/10).
- Was 3-for-5 from the field en route to seven points and three rebounds in the season-opening win over St. Francis (Pa.) (11/8).
- · Posted six points and eight rebounds in the exhibition win over Lock Haven (10/27).

13-14 GAME-BY-GAME											
OPPONENT	Min.	FG	3FG	FT	O-D-R	PF	Α	то	В	S	Pts
ST. FRANCIS	11	3-5	0-0	1-1	2-1-3	3	1	3	0	1	7
FORDHAM	15	3-5	0-0	2-6	2-5-7	2	0	2	0	0	8
UCONN	16	1-4	0-0	0-0	1-1-2	3	0	0	2	0	2
BUCKNELL	21	7-10	0-0	2-2	5-1-6	2	1	1	2	0	16
vs. Oregon St.	16	2-8	0-0	2-2	3-2-5	4	1	0	1	0	6
vs. Illinois St.	16	2-3	0-0	2-5	0-4-4	3	0	3	2	0	6
NOTRE DAME	6	0-2	0-0	0-0	0-0-0	0	0	0	0	1	0
at Georgetown	14	0-4	0-0	2-4	2-1-3	4	0	1	1	0	2
at S. Dakota St.	3	0-1	0-0	0-0	0-0-0	0	0	0	0	0	0
TEXAS A&M	13	0-4	0-0	3-4	2-1-3	4	0	2	0	0	3
ALCORN ST.	19	4-7	0-0	1-2	3-2-5	4	0	0	0	0	9
HARTFORD	18	1-1	0-0	1-2	1-5-6	2	1	2	1	0	3
at Iowa	8	0-0	0-0	0-0	1-2-3	2	1	2	2	0	0
at Illinois	15	2-2	0-0	2-5	1-1-2	3	1	1	0	0	6
PURDUE	13	1-4	0-0	3-6	0-1-1	3	0	2	1	1	5
OHIO ST.	6	0-1	0-0	0-0	0-1-1	5	0	0	1	0	0
at Mishiman Ct											

at Michigan St.

MINNESOTA

at Purdue at Northwestern

IOWA

at Ohio State at Indiana

WISCONSIN

NORTHWESTERN

at Nebraska MICHIGAN





#2 Dara Taylor Sr. * G * 5-8 * Wilmington, Del./Caravel Academy (Maryland

MICHIGAN

2013-14 Season Highlights:

- Scored the 600th point of her collegiate career with eight tallies against Hartford (12/29).
- Surpassed the 400-assist mark for her collegiate career versus Alcorn State (12/22).
- Reached the 400-point milestone for her Lady Lion career against Purdue (1/12).
- · Selected to the Big Ten Weekly Honor Roll on Dec. 23.
- Named to Junkanoo Jam All-Tournament team after averaging 11.0 points, 4.5 assists and 3.0 steals in two wins for the Lady Lions.

2013-14 Season Notes:

- Totaled 13 points and dished out six assists while recording a block, a steal and a rebound against Purdue (1/12).
- Tallied 17 points, shooting 6-of-11 from the field. Dished out four assists and grabbed two steals on the road against Illinois (1/9).
- Scored 17 points on 6-of-12 shooting shootind while adding five boards, four assists and two steals in the Big Ten opening win over Iowa (1/5).
- Notched a career-best 20 points on 9-of-12 shooting and tied her personal mark for steals with seven thefts in the win over Alcorn State (12/22).
- Poured in 19 points on 8-of-14 shooting from the field and added five assists, two steals and two rebounds at South Dakota State (12/11).
- Scored 12 points and added six assists, five rebounds and a steal in the win over Georgetown (12/8).
- Posted 14 points, six assists, three rebounds and three steals against #4/5 Notre Dame (12/4).
- Registered 12 points with three assists and three steals in the Junkanoo Jam final against Illinois State (11/30).
- Recorded 10 points, six assists and three steals in the comeback win over Oregon State (11/29).
- Dished out seven assists and nabbed six steals against Bucknell (11/20).
- Tallied 12 points with two assists and two steals in the win over Fordham (11/10).
- Started the season in style with 14 points, six assists and three steals in the season opener against St. Francis (Pa.) (11/8).
- Dished six assists to go along with nine points, six rebounds and two steals in the exhibition win over Lock Haven (10/27).

	averace	aue			iai .	yian	u,					Ja
1	13-14 GAME	-BY-0	GAM	E								
	OPPONENT	Min.	FG	3FG	FT	O-D-R	PF	Α	то	в	s	Pts
t	ST. FRANCIS	22	4-8	0-1	6-8	0-1-1	2	6	3	1	3	14
	FORDHAM	22	5-14	2-4	0-0	0-2-2	5	2	2	1	2	12
,	UCONN	35	3-10	1-4	0-0	1-2-3	4	4	5	0	4	7
'	BUCKNELL	25	2-9	0-2	0-1	0-1-1	1	7	4	0	6	4
	vs. Oregon St.	29	4-10	0-0	2-2	0-1-1	3	6	5	0	3	10
	vs. Illinois St.	31	4-9	0-3	4-7	0-1-1	3	3	4	0	3	12
	NOTRE DAME	38	5-15	1-2	3-3	3-0-3	2	6	5	0	3	14
)	at Georgetown	33	3-8	0-1	6-6	1-4-5	0	6	5	0	1	12
	at S. Dakota St.	.37	8-14	0-2	3-4	1-1-2	2	5	1	0	2	19
	TEXAS A&M	34	2-12	0-0	2-2	2-2-4	2	3	2	0	1	6
	ALCORN ST.	29	9-12	1-1	1-2	1-3-4	1	4	7	0	7	20
	HARTFORD	30	3-10		2-2	0-4-4	4	2	2	0	1	8
t	at Iowa	37	6-12	0-2	5-6	1-4-5	1	4	3	0	2	17
۱.	at Illinois	36	6-11		4-5	0-1-1	1	4	11	0	2	17
	PURDUE	37	6-16	1-5	0-0	0-1-1	4	6	3	1	1	13
וו	OHIO ST.	33	3-9	0-0	0-1	1-3-4	3	3	3	0	6	6
	at Michigan St.											
;	INDIANA											
	MINNESOTA											
	at Purdue											
۱	at Northwestern	1										
	IOWA											
	at Ohio State											
	at Indiana											
	WISCONSIN											
'	NORTHWESTE	RN										
	at Nebraska											





#5 Talia East Sr. * F/C * 6-3 * Philadelphia, Pa./Friends' Central School

2013-14 Highlights:

- Tied for 13th in Penn State history in blocked shots (81).
- Became just the 14th player in Lady Lion program history to record 80 or more blocks in a career.
- Reached the 400-rebound mark for her career against Ohio State (1/16).
- Recorded seven blocks, the third-highest single-game total in school history, which has occurred 10 times.

2013-14 Season Notes:

- Grabbed nine rebounds and scored eight points while adding two assists, a block and a steal in the win over Ohio State (1/16).
- Had an impressive stat line with 10 rebounds, nine points and seven blocks against Purdue (1/12). The seven blocks match her career high and were just one shy of tying the school record for blocks in a game.
- Hauled in six rebounds and scored three points in the victory at Illinois (1/9).
- Posted Penn State's first double-double of the season with 10 points and 10 rebounds in the Big Ten opening victory over Iowa (1/5). East's 10 points are a career high for a Big Ten game.
- Went 4-for-8 from the field, scoring eight points while adding six rebounds, three blocks, a steal and an assist in the win over #20/24 Texas A&M (12/15).
- Posted 10 points, five rebounds, two assists and a steal in the road victory against Georgetown (12/8).
- Scored a career-high 12 points and hauled in eight rebounds, while adding a trio of blocks and a steal against #4/5 Notre Dame (12/4).
- Pulled in 11 rebounds to go along with four points and two blocks in versus Illinois State (11/30).
- Was 4-for-6 from the field en route to nine points and six rebounds against Oregon State (11/29).
- Made her second career start against Bucknell (11/20).
- Had a solid outing with eight points, 10 rebounds, four blocks and two steals against #1 Connecticut (11/17).
- Accounted for six points and two assists against Fordham (11/10).
- Pitched in eight points and eight rebounds off of the bench in the win over St. Francis (Pa.) (11/8).
- Was 3-for-4 from the field en route to seven points in 13 minutes in the exhibition win over Lock Haven (10/27).

A STREET STREET	Contract Cont	1.10		1000	ACCREDING NO.	20.0 G	25.0	10.00	66.5	1.16	100.00
13-14 GAME-BY-GAME											
OPPONENT	Min.	FG	3FG	FT	O-D-R	PF	Α	то	В	S	Pts
ST. FRANCIS	17	3-6	0-0	2-2	2-6-8	4	0	1	0	1	8
FORDHAM	17	2-3	0-0	2-2	2-0-2	2	2	1	0	0	6
UCONN	29	3-5	0-0	2-2	7-3-10	3	1	3	4	2	8
BUCKNELL	10	1-3	0-0	0-0	2-2-4	5	1	3	0	0	2
vs. Oregon St.	24	4-6	0-0	1-1	3-3-6	1	1	2	0	0	9
vs. Illinois St.	28	2-4	0-0	0-1	4-7-11	3	1	4	2	1	4
NOTRE DAME	29	4-5	0-0	4-4	3-5-8	4	0	4	3	1	12
at Georgetown	19	4-8	0-0	2-2	2-3-5	4	2	1	0	1	10
at S. Dakota St	. 12	0-4	0-0	0-0	1-6-7	1	1	3	1	0	0
TEXAS A&M	24	4-8	0-0	0-0	2-4-6	4	1	6	3	1	8
ALCORN ST.	11	1-2	0-0	0-0	1-2-3	4	1	1	1	0	2
HARTFORD	21	1-5	0-0	1-2	3-5-8	0	0	1	1	0	3
at Iowa	21	4-6	0-0	2-2	4-6-10	4	1	2	1	0	10
at Illinois	23	1-3	0-0	1-1	2-4-6	3	0	4	0	0	3
PURDUE	26	4-10	0-0	1-1	4-6-10	3	1	1	7	0	9
OHIO ST.	29	2-6	0-0	4-5	3-6-9	2	2	0	1	1	8

at Michigan St. INDIANA

MINNESOTA

at Purdue at Northwestern

IOWA

at Ohio Stat at Indiana

WISCONSIN

NORTHWESTERN at Nebraska



#10 Keke Sevillian Fr. * G * 5-7 * Goodrich, Mich./Goodrich

2013-14 Season Notes:

- Connected on a shot from beyond the arc for three points and added an offensive rebound in the victory over Ohio State (1/16).
- Made both of her free throw attempts for two points and snagged a rebound in the win over Hartford (12/29).
- Went 2-for-2 from the free throw line for two points and grabbed a rebound against #4/5 Notre Dame (12/4).
- Tallied five points, one assist and one steal in the win over Illinois State (11/30) to claim the Junkanoo Jam title.
- Knocked down a three-pointer and made both of her free throw attempts en route to five points against Bucknell (11/20).
- Had three points, two rebounds and an assist in the win over Fordham (11/10).
- Provided a defensive spark with four steals with eight points and three rebounds in her first career game against St. Francis (Pa.) (11/8).
- Had four points and two assists against Lock Haven (10/27).

		5.2	5		Contraction of the second	5. S. S.	8.0	1.00	10	14	0.022
13-14 GAME	-BY-0	GAN	IE								
OPPONENT	Min.	FG	3FG	FT	O-D-R	PF	Α	то	В	S	Pts
ST. FRANCIS	18	2-6	0-2	4-4	0-3-3	3	1	4	0	4	8
FORDHAM	17	1-4	1-3	0-0	0-2-2	3	1	2	0	0	3
UCONN	Did N										
BUCKNELL	9	1-3	1-3	2-2	0-1-1	1	1	0	0	0	5
vs. Oregon St.	0+	0-0	0-0	0-0	0-0-0	0	0	0	0	0	0
vs. Illinois St.	10	2-4	1-1	0-0	0-1-1	1	1	1	0	1	5
NOTRE DAME	4	0-0	0-0	2-2	0-1-1	0	0	0	0	0	2
at Georgetown	5	1-1	0-0	0-0	0-0-0	0	0	2	0	0	2
at S. Dakota St.	-	0-3	0-0	0-0	0-0-0	4	0	0	0	1	0
TEXAS A&M	Did N	ot Pla	,								
ALCORN ST.	7	0-0	0-0	0-0	0-0-0	3	0	3	0	1	0
HARTFORD	5	0-0	0-0	2-2	• • •	2	0	1	0	0	2
at Iowa	0+	0-0	0-0	0-0	0-0-0	0	0	0	0	0	0
at Illinois	Did N		,								
PURDUE	Did N	ot Pla	ay								
OHIO ST.	8	1-4	1-3	0-0	1-0-1	1	0	0	0	0	3
at Michigan St.											
INDIANA											
MINNESOTA											
at Purdue											
at Northwestern	۱										
IOWA											
at Ohio State											
at Indiana											
WISCONSIN											
NORTHWESTE	RN										
at Nebraska											
MICHIGAN											





#11 Alex Harris Fr. * F * 6-3 * Lorain, Ohio/Lorain

2013-14 Season Notes:

- Grabbed eight rebounds and scored two points in the home win versus Ohio State (1/16).
- Scored four points and grabbed five boards while adding a block off the bench against Purdue (1/12).
- Made both of her shots from the field en route to four points with three rebounds versus Hartford (12/29).
- Recorded five points to go along with seven rebounds and a blocked shot against Alcorn State (12/22).
- Scored five points on a perfect 2-for-2 shooting performance from the field and grabbed three rebounds at South Dakota State (12/11).
- Hauled in five rebounds, while adding a blocked shot and two made free throws against #4/5 Notre Dame (12/4).
- Tallied six points, a game-high 11 rebounds and two blocked shots in the win over Illinois State ٠ (11/30) to win the Junkanoo Jam.
- Was a perfect 3-for-3 from the field and finished with eight points, 11 rebounds and two blocks in the win over Bucknell (11/20).
- Grabbed six rebounds and blocked a shot in the win over Fordham (11/10).
- Snagged 10 rebounds to go along with six points and three blocked shots in her first collegiate ٠ game against St. Francis (Pa.) (11/8).
- Pulled in seven rebounds and blocked two shots in the exhibition game against Lock Haven ٠ (10/27).

13-14 GAME	-BY-(GAM	E								
OPPONENT	Min.	FG	3FG	FT	O-D-R	PF	Α	то	В	S	Pts
ST. FRANCIS	17	2-4	0-0	2-4	5-5-10	4	0	3	3	1	6
FORDHAM	22	0-2	0-0	0-0	0-6-6	1	1	2	1	1	0
UCONN	8	0-2	0-0	2-2	2-0-2	1	0	1	0	0	2
BUCKNELL	20	3-3	0-0	2-5	3-8-11	3	0	1	2	0	8
vs. Oregon St.	18	1-5	0-0	0-4	2-4-6	1	0	2	0	1	2
vs. Illinois St.	18	2-4	0-0	2-2	5-6-11	3	2	1	2	0	6
NOTRE DAME	13	0-2	0-0	2-2	1-4-5	2	0	3	1	0	2
at Georgetown	9	0-1	0-0	1-2	1-2-3	1	0	0	0	0	1
at S. Dakota St.	.7	2-2	0-0	1-2	0-3-3	2	0	0	0	0	5
TEXAS A&M	7	0-0	0-0	0-0	0-1-1	1	0	1	0	1	0
ALCORN ST.	16	2-4	0-0	1-1	4-3-7	2	1	0	1	0	5
HARTFORD	12	2-2	0-0	0-0	1-2-3	0	0	0	0	0	4
at Iowa	1	0-0	0-0	0-0	0-0-0	1	0	0	0	0	0
at Illinois	5	0-1	0-0	1-2	0-0-0	0	0	0	0	0	1
PURDUE	12	2-5	0-0	0-0	4-1-5	2	0	1	1	0	4
OHIO ST.	15	1-4	0-0	0-2	3-5-8	1	0	1	0	0	2
1.											

at Michigan St. INDIANA

MINNESOTA at Purdue

at Northwestern

IOWA at Ohio State

at Indiana

WISCONSIN NORTHWESTERN

at Nebraska

MICHIGAN



#12 Lindsey Spann Fr. * G * 5-6 * Laurel, Md./Good Counsel

2013-14 Season Notes:

Will miss 2013-14 campaign after tearing her right ACL in a practice during the summer.

Penn State Lady Lion Basketball Game #17: #17/16 Penn State at Michigan State + Sun., Jan. 19, 2014



#15 Kaliyah Mitchell Fr. * G/F * 6-2 * Stone Mountain, Ga./Stephenson

2013-14 Season Notes:

- Scored seven points, including a 5-of-6 effort from the free throw line, and added three boards, two assists and two steals in the win over Ohio State (1/16).
- Posted six points, six rebounds, one assist, one block and one steal versus Purdue (1/12).
- Recorded four points, six rebounds, two assists and two blocks in her Big Ten play debut against lowa (1/5).
- Had six points and four rebounds in the win over Hartford (12/29).
- Drained five of her seven shots from the free throw line en route to seven points with three rebounds versus Alcorn State (12/22).
- Scored five points to go along with five rebounds and a career-high three steals against #4/5 Notre Dame (12/4).
- Was perfect from the field (2-for-2) and finished with six points in the victory over Illinois State (11/30).
- Grabbed six rebounds to compliment four points and an assists against Oregon State (11/29).
- Tallied 14 points to go along with eight rebounds and a steal in the win over Bucknell (11/20).
- Accounted for four points and six rebounds, including five on the offensive glass, versus Fordham (11/10).
- Connected of five of her eight shots from the field on the way to 11 points with six rebounds and a steal in the win over St. Francis (Pa.) (11/8).
- Nearly posted a double-double with nine points and 10 rebounds in the exhibition win over Lock Haven (10/27).

ID. NTEADER CONTRACT	and the second second	10.00		1000	ALC: N	0.00	225	1.00	60.1	1.16	100.00
13-14 GAME			_						_	_	_
OPPONENT	Min.	FG	3FG	FT	O-D-R	PF	Α	то	В	S	Pts
ST. FRANCIS	17	5-8	0-0	1-2	1-5-6	1	1	1	1	1	11
FORDHAM	21	1-4	0-0	2-4	5-1-6	0	1	1	0	0	4
UCONN	9	0-1	0-1	2-2	0-3-3	2	0	1	0	0	2
BUCKNELL	20	4-7	0-1	6-7	3-5-8	2	1	1	0	1	14
vs. Oregon St.	17	0-6	0-0	4-4	3-3-6	3	1	3	0	0	4
vs. Illinois St.	12	2-2	1-1	1-2	0-1-1	1	1	0	0	0	6
NOTRE DAME	20	2-4	0-1	1-2	1-4-5	3	0	1	0	3	5
at Georgetown	16	1-2	0-1	0-0	0-3-3	1	0	1	0	1	2
at S. Dakota St	. 20	1-3	0-0	1-2	1-2-3	5	0	1	0	0	3
TEXAS A&M	15	0-1	0-1	4-4	0-1-1	1	0	0	0	1	4
ALCORN ST.	18	1-3	0-0	5-7	2-1-3	2	0	4	0	0	7
HARTFORD	18	3-5	0-0	0-0	2-2-4	5	0	0	0	0	6
at lowa	24	1-3	0-0	2-4	1-5-6	4	2	2	2	0	4
at Illinois	7	0-1	0-0	0-0	0-3-3	2	1	1	0	0	0
PURDUE	14	3-5	0-0	0-0	1-5-6	2	1	1	1	1	6
OHIO ST.	21	1-2	0-0	5-6	1-2-3	1	2	0	0	2	7
at Michigan St.											
INDIANA											
MINNESOTA											
of Durduo											

at Purdue

at Northwestern IOWA

at Ohio State

at Indiana

WISCONSIN NORTHWESTERN

at Nebraska

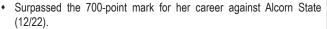




#23 Ariel Edwards Sr. * G/F * 6-3 * Elmont, N.Y./Christ the King

2013-14 Highlights:

Has two double-doubles on the season



• Reached the 100-assist milestone with three helpers versus Illinois (1/9).

2013-14 Season Notes:

- Posted her second double-double of the season and third of her career, scoring 13 points and leading the team with 10 rebounds in the victory over Ohio State (1/16).
- Had 12 points, six rebounds, four assists, two blocks and a steal against Purdue (1/12).
- Turned in her second double-double of her career with 20 points and 11 rebounds, while shooting an efficient 7-of-12 from the field and 6-of-7 from the charity stripe against Illinois (1/9).
- Scored 11 points while grabbing three rebounds and dishing out two assists in the Big Ten opening win over Iowa (1/5).
- Chipped in 15 points on 6-of-11 shooting to go along with seven rebounds and an assist against Hartford (12/29).
- · Had 10 points with one assist and two steals in the win over Alcorn State (12/22).
- Posted 14 points with five boards and four assists in the victory over #20/24 Texas A&M (12/15).
- Matched a career-high with 24 points and set personal bests in blocks (4) and steals (4), while grabbing seven boards and dishing out two assists at South Dakota State (12/11).
- Reached double digits in scoring for the sixth time in eight games with 12 points and completed her performance with six rebounds, four assists and a steal in the win at Georgetown (12/8).
- Led the team with in scoring with 18 points on 7-of-12 shooting and chipped in three boards, two steals, an assist and a block against #4/5 Notre Dame (12/4).
- Nearly earned a double-double with 10 points and eight rebounds against Oregon State (11/29) in the Bahamas.
- Had 14 points to compliment seven rebounds and a career-high five assists in 21 minutes against Bucknell (11/20).
- Was 7-for-12 from the field en route to 17 points with four rebounds, four assists and two steals in the win over Fordham (11/10).
- Matched her uniform number with 23 points on 9-of-11 shooting from the field and added three steals and two assists in the season opener against St. Francis (Pa.) (11/8).
- Drained 7-of-10 shots from the field and was a perfect 7-for-7 from the free throw line en route to a game-high 21 points in the exhibition win over Lock Haven (10/27).

3	A CONTRACTOR OF THE OWNER	100	0.24	100	29945	General Strength		263	200	65		1.19
	13-14 GAME	-BY-0	GAM	E								
	OPPONENT	Min.	FG	3FG	FT	O-D-R	PF	Α	то	В	s	Pts
	ST. FRANCIS	29	9-11	1-1	4-4	0-3-3	1	2	3	1	3	23
	FORDHAM	22	7-12	1-2	2-2	3-1-4	2	4	1	0	2	17
	UCONN	30	1-13	0-3	0-0	0-2-2	4	2	2	0	0	2
	BUCKNELL	21	5-7	0-0	4-4	3-4-7	1	5	1	0	1	14
	vs. Oregon St.	36	4-12	0-0	2-4	2-6-8	2	2	3	0	1	10
	vs. Illinois St.	25	3-9	0-0	0-0	0-2-2	1	1	1	0	1	6
	NOTRE DAME	36	7-12	1-4	3-3	0-3-3	2	1	1	1	2	18
	at Georgetown	30	3-3	0-2	6-9	4-2-6	2	4	2	0	1	12
	at S. Dakota St.	37	9-12	0-1	6-6	1-6-7	1	2	1	4	4	24
	TEXAS A&M	32	5-13	0-1	4-4	0-5-5	4	4	1	0	0	14
	ALCORN ST.	25	3-11	0-0	4-5	0-1-1	2	1	1	0	2	10
	HARTFORD	33	6-11	0-0	3-3	2-5-7	0	1	1	0	0	15
	at Iowa	26	5-15	0-1	1-1	1-2-3	4	2	0	0	0	11
	at Illinois	37	7-12	0-0	6-7	2-9-11	1	3	4	0	0	20
	PURDUE	29	4-18	0-0	4-5	3-3-6	2	4	2	2	1	12
	OHIO ST.	29	6-16	0-0	1-1	4-6-10	2	3	3	0	0	13
:	at Michigan St.											
	INDIANA											
	MINNESOTA											

MINNESOTA at Purdue

at Northwestern

IOWA

at Ohio Stat at Indiana

WISCONSIN NORTHWESTERN

at Nebraska





#25 Peyton Whitted Fr. * G/F * 6-3 * Suwanee, Ga./North Gwinnett

2013-14 Season Notes:

- Scored a career-high nine points and grabbed a career-best 10 rebounds in the road victory against Illinois (1/9).
- Had then personal bests of eight points on 4-of-6 shooting and six ٠ rebounds in her first taste of Big Ten action in the win over Iowa (1/5).
- Accounted for five points, four rebounds and a pair of steals in the win over Hartford (12/29).
- Tallied a personal-best six points, all in the first half, with four rebounds, an assist, a block and a steal in the win over Alcorn State (12/22).
- Swatted a career-high three shots, hauled in three rebounds and added a steal at South Dakota State (12/11).
- Went 2-for-2 from the free throw line for two points and grabbed a defensive rebound in the win over Georgetown (12/8).
- Scored two points on an offensive rebound and reverse layup against Illinois State (11/30).
- Had three points and three rebounds against Fordham (11/10). ٠
- Chipped in four points and three rebounds in the win over St. Francis (Pa.) (11/8). ٠
- Connected on 4-of-7 shots from the field en route to 11 points in exhibition action against Lock ٠ Haven (10/27).

13-14 GAME	-BY-	GAN	IE								
OPPONENT	Min.	FG	3FG	FT	O-D-R	PF	Α	то	В	S	Pts
ST. FRANCIS	12	2-3	0-1	0-0	1-2-3	1	0	1	0	0	4
FORDHAM	10	0-2	0-1	3-4	2-1-3	3	0	0	1	0	3
UCONN	7	0-1	0-1	0-0	0-0-0	0	1	2	0	0	0
BUCKNELL	13	0-3	0-3	0-0	0-4-4	2	0	0	0	1	0
vs. Oregon St.	Did N	lot Pla	ay								

BUCKNELL	13	0-3	0-3	0-0	0-4-4	2	0	0	0	1	0
vs. Oregon St.	Did No	ot Pla	у								
vs. Illinois St.	9	1-2	0-1	0-0	1-0-1	2	0	1	0	0	2
NOTRE DAME	4	0-0	0-0	0-0	0-0-0	1	0	1	0	0	0
at Georgetown	5	0-1	0-1	2-2	0-1-1	0	0	0	0	0	2
at S. Dakota St.	. 11	0-3	0-1	0-0	1-2-3	3	0	0	3	1	0
TEXAS A&M	6	0-0	0-0	1-2	0-2-2	2	1	1	0	0	1
ALCORN ST.	13	3-7	0-1	0-0	2-2-4	1	2	1	1	1	6
HARTFORD	18	2-4	0-1	1-2	2-2-4	2	0	1	0	2	5
at lowa	15	4-6	0-1	0-0	4-2-6	3	2	2	0	0	8
at Illinois	24	2-3	0-0	5-5	1-9-10	4	0	1	0	0	9
PURDUE	2	0-0	0-0	0-0	0-0-0	1	0	0	0	0	2
OHIO ST.	10	1-4	0-1	0-0	3-0-3	1	0	3	0	2	2
at Michigan St.											

INDIANĂ MINNESOTA

at Purdue

at Northwestern

IOWA at Ohio State

at Indiana

WISCONSIN

NORTHWESTERN at Nebraska





#33 Maggie Lucas Sr. * G * 5-10 * Narberth, Pa./Germantown Academy

2013-14 Highlights:

- 2013 Big Ten Preseason Player of the Year.
- On the Wade Trophy and Naismith Trophy Preseason Watch Lists.
- Selected to the Wooden Award Midseason Top 20 List.
- Named to Big Ten Weekly Honor Roll (Nov. 12, Dec. 16).
- Named preseason All-America second team by the Associated Press and espnW.
- Is the fifth player in Penn State history to score 2,000 career points, joining Kelly Mazzante, Susan Robinson, Tyra Grant and Kahadeejah Herberth on the elite list.
- Is the 18th player in Big Ten history to reach the 2,000-point milestone.
- Third in school history and 11th in Big Ten history in scoring (2,177).
- Second in Big Ten and Penn State history in three-point field goals made (326).
- Just the second player in Big Ten history and 45th player in NCAA Division I history with 300 career three-pointers.
- Ranks 14th in program history in steals (206).
- · Ranks eighth in Penn State history in field goals made (695).
- · Leads the NCAA in free throw percentage (.971) this season.
- Rankls fifth on the Lady Lions all-time career free throws made list (461).
- Became the eighth player in Lady Lion history to attempt 500 free throws in her career (510).
- Had her school record for consecutive games with a three-pointer snapped at 45 contests against Alcorn State (12/22).
- Tied the school record for free throw percentage (min. 15 att.) in a game with a 16-for-16 night at the charity stripe against St. Francis (Pa.) (11/8). Ties the mark set by Jess Strom (15-15; Minnesota, 1/30/05) and Brianne O'Rourke (15-15; Duke, 12/2/07). It is the most attempts in school history by someone with a perfect percentage from the free throw line.
- Named Junkanoo Jam MVP after averaging 21.0 points, 1.5 assists and 1.5 steals in two wins.
- Selected to the Big Ten weekly honor roll (12/30-1/5) after scoring 27 points in the win over Iowa.

2013-14 Season Notes:

- Had 18 points on seven made field goals and chipped in five rebounds, five assists and three steals in the home win over Ohio State (1/16)
- Scored a team-high 17 points and added seven rebounds, a steal and an assist versus Purdue (1/12).
- Led the team in scoring with 24 points, including a 10-for-10 effort from the free throw line and four triples, and added two rebounds and a steal in the win over Illinois (1/9).
- Poured in 27 points, including four makes from distance and seven from the charity stripe while adding two steals in the Big Ten opening win over Iowa (1/5).
- Posted her second perfect performance from the free throw line with 10 or more attempts on the season, going 11-for-11 from the charity stripe en route to 19 points against Alcorn State (12/22).
- Led the Lady Lions in scoring with 26 points on 10-of-20 shooting from the field and a perfect 5-of-5 display from the free throw line and added four rebounds, two steals and an assist in the win over #20/24 Texas A&M (12/15).
- Scored 20 points and grabbed two rebounds at South Dakota State (12/11).
- Scored a game-high 30 points, hauled in five rebounds, dished out four assists and had three steals in the road victory over Georgetown (12/8).
- Chipped in a game-high 25 points to go along with three assists in the win over Illinois State (11/30).
- Tallied 18 points, including 14 in the second half, with five steals against top-ranked UConn (11/17).
- Hit four three-pointers and finished with 23 points with five rebounds against Fordham (11/10).
- Connected on all 16 of her free throws en route to a game-high 33 points in the win over St. Francis (Pa.) (11/8). Also had eight rebounds, five assists and five steals in 31 minutes of action.
- Had 19 points, four assists and three steals in the exhibition win over Lock Haven (10/27).

	1000	5.0.0			05010512	1.5	264	220	665	0.90	1.10
13-14 GAME	-BY-	GAM	E								
OPPONENT	Min.	FG	3FG	FT	O-D-R	PF	Α	то	В	S	Pts
ST. FRANCIS	31	8-18	1-2	16-16	1-7-8	2	5	3	0	5	33
FORDHAM	29	7-14	4-6	5-5	1-4-5	2	1	1	0	1	23
UCONN	38	6-17	4-10	2-3	0-0-0	2	1	4	0	5	18
BUCKNELL	25	6-17	1-7	4-4	1-3-4	1	1	2	0	1	17
vs. Oregon St.	35	4-13	2-6	7-7	0-5-5	0	0	5	0	1	17
vs. Illinois St.	29	7-15	2-7	9-9	0-1-1	3	3	4	0	2	25
NOTRE DAME	29	1-8	1-2	4-4	0-1-1	5	1	4	1	0	29
at Georgetown	37	10-21	5-12	5-6	1-4-5	2	4	4	0	3	30
at S. Dakota St.	.32	7-21	2-7	4-4	0-2-2	3	0	3	0	0	20
TEXAS A&M	36	10-20	1-5	5-5	1-3-4	3	1	3	0	2	26
ALCORN ST.	26	4-16	0-2	11-11	2-3-5	0	4	3	0	1	19
HARTFORD	36	7-22	0-5	4-4	0-5-5	1	2	3	0	2	18
at Iowa	40	8-20	4-10	7-8	0-3-3	0	0	7	0	2	27
at Illinois	34	5-14	4-11	10-10	0-2-2	3	0	4	0	1	24
PURDUE	40	6-15	2-5	3-3	0-7-7	2	1	3	0	1	17
OHIO ST.	34	7-18	1-4	3-3	0-5-5	0	5	2	0	3	18
at Michigan St.											

at Michigan

MINNESOTA

at Purdue at Northwestern

IOWA

at Ohio State at Indiana

WISCONSIN

NORTHWESTERN

at Nebraska

MICHIGAN

Where Maggie Ranks: PENN STATE

Scoring - 3rd (2,177) Field Goals Made - 8th (695) Field Goals Attempted - 6th (1,644) Three-Point Field Goals Made - 2nd (326) Three-Point Field Goal Pct. - 2nd (.420) Free Throws Made - 6th (461) Free Throw Attempts - 7th (510) Free Throw Percentage - 1st (.904) Steals - 14th (206)

BIG TEN

Scoring - 11th Three-Point Field Goals Made - 2nd Three-Point Attempts - 2nd Three-Point Field Goal Percentage - 3rd Free Throw Percentage - 1st

NCAA Free Throw Percentage - 8th





#35 Sierra Moore RS-So. * G * 5-11 * Hanover, Pa./Delone Catholic (Duke)

2013-14 Season Notes:

• Will sit out the 2013-14 season due to NCAA transfer rules after transferring from Duke.

2012-13 Season (at Duke):

- Played in 25 games in her rookie campaign and averaged 2.5 points and 1.0 rebounds per game for the Blue Devils.
- Tallied 12 assists and 11 blocks in 2012-13 .. Shot 44.8% (26-58) from the field.
- Chipped in five points, two rebounds and an assists against Clemson (1/10).
- Notched four points and a rebound in her first career ACC game against Boston College (1/6).
- Had eight points and two assists versus Monmouth (12/30).
- Posted a 10-point, three-assist effort against Cal State-Bakersfield (12/21).
- Made all three of her shots from the field en route to six points with a block versus Xavier (11/25).
- Scored six points and had two rebounds in the win over Valparaiso (11/23).
- Tallied seven points and five rebounds against Iona (11/18).
- Accounted for six points, three rebounds and a pair of steals in her first collegiate game against Presbyterian (11/17).

High School:

٠

- Was the 21st-rated player by Blue Star Report, 26th by Peach State Hoops and 49th by ESPN HoopGurlz as a senior in high school.
- · Garnered Gatorade Player of the Year and Associated Press Class AA Player of the Year honors in the state of Pennsylvania as a high school senior year.
- Was a McDonald's High School All-American in 2011-12.
- Took home Parade Magazine All-America honors as a senior.
- Four-time Gettysburg Times All-Area Player of the Year.
- Was first team All-State in 2011 and 2010 and was a third team honoree in 2009.
- + Holds the York-Adams Interscholastic Athletic Association (YAIAA) scoring record with 2,595 points at Delone Catholic.
- Accounted for 1,031 rebounds, 432 assists, 360 steals and 150 blocks for the Squirettes.
- As a senior, averaged 24.7 points, 3.9 assists, 9.4 rebounds, 2.6 steals and 1.2 blocks to lead Delone Catholic to a 23-6 record and an appearance in the PIAA state quarterfinals.
- Was also a track standout, finishing in the Top 10 in the State Championships in the 200-meters (7th in 2009 and 2010) and 4x100 relay (4th in 2009).

Personal:

Tournament Appearances

- Full name is Sierra Grace Moore.
- Born January 23, 1994 in Ellicott City, Maryland.
- Parents are Edwin and Jillda Moore.
- Has one brother, Devon (16).
- Father, Edwin, played basketball at Millersville (Pa.) from 1984-87.
- Mother, Jillda, coached the Delone Catholic High School girls' basketball team from 2003-05.
- Aunt, Jodi, attended Penn State.





#41 Jenny DeGraaf Fr. * G/F * 6-1 * Springboro, Ohio/Springboro

NORTHWESTERN at Nebraska MICHIGAN

2013-14 Season Notes:

- Matched her career high in points with five with two made field goals, including her second trey of the season in the win over Ohio State (1/16).
- Knocked down her first collegiate three-pointer and finished with a season-best five points in the ٠ win over Alcorn State (12/22).
- Scored her first collegiate points on a jumper from the corner against Bucknell (11/20). ٠
- Also had two assists against the Bison. ٠
- Pulled in two rebounds against Fordham (11/10). ٠
- Had two rebounds against St. Francis (Pa.) (11/8). ٠
- Scored four points and had two blocks in the exhibition game against Lock Haven (10/27). ٠

13-14 GAME	-BY-	GAM	IE								
OPPONENT	Min.	FG	3FG	FT	O-D-R	PF	Α	то	В	S	Pts
ST. FRANCIS	8	0-2	0-1	0-0	1-1-2	1	2	0	0	0	0
FORDHAM	9	0-1	0-0	0-0	0-2-2	0	0	0	0	0	0
UCONN	Did N	ot Pla	iy								
BUCKNELL	11	1-3	0-2	0-0	0-1-1	2	2	1	0	0	2
vs. Oregon St.	Did N	ot Pla	iy								
vs. Illinois St.	4	0-1	0-0	0-0	0-0-0	1	0	1	0	0	0
NOTRE DAME	Did N	ot Pla	iy								
at Georgetown	Did N	ot Pla	iy								
at S. Dakota St	. Did N	ot Pla	iy								
TEXAS A&M	Did N	ot Pla	iy								
ALCORN ST.	12	2-3	1-1	0-0	0-1-1	0	0	0	0	1	5
HARTFORD	2	0-0	0-0	0-0	0-0-0	0	0	0	0	0	0
at Iowa	Did N	ot Pla	iy								
at Illinois	1	0-0	0-0	0-0	0-0-0	0	0	0	0	0	0
PURDUE	Did N	ot Pla	iy								
OHIO ST.	3	2-3	1-1	0-0	0-0-0	0	0	0	0	0	5
at Michigan St.											
INDIANA											
MINNESOTA											
at Purdue											
at Northwestern	1 I										
IOWA											
at Ohio State											
at Indiana											
WISCONSIN											





#44 Tori Waldner Jr. * F * 6-5 * Milton, Ga./Milton

2013-14 Highlights:

- Ranks 16th in program history in blocked shots (73).
- Had a streak of 12-straight games with at least one block (11/10-1/5).
- Reached the 200-rebound milestone for her career at South Dakota State (12/11).
- Made her first career start in the season-opener against St. Francis (Pa.) (11/8).

2013-14 Season Notes:

- Posted a stat line of eight points, eight rebounds, two assists, a block and a steal against Purdue (1/12).
- Set a career high for points in a Big Ten game with 10 and added eight rebounds, two steals and a block in the Big Ten opening win over Iowa (1/5).
- Tallied six points and four rebounds in seven minutes of action versus Hartford (12/29).
- Snagged a game-best 10 rebounds and blocked four shots in the win over Alcorn State (12/22).
 Hauled in a career-high 11 boards, pacing the Lady Lions in rebounds for the third-straight game,
- and recorded four points, three blocks and a steal in the victory over #20/24 Texas A&M (12/15).
 Led the team in rebounding with nine boards and added eight points, two blocks and a steal at South Dakota State (12/11).
- Grabbed a then season-high 10 rebounds, leading the team in the category for the first time this season. Added four points, three blocks and an assist in the win over Georgetown (12/8).
- Tallied seven points, three rebounds, an assist, a block and a steal against Notre Dame (12/4).
- Dished out a career-high five assists against Illinois State (11/30).
- Was 5-for-7 from the field and finished with 10 points for her second career and second-straight double-digit scoring performance in the win over Bucknell (11/20).
- Had a career-high 11 points to go along with seven rebounds and two blocked shots in a personalbest 28 minutes against #1 Connecticut (11/17).
- Tallied two points, three rebounds and a block versus Fordham (11/10).
- Notched three points and three rebounds in the season-opening win over St. Francis (Pa.) (11/8).
- Had six points and six boards against Lock Haven in exhibition action (10/27).

ST. FRANCIS 18 1-2 0-0 1-2 1-2-3 3 0 3 0 FORDHAM 13 1-6 0-0 0-0 1-2-3 0 0 0 1 UCONN 28 4-7 1-2 2-4 2-5-7 3 1 1 2 BUCKNELL 21 5-7 0-0 0-0 0-6-6 2 1 1 2 vs. Oregon St. 25 1-4 0-0 1-2 1-3-4 2 1 0 1 vs. Illinois St. 18 0-2 0-0 0-0 1-5-6 1 5 1 1 vs. Illinois St. 18 0-2 0-0 0-0 1-5-6 1 5 1 1 at Georgetown 30 2-6 0-0 0-1 1-9-10 3 1 2 3 at S. Dakota St. 28 3-8 0-0 2-2 2-7-9 3 0 2 2 TEXAS A&M 33 1-6 0-0 2-5 2-9-11 2 0	1.0	D. N. C. SPACE AND A CONTRACTOR	100	0.01	1000	1000	ACCOUNTS ON	10.0	2.2.2	10.00	90.1	1.180	200
ST. FRANCIS 18 1-2 0-0 1-2 1-2-3 3 0 3 0 FORDHAM 13 1-6 0-0 0-0 1-2-3 0 0 0 1 UCONN 28 4-7 1-2 2-4 2-5-7 3 1 1 2 BUCKNELL 21 5-7 0-0 0-0 0-6-6 2 1 1 2 ws. Oregon St. 25 1-4 0-0 1-2 1-3-4 2 1 0 1 vs. Illinois St. 18 0-2 0-0 0-0 1-5-6 1 5 1 1 vs. Illinois St. 18 0-2 0-0 0-0 1-5-6 1 5 1 1 at Georgetown 30 2-6 0-0 1-1 1-9-10 3 1 2 3 3 1 0 3 3 1 1 1 1 1 1 1 3 1 2 3 3 1 0 0 3 2					_	FT	0-D-R	PF	Δ	то	R	s	Pts
FORDHAM 13 1-6 0-0 0-0 1-2-3 0 0 0 1 UCONN 28 4-7 1-2 2-4 2-5-7 3 1 1 2 BUCKNELL 21 5-7 0-0 0-0 0-6-6 2 1 1 2 vs. Oregon St. 25 1.4 0-0 1-2 1-3.4 2 1 0 1 vs. Illinois St. 18 0-2 0-0 0-0 1-5-6 1 5 1 1 at Georgetown 30 2-6 0-0 0-1 1-9-10 3 1 2 3 at S. Dakota St. 28 3-8 0-0 2-5 2-9-11 2 0 0 3 ALCORN ST. 20 1-1 0-0 0-2 2-9-11 2 0 0 1 at lowa 28 5-7 0-0 0-0 3-14 4 0 0 1 at lowa 28 5-7 0-0 0-0 1-7-8 4 0 1 </td <td></td> <td>-</td> <td>0</td> <td>3</td>											-	0	3
UCONN 28 4-7 1-2 2-4 2-5-7 3 1 1 2 BUCKNELL 21 5-7 0-0 0-0 0-6-6 2 1 1 2 vs. Oregon St. 25 1-4 0-0 1-2 1-3-4 2 1 0 1 vs. Illinois St. 18 0-2 0-0 0-0 1-5-6 1 5 1 1 vs. Illinois St. 18 0-2 0-0 0-0 1-5-6 1 5 1 1 at Georgetown 30 2-6 0-0 0-1 1-9-10 3 1 2 3 at S. Dakota St. 28 38 0-0 2-2 2-7-9 3 0 2 2 TEXAS A&M 33 1-6 0-0 2-8 10 0 3 4 1 1 at Iowa 28 5-7 0-0 0-0 2-8-10 3 2 0 4 HARTFORD 7 3-5 0-0 0-0 1-7-8 4 <td< td=""><td></td><td></td><td></td><td></td><td></td><td></td><td></td><td>-</td><td>-</td><td>-</td><td>-</td><td>0</td><td>2</td></td<>								-	-	-	-	0	2
a BUCKNELL 21 5-7 0-0 0-0 0-6-6 2 1 1 2 vs. Oregon St. 25 1-4 0-0 1-2 1-3-4 2 1 0 1 vs. Oregon St. 18 0-2 0-0 0-0 1-5-6 1 5 1 1 vs. Illinois St. 18 0-2 0-0 0-0 1-5-6 1 5 1 1 at Georgetown 30 2-6 0-0 0-1 1-9-10 3 1 2 3 at S. Dakota St. 28 3-8 0-0 2-2 2-7-9 3 0 2 2 TEXAS A&M 33 1-6 0-0 2-8 10 3 0 2 2 TEXAS A&M 33 1-6 0-0 2-8 10 3 0 4 HARTFORD 7 3-5 0-0 0-0 3-1-4 4 0 0 1 at lowa 28 5-7 0-0 0-0 1-7-8 4 0<		-						-	1	-		0	11
vs. Illinois St. 18 0-2 0-0 0-0 1-5-6 1 5 1 1 NOTRE DAME 21 3-6 0-0 1-2 0-3-3 4 1 1 1 at Georgetown 30 2-6 0-0 0-1 1-9-10 3 1 2 3 at S. Dakota St. 28 3-8 0-0 2-2 2-7-9 3 0 2 2 TEXAS A&M 33 1-6 0-0 2-5 2-9-11 2 0 0 3 ALCORN ST. 20 1-1 0-0 0-0 2-8-10 3 2 0 4 HARTFORD 7 3-5 0-0 0-0 3-1-4 4 0 1 1 at lowa 28 5-7 0-0 0-0 1-7-8 4 0 1 1 at llinois 18 1-1 0-0 0-0 2-2-4 4-8 2 1 1 OHIO ST. 12 1-5 0-1 0-0 1-0-1 0 1 1 at Mic	3	BUCKNELL							1	1	2	0	10
vs. Illinois St. 18 0-2 0-0 0-0 1-5-6 1 5 1 1 NOTRE DAME 21 3-6 0-0 1-2 0-3-3 4 1 1 1 at Georgetown 30 2-6 0-0 0-1 1-9-10 3 1 2 3 at S. Dakota St. 28 3-8 0-0 2-2 2-7-9 3 0 2 2 TEXAS A&M 33 1-6 0-0 2-5 2-9-11 2 0 0 3 ALCORN ST. 20 1-1 0-0 0-0 3-8-10 3 2 0 4 HARTFORD 7 3-5 0-0 0-0 3-1-7-8 4 0 1 1 at lowa 28 5-7 0-0 0-0 1-7-8 4 0 1 1 at lowa 28 5-7 0-0 0-0 1-7-8 4 0 1 1 at lowa 28 5-7 0-0 0-0 1-0-1 0 1 1 pURDUE <td></td> <td>vs. Oregon St.</td> <td>25</td> <td>1-4</td> <td>0-0</td> <td>1-2</td> <td>1-3-4</td> <td>2</td> <td>1</td> <td>0</td> <td>1</td> <td>1</td> <td>3</td>		vs. Oregon St.	25	1-4	0-0	1-2	1-3-4	2	1	0	1	1	3
at Georgetown 30 2-6 0-0 0-1 1-9-10 3 1 2 3 at S. Dakota St. 28 3-8 0-0 2-2 2-7-9 3 0 2 2 TEXAS A&M 33 1-6 0-0 2-5 2-9-11 2 0 0 3 ALCORN ST. 20 1-1 0-0 0-0 2-8-10 3 2 0 4 HARTFORD 7 3-5 0-0 0-0 3-1-4 4 0 0 1 at lowa 28 5-7 0-0 0-0 3-1-4 4 0 1 1 at linios 18 1-1 0-0 0-0 2-2-4 1 0 1 0 PURDUE 27 3-6 0-0 2-2 4-4-8 4 2 1 1 oHIO ST. 12 1-5 0-1 0-0 1-0-1 0 0 1 1 at Michigan St. INDIAA INNNESOTA INDIAA INOrthwestern INOrthwestern			18	0-2	0-0	0-0	1-5-6	1	5	1	1	0	0
at S. Dakota St. 28 3-8 0-0 2-2 2-7-9 3 0 2 2 TEXAS A&M 33 1-6 0-0 2-5 2-9-11 2 0 0 3 ALCORN ST. 20 1-1 0-0 0-0 2-8-10 3 2 0 4 HARTFORD 7 3-5 0-0 0-0 3-1-4 4 0 0 1 at lowa 28 5-7 0-0 0-0 1-7-8 4 0 1 1 at llinois 18 1-1 0-0 0-0 2-2-4 1 0 1 0 PURDUE 27 3-6 0-0 2-2 4-4-8 4 2 1 1 OHIO ST. 12 1-5 0-1 0-0 1-0-1 0 0 1 1 at Michigan St. INDIANA INNINESOTA INDIANA INORWestern INORWestern		NOTRE DAME	21	3-6	0-0	1-2	0-3-3	4	1	1	1	1	7
P TEXAS A&M 33 1-6 0-0 2-5 2-9-11 2 0 0 3 ALCORN ST. 20 1-1 0-0 0-0 2-8-10 3 2 0 4 HARTFORD 7 3-5 0-0 0-0 3-1-4 4 0 0 1 at lowa 28 5-7 0-0 0-0 1-7-8 4 0 1 1 at llinois 18 1-1 0-0 0-0 2-2-4 1 0 1 0 1 0 1 0 1 0 1 0 1 0 1 0 1 0 1 0 1 0 1 0 1 0 1 0 1 0 1 1 1 0 1 1 0 1 1 1 1 1 1 1 1 0 1 1 1 1 1		at Georgetown	30	2-6	0-0	0-1	1-9-10	3	1	2	3	0	4
ALCORN ST. 20 1-1 0-0 0-0 2-8-10 3 2 0 4 HARTFORD 7 3-5 0-0 0-0 3-1-4 4 0 0 1 at lowa 28 5-7 0-0 0-0 1-7-8 4 0 1 1 at llinois 18 1-1 0-0 0-0 2-2-4 1 0 1 0 PURDUE 27 3-6 0-0 2-2 4-4-8 4 2 1 1 OHIO ST. 12 1-5 0-1 0-0 1-0-1 0 1 1 at Michigan St. INDIANA MINNESOTA - 1 - - - - - - 1 1 - -		at S. Dakota St.	.28	3-8	0-0	2-2	2-7-9	3	0	2	2	1	8
HARTFORD 7 3-5 0-0 0-0 3-1-4 4 0 0 1 at lowa 28 5-7 0-0 0-0 1-7-8 4 0 1 1 at llinois 18 1-1 0-0 0-0 2-2-4 1 0 1 0 PURDUE 27 3-6 0-0 2-2 4-4-8 4 2 1 1 OHIO ST. 12 1-5 0-1 0-0 1-0-1 0 0 1 1 at Michigan St. INDIANA MINNESOTA) (TEXAS A&M	33	1-6	0-0	2-5	2-9-11	2	0	0	3	2	4
at lowa 28 5-7 0-0 0-0 1-7-8 4 0 1 1 at Illinois 18 1-1 0-0 0-0 2-2-4 1 0 1 0 PURDUE 27 3-6 0-0 2-2 4-4-8 4 2 1 1 OHIO ST. 12 1-5 0-1 0-0 1-0-1 0 0 1 1 at Michigan St. INDIANA MINNESOTA 4 4 4 4 4 4 4 4 4 1 1 at Northwestern 4 <td></td> <td>ALCORN ST.</td> <td>20</td> <td>1-1</td> <td>0-0</td> <td>0-0</td> <td>2-8-10</td> <td>3</td> <td>2</td> <td>0</td> <td>4</td> <td>1</td> <td>2</td>		ALCORN ST.	20	1-1	0-0	0-0	2-8-10	3	2	0	4	1	2
at Iowa 28 5-7 0-0 0-0 1-7-8 4 0 1 1 at Illinois 18 1-1 0-0 0-0 2-2-4 1 0 1 0 PURDUE 27 3-6 0-0 2-2 4-4-8 4 2 1 1 OHIO ST. 12 1-5 0-1 0-0 1-0-1 0 0 1 1 at Michigan St. INDIANA INDIANA VINNESOTA VINNESOTA VINNESOTA VINNESOTA at Northwestern VINNesorn VINNEsorn VINNEsorn VINNEsorn VINNEsorn	,	HARTFORD	7	3-5	0-0	0-0	3-1-4	4	0	0	1	0	6
PURDUE 27 3-6 0-0 2-2 4-4-8 4 2 1 1 OHIO ST. 12 1-5 0-1 0-0 1-0-1 0 0 1 1 at Michigan St. INDIANA MINNESOTA INDIANA INDIANA INDIANA t MINNESOTA Indiana	1	at Iowa	28	5-7	0-0	0-0	1-7-8	4	0	1	1	2	10
OHIO ST. 12 1-5 0-1 0-0 1-0-1 0 1 1 at Michigan St. INDIANA India India India		at Illinois	18	1-1	0-0	0-0	2-2-4	1	0	1	0	0	2
, at Michigan St. INDIANA MINNESOTA at Purdue at Northwestern		PURDUE	27	3-6	0-0	2-2	4-4-8	4	2	1	1	1	8
iNDIANĂ MINNESOTA at Purdue at Northwestern		OHIO ST.	12	1-5	0-1	0-0	1-0-1	0	0	1	1	0	2
t MINNESOTA at Purdue at Northwestern	,	0											
t at Purdue at Northwestern													
at Purdue at Northwestern	ŧ												
	`												
5 IOWA			1										
	5	IOWA											

at Ohio State

at Indiana

WISCONSIN NORTHWESTERN

at Nebraska



#15/13 Penn State 102, Lock Haven 51 Exhibition Game * Oct. 27, 2013 * University Park, Pa.

LO	ск Haven 51 • 0-0														
			Total	3-Ptr		Reb	oun	ds							
##	Player		FG-FGA	FG-FGA	FT-FTA	Off I	Def	Tot	PF	TP	Α	то	Blk	Stl	Min
15	LANE, Sami	*	3-14	1-3	1-2	0	1	1	2	8	2	5	0	1	34
21	McDANIEL, Syvae	*	1-2	0-0	1-2	5	2	7	3	3	1	0	0	0	29
24	MOYER, Marrysa	*	5-14	2-4	5-10	1	6	7	3	17	2	3	0	0	37
30	McDANIEL, Rachael	*	3-11	1-5	0-0	0	1	1	2	7	0	4	1	0	19
32	GILDEA, Hannah	*	1-6	0-1	2-4	1	2	3	3	4	0	1	0	0	26
01	HEYWARD, Shaleta		0-1	0-1	0-0	0	0	0	1	0	0	0	0	0	3
02	RYAN, Kelsey		0-0	0-0	2-2	2	0	2	1	2	1	0	0	0	4
04	WARD, Marissa		0-2	0-0	0-0	1	0	1	0	0	0	1	0	0	2
23	HILLIARD, JJ		1-6	0-3	8-9	1	0	1	4	10	0	3	0	0	15
25	BREHONY, Alex		0-2	0-0	0-0	0	1	1	0	0	1	0	0	0	14
40	MORSE, Sydney		0-2	0-0	0-2	0	2	2	4	0	0	1	0	0	13
44	FARMERY, Dakota		0-0	0-0	0-0	0	1	1	1	0	0	0	0	0	4
	Team					5	4	9				1			
	Totals		14-60	4-17	19-31	16	20	36	24	51	7	19	1	1	200
FC	6 % 1st Half: 7-27 25.9%	200	1 half: 7-	33 21.2	% Gan	ne: 1	4-60	23	3%					r	Deadball
	5 % 1st Half: 0-2 0.0%			15 26.7		ne: 4			.5%						ebounds
FT	F % 1st Half: 11-19 57.9%	2nd	d half: 8-	12 66.7	7% Gan	ne: 1	9-31	61	.3%						8
Pe	nn State 102 • 0-0														
			Total	3-Ptr		Reb	oun	ds							

##	Player		FG-FGA	FG-FGA	FT-FTA	Off	Def	Tot	PF	TP	Α	то	Blk	Stl	Min
01	Agee, Candice	*	3-9	0-0	0-0	6	2	8	2	6	0	3	1	0	17
02	Taylor, Dara	*	4-10	0-2	1-1	3	3	6	2	9	6	1	0	2	27
23	Edwards, Ariel	*	7-10	0-0	7-7	1	4	5	0	21	2	1	0	2	23
33	Lucas, Maggie	*	4-11	3-8	8-8	0	4	4	0	19	4	1	1	3	21
44	Waldner, Tori	*	2-4	0-0	2-2	5	1	6	3	6	0	2	1	0	12
05	East, Talia		3-4	0-0	1-2	1	2	3	1	7	0	1	0	0	13
10	Sevillian, Keke		1-6	0-1	2-2	0	0	0	3	4	2	1	0	1	16
11	Harris, Alex		0-1	0-0	2-3	1	6	7	2	2	1	1	2	0	17
15	Mitchell, Kaliyah		3-5	0-1	3-6	3	7	10	4	9	1	3	1	2	15
20	Alston, Infiniti		2-2	0-0	0-1	2	1	3	2	4	0	1	2	0	7
25	Whitted, Peyton		4-7	1-3	2-2	1	1	2	1	11	1	0	0	2	19
41	DeGraaf, Jenny		2-6	0-0	0-0	0	2	2	1	4	0	0	2	0	13
	Team					2	1	3							
	Totals		35-75	4-15	28-34	25	34	59	21	102	17	15	10	12	200
3FC	6 % 1st Half: 17-43 39.5% 6 % 1st Half: 3-10 30.0% 7 % 1st Half: 16-17 94.1%	2nd	half: 1	-32 56.3 -5 20.0 -17 70.6)% Gar	ne: 3 ne: 2	4-15	26	.7% .7% .4%						Deadball ebounds 1

Officials: Michael McConnell, Shannon Feck, Kathy Ridilla Technical fouls: Lock Haven-McDANIEL, Syvae. Penn State-None. Attendance: 3443

Notable

· Senior guard/forward Ariel Edwards registered 21 points to pace the Lady Lions. She scored 14 of her game-best 21 points in the first half.

• Freshman Peyton Whitted also reached double figures with 11 points on 4-for-7 shooting.

· Fellow freshman Kaliyah Mitchell nearly tallied a double-double with nine points and 10 boards in 15 minutes of action.

#15/13 Penn State 78, Fordham 61 Game #2 * Nov. 10, 2013 * University Park, Pa. ordbom 61 e 1-1

FU															
			Total	3-Ptr		Reb	ound	ls .							
##	Player		FG-FGA	FG-FGA	FT-FTA	Off [Def T	ot	PF	TP	Α	то	Blk	Stl	Min
01	Rooney,Erin	*	5-14	2-4	8-10	1	5	6	4	20	3	4	0	1	40
11	Tapio,Emily	*	2-3	0-0	2-2	0	2	2	3	6	0	2	0	0	15
24	Clark,Samantha	*	4-10	2-4	0-0	1	2	3	4	10	3	0	2	0	22
25	Missry,Hannah	*	2-8	2-8	0-0	1	3	4	2	6	1	0	0	0	19
42	Corning,Abigail	*	2-9	0-2	0-0	4	6 3	10	5	4	7	7	0	2	37
03	Gjerkes,Alina		1-4	0-1	3-4	1	1	2	0	5	0	1	0	1	15
12	Nwachukwu,Mary		2-3	0-0	2-2	1	1	2	1	6	0	1	0	0	16
14	Padovano, Danielle		2-4	0-1	0-0	0	1	1	0	4	0	1	0	1	18
22	Burns,Danielle		0-4	0-0	0-0	1	1	2	3	0	0	0	0	2	16
23	Gibson,Khadijah		0-0	0-0	0-0	0	0	0	0	0	0	0	0	0	2
	Team					3	2	5							
	Totals		20-59	6-20	15-18	13	24 3	37	22	61	14	16	2	7	200
3FG	5 % 1st Half: 9-27 33.3% 5 % 1st Half: 3-11 27.3% 7 % 1st Half: 7-8 87.5%	2nd	half: 3	-32 34.4 -9 33.3 -10 80.0	% Gan		0-59 -20 5-18		9% 0% 3%						Deadball Lebounds 2

Penn State 78 • 2-0

			Total	3-Ptr		Reb	oun	ds .							
##	Player		FG-FGA	FG-FGA	FT-FTA	Off	Def	Tot	PF	TP	Α	то	Blk	Stl	Min
01	Agee, Candice	*	3-5	0-0	2-6	2	5	7	2	8	0	2	0	0	15
02	Taylor, Dara	*	5-14	2-4	0-0	0	2	2	5	12	2	2	1	2	22
23	Edwards, Ariel	*	7-12	1-2	2-2	3	1	4	2	17	4	1	0	2	22
33	Lucas, Maggie	*	7-14	4-6	5-5	1	4	5	2	23	1	1	0	1	29
44	Waldner, Tori	*	1-6	0-0	0-0	1	2	3	0	2	0	0	1	0	13
05	East, Talia		2-3	0-0	2-2	2	0	2	2	6	2	1	0	0	17
10	Sevillian, Keke		1-4	1-3	0-0	0	2	2	3	3	1	2	0	0	17
11	Harris, Alex		0-2	0-0	0-0	0	6	6	1	0	1	2	1	1	22
15	Mitchell, Kaliyah		1-4	0-0	2-4	5	1	6	0	4	1	1	0	0	21
20	Alston, Infiniti		0-0	0-0	0-0	0	0	0	1	0	0	1	0	0	3
25	Whitted, Peyton		0-2	0-1	3-4	2	1	3	3	3	0	0	1	0	10
41	DeGraaf, Jenny		0-1	0-0	0-0	0	2	2	0	0	0	0	0	0	9
	Team					5	1	6				1			
	Totals		27-67	8-16	16-23	21	27	48	21	78	12	14	4	6	200
3FG	6 % 1st Half: 14-32 43.8% 6 % 1st Half: 5-10 50.0% 7 % 1st Half: 5-6 83.3%	2nd	i half: 3	-35 37.1	% Gan	ne: 8	7-67 3-16	50	.3%						Deadball ebounds 2

 FG % 1st Half:
 14-32
 43.8%
 2nd half:
 13-35
 37.1%
 Game:
 27-67
 40.3%

 3FG % 1st Half:
 5-10
 50.0%
 2nd half:
 3-6
 50.0%
 Game:
 8-16
 50.0%

 FT % 1st Half:
 5-6
 83.3%
 2nd half:
 11-17
 64.7%
 Game:
 16-23
 69.6%

Officials: Bryan Enterline, Rachelle Jones, Joe Vaszily Technical fouls: Fordham-None. Penn State-None.

re by periods	1st	2nd	Total		In	Off	2nd	Fast
dham	28	33	61	Points FOR	Paint	T/O	Chance 9	Break
nn State	38	40	78	PSU	16 22	13 17	13	11

Notable

- Maggie Lucas passes Michigan State's Lindsay Bowen (2003-06) for second place on the Big Ten's career three-pointers list (297).
- · Sophomore center Candice Agee tied her career high with eight points.

· This is the eighth consecutive 2-0 start for the Lady Lions.

· PSU extended its non-con home court to 15 games, tied for the 2nd-longest streak in program history.

#15/13 Penn State 117, St. Francis (Pa.) 77 Game #1 * Nov. 8, 2013 * University Park, Pa.

St. Francis (Pa.) 77 • 0-1

10 TA 12 BR 12 HA 12 HA 14 WI 15 PH 12 BL 11 ST 14 AL 20 ML 24 TH 31 KE 50 BE Tei Toi FG % 33FG %	ayer YLOR, Brooklyn OCK, Aisha YWARD, Alexa (LLIAMS, Alli IILLIPS, Hope AINE, Erin OKES, Shaqeia LISON, Taylor	*	Total FG-FGA 1-11	3-Ptr		Rebour					Stl Min
12 BR 22 HA 40 WI 45 PH 45 PH 45 PH 45 PH 41 ST 41 ST 42 TH 31 KE 50 BE 50 BE To To FG % 3FG %	COCK, Aisha YWARD, Alexa ILLIAMS, Alli IILLIPS, Hope AINE, Erin OKES, Shaqeia	*		IFG-FGA	FT-FTA	Off Def	Tot PF	TP	A TO	Blk :	
22 HA 40 WI 45 PH 52 BL 52 BL 51 ST 44 AL 20 ML 24 TH 31 KE 50 BE Tei Toi FG % 33FG %	YWARD, Alexa ILLIAMS, Alli IILLIPS, Hope AINE, Erin OKES, Shaqeia	*		1-11	1-2	0 5	5 4		3 2	0	0 25
40 WI 45 PH 52 BL 11 ST 14 AL 20 ML 24 TH 31 KE 50 BE Tei To 56 % 376 %	ILLIAMS, Alli IILLIPS, Hope AINE, Erin OKES, Shaqeia		3-9	0-4 6-12	3-3 0-0	1 1 1	2 3 2 4		53 11	0	0 22 1 18
#5 PH 12 BL. 11 ST 14 AL 20 ML 24 TH 31 KE 50 BE Tei To FG % 33FG %	ILLIPS, Hope AINE, Erin OKES, Shaqeia			1-6	7-11	2 3	5 2		0 2	0	4 32
52 BL 11 ST 14 AL 20 ML 24 TH 31 KE 50 BE Tot Tot 53FG % 3FG %	AINE, Erin OKES, Shaqeia	*	0-2	0-2	0-2	1 2	3 4		0 1	1	0 16
4 AL 14 AL 120 ML 124 TH 131 KE 150 BE Tel Tel 56 % 3FG %			3-4	0-1	4-6	0 0	0 3		0 8	0	2 17
20 MU 24 TH 31 KE 50 BE Tei Toi 56 %			0-5	0-1	0-0	0 1	1 4		0 1	0	1 16
24 TH 31 KE 50 BE Tei Tol FG % 3 3FG % 3	JRPHY, Bridget		0-2	0-2 2-2	0-0	0 0 0	0 1		0 0 1 6	0	0 2 1 16
31 KE 50 BE Tea To FG % 3FG %	IOMPSON, Allison		0-1	0-0	0-0	0 0	0 1		0 0	ŏ	0 4
50 BE Tei To FG % 3 3FG % 3	EGAN, Rebecca		1-1	0-0	0-0	1 3	4 1		0 0	0	0 13
FG % 3FG %	THEL, Samiah		5-6	0-1	2-5	2 1	3 3	12	2 6	1	1 19
FG %	am		25 75	10.42	17.20	6 1	7	77 1	2 20	2	10 200
3FG % :				10-42		14 19	33 32	77 1	2 30	2	10 200
	1st Half: 12-35 34.3 1st Half: 4-20 20.0		d half: 13 d half: 6	-40 32.5							Deadball Rebounds
FT %	1st Half: 10-18 55.6			-11 63.6		ne: 17-29					8
Donn	State 117 • 1-0										
ciiii .	5446 117 0 1 0		Total	3-Ptr		Rebour	nds				
	ayer		FG-FGA	FG-FGA	FT-FTA	Off Def	Tot PF	TP	Α ΤΟ	Blk :	Stl Min
	ee, Candice	*	3-5	0-0	1-1	2 1	3 3		1 3	0	1 11
	ylor, Dara	*	4-8 9-11	0-1	6-8 4-4	0 1	1 2		6 3 2 3	1	3 22
	wards, Ariel cas, Maggie	*	8-18	1-1	4-4	1 7	3 1 8 2		2 3 5 3	1	5 31
	aldner, Tori	*	1-2	0-0	1-2	1 2	3 3		0 3	0	0 18
	st, Talia		3-6	0-0	2-2	2 6	8 4		0 1	Ő	1 17
LO Se	villian, Keke		2-6	0-2	4-4	0 3	3 3	8	1 4	0	4 18
	rris, Alex		2-4	0-0	2-4	55	10 4		0 3	3	1 17
	tchell, Kaliyah		5-8	0-0	1-2	1 5	6 1		1 1	1	1 17
	hitted, Peyton		2-3	0-1	0-0	1 2	3 1		0 1 2 0	0	0 12 0 8
	Graaf, Jenny am		0-2	0-1	0.0	3 4	7	0	2	0	5 0
	tals		39-73	2-8	37-43		57 25	117 1	8 27	6	19 200
FG %	1st Half: 18-36 50.0		d half: 21	-37 56.8		ne: 39-73	3 53.4%				Deadball
	1st Half: 2-7 28.6 1st Half: 17-18 94.4		d half: 0 d half: 20	0-1 0.0 0-25 80.0	0% Gam 0% Gam		25.0% 3 86.0%				Rebounds 4
							2010/0				
echnica	: Michael McConnell, M al fouls: St. Francis (Pa	агк Re)-Non	e. Penn St	ate-None	scepnens						
ttendar	nce: 3908										
Score b	y periods	1st	2nd T	otal							
	icis (Pa.)	38		77							
Penn Sta	ate	55	62 1	17							
				N	otable						
	n State is now 7-0 in	oodo	on opone				14000 11	aoninge			
	#1/1 Cor	nne	cticu	it 71.	#15	/13	Penn	Sta	te 5	2	
	Game #3 *	F NO	DV. 17	7.20	13 *	Univ	ersit	v Pa	rk.	Pa.	
				, -	-	-		,	,		
Conne	ecticut 71 • 4-0										
			Total	3-Ptr		Rebound					
	Wor			FG-FGA		Off Def 1	Tot PF	TP A	N TO E	SIL SI	
## Pla		*	2-3	0-1	2-2						l Min
04 JEF	FFERSON, Moriah					1 1	2 4	6 2		0	3 30
04 JEF 14 HA	FFERSON, Moriah RTLEY, Bria	*	10-20	5-10	4-7	1 1 3 3	2 4 6 2	6 2 29 4	4	0	3 30 4 39
04 JEF 14 HA 30 ST	FFERSON, Moriah RTLEY, Bria EWART, Breanna	*	6-16	1-4	4-7 1-2	1 1 3 3 1 4	2 4 6 2 5 3	6 2 29 4 14 1	4	0 4	3 30 4 39 2 30
04 JEF 14 HA 30 ST 31 DC	FFERSON, Moriah RTLEY, Bria EWART, Breanna DISON, Stefanie		6-16 1-4	1-4 0-1	4-7 1-2 1-3	1 1 3 3 1 4 3 8	2 4 6 2 5 3 11 3	6 2 29 4 14 1 3 6	4 3 5 4	0 3 0 4 5 2 1 2	3 30 4 39 2 30 2 37
04 JEF 14 HA 30 ST 31 DO 41 ST	FFERSON, Moriah RTLEY, Bria EWART, Breanna DISON, Stefanie OKES, Kiah	*	6-16 1-4 0-1	1-4 0-1 0-0	4-7 1-2 1-3 1-2	1 1 3 3 1 4 3 8 3 3	2 4 6 2 5 3 11 3 6 0	6 2 29 4 14 1 3 6 1 0	4 3 5 4) 2	0 2 5 2 1 2	3 30 4 39 2 30 2 37 1 19
A JEF 14 HA 80 ST 81 DC 81 ST 81 CH	FFERSON, Moriah RTLEY, Bria EWART, Breanna DISON, Stefanie OKES, Kiah IONG, Saniya	*	6-16 1-4 0-1 5-8	1-4 0-1 0-0 3-6	4-7 1-2 1-3 1-2 3-4	1 1 3 3 1 4 3 8 3 3 0 6	2 4 6 2 5 3 11 3 6 0 6 0	6 2 29 4 14 1 3 6 1 0 16 2	4 3 5 4 2 2 1	0 2 5 2 1 2 0 2	3 30 4 39 2 30 2 37 1 19 1 27
04 JEF 14 HA 30 ST 31 DO 41 ST 12 CH 13 BA	FFERSON, Moriah RTLEY, Bria EWART, Breanna DISON, Stefanie OKES, Kiah IONG, Saniya NKS, Brianna	*	6-16 1-4 0-1	1-4 0-1 0-0	4-7 1-2 1-3 1-2	$\begin{array}{ccc} 1 & 1 \\ 3 & 3 \\ 1 & 4 \\ 3 & 8 \\ 3 & 3 \\ 0 & 6 \\ 0 & 1 \end{array}$	2 4 6 2 5 3 11 3 6 0 6 0 1 1	6 2 29 4 14 1 3 6 1 0	4 3 5 4 2 2 1	0 2 5 2 1 2 0 2	3 30 4 39 2 30 2 37 1 19
04 JEF 14 HA 30 ST 31 DC 31 ST 32 CH 13 BA Tea	FFERSON, Moriah RTLEY, Bria EWART, Breanna DISON, Stefanie OKES, Kiah IONG, Saniya NKS, Brianna am	*	6-16 1-4 0-1 5-8 1-5	1-4 0-1 0-0 3-6 0-1	4-7 1-2 1-3 1-2 3-4 0-0	1 1 3 3 1 4 3 8 3 3 0 6 0 1 3 2	2 4 6 2 5 3 11 3 6 0 6 0 1 1 5	6 2 29 4 14 1 3 6 1 0 16 2 2 2	4 3 4 2 2 1 2 0	0 2 5 2 1 2 0 2 0 0	3 30 4 39 2 30 2 37 1 19 1 27
04 JEF 14 HA 80 ST 81 DC 81 ST 82 CH 13 BA Tea Tot	FFERSON, Moriah RTLEY, Bria EWART, Breanna DISON, Stefanie OKES, Kiah IONG, Saniya NKS, Brianna am tals	*	6-16 1-4 0-1 5-8 1-5 25-57	1-4 0-1 0-0 3-6 0-1 9-23	4-7 1-2 1-3 1-2 3-4 0-0 12-20	1 1 3 3 1 4 3 8 3 3 0 6 0 1 3 2 14 28	2 4 6 2 5 3 11 3 6 0 6 0 1 1 5 7 42 13	6 2 29 4 14 1 3 6 1 0 16 2	4 3 4 2 2 1 2 0	0 2 5 2 1 2 0 2 0 0	3 30 4 39 2 30 2 37 1 19 1 27 0 18
4 JEF 4 HA 0 ST 1 DO 1 ST 2 CH 3 BA Tea Tot	FFERSON, Moriah RTLEY, Bria EWART, Breanna DISON, Stefanie OKES, Kiah IONG, Saniya NKS, Brianna am tals 1st Half: 13-29 44.8°	* * *	6-16 1-4 0-1 5-8 1-5 25-57	1-4 0-1 3-6 0-1 9-23 -28 42.9	4-7 1-2 1-3 1-2 3-4 0-0 12-20	1 1 3 3 1 4 3 8 3 3 0 6 0 1 <u>3 2</u> 14 28 25-57	2 4 6 2 5 3 11 3 6 0 6 0 1 1 5	6 2 29 4 14 1 3 6 1 0 16 2 2 2	4 3 4 2 2 1 2 0	0 2 5 2 1 2 0 2 0 0	3 30 4 39 2 30 2 37 1 19 1 27 0 18 3 200 Deadball Rebounds
04 JEF 14 HA 30 ST 31 DC 41 ST 12 CH 13 BA Tea Tot FG % 1 3FG % 1	FFERSON, Moriah RTLEY, Bria EWART, Breanna DISON, Stefanie OKES, Kiah IONG, Saniya NKS, Brianna am tals 1st Half: 13-29 44.8°	* * * % 2nc % 2nc	6-16 1-4 0-1 5-8 1-5 25-57	1-4 0-1 0-0 3-6 0-1 9-23 -28 42.9 14 42.9	4-7 1-2 1-3 1-2 3-4 0-0 12-20 % Game % Game	1 1 3 3 1 4 3 8 3 3 0 6 0 1 <u>3 2</u> 14 28 25-57	2 4 6 2 5 3 11 3 6 0 6 0 1 1 5 42 13 43.9% 39.1%	6 2 29 4 14 1 3 6 1 0 16 2 2 2	4 3 4 2 2 1 2 0	0 2 5 2 1 2 0 2 0 0	3 30 4 39 2 30 2 37 1 19 1 27 0 18 3 200 Deadball
04 JEF 14 HA 30 STI 31 DC 41 STI 12 CH 13 BA Tea Tot FG % 1 3FG % 1 FT % 1 ST	FFERSON, Moriah RTLEY, Bria EWART, Breanna NSON, Stefanie OKES, Kiah IONG, Saniya NKS, Brianna am tals ist Half: 13-29 44.88 ist Half: 8-14 57.10	* * * % 2nc % 2nc	6-16 1-4 0-1 5-8 1-5 25-57 half: 12 half: 12	1-4 0-1 0-0 3-6 0-1 9-23 -28 42.9 14 42.9	4-7 1-2 1-3 1-2 3-4 0-0 12-20 % Game % Game	1 1 3 3 1 4 3 8 3 3 0 6 0 1 <u>3 2</u> 14 28 25-57 25-57 29-23	2 4 6 2 5 3 11 3 6 0 6 0 1 1 5 42 13 43.9% 39.1%	6 2 29 4 14 1 3 6 1 0 16 2 2 2	4 3 4 2 2 1 2 0	0 2 5 2 1 2 0 2 0 0	3 30 4 39 2 30 2 37 1 19 1 27 0 18 3 200 Deadball Rebounds
04 JEF 14 HA 30 STI 31 DC 41 STI 12 CH 13 BA Tea Tot FG % 1 3FG % 1 FT % 1 ST	FFERSON, Moriah RTLEY, Bria EWART, Breanna DISON, Stefanie OKES, Kiah IONG, Saniya NKS, Brianna am tals 1st Half: 13-29 44.8 ⁴ 1st Half: 3-9 33.3 ²	* * * % 2nc % 2nc	6-16 1-4 0-1 5-8 1-5 25-57 half: 12 half: 12	1-4 0-1 0-0 3-6 0-1 9-23 -28 42.9 14 42.9	4-7 1-2 1-3 1-2 3-4 0-0 12-20 % Game % Game	1 1 3 3 1 4 3 8 3 3 0 6 0 1 <u>3 2</u> 14 28 25-57 25-57 29-23	2 4 6 2 5 3 11 3 6 0 6 0 1 1 5 42 13 43.9% 39.1% 60.0%	6 2 29 4 14 1 3 6 1 0 16 2 2 2	4 3 4 2 2 1 2 0	0 2 5 2 1 2 0 2 0 0	3 30 4 39 2 30 2 37 1 19 1 27 0 18 3 200 Deadball Rebounds
04 JEF 14 HA 30 STI 31 DC 31 DC 41 STI 32 CH 33 BA Tot Tot FF % 1 SFG % 1 FF % 1 SPenn \$	FFERSON, Moriah RTLEY, Bria EWART, Breanna NSON, Stefanie OKES, Kiah IONG, Saniya NKS, Brianna am tals ist Half: 13-29 44.88 ist Half: 8-14 57.10	* * * % 2nc % 2nc	6-16 1-4 0-1 5-8 1-5 25-57 1 half: 12 1 half: 6- 1 half: 4 Total	1-4 0-1 0-0 3-6 0-1 9-23 -28 42.9 14 42.9 -6 66.7	4-7 1-2 1-3 1-2 3-4 0-0 12-20 % Game % Game	1 1 3 3 1 4 3 8 3 3 0 6 0 1 <u>3 2</u> 14 28 25-57 2 9-23 2 12-20 Rebound	2 4 6 2 5 3 11 3 6 0 6 0 1 1 5 42 13 43.9% 39.1% 60.0%	6 2 29 4 14 1 3 6 1 0 16 2 2 2	4 4 3 5 4 0 2 2 1 2 0 7 17	0 3 0 4 5 3 1 2 0 3 0 4 8 1	3 30 4 39 2 30 2 37 1 19 1 27 0 18 Beadball Rebounds 4
94 JEF 14 HA 30 STI 31 DC 32 CH 33 BA Tot Tot FG % 1 SFG % 1 FT % 1 Penn \$ Penn \$ Penn \$	FFERSON, Moriah RTLEY, Bria EWART, Breanna ISON, Stefanie OKES, Kiah ONG, Saniya NKS, Brianna am tals List Half: 13-29 44.88 List Half: 3-9 33.33 List Half: 8-14 57.15 State 52 • 2-1	* * * % 2nc % 2nc	6-16 1-4 0-1 5-8 1-5 25-57 1 half: 12 1 half: 6- 1 half: 4 Total	1-4 0-1 0-0 3-6 0-1 9-23 -28 42.9 14 42.9 -6 66.7 3-Ptr	4-7 1-2 1-3 1-2 3-4 0-0 12-20 % Game % Game	1 1 3 3 1 4 3 8 3 3 0 6 0 1 <u>3 2</u> 14 28 25-57 2 9-23 2 12-20 Rebound	2 4 6 2 5 3 11 3 6 0 6 0 1 1 5 42 13 43.9% 39.1% 60.0%	6 2 29 4 14 1 3 6 1 0 16 2 2 2 71 17	4 3 4 2 2 1 2 0 7 17	0 : 0 : 1 : 2 : 0 : 0 : 8 1: Blk St	3 30 4 39 2 30 2 37 1 19 1 27 0 18 Beadball Rebounds 4
44 JEF 14 HA 30 STI 31 DC 32 CH 33 BA Tot Tot FG % 1 FT % 1 Tot Penn \$ Penn \$ ## Pla 01 Age	FFERSON, Moriah RTLEY, Bria EWART, Breanna JSON, Stefanie OKES, Kiah IONG, Saniya NKS, Brianna am tals ist Half: 13-29 ist Half: 3-9 ist Half: 8-14 57.16 State 52 • 2-1 ayer	* * % 2nc % 2nc	6-16 1-4 0-1 5-8 1-5 25-57 1 half: 12 1 half: 6- 1 half: 4 Total FG-FGA	1-4 0-1 0-0 3-6 0-1 9-23 9-23 9-23 9-23 14 42.9 -6 66.7 3-Ptr FG-FGA	4-7 1-2 1-3 1-2 3-4 0-0 12-20 % Game % Game	1 1 3 3 1 4 3 8 3 3 0 6 0 1 <u>3 2</u> 14 28 25-57 2 9-23 2 12-20 Rebound Off Def	2 4 6 2 5 3 11 3 6 0 6 0 1 1 5 42 13 43.9% 60.0%	6 229 4 14 1 3 6 16 2 2 2 71 17	4 4 3 5 4 2 1 2 0 7 17	0 5 1 2 1 2 1 2 1 2 1 2 1 2 1 2 1 2 1 2 1	3 30 4 39 2 30 2 37 1 19 1 27 0 18 3 200 Deadball Rebounds 4
94 JEF 14 HA 30 STI 31 DC 31 STI 31 DC 31 STI 31 STI 31 STI 31 STG 32 CH 33 BA Tot Tot FG 9 Penn \$ Penn \$ \$	FFERSON, Moriah RTLEY, Bria EWART, Breanna JISON, Stefanie OOKES, Kiah OOKES, Kiah ONKS, Brianna am tals List Half: 13-29 44.8° List Half: 13-20 44.8° List Half: 13-20 44.8° List Half	* * % 2nc % 2nc % 2nc	6-16 1-4 0-1 5-8 1-5 25-57 half: 12- half: 12- half: 6- half: 4- Total FG-FGA 1-4 3-10 1-13	1-4 0-1 0-0 3-6 0-1 9-23 -28 42.9 14 42.9 -6 66.7 3-Ptr FG-FGA 0-0 1-4 0-3	4-7 1-2 1-3 1-2 3-4 0-0 12-20 % Game % Game % Game % Game	1 1 3 3 1 4 3 8 3 3 0 6 0 1 3 2 1 4 28 25-57 2 9-23 2 12-20 Rebound Off Def 1 1 1 2 0 2	2 4 6 2 5 3 11 3 6 0 6 0 1 1 1 5 42 13 43.9% 39.1% 60.0% Is Tot PF 2 3 3 4 2 4	6 2 29 4 14 1 3 6 1 0 2 2 71 17 TP A 2 0 7 4 2 2 7 4 2 2	4 3 4 2 2 1 2 0 7 17 7 17	0 5 1 2 0 0 8 13 8 13 8 13 8 13 9 16 9 17 9 16 9 16 9 16 9 16 9 16 9 17 9 16 9 17 9 16 9 16 9 16 9 17 9 16 9 17 9 16 9 1	3 30 4 39 2 30 2 37 1 19 1 27 0 18 8 3 200 Deadball Rebounds 4 1 Min 0 16 4 35 0 30
94 JEF 14 HA 30 STI 31 DC 91 STI 12 CH 13 BA Tea Tot FG % 1 STG % 1 FT % 1 FT % 1 Penn \$ Penn \$ ## Pla 02 Tay 33 Luc	FFERSON, Moriah RTLEY, Bria EWART, Breanna ISON, Stefanie OOKES, Kiah OOKS, Siniya NKS, Brianna am tals ist Half: 3-9 ist Half: 3-9 ist Half: 3-7 State 52 • 2-1 ayer ee, Candice ylor, Dara wards, Ariel cas, Maggie	* * * % 2nc % 2nc % 2nc	6-16 1-4 0-1 5-8 1-5 25-57 1 half: 12 1 half: 6- 1 half: 6- 1 half: 4 Total FG-FGA 1-4 3-10 1-13 6-17	1-4 0-1 0-0 3-6 0-1 9-23 -28 42.9 14 42.9 6 66.7 3-Ptr FG-FGA 0-0 1-4 0-0 1-4 0-3 4-10	4-7 1-2 1-3 1-2 3-4 0-0 12-20 % Game % Game FT-FTA (0-0 0-0 0-0 0-0 2-3	1 1 3 3 1 4 3 8 3 3 0 6 0 1 <u>3 2</u> 14 28 25-57 2: 9-23 2: 12-20 Rebound Off Def 1 1 1 2 0 2 0 0 0 0	2 4 6 2 5 3 11 3 6 0 6 0 1 1 5 42 13 43.9% 39.1% 60.0% ds Tot PF 2 3 3 4 2 4 0 2	6 2 29 4 14 1 3 6 1 0 16 2 2 2 71 17 71 17 TP A 2 0 7 4 2 0 7 4 2 18 1	4 3 4 2 2 1 2 0 7 17 7 17 7 17 7 17 7 2 2 4	0 : 0 : 5 : 1 : 2 : 0 : 0 : 0 : 8 1: 3lk Si 2 : 0 : 0 : 0 : 0 : 0 : 0 : 0 : 0	3 30 4 39 2 30 2 37 1 19 1 27 1 127 1 127 1 127 3 200 Deadball Rebounds 4 1 Min 0 16 4 35 0 30 5 38
44 JEF 14 HA 30 STI 31 DC 31 DC 31 STI 32 CH 33 Luc 44 Wa	FFERSON, Moriah RTLEY, Bria EWART, Breanna JISON, Stefanie OKES, Kiah IONG, Saniya MKS, Brianna am tals ist Half: 13-29 44.8% ist Half: 3-9 33.3% ist Half: 3-9 33.3% ist Half: 8-14 57.1% State 52 • 2-1 ayer ee, Candice ylor, Dara wards, Ariel cas, Maggie ladner, Tori	* * % 2nc % 2nc % 2nc	6-16 1-4 0-1 5-8 1-5 25-57 1 half: 12- 1 half: 6- 1 half: 4- Total FG-FGA 1-4 3-10 1-13 6-17 4-7	1-4 0-1 0-0 3-6 0-1 9-23 42.9 14 42.9 6 6 6 6 6 7 X -FGA 0-0 1-4 0-0 1-4 0-3 4-10 1-2	4-7 1-2 1-3 1-2 3-4 0-0 12-20 % Game % Game % Game % Game	1 1 3 3 1 4 3 8 3 3 0 6 0 1 3 2 14 28 25-57 2: 9-23 2: 12-20 Rebound <u>Off Def</u> 1 1 1 2 0 2 0 0 2 5	2 4 6 2 5 3 11 3 6 0 1 1 5 42 13 43.9% 60.0% 43.9% 60.0% 43.9% 60.0%	6 2 9 4 14 1 3 6 1 0 2 2 71 17 71 17 71 17 71 2 7 4 2 2 18 1 11 1	4 3 4 2 2 2 7 17	0 : 0 : 0 : 0 : 0 : 0 : 0 : 0 : 0 : 0 :	3 30 4 39 2 30 2 30 2 37 1 19 1 27 0 18 3 200 Deadball Rebounds 4 4 0 16 4 35 0 38 0 28
94 JEF 14 HA 30 STI 31 DC 31 STI 31 DC 31 STI 32 CH 33 Edi 34 FG % 1 35 FG % 1 36 FF % 1 37 FF % 1 38 Edi 33 Luc 44 Wass	FFERSON, Moriah RTLEY, Bria EWART, Breanna JISON, Stefanie OOKES, Kiah OOKG, Saniya NKS, Brianna am tals List Half: 13-29 44.88 List Half: 3-9 33.39 List Half: 8-14 57.10 State 52 • 2-1 ayer ee, Candice ylor, Dara wards, Ariel cas, Maggie Jaldner, Tori st, Talia	* * * % 2nc % 2nc % 2nc	6-16 1-4 0-1 5-8 1-5 25-57 1 half: 12 1 half: 12 1 half: 4 FG-FGA 1-4 3-10 1-13 6-17 4-7 3-5	1-4 0-1 0-0 3-6 0-1 9-23 14 42.9 -6 66.7 3-Ptr FG-FGA 0-0 1-4 0-3 4-10 1-2 0-0	4-7 1-2 1-3 1-2 3-4 0-0 12-20 % Game % Game % Game % Game % Game % Game	1 1 3 3 1 4 3 8 3 8 3 3 0 6 0 1 <u>3 2</u> 14 28 25-57 25-57 25-57 1 1 1 2 0 2 0 2 0 2 7 3	2 4 6 2 5 3 11 3 6 0 1 1 5 42 13 43.9% 39.1% 60.0% fs Tot PF 2 3 3 4 2 4 0 2 3 3 4 2 4 0 2 3 10 3	6 2 9 4 14 1 3 6 1 0 16 2 2 2 71 17 71 17 7	4 3 4 3 4 3 4 3 4 3 4 3 4 3 4 3 4 3 4 3	0 : 0 0 4 5 : 1 1 2 2 : 0 0 0 8 1 8 1 8 1 9 0 4 2 0 0 4 2 0 0 4 2 0 0 4 2 0 0 4 2 0 0 4 0 4 0 4 0 4 0 4 0 4 0 4 0	3 30 4 39 2 30 2 37 1 19 1 27 0 18 3 200 Deadball Rebounds 4 1 1 1 1 1 1 1 2 3 2 0 1 8 1 2 3 2 1 1 2 7 1 1 2 1 2 1 2 1 8 2 0 0 2 1 8 2 1 1 1 2 1 1 2 1 1 1 1 2 1 1 2 2 2 2 2 2 2 2 2 2 2 2 2
04 JEF 14 HA 30 STI 31 DCG 31 STI 31 STI 32 CH 33 BA Toti STG FG 9 FT 9 Penn \$ 9 23 Edv 23 Edv 23 Edv 23 Edv 24 Wa 25 Eas 14 Ha	FFERSON, Moriah ,RTLEY, Bria EWART, Breanna JISON, Stefanie OKES, Kiah IONG, Saniya NKS, Brianna am tals ist Half: 13-29 44.8% ist Half: 8-14 57.1° State 52 • 2-1 ayer ee, Candice ylor, Dara wards, Ariel cas, Maggie aldner, Tori st, Talia rris, Alex	* * * % 2nc % 2nc % 2nc	6-16 1-4 0-1 5-8 1-5 25-57 half: 12 half: 6- half: 4 Total FG-FGA 1-4 3-10 1-13 6-17 4-7 3-5 0-2	1-4 0-1 0-0 3-6 0-1 9-23 14 42.9 -6 6 66.7 3-Ptr FG-FGA 0-0 1-4 0-3 4-10 1-2 0-0 0-0	4-7 1-2 1-3 1-2 3-4 0-0 12-20 % Game % Game % Game % 50 50 50 50 50 50 50 50 50 50	1 1 3 3 1 4 3 8 3 3 0 6 0 1 <u>3 2</u> 14 28 2: 25-57 1 1 2 0 2 5 7 3 2 0	2 4 6 2 5 3 11 3 6 0 6 0 1 1 1 5 42 13 43.9% 60.0% 5 5 5 7 2 3 3 4 2 4 2 3 3 4 0 2 7 3 3 10 2 1	6 2 9 4 14 1 3 6 1 0 2 2 71 17 71 17 71 7 7 4 2 0 7 4 2 2 18 1 11 1 8 1 2 1 2 1 3 1 4 1 5 2 7 1 7 1 7 1 7 1 7 1 7 1 7 1 7 1	4 3 4 3 4 3 4 3 4 3 4 3 7 17 7 17 17 17 17 17 17 17 10 10 11 11	0 : 0 4 5 : 1 2 2 : 0 0 0 8 1: 8 1: 8 1: 0 4 0 4 2 0 0 4 0 4 0 0 0 4 0 0 0 4 0 0 0 4 0 4	3 30 4 39 2 30 2 37 1 19 1 27 0 18 3 200 Deadball Reboards 4 10 16 4 35 5 38 0 28 2 28 0 8
94 JEF 14 HA 30 STI 31 DC 12 CH 13 BAA Tei Tot FG 9:1 FF 9:1 State Penn 1 ## Plan 14 Wa 15 Edual 164 Wa 175 Edual 18 Edual 19 FF 101 Agu 122 Edual 14 Wa 15 Edual 11 Hat 15 Mitt	FFERSON, Moriah RTLEY, Bria EWART, Breanna JISON, Stefanie OOKES, Kiah OOKES, Kiah OOKES, Kiah ISK, Brianna am tals Ist Half: 13-29 44.8° Ist Half: 8-14 57.1° State 52 • 2-1 State 52 • 2-1 ayer ee, Candice ylor, Dara wards, Ariel cas, Maggie addner, Tori st, Talia chea transported	* * * % 2nc % 2nc % 2nc	6-16 1-4 1-7 5-8 1-5 25-57 d half: 12- t half: 6- d half: 4- Total FG-FGA 1-4 3-10 1-13 6-17 4-7 3-5 0-1	$\begin{array}{c} 1-4\\ 0-1\\ 0-0\\ 3-6\\ 0-1\\ \hline \end{array}$	4-7 1-2 1-3 1-2 3-4 0-0 12-20 % Game % Game % Game 7 KT-FTA 0-0 0-0 0-0 0-0 0-0 0-0 2-3 2-4 2-2 2-2 2-2	1 1 3 3 1 4 3 8 3 3 0 6 0 1 <u>3 2</u> 14 28 2: 25-57 2: 9-23 2: 12-20 Rebound Off Def 1 1 1 2 0 2 0 7 3 2 1 2-20 Rebound 0 1 2 2 5 7 3 2 0 0 0 3	2 4 6 2 5 3 11 3 6 0 6 0 1 1 5 43.9% 39.1% 60.0% ds Tot PF 2 3 3 4 2 4 0 2 7 3 10 3 2 1 10 3 2 2	6 2 9 4 14 1 3 6 1 0 2 2 7 1 7 1 7 7 7 4 2 2 7 4 2 2 7 4 2 2 2 7 4 1 1 1 1 1 1 2 2 2 2 2 2 2 2 2 2 2 2 2	4 3 5 4 5 2 2 1 2 0 7 17 4 5 5 2 4 5 5 2 4 5 5 2 4 1 5 1 5 1 5 1	0 : 0 4 5 : 1 2 2 2 0 0 0 0 8 1 3 3 3 4 2 0 0 4 2 0 0 4 2 0 0 4 2 0 0 4 0 0 0 4 0 0 0 4 0 0 0 0 0	3 30 4 39 2 30 2 30 2 30 2 30 2 37 1 19 1 27 0 18 0 16 4 35 0 30 5 38 2 29 0 8 2 29 0 9
add JEF add JEF add STI add	FFERSON, Moriah RTLEY, Bria EWART, Breanna ISON, Stefanie OOKES, Kiah IONG, Saniya NKS, Brianna am tals Ist Half: 13-29 44.84 Ist Half: 3-9 33.33 Ist Half: 8-14 57.16 State 52 • 2-1 ayer ee, Candice ylor, Dara wards, Ariel cas, Maggie aldner, Tori st, Talia rris, Alex cchell, Kaliyah hited, Peyton	* * * % 2nc % 2nc % 2nc	6-16 1-4 0-1 5-8 1-5 25-57 half: 12 half: 6- half: 4 Total FG-FGA 1-4 3-10 1-13 6-17 4-7 3-5 0-2	1-4 0-1 0-0 3-6 0-1 9-23 14 42.9 -6 6 66.7 3-Ptr FG-FGA 0-0 1-4 0-3 4-10 1-2 0-0 0-0	4-7 1-2 1-3 1-2 3-4 0-0 12-20 % Game % Game % Game % 50 50 50 50 50 50 50 50 50 50	$ \begin{array}{cccccccccccccccccccccccccccccccccccc$	2 4 6 2 5 3 11 3 6 0 6 0 1 1 5 42 13 43.9% 39.1% 60.0% 5 5 7 3 2 4 0 2 2 3 3 4 2 4 0 2 3 10 3 2 1 3 2 1 3 0 0 0	6 2 9 4 14 1 3 6 1 0 2 2 71 17 71 17 71 7 7 4 2 0 7 4 2 2 18 1 11 1 8 1 2 1 2 1 3 1 4 1 5 2 7 1 7 1 7 1 7 1 7 1 7 1 7 1 7 1	4 4 3 3 4 3 2 1 2 1 2 0 7 17 7 17 4 5 2 1 2 2 4 1 3 1 1 2 2 2	0 : 0 4 5 : 1 2 2 2 0 0 0 0 8 1 3 3 3 4 2 0 0 4 2 0 0 4 2 0 0 4 2 0 0 4 0 0 0 4 0 0 0 4 0 0 0 0 0	3 30 4 39 2 30 2 37 1 19 1 27 0 18 3 200 Deadball Reboards 4 10 16 4 35 5 38 0 28 2 28 0 8
aid JEF aid JEA bit DO	FFERSON, Moriah RTLEY, Bria EWART, Breanna JISON, Stefanie OOKES, Kiah OOKES, Kiah ONKS, Brianna am tals ist Half: 13-29 44.8° ist Half: 3-9 33.3° ist Half: 8-14 57.1° State 52 • 2-1 State 52 • 2-1 ayer ee, Candice ylor, Dara wards, Ariel cas, Maggie addner, Tori st, Talia rris, Alex chell, Xaliyah itted, Peyton am	* * * % 2nc % 2nc % 2nc	6-16 1-4 0-1 5-8 1-5 25-57 1 half: 12 1 half: 6- 1 half: 6- 1 half: 4- Total FG-FGA 1-4 3-10 1-13 6-17 4-7 3-5 0-2 0-1 0-1	1-4 0-0 3-6 0-1 9-23 -28 42.9 14 42.9 6 66.7 3-Ptr FG-FGA 0-0 1-4 0-3 4-10 1-2 0-0 0-1 0-1 0-1	4-7 1-2 1-3 1-2 3-4 0-0 12-20 % Game % Game % Game % Game Y - FT-FTA (0-0 0-0 0-0 0-0 0-0 2-3 2-4 2-2 2-2 2-2 0-0	1 1 3 3 1 4 3 8 3 3 0 6 0 1 3 2 1 4 28 25-57 2 9-23 2 12-20 0 0 0 1 1 1 2 0 2 0 2 0 2 0 2 0 2 0 2 0 3 2 0 0 3 2 0 0 2 0 3 2 0 0 2 0 2 0 2 0 2 0 0 0 2 0 2	2 4 6 2 5 3 11 3 6 0 6 0 1 1 5 42 13 43.9% 39.1% 60.0% 60.0% 60.0% 5 7 3 3 4 2 4 2 7 3 4 2 2 7 3 10 3 2 1 3 2 0 0 8	6 2 9 4 14 1 3 6 1 0 2 2 7 1 7 1 7 1 7 7 7 4 2 0 7 4 2 2 2 18 11 11 1 1 2 0 1 1 1 1 1 1 1 1 1 1 1 1 1	4 4 3 4 3 4 2 1 2 1 2 0 7 17 7 17 6 0 6 5 2 2 4 4 3 1 1 2 1 2 1 2 1 2 1 2 1 1 2 1	0 : 0 4 5 : 1 2 2 : 0 0 0 0 8 1: 0 4 2 0 0 4 2 0 0 4 2 0 0 4 0 0 0 4 0 0 0 4 0 0 0 4 0 0 0 4 0 0 0 0	3 30 4 39 2 30 2 30 2 30 2 30 2 30 2 30 2 37 1 19 1 27 3 200 Deadball Rebounds 4 35 3 5 38 0 28 29 9 7
aid JEF aid JEF bit ST bit DO	FFERSON, Moriah RTLEY, Bria EWART, Breanna JISON, Stefanie OOKES, Kiah OOKES, Kiah ONKS, Brianna am tals Ist Half: 13-29 44.8° Ist Half: 3-9 33.3° Ist Half: 8-14 57.1° State 52 • 2-1 ayer ee, Candice ylor, Dara wards, Ariel cas, Maggie addner, Tori st, Talia addner, Tori st, Talia addner, Alex chelk, Peyton am	* * * * % 2nc 2nc 2nc * * * * * *	6-16 1-4 0-1 5-8 1-5-8 1-5-7 1-15 1	$\begin{array}{c} 1-4 \\ 0-1 \\ 0-0 \\ 3-6 \\ 0-1 \\ \end{array}$ $\begin{array}{c} 9-23 \\ -28 \\ 42.9 \\ -6 \\ 66.7 \\ \end{array}$ $\begin{array}{c} 3-Ptr \\ FG-FGA \\ 0-0 \\ 1-4 \\ 0-3 \\ 4-10 \\ 1-2 \\ 0-0 \\ 0-1 \\ 0-1 \\ 0-1 \\ 0-1 \\ \end{array}$	4-7 1-2 1-3 1-3 1-2 3-4 0-0 12-20 % Game % Game % Game 7 4 5 6 0-0 0-0 0-0 0-0 0-0 0-0 0-0	1 1 3 3 1 4 3 8 3 3 0 6 0 1 3 2 14 28 25-57 2: 9-23 2: 12-20 0 0 0 1 1 1 2 0 2 0 0 2 5 7 3 2 0 0 0 2 5 7 5 7 5 7 5 7 5 7 5 7 5 7 5 7	2 4 6 2 5 3 11 3 6 0 1 1 5 42 13 43.9% 39.1% 60.0% 42 13 43.9% 39.1% 60.0% 5 7 3 3 4 2 4 0 2 3 4 2 4 0 2 3 3 4 2 4 0 2 3 3 2 10 3 2 0 0 0 8 37 2 2 3 3 2 2 0 0 0 0 8 37 2 2 3 3 2 2 0 0 0 0 0 0 0 0 0 0 0 0 0 0	6 2 9 4 14 1 3 6 1 0 2 2 71 17 71 17 7 7 4 2 2 7 4 2 2 18 1 11 1 11 1 8 1 2 2 2 2 7 4 2 2 2 2 7 4 2 2 2 2 7 4 2 2 2 2 7 4 2 2 2 2 7 4 2 2 2 2 7 4 2 2 2 2 7 4 4 5 6 7 4 7 7 4 7 7 4 7 7 4 7 7 4 7 7 4 7 7 4 7 7 7 7 7 7 7 7 7 7 7 7 7	4 4 3 4 3 4 2 1 2 1 2 0 7 17 7 17 6 0 6 5 2 2 4 4 3 1 1 2 1 2 1 2 1 2 1 2 1 1 2 1	0 : 0 4 5 : 1 2 2 : 0 0 0 0 8 1: 0 4 2 0 0 4 2 0 0 4 2 0 0 4 0 0 0 4 0 0 0 4 0 0 0 4 0 0 0 4 0 0 0 0	3 30 4 39 2 30 2 37 1 19 1 27 3 200 Deadball Rebounds 4 10 16 4 30 2 20 2 200 Deadball Rebounds 4 30 5 38 2 29 8 2 9 9 7 1
34 JEF 44 HAM 44 HAM 44 HAM 45 ST 30 ST 31 DO 14 To 15 CH 16 ST 70 ST	FFERSON, Moriah RTLEY, Bria EWART, Breanna ISON, Stefanie OKES, Kiah IONG, Saniya NKS, Brianna am tals Ist Half: 13-29 44.84 Ist Half: 3-9 33.33 Ist Half: 8-14 57.16 State 52 • 2-1 ayer ee, Candice Vlor, Dara wards, Ariel ecas, Maggie aldner, Tori st, Talia rrris, Alex chchell, Kaliyah itted, Peyton am tals Ist Half: 7-31 22.66	* * * * * * * * * * * * * *	6-16 1-4 0-1 5-8 1-5 25-57 1 half: 12 1 half: 6- 1 half: 4 Total FG-FGA 1-4 3-10 1-13 6-17 4-7 3-5 0-2 0-1 18-60 half: 11 18-60 half: 11 18-60	1-4 0-0 3-6 0-1 9-23 -28 42.9 14 42.9 14 42.9 6 66.7 3-Ptr FG-FGA 0-0 1-4 0-3 4-10 1-2 0-0 0-1 0-1 0-1 0-1 0-1 0-1 0-1 0-1 0-1	4-7 1-2 1-3 1-2 3-4 0-0 12-20 % Game % Game % Game % 52 52 52 52 52 52 52 52 52 52	1 1 3 3 1 4 3 8 3 3 0 6 0 1 3 2 14 28 :: 9-23 :: 12-20 Rebound Off Def 1 1 1 2 0 2 0 0 2 5 7 3 2 0 0 3 2 0 0 3 2 0 0 3 2 0 1 1 1 2 0 2 5 7 3 2 1 1 1 1 1 2 0 2 0 0 2 5 7 3 2 0 0 2 5 7 3 2 0 0 3 2 0 0 2 5 7 3 2 0 0 3 2 0 0 2 5 7 3 0 0 2 5 7 3 0 1 5 2 1 5 7 5 7 3 0 0 2 5 7 3 0 0 2 5 2 1 1 5 1 5 1 5 1 5 1 5 1 5 1 5 1	2 4 6 2 5 3 11 3 6 0 6 0 1 1 5 42 13 43.9% 39.1% 60.0% 42 3 43.9% 39.1% 42 3 4 2 3 3 4 2 4 0 2 7 3 2 1 3 2 4 0 2 7 3 10 3 2 1 3 2 4 0 2 7 3 2 1 3 2 4 0 2 7 3 3 10 8 2 3 3 4 2 4 2 3 3 4 2 4 2 3 3 4 2 2 3 3 2 4 2 3 3 4 2 2 3 3 2 4 0 0 2 3 3 4 2 2 3 3 2 4 0 0 0 0 8 10 10 10 10 10 10 10 10 10 10	6 2 9 4 14 1 3 6 1 0 2 2 7 1 7 1 7 1 7 7 7 4 2 0 7 4 2 2 2 18 11 11 1 1 2 0 1 1 1 1 1 1 1 1 1 1 1 1 1	4 4 3 4 3 4 2 1 2 1 2 0 7 17 7 17 6 0 6 5 2 2 4 4 3 1 1 2 1 2 1 2 1 2 1 2 1 1 2 1	0 : 0 4 5 : 1 2 2 : 0 0 0 0 8 1: 0 4 2 0 0 4 2 0 0 4 2 0 0 4 0 0 0 4 0 0 0 4 0 0 0 4 0 0 0 4 0 0 0 0	3 30 4 39 2 30 2 30 2 30 2 30 2 30 2 37 1 19 1 27 3 200 Deadball Rebounds 4 5 38 0 16 4 35 38 2 2 29 8 9 0 7 1 200 Deadball
34 JEF 34 JEF 34 JEF 36 STT 31 DC 32 STT 33 BA 7 Tot 7 STT 8 PI 9 STT 9	FFERSON, Moriah RTLEY, Bria EWART, Breanna JISON, Stefanie OOKES, Kiah OOKES, Kiah OOKES, Kiah ISK, Brianna am tals Ist Half: 13-29 Ist Half: 13-29 Ist Half: 8-14 State 52 • 2-1 ayer ee, Candice eylor, Dara wards, Ariel cas, Maggie Ialdner, Tori st, Talia Trris, Alex tchell, Kaliyah nitted, Peyton atals Ist Half: 7-31 2226	* * * * * % 2nc % 2nc * * * * * *	6-16 1-4 0-1 5-8 1-5-8 1-5- 25-57 1 half: 12 1 half: 6- 1 half: 6- 1 half: 4- Total FG-FGA 1-4 3-10 1-13 6-17 4-7 3-5 0-2 0-1 0-1 18-60 1 half: 11 18-60 1 half: 11 1 half: 6- 1 half: 11 1 half:	1-4 0-1 0-0 3-6 0-1 9-23 -28 42.9 14 42.9 14 42.9 14 42.9 6 66.7 FG-FGA 0-0 1-4 0-0 1-2 0-0 0-1 0-1 0-1 0-1 0-1 0-1 0-1 0-1 0-1	4-7 1-2 1-3 1-2 3-4 0-0 12-20 % Game % Game % Game 7 2-2 2-2 2-2 2-2 0-0 10-13 % Game 6 Game 6 Game 8 Game 9 6 7 7 7 7 7 7 7 7 7 7 7 7 7	1 1 3 3 1 4 3 8 3 3 0 6 0 1 3 2 14 28 12-20 Rebound 0 1 1 2 0 2 0 0 2 5 7 3 2 0 0 0 2 5 7 3 0 0 0 2 0 0 2 5 7 3 0 0 0 2 0 0 1 2 2 -57 1 1 - 1 1 2 0 2 0 0 0 2 5 7 3 0 0 0 - 2 0 0 0 - 2 0 0 0 - 2 0 0 0 - 2 - 7 - 7 - 7 - 7 - 7 - 7 - 7 - 7	2 4 6 2 5 3 11 3 6 0 1 1 5 42 13 43.9% 39.1% 60.0% 42 13 43.9% 39.1% 60.0% 5 7 3 3 4 2 4 0 2 3 4 2 4 0 2 3 10 3 2 0 0 8 37 22 30.0% 28.6%	6 2 9 4 14 1 3 6 1 0 2 2 7 1 7 1 7 1 7 7 7 4 2 0 7 4 2 2 2 18 11 11 1 1 2 0 1 1 1 1 1 1 1 1 1 1 1 1 1	4 4 3 4 3 4 2 1 2 1 2 0 7 17 7 17 6 0 6 5 2 2 4 4 3 1 1 2 1 2 1 2 1 2 1 2 1 1 2 1	0 : 0 4 5 : 1 2 2 : 0 0 0 0 8 1: 0 4 2 0 0 4 2 0 0 4 2 0 0 4 0 0 0 4 0 0 0 4 0 0 0 4 0 0 0 4 0 0 0 0	3 30 4 39 2 30 2 37 1 19 1 27 3 200 Deadball Rebounds 4 10 16 4 30 2 20 2 200 Deadball Rebounds 4 30 5 38 2 29 8 2 9 9 7 1
aid JEF aid JEF aid JEF aid OS aid DO aid DO aid DO aid DO aid DO aid DO aid DE aid DE aid Perror aid DE aid DE <td>FFERSON, Moriah RTLEY, Bria EWART, Fraanna ISON, Stefanie OOKES, Kiah ONG, Saniya NKS, Brianna am tals tals Ist Half: 13: St Half: 14: St Half: 15: Half: 15: Half: 16: State 52 • 2-1 ayer ee, Candice ylor, Dara wards, Ariel cas, Maggie Idlaer, Tori tals tals tals set, Talia rris, Alex cheel, Kaliyah nitted, Peyton am tals tals Half: tst Half: set Half: set Half: set Half: set Half:</td> <td>* * * * * % 2nc % 2nc * * * * * * * *</td> <td>$\begin{array}{c} 6-16\\ 1-4\\ 0-1\\ 5-8\\ 1-5\\ 25-57\\ 1-5\\ 1-5\\ 1-5\\ 1-5\\ 1-1\\ 1-1\\ 1-1\\ 1-1$</td> <td>1-4 0-1 0-0 3-6 0-1 9-23 -28 42.9 14 42.9 14 42.9 14 42.9 6 66.7 FG-FGA 0-0 1-4 0-0 1-2 0-0 0-1 0-1 0-1 0-1 0-1 0-1 0-1 0-1 0-1</td> <td>4-7 1-2 1-3 1-2 3-4 0-0 12-20 % Game % Game % Game 7 2-2 2-2 2-2 2-2 0-0 10-13 % Game 6 Game 6 Game 8 Game 9 6 7 7 7 7 7 7 7 7 7 7 7 7 7</td> <td>1 1 3 3 1 4 3 8 3 3 0 6 0 1 3 2 14 28 :: 9-23 :: 12-20 Rebound Off Def 1 1 1 2 0 2 0 0 2 5 7 3 2 0 0 3 2 0 0 3 2 0 0 3 2 0 1 1 1 2 0 2 5 7 3 2 1 1 1 1 1 2 0 2 0 0 2 5 7 3 2 0 0 2 5 7 3 2 0 0 3 2 0 0 2 5 7 3 2 0 0 3 2 0 0 2 5 7 3 0 0 2 5 7 3 0 1 5 2 1 5 7 5 7 3 0 0 2 5 7 3 0 0 2 5 2 1 1 5 1 5 1 5 1 5 1 5 1 5 1 5 1</td> <td>2 4 6 2 5 3 11 3 6 0 1 1 5 42 13 43.9% 39.1% 60.0% 42 13 43.9% 39.1% 60.0% 5 7 3 3 4 2 4 0 2 3 4 2 4 0 2 3 10 3 2 0 0 8 37 22 30.0% 28.6%</td> <td>6 2 9 4 14 1 3 6 1 0 2 2 7 1 7 1 7 1 7 7 7 4 2 0 7 4 2 2 2 18 11 11 1 1 2 0 1 1 1 1 1 1 1 1 1 1 1 1 1</td> <td>4 4 3 4 3 4 2 1 2 1 2 0 7 17 7 17 6 0 6 5 2 2 4 4 3 1 1 2 1 2 1 2 1 2 1 2 1 1 2 1</td> <td>0 : 0 4 5 : 1 2 2 : 0 0 0 0 8 1: 0 4 2 0 0 4 2 0 0 4 2 0 0 4 0 0 0 4 0 0 0 4 0 0 0 4 0 0 0 4 0 0 0 0</td> <td>3 30 4 39 2 30 2 30 2 30 2 30 2 30 2 30 2 37 1 19 1 27 3 200 Deadball Rebounds 4 4 1 16 4 30 5 38 2 29 0 8 2 29 0 9 0 7 1 200 Deadball Rebounds</td>	FFERSON, Moriah RTLEY, Bria EWART, Fraanna ISON, Stefanie OOKES, Kiah ONG, Saniya NKS, Brianna am tals tals Ist Half: 13: St Half: 14: St Half: 15: Half: 15: Half: 16: State 52 • 2-1 ayer ee, Candice ylor, Dara wards, Ariel cas, Maggie Idlaer, Tori tals tals tals set, Talia rris, Alex cheel, Kaliyah nitted, Peyton am tals tals Half: tst Half: set Half: set Half: set Half: set Half:	* * * * * % 2nc % 2nc * * * * * * * *	$\begin{array}{c} 6-16\\ 1-4\\ 0-1\\ 5-8\\ 1-5\\ 25-57\\ 1-5\\ 1-5\\ 1-5\\ 1-5\\ 1-1\\ 1-1\\ 1-1\\ 1-1$	1-4 0-1 0-0 3-6 0-1 9-23 -28 42.9 14 42.9 14 42.9 14 42.9 6 66.7 FG-FGA 0-0 1-4 0-0 1-2 0-0 0-1 0-1 0-1 0-1 0-1 0-1 0-1 0-1 0-1	4-7 1-2 1-3 1-2 3-4 0-0 12-20 % Game % Game % Game 7 2-2 2-2 2-2 2-2 0-0 10-13 % Game 6 Game 6 Game 8 Game 9 6 7 7 7 7 7 7 7 7 7 7 7 7 7	1 1 3 3 1 4 3 8 3 3 0 6 0 1 3 2 14 28 :: 9-23 :: 12-20 Rebound Off Def 1 1 1 2 0 2 0 0 2 5 7 3 2 0 0 3 2 0 0 3 2 0 0 3 2 0 1 1 1 2 0 2 5 7 3 2 1 1 1 1 1 2 0 2 0 0 2 5 7 3 2 0 0 2 5 7 3 2 0 0 3 2 0 0 2 5 7 3 2 0 0 3 2 0 0 2 5 7 3 0 0 2 5 7 3 0 1 5 2 1 5 7 5 7 3 0 0 2 5 7 3 0 0 2 5 2 1 1 5 1 5 1 5 1 5 1 5 1 5 1 5 1	2 4 6 2 5 3 11 3 6 0 1 1 5 42 13 43.9% 39.1% 60.0% 42 13 43.9% 39.1% 60.0% 5 7 3 3 4 2 4 0 2 3 4 2 4 0 2 3 10 3 2 0 0 8 37 22 30.0% 28.6%	6 2 9 4 14 1 3 6 1 0 2 2 7 1 7 1 7 1 7 7 7 4 2 0 7 4 2 2 2 18 11 11 1 1 2 0 1 1 1 1 1 1 1 1 1 1 1 1 1	4 4 3 4 3 4 2 1 2 1 2 0 7 17 7 17 6 0 6 5 2 2 4 4 3 1 1 2 1 2 1 2 1 2 1 2 1 1 2 1	0 : 0 4 5 : 1 2 2 : 0 0 0 0 8 1: 0 4 2 0 0 4 2 0 0 4 2 0 0 4 0 0 0 4 0 0 0 4 0 0 0 4 0 0 0 4 0 0 0 0	3 30 4 39 2 30 2 30 2 30 2 30 2 30 2 30 2 37 1 19 1 27 3 200 Deadball Rebounds 4 4 1 16 4 30 5 38 2 29 0 8 2 29 0 9 0 7 1 200 Deadball Rebounds
aid JEF aid JEF aid OST aid OST aid ST	FFERSON, Moriah ,RTLEY, Bria EWART, Breanna JISON, Stefanie OKES, Kiah IONG, Saniya NKS, Brianna am tals Ist Half: 13-29 44,87 Ist Half: 3-9 33,37 Ist Half: 8-14 57,16 State 52 • 2-1 ayer ee, Candice ylor, Dara wards, Ariel ecas, Maggie aldner, Tori st, Talia rris, Alex tchell, Kaliyah nitted, Peyton am Barb Smith, Sue Blau	* * * * * % 2nc 2nc * * * * * * * * *	6-16 1-4 0-1 5-8 1-5 25-57 half: 12 half: 6- half: 4 Total FG-FGA 1-4 3-10 1-13 6-17 4-7 3-5 0-2 0-1 0-1 18-60 half: 11 half: 6- half: 5- 7- 7- 7- 7- 7- 7- 7- 7- 7- 7	$\begin{array}{c} 1-4\\ 0-1\\ 0-0\\ 3-6\\ 0-1\\ \end{array}\\ \hline 9-23\\ \hline 28\\ 42.9\\ \hline 6\\ 66.7\\ \hline 3-Ptr\\ FG-FGA\\ 0-0\\ 1-4\\ 0-3\\ 4-10\\ 1-2\\ 0-0\\ 0-1\\ 0-1\\ \hline -29\\ 37.9\\ 13\\ 46.2\\ -4\\ 50.0\\ \end{array}$	4-7 1-2 1-3 1-2 3-4 0-0 12-20 % Game % Game % Game 7 2-2 2-2 2-2 2-2 0-0 10-13 % Game 6 Game 6 Game 8 Game 9 6 7 7 7 7 7 7 7 7 7 7 7 7 7	1 1 3 3 1 4 3 8 3 3 0 6 0 1 3 2 14 28 12-20 Rebound 0 1 1 2 0 2 0 0 2 5 7 3 2 0 0 0 2 5 7 3 0 0 0 2 0 0 2 5 7 3 0 0 0 2 0 0 1 2 2 -57 1 1 - 1 1 2 0 2 0 0 0 2 5 7 3 0 0 0 - 2 0 0 0 - 2 0 0 0 - 2 0 0 0 - 2 - 7 - 7 - 7 - 7 - 7 - 7 - 7 - 7	2 4 6 2 5 3 11 3 6 0 1 1 5 42 13 43.9% 39.1% 60.0% 42 13 43.9% 39.1% 60.0% 5 7 3 3 4 2 4 0 2 3 4 2 4 0 2 3 10 3 2 0 0 8 37 22 30.0% 28.6%	6 2 9 4 14 1 3 6 1 0 2 2 7 1 7 1 7 1 7 7 7 4 2 0 7 4 2 2 2 18 11 11 1 1 2 0 1 1 1 1 1 1 1 1 1 1 1 1 1	4 4 3 4 3 4 2 1 2 1 2 0 7 17 7 17 6 0 6 5 2 2 4 4 3 1 1 2 1 2 1 2 1 2 1 2 1 1 2 1	0 : 0 4 5 : 1 2 2 : 0 0 0 0 8 1: 0 4 2 0 0 4 2 0 0 4 2 0 0 4 0 0 0 4 0 0 0 4 0 0 0 4 0 0 0 4 0 0 0 0	3 30 4 39 2 30 2 30 2 30 2 30 2 30 2 30 2 37 1 19 1 27 3 200 Deadball Rebounds 4 4 1 16 4 30 5 38 2 29 0 8 2 29 0 9 0 7 1 200 Deadball Rebounds
14 JEFA 14 HAA 14 HAA 16 ST 17 ST 181 DO 183 DO 183 DO 183 DO 183 DO 183 DO 184 Permo 185 Mit 183 Luc 184 WA33 185 Mit 184 WA33 185 Mit 184 WA33 185 Mit 184 WA33 185 Mit 186 Mit 186 Mit 187 Mit 186 Mit 187 Mit 187 M	FFERSON, Moriah RTLEY, Bria EWART, Fraanna ISON, Stefanie OOKES, Kiah ONG, Saniya NKS, Brianna am tals tals Ist Half: 13: St Half: 14: St Half: 15: Half: 15: Half: 16: State 52 • 2-1 ayer ee, Candice ylor, Dara wards, Ariel cas, Maggie Idlaer, Tori tals tals tals set, Talia rris, Alex cheel, Kaliyah nitted, Peyton am tals tals Half: tst Half: set Half: set Half: set Half: set Half:	* * * * * % 2nc 2nc * * * * * * * * *	6-16 1-4 0-1 5-8 1-5 25-57 half: 12 half: 6- half: 4 Total FG-FGA 1-4 3-10 1-13 6-17 4-7 3-5 0-2 0-1 0-1 18-60 half: 11 half: 6- half: 5- 7- 7- 7- 7- 7- 7- 7- 7- 7- 7	$\begin{array}{c} 1-4\\ 0-1\\ 0-0\\ 3-6\\ 0-1\\ \end{array}\\ \hline 9-23\\ \hline 28\\ 42.9\\ \hline 6\\ 66.7\\ \hline 3-Ptr\\ FG-FGA\\ 0-0\\ 1-4\\ 0-3\\ 4-10\\ 1-2\\ 0-0\\ 0-1\\ 0-1\\ \hline -29\\ 37.9\\ 13\\ 46.2\\ -4\\ 50.0\\ \end{array}$	4-7 1-2 1-3 1-2 3-4 0-0 12-20 % Game % Game % Game 7 2-2 2-2 2-2 2-2 0-0 10-13 % Game 6 Game 6 Game 8 Game 9 6 7 7 7 7 7 7 7 7 7 7 7 7 7	1 1 3 3 1 4 3 8 3 3 0 6 0 1 3 2 14 28 12-20 Rebound 0 1 1 2 0 2 0 0 2 5 7 3 2 0 0 0 2 5 7 3 0 0 0 2 0 0 2 5 7 3 0 0 0 2 0 0 1 2 2 -57 1 1 - 1 1 2 0 2 0 0 0 2 5 7 3 0 0 0 - 2 0 0 0 - 2 0 0 0 - 2 0 0 0 - 2 - 7 - 7 - 7 - 7 - 7 - 7 - 7 - 7	2 4 6 2 5 3 11 3 6 0 1 1 5 42 13 43.9% 39.1% 60.0% 42 13 43.9% 39.1% 60.0% 5 7 3 3 4 2 4 0 2 3 4 2 4 0 2 3 10 3 2 0 0 8 37 22 30.0% 28.6%	6 2 9 4 14 1 3 6 1 0 2 2 7 1 7 1 7 1 7 7 7 4 2 0 7 4 2 2 2 18 11 11 1 1 2 0 1 1 1 1 1 1 1 1 1 1 1 1 1	4 4 3 4 3 4 2 1 2 1 2 0 7 17 7 17 6 0 6 5 2 2 4 4 3 1 1 2 1 2 1 2 1 2 1 2 1 1 2 1	0 : 0 4 5 : 1 2 2 : 0 0 0 0 8 1: 0 4 2 0 0 4 2 0 0 4 2 0 0 4 0 0 0 4 0 0 0 4 0 0 0 4 0 0 0 4 0 0 0 0	3 30 4 39 2 30 2 30 2 30 2 30 2 30 2 30 2 37 1 19 1 27 3 200 Deadball Rebounds 4 4 1 16 4 30 5 38 2 29 0 8 2 29 0 9 0 7 1 200 Deadball Rebounds
14 JEF 14 HAA 14 HAA 16 ST 17 ST 181 DO 181 DO 181 DO 181 DO 181 DO 181 DO 181 Perms 184 Plazioni 195 Edit 191 Aggina 101 Aggina 102 Zeradi 103 Luc 104 Waggina 105 Edit 105 Edit 106 Seradi 107 Perms 108 Seradi 109 Seradi 100 Seradi 101 Aggina 102 Seradi 103 Luc 104 Seradi 105 Seradi 106 Seradi 107 Seradi	FFERSON, Moriah RTLEY, Bria EWART, Freanna ISON, Stefanie OOKES, Kiah OOKES, Kiah OOKS, Saniya MKS, Brianna am tals ist Half: 13-29 44.86 ist Half: 3-9 33.37 ist Half: 8-14 57.10 State 52 • 2-1 ayer ee, Candice ylor, Dara wards, Ariel cas, Maggie Ialdner, Tori st, Talia rrris, Alex chell, Kaliyah nitted, Peyton am tist Half: 7-31 22.66 ist Half: 8-9 88.95 Barb Smith, Sue Blau Ifouls: connecticut-Notoce: 8194	* * * * * * * * * * * * * * * * * * *	6-16 1-4 0-1 5-8 1-5 25-57 1 half: 12 1 half: 6- 1 half: 6- 1 half: 6- 1 half: 4 Total FG-FGA 1-4 3-10 1-13 6-17 4-7 3-5 0-2 0-1 18-60 1 half: 11 18-60 1 half: 2 Forsberg nn State-P	1-4 0-1 0-0 0-1 9-23 0-1 9-23 0-1 28 42.9 14 42.9 6 66.7 3-Ptr FG-FGA 0-0 1-4 0-3 4-10 0-1 0-1 0-1 0-2 3-9tr 1-4 42.9 0-0 0-0 1-4 42.9 0-0 0-1 1-4 42.9 0-0 0-1 1-4 42.9 0-0 0-1 1-4 42.9 0-0 0-1 1-4 42.9 0-0 0-1 1-4 42.9 0-0 0-1 1-4 42.9 0-0 1-4 42.9 0-0 1-4 42.9 0-0 1-4 42.9 0-0 1-4 42.9 0-0 1-4 42.9 0-0 1-4 42.9 0-0 1-4 42.9 0-0 1-4 42.9 0-0 1-4 42.9 0-0 1-4 42.9 0-0 1-4 42.9 0-0 1-4 42.9 0-0 0-1 1-4 42.9 0-0 0-1 1-2 2-4 0-0 0-1 1-4 4-5 0-0 0-1 1-4 4-5 0-0 0-1 1-4 4-5 0-0 0-1 1-4 4-5 0-0 0-1 1-4 4-5 0-0 0-1 1-4 4-5 0-0 0-1 0-1 0-1 0-1 0-1 0-1 0-1	4-7 1-2 1-3 1-2 3-4 0-0 12-20 % Game % Game % Game 7 2-2 2-2 2-2 2-2 0-0 10-13 % Game 6 Game 6 Game 8 Game 9 6 7 7 7 7 7 7 7 7 7 7 7 7 7	1 1 3 3 1 4 3 8 3 3 0 6 0 1 3 2 14 28 12-20 Rebound 0 1 1 2 0 2 0 0 2 5 7 3 2 0 0 0 2 5 7 3 0 0 0 2 0 0 2 5 7 3 0 0 0 2 0 0 1 2 2 -57 1 1 - 1 1 2 0 2 0 0 0 2 5 7 3 0 0 0 - 2 0 0 0 - 2 0 0 0 - 2 0 0 0 - 2 - 7 - 7 - 7 - 7 - 7 - 7 - 7 - 7	2 4 4 5 3 11 3 5 3 11 3 4 42 13 5 5 5 5 5 5 5 7 7 3 4 4 0 2 2 10 3 3 4 4 0 2 2 10 3 3 4 4 0 2 3 10 3 3 4 4 0 2 3 10 3 4 4 0 2 3 10 3 4 4 0 2 2 10 3 10 1 11 1 1 1 1 1 1 1 1 1 1 1	6 29 4 14 1 3 6 2 2 2 2 2 2 2 2 7 1 17 7 1 7 7 4 2 2 7 7 1 17 7 4 2 2 2 2 8 1 11 1 18 1 2 0 2 2 2 18 1 11 1 1 2 0 2 2 2 2 18 1 11 1 1 5 2 10 1 2 10 1 1 10 1 10 1 1 10 10 10 10 10 10 10 10 10 10 10 10 10	4 4 3 3 4 4 3 4 4 4 4 4 4 4 4 4	0 : 0 : 1 : 2 : 0 : 8 1: 3 : 3 : 8 1: 3 : 8 1: 0 : 0 : 0 : 0 : 0 : 0 : 0 : 0	3 30 4 39 2 30 2 30 2 30 2 30 2 30 2 30 2 37 1 19 1 27 3 200 Deadball Rebounds 4 4 1 16 4 30 5 38 2 29 0 8 2 29 0 9 0 7 1 200 Deadball Rebounds
44 HA 44 HA 44 HA 40 ST 10 OST 11 ST 12 CH 13 ST 14 Tei 15 Toi 16 G% 17 Agg 11 Agg 12 Tei 14 Ma 15 Mit 16 Ma 17 Toi 18 Ma 19 Toi 10 Agg 11 Agg 12 Tai 13 Edu 14 Wa 15 Mit 16 Ma 17 Ha 18 Ma 19 G% 11 Ha 12 Ma 13 Ma 14 Wa 15<	FFERSON, Moriah RTLEY, Bria EWART, Breanna ISON, Stefanie OKES, Kiah IONG, Saniya NKS, Brianna am tals Ist Half: 13-29 44.84 Ist Half: 3-9 33.33 Ist Half: 8-14 57.16 State 52 • 2-1 ayer ee, Candice ylor, Dara wards, Ariel ec, Candice ylor, Dara wards, Ariel cas, Maggie aldner, Tori st, Talia rris, Alex the Kaliyah itted, Peyton am Barb Smith, Sue Blau I fouls: Connecticut-No tes: 8194	* * * * * % 2nc 2nc * * * * * * * * *	6-16 1-4 0-1 5-8 1-5 25-57 1 half: 12 1 half: 4- Total FG-FGA 1-4 3-10 1-13 6-17 4-7 3-5 0-2 0-1 0-1 18-60 1 half: 1 1-4 1-4 3-15 0-2 0-1 0-1 1-5 1-5 1-5 1-5 1-5 1-5 1-5 1	$\begin{array}{c} 1-4\\ 0-1\\ 0-0\\ 3-6\\ 0-1\\ \end{array}\\ \begin{array}{c} 9-23\\ -28\\ 42.9\\ 14\\ 42.9\\ -6\\ 66.7\\ \end{array}\\ \begin{array}{c} 3-Ptr\\ FG-FGA\\ 0-0\\ 1-4\\ 0-3\\ 4-10\\ 1-2\\ 0-0\\ 0-1\\ 0-1\\ 0-1\\ 0-1\\ \end{array}$	4-7 1-2 1-3 1-2 3-4 0-0 12-20 % Game % Game % Game 7 2-2 2-2 2-2 2-2 0-0 10-13 % Game 6 Game 6 Game 8 Game 9 6 7 7 7 7 7 7 7 7 7 7 7 7 7	1 1 1 3 3 3 0 6 3 3 0 1 3 2 14 28 28 25 28 21 29 2 20 2 20 0 2 2 3 2 20 0 2 5 2 0 0 2 15 22 21 18-60 20 0 2 5 2 15 2 12 2 12 3 2 3 2 3 2 4 18-62 2 18-62 2 18-62 2 18-70 3 2 4 10 4 10 4 10 5 <	2 4 4 5 3 11 3 6 0 6 0 6 0 1 1 5 1 4 13.9% 43.9%	6 2 29 4 14 1 3 6 2 2 2 2 2 7 1 17 7 1 2 2 7 4 2 2 7 4 2 2 7 1 18 1 11 1 18 1 2 0 0 1 52 10 0	A TO E 0 2 2 2 1 7 17 7 17 7 17 4 5 2 2 4 1 1 3 1 1 1 2 2 2 4 1 1 2 2 2 4 2 1 2 1 2 2 2 1 2 2 2 1 2 2 2 1 2 2 2 1 2 2 2 2	0 : 0 0 - 1 5 : 1 1 : 2 2 : 0 0 : 0 1 : 2 0 : 0 0 : 0 0 0 0	3 30 4 39 2 30 2 30 2 30 2 30 2 30 2 30 2 30 2 30 2 30 3 200 Deadball Rebounds 4 35 5 38 2 29 0 8 0 7 1 200 Deadball Rebounds 2 2 0 7 1 200 Beachball 8 2 30 3 200
14 JEF 14 HAA 14 HAA 16 ST 17 ST 181 DO 181 DO 181 DO 181 DO 181 DO 181 DO 181 Perms 184 Plazioni 195 Edit 191 Aggina 101 Aggina 102 Zeradi 103 Luc 104 Waggina 105 Edit 105 Edit 106 Seradi 107 Perms 108 Seradi 109 Seradi 100 Seradi 101 Aggina 102 Seradi 103 Luc 104 Seradi 105 Seradi 106 Seradi 107 Seradi	FFERSON, Moriah RTLEY, Bria RTLEY, Bria EWART, Breanna JISON, Stefanie OOKES, Kiah OOKES, Kiah ONKS, Brianna am tals Ist Half: 13-29 44.8° Ist Half: 13-29 44.8° Ist Half: 13-29 44.8° Ist Half: 13-29 33.3° Ist Half: 13-29 44.8° Ist Half: 13-20 44.8° Ist Half: 13-20 44.8° Ist Half: 13-20 44.8° Ist Half: 13-20 48.9° Ist Half: 13-20	* * * * * * * * * * * * * * * * * * *	6-16 1-4 0-1 5-8 1-5 25-57 1-5 1-5 1-5 1-15 1-15 1-15 1-15 1-17 4-7 3-5 0-1 1-13 6-17 4-7 3-5 0-1 1-8-60 1-8-17 1-8-60 1-8-17 1-8-60 1-8-17 1-8-50 1-8-17	1-4 0-1 0-0 0-1 9-23 42.9	4-7 1-2 1-3 1-2 3-4 0-0 12-20 % Game % Game % Game 7 2-2 2-2 2-2 2-2 0-0 10-13 % Game 6 Game 6 Game 8 Game 9 6 7 7 7 7 7 7 7 7 7 7 7 7 7	$\begin{array}{cccccccccccccccccccccccccccccccccccc$	2 4 4 5 3 11 3 6 0 6 0 6 0 1 1 5 1 4 13.9% 43.9%	6 2 29 4 14 1 3 6 2 2 2 2 7 1 17 7 4 2 2 2 2 7 1 17 7 4 2 2 7 4 2 2 2 18 1 11 1 1 8 1 2 2 2 2 2 10 7 1 17 7 4 2 5 2 10 7 4 1 7 4 1 7 4 1 7 4 1 7 4 1 7 4 1 7 4 1 7 5 7 4 1 7 7 7 4 7 4 1 7 7 7 4 7 7 7 7	4 4 3 4 4 4 3 2 2 1 2 0 7 17 7 17 7 17 8 5 2 2 4 4 5 2 2 1 1 1 1 1 2 1 2 1 2 0 1 1 2 2 2 1 2 0 2 1 2 0 2 1 2 0 2 0 2 0 2 0 2 0 2 0 2 0 2 0	0 : 0 0 - 1 5 : 1 1 : 2 0 : 0 0 : 0 1 : 2 0 : 0 0 : 0 0 0 : 0 0 0 0 : 0 0 0 0	3 30 4 39 2 30 2 30 2 30 2 30 2 30 2 30 2 30 2 30 2 30 3 200 Deadball Rebounds 4 30 5 38 2 29 0 30 5 28 2 29 0 70 1 200 Deadball Rebounds 2 2
44 HA HA 44 HA NA 60 STI STI 81 DO STI 81 STI STI 12 CH Ter 13 BA Ter 14 HA HA 15 STI STI 16 STI STI 17 STI STI 18 STI STI 19 STI STI 10 STI STI 11 Agg STI 12 Tai STI 13 Luc STI 13 Luc STI 14 WA STI 15 Mit Ter 15 STI Ter 15 STI STI 15 STI STI 15 STI STI 15 STI STI 16	FFERSON, Moriah RTLEY, Bria RTLEY, Bria EWART, Breanna JISON, Stefanie OOKES, Kiah OOKES, Kiah ONKS, Brianna am tals Ist Half: 13-29 44.8° Ist Half: 13-29 44.8° Ist Half: 13-29 44.8° Ist Half: 13-29 33.3° Ist Half: 13-29 44.8° Ist Half: 13-20 44.8° Ist Half: 13-20 44.8° Ist Half: 13-20 44.8° Ist Half: 13-20 48.9° Ist Half: 13-20	* * * * 2nc % 2ncc % 2nc % 2nc	6-16 1-4 0-1 5-8 1-5 25-57 1-15 1-5 1-5 1-5 1-5 1-13 1-14 3-10 1-13 6-17 4-7 3-5 0-2 0-1 18-60 1 half: 1-16 6-1 18-60 1 half: 10-1 18-60 1 half: 1 half: 1 half: 2.0-1 0-2 0-1 18-60 1 half: 1 half: 2.0 1 half: 1 half: 3.0 3.0	$\begin{array}{c} 1-4 \\ 0 \\ -1 \\ 0-0 \\ 0-1 \\ 0-1 \\ -28 \\ 42.9 \\ -6 \\ -6 \\ -6 \\ -6 \\ -6 \\ -6 \\ -7 \\ -7$	4-7 1-2 1-3 1-2 3-4 0-0 12-20 % Game % Game % Game 7 2-2 2-2 2-2 2-2 0-0 10-13 % Game 6 Game 6 Game 8 Game 9 6 7 7 7 7 7 7 7 7 7 7 7 7 7	$ \begin{array}{cccccccccccccccccccccccccccccccccccc$	2 4 4 6 2 3 11 3 7 4 7 42 12 13 14 3 7 42 13 14 3 7 42 13 14 3 7 42 13 14 3 7 42 15 16 17 17 17 18 19 19 19 19 19 19 19 19 19 19	6 2 29 4 14 1 3 6 2 2 2 2 2 2 2 71 17 7 4 2 2 2 2 7 1 17 7 4 2 2 2 2 7 1 17 7 4 2 2 2 18 1 1 1 1 8 1 2 0 0 1 1 552 10 0	A TO E Chance S 15	0 : 0 0 - 1 5 : 1 1 : 2 0 : 0 0 : 0 8 1 3 3 8 1 0 : 0 0 : 0 1 : 2 0 : 0 0 : 0 0 : 1 0 : 2 0 : 0 0 : 0 0 0 : 0 0 : 0 0 0 : 0 0 0 : 0 0 : 0 0 0 0	3 30 4 39 2 30 2 37 1 19 1 27 3 200 Deadball Rebounds 4 10 16 4 30 2 29 0 8 2 29 0 9 0 7 1 200 Deadball Rebounds 2 30 5 38 2 29 1 200 Deadball Rebounds 2

Notable . The loss snaps Penn State's 22-game overall home court winning streak and 15-game nonconference home court winning streak.

· Senior guard Maggie Lucas moved into sixth place on Penn State's career scoring list (1,912), passing Suzie McConnell (1,898) for the spot.

• Tori Waldner had a career-high 11 points, surpassing her previous career high of seven

#15/14 Penn State 92, Bucknell 49 Game #4 * Nov. 20, 2013 * University Park, Pa.

Bucknell 49 • 1-3 Total 3-Ptr Rebounds ## Player Total 3-Ptr Rebounds ## Player Total 3-Ptr Off Def Tot PF P A TO BIK Sti Min 11 Colspan="2">Colspan="2">Colspan="2">Colspan="2">Colspan="2">Colspan="2">Colspan="2">Colspan="2" 11 Colspan="2" 2 9 2 2 2 2
11 McGurk,Megan * 2-11 2-7 3-4 0 2 2 9 4 0 0 27 12 DeBoer,Claire * 1-4 0-0 2 3 4 1 0 2 2 9 4 1 0 0 0 0 0 0 2 0 0 2 1 1 0 2 0 0 2 0 0 2 0 0 2 0 0 2 0 0
15 Romine Shelby * 3-10 0-5 0-0 2 3 5 3 6 0 2 3 34 Jones, Shelara * 1-3 0-1 0-0 0 0 0 3 2 2 0 0 2 3 5 3 6 0 2 3 5 3 6 0 2 3 5 3 6 0 2 3 5 3 6 0 2 1 1 4 1.5 0 1 1.3 0 1 1 1 1 1 1 1 1 1 1 1 1 1 1 1 0 3 5 1 0 </td
44 Dotson,Audrey * 3-9 1-4 6-6 6 6 12 4 13 2 0 0 3 35 40 O'Bryan,Claire Maree 0-3 0-1 1-3 0 3 35 1 0 4 10 Henning,Alex 4-9 1-2 0-1 1 1 2 1 9 0 1 0 22 12 Sneed,Jorden 0-0 0-0 0
10 Henning,Alex 4-9 1-2 0-1 1 1 2 1 9 0 1 0 22 13 Sneed,Jorden 0-0 0-0 0-0 <
23 Wilk, Tara 0-1 0-0 0-0 0 0 1 0
35 Impellizeri,Micki 0-2 0-0 2-4 0 0 0 2 0 0 0 8 41 Swart,Sune 0-0 0-0 3-6 0 1 2 3 0 1 0 0 0 0 3 50 Purnell,Stephanie 0-1 0-1 0-0 0
50 Purnell,Stephanie 0-1 0-1 0-0 1 0 1 0 0 0 0 0 0 2
Team 1 3 4 3
Totals 14-55 4-22 17-28 11 21 32 24 49 10 20 2 9 200
FG % 1st Half: 5-25 20.0% 2nd half: 9-30 30.0% Game: 14-55 25.5% Deadba 3FG % 1st Half: 1-7 14.3% 2nd half: 3-15 20.0% Game: 4-22 18.2% Rebound FT % 1st Half: 12-15 80.0% 2nd half: 338.5% Game: 17-28 60.7% 3
FT % 1st Half: 12-15 80.0% 2nd half: 5-13 38.5% Game: 17-28 60.7% 3 Penn State 92 ● 3-1
Total 3-Ptr Rebounds ## Player FG-FGA FG-FGA FT-FTA Off Def Tot PF TP A TO BIk Sti Min
02 Taylor, Dara * 2-9 0-2 0-1 0 1 1 4 7 4 0 6 25
23 Edwards, Ariel * 5-7 0-0 4-4 3 4 7 1 14 5 1 0 1 21
44 Waldner, Tori * 5-6 0-0 0-0 0 6 6 5 10 1 2 2 0 21
01 Agee, Candice 7-10 0-0 2-2 5 1 6 2 16 1 1 2 0 21 10 Sevillian, Keke 1-3 1-3 2-2 0 1 1 5 1 0 0 9 11 Harris, Alex 3-3 0-0 2-5 3 8 11 3 8 0 1 2 0 9
15 Mitchell, Kaliyah 4-7 0-1 6-7 3 5 8 2 14 1 1 0 1 20 20 Alston, Infiniti 0-0 0-0 0-0 0 0 1 0 0 0 0 4
25 Whited, Peyton 0-3 0-3 0-3 0-4 4 2 0 0 0 1 3 0 1 1 2 2 1 0 0 1 1 2 2 1 0 0 1 1 2 2 2 1 0 0 1 1 2 2 1 0 0 1 1 2 2 2 1 0 1 1 2 2 2 1 0 1 1 2 2 2 1 0 1 1 2 2 2 1 0 1 1 2 2 2 1 0 1 1 2 2 2 1 0 1 1 2 2 2 1 0 1 1 2 2 2 1 0 1 1 2 2 2 <th1< th=""> 1 <th1< td="" th1<=""></th1<></th1<>
Team 1 2 3 1 2 1 <th1< th=""> <th1< th=""> <th1< th=""> <th1< th=""></th1<></th1<></th1<></th1<>
FG % 1st Half: 22-39 56.4% 20 half: 13-32 40.6% Game: 35-71 40.3% Deadbase 3FG % 1st Half: 1-18 1.1% Rebound Rebound Rebound Rebound 2 FT % 1st Half: 8-11 72.7% 2nd half: 12-14 85.7% Game: 20-25 80.0% 2
Officials: John Whitson, Jennifer Rezac, Kevin Pethtel Fechnical fouls: Bucknell-None, Penn State-None.
Score by periods 1st 2nd Total In Off 2nd Fast Bucknell 23 26 49 Points Paint T/O Chance Break Bench Bucknell 00 00 00 00 00 4 4 2 15
Penn State 53 39 92 PSU 48 25 25 16 45
Last FG - BUCKNELL 2nd-03:10, PSU 2nd-00:55. Score tied - 1 time. Largest lead - BUCKNELL None, PSU by 44 2nd-00:55. Lead changed - 0 times.
Notable
· Sophomore center Candice Agee had a career-high 16 points, surpassing her previous persona
mark of eight points, which happened of four occasions.
Penn State had five double figure scorers for the first time since Dec. 2, 2013 against Fairleig
Dickinson. • The 43 point margin of victory is the largest since defeating Wisconsin by 44 on Jap. 17, 2013
 The 43-point margin of victory is the largest since defeating Wisconsin by 44 on Jan. 17, 2013.
#11/12 Donn State 72 Illingia State 60
#14/13 Penn State 72, Illinois State 60
Game #6 * Nov. 30, 2013 * Freeport, Bahamas
Illinois State 60 • 1-4
Total 3-Ptr Rebounds ## Player FG-FGA FG-FGA FT-FTA Off Def Tot PF TP A TO Blk St Min
03 CRUMP, Octavia * 4-9 0-0 5-8 4 5 9 4 13 2 3 0 3 26
11 HALL, Stekara * 2-8 2-3 0-4 1 2 3 5 6 1 4 0 0 27
14 FOLEY, Alexis * 9-22 6-12 0-0 1 3 4 4 24 1 3 1 1 37 35 PUNI, Brianna * 2-5 0-0 3-4 5 6 11 4 7 0 1 0 1 33
21 BESS, Zenobia 0-1 0-0 0-0 2 1 3 0 0 1 2 0 1 14
22 SEBERGER, Alison 0-0 0-0 0-0 0 0 0 0 0 0 0 3
32 STEWART, Taylor 0-4 0-0 0-0 0 2 2 1 0 3 1 0 0 18
32 STEWART, Taylor 0-4 0-0 0-0 0 2 2 1 0 3 1 0 0 18
32 STEWART, Taylor 0-4 0-0 0-0 0 2 2 1 0 3 1 0 1 34 GEBHARDT, Kalyn 0-0 0-0 0-0 0 1 1 0 0 1 0 0 1 0 0 1 0 0 1 0 0 1 0 0 1 0 0 1 0 0 1 0 0 1 0 0 1 0 0 1 0 0 1 0 0 1 0 0 1 0 0 1 0 0 1 0 0 1 0 0 1 0 0 1 0 1 0 1 0 1 0 1 0 1 0 1 0 1 0 1 0 1 0 1 0 1 0 1 0
32 STEWART, Taylor 0-4 0-0 0-0 0 2 2 1 0 3 1 0 1 34 GEBHARDT, Kalyn 0-0 0-0 0-0 0 1 1 0 0 1 0 0 4 Team 19-62 9-21 13-24 18 24 42 22 60 13 20 1 8 200 FG % 1st Half: 11-3 35.5% 2nd half: 8-31 25.8% Game: 19-62 30.6% Deadba FG % 1st Half: 7-13 53.8% 2nd half: 2-21 2-21 42.9% 42.4% 44.4% 44.4% 44.4% 44.4% <t< td=""></t<>
32 STEWART, Taylor 0-4 0-0 0-0 0 2 2 1 0 3 1 0 1 8 34 GEBHARDT, Kalyn 0-0 0-0 0-0 0 1 1 0 0 1 1 0 0 1 1 0 0 1 0 0 1 0 0 1 0 0 1 0 0 1 0 0 1 0 0 1 0 0 1 0 0 1 0 0 1 0 0 1 0 0 1 1 0 0 1 0 0 1 0 0 1 0 0 1 0 0 1 0 0 1 1 0 0 1 0 0 1 0 0 1 0 0 1 1 0 0 1 1 0 0 1 1 0 0 1 1 0 0 1 <td< td=""></td<>
32 STEWART, Taylor 0-4 0-0 0-0 0 2 2 1 0 3 1 0 1 34 GEBHARDT, Kalyn 0-0 0-0 0-0 0 1 1 0 0 1 1 0 0 4 Team 19-62 9-21 13-24 18 24 42 22 60 13 20 1 8 20 FG % 1st Half: 11-3 35.5% 2nd half: 8-31 25.8% Game: 9-21 42.9% Peadba Peadba Peadba Rebound 5 5 9 9 9 1 5 9 9 1 5 9 9 1 1 1 1 1 1 1 1 1 1 1 1 1 1 1 0 0 4 4 1
32 STEWART, Taylor 0-4 0-0 0-0 0 2 2 1 0 3 1 0 0 1 0 0 1 0 0 1 0 0 1 0 0 1 0 0 1 0 0 1 0 0 1 0 0 0 1 0
$\begin{array}{c ccccccccccccccccccccccccccccccccccc$
$\begin{array}{c c c c c c c c c c c c c c c c c c c $
$\begin{array}{c c c c c c c c c c c c c c c c c c c $
$\begin{array}{c c c c c c c c c c c c c c c c c c c $
$\begin{array}{c c c c c c c c c c c c c c c c c c c $
$\begin{array}{c c c c c c c c c c c c c c c c c c c $
$\begin{array}{c c c c c c c c c c c c c c c c c c c $
$\begin{array}{c c c c c c c c c c c c c c c c c c c $
$\begin{array}{c c c c c c c c c c c c c c c c c c c $
32 STEWART, Taylor 0-4 0-0 0-0 0 2 2 1 0 3 1 0 0 1 0 0 1 0 0 0 1 0 0 0 1 0
22 STEWART, Taylor 0-4 0-0 0-0 0 0 2 2 1 0 0 1 0 0 1 0 0 1 0 0 1 0 0 1 0 0 1 0 0 1 0 0 1 0 0 1 0 0 1 0 0 1 0 0 1 0 0 1 0 0 1 0 0 1 0 0 1 0 1 1 1 1 1 1 1 1 1 1 1 1 1 1 1 1 1 1
32 STEWART, Taylor 0-4 0-0 0-0 0 0 2 2 1 0 0 0 1 0 0 0 1 0 0 1 0 0 1 0 0 1
32 STEWART, Taylor 0-4 0-0 0-0 0 0 2 2 1 0 0 0 1 0 0 0 0 0 0 0 1 0 0 0 0 0 0 0 0 0 1 0 0 0 0 0 0 0 0 0 0 0 0 0 0 0 0 0
32 STEWART, Taylor 0-4 0-0 0-0 0 2 2 1 0 0 1 1 0 1 1 0 1 1 0 1
32 STEWART, Taylor 0-4 0-0 0-0 0 2 2 1 0 0 1 0 0 1 0 0 1 0 0 1 0 0 1 0 0 1 0 0 1 0 0 1 0 0 1 0 0 1 0 0 1 0 0 1 0 0 1 0 0 1 0 0 1 0 0 1 0 0 1 0 0 1 0
32 STEWART, Taylor 0-4 0-0 0-0 0 2 2 1 0 0 1 0 1 1 0 1 1 0 1 0 1 1 0 1 1 1 1 1 0 1 1 1 1 1 1 1 1 1 1
32 STEWART, Taylor 0-4 0-0 0-0 0 2 2 1 0 0 1 0 0 1 0 0 1 0 0 1 0 0 1 0 0 1 0 0 1 0 0 1 0 0 1 0 0 1 0 0 1 0 0 1 0 0 1 0 0 1 0 0 1 0 0 1 0 0 1 0 0 1 0
32 STEWART, Taylor 0-4 0-0 0-0 0 2 2 1 0 0 1 0 0 1 0 0 1 0 0 1 0 0 1 0 0 1 0 0 1 0 0 1 0 0 1 0 0 1 0 0 1 0 0 1 0

#14/13 Penn State 61, Oregon State 56 Game #5 * Nov. 29, 2013 * Freeport, Bahamas

Or	egon State 56 • 4-0	D													
	-		Total	3-Ptr		Reb	ounds	s							
##	Player		FG-FGA	FG-FGA	FT-FTA	Off [Def T	ot	PF	TP	А	то	Blk	Stl	Min
14	Gibson,Ali	*	2-6	0-2	4-6	1	1	2	5	8	0	5	0	2	25
15	Weisner,Jamie	*	4-16	3-7	3-3	5		10	4	14	1	3	0	1	29
21	Wiese,Sydney	*	1-6	1-5	1-2	0	1	1	3	4	6	3	0	2	34
32	Hunter,Deven	*	0-2	0-1	0-1	1		5	5	0	0	2	0	1	14
44	Hamblin,Ruth	*	2-4	0-0	1-4	3	5	8	3	5	0	1	3	0	28
02	Toure,Khadidja		0-2	0-0	0-0	0		2	0	0	1	1	0	2	10
04	Brown,Breanna		0-1	0-0	0-1	2		3	3	0	0	1	2	1	11
05	Siegner,Samantha		5-11	2-3	2-2	2		7	0	14	3	3	1	1	25
11	Hanson,Gabriella		1-1	0-0	0-0	1	0	1	0	2	0	1	0	0	1
12	Orum,Kolbie		0-1	0-0	0-0	0		1	0	0	0	0	0	0	2
24	Martin,Alyssa		3-8	1-5	2-3	0	2	2	0	9	2	5	0	0	21
	Team					1		2				1			
	Totals		18-58	7-23	13-22	16	28 4	14	23	56	13	26	6	10	200
Pe	nn State 61 • 3-1		Total	3-Ptr		Reb	ounds	s							
Ре ##	nn State 61 • 3-1 Player			3-Ptr FG-FGA	FT-FTA				PF	тр	А	то	Blk	Stl	Min
##		*			FT-FTA	Off I	Def To 1	ot 1	PF 4	ТР 10	6	5	Blk 0	Stl 3	<u>Min</u> 29
##	Player	*	FG-FGA	FG-FGA		0 0 0 0 0 0 0 0 0 0 0 0 0 0 0 0 0 0 0	Def To 1 3	ot 1 6	4 1	10 9	6 1	5 2			
## 02 05	<u>Player</u> Taylor, Dara	*	FG-FGA 4-10	FG-FGA 0-0 0-0 0-0	2-2	Off [0 3 2	Def T 1 3 6	ot 1 6 8	4 1 2	10 9 10	6 1 2	5 2 3	0 0 0	3 0 1	29 24 36
	Player Taylor, Dara East, Talia Edwards, Ariel Lucas, Maggie	* * *	FG-FGA 4-10 4-6	FG-FGA 0-0 0-0	2-2 1-1	0ff [0 3 2 0	Def T 1 3 6 5	ot 1 6 8 5	4 1 2 0	10 9	6 1	5 2	0	3 0	29 24 36 35
## 02 05 23	Player Taylor, Dara East, Talia Edwards, Ariel Lucas, Maggie Waldner, Tori	*	FG-FGA 4-10 4-6 4-12 4-13 1-4	FG-FGA 0-0 0-0 2-6 0-0	2-2 1-1 2-4 7-7 1-2	Off [0 3 2 0 1	Def T 1 3 6 5 3	ot 1 6 8 5 4	4 1 2 0 3	10 9 10 17 3	6 1 2 0	5 2 3 5 0	0 0 0 0	3 0 1 1	29 24 36 35 25
## 02 05 23 33	Player Taylor, Dara East, Talia Edwards, Ariel Lucas, Maggie Waldner, Tori Agee, Candice	* * *	FG-FGA 4-10 4-6 4-12 4-13 1-4 2-8	FG-FGA 0-0 0-0 2-6 0-0 0-0	2-2 1-1 2-4 7-7 1-2 2-2	Off [0 3 2 0 1 3	Def T 1 3 6 5 3 2	ot 1 6 8 5 4 5	4 1 2 0 3 4	10 9 10 17 3 6	6 1 2 0 1	5 2 3 5 0	0 0 0 1	3 0 1 1 1 0	29 24 36 35 25 16
## 02 05 23 33 44	Player Taylor, Dara East, Talia Edwards, Ariel Lucas, Maggie Waldner, Tori Agee, Candice Sevillian, Keke	* * *	FG-FGA 4-10 4-6 4-12 4-13 1-4 2-8 0-0	FG-FGA 0-0 0-0 2-6 0-0 0-0 0-0 0-0	2-2 1-1 2-4 7-7 1-2 2-2 0-0	Off [0 3 2 0 1 3 0	Def T 1 3 6 5 3 2 0	ot 1 6 8 5 4 5 0	4 1 2 0 3 4 0	10 9 10 17 3 6 0	6 1 2 0 1 1 0	5 2 3 5 0 0 0	0 0 0 1 1 0	3 0 1 1 1 0 0	29 24 36 35 25 16 0+
## 02 05 23 33 44 01	Player Taylor, Dara East, Talia Edwards, Ariel Lucas, Maggie Waldner, Tori Agee, Candice Sevillian, Keke Harris, Alex	* * *	FG-FGA 4-10 4-6 4-12 4-13 1-4 2-8 0-0 1-5	FG-FGA 0-0 0-0 2-6 0-0 0-0 0-0 0-0 0-0	2-2 1-1 2-4 7-7 1-2 2-2 0-0 0-4	Off [0 3 2 0 1 3 0 2 2	Def T 1 3 6 5 3 2 0 4	ot 1 6 8 5 4 5 0 6	4 1 2 0 3 4 0 1	10 9 10 17 3 6 0 2	6 1 2 0 1 1 0 0	5 2 3 5 0 0 0 2	0 0 0 1 1 0 0	3 0 1 1 1 0 0 1	29 24 36 35 25 16 0+ 18
## 02 05 23 33 44 01 10	Player Taylor, Dara East, Talia Edwards, Ariel Lucas, Maggie Waldner, Tori Agee, Candice Sevillian, Keke Harris, Alex Mitchell, Kaliyah	* * *	FG-FGA 4-10 4-6 4-12 4-13 1-4 2-8 0-0	FG-FGA 0-0 0-0 2-6 0-0 0-0 0-0 0-0	2-2 1-1 2-4 7-7 1-2 2-2 0-0	Off I 0 3 2 0 1 3 0 2 3	Def T 1 3 6 5 3 2 0 4 3	ot 1 6 8 5 4 5 0 6 6	4 1 2 0 3 4 0	10 9 10 17 3 6 0	6 1 2 0 1 1 0	5 2 3 5 0 0 0 2 3	0 0 0 1 1 0	3 0 1 1 1 0 0	29 24 36 35 25 16 0+
## 02 05 23 33 44 01 10 11	Player Taylor, Dara East, Talia Edwards, Ariel Lucas, Maggie Waldner, Tori Agee, Candice Sevillian, Keke Harris, Alex Mitchell, Kaliyah Team	* * *	FG-FGA 4-10 4-6 4-12 4-13 1-4 2-8 0-0 1-5 0-6	FG-FGA 0-0 0-0 2-6 0-0 0-0 0-0 0-0 0-0 0-0	2-2 1-1 2-4 7-7 1-2 2-2 0-0 0-4 4-4	Off I 0 3 2 0 1 3 0 2 3 2 3 2	Def T 1 3 6 5 3 2 0 4 3 2 0 4 3 2	ot 1 6 8 5 4 5 0 6 6 4	4 1 2 0 3 4 0 1 3	10 9 10 17 3 6 0 2 4	6 1 2 0 1 1 0 0 1	5 2 3 5 0 0 0 2 3 1	0 0 0 1 1 0 0 0	3 0 1 1 0 0 1 0	29 24 36 35 25 16 0+ 18 17
## 02 05 23 33 44 01 10 11	Player Taylor, Dara East, Talia Edwards, Ariel Lucas, Maggie Waldner, Tori Agee, Candice Sevillian, Keke Harris, Alex Mitchell, Kaliyah	* * *	FG-FGA 4-10 4-6 4-12 4-13 1-4 2-8 0-0 1-5	FG-FGA 0-0 0-0 2-6 0-0 0-0 0-0 0-0 0-0	2-2 1-1 2-4 7-7 1-2 2-2 0-0 0-4	Off I 0 3 2 0 1 3 0 2 3 2 3 2	Def T 1 3 6 5 3 2 0 4 3 2 0 4 3 2	ot 1 6 8 5 4 5 0 6 6 4	4 1 2 0 3 4 0 1	10 9 10 17 3 6 0 2	6 1 2 0 1 1 0 0	5 2 3 5 0 0 0 2 3	0 0 0 1 1 0 0	3 0 1 1 1 0 0 1	29 24 36 35 25 16 0+ 18
## 02 05 23 33 44 01 10 11 15 FG 3FG FT Offic	Player Taylor, Dara East, Talia Edwards, Ariel Lucas, Maggie Waldner, Tori Agee, Candice Sevillian, Keke Harris, Alex Mitchell, Kaliyah Team	* * * * 1% 2nc 0% 2nc 3% 2nc ny Bird,	FG-FGA 4-10 4-6 4-12 4-13 1-4 2-8 0-0 1-5 0-6 20-64 half: 13 half: 13 half: 13 half: 8 Kathy Lyr	FG-FGA 0-0 0-0 0-0 0-0 2-6 0-0 0-0 0-0 0-0 0-0 0-0 0-0 2-6 35 37.1 -35 37.1 11 72.7 nch	2-2 1-1 2-4 7-7 1-2 2-2 0-0 0-4 4-4 19-26 .% Gan	Off I 0 3 2 0 1 3 0 2 3 2 16 ne: 20 ne: 20	Def T 1 3 6 5 3 2 0 4 3 2 2 4 0 4 3 2 0 4 0 4 0 - - - - - - - - - - - - -	ot 1 6 8 5 4 5 0 6 4 5 0 6 4 5 33	4 1 2 0 3 4 0 1 3 3 18 3% 3%	10 9 10 17 3 6 0 2 4	6 1 2 0 1 1 0 0 1	5 2 3 5 0 0 0 2 3 1	0 0 0 1 1 0 0 0	3 0 1 1 0 0 1 0 7	29 24 36 35 25 16 0+ 18 17

core by periods	1st	2nd	Total		In	Off	2nd	Fast	
Dregon State	27	29	56	Points	Paint 16	T/O 20	Chance 10	Break	
Penn State	26	35	61	PSU	26	18	10	6	25 12
Last FG - OREGONST 2nd-02:01, F Largest lead - OREGONST by 9 1st							- 3 times iged - 3 ti		

Notable

• Penn State used a 22-3 run at the end of the first half and beginning of the second half to erase a nine-point deficit.

• Maggie Lucas celebrated her 22nd birthday with a game-high 17 points, five rebounds and a steal. • The Lady Lions shot below 35% in a game an won for the first time since defeating Northwestern (1/3/13).

#5/4 Notre Dame 77, #11/10 Penn State 67 Game #7 * Dec. 4, 2013 * University Park, Pa.

No	tre Dame 77 • 7-0														
			Total	3-Ptr		Re	boun	ds							
##	Player		FG-FGA	FG-FGA	FT-FTA	Off	Def	Tot	PF	TP	А	то	Blk	Stl	Min
11	Natalie Achonwa	*	8-15	0-0	5-7	4	6	10	2	21	1	3	2	0	35
15	Lindsay Allen	*	0-1	0-0	2-2	1	2	3	2	2	3	1	0	0	29
21	Kayla McBride	*	4-15	1-3	4-4	1	4	5	2	13	2	2	0	2	37
32	Jewell Loyd	*	6-19	1-2	4-4	5	3	8	3	17	1	3	0	2	38
44	Ariel Braker	*	1-4	0-0	1-1	1	4	5	3	3	5	0	0	2	17
12	Taya Reimer		5-10	0-0	2-2	5	5	10	2	12	2	3	1	3	23
22	Madison Cable		0-1	0-1	0-0	0	0	0	2	0	0	1	0	0	5
23	Michaela Mabrey		3-7	2-5	1-2	0	0	0	4	9	3	1	0	2	15
34	Markisha Wright		0-1	0-0	0-0	1	0	1	1	0	0	0	0	0	1
	Team					1	1	2				1			
	Totals		27-73	4-11	19-22	19	25	44	21	77	17	15	3	11	200
3FG	% 1st Half: 14-42 33.3% % 1st Half: 2-6 33.3% % 1st Half: 12-14 85.7%	2nd		-31 41.9 -5 40.0 -8 87.5	% Gan	ne: : ne: :	4-11	36	.0% .4% .4%						Deadball ebounds 3
Pe	nn State 67 • 5-2														
			Total	3-Ptr			boun								
##	Player		FG-FGA	FG-FGA	FT-FTA	Off	Def	Tot	PF	TP	Α	TO	Blk	Stl	Min
02	Taylor, Dara	*	5-15	1-2	3-3	3	0	3	2	14	6	5	0	3	38

05 East, Talia	* 4	1-5	0-0	4-4	3	5	8	4	12	0	4	3	1	29
23 Edwards, Ariel		-12	1-4	3-3	0	3	3	2	18	1	1	1	2	36
33 Lucas, Maggie	* 1	-8	1-2	4-4	0	1	1	5	7	1	4	1	0	29
44 Waldner, Tori	* 3	3-6	0-0	1-2	0	3	3	4	7	1	1	1	1	21
01 Agee, Candice	0)-2	0-0	0-0	0	0	0	0	0	0	0	0	1	6
10 Sevillian, Keke	0	0-0	0-0	2-2	0	1	1	0	2	0	0	0	0	4
11 Harris, Alex	0)-2	0-0	2-2	1	4	5	2	2	0	3	1	0	13
15 Mitchell, Kaliyah	2	2-4	0-1	1-2	1	4	5	3	5	0	1	0	3	20
25 Whitted, Peyton	0	0-0	0-0	0-0	0	0	0	1	0	0	1	0	0	4
Team					1	6	7				2			
Totals	22	2-54	3-9	20-22	9	27	36	23	67	9	22	7	11	200
3FG % 1st Half: 0-5 0	.0% 2nd ha	lf: 13-26 lf: 3-4 lf: 10-10	75.0	% Gan	ne: 2 ne: ne: 2	3-9	33	.7% .3% .9%						Deadball ebounds 0
Officials: Tina Napier, Felicia														

Technical fouls: Notre Dame-None. Penn State-None Attendance: 5805

Score by periods	1st	2nd	Total
Notre Dame	42	35	77
Penn State	28	39	67
ast FG - ND 2nd-03:40, PSU 2 argest lead - ND by 19 1st-01			t-14:09.

Notable

- · Talia East scored a career-high 12 points, surpassing her previous career high of 11 against Fairleigh Dickinson on Dec. 2, 2012.
- · Maggie Lucas was held to her lowest scoring output since netting seven points against lowa on Jan. 22, 2012.
- · East moved into a tie for 17th place on the Lady Lions' career blocks chart.



line-Time Big Ten Champions • Two-Time Big Ten Tournament Champions • 2000 NCAA Final Four • 24 NCAA Tournament Appearances

 Off
 2nd
 Fast

 T/O
 Chance
 Break
 Bench

 13
 20
 10
 21

 17
 12
 8
 9

#11/10 Penn State 77, Georgetown 68 Game #8 * Dec. 8, 2013 * Washington, D.C.

Total Total <t< th=""><th>## PI 02 Te 05 Ec 03 ELL 44 40 041 44 40 64 41 11 44 40 05 52 33 ELL 44 40 05 51 44 40 56 67 40 57 50 57 50 57 50 57 50 57 50 57 50 57 50 57 50 57 50 57 50 57 50 57 50 57 50 57 50 57 50 57 50 57 50 57 57 57 57</th></t<>	## PI 02 Te 05 Ec 03 ELL 44 40 041 44 40 64 41 11 44 40 05 52 33 ELL 44 40 05 51 44 40 56 67 40 57 50 57 50 57 50 57 50 57 50 57 50 57 50 57 50 57 50 57 50 57 50 57 50 57 50 57 50 57 50 57 50 57 50 57 57 57 57		
$\begin{array}{c ccccccccccccccccccccccccccccccccccc$	05 Ez 23 EC 33 LL 44 W 10 Sc 11 Hi 15 Min 25 W 16 Sc 76 % 10 Sc 11 Hi 124 W 14 ST 15 Min 16 Min 17 FIT % 18 PL 19 PL 10 SC 11 Nin 124 W 135 Min 14 ST 15 PL 400 ST 100 YC 121 OI 122 CW 121 Te 121 FI 121 ST 136 % 14 ST 15 </td		
$\begin{array}{c ccccccccccccccccccccccccccccccccccc$	33 LL 44 W 010 Sc 111 Hi 125 W Tc Tc Tc Tc South Sc 141 ST 155 Min 25 W 767 % 367 % 367 %		
44 Waldmer, Tori * 2-6 0-0 0-1 1 9 10 3 4 1 2 3 0 30 0. Agec, Candice 0-4 0-0 0-24 2 1 3 4 1 2 0 1 10 14 10 Sevillian, Keke 1-1 0-0 0-0 0 0 0 2 0 0 0 9 1 10 14 10 Sevillian, Keke 1-1 0-0 0-0 0 0 2 0 0 0 9 9 14 10 1 0 1 0 1 0 1 10 1 10 1 16 2 0 0 0 9 9 3 1 1 0 0 0 9 9 10 1 10 1 10 1 10 1 10 1 10 1 10 1 10 10 1 12 12 3 11 10 <	01 Aq 10 Siz 11 H 15 M 25 W T C FG % FG % FF % South 4 Siz 4 W 04 BK 14 Siz 24 W 04 BK 14 Siz 24 W 04 Siz 03 Siz 10 YY Siz 10 YY Siz 10 Siz 10 Si		
$ \begin{array}{c c c c c c c c c c c c c c c c c c c $	11 Hi 15 Mi 15 W 15 W 16 % 17 Tc 7 Tc 93FG % % 94 K 14 S7 24 W 04 BK 04 SC 10 YC 12 HI 23 CW 24 CC 23 CC 24 CC 25 CC 26 % 76 % 3FG % 3FG %		
$\begin{array}{c c c c c c c c c c c c c c c c c c c $	15 Mi 25 W 76 % 3566 % 3666 % 76 % 3666 % 3666 % 3666 % 24 W 24 W 24 W 24 W 24 W 24 W 24 W 24 W		
20 Alston, İnfiniti 0-1 0-0 0-0 0 0 0 2 0 0 0 0 2 5 Whited, Peyton 0-1 0-1 2-2 0 1 1 0 0 0 0 5 5 1 1 0 0 0 0 5 5 1 1 1 0 0 0 5 5 1 1 1 0 0 0 0 5 5 1	Te Tc FG % South ## PI 14 ST 14 ST 14 ST 14 ST 24 W 24 W 25 W 24 W 24 W 24 W 25 W 24 W 24 W 24 W 25 W 24 W 24 W 25 W 26 W 26 W 26 W 26 W 27 W 26 W 26 W 27 W 26 W 26 W 26 W 27 W 26 W 26 W 27 W 27 W 28 W 29 W 29 W 20 W 20 W 20 W 20 W 20 W 21 W		
Team O 5 5 - 1 1 0 Totals 24-59 5-17 24-32 12 34 46 19 77 17 19 4 7 200 FG % 1st Half: 7-34 20.6% 2nd half: 12-75 68.0% Game: 5-17 29.4% Secondal Deadball FG % 1st Half: 3-14 21.4% 2nd half: 12-75 68.0% Game: 5-17 29.4% Secondal Rebounds FF % 1st Half: 1:11:15 73.3% 2nd half: 13-77 5.5% Game: 5-17 29.4% Secondal Rebounds Game: 5-17 20.4% Game: 2-17 20.4% Secondal Rebounds Game: 5-17 20.4% Game: 2-17 2.5% Secondal Rebounds Game: 5-13 0-0 1 2 3 3 17 2 2 2 2 2	FG % 3FG % FT % 8 4 4 4 5 4 4 4 4 5 7 4 4 4 5 7 4 4 4 5 7 4 4 5 7 4 4 5 7 4 4 5 7 2 4 W 4 5 7 7 4 8 7 7 7 8 7 7 7 8 7 7 7 8 7 7 7 7		
Totals 24-59 5-17 24-32 12 34 46 19 77 17 19 4 7 200 FG % 1st Half: 7-34 20.6% 2nd half: 17-25 68.0% Game: 24-59 0.7% Deadball Deadball FG % 1st Half: 1-15 73.3% 2nd half: 17-25 68.0% Game: 24-59 0.7% Deadball Rebounds FT % 1st Half: 1-15 73.3% 2nd half: 13-17 76.5% Game: 24-32 75.0% Rebounds 6 Total 3-Ptr Rebounds Rebounds 7 7 3 17 2 2 0 2 3 17 2 2 0 2 3 17 2 0 2 3 17 2 0 2 3 17 2 2 0 2 3 17 2 0 2 3 3 17 2	3FG % FT % South 14 ST 24 W 04 B 15 PA 40 CL 00 ST 10 YC 12 HI 21 OD 23 W TC FG % 3FG %		
Project Start Half: 3-14 21.4% 2nd half: 2-3 66.7% Game: 5-17 29.4% Rebounds F1% Start Half: 11-15 73.3% 2nd half: 13-17 76.5% Game: 24.32 75.0% 6 Georgetown 68 • 5-3 Total 3-Ptr Rebounds 7 7 3 17 2 0 2 0 MCCORMICK, Katie * 6-20 5-13 0-0 1 2 3 3 17 2 0 2 0 MCCORMICK, Katie * 6-20 5-13 0-0 1 2 3 3 17 2 0 2 0 MCCORMICK, Ratie * 6-20 5-13 0-0 1 2 3 3 4 1 1 0 0 25 MURE, Natrike * 3-15 0-3 2-2 1 2 3 3 4 1 1 0 0 25 MURE, Natalie * 3-13 0-2 4-6 3 2 5 4 10 3 1 2 0 33 MURE, Natalie * 4-8	south ## PI 14 51 24 W 04 BQ 15 PA 40 CL 00 ST 03 ST 10 YC 12 HI 22 CC 23 W Tc Tc >FG % SFG %		
6 6 Georgetown 68 • 5-3 6 Total 3-Ptr Rebounds Rebounds Player FG-FGA FG-FGA FT-FTA Off Def Tot PF TP A TO Blk Stl Min 11 MCCORMICK, Katie * 6-20 5-13 0-0 1 2 3 3 7 5 3 Total 3-Ptr Rebounds ## Player FG-FGA FG-FGA FT-FTA Off Def Tot PF TP A TO Blk Stl Min 10 WHILE, Andrea * 7 5 3 7 5 3 2-2 1 2 6 0 0 1 1 0 1 <td cols<="" td=""><td>## PI 14 ST 24 W 04 BG 40 CL 00 ST 10 YC 12 OL 22 CV 23 W FG % SFG %</td></td>	<td>## PI 14 ST 24 W 04 BG 40 CL 00 ST 10 YC 12 OL 22 CV 23 W FG % SFG %</td>	## PI 14 ST 24 W 04 BG 40 CL 00 ST 10 YC 12 OL 22 CV 23 W FG % SFG %	
Total 3-Ptr Rebounds F TP A TO Bit Min Player FGG-FGGA FG-FGA FG-FGA <td>14 ST 24 W 04 B 015 P4 40 CL 00 ST 10 YC 12 HI 21 OI 22 CC 23 W Te Tc FG % 3FG %</td>	14 ST 24 W 04 B 015 P4 40 CL 00 ST 10 YC 12 HI 21 OI 22 CC 23 W Te Tc FG % 3FG %		
## Player FG-FGA FG-FGA FT-FCA Off Def Tot PF TP A TO Bik Stil Min 11 WCCORMICK, Katie * 6-20 5-13 0-0 1 2 3 3 17 2 0 2 0 2 36 11 WHITE, Andrea * 3-11 0-0 1-4 5 8 5 7 5 3 0 7 33 20 PUELL, Samisha * 1-5 0-3 2-2 1 2 3 4 1 0 0 25 4 WODARD, Faith * 3-13 0-2 4-6 3 2 5 4 10 3 1 0 0 33 3 KING, Tyshell 1-4 1-2 2-2 2 1 3 1 2 0 0 0 33 3 KING, Tyshell 1-4 <t< td=""><td>04 BC 15 PA 40 CL 00 ST 03 ST 10 YC 12 HO 22 CC 23 W Te TC 5G %</td></t<>	04 BC 15 PA 40 CL 00 ST 03 ST 10 YC 12 HO 22 CC 23 W Te TC 5G %		
11 WHITE, Andrea * 3-11 0-0 1-4 5 3 8 5 7 5 0 0 7 33 23 POWELL, Samisha * 1-5 0-3 2-2 1 2 3 3 4 1 1 0 0 25 24 WOODARD, Faith * 3-13 0-2 4-6 3 2 5 4 10 3 1 2 0 33 35 BUTLER, Natalie * 4-8 0-0 4-7 0 9 9 4 12 1 6 0 33 35 HUTLER, Natalie 1-4 1-2 2 2 1 3 1 5 1 3 0 1 2 0 0 0 18 30 KING, Tyshell 1-4 1-2 2-3 0-0 0 0 1 2 0 0 0 2 3 0 2 0 0 0 2 3 1 10 <td>40 CL 00 ST 03 ST 10 YC 12 HI 21 OI 22 CC 23 W Te FG % 3FG %</td>	40 CL 00 ST 03 ST 10 YC 12 HI 21 OI 22 CC 23 W Te FG % 3FG %		
23 POWELL, Samisha * 1-5 0-3 2-2 1 2 3 4 1 0 0 25 24 WOODARD, Faith * 31 0-2 4-6 3 2 5 4 10 3 1 0 0 25 36 BUTLER, Natalie * 4-8 0-0 4-7 0 9 9 4 12 1 6 0 0 33 33 KING, Tyshell 1-4 1-2 2-2 2 1 3 1 5 1 6 0 0 33 12 FREEDMAN, Kelyn 1-2 0-0 0 0 0 1 2 0 0 0 0 0 0 1 2 1 1 0 0 2 1 1 0 0 1 2 3 0 0 1 2 3 1 0 <td< td=""><td>00 ST 03 ST 10 YC 12 HI 21 OI 22 CC 23 W Te TC FG % 3FG %</td></td<>	00 ST 03 ST 10 YC 12 HI 21 OI 22 CC 23 W Te TC FG % 3FG %		
String DUTE, Natalie * 4-8 0-0 4-7 0 2 0 1 1 1 1 0 33 33 34 100 1 1 1 2 2 2 1 3 1 5 1 3 0 0 33 33 4 100 1 2 1 3 1 5 1 3 0 0 33 1 5 1 3 0 1 2 2 2 2 1 3 1 5 1 3 0 0 1 2 0 0 0 1 2 0 0 0 1 2 0 0 0 1 2 1 0 1 2 3 1 1 0 1 2 3 1 1 0 1 2 3 1 1 1 1 1 1 1	10 YC 12 HI 21 OI 22 CC 23 W Te Tc 3FG %		
1 1 1 2 2 1 3 3 5 5 5 7 2 0 0 0 1 2 0 0 0 1 2 0 0 0 1 2 0 0 0 1 2 0 0 0 1 2 0 0 0 1 2 1 0 0 1 2 1 1 0 0 1 2 1 1 0 0 1 2 3 1 1 0 1 2 1 1 1 0 1 2 1	21 OI 22 CO 23 W Te TC 3FG %		
13 MARTIN, Jade 2-3 2-3 0-0 1 2 3 2 6 1 1 0 8 35 VITALIS, Dominique 2-3 0-0 1-1 2 1 3 1 5 1 1 0 12	23 W Te To FG % 3FG %		
35 VITALIS, Dominique 2-5 0-0 1-1 2 1 5 1 5 1 1 0 0 12	FG % 3FG %		
	FG % 3FG %		
Totals 23-69 8-23 14-22 16 25 41 24 68 15 18 2 9 200	3FG %		
FG % 1st Half: 7-30 23.3% 2nd half: 16-39 41.0% Game: 23-69 33.3% Deadball BFG % 1st Half: 2-6 33.3% 2nd half: 6-17 35.3% Game: 8-23 34.8% Rebounds	FT %		
	Officials Technic		
chnical fouls: Dee Kaliner, Angela Lewis, Hard Close	Attenda SDSU's		
Corre by periode 1st 2nd Total In Off 2nd Exct	Penn St		
Penn State 28 49 77 Points Paint T/O Chance Break Bench PSU 28 19 13 14 9	Score Penn S		
	South [
ast FG - PSU 2nd-01:55, GU 2nd-00:18. Score tied - 1 time. argest lead - PSU by 19 2nd-10:54, GU by 1 1st-12:10. Lead changed - 2 times.	Last FG Largest I		
Notable			
#12/12 Penn State 66, #20/24 Texas A&M 58	 Sen netti Arie bloc Dara 		
	netti • Arie bloc		
Come #10 * Dec 15 2012 * University Derly De	netti • Arie bloc		
Game #10 * Dec. 15, 2013 * University Park, Pa.	netti • Arie bloc • Dara		
Texas A&M 58 ● 6-3 Total 3-Ptr Rebounds	netti • Arie bloc • Dara		
Texas A&M 58 ● 6-3 Total 3-Ptr Rebounds ## Player FG-FGA FG-FGA FT-FTA Off Def Tot PF TP A TO Bik Sti Min	netti • Arie bloc • Dara Alcor ## Pl		
Total 3-Ptr Rebounds ## Player FG-FGA FG-FGA FT-FTA Off Def Tot Blk Stl Min 01 Courtney Williams * 4-10 0-2 3-6 3 6 9 5 11 0 6 0 34 4/a Jordan Jones * 0-4 0-3 0-0 0 1 1 2 0 3 0 2 25	netti • Arie bloc • Dara Alcor ## Pl 03 W 32 W		
Total 3-Ptr Rebounds ## Player FG-FGA FG-FGA FF-FTA Off Def Total 0 6 0 0 34 10 Courtney Williams * 4-10 0-2 3-6 3 6 9 5 11 0 6 0 34 24 Jordan Jones * 0-3 0-0 0 1 1 2 0 3 0 2 25 32 Courtney Walker * 7-20 2-4 4-4 1 3 4 20 0 5 1 2 37	netti • Arie bloc • Dara • Dara • Pl • 03 W 32 W 11 Ct		
Total 3-Ptr Rebounds FG-FGA FG-FGA FT-FTA Off Def Tot PF TP A TO Bik Stl Min 20 Courtney Williams * 4-10 0-2 3-6 9 5 11 0 6 0 3 4 2 0 3 3 0 2 25 3 3 0 2 25 3 3 0 2 27 3 3 0 2 27 3 4 4 20 0 5 1 2 0 3 0 2 25 3 Courtney Walker * 7-20 2 4 4-4 1 3 4 4 20 0 5 1 2 37 3 Courtney Walker * 7-50 0 0<-2	netti • Arie bloc • Dara Alcor <u>## Pl</u> 03 W 32 W 32 W 11 Ct 22 Fr 24 Fr		
Total 3-Ptr Rebounds FG-FGA FG-FGA FT-FTA Off Def Tot PF TP A TO Bik Stl Min 10 Courtney Williams * 4-10 0-2 3-6 9 5 11 0 6 0 3 4 2 0 3 3 0 2 25 3 3 3 0 2 25 3 3 3 0 2 25 3 3 3 0 2 25 3 4 4 20 0 5 1 2 3 0 2 25 3 Courtney Walker * 7-20 2.4 4.4 1 3 4 4 20 0 5 1 2 3 2 2 3 2 4 2 2 3 2 2 3 1 19 3 2 1 4 2 2 3 1	netti • Arie bloc • Dara • Dara		
Total 3-Ptr Rebounds Total 3-Ptr Rebounds Total 3-Ptr Rebounds Total 3-Ptr Rebounds Total 7 TP A TO TP A TO D 3 Colspan="6">TP A TO O O 3 0 1 1 0 O 3 O 1 Ordan Jones 0-4 0 1 1 0 3 0 1 2 3 0 1 1 1 1 1 1 1 1 1 <th colspa<="" td=""><td>netti • Arie bloc • Dara Alcor ## Pl 03 W 32 W 11 CC 22 Fr 24 Fr 24 Fr 24 Fr 10 Lift 15 Ce 21 M</td></th>	<td>netti • Arie bloc • Dara Alcor ## Pl 03 W 32 W 11 CC 22 Fr 24 Fr 24 Fr 24 Fr 10 Lift 15 Ce 21 M</td>	netti • Arie bloc • Dara Alcor ## Pl 03 W 32 W 11 CC 22 Fr 24 Fr 24 Fr 24 Fr 10 Lift 15 Ce 21 M	
Total 3-Ptr Rebounds Total 3-Ptr Rebounds PT PA TO BIK Stl Min 10 Courtney Williams * 4-10 0-2 3-6 3 6 9 5 11 0 6 0 0 3 0 2 25 10 Courtney Williams * 4-10 0-2 3-6 3 6 9 5 11 0 6 0 0 3 13 Courtney Williams * 0-4 0-3 0-0 0 1 1 2 0 3 0 2 25 3 Courtney Walker * 7-50 0-0 0-2 3 7 10 3 2 0 4 2 2 2 2 2 2 2 2 2 2 2 2 2 2 2 3 0 <	netti • Arie bloc • Dara • Pl • * Pl • * Pl • * Pl • * * Pl • * * Pl • * * * * * * * * * * * * * * * * * * *		
Total 3-Ptr Rebounds FG-FGA FG-FGA FT-FTA Off Def Tot PF TP A TO BIK Stl Min 10 Courtney Williams * 4-10 0-2 3-6 9 5 11 0 6 0 34 4 Jordan Jones * 0-4 0-3 0-0 0 1 1 2 0 3 3 2 25 32 Courtney Walker * 7-20 2-4 4-4 1 3 4 20 0 3 0 1 12 2 0 4 2 0 3 0 1 19 4 Karla Gilbert * 1-5 0-0 0-2 3 7 4 2 0 3 0 1 19 11 Cutyce Knox 0-3 0-2 4-4 0 4 4 1 4 0 0	netti • Arie bloc • Dara Alcor ## Pl 03 W 11 Cr 22 Fr 10 Lit 15 Cc 21 Tr 23 Tr 23 Tr		
Texas A&M 58 • 6-3 Total 3-Ptr Rebounds FG-FGA FG-FGA FT-FTA Off Def Tot PF TP A TO BIK Stl Min 10 Courtney Williams * 4-10 0-2 3-6 9 5 11 0 6 0 34 24 Jordan Jones * 0-4 0-3 0-0 0 1 1 2 0 3 3 2 25 33 Courtney Walker * 7-20 2-4 4-4 1 3 4 20 3 3 0 1 12 2 0 3 0 1 19 4 Karla Gilbert * 1-5 0-0 0-2 3 7 4 2 0 3 0 1 19 11 Cutyce Knox 0-3 0-2 4-4 0 4 4 1 4 0 0 0 0 21<	netti • Arie bloc • Dara Alcor ## Pl 03 W 32 Fr 04 Jo 15 Cc 23 Tu 44 Jo 15 Cc 23 Tu 44 Jo 75 Cc 25 Tu 45 Cc 15 Cc 1		
Total 3-Ptr Rebounds FG-FGA FG-FGA FT-FTA Off Def Tot PT A TO B STO A 10 Courtney Williams * 4 10 0 2 3 6 9 5 11 0 6 0 3 3 0 2 25 32 Courtney Williams * 7 20 3 0 0 2 27 14 Karla Gilbert * 1-5 0 0 0 2 2 30 1 19 15 Courtyce Knox 0 3 0	netti • Arie bloc • Dara • Dara • Pl • Pl • Vl • Pl • Vl • Pl • Vl • Cara • Pl • Cara • Vl • Cara • C		
Total 3-Ptr Rebounds Player Total 3-Ptr RG-FGA [FG-FGA [FG-FGA]FG-FGA [FG-FGA]FG-FGA]FGA]FGA]FGA]FGA]FGA]FGA]FGA]	netti • Arie bloc • Dara ## Pl 03 W 11 Current ## Pl 03 W 11 Current ## Pl 03 W 11 Current 21 ML 23 To 44 04 To		
Total 3-Ptr Rebounds FG-FGA FG-FGA FT-FTA Off Def Tot PF TP A TO Bik Stl Min 10 Courtney Williams 4 -10 0 -2 3 -6 9 5 11 0 6 0 34 40 Jordan Jones * -4 0 -2 3 -6 9 5 11 0 6 0 34 41 Jordan Jones * 0 -4 0 -3 0 -0 1 1 2 0 3 3 2 25 32 Courtney Walker * 1 -5 0 -0 0 -2 3 7 10 3 2 0 3 3 1 2 0 4 2 0 3 0 1 12 2 0 4 2 0 3 0 1 12 12 12 12 13 4 4 20 0 2 0 2 2 12 12 12 12 12 12 13 14 0 0 0 0 0 0 0 0	netti • Arie bloc • Dara Alcor ## Pl 03 W 32 W		
Total 3-Ptr Rebounds Player FG-FGA FG-FGA FT-FTA Off Def Tot PF TP A TO Bik Stl Min 10 Courtney Williams * 4-10 0-2 3-6 9 5 11 0 6 0 34 40 Jordan Jones * 0-4 0-3 0-0 0 1 1 2 0 3 3 2 2 33 Courtney Walker * 7-20 2-4 4-4 1 3 4 2 0 0 5 1 2 5 1 2 0 4 2 0 3 0 1 2 2 3 7 0 3 0 1 2 3 1 1 1 1 1 4 2 0 0 0 1 1 2 1 1 1 1 4 1 4 4 0 0 1 1 1 1 1 1 1 1 1 1 1 </td <td>netti • Arie bloc • Dara • Dara • Pl • 3 W 11 Cu 22 Fr 03 W 11 Cu 22 Fr 10 Lift 15 Ce 21 Mu 23 Tu 44 Jo Cu 25 Tu 44 Jo Cu 26 W 21 Fr 21 Cu 25 Tu 44 Jo 26 Fr 9 8 9 8 9 9 9 9 9 9 9 9 9 9 9 9 9</td>	netti • Arie bloc • Dara • Dara • Pl • 3 W 11 Cu 22 Fr 03 W 11 Cu 22 Fr 10 Lift 15 Ce 21 Mu 23 Tu 44 Jo Cu 25 Tu 44 Jo Cu 26 W 21 Fr 21 Cu 25 Tu 44 Jo 26 Fr 9 8 9 8 9 9 9 9 9 9 9 9 9 9 9 9 9		
Total 3-Ptr Rebounds FG-FGA FG-FGA FT-FTA Off Def Tot PF TP A TO Bik Sti Min Player FG-FGA FG-FGA FT-FTA Off Def Tot P TP A TO Bik Sti Min Player FG-FGA FG-FGA FT-FTA Off Def Tot P TP A TO Bik Sti Min Player FG-FGA FG-FGA FT-FTA Off Def Tot P TP A TO Bik Sti Min 10 Courtney Williams * 4-10 0-2 3-6 3 6 9 5 11 0 6 0 3 0 2 25 3 Courtney Walker * 7-20 2-4 4 1 3 4 2 0 0 0 1 12 3 1 2 1 0 1 0 0 0 0 0 0 0 0 0 0 0	netti • Arie bloc • Dara • Dara <td< td=""></td<>		
Total 3-Ptr Rebounds Total 3-Ptr RG-FGA FG-FGA FT-FTA Off Def Tot PF TP A TO Bik Stl Min 10 Courtney Williams 4 4 0 2 3-6 3 6 9 5 11 0 6 0 34 41 Courtney Williams $*$ 0-4 0-2 3-6 3 6 9 5 11 0 6 0 34 32 Courtney Walker $*$ 7-20 2-4 4 1 3 4 4 20 0 5 1 2 0 3 0 2 27 3 Courtney Walker $*$ 7-5 0 0 2 3 7 10 3 2 0 4 2 0 2 27 3 Courtyce Knox 0-3 0-2 4-4 1 4 4 2 0 0 0 0 0 0 0 21 3 Catle Grat 0-0 0 0 0 0 0 0 <td< td=""><td>netti • Arie bloc • Dara • Dara <td< td=""></td<></td></td<>	netti • Arie bloc • Dara • Dara <td< td=""></td<>		
Total 3-Ptr Rebounds Player FG-FGA FG-FGA FT-FTA Off Def Tot PF TP A TO BIK Stl Min 10 Courtney Williams 4 4-10 0-2 3-6 9 TP A TO BIK Stl Min 10 Courtney Williams 4 4-10 0-2 3-6 9 5 TI 0 3 0 3 3 0 3 3 0 3 3 0 3 3 0 3 3 1 2 0 3 3 3 3 3 0 0 3 0 3 1 1 1 1 3 3 3 0 0 <th 0"<="" colspan="2" t<="" td=""><td>netti • Arie bloc • Dara • Dara • Dara • Alcor • Micro • Mic</td></th>	<td>netti • Arie bloc • Dara • Dara • Dara • Alcor • Micro • Mic</td>		netti • Arie bloc • Dara • Dara • Dara • Alcor • Micro • Mic
Total 3-Ptr Rebounds Total 3-Ptr Rebounds Total 3-Ptr Rebounds 10 Courtney Williams * 4-10 0-2 3-6 9 TP A TO Bik Sti Min 10 Courtney Williams * 4-10 0-2 3-6 9 5 TP A TO Bik Sti Min A Courtney Walker * 1-5 0-0 0-2 3 7 4 2 0 3 0 3 3 0 0 3 0 3 2 0 4 2 0 2 2 2 2 2 2 2 2 2 2 2 2 2 2 <th 2"2"2"2"2"2"2"2"2"2"2"2"2"2"2"2"2"2<="" colspan="2" td=""><td>netti • Arie bloc • Dara Alcor ## Pl 03 W 32 W</td></th>	<td>netti • Arie bloc • Dara Alcor ## Pl 03 W 32 W</td>		netti • Arie bloc • Dara Alcor ## Pl 03 W 32 W
Total 3-Ptr Rebounds Total 3-Ptr Rebounds 10 Courtney Williams 4 410 0-2 3-6 0 3 Total 3-Ptr Total 5 PT TP A TO Bik Sti Min 10 Courtney Williams 4 4-0 0 3 3 Courtney Walker 7 10 3 2 0 3 3 Courtney Walker 7 10 3 2 0 3 3 Courtney Walker * 0 0 0 2 2 3 Courtney Walker * 1 0 0 0 2 2 3 Courtney Walker * 10 0 0 0 2 <th 2"2<="" <="" colspan="2" td=""><td>netti • Arie bloc • Dara • /td></th>	<td>netti • Arie bloc • Dara • /td>		netti • Arie bloc • Dara •
Total 3-Ptr Rebounds Total 3-Ptr Rebounds 10 Courtney Williams 4 410 0-2 3-6 0 5 11 0 8 0-4 0-3 0 3 0 3 0 3 3 0 1 0 0 3 3 0 3 3 0 3 3 0 3 3 0 3 3 0 0 3 3 3 1 3 1 1 3 1 Colspan="2">0 0 0 2 2 2 2 2 2 2 2	netti • Arie bloc • Dara Alcor ## Pl 03 W 32 W 32 4 10 Cr 23 TL 4 4 10 Cr 23 TL 4 23 TL 4 25 TL 20		
Total 3-Ptr Rebounds Total 3-Ptr Rebounds FG-FGA FG-FGA FT-FTA Off Def Tot P TP A TO BIK Stl Min 1 Courtney Williams * 4-10 0-2 3-6 3 6 9 5 11 0 6 0 34 4 Jordan Jones * 0-4 0-3 0-0 1 1 2 0 3 3 2 25 3 Courtney Walker * 1-5 0-0 0-2 5 7 4 2 0 3 0 1 19 1 Curtyce Knox 0-3 0-2 4-4 0 4 4 1 4 7 0 2 2	netti • Arie bloc • Dara • Dara • Dara • Alcor • Micor		
Total 3-Ptr Rebounds Total 3-Ptr Rebounds 10 Courtney Williams 4 4-10 0-2 3-6 0 7 1 Output Site Min 10 Courtney Williams 4 4-10 0-2 3-6 0 3 0 3 0 0 0 3 3 0 3 3 0 3 3 0 3 3 0 3 3 0 3 3 0 0 3 3 0 0 3 0 0 0 0 0 0 0 0 0 0 0 0 0 0 <th 2"2"2"2"2"2"2"2"2"2"2"2"2"2"2"2"2"2<="" colspan="2" td=""><td>netti • Arie bloc • Dara • Dara ## Pl 03 W 11 Ci 22 FF 10 Lili 15 Ca 21 M, 12 16 Lili 15 Ca 23 Ti 24 FF 10 Lili 25 Ca 7FG % 7FG % 95 Ec 10 SE 10 SE 10 SE 10 SE 10 SE 10 SE 11 Ha 12 SW 12 SW 13 Lili 14 De 15 Mill 12 SW 12 SW 12 SW 13 Lili 14 De 15 Mill 15 Mill 16 Ca</td></th>	<td>netti • Arie bloc • Dara • Dara ## Pl 03 W 11 Ci 22 FF 10 Lili 15 Ca 21 M, 12 16 Lili 15 Ca 23 Ti 24 FF 10 Lili 25 Ca 7FG % 7FG % 95 Ec 10 SE 10 SE 10 SE 10 SE 10 SE 10 SE 11 Ha 12 SW 12 SW 13 Lili 14 De 15 Mill 12 SW 12 SW 12 SW 13 Lili 14 De 15 Mill 15 Mill 16 Ca</td>		netti • Arie bloc • Dara • Dara ## Pl 03 W 11 Ci 22 FF 10 Lili 15 Ca 21 M, 12 16 Lili 15 Ca 23 Ti 24 FF 10 Lili 25 Ca 7FG % 7FG % 95 Ec 10 SE 10 SE 10 SE 10 SE 10 SE 10 SE 11 Ha 12 SW 12 SW 13 Lili 14 De 15 Mill 12 SW 12 SW 12 SW 13 Lili 14 De 15 Mill 15 Mill 16 Ca
Total 3-Ptr Rebounds Total 3-Ptr Rebounds 10 Courtney Williams 4 4-10 0-2 3-6 0 0 3 Rebounds 2 0 3 0 3 3 0 3 3 0 3 3 0 3 3 0 3 3 3 0 3 3 0 3 <th colsp<="" td=""><td>netti • Arie bloc • Dara Alcor ## PI 03 W 23 Tu 24 Fr 10 Lift 25 Tr 24 Fr 10 Lift 25 Tr 24 Fr 10 Lift 25 Tr 24 Fr 10 Lift 75 G % 35 EG % 97 CG % <!--</td--></td></th>	<td>netti • Arie bloc • Dara Alcor ## PI 03 W 23 Tu 24 Fr 10 Lift 25 Tr 24 Fr 10 Lift 25 Tr 24 Fr 10 Lift 25 Tr 24 Fr 10 Lift 75 G % 35 EG % 97 CG % <!--</td--></td>	netti • Arie bloc • Dara Alcor ## PI 03 W 23 Tu 24 Fr 10 Lift 25 Tr 24 Fr 10 Lift 25 Tr 24 Fr 10 Lift 25 Tr 24 Fr 10 Lift 75 G % 35 EG % 97 CG % </td	
Total -Player Total -Per FGA FG-FGA FT-FTA Off Def Tot PF TP A TO BIK Sti Min 10 Courtney Williams * 4-10 0-2 3-6 3 6 9 5 11 0 6 0 3 3 2 25 34 Jordan Jones * 0-4 0-3 0-0 0 1 1 2 0 3 3 0 2 25 34 Karla Gilbert * 1-5 0-0 0-2 3 7 4 2 0 3 0 1 19 12 Guad Terry 0-0 0-0 2 1	netti • Arie bloc • Dara • Dar		
Total 3-Ptr Rebounds Total 3-Ptr TA Off Def Tot P TP A TO BIK St Min 10 Courtney Williams * 4-10 0-2 3-6 3 10 Outney Williams * 4-10 0-2 3-6 0 3 3 Courtney Williams * 4-40 0 3 3 Outney Williams * 4-40 0 3 2 0 3 0 3 0 0 0 0 1 0 1 0 0 0 0 0 0 0 0 0 0 0 0 0 0 0			

Talia East moved into 15th place on Penn State's career blocks chart with her 70th career rejection.

South Dakota State 83, #12/12 Penn State 79 Game #9 * Dec. 11, 2013 * Brookings, S.D.

02 ⁻ 05 23	Player		Total G-FGA	3-Ptr FG-FGA	FT-FTA		ound Def		PF	TP	А	то	Blk	Stl	Min
23 I	Taylor, Dara		8-14	0-2	3-4 0-0	1	1	2	2 1	19 0	5	1	0	2 0	37
	East, Talia Edwards, Ariel	* !	0-4 9-12	0-0	6-6	1	6 6	7 7	1	24	1	3	1 4	4	12 37
33 I	Lucas, Maggie	*	7-21	2-7	4-4 2-2	0	2	2	3	20	0	3	0	0	32
	Waldner, Tori Agee, Candice	-	3-8 0-1	0-0	0-0	0	0	0	3 0	8 0	0	0	0	0	28 3
10 5	Sevillian, Keke		0-3	0-0	0-0	0	0	0	4	0	0	0	0	1	13
11 I 15 I	Harris, Alex Mitchell, Kaliyah		2-2 1-3	0-0	1-2 1-2	0	3	3	2 5	5	0	0	0	0	7 20
25 \	Whitted, Peyton		0-3	0-1	0-0	1	2	3	3	0	0	0	3	1	11
	Team Totals	3	30-71	2-11	17-20	2	4 33	6 42 2	24	79	8	11	10	0	200
	% 1st Half: 12-33 36.4%		alf: 18				0-71	42.3		191	0	11	10		eadball
3FG (% 1st Half: 0-4 0.0% % 1st Half: 11-12 91.7% hth Dakota State 83 •	2nd h 2nd h 7-4	alf: 2 alf: 6	-7 28.6 -8 75.0	5% Gar	ne: 1 ne: 1	2-11 7-20	18.2 85.0	2%						ebounds 1
	Player	F		3-Ptr FG-FGA			ound Def		PF	TP	А	то	Blk	Stl	Min
14	STROP, Hannah	f	1-5	0-4	2-2	0	7	7	1	4	3	1	0	0	32
24 V 04 I	WAYTASHEK, Megan BOEVER, Gabby	f . g	5-14 2-5	4-9	4-5 2-2	2	6 1	8	3	18 7	2 4	2	0	1	31 29
15 I	BOEVER, Gabby PALUCH, Steph	g	5-12	2-3	6-6	0	2	2	1	18	2	2	0	0	32
40 0	CLARIN, Mariah STEVENS, Chynna	g	4-8 0-0	0-0	5-11 0-1	4	4	8	4 0	13	0	2	1	0	20 1
03 5	STUART, Megan		0-1	0-0	0-0	0	0	0	1	0	0	0	0	0	2
10 ` 12	YOUNG, Kerri HEISER, Tara		3-6	0-1	0-0 3-6	0	0	0	2	6	1	2	0	2	11 20
21 (OBER, Clarissa		3-10	2-4	0-0	3	5	8	1	8	1	Ō	2	0	18
	CORNEMANN, Chloe	_	0-0	0-0	0-0	0	0	0	1	0	0	1	0	0	2
	WALTERS, Rachel Team		1-2	0-1	0-0	4	6	10	0	2	0	0	0	0	2
	Totals	2	26-70		22-33	19	34	53 :	17	83	14	14	4	6	200
FG 9	% 1st Half: 19-37 51.4% % 1st Half: 8-16 50.0%	2nd h 2nd h		-33 21.2 -9 11.3		ne: 2 ne: 9	6-70 9-25	37.1 36.0							eadball ebounds
FT 9	% 1st Half: 9-12 75.0%		alf: 13			ne: 2		66.7							3
	als: Amy Bonner, Missy Broo nical fouls: Penn State-None.				one.										
Atten SDSU	dance: 1713 I's first win over a ranked op	ponent	, Nov.	18, 2012	(#15 Neb	raska)								
'enn	State entered game ranked	12/12	- highe	st ranked	opponen	t SDS	U has	beat	en						
		st 21		otal 79			Point	5 1	In Paint	Off T/C		2nd nance	Fa: Bre		Bench
				79 33			PSU		40 30	22		10 21	24 24	\$	8 23
	G - PSU 2nd-00:04, SDSU 2nd-1						5050			ore tie					23
.arges	st lead - PSU by 2 1st-19:10, SE	DSU by	23 2nd-	18:44.						ad cha					
					otable										
	#18/17	Pe	nn	Stat	e 85	ΔΙ	co	rn	St	ate	e f	2			
	π10/11	10		Juan	. 00,		60		5	au					
	Game #11 *	N۵	0 2	2 2	012 3	k	niv	IOP	ei	w	D۹	rk	D	9	
		DC	U. Z		013	U		161	31	LY I	a	IN	,	a.	
Alco	orn State 62 • 1-9														
			Total	3-Ptr		Ret	ound								
##	Player	1 F	G-FGA	FG-FGA			Def								
									PF	TP	A	то		Stl	Min
03 \	Wells, Henrietta Wilson-Reid, Angelic	f	1-2	0-0	3-4	0	0	0	2	5	0	0	0	0	22
03 \ 32 \	Wells, Henrietta Wilson-Reid, Angelic Cunningham, Jasmine	f	1-2 1-3 1-4	0-0 0-0 0-1	3-4 3-6 0-0		0 3 0	0 3 1				0 3 4			
03 \ 32 \ 11 (22	Wilson-Reid, Angelic Cunningham, Jasmine Frost, Kierro	f f g g	1-3 1-4 2-3	0-0 0-1 0-0	3-4 3-6 0-0 1-3	0 0 1 1	3 0 3	0 3 1 4	2 4 1 3	5 5 2 5	0 0 0	0 3 4	0 0 0	0 2 0 1	22 20 14 26
03 \ 32 \ 11 (22 24	Wilson-Reid, Angelic Cunningham, Jasmine Frost, Kierro Frost, Tierro	f f g g	1-3 1-4 2-3 0-26	0-0 0-1 0-0 2-6	3-4 3-6 0-0 1-3 7-9	0 0 1 1 2	3 0 3 3	0 3 1 4 5	2 4 1 3 1	5 2 5 29	0 0 0 0	0 3 4 2 5	0 0 1 1	0 2 0 1 2	22 20 14 26 38
03 \ 32 \ 11 (22 24 10 15 (Wilson-Reid, Angelic Cunningham, Jasmine Frost, Kierro Frost, Tierro Littlejohn, Lindsay Cep, Ather	f f g g	1-3 1-4 2-3 0-26 0-2 1-4	0-0 0-1 0-0 2-6 0-1 0-2	3-4 3-6 0-0 1-3 7-9 0-0 0-0	0 0 1 1 2 0 0	3 0 3 3 0 0	0 3 1 4 5 0	2 4 1 3 1 0	5 2 5 29 0 2	0 0 0 0 0	0 3 4 2 5 0	0 0 1 1 0 0	0 2 0 1 2 0 1	22 20 14 26 38 4 13
03 \ 32 \ 11 (22 24 10 15 (21	Wilson-Reid, Angelic Cunningham, Jasmine Frost, Kierro Frost, Tierro Littlejohn, Lindsay Cep, Ather McNichols, Ashtin	f f g g	1-3 1-4 2-3 0-26 0-2 1-4 3-8	0-0 0-1 0-0 2-6 0-1 0-2 0-1	3-4 3-6 0-0 1-3 7-9 0-0 0-0 1-1	0 0 1 1 2 0 0 0	3 0 3 0 0 1	0 3 1 4 5 0 0 2	2 4 1 3 1 0 1 3	5 2 5 29 0 2 7	0 0 0 0 0 1 2	0 3 4 2 5 0 0 3	0 0 1 1 0 0 0	0 2 0 1 2 0 1 1 1	22 20 14 26 38 4 13 25
03 \ 32 \ 11 (22 24 10 15 (21 23	Wilson-Reid, Angelic Cunningham, Jasmine Frost, Kierro Frost, Tierro Littlejohn, Lindsay Cep, Ather McNichols, Ashtin Tuset, Anastasia	f f g g	1-3 1-4 2-3 0-26 0-2 1-4	0-0 0-1 0-0 2-6 0-1 0-2	3-4 3-6 0-0 1-3 7-9 0-0 0-0	0 0 1 1 2 0 0	3 0 3 3 0 0	0 3 1 4 5 0	2 4 1 3 1 0	5 2 5 29 0 2	0 0 0 0 0	0 3 4 2 5 0	0 0 1 1 0 0	0 2 0 1 2 0 1	22 20 14 26 38 4 13
03 \ 32 \ 11 (22 24 10 15 (21 23 44	Wilson-Reid, Angelic Cunningham, Jasmine Frost, Kierro Frost, Tierro Littlejohn, Lindsay Cep, Ather McNichols, Ashtin Tuset, Anastasia Jones, Misha Team	f f g g g 1	1-3 1-4 2-3 0-26 0-2 1-4 3-8 1-1 1-4	0-0 0-1 0-0 2-6 0-1 0-2 0-1 0-0 0-0	3-4 3-6 0-0 1-3 7-9 0-0 0-0 1-1 3-4 0-1	0 0 1 1 2 0 0 1 1 2 4	3 0 3 0 0 1 4 4 3	0 3 1 4 5 0 0 2 5 6 7	2 4 1 3 1 0 1 3 4 4	5 2 29 0 2 7 5 2 2	0 0 0 0 1 2 0 0	0 3 4 2 5 0 0 3 1 1 2	0 0 1 1 0 0 0 0 0	0 2 0 1 2 0 1 1 1 1 0	22 20 14 26 38 4 13 25 25 25 13
03 \ 32 \ 11 (22 24 10 15 (21 23 44 -	Wilson-Reid, Angelic Cunningham, Jasmine Frost, Kierro Frost, Tierro Littlejohn, Lindsay Cep, Ather McNichols, Ashtin Tuset, Anastasia Jones, Misha Team Totals	f f g g 1 g 1	1-3 1-4 2-3 10-26 0-2 1-4 3-8 1-1 1-4 21-57	0-0 0-1 0-0 2-6 0-1 0-2 0-1 0-0 0-0 0-0	3-4 3-6 0-0 1-3 7-9 0-0 0-0 1-1 3-4 0-1 18-28	0 0 1 2 0 0 1 1 1 2 4 12	3 0 3 0 0 1 4 4 3 21	0 3 1 4 5 0 2 5 6 7 33	2 4 1 3 1 0 1 3 4 4 4 23	5 2 29 0 2 7 5	0 0 0 0 1 2 0 0	0 3 4 2 5 0 0 3 1 1	0 0 1 1 0 0 0 0 0	0 2 0 1 2 0 1 1 1 0 8	22 20 14 26 38 4 13 25 25 13 200
03 \ 32 \ 11 (22 24 10 15 (21 23 44 -	Wilson-Reid, Angelic Cunningham, Jasmine Frost, Kierro Frost, Tierro Littlejohn, Lindsay Cep, Ather McNichols, Ashtin Tuset, Anastasia Jones, Misha Team Totals	f f g g 1 g 1	1-3 1-4 2-3 10-26 0-2 1-4 3-8 1-1 1-4 21-57	0-0 0-1 0-0 2-6 0-1 0-2 0-1 0-0 0-0 0-0	3-4 3-6 0-0 1-3 7-9 0-0 0-0 1-1 3-4 0-1 18-28	0 0 1 2 0 0 1 1 2 4 12 me: 2	3 0 3 0 0 1 4 4 3 21	0 3 1 4 5 0 2 5 6 7 33	2 4 1 3 1 0 1 3 4 4 4 23 8%	5 2 29 0 2 7 5 2 2	0 0 0 0 1 2 0 0	0 3 4 2 5 0 0 3 1 1 2	0 0 1 1 0 0 0 0 0	0 2 0 1 2 0 1 1 1 0 8	22 20 14 26 38 4 13 25 25 25 13
03 1 32 1 22 1 24 1 15 0 21 1 23 7 44 7 3FG 9	Wilson-Reid, Angelic Cunningham, Jasmine Frost, Kierro Frost, Tierro Littlejohn, Lindsay Cep, Ather McNichols, Ashtin Tuset, Anastasia Jones, Misha Team Totals % 1st Haif: 10-31 32.3% % 1st Haif: 10-7 14.3%	f f g g 1 g 1 2 2 2 nd h 2nd h	1-3 1-4 2-3 0-26 0-2 1-4 3-8 1-1 1-4 21-57 alf: 11 alf: 11	0-0 0-1 0-0 2-6 0-1 0-2 0-1 0-0 0-0 0-0	3-4 3-6 0-0 1-3 7-9 0-0 0-0 1-1 3-4 0-1 18-28 3% Gar 0% Gar	0 0 1 2 0 0 1 1 2 4 12 me: 2	3 0 3 0 0 1 4 4 3 21 21-57 2-11	0 3 1 4 5 0 0 2 5 6 7 33 3 36.8 18.2	2 4 1 3 1 0 1 3 4 4 4 23 8% 2%	5 2 29 0 2 7 5 2 2	0 0 0 0 1 2 0 0	0 3 4 2 5 0 0 3 1 1 2	0 0 1 1 0 0 0 0 0	0 2 0 1 2 0 1 1 1 0 8	22 20 14 26 38 4 13 25 25 13 200
03 1 32 1 22 1 24 1 10 1 23 2 44 2 3FG 2 3FG 2	Wilson-Reid, Angelic Cunningham, Jasmine Frost, Kierro Frost, Tierro Littlejohn, Lindsay Cep, Ather McNichols, Ashtin Tuset, Anastasia Jones, Misha Team Totals % 1st Haif: 10-31 32.3% % 1st Haif: 10-7 14.3%	f f g g 1 g 1 2 2nd h 2nd h 2nd h	1-3 1-4 2-3 0-26 0-2 1-4 3-8 1-1 1-4 21-57 valf: 11 alf: 11	0-0 0-1 0-0 2-6 0-1 0-2 0-1 0-0 0-0 2-11 2-26 42.: -18 61.:	3-4 3-6 0-0 1-3 7-9 0-0 0-0 1-1 3-4 0-1 18-28 3% Gar 0% Gar	0 0 1 2 0 0 1 1 2 4 12 me: 2 me: 1 1	3 0 3 0 1 4 4 3 21 21 2-11 8-28	0 3 1 4 5 0 0 2 5 6 7 33 36.8 18.3 64.3	2 4 1 3 1 0 1 3 4 4 4 23 8% 2%	5 2 29 0 2 7 5 2 2	0 0 0 0 1 2 0 0	0 3 4 2 5 0 0 3 1 1 2	0 0 1 1 0 0 0 0 0	0 2 0 1 2 0 1 1 1 0 8	22 20 14 26 38 4 13 25 25 13 200
03 32 11 (22 124 10 15 (21 15 (21 23 5 6 6 7 7 8 7 8 7 9 9 9 9 9 9 9 9 9 9 9 9 9	Wilson-Reid, Angelic Cunningham, Jasmine Frost, Kierro Frost, Tierro Littlejohn, Lindsay Cep, Ather McNichols, Ashtin Tuset, Anastasia Jones, Misha Team Totals % 1st Haff: 10-31 32.3% % 1st Haff: 10-31 32.3% % 1st Haff: 7-10 70.0% n State 85 • 8-3	f f g g g 1 2 2 2nd h 2nd h 2nd h	1-3 1-4 2-3 0-26 0-2 1-4 3-8 1-1 1-4 21-57 valf: 11 alf: 11 Total	0-0 0-1 0-0 2-6 0-1 0-2 0-1 0-0 0-0 2-11 2-26 42: -4 25: (-4 25: (-18 61:) 3-Ptr	3-4 3-6 0-0 1-3 7-9 0-0 0-0 1-1 3-4 0-1 18-28 3% Gar 1% Gar	0 0 1 1 2 0 0 1 1 2 4 12 ne: 2 ne: 1 Ret	3 0 3 0 0 1 4 4 3 21 21-57 2-11	0 3 1 4 5 0 0 2 5 6 7 33 36.8 18.2 64.3	2 4 1 3 1 0 1 3 4 4 2 3 %	5 2 29 0 2 7 5 2 62	0 0 0 0 1 2 0 0	0 3 4 2 5 0 0 3 1 1 2 21	0 0 1 1 0 0 0 0 0 2	0 2 0 1 2 0 1 1 1 0 8 8 8	22 20 14 26 38 4 13 25 25 13 200 Deadball ebound: 7
03 0 32 0 11 0 22 1 24 1 15 0 21 1 23 - FG 0 3FG 0 FT 0 Pen ##	Wilson-Reid, Angelic Cunningham, Jasmine Frost, Kierro Frost, Tierro Littlejohn, Lindsay Cep, Ather McNichols, Ashtin Tuset, Anastasia Jones, Misha Team Totals % 1st Half: 10–31 32.3% % 1st Half: 10–31 32.3% % 1st Half: 7–7 14.3%	f f g g g 1 2 2nd h 2nd h 2nd h f f	1-3 1-4 2-3 0-2 1-4 3-8 1-1 1-4 21-57 calf: 11 alf: 11 alf: 11 calf: 11 G-FGA 1-2	0-0 0-1 0-0 2-6 0-1 0-2 0-1 0-0 0-0 2-11 2-26 42: -4 25: (-4 25: (-18 61:) 3-Ptr	3-4 3-6 0-0 1-3 7-9 0-0 1-1 3-4 0-1 18-28 3% Gar 0% Gar 1% Gar	0 0 1 1 2 0 0 1 1 2 4 12 ne: 2 ne: 1 Ret	3 0 3 0 1 4 4 3 21 21 2-11 8-28 500000	0 3 1 4 5 0 0 2 5 6 7 33 36.8 18.2 64.3	2 4 1 3 1 0 1 3 4 4 4 23 8% 2%	5 29 0 2 7 5 2 9 62 62	0 0 0 0 0 1 2 0 0 0 3	0 3 4 2 5 0 0 3 1 1 2 21	0 0 1 1 0 0 0 0 0	0 2 0 1 2 0 1 1 1 0 8	22 20 14 26 38 4 13 25 25 13 200
03 1 32 1 11 (22 10 15 (23 - - - - - - - - - - - - - -	Wilson-Reid, Angelic Cunningham, Jasmine Frost, Kierro Frost, Tierro Littlejohn, Lindsay Cep, Ather McNichols, Ashtin Tuset, Anastasia Jones, Misha Team Totals % 1st Half: 10-31 32.3% % 1st Half: 10-31 32.3% % 1st Half: 1-7 14.3% % 1st Half: 1-7 14.3%	f f g g g 1 2 1 2 1 2 1 4 2 1 4 2 1 4 2 1 4 1 4 1	1-3 1-4 2-3 0-26 0-2 1-4 3-8 1-1 1-4 21-57 traif: 11 alf: 11 Total G-FGA 1-2 3-11	0-0 0-1 0-0 2-6 0-1 0-2 0-1 0-0 0-0 2-11 -26 42.: -18 61.: 3-Ptr FG-FGA 0-0 0-0	3-4 3-6 0-0 1-3 7-9 0-0 1-1 3-4 0-1 18-28 3% Gar 1% Gar FT-FTA 0-0 4-5	0 0 1 1 2 0 0 0 1 1 1 2 4 12 ne: 1 ne: 1 Ret 0 ff 1 0	3 0 3 3 0 0 1 4 4 3 21 2-11 8-28 00000 Def 2 1	0 3 1 4 5 0 0 2 2 5 6 7 7 3 3 3	2 4 1 3 1 0 1 3 4 4 4 2 3 % 2% 9 % 9 F 4 2	5 5 29 0 2 7 7 5 2 62 62	0 0 0 0 0 1 2 0 0 0 3 3 A 1 1	0 3 4 2 5 0 0 3 1 1 2 21 TO 1 1	0 0 1 1 0 0 0 0 0 0 2 8 Ik 1 0	0 2 0 1 2 0 1 1 1 1 0 8 8 8 8 8 8 8 8 8 8 8 9 8 8 9 8 9	22 20 14 26 38 4 13 25 13 200 Deadball ebound 7 Min 11 25
03 1 32 1 11 (22 10 15 (23 - - - - - - - - - - - - - -	Wilson-Reid, Angelic Cunningham, Jasmine Frost, Kierro Trost, Tierro Littlejohn, Lindsay Cep, Ather McNichols, Ashtin Tuset, Anastasia Jones, Misha Team Totals % 1st Half: 10-31 32.3% % 1st Half: 1-7 14.3% % 1st Half: 1-7 14.3% % 1st Half: 1-7 14.3% % 1st Half: 7-10 70.0% in State 85 • 8-3 Player East, Talia Edwards, Ariel Waldner, Tori	f f g g f l l l l l l l l l l l l l l l	1-3 1-4 2-3 0-26 0-2 1-4 3-8 1-1 1-4 21-57 alf: 11 alf: 11 Total <u>G-FGA</u> 1-2 3-11 1-1	0-0 0-1 0-0 2-6 0-1 0-2 0-1 0-0 0-0 2-11 2-26 42.: -4 25.(-18 61.: -18 61.: -18 61.: -19 61.: -10 0-0 0-0 0-0 0-0 0-0 0-0 0-0 0-0 0-1 0-1	3-4 3-6 0-0 1-3 7-9 0-0 1-1 3-4 0-1 18-28 3% Gar 0% Gar 1% Gar \$\$ \$\$ \$\$ \$\$ \$\$ \$\$ \$\$ \$\$ \$\$ \$\$ \$\$ \$\$ \$\$	0 0 1 1 2 0 0 0 1 1 2 2 4 12 12 12 12 12 12 12 12 12 12 12 12 12	3 0 3 3 0 0 1 4 4 4 3 21 1 1-57 2-11 8-28 000000 Def 2 1 8	0 3 1 4 5 0 0 2 5 6 7 7 3 3 3 6 4. 3 1 1 1 1 1 1 1 1 1 1 1 1 1	2 4 1 3 1 0 1 3 4 4 4 2% 3% PF 4 2 3	5 5 29 0 2 7 5 2 2 62 62 7 2 10 2	0 0 0 0 1 2 0 0 0 3 3 4 1 1 2	0 3 4 2 5 0 0 3 1 1 2 21 TO 1 1 0	0 0 1 1 0 0 0 0 0 0 2 2 8 Blk 1 0 4	0 2 0 1 1 1 1 1 0 8 8 8 8 8 8 8 8 8 8 9 8 9 9 9 9 9 9 9	22 20 14 26 38 4 13 25 13 200 Deadball ebound: 7 Min 11 25 20
03) 32) 32) 32) 32) 32) 41) 42 42 44) 5 7 7 7 7 7 7 7 7	Wilson-Reid, Angelic Cunningham, Jasmine Frost, Kierro Trost, Tierro Littlejohn, Lindsay Cep, Ather McNichols, Ashtin Tuset, Anastasia Jones, Misha Team Totals % 1st Half: 10-31 32.3% % 1st Half: 1-7 14.3% % 1st Half: 7-10 70.0% In State 85 • 8-3 Player East, Talia Edwards, Ariel Waldner, Tori Taylor, Dara Lucas, Maggie	f f g g g 1 2 2 nd h 2 nd h 2 nd h f f f f f g	1-3 1-4 2-3 0-26 0-2 1-4 3-8 1-1 1-4 21-57 alf: 11 alf: 11 Total G-FGA 1-2 3-11 1-1 9-12 4-16	0-0 0-1 0-0 2-6 0-1 0-2 0-0 2-11 -26 42: -4 25, -18 61: 3-Ptr FG-FGA 0-0 0-0 0-0 1-1 0-2	3-4 3-6 0-0 1-3 7-9 0-0 0-0 1-1 3-4 0-1 18-28 3% Gar 0% Gar 1% Gar 1% Gar 1% 0-0 4-5 0-0 1-2 11-11	0 0 1 1 2 0 0 0 1 1 2 4 12 12 ne: 1 0 ff 1 0 0 ff 1 2 2 1 2	3 0 3 3 0 0 1 4 4 3 21 1 -57 2-11 8-28 00000 Def 2 1 8 3 3	0 3 1 4 5 0 0 2 5 6 7 3 3 6 4 : 1 8 : 5 6 4 : 5 1 10 4 5 5	2 4 1 3 1 0 1 3 4 4 4 2 3 % 2 % 9 % 2 3 %	5 5 29 0 2 7 5 2 2 62 62 7 7 5 2 2 10 2 2 20 19	0 0 0 0 0 0 0 0 3 3 4 4 4	0 3 4 2 5 0 0 3 1 1 2 2 1 21 7 1 1 0 7 3	0 0 1 1 0 0 0 0 0 0 2 2 8 1 1 0 4 0 0	0 2 0 1 1 1 1 1 0 8 8 8 8 8 8 8 8 8 8 1 0 2 1 7 7 1	22 20 14 26 38 4 13 25 25 13 200 Deeadball ebounds 7 Min 11 25 20 20 26
03) 32) 111 (22 124 15 (21 16	Wilson-Reid, Angelic Cunningham, Jasmine Frost, Kierro Frost, Tierro Frost, Tierro Cep, Ather McNichols, Ashtin Tuset, Anastasia Jones, Misha Team Totals % 1st Haff: 10-31 32.3% % 1st Haff: 1-7 14.3% % 1st Haff: 1-7 10 70.0% In State 85 • 8-3 Player East, Talia Edwards, Ariel Waldner, Tori Taylor, Dara Lucas, Maggie Agee, Candice	f f g g g 1 2 2 nd h 2 nd h 2 nd h f f f f f g	1-3 1-4 2-3 0-26 0-2 1-4 3-8 1-1 1-4 21-57 21-57 adf: 11 adf: 11 Total G-FGA 1-2 3-11 1-1 9-12 4-16 4-7	0-0 0-1 0-2 0-1 0-2 0-1 0-0 0-0 2-11 2-11	3-4 3-6 0-0 1-3 7-9 0-0 0-0 1-1 3-4 0-1 18-28 3% Gar 0% Gar 1% Gar 1% Gar 1% Gar 1% J 18-28 1% J 19-0 1% J 19-1 1% J 20-1 1% J 20-1 2% J 2% J 20-1 2%	0 0 1 1 2 0 0 0 1 1 2 4 12 12 12 12 12 12 12 12 0 0 0 0 1 1 2 2 0 0 0 0 1 1 2 0 0 0 0 0 0 0 0 0 0 0 0 0	3 0 3 3 0 0 1 4 4 3 21 21 21 2-11 8-28 0 0 0 0 1 4 4 3 2 1 8 -20 2 1 8 3 3 2	0 3 1 4 5 0 0 2 5 6 7 3 3 3 6 4 3 1 1 10 4 5 5	2 4 1 3 1 0 1 3 4 4 4 23 8% 2% 3% PF 4 2 3 1 0 4	5 5 29 0 2 7 5 2 9 6 2 6 2 10 2 2 10 2 2 10 9 9	0 0 0 0 0 0 0 0 0 0 3 3 <i>A</i> 1 1 1 2 4 4 4 0	0 3 4 2 5 0 0 3 1 1 2 21 21 1 1 1 0 7 3 0	0 0 1 1 0 0 0 0 0 2 2 2 8 1 0 4 0 0 0 0	0 2 0 1 1 1 1 0 8 8 8 8 8 8 8 8 8 8 8 1 0 2 1 7 7 1 0	22 20 14 26 38 4 13 25 25 13 200 Deadball ebounds 7 Min 11 25 20 29 20 29 21 9
03) 32) 11 (22 10 15 (23 - 7 7 7 7 7 7 7 7 7 7 7 7 7	Wilson-Reid, Angelic Cunningham, Jasmine Frost, Kierro Trost, Tierro Littlejohn, Lindsay Cep, Ather McNichols, Ashtin Tuset, Anastasia Jones, Misha Team Totals % 1st Half: 10-31 32.3% % 1st Half: 1-7 14.3% % 1st Half: 7-10 70.0% In State 85 • 8-3 Player East, Talia Edwards, Ariel Waldner, Tori Taylor, Dara Lucas, Maggie	f f g g g 1 2 2 nd h 2 nd h 2 nd h f f f f f g	1-3 1-4 2-3 0-26 0-2 1-4 3-8 1-1 1-4 21-57 alf: 11 alf: 11 Total G-FGA 1-2 3-11 1-1 9-12 4-16	0-0 0-1 0-0 2-6 0-1 0-2 0-0 2-11 -26 42: -4 25, -18 61: 3-Ptr FG-FGA 0-0 0-0 0-0 1-1 0-2	3-4 3-6 0-0 1-3 7-9 0-0 0-0 1-1 3-4 0-1 18-28 3% Gar 0% Gar 1% Gar 1% Gar 1% 0-0 4-5 0-0 1-2 11-11	0 0 1 1 2 0 0 0 1 1 2 4 12 12 ne: 1 0 ff 1 0 0 ff 1 2 2 1 2	3 0 3 3 0 0 1 4 4 3 21 1 -57 2-11 8-28 00000 Def 2 1 8 3 3	0 3 1 4 5 0 0 2 5 6 7 3 3 6 4 : 1 8 : 5 6 4 : 5 1 10 4 5 5	2 4 1 3 1 0 1 3 4 4 4 2 3 % 2 % 9 % 2 3 % 9 FF 4 2 3 1 0	5 5 29 0 2 7 5 2 2 62 62 7 7 5 2 2 10 2 2 20 19	0 0 0 0 0 0 0 0 3 3 4 4 4	0 3 4 2 5 0 0 3 1 1 2 2 1 21 7 1 1 0 7 3	0 0 1 1 0 0 0 0 0 0 2 2 8 1 1 0 4 0 0	0 2 0 1 1 1 1 1 0 8 8 8 8 8 8 8 8 8 8 1 0 2 1 7 7 1	22 20 14 26 38 4 13 25 25 13 200 Deeadball ebounds 7 Min 11 25 20 20 26
03) 32) 11 (22 11 (22 11 (22 11 (15 (21 15 (21 15 (21 15 (21 15 (21 15 (21 21 21 21 22 23 24 21 21 21 22 21	Wilson-Reid, Angelic Cunningham, Jasmine Frost, Kierro Trost, Tierro Littlejohn, Lindsay Cep, Ather McNichols, Ashtin Tuset, Anastasia Jones, Misha Team Totals % 1st Half: 10-31 32.3% % 1st Half: 1-7 14.3% % 1st Half: 1-7 14.3% % 1st Half: 1-7 14.3% % 1st Half: 7-10 70.0% In State 85 - 8-3 Player East, Talia Edwards, Ariel Waldner, Tori Taylor, Dara Lucas, Maggie Agee, Candice Sevillian, Keke Harris, Alex	f f g g g 1 2 2 nd h 2 nd h 2 nd h f f f f f g	1-3 1-4 2-3 0-26 0-2 1-4 3-8 1-1 1-4 21-57 Total G-FGA 1-2 3-11 1-1 9-12 4-16 4-7 0-0 2-4 1-3	0-0 0-1 0-0 2-6 0-1 0-2 0-1 0-2 0-0 2-11 2-21 1 -26 42.: -4 25.(-18 61.: 3-Ptr FG-FGA 0-0 0-0 0-0 1-1 0-2 0-0 0-0 0-0 0-0 0-0 0-0 0-0 0-0 0-0	3-4 3-6 0-0 1-3 7-9 0-0 1-1 3-4 0-1 18-28 3% Gar 0% Gar 0% Gar 1% Gar 1% Gar 1% J 18-28 18-28 3% J 18-28 19-28 19-28 19-28 19-28 19-28 19-28 19-28 19-28 19-28 19-28 19-28 19-28 19-28 19-28 19-28 19-28 18-28 18-28 19-	0 0 0 1 1 2 0 0 1 1 2 4 12 12 12 12 12 12 12 12 12 12	3 0 3 3 0 0 1 4 4 3 2 1 1 -57 2-11 2-11 8 -22 1 8 -3 3 2 2 1 8 3 3 2 0 0 3 1	0 3 1 4 5 0 0 2 5 6 7 3 3 1 3 1 3 1 1 1 0 4 5 5 0 7 3 3 1 5 5 6 7 3 3 1 5 5 6 7 7 5 6 7 7 5 6 7 7 7 7 7 7 7 7 7 7 7 7 7	2 4 1 3 1 0 1 3 4 4 2 3 % 2 3 % PF 4 2 3 1 0 4 3 2 2	5 5 2 29 0 2 7 5 2 7 5 2 6 2 6 2 10 2 20 19 9 9 0 5 7 7	0 0 0 0 0 0 0 0 0 0 0 0 0 3 3 3 4 4 4 0 0 0 1 1 0 0 0	0 3 4 2 5 0 0 3 1 1 2 21 TO 1 1 0 7 3 0 3 0 4	0 0 1 1 0 0 0 0 0 2 2 8 Blk 1 0 4 0 0 0 0 1 0	0 2 0 1 1 1 1 1 0 8 8 8 8 8 1 0 2 1 7 7 1 0 0 1 0 0 0	22 20 14 26 38 4 13 25 13 200 220 200 200 200 200 200 200 200 20
03) 32) 11 (22 12 12 13 (23 - 7 7 7 7 7 7 7 7 7 7 7 7 7	Wilson-Reid, Angelic Cunningham, Jasmine Frost, Kierro Frost, Tierro Trost, Tierro Littlejohn, Lindsay Cep, Ather McNichols, Ashtin Tuset, Anastasia Jones, Misha Team Totals % 1st Haff: 10-31 32.3% % 1st Haff: 1-7 14.3% % 1st Haff: 1-8 15.3% % 1st Haff: 1-8 15.3% % 1st Haff: 1-8 15.3%	f f g g g 1 2 2 nd h 2 nd h 2 nd h f f f f f g	1-3 1-4 2-3 0-26 0-2 1-4 3-8 1-1 1-4 21-57 11 -4 1-57 11 -4 1-57 11 1-1 1-1 1-2 3-11 1-1 1-1 2-12 3-11 1-1 1-1 1-2 3-11 1-1 1-2 3-11 1-4 1-2 3-11 1-4 1-2 3-11 1-4 1-2 3-11 1-4 1-4 1-4 1-4 1-4 1-4 1-4 1-4 1-4	0-0 0-1 0-0 2-6 0-1 0-2 0-1 0-2 0-0 0-0 2-11 -26 42: -4 25: (-18 61: 3-Ptr FG-FGA 0-0 0-0 0-0 1-1 0-2 0-0 0-0 0-0 0-0 0-0 0-0 0-0 0-0 0-0	3-4 3-6 0-0 1-3 7-9 0-0 1-1 3-4 0-1 18-28 3% Gar 0% Gar 1% Gar 1% Gar 0-0 4-5 0-0 1-2 11-1 1-2 0-0 1-1 1-2 0-0 1-1 1-2 0-0 1-1 1-2 0-0 1-1 1-2 0-0 0-0 1-1 1-1 3% (1) 18-28 18	0 0 0 1 1 2 0 0 0 1 1 2 2 0 0 0 1 1 2 2 0 0 0 1 1 2 2 0 0 0 0 1 1 2 2 0 0 0 0 0 0 1 1 1 2 2 0 0 0 0 0 1 1 1 2 2 0 0 0 0 0 1 1 1 2 2 0 0 0 0 0 0 1 1 1 2 2 ne: 1 1 2 0 0 0 0 0 1 1 1 2 0 0 0 0 1 1 1 2 1 2 1 1 2 1 1 2 1 2 1 1 2 1 2 1 1 2 1 1 2 2 1 2 2 3 0 0 4 2 2 3 0 0 4 2 2 3 0 0 4 2 2 3 0 0 4 2 2 3 0 0 4 2 2 3 0 0 4 2 2 3 0 0 4 2 2 3 0 0 4 2 2 3 0 0 4 2 2 3 0 0 4 2 2 3 0 0 1 2 2 3 0 0 1 2 2 3 0 0 1 1 2 2 3 0 0 1 1 1 1 1 1 1 1 1 1 1 1 1	3 0 3 3 0 0 1 4 4 3 21 2 1 1 -57 2 -11 8 -22 1 8 -3 3 3 2 0 3	0 3 1 4 5 0 0 2 5 6 7 7 3 3 1 10 4 5 5 0 7 7 3 3 1 1 1 1 1 1 1 1 1 1 1 1 1	2 4 1 3 1 0 1 3 4 4 2 3 % 2 % 2 % 2 % 2 % 2 % 2 % 2 % 2 % 2	5 5 2 29 0 2 7 5 2 6 2 6 2 7 5 2 2 6 2 10 2 2 0 19 9 0 5 7 0 5 7 0	0 0 0 0 0 0 0 0 0 0 3 3 3 4 4 0 0 0 1 2 0 0 0	0 3 4 2 5 0 0 3 1 1 2 21 7 7 3 0 3 0 4 0	0 0 1 1 0 0 0 0 0 0 2 2 8 Blk 1 0 0 0 0 0 0 1 1 0 0 0 0 0 0 0 0 0 0	0 2 0 1 1 2 0 1 1 1 1 0 8 8 8 1 8 8 1 7 7 1 0 1 0 1 0 1 0 2 1 1 1 0 1 1 1 1 0 8 8 1 1 1 1 0 1 1 1 1	22 20 14 26 38 4 13 25 25 13 200 Deadball 200 Deadball 11 25 20 200 20 20 20 20 20 20 20 6 19 7 7 16 8 8 4 4
03 1 32 1 11 0 24 2 10 1 24 1	Wilson-Reid, Angelic Cunningham, Jasmine Frost, Kierro Trost, Tierro Littlejohn, Lindsay Cep, Ather McNichols, Ashtin Tuset, Anastasia Jones, Misha Team Totals % 1st Half: 10-31 32.3% % 1st Half: 10-31 32.3% % 1st Half: 1-7 14.3% % 1st Half: 1-7 14.3% % 1st Half: 1-7 14.3% % 1st Half: 7-10 70.0% n State 85 • 8-3 Player East, Talia Edwards, Ariel Waldner, Tori Taylor, Dara Lucas, Maggie Agee, Candice Sevillian, Keke Harris, Alex Histon, Infiniti Whitted, Peyton DeGraaf, Jenny	f f g g g 1 2 2 nd h 2 nd h 2 nd h f f f f f g	1-3 1-4 2-3 0-26 0-2 1-4 3-8 1-1 1-4 21-57 Total G-FGA 1-2 3-11 1-1 9-12 4-16 4-7 0-0 2-4 1-3	0-0 0-1 0-0 2-6 0-1 0-2 0-1 0-2 0-0 2-11 2-21 1 -26 42.: -4 25.(-18 61.: 3-Ptr FG-FGA 0-0 0-0 0-0 1-1 0-2 0-0 0-0 0-0 0-0 0-0 0-0 0-0 0-0 0-0	3-4 3-6 0-0 1-3 7-9 0-0 1-1 3-4 0-1 18-28 3% Gar 0% Gar 0% Gar 1% Gar 1% Gar 1% J 18-28 18-28 3% J 18-28 19-28 19-28 19-28 19-28 19-28 19-28 19-28 19-28 19-28 19-28 19-28 19-28 19-28 19-28 19-28 19-28 18-28 18-28 19-	0 0 0 1 1 2 0 0 1 1 2 4 12 ne: 1 Ret 0 0 1 1 2 4 12 0 0 1 1 2 4 12 0 0 0 1 1 2 4 12 0 0 0 1 1 2 2 0 0 0 1 1 2 2 0 0 0 1 1 2 2 0 0 0 1 1 2 2 0 0 0 1 1 2 2 0 0 0 1 1 2 2 0 0 0 1 1 2 2 0 0 0 1 1 2 2 0 0 0 1 1 2 2 0 0 0 1 1 2 2 1 0 0 0 1 1 2 2 1 0 0 0 1 1 2 2 3 0 0 0 0 1 2 2 2 3 0 0 2 2 2 3 0 0 2 2 2 3 0 0 2 2 3 0 0 2 2 2 3 0 0 2 2 2 3 0 0 2 2 2 3 0 0 2 2 3 0 0 2 2 3 0 0 2 2 3 0 0 2 0 2 0 2 2 3 0 0 2 2 0 0 0 2 2 3 0 0 2 2 0 0 0 2 2 0 0 0 2 0 0 0 2 2 0 0 0 0 0 0 0 0 0 0 0 0 0	3 0 3 3 0 0 1 4 4 3 2 2 1 5 7 2 1 1 8 -28 5 0 0 0 2 1 0 2 1 0 2 1 0 2 1 0 0 0 0 1 4 4 3 3 2 2 1 1 -57 5 2 1 1 -57 1 2 -11 -57 2 1 1 -57 1 2 -11 -57 2 1 -11 -57 2 -11 	0 3 1 4 5 0 0 2 5 6 7 3 3 3 1 1 3 1 1 1 0 0 2 5 6 7 7 3 3 1 1 1 3 1 1 1 1 1 1 1 1 1 1 1 1 1	2 4 1 3 1 0 1 3 4 4 2 3 % 2 3 % PF 4 2 3 % 2 % 3 % PF 4 3 2 2	5 5 2 29 0 2 7 5 2 7 5 2 6 2 6 2 10 2 20 19 9 9 0 5 7 7	0 0 0 0 0 0 0 0 0 0 0 0 0 3 3 3 4 4 4 0 0 0 1 1 0 0 0	0 3 4 2 5 0 0 3 1 1 2 21 TO 1 1 0 7 3 0 3 0 3 4	0 0 1 1 0 0 0 0 0 2 2 8 Blk 1 0 4 0 0 0 0 1 0 0	0 2 0 1 1 1 1 0 8 8 8 8 8 8 8 8 7 1 0 0 2 1 7 7 1 0 0 0 0 0 0 0 0	22 20 14 26 38 4 13 25 13 200 220 200 200 200 200 200 200 200 20
03 \ 032 \ 111 (22 24 15 (21 23 - 21 23 - 23 - 23 - 23 - 23 - 23 - 23 - 23 -	Wilson-Reid, Angelic Cunningham, Jasmine Frost, Kierro Trost, Tierro Littlejohn, Lindsay Cep, Ather McNichols, Ashtin Tuset, Anastasia Jones, Misha Team Totals % 1st Half: 10-31 32.3% % 1st Half: 1-7 14.3% % 1st Half: 1-7 14.3% % 1st Half: 1-7 14.3% % 1st Half: 7-10 70.0% In State 85 • 8-3 Player East, Talia Edwards, Ariel Waldner, Tori Taylor, Dara Lucas, Maggie Agee, Candice Sevillian, Keke Harris, Alex Mitchell, Kaliyah Alston, Infiniti Whitted, Peyton DeGraaf, Jenny	f f g g g g 1 2 2 2 2 2 1 2 2 2 1 2 2 2 1 2 2 2 1 2 2 2 1 2 2 2 1 2 2 2 2 2 1 2 2 2 1 2 2 2 1 2 2 1 2 2 1 2 1 2 1 2 1 2 1 2 1 2 1 1 2 1 1 1 1 1 1 1 1 1 1 1 1 1	1-3 1-4 2-3 0-26 0-2 1-4 3-8 1-1 1-4 21-57 7 1-4 7 7 7 1-4 1-2 3-11 1-1 9-12 4-16 4-7 2-4 1-3 3-7 2-3	0-0 0-1 0-0 2-6 0-1 0-2 0-1 0-2 0-0 0-0 0-0 0-0 0-0 0-0 1-1 0-2 0-0 0-0 0-0 0-0 1-1 0-2 0-0 0-0 0-0 0-0 1-1 1-1	3-4 3-6 0-0 1-3 7-9 0-0 1-1 3-4 0-1 18-28 3% Gar 0-0 4-5 0-0 1-2 11-11 1-2 1-2 11-11 1-2 0-0 1-2 11-5-7 0-0 0-0 0-0 0-0	0 0 1 1 2 0 0 1 1 2 4 12 12 12 12 12 12 12 12 12 12	3 0 3 3 0 0 1 4 4 3 21 2 1 2 1 8 -2 2 1 8 -3 3 2 0 0 3 1 0 2 1 1 0 2 1 1 1 0 2 1 1 2 1 2 1 2 1	0 3 1 4 5 0 0 2 5 6 7 7 3 3 6 4 5 6 4 5 6 4 5 6 7 3 3 1 8 4 5 6 6 7 7 3 3 1 8 4 5 6 6 7 7 3 3 1 8 4 5 6 6 7 7 3 3 1 8 4 5 6 6 7 7 3 3 1 8 4 5 6 6 7 7 3 3 1 8 4 5 6 6 7 7 3 3 1 8 4 5 6 6 7 7 7 3 3 1 8 4 3 1 8 4 3 1 1 1 6 4 1 1 1 1 1 1 1 1 1 1 1 1 1	2 4 1 3 1 0 1 3 4 4 2 3 % PF 4 2 3 1 0 4 3 2 2 2 1 0	5 5 2 5 2 5 2 7 7 5 2 6 2 6 2 6 2 10 2 2 0 10 2 2 0 10 2 5 7 0 0 5 5 5 2 5 2 9 0 2 7 7 5 2 2 5 5 2 2 5 5 2 2 5 5 2 5 5 2 5 5 5 2 5 5 2 5 5 5 2 5 5 5 2 5 5 5 2 7 7 7 5 5 2 2 5 5 5 2 2 7 7 5 5 5 2 2 7 7 7 5 5 2 2 7 7 7 5 5 2 2 7 7 7 5 5 2 2 7 7 7 5 5 2 2 7 7 7 5 5 2 2 7 7 7 5 5 2 2 7 7 7 5 5 2 2 7 7 7 7	0 0 0 0 0 0 0 0 0 0 0 0 3 3 4 4 0 0 0 2 0 0 0 0 0 0 0 0 0 0 0 0 0 0	0 3 4 2 5 0 0 3 1 1 2 2 1 2 1 1 1 0 7 3 0 0 3 0 3 0 4 0 1 1 0 3 0 3 0 1 0 1 2	0 0 1 1 0 0 0 0 0 2 2 2 8 1 1 0 4 0 0 0 0 1 1 0 0 0 1 1 1 0 0 0 0	0 2 0 1 1 2 0 0 1 1 1 0 8 8 8 8 8 8 8 8 8 8 8 8 8 9 9 1 1 1 0 0 2 1 1 1 1 0 0 1 1 1 1 0 0 1 1 1 2 0 0 1 1 1 2 0 0 1 1 1 2 0 0 1 1 1 2 0 0 1 1 1 2 0 0 1 1 1 0 0 1 1 1 0 0 1 1 1 0 0 0 1 1 1 0 0 0 1 1 1 0 0 0 1 1 1 0 0 0 0 1 1 1 0 0 0 0 0 1 1 1 0 0 0 0 0 0 1 1 1 0	22 20 14 26 38 4 13 25 13 200 Deadball bebounds 7 7 Min 11 25 20 0 29 26 19 7 7 16 6 18 4 4 13 12 29 20 14 20 0 29 20 0 29 20 14 25 25 13
03 1 11 (22 24 10 21 23 7 7 7 7 7 7 7 7 7 7 7 7 7	Wilson-Reid, Angelic Cunningham, Jasmine Frost, Kierro Frost, Tierro Littlejohn, Lindsay Cep, Ather McNichols, Ashtin Tuset, Anastasia Jones, Misha Team Totals % 1st Half: 10-31 32.3% % 1st Half: 1-7 14.3% % 1st Half: 7-10 70.0% In State 85 • 8-3 Player East, Talia Edwards, Ariel Waldner, Tori Taylor, Dara Lucas, Maggie Agee, Candice Sevillian, Keke Harris, Alex Mitchell, Kaliyah Alston, Infiniti Whitted, Peyton DeGraaf, Jenny Team Totals	f f g g g g 1 2 2 2 2 2 1 2 2 2 1 2 2 2 1 2 2 2 2 1 2 2 2 1 2 2 2 1 2 2 2 2 1 2 2 2 1 2 2 2 1 2 2 1 1 2 1 2 1 2 1 1 1 1 1 1 1 1 1 1 1 1 1	1-3 1-4 2-3 1-4 2-3 0-26 1-4 3-8 1-1 1-1 21-57 21-57 21-57 21-57 21-57 21-57 21-57 21-57 23-11 21-57 23-11 21-57 2-3 21-4 21-57 2-3 2-4 2-5 2-5 2-5 2-5 2-5 2-5 2-5 2-5	0-0 0-1 0-2 0-1 0-2 0-1 0-2 0-0 0-0 2-11 -26 42.: -18 61.: -18 61.	3-4 3-6 0-0 1-3 7-9 0-0 0-0 1-1 3-4 0% Gar 0% Gar 0% Gar 0% Car 0-0 4-5 0-0 4-5 0-0 1-2 11-1 1 2-2 0-0 1-1 1-1 3% Gar 0-0 1-1 1-1 3% 0-0 0-0 1-1 3-4 0-0 1-1 3-4 0-0 1-1 3-4 0-0 1-1 3-4 0-0 1-1 3-4 0-0 1-1 3-4 0-0 1-1 3-4 0-0 1-1 3-4 0-0 1-1 3-4 0-0 1-1 3-4 0-0 1-1 3-4 0-0 1-1 3-4 0-0 0-0 1-1 1-1 3-6 0-0 0-0 1-1 1-1 3-6 0-0 0-0 1-1 1-1 3-6 0-0 0-0 1-1 1-1 3-6 0-0 0-0 1-1 1-1 1-1 3-6 0-0 0-0 1-1 1-1 1-1 3-6 0-0 0-0 1-1 1-1 1-1 3-6 0-0 0-0 1-1 1-1 1-1 1-1 1-1 1-1 1-1 1-1	0 0 0 1 1 2 0 0 1 1 2 4 1 2 2 3 3 0 0 2 1 1 1 2 2 3 3 0 0 2 1 1 1 2 2 3 3 0 0 2 1 2 2 3 3 0 0 2 2 1 2 3 3 0 0 2 2 1 2 3 3 0 0 2 2 2 0 0 2 2 1 2 2 3 0 0 2 2 0 0 2 2 1 2 2 3 0 0 2 2 0 0 2 2 0 0 2 2 0 0 2 2 0 0 2 2 0 0 2 2 0 0 2 2 0 0 2 2 0 0 2 2 0 0 2 2 0 0 2 2 0 0 2 2 0 0 2 2 0 0 2 2 0 0 2 2 0 0 2 2 0 0 2 2 0 0 2 0 0 2 2 0 0 2 0 0 2 0 0 1 2 0 0 1 1 1 1 1 1 1 1 1 1 1 1 1	3 0 3 3 0 0 1 4 4 3 2 1 2 1 8 3 3 2 0 0 1 1 4 4 4 3 2 1 1 8 -28 0 0 0 1 1 4 4 3 2 1 1 -21 -21 -21 -21 -21 -21	0 3 1 4 5 0 0 2 5 6 7 7 3 3 6 4 5 6 4 5 1 1 1 4 5 1 1 3 3 1 1 1 3 1 1 1 1 1 1 1 3 1 1 1 1 1 1 1 1 1 1 1 1 1	2 4 1 3 1 0 1 3 4 4 4 23 8% 22% 3 9% 22% 3 1 0 4 3 2 2 2 1 0 24	5 5 2 29 0 2 7 5 2 7 5 2 6 2 7 6 2 10 2 20 19 9 9 0 5 7 7 0 6	0 0 0 0 0 0 0 0 0 0 0 0 3 3 4 4 0 0 0 2 0 0 0 0 0 0 0 0 0 0 0 0 0 0	0 3 4 2 5 0 0 3 1 1 2 21 7 7 3 0 7 3 0 3 0 4 0 1	0 0 1 1 0 0 0 0 0 2 2 2 8 1 1 0 4 0 0 0 0 1 1 0 0 0 1 1 1 0 0 0 0	0 2 0 1 1 2 0 0 1 1 1 0 0 2 1 7 7 1 0 0 0 1 1 1 7 1 1 0 0 1 1 4	22 20 14 266 38 4 13 25 25 13 200 Deadball bounds 7 Min 11 12 20 20 29 9 7 6 18 4 4 13 12 200
03 0 11 0 11 0 11 0 11 0 11 0 11 0 11 0 12 1 13 0 10 1 15 0 15 0	Wilson-Reid, Angelic Cunningham, Jasmine Frost, Kierro Frost, Tierro Littlejohn, Lindsay Cep, Ather McNichols, Ashtin Tuset, Anastasia Jones, Misha Team Totals % 1st Half: 10-31 % 1st Half: 1-7 Waldner, Tori Lage, Candice Sevillian, Keke Harris, Alex Mitchell, Kaliyah Alston, Infiniti Whitchell, Kaliyah Alston, Infiniti Whitchell, Kaliyah Alston, Infiniti Whitchell, Kaliyah Mitchell, I. 1-3 % 1st Half: 1-3 % 1st Half: 1-3	f g g g g 1 2 2 2 2 1 4 2 1 2 2 2 1 4 4 2 1 4 2 2 2 2 2 1 4 4 4 2 1 4 4 4 4 4 4 4 4 4 4 4 4 4	1-3 1-4 2-3 1-4 2-3 1-4 2-3 1-4 3-8 1-1 1-1 21-57 21-57 21-57 21-57 21-57 21-57 21-57 23-11 1-1 9-12 2-3 -11 1-1 9-12 2-3 -14 -15 -1-1 -2-4 -1-1 -2-7 -2-3 -3-11 -1-1 -3-7 -3-	0-0 0-1 0-2-6 0-1 0-2 0-1 0-2 0-1 0-0 0-0 0-0 0-0 1-1 1-2 0-0 0-0 0-0 0-0 0-0 0-0 0-0 0-0 0-0 1-1 1-2 0-0 0-0 1-1 1-2 0-1 0-2 5 3-2 3 -2 5 3-2 5 3-2 5 3-2 5 3-2 5 3-2 5 3-2 5 3-2 5 3-2 5 5 5 5 5 5 5 5 5 5 5 5 5 5 5 5 5 5 5	3-4 3-6 0-0 1-3 7-9 0-0 0-1 1 3-4 0-1 1 8-28 3% Gar 0% Gar 0-0 1-2 11-11 1-2 0-0 1-1 1-2 0-0 0-0 1-2 11-3 1-2 8 3% Gar 0-0 0-0 1-2 1-2 1-2 1-2 1-2 1-2 1-2 1-2 1-2 1-2	0 0 0 1 1 2 0 0 1 1 2 4 12 12 2 0 0 1 1 2 4 12 0 0 1 1 2 4 12 0 0 0 1 1 2 1 2 0 0 0 1 1 2 0 0 0 1 1 2 0 0 0 1 1 2 0 0 0 1 1 2 0 0 0 1 1 2 0 0 0 1 1 2 0 0 0 1 1 2 0 0 0 1 1 1 0 0 0 1 1 1 0 0 0 1 1 1 0 0 0 1 1 1 0 0 0 1 1 0 0 0 0 0 1 1 0 0 0 0 0 0 0 0 0 0 0 0 0	3 0 3 3 0 1 4 4 3 21 21 2-11 8-28 0 0 2 1 8 3 3 2 0 0 3 1 1 0 2 1 1 2 7 0 0 2 1 1 8-28 2 1 8-28 2 1 9 1 9 1 9 1 9 1 9 1 9 1 9 1 9 1 9 1	0 3 1 4 5 0 0 2 5 6 7 3 3 3 1 3 3 1 3 1 5 6 7 3 3 1 3 1 5 6 7 3 3 1 5 6 7 3 3 1 5 6 7 3 3 1 5 6 7 3 3 1 5 6 7 3 3 1 5 6 7 3 3 1 5 6 7 3 3 1 5 6 7 3 3 1 5 6 7 3 3 1 5 6 7 3 3 1 5 6 7 3 1 5 6 7 7 7 8 7 8 7 7 8 7 7 8 8 8 7 8 8 8 8 8 7 8 8 8 8 8 8 8 8 8 8 8 8 8	2 4 1 3 1 0 1 3 4 4 2 3 % 2 % 9 % PF 4 2 3 1 0 4 3 2 2 2 1 0 2 4 3 2 %	5 5 2 5 2 5 2 7 7 5 2 6 2 6 2 6 2 10 2 2 0 10 2 2 0 10 2 5 7 0 0 5 5 5 2 5 2 9 0 2 7 7 5 2 2 5 5 2 2 5 5 2 2 5 5 2 5 5 2 5 5 5 2 5 5 2 5 5 5 2 5 5 5 2 5 5 5 2 7 7 7 5 5 2 2 5 5 5 2 2 7 7 5 5 5 2 2 7 7 7 5 5 2 2 7 7 7 5 5 2 2 7 7 7 5 5 2 2 7 7 7 5 5 2 2 7 7 7 5 5 2 2 7 7 7 5 5 2 2 7 7 7 5 5 2 2 7 7 7 7	0 0 0 0 0 0 0 0 0 0 0 0 3 3 4 4 0 0 0 2 0 0 0 0 0 0 0 0 0 0 0 0 0 0	0 3 4 2 5 0 0 3 1 1 2 2 1 2 1 1 1 0 7 3 0 0 3 0 3 0 4 0 1 1 0 3 0 3 0 1 0 1 2	0 0 1 1 0 0 0 0 0 2 2 2 8 1 1 0 4 0 0 0 0 1 1 0 0 0 1 1 1 0 0 0 0	0 2 0 1 1 2 0 1 1 1 1 0 8 8 8 8 8 8 8 8 7 1 0 2 1 1 7 1 0 0 2 1 1 1 1 1 1 1 1 1 1 1 1 1 1 1 1	22 20 14 266 38 4 13 25 5 13 200 Deadball 27 Min 11 12 5 20 20 29 26 19 9 7 16 18 4 13 12 200 29 26 26 19 7 26 20 19 26 20 19 26 20 19 26 20 19 26 20 20 20 20 20 20 20 20 20 20 20 20 20
03 0 11 0 11 0 11 0 11 0 11 0 11 0 11 0 12 1 13 0 10 1 15 0 15 0	Wilson-Reid, Angelic Cunningham, Jasmine Frost, Kierro Trost, Tierro Littlejohn, Lindsay Cep, Ather McNichols, Ashtin Tuset, Anastasia Jones, Misha Team Totals % 1st Half: 1-7: 14.3% % 1st Half: 1-7: 14.3% Mist Half: 1-7: 14.3% % 1st Half: 1-7: 14.3% Mist Half: 1-7: 14.3% Mist Half: 17:34 50.0%	f f g g g g 1 2 2 2 2 1 4 5 1 2 2 2 1 4 5 1 2 2 2 2 2 1 4 5 1 2 2 2 2 2 2 2 2 2 2 2 2 2	1-3 1-4 2-3 1-4 2-3 1-4 2-3 1-4 3-8 1-1 1-1 21-57 21-57 21-57 21-57 21-57 21-57 21-57 23-11 1-1 9-12 2-3 -11 1-1 9-12 2-3 -14 -15 -1-1 -2-4 -1-1 -2-7 -2-3 -3-11 -1-1 -3-7 -3-	0-0 0-1 0-2-6 0-1 0-2 0-1 0-0 0-0 2-11 -26 42: -18 61. 3-Ptr FG-FGA 0-0 0-0 0-0 1-1 0-2 0-0 0-0 0-0 1-1 0-2 0-0 0-0 1-1 0-2 0-0 0-0 1-1 0-2 -2 -4 25 -3 3 394	3-4 3-6 0-0 1-3 7-9 0-0 0-1 1 3-4 0-1 1 8-28 3% Gar 0% Gar 0-0 1-2 11-11 1-2 0-0 1-1 1-2 0-0 0-0 1-2 11-3 1-2 8 3% Gar 0-0 0-0 1-2 1-2 1-2 1-2 1-2 1-2 1-2 1-2 1-2 1-2	0 0 1 1 2 0 0 1 1 2 4 4 12 0 0 1 1 2 2 4 12 0 0 0 1 1 2 2 4 12 0 0 0 1 1 2 2 4 12 0 0 0 0 1 1 2 2 4 12 0 0 0 0 1 1 2 2 4 12 0 0 0 0 0 1 1 1 2 0 0 0 0 0 1 1 1 2 0 0 0 0 0 0 1 1 1 2 0 0 0 0 0 0 0 1 1 1 2 0 0 0 0 0 1 1 1 0 0 0 0 0 0 0 0 0 0 0 0 0	3 0 3 3 0 1 4 4 3 21 21 2-11 8-28 0 0 2 1 8 3 3 2 0 0 3 1 1 0 2 1 1 2 7 0 0 2 1 1 8-28 2 1 8-28 2 1 9 1 9 1 9 1 9 1 9 1 9 1 9 1 9 1 9 1	0 3 1 4 5 0 0 2 5 6 7 3 3 3 1 3 3 1 3 1 5 6 7 3 3 1 3 1 5 6 7 3 3 1 5 6 7 3 3 1 5 6 7 3 3 1 5 6 7 3 3 1 5 6 7 3 3 1 5 6 7 3 3 1 5 6 7 3 3 1 5 6 7 3 3 1 5 6 7 3 3 1 5 6 7 3 3 1 5 6 7 3 1 5 6 7 7 7 8 7 8 7 7 8 7 7 8 8 8 7 8 8 8 8 8 7 8 8 8 8 8 8 8 8 8 8 8 8 8	2 4 1 3 1 0 1 3 4 4 2 3 % 2 % 9 % PF 4 2 3 1 0 4 3 2 2 2 1 0 2 4 3 2 %	5 5 2 5 2 5 2 7 7 5 2 6 2 6 2 6 2 10 2 2 0 10 2 2 0 10 2 5 7 0 0 5 5 5 2 5 2 9 0 2 7 7 5 2 2 5 5 2 2 5 5 2 2 5 5 2 5 5 2 5 5 5 2 5 5 2 5 5 5 2 5 5 5 2 5 5 5 2 7 7 7 5 5 2 2 5 5 5 2 2 7 7 5 5 5 2 2 7 7 7 5 5 2 2 7 7 7 5 5 2 2 7 7 7 5 5 2 2 7 7 7 5 5 2 2 7 7 7 5 5 2 2 7 7 7 5 5 2 2 7 7 7 5 5 2 2 7 7 7 7	0 0 0 0 0 0 0 0 0 0 0 0 3 3 4 4 0 0 0 2 0 0 0 2 0	0 3 4 2 5 0 0 3 1 1 2 2 1 2 1 1 1 0 7 3 0 0 3 0 3 0 4 0 1 1 0 3 0 3 0 1 0 1 2	0 0 1 1 0 0 0 0 0 2 2 2 8 1 1 0 4 0 0 0 0 1 1 0 0 0 1 1 1 0 0 0 0	0 2 0 1 1 2 0 1 1 1 1 0 8 8 8 8 8 8 8 8 7 1 0 2 1 1 7 1 0 0 2 1 1 1 1 1 1 1 1 1 1 1 1 1 1 1 1	22 20 14 26 38 4 13 32 200 0eadball 25 20 0 0eadball 25 20 29 26 19 7 7 7 11 125 20 0 29 26 19 9 7 7 6 18 8 4 4 13 3 8 20 9 20 0 14 20 9 20 0 14 20 7 20 7 20 9 20 14 20 7 20 7 20 20 20 20 20 20 20 20 20 20 20 20 20
03 03 03 03 03 03 03 04 05 05 05 05 05 05 05 05 05 05 05 05 05	Wilson-Reid, Angelic Cunningham, Jasmine Frost, Kierro Frost, Tierro Littlejohn, Lindsay Cep, Ather McNichols, Ashtin Tuset, Anastasia Jones, Misha Team Totals % 1st Half: 10-31 % 1st Half: 1-7 Waldner, Tori Lage, Candice Sevillian, Keke Harris, Alex Mitchell, Kaliyah Alston, Infiniti Whitchell, Kaliyah Alston, Infiniti Whitchell, Kaliyah Alston, Infiniti Whitchell, Kaliyah Mitchell, I. 1-3 % 1st Half: 1-3 % 1st Half: 1-3	f g g g g 1 2 2 2 2 2 1 4 2 2 2 1 4 2 2 2 1 4 2 2 2 1 4 4 2 2 1 4 4 2 1 4 4 4 4 4 4 4 4 4 4 4 4 4	1-3 1-4 2-3 0-26 0-2 1-4 2-3 1-4 21-57 21-	0-0 0-1 0-1 0-2 2-6 0-1 0-2 0-0 0-0 0-0 2-111 8-2-4 25.4 0-0 0-0 0-0 0-0 0-0 0-0 0-0 0-0 0-0 0-	3-4 3-6 0-0 1-3 7-9 0-0 0-1 1 3-4 0-1 1 8-28 3% Gar 0% Gar 0-0 1-2 11-11 1-2 0-0 1-1 1-2 0-0 0-0 1-2 11-3 1-2 8 3% Gar 0-0 0-0 1-2 1-2 1-2 1-2 1-2 1-2 1-2 1-2 1-2 1-2	0 0 0 1 1 2 0 0 1 1 2 4 12 12 2 0 0 1 1 2 4 12 0 0 1 1 2 4 12 0 0 0 1 1 2 1 2 0 0 0 1 1 2 0 0 0 1 1 2 0 0 0 1 1 2 0 0 0 1 1 2 0 0 0 1 1 2 0 0 0 1 1 2 0 0 0 1 1 2 0 0 0 1 1 2 0 0 0 1 1 1 0 0 0 1 1 1 0 0 0 1 1 1 0 0 0 1 1 0 0 0 0 0 1 1 0 0 0 0 0 0 0 0 0 0 0 0 0	3 0 3 3 0 1 4 4 3 21 21 2-11 8-28 0 0 2 1 8 3 3 2 0 0 3 1 1 0 2 1 1 2 7 0 0 2 1 1 8-28 2 1 8-28 2 1 9 1 9 1 9 1 9 1 9 1 9 1 9 1 9 1 9 1	0 3 1 4 5 0 0 2 5 6 7 3 3 3 1 3 3 1 3 1 5 6 7 3 3 1 3 1 5 6 7 3 3 1 5 6 7 3 3 1 5 6 7 3 3 1 5 6 7 3 3 1 5 6 7 3 3 1 5 6 7 3 3 1 5 6 7 3 3 1 5 6 7 3 3 1 5 6 7 3 3 1 5 6 7 3 3 1 5 6 7 3 1 5 6 7 7 7 8 7 8 7 7 8 7 7 8 8 8 7 8 8 8 8 8 7 8 8 8 8 8 8 8 8 8 8 8 8 8	2 4 1 3 1 0 1 3 4 4 2 3 % 2 % 9 % PF 4 2 3 1 0 4 3 2 2 2 1 0 2 4 3 2 %	5 5 2 5 2 5 2 7 7 5 2 6 2 6 2 6 2 10 2 2 0 10 2 2 0 10 2 5 7 0 0 5 5 5 2 5 2 9 0 2 7 7 5 2 2 5 5 2 2 5 5 2 2 5 5 2 5 5 2 5 5 2 5 5 2 5 5 5 2 5 5 5 2 5 5 5 2 5 5 5 2 5 5 5 2 5 5 5 2 5	0 0 0 0 0 0 0 0 0 0 0 0 3 3 4 4 0 0 0 2 0 0 0 2 0	0 3 4 2 5 0 0 3 1 1 2 2 1 2 1 1 1 0 7 3 0 0 3 0 3 0 4 0 1 1 0 3 0 3 0 1 0 1 2	0 0 1 1 0 0 0 0 0 2 2 2 8 1 1 0 4 0 0 0 0 1 1 0 0 0 1 1 1 0 0 0 0	0 2 0 1 1 2 0 1 1 1 1 0 8 8 8 8 8 8 8 8 7 1 0 2 1 1 7 1 0 0 2 1 1 1 1 1 1 1 1 1 1 1 1 1 1 1 1	22 20 14 266 38 4 13 25 5 13 200 Deadball 27 Min 11 12 5 20 20 29 26 19 9 7 16 18 4 13 12 200 29 26 26 19 7 26 20 19 26 20 19 26 20 19 26 20 19 26 20 20 20 20 20 20 20 20 20 20 20 20 20
03 03 03 03 03 04 05 05 05 05 05 05 05 05 05 05 05 05 05	Wilson-Reid, Angelic Cunningham, Jasmine Frost, Kierro Frost, Tierro Tost, Tierro Littlejohn, Lindsay Cep, Ather McNichols, Ashtin Tuset, Anastasia Jones, Misha Team Totals % 1st Haff: 10-31 32.3% % 1st Haff: 1-7 14.3% % 1st Haff: 1-7 14.3% % 1st Haff: 1-7 14.3% % 1st Haff: 1-7 10 70.0% in State 85 • 8-3 Player East, Talia Edwards, Ariel Waldner, Tori Taylor, Dara Lucas, Maggie Agee, Candice Sevillian, Keke Harris, Alex Mitchell, Kaliyah Alston, Infiniti Whitted, Peyton DeGraaf, Jenny Team Mitchell, Kaliyah Alston, Infiniti Whitted, Peyton DeGraaf, Jenny Team % 1st Haff: 1-7.3 50.0% % 1st Haff: 1-7.3 45.0% % 1st Haff: 1-7.	f g g g g 1 2 2 2 2 2 2 2 1 4 2 2 2 1 4 2 1 2 1 2 2 2 2 1 4 1 2 1 2 1 2 2 2 2 2 1 4 4 2 1 2 2 2 2 2 1 4 4 2 1 2 1 2 1 2 1 2 1 2 1 2 1 2 1 2 1 2 1 2 1 2 1 2 1 1 2 1 1 2 1 1 1 1 1 1 1 1 1 1 1 1 1	1-3 1-4 2-3 2-3 2-2 1-4 1-4 2-1-57 7 alf: 11 alf: 11 7 7 1-4 1-6 2-1-57 7 alf: 11 1-4 1-7 7 3-11 1-1 9-12 4-16 4-7 0-0 0-2 3-11 1-4 1-2 3-11 1-4 1-2 3-11 1-4 1-4 1-4 1-4 1-4 1-4 1-4	0-0 0-1 0-1 0-2 0-2 0-2 0-2 0-2 0-0 0-0 0-0 0-0 0-0	3-4 3-6 0-0 1-3 7-9 0-0 0-1 1 3-4 0-1 1 8-28 3% Gar 0% Gar 0-0 1-2 11-11 1-2 0-0 1-1 1-2 0-0 0-0 1-2 11-3 1-2 8 3% Gar 0-0 0-0 1-2 1-2 1-2 1-2 1-2 1-2 1-2 1-2 1-2 1-2	0 0 0 1 1 2 0 0 1 1 2 4 12 12 2 0 0 1 1 2 4 12 0 0 1 1 2 4 12 0 0 0 1 1 2 1 2 0 0 0 1 1 2 0 0 0 1 1 2 0 0 0 1 1 2 0 0 0 1 1 2 0 0 0 1 1 2 0 0 0 1 1 2 0 0 0 1 1 2 0 0 0 1 1 2 0 0 0 1 1 1 0 0 0 1 1 1 0 0 0 1 1 1 0 0 0 1 1 0 0 0 0 0 1 1 0 0 0 0 0 0 0 0 0 0 0 0 0	3 0 3 3 0 0 1 4 4 3 2 1 1 2 1 1 8 -28 0 0 0 1 1 4 -21 2 1 1 -57 -21 1 -57 -21 1 -57 -21 -21 -21 -21 -21 -21 -21 -21	0 3 1 4 5 0 0 2 5 6 7 3 3 3 1 8 3 1 1 0 2 5 6 4 3 1 1 1 1 1 1 1 1 1 1 1 1 1	2 4 1 3 1 0 1 3 4 4 2 3 % 2 3% 2 3% 2 3% 2 2 1 0 4 3 2 2 2 1 0 2 4 5 1 0 1 3 4 4 2 3% 1 0 1 3 4 4 2 3 % 1 0 1 0 1 3 4 4 2 3 1 0 1 0 1 1 3 1 0 1 1 3 4 4 2 1 0 1 0 1 0 1 1 3 1 0 1 1 3 1 0 1 1 1 0 1 1 3 1 1 0 1 1 1 1	5 5 2 5 2 9 0 2 7 5 2 2 62 62 62 7 62 62 7 0 0 2 20 0 19 9 0 0 5 7 7 0 85 85	0 0 0 0 0 0 0 0 0 0 0 0 0 0 0 0 0 0 0	0 3 4 2 5 0 0 3 1 1 2 2 1 1 0 7 3 0 4 0 1 2 2 1 2 1 2 2 2 2 2 2 2 2 2 2 2 2 2	0 0 0 1 1 0 0 0 0 0 0 2 8 Blk 1 0 0 0 0 0 0 0 7 7	0 2 0 1 2 0 1 1 1 1 0 8 L R Stl 0 2 1 1 7 1 0 0 0 1 1 1 1 4 L R stak	222 20 14 26 38 4 13 25 13 200 beadball 200 beadball 200 200 202 200 19 7 7 6 18 4 4 13 12 20 200 200 200 200 19 7 7 6 18 8 4 9 200 200 200 200 200 200 200 200 200 2
03 03 03 03 03 04 05 05 05 05 05 05 05 05 05 05 05 05 05	Wilson-Reid, Angelic Cunningham, Jasmine Frost, Kierro Trost, Tierro Littlejohn, Lindsay Cep, Ather McNichols, Ashtin Tuset, Anastasia Jones, Misha Team Totals % 1st Half: 1-7 14.3% % 1st Half: 1-7 14.3% % 1st Half: 1-7 14.3% % 1st Half: 1-7 14.3% % 1st Half: 7-10 70.0% In State 85 - 8-3 Player East, Talia Edwards, Ariel Waldner, Tori Taylor, Dara Lucas, Maggie Agee, Candice Sevillian, Keke Harris, Alex Mitchell, Kaliyah Alston, Infiniti Whitted, Peyton DeGraaf, Jenny Team Totals % 1st Half: 1-3 4 50.0% % 1st Half: 1-3 33.3% % 1st Half: 1-7 82.4% als: Billy Smith, Cameron Incial fouls: Alcorn State-Nond dance:	f g g g 1 g g 1 g g g 1 g g g 1 g g g 1 g g g 1 g	1-3 1-4 2-3 0-26 0-2 1-4 21-57 21-1 21-57	0-0 0-1 0-1 0-2 0-2 0-2 0-2 0-2 0-0 0-0 0-0 0-0 0-0	3-4 3-6 0-0 1-3 7-9 0-0 0-1 1 3-4 0-1 1 8-28 3% Gar 0% Gar 0-0 1-2 11-11 1-2 0-0 1-1 1-2 0-0 0-0 1-2 11-3 1-2 8 3% Gar 0-0 0-0 1-2 1-2 1-2 1-2 1-2 1-2 1-2 1-2 1-2 1-2	0 0 0 1 1 2 0 0 1 1 2 4 12 12 2 0 0 1 1 2 4 12 0 0 1 1 2 4 12 0 0 0 1 1 2 1 2 0 0 0 1 1 2 0 0 0 1 1 2 0 0 0 1 1 2 0 0 0 1 1 2 0 0 0 1 1 2 0 0 0 1 1 2 0 0 0 1 1 2 0 0 0 1 1 2 0 0 0 1 1 1 0 0 0 1 1 1 0 0 0 1 1 1 0 0 0 1 1 0 0 0 0 0 1 1 0 0 0 0 0 0 0 0 0 0 0 0 0	3 0 3 3 0 0 1 4 4 3 2 1 1 8 -28 -21 -11 -8 -28 -21 -21 -21 -21 -21 -21 -21 -21	0 3 1 4 5 0 0 2 5 6 7 3 3 3 1 8 3 1 1 0 2 5 6 4 3 1 1 1 1 1 1 1 1 1 1 1 1 1	2 4 1 3 1 0 1 3 4 4 2 3 % 2 3 % 2 3 % 2 3 % 2 2 1 0 4 3 2 2 2 1 0 4 3 2 2 2 1 0 1 3 4 4 1 0 1 3 4 4 2 3 % 2 3 % 1 0 1 0 1 0 1 0 1 0 1 0 1 0 1 0 1 0 1	5 5 2 29 0 2 2 7 5 2 2 6 2 7 5 2 2 6 2 7 5 2 2 0 0 2 7 7 5 2 2 7 5 2 2 9 0 0 2 7 7 5 2 2 9 9 0 2 7 7 5 2 2 9 9 0 2 7 7 5 2 9 9 0 2 7 7 5 2 9 9 0 2 7 7 7 5 2 2 9 0 2 7 7 7 5 2 2 9 0 2 7 7 7 5 2 2 9 9 0 2 7 7 7 5 2 2 9 0 2 7 7 7 5 2 2 9 9 0 2 7 7 7 5 2 2 9 9 0 0 2 2 7 7 7 5 2 2 9 9 0 0 2 2 7 7 7 5 2 2 9 9 0 0 2 2 7 7 7 7 5 2 2 9 9 0 0 2 2 7 7 7 7 7 5 2 2 9 9 0 0 2 2 9 10 2 2 9 10 2 2 9 10 2 9 10 2 0 2 9 10 2 2 0 2 2 0 1 2 0 2 0 1 1 9 0 1 2 0 1 1 1 9 1 1 1 1 2 1 1 1 1 2 1 1 1 1 1 1	0 0 0 0 0 0 0 0 0 0 0 0 0 0 0 0 0 0 0	0 3 4 2 5 0 0 3 1 1 2 2 1 1 0 7 3 0 4 0 7 3 0 0 2 1 2 2 2 2 2 2 2 2 2 2 2 2 2	0 0 0 1 1 0 0 0 0 0 2 2 8 1 0 0 0 0 0 0 0 0 7 7	0 2 0 1 1 2 0 1 1 1 1 1 0 8 L R Stl 0 2 1 1 1 0 0 0 1 1 1 1 4 L R R Stl 2 1 1 1 1 4 L R R St R R R R R R R R R R R R R R R R	222 200 14 26 38 4 13 255 13 200 beadsballebound 7 7 Min 11 25 200 29 266 18 18 4 3 12 200 29 266 18 18 12 200 29 20 19 9 7 7 16 18 19 20 20 0 29 20 18 19 20 19 20 20 20 20 20 20 20 20 20 20 20 20 20
03 03 11 02 12 12 12 12 12 12	Wilson-Reid, Angelic Cunningham, Jasmine Frost, Kierro Frost, Kierro Frost, Tierro Littlejohn, Lindsay Cep, Ather McNichols, Ashtin Tuset, Anastasia Jones, Misha Team Totals % 1st Haff: 10-31 32.3% % 1st Haff: 1-71 14.3% % 1st Haff: 7-10 70.0% m State 85 8-3 Player East, Talia Edwards, Ariel Waldner, Tori Taylor, Dara Lucas, Maggie Agge, Candice Sevillian, Keke Harris, Alex Mitchell, Kaliyah Alston, Infiniti Whitthell, Ta-3 33.3% % 1st Haff: 11-3 45.0.0% % 1st Haff: 11-7 4 50.0% % 1st Haff: 11-7 3 45.0.0% % 1st Haff: 11-7 3 45.0.0% % 1st Haff: 11-7 3 4 50.0% % 1st Haff: 11-7 4 50.0% % 1st Haff: 11-7 8 450.0% % 1st Haff: 11-7 8 450.0% % 1st Haff: 11-7 8 450.0% % 1st Haff: 11-7 8 450.	f g g g g g g 1 2 2 2 2 2 2 d h 2 2 2 d h 2 2 d h 2 2 d h 2 2 d h 2 2 d h 2 2 d h 2 2 d h h 2 d h h h h h h h h h h h h h	1-3 1-4 1-4 2-3 0-26 0-22 1-4 1-4 1-4 1-1-4 1-57 1-4 1-1 1-4 1-57 1-1 1-2 3-11 1-1 9-12 2-4 1-6 4-7 0-0 0-1 1-3 3-7 1-1 1-1 9-12 2-4 1-1 1-1 9-12 2-4 1-1 1-1 9-12 2-4 1-1 1-1 9-12 1-1 1-2 3-11 1-1 1-2 3-11 1-1 1-2 3-11 1-1 1-2 3-11 1-1 1-2 3-11 1-1 1-2 3-11 1-1 1-2 3-11 1-1 1-2 3-11 1-1 1-2 3-11 1-1 1-2 3-11 1-1 1-2 3-11 1-1 1-2 3-11 1-1 1-2 3-11 1-1 1-2 3-11 1-1 1-2 3-11 1-1 1-2 3-11 1-1 1-2 3-11 1-2 3-11 1-2 3-12 1-1 1-2 3-12 1-1 1-2 3-12 1-2 3-12 1-2 3-12 1-2 3-12 1-2 3-12 1-2 3-12 1-2 3-15 1-2 1-2 3-1 1-1 1-2 3-7 1-1 1-2 3-7 1-1 1-2 3-7 1-2 3-7 1-2 3-7 1-1 1-2 3-7 1-2 1-2 1-2 1-2 1-2 1-2 1-2 1-2	0-0 0-1 0-1 0-2 0-2 0-2 0-2 0-2 0-1 0-2 0-0 0-0 0-0 0-0 0-0 0-0 0-0 0-0 0-0	3-4 3-6 0-0 1-3 7-9 0-0 0-1 1 3-4 0-1 1 8-28 3% Gar 0% Gar 0-0 1-2 11-11 1-2 0-0 1-1 1-2 0-0 0-0 1-2 11-3 1-2 8 3% Gar 0-0 0-0 1-2 1-2 1-2 1-2 1-2 1-2 1-2 1-2 1-2 1-2	0 0 0 1 1 2 0 0 1 1 2 4 12 12 2 0 0 1 1 2 4 12 0 0 1 1 2 4 12 0 0 0 1 1 2 1 2 0 0 0 1 1 2 0 0 0 1 1 2 0 0 0 1 1 2 0 0 0 1 1 2 0 0 0 1 1 2 0 0 0 1 1 2 0 0 0 1 1 2 0 0 0 1 1 2 0 0 0 1 1 1 0 0 0 1 1 1 0 0 0 1 1 1 0 0 0 1 1 0 0 0 0 0 1 1 0 0 0 0 0 0 0 0 0 0 0 0 0	3 0 3 3 0 0 1 4 4 3 2 1 1 8 -2 2 1 8 3 3 2 0 0 0 1 4 4 3 2 1 -2 -1 -2 -1 -2 -1 -2 -1 -2 -1 -2 -2 -1 -2 -2 -2 -1 -2 -2 -2 -2 -2 -2 -2 -2 -2 -2	0 3 1 4 5 0 0 2 5 6 7 3 3 3 1 8 3 1 1 0 2 5 6 4 3 1 1 1 1 1 1 1 1 1 1 1 1 1	2 4 1 3 1 0 1 3 4 4 2 3 % 2 % 2 % 2 % 7 % 1 % 1 % 1 % 1 3 4 4 2 % % 2 % % 2 % % 1 % % % % % % % % % %	5 5 2 2 5 5 2 2 9 0 2 2 7 5 2 2 6 2 7 5 2 2 6 2 9 9 0 2 2 10 2 2 0 10 2 2 0 7 5 2 2 8 5 2 2 9 9 0 0 2 2 9 7 7 5 2 2 9 9 0 0 2 9 9 9 0 0 2 9 9 9 0 0 2 9 7 7 5 2 2 9 9 0 0 2 9 7 7 5 2 2 9 9 0 0 2 9 7 7 5 2 2 9 9 0 0 2 2 9 7 7 5 2 2 9 9 0 0 2 2 9 7 7 5 2 2 9 9 0 0 2 2 9 7 7 5 2 2 9 9 0 0 2 2 9 9 9 0 0 2 2 9 7 7 7 5 2 2 9 9 9 0 0 2 2 9 9 9 9 9 9 9 9 9 9 9	0 0 0 0 0 0 0 0 0 0 0 0 0 0 0 0 0 0 0	0 3 4 2 5 0 0 3 1 1 2 21 TO 1 1 0 7 3 0 4 0 0 3 1 1 2 2 1 1 1 0 0 2 2 1 1 1 2 2 1 2 1 2 2 2 2 2 2 2 2 2 2 2 2 2	0 0 0 1 1 0 0 0 0 0 0 0 0 0 0 0 0 0	0 2 0 1 1 2 0 0 1 1 1 1 0 0 8 L R Stil 0 2 1 1 7 7 1 0 0 1 1 1 4 R Stake 9	222 20 14 26 38 4 13 25 13 200 beadball 200 beadball 200 200 202 200 19 7 7 6 18 4 4 13 12 20 200 200 200 200 19 7 7 6 18 8 4 9 200 200 200 200 200 200 200 200 200 2
03 03 11 02 12 12 12 12 12 12	Wilson-Reid, Angelic Cunningham, Jasmine Frost, Kierro Frost, Tierro Littlejohn, Lindsay Cep, Ather McNichols, Ashtin Tuset, Anastasia Jones, Misha Team Totals % 1st Haif: 1-7 14.3% % 1st Haif: 1-7 14.3% % 1st Haif: 7-7 10 70.0% In State 85 - 8-3 Player East, Talia Edwards, Ariel Waldner, Tori Taylor, Dara Lucas, Maggie Agee, Candice Sevillian, Keke Harris, Alex Mitchell, Kaliyah Altston, Infiniti Whitted, Peyton DeGraaf, Jenny Team Totals % 1st Haif: 17-34 % 1st Haif: 1	f g g g g g g 1 2 2 2 2 2 2 d h 2 2 2 d h 2 2 d h 2 2 d h 2 2 d h 2 2 d h 2 2 d h 2 2 d h h 2 d h h h h h h h h h h h h h	1-3 1-4 1-4 2-3 0-26 0-22 1-4 1-4 1-4 1-1-4 1-57 1-4 1-1 1-4 1-57 1-1 1-2 3-11 1-1 9-12 2-4 1-6 4-7 0-0 0-1 1-3 3-7 1-1 1-1 9-12 2-4 1-1 1-1 9-12 2-4 1-1 1-1 9-12 2-4 1-1 1-1 9-12 1-1 1-2 3-11 1-1 1-2 3-11 1-1 1-2 3-11 1-1 1-2 3-11 1-1 1-2 3-11 1-1 1-2 3-11 1-1 1-2 3-11 1-1 1-2 3-11 1-1 1-2 3-11 1-1 1-2 3-11 1-1 1-2 3-11 1-1 1-2 3-11 1-1 1-2 3-11 1-1 1-2 3-11 1-1 1-2 3-11 1-1 1-2 3-11 1-1 1-2 3-11 1-2 3-11 1-2 3-12 1-1 1-2 3-12 1-1 1-2 3-12 1-2 3-12 1-2 3-12 1-2 3-12 1-2 3-12 1-2 3-12 1-2 3-15 1-2 1-2 3-1 1-1 1-2 3-7 1-1 1-2 3-7 1-1 1-2 3-7 1-2 3-7 1-2 3-7 1-1 1-2 3-7 1-2 1-2 1-2 1-2 1-2 1-2 1-2 1-2	0-0 0-1 0-1 0-2 0-2 0-2 0-2 0-2 0-1 0-2 0-0 0-0 0-0 0-0 0-0 0-0 0-0 0-0 0-0	3-4 3-6 0-0 1-3 7-9 0-0 0-1 1 3-4 0-1 1 8-28 3% Gar 0% Gar 0-0 1-2 11-11 1-2 0-0 1-1 1-2 0-0 0-0 1-2 11-3 1-2 8 3% Gar 0-0 0-0 1-2 1-2 1-2 1-2 1-2 1-2 1-2 1-2 1-2 1-2	0 0 0 1 1 2 0 0 1 1 2 4 12 12 2 0 0 1 1 2 4 12 0 0 1 1 2 4 12 0 0 0 1 1 2 1 2 0 0 0 1 1 2 0 0 0 1 1 2 0 0 0 1 1 2 0 0 0 1 1 2 0 0 0 1 1 2 0 0 0 1 1 2 0 0 0 1 1 2 0 0 0 1 1 2 0 0 0 1 1 1 0 0 0 1 1 1 0 0 0 1 1 1 0 0 0 1 1 0 0 0 0 0 1 1 0 0 0 0 0 0 0 0 0 0 0 0 0	3 0 3 3 0 0 1 4 4 3 2 1 1 8 -2 2 1 8 3 3 2 0 0 0 1 4 4 3 2 1 -2 -1 -2 -1 -2 -1 -2 -1 -2 -1 -2 -2 -1 -2 -2 -2 -1 -2 -2 -2 -2 -2 -2 -2 -2 -2 -2	0 3 1 4 5 0 0 2 5 6 7 3 3 3 1 8 3 1 1 0 2 5 6 4 3 1 1 1 1 1 1 1 1 1 1 1 1 1	2 4 1 3 1 0 1 3 4 4 2 3 % 2 % 2 % 2 % 7 % 1 % 1 % 1 % 1 3 4 4 2 % % 2 % % 2 % % 1 % % % % % % % % % %	5 5 5 2 2 9 0 2 2 7 5 2 2 6 2 7 5 2 2 6 2 10 2 2 0 19 9 9 0 2 2 7 5 8 5 8 5 7 8 5 9 9 9 9 9 9 9 9 9 9 9 2 9 7 7 5 2 9 9 9 9 9 9 2 9 7 7 5 2 9 9 9 2 9 9 9 2 9 7 7 5 2 9 9 9 2 9 7 7 5 2 9 9 9 2 9 7 7 5 2 2 9 9 9 2 9 7 7 5 2 2 9 9 9 9 2 2 9 7 7 5 2 2 9 9 9 9 2 2 9 9 9 2 2 7 7 5 2 2 9 9 9 9 9 9 2 2 9 9 9 9 2 2 7 7 7 5 2 2 9 9 9 9 9 9 9 9 9 9 9 9 9 9 9 9 9	0 0 0 0 0 0 0 0 0 0 0 0 0 0 0 0 0 0 0	0 3 4 2 5 0 0 3 1 1 2 21 TO 1 1 0 7 3 0 4 0 0 3 1 1 2 2 1 1 1 0 0 2 2 1 1 1 2 2 1 2 1 2 2 2 2 2 2 2 2 2 2 2 2 2	0 0 0 1 1 0 0 0 0 0 0 0 0 0 0 0 0 0	0 2 0 1 1 2 0 0 1 1 1 1 0 0 8 L R Stil 0 2 1 1 7 7 1 0 0 1 1 1 4 R Stake 9	222 20 14 26 38 4 13 25 13 200 beadball 200 beadball 200 200 202 200 19 7 7 6 18 4 4 13 12 20 200 200 200 200 19 7 7 6 18 8 4 9 200 200 200 200 200 200 200 200 200 2
03 03 11 02 12 12 12 12 12 12	Wilson-Reid, Angelic Cunningham, Jasmine Frost, Kierro Frost, Kierro Frost, Tierro Littlejohn, Lindsay Cep, Ather McNichols, Ashtin Tuset, Anastasia Jones, Misha Team Totals % 1st Haff: 10-31 32.3% % 1st Haff: 1-71 14.3% % 1st Haff: 7-10 70.0% m State 85 8-3 Player East, Talia Edwards, Ariel Waldner, Tori Taylor, Dara Lucas, Maggie Agge, Candice Sevillian, Keke Harris, Alex Mitchell, Kaliyah Alston, Infiniti Whitthell, Ta-3 33.3% % 1st Haff: 11-3 45.0.0% % 1st Haff: 11-7 4 50.0% % 1st Haff: 11-7 3 45.0.0% % 1st Haff: 11-7 3 45.0.0% % 1st Haff: 11-7 3 4 50.0% % 1st Haff: 11-7 4 50.0% % 1st Haff: 11-7 8 450.0% % 1st Haff: 11-7 8 450.0% % 1st Haff: 11-7 8 450.0% % 1st Haff: 11-7 8 450.	f g g g g g g 1 2 2 2 2 2 2 d h 2 2 2 d h 2 2 d h 2 2 d h 2 2 d h 2 2 d h 2 2 d h 2 2 d h h 2 d h h h h h h h h h h h h h	1-3 1-4 1-4 2-3 0-26 0-22 1-4 1-4 1-4 1-1-4 1-57 1-4 1-1 1-4 1-57 1-1 1-2 3-11 1-1 9-12 2-4 1-6 4-7 0-0 0-1 1-3 3-7 1-1 1-1 9-12 2-4 1-1 1-1 9-12 2-4 1-1 1-1 9-12 2-4 1-1 1-1 9-12 1-1 1-2 3-11 1-1 1-2 3-11 1-1 1-2 3-11 1-1 1-2 3-11 1-1 1-2 3-11 1-1 1-2 3-11 1-1 1-2 3-11 1-1 1-2 3-11 1-2 3-11 1-2 3-11 1-2 3-11 1-2 3-11 1-2 3-11 1-2 3-11 1-2 3-12 1-2 3-12 1-2 3-12 1-2 3-12 1-2 3-12 1-2 3-12 1-2 3-12 1-2 3-12 1-2 3-12 1-2 3-12 1-2 3-12 1-2 3-12 1-2 3-7 1-2 1-2 1-2 1-2 1-2 1-2 1-2 1-2	0-0 0-1 0-1 0-2 0-1 0-2 0-2 0-1 0-2 0-0 0-0 0-0 0-0 0-0 0-0 0-0 0-0 0-0	3-4 3-6 0-0 1-3 7-9 0-0 0-1 1 3-4 0-1 1 8-28 3% Gar 0% Gar 0-0 1-2 11-11 1-2 0-0 1-1 1-2 0-0 0-0 1-2 11-3 1-2 8 3% Gar 0-0 0-0 1-2 1-2 1-2 1-2 1-2 1-2 1-2 1-2 1-2 1-2	0 0 0 1 1 2 0 0 1 1 2 4 12 12 2 0 0 1 1 2 4 12 0 0 1 1 2 4 12 0 0 0 1 1 2 1 2 0 0 0 1 1 2 0 0 0 1 1 2 0 0 0 1 1 2 0 0 0 1 1 2 0 0 0 1 1 2 0 0 0 1 1 2 0 0 0 1 1 2 0 0 0 1 1 2 0 0 0 1 1 1 0 0 0 1 1 1 0 0 0 1 1 1 0 0 0 1 1 0 0 0 0 1 1 0 0 0 0 0 0 0 0 0 0 0 0 0	3 0 3 3 0 0 1 4 4 3 2 1 1 8 -2 2 1 8 3 3 2 0 0 0 1 4 4 3 2 1 -2 -1 -2 -1 -2 -1 -2 -1 -2 -1 -2 -2 -1 -2 -2 -2 -1 -2 -2 -2 -2 -2 -2 -2 -2 -2 -2	0 3 1 4 5 0 0 2 5 6 7 3 3 3 1 8 3 1 1 0 2 5 6 4 3 1 1 1 1 1 1 1 1 1 1 1 1 1	2 4 1 3 1 0 1 3 4 4 2 3 % 2 % 2 % 2 % 7 % 1 % 1 % 1 % 1 3 4 4 2 % % 2 % % 2 % % 1 % % % % % % % % % %	5 5 2 2 5 5 2 2 9 0 2 2 7 5 2 2 6 2 7 5 2 2 6 2 9 9 0 2 2 10 2 2 0 10 2 2 0 7 5 2 2 8 5 2 2 9 9 0 0 2 2 9 7 7 5 2 2 9 9 0 0 2 9 9 9 0 0 2 9 9 0 0 2 9 7 7 5 2 2 9 9 0 0 2 2 9 7 7 5 2 2 9 9 0 0 2 2 9 7 7 5 2 2 9 9 0 0 2 2 9 7 7 5 2 2 9 9 0 0 2 2 9 7 7 5 2 2 9 9 0 0 2 2 9 7 7 5 2 2 9 9 0 0 2 2 9 9 7 7 5 2 2 9 9 9 0 0 2 2 9 9 9 0 0 2 2 9 9 9 0 0 2 2 9 9 9 9	0 0 0 0 0 0 0 0 0 0 0 0 0 0 0 0 0 0 0	0 3 4 2 5 0 0 3 1 1 2 21 TO 1 1 0 7 3 0 4 0 0 3 1 1 2 2 1 1 1 0 0 2 2 1 1 1 2 2 1 2 1 2 2 2 2 2 2 2 2 2 2 2 2 2	0 0 0 1 1 0 0 0 0 0 0 0 0 0 0 0 0 0	0 2 0 1 1 2 0 0 1 1 1 1 0 0 8 L R Stil 0 2 1 1 7 7 1 0 0 1 1 1 4 R Stake 9	222 20 14 26 38 4 13 25 13 200 beadball 200 beadball 200 200 202 200 19 7 7 6 18 4 4 13 12 20 200 200 200 200 19 7 7 6 18 8 4 9 200 200 200 200 200 200 200 200 200 2
03 03 1 32 1 32 1 12 1 12 1 15 (1 22 1 15 (1 23 1 15 (1 25 1) 15 (1) 15 (1)	Wilson-Reid, Angelic Cunningham, Jasmine Frost, Kierro Frost, Kierro Frost, Tierro Littlejohn, Lindsay Cep, Ather McNichols, Ashtin Tuset, Anastasia Jones, Misha Team Totals % 1st Half: 10-31 % 1st Half: 1-71 14.3% % 1st Half: 1-71 Markator Totals % 1st Half: 7-10 Markator Markator Markator Markator Markator Markator Ariel Waldner, Tori Taylor, Dara Lucas, Maggie Agee, Candice Sevillian, Keke Harris, Alex Mitchell, Kaliyah Alston, Infiniti Whitthell, Saliyah Mitsthalf: 1-3 Markator Markator Sit Half: 14-17 Markator Mitsthalli Sorn Infiniti M	f g g g g g g g g g znd h znd h znd h g g g g g g znd h znd h <t< td=""><td>1-3 1-4 1-4 2-3 0-26 0-26 0-26 1-4 3-8 1-1 1-1 1-1 1-1 1-1 1-1 1-1 1</td><td>0-0 0-1 0-1 0-2 0-1 0-2 0-1 0-2 0-0 0-0 0-0 0-0 0-0 0-0 0-0 0-0 0-0</td><td>3-4 3-6 0-0 1-3 7-9 0-0 0-0 1-1 18-28 3-6 3-4 0-1 18-28 3-6 3-4 0-1 18-28 3-6 3-4 0-1 1-1 18-28 3-6 3-6 0-0 0-0 0-0 0-0 0-1-1 18-28 3-6 6 3-6 0-0 0-0 0-0 0-0 0-0 0-0 0-0 0-0 0-0 0</td><td>0 0 0 1 1 2 0 0 1 1 2 4 12 0 0 1 1 2 4 12 0 0 1 1 2 2 4 12 12 0 0 0 1 1 2 2 4 12 12 0 0 0 1 1 1 2 0 0 0 1 1 2 2 0 0 0 1 1 1 2 0 0 0 0 1 1 1 2 1 2 0 0 0 0 1 1 1 2 0 0 0 0 1 1 1 0 0 0 0 1 1 1 0 0 0 0 0 0 0 0 0 0 0 0 0</td><td>3 3 3 3 0 0 1 4 4 3 2 1 1 8 -28 -28 -21 -21 -11 -57 -2 -11 -8 -28 -28 -28 -28 -28 -28 -28</td><td>0 3 1 4 5 0 0 2 5 6 7 3 3 1 1 2 5 6 4 3 1 1 1 4 5 5 6 4 3 1 1 4 5 5 6 4 3 1 1 4 5 5 6 7 7 7 3 3 6 5 5 6 7 7 7 7 7 7 7 7 7 7 7 7 7</td><td>2 4 1 3 1 0 1 3 4 4 4 2 3 % 2 2 2 1 0 0 4 3 % 2 2 2 1 0 0 4 3 % 1 3 % 3 % 1 0 1 3 4 4 4 2 3 % 1 0 0 1 3 1 0 0 1 3 1 0 0 1 3 1 0 0 1 1 3 1 0 0 1 1 3 1 0 0 1 1 3 1 0 0 1 1 3 1 0 0 1 1 1 1</td><td>5 5 5 5 5 5 5 7 7 5 5 2 2 7 7 5 5 2 2 7 7 5 5 2 2 7 7 5 5 2 2 7 7 5 5 2 2 7 7 5 5 2 2 7 7 5 5 2 2 7 7 5 5 5 2 2 9 0 2 2 7 7 5 5 5 2 2 9 0 2 2 7 7 5 5 5 2 2 9 0 2 2 7 7 5 5 5 2 2 9 0 2 2 7 7 5 5 5 5 2 2 2 9 0 2 2 7 7 5 5 5 5 2 2 2 9 0 2 2 7 7 5 5 5 5 7 7 5 5 5 7 7 7 5 5 5 7 7 7 5 5 7 7 7 5 5 5 7 7 7 7 5 5 7 7 7 7 5 5 7</td><td>0 0 0 0 0 0 0 0 0 0 0 0 0 0 0 0 0 0 0</td><td>0 3 4 2 5 0 0 3 1 1 2 21 TO 1 1 0 7 3 0 4 0 0 3 1 1 2 21 TO 21 21 21 20 20 20 20 20 20 20 20 20 20</td><td>0 0 0 1 1 0 0 0 0 0 0 0 0 0 0 0 0 0</td><td>0200120011100 8 ^L R St02217710010000111 14 ^L R stake</td><td>22 20 14 4 26 36 8 4 13 25 5 13 200 200 200 200 200 200 200 200 200 20</td></t<>	1-3 1-4 1-4 2-3 0-26 0-26 0-26 1-4 3-8 1-1 1-1 1-1 1-1 1-1 1-1 1-1 1	0-0 0-1 0-1 0-2 0-1 0-2 0-1 0-2 0-0 0-0 0-0 0-0 0-0 0-0 0-0 0-0 0-0	3-4 3-6 0-0 1-3 7-9 0-0 0-0 1-1 18-28 3-6 3-4 0-1 18-28 3-6 3-4 0-1 18-28 3-6 3-4 0-1 1-1 18-28 3-6 3-6 0-0 0-0 0-0 0-0 0-1-1 18-28 3-6 6 3-6 0-0 0-0 0-0 0-0 0-0 0-0 0-0 0-0 0-0 0	0 0 0 1 1 2 0 0 1 1 2 4 12 0 0 1 1 2 4 12 0 0 1 1 2 2 4 12 12 0 0 0 1 1 2 2 4 12 12 0 0 0 1 1 1 2 0 0 0 1 1 2 2 0 0 0 1 1 1 2 0 0 0 0 1 1 1 2 1 2 0 0 0 0 1 1 1 2 0 0 0 0 1 1 1 0 0 0 0 1 1 1 0 0 0 0 0 0 0 0 0 0 0 0 0	3 3 3 3 0 0 1 4 4 3 2 1 1 8 -28 -28 -21 -21 -11 -57 -2 -11 -8 -28 -28 -28 -28 -28 -28 -28	0 3 1 4 5 0 0 2 5 6 7 3 3 1 1 2 5 6 4 3 1 1 1 4 5 5 6 4 3 1 1 4 5 5 6 4 3 1 1 4 5 5 6 7 7 7 3 3 6 5 5 6 7 7 7 7 7 7 7 7 7 7 7 7 7	2 4 1 3 1 0 1 3 4 4 4 2 3 % 2 2 2 1 0 0 4 3 % 2 2 2 1 0 0 4 3 % 1 3 % 3 % 1 0 1 3 4 4 4 2 3 % 1 0 0 1 3 1 0 0 1 3 1 0 0 1 3 1 0 0 1 1 3 1 0 0 1 1 3 1 0 0 1 1 3 1 0 0 1 1 3 1 0 0 1 1 1 1	5 5 5 5 5 5 5 7 7 5 5 2 2 7 7 5 5 2 2 7 7 5 5 2 2 7 7 5 5 2 2 7 7 5 5 2 2 7 7 5 5 2 2 7 7 5 5 2 2 7 7 5 5 5 2 2 9 0 2 2 7 7 5 5 5 2 2 9 0 2 2 7 7 5 5 5 2 2 9 0 2 2 7 7 5 5 5 2 2 9 0 2 2 7 7 5 5 5 5 2 2 2 9 0 2 2 7 7 5 5 5 5 2 2 2 9 0 2 2 7 7 5 5 5 5 7 7 5 5 5 7 7 7 5 5 5 7 7 7 5 5 7 7 7 5 5 5 7 7 7 7 5 5 7 7 7 7 5 5 7	0 0 0 0 0 0 0 0 0 0 0 0 0 0 0 0 0 0 0	0 3 4 2 5 0 0 3 1 1 2 21 TO 1 1 0 7 3 0 4 0 0 3 1 1 2 21 TO 21 21 21 20 20 20 20 20 20 20 20 20 20	0 0 0 1 1 0 0 0 0 0 0 0 0 0 0 0 0 0	0200120011100 8 ^L R St02217710010000111 14 ^L R stake	22 20 14 4 26 36 8 4 13 25 5 13 200 200 200 200 200 200 200 200 200 20
03) 03) 03) 03) 04) 04) 05)	Wilson-Reid, Angelic Cunningham, Jasmine Frost, Kierro Trost, Tierro Littlejohn, Lindsay Cep, Ather McNichols, Ashtin Tuset, Anastasia Jones, Misha Team Totals % 1st Half: 1-7 14.3% % 1st Half: 1-7 34.50.0% % 1st Half: 1-7 34 50.0% % 1st Half: 1-7 32 50.0% % 1st Half: 1-7 32 50.0% % 1st Half: 1-7 32 50.0% % 1st Half: 1-7 34 50.0%	f f g g g g g g 1 2 2 2 2 2 nd h 2 2 nd h 2 2 nd h 2 2 nd h 2 nd h n n h n h n h 2 n h n h n h n h 2 n h n h	1-3 1-4 1-4 2-3 0-26 0-26 0-26 1-4 3-8 21-57 1-1 1-1 21-57 21-57 21-57 21-57 21-57 21-57 21-1 1-2 3-11 1-1 1-1 2-2-6 3-11 1-2 3-11 1-1 2-2 3-11 1-2 3-12 1-2 3-12 1-2 3-12 1-2 3-12 1-2 3-12 1-2 3-12 1-2 3-12 1-2 3-12 1-2 1-2 3-12 1-2 3-12 1-2 1-2 3-12 1-2 3-12 1-2 3-7 1-2 3-7 1-2 3-7 1-2 3-7 1-2 3-7 1-2 3-7 1-2 3-7 1-2 3-7 1-2 3-7 1-2 3-7 1-2 3-7 1-2 3-7 1-2 3-7 1-2 3-7 1-2 3-7 1-2 3-7 1-2 1-2 1-2 1-2 1-2 1-2 1-2 1-2	0-0 0-1 0-1 0-2 0-2 0-2 0-2 0-2 0-1 0-2 0-0 0-0 0-0 0-0 0-0 0-0 0-0 0-0 0-0	3-4 3-6 0-0 1-3 7-9 0-0 0-0 0-0 1-1 18-28 3-4 0-1 18-28 3-4 0-1 18-28 5-7 0-0 0-0 0-0 1-1 18-28 5-7 0-0 0-0 0-0 0-0 0-0 0-0 0-0 0	0 0 0 1 1 2 0 0 1 1 2 2 0 0 1 1 2 2 0 0 1 1 2 2 0 0 1 1 2 2 4 12 12 12 12 12 12 12 12 12 12	3 3 3 3 0 0 1 4 4 4 2 1 1 8 -28 0 0 0 1 4 4 -21 -1 -2 -1 -2 -1 -2 -1 -2 -1 -2 -1 -2 -1 -2 -1 -2 -1 -2 -1 -2 -1 -2 -1 -2 -2 -2 -2 -2 -2 -2 -2 -2 -2	0 3 1 4 5 0 0 2 5 6 7 3 6 4 1 8 5 5 6 7 3 1 1 0 2 5 6 4 1 8 5 5 6 4 1 8 1 1 1 1 1 1 1 1 1 1 1 1 1	2 4 1 3 1 0 1 3 4 4 4 2 3 % 2 2 3 % 2 2 1 0 0 4 3 % 2 2 2 1 0 0 4 3 % 2 2 2 1 0 0 4 4 3 % 2 2 2 1 0 0 1 3 8 % 2 % 3 % 1 0 0 1 3 1 0 0 1 3 1 0 0 1 3 1 0 0 1 3 1 0 0 1 3 8 % 2 % 3 % 1 0 0 1 1 3 1 0 0 1 1 3 1 0 0 1 1 3 1 1 0 0 1 1 3 % 1 1 0 0 1 1 1 1 1 1 1 1 1 1 1 1 1 1 1	5 5 5 2 2 2 9 0 2 2 7 7 5 2 6 2 6 2 7 7 5 2 6 2 7 7 5 2 6 2 7 7 5 2 2 6 2 7 7 5 2 2 8 5 9 0 2 7 7 5 2 2 9 0 2 7 7 5 2 2 9 0 2 7 7 5 2 2 9 0 2 2 7 7 5 2 2 9 0 2 2 7 7 5 2 2 9 0 2 2 7 7 5 2 2 9 0 2 2 7 7 5 2 2 9 0 2 2 7 5 2 2 9 0 2 2 7 7 5 2 2 0 2 0 2 7 7 5 2 2 0 0 2 2 7 7 5 2 2 0 0 2 0 2 7 7 5 2 2 0 0 2 0 2 7 7 5 2 2 0 0 2 0 2 0 2 0 2 0 2 0 2 0 2 0 2	0 0 0 0 0 0 0 0 0 0 0 0 0 0 0 0 0 0 0	0 3 4 2 5 0 0 3 1 1 2 2 1 1 1 0 7 3 0 4 2 1 1 1 0 7 3 0 4 2 2 1 1 1 2 2 1 1 1 2 2 1 1 1 2 2 1 1 1 2 2 1 1 1 2 2 1 1 1 2 2 1 1 1 2 2 1 1 1 2 2 1 1 1 2 2 1 1 1 2 2 1 1 1 2 2 1 1 1 2 2 1 1 1 2 2 1 1 1 2 2 1 1 1 2 1 2 1 1 1 2 2 1 1 1 2 1 2 1 1 1 2 1 2 1 1 1 1 2 1 1 1 2 2 1 1 1 2 1 1 1 2 1 1 1 2 1 1 1 1 1 1 0 3 0 3 0 2 2 1 1 1 1 1 1 0 3 0 2 2 1 1 1 1 1 0 0 3 0 1 1 1 1 1 0 0 2 1 1 1 1 1 0 0 2 1 1 1 1 0 0 2 1 1 1 1 1 1 1 1 1 1 1 1 1	0 0 0 0 1 1 0 0 0 0 0 0 0 0 0 0 0 0 0	0200120011100 8 ^L R Stl 022177100110000111 14 ^L R stak	222 200 144 266 368 4 4 13 255 13 200 Decadball 200 Decadball 1 1 200 209 266 18 4 4 13 2 12 200 14 200 14 200 14 200 14 200 200 14 200 200 200 200 200 200 200 200 200 20
03 03 03 1 03 1 04 1 05 1 05 1 05 1 07 1 05 1 07 1	Wilson-Reid, Angelic Cunningham, Jasmine Frost, Kierro Trost, Tierro Littlejohn, Lindsay Cep, Ather McNichols, Ashtin Tuset, Anastasia Jones, Misha Team Totals % 1st Half: 10-31 32.3% % 1st Half: 1-7 14.3% % 1st Half: 1-7 14.3% % 1st Half: 1-7 14.3% % 1st Half: 7-10 70.0% In State 85 • 8-3 Player East, Talia Edwards, Ariel Waldner, Tori Taylor, Dara Lucas, Maggie Agee, Candice Sevillian, Keke Harris, Alex Mitchell, Kaliyah Alston, Infiniti Whitted, Peyton DeGraaf, Jenny Team Totals % 1st Half: 1-3 450.0% % 1st Half: 1-3 33.3% % 1st Half: 1-3 33.3% % 1st Half: 1-3 33.3% % 1st Half: 1-3 450.0% % 1st Half: 1-3 450.0	f f g g g g g g g g z znd h znd h znd h znd h g g g g z znd h znd	1-3 1-4 1-4 2-3 0-26 0-26 0-26 1-4 3-8 21-57 1-1 1-1 1-1 21-57 1-1 1-1 1-1 1-1 1-1 1-1 1-1 1-	0-0 0-1 0-1 0-2 0-2 0-2 0-2 0-2 0-0 0-0 0-0 0-0 0-0	3-4 3-6 0-0 1-3 7-9 0-0 0-0 1-1 3-4 0-1 18-28 Gar 0-0 4-5 Gar 0-0 0-0 0-0 0-0 0-0 0-1 11 3-4 0-1 18-28 Gar 0-0 0-0 0-0 0-0 0-0 0-0 0-0 0-	0 0 0 1 1 2 0 0 1 1 2 0 0 1 1 2 2 0 0 1 1 2 2 0 0 1 1 2 2 0 0 0 1 1 2 2 0 0 0 0 1 1 2 2 0 0 0 0 0 1 1 2 2 0 0 0 0 0 1 1 2 2 0 0 0 0 0 1 1 2 2 0 0 0 0 0 0 1 1 2 2 1 2 1 0 0 0 0 0 0 0 0 0 0 0 0 0	3 3 3 3 0 0 1 4 4 4 2 1 1 8 -28 0 0 0 1 4 4 -21 -1 -2 -1 -2 -1 -2 -1 -2 -1 -2 -1 -2 -1 -2 -1 -2 -1 -2 -1 -2 -1 -2 -1 -2 -2 -2 -2 -2 -2 -2 -2 -2 -2	0 3 1 4 5 0 0 2 5 6 7 3 6 4 1 8 5 5 6 7 3 1 1 0 2 5 6 4 1 8 5 5 6 4 1 8 1 1 1 1 1 1 1 1 1 1 1 1 1	2 4 1 3 1 0 1 3 4 4 4 2 3 % 2 2 3 % 2 2 1 0 0 4 3 % 2 2 2 1 0 0 4 3 % 2 2 2 1 0 0 4 4 3 % 2 2 2 1 0 0 1 3 8 % 2 % 3 % 1 0 0 1 3 1 0 0 1 3 1 0 0 1 3 1 0 0 1 3 1 0 0 1 3 8 % 2 % 3 % 1 0 0 1 1 3 1 0 0 1 1 3 1 0 0 1 1 3 1 1 0 0 1 1 3 % 1 1 0 0 1 1 1 1 1 1 1 1 1 1 1 1 1 1 1	5 5 5 2 2 2 9 0 2 2 7 7 5 2 6 2 6 2 7 7 5 2 6 2 7 7 5 2 6 2 7 7 5 2 2 6 2 7 7 5 2 2 8 5 9 0 2 7 7 5 2 2 9 0 2 7 7 5 2 2 9 0 2 7 7 5 2 2 9 0 2 2 7 7 5 2 2 9 0 2 2 7 7 5 2 2 9 0 2 2 7 7 5 2 2 9 0 2 2 7 7 5 2 2 9 0 2 2 7 5 2 2 9 0 2 2 7 7 5 2 2 0 2 0 2 7 7 5 2 2 0 0 2 2 7 7 5 2 2 0 0 2 0 2 7 7 5 2 2 0 0 2 0 2 7 7 5 2 2 0 0 2 0 2 0 2 0 2 0 2 0 2 0 2 0 2	0 0 0 0 0 0 0 0 0 0 0 0 0 0 0 0 0 0 0	0 3 4 2 5 0 0 3 1 1 2 21 1 1 0 7 3 0 4 0 1 1 2 21 1 1 0 2 2 1 1 1 2 2 1 1 1 2 2 1 1 1 2 2 1 1 1 2 2 1 1 1 2 2 1 1 1 2 2 1 1 1 2 2 1 1 1 2 2 1 1 1 2 2 1 1 1 2 2 1 1 1 2 2 1 1 1 2 2 1 1 1 2 1 2 1 1 1 2 1 2 1 1 1 2 1 2 1 1 1 2 1 2 1 1 1 2 1 1 1 2 1 1 1 2 1 1 1 2 1 1 1 2 1 1 1 2 1 1 1 1 1 1 1 2 1 1 1 1 1 1 1 1 1 1 1 1 1	0 0 0 0 1 1 0 0 0 0 0 0 0 0 0 0 0 0 0	0200120011100 8 ^L R Stl 022177100110000111 14 ^L R stak	222 200 144 266 368 4 4 13 255 13 200 Decadball 200 Decadball 1 1 200 209 266 18 4 4 13 2 12 200 14 200 14 200 14 200 14 200 200 14 200 200 200 200 200 200 200 200 200 20
03 03 132 032 032 032 032 032 032 032 032 032 0	Wilson-Reid, Angelic Cunningham, Jasmine Frost, Kierro Trost, Tierro Littlejohn, Lindsay Cep, Ather McNichols, Ashtin Tuset, Anastasia Jones, Misha Team Totals % 1st Half: 1-7 14.3% % 1st Half: 1-7 34.50.0% % 1st Half: 1-7 34 50.0% % 1st Half: 1-7 32 50.0% % 1st Half: 1-7 32 50.0% % 1st Half: 1-7 32 50.0% % 1st Half: 1-7 34 50.0%	f f g g g g g g g 1 2 2 2 2 2 2 2 1 4 2 2 2 2 2 1 4 2 2 2 2 2 1 4 4 2 2 1 4 4 4 4 4 4 4 4 4 4 4 4 4	1-3 1-4 1-4 2-3 0-26 0-26 0-26 1-4 3-8 21-57 1-1 1-1 1-1 1-1 1-1 Total G-FGA 1-2 3-11 1-2 3-11 1-1 1-2 3-11 1-2 3-7 1-2 1-2 3-7 1-2 3-7 1-2 3-7 1-2 3-7 1-2 3-7 1-2 3-7 1-2 3-7 1-2 1-2 1-2 1-2 1-2 1-2 1-2 1-2	0-0 0-1 0-1 0-2 0-2 0-2 0-2 0-2 0-2 0-0 0-0 0-0 0-0	3-4 3-6 0-0 1-3 7-9 0-0 0-0 0-0 1-1 3-4 0-1 18-28 3% Gar 3% Gar 18-28 3% Gar 19 0-0 0-0 0-0 0-0 0-0 0-0 0-0 0-	0 0 0 1 1 2 0 0 1 1 2 0 0 1 1 2 0 0 1 1 2 2 0 0 1 1 1 2 0 0 0 1 1 1 2 0 0 0 1 1 1 2 0 0 0 1 1 1 2 0 0 0 1 1 1 2 0 0 0 0 1 1 1 2 4 4 4 1 2 0 0 0 0 1 1 1 2 4 1 2 1 2 1 1 1 2 1 2 1 1 1 2 1 1 1 2 1 1 1 2 1 1 1 2 1 1 1 2 1 1 1 2 1 1 1 2 1 1 1 2 1 1 1 2 1 1 1 2 1 1 1 2 1 1 1 2 1 1 1 2 1 1 1 2 1 1 2 0 1 1 2 0 1 1 2 0 1 1 2 0 1 1 2 0 1 1 2 0 1 2 0 1 1 2 0 1 2 0 1 1 1 1 1 1 1 1 1 1 1 1 1	3 3 3 0 0 1 4 4 3 2 1 8 -28 5 2 1 8 -28 5 2 1 8 -28 5 2 1 8 -28 5 2 1 1 8 -28 5 -28 5 -28 -28 -28 -28 -28 -28 -28 -28	0 3 4 5 0 0 2 5 6 7 3 3 3 3 3 3 3 3 3 3 3 3 3	2 4 1 3 1 0 1 3 4 4 2 3 1 0 4 4 2 3 3 2 2 3 1 0 4 3 2 2 2 1 0 0 2 4 5 % 6 2% 1 5 5 6 1 1 3 2 2 2 1 0 0 1 5 5 6 5 1 1 0 1 5 5 6 5 1 1 0 1 1 3 2 5 5 5 1 1 0 1 1 3 2 5 5 5 1 1 1 1 0 1 1 3 2 5 5 5 1 1 1 1 1 1 1 1 1 1 1 1 1 1 1 1	5 5 2 2 2 2 2 2 2 2 2 2 2 2 2 2 2 2 2 2	0 0 0 0 0 0 0 0 0 0 0 0 0 0	0 3 4 2 5 0 0 3 1 1 2 1 1 1 0 0 3 1 1 2 1 1 1 0 0 3 1 1 2 1 1 1 0 0 3 1 1 2 1 1 1 0 0 3 1 1 2 1 0 0 0 3 1 1 2 1 0 0 0 0 0 0 0 0 0 0 0 0 0	0 0 0 0 0 0 0 0 0 0 0 0 0 0	0 2 0 1 1 2 0 1 1 1 0 8 1 R Sttl 0 2 1 1 1 0 8 1 R Sttl 0 2 1 1 1 0 1 1 1 0 1 1 1 0 1 1 1 0 1 1 1 0 1 1 1 0 1 1 1 0 1 1 0 1 1 0 1 1 0 1 0 1 1 0 1 1 0 1 0 1 1 0 1 1 0 1 1 0 1 1 0 1 1 0 1 1 1 0 1 1 1 0 1 1 1 0 1 1 1 1 1 1 1 0 1 1 1 1 1 1 1 1 1 1 1 1 1	222 200 144 266 388 4 13 255 255 13 200 beadball 2200 266 29 29 29 29 29 29 29 29 29 20 20 14 11 12 200 20 20 20 20 20 20 20 20 20 20 20 2

#17/15 Penn State 70, Hartford 56 Game #12 * Dec. 29, 2013 * University Park, Pa.

lartford 56 • 3-10	т.	otal 3-Ptr		Rebounds						
 Player MAYZA, Deanna 	FG	-FGA FG-FGA	FT-FTA 3-5	Off Def To	t PF		<u>ато</u> з з	Blk 0	Stl	Min 34
CLARK, Taylor BULTRON, Shanise	* 2	-4 0-0	0-0	1 0 2	1 3	4 (0 1	0	0	19 24
ENGLERT, Alyssa MOORE, Cherelle	* 2	-4 0-0 -12 0-1	0-0		3 2	4 9	9 1 0 2	1	1	29 25
MICHALS, Christie DOE, Diamond	1	-1 1-1 -0 0-0	0-0	0 0 0	0 0	3 (0 0	0	0	1
11 SKINNER, Katelyn	0	-0 0-0 -3 0-0	0-0	0 0 0	0 0	0 0	0 1	0	0	1 20
4 LUMB, Morgan	3	-6 2-4	0-0	0 0 0	0 1	8	2 2	0	1	16
GILBERT, Milana REAVES, Alyssa	1	-0 0-0 -4 0-0	0-0 1-1		5 2	3 (0 0	0	0	1 14
5 BEPKO, Amber Team		-6 1-5	0-0	0 2 2	3		1 1	0	0	15
Totals FG % 1st Half: 11-27 40.7	% 2nd hal	-57 7-23 f: 9-30 30.			35.1%	56 1	5 12	1	De	200 adball
3FG % 1st Half: 5-14 35.7 ⁴ FT % 1st Half: 4-7 57.1 ⁴ Penn State 70 ● 9-3	% 2nd hal % 2nd hal		2% Gan 10.0 Gan		30.4% 75.0%				Ret	2 2
# Player		otal 3-Ptr FGA FG-FGA	FT-FTA	Rebounds Off Def To	t PF	тр и	ά το	Blk	Stl	Min
2 Taylor, Dara 5 East, Talia		-10 0-2	2-2 1-2	0 4 4 3 5 8			2 2 0 1	0	1	30 21
Edwards, Ariel Lucas, Maggie		-11 0-0 -22 0-5	3-3 4-4	2 5 5	70 51		1 1 2 3	0	0	33 36
4 Waldner, Tori	* 3	-5 0-0 -1 0-0	0-0	3 1 4	4 4 5 2	6 (0 0 1 2	1	0	7 18
Sevillian, Keke	0	-0 0-0	2-2	0 1 1	2 1 2 3 0	2 (0 1	0	0	18 5 12
11 Harris, Alex 15 Mitchell, Kaliyah	3	-5 0-0	0-0	224	4 5	6 (0 0	0	0	18
25 Whitted, Peyton 11 DeGraaf, Jenny		-4 0-1 -0 0-0	1-2 0-0	0 0 0	4 2 0 0	5 0	0 1	0	2 0	18 2
Team Totals		-65 0-8	14-17		1 7 20	70	6 11	3	5 2	
FG % 1st Half: 14-30 46.7 FG % 1st Half: 0-4 0.0 FT % 1st Half: 9-11 81.8 FT % 1st Half: 9-11 81.8	% 2nd hal % 2nd hal	f: 5-6 83.	0% Gam	ne: 0-8	43.1% 0.0% 32.4%					adball bounds 1
officials: Laura Morris, Frank S echnical fouls: Hartford-None ttendance: 4629	. Penn State	e-None.								
Score by periods Hartford	1st 2nd 31 25 37 33	56		Points		Off T/O 9	2nd Chance 5	0	ak B	ench 23
enn State ast FG - HARTFORD 2nd-00:28, F)3.		PSU	40 Si	16 core tied	14 - 4 time	14 s.	•	20
argest lead - HARTFORD by 6 1st	-13:17, PSU				Le	ad chang	yed - 1	ume.		
This marks the fourth c	onsecutiv		lotable at the La	dy Lions h	ave at	least r	nine n	on-co	onfer	ence
wins.				,						
The Lady Lions were he	ld without	a three-poin	iter for the	e first time s	since N	ovemb	er 30,	2011	1 at S	South
Carolina, a string of 73										
Dara Taylor surpassed	the 600-p	oint mark fo	r her care	eer with eig	ht tallie	es.				
									-	
<u> </u>										
#13	5/1 <u>4 </u>	'en <u>n S</u>	tat <u>e 8</u>	82, Illi	n <u>ois</u>	5 7 <u>6</u>				
#1: Game #								II.		
Game #	14 * 、 2-0	Jan. 9,		* Cha				I I .		
Game # Penn State 82 • 11-3, ## Player	2-0 FG	Jan. 9,	2014	* Cha	amp		n, I I	Blk S		Min
Game # Penn State 82 • 11-3, ## Player 15 East, Talia 16 Edwards, Ariel	2-0 FG f	Jan. 9,	2014	* Cha	amp		n, I I		Stl 0 0	<u>Min</u> 23 37
Game # Penn State 82 • 11-3, # Player 55 East, Talia 33 Edwards, Ariel 4 Waldner, Tori	2-0 Ta FG f 1 f 7 c 1	Jan. 9, 	2014 FT-FTA 1-1 6-7 0-0	Rebounds Off Def To 2 4 6 2 9 11 2 2 4	t PF 5 3 1 1 4 1	TP 4 3 (20 2 2 (n, ll	Blk 9 0 0	0 0 0	23 37 18
Came # Penn State 82 • 11-3, # Player Dis East, Talia Edwards, Ariel 4 Waldner, Tori 22 Taylor, Dara 33 Lucas, Maggie	14 * 2-0 FG f 1 f 7 c 1 g 5	Jan. 9, 	2014 FT-FTA 1-1 6-7 0-0 4-5 10-10	Rebounds <u>Off Def To</u> 2 4 6 2 9 11 2 2 4 0 1 11 0 2 2	t PF 5 3 1 1 4 1 1 1 2 3	TP 4 3 (0 20 (3 2 (0 17 (4 24 (0)	n, l	Blk 9 0 0 0 0	0 0 2 1	23 37 18 36 34
Came # Penn State 82 • 11-3, Player Player Sa Edwards, Ariel Waldner, Tori Zaylor, Dara Zaylor, Dara Da Lagee, Candice	2-0 FG f 1 f 7 c 1 g 6 g 5 2	Jan. 9, 	2014 FT-FTA 1-1 6-7 0-0 4-5 10-10 2-5	Rebounds Off Def To 2 4 2 9 2 2 0 1 0 2 1 1	t PF 5 3 1 1 4 1 1 1 2 3 2 3	TP 4 3 (0 20 3 2 (0 17 4 24 (0 6 1	A TO A TO	Blk 9 0 0 0 0 0	0 0 2 1 0	23 37 18 36 34 15
Came # Penn State 82 • 11-3, ## Player 55 Edsat, Talia 36 Edwards, Ariel 14 Waldner, Tori 26 Taylor, Dara 33 Lucas, Maggie 21 Agler, Candice 11 Ager, Candice 11 Agers, Candice 12 Mitchell, Kaliyah	2-0 FG f 1 f 7 c 1 g 5 2 2 0 0 0 0 0 1 1 1 1 1 1 1 1	Jan. 9, -FGA FG-FGA -3 0-0 -1 0-0 -1 1-2 -1 4-11 -2 0-0 -1 4-11 -2 0-0 -1 0-0 -1 0-0	2014 FT-FTA 1-1 6-7 0-0 4-5 10-10 2-5 1-2 0-0	* Cha Rebounds Off Def To 2 4 2 9 1 2 0 1 0 2 0 1 0 2 0 3	t PF 5 3 1 1 4 1 2 3 2 3 0 0 3 2	TP 4 3 (20 3 2 (17 4 6 1 1 (0 1	n, II	Blk 9 0 0 0 0 0 0 0	0 0 2 1 0 0 0	23 37 18 36 34 15 5 7
Came # Penn State 82 • 11-3, Penn State 82 • 11-3, East, Talia Edwards, Ariel Valdner, Tori 2 Taylor, Dara 2 Taylor, Dara 2 Taylor, Dara 30 Agee, Candice 11 Harris, Alex 10 Agea, Candice 11 Harris, Alex 15 Mitchell, Kaliyah 25 Witted, Peyton 11 DeGraaf, Jenny	2-0 FG f 1 f 7 c 1 g 6 g 5 2 2 0 0 2 2 0 0 2 2 0 0 2 2 0 0 2 2 0 0 2 2 0 0 2 2 0 0 0 2 2 0 0 2 2 0 0 2 2 0	Jan. 9, TFGA FG-FGA -3 0-0 -1 0-0 -1 1 -2 -1 4 4-11 -2 0-0 -1 0-0	2014 FT-FTA 1-1 6-7 0-0 4-5 10-10 2-5 1-2	Rebounds <u>Off Def To</u> 2 4 6 2 9 11 2 2 4 0 1 1 0 2 2 1 1 2 0 0 0 0 3 3 1 9 10 0 0 0	t PF 5 3 1 1 4 1 1 1 2 3 2 3 0 0 8 2 0 4 0 0	TP 4 3 (0 20 (2 17 (2 24 (0 6 (1 1 (0)	n, l	Blk 9 0 0 0 0 0 0	0 0 2 1 0 0	23 37 18 36 34 15 5
Game # Penn State 82 • 11-3, Penn State 82 • 11-3, East, Talia Edwards, Ariel Wildner, Tori 2 Taylor, Dara 3 Lucas, Maggie 1 Agree, Candice 11 Harris, Alex 15 Mitchell, Kaliyah 25 Whitted, Peyton	2-0 FG f 1 f 7 c 1 g 5 g 2 c 2 c 0 c 2 c 0 c 2 c 0 c 0 c 2 c 0 c 0 c 0 c 0 c 0 c 0 c 0 c 0 c 0 c 0	Jan. 9, 	2014 FT-FTA 1-1 6-7 0-0 2-5 10-10 2-5 10-10 2-5 10-10 5-5 0-0	Rebounds off Def To 2 4 6 2 9 11 2 2 4 0 1 1 0 2 2 1 1 2 0 0 0 0 3 1 9 10 0 0 0 1 2 2	t PF 5 3 1 1 4 1 2 3 2 3 0 0 3 2 0 0 3 2 0 0 3 2	TP 4 3 (2) 20 3 2 (2) 17 4 6 1 1 (2) 9 (2) 0 1	n, ll	Bik 9 0 0 0 0 0 0 0 0	0 0 2 1 0 0 0 0 0	23 37 18 36 34 15 5 7 24 1
Game # Penn State 82 • 11-3, # Penn State 82 • 11-3, # Page 2 Edwards, Ariel Waldner, Tori 2 Edwards, Ariel Ucas, Maggie 2 Taylor, Dara 3 Lucas, Maggie 2 Taylor, Dara 3 Lucas, Maggie 3 Hitchell, Kaliyah 4 Whitted, Peyton 4 DeGraaf, Jenny Team Totals FG % 1st Half: 7-21 33.3	14 * * * * * * * * * *	Jan. 9, 	2014 FT-FTA 1-1 6-7 0-0 4-5 10-10 2-5 1-2 0-0 5-5 0-0 29-35 0% Gar	* Cha Rebounds Off Def To 2 4 2 9 2 4 0 1 0 2 1 1 0 0 0 0 1 1 0 0 0 0 1 1 0 0 0 0 1 1 0 0 1 1 0 0 1 1 0 0 0 0 1 2 9 3 4 3 9 3 4 3	t PF 5 3 1 1 4 1 1 1 2 3 2 0 0 0 3 2 0 4 0 0 3 2 2 18 50.0%	TP 4 3 (2) 20 3 2 (2) 17 4 6 1 1 (2) 9 (2) 0 1	n, ll	Blk 9 0 0 0 0 0 0 0 0	0 0 2 1 0 0 0 0 0 0 0 0 0 0 0 0 0 0 0 0	23 37 18 36 34 15 5 7 24 1 200 adball
Game # Penn State 82 • 11-3, # Penn State 82 • 11-3, # Page: Cast, Talia Sedwards, Ariel Valdner, Tori Sedwards, Ariel Valdner, Tori Sedwards, Ariel Valdner, Tori Sedwards, Ariel Valdner, Tori Sedwards, Alex Sedwards, Alex Sedwards, Jana, Jana	14 * * 2-0 FG 7 7 7 7 7 7 7 7	Jan. 9, 	2014 FT-FTA 1-1 6-7 0-0 4-5 10-10 2-5 10-2 0-0 5-5 0-0 29-35 0% Gam 5% Gam	* Cha Rebounds Off Def To 2 4 2 9 2 4 0 1 0 2 1 1 0 0 0 0 1 1 0 0 0 0 1 1 0 0 0 0 1 1 0 0 1 1 0 0 1 1 0 0 0 0 1 2 9 3 4 3 9 3 4 3	t PF 5 3 1 1 4 1 2 3 2 3 2 3 0 0 3 2 3 0 0 4 0 0 3 2 18 50.0%	TP 4 3 (2) 20 3 2 (2) 17 4 6 1 1 (2) 9 (2) 0 1	n, ll	Bik 9 0 0 0 0 0 0 0 0	0 0 2 1 0 0 0 0 0 0 0 0 0 0 0 0 0 0 0 0	23 37 18 36 34 15 5 7 24 1 200
Game # Penn State 82 • 11-3, ## Player 55 East, Talia 28 Edwards, Ariel 44 Waldner, Tori 20 Taylor, Dara 31 Lucas, Maggie 20 Taylor, Candice 14 Harris, Alex 15 Mitchell, Kaliyah 25 Whitted, Peyton 31 DeGraaf, Jenny Team Totals FG % 1st Half: 2-1 34.00 FG % 1st Half: 25-3 40.00 FT % 1st Half: 15-18 83.3	14 * 2-0 FG f 1 f 7 c 1 g 6 g 5 2 0 0 2 0 0 2 4 % 2nd hal % 2nd hal	$\begin{array}{c c} \text{Jan. 9,} \\ \hline \text{Jan. 6,} \\ \hline \text{FFGA} & \text{FG-FG} \\ \hline \text{FI} & 0 \\ 12 & 0 \\ 12 & 0 \\ 11 & 1 \\ 22 & 0 \\ 11 & 1 \\ 22 & 0 \\ 11 & 1 \\ 22 & 0 \\ 11 & 1 \\ 22 & 0 \\ 11 & 0 \\ 12 \\ 20 \\ 11 \\ 12 \\ 20 \\ 11 \\ 11 \\ $	2014 FT-FTA 1-1 6-7 0-0 4-5 10-10 2-5 10-2 0-0 5-5 0-0 29-35 0% Gam 5% Gam	Rebounds Off Def To 2 4 6 2 9 11 2 2 4 0 1 1 2 2 4 0 2 2 1 1 2 0 2 2 1 9 12 2 4 6 0 2 3 1 9 12 1 2 2 4 0 2 3 1 9 12 1 9 12 1 2 3 1 9 12 1 9 1 1 9 12 1 9 12 1 9 12 1 9 12 1 9 12 1 9 12 1 9 11 1 9 12 1 9	t PF 5 3 1 1 4 1 2 3 2 3 2 3 0 0 3 2 3 0 0 4 0 0 3 2 18 50.0%	TP 4 3 (2) 20 3 2 (2) 17 4 6 1 1 (2) 9 (2) 0 1	n, ll	Bik 9 0 0 0 0 0 0 0 0	0 0 2 1 0 0 0 0 0 0 0 0 0 0 0 0 0 0 0 0	23 37 18 36 34 15 5 7 24 1 200 adball bounds
Game # Penn State 82 • 11-3, ## Player 55 56 58 260/ards, Ariel 44 Valdner, Tori 22 12 27 2 2 2 14 Valdner, Tori 22 14 2 14 15 16 16 10 10 11 14 12 13 14 14 15 15 16 16 16 14 13 14 14 15 16 16 16 17 18 18 19 10 <td>14 * </td> <td>Jan. 9, trad 3-Ptr FGA FG-FGF -3 0-0 -1 0-</td> <td>2014 1-1 6-7 0-0 4-5 10-10 2-5 10-10 2-5 0-0 5-5 0-0 29-35 0% Garr 5% Garr 4% Garr</td> <td>* Char Rebounds Off Def To 2 4 2 9 1 2 0 1 0 2 1 1 0 3 1 1 0 0 0 3 1 1 0 0 0 3 1 1 0 0 0 3 4 6 9 3 4 6 9 3 4 6 9 3 4 6 6 5 7 3 6 2 8 6 6 7 7 8 6 7 7 8 6 7 7 8 8</td> <td>t PF 5 3 1 1 4 1 2 3 0 0 3 2 0 4 2 3 0 0 3 2 1 8 50.0% 8.5% 82.9% t PF</td> <td>TP 4 3 (20) 2 20 (2) 2 2 (2) 2 (</td> <td>A TO 0 4 3 4 0 1 1 1 0 4 1 1 0 1 0 1 0 1 0 1 0 2 7 A TO</td> <td>Blk 9 0 0 0 0 0 0 0 0 0 0 0 0 0 0 0 0 0 0 0</td> <td>0 0 2 1 0 0 0 0 3 2 0 0 0 0 0 0 0 0 0 0 0 0 0 0</td> <td>23 37 18 36 34 15 5 7 24 1 200 adball iounds 2,2 Min</td>	14 * 	Jan. 9, trad 3-Ptr FGA FG-FGF -3 0-0 -1 0-	2014 1-1 6-7 0-0 4-5 10-10 2-5 10-10 2-5 0-0 5-5 0-0 29-35 0% Garr 5% Garr 4% Garr	* Char Rebounds Off Def To 2 4 2 9 1 2 0 1 0 2 1 1 0 3 1 1 0 0 0 3 1 1 0 0 0 3 1 1 0 0 0 3 4 6 9 3 4 6 9 3 4 6 9 3 4 6 6 5 7 3 6 2 8 6 6 7 7 8 6 7 7 8 6 7 7 8 8	t PF 5 3 1 1 4 1 2 3 0 0 3 2 0 4 2 3 0 0 3 2 1 8 50.0% 8.5% 82.9% t PF	TP 4 3 (20) 2 20 (2) 2 2 (2) 2 (A TO 0 4 3 4 0 1 1 1 0 4 1 1 0 1 0 1 0 1 0 1 0 2 7 A TO	Blk 9 0 0 0 0 0 0 0 0 0 0 0 0 0 0 0 0 0 0 0	0 0 2 1 0 0 0 0 3 2 0 0 0 0 0 0 0 0 0 0 0 0 0 0	23 37 18 36 34 15 5 7 24 1 200 adball iounds 2,2 Min
Game # Penn State 82 • 11-3, ## Dis East, Talia 2a Edwards, Ariel 44 Waldner, Tori 2a Edwards, Ariel 44 Waldner, Tori 2a Taylor, Dara 33 Lucas, Maggie 01 Agee, Candice 11 Parits, Alex 15 Mitchell, Kaliyah 25 Whitted, Peyton 14 DeGraaf, Jenny Team Totals FG % 1st Half: 15-18 S0.31 Illinois 76 • 5-8, 0-2 ## Player 34 34 Tager	14 * * *	Jan. 9, $r_{FGA} = -r_{FGA} = -$	2014	* Cha Off Def To 2 4 2 9 1 2 2 4 2 9 1 2 0 1 0 2 1 1 0 0 0 0 1 9 1 1 0 0 1 1 0 0 1 2 9 3 4 1 0 0 1 1 0 0 1 2 9 33 1 2 1 2 1 2 1 2 1 2 1 2 1 2 1 2 1 2 1 2	t PF 5 3 1 1 4 1 4 1 2 3 2 3 0 0 4 0 0 3 2 18 50.0% 88.5% 82.9% t PF 5 5	TP A 3 0 2 0 17 4 6 1 1 0 9 0 82 9	A TO A TO	Bik 9 0 0 0 0 0 0 0 0 0 0	0 0 2 1 0 0 0 0 0 0 0 0 0 0 0 0 0 0 0 0	23 37 18 36 34 15 5 7 24 1 200 adball iounds 2,2
Game # Penn State 82 • 11-3, ## D5 East, Talia 28 Edwards, Ariel 44 Waldner, Tori 22 Taylor, Dara 33 Lucas, Maggie 21 Taylor, Dara 33 Lucas, Maggie 21 Harris, Alex 25 Whitted, Peyton 10 DeGraaf, Jenny Team Totals FG % 1st Half: 7-21 33.3 3FG % 1st Half: 15-18 83.3 Illinois 76 • 7-8, 0-2 ## ## Diayer 34 Grant, Jacqui 35 Garat, Jacqui 36 Grant, Jacqui 36 Grant, Jacqui 37 Grant, Jacqui	14 * 2-0 FG FG FG FG FG FG FG F	Jan. 9, $\frac{1}{12}$ - $\frac{1}{12}$ $\frac{1}{12}$ $\frac{1}{12}$ $\frac{1}{12}$ $\frac{1}{12}$ $\frac{1}{12}$ $\frac{1}{12}$	2014 1-1 6-7 0-0 4-5 10-10 2-5 1-2 0-0 29-35 0% Gar 5% Gar	* Cha Rebounds Off Def To 2 4 2 9 1 1 0 2 1 1 0 2 1 1 0 2 1 1 0 3 1 9 3 3 Pe: 24-48 5-13 Rebounds Off Def To 1 5 0 5 0 5 0 5 0 5	t PF 5 3 1 1 4 1 2 3 2 3 2 3 3 2 3 2 3 2 3 2 3 2	TP J 3 (1) 2 (2) 2 (2) 2 (1) 4 (1) 6 (2) 1 (1) 0 (2) 1 (1) 0 (2) 1 (1) 0 (2) 1 (1) 0 (2) 1 (1) 1 (1) 1 (1) 1 (1) 1 (1) 1 (1) 1 (1) 1 (1) 1 (1) 1 (1) 1 (1) 1 (1) 1 (1) 1 (1) 1 (1) 1 (1) 1 (1) 1 (1)	A TO 0 4 3 4 0 1 1 1 0 4 4 11 1 1 0 0 0 1 1 1 0 0 0 2 7 4 TO 0 4 4 3 4 1 1 1 0 0 0 1 1 1 0 0 0 2 7 1 1 0 0 0 2 1 1 1 1 0 0 0 0 0 1 1 1 0 0 0 0	Bik 9 0 0 0 0 0 0 0 0 0 0 0 0 0	0 0 2 1 0 0 0 0 0 0 0 0 0 0 0 0 0 0 0 0	23 37 18 36 34 15 5 7 24 1 200 adball bounds 2,2 Min 28 39 20
Game # Penn State 82 • 11-3, ## D5 East, Talia 23 Edwards, Ariel 44 Waldner, Tori 23 Edwards, Ariel 44 Waldner, Tori 23 Edwards, Ariel 44 Waldner, Tori 20 Taylor, Dara 33 Lucas, Maggie 01 Agee, Candice 14 Harris, Alex 15 Mitchell, Kaliyah 25 Whitted, Peyton 10 DeGraaf, Jenny Team Totals FG % 1st Half: 7-21 33.3 3FG % 1st Half: 2-5 40.0 FT % 1st Half: 15-18 83.3 Illinois 76 • 7-8, 0-2 2 ## Player 34 Grant, Jacqui 12 Moore, Amber 35 Oden, Nia 22 Crawford, Ivory 33 Smith, Alexis	14 * 2-0 FG FG f 7 c 1 f 7 c 1 f 7 c 1 f 7 c 2 2 2 2 2 2 2 2 2	Lan. 9, $\frac{1}{12}$ - $\frac{1}{12}$ $\frac{1}{12}$ $\frac{1}{12}$ $\frac{1}{12}$ $\frac{1}{12}$ $\frac{1}{12}$ $\frac{1}{12}$	2014 1-1 6-7 0-0 4-5 10-10 2-5 0-0 5-5 0-0 29-35 0% Garr 5% Garr 5% Garr 5% Garr 5% Garr 22-4 2-4 2-4 2-4 2-4 2-4 2-1 7-10 1-1 1-2 0% Garr 1-2 1-2 1-2 1-2 1-2 1-2 1-2 1-2	* Chas Off Def To 2 4 2 9 2 4 2 9 1 1 0 2 1 1 0 2 1 1 0 2 1 2 9 3 9 3 Pe: 24-48 5-13 Pe: 24-35 5 Pe: 24-35 5 Off Def To 5 0 5 0 5 0 5 0 5 0 2 1 5 0 5 0 0 1 5 0 2 1 0 1 2 1 5 0 2 1 0	t PF 5 3 4 1 2 3 2 3 2 3 2 3 2 3 2 3 2 3 2 3	TP J 20 3 21 2 20 3 2 4 1 1 0 1 1 1 0 1 1 1 0 1 1 1 <td>A TO A TO</td> <td>Bik 9 0 0 0 0 0 0 0 0 0 0 0 0 0 0 0 0 0 0 0</td> <td>0 0 2 1 0 0 0 0 0 0 0 0 0 0 0 0 0 0 0 0</td> <td>23 37 18 36 34 15 5 7 24 1 200 adball oounds 2,2 Min 28 39 20 34 35</td>	A TO A TO	Bik 9 0 0 0 0 0 0 0 0 0 0 0 0 0 0 0 0 0 0 0	0 0 2 1 0 0 0 0 0 0 0 0 0 0 0 0 0 0 0 0	23 37 18 36 34 15 5 7 24 1 200 adball oounds 2,2 Min 28 39 20 34 35
Game # Penn State 82 • 11-3, ## Player 55 East, Talia 28 Edwards, Ariel 44 Waldner, Tori 29 Taylor, Dara 31 Lucas, Maggie 32 Taylor, Dara 33 Lucas, Maggie 34 Ge. Candice 15<	14 * * *	Jan. 9, $F_{FGA} = 3 - Prr$ $F_{FGA} = 6 - FGF$ $F_{FGA} = 6 - FGF$ $F_{FGA} = 7 - 6 - 0 - 0$ $F_{FGA} = 0 - 0$ $F_{FGA} = 0 - 0$ $F_{FGA} = 5 - 13$ $F_{FGA}	2014 1-1 6-7 0-0 4-5 10-10 2-5 10-10 2-5 10-0 5-5 0-0 29-35 0% Gar 4% Gar 4% Gar 1-1 0-0 1-2 0-0 2-9-35 0-0 2-4 2-4 2-4 2-4 0-1 1-1 0-1 0-1 1-1 0-0 1-1 0-2 1-2 0-0 1-2 1-2 0-0 1-2 1-2 0-0 1-2 1-2 0-0 1-2 1-2 0-0 1-2 1-2 0-0 1-2 1-2 1-2 0-0 1-2 1-2 1-2 1-2 1-2 1-2 1-2 1-2	* Char Rebounds Off Def To 2 4 2 9 2 4 2 9 1 2 0 1 0 2 1 1 0 0 0 0 0 0 0 0 1 1 0 0 0 0 0 0 9 33 4 6 9 3 4 6 0 0 0 0 0 0 0 0 0 0 0 5 0 0 0 0 0 0 0 0 0 0 0 0	t PF 5 3 1 1 1 1 1 1 2 3 0 0 3 2 2 18 5 5 5 3 0 4 0 4 0 4 0 4 0 4 0 4 0 4 0 4	TP J 3 0 200 2 2 2 2 217 4 2 4 2 24 0 1 1 1 1 0 0 0 0 0 1 </td <td>A TO A TO D 4 3 4 4 0 1 1 0 1 0 1 0 1 0 1 0 1 0 1 0</td> <td>Bik 9 0 0 0 0 0 0 0 0 0 0 0 0 0 0 0 0 0</td> <td>0 0 2 1 0 0 0 0 0 0 0 0 0 0 0 0 0 0 0 0</td> <td>23 37 18 36 34 15 5 7 24 1 200 adball ounds 2,2 Min 28 39 20 34</td>	A TO A TO D 4 3 4 4 0 1 1 0 1 0 1 0 1 0 1 0 1 0 1 0	Bik 9 0 0 0 0 0 0 0 0 0 0 0 0 0 0 0 0 0	0 0 2 1 0 0 0 0 0 0 0 0 0 0 0 0 0 0 0 0	23 37 18 36 34 15 5 7 24 1 200 adball ounds 2,2 Min 28 39 20 34
Game # Penn State 82 • 11-3, *** Dis Est, Talia 23 Edwards, Ariel 44 Waldner, Tori 25 Taylor, Dara 33 Lucas, Maggie 20 Taylor, Dara 33 Lucas, Maggie 10 Agee, Candice 11 Harris, Alex 15 Mitchell, Kaliyah 25 Whitted, Peyton 11 DeGraaf, Jenny Team Totals FK % 1st Half: 7-21 33.3 JEG % 1st Half: 2-55 40.00 JBeG 7adf, Jacqui 22 41 Grant, Jacqui 24 Moore, Amber 25 Oden, Nia 22 Crawford, Ivory 23 Smith, Alexis 20 Harwell, Sarah 20 Flaverid, Isarah 20 Flaverid, Isarah	14 * *	Jan. 9, r_{FGA} r_{G-FGf} r_{FGA} r_{G-FGf} r_{FGA} r_{G-FGf} r_{FGA} r_{G-FGf} r_{I2} 0-0 r_{I1} 0-0	2014 1-1 6-7 0-0 4-5 10-10 2-5 10-10 2-5 0-0 29-35 0% Garr 4% Garr 4% Garr 4% Garr 2-4 0-1 1-1 0-0 1-1 0-0 0-0 0-0 0-0	* Char Rebounds Off Def To 2 4 6 2 9 1 2 0 0 2 2 1 1 2 2 0 0 2 2 1 1 2 3 9 34 44 9 9 34 44 9 9 34 44 9 1 1 5 0 0 0 0 0 0 0 0 0 0 0 0 0 0 5 0 0 0 0 0 2 1 0 0 0 0 0 0 2 1 0 0 0 0 0 0 0	t PF 5 3 1 1 1 2 2 3 2 3 2 3 2 3 3 2 2 3 3 2 3 4 1 1 1 1 1 1 1 1 1 1 1 1 1 1 1	TP J 3 C 20 2 2 C 17 4 2 C 1 C 2 C 9 C 0 C 9 C 2 C 2 C 2 C 2 C 2 C 2 C 2 C 2 C 2 C 2 C 2 C 2 C 2 C 2 C 2 C 2 C	A TO 0 4 1 1 0 4 1 1 0 4 1 1 0 4 1 1 0 0 0 4 0 1 0 4 1 1 0 0 0 4 0 1 0 1 0 1 0 1 0 1 0 1 0 1 0 1	Bik 9 0 0 0 0 0 0 0 0 0 0 0 0 0 0 0 0 0 0 0	0 0 2 1 0 0 0 0 0 0 0 0 0 0 0 0 0 0 0 0	23 37 18 36 34 15 5 7 24 1 200 adball ounds 2,2 Min 28 39 20 34 35 21 8 3
Game # Penn State 82 • 11-3, ** Player 55 East, Talia 28 Edwards, Ariel 44 Waldner, Tori 20 Taylor, Dara 31 Lucas, Maggie 20 Taylor, Dara 33 Lucas, Maggie 21 Taylor, Dara 33 Lucas, Maggie 21 Taylor, Dara 33 Lucas, Maggie 21 Taylor, Candice 14 DeGraaf, Jenny Team Totals FG % 1st Half: 7-21 33.3 Totals FG % 1st Half: 15-18 83.3 Illinois 76 • 7-8, 0-2 ## Moore, Amber 35 Oden, Nia 22 Crawford, Ivory 23 Smith, Alexis 33 Burden, Nia 22 Crawford, Jacqui 33 33 23 Smith, Alexis 34 Piper, McKenzie 20 Gleason, Taylor 33 Tuckr, Taylor </td <td>14 * 2-0 FG FG FG FG FG FG FG C 2 2 2 2 2 2 2 2 2</td> <td>Jan. 9, $\frac{1}{100}$ $\frac{3}{100}$ $\frac{1}{100}$ $\frac{1}{1000}$ $\frac{1}{100}$ $\frac{1}{1$</td> <td>2014 1-1 6-7 0-0 4-5 10-10 2-5 10-2 0-0 5-5 0-0 0% 6arr 5% 6arr 4% 6arr 4% 6arr 10-10 2-5 0-0 0% 6arr 5% 0-0 10-10 2-5 0-0 1-2 0-0 1-2 0-0 0% 6arr 5% 6arr 1-2 0% 6 1-2 0% 6 1-2 0% 6 1-2 0% 6 1-2 0% 6 1-2 0% 6 1-2 0% 6 1-2 0% 6 1-2 0% 6 1-2 0% 6 1-2 0% 6 1-2 0% 6 1-2 0% 6 1-2 0% 6 1-2 0% 6 1-2 0% 6 1-2 0% 6 1-2 1-2 0% 6 1-2 1-2 0% 1-2 1-2 0% 6 1-2 1-2 1-2 0% 6 1-2 1-2 1-2 0% 6 1-2 1-2 1-2 1-2 1-2 1-2 1-2 1-2</td> <td>* Chas Off Def To 2 9 2 9 3 2 0 1 2 2 0 1 2 2 0 1 0 2 1 1 0 3 9 3 4 6 0 2 1 1 2 1 9 3 4 6 9 3 4 6 9 3 4 6 9 3 4 6 9 3 1 5 0 5 0 2 1 5 0 2 1 5 0 2 1 5 0 2</td> <td>t PF 5 3 1 1 2 3 2 3 2 3 2 3 2 3 2 3 2 3 2 3</td> <td>TP J 20 2 2 2 17 4 0 2 1 0 0 2 0 2 1 0 0 2 0 2 0 2 0 2 1 0 2 2 0 2 2 2</td> <td>A TO 0 4 3 4 0 1 1 1 0 0 1 1 0 0 0 4 1 1 0 0 0 0 0 4 0 1 1 1 0 0 0 0 0 0 0 0 0 0 0 0</td> <td>Bik 9 0 0 0 0 0 0 0 0 0 0 0 0 0 0 0 0 0 0 0</td> <td>0 0 2 1 0 0 0 0 0 0 0 0 0 0 0 0 0 0 0 0</td> <td>23 37 18 36 34 15 5 7 24 1 200 adball bounds 2,2 Min 28 39 20 34 35 21 8</td>	14 * 2-0 FG FG FG FG FG FG FG C 2 2 2 2 2 2 2 2 2	Jan. 9, $\frac{1}{100}$ $\frac{3}{100}$ $\frac{1}{100}$ $\frac{1}{1000}$ $\frac{1}{100}$ $\frac{1}{1$	2014 1-1 6-7 0-0 4-5 10-10 2-5 10-2 0-0 5-5 0-0 0% 6arr 5% 6arr 4% 6arr 4% 6arr 10-10 2-5 0-0 0% 6arr 5% 0-0 10-10 2-5 0-0 1-2 0-0 1-2 0-0 0% 6arr 5% 6arr 1-2 0% 6 1-2 0% 6 1-2 0% 6 1-2 0% 6 1-2 0% 6 1-2 0% 6 1-2 0% 6 1-2 0% 6 1-2 0% 6 1-2 0% 6 1-2 0% 6 1-2 0% 6 1-2 0% 6 1-2 0% 6 1-2 0% 6 1-2 0% 6 1-2 0% 6 1-2 1-2 0% 6 1-2 1-2 0% 1-2 1-2 0% 6 1-2 1-2 1-2 0% 6 1-2 1-2 1-2 0% 6 1-2 1-2 1-2 1-2 1-2 1-2 1-2 1-2	* Chas Off Def To 2 9 2 9 3 2 0 1 2 2 0 1 2 2 0 1 0 2 1 1 0 3 9 3 4 6 0 2 1 1 2 1 9 3 4 6 9 3 4 6 9 3 4 6 9 3 4 6 9 3 1 5 0 5 0 2 1 5 0 2 1 5 0 2 1 5 0 2	t PF 5 3 1 1 2 3 2 3 2 3 2 3 2 3 2 3 2 3 2 3	TP J 20 2 2 2 17 4 0 2 1 0 0 2 0 2 1 0 0 2 0 2 0 2 0 2 1 0 2 2 0 2 2 2	A TO 0 4 3 4 0 1 1 1 0 0 1 1 0 0 0 4 1 1 0 0 0 0 0 4 0 1 1 1 0 0 0 0 0 0 0 0 0 0 0 0	Bik 9 0 0 0 0 0 0 0 0 0 0 0 0 0 0 0 0 0 0 0	0 0 2 1 0 0 0 0 0 0 0 0 0 0 0 0 0 0 0 0	23 37 18 36 34 15 5 7 24 1 200 adball bounds 2,2 Min 28 39 20 34 35 21 8
Game # Penn State 82 • 11-3, ## Player 15 15 15 15 15 15 15 15 15 15 15 15 15 16 17 18 19 11 11 12 12 12 14 14 15 11 12 12 14 15 15 16 16 17 17 18 17 18 18 19 19 10 11 12 13 14 14 14 14 </td <td>14 * * *</td> <td>$\begin{array}{c ccccc} \text{Jan. 9,} \\ \text{Jan. 9,} \\ \text{Jan. 9,} \\ \text{Jan. 10,} \\ \text{Jan. 11,} \\ \text{Jan. 10,} \\ \text{Jan. 11,} \\ \\text{Jan. 11,} \\ \\text{Jan. 11,} \\ \J$</td> <td>2014</td> <td>* Char Rebounds Off Def To 2 4 6 2 9 1 1 2 2 0 0 2 2 1 1 2 2 0 0 2 2 1 1 2 2 0</td> <td>t PF 5 3 1 4 1 2 3 2 3 2 3 2 3 2 3 2 3 2 3 2 3 2 3 2 3</td> <td>TP J 3 0 20 2 20 2 20 2 17 4 0 2 0 0 0 0 0 0 0 0 15 0 3 0 12 2 12 2 0 2 0 2 0 2 0 2</td> <td>A TO 0 4 10 0 4 11 0 4 11 0 4 11 0 4 11 1 10 0 4 1 11 0 0 0 27 3 4 0 2 27 3 4 0 2 27 3 4 0 2 0 0 2 0 0 2 0 0 2 0 0 1 0 2 0 0 0 0</td> <td>Bik 0 0 0 0 0 0 0 0 0 0 0 0 0 0 0 0 0 0 0</td> <td>0 0 2 1 0 0 0 0 0 0 0 0 0 0 0 0 0 0 0 0</td> <td>23 37 36 34 15 57 24 1 15 24 1 200 adball 20 34 35 21 8 39 33 5 21 8 39 3</td>	14 * * *	$\begin{array}{c ccccc} \text{Jan. 9,} \\ \text{Jan. 9,} \\ \text{Jan. 9,} \\ \text{Jan. 10,} \\ \text{Jan. 11,} \\ \text{Jan. 10,} \\ \text{Jan. 11,} \\ \\text{Jan. 11,} \\ \\text{Jan. 11,} \\ \J$	2014	* Char Rebounds Off Def To 2 4 6 2 9 1 1 2 2 0 0 2 2 1 1 2 2 0 0 2 2 1 1 2 2 0	t PF 5 3 1 4 1 2 3 2 3 2 3 2 3 2 3 2 3 2 3 2 3 2 3 2 3	TP J 3 0 20 2 20 2 20 2 17 4 0 2 0 0 0 0 0 0 0 0 15 0 3 0 12 2 12 2 0 2 0 2 0 2 0 2	A TO 0 4 10 0 4 11 0 4 11 0 4 11 0 4 11 1 10 0 4 1 11 0 0 0 27 3 4 0 2 27 3 4 0 2 27 3 4 0 2 0 0 2 0 0 2 0 0 2 0 0 1 0 2 0 0 0 0	Bik 0 0 0 0 0 0 0 0 0 0 0 0 0 0 0 0 0 0 0	0 0 2 1 0 0 0 0 0 0 0 0 0 0 0 0 0 0 0 0	23 37 36 34 15 57 24 1 15 24 1 200 adball 20 34 35 21 8 39 33 5 21 8 39 3
Game # Penn State 82 • 11-3, ## Player 15 15 15 15 15 15 15 15 15 15 15 16 17 18 19 11 11 12 12 12 12 14 14 14 15 11 12 12 14 15 16 16 16 17 18 18 18 18 18 19 19 10 10 11 12 13 14 14	14 * 2-0 FG FG FG FG FG FG FG S S C C C C C C C C	Lan. 9, r_{FGA} r_{G-FGA} r_{G-FGA} r_{FGA} r_{G-FGA} r_{FGA} r_{G-FGA} r_{G-FGA} r_{G-FGA} r_{I} 0-0 r_{I}	2014 1-1 1-7 1-7 1-7 1-7 1-7 1-7 1-7	* Char Rebounds Off Def To 2 4 6 2 9 1 2 2 0 1 1 2 2 0 1 1 2 2 0 0 2 2 1 0 0 0 0 0 0 0 0 0 0 0 0 0 0 0 0 9 3 4 1 0 0 0 0 0 0 0 0 0 0 0 0 0 0	t PF 3 1 4 1 2 3 4 1 2 3 4 1 1 1 2 3 3 2 2 1 5 5 5 5 3 4 4 1 1 1 1 1 2 3 3 2 2 3 3 2 2 1 5 5 5 5 5 5 3 4 4 1 1 1 1 1 2 3 3 2 2 3 3 2 2 1 8 5 5 5 5 5 5 5 5 5 5 5 5 5	TP J 3 0 20 2 17 2 0 2 0 2 0 0 0 0 82 9 0 0 12 6 3 0 2 2 0 2 0 2 0 2 0 2	A TO 0 4 10 0 4 11 0 4 11 0 4 11 0 4 11 1 10 0 4 1 11 0 0 0 27 3 4 0 2 27 3 4 0 2 27 3 4 0 2 0 0 2 0 0 2 0 0 2 0 0 1 0 2 0 0 0 0	Bik 0 0 0 0 0 0 0 0 0 0 0 0 0 0 0 0 0 0 0	0 0 2 1 0 0 0 0 0 0 0 0 0 0 0 0 0	23 37 36 34 15 57 24 1 200 adball 200 34 35 21 8 39 93 32 200 34 33 52 21 8 39 93 32 200 34 32 52 21 22 35 32 35 35 35 35 35 35 35 35 35 35 35 35 35
Game # Penn State 82 • 11-3, ## Player 55 East, Talia 36 Edwards, Ariel 44 Waldner, Tori 32 Taylor, Dara 33 Lucas, Maggie 10 Agee, Candice 11 Harris, Alex 15 Mitchell, Kaliyah 16 Witted, Peyton 17 DeGraaf, Jenny Team Totals F6 % 1st Half: 2-5 40.0 F1 % 1st Half: 15-18 83.3 Ulinois 76 • 7-8, 0-2 ## # Grant, Jacqui 24 Moore, Amber 12 Moore, Amber 12 Oden, Nia 20 Crawford, Ivory 23 Smith, Alexis 10 Piper, McKenzie 12 Gleason, Taylor 14 Livingston, Sarah Team Totals F6 % 1st Half: 13-31 41.9	14 * 2-0 FG f 7 c 1 g 5 c 1 g 5 c 1 g 5 c 24 24 % 2nd hal * G 4 g 4 c 1 g 5 c 1 g 5 c 1 g 5 c 1 g 5 c 1 g 5 c 1 g 5 c 1 c 1 g 5 c 1 c 1 g 5 c 1 c 1 c 1 c 1 g 5 c 1 c 1	Jan. 9, 3 -Ptr -63 -73 -12 -12 -11 -22 -11 -22 -11 -20 -11 -20 -11 -20 -11 -20 -10 -10 -11 -20 -10 -10 -20 -11 -21 -11 -21 -12 -12 -12 -12 -12 -11 -21 -11 -21 -11 -21 -11 -20 -11 -10 -10 -10 -10 -10	2014 1-1 6-7 0-0 4-5 10-10 2-5 10-2 0-0 29-35 0% Garr 2-4 0-1 7-10 1-1 7-10 1-1 7-10 1-1 7-10 1-1 0-0 0-0 0-0 0-0 0-0 0-0	* Chas Rebounds Off Def To 2 4 0 2 9 1 2 2 0 0 2 2 1 0 0 2 2 1 0 0 2 3 1 1 0 0 0 0 0 0 1 1 2 3 9 10 1 1 2 3 9 10 1 1 2 3 9 10 1 1 2 3 9 10 1 1 2 3 1 9 10 0 0 1 0 1 0 1 0 1 0 1 0 1 0 1 0 1 0 1 0 1 0 1 0 1 0 1 0 1 0 1 0 1 0	t PF 5 3 1 1 4 1 1 2 2 3 2 3 2 3 2 3 2 3 2 3 2 3 2	TP J 3 0 20 2 20 2 20 2 17 4 0 2 0 0 0 0 0 0 0 0 15 0 3 0 12 2 12 2 0 2 0 2 0 2 0 2	A TO 0 4 10 0 4 11 0 4 11 0 4 11 0 4 11 1 10 0 4 1 11 0 0 0 27 3 4 0 2 27 3 4 0 2 27 3 4 0 2 0 0 2 0 0 2 0 0 2 0 0 1 0 2 0 0 0 0	Bik 0 0 0 0 0 0 0 0 0 0 0 0 0 0 0 0 0 0 0	0 0 2 1 0 0 0 0 0 0 0 0 0 0 0 0 0 0 0 0	23 37 36 34 15 57 24 1 15 24 1 200 adball 20 34 35 21 8 39 3 35 21 8 39 3 35 20 34 35 20 34 35 20 35 35 35 35 35 35 35 35 35 35 35 35 35
Game # Penn State 82 • 11-3, ## Player 55 Edst, Talia 36 Edwards, Ariel 140 Waldner, Tori 32 Taylor, Dara 33 Lucas, Maggie 10 Agee, Candice 11 Harris, Alex 15 Mitchell, Kaliyah 15 Mitchell, Kaliyah 16 DeGraaf, Jenny Teals FG % Ist Haff: 7-21 76 % Ist Haff: 15-18 83.3 10 DeGraaf, Jenny Teals Totals FG % Ist Haff: 15-18 82.3 21 Moore, Amber 25 Ober, Nia 26 Crawford, Ivory 28 Smith, Alexis 90 Hartwell, Sarah 91 Piper, McKenzie 26 Gleason, Sarah 120 Taylor 94 Staylat 95 Staylat 95 Staylat 120 Staylat </td <td>14 * 2-0 FG FG FG FG FG FG FG F</td> <td>Jan. 9, 3-Ptr $F-GA$ $F-FA$ <td< td=""><td>2014 1-1 6-7 0-0 4-5 10-10 2-5 10-2 0-0 29-35 0% Garr 2-4 0-1 7-10 1-1 7-10 1-1 7-10 1-1 7-10 1-1 0-0 0-0 0-0 0-0 0-0 0-0</td><td>* Chas Rebounds Off Def To 2 4 0 2 9 1 2 9 2 0 1 1 2 2 0 0 2 2 1 1 2 3 0 0 1 1 2 3 9 16 0</td><td>t PF 5 3 1 1 1 2 3 0 0 2 0 4 1 1 1 2 3 0 0 2 0 4 0 0 0 0 4 0 0 0 0 4 0 0 0 0</td><td>TP J 3 0 20 2 20 2 20 2 17 4 0 2 0 0 0 0 0 0 0 0 15 0 3 0 12 2 12 2 0 2 0 2 0 2 0 2</td><td>A TO 0 4 10 0 4 11 0 4 11 0 4 11 0 4 11 1 10 0 4 1 11 0 0 0 27 3 4 0 2 27 3 4 0 2 27 3 4 0 2 0 0 2 0 0 2 0 0 2 0 0 1 0 2 0 0 0 0</td><td>Bik 0 0 0 0 0 0 0 0 0 0 0 0 0 0 0 0 0 0 0</td><td>0 0 2 1 0 0 0 0 0 0 0 0 0 0 0 0 0 0 0 0</td><td>23 37 36 36 34 15 5 7 24 1 200 adball wounds 39 20 34 35 21 8 8 39 3 20 34 35 20 20 40 35 20 34 35 20 34 35 20 34 35 34 30 34 30 34 30 34 30 34 30 34 30 34 30 34 30 34 30 34 30 30 30 30 30 30 30 30 30 30 30 30 30</td></td<></td>	14 * 2-0 FG FG FG FG FG FG FG F	Jan. 9, 3 -Ptr $F-GA$ $F-FA$ <td< td=""><td>2014 1-1 6-7 0-0 4-5 10-10 2-5 10-2 0-0 29-35 0% Garr 2-4 0-1 7-10 1-1 7-10 1-1 7-10 1-1 7-10 1-1 0-0 0-0 0-0 0-0 0-0 0-0</td><td>* Chas Rebounds Off Def To 2 4 0 2 9 1 2 9 2 0 1 1 2 2 0 0 2 2 1 1 2 3 0 0 1 1 2 3 9 16 0</td><td>t PF 5 3 1 1 1 2 3 0 0 2 0 4 1 1 1 2 3 0 0 2 0 4 0 0 0 0 4 0 0 0 0 4 0 0 0 0</td><td>TP J 3 0 20 2 20 2 20 2 17 4 0 2 0 0 0 0 0 0 0 0 15 0 3 0 12 2 12 2 0 2 0 2 0 2 0 2</td><td>A TO 0 4 10 0 4 11 0 4 11 0 4 11 0 4 11 1 10 0 4 1 11 0 0 0 27 3 4 0 2 27 3 4 0 2 27 3 4 0 2 0 0 2 0 0 2 0 0 2 0 0 1 0 2 0 0 0 0</td><td>Bik 0 0 0 0 0 0 0 0 0 0 0 0 0 0 0 0 0 0 0</td><td>0 0 2 1 0 0 0 0 0 0 0 0 0 0 0 0 0 0 0 0</td><td>23 37 36 36 34 15 5 7 24 1 200 adball wounds 39 20 34 35 21 8 8 39 3 20 34 35 20 20 40 35 20 34 35 20 34 35 20 34 35 34 30 34 30 34 30 34 30 34 30 34 30 34 30 34 30 34 30 34 30 30 30 30 30 30 30 30 30 30 30 30 30</td></td<>	2014 1-1 6-7 0-0 4-5 10-10 2-5 10-2 0-0 29-35 0% Garr 2-4 0-1 7-10 1-1 7-10 1-1 7-10 1-1 7-10 1-1 0-0 0-0 0-0 0-0 0-0 0-0	* Chas Rebounds Off Def To 2 4 0 2 9 1 2 9 2 0 1 1 2 2 0 0 2 2 1 1 2 3 0 0 1 1 2 3 9 16 0	t PF 5 3 1 1 1 2 3 0 0 2 0 4 1 1 1 2 3 0 0 2 0 4 0 0 0 0 4 0 0 0 0 4 0 0 0 0	TP J 3 0 20 2 20 2 20 2 17 4 0 2 0 0 0 0 0 0 0 0 15 0 3 0 12 2 12 2 0 2 0 2 0 2 0 2	A TO 0 4 10 0 4 11 0 4 11 0 4 11 0 4 11 1 10 0 4 1 11 0 0 0 27 3 4 0 2 27 3 4 0 2 27 3 4 0 2 0 0 2 0 0 2 0 0 2 0 0 1 0 2 0 0 0 0	Bik 0 0 0 0 0 0 0 0 0 0 0 0 0 0 0 0 0 0 0	0 0 2 1 0 0 0 0 0 0 0 0 0 0 0 0 0 0 0 0	23 37 36 36 34 15 5 7 24 1 200 adball wounds 39 20 34 35 21 8 8 39 3 20 34 35 20 20 40 35 20 34 35 20 34 35 20 34 35 34 30 34 30 34 30 34 30 34 30 34 30 34 30 34 30 34 30 34 30 30 30 30 30 30 30 30 30 30 30 30 30
Game # Penn State 82 • 11-3, *** Player 55 East, Talia 25 Edwards, Ariel 44 Waldner, Tori 25 Taylor, Dara 31 Lucas, Maggie 20 Taylor, Dara 31 Lucas, Maggie 21 Agee, Candice 11 Hatris, Alex 25 Mitchell, Kaliyah 25 Whitted, Peyton 31 DeGraaf, Jenny Team Totals FG % 1st Half: 7-21 33.3 36 % arat, Jacqui 36 Grant, Jacqui 37 Moore, Amber 30 Oden, Nia 22 Crawford, Jvory 33 Tuck, Taylor 34 Livingston, Sarah 25 Gleason, Taylor 34 Livingston, Sarah 25 Gleason, Taylor 34 Livingston, Sarah 26 Sarah 36 Sarah </td <td>14 * * *</td> <td>Jan. 9, tal 3-Ptr rGA rG-rG.rG.rG. -3 0-0 -1 0-0 -1 12 0-0 -1 0-0 -1 11 1-2 0-0 -3 0-0 -1 -1 0-0 -1 -3 0-0 -1 -4 4-11 -2 -7 1-1 0-0 -8 5-13 -6 -0 -0 -1 0-0 -48 5-13 2. -11 1-2 2. 1-1 -2 1-1 1-3 2. -12 1-2 2. 1-1 -2 1-1 0-0 -66 10-35 -4 -2 2 1-1 0-0 -5 0-0 -66 10-35 6. : : -1 0-0 -66 10-55 :<td>2014 1-1 6-7 0-0 4-5 10-10 2-5 10-2 0-0 29-35 0% Garr 2-4 0-1 7-10 1-1 7-10 1-1 7-10 1-1 7-10 1-1 0-0 0-0 0-0 0-0 0-0 0-0</td><td>* Chas Off Def To 2 4 6 2 9 1 2 2 0 0 2 2 1 0 0 2 2 1 0 0 2 2 1 1 0 0 2 2 1 1 2 2 0</td><td>t PF 5 3 1 1 1 1 1 1 1 1 2 3 0 0 0 4 1 1 2 3 0 0 0 0 0 0 0 0 0 0 0 0 0 0 0</td><td>TP J 3 0 2 0 1 2 4 0 7 2 1 0 2 0 1 0 2 0 1 0 2 0 1 0 2 0 1 2 2 0 2 0 2 0 2 0 2 0 2 0 2 0 0 0 0 0</td><td>A TO</td><td>Blk 0 0 0 0 0 0 0 0 0 0 0 0 0 0 0 0 0 0 0</td><td>0 0 2 1 0 0 0 0 0 0 0 0 0 0 0 0 0</td><td>23 37 18 36 34 15 5 7 24 1 200 adaball 200 Min 28 39 20 34 35 21 8 8 39 3 3 200 adaball 200</td></td>	14 * * *	Jan. 9, tal 3-Ptr rGA rG-rG.rG.rG. -3 0-0 -1 0-0 -1 12 0-0 -1 0-0 -1 11 1-2 0-0 -3 0-0 -1 -1 0-0 -1 -3 0-0 -1 -4 4-11 -2 -7 1-1 0-0 -8 5-13 -6 -0 -0 -1 0-0 -48 5-13 2. -11 1-2 2. 1-1 -2 1-1 1-3 2. -12 1-2 2. 1-1 -2 1-1 0-0 -66 10-35 -4 -2 2 1-1 0-0 -5 0-0 -66 10-35 6. : : -1 0-0 -66 10-55 : <td>2014 1-1 6-7 0-0 4-5 10-10 2-5 10-2 0-0 29-35 0% Garr 2-4 0-1 7-10 1-1 7-10 1-1 7-10 1-1 7-10 1-1 0-0 0-0 0-0 0-0 0-0 0-0</td> <td>* Chas Off Def To 2 4 6 2 9 1 2 2 0 0 2 2 1 0 0 2 2 1 0 0 2 2 1 1 0 0 2 2 1 1 2 2 0</td> <td>t PF 5 3 1 1 1 1 1 1 1 1 2 3 0 0 0 4 1 1 2 3 0 0 0 0 0 0 0 0 0 0 0 0 0 0 0</td> <td>TP J 3 0 2 0 1 2 4 0 7 2 1 0 2 0 1 0 2 0 1 0 2 0 1 0 2 0 1 2 2 0 2 0 2 0 2 0 2 0 2 0 2 0 0 0 0 0</td> <td>A TO</td> <td>Blk 0 0 0 0 0 0 0 0 0 0 0 0 0 0 0 0 0 0 0</td> <td>0 0 2 1 0 0 0 0 0 0 0 0 0 0 0 0 0</td> <td>23 37 18 36 34 15 5 7 24 1 200 adaball 200 Min 28 39 20 34 35 21 8 8 39 3 3 200 adaball 200</td>	2014 1-1 6-7 0-0 4-5 10-10 2-5 10-2 0-0 29-35 0% Garr 2-4 0-1 7-10 1-1 7-10 1-1 7-10 1-1 7-10 1-1 0-0 0-0 0-0 0-0 0-0 0-0	* Chas Off Def To 2 4 6 2 9 1 2 2 0 0 2 2 1 0 0 2 2 1 0 0 2 2 1 1 0 0 2 2 1 1 2 2 0	t PF 5 3 1 1 1 1 1 1 1 1 2 3 0 0 0 4 1 1 2 3 0 0 0 0 0 0 0 0 0 0 0 0 0 0 0	TP J 3 0 2 0 1 2 4 0 7 2 1 0 2 0 1 0 2 0 1 0 2 0 1 0 2 0 1 2 2 0 2 0 2 0 2 0 2 0 2 0 2 0 0 0 0 0	A TO	Blk 0 0 0 0 0 0 0 0 0 0 0 0 0 0 0 0 0 0 0	0 0 2 1 0 0 0 0 0 0 0 0 0 0 0 0 0	23 37 18 36 34 15 5 7 24 1 200 adaball 200 Min 28 39 20 34 35 21 8 8 39 3 3 200 adaball 200
Game # Penn State 82 • 11-3, ## Des East, Talia 2a Edwards, Ariel 44 Waldner, Tori 2a Taylor, Dara 3a Lucas, Maggie 2a Taylor, Dara 3b Mitchell, Kaliyah 25 Whitted, Peyton 41 DeGraaf, Jenny Team Totals FG % 1st Half: 7-21 33.3 Staff, Jacqui 2 26 Geason, Caylor 27 More, Amber 26 Geason, Taylor 22 Crawford, Ivory 23 Smith, Alexis 20 Plear, Astah 21 Plort, McKenzie 22 Geason, Taylor 23 Geason, Taylor	14 * *	Jan. 9, $rer FGA$ $rer GA$ $rer FGA$ <td>2014 1-1 6-7 0-0 4-5 10-10 2-5 10-2 0-0 29-35 0% Garr 2-4 0-1 7-10 1-1 7-10 1-1 7-10 1-1 7-10 1-1 0-0 0-0 0-0 0-0 0-0 0-0</td> <td>* Chas Rebounds Off Def To 2 4 0 2 9 1 2 9 2 0 1 1 2 2 0 0 2 2 1 1 2 3 0 0 1 1 2 3 9 16 0</td> <td>t PF 5 3 1 4 1 1 4 1 1 2 3 2 5 3 2 2 18 5 5 3 3 2 18 5 5 3 4 4 2 2 18 5 5 3 4 4 1 2 3 8 2 18 5 5 3 4 4 1 2 1 8 8.5% 8 8.5% 8 8.5% 5 3 4 4 1 4 0 8 8.5% 8 8.5% 8 8.5% 8 8.5% 8 8.5% 8 8.5% 8 8.5% 8 8.5</td> <td>TP J 3 () 2 () 2 () 1 () 24 () 0 () 82 9 15 () 0 () 82 9 25 2 12 2 2 () 2 () 2 () 2 () 2 () 2 () 2 () 2 () 2 () 2 () 2 () 2 () 2 () 2 () 2 () 2 () 2 () 2 () 3 () 3 () 3 () 2 () 2 () 2 () 2 () 3 () 4 () 5 () 6 () 7 () 12 3 ()<</td> <td>A TO 0 4 4 0 1 4 1 1 0 0 1 1 1 0 0 0 1 1 1 0 0 0 1 1 1 0 0 0 27 1 3 4 4 0 0 1 1 1 1 0 0 0 27 1 3 4 4 0 0 1 1 1 1 0 0 0 1 1 1 1 1 0 0 0 1 1 1 1</td> <td>Blk 0 0 0 0 0 0 0 0 0 0 0 0 0 0 0 0 0 0 0</td> <td>0 0 2 1 0 0 0 0 0 0 0 0 0 0 0 0 0</td> <td>23 37 36 36 34 15 5 7 24 1 200 adball wounds 39 20 34 35 21 8 8 39 3 20 34 35 20 20 40 35 20 34 35 20 34 35 20 34 35 34 30 30 30 30 30 30 30 30 30 30 30 30 30</td>	2014 1-1 6-7 0-0 4-5 10-10 2-5 10-2 0-0 29-35 0% Garr 2-4 0-1 7-10 1-1 7-10 1-1 7-10 1-1 7-10 1-1 0-0 0-0 0-0 0-0 0-0 0-0	* Chas Rebounds Off Def To 2 4 0 2 9 1 2 9 2 0 1 1 2 2 0 0 2 2 1 1 2 3 0 0 1 1 2 3 9 16 0	t PF 5 3 1 4 1 1 4 1 1 2 3 2 5 3 2 2 18 5 5 3 3 2 18 5 5 3 4 4 2 2 18 5 5 3 4 4 1 2 3 8 2 18 5 5 3 4 4 1 2 1 8 8.5% 8 8.5% 8 8.5% 5 3 4 4 1 4 0 8 8.5% 8 8.5% 8 8.5% 8 8.5% 8 8.5% 8 8.5% 8 8.5% 8 8.5	TP J 3 () 2 () 2 () 1 () 24 () 0 () 82 9 15 () 0 () 82 9 25 2 12 2 2 () 2 () 2 () 2 () 2 () 2 () 2 () 2 () 2 () 2 () 2 () 2 () 2 () 2 () 2 () 2 () 2 () 2 () 3 () 3 () 3 () 2 () 2 () 2 () 2 () 3 () 4 () 5 () 6 () 7 () 12 3 ()<	A TO 0 4 4 0 1 4 1 1 0 0 1 1 1 0 0 0 1 1 1 0 0 0 1 1 1 0 0 0 27 1 3 4 4 0 0 1 1 1 1 0 0 0 27 1 3 4 4 0 0 1 1 1 1 0 0 0 1 1 1 1 1 0 0 0 1 1 1 1	Blk 0 0 0 0 0 0 0 0 0 0 0 0 0 0 0 0 0 0 0	0 0 2 1 0 0 0 0 0 0 0 0 0 0 0 0 0	23 37 36 36 34 15 5 7 24 1 200 adball wounds 39 20 34 35 21 8 8 39 3 20 34 35 20 20 40 35 20 34 35 20 34 35 20 34 35 34 30 30 30 30 30 30 30 30 30 30 30 30 30
Game # Penn State 82 • 11-3, ## Dis East, Talia 22 Edwards, Ariel 44 Waldner, Tori 20 Taylor, Dara 33 Lucas, Maggie 03 Agee, Candice 11 Harris, Alex 15 Mitchell, Kaliyah 25 Wihtted, Peyton 41 DeGraaf, Jenny Team Totals FG % 1st Half: 7-21 33.3 SG % 1st Half: 25-6 83.3 Illinois 76 • 7-8, 0-2 24 ## Player 34 Grant, Jacqui 35 Oden, Nia 26 Crawford, Jvory 23 Smith, Alexis 24 Grant, Jacqui 25 Oden, Nia 26 Gleason, Taylor 21 Simith, Jacsin 22 Simith, Jacsin 23 Mitoson, Sarah 24 Grantif: 4-15 25 Sisthalf: 4-15 <td>14 * * *</td> <td>Jan. 9, btal 3-Ptr FGA FG-FGJ -3 0-0 12 0-0 12 0-0 12 0-0 12 0-0 11 1-2 14 4-11 -2 0-0 -3 0-0 -48 5-13 51 1-72 64 5-27 5tal 3-Ptr FCAS FG-FG-FG-FG-FG-FG-FG-FG-FG-FG-FG-FG-FG-F</td> <td>2014 1-1 6-7 0-0 4-5 10-10 2-5 10-2 0-0 29-35 0% Garr 2-4 0-1 7-10 1-1 7-10 1-1 7-10 1-1 7-10 1-1 0-0 0-0 0-0 0-0 0-0 0-0</td> <td>* Char Rebounds Off Def To 2 4 6 2 9 11 2 2 0 0 2 2 11 0 0 2 2 1 0 0 2 2 1 0 0 2 2 1 0 0 2 2 1 0 0 0 0 0 0 0 0 0 0 0 0 0 0 0 0 0 0 0 0 0 0 0 0 0 0 0 0 0 0 0 0 0 0 0 0 0 0 0 0 0 0 0 0 0 0 0 0 0 0</td> <td>t PF 5 3 1 4 1 1 2 3 2 3 2 2 3 2 2 3 2 2 3 2 2 4 4 1 2 3 3 3 0 0 4 1 1 2 3 3 0 0 0 3 2 2 18 5 3 4 4 2 2 1 0 0% 5 3 4 4 1 2 1 1 1 1 1 1 2 3 3 0 0 0 0 0 5 3 2 1 1 1 1 1 1 1 1 1 1 1 1 1 1 1</td> <td>TP J 3 0 2 0 2 0 1 0 24 0 0 0 9 0 0 0 3 0 2 0 0 0 2 0 2 0 2 0 2 0 2 0 2 0 2 0 2 0 2 0 2 0 2 0 2 0 2 0 0 0 7 1</td> <td>A TO A TO A TO A TO A TO A TO A TO A TO Chance 2nd Chance - 3 time</td> <td>Bik 9 0 0 0 0 0 0 0 0 0 0 0 0 0 0 0 0 0 0 0</td> <td>0 0 2 1 0 0 0 0 0 0 0 0 0 0 0 0 0</td> <td>23 37 37 36 36 34 15 5 7 24 1 200 adoball 200 adoball 20 33 35 21 8 39 32 20 34 5 7 24 1 200 adoball 200 33 5 20 33 5 20 33 4 20 33 4 5 5 7 24 1 20 20 33 4 20 34 34 20 34 20 34 20 34 20 34 20 20 34 20 34 20 34 20 34 20 34 20 34 20 34 20 34 20 34 20 34 20 34 20 34 20 34 32 20 34 32 20 34 32 32 32 32 32 33 33 33 33 33 33 33 32 33 32 32</td>	14 * * *	Jan. 9, btal 3-Ptr FGA FG-FGJ -3 0-0 12 0-0 12 0-0 12 0-0 12 0-0 11 1-2 14 4-11 -2 0-0 -3 0-0 -48 5-13 51 1-72 64 5-27 5tal 3-Ptr FCAS FG-FG-FG-FG-FG-FG-FG-FG-FG-FG-FG-FG-FG-F	2014 1-1 6-7 0-0 4-5 10-10 2-5 10-2 0-0 29-35 0% Garr 2-4 0-1 7-10 1-1 7-10 1-1 7-10 1-1 7-10 1-1 0-0 0-0 0-0 0-0 0-0 0-0	* Char Rebounds Off Def To 2 4 6 2 9 11 2 2 0 0 2 2 11 0 0 2 2 1 0 0 2 2 1 0 0 2 2 1 0 0 2 2 1 0 0 0 0 0 0 0 0 0 0 0 0 0 0 0 0 0 0 0 0 0 0 0 0 0 0 0 0 0 0 0 0 0 0 0 0 0 0 0 0 0 0 0 0 0 0 0 0 0 0	t PF 5 3 1 4 1 1 2 3 2 3 2 2 3 2 2 3 2 2 3 2 2 4 4 1 2 3 3 3 0 0 4 1 1 2 3 3 0 0 0 3 2 2 18 5 3 4 4 2 2 1 0 0% 5 3 4 4 1 2 1 1 1 1 1 1 2 3 3 0 0 0 0 0 5 3 2 1 1 1 1 1 1 1 1 1 1 1 1 1 1 1	TP J 3 0 2 0 2 0 1 0 24 0 0 0 9 0 0 0 3 0 2 0 0 0 2 0 2 0 2 0 2 0 2 0 2 0 2 0 2 0 2 0 2 0 2 0 2 0 2 0 0 0 7 1	A TO A TO A TO A TO A TO A TO A TO A TO Chance 2nd Chance - 3 time	Bik 9 0 0 0 0 0 0 0 0 0 0 0 0 0 0 0 0 0 0 0	0 0 2 1 0 0 0 0 0 0 0 0 0 0 0 0 0	23 37 37 36 36 34 15 5 7 24 1 200 adoball 200 adoball 20 33 35 21 8 39 32 20 34 5 7 24 1 200 adoball 200 33 5 20 33 5 20 33 4 20 33 4 5 5 7 24 1 20 20 33 4 20 34 34 20 34 20 34 20 34 20 34 20 20 34 20 34 20 34 20 34 20 34 20 34 20 34 20 34 20 34 20 34 20 34 20 34 20 34 32 20 34 32 20 34 32 32 32 32 32 33 33 33 33 33 33 33 32 33 32 32
Game # Penn State 82 • 11-3, ## Des East, Talia 2a Edwards, Ariel 44 Waldner, Tori 2a Taylor, Dara 3a Lucas, Maggie 0a Agee, Candice 11 Harris, Alex 15< <mittchell, kaliyah<="" td=""> 25 Whitted, Peyton 41 DeGraaf, Jenny Team Totals F6 % 1st Half: 7-21 33.3 Bilinois 76 • 7-8, 0-2 Eaw ## More, Amber 05 Oden, Nia 22 Crawford, Ivory 23 Smith, Alexis 02 Gleason, Taylor 03 Tuck, Taylor 04 Livingston, Sarah 176 % 1st Half: 13-31 41.9</mittchell,>	14 * * *	Jan. 9, btal 3-Ptr FGA FG-FGJ -3 0-0 12 0-0 12 0-0 12 0-0 12 0-0 11 1-2 14 4-11 -2 0-0 -3 0-0 -48 5-13 51 1-72 64 5-27 5tal 3-Ptr FCAS FG-FG-FG-FG-FG-FG-FG-FG-FG-FG-FG-FG-FG-F	2014 1-1 6-7 0-0 4-5 10-10 2-5 10-2 0-0 29-35 0% Garr 2-4 0-1 7-10 1-1 7-10 1-1 7-10 1-1 7-10 1-1 0-0 0-0 0-0 0-0 0-0 0-0	* Char Rebounds Off Def To 2 4 6 2 9 11 2 2 0 0 2 2 11 0 0 2 2 1 0 0 2 2 1 0 0 2 2 1 0 0 2 2 1 0 0 0 0 0 0 0 0 0 0 0 0 0 0 0 0 0 0 0 0 0 0 0 0 0 0 0 0 0 0 0 0 0 0 0 0 0 0 0 0 0 0 0 0 0 0 0 0 0 0	t PF 5 3 1 4 1 1 2 3 2 3 2 2 3 2 2 3 2 2 3 2 2 4 4 1 2 3 3 3 0 0 4 1 1 2 3 3 0 0 0 3 2 2 18 5 3 4 4 2 2 1 0 0% 5 3 4 4 1 2 1 1 1 1 1 1 2 3 3 0 0 0 0 0 5 3 2 1 1 1 1 1 1 1 1 1 1 1 1 1 1 1	TP J 3 0 2 0 1 0 2 1 0 2 1 0 2 0 1 0 2 0 1 0 2 0 0 0 0 0 2 0 2 0 2 0 2 0 2 0 2 0 2 0 2 0 0 0 0 0 0 0 0 0 0 0 0 0 0 0 0 0 0 0 0 0 0 0 0 0	A TO A TO A TO A TO A TO A TO A TO A TO Chance 2nd Chance - 3 time	Bik 9 0 0 0 0 0 0 0 0 0 0 0 0 0 0 0 0 0 0 0	0 0 2 1 0 0 0 0 0 0 0 0 0 0 0 0 0	23 37 37 36 36 34 15 5 7 24 1 200 adoball 200 adoball 20 33 35 21 8 39 32 20 34 5 7 24 1 200 adoball 200 33 5 20 33 5 20 33 4 20 33 4 5 5 7 24 1 20 20 33 4 20 34 34 20 34 20 34 20 34 20 34 20 20 34 20 34 20 34 20 34 20 34 20 34 20 34 20 34 20 34 20 34 20 34 20 34 20 34 32 20 34 32 20 34 32 32 32 32 32 33 33 33 33 33 33 33 32 33 32 32
Game # Penn State 82 • 11-3, ## Dis East, Talia 25 Edwards, Ariel 14 Waldner, Tori 25 Taylor, Dara 33 Lucas, Maggie 20 Taylor, Dara 33 Lucas, Maggie 21 Taylor, Dara 33 Lucas, Maggie 23 More, Allor, Sarah 12 DeGraaf, Jenny Team Totals 76 HartHaif: 13-31 24 Moore, Amber 25 Oden, Nia 22 Crawford, Ivory 23 Smith, Alexis 24 Grant, Jacqui 25 Gleason, Taylor 26 Gleason, Taylor 27 Sore Mathalf: 13-31 26 <td>14 * * *</td> <td>Jan. 9, $regA$ 3-Ptr $regA$ $reg-regA$ $regA$ $reg-regA$ $regA$ $reg-regA$ $regA$ $reg-regA$ $regA$ lt;</td> <td>2014 1-1 6-7 0-0 4-5 10-10 2-5 1-2 0-0 2-35 0-0 2-35 0-0 2-35 0-0 2-35 0-0 2-35 0-0 2-35 0-0 2-35 0-0 0-2 0-2 0-2 0-2 0-2 0-2 0-2</td> <td>* Chas Rebounds Off Def To 2 4 2 9 1 2 0 0 1 1 2 3 0 0 9 33 44 9 9 34 9 33 44 9 1 2 9 33 9 34 44 9 1 5 0 0 0 5 0 0 1 5 0 0 0 0 1 5 0 0 0 0 0 2 1 0 0 2 1 0 0 2 1 0 0 2 <td< td=""><td>t PF 5 3 1 1 4 1 2 3 0 0 0 4 1 1 1 1 1 1 1 1 2 3 0 0 0 4 0 4 1 1 2 3 0 0 0 4 0 4 1 1 1 1 1 1 1 1 1 1 1 1 1 1 2 3 0 0 0 0 4 0 4 1 1 1 1 1 1 1 1 1 1 1 1 1 1 1</td><td>TP J 3 0 2 0 2 1 4 0 5 0 6 2 1 0 0 0 0 0 12 0 25 2 2 0 2 0 2 0 2 0 2 0 2 0 2 0 0 0 0 0 0 0 0 0 0 0 0 0 0 0 0 0 0 0 0 0 0 0 0 0 0 0 0 0 0 0 0 0 0 0</td><td>A TO A TO B 4 B 4 C 4 C 4 C 4 C 4 C 4 C 4 C 4 C</td><td>Bik 9 0 0 0 0 0 0 0 0 0 0 0 0 0 0 0 0 0 0 0</td><td>0 0 2 1 0 0 0 0 0 0 0 0 0 0 0 0 0</td><td>23 37 37 36 36 34 15 5 7 24 1 200 adoball 200 adoball 20 33 35 21 8 39 32 20 34 5 7 24 1 200 adoball 200 33 5 20 33 5 20 33 4 20 33 4 5 5 7 24 1 20 20 33 4 20 34 34 20 34 20 34 20 34 20 34 20 20 34 20 34 20 34 20 34 20 34 20 34 20 34 20 34 20 34 20 34 20 34 20 34 20 34 32 20 34 32 20 34 32 32 32 32 32 33 33 33 33 33 33 33 32 33 32 32</td></td<></td>	14 * * *	Jan. 9, $regA$ 3 -Ptr $regA$ $reg-regA$ $regA$ $reg-regA$ $regA$ $reg-regA$ $regA$ $reg-regA$ $regA$ <	2014 1-1 6-7 0-0 4-5 10-10 2-5 1-2 0-0 2-35 0-0 2-35 0-0 2-35 0-0 2-35 0-0 2-35 0-0 2-35 0-0 2-35 0-0 0-2 0-2 0-2 0-2 0-2 0-2 0-2	* Chas Rebounds Off Def To 2 4 2 9 1 2 0 0 1 1 2 3 0 0 9 33 44 9 9 34 9 33 44 9 1 2 9 33 9 34 44 9 1 5 0 0 0 5 0 0 1 5 0 0 0 0 1 5 0 0 0 0 0 2 1 0 0 2 1 0 0 2 1 0 0 2 <td< td=""><td>t PF 5 3 1 1 4 1 2 3 0 0 0 4 1 1 1 1 1 1 1 1 2 3 0 0 0 4 0 4 1 1 2 3 0 0 0 4 0 4 1 1 1 1 1 1 1 1 1 1 1 1 1 1 2 3 0 0 0 0 4 0 4 1 1 1 1 1 1 1 1 1 1 1 1 1 1 1</td><td>TP J 3 0 2 0 2 1 4 0 5 0 6 2 1 0 0 0 0 0 12 0 25 2 2 0 2 0 2 0 2 0 2 0 2 0 2 0 0 0 0 0 0 0 0 0 0 0 0 0 0 0 0 0 0 0 0 0 0 0 0 0 0 0 0 0 0 0 0 0 0 0</td><td>A TO A TO B 4 B 4 C 4 C 4 C 4 C 4 C 4 C 4 C 4 C</td><td>Bik 9 0 0 0 0 0 0 0 0 0 0 0 0 0 0 0 0 0 0 0</td><td>0 0 2 1 0 0 0 0 0 0 0 0 0 0 0 0 0</td><td>23 37 37 36 36 34 15 5 7 24 1 200 adoball 200 adoball 20 33 35 21 8 39 32 20 34 5 7 24 1 200 adoball 200 33 5 20 33 5 20 33 4 20 33 4 5 5 7 24 1 20 20 33 4 20 34 34 20 34 20 34 20 34 20 34 20 20 34 20 34 20 34 20 34 20 34 20 34 20 34 20 34 20 34 20 34 20 34 20 34 20 34 32 20 34 32 20 34 32 32 32 32 32 33 33 33 33 33 33 33 32 33 32 32</td></td<>	t PF 5 3 1 1 4 1 2 3 0 0 0 4 1 1 1 1 1 1 1 1 2 3 0 0 0 4 0 4 1 1 2 3 0 0 0 4 0 4 1 1 1 1 1 1 1 1 1 1 1 1 1 1 2 3 0 0 0 0 4 0 4 1 1 1 1 1 1 1 1 1 1 1 1 1 1 1	TP J 3 0 2 0 2 1 4 0 5 0 6 2 1 0 0 0 0 0 12 0 25 2 2 0 2 0 2 0 2 0 2 0 2 0 2 0 0 0 0 0 0 0 0 0 0 0 0 0 0 0 0 0 0 0 0 0 0 0 0 0 0 0 0 0 0 0 0 0 0 0	A TO A TO B 4 B 4 C 4 C 4 C 4 C 4 C 4 C 4 C 4 C	Bik 9 0 0 0 0 0 0 0 0 0 0 0 0 0 0 0 0 0 0 0	0 0 2 1 0 0 0 0 0 0 0 0 0 0 0 0 0	23 37 37 36 36 34 15 5 7 24 1 200 adoball 200 adoball 20 33 35 21 8 39 32 20 34 5 7 24 1 200 adoball 200 33 5 20 33 5 20 33 4 20 33 4 5 5 7 24 1 20 20 33 4 20 34 34 20 34 20 34 20 34 20 34 20 20 34 20 34 20 34 20 34 20 34 20 34 20 34 20 34 20 34 20 34 20 34 20 34 20 34 32 20 34 32 20 34 32 32 32 32 32 33 33 33 33 33 33 33 32 33 32 32
Game # Penn State 82 • 11-3, ## Player 55 East, Talia 28 Edwards, Ariel 14 Waldner, Tori 20 Taylor, Dara 33 Lucas, Maggie 34 Agee, Candice 15 Mitchell, Kaliyah 25 Wihted, Peyton 31 DeGraaf, Jenny Team Totals FG % 1st Half: 7-21 33.3 3FG % 1st Half: 7-21 33.3 3FG % 1st Half: 7-21 33.3 Team Team Team Borgaf, Jenny Team Soff, Stara, Jacqui 21 Moore, Amber 25 Oden, Nia 22 Crawford, Ivory 23 Smith, Alexis 20 Player 21 Goreason, Taylor 22 Crawford, Ivory 23 Smith, Alexis 20 Player 21 Gleason, Taylor 21 <lyingston, <="" sarah<="" td=""><td>$\begin{array}{c c} 14 \\ & \\ \hline \\ & \\ \hline \\ & \\ \hline \\ & \\ \hline \\ & \\ &$</td><td>Jan. 9, 3 -Prr FGA $FG-FGA$ -2 0-0 -1 0-0 -1 0-0 -1 0-0 -1 0-0 -1 0-0 -1 0-0 -3 0-0 -4 -5 -5 -6 -6 -6 -7 /td><td>2014 1-1 1-7 1-7 1-7 1-7 1-7 1-7 1-7</td><td>* Char Rebounds Off Def To 2 4 6 2 9 11 2 2 0 0 2 2 11 0 0 2 2 1 0 0 2 2 1 1 0 0 2 2 1 1 2 2 0 0 0 0 0 1 1 2 3 1 9 10 0</td><td>t PF 5 3 1 1 4 1 1 2 3 2 2 3 2 3 2 3 2 1 8 5 5 5 3 2 4 1 1 2 3 2 3 2 4 1 2 3 2 3 2 1 5 5 5 3 4 1 4 1 4 2 4 4 4 2 5 2 4 1 5 2 4 1 5 2 4 1 5 2 6 2</td><td>TP J 3 (C 2 (C 2 (C 2 (C 1 (C 0 (C 1 (C 0 (C 0 (C 1 (C 0 (C 0 (C 2 (C 0 (C 2 (C 3 (C 3<td>A TO D 4 3 4 0 1 4 10 0 4 1 1 0 0 0 27 0 27</td><td>Bilk 0 0 0 0 0 0 0 0 0 0 0 0 0 0 0 0 0 0 0</td><td>0 0 2 1 0 0 0 0 0 0 0 0 0 0 0 0 0</td><td>23 37 18 36 34 15 5 7 24 1 1 2000 adaball 5 7 24 1 2000 20 32 39 20 34 35 21 8 3 3 3 3 3 3 3 3 3 3 3 3 3 3 3 3 3 4 5 5 7 2 4 1 5 5 7 2 4 1 5 5 7 2 4 1 5 5 7 2 4 1 5 5 7 2 4 1 5 5 7 2 4 1 5 5 7 2 4 1 5 5 7 2 4 1 5 5 7 2 4 1 5 5 7 2 4 1 5 5 7 2 4 1 5 5 7 2 4 1 5 5 7 2 4 1 5 5 7 2 4 1 5 5 7 2 4 1 5 5 7 2 4 1 5 5 7 2 4 1 5 5 7 7 2 4 1 5 5 7 7 2 4 1 5 5 7 7 2 4 1 5 5 7 7 2 4 1 5 7 7 2 4 1 5 5 7 7 2 4 1 5 7 7 7 7 8 3 3 3 3 3 3 3 3 3 3 3 3 3 3 3</td></td></lyingston,>	$\begin{array}{c c} 14 \\ & \\ \hline \\ & \\ \hline \\ & \\ \hline \\ & \\ \hline \\ & \\ &$	Jan. 9, 3 -Prr FGA $FG-FGA$ -2 0 -0 -1 0 -0 -1 0 -0 -1 0 -0 -1 0 -0 -1 0 -0 -1 0 -0 -3 0 -0 -4 -5 -5 -6 -6 -6 -7	2014 1-1 1-7 1-7 1-7 1-7 1-7 1-7 1-7	* Char Rebounds Off Def To 2 4 6 2 9 11 2 2 0 0 2 2 11 0 0 2 2 1 0 0 2 2 1 1 0 0 2 2 1 1 2 2 0 0 0 0 0 1 1 2 3 1 9 10 0	t PF 5 3 1 1 4 1 1 2 3 2 2 3 2 3 2 3 2 1 8 5 5 5 3 2 4 1 1 2 3 2 3 2 4 1 2 3 2 3 2 1 5 5 5 3 4 1 4 1 4 2 4 4 4 2 5 2 4 1 5 2 4 1 5 2 4 1 5 2 6 2	TP J 3 (C 2 (C 2 (C 2 (C 1 (C 0 (C 1 (C 0 (C 0 (C 1 (C 0 (C 0 (C 2 (C 0 (C 2 (C 3 (C 3 <td>A TO D 4 3 4 0 1 4 10 0 4 1 1 0 0 0 27 0 27</td> <td>Bilk 0 0 0 0 0 0 0 0 0 0 0 0 0 0 0 0 0 0 0</td> <td>0 0 2 1 0 0 0 0 0 0 0 0 0 0 0 0 0</td> <td>23 37 18 36 34 15 5 7 24 1 1 2000 adaball 5 7 24 1 2000 20 32 39 20 34 35 21 8 3 3 3 3 3 3 3 3 3 3 3 3 3 3 3 3 3 4 5 5 7 2 4 1 5 5 7 2 4 1 5 5 7 2 4 1 5 5 7 2 4 1 5 5 7 2 4 1 5 5 7 2 4 1 5 5 7 2 4 1 5 5 7 2 4 1 5 5 7 2 4 1 5 5 7 2 4 1 5 5 7 2 4 1 5 5 7 2 4 1 5 5 7 2 4 1 5 5 7 2 4 1 5 5 7 2 4 1 5 5 7 2 4 1 5 5 7 2 4 1 5 5 7 7 2 4 1 5 5 7 7 2 4 1 5 5 7 7 2 4 1 5 5 7 7 2 4 1 5 7 7 2 4 1 5 5 7 7 2 4 1 5 7 7 7 7 8 3 3 3 3 3 3 3 3 3 3 3 3 3 3 3</td>	A TO D 4 3 4 0 1 4 10 0 4 1 1 0 0 0 27 0 27	Bilk 0 0 0 0 0 0 0 0 0 0 0 0 0 0 0 0 0 0 0	0 0 2 1 0 0 0 0 0 0 0 0 0 0 0 0 0	23 37 18 36 34 15 5 7 24 1 1 2000 adaball 5 7 24 1 2000 20 32 39 20 34 35 21 8 3 3 3 3 3 3 3 3 3 3 3 3 3 3 3 3 3 4 5 5 7 2 4 1 5 5 7 2 4 1 5 5 7 2 4 1 5 5 7 2 4 1 5 5 7 2 4 1 5 5 7 2 4 1 5 5 7 2 4 1 5 5 7 2 4 1 5 5 7 2 4 1 5 5 7 2 4 1 5 5 7 2 4 1 5 5 7 2 4 1 5 5 7 2 4 1 5 5 7 2 4 1 5 5 7 2 4 1 5 5 7 2 4 1 5 5 7 2 4 1 5 5 7 7 2 4 1 5 5 7 7 2 4 1 5 5 7 7 2 4 1 5 5 7 7 2 4 1 5 7 7 2 4 1 5 5 7 7 2 4 1 5 7 7 7 7 8 3 3 3 3 3 3 3 3 3 3 3 3 3 3 3
Game # Penn State 82 • 11-3, ## Player 55 East, Talia 35 Edwards, Ariel 44 Waldner, Tori 35 Clavards, Ariel 44 Waldner, Tori 35 Clavards, Ariel 44 Waldner, Tori 35 Clavards, Maggie 36 Agee, Candice 11 Harris, Alex 35 Mitchell, Kaliyah 35 Mitchell, Kaliyah 36 Grand, Jacqui 376 % Ist Half: 7-21 33.3 14 DeGrand, Jacqui 32.4 26 Grant, Jacqui 32.4 26 Grant, Jacqui 24 26 Grant, Jacqui 24 27 Tock, Taylor 34 28 Grant, Jacqui 26.7 20 Grands, Taylor 34 20 Grands, Penn State-Wei 20 Grands, Penn State-Wei 20 Stariel Alif: 4.15	14 * * *	Jan. 9, 3 -Prr FGA $FG-FGA$ -2 0 -0 -1 0 -0 -1 0 -0 -1 0 -0 -1 0 -0 -1 0 -0 -1 0 -0 -3 0 -0 -4 -5 -5 -6 -6 -6 -7	2014 1-1 1-7 1-7 1-7 1-7 1-7 1-7 1-7	* Char Rebounds Off Def To 2 4 6 2 9 11 2 2 0 0 2 2 11 0 0 2 2 1 0 0 2 2 1 1 0 0 2 2 1 1 2 2 0 0 0 0 0 1 1 2 3 1 9 10 0	t PF 5 3 1 1 4 1 1 2 3 2 2 3 2 3 2 3 2 1 8 5 5 5 3 2 4 1 1 2 3 2 3 2 4 1 2 3 2 3 2 1 5 5 5 3 4 1 4 1 4 2 4 4 4 2 5 2 4 1 5 2 4 1 5 2 4 1 5 2 6 2	TP J 3 (C 2 (C 2 (C 2 (C 1 (C 0 (C 1 (C 0 (C 0 (C 1 (C 0 (C 0 (C 2 (C 0 (C 2 (C 3 (C 3 <td>A TO D 4 3 4 0 1 4 10 0 4 1 1 0 0 0 27 0 27</td> <td>Bilk 0 0 0 0 0 0 0 0 0 0 0 0 0 0 0 0 0 0 0</td> <td>0 0 2 1 0 0 0 0 0 0 0 0 0 0 0 0 0</td> <td>23 37 18 36 34 15 5 7 24 1 1 2000 adaball 5 7 24 1 2000 20 32 39 20 34 35 21 8 3 3 3 3 3 3 3 3 3 3 3 3 3 3 3 3 3 4 5 5 7 2 4 1 5 5 7 2 4 1 5 5 7 2 4 1 5 5 7 2 4 1 5 5 7 2 4 1 5 5 7 2 4 1 5 5 7 2 4 1 5 5 7 2 4 1 5 5 7 2 4 1 5 5 7 2 4 1 5 5 7 2 4 1 5 5 7 2 4 1 5 5 7 2 4 1 5 5 7 2 4 1 5 5 7 2 4 1 5 5 7 2 4 1 5 5 7 2 4 1 5 5 7 7 2 4 1 5 5 7 7 2 4 1 5 5 7 7 2 4 1 5 5 7 7 2 4 1 5 7 7 2 4 1 5 5 7 7 2 4 1 5 7 7 7 7 8 3 3 3 3 3 3 3 3 3 3 3 3 3 3 3</td>	A TO D 4 3 4 0 1 4 10 0 4 1 1 0 0 0 27 0 27	Bilk 0 0 0 0 0 0 0 0 0 0 0 0 0 0 0 0 0 0 0	0 0 2 1 0 0 0 0 0 0 0 0 0 0 0 0 0	23 37 18 36 34 15 5 7 24 1 1 2000 adaball 5 7 24 1 2000 20 32 39 20 34 35 21 8 3 3 3 3 3 3 3 3 3 3 3 3 3 3 3 3 3 4 5 5 7 2 4 1 5 5 7 2 4 1 5 5 7 2 4 1 5 5 7 2 4 1 5 5 7 2 4 1 5 5 7 2 4 1 5 5 7 2 4 1 5 5 7 2 4 1 5 5 7 2 4 1 5 5 7 2 4 1 5 5 7 2 4 1 5 5 7 2 4 1 5 5 7 2 4 1 5 5 7 2 4 1 5 5 7 2 4 1 5 5 7 2 4 1 5 5 7 2 4 1 5 5 7 7 2 4 1 5 5 7 7 2 4 1 5 5 7 7 2 4 1 5 5 7 7 2 4 1 5 7 7 2 4 1 5 5 7 7 2 4 1 5 7 7 7 7 8 3 3 3 3 3 3 3 3 3 3 3 3 3 3 3
Game # Penn State 82 • 11-3, ## Des East, Talia 2a Edwards, Ariel 44 Waldner, Tori 2a Edwards, Ariel 44 Waldner, Tori 2a Edwards, Ariel 44 Waldner, Tori 2a Edwards, Maggie 2a Taylor, Dara 3a Lucas, Maggie 2a Agee, Candice 11 Harris, Alex 15<	$\begin{array}{c c} 14 \\ & \\ \hline \\ & \\ \hline \\ & \\ \hline \\ & \\ \hline \\ & \\ &$	Jan. 9, tal 3-Ptr rGA $rG-rGJ$ rGA $rG-rGJ$ $r12$ $0-0$ $r12$ $0-0$ $r12$ $0-0$ $r11$ $r2$ $r11$ $r2$ $r11$ $r2$ $r10$ $r0$ $r3$ $0-0$ $r48$ $5-13$ $r5$ $r5$ $r5$ $r5$ $r5$ $r5$ $r5$ $r5$ $r5$ $r6$ <td< td=""><td>2014</td><td>* Chas Rebounds Off Def To 2 4 0 2 9 1 2 9 2 0 1 1 2 2 0 0 1 1 2 3 0 0 1 1 2 3 9 33 44 8 5 9 33 44 8 5 9 33 44 8 5 0 0 1 5 6 0 5 9 0 0 0 0 0 2 1 0 0 0 2 1 0</td><td>t PF 5 3 1 1 4 1 1 1 2 3 2 3 2 3 2 3 2 1 18 5.5% 5 5 5 5 5 5 5 5 5 4 1 0 2 2 5 4 1 0 2 2 5 4 1 0 2 2 5 5 5 3 2 2 5 2 5 2 6 4 1 0 2 2 5 2 6 2 7 2 8 <t< td=""><td>TP J 3 0 2 2 0 2 1 1 2 6 2 1 7 4 0 0 82 9 0 0 0 12 0 2 0 0 0 25 5 0 2 0 0 0 25 0 2 0</td></t<><td>A TO A TO</td><td>BIK 2 0 0 0 0 0 0 0 0 0 0 0 0 0 0 0 0 0 0 0</td><td>0 0 2 1 0 0 0 0 0 0 0 0 0 0 0 0 0</td><td>23 23 37 18 36 334 15 5 7 24 1 200 28 39 3 200 adualit 16 5 7 24 1 28 39 3 20 35 20 35 35 35 35 35 35 35 35 36 37 37 37 37 37 37 37 37 37 37</td></td></td<>	2014	* Chas Rebounds Off Def To 2 4 0 2 9 1 2 9 2 0 1 1 2 2 0 0 1 1 2 3 0 0 1 1 2 3 9 33 44 8 5 9 33 44 8 5 9 33 44 8 5 0 0 1 5 6 0 5 9 0 0 0 0 0 2 1 0 0 0 2 1 0	t PF 5 3 1 1 4 1 1 1 2 3 2 3 2 3 2 3 2 1 18 5.5% 5 5 5 5 5 5 5 5 5 4 1 0 2 2 5 4 1 0 2 2 5 4 1 0 2 2 5 5 5 3 2 2 5 2 5 2 6 4 1 0 2 2 5 2 6 2 7 2 8 <t< td=""><td>TP J 3 0 2 2 0 2 1 1 2 6 2 1 7 4 0 0 82 9 0 0 0 12 0 2 0 0 0 25 5 0 2 0 0 0 25 0 2 0</td></t<> <td>A TO A TO</td> <td>BIK 2 0 0 0 0 0 0 0 0 0 0 0 0 0 0 0 0 0 0 0</td> <td>0 0 2 1 0 0 0 0 0 0 0 0 0 0 0 0 0</td> <td>23 23 37 18 36 334 15 5 7 24 1 200 28 39 3 200 adualit 16 5 7 24 1 28 39 3 20 35 20 35 35 35 35 35 35 35 35 36 37 37 37 37 37 37 37 37 37 37</td>	TP J 3 0 2 2 0 2 1 1 2 6 2 1 7 4 0 0 82 9 0 0 0 12 0 2 0 0 0 25 5 0 2 0 0 0 25 0 2 0	A TO A TO	BIK 2 0 0 0 0 0 0 0 0 0 0 0 0 0 0 0 0 0 0 0	0 0 2 1 0 0 0 0 0 0 0 0 0 0 0 0 0	23 23 37 18 36 334 15 5 7 24 1 200 28 39 3 200 adualit 16 5 7 24 1 28 39 3 20 35 20 35 35 35 35 35 35 35 35 36 37 37 37 37 37 37 37 37 37 37

#17/15 Penn State 87, #23/22 Iowa 71 Game #13 * Jan. 5, 2014 * Iowa City, Iowa

	Player		FG-FGA					PF	TP			Blk	Stl Mi	
	East, Talia	f	4-6	0-0	2-2		6 10	4	10	1	2	1	0 2	
	Edwards, Ariel	f	5-15	0-1	1-1		2 3	4	11	2	0	0	0 2	
	Waldner, Tori Taylor, Dara	c	5-7 6-12	0-0	0-0 5-6		78 45	4	10 17	0 4	1 3	1	2 2 2 3	
	Lucas, Maggie	g	8-20	4-10	7-8		45 33	0	27	4	3	0	2 3	
	Agee, Candice	g	0-0	0-0	0-0		2 3	2	0	1	2	2	0	
	Sevillian, Keke		0-0	0-0	0-0		0 0	0	Ō	0	0	0	0 0	
	Harris, Alex		0-0	0-0	0-0	0 0	0 0	1	0	0	0	0	0	
	Mitchell, Kaliyah		1-3	0-0	2-4		56	4	4	2	2	2	0 2	
	Whitted, Peyton		4-6	0-1	0-0		26	3	8	2	2	0	0 1	
	Team				13.01	-	3 6			10	10			
	Totals		33-69	4-14	17-21	16 34	4 50	23	87	12	19	6	6 20	
3FG 9	% 1st Half: 16-36 44.4 % 1st Half: 3-9 33.3 % 1st Half: 3-6 50.0	% 2nd	i half: 17 i half: 1 i half: 14	-5 20.0	0% Gan	ne: 33- ne: 4-1 ne: 17-	14 28	.8% .6% .0%					Dead Rebou 1	
Iow	a 71 • 12-4, 0-2													
##	Player		Total FG-FGA	3-Ptr FG-FGA	FT-FTA	Rebou Off De		PF	TP	А	то	Blk	Stl Mi	
	Peschel, Kali	f	3-6	0-2	3-6		34	3	9	0	3	2	0 2	
	Doolittle, Bethany	С	4-6	0-0	0-0		23	4	8	1	2	2	1 2	
	Dixon, Melissa	g	8-22	4-11	2-4		22	3	22	0	1	0	1 3	
	Logic, Samantha	g	5-11	1-2	2-2		2 4	4	13	12	4	1	4 4	
	Taylor, Theairra Kastanek, Alexa	g	4-8 0-4	0-2	2-4 0-0		33 01	4	10	2	1	0	1 2	
	Kastanek, Alexa Disterhoft, Ally		2-5	1-1	3-4		2 2	2	8	0	5	1	0 1	
	Till, Claire		0-2	0-0	1-2		6 8	2	1	0	1	1	0 1	
	Team						3 7				1			
	Totals		26-64	6-20	13-22	11 2	3 34	25	71	16	18	7	7 20	
	% 1st Half: 11-30 36.7		half: 15			ne: 26-		.6%					Dead	
3FG 9 FT 9	% 1st Half: 2-8 25.0 % 1st Half: 6-10 60.0			-12 33.3 -12 58.3		ne: 6-2 ne: 13-		.0% .1%					Rebou 2	
Techn	als: Lisa Mattingly, Barb S ical fouls: Penn State-No dance: 6230			Inouye										
	e by periods	1st		otal				In	Of		2nd	Fa		
Penn		38		37		PS		Paint 38	T/0 11	ĩ	hance 16	6	12	
Iowa		30	41 7	71			WA	32	13		1	4		
Last F	G - PSU 2nd-01:55, IOWA 2	nd-01:4	4.					S	core ti	ed - 1	time			
Larges	t lead - PSU by 17 2nd-00:	35, IOW	A None.					Le	ad ch	angeo	i - 0 t	imes.		
 Tal Peg 	ving her career total lia East notched her t yton Whitted turned	in a ca	areer da	y, setting	g person	al best	ts with	eigh	t poi	nts a		six r	ebound	
 Tal Peg 	ia East notched her t	in a ca	areer da	y, setting	g person	al best	ts with	eigh	t poi	nts a		six r	ebound	
 Tal Peg 	lia East notched her t yton Whitted turned nn State is now 13-9	in a ca in Big	areer da Ten sea	y, setting son ope	g person ners and	al best d Big Te	ts with en roa	i eigh ad opi	t poi ener	nts a s.	and s		ebound	
 Tal Peg 	lia East notched her t yton Whitted turned	in a ca in Big	areer da Ten sea	y, setting son ope	g person ners and	al best d Big Te	ts with en roa	i eigh ad opi	t poi ener	nts a s.	and s		ebound	
 Tal Peg 	lia East notched her f yton Whitted turned nn State is now 13-9 #20/21	in a ca in Big Pu l	areer da Ten sea rdue	y, setting son ope 84,	g person mers and #15/	ial best d Big Te 14	ts with en roa Pen	n eigh ad ope n S	t poi ener: Sta	nts a s. I te	and s	1		
 Tal Peg 	lia East notched her t yton Whitted turned nn State is now 13-9	in a ca in Big Pu l	areer da Ten sea rdue	y, setting son ope 84,	g person mers and #15/	ial best d Big Te 14	ts with en roa Pen	i eigh ad ope n S	t poi ener: Sta	nts a s. I te	and s	1		
• Tal • Pe • Pe	lia East notched her f yton Whitted turned nn State is now 13-9 #20/21	in a ca in Big Pu l	areer da Ten sea rdue	y, setting son ope 84,	g person mers and #15/	ial best d Big Te 14	ts with en roa Pen	i eigh ad ope n S	t poi ener: Sta	nts a s. I te	and s	1		
• Tal • Pe	ia East notched her i yton Whitted turned nn State is now 13-9 #20/21 Game #15	in a ca in Big Pu l	areer da Ten sea rdue	y, setting son ope 84,	g person mers and #15/	ial best d Big Te 14	en roa Pen ive	i eigh ad ope n S	t poi ener: Sta	nts a s. I te	and s	1		
 Tal Pe; Pe 	tia East notched her f yton Whitted turned nn State is now 13-9 #20/21 Game #15 due 84 • 11-4, 1-2	in a ca in Big Pu l	rdue an. 1	y, setting son ope 84, 2, 2(3-Ptr	#15/ 014 *	al best d Big Te 14 F Un Rebou	en roa Pen ive	i eigh ad ope n S	t poi ener: Sta	nts a s. I te	and s 74 rk	1	a.	
• Tal • Pe • Pe	ia East notched her i yton Whitted turned nn State is now 13-9 #20/21 Game #15	in a ca in Big Pu l	rdue an. 1	y, setting son ope 84, 2, 2(3-Ptr	g person mers and #15/	al best d Big To 14 F * Un Rebou	en roa Pen ive	n eigh ad ope n S rsit	t poir ener: Sta ty I	^{nts a} s. te Pa	and s 74 rk	1 , P		
• Tal • Pe • Pe	lia East notched her i yton Whitted turned nn State is now 13-9 #20/21 Game #15 due 84 • 11-4, 1-2 Player Moses, Courtney Williams, Dee Dee	in a ca in Big Pu * Ja	rdue Ten sea rdue an. 1	y, setting son ope 84, 2, 20 3-Ptr FG-FGA	#15/ 014 *	al best d Big Tr 14 F * Un Rebou Off De 3	en roa Pen ive unds	n eigh ad ope n S rsit	t poir eners Sta ty	nts a s. Pa	and s 74 rk	1 , Р	а. _{Stl} м	
• Tal • Pe • Pe • Pe	lia Ěast notched her f yton Whitted turned nn State is now 13-9 #20/21 Game #15 stue 84 • 11-4, 1-2 Player Moses, Courtney Williams, Dee Bee Houser, KK	in a ca in Big Pu * Ja	areer da Ten sea rdue an. 1 Total F <u>G-FGA</u> 7-16 1-2 6-15	y, setting son ope 84, 2, 2(3-Ptr FG-FGA 6-10 0-0 2-5	g person iners and #15/)14 *	al best d Big Te 14 F Tun Rebou Off De 3 0 1	Pen ive ive ive ive ive inds ef Tot 1 4 0 0 6 7	eigh ad ope n S rsit	t poir eners Sta ty ^{TP} ²⁵ ² 18	nts a s. Pa	7 4 7 4 r k	b ik 0 0	3. 2 3 0 1 2 3	
• Tal • Pe • Pe	lia East notched her f yton Whitted turned nn State is now 13-9 #20/21 Game #15 due 84 • 11-4, 1-2 Player Moses, Courtney Williams, Dee Dee Houser, KK Clemons, Liza	in a ca in Big Pu * Ja	areer da Ten sea rdue an. 1 ^{Total} FG-FGA 7-16 1-2 6-15 5-9	y, setting son ope 84, 2, 20 3-Ptr FG-FGA 6-10 0-0 2-5 0-0	#15/)14 * <u>FT-FTA</u> 5-5 0-0 4-4 2-3	Al best d Big Te 14 F Un Rebou Off De 3 0 1	Pen ive to a to a to a to a to a to a to a to a	PF 4 0 4 1	t poir eners Sta y ^{TP} ²⁵ ² ¹⁸ ¹²	A A A A 1 1 5 1	аnd s 74 rk	B Ik 0 0 0	а. <u>Stil</u> м 2 3 0 1 2 3 1 3	
• Tal • Pe • Pe	lia Ěast notched her f yton Whitted turned nn State is now 13-9 #20/21 Game #15 due 84 • 11-4, 1-2 Player Moses, Courtney Williams, Dee Dee Houser, KK Clemons, Liza Redmon, Camille	in a ca in Big Pu * Ja	areer da Ten sea rdue an. 1 FG-FGA 7-16 1-2 6-15 5-9 0-3	y, setting son ope 84, 2, 20 ^{3-Ptr} <u>FG-FGA</u> 6-10 0-0 2-5 0-0 0-0	#15/ 014 *	Al best d Big To 14 I Tu Tu Rebou Off De 3 0 0 1 2 2	Pen ive ive ive ive ive ive ive ive ive ive	PF 4 0 4 1 4	t point eners Sta y ^{TP} ²⁵ ² ² ² ¹⁸ ¹² ⁰	nts a s. Pa	$\frac{7}{rk}$	B Ik 0 0 0	Са. 23 01 23 01 23 01	
• Tal • Pe • Pe • Pe	lia East notched her f yton Whitted turned nn State is now 13-9 #20/21 Game #15 due 84 • 11-4, 1-2 Player Moses, Courtney Williams, Dee Dee Houser, KK Clemons, Liza Redmon, Camille Hamby, Hayden	in a ca in Big Pu * Ja	areer da Ten sea rdue an. 1 Total FG-FGA 7-16 1-2 6-15 5-9 0-3 0-1	y, setting son ope 84, 2, 20 ^{3-Ptr} <u>FG-FGA</u> 6-10 0-0 2-5 0-0 0-0 0-0	#15/)14 * <u>FT-FTA</u> 5-5 0-0 4-4 2-3 0-0 0-0	Rebot Off De 2 0	Pen ive ive ive ive ive ive ive ive ive ive	PF 4 0 4 1 4 0	t point eners 5 ta 5 /b>	nts a s. Pa	72 rk $\frac{10}{2}$	B Ik 0 0 0 1	Sti M 2 3 0 1 2 3 1 3 0 1 0 1	
Tal Pe Pe P	lia Ěast notched her f yton Whitted turned nn State is now 13-9 #20/21 Game #15 due 84 • 11-4, 1-2 Player Moses, Courtney Williams, Dee Dee Houser, KK Clemons, Liza Redmon, Camille Hamby, Hayden Perry, Bridget	in a ca in Big Pu * Ja	areer da Ten sea rdue an. 1 Total <u>FG-FGA</u> 7-16 1-2 6-15 5-9 0-3 0-1 1-10	y, setting son ope 84, 2, 2(^{3-Ptr} FG-FGA 6-10 0-0 2-5 0-0 0-0 0-2	g person iners and #15/)14 * FT-FTA 5-5 0-0 4-4 2-3 0-0 7-9	Rebou Constant Rebou Constant Rebou Constant Rebou Constant	Pen ive ive ive ive ive ive ive ive ive ive	PF 4 0 4 1 4 0 2	t poi eners Sta by 25 2 2 18 12 0 0 9	nts a s. Pa 1 1 1 5 1 0 0 0	7 4 rk 0 5 1 2 0 1	B Ik 0 0 0 1 1 1	Sti M 2 3 0 1 2 3 1 3 0 1 0 1 0 1 0 1	
• Tal • Pe • Pe • Pe • Pe • Pe • Pe • Pe • Pe • 15 F 20 V 22 H 23 (42 H 10 H 13 H 25 V	lia East notched her f yton Whitted turned nn State is now 13-9 #20/21 Game #15 due 84 • 11-4, 1-2 Player Moses, Courtney Williams, Dee Dee Houser, KK Clemons, Liza Redmon, Camille Hamby, Hayden Perry, Bridget Willson, April	in a ca in Big Pu * Ja	areer da Ten sea rdue an. 1 Total FG-FGA 7-16 1-2 6-15 5-9 0-3 0-3 0-1 1-10 3-6	y, setting son ope 84, 2, 20 ^{3-Ptr} <u>FG-FGA</u> 6-10 0-0 2-5 0-0 0-0 0-0 0-2 0-0	g person iners and #15/)14 * FT-FTA 5-5 0-0 4-4 2-3 0-0 0-0 7-9 3-3	Al best d Big To 14 F Tun Nebou Off De 3 0 0 1 2 2 2 0 4 0	ts with en roa Pen ive unds <u>ef Tot</u> 1 4 0 0 6 7 2 4 3 5 0 0 3 7 1 1	PF 4 0 4 4 4 4 0 2 0	t poi eners Sta y 25 2 18 12 0 0 9 9 9	nts a s. Pa A 1 1 5 1 0 0 0 4	7 4 7 4 rk 0 5 1 2 0 1 1	B Ik 0 0 0 1 1 0	Sti M 2 3 0 1 2 3 1 3 0 1 0 1 0 1 0 1 0 2	
• Tal • Per • Per	lia Ěast notched her f yton Whitted turned nn State is now 13-9 #20/21 Game #15 due 84 • 11-4, 1-2 Player Moses, Courtney Williams, Dee Dee Houser, KK Clemons, Liza Redmon, Camille Hamby, Hayden Perry, Bridget Wilson, April Bays, Whitney	in a ca in Big Pu * Ja	areer da Ten sea rdue an. 1 Total <u>FG-FGA</u> 7-16 1-2 6-15 5-9 0-3 0-1 1-10	y, setting son ope 84, 2, 2(^{3-Ptr} FG-FGA 6-10 0-0 2-5 0-0 0-0 0-2	g person iners and #15/)14 * FT-FTA 5-5 0-0 4-4 2-3 0-0 7-9	Rebou Off De 2 2 3 0 4 4 0 4 1	ts with en roa Pen ive unds <u>ef Tot</u> 1 4 0 0 6 7 2 4 3 5 0 0 3 7 1 1	PF 4 0 4 1 4 0 2	t poi eners Sta by 25 2 2 18 12 0 0 9	nts a s. Pa 1 1 1 5 1 0 0 0	7 4 rk 0 5 1 2 0 1	B Ik 0 0 0 1 1 1	Sti M 2 3 0 1 2 3 1 3 0 1 0 1 0 1 0 1	
• Tal • Pee • Pee • Per • Per	lia East notched her f yton Whitted turned nn State is now 13-9 #20/21 Game #15 due 84 • 11-4, 1-2 Player Moses, Courtney Williams, Dee Dee Houser, KK Clemons, Liza Redmon, Camille Hamby, Hayden Perry, Bridget Willson, April	in a ca in Big Pu * Ja	areer da Ten sea rdue an. 1 Total F <u>G-FGA</u> 7-16 1-2 6-15 5-9 0-3 0-1 1-10 3-6 3-10	y, setting son ope 84, 2, 20 3-Ptr FG-FGA 6-10 0-0 2-5 0-0 0-0 0-2 0-0 0-2 0-0 0-0	person #15/ 014 * 5-5 0-0 4-4 2-3 0-0 7-9 3-3 3-4	Rebou Coff De Coff	x with en roz ive ive ive ive ive ive ive ive ive ive	PF 4 0 4 1 4 0 2 2	t poi eners 5 ta 5 t	nts a s. Pa	7 4 7 4 rk 0 5 1 2 0 1 1	B Ik 0 0 0 1 1 0	Stil M 2 3 0 1 2 3 1 3 0 1 0 1 0 1 0 2 3 2	
• Tal • Pe • Pe • Pe 15 f 20 V 22 f 23 Q 23 Q 23 Q 23 Q 23 Q 23 Q 23 Q 23 Q	lia East notched her f yton Whitted turned nn State is now 13-9 #20/21 Game #15 due 84 • 11-4, 1-2 Player Moses, Courtney Williams, Dee Dee Houser, KK Clemons, Liza Redmon, Camille Hamby, Hayden Perry, Bridget Willson, April Bays, Whitney Team Totals	in a ca in Big Pu * J * * *	Ten sea rdue an. 1 Total FG-FGA 7-16 1-2 6-15 5-9 0-3 0-1 1-10 3-6 3-10 26-72	y, setting son ope 84, 2, 20 ^{3-Ptr} FG-FGA 6-10 0-0 2-5 0-0 0-0 0-0 0-0 0-0 0-0 8-17	FT-FTA 5-5 0-0 4-4 2-3 3-4 24-28	al best Big To 14 I Coff De 3 0 1 2 3 0 4 0 4 5 21	Second Second<	eigh ad opp n S rsi PF 4 0 4 0 2 17	t poi eners Sta y 25 2 18 12 0 0 9 9 9	nts a s. Pa	TO 2 0 5 1 2 0 1 1 1 1	Bik 0 0 0 1 0 1 0 3	Stil M 2 3 0 1 2 3 0 1 0 1 0 2 3 2 8 20	
Tal T	lia East notched her f yton Whitted turned nn State is now 13-9 #20/21 Game #15 due 84 • 11-4, 1-2 Player Moses, Courtney Williams, Dee Dee Houser, KK Clemons, Liza Redmon, Camille Hamby, Hayden Perry, Bridget Willson, April Bays, Whitney Team Totals % 1st Half: 14-35 40.0 % 1st Half: 14-35 40.0	in a cc in Big Puu * J * * * * *	Total Total	y, setting son ope 84, 2, 20 3-Ptr FG-FG4 6-10 0-0 2-5 0-0 0-0 0-0 0-2 0-0 0-2 0-0 0-2 0-0 0-2 3-7 37 2-37 44.4	person mers and #15/)14 * FT-FTA 5-5 0-0 4-4 0-0 4-4 0-3 0-4 2-3 0-0 7-9 3-3 3-4 24-28 13% Gara	al best d Big To 14 F Tun Coff Do 3 0 0 1 2 2 2 0 4 1 0 4 1 2 2 2 0 4 1 2 2 2 0 0 4 1 2 2 2 0 0 4 1 2 2 2 0 0 1 2 2 2 0 0 1 0 1 0 1 0 1 0	ts with en roa iVe iVe ive sef Tot to to to to to to to to to to to to t	eigh ad opp n S rsi PF 4 0 4 0 2 17	t poi eners 5 ta 5 t	nts a s. Pa	TO 2 0 5 1 2 0 1 1 1 1	Bik 0 0 0 1 0 1 0 3	Stil M 2 3 0 1 2 3 1 3 0 1 0 1 0 1 0 2 3 2	
• Tal • Pe; • Pe;	lia East notched her f yton Whitted turned an State is now 13-9 #20/21 Game #15 due 84 • 11-4, 1-2 Player Moses, Courtney Williams, Dee Dee Houser, KK Clemons, Liza Redmon, Camille Hamby, Hayden Perry, Bridget Willson, April Bays, Whitney Team Totals % 1st Half: 14-35 40.0 % 1st Half: 14-36 87.5	in a cc in Big Pu * J * J * * * * *	Total Total	y, setting son ope 84, 2, 20 3-Ptr FG-FG4 6-10 0-0 2-5 0-0 0-0 0-0 0-2 0-0 0-2 0-0 0-2 0-0 0-2 3-7 37 2-37 44.4	person mers and #15/)14 * FT-FTA 5-5 0-0 4-4 0-0 4-4 0-3 0-4 2-3 0-0 7-9 3-3 3-4 24-28 13% Gara	al best d Big To 14 F Tun Coff Do 3 0 0 1 2 2 2 0 4 1 0 4 1 2 2 2 0 4 1 2 2 2 0 0 4 1 2 2 2 0 0 4 1 2 2 2 0 0 1 2 2 2 0 0 1 0 1 0 1 0 1 0	As with en roze ive ive f Tot f 4 0 0 0 0 6 7 2 4 3 5 0 0 0 0 4 3 7 1 1 1 0 14 2 7 8 49 72 36 72 36 72 36	PF 4 0 2 17 17 11%	t poi eners 5 ta 5 t	nts a s. Pa	TO 2 0 5 1 2 0 1 1 1 1	Bik 0 0 0 1 0 1 0 3	Stl M 2 3 1 2 1 3 0 1 0 1 0 2 3 2 8 20	
• Tal • Pe • Pe • Pe 15 f 22 h 22 h 22 h 23 (42 f 10 h 25 h 32 f 5 f 6 c 9FG 6 9FG 6 9FG 6 9FG 6	lia Ěast notched her f yton Whitted turned an State is now 13-9 #20/21 Game #15 due 84 • 11-4, 1-2 Player Moses, Courtney Williams, Dee Dee Houser, KK Clemons, Liza Redmon, Camille Hamby, Hayden Perry, Bridget Willson, April Bays, Whitney Team Totals % 1st Half: 14-35 40.0% % 1st Half: 14-16 87.57 n State 74 • 11-4,	in a cc in Big Pu * J * J * * * * *	areer da Ten sea rdue an. 1 Total F <u>G-FGA</u> 7-16 1-2 6-15 5-9 0-3 0-1 1-10 3-6 3-10 26-72 half: 12 half: 12 half	y, setting son ope 84, 2, 20 3-Ptr <u>FG-FGA</u> 6-10 0-0 2-5 0-0 0-2 0-0 0-2 0-0 0-2 0-0 0-2 0-0 0-2 0-0 0-2 0-0 0-2 0-0 0-2 0-0 0-2 0-0 0-2 0-0 0-2 0-0 0-2 0-2	person mers and #15/)14 * FT-FTA 5-5 0-0 4-4 2-3 0-0 7-9 3-3 3-4 224-28 4% 3% 3% 3% 3% 3% 3% 3% 3%	al best d Big Tr 114 F CUN Coff De 3 0 0 1 2 2 2 2 1 2 2 1 2 1 2 1 2 2 1 2 1	As with en roz Pen ive unds ef Tot 1 4 0 0 4 3 5 0 0 0 7 2 4 3 5 0 0 1 1 1 1 0 14 4 3 5 7 2 4 3 7 1 1 1 0 1 2 4 3 7 7 2 4 8 49 7 2 36 17 7 47 2 7 8 49 7 2 8 5 9 9 9 9 9 9 9 9 9 9 9 9 9 9 9 9 9 9	PF 4 0 2 17 1% 1%	t point eners Sta y TP 25 2 2 18 12 0 0 9 9 9 9 9 9 84	nts a s. Pa	7 / 7 / rk 0 5 1 1 1 1 1 1 1	Bik 0 0 0 1 0 1 0 3	Stil M 2 3 1 2 3 1 0 1 0 2 3 2 3 2 3 2 8 2C 8 2C 1 2 3 2	
• Tal • Pe; • Pe • Pe	lia Ěast notched her f yton Whitted turned nn State is now 13-9 #20/21 Game #15 due 84 • 11-4, 1-2 Player Moses, Courtney Williams, Dee Dee Houser, KK Clemons, Liza Redmon, Camille Hamby, Hayden Perry, Bridget Wilson, April Bays, Whitney Team Totals % 1st Half: 14-35 40.0 % 1st Half: 14-16 87.5 n State 74 • 11-4, Player	in a cc in Big Pul * J: * * * * * * * * * * * * * * * * 2nc	areer da Ten sea rdue an. 1 Total F <u>G-FGA</u> 7-16 1-2 6-15 5-9 0-3 0-1 1-10 3-6 3-10 26-72 half: 12 half: 12 half	y, setting son ope 84, 2, 20 3-Ptr FG-FGA 6-10 0-0 0-0 0-0 0-0 0-0 0-0 0-0 0-0 0-0	person mers and #15/ 014 *	al best d Big Tr 14 I s Un Coff De 3 0 1 1 2 2 2 2 2 3 0 4 1 5 2 1 2 2 2 1 2 0 4 4 1 5 2 1 2 1 2 1 2 1 2 1 2 1 2 1 2 1 2 1	As with en roz Pen ive unds ef Tot 1 4 0 0 4 3 5 0 0 0 7 2 4 3 5 0 0 1 1 1 1 0 14 4 3 5 7 2 4 3 7 1 1 1 0 1 2 4 3 7 7 2 4 8 49 7 2 36 17 7 47 2 7 8 49 7 2 8 5 9 9 9 9 9 9 9 9 9 9 9 9 9 9 9 9 9 9	eigh ad opp n S rSil PF 4 0 4 1 4 0 2 2 17 .1% .1% .1% .7%	t poi eners Sta ty TP 25 22 18 12 0 0 9 9 9 9 9 9 9 8 4	nts a s. Pa	7 / rk 1 1 1 1 1 1	Bik 0 0 0 1 0 1 0 3	Stl M 2 3 0 1 2 3 0 1 0 2 3 2 0 1 0 2 3 2 0 1 0 2 3 2 0 1 0 1 0 2 3 2 0 1 0 1 0 2 3 2 0 1 0 1 0 1 0 2 3 2 0 2 0 1 0 1 0 1 0 2 0 1 0 1 0 1 0 1 0 1	
• Tal • Pe • Pe	lia Ěast notched her f yton Whitted turned nn State is now 13-9 #20/21 Game #15 due 84 • 11-4, 1-2 Player Moses, Courtney Williams, Dee Dee Houser, KK Clemons, Liza Redmon, Liza Redmon, Liza Redmon, Camille Hamby, Hayden Perry, Bridget Wilson, April Bays, Whitney Feam Totals % 1st Half: 14-35 40.0 % 1st Half: 14-35 40.0 % 1st Half: 14-36 87.5 n State 74 • 11-4, Player Taylor, Dara	in a cc in Big Puu * J; * * * * * * * * * * * * * * * * * * *	$\begin{array}{c} \text{recred} \\	y, setting son ope 84, 2, 2(3 -Ptr <u>FG-FGA</u> 0 -0 0 -2 5 5 4 4 , -1 7 3 -2tr FG-FGA 4 4 -1 -1 -1 -1 -1 -1 -1 -1	person ners and #15/ 014 * FT-FTA 5-5 0-0 4-4 2-3 0-0 7-9 3-3 3-4 14/2 15/2 9% 6ar 15/2 15/2 16/2 17/2 18/2 19/4 10/4	al best d Big Tr 14 F CUN Rebot Off De 0 1 2 2 2 3 0 1 2 2 2 2 1 1 2 2 3 0 1 1 2 2 3 0 0 4 4 5 7 1 2 1 2 1 2 1 2 1 2 8 1 7 1 8 1 9 1 8 1 9 1 1 9 1 1 9 1 1 9 1 1 9 1 1 9 1 1 9 1 1 9 1 1 9 1 9 1 1 9 1	Image: second state Second state Pen Image: second state Image: second state Image: second state Image: second state Image: second state Image: second state Image: second state Image: second state Image: second state Image: second state Image: se	eigh ad opu n S rSil 4 0 4 1 4 0 2 2 17 .1% .1% .1% .1% PF 4	t point eners Sta y TP 25 2 18 12 0 0 9 9 9 9 9 9 84	A A A 1 1 2 2 4 1 1 3 4 6	7 7 7 7 7 7 7 7 7 7	Bik 0 0 0 1 0 1 0 3 5 5	Stl M 2 3 1 2 1 3 0 1 0 2 3 2 3 2 3 2 8 20 B 20 B 20 B 20 Dead Rebol Stil M 1 3	
• Tal • Pee • Pee • Pee • Pee • Pee • Pee • • Pee • • Pee • • • • • • • • • • • • • • • • • • •	lia East notched her f yton Whitted turned an State is now 13-9 #20/21 Game #15 due 84 • 11-4, 1-2 Player Moses, Courtney Williams, Dee Dee Houser, KK Clemons, Liza Redmon, Camille Hamby, Hayden Perry, Bridget Wilson, April Bays, Whitney Team Totals % 1st Half: 14-35 40.0 % 1st Half: 14-35 40.0 % 1st Half: 14-16 87.5 n State 74 • 11-4, Player Taylor, Dara East, Taila	in a cc in Big Pui * J: * * * * * * * * * * * * * * * * * 2nc 2-1	areer da Trotal Total PG-FGA 7-16 1-2 6-15 5-9 0-3 0-1 1-10 26-722 Half: 12 Total PG-FGA Half: 12 1-10 Total PG-FGA Half: 12 1-10 Total PG-FGA Half: 12 1-10	y, setting son ope 84, 2, 2(3-Ptr <u>FG-FGA</u> 0-0 0-2-5 0-0 0-0 0-0 0-0 0-0 0-0 0-0 8-17 2-5 0-0 0-0 0-0 0-0 8-17 2-3 2-4 4.4 -12 83	p person ners and #15/ 014 * * <	al best d Big Tr 14 F Control Control Control Control Control Control Control Control Control Control Control Control Control Control Control Control Control Control Control Control Control Control Control Control Control Control Control Control Control Control Control Control Control Control Control Control Control Control Control Control Control Control Control Control Control Control Control Control Control Control Control Control Control Control Control Control Control Control Control Control Control Control Control Control Control Control Control Control Control Control Control Control Control Control Control Control Control Control Control Control Control Control Control Control Control Control Control Control Control Control Control Control Control Control Control Control Control Control Control Control Control Control Control Control Control Control Control Control Control Control Control Control Control Control Control Control Control Control Control Control Control Control Control Control Control Control Control Control Control Control Control Control Control Control Control Control Control Control Control Control Control Control Control Control Control Control Control Control Control Control Control Control Control Control Control Control Control Control Control Control Control Control Control Control Control Control Control Control Control Control Control Control Control Control Control Control Control Control Control Control Control Control Control Control Control Control Control Control Control Control Control Control Control Control Control Contro Control Control Control Control Control Control Co	Image: second	eigh ad opp m S rSil PF 4 0 4 1 1 4 0 2 2 17 .1% PF 4 3	t point eners Sta y TP 25 2 18 12 0 0 9 9 9 9 9 9 84	A A A A A A A A A A A A A A A A A A A	7 7 7 7 7 7 7 7 7 7	BIK 0 0 0 1 0 1 0 3 5 5 8 1 7	Stil M 2 3 0 1 2 3 1 3 0 1 0 1 0 2 3 2 3 2 3 2 8 2C Reboo 1 1 3 0 1	
• Tal • Per •	lia Ěast notched her f yton Whitted turned nn State is now 13-9 #20/21 Game #15 due 84 • 11-4, 1-2 Player Moses, Courtney Williams, Dee Dee Houser, KK Clemons, Liza Redmon, Liza Redmon, Liza Redmon, April Bays, Whitney Team Totals % 1st Haif: 14-35 40.0 % 1st Haif: 14-35 40.0 % 1st Haif: 14-16 87.5 n State 74 • 11-4, Player Taylor, Dara East, Talia Edwards, Ariel	in a cc in Big Pu: * J: * * * * * * * * * * * * * * * * 2nc * 2nc * 2nc * * 2 * 2nc * * *	$\begin{array}{c} \text{recurs}\\ re$	y, setting son ope 84, 2, 20 3-Ptr FG-FGA 6-10 0-0 0-2-5 0-0 0-0 0-2-5 0-0 0-0 0-2-5 0-0 0-0 0-2-5 0-0 0-0 0-2-5 0-0 0-0 0-2-5 0-0 0-0 0-2 3-Ptr FG-FGA 2-5 2-5 2-5 2-5 2-5 2-5 2-5 2-5 2-5 2-5	pperson mners and #15/)14 * * * * * * * * * * * * *	al best d Big Tr 14 F CUN Rebot Off De 3 0 1 1 2 2 2 0 4 1 1 2 2 2 0 4 4 5 2 1 2 1 2 1 2 1 2 0 4 8 0 0 1 4 5 5 2 1 2 1 2 7 0 0 4 3 0 0 0 1 1 1 2 2 2 0 0 0 1 1 1 2 2 2 0 0 0 1 1 1 2 2 2 0 0 0 1 1 1 2 2 2 0 0 0 1 1 1 2 2 2 0 0 0 1 1 1 2 2 2 0 0 0 0	As with en roa Pen ive unds ef Tot 1 4 0 6 7 2 4 4 0 6 7 2 4 3 5 0 0 0 3 7 1 0 14 2 7 8 9 7 2 4 9 0 0 3 7 7 1 0 14 2 7 8 9 17 7 9 7 2 8 9 17 7 1 9 10 10 10 10 10 10 10 10 10 10 10 10 10	eigh ad opp PF 4 0 4 1 4 0 2 2 17 .1% .1% .1% .7%	t point eners Sta y TP 25 2 18 12 0 0 9 9 9 9 9 9 8 4	A A A A A A A A A A A A A A	7 7 7 7 7 7 7 7 7 7	BIK 0 0 0 1 0 1 0 3 5 5 8 1 7 2	Stl M 2 3 0 1 2 3 1 3 0 1 0 2 3 2 3 2 3 2 3 2 3 2 3 2 3 2 8 2C Dead Rebolo 1 3 0 2 1 3 0 1 2 1	
Tal T	lia East notched her f yton Whitted turned an State is now 13-9 #20/21 Game #15 due 84 • 11-4, 1-2 Player Moses, Courtney Williams, Dee Dee Houser, KK Clemons, Liza Redmon, Camille Hamby, Hayden Perry, Bridget Willson, April Bays, Whitney Team Totals % 1st Half: 14-35 40.0 % 1st Half: 14-16 87.5 n State 74 • 11-4, Player Taylor, Dara East, Talia Edwards, Ariel Lucas, Maggie	in a cc in Big Pui * J: * * * * * * * * * * * * * * * * * 2nc 2-1	areer da Ten sea rdue an. 1 Total 1-2 6-15 5-9 0-3 0-1 1-10 26-72 1-3-10 3-6 3-10 1-10 1-10 1-10 1-10 1-10 1-10 1-10	y, setting son ope 84, 2, 2 2, 2 3-Ptr FG-FGA 0-0 0-0 0-0 0-0 0-0 0-0 0-0 0-0 0-0 0-	pperson ners and #115/ 014 *	al best d Big Tr 14 F 14 F 14 F 14 F 1 1 1 1 1 1 1 1 1 1	s with en roz Pen iVe unds <u>ef Tot</u> 1 4 3 5 0 0 0 0 6 7 3 7 1 1 1 1 0 14 3 7 7 2 8 8 9 9 9 72 36 8 49 72 36 8 5 0 0 0 10 1 1 1 6 1 0 1 1 1 1 6 1 0 1 7 7 7 7 7 7 7	eigh ad opp rSil PF 4 0 4 1 1 4 0 2 2 177 .1% PF 4 3 2 2	t point eners Sta y TP 25 2 18 12 0 0 9 9 9 9 9 9 9 9 9 8 4	nts a s. Pa A 1 1 1 5 1 0 0 0 4 1 1 3	7 7 7 7 7 7 7 7 7 7	Bik 0 0 0 1 0 1 0 3 5 5 8 1 7 7 2 0	Stil M 2 3 0 1 2 3 1 3 0 1 0 2 3 2 3 2 8 2C 8 2C 8 2C 1 3 0 1 1 3 0 2 1 3 0 2 1 3 0 2 1 3 0 2 1 3 1 4	
Tal Per Per Tal Per Per Tal Per Tal T	lia Ěast notched her f yton Whitted turned nn State is now 13-9 #20/21 Game #15 due 84 • 11-4, 1-2 Player Moses, Courtney Williams, Dee Dee Houser, KK Clemons, Liza Redmon, Liza Redmon, April Bays, Whitney Team Totals % 1st Half: 14-35 40.0 % 1st Half: 14-16 87.5 n State 74 • 11-4, Player Teaylor, Dara East, Talia Edwards, Ariel Lucas, Maggie Waldner, Tori	in a cc in Big Pui * J * * * * * * * * * * * * * * * * 2nc * 2nc * 2nc * * 2nc * * * 2nc * * *	$\begin{array}{c} \text{areer da} \\ \text{Ten sea} \\ \text{rdue} \\ \text{an. 1} \\ \hline \\ \text{Total} \\ \hline \\ $	y, setting son ope 84, 2, 20 3-Ptr FG-FGA 0-0 0-0 0-2-5 0-0 0-2-5 0-0 0-0 0-2-5 0-0 0-0 0-2-5 0-0 0-0 0-2-5 0-0 0-0 0-2-5 0-0 0-0 0-2-5 0-0 0-0 0-0 0-0 0-2 1-12 83.7 1-15 8-17 1-15 8-17 1-15 1-15 1-15 1-15 1-15 1-15 1-15 1	pperson mners and #15/)14 * <td>al best d Big Tr 14 If s 0 0 1 2 3 0 1 2 0 4 1 2 0 4 1 2 0 4 1 2 0 4 1 2 2 0 4 1 1 1 2 1 2 1 2 1 2 2 2 2 1 2 1 2 2 2 2 2 2</td> <td>As with en rozer ive ive f Tot ive f Tot i 4 0 0 0 7 7 2 4 3 5 7 2 4 3 5 7 2 4 3 7 1 1 1 1 4 2 7 8 8 9 1 0 1 4 2 7 8 8 4 9 1 0 1 2 4 3 5 7 7 2 4 3 7 7 8 4 9 1 0 1 2 4 3 5 7 7 7 8 8 4 9 1 0 1 4 8 8 8 9 1 0 1 4 1 0 1 4 1 0 1 0 1 0 1 0 1 0 1 0 1 0 1 0 1 0 1 0</td> <td>eigh ad opp rSil PF 4 0 4 4 1 4 0 2 2 17 17 .1% .1% .7% PF 4 3 2 2 4</td> <td>t point eners 5ta 5ta 12 12 13 13 13 12 17 13 12 17 8</td> <td>nts a s. Pa A 1 1 5 1 0 0 0 4 1 1 3 A 6 1 4 1 2</td> <td>74 rk r r r r r r r r r r</td> <td>Bik 0 0 1 0 1 0 1 0 3 5 5 8 1 7 2 0 1</td> <td>Stil M 2 3 0 1 2 3 1 3 0 1 3 2 3 2 3 2 3 2 3 2 3 2 3 2 3 2 3 2 3 2 1 3 2 3 3 2 3 2 3 2 3 2 1 2</td>	al best d Big Tr 14 If s 0 0 1 2 3 0 1 2 0 4 1 2 0 4 1 2 0 4 1 2 0 4 1 2 2 0 4 1 1 1 2 1 2 1 2 1 2 2 2 2 1 2 1 2 2 2 2 2 2	As with en rozer ive ive f Tot ive f Tot i 4 0 0 0 7 7 2 4 3 5 7 2 4 3 5 7 2 4 3 7 1 1 1 1 4 2 7 8 8 9 1 0 1 4 2 7 8 8 4 9 1 0 1 2 4 3 5 7 7 2 4 3 7 7 8 4 9 1 0 1 2 4 3 5 7 7 7 8 8 4 9 1 0 1 4 8 8 8 9 1 0 1 4 1 0 1 4 1 0 1 0 1 0 1 0 1 0 1 0 1 0 1 0 1 0 1 0	eigh ad opp rSil PF 4 0 4 4 1 4 0 2 2 17 17 .1% .1% .7% PF 4 3 2 2 4	t point eners 5 ta 5 ta 1 2 1 2 1 3 1 3 1 3 1 2 1 7 1 3 1 2 1 7 8	nts a s. Pa A 1 1 5 1 0 0 0 4 1 1 3 A 6 1 4 1 2	7 4 rk r r r r r r r r r r	Bik 0 0 1 0 1 0 1 0 3 5 5 8 1 7 2 0 1	Stil M 2 3 0 1 2 3 1 3 0 1 3 2 3 2 3 2 3 2 3 2 3 2 3 2 3 2 3 2 3 2 1 3 2 3 3 2 3 2 3 2 3 2 1 2	
Tal T	lia Ěast notched her fi yton Whitted turned an State is now 13-9 #20/21 Game #15 due 84 • 11-4, 1-2 Player Moses, Courtney Williams, Dee Dee Houser, KK Clemons, Liza Redmon, Camille Hamby, Hayden Perry, Bridget Wilson, April Bays, Whitney Totals % 1st Half: 14-35 40.0% % 1st Half: 14-36 87.5% n State 74 • 11-4, Player Taylor, Dara East, Talia Edwards, Ariel Lucas, Maggie Waldner, Toria Agee, Candice	in a cc in Big Pui * J * * * * * * * * * * * * * * * * 2nc * 2nc * 2nc * * 2nc * * * 2nc * * *	areer da Ten sea rdue an. 1 Total 1-2 0-3 -10 -1-10 -26-72 -10-11 -10 -10-1	y, setting son ope 84, 2, 2(3-Ptr FG-FGA 0-0 0-0 0-0 0-0 0-0 0-0 0-0 0-0 0-0 0-	pperson ners and #115/ 014 *	al best d Big Tr T14 F T Un Coff De T Un T Un Coff De T Con Coff De T Coff De Coff De T Coff De Coff De Coff De Coff De Coff De Coff De Coff De Coff D	s with en roz Pen iVe unds <u>ef Tot</u> 1 4 3 5 0 0 0 0 6 7 3 7 1 1 1 1 0 14 3 7 7 2 8 8 9 9 9 72 36 8 49 72 36 8 5 0 0 0 10 1 1 1 6 1 0 1 1 1 1 6 1 0 1 7 7 7 7 7 7 7	eigh ad opp rSil PF 4 0 4 1 1 4 0 2 2 177 .1% PF 4 3 2 2	t point eners Sta y TP 25 2 18 12 0 0 9 9 9 9 9 9 9 9 9 8 4	nts a s. Pa A 1 1 1 5 1 0 0 0 4 1 1 3	7 7 7 7 7 7 7 7 7 7	Bik 0 0 0 1 0 1 0 3 5 5 8 1 7 7 2 0	Stil M 2 3 0 1 2 3 1 3 0 1 0 2 3 2 3 2 8 2C 8 2C 8 2C 1 3 0 1 1 3 0 2 1 3 0 2 1 3 0 2 1 3 0 2 1 3 1 4	
Tal T	lia Ěast notched her f yton Whitted turned nn State is now 13-9 #20/21 Game #15 due 84 • 11-4, 1-2 Player Moses, Courtney Williams, Dee Dee Houser, KK Clemons, Liza Redmon, Liza Redmon, April Bays, Whitney Team Totals % 1st Half: 14-35 40.0 % 1st Half: 14-16 87.5 n State 74 • 11-4, Player Teaylor, Dara East, Talia Edwards, Ariel Lucas, Maggie Waldner, Tori	in a cc in Big Pui * J * * * * * * * * * * * * * * * * 2nc * 2nc * 2nc * * 2nc * * * 2nc * * *	areer da Ten sea and ten sea a	y, setting son ope 84, 2, 2(3 -Ptr FG-FGA 6-10 0-0 0-2 5 0-0 0-0 0-0 0-0 0-0 0-0 0-0 0-0 0-0 0-0 0-0 0-0 0-0 0-0 0-0 0-0 0-0 0-0 0-0 0-0 0-1 0-0 0-0 0-0 0-0 0-0 0-0 0-0 0-0 0-0 0-0 0-0 0-0 0-0 0-0 0-0 0-0 0-0 0-0 0-0 0-0 0-0 0-0 0-0 0-0 0-0 0-0 0-0 0-0 0-0 0-0 0-0 0-0 0-0 0-0 0-0 0-0 0-0 0-0 0-0 0-0 0-0 0-0 0-0 0-0 0-0 0-0 0-0 0-0 0-0 0-0 0-0 0-0 0-0 0-0 0-0 0-0 0-0 0-0 0-0 0-0 0-0 0-0 0-0 0-0 0-0 0-0 0-0 0-0 0-0 0-0 0-0 0-0 0-0 0-0 0-0 0-0 0-0 0-0 0-0 0-0 0-0 0-0 0-0 0-0 0-0 0-0 0-0 0-0 0-0 0-0 0-0 0-0 0-0 0-0 0-0 0-0 0-0 0-0 0-0 0-0 0-0 0-0 0-0 0-0 0-0 0-0 0-0 0-0 0-0 0-0 0-0 0-0 0-0 0-0 0-0 0-0 0-0 0-0 0-0 0-0 0-0 0-0 0-0 0-0 0-0 0-0 0-0 0-0 0-0 0-0 0-0 0-0 0-0 0-0 0-0 0-0 0-0 0-0 0-0 0-0 0-0 0-0 0-0 0-0 0-0 0-0 0-0 0-0 0-0 0-0 0-0 000 000 0000000000000	pperson mners and #115// 014 * * <tr< td=""><td>al best d Big Tr 144 F c Un c Un c Un c Un c Un c Un c Un c Un</td><td>ts with en roz iver iver iver iver iver iver iver to to to to to to to to to to to to to</td><td>eigh ad opp rSil PF 4 0 4 4 1 2 0 2 2 17 .1% .7% PF 4 3 2 2 2 4 3</td><td>t point eners Sta ty TP 25 28 12 12 12 13 9 9 9 9 9 8 4</td><td>nts a s. Te Pa A 1 1 5 1 0 0 0 4 1 1 3</td><td>7 7 7 7 7 7 7 7 7 7</td><td>Bik 0 0 0 1 0 1 0 1 0 1 5 5 8 1 7 2 0 1 1</td><td>A. Stil M 2 3 3 3 3 3 1 3 3 2 0 1 0 1 0 1 0 2 3 2 2 3 3 2 2 3 3 3 3 3 2 3 3 2 2 3 3 1 3 2 2 4 8 2 0 1 1 0 1 1 0 1 0 1 0 1 0 1 0 1</td></tr<>	al best d Big Tr 144 F c Un c Un c Un c Un c Un c Un c Un c Un	ts with en roz iver iver iver iver iver iver iver to to to to to to to to to to to to to	eigh ad opp rSil PF 4 0 4 4 1 2 0 2 2 17 .1% .7% PF 4 3 2 2 2 4 3	t point eners Sta ty TP 25 28 12 12 12 13 9 9 9 9 9 8 4	nts a s. Te Pa A 1 1 5 1 0 0 0 4 1 1 3	7 7 7 7 7 7 7 7 7 7	Bik 0 0 0 1 0 1 0 1 0 1 5 5 8 1 7 2 0 1 1	A. Stil M 2 3 3 3 3 3 1 3 3 2 0 1 0 1 0 1 0 2 3 2 2 3 3 2 2 3 3 3 3 3 2 3 3 2 2 3 3 1 3 2 2 4 8 2 0 1 1 0 1 1 0 1 0 1 0 1 0 1 0 1	
Tal T	lia Ěast notched her f yton Whitted turned nn State is now 13-9 #20/21 Game #15 due 84 • 11-4, 1-2 Player Moses, Courtney Williams, Dee Dee Houser, KK Clemons, Liza Redmon, Camille Hamby, Hayden Perry, Bridget Wilson, April Bays, Whitney Feam Totals % 1st Half: 14-35 40.0 % 1st Half: 14-35 40.0 % 1st Half: 14-36 87.5 n State 74 • 11-4, Player Taylor, Dara East, Talia Edwards, Ariel Lucas, Maggie Waldner, Tori Agee, Candice Harris, Alex	in a cc in Big Pui * J * * * * * * * * * * * * * * * * 2nc * 2nc * 2nc * * 2nc * * * 2nc * * *	areer da Ten sea an. 1 Total FG-FGA FG-FGA G-16 G-15 G-16 G-15 G-16 G-16 G-16 G-16 G-16 G-16 Haff: 12 Cotal Haff: 12 FG-FGA G-16 G-16 G-16 G-16 G-16 G-16 Haff: 12 FG-FGA G-16 G-16 G-16 G-16 G-16 G-16 G-16 G-16	y, setting son ope 84, 2, 20 3-Ptr 6-10 0-0 2-5 0-0 0-2 0-0 0-2 0-0 0-2 0-0 0-2 0-0 0-2 0-0 0-2 0-0 0-2 1-12 8-17 1-5 0-4 4.4 -12 8-17 1-5 0-5 0-0 0-0 0-0 0-0 0-0 0-0 0-0 0-0 0	pperson mners and #15/)14 *	al best d Big Tr T14 F T Un Coff De 3 0 1 2 2 2 1 2 2 2 1 2 2 2 1 2 2 2 2 1 2 2 2 1 2 2 2 1 2 2 2 2 1 2 2 2 3 0 4 4 3 3 0 1 2 2 2 2 2 3 0 1 2 2 2 2 3 3 0 1 2 2 2 2 3 3 0 1 2 2 2 2 3 3 0 1 2 2 2 2 3 3 0 1 2 2 2 2 3 3 0 1 2 2 2 2 3 3 0 1 2 2 2 2 3 3 0 1 2 2 2 2 3 3 0 1 2 2 2 2 3 3 0 1 2 2 2 2 3 3 0 1 2 2 2 2 3 3 0 1 2 2 2 2 3 3 0 1 1 2 2 2 2 2 3 3 0 1 2 2 2 2 2 2 3 1 2 2 2 2 2 2 2 3 1 2 2 2 2	s with en rozer ive ive ive ive ive ive ive ive ive ive	eigh ad opp rSi1 PF 4 0 2 17 17 1% 2 2 2 4 3 2 2 2 4 3 2	t point eners ta ty	A A A A C A C C C C C C C C C C C C C	TO TO TO TO TO TO TO TO TO TO TO TO TO TO TO TO TO TO TO TO TO TO TO TO TO TO TO TO TO TO TO TO TO TO TO TO TO TO TO TO TO TO TO TO TO TO TO TO TO TO TO TO TO TO TO TO TO TO TO TO TO TO TO TO TO TO TO TO TO TO TO TO TO TO TO TO TO TO TO TO TO TO TO TO TO TO TO TO TO TO TO TO TO TO TO TO TO TO TO TO TO TO TO TO TO TO TO TO TO TO TO TO TO TO TO TO TO TO TO TO TO TO TO TO TO TO TO TO TO TO TO TO TO TO TO TO TO TO TO TO TO TO TO TO TO TO TO TO TO TO TO TO TO TO TO TO TO TO TO TO TO TO TO TO TO TO TO TO TO TO TO TO TO TO TO TO TO TO TO TO TO TO TO TO TO TO TO TO TO TO TO TO TO TO TO TO TO TO TO TO TO TO TO TO TO TO TO TO TO TO TO TO TO TO TO TO TO TO TO TO TO TO TO TO TO TO TO TO TO TO TO TO TO TO TO TO TO TO TO TO TO TO TO TO TO TO TO TO TO TO TO TO TO TO TO TO TO TO TO TO TO TO TO TO TO TO TO TO TO TO TO TO TO TO TO TO TO TO TO TO TO TO TO TO TO TO TO TO TO TO TO TO TO TO TO TO TO TO TO TO TO TO TO TO TO TO TO TO TO TO TO TO TO TO TO TO TO TO TO TO TO TO TO TO TO TO TO TO TO TO TO TO TO TO TO TO TO TO TO TO TO 	BIK 0 0 0 1 0 1 0 1 0 3 3 5 5 8 1 7 2 0 1 1 1	Stl M 2 3 0 1 3 2 3 1 0 1 0 1 0 2 8 2C B 2C 1 3 0 1 1 3 0 2 1 2	
Tal T	lia Ěast notched her f yton Whitted turned nn State is now 13-9 #20/21 Game #15 due 84 • 11-4, 1-2 Player Moses, Courtney Williams, Dee Dee Houser, KK Clemons, Liza Redmon, Camille Hamby, Hayden Perry, Bridget Wilson, April Bays, Whitney Team Totals % 1st Half: 14-35 40.0° % 1st Half: 14-36 87.57 n State 74 • 11-4, Player Taylor, Dara East, Talia Edwards, Ariel Lucas, Maggie Waldner, Tori Agee, Candice Harris, Alex Mitchell, Kaliyah Whitted, Peyton Team	in a cc in Big Pui * J * * * * * * * * * * * * * * * * 2nc * 2nc * 2nc * * 2nc * * * 2nc * * *	$\begin{array}{c} \text{areer da} \\ \hline \text{Ten sea} \\ \hline \text{Total} \\ \hline \text{FG-FGA} \\ \hline \text{Fd-FGA} \\ \hline \ \text{Fd-FGA} \\ \hline \ \text{Fd-FGA} \\ \hline \ \text{Fd-FGA} \\ \hline \ \text{Fd-FGA} \\ \hline \hline \text{Fd-FGA} \\ \hline \hline \ line \ \text{Fd-FGA} \\ \hline \hline \ \ \ \text{Fd-FGA} \\ \hline \hline \ \ \ \ \text{Fd-FGA} \\ \hline \hline \ \ \ \ \ \ \ \ \ \ \ \ \ \ \ \ \$	y, setting son ope 84, 2, 20 3-Ptr $\frac{1}{FG-FGA} = 6-10$ 0-0 0-2 0-0 0-0 0-0 0-2 0-0 0-0 0-2 3-Ptr $\frac{1}{FG-FGA} = 3-20$ 3-Ptr $\frac{1}{FG-FGA} = 3-20$ 3-Ptr $\frac{1}{FG-FGA} = 3-20$ 0-0 0	presson #15/ 014 **	al best d Big Tr T14 F T Un Coff De T Un T Coff De T C Coff De T C Coff De T C C Coff De T C C C C C C C C C C C C C C C C C C C	as with en roz Pen ive ive ive ive ive ive ive ive ive ive	PF 4 0 2 117 .1% .1% .1% .1% .2 .1% .2 .1% .2 .1% .2 .1% .2 .1% .2 .1% .2 .1% .2 .1% .2 .1% .2 .1% .2 .1% .2 .1% .2 .1% .2 .1% .1%	t point eners Sta y TP 255 2 18 12 0 9 9 9 9 9 9 9 9	A A A A C A C C C C C C C C C C C C C	TO TO TO TO TO TO TO TO TO TO TO TO TO TO TO TO TO TO TO TO TO TO TO TO TO TO TO TO TO TO TO TO TO TO TO TO TO TO TO TO TO TO TO TO TO TO TO TO TO TO TO TO TO TO TO TO TO TO TO TO TO TO TO TO TO TO TO TO TO TO TO TO TO TO TO TO TO TO TO TO TO TO TO TO TO TO TO TO TO TO TO TO TO TO TO TO TO TO TO TO TO TO TO TO TO TO TO TO TO TO TO TO TO TO TO TO TO TO TO TO TO TO TO TO TO TO TO TO TO TO TO TO TO TO TO TO TO TO TO TO TO TO TO TO TO TO TO TO TO TO TO TO TO TO TO TO TO TO TO TO TO TO TO TO TO TO TO TO TO TO TO TO TO TO TO TO TO TO TO TO TO TO TO TO TO TO TO TO TO TO TO TO TO TO TO TO TO TO TO TO TO TO TO TO TO TO TO TO TO TO TO TO TO TO TO TO TO TO TO TO TO TO TO TO TO TO TO TO TO TO TO TO TO TO TO TO TO TO TO TO TO TO TO TO TO TO TO TO TO TO TO TO TO TO TO TO TO TO TO TO TO TO TO TO TO TO TO TO TO TO TO TO TO TO TO TO TO TO TO TO TO TO TO TO TO TO TO TO TO TO TO TO TO TO TO TO TO TO TO TO TO TO TO TO TO TO TO TO TO TO TO TO TO TO TO TO TO TO TO TO TO TO TO TO TO TO TO TO TO TO TO TO TO TO TO TO TO TO TO TO TO 	BIK 0 0 0 1 0 1 0 1 0 1 0 3 3 5 5 8 1 7 2 0 1 1 1 1 1 0	Stl M 2 3 0 1 2 3 3 1 3 2 3 2 3 2 3 2 3 2 3 2 3 2 1 3 0 1 0 1 0 2 1 3 2 2 1 1 1 1 0 1 1 1 0 1 1 1 0 1 0 1 0 1 0 1 1 1 0 1 1 1 0 1	
Tal T	lia Ěast notched her f yton Whitted turned nn State is now 13-9 #20/21 Game #15 due 84 • 11-4, 1-2 Player Moses, Courtney Williams, Dee Dee Houser, KK Clemons, Liza Redmon, Camille Hamby, Hayden Perry, Bridget Wilson, April Bays, Whitney Feat Totals % 1st Half: 14-35 40.0 % 1st Half: 14-35 50.0 % 1st Half: 14-36 70.0 %	in a ca in Big Pu * J: * * * * * * * * * * * * * * * * * * *	$\begin{array}{c} \text{areer da} \\ \hline \text{Ten sea} \\ \hline \text{Total} \\ \hline \hline \ \text{Total} \\ \hline \hline \hline \ \text{Total} \\ \hline \hline \hline \ \text{Total} \\ \hline \hline \hline \hline \ \text{Total} \\ \hline \hline \hline \hline \hline \ \text{Total} \\ \hline $	y, setting son ope 84, 2, 20 3-Ptr <u>FG-FGA</u> 6-10 0-0 0-2-5 0-0 0-0 0-0 0-0 0-0 0-0 8-172-7 1-5 0-0 0-0 3-Ptr <u>FG-FGA</u> 8-172-7 1-5 0-0 0-0 0-0 3-Ptr 3-Ptr 3-Ptr 5-0-0 0-0 0-0 0-0 3-7 1-5 0-0 0-0 0-0 0-0 0-0 0-0 0-0 3-7 1-5 0-0 0-0 0-0 0-0 0-0 0-0 0-0 0-0 0-0 0	presson FT-FTA PT-FTA P	al best d Big Tr T14 F T Un Reboot Off Db 3 0 1 2 2 2 0 1 2 2 2 0 1 1 2 2 2 0 1 1 2 2 2 0 1 1 2 2 2 0 1 1 2 2 2 0 1 1 2 2 2 0 1 1 2 2 2 0 1 1 4 5 2 2 0 1 1 4 5 2 2 2 0 1 1 4 5 7 1 2 2 2 0 1 1 4 5 2 2 2 0 1 1 2 2 2 0 1 1 2 2 2 0 1 1 2 2 2 0 1 1 2 2 2 0 1 1 2 2 2 0 1 1 2 2 2 0 1 1 2 2 2 0 1 1 2 2 2 0 1 1 2 2 2 2	$\begin{array}{c} \text{s with} \\ \text{en roz} \\ \hline \textbf{Pen} \\ \hline \textbf{iVe} \\ \hline \textbf{vert} \\ \textbf{ive} \\ \textbf{vert} \\ \textbf{ier} \\ \textbf{vert} \\ \textbf{ier} \\$	eigh ad opp PF 4 4 0 2 17 19% -7% PF 4 3 2 2 2 1 1 23	t point eners Sta y TP 255 2 18 12 0 9 9 9 9 9 9 9 9	A A A A C A C C C C C C C C C C C C C	TO TO TO TO TO TO TO TO TO TO TO TO TO TO TO TO TO TO TO TO TO TO TO TO TO TO TO TO TO TO TO TO TO TO TO TO TO TO TO TO TO TO TO TO TO TO TO TO TO TO TO TO TO TO TO TO TO TO TO TO TO TO TO TO TO TO TO TO TO TO TO TO TO TO TO TO TO TO TO TO TO TO TO TO TO TO TO TO TO TO TO TO TO TO TO TO TO TO TO TO TO TO TO TO TO TO TO TO TO TO TO TO TO TO TO TO TO TO TO TO TO TO TO TO TO TO TO TO TO TO TO TO TO TO TO TO TO TO TO TO TO TO TO TO TO TO TO TO TO TO TO TO TO TO TO TO TO TO TO TO TO TO TO TO TO TO TO TO TO TO TO TO TO TO TO TO TO TO TO TO TO TO TO TO TO TO TO TO TO TO TO TO TO TO TO TO TO TO TO TO TO TO TO TO TO TO TO TO TO TO TO TO TO TO TO TO TO TO TO TO TO TO TO TO TO TO TO TO TO TO TO TO TO TO TO TO TO TO TO TO TO TO TO TO TO TO TO TO TO TO TO TO TO TO TO TO TO TO TO TO TO TO TO TO TO TO TO TO TO TO TO TO TO TO TO TO TO TO TO TO TO TO TO TO TO TO TO TO TO TO TO TO TO TO TO TO TO TO TO TO TO TO TO TO TO TO TO TO TO TO TO TO TO TO TO TO TO TO TO TO TO TO TO TO TO TO TO TO TO TO TO TO TO TO TO TO TO TO TO TO TO 	BIK 0 0 0 1 0 1 0 3 5 5 8 1 7 2 0 1 1 1 1	Stil M 2 3 0 1 2 3 0 1 0 1 0 1 0 2 3 2 3 2 3 2 3 2 3 2 1 1 0 2 1 2 1 2 1 2 1 1 0 2 1 1 0 2 1 1 0 2 1 1 0 2 1 1 0 2 0 2 1 1 0 2 0 2 1 1 0 2 0 2 0 2	
Tal T	lia Ěast notched her f yton Whitted turned nn State is now 13-9 #20/21 Game #15 due 84 • 11-4, 1-2 Player Moses, Courtney Williams, Dee Dee Houser, KK Clemons, Liza Redmon, Camille Hamby, Hayden Perry, Bridget Wilson, April Bays, Whitney Team Totals % 1st Half: 14-35 40.0° % 1st Half: 14-36 87.57 n State 74 • 11-4, Player Taylor, Dara East, Talia Edwards, Ariel Lucas, Maggie Waldner, Tori Agee, Candice Harris, Alex Mitchell, Kaliyah Whitted, Peyton Team	in a ca in Big Puu * J * J * * * * * * * * * * * 2nn * 221	areer da Ten sea and ten sea a	y, setting son ope 84, 2, 20 3-Ptr <u>FG-FGA</u> 6-10 0-0 0-2-5 0-0 0-0 0-0 0-0 0-0 -0-0 8-172-7 8-172 8-3 3-Ptr <u>FG-FGA</u> 9-44.4 9-44.4 1-5 0-0 0-0 0-0 0-0 3-Ptr 3-Pt	person rerson re	al best d Big To The second se	as with en rozer Pen ive	PF 4 0 2 117 .1% .1% .1% .1% .2 .1% .2 .1% .2 .1% .2 .1% .2 .1% .2 .1% .2 .1% .2 .1% .2 .1% .2 .1% .2 .1% .2 .1% .2 .1% .2 .1% .1%	t point eners Sta y TP 255 2 18 12 0 9 9 9 9 9 9 9 9	A A A A C A C C C C C C C C C C C C C	TO TO TO TO TO TO TO TO TO TO TO TO TO TO TO TO TO TO TO TO TO TO TO TO TO TO TO TO TO TO TO TO TO TO TO TO TO TO TO TO TO TO TO TO TO TO TO TO TO TO TO TO TO TO TO TO TO TO TO TO TO TO TO TO TO TO TO TO TO TO TO TO TO TO TO TO TO TO TO TO TO TO TO TO TO TO TO TO TO TO TO TO TO TO TO TO TO TO TO TO TO TO TO TO TO TO TO TO TO TO TO TO TO TO TO TO TO TO TO TO TO TO TO TO TO TO TO TO TO TO TO TO TO TO TO TO TO TO TO TO TO TO TO TO TO TO TO TO TO TO TO TO TO TO TO TO TO TO TO TO TO TO TO TO TO TO TO TO TO TO TO TO TO TO TO TO TO TO TO TO TO TO TO TO TO TO TO TO TO TO TO TO TO TO TO TO TO TO TO TO TO TO TO TO TO TO TO TO TO TO TO TO TO TO TO TO TO TO TO TO TO TO TO TO TO TO TO TO TO TO TO TO TO TO TO TO TO TO TO TO TO TO TO TO TO TO TO TO TO TO TO TO TO TO TO TO TO TO TO TO TO TO TO TO TO TO TO TO TO TO TO TO TO TO TO TO TO TO TO TO TO TO TO TO TO TO TO TO TO TO TO TO TO TO TO TO TO TO TO TO TO TO TO TO TO TO TO TO TO TO TO TO TO TO TO TO TO TO TO TO TO TO TO TO TO TO TO TO TO TO TO TO TO TO TO TO TO TO TO TO TO 	BIK 0 0 0 1 0 1 0 1 0 1 0 3 3 5 5 8 1 7 2 0 1 1 1 1 1 0	Stl M 2 3 0 1 2 3 3 1 3 2 3 2 3 2 3 2 3 2 3 2 3 2 1 3 0 1 0 1 0 2 1 3 2 2 1 1 1 1 0 1 1 1 0 1 1 1 0 1 0 1 0 1 0 1 1 1 0 1 1 1 0 1	
Tal T	lia Ěast notched her f yton Whitted turned an State is now 13-9 #20/21 Game #15 due 84 • 11-4, 1-2 Player Moses, Courtney Williams, Dee Dee Houser, KK Clemons, Liza Redmon, Camille Hamby, Hayden Perry, Bridget Wilson, April Bays, Whitney Tetals % 1st Half: 14-35 40.0% % 1st Half: 14-36 50.0% % 1st Half: 14-36 50.0% % 1st Half: 14-36 40.0% % 1st Half: 14-37 40.0% % 1st Half: 14-37 40.0% % 1st Half: 15-43 34.9% % 1st Half: 15-43 34.9%	in a ca in Big Pu * J: * * * * * * * * * * * * * * * * * * *	$\begin{array}{c} \text{areer da} \\ \hline \text{Ten sea} \\ \hline \text{Total} \\ \hline \text{FG-FGA} \\ \hline \ line \ \text{FG-FGA} \\ \hline \ \ \ \text{FG-FGA} \\ \hline \ \ \ \text{FG-FGA} \\ \hline \ \ \ \ \text{FG-FGA} \\ \hline \ \ \ \ \ \text{FG-FGA} \\ \hline \ \ \ \ \ \ \ \ \ \ \ \ \ \ \ \ \ \$	y, setting son ope 84, 3 FG-FGA 6-10 0-0 0-2-5 0-0 0-0 0-0 0-0 0-0 0-2-5 0-0 0-0 0-0 0-2-5 0-0 0-0 0-0 0-2-5 0-0 0-0 0-2-5 0-0 0-0 0-2-5 0-0 0-0 0-2-5 0-0 0-2-5 0-0 0-2-5 0-0 0-2-5 0-0 0-2-5 0-0 0-2-5 0-0 0-2-5 0-0 0-0 0-2-5 0-0 0-0 0-2-5 0-0 0-0 0-2-5 0-0 0-0 0-2-5 0-0 0-0 0-2-5 0-0 0-0 0-0 0-2-5 0-0 0-0 0-0 0-2-5 0-0 0-0 0-0 0-2-5 0-0 0-0 0-0 0-2-5 0-0 0-0 0-0 0-2-5 0-0 0-0 0-0 0-2-5 0-0 0-0 0-0 0-0 0-0 0-0 0-0 0-2-5 0-0 0-0 0-0 0-0 0-0 0-2 5 0-0 0-0 0-0 0-0 0-0 0-2 5 0-0 0-0 0-0 0-0 0-0 0-0 0-0 0-0 0-2 5 0-0 0-0 0-0 0-0 0-0 0-0 0-0 0-0 0-0 0	person rerson re	al best d Big Tr T14 F T Un Coff De T Un T Un T Un Coff De T Un T Un T Un T Un T Un T Un T Un T Un	as with en rozer Pen ive	eigh ad opp PF 4 4 0 2 17 1% 1% 2 2 1 7% PF 4 3 2 2 2 1 1 23 .7% 0%	t point eners Sta y TP 255 2 18 12 0 9 9 9 9 9 9 9 9	A A A A C A C C C C C C C C C C C C C	TO TO TO TO TO TO TO TO TO TO TO TO TO TO TO TO TO TO TO TO TO TO TO TO TO TO TO TO TO TO TO TO TO TO TO TO TO TO TO TO TO TO TO TO TO TO TO TO TO TO TO TO TO TO TO TO TO TO TO TO TO TO TO TO TO TO TO TO TO TO TO TO TO TO TO TO TO TO TO TO TO TO TO TO TO TO TO TO TO TO TO TO TO TO TO TO TO TO TO TO TO TO TO TO TO TO TO TO TO TO TO TO TO TO TO TO TO TO TO TO TO TO TO TO TO TO TO TO TO TO TO TO TO TO TO TO TO TO TO TO TO TO TO TO TO TO TO TO TO TO TO TO TO TO TO TO TO TO TO TO TO TO TO TO TO TO TO TO TO TO TO TO TO TO TO TO TO TO TO TO TO TO TO TO TO TO TO TO TO TO TO TO TO TO TO TO TO TO TO TO TO TO TO TO TO TO TO TO TO TO TO TO TO TO TO TO TO TO TO TO TO TO TO TO TO TO TO TO TO TO TO TO TO TO TO TO TO TO TO TO TO TO TO TO TO TO TO TO TO TO TO TO TO TO TO TO TO TO TO TO TO TO TO TO TO TO TO TO TO TO TO TO TO TO TO TO TO TO TO TO TO TO TO TO TO TO TO TO TO TO TO TO TO TO TO TO TO TO TO TO TO TO TO TO TO TO TO TO TO TO TO TO TO TO TO TO TO TO TO TO TO TO TO TO TO TO TO TO TO TO TO TO TO TO TO TO TO TO TO TO TO 	BIK 0 0 0 1 0 1 0 1 0 1 0 3 3 5 5 8 1 7 2 0 1 1 1 1 1 0	Stil M 2 3 0 1 2 3 0 1 1 3 0 2 8 2C 8 2C 1 3 1 3 2 3 2 3 2 3 2 3 2 3 2 3 2 3 1 3 0 2 1 3 0 2 1 3 0 2 1 1 0 1 0 1 0 1 0 1 1 1 0 1 0 1 0 1 0 1 0 1 0 1	
Tal T	lia Ěast notched her f yton Whitted turned nn State is now 13-9 #20/21 Game #15 due 84 • 11-4, 1-2 Player Moses, Courtney Williams, Dee Dee Houser, KK Clemons, Liza Redmon, Camille Hamby, Hayden Perry, Bridget Wilson, April Bays, Whitney Feam Totals % 1st Half: 14-15 40.0° % 1st Half: 14-35 40.0° % 1st Half: 14-16 87.5 n State 74 • 11-4, Player Taylor, Dara East, Talia Edwards, Ariel Lucas, Maggie Waldner, Tori Aggee, Candice Harris, Alex Witchell, Kaliyah Whitchel, Fa-43 34.9° % 1st Half: 15-43 34.9° % 1st Half: 15-43 34.9° % 1st Half: 15-7 42.9° % 1st Half: 15-7 42.9° % 1st Half: 15-7 42.9° % 1st Half: 15-7 42.9° % 1st Half: 15-43 34.9° % 1st Half: 15-7 42.9° % 1st Half: 15-7 42.9° % 1st Half: 15-7 42.9° % 1st Half: 15-43 34.9° % 1st Half: 15-7 42.9° % 1st Half: 15-43 34.9° % 1st Half: 15-43 34.9° % 1st Half: 15-7 42.9° % 1st Half: 15-43 34.9° % 1st Half: 15-43 34.9° % 1st Half: 15-7 42.9° % 1st Half: 15-43 34.9° % 1st Half: 15-4	in a ca in Big Puu * J: * * * * * * * * * * * * * * * * * * *	$\begin{array}{c c} \mbox{areer da} \\ \hline \mbox{arear} \\ \hline arear$	y, setting son ope 84, 3 <u></u>	person rerson re	al best d Big Tr T14 F T00 Tr Un Tr	s with en roz Pen ive sf Tot 0 14 0 0 2 4 3 7 2 4 3 0 0 1 1 1 0 14 0 0 0 7 2 4 3 0 0 1 1 1 0 14 0 0 0 7 2 4 3 0 0 0 1 1 1 0 1 0 1 1 4 0 0 0 0 0 3 7 7 2 4 5 0 0 0 0 3 1 1 1 0 1 0 1 1 1 1 0 1 0 1 0 1 0 1 0 1	eigh ad opp rsit rsit 2 17% 11% 4 3 2 2 2 1 1 23 .7% 1 23 .5%	TP 255 2 18 12 0 0 9 9 9 9 9 9 9 9 8 4 13 17 17 17 17 17 17 17 17 10 74	nts a s. te Pa A 1 1 1 5 1 0 0 0 4 1 1 3 A 6 1 4 1 2 0 0 1 5	74 74 74 74 74 74 74 74	BIK 0 0 0 1 0 0 1 0 0 1 0 0 1 0 0 1 0 0 1 0 0 0 0 1 0 0 0 0 0 1 0 0 0 0 0 1 0 0 0 0 0 1 0 0 0 0 0 0 0 1 0 0 0 0 0 0 0 1 0 0 1 0 0 0 0 0 1 0 0 1 0 0 0 0 0 1 0 0 1 0 0 1 0 0 1 0 0 1 0 0 1 0 0 1 0 0 0 0 0 0 0 1 0 0 0 0 0 0 0 0 0 0 0 1 0	Stil M 2 3 0 1 1 3 0 1 0 1 0 1 0 1 0 1 0 1 0 1 0 1 0 1 0 2 1 1 0 2 1 2 1 2 1 1 0 1 0 2 1 2 1 1 0 1 0 2 1 1 0 2 1 1 0 2 0 2 1 1 0 2 0 2 0 2 0 2 0 2	
Tal T	lia Ěast notched her f yton Whitted turned nn State is now 13-9 #20/21 Game #15 due 84 • 11-4, 1-2 Player Moses, Courtney Williams, Dee Dee Houser, KK Clemons, Liza Redmon, Camille Hamby, Hayden Perry, Bridget Wilson, April Bays, Whitney Team Totals % 1st Half: 14-35 40.0 % 1st Half: 14-35 40.0 % 1st Half: 14-35 50.0 % 1st Half: 14-16 87.5 n State 74 • 11-4, Player Taylor, Dara East, Talia Edwards, Ariel Lucas, Maggie Waldner, Tori Agee, Candice Harris, Alex Mitchell, Kaliyah Whitted, Peyton Team Totals % 1st Half: 15-43 34.9 % 1st Half: 15-43 34.9 % 1st Half: 15-43 34.9 % 1st Half: 4-7 57.1 st. Tim Daley, Michael M (cal fouls: Purdue-None. dance: 4853 Ebyperids	in a ca in Big Puu * J * J * * * * * * * * * * * * * * * *	areer da areer da Total A Total A Total A Total A Total A 1°7-16 1°4 1°4 1°4 1°4 1°4 1°4 1°4 1°4 1°4 <th colspa<="" td=""><td>y, setting son ope 84, 2, 2 2, 2 2, 2 3-Ptr FG-FGA 0-0 0-2-5 0-0 0-0 2-5 0-0 0-0 0-2-5 0-0 0-0 0-2-5 0-0 0-0 0-2-5 0-0 0-0 0-0 8-17 2-5 8-17 2-5 8-17 1-5 8-4 4 4 -12 8-3 2-5 1-5 9 44, -12 8-3 2-5 1-5 9 44, -12 8-3 2-5 1-5 9 44, -12 8-3 2-5 1-5 9 44, -12 8-3 2-5 1-5 9 44, -12 8-3 2-5 1-5 9 44, -12 8-3 2-5 1-5 9 44, -12 8-3 2-5 1-5 9 44, -12 8-3 2-5 1-5 9 44, -12 8-3 2-5 1-5 9 44, -12 8-3 2-5 8-0 1-5 9 44, -12 8-3 2-5 8-0 1-5 9 44, -12 8-3 2-5 8-0 1-5 9 44, -12 8-3 2-5 8-0 0-0 0-0 2-5 8-3 9 44, -12 8-3 2-5 9 44, -12 8-3 1-5 9 44, -12 8-3 1-5 9 44, -12 8-3 1-5 9 44, -12 8-3 1-5 9 44, -12 8-3 1-5 9 44, -12 8-3 1-5 9 44, -12 9 44, -12 9 44, -12 9 44, -12 9 1-5 9 44, -12 9 44, -12 9 1-5 9 44, -12 9 1-5 9 1-5 9 1-5 9 44, -12 9 1-5 1-5 1-5 1-5 1-5 1-5 1-5 1-5 1-5 1-5</td><td>person rerson re</td><td>al best d Big Tr T14 F T00 Tr Un Tr /td><td>as with en roz Pen ive set Tot 1 o 2 4 3 5 6 7 7 2 4 8 8 9 7 2 3 8 4 9 7 2 3 8 4 9 3 7 7 7 8 4 9 1 1 1 6 10 6 7 7 7 8 4 9 1 1 1 1 6 7 7 7 7 8 8 49 9 0 0 0 1 1 1 6 7 7 7 7 8 8 5 1 1 1 1 1 1 1 1 1 1 1 1 1 1 1 1 1</td><td>eigh ad opp n S rsii PF 4 0 4 1 1 4 0 2 0 2 1 7 % PF 4 3 2 2 2 1 1 23 .5%</td><td>TP 255 2 12 12 12 12 12 12 12 12 12 12 12 12 1</td><td>A 11 11 11 11 A 6 11 13 A 6 11 13 A 6 11 13 A 6 11 13 A 7 A 7 A 7 A 7 A 7 A 7 A 7 A 7</td><td>74 74 74 74 74 74 74 74</td><td>BIK 0 0 0 1 0 0 1 0 0 1 0 0 1 0 0 1 0 0 1 0 0 0 0 1 0 0 0 0 0 1 0 0 0 0 0 1 0 0 0 0 0 1 0 0 0 0 0 0 0 1 0 0 0 0 0 0 0 1 0 0 1 0 0 0 0 0 1 0 0 1 0 0 0 0 0 1 0 0 1 0 0 1 0 0 1 0 0 1 0 0 1 0 0 1 0 0 0 0 0 0 0 1 0 0 0 0 0 0 0 0 0 0 0 1 0</td><td>Stil M 2 3 0 1 2 3 0 1 1 3 0 1 0 1 1 3 2 3 2 3 2 3 2 3 2 3 2 3 2 3 2 1 1 1 0 1 1 1 0 1 1 1 0 1 1 1 0 1 0 1 1 1 0 1 1 1 0 1 0 1 0 1 0 1 0 1 0 1 0 1</td></th>	<td>y, setting son ope 84, 2, 2 2, 2 2, 2 3-Ptr FG-FGA 0-0 0-2-5 0-0 0-0 2-5 0-0 0-0 0-2-5 0-0 0-0 0-2-5 0-0 0-0 0-2-5 0-0 0-0 0-0 8-17 2-5 8-17 2-5 8-17 1-5 8-4 4 4 -12 8-3 2-5 1-5 9 44, -12 8-3 2-5 1-5 9 44, -12 8-3 2-5 1-5 9 44, -12 8-3 2-5 1-5 9 44, -12 8-3 2-5 1-5 9 44, -12 8-3 2-5 1-5 9 44, -12 8-3 2-5 1-5 9 44, -12 8-3 2-5 1-5 9 44, -12 8-3 2-5 1-5 9 44, -12 8-3 2-5 1-5 9 44, -12 8-3 2-5 8-0 1-5 9 44, -12 8-3 2-5 8-0 1-5 9 44, -12 8-3 2-5 8-0 1-5 9 44, -12 8-3 2-5 8-0 0-0 0-0 2-5 8-3 9 44, -12 8-3 2-5 9 44, -12 8-3 1-5 9 44, -12 8-3 1-5 9 44, -12 8-3 1-5 9 44, -12 8-3 1-5 9 44, -12 8-3 1-5 9 44, -12 8-3 1-5 9 44, -12 9 44, -12 9 44, -12 9 44, -12 9 1-5 9 44, -12 9 44, -12 9 1-5 9 44, -12 9 1-5 9 1-5 9 1-5 9 44, -12 9 1-5 1-5 1-5 1-5 1-5 1-5 1-5 1-5 1-5 1-5</td> <td>person rerson re</td> <td>al best d Big Tr T14 F T00 Tr Un Tr /td> <td>as with en roz Pen ive set Tot 1 o 2 4 3 5 6 7 7 2 4 8 8 9 7 2 3 8 4 9 7 2 3 8 4 9 3 7 7 7 8 4 9 1 1 1 6 10 6 7 7 7 8 4 9 1 1 1 1 6 7 7 7 7 8 8 49 9 0 0 0 1 1 1 6 7 7 7 7 8 8 5 1 1 1 1 1 1 1 1 1 1 1 1 1 1 1 1 1</td> <td>eigh ad opp n S rsii PF 4 0 4 1 1 4 0 2 0 2 1 7 % PF 4 3 2 2 2 1 1 23 .5%</td> <td>TP 255 2 12 12 12 12 12 12 12 12 12 12 12 12 1</td> <td>A 11 11 11 11 A 6 11 13 A 6 11 13 A 6 11 13 A 6 11 13 A 7 A 7 A 7 A 7 A 7 A 7 A 7 A 7</td> <td>74 74 74 74 74 74 74 74</td> <td>BIK 0 0 0 1 0 0 1 0 0 1 0 0 1 0 0 1 0 0 1 0 0 0 0 1 0 0 0 0 0 1 0 0 0 0 0 1 0 0 0 0 0 1 0 0 0 0 0 0 0 1 0 0 0 0 0 0 0 1 0 0 1 0 0 0 0 0 1 0 0 1 0 0 0 0 0 1 0 0 1 0 0 1 0 0 1 0 0 1 0 0 1 0 0 1 0 0 0 0 0 0 0 1 0 0 0 0 0 0 0 0 0 0 0 1 0</td> <td>Stil M 2 3 0 1 2 3 0 1 1 3 0 1 0 1 1 3 2 3 2 3 2 3 2 3 2 3 2 3 2 3 2 1 1 1 0 1 1 1 0 1 1 1 0 1 1 1 0 1 0 1 1 1 0 1 1 1 0 1 0 1 0 1 0 1 0 1 0 1 0 1</td>	y, setting son ope 84, 2, 2 2, 2 2, 2 3-Ptr FG-FGA 0-0 0-2-5 0-0 0-0 2-5 0-0 0-0 0-2-5 0-0 0-0 0-2-5 0-0 0-0 0-2-5 0-0 0-0 0-0 8-17 2-5 8-17 2-5 8-17 1-5 8-4 4 4 -12 8-3 2-5 1-5 9 44, -12 8-3 2-5 1-5 9 44, -12 8-3 2-5 1-5 9 44, -12 8-3 2-5 1-5 9 44, -12 8-3 2-5 1-5 9 44, -12 8-3 2-5 1-5 9 44, -12 8-3 2-5 1-5 9 44, -12 8-3 2-5 1-5 9 44, -12 8-3 2-5 1-5 9 44, -12 8-3 2-5 1-5 9 44, -12 8-3 2-5 8-0 1-5 9 44, -12 8-3 2-5 8-0 1-5 9 44, -12 8-3 2-5 8-0 1-5 9 44, -12 8-3 2-5 8-0 0-0 0-0 2-5 8-3 9 44, -12 8-3 2-5 9 44, -12 8-3 1-5 9 44, -12 8-3 1-5 9 44, -12 8-3 1-5 9 44, -12 8-3 1-5 9 44, -12 8-3 1-5 9 44, -12 8-3 1-5 9 44, -12 9 44, -12 9 44, -12 9 44, -12 9 1-5 9 44, -12 9 44, -12 9 1-5 9 44, -12 9 1-5 9 1-5 9 1-5 9 44, -12 9 1-5 1-5 1-5 1-5 1-5 1-5 1-5 1-5 1-5 1-5	person rerson re	al best d Big Tr T14 F T00 Tr Un Tr	as with en roz Pen ive set Tot 1 o 2 4 3 5 6 7 7 2 4 8 8 9 7 2 3 8 4 9 7 2 3 8 4 9 3 7 7 7 8 4 9 1 1 1 6 10 6 7 7 7 8 4 9 1 1 1 1 6 7 7 7 7 8 8 49 9 0 0 0 1 1 1 6 7 7 7 7 8 8 5 1 1 1 1 1 1 1 1 1 1 1 1 1 1 1 1 1	eigh ad opp n S rsii PF 4 0 4 1 1 4 0 2 0 2 1 7 % PF 4 3 2 2 2 1 1 23 .5%	TP 255 2 12 12 12 12 12 12 12 12 12 12 12 12 1	A 11 11 11 11 A 6 11 13 A 6 11 13 A 6 11 13 A 6 11 13 A 7 A 7 A 7 A 7 A 7 A 7 A 7 A 7	74 74 74 74 74 74 74 74	BIK 0 0 0 1 0 0 1 0 0 1 0 0 1 0 0 1 0 0 1 0 0 0 0 1 0 0 0 0 0 1 0 0 0 0 0 1 0 0 0 0 0 1 0 0 0 0 0 0 0 1 0 0 0 0 0 0 0 1 0 0 1 0 0 0 0 0 1 0 0 1 0 0 0 0 0 1 0 0 1 0 0 1 0 0 1 0 0 1 0 0 1 0 0 1 0 0 0 0 0 0 0 1 0 0 0 0 0 0 0 0 0 0 0 1 0	Stil M 2 3 0 1 2 3 0 1 1 3 0 1 0 1 1 3 2 3 2 3 2 3 2 3 2 3 2 3 2 3 2 1 1 1 0 1 1 1 0 1 1 1 0 1 1 1 0 1 0 1 1 1 0 1 1 1 0 1 0 1 0 1 0 1 0 1 0 1 0 1
Tal T	lia Ěast notched her f yton Whitted turned nn State is now 13-9 #20/21 Game #15 due 84 • 11-4, 1-2 Player Moses, Courtney Williams, Dee Dee Houser, KK Clemons, Liza Redmon, Camille Hamby, Hayden Perry, Bridget Wilson, April Bays, Whitney Team Totals % 1st Half: 14-35 40.0 % 1st Half: 14-35 40.0 % 1st Half: 14-35 so.0 % 1st Half: 14-35 so.0 % 1st Half: 14-16 87.5 n State 74 • 11-4, Player Taylor, Dara East, Talia Edwards, Ariel Luccas, Maggie Waldner, Tori Agee, Candice Harris, Alex Mitchell, Kaliyah Whitted, Peyton Team Totals % 1st Half: 15-43 34.9 % 1st Half: 14-7 55.1 st. Tim Daley, Michael M ical Fouls: Purdue-None. dance: 4853 Eyperiods	in a ca in Big Puu * J * * * * * * * * * * * * * * * * * *	areer da areer da Total A Total A ann. 1 Total FG-FGA IFG-FGA 0-1 1-10 1-10 3-6 3-10 3-6 1-110 3-6 1-110 3-6 1-110 1-11 1-110 3-6 1-110 1-11 1-110 1-11 1-110 1-11 1-110 1-11 1-110 1-11 1-110 1-11 1-110 1-11 1-110 1-11 1-111 1-11 1-111 1-11 1-111 1-11 1-111 1-11 1-111 1-11 1-111 1-11 1-111 1-11 1-111 1-11 1-111 1-11 1-111 1-11 1-111 1-11	y, setting son ope 84, 2, 2 3-Ptr FG-FGA 0-0 0-2-5 0-0 0-0 0-0 0-0 0-0 0-0 0-0 0-0 0-0 0	person rerson re	al best d Big To T 14 F T Un Coff O T 0 T 0 T 0 T 0 T 0 T 0 T 0 T 0 T 0 T 0	as with en roz Pen ive set Tot 1 o 2 4 3 5 6 7 7 2 4 8 8 9 7 2 3 8 4 9 7 2 3 8 4 9 3 7 7 7 8 4 9 1 1 1 6 10 6 7 7 7 8 4 9 1 1 1 1 6 7 7 7 7 8 8 49 9 0 0 0 1 1 1 6 7 7 7 7 8 8 5 1 1 1 1 1 1 1 1 1 1 1 1 1 1 1 1 1	eigh ad opp n S rsii PF 4 0 4 11 4 0 2 0 2 17 .1% 2 2 2 1 17 .1% 2 2 2 1 17 .1% 2 2 2 1 17% .7%	TP 13 9 9 8 13 9 12 17 13 9 9 8 4 6 0 0 7 4 13 9 7 13 12 17 7 8 5 5 4 6 0 0 0 0 0 0 0 0 0 0 0 0 0	nts a s. te Pa A 1 1 1 5 1 0 0 0 4 1 1 3 A 6 1 1 1 3 A 6 1 1 1 2 0 0 1 0 1 5	74 74 74 74 74 74 74 74	Bik 0 0 0 0 1 0 0 0 1 0 0 0 0	Stil M 2 3 0 1 2 3 0 1 1 3 0 1 0 1 1 3 2 3 2 3 2 3 2 3 2 3 2 3 2 3 2 1 1 1 0 1 1 1 0 1 1 1 0 1 1 1 0 1 0 1 1 1 0 1 1 1 0 1 0 1 0 1 0 1 0 1 0 1 0 1	
Tal T	lia Ěast notched her f yton Whitted turned nn State is now 13-9 #20/21 Game #15 due 84 • 11-4, 1-2 Player Moses, Courtney Williams, Dee Dee Houser, KK Clemons, Liza Redmon, Camille Hamby, Hayden Perry, Bridget Wilson, April Bays, Whitney Team Totals % 1st Half: 14-35 40.0 % 1st Half: 14-35 40.0 % 1st Half: 14-35 50.0 % 1st Half: 14-16 87.5 n State 74 • 11-4, Player Taylor, Dara East, Talia Edwards, Ariel Lucas, Maggie Waldner, Tori Agee, Candice Harris, Alex Mitchell, Kaliyah Whitted, Peyton Team Totals % 1st Half: 15-43 34.9 % 1st Half: 15-43 34.9 % 1st Half: 15-43 34.9 % 1st Half: 4-7 57.1 st. Tim Daley, Michael M (cal fouls: Purdue-None. dance: 4853 Ebyperids	* 2nn * 3 * 4 * 3 * 4 * 3 * 4 * 4 * 4 * 3 * 4 * 4 * 3 * 4 * 3 * 4 * 3 * 4 * 3 * 4 * 3 * 4 * 3 * 3 * 4 * 3 * 3 * 4 * 3 * 3 * 4 * 3 * 4 * 4 * 3 * 4 * 4 * 4 * 4 * 4 * 4 * 4 * 4 * 4 * 4	$\begin{array}{c c} \mbox{rec} da \\ \hline Ten sea \\ \hline Ten$	y, setting son ope 84, 2, 20 3-Ptr $\frac{FG-FGA}{6-10}$ 0-0 0-2 0-0 0	person rerson re	al best d Big To T 14 F T Un Coff O T 0 T 0 T 0 T 0 T 0 T 0 T 0 T 0 T 0 T 0	as with en roz Pen ive set Tot 1 o 2 4 3 5 6 7 7 2 4 8 8 9 7 2 3 8 4 9 7 2 3 8 4 9 3 7 7 7 8 4 9 1 1 1 6 10 6 7 7 7 8 4 9 1 1 1 1 6 7 7 7 7 8 8 49 9 0 0 0 1 1 1 6 7 7 7 7 8 8 5 1 1 1 1 1 1 1 1 1 1 1 1 1 1 1 1 1	eigh ad opp n S rsi PF 4 0 4 1 1 4 0 2 2 1 1 7% 9 2 2 1 1 2 3 2 2 2 1 1 2 3 2 2 1 1 2 3 2 2 1 1 2 3 3 2 2 1 1 1 8 5 6 9 1 1 9 1 9 1 9 1 9 1 9 1 9 1 9 1 9 1	TP 255 2 12 12 12 12 12 12 12 12 12 12 12 12 1	nts a s. te Pa A 1 1 1 5 1 1 0 0 0 4 1 1 3 A 6 1 4 1 2 0 0 1 5 1 5 1 6 1 1 1 3 A 6 1 4 1 2 0 0 1 5 1 5 1 5 1 5 1 5 1 5 1 5 1 5	74 74 74 74 74 74 74 74	BIK 10 10 10 10 10 10 10 10 10 10	Stl M 2 3 0 1 2 3 0 1 0 1 0 1 0 1 0 1 0 1 0 1 0 1 0 1 1 1 0 1 1 2 1 2 1 2 1 2 1 1 0 1 0 2 1 2 1 2 1 1 0 1 0 1 0 1 0 1 0 1 0 1 0 1 0 1 0 1 0 1 0 2	

- The loss to Purdue marks the first Big Ten home loss for the Lions since Jan. 7, 2012 agains Michigan State, a string of 14 games.
- Penn State tied the school record with 14 blocks (Boston University, 1/22/82; Delaware, 2/15/80). **Talia East** tied her career high with seven blocked shots, which is also the third-highest single-game total in school history, which has occurred 10 times.



#17/16 Penn State 66, Ohio State 42 Game #16 * Jan. 16, 2014 * University Park, Pa.

$\begin{array}{c c c c c c c c c c c c c c c c c c c $																2-2)	-8 (2	42 • 12	nio State 4	Oh
$\begin{array}{c c c c c c c c c c c c c c c c c c c $									ıds	boun	Re		3-Ptr	tal	Tot		•			
$\begin{array}{cccccccccccccccccccccccccccccccccccc$	Stl Min	Stl	Blk	то	Α	TP	PF	t	Tot	Def	Off	FT-FTA	FG-FGA	FGA	FG-F				Player	¥#
$\begin{array}{c ccccccccccccccccccccccccccccccccccc$	2 37	2	0	2	0	6	2	3	3	3	0	0-0	2-10	10	2-1			ait	Craft, Cai	13
$\begin{array}{c c c c c c c c c c c c c c c c c c c $	1 37	1	0	3	4	12	3			3	0	3-3	1-6	17	4-1			Ameryst	Alston, Ar	.4
$\begin{array}{c c c c c c c c c c c c c c c c c c c $	0 21	0	1	3	0	5	3	2	2	2	0	1-2	0-0	6	2-	*		Darryce	Moore, Da	2
$\begin{array}{c ccccccccccccccccccccccccccccccccccc$	1 28	1	3	2	1	2	3	1	4	3	1	0-0	0-0	4	1-	*		Martina	Ellerbe, M	23
11 Blair, Lisa 0-0 0-0 0-0 0 1 1 0 0 0 1 1 11 Ferguson, Raven 1-4 1-3 1-2 0 5 7 8 4 3 3 3 3 3 3 3 3 3 3 3 3 3 3 3 3 3 3 3<	1 28	1	1	2	1	5	0	5	6	5	1	0-0	1-5	6	2-	*		, Amy	Scullion,	25
$\begin{array}{c c c c c c c c c c c c c c c c c c c $	0 3	0	0	1	0	0	0	C	0	0	0	0-0	0-0	0	0-		ndra	c, Aleksa	Dobranic,	15
3 Adams, Ashley 4-7 0-0 0-1 3 7 10 2 8 2 2 5 Team 16-54 5-24 5-8 5 31 36 18 42 8 2 2 11 FG % 1st Half: 1-6 0 2 2 5 31 36 18 42 8 22 11 FG % 1st Half: 1-6 16.7% 2nd half: 4-13 22.76% Game: 16-54 29.6% FF % 1st Half: 1-6 30.7% 2nd half: 4-18 22.2% Game: 5-54 20.6% FT % 1st Half: 1-5 0.0% 2nd half: 1-3 33.3% Game: 5-8 62.5% Panne FG-FGA FC-FGA FC-FGA FT-FGA Of D 13 4 3 3 0 15 16 10 2 8 2 0 10 13 Loasy Aradia 1-4 1-3 0 1 1 3 3 3 3 1	0 3		1		0	0					0	0-0	0-0	0	0-			sa	Blair, Lisa	1
Team In In <thi< td=""><td>1 14</td><td>1</td><td>0</td><td>6</td><td>0</td><td>4</td><td>5</td><td>5</td><td>5</td><td>5</td><td>0</td><td>1-2</td><td>1-3</td><td>4</td><td>1-</td><td></td><td></td><td>n, Raver</td><td>Ferguson</td><td>1</td></thi<>	1 14	1	0	6	0	4	5	5	5	5	0	1-2	1-3	4	1-			n, Raver	Ferguson	1
Totals 16-54 5-24 5-8 5 31 36 18 42 8 22 11 FG % ist Half: 16-54 5-24 5-8 5 31 36 18 42 8 22 11 FG % ist Half: 16-54 25.6% Game: 16-54 25.6% 5 37 36 18 42 8 22 11 FG % ist Half: 1-6 50 27.6% Game: 16-54 25.6% 5 5 37 36 18 42 8 22 11 FG % ist Half: 1-6 5 80.0% 2nd half: 1-13 33.3% Game: 5-8 62.5% Pany FG-FGA FG-FGA FT-FTA Off Def Tot PF TP A TO Bik 21 Taylor, Dara * 2-5 0 0 1 13 3 3 3 3 3 3 3 3 3	0 29	0	5	2	2	8	2	נ	10	7	3	0-1	0-0	7	4-			Ashley	Adams, A	3
$ \begin{array}{c ccccccccccccccccccccccccccccccccccc$																			Team	
FG % 1st Half: 1-6 16.7% 2nd half: 4-18 22.2% Game: 5-24 20.8% Provide the start of the start	6 200	6	11	22	8	42	18	ō	36	31	5	5-8	5-24	54	16-				Totals	
tr Total 3-Ptr Rebounds 12 Taylor, Dara * 3-9 0-0 0-1 1 3 4 3 6 3 3 0 15 East, Talia * 2-6 0-0 0-1 1 3 4 3 6 3 3 0 0-0 1 1 3 4 3 6 9 2 8 2 0 1 13 Edwards, Ariel * 6 0-0 1 1 4 6 10 2 13 3 3 0 5 5 0 18 5 2 0 1 1 3 0 0 1 1 3 0 0 1 1 5 0 0 1 1 3 0 0 1 1 3 0 0 0 1 1 3 0 0 0 1	FG % 1st Half: 8-25 32.0% 2nd half: 8-29 27.6% Game: 16-54 29.6% Deadball 3FG % 1st Half: 1-6 16.7% 2nd half: 4-18 22.2% Game: 5-24 20.8% Rebounds																			
22 Taylor, Dara * 3-9 0-0 0-1 1 1 3 4 3 6 3 0 15 Edat, Talia * 2-6 0-0 0-1 1 1 3 4 3 6 1 0 1 1 3 6 9 2 8 2 0 1 13 Edwards, Ariel * 6-16 0-0 1-1 4 6 10 2 13 3 0 13 Ldwards, Ariel * 7-18 1-4 3-3 0 5 5 0 18 5 2 0 1 14 Madner, Tori * 1-5 0-1 0-0 0 1 1 0 0 0 0 0 0 1 1 1 0 <td></td> <td></td> <td></td> <td></td> <td></td> <td></td> <td></td> <td></td> <td>ds</td> <td>boun</td> <td>Re</td> <td></td> <td>3-Ptr</td> <td>tal</td> <td>Tot</td> <td></td> <td>•</td> <td></td> <td></td> <td></td>									ds	boun	Re		3-Ptr	tal	Tot		•			
22 Taylor, Dara * 3-9 0-0 0-1 1 1 3 4 3 6 3 0 15 Edat, Talia * 2-6 0-0 0-1 1 1 3 4 3 6 1 0 1 1 3 6 9 2 8 2 0 1 13 Edwards, Ariel * 6-16 0-0 1-1 4 6 10 2 13 3 0 13 Ldwards, Ariel * 7-18 1-4 3-3 0 5 5 0 18 5 2 0 1 14 Madner, Tori * 1-5 0-1 0-0 0 1 1 0 0 0 0 0 0 1 1 1 0 <td>Stl Min</td> <td>Stl</td> <td>Blk</td> <td>то</td> <td>А</td> <td>TP</td> <td>PF</td> <td>t</td> <td>Tot</td> <td>Def</td> <td>Off</td> <td>FT-FTA</td> <td>FG-FGA</td> <td>GA</td> <td>FG-F</td> <td></td> <td></td> <td></td> <td>Plaver</td> <td>##</td>	Stl Min	Stl	Blk	то	А	TP	PF	t	Tot	Def	Off	FT-FTA	FG-FGA	GA	FG-F				Plaver	##
$\begin{array}{c ccccccccccccccccccccccccccccccccccc$	6 33	6	0	3	3	6	3	4	4	3	1	0-1	0-0	9	3-	*		Dara		12
$\begin{array}{c c c c c c c c c c c c c c c c c c c $	1 29											4-5	0-0	6	2-	*				
$\begin{array}{c c c c c c c c c c c c c c c c c c c $	0 29															*				-
4 Waldner, Tori * 1-5 0-1 0-0 1 0 1 0 2 0 1 1 1 Agec, Candice 0 0 0 1 1 5 0 0 0 1 1 5 0 0 0 1 1 3 0 0 0 1 1 3 0 0 0 1 1 3 0 0 0 1 1 3 0 0 0 0 0 0 0 0 0 0 0 0 0 0 1 1 3 0	3 34												1-4			*				
$\begin{array}{ c c c c c c c c c c c c c c c c c c c$	0 12															*				-
$ \begin{array}{c c c c c c c c c c c c c c c c c c c $	0 6	0		0	Ő		5			1			0-0							1
$\begin{array}{c c c c c c c c c c c c c c c c c c c $	0 8						1				1									
s Mitchell, Kaliyah 1-2 0-0 5-6 1 2 3 1 7 2 0 0 is Whitch, Peyton 1-4 0-1 0-0 3 0 3 1 7 2 0 0 is DeGraaf, Jenny 2-3 1-1 0-0 3 0 <td>0 15</td> <td>0</td> <td>0</td> <td>1</td> <td>0</td> <td>2</td> <td>1</td> <td>3</td> <td>8</td> <td>5</td> <td>3</td> <td>0-2</td> <td>0-0</td> <td>4</td> <td>1-</td> <td></td> <td></td> <td></td> <td></td> <td>1</td>	0 15	0	0	1	0	2	1	3	8	5	3	0-2	0-0	4	1-					1
S Whited, Peyton 1-4 0-1 0-0 3 0 3 1 2 0 3 0 1 1 2 0 3 0 1 1 2 0 3 0 1 1 2 0 3 0 3 1 2 0 3 0 1 1 1 0	2 21	2	0	0	2	7	1	3	3	2	1	5-6	0-0	2	1-			, Kalivah	Mitchell, H	5
1 DeGraaf, Jenny Team 2-3 1-1 0-0 3 6 9 0 5 0 <td>2 10</td> <td>2</td> <td>0</td> <td>3</td> <td>0</td> <td>2</td> <td>1</td> <td>3</td> <td>3</td> <td>0</td> <td>3</td> <td>0-0</td> <td>0-1</td> <td>4</td> <td>1-</td> <td></td> <td></td> <td></td> <td></td> <td>5</td>	2 10	2	0	3	0	2	1	3	3	0	3	0-0	0-1	4	1-					5
Totals 25-72 3-10 13-18 20 34 54 16 66 15 13 3 F6 % List Half: 1-6 16.7% 2nd half: 13-33 33.3% Game: 25-72 3.1% Game: 25-72 3.4.7% F6 % List Half: 1-6 16.7% 2nd half: 12-45 50.0% Game: 25-72 3.4.7% F7 % List Half: 1-6 16.7% 2nd half: 9-12 75.0% Game: 13-18 20 34 54 16 66 15 13 3 F7 % List Half: 1-6 16.7% 2nd half: 9-12 3.4% Game: 13-18 72.2% Minitorian Minitorian Minitorian 13-18 72.2% Minitorian Minitorian Minitorian Minitorian 13-18 72.2% Minitorian	0 3	0	0	0	0	5	0	C	0	0	0	0-0	1-1	3	2-					1
FG % 1st Half: 12-33 36.4% 2nd half: 13-39 33.3% Game: 25-72 34.7% FG % 1st Half: 1-6 16.7% 2nd half: 2-4 50.0% Game: 3-10 30.0% FT % 1st Half: 4-6 66.7% 2nd half: 9-12 75.0% Game: 13-18 72.2% fficials: Usa Mattingly, Laura Morris, Brian Hall schnical foults: Ohio State-None. Penn State-None. 10 Off 2nd Fa icore by periods 1st 2nd Total Points Paint 17/0 Chance Broos inio State 29 37 66 Psiu 34 3 ern State Iead - OSU 0nd-02:19. PSU 2nd-01:05. Score Etd - 5 times. Lead changed - 2 times.								Э	9	6	3								Team	
FiG % 1st Half: 1-6 16.7% 2nd half: 2-4 50.0% Game: 3-10 30.0% fficials: Lisa Mattingly, Laura Morris, Brian Hall Game: 13-18 72.2% fficials: Lisa Mattingly, Laura Morris, Brian Hall Game: 13-18 72.2% fficials: Lisa Mattingly, Laura Morris, Brian Hall Chi State-None. Total Points Paint 7/0 Chance Bright core by periods 121 21 42 Points Paint 7/0 Chance Bright en State 29 37 66 Score Und-02:19, PSU 2nd-01:05. Score tied - 5 times. stg Eled OSU by 21 st-16:01, PSU by 24 2nd-01:05. Score tied - 5 times. Lead changed - 2 times	14 200	14	3	13	15	66	16	1	54	34	20	13-18	3-10	72	25-				Totals	
Int Int Int Int Off 2nd Forts Score by periods 1st 2nd Total In Off 2nd Fa Niho State 21 21 42 Points Paint T/O Chance Bre Venn State 29 37 66 Score State PSU 34 17 18 4 3 2 sts FG - OSU 2nd-02:19. PSU 2nd-01:05. score State - 5 times. Score State - 5 times. Lead changed - 2 times	Deadball Rebounds 1,1						0%	30.0	3	3-10	ne:	% Gar	-4 50.0 12 75.0	: 2 : 9- n Hal	d half: d half: Brian	6 2nd 6 2nd 1orris,	16.7% 66.7% aura N	lf: 1-6 lf: 4-6 Mattingly,	G % 1st Half: T % 1st Half: cials: Lisa Ma	FT FT
Dhio State 21 21 42 Opints Paint T/O Chance Brain T/O State Distribution Brain T/O State Distribution State Distribution Distribution State Distribution Distres Distres <thdistres<< td=""><td>st</td><td>ast</td><td>Fa</td><td>2nd</td><td>Ŧ</td><td>Of</td><td>In</td><td></td><td></td><td></td><td></td><td></td><td></td><td></td><td></td><td></td><td>e-Non</td><td>964</td><td>endance: 396</td><td>tte</td></thdistres<<>	st	ast	Fa	2nd	Ŧ	Of	In										e-Non	964	endance: 396	tte
Penn State 29 37 66 PSU 34 17 18 1. ast FG - OSU 2nd-02:19, PSU 2nd-01:05. Score tied - 5 times. Score tied - 5 times. Lead changed - 2 times. argest lead - OSU by 2 1st-16:01, PSU by 24 2nd-01:05. Lead changed - 2 times. Lead changed - 2 times.	ak Bench	eak	e Bre	hance	o c	T/0	Paint													
argest lead - OSU by 2 1st-16:01, PSU by 24 2nd-01:05. Lead changed - 2 times		2 18											66	e	37	29			nn State	Pen
N.4-bl-		3.											1:05.	nd-0						
Notable • With 18 points, Maggie Lucas moves into 11th in the Big Ten career records in scorin																				

advancing past Jenna Smith of Illinois (2,160; 2007-10).

• Ariel Edwards had her second double-double of the season with 13 points and 10 rebounds.

• Ten Penn State players scored for the sixth time this season and are 6-0 in those games.

• The victory marks PSU's first 20-point win over a Big Ten foe since topping Illinois (33; 2/20/13).

2013-14 RADIO/TV CHART



Candice Agee 6-6 * So./So. * F/C Victorville, Calif. Silverado



Dara Taylor 5-8 * 5th-Sr./Sr. * G Wilmington, Del. Caravel Academy (Maryland)



Talia East 6-3 * Sr./Sr.* F/C Philadelphia, Pa. Friends' Central School



Keke Sevillian 5-7 * Fr./Fr. * G Goodrich, Mich. Goodrich



Alex Harris 6-3 * Fr./Fr. * F Lorain, Ohio Lorain Southview



Lindsey Spann 5-6 * Fr./Fr. * G Laurel, Md. Good Counsel



Kaliyah Mitchell 6-2 * Fr./Fr. * G/F Stone Mountain, Ga. Stephenson



Ariel Edwards 6-3 * Sr./Sr. * G/F Elmont, N.Y. Christ the King



Peyton Whitted 6-3 * Fr./Fr. * G/F Suwanee, Ga. North Gwinnett



Maggie Lucas 5-9 * Sr./Sr. * G Narberth, Pa. Germantown Academy



Sierra Moore 5-11 * So./-- * G Hanover, Pa. Delone Catholic Duke



Jenny DeGraaf 6-1 * Fr./Fr. * G/F Springboro, Ohio Spring Boro



Tori Waldner 6-5 * Jr./Jr. * F/C Milton, Ga. Milton



Coquese Washington Head Coach Notre Dame '92 Seventh Season



Fred Chmiel Assistant Coach Excelsior College Fourth Season



Kia Damon Assistant Coach Millersville '97 Seventh Season



Maren Walseth Assistant Coach Penn State '02 Seventh Season





2013-14 Penn State Women's Basketball Penn State Combined Team Statistics (as of Jan 16, 2014) All games



RECORD: ALL GAMES						'ERA	LL		OME			WAY			NEU		۹L	_					
			_			12-4			7-3			3-1				-0							
	CONFE			-		3-1			1-1			2-0				-0							
	NON-C	ONFE	RENC	,E		9-3			6-2			1-1			2	-0							
					Total		3-Poi	nt	F-Thro	w		Rebou	inds										
##	Player	gp-gs	min	avg	fg-fga	fg%	3fg-fga	3fg%	ft-fta	ft%	off	def	tot	avg	pf	dq	а	to	blk	stl	pts	avg	
33	Lucas, Maggie	16-16	531	33.2	103-269	.383	34-101	.337	99-102	.971	7	55	62	3.9	29	1	29	55	1	30	339	21.2	
23	Edwards, Ariel	16-16	477	29.8	84-190	.442	3-15	.200	50-58	.862	25	60	85	5.3	31	0	41	27	8	18	221	13.8	
02	Taylor, Dara	16-16		31.8	73-179	.408	7-31	.226	38-49	.776	11	31	42	2.6	39	1	71	65	3	47	191	11.9	
05	East, Talia	16-13		21.3		.476	0-0	.000	22-25	.880	45	68	113	7.1	47	1	15	38	24	8	102	6.4	
15	Mitchell, Kaliyah	16-0		16.8		.439	1-6	.167	34-46	.739	21	46	67	4.2	35	2	11	18	4	10	85	5.3	
44	Waldner, Tori	16-16		21.7		.449	1-3	.333	11-20	.550	24	73	97	6.1	43	1	14	16	24	9	82	5.1	
01	Agee, Candice	16-3		13.1		.426	0-0	.000	21-39	.538	23	28	51	3.2	44	1	6	19	13	3	73	4.6	
11	Harris, Alex	16-0		12.5		.415	0-0	.000	14-28	.500	31	50	81	5.1	25	0	4	16	11	4	48	3.0	
25	Whitted, Peyton	15-0		12.5		.385	0-13	.000	12-15	.800	17	27	44	2.9	26	0	6	14	5	7	40	2.8	
	Sevillian, Keke	12-0	96			.320	4-12	.333	10-10		1	- 27	10	0.8	18	0	4	13	0	7	30	2.5	
10										1.000						0	4			1			
41	DeGraaf, Jenny	8-0	50			.385	2-5	.400	0-0	.000	1	5	6	0.8	4			2	0		12	1.5	
20	Alston, Infiniti	4-0	13	3.3	0-2	.000	0-0	.000	0-0	.000	0	0	0	0.0	6	0	0	1	0	0	0	0.0	
_	Team	4.1				145	50.404	000	044.000	700	37	47	84		0.47	-	0.05	9	00		1005	7/ /	
	Total	16	3200		431-1038		52-186		311-392	.793	243	499	742		347	7		293				76.6	
	Opponents	16	3200		353-1012	.349	108-357	.303	237-356	.666	220	404	624	39.0	352	9	207	301	62	138	1051	65.7	
			_			_			- .										_			•	
	AM STATISTICS			225	OP			-	Date		ppone		(= -)						Scor			Att.	
	0.1110			225 16.6	105 65				11/8/13			ANCIS	(PA.)				W		117-7			908	
	oints per game coring margin			10.9	05	./			11/10/13				іт				w		78-6 52-7			834 104	
	ELD GOALS-ATT		431-1		353-101	2			11/17/13 11/20/13		UCKN	CTICI	JI				L		52-7 92-4			194 646	
_	ield goal pct			415	.34				11-29-13			on Sta	ite				Ŵ		61-5		5	0+0	
3 F	POINT FĠ-ATT		52-	186	108-35	57			11-30-13			s Stat					Ŵ		72-6			236	
	point FG pct			280	.30				12/4/13	N	OTRE	DAM	E				L		67-7	7	5	805	
	pt FG made per game			3.3		.8			12/08/13			getowi					W		77-6			529	
	EE THROWS-ATT		311-		237-35				12/11/13			n Dako	ota Sta	ite			L		79-8			713	
	ree throw pct -Throws made per game			793 19.4	.66 14				12/15/13		EXAS		тг				W		66-5			777	
	BOUNDS			742	62				12/22/13 12/29/13		ARTF		NIE -				W		85-6 70-5			284 629	
	ebounds per game			16.4	39				1/5/14		lowa	URD					W W		70-5 87-7			230	
	ebounding margin			-7.4		-			01/09/14		Illinoi	s					Ŵ		82-7			317	
AS	SISTS			205	20				1/12/14		URDU						L		74-8			853	
	ssists per game			2.8	12			*	1/16/14	0	hio s	TATE					W		66-4	2	3	964	
	RNOVERS			293	30																		
	urnovers per game			18.3 -0.5	18			* -	Conference	e gam	ie												
	urnover margin ssist/turnover ratio			0.5	٥	- .7																	
	EALS			144	13																		
	teals per game			9.0		.6																	
	оскѕ			93		52																	
	locks per game			5.8	3	.9																	
	TENDANCE			894	1002																		
	ome games-Avg/Game		10-5	189	4-244																		
N	eutral site-Avg/Game			-	2-11	8																	
Sci	ore by Periods 1	st 2n	d To	tals																			
		80 64		225																			
		25 52		051																			

Penn State 580 645 Opponents 525 526

1051



2013-14 Penn State Women's Basketball Penn State Category Leaders (as of Jan 16, 2014) All games



Points	G	Pts	Pts/G
Lucas, Maggie	16	339	21.2
Edwards, Ariel	16	221	13.8
Taylor, Dara	16	191	11.9
East, Talia	16	102	6.4
Mitchell, Kaliyah	16	85	5.3
Waldner, Tori	16	82	5.1
Agee, Candice	16	73	4.6
Harris, Alex	16	48	3.0
Whitted, Peyton	15	42	2.8
Sevillian, Keke	12	30	2.5
DeGraaf, Jenny	8	12	1.5
5			
FG Percentage	FG	Att	Pct
East, Talia	40	84	.476
Waldner, Tori	35	78	.449
Edwards, Ariel	84	190	.442
Mitchell, Kaliyah	25	57	.439
Agee, Candice	26	61	.426
Harris, Alex	17	41	.415
Taylor, Dara	73	179	.408
Whitted, Peyton	15	39	.385
DeGraaf, Jenny	5	13	.385
Lucas, Maggie	103	269	.383
Sevillian, Keke	8	25	.320
Alston, Infiniti	0	2	.000
3-Point Percentage	3FG	Att	Pct
DeGraaf, Jenny	2	5	.400
Lucas, Maggie	34	101	.337
Sevillian, Keke	4	12	.333
Waldner, Tori	1	3	.333
Taylor, Dara	7	31	.226
Edwards, Ariel	3	15	.200
Mitchell, Kaliyah	1	6	.167
Whitted, Peyton	0	13	.000

Free Throw Percent	FG	Att	Pct
Sevillian, Keke	10	10	1.000
Lucas, Maggie	99	102	.971
East, Talia	22	25	.880
Edwards, Ariel	50	58	.862
Whitted, Peyton	12	15	.800
Taylor, Dara	38	49	.776
Mitchell, Kaliyah	34	46	.739
Waldner, Tori	11	20	.550
Agee, Candice	21	39	.538
Harris, Alex	14	28	.500

Scoring Average	G	Pts	Avg/G
Lucas, Maggie	16	339	21.2
Edwards, Ariel	16	221	13.8
Taylor, Dara	16	191	11.9
East, Talia	16	102	6.4
Mitchell, Kaliyah	16	85	5.3
Waldner, Tori	16	82	5.1
Agee, Candice	16	73	4.6
Harris, Alex	16	48	3.0
Whitted, Peyton	15	42	2.8
Sevillian, Keke	12	30	2.5
DeGraaf, Jenny	8	12	1.5
Alston, Infiniti	4	0	0.0
Field Cool Attempts	C	A ++	A ++ /C
Field Goal Attempts	G	Att	Att/G
Lucas, Maggie	16	269	16.8
Edwards, Ariel	16	190	11.9
Taylor, Dara	16	179	11.2
East, Talia	16	84	5.3
Waldner, Tori	16	78	4.9
Field Goals Made	G	Made	Made/G
Lucas, Maggie	16	103	6.4
Edwards, Ariel	16	84	5.3
Taylor, Dara	16	73	4.6
East, Talia	16	40	2.5
Waldner, Tori	16	35	2.2
		00	
3-Point FG Attempts	G	Att	Att/G
<u>3-Point FG Attempts</u> Lucas, Maggie	<u>G</u> 16	<u>Att</u> 101	Att/G 6.3
Lucas, Maggie			6.3
Lucas, Maggie Taylor, Dara	16	101 31	6.3 1.9
Lucas, Maggie Taylor, Dara Edwards, Ariel	16 16 16	101 31 15	6.3 1.9 0.9
Lucas, Maggie Taylor, Dara Edwards, Ariel Whitted, Peyton	16 16 16 15	101 31 15 13	6.3 1.9
Lucas, Maggie Taylor, Dara Edwards, Ariel	16 16 16	101 31 15	6.3 1.9 0.9 0.9
Lucas, Maggie Taylor, Dara Edwards, Ariel Whitted, Peyton	16 16 15 12 G	101 31 15 13 12 Made	6.3 1.9 0.9 0.9 1.0
Lucas, Maggie Taylor, Dara Edwards, Ariel Whitted, Peyton Sevillian, Keke <u>3-Point FG Made</u> Lucas, Maggie	16 16 16 15 12	101 31 15 13 12	6.3 1.9 0.9 0.9 1.0
Lucas, Maggie Taylor, Dara Edwards, Ariel Whitted, Peyton Sevillian, Keke <u>3-Point FG Made</u> Lucas, Maggie Taylor, Dara	16 16 15 12 G	101 31 15 13 12 Made	6.3 1.9 0.9 0.9 1.0 <u>Made/G</u> 2.1 0.4
Lucas, Maggie Taylor, Dara Edwards, Ariel Whitted, Peyton Sevillian, Keke <u>3-Point FG Made</u> Lucas, Maggie	16 16 15 12 G 16	101 31 15 13 12 <u>Made</u> 34	6.3 1.9 0.9 0.9 1.0 <u>Made/G</u> 2.1
Lucas, Maggie Taylor, Dara Edwards, Ariel Whitted, Peyton Sevillian, Keke <u>3-Point FG Made</u> Lucas, Maggie Taylor, Dara	16 16 15 12 G 16	101 31 15 13 12 <u>Made</u> 34 7	6.3 1.9 0.9 0.9 1.0 <u>Made/G</u> 2.1 0.4
Lucas, Maggie Taylor, Dara Edwards, Ariel Whitted, Peyton Sevillian, Keke <u>3-Point FG Made</u> Lucas, Maggie Taylor, Dara Sevillian, Keke	16 16 15 12 G 16 16 12	101 31 15 13 12 <u>Made</u> 34 7 4	6.3 1.9 0.9 0.9 1.0 <u>Made/G</u> 2.1 0.4 0.3
Lucas, Maggie Taylor, Dara Edwards, Ariel Whitted, Peyton Sevillian, Keke <u>3-Point FG Made</u> Lucas, Maggie Taylor, Dara Sevillian, Keke Edwards, Ariel DeGraaf, Jenny	16 16 15 12 G 16 16 12 16 8	101 31 15 13 12 <u>Made</u> 34 7 4 3 2	6.3 1.9 0.9 1.0 <u>Made/G</u> 2.1 0.4 0.3 0.2 0.3
Lucas, Maggie Taylor, Dara Edwards, Ariel Whitted, Peyton Sevillian, Keke <u>3-Point FG Made</u> Lucas, Maggie Taylor, Dara Sevillian, Keke Edwards, Ariel DeGraaf, Jenny <u>Free Throw Attempts</u>	16 16 15 12 6 16 16 12 16 8 G	101 31 15 13 12 <u>Made</u> 34 7 4 3 2 2 Att	6.3 1.9 0.9 1.0 <u>Made/G</u> 2.1 0.4 0.3 0.2 0.3 <u>Att/G</u>
Lucas, Maggie Taylor, Dara Edwards, Ariel Whitted, Peyton Sevillian, Keke <u>3-Point FG Made</u> Lucas, Maggie Taylor, Dara Sevillian, Keke Edwards, Ariel DeGraaf, Jenny <u>Free Throw Attempts</u> Lucas, Maggie	16 16 15 12 6 16 16 12 16 8 G	101 31 15 13 12 <u>Made</u> 34 7 4 3 2 2 <u>Att</u> 102	6.3 1.9 0.9 1.0 <u>Made/G</u> 2.1 0.4 0.3 0.2 0.3 <u>Att/G</u> 6.4
Lucas, Maggie Taylor, Dara Edwards, Ariel Whitted, Peyton Sevillian, Keke <u>3-Point FG Made</u> Lucas, Maggie Taylor, Dara Sevillian, Keke Edwards, Ariel DeGraaf, Jenny <u>Free Throw Attempts</u> Lucas, Maggie Edwards, Ariel	16 16 15 12 16 16 12 16 8 G 16 16	101 31 15 13 12 <u>Made</u> 34 7 4 3 2 2 <u>Att</u> 102 58	6.3 1.9 0.9 0.9 1.0 <u>Made/G</u> 2.1 0.4 0.3 0.2 0.3 <u>Att/G</u> 6.4 3.6
Lucas, Maggie Taylor, Dara Edwards, Ariel Whitted, Peyton Sevillian, Keke <u>3-Point FG Made</u> Lucas, Maggie Taylor, Dara Sevillian, Keke Edwards, Ariel DeGraaf, Jenny <u>Free Throw Attempts</u> Lucas, Maggie Edwards, Ariel Taylor, Dara	16 16 15 12 6 16 16 12 16 8 G 16 16	101 31 15 13 12 <u>Made</u> 34 7 4 3 2 4 3 2 2 <u>Att</u> 102 58 49	6.3 1.9 0.9 0.9 1.0 <u>Made/G</u> 2.1 0.4 0.3 0.2 0.3 <u>Att/G</u> 6.4 3.6 3.1
Lucas, Maggie Taylor, Dara Edwards, Ariel Whitted, Peyton Sevillian, Keke <u>3-Point FG Made</u> Lucas, Maggie Taylor, Dara Sevillian, Keke Edwards, Ariel DeGraaf, Jenny <u>Free Throw Attempts</u> Lucas, Maggie Edwards, Ariel Taylor, Dara Mitchell, Kaliyah	16 16 15 12 6 16 16 16 16 16 16 16	101 31 15 13 12 <u>Made</u> 34 7 4 3 2 2 <u>Att</u> 102 58 49 46	6.3 1.9 0.9 0.9 1.0 <u>Made/G</u> 2.1 0.4 0.3 0.2 0.3 <u>Att/G</u> 6.4 3.6 3.1 2.9
Lucas, Maggie Taylor, Dara Edwards, Ariel Whitted, Peyton Sevillian, Keke <u>3-Point FG Made</u> Lucas, Maggie Taylor, Dara Sevillian, Keke Edwards, Ariel DeGraaf, Jenny <u>Free Throw Attempts</u> Lucas, Maggie Edwards, Ariel Taylor, Dara	16 16 15 12 6 16 16 12 16 8 G 16 16	101 31 15 13 12 <u>Made</u> 34 7 4 3 2 4 3 2 2 <u>Att</u> 102 58 49	6.3 1.9 0.9 0.9 1.0 <u>Made/G</u> 2.1 0.4 0.3 0.2 0.3 <u>Att/G</u> 6.4 3.6 3.1
Lucas, Maggie Taylor, Dara Edwards, Ariel Whitted, Peyton Sevillian, Keke <u>3-Point FG Made</u> Lucas, Maggie Taylor, Dara Sevillian, Keke Edwards, Ariel DeGraaf, Jenny <u>Free Throw Attempts</u> Lucas, Maggie Edwards, Ariel Taylor, Dara Mitchell, Kaliyah Agee, Candice <u>Free Throws Made</u>	16 16 15 12 6 16 16 16 16 16 16 16 16 16	101 31 15 13 12 <u>Made</u> 34 7 4 3 2 <u>Att</u> 102 58 49 46 39 <u>Made</u>	6.3 1.9 0.9 0.9 1.0 <u>Made/G</u> 2.1 0.4 0.3 0.2 0.3 <u>Att/G</u> 6.4 3.6 3.1 2.9 2.4 <u>Made/G</u>
Lucas, Maggie Taylor, Dara Edwards, Ariel Whitted, Peyton Sevillian, Keke <u>3-Point FG Made</u> Lucas, Maggie Taylor, Dara Sevillian, Keke Edwards, Ariel DeGraaf, Jenny <u>Free Throw Attempts</u> Lucas, Maggie Edwards, Ariel Taylor, Dara Mitchell, Kaliyah Agee, Candice <u>Free Throws Made</u> Lucas, Maggie	16 16 15 12 6 16 16 16 16 16 16 16 16 16	101 31 15 13 12 <u>Made</u> 34 7 4 3 2 <u>Att</u> 102 58 49 46 39	6.3 1.9 0.9 0.9 1.0 <u>Made/G</u> 2.1 0.4 0.3 0.2 0.3 <u>Att/G</u> 6.4 3.6 3.1 2.9 2.4
Lucas, Maggie Taylor, Dara Edwards, Ariel Whitted, Peyton Sevillian, Keke <u>3-Point FG Made</u> Lucas, Maggie Taylor, Dara Sevillian, Keke Edwards, Ariel DeGraaf, Jenny <u>Free Throw Attempts</u> Lucas, Maggie Edwards, Ariel Taylor, Dara Mitchell, Kaliyah Agee, Candice <u>Free Throws Made</u>	16 16 15 12 6 16 16 16 16 16 16 16 16 16 16	101 31 15 13 12 <u>Made</u> 34 7 4 3 2 <u>Att</u> 102 58 49 46 39 <u>Made</u>	6.3 1.9 0.9 0.9 1.0 <u>Made/G</u> 2.1 0.4 0.3 0.2 0.3 <u>Att/G</u> 6.4 3.6 3.1 2.9 2.4 <u>Made/G</u>
Lucas, Maggie Taylor, Dara Edwards, Ariel Whitted, Peyton Sevillian, Keke <u>3-Point FG Made</u> Lucas, Maggie Taylor, Dara Sevillian, Keke Edwards, Ariel DeGraaf, Jenny <u>Free Throw Attempts</u> Lucas, Maggie Edwards, Ariel Taylor, Dara Mitchell, Kaliyah Agee, Candice <u>Free Throws Made</u> Lucas, Maggie	16 16 15 12 6 16 16 16 16 16 16 16 16 16	101 31 15 13 12 <u>Made</u> 34 7 4 3 2 Att 102 58 49 46 39 46 39 Made 99	6.3 1.9 0.9 0.9 1.0 <u>Made/G</u> 2.1 0.4 0.3 0.2 0.3 <u>Att/G</u> 6.4 3.6 3.1 2.9 2.4 <u>Made/G</u> 6.2
Lucas, Maggie Taylor, Dara Edwards, Ariel Whitted, Peyton Sevillian, Keke <u>3-Point FG Made</u> Lucas, Maggie Taylor, Dara Sevillian, Keke Edwards, Ariel DeGraaf, Jenny <u>Free Throw Attempts</u> Lucas, Maggie Edwards, Ariel Taylor, Dara Mitchell, Kaliyah Agee, Candice <u>Free Throws Made</u> Lucas, Maggie Edwards, Ariel Taylor, Dara Mitchell, Kaliyah	16 16 15 12 6 16 16 16 16 16 16 16 16 16 16	101 31 15 13 12 <u>Made</u> 34 7 4 3 2 Att 102 58 49 46 39 46 39 Made 99 50	6.3 1.9 0.9 0.9 1.0 <u>Made/G</u> 2.1 0.4 0.3 0.2 0.3 <u>Att/G</u> 6.4 3.6 3.1 2.9 2.4 <u>Made/G</u> 6.2 3.1
Lucas, Maggie Taylor, Dara Edwards, Ariel Whitted, Peyton Sevillian, Keke <u>3-Point FG Made</u> Lucas, Maggie Taylor, Dara Sevillian, Keke Edwards, Ariel DeGraaf, Jenny <u>Free Throw Attempts</u> Lucas, Maggie Edwards, Ariel Taylor, Dara Mitchell, Kaliyah Agee, Candice <u>Free Throws Made</u> Lucas, Maggie Edwards, Ariel Taylor, Dara	16 16 15 12 6 16 16 16 16 16 16 16 16 16 16 16	101 31 15 13 12 <u>Made</u> 34 7 4 3 2 Att 102 58 49 46 39 46 39 <u>Made</u> 99 50 38	6.3 1.9 0.9 0.9 1.0 <u>Made/G</u> 2.1 0.4 0.3 0.2 0.3 <u>Att/G</u> 6.4 3.6 3.1 2.9 2.4 <u>Made/G</u> 6.2 3.1 2.4



2013-14 Penn State Women's Basketball Penn State Category Leaders (as of Jan 16, 2014) All games



Rebounds	G	Reb	Reb/G
East, Talia	16	113	7.1
Waldner, Tori	16	97	6.1
Edwards, Ariel	16	85	5.3
Harris, Alex	16	81	5.1
Mitchell, Kaliyah	16	67	4.2
Rebound Average	G	Reb	Avg/G
East, Talia	16	113	7.1
Waldner, Tori	16	97	6.1
Edwards, Ariel	16	85	5.3
Harris, Alex	16	81	5.1
Mitchell, Kaliyah	16	67	4.2
Offensive Rebounds	G	No.	Avg/G
East, Talia	16	45	2.8
Harris, Alex	16	31	1.9
Edwards, Ariel	16	25	1.6
Waldner, Tori	16	24	1.5
Agee, Candice	16	23	1.4
Defensive Rebounds	G	No.	Avg/G
Defensive Rebounds Waldner, Tori	G 16	<u>No.</u> 73	Avg/G 4.6
Waldner, Tori East, Talia			
Waldner, Tori	16	73	4.6
Waldner, Tori East, Talia	16 16	73 68	4.6 4.3
Waldner, Tori East, Talia Edwards, Ariel	16 16 16	73 68 60	4.6 4.3 3.8
Waldner, Tori East, Talia Edwards, Ariel Lucas, Maggie	16 16 16 16	73 68 60 55	4.6 4.3 3.8 3.4
Waldner, Tori East, Talia Edwards, Ariel Lucas, Maggie Harris, Alex	16 16 16 16 16	73 68 60 55 50	4.6 4.3 3.8 3.4 3.1
Waldner, Tori East, Talia Edwards, Ariel Lucas, Maggie Harris, Alex Fouls	16 16 16 16 16 G	73 68 60 55 50 No.	4.6 4.3 3.8 3.4 3.1 Per/G
Waldner, Tori East, Talia Edwards, Ariel Lucas, Maggie Harris, Alex <u>Fouls</u> East, Talia	16 16 16 16 16 <u>G</u>	73 68 60 55 50 No. 47	4.6 4.3 3.8 3.4 3.1 Per/G 2.9
Waldner, Tori East, Talia Edwards, Ariel Lucas, Maggie Harris, Alex Fouls East, Talia Agee, Candice Waldner, Tori Taylor, Dara	16 16 16 16 16 <u>G</u> 16 16	73 68 60 55 50 No. 47 44	4.6 4.3 3.8 3.4 3.1 Per/G 2.9 2.8
Waldner, Tori East, Talia Edwards, Ariel Lucas, Maggie Harris, Alex <u>Fouls</u> East, Talia Agee, Candice Waldner, Tori	16 16 16 16 16 16 16	73 68 60 55 50 No. 47 44 43	4.6 4.3 3.8 3.4 3.1 Per/G 2.9 2.8 2.7
Waldner, Tori East, Talia Edwards, Ariel Lucas, Maggie Harris, Alex Fouls East, Talia Agee, Candice Waldner, Tori Taylor, Dara	16 16 16 16 16 16 16 16 16	73 68 60 55 50 <u>No.</u> 47 44 43 39	4.6 4.3 3.8 3.4 3.1 Per/G 2.9 2.8 2.7 2.4
Waldner, Tori East, Talia Edwards, Ariel Lucas, Maggie Harris, Alex Fouls East, Talia Agee, Candice Waldner, Tori Taylor, Dara Mitchell, Kaliyah	16 16 16 16 16 16 16 16 16	73 68 60 55 50 <u>No.</u> 47 44 43 39 35	4.6 4.3 3.8 3.4 3.1 Per/G 2.9 2.8 2.7 2.4
Waldner, Tori East, Talia Edwards, Ariel Lucas, Maggie Harris, Alex <u>Fouls</u> East, Talia Agee, Candice Waldner, Tori Taylor, Dara Mitchell, Kaliyah <u>Foulouts</u> Mitchell, Kaliyah Agee, Candice	16 16 16 16 16 16 16 16 16 16 5 6	73 68 60 55 50 No. 47 44 43 39 35 No.	4.6 4.3 3.8 3.4 3.1 Per/G 2.9 2.8 2.7 2.4
Waldner, Tori East, Talia Edwards, Ariel Lucas, Maggie Harris, Alex Fouls East, Talia Agee, Candice Waldner, Tori Taylor, Dara Mitchell, Kaliyah <u>Foulouts</u> Mitchell, Kaliyah Agee, Candice Waldner, Tori	16 16 16 16 16 16 16 16 16 16 16	73 68 60 55 50 No. 47 44 43 39 35 35 No. 2	4.6 4.3 3.8 3.4 3.1 Per/G 2.9 2.8 2.7 2.4
Waldner, Tori East, Talia Edwards, Ariel Lucas, Maggie Harris, Alex Fouls East, Talia Agee, Candice Waldner, Tori Taylor, Dara Mitchell, Kaliyah Agee, Candice Waldner, Tori Taylor, Dara	16 16 16 16 16 16 16 16 16 16 16 16	73 68 60 55 50 No. 47 44 43 39 35 35 No. 2 1	4.6 4.3 3.8 3.4 3.1 Per/G 2.9 2.8 2.7 2.4
Waldner, Tori East, Talia Edwards, Ariel Lucas, Maggie Harris, Alex Fouls East, Talia Agee, Candice Waldner, Tori Taylor, Dara Mitchell, Kaliyah <u>Foulouts</u> Mitchell, Kaliyah Agee, Candice Waldner, Tori	16 16 16 16 16 16 16 16 16 16 16 16	73 68 60 55 50 No. 47 44 43 39 35 No. 2 1 1	4.6 4.3 3.8 3.4 3.1 Per/G 2.9 2.8 2.7 2.4

Assists	G	No.	Ast/G
Taylor, Dara	16	71	4.4
Edwards, Ariel	16	41	2.6
Lucas, Maggie	16	29	1.8
East, Talia	16	15	0.9
Waldner, Tori	16	14	0.9
Steals	G	No.	StI/G
Taylor, Dara	16	47	2.9
Lucas, Maggie	16	30	1.9
Edwards, Ariel	16	18	1.1
Mitchell, Kaliyah	16	10	0.6
Waldner, Tori	16	9	0.6
			0.0
Blocked Shots	G	No.	Blk/G
Waldner, Tori	16	24	1.5
East, Talia	16	24	1.5
Agee, Candice	16	13	0.8
Harris, Alex	16	11	0.7
Edwards, Ariel	16	8	0.5
Minutes	G	No.	Min/G
Lucas, Maggie	16	531	33.2
Taylor, Dara	16	508	31.8
Edwards, Ariel	16	477	29.8
Waldner, Tori	16	347	21.7
East, Talia	16	340	21.3
Turnovers	G	No.	TO/G
Taylor, Dara	16	65	4.1
Lucas, Maggie	16	55	3.4
East, Talia	16	38	2.4
Edwards, Ariel	16	27	1.7
Agee, Candice	16	19	1.2



2013-14 Penn State Women's Basketball Penn State Combined Team Statistics (as of Jan 16, 2014) Conference games



RECORD:	OVERALL	HOME	AWAY	NEUTRAL
ALL GAMES	3-1	1-1	2-0	0-0
CONFERENCE	3-1	1-1	2-0	0-0
NON-CONFERENCE	0-0	0-0	0-0	0-0

					Total		3-Poi	nt	F-Thr	WC	I	Rebou	inds									
##	Player	gp-gs	min	avg	fg-fga	fg%	3fg-fga	3fg%	ft-fta	ft%	off	def	tot	avg	pf	dq	а	to	blk	stl	pts	avg
33	Lucas, Maggie	4-4	148	37.0	26-67	.388	11-30	.367	23-24	.958	0	17	17	4.3	5	0	6	16	0	7	86	21.5
23	Edwards, Ariel	4-4	121	30.3	22-61	.361	0-1	.000	12-14	.857	10	20	30	7.5	9	0	12	9	2	1	56	14.0
02	Taylor, Dara	4-4	143	35.8	21-48	.438	2-9	.222	9-12	.750	2	9	11	2.8	9	0	17	20	1	11	53	13.3
05	East, Talia	4-4	99	24.8	11-25	.440	0-0	.000	8-9	.889	13	22	35	8.8	12	0	4	8	9	1	30	7.5
44	Waldner, Tori	4-4	85	21.3	10-19	.526	0-1	.000	2-2	1.000	8	13	21	5.3	9	0	2	4	3	3	22	5.5
25	Whitted, Peyton	4-0	51	12.8	7-13	.538	0-2	.000	5-5	1.000	8	11	19	4.8	9	0	2	6	0	2	19	4.8
15	Mitchell, Kaliyah	4-0	66	16.5	5-11	.455	0-0	.000	7-10	.700	3	15	18	4.5	9	0	6	4	3	3	17	4.3
01	Agee, Candice	4-0	42	10.5	3-7	.429	0-0	.000	5-11	.455	2	5	7	1.8	13	1	2	5	4	1	11	2.8
41	DeGraaf, Jenny	2-0	4	2.0	2-3	.667	1-1	1.000	0-0	.000	0	0	0	0.0	0	0	0	0	0	0	5	2.5
11	Harris, Alex	4-0	33	8.3	3-10	.300	0-0	.000	1-4	.250	7	6	13	3.3	4	0	0	2	1	0	7	1.8
10	Sevillian, Keke	2-0	8	4.0	1-4	.250	1-3	.333	0-0	.000	1	0	1	0.5	1	0	0	0	0	0	3	1.5
	Team										14	11	25									
	Total	4	800		111-268	.414	15-47	.319	72-91	.791	68	129	197	49.2	80	1	51	74	23	29	309	77.2
	Opponents	4	800		95-256	.371	29-96	.302	54-78	.692	46	98	144	36.0	88	2	54	68	24	36	273	68.2

TEAM STATISTICS	PSU	OPP
SCORING	309	273
Points per game	77.2	68.2
Scoring margin	+9.0	-
FIELD GOALS-ATT	111-268	95-256
Field goal pct	.414	.371
3 POINT FG-ATT	15-47	29-96
3-point FG pct	.319	.302
3-pt FG made per game	3.8	7.3
FREE THROWS-ATT	72-91	54-78
Free throw pct	.791	.692
F-Throws made per game	18.0	13.5
REBOUNDS	197	144
Rebounds per game	49.2	36.0
Rebounding margin	+13.3	-
ASSISTS	51	54
Assists per game	12.8	13.5
TURNOVERS	74	68
Turnovers per game	18.5	17.0
Turnover margin	-1.5	-
Assist/turnover ratio	0.7	0.8
STEALS	29	36
Steals per game	7.3	9.0
BLOCKS	23	24
Blocks per game	5.8	6.0
ATTENDANCE	8817	7547
Home games-Avg/Game	2-4408	2-3774
Neutral site-Avg/Game	-	0-0
Score by Periods 1st	2nd Totals	
Penn State 135	174 309	
Opponents 129	144 273	

	Date	Opponent		Score	Att.
*	1/5/14	at Iowa	W	87-71	6230
*	01/09/14	at Illinois	W	82-76	1317
*	1/12/14	PURDUE	L	74-84	4853
*	1/16/14	OHIO STATE	W	66-42	3964

* - Conference game