2023-24 PENN STATE MEN'S BASKETBALL



GAME 25 | PENN STATE VS. MICHIGAN STATE | FEB. 14, 2024 | BRYCE JORDAN CENTER

2023-24 SCHEDULE

OCT	OBER	
27	at Robert Morris #	W, 68-58
NOV	<u>'EMBER</u>	
6	DELAWARE STATE	W, 79-45
10	LEHIGH	W, 74-65
14	ST. FRANCIS (PA.)	W, 83-53
17	MOREHEAD STATE	W, 74-51
23	vs. #12 Texas A&M %	L, 77-89

DECEMBER

vs. Butler %

vs. VCU %

24

2	BUCKNELL	L, 67-76
6	at Maryland*	L, 75-81 (OT)
9	OHIO STATE*	W, 83-80
16	vs. Georgia Tech ^	L, 81-82 (OT)
21	LE MOYNE	W, 72-55
29	RIDER	W, 90-63

JANUARY

4	at Michigan State*	L, 61-92
7	MICHIGAN* &	W, 79-73
10	NORTHWESTERN*	L, 72-76
13	at #1 Purdue*	L, 78-95
16	#11 WISCONSIN*	W, 87-83
20	at Ohio State*	L, 67-79
27	MINNESOTA*	L, 74-83
31	at Rutgers*	W, 61-46

FEBRUARY

3	at Indiana*	W, 85-71
8	IOWA*	W, 89-79
11	at Northwestern*	L, 63-68
14	MICHIGAN STATE*	6:30 PM
17	at Nebraska*	Noon
21	#10 ILLINOIS*!	6:30 PM
24	INDIANA*	Noon
27	at Iowa*	9 PM

MARCH

2	at Minnesota*	3:15 PM
10	MARYLAND*	7:30 PM
13-17	Rig Ten Tournament	

- # Charity Exhibition Game benefiting Coaches vs. Cancer
 - % ESPN Events Invitational (Kissimmee, Fla.)
 ^ Madison Square Garden (New York, N.Y.)
 - & The Palestra (Philadelphia, Pa.)
 - 5 The Palestra (Philadelphia, Pa.) ! - Rec Hall (University Park, Pa.)
 - * Big Ten Opponent HOME GAMES IN CAPS

STRATEGIC COMMUNICATIONS

MBB Primary Contact Cell Phone Email	610-937-4035
MBB Secondary Contact Email	

GAME DAY INFORMATION

PENN STATE NITTANY LIONS

12-12 | 6-7 Big Ten



MICHIGAN STATE SPARTANS

15-9 | 7-6 Big Ten



	_	_	
Head Coach		Tor	n Izzo (29th
			ord: 702-289
		Career F	lecord: same

MICHIGAN STATE SPARTANS

ate necola, for roo
Career Record: same
23
15
W1

PENN STATE NITTANY LIONS

Head Coach	Mike Rhoades (1st)
	Penn State Record: 12-12
	Career Record: 385-201
NET Ranking	93
KenPom Ranking	88
Current Streak	L1

GAME COVERAGE

TV | Big Ten Network - Jason Ross Jr. (pxp) & LaPhonso Ellis (analyst)
RADIO | Penn State Sports Network - 103.7 FM & 1450 AM - Steve Jones & Dick Jerardi
NATIONAL RADIO | Sirius XM Ch. 381 & SXM App Ch. 971

OPENING TIPS

L. 78-88

L. 74-86

- After playing three of its last four games on the road, Penn State returns home to host Michigan State Wednesday night inside the Bryce Jordan Center.
- Penn State sits 6-7 in Big Ten play and has won three of its last four games, with all three of those victories being double-digit wins.
- Kanye Clary is averaging a team-best 17.1 points per game, while Naismith Defensive Player of the Year Watchlist member Ace Baldwin Jr. has contributed 14.1 points, a team-best 5.4 assists and a Big Ten-best 2.83 steals per game.

IF PENN STATE BEATS MICHIGAN STATE

- Penn State would even its Big Ten record at 7-7 with its fourth win in the last five games.
 - The Nittany Lions would earn just their 11th win in the 55-game series between MSU & PSU.

LAST GAME STARTING LINEUP

#1 ACE BALDWIN JR.	PPG	RPG	APG	MPG
Sr. G 6-1 190	14.1	2.2	5.4	34.6
#2 D'MARCO DUNN	PPG	RPG	APG 0.7	MPG
Jr. G 6-5 195	7.2	2.0		18.2
#3 NICK KERN JR.	PPG	RPG	APG	MPG
Jr. G 6-6 200	8.0	4.1	1.6	23.8
#22 QUDUS WAHAB	PPG	RPG	APG	MPG
Gr. F 6-11 245	9.4	7.8	0.5	24.9
#24 ZACH HICKS Jr. F 6-8 200	PPG 7.4	RPG 3.5	APG 1.1	MPG 25.6

NITTANY LION RESERVES								
No.	Name	Pos.	Ht./Wt.	Elig.	PPG	RPG	APG	MPG
0	Kanye Clary	G	5-11/195	So.	17.1	2.9	2.7	29.8
4	Puff Johnson	G/F	6-8/205	Sr.	6.3	3.1	0.1	18.9
5	Jameel Brown	G	6-4/188	So.	4.6	0.6	0.2	9.4
6	Bragi Guðmundsson	G	6-5/175	Fr.	1.2	0.4	0.2	2.0
11	Leo O'Boyle	F	6-7/225	Gr.	2.0	1.0	0.2	11.9
12	Favour Aire	F	6-11/220	So.	0.7	0.5	0.0	3.4
14	Demetrius Lilley	F	6-10/245	So.	2.8	2.6	0.2	9.5
15	Dan Conlan	G	6-4/186	Sr.	0.4	0.4	0.0	1.6
21	RayQuawndis Mitchell	G	6-5/195	Gr.	2.2	1.3	0.3	8.5
33	Andy Christos	G	6-5/186	Sr.	0.0	0.3	0.0	1.4

PAGE 2 | GAME 25 | PENN STATE VS. MICHIGAN STATE

PENN STATE QUICK FACTS

UNIVERSITY INFORMATION

Location	University Park, Pa.
Founded	1855
Enrollment	48,535 (UP Overall)
Nickname	Nittany Lions
School Colors	Blue and White
Conference	Big Ten
President	Dr. Neeli Bendapudi
VP For Intercollegiate Athletics	Dr. Patrick Kraft
Deputy AD (MBB Administrator)	Adam Miller
Facility (Capacity)Bryc	e Jordan Center (15,261)
All-Time Record at BJC	288-162 (28th season)

MEN'S BASKETBALL STAFF

Head CoachMike Rhoades (Lebanon Valley College '95)
Penn State Record: 12-12 (1st season)
Career Record: 385-201 (20th season)
Assoc. Head CoachJamal Brunt (Randolph-Macon '03)
Assistant CoachBrent Scott (Rice '03)
Assistant CoachJimmy Martelli (Dickinson '05)
Assistant to Head Coach Joe Crispin (Penn State '01)
Chief of StaffTiana Myers Rich (George Wash. '12)
Dir. of Player DevClay Conner (Shippinsburg '18)
Dir. of Operations Pat Dorney (Lebanon Valley Coll. '93)
Dir. of RecruitingBrandon Rozzell (VCU '11)
Video CoordJake Szczecina (Misericordia '18)
Grad. AssistantCedric Blossom (Morgan State '16)
Grad. AssistantDavid Duda (East Stroudsburg '23)
Grad. AssistantJustin Pisapia (West Virginia '23)
Strength & ConditioningGreg Goldin (Canisius '11)
Athletic TrainerJustin Pomar (Iowa State '14)

PROGRAM HISTORY

First Year of Men's Basketball	1897
No. of Seasons	127 (128th in 2023-24)
All-Time Record	1,557-1,254
All-Time Big Ten Record	189-371
NCAA Tournament App./Last	10/2023
NCAA Tournament Record	10-12
NIT App./Last	11/2018 - champs
NIT Record	27-9
CBI App./Last	1/2014
CBI Record	1-1

TEAM INFORMATION

23-14
Home - 13-4
Away - 4-7
Neutral - 6-3
l10-10 (t-9)
Home - 6-4
Away - 4-6
ng/Lost5/11
st0/5
Championship Game
NCAA Tournament Second Round
i]

#WEADE

Mens Baskerball Twitter	aPennstateivibb
Men's Basketball Instagram	pennstateMBB
Men's Basketball Facebook	Penn State Basketball
Penn State Athletics Twitter	@GoPSUSports
Penn State Athletics Website	gopsusports.com
Hashtags	#WeAre

CONTACT

Ticket Office Phone	1-800-NITTANY
Bryce Jordan Center Press Row	814-863-3294
Strategic Communications Office	814-865-1757

THREE OF FOUR

last four games, with all three of those wins coming by double digits. Penn State earned back-to-back double-digit road wins at Rutgers (61-46) and Indiana (85-71), marking That mark is on track to be Penn State's best the first time in program history that Penn State won consecutive Big Ten road games by more than 12 points each. The Nittany Lions then beat Iowa (89-79) at home on Feb. 8 before dropping a five-point road game at Northwestern (68-63) Sunday.

Key team stats from the last four games:

<u>Stat</u>	<u>Last 4</u>	<u>Season</u>
Scoring defense	66.0 ppg	73.3 ppg
FG%	48.0%	44.1%
3FG%	40.2%	32.3%
Assists per game	15.3	12.5
Scoring Margin	+8.5	+2.7

Key player stats from the last four games: Ace Baldwin Jr.: 19.0 ppg, 8.0 apg, 3.3 spg, 48.9 FG%, 47.1 3FG%

Zach Hicks: 13.3 ppg, 5.8 rpg, 42.9 3FG% Qudus Wahab: 10.3 ppg, 7.5 rpg, 68.0 FG% D'Marco Dunn: 10.0 ppg, 46.9 FG%, 46.2 3FG%

ON THE RIGHT RHOADES

Penn State has made great strides throughout its first year under head coach Mike Rhoades. Notable accomplishments so far in Rhoades' first year at the helm include:

Sit 6-7 in Big Ten play through first 13 games, which is Penn State's best record through the first 13 games of the conference season since the 2019-20 team started 8-4. Rhoades' 6-7 start is the best conference record through the first 13 Big Ten games by a first-year Penn State head coach since Jerry Dunn's 1995-96 3-Point % Defense 25.7% team started 9-3 in Big Ten play during his first season.

highest-ranked win under a first-year head coach in program history.

Defeated Indiana at Assembly Hall for the first time under a first-year head coach in program history and the first time overall since 2014.

Won consecutive Big Ten road games (at Rutgers & at Indiana) by 12-plus points for the first time in program history.

Won Big Ten home opener (vs. Ohio State) for the first time under a first-year Penn State head coach since 2012.

under a first-year head coach at Penn State since 1954-55.

Signed top-40 recruiting class in the country.

FIRST-YEAR OFFENSE

The Nittany Lions have won three of their Penn State enters Wednesday's game averaging 76.0 points per game in Mike Rhoades' debut season.

> offensive output since the 2000-01 team averaged 76.8 points per game en route to a Sweet 16 appearance.

> It is also on pace to be Penn State's best offensive output under a first-year head coach since 1954-55 when the Nittany Lions put up 78.7 ppg under John Egli.

TURN UP THE PRESSURE

The Nittany Lions have forced their opponents into 15.42 turnovers per game, a mark that leads the Big Ten and ranks 19th in the nation. Penn State's +4.6 turnover margin ranks 10th in the country.

The Nittany Lions have scored a Big Tenbest average of 16.4 points off turnovers per game thus far this season, while Penn State's opponents have only scored 10.5 points per game off Nittany Lion turnovers.

DEFENDING THE ARC

Penn State ranks second the Big Ten in threepoint percentage defense (through games on Feb. 11) as the Nittany Lions have allowed their opponents to shoot just 31.0 percent from downtown thus far this season.

Penn State's three-point percentage defense has been a key factor in the Nittany Lions' success this season:

12 Wins 12 Losses 36.1%

GOT AN ACE UP OUR SLEEVE

Naismith Defensive Player of the Year Defeated No. 11 Wisconsin on Jan. 16 - the Watchlist honoree Ace Baldwin Jr. is stuffing the stat sheet, averaging 14.1 points per game, a team-best 5.4 assists per contest and a Big Ten-best 2.83 steals per game. His 2.83 steals per game ranks sixth in the nation.

> Should he finish the season averaging 14+ points per game, 5+ assists per game and 2+ steals per game, Baldwin Jr. would be one of just four Big Ten players to do so since 1992-93 (31 years) and the first since former Nittany Lion standout Tim Frazier did so in 2011-12:

2023-24: Ace Baldwin Jr. (PSU) - 14.1/5.4/2.8 2011-12: Tim Frazier (PSU) - 18.8/6.2/2.4 1997-98: Mateen Cleaves (MSU) - 16.1/7.2/2.4 On track to have the highest-scoring offense \mid 1992-93: Tracy Webster (WIS) - 14.1/6.4/2.4

> Baldwin Jr. the only currently active Division I player with 1,000+ career points (1,168), 500+ career assists (548) and 250+ career steals (251). His 251 career steals rank third amongst active Division I players.

COMEBACK CATS

Three of the Nittany Lions' six conference victories have seen Penn State erase a double-digit deficit to come back and win.

<u>Opponent</u>	Deficit - Time Left	Final Score
at Indiana (2/3)	11 - 5:15 1H	85-71
Michigan (1/7)	14 - 3:15 1H	79-73
Ohio State (12/9)	18 - 15:31 2H	83-80

DO IT ALL

Ace Baldwin Jr. has proven to be one of the most dynamic and clutch players in the conference. With Feb. 8's game against Iowa tied at 71 with 4:07 to play, Baldwin Jr. came up with clutch play after clutch play as the senior scored 13 points in the game's final 3:48 and finished with 22 points, six assists and four steals.

He turned in a 15-point, 10-assist, 5-rebound, 5-steal performance on Jan. 31 in Penn State's road win at Rutgers. He is the first Big Ten player since at least the 2010-11 season (13 years) to notch a 15/10/5/5 game.

He is the first Big Ten player to have a 25+ point game (vs. VCU & Michigan), 13+ assist game (at Purdue) and 8+ steal game (vs. Northwestern) in a single season since Michigan State's Mateen Cleaves during the 1997-98 season.

SOPHOMORE LEAP

Sophomore guard Kanye Clary has made quite the leap in his sophomore season as Penn State's leading scorer. The Virginia Beach, Va. native played limited minutes as a freshman behind Penn State's veteran 2022-23 backcourt that included two 2023 NBA Draft picks and five 1,000-point scorers.

Kanye Clary	23-24	22-23	Increase
PPG	17.1	3.7	+13.4
FG%	46.1%	43.4%	+2.7%
RPG	2.9	0.9	+2.0
APG	2.7	0.7	+2.0
MPG	29.8	10.4	+19.4

Five-foot-eleven Kanye Clary's 17.1 points per game is the highest scoring output by any power conference player under six-foot tall this season.

Clary's 17.1 points per game overall ranks seventh amongst Big Ten players, while his 16.6 points per conference game ranks ninth.

Veteran big man Qudus Wahab has shot 83.3 percent (15-18) from the field over the last three games combined.

He owns career marks of 1,256 points and 925 rebounds. His 925 rebounds rank 17th amongst active Division I players and he is one of just 20 active Division I players with upwards of 1,000 career points and 900 career rebounds.

Wahab is having the most efficient season of his five-year collegiate career, shooting a career-best 65.4 percent (87-133) from the field.

HICKS HEATING UP

Zach Hicks has turned it up a notch as of late, scoring in double figures in each of the last three games.

Zach Hicks	Last 3 Games	Season Avg.
Points per game	15.7	7.4
3FG%	47.6%	32.1%

THE OPPOSITION

SCOUTING MICHIGAN STATE

- The Spartans sit 15-9 overall and 7-6 in conference play heading into Wednesday night's matchup.
- Michigan State has won six of its last eight games and three of its last four after starting Big Ten play just 1-4.
- The Spartans are coming off an 88-80 home win over #10 Illinois in their most recent game Saturday.
- Tyson Walker leads Michigan State with 19.0 points per game. Malik Hall (11.8 ppg), A.J. Hoggard (11.7 ppg) and Jaden Akins (11.0 ppg) round out Michigan State's balanced attack.

AGAINST THE SPARTANS

- Penn State and Michigan State meet for the second time this season Wednesday night inside the Bryce Jordan Center.
- The Spartans claimed the season's first meeting, 92-61, on Jan. 4 in East Lansing.
- The Nittany Lions fell victim to a hot-shooting Michigan State team in the season's first meeting, as the Spartans shot 56.3 percent from the field compared to Penn State's 32.3% clip. Kanye Clary finished with a team-best 21 points while also adding five assists. Nick Kern Jr. finished with 10 points.

BY THE NUMBERS

STATISTIC	PENN STATE	MICHIGAN ST
Scoring Offense	76.0	75.1
Scoring Defense	73.3	<u>65.6</u>
Scoring Margin	+2.7	+9. <u>5</u>
Field Goal Pct.	44.1	<u>47.5</u>
Field Goal Pct. Defense	45.6	<u> 39.9</u>
Free Throw Pct.	74.3	69.1
3FG Made Per Game	7.8	6.7
3FG Pct.	32.3	37.1
3FG Pct. Defense	31.0	31.6
Rebounding	31.8	34.8
Rebounding Allowed	37.1	33.9
Rebounding Margin	-5.3	+0.8
Assists	12.5	17.3
Steals	8.9	7.1
Turnovers	10.8	9.9

INSIDE THE SERIES

Overall:	Michigan St. leads, 44-10
Last Meeting:	Jan. 4, 2023 - Michigan State 92-61
Current Streak:	Michigan State, 2
Against MSU at Ho	me: 5-17
Against MSU on th	e Road: 2-26
Neutral Locations	vs. MSU: 3-1

<u>Last Five Meetings:</u>	
Jan. 4, 2023 (Away)	Michigan State, 92-61
Dec. 7, 2022 (Home)	Michigan State, 67-58
Feb. 15, 2022 (Home)	Penn State, 62-58
Dec. 11, 2021 (Away)	Michigan State, 80-64
Feb. 9, 2021 (Away)	Michigan State, 60-58

PAGE 4 | GAME 25 | PENN STATE VS. MICHIGAN STATE

ALL RHOADES LEAD TO HAPPY VALLEY

Mike Rhoades was announced as the 15th men's basketball head coach in Penn State history on March 29, 2023.

Rhoades came to Penn State following a sixyear stint as the head coach at VCU in which he guided the Rams to three NCAA Tournament appearances, a 129-60 overall record and 72-32 Atlantic 10 Conference record. In his 19 seasons as a collegiate head coach prior to arrival at Penn State, Rhoades, a Mahanoy City, Pennsylvania native, produced a 373-189 record, a winning percentage of .664, seven NCAA Tournament appearances and nine national postseason appearances.

ALLOW US TO REINTRODUCE OURSELVES

Mike Rhoades and his Nittany Lion coaching staff signed 10 players in a matter of 59 days upon arrival to Happy Valley this spring to build the 2023-24 Penn State roster.

Penn State returns just three scholarship players (Jameel Brown, Kanye Clary and Demetrius Lilley) and two walk-ons (Andy Christos and Dan Conlan) from the 2022-23 roster. Rhoades and his staff signed nine transfers and one freshman in a span of 59 days from April to June, listed in order from first to last signing below:

Ace Baldwin Jr. - VCU
Nick Kern Jr. - VCU
Zach Hicks - Temple
Puff Johnson - North Carolina
Qudus Wahab - Georgetown
Leo O'Boyle - Lafayette
RayQuawndis Mitchell - Kansas City
Bragi Guðmundsson - Freshman
Favour Aire - Miami (Fla.)
D'Marco Dunn - North Carolina

LIONS IN THE LEAGUE

Penn State is well-represented on 2023-24 NBA rosters. Three Nittany Lion alumni are on NBA rosters, while two others are in the front office and coaching ranks:

Lamar Stevens '20

Memphis Grizzlies - Fourth season in NBA Spent first three NBA seasons with Cleveland

Jalen Pickett '23

Denver Nuggets - Rookie season Drafted as No. 32 overall pick by Nuggets in 2023 NBA Draft

Seth Lundy '23

Atlanta Hawks - Rookie season Drafted as No. 46 overall pick by Hawks in 2023 NBA Draft

Calvin Booth '98

General Manager - Denver Nuggets Front office mastermind behind Denver's first title run in franchise history in 2023

Andrew Jones '11

1.300 Points

Oudus Wahah

Ace Baldwin Jr.

Assistant Coach - Toronto Raptors First season with Raptors after previous stops with Pistons. 76ers

CAREER MILESTONE WATCH

Current Mark

1 256

251

1,200 Points Ace Baldwin Jr.	Current Mark 1,168
1,100 Points	Current Mark
Leo O'Boyle	1,075
1,000 Rebounds	Current Mark
Qudus Wahab	925
600 Assists	Current Mark
Ace Baldwin Jr.	548
300 Steals	Current Mark

200 3-PointersCurrent Mark
7ach Hicks
185

MEDIA INFORMATION

RHOADES AVAILABILITY

Penn State head coach Mike Rhoades will be available for weekly media sessions during the regular season. Interview requests outside of these availabilities should be arranged through Chelsea Vielhauer in the Strategic Communications office.

PLAYER INTERVIEWS

All student-athlete interviews must be arranged through Chelsea Vielhauer at least 72 hours in advance. Interviews will not be granted on game day prior to tip-off. Player phone numbers will not be released. Following games, requested Penn State student-athletes will be made available. The Penn State locker room is closed.

CREDENTIALS

Press credentials are issued to accredited members of the working media only. Requests for credentials should be directed to Chelsea Vielhauer at least one week in advance of each game. Press credentials can be picked up at the media entrance to the Bryce Jordan Center.

PHOTOGRAPHERS

A photo pass must be issued to gain access courtside in the Bryce Jordan Center. Please contact Chelsea Vielhauer one week in advance for photo passes. Courtside photographers must follow NCAA guidelines.

RADIO NETWORKS

The Penn State Sports Network originates from the first row of Booth C23 in the press area. Visiting radio stations are located on the first row of Booth C22 in the press area. Visiting radio is provided Ethernet, POTS and ISDN connections.

PRESS ROW SEATING

The press seating area is located atop section 122 and 123 of the Bryce Jordan Center. Please allow several minutes when taking the elevator to the press room or media seating areas.

GAME NOTES

Game notes will be provided at least 24 hours in advance of each game. Penn State, Big Ten and opposing team game notes will be available online. If you would like to receive game notes via email, please contact Chelsea Vielhauer in the Strategic Communications office.

MEDIA SCHEDULE: FEBRUARY 12-18

MONDAY	TUESDAY	WEDNESDAY	THURSDAY	FRIDAY	SATURDAY	SUNDAY
Weekly Media		Penn State	Penn State		Penn State	
Availability		VS.	Coaches Show		at	
		Michigan State	6:30 PM: Mike		Nebraska	
1:15 PM: Mike Rhoades		6:30 PM	Rhoades		Noon ET/11 a.m. CT	
1:35 PM: Players		Big Ten Network	Middles		Big Ten Network	
BJC Green Room	Game Notes Available	Postgame Availability	The Field Burger & Tap	Game Notes Available	Postgame Availability	No Player Availability

GAME 25 | PENN STATE VS. MICHIGAN STATE | PAGE 5

NATIONAL POLLS

APTOP25

Rank	Team	Record	Pts.	Prev.
1.	UConn (45)	22-2	1509	1
2.	Purdue (16)	22-2	1480	2
3.	Houston	21-3	1386	5
4.	Marquette	18-5	1273	7
<u>5.</u>	Arizona	19-5	1241	8
6.	Kansas	19-5	1227	4
7.	North Carolina	19-5	1216	3
8.	Tennessee	17-6	1033	6
9.	Duke	18-5	1025	9
10.	Iowa State	18-5	969	14
11.	South Carolina	21-3	921	15
12.	Baylor	17-6	811	13
13.	Auburn	19-5	799	12
14.	Illinois	17-6	728	10
<u>15.</u>	Alabama	17-7	618	16
16.	Dayton	19-4	425	18
17.	Creighton	17-7	410	19
18.	Saint Mary's	20-6	296	RV
<u>19.</u>	BYU	17-6	294	21
20.	Wisconsin	16-8	249	11
21.	Virginia	19-5	218	RV
22.	Kentucky	16-7	217	17
23.	Indiana State	22-3	209	RV
<u>24.</u>	Florida Atlantic	19-5	206	20
<u>25.</u>	Oklahoma	18-6	178	RV
Othere	receiving votes:	Itah Ctata 16	Coloro	do Ctoto

Others receiving votes: Utah State 160, Colorado State 145, Texas Tech 111, San Diego State 84, Washington State 82, Nevada 57, Clemson 57, Gonzaga 50, New Mexico 27, Florida 19, **Michigan State 17**, **Texas AGM 16**, Grand Canyon 13, Ole Miss 12, TCU 10, Texas 9, Memphis 8, South Florida 7, **Northwestern 2**, UNC Wilmington 1

COACHES POLL

1 2 5
5
7
3
8
4
10
6
14
20
11
<u>13</u>
12
<u>16</u>
<u> 18</u>
19
17
<u>RV</u>
<u> 15</u>
9
RV
RV
<u>RV</u>
RV

Others receiving votes: Utah State 94, Texas Tech 89, Florida Atlantic 63, Clemson 38, Gonzaga 35, San Diego State 34, Nevada 27, TCU 20, Washington State 18, Grand Canyon 13, **Texas AGM 9**, New Mexico 8, Florida 8, Northwestern 6, South Florida 5, VCU 4, Wake Forest 4, Michigan State 4, James Madison 3, Appalachian State 1, Richmond 1

STARTING LINEUPS

OPP.	G	G	G	G/F	F	Rec
at RMU (Exh.)	Baldwin Jr.	Clary	Kern Jr.	Hicks	Wahab	
Delaware State	Baldwin Jr.	Clary	Kern Jr.	Hicks	Wahab	1-0
Lehigh	Clary	Dunn	Kern Jr.	Hicks	Wahab	1-0
St. Francis (Pa.)	Baldwin Jr.	Clary	Kern Jr.	Hicks	Wahab	2-0
Morehead State	Baldwin Jr.	Clary	Kern Jr.	Hicks	Wahab	3-0
vs. #12 Texas A&M	Baldwin Jr.	Clary	Kern Jr.	Hicks	Wahab	3-1
vs. Butler	Baldwin Jr.	Clary	Kern Jr.	Hicks	Wahab	3-2
vs. VCU	Baldwin Jr.	Clary	Kern Jr.	Hicks	Wahab	3-3
Bucknell	Clary	Hicks	Johnson	O'Boyle	Wahab	0-1
at Maryland	Baldwin Jr.	Clary	Johnson	Hicks	Wahab	0-1
Ohio State	Baldwin Jr.	Clary	Johnson	Hicks	Wahab	1-1
vs. Georgia Tech	Baldwin Jr.	Clary	Johnson	Hicks	Wahab	1-2
Le Moyne	Baldwin Jr.	Clary	Johnson	Hicks	Wahab	2-2
Rider	Baldwin Jr.	Clary	Johnson	Hicks	Wahab	3-2
at Michigan St.	Baldwin Jr.	Clary	Johnson	Hicks	Wahab	3-3
Michigan	Baldwin Jr.	Clary	Johnson	Hicks	Wahab	4-3
Northwestern	Baldwin Jr.	Clary	Johnson	Hicks	Wahab	4-4
at #1 Purdue	Baldwin Jr.	Clary	Johnson	Hicks	Wahab	4-5
#11/8 Wisconsin	Baldwin Jr.	Clary	Kern Jr.	Hicks	Wahab	4-3
at Ohio State	Baldwin Jr.	Clary	Kern Jr.	Hicks	Wahab	4-4
Minnesota	Baldwin Jr.	Clary	Kern Jr.	Hicks	Wahab	4-5
at Rutgers	Baldwin Jr.	Dunn	Kern Jr.	Hicks	Wahab	1-0
at Indiana	Baldwin Jr.	Dunn	Kern Jr.	Hicks	Wahab	2-0
Iowa	Baldwin Jr.	Dunn	Kern Jr.	Hicks	Wahab	3-0
at Northwestern	Baldwin Jr.	Dunn	Kern Jr.	Hicks	Wahab	3-1

MISCELLANEOUS STATISTICS

Games Led Penn State in Scoring*	
Clary	
Baldwin Jr.	
Wahab	
Johnson	
Kern Jr.	
Games Led Penn State in Rebounds*	
Wahab	1
Hicks	
Kern Jr.	
Lilley	
Games Led Penn State in Assists*	
Baldwin Jr.	1
Clary	
Hicks	
Games Double-Figure Scoring	-
Baldwin Jr.	_
Clary	
Dunn	
Wahab	
Hicks	
Kern Jr	
Johnson	
Brown	
0'Boyle	
Games With 20 or more Points	
Clary	
Baldwin Jr	
Brown	
Games With 10 or more Rebounds	
Wahab	
Games With 5 or more Assists	
Baldwin Jr.	_
Clary	
Double-Doubles	
Wahab	
Baldwin Jr.	

PAGE 6 | GAME 25 | PENN STATE VS. MICHIGAN STATE

PENN STATE WHEN... **NITTANY LIONS...** Played at home (BJC) 9-3 **By Time** Played on the road 2-5 Day Game (before 5 p.m. local) Played at a neutral location Night Game vs. Top 10 teams 0-1 By Month vs. Top 25 teams 1-2 November December Games decided by 3 points or less 1-1 January Games decided by 4-10 points 4-6 February Games decided by 11-19 points 3-4 March Games decided by 20 points or more 4-1 **By Day** Led at the half Sunday Trailed at the half 3-8 Monday Was tied at the half 1-∩ Tuesday Went to overtime U-5 Wednesday Went to double overtime 0-0 Thursday Friday Scored 90 or more points 1-0 Saturday Scored 80-89 points 5-2 Scored 70-79 points 5-6 **By Uniform Color** Scored 60-69 points 1-4 Wearing white Scored 50-59 points 0-0 Wearing blue Scored fewer than 50 points 0-0 Wearing gray Allowed 90 or more points 0-2 Vs. The Conferences Allowed 80-89 2-5 ACC Allowed 70-79 3-4 Atlantic 10 Allowed 60-69 2-1 **BIG EAST** Allowed 50-59 3-0 Big Ten Allowed fewer than 50 points 2-0 MAAC MEAC Shot 50% or more 4-1 NEC Shot 40-49% 5-6 Ohio Valley Shot 30-39% 2-4 Patriot League Shot under 30% 1-0 SEC Allowed 50% or more 2-7 Allowed 40-49% 3-3 Allowed 30-39% 6-2 Allowed under 30% 1-0 Shot better from the field 9-1 Shot same/worse from the field 3-10 Shot better from the FT line 5-4 Shot same/worse from the FT line 7-8 3-3 Outrebounded opponents Was outrebounded 8-9 Tied opponent in rebounding 1-0 Committed fewer turnovers 11-8 Committed more turnovers 1-4 Turnovers are even 0-0 Committed 15 or more turnovers 4-1 Committed 14 or less turnovers 8-11 12-6 Records 7 or more steals

BIG TEN STANDINGS

Through games on Feb. 11

3-8

9-4

4-3

3-3

3-5

2-1

0-0

1-2

1-0

5-0

1-2

5-5

3-1

2-5

10-4

2-7

0-1

0-1

0-1

0-1

6-7

1-0

1-0

2-0

1-0

1-1

N-1

	Big	Ten	Ove	rall
	W-L	Pct.	W-L	Pct.
Purdue	11-2	.846	22-2	.917
Illinois	8-4	.667	17-6	.739
Wisconsin	8-5	.615	16-8	.667
Northwestern	8-5	.615	17-7	.708
Michigan St.	7-6	.538	15-9	.625
Minnesota	6-6	.500	15-8	.652
Nebraska	7-7	.500	17-8	.680
Penn State	6-7	.462	12-12	.500
Indiana	6-7	.462	14-10	.583
Iowa	6-7	.462	14-10	.583
Rutgers	5-7	.417	13-10	.565
Maryland	5-8	.385	13-11	.542
Ohio State	4-9	.308	14-10	.583
Michigan	3-10	.231	8-16	.333



This Week Around the B1G

Wednesday, Feb. 14 Michigan State at Penn State
Thursday, Feb. 15 Northwestern at Rutgers
Saturday, Feb. 17 Penn State at Nebraska Noon Wisconsin at Iowa 2:15 PM Illinois at Maryland 5:30 PM Michigan State at Michigan 8 PM
Sunday, Feb. 18 Purdue at Ohio State
Tuesday, Feb. 20 Iowa at Michigan State

B1G Media Services

Big Ten Weekly Release/Statistics

The Big Ten Conference men's basketball release, with standings and statistics, is available at www. bigten.org.

Big Ten Player of the Week

The Big Ten Conference announces Players of the Week every Monday during the regular season.

Big Ten Tournament

The 2024 Big Ten Men's Basketball Tournament is scheduled for March 13-17 at the Target Center in Minneapolis. For media credential information, contact the Big Ten Conference office at (847) 696-1010 ext. 146.

0-6

4-5

8-7

Records 6 or less steals

Opponent wins the tip

PSU wins the tip

THE LAST TIME...

TEAM	WON / LOSS
PLAYED TOP 25 TEAM	1/16/24 vs. No. 11 Wisconsin (87-83)
BEAT TOP 25 TEAM	1/16/24 vs. No. 11 Wisconsin (87-83)
BEAT TOP 25 TEAM ROAD	12/10/22 at No. 17 Illinois (74-59)
BEAT TOP 10 TEAM	2/12/19 vs. No. 6 Michigan (75-69)
BEAT TOP 5 TEAM	12/10/19 vs. No. 4 Maryland (76-69)
BEAT A BIG TEN TEAM BY 20+	1/29/23 vs. Michigan (83-61)
WON IN OVERTIME	3/10/23 vs. Northwestern (67-65 (ot))
LOST IN OVERTIME	12/16/23 vs. Georgia Tech (L, 82-81 (ot))
PLAYED DOUBLE OVERTIME	11/29/22 at Clemson (L, 101-94 (2ot))
PLAYED TRIPLE OVERTIME	2/1/17 at indiana (L, 110-102 (30t))
NEVER TRAILED	12/29/23 vs. Rider (90-63)
CAME FROM 20+ DOWN TO WIN	3/15/95 (NIT) vs Miami (62-56) (-20)
CAME FROM 15+ DOWN TO WIN	
CAME FROM 10-14 DOWN TO WIN	2/3/24 at Indiana (23-34) (-11)
WON BIG TEN ROAD	2/3/24 at Indiana (85-71)
	3/11/23 vs. No. 19 Indiana (77-73)
WON TOP 25 BIG TEN ROAD	12/10/22 at No. 17 Illinois (74-59)
WON NON-CONFERENCE ROAD	12/8/20 at No. 15 Virginia Tech (75-55)
	3/16/23 vs. No. 17 Texas A&M, NCAAT (76-59)
LOST BIG TEN AT HOME	1/27/24 vs. Minnesota (74-83)
LOST NON-CONFERENCE AT BJC	12/2/23 vs. Bucknell (67-76)
LOST NON-CONFERENCE AT REC HA	LL 12/14/13 vs. Princeton (71-69 (ot))

TEAM S	CORING
SCORED 100+	2/1/17 at Indiana (102 (3ot))
ALLOWED 100+	11/29/22 at Clemson, (101 (2ot))
BOTH TEAMS SCORED 100+	2/1/17 at Indiana (L, 110-102 (3ot))
SCORED 90+	12/29/23 vs. Rider (90)
ALLOWED 90+	1/13/24 at No. 1 Purdue (95)
SCORED 80+	2/8/24 vs. lowa (89)
CONSECUTIVE GAMES SCORING 80+	
3: 12/20/19 vs. Central Conn. State (87), 12/	/20/19 vs. Cornell (90) & 1/4/20 vs. Iowa (89)
	Eastern Shore (84), 11/9/19 vs. Wagner (91)
	Georgetown (81) & 11/19/19 vs. Bucknell (98)
SCORED UNDER 50	1/24/23 at Rutgers (45)
SCORED UNDER 40	2/21/15 at Northwestern (39)
SCORED 60+ IN A HALF	12/19/09 vs. Gardner-Webb (60 2nd)
SCORED 50+ IN FIRST HALF	2/14/23 vs. Illinois (53)
	1/7/24 vs. Michigan (52)
SCORED 45+ IN FIRST HALF	11/27/23 vs. Minnesota (45)
	12/7/05 vs. UMKC (50)
OPP SCORED 45 OR LESS	11/6/23 vs. Delaware State (45)
CONSECUTIVE OPP BELOW 45	2009 at Temple (45) & UMBC (42)
OPP SCORED 40 OR LESS	3/6/14 at Northwestern (32)
CONSECUTIVE OPP BELOW 40	2007 vs. Princeton (38) & Denver (39)
OPP SCORED 10 OR LESS IN HALF	12/15/07 Denver (10)
OPP SCORED 15 OR LESS IN HALF	2/7/15 Nebraska (13)

IND	IVIDUAL SCORING
PLAYER 40+ POINTS	Jalen Pickett (41) vs. Illinois, 2/14/23
PLAYER 35+ POINTS	Jalen Pickett (41) vs. Illinois, 2/14/23
PLAYER 30-34 POINTS	Jalen Pickett (32) at Minnesota, 2/18/23
3 PLAYERS 20+ POINTS	Wynter, Lundy & Pickett at Clemson, 11/29/22 (2ot)
2 PLAYERS 20+ POINTS	Kanye Clary (27) & Ace Baldwin Jr. (20) vs. No. 11 Wisconsin, 1/16/24
6+ PLAYERS 10+ POINTS	12/6/20 vs. Seton Hall (6)
5+ PLAYERS 10+ POINTS	2/3/24 vs. Indiana (5)
2+ PLAYERS DOUBLE-DOUBLES	1/31/22 vs. lowa
Johr	n Harrar (19 pts/10 reb) & Seth Lundy (17 pts/11 reb)
NITTANY LION TRIPLE DOUBLE	11/14/22 by Jalen Pickett vs. Butler
	(15 points, 10 rebounds, 11 assists)

TEAM :	SHOOTING PERCENTAGES
SHOT 60%+ FG	11/19/19 vs. Bucknell (60.0%)
SHOT 60%+ FG IN BIG TEN	1/3/06 vs Northwestern (64.0%)
SHOT 50%+ FG IN BIG TEN	2/8/24 vs. lowa (52.0%)
SHOT 70% IN HALF	11/10/22 vs. Loyola Maryland (19-27, 70.4%)
SHOT 60% IN HALF	2/3/24 at Indiana (16-25, 64.0%)
SHOT UNDER 30%	11/17/23 vs. Morehead State (19-64, 29.7%)
SHOT 70%+ FROM 3PT	PSU record - 1/25/18 at 13/13 Ohio State, (11-14, 78.6%)
SHOT 60%+ FROM 3PT	11/28/10 vs. Furman (12-19, 63.2%)
SHOT 50%+ FROM 3PT	2/8/24 vs. lowa (12-23, 52.2%)
SHOT 95%+ FROM FT	1/8/23 vs. Purdue (3-3, 100%)
SHOT 90%+ FROM FT	12/6/23 at Maryland (19-21, 90.5%)
SHOT 85% FROM FT	12/6/23 at Maryland (19-21, 90.5%)
SHOT 40% OR LESS FT	2/5/23 at Nebraska (1-4, 25.0%)
SHOT 0.0% FT	1/3/12 at Wisconsin (0-1, 0.0%)
OPP SHOT 60%+ FG	1/10/24 vs. Northwestern (61.4%)
OPP SHOT BELOW 30% FG	11/6/23 vs. Delaware State (19-66, 28.8%)
OPP SHOT 0.0% 3FG	12/17/17 at George Mason (0-14)

TEAM REBOUNDING			
50+ REBOUNDS	1/31/22 vs. lowa (53, 2OT)		
45+ REBOUNDS	2/25/22 vs. Northwestern (45)		
20+ OFFENSIVE REBS	1/17/21 at Purdue (23)		
20 OR LESS REBOUNDS	11/23/23 vs. No. 12 Texas A&M (20)		
OPP 20 OR LESS REBOUNDS	2/11/17 at Illinois (20)		

I EAIVI 3 I EALS, ASSIS I	3, IURNUVERS & BLUCKS
15+ STEALS	11/28/20 vs VMI (18)
10+ STEALS	2/8/24 vs. lowa (11)
30+ ASSISTS	12/30/06 vs. VMI (36)
20+ ASSISTS	1/29/23 vs. Michigan (20)
CONSEC. GAMES/ 20+ ASSISTS:	***************************************

11/10/22 vs. Loyola Maryland (21), 11/7/22 vs. Winthrop (24) 5 OR FEWER TURNOVERS 1/16/24 vs. No. 11 Wisconsin (5)

CONSEC. GAMES/ 5 OR FEWER TURNOVERS:

	12/18/22 vs. Canisius (3), 12/22/22 vs. Quinnipiac (3)
20 + TURNOVERS	11/6/23 vs. Delaware State (21)
OPP 25+ TURNOVERS	11/17/23 Morehead State (29)
10+ BLOCKS	2/11/24 at Northwestern (10)
10 PLAYERS 10+ MINUTES	11/17/23 vs. Morehead State (10)
NITTANY LION TRIPLE DOUBL	E 11/14/22 by Jalen Pickett vs. Butler
	(15 points, 10 rebounds, 11 assists)

MISCELLANEOUS INDIVIDUAL STATS						
PLAYER 20+ REBOUNDS	John Harrar (20) vs. Northwestern, 2/25/22					
PLAYER 15+ REBOUNDS	Qudus Wahab (18) vs. Lehigh, 11/10/23					
PLAYER 10+ ASSISTS	Ace Baldwin Jr. (10) at Rutgers, 1/31/24					
PLAYER 5+ STEALS	Ace Baldwin Jr. (5) at Rutgers, 1/31/24					
PLAYER 5+ BLOCKS	Qudus Wahab (5) at Northwestern, 2/11/24					
PLAYER 5+ BLOCKS, Consec. Games	Mike Watkins (5) vs. Albany, 11/11/16;					
	Duquesne, 11/13/16					
PLAYER 6+ THREES	Jameel Brown (6) vs. Delaware State, 11/6/23					

MISCELLANEOUS TEAM INFORMAT	ION
PENN STATE RANKED ASSOCIATED PRESS	3/2/2020, No. 20
PENN STATE RANKED ASSOCIATED PRESS TOP 10	2/17/2020, No. 9

PAGE 8 | GAME 25 | PENN STATE VS. MICHIGAN STATE

	NUMERICAL ROSTER							
#	NAME	POS	CL	нт	WT	HOMETOWN	HIGH SCHOOL / LAST SCHOOL	
0	Kanye Clary	G	So.	5-11	195	Virginia Beach, Va.	Massanutten Military Academy	
1	Ace Baldwin Jr.	G	Sr.	6-1	190	Baltimore, Md.	St. Frances Academy/VCU	
_2	D'Marco Dunn	G	Jr.	6-5	195	Tucson, Ariz.	Westover (N.C.)/North Carolina	
3	Nick Kern Jr.	G	Jr.	6-6	200	St. Louis, Mo.	Vashon/VCU	
_4	Puff Johnson	G/F	Sr.	6-8	205	Moon Township, Pa.	Hillcrest Prep (Az.)/North Carolina	
5	Jameel Brown	G	So.	6-4	188	Philadelphia, Pa.	Westtown School	
6	Bragi Guðmundsson	G	Fr.	6-5	175	Grindavik, Iceland	Sudurnes Comprehensive	
11	Leo O'Boyle	F	Gr.	6-7	225	Scranton, Pa.	Scraton Prep/Lafayette	
12	Favour Aire	F	So.	6-11	220	Ekpoma, Nigeria	Bishop McNamara (Md.)/Miami	
14	Demetrius Lilley	F	So.	6-10	245	Philadelphia, Pa.	Lower Merion	
15	Dan Conlan	G	Sr.	6-4	186	Sewickley, Pa.	Quaker Valley/Dickinson	
21	RayQuawndis Mitche	ell G	Gr.	6-5	195	Blaine, Minn.	Blaine/Kansas City/UIC/Otero/Idaho	
22	Qudus Wahab	F	Gr.	6-11	245	Lagos, Nigeria	Flint Hill (Va.)/Georgetown/Maryland	
24	Zach Hicks	F	Jr.	6-8	200	Camden, N.J.	Camden Catholic/Temple	
33	Andy Christos	G	Sr.	6-5	186	Madison, N.J.	Madison/Vermont Academy	

	ALPHABETICAL ROSTER						
#	NAME	POS	CL	нт	WT	HOMETOWN	HIGH SCHOOL / LAST SCHOOL
12	Favour Aire	F	So.	6-11	220	Ekpoma, Nigeria	Bishop McNamara (Md.)/Miami
_1	Ace Baldwin Jr.	G	Sr.	6-1	190	Baltimore, Md.	St. Frances Academy/VCU
5	Jameel Brown	G	So.	6-4	188	Philadelphia, Pa.	Westtown School
33	Andy Christos	G	Sr.	6-5	186	Madison, N.J.	Madison/Vermont Academy
0	Kanye Clary	G	So.	5-11	195	Virginia Beach, Va.	Massanutten Military Academy
15	Dan Conlan	G	Sr.	6-4	186	Sewickley, Pa.	Quaker Valley/Dickinson
2	D'Marco Dunn	G	Jr.	6-5	195	Tucson, Ariz.	Westover (N.C.)/North Carolina
6	Bragi Guðmundsson	G	Fr.	6-5	175	Grindavik, Iceland	Sudurnes Comprehensive
24	Zach Hicks	F	Jr.	6-8	200	Camden, N.J.	Camden Catholic/Temple
4	Puff Johnson	G/F	Sr.	6-8	205	Moon Township, Pa.	Hillcrest Prep (Az.)/North Carolina
3	Nick Kern Jr.	G	Jr.	6-6	200	St. Louis, Mo.	Vashon/VCU
14	Demetrius Lilley	F	So.	6-10	245	Philadelphia, Pa.	Lower Merion
21	RayQuawndis Mitche	ell G	Gr.	6-5	195	Blaine, Minn.	Blaine/Kansas City/UIC/Otero/Idaho
11	Leo O'Boyle	F	Gr.	6-7	225	Scranton, Pa.	Scraton Prep/Lafayette
22	Qudus Wahab	F	Gr.	6-11	245	Lagos, Nigeria	Flint Hill (Va.)/Georgetown/Maryland

COACHING STAFF

Peter and Ann Tombros Endowed Head Coach: Mike Rhoades (Lebanon Valley College '95)

Associate Head Coach: Jamal Brunt (Randolph-Macon '03)

Assistant Coach: Brent Scott (Rice '03)

Assistant Coach: Jimmy Martelli (Dickinson '05)

Assistant to the Head Coach: Joe Crispin (Penn State '01) Chief of Staff: Tiana Myers Rich (George Washington '12)

Director of Player Development: Clay Conner (Shippensburg '18) Director of Operations: Patrick Dorney (Lebanon Valley College '93)

Director of Recruiting: Brandon Rozzell (VCU '11) Video Coordinator: Jake Szczecina (Misericordia '18) Graduate Assistant: Cedric Blossom (Morgan State '16) Graduate Assistant: David Duda (East Stroudsburg '23) Graduate Assistant: Justin Pisapia (West Virginia '23) Strength & Conditioning Coach: Greg Goldin (Canisius '11)

Athletic Trainer: Justin Pomar (Iowa State '14)

PRONUNCIATIONS

#O Kanye Clary: Con-yay CLAIRE-ee

#6 Bragi Guðmundsson: BRAH-gee (hard g)

#12 Favour Aire: FAY-vurr EYE-ray

#21 RayQuawndis Mitchell: Ray-KWAN-dis #22 Qudus Wahab: KWOO-dis Wah-hob

BY ELIGIBILITY

11 Leo O'Boyle

	ADI	LIAT		(0)
1514		UAT	-	

22	Qudus Wahab	F
SENIC	DR (4)	
1	Ace Baldwin Jr.	G
4	Puff Johnson	G/F
15	Dan Conlan	G
33	Andy Christos	G

21 RayQuawndis Mitchell G

JUNIOR (3)

2	D'Marco Dunn	G
3	Nick Kern Jr.	G
24	Zach Hicks	F

SOPHOMORE (4)

O	Kanye Clary	G
5	Jameel Brown	G
12	Favour Aire	F
14	Demetrius Lilley	F

FRESHMAN (1)

6 Bragi Guðmundsson G

BY STATE/COUNTRY

ARIZONA (1)

2	D'Marco Dunn	G
		······

ICELAND (1)

6 Bragi Guðmundsson G

MARYLAND (1)

1 Ace Baldwin Jr. G

MINNESOTA (1)

21 RayQuawndis Mitchell G

MISSOURI (1)

3 Nick Kern Jr.

NEW JERSEY (2)

24	Zach Hicks	F
33	Andy Christos	G

NIGERIA (2)

12	Favour Aire	F
22	Qudus Wahab	F

PENNSYLVANIA (5)

4	Puff Johnson	G/F
5	Jameel Brown	G
11	Leo O'Boyle	F
14	Demetrius Lilley	F
15	Dan Conlan	F

VTRGTNTA (1)

011101		
0	Kanye Clary	G

PETER AND ANN TOMBROS ENDOWED HEAD COACH

MIKE RHOAD

Mike Rhoades was announced as the 15th men's basketball head coach in Penn State history on March 29, 2023, and enters his first season in Happy Valley in 2023-24. In 19 seasons as a collegiate head coach, Rhoades, a Mahanoy City, Pennsylvania native, has produced a 373-189 record, a winning percentage of .664, seven NCAA Tournament appearances and nine national postseason appearances.

Rhoades comes to Penn State following a six-year stint as the head coach at VCU in which he guided the Rams to three NCAA Tournament appearances, a 129-60 overall record and 72-32 Atlantic 10 Conference record. He is the fourth-winningest coach in VCU history. Rhoades developed a pair of Atlantic 10 Players of the Year and 13 all-conference selections throughout his six years in Richmond. On the recruiting trail, Rhoades has signed the Atlantic 10's top-ranked recruiting class in three of the past four years. In his time as an assistant and head coach at VCU, he was responsible for signing eight of the top nine all-time Ram recruits per 247Sports.

The Rams won both the Atlantic 10 regular-season and tournament championships during the 2022-23 season, making their third NCAA Tournament appearance under Rhoades and finishing 27-8 overall. The Rams' 27 wins were the most under Rhoades and the most for VCU since the 2012-13 season. Rhoades mentored VCU junior point guard Ace Baldwin Jr. to Atlantic 10 Player of the Year and Defensive Player of the Year honors in the 2022-23 season.

In just his second season in 2018-19, Rhoades led the Rams back to the NCAA Tournament, as well as their first Atlantic 10 Conference outright regularseason championship. VCU's 25 total wins, including 16 conference victories, tied program regular-season marks. For his efforts, he was named Atlantic 10 Coach of the Year and was a finalist for the Jim Phelan National Coach of the Year award. Rhoades led the Rams back to the NCAA Tournament in 2020-21 following a 19-7 campaign in which the Black and Gold reached the A-10 Championship Game.

Under Rhoades tutelage, VCU saw players selected in back-to-back NBA Drafts, when Nah'Shon "Bones" Hyland was selected 26th overall by the Denver Nuggets in 2021, and Vince Williams Jr. was picked 47th overall by the Memphis Grizzlies in 2022. Justin Tillman also spent time with the Atlanta Hawks active roster during the 2021-22 season. Additionally, former VCU players Larry Sanders, Troy Daniels, Briante Weber and Treveon Graham, who each played for Rhoades during his days as an assistant coach at VCU from 2009-14, all spent time in the NBA. Mo Alie-Cox played basketball for Rhoades at VCU and has gone on to be a tight end for the NFL's Indianapolis Colts.

Prior to his six years in the head chair at VCU, Rhoades engineered a stunning turnaround at Rice as head coach of the Owls from 2014-17. Rhoades led Rice to its first 20-win campaign since 2003-04 and the program's first postseason appearance since 2011-12. Rice's 23-12 mark in 2016-17 was an 11-win improvement over the 2015-16 season and the 23 wins were the second-most in Owls' history. Rhoades assumed the reins at Rice in 2014-15 and led the school to an immediate five-win improvement. The Owls were a combined 12-49 in the two seasons prior to his arrival.

Rhoades spent 2009-14 as an assistant coach and associate head coach at VCU prior to taking the head coaching job at Rice. VCU reached the NCAA Tournament four times and appeared in the postseason all five years of that stretch. The Rams were 137-46 during that period and won the 2012 CAA Championship. He was integral in recruiting and developing the players that would lead the Rams to a historic Final Four appearance in 2010-11. In 2012, after VCU toppled Wichita State in the First Round of the NCAA Tournament, Rhoades was named one of the top 10 assistant coaches under 40 in the country by ESPN.com.

Prior to his VCU tenure, Rhoades enjoyed a wildly successful run at Division III Randolph-Macon in Ashland, Virginia. In 10 seasons as head coach of the Yellow Jackets, Rhoades compiled a 197-76 record (.722 win percentage) and led RMC to four NCAA Tournament appearances, including trips to the Sweet 16 in 2002 and 2003. Rhoades' teams won six Old Dominion Athletic Conference (ODAC) championships and earned national No. 1 rankings in two seasons. He was named ODAC Coach of the Year in three-straight seasons from 2001-03. coached three ODAC Players of the Year, five ODAC Freshmen of the Year, as well as 17 All-ODAC selections. In 2003, he was named NABC South District Coach of the Year and State Coach of the Year by the Richmond Times-Dispatch.

He began his coaching career at age 23 as an assistant at Randolph-Macon in 1996 under long-time head coach Hal Nunnally. The Yellow Jackets posted winning records in all three seasons with Rhoades on staff before he was elevated to head coach in 1999 at age 25.

Rhoades played collegiately under coaches Pat Flannery and Brad McAlester at Lebanon Valley College in his home state of Pennsylvania. Rhoades guided the Flying Dutchmen to the 1994 NCAA Division III National Championship with a 66-59 overtime win over NYU. He was named the tournament's Co-Outstanding Player. The entire team was inducted into the school's Athletic Hall of Fame in October 2014, the 20th anniversary of the title. The guard was the USA Today Division III National Player of the Year in 1995, two-time NABC All-American, threetime NABC All-Region and three-time Middle Atlantic Conference Player of the Year. He was the school's alltime scoring leader (2,050) until 1999, but still holds Lebanon Valley records in free-throw percentage (.845), assists (668) and steals (212). His No. 5 jersey is one of five basketball jerseys retired by LVC.

Rhoades is a member of the Mahanoy Area High School Hall of Fame, Lebanon Valley College Hall of Fame (team and individual), Middle Atlantic Conference (MAC) Hall of Fame, Central Chapter Pennsylvania Sports Hall of Fame, Eastern Chapter Pennsylvania Sports Hall of Fame and Jerry Wolman, Northern Anthracite Chapter of the Pennsylvania Sports Hall of Fame.

Rhoades graduated from Lebanon Valley with a degree in history in 1995 and earned his masters from VCU's Center for Sport Leadership in 2002.

The Mahanoy City, Pennsylvania native and his wife, Jodie, have two sons, Logan and Chase, and one daughter, Porter.



RECORD Penn State: 12-12 (first season) Career: 385-201 (20th season)

SEASON

First

ALMA MATER

Lebanon Valley College '95 (B.A.) VCU '02 (M.S.)

HOMETOWN

Mahanoy City, Pa.

FAMILY

Wife: Jodie

Children: Logan, Porter and Chase

COACHING EXPERIENCE

2023-PRESENT

Penn State Head Coach 12-12

2017-23

VCU

Head Coach 129-61; .679

2014-17

Rice

Head Coach 47-52; .475

2009-14

VCU

Associate Head Coach - 2011-14 Assistant Coach - 2009-11

1999-2009

Randolph-Macon College Head Coach 197-76; .722

1996-1999

Randolph-Macon College Assistant Coach

PLAYING EXPERIENCE

1991-95

Lebanon Valley College 1995 Division III National Player of the Year 1994 National Championship team

Two-time NABC All-American

OKANYE CLARY

So. • Guard • 5-11 • 195 lbs.

Virginia Beach, Va./Massanutten Military Academy

Major: Telecommunications

CAREER STATS

				Field G	oals	3-Poir	nt	F-Throws Rebounds					Scoring							
SEASON	TEAM	GP-GS	MIN/AVG	FG-FGA	FG%	3FG-3FGA	3FG%	FT-FTA	FT%	OFF	DEF	тот	AVG	PF-FO	Α	то	BLK	STL	PTS	AVG
2022-23	PSU	32-0	332/10.4	49-113	.434	5-17	.294	14-20	.700	4	24	28	0.9	28-0	21	21	0	11	117	3.7
2023-24	PSU	22-20	656/29.8	136-295	.461	29-76	.382	75-93	.806	9	55	64	2.9	35-0	60	40	1	21	376	17.1
тот	AL.	54-20	988/18.3	185-408	.453	34-93	.366	89-113	.788	13	79	92	1.7	63-0	81	61	1	32	493	9.1

2023-24 GAME-BY-GAME STATS

	-			Tota		3-Point		Free t	h		Rebo		_							
				1									-							
Opponent	Date	GS	MIN	FG-FGA		3FG-3FGA		FT-FTA			DEF					-		SIL		AVG
Delaware St.	11/06/2023	*	27:56	7-11	.636	1-2	.500	7-9	.778	1	6	7		2	1		0	1	22	22.0
Lehigh	11/10/2023	*	27:49	8-14	.571	2-4	.500	2-4	.500	0	2	2	4.5	2	2	7	1	3	20	21.0
Saint Francis (PA)	11/14/2023	*	28:07	6-12	.500	2-6	.333	0-0	.000	0	1	1	3.3	0	3	2	0	1	14	18.7
Morehead St.	11/17/2023	*	26:32	3-14	.214	0-2	.000	8-9	.889	0	4	4	3.5	0	2	2	0	2	14	17.5
vs Texas A&M	11/23/2023	*	32:45	8-14	.571	0-2	.000	3-4	.750	0	2	2	3.2	1	4	3	0	1	19	17.8
vs Butler	11/24/2023	*	34:52	13-22	.591	2-8	.250	0-0	.000	1	4	5	3.5	1	3	2	0	2	28	19.5
vs VCU	11/26/2023	*	09:20	0-1	.000	0-0	.000	0-0	.000	0	0	0	3.0	1	0	0	0	0	0	16.7
Bucknell	12/02/2023	*	29:12	2-8	.250	0-3	.000	0-0	.000	0	0	0	2.6	3	6	1	0	1	4	15.1
at Maryland	12/06/2023	*	40:37	8-17	.471	2-5	.400	7-7	1.000	1	3	4	2.8	2	2	2	0	1	25	16.2
Ohio St.	12/09/2023	*	32:43	7-17	.412	1-3	.333	4-6	.667	2	3	5	3.0	2	1	1	0	1	19	16.5
vs Georgia Tech	12/16/2023	*	38:06	10-19	.526	2-3	.667	1-1	1.000	1	6	7	3.4	1	3	2	0	1	23	17.1
Le Moyne	12/21/2023	*	34:42	8-16	.500	4-8	.500	0-0	.000	0	5	5	3.5	3	6	3	0	1	20	17.3
Rider	12/29/2023	*	30:59	12-16	.750	2-3	.667	3-3	1.000	0	1	1	3.3	2	3	0	0	1	29	18.2
at Michigan St.	01/04/2024	*	33:17	5-10	.500	1-3	.333	10-10	1.000	0	2	2	3.2	2	5	3	0	1	21	18.4
Michigan	01/07/2024	*	34:38	5-20	.250	2-6	.333	6-8	.750	1	4	5	3.3	2	2	0	0	1	18	18.4
Northwestern	01/10/2024	*	33:47	7-13	.538	1-2	.500	10-10	1.000	1	3	4	3.4	1	2	2	0	1	25	18.8
at Purdue	01/13/2024	*	27:26	6-16	.375	3-5	.600	1-3	.333	0	1	1	3.2	1	1	1	0	0	16	18.6
Wisconsin	01/16/2024	*	38:25	11-20	.550	0-3	.000	5-7	.714	0	4	4	3.3	3	3	2	0	1	27	19.1
at Ohio St.	01/20/2024	*	29:45	5-16	.313	3-4	.750	0-0	.000	0	1	1	3.2	2	2	1	0	0	13	18.8
Minnesota	01/27/2024	*	32:22	3-12	.250	0-2	.000	5-6	.833	1	3	4	3.2	2	5	0	0	0	11	18.4
Iowa	02/08/2024		18:44	2-4	.500	1-1	1.000	3-6	.500	0	0	0	3.0	1	3	2	0	1	8	17.9
at Northwestern	02/11/2024		13:38	0-3	.000	0-1	.000	0-0	.000	0	0	0	2.9	1	1	0	0	0	0	17.1
Totals		20	655:42	136-295	.461	29-76	.382	75-93	.806	9	55	64	2.9	35	60	40	1	21	376	17.1

2023-24 NOTES

- Went off for game-high 27 points to go along with four rebounds and three assists in win over #11/8 Wisconsin (1/16).
- Scored 15 of his 18 points in the second half in come-from-behind win over Michigan (1/7) to help Nittany Lions erase 14-point deficit at The Palestra.
- Was a perfect 10-for-10 from the free throw line en route to fourth-straight 20-point game at Michigan State (1/4), finishing with 21 points and five assists.
- Shot 75 percent (12-16) from the field en route to a career-best 29 points in win over Rider (12/29)... Added three assists with zero turnovers in 31 minutes.
- Scored 20 points behind a career-best four made triples, while adding five rebounds and six assists against Le Moyne (12/21).
- Turned in 23-point effort against Georgia Tech (12/16), while adding seven rebounds and three assists.
- · Had team-best 19 points in comeback win over Ohio State (12/9).
- Led the Nittany Lions with 25 points at Maryland (12/6).
- Had 28 points on 13-of-22 (59.1%) shooting and added five rebounds and three assists against Butler (11/24).
- Contributed 19 points, four assists and two rebounds vs. #12 Texas A&M (11/23).
- · Tallied team-best 14 points to go along with three assists in win over St. Francis (Pa.) (11/14).
- Had second-straight 20-point game against Lehigh (11/10) with 20 points, three steals, two assists and a block.
- Went for game-high 22 points behind a 7-for-11 showing from the field and adding seven rebounds against Delaware State (11/6).
- Returns for sophomore season after playing in 32 games in true freshman season at Penn State...
 Averaged 3.7 points per game, 0.9 rebounds per game and 0.7 assists per game in an average of 10.4 minutes per contest...Tallied four double-digit scoring efforts.
- Former ESPN 4-star recruit who ranked as the No. 36 point guard in the country...2,000-point scorer, four-year captain and four-time team MVP in high school career at Princess Ann High School and Massanutten Military Academy.



SEASON/C	CAREER	HIGHS
----------	--------	--------------

Р				

 Season
 29 vs. Rider (12/29/23)

 Big Ten
 27 vs. Wisconsin (1/16/24)

 Career
 29 vs. Rider (12/29/23)

Rebounds

 Season
 7, 2 times (last: 12/16/23)

 Big Ten
 5, 2 times (last: 1/7/24)

 Career
 7, 2 times (last: 12/16/23)

Assists

 Season
 6, 2 times (last: 12/21/23)

 Big Ten
 5, 2 times (last: 1/27/24)

 Career
 6, 2 times (last: 12/21/23)

Steals

 Season
 3 vs. Lehigh (11/10/23)

 Big Ten
 1, 14 times (last: 2/8/24)

 Career
 3 vs. Lehigh (11/10/23)

Blocks

 Season
 1 vs. Lehigh (11/10/23)

 Big Ten
 -

 Career
 1 vs. Lehigh (11/10/23)

FG Made

 Season
 13 vs. Butler (11/24/23)

 Big Ten
 11 vs. Wisconsin (1/16/24)

 Career
 13 vs. Butler (11/24/23)

FG Attempted

 Season
 22 vs. Butler (11/24/23)

 Big Ten
 20, 2 times (last: 1/16/24)

 Career
 22 vs. Butler (11/24/23)

3FG Made

 Season
 4 vs. Le Moyne [12/21/23]

 Big Ten
 3, 2 times (last: 1/20/24)

 Career
 4 vs. Le Moyne [12/21/23]

3FG Attempted

 Season
 8, 2 times (last: 12/21/23)

 Big Ten
 6 vs. Michigan (1/7/24)

 Career
 8, 2 times (last: 12/21/23)

FT Made

 Season
 10. 2 times (last: 1/10/24)

 Big Ten
 10. 2 times (last: 1/10/24)

 Career
 10. 2 times (last: 1/10/24)

FT Attempted

 Season
 10, 2 times (last: 1/10/24)

 Big Ten
 10, 2 times (last: 1/10/24)

 Career
 10, 2 times (last: 1/10/24)

linutes

 Season
 40 at Maryland (12/6/23)

 Big Ten
 40 at Maryland (12/6/23)

 Career
 40 at Maryland (12/6/23)

1 ACE BALDWIN JR.

Sr. • Guard • 6-1 • 190 lbs.

Baltimore, Md./St. Frances Academy

VCU

Major: Criminology 2023-24 AWARDS

Naismith Defensive Player of the Year Watchlist

CAREER STATS

				Field G	oalc	3-Poi	- +	F-Thro	wc		Rebo	unde							Sco	rina
										_										
SEASON	TEAM	GP-GS	MIN/AVG	FG-FGA	FG%	3FG-3FGA	3FG%	FT-FTA	FT%	OFF	DEF	TOT	AVG	PF-FO	Α	то	BLK	STL	PTS	AVG
2020-21	VCU	26-26	777/29.9	61-164	.372	13-50	.260	40-52	.769	23	61	84	3.2	53-0	114	63	1	55	175	6.7
2021-22	VCU	24-24	803/33.4	95-228	.417	31-75	.413	52-70	.743	15	70	85	3.5	59-2	132	78	5	61	273	11.4
2022-23	VCU	30-30	1046/34.9	125-297	.421	38-111	.342	93-117	.795	18	69	87	2.9	66-1	173	80	4	67	381	12.7
2023-24	PSU	24-22	831/34.6	105-263	.399	37-108	.343	92-112	.821	9	43	52	2.2	50-0	129	56	5	68	339	14.1
TOTAL FO	R PSU	24-22	831/34.6	105-263	.399	37-108	.343	92-112	.821	9	43	52	2.2	50-0	129	56	5	68	339	14.1
TOTA	AL.	104-102	3457/33.2	386-952	.405	119-344	.346	277-351	.789	65	243	308	3.0	228-3	548	277	15	251	1168	11.2

2023-24 GAME-BY-GAME STATS

				Tota	I	3-Pointe	ers	Free th	rows	ı	Rebo	unds	5							
Opponent	Date	GS	MIN	FG-FGA	PCT	3FG-3FGA	PCT	FT-FTA	PCT	OFF	DEF	тот	AVG	PF	Α	то	BLK	STL	PTS	AVG
Delaware St.	11/06/2023	*	26:04	1-8	.125	0-4	.000	3-4	.750	0	2	2	2.0	1	5	2	1	4	5	5.0
Lehigh	11/10/2023		33:53	6-14	.429	2-5	.400	2-2	1.000	0	1	1	1.5	3	2	3	0	3	16	10.5
Saint Francis (PA)	11/14/2023	*	24:09	4-9	.444	1-4	.250	2-2	1.000	1	3	4	2.3	2	4	1	0	3	11	10.7
Morehead St.	11/17/2023	*	31:28	4-13	.308	1-5	.200	3-5	.600	1	4	5	3.0	1	4	2	0	2	12	11.0
vs Texas A&M	11/23/2023	*	35:20	4-10	.400	3-6	.500	1-2	.500	0	0	0	2.4	2	2	1	0	1	12	11.2
vs Butler	11/24/2023	*	31:43	4-12	.333	3-8	.375	4-4	1.000	0	1	1	2.2	3	1	2	0	0	15	11.8
vs VCU	11/26/2023	*	40:00	8-19	.421	2-7	.286	9-13	.692	1	2	3	2.3	1	5	3	1	2	27	14.0
Bucknell	12/02/2023		33:04	5-10	.500	0-3	.000	7-7	1.000	0	1	1	2.1	0	3	3	0	4	17	14.4
at Maryland	12/06/2023	*	37:51	3-13	.231	1-5	.200	9-9	1.000	0	0	0	1.9	4	5	4	0	2	16	14.6
Ohio St.	12/09/2023	*	34:59	4-11	.364	1-5	.200	0-0	.000	2	1	3	2.0	4	5	0	0	3	9	14.0
vs Georgia Tech	12/16/2023	*	43:27	7-16	.438	4-8	.500	0-2	.000	1	0	1	1.9	2	7	2	0	4	18	14.4
Le Moyne	12/21/2023	*	27:53	2-6	.333	2-4	.500	3-4	.750	0	1	1	1.8	3	6	3	0	4	9	13.9
Rider	12/29/2023	*	32:15	2-8	.250	0-3	.000	6-8	.750	0	1	1	1.8	3	9	3	0	3	10	13.6
at Michigan St.	01/04/2024	*	24:12	0-7	.000	0-2	.000	2-2	1.000	0	2	2	1.8	1	3	2	1	0	2	12.8
Michigan	01/07/2024	*	37:20	8-13	.615	0-2	.000	9-10	.900	1	1	2	1.8	1	4	2	1	3	25	13.6
Northwestern	01/10/2024	*	37:28	2-9	.222	0-3	.000	2-2	1.000	0	3	3	1.9	2	5	3	0	8	6	13.1
at Purdue	01/13/2024	*	34:48	2-8	.250	0-3	.000	3-4	.750	0	2	2	1.9	2	13	3	0	5	7	12.8
Wisconsin	01/16/2024	*	35:06	7-11	.636	4-5	.800	2-2	1.000	0	3	3	1.9	4	5	0	0	2	20	13.2
at Ohio St.	01/20/2024	*	34:49	4-11	.364	2-4	.500	0-0	.000	0	1	1	1.9	2	3	1	0	1	10	13.0
Minnesota	01/27/2024	*	39:44	6-10	.600	3-5	.600	1-2	.500	0	2	2	1.9	1	6	3	0	1	16	13.2
at Rutgers	01/31/2024	*	40:00	5-11	.455	1-3	.333	4-6	.667	1	4	5	2.0	2	10	2	1	5	15	13.2
at Indiana	02/03/2024	*	40:00	8-14	.571	3-5	.600	3-4	.750	1	1	2	2.0	1	8	3	0	2	22	13.6
Iowa	02/08/2024	*	36:46	5-7	.714	3-4	.750	9-9	1.000	0	2	2	2.0	3	6	5	0	4	22	14.0
at Northwestern	02/11/2024	*	38:41	4-13	.308	1-5	.200	8-9	.889	0	5	5	2.2	2	8	3	0	2	17	14.1
Totals		22	831:00	105-263	.399	37-108	.343	92-112	.821	9	43	52	2.2	50	129	56	5	68	339	14.1

2023-24 NOTES

- Scored 13 of team-best 22 points in game's final 3:48 to lead Penn State to win over Iowa (2/8) while adding six assists, four steals and two rebounds.
- Tallied team-best marks of 22 points and eight assists to go along with two steals in dominant road win at Indiana (2/3).
- Led the Nittany Lions to road win at Rutgers (1/31) with first double-double as a Nittany Lion, finishing with 15 points, 10 assists, five rebounds and five steals (1/31).
- Drilled four 3-pointers en route to 20 points, five assists and three rebounds in win over #11/8 Wisconsin (1/16).
- Dished a career-high 13 assists at #1 Purdue (1/13) to go along with seven points and five steals.
- Tied single-game program record and set Bryce Jordan Center facility record with eight steals against Northwestern (1/10).
- Went off for 25 points on 8-of-13 shooting and 9-for-10 showing from free throw line in come-from-behind win over Michigan (1/7).
- Scored 1,000th career point with a free throw with 19.7 seconds remaining in the first half of win over Rider (12/29)...Finished with 10 points and season-high nine assists.
- Had 18 points, seven assists and four steals in one-point overtime loss to Georgia Tech (12/16).
- Nailed game-tying basket and go-ahead triple in final minutes of comeback win against Ohio State (12/9)... Finished with nine points, three rebounds, five assists and three steals.
- Finished with 16 points behind a perfect 9-for-9 showing from the free throw line and added five assists and two steals in Big Ten opener at Maryland (12/6).
- Tallied season-high 27 points while adding team-best five assists, three rebounds, two steals and a block against VCU (11/26).
- Registered first double-digit scoring game as a Nittany Lion with 16 points and three steals against Lehigh (11/10).



SEASON	/CVDEED	utcue
JLAJUN	CANLLN	utous

Season	27 vs. VCU (11/26/23
Big Ten	25 vs. Michigan (1/7/24
Career	37 at Saint Louis (2/3/23

Rebounds

<u>Season</u>	5, 3 times (last: 2/11/24)
Big Ten	5, 2 times (last: 2/11/24)
Career	9 vs. GMU (1/25/23)

Assists

Season	13 at Purdue (1/13/24)
Big Ten	13 at Purdue (1/13/24)
Career	13 at Purdue (1/13/24)

Steals

Season	8 vs. NWestern (1/10/24)
Big Ten	8 vs. NWestern (1/10/24)
Career	8 vs. NWestern (1/10/24)

Blocks

Season	1, 5 times (last: 1/31/24)
Big Ten	1, 3 times (last: 1/31/24)
Career	2 vs. Richmond (2/24/23)

FG Made

Season	8, 3 times (last: 2/3/24)
Big Ten	8, 2 times (last: 2/3/24)
Career	12 at Saint Louis (2/3/23)

FG Attempted

Season	19 vs. VCU (11/26/23)
Big Ten	14 at Indiana (2/3/24)
Career	21 vs. Dayton (2/7/23)

3FG Made

OI O IVIGGO	
Season	4, 2 times (last: 1/16/24)
Big Ten	4 vs. Wisconsin (1/16/24)
Career	5 ve La Salla (12/31/22)

3FG Attempted

Season	8, 2 times (last: 12/16/23)
Big Ten	5, 6 times (last: 2/11/24)
Career	8, 3 times (last: 12/16/23)

FT Made

Season	9, 4 times (last: 2/8/24
	9, 3 times (last: 2/8/24
	vs. Vanderbilt (11/30/22

FT Attempted

Season	13 vs. VCU (11/26/23)
Big Ten	10 vs. Michigan (1/7/24)
Career	13 vs. VCU (11/26/23)

Minutes

Season	43 vs. GA Tech (12/16/23)
Big Ten	40, 2 times (last: 2/3/24)
	43 vs. GA Tech (12/16/23)

2 D'MARCO DUNN

Jr. • Guard • 6-5 • 195 lbs. Tucson, Ariz./Westover (N.C.) **North Carolina**

Major: African American Studies

CAREER STATS

				Field Goals		3-Point		F-Throws		Rebounds					Scoring					
SEASON	TEAM	GP-GS	MIN/AVG	FG-FGA	FG%	3FG-3FGA	3FG%	FT-FTA	FT%	OFF	DEF	тот	AVG	PF-FO	Α	то	BLK	STL	PTS	AVG
2021-22	UNC	23-0	94/4.1	9-31	.290	3-15	.200	1-3	.333	1	6	7	0.3	8-0	7	6	0	1	22	1.0
2022-23	UNC	27-0	276/10.2	28-66	.424	12-37	.324	6-10	.600	7	13	20	0.7	31-0	6	6	6	7	74	2.7
2023-24	PSU	24-5	438/18.2	61-146	.418	23-66 .348		28-43 .651		12 36 48 2.0		34-0	16	18	4	16	173	7.2		
TOTAL FOR PSU		24-5	438/18.2	61-146	.418	23-66	.348	28-43	.651	12	36	48	2.0	34-0	16	18	4	16	173	7.2
TOTA	\L	74-5	809/10.9	98-243	.403	38-118	.322	35-56	.625	20	55	75	1.0	73-0	29	30	10	24	269	3.6

2023-24 GAME-BY-GAME STATS

-				Tot	al	3-Point	ers	Free ti	nrows	ı	Rebo	unds	5							
Opponent	Date	GS	MIN	FG-FGA	PCT	3FG-3FGA	PCT	FT-FTA	PCT	OFF	DEF	тот	AVG	PF	Α	то	BLK	STL	PTS	AVG
Delaware St.	11/06/2023		15:50	1-4	.250	1-3	.333	0-0	.000	1	1	2	2.0	1	2	1	0	1	3	3.0
Lehigh	11/10/2023	*	19:18	4-7	.571	1-2	.500	0-0	.000	0	1	1	1.5	0	1	0	0	0	9	6.0
Saint Francis (PA)	11/14/2023		17:25	3-7	.429	0-1	.000	1-2	.500	1	2	3	2.0	3	0	0	0	0	7	6.3
Morehead St.	11/17/2023		13:33	1-4	.250	0-2	.000	0-0	.000	0	0	0	1.5	0	0	0	0	0	2	5.3
vs Texas A&M	11/23/2023		07:45	2-2	1.000	1-1	1.000	0-0	.000	0	1	1	1.4	2	0	0	0	0	5	5.2
vs Butler	11/24/2023		14:57	1-7	.143	0-3	.000	0-0	.000	2	2	4	1.8	0	0	0	0	1	2	4.7
vs VCU	11/26/2023		16:12	4-7	.571	3-3	1.000	0-0	.000	0	1	1	1.7	3	0	3	0	0	11	5.6
Bucknell	12/02/2023		10:26	0-2	.000	0-1	.000	0-0	.000	0	1	1	1.6	2	0	1	0	0	0	4.9
at Maryland	12/06/2023		00:40	0-0	.000	0-0	.000	0-0	.000	0	1	1	1.6	0	0	1	0	0	0	4.3
Ohio St.	12/09/2023		19:51	7-11	.636	2-4	.500	0-3	.000	2	2	4	1.8	1	1	1	0	3	16	5.5
vs Georgia Tech	12/16/2023		29:32	5-12	.417	3-7	.429	4-6	.667	2	1	3	1.9	0	3	1	0	2	17	6.5
Le Moyne	12/21/2023		25:29	3-9	.333	1-4	.250	3-4	.750	0	2	2	1.9	0	0	1	0	1	10	6.8
Rider	12/29/2023		19:30	2-4	.500	1-2	.500	7-8	.875	0	2	2	1.9	1	0	2	0	1	12	7.2
at Michigan St.	01/04/2024		18:56	2-7	.286	0-5	.000	0-0	.000	1	1	2	1.9	0	1	1	0	0	4	7.0
Michigan	01/07/2024		17:43	4-7	.571	2-4	.500	3-5	.600	0	2	2	1.9	1	0	1	0	2	13	7.4
Northwestern	01/10/2024		23:07	2-5	.400	2-3	.667	0-0	.000	0	1	1	1.9	1	0	2	0	0	6	7.3
at Purdue	01/13/2024		15:08	2-7	.286	0-4	.000	1-1	1.000	0	1	1	1.8	2	2	0	0	0	5	7.2
Wisconsin	01/16/2024		12:11	2-3	.667	0-0	.000	1-2	.500	0	0	0	1.7	3	1	0	0	0	5	7.1
at Ohio St.	01/20/2024		22:15	1-7	.143	0-2	.000	2-2	1.000	0	1	1	1.7	3	0	0	0	0	4	6.9
Minnesota	01/27/2024		08:31	0-2	.000	0-2	.000	2-4	.500	0	0	0	1.6	3	0	0	1	0	2	6.7
at Rutgers	01/31/2024	*	22:29	6-10	.600	2-4	.500	0-0	.000	2	5	7	1.9	3	1	1	1	3	14	7.0
at Indiana	02/03/2024	*	27:42	4-9	.444	1-3	.333	1-2	.500	1	2	3	1.9	1	4	0	0	0	10	7.1
Iowa	02/08/2024	*	30:31	4-8	.500	2-3	.667	2-2	1.000	0	2	2	1.9	1	0	0	0	2	12	7.3
at Northwestern	02/11/2024	*	28:58	1-5	.200	1-3	.333	1-2	.500	0	4	4	2.0	3	0	2	2	0	4	7.2
Totals		5	437:59	61-146	.418	23-66	.348	28-43	.651	12	36	48	2.0	34	16	18	4	16	173	7.2

- Has scored in double figures in each of the last three games.
- Tallied 12 points, two steals and two rebounds in win over Iowa (2/8).
- Had 10 points, four assists and three rebounds in dominant road win at Indiana (2/3).
- Finished with 14 points, a career-best seven rebounds and three steals in road win at Rutgers (1/31).
- Had a personal 8-0 run that helped complete Penn State's 14-point rally in win over Michigan at the Palestra (1/7)...Scored go-ahead 3-pointer in second half as part of 13-point performance.
- Had fourth-straight double-digit scoring game with 12 points behind a 7-for-8 showing from the charity stripe in win over Rider (12/29).
- Registered third-straight double-digit scoring effort with 10 points in win over Le Moyne (12/21).
- Had second-straight career-best effort with 17 points in one-point overtime loss to Georgia Tech
- Scored career-best 16 points behind 7-for-11 shooting in comeback win over Ohio State (12/9)... Added four rebounds, an assist and career-high three steals.
- Was 3-for-3 from beyond the arc to finish with season-high 11 points against VCU (11/26).
- Tallied seven points and three rebounds in 17 minutes in win over St. Francis (Pa.) (11/14).
- Started first collegiate game against Lehigh (11/10) and finished with nine points and a rebound in 19 minutes of action.
- Enters his first season at Penn State after playing first two collegiate seasons at North Carolina where he saw action in 50 career games...Played in 27 games during sophomore season at UNC, averaging 2.7 points per game in 2022-23...Played in 23 games during Tarheels' 2021-22 run to the National Championship game.
- Was the No. 68 recruit in his class coming out of high school per the 247Sports composite rankings.



	,
SEAS	ON/CAREER HIGHS
Points	
Season	17 vs. GA Tech (12/16/2
Big Ten	16 vs. Ohio St. (12/9/2
Career	17 vs. GA Tech (12/16/2
Rebound	ds
Season	7 at Rutgers (1/31/2
Big Ten	7 at Rutgers (1/31/2
Career	7 at Rutgers (1/31/2
Assists	
Season	4 at Indiana (2/3/2
Big Ten	4 at Indiana (2/3/2
Career	4 at Indiana (2/3/2
Steals	
	3, 2 times (last: 1/31/2
Big Ten	3, 2 times (last: 1/31/2
Career	3, 2 times (last: 1/31/2
Blocks	
Season	2 at NWestern (2/11/2
Big Ten	2 at NWestern (2/11/2
Career	2 at NWestern (2/11/2
FG Made	
	7 vs. Ohio St. (12/9/2
Big Ten	7 vs. Ohio St. (12/9/2
	7 vs. Ohio St. (12/9/2
FG Atten	npted
Season	12 vs. GA Tech (12/6/2
Big Ten	11 vs. Ohio St. (12/9/2

I o vrreint	Jieu
Season	12 vs. GA Tech (12/6/23)
Big Ten	11 vs. Ohio St. (12/9/23)
Career	12 vs. GA Tech (12/6/23)

3FG IVIa	ae
Season	3, 2 times (last: 12/16/23)
Big Ten	2, 5 times (last: 2/8/24)
Career	3, 2 times (last: 12/16/23)

3FG Atte	mpted
Season	7 vs. GA Tech (12/16/23)
Big Ten	5 at Mich. St. (1/4/24)
Carpor	7 ve GA Tech (12/16/23)

FT Made	
Season	7 vs. Rider (12/29/23)
Big Ten	3 vs. Michigan (1/7/24)
Career	7 vs. Rider (12/29/23)

r i Attemp	tea
Season	8 vs. Rider (12/29/23)
Big Ten	5 vs. Michigan (1/7/24)
Career	8 vs. Rider (12/29/23)
Minutes	

IVIIIIuces	
Season	30 vs. Iowa (2/8/24
Big Ten	30 vs. Iowa (2/8/24
Career	30 vs. Iowa (2/8/24

3 NICK KERNJR.

Jr. • Guard • 6-6 • 200 lbs.

St. Louis, Mo./Vashon

VCU

Major: Rehabilitation Human Services

CAREER STATS


				Field G	oals	3-Point		F-Throws		Rebounds									Sco	ring
SEASON	TEAM	GP-GS	MIN/AVG	FG-FGA	FG%	3FG-3FGA	3FG%	FT-FTA	FT%	OFF	DEF	TOT	AVG	PF-FO	Α	то	BLK	STL	PTS	AVG
2021-22	VCU	31-0	314/10.1	24-62	.387	0-7	.000	13-16	.813	13	29	42	1.4	30-0	9	17	3	12	61	2.0
2022-23	VCU	35-19	617/17.6	80-129	.620	2-8	.250	23-38	.605	26	68	94	2.7	64-0	29	32	9	24	185	5.3
2023-24	PSU	23-14	548/23.8	68-126	.540	2-13	.154	46-62	.742	26	68	94	4.1	61-2	36	45	12	24	184	8.0
TOTAL FO	R PSU	23-14	548/23.8	68-126	.540	2-13	.154	46-62	.742	26	68	94	4.1	61-2	36	45	12	24	184	8.0
TOTA	\L	89-33	1478/16.6	172-317	.543	4-28	.143	82-116	.707	65	165	230	2.6	155-2	74	94	24	60	430	4.8

2023-24 GAME-BY-GAME STATS

				Tota	ıl	3-Point	ers	Free throws			Rebo	und	5							
Opponent	Date	GS	MIN	FG-FGA	PCT	3FG-3FGA	PCT	FT-FTA	PCT	OFF	DEF	тот	AVG	PF	Α	то	BLK	STL	PTS	AVG
Delaware St.	11/06/2023	*	22:40	1-2	.500	0-1	.000	2-4	.500	2	3	5	5.0	2	3	4	3	1	4	4.0
Lehigh	11/10/2023	*	27:32	2-4	.500	0-1	.000	2-2	1.000	0	4	4	4.5	3	1	2	2	1	6	5.0
Saint Francis (PA)	11/14/2023	*	22:45	2-6	.333	0-1	.000	2-2	1.000	1	4	5	4.7	1	2	1	1	1	6	5.3
Morehead St.	11/17/2023	*	22:35	2-6	.333	0-0	.000	0-0	.000	1	4	5	4.8	1	2	1	0	2	4	5.0
vs Texas A&M	11/23/2023	*	24:19	3-5	.600	0-1	.000	3-5	.600	0	2	2	4.2	3	2	1	0	1	9	5.8
vs Butler	11/24/2023	*	25:39	6-9	.667	0-0	.000	0-0	.000	2	3	5	4.3	3	1	4	0	1	12	6.8
vs VCU	11/26/2023	*	24:43	2-5	.400	0-1	.000	3-4	.750	1	4	5	4.4	4	1	2	1	1	7	6.9
Bucknell	12/02/2023		21:40	2-4	.500	0-1	.000	0-1	.000	0	3	3	4.3	1	1	4	0	0	4	6.5
at Maryland	12/06/2023		32:40	4-7	.571	0-0	.000	1-2	.500	3	5	8	4.7	1	4	0	2	0	9	6.8
Ohio St.	12/09/2023		14:37	1-2	.500	0-0	.000	0-0	.000	0	1	1	4.3	4	2	3	0	1	2	6.3
vs Georgia Tech	12/16/2023		11:26	0-0	.000	0-0	.000	2-2	1.000	0	0	0	3.9	3	0	1	0	3	2	5.9
Le Moyne	12/21/2023		22:50	1-3	.333	0-0	.000	2-2	1.000	3	5	8	4.3	1	1	2	0	1	4	5.8
at Michigan St.	01/04/2024		22:02	4-6	.667	0-0	.000	2-3	.667	1	3	4	4.2	2	0	3	1	2	10	6.1
Michigan	01/07/2024		24:12	1-2	.500	0-0	.000	2-3	.667	2	6	8	4.5	4	1	1	1	0	4	5.9
Northwestern	01/10/2024		24:01	6-9	.667	0-1	.000	2-4	.500	3	4	7	4.7	4	1	3	0	0	14	6.5
at Purdue	01/13/2024		26:49	7-9	.778	1-2	.500	3-4	.750	0	4	4	4.6	1	1	3	0	0	18	7.2
Wisconsin	01/16/2024	*	25:05	4-7	.571	0-0	.000	7-9	.778	0	1	1	4.4	5	0	0	0	2	15	7.6
at Ohio St.	01/20/2024	*	26:44	5-10	.500	0-1	.000	2-3	.667	1	3	4	4.4	3	2	1	0	0	12	7.9
Minnesota	01/27/2024	*	27:52	4-10	.400	1-2	.500	2-2	1.000	1	2	3	4.3	1	2	3	0	4	11	8.1
at Rutgers	01/31/2024	*	23:33	2-4	.500	0-1	.000	1-2	.500	2	0	2	4.2	4	1	3	0	1	5	7.9
at Indiana	02/03/2024	*	24:11	1-4	.250	0-0	.000	0-0	.000	0	0	0	4.0	4	1	0	0	0	2	7.6
lowa	02/08/2024	*	22:08	1-3	.333	0-0	.000	4-4	1.000	1	2	3	4.0	1	4	1	0	1	6	7.5
at Northwestern	02/11/2024	*	27:43	7-9	.778	0-0	.000	4-4	1.000	2	5	7	4.1	5	3	2	1	1	18	8.0
Totals		14	547:47	68-126	.540	2-13	.154	46-62	.742	26	68	94	4.1	61	36	45	12	24	184	8.0

2023-24 NOTES

- Shot 7-for-9 from the floor and added four free throws in 18-point, seven-rebound performance at Northwestern (2/11).
- Had 15 points with the help of a 7-for-9 showing from the free throw line in win over #11/8 Wisconsin (1/16).
- Was 7-for-9 from the field for a career-best 18 points at #1 Purdue (1/13)...Added four rebounds and an assist.
- Had 10 points, four rebounds, two steals and a block at Michigan State (1/4).
- Stuffed the stat sheet with nine points, eight rebounds, four assists and two blocks at
- Contributed 12 points on 6-of-9 shooting and five rebounds against Butler (11/24).
- Registered nine points, two rebounds, two assists and a steal against #12 Texas A&M (11/23).
- Had six points, five rebounds, two assists, a block and a steal in win over St. Francis (Pa.)
- Registered six points, four rebounds, two blocks and a steal against Lehigh (11/10).
- Tallied four points, five rebounds, three assists and three blocks in Penn State debut against Delaware State (11/6)
- Enters his first season at Penn State after transferring from VCU to rejoin Penn State head coach Mike Rhoades...Played in 66 games throughout freshman and sophomore seasons at VCU, including starting the final 19 games of the 2022-23 campaign...Appeared in all 35 games as a sophomore at VCU and shot 66.7 percent (60-90) from the field in his 19 starts as he helped lead the Rams to the 2023 Atlantic 10 regular-season and tournament championships and an NCAA Tournament appearance.



SEASON/CAREER HIGHS

Season 18. 2 times (last: 2/11/24) Big Ten 18, 2 times (last: 2/11/24) Career 18, 2 times (last: 2/11/24)

Season 8, 3 times (last: 1/7/24) 8, 2 times (last: 1/7/24) Bia Ten 9 vs. Davidson (3/9/23) Career

Assists

Season 4, 2 times (last: 2/8/24) 4, 2 times (last: 2/8/24) Bia Ten 4, 3 times (last: 2/8/24) Career

Season 4 vs. Minnesota (1/27/24) Big Ten 4 vs. Minnesota (1/27/24) Career 4 vs. Minnesota (1/27/24)

3 vs. Del. St. (11/6/23) Season Big Ten 2 at Maryland (12/6/23) 3 vs. Del. St. (11/6/23)

FG Made

7, 2 times (last: 2/11/24) Season Big Ten 7, 2 times (last: 2/11/24) Career 8 vs. Fordham (2/18/23)

FG Attempted

Season 10, 2 times (last: 1/27/24) Big Ten 10, 2 times (last: 1/27/24) Career 10, 2 times (last: 1/27/24)

3FG Made

Season 1, 2 times (last: 1/27/24) 1, 2 times (last: 1/27/24) Career 1, 4 times (last: 1/27/24)

3FG Attempted

Season 2, 2 times (last: 1/27/24) Big Ten 2, 2 times (last: 1/27/24) Career 2, 2 times (last: 1/27/24)

FT Made

Season 7 vs. Wisconsin (1/16/24) Big Ten 7 vs. Wisconsin (1/16/24) Career 7 vs. Wisconsin (1/16/24)

FT Attempted

Season 9 vs. Wisconsin (1/16/24) Big Ten 9 vs. Wisconsin (1/16/24) Career 9 vs. Wisconsin (1/16/24)

Season 32 at Maryland (12/6/23) Big Ten 32 at Maryland (12/6/23) Career 32 at Maryland (12/6/23)

4 PUFFJOHNSON

Sr. • Guard/Forward • 6-8 • 205 lbs.

Moon Township, Pa./Hillcrest Prep (Ariz.)/Moon Area High School **North Carolina**

Major: African American Studies

CAREER STATS

				Field Goals		3-Point		F-Throws		Rebounds									Sco	ring
SEASON	TEAM	GP-GS	MIN/AVG	FG-FGA	FG%	3FG-3FGA	3FG%	FT-FTA	FT%	OFF	DEF	TOT	AVG	PF-FO	Α	то	BLK	STL	PTS	AVG
2020-21	UNC	14-0	59/4.2	6-14	.429	1-9	.111	2-2	1.000	1	6	7	0.5	5-0	1	2	1	1	15	1.1
2021-22	UNC	24-0	251/10.4	28-61	.459	6-26	.231	13-18	.722	18	29	47	2.0	26-0	11	3	4	7	75	3.1
2022-23	UNC	27-2	432/16.0	36-93	.387	13-46	.283	25-38	.658	29	43	72	2.7	55-0	10	9	1	16	110	4.1
2023-24	PSU	20-10	377/18.9	41-108	.380	14-53	.264	29-43	.674	24	37	61	3.1	42-0	2	3	3	14	125	6.3
TOTAL FO	R PSU	20-10	377/18.9	41-108	.380	14-53	.264	29-43	.674	24	37	61	3.1	42-0	2	3	3	14	125	6.3
TOTA	AL.	85-12	1119/13.2	111-276	.402	34-134	.254	69-101	.683	72	115	187	2.2	128-0	24	17	9	38	325	3.8

2023-24 GAME-BY-GAME STATS

-									1			-								
			:	Tota		3-Pointe		Free ti				unds						: :		
Opponent	Date	GS	MIN	FG-FGA	PCT	3FG-3FGA	PCT	FT-FTA	PCT	OFF	DEF	тот	AVG	PF	Α	то	BLK	STL	PTS	AVG
Saint Francis (PA)	11/14/2023		15:40	2-4	.500	1-2	.500	1-3	.333	3	1	4	4.0	1	0	0	0	0	6	6.0
Morehead St.	11/17/2023		16:12	1-4	.250	0-2	.000	2-2	1.000	0	0	0	2.0	4	0	0	1	1	4	5.0
vs Texas A&M	11/23/2023		29:42	5-8	.625	1-2	.500	4-5	.800	4	0	4	2.7	3	0	0	0	0	15	8.3
vs Butler	11/24/2023		21:05	1-5	.200	1-2	.500	1-2	.500	1	1	2	2.5	2	0	0	0	0	4	7.3
vs VCU	11/26/2023		21:51	2-4	.500	0-1	.000	3-4	.750	1	1	2	2.4	0	0	0	0	2	7	7.2
Bucknell	12/02/2023	*	22:36	2-7	.286	1-4	.250	2-4	.500	2	1	3	2.5	1	0	0	0	1	7	7.2
at Maryland	12/06/2023	*	13:39	0-4	.000	0-2	.000	0-0	.000	1	1	2	2.4	1	0	0	0	1	0	6.1
Ohio St.	12/09/2023	*	18:40	0-5	.000	0-2	.000	1-3	.333	0	2	2	2.4	2	1	0	0	0	1	5.5
vs Georgia Tech	12/16/2023	*	33:24	6-16	.375	3-12	.250	0-0	.000	1	3	4	2.6	4	0	0	0	2	15	6.6
Le Moyne	12/21/2023	*	20:07	3-7	.429	2-5	.400	0-0	.000	4	4	8	3.1	2	1	0	1	0	8	6.7
Rider	12/29/2023	*	24:56	3-8	.375	0-4	.000	4-4	1.000	1	5	6	3.4	3	0	0	0	4	10	7.0
at Michigan St.	01/04/2024	*	19:28	1-7	.143	1-3	.333	2-2	1.000	2	3	5	3.5	4	0	1	0	0	5	6.8
Michigan	01/07/2024	*	20:22	2-6	.333	1-4	.250	0-0	.000	1	2	3	3.5	4	0	0	1	1	5	6.7
Northwestern	01/10/2024	*	17:02	3-5	.600	0-2	.000	0-2	.000	0	1	1	3.3	3	0	0	0	1	6	6.6
at Purdue	01/13/2024	*	15:04	1-3	.333	0-1	.000	1-2	.500	0	0	0	3.1	1	0	0	0	1	3	6.4
Wisconsin	01/16/2024		08:02	0-1	.000	0-0	.000	0-0	.000	0	1	1	2.9	1	0	1	0	0	0	6.0
at Ohio St.	01/20/2024		19:52	5-6	.833	3-4	.750	0-0	.000	1	6	7	3.2	2	0	0	0	0	13	6.4
Minnesota	01/27/2024		10:12	1-3	.333	0-0	.000	2-2	1.000	1	0	1	3.1	1	0	0	0	0	4	6.3
at Rutgers	01/31/2024		11:27	1-2	.500	0-1	.000	6-6	1.000	0	2	2	3.0	1	0	1	0	0	8	6.4
at Indiana	02/03/2024		17:49	2-3	.667	0-0	.000	0-2	.000	1	3	4	3.1	2	0	0	0	0	4	6.3
Totals		10	377:10	41-108	.380	14-53	.264	29-43	.674	24	37	61	3.1	42	2	3	3	14	125	6.3

2023-24 NOTES

- Tallied eight points and two rebounds in road win at Rutgers (1/31), with all eight points coming in the final 5:37 to seal the road victory.
- Registered 13 points on 5-of-6 shooting to go along with seven rebounds at Ohio State (1/20).
- Had 10 points, six rebounds and career-high four steals in win over Rider (12/29).
- Pulled down career-best eight rebounds to go along with eight points against Le Moyne (12/21).
- Had season high-tying 15 points, four rebounds and two steals in overtime loss to Georgia
- Started first game in the Blue & White against Bucknell (12/2).
- Tallied 15 points on 5-of-8 shooting and added four rebounds against #12 Texas A&M (11/23).
- Made Penn State debut in win over St. Francis (Pa.) (11/14), finishing with six points and four rebounds in 15 minutes of action.
- Enters his first season at Penn State after appearing in 68 games through the first three seasons of his collegiate career at North Carolina...Helped Tarheels to 2022 National Championship game, tallying 11 points and six rebounds in title contest... North Carolina's leading scorer off the bench and played the most minutes among the non-starters as a junior in 2022-23.
- A top 100 recruit in the 2020 class and the 2019 Pennsylvania Class 5A Player of the Year.



SEASON/CAREER HIGHS

	nts

Season 15, 2 times (last: 12/16/23) Big Ten 13 at Ohio St. (1/20/24) Career 16 at NC State (2/26/22)

Season 8 vs. Le Moyne (12/21/23) Big Ten 7 at Ohio St. (1/20/24) Career 8 vs. Le Moyne (12/21/23)

Season 1, 2 times (last: 12/21/23) Big Ten 1 vs. Ohio St. (12/9/23) Career 2, 3 times (last: 2/11/23)

4 vs. Rider (12/29/23) Season Big Ten 1, 4 times (last: 1/13/24) 4 vs. Rider (12/29/23)

Blocks

Season 1, 3 times (last: 1/7/24) Big Ten 1 vs. Michigan (1/7/24) Career 1, 8 times (last: 12/21/23)

FG Made

Season 6 vs. GA Tech (12/16/23) Big Ten 5 at Ohio St. (1/20/24) Career 6 vs. GA Tech (12/16/23)

FG Attempted

Season 12 vs. GA Tech (12/16/23) 7 at Mich. St. (1/4/24) Career 12, 2 times (last: 12/16/23)

3FG Made

Season 3, 2 times (last: 1/20/24) 3 at Ohio St. (1/20/24) Big Ten Career 3, 2 times (last: 1/20/24)

3FG Attempted

Season 12 vs. GA Tech (12/16/23) Big Ten 4, 2 times (last: 1/20/24) Career 12 vs. GA Tech (12/16/23)

FT Made

6 at Rutgers (1/31/24) Season 6 at Rutgers (1/31/24) Big Ten Career 6, 3 times (last: 1/31/24)

FT Attempted

6 at Rutgers (1/31/24) Season 6 at Rutgers (1/31/24) Big Ten Career 7, 2 times (last: 11/30/22)

Season 33 vs. GA Tech (12/16/23) Big Ten 20 vs. Michigan (1/7/24) Career 48 vs. Alabama (11/27/22)

5 JAMEEL BROWN

So. • Guard • 6-4 • 188 lbs. Philadelphia, Pa./Westtown School **Major: Rehabilitation Human Services**

CAREER STATS

				Field G	ioals	3-Poir	nt	F-Thr	ows	ı	Rebo	und	5						Sco	ring
SEASON	TEAM	GP-GS	MIN/AVG	FG-FGA	FG%	3FG-3FGA	3FG%	FT-FTA	FT%	OFF	DEF	тот	AVG	PF-FO	Α	то	BLK	STL	PTS	AVG
2022-23	PSU	14-0	64/4.6	3-16	.188	2-14	.143	4-5	.800	0	14	14	1.0	5-0	3	2	1	2	12	0.9
2023-24	PSU	18-0	169/9.4	28-70	.400	24-63	.381	2-7	.286	1	10	11	0.6	13-0	4	8	1	8	82	4.6
TOTA	λL	32-0	234/7.3	31-86	.360	26-77	.338	6-12	.500	1	24	25	0.8	18-0	7	10	2	10	94	2.9

2023-24 GAME-BY-GAME STATS

				Tota	al	3-Point	ers	Free th	rows		Rebo	unds	•							
Opponent	Date	GS	MIN	FG-FGA	PCT	3FG-3FGA	PCT	FT-FTA	PCT	OFF	DEF	тот	AVG	PF	A	то	BLK	STL	PTS	AVG
Delaware St.	11/06/2023		17:28	7-9	.778	6-8	.750	0-0	.000	0	0	0	0.0	0	0	1	1	1	20	20.0
Lehigh	11/10/2023		14:38	3-4	.750	2-2	1.000	0-0	.000	0	2	2	1.0	1	0	0	0	1	8	14.0
Saint Francis (PA)	11/14/2023		06:11	0-0	.000	0-0	.000	0-0	.000	0	0	0	0.7	0	0	0	0	0	0	9.3
Morehead St.	11/17/2023		11:09	3-7	.429	3-6	.500	0-0	.000	0	0	0	0.5	2	0	0	0	2	9	9.3
vs Texas A&M	11/23/2023		05:21	0-1	.000	0-1	.000	0-0	.000	0	0	0	0.4	0	0	0	0	0	0	7.4
vs Butler	11/24/2023		06:43	0-2	.000	0-1	.000	0-0	.000	0	0	0	0.3	0	0	0	0	0	0	6.2
vs VCU	11/26/2023		06:06	0-0	.000	0-0	.000	0-0	.000	0	0	0	0.3	0	0	1	0	0	0	5.3
Rider	12/29/2023		02:56	0-1	.000	0-1	.000	0-0	.000	0	1	1	0.4	1	0	1	0	0	0	4.6
at Michigan St.	01/04/2024		07:15	0-7	.000	0-7	.000	0-0	.000	0	0	0	0.3	0	0	0	0	0	0	4.1
Michigan	01/07/2024		02:22	0-1	.000	0-1	.000	0-0	.000	0	0	0	0.3	2	0	0	0	0	0	3.7
at Purdue	01/13/2024		16:54	5-9	.556	3-7	.429	0-1	.000	0	3	3	0.5	1	0	0	0	1	13	4.5
Wisconsin	01/16/2024		05:30	0-2	.000	0-2	.000	0-0	.000	1	1	2	0.7	0	1	0	0	0	0	4.2
at Ohio St.	01/20/2024		07:13	2-4	.500	2-4	.500	0-0	.000	0	0	0	0.6	0	1	0	0	0	6	4.3
Minnesota	01/27/2024		02:27	0-1	.000	0-1	.000	0-0	.000	0	0	0	0.6	0	0	0	0	0	0	4.0
at Rutgers	01/31/2024		14:29	0-6	.000	0-6	.000	0-1	.000	0	1	1	0.6	1	0	2	0	1	0	3.7
at Indiana	02/03/2024		16:50	4-5	.800	4-5	.800	2-3	.667	0	0	0	0.6	2	2	0	0	1	14	4.4
Iowa	02/08/2024		14:12	3-8	.375	3-8	.375	0-2	.000	0	1	1	0.6	2	0	1	0	1	9	4.6
at Northwestern	02/11/2024		11:30	1-3	.333	1-3	.333	0-0	.000	0	1	1	0.6	1	0	2	0	0	3	4.6
Totals		0	169:14	28-70	.400	24-63	.381	2-7	.286	1	10	11	0.6	13	4	8	1	8	82	4.6

- Had nine points behind three first-half triples in win over Iowa (2/8).
- Was 4-for-5 from deep to finish with 14 points in dominant road win at Indiana (2/3).
- Went 5-for-9 from the field with three 3-pointers for 13 points and three rebounds at #1 Purdue (1/13).
- Drilled three 3-pointers and added two steals in win over Morehead State (11/17).
- Was 2-for-2 from downtown en route to eight points against Lehigh (11/10).
- Went off for career-high 20 points behind a 6-for-8 showing from 3-point range in season opener against Delaware State (11/6).
- Returns to Penn State after playing in 14 games in true freshman season, tallying 12 points and 14 rebounds in 64 minutes of playing time.
- Former ESPN 4-star prospect and the No. 24 shooting guard in his class...Helped lead Team Final to 2021 Nike EYBL Peach Jam Championship in summer 2021.



SEAS	ON/CAREER HIGHS
Points	
	20 vs. Del. St. (11/6/23)
Rin Ten	14 at Indiana (2/3/24)
Pareer	14 at Indiana (2/3/24) 20 vs. Del. St. (11/6/23)
<u>Jui CCi</u>	<u> </u>
Rebound	ds
Season	3 at Purdue (1/13/24) 3 at Purdue (1/13/24)
Big Ten	3 at Purdue (1/13/24)
Career	3, 3 times (last: 1/13/24)
Assists	
	2 at Indiana (2/3/24)
Deason Ria Ton	2 at Indiana (2/3/2/1)
Paraar	2 at Indiana (2/3/24) 2 at Indiana (2/3/24)
<u> </u>	E at Inuiana (E/J/E4)
Steals	
Season	2 vs. Morehead (11/17/23)
Big Ten	1, 5 times (last: 2/8/24)
Career	2 vs. Morehead (11/17/23)
Blocks	
	1 vs. Del. St. (11/6/23)
Big Ten	
Career	1, 2 times (last: 11/6/23)
FG Made	
Season	7 vs Nel St (11/6/23)
Ria Ton	5 at Durdua (1/13/2/1)
Paraar	7 vs. Del. St. (11/6/23) 5 at Purdue (1/13/24) 7 vs. Del. St. (11/6/23)
<u> </u>	7 VS. DEI. Jt. (11/0/EJ)
FG Atter	npted
	9, 2 times (last: 1/13/24)
Big Ten	9 at Purdue (1/13/24)
Career	9, 2 times (last: 1/13/24)
3FG Mad	de
Season	6 vs. Del. St. (11/6/23)
Big Ten	6 vs. Del. St. (11/6/23) 4 at Indiana (2/3/24) 6 vs. Del. St. (11/6/23)
Career	6 vs. Del. St. (11/6/23)
3FG Atte	empted
	8, 2 times (last: 2/8/24)
Bia Ten	8 vs. Inwa (2/8/24)
Career	8 vs. Iowa (2/8/24) 8, 2 times (last: 2/8/24)
	(
FT Made	
Season	2 at Indiana (2/3/24) 2 at Indiana (2/3/24)
Big Ten	2 at Indiana (2/3/24)
Career	2, 3 times (last: 2/3/24)
FT Atten	nnted
Rin Ten	3 at Indiana (2/3/24) 3, 2 times (last: 2/3/24)
Pareer	3, 2 times (last: 2/3/24)
Minutes	
Season	17 vs. Del. St. (11/6/23)
Big Ten	16 at Purdue (1/13/24) 17 vs. Del. St. (11/6/23)
Career	17 vs. Del. St. (11/6/23)



Fr. • Guard • 6-5 • 175 lbs.

Grindavik, Iceland/Sudurnes Comprehensive Major: Division of Undergraduate Studies

CAREER STATS

				Field G	ioals	3-Poi	nt	F-Thr	ows	F	Rebo	und	5						Sco	ring
SEASON	TEAM	GP-GS	MIN/AVG	FG-FGA	FG%	3FG-3FGA	3FG%	FT-FTA	FT%	OFF	DEF	тот	AVG	PF-FO	Α	то	BLK	STL	PTS	AVG
2023-24	PSU	5-0	10/2.0	3-6	.500	0-2	.000	0-1	.000	2	0	2	0.4	1-0	1	2	1	0	6	1.2
TOTA	4L	5-0	10/2.0	3-6	.500	0-2	.000	0-1	.000	2	0	2	0.4	1-0	1	2	1	0	6	1.2

2023-24 GAME-BY-GAME STATS

				Tot	al	3-Point	ers	Free th	rows	F	Rebo	unds	5							
Opponent	Date	GS	MIN	FG-FGA	PCT	3FG-3FGA	PCT	FT-FTA	PCT	OFF	DEF	тот	AVG	PF	Α	TO I	BLK	STL I	PTS	AVG
Delaware St.	11/06/2023		02:01	1-1	1.000	0-0	.000	0-0	.000	0	0	0	0.0	0	0	0	0	0	2	2.0
Saint Francis (PA)	11/14/2023		02:45	0-2	.000	0-1	.000	0-0	.000	0	0	0	0.0	0	0	1	0	0	0	1.0
Morehead St.	11/17/2023		01:51	0-0	.000	0-0	.000	0-0	.000	1	0	1	0.3	0	1	0	0	0	0	0.7
Rider	12/29/2023		01:21	0-0	.000	0-0	.000	0-0	.000	0	0	0	0.3	1	0	1	0	0	0	0.5
at Michigan St.	01/04/2024		02:12	2-3	.667	0-1	.000	0-1	.000	1	0	1	0.4	0	0	0	1	0	4	1.2
Totals		0	10:10	3-6	.500	0-2	.000	0-1	.000	2	0	2	0.4	1	1	2	1	0	6	1.2

- Tallied four points, a rebound and a block in two minutes of action at Michigan State (1/4).
- Had a rebound and an assist in win over Morehead State (11/17).
- Scored first collegiate points in season opener against Delaware State (11/6).
- Played for U.M.F. Grindavik in the Iceland-Subway League, the top professional league and highest level of competition in Iceland...Averaged 10.0 points, 4.0 rebounds and 1.8 assists over 25 games during the most recent regular season...Tallied 34 points, eight assists and seven rebounds per game while playing with the U23 Grindavik team before moving up to the top level of competition...Has played for the U16 and U18 Icelandic National Team and was invited to compete with the U20 National Team in the summer of 2023.



SEAS	ON/CAREER HIGHS
	ON, OANLEN HIGHS
Points	
<u>Season</u>	4 at Mich. St. (1/4/24)
Big Ten	4 at Mich. St. (1/4/24)
Career	4 at Mich. St. (1/4/24)
Rebound	
<u>Season</u>	1, 2 times (last: 1/4/24)
	1 at Mich. St. (1/4/24)
Career	1, 2 times (last: 1/4/24)
Assists	
<u>Season</u>	1 vs. Morehead (11/17/23)
Big Ten	
Career	1 vs. Morehead (11/17/23)
Steals	
<u>Season</u>	
Big Ten	
Career	
Blocks	
Season	1 at Mich. St. (1/4/24)
Big Ten	1 at Mich. St. (1/4/24)
Career	1 at Mich. St. (1/4/24) 1 at Mich. St. (1/4/24)
FG Made	•
Season	2 at Mich. St. (1/4/24)
Bia Ten	2 at Mich. St. (1/4/24)
Career	2 at Mich. St. (1/4/24) 2 at Mich. St. (1/4/24)
FG Atter	npted
Season	3 at Mich St (1/4/24)
Big Ten	3 at Mich. St. (1/4/24)
Career	3 at Mich. St. (1/4/24) 3 at Mich. St. (1/4/24)
3FG Mad	de
Season	_
Big Ten	
Big Ten Career	
Career	
Career 3FG A tte	
Career 3FG Atte Season	1, 2 times (last: 1/4/24)
Career 3FG Atte Season	1, 2 times (last: 1/4/24)
Career 3FG Atte Season	
Career 3FG Atte Season Big Ten Career	1, 2 times (last: 1/4/24) 1 at Mich. St. (1/4/24) 1, 2 times (last: 1/4/24)
Career 3FG Atte Season Big Ten Career	1, 2 times (last: 1/4/24) 1 at Mich. St. (1/4/24) 1, 2 times (last: 1/4/24)
Career 3FG Atte Season Big Ten Career FT Made Season	1, 2 times (last: 1/4/24) 1 at Mich. St. (1/4/24) 1, 2 times (last: 1/4/24)
Career 3FG Atte Season Big Ten Career FT Made Season Big Ten	1, 2 times (last: 1/4/24) 1 at Mich. St. (1/4/24) 1, 2 times (last: 1/4/24)
Career 3FG Atte Season Big Ten Career FT Made Season	1, 2 times (last: 1/4/24) 1 at Mich. St. (1/4/24) 1, 2 times (last: 1/4/24)
Career 3FG Atte Season Big Ten Career FT Made Season Big Ten Career	1, 2 times (last: 1/4/24) 1 at Mich. St. (1/4/24) 1, 2 times (last: 1/4/24)
Career 3FG Atte Season Big Ten Career FT Made Season Big Ten Career	1, 2 times (last: 1/4/24) 1 at Mich. St. (1/4/24) 1, 2 times (last: 1/4/24)
Career 3FG Atte Season Big Ten Career FT Made Season Big Ten Career FT Atten Season	1, 2 times (last: 1/4/24) 1 at Mich. St. (1/4/24) 1, 2 times (last: 1/4/24)
Career 3FG Atte Season Big Ten Career FT Made Season Big Ten Career FT Atten Season Big Ten	1, 2 times (last: 1/4/24) 1 at Mich. St. (1/4/24) 1, 2 times (last: 1/4/24)
Career 3FG Atte Season Big Ten Career FT Made Season Big Ten Career FT Atten Season Big Ten	1, 2 times (last: 1/4/24) 1 at Mich. St. (1/4/24) 1, 2 times (last: 1/4/24)
Career 3FG Atte Season Big Ten Career FT Made Season Big Ten Career FT Atten Season Big Ten Career	1, 2 times (last: 1/4/24) 1 at Mich. St. (1/4/24) 1, 2 times (last: 1/4/24)
Career 3FG Atte Season Big Ten Career FT Made Season Big Ten Career FT Atten Season Big Ten Career Minutes	1, 2 times (last: 1/4/24) 1 at Mich. St. (1/4/24) 1, 2 times (last: 1/4/24)
Career 3FG Atte Season Big Ten Career FT Made Season Big Ten Career FT Atten Season Big Ten Career Minutes Season	1, 2 times (last: 1/4/24) 1 at Mich. St. (1/4/24) 1, 2 times (last: 1/4/24) 1, 2 times (last: 1/4/24)
Career 3FG Atte Season Big Ten Career FT Made Season Big Ten Career FT Atten Season Big Ten Career Minutes Season	1, 2 times (last: 1/4/24) 1 at Mich. St. (1/4/24) 1, 2 times (last: 1/4/24)

11 LEO O'BOYLE

Gr. • Forward • 6-7 • 225 lbs. Scranton, Pa./Scranton Prep Lafayette

Graduate Certificate: Counterterrorism

CAREER STATS

				Field G	oals	3-Poi	nt	F-Thro	ws		Rebo	unds							Scor	ing
SEASON	TEAM	GP-GS	MIN/AVG	FG-FGA	FG%	3FG-3FGA	3FG%	FT-FTA	FT%	OFF	DEF	TOT	AVG	PF-FO	Α	то	BLK	STL	PTS	AVG
2019-20	Laf	31-12	512/16.5	68-173	.393	40-113	.354	43-55	.782	22	43	65	2.1	44-0	30	17	3	10	219	7.1
2020-21	Laf	15-14	371/24.7	39-111	.351	26-70	.371	23-27	.852	10	35	45	3.0	36-1	22	14	3	9	127	8.5
2021-22	Laf	30-30	843/28.1	97-255	.380	56-157	.357	47-63	.746	19	61	80	2.7	84-2	42	35	4	21	297	9.9
2022-23	Laf	33-32	1030/31.2	120-283	.424	74-182	.407	70-81	.864	34	85	119	3.6	79-0	53	34	10	31	384	11.6
2023-24	PSU	24-1	285/11.9	14-49	.286	10-41	.244	10-13	.769	8	17	25	1.0	50-2	5	7	4	11	48	2.0
TOTAL FO	R PSU	24-1	285/11.9	14-49	.286	10-41	.244	10-13	.769	8	17	25	1.0	50-2	5	7	4	11	48	2.0
тоти	AL .	133-89	3040/22.9	338-871	.388	206-563	.366	193-239	.808	93	241	334	2.5	293-5	152	107	24	82	1075	8.1

2023-24 GAME-BY-GAME STATS

				Tot	al	3-Point	ers	Free tl	hrows	ı	Rebo	unds	5							
Opponent	Date	GS	MIN	FG-FGA	PCT	3FG-3FGA	PCT	FT-FTA	PCT	OFF	DEF	тот	AVG	PF	Α	тο	BLK	STL	PTS	AVG
Delaware St.	11/06/2023		13:08	1-5	.200	0-4	.000	0-0	.000	0	1	1	1.0	4	0	0	0	1	2	2.0
Lehigh	11/10/2023		12:52	0-2	.000	0-2	.000	0-0	.000	0	2	2	1.5	1	0	1	1	0	0	1.0
Saint Francis (PA)	11/14/2023		15:15	1-5	.200	0-3	.000	2-2	1.000	1	0	1	1.3	2	1	0	0	0	4	2.0
Morehead St.	11/17/2023		12:21	1-1	1.000	1-1	1.000	0-0	.000	1	1	2	1.5	2	0	2	1	2	3	2.3
vs Texas A&M	11/23/2023		08:07	0-0	.000	0-0	.000	0-0	.000	0	1	1	1.4	2	0	0	0	0	0	1.8
vs Butler	11/24/2023		14:09	1-4	.250	1-4	.250	0-0	.000	0	1	1	1.3	3	0	0	0	0	3	2.0
vs VCU	11/26/2023		08:06	0-0	.000	0-0	.000	2-2	1.000	0	0	0	1.1	1	0	0	0	0	2	2.0
Bucknell	12/02/2023	*	07:13	0-1	.000	0-1	.000	0-0	.000	0	1	1	1.1	3	0	0	0	0	0	1.8
at Maryland	12/06/2023		18:47	2-4	.500	2-4	.500	1-1	1.000	0	0	0	1.0	5	0	0	0	1	7	2.3
Ohio St.	12/09/2023		24:60	4-5	.800	4-5	.800	3-3	1.000	1	3	4	1.3	2	0	0	0	1	15	3.6
vs Georgia Tech	12/16/2023		13:04	0-1	.000	0-1	.000	0-0	.000	1	0	1	1.3	4	0	0	1	0	0	3.3
Le Moyne	12/21/2023		13:20	0-4	.000	0-3	.000	1-2	.500	1	1	2	1.3	1	0	0	0	1	1	3.1
Rider	12/29/2023		18:06	1-2	.500	1-2	.500	0-0	.000	1	1	2	1.4	1	1	0	0	0	3	3.1
at Michigan St.	01/04/2024		12:50	1-4	.250	0-2	.000	0-0	.000	0	1	1	1.4	1	0	1	0	1	2	3.0
Michigan	01/07/2024		10:50	0-0	.000	0-0	.000	0-0	.000	1	0	1	1.3	1	2	0	0	1	0	2.8
Northwestern	01/10/2024		12:20	0-0	.000	0-0	.000	0-0	.000	0	0	0	1.3	2	0	0	0	1	0	2.6
at Purdue	01/13/2024		05:44	1-2	.500	0-1	.000	0-0	.000	0	0	0	1.2	3	0	0	0	0	2	2.6
Wisconsin	01/16/2024		13:22	1-4	.250	1-4	.250	0-0	.000	0	1	1	1.2	1	0	0	1	1	3	2.6
at Ohio St.	01/20/2024		07:42	0-0	.000	0-0	.000	0-0	.000	0	1	1	1.2	2	0	1	0	0	0	2.5
Minnesota	01/27/2024		16:24	0-2	.000	0-1	.000	0-0	.000	1	1	2	1.2	5	0	0	0	0	0	2.4
at Rutgers	01/31/2024		10:29	0-1	.000	0-1	.000	0-0	.000	0	0	0	1.1	1	0	2	0	1	0	2.2
at Indiana	02/03/2024		05:11	0-1	.000	0-1	.000	0-0	.000	0	0	0	1.1	2	1	0	0	0	0	2.1
Iowa	02/08/2024		05:18	0-1	.000	0-1	.000	0-0	.000	0	1	1	1.1	0	0	0	0	0	0	2.0
at Northwestern	02/11/2024		05:03	0-0	.000	0-0	.000	1-3	.333	0	0	0	1.0	1	0	0	0	0	1	2.0
Totals		1	284:42	14-49	.286	10-41	.244	10-13	.769	8	17	25	1.0	50	5	7	4	11	48	2.0

- Went off for a 4-for-5 showing from beyond the arc to finish with 15 points and four rebounds in comeback win over Ohio State (12/9).
- Contributed seven points behind a pair of 3-pointers in Big Ten opener at Maryland (12/6).
- Started first game in a Penn State uniform against Bucknell (12/2).
- Made first 3-pointer in the Blue & White and added two rebounds and two steals against Morehead State (11/17).
- Scored four points and added a rebound and an assist in win over St. Francis (Pa.) (11/14/23).
- Enters his first season at Penn State after tallying 1,027 career points, 309 career rebounds and 196 career 3-pointers through strong four-year career at Lafayette...Played in 109 games while making 88 starts.



N/CAREER HIGHS
15 vs. Ohio St. (12/9/23)
15 vs. Ohio St. (12/9/23)
24 vs. Bucknell (1/8/23)
4 vs. Ohio St. (12/9/23)

Season	4 vs. Ohio St. (12/9/23)
Big Ten	4 vs. Ohio St. (12/9/23)
Career	9, 2 times (last: 3/2/23)

ASSISTS	
Season	2 vs. Michigan (1/7/24
Big Ten	2 vs. Michigan (1/7/24
Career	4, 6 times (last: 12/4/22

Steals	
Season	2 vs. Morehead (11/17/23)
Big Ten	1, 7 times (last: 1/31/24)
Career	3, 6 times (last: 1/25/23)
	Season Big Ten

DIUCKS	
Season	1, 4 times (last: 1/16/24)
Big Ten	1 vs. Wisconsin (1/16/24)
Career	3 at Quinnipiac (12/10/22)

r6 iviade	
Season	4 vs. Ohio St. (12/9/23)
Big Ten	4 vs. Ohio St. (12/9/23)
Career	8, 3 times (last: 1/8/23)

FG Attempted						
Season	5, 3 times (last: 12/9/23)					
Big Ten	5 vs. Ohio St. (12/9/23)					
Career	17 at UMBC (11/18/22)					

3FG Made	
Season	4 vs. Ohio St. (12/9/23)
Big Ten	4 vs. Ohio St. (12/9/23)
Career	6 vs. American (3/5/23)

3FG Attempted										
Season	5 vs. Ohio St. (12/9/23)									
Big Ten	5 vs. Ohio St. (12/9/23)									
Career	10 5 times (last: 12/2/21)									

Career	10, 5 times (last: 12/2/21)
FT Made	
Season	3 vs. Ohio St. (12/9/23)
Big Ten	3 vs. Ohio St. (12/9/23)
Career	8 at Rutgers (11/22/21)
FT Attem	npted
Season	3, 2 times (last: 2/11/24)
Big Ten	3, 2 times (last: 2/11/24)

Career	9 at Rutgers (11/22/21)
Minutes	
Season	24 vs. Ohio St. (12/9/23)
Big Ten	24 vs. Ohio St. (12/9/23)
Carper	44 ve American (3/5/23)

12 FAVOUR AIRE

So. • Forward • 6-11 • 220 lbs.

Ekpoma, Nigeria/Bishop McNamara (Md.)

Miami (Fla.)

Major: Telecommunications

CAREER STATS

				Field G	ioals	3-Poi	F-Thr	Rebounds									Sco	ring		
SEASON	TEAM	GP-GS	MIN/AVG	FG-FGA	FG%	3FG-3FGA	3FG%	FT-FTA	FT%	OFF	DEF	тот	AVG	PF-FO	Α	то	BLK	STL	PTS	AVG
2022-23	UM	14-0	38/2.7	3-7	.429	0-0	.000	3-7	.429	4	4	8	0.6	13-0	0	3	2	2	9	0.6
2023-24	PSU	6-0	21/3.4	2-4	.500	0-0	.000	0-1	.000	1	2	3	0.5	8-0	0	0	1	1	4	0.7
TOTAL FO	R PSU	6-0	21/3.4	2-4	.500	0-0	.000	0-1	.000	1	2	3	0.5	8-0	0	0	1	1	4	0.7
TOT	۸L	20-0	58/2.9	5-11	.455	0-0	.000	3-8	.375	5	6	11	0.6	21-0	0	3	3	3	13	0.7

2023-24 GAME-BY-GAME STATS

				Total		3-Pointers		Free th	Rebounds											
Opponent	Date	GS	MIN	FG-FGA	PCT	3FG-3FGA	PCT	FT-FTA	PCT	OFF	DEF	тот	AVG	PF	A	TO I	BLK	STL	PTS	AVG
Rider	12/29/2023		03:48	1-2	.500	0-0	.000	0-1	.000	1	0	1	1.0	1	0	0	0	1	2	2.0
at Michigan St.	01/04/2024		00:31	0-0	.000	0-0	.000	0-0	.000	0	0	0	0.5	0	0	0	0	0	0	1.0
Northwestern	01/10/2024		02:25	0-0	.000	0-0	.000	0-0	.000	0	0	0	0.3	1	0	0	0	0	0	0.7
at Purdue	01/13/2024		01:22	0-0	.000	0-0	.000	0-0	.000	0	0	0	0.3	1	0	0	0	0	0	0.5
at Ohio St.	01/20/2024		01:37	0-0	.000	0-0	.000	0-0	.000	0	0	0	0.2	3	0	0	0	0	0	0.4
at Northwestern	02/11/2024		10:54	1-2	.500	0-0	.000	0-0	.000	0	2	2	0.5	2	0	0	1	0	2	0.7
Totals		0	20:37	2-4	.500	0-0	.000	0-1	.000	1	2	3	0.5	8	0	0	1	1	4	0.7

- Scored first field goal of conference play and added two rebounds and a block at Northwestern (2/11).
- Returned from injury to make season debut against Rider (12/29), finishing with two points, a rebound and a steal in three minutes of action.
- Begins first season at Penn State after playing freshman year at Miami (Fla.)... Saw action in 14 games in Hurricanes' 2022-23 run to the Final Four...Registered a total of nine points, eight rebounds, two blocks and two steals in 38 minutes.
- Former four-star prospect who was ranked as the No. 61 recruit in his class by Rivals.



	ON/CAREER HIGHS
Points	
Season	2, 2 times (last: 2/11/24) 2 at NWestern (2/11/24)
Big Ten	2 at NWestern (2/11/24)
Career	6 at Louisville (12/4/22)
Rebound	
Dia Ton	2 at NWestern (2/11/24) 2 at NWestern (2/11/24)
oig ieii	2 -+ L
	3 at Louisville (12/4/22)
Assists	
Geason	
Big Ten	
Career	
Steals	
Season	1 vs. Rider (12/29/23)
Big Ten	<u></u>
Career	1, 3 times (last: 12/29/23)
Blocks	
Geason	1 at NWestern (2/11/24)
Big Ten	1 at NWestern (2/11/24)
Career	1 at NWestern (2/11/24) 1, 3 times (last: 2/11/24)
G Made	
<u>Season</u>	1, 2 times (last: 2/11/24)
	1 at NWestern (2/11/24)
Career	2 at Louisville (12/4/22)
G Atten	npted
Geason	2, 2 times (last: 2/11/24) 2 at NWestern (2/11/24)
Big Ten	2 at NWestern (2/11/24)
Career	3 at Louisville (12/4/22)
BFG Mad	
Geason Or T	
Big Ten Career	
3FG Atte	
Season	
Big Ten	
Career	
T Made	
Season	_
Big Ten	
Career	2 at Louisville (12/4/22)
T Atten	npted
Season	1 vs. Rider (12/29/23)
Big Ten	_
Career	3 at Louisville (12/4/22)
Minutes	
Geason	
Big Ten	10 at NWestern (2/11/24)
Career	10 at NWestern (2/11/24)

14 DEMETRIUS LILLEY

So. • Forward • 6-10 • 245 lbs. Philadelphia, Pa./Lower Merion **Major: Rehabilitation Human Services**

CAREER STATS

				Field G	ioals	3-Poir	nt	F-Thr	ows	l	Rebo	unds	5						Sco	ring
SEASON	TEAM	GP-GS	MIN/AVG	FG-FGA	FG%	3FG-3FGA	3FG%	FT-FTA	FT%	OFF	DEF	тот	AVG	PF-FO	Α	то	BLK	STL	PTS	AVG
2022-23	PSU	5-0	14/2.9	2-3	.667	0-0	.000	0-3	.000	0	2	2	0.4	4-0	0	2	1	0	4	0.8
2023-24	PSU	17-0	162/9.5	22-31	.710	0-1	.000	3-6	.500	19	26	45	2.6	28-1	4	8	3	5	47	2.8
тоти	ΔL	22-0	176/8.0	24-34	.706	0-1	.000	3-9	.333	19	28	47	2.1	32-1	4	10	4	5	51	2.3

2023-24 GAME-BY-GAME STATS

				Tot	al	3-Pointe	ers	Free th	rows	F	Rebo	unds	,							
Opponent	Date	GS	MIN	FG-FGA	PCT	3FG-3FGA	PCT	FT-FTA	PCT	OFF	DEF	тот	AVG	PF	Α	то	BLK	STL	PTS	AVG
Delaware St.	11/06/2023		09:47	1-1	1.000	0-0	.000	0-0	.000	0	4	4	4.0	1	0	2	0	0	2	2.0
Lehigh	11/10/2023		04:50	1-1	1.000	0-0	.000	0-1	.000	1	0	1	2.5	0	0	0	0	0	2	2.0
Saint Francis (PA)	11/14/2023		10:44	3-3	1.000	0-0	.000	2-3	.667	4	1	5	3.3	0	0	0	0	1	8	4.0
Morehead St.	11/17/2023		05:34	1-2	.500	0-1	.000	0-0	.000	0	2	2	3.0	1	0	0	0	0	2	3.5
at Maryland	12/06/2023		07:53	1-1	1.000	0-0	.000	0-0	.000	2	0	2	2.8	5	0	0	0	0	2	3.2
vs Georgia Tech	12/16/2023		05:59	0-2	.000	0-0	.000	0-0	.000	1	0	1	2.5	1	0	0	0	0	0	2.7
Le Moyne	12/21/2023		07:58	1-1	1.000	0-0	.000	0-0	.000	0	2	2	2.4	0	0	1	0	0	2	2.6
Rider	12/29/2023		08:24	1-2	.500	0-0	.000	1-2	.500	0	2	2	2.4	3	0	0	0	0	3	2.6
at Michigan St.	01/04/2024		09:39	0-1	.000	0-0	.000	0-0	.000	0	2	2	2.3	1	1	1	1	0	0	2.3
Michigan	01/07/2024		01:32	0-0	.000	0-0	.000	0-0	.000	0	0	0	2.1	0	0	0	0	0	0	2.1
at Purdue	01/13/2024		14:19	2-2	1.000	0-0	.000	0-0	.000	2	2	4	2.3	3	1	0	0	0	4	2.3
Wisconsin	01/16/2024		18:34	2-2	1.000	0-0	.000	0-0	.000	2	4	6	2.6	0	0	0	1	2	4	2.4
at Ohio St.	01/20/2024		14:08	1-3	.333	0-0	.000	0-0	.000	2	3	5	2.8	2	1	2	0	1	2	2.4
Minnesota	01/27/2024		12:56	4-6	.667	0-0	.000	0-0	.000	3	0	3	2.8	3	0	1	1	1	8	2.8
at Rutgers	01/31/2024		08:52	2-2	1.000	0-0	.000	0-0	.000	0	2	2	2.7	3	0	0	0	0	4	2.9
at Indiana	02/03/2024		07:13	0-0	.000	0-0	.000	0-0	.000	0	0	0	2.6	1	1	0	0	0	0	2.7
Iowa	02/08/2024		13:42	2-2	1.000	0-0	.000	0-0	.000	2	2	4	2.6	4	0	1	0	0	4	2.8
Totals		0	162:05	22-31	.710	0-1	.000	3-6	.500	19	26	45	2.6	28	4	8	3	5	47	2.8

2023-24 NOTES

- Registered a Big Ten career-best eight points to go along with three rebounds, a block and a steal against Minnesota (1/27).
- Had career-high six rebounds and two steals to go along with four points in win over #11/8 Wisconsin (1/16).
- Contributed four points, four rebounds and an assist at #1 Purdue (1/13).
- Tallied three points and two rebounds in eight minutes of action against Rider (12/29).
- Had two points and two rebounds in Big Ten opener at Maryland (12/6).
- Had career-best marks in points (8) and rebounds (5) in win over St. Francis (Pa.) (11/14).
- Tallied four rebounds and two points in nine minutes of action in season opener vs. Delaware
- Returns to Penn State after playing in five games in true freshman season.
- Former three-star prospect out of Lower Merion High School where he led the Aces to backto-back PIAA District 1 6A championships as a junior and senior... First Lower Merion player to average a double-double in three consecutive seasons since Kobe Bryant.



SEASON	

D	oi	n	+	_	

Season 8, 2 times (last: 1/27/24) Big Ten 8 vs. Minnesota (1/27/24) Career 8, 2 times (last: 1/27/24)

Season 6 vs. Wisconsin (1/16/24) Big Ten 6 vs. Wisconsin (1/16/24) Career 6 vs. Wisconsin (1/16/24)

Season 1, 4 times (last: 2/3/24) Big Ten 1, 4 times (last: 2/3/24) Career 1, 4 times (last: 2/3/24)

Steals

Season 2 vs. Wisconsin (1/16/24) Big Ten 2 vs. Wisconsin (1/16/24) Career 2 vs. Wisconsin (1/16/24)

Season 1, 3 times (last: 1/27/24) Big Ten 1, 3 times (last: 1/27/24) Career 1, 4 times (last: 1/27/24)

FG Made

Season 4 vs. Minnesota (1/27/24) Big Ten 4 vs. Minnesota (1/27/24) Career 4 vs. Minnesota (1/27/24)

FG Attempted

Season 6 vs. Minnesota (1/27/24) Big Ten 6 vs. Minnesota (1/27/24) Career 6 vs. Minnesota (1/27/24)

3FG Made

Season Bia Ten Career

3FG Attempted

Season 1 vs. Morehead (11/17/23) Big Ten Career 1 vs. Morehead, 11/17/23

FT Made

Season 2 vs. St. Francis (11/14/23) Bia Ten Career 2 vs. St. Francis (11/14/23)

FT Attempted

Season 3 vs. St. Francis (11/14/23) Big Ten Career 3 vs. St. Francis (11/14/23)

Minutes

Season 18 vs. Wisconsin (1/16/24) Big Ten 18 vs. Wisconsin (1/16/24) Career 18 vs. Wisconsin (1/16/24)

5 DAN CONLAN

Sr. • Guard • 6-4 • 186 lbs. Sewickley, Pa./Quaker Valley **Dickinson**

Masters Program: Real Estate

CAREER STATS

				Field G	oals	3-Poir	nt	F-Th	rows	F	Rebo	und	5						Sco	ring
SEASON	TEAM	GP-GS	MIN/AVG	FG-FGA	FG%	3FG-3FGA	3FG%	FT-FTA	FT%	OFF	DEF	тот	AVG	PF-FO	Α	то	BLK	STL	PTS	AVG
2019-20	DC	21-4	376/17.9	40-107	.374	24-69	.348	21-37	.568	5	35	40	1.9	27-0	12	20	7	7	125	6.0
2021-22	PSU	3-0	5/1.6	0-0	.000	0-0	.000	0-0	.000	0	0	0	0.0	0-0	0	0	0	0	0	0.0
2022-23	PSU	6-0	13/2.1	0-3	.000	0-0	.000	0-0	.000	0	1	1	0.2	1-0	0	0	0	1	0	0.0
2023-24	PSU	5-0	8/1.6	0-1	.000	0-1	.000	2-2	1.000	1	1	2	0.4	0-0	0	0	0	0	2	0.4
TOTAL FO	R PSU	14-0	26/1.8	0-4	.000	0-1	.000	2-2	1.000	1	2	3	0.2	1-0	0	0	0	1	2	0.1
TOTA	۱L	35-4	401/11.5	40-111	.360	24-70	.343	23-39	.590	6	37	43	1.2	28-0	12	20	7	8	127	3.6

2023-24 GAME-BY-GAME STATS

				Tota	al	3-Pointe	ers	Free tl	nrows	R	ebo	unds	,							
Opponent	Date	GS	MIN	FG-FGA	PCT	3FG-3FGA	PCT	FT-FTA	PCT	OFF I	DEF	тот	AVG	PF	A	то в	LK S	STL P	TS A	/G
Delaware St.	11/06/2023		00:33	0-0	.000	0-0	.000	0-0	.000	0	0	0	0.0	0	0	0	0	0	0 0	.0
Saint Francis (PA)	11/14/2023		01:58	0-0	.000	0-0	.000	0-0	.000	0	0	0	0.0	0	0	0	0	0	0 0	.0
Morehead St.	11/17/2023		01:51	0-1	.000	0-1	.000	0-0	.000	0	0	0	0.0	0	0	0	0	0	0 0	.0
Rider	12/29/2023		01:21	0-0	.000	0-0	.000	2-2	1.000	0	1	1	0.3	0	0	0	0	0	2 0	.5
at Michigan St.	01/04/2024		02:12	0-0	.000	0-0	.000	0-0	.000	1	0	1	0.4	0	0	0	0	0	0 0	.4
Totals		0	07:56	0-1	.000	0-1	.000	2-2	1.000	1	1	2	0.4	0	0	0	0	0	2 0	.4

- Scored first points as a Nittany Lion with a pair of free throws in win over Rider (12/29).
- Third season as a walk-on at Penn State...Has seen action in 14 games in the Blue & White... Two-time Big Ten Distinguished Scholar and two-time Academic All-Big Ten selection.
- Played one season at Dickinson in 2019-20...Son of Shane Conlan, who won two national championships as an All-American linebacker on the Penn State football team in 1982 and 1986 before going on to have an illustrious NFL career and being inducted into the College Football Hall of Fame in 2014.



	_
SEASON/CAREER HIGHS	
Points	,
Season 2 vs. Rider (12/29/23)	Į
Big Ten -	-
Career 16, 2 times (last: 2/22/20)	I
Rebounds	
	,
Geason 1, 2 times (last 1/4/24) Big Ten 1 at Mich. St. (1/4/24)	J
Career 7 vs. Johns Hopkins (1/9/20)	Ī
Assists	
Geason -	
Big Ten -	
Career 2, 3 times (last: 2/15/20)	-]
<u> </u>	2
Steals	
Season -	
Big Ten -	-
Career 2 vs. Ursinus (2/8/20)	-
2 13. 010111100 (2/0/20	-
Blocks	
Season -	
Big Ten -	
Career 1, 7 times (last: 2/19/20)]
G Made	
Geason -	-
Big Ten -	-
Career 6 at Wash. Col. (2/22/20)]
G Attempted	
Geason 1 vs. Morehead (11/17/23)	1
Big Ten -	
Career10 at Mt. Aloysius (11/23/19]
PEC Mode	
BFG Made	
Geason -	
Big Ten -	-
Career 4 at Wash. Col. (2/22/20)	Ī
3FG Attempted	
Geason 1 vs. Morehead (11/17/23))
Big Ten -	-
Career 7 at Wash. Col. (2/22/20)]
	-
T Made	
Season 2 vs. Rider (12/29/23)]
Big Ten -	
Career 5 at Swarthmore (2/15/20)]
FT Attempted	
Season 2 vs. Rider (12/29/23	I
Big Ten -	-
Career 7 at Johns Hopkins (1/9/20)]
Minutes	
	լ
Rig Ten 3 ve Minneceta (2/17/20)	1
Geason 2 at Mich. St. (1/4/24 Big Ten 3 vs. Minnesota (2/17/22 Career 36 at Wash. Col. (2/22/20	J
Sareer 30 at wash. Col. (2/22/20	Į
	_

21 RAYQUAWNDIS MITCHELL

Gr. • Guard • 6-5 • 195 lbs.

Blaine, Minn./Blaine

Kansas City/UIC/Otero JC/Idaho

Graduate Certificate: Business Architechure

CAREER STATS

				Field G	oals	3-Poi	nt	F-Thro	ws		Rebo	unds	,						Sco	ring
SEASON	TEAM	GP-GS	MIN/AVG	FG-FGA	FG%	3FG-3FGA	3FG%	FT-FTA	FT%	OFF	DEF	TOT	AVG	PF-FO	Α	то	BLK	STL	PTS	AVG
2018-19	UI	31-10	564/18.2	39-113	.345	27-80	.338	31-38	.816	5	50	55	1.8	31-0	37	31	0	6	136	4.4
2020-21	UIC	16-8	459/28.7	41-122	.336	29-95	.305	22-27	.815	7	39	46	2.9	30-1	15	17	1	5	133	8.3
2022-23	KC	32-32	1135/35.5	161-467	.345	79-259	.305	152-182	.835	29	91	120	3.8	67-2	52	98	2	26	553	17.3
2023-24	PSU	15-0	128/8.5	6-25	.240	3-14	.214	18-28	.643	3	16	19	1.3	13-0	4	7	0	8	33	2.2
TOTAL FO	R PSU	15-0	128/8.5	6-25	.240	3-14	.214	18-28	.643	3	16	19	1.3	13-0	4	7	0	8	33	2.2
TOTA	٩L	94-50	2286/24.3	247-727	.340	138-448	.308	223-275	.811	44	196	240	2.6	141-3	108	153	3	45	855	9.1

2023-24 GAME-BY-GAME STATS

				Tot	al	3-Point	ers	Free ti	irows	ı	Rebo	unds	5							
Opponent	Date	GS	MIN	FG-FGA	PCT	3FG-3FGA	PCT	FT-FTA	PCT	OFF	DEF	тот	AVG	PF	Α	то	BLK	STL	PTS.	AVG
Delaware St.	11/06/2023		13:24	0-2	.000	0-1	.000	0-2	.000	0	0	0	0.0	0	1	0	0	1	0	0.0
Lehigh	11/10/2023		05:00	0-0	.000	0-0	.000	0-0	.000	0	1	1	0.5	1	0	1	0	0	0	0.0
Saint Francis (PA)	11/14/2023		13:56	0-3	.000	0-2	.000	3-4	.750	0	2	2	1.0	0	1	2	0	1	3	1.0
Morehead St.	11/17/2023		10:28	0-1	.000	0-1	.000	7-9	.778	1	1	2	1.3	2	0	0	0	3	7	2.5
vs Texas A&M	11/23/2023		06:12	0-0	.000	0-0	.000	3-4	.750	0	1	1	1.2	0	0	1	0	0	3	2.6
vs VCU	11/26/2023		18:52	1-2	.500	0-0	.000	1-2	.500	1	3	4	1.7	3	1	0	0	0	3	2.7
Bucknell	12/02/2023		07:45	1-3	.333	0-1	.000	2-2	1.000	0	0	0	1.4	2	0	0	0	0	4	2.9
at Maryland	12/06/2023		10:52	0-1	.000	0-0	.000	1-2	.500	0	3	3	1.6	3	0	0	0	1	1	2.6
Ohio St.	12/09/2023		03:09	0-2	.000	0-1	.000	0-0	.000	0	0	0	1.4	0	0	0	0	0	0	2.3
vs Georgia Tech	12/16/2023		01:37	0-1	.000	0-1	.000	0-0	.000	0	0	0	1.3	0	0	0	0	0	0	2.1
Le Moyne	12/21/2023		12:08	2-4	.500	2-4	.500	1-2	.500	1	1	2	1.4	0	0	1	0	0	7	2.5
Rider	12/29/2023		13:50	2-2	1.000	1-1	1.000	0-0	.000	0	2	2	1.4	1	0	2	0	2	5	2.8
at Michigan St.	01/04/2024		05:18	0-1	.000	0-1	.000	0-1	.000	0	0	0	1.3	1	0	0	0	0	0	2.5
at Purdue	01/13/2024		01:49	0-1	.000	0-1	.000	0-0	.000	0	1	1	1.3	0	1	0	0	0	0	2.4
at Rutgers	01/31/2024		03:49	0-2	.000	0-0	.000	0-0	.000	0	1	1	1.3	0	0	0	0	0	0	2.2
Totals		0	128:08	6-25	.240	3-14	.214	18-28	.643	3	16	19	1.3	13	4	7	0	8	33	2.2

2023-24 NOTES

- Drilled two 3-pointers to finish with seven points in win over Le Moyne (12/21).
- Tallied seven points behind a 7-for-9 effort from the free throw line in win over Morehead State
- Scored first points as a Nittany Lion with a 3-for-4 showing from the free throw line to finish with three points, two rebounds and an assist against St. Francis (Pa.) (11/14).
- Enters his first season at Penn State after strong senior season at Kansas City... Led the Roos with 17.3 points per game in addition to his 3.8 rebounds and 1.6 assists per contest to earn second-team All-Summit League honors as well as a spot on the Summit League All-Newcomer team. Made previous stops at UIC (2020-21), Otero Junior College (2019-20) and Idaho (2018-19).



SEASON/C	AREER HIGHS
----------	--------------------

P	oi	n	ts	

Season 7, 2 times (last: 12/21/23) Big Ten 1 at Maryland (12/6/23) Career 35 vs. Toledo (11/21/22)

Rebounds

4 vs. VCU (11/26/23) Season Big Ten 3 at Maryland (12/6/23) Career 7, 3 times (last: 12/3/22)

Season 1, 4 times (last: 1/13/24) Big Ten 1 at Purdue (1/13/24) Career 6 at Denver (12/29/22)

Season 3 vs. Morehead (11/17/23) Big Ten 1 at Maryland (12/6/23) Career 3, 3 times (last: 11/17/23)

Season Career 1, 3 times (last: 11/26/22)

Season 2, 2 times (last: 12/29/23) Bia Ten Career 9, 2 times (last: 11/23/22)

FG Attempted

Season 4 vs. Le Moyne (12/21/23) Big Ten 2, 2 times (last: 1/31/24) Career 26 vs Western III. (1/14/23)

Season 2 vs. Le Moyne (12/21/23) Big Ten Career 6, 2 times (last: 12/31/22)

3FG Attempted

Season 4 vs. Le Moyne (12/21/23) Big Ten 1, 3 times (last: 1/13/24) Career 17 vs. Western III. (1/14/23)

FT Made

Season 7 vs. Morehead (11/17/23) Big Ten 1 at Maryland (12/6/23) Career 18 vs. Toledo (11/21/22)

FT Attempted

Season 9 vs. Morehead (11/17/23) Big Ten 2 at Maryland (12/6/23) Career 20 vs. Toledo (11/21/22)

Season 18 vs. VCU (11/26/23) Big Ten 10 at Maryland (12/6/23) Career 40, 7 times (last: 2/16/23)

22 QUDUS WAHAB

Gr. • Forward • 6-11 • 245 lbs. Lagos, Nigeria/Flint Hill (Va.) Georgetown/Maryland

Masters Program: International Affairs

CAREER STATS


				Field G	oals	3-Poi	nt	F-Thro	ws		Rebo	unds							Scor	ing
SEASON	TEAM	GP-GS	MIN/AVG	FG-FGA	FG%	3FG-3FGA	3FG%	FT-FTA	FT%	OFF	DEF	TOT	AVG	PF-FO	Α	то	BLK	STL	PTS	AVG
2019-20	GTown	32-7	469/14.7	70-120	.583	0-0	.000	36-57	.632	46	92	138	4.3	76-1	11	26	30	8	176	5.5
2020-21	GTown	26-25	722/27.8	127-215	.591	0-0	.000	76-113	.673	67	146	213	8.2	81-2	5	51	41	10	330	12.7
2021-22	MD	32-31	618/19.3	95-170	.559	0-2	.000	56-84	.667	54	126	180	5.6	62-1	12	41	24	7	246	7.7
2022-23	GTown	29-25	680/23.5	97-190	.511	0-1	.000	84-118	.712	81	125	206	7.1	71-3	13	36	21	17	278	9.6
2023-24	PSU	24-24	598/24.9	87-133	.654	0-0	.000	52-70	.743	63	125	188	7.8	60-1	13	28	35	18	226	9.4
TOTAL F	OR PSU	24-24	598/24.9	87-133	.654	0-0	.000	52-70	.743	63	125	188	7.8	60-1	13	28	35	18	226	9.4
тот	AL	143-112	3087/21.6	476-828	.575	0-3	.000	304-442	.688	311	614	925	6.5	350-8	54	182	151	60	1256	8.8

2023-24 GAME-BY-GAME STATS

				Tot	al	3-Pointe	ers	Free ti	nrows		Rebo	ounds	3							
Opponent	Date	GS	MIN	FG-FGA	PCT	3FG-3FGA	PCT	FT-FTA	PCT	OFF	DEF	TOT	AVG	PF	Α	то	BLK	STL	PTS	AVG
Delaware St.	11/06/2023	*	25:37	3-3	1.000	0-0	.000	1-2	.500	4	9	13	13.0	3	0	4	2	0	7	7.0
Lehigh	11/10/2023	*	25:27	4-7	.571	0-0	.000	3-3	1.000	4	14	18	15.5	2	1	1	2	1	11	9.0
Saint Francis (PA)	11/14/2023	*	18:35	4-5	.800	0-0	.000	4-4	1.000	2	4	6	12.3	3	0	0	2	0	12	10.0
Morehead St.	11/17/2023	*	23:35	2-5	.400	0-0	.000	10-13	.769	6	6	12	12.3	3	1	0	1	0	14	11.0
vs Texas A&M	11/23/2023	*	23:40	4-5	.800	0-0	.000	1-2	.500	2	3	5	10.8	4	1	1	1	2	9	10.6
vs Butler	11/24/2023	*	22:04	1-3	.333	0-0	.000	1-2	.500	5	2	7	10.2	2	1	0	1	1	3	9.3
vs VCU	11/26/2023	*	26:48	5-7	.714	0-0	.000	4-7	.571	2	4	6	9.6	3	0	1	2	0	14	10.0
Bucknell	12/02/2023	*	31:35	7-8	.875	0-0	.000	4-6	.667	2	6	8	9.4	2	3	2	0	0	18	11.0
at Maryland	12/06/2023	*	27:46	3-5	.600	0-0	.000	0-0	.000	1	8	9	9.3	5	0	3	3	1	6	10.4
Ohio St.	12/09/2023	*	21:41	4-5	.800	0-0	.000	2-2	1.000	3	2	5	8.9	2	0	1	1	1	10	10.4
vs Georgia Tech	12/16/2023	*	34:22	1-6	.167	0-0	.000	4-6	.667	3	7	10	9.0	2	1	0	2	1	6	10.0
Le Moyne	12/21/2023	*	24:13	5-9	.556	0-0	.000	1-2	.500	3	6	9	9.0	1	0	0	1	1	11	10.1
Rider	12/29/2023	*	22:04	4-5	.800	0-0	.000	0-0	.000	3	4	7	8.8	2	0	2	0	0	8	9.9
at Michigan St.	01/04/2024	*	22:55	3-3	1.000	0-0	.000	2-3	.667	4	4	8	8.8	3	0	1	1	0	8	9.8
Michigan	01/07/2024	*	29:43	4-6	.667	0-0	.000	0-0	.000	1	4	5	8.5	2	1	2	2	2	8	9.7
Northwestern	01/10/2024	*	24:39	4-5	.800	0-0	.000	5-6	.833	3	7	10	8.6	0	1	2	1	1	13	9.9
at Purdue	01/13/2024	*	22:15	1-3	.333	0-0	.000	2-2	1.000	1	2	3	8.3	4	0	1	0	1	4	9.5
Wisconsin	01/16/2024	*	12:15	2-3	.667	0-0	.000	0-0	.000	0	2	2	7.9	4	0	1	4	0	4	9.2
at Ohio St.	01/20/2024	*	16:32	2-7	.286	0-0	.000	0-0	.000	5	5	10	8.1	1	0	1	0	1	4	8.9
Minnesota	01/27/2024	*	27:04	7-8	.875	0-0	.000	1-2	.500	0	5	5	7.9	2	0	0	2	2	15	9.3
at Rutgers	01/31/2024	*	30:42	2-7	.286	0-0	.000	5-6	.833	3	8	11	8.0	2	0	1	2	1	9	9.2
at Indiana	02/03/2024	*	30:48	7-8	.875	0-0	.000	0-0	.000	2	5	7	8.0	4	0	2	0	2	14	9.5
Iowa	02/08/2024	*	25:46	6-8	.750	0-0	.000	2-2	1.000	4	3	7	8.0	2	3	1	0	0	14	9.7
at Northwestern	02/11/2024	*	27:42	2-2	1.000	0-0	.000	0-0	.000	0	5	5	7.8	2	0	1	5	0	4	9.4
Totals		24	597:47	87-133	.654	0-0	.000	52-70	.743	63	125	188	7.8	60	13	28	35	18	226	9.4

2023-24 NOTES

- Was 6-for-8 from the field for 14 points, seven rebounds and three assists in win over Iowa (2/8).
- Tallied 14 points on 7-of-8 shooting, seven rebounds and two steals in road win at Indiana (2/3).
- Had nine points, game-high 11 rebounds and two blocks in road win at Rutgers (1/31).
- Was 7-for-8 from the field for a Big Ten career-best 15 points against Minnesota (1/27).
- Had first double-double of conference play against Northwestern (1/10), finishing with 13 points and
- Finished with 10 points, five rebounds, a block and a steal in comeback win over Ohio State (12/9).
- Had season-best 18 points while adding eight rebounds and a career-best three assists against Bucknell (12/2).
- Tallied 14 points on 5-of-7 shooting and added six rebounds and two blocks vs. VCU (11/26).
- Notched second double-double of the season 14 points and 12 rebounds against Morehead State (11/17)...Made a career-best 10 free throws on a 10-for-13 effort from the charity stripe.
- Had 12 points on 4-of-5 shooting and six rebounds in win over St. Francis (Pa.) (11/14).
- Registered first double-double at Penn State with 11 points and career-best 18 rebounds against Lehigh (11/10).
- Enters his first season at Penn State... Owns 1,030 career points and 737 career rebounds...Has played in 119 collegiate games while making 88 starts between three seasons at Georgetown and one at Maryland...Coming off a 2022-23 season at Georgetown in which he averaged 9.6 points and a team-best 7.1 rebounds per game in 23.5 minutes per game while shooting 51.1 percent from the field and 71.2 percent from the free throw line.



SEASON		

Points

Season 18 vs. Bucknell (12/2/23) Big Ten 15 vs. Minnesota (1/27/24) Career 23 vs. La Salle (11/20/22)

Season 18 vs. Lehigh (11/10/23) Bia Ten 11 at Rutgers (1/31/24) Career 18 vs. Lehigh (11/10/23)

Assists

Season 3, 2 times (last: 2/8/24) 3 vs. Iowa (2/8/24) Bia Ten 3, 2 times (last: 2/8/24) Career

Steals

Season 2, 4 times (last: 2/3/24) Big Ten 2, 3 times (last: 2/3/24) Career 4 vs. American (11/23/22)

Season 5 at NWestern (2/11/24) Big Ten 5 at NWestern (2/11/24) Career 9 vs. St. John's (12/13/20)

FG Made

7, 3 times (last: 2/3/24) Season Big Ten 7, 2 times (last: 2/3/24) Career 8, 3 times (last: 11/20/22)

FG Attempted

Season 9 vs. Le Moyne (12/21/23) Big Ten 9 vs. Indiana (1/29/22) Career 14, 2 times (last: 11/20/22)

3FG Made

Season Big Ten Career

3FG Attempted

Big Ten 1, 2 times (last: 3/2/22) Career 1, 3 times (last: 12/20/22)

FT Made

Season 10 vs. Morehead (11/17/23) Big Ten 5, 2 times (last: 1/31/24) Career 10 vs. Morehead (11/17/23)

FT Attempted

Season 13 vs. Morehead (11/17/23) Big Ten 8 vs. NWestern (12/5/21) Career 13 vs. Morehead (11/17/23)

Minutes

Season 34 vs. GA Tech (12/16/23) 30 at Indiana (2/3/24) Big Ten Career 38 vs. St. John's (12/13/20)

24 ZACH HICKS

Jr. • Forward • 6-8 • 200 lbs. Camden, N.J./Camden Catholic Temple

Major: Labor and Human Resources


CAREER STATS

				Field G	oals	3-Poi	nt	F-Thr	ows		Rebo	unds							Sco	ring
SEASON	TEAM	GP-GS	MIN/AVG	FG-FGA	FG%	3FG-3FGA	3FG%	FT-FTA	FT%	OFF	DEF	TOT	AVG	PF-FO	Α	TO	BLK	STL	PTS	AVG
2021-22	Temple	28-0	599/21.4	77-207	.372	61-163	.374	16-26	.615	14	101	115	4.1	30-0	17	14	10	19	231	8.3
2022-23	Temple	32-32	1033/32.3	102-293	.348	80-225	.356	22-32	.688	22	142	164	5.1	54-0	51	45	20	22	306	9.6
2023-24	PSU	24-24	614/25.6	59-175	.337	44-137	.321	16-21	.762	20	63	83	3.5	42-0	25	23	4	19	178	7.4
TOTAL F	OR PSU	24-24	614/25.6	59-175	.337	44-137	.321	16-21	.762	20	63	83	3.5	42-0	25	23	4	19	178	7.4
тот	AL	84-56	2246/26.7	238-675	.353	185-525	.352	54-79	.684	56	306	362	4.3	126-0	93	82	34	60	715	8.5

2023-24 GAME-BY-GAME STATS

			Total		3-Pointers		Free th	nrows		Rebo	und	5								
Opponent	Date	GS	MIN	FG-FGA	PCT	3FG-3FGA	PCT	FT-FTA	PCT	OFF	DEF	тот	AVG	PF	Α	то	BLK	STL	PTS	AVG
Delaware St.	11/06/2023	*	24:58	4-9	.444	4-9	.444	0-0	.000	1	3	4	4.0	0	1	3	0	1	12	12.0
Lehigh	11/10/2023	*	28:41	1-11	.091	0-7	.000	0-0	.000	0	1	1	2.5	2	2	0	1	2	2	7.0
Saint Francis (PA)	11/14/2023	*	20:32	4-10	.400	3-8	.375	1-1	1.000	2	2	4	3.0	2	1	1	0	0	12	8.7
Morehead St.	11/17/2023	*	21:00	1-6	.167	1-4	.250	0-0	.000	1	1	2	2.8	4	0	1	0	0	3	7.3
vs Texas A&M	11/23/2023	*	26:49	2-8	.250	1-6	.167	0-0	.000	1	1	2	2.6	2	0	1	0	0	5	6.8
vs Butler	11/24/2023	*	28:48	4-7	.571	3-5	.600	0-0	.000	2	6	8	3.5	1	3	2	0	0	11	7.5
vs VCU	11/26/2023	*	28:02	1-7	.143	0-5	.000	1-3	.333	0	6	6	3.9	3	1	0	0	3	3	6.9
Bucknell	12/02/2023	*	36:29	4-6	.667	3-5	.600	2-2	1.000	2	5	7	4.3	0	2	1	1	0	13	7.6
at Maryland	12/06/2023	*	34:15	3-10	.300	3-9	.333	0-0	.000	0	1	1	3.9	4	1	0	0	2	9	7.8
Ohio St.	12/09/2023	*	29:20	4-7	.571	2-4	.500	1-2	.500	2	4	6	4.1	1	1	2	0	0	11	8.1
vs Georgia Tech	12/16/2023	*	14:03	0-1	.000	0-1	.000	0-0	.000	0	0	0	3.7	1	1	0	0	0	0	7.4
Le Moyne	12/21/2023	*	11:20	0-4	.000	0-4	.000	0-0	.000	0	2	2	3.6	1	2	0	0	0	0	6.8
Rider	12/29/2023	*	19:09	2-5	.400	2-4	.500	0-0	.000	0	1	1	3.4	2	0	3	0	1	6	6.7
at Michigan St.	01/04/2024	*	19:13	2-6	.333	1-5	.200	0-0	.000	1	3	4	3.4	1	0	2	0	0	5	6.6
Michigan	01/07/2024	*	21:18	2-7	.286	2-6	.333	0-0	.000	0	1	1	3.3	2	1	0	0	1	6	6.5
Northwestern	01/10/2024	*	25:11	1-8	.125	0-6	.000	0-0	.000	1	2	3	3.3	1	2	1	0	2	2	6.3
at Purdue	01/13/2024	*	18:22	2-5	.400	2-4	.500	0-0	.000	1	1	2	3.2	3	0	0	0	1	6	6.2
Wisconsin	01/16/2024	*	31:30	3-7	.429	3-6	.500	0-0	.000	0	2	2	3.1	1	1	1	0	0	9	6.4
at Ohio St.	01/20/2024	*	19:22	1-6	.167	1-5	.200	0-0	.000	1	2	3	3.1	1	1	0	0	0	3	6.2
Minnesota	01/27/2024	*	22:28	3-8	.375	1-6	.167	0-0	.000	0	1	1	3.0	2	1	0	0	1	7	6.3
at Rutgers	01/31/2024	*	34:10	2-7	.286	2-7	.286	0-0	.000	2	5	7	3.2	2	0	1	0	1	6	6.2
at Indiana	02/03/2024	*	30:16	5-10	.500	4-8	.500	5-5	1.000	2	3	5	3.3	2	0	1	0	2	19	6.8
Iowa	02/08/2024	*	32:53	3-9	.333	3-6	.500	5-6	.833	1	5	6	3.4	0	2	2	1	2	14	7.1
at Northwestern	02/11/2024	*	35:51	5-11	.455	3-7	.429	1-2	.500	0	5	5	3.5	4	2	1	1	0	14	7.4
Totals		24	613:60	59-175	.337	44-137	.321	16-21	.762	20	63	83	3.5	42	25	23	4	19	178	7.4

- Has scored in double figures in each of the last three games while shooting 47.6% from 3-point range (10-21).
- Tallied second-straight double-digit scoring game with 14 points and six rebounds in win over Iowa (2/8).
- Went off for season-best 19 points with the help of four 3-pointers while adding five rebounds and two steals in road win at Indiana (2/3).
- Pulled down a Big Ten-career best seven rebounds to go along with six points in road win at Rutgers (1/31).
- Made three 3-pointers to finish with nine points and two rebounds in win over #11/8 Wisconsin (1/18).
- Finished with 11 points and six rebounds in comeback victory over Ohio State (12/9).
- Contributed 13 points and seven rebounds against Bucknell (12/2).
- Had 11 points, a team-high eight rebounds and three assists against Butler (11/24).
- Tallied 12 points, four rebounds and an assist vs. St. Francis (Pa.) (11/14).
- Scored 12 points behind four 3-pointers in season opener vs. Delaware State (11/6).
- Begins first season at Penn State after playing in 60 games throughout freshman and sophomore seasons at Temple...Led the Owls in 3-point field goals in both years, drilling 141 triples at a 36.3 percent clip during his freshman and sophomore campaigns...Owns collegiate career marks of 537 points (9.0 ppg) and 279 rebounds (4.1 rpg).



SEASON/	CAREER	HIGHS
D-1-4-		

Points	
Season	19 at Indiana (2/3/24
Big Ten	19 at Indiana (2/3/24
Career	35 vs. Del. St. (12/22/2)

Rebounds	
Season	8 vs. Butler (11/24/23
Big Ten	7 at Rutgers (1/31/24
Career	11 at SMU (2/8/23

Maaiata	
Season	3 vs. Butler (11/24/23)
Big Ten	2, 3 times (last: 2/11/24)
Career	5 vs. St. John's (11/21/22)

Steals	
Season	3 vs. VCU (11/26/23)
Big Ten	2, 4 times (last: 2/8/24)
Career	Д 2 times (last: 11/11/22)

Blocks	
Season	1, 4 times (last: 2/11/24)
Big Ten	1, 2 times (last: 2/11/24)
Career	2 6 times (last: 2/19/23)

FG Made	
Season	5, 2 times (last: 2/11/24)
Big Ten	5, 2 times (last: 2/11/24)
Career	12 vs. Del. St. (12/22/21)

ro Atter	nptea
Season	11, 2 times (last: 2/11/24)
Big Ten	11 at NWestern (2/11/24)
Carper	18 ve Del St (12/22/21)

3FG Mad	В
Season	4, 2 times (last: 2/3/24)
Big Ten	4 at Indiana (2/3/24)
Career	10 vs. Del. St. (12/22/21)

3FG Atte	empted
Season	9, 2 times (last: 12/6/23)
Big Ten	9 at Maryland (12/6/23)
Career	16 vs Del St (12/22/21)

FT Made	
Season	5, 2 times (last: 2/8/24)
Big Ten	5, 2 times (last: 2/8/24)
Career	5, 3 times (last: 2/8/24)

Li Arreilih	Leu
Season	6 vs. Iowa (2/8/24)
Big Ten	6 vs. Iowa (2/8/24)
Career	6, 2 times (last: 2/8/24)

Minutes	3
Season	36 vs. Bucknell (12/2/23)
Big Ten	35 at NWestern (2/11/24)
	43 at Cincinnati (2/22/23)

33 ANDY CHRISTOS

Sr. • Guard • 6-5 • 186 lbs. Madison, N.J./Vermont Academy/Madison **Major: Marketing**

CAREER STATS

				Field G	ioals	3-Poir	F-Thr	F	Rebo	unds						Scoring				
SEASON	TEAM	GP-GS	MIN/AVG	FG-FGA	FG%	3FG-3FGA	3FG%	FT-FTA	FT%	OFF	DEF	тот	AVG	PF-FO	Α	то	BLK	STL	PTS	AVG
2021-22	PSU	4-0	9/2.3	0-1	.000	0-1	.000	0-0	.000	0	1	1	0.3	1-0	0	0	0	0	0	0.0
2022-23	PSU	2-0	3/1.7	0-1	.000	0-1	.000	0-0	.000	0	0	0	0.0	0-0	0	0	0	0	0	0.0
2023-24	PSU	4-0	6/1.4	0-0	.000	0-0	.000	0-0	.000	0	1	1	0.3	1-0	0	0	0	0	0	0.0
TOTA	λL	10-0	18/1.8	0-2	.000	0-2	.000	0-0	.000	0	2	2	0.2	2-0	0	0	0	0	0	0.0

2023-24 GAME-BY-GAME STATS

				Tota	al	3-Pointe	ers	Free th	rows	ı	Rebo	unds	5							
Opponent	Date	GS	MIN	FG-FGA	PCT	3FG-3FGA	PCT	FT-FTA	PCT	OFF	DEF	тот	AVG	PF	Α	то	BLK	STL	PTS	AVG
Delaware St.	11/06/2023		00:33	0-0	.000	0-0	.000	0-0	.000	0	0	0	0.0	0	0	0	0	0	0	0.0
Saint Francis (PA)	11/14/2023		01:58	0-0	.000	0-0	.000	0-0	.000	0	1	1	0.5	1	0	0	0	0	0	0.0
Morehead St.	11/17/2023		01:51	0-0	.000	0-0	.000	0-0	.000	0	0	0	0.3	0	0	0	0	0	0	0.0
Rider	12/29/2023		01:21	0-0	.000	0-0	.000	0-0	.000	0	0	0	0.3	0	0	0	0	0	0	0.0
Totals		0	05:44	0-0	.000	0-0	.000	0-0	.000	0	1	1	0.3	1	0	0	0	0	0	0.0

2023-24 NOTES

Enters fourth season as a walk-on with Penn State...Has seen action in 10 career games...Twotime Academic All-Big Ten selection.



SEASON/CAREER HIGHS
Points
Season -
Big Ten -
Career -
Rebounds
Season 1 vs. St. Francis (11/14/23)
Big Ten 1 vs. Minnesota (2/17/22) Career 1, 2 times (last: 11/14/23)
Lareer 1, 2 times (last: 11/14/23)
Assists
Season -
Big Ten -
<u>Career</u> –
Steals
Season –
Big Ten –
Career -
Blocks
Season –
Big Ten –
<u>Career</u>
FG Made
Season –
Big Ten -
<u>Career</u> –
FG Attempted
Season - Big Ten -
Career 1, 2 times (last: 12/18/22)
<u> </u>
3FG Made
Season -
Big Ten -
Career -
3FG Attempted
Season -
Big Ten -
Career 1, 2 times (last: 12/18/22)
FT Made
Season -
Big Ten -
<u>Career</u>
FT Attempted
Season –
Big Ten –
Career –
Minutes Canada 1 va Ct Francia (11/1///22)
Season 1 vs. St. Francis (11/14/23)
Big Ten 3 vs. Nebraska (2/27/22) Career 3 vs. Nebraska (2/27/22)
Jareer 3 vs. Neuraska (č/č1/čč)

GAME 25 | PENN STATE VS. MICHIGAN STATE | PAGE 25

EXHIBITION: Penn State 68, Robert Morris 58

Oct. 27, 2023 - UPMC Events Center - Moon Township, Pa.

				FG	3P	FT	Ro	hou	nds	Εn	ule					Blo	cks			Shooti	ng By Pe	riod
NO.	Name		Min	M-A	M-A	M-A			TOT		FD	TP	AS	то	ST	BS	BA	+/-	151	FG%	14-33	42.4
22	Qudus Wahab	F	24:08	6-8	0-0	3-4	4	6	10	1	2	15	0	0	1	1	0	3	ľ	3PT%	2-9	22.2
24	Zach Hicks	F	32:42	4-13	2-10	1-3	0	3	3	1	2	11	1	1	2	0	0	12		FT%	5-8	62.5
0	Kanye Clary	G	25:47	3-8	0-0	4-6	1	4	5	1	4	10	0	3	2	0	3	7	2 ⁿ	fG%	12-27	44.4
1	Ace Baldwin Jr.	G	33:04	6-14	1-2	0-0	0	3	3	2	4	13	6	3	1	0	0	7		3PT%	3-9	33.3
3	Nick Kern	G	31:36	3-7	0-1	3-4	0	3	3	2	2	9	3	1	1	0	0	9		FT%	6-9	66.7
12	Favour Aire		13:55	0-1	0-0	0-0	2	4	6	1	1	0	0	1	0	1	0	6	GN	I FG%	26-60	43.3
2	D'Marco Dunn		25:20	3-4	2-2	0-0	0	2	2	0	1	8	1	2	1	0	0	6		3PT%	5-18	27.8
21	RayQuawndis Mitchell		06:16	0-2	0-1	0-0	0	1	1	1	0	0	0	1	0	0	0	-1		FT%	11-17	64.7
14	Demetrius Lilley		01:54	0-0	0-0	0-0	0	1	1	0	0	0	0	0	0	0	0	1		Dead	Ball Rebo	unds: 3
5	Jameel Brown		05:18	1-3	0-2	0-0	1	1	2	2	1	2	0	0	0	0	0	0				
Tear	n						2	1	3			0		0								
Tota	ls			26-60	5-18	11-17	10	29	39	11	17	68	11	12	8	2	3	10				
													Te	chn	ical	Foul	s::N	ONE				

Robe	rt Morris - 58		Red	ord: 0-0)																
				FG	3P	FT	Re	bου	ınds	Fo	uls	TP	۸e	то	ст	Blo	cks	+/-	Shooti	ng By Pe	eriod
NO.	Name		Min	M-A	M-A	M-A	OR	DR	TOT	PF	FD	11-	AS	10	31	BS	BA	+/-	1st FG%	11-28	39.3%
7	Alvaro Folgueiras	F	19:50	0-5	0-2	0-0	0	5	5	0	3	0	2	1	1	0	0	-1	3PT%	5-15	33.3%
0	Markeese Hastings	G	30:14	5-7	0-0	1-2	5	8	13	3	3	11	2	1	3	1	0	-9	FT%	3-3	100%
1	Justice Williams	G	33:58	4-15	0-2	1-1	1	3	4	1	1	9	3	3	1	0	0	-7	2 nd FG%	11-32	34.4%
12	Jackson Last	G	24:57	2-9	1-5	0-0	1	1	2	4	1	5	1	0	1	1	2	-12	3PT%	4-11	36.4%
32	Josh Corbin	G	34:51	4-12	3-9	2-2	0	2	2	1	1	13	3	3	1	0	0	-10	FT%	2-4	50%
5	TJ Wainwright		26:01	5-9	4-6	1-2	0	4	4	3	2	15	1	5	0	0	0	-4	GM FG%	22-60	36.7%
23	Chris Ford		23:39	2-3	1-2	0-0	3	3	6	4	0	5	0	2	1	1	0	-4	3PT%	9-26	34.6%
50	Trey James		06:30	0-0	0-0	0-0	0	0	0	1	0	0	0	1	0	0	0	-3	FT%	5-7	71.4%
Tear	n						0	1	1			0		0		•			Dead	Ball Rebo	unds: 1, 0
T-4-	la .			00.00	0.00	E 7	10	07	07	17	44	EO	10	10	0	0	0	10			

	PSU	RMU
Biggest lead	12 (2 nd 7:34)	0 (1st 20:00)
Best Scoring Run	9(1st 12:56)	6(1st 4:31)
Lead Changes	()
Times Tied	1	
Time with Lead	38:32	00:00

Points from	PSU	RMU	E	Period I	ру Ре	eriod S	coring
Turnovers	12	5	T		1st	2nd	TOT
Paint	40	22	r	PSU	05	33	-00
Second Chance	9	16		P50	35	33	68
Fast Breaks	6	7	ľ	RMU	30	28	58
Bench	10	20		HINU	30	26	36
Bench	10	20	L		00	0	•••

Technical Fouls::NONE

GAME 1: Penn State 79, Delaware State 45

Nov. 6, 2023 - Bryce Jordan Center - University Park, Pa.

				FG	3P	FT	Re	bou	nds	Fo	uls	į	•	то	0 T	Blo	cks	,	Shootii	ng By Pe	eriod
NO.	Name		Min	M-A	M-A	M-A	OR	DR	тот	PF	FD	IΡ	AS	10	SI	BS	ВА	+/-	1 st FG%	8-27	29.6%
1	Alston Andrews	F	20:54	1-5	0-0	2-2	2	6	8	2	2	4	1	1	1	1	0	-20	3PT%	1-7	14.3%
23	Brandon Stone	С	18:41	1-5	0-1	0-0	2	2	4	3	2	2	0	1	1	0	0	-19	FT%	1-1	1009
2	Corey Perkins	G	30:50	4-7	0-2	1-1	0	1	1	3	2	9	1	5	0	0	0	-22	2 nd FG%	11-39	28.2%
3	Martaz Robinson	G	24:59	4-10	0-0	1-2	1	1	2	3	3	9	0	8	3	0	1	-21	3PT%	0-9	0.0%
5	Jevin Muniz	G	23:58	1-6	0-2	0-0	1	1	2	1	0	2	3	1	2	0	1	-20	FT%	5-6	83.39
11	Khyrie Staten		17:23	3-14	1-7	0-0	2	1	3	0	0	7	0	2	0	0	2	-23	GM FG%	19-66	28.89
0	Deywilk Tavarez		10:24	1-6	0-1	0-0	2	0	2	1	1	2	0	0	1	0	1	-13	3PT%	1-16	6.39
24	Raymond Somerville		14:08	1-4	0-0	0-0	2	2	4	1	1	2	0	1	0	2	0	-4	FT%	6-7	85.7%
15	Wesley Oba		10:31	1-2	0-0	0-0	0	2	2	1	1	2	1	1	1	0	1	-8	Dead	Ball Rebo	unds: 0.
4	Kyle Johnson		14:37	1-3	0-0	0-0	0	2	2	0	1	2	1	1	2	0	1	-11			
10	Cameron Stitt		09:27	1-4	0-3	2-2	1	2	3	1	1	4	0	0	0	0	0	-9			
22	Dean Shepherd		04:08	0-0	0-0	0-0	0	0	0	0	0	0	0	0	0	0	0	0			
Геап	n						4	2	6			0		2							
Γota	ls			19-66	1-16	6-7	17	22	39	16	14	45	7	23	11	3	7	-34			

Penn	St 79		Re	cord: 1-	0																	
				FG	3P	FT	Re	bou	nds	Fo	uls	Ŧ	AS	τ0	СТ	Blo	cks			Shootir	ng By Pe	eriod
NO.	Name		Min	M-A	M-A	M-A	OR	DR	TOT	PF	FD	ייי	AS	10	οı	BS	BA	+/-	1 st	FG%	13-29	44.8%
22	Qudus Wahab	F	25:37	3-3	0-0	1-2	4	9	13	3	2	7	0	4	0	2	0	20		3PT%	6-17	35.3%
24	Zach Hicks	F	24:58	4-9	4-9	0-0	1	3	4	0	0	12	1	3	1	0	0	30		FT%	7-8	87.5%
0	Kanye Clary	G	27:56	7-11	1-2	7-9	1	6	7	2	5	22	1	4	1	0	1	24	2 nd	FG%	14-26	53.8%
1	Ace Baldwin Jr.	G	26:04	1-8	0-4	3-4	0	2	2	1	3	5	5	2	4	1	1	25		3PT%	6-15	40.0%
3	Nick Kern	G	22:40	1-2	0-1	2-4	2	3	5	2	4	4	3	4	1	3	0	14		FT%	6-13	46.2%
2	D'Marco Dunn		15:50	1-4	1-3	0-0	1	1	2	1	1	3	2	1	1	0	1	6	GM	FG%	27-55	49.1%
11	Leo O'Boyle		13:08	1-5	0-4	0-0	0	1	1	4	0	2	0	0	1	0	0	16		3PT%	12-32	37.5%
14	Demetrius Lilley		09:47	1-1	0-0	0-0	0	4	4	1	0	2	0	2	0	0	0	4		FT%	13-21	61.9%
5	Jameel Brown		17:28	7-9	6-8	0-0	0	0	0	0	0	20	0	1	1	1	0	20	_	Dead 8	Ball Rebo	unds: 4, I
21	RayQuawndis Mitchell		13:24	0-2	0-1	0-2	0	0	0	0	1	0	1	0	1	0	0	11				
6	Bragi Gudmundsson		02:01	1-1	0-0	0-0	0	0	0	0	0	2	0	0	0	0	0	2				
15	Dan Conlan		00:34	0-0	0-0	0-0	0	0	0	0	0	0	0	0	0	0	0	-1				
33	Andy Christos		00:34	0-0	0-0	0-0	0	0	0	0	0	0	0	0	0	0	0	-1				
Tea	n		•		•		1	2	3			0		0								
Tota	ls			27-55	12-32	13-21	10	31	41	14	16	79	13	21	11	7	3	34				
							•						Te	chni	cal	Foul	s::N	ONE				

	DSU	PSU	Points from	DCII	PSU				
Biggest lead	0 (481 00.00)	36 (2 nd 0:18)			_	Period	by P	eriod S	coring
	,	(/	Turnovers	8	10		1st	2nd	TOT
Best Scoring Run	4(2 nd 11:06)	12(1st 7:05)	Paint	26	28	2011	40	07	45
ead Changes		0	Second Chance	18	11	DSU	18	27	45
Times Tied		1	Fast Breaks	9	11	PSU	39	40	79
Time with Lead	00:00	38:23	Bench	19	29	P50	39	40	79

GAME 2: Penn State 74, Lehigh 65

Nov. 10, 2023 - Bryce Jordan Center - University Park, Pa.

Lehig	h - 65		Re	cord: 0-	2																
				FG	3P	FT	Re	bou	nds	Fo	uls	TD	AS	т	СT	Blo	cks	+/-	Shootii	ng By Pe	riod
NO.	Name		Min	M-A	M-A	M-A	OR	DR	TOT	PF	FD		70		٠.	BS	BA	T/-	1st FG%	15-33	45.5%
23	Bube Momah	F	23:07	2-7	0-0	4-4	0	2	2	3	2	8	2	0	1	0	0	-10	3PT%	1-4	25.0%
35	Dominic Parolin	С	25:55	2-8	0-1	0-0	3	4	7	3	1	4	0	3	1	1	0	-25	FT%	7-8	87.5%
13	Keith Higgins Jr.	G	30:32	9-16	2-7	3-4	2	6	8	1	4	23	2	0	1	0	0	-13	2 nd FG%	9-30	30.0%
22	Tyler Whitney-Sidney	G	25:19	4-13	0-2	1-4	1	4	5	1	2	9	1	4	3	0	4	-10	3PT%	2-9	22.2%
55	Jalin Sinclair	G	17:18	1-6	0-1	0-0	0	4	4	0	0	2	2	1	0	0	0	-5	FT%	7-11	63.6%
0	Cam Gillus		22:42	2-3	1-1	2-2	1	2	3	1	2	7	3	4	1	0	0	-4	GM FG%	24-63	38.1%
4	Joshua Ingram		10:57	2-2	0-0	0-0	1	2	3	1	0	4	1	1	1	0	0	0	3PT%	3-13	23.1%
42	JT Tan		07:53	1-3	0-0	4-4	1	0	1	4	3	6	0	0	1	0	1	4	FT%	14-19	73.7%
1	Nasir Whitlock		13:12	1-3	0-1	0-0	0	0	0	0	0	2	0	0	0	0	1	5	Dead	Ball Rebo	unds: 3, 0
21	Burke Chebuhar		01:23	0-0	0-0	0-0	0	0	0	0	0	0	0	0	0	0	0	0			
2	Ben Knostman		21:21	0-2	0-0	0-1	0	2	2	1	1	0	1	1	0	1	1	13			
32	Henri Adiassa		00:22	0-0	0-0	0-0	0	0	0	0	0	0	0	0	0	0	0	0			
Tear	n						2	3	5			0		0							
Tota	ls			24-63	3-13	14-19	11	29	40	15	15	65	12	14	9	2	7	-9			

Penn	St 74		Red	ord: 2-0	1										ou.						
•	**			FG	3P	FT	Re	bou	nds	Fo	uls	ΤP			от.	Blo	cks	,	Shoot	ing By Pe	eriod
NO.	Name		Min	M-A	M-A	M-A	OR	DR	TOT	PF	FD	IP	AS	10	51	BS	BA	+/-	1st FG%	15-32	46.9
22	Qudus Wahab	F	25:27	4-7	0-0	3-3	4	14	18	2	5	11	1	1	1	2	0	16	3PT%	5-12	41.7
24	Zach Hicks	F	28:41	1-11	0-7	0-0	0	1	1	2	0	2	2	0	2	1	0	13	FT%	3-5	60
0	Kanye Clary	G	27:49	8-14	2-4	2-4	0	2	2	2	3	20	2	7	3	1	1	9	2 nd FG%	14-32	43.8
2	D'Marco Dunn	G	19:18	4-7	1-2	0-0	0	1	1	0	0	9	1	0	0	0	0	-1	3PT%	2-11	18.2
3	Nick Kern	G	27:32	2-4	0-1	2-2	0	4	4	3	1	6	1	2	1	2	0	8	FT%	6-7	85.7
1	Ace Baldwin Jr.		33:53	6-14	2-5	2-2	0	1	1	3	1	16	2	3	3	0	0	3	GM FG%	29-64	45.3
5	Jameel Brown		14:38	3-4	2-2	0-0	0	2	2	1	0	8	0	0	1	0	1	-4	3PT%	7-23	30.4
11	Leo O'Boyle		12:52	0-2	0-2	0-0	0	2	2	1	3	0	0	1	0	1	0	3	FT%	9-12	75.0
21	RayQuawndis Mitchell		05:00	0-0	0-0	0-0	0	1	1	1	1	0	0	1	0	0	0	4	Dead	Ball Rebo	ounds: 1
14	Demetrius Lilley		04:50	1-1	0-0	0-1	1	0	1	0	1	2	0	0	0	0	0	-6			
Tear	n						3	2	5			0		0							
Tota	ls			29-64	7-23	9-12	8	30	38	15	15	74	9	15	11	7	2	9			
													Te	echn	nical	Fou	ls::N	ONE			

	LEH	PSU	Points from	I EU	PSU				
Biggest lead	e (18t 0-22)	11 (2 nd 7:43)		LEN		Period	by Pe	eriod S	coring
	- (- /	/	Turnovers	17	16		1st	2nd	TOT
Best Scoring Run	13(1st 9:22)	7(2 nd 7:43)	Paint	36	30				
Lead Changes		2	Second Chance	12	8	LEH	38	27	65
Times Tied		5	Fast Breaks	9	14	PSU	38	36	74
Time with Lead	09:34	26:34	Bench	19	26	P50	30	30	74

GAME 3: Penn State 83, St. Francis (Pa.) 53

Nov. 14, 2023 - Bryce Jordan Center - University Park, Pa.

				FG	3P	FT	Re	bou	nds	Fo	uls		AS	τ0	40	Blo	cks	,	Shooti	ng By Pe	eriod
NO.	Name		Min	M-A	M-A	M-A	OR	DR	тот	PF	FD	IP	AS	10	51	BS	BA	+/-	1st FG%	7-25	28.09
3	Miles Webb	F	07:22	0-0	0-0	0-0	0	1	1	1	1	0	0	0	0	0	0	-7	3PT%	1-10	10.09
21	Gestin Liberis	F	18:22	2-6	0-0	0-0	1	1	2	2	0	4	0	2	0	0	1	-20	FT%	3-4	75%
0	Cam Gregory	G	27:23	2-10	2-4	0-0	1	4	5	2	1	6	0	2	0	1	0	-30	2 nd FG%	14-35	40.09
11	Chris Moncrief	G	24:22	0-4	0-1	3-4	1	2	3	0	3	3	3	2	0	1	1	-25	3PT%	4-9	44.49
23	Wisler Sanon	G	23:51	2-7	0-2	0-0	1	5	6	3	4	4	4	6	0	0	0	-24	FT%	3-4	759
4	Carlos Lopez, Jr.		13:48	2-5	0-3	0-0	1	1	2	1	0	4	2	2	0	0	0	-16	GM FG%	21-60	35.09
5	Eli Wilborn		23:40	3-8	0-1	0-0	3	3	6	3	1	6	2	0	0	0	0	-10	3PT%	5-19	26.3%
32	Aidan Harris		10:06	2-3	0-1	0-0	0	1	1	3	1	4	0	1	0	0	1	-10	FT%	6-8	75.0%
2	Aaron Talbert		17:40	0-4	0-0	0-0	2	1	3	0	2	0	1	1	0	1	0	-7	Dead	Ball Rebo	ounds: 1,
14	Bobby Rosenberger		18:44	7-10	3-5	2-2	5	3	8	4	1	19	1	0	1	0	0	1			
1	Braylen Blue		06:17	0-1	0-1	0-0	0	0	0	0	0	0	0	0	0	0	0	-2			
15	Aaron Humphries, Jr.		08:25	1-2	0-1	1-2	0	0	0	1	1	3	0	1	0	0	0	0			
Tear	n						1	2	3			0		3							
Tota	ls			21-60	5-19	6-8	16	24	40	20	15	53	13	20	1	3	3	-30			

_		_									_	_	_	_	_		_	_			
													Τe	echn	ical	Foul	s::N	ONE			
Penn	St 83		Re	cord: 3-	0																
				FG	3P	FT	Re	bou	nds	Fo	uls	TP	۸.	то	ет	Blo	cks	+/-	Shooti	ng By Pe	eriod
NO.	Name		Min	M-A	M-A	M-A	OR	DR	TOT	PF	FD	IF	ž	10	31	BS	BA	+/-	1 st FG%	17-31	54.8%
22	Qudus Wahab	F	18:35	4-5	0-0	4-4	2	4	6	3	2	12	0	0	0	2	0	17	3PT%	5-13	38.5%
24	Zach Hicks	F	20:32	4-10	3-8	1-1	2	2	4	2	2	12	1	1	0	0	0	25	FT%	7-10	70%
0		G	28:07	6-12	2-6	0-0	0	1	1	0	1	14	3	2	1	0	0	28	2 nd FG%	12-35	34.3%
1	Ace Baldwin Jr.	G	24:09	4-9	1-4	2-2	1	3	4	2	1	11	4	1	3	0	0	23	3PT%	2-15	13.3%
3	Nick Kern	G	22:45	2-6	0-1	2-2	1	4	5	1	3	6	2	1	1	1	1	16	FT%	11-13	84.6%
4	Puff Johnson		15:40	2-4	1-2	1-3	3	1	4	1	2	6	0	0	0	0	0	19	GM FG%	29-66	43.9%
2	D'Marco Dunn		17:25	3-7	0-1	1-2	1	2	3	3	1	7	0	0	0	0	1	4	3PT%	7-28	25.0%
11	Leo O'Boyle		15:15	1-5	0-3	2-2	1	0	1	2	3	4	1	0	0	0	0	2	FT%	18-23	78.3%
5	Jameel Brown		06:11	0-0	0-0	0-0	0	0	0	0	0	0	0	0	0	0	0	11	Dead	Ball Rebo	ounds: 2, 0
21	RayQuawndis Mitchell		13:56	0-3	0-2	3-4	0	2	2	0	3	3	1	2	1	0	1	16			
14	Demetrius Lilley		10:44	3-3	0-0	2-3	4	1	5	0	2	8	0	0	1	0	0	7			
6	Bragi Gudmundsson		02:45	0-2	0-1	0-0	0	0	0	0	0	0	0	1	0	0	0	-6			
15	Dan Conlan		01:58	0-0	0-0	0-0	0	0	0	0	0	0	0	0	0	0	0	-6			
33	Andy Christos		01:58	0-0	0-0	0-0	0	1	1	1	0	0	0	0	0	0	0	-6			
Tear	n						1	3	4			0		0							
Tota	ls			29-66	7-28	18-23	16	24	40	15	20	83	12	8	7	3	3	30			
													Τe	echn	ical	Foul	s::N	ONE			

	SFU	PSU	Points from	CEII	PSU				
Biggest lead	0 (48) 00-00)	39 (2 nd 3:56)		3FU		Period	by Pe	eriod S	coring
Diggest lead	0 (1**20:00)	39 (2 3.36)	Turnovers	8	28		1st	2nd	TOT
Best Scoring Run	7(2 nd 0:21)	12(1st 9:13)	Paint	26	38				
Lead Changes	,	0	Second Chance	8	22	SFU	18	35	53
Times Tied		0	Fast Breaks	5	12	PSU	46	37	83
Time with Lead	00:00	39:39	Bench	36	28	P30	40	3/	63

PAGE 26 | GAME 25 | PENN STATE VS. MICHIGAN STATE

GAME 4: Penn State 74, Morehead State 51

Nov. 17, 2023 - Bryce Jordan Center - University Park, Pa.

Morehead St. - 51 NO. Name 22 Riley Minix 23 Disonte Miles 23 Disonte Miles 24 Jordan Lathon 3 Drew Thelwell 15 Kall Thomas 4 Eddie Ricks III 11 Trent Scott 5 Zach lyeyemi 1 Jerone Morton 12 George Marshall Team 3-10 2-4 0-1 2-6 5-9 1-5 2-5 0-0 0-0 1-2 F 22:57 F 24:42 G 08:55 G 33:57 G 36:06 28:56

Shooti	ng By Pe	eriod
1 st FG%	11-23	47.8%
3PT%	3-11	27.3%
FT%	1-4	25%
2 nd FG%	5-19	26.3%
3PT%	1-7	14.3%
FT%	14-20	70%
GM FG%	16-42	38.1%
3PT%	4-18	22.2%
FT%	15-24	62.5%

•	St 74			cord: 4-	_		-		-	-	_					-		
				FG	3P	FT	Re	bou	nds	Fo	uls	TP	۸s	то	ст	Blo	cks	+/
NO.	Name		Min	M-A	M-A	M-A	OR	DR	TOT	PF	FD		70		٥.	BS	BA	Τ,
22	Qudus Wahab	F	23:35	2-5	0-0	10-13	6	6	12	3	7	14	1	0	0	1	0	23
24	Zach Hicks	F	21:00	1-6	1-4	0-0	1	1	2	4	0	3	0	1	0	0	1	25
0	Kanye Clary	G	26:32	3-14	0-2	8-9	0	4	4	0	7	14	2	2	2	0	1	32
1	Ace Baldwin Jr.	G	31:28	4-13	1-5	3-5	1	4	5	1	4	12	4	2	2	0	1	17
3	Nick Kern	G	22:35	2-6	0-0	0-0	1	4	5	1	0	4	2	1	2	0	1	20
2	D'Marco Dunn		13:33	1-4	0-2	0-0	0	0	0	0	0	2	0	0	0	0	0	1
11	Leo O'Boyle		12:21	1-1	1-1	0-0	1	1	2	2	1	3	0	2	2	1	0	0
4	Puff Johnson		16:12	1-4	0-2	2-2	0	0	0	4	2	4	0	0	1	1	0	-2
5	Jameel Brown		11:09	3-7	3-6	0-0	0	0	0	2	0	9	0	0	2	0	0	-3
21	RayQuawndis Mitchell		10:28	0-1	0-1	7-9	1	1	2	2	6	7	0	0	3	0	0	7
14	Demetrius Lilley		05:34	1-2	0-1	0-0	0	2	2	1	0	2	0	0	0	0	0	4
6	Bragi Gudmundsson		01:51	0-0	0-0	0-0	1	0	1	0	0	0	1	0	0	0	0	-3
15	Dan Conlan		01:51	0-1	0-1	0-0	0	0	0	0	0	0	0	0	0	0	0	-3
33	Andy Christos		01:51	0-0	0-0	0-0	0	0	0	0	0	0	0	0	0	0	0	-3
Tear	n						2	1	3			0		0				_
Tota	ls			19-64	6-25	30-38	14	24	38	20	27	74	10	8	14	3	4	2

_	Shooti	ng By Pe	eriod
-	1 st FG%	10-33	30.3%
3	3PT%	1-9	11.1%
5	FT%	16-19	84.2%
2	2 nd FG%	9-31	29.0%
7	3PT%	5-16	31.3%
)	FT%	14-19	73.7%
	GM FG%	19-64	29.7%
ı	3PT%	6-25	24.0%
1	FT%	30-38	78.9%
3	Dead	Ball Rebo	unds: 3, 0
-			

Biggest lead Best Scoring Ru Lead Changes Times Tied Time with Lead

•	Name	IVIIII	M-A	M-A	M-A	OH	DH	101	PF	FD					65	DA		1º4 FG76	10-33	30.
2	Qudus Wahab F	23:35	2-5	0-0	10-13	6	6	12	3	7	14	1	0	0	1	0	23	3PT%	1-9	11.
ļ	Zach Hicks F	21:00	1-6	1-4	0-0	1	1	2	4	0	3	0	1	0	0	1	25	FT%	16-19	84.
	Kanye Clary G	26:32	3-14	0-2	8-9	0	4	4	0	7	14	2	2	2	0	1	32	2 nd FG%	9-31	29.
	Ace Baldwin Jr.	31:28	4-13	1-5	3-5	1	4	5	1	4	12	4	2	2	0	1	17	3PT%	5-16	31.3
	Nick Kern G	22:35	2-6	0-0	0-0	1	4	5	1	0	4	2	1	2	0	1	20	FT%	14-19	73.
	D'Marco Dunn	13:33	1-4	0-2	0-0	0	0	0	0	0	2	0	0	0	0	0	1	GM FG%	19-64	29.
	Leo O'Boyle	12:21	1-1	1-1	0-0	1	1	2	2	1	3	0	2	2	1	0	0	3PT%	6-25	24.0
	Puff Johnson	16:12	1-4	0-2	2-2	0	0	0	4	2	4	0	0	1	1	0	-2	FT%	30-38	78.
	Jameel Brown	11:09	3-7	3-6	0-0	0	0	0	2	0	9	0	0	2	0	0	-3	Dead	Ball Rebo	unds:
	RayQuawndis Mitchell	10:28	0-1	0-1	7-9	1	1	2	2	6	7	0	0	3	0	0	7			
ļ	Demetrius Lilley	05:34	1-2	0-1	0-0	0	2	2	1	0	2	0	0	0	0	0	4			
	Progi Gudmundonon	01-51	0.0	0.0	0.0	4	0	4	0	Λ	0	4	0	0	0	0	2			

GAME 5: #12 Texas A&M 89, Penn State 77

Nov. 23, 2023 - State Farm Field House - Kissimmee, Fla. **ESPN Events Invitational**

enn	St 77		Re	cord: 4-	1													
				FG	3P	FT	Re	bou	nds	Fo	uls	Ŧ	AS	Τ0	СТ	Blo	cks	+/
NO.	Name		Min	M-A	M-A	M-A	OR	DR	TOT	PF	FD	IP	AS	10	31	BS	ВА	+/
22	Qudus Wahab	F	23:40	4-5	0-0	1-2	2	3	5	4	2	9	1	1	2	1	1	-1
24	Zach Hicks	F	26:49	2-8	1-6	0-0	1	1	2	2	1	5	0	1	0	0	0	-1
0	Kanye Clary	G	32:45	8-14	0-2	3-4	0	2	2	1	4	19	4	3	1	0	0	-1
1	Ace Baldwin Jr.	G	35:20	4-10	3-6	1-2	0	0	0	2	1	12	2	1	1	0	0	-1
3	Nick Kern	G	24:19	3-5	0-1	3-5	0	2	2	3	3	9	2	1	1	0	0	4
4	Puff Johnson		29:42	5-8	1-2	4-5	4	0	4	3	4	15	0	0	0	0	0	-1
11	Leo O'Boyle		08:07	0-0	0-0	0-0	0	1	1	2	0	0	0	0	0	0	0	1
2	D'Marco Dunn		07:45	2-2	1-1	0-0	0	1	1	2	0	5	0	0	0	0	0	-3
5	Jameel Brown		05:21	0-1	0-1	0-0	0	0	0	0	0	0	0	0	0	0	0	
21	RayQuawndis Mitchell		06:12	0-0	0-0	3-4	0	1	1	0	2	3	0	1	0	0	0	-6
Tean	n						0	2	2			0		1				
Tota	ls			28-53	6-19	15-22	7	13	20	19	17	77	9	9	5	1	1	-1

Shooti	ng By Pe	riod
1 st FG%	10-26	38.5%
3PT%	3-9	33.3%
FT%	9-12	75%
2 nd FG%	18-27	66.7%
3PT%	3-10	30.0%
FT%	6-10	60%
GM FG%	28-53	52.8%
3PT%	6-19	31.6%
FT%	15-22	68.2%
Dead	Ball Rebo	unds: 4, 0

FG% 3PT% FT% id FG% 3PT% FT% iM FG%

25.0% 81.8% 62.5% 50.0% 70% 2-8 9-11 20-32 3-6 7-10 34-57 5-14 16-21

Texas	A&M - 89		Re	cord: 5-	0													
				FG	3P	FT	Re	bοι	ınds	Fo	uls	TP	40	то	СТ	Blo	cks	+/-
NO.	Name		Min	M-A	M-A	M-A	OR	DR	TOT	PF	FD	IP	AS	10	31	BS	BA	+/-
10	Wildens Leveque	F	05:55	0-0	0-0	2-2	1	0	1	0	1	2	0	0	0	1	0	2
15	Henry Coleman III	F	32:19	8-11	0-0	8-10	2	4	6	1	8	24	1	0	1	0	1	16
2	Hayden Hefner	G	15:24	2-3	1-2	0-0	0	0	0	3	0	5	1	2	0	0	0	3
4	Wade Taylor IV	G	31:30	8-13	2-5	5-7	0	6	6	3	6	23	3	6	1	0	0	14
23	Tyrece Radford	G	33:34	7-12	0-2	0-0	2	4	6	1	1	14	1	0	0	0	0	10
11	Andersson Garcia		28:14	1-1	0-0	0-0	4	1	5	2	0	2	4	0	1	0	0	4
0	Jace Carter		23:22	2-9	1-3	1-2	1	3	4	3	1	6	0	1	0	0	0	9
5	Eli Lawrence		07:45	1-2	1-2	0-0	0	1	1	0	1	3	1	0	0	0	0	-3
13	Solomon Washington		14:46	3-3	0-0	0-0	2	1	3	3	1	6	1	0	0	0	0	2
35	Manny Obaseki		07:11	2-3	0-0	0-0	0	0	0	1	0	4	0	1	0	0	0	3
Tear	n				•		0	1	1			0		0				
Tota	ls			34-57	5-14	16-21	12	21	33	17	19	89	12	10	3	1	1	12
													Te	chni	leni	Foul	eNI	ONE

							Te	chnica	I Fouls:	::NO
	PSU	TAM	Points from	PSII	TAM	Davisad	L D.	:		1
	4 (1st 11:36)	12 (2 nd 0:37)	Turnovers	13	10	Period	1st	2nd	TOT	
ın	7(1st 15:32)	10(1st 3:44)	Paint	38	56	DCII	32	45	77	
		8	Second Chance	7	23	PSU	32	45	//	
		4	Fast Breaks	13	2	TAM	39	50	89	
	06:48	31:48	Bench	23	21	17.00	55	30	03	

	MSU	PSU
Biggest lead	4 (1 st 11:16)	27 (2 nd 2:29)
Best Scoring Run	10(1 st 11:16)	12(2 nd 16:52)
Lead Changes		2
Times Tied		3
Time with Lead	03:04	33:50

Points from	MSU	PSU	Period	by Pe	riod S	coring
Turnovers	2	32		1st	2nd	TOT
Paint	22	20	***		0.5	
Second Chance	5	21	MSU	26	25	51
Fast Breaks	4	14	PSU	37	37	74
Bench	19	27	P50	3/	3/	74

GAME 6: Butler 88, Penn State 78

Nov. 24, 2023 - State Farm Field House - Kissimmee, Fla. **ESPN Events Invitational**

Penn	St 78	Re	cord: 4-2	2																
			FG	3P	FT	Re	bou	nds	Fo	uls	тр	AS	то	ет	Blo	cks	+/-	Shooti	ng By Pe	riod
NO.	Name	Min	M-A	M-A	M-A	OR	DR	TOT	PF	FD	11-	AS	10	31	BS	BA	+/-	1st FG%	16-35	45.7%
22	Qudus Wahab F	22:04	1-3	0-0	1-2	5	2	7	2	2	3	1	0	1	1	0	-6	3PT%	4-12	33.3%
24	Zach Hicks F	28:48	4-7	3-5	0-0	2	6	8	1	0	11	3	2	0	0	0	-4	FT%	3-4	75%
0	Kanye Clary G	34:52	13-22	2-8	0-0	1	4	5	1	2	28	3	2	2	0	0	-5	2 nd FG%	15-36	41.7%
1	Ace Baldwin Jr. G	31:43	4-12	3-8	4-4	0	1	1	3	2	15	1	2	0	0	0	-16	3PT%	6-19	31.6%
3	Nick Kern G	25:39	6-9	0-0	0-0	2	3	5	3	2	12	1	4	1	0	1	-19	FT%	3-4	75%
4	Puff Johnson	21:05	1-5	1-2	1-2	1	1	2	2	1	4	0	0	0	0	1	-12	GM FG%	31-71	43.7%
11	Leo O'Boyle	14:09	1-4	1-4	0-0	0	1	1	3	0	3	0	0	0	0	0	-1	3PT%	10-31	32.3%
2	D'Marco Dunn	14:57	1-7	0-3	0-0	2	2	4	0	1	2	0	0	1	0	1	5	FT%	6-8	75.0%
5	Jameel Brown	06:43	0-2	0-1	0-0	0	0	0	0	0	0	0	0	0	0	0	8	Dead	Ball Rebo	unds: 2, 0
Tear	n	•		•		1	2	3			0		0							
Tota	le		31.71	10.31	6.8	1/1	22	36	15	10	78	٥	10	5	1	3	-10			

11	Leo O'Boyle	14	:09	1-4	1-4	0-0	0	1	1	3	0	3	0	0	0	0	0	-1	3PT%	6 1
2	D'Marco Dunn	14	57	1-7	0-3	0-0	2	2	4	0	1	2	0	0	1	0	1	5	FT%	
5	Jameel Brown	06	43	0-2	0-1	0-0	0	0	0	0	0	0	0	0	0	0	0	8	Dea	d Ba
Tea	m						1	2	3			0		0						
Tota	als		3	31-71	10-31	6-8	14	22	36	15	10	78	9	10	5	1	3	-10		
													Te	echn	ical	Foul	s::N	ONE		
Butle	r - 88		Reco	ord: 4-2	2															
				FG	3P	FT	R	ebou	unds	Fo	uls	TD	40	Τ0	СТ	Blo	cks		Shoo	ting
NO	. Name	м		FG M-A	3P M-A	FT M-A			Inds TOT		uls FD	ITP	AS	то	ST	Blo	CKS BA	+/-	Shoo 1 st FG%	
NO 1	Name Jalen Thomas	M C 21	in	-	-			DR				ITP	AS	TO	ST			+/ -		1
NO 1 4			in :11	M-A	M-A	M-A	ОЯ	DR 4	тот	PF	FD	TP	0	1 0	ST 0		ВА	+/-	1 st FG%	1
1	Jalen Thomas	C 21 G 31	in :11	M-A 3-6	M-A 0-0	M-A	О В	4 7	тот	PF 2	FD 0	TP	0	1	0 1 0	BS 1	BA	2	1 st FG% 3PT%	1
1 4	Jalen Thomas DJ Davis	C 21 G 31	in :11 :30 :46	M-A 3-6 4-11	M-A 0-0 2-7	M-A 0-0 4-4	0 0	4 7	тот	PF 2 3	0 3	6 14	0 3 2	1 0	0 1 0	1 0	0 0	+/- 2 14	1 st FG% 3PT% FT%	16 3
1 4 5	Jalen Thomas DJ Davis Posh Alexander	C 21 G 31 G 17	in :11 :30 :46 :29	M-A 3-6 4-11 2-4	M-A 0-0 2-7 0-2	M-A 0-0 4-4 0-0	0 0	4 7	4 7 1	2 3 4	0 3 0	6 14 4	0 3 2	1 0	0 1 0 1 2	1 0 0	0 0	+/- 2 14 8	1 st FG% 3PT% FT% 2 nd FG%	16 3

Butle	r - 88		Re	cord: 4-	2														
				FG	3P	FT	Re	ebou	ınds	Fo	uls	TP	40	то	СТ	Blo	cks		Shoot
NO.	Name		Min	M-A	M-A	M-A	OR	DR	TOT	PF	FD	IP	AS	10	31	BS	BA	+/-	1st FG%
1	Jalen Thomas	С	21:11	3-6	0-0	0-0	0	4	4	2	0	6	0	1	0	1	0	2	3PT%
4	DJ Davis	G	31:30	4-11	2-7	4-4	0	7	7	3	3	14	3	0	1	0	0	14	FT%
5	Posh Alexander	G	17:46	2-4	0-2	0-0	0	1	1	4	0	4	2	0	0	0	0	8	2 nd FG%
11	Jahmyl Telfort	G	36:29	7-14	1-4	3-3	1	7	8	0	4	18	2	1	1	0	1	9	3PT%
21	Pierre Brooks	G	37:55	9-13	5-9	3-4	1	2	3	0	3	26	2	2	2	0	0	14	FT%
14	Landon Moore		23:34	2-5	0-3	2-2	0	1	-1	1	1	6	3	2	0	0	0	4	GM FG%
22	Connor Turnbull		05:36	1-4	1-2	0-0	0	0	0	0	0	3	0	0	0	2	0	-3	3PT%
23	Andre Screen		11:13	2-3	0-0	5-6	4	4	8	0	4	9	0	1	0	0	0	2	FT%
13	Finley Bizjack		07:10	0-1	0-1	0-0	0	0	0	0	0	0	0	1	0	0	0	-6	Dead
33	Boden Kapke		07:36	1-1	0-0	0-0	1	0	1	0	0	2	1	1	0	0	0	6	
Tear	m						2	0	2			0		0					
Tota	ale			31-62	0.28	17-10	a	26	35	10	15	RΩ	13	۵	1	3	1	10	

,	Shooti	ng By Pe	eriod
+/-	1st FG%	16-32	50.0%
2	3PT%	3-13	23.1%
14	FT%	7-8	87.5%
8	2 nd FG%	15-30	50.0%
9	3PT%	6-15	40.0%
14	FT%	10-11	90.9%
4	GM FG%	31-62	50.0%
-3 2	3PT%	9-28	32.1%
2	FT%	17-19	89.5%
-6	Dead	Ball Rebo	ounds: 2, 0
6			

GAME 7: VCU 86, Penn State 74

Nov. 26, 2023 - State Farm Field House - Kissimmee, Fla. **ESPN Events Invitational**

Penn	St 74		Re	cord: 4-		_	Rebounds Fouls											_
				FG	3P	FT	Re	bou	ınds	Fo	uls	TP	AS	то	ςт	Blo	cks	+/-
NO.	Name		Min	M-A	M-A	M-A	OR	DR	TOT	PF	FD		70		٥.	BS	BA	-/-
22	Qudus Wahab	F	26:48	5-7	0-0	4-7	2	4	6	3	5	14	0	1	0	2	0	-14
24	Zach Hicks	F	28:02	1-7	0-5	1-3	0	6	6	3	2	3	1	0	3	0	1	-10
0	Kanye Clary	G	09:20	0-1	0-0	0-0	0	0	0	1	0	0	0	0	0	0	0	-11
1	Ace Baldwin Jr.	G	40:00	8-19	2-7	9-13	1	2	3	1	7	27	5	3	2	1	3	-12
3	Nick Kern	G	24:43	2-5	0-1	3-4	1	4	5	4	2	7	1	2	1	1	0	-11
2	D'Marco Dunn		16:12	4-7	3-3	0-0	0	1	1	3	1	11	0	3	0	0	2	3
4	Puff Johnson		21:51	2-4	0-1	3-4	1	1	2	0	2	7	0	0	2	0	0	-3
11	Leo O'Boyle		08:06	0-0	0-0	2-2	0	0	0	1	1	2	0	0	0	0	0	1
21	RayQuawndis Mitchell		18:52	1-2	0-0	1-2	1	3	4	3	2	3	1	0	0	0	0	1
5	Jameel Brown		06:06	0-0	0-0	0-0	0	0	0	0	0	0	0	1	0	0	0	-4
Tear	n					1	1	2			0		1					
Tota	ls			23-52	5-17	23-35	7	22	29	20	22	74	8	11	8	4	6	-12
						Т	chnic	ol F	out	e-Di	ınn 1	st ₁₂ .	100	nach	ond	15-5		

/-	Shooti	ng By Pe	riod
	1 st FG%	12-25	48.0%
4	3PT%	3-7	42.9%
0	FT%	13-18	72.2%
1	2 nd FG%	11-27	40.7%
2	3PT%	2-10	20.0%
1	FT%	10-17	58.8%
3	GM FG%	23-52	44.2%
3	3PT%	5-17	29.4%
1	FT%	23-35	65.7%
1	Dead	Ball Rebo	unds: 4, 0
4			

Technic	al Foul	s:Du	ınn 1	st13:	10C	oach 2 nd	15:58

vcu-	- 86	Re	cord: 4-	3																
			FG	3P	FT	Re	ebou	ınds	Fo	uls	ΤP	AS	то	ет	Blo	cks	+/-	Shoot	ing By Pe	eriod
NO.	Name	Min	M-A	M-A	M-A	OR	DR	TOT	PF	FD	11-	AS	10	31	BS	BA	+/-	1st FG%	16-26	61.5%
8	Michael Belle	37:42	2-5	0-0	3-4	3	6	9	2	2	7	2	3	1	1	1	9	3PT%	1-4	25.0%
13	Kuany Kuany I	13:27	1-2	0-0	0-0	0	3	3	3	0	2	0	1	0	0	0	4	FT%	13-17	76.5%
21	Christian Fermin (17:23	0-3	0-0	0-0	2	1	3	5	0	0	1	1	1	1	1	10	2 nd FG%	12-26	46.2%
2	Zeb Jackson (36:06	8-18	2-5	4-7	1	6	7	3	6	22	6	2	1	0	2	13	3PT%	7-11	63.6%
11	Max Shulga C	36:47	4-10	1-4	10-10	0	6	6	1	5	19	2	3	2	1	0	10	FT%	9-11	81.8%
5	Alphonzo Billups III	27:23	8-9	5-6	2-3	0	0	0	2	3	23	0	1	1	2	0	12	GM FG%	28-52	53.8%
10	Toibu Lawal	24:55	4-4	0-0	3-4	0	2	2	4	2	11	0	2	0	1	0	2	3PT%	8-15	53.3%
4	Roosevelt Wheeler	06:17	1-1	0-0	0-0	0	1	1	4	0	2	0	0	0	0	0	0	FT%	22-28	78.6%
Tear	n					1	4	5			0		2					Dead	Ball Rebo	unds: 1, 1
Tota	ıls		28-52	8-15	22-28	7	29	36	25	18	86	11	15	6	6	4	12			

PSU VCU Biggest lead 3 (2 nd 13:37) 14 (2 nd 3:		Points from					Technical Fouls:Kuany 1°9:12Wheeler 2°015:58Coach 2°0														
Biggest lead 3 /2nd 13-37\ 14 /2nd 3-			PSU	VCU	Period	by D	oriod C	ooring													
	53)	Turnovers	13	12	renou	1st	2nd	TOT													
Best Scoring Run 8(1st 13:12) 8(2nd 4:2	22)	Paint	34	32	BOLL																
Lead Changes 8	8		4	6	PSU	40	34	74													
Times Tied 10	10		12	20	VCU	46	40	86													
Time with Lead 01:30 34:06	\Box	Bench	23	36	VCU	40	40	86													

	PSU	BUT
Biggest lead	9 (1 st 7:09)	14 (2 nd 2:33)
Best Scoring Run	8(1 st 7:09)	9(2 nd 18:50)
Lead Changes		12
Times Tied		4
Time with Lead	13:08	24:41

oints from	PSU	BUT	Period	by Po	eriod S	coring
urnovers	9	12		1st	2nd	TOT
aint	38	42				
econd Chance	14	11	PSU	39	39	78
ast Breaks	6	15	BUT	42	46	88
ench	9	20	BUI	42	46	88

Technical Fouls: NONE

GAME 25 | PENN STATE VS. MICHIGAN STATE | PAGE 27

OR DR TOT PF FE

0

GAME 9: Maryland 81, Penn State 75 (OT)

0-0 0-0 7-7 9-9

9-9 0-0 1-2 1-1 0-0 1-2

Dec. 6, 2023 - XFinity Center - College Park, Md.

FG 3P Min M-A M-A F 27:46 3-5 0-0 F 34:15 3-10 3-9 G 40:37 8-17 2-5 G 37:52 3-13 1-5

G 13:40

32:40

0-4 4-7 2-4 1-1 0-1

00:40 0-0 0-0 0-0

0-0

2-4 0-0 0-0

GAME 8: Bucknell 76, Penn State 67

Dec. 2, 2023 - Bryce Jordan Center - University Park, Pa.

Min 36:30 NO. Name 22 Ruot Biiiek OR DR TOT PF FD BS BA 0-0 2 2 4 2-2 0 2 2 0-0 0 0 0 0 4-6 0 5 5 2-2 0 4 4 0-0 0 1 1 0-1 1 0 1 0-0 0 1 1 0-0 0 1 1 0-0 0 3 3 2 1 2 0 1 1 0 2 1 0 0 7 0 0 0 0 0 0 9 10 4 3 0 0 9 2 3 3 0 0 11 0 0 0 0 0 0 8 1 1 1 1 0 8 0 2 0 1 0 2 0 1 0 0 0 8 4 2 8 2 3 21 1 0 0 2 5 11 2 3 23 0 0 0 5 1 8 2 0 2 0 0 0 0 0 3 C 35:15 G 05:14 G 35:38 G 35:51 3 Noah Williamson 2 Brady Muller 9-13 0-1 3-7 8-14 0-1 4-4 1-1 0-0 1-3 0-1 1-4 5-7 0-1 0-0 0-0 1-1 Brady Muller Josh Bascoe 24 Jack Forrest 11 Josh Adoh 08:03 Ian Motta 12 Quin Berger

11-24 5-12	45.8% 41.7%
5-12	41 7%
0-0	0%
18-26	69.2%
5-9	55.6%
8-11	72.7%
29-50	58.0%
10-21	47.6%
8-11	72.7%
	18-26 5-9 8-11 29-50 10-21

NO. Name 22 Qudus Wahab

24 Zach Hicks 0 Kanye Clary 1 Ace Baldwin Jr.

Puff Johnson

2 D'Marco Dunn

orgia Tech - 82

NO. Name

11 Leo O'Boyle 14 Demetrius Lilley 21 RayQuawndis Mitchell

3 Nick Kern

enn	St 67		Re	cord: 4-	4													
				FG	3P	FT	Re	bou	nds	Fo	uls	ΤP	AS	Τ0	СТ	Blo	cks	+/-
NO.	Name		Min	M-A	M-A	M-A	OR	DR	тот	PF	FD	IP	AS	10	31	BS	BA	+/-
11	Leo O'Boyle	F	07:13	0-1	0-1	0-0	0	1	1	3	0	0	0	0	0	0	0	6
22	Qudus Wahab	F	31:35	7-8	0-0	4-6	2	6	8	2	5	18	3	2	0	0	0	-5
24	Zach Hicks	F	36:29	4-6	3-5	2-2	2	5	7	0	1	13	2	1	0	1	0	-9
0	Kanye Clary	G	29:12	2-8	0-3	0-0	0	0	0	3	0	4	6	1	1	0	1	-6
4	Puff Johnson	G	22:36	2-7	1-4	2-4	2	1	3	1	4	7	0	0	1	0	0	-2
1	Ace Baldwin Jr.		33:04	5-10	0-3	7-7	0	1	1	0	4	17	3	3	4	0	0	-12
2	D'Marco Dunn		10:26	0-2	0-1	0-0	0	1	1	2	1	0	0	1	0	0	0	-2
3	Nick Kern		21:40	2-4	0-1	0-1	0	3	3	1	1	4	1	4	0	0	0	-12
21	RayQuawndis Mitchell		07:45	1-3	0-1	2-2	0	0	0	2	2	4	0	0	0	0	1	-3
Tear	n		0	0	0			0		0								
Tota	ls	17-22	6	18	24	14	18	67	15	12	6	1	2	-9				

,	Shooti	ing By Pe	eriod
/-	1st FG%	12-25	48.0%
ó	3PT%	3-11	27.3%
5	FT%	6-7	85.7%
9	2 nd FG%	11-24	45.8%
6	3PT%	1-8	12.5%
2	FT%	11-15	73.3%
2	GM FG%	23-49	46.9%
2	3PT%	4-19	21.1%
2	FT%	17-22	77.3%
3	Dead	Ball Rebo	unds: 4, 1
Ī			

	3P1%	5-12	41.7%
7	FT%	0-0	0%
9	2 nd FG%	18-26	69.2%
9	3PT%	5-9	55.6%
1	FT%	8-11	72.7%
3	GM FG%	29-50	58.0%
3	3PT%	10-21	47.6%

							Tecl	hnic	al Fo	uls:	Bald	win .	Jr. 1 ^s	^t 5:48	3							
Mary	and - 81		Re	cord: 5-	4 (1-1)																	
				FG	3P	FT	Re	bou	nds	Fo	uls	TD	AS	τ0	СТ	Blo	cks	+/-	lГ	Shooti	ng By Pe	riod
NO.	Name		Min	M-A	M-A	M-A	OR	DR	тот	PF	FD	IP	AS	10	31	BS	BA	+/-	15	t FG%	9-32	28.19
10	Julian Reese	F	41:51	7-11	0-0	10-15	6	9	15	2	13	24	2	2	1	0	1	1	Ш	3PT%	3-14	21.49
22	Jordan Geronimo	F	36:14	2-8	0-3	0-0	2	2	4	4	0	4	0	1	0	2	1	12	Ш	FT%	7-11	63.69
24	Donta Scott	F	27:23	2-11	0-4	0-1	4	6	10	3	2	4	0	2	0	1	3	-3	2r	d FG%	11-27	40.79
1	Jahmir Young	G	43:52	7-19	2-7	12-12	1	7	8	2	7	28	3	6	1	0	0	12	Ш	3PT%	2-8	25.09
5	DeShawn Harris-Smith	G	35:51	2-6	0-1	3-5	4	4	8	4	3	7	4	2	1	0	0	8	Ш	FT%	19-22	86.49
2	Jahari Long		10:02	1-4	1-3	1-2	0	0	0	2	1	4	0	1	0	0	0	-2	:C	TFG%	3-8	37.59
12	Jamie Kaiser, Jr.		27:23	2-8	2-7	4-4	2	1	3	5	3	10	0	1	4	0	0	9	Ш	3PT%	0-3	0.09
11	Noah Batchelor		01:55	0-0	0-0	0-0	0	0	0	0	0	0	0	0	0	0	0	-5	Ш	FT%	4-6	66.7%
35	Caelum Swanton-Rodger		00:29	0-0	0-0	0-0	0	0	0	0	0	0	0	0	0	0	0	-2	G	M FG%	23-67	34.3%
Tear	n						4	1	5			0		1					11	3PT%	5-25	20.0%
Tota	ls			23-67	5-25	30-39	23	30	53	22	29	81	9	16	7	3	5	6	1 L	FT%	30-39	76.99

recimica	ouis.Long	3.40	

1 0 0

st FG% 12-26 3PT% FT% FG% 2-6 4-5 12-28

3PT% FT% 6-15 11-12 40.0% 91.7%

OT FG% 3PT% FT%

33.39

80% 42.9%

91.7% 0.0% 0.0% 100% 38.7% 32.0% 90.5%

	PSU	UMD								
			Points from	PSU	UMD	Perio	d by	Dori	-d C-	orina
Biggest lead	11 (1st 10:15)	6 (1st OT0:10)	Turnovers	16	10	reno				
			1011101010	_	-		151	2na	011	TOT
Best Scoring Run	9(2 nd 12:11)	8(2 nd 6:52)	Paint	26	28			41		
Lead Changes	1	7	Second Chance	8	18	PSU	30	41	4	75
Times Tied	1	2	Fast Breaks	9	5	UMD	00	43	10	01
Time with Lead	29:17	11:42	Bench	19	14	OMD	28	43	10	81

GAME 11: Georgia Tech 82, Penn State 81 (OT)

Dec. 16, 2023 - Madison Square Garden - New York, N.Y.

| FG | 3P | M-A |

BUCK PSU Biggest lead 9 (2nd 0:07) 10 (2nd 18:38) Best Scoring Run 6(2nd 11:38) 9(2nd 18:38) Lead Changes Times Tied

osu

Best Scoring Run 9(2nd 18:48) 11(2nd 7:23)

18 (2nd 15:31) 4 (2nd 0:07)

Biggest lead

Lead Changes

PSU

Points from

 Turnovers
 8
 12

 Paint
 28
 24

 Second Chance
 20
 16

Time with Lead 08:36

oints from	BUCK	PSU	Period b	y Pei	riod S	coring
urnovers	18	12		1st	2nd	TOT
aint	32	34	виск	07	•	70
econd Chance	7	5	BUCK	2/	49	76
ast Breaks	13	12	PSU	33	34	67
Bench	13	25	P50	33	34	6/

GAME 10: Penn State 83, Ohio State 80

Dec. 9, 2023 - Bryce Jordan Center - University Park, Pa.

St 80	Re	cord: 8	-2 (1-1)																
		FG	3P	FT	Re	bou	nds	For	uls	тв	40	то	ет	Blc	cks		Shooti	ng By Pe	riod
Name	Min	M-A	M-A	M-A	OR	DR	тот	PF	FD	11-	AS	10	31	BS	BA	+/-	1st FG%	15-28	53.6%
Jamison Battle F	33:33	5-10	3-8	0-0	2	2	4	3	1	13	3	3	1	0	0	3	3PT%	6-14	42.9%
Felix Okpara C	19:59	4-5	0-0	1-2	3	5	8	3	1	9	0	1	0	1	1	7	FT%	5-9	55.6%
Roddy Gayle Jr. G	26:31	3-8	3-4	2-2	2	1	3	2	2	11	4	3	1	0	0	-6	2 nd FG%	12-32	37.5%
Bruce Thornton G	32:15	4-11	3-6	6-7	0	1	1	3	6	17	4	1	0	0	0	-10	3PT%	5-12	41.7%
Evan Mahaffey G	31:22	2-5	0-0	1-2	2	3	5	3	2	5	6	3	0	1	0	-2	FT%	10-13	76.9%
Dale Bonner	21:24	2-7	0-3	0-1	0	4	4	3	1	4	3	2	0	0	0	3	GM FG%	27-60	45.0%
Zed Key	19:09	4-7	0-0	4-6	4	7	11	0	4	12	1	1	0	0	0	-9	3PT%	11-26	42.3%
Scotty Middleton	15:47	3-7	2-5	1-2	0	5	5	1 /	1	9	0	1	0	1	0	-1	FT%	15-22	68.2%
n					2	0	2			0		1					Dead	Ball Rebo	unds: 6, 0
ls		27-60	11-26	15-22	15	28	43	18	18	80	21	16	2	3	1	-3			
T	Name Jamison Battle F Felix Okpara C Roddy Gayle Jr. G Bruce Thornton G Evan Mahaffey G Dale Bonner Zed Key Scotty Middleton	Name Min Jamison Battle F 33:33 Felix Okpara C 19:59 Roddy Gayle Jr. G 28:51 Bruce Thornton G 32:15 Evan Mahaffey G 31:22 Dale Bonner 21:24 Zed Key 19:09 Sotty Middleton 15:47 1 1	Name Min Bale Jamison Battle F 33:33 5-10 Felix Okpara C 19:59 4-5 Roddy Gayle Jr. G 26:31 3-8 Bruce Thornton G 32:15 4-11 Evan Mahaffey G 31:22 2-5 Dale Bonner 21:24 2-7 Zed Key 19:09 4-7 Sotty Middleton 15:47 3-7	Name Min FG 3P Jamison Battle F 33-33 34 5-10 3-8 Felix Okpara C 1959 4-5 0-0 Roddy Gayle Jr. G 28-31 38 3-4 Bruce Thornton G 32:15 4-11 3-6 Evan Mahaffey G 31:22 2-5 0-0 Dale Bonner 21:24 2-7 0-3 Zed Key 19:09 4-7 0-0 Scotty Middleton 15:47 3-7 2-5	Name Min FG 3P FA M-A M-A	Name Min Ms. As. FT Ret Jamison Battle F 33-33 5-10 3-8 0-0 2 7 6-10 3-8 0-0 2 7 6-10 3-8 0-0 1-2 3 8 3-4 2-2 3 2 3 1-2 2 2 0 0 1-2 3 3 3-4 3 3-4 3 3-4 3 3-4 3-7 0 1-2 2 2 2 2 2 2 3 1-2 2 2 2 3 1-2 2 3 1-1 3 3 1-1 3 3 1-1 3 3 1-1 3 3 1-2 2 4	Name Min FG 3P FT Rebour Jamison Battle F 33:33 5-10 3:8 0-0 2 ≥ Felix Okpara C 19:59 4-5 0-0 1:2 3 5 Roddy Gayle Jr. G 26:31 3.8 3.4 2.2 2 1 Bruce Thornton G 32:15 4-11 3-6 6-7 0 1 2 2 3 Evan Mahaffey G 31:22 2-5 0-0 1:2 2 3 3 3-4 4 4 4 4 4 4 4 7 2 4 4 7 2 5 1-2 0 5 1 2 5 5 1 2 5 5 1 2 5 5 1 2 5 5 1 2 5 5 1 2 5 1 2 5 1 2 5 1 2 5 <	Name Min FG 3P FT Rebounds Jamison Battle F 3333 5-10 3.8 Mo 0.2 2 TOT Felix Okpara C 19:59 4-5 0.0 1.2 3 5 8 Roddy Gayle Jr. G 26:31 3.8 3-4 2.2 2 13 5 8 Roddy Gayle Jr. G 26:31 3.8 3-4 2.2 2 1 1 1 3 6 6.7 0 1 <td< td=""><td>Name Min HG 3P FT Rebounds Founds Jamison Battle F 33.33 5-10 3.8 0.0 2 2 4 3 Felix Okpara C 19:59 4-5 0.0 1.2 3 5 8 3 Roddy Gayle Jr. G 26:31 3.8 4.2 2 1 3 2 Bruce Thornton G 32:15 4-11 3.6 6-7 0 1 1 3 Evan Mahaffey G 31:22 2.5 0.0 1.2 2 3 5 4 3 Dale Bonner 21:24 2.7 0.3 0-1 0 4 4 3 Zed Key 19:09 4-7 0.0 4-6 4 7 11 0 Scotty Middleton 15:47 3-7 2.5 1.2 0 5 5 1</td><td>Name Min FG 3P FT Rebounds Fouls Jamison Battle F 33.33 5-10 3-8 0-0 2 ≥ 4 3 1 7 PF F0 Felix Okpara C 1959 4-5 0-0 1-2 3 5 8 3 1 2 2 2 1 3 2 2 Ence Thornton G 26:31 3-8 3 4 2-2 2 1 1 3 2 2 Ence Thornton G 32:15 4-11 3-6 6-7 0 1 1 3 6 6-7 0 1 1 3 6 6-7 0 1 1 3 6 6-7 0 1 1 3 6 6-7 0 1 1 3 6 6-7 0 1 1 3 6 6-7 0 1 1 3 6 6-7 0 1 1 3 6 6-7 0 1 1 4 3 1 1 2 4 3 1 1 2 4 3 1 1 4 4</td><td>Name Min FG 3P AMA Base of Base o</td><td> Name</td><td> Name Min FG 3P FT Rebounds Folls TP As TO </td><td>Name Min FG 3P Min FT Rebounds Folls TP AS TO ST ST<td>Name Min FG 3P FT Rebounds FPuls TP AS TO ST Blo Jamison Battle F 33:33 5-10 38 0-0 2 2 4 3 1 13 3 3 1 0 1 18 3 2 2 1 3 1 9 0 1 0 1 2 3 5 8 3 1 9 0 1 0 1 2 2 1 3 1 9 0 1 0 1 2 2 1 3 1 9 0 1 0 1 2 2 1 3 2 2 1 3 2 2 1 3 6 0 1 1 3 6 0 1 1 3 6 0 1 1 3 6 0 0 1</td><td>Name MI FG 3P TA Rebounds Fouls TP AS TO ST Blocks Blocks</td><td>Name Min FG 3P FT Rebounds Fouls TP As TO ST Blocks st- Jamison Battle F 3333 5-10 3.8 0.0 2 2 4 3.1 13 3 3 1 0 0 3 2 1 3 3 1 0 0 3 2 2 1 3 1 9 0 1 0 3 2 2 1 3 2 2 1 3 2 2 1 3 4 3 1 0 0 0 -8 8 3 1 9 0 1 0</td><td> Name</td><td> Name Min FG 3P FT Rebounds Fouls TP As TO ST Blocks FT Shooting By Pe FG Shooting By Pe FG FG FG FG Shooting By Pe FG FG FG FG FG FG FG F</td></td></td<>	Name Min HG 3P FT Rebounds Founds Jamison Battle F 33.33 5-10 3.8 0.0 2 2 4 3 Felix Okpara C 19:59 4-5 0.0 1.2 3 5 8 3 Roddy Gayle Jr. G 26:31 3.8 4.2 2 1 3 2 Bruce Thornton G 32:15 4-11 3.6 6-7 0 1 1 3 Evan Mahaffey G 31:22 2.5 0.0 1.2 2 3 5 4 3 Dale Bonner 21:24 2.7 0.3 0-1 0 4 4 3 Zed Key 19:09 4-7 0.0 4-6 4 7 11 0 Scotty Middleton 15:47 3-7 2.5 1.2 0 5 5 1	Name Min FG 3P FT Rebounds Fouls Jamison Battle F 33.33 5-10 3-8 0-0 2 ≥ 4 3 1 7 PF F0 Felix Okpara C 1959 4-5 0-0 1-2 3 5 8 3 1 2 2 2 1 3 2 2 Ence Thornton G 26:31 3-8 3 4 2-2 2 1 1 3 2 2 Ence Thornton G 32:15 4-11 3-6 6-7 0 1 1 3 6 6-7 0 1 1 3 6 6-7 0 1 1 3 6 6-7 0 1 1 3 6 6-7 0 1 1 3 6 6-7 0 1 1 3 6 6-7 0 1 1 3 6 6-7 0 1 1 3 6 6-7 0 1 1 4 3 1 1 2 4 3 1 1 2 4 3 1 1 4 4	Name Min FG 3P AMA Base of Base o	Name	Name Min FG 3P FT Rebounds Folls TP As TO	Name Min FG 3P Min FT Rebounds Folls TP AS TO ST ST <td>Name Min FG 3P FT Rebounds FPuls TP AS TO ST Blo Jamison Battle F 33:33 5-10 38 0-0 2 2 4 3 1 13 3 3 1 0 1 18 3 2 2 1 3 1 9 0 1 0 1 2 3 5 8 3 1 9 0 1 0 1 2 2 1 3 1 9 0 1 0 1 2 2 1 3 1 9 0 1 0 1 2 2 1 3 2 2 1 3 2 2 1 3 6 0 1 1 3 6 0 1 1 3 6 0 1 1 3 6 0 0 1</td> <td>Name MI FG 3P TA Rebounds Fouls TP AS TO ST Blocks Blocks</td> <td>Name Min FG 3P FT Rebounds Fouls TP As TO ST Blocks st- Jamison Battle F 3333 5-10 3.8 0.0 2 2 4 3.1 13 3 3 1 0 0 3 2 1 3 3 1 0 0 3 2 2 1 3 1 9 0 1 0 3 2 2 1 3 2 2 1 3 2 2 1 3 4 3 1 0 0 0 -8 8 3 1 9 0 1 0</td> <td> Name</td> <td> Name Min FG 3P FT Rebounds Fouls TP As TO ST Blocks FT Shooting By Pe FG Shooting By Pe FG FG FG FG Shooting By Pe FG FG FG FG FG FG FG F</td>	Name Min FG 3P FT Rebounds FPuls TP AS TO ST Blo Jamison Battle F 33:33 5-10 38 0-0 2 2 4 3 1 13 3 3 1 0 1 18 3 2 2 1 3 1 9 0 1 0 1 2 3 5 8 3 1 9 0 1 0 1 2 2 1 3 1 9 0 1 0 1 2 2 1 3 1 9 0 1 0 1 2 2 1 3 2 2 1 3 2 2 1 3 6 0 1 1 3 6 0 1 1 3 6 0 1 1 3 6 0 0 1	Name MI FG 3P TA Rebounds Fouls TP AS TO ST Blocks Blocks	Name Min FG 3P FT Rebounds Fouls TP As TO ST Blocks st- Jamison Battle F 3333 5-10 3.8 0.0 2 2 4 3.1 13 3 3 1 0 0 3 2 1 3 3 1 0 0 3 2 2 1 3 1 9 0 1 0 3 2 2 1 3 2 2 1 3 2 2 1 3 4 3 1 0 0 0 -8 8 3 1 9 0 1 0	Name	Name Min FG 3P FT Rebounds Fouls TP As TO ST Blocks FT Shooting By Pe FG Shooting By Pe FG FG FG FG Shooting By Pe FG FG FG FG FG FG FG F

													16	echn	ıcal	Fou	Is::N	ONE				
Penn	St 83		Re	cord: 5	5 (1-1)																	
				FG	3P	FT	Re	bοι	ınds	Fo	uls	ΤD	40	то	СТ	Blo	cks	+/-		Shootin	ng By Pe	riod
NO.	Name		Min	M-A	M-A	M-A	OR	DR	TOT	PF	FD	IP	AS	10	31	BS	ВА	+/-	1 st	FG%	11-32	34.4%
22	Qudus Wahab	F	21:41	4-5	0-0	2-2	3	2	5	2	2	10	0	1	1	1	0	-8		3PT%	2-9	22.2%
24	Zach Hicks	F	29:20	4-7	2-4	1-2	2	4	6	1	2	11	1	2	0	0	0	2		FT%	5-8	62.5%
0	Kanye Clary	G	32:43	7-17	1-3	4-6	2	3	5	2	7	19	1	1	1	0	0	-2	2 nd	FG%	20-33	60.6%
1	Ace Baldwin Jr.	G	34:59	4-11	1-5	0-0	2	1	3	4	2	9	5	0	3	0	0	1		3PT%	8-15	53.3%
4	Puff Johnson	G	18:40	0-5	0-2	1-3	0	2	2	2	2	1	1	0	0	0	2	-16		FT%	6-11	54.5%
3	Nick Kern		14:37	1-2	0-0	0-0	0	1	1	4	0	2	2	3	1	0	0	2	GM	FG%	31-65	47.7%
11	Leo O'Boyle		24:60	4-5	4-5	3-3	1	3	4	2	1	15	0	0	1	0	0	16		3PT%	10-24	41.7%
21	RayQuawndis Mitchell		03:09	0-2	0-1	0-0	0	0	0	0	0	0	0	0	0	0	0	5		FT%	11-19	57.9%
2	D'Marco Dunn		19:51	7-11	2-4	0-3	2	2	4	1	2	16	1	1	3	0	1	15		Dead I	Ball Rebo	unds: 2, 0

				FG	3P	FT	Re	bou	nds	Fo	uls	ΤD	AS	Τ0	СТ	Blo	cks	+/-	Sh	ootii	ng By Pe	riod
NO.	Name		Min	M-A	M-A	M-A	OR	DR	тот	PF	FD	IP	AS	10	31	BS	BA	+/-	1 st FG	1%	11-32	34.4%
22	Qudus Wahab	F	21:41	4-5	0-0	2-2	3	2	5	2	2	10	0	1	1	1	0	-8	3P	Т%	2-9	22.2%
24	Zach Hicks	F	29:20	4-7	2-4	1-2	2	4	6	1	2	11	1	2	0	0	0	2	FT	%	5-8	62.5%
0	Kanye Clary	G	32:43	7-17	1-3	4-6	2	3	5	2	7	19	1	1	1	0	0	-2	2 nd FG	1%	20-33	60.6%
1	Ace Baldwin Jr.	G	34:59	4-11	1-5	0-0	2	1	3	4	2	9	5	0	3	0	0	1	3P	T%	8-15	53.3%
4	Puff Johnson	G	18:40	0-5	0-2	1-3	0	2	2	2	2	1	1	0	0	0	2	-16	FT	%	6-11	54.5%
3	Nick Kern		14:37	1-2	0-0	0-0	0	1	1	4	0	2	2	3	1	0	0	2	GM FG	1%	31-65	47.7%
11	Leo O'Boyle		24:60	4-5	4-5	3-3	1	3	4	2	1	15	0	0	1	0	0	16	3P	T%	10-24	41.7%
21	RayQuawndis Mitchell		03:09	0-2	0-1	0-0	0	0	0	0	0	0	0	0	0	0	0	5	FT	%	11-19	57.9%
2	D'Marco Dunn		19:51	7-11	2-4	0-3	2	2	4	1	2	16	1	1	3	0	1	15		ead	Ball Rebo	unds: 2, I
Tear	n					•	0	1	1			0		0								
Tota	ls			31-65	10-24	11-19	12	19	31	18	18	83	11	8	10	1	3	3				
													Te	chr	ical	Fou	le…N	ONE				

												Te	echn	ical	Fou	ls::N	ONE				
- 83		Re	cord: 5	5 (1-1)																	
			FG	3P	FT	Re	bou	nds	Fo	uls	ΤD	AS	Τ0	СТ	Blo	cks	+/-		Shootin	ng By Pe	riod
ame		Min	M-A	M-A	M-A	OR	DR	тот	PF	FD	IP	AS	10	31	BS	BA	+/-	1 st	FG%	11-32	34.4%
udus Wahab	F	21:41	4-5	0-0	2-2	3	2	5	2	2	10	0	1	1	1	0	-8		3PT%	2-9	22.2%
ich Hicks	F	29:20	4-7	2-4	1-2	2	4	6	1	2	11	1	2	0	0	0	2		FT%	5-8	62.5%
anye Clary	G	32:43	7-17	1-3	4-6	2	3	5	2	7	19	1	1	1	0	0	-2	2 nd	FG%	20-33	60.6%
e Baldwin Jr.	G	34:59	4-11	1-5	0-0	2	1	3	4	2	9	5	0	3	0	0	1		3PT%	8-15	53.3%
ıff Johnson	G	18:40	0-5	0-2	1-3	0	2	2	2	2	1	1	0	0	0	2	-16		FT%	6-11	54.5%
ck Kern		14:37	1-2	0-0	0-0	0	1	1	4	0	2	2	3	1	0	0	2	GM	FG%	31-65	47.7%
o O'Boyle		24:60	4-5	4-5	3-3	1	3	4	2	1	15	0	0	1	0	0	16		3PT%	10-24	41.7%
ayQuawndis Mitchell		03:09	0-2	0-1	0-0	0	0	0	0	0	0	0	0	0	0	0	5		FT%	11-19	57.9%
Marco Dunn		19:51	7-11	2-4	0-3	2	2	4	1	2	16	1	1	3	0	1	15		Dead I	Ball Rebo	unds: 2, 0
		•	•		•	0	1	1			0		0		•						
			31-65	10-24	11-19	12	19	31	18	18	83	11	8	10	1	3	3				
												T	ohn	iool	Eau	lov-NI	ONE				

1st 2nd TOT

39 41

80

osu

PSU 29 54

Tear	m						3	3	6			0		0		
Tota	ils			32-71	5-22	13-19	20	34	54	16	18	82	25	17	3	5
													Te	echn	ical	Foul
Penn	St 81		Re	cord: 5	-6											
				FG	3P	FT	Re	bou	nds	Fo	uls	TP	40	то	СТ	Bloc
NO.	Name		Min	M-A	M-A	M-A	OR	DR	TOT	PF	FD	IP	AS	10	31	BS
22	Qudus Wahab	F	34:22	1-6	0-0	4-6	3	7	10	2	5	6	1	0	1	2
24	Zach Hicks	F	14:03	0-1	0-1	0-0	0	0	0	1	0	0	1	0	0	0
0	Kanye Clary	G	38:06	10-19	2-3	1-1	1	6	7	1	2	23	3	2	1	0
1	Ace Baldwin Jr.	G	43:27	7-16	4-8	0-2	1	0	1	2	4	18	7	2	4	0
4	Puff Johnson	G	33:24	6-16	3-12	0-0	1	3	4	4	1	15	0	0	2	0
2	D'Marco Dunn		29:32	5-12	3-7	4-6	2	1	3	0	3	17	3	1	2	0
3	Nick Kern		11:26	0-0	0-0	2-2	0	0	0	3	1	2	0	1	3	0
11	Leo O'Boyle		13:04	0-1	0-1	0-0	1	0	1	4	0	0	0	0	0	1
14	Demetrius Lilley		05:59	0-2	0-0	0-0	1	0	1	1	0	0	0	0	0	0
21	RayQuawndis Mitchell		01:37	0-1	0-1	0-0	0	0	0	0	0	0	0	0	0	0
Tear	m						4	1	5			0		0		
Tota	nls			29-74	12-33	11-17	14	18	32	18	16	81	15	6	13	3

NO	. Name	Min	M-A	M-A	M-A		DR	TOT	PF	FD	IF	ž	2	31	BS	BA	+/-	1 st FG%	16-33	48.5%
11	Baye Ndongo		5-7	0-0	2-3	4	15	19	3	5	12	1	0	0	1	0	-2	3PT%	3-12	25.0%
10		10:22	1-4	0-0	0-0	2	1	3	1	0	2	1	1	0	0	1	-8	FT%	4-7	57.1%
2	Naithan George 0	33:15	4-6	0-0	0-0	0	1	1	1	0	8	8	3	0	0	0	-10	2 nd FG%	13-30	43.3%
13	Miles Kelly 0		3-13	0-7	4-6	3	2	5	3	4	10	6	2	2	0	0	0	3PT%	2-8	25.0%
14	Kowacie Reeves 0		5-12	1-5	4-6	1	4	5	1	4	15	0	5	0	1	1	-5	FT%	5-8	62.5%
1	Kyle Sturdivant	14:09	4-6	0-0	0-0	0	2	2	1	0	8	3	5	0	0	0	6	:OT FG%	3-8	37.5%
3	Dallan "Deebo" Coleman	23:59	2-4	1-3	0-0	3	2	5	3	2	5	3	0	0	1	0	10	3PT%	0-2	0.0%
5	Tafara Gapare	28:36	7-16	3-6	3-4	2	4	6	2	3	20	0	1	0	1	0	11	FT%	4-4	100%
12	Tyzhaun Claude	06:49	1-2	0-0	0-0	2	0	2	1	0	2	1	0	1	1	1	2	GM FG%	32-71	45.1%
24	Amaree Abram	03:58	0-1	0-1	0-0	0	0	0	0	0	0	2	0	0	0	0	1	3PT%	5-22	22.7%
Tea						3	3	6			0		0					FT%	13-19	68.4%
Tota	als		32-71	5-22	13-19	20	34	54	16	18	82	25	17	3	5	3	1	Dead	Ball Rebo	unds: 7, 0
												Te	echn	ical	Fou	ls::N	ONE			
Penr	1 St 81	R	cord: 5	-6																
			FG	3P	FT	Re	bou	ınds	Fo	uls	TP	AS	то	ST	Blo	cks	,	Shootin	ng By Pe	eriod
NO	. Name	Min	M-A	M-A	M-A	OR	DR	тот	PF	FD	IP	AS	10	51	BS	ВА	+/-	1 st FG%	12-27	44.4%
22	Qudus Wahab	34:22	1-6	0-0	4-6	3	7	10	2	5	6	1	0	1	2	1	3	3PT%	6-14	42.9%
24	Zach Hicks I	14:03	0-1	0-1	0-0	0	0	0	1	0	0	1	0	0	0	0	3	FT%	7-9	77.8%
0	Kanye Clary C	38:06	10-19	2-3	1-1	1	6	7	1	2	23	3	2	1	0	0	4	2 nd FG%	13-35	37.1%
1	Ace Baldwin Jr. C	43:27	7-16	4-8	0-2	1	0	1	2	4	18	7	2	4	0	2	2	3PT%	5-14	35.7%
4	Puff Johnson C		6-16	3-12	0-0	1	3	4	4	1	15	0	0	2	0	1	13	FT%	4-8	50%
2	D'Marco Dunn	29:32	5-12	3-7	4-6	2	1	3	0	3	17	3	1	2	0	1	-1	:OT FG%	4-12	33.3%
3	Nick Kern	11:26	0-0	0-0	2-2	0	0	0	3	1	2	0	1	3	0	0	-13	3PT%	1-5	20.0%
11	Leo O'Boyle	13:04	0-1	0-1	0-0	1	0	1	4	0	0	0	0	0	1	0	-4	FT%	0-0	0%
14	Demetrius Lilley	05:59	0-2	0-0	0-0	1	0	1	1	0	0	0	0	0	0	0	-7	GM FG%	29-74	39.2%
21	RayQuawndis Mitchell	05:59 01:37	0-2 0-1	0-0 0-1	0-0	0	0	0	1	0	0	0	0	0	0	0	-7 -5	3PT%	12-33	36.4%
	RayQuawndis Mitchell		0-1	0-1	0-0	0	0	0	0	0	0	0		0						
21	RayQuawndis Mitchell m			0-1		0	0	0	0		0		0					3PT% FT%	12-33 11-17	36.4%
21 Tea	RayQuawndis Mitchell m		0-1	0-1	0-0	0	0	0	0	0	0	0	0	0	0	0	-5	3PT% FT%	12-33 11-17	36.4% 64.7%
21 Tea	RayQuawndis Mitchell m		0-1	0-1	0-0	0	0 1 18	0 5 32	18	16	0 0 81	0 15	0 0 6 echn	0 13 ical	0 3 Fou	0 5 Is::N	-5 -1	3PT% FT%	12-33 11-17	36.4% 64.7%
Tea Tota	RayQuawndis Mitchell m als	01:37 PS	0-1 29-74	0-1 12-33 Points	0-0 11-17	0	0 1 18	0 5 32	18 U	16	0 0 81	0 15 Te	0 0 6 echn	0 13 ical	0 3 Fou	0 5 ls::N	-5 -1	3PT% FT%	12-33 11-17	36.4% 64.7%
Tea Tota	RayQuawndis Mitchell m als GT gest lead 10 (2 nd 8:38)	01:37 PS 5 (1 st 1	0-1 29-74 U 7:52)	0-1 12-33 Points Turno	0-0 11-17	0	0 1 18 GT 9	0 5 32	18 0 7	16	0 0 81	0 15 Te	0 0 6 echn	0 13 ical	0 3 Fou	0 5 ls::N	-5 -1	3PT% FT%	12-33 11-17	36.4% 64.7%
Tea Tota Big	RayQuawndis Mitchell m als GT gest lead 10 (2 nd 8:38) t Scoring Run 9(2 nd 13:51)	01:37 PS 5 (1 st 1 8(2 nd	0-1 29-74 U 7:52)	0-1 12-33 Points Turnor	0-0 11-17	0 4 14	0 1 18	0 5 32	18 0 7 8	16	0 0 81	0 15 Te	0 0 6 echn	0 13 ical	0 3 Fou	0 5 ls::N	-5 -1	3PT% FT%	12-33 11-17	36.4% 64.7%
Tea Tota Big Bes Lea	RayQuawndis Mitchell m als GT gest lead 10 (2 nd 8:38) tt Scoring Run 9(2 nd 13:51)	PS 5 (1st 1 8(2 nd	0-1 29-74 U 7:52)	0-1 12-33 Points Turnor	0-0 11-17 from vers	0 4 14	0 1 18 GT 9 42	0 5 32 PS	0 18 7 8 0	0 16	0 0 81 riod	0 15 Te by F 1st 2 39	0 0 6 echn	0 13 ical d Sc	3 Fou	0 5 Is::N	-5 -1	3PT% FT%	12-33 11-17	36.4% 64.7%

PAGE 28 | GAME 25 | PENN STATE VS. MICHIGAN STATE

GAME 12: Penn State 72, Le Moyne 55

Dec. 21, 2023 - Bryce Jordan Center - University Park, Pa.

Le M	yne - 55	Re	cord: 5-	В																	
			FG	3P	FT	Re	bοι	ınds	Fo	uls	TP	46	то	СТ	Blo	cks	+/-	Sho	otii	ng By Pe	eriod
NO.	Name	Min	M-A	M-A	M-A	OR	DR	TOT	PF	FD	IP	AS	10	31	BS	BA	+/-	1 st FG	%	10-31	32.3%
23	Luke Sutherland F	33:18	2-12	0-5	0-0	0	5	5	2	1	4	3	0	0	0	0	-23	3P1	%	1-12	8.3%
24	Ocypher Owens F	35:03	5-12	1-4	2-2	1	5	6	3	3	13	3	3	1	1	2	-13	FT9	6	7-9	77.8%
2	Kaiyem Cleary G	33:30	5-11	2-4	2-2	1	6	7	3	2	14	1	3	1	0	0	-6	2 nd FG	%	10-24	41.7%
3	Mike DePersia G	27:06	1-3	0-1	0-0	0	2	2	3	2	2	2	3	3	0	0	-16	3P1	%	5-11	45.5%
35	Nate McClure G	32:52	5-8	2-4	0-0	1	3	4	3	0	12	2	0	0	0	0	-8	FT9	6	2-2	100%
21	Trent Mosquera	20:11	2-6	1-3	2-3	0	1	1	2	1	7	2	2	1	1	0	-10	GM FG	%	20-55	36.4%
5	Isaiah Salter	14:57	0-1	0-1	3-4	0	1	1	0	3	3	2	1	0	0	0	-1	3P1	%	6-23	26.1%
11	AJ Dancler	03:03	0-2	0-1	0-0	0	0	0	0	0	0	0	0	0	0	0	-8	FT9	6	9-11	81.8%
Tear	n					3	2	5			0		1					Di	ad	Ball Rebo	ounds: 2, 0
Tota	le		20-55	6-23	9-11	6	25	31	16	12	55	15	13	6	2	2	-17				

Faula-Class	

enn	St 72		Re	cord: 6-	6													
				FG	3P	FT	Re	bοι	ınds	Fo	uls	TD	AS	τ0	СТ	Blo	cks	
NO.	Name		Min	M-A	M-A	M-A	OR	DR	TOT	PF	FD	IP	AS	10	31	BS	BA	+/-
22	Qudus Wahab	F	24:13	5-9	0-0	1-2	3	6	9	1	4	11	0	0	1	1	0	14
24	Zach Hicks	F	11:20	0-4	0-4	0-0	0	2	2	1	0	0	2	0	0	0	0	7
0	Kanye Clary	G	34:42	8-16	4-8	0-0	0	5	5	3	3	20	6	3	1	0	0	13
1	Ace Baldwin Jr.	G	27:53	2-6	2-4	3-4	0	1	1	3	2	9	6	3	4	0	1	22
4	Puff Johnson	G	20:07	3-7	2-5	0-0	4	4	8	2	0	8	1	0	0	1	0	-1
14	Demetrius Lilley		07:58	1-1	0-0	0-0	0	2	2	0	0	2	0	1	0	0	0	2
2	D'Marco Dunn		25:29	3-9	1-4	3-4	0	2	2	0	3	10	0	1	1	0	1	12
3	Nick Kern		22:50	1-3	0-0	2-2	3	5	8	1	1	4	1	2	1	0	0	6
11	Leo O'Boyle		13:20	0-4	0-3	1-2	1	1	2	1	1	1	0	0	1	0	0	12
21	RayQuawndis Mitchell		12:08	2-4	2-4	1-2	1	1	2	0	1	7	0	1	0	0	0	-2
Tear	n						2	0	2			0		1				
Tota	ls			25-63	11-32	11-16	14	29	43	12	15	72	16	12	9	2	2	17
													Te	chni	ical I	Foul	s::N	ONE

,	Shooti	ing By Pe	eriod
./-	1st FG%	13-34	38.2%
4	3PT%	9-20	45.0%
7	FT%	5-8	62.5%
3	2 nd FG%	12-29	41.4%
22	3PT%	2-12	16.7%
1	FT%	6-8	75%
2	GM FG%	25-63	39.7%
2	3PT%	11-32	34.4%
6	FT%	11-16	68.8%
2	Dead	Ball Rebo	ounds: 4, 0
2			

	LMC	PSU
Biggest lead	0 (1st 20:00)	21 (1 st 6:27)
Best Scoring Run	6(1st 2:23)	9(1 st 10:16)
Lead Changes	()
Times Tied	()
Time with Lead	00:00	39:29

Points from	LMC	PSU	Period	by Pe	eriod S	coring
Turnovers	12	18		1st	2nd	TOT
Paint	28	20				
Second Chance	4	21	LMC	28	27	55
Fast Breaks	12	0	PSU	40	32	72
Bench	10	24	P50	40	32	12

GAME 13: Penn State 90, Rider 63

Dec. 29, 2023 - Bryce Jordan Center - University Park, Pa.

Rider	- 63		Re	cord: 3-	10															
				FG	3P	FT	Re	bοι	ınds	Fo	uls	ΤP	۸ς.	то	ςт	Blo	cks	+/-	Shooti	ing By
NO.	Name		Min	M-A	M-A	M-A	OR	DR	TOT	PF	FD		70		٥.	BS	BA	T/-	1st FG%	10-2
5	Mervin James	F	35:28	7-17	0-1	5-6	1	5	6	4	6	19	1	5	2	0	0	-22	3PT%	0-5
33	Tariq Ingraham	F	27:25	3-4	0-0	1-2	4	2	6	3	4	7	0	3	0	0	0	-13	FT%	4-4
2	Allen Powell	G	37:34	3-10	0-5	4-4	0	2	2	1	3	10	4	2	1	0	0	-28	2 nd FG%	12-3
3	Corey McKeithan	G	25:12	1-7	1-4	0-0	2	2	4	3	1	3	1	0	0	0	0	-20	3PT%	2-1
35	T.J. Weeks Jr.	G	23:41	2-4	1-2	2-2	2	0	2	4	1	7	0	1	1	0	0	-20	FT%	13-1
0	DJ Dudley		24:35	2-9	0-2	2-2	0	4	4	4	2	6	3	5	2	0	0	-7	GM FG%	22-5
12	Ruben Rodriguez		01:53	0-0	0-0	0-0	0	0	0	0	0	0	0	0	0	0	0	-4	3PT%	2-1
14	JT Langston Jr.		08:48	1-1	0-0	0-0	1	3	4	2	1	2	0	2	1	1	0	-11	FT%	17-1
23	Anthony McCall		03:06	1-2	0-1	0-0	1	0	1	0	0	2	0	1	0	0	0	1	Dead	Ball R
13	Ife West-Ingram		06:56	1-3	0-0	2-2	0	1	1	0	1	4	1	2	1	1	0	-10		
11	Moustapha Sanoh		02:56	1-1	0-0	1-1	0	0	0	1	1	3	0	0	0	0	0	-2		
31	Tyriek Weeks		02:26	0-1	0-1	0-0	0	0	0	0	0	0	0	0	0	0	0	1		
Tear	n						2	1	3			0		2		•				
Tota	ls			22-59	2-16	17-19	13	20	33	23	20	63	10	23	8	2	0	-27		
								Te	chnic	al F	oul	s:Be	ench	1 st 2:	35Ja	ames	2 nd	12:18		

ı	Shooti	ng By Pe	riod
L	1st FG%	10-27	37.0%
T	3PT%	0-5	0.0%
L	FT%	4-4	100%
ı	2 nd FG%	12-32	37.5%
	3PT%	2-11	18.2%
ı	FT%	13-15	86.7%
	GM FG%	22-59	37.3%
L	3PT%	2-16	12.5%
ı	FT%	17-19	89.5%
ı	Dead	Ball Rebo	unds: 3, 0

Penn St 90 Record: 7-6																		
				FG	3P	FT	Re	bοι	nds	Fo	uls	TP	46	то	СТ	Blo	cks	+/-
NO.	Name		Min	M-A	M-A	M-A	OR	DR	тот	PF	FD	IP	AS	10	31	BS	BA	+/-
22	Qudus Wahab	F	22:04	4-5	0-0	0-0	3	4	7	2	0	8	0	2	0	0	1	19
24	Zach Hicks	F	19:09	2-5	2-4	0-0	0	1	1	2	0	6	0	3	1	0	0	10
0	Kanye Clary	G	30:59	12-16	2-3	3-3	0	1	1	2	4	29	3	0	1	0	0	25
1	Ace Baldwin Jr.	G	32:15	2-8	0-3	6-8	0	1	1	3	5	10	9	3	3	0	0	25
4	Puff Johnson	G	24:56	3-8	0-4	4-4	1	5	6	3	3	10	0	0	4	0	1	21
2	D'Marco Dunn		19:30	2-4	1-2	7-8	0	2	2	1	5	12	0	2	1	0	0	11
11	Leo O'Boyle		18:06	1-2	1-2	0-0	1	1	2	1	1	3	1	0	0	0	0	5
14	Demetrius Lilley		08:24	1-2	0-0	1-2	0	2	2	3	1	3	0	0	0	0	0	13
21	RayQuawndis Mitchell		13:50	2-2	1-1	0-0	0	2	2	1	0	5	0	2	2	0	0	12
12	Favour Aire		03:48	1-2	0-0	0-1	1	0	1	1	1	2	0	0	1	0	0	2
5	Jameel Brown		02:56	0-1	0-1	0-0	0	1	1	1	0	0	0	1	0	0	0	1
6	Bragi Gudmundsson		01:21	0-0	0-0	0-0	0	0	0	1	0	0	0	1	0	0	0	-3
15	Dan Conlan		01:21	0-0	0-0	2-2	0	1	1	0	1	2	0	0	0	0	0	-3
33	Andy Christos		01:21	0-0	0-0	0-0	0	0	0	0	0	0	0	0	0	0	0	-3
Tear	n						1	2	3			0		2				
Tota	ls			30-55	7-20	23-28	7	23	30	21	21	90	13	16	13	0	2	27
	Technical Fourier In 2014 0.40																	

,	Shootii	ng By Pe	riod
/-	1 st FG%	15-29	51.7%
9	3PT%	3-9	33.3%
0	FT%	11-14	78.6%
5	2 nd FG%	15-26	57.7%
5	3PT%	4-11	36.4%
1	FT%	12-14	85.7%
1	GM FG%	30-55	54.5%
5	3PT%	7-20	35.0%
3	FT%	23-28	82.1%
2	Dead	Ball Rebo	unds: 3, 0

	RIDER	PSU	
)—————————————————————————————————————	HIDEH	P30	Points from
Biggest lead	0 (1 st 20:00)	30 (2 nd 1:21)	Turnovers
Best Scoring Run	6(1st 5:01)	15(2 nd 3:03)	Paint
Lead Changes		0	Second Chan
Times Tied		1	Fast Breaks
Time with Lead	00:00	38:30	Bench

nts from	RIDER	PSU		Period by	y Per	iod S	cori	
novers	11	27	ľ		1st	2nd	TC	
nt	30	40	١.	RIDER		-00	۰	
ond Chance	19	6	Ī	RIDER	24	39	6	
t Breaks	6	16	ľ	PSU	44	46	9	
nch	17	27	Ī	P30	44	46	91	

GAME 14: Michigan State 92, Penn State 61 Jan. 4, 2024 - Breslin Center - East Lansing, Mich.

enn	St 61		Re	cord: 7-	7 (1-2)													
				FG	3P	FT	Re	bou	nds	Fo	uls	TP	AS		~ =	Blo	cks	,
NO.	Name		Min	M-A	M-A	M-A	OR	DR	TOT	PF	FD	IP	AS	10	51	BS	ВА	+/-
22	Qudus Wahab	F	22:55	3-3	0-0	2-3	4	4	8	3	4	8	0	1	0	1	0	-17
24	Zach Hicks	F	19:13	2-6	1-5	0-0	1	3	4	1	0	5	0	2	0	0	0	-11
0	Kanye Clary	G	33:17	5-10	1-3	10-10	0	2	2	2	7	21	5	3	1	0	0	-24
1	Ace Baldwin Jr.	G	24:12	0-7	0-2	2-2	0	2	2	1	1	2	3	2	0	1	1	-34
4	Puff Johnson	G	19:28	1-7	1-3	2-2	2	3	5	4	1	5	0	1	0	0	0	-22
2	D'Marco Dunn		18:56	2-7	0-5	0-0	1	1	2	0	0	4	1	1	0	0	0	-6
3	Nick Kern		22:02	4-6	0-0	2-3	1	3	4	2	2	10	0	3	2	1	0	-24
11	Leo O'Boyle		12:50	1-4	0-2	0-0	0	1	1	1	0	2	0	1	1	0	0	-4
21	RayQuawndis Mitchell		05:18	0-1	0-1	0-1	0	0	0	1	1	0	0	0	0	0	1	-9
12	Favour Aire		00:31	0-0	0-0	0-0	0	0	0	0	0	0	0	0	0	0	0	-2
5	Jameel Brown		07:15	0-7	0-7	0-0	0	0	0	0	0	0	0	0	0	0	1	-3
14	Demetrius Lilley		09:39	0-1	0-0	0-0	0	2	2	1	0	0	1	1	0	1	0	-3
6	Bragi Gudmundsson		02:12	2-3	0-1	0-1	1	0	1	0	1	4	0	0	0	1	0	2
15	Dan Conlan		02:12	0-0	0-0	0-0	1	0	1	0	0	0	0	0	0	0	0	2
Tear	n						3	1	4			0		1				
Tota	ls			20-62	3-29	18-22	14	22	36	16	17	61	10	16	4	5	3	-31

Shoot	ing By Pe	riod
1 st FG%	10-26	38.5%
3PT%	1-10	10.0%
FT%	5-6	83.3%
2 nd FG%	10-36	27.8%
3PT%	2-19	10.5%
FT%	13-16	81.3%
GM FG%	20-62	32.3%
3PT%	3-29	10.3%
FT%	18-22	81.8%
Dead	Ball Rebo	unds: 1, 0

Penn St. - 79

GAME 15: Penn State 79, Michigan 73

Jan. 7, 2024 - The Palestra - Philadelphia, Pa.

				FG	3P	FT	Re	bou	nds	Fo	uls		AS		^=	Blo	cks	,	Shooti	ng By Pe	rio
NO.	Name		Min	M-A	M-A	M-A	OR	DR	тот	PF	FD	IP	AS	10	51	BS	ВА	+/-	1st FG%	10-26	3
22	Qudus Wahab	F	22:55	3-3	0-0	2-3	4	4	8	3	4	8	0	1	0	1	0	-17	3PT%	1-10	1
24	Zach Hicks	F	19:13	2-6	1-5	0-0	1	3	4	1	0	5	0	2	0	0	0	-11	FT%	5-6	٤
0	Kanye Clary	G	33:17	5-10	1-3	10-10	0	2	2	2	7	21	5	3	1	0	0	-24	2 nd FG%	10-36	2
1	Ace Baldwin Jr.	G	24:12	0-7	0-2	2-2	0	2	2	1	1	2	3	2	0	1	1	-34	3PT%	2-19	1
4	Puff Johnson	G	19:28	1-7	1-3	2-2	2	3	5	4	1	5	0	1	0	0	0	-22	FT%	13-16	8
2	D'Marco Dunn		18:56	2-7	0-5	0-0	1	1	2	0	0	4	1	1	0	0	0	-6	GM FG%	20-62	3
3	Nick Kern		22:02	4-6	0-0	2-3	1	3	4	2	2	10	0	3	2	1	0	-24	3PT%	3-29	1
11	Leo O'Boyle		12:50	1-4	0-2	0-0	0	1	1	1	0	2	0	1	1	0	0	-4	FT%	18-22	٤
21	RayQuawndis Mitchell		05:18	0-1	0-1	0-1	0	0	0	1	1	0	0	0	0	0	1	-9	Dead	Ball Rebo	une
12	Favour Aire		00:31	0-0	0-0	0-0	0	0	0	0	0	0	0	0	0	0	0	-2			
5	Jameel Brown		07:15	0-7	0-7	0-0	0	0	0	0	0	0	0	0	0	0	1	-3			
14	Demetrius Lilley		09:39	0-1	0-0	0-0	0	2	2	1	0	0	1	1	0	1	0	-3			
6	Bragi Gudmundsson		02:12	2-3	0-1	0-1	1	0	1	0	1	4	0	0	0	1	0	2			
15	Dan Conlan		02:12	0-0	0-0	0-0	1	0	1	0	0	0	0	0	0	0	0	2			
Tear	n			•		•	3	1	4			0		1							
Tota	ls			20-62	3-29	18-22	14	22	36	16	17	61	10	16	4	5	3	-31			
	20-62 3-29 18-22 14 22 36 16 17 61 10 16 4 5 3 3 -31 Technical Fouls::NONE																				

lichi	gan St 92		Re	cord: 9-	5 (1-2)													
				FG	3P	FT	Re	bou	nds	Fo	uls	TP	AS	то.	СТ	Blo	cks	+/-
NO.	Name		Min	M-A	M-A	M-A	OR	DR	тот	PF	FD	IP	AS	10	31	BS	BA	+/-
25	Malik Hall	F	27:39	9-12	2-2	4-5	0	5	5	1	6	24	4	1	3	0	1	35
22	Mady Sissoko	С	21:17	2-4	0-0	1-1	2	10	12	2	4	5	0	2	0	0	0	17
2	Tyson Walker	G	29:04	9-14	3-4	1-2	1	2	3	2	2	22	5	3	6	0	0	26
3	Jaden Akins	G	22:46	3-8	2-5	2-2	0	2	2	3	1	10	4	0	1	0	1	35
11	A.J. Hoggard	G	20:03	4-7	2-4	0-0	0	2	2	3	1	10	4	4	0	1	1	12
15	Carson Cooper		14:39	0-1	0-1	0-0	0	3	3	1	0	0	1	2	2	1	0	20
5	Tre Holloman		23:18	5-7	0-1	0-0	1	0	1	0	0	10	6	0	0	0	0	9
34	Xavier Booker		14:09	2-6	1-3	0-1	2	1	3	4	1	5	0	0	0	0	1	-4
55	Coen Carr		19:18	1-2	0-0	2-2	0	1	1	0	1	4	1	0	1	0	0	7
14	Davis Smith		03:23	1-2	0-1	0-0	0	1	1	1	0	2	0	0	0	1	0	2
13	Steven Izzo		02:12	0-1	0-0	0-0	1	1	2	0	0	0	0	0	0	0	1	-2
20	Nick Sanders		02:12	0-0	0-0	0-0	0	0	0	0	0	0	0	0	0	0	0	-2
Team 2 3 5 0 0																		
Tota	otals 36-64 10-21 10-13 9 31 40 17 16 92 25 12 13 3 5 31																	

ocks	. /	Sho	oting By P	eriod
BA	+/-	1st FG%	20-31	64.5%
1	35	3PT ^c	% 5-8	62.5%
0	17	FT%	6-7	85.7%
0	26	2 nd FG%	16-33	48.5%
1	35	3PT ^c	% 5-13	38.5%
1	12	FT%	4-6	66.7%
0	20	GM FG%	36-64	56.3%
0	9	3PT ^c	% 10-21	47.6%
1	-4	FT%	10-13	76.9%
0	7	Dea	ad Ball Reb	ounds: 0, 0
Ω	2			

HCIII	yan - 73	ne	coru. 6-	9 (1-3)														
			FG	3P	FT	Re	bou	nds	Fo	uls	TD	AS	то	ет	Blo	cks	+/-	Shootin
NO.	Name	Min	M-A	M-A	M-A	OR	DR	TOT	PF	FD	11	AS	10	31	BS	ВА	+/-	1st FG%
5	Terrance Williams II F	36:06	8-14	3-7	5-5	1	4	5	4	3	24	1	3	1	0	1	-4	3PT%
13	Olivier Nkamhoua F	38:06	6-10	0-4	1-2	2	7	9	4	5	13	3	3	0	0	0	-7	FT%
32	Tarris Reed Jr. F	15:44	2-2	0-0	1-1	0	4	4	1	2	5	1	3	0	0	0	4	2 nd FG%
0	Dug McDaniel G	30:39	4-7	1-3	2-4	0	2	2	4	2	11	5	4	0	0	1	-4	3PT%
4	Nimari Burnett G	33:57	3-8	2-6	2-3	1	5	6	4	2	10	6	1	2	1	2	-2	FT%
42	Will Tschetter	15:42	1-4	1-2	1-2	0	0	0	3	1	4	0	1	0	0	0	-5	GM FG%
2	Tray Jackson	19:20	2-4	1-1	0-0	0	4	4	2	1	5	1	1	0	0	0	-12	3PT%
3	Jaelin Llewellyn	06:31	0-2	0-1	0-0	0	0	0	0	2	0	0	1	0	0	0	-3	FT%
24	Youssef Khayat	03:55	0-1	0-0	1-3	0	1	1	1	1	1	0	1	0	1	1	3	Dead I
Tear	n	•				4	4	8			0		1					
Tota	ls		26-52	8-24	13-20	8	31	39	23	19	73	17	19	3	2	5	-6	
												To	echn	ical	Fou	ls::N	ONE	

+/-	Shooti	ng By Pe	riod
+/-	1st FG%	14-28	50.0%
-4	3PT%	4-13	30.8%
-7	FT%	5-8	62.5%
4	2 nd FG%	12-24	50.0%
-4	3PT%	4-11	36.4%
-2	FT%	8-12	66.7%
-5	GM FG%	26-52	50.0%
12	3PT%	8-24	33.3%
-3	FT%	13-20	65.0%
3	Dead	Ball Rebo	unds: 4, 0

00	20	13	Ş	-	13	5	~		Ç
				Te	echn	ical	Fou	ls::N	ON

			FG	3P	FT	Re	bou	ınds	Fo	uls	TP	AS	Τ0	СТ	Blo	cks	+/-
NO.	Name	Min	M-A	M-A	M-A	OR	DR	TOT	PF	FD	IP	AS	10	31	BS	ВА	+/-
22	Qudus Wahab F	29:43	4-6	0-0	0-0	1	4	5	2	0	8	1	2	2	2	0	-2
24	Zach Hicks F	21:18	2-7	2-6	0-0	0	1	1	2	1	6	1	0	1	0	0	8
0	Kanye Clary G	34:38	5-20	2-6	6-8	1	4	5	2	6	18	2	0	1	0	1	-4
1	Ace Baldwin Jr. G	37:20	8-13	0-2	9-10	1	1	2	1	8	25	4	2	3	1	0	7
4	Puff Johnson G	20:22	2-6	1-4	0-0	1	2	3	4	2	5	0	0	1	1	1	7
2	D'Marco Dunn	17:43	4-7	2-4	3-5	0	2	2	1	3	13	0	1	2	0	0	2
3	Nick Kern	24:12	1-2	0-0	2-3	2	6	8	4	3	4	1	1	0	1	0	2
11	Leo O'Boyle	10:50	0-0	0-0	0-0	1	0	1	1	0	0	2	0	1	0	0	5
14	Demetrius Lilley	01:32	0-0	0-0	0-0	0	0	0	0	0	0	0	0	0	0	0	1
5	Jameel Brown	02:22	0-1	0-1	0-0	0	0	0	2	0	0	0	0	0	0	0	4
Tear	n					3	1	4			0		1				
Tota	ls		26-62	7-23	20-26	10	21	31	19	23	79	11	7	11	5	2	6

Record: 8-7 (2-2)

1	Shooti	ng By Pe	eriod
1	1st FG%	10-33	30.3%
1	3PT%	2-13	15.4%
ı	FT%	5-9	55.6%
ı	2 nd FG%	16-29	55.2%
ı	3PT%	5-10	50.0%
ı	FT%	15-17	88.2%
ı	GM FG%	26-62	41.9%
ı	3PT%	7-23	30.4%
	FT%	20-26	76.9%
ı	Dead	Ball Rebo	unds: 1. 0

Technical Fouls::NONE

	PSU	MSU
Biggest lead	0 (1st 20:00)	33 (2 nd 2:16)
Best Scoring Run	7(2 nd 9:56)	11(1 st 5:11)
Lead Changes		0
Times Tied		0
Time with Lead	00:00	39:48

Points from	PSU	MSU	Period	by Pe	eriod S	coring
Turnovers	10	24		1st	2nd	TOT
Paint	32	42	2011	-00	0.5	
Second Chance	16	11	PSU	26	35	61
Fast Breaks	8	20	MSU	51	41	92
Bench	20	21	MSU	51	41	92

							reci	iiiicai i	ouisv
	MICH	PSU	Points from	MICH	DCII				
Biggest lead	4.4.4.8t 0.4.51	11 (2 nd 5:03)		MICH		Period I	by Pe	riod S	coring
	,,	()	ruillovers	6	23		1st	2nd	TOT
Best Scoring Run	7(1st 16:24)	10(2 nd 10:13)	Paint	26	34				
Lead Changes		1	Second Chance	8	10	MICH	37	36	73
Times Tied		0	Fast Breaks	0	7	PSU	27	52	79
Time with Lead	26:06	11:36	Bench	10	17	P30	21	52	79

GAME 25 | PENN STATE VS. MICHIGAN STATE | PAGE 29

GAME 16: Northwestern 76, Penn State 72

Jan. 10, 2024 - Bryce Jordan Center - University Park, Pa.

North	western - 76		Re	cord: 12	-3 (3-1)																
				FG	G 3P FT		Re	eboι	ınds	Fo	uls	TD	40	то	СТ	Blo	cks	. /	Г	Shooti	ng By Pe	eriod
NO.	Name		Min	M-A	M-A	M-A	OR	DR	TOT	PF	FD	IP	AS	10	31	BS	BA	+/-	15	t FG%	12-25	48.0%
33	Luke Hunger	F	11:12	1-3	0-0	0-0	2	1	3	1	1	2	2	1	0	1	0	-6		3PT%	5-9	55.6%
0	Boo Buie	G	36:07	6-9	2-3	3-5	0	5	5	3	3	17	8	3	1	0	0	10		FT%	3-4	75%
3	Ty Berry	G	35:13	5-8	4-5	2-2	0	5	5	2	1	16	2	3	4	0	1	5	21	nd FG%	15-19	78.9%
5	Ryan Langborg	G	29:51	2-7	0-2	1-3	0	0	0	3	3	5	1	3	2	0	0	-1		3PT%	2-3	66.7%
13	Brooks Barnhizer	G	35:24	8-11	1-2	6-7	0	4	4	1	4	23	1	5	1	1	0	2		FT%	12-17	70.6%
34	Matthew Nicholson		21:48	2-2	0-0	1-2	0	2	2	1	1	5	1	2	0	1	0	4	G	M FG%	27-44	61.4%
2	Nick Martinelli		28:59	3-4	0-0	0-0	0	4	4	4	1	6	2	1	1	0	0	5		3PT%	7-12	58.3%
32	Blake Preston		01:26	0-0	0-0	2-2	0	0	0	1	1	2	0	0	0	0	0	1		FT%	15-21	71.4%
Tear	n						0	2	2			0		0					Dead Ball Rebounds: 0,			
Tota	ls			27-44	7-12	15-21	2	23	25	17	15	76	17	18	9	3	1	4				

Technical Fouls:Bench 1°4:0											4:09											
Penn	St 72		Re	cord: 8-	8 (2-3)																	
				FG	3P	FT				Fo	uls	TD	40	то	СТ	Blo	cks			Shooti	ng By Pe	eriod
NO.	Name		Min	M-A	M-A	M-A	OR	DR	TOT	PF	FD	IP	AS	10	31	BS	BA	+/-	1 st	FG%	15-27	55.6%
22	Qudus Wahab	F	24:39	4-5	0-0	5-6	3	7	10	0	3	13	1	2	1	1	1	-8		3PT%	1-10	10.0%
24	Zach Hicks	F	25:11	1-8	0-6	0-0	1	2	3	1	0	2	2	1	2	0	0	-1		FT%	9-10	90%
0	Kanye Clary	G	33:47	7-13	1-2	10-10	1	3	4	1	6	25	2	2	1	0	0	-1	2 ^{no}	FG%	10-27	37.0%
1	Ace Baldwin Jr.	G	37:28	2-9	0-3	2-2	0	3	3	2	2	6	5	3	8	0	1	0		3PT%	2-7	28.6%
4	Puff Johnson	G	17:02	3-5	0-2	0-2	0	1	1	3	2	6	0	0	1	0	0	-6		FT%	10-14	71.4%
2	D'Marco Dunn		23:07	2-5	2-3	0-0	0	1	1	1	0	6	0	2	0	0	0	-3	GN	IFG%	25-54	46.3%
3	Nick Kern		24:01	6-9	0-1	2-4	3	4	7	4	3	14	1	3	0	0	1	-3		3PT%	3-17	17.6%
11	Leo O'Boyle		12:20	0-0	0-0	0-0	0	0	0	2	0	0	0	0	1	0	0	-5		FT%	19-24	79.2%
12	Favour Aire		02:25	0-0	0-0	0-0	0	0	0	1	0	0	0	0	0	0	0	7		Dead	Ball Rebo	unds: 1, 0

echnical Fouls:Coach 2nd 12:59

	NU	PSU	Poir
Biggest lead	7 (2 nd 9:18)	10 (2 nd 16:34)	Turi
Best Scoring Run	15(2 nd 9:18)	6(1st 18:30)	Pair
Lead Changes		1	Sec
Times Tied		1	Fas
Time with Lead	11:25	26:59	Ben

nts from	NU	PSU	Period	by Pe	eriod S	Scoring
novers	11	19		1st	2nd	TOT
nt	34	36	NU	32		70
ond Chance	2	10	NU	32	44	76
t Breaks	6	10	PSU	40	32	72
nch	13	20	F30	40	32	12

GAME 17: #1 Purdue 95, Penn State 78

Jan. 13, 2024 - Mackey Arena - West Lafayette, Ind.

				FG	3P	FT	Re	bou	nds	Fo	uls					Blo	cks		Shootii	ng By Pe	riod
NO.	Name		Min	M-A	M-A	M-A	OR	DR	тот	PF	FD	TP	AS	то	ST	BS	ВА	+/-	1st FG%	13-32	40.6%
22	Qudus Wahab	F	22:15	1-3	0-0	2-2	1	2	3	4	1	4	0	1	1	0	1	-13	3PT%	6-15	40.0%
24	Zach Hicks	F	18:22	2-5	2-4	0-0	1	1	2	3	0	6	0	0	1	0	0	-8	FT%	4-8	50%
0	Kanye Clary	G	27:26	6-16	3-5	1-3	0	1	1	1	1	16	1	1	0	0	2	-13	2 nd FG%	16-33	48.5%
1	Ace Baldwin Jr.	G	34:48	2-8	0-3	3-4	0	2	2	2	3	7	13	3	5	0	0	-19	3PT%	3-13	23.1%
4	Puff Johnson	G	15:04	1-3	0-1	1-2	0	0	0	1	2	3	0	0	1	0	0	-21	FT%	7-9	77.8%
2	D'Marco Dunn		15:08	2-7	0-4	1-1	0	1	1	2	1	5	2	0	0	0	0	-16	GM FG%	29-65	44.6%
3	Nick Kern		26:49	7-9	1-2	3-4	0	4	4	1	5	18	1	3	0	0	0	0	3PT%	9-28	32.1%
12	Favour Aire		01:22	0-0	0-0	0-0	0	0	0	1	0	0	0	0	0	0	0	-3	FT%	11-17	64.7%
11	Leo O'Boyle		05:44	1-2	0-1	0-0	0	0	0	3	0	2	0	0	0	0	0	-6	Dead	Ball Rebo	unds: 3, 0
14	Demetrius Lilley		14:19	2-2	0-0	0-0	2	2	4	3	0	4	1	0	0	0	0	5			
5	Jameel Brown		16:54	5-9	3-7	0-1	0	3	3	1	2	13	0	0	1	0	0	9			
21	RayQuawndis Mitchell		01:49	0-1	0-1	0-0	0	1	1	0	0	0	1	0	0	0	0	0			
Tear	n						2	1	3			0		1							
Tota	ls			29-65	9-28	11-17	6	18	24	22	15	78	19	9	9	0	3	-17			
										•			Te	echn	ical	Foul	s::N	ONE			

Purd	ıe - 95		Re	cord: 1	5-2 (4-2)													
				FG	3P	FT	Re	bou	ınds	Fo	uls	TP	AS	то	ςт	Blo	cks	+/-
NO.	Name		Min	M-A	M-A	M-A	OR	DR	TOT	PF	FD		~~		٥.	BS	ВА	T/-
4	Trey Kaufman-Renn	F	16:06	1-4	0-1	3-4	2	0	2	2	2	5	0	1	0	0	0	-1
15	Zach Edey	С	30:22	10-12	0-0	10-14	6	14	20	1	13	30	3	4	0	3	0	27
2	Fletcher Loyer	G	21:41	4-8	1-3	2-2	0	2	2	3	1	11	3	0	0	0	0	12
3	Braden Smith	G	30:53	2-5	2-3	0-0	0	4	4	0	1	6	11	2	1	0	0	22
55	Lance Jones	G	22:04	5-9	3-7	1-1	0	4	4	4	1	14	4	3	0	0	0	11
0	Mason Gillis		18:19	2-5	2-5	1-1	0	1	1	2	1	7	2	0	0	0	0	30
23	Camden Heide		12:42	2-2	2-2	2-3	0	1	1	0	1	8	0	0	0	0	0	5
25	Ethan Morton		16:11	0-0	0-0	0-0	0	1	1	0	0	0	2	1	1	0	0	16
1	Caleb Furst		12:30	3-4	0-0	1-2	2	1	3	2	1	7	0	0	0	0	0	-16
5	Myles Colvin		11:40	3-6	1-3	0-2	0	2	2	0	1	7	1	2	0	0	0	-5
11	Brian Waddell		02:43	0-0	0-0	0-0	0	0	0	1	0	0	0	0	0	0	0	-6
44	Will Berg		02:43	0-0	0-0	0-0	0	1	1	0	0	0	0	0	0	0	0	-6
22	Chase Martin		01:03	0-0	0-0	0-0	0	0	0	0	0	0	0	0	1	0	0	-2
34	Carson Barrett		01:03	0-0	0-0	0-0	0	0	0	0	0	0	0	1	0	0	0	-2
Tear	n						0	2	2			0		0				
Tota	İs			32-55	11-24	20-29	10	33	43	15	22	95	26	14	3	3	0	17
													_	chn	ical	Foul	s::N	_

1 3PT% 8.16 50.0%,
7 FT% 12-15 80.0%,
2nd FG% 14-25 56.0%,
222 3PT% 3-8 37.5%,
1 FT% 8.14 57.1%,
30 GM FG% 22-55 58.2%,
16 FT% 20-29 69.0%,
Dead Ball Rebounds: 4, 0
-6.

							reci	IIIICa
	PEN	PUR	Points from	DEN	PUR			
liggest lead	2 (1 St 10·35)	28 (2 nd 14:03)			-	Period		
	,		Turriovers	17	8		1st	2nd
lest Scoring Run	7(2 nd 7:20)	17(1st 9:54)	Paint	36	38	DE11		
ead Changes		3	Second Chance	4	14	PEN	36	42
imes Tied		3	Fast Breaks	12	21	PUR	56	39
ime with Lead	00:50	36:28	Bench	42	29	PUR	20	39

GAME 18: Penn State 87, #11/8 Wisconsin 83

Jan. 16, 2024 - Bryce Jordan Center - University Park, Pa.

		FG	3P	FT	Re	bou	nds	Fo	uls	TP	AS	5	CT.	Blo	cks	+/-	Shooti	ng By Pe	riod
е	Min	M-A	M-A	M-A	OR	DR	TOT	PF	FD	11-	AS	10	31	BS	ВА	+/-	1st FG%	14-30	46.7%
Wahl F	33:47	3-7	0-0	5-6	2	5	7	3	5	11	2	5	1	1	2	2	3PT%	2-8	25.0%
en Crowl F	30:50	8-11	0-0	1-1	5	6	11	2	2	17	3	2	0	2	1	-5	FT%	5-5	100%
torr G	34:45	7-17	3-7	6-6	1	4	5	0	4	23	2	2	0	0	1	-5	2 nd FG%	14-28	50.0%
Klesmit G	14:49	4-5	2-2	0-0	0	0	0	5	0	10	1	2	0	0	0	-9	3PT%	5-8	62.5%
ky Hepburn G	36:48	0-4	0-2	0-0	0	1	1	2	1	0	5	2	1	0	0	-3	FT%	15-18	83.3%
r Gilmore	05:51	0-0	0-0	0-0	0	0	0	1	2	0	0	0	0	0	0	-6	GM FG%	28-58	48.3%
Blackwell	23:16	3-8	1-2	7-8	1	1	2	3	6	14	0	0	0	0	2	5	3PT%	7-16	43.8%
or Essegian	06:32	1-3	0-2	1-2	0	1	1	0	1	3	1	0	0	0	0	1	FT%	20-23	87.0%
ari McGee	03:50	0-0	0-0	0-0	0	0	0	0	1	0	0	0	0	0	0	0	Dead	Ball Rebo	unds: 1, 1
n Winter	04:28	1-2	0-0	0-0	1	2	3	0	0	2	0	0	0	0	0	-4			
us Ilver	04:57	1-1	1-1	0-0	1	4	5	0	0	3	1	0	0	1	0	3			
Lindsey	00:07	0-0	0-0	0-0	0	0	0	0	0	0	0	0	0	0	0	1			
					0	1	1			0		0							
		28-58	7-16	20-23	11	25	36	16	22	83	15	13	2	4	6	-4			
	Wahl F n Crowl F orr F Klesmit G Klesmit G Ky Hepburn G r Gilmore Blackwell or Essegian ari McGee to Winter us liver	Wahl F 33:47 In Crowl F 30:50 Orr G 34:45 Klösmit G 14:49 Ky Hepburn G 36:48 F Glimore 05:51 Blackwell 23:16 06:32 23:16 or Essegian 06:32 32:01 vi McGee 03:50 10:20 vi Mirler 04:28 10:20 us liver 04:57 10:20	Wahl F 3347 3.7 in Crowl F 3050 8-11 or G 3445 7-17 Klesmit G 1449 4-5 Ky Hepburn G 3848 4-6 r Gilmore 0551 0-0 Blackwell 23:16 3-8 or Essegian 0632 1:3 ari McGee 03:50 0-0 Winter 04:28 1-2 us liver 04:57 1-1 Lindsey 00:07 0-0	Wahl F 33.47 3.7 0.0 no forowl F 30.50 8-11 7.17 3.7 orr G 34.45 7.17 3.7 7.17 3.0 7.17 3.0 4.5 2.2 4.5 2.2 7.2 <td< td=""><td>Wahl F 33.47 3.7 0.0 56 n Crowl F 30.50 8-11 0.0 1-1 orr G 34.45 7-17 3.7 6-6 Klesmit G 14.49 4-5 2.2 0-0 Ky Hepburn G 36-8 0.2 0-0 0-0 G Gilmore 0551 0-0 0-0 0-0 0-0 Blackwell 23.16 3.8 1-2 7.8 or Essegian 0632 1-3 0.2 1-2 7.8 vimiter 0428 1-2 0.0 0-0 0-0 0-0 0-0 us liver 0457 1-1 1-1 0-0 0-0 0-0 Lindsey 00:07 0-0 0-0 0-0 0-0</td><td>Wahl F 33.47 3.7 0.0 5.6 2 In Crowl F 30.50 8-11 0.0 1.1 5 Orr G 34.45 7-17 3.7 6-6 1 Klesmit G 14.49 4-5 2.2 0.0 0 Vg Hepburn G 36.48 4-0 2 0.0 0 V G Gilmore 05.51 0.0 0.0 0.0 0 0 Blackwell 02.16 3.8 1.2 7.8 1 1 2 1.2 0 ari McGee 03.50 0.0 0</td><td>Wahl F 3347 3.7 0.0 5.6 2 5 in or orw F 3345 7.17 3.7 6.6 1 4 klesmit G 1449 4.5 2.2 0.0 0<</td><td> Wahi</td><td>Wahl F 3347 3.7 0.0 5.6 2 5 7 3 7 10.0 5.6 2 5 7 3 7 6 11 2 6 11 2 0 0 1.1 2 5 6 1 1 2 0 0 1 1 2 0 0 0 0 5 6 1 4 5 0</td><td>Wahl F 33.47 3.7 0.0 5.6 2 5 7 3 5 on Crowl F 30.50 8-11 0-0 1-1 5 0 1 2 5 0 1 2 5 0 1 2 0 0 1 1 2 0 0 0 1 1 2 0 <</td><td>Wahl F 33.47 3.7 0.0 5-6 2 5 7 3 5 11 or Crowl F 30.50 8-11 0.0 1-1 5 6 1 2 2 1 1 2 4 23 10 0 1 1 5 0 1 2 2 4 23 0 0 0 0 0 0 2 2 0 0 0 0 0 0 2 0</td><td>Wahl F 33.47 3-7 0-0 5-6 2 5 7 3 5 11 2 2 17 3 or orr G 34.45 7-17 3-7 6-6 1 4 5 2 17 3 Klesmit G 14.49 4-5 2-2 0-0 0 0 5 0 10 1 1 2 1 0 1 1 2 1 0 0 0 5 0 10 1 1 2 1 0 0 0 5 0 10 1</td><td> Wahi</td><td>Wahl F 33.47 3.7 0.0 5.6 2 5.7 3 5.11 2 5.1 1 2 5.1 1 2 5.1 1 2 5.1 1 2 5.1 1 2 5.1 1 2 5.1 1 2 5.1 1 2 5.1 1 2 5.1 1 2 5.1 1 2 5.1 1 2 5.1 1 2 5.1 1 2 5.1 1 2 5.1 1 2 5.1 1 2 5.1 1 3 2 0 0 0 0 4 2 2 0</td><td> Wah F 33.47 3.7 0.0 5.6 2 5 7 3 5 11 2 5 1 1 </td><td> Wahi</td><td> Wahi</td><td> Wahi</td><td> Wah</td></td<>	Wahl F 33.47 3.7 0.0 56 n Crowl F 30.50 8-11 0.0 1-1 orr G 34.45 7-17 3.7 6-6 Klesmit G 14.49 4-5 2.2 0-0 Ky Hepburn G 36-8 0.2 0-0 0-0 G Gilmore 0551 0-0 0-0 0-0 0-0 Blackwell 23.16 3.8 1-2 7.8 or Essegian 0632 1-3 0.2 1-2 7.8 vimiter 0428 1-2 0.0 0-0 0-0 0-0 0-0 us liver 0457 1-1 1-1 0-0 0-0 0-0 Lindsey 00:07 0-0 0-0 0-0 0-0	Wahl F 33.47 3.7 0.0 5.6 2 In Crowl F 30.50 8-11 0.0 1.1 5 Orr G 34.45 7-17 3.7 6-6 1 Klesmit G 14.49 4-5 2.2 0.0 0 Vg Hepburn G 36.48 4-0 2 0.0 0 V G Gilmore 05.51 0.0 0.0 0.0 0 0 Blackwell 02.16 3.8 1.2 7.8 1 1 2 1.2 0 ari McGee 03.50 0.0 0	Wahl F 3347 3.7 0.0 5.6 2 5 in or orw F 3345 7.17 3.7 6.6 1 4 klesmit G 1449 4.5 2.2 0.0 0<	Wahi	Wahl F 3347 3.7 0.0 5.6 2 5 7 3 7 10.0 5.6 2 5 7 3 7 6 11 2 6 11 2 0 0 1.1 2 5 6 1 1 2 0 0 1 1 2 0 0 0 0 5 6 1 4 5 0	Wahl F 33.47 3.7 0.0 5.6 2 5 7 3 5 on Crowl F 30.50 8-11 0-0 1-1 5 0 1 2 5 0 1 2 5 0 1 2 0 0 1 1 2 0 0 0 1 1 2 0 <	Wahl F 33.47 3.7 0.0 5-6 2 5 7 3 5 11 or Crowl F 30.50 8-11 0.0 1-1 5 6 1 2 2 1 1 2 4 23 10 0 1 1 5 0 1 2 2 4 23 0 0 0 0 0 0 2 2 0 0 0 0 0 0 2 0	Wahl F 33.47 3-7 0-0 5-6 2 5 7 3 5 11 2 2 17 3 or orr G 34.45 7-17 3-7 6-6 1 4 5 2 17 3 Klesmit G 14.49 4-5 2-2 0-0 0 0 5 0 10 1 1 2 1 0 1 1 2 1 0 0 0 5 0 10 1 1 2 1 0 0 0 5 0 10 1	Wahi	Wahl F 33.47 3.7 0.0 5.6 2 5.7 3 5.11 2 5.1 1 2 5.1 1 2 5.1 1 2 5.1 1 2 5.1 1 2 5.1 1 2 5.1 1 2 5.1 1 2 5.1 1 2 5.1 1 2 5.1 1 2 5.1 1 2 5.1 1 2 5.1 1 2 5.1 1 2 5.1 1 2 5.1 1 2 5.1 1 3 2 0 0 0 0 4 2 2 0	Wah F 33.47 3.7 0.0 5.6 2 5 7 3 5 11 2 5 1 1	Wahi	Wahi	Wahi	Wah

	recinical roulsv							5IV	DIVE												
Penn	St 87	Re	cord: 9-	9 (3-4)																	
			FG	3P	FT	Re	bou	nds	Fo	uls	тр	۸.	то	ст	Blo	cks	+/-	S	hootir	g By Pe	riod
NO.	Name	Min	M-A	M-A	M-A	OR	DR	TOT	PF	FD	11-	AS	10	31	BS	BA	+/-	1 st F	G%	15-32	46.9%
22	Qudus Wahab F	12:15	2-3	0-0	0-0	0	2	2	4	0	4	0	1	0	4	0	14	31	PT%	5-12	41.7%
24	Zach Hicks F	31:30	3-7	3-6	0-0	0	2	2	1	0	9	1	1	0	0	0	1	F	T%	4-7	57.1%
0	Kanye Clary G	38:25	11-20	0-3	5-7	0	4	4	3	6	27	3	2	1	0	0	4	2 nd F	G%	17-28	60.7%
1	Ace Baldwin Jr. G	35:06	7-11	4-5	2-2	0	3	3	4	2	20	5	0	2	0	2	4	31	PT%	3-8	37.5%
3	Nick Kern G	25:05	4-7	0-0	7-9	0	1	1	5	5	15	0	0	2	0	2	7	F	T%	11-13	84.6%
14	Demetrius Lilley	18:34	2-2	0-0	0-0	2	4	6	0	1	4	0	0	2	1	0	-7	GM F	G%	32-60	53.3%
2	D'Marco Dunn	12:11	2-3	0-0	1-2	0	0	0	3	1	5	1	0	0	0	0	2	31	PT%	8-20	40.0%
4	Puff Johnson	08:02	0-1	0-0	0-0	0	1	1	1	0	0	0	1	0	0	0	3	F	T%	15-20	75.0%
5	Jameel Brown	05:30	0-2	0-2	0-0	1	1	2	0	1	0	1	0	0	0	0	1		Dead 8	Ball Rebo	unds: 3, 0
11	Leo O'Boyle	13:22	1-4	1-4	0-0	0	1	1	1	0	3	0	0	1	1	0	-9				
T	_	•	•			4	0	0			^		4		•						

11 6 8 6 4 4

	WISC	PSU							
,			Points from	WISC	PSII	Period I	D-	-:	
Biggest lead	2 (2nd 5-01)	12 (1 St 6:56)	Turnovers			Period	,		
				8	16		1st	2nd	TOT
Best Scoring Run	8(2 nd 5:01)	7(1st 15:52)	Paint	40	36				
Lead Changes		2	Second Chance	19	7	WISC	35	48	83
Times Tied		7	Fast Breaks	7	11	PSU	39	48	87
Time with Lead	00:17	36:36	Bench	22	12	P30	39	40	0/

GAME 19: Ohio State 79, Penn State 67

Jan. 20, 2024 - Value City Arena - Columbus, Ohio

Penn	State - 67		Re	cord: 9-	10 (3-5)														
				FG	3P	FT	Re	bou	nds	Fo	uls	Ŧ	AS	Τ0	СТ	Blo	cks	+/-	Shooting
NO.	Name		Min	M-A	M-A	M-A	OR	DR	TOT	PF	FD	IP	AS	10	31	BS	BA	+/-	1st FG%
22	Qudus Wahab	F	16:32	2-7	0-0	0-0	5	5	10	1	1	4	0	1	1	0	1	-9	3PT%
24	Zach Hicks	F	19:22	1-6	1-5	0-0	1	2	3	1	0	3	1	0	0	0	0	-13	FT%
0	Kanye Clary	G	29:45	5-16	3-4	0-0	0	1	1	2	0	13	2	1	0	0	0	-10	2 nd FG%
1	Ace Baldwin Jr.	G	34:49	4-11	2-4	0-0	0	1	1	2	3	10	3	1	1	0	1	-17	3PT%
3	Nick Kern	G	26:44	5-10	0-1	2-3	1	3	4	3	2	12	2	1	0	0	1	-15	FT%
14	Demetrius Lilley		14:08	1-3	0-0	0-0	2	3	5	2	1	2	1	2	1	0	0	-4	GM FG%
2	D'Marco Dunn		22:15	1-7	0-2	2-2	0	1	1	3	1	4	0	0	0	0	1	-1	3PT%
4	Puff Johnson		19:52	5-6	3-4	0-0	1	6	7	2	0	13	0	0	0	0	0	4	FT%
5	Jameel Brown		07:13	2-4	2-4	0-0	0	0	0	0	0	6	1	0	0	0	0	4	Dead B
11	Leo O'Boyle		07:42	0-0	0-0	0-0	0	1	1	2	0	0	0	1	0	0	0	4	
12	Favour Aire		01:37	0-0	0-0	0-0	0	0	0	3	0	0	0	0	0	0	0	-3	
Tear	n						1	2	3			0		1					
Tota	ls			26-70	11-24	4-5	11	25	36	21	8	67	10	8	3	0	4	-12	

Shooti	ng By Pe	riod
1 st FG%	7-32	21.9%
3PT%	5-13	38.5%
FT%	0-0	0%
2 nd FG%	19-38	50.0%
3PT%	6-11	54.5%
FT%	4-5	80%
GM FG%	26-70	37.1%
3PT%	11-24	45.8%
FT%	4-5	80.0%
Dead	Ball Rebo	unds: 0, 0

Technical Fouls::NONE

78 95

Ohio	State - 79	Re	cord: 13	J-5 (3-4	9													
			FG	3P	FT	Re	bou	nds	Fo	uls	ΤP	۸c	то	ет	Blo	cks	+/-	ıſ
NO.	. Name	Min	M-A	M-A	M-A	OR	DR	тот	PF	FD	IP	AS	10	31	BS	BA	+/-	1
10	Jamison Battle F	29:01	4-6	1-2	2-2	0	6	6	1	3	11	1	0	0	0	0	17	ıl
34	Felix Okpara C	28:40	4-9	0-0	0-0	6	8	14	3	0	8	1	1	0	2	0	9	ıl
1	Roddy Gayle Jr. G	33:51	6-13	0-3	4-4	2	2	4	1	3	16	5	1	1	0	0	3	2
2	Bruce Thornton G	31:37	1-9	1-7	0-0	0	5	5	1	1	3	6	2	1	0	0	19	Ш
12	Evan Mahaffey G	31:41	6-9	0-0	4-4	0	5	5	1	1	16	0	1	2	2	0	7	Ш
4	Dale Bonner	25:07	1-4	1-4	4-6	0	6	6	0	3	7	2	0	1	0	0	-1	c
23	Zed Key	11:30	2-5	0-1	6-7	1	2	3	0	8	10	0	0	0	0	0	2	ıl
3	Taison Chatman	03:20	0-1	0-1	0-0	0	0	0	0	0	0	0	1	0	0	0	0	ıl
21	Devin Royal	05:14	3-3	0-0	2-2	0	0	0	1	2	8	0	0	0	0	0	4	
Tear	m					0	0	0			0		0					i
Tota	als		27-59	3-18	22-25	q	34	43	8	21	79	15	6	5	4	Λ	12	ì

П	Shoo	ting By P	eriod
1	1 st FG%	13-28	46.4%
7	3PT%	6 0-8	0.0%
	FT%	7-8	87.5%
	2 nd FG%	14-31	45.2%
١	3PT%	6 3-10	30.0%
	FT%	15-17	88.2%
	GM FG%	27-59	45.8%
	3PT%	6 3-18	16.7%
	FT%	22-25	88.0%
╝	Dea	d Ball Reb	ounds: 1, 0

Technical Fouls::NONE

	PSU	osu	Points from	DCII	osu	D			
Biggest lead	0 (1 st 20:00)	23 (2 nd 7:59)		5	4	Period	1st	2nd	TOT
Best Scoring Run	7(2 nd 5:04)	16(1st 13:28)	Paint	24	40				
Lead Changes		0	Second Chance	9	8	PSU	19	48	67
Times Tied		0	Fast Breaks	2	0	osu	33	46	79
Time with Lead	00:00	39:21	Bench	25	25	050	33	40	79

PAGE 30 | GAME 25 | PENN STATE VS. MICHIGAN STATE

GAME 20: Minnesota 83, Penn State 74

Jan. 27, 2024 - Bryce Jordan Center - University Park, Pa.

FG M-A 4-7 7-13 Joshua Ola-Joseph Dawson Garcia Elijah Hawkins Mike Mitchell Jr. 2 3 5 2 2 4 1 5 6 0 3 3 1 7 8 0 0 0 1 2 3 0 1 1 6-6 5-5 2-2 3-4 4-5 0-0 3-4 0-0 0-0 0-1 1-2 G 25:49 G 38:16 G 37:17 2-4 4-7 7-11 2-3 0-1 1-5 0-2 0-0 0-0 0-0 2 Mike Mitchell Jr. 24 Cam Christie 4 Braeden Carrington 23 Parker Fox 5 Isaiah Ihnen 15 Kadyn Betts 10:13 18:47 05:36 01:40 0-4 4-5 0-1 0-0 33 Jack Wilson 02:10 0-0 0-0 0-0

Shooti	ng By Pe	eriod
1st FG%	11-23	47.8%
3PT%	1-7	14.3%
FT%	8-10	80%
2 nd FG%	17-29	58.6%
3PT%	3-7	42.9%
FT%	15-16	93.8%
GM FG%	28-52	53.8%
3PT%	4-14	28.6%
FT%	23-26	88.5%
Dead	Ball Rebo	unds: 0, 0

1		47.070
3PT%	1-7	14.3%
FT%	8-10	80%
2 nd FG%	17-29	58.6%
3PT%	3-7	42.9%
FT%	15-16	93.8%
GM FG%	28-52	53.8%
3PT%	4-14	28.6%
FT%	23-26	88.5%
Dead	Ball Rebo	unds: 0, 0

Penn St. - 61

Penn	St 74		Re	cord: 9-	11 (3-6)													
				FG	3P	FT	Re	bou	nds	Fo	uls	TP	40	то	СТ	Blo	cks	+/-	
NO.	Name		Min	M-A	M-A	M-A	OR	DR	TOT	PF	FD	IP	AS	10	31	BS	BA	+/-	15
22	Qudus Wahab	F	27:04	7-8	0-0	1-2	0	5	5	2	1	15	0	0	2	2	0	-18	ıl
24	Zach Hicks	F	22:28	3-8	1-6	0-0	0	1	1	2	0	7	1	0	1	0	0	-17	ı
0	Kanye Clary	G	32:22	3-12	0-2	5-6	1	3	4	2	4	11	5	0	0	0	2	10	2 ⁿ
1	Ace Baldwin Jr.	G	39:44	6-10	3-5	1-2	0	2	2	1	4	16	6	3	1	0	0	-8	
3	Nick Kern	G	27:52	4-10	1-2	2-2	1	2	3	1	2	11	2	3	4	0	1	5	
14	Demetrius Lilley		12:56	4-6	0-0	0-0	3	0	3	3	0	8	0	1	1	1	1	9	GI
2	D'Marco Dunn		08:31	0-2	0-2	2-4	0	0	0	3	2	2	0	0	0	1	0	-21	ıllı
4	Puff Johnson		10:12	1-3	0-0	2-2	1	0	1	1	1	4	0	0	0	0	0	-13	ıllı
11	Leo O'Boyle		16:24	0-2	0-1	0-0	1	1	2	5	2	0	0	0	0	0	0	13	_
5	Jameel Brown		02:27	0-1	0-1	0-0	0	0	0	0	0	0	0	0	0	0	0	-5	
Tear	n			•			3	4	7			0		0					
Tota	ls			28-62	5-19	13-18	10	18	28	20	16	74	14	7	9	4	4	-9	
_							•			•			T	echn	ical	Fou	ls::N	ONE	

Points from

Turnovers 11 16
Paint 34 40
Second Chance 13 12

MINN PSU

14 4

1st 2nd TOT

MINN 31 52 83

PSU 45 29

- 5	Shooti	ng By Pe	eriod
1 st I	FG%	18-34	52.9%
	3PT%	4-11	36.4%
-	FT%	5-6	83.3%
2 nd l	FG%	10-28	35.7%
:	3PT%	1-8	12.5%
1	FT%	8-12	66.7%
GM I	FG%	28-62	45.2%
:	3PT%	5-19	26.3%
- 1	FT%	13-18	72.2%
	Dood	Ball Rebo	unde: 4

-/-	Shootii	ng By Pe	eriod
	1st FG%	18-34	52.9%
18	3PT%	4-11	36.4%
17	FT%	5-6	83.3%
10	2 nd FG%	10-28	35.7%
-8	3PT%	1-8	12.5%
5	FT%	8-12	66.7%
9	GM FG%	28-62	45.2%
21	3PT%	5-19	26.3%
13	FT%	13-18	72.2%
13	0 1	Dall Dake	des 4 4

			FG	3P	FT	Re	bou	nds	Fo	uls	ТР	۸.	то	ет	Blo	cks	+/-		Shootin	g By Pe	riod
NO.	Name	Min	M-A	M-A	M-A	OR	DR	TOT	PF	FD	11-	AS	10	31	BS	BA	+/-	1 st I	FG%	10-29	34.5%
22	Qudus Wahab	30:42	2-7	0-0	5-6	3	8	11	2	3	9	0	1	1	2	1	11		3PT%	2-12	16.7%
24	Zach Hicks	34:10	2-7	2-7	0-0	2	5	7	2	0	6	0	1	1	0	0	10		FT%	4-7	57.1%
1	Ace Baldwin Jr.	40:00	5-11	1-3	4-6	1	4	5	2	5	15	10	2	5	1	1	15	2 nd	FG%	10-23	43.5%
2	D'Marco Dunn C	22:29	6-10	2-4	0-0	2	5	7	3	0	14	1	1	3	1	1	9		3PT%	3-11	27.3%
3	Nick Kern C	23:33	2-4	0-1	1-2	2	0	2	4	2	5	1	3	1	0	0	17		FT%	12-14	85.7%
14	Demetrius Lilley	08:52	2-2	0-0	0-0	0	2	2	3	1	4	0	0	0	0	0	5	GM I	FG%	20-52	38.5%
4	Puff Johnson	11:27	1-2	0-1	6-6	0	2	2	1	4	8	0	1	0	0	0	8		3PT%	5-23	21.7%
5	Jameel Brown	14:29	0-6	0-6	0-1	0	1	1	1	1	0	0	2	1	0	0	-7		FT%	16-21	76.2%
21	RayQuawndis Mitchell	03:49	0-2	0-0	0-0	0	1	1	0	0	0	0	0	0	0	1	-4		Dead E	Ball Rebo	unds: 5, 0
11	Leo O'Boyle	10:29	0-1	0-1	0-0	0	0	0	1	1	0	0	2	1	0	0	11				
Tear	n			•		1	1	2			0		3		•						
Tota	ıls		20-52	5-23	16-21	11	29	40	19	17	61	12	16	13	4	4	15				

1st FG%	10-29	34.5%
3PT%	2-12	16.7%
FT%	4-7	57.1%
2nd FG%	10-23	43.5%
3PT%	3-11	27.3%
FT%	12-14	85.7%
GM FG%	20-52	38.5%
3PT%	5-23	21.7%
FT%	16-21	76.2%
Dead	Ball Rebo	unds: 5, 0

Rutge	rs - 46		Re	cord: 10														
				FG	3P	FT	Re	bοι	nds	Fo	uls	TP	۸.	то	ст	Blo	cks	+/
NO.	Name		Min	M-A	M-A	M-A	OR	DR	тот	PF	FD	ir.	АЗ	10	31	BS	BA	+/
3	Mawot Mag	F	14:55	0-3	0-1	0-0	0	1	1	2	0	0	0	2	1	0	0	-1
5	Aundre Hyatt	F	14:48	1-4	0-2	3-5	1	1	2	2	2	5	0	0	1	0	0	-1
11	Clifford Omoruyi	С	29:41	3-5	0-0	2-3	1	5	6	3	5	8	0	4	0	3	0	-1
0	Derek Simpson	G	30:24	1-7	0-4	5-7	3	5	8	1	5	7	3	3	2	0	0	-1
24	Austin Williams	G	19:14	1-3	0-1	1-5	1	1	2	1	4	3	0	2	0	0	2	-1
1	Jamichael Davis		22:39	5-12	0-3	0-2	1	3	4	1	2	10	2	1	2	1	1	-:
2	Noah Fernandes		22:12	0-4	0-2	0-0	0	0	0	0	0	0	3	2	0	0	1	1
10	Gavin Griffiths		24:15	5-9	1-3	0-0	1	2	3	3	1	11	1	3	0	0	0	-1
13	Antwone Woolfolk		10:19	1-2	0-0	0-0	2	0	2	3	0	2	0	1	1	0	0	(
9	Oskar Palmquist		11:33	0-1	0-1	0-0	0	1	1	1	0	0	0	1	2	0	0	-4
Tear	n						1	2	3			0		1				Т
Tota	ls			17-50	1-17	11-22	11	21	32	17	19	46	9	20	9	4	4	-1
Tota	13			17-30	1-17	11-22			UL	17	10	40		echn	-	-	_	1

GAME 21: Penn State 61, Rutgers 46

Jan. 31, 2024 - Jersey Mike's Arena - Piscataway, N.J.

Record: 10-11 (4-6)

/-	Shooti	ng By Pe	eriod
	1st FG%	8-24	33.3%
1	3PT%	0-7	0.0%
3	FT%	8-13	61.5%
5	2 nd FG%	9-26	34.6%
1	3PT%	1-10	10.0%
4	FT%	3-9	33.3%
2	GM FG%	17-50	34.0%
	3PT%	1-17	5.9%
3	FT%	11-22	50.0%
)	Dead	Ball Rebo	unds: 4, 0
1			

	PSU	RU
Biggest lead	15 (2 nd 3:07)	7 (1 st 12:38
Best Scoring Run	7(1 st 6:35)	6(1 st 17:54)
Lead Changes	1	
Times Tied	1	
Time with I ead	25:43	13:04

oints from	PSU	RU	Period by Period Scoring									
urnovers	16	11			1st	2nd	TOT					
aint	28	26										
econd Chance	9	10		PSU	26	35	61					
ast Breaks	11	8		-	24	22	46					
ench	12	23	RU	24	22	46						

est Scoring Run 12(2nd 17:04) 15(1st 2:50)

Lead Changes

9 (2nd 0:19) 16 (2nd 19:39)

GAME 22: Penn State 85, Indiana 71

Feb. 3, 2024 - Assembly Hall - Bloomington, Ind.

Penn	St 85	1-11 (5-6)																	
			FG	3P	FT	Re	bou	nds	Fo	uls	тр	AS	то	ст	Blo	cks	+/-	Shootin	ng By Pe	riod
NO.	Name	Min	M-A	M-A	M-A	OR	DR	TOT	PF	FD	11-	AS	10	31	BS	BA	+/-	1st FG%	15-29	51.7%
22	Qudus Wahab F	30:48	7-8	0-0	0-0	2	5	7	4	1	14	0	2	2	0	0	14	3PT%	6-12	50.0%
24	Zach Hicks F	30:16	5-10	4-8	5-5	2	3	5	2	2	19	0	1	2	0	0	12	FT%	1-2	50%
1	Ace Baldwin Jr. G	40:00	8-14	3-5	3-4	1	1	2	1	6	22	8	3	2	0	1	14	2 nd FG%	16-25	64.0%
2	D'Marco Dunn G	27:42	4-9	1-3	1-2	1	2	3	1	2	10	4	0	0	0	1	12	3PT%	6-10	60.0%
3	Nick Kern G	24:11	1-4	0-0	0-0	0	0	0	4	0	2	1	0	0	0	0	5	FT%	10-14	71.4%
4	Puff Johnson	17:49	2-3	0-0	0-2	1	3	4	2	1	4	0	0	0	0	0	6	GM FG%	31-54	57.4%
5	Jameel Brown	16:50	4-5	4-5	2-3	0	0	0	2	1	14	2	0	1	0	0	8	3PT%	12-22	54.5%
14	Demetrius Lilley	07:13	0-0	0-0	0-0	0	0	0	1	0	0	1	0	0	0	0	0	FT%	11-16	68.8%
11	Leo O'Boyle	05:11	0-1	0-1	0-0	0	0	0	2	0	0	1	0	0	0	0	-1	Dead	Ball Rebo	unds: 3, 1
Tear	m					0	1	1			0		0							
Tota	de		31-54	12.22	11-16	7	15	22	10	13	85	17	6	7	Λ	2	1/1			

									Te	echn	ical	Fou	ls::N	ONE				
India	na - 71		Re	cord: 13	-9 (5-6)												
				FG	3P	FT	Re	bou	nds	Fo	uls	TP	۸.	то	ет	Blo	cks	+/-
NO.	Name		Min	M-A	M-A	M-A	OR	DR	TOT	PF	FD	11-	AS	10	31	BS	BA	+/-
5	Malik Reneau	т	32:36	6-10	0-1	4-5	3	2	5	5	8	16	3	3	0	0	0	-20
21	Mackenzie Mgbako	F	31:59	4-10	2-6	3-4	1	4	5	2	3	13	2	1	0	1	0	-4
1	Kel'el Ware	С	37:24	8-12	1-2	8-8	4	7	11	1	5	25	0	3	0	1	0	-9
2	Gabe Cupps	G	32:49	1-2	0-0	0-1	0	2	2	2	1	2	0	1	0	0	0	-16
32	Trey Galloway	G	35:41	5-12	2-7	0-0	1	0	1	1	1	12	6	1	2	0	0	-13
4	Anthony Walker		05:16	0-1	0-0	0-0	0	0	0	1	0	0	0	0	0	0	0	-1
3	Anthony Leal		13:44	0-2	0-2	0-0	0	1	1	0	0	0	1	2	0	0	0	-6
11	CJ Gunn		10:31	1-3	0-1	1-1	1	1	2	1	1	3	1	0	0	0	0	-1
Team									1			0		2				
Totals 25-52 5-19 16-								17	28	13	19	71	13	13	2	2	0	-14

Shooti	ng By Pe	eriod									
1st FG%	16-28	57.1%									
3PT%	3-9	33.3%									
FT%	6-7	85.7%									
2 nd FG%	9-24	37.5%									
3PT%	2-10	20.0%									
FT%	10-12	83.3%									
GM FG%	25-52	48.1%									
3PT%	5-19	26.3%									
FT% 16-19 84.2%											
Dead Ball Rebounds: 3, 1											

GAME 23: Penn State 89, Iowa 79

Feb. 8, 2024 - Bryce Jordan Center - University Park, Pa.

lowa	- 79	Re	cord: 13	-10 (5-	7)																
			FG	3P	FT	Re	bou	nds	Fo	uls	TD	AS	Τ0	СТ	Blo	cks			Shooti	ng By Pe	riod
NO.	Name	Min	M-A	M-A	M-A	OR	DR	тот	PF	FD	IP	AS	10	31	BS	ВА	+/-	15	t FG%	14-30	46.7
23	Ben Krikke	38:35	10-18	0-0	2-3	3	2	5	4	З	22	0	4	1	0	0	-7		3PT%	2-8	25.0
32	Owen Freeman I	25:43	4-4	0-0	1-1	0	5	5	2	1	9	0	0	2	1	0	1		FT%	4-4	100
4	Josh Dix	22:11	3-5	0-0	3-3	1	1	2	3	2	9	0	2	1	0	1	-4	21	nd FG%	19-29	65.5
11	Tony Perkins C	31:23	5-8	1-2	0-0	3	1	4	3	0	11	8	5	1	0	0	0		3PT%	2-7	28.6
20	Payton Sandfort 0	27:17	3-9	2-7	0-0	0	3	3	1	2	8	0	2	0	0	0	-7		FT%	5-6	83.3
5	Dasonte Bowen	07:56	0-2	0-2	0-0	0	0	0	2	0	0	1	0	0	0	0	-11	G	M FG%	33-59	55.9
22	Patrick McCaffery	21:48	5-7	0-1	1-1	0	2	2	2	1	11	2	2	1	0	0	-18		3PT%	4-15	26.7
13	Ladji Dembele	10:56	0-1	0-1	0-0	1	2	3	1	0	0	2	2	1	0	0	-9		FT%	9-10	90.0
2	Brock Harding	03:10	1-2	0-0	2-2	0	0	0	1	3	4	1	0	2	0	0	3	-	Dead	Ball Rebo	unds: 0
0	Even Brauns	02:46	0-0	0-0	0-0	0	1	1	1	1	0	0	0	0	0	0	-1				
24	Pryce Sandfort	08:17	2-3	1-2	0-0	1	1	2	2	1	5	1	0	0	0	0	3				
Tear	n	•				0	1	1			0		1								
Tota	ls		33-59	4-15	9-10	9	19	28	22	14	79	15	18	9	1	1	-10				
												T	echr	nical	Fou	ls::N	IONE				

3				
10				
NE				
+/-		Shooti	ng By Pe	riod
	1 st	FG%	13-25	52.0%
13		3PT%	6-13	46.2%
6		FT%	10-14	71.4%
16	2 ⁿ	FG%	13-25	52.0%
11	П	3PT%	6-10	60.0%
17		FT%	15-17	88.2%
-5	GN	IFG%	26-50	52.0%

33-59 4-15 9-10 55.9% 26.7%

25.0% 100% 65.5% 28.6% 83.3%

enn	St 89		Re	cord: 12	2-11 (6-6)												
				FG	3P	FT	Re	bou	nds	Fo	uls	ΤP	40	то	СТ	Blo	cks	
NO.	Name		Min	M-A	M-A	M-A	OR	DR	TOT	PF	FD	IP	AS	10	31	BS	BA	+/-
22	Qudus Wahab	F	25:46	6-8	0-0	2-2	4	3	7	2	2	14	3	1	0	0	0	13
24	Zach Hicks	F	32:53	3-9	3-6	5-6	1	5	6	0	3	14	2	2	2	1	0	6
1	Ace Baldwin Jr.	G	36:46	5-7	3-4	9-9	0	2	2	3	7	22	6	5	4	0	1	16
2	D'Marco Dunn	G	30:31	4-8	2-3	2-2	0	2	2	1	1	12	0	0	2	0	0	11
3	Nick Kern	G	22:08	1-3	0-0	4-4	1	2	3	1	2	6	4	1	1	0	0	17
0	Kanye Clary		18:44	2-4	1-1	3-6	0	0	0	1	4	8	3	2	1	0	0	-5
14	Demetrius Lilley		13:42	2-2	0-0	0-0	2	2	4	4	1	4	0	1	0	0	0	-6
5	Jameel Brown		14:12	3-8	3-8	0-2	0	1	1	2	1	9	0	1	1	0	0	-4
11	Leo O'Boyle		05:18	0-1	0-1	0-0	0	1	1	0	1	0	0	0	0	0	0	2
Tear	n			•			0	0	0			0		0				
Tota	ls			26-50	12-23	25-31	8	18	26	14	22	89	18	13	11	1	1	10
			Technical Fouls::NONE															

+/-	Shoot	ing By Pe	eriod
	1st FG%	13-25	52.0%
13	3PT%	6-13	46.2%
6	FT%	10-14	71.4%
16	2 nd FG%	13-25	52.0%
11	3PT%	6-10	60.0%
17	FT%	15-17	88.2%
-5	GM FG%	26-50	52.0%
-6	3PT%	12-23	52.2%
-4	FT%	25-31	80.6%
2	Dead	Ball Rebo	unds: 3, 0
40			

	IOWA	PSU	Б
Biggest lead	7 (1 st 14:25)	11 (2 nd 0:53)	T
Best Scoring Run	8(2 nd 9:54)	11(1st 6:21)	Р
Lead Changes		6	s
Times Tied		7	F
Time with Lead	08:28	27:45	R

Points from	IOWA	PSU	l	Period b	y Pei	riod S	coring
Turnovers	15	14	l		1st	2nd	TOT
Paint	46	26		IOWA	34		70
Second Chance	13	14	ĺ	IOWA	34	45	79
Fast Breaks	10	3	ĺ		42	47	89
Bench	20	21	ĺ	PSU	42	4/	89

	PSU	IND
Biggest lead	18 (2 nd 3:08)	11 (1 st 5:15
Best Scoring Run	10(2 nd 14:23)	8(1 st 13:08)
ead Changes	1	
Times Tied	0	
Time with Lead	16:50	21:14

oints from	PSU	IND	Ī	Period	by Pe	eriod S	coring
urnovers	17	13	ŀ		1st	2nd	TOT
aint	34	40	. I	PSU	37	48	85
econd Chance	13	14		PSU	37	48	85
ast Breaks	2	9	Ī	IND	41	30	71
ench	18	3	1	IND	41	30	71

GAME 24: Northwestern 68, Penn State 63

Feb. 12, 2024 - Welsh-Ryan Arena - Evanston, Ill.

Penn	St 63		Re	cord: 12	-12 (6-	7)													
		Т		FG	3P	FT	Re	bοι	ınds	Fo	uls	TP	۸.	то	ст	Blo	cks	+/-	П
NO.	Name	- 1	Min	M-A	M-A	M-A	OR	DR	TOT	PF	FD	11-	AS	10	31	BS	BA	+/-	ı
22	Qudus Wahab	F 2	27:42	2-2	0-0	0-0	0	5	5	2	1	4	0	1	0	5	0	-11	ĺ
24	Zach Hicks	F 3	35:51	5-11	3-7	1-2	0	5	5	4	1	14	2	1	0	1	0	2	l
1	Ace Baldwin Jr.	G 3	38:41	4-13	1-5	8-9	0	5	5	2	7	17	8	3	2	0	1	-5	l
2	D'Marco Dunn	G 2	28:58	1-5	1-3	1-2	0	4	4	3	1	4	0	2	0	2	1	2	l
3	Nick Kern	G 2	27:43	7-9	0-0	4-4	2	5	7	5	3	18	3	2	1	1	0	11	l
0	Kanye Clary	1	13:38	0-3	0-1	0-0	0	0	0	1	0	0	1	0	0	0	0	-15	l
11	Leo O'Boyle	0	05:03	0-0	0-0	1-3	0	0	0	1	1	1	0	0	0	0	0	-6	l
5	Jameel Brown	1	11:30	1-3	1-3	0-0	0	1	1	1	1	3	0	2	0	0	0	-8	l
12	Favour Aire	1	10:54	1-2	0-0	0-0	0	2	2	2	1	2	0	0	0	1	0	5	l
Tear	m				•	•	1	3	4			0		0					ĺ
T-4-	1-			01 40	C 10	15.00	0	20	20	01	10	co	14	44	0	10	0	-	ì

	Shooti	ng By Pe	riod
15	t FG%	9-20	45.0%
	3PT%	2-8	25.0%
	FT%	7-9	77.8%
21	nd FG%	12-28	42.9%
	3PT%	4-11	36.4%
	FT%	8-11	72.7%
G	M FG%	21-48	43.8%
	3PT%		31.6%
L	FT%	15-20	75.0%

Technical Faular NON

North	western - 68		Re	cord: 17	-7 (8-5)												
				FG	3P	FT	Re	bou	nds	Fo	uls	ΤP	40	то	ст	Blo	cks	+/-
NO.	Name		Min	M-A	M-A	M-A	OR	DR	TOT	PF	FD	11-	АЗ	10	31	BS	BA	+/-
2	Nick Martinelli	F	36:21	5-13	0-2	1-2	4	4	8	1	2	11	2	0	1	0	3	0
34	Matthew Nicholson	С	27:57	4-7	0-0	3-3	2	6	8	2	3	11	3	2	1	0	3	-2
0	Boo Buie	G	38:21	4-14	1-4	6-6	0	5	5	2	6	15	6	2	0	0	0	7
5	Ryan Langborg	G	32:28	3-11	3-5	5-6	1	1	2	2	4	14	1	0	1	0	1	-2
13	Brooks Barnhizer	G	40:00	3-15	1-3	7-10	1	8	9	3	5	14	2	2	4	2	3	5
11	Jordan Clayton		11:30	0-0	0-0	0-0	0	1	1	4	0	0	0	0	0	0	0	13
33	Luke Hunger		11:33	1-3	1-2	0-0	0	1	1	0	1	3	0	0	0	0	0	7
43	Blake Smith		01:50	0-0	0-0	0-0	0	0	0	2	0	0	0	0	0	0	0	-3
Tear	n						5	0	5			0		0				
Tota	ls			20-63	6-16	22-27	13	26	39	16	21	68	14	6	7	2	10	5

Shooting By Period										
1 st	FG%	8-28	28.6%							
	3PT%	3-6	50.0%							
	FT%	10-11	90.9%							
2 nd	FG%	12-35	34.3%							
	3PT%	3-10	30.0%							
	FT%	12-16	75%							
GM	FG%	20-63	31.7%							
	3PT%	6-16	37.5%							
	FT%	22-27	81.5%							

Technical Fouls::NONE

	PSU	NU
Biggest lead	5 (1 st 17:12)	8 (2 nd 11:01)
Best Scoring Run	6(1st 8:52)	7(2 nd 0:39)
Lead Changes		9
Times Tied		9
Time with Lead	07:42	24:59

Points from	PSU	NU	Period by Period Scoring									
Turnovers	7	7	l		1st	2nd	TOT					
Paint	24	26		PSU	27	-00	63					
Second Chance	3	18	ĺ	PSU	2/	36	63					
Fast Breaks	7	10	ĺ	NU	29	39	68					
Bench	6	3	ĺ	NO	25	39	00					



2023-24 Penn St. Men's Basketball Season Schedule/Results & Leaders All games

Page 1/1 as of Feb 11, 2024

Game Records

Record	Overall	Home	Away	Neutral
ALL GAMES	12-12	10-3	2-5	0-4
CONFERENCE	6-7	4-2	2-5	0-0
NON-CONFERENCE	6-5	6-1	0-0	0-4

Team Results

Date	Opponent		Score	Att.	High Points	High Rebounds
11/06/2023	Delaware St.	W	79-45	7345	(22) CLARY, Kanye	(13) WAHAB, Qudus
11/10/2023	Lehigh	W	74-65	10272	(20) CLARY, Kanye	(18) WAHAB, Qudus
11/14/2023	Saint Francis (PA)	W	83-53	7546	(14) CLARY, Kanye	(6) WAHAB, Qudus
11/17/2023	Morehead St.	W	74-51	7558	(14) WAHAB, Qudus	(12) WAHAB, Qudus
					(14) CLARY, Kanye	
11/23/2023	vs Texas A&M	L	77-89	3061	(19) CLARY, Kanye	(5) WAHAB, Qudus
11/24/2023	vs Butler	L	78-88	2194	(28) CLARY, Kanye	(8) HICKS, Zach
11/26/2023	vs VCU	L	74-86	2528	(27) BALDWIN JR., Ace	(6) WAHAB, Qudus
						(6) HICKS, Zach
12/02/2023	Bucknell	L	67-76	8590	(18) WAHAB, Qudus	(8) WAHAB, Qudus
12/06/2023	at Maryland	Lot	75-81	15290	(25) CLARY, Kanye	(9) WAHAB, Qudus
12/09/2023	Ohio St.	W	83-80	9732	(19) CLARY, Kanye	(6) HICKS, Zach
12/16/2023	vs Georgia Tech	Lot	81-82	12720	(23) CLARY, Kanye	(10) WAHAB, Qudus
12/21/2023	Le Moyne	W	72-55	5023	(20) CLARY, Kanye	(9) WAHAB, Qudus
12/29/2023	Rider	W	90-63	6807	(29) CLARY, Kanye	(7) WAHAB, Qudus
01/04/2024	at Michigan St.	L	61-92	14797	(21) CLARY, Kanye	(8) WAHAB, Qudus
01/07/2024	Michigan	W	79-73	6200	(25) BALDWIN JR., Ace	(8) KERN, Nick
01/10/2024	Northwestern	L	72-76	7822	(25) CLARY, Kanye	(10) WAHAB, Qudus
01/13/2024	at Purdue	L	78-95	14876	(18) KERN, Nick	(4) KERN, Nick
						(4) LILLEY, Demetrius
01/16/2024	Wisconsin	W	87-83	8462	(27) CLARY, Kanye	(6) LILLEY, Demetrius
01/20/2024	at Ohio St.	L	67-79	15267	(13) JOHNSON, Puff	(10) WAHAB, Qudus
					(13) CLARY, Kanye	
01/27/2024	Minnesota	L	74-83	12336	(16) BALDWIN JR., Ace	(5) WAHAB, Qudus
01/31/2024	at Rutgers	W	61-46	8000	(15) BALDWIN JR., Ace	(11) WAHAB, Qudus
02/03/2024	at Indiana	W	85-71	17222	(22) BALDWIN JR., Ace	(7) WAHAB, Qudus
02/08/2024	lowa	W	89-79	8140	(22) BALDWIN JR., Ace	(7) WAHAB, Qudus
02/11/2024	at Northwestern	L	63-68	5541	(18) KERN, Nick	(7) KERN, Nick

Attendance Summary

	Games	Attend	Avg/Game
Home	13	105833	8141
Away	7	90993	12999
Neutral	4	20503	5126
Total	24	217329	9055



2023-24 Penn St. Men's Basketball **Team Game-by-Game** All games

Page 1/1 as of Feb 11, 2024

				Total		3-Point	ers	Free throws			Rebo	unds	;							
Opponent	Date	Score		FG-FGA	PCT	3FG-3FGA	PCT	FT-FTA	PCT	OFF	DEF	TOT	AVG	PF	Α	то	BLK	STL	PTS	AVG
Delaware St.	11/06/2023	79-45	W	27-55	.491	12-32	.375	13-21	.619	10	31	41	41.0	14	13	21	7	11	79	79.0
Lehigh	11/10/2023	74-65	W	29-64	.453	7-23	.304	9-12	.750	8	30	38	39.5	15	9	15	7	11	74	76.5
Saint Francis (PA)	11/14/2023	83-53	W	29-66	.439	7-28	.250	18-23	.783	16	24	40	39.7	15	12	8	3	7	83	78.7
Morehead St.	11/17/2023	74-51	W	19-64	.297	6-25	.240	30-38	.789	14	24	38	39.3	20	10	8	3	14	74	77.5
vs Texas A&M	11/23/2023	77-89	L	28-53	.528	6-19	.316	15-22	.682	7	13	20	35.4	19	9	9	1	5	77	77.4
vs Butler	11/24/2023	78-88	L	31-71	.437	10-31	.323	6-8	.750	14	22	36	35.5	15	9	10	1	5	78	77.5
vs VCU	11/26/2023	74-86	L	23-52	.442	5-17	.294	23-35	.657	7	22	29	34.6	19	8	11	4	8	74	77.0
Bucknell	12/02/2023	67-76	L	23-49	.469	4-19	.211	17-22	.773	6	18	24	33.3	14	15	12	1	6	67	75.8
at Maryland	12/06/2023	75-81	Lot	24-62	.387	8-25	.320	19-21	.905	9	22	31	33.0	30	12	12	5	9	75	75.7
Ohio St.	12/09/2023	83-80	W	31-65	.477	10-24	.417	11-19	.579	12	19	31	32.8	18	11	8	1	10	83	76.4
vs Georgia Tech	12/16/2023	81-82	Lot	29-74	.392	12-33	.364	11-17	.647	14	18	32	32.7	18	15	6	3	13	81	76.8
Le Moyne	12/21/2023	72-55	W	25-63	.397	11-32	.344	11-16	.688	14	29	43	33.6	12	16	12	2	9	72	76.4
Rider	12/29/2023	90-63	W	30-55	.545	7-20	.350	23-28	.821	7	23	30	33.3	21	13	16	0	13	90	77.5
at Michigan St.	01/04/2024	61-92	L	20-62	.323	3-29	.103	18-22	.818	14	22	36	33.5	16	10	16	5	4	61	76.3
Michigan	01/07/2024	79-73	W	26-62	.419	7-23	.304	20-26	.769	10	21	31	33.3	19	11	7	5	11	79	76.5
Northwestern	01/10/2024	72-76	L	25-54	.463	3-17	.176	19-24	.792	9	21	30	33.1	15	11	13	1	14	72	76.2
at Purdue	01/13/2024	78-95	L	29-65	.446	9-28	.321	11-17	.647	6	18	24	32.6	22	19	9	0	9	78	76.3
Wisconsin	01/16/2024	87-83	W	32-60	.533	8-20	.400	15-20	.750	4	21	25	32.2	22	11	6	6	8	87	76.9
at Ohio St.	01/20/2024	67-79	L	26-70	.371	11-24	.458	4-5	.800	11	25	36	32.4	21	10	8	0	3	67	76.4
Minnesota	01/27/2024	74-83	L	28-62	.452	5-19	.263	13-18	.722	10	18	28	32.2	20	14	7	4	9	74	76.3
at Rutgers	01/31/2024	61-46	W	20-52	.385	5-23	.217	16-21	.762	11	29	40	32.5	19	12	16	4	13	61	75.5
at Indiana	02/03/2024	85-71	W	31-54	.574	12-22	.545	11-16	.688	7	15	22	32.0	19	17	6	0	7	85	76.0
Iowa	02/08/2024	89-79	W	26-50	.520	12-23	.522	25-31	.806	8	18	26	31.8	14	18	13	1	11	89	76.5
at Northwestern	02/11/2024	63-68	L	21-48	.438	6-19	.316	15-20	.750	3	30	33	31.8	21	14	11	10	3	63	76.0
Total		1823		632-1432	.441	186-575	.323	373-502	.743	231	533	764	31.8	438	299	260	74	213	1823	76.0
Opponents		1759		625-1372	.456	140-452	.310	369-482	.766	260	630	890	37.1	420	354	370	72	139	1759	73.3

Penn St. Averages

Games Played	Points/ game	FG Pct	3FG Pct	FT Pct	Rebounds/ game	Assists/ game	Turnovers/ game	Assist/Turnover ratio	Steals/ game	Blocks/ game
24	76.0	44.1	32.3	74.3	31.8	12.5	10.8	1.2	8.9	3.1



2023-24 Penn St. Men's Basketball Team High/Low Analysis All games

Page 1/4 as of Feb 11, 2024

Penn St. - Game Highs

Penn St Game Highs			
POINTS	90		Rider (12/29/2023)
	89		lowa (02/08/2024)
	87		Wisconsin (01/16/2024)
	85		at Indiana (02/03/2024)
	83		Ohio St. (12/09/2023)
	83		Saint Francis (PA) (11/14/2023)
FIELD GOALS MADE	32		Wisconsin (01/16/2024)
	31		at Indiana (02/03/2024)
	31		Ohio St. (12/09/2023)
	31		vs Butler (N) (11/24/2023)
FIELD GOAL ATTEMPTS	74		vs Georgia Tech (N) (12/16/2023)
	71		vs Butler (N) (11/24/2023)
FIELD GOAL PERCENTAGE	.574	(31-54)	at Indiana (02/03/2024)
	.545	(30-55)	Rider (12/29/2023)
3 PT FG MADE	12		Iowa (02/08/2024)
	12		at Indiana (02/03/2024)
	12		vs Georgia Tech (N) (12/16/2023)
	12		Delaware St. (11/06/2023)
3 PT FG ATTEMPTS	33		vs Georgia Tech (N) (12/16/2023)
	32		Le Moyne (12/21/2023)
	32		Delaware St. (11/06/2023)
3 PT FG PERCENTAGE	.545	(12-22)	
	.522	(12-23)	
FREE THROWS MADE	30		Morehead St. (11/17/2023)
	25		Iowa (02/08/2024)
FREE THROW ATTEMPTS	38		Morehead St. (11/17/2023)
	35		vs VCU (N) (11/26/2023)
FREE THROW PERCENTAGE	.905	(19-21)	
	.821	(23-28)	Rider (12/29/2023)
REBOUNDS	43		Le Moyne (12/21/2023)
	41		Delaware St. (11/06/2023)
ASSISTS	19		at Purdue (01/13/2024)
	18		lowa (02/08/2024)
STEALS	14		Northwestern (01/10/2024)
	14		Morehead St. (11/17/2023)
BLOCKED SHOTS	10		at Northwestern (02/11/2024)
	7		Lehigh (11/10/2023)
	7		Delaware St. (11/06/2023)
TURNOVERS	21		Delaware St. (11/06/2023)
	16		at Rutgers (01/31/2024)
	16		at Michigan St. (01/04/2024)
	16		Rider (12/29/2023)
FOULS	30		at Maryland (12/06/2023)
	22		Wisconsin (01/16/2024)
	22		at Purdue (01/13/2024)



2023-24 Penn St. Men's Basketball Team High/Low Analysis All games

Page 2/4 as of Feb 11, 2024

Opponent - Game Highs

Opponent - Game Highs			
POINTS	95		at Purdue (01/13/2024)
	92		at Michigan St. (01/04/2024)
	89		vs Texas A&M (N) (11/23/2023)
	88		vs Butler (N) (11/24/2023)
	86		vs VCU (N) (11/26/2023)
FIELD GOALS MADE	36		at Michigan St. (01/04/2024)
	34		vs Texas A&M (N) (11/23/2023)
FIELD GOAL ATTEMPTS	71		vs Georgia Tech (N) (12/16/2023)
	67		at Maryland (12/06/2023)
FIELD GOAL PERCENTAGE	.614	(27-44)	Northwestern (01/10/2024)
	.596	(34-57)	vs Texas A&M (N) (11/23/2023)
3 PT FG MADE	11		at Purdue (01/13/2024)
	11		Ohio St. (12/09/2023)
3 PT FG ATTEMPTS	28		vs Butler (N) (11/24/2023)
	26		Ohio St. (12/09/2023)
3 PT FG PERCENTAGE	.583	(7-12)	Northwestern (01/10/2024)
	.533	(8-15)	vs VCU (N) (11/26/2023)
FREE THROWS MADE	30		at Maryland (12/06/2023)
	23		Minnesota (01/27/2024)
FREE THROW ATTEMPTS	39		at Maryland (12/06/2023)
	29		at Purdue (01/13/2024)
FREE THROW PERCENTAGE	.900	(9-10)	lowa (02/08/2024)
	.895	(17-19)	Rider (12/29/2023)
	.895	(17-19)	vs Butler (N) (11/24/2023)
REBOUNDS	54		vs Georgia Tech (N) (12/16/2023)
	53		at Maryland (12/06/2023)
ASSISTS	26		at Purdue (01/13/2024)
	25		at Michigan St. (01/04/2024)
	25		vs Georgia Tech (N) (12/16/2023)
STEALS	13		at Michigan St. (01/04/2024)
	11		Delaware St. (11/06/2023)
BLOCKED SHOTS	6		vs VCU (N) (11/26/2023)
	5		at Ohio St. (01/20/2024)
	5		vs Georgia Tech (N) (12/16/2023)
TURNOVERS	29		Morehead St. (11/17/2023)
	23		Rider (12/29/2023)
	23		Delaware St. (11/06/2023)
FOULS	27		Morehead St. (11/17/2023)
	25		vs VCU (N) (11/26/2023)



2023-24 Penn St. Men's Basketball **Player Highs Analysis** All games

Page 1/4 as of Feb 11, 2024

Penn St Individual Game Highs			
POINTS	29		Kanye Clary vs Rider (12/29/2023)
	28		Kanye Clary vs Butler (N) (11/24/2023)
	27		Kanye Clary vs Wisconsin (01/16/2024)
	27		Ace Baldwin Jr. vs VCU (N) (11/26/2023)
	25		Kanye Clary vs Northwestern (01/10/2024)
	25		Ace Baldwin Jr. vs Michigan (01/07/2024)
	25		Kanye Clary at Maryland (12/06/2023)
FIELD GOALS MADE	13		Kanye Clary vs Butler (N) (11/24/2023)
	12		Kanye Clary vs Rider (12/29/2023)
FIELD GOAL ATTEMPTS	22		Kanye Clary vs Butler (N) (11/24/2023)
	20		Kanye Clary vs Wisconsin (01/16/2024)
	20		Kanye Clary vs Michigan (01/07/2024)
FIELD GOAL PERCENTAGE (min 5 made)	.875	(7-8)	Qudus Wahab at Indiana (02/03/2024)
	.875	(7-8)	Qudus Wahab vs Minnesota (01/27/2024)
	.875	(7-8)	Qudus Wahab vs Bucknell (12/02/2023)
3 PT FG MADE	6		Jameel Brown vs Delaware St. (11/06/2023)
	4		Jameel Brown at Indiana (02/03/2024)
	4		Zach Hicks at Indiana (02/03/2024)
	4		Ace Baldwin Jr. vs Wisconsin (01/16/2024)
	4		Kanye Clary vs Le Moyne (12/21/2023)
	4		Ace Baldwin Jr. vs Georgia Tech (N) (12/16/2023)
	4		Leo O'Boyle vs Ohio St. (12/09/2023)
	4		Zach Hicks vs Delaware St. (11/06/2023)
3 PT FG ATTEMPTS	12		Puff Johnson vs Georgia Tech (N) (12/16/2023)
	9		Zach Hicks at Maryland (12/06/2023)
	9		Zach Hicks vs Delaware St. (11/06/2023)
3 PT FG PERCENTAGE (min 2 made)	1.000	(3-3)	D'Marco Dunn vs VCU (N) (11/26/2023)
	1.000	(2-2)	Jameel Brown vs Lehigh (11/10/2023)
FREE THROWS MADE	10		Kanye Clary vs Northwestern (01/10/2024)
	10		Kanye Clary at Michigan St. (01/04/2024)
	10		Qudus Wahab vs Morehead St. (11/17/2023)
FREE THROW ATTEMPTS	13		Ace Baldwin Jr. vs VCU (N) (11/26/2023)
	13		Qudus Wahab vs Morehead St. (11/17/2023)
FREE THROW PERCENTAGE (min 3 made)	1.000	(10-10)	Kanye Clary vs Northwestern (01/10/2024)
	1.000	(10-10)	Kanye Clary at Michigan St. (01/04/2024)
	1.000	(9-9)	Ace Baldwin Jr. vs lowa (02/08/2024)
	1.000	(9-9)	Ace Baldwin Jr. at Maryland (12/06/2023)
	1.000	(7-7)	Kanye Clary at Maryland (12/06/2023)
	1.000	(7-7)	Ace Baldwin Jr. vs Bucknell (12/02/2023)
	1.000	(6-6)	Puff Johnson at Rutgers (01/31/2024)
	1.000	(5-5)	Zach Hicks at Indiana (02/03/2024)
	1.000	(4-4)	Nick Kern at Northwestern (02/11/2024)
	1.000	(4-4)	Nick Kern vs Iowa (02/08/2024)
	1.000	(4-4)	Puff Johnson vs Rider (12/29/2023)
	1.000	(4-4)	Ace Baldwin Jr. vs Butler (N) (11/24/2023)
	1.000	(4-4)	Qudus Wahab vs Saint Francis (PA) (11/14/2023)
	1.000	(3-3)	Kanye Clary vs Rider (12/29/2023)
	1.000	(3-3)	Leo O'Boyle vs Ohio St. (12/09/2023)
	1.000	(3-3)	Qudus Wahab vs Lehigh (11/10/2023)
REBOUNDS	18		Qudus Wahab vs Lehigh (11/10/2023)
	13		Qudus Wahab vs Delaware St. (11/06/2023)
ASSISTS	13		Ace Baldwin Jr. at Purdue (01/13/2024) Ace Baldwin Jr. at Rutgers (01/31/2024)



2023-24 Penn St. Men's Basketball Player Highs Analysis All games

Page 3/4 **as of Feb 11, 2024**

Opponent - Individual Game Highs			
POINTS	30		Zach Edey at Purdue (01/13/2024)
	28		Jahmir Young at Maryland (12/06/2023)
	26		Pierre Brooks vs Butler (N) (11/24/2023)
	25		Kel'el Ware at Indiana (02/03/2024)
	24		Terrance Williams II vs Michigan (01/07/2024)
	24		Malik Hall at Michigan St. (01/04/2024)
	24		Julian Reese at Maryland (12/06/2023)
	24		Henry Coleman III vs Texas A&M (N) (11/23/2023)
FIELD GOALS MADE	10		Ben Krikke vs Iowa (02/08/2024)
TIED COALS MADE	10		Zach Edey at Purdue (01/13/2024)
FIELD GOAL ATTEMPTS	19		Jahmir Young at Maryland (12/06/2023)
TILLD GOAL ATTEMPTS	18		Ben Krikke vs Iowa (02/08/2024)
	18		Zeb Jackson vs VCU (N) (11/26/2023)
FIFE D COAL DEDCENTAGE (min E made)		(0.0)	
FIELD GOAL PERCENTAGE (min 5 made)	.889	(8-9)	Alphonzo Billups III vs VCU (N) (11/26/2023)
	.833	(10-12)	Zach Edey at Purdue (01/13/2024)
3 PT FG MADE	5		Jack Forrest vs Bucknell (12/02/2023)
	5		Alphonzo Billups III vs VCU (N) (11/26/2023)
	5		Pierre Brooks vs Butler (N) (11/24/2023)
3 PT FG ATTEMPTS	9		Pierre Brooks vs Butler (N) (11/24/2023)
	8		Jamison Battle vs Ohio St. (12/09/2023)
3 PT FG PERCENTAGE (min 2 made)	1.000	(2-2)	Max Klesmit vs Wisconsin (01/16/2024)
	1.000	(2-2)	Camden Heide at Purdue (01/13/2024)
	1.000	(2-2)	Malik Hall at Michigan St. (01/04/2024)
FREE THROWS MADE	12		Jahmir Young at Maryland (12/06/2023)
	10		Zach Edey at Purdue (01/13/2024)
	10		Julian Reese at Maryland (12/06/2023)
	10		Max Shulga vs VCU (N) (11/26/2023)
FREE THROW ATTEMPTS	15		Julian Reese at Maryland (12/06/2023)
FREE THROW ATTEMPTS	15 14		Julian Reese at Maryland (12/06/2023) Zach Edey at Purdue (01/13/2024)
FREE THROW ATTEMPTS FREE THROW PERCENTAGE (min 3 made)		(12-12)	Zach Edey at Purdue (01/13/2024)
	14	(12-12) (10-10)	
	1.000		Zach Edey at Purdue (01/13/2024) Jahmir Young at Maryland (12/06/2023)
	1.000 1.000	(10-10)	Zach Edey at Purdue (01/13/2024) Jahmir Young at Maryland (12/06/2023) Max Shulga vs VCU (N) (11/26/2023)
	14 1.000 1.000 1.000	(10-10) (8-8)	Zach Edey at Purdue (01/13/2024) Jahmir Young at Maryland (12/06/2023) Max Shulga vs VCU (N) (11/26/2023) Kel'el Ware at Indiana (02/03/2024)
	14 1.000 1.000 1.000 1.000	(10-10) (8-8) (6-6) (6-6)	Zach Edey at Purdue (01/13/2024) Jahmir Young at Maryland (12/06/2023) Max Shulga vs VCU (N) (11/26/2023) Kel'el Ware at Indiana (02/03/2024) Boo Buie at Northwestern (02/11/2024)
	14 1.000 1.000 1.000 1.000 1.000	(10-10) (8-8) (6-6)	Zach Edey at Purdue (01/13/2024) Jahmir Young at Maryland (12/06/2023) Max Shulga vs VCU (N) (11/26/2023) Kel'el Ware at Indiana (02/03/2024) Boo Buie at Northwestern (02/11/2024) Joshua Ola-Joseph vs Minnesota (01/27/2024)
	14 1.000 1.000 1.000 1.000 1.000 1.000	(10-10) (8-8) (6-6) (6-6) (6-6)	Zach Edey at Purdue (01/13/2024) Jahmir Young at Maryland (12/06/2023) Max Shulga vs VCU (N) (11/26/2023) Kel'el Ware at Indiana (02/03/2024) Boo Buie at Northwestern (02/11/2024) Joshua Ola-Joseph vs Minnesota (01/27/2024) AJ Storr vs Wisconsin (01/16/2024)
	14 1.000 1.000 1.000 1.000 1.000 1.000	(10-10) (8-8) (6-6) (6-6) (6-6) (5-5) (4-4)	Zach Edey at Purdue (01/13/2024) Jahmir Young at Maryland (12/06/2023) Max Shulga vs VCU (N) (11/26/2023) Kel'el Ware at Indiana (02/03/2024) Boo Buie at Northwestern (02/11/2024) Joshua Ola-Joseph vs Minnesota (01/27/2024) AJ Storr vs Wisconsin (01/16/2024) Terrance Williams II vs Michigan (01/07/2024)
	14 1.000 1.000 1.000 1.000 1.000 1.000 1.000 1.000	(10-10) (8-8) (6-6) (6-6) (6-6) (5-5) (4-4) (4-4)	Zach Edey at Purdue (01/13/2024) Jahmir Young at Maryland (12/06/2023) Max Shulga vs VCU (N) (11/26/2023) Kel'el Ware at Indiana (02/03/2024) Boo Buie at Northwestern (02/11/2024) Joshua Ola-Joseph vs Minnesota (01/27/2024) AJ Storr vs Wisconsin (01/16/2024) Terrance Williams II vs Michigan (01/07/2024) Cam Christie vs Minnesota (01/27/2024) Evan Mahaffey at Ohio St. (01/20/2024)
	14 1.000 1.000 1.000 1.000 1.000 1.000 1.000 1.000 1.000	(10-10) (8-8) (6-6) (6-6) (6-6) (5-5) (4-4) (4-4)	Zach Edey at Purdue (01/13/2024) Jahmir Young at Maryland (12/06/2023) Max Shulga vs VCU (N) (11/26/2023) Kel'el Ware at Indiana (02/03/2024) Boo Buie at Northwestern (02/11/2024) Joshua Ola-Joseph vs Minnesota (01/27/2024) AJ Storr vs Wisconsin (01/16/2024) Terrance Williams II vs Michigan (01/07/2024) Cam Christie vs Minnesota (01/27/2024) Evan Mahaffey at Ohio St. (01/20/2024) Roddy Gayle Jr. at Ohio St. (01/20/2024)
	14 1.000 1.000 1.000 1.000 1.000 1.000 1.000 1.000 1.000 1.000	(10-10) (8-8) (6-6) (6-6) (6-6) (5-5) (4-4) (4-4) (4-4)	Zach Edey at Purdue (01/13/2024) Jahmir Young at Maryland (12/06/2023) Max Shulga vs VCU (N) (11/26/2023) Kel'el Ware at Indiana (02/03/2024) Boo Buie at Northwestern (02/11/2024) Joshua Ola-Joseph vs Minnesota (01/27/2024) AJ Storr vs Wisconsin (01/16/2024) Terrance Williams II vs Michigan (01/07/2024) Cam Christie vs Minnesota (01/27/2024) Evan Mahaffey at Ohio St. (01/20/2024) Roddy Gayle Jr. at Ohio St. (01/20/2024) Allen Powell vs Rider (12/29/2023)
	14 1.000 1.000 1.000 1.000 1.000 1.000 1.000 1.000 1.000	(10-10) (8-8) (6-6) (6-6) (6-6) (5-5) (4-4) (4-4) (4-4)	Zach Edey at Purdue (01/13/2024) Jahmir Young at Maryland (12/06/2023) Max Shulga vs VCU (N) (11/26/2023) Kel'el Ware at Indiana (02/03/2024) Boo Buie at Northwestern (02/11/2024) Joshua Ola-Joseph vs Minnesota (01/27/2024) AJ Storr vs Wisconsin (01/16/2024) Terrance Williams II vs Michigan (01/07/2024) Cam Christie vs Minnesota (01/27/2024) Evan Mahaffey at Ohio St. (01/20/2024) Roddy Gayle Jr. at Ohio St. (01/20/2024)
	14 1.000 1.000 1.000 1.000 1.000 1.000 1.000 1.000 1.000 1.000	(10-10) (8-8) (6-6) (6-6) (5-5) (4-4) (4-4) (4-4) (4-4) (4-4)	Zach Edey at Purdue (01/13/2024) Jahmir Young at Maryland (12/06/2023) Max Shulga vs VCU (N) (11/26/2023) Kel'el Ware at Indiana (02/03/2024) Boo Buie at Northwestern (02/11/2024) Joshua Ola-Joseph vs Minnesota (01/27/2024) AJ Storr vs Wisconsin (01/16/2024) Terrance Williams II vs Michigan (01/07/2024) Cam Christie vs Minnesota (01/27/2024) Evan Mahaffey at Ohio St. (01/20/2024) Roddy Gayle Jr. at Ohio St. (01/20/2024) Allen Powell vs Rider (12/29/2023) Jamie Kaiser, Jr. at Maryland (12/06/2023)
	14 1.000 1.000 1.000 1.000 1.000 1.000 1.000 1.000 1.000 1.000 1.000 1.000 1.000 1.000 1.000 1.000	(10-10) (8-8) (6-6) (6-6) (5-5) (4-4) (4-4) (4-4) (4-4) (4-4) (4-4) (4-4)	Zach Edey at Purdue (01/13/2024) Jahmir Young at Maryland (12/06/2023) Max Shulga vs VCU (N) (11/26/2023) Kel'el Ware at Indiana (02/03/2024) Boo Buie at Northwestern (02/11/2024) Joshua Ola-Joseph vs Minnesota (01/27/2024) AJ Storr vs Wisconsin (01/16/2024) Terrance Williams II vs Michigan (01/07/2024) Cam Christie vs Minnesota (01/27/2024) Evan Mahaffey at Ohio St. (01/20/2024) Roddy Gayle Jr. at Ohio St. (01/20/2024) Allen Powell vs Rider (12/29/2023) Jamie Kaiser, Jr. at Maryland (12/06/2023) DJ Davis vs Butler (N) (11/24/2023) Bube Momah vs Lehigh (11/10/2023)
	14 1.000 1.000 1.000 1.000 1.000 1.000 1.000 1.000 1.000 1.000 1.000 1.000 1.000 1.000 1.000 1.000 1.000	(10-10) (8-8) (6-6) (6-6) (5-5) (4-4) (4-4) (4-4) (4-4) (4-4) (4-4) (4-4) (4-4)	Zach Edey at Purdue (01/13/2024) Jahmir Young at Maryland (12/06/2023) Max Shulga vs VCU (N) (11/26/2023) Kel'el Ware at Indiana (02/03/2024) Boo Buie at Northwestern (02/11/2024) Joshua Ola-Joseph vs Minnesota (01/27/2024) AJ Storr vs Wisconsin (01/16/2024) Terrance Williams II vs Michigan (01/07/2024) Cam Christie vs Minnesota (01/27/2024) Evan Mahaffey at Ohio St. (01/20/2024) Roddy Gayle Jr. at Ohio St. (01/20/2024) Allen Powell vs Rider (12/29/2023) Jamie Kaiser, Jr. at Maryland (12/06/2023) DJ Davis vs Butler (N) (11/24/2023) Bube Momah vs Lehigh (11/10/2023) JT Tan vs Lehigh (11/10/2023)
	14 1.000 1.000 1.000 1.000 1.000 1.000 1.000 1.000 1.000 1.000 1.000 1.000 1.000 1.000 1.000 1.000 1.000 1.000	(10-10) (8-8) (6-6) (6-6) (5-5) (4-4) (4-4) (4-4) (4-4) (4-4) (4-4) (4-4) (4-4) (4-4) (4-3)	Zach Edey at Purdue (01/13/2024) Jahmir Young at Maryland (12/06/2023) Max Shulga vs VCU (N) (11/26/2023) Kel'el Ware at Indiana (02/03/2024) Boo Buie at Northwestern (02/11/2024) Joshua Ola-Joseph vs Minnesota (01/27/2024) AJ Storr vs Wisconsin (01/16/2024) Terrance Williams II vs Michigan (01/07/2024) Cam Christie vs Minnesota (01/27/2024) Evan Mahaffey at Ohio St. (01/20/2024) Roddy Gayle Jr. at Ohio St. (01/20/2024) Allen Powell vs Rider (12/29/2023) Jamie Kaiser, Jr. at Maryland (12/06/2023) DJ Davis vs Butler (N) (11/24/2023) Bube Momah vs Lehigh (11/10/2023) JT Tan vs Lehigh (11/10/2023) Matthew Nicholson at Northwestern (02/11/2024)
	14 1.000 1.000 1.000 1.000 1.000 1.000 1.000 1.000 1.000 1.000 1.000 1.000 1.000 1.000 1.000 1.000 1.000 1.000 1.000	(10-10) (8-8) (6-6) (6-6) (5-5) (4-4) (4-4) (4-4) (4-4) (4-4) (4-4) (4-4) (4-4) (4-3) (3-3) (3-3)	Zach Edey at Purdue (01/13/2024) Jahmir Young at Maryland (12/06/2023) Max Shulga vs VCU (N) (11/26/2023) Kel'el Ware at Indiana (02/03/2024) Boo Buie at Northwestern (02/11/2024) Joshua Ola-Joseph vs Minnesota (01/27/2024) AJ Storr vs Wisconsin (01/16/2024) Terrance Williams II vs Michigan (01/07/2024) Cam Christie vs Minnesota (01/27/2024) Evan Mahaffey at Ohio St. (01/20/2024) Roddy Gayle Jr. at Ohio St. (01/20/2024) Allen Powell vs Rider (12/29/2023) Jamie Kaiser, Jr. at Maryland (12/06/2023) DJ Davis vs Butler (N) (11/24/2023) Bube Momah vs Lehigh (11/10/2023) JT Tan vs Lehigh (11/10/2023) Matthew Nicholson at Northwestern (02/11/2024) Josh Dix vs Iowa (02/08/2024)
FREE THROW PERCENTAGE (min 3 made)	14 1.000 1.000 1.000 1.000 1.000 1.000 1.000 1.000 1.000 1.000 1.000 1.000 1.000 1.000 1.000 1.000 1.000 1.000 1.000	(10-10) (8-8) (6-6) (6-6) (5-5) (4-4) (4-4) (4-4) (4-4) (4-4) (4-4) (4-4) (4-4) (4-4) (4-3)	Zach Edey at Purdue (01/13/2024) Jahmir Young at Maryland (12/06/2023) Max Shulga vs VCU (N) (11/26/2023) Kel'el Ware at Indiana (02/03/2024) Boo Buie at Northwestern (02/11/2024) Joshua Ola-Joseph vs Minnesota (01/27/2024) AJ Storr vs Wisconsin (01/16/2024) Terrance Williams II vs Michigan (01/07/2024) Cam Christie vs Minnesota (01/27/2024) Evan Mahaffey at Ohio St. (01/20/2024) Roddy Gayle Jr. at Ohio St. (01/20/2024) Allen Powell vs Rider (12/29/2023) Jamie Kaiser, Jr. at Maryland (12/06/2023) DJ Davis vs Butler (N) (11/24/2023) Bube Momah vs Lehigh (11/10/2023) JT Tan vs Lehigh (11/10/2023) Matthew Nicholson at Northwestern (02/11/2024) Josh Dix vs Iowa (02/08/2024) Jahmyl Telfort vs Butler (N) (11/24/2023)
	14 1.000 1.000 1.000 1.000 1.000 1.000 1.000 1.000 1.000 1.000 1.000 1.000 1.000 1.000 1.000 1.000 20	(10-10) (8-8) (6-6) (6-6) (5-5) (4-4) (4-4) (4-4) (4-4) (4-4) (4-4) (4-4) (4-4) (4-3) (3-3) (3-3)	Zach Edey at Purdue (01/13/2024) Jahmir Young at Maryland (12/06/2023) Max Shulga vs VCU (N) (11/26/2023) Kel'el Ware at Indiana (02/03/2024) Boo Buie at Northwestern (02/11/2024) Joshua Ola-Joseph vs Minnesota (01/27/2024) AJ Storr vs Wisconsin (01/16/2024) Terrance Williams II vs Michigan (01/07/2024) Cam Christie vs Minnesota (01/27/2024) Evan Mahaffey at Ohio St. (01/20/2024) Roddy Gayle Jr. at Ohio St. (01/20/2024) Allen Powell vs Rider (12/29/2023) Jamie Kaiser, Jr. at Maryland (12/06/2023) DJ Davis vs Butler (N) (11/24/2023) Bube Momah vs Lehigh (11/10/2023) JT Tan vs Lehigh (11/10/2023) Matthew Nicholson at Northwestern (02/11/2024) Josh Dix vs Iowa (02/08/2024) Jahmyl Telfort vs Butler (N) (11/24/2023) Zach Edey at Purdue (01/13/2024)
FREE THROW PERCENTAGE (min 3 made) REBOUNDS	14 1.000	(10-10) (8-8) (6-6) (6-6) (5-5) (4-4) (4-4) (4-4) (4-4) (4-4) (4-4) (4-4) (4-4) (4-3) (3-3) (3-3)	Zach Edey at Purdue (01/13/2024) Jahmir Young at Maryland (12/06/2023) Max Shulga vs VCU (N) (11/26/2023) Kel'el Ware at Indiana (02/03/2024) Boo Buie at Northwestern (02/11/2024) Joshua Ola-Joseph vs Minnesota (01/27/2024) AJ Storr vs Wisconsin (01/16/2024) Terrance Williams II vs Michigan (01/07/2024) Cam Christie vs Minnesota (01/27/2024) Evan Mahaffey at Ohio St. (01/20/2024) Roddy Gayle Jr. at Ohio St. (01/20/2024) Allen Powell vs Rider (12/29/2023) Jamie Kaiser, Jr. at Maryland (12/06/2023) DJ Davis vs Butler (N) (11/24/2023) Bube Momah vs Lehigh (11/10/2023) JT Tan vs Lehigh (11/10/2023) Matthew Nicholson at Northwestern (02/11/2024) Josh Dix vs Iowa (02/08/2024) Jahmyl Telfort vs Butler (N) (11/24/2023) Zach Edey at Purdue (01/13/2024) Baye Ndongo vs Georgia Tech (N) (12/16/2023)
FREE THROW PERCENTAGE (min 3 made)	14 1.000 1.000 1.000 1.000 1.000 1.000 1.000 1.000 1.000 1.000 1.000 1.000 1.000 1.000 1.000 1.000 1.000 1.000 1.000 1.01 1.000 1.01 1.000 1.01 1.000 1.01 1	(10-10) (8-8) (6-6) (6-6) (5-5) (4-4) (4-4) (4-4) (4-4) (4-4) (4-4) (4-4) (4-4) (4-3) (3-3) (3-3)	Zach Edey at Purdue (01/13/2024) Jahmir Young at Maryland (12/06/2023) Max Shulga vs VCU (N) (11/26/2023) Kel'el Ware at Indiana (02/03/2024) Boo Buie at Northwestern (02/11/2024) Joshua Ola-Joseph vs Minnesota (01/27/2024) AJ Storr vs Wisconsin (01/16/2024) Terrance Williams II vs Michigan (01/07/2024) Cam Christie vs Minnesota (01/27/2024) Evan Mahaffey at Ohio St. (01/20/2024) Roddy Gayle Jr. at Ohio St. (01/20/2024) Allen Powell vs Rider (12/29/2023) Jamie Kaiser, Jr. at Maryland (12/06/2023) DJ Davis vs Butler (N) (11/24/2023) Bube Momah vs Lehigh (11/10/2023) JT Tan vs Lehigh (11/10/2023) Matthew Nicholson at Northwestern (02/11/2024) Josh Dix vs Iowa (02/08/2024) Jahmyl Telfort vs Butler (N) (11/24/2023) Zach Edey at Purdue (01/13/2024) Baye Ndongo vs Georgia Tech (N) (12/16/2023)
FREE THROW PERCENTAGE (min 3 made) REBOUNDS ASSISTS	14 1.000	(10-10) (8-8) (6-6) (6-6) (5-5) (4-4) (4-4) (4-4) (4-4) (4-4) (4-4) (4-4) (4-4) (4-3) (3-3) (3-3)	Zach Edey at Purdue (01/13/2024) Jahmir Young at Maryland (12/06/2023) Max Shulga vs VCU (N) (11/26/2023) Kel'el Ware at Indiana (02/03/2024) Boo Buie at Northwestern (02/11/2024) Joshua Ola-Joseph vs Minnesota (01/27/2024) AJ Storr vs Wisconsin (01/16/2024) Terrance Williams II vs Michigan (01/07/2024) Cam Christie vs Minnesota (01/27/2024) Evan Mahaffey at Ohio St. (01/20/2024) Roddy Gayle Jr. at Ohio St. (01/20/2024) Allen Powell vs Rider (12/29/2023) Jamie Kaiser, Jr. at Maryland (12/06/2023) DJ Davis vs Butler (N) (11/24/2023) Bube Momah vs Lehigh (11/10/2023) JT Tan vs Lehigh (11/10/2023) Matthew Nicholson at Northwestern (02/11/2024) Josh Dix vs Iowa (02/08/2024) Jahmyl Telfort vs Butler (N) (11/24/2023) Zach Edey at Purdue (01/13/2024) Baye Ndongo vs Georgia Tech (N) (12/16/2023) Braden Smith at Purdue (01/13/2024) Josh Bascoe vs Bucknell (12/02/2023)
FREE THROW PERCENTAGE (min 3 made) REBOUNDS	14 1.000	(10-10) (8-8) (6-6) (6-6) (5-5) (4-4) (4-4) (4-4) (4-4) (4-4) (4-4) (4-4) (4-4) (4-3) (3-3) (3-3)	Zach Edey at Purdue (01/13/2024) Jahmir Young at Maryland (12/06/2023) Max Shulga vs VCU (N) (11/26/2023) Kel'el Ware at Indiana (02/03/2024) Boo Buie at Northwestern (02/11/2024) Joshua Ola-Joseph vs Minnesota (01/27/2024) AJ Storr vs Wisconsin (01/16/2024) Terrance Williams II vs Michigan (01/07/2024) Cam Christie vs Minnesota (01/27/2024) Evan Mahaffey at Ohio St. (01/20/2024) Roddy Gayle Jr. at Ohio St. (01/20/2024) Allen Powell vs Rider (12/29/2023) Jamie Kaiser, Jr. at Maryland (12/06/2023) DJ Davis vs Butler (N) (11/24/2023) Bube Momah vs Lehigh (11/10/2023) JT Tan vs Lehigh (11/10/2023) Matthew Nicholson at Northwestern (02/11/2024) Josh Dix vs Iowa (02/08/2024) Jahmyl Telfort vs Butler (N) (11/24/2023) Zach Edey at Purdue (01/13/2024) Baye Ndongo vs Georgia Tech (N) (12/16/2023) Braden Smith at Purdue (01/13/2024) Josh Bascoe vs Bucknell (12/02/2023)
REBOUNDS ASSISTS	14 1.000	(10-10) (8-8) (6-6) (6-6) (5-5) (4-4) (4-4) (4-4) (4-4) (4-4) (4-4) (4-4) (4-4) (4-3) (3-3) (3-3)	Zach Edey at Purdue (01/13/2024) Jahmir Young at Maryland (12/06/2023) Max Shulga vs VCU (N) (11/26/2023) Kel'el Ware at Indiana (02/03/2024) Boo Buie at Northwestern (02/11/2024) Joshua Ola-Joseph vs Minnesota (01/27/2024) AJ Storr vs Wisconsin (01/16/2024) Terrance Williams II vs Michigan (01/07/2024) Cam Christie vs Minnesota (01/27/2024) Evan Mahaffey at Ohio St. (01/20/2024) Roddy Gayle Jr. at Ohio St. (01/20/2024) Allen Powell vs Rider (12/29/2023) Jamie Kaiser, Jr. at Maryland (12/06/2023) DJ Davis vs Butler (N) (11/24/2023) Bube Momah vs Lehigh (11/10/2023) JT Tan vs Lehigh (11/10/2023) Matthew Nicholson at Northwestern (02/11/2024) Josh Dix vs Iowa (02/08/2024) Jahmyl Telfort vs Butler (N) (11/24/2023) Zach Edey at Purdue (01/13/2024) Baye Ndongo vs Georgia Tech (N) (12/16/2023) Braden Smith at Purdue (01/13/2024) Josh Bascoe vs Bucknell (12/02/2023) Tyson Walker at Michigan St. (01/04/2024) Brooks Barnhizer at Northwestern (02/11/2024)
REBOUNDS ASSISTS	14 1.000	(10-10) (8-8) (6-6) (6-6) (5-5) (4-4) (4-4) (4-4) (4-4) (4-4) (4-4) (4-4) (4-4) (4-3) (3-3) (3-3)	Zach Edey at Purdue (01/13/2024) Jahmir Young at Maryland (12/06/2023) Max Shulga vs VCU (N) (11/26/2023) Kel'el Ware at Indiana (02/03/2024) Boo Buie at Northwestern (02/11/2024) Joshua Ola-Joseph vs Minnesota (01/27/2024) AJ Storr vs Wisconsin (01/16/2024) Terrance Williams II vs Michigan (01/07/2024) Cam Christie vs Minnesota (01/27/2024) Evan Mahaffey at Ohio St. (01/20/2024) Roddy Gayle Jr. at Ohio St. (01/20/2024) Allen Powell vs Rider (12/29/2023) Jamie Kaiser, Jr. at Maryland (12/06/2023) DJ Davis vs Butler (N) (11/24/2023) Bube Momah vs Lehigh (11/10/2023) JT Tan vs Lehigh (11/10/2023) Matthew Nicholson at Northwestern (02/11/2024) Josh Dix vs Iowa (02/08/2024) Jahmyl Telfort vs Butler (N) (11/24/2023) Zach Edey at Purdue (01/13/2024) Baye Ndongo vs Georgia Tech (N) (12/16/2023) Braden Smith at Purdue (01/13/2024) Josh Bascoe vs Bucknell (12/02/2023) Tyson Walker at Michigan St. (01/04/2024)

PAGE 38 | GAME 25 | PENN STATE VS. MICHIGAN STATE



2023-24 Penn St. Men's Basketball Points-rebounds-assists All games

Page 1/2 as of Feb 11, 2024

at		6		0	1	2	3	4	5	6	11	12	14	15
Opponent	Date	Score		CLARY, KANY	BALDWIN JR	DUNN,D'MAR	KERN, NICK	JOHNSON,PU	BROWN,JAME	GUDMUNDSSO	O'BOYLE,LE	AIRE,FAVOU	LILLEY, DEM	CONLAN,DAN
Delaware St.	11/06/2023	79-45	W	22-7-1	5-2-5	3-2-2	4-5-3	DNP	20-0-0	2-0-0	2-1-0	DNP	2-4-0	0-0-0
Lehigh	11/10/2023	74-65	W	20-2-2	16-1-2	9-1-1	6-4-1	DNP	8-2-0	DNP	0-2-0	DNP	2-1-0	DNP
Saint Francis (PA)	11/14/2023	83-53	W	14-1-3	11-4-4	7-3-0	6-5-2	6-4-0	0-0-0	0-0-0	4-1-1	DNP	8-5-0	0-0-0
Morehead St.	11/17/2023	74-51	W	14-4-2	12-5-4	2-0-0	4-5-2	4-0-0	9-0-0	0-1-1	3-2-0	DNP	2-2-0	0-0-0
vs Texas A&M	11/23/2023	77-89	L	19-2-4	12-0-2	5-1-0	9-2-2	15-4-0	0-0-0	DNP	0-1-0	DNP	DNP	DNP
vs Butler	11/24/2023	78-88	L	28-5-3	15-1-1	2-4-0	12-5-1	4-2-0	0-0-0	DNP	3-1-0	DNP	DNP	DNP
vs VCU	11/26/2023	74-86	L	0-0-0	27-3-5	11-1-0	7-5-1	7-2-0	0-0-0	DNP	2-0-0	DNP	DNP	DNP
Bucknell	12/02/2023	67-76	L	4-0-6	17-1-3	0-1-0	4-3-1	7-3-0	DNP	DNP	0-1-0	DNP	DNP	DNP
at Maryland	12/06/2023	75-81	Lot	25-4-2	16-0-5	0-1-0	9-8-4	0-2-0	DNP	DNP	7-0-0	DNP	2-2-0	DNP
Ohio St.	12/09/2023	83-80	W	19-5-1	9-3-5	16-4-1	2-1-2	1-2-1	DNP	DNP	15-4-0	DNP	DNP	DNP
vs Georgia Tech	12/16/2023	81-82	Lot	23-7-3	18-1-7	17-3-3	2-0-0	15-4-0	DNP	DNP	0-1-0	DNP	0-1-0	DNP
Le Moyne	12/21/2023	72-55	W	20-5-6	9-1-6	10-2-0	4-8-1	8-8-1	DNP	DNP	1-2-0	DNP	2-2-0	DNP
Rider	12/29/2023	90-63	W	29-1-3	10-1-9	12-2-0	DNP	10-6-0	0-1-0	0-0-0	3-2-1	2-1-0	3-2-0	2-1-0
at Michigan St.	01/04/2024	61-92	L	21-2-5	2-2-3	4-2-1	10-4-0	5-5-0	0-0-0	4-1-0	2-1-0	0-0-0	0-2-1	0-1-0
Michigan	01/07/2024	79-73	W	18-5-2	25-2-4	13-2-0	4-8-1	5-3-0	0-0-0	DNP	0-1-2	DNP	0-0-0	DNP
Northwestern	01/10/2024	72-76	L	25-4-2	6-3-5	6-1-0	14-7-1	6-1-0	DNP	DNP	0-0-0	0-0-0	DNP	DNP
at Purdue	01/13/2024	78-95	L	16-1-1	7-2-13	5-1-2	18-4-1	3-0-0	13-3-0	DNP	2-0-0	0-0-0	4-4-1	DNP
Wisconsin	01/16/2024	87-83	W	27-4-3	20-3-5	5-0-1	15-1-0	0-1-0	0-2-1	DNP	3-1-0	DNP	4-6-0	DNP
at Ohio St.	01/20/2024	67-79	L	13-1-2	10-1-3	4-1-0	12-4-2	13-7-0	6-0-1	DNP	0-1-0	0-0-0	2-5-1	DNP
Minnesota	01/27/2024	74-83	L	11-4-5	16-2-6	2-0-0	11-3-2	4-1-0	0-0-0	DNP	0-2-0	DNP	8-3-0	DNP
at Rutgers	01/31/2024	61-46	W	DNP	15-5-10	14-7-1	5-2-1	8-2-0	0-1-0	DNP	0-0-0	DNP	4-2-0	DNP
at Indiana	02/03/2024	85-71	W	DNP	22-2-8	10-3-4	2-0-1	4-4-0	14-0-2	DNP	0-0-1	DNP	0-0-1	DNP
Iowa	02/08/2024	89-79	W	8-0-3	22-2-6	12-2-0	6-3-4	DNP	9-1-0	DNP	0-1-0	DNP	4-4-0	DNP
at Northwestern	02/11/2024	63-68	L	0-0-1	17-5-8	4-4-0	18-7-3	DNP	3-1-0	DNP	1-0-0	2-2-0	DNP	DNP

O	Date	Score		21	22	24	33
Opponent	Date	Score		MITCHELL,R	WAHAB,QUDU	HICKS,ZACH	CHRISTOS,A
Delaware St.	11/06/2023	79-45	W	0-0-1	7-13-0	12-4-1	0-0-0
Lehigh	11/10/2023	74-65	W	0-1-0	11-18-1	2-1-2	DNP
Saint Francis (PA)	11/14/2023	83-53	W	3-2-1	12-6-0	12-4-1	0-1-0
Morehead St.	11/17/2023	74-51	W	7-2-0	14-12-1	3-2-0	0-0-0
vs Texas A&M	11/23/2023	77-89	L	3-1-0	9-5-1	5-2-0	DNP
vs Butler	11/24/2023	78-88	L	DNP	3-7-1	11-8-3	DNP
vs VCU	11/26/2023	74-86	L	3-4-1	14-6-0	3-6-1	DNP
Bucknell	12/02/2023	67-76	L	4-0-0	18-8-3	13-7-2	DNP
at Maryland	12/06/2023	75-81	Lot	1-3-0	6-9-0	9-1-1	DNP
Ohio St.	12/09/2023	83-80	W	0-0-0	10-5-0	11-6-1	DNP
vs Georgia Tech	12/16/2023	81-82	Lot	0-0-0	6-10-1	0-0-1	DNP
Le Moyne	12/21/2023	72-55	W	7-2-0	11-9-0	0-2-2	DNP
Rider	12/29/2023	90-63	W	5-2-0	8-7-0	6-1-0	0-0-0
at Michigan St.	01/04/2024	61-92	L	0-0-0	8-8-0	5-4-0	DNP
Michigan	01/07/2024	79-73	W	DNP	8-5-1	6-1-1	DNP
Northwestern	01/10/2024	72-76	L	DNP	13-10-1	2-3-2	DNP
at Purdue	01/13/2024	78-95	L	0-1-1	4-3-0	6-2-0	DNP
Wisconsin	01/16/2024	87-83	W	DNP	4-2-0	9-2-1	DNP
at Ohio St.	01/20/2024	67-79	L	DNP	4-10-0	3-3-1	DNP
Minnesota	01/27/2024	74-83	L	DNP	15-5-0	7-1-1	DNP
at Rutgers	01/31/2024	61-46	W	0-1-0	9-11-0	6-7-0	DNP
at Indiana	02/03/2024	85-71	W	DNP	14-7-0	19-5-0	DNP
lowa	02/08/2024	89-79	W	DNP	14-7-3	14-6-2	DNP
at Northwestern	02/11/2024	63-68	L	DNP	4-5-0	14-5-2	DNP



2023-24 Penn St. Men's Basketball Combined Team Statistics In Conference games

Page 1/1 as of Feb 11, 2024

 Game Records

 Record
 Overall
 Home
 Away
 Neutral

 ALL GAMES
 6-7
 4-2
 2-5
 0-0

 CONFERENCE
 6-7
 4-2
 2-5
 0-0

 NON-CONFERENCE
 0-0
 0-0
 0-0
 0-0

	Score by Periods				
l	Team	1st	2nd	ОТ	тот
l	Penn St.	423	547	4	974
١	Opponents	472	524	10	1006

Team Box Score

NI -	Diavan				Tota	ı	3-Poi	nt	F-Thre	ow		Rebo	unds									
NO.	Player	GP-GS	MIN	AVG	FG-FGA	FG%	3FG-3FGA	3FG%	FT-FTA	FT%	OFF	DEF	тот	AVG	PF	DQ	Α	то	BLK	STL	PTS	AVG
0	CLARY, Kanye	11-9	335:22	30.5	59-148	.399	14-35	.400	51-63	.810	6	24	30	2.7	19	0	27	14	0	7	183	16.6
1	BALDWIN JR., Ace	13-13	471:44	36.3	58-138	.420	19-51	.373	52-59	.881	5	27	32	2.5	29	0	81	31	3	38	187	14.4
3	KERN, Nick	13-7	321:37	24.7	47-82	.573	2-7	.286	30-40	.750	16	36	52	4.0	39	2	22	23	5	12	126	9.7
22	WAHAB, Qudus	13-13	319:47	24.6	47-70	.671	0-0	.000	19-23	.826	27	60	87	6.7	33	1	5	17	21	12	113	8.7
24	HICKS, Zach	13-13	354:09	27.2	36-101	.356	27-79	.342	12-15	.800	11	35	46	3.5	24	0	12	11	2	12	111	8.5
2	DUNN, D'Marco	13-4	248:02	19.1	35-81	.432	12-37	.324	13-23	.565	6	22	28	2.2	22	0	10	9	4	10	95	7.3
5	BROWN, Jameel	10-0	98:42	9.9	15-46	.326	13-44	.295	2-7	.286	1	7	8	0.8	9	0	4	5	0	4	45	4.5
4	JOHNSON, Puff	11-6	171:38	15.6	16-45	.356	5-19	.263	12-19	.632	7	21	28	2.5	22	0	1	3	1	4	49	4.5
6	GUDMUNDSSON, Bragi	1-0	02:12	2.2	2-3	.667	0-1	.000	0-1	.000	1	0	1	1.0	0	0	0	0	1	0	4	4.0
14	LILLEY, Demetrius	10-0	108:49	10.9	14-19	.737	0-0	.000	0-0	.000	13	15	28	2.8	22	1	4	5	3	4	28	2.8
11	O'BOYLE, Leo	13-0	149:01	11.5	9-24	.375	7-20	.350	5-7	.714	3	8	11	0.8	26	2	3	4	1	7	30	2.3
12	AIRE, Favour	5-0	16:49	3.4	1-2	.500	0-0	.000	0-0	.000	0	2	2	0.4	7	0	0	0	1	0	2	0.4
21	MITCHELL, RayQuawndis	5-0	24:57	5.0	0-7	.000	0-3	.000	1-3	.333	0	5	5	1.0	4	0	1	0	0	1	1	0.2
15	CONLAN, Dan	1-0	02:12	2.2	0-0	.000	0-0	.000	0-0	.000	1	0	1	1.0	0	0	0	0	0	0	0	0.0
Tea	im										17	17	34					10				
Tot	al	13	2625		339-766	.443	99-296	.334	197-260	.758	114	279	393	30.2	256	6	170	132	42	111	974	74.9
Op	ponents	13	2625		349-735	.475	82-247	.332	226-296	.764	139	343	482	37.1	219	4	214	183	39	75	1006	77.4

Team Statistics

	PSU	OPP
Scoring	974	1006
Points per game	74.9	77.4
Scoring margin	-2.5	-
Field goals-att	339-766	349-735
Field goal pct	.443	.475
3 point fg-att	99-296	82-247
3-point FG pct	.334	.332
3-pt FG made per game	7.6	6.3
Free throws-att	197-260	226-296
Free throw pct	.758	.764
F-Throws made per game	15.2	17.4
Rebounds	393	482
Rebounds per game	30.2	37.1
Rebounding margin	-6.8	-
Assists	170	214
Assists per game	13.1	16.5
Turnovers	132	183
Turnovers per game	10.2	14.1
Turnover margin	+3.9	-
Assist/turnover ratio	1.3	1.2
Steals	111	75
Steals per game	8.5	5.8
Blocks	42	39
Blocks per game	3.2	3.0
Winning streak	0	-
Home win streak	1	-
Attendance	52692	90993
Home games-Avg/Game	6-8782	7-12999
Neutral site-Avg/Game	-	0-0

Team Results

Date	Opponent		Score	Att.
12/06/2023	at Maryland	Lot	75-81	15290
12/09/2023	Ohio St.	w	83-80	9732
01/04/2024	at Michigan St.	L	61-92	14797
01/07/2024	Michigan	w	79-73	6200
01/10/2024	Northwestern	L	72-76	7822
01/13/2024	at Purdue	L	78-95	14876
01/16/2024	Wisconsin	w	87-83	8462
01/20/2024	at Ohio St.	L	67-79	15267
01/27/2024	Minnesota	L	74-83	12336
01/31/2024	at Rutgers	w	61-46	8000
02/03/2024	at Indiana	w	85-71	17222
02/08/2024	Iowa	w	89-79	8140
02/11/2024	at Northwestern	L	63-68	5541



2023-24 Penn St. Men's Basketball Combined Team Statistics All games

Page 1/1 as of Feb 11, 2024

 Game Records

 Record
 Overall
 Home
 Away
 Neutral

 ALL GAMES
 12-12
 10-3
 2-5
 0-4

 CONFERENCE
 6-7
 4-2
 2-5
 0-0

 NON-CONFERENCE
 6-5
 6-1
 0-0
 0-4

,	Score by Periods				
l	Team	1st	2nd	ОТ	тот
l	Penn St.	848	962	13	1823
l	Opponents	817	922	20	1759

Team Box Score

·cu	т вох эсоге				1																	
Nο	Player				Tota	l	3-Poii	nt	F-Thr	ow		Rebo	unds									
	layer	GP-GS	MIN	AVG	FG-FGA	FG%	3FG-3FGA	3FG%	FT-FTA	FT%	OFF	DEF	TOT	AVG	PF	DQ	Α	то	BLK	STL	PTS	AVG
0	CLARY, Kanye	22-20	655:42	29.8	136-295	.461	29-76	.382	75-93	.806	9	55	64	2.9	35	0	60	40	1	21	376	17.1
1	BALDWIN JR., Ace	24-22	831:00	34.6	105-263	.399	37-108	.343	92-112	.821	9	43	52	2.2	50	0	129	56	5	68	339	14.1
22	WAHAB, Qudus	24-24	597:47	24.9	87-133	.654	0-0	.000	52-70	.743	63	125	188	7.8	60	1	13	28	35	18	226	9.4
3	KERN, Nick	23-14	547:47	23.8	68-126	.540	2-13	.154	46-62	.742	26	68	94	4.1	61	2	36	45	12	24	184	8.0
24	HICKS, Zach	24-24	613:60	25.6	59-175	.337	44-137	.321	16-21	.762	20	63	83	3.5	42	0	25	23	4	19	178	7.4
2	DUNN, D'Marco	24-5	437:59	18.2	61-146	.418	23-66	.348	28-43	.651	12	36	48	2.0	34	0	16	18	4	16	173	7.2
4	JOHNSON, Puff	20-10	377:10	18.9	41-108	.380	14-53	.264	29-43	.674	24	37	61	3.1	42	0	2	3	3	14	125	6.3
5	BROWN, Jameel	18-0	169:14	9.4	28-70	.400	24-63	.381	2-7	.286	1	10	11	0.6	13	0	4	8	1	8	82	4.6
14	LILLEY, Demetrius	17-0	162:05	9.5	22-31	.710	0-1	.000	3-6	.500	19	26	45	2.6	28	1	4	8	3	5	47	2.8
21	MITCHELL, RayQuawndis	15-0	128:08	8.5	6-25	.240	3-14	.214	18-28	.643	3	16	19	1.3	13	0	4	7	0	8	33	2.2
11	O'BOYLE, Leo	24-1	284:42	11.9	14-49	.286	10-41	.244	10-13	.769	8	17	25	1.0	50	2	5	7	4	11	48	2.0
6	GUDMUNDSSON, Bragi	5-0	10:10	2.0	3-6	.500	0-2	.000	0-1	.000	2	0	2	0.4	1	0	1	2	1	0	6	1.2
12	AIRE, Favour	6-0	20:37	3.4	2-4	.500	0-0	.000	0-1	.000	1	2	3	0.5	8	0	0	0	1	1	4	0.7
15	CONLAN, Dan	5-0	07:56	1.6	0-1	.000	0-1	.000	2-2	1.000	1	1	2	0.4	0	0	0	0	0	0	2	0.4
33	CHRISTOS, Andy	4-0	05:44	1.4	0-0	.000	0-0	.000	0-0	.000	0	1	1	0.3	1	0	0	0	0	0	0	0.0
Tea	m										33	33	66					15				
Tot	al	24	4850		632-1432	.441	186-575	.323	373-502	.743	231	533	764	31.8	438	6	299	260	74	213	1823	76.0
Op	ponents	24	4850		625-1372	.456	140-452	.310	369-482	.766	260	630	890	37.1	420	7	354	370	72	139	1759	73.3

Team Statistics

	PSU	OPP
Scoring	1823	1759
Points per game	76.0	73.3
Scoring margin	+2.7	-
Field goals-att	632-1432	625-1372
Field goal pct	.441	.456
3 point fg-att	186-575	140-452
3-point FG pct	.323	.310
3-pt FG made per game	7.8	5.8
Free throws-att	373-502	369-482
Free throw pct	.743	.766
F-Throws made per game	15.5	15.4
Rebounds	764	890
Rebounds per game	31.8	37.1
Rebounding margin	-5.3	-
Assists	299	354
Assists per game	12.5	14.8
Turnovers	260	370
Turnovers per game	10.8	15.4
Turnover margin	+4.6	-
Assist/turnover ratio	1.2	1.0
Steals	213	139
Steals per game	8.9	5.8
Blocks	74	72
Blocks per game	3.1	3.0
Winning streak	0	-
Home win streak	1	-
Attendance	105833	90993
Home games-Avg/Game	13-8141	7-12999
Neutral site-Avg/Game		4-5126

Team Results

Date	Opponent		Score	Att.
11/06/2023	Delaware St.	W	79-45	7345
11/10/2023	Lehigh	w	74-65	10272
11/14/2023	Saint Francis (PA)	w	83-53	7546
11/17/2023	Morehead St.	W	74-51	7558
11/23/2023	vs Texas A&M	L	77-89	3061
11/24/2023	vs Butler	L	78-88	2194
11/26/2023	vs VCU	L	74-86	2528
12/02/2023	Bucknell	L	67-76	8590
12/06/2023	at Maryland	Lot	75-81	15290
12/09/2023	Ohio St.	w	83-80	9732
12/16/2023	vs Georgia Tech	Lot	81-82	12720
12/21/2023	Le Moyne	w	72-55	5023
12/29/2023	Rider	w	90-63	6807
01/04/2024	at Michigan St.	L	61-92	14797
01/07/2024	Michigan	w	79-73	6200
01/10/2024	Northwestern	L	72-76	7822
01/13/2024	at Purdue	L	78-95	14876
01/16/2024	Wisconsin	w	87-83	8462
01/20/2024	at Ohio St.	L	67-79	15267
01/27/2024	Minnesota	L	74-83	12336
01/31/2024	at Rutgers	w	61-46	8000
02/03/2024	at Indiana	w	85-71	17222
02/08/2024	Iowa	w	89-79	8140
02/11/2024	at Northwestern	L	63-68	5541

2023-24 PENN STATE NITTANY LIONS



KANYE CLARY SO. | G | 5-11 | 195 VIRGINIA BEACH, VA.



ACE BALDWIN JR. SR. | G | 6-1 | 190 BALTIMORE, MD.



D'MARCO DUNN JR. | G | 6-5 | 195



NICK KERN JR. JR. | G | 6-6 | 200 ST. LOUIS, MO.



PUFF JOHNSON SR. | G/F | 6-8 | 205 MOON TOWNSHIP, PA.



JAMEEL BROWN SO. | G | 6-4 | 188 PHILADELPHIA, PA.



BRAGI GUÐMUNDSSON FR. | G | 6-5 | 175



LEO O'BOYLE GR. | F | 6-7 | 225 SCRANTON, PA.



FAVOUR AIRE SO. | F | 6-11 | 220 EKPOMA, NIGERIA



DEMETRIUS LILLEY SO. | F | 6-10 | 245 PHILADELPHIA, PA.



DAN CONLAN SR. | G | 6-4 | 186 SEWICKLEY, PA.



GR. | G | 6-5 | 195 BLAINE, MINN.



QUDUS WAHAB GR. | F | 6-11 | 245 LAGOS, NIGERIA



ZACH HICKS JR. | F | 6-8 | 200 CAMDEN, N.J.



ANDY CHRISTOS SR. | G | 6-5 | 186 MADISON, N.J.

MEN'S BASKETBALL STAFF



MIKE RHOADES HEAD COACH



JAMAL BRUNT ASSOCIATE HEAD COACH









TIANA MYERS RICH CHEIF OF STAFF



PATRICK DORNEY DIRECTOR OF OPERATIONS



CLAY CONNER DIRECTOR OF PLAYER DEVELOPMENT



BRANDON ROZZELL DIRECTOR OF RECRUITING



JAKE SZCZECINA VIDEO COORDINATOR