OHIO STATE MEN'S BASKETBALL

1898 FIRST SEASON · 1 NATIONAL CHAMPIONSHIP · 10 NCAA FINAL FOURS · 14 SWEET 16 APPEARANCES 31 NCAA APPEARANCES · 20 BIG TEN CONFERENCE CHAMPIONSHIPS · 28 CONSENSUS ALL-AMERICANS

WAYS TO WATCH/LISTEN

Watch: Big Ten Network

(Wayne Randazzo and Jess Settles)

Listen: 97.1 The Fan / OhioStateBuckeyes.com

(Paul Keels and Ron Stokes)

2023-24 SCHEDULE/RESULTS

OCTOBER Sun 1 at Dayton (Exh.) W, 78-70							
NOVEMBER (6-1) Mon 6 OAKLAND W. 79-73							
Mon Fri	10	OAKLAND #15/19 TEXAS A&M	W, 79-73 L, 66-73				
Wed	15		W, 76-52				
Sun	19	WESTERN MICHIGAN ¹	W, 73-56				
Fri	24	vs. #17/15 Alabama ²	W, 92-81				
Sat	25	vs. Santa Clara ²	W, 86-56				
Wed	29	CENTRAL MICHIGAN	W, 88-61				
DECE	MBE	ER (2-0)					
Sun	3	MINNESOTA*	W, 84-74				
Wed	6	MIAMI (OHIO) (B1G+)	W, 84-64				
Sat	9	at Penn State* (BTN)	6:00				
Sat	16	vs. UCLA ³ (CBS)	3:00				
Thur		NEW ORLEANS (B1G+)	6:00				
Sat	30	vs. West Virginia ⁴ (FOX)	7:00				
JANU	ARY						
Wed	3	RUTGERS* (BTN)	7:00				
Sat	6	at Indiana* (FOX)	8:00				
Wed	10	WISCONSIN* (BTN)	8:30				
Mon	15	at Michigan* (FOX)	12:00				
Sat	20	PENN STATE* (BTN)	12:00				
Tue	23	at Nebraska* (Peacock)	7:00				
Sat	27	at Northwestern* (BTN)	8:30				
Tue	30	ILLINOIS* (Peacock)	7:00				
		Y (0-0)	7.00				
Fri	2 6	at lowa* (FS1)	7:00				
Tue Sat	10	INDIANA* (Peacock) MARYLAND* (FS1)	7:00 4:00				
Tue	13	at Wisconsin* (Peacock)	9:00				
Sun	18	PURDUE* (CBS)	1: 00				
Thur	22	at Minnesota* (BTN)	8:00				
Sun	25	at Michigan State* (CBS)	4:00				
Thur		NEBRASKA* (FS1)	6:30				
MARG	CH (C	0-0)					
Sun	3	Michigan* (CBS)	4:00				
Sun	10	at Rutgers* (BTN)	2:00				
We-Su	113-1	7 Big Ten Tournament ⁵					

- * Big Ten Conference game
- (1) Emerald Coast Classic -- Columbus, Ohio
- (2) Emerald Coast Classic -- Niceville, Fla.
- (3) CBS Sports Classic -- Atlanta, Ga.
- (4) Legends of Basketball Classic -- Cleveland, Ohio
- (5) Big Ten Tournament -- Minneapolis, Minn.

GAME 10

#-/25 **OHIO STATE** (8-1, 1-0) AT **PENN STATE** (4-5, 0-1)

Saturday, December 9 • 6 p.m • State College, Pa. • Bryce Jordan Center



Head Coach: Chris Holtmann 13th year overall Career Record: 245-161 7th year at Ohio State Record at Ohio State: 131-76



Head Coach: Mike Rhoades 20th year overall Career Record: 377-194 1st year at Penn State Record at Penn State: 4-5



- Ohio State will get back into Big Ten play this weekend as the Buckeyes head to Penn State for a 6 p.m. tip-off on Saturday evening.
- Ohio State officially leads the all-time series with Penn State 40-20, and that includes a 15-10 mark in State College. The Buckeyes have come away with wins in each of their last two games inside the Bryce Jordan Center, winning 92-82 in February of 2021 and 76-64 in December of 2021, which was the Big Ten opener for each team that season.
- This will be the second consecutive game in State College where a Penn State transfer will be facing his former team for the first time. Jamari Wheeler scored nine points, dished-out eight assists, grabbed five rebounds and swiped three steals on Dec. 5, 2021.
 Evan Mahaffey will have the honor on Saturday. He played in 34 games as a freshman last season for the Nittany Lions.
- The Buckeyes are completing a stretch of three games in seven days, its lone such stretch of the season.
- Ohio State has won seven consecutive games and is off to its best start to a season since pre-Zed Key (how long ago does that seem??). The Buckeyes won 11 of their first 12 games to start the 2019-20 season.
- After opening Big Ten play with a solid 84-74 victory over Minnesota at home last Sunday, the Buckeyes took care of business against Miami (Ohio) on Wednesday night with an 84-64 victory. Roddy Gayle Jr. led six Buckeyes in double-figures with 15 points. Zed Key notched his second double-double of the year with 13 points and 10 rebounds. Evan Mahaffey put up a season-high 10 points and had a pair of steals.
- Penn State started the year with four victories but has since lost its last five games, including its Big Ten opener on Wednesday in overtime at Maryland. Kanye Clary leads three Nittany Lions in double-figures at 16.2 ppg. Penn State is near the top of the conference in three-point attempts and turnovers forced.
- Ohio State is ranked for the first time this season, sitting at No. 25 in the coaches poll.
 The Buckeyes have been receiving votes in the AP poll each of the last two weeks.
- The starting back court of Thornton and Gayle Jr. have combined to average 33.4 points and 8.1 assists while combining to shoot over 51 percent from the floor this season.
- As a team, the Buckeyes lead the league and are 12th in the country in three-point percentage at 40.1 percent.



2023-24 ROSTER BREAKDOWN

BY CLASS

Graduates (2)

Dale Bonner Jamison Battle

Seniors (2)

Zed Key Owen Spencer

Sophomores (7)

Colby Baumann Kalen Etzler Roddy Gayle Jr. Bowen Hardman Evan Mahaffey Felix Okpara Bruce Thornton

Freshmen (4)

Scotty Middleton Taison Chatman Devin Royal Austin Parks

BY STATE

Ohio (7)

Dale Bonner Kalen Etzler Bowen Hardman Evan Mahaffey Austin Parks Devin Royal Owen Spencer

Florida (1)

Scotty Middleton

Georgia (1)

Bruce Thornton

Minnesota (2)

Jamison Battle Taison Chatman

International (1)

Felix Okpara (Lagos, Nigeria)

New York (2)

Roddy Gayle Jr. Zed Key

Texas (1)

Colby Baumann

NUMERICAL ROSTER

No.	Name	Pos.	Ht.	Wt.	CI.	Hometown	H.S./Last School		
0	Scotty Middleton	G	6-6	175	Fr.	Miami, Fla.	Sunrise Christian		
1	Roddy Gayle Jr.*	G	6-4	210	So.	Niagara Falls, N.Y.	Wasatch Academy		
2	Bruce Thornton*	G	6-2	215	So.	Fairburn, Ga.	Milton		
3	Taison Chatman	G	6-4	175	Fr.	Minneapolis, Minn.	Totino-Grace		
4	Dale Bonner	G	6-2	175	5th	Shaker Heights, Ohio	Shaker Heights/Fairmont State/Baylor		
10	Jamison Battle	F	6-7	220	5th	Robbinsdale, Minn.	DeLaSalle/George Washington/Minnesota		
12	Evan Mahaffey	G	6-6	200	So.	Cincinnati, Ohio	Archbishop Moeller/Penn State		
15	Bowen Hardman*	G	6-3	190	So.	Cincinnati, Ohio	Princeton		
21	Devin Royal	F	6-6	220	Fr.	Pickerington, Ohio	Pickerington Central		
23	Zed Key***	F	6-8	230	Sr.	Bay Shore, N.Y.	Long Island Lutheran		
24	Kalen Etzler*	F	6-8	190	R-So.	Van Wert, Ohio	Crestview		
25	Austin Parks	С	6-10	260	Fr.	St. Mary's, Ohio	St. Mary's Memorial		
34	Felix Okpara*	С	6-11	235	So.	Lagos, Nigeria	Hamilton Heights Christian Acad./Link Acad.		
42	Colby Baumann*	G	6-3	190	So.	Houston, Texas	IMG Academy		
44	Owen Spencer*	F	6-9	230	Sr.	Cincinnati, Ohio	Turpin/Citadel		
* dend	* denotes letters earned at Ohio State								

SOCIAL MEDIA ROSTER

No.	Name	Twitter	Instagram	TikTok
0	Scotty Middleton	ScottyMiddleto9	scottymiddleton_	scottymiddleton_
1	Roddy Gayle Jr.	roddy_gayle	roddyg_23	
2	Bruce Thornton	Bruce2T_	brucethornton_	bruxe1
3	Taison Chatman	tchat04	taison.chatman	taison.chatman
4	Dale Bonner	dalebonne	justdbb	dalebonner3
10	Jamison Battle	battletime510	battletime10	
12	Evan Mahaffey	EvanMahaffey5	evanmahaffey	thetokerevan
15	Bowen Hardman	BowenHardman	hardmanbowen	bowenhardman
21	Devin Royal	DevinRoyal7	dev.royall	devinroyal1
23	Zed Key	iamzedkey	iamzedkey	iamzedkey
24	Kalen Etzler	kalen_etzler24	kalenetzler24	kalenetzler
25	Austin Parks	AustinParks2023	_austin_parks_	
34	Felix Okpara	Felixokpara24	okpara_felix	
42	Colby Baumann	colby_baumann	colby_baumann	colbybauman
44	Owen Spencer	owenspencer23	obrochill	bigspence22

COACHES AND STAFF

Chris Holtmann, Head Coach
Jake Diebler, Associate Head Coach
Jack Owens, Assistant Coach
Mike Netti, Assistant Coach
Brandon Bailey, Assistant Coach
David Egelhoff, Director of Basketball Operations
Terence Dials, Director of Professional Development
Nick Kellogg, Assistant to the Head Coach
Robbie Rucki, Video Coordinator
John McCausland, Program Assistant
Quadrian Banks, Strength and Conditioning Coach
Tony Laurenzi, Athletic Trainer
Joe Gemma, Graphic Designer
Ben Majors, Creative Video Designer
Gary Petit, Athletics Communications

PRONUNCIATION GUIDE

Players	
Kalen Etzler	KAY-lin
Taison Chatman	TAY-son
Evan Mahaffey	muh-HAY-fee
Felix Okpara	AUCK-par-uh
Coaches	
Quadrian Banks	KWAY-dree-un
Jake Diebler	DEEB-ler

MAJORS

Jamison Battle	Sport Coaching (masters)
Colby Baumann	Exploration
Dale Bonner	Sport Coaching (masters)
Taison Chatman	Exploration
Kalen Etzler	Finance
Roddy Gayle Jr	Accounting
Bowen Hardman	
Zed Key Consumer &	& Family Financial Services
Evan Mahaffey	Exploration
Scotty Middleton	Exploration
Felix Okpara	Economics
Austin Parks	Business
Devin Royal	Sport Industry
Owen Spencer	
Bruce Thornton	Sport Industry

PLAYERS BY HEIGHT

Felix Okpara	6-11
Austin Parks	
Owen Spencer	6-9
Kalen Etzler, Zed Key	
Jamison Battle	
Evan Mahaffey, Scotty Middleton, Devin Royal	6-6
Taison Chatman, Roddy Gayle Jr	6-4
Colby Baumann, Bowen Hardman	
Dale Bonner, Bruce Thornton	6-2





ALL-TIME SERIES VS. PENN STATE

SERIES INFORMATION WITH PI	ENN STATE
Series	Ohio State leads 40-20
Games at Ohio State	Ohio State leads 21-6
Games at Value City Arena	Ohio State leads 15-3
Games at Penn State	Ohio State leads 15-10
Games at Bryce Jordan Cnti	. Ohio State leads 13-8
Neutral Site Games	Series tied 4-4
Big Ten Tournament Games	Ohio State leads 4-3
Longest Ohio State win streak	18 (2004-14)
Longest OSU home win streak	9 (2000-13)
Longest OSU away win streak	7 (2005-13)
Longest PSU win streak	4 (1995-96)
Longest PSU home win streak	5 (1995-99)
Longest PSU away win streak.	2 (1995-96)
Current Series Streak	Penn State W-2
Ranked OSU teams vs. Penn St	t ate 22-8
OSU vs. ranked Penn State tea	ms 0-2
OSU record when both teams a	are ranked None

WHEN	osu	SC	OR	ES
	^	CII	n.	

05	OSU Record					
	W	L	Pct.			
100+	2	0	1.000			
90-99	3	0	1.000			
80-89	3	3	.500			
70-79	23	7	.793			
60-69	12	7	.632			
50-59	0	3	.000			
40-49	0	1	.000			
39 or fewer	0	0	.000			
Total (64)	43	21	.689			

PENN STATE SERIES SCORING ANALYSIS

Points (Gms.)	osu	PSU	OSU Rcd.
All Games (64)	4,670	4,338	43-21
Avg.	73.0	67.7	
In Columbus (30)	2,266	1,970	23-7
Avg.	75.7	65.3	
In State College (26)	1.859	1.748	16-10
Avg.	71.5	67.2	
Neutral Site (8)	545	538	4-4
Avg.	68.1	67.3	
Note: Includes statistics from	n four (3-1) v	racated aan	nes from 1999-2002

			RESU	
Date				
12/30/50	L		67	<u>N</u>
12/23/61	W	92	49	<u>H</u>
12/8/73	W	72	65	<u>H</u>
12/7/75	L	68	74	<u>A</u>
1/2/92	W	73	63	<u>H</u>
1/5/93	W	71	68	A
2/5/93	W	62	59	<u>H</u>
1/19/94	W	79	57	<u>H</u>
2/19/94	W	60	57	A
1/14/95	L	64	78	<u>H</u>
3/1/95	L	68	75	A
1/3/96	L	69	72	<u>H</u>
3/9/96	L	70	86	A
1/8/97	W	70	62	<u>H</u>
3/1/97	L	55	56	Α
2/16/98	L	81	90	Α
2/28/98	L	85	89	<u>H</u>
*11/20/98	W	70	62	Н
2/27/99	L	85	98 (ot)	Α
2/12/00	W	88	75	Н
3/1/00	W	79	73	A
3/10/00	L	66	71	N
*1/10/01	L	75	78	Н
*3/3/01	W	93	87	
*1/16/02	W	76	57	Н
2/12/03	W	76	67	A
1/10/04	L	47	64	A
3/3/04	W	71	64	Н
1/26/05	W	68	62	Н
2/12/05	W	66	56	Α
3/10/05	W	72	69	N
1/5/06	W	104	69	Н
1/21/06	W	75	65	A
3/10/06	W	63	56	N
2/14/07	W	64	62	A
2/21/07	W	68	60	
1/29/08	W	68	56	A
2/24/09	W	73	59	
2/3/10	W	75	62	<u> Н</u>
2/24/10	W	75	67	A
1/15/11	W	69	66	
3/1/11	W	82	61	<u> А</u>
3/13/11	W	<u> </u>	60	N

Date	W/L	osu	PSU	Site
1/29/14	L	70	71 (ot)	Н
2/27/14	L	63	65	<u>A</u>
2/8/15	W	75	55	<u>H</u>
3/4/15	W	77	67	Α
1/21/16	W	66	46	<u>H</u>
3/10/16	W	79	75	<u>N</u>
2/28/17	W	71	70	<u>A</u>
1/25/18	L	79	82	<u>H</u>
2/15/18	L	56	79	Α
3/2/18	L	68	69	N
2/7/19	W	74	70	<u>H</u>
12/7/19	W	106	74	<u>H</u>
1/18/20	L	76	90	Α
1/27/21	W	83	79	<u>H</u>
2/18/21	W	92	82	Α
12/5/21	W	76	64	<u>A</u>
1/16/22	W	61	56	<u>H</u>
3/10/22	L	68	71	Ν
2/23/23	L	71	75	Н

NOTE: Games in *Italic vacated by NCAA.

Team and Individual Records

Ohio State Team vs. Penn State								
FG	43 (68)	PSU (1/5/06)						
FGA	83 (21)	PSU (12/30/50)						
FG %	63.2 (43-68)	PSU (1/5/06)						
3 FG	14 (26)	PSU (12/7/19)						
3 FGA	31 (11)	PSU (3/10/05)						
3 FG %	60.0 (6-10)	PSU (1/19/94)						
FT	30 (37)	PSU (12/7/19)						
FTA	39 (26)	vs. PSU (3/10/16)						
FT %	1.000 (16-16)	PSU (1/25/18)						
OR	21	PSU (3/10/00)						
DR	35	PSU (1/25/12)						
Rebs.	66	PSU (12/23/61)						
PF	26	@ PSU (2/27/99)						
Pts.	106	PSU (12/7/19)						
Assists	28	PSU (1/5/06)						
Blocks	9	PSU (2/12/00)						
Steals	11	PSU (3/3/04)						

I	Ohio Sta	ate Individ	ual vs. Penn State
I	FG	13 (22)	Doug Etzler (3/1/95)
I	FGA	23 (11)	Michael Redd (2/28/98)
I	3 FG	10 (12)	Jon Diebler (3/1/11)
I	3 FGA	14 (2)	Scoonie Penn (3/10/00)
I	FT	13 (15)	Marc Loving (3/10/16)
I	FTA	16 (8)	D'Angelo Russell (3/4/15)
I	OR	8	Jermaine Tate (1/3/96)
I	DR	14	Shun Jenkins (2/12/03)
I	Rebs.	17	Shun Jenkins (2/12/03)
I	Pts.	32	Michael Redd (2/28/98)
I	Assists	8	Evan Turner (2/24/09)
I		8	Jamari Wheeler (12/5/21)
I	Blocks	8	Ken Johnson (2/12/00)
I	Steals	6	Carlos Davis (2/16/98)

1/25/12

1/26/13

W 78 54

Н

Penn Sta	ate Team vs. C	hio State
FG	31 (61)	@ PSU (2/27/99)
FGA	72 (25)	PSU (12/30/50)
FG %	55.8 (24-43)	PSU (1/3/96)
3 FG	12 (28)	@ PSU (2/18/21)
3 FGA	32 (9)	@ PSU (1/29/08)
3 FG %	78.6 (11-14)	PSU (1/25/18)
FT	28 (36)	PSU (2/28/98)
FTA	36 (28)	PSU (2/28/98)
FT %	92.3 (12-13)	PSU (1/15/11)
OR	20	@ PSU (1/5/93)
DR	34	PSU (1/14/95)
Rebs.	44	PSU (1/14/95)
PF	28	PSU (2/21/07)
Pts.	98	@ PSU (2/27/99)
Assists	22	@ PSU (2/16/98)
Blocks	7	@ PSU (1/26/13)
Steals	10	@ PSU (1/10/04)

Penn State Individual vs. Ohio State						
=G	10 (14)	Tony Carr (1/25/19)				
-GA	25 (9)	Joe Crispin (3/3/01)				
3 FG	7 (14)	Joe Crispin (2/27/99)				
3 FGA	14 (5)	Shep Garner (2/28/17)				
=T	11 (16)	Marlon Smith (1/10/04)				
-TA	16 (11)	Marlon Smith (1/10/04)				
OR	7	Geary Claxton (1/26/05)				
OR	10	John Amaechi (2/19/94)				
Rebs.	14	John Amaechi (2/19/94)				
Pts.	30	Tony Carr (2/15/18)				
Assists	9	Ben Luber (3/10/06)				
Blocks	6	Calvin Booth (2/16/98)				
Steals	4	Geary Claxton (1/21/06)				





LAST TIME OUT -- OHIO STATE VS. MIAMI (OHIO)

Miami (OH) - 64 Record: 4-4

			FG	3P	FT	Re	bou	nds	Fouls		тр	TP AS		СТ	Blocks		+/-
NO.	Name	Min	M-A	M-A	M-A	OR	DR	тот	PF	FD	IF	2	2	5	BS	ВА	+/-
21	Jaquel Morris F	25:54	5-6	0-0	1-1	6	4	10	2	2	11	4	4	0	2	0	-11
2	Evan Ipsaro G	25:04	3-6	0-2	2-2	0	5	5	3	3	8	1	3	1	0	0	-12
4	Darweshi Hunter G	37:03	6-16	3-4	0-0	1	1	2	3	1	15	2	1	1	0	1	-22
13	Ryan Mabrey G	34:01	5-8	3-4	0-0	0	0	0	3	0	13	0	3	0	0	0	-20
25	Bryson Bultman G	21:05	2-5	0-0	2-2	0	1	1	3	2	6	0	0	2	0	1	-10
0	Eian Elmer	23:20	1-5	1-1	2-2	1	1	2	0	1	5	0	0	0	0	0	-7
35	Reece Potter	10:49	2-6	0-1	2-2	1	1	2	2	2	6	1	2	1	0	1	-4
24	Jackson Kotecki	08:28	0-2	0-0	0-0	0	1	1	1	0	0	0	1	0	0	1	-3
5	Eli Yofan	13:13	0-1	0-0	0-2	1	0	1	2	2	0	1	1	0	0	0	-11
33	Blake Anderson	01:03	0-0	0-0	0-0	0	0	0	0	0	0	0	0	0	0	0	0
Tear	n			•	•	0	5	5			0		1		•		
Tota	ls		24-55	7-12	9-11	10	19	29	19	13	64	9	16	5	2	4	-20

Shooting By Period							
1 st	FG%	11-25	44.0%				
	3PT%	2-5	40.0%				
	FT%	2-4	50%				
2 nd	FG%	13-30	43.3%				
	3PT%	5-7	71.4%				
	FT%	7-7	100%				
GM	FG%	24-55	43.6%				
	3PT%	7-12	58.3%				
	FT%	9-11	81.8%				

Dead Ball Rebounds: 1, 0

Technical Fouls: Coach 2nd17:12Hunter 2nd12:19

ord: 8-1
(

			FG	3P	FT	Doboundo		Rebounds Fouls						Blocks					
								bourius						AS	то	ST	_		+/-
NO.	Name	Min	M-A	M-A	M-A	OR	DR	тот	PF	FD					BS	ВА			
10	Jamison Battle F	25:36	5-10	1-3	2-2	2	0	2	2	1	13	5	1	0	0	1	12		
34	Felix Okpara C	16:47	1-2	0-0	0-0	3	4	7	0	0	2	0	1	0	2	1	8		
1	Roddy Gayle Jr. G	32:05	4-9	0-1	7-8	1	3	4	0	5	15	3	1	1	0	0	13		
2	Bruce Thornton G	28:37	4-9	3-7	3-4	0	1	1	1	2	14	3	0	2	0	0	22		
12	Evan Mahaffey G	21:59	4-7	1-1	1-1	2	2	4	1	1	10	1	2	2	1	0	1		
0	Scotty Middleton	15:51	1-3	1-3	0-0	0	1	1	3	0	3	0	0	0	0	0	15		
23	Zed Key	22:10	5-9	0-1	3-6	7	3	10	3	6	13	4	1	0	1	0	12		
4	Dale Bonner	19:42	3-9	3-6	2-2	0	3	3	1	2	11	1	2	0	0	0	15		
21	Devin Royal	11:27	1-3	0-0	1-2	2	2	4	2	1	3	1	0	0	0	0	7		
3	Taison Chatman	04:43	0-1	0-1	0-0	0	0	0	1	0	0	1	1	0	0	0	-5		
25	Austin Parks	01:03	0-0	0-0	0-0	0	1	1	0	0	0	0	0	0	0	0	0		
Tean	n					1	2	3			0		0						
Tota	ls		28-62	9-23	19-25	18	22	40	14	18	84	19	9	5	4	2	20		

Shooting By Period									
1 st	FG%	13-34	38.2%						
	3PT%	3-10	30.0%						
	FT%	10-14	71.4%						
2 nd	FG%	15-28	53.6%						
	3PT%	6-13	46.2%						
	FT%	9-11	81.8%						
GM	FG%	28-62	45.2%						
	3PT%	9-23	39.1%						
	FT%	19-25	76.0%						

Dead Ball Rebounds: 3, 0

	Technical Fouls: Key 2 nd 12:19
0011	

	МОН	OSU				
Biggest lead	3 (1 st 19:56)	26 (2 nd 5:15)				
Best Scoring Run	5(1 st 0:46)	9(1 st 9:14)				
Lead Changes	;	3				
Times Tied		1				
Time with Lead	05:52	34:04				

Points from	МОН	osu
Turnovers	8	25
Paint	28	34
Second Chance	9	25
Fast Breaks	2	6
Bench	11	30

Period by Period Scoring					
1st 2nd TOT					
мон	26	38 64			
osu	39	45	84		

COLUMBUS, Ohio -- Roddy Gayle Jr. led six Buckeyes in double figures as Ohio State won its seven-consecutive game, beating Miami (Ohio) 84-64 on Wednesday evening.

The Buckeyes improve to 8-1 on the season and 3-0 against MAC teams this season.

In addition to Gayle Jr.'s 15 points, Bruce Thornton added 14 points, two assists and two steals. Jamison Battle had 13 points, including 11 in the second half.

Junior Zed Key provided 13 points off the bench to go along with 10 rebounds for his second double-double of the season. He also dished-out a career-high four assists. Evan Mahaffey's 10 points are a season-high for the transfer from Penn State. He also added two steals and a block.

The game started with both teams trading buckets until a steal and slam by Gayle Jr. ignited the Buckeyes on a 13-4 run, led by Key with six early points, to set a 25-17 lead by the midway mark of the half.

Both teams would go cold from the field for over three minutes in the middle of the half, but Ohio State was able to extend their run from the foul line to 20-6 and build a 32-19 lead with just under five minutes to go. Thornton hit huge threes to extend the lead as Mahaffey provided a defensive spark off the bench, getting a steal and block in back-to-back possessions. The Buckeyes would hold a 39-26 halftime advantage.

Both teams started the half like the first as they traded buckets until 6-0 OSU run gave the Buckeyes a 48-35 lead. A Key alley-oop slam and a Battle three would keep the Buckeyes ahead through the middle of the half as tensions rose between the teams.

A three-pointer by Dale Bonner and transition dunk for Key would extend the lead to 73-47 by the final five minutes of the game. Ohio State had five

players in double-figure scoring by this point in the game.

Battle's 11 second half points would lead the buckeyes to an 84-64 victory. Ohio State finished the game with 40 rebounds with 18 offensive boards as well as 16 assists to Miami's nine.

Ohio State will jump back into Big Ten play this weekend as the Buckeyes will head to Penn State for a 6 p.m. tip on Saturday evening.

- With the win, Ohio State has now won 30 consecutive games against unranked non-conference opponents. That is the longest active streak in the Big Ten.
- Bruce Thornton has scored in double-figures in eight of the nine games this season as he finished with 14 points.
- Zed Key posted his second double-double of the season and the 10th of his career. He finished with 13 points and 10 rebounds, including a career-high tying seven offensive rebounds. He also dished-out a career-high four assists.
- The six players in double-figures was a season-high for the Buckeyes.
- Felix Okpara blocked one shot and has now blocked a shot in 16 consecutive games. Just Ken Johnson, Greg Oden and Dallas Lauderdale have had longer streaks since 2000.
- Dale Bonner tied a season-high with three three-point field goals.
- Evan Mahaffey finished with a season-high 10 points. He also had a pair of steals and has now had at leads one steal in seven of the nine games. Mahaffey hit his first three-pointer of the season and his first since Feb. 1 of last season.
- The Buckeyes dished-out 16 assists and now has had 15 or more assists five times this season.

UNIVERSITY AT A GLANCE

I	Name of SchoolTh	e Ohio State University
I	City (Pop.)	. Columbus, Ohio (1.7 m)
I	Founded	1870
I	Enrollment	60,540
I	Nickname	Buckeyes
I	School Colors . Scarlet (PMS	200) & Gray (PMS 429)
I	Mascot	Brutus Buckeye
I	Primary Arena Name Va	alue City Arena (19,049)
I	Affiliation	NCAA Division I
I	Conference	Big Ten Conference
I	President	Peter Mohler (interim)
I	AD & Associate Vice Preside	ntEugene Smith
I	Alma Mater, Year	Notre Dame, 1977
I	Associate AD/SWA	Janine Oman
I	Ticket Office Phone	614-292-2624 or
ı		1-800-GO-BUCKS

BASKETBALL HISTORY

First Year of Basketball1898
All-Time Record (Years)*1,774-1,145 (125th season)
NCAA Appearances31
NCAA Record52-30 (31)
National Championships1 (1960)
National Runners-up4
NCAA Final Fours10
NCAA Elite Eights14
NCAA SWEET 16s14
NIT Appearances9
NIT Record19-8
NIT Championships2
NIT Runner-up1
Big Ten Conference Season112th
All-Time Big Ten Regular Season Record* 842-758
Big Ten Championships20
Outright Big Ten Titles13
Big Ten Tournament Title Game Appearances 9
Big Ten Tournament Titles4
Big Ten Tournament Record33-18
*The NCAA vacated 113 games (82-31) between 1998-99 and 2001-02

BASKETBALL STAFF Head Coach

Alma Mater, Year	Taylor (Ind.), 1994
Associate Head Coach	Jake Diebler (Valparaiso, 2009)
Assistant Coaches	Jack Owens (E. Illinois, 1999)
	Mike Netti (Syracuse, 2002)
	Brandon Bailey (DePaul, 2009)
Director of Basketball Op	perationsDavid Egelhoff
Director of Professional D	DevelopmentTerence Dials
Special Assistant to the H	Head CoachNick Kellogg
Video Coordinator	Robbie Rucki
Program Assistant	John McCausland
Strength/Conditioning	Quadrian Banks
Athletic Trainer	Tony Laurenzi
Team Physician	Dr. Grant Jones
Equipment Manager	Eric Buchanan
Athletic Academic Cou	nselor Alexa Webb
Athletic Administrator	Dan Cloran

.Chris Holtmann

RADIO INFORMATION

Radio Station	97.1 FM The Fan
Radio Contact Person	Skip Mosic
Phone	614-460-3850
Play-by-Play Announcer	Paul Keels
Analyst	Ron Stokes

ATHLETICS COMMUNICATIONS

Men's Basketball Contact	Gary Petit
E-mail:	petit.38@osu.edu
Work:	614-292-3270
Cell:	740-516-4370
Twitter/Instagram:	@GPetitOSU/petitgm

LAST YEAR VS. PENN STATE

- Freshmen Brice Sensabaugh and Bruce Thornton combined for 39 points but the veteran Penn State squad came away with a 75-71 victory.
- Sensabaugh notched his 10th game of 20 or more, finishing with 20 points, five rebounds and two assists. Thornton had 19 points on 7-of-12 shooting and 3-of-7 from long range.
- Justice Sueing chipped-in with nine points to go along with a game-high 10 rebounds and four assists
- Ice Likekele matched him with four assists to go along with his seven points and six rebounds.
- The game was a back-and-forth affair as the lead changed hands 20 times and was tied for almost seven minutes of game action. The Buckeyes shot 46 percent for the game and committed just one turnover, the fewest in a game in program history
- Jalen Pickett led the Nittany Lions with 23 points, including scoring the team's final 14 points down the stretch.
- Penn State took a 19-13 lead following an early 7-0 run. Behind Thornton and Sensabaugh, the Buckeyes worked their way back and took as much as a four-point lead after a Sensabaugh three-pointer. The teams would head to the locker rooms tied at 37-37.
- In the second half, the PSU led again grew to six but again, the Buckeyes answered, this time with an 8-0 run. Likekele had a pair of lay-ins and a Sueing jumper gave the Buckeyes a 57-55 lead with 11:28 to play. They led again with just under seven minutes left but a Pickett lay-in wrestled the lead back and the Nittany Lions would hold it the rest of the way.

LAST TIME IN STATE COLLEGE

- Penn State transfer Jamari Wheeler enjoyed his first trip back the Bryce Jordan Center, scoring nine points, dishing-out eight assists, grabbing five rebounds and swiping three steals as the Buckeyes opened the 2021-22 Big Ten season with a 76-64 victory on Dec. 5, 2021.
- Kyle Young also had a nice night, scoring 16 points on a career-best 4-of-4 shooting from long range. He also added seven rebounds.
- E.J. Liddell grinded-out 14 points to go along with five boards and three steals.
- The Buckeyes shot over 50 percent from the floor, knocking-down 27-of-53 shot attempts.

IN STATE COLLEGE

- Ohio State is 15-10 all-time in games played at Penn State and 13-8 inside the Bryce Jordan Center.
- The Buckeyes have won each of their last two meetings and 11 of the last 14 meetings in State College dating back to 2005.
- In the 2011 game in State College, Jon Diebler made 10 three-pointers on his way to 30 points. The 10 three-pointers are and Ohio State single-game record.

EVAN MAHAFFEY FACING HIS OLD TEAM

- Sophomore guard Evan Mahaffey will be facing his old squad for the first time on Saturday.
- The Cincinnati, Ohio native played in 34 games as a true freshman including both NCAA tournament games for the Nittany Lions.
- Former head coach Micah Shrewsberry led to be the head coach at Notre Dame in the offseason and just five players are on the team from last season.

THORNTON TAKING CARE OF THE BALL



- Sophomore point guard Bruce Thornton has 39 assists and seven turnovers this season.
- His 5.57 assist-to-turnover ratio is tops in the Big Ten and is third nationally.
- Thornton also leads the team in scoring at 19.3
 points per game. He scored a then career-high
 24 points against No. 15 Texas A&M and followed
 it with a new career-high 29 points in the win
 over No. 17 Alabama.

MOST "STARTS" TO START A CAREER

- Bruce Thornton has started each of the first 44 games of his career.
- In research done by Adam Jardy of the Columbus Dispatch, Thornton would be the first Buckeye to start each of the first 45 games of his career without missing a game since Michael Redd started all 96 games in his three-year career from 1998-2000.
- Coach Holtmann has stated that Bruce is the most "every day guy" that he has coached in his career. "He shows up every day and works hard. He's a tone setter and a great leader for our program."

FIRST TIME IN 13 YEARS THAT 2 OR MORE HAD 25 OR MORE

- In the win over Minnesota on Dec. 3, Bruce Thornton scored 26 points and Jamison Battle added 25 points as the Buckeyes rolled to an 84-74 victory.
- That was the first time a pair of Buckeye teammates scored 25 or more points in the same game since David Lighty and Jared Sullinger each scored 26 points in the 93-75 win at No. 9 Florida on Nov. 16, 2010.
- The last time multiple Buckeyes had 25 or more points against a Big Ten team was back on Feb. 6, 2000, when Michael Redd and George Reese each had 25 points in an 88-67 win at Michigan.

BACK-TO-BACK 25-POINT GAMES

- First the first of hopefully many times, Bruce Thornton has scored 25 or more points in backto-back games.
- He scored 25 points in the win over Central Michigan on Nov. 29 and then scored 26 points on 8-of-12 shooting to go along with five assists and a career-high three steals in the Big Ten opening win vs. Minnesota on Dec. 3.
- He is the first Buckeye with back-to-back 25+ point games since E.J. Liddell opened the 2021-22 season with 25 points vs. Akron and 29 points vs. Niagara.

OKPARA PROTECTING THE RIM

- Sophomore big man Felix Okpara has swatted at least one shot in all nine games this season and dating back to last season, he has blocked a shot in each of his last 16 games.
- He is one of just four Buckeyes since 2000 to have a streak of at least 15 games with a blocked shot. He joins Ken Johnson (the Big Ten's all-time shot-block leader), Greg Oden and Dallas Lauderdale.
- He is currently third in the Big Ten with 22 blocked shots this season.
- He blocked a career-high tying five shots in the win over Minnesota on Dec. 3.
- Okpara had 44 blocks last year as a freshman, which was sixth-most by an OSU rookie.





FIRST POINTS / FIRST SUBSTITUTION					STARTERS						
Opponent	1st Pts	How	Time	Орр	1st Sub	Time	1	2	3	4	5
at Dayton	Mahaffey	Jumper	16:51	19:05	Bonner-Battle	14:34	Thornton	Gayle Jr.	Battle	Mahaffey	Okpara
OAKLAND	Okpara	Jumper	17:27	18:39	Middleton-Mahaffey	16:49	Thornton	Gayle Jr.	Battle	Mahaffey	Okpara
TEXAS A&M	Thornton	3-pointer	19:42	19:26	Middleton-Battle	15:18	Thornton	Gayle Jr.	Battle	Mahaffey	Okpara
MERRIMACK	Gayle Jr.	3-pointer	19:05	18:06	Key-Okpara	15:53	Thornton	Gayle Jr.	Battle	Mahaffey	Okpara
W. MICHIGAN	Battle	3-pointer	19:47	19:13	Key-Okpara	16:47	Thornton	Gayle Jr.	Battle	Mahaffey	Okpara
vs. Alabama	Thornton	3-pointer	18:38	19:28	Middleton-Battle	13:58	Thornton	Gayle Jr.	Battle	Mahaffey	Okpara
vs. Santa Clara	Gayle Jr.	3-pointer	19:24	18:14	Bonner-Gayle Jr.	15:47	Thornton	Gayle Jr.	Battle	Mahaffey	Okpara
C. MICHIGAN	Gayle Jr.	Lay-up	18:57	18:40	Royal-Mahaffey	18:00	Thornton	Gayle Jr.	Battle	Mahaffey	Okpara
MINNESOTA	Gayle Jr.	3-pointer	18:52	18:30	Bonner-Thornton	16:37	Thornton	Gayle Jr.	Battle	Mahaffey	Okpara
MIAMI (OHIO)	Battle	Jumper	19:03	19:54	Middleton-Mahaffey	15:56	Thornton	Gayle Jr.	Battle	Mahaffey	Okpara

BATTLE HITTING FROM RANGE

- Jamison Battle has made a three-pointer in all nine games this season and has a total of 22 on the year, which is second in the Big Ten.
- He now has 279 career three-pointers which is 13th on the NCAA active career list. Of the 13 players on the list, he has played in the second-fewest games (112).
- Dating back to last season, Battle has made at least one three-pointer in 15 of the last 16 games.

SHOOTING IT WELL FROM LONG RANGE

- The Buckeyes didn't start out shooting well from beyond the arc but have picked it up as of late.
- Ohio State leads the Big Ten and is 12th nationally in three-point percentage at 40.1 percent.
- Eight different Buckeyes have made at least one three-pointer this season.
- Jamison Battle leads the team with 22 three-pointers.
- The Buckeyes have made eight or more three-pointers in a game six times this season.

10 THREES IN THREE CONSECUTIVE GAMES

- After a slow start from beyond the arc, Ohio State made 10 or more threes against Merrimack, Alabama and Santa Clara.
- That was just the first time since 2000 that the Buckeyes reached double-figure threes in three consecutive games and the first time since January of 2021.

BATTLE BEATS HIS OLD MATES

- Minnesota transfer Jamison Battle knockeddown 4-of-6 three-point attempts and finished with a then season-high 25 points vs. Minnesota on Dec. 3. That was his first of two games against his former team this season.
- Battle played the last two seasons at Minnesota, appearing in 57 games. He led the team in scoring over the last two years at 14.8 ppg and made 134 three-pointers.
- He earned honorable mention All-Big Ten honors in 2022 after averaging 17.5 points per game.

LIGHTING UP A RANKED TEAM

- With his 29 points in the win over No. 17 Alabama, sophomore Bruce Thornton became just the third Buckeye freshman or sophomore to score 29 points against a Top 25 ranked team since 2000.
- He joins Justin Ahrens and Malaki Branham both hit 29 or more points during their freshmen seasons.
- Ahrens scored 29 points on a career-best six three-pointers against No. 22 lowa on Feb. 26, 2019.
- Branham poured in 31 points in Ohio State's 86-83 win at No. 15 Illinois on Feb. 24, 2022.
- Since 2000, Thornton is just the 13th Buckeye,

regardless of class, to score 29 or more points against a ranked team.

RODDY NEARLY MATCHING 1ST YEAR TOTALS

- Roddy Gayle Jr. played a reserve role for most of last season and finished with 162 points. He's already more than halfway to that total through nine games as he has 132 points for an average of 14.7 per game.
- He's also second on the team with 34 assists and third in shooting percentage at 55.3 percent
- He had a career-high with seven rebounds and six assists vs. No. 15 Texas A&M. He then scored 20 points on 3-of-4 from long range against Merrimack.
- In the Emerald Coast Classic, he scored a career-high 23 points on 8-of-11 shooting in the win over No. 17 Alabama and was later named to the All-Tournament Team.

WELCOME BACK ZED

- Senior Zed Key was hampered by a shoulder injury for the better part of last season and ultimately had to cut his season short before having surgery.
- He returned this year, looking different physically, but has shown the same production on the court
- Key is averaging 10.0 points and 6.2 rebounds per game this season.
- He is also second on the team with a 60.0 percent from the floor.

LONGEST HOME WIN STREAK VS. UNRANKED NON-CONFERENCE FOES

- Ohio State has won each of its last 30 games against unranked non-conference opponents at home.
- That is the longest active streak in the Big Ten.
- The last loss to an unranked non-conference opponent at home was a 72-62 setback to Syracuse in the ACC/Big Ten Challenge on Nov. 28, 2018.

ONE OF THE YOUNGEST ROSTERS

- Last season, Ohio State was one of the least experienced teams in the country in terms of games played. This season, they are one of the youngest in terms of age.
- According to research compiled by Dave Musil at St. Francis, Ohio State's average of 20.15 at the start of the season is tied for the 11th youngest roster in the country.
- $\bullet\,$ It is also the youngest in the Big Ten.
- None of Ohio State's 24 scheduled opponents are in the Top 20.

MISCELLANEOUS STATS

GAMES STARTED						
Player	23-24	Career	Streak			
Jamison Battle	9	110	82			
Dale Bonner	-	56				
Zed Key	-	47	-			
Bruce Thornton	9	44	44			
Roddy Gayle Jr.	9	20	14			
Felix Okpara	9	20	18			
Evan Mahaffey	9	9	9			

GAMES SCORED IN DOUBLE-FIGURES

Player	23-24	Career
Jamison Battle	7	89
Dale Bonner	3	57
Zed Key	6	38
Bruce Thornton	8	27
Roddy Gayle Jr.	7	10
Felix Okpara	1	4
Evan Mahaffey	1	2
Scotty Middleton	1	1
Devin Royal	1	1

20-POINT GAMES

Player	23-24	Career
Jamison Battle	2	26
Dale Bonner	-	20
Bruce Thornton	4	8
Zed Key	-	3
Roddy Gayle Jr.	2	3

30-POINT GAMES

Player	23-24	Career
Dale Bonner	-	3
Jamison Battle	-	2

10-REBOUND GAMES

Player	23-24	Career
Zed Key	2	14
Jamison Battle	-	8
Felix Okpara	2	4
Dale Bonner	-	3
10-AS	SIST GAMES	

.

23-24

Career

Go Aboad

Player

Dale Bonner

DOOBLE-DOOBLES				
Player	23-24	Career		
Zed Key	2	10		
Jamison Battle	-	8		
Dale Bonner	-	6		
Felix Okpara	_	2		

OPENING TIP

Player	23-24	Career
Player Zed Key	-	14-31
Felix Okpara	7-2	14-6

eau
es

MISCELLANEOUS

	OSU	Opp
5-second violation	-	-
10-second violation	-	-
Shot clock violation	2	3
Technical Fouls	1	4



Michigan

Penn State



BIG TEN STANDINGS (As of Dec. 7, 2023) **TEAM** CONFERENCE **OVERALL** PF-PA STRK LAST10 н Α **Ohio State** 1-0 1.000 6-1 0-0 8-1 .889 728-590 2-0 W7 8-1 7-1 7-1 Indiana 2-0 1.000 .875 593-554 4-0 1-0 2-1 W4 Illinois 1-0 1.000 7-1 .875 641-499 5-1 1-0 1-0 W5 7-1 Northwestern 1-0 1.000 6-1 .857 516-468 5-0 0-0 1-1 W2 6-1 Wisconsin 1-0 1.000 7-2 .778 662-568 4-1 1-1 2-0 W6 7-2 .500 .889 764-605 5-0 0-1 Purdue 1-1 8-1 3-0 W1 8-1 Minnesota 1-1 .500 6-3 .667 708-615 6-1 0-10-1 W1 6-3 Maryland 1-1 .500 5-4 .556 629-579 5-0 0-2 0-2 W1 5-4 Nebraska .000 7-2 .778 696-598 L2 7-2 0-16-1 0-11-0 .625 5-3 lowa 0-1000 5-3 703-617 4-0 0-21-1 11 Rutgers .000 3-3 .500 382-362 3-1 L2 3-3 0-10-10-1.000 4-4 .500 581-506 4-2 0-0 0-2 4-4 Michigan State 0-111

731-689

681-634

MILESTONE WATCH 400 Career Assists Dale Bonner	Current Mark 388 (needs 12)
300 Career 3-Pointers	Current Mark
Jamison Battle	279 (needs 23)
200 Career Steals Dale Bonner	Current Mark 184 (needs 16)
100 Career Blocks	Current Mark
Zed Key	74 (needs 26)
Felix Okpara	66 (needs 34)

0-1

0-1

.000

.000

4-5

4-5

.444

.444

RECAPPING THE EMERALD COAST CLASSIC

- Ohio State defeated No. 17 Alabama 92-81 in the semifinals and then blew past Santa Clara 86-56 in the championship game to claim the Emerald Coast Classic title.
- This was the first true multi-team bracket event title for Ohio State since winning the 2012 Basketball Hall of Fame Tip-off when the Buckeyes beat Rhode Island and Washington at the Mohegan Sun Arena in Uncasville, Conn.
- Ohio State is the first Big Ten team to win the Emerald Coast Classic.
- Sophomore guard Bruce Thornton was named the tournament's MVP after averaging 21.0 points, 5.5 assists, 4.0 rebounds and 2.0 steals over the two games. He scored a career-high 29 points in the win over Alabama on a career-high four three-pointers. He then dishedout a career-high seven assists and pulleddown a career-high five rebounds vs. Santa Clara.
- Roddy Gayle Jr. was also named to the All-Tournament Team as he scored a career-high 23 points on 8-of-11 shooting in the win over Alabama. He averaged 15.5 points, 3.5 rebounds and 3.0 assists in the two games.
- Jamison Battle made a season-high five three-pointers and finished with a season-high 21 points in the championship game vs. Santa Clara. He had three big steals in the win over Alabama.
- Zed Key was 9-of-10 from the floor in the two games and averaged 10.5 points.
- Felix Okpara had four blocks over the two games while back-to-back dunks in the second half of the championship game slammed shut any thought of a Santa Clara comeback.
- The Buckeyes averaged 89.0 points, shot 53 percent from the floor and were 23-of-46 (50 percent) from beyond the three-point line. They

also averaged 16.0 assists and 8.5 steals in the two games.

0-1

0-1

2-2

0-3

13

L5

4-5

4-5

FIRST TROPHY SINCE 2012-13 SEASON

2-2

4-1

- Ohio State won the Emerald Coast Classic over the Thanksgiving Weekend and proudly raised the trophy afterwards.
- That was the first true regular season multiteam bracket event title for Ohio State since 2012 Basketball Hall of Fame Tip-off when the Buckeyes beat Rhode Island and Washington on Nov. 17 and 18 at the Mohegan Sun Arena in Uncasville, Conn.
- Later that year, the Buckeyes hoisted another trophy at the end of a bracket event, winning the program's last Big Ten Tournament title with wins over Nebraska, Michigan State and Wisconsin
- Ohio State then went on to be a 2-seed in the NCAA Tournament and advanced to the Elite Eight.

MIDDLETON IN GOOD COMPANY AFTER COL-LEGIATE DEBUT

- Freshman Scotty Middleton made his collegiate debut against Oakland on opening night and he looked like a veteran.
- Middleton came off the bench and scored 13 points on 4-of-7 shooting and 2-of-4 from long range. He also grabbed a team-high tying eight rebounds.
- The Miami, Fla., native made 3-of-4 free throws in the final 15 seconds to help seal the victory.
- Middleton was also a team-best +19 in plus/ minus.
- Since 1997, only six other Buckeye freshmen have had at least 13 points and eight rebounds in the first collegiate game -- Michael Redd (1997), Daequan Cook (2006), Kosta Koufos (2007), Deshaun Thomas (2010), Jared Sullinger (2010) and Brice Sensabaugh (2022). All six of those guys went on to either be first or second round NBA Draft picks. Just sayin...

NATIONAL POLLS

ASSOCIATED PRESS (DEC. 4)

Rk.	Team (No. 1 Votes)	Rec.	Pts.
1	Arizona (59)	7-0	1571
2	Kansas (1)	7-1	1460
3	Houston 3)	8-0	1432
4	Purdue	7-1	1407
5	UConn	7-1	1340
6	Baylor	8-0	1234
7	Gonzaga	6-1	1146
8	Marquette	6-2	1134
9	North Carolina	7-1	1004
10	Creighton	7-1	921
11	Florida Atlantic	7-1	901
12	Texas	6-1	763
13	Colorado State	8-0	755
14	BYU	7-0	732
15	Miami	6-1	638
16	Kentucky	6-2	544
17	Tennessee	4-3	509
18	James Madison	8-0	381
19	Oklahoma	7-0	355
20	Illinois	6-1	322
21	Texas A&M	6-2	306
22	Duke	5-3	296
23	Wisconsin	6-2	245
24	Clemson	7-0	227
25	San Diego State	7-1	168

Other opponents receiving votes: Ohio State 122, Northwestern 77, Alabama 50, Michigan State 46, UCLA 23

ESPN/USA TODAY COACHES (DEC. 4)

Rk.	Team (No. 1 Votes)	Rec.	Pts.				
1	Arizona (26)	7-0	792				
2	Houston (5)	8-0	742				
3	Kansas (1)	7-1	738				
4	Purdue	7-1	706				
5	UConn	7-1	668				
6	Baylor	8-0	630				
7	Marquette	6-2	583				
8	Gonzaga	6-1	579				
9	Florida Atlantic	7-1	477				
10	North Carolina	7-1	476				
11	Creighton	7-1	475				
12	Colorado State	8-0	376				
13	Tennessee	4-3	352				
	BYU	7-0	352				
15	Miami	6-1	263				
16	Texas	6-1	252				
17	Kentucky	6-2	229				
18	Illinois	6-1	207				
19	Texas A&M	6-2	194				
20	Clemson	7-0	180				
21	Duke	5-3	175				
22	Oklahoma	7-0	136				
23	Virginia	7-1	134				
24	James Madison	8-0	132				
25	Ohio State	7-1	101				
Othe	Other opponents receiving votes: Wisconsin						

Other opponents receiving votes: Wisconsin 66, Alabama 55, Michigan State 42, Northwestern 24, UCLA 17







CHRIS HOLTMANN AT A GLANCE...

FULL NAME: Christopher Holtmann

BORN: Nov. 11, 1971

HOMETOWN: Nicholasville, Kentucky HIGH SCHOOL: Jessamine County ALMA MATER: Taylor, 1994

Ball State, 2000

FAMILY: Wife, Lori. Daughter, Nora

COACHING TIME LINE:

2017-Pres.: Ohio State (head coach) 2014-17: Butler (head coach) 2013-14: Butler (asst. coach) Gardner-Webb (head coach) 2010-13: 2008-10: Ohio (asst. coach) 2003-08: Gardner-Webb (asst. coach) 1999-03: Taylor (asst. coach) 1998-99: Geneva (asst. coach) 1997-98: Taylor (grad assistant)

Assisted Under: Paul Patterson (Taylor); Jeff Santarsiero (Geneva); Rick Scruggs (Gardner-Webb); John Groce (Ohio); Brandon Miller (Butler)

PLAYING CAREER:

Lettered from 1991-94 at Taylor (Ind.) University. As a senior, earned All-America honors while leading Taylor to a No. 1 ranking in the NAIA rankings.

EDUCATION:

- Bachelor's degree in psychology from Taylor in 1994
- Master's degree in Athletic Administration from Ball State in 2000

CHRIS **HOLTMANN**

HEAD COACH | 7TH SEASON at OSU | 13TH OVERALL

NOTING HOLTMANN...

- Three-time Naismith National Coach of the Year Finalist (2015, 2018, 2021)
- Two-time Jim Phelan National Coach of the Year Finalist (2014, 2017)
- Big Ten Coach of the Year (2018)
- Big South Coach of the Year (2013)
- Big East Coach of the Year (2017)
- Collegeinsider.com John McLendon National Coach of the Year (2017)
- USBWA District V Coach of the Year (2018)
- NAIA All-American (1994)
- Has won 20+ games in nine of the last 10 seasons
- Holtmann teams have won an opening-round game in the NCAA Tournament in six of the last eight years in which the NCAA Tournament was contested.
- In his first four years as Ohio State coach his 87 combined wins were third-most behind Thad Matta and Fred Taylor
- Recorded his 100th victory at Ohio State on Jan. 27, 2022 at Minnesota
- Became the 14th head coach in Ohio State history when he was named to the position June 9, 2017
- His 25 wins in his first season at Ohio State were the most for a first-year head coach in program history
- Career win No. 200 was an 87-78 overtime victory over Purdue in the Big Ten Tournament on March 12, 2021
- One of only two coaches in Butler history to lead the Bulldogs to the NCAA Tournament in each of his first three seasons, joining Brad Stevens
- Led Butler to 20+ wins and a NCAA Tournament appearance in each of his three
- Went to the Sweet 16 in 2017 with Butler after earning a No. 4 seed.
- Career win No. 100 was an 81-69 Butler victory over Vermont on Dec. 21, 2016
- Led Gardner-Webb to a school Division I record 21 victories in 2012-13, his final season, after taking over a program that won just eight games in 2009-10.
- In his last season at Gardner-Webb, he was named Big South Conference and NABC District 3 Coach of the Year

HOLTMANN VS. 2023-24 OPPONENTS

Alabama	1	0	New Orleans	0	0
C. Michigan	1	0	Northwestern	8	3
Illinois	6	5	Oakland	1	0
Indiana	8	5	Penn State	6	6
lowa	6	6	Purdue	4	8
Maryland	5	5	Rutgers	7	3
Merrimack	1	0	Santa Clara	1	0
Miami (OH)	2	0	Texas A&M	0	1
Michigan	5	6	UCLA	2	0
Michigan State	4	7	W. Michigan	1	0
Minnesota	6	4	W. Virginia	0	1
Nebraska	6	2	Wisconsin	4	5

HOTLMANN'S YEARLY RECORDS

Year	School	Record	Conf.	Postseason
2010-11	Gardner-Webb	11-21	6-12/9th	
2011-12	Gardner-Webb	12-20	6-12/9th	
2012-13	Gardner-Webb	21-13	11-5/2nd	CIT 1st Rd
2014-15	Butler	23-11	12-6/3rd	NCAA 3rd Rd
2015-16	Butler	22-11	10-8/4th	NCAA 2nd Rd
2016-17	Butler	25-9	12-6/2nd	NCAA Sweet 16
2017-18	Ohio State	25-9	15-3/2nd	NCAA 2nd Rd
2018-19	Ohio State	20-15	8-12/8th	NCAA 2nd Rd
2019-20	Ohio State	21-10	11-9/5th	Canceled
2020-21	Ohio State	21-10	12-8/5th	NCAA 1st Rd
2021-22	Ohio State	20-12	12-8	NCAA 2nd Rd
2022-23	Ohio State	16-19	5-15	
2023-24	Ohio State	8-1	1-0	

Overall 245-161 121-104 (.603) (.537)

OVERALL	W	L	Pct.	
Ohio State (7th year)	131	76	.633	
Butler (3 years)	70	31	.693	
Gardner-Webb (3 years)	44	54	.449	
CONFERENCE	W	L	Pct.	
Big Ten (7th year)	64	55	.538	
Big East (3 years)	34	20	.630	
Big South (3 years)	23	29	442	

HOLTMANN'S TEAMS

UT) S-W)
i-W)
-W)
UT)
SU)
UT)
SU)
SU)
i-W)
SU)
9-7
1-41
5-47
-23
-45
-89
5-27
3-11
8-11





2023-24 SEASON STATS

Game Records

Overall Neutral Record Home Away ALL GAMES 6-1 1-0 8-1 0-0 2-0 CONFERENCE 1-0 0-0 0-0 NON-CONFERENCE 7-1 5-1 0-0 2-0

Score by Periods

Team	1st	2nd	ОТ	тот
Ohio St.	337	391	0	728
Opponents	261	329	0	590

Team Box Score

Ma	Diaman				Tota	ıl	3-Poir	nt	F-Thro	ow		Rebo	unds	;								
NO.	Player	GP-GS	MIN	AVG	FG-FGA	FG%	3FG-3FGA	3FG%	FT-FTA	FT%	OFF	DEF	TOT	AVG	PF	DQ	Α	то	BLK	STL	PTS	AVG
2	THORNTON, Bruce	9-9	280:39	31.2	49-102	.480	20-49	.408	50-58	.862	1	20	21	2.3	11	0	39	7	0	16	168	18.7
1	GAYLE JR., Roddy	9-9	274:36	30.5	47-85	.553	10-25	.400	28-37	.757	11	36	47	5.2	18	0	34	23	0	6	132	14.7
10	BATTLE, Jamison	9-9	257:33	28.6	42-98	.429	22-53	.415	19-21	.905	10	30	40	4.4	19	1	14	12	3	5	125	13.9
23	KEY, Zed	9-0	179:37	20.0	33-55	.600	1-3	.333	23-33	.697	29	27	56	6.2	23	0	6	9	5	3	90	10.0
4	BONNER, Dale	9-0	189:16	21.0	20-53	.377	12-27	.444	9-11	.818	1	21	22	2.4	9	0	14	7	1	8	61	6.8
0	MIDDLETON, Scotty	8-0	144:12	18.0	16-34	.471	8-16	.500	5-9	.556	8	8	16	2.0	10	0	4	6	1	2	45	5.6
34	OKPARA, Felix	9-9	174:04	19.3	21-34	.618	0-2	.000	6-12	.500	17	43	60	6.7	22	0	4	8	22	3	48	5.3
12	MAHAFFEY, Evan	9-9	191:45	21.3	11-38	.289	1-6	.167	8-9	.889	14	19	33	3.7	22	0	15	10	4	15	31	3.4
21	ROYAL, Devin	9-0	71:52	8.0	9-18	.500	2-4	.500	3-6	.500	7	9	16	1.8	11	0	4	7	4	0	23	2.6
15	HARDMAN, Bowen	5-0	08:47	1.8	2-3	.667	1-2	.500	0-0	.000	0	1	1	0.2	0	0	0	0	0	0	5	1.0
42	BAUMANN, Colby	1-0	00:46	0.8	0-0	.000	0-0	.000	0-0	.000	0	0	0	0.0	0	0	0	0	0	0	0	0.0
3	CHATMAN, Taison	4-0	16:07	4.0	0-4	.000	0-3	.000	0-0	.000	1	0	1	0.3	5	0	3	3	0	0	0	0.0
25	PARKS, Austin	5-0	08:27	1.7	0-0	.000	0-0	.000	0-0	.000	0	2	2	0.4	1	0	1	0	0	0	0	0.0
24	ETZLER, Kalen	4-0	07:20	1.8	0-3	.000	0-2	.000	0-0	.000	1	1	2	0.5	3	0	2	0	0	1	0	0.0
Tea	am										13	13	26					2				
Tot	tal	9	1805		250-527	.474	77-192	.401	151-196	.770	113	230	343	38.1	154	1	140	94	40	59	728	80.9
Ор	ponents	9	1800		215-515	.417	65-196	.332	95-145	.655	97	189	286	31.8	180	7	87	116	20	45	590	65.6

Team Statistics

	OSU	OPP
Scoring	728	590
Points per game	80.9	65.6
Scoring margin	+15.3	-
Field goals-att	250-527	215-515
Field goal pct	.474	.417
3 point fg-att	77-192	65-196
3-point FG pct	.401	.332
3-pt FG made per game	8.6	7.2
Free throws-att	151-196	95-145
Free throw pct	.770	.655
F-Throws made per game	16.8	10.6
Rebounds	343	286
Rebounds per game	38.1	31.8
Rebounding margin	+6.3	-
Assists	140	87
Assists per game	15.6	9.7
Turnovers	94	116
Turnovers per game	10.4	12.9
Turnover margin	+2.4	-
Assist/turnover ratio	1.5	0.8
Steals	59	45
Steals per game	6.6	5.0
Blocks	40	20
Blocks per game	4.4	2.2
Winning streak	7	-
Home win streak	5	-
Attendance	67184	0
Home games-Avg/Game	7-9598	0-0
Neutral site-Avg/Game	-	2-2196

Team Results

Date	Opponent		Score	Att.
11/06/2023	Oakland	W	79-73	9244
11/10/2023	Texas A&M	L	66-73	12704
11/15/2023	Merrimack	W	76-52	7929
11/19/2023	Western Mich.	W	73-56	9505
11/24/2023	vs Alabama	W	92-81	2196
11/25/2023	vs Santa Clara	W	86-56	2196
11/29/2023	Central Mich.	W	88-61	8223
12/03/2023	Minnesota	W	84-74	10481
12/06/2023	Miami (OH)	W	84-64	9098





2023-24 BIG TEN STATS

Game Records

Record	Overall	Home	Away	Neutral
ALL GAMES	1-0	1-0	0-0	0-0
CONFERENCE	1-0	1-0	0-0	0-0
NON-CONFERENCE	0-0	0-0	0-0	0-0

Score by Periods

Team	1st	2nd	ОТ	ТОТ
Ohio St.	42	42	0	84
Opponents	28	46	0	74

Team Box Score

NI.	Diama				Tota	al	3-Poii	nt	F-Th	row		Rebo	ound	S								
NO.	Player	GP-GS	MIN	AVG	FG-FGA	FG%	3FG-3FGA	3FG%	FT-FTA	FT%	OFF	DEF	TOT	AVG	PF	DQ	Α	то	BLK	STL	PTS	AVG
2	THORNTON, Bruce	1-1	32:55	32.9	8-12	.667	1-3	.333	9-10	.900	1	1	2	2.0	2	0	5	1	0	3	26	26.0
10	BATTLE, Jamison	1-1	34:28	34.5	7-12	.583	4-6	.667	7-7	1.000	2	5	7	7.0	3	0	0	1	1	0	25	25.0
1	GAYLE JR., Roddy	1-1	34:22	34.4	5-8	.625	2-3	.667	4-5	.800	1	3	4	4.0	3	0	2	5	0	1	16	16.0
0	MIDDLETON, Scotty	1-0	16:37	16.6	3-4	.750	2-3	.667	0-2	.000	0	1	1	1.0	0	0	0	0	0	0	8	8.0
23	KEY, Zed	1-0	15:12	15.2	1-3	.333	0-0	.000	2-2	1.000	1	2	3	3.0	3	0	0	3	0	0	4	4.0
34	OKPARA, Felix	1-1	27:49	27.8	1-3	.333	0-0	.000	1-2	.500	1	7	8	8.0	2	0	1	1	5	0	3	3.0
4	BONNER, Dale	1-0	15:36	15.6	1-5	.200	0-2	.000	0-0	.000	0	2	2	2.0	0	0	1	0	1	1	2	2.0
21	ROYAL, Devin	1-0	01:41	1.7	0-1	.000	0-0	.000	0-0	.000	0	0	0	0.0	1	0	0	0	0	0	0	0.0
12	MAHAFFEY, Evan	1-1	21:20	21.3	0-4	.000	0-0	.000	0-0	.000	4	1	5	5.0	4	0	2	3	0	3	0	0.0
Tea	im										1	1	2									
Tot	al	1	200		26-52	.500	9-17	.529	23-28	.821	11	23	34	34.0	18	0	11	14	7	8	84	84.0
Ор	ponents	1	200		28-58	.483	4-14	.286	14-20	.700	11	18	29	29.0	22	0	13	13	2	9	74	74.0

Team Statistics

	OSU	OPF
Scoring	84	74
Points per game	84.0	74.0
Scoring margin	+10.0	-
Field goals-att	26-52	28-58
Field goal pct	.500	.483
3 point fg-att	9-17	4-14
3-point FG pct	.529	.286
3-pt FG made per game	9.0	4.0
Free throws-att	23-28	14-20
Free throw pct	.821	.700
F-Throws made per game	23.0	14.0
Rebounds	34	29
Rebounds per game	34.0	29.0
Rebounding margin	+5.0	-
Assists	11	13
Assists per game	11.0	13.0
Turnovers	14	13
Turnovers per game	14.0	13.0
Turnover margin	-1.0	-
Assist/turnover ratio	0.8	1.0
Steals	8	9
Steals per game	8.0	9.0
Blocks	7	2
Blocks per game	7.0	2.0
Winning streak	1	-
Home win streak	1	
Attendance	10481	0
Home games-Avg/Game	1-10481	0-0
Neutral site-Avg/Game	-	0-0

Team Results

Date	Opponent		Score	Att.
12/03/2023	Minnesota	W	84-74	10481





2023-24 SCHEDULE / RESULTS

OVERALL: 8-1 / BIG TEN: 1-0 / HOME: 6-1 / ROAD: 0-0 / NEUTRAL: 2-0

OSU OPP

N10 15/19 TEXAS A&M L 66-73 1-1 Bruce Thornton 2	Jack Gohlke Jack Gohlke Wade Taylor IV Tyrece Radford	17 18	Jamison Battle Zed Key Scotty Middleton	5 8 1 8	High Assists Dale Bonner Roddy Gayle, Jr.	3	Attend. 13,407 9,244
N6 OAKLAND W 79-73 1-0 Bruce Thornton 1 Zed Key 1 Roddy Gayle Jr. 1 N10 15/19 TEXAS A&M L 66-73 1-1 Bruce Thornton 2	Jack Gohlke Jack Gohlke Wade Taylor IV Tyrece Radford	18	Zed Key Scotty Middletor	8			
Zed Key 1 Roddy Gayle Jr. 1 N10 15/19 TEXAS A&M L 66-73 1-1 Bruce Thornton 2	17 17 4 Wade Taylor IV Tyrece Radford	21	Scotty Middletor		Roddy Gayle, Jr.	5	9,244
N10 15/19 TEXAS A&M L 66-73 1-1 Bruce Thornton 2	17 4 Wade Taylor IV Tyrece Radford			1 8			
N10 15/19 TEXAS A&M L 66-73 1-1 Bruce Thornton 2	4 Wade Taylor IV Tyrece Radford		7 1 1/				
	Tyrece Radford		7 1 1/				
			Zed Key	7	Roddy Gayle Jr.	6	12,704
	O Doyon Sayago	21	Roddy Gayle Jr.	7			
N15 MERRIMACK W 76-52 2-1 Roddy Gayle Jr. 2	U Devoii Savage	20	Zed Key	12	Bruce Thornton	6	7,929
N19 WESTERN MICHIGAN W 73-56 3-1 Roddy Gayle Jr. 1	3 Seth Hubbard	24	Felix Okpara	11	Bruce Thornton	5	9,505
Jamison Battle 1	13						
N24 17/15 vs. Alabama ¹ W 92-81 4-1 Bruce Thornton 2	9 Grant Nelson	20	Felix Okpara	10	Bruce Thornton	4	2,196
N25 vs. Santa Clara ¹ W 86-56 5-1 Jamison Battle 2	21 Adama Bal	13	Felix Okpara	7	Bruce Thornton	7	2,196
N29 CENTRAL MICHIGAN W 88-61 6-1 Bruce Thornton 2	5 Jemel Davis	15	Felix Okpara	9	Roddy Gayle Jr.	7	8,223
D3 MINNESOTA* W 84-74 7-1, 1-0 Bruce Thornton 2	6 Dawson Garcia	36	Felix Okpara	8	Bruce Thornton	5	10,481
D6 /25 MIAMI (OHIO) W 84-64 8-1, 1-0 Roddy Gayle Jr. 1	5 Darweshi Hunter	r 15	Zed Key	10	Jamison Battle	5	9,098
D9 /25 at Penn State*							
D16 vs. UCLA ²							
D21 NEW ORLEANS							
D30 vs. West Virginia ³							
J3 RUTGERS*							
<u>J6 at Indiana*</u>							
<u>J</u> 10 WISCONSIN*							
<u>J</u> 15 at Michigan*							
<u>J20 PENN STATE*</u>							
<u>J23 at Nebraska*</u>							
J27 at Northwestern*							
<u>J30 ILLINOIS*</u>							
F2 at lowa*							
F6 INDIANA*							-
F10 MARYLAND*							
F13 at Wisconsin*							
<u>F18 PURDUE*</u>							
F22 at Minnesota*							
F25 at Michigan State*							
F29 NEBRASKA*							
M3 MICHIGAN*							
M10 at Rutgers*							
M13-17 Big Ten Tournament ⁴							

CAPS - home game

- * Big Ten game
- (1) Emerald Coast Classic -- Raider Arena (Niceville, Fla.)
- (2) CBS Sports Classic -- State Farm Arena (Atlanta, Ga.)
- (3) Legends of Basketball Classic -- Rocket Mortgage Fieldhouse (Cleveland, Ohio)
- (4) Big Ten Tournament -- Target Center (Minneapolis, Minn.)

Rank = Associated Press / Coaches (at time of game)





SEASON / CAREER STATISTICS

•				Seaso	n Stat	istics	5							Career	Stati	stics				
Player	GP-GS	MIN/G	FG%	3FG%	FT%	R/G	A/G	STL	BLK	PTS/G	GP-GS	MIN/G	FG%	3FG%	FT%	R/G	A/G	STL	BLK	PTS/G
BATTLE, Jamison	9-9	28.6	.429	.415	.905	4.4	1.6	5	3	13.9	112-110	35.3	.421	.355	.801	5.1	1.1	58	45	14.3
BAUMANN, Colby	1-0	0.8	.000	.000	.000	0.0	0.0	0	0	0.0	4-0	1.7	.000	.000	.000	0.8	0.3	0	0	0.0
BONNER, Dale	9-0	21.0	.377	.444	.818	2.4	1.6	8	1	6.8	119-56	25.1	.440	.370	.736	2.9	3.3	184	14	10.5
CHATMAN, Taison	4-0	4.0	.000	.000	.000	0.3	0.8	0	0	0.0	4-0	4.0	.000	.000	.000	0.3	0.8	0	0	0.0
ETZLER, Kalen	4-0	1.8	.000	.000	.000	0.5	0.5	1	0	0.0	13-0	2.9	.273	.143	.000	1.1	0.2	1	0	0.5
GAYLE JR., Roddy	9-9	30.5	.553	.400	.757	5.2	3.8	6	0	14.7	44-20	19.2	.482	.419	.776	2.4	1.5	27	12	6.7
HARDMAN, Bowen	5-0	1.8	.667	.500	.000	0.2	0.0	0	0	1.0	12-0	2.2	.545	.500	.000	0.1	0.0	0	0	1.4
KEY, Zed	9-0	20.0	.600	.333	.697	6.2	0.7	3	5	10.0	94-47	18.5	.571	.296	.614	5.4	0.5	26	75	7.9
MAHAFFEY, Evan	9-9	21.3	.289	.167	.889	3.7	1.7	15	4	3.4	43-9	11.9	.466	.278	.649	2.1	0.6	24	11	2.9
MIDDLETON, Scotty	8-0	18.0	.471	.500	.556	2.0	0.5	2	1	5.6	8-0	18.0	.471	.500	.556	2.0	0.5	2	1	5.6
OKPARA, Felix	9-9	19.3	.618	.000	.500	6.7	0.4	3	22	5.3	44-20	16.3	.594	.143	.579	4.3	0.3	17	66	4.3
PARKS, Austin	5-0	1.7	.000	.000	.000	0.4	0.2	0	0	0.0	5-0	1.7	.000	.000	.000	0.4	0.2	0	0	0.0
ROYAL, Devin	9-0	8.0	.500	.500	.500	1.8	0.4	0	4	2.6	9-0	8.0	.500	.500	.500	1.8	0.4	0	4	2.6
THORNTON, Bruce	9-9	31.2	.480	.408	.862	2.3	4.3	16	0	18.7	44-44	30.7	.462	.385	.789	2.7	3.0	45	5	12.3

Scoring			Seas	on Stat	tistics						Care	er Stat	istics			
Player	FG-FGA	FG%	3FG-3FGA			FT%	PTS	PTS/G	FG-FGA	FG%	3FG-3FGA		FT-FTA	FT%	PTS	PTS/G
BATTLE, Jamison	42-98	.429	22-53	.415	19-21	.905	125	13.9	570-1355	.421	279-787	.355	185-231	.801	1604	14.3
BAUMANN, Colby	0-0	.000	0-0	.000	0-0	.000	0	0.0	0-2	.000	0-1	.000	0-0	.000	0	0.0
BONNER, Dale	20-53	.377	12-27	.444	9-11	.818	61	6.8	423-962	.440	122-330	.370	282-383	.736	1250	10.5
CHATMAN, Taison	0-4	.000	0-3	.000	0-0	.000	0	0.0	0-4	.000	0-3	.000	0-0	.000	0	0.0
ETZLER, Kalen	0-3	.000	0-2	.000	0-0	.000	0	0.0	3-11	.273	1-7	.143	0-0	.000	7	0.5
GAYLE JR., Roddy	47-85	.553	10-25	.400	28-37	.757	132	14.7	109-226	.482	31-74	.419	45-58	.776	294	6.7
HARDMAN, Bowen	2-3	.667	1-2	.500	0-0	.000	5	1.0	6-11	.545	5-10	.500	0-0	.000	17	1.4
KEY, Zed	33-55	.600	1-3	.333	23-33	.697	90	10.0	293-513	.571	8-27	.296	153-249	.614	747	7.9
MAHAFFEY, Evan	11-38	.289	1-6	.167	8-9	.889	31	3.4	48-103	.466	5-18	.278	24-37	.649	125	2.9
MIDDLETON, Scotty	16-34	.471	8-16	.500	5-9	.556	45	5.6	16-34	.471	8-16	.500	5-9	.556	45	5.6
OKPARA, Felix	21-34	.618	0-2	.000	6-12	.500	48	5.3	82-138	.594	1-7	.143	22-38	.579	187	4.3
PARKS, Austin	0-0	.000	0-0	.000	0-0	.000	0	0.0	0-0	.000	0-0	.000	0-0	.000	0	0.0
ROYAL, Devin	9-18	.500	2-4	.500	3-6	.500	23	2.6	9-18	.500	2-4	.500	3-6	.500	23	2.6
THORNTON, Bruce	49-102	.480	20-49	.408	50-58	.862	168	18.7	188-407	.462	62-161	.385	101-128	.789	539	12.3

Totals				eason S	hatistis	_						areer St	hadiadia.	_		
						5								5		
Player	O-REB	D-REB	TOTAL	PF	FO	Α	TO	A/TO	O-REB	D-REB	TOTAL	PF	FO	Α	TO	A/TO
BATTLE, Jamison	10	30	40	19	1	14	12	1.2	45	526	571	221	3	118	169	0.7
BAUMANN, Colby	0	0	0	0	0	0	0	0.0	2	1	3	0	0	1	1	1.0
BONNER, Dale	1	21	22	9	0	14	7	2.0	88	255	343	189	3	388	216	1.8
CHATMAN, Taison	1	0	1	5	0	3	3	1.0	1	0	1	5	0	3	3	1.0
ETZLER, Kalen	1	1	2	3	0	2	0	0.0	3	11	14	7	0	3	2	1.5
GAYLE JR., Roddy	11	36	47	18	0	34	23	1.5	20	84	104	75	0	66	50	1.3
HARDMAN, Bowen	0	1	1	0	0	0	0	0.0	0	1	1	2	0	0	0	0.0
KEY, Zed	29	27	56	23	0	6	9	0.7	210	302	512	213	1	50	100	0.5
MAHAFFEY, Evan	14	19	33	22	0	15	10	1.5	36	56	92	81	1	27	24	1.1
MIDDLETON, Scotty	8	8	16	10	0	4	6	0.7	8	8	16	10	0	4	6	0.7
OKPARA, Felix	17	43	60	22	0	4	8	0.5	64	123	187	83	2	13	26	0.5
PARKS, Austin	0	2	2	1	0	1	0	0.0	0	2	2	1	0	1	0	0.0
ROYAL, Devin	7	9	16	11	0	4	7	0.6	7	9	16	11	0	4	7	0.6
THORNTON, Bruce	1	20	21	11	0	39	7	5.6	11	106	117	69	1	131	53	2.5





HOME GAMES

					Tota	ıl	3-Poir	nt	F-Thro	w		Rebo	unds	3													
No.	Player	GP-GS	MIN	AVG	FG-FGA	FG%	3FG-3FGA	3FG%	FT-FTA	FT%	OFF	DEF	тот	AVG	PF	DQ	Α	A/G	то	TO/G	A/TO	BLK	BLK/G	STL	STL/G	PTS	AVG
2	THORNTON, Bruce	7-7	212:39	30.4	39-81	.481	15-38	.395	33-39	.846	1	12	13	1.9	8	0	28	4.00	3	0.43	9.33	0	0.00	12	1.71	126	18.0
1	GAYLE JR., Roddy	7-7	223:18	31.9	37-69	.536	7-20	.350	20-29	.690	10	30	40	5.7	11	0	28	4.00	20	2.86	1.40	0	0.00	5	0.71	101	14.4
10	BATTLE, Jamison	7-7	197:56	28.3	32-73	.438	16-38	.421	15-17	.882	9	27	36	5.1	17	1	12	1.71	9	1.29	1.33	3	0.43	1	0.14	95	13.6
23	KEY, Zed	7-0	141:05	20.2	24-45	.533	1-3	.333	20-29	.690	25	23	48	6.9	16	0	5	0.71	7	1.00	0.71	5	0.71	3	0.43	69	9.9
4	BONNER, Dale	7-0	136:39	19.5	13-38	.342	7-20	.350	8-9	.889	0	17	17	2.4	7	0	11	1.57	7	1.00	1.57	1	0.14	5	0.71	41	5.9
0	MIDDLETON, Scotty	6-0	115:56	19.3	11-28	.393	6-14	.429	5-9	.556	6	8	14	2.3	6	0	4	0.67	2	0.33	2.00	1	0.17	1	0.17	33	5.5
34	OKPARA, Felix	7-7	136:55	19.6	16-25	.640	0-1	.000	6-12	.500	13	30	43	6.1	17	0	2	0.29	6	0.86	0.33	18	2.57	2	0.29	38	5.4
12	MAHAFFEY, Evan	7-7	146:56	21.0	9-31	.290	1-4	.250	6-7	.857	13	14	27	3.9	15	0	12	1.71	8	1.14	1.50	3	0.43	12	1.71	25	3.6
21	ROYAL, Devin	7-0	60:30	8.6	8-16	.500	1-3	.333	3-6	.500	7	7	14	2.0	10	0	3	0.43	7	1.00	0.43	4	0.57	0	0.00	20	2.9
15	HARDMAN, Bowen	4-0	07:28	1.9	1-2	.500	0-1	.000	0-0	.000	0	0	0	0.0	0	0	0	0.00	0	0.00	0.00	0	0.00	0	0.00	2	0.5
42	BAUMANN, Colby	1-0	00:46	0.8	0-0	.000	0-0	.000	0-0	.000	0	0	0	0.0	0	0	0	0.00	0	0.00	0.00	0	0.00	0	0.00	0	0.0
3	CHATMAN, Taison	2-0	11:44	5.9	0-3	.000	0-2	.000	0-0	.000	1	0	1	0.5	2	0	1	0.50	2	1.00	0.50	0	0.00	0	0.00	0	0.0
25	PARKS, Austin	4-0	07:08	1.8	0-0	.000	0-0	.000	0-0	.000	0	2	2	0.5	1	0	1	0.25	0	0.00	1.00	0	0.00	0	0.00	0	0.0
24	ETZLER, Kalen	3-0	06:01	2.0	0-3	.000	0-2	.000	0-0	.000	1	1	2	0.7	0	0	1	0.33	0	0.00	1.00	0	0.00	1	0.33	0	0.0
To	tal	7	1405		190-414	.459	54-146	.370	116-157	.739	95	181	276	39.4	110	1	108	15.43	73	10.43	1.48	35	5.00	42	6.00	550	78.6
Op	ponents	7	1400		168-404	.416	50-146	.342	67-103	.650	74	151	225	32.1	139	6	68	9.71	89	12.71	0.76	16	2.29	37	5.29	453	64.7

ROAD GAMES

									GAI	ИΕ	S \	W	10	J													
No.	Player				Tota		3-Poi		F-Thre	-	_		unds														
	,	GP-GS	MIN	AVG	FG-FGA	FG%	3FG-3FGA	3FG%	FT-FTA	FT%	OFF	DEF	тот	AVG	PF	DQ	Α	A/G	то	TO/G	A/TO	BLK	BLK/G	STL	STL/G	PTS	AVG
2	THORNTON, Bruce	8-8	249:49	31.2	41-82	.500	18-41	.439	44-49	.898	1	18	19	2.4	9	0	34	4.25	7	0.88	4.86	0	0.00	15	1.88	144	18.0
1	GAYLE JR., Roddy	8-8	238:07	29.8	43-73	.589	10-22	.455	27-35	.771	9	31	40	5.0	16	0	28	3.50	21	2.63	1.33	0	0.00	6	0.75	123	15.4
10	BATTLE, Jamison	8-8	234:21	29.3	38-90	.422	20-48	.417	19-21	.905	8	28	36	4.5	14	0	14	1.75	10	1.25	1.40	3	0.38	4	0.50	115	14.4
23	KEY, Zed	8-0	161:04	20.1	29-50	.580	1-3	.333	23-32	.719	25	24	49	6.1	21	0	6	0.75	8	1.00	0.75	5	0.63	3	0.38	82	10.3
4	BONNER, Dale	8-0	173:28	21.7	18-48	.375	12-26	.462	9-11	.818	1	21	22	2.8	7	0	14	1.75	6	0.75	2.33	1	0.13	8	1.00	57	7.1
0	MIDDLETON, Scotty	7-0	128:23	18.3	15-29	.517	8-15	.533	5-8	.625	8	8	16	2.3	8	0	4	0.57	5	0.71	0.80	0	0.00	2	0.29	43	6.1
34	OKPARA, Felix	8-8	152:38	19.1	20-31	.645	0-2	.000	5-10	.500	17	40	57	7.1	20	0	4	0.50	8	1.00	0.50	18	2.25	3	0.38	45	5.6
12	MAHAFFEY, Evan	8-8	161:19	20.2	9-35	.257	1-6	.167	6-7	.857	13	15	28	3.5	19	0	15	1.88	10	1.25	1.50	2	0.25	15	1.88	25	3.1
21	ROYAL, Devin	8-0	64:52	8.1	9-17	.529	2-3	.667	3-6	.500	6	7	13	1.6	10	0	4	0.50	6	0.75	0.67	1	0.13	0	0.00	23	2.9
15	HARDMAN, Bowen	4-0	08:21	2.1	2-3	.667	1-2	.500	0-0	.000	0	1	1	0.3	0	0	0	0.00	0	0.00	0.00	0	0.00	0	0.00	5	1.3
42	BAUMANN, Colby	1-0	00:46	0.8	0-0	.000	0-0	.000	0-0	.000	0	0	0	0.0	0	0	0	0.00	0	0.00	0.00	0	0.00	0	0.00	0	0.0
3	CHATMAN, Taison	4-0	16:07	4.0	0-4	.000	0-3	.000	0-0	.000	1	0	1	0.3	5	0	3	0.75	3	0.75	1.00	0	0.00	0	0.00	0	0.0
25	PARKS, Austin	5-0	08:27	1.7	0-0	.000	0-0	.000	0-0	.000	0	2	2	0.4	1	0	1	0.20	0	0.00	1.00	0	0.00	0	0.00	0	0.0
24	ETZLER, Kalen	4-0	07:20	1.8	0-3	.000	0-2	.000	0-0	.000	1	1	2	0.5	3	0	2	0.50	0	0.00	2.00	0	0.00	1	0.25	0	0.0
Tot	al	8	1605		224-465	.482	73-173	.422	141-179	.788	101	207	308	38.5	133	0	129	16.13	86	10.75	1.50	30	3.75	57	7.13	662	82.8
Op	ponents	8	1600		188-452	.416	62-178	.348	79-122	.648	81	160	241	30.1	162	6	79	9.88	110	13.75	0.72	19	2.38	42	5.25	517	64.6

GAMES LOST

	I																										
No	Player				Tota	al	3-Poir	nt	F-Th	row		Rebo	und	S													
IVO.	riayei	GP-GS	MIN	AVG	FG-FGA	FG%	3FG-3FGA	3FG%	FT-FTA	FT%	OFF	DEF	тот	AVG	PF	DQ	Α	A/G	то	TO/G	A/TO	BLK	BLK/G	STL	STL/G	PTS	AVG
2	THORNTON, Bruce	1-1	30:50	30.8	8-20	.400	2-8	.250	6-9	.667	0	2	2	2.0	2	0	5	5.00	0	0.00	5.00	0	0.00	1	1.00	24	24.0
10	BATTLE, Jamison	1-1	23:12	23.2	4-8	.500	2-5	.400	0-0	.000	2	2	4	4.0	5	1	0	0.00	2	2.00	0.00	0	0.00	1	1.00	10	10.0
1	GAYLE JR., Roddy	1-1	36:29	36.5	4-12	.333	0-3	.000	1-2	.500	2	5	7	7.0	2	0	6	6.00	2	2.00	3.00	0	0.00	0	0.00	9	9.0
23	KEY, Zed	1-0	18:34	18.6	4-5	.800	0-0	.000	0-1	.000	4	3	7	7.0	2	0	0	0.00	1	1.00	0.00	0	0.00	0	0.00	8	8.0
12	MAHAFFEY, Evan	1-1	30:26	30.4	2-3	.667	0-0	.000	2-2	1.000	1	4	5	5.0	3	0	0	0.00	0	0.00	0.00	2	2.00	0	0.00	6	6.0
4	BONNER, Dale	1-0	15:48	15.8	2-5	.400	0-1	.000	0-0	.000	0	0	0	0.0	2	0	0	0.00	1	1.00	0.00	0	0.00	0	0.00	4	4.0
34	OKPARA, Felix	1-1	21:26	21.4	1-3	.333	0-0	.000	1-2	.500	0	3	3	3.0	2	0	0	0.00	0	0.00	0.00	4	4.00	0	0.00	3	3.0
0	MIDDLETON, Scotty	1-0	15:49	15.8	1-5	.200	0-1	.000	0-1	.000	0	0	0	0.0	2	0	0	0.00	1	1.00	0.00	1	1.00	0	0.00	2	2.0
21	ROYAL, Devin	1-0	07:00	7.0	0-1	.000	0-1	.000	0-0	.000	1	2	3	3.0	1	0	0	0.00	1	1.00	0.00	3	3.00	0	0.00	0	0.0
15	HARDMAN, Bowen	1-0	00:25	0.4	0-0	.000	0-0	.000	0-0	.000	0	0	0	0.0	0	0	0	0.00	0	0.00	0.00	0	0.00	0	0.00	0	0.0
Tot	al	1	200		26-62	.419	4-19	.211	10-17	.588	12	23	35	35.0	21	1	11	11.00	8	8.00	1.38	10	10.00	2	2.00	66	66.0
Op	ponents	1	200		27-63	.429	3-18	.167	16-23	.696	16	29	45	45.0	18	1	8	8.00	6	6.00	1.33	1	1.00	3	3.00	73	73.0





OHIO STATE GAME-BY-GAME STATS

				Tota	I	3-Pointe	ers	Free thi	ows		Rebo	unds								
Opponent	Date	Score		FG-FGA	PCT	3FG-3FGA	PCT	FT-FTA	PCT	OFF	DEF	TOT	AVG	PF	Α	то	BLK	STL	PTS	AVG
Oakland	11/06/2023	79-73	W	24-52	.462	7-25	.280	24-30	.800	13	29	42	42.0	17	14	13	3	4	79	79.0
Texas A&M	11/10/2023	66-73	L	26-62	.419	4-19	.211	10-17	.588	12	23	35	38.5	21	11	8	10	2	66	72.5
Merrimack	11/15/2023	76-52	W	26-58	.448	8-13	.615	16-23	.696	16	26	42	39.7	8	18	13	2	9	76	73.7
Western Mich.	11/19/2023	73-56	W	29-62	.468	10-25	.400	5-11	.455	9	30	39	39.5	14	15	8	6	10	73	73.5
vs Alabama	11/24/2023	92-81	W	27-50	.540	10-18	.556	28-30	.933	7	25	32	38.0	24	10	14	1	9	92	77.2
vs Santa Clara	11/25/2023	86-56	W	33-63	.524	13-28	.464	7-9	.778	11	24	35	37.5	20	22	7	4	8	86	78.7
Central Mich.	11/29/2023	88-61	W	31-66	.470	7-24	.292	19-23	.826	16	28	44	38.4	18	20	8	3	4	88	80.0
Minnesota	12/03/2023	84-74	W	26-52	.500	9-17	.529	23-28	.821	11	23	34	37.9	18	11	14	7	8	84	80.5
Miami (OH)	12/06/2023	84-64	W	28-62	.452	9-23	.391	19-25	.760	18	22	40	38.1	14	19	9	4	5	84	80.9
Total		728		250-527	.474	77-192	.401	151-196	.770	113	230	343	38.1	154	140	94	40	59	728	80.9
Opponents		590		215-515	.417	65-196	.332	95-145	.655	97	189	286	31.8	180	87	116	20	45	590	65.6

Ohio St. Averages

Gan Play		Points/ game	FG Pct	3FG Pct	FT Pct	Rebounds/ game	Assists/ game	Turnovers/ game	Assist/Turnover ratio	Steals/ game	Blocks/ game
	9	80.9	47.4	40.1	77.0	38.1	15.6	10.4	1.5	6.6	4.4

OPPONENT GAME-BY-GAME STATS

				Tota	I	3-Pointe	ers	Free th	rows		Rebo	ounds	;							
Opponent	Date	Score		FG-FGA	PCT	3FG-3FGA	PCT	FT-FTA	PCT	OFF	DEF	тот	AVG	PF	Α	то	BLK	STL	PTS	AVG
Oakland	11/06/2023	79-73	W	24-61	.393	14-35	.400	11-15	.733	11	19	30	30.0	29	12	9	0	5	73	73.0
Texas A&M	11/10/2023	66-73	L	27-63	.429	3-18	.167	16-23	.696	16	29	45	37.5	18	8	6	1	3	73	73.0
Merrimack	11/15/2023	76-52	W	20-50	.400	9-25	.360	3-5	.600	4	21	25	33.3	22	8	19	5	6	52	66.0
Western Mich.	11/19/2023	73-56	W	23-62	.371	7-26	.269	3-9	.333	12	25	37	34.3	11	11	11	1	3	56	63.5
vs Alabama	11/24/2023	92-81	W	26-56	.464	9-30	.300	20-26	.769	7	17	24	32.2	26	10	12	3	5	81	67.0
vs Santa Clara	11/25/2023	86-56	W	21-55	.382	6-20	.300	8-16	.500	16	21	37	33.0	15	9	15	1	3	56	65.2
Central Mich.	11/29/2023	88-61	W	22-55	.400	6-16	.375	11-20	.550	10	20	30	32.6	18	7	15	5	6	61	64.6
Minnesota	12/03/2023	84-74	W	28-58	.483	4-14	.286	14-20	.700	11	18	29	32.1	22	13	13	2	9	74	65.8
Miami (OH)	12/06/2023	84-64	W	24-55	.436	7-12	.583	9-11	.818	10	19	29	31.8	19	9	16	2	5	64	65.6
Total		590		215-515	.417	65-196	.332	95-145	.655	97	189	286	31.8	180	87	116	20	45	590	65.6
Ohio St.		728		250-527	.474	77-192	.401	151-196	.770	113	230	343	38.1	154	140	94	40	59	728	80.9

Opponents Averages

Opponen	ILS AVCIA	ges								
Games Played	Points/ game	FG Pct	3FG Pct	FT Pct	Rebounds/ game	Assists/ game	Turnovers/ game	Assist/Turnover ratio	Steals/ game	Blocks/ game
9	65.6	417	33.2	65.5	31.8	9.7	12 9	0.8	5.0	2.2





GAME-BY-GAME COMPARISON

Opponent	1st	2nd	Score	Mar	Total FG	FG Pct	3-Pointers	3FG Pct	Free Throws	FT Pct	Rebs	Mar	Assist	TOver	Block	Steal	Fouls
OAKLAND	34/35	45/38	79-73	+6	24-52/24-61	.462/.393	7-25/14-35	.280/.400	24-30/11-15	.800/.733	42/30	+12	14/12	13/9	3/0	4/5	17/29
TEXAS A&M	33/34	33/39	66-73	(7)	26-62/27-63	.419/.429	4-19/3-18	.211/.167	10-17/16-23	.588/.696	35/45	(10)	11/8	8/6	10/1	2/3	21/18
MERRIMACK	35/29	41/23	76-52	+24	26-58/20-50	.448/.400	8-14/9-25	.571/.360	16-23/3-5	.696/.600	42/25	+17	18/8	13/19	2/5	9/6	8/22
W. MICHIGAN	41/21	32/35	73-56	+17	29-62/23-62	.468/.371	10-25/7-26	.400/.269	5-11/3-9	.455/.333	39/37	+2	15/11	8/11	6/1	10/3	14/11
vs. Alabama	38/33	54/48	92-81	+11	27-50/26-56	.540/.464	10-18/9-30	.556/.300	28-30/20-26	.933/.769	32/24	+8	10/10	14/12	1/3	9/5	24/26
Santa Clara	34/26	52/30	86-56	+30	33-63/21-55	.524/.382	13-28/6-20	.464/.300	7-9/8-16	.778/.500	35/37	(2)	22/9	7/15	4/1	8/3	20/15
C. MICHIGAN	41/29	47/32	88-61	+27	31-66/22-55	.470/.400	7-24/6-16	.292/.375	19-23/11-20	.826/.550	44/30	+14	20/7	8/15	3/5	4/6	18/18
MINNESOTA	42/28	42/46	84-74	+10	26-52/28-58	.500/.483	9-17/4-14	.529/.286	23-28/14-20	.821/.700	34/29	+5	11/13	14/13	7/2	8/9	18/22
MIAMI (OH)	39/26	45/38	84-64	+20	28-62/24-55	.452/.436	9-23/7-12	.391/.583	19-25/9-11	.760/.818	40/29	+11	19/9	9/16	4/2	5/5	14/19

				A	NA	LYS	SIS	STA	ATIS	ГІС	S								
Date	Opponent	W/L	Score	Larges OSU	t Lead Opp	Ties	ıc	Time OSU	e Led Opp	Pa OSU	int Opp	Off OSU	TOs	2nd C	hance Opp	Fastb		Ber	
11/6/2023	OAKLAND	W	79-73	7	7 7	2	3	9:31	27:49	30	10	10	9	16	13	8	Obb	30	19
11/10/2023	TEXAS A&M	1	66-73	7	7	7	19	17:42	18:41	30	38	6	5	9	19	11	0	14	7
11/15/2023	MERRIMACK	W	76-52	27				39:05		32	18	26	15	14	0	4	11	25	7
11/19/2023	W. MICHIGAN	W	73-56	31				39:47		28	18	16	8	6	6	10	0	26	10
11/24/2023	vs. Alabama	W	92-81	15	6	6	5	25:42	8:35	24	28	13	17	13	8	13	9	25	19
11/25/2023	vs. Santa Clara	W	86-56	33				39:24		36	26	17	2	14	2	11	9	34	17
11/29/2023	C. MICHIGAN	W	88-61	30	1	1	2	38:29	:12	46	22	20	10	13	1	6	2	26	29
12/3/2023	MINNESOTA	W	84-74	22				38:52		28	36	16	13	11	10	2	6	14	21
12/6/2023	MIAMI (OH)	W	84-64	26	3	1	3	34:04	5:52	34	28	25	8	25	9	6	2	30	11
_														40.4					
Averages										32.0	24.9	16.6	9.7	13.4	7.6	7.9	4.3	24.9	15.6





INDIVIDUAL SUPERLATIVES

		OHIO STATE		OPPONENT
Points	29	Bruce Thornton vs Alabama (11/24/23)	36	Dawson Garcia vs Minnesota (12/03/23)
FGs Made	9	Bruce Thornton vs C. Michigan (11/29/23)	12	Dawson Garcia vs Minnesota (12/03/23)
FG Attempts	20	Bruce Thornton vs Texas A&M (11/10/23)	25	Dawson Garcia vs Minnesota (12/03/23)
FG % (min 5 made)	1.000 (6-6)	Felix Okpara vs C. Michigan (11/29/23)	.833 (5-6)	Jaquel Morris vs Miami (OH) (12/06/23)
3-Pt FGs Made	5	Jamison Battle vs Santa Clara (11/25/23)	6	Jack Gohlke vs Oakland (11/06/23) Devon Savage vs Merrimack (11/15/23)
3-Pt FG Attempts	10	Jamison Battle vs Santa Clara (11/25/23)	18	Jack Gohlke vs Oakland (11/06/23)
3-Pt FG % (min 4 made)	.667 (4-6)	Bruce Thornton vs Alabama (11/24/23) Jamison Battle vs Minnesota (12/03/23)	.667 (6-9)	Devon Savage vs Merrimack (11/15/23)
FTs Made	13	Bruce Thornton vs Alabama (11/24/23)	12	Dawson Garcia vs Minnesota (12/03/23)
FT Attempts	14	Bruce Thornton vs Alabama (11/24/23)	14	Dawson Garcia vs Minnesota (12/03/23)
FT % (min 8 made)	1.000 (8-8)	Bruce Thornton vs Oakland (11/06/23)	1.000 (9-9)	Grant Nelson vs Alabama (11/24/23)
Rebounds	8	Scotty Middleton vs Oakland (11/06/23) Zed Key vs Oakland (11/06/23)	13	Andersson Garcia vs Texas A&M (11/10/23)
Assists	7	Bruce Thornton vs Santa Clara (11/25/23) Roddy Gayle Jr. vs C. Michigan (11/29/23)	5	Jaylen Stinson vs Merrimack (11/15/23) Elijah Hawkins vs Minnesota (12/03/23)
Steals	3	Seven times	3	Three times
Blocked Shots	5	Felix Okpara vs Minnesota (12/03/23)	3	Jacob O'Connell vs Merrimack (11/15/23) Grant Nelson vs Alabama (11/24/23)
Turnovers	5	Roddy Gayle Jr. vs Minnesota (12/03/23)	5	Jefferson De La Cruz vs W. Michigan (11/19/23)
Fouls	5	Jamison Battle vs Texas A&M (11/10/23)	5	Seven times
Minutes	36:29	Roddy Gayle Jr. vs Texas A&M (11/10/23)	38:39	Blake Lampman vs Oakland (11/06/23)

TEAM SUPERLATIVES

		OSU HIGH		OSU LOW	(OPPONENT HIGH	1	OPPONENT LOW
Points	92	vs Alabama (11/24/23)	66	TEXAS A&M (11/10/23)	81	vs Alabama (11/24/23)	52	MERRIMACK (11/15/23)
FGs Made	33	vs Santa Clara (11/25/23)	24	OAKLAND (11/06/23)	28	MINNESOTA (12/03/23)	20	MERRIMACK (11/15/23)
FG Attempts	66	C. MICHIGAN (11/29/23)	50	vs Alabama (11/24/23)	63	TEXAS A&M (11/10/23)	50	MERRIMACK (11/15/23)
FG %	.540 (27-50)	vs Alabama (11/24/23)	.419 (26-62)	TEXAS A&M (11/10/23)	.483 (28-58)	MINNESOTA (12/03/23)	.371 (23-62)	W. MICHIGAN (11/19/23)
Single Half FG %	.636 (21-33)	vs Santa Clara (11/25/23)	.333 (9-27)	MERRIMACK (11/15/23)	.548 (17-31)	vs Alabama (11/24/23)	.300 (9-30)	W. MICHIGAN (11/19/23)
3-PT FGs Made	13	vs Santa Clara (11/25/23)	4	TEXAS A&M (11/10/23)	14	OAKLAND (11/06/23)	3	TEXAS A&M (11/10/23)
3-PT FG Attempts	28	vs Santa Clara (11/25/23)	14	MERRIMACK (11/15/23)	35	OAKLAND (11/06/23)	12	MIAMI (OH) (12/06/23)
3 PT FG %	.571 (8-14)	MERRIMACK (11/15/23)	.211 (4-19)	TEXAS A&M (11/10/23)	.583 (7-12)	MIAMI (OH) (12/06/23)	.167 (3-18)	TEXAS A&M (11/10/23)
FTs Made	28	vs Alabama (11/24/23)	5	W. MICHIGAN (11/19/23)	20	vs Alabama (11/24/23)	3	MERRIMACK (11/15/23) W. MICHIGAN (11/19/23)
FT Attempts	30	OAKLAND (11/06/23) vs Alabama (11/24/23)	9	vs Santa Clara (11/25/23)	26	vs Alabama (11/24/23)	5	MERRIMACK (11/15/23)
FT %	.933 (28-30)	vs Alabama (11/24/23)	.455 (5-11)	W. MICHIGAN (11/19/23)	.818 (9-11)	MIAMI (OH) (12/06/23)	.333 (3-9)	W. MICHIGAN (11/19/23)
Rebounds	44	CENTRAL MICH. (11/29/23)	32	vs Alabama (11/24/23)	45	TEXAS A&M (11/10/23)	24	vs Alabama (11/24/23)
Assists	22	vs Santa Clara (11/25/23)	10	vs Alabama (11/24/23)	13	MINNESOTA (12/03/23)	7	C. MICHIGAN (11/29/23)
Steals	10	WESTERN MICH. (11/19/23)	2	TEXAS A&M (11/10/23)	9	MINNESOTA (12/03/23)	3	Three times
Blocked Shots	10	TEXAS A&M (11/10/23)	1	vs Alabama (11/24/23)	5	MERRIMACK (11/15/23) C. MICHIGAN (11/29/23)	0	OAKLAND (11/06/23)
Turnovers	14	vs Alabama (11/24/23) MINNESOTA (12/03/23)	7	vs Santa Clara (11/25/23)	19	MERRIMACK (11/15/23)	6	TEXAS A&M (11/10/23)
Fouls	24	vs Alabama (11/24/23)	8	MERRIMACK (11/15/23)	29	OAKLAND (11/06/23)	11	W. MICHIGAN (11/19/23)
DQ's	1	TEXAS A&M (11/10/23)			2	OAKLAND (11/06/23)	1	TEXAS A&M (11/10/23) vs Alabama (11/24/23)





2023-24	HALF HIGHS AND	LOWS			
	Ohio	State		Орро	onent
	High	Low		High	Low
1st Half	42 (12/3/23)	33 (11/10/23)	1st Half	35 (11/6/23)	21 (11/19/23)
2nd Half	54 (11/24/23)	32 (11/19/23)	2nd Half	48 (11/24/23)	23 (11/15/23)

Under He	oltmann	23-24
1 point games	4-3	0-0
5 or fewer points	18-22	0-0
6-10 points	32-24	2-1
11-15 points	25-15	1-0
16-20 points	19-7	2-0
21+ points	34-5	3-0

2023-24	2023-24 POINT DIFFERENTIALS																
Margin	6	7	10	11	17	20	24	27	30								
Wins	1		1	1	1	1	1	1	1								
Losses		1															

OHIO STATE RECORD WHEN...

DAY	Under Holtmann	23-24
On Monday	10-1	1-0
On Tuesday	15-5	0-0
On Wednesday	24-10	3-0
On Thursday	19-17	0-0
On Friday	12-6	1-1
On Saturday	26-15	1-0
On Sunday	25-22	2-0

MONTH	Under Holtmann	23-24
In November	35-9	6-1
In December	31-6	2-0
In January	24-24	0-0
In February	26-20	0-0
In March	14-17	0-0

OVERTIME	Under Holtmann	23-24
At home	1-1	0-0
On road	2-1	0-0
Neutral site	1-4	0-0

HALVES	Under Holtman	23-24
Leading at halftime	111-19	7-0
Trailing at halftime	16-55	1-1
Tied at halftime	4-2	0-0

VS. RANKED	Under Holtmann	23-24
vs. ranked team at hon	ne 10-8	0-1
vs. ranked team on roa	ad 7-13	0-0
vs. ranked team on neutr	ral site 7-11	1-O

REBOUNDS	Under	Holtmann	23-24
OSU has more rebour	nds	103-26	7-0
OSU has fewer rebou	nds	26-45	1-1
Rebounds are tied		2-4	0-0

ASSISTS	Under Holtmann	23-24
OSU has 15 or more	69-13	5-0
OSU has 20 or more	15-0	2-0
Allow 9 or fewer	39-14	4-1

TURNOVERS Under H	oltmann	23-24
OSU has 10 or fewer	42-24	4-1
OSU has fewer than opponent	54-21	3-0
Force 15 or more	27-11	4-0

BLOCKS	Under Holtman	23-24
OSU has 5 or more	49-12	2-1
OSU has 0 blocks	3-4	0-0
Opponent has 5 or mo	re 22-22	2-0

er Holtmann	23-24
9-0	2-0
80-43	6-0
4-7	0-0
der Holtmann	23-24
52-12	4-0
	9-0 80-43 4-7 der Holtmann

OSU POINTS	Under Holtmann	23-24
OSU scores 49 or few	/er 0-3	0-0
OSU scores 50-59	2-15	0-0
OSU scores 60-69	22-36	0-1
OSU scores 70-79	48-18	3-0
OSU scores 80-89	39-4	4-0
OSU scores 90-99	18-0	1-0
OSU scores 100+	2-0	0-0

OPP POINTS	Under	Holtmann	23-24
Opponent scores 49 o	r fewer	11-0	0-0
Opponent scores 50-5	59	40-0	3-0
Opponent scores 60-6	69	49-22	2-0
Opponent scores 70-7	9	23-32	2-1
Opponent scores 80-8	39	8-17	1-0
Opponent scores 90-9	99	0-5	0-0
Opponent scores 100+	-	0-0	0-0

SHOOTING %	Under	Holtmann	23-24
OSU shoots 50% or bet	er (FG)	55-8	3-0
OSU shoots 40% or bette	er (3FG)	57-19	5-0
OSU shoots 80% or bett	er (FT)	48-20	4-0
Opp shoots under 40%	(FG)	63-13	3-0
Opp shoots under 30% (3FG)	56-20	2-1

3-PT FGS Unde	er Holtmann	23-24
OSU makes 10 or more	47-11	3-0
OSU makes 5 or fewer	24-28	0-1
Opponent makes 5 or fewer	er 35-16	1-1

FT ATTEMPTS	Und	der Holtmann	23-24
OSU attempts more	FT	93-23	7-0
OSU attempts fewer	FT	35-48	1-1

STARTING LINEU	P	23-24	4
Thornton Gayle Ir	Rattle Mahaffey (Nara 8	1

UNIFORM COLOR	23-24
Home White	4-1
Road Scarlet	2-0
Clark Kellogg era Scarlet	0-0
Jim Jackson era Gray	1-0
Anthracite Gray	0-0
Home White with script Buckeyes	1-0

STAFF CLOTHING COMBO	23-24
Black 1/4-zip & Black pants	1-0
Black 1/4-zip & Gray pants	1-0
Black polo & Black pants	1-0
Black sweater & Gray pants	1-0
Scarlet polo & Black pants	1-0
Scarlet sweater & Black pants	0-1
Scarlet sweater & Gray pants	1-0
White 1/4-zip & Black pants	2-0





THE LAST TIME OHIO STATE...

SCORING

Team

100 Points Scored vs. Big Ten 120 Points Scored 50 or Fewer Points Scored vs. Big Ten

Half

50 Points Scored at Halftime vs. Bia Ten 50+ Points Scored in Both Halves 60 Points Scored at Halftime 50 Points Scored in Either Half vs. Big Ten 60 Points Scored in Either Half vs. Big Ten

10 or Fewer Pts Scored before Half 15 or Fewer Pts Scored before Half 20 or Fewer Pts Scored during a Half vs. Big Ten

30+ point improvement 1st to 2nd half/W 30+ point improvement 1st to 2nd half/L

106. vs. Penn State (12/7/19) 106, vs. Penn State (12/7/19) 121, vs. George Mason (1/8/95) 41, vs. Michigan State (2/12/23) 41, vs. Michigan State (2/12/23)

50, vs. Northwestern (1/9/22) 51, vs. Northwestern (1/9/22) 52/50 vs. North Carolina A&T (11/12/10) 60, vs. Marshall (11/25/16) 52 (2nd), vs. Santa Clara (11/25/23) 56 (2nd), vs. Iowa (1/21/23) 60 (2nd), vs. Penn State (12/7/19) 60 (2nd) vs. Penn State (12/7/19) 9, at Michigan State (2/7/96) 14, vs. Michigan State (2/12/23) 20 (1st) at Wisconsin (2/9/20)

20 (1st) at Wisconsin (2/9/20) +31 (22/53 W, 75-56) vs. Youngstown State (12/18/18) +31 (16/47 L, 73-67 OT) vs. Wisconsin (3/10/19)

Individual

40 Points by a Player vs. Big Ten 30 Points by a Player vs. Big Ten Double-Double in 1st Half Double-Double in 1st Half (Big Ten) Triple-Double (Pts./Rebs./Asts.) Double-Double (Pts./Asts.) vs. Big Ten 2+ Double-Doubles, game

Double-Double off the bench Two Players with 20+ Points

Two Freshmen with 20+ Points

Back to Back Gms Two Players with 20 Pts

Three Players with 20 Points

Two Players with 25 Points

25 points in 1st half 25 points in either half vs. Bia Ten 25+ pts in back to back games

25+ pts in 3 consecutive games

Player scored 20+ off the Bench Player had 20+pts, 15+ Rebounds 5-Consecutive 20 pt. Games Scored 15+ consecutive pts in a game

Double Figures

Five Players in Double Figures

vs. Big Ten

Six Players in Double Figures

vs. Big Ten

Seven Players in Double Figures

Zero Players in Double Figures Five Starters in Double Figures

vs. Big Ten

Zero Starters in Double Figures Four Freshmen in Double Figures 40, Jared Sullinger, vs. IUPUI (12/19/10) 42, Clark Kellogg, vs. Northwestern (1/15/81) 33, Justice Sueing vs. No. 21 Texas Tech (11/23/22) 31, Malaki Branham at No. 15 Illinois (2/24/22) Zed Key (13p/10r) vs. Charleston Southern (11/10/22) Jae'Sean Tate (13p/10r) vs. Wisconsin (2/23/17) JaQuan Lyle vs Rutgers (16p/12r/11a on 1/13/16) JaQuan Lyle (10p/11a) vs. Jackson St. (11/23/16) JaQuan Lyle (16p/12r/11a) vs. Rutgers (1/13/16) Brice Sensabaugh (18p/10r) & Zed Key (11p, 10r) at Nebraska (1/18/23) Zed Key (13p/10r) vs. Miami (Ohio) (12/6/23) Bruce Thornton (26), Jamison Battle (25) vs. Minnesota (12/3/23) Brice Sensabaugh (21), Bruce Thornton (20) at Michigan State (3/4/23)

J. Sullinger (30), D. Thomas (22) vs. Purdue (3/9/12), J. Sullinger (24), D. Thomas (22) vs. Michigan (3/10/12) Keita Bates-Diop (24), Kam Williams (20), C.J. Jackson (20) SDSU (3/15/18) Bruce Thornton (26), Jamison Battle (25) vs. Minnesota (12/3/23)

D'Angelo Russell (25) at Minnesota (1/6/15) Justin Ahrens (25-2nd/29 for game) vs. Iowa (2/26/19) Justin Ahrens (25-2nd/29 for game) vs. Iowa (2/26/19) Bruce Thornton (25) vs. C. Michigan 11/29/23, (26) vs. Minnesota 12/3/23

Keita Bates-Diop (27) at Iowa 1/4/18, (32) vs. MSU 1/7/18, (26) vs. Maryland 1/11/18 Sean McNeil (20) at Iowa (2/16/23) 23/15, E.J. Liddell at Minnesota (1/27/22) Deshaun Thomas (1/2-13/2013)

vs. C. Michigan (11/29/23); Bruce Thornton (25), Felix Okpara (14),

Jamison Battle (14), Roddy Gayle Jr. (11) Devin Royal (11) vs. Iowa (1/21/23); B. Sensabaugh (27), Isaac Likekele (18) Zed Key (11), Justice Sueing (10), Sean McNeil (10)

15 (half 2), Justice Sueing vs. Texas Tech (11/23/22)

vs. Miami (Ohio) (12/6/23); Gayle Jr. (15) Thornton (14), Battle (13), Key (13), Bonner (11), Mahaffey (10) vs. No. 21 Maryland (3/1/23); Sueing (16) Sensabaugh (12),

Okpara (12), Likekele (11), Thornton (10), McNeil (10) Bethune-Cookman (11/25/89) Jackson, Lee, Carter, Brown, Baker, Jent, Skelton

vs. Illinois (1/24/96)

vs. No. 21 Maryland (3/1/23); Sueing (16) Okpara (12), Likekele (11), Thornton (10), McNeil (10)

vs. No. 21 Maryland (3/1/23); Sueing (16) Okpara (12), Likekele (11), Thornton (10), McNeil (10)

vs. Michigan State (2/12/23)

vs. St. Francis (12/3/22); Sensabaugh (15), Thornton (13) Gayle Jr. (12), Okpara (10)

FIELD GOALS

40 Field Goals 30 FGs in Back to Back games

20 or Fewer Field Goals vs. Big Ten 15 or Fewer Field Goals Starters Made 1st 15 Field Goals Att.

Team made 10-Consecutive FGs

41 (67), vs. Maine (12/21/22) 33 (63) vs. Santa Clara (11/25/23); 31 (66) vs. C. Michigan (11/29/23) 32 (61) vs. Alabama A&M (12/29/22) 17 (60), vs. Michigan State (2/12/23) 17 (60), vs. Michigan State (2/12/23) 15 (48), vs. West Virginia (12/29/19) vs. N. Florida (11/29/13): Scott (3-3), A. Williams (4-4), Smith Jr. (2-2), Craft (3-3), Ross (3-3)

10, K. Wesson vs Youngstown State (12/18/18)

10 (13), Bruce Thornton at Michigan (2/5/23)

10/10, Kaleb Wesson at No. 15 Illinois (2/24/22)

South Carolina (11, 12/17/11)

37 (21), vs. Northwestern (1/29/11)

82 (45), vs. Marshall (11/25/16)

74 (34), vs. North Carolina (12/17/22)

17, Deshaun Thomas vs. SC Upstate (6, 12/14/11) and

vs. William & Mary (12/9/17); (6 2s/4 3s) 19:18-12:24

Individual

Made 10+ consecutive 2 pt FGs Made 15+ consecutive 2 pt. FGs

10 Field Goals Made 10 Field Goals and Free Throws Made

Field Goal Attempts

40 or Fewer Attempts 70 Attempts 80 Attempts

Field Goal Percentage

70+ Percent Shooting 60+ Percent Shooting vs. Big Ten Back to Back Games 60+ Pct. Shooting

Five-Consecutive gms 50+ FG Pct.

50+ Percent Shooting vs. Bia Ten 30 Percent Shooting or Less 70+ Percent Shooting (half). vs. Big Ten

Individual

Perfect from the field (min. 10 made)

THREE-POINTERS

10 3-Pointers vs. Big Ten 10 3-pointers in a half 15.3-Pointers Zero 3-Pointers Eight Players with a Made 3-pointer

Three Players with 4 Made 3s in a game

Equal 3s and 2s More 3s than 2s

Three-Point Attempts

35 or More Attempts 30 or More Attempts 10 or Fewer Attempts

FREE THROWS

Team

25 Made Free Throws

vs. Big Ten 30 Made Free Throws Five or Fewer Made Free Throws vs. Big Ten 20 Consecutive Made Free Throws

Final 15 points scored from FT line Perfect from FT line (min 15 made)

10 or Fewer Free Throws Attempted 30 Free Throws Attempted vs. Bia Ten 40 Free Throws Attempted 50 Free Throws Attempted

Individual

20 Consecutive Made FTs 30 Consecutive Made FTs 40 Consecutive Made FTs .714 (35-49), vs. Presbyterian (12/15/07) .612 (41-64), vs. Maine (12/21/22) .660 (31-47), at Wisconsin (12/2/17) .653 (32-49), vs. Marquette (11/18/14) .617 (37-60), UMass-Lowell (11/14/14)

(11/29-12/14/13 vs. UNF (.692), vs. Maryland (.521), vs. CCSU (.527), vs. Bryant (.525), vs. NDSU (.529) .524 (33-63) vs. Santa Clara (11/25/23) .523 (23-44) vs. Wisconsin (3/8/23)

.283 (17-60), vs. Michigan State (2/12/23) .708 (17-24/2nd) vs. High Point (12/29/18) .783 (18-23/1st) at Wisconsin (12/2/17)

10 (10), Jae'Sean Tate vs. Northeastern (11/19/17)

13 (28), vs. Santa Clara (11/25/23) 10 (24), vs. No. 5 Purdue (3/11/23)

12/18, (2) vs. Penn State (12/7/19) 16/34, at Nebraska (1/2/22) 0/11, at Indiana (3/2/14) vs. IUPUI (1/18/22)

K. Wesson (4-6), Muhammad (4-5), Washington Jr. (4-6) vs. Penn State (W. 106-74) 8/8 at Indiana (1/6/22) 16/14 at Nebraska (1/2/22)

35 (14), vs. Purdue (1/19/21) 34 (16), at Nebraska (1/2/22) 10 (4), at Illinois (1/24/23)

28 (30) vs. No. 17 Alabama (11/24/23) 26 (32) at No. 15 Illinois (2/24/22) 30 (37), vs. Penn State (12/7/19) 5 (11), vs. Western Michigan (11/19/23) 5 (6), vs. Penn State (2/23/23) 20 (20-20) vs. No. 21 Maryland (3/1/23) vs. Stanford (11/24/17) W 79-71 20-20 vs. No. 21 Maryland (3/1/23)

9 (7), vs. Santa Clara (11/25/23) 30 (28) vs. No. 17 Alabama (11/24/23) 32 (26) at No. 15 Illinois (2/24/22) 42 (31), vs. Syracuse (3/24/12) 51 (38) vs. Ohio (11/12/13)

21, Justice Sueing (2/16/23 to 3/8/23)

45. CJ Walker (11/29/20 to 1/31/21) 45, CJ Walker (11/29/20 to 1/31/21)





THE LAST TIME OHIO STATE...

REBOUNDS

Team

50 Rebounds vs. Big Ten 60 Rebounds

52. vs. Eastern Illinois (11/16/22) 51, at Illinois (1/28/16) 61, vs. Marshall (11/25/16)

Individual 15 Rebounds

> 20 Rehounds 25 Rebounds

Three Players with 10 Rebounds Carter, Jent, Robinson, vs. Tenn. State (12/17/90) 12, Trevor Thompson vs. Youngstown St. (12/20/16) 12+ Rebounds before halftime

ASSISTS

Team

30 or More Assists 25 or More Assists vs. Bia Ten Five or Fewer Assists

20 or more in back-to-back game

Individual

10 Assists 15 Assists

Consecutive games with 10 or more

3 consecutive games with 10 or more

Most assists in back to back games

Most assists in 3 consecutive games

TURNOVERS Team

Five or Fewer Turnovers

vs. Big Ten

STEALS Team

> 15 or More vs. Big Ten 10 or More vs. Big Ten

10+ in consecutive games 10+ in 3 consecutive games

0 steals

Individual 5 Steals

3 Players 3 or more

BLOCKS

10+ Blocks Team vs. Bia Ten 0 Blocked Shots vs. Big Ten

6 players with at least 1 block 7 players with at least 1 block 3 players with at least 3 blocks

Individual

5 Blocks 10 Blocks

PLAYER USAGE

Six Players Used Seven Players Used Playing 40 Minutes (non-OT) Playing 45 Minutes (OT) Played 50 Minutes (20T)

FOULS

Three Players Fouled Out vs. Big Ten

15, E.J. Liddell at Minnesota (1/27/22) 22. Herb Williams vs. Marshall (11/28/77) 30, Jerry Lucas (3/9/62)

30, vs. VMI (11/23/11) 27, vs. Bowling Green (11/15/21) 25, vs. Maryland (1/11/18) 5, vs. Michigan State (2/12/23)

23 vs. Santa Clara (11/25/23) & 20 vs. C. Michigan (11/29/23)

10, Keyshawn Woods vs. UCLA (12/22/18)

16, Shannon Scott vs. Sacred Heart (11/23/14) Shannon Scott: 14 vs. Marguette (11/18/14):

16 vs. Sacred Heart (11/23/14) Shannon Scott: 11 vs UMass-Lowell (11/14/14);

14 vs. Marquette (11/18/14); 16 vs. Sacred Heart (11/23/14)

30. Shannon Scott: 14 vs. Marquette (11/18/14): 16 vs. Sacred Heart (11/23/14)

41. Shannon Scott: 11 vs UMass-Lowell (11/14/14); 14 vs. Marquette (11/18/14); 16 vs. Sacred Heart (11/23/14)

5, vs. Michigan State (3/10/23) 5, vs. Michigan State (3/10/23)

15, vs. Mercer (12/22/15)

17, vs. Michigan (2/5/05) 10, vs. Western Michigan (11/19/23)

10, vs. Iowa (3/9/23)

10 vs. Illinois (1/3/15); 10 at Minnesota (1/6/15) 10 vs High Point (12/10/14); 10 vs. Morehead St.

(12/13/14); 18 vs. NC A&T (12/17/14)

vs. Michigan (2/16/16)

5, Jamari Wheeler vs. Northwestern (1/9/22) Scott (3), Craft (3), Ravenel (3) vs. Minnesota (2/20/13)

10, vs. No. 15 Texas A&M (11/10/23)

10, at Wisconsin (1/12/17) vs. Houston (3/24/19) vs. Maryland (1/18/19)

vs. Nebraska (1/14/20) vs. North Carolina (12/20/14)

Thompson (3), Bell (3), Bates-Diop (3) vs. Youngstown St. (12/20/16)

5, Felix Okpara, vs. Minnesota (12/3/23) 11, Ken Johnson, vs. Iowa (2/9/00)

vs. Michigan State (2/21/10)

Michigan State (1/5/19)

vs. Akron (3/15/16)

Andre Wesson vs. Illinois (3/5/20) Keita Bates-Diop at Indiana-OT (2/23/18)

David Lighty, William Buford vs. Illinois-2ot (3/13/10)

Likekele, Sensabaugh, Brown III, at Duke (11/30/22) A. Wesson, K. Wesson, Muhammad, vs.

MARGIN OF VICTORY

40-Point Victory vs. Big Ten 30-Point Victory vs. Big Ten

30+ Pt. Wins, Back-to-Back Home Games

3 30-point Big Ten wins, season

50-Point Victory 60-Point Victory 70-Point Victory

80-Point Victory

Halftime/Deficits

20+ Point Lead at Halftime vs. Big Ten 30-Point Lead at Halftime 30+ Deficit at Halftime 20+ Deficit at Halftime

10-Point Halftime Deficit Overcome 10-Point Deficit Overcome (any point)

20-Point Halftime Deficit Overcome

20-Point Deficit Overcome 15-19 Point Deficit Overcome

Ohio State Played a Ranked Opponent Ohio State Win

Ohio State Loss Ohio State Played an AP No. 1-Ranked Team

Ohio State Win Ohio State Loss

Ohio State Played an AP Top 5 Team

Ohio State Win Ohio State Loss

Ohio State Played an AP Top 10 Team

Ohio State Win

Ohio State Loss

Overtime Game

OVERTIME

Ohio State Home Win Ohio State Home Loss Ohio State Neutral Win Ohio State Neutral Loss Ohio State Away Win

Ohio State Away Loss Double Overtime Game Ohio State Win

Ohio State Loss Triple Overtime Game Ohio State Win

Ohio State Loss

ONE-POINT GAMES

Ohio State Home Win Ohio State Home Loss Ohio State Neutral Win Ohio State Neutral Loss Ohio State Away Win

Ohio State Away Loss

OPENERS

Home Openers Ohio State Win Ohio State Loss

Road Opener Ohio State Win Ohio State Loss Neutral Opener

> Ohio State Win Ohio State Loss

107-61 (+46) vs. Purdue Fort Wayne (11/11/18) 102-62 (+40), vs. Northwestern (1/10/91) 86-56 (+30) vs. Santa Clara (11/25/23) 90-54 (+36) vs. Nebraska (12/30/20)

95-61 (+34) vs. Maine (12/21/22) 90-59 (+31) vs. Alabama A&M (12/29/22) vs. Northwestern (87-54), Nebraska (71-40), at Nebraska (79-45) in 2012

97-43 (+54) vs. High Point (12/10/14) 100-40, vs. UT Martin (12/27/10) 116-44, vs. Chicago State (11/30/91) 88-2, vs. Ohio (2/6/1903)

41-21 (+20), vs. Western Michigan (11/19/23) 49-26 (+23), at Wisconsin (12/2/17) 47-17 (+30), vs. Northeastern (11/19/17)

48-18 (-30) at Indiana (1/10/16) 45-21 (-24) at Penn State (2/15/18) -15, Duke (11/30/21), down 43-30, W 71-66 -11 at Iowa (2/4/21), down 61-50 14:29-

2nd W 89-85 -20, vs. Penn State (3/3/01)

-20, at No. 6 Purdue (1/30/22), down 52-32 14:35-2nd, L 78-81 -15, vs. Duke (11/30/21), 45-30 (19:36/2nd), W 71-66

VS. RANKED OPPONENTS

92-81 vs No 17 Alahama (11/24/23) 66-73, vs. No. 15 Texas A&M (11/10/23)

71-66, vs. No. 1 Duke (11/30/21) 69-71, vs. No. 1 Purdue (1/5/23)

71-66 vs No 1 Duke (11/30/21) 66-80, vs. No. 5 Purdue (3/11/23)

71-66, vs. No. 1 Duke (11/30/21)

66-80, vs. No. 5 Purdue (3/11/23)

80-69, Indiana (2/21/22) 73-67, Wisconsin (3/10/19) 87-78, vs. Purdue (3/12/21 1ot) 84-89, vs. North Carolina (12/17/22)

87-79, at Nebraska (1/2/22 1ot) 68-64, at Rutgers (1/15/23)

80-78, at Indiana (2/23/18 2ot) 74-72, vs. Siena (3/20/09)

93-92, vs. Purdue (3/5/81) 97-96, vs. Rutgers (12/30/78)

67-66, Rutgers (12/8/22) 58-57, Nebraska (2/18/17) 68-67, vs. No. 4 Michigan (3/13/21) 69-68 vs. Penn State (3/2/18)

71-70, at Penn State (2/28/17) 71-70, at Northwestern (12/26/20)

79-73, vs. Oakland (11/6/23) 73-53, vs. Georgia Tech (12/16/03)

90-85, at Notre Dame (12/8/20) 72-81, at Duke (11/30/22)

92-81, vs. No. 17 Alabama (11/24/23) Emerald Coast Classic, Niceville, Fla. 77-88, vs. No. 17 San Diego State (11/22/22) Maui Invitational, Lahaina, Hawaii





THE LAST TIME AN OPPONENT...

SCORING

Scored 100 Points in OT Scored 120 Points Scored 50 or Fewer Points

By a Big Ten Opponent

Half

50 Points Scored at Halftime 60 Points Scored at Halftime 50 Points Scored in Either Half By a Big Ten Opponent 60 Points Scored in Either Half 15 or Fewer Pts Scored before Half

By a Big Ten Opponent 20 or Fewer Points Scored during a Half By a Big Ten Opponent

Individual

40+ Points by a Player 30+ Points by a Player Triple-Double (Pts./Reb./Asts.) Two Players with 20 Points Three Players with 20 Points

Two Players with 25 Points

Five Players in Double Figures

Player scored 20+ Points off the Bench

Double Figures

By Big Ten Opponent Six Players in Double Figures

By Big Ten Opponent

Zero Players in Double Figures Zero Starters in Double Figures

FIELD GOALS

By Big Ten Opponent in OT 20 or Fewer Field Goals By Big Ten Opponent

20 or Fewer FGs in back to back games

By Big Ten Opponents

15 or Fewer Field Goals By Big Ten Opponent 1-5 2-pt FGs made in a half

Field Goal Attempts 40 or Fewer Attempts

> 70+ Attemnts By Big Ten Opponent 80 Attempts 90 Attempts

Field Goal Percentage

70 Percent Shooting 60 Percent Shooting by Big Ten Opponent 50 Percent Shooting by Big Ten Opponent Under 30 Pct. Shooting by Big Ten Opponent Consecutive Opps. Under 30 Pct. Shooting

Under 20 Pct. Shooting

Under 20 Pct. Shooting/Half

10 3-Pointers By Big Ten Opponent

17 3-Pointers Most By Big Ten Opponent Zero 3-Pointers By Big Ten Opponent

100, at Maryland (1/16/15) 113. LSU (2-OT) (1/15/10) 122, Indiana (2/2/59)

43, vs. Eastern Illinois (11/16/22) 45, vs. Minnesota (2/15/22)

54. Indiana (3/4/17)

61, Illinois (2/17/88) 51 (2nd), San Diego State (11/22/22) 50 (2nd), Michigan State (1/5/19) 63 (2nd), Penn State (2/16/98) 14, Stetson (11/18/19) 15, at Rutgers (1/14/18)

18 (1), vs. Wisconsin (3/8/23) 18 (1), vs. Wisconsin (3/8/23)

43, Brandon Paul, Illinois (1/10/12)

36, Dawson Garcia, vs. Minnesota (12/3/23) Zavier Simpson (11p/10r/12a), Michigan (1/29/19)

Wade Taylor IV (21), Tyrece Radford (21), Henry Coleman (20) vs. No. 15 Texas A&M (11/10/23)

Wade Taylor IV (21), Tyrece Radford (21), Henry Coleman (20) vs. No. 15 Texas A&M (11/10/23)

Kevin Obanor (30), Max Abmas (29), Oral Roberts (3/19/21 ot)

21, Jaden Ivey, No. 6 Purdue (1/30/22)

at Michigan State (3/4/23); Hoggard (23), Hauser (16),

Walker (15), Akins (13), Hall (10)

at Michigan State (3/4/23); Hoggard (23), Hauser (16),

Walker (15), Akins (13), Hall (10)

No. 3 Illinois (3/14/21); Cockburn (16), Frazier (10), Dosunmu (16), Curbelo (16), Bezhanishvili (12), Williams (13) No. 3 Illinois (3/14/21); Cockburn (16), Frazier (10), Dosunmu (16), Curbelo (16), Bezhanishvili (12), Williams (13)

Louisiana-Monroe (12/27/13) Rutgers (2/13/20), OSU win 72-66

37 (65), at Iowa (2/16/23) 30 Field Goals

37 (65), at Iowa (2/16/23)

32 (72), vs. North Carolina (12/17/22) 20 (50), vs. Merrimack (11/15/23) 19 (67), at Northwestern (1/1/23) 19 (42), Indiana (2/1/20) 20 (60), Michigan (2/4/20)

19 (42), Indiana (2/1/20) 20 (60), Michigan (2/4/20) 15 (56), vs. Loyola Chicago (3/18/22)

15 (53), at Illinois (2/15/14) 3 (2nd), vs. Merrimack (11/15/23)

40 (13), IUPUI (1/18/22)

72 (32), vs. North Carolina (12/17/22) 77 (28), vs. Minnesota (3/11/21) 91 (36), George Mason (12/9/95) 91 (36), George Mason (12/9/95)

.733 (33-45), Michigan State (2/7/04) .667 (34-51), at Michigan State (3/5/16)

.667 (34-51), at Michigan State (3/5/16) .547 (29-53), at Michigan State (3/4/23) .547 (29-53), at Michigan State (3/4/23) .284 (19-67), at Northwestern (1/1/23) .284 (19-67), at Northwestern (1/1/23)

.275 (14-51) Western Carolina (11/21/16); .295 (18-61) Jackson State (11/23/16) .185 (10-54) vs. La.-Monroe (12/27/13) .190 (4-21/2nd) IUPUI (1/18/22) OSU W 83-37

THREE-POINTERS

14 (35), vs. Oakland (11/6/23) 12 (20), at Michigan State (3/4/23) 17 (35), UMBC (12/29/07) 16 (26), Purdue (2/7/98) 0/13, Minnesota (12/2/18) 0/13, Minnesota (12/2/18)

More 3s than 2s

Back to Back teams with more 3s than 2s

Equal 3s and 2s Back to Back with 10+ 3-pointers

Three-Point Attempts

40 or More Attempts 30 or More Attempts By Big Ten Opponent 10 or Fewer Attempts By Big Ten Opponent 14/10, vs. Oakland (11/6/23) 10/9 at No. 5 Louisville (12/2/14); 11/7 vs. Colgate (12/6/14) 12 each, vs. Northwestern (2/9/23) 10 (31) at Michigan (2/4/20); 12 (32) at Wisconsin (2/9/20)

43 (13) Citadel (11/19/17)

30 (9) vs. No. 17 Alabama (11/24/23) 31 (13) vs. No. 1 Purdue (1/5/23) 9, Jackson State (11/18/11) 5, Michigan State (2/15/11)

27 (33), at Maryland (1/8/23)

27 (33), at Maryland (1/8/23)

5 (8), vs. Rutgers (12/8/22)

11/11, Michigan (3/6/22)

0 (0) Wisconsin (1/29/13)

5 (3), vs. Merrimack (11/15/23)

1 (1), vs. Michigan State (2/12/23)

10 (8), vs. No. 1 Purdue (1/5/23)

33 (27), at Maryland (1/8/23)

33 (27), at Maryland (1/8/23)

46, Wisconsin (2/6/02) 46, Wisconsin (2/6/02)

9 (3), vs. Western Michigan (11/19/23)

30 (37), Michigan State (1/5/19)

3 (9), vs. Western Michigan (11/19/23)

FREE THROWS

Team

25 Free Throws Made By Big Ten Opponent 30 Free Throws 5 or Fewer Made Free Throws By Big Ten Opponent

Perfect from Foul Line (at least 10 made) 0 Free Throws

Attempts

5 or Fewer Free Throws Attempted By Big Ten Opponent 10 or Fewer Free Throws Attempted By Big Ten Opponent 30 Free Throws Attempted By Big Ten Opponent 40 Free Throws Attempted

By Big Ten Opponent 0 free throws attempted

Individual

Perfect From Foul Line (min. 10 FTA) 20 Free Throws 15 Free Throws

Wisconsin (1/29/13) 10-10, Xavier Johnson, Indiana (2/21/22) 20 (22), Glenn Robinson, Purdue (2/23/94)

16 (18), Devin Harris, Wisconsin (2/14/04)

REBOUNDS

50 Rebounds 15 or Fewer Individual

15+ Rebounds

53, vs. North Carolina (12/20/14) 14, Presbyterian (12/15/07)

15, Armando Bacot, vs. North Carolina (12/17/22)

ASSISTS

Team

Five or Fewer Assists Individual

10 Assists

By Big Ten Opponent 15 Assists

4, vs. No. 21 Seton Hall (11/22/21)

13, Connor McCaffery, at Iowa (2/16/23) 11, Alonzo Verge Jr., Nebraska (3/1/22) 15, Tony Miller, Marquette (12/12/93)

TURNOVERS

Five or Fewer Turnovers 4, vs. Penn State (2/23/23) 4, vs. Penn State (2/23/23) By Big Ten Opponent 25 Turnovers 25. Mercer (12/22/15) 27, Nebraska (1/21/12) By Big Ten Opponent 30 Turnovers 33, Denver (12/7/00)

Individual

10 Turnovers 10, Corey Hemphill, Tennessee Tech (11/24/98)

STEALS

Team 10 or More

By Big Ten Opponent

13, vs. No. 23 Florida (11/24/21) 11, at Indiana (1/11/20)

Individual 5 Steals by a Player

5 Steals by 2 players

BLOCKS 10+ Team By Big Ten Opponent Zero Blocked Shots

By Big Ten Opponent 3 Consecutive Games 0 Blocks 4 Consecutive Games 0 Blocks Back-to-Back Big Ten games 0 blocks

5, Carlos Jurgens, Oral Roberts (3/19/21 ot) 5, Jamari Wheeler, Josh Reaves, Penn State (2/7/19)

12, Minnesota (1/8/17) 12, Minnesota (1/8/17) vs. Oakland (11/6/23) vs. Wisconsin (2/2/23) Mercer, SCSU, Minnesota (2015-16)

Mercer, SCSU, Minnesota, Illinois (2015-16) Minnesota (12/30/15), Illinois (1/3/16)





THE LAST TIME AN OPPONENT...

Individual

5 Blocks

PLAYER USAGE Six Players Used

> Seven Players Used Playing 40 Minutes (non-OT)

FOULS

Three Players Fouled Out

Four Players Fouled Out

Five Players Fouled Out

MARGIN OF VICTORY

30-Point Victory 40-Point Victory By Big Ten Opponent

Halftime/Deficits

30-Point Lead at Halftime 20-Point Lead at Halftime By Big Ten Opponent

Comeback Win down 10+ at half Comeback Win After Trailing by 10+

Trailed OSU by 40+ (any point) Trailed OSU by 45+ (any point)

MISCELLANEOUS-Ohio State

by Opponent 40+ Bench Points by Opponent 50+ Bench Points

60+ Points in the Paint 50+ Points in the Paint

10+ lead any point (Holtmann era) vs. Big Ten

OSU when down 10+ (Holtmann era) vs. Big Ten

20+ lead any point (Holtmann era) 30+/40+ lead any point (Holtmann era)

20+ Made FTs, Both Teams

10+ Players Score

10+ Offensive Rehounds-Ind

10 Steals and 10 Blocks 10 Assists and 10 Blocks vs. Big Ten

10 Assists and 10 Steals vs. Bia Ten 10 Asts., 10 Steals, 10 Blocks

20 Assists and 10 Blocks 20 Assists and 10 Steals vs. Big Ten

20 Asts., 10 Steals, 10 Blocks vs. Big Ten

25+ Rebound Margin

25+Point Differential 1st to 2nd half 30+ FGs, 10+ 3s, 30 FTs in a game

10 Players with 10+ mins in a game 10 Players with 2+ Rebs in a game OSU more FT pts than 2-pt basket pts.

OSU player more assists than opponent OSU player with assists equal to opponent Roddy Gayle Jr. (7) vs. C. Michigan (11/29/23) OSU player made 1st career FGA

OSU player made 1st career 3-pt FGA OSU player outscores opp. in a half OSU player ties opp in total rebounds 6, Clifford Omoruyi, at Rutgers (1/15/23)

Villanova (2/18/04) Northwestern (1/29/11)

Jamison Battle, at Minnesota (1/27/22)

F. Howard, D. Marek, S. Bourama-Syracuse (11/28/18)

Ndour, J. Smith, R. Johnson, Setty, Hall-Ohio (11/12/13)

Ndour, J. Smith, R. Johnson, Setty, Hall-Ohio

(11/12/13)

86-51 (+35), at Purdue (3/2/19)

112-71 (+41), BYU (12/22/65) 111-64 (+47), Illinois (2/10/56)

48-18, Indiana (1/10/16)

48-20, at Purdue (3/2/19) 48-20, at Purdue (3/2/19)

12 (36-24) at Virginia (11/30/16) W 63-61

14 (34-20), 1st 6:01, vs. North Carolina (12/17/22) W 89-84 (ot)

40 (W 91-53), 1:42 (2) 91-51, vs. Robert Morris (11/7/22)

46 (W 83-37), :20 (2) 83-37, vs. IUPUI (1/18/22)

30+ Ohio State Bench Points

30, vs. Miami (Ohio) (12/6/23) 33. vs. No. 6 Purdue (1/30/22)

48, vs. St. Francis (12/3/22)

41, vs. San Diego State (11/22/22) 53 vs. Purdue Fort Wayne (11/11/18)

64 vs. Maine (12/21/22)

50 vs. lowa (1/21/23)

112-9 61-6

12-55 8-45 58-0

29-0/8-0

OSU (28-30), Alabama (20-26) vs. No. 17 Alabama (11/24/23)

12, vs. Alabama A&M (12/29/22) 11 (18 total), Jared Sullinger at NW (2/29/12)

10 (14 total), Terence Dials vs. UNH (12/28/04)

13/10 vs. Bryant (12/11/13)

17/11 vs. North Carolina (12/20/14) 13/13 vs. Michigan (2/6/07) 15/10 vs. Western Michigan (11/19/23)

17/10 vs. Iowa (3/9/23)

16/13/10 vs. Bryant (12/11/13) 22/11 vs. St. Francis, Pa. (11/28/09) 22/12 vs. Indiana (3/14/19)

22/12 vs. Indiana (3/14/19) 22/12/11 vs. St. Francis, Pa. (11/28/09) 35 (63-28) 15:31 (2) at Wisconsin (12/2/17)

26, (48-22) at Minnesota (1/27/22)

+28, vs. Minnesota (2/22/14) 18 pts 1st, 46 pts 2nd

31/14/30 vs. Penn State (12/7/19) 10, vs. IUPUI (1/18/22) 11 vs. Nebraska (12/30/20) 38 FTs (38-51), 13 2-pters (26 pts)

vs. Ohio (11/12/13) CJ Walker (6) vs. SEMO (5) (12/17/19)

Roddy Gayle Jr. (3 pt) vs. Robert Morris (11/7/22) Felix Okpara vs. St. Francis (12/3/22) D. Thomas (18 pts) vs. Nebraska (17) (1/2/13) (1st)

Jared Sullinger (18 rebs.), NW 18 rebs. at NW

OSU 0 bench points at Maryland (2/11/17) OSU More TOs than FGs

vs. Michigan State (2/11/12), 15 TOs, 14 FGs OSU Win when trailing at 5:00 (2nd half) at Nebraska (1/2/22), -3 (65-62), W 87-79 OSU Loss when leading at 5:00 (2nd half) vs. No. 1 Purdue (1/5/23), +2 (63-61), L 84-89 (ot)

vs. La.-Monroe (12/27/13), 1st 12-0, 2nd 15-0 OSU started each half with a 12-0 run 2 OSU players outscore opponent vs. La.-Monroe (12/27/13), 32 (Smith Jr.-17,

Ross-15), ULM 31 (OSU W 71-31) at No. 10 Wisconsin (W, 74-62) Jan. 23, 2021 Back-to-Back Road Wins vs. AP Top 15

at No. 8 Iowa (W, 88-85), Feb. 4, 2021 at No. 10 Wisconsin (W. 74-62) Jan. 23, 2021 Back-to-Back Road Wins vs. AP Top 25

at No. 8 Iowa (W, 88-85), Feb. 4, 2021 Back-to-Back Home Wins vs. AP Top 25 vs. No. 1 Duke (W, 71, 66, 11/30/21), vs. No. 22 Wisconsin (W, 73-55, 12/11/21)

4-Consecutive Road Wins vs. AP Top 15 at No. 15 Rutgers (W, 79-68) Jan. 9, 2021 at No. 14 Illinois (W, 87-81) Jan. 16, 2021 at No. 10 Wisconsin (W, 74-62) Jan. 23, 2021 at No. 8 Iowa (W, 88-85), Feb. 4, 2021

5-Consecutive Road Wins in the Big Ten at No. 15 Rutgers (W, 79-68) Jan. 9, 2021 at No. 14 Illinois (W, 87-81) Jan. 16, 2021 at No. 10 Wisconsin (W, 74-62) Jan. 23, 2021 at No. 8 Iowa (W, 88-85), Feb. 4, 2021 at Maryland (W, 73-65), Feb. 8, 2021

Two 25-pt wins vs. Top 10 in a season vs. No. 10 Villanova (W, 76-51, 11/13/19); at No. 7 North Carolina (W, 74-49, 12/4/19) OSU went on 20-0 run vs. Illinois State (11/25/20) (22-0 in 1st half

over 13:36)

10:41 vs. Stetson (11/18/19) 16:37-5:57 of Held Opponent Scoreless for 10+ Mins 1st half

vs. Big Ten 11:31 vs. Illinois (2/4/18), last 10:11 (1st), 1st 1:20 (2nd)

OSU with 0 Fast Break Points vs. No. 5 Purdue (3/11/23) OSU with 0 pts. off opp. Turnovers vs. Providence (11/17/16) 40/25 vs. Eastern Illinois (11/16/22) OSU Bench outscores Starters OSU Player was B1G POW E.J. Liddell (12/13/21)

OSU Player was B1G FOW Brice Sensabaugh (1/23/23) OSU Player was both B1G POW and FOW D'Angelo Russell (1/26/15)

MISCELLANEOUS-Opponent

La.-Monroe (12/27/13) 0 Pts off Turnovers Big Ten Michigan State (3/16/13) More TOs than FGs IUPUI (1/18/22), 21 TOs, 13 FGs Minnesota (2/20/13), 24 TOs, 14 FGs Big Ten Nebraska (1/21/12) 27 TOs, 13 FGs 2X more TOs than FGs Both Teams 0 bench points Ohio State at Illinois (1/10/12) Both Teams 0 blocks Ohio State vs. Illinois (2/4/18) 0 Fast Break Pts. vs. Western Michigan (11/19/23) Both Teams 0 Fast Break Pts. vs. Penn State (2/23/23)

O Rench Points Purdue (2/7/18)

More Bench Points than Starters IUPUI (1/18/22), 20 bench/17 starters)

No player with more than 2 FGs La.-Monroe (12/27/13) Both an OSU an OPP player with 10+ assists 12, Shannon Scott (OSU); 10, Austin Williams, NC A&T (12/17/14)





GAME 1

NOVEMBER 6, 2023 OAKLAND 73 **OHIO STATE 79**

Value City Arena (9,244) Columbus, Ohio

04 Townsend 00 Watts 03 Gohlke 11 Lampman 07 Jones 10 Cole 13 Price 15 Polk 21 Hunter	FG 1 2 7 16 9 0 5 9 6 18 9 5 9 0 2 3 6 0 0 0 0 2 3	1 2 1 0 2 6 18 4 7 0 0 0 2 4 0 0 0 0 0 0 0 0 0 0 0 0 0 0 0	FT C 3 4 C 2 2 4 4 C C C C C C C C	2 2 5 4 5 9 3 0 0 0 3 0 2 2 3 0 2 2 3 3 2 5 4 2 2 4 2 0 0 0 0 5 0 0 0 1	TP A 5 1 17 4 0 3 18 0 14 0 1 3 8 0 0 0 2 0 8 1	T BS S MP 0 0 0 0 14 4 0 0 38 0 0 1 19 0 0 1 36 0 0 0 39 1 0 0 39 1 0 0 39 2 0 2 15 0 0 0 1 0 0 0 1 0 0 0 1
TEAM Totals	24 61	1435	11 15 1		73 12	9 0 5 200
	G 3FG f 3 8	FT 2 7	0 [A T 9 2	BS S MP 2 1 0 32
	3 4	0 0	0 0 0	1 1 4	6 1	2 1 0 13
	g 6 11 g 3 11		5 7 1 8 8 0		17 5 17 2	3 0 0 30 1 0 1 34
	9 0 0		0 0 1	1 2 3 4	0 1	2 0 1 14
00 Middleton	4 7		3 4 5		13 1	1 0 1 28
04 Bonner 21 Royal	0 4		0 0 0		0 2	1 0 1 16 0 1 0 6
23 Key TEAM	5 7		7 9 3	3 5 8 4	17 0	1 0 0 27
Totals	24 52	7 25 2	24 30 13		79 14	13 3 4 200
1st Oakland 35	2nd To 38 7		FG% 39.3	3pFG % 40.0	FT% 73.3	

34 45 79 Officials: Paul Szelc, Chris Beaver, Alfred Smith

Ohio State

Points	In Paint	Off T/O	2nd Chance	Fast Break	Bench	Time Largest In Lead Lead	
Dakland	10	9	13	0	19	27:49 7	
Ohio State	30	10	16	8	30	9:31 7	

46.2



GAME 2 NOVEMBER 10, 2023

#15/19TEXAS A&M 73 **OHIO STATE** 66 Value City Arena (12,704)

Columbus, Ohio

TEX	A&M (2-0)		F	G	3	FG	F	Т	0	D	Т	PF	TP	Α	Т	BS	S	MP
10	Leveque	f	0	1	0	0	0	0	1	0	1	0	0	0	0	0	0	4
15	Coleman III	f	8	14	0	0	4	4	4	7	11	1	20	2	0	0	0	36
02	Hefner	g	1	3	1	1	1	2	1	1	2	0	4	1	0	0	0	27
04	Taylor IV	g	8	21	1	9	4	6	0	2	2	4	21	4	2	0	2	30
23	Radford	g	8	17	1	5	4	6	2	3	5	2	21	0	1	0	0	35
00	Carter		0	1	0	1	0	1	0	2	2	0	0	0	0	0	1	18
05	Lawrence		1	2	0	1	0	0	0	0	0	1	2	0	1	0	0	5
11	Garcia		1	3	0	0	2	2	7	6	13	5	4	0	1	1	0	26
13	Washington		0	1	0	1	1	2	0	4	4	4	1	0	0	0	0	14
35	Obaseki		0	0	0	0	0	0	0	1	1	1	0	1	0	0	0	5
	TEAM								1	3	4				1			
Tota	als		27	63	3	18	16	23	16	29	45	18	73	8	6	1	3	200
osi	J (1-1)	FG	31	FG	F	т		0	D	Т	PF	TP	Α	Т	BS	s	MP)
10	Battle	f	4	8	2	5	0	0	2	2	4	5	10	0	2	0	1	23

2 5 0 0 0 0 1 2 0 3 1 2 2 8 6 9 0 0 2 2 0 1 0 1 0 1 0 0 0 0 0 0 0 1 0 0 0 3 3 2 5 7 0 2 2 1 4 5 0 2 0 1 0 0 4 0 6 2 0 0 5 0 0 1 0 0 2 0 0 1 1 0 1 3 4 12 8 20 2 3 1 5 2 5 0 0 0 0 1 4 5 3 9 24 Okpara 2 2 2 3 2 36 31 01 02 Gayle Jr. Thornton q Mahaffey 00 0 0 0 Middleton 0 0 0 0 2 2 0 0 0 0 2 4 0 0 0 0 0 0 1 2 3 1 0 4 3 7 2 8 2 2 4 0 1 0 0 04 Bonner 0 0 0 0 0+ 15 21 Hardman Royal 23 TFAM 26 62 4 19 10 17 12 23 35 21 66 11 8 10 2 200 Totals.....

FG% 3pFG% FT% 1st 2nd Total Texas A&M 34 39 73 42.9 16.7 Ohio State 33 33 66 41.9 21.1 58.8

Officials: Brian Dorsey, Don Daily, Tim Comer

Points	In Paint	Off T/O	2nd Chance	Fast Break	Bench	Time In Lead	Largest Lead
Texas A&M	38	5	19	0	7	18:41	7
Ohio State	30	6	9	11	14	17:42	7



GAME 3 NOVEMBER 15, 2023 MERRIMACK 52

Value City Arena (7,929)

76

R (2-2)		F	G	3F	-G	F	T	0	D	Τ	PF	TP	Α	Т	BS	S	MP
Diallo	f	0	1	0	1	3	4	1	0	1	5	3	1	2	0	0	22
Etumnu	f	5	9	1	3	0	0	0	4	4	3	11	1	3	2	1	23
Clark	g	4	11	0	2	0	0	0	1	1	1	8	1	4	0	1	38
Stinson	g	1	8	1	4	0	0	0	5	5	5	3	5	2	0	2	30
Savage	g	7	13	6	9	0	0	0	2	2	3	20	0	2	0	2	34
O'Connell		2	6	0	4	0	1	0	7	7	1	4	0	3	3	0	17
McKoy		0	1	0	1	0	0	0	1	1	3	0	0	0	0	0	25
Plintauskas		1	1	1	1	0	0	1	0	1	1	3	0	2	0	0	11
TEAM								2	1	3				1			
als		20	50	9	25	3	5	4	21	25	22	52	8	19	5	6	200
	Diallo Etumnu Clark Stinson Savage O'Connell McKoy Plintauskas	Diallo f Etumnu f Clark g Stinson g Savage g O'Connell McKoy Plintauskas TEAM	Diallo	Diallo	Diallo	Diallo	Diallo f 0 1 0 1 3 Etumnu f 5 9 1 3 0 2 0 Clark g 4 11 0 2 0 2 0 0 5 0 1 4 1 4 0 0 0 0 0 0 0 0 0 0 0 0 1 0 0 0 0 1 0 1 0 1 0 1 0 1 0 1 0 1 0 1 0 1 0	Dialio f 0 1 0 1 3 4 Etumnu f 5 9 1 3 0 0 Clark g 4 11 0 2 0 0 Stinson g 1 8 1 4 0 0 Savage g 7 13 6 9 0 0 O'Connell 2 6 0 4 0 1 McKoy 0 1 0 1 0 0 TEAM 1 1 1 1 1 1 1 0 0	Dialio	Diallo f 0 1 0 1 3 4 1 0 Etumnu f 5 9 1 3 0 0 0 4 Clark g 4 11 0 2 0 0 0 0 4 Stinson g 1 8 1 4 0	Diallo f 0 1 0 1 3 4 1 0 1 3 4 1 0 1 3 4 1 0 1 3 4 1 0 0 0 0 0 4 4 1 0 0 0 0 4 4 1 0 0 0 0 5 5 Savage 9 7 13 6 9 0 0 0 2 2 0 0 0 0 2 2 0 0 0 0 0 0 2 2 0 <t< td=""><td>Diallo f 0 1 0 1 3 4 1 0 1 5 Etumnu f 5 9 1 3 0 0 0 4 4 3 Clark g 4 11 0 2 0 0 1</td><td>Diallo f 0 1 0 1 3 4 1 0 1 5 3 Etumnu f 5 9 1 3 0 0 0 4 4 3 11 Clark g 4 11 0 2 0 0 1</td><td>Diallo f 0 1 0 1 3 4 1 0 1 5 3 1 Etumnu f 5 9 1 3 0 0 0 4 4 3 11 <t< td=""><td>Dialio f 0 1 0 1 3 4 1 0 1 5 3 1 2 Etumnu f 5 9 1 3 0 0 0 4 4 3 11 1 3 1 2 Clark g 4 11 0 2 0 0 0 1 1 1 8 1 4 Stinson g 1 8 1 4 0 0 0 5 5 5 3 5 2 3 20 0 2 2 3 20 0 0 2 2 3 20 0 0 0 0 2 2 3 20 0 0 0 0 1 1 4 0 3 0 0 0 0 0 1 1 4 0 0 0<</td><td>Diallo f 0 1 0 1 3 4 1 0 1 5 3 1 2 0 Etumnu f 5 9 1 3 0 0 0 4 3 11 1 3 2 Clark g 4 11 0 2 0 0 1 1 1 8 1 4 0 0 5 2 0 0 0 0 0 2 0 0 0 0 0</td><td>Dialio f 0 1 0 1 3 4 1 0 1 5 3 1 2 0 0 4 4 3 11 1 3 2 1 0 0 0 0 1 4 3 11 1 3 2 1 3 2 1 3 2 1 3 2 1 1 3 3 1 1 3 2 1 3 3 1 2 0 0 0 0 1 1 3 2 1 3 1 4 0 0 0 5 5 5 3 5 2 0 2 0 2 2 3 3 0 0 2 2 3 2 0 0 2 2 3 2 0 0 0 0 0 1 1 3 0<</td></t<></td></t<>	Diallo f 0 1 0 1 3 4 1 0 1 5 Etumnu f 5 9 1 3 0 0 0 4 4 3 Clark g 4 11 0 2 0 0 1	Diallo f 0 1 0 1 3 4 1 0 1 5 3 Etumnu f 5 9 1 3 0 0 0 4 4 3 11 Clark g 4 11 0 2 0 0 1	Diallo f 0 1 0 1 3 4 1 0 1 5 3 1 Etumnu f 5 9 1 3 0 0 0 4 4 3 11 1 <t< td=""><td>Dialio f 0 1 0 1 3 4 1 0 1 5 3 1 2 Etumnu f 5 9 1 3 0 0 0 4 4 3 11 1 3 1 2 Clark g 4 11 0 2 0 0 0 1 1 1 8 1 4 Stinson g 1 8 1 4 0 0 0 5 5 5 3 5 2 3 20 0 2 2 3 20 0 0 2 2 3 20 0 0 0 0 2 2 3 20 0 0 0 0 1 1 4 0 3 0 0 0 0 0 1 1 4 0 0 0<</td><td>Diallo f 0 1 0 1 3 4 1 0 1 5 3 1 2 0 Etumnu f 5 9 1 3 0 0 0 4 3 11 1 3 2 Clark g 4 11 0 2 0 0 1 1 1 8 1 4 0 0 5 2 0 0 0 0 0 2 0 0 0 0 0</td><td>Dialio f 0 1 0 1 3 4 1 0 1 5 3 1 2 0 0 4 4 3 11 1 3 2 1 0 0 0 0 1 4 3 11 1 3 2 1 3 2 1 3 2 1 3 2 1 1 3 3 1 1 3 2 1 3 3 1 2 0 0 0 0 1 1 3 2 1 3 1 4 0 0 0 5 5 5 3 5 2 0 2 0 2 2 3 3 0 0 2 2 3 2 0 0 2 2 3 2 0 0 0 0 0 1 1 3 0<</td></t<>	Dialio f 0 1 0 1 3 4 1 0 1 5 3 1 2 Etumnu f 5 9 1 3 0 0 0 4 4 3 11 1 3 1 2 Clark g 4 11 0 2 0 0 0 1 1 1 8 1 4 Stinson g 1 8 1 4 0 0 0 5 5 5 3 5 2 3 20 0 2 2 3 20 0 0 2 2 3 20 0 0 0 0 2 2 3 20 0 0 0 0 1 1 4 0 3 0 0 0 0 0 1 1 4 0 0 0<	Diallo f 0 1 0 1 3 4 1 0 1 5 3 1 2 0 Etumnu f 5 9 1 3 0 0 0 4 3 11 1 3 2 Clark g 4 11 0 2 0 0 1 1 1 8 1 4 0 0 5 2 0 0 0 0 0 2 0 0 0 0 0	Dialio f 0 1 0 1 3 4 1 0 1 5 3 1 2 0 0 4 4 3 11 1 3 2 1 0 0 0 0 1 4 3 11 1 3 2 1 3 2 1 3 2 1 3 2 1 1 3 3 1 1 3 2 1 3 3 1 2 0 0 0 0 1 1 3 2 1 3 1 4 0 0 0 5 5 5 3 5 2 0 2 0 2 2 3 3 0 0 2 2 3 2 0 0 2 2 3 2 0 0 0 0 0 1 1 3 0<

Tota	IIS		20	50	9	25	3	5	4	21	25	22	52	8	19	5	6	200
osu	J (2-1)		F	G	31	-G	F	T	0	D	Т	PF	TP	Α	Т	BS	S	MP
10	Battle	f	4	11	2	4	3	4	1	3	4	1	13	2	3	0	0	32
34	Okpara	C	2	4	0	0	0	0	2	2	4	2	4	0	0	1	0	11
01	Gayle Jr.	g	8	12	3	4	1	3	2	3	5	0	20	3	3	0	1	34
02	Thornton	g	2	5	1	2	3	4	0	2	2	0	8	6	1	0	2	29
12	Mahaffey	g	2	5	0	1	2	2	2	2	4	3	6	2	1	0	3	17
00	Middleton		1	5	1	2	2	2	0	2	2	0	5	0	0	0	0	18
04	Bonner		2	2	1	1	0	0	0	5	5	0	5	2	0	0	1	23
15	Hardman		0	0	0	0	0	0	0	0	0	0	0	0	0	0	0	2
21	Royal		2	4	0	0	0	0	1	0	1	1	4	1	3	0	0	5
23	Key		3	10	0	0	5	8	6	6	12	1	11	0	1	1	1	25
24	Etzler		0	0	0	0	0	0	0	0	0	0	0	1	0	0	1	2
25	Parks		0	0	0	0	0	0	0	0	0	0	0	1	0	0	0	2
	TEAM								2	1	3				1			
Tota	ıls		26	58	8	14	16	23	16	26	42	8	76	18	13	2	9	200

1st 2nd Total FG% 3pFG% FT% 29 23 52 40.0 36.0 Ohio State 35 41 76 44.8 57.1 69.6

Officials: Alfred Smith, Keith Kimble, Andy O'Brien

Points	In Doint	Off	2nd Chance	Fast	Donah	Time In Lead	Largest
Politis	Pdilit	1/0	Cildlice	DIEGK	Delicii	III Ledu	Ledu
Merrimack	18	15	0	11	7		
Ohio State	32	26	14	4	25	39:05	27



GAME 4

28.0

80.0

NOVEMBER 19, 2023 W. MICHIGAN 56 **OHIO STATE** 73

Value City Arena (9,505) Columbus, Ohio

WMU (0-4)		F	G	3FG	F	T	0	D	Т	PF	TP	Α	Τ	BS	S	MP
20 Lobsinger	f	1	5	0 3	2	2	2	9	11	1	4	0	0	1	1	32
22 Wright	C	3	6	0 0	1	3	2	1	3	3	7	2	0	0	0	23
01 Muntu	g	2	3	0 1	0	0	0	5	5	1	4	3	1	0	0	28
02 De La Cruz	g	3	8	1 3	0	0	0	2	2	1	7	2	5	0	1	30
12 Hubbard	g	10	18	4 9	0	0	0	1	1	3	24	1	1	0	1	28
00 Crump		1	9	1 3	0	4	2	4	6	1	3	0	1	0	0	21
03 White		0	3	0 3	0	0	1	1	2	0	0	1	1	0	0	10
04 Hannah		2	7	0 2	0	0	0	1	1	0	4	2	2	0	0	19
10 Burton		1	3	1 2	0	0	2	1	3	1	3	0	0	0	0	8
33 Stefanski		0	0	0 0	0	0	0	0	0	0	0	0	0	0	0	1
TEAM							3		3							
Totals		23	62	7 26	3	9	12	25	37	11	56	11	11	1	3	200
OSU (3-1)		F	G	3FG	F	Т	0	D	Т	PF	TP	Α	Т	BS	S	MP
10 Battle	f	5	12	3 7	0	1	0	4	4	2	13	2	0	0	0	21
10 Battle 34 Okpara	f C	5	12 3	3 7 0 1	2	4	3	8	4 11	4	13 6	0	1	0 4	1	21
34 Okpara 01 Gayle Jr.		2		0 1 1 2						_	6 13	0	-	-	-	24 26
34 Okpara	C	2	3	0 1	2	4 2 0	3	8	11	4	6	0	1	4	1	24
34 Okpara 01 Gayle Jr.	c g	2	3	0 1 1 2	2	4	3	8	11 8 1 2	4 2	6 13 12 3	0 2 5 1	1	4	1	24 26 26 19
34 Okpara 01 Gayle Jr. 02 Thornton	c g g	2 6 5	3 9 10 5 4	0 1 1 2 2 4 0 0 0 1	2 0 0	4 2 0	3 0	8 5 1 2	11 8 1 2 2	4 2 0	6 13 12 3 2	0 2 5 1 3	1 3 0 0 0	4 0 0	1 1 3	24 26 26 19 21
34 Okpara 01 Gayle Jr. 02 Thornton 12 Mahaffey 00 Middleton 04 Bonner	c g g	2 6 5	3 9 10 5	0 1 1 2 2 4 0 0	2 0 0 1	4 2 0 2	3 0 0 1 0	8 5 1 2	11 8 1 2	4 2 0 0	6 13 12 3	0 2 5 1 3 2	1 3 0 0	4 0 0 0	1 1 3 2	24 26 26 19 21 21
34 Okpara 01 Gayle Jr. 02 Thornton 12 Mahaffey 00 Middleton 04 Bonner 15 Hardman	c g g	2 6 5 1 1 4 0	3 9 10 5 4 8	0 1 1 2 2 4 0 0 0 1 3 5 0 1	2 0 0 1 0 0	4 2 0 2 0 0	3 0 0 1 0	8 5 1 2 1 2 0	11 8 1 2 2 2	4 2 0 0 1 0 0	6 13 12 3 2 11 0	0 2 5 1 3 2	1 3 0 0 0 2 0	4 0 0 0 0 0 0	1 1 3 2 0	24 26 26 19 21 21 3
34 Okpara 01 Gayle Jr. 02 Thornton 12 Mahaffey 00 Middleton 04 Bonner 15 Hardman 21 Royal	c g g	2 6 5 1 1 4	3 9 10 5 4 8 1 2	0 1 1 2 2 4 0 0 0 1 3 5	2 0 0 1 0 0 0 0 0	4 2 0 2 0 0 0	3 0 0 1 0	8 5 1 2 1 2 0 1	11 8 1 2 2 2 0 2	4 2 0 0 1	6 13 12 3 2 11 0 2	0 2 5 1 3 2	1 3 0 0 0 2	4 0 0 0 0 0 0	1 1 3 2 0 1	24 26 26 19 21 21 3 17
34 Okpara 01 Gayle Jr. 02 Thornton 12 Mahaffey 00 Middleton 04 Bonner 15 Hardman	c g g	2 6 5 1 1 4 0	3 9 10 5 4 8 1 2 5	0 1 1 2 2 4 0 0 0 1 3 5 0 1 0 1 1 1	2 0 0 1 0 0	4 2 0 2 0 0 0 0 2	3 0 0 1 0	8 5 1 2 1 2 0 1 2	11 8 1 2 2 2 0 2	4 2 0 0 1 0 0	6 13 12 3 2 11 0	0 2 5 1 3 2	1 3 0 0 0 2 0	4 0 0 0 0 0 0	1 1 3 2 0 1 0	24 26 26 19 21 21 3
34 Okpara 01 Gayle Jr. 02 Thornton 12 Mahaffey 00 Middleton 04 Bonner 15 Hardman 21 Royal 23 Key 24 Etzler	c g g	2 6 5 1 1 4 0 1 4 0	3 9 10 5 4 8 1 2 5 3	0 1 1 2 2 4 0 0 0 1 3 5 0 1 0 1 1 1 0 2	2 0 0 1 0 0 0 0 2	4 2 0 2 0 0 0 0 0 2	3 3 0 0 1 0 0 1	8 5 1 2 1 2 0 1 2	11 8 1 2 2 2 0 2 2 2	4 2 0 0 1 0 0 3 1 0	6 13 12 3 2 11 0 2 11 0	0 2 5 1 3 2 0 0 0	1 3 0 0 0 2 0 2 0	4 0 0 0 0 0 0 0 0 0 0	1 1 3 2 0 1 0 0 2 0	24 26 26 19 21 21 3 17 16 4
34 Okpara 01 Gayle Jr. 02 Thornton 12 Mahaffey 00 Middleton 04 Bonner 15 Hardman 21 Royal 23 Key 24 Etzler 25 Parks	c g g	2 6 5 1 1 4 0 1 4	3 9 10 5 4 8 1 2 5	0 1 1 2 2 4 0 0 0 1 3 5 0 1 0 1 1 1	2 0 0 1 0 0 0 0 2	4 2 0 2 0 0 0 0 2	3 0 0 1 0 1 0	8 5 1 2 1 2 0 1 2 1 0	11 8 1 2 2 2 0 2 2 0 0 0 0 0 0 0 0 0 0 0 0 0	4 2 0 0 1 0 0 3 1	6 13 12 3 2 11 0 2	0 2 5 1 3 2 0 0	1 3 0 0 0 2 0 2	4 0 0 0 0 0 0 0 0 2	1 1 3 2 0 1 0 0 2	24 26 26 19 21 21 3 17 16
34 Okpara Ol Gayle Jr. O2 Thornton 12 Mahaffey O0 Middleton O4 Bonner 15 Hardman 21 Royal 23 Key 24 Etzler 25 Parks TEAM	c g g	2 6 5 1 1 4 0 1 4 0 0	3 9 10 5 4 8 1 2 5 3 0	0 1 1 2 2 4 0 0 0 1 3 5 0 1 0 1 1 1 0 2 0 0	2 0 0 1 0 0 0 0 2 0	4 2 0 2 0 0 0 0 2 0 0	3 3 0 0 1 0 0 1 0 1	8 5 1 2 1 2 0 1 2 1 0 3	11 8 1 2 2 2 0 2 2 0 3	4 2 0 0 1 0 0 3 1 0	6 13 12 3 2 11 0 2 11 0	0 2 5 1 3 2 0 0 0 0	1 3 0 0 0 2 0 2 0 0	4 0 0 0 0 0 0 0 0 0 0	1 1 3 2 0 1 0 0 2 0 0	24 26 26 19 21 21 3 17 16 4
34 Okpara 01 Gayle Jr. 02 Thornton 12 Mahaffey 00 Middleton 04 Bonner 15 Hardman 21 Royal 23 Key 24 Etzler 25 Parks	c g g	2 6 5 1 1 4 0 1 4 0 0	3 9 10 5 4 8 1 2 5 3	0 1 1 2 2 4 0 0 0 1 3 5 0 1 0 1 1 1 0 2	2 0 0 1 0 0 0 0 2	4 2 0 2 0 0 0 0 0 2	3 3 0 0 1 0 0 1	8 5 1 2 1 2 0 1 2 1 0 3	11 8 1 2 2 2 0 2 2 0 3	4 2 0 0 1 0 0 3 1 0	6 13 12 3 2 11 0 2 11 0	0 2 5 1 3 2 0 0 0	1 3 0 0 0 2 0 2 0	4 0 0 0 0 0 0 0 0 0 0	1 1 3 2 0 1 0 0 2 0 0	24 26 26 19 21 21 3 17 16 4

1st 2nd Total FG% 3pFG% FT% W. Michigan 21 35 56 37.1 26.9 Ohio State 41 32 73 46.8 45.5 40.0 Officials: James Breeding, Jourdan Love, Rob Kueneman

In Off 2nd Fast **Points** Paint T/O Chance Break Bench

Time Largest In Lead Lead W. Michigan 8 16 6 Ω 10 Ohio State 28 10 39:47 6 26



GAME 5

NOVEMBER 24, 2023 #17/15ALABAMA 81 **OHIO STATE** 92

Raider Arena (2,196) Niceville, Fla.

ALA (4-1) 02 Nelson 23 Pringle 01 Sears 03 Griffen 55 Estrada 11 Wague 12 Wrightsell J 15 Stevenson 24 Walters TEAM	f f g g	FG 5 11 0 0 6 12 1 4 8 15 1 1 2 4 2 7 1 2	3FG 1 5 0 0 2 6 1 4 2 5 0 0 1 3 1 6 1 1	9 9 1 3 3 6 2 2 1 2 0 0 4 4 0 0 0 0 0	O D T 1 5 6 1 3 4 2 2 4 0 1 1 1 2 3 1 0 1 0 1 1 1 2 3 0 0 0 1 1	PF TP 3 20 1 1 3 17 3 5 3 19 2 2 5 9 4 5 2 3	A T BS S MP 2 1 3 0 31 0 1 0 0 16 4 3 0 3 36 0 0 0 0 0 22 4 3 0 1 33 0 1 0 1 4 0 0 0 0 0 24 0 2 0 0 25 0 1 0 0 9
Totals		26 56	9 30	20 26	7 17 24	26 81	10 12 3 5 200
OSU (4-1) 10 Battle 34 Okpara 01 Gayle Jr. 02 Thornton 12 Mahaffey 00 Middleton 03 Chatman 04 Bonner 21 Royal 23 Key TEAM Totals	f c g g	FG 2 7 1 3 8 11 6 12 1 2 2 2 0 0 3 8 0 1 4 4 2 27 50	3FG 1 5 0 0 1 2 4 6 0 0 1 1 0 0 3 4 0 0 0 0	FT 4 4 4 0 0 6 6 6 13 14 2 2 0 0 0 0 0 0 0 3 4 28 30	O D T 1 2 3 1 9 10 1 3 4 0 3 3 0 1 1 1 0 0 0 0 2 2 0 1 1 2 1 3 1 3 4 7 25 32	PF TP 2 9 4 2 3 23 2 29 4 4 2 5 1 0 2 9 0 0 4 11 24 92	A T BS S MP 1 2 0 3 27 0 1 1 0 18 2 3 0 1 36 4 2 0 1 36 1 2 0 3 23 0 3 0 0 9 0 0 0 0 0 0 1 0 0 1 27 0 0 0 0 0 3 1 1 0 0 21
1st Alabama 33	2 r	nd To 8 8		FG % 46.4	3pFG % 30.0	FT% 76.9	

Ohio State 38 54 92 54.0 55.6 93.3

Officials: John Gaffney, Pat Adams, Brian Dorsey

Points	In Paint	Off T/O	2nd Chance	Fast Break	Bench		Largest Lead
Alabama	28	17	8	9	19	8:35	6
Ohio State	24	13	13	13	25	25:42	15



GAME 6 NOVEMBER 25, 2023 OHIO STATE 86 56

Raider Arena (2,196) Niceville, Fla.

OSU (5-1)		F	G	3I	FG	F	T	0	D	Т	PF	TP	Α	Т	BS	S	MP
10 Battle	f	8	18	5	10	0	0	0	1	1	0	21	1	1	0	1	33
34 Okpar	a c	4	6	0	1	0	0	3	4	7	1	8	2	1	3	1	19
01 Gayle	Jr. g	2	5	2	3	2	2	0	3	3	4	8	4	0	0	0	15
02 Thorn	ton g	4	9	1	5	4	5	0	5	5	1	13	7	2	0	3	32
12 Mahaf	fey g	1	5	0	2	0	0	1	4	5	3	2	2	0	1	0	22
00 Middle	eton	3	4	1	1	0	0	1	0	1	2	7	0	1	0	1	20
03 Chatm	nan	0	1	0	1	0	0	0	0	0	2	0	2	1	0	0	4
04 Bonne	er	4	7	2	3	1	2	1	2	3	0	11	2	0	0	2	26
15 Hardn	nan	1	1	1	1	0	0	0	1	1	0	3	0	0	0	0	1
21 Royal		1	1	1	1	0	0	0	1	1	1	3	1	0	0	0	9
23 Key		5	6	0	0	0	0	2	3	5	3	10	0	1	0	0	17
24 Etzler		0	0	0	0	0	0	0	0	0	3	0	1	0	0	0	1
25 Parks		0	0	0	0	0	0	0	0	0	0	0	0	0	0	0	1
TEAM								3		3							
Totals		33	63	13	28	7	9	11	24	35	20	86	22	7	4	8	200
SC (6-1)		F	G	31	FG	F	т	0	D	Т	PF	TP	Α	T	BS	S	MP

1010			100	00			′				-	1-0	00		•			
SC	(6-1)		F	G	31	G	F	Ŧ	0	D	Т	PF	TP	Α	Т	BS	s	MP
14	O'Neil	f	1	4	0	3	0	0	1	4	5	0	2	1	2	1	0	28
13	Tilly	C	2	6	0	0	3	3	1	1	2	3	7	1	2	0	0	16
04	Bal	g	4	13	1	4	4	5	1	1	2	3	13	2	2	0	0	30
15	Benjamin	g	3	7	0	2	1	3	0	1	1	2	7	1	1	0	2	17
22	Marshall Jr.	g	4	11	2	5	0	0	4	4	8	2	10	2	2	0	0	28
01	Bryan		4	10	2	4	0	2	0	1	1	3	10	1	1	0	1	25
02	Hammond		2	2	0	0	0	0	0	1	1	1	4	0	1	0	0	9
10	Caffaro		0	0	0	0	0	0	2	3	5	0	0	0	2	0	0	19
20	McEldon		0	0	0	0	0	1	1	0	1	0	0	0	0	0	0	4
21	Tongue		0	0	0	0	0	2	3	0	3	0	0	0	1	0	0	6
44	Ensminger		1	2	1	2	0	0	1	2	3	1	3	1	1	0	0	18
	TEAM								2	3	5							
	Totals		21	55	6	20	8	16	16	21	37	15	56	9	15	1	3	200

	ist	∠na	ı otai	FG%	Зргь%	FI%	
Ohio State	34	52	86	52.4	46.4	77.8	
Santa Clara	26	30	56	38.2	30.0	50.0	
Officials: Brian	Dors	ev. Fri	c Curry. F	Pat Adams			

Points	In Paint	Off T/O	2nd Chance	Fast Break			Largest Lead
Ohio State	36	17	14	11	34	39:24	33
Santa Clara	26	2	2	9	17		





GAME 7 NOVEMBER 29, 2023 C. MICHIGAN 61 **OHIO STATE** 88

Value City Arena (8,233) Columbus, Ohio

CMU (2-5) 12 Harding c 00 Taylor g 02 Vasko g 03 Butler g 30 Pritchard g 04 Davis 10 Simpson	0 1 5 10 1 6 2 5 4 14 4 7 0 2	1 3 0 2 1 2 1 3 2 3 0 2	FT 0 0 1 1 1 1 3 4 0 1 5 7 0 2	2 2 4 2 3 5 1 2 3 0 1 1 1 1 2 1 1 2 0 3 3	PF TP 3 0 1 12 2 3 0 8 5 9 1 15 3 0	A T BS S MP 0 1 0 0 13 1 1 2 2 30 1 2 0 1 22 0 1 1 0 29 4 4 0 2 26 1 3 1 1 29 0 2 0 0 27
11 Oduor 34 McMillan IV TEAM	1 1 5 9	1 1	0 2 1 2	0 1 1 0 2 2 3 4 7	1 2 2 12	0 0 1 0 8 0 0 0 16
Totals	22 55	6 16	11 20	10 20 30	18 61	7 15 5 6 200
OSU (6-1) 10 Battle f 34 Okpara c 01 Gayle Jr. g 02 Thornton g 12 Mahaffey g 03 Chatman 04 Bonner 15 Hardman 21 Royal 23 Key 24 Etzler 25 Parks 42 Baumann TEAM Totals	FG 4 12 6 6 6 4 8 9 14 15 1 5 1 1 4 5 2 6 0 0 0 0 0 0 0 0 31 66	0 0 1 3 7 0 3 0 1 0 2 0 0 0 1 1 0 0 0 0 0 0 0 0 0 0 0	FT 2 2 4 4 2 2 4 4 4 0 0 0 0 0 6 7 0 0 2 3 1 1 1 0 0 0 0 0 0 0 0 0 0 19 23	O D T 1 7 8 4 5 9 0 5 5 9 0 4 4 4 3 1 4 4 1 0 1 0 0 0 0 0 0 0 0 0 0 1 1 0 0 0 0	PF TP 2 12 3 14 3 11 3 25 0 0 1 0 2 2 2 11 2 5 0 0 0 0 0 0 0 0 0 0 0 0 18 88	A T BS S MP 1 0 1 0 29 7 3 0 1 30 2 0 0 0 0 31 5 0 0 1 22 0 1 0 0 0 7 3 1 0 0 0 2 1 1 0 0 0 1 1 0 0 0 0 0 0 0 0 0 1 0 0 0 0
	nd Tota 32 61		FG % 40.0	3pFG % 37.5	FT% 55.0	

Points	In Paint	Off T/O	2nd Chance	Fast Break	Bench	Time In Lead	Largest Lead
C. Michigan	22	10	1	2	29	:12	1
Ohio State	46	20	13	6	26	38-29	30

Ohio State 41 47 88

Officials: D.J. Carstensen, Courtney Green, Mason Siler

47.0

29.2

82.6



GAME 8 DECEMBER 3, 2023 MINNESOTA 74 OHIO STATE 84

Value City Arena (10,481) Columbus, Ohio

MINN (5-3, 0-1)	FG	3FG	FT	0 D T	PF TP	Α	T BS	S MP
01 Ola-Joseph f	3 6	1 2	0 2	2 2 4	3 7	1	2 1	0 20
03 Garcia f	12 25	0 3	12 14	3 7 10	2 36	1	2 0	3 38
05 Ihnen f	0 1	0 1	0 0	0 0 0	3 0	0	0 0	0 7
00 Hawkins g	3 7	2 5	2 4	0 0 0	2 10	5	3 0	3 37
04 Carrington g	0 0	0 0	0 0	1 0 1	3 0	1	2 0	0 12
02 Mitchell Jr.	2 5	0 0	0 0	0 0 0	3 4	1	1 1	2 24
21 Payne	3 6	0 0	0 0	3 4 7	1 6	3	1 0	1 31
23 Fox	0 0	0 0	0 0	0 0 0	1 0	1	1 0	0 4
24 Christie	5 8	1 3	0 0	0 3 3	4 11	0	1 0	0 27
TEAM				2 2 4				
Totals	28 58	4 14	14 20	11 19 30	22 74	13	13 2	8 200
OSU (7-1, 1-0)	FG	3FG	FT	0 D T	PF TP	Α	T BS	S MP
10 Battle f	7 12	4 6	7 7	2 5 7	3 25	0	1 1	0 34
34 Okpara c	1 3	0 0	1 2	1 7 8	2 3	1	1 5	0 28
		0 0 2 3						
34 Okpara c 01 Gayle Jr. g 02 Thornton g	1 3	0 0 2 3 1 3	1 2	1 7 8 1 3 4 1 1 2	2 3 3 16 2 26	1 2 5	1 5 5 0 1 0	0 28 1 35 3 33
34 Okpara c 01 Gayle Jr. g 02 Thornton g 12 Mahaffey g	1 3 5 8 8 12 0 4	0 0 2 3 1 3 0 0	1 2 4 5 9 10 0 0	1 7 8 1 3 4 1 1 2 5 1 6	2 3 3 16 2 26 4 0	1 2 5 2	1 5 5 0 1 0 3 0	0 28 1 35 3 33 3 22
34 Okpara c 01 Gayle Jr. g 02 Thornton g	1 3 5 8 8 12 0 4 3 4	0 0 2 3 1 3 0 0 2 3	1 2 4 5 9 10 0 0 0 2	1 7 8 1 3 4 1 1 2 5 1 6 0 1 1	2 3 3 16 2 26 4 0 0 8	1 2 5 2	1 5 5 0 1 0 3 0 0 0	0 28 1 35 3 33
34 Okpara c 01 Gayle Jr. g 02 Thornton g 12 Mahaffey g 00 Middleton 04 Bonner	1 3 5 8 8 12 0 4 3 4 1 5	0 0 2 3 1 3 0 0 2 3 0 2	1 2 4 5 9 10 0 0 0 2 0 0	1 7 8 1 3 4 1 1 2 5 1 6 0 1 1 0 2 2	2 3 3 16 2 26 4 0 0 8 0 2	1 2 5 2 0 1	1 5 5 0 1 0 3 0 0 0 0 1	0 28 1 35 3 33 3 22 0 16 1 15
34 Okpara c 01 Gayle Jr. g 02 Thornton g 12 Mahaffey g 00 Middleton	1 3 5 8 8 12 0 4 3 4 1 5 0 1	0 0 2 3 1 3 0 0 2 3	1 2 4 5 9 10 0 0 0 2 0 0 0 0	1 7 8 1 3 4 1 1 2 5 1 6 0 1 1 0 2 2 0 0 0	2 3 3 16 2 26 4 0 0 8 0 2 1 0	1 2 5 2 0 1 0	1 5 5 0 1 0 3 0 0 0 0 1 0 0	0 28 1 35 3 33 3 22 0 16 1 15 0 2
34 Okpara c 01 Gayle Jr. g 02 Thornton g 12 Mahaffey g 00 Middleton 04 Bonner	1 3 5 8 8 12 0 4 3 4 1 5	0 0 2 3 1 3 0 0 2 3 0 2	1 2 4 5 9 10 0 0 0 2 0 0	1 7 8 1 3 4 1 1 2 5 1 6 0 1 1 0 2 2 0 0 0 1 2 3	2 3 3 16 2 26 4 0 0 8 0 2	1 2 5 2 0 1 0	1 5 5 0 1 0 3 0 0 0 0 1	0 28 1 35 3 33 3 22 0 16 1 15
34 Okpara c 01 Gayle Jr. g 02 Thornton g 12 Mahaffey g 00 Middleton 04 Bonner 21 Royal	1 3 5 8 8 12 0 4 3 4 1 5 0 1 1 3	0 0 2 3 1 3 0 0 2 3 0 2 0 0 0 0	1 2 4 5 9 10 0 0 0 2 0 0 0 0 2 2	1 7 8 1 3 4 1 1 2 5 1 6 0 1 1 0 2 2 0 0 0 1 2 3 1 1 2	2 3 3 16 2 26 4 0 0 8 0 2 1 0 3 4	1 2 5 2 0 1 0	1 5 5 0 1 0 3 0 0 0 0 1 0 0 3 0	0 28 1 35 3 33 3 22 0 16 1 15 0 2 0 15
34 Okpara c 01 Gayle Jr. g 02 Thornton g 12 Mahaffey g 00 Middleton 04 Bonner 21 Royal 23 Key	1 3 5 8 8 12 0 4 3 4 1 5 0 1	0 0 2 3 1 3 0 0 2 3 0 2 0 0	1 2 4 5 9 10 0 0 0 2 0 0 0 0	1 7 8 1 3 4 1 1 2 5 1 6 0 1 1 0 2 2 0 0 0 1 2 3	2 3 3 16 2 26 4 0 0 8 0 2 1 0 3 4	1 2 5 2 0 1 0 0	1 5 5 0 1 0 3 0 0 0 0 1 0 0	0 28 1 35 3 33 3 22 0 16 1 15 0 2
34 Okpara c 01 Gayle Jr. g 02 Thornton g 12 Mahaffey g 00 Middleton 04 Bonner 21 Royal 23 Key TEAM Totals	1 3 5 8 8 12 0 4 3 4 1 5 0 1 1 3	0 0 2 3 1 3 0 0 2 3 0 2 0 0 0 0	1 2 4 5 9 10 0 0 0 2 0 0 0 0 2 2	1 7 8 1 3 4 1 1 2 5 1 6 0 1 1 0 2 2 0 0 0 1 2 3 1 1 2	2 3 3 16 2 26 4 0 0 8 0 2 1 0 3 4	1 2 5 2 0 1 0 0	1 5 5 0 1 0 3 0 0 0 0 1 0 0 3 0	0 28 1 35 3 33 3 22 0 16 1 15 0 2 0 15

Officials: Jame	es Breedii	ng, Je	ffrey Ande	erson, B	art Lenox		
	In	Off	2nd	Fast			Largest
Points	Paint	T/O	Chance	Break	Bench	In Lead	Lead
Minnesota	36	13	10	6	21		
Ohio State	28	16	11	2	14	38:52	22

Ohio State 42 42 84 50.0 52.9 82.1



GAME 9 DECEMBER 6, 2023 MIAMI (OHIO) **OHIO STATE**

Value City Arena (9,098)

MOH (4-4)		FG	3FG	FT	O D T PF	TP /	A T BS S MP
21 Morris 02 Ipsaro 04 Hunter 13 Mabrey 25 Bultman 00 Elmer 05 Yofan 24 Kotecki 33 Anderson 35 Potter TEAM	f g g g	5 6 3 6 6 16 5 8 2 5 1 5 0 1 0 2 0 0 2 6	0 0 0 2 3 4 3 4 0 0 1 1 0 0 0 0 0 0	1 1 2 2 0 0 0 0 2 2 2 2 0 2 0 0 0 0 2 2 2 2	6 4 10 2 0 5 5 3 1 1 2 3 0 0 0 0 3 0 1 1 3 1 1 2 0 1 0 1 2 0 0 1 1 1 0 0 0 0 1 1 2 2 5 5	11 4 8 1 15 2 13 0 6 0 5 0 0 1 0 0 6 1	1 3 0 2 25 2 1 0 0 37 0 3 0 0 34 0 0 0 2 21 0 0 0 0 23 1 1 0 0 13 0 1 0 0 9 0 0 0 0 1 1 2 0 1 11
Totals		24 55	7 12	9 11	10 19 29 19	64 9	9 16 2 5 200
OSU (8-1) Battle 34 Okpara 01 Gayle Jr. 02 Thornton 12 Mahaffey 00 Middleton 03 Chatman 04 Bonner 21 Royal 23 Key 25 Parks TEAM	f c g g	FG 5 10 1 2 4 9 4 7 1 3 0 1 3 5 9 0 0 0	3FG 1 3 0 0 0 1 3 7 1 1 1 3 0 1 3 6 0 0 0 1 0 0	FT 2 2 0 0 0 7 8 3 4 1 1 0 0 0 0 2 2 1 2 3 6 0 0 0	O D T PF 2 0 2 2 3 4 7 0 1 3 4 0 0 0 1 1 1 1 2 2 4 1 1 0 0 0 0 1 1 0 3 3 1 1 2 2 4 2 7 3 10 3 0 1 1 1 0 3 18 22 4 0 14	13 5 2 15 3 14 3 10 1 3 0 0 1 11 1 3 1 0 0	5 1 0 0 25 0 1 2 0 16 3 1 0 1 32 3 0 0 2 29 1 2 1 2 22 0 0 0 0 16 1 1 0 0 5 1 2 0 0 19 1 0 0 0 12 4 1 1 0 23 0 0 0 0 1
Totals		28 62		19 25			9 9 4 5 200
Miami (Ohio) 26 Ohio State 39	3	8 6	4	FG % 43.6 45.2	3pFG% 58.3 39.1	FT% 81.8 76.0	

	In	Off	2nd	Fast		I	Time	Largest
Points	Paint	T/O	Chance	Break	Bench		In Lead	Lead
Miami (Ohio)	28	8	9	2	11		5:52	3
Ohio State	34	25	25	6	30		34:04	26

Officials: Chad Barlow, Amy Bonner, King Whetstone

POINTS

REBOUNDS

ASSISTS

STEALS

BLOCKS

MINUTES





SCOTTY MIDDLETON

FRESHMAN
GUARD • 6-7 • 190
MIAMI, FLA.
SUNRISE CHRISTIAN ACAD.

PLAYER NOTES

- Three-and-D player with positional length, which allows him to quard multiple positions
- Big time communicator and a big time defender
- Exudes confidence on the floor and provides a lot of energy for the team. Is the team's "Spark"
- Will surprise people with his offense as he shot the ball well in the preseason
- · Has the prototypical NBA frame

2023-24 NOTES

 Was very good in his collegiate debut, scoring 13 points and grabbing eight rebounds while posting a team-high +19 plus/ minus

PRIOR TO OHIO STATE

- A five-star prospect who was ranked 34th nationally according to ESPN
- Helped lead Sunrise Christian to the Geico Nationals in each
 of his last two seasons. Sunrise reached the final four in his
 senior year after knocking-off defending champion and topseed Montverde in the first round.
- Was a team captain for his senior season
- Averaged over 12 points and 2.5 assists per game at Sunrise in the 2022-23 season
- Was considered one of the best perimeter defenders in the class, both on and off the ball
- Played for Brad Beal Elite AAU team on the EYBL Circuit
- Helped lead Brad Beal Elite to the Elite 8 of Nike's Peach
 Jam where he averaged 10.9 points, 4.0 rebounds and 2.0
 assists across the seven games

PRODUCTION	Season
Double-Digit Points	1
20+ Points	
5+ Rebounds	1
5+ Assists	
Games Started	
Dunks	
Go-Ahead Threes	

ALL EITH STATE

Season 13, vs. Oakland (11/6/23)

Season 8, vs. Oakland (11/6/23)

Season 3, vs. W. Michigan (11/19/23)

Season 1, vs. Texas A&M (11/10/23)

Season 28:10, vs. Oakland (11/6/23)

Season 1, 2x (last: vs. Santa Clara, 11/25/23)

FIELD GOALS

Season 4, vs. Oakland (11/6/23)

FG ATTEMPTS

Season 7, vs. Oakland (11/6/23)

3-PT FGS

Season 2, 2x (last: vs. Minnesota, 12/3/23)

3-PT FG ATTS

Season 4, vs. Oakland (11/6/23)

FREE THROWS

Season 3, vs. Oakland (11/6/23)

FT ATTEMPTS

Season 4, vs. Oakland (11/6/23)

	2023-24 GAME-BY-GAME STATISTICS																			
						3-Point	ers	Free th	rows		Rebo	und	5							
Opponent	Date	GS	MIN	FG-FGA	PCT	3FG-3FGA	PCT	FT-FTA	PCT	OFF	DEF	тот	AVG	PF	Α٦	TO BL	K S	TL F	PTS	AVG
Oakland	11/06/2023		28:10	4-7	.571	2-4	.500	3-4	.750	5	3	8	8.0	0	1	1	0	1	13	13.0
Texas A&M	11/10/2023		15:49	1-5	.200	0-1	.000	0-1	.000	0	0	0	4.0	2	0	1	1	0	2	7.5
Merrimack	11/15/2023		18:12	1-5	.200	1-2	.500	2-2	1.000	0	2	2	3.3	0	0	0	0	0	5	6.7
Western Mich.	11/19/2023		21:16	1-4	.250	0-1	.000	0-0	.000	1	1	2	3.0	1	3	0	0	0	2	5.5
vs Alabama	11/24/2023		09:07	2-2	1.000	1-1	1.000	0-0	.000	1	0	1	2.6	2	0	3	0	0	5	5.4
vs Santa Clara	11/25/2023		19:09	3-4	.750	1-1	1.000	0-0	.000	1	0	1	2.3	2	0	1	0	1	7	5.7
Minnesota	12/03/2023		16:37	3-4	.750	2-3	.667	0-2	.000	0	1	1	2.1	0	0	0	0	0	8	6.0
Miami (OH)	12/06/2023		15:51	1-3	.333	1-3	.333	0-0	.000	0	1	1	2.0	3	0	0	0	0	3	5.6
Totals		0	144:12	16-34	.471	8-16	.500	5-9	.556	8	8	16	2.0	10	4	6	1	2	45	5.6

Games Played	Minutes/ game	Points/ game	FG Pct	3FG Pct	FT Pct	Rebounds/ game	Assists/ game	Turnovers/ game	Assist/Turnover ratio	Steals/ game	Blocks/ game
8	18.0	5.6	47.1	50.0	55.6	2.0	0.5	0.8	0.7	0.3	0.1

CAREER STATISTICS																			
Field Goals 3-Point F-Throws Rebounds								;						Sco	ring				
SEASON TEAM	GP-GS	MIN/AVG	FG-FGA	FG%	3FG-3FGA	3FG%	FT-FTA	FT%	OFF I	DEF	тот	AVG	PF-FO	Α	то	BLK	STL	PTS	AVG
2023-24 OSU	8-0	144/18.0	16-34	.471	8-16	.500	5-9	.556	8	8	16	2.0	10-0	4	6	1	2	45	5.6
TOTAL	8-0	144/18.0	16-34	.471	8-16	.500	5-9	.556	8	8	16	2.0	10-0	4	6	1	2	45	5.6





RODDY **GAYLE JR.**

SOPHOMORE GUARD • 6-4 • 210 NIAGARA FALLS, N.Y. WASATCH ACADEMY

PLAYER NOTES

- Smooth player who is a an athletic good combo guard.
- Is one of the best athletes on the team and has all of the physical tools to be an elite player.
- · Laterally, he's quick enough to guard multiple positions. Vertically, he can rebound out of his area and he can play above the rim for a guard.
- · Has the total package for a two-guard and will be really good if he can put it all together.
- · Playing with confidence will be the key for him this season.

2023-24 NOTES

- Career-high 7 rebounds and then career-high 5 assists on opening night vs. Oakland (11/6)
- Dished out a career-high 6 assists vs. #15 Texas A&M (11/10)
- Tied a then career-high with 20 points on 3-of-4 from long range vs. Merrimack (11/15)
- Scored a career-high 23 points on 8-of-11 shooting in the win over No. 17 Alabama (11/24)
- · Named to the Emerald Classic All-Tournament Team

CAREER HONORS

Emerald Coast Classic All-Tournament Team

CAREER NOTES

- Played in all 35 games and made 11 starts, including starting 10 of the last 11 games, as a freshman
- Had a great Big Ten Tournament, averaging 12.0 points per game while shooting 64 percent from the floor and making 9-of-11 three-point attempts over the four games
- Finished the year at 4.6 points and 1.6 rebounds per game while shooting 42.9 percent from long range

Season	Career
7	10
2	3
5	6
3	3
1	3
9	20
7	11
3	6
1	6
	7 2 5 3 1 9



Season 23, vs. Alabama (11/24/23)

Career 23, vs. Alabama (11/24/23)

REBOUNDS

Season 8, vs. W. Michigan (11/19/23) Career 8, vs. W. Michigan (11/19/23)

ASSISTS

Season 7, vs. C. Michigan (11/29/23) Career 5, vs. Oakland (11/6/23)

STEALS

Season 1, 6x (last: vs. Miami (Ohio), 12/6/23)

3, at Illinois (1/24/23)

BLOCKS

Season

Career 1, 12x (last: vs. Purdue, 3/11/23)

MINUTES

Season 36:29, vs. Texas A&M (11/10/23) Career 36:29, vs. Texas A&M (11/10/23) FIELD GOALS

Season 8, 2x (last: vs. Alabama, 11/24/23) Career 8, vs. Merrimack (11/15/23)

FG ATTEMPTS

Season 12, 2x (last: vs. Merrimack, 11/15/23) Career 12, 2x (last: vs. Merrimack, 11/15/23)

3-PT FGS

Season 3, vs. Merrimack (11/15/23) Career 5, vs. Purdue (3/11/23)

3-PT FG ATTS

Season 4, 2x (last: vs. Merrimack, 11/15/23)

Career 6, vs. Purdue (3/11/23)

FREE THROWS

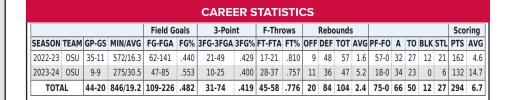
Season 7, vs. Miami (Ohio) (12/6/23) Career 7, vs. Miami (Ohio) (12/6/23)

FT ATTEMPTS

Season 8, vs. Miami (Ohio) (12/6/23) Career 8, vs. Miami (Ohio) (12/6/23)

	2023-24 GAME-BY-GAME STATISTICS																			
Total 3-Pointers Free throws Rebounds										5										
Opponent	Date	GS	MIN	FG-FGA	PCT	3FG-3FGA	PCT	FT-FTA	PCT	OFF	DEF	тот	AVG	PF	Α	то	BLK	STL	PTS	AVG
Oakland	11/06/2023	*	29:57	6-11	.545	0-4	.000	5-7	.714	1	6	7	7.0	1	5	3	0	0	17	17.0
Texas A&M	11/10/2023	*	36:29	4-12	.333	0-3	.000	1-2	.500	2	5	7	7.0	2	6	2	0	0	9	13.0
Merrimack	11/15/2023	*	34:10	8-12	.667	3-4	.750	1-3	.333	2	3	5	6.3	0	3	3	0	1	20	15.3
Western Mich.	11/19/2023	*	25:42	6-9	.667	1-2	.500	0-2	.000	3	5	8	6.8	2	2	3	0	1	13	14.8
vs Alabama	11/24/2023	*	36:18	8-11	.727	1-2	.500	6-6	1.000	1	3	4	6.2	3	2	3	0	1	23	16.4
vs Santa Clara	11/25/2023	*	15:00	2-5	.400	2-3	.667	2-2	1.000	0	3	3	5.7	4	4	0	0	0	8	15.0
Central Mich.	11/29/2023	*	30:34	4-8	.500	1-3	.333	2-2	1.000	0	5	5	5.6	3	7	3	0	1	11	14.4
Minnesota	12/03/2023	*	34:22	5-8	.625	2-3	.667	4-5	.800	1	3	4	5.4	3	2	5	0	1	16	14.6
Miami (OH)	12/06/2023	*	32:05	4-9	.444	0-1	.000	7-8	.875	1	3	4	5.2	0	3	1	0	1	15	14.7
Totals		9	274:36	47-85	.553	10-25	.400	28-37	.757	11	36	47	5.2	18	34	23	0	6	132	14.7

P	iames layed	Minutes/ game	Points/ game	FG Pct	3FG Pct	FT Pct	Rebounds/ game	Assists/ game	Turnovers/ game	Assist/Turnover ratio	Steals/ game	Blocks/ game
	9	30.5	14.7	55.3	40.0	75.7	5.2	3.8	2.6	1.5	0.7	0.0







BRUCE THORNTON

SOPHOMORE
GUARD • 6-2 • 215
FAIRBURN, GA.
MILTON

PLAYER NOTES

- Leader of the team
- Steady guy who has been very consistent in everything he does.
- Started his sophomore season with more confidence after being the only player on the team to play and start all 35 games last season
- · Has gotten into better basketball shape
- Shot the ball well over the last month of last season and has continued that into this year.
- May play off the ball more this season because of other PG options on the roster

2023-24 NOTES

- Made a then career-high 8-of-8 free throws on opening night vs. Oakland (11/6)
- Scored a career-high 29 points in 4-of-6 from long range and a career-best 13-of-14 from the free throw line in the win over No. 17 Alabama (11/24)
- Dished-out a career-high seven assists and had a career-high tying three steals against Santa Clara (11/25)
- Named the Emerald Coast Classic Most Valuable Player after averaging 21.0 ppg, 5.5 apg, 4.0 rpg and 2.0 spg
- Scored 25 points on 9-of-14 shooting vs. C. Michigan (11/29)
- Had 26 points, five assists and a career-high three steals in the Big Ten opening win over Minnesota (12/3)

CAREER HONORS

2023 Big Ten All-Tournament Team Emerald Coast Classic Most Valuable Player

CAREER NOTES

- Averaged 10.6 points, 2.7 rebounds and 2.6 assists per game as a freshman.
- Had a 2-to-1 assist-to-turnover ratio (92-to-46) while playing a team-high 30.5 minutes per game
- Scored in double-figures 19 times with four 20-point games
- Became the 4th Buckeye freshman to be named to the Big Ten All-Tournament Team after averaging 15.5 points, 4.3 assists, 1.3 steals and just 1.0 turnovers per game over the four games.

PRODUCTION	Season	Career
Double-Digit Points	8	27
20+ Points	4	8
5+ Rebounds	1	11
5+ Assists	5	12
3 or more three pointers	3	7
Games Started	9	44
Charges Drawn	2	5
Go-Ahead Threes	4	12

POINTS

Season 29, vs. Alabama (11/24/23) Career 29, vs. Alabama (11/24/23)

REBOUNDS

Season 5, vs. Santa Clara (11/25/23) **Career 7, vs. Eastern Illinois (11/16/22)**

ASSISTS

Season 7, vs. Santa Clara (11/25/23) Career 7, vs. Santa Clara (11/25/23)

STEALS

Season 3, 3x (last: vs. Minnesota, 12/3/23)

Career 3, 4x (last: vs. Minnesota, 12/3/23)

BLOCKS

Season

Career 2, vs. Michigan St. (3/10/23)

MINUTES

Season 35:39, vs. Alabama (11/24/23)

Career 38:32, vs. Texas Tech (11/23/22)

9 280:39 49-102 .480

FIELD GOALS

Season 9, vs. C. Michigan (11/29/23)

Career 10, at Michigan (2/5/23)

FG ATTEMPTS

Season 20, vs. Texas A&M (11/10/23)

Career 20, vs. Texas A&M (11/10/23)

3-PT FGS

Season 4, vs. Alabama (11/24/23)

Career 4, 2x (last: vs. Alabama, 11/24/23)

3-PT FG ATTS

Season 8, vs. Texas A&M (11/10/23)

Career 8, 2x (last: vs. Texas A&M, 11/10/23)

FREE THROWS

Season 13, vs. Alabama (11/24/23)

Career 14, vs. Alabama (11/24/23)

FT ATTEMPTS

Season 14, vs. Alabama (11/24/23)

Career 14, vs. Alabama (11/24/23)

.408 | 50-58 | .862 | 1 | 20 | 21 | 2.3 | 11 | 39 | 7 | 0 | 16 | 168 | 18.7 |

2023-24 GAME-BY-GAME STATISTICS Total 3-Pointers Free throws Rebounds Opponent FG-FGA PCT3FG-3FGA PCTFT-FTA PCT OFF DEF TOT AVG PF A TO BLK STL PTS AVG Date GS MIN Oakland 11/06/2023 * 34:27 3-11 273 429 8-8 1.000 1 10 0 2 1 0 1 17 170 3-7 0 1 11/10/2023 * 2 1.5 2 5 0 0 1 24 20.5 Texas A&M 30:50 8-20 .400 2-8 .250 6-9 .667 0 2 Merrimack 11/15/2023 * 28:48 2-5 .400 1-2 .500 3-4 .750 2 2 1.7 0 6 1 0 2 8 16.3 Western Mich. 11/19/2023 * 0 1 1 1.5 0 5 0 0 3 5-10 .500 .500 0-0 .000 26:17 2-4 12 15.3 vs Alabama 11/24/2023 * 35:39 6-12 500 .667 13-14 .929 3 1.8 4 2 29 18.0 4-6 vs Santa Clara 11/25/2023 * 32:21 4-9 444 1-5 .200 4-5 .800 0 5 5 2.3 1 7 2 0 3 13 17.2 11/29/2023 * Central Mich. .643 4-4 1.000 30:45 9-14 3-7 .429 0 4 4 2.6 3 2 0 0 0 25 18.3 Minnesota 12/03/2023 * 32:55 8-12 .667 1-3 .333 9-10 .900 1 1 2 2.5 2 5 1 12/06/2023 * Miami (OH) 28:37 4-9 .444 3-7 3-4 .750 0 1 1 2.3 1 3 0 0 2 14 18.7 .429

Player Averages

Totals

Games Played	Minutes/ game	Points/ game	FG Pct	3FG Pct	FT Pct	Rebounds/ game	Assists/ game	Turnovers/ game	Assist/Turnover ratio	Steals/ game	Blocks/ game
9	31.2	18.7	48.0	40.8	86.2	2.3	4.3	0.8	5.6	1.8	0.0

20-49

	CAREER STATISTICS																			
				Field G	oals	3-Poi	nt	F-Thro	WS		Rebo	unds							Sco	ring
SEASON	TEAM	GP-GS	MIN/AVG	FG-FGA	FG%	3FG-3FGA	3FG%	FT-FTA	FT%	OFF	DEF	TOT	AVG	PF-FO	Α	T0	BLK	STL	PTS	AVG
2022-23	OSU	35-35	1069/30.5	139-305	.456	42-112	.375	51-70	.729	10	86	96	2.7	58-1	92	46	5	29	371	10.6
2023-24	OSU	9-9	281/31.2	49-102	.480	20-49	.408	50-58	.862	1	20	21	2.3	11-0	39	7	0	16	168	18.7
TOTA	AL.	44-44	1349/30.7	188-407	.462	62-161	.385	101-128	.789	11	106	117	2.7	69-1	131	53	5	45	539	12.3





TAISON CHATMAN

FRESHMAN
GUARD • 6-4 • 175
MINNEAPOLIS, MINN.
TOTINO-GRACE

PLAYER NOTES

- A quiet storm
- Has a quiet confidence on the court
- Is a combo guard that can play the 1 or 2 positions
- · Has really good vision as a point guard
- · Shoots the ball extremely well
- Had a meniscus injury in high school that slowed his preseason preparation

2023-24 NOTES

 Made his collegiate debut in the win over No. 17 Alabama (11/24)

PRIOR TO OHIO STATE

- 36th prospect overall and 8th-best combo guard in the 247 composite national rankings
- Was the top-ranked player in the state of Minnesota
- Led Totino-Grace to back-to-back Minnesota 3A state titles in 2022 and 2023
- Was slowed by injury at the start of his senior season but still averaged over 12 points per game
- Had 20 points, 12 rebounds, four assists and two steals in a 50-46 win in the 2023 state championship game over perennial powerhouse DeLaSalle
- Scored 13.5 points, seven rebounds and seven assists per game as a junior
- Was one of the most efficient guards on the Adidas Circuit, playing for D1 Minnesota
- Was named the 2022-23 Pre-Season POY by Breakdown Sport Media in Minnesota

PRODUCTION

Season

Double-Digit Points 20+ Points

5+ Rebounds

5+ Assists

Dunks

Games Started

POINTS

Season

FIELD GOALS

Season

3-PT FGS

Season

REBOUNDS FG ATTEMPTS

Season 1, vs. C. Michigan (11/29/23) Season 2, vs. C. Michigan (11/29/23)

ASSISTS

Season 2, vs. Santa Clara (11/25/23)

STEALS 3-PT FG ATTS

Season Season 1, 3x (last: vs. Miami (Ohio), 12/6/23)

BLOCKS FREE THROWS

Season Season

MINUTES FT ATTEMPTS

Season 7:01, vs. C. Michigan (11/29/23) Season

	2023-24 GAME-BY-GAME STATISTICS																		
				Tota	al	3-Pointe	ers	Free th	rows	-	Rebo	unds	5						
Opponent	Date	GS	MIN	FG-FGA	PCT	3FG-3FGA	PCT	FT-FTA	PCT	OFF	DEF	TOT	AVG	PF	Α	то в	LK STL	PTS	AVG
vs Alabama	11/24/2023	П	00:27	0-0	.000	0-0	.000	0-0	.000	0	0	0	0.0	1	0	0	0 0	0	0.0
vs Santa Clara	11/25/2023		03:56	0-1	.000	0-1	.000	0-0	.000	0	0	0	0.0	2	2	1	0 0	0	0.0
Central Mich.	11/29/2023		07:01	0-2	.000	0-1	.000	0-0	.000	1	0	1	0.3	1	0	1	0 0	0	0.0
Miami (OH)	12/06/2023		04:43	0-1	.000	0-1	.000	0-0	.000	0	0	0	0.3	1	1	1	0 0	0	0.0
Totals		0	16:07	0-4	.000	0-3	.000	0-0	.000	1	0	1	0.3	5	3	3	0 0	0	0.0

IJ	Player A	verages										
	Games Played	Minutes/ game	Points/ game	FG Pct	3FG Pct	FT Pct	Rebounds/ game	Assists/ game	Turnovers/ game	Assist/Turnover ratio	Steals/ game	Blocks/ game
	4	4.0	0.0	0.0	0.0	0.0	0.3	0.8	0.8	1.0	0.0	0.0

	CAREER STATISTICS																			
				Field G	ioals	3-Poir	nt	F-Thr	ows	ı	Rebo	und	S						Sco	ring
SEASON	TEAM	GP-GS	MIN/AVG	FG-FGA	FG%	3FG-3FGA	3FG%	FT-FTA	FT%	OFF	DEF	тот	AVG	PF-FO	Α	то	BLK	STL	PTS	AVG
2023-24	OSU	4-0	16/4.0	0-4	.000	0-3	.000	0-0	.000	1	0	1	0.3	5-0	3	3	0	0	0	0.0
TOT	٩L	4-0	16/4.0	0-4	.000	0-3	.000	0-0	.000	1	0	1	0.3	5-0	3	3	0	0	0	0.0







DALE BONNER

5TH YEAR
GUARD • 6-1 • 175
SHAKER HEIGHTS, OHIO
SHAKER HEIGHTS /
FAIRMONT STATE / BAYLOR

PLAYER NOTES

- · Transfer from Baylor
- In his fifth season following two seasons at DII Fairmont State and the last two at Baylor
- An Ohio guy who wanted to play his final season close to home
- Is a different point guard than Bruce Thornton and will provide a change of pace and a second option at point guard
- Is "shifty" and quick with the ball and has great court vision
- Has surprised the coaches in the preseason with how well he shot the ball

2023-24 NOTES

- Knocked-down three three-pointers and finished with 11 points in the win over Western Michigan (11/19)
- Played well at the Emerald Coast Classic, making 5-of-7 threepoint attempts and having three assists and three steals in helping the Buckeyes to wins over No. 17 Alabama and Santa Clara

CAREER NOTES

- Comes from winning programs
- His teams have a record of 88-30 over the last four years
- He's a very good defender and left Baylor as one of just five players with multiple six-plus steal games
- Holds career averages of 10.8 points, 3.4 assists per game and 1.6 steals per game
- Appeared in all four of Baylor's NCAA Tournament games during his two seasons
- Led Fairmont State in scoring, assists and steals in his two seasons, including a team-best 20.2 points per game as a sophomore in 2020-21

PRODUCTION	Season	Career
Double-Digit Points	3	57
20+ Points		20
30+ Points		3
10+ Rebounds		3
5+ Assists		33
10+ Assists		4
3+ steals		12
3+ three pointers made	3	7
Games Started		56
Charges Drawn	3	
Go-Ahead Threes		

DOUBLE-DOUBLES (6)

Date	Opponent	Pts	Rebs	Asts
11/26/2019	at WV Wesleyan	25	11	
11/30/2019	at Bowie St.	14		11
1/4/2020	Carlow	10		10
2/26/2020	WV Wesleyan	16	19	
2/8/2021	Concord	14		11
2/27/2021	Frostburg St.	26	10	

POINTS

Season 11, 3x (last: vs. Miami (Ohio), 12/6/23)

Career 35, at Notre Dame (OH) (2/22/21)

REBOUNDS

Season 5, vs. Merrimack (11/15/23)

Career 11, at West Va. Wesleyan (11/26/19)

ASSISTS

Season 3, vs. C. Michigan (11/29/23)

Career 12, vs. McNeese 11/23/22

STEALS

Season 2, vs. Santa Clara (11/25/23)

Career 6, 3x (last: Northern Colo., 11/14/22)

BLOCKS

Season 1, vs. Minnesota (12/3/23)

Career 2, vs. Frostburg St. (2/29/20)

MINUTES

Season 26:27, vs. Alabama (11/24/23)

Career 40:00, 4x (last: vs. West Liberty, 3/7/21)

FIELD GOALS

Season 4, 2x (last: vs. Santa Clara, 11/25/23)
Career 12, vs. Glenville St. (12/15/19)

FG ATTEMPTS

Season 9, vs. Miami (Ohio) (12/6/23)

Career 26, vs. Glenville St. (12/15/19)

3-PT FGS

Season 3, 3x (last: vs. Miami (Ohio), 12/6/23)
Career 5, vs. Frostburg St. (2/29/20)

3-PT FG ATTS

Season 6, vs. Miami (Ohio) (12/6/23)

Career 9, vs. Charleston (WV) (3/6/21)

FREE THROWS

Season 6, vs. C. Michigan (11/29/23)

Career 11, 3x (last: vs. West Liberty, 3/7/21)

FT ATTEMPTS

Season 7, vs. C. Michigan (11/29/23)

Career 18, vs. West Liberty (1/15/20)

2023-24 GAME-BY-GAME STATISTICS																			
			Tota	al	3-Point	ers	Free th	irows		Rebo	unds	5							
Date	GS	MIN	FG-FGA	PCT	3FG-3FGA	PCT	FT-FTA	PCT	OFF	DEF	тот	AVG	PF	Α	тο	BLK	STL	PTS	AVG
11/06/2023		15:44	0-4	.000	0-3	.000	0-0	.000	0	3	3	3.0	2	2	1	0	1	0	0.0
11/10/2023		15:48	2-5	.400	0-1	.000	0-0	.000	0	0	0	1.5	2	0	1	0	0	4	2.0
11/15/2023		23:09	2-2	1.000	1-1	1.000	0-0	.000	0	5	5	2.7	0	2	0	0	1	5	3.0
11/19/2023		21:05	4-8	.500	3-5	.600	0-0	.000	0	2	2	2.5	0	2	2	0	1	11	5.0
11/24/2023		26:27	3-8	.375	3-4	.750	0-0	.000	0	2	2	2.4	2	1	0	0	1	9	5.8
11/25/2023		26:10	4-7	.571	2-3	.667	1-2	.500	1	2	3	2.5	0	2	0	0	2	11	6.7
11/29/2023		25:35	1-5	.200	0-2	.000	6-7	.857	0	2	2	2.4	2	3	1	0	1	8	6.9
12/03/2023		15:36	1-5	.200	0-2	.000	0-0	.000	0	2	2	2.4	0	1	0	1	1	2	6.3
12/06/2023		19:42	3-9	.333	3-6	.500	2-2	1.000	0	3	3	2.4	1	1	2	0	0	11	6.8
	0	189:16	20-53	.377	12-27	.444	9-11	.818	1	21	22	2.4	9	14	7	1	8	61	6.8
	11/06/2023 11/10/2023 11/15/2023 11/19/2023 11/24/2023 11/25/2023 11/29/2023 12/03/2023	11/06/2023 11/10/2023 11/15/2023 11/19/2023 11/24/2023 11/25/2023 11/29/2023 12/03/2023 12/06/2023	Date GS MIN 11/06/2023 15:44 11/10/2023 15:48 11/15/2023 23:09 11/19/2023 26:27 11/24/2023 26:27 11/29/2023 26:35 12/03/2023 15:36	Date GS MIN FG-FGA 11/06/2023 15:44 0-4 11/10/2023 15:48 2-5 11/15/2023 23:09 2-2 11/12/4/2023 26:27 3-8 11/25/2023 26:10 4-7 11/29/2023 25:35 1-5 12/03/2023 15:36 1-5 12/06/2023 19:42 3-9	Date GS MIN FG-FGA PCT 11/06/2023 15:44 0-4 .000 11/10/2023 15:48 2-5 .400 11/15/2023 23:09 2-2 1.000 11/12/4/2023 26:27 3-8 .570 11/25/2023 26:10 4-7 .571 11/29/2023 25:35 1-5 .200 12/03/2023 15:36 1-5 .200 12/06/2023 19:42 3-9 .333	Date GS MIN FG-FGA PCT 3FG-3FGA 11/06/2023 15:44 0-4 .000 0-3 11/10/2023 15:48 2-5 .400 0-1 11/15/2023 23:09 2-2 1.000 1-1 11/19/2023 21:05 4-8 .500 3-5 11/24/2023 26:10 4-7 .571 2-3 11/29/2023 26:10 4-7 .571 2-3 11/29/2023 25:35 1-5 .200 0-2 12/03/2023 15:36 1-5 .200 0-2 12/06/2023 19:42 3-9 .333 3-6	Date GS MIN FG-FGA PCT 3FG-3FGA PCT 11/06/2023 15:44 0-4 .000 0-3 .000 11/10/2023 15:48 2-5 .400 0-1 .000 11/15/2023 23:09 2-2 1.000 1-1 1.000 11/12/2023 26:27 3-8 .375 3-3 .750 11/25/2023 26:10 4-7 .571 2-3 .667 11/29/2023 25:35 1-5 .200 0-2 .000 12/03/2023 15:36 1-5 .200 0-2 .000 12/06/2023 19:42 3-9 .333 3-6 .500	Total SF-64 PCT SF-654 PCT FT-FTA	Date GS MIN FG-FGA PCT 3FG-3FGA PCT FT-FTA PCT PCT PCT PCT PCT PCT PCT PCT PCT PCT PCT PCT PCT PCT PCT PCT PCT PCT PCT PCT PCT	Date GS MIN FG-FGA PCT 3F-9ointers Free throws PCT OFF 11/06/2023 15:44 0-4 .000 0-3 .000 0-0 .000 0 11/10/2023 15:48 2-5 .400 0-1 .000 0-0 .000 0 11/15/2023 23:09 2-2 1.000 1-1 1.000 0-0 .000 0 11/12/4/2023 26:27 3-8 .375 3-4 .750 0-0 .000 0 11/25/2023 26:10 4-7 .571 2-3 .667 1-2 .500 1 11/29/2023 25:35 1-5 .200 0-2 .000 6-7 .857 0 12/03/2023 15:36 1-5 .200 0-2 .000 0-0 .000 0 12/06/2023 19:42 3-9 .333 3-6 .500 2-2 1.000 0	Date GS MIN FG-FGA PCT 3-Pointers Free throws Rebo 11/06/2023 15:44 0-4 .000 0-3 .000 0-0 .000 0 3 11/15/2023 23:09 2-2 1.000 1-1 1.000 0-0 .000 0 5 11/15/2023 21:05 4-8 .500 3-5 .600 0-0 .000 0 2 11/12/4/2023 26:27 3-8 .375 3-4 .750 0-0 .000 0 2 11/12/9/2023 25:35 1-5 .200 0-2 .000 6-7 .857 0 2 11/29/2023 26:10 4-7 .571 2-3 .667 1-2 .500 1 11/29/2023 25:35 1-5 .200 0-2 .000 6-7 .857 0 2 12/20/2023 15:36 1-5 .200 0-2 .000 6-0 .000	Date GS MIN FG-FGA PCT 3-Pointers Free throws Rebounds 11/06/2023 15:44 0-4 .000 0-3 .000 0-0 .000 0 3 3 11/10/2023 15:48 2-5 .400 0-1 .000 0-0 .000 0	Date GS MIN FG-FGA PCT 3FG-3FGA PCT FT-FTA PCT OFF DEF TOT AVG 11/06/2023 15:44 0.4 .000 0-3 .000 0-0 .000 0 3 4 3 3 3 4 3 4 3 4 3 4 3 4 3 4 3 4	Date GS MIN FG-FGA PCT 3FG-3FGA PCT FT-FTA PCT OFF DEF TO I AVG PF 1.1/06/2023 15:44 0-4 .000 0-3 .000 0-0 .000 0 3 3 3 3 0 2 1.1/15/2023 23:09 2-2 1.000 1-1 1.000 0-0 .000 0 5 5 2.7 0 1.1/15/2023 21:05 4-8 .500 3-5 .600 0-0 .000 0 2 2 2.5 0 1.1/24/2023 26:27 3-8 .375 3-4 .750 0-0 .000 0 2 2 2.4 2 1.1/25/2023 26:10 4-7 .571 2-3 .667 1-2 .500 1 2 2 2 2 2 2 2 2 2 2 2 2 2 2 2 2 <td>Date GS MIN FG-FGA PCT 3FG-3FGA PCT FFT-FTA PCT OFF DEF TO I AVG PF A 1.1/06/2023 15:44 0-4 .000 0-3 .000 0-0 .000 0 3 3 3.0 2 2 1.1/15/2023 15:48 2-5 .400 0-1 .000 0-0 .000 0 0 0 1.5 2 0 1.1/15/2023 23:09 2-2 1.000 1-1 1.000 0-0 .000 0 5 5 2.7 0 2 1.1/12/4/2023 26:27 3-8 .375 3-4 .750 0-0 .000 0 2 2 2.4 2 1 1.1/25/2023 26:10 4-7 .571 2-3 .667 1-2 .500 1 2 2 2.4 2 1 1.1/29/2023 25:35 1-5 .200 0-2</td> <td>Date GS MIN FG-FGA PCT 3FG-3FGA PCT FT-FTA PCT OFF DEF TOT VB A TO 11/06/2023 15:44 0-4 .000 0-3 .000 0-0 .000 0 3 3 3.0 2 2 1 11/15/2023 23:09 2-2 1.000 1-1 1.000 0-0 .000 0 5 5 2.7 0 2 0 1 1.1/15/2023 21:05 4-8 .500 3-5 .600 0-0 .000 0 2 2 2.5 0 2 2 1 1 1.1/15/2023 2 2 1.2 1 1 1.000 0-0 .000 0 5 5 2.7 0 2 0 1 1.1/15/2023 2 2 2.5 0 2 2 2.5 0 2 2 2 2.5 0 2 2</td> <td>Date GS MIN FG-FGA PCT 3FG-3FGA PCT FT-FTA PCT OFF DEF TOT AVG PE A TO BLK 1.1/06/2023 15:44 0-4 .000 0-3 .000 0-0 .000 0 3 3 3 0 2 2 1 0 1.1/15/2023 23:09 2-2 1.000 1-1 1.000 0-0 .000 0 5 5 2.7 0 2 0 0 1.1/15/2023 21:05 4-8 .500 3-5 .600 0-0 .000 0 5 5 2.7 0 2 2 0 0 1.1/24/2023 26:27 3-8 .375 3-4 .750 0-0 .000 0 2 2 2.4 2 1 0 1.1/25/2023 26:10 4-7 .571 2-3 .667 1-2 .500 1 2<td>Date GS MIN FG-FGA PCT 3FG-3FGA PCT FT-FTA PCT OFF DEF TOT AVG PF A TO BLK STL 1.1/10/2023 15:44 0-4 .000 0-3 .000 0-0 .000 0 3 3 3 0 2 2 1 0 1 1.1/10/2023 15:48 2-5 .400 0-1 .000 0-0 .000 0 0 1.5 2 0 1 0 0 1.1/15/2023 23:09 2-2 1.000 1-1 1.000 0-0 .000 0 5 5 2.7 0 2 0 1 0 0 1.1/12/4/2023 26:27 3-8 .375 3-4 .750 0-0 .000 0 2 2 2.4 2 1 0 0 1.1/25/2023 26:10 4-7 .571 2-3 .667 1-2 .500</td><td>Date GS MIN FG-FGA PCT 3FG-3FGA PCT FT-FTA PCT OFF DEF TOT AVG PF A TO BLK STL PTS 1.1/06/2023 15:44 0-4 .000 0-3 .000 0-0 .000 0 3 3 3 0 2 2 1 0 1 5 1.1/10/2023 15:48 2-5 .400 0-1 .000 0-0 .000 0 0 1.5 2 0 1 0 0 1.1/15/2023 23:09 2-2 1.000 1-1 1.000 0-0 .000 0 5 5 2.7 0 2 0 1 5 1 1 5 1 0 0 0 0 0 5 5 2.7 0 2 0 1 1 5 1.1/12/4/2023 26:27 3-8 .375 .34 .750 0 0 0 0 2</td></td>	Date GS MIN FG-FGA PCT 3FG-3FGA PCT FFT-FTA PCT OFF DEF TO I AVG PF A 1.1/06/2023 15:44 0-4 .000 0-3 .000 0-0 .000 0 3 3 3.0 2 2 1.1/15/2023 15:48 2-5 .400 0-1 .000 0-0 .000 0 0 0 1.5 2 0 1.1/15/2023 23:09 2-2 1.000 1-1 1.000 0-0 .000 0 5 5 2.7 0 2 1.1/12/4/2023 26:27 3-8 .375 3-4 .750 0-0 .000 0 2 2 2.4 2 1 1.1/25/2023 26:10 4-7 .571 2-3 .667 1-2 .500 1 2 2 2.4 2 1 1.1/29/2023 25:35 1-5 .200 0-2	Date GS MIN FG-FGA PCT 3FG-3FGA PCT FT-FTA PCT OFF DEF TOT VB A TO 11/06/2023 15:44 0-4 .000 0-3 .000 0-0 .000 0 3 3 3.0 2 2 1 11/15/2023 23:09 2-2 1.000 1-1 1.000 0-0 .000 0 5 5 2.7 0 2 0 1 1.1/15/2023 21:05 4-8 .500 3-5 .600 0-0 .000 0 2 2 2.5 0 2 2 1 1 1.1/15/2023 2 2 1.2 1 1 1.000 0-0 .000 0 5 5 2.7 0 2 0 1 1.1/15/2023 2 2 2.5 0 2 2 2.5 0 2 2 2 2.5 0 2 2	Date GS MIN FG-FGA PCT 3FG-3FGA PCT FT-FTA PCT OFF DEF TOT AVG PE A TO BLK 1.1/06/2023 15:44 0-4 .000 0-3 .000 0-0 .000 0 3 3 3 0 2 2 1 0 1.1/15/2023 23:09 2-2 1.000 1-1 1.000 0-0 .000 0 5 5 2.7 0 2 0 0 1.1/15/2023 21:05 4-8 .500 3-5 .600 0-0 .000 0 5 5 2.7 0 2 2 0 0 1.1/24/2023 26:27 3-8 .375 3-4 .750 0-0 .000 0 2 2 2.4 2 1 0 1.1/25/2023 26:10 4-7 .571 2-3 .667 1-2 .500 1 2 <td>Date GS MIN FG-FGA PCT 3FG-3FGA PCT FT-FTA PCT OFF DEF TOT AVG PF A TO BLK STL 1.1/10/2023 15:44 0-4 .000 0-3 .000 0-0 .000 0 3 3 3 0 2 2 1 0 1 1.1/10/2023 15:48 2-5 .400 0-1 .000 0-0 .000 0 0 1.5 2 0 1 0 0 1.1/15/2023 23:09 2-2 1.000 1-1 1.000 0-0 .000 0 5 5 2.7 0 2 0 1 0 0 1.1/12/4/2023 26:27 3-8 .375 3-4 .750 0-0 .000 0 2 2 2.4 2 1 0 0 1.1/25/2023 26:10 4-7 .571 2-3 .667 1-2 .500</td> <td>Date GS MIN FG-FGA PCT 3FG-3FGA PCT FT-FTA PCT OFF DEF TOT AVG PF A TO BLK STL PTS 1.1/06/2023 15:44 0-4 .000 0-3 .000 0-0 .000 0 3 3 3 0 2 2 1 0 1 5 1.1/10/2023 15:48 2-5 .400 0-1 .000 0-0 .000 0 0 1.5 2 0 1 0 0 1.1/15/2023 23:09 2-2 1.000 1-1 1.000 0-0 .000 0 5 5 2.7 0 2 0 1 5 1 1 5 1 0 0 0 0 0 5 5 2.7 0 2 0 1 1 5 1.1/12/4/2023 26:27 3-8 .375 .34 .750 0 0 0 0 2</td>	Date GS MIN FG-FGA PCT 3FG-3FGA PCT FT-FTA PCT OFF DEF TOT AVG PF A TO BLK STL 1.1/10/2023 15:44 0-4 .000 0-3 .000 0-0 .000 0 3 3 3 0 2 2 1 0 1 1.1/10/2023 15:48 2-5 .400 0-1 .000 0-0 .000 0 0 1.5 2 0 1 0 0 1.1/15/2023 23:09 2-2 1.000 1-1 1.000 0-0 .000 0 5 5 2.7 0 2 0 1 0 0 1.1/12/4/2023 26:27 3-8 .375 3-4 .750 0-0 .000 0 2 2 2.4 2 1 0 0 1.1/25/2023 26:10 4-7 .571 2-3 .667 1-2 .500	Date GS MIN FG-FGA PCT 3FG-3FGA PCT FT-FTA PCT OFF DEF TOT AVG PF A TO BLK STL PTS 1.1/06/2023 15:44 0-4 .000 0-3 .000 0-0 .000 0 3 3 3 0 2 2 1 0 1 5 1.1/10/2023 15:48 2-5 .400 0-1 .000 0-0 .000 0 0 1.5 2 0 1 0 0 1.1/15/2023 23:09 2-2 1.000 1-1 1.000 0-0 .000 0 5 5 2.7 0 2 0 1 5 1 1 5 1 0 0 0 0 0 5 5 2.7 0 2 0 1 1 5 1.1/12/4/2023 26:27 3-8 .375 .34 .750 0 0 0 0 2

Games Played	Minutes/ game	Points/ game	FG Pct	3FG Pct	FT Pct	Rebounds/ game	Assists/ game	Turnovers/ game	Assist/Turnover ratio	Steals/ game	Blocks/ game
9	21.0	6.8	37.7	44.4	81.8	2.4	1.6	0.8	2.0	0.9	0.1

						CARE	ER	STAT	STI	CS										
	Field Goals 3-Point F-Throws Rebounds 5														Sco	ring				
SEASON	TEAM	GP-GS	MIN/AVG	FG-FGA	FG%	3FG-3FGA	3FG%	FT-FTA	FT%	OFF	DEF	TOT	AVG	PF-F0	Α	TO	BLK	STL	PTS	AVG
2019-20	FairSt	30-30	1002/33.4	191-417	.458	39-105	.371	113-166	.681	39	106	145	4.8	72-1	158	93	6	69	534	17.8
2020-21	FairSt	20-20	694/34.7	138-301	.458	45-103	.437	102-128	.797	23	81	104	5.2	36-1	90	58	2	40	423	21.2
2021-22	Baylor	31-2	537/17.3	33-98	.337	10-52	.192	20-27	.741	18	19	37	1.2	35-0	47	24	2	27	96	3.1
2022-23	Baylor	29-4	563/19.4	41-93	.441	16-43	.372	38-51	.745	7	28	35	1.2	37-1	79	34	3	40	136	4.7
2023-24	OSU	9-0	189/21.0	20-53	.377	12-27	.444	9-11	.818	1	21	22	2.4	9-0	14	7	1	8	61	6.8
TOTAL FO	OR OSU	9-0	189/21.0	20-53	.377	12-27	.444	9-11	.818	1	21	22	2.4	9-0	14	7	1	8	61	6.8
TOT	AL	119-56	2984/25.1	423-962	.440	122-330	.370	282-383	.736	88	255	343	2.9	189-3	388	216	14	184	1250	10.5





JAMISON

BATTLE

5TH YEAR FORWARD • 6-7 • 220 ROBBINSDALE, MINN. DELASALLE

G. WASHINGTON / MINNESOTA

PLAYER NOTES

- · Transfer from Minnesota
- Is in his fifth season in college basketball after two with George Washington and two at Minnesota
- On the Julius Erving Small Forward of the Year Preseason Watch List
- Scorer and very mature players
- His ability to shoot from the perimeter is going to help spread the floor
- Can play at the 3 or the 4 position and provides flexibility to the lineup.
- · Plays the saxophone

2023-24 NOTES

- Had 13 points in the win over Merrimack (11/15) to go over 1,500 points in his career
- Knocked-down three three-pointers and finished with 13 points in the win over Western Michigan (11/19)
- Made 5-of-10 three-pointers and led the Buckeyes with 21 points in the championship game of the Emerald Coast Classic vs. Santa Clara (11/25)
- Scored 25 points on 4-of-6 from distance vs. Minnesota (12/3) in his first game against his former team

CAREER NOTES

- Has scored over 1,500 points in his career
- Had made 257 three-pointers in four seasons for an average of nearly 2.5 threes per game before coming to Ohio State
- Earned All-Conference honors in both the A-10 and the Big Ten
- Was on the Julius Erving Top 20 Watch List at the end of the 2023 season

CAREER HONORS

All-Big Ten Honorable Mention (2022)

All A-10 Third Team (2021)

A-10 All-Rookie Team (2020)

CSC Academic All-District & Academic All-Big Ten (2023)

PRODUCTION	Season	Career
Double-Digit Points	7	89
20+ Points	2	26
30+ Points		2
10+ Rebounds		8
5+ Assists	1	2
4+ three pointers made	2	28
Games Started	9	110
Charges Drawn		
Dunks	1	
Go-Ahead Threes	2	

DOUBLE-DOUBLES (8)

Date	Opponent	Pts	Rebs
11/24/2019	vs. Milwaukee	12	12
12/5/2020	Coppin St.	14	13
11/14/2021	vs. Princeton	24	11
2/9/2022	at Nebraska	21	10
2/19/2022	Northwestern	21	14
1/11/2020	Duquesne	20	10
1/8/2020	at Saint Louis	18	10
1/30/2022	at Wisconsin	14	10

POINTS

Season 25, vs. Minnesota (12/3/23) Career 39, at Maryland (3/2/22)

REBOUNDS

Season 8, vs. C. Michigan (11/29/23)

Career 14, vs. Northwestern (2/19/22)

ASSISTS

Season 5, vs. Miami (Ohio) (12/6/23)

Career 5, 2x (last: vs. Miami (Ohio), 12/6/23)

STEALS

Season 3, vs. Alabama (11/24/23)

Career 4, vs. Ark.-Pine Bluff (12/14/22)

BLOCKS

Season 1, 4x (last: vs. Miami (Ohio), 12/6/23)

Career 3, vs. lowa (2/12/23)

MINUTES

Season 34:28, vs. Minnesota (12/3/23) Career 43:15, vs. Nebraska, (1/7/23)

FIELD GOALS

Season 8, vs. Santa Clara (11/25/23)

Career 14, at Maryland (3/2/22)

FG ATTEMPTS

Season 18, vs. Santa Clara (11/25/23)

Career 31, at Maryland (3/2/22)

3-PT FGS

Season 5, vs. Santa Clara (11/25/23)

Career 7, at Maryland (3/2/22)

3-PT FG ATTS

Season 10, vs. Santa Clara (11/25/23)

Career 16, 2x (last: at Maryland, 3/2/22)

FREE THROWS

Season 7, vs. Minnesota (12/3/23)

Career 9, vs. Davidson (1/29/20)

FT ATTEMPTS

Season 7, vs. Minnesota (12/3/23)

Career 10, vs. Davidson (1/29/20)

			2	2023-	24 (GAME-I	3Y-0	SAME	E ST	ATI	STI	CS								
				Tota	al	3-Pointe	ers	Free ti	hrows		Rebo	und	5							
Opponent	Date	GS	MIN	FG-FGA	PCT	3FG-3FGA	PCT	FT-FTA	PCT	OFF	DEF	TOT	AVG	PF	Α	то	BLK	STL	PTS	AVG
Oakland	11/06/2023	*	31:51	3-8	.375	2-7	.286	1-1	1.000	1	6	7	7.0	2	2	2	1	0	9	9.0
Texas A&M	11/10/2023	*	23:12	4-8	.500	2-5	.400	0-0	.000	2	2	4	5.5	5	0	2	0	1	10	9.5
Merrimack	11/15/2023	*	33:18	4-11	.364	2-4	.500	3-4	.750	1	3	4	5.0	1	2	3	0	0	13	10.7
Western Mich.	11/19/2023	*	20:29	5-12	.417	3-7	.429	0-1	.000	0	4	4	4.8	2	2	0	0	0	13	11.3
vs Alabama	11/24/2023	*	26:42	2-7	.286	1-5	.200	4-4	1.000	1	2	3	4.4	2	1	2	0	3	9	10.8
vs Santa Clara	11/25/2023	*	32:55	8-18	.444	5-10	.500	0-0	.000	0	1	1	3.8	0	1	1	0	1	21	12.5
Central Mich.	11/29/2023	*	29:02	4-12	.333	2-6	.333	2-2	1.000	1	7	8	4.4	2	1	0	1	0	12	12.4
Minnesota	12/03/2023	*	34:28	7-12	.583	4-6	.667	7-7	1.000	2	5	7	4.8	3	0	1	1	0	25	14.0
Miami (OH)	12/06/2023	*	25:36	5-10	.500	1-3	.333	2-2	1.000	2	0	2	4.4	2	5	1	0	0	13	13.9
Totals		9	257:33	42-98	.429	22-53	.415	19-21	.905	10	30	40	4.4	19	14	12	3	5	125	13.9

Games Played	Minutes/ game	Points/ game	FG Pct	3FG Pct	FT Pct	Rebounds/ game	Assists/ game	Turnovers/ game	Assist/Turnover ratio	Steals/ game	Blocks/ game
9	28.6	13.9	42.9	41.5	90.5	4.4	1.6	1.3	1.2	0.6	0.3

						CARE	ER S	TATIS	STIC	cs										
				Field Go	als	3-Poir	nt	F-Thro	ws		Rebo	unds							Scor	ring
SEASON	TEAM	GP-GS	MIN/AVG	FG-FGA	FG%	3FG-3FGA	3FG%	FT-FTA	FT%	OFF	DEF	TOT	AVG	PF-FO	Α	TO	BLK	STL	PTS	AVG
2019-20	GWU	32-30	1127/35.2	122-306	.399	89-243	.366	44-52	.846	12	155	167	5.2	69-0	19	35	14	13	377	11.8
2020-21	GWU	15-15	549/36.6	94-198	.475	34-96	.354	37-47	.787	6	72	78	5.2	25-0	10	33	4	13	259	17.3
2021-22	MINN	29-29	1063/36.6	186-413	.450	75-205	.366	60-79	.759	9	174	183	6.3	54-1	28	39	12	11	507	17.5
2022-23	MINN	27-27	961/35.6	126-340	.371	59-190	.311	25-32	.781	8	95	103	3.8	54-1	47	50	12	16	336	12.4
2023-24	OSU	9-9	258/28.6	42-98	.429	22-53	.415	19-21	.905	10	30	40	4.4	19-1	14	12	3	5	125	13.9
TOTAL FO	R OSU	9-9	258/28.6	42-98	.429	22-53	.415	19-21	.905	10	30	40	4.4	19-1	14	12	3	5	125	13.9
TOT	AL	112-110	3957/35.3	570-1355	.421	279-787	.355	185-231	.801	45	526	571	5.1	221-3	118	169	45	58	1604	14.3





EVAN **MAHAFFEY**

SOPHOMORE
GUARD • 6-6 • 220
CINCINNATI, OHIO
ARCHBISHOP MOELLER
PENN STATE

PLAYER NOTES

- · Transfer from Penn State
- Coaches describe him as an "every day" and a "tough player"
- Does a little bit of everything and can play multiple positions
- Will play some point guard as well as the power forward position and can guard 1-4
- Has fit in extremely well with the sophomore class
- An Ohio guy that chose to return to his home state after Micah Shrewberry left Penn State

2023-24 NOTES

- Played a career-high 30 minutes and scored his first points as a Buckeye vs. #15 Texas A&M (11/10)
- Dished-out a career-high 5 assists vs. C. Michigan (11/29)
- Scored 10 points and made his first three-pointer of the season vs. Miami (Ohio) (12/6)

CAREER NOTES

- Played in 34 games, including both NCAA Tournament games for the Nittany Lions
- Averaged 2.8 points and 1.7 rebounds as a freshman for the Nittany Lions in 9.4 minutes per game
- Secured a huge late-game rebound that led to a threepointer and a win at Northwestern on March 1. That was likely the key win for Penn State to earn an NCAA Tournament berth.

PRODUCTION	Season	Career
Double-Digit Points	1	2
20+ Points		
5+ Rebounds	3	5
2+ Assists	4	7
Games Started	9	9
Charges Drawn		
Dunks		
Go-Ahead Threes		

POINTS

Season 10, vs. Miami (Ohio) (12/6/23) Career 12, vs. Indiana (1/11/23)

REBOUNDS

Season 5, 3x (last: vs. Minnesota, 12/3/23)

Career 5, 3x (last: vs. Minnesota, 12/3/23)

ASSISTS

Season 5, vs. C. Michigan (11/29/23)

Career 5, vs. C. Michigan (11/29/23)

STEALS

Season 3, 3x (last: vs. Minnesota, 12/3/23)

Career 3, 4x (last: vs. Minnesota, 12/3/23)

BLOCKS

Season 2, vs. Texas A&M (11/10/23)

Career 2, 3x (last: vs. Texas A&M, 11/10/23)

MINUTES

Season 30:26, vs. Texas A&M (11/10/23)

Career 30:26, vs. Texas A&M (11/10/23)

FIELD GOALS

Season 4, vs. Miami (Ohio) (12/6/23)

Career 4, 3x (last: vs. Miami (Ohio), 12/6/23)

FG ATTEMPTS

Season 7, 2x (last: vs. Miami (Ohio), 12/6/23)

Career 7, 2x (last: vs. Miami (Ohio), 12/6/23)

3-PT FGS

Season 1, vs. Miami (Ohio) (12/6/23)

Career 1, 5x (last: vs. Miami (Ohio), 12/6/23)

3-PT FG ATTS

Season 3, vs. C. Michigan (11/29/23)

Career 3, vs. C. Michigan (11/29/23)

FREE THROWS

Season 2, 3x (last: vs. Alabama, 11/24/23)

Career 3, 2x (last: vs. Illinois, 2/14/23)

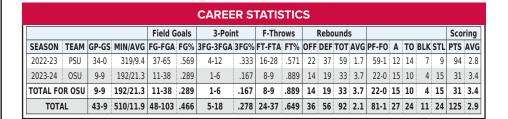
FT ATTEMPTS

Season 2, 4x (last: vs. Alabama, 11/24/23)

Career 4, 3x (last: vs Illinois, 2/14/23)

			2	2023-	24 (GAME-E	3Y-G	AME	STA	TIS	TIC	cs								
				Tota	al	3-Point	ers	Free t	irows	F	Rebo	unds	5							
Opponent	Date	GS	MIN	FG-FGA	PCT	3FG-3FGA	PCT	FT-FTA	PCT	OFF	DEF	тот	AVG	PF	Α	то	BLK	STL	PTS	AVG
Oakland	11/06/2023	*	13:57	0-0	.000	0-0	.000	0-0	.000	1	2	3	3.0	4	1	2	0	1	0	0.0
Texas A&M	11/10/2023	*	30:26	2-3	.667	0-0	.000	2-2	1.000	1	4	5	4.0	3	0	0	2	0	6	3.0
Merrimack	11/15/2023	*	17:41	2-5	.400	0-0	.000	2-2	1.000	2	2	4	4.0	3	2	1	0	3	6	4.0
Western Mich.	11/19/2023	*	19:43	1-5	.200	0-0	.000	1-2	.500	0	2	2	3.5	0	1	0	0	2	3	3.8
vs Alabama	11/24/2023	*	22:44	1-2	.500	0-0	.000	2-2	1.000	0	1	1	3.0	4	1	2	0	3	4	3.8
vs Santa Clara	11/25/2023	*	22:05	1-5	.200	0-2	.000	0-0	.000	1	4	5	3.3	3	2	0	1	0	2	3.5
Central Mich.	11/29/2023	*	21:51	0-7	.000	0-3	.000	0-0	.000	3	1	4	3.4	0	5	0	0	1	0	3.0
Minnesota	12/03/2023	*	21:20	0-4	.000	0-0	.000	0-0	.000	4	1	5	3.6	4	2	3	0	3	0	2.6
Miami (OH)	12/06/2023	*	21:59	4-7	.571	1-1	1.000	1-1	1.000	2	2	4	3.7	1	1	2	1	2	10	3.4
Totals		9	191:45	11-38	.289	1-6	.167	8-9	.889	14	19	33	3.7	22	15	10	4	15	31	3.4

Games Played	Minutes/ game	Points/ game	FG Pct	3FG Pct	FT Pct	Rebounds/ game	Assists/ game	Turnovers/ game	Assist/Turnover ratio	Steals/ game	Blocks/ game
9	21.3	3.4	28.9	16.7	88.9	3.7	1.7	1.1	1.5	1.7	0.4







BOWEN HARDMAN

SOPHOMORE GUARD • 6-3 • 190 **CINCINNATI, OHIO PRINCETON**

PLAYER NOTES

- · Knock-down shooter
- Is a floor spacer because of his shooting ability
- Known as one of the best shooters on the team, if not the
- Can make from anywhere on the floor and is a really good shooter coming off screens
- · His growth as a defender will determine his playing time

2023-24 NOTES

• Splashed his first three-pointer of the season in the win over Santa Clara (11/25)

CAREER NOTES

- Appeared in seven games in a reserve role
- Scored 12 points on the year on four three-point field goals
- · Scored his first career points by knocking-down a pair of three-pointers in the win over Maine (12/21)

POINTS

Season 3, vs. Santa Clara (11/25/23) Career 6, 2x (last: vs. Ala. A&M, 12/29/22)

REBOUNDS

Season 1, vs. Santa Clara (11/25/23)

Career

ASSISTS

Season

Career

STEALS

Season Career

BLOCKS

Season Career

MINUTES

Season 2:43, vs. W. Michigan (11/19/23) Career

FIELD GOALS

Season 1, 2x (last: vs. C. Michigan, 11/29/23)

Career 2, 2x (last: vs. Ala. A&M, 12/29/22)

FG ATTEMPTS

Season 1, 3x (last: vs. C. Michigan, 11/29/23)

Career 4, vs. Alabama A&M (12/29/22)

3-PT FGS

Season 1, vs. Santa Clara (11/25/23)

Career 2, 2x (last: vs. Ala. A&M, 12/29/22)

3-PT FG ATTS

Season 1, 2x (last: vs. Santa Clara, 11/25/23) Career 4, vs. Alabama A&M (12/29/22)

FREE THROWS


Season Career

FT ATTEMPTS Season

3:50, vs. Maine (12/21/22) Career

			2	023-2	24 G	AME-B	Y-GA	ME S	TAT	IST	TIC:	5								
				Tot	al	3-Point	ers	Free th	rows		Rebo	und	5							
Opponent	Date	GS	MIN	FG-FGA	PCT	3FG-3FGA	PCT	FT-FTA	PCT	OFF	DEF	тот	AVG	PF	A	то	BLK	STL	PTS	AVG
Texas A&M	11/10/2023		00:25	0-0	.000	0-0	.000	0-0	.000	0	0	0	0.0	0	0	0	0	0	0	0.0
Merrimack	11/15/2023		02:23	0-0	.000	0-0	.000	0-0	.000	0	0	0	0.0	0	0	0	0	0	0	0.0
Western Mich.	11/19/2023		02:43	0-1	.000	0-1	.000	0-0	.000	0	0	0	0.0	0	0	0	0	0	0	0.0
vs Santa Clara	11/25/2023		01:19	1-1	1.000	1-1	1.000	0-0	.000	0	1	1	0.3	0	0	0	0	0	3	0.8
Central Mich.	11/29/2023		01:56	1-1	1.000	0-0	.000	0-0	.000	0	0	0	0.2	0	0	0	0	0	2	1.0
Totals		0	08:47	2-3	.667	1-2	.500	0-0	.000	0	1	1	0.2	0	0	0	0	0	5	1.0

Games Played	Minutes/ game	Points/ game	FG Pct	3FG Pct	FT Pct	Rebounds/ game	Assists/ game	Turnovers/ game	Assist/Turnover ratio	Steals/ game	Blocks/ game
5	1.8	1.0	66.7	50.0	0.0	0.2	0.0	0.0	0.0	0.0	0.0







DEVIN ROYAL

FRESHMAN
FORWARD • 6-6 • 220
PICKERINGTON, OHIO
PICKERINGTON CENTRAL

PLAYER NOTES

- Is a workhorse
- Has been a proven rebounder at every level he's played
- Offensive rebounding will be his key this season
- Provides versatility as he can play inside and on the perimeter
- Could be a miss-match as his offensive game grows

2023-24 NOTES

- Scored his first collegiate point with four points in the win over Merrimack (11/15)
- Was 4-of-5 from the floor and finished with 11 points vs. C. Michigan (11/29)

PRIOR TO OHIO STATE

- Ohio's Mr. Basketball in 2023
- Is the 12th player in Ohio State basketball history to earn Ohio's Mr. Basketball
- Led Pickerington Central to a DI state title game in each of his last two seasons, scoring a game-high 20 points in a win in 2022 and a team-high 15 points in a runner-up finish in 2023
- Earned first team All-Ohio honors as both a junior and senior, averaging 19.6 points and 7.6 rebounds as a senior and averaging 19.1 points and 8.2 rebounds as a junior
- Played alongside current Ohio State football player Sonny Styles at Pickerington Central

PRODUCTION

Season

Double-Digit Points 20+ Points

Double-Digit Rebounds

Double-Digit Rebouilds

5+ Assists

Games Started

Dunks

Go-Ahead Threes

POINTS

Season 11, vs. C. Michigan (11/29/23)

REBOUNDS

Season 4, vs. Miami (Ohio) (12/6/23)

ASSISTS

Season 1, 4x (last: vs. Miami (Ohio), 12/6/23)

STEALS

Season

BLOCKS

Season 3, vs. Texas A&M (11/10/23)

MINUTES

Season 16:39, vs. W. Michigan (11/19/23)

FIELD GOALS

Season 4, vs. C. Michigan (11/29/23)

FG ATTEMPTS

Season 5, vs. C. Michigan (11/29/23)

3-PT FGS

Season 1, 2x (last: vs. C. Michigan, 11/29/23)

3-PT FG ATTS

Season 1, 4x (last: vs. C. Michigan, 11/29/23)

FREE THROWS

Season 2, vs. C. Michigan (11/29/23)

FT ATTEMPTS

Season 3, vs. C. Michigan (11/29/23)

			2	2023-	24 G	AME-B	Y-GA	AME S	STA	TIS	TIC	S								
				Tot	al	3-Point	ers	Free th	rows		Rebo	unds	5							
Opponent	Date	GS	MIN	FG-FGA	PCT	3FG-3FGA	PCT	FT-FTA	PCT	OFF	DEF	TOT	AVG	PF	Α	TΟ	BLK	STL	PTS	AVG
Oakland	11/06/2023		06:02	0-0	.000	0-0	.000	0-1	.000	0	2	2	2.0	0	0	0	1	0	0	0.0
Texas A&M	11/10/2023		07:00	0-1	.000	0-1	.000	0-0	.000	1	2	3	2.5	1	0	1	3	0	0	0.0
Merrimack	11/15/2023		05:58	2-4	.500	0-0	.000	0-0	.000	1	0	1	2.0	1	1	3	0	0	4	1.3
Western Mich.	11/19/2023		16:39	1-2	.500	0-1	.000	0-0	.000	1	1	2	2.0	3	0	2	0	0	2	1.5
vs Alabama	11/24/2023		02:59	0-1	.000	0-0	.000	0-0	.000	0	1	1	1.8	0	0	0	0	0	0	1.2
vs Santa Clara	11/25/2023		08:23	1-1	1.000	1-1	1.000	0-0	.000	0	1	1	1.7	1	1	0	0	0	3	1.5
Central Mich.	11/29/2023		11:43	4-5	.800	1-1	1.000	2-3	.667	2	0	2	1.7	2	1	1	0	0	11	2.9
Minnesota	12/03/2023		01:41	0-1	.000	0-0	.000	0-0	.000	0	0	0	1.5	1	0	0	0	0	0	2.5
Miami (OH)	12/06/2023		11:27	1-3	.333	0-0	.000	1-2	.500	2	2	4	1.8	2	1	0	0	0	3	2.6
Totals		0	71:52	9-18	.500	2-4	.500	3-6	.500	7	9	16	1.8	11	4	7	4	0	23	2.6

	Games Played	Minutes/ game	Points/ game	FG Pct	3FG Pct	FT Pct	Rebounds/ game	Assists/ game	Turnovers/ game	Assist/Turnover ratio	Steals/ game	Blocks/ game
l	9	8.0	2.6	50.0	50.0	50.0	1.8	0.4	0.8	0.6	0.0	0.4

							CARE	ER S	TATIS	TIC	s										
Field Goals 3-Point F-Throws Rebounds Scorin													ring								
ı	SEASON	TEAM	GP-GS	MIN/AVG	FG-FGA	FG%	3FG-3FGA	3FG%	FT-FTA	FT%	OFF	DEF	тот	AVG	PF-F0	Α	то	BLK	STL	PTS	AVG
l	2023-24	OSU	9-0	72/8.0	9-18	.500	2-4	.500	3-6	.500	7	9	16	1.8	11-0	4	7	4	0	23	2.6
ı	тот	AL	9-0	72/8.0	9-18	.500	2-4	.500	3-6	.500	7	9	16	1.8	11-0	4	7	4	0	23	2.6





ZED

KEY

FORWARD • 6-8 • 230 BAY SHORE, N.Y. LONG ISLAND LUTHERAN

PLAYER NOTES

- · Longest tenured Buckeye on the team
- Returns fully healthy after shoulder surgery at the end of last season
- Has had a tremendous body transformation, losing 15-20 pounds, which will allow him to play for longer stretches
- Says "this is the most athletic I have felt in my career"
- A very good low-post scorer who can finish over either shoulder

2023-24 NOTES

- Had a double-double with 11 points and 12 rebounds vs. Merrimack (11/15)
- Played well in helping the Buckeyes to the Emerald Coast Classic title, going 9-of-10 from the floor and averaging 10.5 points and 4.0 rebounds in the two games
- Posted a double-double with 13 points and 10 boards vs. Miami (Ohio) (12/6)

CAREER NOTES

- Averaged 13.4 points and 8.4 rebounds while shooting 63.5 percent from the floor before his shoulder injury last season
- Finished last year with career-best averages of 10.8 points and 7.5 rebounds per game with career-highs of 24 blocks and 14 steels
- One of just four Buckeyes to start a season with three-consecutive double-doubles
- Led the team in shooting percentage his first two seasons, connecting on 61.6% as a freshman and shot over 56% as a sophomore
- Scored then career-highs of 20 and 21 points in the two games vs. Duke the last two years

PRODUCTION	Season	Career
Double-Digit Points	6	38
20+ Points		3
10+ Rebounds	2	14
2+ Blocks	1	18
Makes a three pointer	1	6
Games Started		47
Charges Drawn	1	6*
Dunks	12	55*
Go-Ahead Threes		5
* since 2021-22		

DOUBLE-DOUBLES (10)

Date	Opponent	Pts	Rebs
12/13/2020	Cleveland State	12	10
2/9/2022	at Rutgers	10	12
11/7/2022	Robert Morris	13	10
11/10/2022	Charleston Southern	17	13
11/16/2022	Eastern Illinois	10	14
12/8/2022	Rutgers	22	14
1/1/2023	at Northwestern	11	11
1/18/2023	at Nebraska	11	10
11/15/2023	Merrimack	11	12
12/6/2023	Miami (Ohio)	13	10

POINTS

Season 17, vs. Oakland (11/6/23)

Career 22, vs. Rutgers (12/8/22)

REBOUNDS

Season 12, vs. Merrimack (11/15/23)

Career 14, 3x (last: vs. Rutgers, 12/8/22)

ASSISTS

Season 4, vs. Miami (Ohio) (12/6/23)

Career 4, vs. Miami (Ohio) (12/6/23)

STEALS

Season 2, vs. W. Michigan (11/19/23)

Career 2, 6x (last: vs. W. Michigan, 11/19/23)

BLOCKS

Season 2, vs. W. Michigan (11/19/23)

Career 3, 6x (last: vs. Ala. A&M, 12/29/22)

MINUTES

Season 26:52, vs. Oakland (11/6/23)

Career 34:24, at Nebraska (1/2/22)

FIELD GOALS

Season 5, 3x (last: vs. Miami (Ohio), 12/6/23)

Career 9, vs. Rutgers (12/8/22)

FG ATTEMPTS

Season 10, vs. Merrimack (11/15/23) Career 15, vs. Duke (11/30/21)

3-PT FGS

Season 1, vs. W. Michigan (11/19/23)

Career 2, 2x (last: vs. N. Carolina, 12/17/22)

3-PT FG ATTS

Season 1, 3x (last: vs. Miami (Ohio), 12/6/23)
Career 3, 4x (last: vs. Maine, 12/21/22)

FREE THROWS

Season 7, vs. Oakland (11/6/23)

Career 7, 2x (last: vs. Oakland, 11/6/23)

FT ATTEMPTS

Season 9, vs. Oakland (11/6/23)

Career 9, 3x (last: vs. Oakland, 11/6/23)

			2	023-	24 G	AME-B	Y-G	AME	STA	TIS'	TIC	s								
				Tot	al	3-Point	ers	Free tl	nrows	ı	Rebo	unds	5							
Opponent	Date	GS	MIN	FG-FGA	PCT	3FG-3FGA	PCT	FT-FTA	PCT	OFF	DEF	тот	AVG	PF	Α	то	BLK	STL	PTS	AVG
Oakland	11/06/2023		26:52	5-7	.714	0-0	.000	7-9	.778	3	5	8	8.0	4	0	1	0	0	17	17.0
Texas A&M	11/10/2023		18:34	4-5	.800	0-0	.000	0-1	.000	4	3	7	7.5	2	0	1	0	0	8	12.5
Merrimack	11/15/2023		25:43	3-10	.300	0-0	.000	5-8	.625	6	6	12	9.0	1	0	1	1	1	11	12.0
Western Mich.	11/19/2023		16:22	4-5	.800	1-1	1.000	2-2	1.000	0	2	2	7.3	1	0	0	2	2	11	11.8
vs Alabama	11/24/2023		21:44	4-4	1.000	0-0	.000	3-4	.750	2	1	3	6.4	4	1	1	0	0	11	11.6
vs Santa Clara	11/25/2023		16:48	5-6	.833	0-0	.000	0-0	.000	2	3	5	6.2	3	0	1	0	0	10	11.3
Central Mich.	11/29/2023		16:12	2-6	.333	0-1	.000	1-1	1.000	4	2	6	6.1	2	1	0	1	0	5	10.4
Minnesota	12/03/2023		15:12	1-3	.333	0-0	.000	2-2	1.000	1	2	3	5.8	3	0	3	0	0	4	9.6
Miami (OH)	12/06/2023		22:10	5-9	.556	0-1	.000	3-6	.500	7	3	10	6.2	3	4	1	1	0	13	10.0
Totals		0	179:37	33-55	.600	1-3	.333	23-33	.697	29	27	56	6.2	23	6	9	5	3	90	10.0

Played	game	game	FG Pct	Pct	FT Pct	game	game	game	ratio	game	game
9	20.0	10.0	60.0	33.3	69.7	6.2	0.7	1.0	0.7	0.3	0.6

						CAR	EER	STATI	STI	cs										
				Field G	oals	3-Poi	nt	F-Thro	WS		Rebo	unds							Sco	ring
SEASO	I TEAM	GP-GS	MIN/AVG	FG-FGA	FG%	3FG-3FGA	3FG%	FT-FTA	FT%	OFF	DEF	TOT	AVG	PF-FO	Α	T0	BLK	STL	PTS	AVG
2020-2	OSU	31-1	364/11.7	61-99	.616	0-0	.000	38-69	.551	47	58	105	3.4	60-0	9	24	22	3	160	5.2
2021-22	OSU	29-23	573/19.8	95-169	.562	0-0	.000	36-62	.581	58	105	163	5.6	69-0	15	33	24	6	226	7.8
2022-2	OSU	25-23	621/24.8	104-190	.547	7-24	.292	56-85	.659	76	112	188	7.5	61-1	20	34	24	14	271	10.8
2023-24	OSU	9-0	180/20.0	33-55	.600	1-3	.333	23-33	.697	29	27	56	6.2	23-0	6	9	5	3	90	10.0
TO	ΓAL	94-47	1738/18.5	293-513	.571	8-27	.296	153-249	.614	210	302	512	5.4	213-1	50	100	75	26	747	7.9





KALEN

ETZLER

REDSHIRT-SOPHOMORE GUARD • 6-8 • 190 VAN WERT, OHIO CRESTVIEW

PLAYER NOTES

- Is in his third year with the program after redshirting in 2021-22
- Extremely hard worker who is an "every day guy"
- Will space the floor with his ability to knock-down shots
- · Is not afraid to pull the trigger
- Great teammate

2023-24 NOTES

•

CAREER HONORS

Academic All-Big Ten (2023) OSU Scholar-Athlete (2022)

CAREER NOTES

- Made his collegiate debut in 2022-23 and saw action in nine games, all Buckeye victories
- Scored his first collegiate points on a rebound and put-back in the win over Cincinnati (11/22) in Maui

POINTS

Season

Career 3, vs. St. Francis (12/3/22)

REBOUNDS

Season 2, vs. W. Michigan (11/19/23)

Career 3, 2x (last: vs. St. Francis, 12/3/22)

ASSISTS

Season 1, 2x (last: vs. Santa Clara, 11/25/23)

Career 1, 3x (last: vs. Santa Clara, 11/25/23)

STEALS

1.8

Season 1, vs. Merrimack (11/15/23)

Career 1, vs. Merrimack (11/15/23)

BLOCKS FREE THROWS

Season Season
Career Career

MINUTES FT ATTEMPTS

 Season
 3:51, vs. W. Michigan (11/19/23)
 Season

 Career
 8:25, vs. St. Francis (12/3/22)
 Career

0.0 0.0 0.0 0.0

2023-24 GAME-BY-GAME STATISTICS Total 3-Pointers Free throws Rebounds Opponent Date GS MIN FG-FGA PCT 3FG-3FGA PCT FT-FTA PCT OFF DEF TOT AVG PF A TO BLK STL PTS AVG Merrimack 11/15/2023 01:24 0-0 000 0-0 .000 0-0 000 0 0 0 0.0 0 1 0 0 1 0 0.0 Western Mich. 11/19/2023 03:51 0-3 .000 0-2 .000 0-0 000 1 1 2 1.0 0 0 0 0 0 0 0 0.0 vs Santa Clara 11/25/2023 01:19 0-0 .000 0-0 .000 0-0 .000 0 0 0 0.7 3 1 0 0 0 0.0 0 0 0 0.5 0 0 0 0 0 0 0.0 Central Mich. 11/29/2023 00:46 0-0 .000 .000 0-0 0-0 .000 Totals 0 07:20 0-3 .000 0-2 .000 0-0 .000 1 1 2 0.5 3 2 0 0 1 0 0.0

FIELD GOALS

FG ATTEMPTS

3-PT FGS

3-PT FG ATTS

Season

Career 1, 3x (last: vs. Maine, 12/21/22)

Season 3, vs. W. Michigan (11/19/23)

Career 1, vs. St. Francis (12/3/22)

Season 2, vs. W. Michigan (11/19/23)

Career 2, vs. W. Michigan (11/19/23)

Career 3, vs. W. Michigan (11/19/23)

Season

Player Averages Minutes/ Points/ FG 3FG FT Rebounds/ Assists/ Turnovers/ Assist/Turnover Steals/ Blocks/ Played Pct Pct game Pct game ratio game game

0.5

0.0

2.0

0.3

0.0

0.5

						CARE	ER S	TATIS	TIC	s										
				Field G	ioals	3-Poir	nt	F-Thr	ows	-	Rebo	unds	5						Sco	ring
SEASON	TEAM	GP-GS	MIN/AVG	FG-FGA	FG%	3FG-3FGA	3FG%	FT-FTA	FT%	OFF	DEF	TOT	AVG	PF-FO	Α	ΤO	BLK	STL	PTS	AVG
2022-23	OSU	9-0	30/3.3	3-8	.375	1-5	.200	0-0	.000	2	10	12	1.3	4-0	1	2	0	0	7	0.8
2023-24	OSU	4-0	7/1.8	0-3	.000	0-2	.000	0-0	.000	1	1	2	0.5	3-0	2	0	0	1	0	0.0
TOTA	\L	13-0	37/2.9	3-11	.273	1-7	.143	0-0	.000	3	11	14	1.1	7-0	3	2	0	1	7	0.5







AUSTIN PARKS

FRESHMAN
CENTER • 6-10 • 260
ST. MARY'S, OHIO
ST. MARY'S MEMORIAL

PLAYER NOTES

- Is a big body that provides depth in the post, which was missing last season
- Can learn from Key and Okpara this year and should really develop
- Has a body that's ready for Big Ten play.
- Has potential to be really good as his game grows at the collegiate level

2023-24 NOTES

•

PRIOR TO OHIO STATE

- Set 13 school records at St. Mary's, including career points (1,528), career rebounds (645), points in a game (45) and career wins (71)
- Averaged 22.4 points, 6.5 rebounds, 3.2 assists and 1.8 blocks while earning first team All-State honors as a senior
- Was a two-time All-Ohio honor
- Was also his conference player of the year and became only the second player in St. Mary's history to play in the Ohio/ Kentucky All-Star Game
- Led St. Mary's to 18 wins each of his last two seasons and reached the regional final during his junior year

PRODUCTION

Season

Double-Digit Points 20+ Points Double-Digit Rebounds 5+ Assists

Games Started

Dunks

Go-Ahead Threes

POINTS Season

FIELD GOALS

Season

REBOUNDS FG ATTEMPTS

Season 1, 2x (last: vs. Miami (Ohio), 12/6/23) Season

ASSISTS 3-PT FGS

Season 1, vs. Merrimack (11/15/23) Season

STEALS 3-PT FG ATTS

Season Season

BLOCKS FREE THROWS

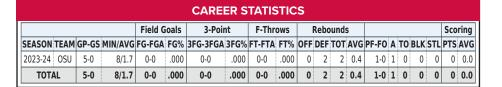
Season Season

MINUTES FT ATTEMPTS

Season 2:23, vs. Merrimack (11/15/23) Season

			2	023-2	24 G	AME-B	Y-G/	AME S	STA	ΓIS	ΓIC	S								
				Tota	al	3-Pointe	ers	Free th	rows	-	Rebo	unds	5							
Opponent	Date	GS	MIN	FG-FGA	PCT	3FG-3FGA	PCT	FT-FTA	PCT	OFF	DEF	тот	AVG	PF	Α	то	BLK	STL	PTS	AVG
Merrimack	11/15/2023		02:23	0-0	.000	0-0	.000	0-0	.000	0	0	0	0.0	0	1	0	0	0	0	0.0
Western Mich.	11/19/2023		01:46	0-0	.000	0-0	.000	0-0	.000	0	0	0	0.0	1	0	0	0	0	0	0.0
vs Santa Clara	11/25/2023		01:19	0-0	.000	0-0	.000	0-0	.000	0	0	0	0.0	0	0	0	0	0	0	0.0
Central Mich.	11/29/2023		01:56	0-0	.000	0-0	.000	0-0	.000	0	1	1	0.3	0	0	0	0	0	0	0.0
Miami (OH)	12/06/2023		01:03	0-0	.000	0-0	.000	0-0	.000	0	1	1	0.4	0	0	0	0	0	0	0.0
Totals		0	08:27	0-0	.000	0-0	.000	0-0	.000	0	2	2	0.4	1	1	0	0	0	0	0.0

Games	Minutes/	Points/	FG	3FG		Rebounds/	Assists/	Turnovers/	Assist/Turnover	Steals/	Blocks/
Played	game	game	Pct	Pct		game	game	game	ratio	game	game
5	1.7	0.0	0.0	0.0	0.0	0.4	0.2	0.0	1.0	0.0	0.0









FELIX OKPARA

SOPHOMORE
CENTER • 6-11 • 235
LAGOS, NIGERIA
HAMILTON HEIGHTS CHRISTIAN
ACADEMY / LINK ACADEMY

PLAYER NOTES

- Has added 25-30 pounds since the start of his freshman season
- Big time shot blocker and rim protector
- Provides the team security on the back end which should allow the guards to be more aggressive defensively
- Still growing as an offensive player but is a lob threat on every possession
- · Offensive rebounding will be key for him
- Moved to the states in 2018 and began playing basketball
- Played soccer growing up in Nigeria

2023-24 NOTES

- Blocked four shots vs. #15 Texas A&M (11/10)
- Pulled-down 11 rebounds and blocked four shots vs. Western Michigan (11/19)
- Had eight points, three dunks and three blocks in the Emerald Coast Classic championship game win over Santa Clara (11/25)
- Was 6-of-6 from the floor and finished with a career-high 14 points vs. C. Michigan (11/29)
- Tied his career-high with five blocks vs. Minnesota (12/3)

CAREER NOTES

- Had a great finish to his freshmen season, starting the final nine games of the year
- Played in all 35 games and made a total of 11 starts last season
- Averaged 4.0 points and 3.6 rebounds per game while shooing 58 percent from the floor
- Was fifth in the Big Ten in total blocks with 44, which was sixth-best among OSU freshmen in program history
- Was the only player in the Big Ten with 40 or more blocks to average fewer than 21 minutes per game (15.5 mpg)

PRODUCTION	Season	Career
Double-Digit Points	1	4
10+ Rebounds	2	4
3+ Blocks	4	9
Games Started	9	20
Dunks	13	45
Charges Drawn		

DOUBLE-DOUBLES (2)

Date	Opponent	Pts	Rebs
12/3/2022	St. Francis	10	12
3/1/2023	Maryland	12	12

POINTS

Season 14, vs. C. Michigan (11/29/23) Career 12, vs. Maryland (3/1/23)

REBOUNDS

Season 11, vs. W. Michigan (11/19/23)

Career 12, 2x (last: vs. Maryland, 3/1/23)

ASSISTS

Season 2, vs. Santa Clara (11/25/23)

Career 2, 3x (last: vs. Santa Clara, 11/25/23)

STEALS

Season 1, 3x (last: vs. C. Michigan, 11/29/23) **Career** 4, vs. North Carolina (12/17/22)

BLOCKS

Season 5, vs. Minnesota (12/3/23)

Career 5, 2x (last: vs. Minnesota, 12/3/23)

MINUTES

Season 27:49, vs. Minnesota (12/3/23)

Career 35:12, vs. Michigan St. (3/10/23)

FIELD GOALS

Season 6, vs. C. Michigan (11/29/23)

Career 6, vs. C. Michigan (11/29/23)

FG ATTEMPTS

Season 6, 2x (last: vs. C. Michigan, 11/29/23)

Career 8, vs. Maryland (3/1/23)

3-PT FGS

Season

Career 1, vs. St. Francis (12/3/22)

3-PT FG ATTS

Season 1, 2x (last: vs. Santa Clara, 11/25/23)

Career 2, vs. Purdue (3/11/23)

FREE THROWS

Season 2, 2x (last: vs. C. Michigan, 11/29/23)

Career 3, 2x (last: vs. Wisconsin, 2/2/23)

FT ATTEMPTS

Season 4, 2x (last: vs. C. Michigan, 11/29/23)

Career 4, 4x (last: vs. C. Michigan, 11/29/23)

 023 24 6	AME-BY-GA	AVIL STAT	
Total	2 Daintana	Fuer Alemanna	Dahausa

				Tot	al	3-Pointe	ers	Free th	rows	F	Rebo	unds	5							
Opponent	Date	GS	MIN	FG-FGA	PCT	3FG-3FGA	PCT	FT-FTA	PCT	OFF	DEF	тот	AVG	PF	Α	то	BLK	STL	PTS	AVG
Oakland	11/06/2023	*	13:00	3-4	.750	0-0	.000	0-0	.000	0	1	1	1.0	4	1	2	1	0	6	6.0
Texas A&M	11/10/2023	*	21:26	1-3	.333	0-0	.000	1-2	.500	0	3	3	2.0	2	0	0	4	0	3	4.5
Merrimack	11/15/2023	*	11:54	2-4	.500	0-0	.000	0-0	.000	2	2	4	2.7	2	0	0	1	0	4	4.3
Western Mich.	11/19/2023	*	24:07	2-3	.667	0-1	.000	2-4	.500	3	8	11	4.8	4	0	1	4	1	6	4.8
vs Alabama	11/24/2023	*	17:53	1-3	.333	0-0	.000	0-0	.000	1	9	10	5.8	4	0	1	1	0	2	4.2
vs Santa Clara	11/25/2023	*	19:16	4-6	.667	0-1	.000	0-0	.000	3	4	7	6.0	1	2	1	3	1	8	4.8
Central Mich.	11/29/2023	*	21:52	6-6	1.000	0-0	.000	2-4	.500	4	5	9	6.4	3	0	1	1	1	14	6.1
Minnesota	12/03/2023	*	27:49	1-3	.333	0-0	.000	1-2	.500	1	7	8	6.6	2	1	1	5	0	3	5.8
Miami (OH)	12/06/2023	*	16:47	1-2	.500	0-0	.000	0-0	.000	3	4	7	6.7	0	0	1	2	0	2	5.3
Totals		9	174:04	21-34	.618	0-2	.000	6-12	.500	17	43	60	6.7	22	4	8	22	3	48	5.3

Games Played	Minutes/ game	Points/ game	FG Pct	3FG Pct	FT Pct	Rebounds/ game	Assists/ game	Turnovers/ game	Assist/Turnover ratio	Steals/ game	Blocks/ game
9	19.3	5.3	61.8	0.0	50.0	6.7	0.4	0.9	0.5	0.3	2.4

CAREER STATISTICS																				
				Field G	ioals	3-Poi	nt	F-Thr	ows		Rebo	unds							Sco	ring
SEASON	TEAM	GP-GS	MIN/AVG	FG-FGA	FG%	3FG-3FGA	3FG%	FT-FTA	FT%	OFF	DEF	TOT	AVG	PF-FO	Α	ΤO	BLK	STL	PTS	AVG
2022-23	OSU	35-11	541/15.5	61-104	.587	1-5	.200	16-26	.615	47	80	127	3.6	61-2	9	18	44	14	139	4.0
2023-24	OSU	9-9	174/19.3	21-34	.618	0-2	.000	6-12	.500	17	43	60	6.7	22-0	4	8	22	3	48	5.3
TOTAL		44-20	715/16.3	82-138	.594	1-7	.143	22-38	.579	64	123	187	4.3	83-2	13	26	66	17	187	4.3





COLBY BAUMANN

SOPHOMORE GUARD • 6-3 • 190 **HOUSTON, TEXAS IMG ACADEMY**

PLAYER NOTES

- · One of two walk-ons
- Brings a ton of energy in practice and does everything that is asked of him
- Has been a leader on the practice team and valuable in game prep
- · Great team guy

2023-24 NOTES

CAREER NOTES

- Saw action in a total of three games
- Had a rebound in all three games and added an assist in the win over Alabama A&M (12/29)

POINTS

FIELD GOALS

Season Season Career Career

REBOUNDS FG ATTEMPTS

Season Season

Career 1, 3x (last: vs. Ala. A&M, 12/29/22) Career 1, 2x (last: vs. Ala. A&M, 12/29/22)

ASSISTS 3-PT FGS Season Season

Career 1, vs. Alabama A&M (12/29/22) Career

STEALS 3-PT FG ATTS

Season Season Career Career 1, vs. Alabama A&M (12/29/22)

FREE THROWS BLOCKS

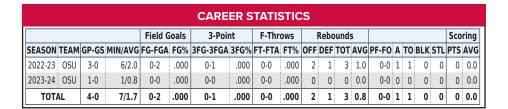
Season Season Career Career

MINUTES FT ATTEMPTS

Season Season Career 2:33, vs. Robert Morris (11/7/22) Career

2023-24 GAME-BY-GAME STATISTICS																				
				Total 3-Pointers					Rebounds											
Opponent	Date	GS	MIN	FG-FGA	PCT	3FG-3FGA	PCT	FT-FTA	PCT	OFF	DEF	тот	AVG	PF	Α	то	BLK	STL	PTS	AVG
Central Mich.	11/29/2023		00:46	0-0	.000	0-0	.000	0-0	.000	0	0	0	0.0	0	0	0	0	0	0	0.0
Totals		0	00:46	0-0	.000	0-0	.000	0-0	.000	0	0	0	0.0	0	0	0	0	0	0	0.0

Games	Games Minutes/ Played game		Points/ FG 3F		FT Pct	Rebounds/	Assists/	Turnovers/	Assist/Turnover ratio	Steals/	Blocks/	
Playeu	game	game	PCL	Pct	PCL	game	game	game	ratio	game	game	
1	0.8	0.0	0.0	0.0	0.0	0.0	0.0	0.0	0.0	0.0	0.0	









OWEN SPENCER

FORWARD • 6-9 • 215 **CINCINNATI, OHIO TURPIN / CITADEL**

PLAYER NOTES

- · One of two walk-ons
- · Has a big physical body who commands toughness in prac-
- Is studying biology and plans to be a heart surgeon
- Loved by all of his teammates
- · Was put on scholarship for the 2023 spring semester

2023-24 NOTES

CAREER NOTES

- · Came to Ohio State after two seasons at the Citadel, appearing in 23 games and scoring 20 points.
- Had a rebound and put-back for his first points as a Buckeye vs. Charleston Southern (11/10/22)
- Played a season-high five and a half minutes at No. 3 Purdue (2/19/23), grabbing two rebounds and recording four fouls

POINTS

Season

Season

Season Career 7, vs. Toccoa Falls (12/5/20) Career 3, vs. Toccoa Falls (12/5/20)

FIELD GOALS

FG ATTEMPTS

FREE THROWS

Season

3-PT FGS

Career 7, vs. Toccoa Falls (12/5/20)

REBOUNDS

Season

Career 5, 3x (last: vs. Chattanooga, 1/29/22)

ASSISTS

Season Season Career 1, 7x (last: vs. Maine, 12/21/22) Career

3-PT FG ATTS STEALS

Season Season

Career 1, at Duke (11/22/21) Career 1, 2x (last: at UNC Asheville, 12/1/20)

BLOCKS Season

Career 2, 2x (at Duke, 11/22/21) Career 3, vs. Chattanooga (1/29/22)

MINUTES FT ATTEMPTS

Season Season

Career 21:48, vs. Carver (12/9/20) Career 4, vs. Chattanooga (1/29/22)

2023-24 GAME-BY-GAME STATISTICS

