

PENN STATE

BASEBALL



2014

GoPSUsports.com // ONE TEAM

Game Notes

Penn State Schedule (18-29 Overall, 5-15 Big Ten)

| DATE | OPPONENT | TIME/RES. |
|-----------------|------------------------|------------------|
| Feb. 16 | at Gardner-Webb | W, 6-4 |
| | at Gardner-Webb | L, 3-7 |
| Feb. 17 | at Gardner-Webb | W, 4-3 (10) |
| Feb. 21 | at USF | L, 1-19 |
| Feb. 22 | at USF | L, 7-11 |
| Feb. 23 | at USF | L, 5-6 |
| March 1 | vs. Hofstra | L, 0-5 |
| | vs. Hofstra | L, 2-5 |
| March 2 | vs. Hofstra | W, 10-4 |
| March 7 | at St. Mary's | L, 2-6 |
| March 8 | at St. Mary's | L, 0-4 |
| March 9 | at St. Mary's | W, 9-6 |
| March 11 | at Fresno St. | L, 3-13 |
| March 12 | at Fresno St. | L, 3-12 |
| March 13 | at Santa Clara | W, 6-5 |
| March 14 | at Santa Clara | L, 5-10 |
| March 15 | at Santa Clara | L, 3-6 |
| March 18 | NYIT | W, 7-3 |
| March 19 | NYIT | W, 8-0 |
| March 22 | Bucknell | W, 7-2 |
| | Bucknell | W, 4-3 |
| March 23 | at Bucknell | L, 0-1 |
| | at Bucknell | W, 6-2 |
| March 28 | Northwestern* | W, 7-3 |
| March 29 | Northwestern* | W, 10-6 |
| April 1 | Youngstown St. | W, 15-2 |
| April 5 | at Purdue* | W, 2-1 |
| April 5 | at Purdue* | W, 6-5 |
| April 6 | at Purdue* | L, 0-4 |
| April 8 | West Virginia | W, 8-4 |
| April 11 | at Ohio State* | W, 5-4 |
| April 12 | at Ohio State* | L, 0-7 |
| April 13 | at Ohio State* | L, 6-12 |
| April 18 | Illinois* | L, 3-6 |
| April 19 | Illinois* | L, 3-8 |
| April 20 | Illinois* | L, 6-7 |
| April 22 | at Kent St. | L, 1-4 |
| April 25 | at Minnesota* | L, 1-2 |
| April 26 | at Minnesota* | L, 0-4 |
| April 26 | at Minnesota* | L, 0-12 |
| May 2 | at Nebraska* | L, 3-13 |
| May 3 | at Nebraska* | L, 2-9 |
| May 4 | at Nebraska* | L, 4-8 |
| May 9 | #19/9 Indiana* | L, 0-10 |
| May 10 | #19/9 Indiana* | L, 1-8 |
| May 11 | #19/9 Indiana* | L, 2-9 |
| May 13 | at Villanova | W, 5-4 |
| May 15 | Michigan State* | 6:30 p.m. |
| May 16 | Michigan State* | 6:30 p.m. |
| May 17 | Michigan State* | Noon |
| May 21-24 | Big Ten Tournament | TBA |

Penn State Athletic Communications

Robby Hamman, Baseball Contact

E-Mail - rdh18@psu.edu • Office - (814) 865-2498

Cell - (814) 441-9145 • GoPSUsports.com • @PennStateBASE

Penn State vs. Michigan State

Weekend Matchup

**Penn State (18-29, 5-15 Big Ten) vs.
Michigan State (26-24, 8-13 Big Ten)**

Thu. Starters: Tim Dunn (2-3, 2.68 ERA) vs. TBA
6:30 p.m. - Medlar Field at Lubrano Park

Fri. Starters: TBA vs. TBA
6:30 p.m. - Medlar Field at Lubrano Park

Sat. Starters: TBA vs. TBA
Noon - Medlar Field at Lubrano Park

Up to Bat: The Blue and White return to Happy Valley to host Michigan State in the regular season finale for a three-game series. The opening game is scheduled for Thursday evening at 6:30 p.m. with game two following on Friday at 6:30 p.m. The final game of the regular season against the Spartans is slated to begin on Saturday at noon with Senior Day festivities to follow.

On Deck: After this weekend, Penn State's season will either come to an end or the Nittany Lions could clinch a spot in the Big Ten tournament depending on the results of all the games this weekend.

What's at Stake: Penn State has a chance to finish the season in the top eight in the Big Ten standings and qualify for the Big Ten Tournament in Omaha, Nebraska next week. Currently the Nittany Lions are three wins out of eighth place, trailing Michigan State and Iowa. Penn State needs a sweep over the Spartans in the three-game series to secure a tournament bid and punch their ticket to Omaha. If the Lions sweep they would qualify due to having fewer conference losses because of the rainout against Northwestern.

Follow the Game Live: This weekend's games will have a number of options in ways fans can follow the action. The games can be listened to live on State College ESPN 1450 or can be heard on GoPSUsports.com. Fans can also follow along with the live stats found on GoPSUsports.com, which allows users to get up to the minute stats and plays from the game.

SERIES HISTORY

S

MICHIGAN STATE

(Michigan State, 41-33)

| | |
|--------------------|-------|
| At Michigan State | 15-19 |
| At Penn State | 17-21 |
| At Neutral Site | 0-1 |
| N/A | 1-0 |
| Big Ten Tournament | 0-1 |

Game-By-Game

| | | |
|---------|---|-------------|
| 5/18/13 | H | L, 1-2 |
| 5/17/13 | H | W, 9-0 |
| 5/16/13 | H | L, 1-16 |
| 5/19/12 | A | L, 2-9 |
| 5/18/12 | A | W, 6-5 |
| 5/17/12 | A | W, 3-2 |
| 5/1/11 | A | L, 5-10 |
| 4/30/11 | A | L, 4-5 |
| 4/29/11 | A | L, 4-5 (10) |
| 5/2/10 | H | W, 9-1 |



QUICK FACTS

GENERAL INFORMATION

Location University Park, Pa.
 Founded 1855
 Enrollment 44,679
 Colors Blue and White
 Fight Song Fight On State
 Conference Big Ten
 Nickname Nittany Lions
 President Dr. Rodney Erickson
 Director of Athletics Dr. David Joyner

TEAM INFORMATION

2013 Record 14-36
 2013 Big Ten Record/Finish 4-20 (11th)
 Postseason NA
 Letterwinners Returning/Lost 20/13
 Starters Returning/Lost 6/3
 Pitchers Returning/Lost 10/7
 Newcomers 11
 All-Time Record (Years) 1,935-1,309-21 (126)
 All-Time Big Ten Record (Years) 288-320 (22)
 NCAA Tournament Appearances 19
 NCAA Tournament Record 25-24
 NCAA Super Regional Appearances 1
 College World Series Appearances 5
 (1952, 1957, 1959, 1963, 1973)
 Best CWS Finish Second (1957)
 Last NCAA Tournament Appearance 2000

COACHING STAFF

Head Coach Rob Cooper
 PSU Record (Years) 18-29 (.383) (1)
 Overall Record (Years) 304-246 (.548) (9)
 Assistant Coaches Brian Anderson (Pitching)
 Ross Oeder (Infield)
 Volunteer Assistant Coach Blake Beemer

STADIUM INFORMATION

Home Stadium Medlar Field at Lubrano Park
 First Season 2007
 Capacity 5,406
 Dimensions 325-399-320
 Press Box Phone (814) 865-2552

MEDIA RELATIONS INFORMATION

Baseball Contact Robby Hamman
 Office Phone (814) 865-3613
 Cell Phone (814) 441-9145
 Fax (814) 863-3165
 Email rdh18@psu.edu
 Website GoPSUsports.com
 Twitter @PennStateBASE
 Instagram @PennStateBASE
 Facebook Page facebook.com/pennstatebaseball

All-Time Series vs. Michigan State: Penn State trails the Spartans in all-time series, winning 33 games and losing 41. Last season the Nittany Lions took one out of three games against MSU. The last time Penn State swept Michigan State was during the 2010 season, as Penn State won each of the three games by eight runs or more. The Blue and White is 17-21 against the Spartans in games played in Happy Valley. Five of the last nine matchups between the two sides have been decided by one run or less.

Spartans at a Glance: Michigan State comes into the final weekend of play on a bit of a losing skid, having lost its last four contests and seven of its last nine games. However, MSU has been very competitive during this stretch, as all seven losses have been by three runs or less. The Spartans' recent losses have come at the hands of Illinois, Nebraska and Central Michigan, all quality opponents.

MSU at the Dish: As a team, the Spartans have a batting average of .269 this season, placing the team in the middle of the pack in the Big Ten. The Green and White averages 4.5 runs per game. That number is aided by the squads aggressiveness on

the bases, as Michigan State is third in the conference in steals with 72 in 2014. MSU's offense features a dynamic duo of Blaise Salter and Jimmy Pickens. Both players are hitting over .320 with at least 30 RBIs and 29 runs scored.

MSU on the Mound: Michigan State's biggest asset is its pitching staff. The team has posted a 3.15 ERA through 50 games, ranking second in the Big Ten. Opposing hitters are batting just .248 against the Spartans. MSU's Justin Alleman and Mick VanVossen have served as inning eaters for the Green and White. Alleman leads the team in innings pitched with 88 and VanVossen is right behind with 85. Both pitchers have ERAs under 3.10 and have held opposing hitters to averages under .230. Alleman and VanVossen have a combined record of 11-5 on the season.

Last Series vs. Michigan State: The Nittany Lions and Spartans played in the regular season finale last season in Happy Valley and the Spartans escaped with a series victory, winning two of the three games. The first two matchups were blowouts, with MSU winning the first 16-1 and Penn State answered with a 9-0 victory in the second game. Michigan State pulled out

PENN STATE vs. MICHIGAN STATE TALE OF THE TAPE

| 2014 Statistics | MSU | PSU |
|-------------------------|-------|-------|
| Overall Record | 26-24 | 18-29 |
| Streak | L4 | W1 |
| Conference Record | 8-13 | 5-15 |
| Conference Rank | T-7th | 9th |
| Runs Per Game | 4.5 | 4.1 |
| Runs Allowed Per Game | 4.1 | 6.1 |
| Scoring Margin | +0.4 | -2.0 |
| Batting Average | .269 | .255 |
| Slugging Percentage | .363 | .308 |
| On Base Percentage | .349 | .342 |
| Walks Drawn | 168 | 176 |
| Steals | 72 | 48 |
| Stolen Base Percentage | .742 | .676 |
| ERA | 3.15 | 4.89 |
| Batting Average Against | .248 | .293 |
| Strikeouts | 305 | 231 |
| Walks Allowed | 164 | 135 |
| Errors | 61 | 74 |
| Fielding Percentage | .968 | .959 |



2014 PENN STATE BASEBALL



the rubber match with a narrow 2-1 win to take the series.

Last Time Out: Penn State got back in the win column with a hard-fought 5-4 victory over Villanova on Tuesday afternoon. The Nittany Lions received a solid start from junior Geoff Boylston who matched his career high in innings pitched with 5.2 and allowed just one run on five hits while striking out four for his second win of the year. The offense produced 11 hits with Alex Malinsky and Greg Guers each driving in two runs.

Boylston's Best: Starting pitcher Geoff Boylston had his best performance as a Nittany Lion on Tuesday evening, tossing 5.2 innings of work, while allowing one run on five hits en route to his second victory of the season. The junior now has a season ERA of 3.42, second best on the team, and a record of 2-1 in four starts.

Getting it Dunn: Senior pitcher Tim Dunn has gone from starting the season coming out of the bullpen to now serving as the Friday starter for the Nittany Lions. The senior has an overall ERA of just 2.68 and has held opposing hitters to a batting average against of .250 in 50.1 innings of work. In his last outing in April, Dunn tossed his first career complete game, going eight innings at Minnesota while allowing just five hits and two earned runs.

BIG Double Plays: Despite being tied for playing the fewest amount of Big Ten games thus far this season, the Nittany Lions rank first in amount of double plays turned in 2014 conference play with 26. Over the last three weekends Penn State has combined to complete 13 double plays with six coming at Minnesota and four at Nebraska. The next closest team to PSU in Big Ten double plays is Northwestern, which has turned 22 in Big Ten action.

The Steve Snyder Show: Senior outfielder Steve Snyder is among the Big Ten's Best in a number of individual categories. The senior's .328 batting average places the senior 11th in the conference. Snyder's on-base percentage of .403 also ranks 12th in the league.

The outfielder is also making his mark in the Penn State history books, moving into the top five in career hits this season. Snyder's 59 hits in 2014 have moved him into fifth place on the all-time list and the senior is just four hits shy from

reaching the top four. Snyder also ranks fourth in total at bats and is one triple and two walks shy of cracking the top 10 in each category.

All-Time PSU Career Hit Leaders

| | | | |
|-----|-----|---------------------|----------------|
| 1. | 295 | Michael Campo | 1997-00 |
| 2. | 292 | Jordan Steranka | 2009-12 |
| 3. | 251 | Shawn Fagan | 1997-00 |
| 4. | 228 | Cory Wine | 2006-09 |
| 5. | 224 | Steve Snyder | 2010-14 |
| 6. | 218 | Chris Netwall | 1998-01 |
| | 218 | Chris Wright | 1999-02 |
| 8. | 217 | Lance Thompson | 2003-06 |
| 9. | 212 | Jared Sadlowski | 1994-97 |
| 10. | 208 | Joey DeBernardis | 2009-12 |

Guers Goes Yard: Redshirt sophomore Greg Guers blasted his first career home run as a Nittany Lion last Friday night with a two-run shot in the top of the fourth inning. The left hander turned on a pitch and launched it over the wall in right center. With the home run, Guers joins J.J. White and James Coates as the only Nittany Lions to record a homer in 2014. The blast is Guers' fifth as a collegiate player, as the sophomore recorded four with USC-Upstate in 2012.

Best Home Start in 35 Years: Penn State started the 2014 season a perfect 8-0 in games played at Medlar Field at Lubrano Park, which tied the program's best start to its home schedule since the 1979 season. Over the eight games, the Nittany Lions outscored the opposition 66-23, for a margin of victory 5.4 runs per game. The pitching staff stood out in the eight games, posting a team ERA of 1.93 and holding opposing hitters to a .238 batting average. The hitters performed just as admirably, posting a team average of .345 and a staggering on-base percentage of .466.

Persevering at Purdue: Penn State traveled to West Lafayette over the weekend and claimed a series win over the Boilermakers for the first time since the 2007 season, when the Nittany Lions won three out of four games at home. Saturday's doubleheader sweep marked the first time the Blue and White was victorious in a series in West Lafayette in over a decade, as the last time Penn State pulled off the feat was March of 2003.

Haley Named BIG Freshman of the Week: Freshman Jim Haley was awarded the Big Ten Freshman Player of the Week

USA TODAY

(May 12)

| No. | Team | Record | Last |
|-----|---------------------|--------------|-----------|
| 1 | Virginia (17) | 41-9 | 1 |
| 2 | Oregon State (12) | 38-8 | 2 |
| 3 | Louisiana-Lafayette | 46-7 | 3 |
| 4 | Florida State | 39-12 | 4 |
| 5 | Cal Poly | 41-10 | 5 |
| 6 | Louisville | 40-12 | 7 |
| 6 | Oklahoma State | 38-13 | 9 |
| 8 | South Carolina | 39-13 | 11 |
| 9 | Vanderbilt | 38-14 | 10 |
| 10 | LSU | 36-14 | 6 |
| 11 | Washington | 36-11-1 | 13 |
| 12 | Miami (Fla.) | 38-14 | 15 |
| 13 | Florida | 34-18 | 8 |
| 14 | Mississippi | 37-15 | 14 |
| 15 | Rice | 34-16 | 16 |
| 16 | Houston | 39-13 | 18 |
| 17 | Oregon | 36-16 | 12 |
| 18 | Indiana | 35-12 | 20 |
| 19 | TCU | 36-14 | 19 |
| 20 | Texas | 34-15 | 17 |
| 21 | Mississippi State | 33-19 | 21 |
| 22 | Alabama | 32-19 | 22 |
| 23 | Texas Tech | 37-16 | 23 |
| 24 | Liberty | 38-11 | 24 |
| 25 | UC Irvine | 34-16 | 24 |

BASEBALL AMERICA

(May 12)

| No. | Team | Record | Last |
|-----|---------------------|--------------|----------|
| 1 | Virginia | 41-9 | 1 |
| 2 | Oregon State | 38-8 | 2 |
| 3 | Louisiana-Lafayette | 46-7 | 3 |
| 4 | Florida State | 39-12 | 4 |
| 5 | Washington | 36-11 | 6 |
| 6 | Cal Poly | 41-10 | 7 |
| 7 | Miami (Fla.) | 38-14 | 8 |
| 8 | Florida | 34-18 | 4 |
| 9 | Indiana | 35-12 | 9 |
| 10 | Louisville | 40-12 | 10 |
| 11 | Mississippi | 37-15 | 11 |
| 12 | Oklahoma State | 35-13 | 13 |
| 13 | TCU | 36-14 | 12 |
| 14 | Rice | 34-16 | 14 |
| 15 | LSU | 36-14 | 15 |
| 16 | Houston | 39-13 | 16 |
| 17 | South Carolina | 39-13 | 17 |
| 18 | Vanderbilt | 38-14 | 18 |
| 19 | Alabama | 32-19 | 19 |
| 20 | Mississippi State | 33-19 | 21 |
| 21 | Liberty | 38-11 | 22 |
| 22 | Kansas | 33-21 | NR |
| 23 | Pepperdine | 34-14 | NR |
| 24 | UC Irvine | 34-16 | 23 |
| 25 | Texas | 34-15 | 25 |

Bold indicates 2014 opponent



SEASON STAT LEADERS

Batting Average (3 TPA/Game)

1. Steve Snyder328
2. James Coates277
3. J.J. White265

Slugging Percentage

1. Steve Snyder378
2. James Coates358
3. Greg Guers349

On Base Percentage

1. Steve Snyder403
2. James Coates393
3. J.J. White355

Runs Scored

1. Steve Snyder 26
2. Taylor Skerpon 25
3. Greg Guers 24

RBI's

1. Greg Guers 25
2. J.J. White 24
3. Taylor Skerpon 16

Walks

1. James Coates 25
2. Taylor Skerpon 21
- T-3. J.J. White 20
- T-3. Steve Snyder 20

Steals

1. Taylor Skerpon 10
2. Steve Snyder 9
3. Zach Ell 7

ERA (Min. 20 IP)

1. Tim Dunn 2.68
2. Geoff Boylston 3.42
3. Ian Parvin 4.47

Strikeouts

1. T.J. Jann 37
2. Ian Parvin 33
3. Jack Anderson 30

Innings Pitched

1. T.J. Jann 73.1
3. Tim Dunn 50.2
2. Ian Parvin 46.1

Opponent Batting Average

1. Dakota Forsyth246
2. Tim Dunn250
3. Geoff Boylston280

Wins

1. Jack Anderson 4
2. Ian Parvin 3
3. Four Tied 2

Penn State Non-Conference Opponent Projections

| Opponent (Games) | Conference | Conference Preseason Poll |
|----------------------|----------------|---------------------------|
| Gardner-Webb (3) | Big South | 2nd (South Division) |
| USF (3) | AAC | 5th |
| Hofstra (3) | CAA | 7th |
| St. Mary's (3) | WCC | 9th |
| Fresno State (2) | Mountain West | 4th |
| Santa Clara (3) | WCC | 10th |
| NYIT (2) | Great West | NA |
| Bucknell (4) | Patriot League | 4th |
| Youngstown State (1) | Horizon | 6th |
| West Virginia (1) | Big 12 | 7th |
| Kent State (2) | MAC | 1st (East Division) |
| Mount St. Mary's (1) | NEC | 6th |
| Villanova (1) | Big East | T-6th |

on Tuesday, April 8, marking the first Big Ten accolade in his collegiate career. Haley achieved the honor by hitting .500 in the three-game series against Purdue. The freshman turned in two multi-hit performances in West Lafayette, propelling the Blue and White to its first series win over the Boilermakers since 2007. The Upper Darby native posted an on base percentage of .583 against Purdue. Haley delivered PSU the win in game one at Purdue, coming up with a two-out RBI double to score what ended up being the game-winning run in the seventh inning.

Coates Crushes First HR of Career: Sophomore James Coates hit his first home run of his career in game two of Saturday's doubleheader at Purdue. With two runners on and two outs in the second inning, Coates launched a shot over the right field fence to give Penn State a 6-0 lead. The home run proved to be vital, as the Lions went on to win 6-5.

Cooper Claims 300th Career Win: First year head coach Rob Cooper won his 300th game as a collegiate head coach on Saturday, taking game one of the doubleheader at Purdue by a score of 2-1. 286 of his now 303 victories came while Cooper was the skipper at Wright State for nine seasons.

Break out the Brooms: By winning both games in the shortened two-game series against Northwestern, the Nittany Lions recorded its second sweep of the season, with the first coming earlier in March, going 2-0 against NYIT. The sweep over the Wildcats marks the first in Big Ten

play since Penn State went 3-0 against Illinois in May of 2012.

Lions Running Wild: Penn State ran rampant on the base paths against NYIT, swiping 15 bases in the two game series. The Nittany Lions stole seven bases in game one and then eight in game two on an encore. The eight steals in the 8-0 win are the most Penn State has recorded in 2014.

Seven-Straight Strikeouts: In Saturday's game one 7-2 win over Bucknell, senior reliever Ian Parvin tossed four innings of hitless baseball out of the bullpen. Parvin ended the game in incredible fashion, punching out the last seven consecutive batters to secure the victory. The seven strikeouts mark a career high for the senior. Parvin finished with a line of four innings pitched, no hits, no runs, one walk and seven strikeouts, while facing the minimum 12 batters.

Allowing the Bear Minimum: With the 8-0 shutout victory over the NYIT Bears on Wednesday, the Nittany Lions recorded their first shutout of the 2014 season. Five Penn State pitchers combined in the effort, with Taylor Hedge throwing three innings, Dakota Forsyth tossing three and Tim Dunn, Ryan Harper and Tom Mullin each chipping in three in the scoreless effort. The shutout was the first since the May 17, 2013 win over Michigan State, which PSU won 9-0.

Triple Play by the Bay: The Nittany Lions pulled off a rare feat in Saturday, March 15th's game at Santa Clara, turning a triple play in the bottom of



2014 PENN STATE BASEBALL



the fourth inning. The Broncos led off with two-straight singles to put runners on first and second with no outs. The next batter lined out to Jim Haley at shortstop on a hit-and-run play. Haley then flipped the ball to Taylor Skerpon at second, who threw to J.J. White at first to complete the triple play to end the inning.

J.J.'s Jolt of Power: Junior J.J. White recorded two three-run home runs in California, one at Fresno State and one at Santa Clara. The two bombs, were the first of his Penn State career and the first two by a Nittany Lion all season. White turned on both pitches and recorded two towering shots over the left field walls. With the two blasts, White is tied for fourth in the Big Ten for the category.

Coming up Clutch at GWU: In each of Penn State's two victories the Nittany Lions have won in dramatic fashion. In the opener J.J. White ripped a double to deep right field in the ninth inning with the bases loaded to plate two runs and give the Nittany Lions a 5-3 lead in a game where they would go on to win 6-4.

On Sunday, the third and final game of the series, the Blue and White's back was up against the wall, as GWU had the bases loaded in a tie game with no outs in the bottom of the ninth. Sophomore reliever Jack Anderson escaped the jam by inducing a 3-2-3 double play and then punching out a Bulldog hitter to keep the game tied. The Nittany Lions then manufactured a run in the top of the 10th and Ryan Harper pitched a perfect bottom of the frame to seal the victory.

Owning the Openers: Historically Penn State has thrived in the first game of the season. With the 6-4 win over Gardner-Webb in this season's first game, the Nittany Lions improved their overall record to 78-48 (.619) in season openers.

Last season the Blue and White defeated East Tennessee State by a score of 6-4 to start the season 1-0. The Nittany Lions have won three of their last four first games of the year, picking up wins over ETSU in 2013, Seton Hall in 2011 and Cincinnati in 2010.

New Era of PSU Baseball: Head Coach Rob Cooper was named head coach of the Nittany Lion baseball program on August 9, 2013, becoming the 14th

coach in Penn State history. Cooper has nine years of experience as a skipper with Wright State prior to this season, where he compiled a record of 286-230, with three trips to the NCAA Tournament. Joining Cooper on staff is pitching coach **Brian Anderson**, hitting coach **Ross Oeder** and outfield coach **Blake Beemer**.

Fresh Faces: Penn State welcomes 11 newcomers to the 2014 roster, consisting of eight freshmen, two sophomores and a junior. The eight new freshmen include **Jim Haley**, **Jake Prbanic**, **Jake Pilewicz**, **Dakota Forsyth**, **Steve Robinson**, **Nick Riotta**, **Schuyler Bates** and **Tom Mullin**. The two new additions for sophomores are **Tim Scholly** and **Alex Malinsky**. **Christian Marcin** is the lone incoming junior.

Nittany Lions Ink Six During Fall Signing Period: Penn State baseball coach Rob Cooper announced his first five signings as the leader of the Nittany Lions in November for the 2014-15 recruiting class and a transfer. The six players consist pitchers **Nick Distasio** (Oley, Pa./Oley Valley), **Taylor Lehman** (Pittsburgh, Pa./Keystone Oaks) and **Justin Vardian** (Johnstown, Pa./Bishop McCort), infielder **Christian Helsel** (Altoona, Pa./Ole Miss), catcher **Nick Graham** (Chambersburg, Pa./Chambersburg Area) and pitcher/infielder **Sal Biasi** (Hazelton, Pa./Hazelton Area).

Stay Social My Friends: Penn State baseball has all your social media needs covered with a Twitter, Facebook and Instagram account. Follow these accounts for the most up-to-date information on the team and an inside look at the team you cannot find anywhere else, including pictures, videos, etc. Follow the team on Instagram and Twitter @PennStateBASE and on Facebook at facebook.com/pennstatebaseball.

Coach Speak: The Penn State baseball coaching staff is very active on Twitter. Follow Head Coach **Rob Cooper** @16RobCooper, Assistant Coach **Brian Anderson** @BA_PSUBaseball, Assistant Coach **Ross Oeder** @lifesarush3 and Assistant Coach **Blake Beemer** @BTBeem24.

Last Series vs. MSU 2013: MSU, 2-1

2013 Penn State Baseball
Michigan State at Penn State
May 16, 2013 at University Park, Pa. (Medlar Field)

| Michigan State 16 (32-16, 11-9 BigTen) | | | | | | | | | | | | | Penn State 1 (13-35, 3-19 BigTen) | | | | | | | | | | | | |
|--|----|----|----|-----|----|----|----|----|-----|--|--------------------|----|-----------------------------------|---|-----|----|----|----|----|-----|--|--|--|--|--|
| Player | ab | r | h | rbt | bb | so | po | a | lob | | Player | ab | r | h | rbt | bb | so | po | a | lob | | | | | |
| Gibson, Cam if | 3 | 2 | 2 | 3 | 1 | 0 | 2 | 0 | 0 | | Steve Snyder cf | 4 | 0 | 0 | 0 | 1 | 1 | 0 | 0 | | | | | | |
| Mulato, A. ph | 1 | 0 | 0 | 0 | 0 | 0 | 0 | 0 | 1 | | Elliot Searer 3b | 4 | 1 | 3 | 0 | 0 | 1 | 4 | 4 | 0 | | | | | |
| Richardson ss | 2 | 3 | 1 | 1 | 3 | 0 | 1 | 6 | 2 | | James Coates if | 4 | 0 | 1 | 0 | 0 | 0 | 2 | 0 | | | | | | |
| Pickens, J. rf | 4 | 2 | 4 | 2 | 0 | 5 | 1 | 1 | | | Luis Montesinos 2b | 4 | 0 | 1 | 0 | 0 | 0 | 6 | 2 | | | | | | |
| Salter, B. dh | 6 | 2 | 3 | 3 | 0 | 1 | 0 | 0 | 0 | | Zach Ell rf | 4 | 0 | 2 | 1 | 0 | 1 | 0 | 0 | | | | | | |
| Krill, Ryan 1b | 5 | 0 | 0 | 1 | 0 | 2 | 10 | 0 | 0 | | Alex Farkes c | 3 | 0 | 0 | 1 | 0 | 4 | 0 | 0 | | | | | | |
| Fisher, Joel c | 5 | 1 | 0 | 0 | 0 | 0 | 5 | 2 | | | Ryky Smith 1b | 2 | 0 | 0 | 0 | 1 | 4 | 2 | 2 | | | | | | |
| Cheky, A. cf | 4 | 2 | 1 | 1 | 1 | 0 | 0 | 2 | | | Matt Paradise 1b | 1 | 1 | 0 | 0 | 1 | 0 | 2 | 0 | | | | | | |
| Smith, H. ph | 1 | 0 | 1 | 0 | 0 | 0 | 0 | 0 | | | Taylor Skerpon ss | 3 | 0 | 0 | 1 | 1 | 1 | 4 | 1 | | | | | | |
| Goergen, K. 2b | 3 | 2 | 1 | 0 | 1 | 1 | 4 | 3 | 1 | | Tyler Kendall dh | 2 | 0 | 0 | 0 | 0 | 0 | 0 | 0 | | | | | | |
| Nowak, PJ ph | 1 | 0 | 0 | 0 | 0 | 0 | 0 | 0 | 0 | | Sam August ph | 1 | 0 | 0 | 0 | 0 | 0 | 0 | 0 | | | | | | |
| Hovis, J. 3b | 4 | 2 | 2 | 1 | 2 | 0 | 0 | 3 | 0 | | Nick Hedge p | 0 | 0 | 0 | 0 | 0 | 0 | 2 | 1 | | | | | | |
| Waszak, A. p | 0 | 0 | 0 | 0 | 0 | 0 | 0 | 0 | 0 | | Geoff Boylston p | 0 | 0 | 0 | 0 | 0 | 0 | 0 | 0 | | | | | | |
| Misiewicz p | 0 | 0 | 0 | 0 | 0 | 0 | 0 | 0 | 0 | | Ian Parvin p | 0 | 0 | 0 | 0 | 0 | 0 | 0 | 0 | | | | | | |
| Mestdagh, M. p | 0 | 0 | 0 | 0 | 0 | 0 | 0 | 0 | 0 | | Zach Ell | 2 | 0 | 2 | 3 | 3 | 0 | 6 | 11 | | | | | | |
| Totals | 39 | 16 | 13 | 14 | 10 | 4 | 27 | 13 | 9 | | Totals | 32 | 1 | 7 | 1 | 3 | 5 | 27 | 13 | 7 | | | | | |

Score by Innings 1 2 3 4 5 6 7 8 9 R H E
Michigan State 2 6 0 3 0 2 0 3 0 16 13 1
Penn State 0 0 0 1 0 0 0 0 0 1 7 5

E - Richardson; Searer 2; Coates; Smith; Boylston; DP - MSU 3; PSU 1; LOB - MSU 12; PSU 7; 2B - Salter, B.; Searer, HR - Pickens, J.; HBP - Richardson; Fisher, Joel; Goergen, K.; SH - Gibson, Cam. SF - Gibson, Cam; Krill, Ryan. SB - Coates.

Michigan State lg h r er bb so ab bf np
Waszak, A. 7.0 6 1 1 2 4 25 27 98
Misiewicz, M. 1.0 1 0 0 0 0 4 4 10
Mestdagh, M. 1.0 0 0 0 0 1 3 4 18

Penn State lg h r er bb so ab bf np
Nick Hedge 2.0 8 8 6 1 1 14 17 50
Geoff Boylston 3.0 3 5 3 5 1 13 20 64
Ian Parvin 2.0 0 0 0 1 2 6 7 31
Zach Ell 2.0 2 3 3 0 6 11 33

Win - Waszak, A. (6-3). Loss - Hedge (0-1). Save - None.
WP - Ell; Boylston. HBP - by Hedge (Fisher, Joel); by Boylston (Goergen, K.); by Ell (Richardson). Inherited runners/scored: Parvin 31; Pickers/strikes: Waszak, A. 98/60; Misiewicz 10/6; Mestdagh, M. 18/9; Hedge 50/33; Boylston 64/31; Parvin 31/20; Ell 33/15.

Umpires - HP: Randy Bachman 1B: Greg Patoray 3B: Chuck Adya
Start: 6:05 pm Time: 2:30 Attendance: 1192
Weather: 76, sunny

2013 Penn State Baseball
Michigan State at Penn State
May 17, 2013 at University Park, Pa. (Medlar Field)

| Michigan State 0 (32-17, 11-9 BigTen) | | | | | | | | | | | | | Penn State 9 (14-35, 4-19 BigTen) | | | | | | | | | | | | |
|---------------------------------------|----|---|---|-----|----|----|----|---|-----|--|--------------------|----|-----------------------------------|----|-----|----|----|----|----|-----|--|--|--|--|--|
| Player | ab | r | h | rbt | bb | so | po | a | lob | | Player | ab | r | h | rbt | bb | so | po | a | lob | | | | | |
| Gibson, Cam if | 3 | 0 | 1 | 0 | 1 | 0 | 4 | 0 | 0 | | Steve Snyder cf | 5 | 0 | 2 | 0 | 2 | 3 | 0 | 1 | | | | | | |
| Richardson ss | 3 | 0 | 1 | 0 | 0 | 0 | 3 | 1 | | | Elliot Searer ss | 5 | 1 | 2 | 1 | 0 | 0 | 2 | 2 | | | | | | |
| Pickens, J. rf | 4 | 0 | 0 | 0 | 2 | 2 | 0 | 1 | | | James Coates if | 4 | 3 | 2 | 0 | 1 | 2 | 0 | 4 | | | | | | |
| Salter, B. dh | 4 | 0 | 1 | 0 | 0 | 0 | 0 | 0 | 0 | | Luis Montesinos 2b | 4 | 1 | 2 | 1 | 0 | 0 | 0 | 5 | | | | | | |
| Krill, Ryan 1b | 4 | 0 | 0 | 0 | 0 | 7 | 1 | 0 | | | J.C. Coban dh | 5 | 1 | 3 | 2 | 1 | 0 | 0 | 0 | | | | | | |
| Fisher, Joel c | 3 | 0 | 0 | 0 | 0 | 8 | 1 | 0 | | | Zach Ell rf | 4 | 1 | 1 | 2 | 1 | 3 | 0 | 2 | | | | | | |
| Cheky, A. cf | 3 | 0 | 1 | 0 | 1 | 0 | 0 | 1 | | | Alex Farkes c | 4 | 1 | 2 | 0 | 1 | 3 | 2 | 1 | | | | | | |
| Goergen, K. 2b | 3 | 0 | 0 | 0 | 0 | 1 | 1 | | | | Matt Paradise 1b | 4 | 0 | 1 | 2 | 1 | 2 | 10 | 0 | | | | | | |
| Hovis, J. 3b | 3 | 0 | 1 | 0 | 0 | 1 | 1 | 0 | | | Tyler Kendall 1b | 4 | 1 | 2 | 1 | 0 | 1 | 4 | 0 | | | | | | |
| Garner, D. p | 0 | 0 | 0 | 0 | 0 | 0 | 1 | 0 | | | Greg Welsh p | 0 | 0 | 0 | 0 | 0 | 0 | 1 | 1 | | | | | | |
| Popp, Trey p | 0 | 0 | 0 | 0 | 0 | 1 | 1 | 0 | | | Totals | 40 | 9 | 17 | 9 | 3 | 9 | 27 | 12 | 0 | | | | | |
| Theodore, M. p | 0 | 0 | 0 | 0 | 0 | 0 | 0 | 0 | | | Totals | 40 | 9 | 17 | 9 | 3 | 9 | 27 | 12 | 0 | | | | | |
| Totals | 30 | 0 | 5 | 0 | 1 | 2 | 24 | 9 | 5 | | Totals | 40 | 9 | 17 | 9 | 3 | 9 | 27 | 12 | 0 | | | | | |

Score by Innings 1 2 3 4 5 6 7 8 9 R H E
Michigan State 0 0 0 0 0 0 0 0 0 0 5 0
Penn State 1 0 5 0 0 0 0 0 3 X 9 17 0

DP - PSU 1; LOB - MSU 5; PSU 11; 2B - Gibson, Cam; Paradise, SH - Richardson; Montesinos.

Michigan State lg h r er bb so ab bf np
Garner, D. 2.2 11 6 6 1 4 18 20 65
Popp, Trey 4.1 4 2 2 2 4 17 19 67
Theodore, M. 1.0 2 1 1 0 1 5 9 9

Penn State lg h r er bb so ab bf np
Greg Welsh 9.0 5 0 0 1 2 30 32 102

Win - Welsh (3-4). Loss - Garner, D. (4-5). Save - None.
Inherited runners/scored: Popp, Trey 2/0; Theodore, M. 2/2; Pitches/strikes: Garner, D. 65/43; Popp, Trey 67/40; Theodore, M. 9/8; Welsh 102/69.

Umpires - HP: Greg Patoray 1B: Chuck Adya 3B: Randy Bachman
Start: 2:05 pm Time: 2:07 Attendance: 1142
Weather: 70, sunny

2013 Penn State Baseball
Michigan State at Penn State
May 18, 2013 at University Park, Pa. (Medlar Field)

| Michigan State 2 (33-17, 12-9 BigTen) | | | | | | | | | | | | | Penn State 1 (14-36, 4-20 BigTen) | | | | | | | | | | | | |
|---------------------------------------|----|---|---|-----|----|----|----|----|-----|--|--------------------|----|-----------------------------------|---|-----|----|----|----|---|-----|--|--|--|--|--|
| Player | ab | r | h | rbt | bb | so | po | a | lob | | Player | ab | r | h | rbt | bb | so | po | a | lob | | | | | |
| Gibson, Cam if | 3 | 0 | 1 | 0 | 0 | 1 | 0 | 1 | 0 | | Steve Snyder cf | 4 | 0 | 0 | 0 | 0 | 4 | 0 | 4 | | | | | | |
| Richardson ss | 2 | 1 | 1 | 0 | 2 | 0 | 2 | 5 | 0 | | Elliot Searer ss | 3 | 1 | 0 | 1 | 0 | 5 | 1 | 0 | | | | | | |
| Pickens, J. rf | 3 | 1 | 1 | 0 | 1 | 1 | 0 | 1 | | | James Coates if | 3 | 0 | 2 | 0 | 1 | 0 | 0 | 0 | | | | | | |
| Salter, B. dh | 4 | 0 | 0 | 0 | 0 | 0 | 0 | 0 | 0 | | Luis Montesinos 2b | 3 | 0 | 0 | 0 | 0 | 0 | 3 | 1 | | | | | | |
| Cheky, A. cf | 4 | 0 | 0 | 1 | 1 | 2 | 0 | 0 | | | J.C. Coban dh | 4 | 0 | 1 | 1 | 0 | 0 | 0 | 0 | | | | | | |
| Fisher, Joel c | 4 | 0 | 0 | 0 | 1 | 8 | 1 | 0 | | | Zach Ell rf | 4 | 0 | 1 | 0 | 2 | 4 | 0 | 1 | | | | | | |
| Krill, Ryan 1b | 4 | 0 | 1 | 0 | 1 | 10 | 0 | 1 | | | Alex Farkes c | 4 | 0 | 1 | 0 | 1 | 3 | 2 | 1 | | | | | | |
| Goergen, K. 2b | 3 | 0 | 1 | 0 | 0 | 3 | 2 | 1 | | | Matt Paradise 1b | 3 | 0 | 0 | 0 | 2 | 6 | 0 | 0 | | | | | | |
| Hovis, J. 3b | 3 | 0 | 1 | 0 | 1 | 0 | 3 | 0 | | | Tyler Kendall 3b | 2 | 0 | 0 | 0 | 1 | 1 | 1 | 0 | | | | | | |
| VanVossen, M p | 0 | 0 | 0 | 0 | 0 | 0 | 0 | 0 | | | Steven Hill p | 0 | 0 | 0 | 0 | 0 | 0 | 0 | 0 | | | | | | |
| Alleman, J. p | 0 | 0 | 0 | 0 | 0 | 0 | 0 | 0 | | | David Walking p | 0 | 0 | 0 | 0 | 0 | 0 | 0 | 0 | | | | | | |
| Totals | 30 | 2 | 6 | 2 | 2 | 5 | 27 | 11 | 5 | | Totals | 30 | 1 | 4 | 1 | 2 | 8 | 27 | 9 | 6 | | | | | |

Score by Innings 1 2 3 4 5 6 7 8 9 R H E
Michigan State 0 0 0 0 0 0 0 0 0 0 2 6 1
Penn State 0 0 0 0 0 0 1 0 0 0 1 4 0

E - Richardson. DP - PSU 1; LOB - MSU 6; 3B - Pickens, J.; HBP - Pickens, J.; Kendall. SH - Gibson, Cam; Montesinos. SB - Cheky, A.; Coates. CS - Richardson; Pickens, J.; Coates.

Michigan State lg h r er bb so ab bf np
VanVossen, M. 8.0 4 1 1 2 5 27 31 110
Alleman, J. 1.0 0 0 0 0 3 3 16

Penn State lg h r er bb so ab bf np
Steven Hill 6.2 4 0 0 0 1 3 20 23 92
David Walking 0.1 0 0 0 0 0 1 1 4
Cody Lewis 2.0 2 2 2 2 1 2 9 10 36

Win - VanVossen, M (5-2). Loss - Lewis (1-3). Save - Alleman, J. (7).
HBP - by Hill (Pickens, J.); by VanVossen, M (Kendall). PB - Farkes. Inherited runners/scored: None.
Pitches/strikes: VanVossen, M 110/70; Alleman, J. 16/11; Hill 92/57; Walking 4/3; Lewis 36/24.

Umpires - HP: Chuck Adya 1B: Randy Bachman 3B: Greg Patoray
Start: 1:05 pm Time: 2:09 Attendance: 1389
Weather: 65, cloudy



2014 PENN STATE BASEBALL



PSU's Record when...

| | | |
|-------------------------------------|----------------------------------|---------------------------------|
| Overall 18-29 | Decided in Last at Bat 2-0 | Against Ranked Teams.... 0-3 |
| At Home 8-6 | Coming From Behind ... 8-29 | Against Unranked Teams..18-26 |
| On the Road 9-21 | Scoring 0-3 Runs..... 1-23 | |
| Neutral Sites..... 1-2 | Scoring 4-7 Runs..... 11-6 | vs. AAC..... 0-3 |
| Day Games 12-19 | Scoring 8-10 Runs..... 5-0 | vs. Big East..... 1-0 |
| Night Games..... 6-10 | Scoring 11+ Runs..... 1-0 | vs. Big South 2-1 |
| Extra-Inning Games 1-0 | | vs. Big Ten..... 5-15 |
| | Opponent Scores <5 Runs... 14-6 | vs. Big 12 1-0 |
| | Opponent Scores 5+ Runs... 4-23 | vs. CAA..... 1-2 |
| | | vs. Great West 2-0 |
| vs. Right-Handed Starters.... 12-24 | Recording 1-3 Hits..... 0-1 | vs. Horizon League..... 1-0 |
| vs. Left-Handed Starters.....6-5 | Recording 4-6 Hits..... 2-13 | vs. MAC..... 0-1 |
| | Recording 7-9 Hits..... 8-9 | vs. Mountain West 0-2 |
| Starter Receives Dec. ... 8-25 | Recording 10-12 Hits..... 4-4 | vs. Patriot League 3-1 |
| Reliever Receives Dec. 10-4 | Recording 13+ Hits 4-2 | vs. WCC 2-4 |
| | | Playing on Monday 1-0 |
| Starter Goes 5+ Innings...9-17 | Out-Hitting Opponent 11-6 | Tuesday 4-2 |
| Starter Goes <5..... 9-12 | Out-Hit by Opponent.....5-21 | Wednesday 1-1 |
| | Hits are Equal 2-2 | Thursday 1-0 |
| Leading After 6 Innings... 14-2 | Hitting a Home Run..... 1-3 | Friday..... 2-7 |
| Trailing After 6 Innings... 1-27 | Opponent Hits a Home Run... 0-17 | Saturday 5-11 |
| Tied After 6 Innings.....2-1 | | Sunday 4-8 |
| | | Playing in February 2-4 |
| Leading After 7 Innings... 14-1 | Errorless 8-8 | March 10-9 |
| Trailing After 7 Innings... 0-27 | Committing One Error2-3 | April..... 5-10 |
| Tied After 7 Innings.....3-0 | Committing Two+ Errors...8-18 | May..... 1-6 |
| | Opponent is Errorless.....3-13 | |
| Leading After 8 Innings... 15-0 | | Wearing Blue Jerseys 5-12 |
| Trailing After 8 Innings... 0-28 | Game 1 of Weekend..... 6-7 | Wearing Gray Jerseys.....6-12 |
| Tied After 8 Innings.....2-0 | Game 2 of Weekend..... 3-10 | Wearing White Jerseys.....7-3 |
| | Game 3 of Weekend..... 3-9 | Wearing Camo Jerseys 0-2 |
| In One-Run Games.....7-3 | Game 4 of Weekend..... 1-0 | |
| In Two-Run Games 1-0 | | |
| In 5+ run Games 4-16 | | |

2014 BIG TEN STANDINGS (as of May 13)

| Pl. | Team | Big Ten Record | Pct. | Overall Record | Pct. |
|-----|----------------|----------------|------|----------------|------|
| 1. | Indiana | 19-2 | .905 | 36-12 | .750 |
| 2. | Nebraska | 16-5 | .762 | 35-17 | .673 |
| | Illinois | 16-5 | .762 | 30-17 | .638 |
| 4. | Minnesota | 12-9 | .571 | 26-20 | .565 |
| 5. | Michigan | 13-11 | .542 | 27-26-1 | .509 |
| 6. | Ohio State | 9-12 | .429 | 29-24 | .547 |
| 7. | Iowa | 8-13 | .381 | 27-20 | .574 |
| | Michigan State | 8-13 | .381 | 26-24 | .520 |
| 9. | Penn State | 5-15 | .250 | 18-29 | .383 |
| | Northwestern | 5-15 | .250 | 17-32 | .347 |
| 11. | Purdue | 5-16 | .238 | 12-35 | .255 |

2014 BIG TEN

Preseason Poll

1. Indiana*
2. Nebraska
3. Ohio State
4. Michigan State
- T-5. Illinois
- T-5. Michigan

* denotes unanimous selection

Preseason Players To Watch

ILLINOIS

Kevin Duchene
David Kerian
Ronnie Muck

NEBRASKA

Aaron Bummer
Pat Kelly
Michael Pritchard

INDIANA

Dustin DeMuth
Kyle Schwarber
Sam Travis

NORTHWESTERN

Brandon Magallones
Matt Portland
Kyle Ruchim

IOWA

Sasha Kuebel
Eric Toole
Jake Yacinich

OHIO STATE

Trace Dempsey
Josh Deze
Patrick Porter

MICHIGAN

Jacob Cronenworth
Evan Hill
Travis Maezes

PENN STATE

James Coates
Alex Farkes
Greg Guers

MICHIGAN STATE

Justin Alleman
Cam Gibson
Jimmy Pickens

PURDUE

Sean McHugh
Jordan Minch
Kyle Wood

MINNESOTA

Alec Crawford
Matt Halloran
Ben Meyer



2014 ROSTER



NUMERICAL ROSTER

| No. | Name | Pos. | Yr. | Ht. | Wt. | B/T | Hometown/High School/Last College |
|-----|------------------|------|--------|------|-----|-----|---|
| 1 | Mike Wilcox | OF | RS-Fr. | 5-11 | 165 | R/R | Pittsburgh, Pa./Upper Saint Clair |
| 2 | Ryan Richter | IF | RS-So. | 5-9 | 180 | R/R | Wayne, Pa./Conestoga |
| 5 | Taylor Skerpon | IF | Jr. | 6-0 | 180 | R/R | Sayre, Pa./Sayre |
| 6 | Sam August | OF | Sr. | 5-9 | 160 | L/R | Needham, Mass./Phillips Academy |
| 7 | Steve Snyder | OF | RS-Sr. | 5-10 | 165 | R/R | West Chester, Pa./West Chester East |
| 8 | Aaron Novak | OF | Jr. | 6-0 | 190 | R/R | Ambler, Pa./Germantown Academy |
| 9 | Christian Marcin | RHP | Jr. | 6-0 | 180 | R/R | Palmerton, Pa./Palmerton/Penn State Berks |
| 10 | Alex Farkes | C | Sr. | 6-3 | 215 | R/R | Boston, Mass./Buckingham Browne & Nichols |
| 11 | Ryky Smith | IF | RS-So. | 5-10 | 175 | R/R | York, Pa./Eastern York |
| 12 | Nick Riotto | OF | Fr. | 6-0 | 190 | L/L | Washington, Pa./Trinity |
| 14 | James Coates | OF | So. | 5-7 | 165 | L/L | Girard, Ohio/Warren John F. Kennedy |
| 15 | T.J. Jann | RHP | RS-Jr. | 6-4 | 215 | R/R | Westford, Mass./Westford Academy |
| 16 | Greg Welsh | LHP | Sr. | 5-10 | 195 | L/L | Holland, Pa./Council Rock South |
| 17 | Alex Malinsky | C | So. | 6-2 | 190 | R/R | Apex, N.C./Panther Creek |
| 18 | Tom Mullin | RHP | Fr. | 6-4 | 205 | R/R | Springfield, Pa./St. Joseph's Prep |
| 19 | Schuyler Bates | RHP | Fr. | 6-4 | 185 | R/R | Ossining, N.Y./Kennedy Catholic |
| 20 | Nick Hedge | LHP | So. | 6-2 | 200 | L/L | Winnetka, Ill./New Trier |
| 21 | Zach Ell | OF | Sr. | 5-11 | 170 | S/R | Plains, Pa./Holy Redeemer |
| 22 | Colin Keefe | C/IF | Sr. | 6-3 | 230 | R/R | Woodbury, Minn./Woodbury/Des Moines Area C.C. |
| 23 | Jordan Donmoyer | LHP | RS-So. | 6-4 | 175 | R/L | Lititz, Pa./Warwick |
| 24 | J.J. White | IF | Jr. | 6-1 | 210 | R/R | Lansdowne, Va./Stone Bridge |
| 25 | Ryan Harper | RHP | Jr. | 5-10 | 180 | R/R | Texas City, Texas/Texas City/New Mexico J.C. |
| 26 | Steve Robinson | C | Fr. | 5-10 | 200 | S/R | Reading, Pa./Malvern Prep |
| 27 | Jack Anderson | RHP | So. | 6-3 | 190 | R/R | Evanston, Ill./Evanston Township |
| 28 | Tim Dunn | LHP | Sr. | 6-3 | 205 | L/L | Coto de Caza, Calif./Tesoro |
| 29 | Greg Guers | OF | RS-So. | 6-3 | 190 | L/L | Langhorne, Pa./Germantown Academy/USC Upstate |
| 30 | Dakota Forsyth | IF | Fr. | 5-10 | 170 | R/R | Bethel Park, Pa./Bethel Park |
| 31 | Geoff Boylston | LHP | RS-Jr. | 6-3 | 215 | L/L | West Chester, Pa./Archmere Academy |
| 32 | Tyler Kendall | IF | So. | 5-11 | 180 | R/R | Boynton Beach, Fla./Park Vista |
| 34 | Jake Pilewicz | RHP | Fr. | 6-2 | 200 | R/R | Sewickley, Pa./Quaker Valley |
| 36 | Jake Pribanic | IF | Fr. | 5-9 | 195 | L/R | West Huntington, Pa./Norwin |
| 37 | Ian Parvin | RHP | Sr. | 5-10 | 175 | R/R | Irvine, Calif./Northwood/Saddleback J.C. |
| 38 | Jim Haley | IF | Fr. | 6-2 | 190 | R/R | Upper Darby, Pa./Bonner-Prendie |
| 42 | Patton Taylor | RHP | Jr. | 6-1 | 210 | R/R | Nichols, N.Y./Tioga Central |
| 50 | Tim Scholly | RHP | So. | 6-3 | 165 | R/R | State College, Pa./State College |

ALPHABETICAL ROSTER

| | | |
|----|------------------|------|
| 27 | Jack Anderson | RHP |
| 6 | Sam August | OF |
| 19 | Schuyler Bates | RHP |
| 31 | Geoff Boylston | LHP |
| 14 | James Coates | OF |
| 23 | Jordan Donmoyer | LHP |
| 28 | Tim Dunn | LHP |
| 21 | Zach Ell | OF |
| 10 | Alex Farkes | C |
| 30 | Dakota Forsyth | IF |
| 29 | Greg Guers | OF |
| 38 | Jim Haley | IF |
| 25 | Ryan Harper | RHP |
| 20 | Nick Hedge | LHP |
| 15 | T.J. Jann | RHP |
| 22 | Colin Keefe | C/IF |
| 32 | Tyler Kendall | IF |
| 17 | Alex Malinsky | C |
| 9 | Christian Marcin | RHP |
| 18 | Tom Mullin | RHP |
| 8 | Aaron Novak | OF |
| 37 | Ian Parvin | RHP |
| 34 | Jake Pilewicz | RHP |
| 36 | Jake Pribanic | IF |
| 2 | Ryan Richter | IF |
| 12 | Nick Riotto | OF |
| 26 | Steve Robinson | C |
| 50 | Tim Scholly | RHP |
| 5 | Taylor Skerpon | IF |
| 11 | Ryky Smith | IF |
| 7 | Steve Snyder | OF |
| 42 | Patton Taylor | RHP |
| 16 | Greg Welsh | LHP |
| 24 | J.J. White | IF |
| 1 | Mike Wilcox | OF |

Coaches

| | | | |
|----|----------------|---------------------------------|--------------|
| 33 | Rob Cooper | Head Coach | First Season |
| 35 | Brian Anderson | Assistant Coach, Pitching Coach | First Season |
| 3 | Ross Oeder | Assistant Coach, Hitting Coach | First Season |
| 13 | Blake Beemer | Volunteer Assistant Coach | First Season |

PRONUNCIATION GUIDE

| | | |
|----|------------------|--------------|
| 14 | James Coates | Coats |
| 5 | Alex Farkes | FAR-kuss |
| 30 | Dakota Forsyth | for-SITHE |
| 29 | Greg Guers | Gears |
| 3 | Ross Oeder | A-der |
| 9 | Christian Marcin | MAR-sin |
| 34 | Jake Pilewicz | pill-uh-witz |
| 36 | Jake Pribanic | pri-BAN-ick |
| 12 | Nick Riotto | REE-oh-tow |
| 5 | Taylor Skerpon | SKERP-on |
| 33 | Ryky Smith | Ricky |

ROSTER BREAKDOWN BY STATE/PROVINCES

| |
|--------------------|
| California - 2 |
| Florida - 1 |
| Illinois - 2 |
| Massachusetts - 3 |
| Minnesota - 1 |
| New York - 2 |
| North Carolina - 1 |
| Ohio - 1 |
| Pennsylvania - 20 |
| Texas - 1 |
| Virginia - 1 |

ROSTER BREAKDOWN BY CLASS

| |
|----------------|
| Freshmen - 10 |
| Sophomores - 9 |
| Juniors - 8 |
| Seniors - 8 |

ROSTER BREAKDOWN BY POSITION

| |
|-----------------|
| Infielders - 9 |
| Outfielders - 8 |
| Pitchers - 15 |
| Catchers - 3 |



2014 RESULTS



2014 RESULTS

18-29 OVERALL • 5-15 BIG TEN • 8-6 HOME • 9-21 AWAY • 1-2 NEUTRAL

| Date | Opponent | Result | Record | Big Ten | Decision | Attend. | Time |
|----------|---------------------|-------------|--------|---------|----------------|---------|------|
| Feb. 16 | at Gardner-Webb | W, 6-4 | 1-0 | 0-0 | Anderson (1-0) | 604 | 2:54 |
| Feb. 16 | at Gardner-Webb | L, 3-7 | 1-1 | 0-0 | Hedge (0-1) | 605 | 3:02 |
| Feb. 17 | at Gardner-Webb | W, 4-3 (10) | 2-1 | 0-0 | Anderson (2-0) | 107 | 2:38 |
| Feb. 21 | at South Florida | L, 1-19 | 2-2 | 0-0 | Welsh (0-1) | 1,210 | 2:59 |
| Feb. 22 | at South Florida | L, 7-11 | 2-3 | 0-0 | Jann (0-1) | 1,607 | 2:44 |
| Feb. 23 | at South Florida | L, 5-6 | 2-4 | 0-0 | Parvin (0-1) | 1,406 | 2:43 |
| March 1 | vs. Hofstra | L, 0-5 | 2-5 | 0-0 | Welsh (0-2) | 52 | 2:19 |
| March 1 | vs. Hofstra | L, 2-5 | 2-6 | 0-0 | Jann (0-2) | 49 | 2:06 |
| March 2 | vs. Hofstra | W, 10-4 | 3-6 | 0-0 | Taylor (1-0) | 67 | 2:31 |
| March 7 | at St. Mary's | L, 2-6 | 3-7 | 0-0 | Welsh (0-3) | 89 | 2:00 |
| March 8 | at St. Mary's | L, 0-4 | 3-8 | 0-0 | Jann (0-3) | 123 | 1:53 |
| March 9 | at St. Mary's | W, 9-6 | 4-8 | 0-0 | Anderson (3-0) | 222 | 3:10 |
| March 11 | at Fresno St. | L, 3-13 | 4-9 | 0-0 | Hedge (0-2) | 1,385 | 2:35 |
| March 12 | at Fresno St. | L, 3-12 | 4-10 | 0-0 | Forsyth (0-1) | 1,288 | 2:31 |
| March 13 | at Santa Clara | W, 6-5 | 5-10 | 0-0 | Anderson (4-0) | 232 | 3:01 |
| March 14 | at Santa Clara | L, 5-10 | 5-11 | 0-0 | Jann (0-4) | 280 | 3:12 |
| March 15 | at Santa Clara | L, 3-6 | 5-12 | 0-0 | Taylor (1-1) | 237 | 2:37 |
| March 18 | vs. NYIT | W, 7-3 | 6-12 | 0-0 | Parvin (1-1) | 902 | 3:09 |
| March 19 | vs. NYIT | W, 8-0 | 7-12 | 0-0 | Hedge (1-2) | 750 | 2:15 |
| March 22 | vs. Bucknell | W, 7-2 | 8-12 | 0-0 | Jann (1-4) | 1,943 | 2:38 |
| March 22 | vs. Bucknell | W, 4-3 (7) | 9-12 | 0-0 | Dunn (1-0) | 1,943 | 1:55 |
| March 23 | at Bucknell | L, 0-1 (7) | 9-13 | 0-0 | Welsh (0-4) | 180 | 1:15 |
| March 23 | at Bucknell | W, 6-2 | 10-13 | 0-0 | Harper (1-0) | 180 | 2:37 |
| March 28 | vs. Northwestern * | W, 7-3 | 11-13 | 1-0 | Parvin (2-1) | 927 | 3:08 |
| March 29 | vs. Northwestern * | W, 10-6 | 12-13 | 2-0 | Forsyth (1-1) | 889 | 2:58 |
| April 1 | vs. Youngstown St. | W, 15-2 | 13-13 | 2-0 | Hedge (2-2) | 927 | 2:43 |
| April 5 | at Purdue * | W, 2-1 | 14-13 | 3-0 | Forsyth (2-1) | 1,409 | 2:03 |
| April 5 | at Purdue * | W, 6-5 | 15-13 | 4-0 | Parvin (3-1) | 1,409 | 2:17 |
| April 6 | at Purdue * | L, 4-0 | 15-14 | 4-1 | Hedge (2-3) | 980 | 2:10 |
| April 8 | vs. West Virginia | W, 8-4 | 16-14 | 4-1 | Boylston (1-0) | 1,092 | 2:50 |
| April 11 | at Ohio St. * | W, 5-4 | 17-14 | 5-1 | Dunn (2-0) | 990 | 2:16 |
| April 12 | at Ohio St. * | L, 7-0 | 17-15 | 5-2 | Jann (1-5) | 1,373 | 2:03 |
| April 13 | at Ohio St. * | L, 12-6 | 17-16 | 5-3 | Forsyth (2-2) | 1,391 | 2:39 |
| April 18 | vs. Illinois * | L, 6-3 | 17-17 | 5-4 | Anderson (4-1) | 1,773 | 2:46 |
| April 19 | vs. Illinois * | L, 8-3 | 17-18 | 5-5 | Anderson (4-2) | 1,533 | 2:35 |
| April 20 | vs. Illinois * | L, 7-6 | 17-19 | 5-6 | Parvin (3-2) | 1,119 | 2:48 |
| April 22 | at Kent St. | L, 4-1 | 17-20 | 5-6 | Boylston (1-1) | 264 | 2:28 |
| April 25 | at Minnesota * | L, 2-1 | 17-21 | 5-7 | Dunn (2-1) | 417 | 1:56 |
| April 26 | at Minnesota * | L, 4-0 | 17-22 | 5-8 | Jann (1-6) | 639 | 2:11 |
| April 26 | at Minnesota * | L, 12-0 | 17-23 | 5-9 | Forsyth (2-3) | 639 | 2:24 |
| May 2 | at Nebraska * | L, 13-3 | 17-24 | 5-10 | Dunn (2-2) | 3,546 | 2:42 |
| May 3 | at Nebraska * | L, 9-2 | 17-25 | 5-11 | Jann (1-7) | 6,082 | 2:27 |
| May 4 | at Nebraska * | L, 8-4 | 17-26 | 5-12 | Parvin (3-3) | 4,316 | 3:09 |
| May 9 | vs. #19/9 Indiana * | L, 10-0 | 17-27 | 5-13 | Dunn (2-3) | 1,122 | 2:07 |
| May 10 | vs. #19/9 Indiana * | L, 8-1 | 17-28 | 5-14 | Jann (1-8) | 1,650 | 2:01 |
| May 11 | vs. #19/9 Indiana * | L, 9-2 | 17-29 | 5-15 | Hedge (2-4) | 1,436 | 2:27 |
| May 13 | at Villanova | W, 5-4 | 18-29 | 5-15 | Boylston (2-1) | 477 | 2:40 |
| May 15 | vs. Michigan St. * | | | | | | |
| May 16 | vs. Michigan St. * | | | | | | |
| May 17 | vs. Michigan St. * | | | | | | |



2014 LINEUPS



2014 DEFENSIVE STARTING LINEUP BY GAME

| Date | Opponent | Pitcher | Catcher | First | Second | Third | Short | Left | Center | Right | DH |
|------|----------------|----------|----------|-------|---------|---------|---------|--------|--------|--------|---------|
| 2/16 | Gardner-Webb | Jann | Farkes | White | Richter | Kendall | Skerpon | Coates | Snyder | Ell | Guers |
| 2/16 | Gardner-Webb | Hedge | Skerpon | White | Richter | Kendall | Haley | Coates | Snyder | Guers | Riotto |
| 2/17 | Gardner-Webb | Taylor | Skerpon | White | Richter | Kendall | Haley | Coates | Snyder | Ell | Guers |
| 2/21 | South Florida | Welsh | Skerpon | White | Smith | Kendall | Haley | Coates | Snyder | Ell | Guers |
| 2/22 | South Florida | Jann | Robinson | White | Skerpon | Kendall | Haley | Coates | Snyder | Riotto | Guers |
| 2/23 | South Florida | Taylor | Robinson | White | Smith | Kendall | Skerpon | Coates | Snyder | Ell | Guers |
| 3/1 | Hofstra | Welsh | Robinson | White | Smith | Kendall | Skerpon | Coates | Snyder | Novak | Guers |
| 3/1 | Hofstra | Jann | Robinson | Guers | Smith | White | Skerpon | Coates | Snyder | Ell | Riotto |
| 3/2 | Hofstra | Taylor | Malinsky | White | Smith | Richter | Skerpon | Coates | Snyder | Ell | Guers |
| 3/7 | St. Mary's | Welsh | Malinsky | White | Smith | Kendall | Skerpon | Coates | Snyder | Ell | Guers |
| 3/8 | St. Mary's | Jann | Malinsky | White | Skerpon | Kendall | Haley | Coates | Snyder | Riotto | Farkes |
| 3/9 | St. Mary's | Taylor | Malinsky | Guers | Smith | Kendall | Skerpon | Coates | Snyder | Ell | Farkes |
| 3/11 | Fresno St. | Hedge | Malinsky | White | Skerpon | Kendall | Haley | Coates | Snyder | Ell | Guers |
| 3/12 | Fresno St. | Forsyth | Robinson | White | Smith | Kendall | Skerpon | Novak | Snyder | Ell | Guers |
| 3/13 | Santa Clara | Welsh | Farkes | White | Skerpon | Kendall | Haley | Coates | Snyder | Ell | Guers |
| 3/14 | Santa Clara | Jann | Farkes | White | Skerpon | Kendall | Haley | Coates | Snyder | Ell | Guers |
| 3/15 | Santa Clara | Taylor | Malinsky | White | Skerpon | Richter | Haley | Coates | Snyder | Ell | Guers |
| 3/18 | NYIT | Welsh | Farkes | White | Skerpon | Richter | Haley | Coates | Snyder | Ell | Guers |
| 3/19 | NYIT | Hedge | Malinsky | Guers | Skerpon | White | Haley | Coates | Snyder | Ell | Keefe |
| 3/22 | Bucknell | Jann | Farkes | Guers | Skerpon | White | Haley | Coates | Snyder | Ell | Keefe |
| 3/22 | Bucknell | Dunn | Malinsky | White | Skerpon | Kendall | Haley | Coates | Snyder | Ell | Guers |
| 3/23 | Bucknell | Welsh | Farkes | Guers | Skerpon | White | Haley | Coates | Snyder | Ell | Keefe |
| 3/23 | Bucknell | Hedge | Malinsky | White | Skerpon | Kendall | Haley | Coates | Snyder | Ell | Guers |
| 3/28 | Northwestern | Jann | Malinsky | White | Skerpon | Kendall | Haley | Coates | Snyder | Ell | Guers |
| 3/29 | Northwestern | Welsh | Farkes | White | Skerpon | Kendall | Haley | Coates | Snyder | Ell | Guers |
| 4/1 | Youngstown St. | Hedge | Malinsky | White | Skerpon | Kendall | Haley | Coates | Snyder | Ell | Guers |
| 4/5 | Purdue | Dunn | Malinsky | White | Skerpon | Kendall | Haley | Riotto | Coates | Novak | Guers |
| 4/5 | Purdue | Jann | Malinsky | White | Skerpon | Kendall | Haley | Coates | Snyder | Ell | Guers |
| 4/6 | Purdue | Hedge | Malinsky | White | Skerpon | Kendall | Haley | Coates | Snyder | Ell | Guers |
| 4/8 | West Virginia | Boylston | Farkes | White | Skerpon | Richter | Haley | Coates | Snyder | Riotto | Guers |
| 4/11 | Ohio St. | Dunn | Farkes | White | Skerpon | Kendall | Haley | Coates | Snyder | Ell | Guers |
| 4/12 | Ohio St. | Jann | Farkes | White | Skerpon | Kendall | Haley | Coates | Snyder | Ell | Guers |
| 4/13 | Ohio St. | Hedge | Malinsky | White | Skerpon | Richter | Haley | Coates | Snyder | Ell | Guers |
| 4/18 | Illinois | Dunn | Farkes | White | Skerpon | Richter | Haley | Coates | Snyder | Ell | Guers |
| 4/19 | Illinois | Jann | Farkes | White | Skerpon | Richter | Haley | Coates | Snyder | Ell | Guers |
| 4/20 | Illinois | Parvin | Farkes | White | Skerpon | Richter | Haley | Coates | Snyder | Ell | Guers |
| 4/22 | Kent St. | Boylston | Malinsky | Keefe | Smith | Richter | Haley | Coates | Snyder | Riotto | Kendall |
| 4/25 | Minnesota | Dunn | Farkes | White | Skerpon | Richter | Haley | Coates | Snyder | Ell | Guers |
| 4/26 | Minnesota | Jann | Farkes | White | Skerpon | Richter | Haley | Coates | Snyder | Novak | Guers |
| 4/26 | Minnesota | Forsyth | Malinsky | White | Skerpon | Kendall | Haley | Riotto | Snyder | Novak | Guers |
| 5/2 | Nebraska | Dunn | Farkes | White | Skerpon | Kendall | Haley | Riotto | Snyder | Novak | Guers |
| 5/3 | Nebraska | Jann | Farkes | White | Skerpon | Kendall | Haley | Riotto | Snyder | Novak | Guers |
| 5/4 | Nebraska | Boylston | Malinsky | White | Skerpon | Kendall | Haley | Riotto | Snyder | Novak | Guers |
| 5/9 | #19/9 Indiana | Dunn | Malinsky | White | Skerpon | Kendall | Haley | Riotto | Snyder | Novak | Guers |
| 5/10 | #19/9 Indiana | Jann | Farkes | White | Skerpon | Kendall | Haley | Riotto | Snyder | Novak | Guers |
| 5/11 | #19/9 Indiana | Hedge | Farkes | White | Skerpon | Smith | Haley | Riotto | Snyder | Novak | Guers |
| 5/13 | Villanova | Boylston | Malinsky | White | Skerpon | Smith | Haley | Riotto | Snyder | Novak | Guers |
| 5/15 | Michigan St. | | | | | | | | | | |
| 5/16 | Michigan St. | | | | | | | | | | |
| 5/17 | Michigan St. | | | | | | | | | | |



2014 GAME-BY-GAME RESULTS



GAME 1 vs. Gardner-Webb Win, 6-4 WP: Jack Anderson (1-0) LP: Matt Fraudin (0-1)

2014 Penn State Baseball
Penn State at Gardner-Webb (Game 1)
Feb 16, 2014 at Boiling Springs, NC (J.H. Moss Stadium)

Penn State 6 (1-0)

| Player | ab | r | h | rbi | bb | so | po | a | lob |
|----------------------|----|---|---|-----|----|----|----|----|-----|
| Snyder, Steve cf | 4 | 2 | 1 | 0 | 1 | 3 | 1 | 0 | 0 |
| Coates, James lf | 2 | 2 | 0 | 0 | 2 | 0 | 0 | 0 | 0 |
| Guers, Greg dh | 3 | 1 | 0 | 2 | 0 | 0 | 0 | 0 | 0 |
| White, J.J. 1b | 2 | 1 | 1 | 3 | 2 | 0 | 14 | 0 | 1 |
| Skerpon, Taylor ss/c | 5 | 0 | 0 | 0 | 0 | 4 | 2 | 3 | 2 |
| Kendall, Tyler 3b | 5 | 0 | 2 | 1 | 0 | 0 | 3 | 0 | 0 |
| Farkes, Alex c | 0 | 0 | 0 | 0 | 0 | 0 | 0 | 0 | 0 |
| Robinson, Steve c | 4 | 0 | 0 | 0 | 2 | 3 | 1 | 1 | 0 |
| Haley, Jim ss | 0 | 0 | 0 | 0 | 0 | 0 | 0 | 0 | 0 |
| Richter, Ryan 2b | 3 | 0 | 2 | 1 | 1 | 1 | 0 | 5 | 0 |
| Ell, Zach rf | 4 | 0 | 0 | 0 | 0 | 1 | 5 | 0 | 6 |
| Jann, T.J. p | 0 | 0 | 0 | 0 | 0 | 0 | 0 | 2 | 0 |
| Anderson, Jack p | 0 | 0 | 0 | 0 | 0 | 0 | 0 | 0 | 0 |
| Totals | 32 | 6 | 6 | 6 | 8 | 11 | 27 | 14 | 10 |

Gardner-Webb 4 (0-1)

| Player | ab | r | h | rbi | bb | so | po | a | lob |
|------------------|----|---|----|-----|----|----|----|---|-----|
| NAZZARO, JJ cf | 5 | 2 | 3 | 1 | 0 | 0 | 4 | 0 | 1 |
| HODGE, R. ss | 4 | 0 | 0 | 0 | 0 | 0 | 0 | 4 | 0 |
| COLEMAN, S. lf | 5 | 0 | 2 | 0 | 0 | 0 | 0 | 1 | 0 |
| RUNDIO, H. 3b | 5 | 1 | 1 | 1 | 0 | 1 | 1 | 0 | 3 |
| SIMMONS, M. dh | 3 | 0 | 1 | 1 | 0 | 2 | 0 | 0 | 0 |
| FISHER, T. pr | 0 | 0 | 0 | 0 | 0 | 0 | 0 | 0 | 0 |
| CANADY, W. ph | 0 | 0 | 0 | 0 | 0 | 0 | 1 | 0 | 0 |
| TILLER, A. pr | 0 | 0 | 0 | 0 | 0 | 0 | 0 | 0 | 0 |
| JOHNSON, S. 2b | 4 | 0 | 0 | 0 | 0 | 0 | 2 | 1 | 3 |
| FULGINITI, S. 1b | 4 | 0 | 1 | 0 | 0 | 0 | 6 | 0 | 0 |
| TRIPLETT, N. rf | 3 | 1 | 1 | 0 | 1 | 0 | 3 | 0 | 0 |
| HUGGINS, B. c | 4 | 0 | 1 | 0 | 0 | 10 | 1 | 2 | 0 |
| FRAUDIN, M. p | 0 | 0 | 0 | 0 | 0 | 0 | 0 | 1 | 0 |
| WARNER, M. p | 0 | 0 | 0 | 0 | 0 | 0 | 0 | 0 | 0 |
| HAYMES, B. p | 0 | 0 | 0 | 0 | 0 | 0 | 0 | 0 | 0 |
| Totals | 37 | 4 | 10 | 3 | 2 | 3 | 27 | 7 | 9 |

| Score by Innings | 1 | 2 | 3 | 4 | 5 | 6 | 7 | 8 | 9 | R | H | E |
|------------------|---|---|---|---|---|---|---|---|---|---|----|---|
| Penn State | 0 | 0 | 0 | 1 | 0 | 0 | 2 | 0 | 3 | 6 | 6 | 2 |
| Gardner-Webb | 1 | 0 | 0 | 0 | 0 | 2 | 0 | 0 | 1 | 4 | 10 | 3 |

E - White(1); Robinson(1); HODGE, R.(1); RUNDIO, H.(1); FULGINITI, S.(1). DP - Gardner-Webb 1. LOB - Penn State 10; Gardner-Webb 9. 2B - Snyder(1); White(1); NAZZARO, JJ(1); SIMMONS, M.(1). HBP - Robinson; HODGE, R.. SH - Coates(1). SF - White(1). SB - NAZZARO, JJ(1); RUNDIO, H.(1). CS - TRIPLETT, N.(1).

| Penn State | ip | h | r | er | bb | so | ab | bf |
|----------------|-----|---|---|----|----|----|----|----|
| Jann, T.J. | 7.0 | 6 | 3 | 2 | 1 | 3 | 27 | 28 |
| Anderson, Jack | 2.0 | 4 | 1 | 0 | 1 | 0 | 12 | 12 |

| Gardner-Webb | ip | h | r | er | bb | so | ab | bf |
|--------------|-----|---|---|----|----|----|----|----|
| FRAUDIN, M. | 6.0 | 2 | 1 | 1 | 5 | 9 | 21 | 27 |
| WARNER, M. | 2.0 | 2 | 2 | 2 | 1 | 1 | 7 | 9 |
| HAYMES, B. | 1.0 | 2 | 3 | 1 | 2 | 1 | 4 | 7 |

Win - Anderson (1-0). Loss - HAYMES, B. (0-1). Save - None.

WP - Anderson(1); FRAUDIN, M.(1). HBP - by FRAUDIN, M. (Robinson); by Anderson (HODGE, R.). BK - WARNER, M.(1). PB - Robinson(1).

Umpires - HP: Ben Frazier 1B: Drew Maher
Start: 1:00 PM Time: 2:54 Attendance: 604
Weather: Temp: 49 / Wind: 9 mph SW



GAME 2 - vs. Gardner-Webb Loss, 7-3 WP: Andrew Barnett (1-0) LP: Nick Hedge (0-1)

2014 Penn State Baseball
Penn State at Gardner-Webb (Game 2)
Feb 16, 2014 at Boiling Springs, NC (J.H. Moss Stadium)

Penn State 3 (1-1)

| Player | ab | r | h | rbi | bb | so | po | a | lob |
|-------------------|----|---|---|-----|----|----|----|---|-----|
| Snyder, Steve cf | 4 | 0 | 1 | 1 | 1 | 3 | 1 | 1 | 0 |
| Coates, James lf | 2 | 1 | 1 | 0 | 3 | 0 | 1 | 0 | 0 |
| Guers, Greg rf | 4 | 0 | 1 | 0 | 1 | 3 | 0 | 0 | 0 |
| White, J.J. 1b | 4 | 0 | 2 | 0 | 1 | 7 | 0 | 3 | 0 |
| Skerpon, Taylor c | 4 | 0 | 1 | 0 | 2 | 8 | 0 | 5 | 0 |
| Riotto, Nick dh | 5 | 0 | 1 | 0 | 2 | 0 | 0 | 2 | 0 |
| Kendall, Tyler 3b | 4 | 0 | 0 | 1 | 3 | 1 | 2 | 0 | 0 |
| Richter, Ryan 2b | 3 | 0 | 0 | 0 | 3 | 1 | 0 | 0 | 0 |
| Keefe, Colin ph | 0 | 0 | 0 | 0 | 0 | 0 | 0 | 0 | 0 |
| Smith, Ryky pr/2b | 0 | 1 | 0 | 0 | 0 | 0 | 1 | 0 | 0 |
| Haley, Jim ss | 3 | 1 | 1 | 0 | 1 | 1 | 0 | 2 | 0 |
| Hedge, Nick p | 0 | 0 | 0 | 0 | 0 | 0 | 0 | 0 | 0 |
| Parvin, Ian p | 0 | 0 | 0 | 0 | 0 | 0 | 1 | 0 | 0 |
| Boylston, Geoff p | 0 | 0 | 0 | 0 | 0 | 0 | 0 | 0 | 0 |
| Totals | 33 | 3 | 8 | 2 | 8 | 14 | 24 | 6 | 13 |

Gardner-Webb 7 (1-1)

| Player | ab | r | h | rbi | bb | so | po | a | lob |
|-----------------|----|---|----|-----|----|----|----|---|-----|
| NAZZARO, JJ cf | 4 | 1 | 1 | 0 | 0 | 0 | 2 | 0 | 0 |
| HODGE, R. ss | 3 | 2 | 1 | 0 | 1 | 1 | 0 | 2 | 0 |
| COLEMAN, S. 1b | 4 | 1 | 3 | 2 | 0 | 0 | 5 | 0 | 0 |
| RUNDIO, H. 3b | 4 | 1 | 3 | 2 | 0 | 0 | 1 | 1 | 1 |
| TILLER, A. dh | 4 | 0 | 0 | 0 | 3 | 0 | 0 | 1 | 0 |
| JOHNSON, S. 2b | 4 | 0 | 2 | 1 | 0 | 0 | 2 | 3 | 2 |
| WALKER, Ja. rf | 4 | 0 | 0 | 1 | 0 | 2 | 0 | 1 | 0 |
| TRIPLETT, N. rf | 0 | 0 | 0 | 0 | 0 | 0 | 0 | 0 | 0 |
| SMITH, B. c | 4 | 2 | 2 | 1 | 0 | 2 | 14 | 0 | 0 |
| NEWMAN, A. lf | 4 | 0 | 0 | 0 | 1 | 1 | 0 | 0 | 0 |
| BARNETT, A. p | 0 | 0 | 0 | 0 | 0 | 0 | 0 | 0 | 0 |
| CANADY, W. p | 0 | 0 | 0 | 0 | 0 | 0 | 0 | 0 | 0 |
| WELCH, E. p | 0 | 0 | 0 | 0 | 0 | 0 | 0 | 0 | 0 |
| GILMORE, S. p | 0 | 0 | 0 | 0 | 0 | 0 | 0 | 0 | 0 |
| MASSEY, A. p | 0 | 0 | 0 | 0 | 0 | 0 | 0 | 1 | 0 |
| Totals | 35 | 7 | 12 | 6 | 1 | 8 | 27 | 7 | 5 |

| Score by Innings | 1 | 2 | 3 | 4 | 5 | 6 | 7 | 8 | 9 | R | H | E |
|------------------|---|---|---|---|---|---|---|---|---|---|----|---|
| Penn State | 1 | 0 | 0 | 0 | 0 | 0 | 0 | 2 | 0 | 3 | 8 | 0 |
| Gardner-Webb | 1 | 0 | 3 | 2 | 0 | 0 | 0 | 1 | X | 7 | 12 | 0 |

DP - Gardner-Webb 1. LOB - Penn State 13; Gardner-Webb 5. 2B - NAZZARO, JJ(2); HODGE, R.(1); COLEMAN, S. 2(2); RUNDIO, H.(1). HR - SMITH, B.(1). HBP - Keefe. SF - Skerpon(1). SB - Skerpon(1); COLEMAN, S.(1); RUNDIO, H. 2(3); JOHNSON, S.(1).

| Penn State | ip | h | r | er | bb | so | ab | bf |
|-----------------|-----|---|---|----|----|----|----|----|
| Hedge, Nick | 3.0 | 7 | 5 | 5 | 1 | 4 | 16 | 17 |
| Parvin, Ian | 4.0 | 4 | 1 | 1 | 0 | 4 | 15 | 15 |
| Boylston, Geoff | 1.0 | 1 | 1 | 1 | 0 | 0 | 4 | 4 |

| Gardner-Webb | ip | h | r | er | bb | so | ab | bf |
|--------------|-----|---|---|----|----|----|----|----|
| BARNETT, A. | 6.0 | 6 | 1 | 1 | 2 | 9 | 23 | 26 |
| CANADY, W. | 0.2 | 0 | 0 | 0 | 3 | 1 | 2 | 5 |
| WELCH, E. | 1.0 | 2 | 2 | 1 | 1 | 4 | 6 | 6 |
| GILMORE, S. | 0.0 | 0 | 0 | 0 | 1 | 0 | 0 | 1 |
| MASSEY, A. | 1.1 | 0 | 0 | 0 | 1 | 3 | 4 | 5 |

Win - BARNETT, A. (1-0). Loss - Hedge (0-1). Save - MASSEY, A. (1).
WP - Parvin(1); BARNETT, A.(1); MASSEY, A.(1). HBP - by WELCH, E. (Keefe).

Umpires - HP: Drew Maher 1B: Ben Frazier
Start: 4:30 PM Time: 3:02 Attendance: 605
Weather: Temp: 52 / Wind: 10 mph SW



GAME 3 - vs. Gardner-Webb Win, 4-3 (10) WP: Jack Anderson (2-0) LP: Andrew Massey (0-1)

2014 Penn State Baseball
Penn State at Gardner-Webb
Feb 17, 2014 at Boiling Springs, NC (J.H. Moss Stadium)

Penn State 4 (2-1)

| Player | ab | r | h | rbi | bb | so | po | a | lob |
|-------------------|----|---|---|-----|----|----|----|----|-----|
| Coates, James lf | 4 | 1 | 2 | 1 | 0 | 1 | 3 | 0 | 0 |
| Novak, Aaron lf | 0 | 0 | 0 | 0 | 0 | 0 | 0 | 0 | 0 |
| Snyder, Steve cf | 4 | 0 | 1 | 0 | 1 | 2 | 1 | 0 | 1 |
| Guers, Greg dh | 4 | 0 | 1 | 1 | 0 | 0 | 0 | 0 | 0 |
| White, J.J. 1b | 5 | 0 | 0 | 0 | 1 | 12 | 1 | 2 | 0 |
| Kendall, Tyler 3b | 4 | 0 | 0 | 0 | 0 | 3 | 0 | 0 | 0 |
| Skerpon, Taylor c | 3 | 1 | 1 | 0 | 1 | 8 | 2 | 1 | 0 |
| Ell, Zach rf | 2 | 0 | 0 | 0 | 1 | 0 | 1 | 0 | 0 |
| Richter, Ryan 2b | 3 | 1 | 2 | 1 | 0 | 1 | 5 | 2 | 0 |
| Smith, Ryky 2b | 1 | 0 | 0 | 0 | 0 | 0 | 1 | 1 | 0 |
| Haley, Jim ss | 4 | 1 | 1 | 0 | 1 | 0 | 3 | 0 | 0 |
| Patton, Taylor p | 0 | 0 | 0 | 0 | 0 | 0 | 2 | 0 | 0 |
| Anderson, Jack p | 0 | 0 | 0 | 0 | 0 | 0 | 0 | 0 | 0 |
| Harper, Ryan p | 0 | 0 | 0 | 0 | 0 | 0 | 0 | 0 | 0 |
| Totals | 34 | 4 | 8 | 3 | 3 | 7 | 30 | 14 | 6 |

Gardner-Webb 3 (1-2)

| Player | ab | r | h | rbi | bb | so | po | a | lob |
|-------------------|----|---|---|-----|----|----|----|----|-----|
| NAZZARO, JJ cf/rf | 5 | 1 | 1 | 0 | 0 | 1 | 2 | 0 | 0 |
| HODGE, R. ss | 5 | 0 | 2 | 0 | 0 | 0 | 1 | 7 | 0 |
| COLEMAN, S. lf | 4 | 1 | 1 | 0 | 0 | 0 | 0 | 0 | 0 |
| RUNDIO, H. 3b | 4 | 1 | 2 | 2 | 0 | 0 | 0 | 0 | 1 |
| JOHNSON, S. 2b | 3 | 0 | 2 | 0 | 0 | 1 | 1 | 3 | 8 |
| BEST, T. dh | 4 | 0 | 0 | 0 | 0 | 0 | 0 | 0 | 0 |
| FULGINITI, S. 1b | 3 | 0 | 0 | 0 | 0 | 2 | 15 | 0 | 0 |
| CANADY, W. ph | 0 | 0 | 0 | 0 | 1 | 0 | 0 | 0 | 0 |
| NEWMAN, A. cf | 0 | 0 | 0 | 0 | 0 | 0 | 0 | 0 | 0 |
| TRIPLETT, N. rf | 3 | 0 | 0 | 0 | 0 | 0 | 2 | 0 | 1 |
| SIMMONS, M. ph/1b | 1 | 0 | 0 | 0 | 0 | 1 | 1 | 1 | 3 |
| HUGGINS, B. c | 3 | 0 | 0 | 0 | 0 | 1 | 6 | 2 | 0 |
| SMITH, B. ph | 1 | 0 | 0 | 0 | 0 | 1 | 0 | 0 | 0 |
| HEILIGENSTAD p | 0 | 0 | 0 | 0 | 0 | 0 | 0 | 1 | 0 |
| WARNER, M. p | 0 | 0 | 0 | 0 | 0 | 0 | 0 | 0 | 0 |
| MASSEY, A. p | 0 | 0 | 0 | 0 | 0 | 0 | 0 | 0 | 0 |
| Totals | 36 | 3 | 8 | 2 | 2 | 7 | 30 | 19 | 5 |

| Score by Innings | 1 | 2 | 3 | 4 | 5 | 6 | 7 | 8 | 9 | 10 | R | H | E |
|------------------|---|---|---|---|---|---|---|---|---|----|---|---|---|
| Penn State | 1 | 0 | 0 | 0 | 2 | 0 | 0 | 0 | 0 | 1 | 4 | 8 | 1 |
| Gardner-Webb | 0 | 0 | 0 | 0 | 3 | 0 | 0 | 0 | 0 | 0 | 3 | 8 | 2 |

E - Skerpon(1); HODGE, R.(2); JOHNSON, S.(1). DP - Penn State 1; Gardner-Webb 1. LOB - Penn State 6; Gardner-Webb 5. 2B - Guers(1); RUNDIO, H.(3). 3B - Richter(1). HBP - Guers. SH - Novak(1). EI(1). SB - Coates(1); HODGE, R.(1).

| Penn State | ip | h | r | er | bb | so | ab | bf |
|----------------|-----|---|---|----|----|----|----|----|
| Patton, Taylor | 8.0 | 6 | 3 | 2 | 0 | 5 | 29 | 29 |
| Anderson, Jack | 1.0 | 2 | 0 | 0 | 2 | 1 | 4 | 6 |
| Harper, Ryan | 1.0 | 0 | 0 | 0 | 0 | 1 | 3 | 3 |

| Gardner-Webb | ip | h | r | er | bb | so | ab | bf |
|--------------|-----|---|---|----|----|----|----|----|
| HEILIGENSTAD | 5.1 | 5 | 3 | 3 | 2 | 5 | 19 | 22 |
| WARNER, M. | 2.2 | 1 | 0 | 0 | 0 | 2 | 8 | 9 |
| MASSEY, A. | 2.0 | 2 | 1 | 0 | 1 | 0 | 7 | 9 |

Win - Anderson (2-0). Loss - MASSEY, A. (0-1). Save - Harper (1).
HBP - by WARNER, M. (Guers). PB - Skerpon(2).

Umpires - HP: Lindy Hall 1B: Brad Newton
Start: 1:00 PM Time: 2:38 Attendance: 107
Weather: Temp: 44 / Wind: 7 mph E



GAME 4 - vs. South Florida Loss, 19-1 WP: Jimmy Herget (2-0) LP: Greg Welsh (0-1)



2014 GAME-BY-GAME RESULTS



GAME 5 vs. South Florida Loss, 11-7 WP: Joe Adel (1-0) LP: T. J. Jann (0-1)

2014 Penn State Baseball
Penn State at USF
Feb 22, 2014 at Tampa, FL (USF Baseball Stadium)

Penn State 7 (2-3)

USF 11 (6-0)

| Player | ab | r | h | rbi | bb | so | po | a | lob |
|-----------------------|----|---|---|-----|----|----|----|----|-----|
| Coates, James lf | 5 | 1 | 1 | 0 | 0 | 2 | 0 | 0 | 0 |
| Snyder, Steve cf | 3 | 2 | 2 | 1 | 1 | 0 | 3 | 0 | 0 |
| Guers, Greg dh | 4 | 1 | 1 | 0 | 1 | 0 | 0 | 2 | 0 |
| White, J.J. 1b | 5 | 1 | 2 | 0 | 0 | 1 | 7 | 0 | 0 |
| Riotto, Nick rf | 2 | 1 | 1 | 0 | 1 | 0 | 0 | 0 | 0 |
| Novak, Aaron ph/rf | 2 | 0 | 0 | 1 | 0 | 0 | 0 | 0 | 0 |
| Kendall, Tyler 3b | 3 | 1 | 1 | 2 | 1 | 0 | 1 | 1 | 1 |
| Skerpon, Taylor 2b/ss | 2 | 0 | 1 | 2 | 1 | 0 | 2 | 5 | 1 |
| Haley, Jim ss | 3 | 0 | 0 | 0 | 1 | 1 | 0 | 2 | 0 |
| Keefe, Colin ph | 1 | 0 | 0 | 0 | 1 | 0 | 0 | 2 | 0 |
| Smith, Ryky 2b | 0 | 0 | 0 | 0 | 0 | 1 | 1 | 0 | 0 |
| Robinson, Steve c | 4 | 0 | 0 | 0 | 0 | 5 | 2 | 0 | 0 |
| Jann, T.J. p | 0 | 0 | 0 | 0 | 0 | 1 | 0 | 0 | 0 |
| Harper, Ryan p | 0 | 0 | 0 | 0 | 0 | 1 | 0 | 0 | 0 |
| Forsyth, Dakota p | 0 | 0 | 0 | 0 | 0 | 0 | 0 | 0 | 0 |
| Ell, Zach p | 0 | 0 | 0 | 0 | 0 | 0 | 0 | 0 | 0 |
| Totals | 34 | 7 | 9 | 6 | 5 | 5 | 24 | 10 | 8 |

| Player | ab | r | h | rbi | bb | so | po | a | lob |
|----------------|----|----|----|-----|----|----|----|----|-----|
| TEAF ss | 4 | 2 | 1 | 1 | 1 | 0 | 1 | 3 | 1 |
| ALFONSO 2b | 3 | 1 | 1 | 1 | 1 | 0 | 0 | 3 | 1 |
| MAGLICH lf | 5 | 2 | 2 | 1 | 0 | 1 | 3 | 0 | 0 |
| PORTALES rf/1b | 4 | 1 | 2 | 1 | 1 | 0 | 4 | 0 | 1 |
| BORDERS, Lu dh | 5 | 1 | 1 | 2 | 0 | 2 | 0 | 0 | 3 |
| BORDERS, Le c | 4 | 1 | 1 | 0 | 0 | 1 | 4 | 1 | 0 |
| PUTNAM 1b | 4 | 0 | 1 | 0 | 0 | 1 | 9 | 3 | 0 |
| LUECK pr/rf | 0 | 0 | 0 | 0 | 0 | 0 | 1 | 0 | 0 |
| GILCREASE 3b | 2 | 2 | 0 | 0 | 2 | 1 | 2 | 3 | 0 |
| ARENCEBIA cf | 4 | 1 | 2 | 1 | 0 | 0 | 0 | 0 | 0 |
| MULHOLLAND p | 0 | 0 | 0 | 0 | 0 | 0 | 1 | 0 | 0 |
| ADEL p | 0 | 0 | 0 | 0 | 0 | 0 | 2 | 0 | 0 |
| THOMAS p | 0 | 0 | 0 | 0 | 0 | 0 | 0 | 0 | 0 |
| STRITTMATTER p | 0 | 0 | 0 | 0 | 0 | 0 | 0 | 0 | 0 |
| PARDO p | 0 | 0 | 0 | 0 | 0 | 0 | 0 | 0 | 0 |
| Totals | 35 | 11 | 11 | 7 | 5 | 6 | 27 | 13 | 6 |

| Score by Innings | 1 | 2 | 3 | 4 | 5 | 6 | 7 | 8 | 9 | R | H | E |
|------------------|---|---|---|---|---|---|---|---|---|----|----|---|
| Penn State | 4 | 0 | 1 | 0 | 0 | 0 | 2 | 0 | 0 | 7 | 9 | 2 |
| USF | 0 | 0 | 5 | 3 | 2 | 1 | 0 | 0 | X | 11 | 11 | 1 |

E - Skerpon(2); Robinson(2); TEAF(4). LOB - PSU 8; USF 6. 2B - Riotto(1); PUTNAM(2). HR - MAGLICH(2); BORDERS, Lu(1). HBP - Snyder; ALFONSO. SF - Kendall(1); Skerpon(2). CS - PORTALES(1).

| Penn State | ip | h | r | er | bb | so | ab | bf |
|-----------------|-----|---|---|----|----|----|----|----|
| Jann, T.J. | 3.2 | 6 | 8 | 3 | 3 | 1 | 18 | 22 |
| Harper, Ryan | 2.1 | 4 | 3 | 3 | 1 | 3 | 10 | 11 |
| Forsyth, Dakota | 1.0 | 1 | 0 | 0 | 1 | 4 | 4 | 4 |
| Ell, Zach | 1.0 | 0 | 0 | 0 | 1 | 1 | 3 | 4 |

| USF | ip | h | r | er | bb | so | ab | bf |
|--------------|-----|---|---|----|----|----|----|----|
| MULHOLLAND | 3.0 | 5 | 5 | 5 | 2 | 2 | 13 | 17 |
| ADEL | 3.0 | 2 | 1 | 1 | 1 | 2 | 11 | 12 |
| THOMAS | 0.0 | 2 | 1 | 1 | 0 | 0 | 2 | 2 |
| STRITTMATTER | 2.0 | 0 | 0 | 0 | 1 | 5 | 7 | 8 |
| PARDO | 1.0 | 0 | 0 | 0 | 1 | 0 | 3 | 4 |

Win - ADEL (1-0). Loss - Jann (0-1). Save - None.
WP - MULHOLLAND 4(5). HBP - by MULHOLLAND (Snyder); by Jann (ALFONSO).

Umpires - HP: Cory Gotisegen 1B: Olindo Mattia 3B: Jeff Gosney
Start: 6:00 pm Time: 2:44 Attendance: 1607
Weather: 73 degrees, cloudy
ADEL faced 1 batter in the 7th.
THOMAS faced 2 batters in the 7th.



GAME 6 - vs. South Florida Loss, 6-5 WP: Michael Farley (1-0) LP: Ian Parvin (0-1)

2014 Penn State Baseball
Penn State at USF
Feb 23, 2014 at Tampa, FL (USF Baseball Stadium)

Penn State 5 (2-4)

USF 6 (7-0)

| Player | ab | r | h | rbi | bb | so | po | a | lob |
|--------------------|----|---|----|-----|----|----|----|----|-----|
| Coates, James lf | 3 | 1 | 1 | 0 | 2 | 0 | 0 | 0 | 1 |
| Snyder, Steve cf | 2 | 0 | 1 | 0 | 1 | 2 | 0 | 0 | 0 |
| Guers, Greg dh | 5 | 0 | 0 | 0 | 2 | 0 | 0 | 3 | 0 |
| White, J.J. 1b | 4 | 0 | 1 | 0 | 0 | 13 | 2 | 1 | 0 |
| Kendall, Tyler 3b | 4 | 1 | 1 | 0 | 0 | 1 | 5 | 1 | 0 |
| Skerpon, Taylor ss | 4 | 1 | 1 | 0 | 0 | 1 | 0 | 3 | 0 |
| Ell, Zach rf | 4 | 1 | 2 | 0 | 0 | 1 | 4 | 0 | 0 |
| Smith, Ryky 2b | 3 | 1 | 2 | 2 | 0 | 0 | 3 | 1 | 0 |
| Robinson, Steve c | 3 | 0 | 1 | 1 | 0 | 0 | 3 | 1 | 1 |
| Richter, Ryan ph/c | 1 | 0 | 0 | 0 | 1 | 0 | 0 | 0 | 0 |
| Taylor, Patton p | 0 | 0 | 0 | 0 | 0 | 1 | 0 | 0 | 0 |
| Parvin, Ian p | 0 | 0 | 0 | 0 | 0 | 1 | 0 | 0 | 0 |
| Anderson, Jack p | 0 | 0 | 0 | 0 | 0 | 0 | 0 | 0 | 0 |
| Totals | 33 | 5 | 10 | 5 | 2 | 6 | 24 | 15 | 7 |

| Player | ab | r | h | rbi | bb | so | po | a | lob |
|----------------|----|---|----|-----|----|----|----|---|-----|
| TEAF ss | 3 | 0 | 2 | 0 | 2 | 0 | 2 | 0 | 2 |
| ALFONSO 2b | 4 | 1 | 1 | 0 | 1 | 0 | 2 | 0 | 3 |
| MAGLICH lf | 4 | 1 | 1 | 0 | 1 | 1 | 2 | 0 | 3 |
| PORTALES 1b | 5 | 1 | 1 | 0 | 0 | 1 | 9 | 1 | 2 |
| BORDERS, Lu dh | 5 | 1 | 1 | 0 | 1 | 0 | 0 | 0 | 0 |
| BORDERS, Le c | 4 | 0 | 1 | 1 | 0 | 0 | 6 | 2 | 2 |
| LUECK rf | 4 | 1 | 4 | 1 | 0 | 0 | 4 | 0 | 0 |
| MINIET 3b | 2 | 1 | 0 | 0 | 1 | 1 | 0 | 2 | 1 |
| ARENCEBIA ph | 1 | 0 | 0 | 1 | 0 | 0 | 0 | 0 | 0 |
| GILCREASE 3b | 0 | 0 | 0 | 0 | 0 | 0 | 1 | 0 | 0 |
| KELLEY cf | 4 | 0 | 1 | 1 | 0 | 0 | 1 | 0 | 0 |
| LAWSON p | 0 | 0 | 0 | 0 | 0 | 0 | 1 | 1 | 0 |
| MURRAY p | 0 | 0 | 0 | 0 | 0 | 0 | 0 | 0 | 0 |
| THOMAS p | 0 | 0 | 0 | 0 | 0 | 0 | 0 | 0 | 0 |
| FARLEY p | 0 | 0 | 0 | 0 | 0 | 0 | 0 | 0 | 0 |
| SERRALLONGA p | 0 | 0 | 0 | 0 | 0 | 0 | 0 | 0 | 0 |
| Totals | 36 | 6 | 12 | 5 | 5 | 4 | 27 | 9 | 11 |

| Score by Innings | 1 | 2 | 3 | 4 | 5 | 6 | 7 | 8 | 9 | R | H | E |
|------------------|---|---|---|---|---|---|---|---|---|---|----|---|
| Penn State | 0 | 3 | 0 | 0 | 0 | 1 | 1 | 0 | 0 | 5 | 10 | 3 |
| USF | 1 | 0 | 0 | 2 | 0 | 0 | 3 | 0 | 0 | 6 | 12 | 1 |

E - Snyder(1); Robinson(3); Parvin(1); MINIET(2). DP - USF 1. LOB - PSU 7; USF 11. 2B - Snyder(2); Kendall(1); LUECK(2). 3B - White(1). HBP - Snyder. SH - Snyder(1); Smith(1). SF - Snyder(1). SB - LUECK 2(4).

| Penn State | ip | h | r | er | bb | so | ab | bf |
|----------------|-----|---|---|----|----|----|----|----|
| Taylor, Patton | 3.0 | 7 | 3 | 2 | 3 | 0 | 16 | 19 |
| Parvin, Ian | 3.0 | 3 | 3 | 2 | 1 | 2 | 12 | 13 |
| Anderson, Jack | 2.0 | 2 | 0 | 0 | 1 | 2 | 8 | 9 |

| USF | ip | h | r | er | bb | so | ab | bf |
|-------------|-----|---|---|----|----|----|----|----|
| LAWSON | 6.0 | 8 | 4 | 4 | 1 | 2 | 23 | 27 |
| MURRAY | 0.1 | 1 | 1 | 1 | 0 | 0 | 1 | 2 |
| THOMAS | 0.1 | 0 | 0 | 0 | 1 | 1 | 1 | 1 |
| FARLEY | 1.1 | 1 | 0 | 0 | 0 | 1 | 5 | 5 |
| SERRALLONGA | 1.0 | 0 | 0 | 0 | 1 | 2 | 3 | 4 |

Win - FARLEY (1-0). Loss - Parvin (0-1). Save - SERRALLONGA (1).
WP - LAWSON(1). HBP - by LAWSON (Snyder). PB - Robinson(2).

Umpires - HP: Sean Barber 1B: Cory Gotisegen 3B: Olindo Mattia
Start: 1:00 pm Time: 2:43 Attendance: 1406
Weather: 79 degrees, mostly sunny
Taylor faced 4 batters in the 4th.
Parvin faced 3 batters in the 7th.



GAME 7 vs. Hofstra Loss, 5-0 WP: Nick Kozlowski (1-1) LP: Greg Welsh (0-2)

2014 Penn State Baseball
Hofstra vs Penn State (Game 1)
Mar 01, 2014 at Asheboro, NC (McCrary Park)

Hofstra 5 (2-3)

Penn State 0 (2-5)

| Player | ab | r | h | rbi | bb | so | po | a | lob |
|---------------------|----|---|---|-----|----|----|----|---|-----|
| Ferguson, Eric cf | 4 | 0 | 2 | 0 | 1 | 0 | 4 | 0 | 0 |
| Brantley, Kevin rf | 3 | 0 | 0 | 0 | 1 | 2 | 1 | 1 | 1 |
| Rouleau, Dalton ss | 3 | 0 | 0 | 1 | 0 | 1 | 2 | 0 | 0 |
| MacDonald, Brian dh | 5 | 2 | 2 | 0 | 0 | 1 | 0 | 3 | 3 |
| Jackson, Kenny lf | 4 | 2 | 3 | 4 | 0 | 0 | 1 | 0 | 0 |
| Ford, Matt 2b | 3 | 0 | 1 | 0 | 1 | 0 | 2 | 0 | 0 |
| Leiderman, David 3b | 4 | 0 | 0 | 0 | 1 | 3 | 0 | 1 | 0 |
| Witkowski, Brad 1b | 3 | 0 | 0 | 0 | 1 | 0 | 7 | 1 | 1 |
| DeNomme, James c | 4 | 1 | 0 | 0 | 0 | 2 | 7 | 0 | 2 |
| Kozlowski, Nick p | 0 | 0 | 0 | 0 | 0 | 0 | 2 | 0 | 0 |
| Schreiber, Brett p | 0 | 0 | 0 | 0 | 0 | 0 | 1 | 0 | 0 |
| Totals | 33 | 5 | 9 | 5 | 6 | 27 | 8 | 8 | 8 |

| Player | ab | r | h | rbi | bb | so | po | a | lob |
|--------------------|----|---|----|-----|----|----|----|----|-----|
| Snyder, Steve cf | 5 | 0 | 4 | 0 | 0 | 1 | 1 | 0 | 0 |
| Coates, James lf | 5 | 0 | 1 | 0 | 0 | 2 | 1 | 0 | 0 |
| Guers, Greg dh | 4 | 0 | 1 | 0 | 1 | 1 | 0 | 0 | 3 |
| White, J.J. 1b | 4 | 0 | 0 | 0 | 0 | 1 | 12 | 1 | 4 |
| Kendall, Tyler 3b | 3 | 0 | 2 | 0 | 1 | 0 | 1 | 0 | 0 |
| Smith, Ryky 2b | 3 | 0 | 0 | 0 | 0 | 0 | 3 | 3 | 1 |
| Skerpon, Taylor ss | 3 | 0 | 1 | 0 | 1 | 0 | 0 | 6 | 0 |
| Robinson, Steve c | 4 | 0 | 1 | 0 | 0 | 1 | 7 | 1 | 2 |
| Novak, Aaron rf | 3 | 0 | 0 | 0 | 1 | 1 | 2 | 0 | 2 |
| Welsh, Greg p | 0 | 0 | 0 | 0 | 0 | 0 | 0 | 2 | 0 |
| Dunn, Tim p | 0 | 0 | 0 | 0 | 0 | 0 | 0 | 1 | 0 |
| Totals | 34 | 0 | 10 | 0 | 4 | 7 | 27 | 14 | 12 |

| Score by Innings | 1 | 2 | 3 | 4 | 5 | 6 | 7 | 8 | 9 | R | H | E |
|------------------|---|---|---|---|---|---|---|---|---|---|----|---|
| Hofstra | 0 | 0 | 0 | 2 | 0 | 2 | 0 | 0 | 1 | 5 | 9 | 1 |
| Penn State | 0 | 0 | 0 | 0 | 0 | 0 | 0 | 0 | 0 | 0 | 10 | 1 |

E - DeNomme; Smith. DP - Hofstra 1. LOB - Hofstra 8; Penn State 12. 2B - Guers; Robinson. HR - Jackson 2. SH - Brantley; Smith. SF - Rouleau. SB - Jackson; Ford; Leiderman; Snyder. CS - Ferguson.

| Hofstra | ip | h | r | er | bb | so | ab | bf |
|------------------|-----|---|---|----|----|----|----|----|
| Kozlowski, Nick | 5.1 | 6 | 0 | 0 | 3 | 3 | 20 | 24 |
| Schreiber, Brett | 3.2 | 4 | 0 | 0 | 1 | 4 | 14 | 15 |

| Penn State | ip | h | r | er | bb | so | ab | bf |
|-------------|-----|---|---|----|----|----|----|----|
| Welsh, Greg | 6.0 | 7 | 4 | 4 | 2 | 5 | 24 | 26 |
| Dunn, Tim | 3.0 | 2 | 1 | 0 | 3 | 1 | 9 | 14 |

Win - Kozlowski (1-1). Loss - Welsh (0-2). Save - Schreiber (2).
WP - Welsh.

Umpires -
Start: 1:00 PM Time: 2:19 Attendance: 52
Weather: Low 50s



GAME 8 vs. Hofstra Loss, 5-2 WP: David Jesch (2-0) LP: T. J. Jann (0-2)

2014 Penn State Baseball
Hofstra vs Penn State (Game 2)
Mar 01, 2014 at Asheboro, NC (McCrary Park)

Hofstra 5 (3-3)

Penn State 2 (2-6)

| Player | ab | r | h | rbi | bb | so | po | a | lob |
|-----------------------|----|---|---|-----|----|----|----|---|-----|
| Ferguson, Eric cf | 5 | 0 | 1 | 0 | 0 | 0 | 4 | 0 | 0 |
| Brantley, Kevin rf | 5 | 1 | 1 | 0 | 0 | 2 | 3 | 0 | 0 |
| Rouleau, Dalton ss | 5 | 2 | 0 | 0 | 1 | 2 | 2 | 0 | 0 |
| MacDonald, Brian dh/p | 3 | 1 | 1 | 0 | 0 | 0 | 0 | 2 | 0 |
| Harkey, Chris p | 0 | 0 | 0 | 0 | 0 | 0 | 0 | 0 | 0 |
| Jackson, Kenny lf | 4 | 0 | 1 | 0 | 1 | 0 | 1 | 0 | 1 |
| Ford, Matt 2b | 4 | 0 | 1 | 0 | 0 | 1 | 1 | 0 | 0 |



2014 GAME-BY-GAME RESULTS



GAME 9 vs. Hofstra
Win, 10-4
WP: Patton Taylor (1-0)
LP: Alec Eisenberg (0-1)

2014 Penn State Baseball
 Hofstra vs Penn State
 Mar 02, 2014 at Asheboro, NC (McCrary Park)

Hofstra 4 (3-4)

| Player | ab | r | h | rbi | bb | so | po | a | lob |
|------------------------|----|---|---|-----|----|----|----|----|-----|
| Rouleau, Dalton ss | 2 | 0 | 0 | 0 | 0 | 2 | 3 | 0 | |
| Witkowski, Brad ph/ss | 2 | 0 | 0 | 0 | 1 | 0 | 1 | 0 | |
| Jackson, Kenny lf | 4 | 2 | 2 | 0 | 0 | 0 | 2 | 2 | |
| Ford, Matt 2b | 4 | 1 | 2 | 0 | 0 | 1 | 2 | 0 | |
| MacDonald, Brian dh | 4 | 0 | 1 | 3 | 0 | 1 | 0 | 0 | |
| Ferguson, Eric cf | 4 | 0 | 1 | 0 | 0 | 4 | 2 | | |
| Brantley, Kevin rf | 1 | 0 | 0 | 0 | 1 | 1 | 0 | 0 | |
| Donovan, Ryan ph/1b | 3 | 0 | 0 | 0 | 1 | 2 | 0 | 1 | |
| Leiderman, David 1b/3b | 3 | 1 | 1 | 0 | 0 | 1 | 5 | 1 | |
| Taurinsky, John c | 3 | 0 | 1 | 0 | 0 | 6 | 1 | 0 | |
| DeVonne, James c | 1 | 0 | 0 | 0 | 1 | 0 | 0 | 0 | |
| Friel, Michael 3b/lf | 4 | 0 | 1 | 1 | 0 | 1 | 2 | 0 | |
| Eisenberg, Alec p | 0 | 0 | 0 | 0 | 0 | 0 | 1 | 0 | |
| Tebbit, Graham p | 0 | 0 | 0 | 0 | 0 | 0 | 0 | 0 | |
| Schill, John p | 0 | 0 | 0 | 0 | 0 | 0 | 0 | 0 | |
| Mulligan, Brendan p | 0 | 0 | 0 | 0 | 0 | 0 | 0 | 0 | |
| Weissheiler, Kevin p | 0 | 0 | 0 | 0 | 0 | 0 | 0 | 0 | |
| Carroll, Greg p | 0 | 0 | 0 | 0 | 0 | 0 | 0 | 0 | |
| Ryan, Kieran p | 0 | 0 | 0 | 0 | 0 | 0 | 0 | 0 | |
| Noone, Luke p | 0 | 0 | 0 | 0 | 0 | 0 | 0 | 0 | |
| Totals | 35 | 4 | 9 | 4 | 0 | 7 | 24 | 11 | 5 |

| Score by Innings | 1 | 2 | 3 | 4 | 5 | 6 | 7 | 8 | 9 | R | H | E |
|------------------|---|---|---|---|---|---|---|---|---|----|----|---|
| Hofstra | 0 | 0 | 0 | 1 | 0 | 2 | 1 | 0 | 0 | 4 | 9 | 3 |
| Penn State | 2 | 0 | 0 | 5 | 0 | 1 | 0 | 2 | X | 10 | 15 | 0 |

E - Rouleau(1); DeVonne(1); Eisenberg(1); DP - Hofstra 3; LOB - Hofstra 5; Penn State 8; 2B - MacDonald(3); Taurinsky(1); Coates(1); White(2); 3B - Guers(1); HBP - Leiderman; EIL: SH - Smith(3); SB - Snyder(3); Skerpon(2); EIL(1); CS - Leiderman(1); EIL(1);

| Hofstra | ip | h | r | er | bb | so | ab | bf |
|--------------------|-----|---|---|----|----|----|----|----|
| Eisenberg, Alec | 3.2 | 6 | 4 | 2 | 1 | 2 | 15 | 18 |
| Tebbit, Graham | 0.0 | 2 | 3 | 0 | 1 | 0 | 2 | 3 |
| Schill, John | 0.1 | 2 | 0 | 0 | 0 | 0 | 3 | 3 |
| Mulligan, Brendan | 1.0 | 1 | 0 | 0 | 1 | 1 | 3 | 4 |
| Weissheiler, Kevin | 0.1 | 1 | 1 | 1 | 0 | 0 | 2 | 2 |
| Carroll, Greg | 0.2 | 1 | 0 | 0 | 0 | 2 | 3 | 3 |
| Ryan, Kieran | 1.0 | 1 | 0 | 0 | 0 | 3 | 3 | 3 |
| Noone, Luke | 1.0 | 1 | 2 | 1 | 2 | 0 | 4 | 6 |

Win - Taylor (1-0); Loss - Eisenberg (0-1); Save - None.
 WP - Eisenberg(1); Schill(4); Weissheiler, K(1); Carroll(2); Noone(2); Anderson(2); HBP - by Eisenberg (EIL); by Anderson (Leiderman).

Umpires -
 Start: 11:00 AM Time: 2:31 Attendance: 67
 Weather: Low 60s
 Tebbit faced 3 batters in the 4th.

Penn State 10 (3-6)

| Player | ab | r | h | rbi | bb | so | po | a | lob |
|--------------------|----|----|----|-----|----|----|----|---|-----|
| Coates, James lf | 3 | 3 | 1 | 0 | 2 | 0 | 1 | 0 | 1 |
| Snyder, Steve cf | 5 | 2 | 4 | 1 | 0 | 0 | 2 | 0 | 0 |
| Snyers, Greg dh | 4 | 2 | 1 | 2 | 1 | 0 | 0 | 0 | 0 |
| White, J.J. 1b | 5 | 1 | 2 | 0 | 2 | 1 | 0 | 0 | 0 |
| Skerpon, Taylor ss | 5 | 0 | 4 | 1 | 0 | 1 | 1 | 0 | 1 |
| Richter, Ryan 3b | 5 | 1 | 1 | 0 | 0 | 1 | 0 | 3 | 5 |
| Eli, Zach rf | 3 | 0 | 1 | 0 | 0 | 0 | 4 | 0 | 0 |
| Smith, Ryky 2b | 3 | 0 | 1 | 0 | 0 | 1 | 0 | 4 | 0 |
| Malinsky, Alex c | 2 | 1 | 0 | 0 | 2 | 0 | 7 | 1 | 0 |
| Taylor, Patton p | 0 | 0 | 0 | 0 | 0 | 0 | 0 | 0 | 0 |
| Harper, Ryan p | 0 | 0 | 0 | 0 | 0 | 0 | 0 | 0 | 0 |
| Anderson, Jack p | 0 | 0 | 0 | 0 | 0 | 0 | 1 | 1 | 0 |
| Totals | 35 | 10 | 15 | 4 | 5 | 5 | 27 | 9 | 8 |

| Score by Innings | 1 | 2 | 3 | 4 | 5 | 6 | 7 | 8 | 9 | R | H | E |
|------------------|---|---|---|---|---|---|---|---|---|---|----|---|
| Penn State | 0 | 0 | 0 | 0 | 2 | 0 | 0 | 0 | 2 | 5 | 1 | |
| Saint Mary's | 1 | 2 | 0 | 0 | 0 | 1 | 2 | 0 | X | 6 | 13 | 1 |

E - Welsh(1); GONSOLIN(1); DP - PSU 1; LOB - PSU 4; SMC 8; 2B - Coates(2); GONSOLIN(3); HBP - MCLOUGHLIN; SH - BOAS(1); VALENTIN(1); RAMAGE(3); CLARK(1); CS - Skerpon(1); CLARK(2);

| Penn State | ip | h | r | er | bb | so | ab | bf |
|-----------------|-----|---|---|----|----|----|----|----|
| Welsh, Greg | 5.1 | 8 | 4 | 2 | 1 | 2 | 19 | 25 |
| Anderson, Jack | 1.1 | 5 | 2 | 1 | 2 | 8 | 9 | |
| Forsyth, Dakota | 1.1 | 0 | 0 | 0 | 0 | 0 | 4 | 4 |

Win - BROCKETT; Loss - Welsh; Save - NEASE.
 HBP - by Welsh (MCLOUGHLIN).

Umpires - HP: Mark Beller 1B: Sid Aguilar 3B: Eric Martinez
 Start: 2:00 PM Time: 2:25 Attendance: 89
 Weather: 60s and sunny



GAME 10 - vs. Saint Mary's
Loss, 6-2
WP: Ryan Brockett (2-2)
LP: Greg Welsh (0-3)

2014 Penn State Baseball
 Penn State at Saint Mary's
 Mar 07, 2014 at Moraga, Calif. (Louis Guisto Field)

Penn State 2 (3-7)

| Player | ab | r | h | rbi | bb | so | po | a | lob |
|--------------------|----|---|---|-----|----|----|----|----|-----|
| Snyder, Steve cf | 4 | 0 | 1 | 0 | 0 | 1 | 2 | 0 | 0 |
| Coates, James lf | 4 | 1 | 1 | 0 | 0 | 1 | 0 | 1 | 0 |
| White, J.J. 1b | 2 | 0 | 0 | 0 | 2 | 0 | 14 | 0 | 0 |
| Guers, Greg dh | 4 | 0 | 0 | 0 | 2 | 0 | 0 | 4 | |
| Kendall, Tyler 3b | 3 | 1 | 0 | 0 | 1 | 0 | 3 | 0 | |
| Skerpon, Taylor ss | 3 | 0 | 1 | 0 | 1 | 0 | 2 | 4 | 0 |
| Eli, Zach rf | 4 | 0 | 1 | 1 | 0 | 1 | 2 | 0 | 0 |
| Smith, Ryky 2b | 3 | 0 | 0 | 0 | 0 | 2 | 1 | 2 | |
| Farkes, Alex ph | 1 | 0 | 0 | 0 | 1 | 0 | 0 | 0 | |
| Malinsky, Alex c | 3 | 0 | 1 | 0 | 0 | 2 | 3 | 0 | |
| Welsh, Greg p | 0 | 0 | 0 | 0 | 0 | 0 | 0 | 0 | |
| Anderson, Jack p | 0 | 0 | 0 | 0 | 0 | 0 | 0 | 0 | |
| Forsyth, Dakota p | 0 | 0 | 0 | 0 | 0 | 0 | 0 | 0 | |
| Totals | 31 | 2 | 5 | 1 | 4 | 6 | 24 | 16 | 6 |

| Score by Innings | 1 | 2 | 3 | 4 | 5 | 6 | 7 | 8 | 9 | R | H | E |
|------------------|---|---|---|---|---|---|---|---|---|---|----|---|
| Penn State | 0 | 0 | 0 | 0 | 0 | 2 | 0 | 0 | 0 | 2 | 5 | 1 |
| Saint Mary's | 1 | 2 | 0 | 0 | 0 | 1 | 2 | 0 | X | 6 | 13 | 1 |

E - Welsh(1); GONSOLIN(1); DP - PSU 1; LOB - PSU 4; SMC 8; 2B - Coates(2); GONSOLIN(3); HBP - MCLOUGHLIN; SH - BOAS(1); VALENTIN(1); RAMAGE(3); CLARK(1); CS - Skerpon(1); CLARK(2);

| Penn State | ip | h | r | er | bb | so | ab | bf |
|-----------------|-----|---|---|----|----|----|----|----|
| Welsh, Greg | 5.1 | 8 | 4 | 2 | 1 | 2 | 19 | 25 |
| Anderson, Jack | 1.1 | 5 | 2 | 1 | 2 | 8 | 9 | |
| Forsyth, Dakota | 1.1 | 0 | 0 | 0 | 0 | 0 | 4 | 4 |

Win - BROCKETT; Loss - Welsh; Save - NEASE.
 HBP - by Welsh (MCLOUGHLIN).

Umpires - HP: Mark Beller 1B: Sid Aguilar 3B: Eric Martinez
 Start: 2:00 PM Time: 2:25 Attendance: 89
 Weather: 60s and sunny

Saint Mary's 6 (6-7)

| Player | ab | r | h | rbi | bb | so | po | a | lob |
|--------------|----|---|----|-----|----|----|----|----|-----|
| GONSOLIN rf | 5 | 1 | 3 | 1 | 0 | 0 | 0 | 2 | 0 |
| BOAS ss | 4 | 1 | 2 | 2 | 0 | 0 | 0 | 2 | 1 |
| FERGUSON 1b | 4 | 0 | 1 | 0 | 0 | 1 | 10 | 0 | 0 |
| VILLA 3b | 3 | 1 | 1 | 1 | 1 | 1 | 2 | 1 | 2 |
| SAENZ lf | 4 | 0 | 1 | 1 | 0 | 1 | 1 | 0 | 0 |
| FRIZE lf | 0 | 0 | 0 | 0 | 0 | 0 | 0 | 0 | 0 |
| MCLOUGHLIN c | 3 | 1 | 2 | 0 | 0 | 0 | 5 | 2 | 2 |
| VALENTIN dh | 3 | 1 | 2 | 1 | 0 | 0 | 0 | 0 | 0 |
| RAMAGE 2b | 2 | 1 | 0 | 0 | 1 | 0 | 2 | 4 | 2 |
| CLARK cf | 3 | 0 | 1 | 0 | 0 | 1 | 5 | 0 | 0 |
| BROCKETT p | 0 | 0 | 0 | 0 | 0 | 0 | 0 | 0 | 0 |
| NEASE p | 0 | 0 | 0 | 0 | 0 | 0 | 0 | 0 | 0 |
| Totals | 31 | 6 | 13 | 6 | 2 | 4 | 27 | 10 | 8 |

| Score by Innings | 1 | 2 | 3 | 4 | 5 | 6 | 7 | 8 | 9 | R | H | E |
|------------------|---|---|---|---|---|---|---|---|---|---|----|---|
| Penn State | 0 | 0 | 0 | 0 | 0 | 2 | 0 | 0 | 0 | 2 | 5 | 1 |
| Saint Mary's | 1 | 2 | 0 | 0 | 0 | 1 | 2 | 0 | X | 6 | 13 | 1 |

E - Welsh(1); GONSOLIN(1); DP - PSU 1; LOB - PSU 4; SMC 8; 2B - Coates(2); GONSOLIN(3); HBP - MCLOUGHLIN; SH - BOAS(1); VALENTIN(1); RAMAGE(3); CLARK(1); CS - Skerpon(1); CLARK(2);

| Saint Mary's | ip | h | r | er | bb | so | ab | bf |
|--------------|-----|---|---|----|----|----|----|----|
| BROCKETT | 6.0 | 5 | 2 | 1 | 4 | 4 | 22 | 26 |
| NEASE | 3.0 | 0 | 0 | 0 | 0 | 2 | 9 | 9 |

Win - BROCKETT; Loss - Welsh; Save - NEASE.
 HBP - by Welsh (MCLOUGHLIN).

Umpires - HP: Mark Beller 1B: Sid Aguilar 3B: Eric Martinez
 Start: 2:00 PM Time: 2:25 Attendance: 89
 Weather: 60s and sunny



GAME 11 vs. Saint Mary's
Loss, 4-0
WP: Cameron Neff (2-2)
LP: T.J. Jann (0-3)

2014 Penn State Baseball
 Penn State at Saint Mary's
 Mar 08, 2014 at Moraga, Calif. (Louis Guisto Field)

Penn State 0 (3-8)

| Player | ab | r | h | rbi | bb | so | po | a | lob |
|--------------------|----|---|---|-----|----|----|----|----|-----|
| Snyder, Steve cf | 4 | 0 | 1 | 0 | 0 | 1 | 5 | 0 | 0 |
| Skerpon, Taylor 2b | 3 | 0 | 0 | 0 | 0 | 1 | 0 | 3 | 0 |
| Coates, James lf | 3 | 0 | 0 | 0 | 1 | 2 | 0 | 0 | |
| White, J.J. 1b | 3 | 0 | 1 | 0 | 0 | 1 | 8 | 1 | 0 |
| Kendall, Tyler 3b | 3 | 0 | 0 | 0 | 2 | 0 | 1 | 2 | |
| Farkes, Alex dh | 3 | 0 | 0 | 0 | 1 | 0 | 0 | 1 | |
| Riotto, Nick rf | 3 | 0 | 0 | 0 | 1 | 2 | 0 | 0 | |
| Haley, Jim ss | 3 | 0 | 0 | 0 | 0 | 2 | 1 | 2 | |
| Malinsky, Alex c | 3 | 0 | 0 | 0 | 0 | 4 | 1 | 0 | |
| Jann, T.J. p | 0 | 0 | 0 | 0 | 0 | 1 | 4 | 0 | |
| Harper, Ryan p | 0 | 0 | 0 | 0 | 0 | 0 | 1 | 0 | |
| Totals | 28 | 0 | 2 | 0 | 1 | 10 | 24 | 12 | 3 |

| Score by Innings | 1 | 2 | 3 | 4 | 5 | 6 | 7 | 8 | 9 | R | H | E |
|------------------|---|---|---|---|---|---|---|---|---|---|---|---|
| Penn State | 0 | 0 | 0 | 0 | 0 | 0 | 0 | 0 | 0 | 0 | 2 | 0 |
| Saint Mary's | 1 | 0 | 0 | 0 | 1 | 1 | 0 | 1 | X | 4 | 8 | 1 |

E - FERGUSON(2); LOB - PSU 3; SMC 5; 2B - White(3); BOAS(1); FERGUSON(4); SAENZ(4); RAMAGE(1); 3B - GONSOLIN(5); VALENTIN(1); SH - Skerpon(1); SF - VILLA(1); MCLOUGHLIN(2); CS - Coates(1);

| Penn State | ip | h | r | er | bb | so | ab | bf |
|--------------|-----|---|---|----|----|----|----|----|
| Jann, T.J. | 6.0 | 7 | 3 | 3 | 1 | 4 | 24 | 26 |
| Harper, Ryan | 2.0 | 1 | 1 | 1 | 0 | 0 | 6 | 7 |

Win - NEFF; Loss - Jann; Save - None.
 WP - Jann(2); PB - Malinsky(1).

Umpires - HP: Sid Aguilar 1B: Eric Martinez 3B: Mark Beller
 Start: 1:00 PM Time: 1:53 Attendance: 123
 Weather: 70s and Sunny

Saint Mary's 4 (7-7)

| Player | ab | r | h | rbi | bb | so | po | a | lob |
|--------------|----|---|---|-----|----|----|----|---|-----|
| BOAS ss | 4 | 2 | 1 | 0 | 0 | 0 | 0 | 3 | 0 |
| FERGUSON 1b | 4 | 0 | 2 | 0 | 0 | 0 | 0 | 9 | 0 |
| GONSOLIN rf | 3 | 1 | 1 | 0 | 1 | 1 | 2 | 0 | 1 |
| VILLA 3b | 3 | 0 | 0 | 1 | 0 | 2 | 2 | 2 | 0 |
| MCLOUGHLIN c | 3 | 1 | 1 | 0 | 0 | 1 | 0 | 1 | 0 |
| SAENZ lf | 3 | 0 | 1 | 0 | 0 | 1 | 3 | 0 | 2 |
| FRIZE lf | 1 | 0 | 0 | 0 | 0 | 0 | 0 | 0 | 0 |
| VALENTIN dh | 3 | 0 | 1 | 0 | 0 | 0 | 0 | 1 | |
| RAMAGE 2b | 3 | 0 | 1 | 0 | 0 | 0 | 1 | 2 | 1 |
| CLARK cf | 3 | 0 | 0 | 0 | 0 | 0 | 0 | 0 | 0 |
| NEFF p | 0 | 0 | 0 | 0</ | | | | | |



2014 GAME-BY-GAME RESULTS



GAME 13 vs. Fresno State Loss, 13-3 WP: Dillon Houser (1-0) LP: Nick Hedge (0-2)

2014 Penn State Baseball
Penn State at Fresno State
Mar 11, 2014 at Fresno, Calif. (Beiden Field)

Penn State 3 (4-9)

| Player | ab | r | h | rbi | bb | so | po | a | lob |
|--------------------|----|---|---|-----|----|----|----|---|-----|
| Snyder, Steve cf | 4 | 1 | 2 | 0 | 0 | 1 | 6 | 0 | 0 |
| Skerpon, Taylor 2b | 4 | 1 | 1 | 0 | 0 | 2 | 2 | 1 | 0 |
| Coates, James lf | 3 | 0 | 0 | 0 | 1 | 0 | 0 | 0 | 0 |
| White, J.J. 1b | 4 | 1 | 1 | 3 | 0 | 2 | 3 | 2 | 0 |
| Kendall, Tyler 3b | 3 | 0 | 0 | 0 | 0 | 0 | 2 | 0 | 0 |
| Robinson, Steve ph | 1 | 0 | 0 | 0 | 0 | 1 | 0 | 0 | 0 |
| Guers, Greg dh | 3 | 0 | 1 | 0 | 0 | 0 | 0 | 0 | 0 |
| Farkes, Alex ph | 1 | 0 | 0 | 0 | 1 | 0 | 0 | 0 | 0 |
| Eli, Zach rf | 3 | 0 | 2 | 0 | 0 | 1 | 5 | 0 | 0 |
| Novak, Aaron ph | 1 | 0 | 0 | 0 | 0 | 0 | 0 | 0 | 0 |
| Haley, Jim ss | 3 | 0 | 0 | 0 | 0 | 2 | 0 | 1 | 0 |
| Malinsky, Alex c | 3 | 0 | 0 | 0 | 0 | 1 | 6 | 0 | 1 |
| Hedge, Nick p | 0 | 0 | 0 | 0 | 0 | 0 | 1 | 0 | 0 |
| Mullin, Tom p | 0 | 0 | 0 | 0 | 0 | 0 | 0 | 0 | 0 |
| Parvin, Ian p | 0 | 0 | 0 | 0 | 0 | 0 | 0 | 0 | 0 |
| Harper, Ryan p | 0 | 0 | 0 | 0 | 0 | 0 | 0 | 0 | 0 |
| Boylston, Geoff p | 0 | 0 | 0 | 0 | 0 | 0 | 0 | 0 | 0 |
| Totals | 33 | 3 | 7 | 3 | 1 | 9 | 24 | 7 | 4 |

Fresno State 13 (12-4)

| Player | ab | r | h | rbi | bb | so | po | a | lob |
|------------------|----|----|----|-----|----|----|----|---|-----|
| MARISCAL, C 3b | 6 | 3 | 4 | 4 | 0 | 1 | 1 | 1 | 0 |
| RUSSELL, B cf | 3 | 1 | 1 | 1 | 1 | 1 | 1 | 0 | 4 |
| LUPLOW, J rf | 4 | 2 | 1 | 0 | 1 | 0 | 2 | 2 | 0 |
| Haley, Jim ph/ss | 5 | 2 | 3 | 1 | 0 | 1 | 0 | 0 | 0 |
| WARD, T c | 2 | 1 | 2 | 1 | 2 | 0 | 8 | 2 | 0 |
| VIERS, K 1b | 4 | 1 | 1 | 1 | 0 | 2 | 8 | 0 | 1 |
| TEMPEL, T lf | 2 | 1 | 1 | 0 | 0 | 0 | 1 | 0 | 0 |
| GUIBOR, A ph | 0 | 0 | 0 | 1 | 0 | 0 | 0 | 0 | 0 |
| PRIOR, J ph | 1 | 0 | 0 | 0 | 0 | 0 | 0 | 0 | 0 |
| MEDRANO, J 2b | 1 | 1 | 1 | 1 | 0 | 0 | 0 | 0 | 0 |
| ARGOMANIZ, M 2b | 0 | 0 | 0 | 0 | 2 | 0 | 3 | 1 | 0 |
| STONE, J ph/lf | 3 | 0 | 2 | 2 | 0 | 0 | 2 | 0 | 1 |
| ALVAREZ, J 2b | 0 | 0 | 0 | 0 | 0 | 0 | 0 | 0 | 1 |
| DOBSON, R ss | 5 | 1 | 1 | 0 | 0 | 1 | 1 | 4 | 2 |
| MUNDELL, G p | 0 | 0 | 0 | 0 | 0 | 0 | 0 | 0 | 0 |
| HOUSER, D p | 0 | 0 | 0 | 0 | 0 | 0 | 0 | 0 | 0 |
| SCHLICHTHOLZ, p | 0 | 0 | 0 | 0 | 0 | 0 | 0 | 0 | 0 |
| Totals | 36 | 13 | 17 | 12 | 6 | 6 | 27 | 9 | 10 |

| Score by Innings | 1 | 2 | 3 | 4 | 5 | 6 | 7 | 8 | 9 | R | H | E |
|------------------|---|---|---|---|---|---|---|---|---|----|----|---|
| Penn State | 0 | 0 | 0 | 0 | 3 | 0 | 0 | 0 | 0 | 3 | 7 | 1 |
| Fresno State | 2 | 0 | 0 | 3 | 1 | 0 | 1 | 6 | X | 13 | 17 | 0 |

E - Haley(5), LOB - PSU 4; FS 10. 2B - Snyder(3); Eli(2); RUSSELL,B(1); WOODWARD,T(2,4); TEMPEL,T(6); STONE,J(2); DOBSON,R(3); HR - White(1); MARISCAL,C(1); HBP - RUSSELL,B. SH - RUSSELL,B(3); VIERS,K(2); SF - WARD,T(1); GUIBOR,A. SB - RUSSELL,B(1); CS - Eli(2); WARD,T(2).

| Penn State | ip | h | r | er | bb | so | ab | bf |
|-----------------|-----|---|---|----|----|----|----|----|
| Hedge, Nick | 4.1 | 8 | 6 | 6 | 4 | 3 | 17 | 24 |
| Mullin, Tom | 0.2 | 0 | 0 | 0 | 1 | 2 | 0 | 1 |
| Parvin, Ian | 1.2 | 2 | 1 | 1 | 0 | 1 | 7 | 8 |
| Harper, Ryan | 0.2 | 6 | 6 | 6 | 2 | 0 | 8 | 10 |
| Boylston, Geoff | 0.2 | 1 | 0 | 0 | 0 | 2 | 3 | 3 |

Win - HOUSER,D (1-0). Loss - Hedge (0-2). Save - SCHLICHTHOLZ (1).
HBP - by Parvin (RUSSELL,B).

Umpires - HP: Dixon Stureman 1B: Tom Chandler 3B: Billy Speck
Start: 6:36 PM Time: 2:35 Attendance: 1385
Weather: 70 degrees, partly cloudy



GAME 15 vs. Santa Clara Win, 6-5 WP: Jack Anderson (4-0) LP: Jacob Steffens (0-3)

2014 Penn State Baseball
Penn State at Santa Clara
Mar 13, 2014 at Santa Clara, Calif. (Schott Stadium)

Penn State 6 (5-10)

| Player | ab | r | h | rbi | bb | so | po | a | lob |
|--------------------|----|---|---|-----|----|----|----|----|-----|
| Coates, James lf | 4 | 0 | 1 | 0 | 0 | 0 | 1 | 0 | 1 |
| Snyder, Steve cf | 4 | 1 | 2 | 1 | 0 | 0 | 3 | 0 | 0 |
| Guers, Greg dh | 5 | 2 | 2 | 0 | 0 | 0 | 0 | 2 | 0 |
| White, J.J. 1b | 4 | 1 | 1 | 0 | 1 | 1 | 11 | 2 | 0 |
| Skerpon, Taylor 2b | 3 | 0 | 0 | 1 | 1 | 0 | 6 | 4 | 2 |
| Kendall, Tyler 3b | 4 | 0 | 1 | 3 | 0 | 0 | 2 | 1 | 0 |
| Eli, Zach rf | 3 | 2 | 1 | 0 | 1 | 1 | 1 | 0 | 0 |
| Farkes, Alex c | 4 | 0 | 0 | 0 | 1 | 4 | 2 | 3 | 0 |
| Haley, Jim ss | 4 | 0 | 1 | 1 | 0 | 1 | 0 | 6 | 0 |
| Welsh, Greg ph | 0 | 0 | 0 | 0 | 0 | 0 | 2 | 0 | 0 |
| Parvin, Ian p | 0 | 0 | 0 | 0 | 0 | 0 | 0 | 0 | 0 |
| Anderson, Jack p | 0 | 0 | 0 | 0 | 0 | 0 | 1 | 1 | 0 |
| Totals | 35 | 6 | 9 | 6 | 4 | 4 | 27 | 19 | 9 |

Santa Clara 5 (7-11)

| Player | ab | r | h | rbi | bb | so | po | a | lob |
|-----------------|----|---|---|-----|----|----|----|----|-----|
| HARISIS cf | 4 | 3 | 2 | 0 | 0 | 0 | 4 | 0 | 0 |
| WOODS rf | 1 | 0 | 1 | 0 | 1 | 0 | 2 | 0 | 0 |
| LOONEY 2b | 2 | 0 | 0 | 2 | 0 | 1 | 2 | 3 | 1 |
| BERMAN c | 4 | 0 | 0 | 0 | 0 | 0 | 5 | 0 | 0 |
| MUNOZ lf | 3 | 1 | 1 | 0 | 1 | 1 | 2 | 0 | 2 |
| HESS 1b | 4 | 1 | 2 | 0 | 0 | 0 | 9 | 0 | 0 |
| MEDITZ pr | 0 | 0 | 0 | 0 | 0 | 0 | 0 | 0 | 0 |
| BRAFF 1b | 0 | 0 | 0 | 0 | 0 | 0 | 1 | 0 | 0 |
| SUMMERVILLE dh | 3 | 0 | 0 | 0 | 1 | 0 | 0 | 0 | 1 |
| VIZCAINO, JR ss | 3 | 0 | 2 | 1 | 0 | 0 | 2 | 5 | 2 |
| GRAF-BRENNEN ph | 1 | 0 | 0 | 0 | 0 | 0 | 0 | 0 | 0 |
| KUHNS 3b | 2 | 0 | 0 | 0 | 2 | 0 | 1 | 0 | 0 |
| CORTOPASSI 3b | 1 | 0 | 0 | 0 | 0 | 0 | 1 | 0 | 0 |
| JACOBE ph | 1 | 0 | 0 | 0 | 0 | 0 | 0 | 0 | 0 |
| ZAPATA p | 0 | 0 | 0 | 0 | 0 | 0 | 1 | 0 | 0 |
| STEFFENS p | 0 | 0 | 0 | 0 | 0 | 0 | 1 | 0 | 0 |
| GEORGE p | 0 | 0 | 0 | 0 | 0 | 0 | 0 | 0 | 0 |
| MEDEIROS p | 0 | 0 | 0 | 0 | 0 | 0 | 0 | 0 | 0 |
| SEEVER p | 0 | 0 | 0 | 0 | 0 | 0 | 0 | 0 | 0 |
| KARALUS p | 0 | 0 | 0 | 0 | 0 | 0 | 0 | 0 | 0 |
| Totals | 29 | 5 | 8 | 3 | 3 | 4 | 27 | 12 | 5 |

| Score by Innings | 1 | 2 | 3 | 4 | 5 | 6 | 7 | 8 | 9 | R | H | E |
|------------------|---|---|---|---|---|---|---|---|---|---|---|---|
| Penn State | 0 | 1 | 2 | 0 | 2 | 0 | 0 | 1 | 0 | 6 | 9 | 2 |
| Santa Clara | 1 | 1 | 1 | 1 | 0 | 0 | 1 | 0 | 0 | 5 | 8 | 2 |

E - Haley; Parvin; LOONEY; VIZCAINO, JR. DP - PSU 1; SCU 1. LOB - PSU 9; SCU 5. 2B - Coates; Guers; Kendall; Eli; Haley. HBP - Coates; HARISIS; WOODS. SH - Skerpon; WOODS; LOONEY. SF - Kendall; LOONEY. SB - Snyder; Eli; HARISIS 2; MUNOZ. CS - WOODS; VIZCAINO, JR. 2.

| Penn State | ip | h | r | er | bb | so | ab | bf |
|----------------|-----|---|---|----|----|----|----|----|
| Welsh, Greg | 3.1 | 7 | 4 | 4 | 0 | 1 | 14 | 17 |
| Parvin, Ian | 3.0 | 0 | 1 | 0 | 3 | 1 | 7 | 12 |
| Anderson, Jack | 2.2 | 1 | 0 | 0 | 0 | 2 | 8 | 8 |

| Santa Clara | ip | h | r | er | bb | so | ab | bf |
|-------------|-----|---|---|----|----|----|----|----|
| ZAPATA | 4.1 | 6 | 5 | 4 | 3 | 0 | 18 | 23 |
| STEFFENS | 3.1 | 2 | 1 | 1 | 1 | 1 | 12 | 13 |
| GEORGE | 0.0 | 0 | 0 | 0 | 0 | 0 | 0 | 1 |
| MEDEIROS | 0.0 | 1 | 0 | 0 | 0 | 0 | 1 | 1 |
| SEEVER | 0.1 | 0 | 0 | 0 | 0 | 0 | 1 | 1 |
| KARALUS | 1.0 | 0 | 0 | 0 | 0 | 1 | 3 | 3 |

Win - Anderson (4-0). Loss - STEFFENS (0-3). Save - None.
WP - Welsh; ZAPATA. HBP - by Parvin (WOODS); by Parvin (HARISIS); by GEORGE (Coates). BK - Welsh.
Umpires - HP: Mark Roberts 1B: Barney Navarro 3B: Jamie Still
Start: 6:01 pm Time: 3:01 Attendance: 232
Weather: 70 Degrees and Sunny
GEORGE faced 1 batter in the 8th.
MEDEIROS faced 1 batter in the 8th.



GAME 14 - vs. Fresno State Loss, 12-3 WP: Connor Chase (2-0) LP: Dakota Forsyth (0-1)

2014 Penn State Baseball
Penn State at Fresno State
Mar 12, 2014 at Fresno, Calif. (Beiden Field)

Penn State 3 (4-10)

| Player | ab | r | h | rbi | bb | so | po | a | lob |
|---------------------|----|---|---|-----|----|----|----|---|-----|
| Snyder, Steve cf | 2 | 0 | 1 | 0 | 0 | 0 | 1 | 0 | 0 |
| Riotto, Nick ph/lf | 3 | 1 | 0 | 0 | 1 | 0 | 0 | 0 | 0 |
| Skerpon, Taylor ss | 2 | 1 | 0 | 0 | 1 | 0 | 1 | 1 | 0 |
| Haley, Jim ph/ss | 1 | 0 | 0 | 0 | 1 | 0 | 1 | 0 | 0 |
| White, J.J. 1b | 3 | 1 | 2 | 0 | 0 | 0 | 4 | 0 | 0 |
| Keefe, Colin ph/1b | 1 | 0 | 1 | 0 | 0 | 1 | 0 | 0 | 0 |
| Guers, Greg dh/rf | 3 | 0 | 1 | 1 | 0 | 0 | 2 | 0 | 0 |
| Kendall, Tyler 3b | 2 | 0 | 1 | 0 | 1 | 0 | 1 | 0 | 0 |
| Richter, Ryan ph/3b | 1 | 0 | 0 | 0 | 0 | 0 | 0 | 0 | 0 |
| Novak, Aaron lf/cf | 3 | 0 | 0 | 1 | 1 | 0 | 0 | 0 | 0 |
| Eli, Zach rf/p | 3 | 0 | 0 | 1 | 1 | 3 | 0 | 0 | 0 |
| Robinson, Steve c | 3 | 0 | 0 | 0 | 1 | 2 | 0 | 4 | 0 |
| Farkes, Alex c | 1 | 0 | 0 | 0 | 1 | 3 | 0 | 0 | 0 |
| Smith, Ryky 2b | 3 | 0 | 0 | 0 | 1 | 2 | 1 | 0 | 0 |
| Forsyth, Dakota p | 0 | 0 | 0 | 0 | 0 | 0 | 0 | 0 | 0 |
| Marcin, Christian p | 0 | 0 | 0 | 0 | 0 | 0 | 0 | 0 | 0 |
| Boylston, Geoff p | 0 | 0 | 0 | 0 | 0 | 0 | 0 | 0 | 0 |
| Dunn, Tim p | 0 | 0 | 0 | 0 | 0 | 0 | 0 | 0 | 0 |
| Mullin, Tom p | 0 | 0 | 0 | 0 | 0 | 0 | 0 | 0 | 0 |
| Totals | 31 | 3 | 6 | 2 | 5 | 7 | 24 | 4 | 7 |

Fresno State 12 (13-4)

| Player | ab | r | h | rbi | bb | so | po | a | lob |
|--------------------|----|----|----|-----|----|----|----|----|-----|
| MARISCAL, C 3b | 1 | 2 | 1 | 1 | 2 | 0 | 0 | 4 | 0 |
| ALVAREZ, J pr/2b | 2 | 1 | 0 | 0 | 0 | 0 | 1 | 2 | 0 |
| GUIBOR, A rf | 3 | 1 | 0 | 1 | 0 | 1 | 2 | 0 | 0 |
| LUPLOW, J lf | 2 | 1 | 2 | 5 | 0 | 0 | 0 | 0 | 0 |
| PRIOR, J rf | 2 | 0 | 1 | 0 | 0 | 0 | 0 | 0 | 0 |
| WOODWARD, T c | 5 | 1 | 3 | 2 | 0 | 0 | 7 | 1 | 0 |
| VIERS, K 1b | 5 | 0 | 1 | 0 | 0 | 1 | 12 | 0 | 3 |
| WARD, T dh | 1 | 2 | 1 | 0 | 2 | 0 | 0 | 0 | 0 |
| RUSSELL, B ph | 1 | 0 | 0 | 0 | 1 | 0 | 0 | 0 | 0 |
| STONE, J cf | 2 | 1 | 0 | 0 | 1 | 2 | 1 | 0 | 0 |
| TEMPEL, T ph/cf | 3 | 0 | 0 | 0 | 2 | 0 | 0 | 0 | 0 |
| ARGOMANIZ, M 2b/3b | 4 | 2 | 2 | 2 | 0 | 3 | 4 | 0 | 0 |
| MEDRANO, J ss | 4 | 1 | 1 | 0 | 0 | 0 | 2 | 1 | 0 |
| MUNRO, W p | 0 | 0 | 0 | 0 | 0 | 0 | 0 | 0 | 0 |
| CHASE, C p | 0 | 0 | 0 | 0 | 0 | 0 | 0 | 0 | 1 |
| QUINN, B p | 0 | 0 | 0 | 0 | 0 | 0 | 0 | 0 | 0 |
| RODRIGUEZ, C p | 0 | 0 | 0 | 0 | 0 | 0 | 0 | 0 | 0 |
| VELAZQUEZ, D p | 0 | 0 | 0 | 0 | 0 | 0 | 0 | 0 | 0 |
| Totals | 35 | 12 | 12 | 11 | 5 | 5 | 27 | 15 | 7 |

| Score by Innings | 1 | 2 | 3 | 4 | 5 | 6 | 7 | 8 | 9 | R | H | E |
|------------------|---|---|---|---|---|---|---|---|---|----|----|---|
| Penn State | 0 | 0 | 0 | 0 | 0 | 3 | 0 | 0 | 0 | 3 | 6 | 2 |
| Fresno State | 1 | 5 | 5 | 0 | 0 | 0 | 0 | 1 | X | 12 | 12 | 2 |

E - Forsyth(1); Marcin(1); ARGOMANIZ,M(3); QUINN,B(1). DP - PSU 1; FS 2. LOB - PSU 7; FS 7. 2B - LUPLOW,J(6). HR - LUPLOW,J(2); WOODWARD,T(1). HBP - GUIBOR,A. SF - Guers(2); GUIBOR,A(2); LUPLOW,J(1). SB -



2014 GAME-BY-GAME RESULTS



GAME 17 vs. Fresno State Loss, 6-3 WP: Kevin George (1-0) LP: Patton Taylor (1-1)

2014 Penn State Baseball
Penn State at Santa Clara
Mar 15, 2014 at Santa Clara, Calif. (Schott Stadium)

Penn State 3 (5-12)

| Player | ab | r | h | rbi | bb | so | po | a | lob |
|--------------------|----|---|---|-----|----|----|----|---|-----|
| Snyder, Steve cf | 4 | 0 | 1 | 0 | 1 | 2 | 0 | 1 | |
| Coates, James lf | 3 | 0 | 1 | 2 | 0 | 2 | 1 | 0 | |
| White, J.J. 1b | 4 | 0 | 1 | 0 | 1 | 7 | 0 | 0 | |
| Guers, Greg dh | 4 | 0 | 0 | 1 | 0 | 0 | 0 | 0 | |
| Skerpon, Taylor 2b | 5 | 0 | 0 | 0 | 1 | 4 | 1 | 6 | |
| Ell, Zach rf | 4 | 0 | 1 | 0 | 0 | 1 | 0 | 0 | |
| Richter, Ryan 3b | 3 | 1 | 1 | 0 | 1 | 1 | 2 | 0 | |
| Haley, Jim ss | 4 | 1 | 2 | 0 | 0 | 1 | 2 | 4 | |
| Malinsky, Alex c | 4 | 1 | 2 | 0 | 0 | 1 | 5 | 0 | |
| Taylor, Patton p | 0 | 0 | 0 | 0 | 0 | 0 | 1 | 0 | |
| Parvin, Ian p | 0 | 0 | 0 | 0 | 0 | 0 | 0 | 0 | |
| Anderson, Jack p | 0 | 0 | 0 | 0 | 0 | 0 | 0 | 0 | |
| Totals | 35 | 3 | 9 | 2 | 6 | 4 | 24 | 9 | 11 |

Santa Clara 6 (9-11)

| Player | ab | r | h | rbi | bb | so | po | a | lob |
|-----------------|----|---|---|-----|----|----|----|---|-----|
| HARISIS cf | 3 | 2 | 1 | 0 | 1 | 1 | 6 | 0 | 0 |
| WOODS rf | 3 | 2 | 1 | 0 | 1 | 1 | 5 | 0 | 0 |
| BERMAN c | 2 | 1 | 1 | 2 | 0 | 0 | 4 | 0 | 0 |
| MUNOZ lf | 4 | 0 | 1 | 2 | 0 | 0 | 1 | 0 | 0 |
| MEDITZ rf | 0 | 0 | 0 | 0 | 0 | 0 | 1 | 0 | 0 |
| HESS 1b | 4 | 0 | 1 | 1 | 0 | 1 | 7 | 0 | 1 |
| SUMMERVILLE dh | 4 | 1 | 2 | 0 | 0 | 0 | 0 | 0 | 0 |
| VIZCAINO, JR ss | 3 | 0 | 0 | 0 | 1 | 0 | 3 | 2 | |
| CZAPLAK 2b | 4 | 0 | 1 | 0 | 0 | 0 | 3 | 1 | 1 |
| CORTOPASSI 3b | 3 | 0 | 1 | 0 | 0 | 0 | 1 | 1 | 1 |
| HENDRON p | 0 | 0 | 0 | 0 | 0 | 0 | 0 | 0 | 0 |
| GEORGE p | 0 | 0 | 0 | 0 | 0 | 0 | 0 | 0 | 0 |
| KARALUS p | 0 | 0 | 0 | 0 | 0 | 0 | 0 | 0 | 0 |
| Totals | 30 | 6 | 9 | 5 | 2 | 4 | 27 | 6 | 5 |

| Score by Innings | 1 | 2 | 3 | 4 | 5 | 6 | 7 | 8 | 9 | R | H | E |
|------------------|---|---|---|---|---|---|---|---|---|---|---|---|
| Penn State | 0 | 2 | 0 | 1 | 0 | 0 | 0 | 0 | 0 | 3 | 9 | 2 |
| Santa Clara | 1 | 1 | 2 | 0 | 0 | 0 | 2 | 0 | X | 6 | 9 | 0 |

E - Haley(7); Malinsky(1). DP - SCU 1. Triple plays - PSU 1. LOB - PSU 11; SCU 5. 2B - BERMAN(4); SUMMERVILLE(4). HBP - BERMAN; VIZCAINO, JR. SF - BERMAN(1). SB - ELL(3); WOODS(4).

| Penn State | ip | h | r | er | bb | so | ab | bf |
|----------------|-----|---|---|----|----|----|----|----|
| Taylor, Patton | 3.0 | 6 | 4 | 2 | 1 | 0 | 14 | 18 |
| Parvin, Ian | 3.2 | 2 | 2 | 2 | 1 | 4 | 11 | 12 |
| Anderson, Jack | 1.1 | 1 | 0 | 0 | 0 | 0 | 5 | 5 |

Win - GEORGE (1-0). Loss - Taylor (1-1). Save - KARALUS (3). WP - Taylor(2); HENDRON(3). HBP - by Taylor (VIZCAINO, JR.); by Taylor (BERMAN). BK - Taylor(1); Parvin(1).

Umpires - HP: Jamie Still 1B: Mark Roberts 3B: Barney Navarro
Start: 12:05 pm Time: 2:37 Attendance: 237
Weather: 69 Degrees and Sunny



GAME 18 - vs. NYIT Win, 7-3 WP: Ian Parvin (1-1) LP: Michael Sinnott (0-1)

2014 Penn State Baseball
NYIT at Penn State
Mar 18, 2014 at University Park, Pa. (Medlar Field)

NYIT 3 (0-12)

| Player | ab | r | h | rbi | bb | so | po | a | lob |
|--------------|----|---|----|-----|----|----|----|----|-----|
| Sinacore lf | 5 | 0 | 2 | 0 | 0 | 1 | 1 | 0 | 0 |
| Sotolongo 2b | 4 | 0 | 0 | 0 | 1 | 2 | 2 | 1 | 1 |
| Daru cf | 4 | 1 | 3 | 1 | 1 | 1 | 3 | 0 | 0 |
| Canabal dh | 4 | 1 | 3 | 1 | 1 | 0 | 0 | 2 | |
| Sebastian c | 4 | 0 | 2 | 0 | 0 | 1 | 3 | 2 | 4 |
| Mele 3b | 3 | 0 | 0 | 1 | 0 | 1 | 1 | 3 | 0 |
| Martelli ss | 4 | 0 | 0 | 0 | 0 | 3 | 4 | 2 | |
| Fiato 1b | 4 | 0 | 0 | 0 | 1 | 8 | 1 | 1 | |
| Joannou rf | 3 | 1 | 0 | 0 | 1 | 3 | 0 | 0 | |
| Sinnott p | 0 | 0 | 0 | 0 | 0 | 0 | 1 | 0 | |
| Cardona p | 0 | 0 | 0 | 0 | 0 | 0 | 0 | 0 | |
| Forster p | 0 | 0 | 0 | 0 | 0 | 0 | 0 | 0 | |
| Martinez p | 0 | 0 | 0 | 0 | 0 | 0 | 0 | 0 | |
| Cohen p | 0 | 0 | 0 | 0 | 0 | 0 | 0 | 0 | |
| Totals | 35 | 3 | 10 | 3 | 4 | 9 | 24 | 12 | 10 |

Penn State 7 (6-12)

| Player | ab | r | h | rbi | bb | so | po | a | lob |
|--------------------|----|---|---|-----|----|----|----|----|-----|
| Snyder, Steve cf | 4 | 0 | 1 | 3 | 1 | 0 | 0 | 0 | 3 |
| Coates, James lf | 3 | 0 | 1 | 0 | 2 | 0 | 0 | 0 | 3 |
| White, J.J. 1b | 5 | 0 | 0 | 0 | 0 | 0 | 13 | 1 | 3 |
| Guers, Greg dh | 5 | 2 | 0 | 0 | 0 | 0 | 0 | 0 | 0 |
| Skerpon, Taylor 2b | 3 | 1 | 2 | 0 | 1 | 0 | 1 | 4 | 0 |
| Ell, Zach rf | 4 | 1 | 2 | 2 | 1 | 0 | 3 | 0 | 0 |
| Haley, Jim ss | 3 | 2 | 0 | 0 | 0 | 1 | 2 | 3 | 1 |
| Farkes, Alex c | 2 | 1 | 1 | 1 | 2 | 1 | 8 | 0 | 2 |
| Richter, Ryan 3b | 2 | 0 | 0 | 1 | 2 | 1 | 0 | 5 | 0 |
| Welsh, Greg p | 0 | 0 | 0 | 0 | 0 | 0 | 0 | 0 | 0 |
| Parvin, Ian p | 0 | 0 | 0 | 0 | 0 | 0 | 0 | 0 | 0 |
| Anderson, Jack p | 0 | 0 | 0 | 0 | 0 | 0 | 0 | 0 | 0 |
| Totals | 31 | 7 | 9 | 7 | 9 | 3 | 27 | 17 | 12 |

| Score by Innings | 1 | 2 | 3 | 4 | 5 | 6 | 7 | 8 | 9 | R | H | E |
|------------------|---|---|---|---|---|---|---|---|---|---|----|---|
| NYIT | 0 | 0 | 0 | 0 | 0 | 2 | 1 | 0 | 0 | 3 | 10 | 1 |
| Penn State | 0 | 2 | 1 | 0 | 1 | 0 | 3 | 0 | X | 7 | 9 | 0 |

E - Daru(1). LOB - NYIT 10; Penn State 12. 2B - Canabal(1); Guers(5); Farkes(1). HBP - Skerpon; Haley 2. SF - Mele(1). SB - Sotolongo(5); Joannou(3); Coates(3); Skerpon 2(5); Eli 2(5); Haley(1); Farkes(1). CS - Coates(2); Ell(3).

| NYIT | ip | h | r | er | bb | so | ab | bf |
|----------|-----|---|---|----|----|----|----|----|
| Sinnott | 4.2 | 5 | 4 | 4 | 6 | 1 | 18 | 26 |
| Cardona | 1.1 | 0 | 0 | 0 | 1 | 0 | 4 | 5 |
| Forster | 0.1 | 0 | 2 | 1 | 0 | 1 | 3 | |
| Martinez | 0.2 | 3 | 1 | 0 | 1 | 5 | 5 | |
| Cohen | 1.0 | 1 | 0 | 0 | 1 | 1 | 3 | 4 |

Win - Parvin (1-1). Loss - Sinnott (0-1). Save - Anderson (1). WP - Sinnott(3); Welsh(3). HBP - by Sinnott (Haley); by Sinnott (Skerpon); by Forster (Haley). BK - Sinnott(1). PB - Farkes(1).

Umpires - HP: Ron Hutson 1B: Jeff Linkowski 2B: Mark Schmidt
Start: 5:00 PM Time: 3:09 Attendance: 902
Weather: 40s and sunny



GAME 19 vs. NYIT Win, 8-0 WP: Nick Hedge (2-0) LP: J.P. Lipovac (0-2)

2014 Penn State Baseball
NYIT at Penn State
Mar 19, 2014 at University Park, Pa. (Medlar Field)

NYIT 0 (0-13)

| Player | ab | r | h | rbi | bb | so | po | a | lob |
|----------------|----|---|---|-----|----|----|----|---|-----|
| Sinacore lf | 4 | 0 | 1 | 0 | 0 | 1 | 0 | 0 | 190 |
| Martelli ss | 4 | 0 | 1 | 0 | 0 | 0 | 2 | 0 | 231 |
| Daru cf | 3 | 0 | 0 | 0 | 1 | 0 | 8 | 0 | 348 |
| Rion pr | 0 | 0 | 0 | 0 | 0 | 0 | 0 | 0 | 000 |
| Canabal dh | 4 | 0 | 0 | 0 | 1 | 0 | 0 | 1 | 261 |
| Sebastian c | 3 | 0 | 1 | 0 | 0 | 2 | 0 | 0 | 250 |
| Rula c | 1 | 0 | 1 | 0 | 0 | 0 | 0 | 0 | 375 |
| Mele 1b | 3 | 0 | 0 | 0 | 0 | 8 | 0 | 1 | 179 |
| Dellaspranz 1b | 1 | 0 | 0 | 0 | 0 | 0 | 0 | 0 | 000 |
| Smith, Jack 3b | 4 | 0 | 1 | 0 | 0 | 1 | 1 | 2 | 273 |
| Polegny rf | 3 | 0 | 0 | 0 | 3 | 3 | 0 | 3 | 083 |
| Sotolongo 2b | 3 | 0 | 1 | 0 | 0 | 1 | 3 | 0 | 179 |
| Lipovac p | 0 | 0 | 0 | 0 | 0 | 0 | 0 | 0 | 0 |
| Moussa p | 0 | 0 | 0 | 0 | 0 | 0 | 0 | 0 | 0 |
| Merchan p | 0 | 0 | 0 | 0 | 0 | 0 | 0 | 0 | 0 |
| Totals | 33 | 0 | 6 | 0 | 1 | 5 | 24 | 7 | 7 |

Penn State 8 (7-12)

| Player | ab | r | h | rbi | bb | so | po | a | lob | avg |
|--------------------|----|---|---|-----|----|----|----|----|-----|------|
| Snyder, Steve cf | 5 | 0 | 2 | 0 | 0 | 0 | 3 | 0 | 3 | .380 |
| Coates, James lf | 4 | 0 | 0 | 0 | 0 | 0 | 1 | 0 | 2 | .254 |
| Wilcox, Mike lf | 0 | 0 | 0 | 0 | 1 | 0 | 0 | 0 | 0 | - |
| Daru cf | 0 | 0 | 0 | 0 | 1 | 0 | 0 | 0 | 0 | - |
| White, J.J. 3b | 5 | 0 | 1 | 0 | 0 | 0 | 1 | 1 | 1 | .243 |
| Guers, Greg 1b | 3 | 2 | 1 | 0 | 1 | 0 | 8 | 2 | 1 | .211 |
| Smith, Ryky ph | 1 | 0 | 0 | 0 | 0 | 0 | 0 | 0 | 0 | .160 |
| Skerpon, Taylor 2b | 2 | 3 | 0 | 0 | 0 | 0 | 4 | 2 | 0 | .346 |
| Ell, Zach rf | 3 | 1 | 1 | 1 | 0 | 2 | 2 | 0 | 0 | .280 |
| Novak, Aaron ph | 1 | 0 | 1 | 0 | 0 | 0 | 1 | 0 | 0 | .100 |
| Haley, Jim ss | 1 | 1 | 0 | 0 | 1 | 0 | 1 | 4 | 0 | .216 |
| August, Sam ph | 1 | 0 | 1 | 1 | 0 | 0 | 0 | 0 | 0 | .273 |
| Richter, Ryan 2b | 0 | 0 | 0 | 0 | 0 | 0 | 0 | 0 | 0 | .273 |
| Keefe, Collin dh | 4 | 1 | 2 | 2 | 0 | 0 | 0 | 0 | 1 | .429 |
| Malinsky, Alex c | 3 | 0 | 1 | 0 | 0 | 5 | 0 | 0 | 0 | .217 |
| Hedge, Nick p | 0 | 0 | 0 | 0 | 0 | 0 | 0 | 2 | 0 | - |
| Forsyth, Dakota p | 0 | 0 | 0 | 0 | 0 | 0 | 0 | 1 | 0 | - |
| Dunn, Tim p | 0 | 0 | 0 | 0 | 0 | 0 | 0 | 0 | 0 | - |
| Harper, Ryan p | 0 | 0 | 0 | 0 | 0 | 0 | 0 | 1 | 0 | - |
| Mullin, Tom p | 0 | 0 | 0 | 0 | 0 | 0 | 0 | 0 | 0 | - |
| Totals | 33 | 8 | 9 | 5 | 3 | 2 | 27 | 13 | 8 | |

| Score by Innings | 1 | 2 | 3 | 4 | 5 | 6 | 7 | 8 | 9 | R | H | E |
|------------------|---|---|---|---|---|---|---|---|---|---|---|---|
| NYIT | 0 | 0 | 0 | 0 | 0 | 0 | 0 | 0 | 0 | 0 | 6 | 4 |
| Penn State | 0 | 2 | 2 | 0 | 3 | 0 | 1 | 0 | 0 | 8 | 9 | 3 |

E - Martelli(4); Sebastian(2); Smith, Jack(5); Sotolongo(3); White(4); Smith(3); Haley(8). DP - NYIT 1; Penn State 1. LOB - NYIT 7; Penn State 8. 2B - Rula(1). HBP - Skerpon; Haley. SH - Skerpon(3). SF - Malinsky(1). SB - Snyder(6); Skerpon 2(7); Ell(6); Haley 2(3); Keefe 2(2). CS - Sotolongo(1).

| NYIT | ip | h | r | er | bb | so | ab | bf | np | era |
|---------|-----|---|---|----|----|----|----|----|----|-----|
| Lipovac | 6.0 | 7 | 2 | 2 | 2 | 26 | 31 | 91 | 9 | 24 |
| Moussa | 1.0 | 2 | 1 | 1 | 0 | 5 | 6 | 14 | 23 | 62 |
| Merchan | 1.0 | 0 | 0 | 0 | 1 | 0 | 2 | 3 | 15 | 4 |

Win - Hedge (1-2). Loss - Lipovac (0-2). Save - None.
HBP - by Lipovac (Haley); by Moussa (Skerpon). Pitches/Strikes: Lipovac 91/59; Moussa 14/9; Merchan 15/7; Hedge 37/25; Forsyth 29/22; Dunn 9/8; Harper 7/6; Mullin 20/10.

Umpires - HP: Darin Legore 1B: Lou Kammermeier 2B: Kirk Domanick
Start: 4:10 PM Time: 2:15 Attendance: 750
Weather: High 30s and cloudy



GAME 20 vs. Bucknell Win, 7-2 WP: T.J. Jann (1-4) LP: J.P. Lipovac (2-3)

2014 Penn State Baseball
Bucknell at Penn State (Game 1)
Mar 22, 2014 at University Park, Pa. (Medlar Field)

Bucknell 2 (7-9-1)

| Player | ab | r | h | rbi | bb | so | po | a | lob |
|------------------------|----|---|---|-----|----|----|----|----|-----|
| Smith, Brett cf | 2 | 0 | 0 | 0 | 1 | 1 | 0 | 0 | 0 |
| Furman, Corey dh | 4 | 0 | 0 | 0 | 0 | 0 | 0 | 2 | |
| Ogren, Joe 2b | 4 | 0 | 2 | 0 | 0 | 1 | 0 | 4 | 0 |
| Clark, Sam 3b | 4 | 0 | 0 | 0 | 2 | 1 | 3 | 0 | |
| Stokes, Spencer lf | 3 | 0 | 0 | 0 | 1 | 2 | 1 | 0 | 2 |
| Krentzman, Rob 1b | 4 | 1 | 1 | 0 | 0 | 2 | 11 | 2 | 2 |
| Meier, Justin c | 2 | 0 | 0 | 1 | 2 | 6 | 0 | 0 | |
| Rafferty, Danny ph | 1 | 0 | 0 | 0 | 1 | 1 | 0 | 0 | 0 |
| Gingerelli, Anthony rf | 4 | 1 | 1 | 0 | 0 | 1 | 1 | 0 | 0 |
| Powell, Mark ss | 3 | 0 | 0 | 1 | 1 | 2 | 1 | 1 | |
| Hough, Bryson p | 0 | 0 | 0 | 0 | 0 | 0 | 1 | 3 | 0 |
| Kra, Max p | 0 | 0 | 0 | 0 | 0 | 0 | 0 | 0 | 0 |
| Totals | 31 | 2 | 4 | 0 | 4 | 13 | 24 | 13 | 7 |



2014 GAME-BY-GAME RESULTS



GAME 21 vs. Bucknell Win, 4-3 (7) WP: Tim Dunn (1-1) LP: Dan Weigel (0-4)

2014 Penn State Baseball
Bucknell at Penn State (Game 2)
Mar 22, 2014 at University Park, Pa. (Medlar Field)

Bucknell 3 (7-10-1)

Penn State 4 (9-12)

| Player | ab | r | h | rbi | bb | so | po | a | lob |
|------------------------|----|---|---|-----|----|----|----|---|-----|
| Smith, Brett cf | 4 | 0 | 1 | 0 | 0 | 2 | 0 | 1 | |
| Furman, Corey dh | 4 | 1 | 1 | 0 | 0 | 1 | 0 | 0 | |
| Ogren, Joe 2b | 4 | 0 | 0 | 0 | 0 | 2 | 1 | 1 | |
| Clark, Sam 3b | 2 | 1 | 1 | 1 | 0 | 0 | 1 | 2 | |
| Mayer, Jon c | 1 | 1 | 1 | 0 | 1 | 0 | 3 | 1 | |
| Krentzman, Rob 1b | 3 | 0 | 0 | 0 | 0 | 6 | 0 | 2 | |
| Stokes, Spencer lf | 2 | 0 | 0 | 0 | 0 | 1 | 0 | 0 | |
| Rafferty, Danny ph/ff | 1 | 0 | 0 | 1 | 0 | 0 | 0 | 0 | |
| Gingerelli, Anthony rf | 3 | 0 | 2 | 1 | 0 | 0 | 2 | 0 | |
| O'Neill, Alex ss | 3 | 0 | 0 | 0 | 0 | 2 | 2 | 1 | |
| Weigel, Dan p | 0 | 0 | 0 | 0 | 0 | 0 | 3 | 0 | |
| Hrabchak, Tom p | 0 | 0 | 0 | 0 | 0 | 0 | 0 | 0 | |
| Castellani, Mike p | 0 | 0 | 0 | 0 | 0 | 0 | 0 | 0 | |
| Totals | 27 | 3 | 6 | 3 | 1 | 2 | 18 | 9 | 6 |

| Score by Innings | 1 | 2 | 3 | 4 | 5 | 6 | 7 | R | H | E |
|------------------|---|---|---|---|---|---|---|---|---|---|
| Bucknell | 1 | 0 | 0 | 0 | 2 | 0 | 0 | 3 | 6 | 1 |
| Penn State | 1 | 1 | 0 | 2 | 0 | 0 | X | 4 | 9 | 0 |

E - Weigel. LOB - BUCKNELL 6; Penn State 8. HBP - Clark; Mayer. SH - Snyder; Skerpon 2; Malinsky. SF - Coates. SB - Furman. CS - Haley.

| Bucknell | ip | h | r | er | bb | so | ab | bf | np |
|------------------|-----|---|---|----|----|----|----|----|----|
| Weigel, Dan | 5.1 | 8 | 4 | 2 | 2 | 3 | 19 | 26 | 87 |
| Hrabchak, Tom | 0.1 | 1 | 0 | 0 | 0 | 2 | 2 | 5 | |
| Castellani, Mike | 0.1 | 0 | 0 | 0 | 1 | 0 | 1 | 2 | 9 |

Win - Dunn (1-1). Loss - Weigel (0-4). Save - Anderson (2). WP - Dunn. HBP - by Dunn (Mayer); by Anderson (Clark). PB - Mayer. Pitches/strikes: Weigel 87/55; Hrabchak 5/5; Castellani 9/4; Dunn 79/49; Anderson 22/15.

Umpires - HP: Jeremy Stangelo 1B: Steve Vozar 3B: Robert Reitz Jr.
Start: 3:10 Time: 1:55 Attendance: 1943
Weather: 50, Sunny



GAME 22 vs. Bucknell Loss, 1-0 (7) WP: Andrew Andreychik (2-2) LP: Greg Welsh (0-4)

2014 Penn State Baseball
Penn State at Bucknell (Game 1)
Mar 23, 2014 at Lewisburg, Pa. (Depew Field)

Penn State 0 (9-13)

Bucknell 1 (8-10-1)

| Player | ab | r | h | rbi | bb | so | po | a | lob |
|--------------------|----|---|---|-----|----|----|----|---|-----|
| Snyder, Steve cf | 3 | 0 | 2 | 0 | 0 | 0 | 2 | 0 | |
| Coates, James lf | 3 | 0 | 0 | 0 | 2 | 1 | 0 | 0 | |
| White, J.J. 1b | 3 | 0 | 1 | 0 | 0 | 0 | 1 | 0 | |
| Guers, Greg dh | 3 | 0 | 1 | 0 | 0 | 10 | 0 | 1 | |
| Skerpon, Taylor 2b | 3 | 0 | 0 | 0 | 1 | 1 | 2 | 0 | |
| Keefe, Colin dh | 3 | 0 | 0 | 0 | 0 | 0 | 2 | 0 | |
| Haley, Jim ss | 2 | 0 | 0 | 0 | 1 | 1 | 3 | 0 | |
| Eli, Zach rf | 2 | 0 | 0 | 0 | 0 | 1 | 0 | 0 | |
| Farkes, Alex c | 2 | 0 | 0 | 0 | 1 | 2 | 1 | 0 | |
| Welsh, Greg p | 0 | 0 | 0 | 0 | 0 | 0 | 3 | 0 | |
| Totals | 24 | 0 | 4 | 0 | 5 | 18 | 10 | 3 | |

| Score by Innings | 1 | 2 | 3 | 4 | 5 | 6 | 7 | R | H | E |
|------------------|---|---|---|---|---|---|---|---|---|---|
| Penn State | 0 | 0 | 0 | 0 | 0 | 0 | 0 | 0 | 4 | 0 |
| Bucknell | 0 | 0 | 0 | 1 | 0 | X | 1 | 3 | 0 | 0 |

LOB - PSU 3; Bucknell 3. 2B - Guers(6). SH - Meier(2); Otis(3). CS - Snyder(1).

| Penn State | ip | h | r | er | bb | so | ab | bf | np |
|-------------|-----|---|---|----|----|----|----|----|----|
| Welsh, Greg | 6.0 | 3 | 1 | 0 | 1 | 2 | 19 | 22 | - |

Win - Andreychik (2-2). Loss - Welsh (0-4). Save - None. BK - Andreychik(1). PB - Farkes(3). Pitches/strikes: None.

Umpires -
Start: Noon Time: 1:15 Attendance:
Weather: Low 40s, mostly cloudy



GAME 23 vs. Bucknell Win, 6-2 WP: Ryan Harper (1-0) LP: Xavier Hammond (0-2)

2014 Penn State Baseball
Penn State at Bucknell (Game 2)
Mar 23, 2014 at Lewisburg, Pa. (Depew Field)

Penn State 6 (10-13)

Bucknell 2 (8-11-1)

| Player | ab | r | h | rbi | bb | so | po | a | lob |
|--------------------|----|---|----|-----|----|----|----|---|-----|
| Snyder, Steve cf | 5 | 0 | 1 | 0 | 0 | 0 | 4 | 0 | |
| Coates, James lf | 5 | 1 | 1 | 0 | 0 | 1 | 4 | 0 | |
| White, J.J. 1b | 4 | 0 | 0 | 2 | 0 | 1 | 9 | 0 | |
| Guers, Greg dh | 5 | 0 | 1 | 0 | 0 | 2 | 0 | 2 | |
| Skerpon, Taylor 2b | 5 | 1 | 1 | 0 | 0 | 0 | 4 | 2 | |
| Haley, Jim ss | 4 | 2 | 3 | 0 | 0 | 0 | 1 | 0 | |
| Eli, Zach rf | 2 | 0 | 1 | 0 | 0 | 0 | 2 | 0 | |
| Kendall, Tyler 3b | 4 | 1 | 1 | 2 | 0 | 0 | 1 | 4 | |
| Malinsky, Alex c | 4 | 1 | 2 | 1 | 0 | 0 | 6 | 0 | |
| Hedge, Nick p | 0 | 0 | 0 | 0 | 0 | 0 | 0 | 0 | |
| Harper, Ryan p | 0 | 0 | 0 | 0 | 0 | 0 | 0 | 0 | |
| Forsyth, Dakota p | 0 | 0 | 0 | 0 | 0 | 0 | 0 | 0 | |
| Totals | 38 | 6 | 11 | 5 | 0 | 4 | 27 | 9 | 8 |

| Score by Innings | 1 | 2 | 3 | 4 | 5 | 6 | 7 | 8 | 9 | R | H | E |
|------------------|---|---|---|---|---|---|---|---|---|---|----|---|
| Penn State | 1 | 4 | 1 | 0 | 0 | 0 | 0 | 0 | 0 | 6 | 11 | 2 |
| Bucknell | 0 | 0 | 0 | 0 | 0 | 1 | 1 | 0 | 0 | 2 | 9 | 4 |

E - Coates; Kendall; Krentzman; Powell; Otis; Hammond. DP - Bucknell 1. LOB - PSU 8; Bucknell 10. 2B - Malinsky; Mayer. HBP - Otis. SH - Eli 2. SF - White. SB - Coates.

| Penn State | ip | h | r | er | bb | so | ab | bf | np |
|-----------------|-----|---|---|----|----|----|----|----|----|
| Hedge, Nick | 4.0 | 3 | 0 | 0 | 0 | 3 | 15 | 16 | - |
| Harper, Ryan | 2.2 | 4 | 2 | 1 | 1 | 2 | 13 | 14 | - |
| Forsyth, Dakota | 2.1 | 2 | 0 | 0 | 0 | 1 | 9 | 9 | - |

Win - Harper (1-0). Loss - Hammond (0-2). Save - Forsyth (1). HBP - by Hedge (Otis). BK - Hammond. PB - Mayer 2. Pitches/strikes: None.

Umpires -
Start: 1:47 Time: 2:37 Attendance: 180
Weather: Low 40s, cloudy



GAME 24 vs. Northwestern Win, 7-3 WP: Ian Parvin (2-1) LP: Brandon Magallones (0-3)

2014 Penn State Baseball
Northwestern at Penn State
Mar 28, 2014 at University Park, Pa. (Medlar Field)

Northwestern 3 (4-18,1-3 B1G)

Penn State 7 (11-13,1-0 B1G)

| Player | ab | r | h | rbi | bb | so | po | a | lob |
|-----------------------|----|---|----|-----|----|----|----|----|-----|
| Hopfner, Matt rf | 5 | 0 | 0 | 0 | 0 | 1 | 1 | 0 | 1 |
| Jones, Zach 1b | 5 | 2 | 3 | 0 | 0 | 0 | 7 | 1 | 1 |
| Heelan, Scott c | 3 | 1 | 1 | 0 | 1 | 0 | 6 | 4 | 0 |
| Livingston, Jack dh | 3 | 0 | 2 | 3 | 1 | 0 | 0 | 0 | 0 |
| Hoscheit, Joe 3b | 4 | 0 | 1 | 0 | 0 | 0 | 0 | 0 | 0 |
| Schieber, Jake cf | 3 | 0 | 0 | 0 | 0 | 2 | 1 | 0 | 2 |
| Straub, Jake ph/2b | 1 | 0 | 0 | 0 | 0 | 1 | 0 | 2 | 0 |
| Dauch, Luke lf/cf | 4 | 0 | 1 | 0 | 0 | 1 | 0 | 2 | 0 |
| Stevens, Cody ss | 3 | 0 | 2 | 0 | 1 | 0 | 3 | 0 | 0 |
| Linne, Nick 2b/lf | 3 | 0 | 0 | 0 | 0 | 2 | 5 | 1 | 0 |
| Hunter, Reid ph/ff | 1 | 0 | 0 | 0 | 0 | 0 | 0 | 0 | 0 |
| Magallones, Brandon p | 0 | 0 | 0 | 0 | 0 | 2 | 1 | 0 | 0 |
| Bramscherber, Ethan p | 0 | 0 | 0 | 0 | 0 | 0 | 0 | 0 | 0 |
| Stolley, Jake p | 0 | 0 | 0 | 0 | 0 | 0 | 0 | 0 | 0 |
| Totals | 35 | 3 | 10 | 3 | 3 | 3 | 24 | 11 | 9 |

| Score by Innings | 1 | 2 | 3 | 4 | 5 | 6 | 7 | 8 | 9 | R | H | E |
|------------------|---|---|---|---|---|---|---|---|---|---|----|---|
| Northwestern | 2 | 0 | 0 | 0 | 1 | 0 | 0 | 0 | 0 | 3 | 10 | 2 |
| Penn State | 0 | 0 | 0 | 2 | 1 | 4 | 0 | 0 | X | 7 | 9 | 2 |

E - Hoscheit(6); Linne(8); Kendall(5); Eli(1). DP - Penn State 3. LOB - NU 9; Penn State 11. 2B - Livingston(6); Guers(7); Coates(4). HBP - Heelan. SB - Dauch(2); Skerpon(9); Haley(4). CS - Snyder 2(3); White(1); Coates(3).

| Northwestern | ip | h | r | er | bb | so | ab | bf | np |
|---------------------|-----|---|---|----|----|----|----|-----|----|
| Magallones, Brandon | 5.1 | 7 | 5 | 5 | 3 | 22 | 27 | 101 | |
| Bramscherber, Ethan | 0.1 | 1 | 2 | 2 | 4 | 0 | 2 | 6 | 29 |
| Stolley, Jake | 2.1 | 1 | 0 | 0 | 3 | 2 | 6 | 9 | 46 |

Win - Parvin (2-1). Loss - Magallones (0-3). Save - None. WP - Magallones(3); Jann 2(4). HBP - by Parvin (Heelan). Pitches/strikes: Magallones 101/61; Bramscherber 29/13; Stolley 46/25; Jann 89/57; Parvin 53/29.

Umpires - HP: Jim Schaly 1B: Matt Neader 3B: Michael Shields
Start: 6:45 PM Time: 3:08 Attendance: 927
Weather: 50s and cloudy



2014 GAME-BY-GAME RESULTS



GAME 25 vs. Northwestern Win, 10-6 WP: Dakota Forsyth (1-1) LP: Matt Portland (1-4)

2014 Penn State Baseball
Northwestern at Penn State
Mar 29, 2014 at University Park, Pa. (Medlar Field)

Northwestern 6 (4-19,1-4 BigTen)

| Player | ab | r | h | rbi | bb | so | po | a | lob |
|----------------------|----|---|----|-----|----|----|----|----|-----|
| Moses, Walker lf | 4 | 0 | 2 | 0 | 1 | 1 | 2 | 0 | 2 |
| Jones, Zach 1b | 5 | 1 | 1 | 0 | 0 | 14 | 0 | 1 | |
| Heelan, Scott c | 4 | 0 | 0 | 0 | 1 | 0 | 3 | 6 | 0 |
| Hunter, Reid dh | 2 | 1 | 0 | 0 | 0 | 0 | 0 | 1 | |
| Livingston, Jack ph | 3 | 0 | 0 | 0 | 0 | 0 | 0 | 0 | 0 |
| Hoschelt, Joe 3b | 3 | 3 | 2 | 0 | 1 | 0 | 4 | 0 | 0 |
| Hopfner, Matt rf | 5 | 1 | 3 | 0 | 0 | 0 | 1 | 0 | 1 |
| Straub, Jake 2b | 2 | 0 | 2 | 4 | 0 | 0 | 0 | 0 | 0 |
| Linne, Nick 2b | 1 | 0 | 0 | 0 | 0 | 0 | 0 | 0 | 0 |
| Stevens, Cody ss | 4 | 0 | 2 | 0 | 0 | 1 | 1 | 3 | 0 |
| Schleiber, Jake cf | 2 | 0 | 0 | 0 | 0 | 2 | 1 | 0 | 3 |
| Freschet, Antonio ph | 0 | 0 | 0 | 1 | 0 | 0 | 0 | 0 | 0 |
| Watters, RJ cf | 1 | 0 | 0 | 0 | 0 | 0 | 0 | 0 | 0 |
| Mason, Reed p | 0 | 0 | 0 | 0 | 0 | 0 | 0 | 1 | 0 |
| Portland, Matt p | 0 | 0 | 0 | 0 | 0 | 0 | 1 | 1 | 0 |
| Totals | 36 | 6 | 12 | 5 | 3 | 4 | 24 | 15 | 9 |

Penn State 10 (12-13,2-0 BigTen)

| Player | ab | r | h | rbi | bb | so | po | a | lob |
|--------------------|----|----|---|-----|----|----|----|----|-----|
| Snyder, Steve cf | 2 | 1 | 1 | 1 | 1 | 0 | 2 | 0 | 0 |
| Skerpon, Taylor 2b | 2 | 2 | 0 | 0 | 3 | 0 | 1 | 1 | 1 |
| White, J.J. 1b | 5 | 0 | 1 | 2 | 0 | 0 | 9 | 2 | 0 |
| Guers, Greg dh | 4 | 1 | 1 | 2 | 0 | 0 | 0 | 2 | 2 |
| Kendall, Tyler 3b | 5 | 0 | 1 | 0 | 0 | 1 | 0 | 1 | 1 |
| Coates, James lf | 3 | 2 | 1 | 1 | 1 | 3 | 0 | 0 | 0 |
| Haley, Jim ss | 5 | 0 | 1 | 1 | 0 | 0 | 2 | 5 | 3 |
| Eli, Zach rf | 3 | 2 | 2 | 0 | 1 | 0 | 4 | 0 | 0 |
| Farkes, Alex c | 1 | 2 | 1 | 1 | 1 | 0 | 5 | 0 | 0 |
| Malinsky, Alex c | 1 | 0 | 0 | 0 | 0 | 0 | 0 | 2 | 2 |
| Welsh, Greg p | 0 | 0 | 0 | 0 | 0 | 0 | 0 | 1 | 0 |
| Forsyth, Dakota p | 0 | 0 | 0 | 0 | 0 | 0 | 1 | 1 | 0 |
| Anderson, Jack p | 0 | 0 | 0 | 0 | 0 | 0 | 0 | 0 | 0 |
| Totals | 31 | 10 | 9 | 8 | 7 | 2 | 27 | 11 | 9 |

| Score by Innings | 1 | 2 | 3 | 4 | 5 | 6 | 7 | 8 | 9 | R | H | E |
|------------------|---|---|---|---|---|---|---|---|---|----|----|---|
| Northwestern | 3 | 0 | 1 | 0 | 2 | 0 | 0 | 0 | 0 | 6 | 12 | 2 |
| Penn State | 2 | 3 | 0 | 0 | 3 | 2 | 0 | 0 | X | 10 | 9 | 2 |

E - Straub(3); Mason(2); Skerpon(3); Farkes(3); LOB - NU 9; Penn State 9. 2B - Hoschelt(5); Hopfner(3); HBP - Coates. SH - Freschet(2); Snyder 2(4); Farkes(2); SF - Straub(1); Guers(3); SB - White(1); CS - Moses(1). Reached on CI - Hoschelt.

| Northwestern | ip | h | r | er | bb | so | ab | bf | np |
|----------------|-----|---|---|----|----|----|----|----|-----|
| Mason, Reed | 2.0 | 3 | 5 | 3 | 3 | 1 | 8 | 14 | 42 |
| Portland, Matt | 6.0 | 6 | 5 | 5 | 4 | 1 | 23 | 29 | 106 |

| Penn State | ip | h | r | er | bb | so | ab | bf | np |
|-----------------|-----|---|---|----|----|----|----|----|----|
| Welsh, Greg | 2.1 | 8 | 4 | 1 | 1 | 3 | 15 | 17 | 62 |
| Forsyth, Dakota | 5.2 | 4 | 2 | 2 | 1 | 1 | 18 | 21 | 74 |
| Anderson, Jack | 1.0 | 0 | 0 | 0 | 1 | 0 | 3 | 4 | 18 |

Win - Forsyth (1-1). Loss - Portland (1-4). Save - None.

WP - Mason(3); Portland 2(3); Welsh(4); Forsyth(1); HBP - by Portland (Coates); BK - Mason(1); PB - Straub(2); CI - Farkes. Pitches/strikes: Mason 42/19; Portland 106/61; Welsh 62/39; Forsyth 74/44; Anderson 18/9.

Umpires - HP: Michael Shields 1B: Matt Neader 3B: Jim Schaly
Start: 10:00 AM Time: 2:58 Attendance: 889
Weather: Mid 40s and overcast



GAME 26 vs. Youngstown State Win, 15-2 WP: Nick Hedge (2-2) LP: Anthony Konders (0-1)

2014 Penn State Baseball
Youngstown State at Penn State
Apr 01, 2014 at University Park, Pa. (Medlar Field)

Youngstown State 2 (3-17)

| Player | ab | r | h | rbi | bb | so | po | a | lob |
|----------------------|----|---|---|-----|----|----|----|----|-----|
| LARIVEE, Alex lf | 3 | 1 | 0 | 0 | 0 | 1 | 0 | 1 | 0 |
| ACCARDI, Mike cf | 1 | 0 | 0 | 0 | 0 | 5 | 0 | 0 | 0 |
| LIPARI, Phil 2b | 3 | 1 | 1 | 0 | 0 | 2 | 3 | 0 | 0 |
| ARCURI, Lorenzo ph | 1 | 0 | 0 | 0 | 0 | 0 | 0 | 0 | 0 |
| WHITE, Josh dh | 3 | 0 | 1 | 0 | 0 | 0 | 0 | 0 | 0 |
| FRYMAN, Jake lf/c | 1 | 0 | 1 | 0 | 0 | 0 | 0 | 0 | 0 |
| GILLESPIE, Brent 1b | 3 | 0 | 0 | 0 | 0 | 8 | 1 | 0 | 0 |
| SHIRLEY, Jason lf | 1 | 0 | 0 | 0 | 0 | 0 | 0 | 0 | 0 |
| MOULES, Kris rf | 4 | 0 | 1 | 0 | 1 | 1 | 0 | 0 | 0 |
| ROSS, Jake c/1b | 4 | 0 | 0 | 0 | 0 | 3 | 1 | 3 | 0 |
| HIX, Kevin 3b | 3 | 0 | 0 | 0 | 0 | 0 | 1 | 0 | 0 |
| WILLOUGHBY, Shane ss | 3 | 0 | 1 | 0 | 0 | 1 | 2 | 5 | 0 |
| LAVER, Kurt c/rp | 3 | 0 | 0 | 0 | 0 | 0 | 2 | 0 | 0 |
| SMITH, Brad p | 0 | 0 | 0 | 0 | 0 | 0 | 0 | 0 | 0 |
| KONDERS, Anthony p | 0 | 0 | 0 | 0 | 0 | 0 | 1 | 0 | 0 |
| WIGHT, Jared p | 0 | 0 | 0 | 0 | 0 | 0 | 0 | 0 | 0 |
| MANUPPELLI, Nic p | 0 | 0 | 0 | 0 | 0 | 0 | 1 | 0 | 0 |
| KING, Joe p | 0 | 0 | 0 | 0 | 0 | 0 | 0 | 0 | 0 |
| Totals | 33 | 2 | 5 | 1 | 0 | 2 | 24 | 13 | 4 |

Penn State 15 (13-13)

| Player | ab | r | h | rbi | bb | so | po | a | lob |
|----------------------|----|----|----|-----|----|----|----|----|-----|
| Snyder, Steve cf | 3 | 3 | 2 | 1 | 2 | 0 | 2 | 0 | 0 |
| August, Sam ph/lf | 1 | 0 | 0 | 0 | 0 | 0 | 1 | 0 | 1 |
| Coates, James lf | 3 | 2 | 2 | 0 | 1 | 0 | 1 | 0 | 0 |
| Novak, Aaron ph/lf | 2 | 1 | 2 | 2 | 0 | 0 | 0 | 0 | 0 |
| White, J.J. 1b | 4 | 2 | 1 | 1 | 2 | 1 | 11 | 1 | 1 |
| Guers, Greg dh | 3 | 2 | 2 | 3 | 1 | 0 | 0 | 0 | 3 |
| Kesfe, Colin ph/dh | 0 | 0 | 0 | 0 | 0 | 0 | 0 | 0 | 0 |
| Wilcox, Mike cf | 1 | 0 | 1 | 0 | 0 | 0 | 1 | 0 | 0 |
| Skerpon, Tyler 2b/ss | 4 | 1 | 2 | 4 | 1 | 1 | 0 | 7 | 0 |
| Haley, Jim ss | 2 | 0 | 0 | 0 | 0 | 0 | 1 | 3 | 1 |
| Smith, Ryky ph/2b | 2 | 0 | 0 | 0 | 0 | 0 | 1 | 1 | 4 |
| Eli, Zach r/rp | 5 | 1 | 1 | 0 | 0 | 1 | 4 | 0 | 0 |
| Scholly, Tim p | 0 | 0 | 0 | 0 | 0 | 0 | 0 | 0 | 0 |
| Kendall, Tyler 3b | 3 | 1 | 0 | 0 | 1 | 1 | 2 | 1 | 2 |
| Riotto, Nick ph | 1 | 0 | 0 | 0 | 0 | 0 | 0 | 0 | 0 |
| Richter, Ryan 3b | 0 | 0 | 0 | 0 | 0 | 0 | 0 | 0 | 0 |
| Malinsky, Alex c | 3 | 2 | 2 | 2 | 0 | 2 | 0 | 0 | 0 |
| Robinson, Steve c | 0 | 0 | 0 | 0 | 0 | 0 | 0 | 0 | 0 |
| Hedge, Nick p | 0 | 0 | 0 | 0 | 0 | 0 | 1 | 1 | 0 |
| Harper, Ryan p | 0 | 0 | 0 | 0 | 0 | 0 | 0 | 0 | 0 |
| Dunn, Tim p | 0 | 0 | 0 | 0 | 0 | 0 | 0 | 0 | 0 |
| Totals | 37 | 15 | 13 | 11 | 4 | 27 | 14 | 12 | |

| Score by Innings | 1 | 2 | 3 | 4 | 5 | 6 | 7 | 8 | 9 | R | H | E |
|------------------|---|---|---|---|---|---|---|---|---|----|----|---|
| Youngstown State | 0 | 0 | 0 | 2 | 0 | 0 | 0 | 0 | 0 | 2 | 5 | 1 |
| Penn State | 7 | 0 | 1 | 0 | 3 | 3 | 0 | 1 | X | 15 | 15 | 3 |

E - LIPARI, P.; Skerpon; Haley; Kendall, DP - Penn State 2. LOB - YSU 4; Penn State 12. 2B - Novak; Guers; Eli; SH - Haley 2; SF - Skerpon, CS - Snyder.

| Youngstown State | ip | h | r | er | bb | so | ab | bf | np |
|------------------|-----|---|---|----|----|----|----|----|----|
| KONDERS, Anthony | 0.2 | 4 | 7 | 6 | 3 | 0 | 5 | 9 | 31 |
| WIGHT, Jared | 2.1 | 3 | 1 | 1 | 1 | 11 | 12 | 39 | |
| MANUPPELLI, Nic | 2.0 | 3 | 3 | 3 | 2 | 8 | 12 | 50 | |
| KING, Joe | 1.0 | 3 | 3 | 3 | 1 | 6 | 9 | 37 | |
| LAVER, Kurt | 1.0 | 0 | 0 | 1 | 0 | 3 | 4 | 17 | |
| SMITH, Brad | 1.0 | 2 | 1 | 1 | 0 | 0 | 4 | 5 | 18 |

| Penn State | ip | h | r | er | bb | so | ab | bf | np |
|--------------|-----|---|---|----|----|----|----|----|----|
| Hedge, Nick | 3.1 | 2 | 2 | 0 | 0 | 1 | 13 | 13 | 43 |
| Harper, Ryan | 2.2 | 1 | 0 | 0 | 0 | 0 | 9 | 9 | 40 |
| Dunn, Tim | 1.0 | 0 | 0 | 0 | 0 | 0 | 3 | 3 | 10 |
| Eli, Zach | 1.0 | 0 | 0 | 0 | 0 | 1 | 3 | 3 | 10 |
| Scholly, Tim | 1.0 | 2 | 0 | 0 | 0 | 0 | 5 | 5 | 12 |

Win - Hedge (2-2). Loss - KONDERS, A. (0-1). Save - None.

WP - SMITH, B.; WIGHT, J.; MANUPPELLI 2. Pitches/strikes: KONDERS, A. 31/14; WIGHT, J. 39/23; MANUPPELLI 50/28; KING, J. 37/18; LAVER, K. 17/9; SMITH, B. 18/11; Hedge 43/31; Harper 40/24; Dunn 10/8; Eli 10/7; Scholly 12/8.

Umpires - HP: Darrin Sealey 1B: Michael Gerber 3B: Steven Saunders
Start: 6:30 PM Time: 2:43 Attendance: 927
Weather: 60s and Sunny



GAME 27 vs. Northwestern Win, 2-1 WP: Dakota Forsyth (2-1) LP: Jordan Minch (1-5)

2014 Penn State Baseball
Penn State at Purdue (Game 1)
Apr 05, 2014 at West Lafayette, Ind. (Alexander Field)

Penn State 2 (14-13,3-0 Big Ten)

| Player | ab | r | h | rbi | bb | so | po | a | lob |
|---------------------|----|---|---|-----|----|----|----|---|-----|
| Skerpon, Taylor 2b | 3 | 0 | 0 | 0 | 1 | 0 | 1 | 4 | 0 |
| Coates, James cf/lf | 4 | 0 | 0 | 0 | 0 | 2 | 2 | 0 | 0 |
| White, J.J. 1b | 4 | 0 | 1 | 0 | 0 | 9 | 0 | 0 | 0 |
| Guers, Greg dh | 2 | 1 | 1 | 0 | 2 | 1 | 0 | 0 | 0 |
| Kendall, Tyler 3b | 3 | 0 | 0 | 0 | 2 | 3 | 3 | 0 | 0 |
| Haley, Jim ss | 4 | 0 | 1 | 1 | 0 | 1 | 3 | 0 | 0 |
| Novak, Aaron rf | 1 | 1 | 0 | 0 | 0 | 1 | 4 | 0 | 1 |
| Snyder, Steve ph/lf | 2 | 0 | 0 | 0 | 0 | 2 | 0 | 0 | 0 |
| Riotto, Nick lf | 3 | 0 | 1 | 1 | 0 | 2 | 0 | 1 | 0 |
| Eli, Zach rf | 1 | 0 | 0 | 0 | 0 | 0 | 0 | 0 | 0 |
| Malinsky, Alex c | 3 | 0 | 0 | 0 | 0 | 1 | 3 | 1 | 0 |
| Dunn, Tim p | 0 | 0 | 0 | 0 | 0 | 0 | 0 | 0 | 0 |
| Forsyth, Dakota p | 0 | 0 | 0 | 0 | 0 | 0 | 0 | 0 | 0 |
| Totals | 30 | 2 | 4 | 2 | 3 | 7 | 27 | 8 | 6 |

Purdue 1 (5-20,1-3 Big Ten)

| Player | ab | r | h | rbi | bb | so | po | a | lob |
|---------------|----|---|---|-----|----|----|----|---|-----|
| KRIEG ss | 4 | 0 | 1 | 0 | 0 | 0 | 2 | 1 | 1 |
| McHUGH c | 1 | 0 | 0 | 1 | 2 | 0 | 7 | 0 | 0 |
| HUDNALL rf | 3 | 0 | 0 | 0 | 1 | 3 | 0 | 0 | 0 |
| JOHNSON cf | 3 | 0 | 0 | 0 | 1 | 1 | 5 | 0 | 2 |
| WOOD 1b | 3 | 0 | 0 | 0 | 0 | 1 | 6 | 0 | 0 |
| M-McHUGH 3b | 4 | 0 | 0 | 0 | 0 | 0 | 0 | 1 | 2 |
| PICCHIOTTI dh | 4 | 0 | 0 | 0 | 0 | 0 | 0 | 0 | 0 |
| AMARO lf | 2 | 0 | 0 | 0 | 1 | 2 | 0 | 1 | 1 |
| LEWIS ph | 0 | 0 | 0 | 0 | 1 | 0 | 0 | 0 | 0 |
| EVAK pr/lf | 0 | 0 | 0 | 0 | 0 | 0 | 1 | 0 | 0 |
| MANIAGO 2b | 3 | 1 | 0 | 0 | 0 | 0 | 1 | 1 | 0 |
| MINCH p | 0 | 0 | 0 | 0 | 0 | 0 | 0 | 2 | 0 |
| EICHMANN p | 0 | 0 | 0 | 0 | 0 | 0 | 0 | 1 | 0 |
| Totals | 27 | 1 | 1 | 1 | 4 | 4 | 27 | 6 | 6 |

| Score by Innings | 1 | 2 | 3 | 4 | 5 | 6 | 7 | 8 | 9 | R | H | E |
|------------------|---|---|---|---|---|---|---|---|---|---|---|---|
| Penn State | 0 | 0 | 0 | 1 | 0 | 1 | 0 | 0 | 0 | 2 | 4 | 3 |
| Purdue | 0 | 0 | 1 | 0 | 0 | 0 | 0 | 0 | 0 | 1 | 1 | 0 |

E - Skerpon(5); Dunn 2(2); DP - NittanyLions 1. LOB - NittanyLions 6; Bollekmakers 6. 2B - Haley(3); HBP - Novak; HUDNALL; WOOD; SH - Kendall(1); SF - McHUGH(1); SB - Novak(1); KRIEG(8); MANIAGO(3).

| Penn State | ip | h | r | er | bb | so | ab | bf | np |
|-----------------|-----|---|---|----|----|----|----|----|----|
| Dunn, Tim | 5.0 | 1 | 1 | 0 | 3 | 4 | 16 | 22 | 90 |
| Forsyth, Dakota | 4.0 | 0 | 0 | 0 | 1 | 0 | 11 | 12 | 26 |

| Purdue | ip | h | r | er | bb</ |
|--------|----|---|---|----|------|
|--------|----|---|---|----|------|



2014 GAME-BY-GAME RESULTS



GAME 29 vs. Purdue Loss, 4-0 WP: Brett Haan (1-0) LP: Nick Hedge (2-3)

2014 Penn State Baseball
Penn State at Purdue
Apr 06, 2014 at West Lafayette, Ind. (Alexander Field)

| Penn State 0 (15-14,4-1 Big Ten) | | | | | | | | | | Purdue 4 (6-21,2-4 Big Ten) | | | | | | | | | |
|----------------------------------|----|---|----|-----|----|----|----|----|-----|-----------------------------|----|---|---|-----|----|----|----|----|-----|
| Player | ab | r | h | rbi | bb | so | po | a | lob | Player | ab | r | h | rbi | bb | so | po | a | lob |
| Snyder, Steve cf | 5 | 0 | 1 | 0 | 0 | 1 | 1 | 0 | 0 | KRIEG ss | 4 | 1 | 2 | 1 | 0 | 0 | 1 | 6 | 0 |
| Coates, James lf | 5 | 0 | 2 | 0 | 0 | 2 | 0 | 0 | 0 | EVAK lf | 4 | 1 | 1 | 0 | 0 | 1 | 1 | 0 | 2 |
| White, J.J. 1b | 4 | 0 | 1 | 0 | 0 | 1 | 1 | 1 | 0 | McHUGH c | 4 | 1 | 1 | 0 | 0 | 2 | 1 | 1 | 1 |
| Guers, Greg dh | 4 | 0 | 3 | 0 | 0 | 0 | 0 | 1 | 0 | JOHNSON cf | 2 | 0 | 1 | 0 | 1 | 0 | 2 | 0 | 0 |
| Haley, Jim ss | 3 | 0 | 2 | 0 | 0 | 0 | 3 | 1 | 0 | WOOD 1b | 4 | 0 | 2 | 1 | 0 | 0 | 1 | 1 | 0 |
| Skerpon, Taylor 2b | 4 | 0 | 0 | 0 | 1 | 0 | 4 | 4 | 0 | McMURPHY 3b | 3 | 0 | 0 | 0 | 0 | 0 | 2 | 3 | 0 |
| Kendall, Tyler 3b | 3 | 0 | 0 | 0 | 0 | 2 | 2 | 0 | 0 | MULLEN ph | 1 | 0 | 0 | 0 | 1 | 0 | 0 | 0 | 0 |
| Riotto, Nick ph | 1 | 0 | 1 | 0 | 0 | 0 | 0 | 0 | 0 | STRONG 2b | 0 | 0 | 0 | 0 | 0 | 0 | 1 | 0 | 0 |
| Eli, Zach rf | 3 | 0 | 0 | 0 | 1 | 0 | 3 | 0 | 0 | HUDNALL rf | 4 | 0 | 0 | 0 | 0 | 0 | 4 | 0 | 1 |
| Malinsky, Alex c | 3 | 0 | 0 | 0 | 0 | 3 | 0 | 0 | 0 | AMARO rf | 0 | 0 | 0 | 0 | 0 | 0 | 0 | 0 | 0 |
| August, Sam ph | 1 | 0 | 1 | 0 | 0 | 0 | 0 | 0 | 0 | LEWIS dh | 4 | 0 | 0 | 0 | 0 | 0 | 0 | 0 | 0 |
| Hedge, Nick p | 0 | 0 | 0 | 0 | 0 | 0 | 0 | 0 | 0 | MANIAGO 2b/3b | 2 | 1 | 1 | 0 | 1 | 0 | 4 | 3 | 0 |
| Harper, Ryan p | 0 | 0 | 0 | 0 | 0 | 1 | 3 | 0 | 0 | HAAN p | 0 | 0 | 0 | 0 | 0 | 0 | 0 | 0 | 0 |
| Anderson, Jack p | 0 | 0 | 0 | 0 | 0 | 0 | 0 | 0 | 0 | McELROY p | 0 | 0 | 0 | 0 | 0 | 0 | 0 | 0 | 0 |
| Totals | 36 | 0 | 11 | 0 | 1 | 2 | 24 | 11 | 11 | EICHMANN p | 0 | 0 | 0 | 0 | 0 | 0 | 1 | 0 | 0 |
| | | | | | | | | | | LUTZ p | 0 | 0 | 0 | 0 | 0 | 0 | 1 | 0 | 0 |
| | | | | | | | | | | Totals | 32 | 4 | 8 | 2 | 2 | 2 | 27 | 13 | 7 |

| Score by Innings | 1 | 2 | 3 | 4 | 5 | 6 | 7 | 8 | 9 | R | H | E |
|------------------|---|---|---|---|---|---|---|---|---|---|----|---|
| Penn State | 0 | 0 | 0 | 0 | 0 | 0 | 0 | 0 | 0 | 0 | 11 | 1 |
| Purdue | 1 | 2 | 0 | 1 | 0 | 0 | 0 | 0 | X | 4 | 8 | 0 |

E - Haley(10). DP - NittanyLions 1. Boilermakers 1. LOB - NittanyLions 11. Boilermakers 7. 2B - KRIEG(4). HBP - Haley; JOHNSON. SB - EVAK 3(5); MANIAGO(4). CS - Coates(4).

| Penn State | ip | h | r | er | bb | so | ab | bf | np | Purdue | ip | h | r | er | bb | so | ab | bf | np |
|----------------|-----|---|---|----|----|----|----|----|----|----------|-----|---|---|----|----|----|----|----|----|
| Hedge, Nick | 2.0 | 5 | 3 | 2 | 0 | 0 | 12 | 12 | 41 | HAAN | 5.0 | 6 | 0 | 0 | 1 | 1 | 19 | 20 | 56 |
| Harper, Ryan | 5.0 | 3 | 1 | 1 | 2 | 1 | 17 | 20 | 62 | McELROY | 0.1 | 2 | 0 | 0 | 0 | 0 | 3 | 3 | 7 |
| Anderson, Jack | 1.0 | 0 | 0 | 0 | 0 | 1 | 3 | 3 | 15 | EICHMANN | 0.2 | 0 | 0 | 0 | 0 | 1 | 2 | 2 | 11 |
| | | | | | | | | | | LUTZ | 3.0 | 3 | 0 | 0 | 0 | 0 | 12 | 13 | 37 |

Win - HAAN (1-0). Loss - Hedge (2-3). Save - LUTZ (2).
WP - Hedge(1); HBP - by Harper (JOHNSON); by LUTZ (Haley). Pitches/strikes: Hedge 41/26; Harper 62/37; Anderson 15/9; HAAN 56/37; McELROY 7/6; EICHMANN 11/5; LUTZ 37/23.

Umpires - HP: Scott Inman 1B: David Buck 3B: Sal Giacomantonio
Start: Noon Time: 2:10 Attendance: 980
Weather: Clear, hazy, warmer, 60s



GAME 30 vs. West Virginia Win, 8-4 WP: Geoff Boylston (1-0) LP: Zach Bargeron (1-1)

2014 Penn State Baseball
West Virginia at Penn State
Apr 08, 2014 at University Park, Pa. (Medlar Field)

| West Virginia 4 (16-12) | | | | | | | | | | Penn State 8 (16-14) | | | | | | | | | |
|-------------------------|----|---|----|-----|----|----|----|----|-----|----------------------|----|---|----|-----|----|----|----|---|-----|
| Player | ab | r | h | rbi | bb | so | po | a | lob | Player | ab | r | h | rbi | bb | so | po | a | lob |
| Munden, Taylor ss | 5 | 1 | 2 | 0 | 0 | 0 | 4 | 3 | 0 | Snyder, Steve cf | 4 | 2 | 2 | 1 | 0 | 3 | 0 | 0 | 0 |
| Boyd, Bobby cf | 4 | 1 | 2 | 0 | 0 | 1 | 4 | 0 | 0 | Coates, James lf | 5 | 0 | 2 | 1 | 0 | 0 | 5 | 0 | 1 |
| Fleming, Billy 2b | 5 | 0 | 2 | 0 | 0 | 2 | 1 | 3 | 2 | White, J.J. 1b | 4 | 1 | 2 | 1 | 1 | 5 | 0 | 0 | 0 |
| McBroom, Ryan 1b | 3 | 0 | 1 | 2 | 1 | 0 | 7 | 0 | 0 | Guers, Greg dh | 5 | 0 | 0 | 0 | 1 | 0 | 0 | 1 | 0 |
| Rice, Jacob if | 5 | 0 | 0 | 0 | 1 | 1 | 0 | 6 | 0 | Haley, Jim ss | 4 | 1 | 2 | 1 | 0 | 0 | 2 | 3 | 0 |
| Wood, Shanon rf | 3 | 0 | 0 | 0 | 1 | 0 | 4 | 0 | 0 | Skerpon, Taylor 2b | 4 | 1 | 1 | 1 | 0 | 0 | 3 | 3 | 2 |
| Carley, Sean dh | 0 | 0 | 0 | 0 | 0 | 0 | 0 | 0 | 0 | Riotto, Nick rf | 3 | 0 | 1 | 0 | 0 | 1 | 0 | 0 | 0 |
| Nogay, Max dh | 2 | 1 | 1 | 0 | 0 | 0 | 0 | 0 | 0 | Novak, Aaron rf | 0 | 0 | 0 | 1 | 0 | 1 | 0 | 0 | 0 |
| Cramer, Jackson ph/dh | 1 | 0 | 0 | 0 | 1 | 1 | 0 | 0 | 0 | Richter, Ryan 3b | 1 | 2 | 1 | 0 | 1 | 0 | 2 | 0 | 0 |
| Constantini, Michael 3b | 4 | 1 | 1 | 0 | 0 | 1 | 1 | 2 | 0 | Farkes, Alex c | 4 | 1 | 2 | 1 | 0 | 0 | 5 | 0 | 3 |
| Guerrini, Ray c | 3 | 0 | 1 | 2 | 0 | 0 | 2 | 1 | 0 | Boylston, Geoff p | 0 | 0 | 0 | 0 | 0 | 0 | 0 | 0 | 0 |
| Simms, Trevor p | 0 | 0 | 0 | 0 | 0 | 0 | 0 | 0 | 0 | Forsyth, Dakota p | 0 | 0 | 0 | 0 | 0 | 0 | 0 | 0 | 0 |
| Bargeron, Zach p | 0 | 0 | 0 | 0 | 0 | 0 | 0 | 0 | 0 | Anderson, Jack p | 0 | 0 | 0 | 0 | 0 | 0 | 0 | 0 | 0 |
| Paul, Pascal p | 0 | 0 | 0 | 0 | 0 | 0 | 2 | 0 | 0 | Totals | 34 | 8 | 13 | 7 | 4 | 2 | 27 | 6 | 8 |
| Hostrander, Ryan p | 0 | 0 | 0 | 0 | 0 | 0 | 0 | 0 | 0 | | | | | | | | | | |
| Lapkowicz, Joby p | 0 | 0 | 0 | 0 | 0 | 0 | 0 | 0 | 0 | | | | | | | | | | |
| Donato, Chad p | 0 | 0 | 0 | 0 | 0 | 0 | 0 | 0 | 0 | | | | | | | | | | |
| Totals | 35 | 4 | 10 | 4 | 3 | 5 | 24 | 10 | 10 | | | | | | | | | | |

| Score by Innings | 1 | 2 | 3 | 4 | 5 | 6 | 7 | 8 | 9 | R | H | E |
|------------------|---|---|---|---|---|---|---|---|---|---|----|---|
| West Virginia | 1 | 2 | 0 | 0 | 0 | 0 | 0 | 0 | 1 | 4 | 10 | 0 |
| Penn State | 1 | 1 | 5 | 0 | 0 | 0 | 0 | 1 | X | 8 | 13 | 1 |

E - Boylston(1). DP - WVU 2; Penn State 1. LOB - WVU 10; Penn State 8. 2B - Munden, T.(9); Snyder(4); Coates(5); Skerpon(1). 3B - Snyder(1). HBP - Boyd, B.; Guerrini, R.; Richter, Z. SF - McBroom, R.(4). SB - Boyd, B.(14); Constantini, A(4); Snyder(7); Coates(5).

| West Virginia | ip | h | r | er | bb | so | ab | bf | np | Penn State | ip | h | r | er | bb | so | ab | bf | np |
|------------------|-----|---|---|----|----|----|----|----|----|-----------------|-----|---|---|----|----|----|----|----|----|
| Simms, Trevor | 2.0 | 3 | 2 | 2 | 2 | 0 | 8 | 11 | 38 | Boylston, Geoff | 5.2 | 6 | 3 | 2 | 1 | 1 | 21 | 24 | 77 |
| Bargeron, Zach | 1.0 | 5 | 5 | 5 | 0 | 1 | 8 | 9 | 33 | Forsyth, Dakota | 2.2 | 3 | 1 | 1 | 2 | 2 | 11 | 14 | 45 |
| Paul, Pascal | 3.0 | 3 | 0 | 0 | 0 | 1 | 11 | 11 | 34 | Anderson, Jack | 0.2 | 1 | 0 | 0 | 0 | 2 | 3 | 3 | 12 |
| Hostrander, Ryan | 0.2 | 0 | 0 | 0 | 1 | 0 | 2 | 3 | 9 | | | | | | | | | | |
| Lapkowicz, Joby | 0.1 | 0 | 0 | 0 | 1 | 0 | 1 | 2 | 8 | | | | | | | | | | |
| Donato, Chad | 1.0 | 2 | 1 | 0 | 0 | 0 | 4 | 4 | 12 | | | | | | | | | | |

Win - Boylston (1-0). Loss - Bargeron, Z. (1-1). Save - None.
HBP - by Boylston (Boyd, B.); by Simms, T. (Richter); by Bargeron, Z. (Richter); by Forsyth (Guerrini, R.). PB - Guerrini, R.(2). Pitches/strikes: Simms, T. 38/20; Bargeron, Z. 33/21; Paul, P. 34/27; Hostrander, R.; Lapkowicz, J.B./Donato, C. 12/6; Boylston 77/49; Forsyth 45/28; Anderson 12/9.

Umpires - HP: Paul Lancaster 1B: Kirk Domanick 3B: Lou Kammermeier
Start: 6:30 Time: 2:50 Attendance: 1092
Weather: Low 50s and overcast



GAME 31 vs. Ohio State Win, 5-4 WP: Tim Dunn (2-0) LP: Tanner Tully (3-2)

2014 Penn State Baseball
Penn State at Ohio State
Apr 11, 2014 at Columbus, Ohio (Bill Davis Stadium)

| Penn State 5 (17-14,5-1 Big Ten) | | | | | | | | | | Ohio State 4 (19-15,2-8 Big Ten) | | | | | | | | | |
|----------------------------------|----|---|----|-----|----|----|----|----|-----|----------------------------------|----|---|---|-----|----|----|----|---|-----|
| Player | ab | r | h | rbi | bb | so | po | a | lob | Player | ab | r | h | rbi | bb | so | po | a | lob |
| Snyder, Steve cf | 5 | 3 | 3 | 0 | 0 | 0 | 2 | 0 | 0 | Dawson cf | 5 | 0 | 0 | 0 | 0 | 1 | 2 | 0 | 1 |
| Coates, James lf | 3 | 0 | 2 | 2 | 0 | 0 | 0 | 0 | 0 | Lefel 3b | 5 | 0 | 0 | 0 | 2 | 1 | 2 | 3 | 0 |
| Novak, Aaron lf | 0 | 0 | 0 | 0 | 0 | 0 | 0 | 0 | 0 | Kuhn 2b | 3 | 1 | 1 | 0 | 1 | 1 | 2 | 2 | 0 |
| White, J.J. 1b | 5 | 0 | 1 | 0 | 0 | 3 | 11 | 0 | 3 | Porter rf | 3 | 1 | 1 | 1 | 1 | 0 | 3 | 0 | 0 |
| Guers, Greg dh | 4 | 0 | 1 | 0 | 1 | 0 | 0 | 0 | 0 | Dezse 1b | 3 | 1 | 1 | 0 | 1 | 1 | 9 | 0 | 0 |
| Haley, Jim ss | 4 | 0 | 1 | 0 | 1 | 1 | 4 | 0 | 0 | Ratcliff dh | 2 | 0 | 0 | 0 | 0 | 0 | 0 | 2 | 0 |
| Skerpon, Taylor 2b | 4 | 0 | 1 | 0 | 2 | 2 | 4 | 3 | 0 | Montgomery ph | 2 | 0 | 0 | 0 | 1 | 0 | 0 | 0 | 0 |
| Eli, Zach rf | 4 | 2 | 2 | 0 | 0 | 3 | 0 | 1 | 0 | Sergakis ss | 4 | 1 | 4 | 2 | 0 | 0 | 0 | 3 | 0 |
| Kendall, Tyler 3b | 3 | 0 | 1 | 0 | 0 | 1 | 1 | 0 | 0 | Wetzel if | 2 | 0 | 0 | 0 | 0 | 0 | 2 | 0 | 0 |
| Richter, Ryan 3b | 0 | 0 | 0 | 0 | 0 | 0 | 0 | 0 | 0 | Brost If | 0 | 0 | 0 | 0 | 0 | 0 | 0 | 0 | 0 |
| Farkes, Alex c | 4 | 0 | 0 | 0 | 1 | 7 | 2 | 0 | 0 | Sabanosh c | 3 | 0 | 1 | 0 | 1 | 0 | 8 | 2 | 1 |
| Dunn, Tim p | 0 | 0 | 0 | 0 | 0 | 0 | 0 | 0 | 0 | Boskiokovic pr | 0 | 0 | 0 | 0 | 0 | 0 | 0 | 0 | 0 |
| Parvin, Ian p | 0 | 0 | 0 | 0 | 0 | 0 | 0 | 0 | 0 | Tully p | 0 | 0 | 0 | 0 | 0 | 0 | 0 | 0 | 0 |
| Anderson, Jack p | 0 | 0 | 0 | 0 | 0 | 0 | 0 | 0 | 0 | Giamonatti p | 0 | 0 | 0 | 0 | 0 | 0 | 0 | 0 | 0 |
| Totals | 36 | 5 | 12 | 3 | 0 | 8 | 27 | 11 | 7 | Totals | 32 | 4 | 8 | 4 | 3 | 7 | 27 | 9 | 7 |

| Score by Innings | 1 | 2 | 3 | 4 | 5 | 6 | 7 | 8 | 9 | R | H | E |
|------------------|---|---|---|---|---|---|---|---|---|---|----|---|
| Penn State | 1 | 2 | 0 | 1 | 0 | 1 | 0 | 0 | 0 | 5 | 12 | 0 |
| Ohio State | 0 | 0 | 0 | 1 | 3 | 0 | 0 | 0 | 0 | 4 | 8 | 3 |

E - Dawson(1); Dezse(3); Sergakis(2). DP - Penn State 2. LOB - Penn State 7; Ohio State 7. 2B - Porter(6); Dezse(5). 3B - Coates(1). HBP - Wetzel; Sabanosh, SH - Coates(4); Kendall(2); Brost(1). SF - Coates(2). SB - Snyder(8); Sergakis(2). CS - Coates(5).

| Penn State | ip | h | r | er | bb | so | ab | bf | np | Ohio State | ip | h | r | er | bb | so | ab | bf | np |
|----------------|-----|---|---|----|----|----|----|----|----|------------|-----|----|---|----|----|----|----|----|-----|
| Dunn, Tim | 5.0 | 5 | 3 | 3 | 3 | 0 | 18 | 22 | 73 | Tully | 8.0 | 12 | 5 | 3 | 0 | 7 | 33 | 36 | 110 |
| Parvin, Ian | 1.0 | 2 | 1 | 1 | 0 | 2 | 5 | 5 | 19 | Giamonatti | 1.0 | 0 | 0 | 0 | 0 | 1 | 3 | 3 | 8 |
| Anderson, Jack | 3.0 | 1 | 0 | 0 | 0 | 5 | 9 | 11 | 37 | | | | | | | | | | |

Win - Dunn (2-0). Loss - Tully (3-2). Save - Anderson (4).
WP - Tully(1). HBP - by Dunn (Wetzel); by Anderson (Sabanosh). Pitches/strikes: Dunn 73/46; Parvin 19/11; Anderson 37/29; Tully 110/80; Giamonatti 8/7.

Umpires - HP: David Uyl 1B: Brandon Cooper 3B: Grady Smith
Start: 6:35 pm Time: 2:16 Attendance: 990
Weather: Partly cloudy and 63 degrees



GAME 32 vs. Ohio State Loss, 7-0 WP: Greg Greve (4-2) LP: T.J. Jann (1-5)

2014 Penn State Baseball
Penn State at Ohio State
Apr 12, 2014 at Columbus, Ohio (Bill Davis Stadium)

| Penn State 0 (17-15,5-2 Big Ten) | | | | | | | | | | Ohio State 7 (20 | | | | | | | | | |
|----------------------------------|--|--|--|--|--|--|--|--|--|------------------|--|--|--|--|--|--|--|--|--|
|----------------------------------|--|--|--|--|--|--|--|--|--|------------------|--|--|--|--|--|--|--|--|--|



2014 GAME-BY-GAME RESULTS



GAME 33 vs. Ohio State

Loss, 12-6

WP: Jake Post (3-2)

LP: Dakota Forsyth (2-2)

2014 Penn State Baseball
Penn State at Ohio State
Apr 13, 2014 at Columbus, Ohio (Bill Davis Stadium)

Penn State 6 (17-16,5-3 Big Ten)

| Player | ab | r | h | rbi | bb | so | po | a | lob |
|--------------------|----|---|----|-----|----|----|----|----|-----|
| Coates, James If | 4 | 0 | 1 | 0 | 1 | 0 | 2 | 0 | 2 |
| Snyder, Steve cf | 5 | 1 | 3 | 0 | 0 | 0 | 4 | 0 | 0 |
| Guers, Greg dh | 5 | 1 | 1 | 0 | 0 | 1 | 10 | 0 | 0 |
| Haley, Jim ss | 4 | 0 | 0 | 0 | 1 | 2 | 4 | 0 | 0 |
| White, J.J. 1b | 4 | 1 | 1 | 0 | 0 | 6 | 0 | 2 | 0 |
| Skerpon, Taylor 2b | 1 | 0 | 1 | 0 | 0 | 0 | 0 | 0 | 0 |
| Smith, Rykyr pr | 3 | 2 | 3 | 1 | 0 | 0 | 2 | 3 | 0 |
| Elli, Zach rf | 4 | 1 | 1 | 0 | 0 | 2 | 1 | 0 | 0 |
| Richter, Ryan 3b | 4 | 0 | 2 | 3 | 0 | 0 | 1 | 1 | 1 |
| Malinsky, Alex c | 3 | 0 | 0 | 0 | 0 | 2 | 1 | 1 | 0 |
| Riotto, Nick ph | 1 | 0 | 0 | 0 | 0 | 1 | 0 | 0 | 0 |
| Farkes, Alex c | 0 | 0 | 0 | 0 | 0 | 1 | 0 | 0 | 0 |
| Hedge, Nick p | 0 | 0 | 0 | 0 | 0 | 0 | 0 | 0 | 0 |
| Parvin, Ian p | 0 | 0 | 0 | 0 | 0 | 0 | 0 | 0 | 0 |
| Forsyth, Dakota p | 0 | 0 | 0 | 0 | 0 | 0 | 0 | 0 | 0 |
| Anderson, Jack p | 0 | 0 | 0 | 0 | 0 | 0 | 0 | 0 | 0 |
| Harper, Ryan p | 0 | 0 | 0 | 0 | 0 | 0 | 1 | 0 | 0 |
| Totals | 38 | 6 | 13 | 6 | 1 | 5 | 24 | 11 | 7 |

Ohio State 12 (21-15,4-8 Big Ten)

| Player | ab | r | h | rbi | bb | so | po | a | lob |
|---------------|----|----|----|-----|----|----|----|----|-----|
| Sergakis ss | 4 | 2 | 3 | 2 | 0 | 1 | 1 | 6 | 3 |
| Dawson If | 5 | 0 | 4 | 2 | 0 | 0 | 2 | 0 | 0 |
| Kuhn 2b | 5 | 0 | 1 | 1 | 0 | 0 | 5 | 2 | 2 |
| Porter rf | 4 | 2 | 1 | 0 | 0 | 0 | 3 | 0 | 1 |
| Luffell dh | 3 | 0 | 1 | 0 | 1 | 1 | 0 | 0 | 0 |
| Montgomery cf | 4 | 2 | 2 | 1 | 0 | 1 | 2 | 0 | 2 |
| Dezse 1b | 4 | 3 | 3 | 4 | 1 | 0 | 7 | 0 | 0 |
| Bosikovic 3b | 5 | 1 | 1 | 1 | 0 | 1 | 1 | 2 | 0 |
| Sabanosh c | 4 | 2 | 2 | 1 | 0 | 0 | 6 | 1 | 0 |
| Post p | 0 | 0 | 0 | 0 | 0 | 0 | 0 | 0 | 0 |
| Gianonatti p | 0 | 0 | 0 | 0 | 0 | 0 | 0 | 0 | 0 |
| Lakins p | 0 | 0 | 0 | 0 | 0 | 0 | 0 | 0 | 0 |
| Totals | 38 | 12 | 18 | 12 | 2 | 4 | 27 | 11 | 8 |

| Score by Innings | 1 | 2 | 3 | 4 | 5 | 6 | 7 | 8 | 9 | R | H | E |
|------------------|---|---|---|---|---|---|---|---|---|----|----|---|
| Penn State | 0 | 0 | 0 | 2 | 3 | 0 | 0 | 1 | 0 | 6 | 13 | 2 |
| Ohio State | 1 | 3 | 1 | 0 | 1 | 0 | 4 | 2 | X | 12 | 18 | 0 |

E - Haley(12); White(5), DP - Penn State 2; LOB - Penn State 7; Ohio State 8; 2B - Snyder(5); Smith 2(2);
Elli(7); Richter 2(2); Sergakis(4); Dawson(7); 3B - Montgomery(2); Sabanosh(1); HR - Dezse 2(3); HBP - Porter;
Luffell; SH - Haley(3); Montgomery(5); SF - Sergakis(1); SB - Smith(1); Dawson(2); Kuhn(1); Porter(7);
Montgomery(2); CS - Snyder(5).

| Penn State | ip | h | r | er | bb | so | ab | bf | np |
|-----------------|-----|---|---|----|----|----|----|----|----|
| Hedge, Nick | 1.0 | 5 | 4 | 4 | 0 | 1 | 8 | 9 | 35 |
| Parvin, Ian | 3.0 | 4 | 1 | 1 | 1 | 10 | 12 | 46 | |
| Forsyth, Dakota | 2.1 | 3 | 2 | 2 | 1 | 2 | 9 | 12 | 37 |
| Anderson, Jack | 1.0 | 6 | 5 | 5 | 0 | 9 | 26 | | 9 |
| Harper, Ryan | 0.2 | 0 | 0 | 0 | 0 | 1 | 2 | 9 | |

Win - Post (3-2). Loss - Forsyth (2-2). Save - None.
WP - Harper(1); HBP - by Hedge (Luffell); by Forsyth (Porter). Pitches/strikes: Hedge 35/22; Parvin 46/30; Forsyth 37/20; Anderson 26/20; Harper 9/5; Post 79/56; Gianonatti 37/25; Lakins 10/8.

Umpires - HP: Grady Smith 1B: David Lyle 3B: Brandon Cooper
Start: 1:05 pm Time: 2:39 Attendance: 1391
Weather: Partly cloudy and 77 degrees



GAME 34 vs. Illinois

Loss, 6-3

WP: Tyler Jay (2-0)

LP: Jack Anderson (4-1)

2014 Penn State Baseball
Illinois at Penn State
Apr 18, 2014 at University Park, Pa. (Medlar Field)

Illinois 6 (19-14,7-3 Big Ten)

| Player | ab | r | h | rbi | bb | so | po | a | lob |
|----------------------|----|---|---|-----|----|----|----|----|-----|
| Krug, Will cf | 5 | 1 | 1 | 0 | 0 | 1 | 2 | 0 | 5 |
| Walton, Adam ss | 5 | 1 | 2 | 1 | 0 | 0 | 1 | 2 | 0 |
| Kerian, David 1b | 4 | 1 | 0 | 0 | 1 | 1 | 9 | 1 | 0 |
| Goldstein, Jason c | 5 | 0 | 1 | 2 | 0 | 0 | 8 | 1 | 0 |
| Roper, Reid 2b | 4 | 1 | 1 | 0 | 1 | 2 | 5 | 2 | 254 |
| Nagle, Ryan If | 3 | 1 | 0 | 0 | 0 | 1 | 2 | 0 | 311 |
| Fletcher, Casey rf | 3 | 0 | 0 | 1 | 2 | 0 | 0 | 0 | 265 |
| Roper, Ryne 3b | 4 | 1 | 2 | 2 | 0 | 0 | 1 | 0 | 243 |
| Hurwitz, Michael dh | 2 | 0 | 1 | 0 | 0 | 0 | 0 | 0 | 211 |
| Kolaskowski, Zack 2b | 0 | 0 | 0 | 0 | 0 | 0 | 0 | 0 | 205 |
| Johnson, Drasen p | 0 | 0 | 0 | 0 | 0 | 0 | 1 | 0 | 0 |
| Jay, Tyler p | 0 | 0 | 0 | 0 | 0 | 0 | 0 | 0 | 0 |
| Totals | 35 | 6 | 8 | 6 | 3 | 6 | 27 | 11 | 7 |

Penn State 3 (17-17,5-4 Big Ten)

| Player | ab | r | h | rbi | bb | so | po | a | lob |
|--------------------|----|---|----|-----|----|----|----|----|-----|
| Snyder, Steve cf | 4 | 0 | 1 | 0 | 0 | 2 | 3 | 0 | 0 |
| Coates, James If | 4 | 1 | 2 | 0 | 0 | 1 | 2 | 0 | 0 |
| White, J.J. 1b | 4 | 0 | 1 | 0 | 1 | 9 | 2 | 1 | 238 |
| Smith, Rykyr pr | 0 | 0 | 0 | 0 | 0 | 0 | 0 | 0 | 233 |
| Guers, Greg dh | 5 | 1 | 1 | 0 | 0 | 0 | 0 | 0 | 264 |
| Haley, Jim ss | 3 | 0 | 1 | 0 | 0 | 1 | 3 | 2 | 270 |
| Skerpon, Taylor 2b | 4 | 0 | 1 | 0 | 1 | 1 | 2 | 3 | 250 |
| Elli, Zach rf | 4 | 0 | 1 | 1 | 0 | 0 | 2 | 0 | 281 |
| Richter, Ryan 3b | 3 | 0 | 0 | 1 | 2 | 0 | 2 | 3 | 300 |
| Farkes, Alex c | 4 | 1 | 2 | 0 | 0 | 1 | 6 | 0 | 116 |
| Dunn, Tim p | 0 | 0 | 0 | 0 | 0 | 0 | 1 | 1 | 0 |
| Anderson, Jack p | 0 | 0 | 0 | 0 | 0 | 0 | 0 | 0 | 0 |
| Forsyth, Dakota p | 0 | 0 | 0 | 0 | 0 | 0 | 1 | 0 | 0 |
| Totals | 35 | 3 | 10 | 3 | 2 | 8 | 27 | 11 | 12 |

| Score by Innings | 1 | 2 | 3 | 4 | 5 | 6 | 7 | 8 | 9 | R | H | E |
|------------------|---|---|---|---|---|---|---|---|---|---|----|---|
| Illinois | 0 | 0 | 0 | 0 | 0 | 2 | 0 | 4 | 0 | 6 | 8 | 2 |
| Penn State | 1 | 0 | 0 | 0 | 0 | 1 | 1 | 0 | 0 | 3 | 10 | 2 |

E - Goldstein, J(5); Roper, Re.(7); Haley(13); Richter(1); DP - ILL 2; Penn State 1; LOB - ILL 7; Penn State 12; 2B - Farkes(2); HBP - Nagle, R.; Coates; White; Haley 2; SH - Hurwitz, M.(1); Snyder(5); SB - Krug, W.(14); Walton, A. 2(9); Kerian, D.(6); Elli(7); CS - Haley(2).

| Illinois | ip | h | r | er | bb | so | ab | bf | np |
|-----------------|-----|---|---|----|----|----|----|----|----|
| Johnson, Drasen | 6.1 | 9 | 3 | 1 | 1 | 6 | 26 | 30 | 98 |
| Jay, Tyler | 1.2 | 0 | 0 | 0 | 1 | 0 | 5 | 6 | 24 |
| Roper, Reid | 1.0 | 1 | 0 | 0 | 0 | 2 | 4 | 6 | 25 |

Win - Jay, T. (2-0). Loss - Anderson (4-1). Save - Roper, Re. (2).
HBP - by Johnson, Dr. (Coates); by Johnson, Dr. (Haley); by Anderson (Nagle, R.); by Roper, Re. (White); by Roper, Re. (Haley). Pitches/strikes: Johnson, Dr. 98/68; Jay, T. 24/14; Roper, Re. 25/17; Dunn 88/56; Anderson 33/21; Forsyth 26/18.

Umpires - HP: Scott Graham 1B: Paul Lancaster 3B: Harry Greer
Start: 6:30 PM Time: 2:46 Attendance: 1773
Weather: Mid 50s



GAME 35 vs. Illinois

Loss, 8-3

WP: John Kravetz (4-1)

LP: Jack Anderson (4-2)

2014 Penn State Baseball
Illinois at Penn State
Apr 19, 2014 at University Park, Pa. (Medlar Field)

Illinois 8 (20-14,8-3 Big Ten)

| Player | ab | r | h | rbi | bb | so | po | a | lob |
|----------------------|----|---|----|-----|----|----|----|----|-----|
| Krug, Will cf | 5 | 2 | 2 | 2 | 0 | 0 | 0 | 0 | 0 |
| Walton, Adam ss | 5 | 1 | 1 | 2 | 0 | 0 | 4 | 3 | 0 |
| Kerian, David 1b | 4 | 0 | 1 | 2 | 1 | 1 | 10 | 0 | 0 |
| Goldstein, Jason c | 4 | 0 | 0 | 1 | 0 | 0 | 7 | 1 | 1 |
| Roper, Reid 2b | 4 | 1 | 1 | 0 | 0 | 1 | 0 | 3 | 1 |
| Nagle, Ryan If | 3 | 1 | 2 | 1 | 1 | 0 | 1 | 0 | 0 |
| Fletcher, Casey rf | 3 | 2 | 2 | 0 | 1 | 0 | 2 | 0 | 0 |
| Roper, Ryne 3b | 4 | 1 | 1 | 0 | 0 | 0 | 3 | 2 | 0 |
| Hurwitz, Michael dh | 2 | 0 | 0 | 0 | 0 | 0 | 0 | 2 | 0 |
| James, Matthew ph/dh | 1 | 0 | 0 | 0 | 1 | 1 | 0 | 0 | 0 |
| Kravetz, John p | 0 | 0 | 0 | 0 | 0 | 0 | 2 | 0 | 0 |
| Nielsen, J.D. p | 0 | 0 | 0 | 0 | 0 | 0 | 0 | 0 | 0 |
| Muck, Ronnie p | 0 | 0 | 0 | 0 | 0 | 0 | 0 | 0 | 0 |
| Naso, Charlie p | 0 | 0 | 0 | 0 | 0 | 0 | 0 | 0 | 0 |
| Totals | 35 | 8 | 10 | 8 | 4 | 3 | 27 | 11 | 5 |

Penn State 3 (17-18,5-5 Big Ten)

| Player | ab | r | h | rbi | bb | so | po | a | lob |
|--------------------|----|---|---|-----|----|----|----|----|-----|
| Snyder, Steve cf | 5 | 0 | 2 | 0 | 0 | 0 | 4 | 0 | 0 |
| Coates, James If | 4 | 0 | 1 | 0 | 0 | 1 | 2 | 0 | 0 |
| White, J.J. 1b | 2 | 1 | 1 | 0 | 1 | 0 | 10 | 0 | 0 |
| Guers, Greg dh | 4 | 1 | 1 | 0 | 0 | 0 | 0 | 0 | 4 |
| Haley, Jim ss | 3 | 0 | 1 | 0 | 0 | 1 | 1 | 5 | 0 |
| Skerpon, Taylor 2b | 4 | 1 | 1 | 2 | 0 | 2 | 0 | 3 | 0 |
| Elli, Zach rf | 4 | 0 | 1 | 0 | 0 | 0 | 4 | 0 | 0 |
| Richter, Ryan 3b | 3 | 0 | 1 | 1 | 0 | 1 | 1 | 1 | 2 |
| Riotto, Nick ph | 1 | 0 | 0 | 0 | 0 | 0 | 0 | 0 | 0 |
| Farkes, Alex c | 3 | 0 | 0 | 0 | 2 | 5 | 2 | 1 | 0 |
| August, Sam ph | 1 | 0 | 0 | 0 | 0 | 0 | 0 | 0 | 0 |
| Jann, T.J. p | 0 | 0 | 0 | 0 | 0 | 0 | 0 | 0 | 0 |
| Anderson, Jack p | 0 | 0 | 0 | 0 | 0 | 0 | 0 | 0 | 0 |
| Harper, Ryan p | 0 | 0 | 0 | 0 | 0 | 0 | 0 | 0 | 0 |
| Mullin, Tom p | 0 | 0 | 0 | 0 | 0 | 0 | 0 | 0 | 0 |
| Totals | 34 | 3 | 9 | 3 | 1 | 7 | 27 | 12 | 7 |

| Score by Innings | 1 | 2 | 3 | 4 | 5 | 6 | 7 | 8 | 9 | R | H | E |
|------------------|---|---|---|---|---|---|---|---|---|---|----|---|
| Illinois | 0 | 1 | 1 | 0 | 0 | 0 | 4 | 2 | 0 | 8 | 10 | 2 |
| Penn State | 0 | 0 | 0 | 3 | 0 | 0 | 0 | 0 | 0 | 3 | 9 | 0 |

E - Walton, A.(6); Fletcher, J.(3); DP - ILL 1; LOB - Penn State 7; 2B - Roper, Re.(3); HBP - White, SH - Haley(4); SF - Goldstein, J(3); SB - Krug, W.(15); Walton, A.(10); Kerian, D.(7); CS - Elli(4).

| Illinois | ip | h | r | er | bb | so | ab | bf | np |
|---------------|-----|---|---|----|----|----|----|----|-----|
| Kravetz, John | 6.2 | 9 | 3 | 2 | 1 | 6 | 27 | 30 | 112 |
| Nielsen, J.D. | 0.1 | 0 | 0 | 0 | 0 | 1 | 1 | 6 | 20 |
| Muck, Ronnie | 1.0 | 0 | 0 | 0 | 1 | 3 | 3 | 13 | |
| Naso, Charlie | 1.0 | 0 | 0 | 0 | 0 | 3 | 3 | 9 | |

Win - Kravetz, J. (4-1). Loss - Anderson (4-2). Save - None.
HBP - by Kravetz, J. (White). BK - Nielsen, J.D.(1). Pitches/strikes: Kravetz, J. 112/74; Nielsen, J.D. 6/4; Muck, R. 13/8; Naso, C. 9/5; Jann 78/52; Anderson 20/16; Harper 19/9; Mullin 12/6.

Umpires - HP: Paul Lancaster 1B: Harry Greer 3B: Scott Graham
Start: 2:00 PM Time: 2:35 Attendance: 1533
Weather: Low 60s and sunny
Jann faced 2 batters in the 7th.



GAME 36 vs. Illinois

Loss, 7-6

WP: Ryan Castellanos (4-2)

LP: Ian Parvin (3-2)

2014 Penn State Baseball
Illinois at Penn State
Apr 20, 2014 at University Park, Pa. (Medlar Field)

Illinois 7 (21-14,9-3 Big Ten)

| Player | ab | r | h | rbi | bb | so | po | a | lob |
|--------------------|----|---|---|-----|----|----|----|---|-----|
| Krug, Will cf | 3 | 1 | 1 | 1 | 1 | 0 | 4 | 0 | 2 |
| Walton, Adam ss | 5 | 1 | 1 | 1 | 0 | 1 | 3 | 5 | 1 |
| Kerian, David 1b | 4 | 1 | 2 | 1 | 1 | 4 | 0 | 1 | 0 |
| Goldstein, Jason c | 3 | 0 | 0 | 1 | 0 | 1 | 5 | 1 | 0 |



2014 GAME-BY-GAME RESULTS



GAME 37 vs. Kent State

Loss, 4-1

WP: Andy Ravel (3-1)

LP: Geoff Boylston (1-1)

2014 Penn State Baseball
Penn State at Kent State
Apr 22, 2014 at Kent, Ohio (Schoonover Stadium)

Penn State 1 (17-20)

Kent State 4 (26-13)

| Player | ab | r | h | rbi | bb | so | po | a | lob | Player | ab | r | h | rbi | bb | so | po | a | lob |
|--------------------|----|---|---|-----|----|----|----|---|-----|----------------|----|---|---|-----|----|----|----|---|-----|
| Richter, Ryan 3b | 5 | 0 | 1 | 1 | 0 | 1 | 0 | 4 | 2 | Wilson lf | 5 | 0 | 1 | 0 | 0 | 0 | 3 | 0 | 2 |
| Snyder, Steve cf | 3 | 0 | 0 | 0 | 0 | 2 | 0 | 2 | | Miklos cf | 3 | 1 | 0 | 0 | 1 | 1 | 0 | 0 | 2 |
| Coates, James lf | 2 | 0 | 1 | 0 | 2 | 0 | 1 | 0 | 1 | Koch 1b | 4 | 1 | 3 | 1 | 0 | 1 | 6 | 0 | 0 |
| Haley, Jim ss | 4 | 0 | 0 | 0 | 0 | 2 | 1 | 1 | 1 | Zaleski dh | 3 | 1 | 1 | 0 | 0 | 2 | 0 | 0 | 1 |
| Riotto, Nick rf | 3 | 0 | 1 | 0 | 1 | 2 | 0 | 0 | 1 | Wagler 3b | 2 | 1 | 0 | 0 | 0 | 1 | 0 | 1 | 0 |
| Kendall, Tyler dh | 3 | 1 | 0 | 0 | 1 | 1 | 0 | 0 | 1 | Sutton rf | 2 | 0 | 0 | 1 | 1 | 1 | 4 | 0 | 1 |
| Keefe, Colin lb | 3 | 0 | 0 | 0 | 3 | 7 | 0 | 0 | | Olvay ph | 1 | 0 | 0 | 0 | 0 | 1 | 0 | 0 | 0 |
| White, J.J. 1b | 0 | 0 | 0 | 0 | 1 | 0 | 2 | 0 | | Neuschaefer rf | 0 | 0 | 0 | 0 | 0 | 0 | 1 | 0 | 0 |
| Smith, Ryky 2b | 3 | 0 | 0 | 0 | 1 | 0 | 3 | 1 | | Revesz, Je c | 3 | 0 | 1 | 1 | 0 | 1 | 10 | 0 | 3 |
| Skerpon, Taylor ph | 1 | 0 | 0 | 0 | 0 | 0 | 0 | 0 | | Beckner 2b | 3 | 0 | 0 | 1 | 0 | 1 | 2 | 4 | 0 |
| Malinsky, Alex c | 3 | 0 | 1 | 0 | 0 | 11 | 0 | 0 | | Polen ss | 2 | 0 | 0 | 0 | 0 | 1 | 2 | 0 | 0 |
| Guers, Greg dh | 1 | 0 | 0 | 0 | 0 | 0 | 0 | 0 | | Ravel p | 0 | 0 | 0 | 0 | 0 | 0 | 0 | 0 | 0 |
| Boylston, Geoff p | 0 | 0 | 0 | 0 | 0 | 0 | 0 | 0 | | Faix p | 0 | 0 | 0 | 0 | 0 | 0 | 0 | 0 | 0 |
| Hedge, Nick p | 0 | 0 | 0 | 0 | 0 | 0 | 0 | 0 | | Fasola p | 0 | 0 | 0 | 0 | 0 | 0 | 0 | 0 | 0 |
| Anderson, Jack p | 0 | 0 | 0 | 0 | 0 | 0 | 0 | 0 | | Kopcak p | 0 | 0 | 0 | 0 | 0 | 0 | 0 | 0 | 0 |
| Totals | 31 | 1 | 4 | 1 | 5 | 10 | 24 | 9 | | Dorsch p | 0 | 0 | 0 | 0 | 0 | 0 | 0 | 0 | 0 |
| | | | | | | | | | | Totals | 28 | 4 | 6 | 4 | 2 | 9 | 27 | 7 | 9 |

| Score by Innings | 1 | 2 | 3 | 4 | 5 | 6 | 7 | 8 | 9 | R | H | E |
|------------------|---|---|---|---|---|---|---|---|---|---|---|---|
| Penn State | 0 | 0 | 0 | 0 | 0 | 0 | 1 | 0 | 0 | 1 | 4 | 2 |
| Kent State | 0 | 0 | 0 | 1 | 0 | 3 | 0 | 0 | 0 | 4 | 6 | 1 |

E - Coates; Boylston; Wagler. DP - Kent State 1. LOB - Penn State 9; Kent State 9. 2B - Zaleski; Revesz, Je. HBP - Snyder; Zaleski; Wagler. Polen 2. SH - Wagler; Beckner. SF - Revesz, Je. SB - Riotto. Wilson.

| Penn State | ip | h | r | er | bb | so | ab | bf | np | Kent State | ip | h | r | er | bb | so | ab | bf | np |
|-----------------|-----|---|---|----|----|----|----|----|----|------------|-----|---|---|----|----|----|----|----|----|
| Boylston, Geoff | 5.0 | 4 | 4 | 2 | 2 | 6 | 18 | 24 | 91 | Ravel | 5.1 | 2 | 0 | 0 | 1 | 5 | 18 | 20 | 70 |
| Hedge, Nick | 2.0 | 2 | 0 | 0 | 0 | 3 | 7 | 10 | 33 | Faix | 0.2 | 1 | 0 | 0 | 0 | 2 | 3 | 3 | 12 |
| Anderson, Jack | 1.0 | 0 | 0 | 0 | 0 | 0 | 3 | 3 | 7 | Fasola | 1.0 | 1 | 1 | 0 | 1 | 5 | 6 | 25 | |
| | | | | | | | | | | Kopcak | 1.0 | 0 | 0 | 0 | 2 | 1 | 2 | 4 | 17 |
| | | | | | | | | | | Dorsch | 1.0 | 0 | 0 | 0 | 1 | 1 | 3 | 4 | 15 |

Win - Ravel (3-1). Loss - Boylston (1-1). Save - Dorsch (9). WP - Boylston; Ravel. HBP - by Ravel (Snyder); by Boylston (Polen); by Boylston (Zaleski); by Hedge (Polen); by Hedge (Wagler). PB - Malinsky. Pitches/strikes: Boylston 91/54; Hedge 33/24; Anderson 7/6; Ravel 70/43; Faix 12/8; Fasola 25/15; Kopcak 17/8; Dorsch 15/10.

Umpires - HP: Randy Bachman 1B: Steve Willard 3B: Greg Patoray
Start: 6:00 PM Time: 2:28 Attendance: 264
Weather: 54, partly cloudy
Boylston faced 4 batters in the 6th.



GAME 39 vs. Minnesota

Loss, 4-0

WP: Ben Meyer (4-2)

LP: T.J. Jann (1-6)

2014 Penn State Baseball
Penn State at Minnesota (Game 1)
Apr 26, 2014 at Minneapolis, Minn. (Siebert Field)

Penn State 0 (17-22,5-8)

Minnesota 4 (21-16,8-9)

| Player | ab | r | h | rbi | bb | so | po | a | lob | Player | ab | r | h | rbi | bb | so | po | a | lob |
|--------------------|----|---|---|-----|----|----|----|----|-----|------------------|----|---|----|-----|----|----|----|----|-----|
| Snyder, Steve cf | 5 | 0 | 1 | 0 | 0 | 1 | 2 | 0 | 1 | Schaeferbauer 2b | 4 | 0 | 3 | 3 | 0 | 0 | 3 | 4 | 0 |
| Coates, James lf | 3 | 0 | 0 | 0 | 0 | 1 | 1 | 0 | 0 | Skjette lf | 4 | 0 | 2 | 0 | 0 | 0 | 0 | 0 | 2 |
| Riotto, Nick ph | 1 | 0 | 0 | 0 | 0 | 0 | 0 | 0 | 0 | Olinger 1b | 4 | 0 | 0 | 0 | 0 | 0 | 7 | 1 | 0 |
| Haley, Jim ss | 3 | 0 | 0 | 0 | 1 | 0 | 1 | 4 | 3 | Handel ss | 4 | 0 | 0 | 0 | 0 | 0 | 2 | 2 | 3 |
| Guers, Greg dh | 4 | 0 | 0 | 0 | 1 | 0 | 0 | 1 | 0 | Tatera 3b | 3 | 0 | 1 | 0 | 1 | 0 | 0 | 0 | 3 |
| White, J.J. 1b | 4 | 0 | 1 | 0 | 0 | 13 | 0 | 0 | | Athmann c | 3 | 0 | 0 | 0 | 1 | 0 | 9 | 0 | 0 |
| Skerpon, Taylor 2b | 4 | 0 | 3 | 0 | 0 | 2 | 7 | 0 | | Smith rf | 4 | 1 | 2 | 0 | 0 | 2 | 3 | 0 | 2 |
| Novak, Aaron rf | 4 | 0 | 1 | 0 | 0 | 1 | 3 | 0 | 2 | Bergren dh | 3 | 2 | 1 | 0 | 0 | 0 | 0 | 0 | 0 |
| Richter, Ryan 3b | 3 | 0 | 1 | 0 | 0 | 2 | 2 | 3 | | Mott cf | 3 | 1 | 2 | 1 | 0 | 0 | 2 | 0 | 0 |
| August, Sam ph | 1 | 0 | 0 | 0 | 1 | 0 | 0 | 0 | | Meyer p | 0 | 0 | 0 | 0 | 0 | 0 | 1 | 0 | 0 |
| Farkes, Alex c | 4 | 0 | 1 | 0 | 0 | 2 | 1 | 0 | | Anderson p | 0 | 0 | 0 | 0 | 0 | 0 | 0 | 0 | 0 |
| Jann, T.J. p | 0 | 0 | 0 | 0 | 0 | 0 | 0 | 0 | | Totals | 32 | 4 | 11 | 4 | 2 | 2 | 27 | 10 | 7 |
| Totals | 36 | 0 | 9 | 0 | 1 | 9 | 24 | 14 | | | | | | | | | | | |

| Score by Innings | 1 | 2 | 3 | 4 | 5 | 6 | 7 | 8 | 9 | R | H | E |
|------------------|---|---|---|---|---|---|---|---|---|---|----|---|
| Penn State | 0 | 0 | 0 | 0 | 0 | 0 | 0 | 0 | 0 | 0 | 9 | 0 |
| Minnesota | 0 | 3 | 0 | 1 | 0 | 0 | 0 | 0 | X | 4 | 11 | 1 |

E - Handel(10). DP - PSU 2; MINN 1. LOB - PSU 10; MINN 7. 2B - Schaeferbauer(7). HBP - Bergren. SB - Schaeferbauer(11). Smith(4); Bergren(3). CS - Smith(2).

| Penn State | ip | h | r | er | bb | so | ab | bf | np | Minnesota | ip | h | r | er | bb | so | ab | bf | np |
|------------|-----|----|---|----|----|----|----|----|-----|-----------|-----|---|---|----|----|----|----|----|-----|
| Jann, T.J. | 8.0 | 11 | 4 | 4 | 2 | 2 | 32 | 35 | 123 | Meyer | 8.0 | 8 | 0 | 0 | 1 | 8 | 32 | 33 | 124 |
| | | | | | | | | | | Anderson | 1.0 | 1 | 0 | 0 | 0 | 1 | 4 | 4 | 15 |

Win - Meyer (4-2). Loss - Jann (1-6). Save - None. HBP - by Jann (Bergren). Pitches/strikes: Jann 123/78; Meyer 124/80; Anderson 15/11.

Umpires - HP: Bill Lopina 1B: Scott Behn 3B: Bill McGuire
Start: 4:03 Time: 2:11 Attendance: 17
Weather: 55, cloudy and windy



GAME 38 vs. Minnesota

Loss, 2-1

WP: Alec Crawford (4-1)

LP: Tim Dunn (2-1)

2014 Penn State Baseball
Penn State at Minnesota
Apr 25, 2014 at Minneapolis, Minn.

Penn State 1 (17-21,5-7)

Minnesota 2 (20-16,7-9)

| Player | ab | r | h | rbi | bb | so | po | a | lob | Player | ab | r | h | rbi | bb | so | po | a | lob |
|--------------------|----|---|---|-----|----|----|----|----|-----|------------------|----|---|---|-----|----|----|----|---|-----|
| Snyder, Steve cf | 4 | 0 | 1 | 0 | 0 | 1 | 0 | 0 | 3 | Schaeferbauer 2b | 4 | 0 | 2 | 0 | 0 | 1 | 4 | 1 | 0 |
| Coates, James lf | 4 | 0 | 0 | 0 | 0 | 1 | 1 | 0 | 0 | Skjette 3b | 3 | 0 | 0 | 0 | 1 | 1 | 2 | 1 | 1 |
| Haley, Jim ss | 4 | 1 | 2 | 0 | 0 | 2 | 2 | 2 | | Olinger 1b | 3 | 1 | 1 | 0 | 0 | 0 | 4 | 2 | 0 |
| Guers, Greg dh | 4 | 0 | 0 | 0 | 2 | 0 | 0 | 1 | | Traxler lf | 3 | 0 | 1 | 0 | 0 | 0 | 2 | 0 | 0 |
| White, J.J. 1b | 3 | 0 | 2 | 1 | 1 | 1 | 9 | 1 | | Bergren lf | 0 | 0 | 0 | 0 | 0 | 0 | 0 | 0 | 0 |
| Skerpon, Taylor 2b | 4 | 0 | 1 | 0 | 0 | 2 | 6 | 1 | | Tatera c | 2 | 0 | 1 | 0 | 0 | 10 | 1 | 0 | 1 |
| Eli, Zach rf | 0 | 0 | 0 | 0 | 1 | 0 | 0 | 0 | | Athmann dh | 3 | 1 | 1 | 0 | 0 | 0 | 0 | 0 | 0 |
| Novak, Aaron rf | 3 | 0 | 1 | 0 | 0 | 1 | 4 | 0 | 1 | Smith rf | 3 | 0 | 0 | 0 | 0 | 3 | 0 | 1 | 0 |
| Richter, Ryan 3b | 4 | 0 | 0 | 0 | 1 | 2 | 0 | 0 | | Mott cf | 3 | 0 | 0 | 0 | 1 | 1 | 0 | 0 | 0 |
| Farkes, Alex c | 2 | 0 | 0 | 0 | 1 | 2 | 3 | 0 | | Schaeferbauer 2b | 2 | 0 | 0 | 0 | 1 | 0 | 2 | 0 | 0 |
| Kendall, Tyler ph | 1 | 0 | 0 | 0 | 0 | 1 | 0 | 0 | | Crawford p | 0 | 0 | 0 | 0 | 0 | 0 | 2 | 0 | 0 |
| Dunn, Tim p | 0 | 0 | 0 | 0 | 0 | 0 | 1 | 1 | 0 | Sawyer p | 0 | 0 | 0 | 0 | 0 | 0 | 1 | 1 | 0 |
| Totals | 33 | 1 | 7 | 1 | 3 | 10 | 24 | 10 | 8 | Totals | 26 | 2 | 5 | 2 | 1 | 3 | 27 | 9 | 2 |

| Score by Innings | 1 | 2 | 3 | 4 | 5 | 6 | 7 | 8 | 9 | R | H | E |
|------------------|---|---|---|---|---|---|---|---|---|---|---|---|
| Penn State | 0 | 0 | 1 | 0 | 0 | 0 | 0 | 0 | 0 | 1 | 7 | 0 |
| Minnesota | 0 | 1 | 0 | 1 | 0 | 0 | 0 | X | 2 | 5 | 0 | 0 |

DP - PSU 2. LOB - PSU 8; MINN 2. 2B - Olinger(6). HR - Athmann(1). SF - Tatera(2).

| Penn State | ip | h | r | er | bb | so | ab | bf | np | Minnesota | ip | h | r | er | bb | so | ab | bf | np |
|------------|-----|---|---|----|----|----|----|----|----|-----------|-----|---|---|----|----|----|----|----|-----|
| Dunn, Tim | 8.0 | 5 | 2 | 2 | 1 | 3 | 26 | 28 | 94 | Crawford | 8.0 | 6 | 1 | 1 | 3 | 9 | 30 | 33 | 127 |
| | | | | | | | | | | Sawyer | 1.0 | 1 | 0 | 0 | 0 | 1 | 3 | 3 | 12 |

Win - Crawford(4-1). Loss - Dunn(2-1). Save - Sawyer(6). WP - Crawford(3). Pitches/strikes: Dunn 94/62; Crawford 127/83; Sawyer 12/8.

Umpires - HP: Bill McGuire 1B: Bill Lopina 3B: Scott Behn
Start: 6:36 Time: 1:56 Attendance: 417
Weather: 63 and sunny at first pitch



GAME 40 vs. Minnesota

Loss, 12-0

WP: Neal Kunik (2-0)

LP: Dakota Forsyth (2-3)

2014 Penn State Baseball
Penn State at Minnesota (Game 2)
Apr 26, 2014 at Minneapolis, Minn. (Siebert Field)

Penn State 0 (17-23,5-9)

Minnesota 12 (22-16,9-9)

| Player | ab | r | h | rbi | bb | so | po | a | lob | Player | ab | r | h | rbi | bb | so | po | a | lob |
|--------------------|----|---|---|-----|----|----|----|---|-----|------------------|----|---|---|-----|----|----|----|---|-----|
| Snyder, Steve cf | 2 | 0 | 0 | 0 | 1 | 1 | 0 | 0 | 0 | Schaeferbauer 2b | 5 | 0 | 1 | 2 | 0 | 2 | 0 | 1 | 2 |
| August, Sam ph | 1 | 0 | 0 | 0 | 0 | 1 | 0 | 0 | 1 | Fiedler 3b | 1 | 0 | 0 | 0 | 0 | 0 | 0 | 2 | 1 |
| Skerpon, Taylor 2b | 3 | 0 | 0 | 0 | 0 | 1 | 0 | 4 | 0 | Skjette 3b | 4 | 2 | 1 | 0 | 0 | 1 | 0 | 0 | 0 |
| Smith, Ryky 2b | 1 | 0 | 0 | 0 | 0 | 2 | 0 | 0 | | Olinger 1b | 5 | 2 | 3 | 1 | 0 | 0 | 7 | 1 | 2 |
| Haley, Jim ss | 4 | 0 | 2 | 0 | 0 | 4 | 5 | 2 | | Handel ss | 5 | 1 | 3 | 2 | 0 | 0 | 1 | 1 | 0 |
| White, J.J. 1b | 4 | 0 | 1 | 0 | 0 | 3 | 10 | 1 | | Schaeferbauer 2b | 0 | 0 | 0 | 0 | 0 | 0 | 0 | 0 | 0 |
| Guers, Greg dh | 2 | 0 | 0 | 0 | 1 | 0 | 0 | 0 | | Juan rf | 4 | 2 | 3 | 1 | 1 | 1 | 1 | 0 | 0 |
| Keefe, Colin ph | 2 | 0 | | | | | | | | | | | | | | | | | |



2014 GAME-BY-GAME RESULTS



GAME 41 vs. Nebraska Loss, 13-3 WP: Chance Sinclair (7-1) LP: Tim Dunn (2-2)

2014 Penn State Baseball
Penn State at Nebraska
May 02, 2014 at Lincoln, Neb. (Hawks Field)

Penn State 3 (17-24,5-10 Big Ten)

| Player | ab | r | h | rbi | bb | so | po | a | lob |
|--------------------|----|---|---|-----|----|----|----|----|-----|
| Snyder, Steve cf | 4 | 0 | 0 | 0 | 0 | 1 | 0 | 2 | |
| Skerpon, Taylor 2b | 4 | 1 | 1 | 0 | 0 | 1 | 2 | 8 | 0 |
| Haley, Jim ss | 4 | 1 | 1 | 1 | 0 | 0 | 3 | 2 | 0 |
| Guers, Greg dh | 4 | 1 | 2 | 2 | 1 | 0 | 0 | 0 | 0 |
| White, J.J. 1b | 2 | 0 | 0 | 0 | 1 | 0 | 12 | 0 | 0 |
| August, Sam ph | 1 | 0 | 0 | 0 | 0 | 0 | 0 | 0 | 0 |
| Riotto, Nick lf | 3 | 0 | 0 | 0 | 0 | 2 | 2 | 2 | 0 |
| Smith, Ryky ph | 1 | 0 | 0 | 0 | 0 | 0 | 0 | 0 | 0 |
| Novak, Aaron rf | 3 | 0 | 1 | 0 | 0 | 2 | 0 | 0 | 0 |
| Keefe, Colin ph | 1 | 0 | 0 | 0 | 0 | 0 | 0 | 0 | 0 |
| Kendall, Tyler 3b | 2 | 0 | 0 | 0 | 1 | 0 | 2 | 2 | 0 |
| Farkes, Alex c | 3 | 0 | 0 | 0 | 0 | 1 | 2 | 0 | 0 |
| Dunn, Tim p | 0 | 0 | 0 | 0 | 0 | 0 | 1 | 0 | 0 |
| Anderson, Jack p | 0 | 0 | 0 | 0 | 0 | 0 | 1 | 0 | 0 |
| Forsyth, Dakota p | 0 | 0 | 0 | 0 | 0 | 0 | 0 | 0 | 0 |
| Mullin, Tom p | 0 | 0 | 0 | 0 | 0 | 0 | 0 | 0 | 0 |
| Totals | 32 | 3 | 5 | 3 | 2 | 5 | 24 | 14 | 4 |

Nebraska 13 (30-17,11-5 Big Ten)

| Player | ab | r | h | rbi | bb | so | po | a | lob |
|-----------------|----|----|----|-----|----|----|----|----|-----|
| Boldt, R. cf | 6 | 2 | 4 | 0 | 0 | 0 | 0 | 3 | 0 |
| Placzek, J. 3b | 2 | 3 | 2 | 1 | 2 | 0 | 0 | 0 | 1 |
| Pritchard, M lf | 6 | 1 | 2 | 3 | 0 | 0 | 0 | 0 | 0 |
| Kelly, P. 2b | 4 | 1 | 2 | 3 | 1 | 0 | 4 | 3 | |
| Christens, A ph | 1 | 0 | 0 | 0 | 0 | 0 | 1 | 0 | 2 |
| Darby, A. rf | 5 | 1 | 2 | 2 | 0 | 0 | 0 | 0 | 0 |
| Reveles, S. ss | 5 | 1 | 1 | 0 | 0 | 1 | 0 | 6 | 3 |
| Headley, B. 1b | 5 | 1 | 3 | 3 | 0 | 0 | 9 | 1 | 0 |
| Miller, B. dh | 3 | 1 | 2 | 1 | 0 | 0 | 0 | 0 | 1 |
| Cox, C. ph | 0 | 1 | 0 | 0 | 0 | 0 | 0 | 0 | 0 |
| Fish, T. c | 5 | 1 | 3 | 0 | 0 | 0 | 4 | 0 | 3 |
| Sinclair, C. p | 0 | 0 | 0 | 0 | 0 | 0 | 0 | 0 | 0 |
| Greco, B. p | 0 | 0 | 0 | 0 | 0 | 0 | 0 | 0 | 0 |
| Subultz, L. p | 0 | 0 | 0 | 0 | 0 | 0 | 0 | 0 | 0 |
| Totals | 42 | 13 | 21 | 13 | 4 | 1 | 27 | 12 | 2 |

| Score by Innings | 1 | 2 | 3 | 4 | 5 | 6 | 7 | 8 | 9 | R | H | E |
|------------------|---|---|---|---|---|---|---|---|---|----|----|---|
| Penn State | 0 | 0 | 0 | 3 | 0 | 0 | 0 | 0 | 0 | 3 | 5 | 2 |
| Nebraska | 0 | 1 | 4 | 0 | 0 | 1 | 5 | 2 | X | 13 | 21 | 0 |

E - Farkes(4); Dunn(3). DP - Penn State 1; Nebraska 1. LOB - Penn State 4; Nebraska 12. 2B - Haley(4); Guers(9); Headley, B.(6). HR - Guers(1); Headley, B.(1). HBP - Miller, B.; SH - Placzek, J. 2(8). SB - Kendall(4).

| Penn State | ip | h | r | er | bb | so | ab | bf | np |
|-----------------|-----|----|---|----|----|----|----|----|----|
| Dunn, Tim | 5.2 | 12 | 6 | 5 | 2 | 0 | 27 | 32 | 94 |
| Anderson, Jack | 0.2 | 5 | 5 | 5 | 0 | 0 | 7 | 25 | |
| Forsyth, Dakota | 0.2 | 1 | 0 | 0 | 0 | 1 | 3 | 10 | |
| Mullin, Tom | 1.0 | 3 | 2 | 2 | 0 | 5 | 7 | 33 | |

Win - Sinclair, C. (7-1). Loss - Dunn (2-2). Save - None.
WP - Dunn(2); Sinclair, C.(2). HBP - by Dunn (Miller, B.). Pitches/strikes: Dunn 94/56; Anderson 25/18; Forsyth 10/7; Mullin 33/16; Sinclair, C. 97/60; Greco, B. 15/12; Subultz, L. 7/5.

Umpires - HP: Josh Schepis 1B: Tom Svehla 3B: Greg Harmon
Start: 6:35 pm Time: 2:42 Attendance: 3546
Weather: Cloudy 71, wind NNE @ 17



GAME 42 vs. Nebraska Loss, 9-2 WP: Aaron Bummer (5-3) LP: T.J. Jann (1-7)

2014 Penn State Baseball
Penn State at Nebraska
May 03, 2014 at Lincoln, Neb. (Hawks Field)

Penn State 2 (17-25,5-11 Big Ten)

| Player | ab | r | h | rbi | bb | so | po | a | lob |
|--------------------|----|---|---|-----|----|----|----|---|-----|
| Snyder, Steve cf | 4 | 0 | 3 | 1 | 0 | 3 | 0 | 0 | |
| Skerpon, Taylor 2b | 4 | 1 | 0 | 0 | 0 | 3 | 1 | 3 | |
| Haley, Jim ss | 4 | 0 | 1 | 0 | 1 | 3 | 1 | 0 | |
| Guers, Greg dh | 5 | 0 | 1 | 0 | 0 | 3 | 0 | 4 | |
| White, J.J. 1b | 4 | 0 | 1 | 0 | 1 | 6 | 1 | 1 | |
| Riotto, Nick lf | 4 | 0 | 0 | 0 | 1 | 5 | 0 | 0 | |
| Novak, Aaron rf | 2 | 1 | 1 | 0 | 1 | 0 | 2 | 0 | |
| Kendall, Tyler 3b | 3 | 0 | 0 | 0 | 1 | 3 | 1 | 2 | |
| Farkes, Alex c | 2 | 0 | 0 | 0 | 1 | 0 | 1 | 1 | |
| August, Sam ph/c | 1 | 0 | 0 | 0 | 0 | 1 | 0 | 0 | |
| Mallinsky, Alex c | 0 | 0 | 0 | 0 | 0 | 0 | 0 | 0 | |
| Jann, T.J. p | 0 | 0 | 0 | 0 | 0 | 0 | 0 | 0 | |
| Forsyth, Dakota p | 0 | 0 | 0 | 0 | 0 | 0 | 0 | 0 | |
| Totals | 33 | 2 | 6 | 1 | 6 | 10 | 24 | 7 | 2 |

Nebraska 9 (31-17,12-5 Big Ten)

| Player | ab | r | h | rbi | bb | so | po | a | lob |
|-----------------|----|---|----|-----|----|----|----|---|-----|
| Boldt, R. cf | 3 | 0 | 2 | 3 | 1 | 0 | 4 | 0 | 0 |
| Placzek, J. 3b | 5 | 1 | 2 | 0 | 0 | 0 | 0 | 1 | 2 |
| Pritchard, M lf | 4 | 1 | 1 | 0 | 0 | 0 | 0 | 1 | 2 |
| Kelly, P. 2b | 3 | 1 | 1 | 2 | 0 | 0 | 1 | 3 | 0 |
| Darby, A. rf | 4 | 1 | 1 | 2 | 0 | 0 | 3 | 0 | 0 |
| Headley, B. 1b | 4 | 1 | 2 | 0 | 0 | 0 | 7 | 0 | 0 |
| Reveles, S. ss | 3 | 1 | 0 | 0 | 1 | 1 | 3 | 1 | |
| Miller, B. dh | 3 | 2 | 2 | 1 | 0 | 0 | 0 | 0 | |
| Kildow, T. pr | 0 | 1 | 0 | 0 | 0 | 0 | 0 | 0 | |
| Fish, T. c | 2 | 0 | 1 | 1 | 0 | 0 | 4 | 0 | 0 |
| McGill, Q. pr/c | 1 | 0 | 0 | 0 | 0 | 0 | 6 | 0 | 0 |
| Bummer, A. p | 0 | 0 | 0 | 0 | 0 | 0 | 0 | 0 | |
| Hohensee, J. p | 0 | 0 | 0 | 0 | 0 | 0 | 0 | 0 | |
| Totals | 32 | 9 | 12 | 9 | 3 | 1 | 27 | 8 | 5 |

| Score by Innings | 1 | 2 | 3 | 4 | 5 | 6 | 7 | 8 | 9 | R | H | E |
|------------------|---|---|---|---|---|---|---|---|---|---|----|---|
| Penn State | 0 | 0 | 0 | 1 | 0 | 0 | 0 | 0 | 1 | 2 | 6 | 2 |
| Nebraska | 3 | 1 | 3 | 0 | 0 | 0 | 1 | 1 | X | 9 | 12 | 1 |

E - Kendall(10); Farkes(5); Bummer, A.(2). DP - Penn State 2. LOB - Penn State 12; Nebraska 5. 2B - Snyder(6); Headley, B.(7). HR - Kelly, P.(3); Darby, A.(1). HBP - Novak, SH - Skerpon(9); Fish, T.(6). SF - Boldt, R.(1); Kelly, P.(7). SB - Kildow, T.(5). CS - Boldt, R.(3).

| Penn State | ip | h | r | er | bb | so | ab | bf | np |
|-----------------|-----|----|---|----|----|----|----|----|-----|
| Jann, T.J. | 5.2 | 10 | 7 | 6 | 2 | 1 | 24 | 29 | 101 |
| Forsyth, Dakota | 2.1 | 2 | 2 | 2 | 1 | 0 | 8 | 34 | |

| Nebraska | ip | h | r | er | bb | so | ab | bf | np |
|--------------|-----|---|---|----|----|----|----|----|----|
| Bummer, A. | 7.0 | 4 | 1 | 1 | 4 | 6 | 25 | 31 | 96 |
| Hohensee, J. | 2.0 | 2 | 1 | 0 | 2 | 4 | 8 | 10 | 42 |

Win - Bummer, A. (5-3). Loss - Jann (1-0). Save - None.
WP - Jann(7); Hohensee, J.(3). HBP - by Bummer, A. (Novak). PB - McGill, Q.(1). Pitches/strikes: Jann 101/58; Forsyth 34/21; Bummer, A. 96/63; Hohensee, J. 42/24.

Umpires - HP: Tom Svehla 1B: Greg Harmon 3B: Josh Schepis
Start: 2:05 pm Time: 2:27 Attendance: 6082
Weather: Sunny. 73 degrees; East 3mph



GAME 43 vs. Nebraska Loss, 8-4 WP: Bob Greco (3-1) LP: Ian Parvin (3-3)

2014 Penn State Baseball
Penn State at Nebraska
May 04, 2014 at Lincoln, Neb. (Hawks Field)

Penn State 4 (17-26,5-12 Big Ten)

| Player | ab | r | h | rbi | bb | so | po | a | lob |
|--------------------|----|---|---|-----|----|----|----|----|-----|
| Snyder, Steve cf | 4 | 0 | 1 | 0 | 0 | 0 | 3 | 0 | 3 |
| Skerpon, Taylor 2b | 5 | 0 | 0 | 0 | 0 | 2 | 6 | 1 | |
| Haley, Jim ss | 4 | 0 | 1 | 1 | 0 | 1 | 0 | 1 | 0 |
| Guers, Greg dh | 1 | 0 | 0 | 0 | 0 | 0 | 0 | 0 | 0 |
| Keefe, Colin ph | 3 | 0 | 0 | 0 | 0 | 3 | 0 | 1 | |
| White, J.J. 1b | 2 | 2 | 1 | 0 | 1 | 0 | 11 | 0 | 0 |
| Riotto, Nick lf | 4 | 1 | 1 | 0 | 1 | 2 | 0 | 0 | 0 |
| Novak, Aaron rf | 3 | 0 | 2 | 0 | 0 | 0 | 3 | 0 | 0 |
| Kendall, Tyler 3b | 2 | 0 | 0 | 1 | 0 | 0 | 2 | 2 | |
| Richter, Ryan pr | 1 | 0 | 0 | 0 | 0 | 0 | 0 | 0 | 0 |
| Mallinsky, Alex c | 2 | 1 | 1 | 1 | 2 | 1 | 3 | 1 | 0 |
| Boyston, Geoff p | 0 | 0 | 0 | 0 | 0 | 0 | 0 | 0 | 0 |
| Parvin, Ian p | 0 | 0 | 0 | 0 | 0 | 0 | 0 | 0 | 0 |
| Hedge, Nick p | 0 | 0 | 0 | 0 | 0 | 0 | 0 | 0 | 0 |
| Anderson, Jack p | 0 | 0 | 0 | 0 | 0 | 0 | 0 | 0 | 0 |
| Harper, Ryan p | 0 | 0 | 0 | 0 | 0 | 0 | 0 | 0 | 0 |
| Totals | 31 | 4 | 7 | 3 | 4 | 6 | 24 | 11 | 7 |

Nebraska 8 (32-17,13-5 Big Ten)

| Player | ab | r | h | rbi | bb | so | po | a | lob |
|-----------------|----|---|---|-----|----|----|----|----|-----|
| Boldt, R. cf | 3 | 0 | 0 | 1 | 2 | 1 | 0 | 1 | 0 |
| Placzek, J. 3b | 3 | 1 | 1 | 1 | 2 | 0 | 4 | 0 | |
| Pritchard, M lf | 4 | 1 | 1 | 1 | 0 | 0 | 0 | 3 | |
| Kelly, P. 2b | 4 | 2 | 3 | 3 | 1 | 0 | 1 | 3 | 0 |
| Darby, A. rf | 3 | 0 | 0 | 0 | 2 | 0 | 2 | 0 | 0 |
| Headley, B. 1b | 4 | 0 | 1 | 2 | 0 | 0 | 16 | 1 | 4 |
| Reveles, S. ss | 3 | 1 | 0 | 0 | 1 | 0 | 5 | 2 | |
| Miller, B. dh | 4 | 2 | 2 | 0 | 0 | 0 | 0 | 0 | 0 |
| McGill, Q. c | 1 | 1 | 0 | 0 | 1 | 0 | 7 | 0 | 0 |
| Kubat, K. p | 0 | 0 | 0 | 0 | 0 | 0 | 0 | 0 | 0 |
| Greco, B. p | 0 | 0 | 0 | 0 | 0 | 0 | 0 | 0 | 0 |
| Hirsch, Z. p | 0 | 0 | 0 | 0 | 0 | 0 | 0 | 0 | 0 |
| Roeder, J. p | 0 | 0 | 0 | 0 | 0 | 0 | 0 | 0 | 0 |
| Totals | 29 | 8 | 8 | 8 | 9 | 3 | 27 | 16 | 10 |

| Score by Innings | 1 | 2 | 3 | 4 | 5 | 6 | 7 | 8 | 9 | R | H | E |
|------------------|---|---|---|---|---|---|---|---|---|---|---|---|
| Penn State | 0 | 0 | 1 | 2 | 0 | 1 | 0 | 0 | 0 | 4 | 7 | 0 |
| Nebraska | 1 | 0 | 0 | 5 | 0 | 1 | 1 | 0 | X | 8 | 8 | 0 |

DP - Penn State 1; Nebraska 1. LOB - Penn State 7; Nebraska 10. 2B - Haley(5); Novak(2); Placzek, J.(6); Pritchard, M(17); Kelly, P.(7). HBP - White; Reveles, S.; McGill, Q. SH - Snyder(6); Novak(2); McGill, Q.(1). SF - Headley, B.(2). SB - Boldt, R.(7); Kelly, P.(3); Headley, B.(2). CS - Boldt, R.(4).

| Penn State | ip | h | r | er | bb | so | ab | bf | np |
|----------------|-----|---|---|----|----|----|----|----|----|
| Boyston, Geoff | 3.0 | 4 | 3 | 3 | 3 | 2 | 12 | 17 | 93 |
| Parvin, Ian | 1.0 | 2 | 3 | 3 | 3 | 0 | 5 | 8 | 37 |
| Hedge, Nick | 3.0 | 2 | 2 | 2 | 3 | 1 | 9 | 14 | 52 |
| Anderson, Jack | 0.1 | 0 | 0 | 0 | 0 | 0 | 1 | 6 | |
| Harper, Ryan | 0.2 | 0 | 0 | 0 | 0 | 0 | 2 | 6 | |

| Nebraska | ip | h | r | er | bb | so | ab | bf | np |
|------------|-----|---|---|----|----|----|----|----|----|
| Kubat, K. | 3.2 | 4 | 3 | 3 | 2 | 1 | 13 | 18 | 60 |
| Greco, B. | 1.2 | 2 | 1 | 1 | 0 | 0 | 2 | 7 | 28 |
| Hirsch, Z. | 2.2 | 0 | 0 | 0 | 2 | 2 | 7 | 9 | 42 |
| Roeder, J. | 1.0 | 1 | 0 | 0 | 0 | 1 | 4 | 4 | 21 |

Win - Greco, B. (3-1). Loss - Parvin (3-3). Save - None.
WP - Hedge(2); Greco, B.(1). HBP - by Kubat, K. (White); by Boyston (McGill, Q.); by Boyston (Reveles, S.). Pitches/strikes: Boyston 93/51; Parvin 37/19; Hedge 52/30; Anderson 6/3; Harper 6/5; Kubat, K. 60/35; Greco, B. 28/19; Hirsch, Z. 42/24; Roeder, J. 21/15.

Umpires - HP: Greg Harmon 1B: Josh Schepis 3B: Tom Svehla
Start: 11:05 am Time: 3:09 Attendance: 4316
Weather: Clear, 62, wind ENE @ 19



GAME 44 vs. Indiana Loss, 10-0 WP: Joey DeNato (11-1) LP: Tim Dunn (2-3)

2014 Penn State Baseball
#19 Indiana at Penn State
May 09, 2014 at University Park, Pa. (Medlar Field)

Indiana 10 (33-12,17-2 Big 10)



2014 GAME-BY-GAME RESULTS



GAME 45 vs. Indiana Loss, 8-1 WP: Christian Morris (4-3) LP: T.J. Jann (1-8)

2014 Penn State Baseball
#19 Indiana at Penn State
May 10, 2014 at University Park, Pa. (Medlar Field)

Indiana 8 (34-12,18-2 Big 10)

| Player | ab | r | h | rbi | bb | so | po | a | lob |
|----------------------|----|---|----|-----|----|----|----|---|-----|
| Rodrigue, Casey 2b | 4 | 1 | 2 | 0 | 0 | 1 | 3 | 1 | |
| Clark, Chad ph/2b | 1 | 0 | 0 | 0 | 0 | 1 | 0 | | |
| Schwarber, Kyle lf | 3 | 2 | 1 | 1 | 1 | 0 | 2 | 0 | |
| Cureton, Luke ph/lf | 1 | 0 | 0 | 0 | 0 | 0 | 0 | | |
| Travis, Sam 1b | 5 | 2 | 2 | 0 | 1 | 11 | 0 | | |
| Donley, Scott dh | 3 | 0 | 0 | 1 | 0 | 0 | 1 | | |
| DeMuth, Dustin 3b | 4 | 2 | 3 | 2 | 0 | 0 | 0 | | |
| Hartong, Brad c | 4 | 1 | 2 | 2 | 0 | 6 | 1 | | |
| Nolden, Will rf/cf | 4 | 0 | 1 | 1 | 0 | 2 | 0 | | |
| Ramos, Nick ss | 3 | 0 | 0 | 0 | 1 | 2 | 5 | | |
| Cangelosi, Austin ph | 1 | 0 | 0 | 0 | 0 | 0 | 0 | | |
| Wilhite, Brian ss | 0 | 0 | 0 | 0 | 0 | 1 | 0 | | |
| O'Conner, Tim cf | 3 | 0 | 0 | 0 | 0 | 3 | 0 | | |
| Alfonso, Ricky ph/rf | 1 | 0 | 0 | 0 | 0 | 0 | 0 | | |
| Morris, Christian p | 0 | 0 | 0 | 0 | 0 | 0 | 1 | | |
| Harrison, Luke p | 0 | 0 | 0 | 0 | 0 | 0 | 0 | | |
| Effross, Scott p | 0 | 0 | 0 | 0 | 0 | 0 | 0 | | |
| Totals | 37 | 8 | 11 | 8 | 2 | 27 | 12 | 4 | |

| Score by Innings | 1 | 2 | 3 | 4 | 5 | 6 | 7 | 8 | 9 | R | H | E |
|------------------|---|---|---|---|---|---|---|---|---|---|----|---|
| Indiana | 0 | 0 | 3 | 0 | 1 | 2 | 2 | 0 | 0 | 8 | 11 | 0 |
| Penn State | 1 | 0 | 0 | 0 | 0 | 0 | 0 | 0 | 0 | 1 | 6 | 0 |

DP - IND 1; Penn State 1. LOB - IND 4; Penn State 7. 2B - Travis(12); DeMuth(11); Hartong(6); Snyder(7). 3B - Rodrigue(4). HR - Schwarber(9); Travis(9). SH - Guers(1). SB - Rodrigue(12). CS - White(2).

| Indiana | ip | h | r | er | bb | so | ab | bf | np |
|-------------------|-----|---|---|----|----|----|----|----|----|
| Morris, Christian | 7.0 | 6 | 1 | 1 | 2 | 3 | 25 | 28 | 82 |
| Harrison, Luke | 1.0 | 0 | 0 | 0 | 1 | 2 | 3 | 4 | 16 |
| Effross, Scott | 1.0 | 0 | 0 | 0 | 2 | 3 | 3 | 8 | |

Win - Morris (4-3). Loss - Jann (1-8). Save - None.
WP - Morris(4); Jann(8). PB - Farkes(4). Pitches/strikes: Morris 82/56; Harrison 16/9; Effross 8/7; Jann 62/42; Parvin 47/29.

Umpires - HP: Mike Martin 1B: Kevin Sweeney 3B: Jeff Doy
Start: 2:00 PM Time: 2:01 Attendance: 1650
Weather: 70s



GAME 46 vs. Indiana Loss, 9-2 WP: Scott Effross (4-1) LP: Nick Hedge (2-4)

2014 Penn State Baseball
#19 Indiana at Penn State
May 11, 2014 at University Park, Pa. (Medlar Field)

Indiana 9 (35-12,19-2 Big 10)

| Player | ab | r | h | rbi | bb | so | po | a | lob |
|--------------------|----|---|----|-----|----|----|----|----|-----|
| Rodrigue, Casey 2b | 5 | 0 | 0 | 0 | 0 | 1 | 1 | 3 | 0 |
| Schwarber, Kyle c | 4 | 3 | 2 | 0 | 1 | 1 | 5 | 1 | 0 |
| Travis, Sam 1b | 5 | 2 | 3 | 0 | 0 | 0 | 8 | 3 | 0 |
| Donley, Scott dh | 4 | 2 | 2 | 1 | 0 | 0 | 0 | 0 | 0 |
| DeMuth, Dustin 3b | 4 | 1 | 3 | 1 | 0 | 0 | 0 | 1 | 0 |
| Hartong, Brad lf | 4 | 1 | 2 | 2 | 0 | 1 | 0 | 0 | 0 |
| Nolden, Will rf | 4 | 0 | 1 | 2 | 0 | 1 | 5 | 0 | 0 |
| Wilhite, Brian ss | 4 | 0 | 0 | 0 | 1 | 2 | 4 | 1 | 0 |
| O'Conner, Tim cf | 3 | 0 | 0 | 0 | 0 | 2 | 0 | 1 | 0 |
| Alfonso, Ricky ph | 1 | 0 | 0 | 0 | 1 | 0 | 0 | 1 | 0 |
| Delelow, Craig cf | 0 | 0 | 0 | 0 | 0 | 0 | 0 | 0 | 0 |
| Korte, Brian p | 0 | 0 | 0 | 0 | 0 | 1 | 0 | | |
| Bell, Evan p | 0 | 0 | 0 | 0 | 0 | 1 | 0 | | |
| Effross, Scott p | 0 | 0 | 0 | 0 | 0 | 1 | 0 | | |
| Kelzer, Jake p | 0 | 0 | 0 | 0 | 0 | 0 | 0 | | |
| Totals | 38 | 9 | 12 | 9 | 1 | 5 | 27 | 13 | 3 |

| Score by Innings | 1 | 2 | 3 | 4 | 5 | 6 | 7 | 8 | 9 | R | H | E |
|------------------|---|---|---|---|---|---|---|---|---|---|----|---|
| Indiana | 2 | 0 | 1 | 2 | 0 | 0 | 4 | 0 | 0 | 9 | 12 | 0 |
| Penn State | 0 | 0 | 2 | 0 | 0 | 0 | 0 | 0 | 0 | 2 | 6 | 3 |

E - Haley 2(18); Hedge(1). DP - IND 2; Penn State 1. LOB - IND 3; Penn State 5. 2B - Schwarber 2(14); DeMuth(12); Hartong(7); Nolden(9). HR - Travis(10). HBP - Haley. White: Farkes. SB - Donley, S(4); Snyder(9); Skerpon(10). CS - DeMuth(4); Riotto(1).

| Indiana | ip | h | r | er | bb | so | ab | bf | np |
|----------------|-----|---|---|----|----|----|----|----|----|
| Korte, Brian | 3.0 | 4 | 2 | 2 | 1 | 2 | 11 | 13 | 52 |
| Bell, Evan | 2.0 | 0 | 0 | 1 | 0 | 4 | 7 | 26 | |
| Effross, Scott | 2.0 | 1 | 0 | 0 | 1 | 7 | 7 | 20 | |
| Kelzer, Jake | 2.0 | 1 | 0 | 0 | 0 | 3 | 7 | 23 | |

Win - Effross (4-1). Loss - Hedge (2-4). Save - None.
HBP - by Korte (Haley); by Bell (White); by Bell (Farkes). Pitches/strikes: Korte 52/30; Bell 26/13; Effross 20/16; Kelzer 23/16; Hedge 80/55; Anderson 30/22; Forsyth 16/11.

Umpires - HP: Kevin Sweeney 1B: Jeff Doy 3B: Mike Martin
Start: 1:00 PM Time: 2:27 Attendance: 1436
Weather: 70s
Hedge faced 1 batter in the 6th.



GAME 47 vs. Villanova Win, 5-4 WP: Geoff Boylston (2-1) LP: Max Almonte (1-6)

2014 Penn State Baseball
Penn State at Villanova
May 13, 2014 at Plymouth Meeting, Pa (Villanova Ballpark)

Penn State 5 (18-29)

| Player | ab | r | h | rbi | bb | so | po | a | lob |
|---------------------|----|---|----|-----|----|----|----|---|-----|
| Snyder, Steve cf | 5 | 0 | 1 | 0 | 0 | 1 | 0 | 0 | 2 |
| Skerpon, Taylor 2b | 3 | 1 | 1 | 0 | 2 | 0 | 4 | 2 | |
| Haley, Jim ss | 4 | 1 | 2 | 0 | 0 | 1 | 2 | 0 | |
| Guers, Greg dh | 4 | 1 | 1 | 2 | 0 | 0 | 0 | 1 | |
| White, J.J. 1b | 5 | 0 | 1 | 1 | 0 | 2 | 8 | 0 | |
| Novak, Aaron rf | 4 | 1 | 2 | 0 | 0 | 2 | 0 | 1 | |
| Riotto, Nick lf | 4 | 0 | 0 | 0 | 2 | 1 | 0 | 0 | |
| Smith, Riky 3b | 3 | 1 | 1 | 0 | 1 | 1 | 1 | 0 | |
| Richter, Ryan pr/3b | 0 | 0 | 0 | 0 | 0 | 1 | 0 | | |
| Malinsky, Alex c | 3 | 0 | 2 | 0 | 0 | 0 | 7 | 1 | |
| Boylston, Geoff p | 0 | 0 | 0 | 0 | 0 | 0 | 0 | | |
| Harper, Ryan p | 0 | 0 | 0 | 0 | 0 | 0 | 0 | | |
| Anderson, Jack p | 0 | 0 | 0 | 0 | 0 | 0 | 0 | | |
| Totals | 35 | 5 | 11 | 5 | 3 | 7 | 27 | 8 | 9 |

| Score by Innings | 1 | 2 | 3 | 4 | 5 | 6 | 7 | 8 | 9 | R | H | E |
|------------------|---|---|---|---|---|---|---|---|---|---|----|---|
| Penn State | 0 | 0 | 0 | 3 | 1 | 1 | 0 | 0 | 0 | 5 | 11 | 0 |
| Villanova | 0 | 0 | 0 | 1 | 0 | 0 | 3 | 0 | 0 | 4 | 9 | 1 |

E - Czinege, T.(16). DP - Lions 2. LOB - Lions 9; Wildcats 10. 2B - Skerpon(2); Smith(3); Malinsky(3); Czinege, T.(6); Jewitt, K.(8). 3B - Guers(3). HBP - Malinsky; Beermann, M.; Jewitt, K.; Trabuasi, B.; SH - Haley(5). SF - Guers(4). SB - Novak(2); Smith(2); May, Do.(2). CS - Haley(3).

| Penn State | ip | h | r | er | bb | so | ab | bf | np |
|-----------------|-----|---|---|----|----|----|----|----|----|
| Boylston, Geoff | 5.2 | 5 | 1 | 1 | 1 | 4 | 20 | 23 | 89 |
| Harper, Ryan | 1.2 | 3 | 3 | 3 | 1 | 3 | 9 | 10 | 34 |
| Anderson, Jack | 1.2 | 1 | 0 | 0 | 1 | 2 | 6 | 8 | 33 |

Win - Boylston (2-1). Loss - Almonte, M. (1-6). Save - Anderson (5).
WP - Boylston(3); Harper(2). HBP - by Almonte, M. (Malinsky); by Boylston (Trabuasi, B.); by Boylston (Jewitt, K.); by Anderson (Beermann, M.). Pitches/strikes: Boylston 89/51; Harper 34/22; Anderson 33/18; Almonte, M. 100/69; Courter, J. 43/24; Meurer, M. 12/6.

Umpires - HP: James Downey 1B: Paul McColgan 3B: Timothy Lombardo
Start: 3:45 PM Time: 2:40 Attendance: 477
Weather: 72. E 8 mph (out to center)



ROB COOPER

HEAD COACH / FIRST YEAR AT PSU

THE COOPER FILE

B.A. Miami University
 In First Season as Penn State's Head Coach
 In 10th Season as a Head Coach at the Collegiate Level
 Three NCAA Tournament Appearances
 Four Horizon League Championships
 One Gold Medal with U.S. Baseball
 Rod Dedeaux USA Baseball Coach of the Year

| School | Year | Overall | Win% | Conference | Win% |
|--------------------------|--------------------------------------|--------------------------------|----------------------------|--------------------------------------|----------------------------|
| Wright State | 2005 | 26-33 | .441 | 11-9 Horizon | .550 |
| Wright State | 2006 | 32-27 | .593 | 17-13 Horizon | .567 |
| Wright State | 2007 | 36-22 | .621 | 21-9 Horizon | .700 |
| Wright State | 2008 | 30-23 | .566 | 16-6 Horizon | .727 |
| Wright State | 2009 | 33-30 | .524 | 14-12 Horizon | .538 |
| Wright State | 2010 | 31-25 | .554 | 17-6 Horizon | .739 |
| Wright State | 2011 | 36-19 | .655 | 16-7 Horizon | .696 |
| Wright State | 2012 | 37-21 | .638 | 20-10 Horizon | .667 |
| Wright State | 2013 | 25-30 | .455 | 9-12 Horizon | .429 |
| Penn State | 2014 | 18-29 | .383 | 5-15 Big Ten | .455 |
| Penn State Career | 1 Season 10 Seasons | 18-29 304-259 | .383 .539 | 5-15 Big Ten 148-97 | .250 .580 |

Rob Cooper was selected as the 14th head coach in Penn State history on August 9, 2013. He comes to Happy Valley after nine seasons as the manager at Wright State.

Since joining the Penn State family, Cooper has already achieved great success in the coaching world. Shortly after Cooper accepted the PSU head coaching position, the California native traveled to Taichung, Taiwan to serve as the head coach of USA Baseball's 18U National Team at the IBAF U18 World Cup. Cooper steered Team USA to an 8-1 record in World Cup play, including seven consecutive victories to win the gold medal.

Not long after the triumph in Taiwan, Cooper received one of the highest honors bestowed in the profession, as he was announced as the Rod Dedeaux USA Baseball Coach of the Year. With the honor, Cooper became just the 16th individual in the award's history to receive the accolade, joining the likes of Scott Brosius, Davey Johnson and Tommy Lasorda.

Prior to arriving in Happy Valley, Cooper took over a Wright State team that had six losing seasons in a seven-year span. Cooper methodically built Wright State into a perennial contender in the Horizon League with seven 30-win seasons, two Horizon League regular-season titles, three Horizon League Tournament crowns and six Horizon League Championship game appearances. In nine seasons, Cooper accumulated a 286-230 record as the Wright State manager. Over the course of his career at Wright State, he guided the Raiders to a pair of wins over No. 1-ranked opponents in Virginia (3/5/10) and Georgia (3/24/09).

During his tenure with the Raiders, Cooper has seen 47 players earn all-conference accolades and 18 garner all-newcomer honors. He has also produced five Horizon League Players of the Year, one Pitcher of the Year, three Relief Pitchers of the Year and two Newcomers of the Year. Additionally, Cooper has found success for his players on a professional level, with 21 WSU players signing professional contracts, including seven Major League Baseball Draft picks.

Cooper's PSU Record When


| | |
|--|--------------|
| Playing at Home | 8-6 (.571) |
| Playing on the Road | 9-21 (.276) |
| Playing on a Neutral Site | 1-2 (.333) |
| Playing in Day Games | 12-19 (.367) |
| Playing in Night Games | 6-10 (.375) |
| Leading After 7 Innings | 14-1 (.929) |
| Trailing After 7 Innings | 0-27 (.000) |
| Tied After 7 Innings | 3-0 (1.000) |
| Leading After 8 Innings | 15-0 (1.000) |
| Trailing After 8 Innings | 0-28 (.000) |
| Tied After 8 Innings | 2-0 (1.000) |
| In Extra Inning Games | 1-0 (1.000) |
| Scoring at Least 8 Runs | 6-0 (1.000) |
| Scoring at Least 5 Runs | 16-5 (.750) |
| Scoring at Least 3 Runs | 17-13 (.552) |
| Holding Opponents to Fewer than 5 Runs | 14-6 (.684) |
| Allowing 5 or More Runs | 4-23 (.148) |
| Recording More Hits than an Opponent | 11-6 (.625) |
| Recording Less Hits than an Opponent | 5-21 (.192) |

Cooper's PSU Record By The Month

| | |
|----------|-------------|
| February | 2-4 (.333) |
| March | 10-9 (.526) |
| April | 5-10 (.333) |
| May | 1-6 (.143) |



PLAYER PAGES



Mike
WILCOX

Ambler, Pa.
Germantown Academy

RS-Fr. • OF • R/R

1

2014 SEASON HIGHS

Hits.....1, vs. YSU (4/1)
Runs.....-
RBIs.....-
Steals.....-
Total Bases.....1, vs. YSU (4/1)

2014 SEASON

Multi-Hit Games.....-
Active Hit Streak.....1
Longest Hit Streak.....1
Extra Base Hits.....-
Home Runs.....-

CAREER HIGHS

Hits.....1, vs. YSU (4/1/14)
Runs.....-
RBIs.....-
Steals.....-
Total Bases.....1, vs. YSU (4/1/14)

CAREER

Multi-Hit Games.....-
Longest Hit Streak.....1
Extra Base Hits.....-
Home Runs.....-

WILCOX'S CAREER STATISTICS

| Year | Avg. | GP-GS | AB | R | H | 2B | 3B | HR | RBI | TB | SLG % | BB | HBP | SO | GDP | OB% | SF | SH | SB-ATT | PO | A | E | FLD% |
|--------|-------|-------|----|---|---|----|----|----|-----|----|-------|----|-----|----|-----|-------|----|----|--------|----|---|---|-------|
| 2014 | 1.000 | 2-0 | 1 | 0 | 1 | 0 | 0 | 0 | 0 | 1 | 1.000 | 1 | 0 | 0 | 0 | 1.000 | 0 | 0 | 0-0 | 1 | 0 | 0 | 1.000 |
| Career | 1.000 | 2-0 | 1 | 0 | 1 | 0 | 0 | 0 | 0 | 1 | 1.000 | 1 | 0 | 0 | 0 | 1.000 | 0 | 0 | 0-0 | 1 | 0 | 0 | 1.000 |



Ryan
RICHTER

Wayne, Pa.
Conestoga

RS-So. • IF • R/R

2

2014 SEASON HIGHS

Hits.....3, vs. Illinois (4/18)
Runs.....2, vs. WVU (4/8)
RBIs.....3, vs. Ohio State (4/13)
Steals.....-
Total Bases..4; 2x, last vs. Ohio State (4/13)

2014 SEASON

Multi-Hit Games.....4
Active Hit Streak.....3
Longest Hit Streak.....3
Extra Base Hits.....3
Home Runs.....-

CAREER HIGHS

Hits.....3, vs. Illinois (4/18/14)
Runs.....2, vs. WVU (4/8/14)
RBIs.....3, vs. Ohio State (4/13/14)
Steals.....-
Total Bases..4; 2x, last vs. Ohio State (4/13/14)

CAREER

Multi-Hit Games.....3
Longest Hit Streak.....3
Extra Base Hits.....3
Home Runs.....-

RICHTER'S CAREER STATISTICS

| Year | Avg. | GP-GS | AB | R | H | 2B | 3B | HR | RBI | TB | SLG % | BB | HBP | SO | GDP | OB% | SF | SH | SB-ATT | PO | A | E | FLD% |
|--------|------|-------|----|---|----|----|----|----|-----|----|-------|----|-----|----|-----|------|----|----|--------|----|----|---|-------|
| 2013 | .333 | 7-1 | 3 | 0 | 1 | 0 | 0 | 0 | 0 | 1 | .333 | 0 | 1 | 1 | 0 | .500 | 0 | 1 | 0-0 | 2 | 1 | 0 | 1.000 |
| 2014 | .294 | 22-14 | 51 | 6 | 15 | 2 | 1 | 0 | 9 | 19 | .373 | 6 | 2 | 19 | 0 | .390 | 0 | 0 | 0-0 | 15 | 31 | 1 | .979 |
| Career | .296 | 29-15 | 54 | 6 | 16 | 2 | 1 | 0 | 9 | 20 | .370 | 6 | 3 | 20 | 0 | .397 | 0 | 1 | 0-0 | 17 | 32 | 1 | .980 |



Taylor
SKERPON

Sayre, Pa.
Sayre

Jr. • IF • R/R

5

2014 SEASON HIGHS

Hits.....4, vs. Hofstra (3/2)
Runs.....3; 2x, last vs. NYIT (3/19)
RBIs.....4, vs. YSU (4/1)
Steals.....2; 2x, last vs. NYIT (3/19/14)
Total Bases.....4, vs. Hofstra (3/2)

2014 SEASON

Multi-Hit Games.....5
Active Hit Streak.....2
Longest Hit Streak.....9
Extra Base Hits.....2
Home Runs.....-

CAREER HIGHS

Hits.....4, Hofstra (3/2/14)
Runs.....3; 2x, last vs. NYIT (3/19/14)
RBIs.....4, vs. YSU (4/1/14)
Steals.....2; 2x, last vs. NYIT (3/19/14)
Total Bases...4; 3x, last vs. Hofstra (3/2/14)

CAREER

Multi-Hit Games.....13
Longest Hit Streak.....9
Extra Base Hits.....9
Home Runs.....1

SKERPON'S CAREER STATISTICS

| Year | Avg. | GP-GS | AB | R | H | 2B | 3B | HR | RBI | TB | SLG % | BB | HBP | SO | GDP | OB% | SF | SH | SB-ATT | PO | A | E | FLD% |
|--------|------|-------|-----|----|----|----|----|----|-----|----|-------|----|-----|----|-----|------|----|----|--------|-----|-----|----|------|
| 2012 | .077 | 14-4 | 13 | 3 | 1 | 0 | 0 | 0 | 2 | 1 | .077 | 3 | 0 | 4 | 0 | .250 | 0 | 0 | 0-0 | 6 | 7 | 1 | .929 |
| 2013 | .250 | 38-38 | 128 | 15 | 32 | 6 | 0 | 1 | 18 | 41 | .320 | 30 | 0 | 25 | 1 | .383 | 4 | 7 | 5-8 | 71 | 116 | 18 | .912 |
| 2014 | .244 | 47-46 | 160 | 25 | 39 | 2 | 0 | 0 | 16 | 41 | .256 | 21 | 2 | 27 | 1 | .332 | 4 | 9 | 10-12 | 99 | 156 | 7 | .973 |
| Career | .239 | 99-88 | 301 | 43 | 72 | 8 | 0 | 1 | 36 | 83 | .276 | 54 | 2 | 56 | 2 | .351 | 8 | 16 | 15-20 | 176 | 279 | 26 | .946 |



PLAYER PAGES



Sam AUGUST

Needham, Mass.
Phillips Academy

Sr. • OF • L/R

6

2014 SEASON HIGHS

Hits.....1; 2x, last vs. Purdue (4/6)
Runs.....-
RBIs.....1, vs. NYIT (3/19)
Steals.....-
Total Bases...1; 2x, last vs. Purdue (4/6)

CAREER HIGHS

Hits.....1; 5x, last vs. Purdue (4/6/14)
Runs.....-
RBIs.....1, vs. NYIT (3/19)
Steals.....-
Total Bases..1; 5x, last vs. Purdue (4/6/14)

2014 SEASON

Multi-Hit Games.....-
Active Hit Streak.....-
Longest Hit Streak.....-
Extra Base Hits.....-
Home Runs.....-

CAREER

Multi-Hit Games.....-
Longest Hit Streak.....1, 5x
Extra Base Hits.....-
Home Runs.....-

AUGUST'S CAREER STATISTICS

| Year | Avg. | GP-GS | AB | R | H | 2B | 3B | HR | RBI | TB | SLG % | BB | HBP | SO | GDP | OB% | SF | SH | SB-ATT | PO | A | E | FLD% |
|---------------|-------------|-------------|-----------|----------|----------|----------|----------|----------|----------|----------|-------------|----------|----------|----------|----------|-------------|----------|----------|------------|----------|----------|----------|--------------|
| 2011 | .200 | 5-0 | 5 | 0 | 1 | 0 | 0 | 0 | 0 | 1 | .200 | 0 | 0 | 2 | 0 | .200 | 0 | 0 | 0-0 | 0 | 0 | 0 | .000 |
| 2012 | .000 | 4-0 | 5 | 0 | 0 | 0 | 0 | 0 | 0 | 0 | .000 | 0 | 0 | 1 | 0 | .000 | 0 | 0 | 0-0 | 2 | 0 | 0 | 1.000 |
| 2013 | .200 | 7-1 | 10 | 0 | 2 | 0 | 0 | 0 | 0 | 2 | .200 | 1 | 0 | 1 | 1 | .273 | 0 | 0 | 0-0 | 3 | 0 | 0 | 1.000 |
| 2014 | .182 | 10-0 | 11 | 0 | 2 | 0 | 0 | 0 | 1 | 2 | .182 | 0 | 0 | 5 | 0 | .182 | 0 | 0 | 0-0 | 1 | 0 | 0 | 1.000 |
| Career | .161 | 26-1 | 31 | 0 | 5 | 0 | 0 | 0 | 1 | 5 | .161 | 1 | 0 | 9 | 1 | .188 | 0 | 0 | 0-0 | 6 | 0 | 0 | 1.000 |



Steve SNYDER

West Chester, Pa.
West Chester East

RS-Sr. • OF • R/R

7

2014 SEASON HIGHS

Hits.....4; 2x, last vs. Hofstra (3/2)
Runs....3; 2x, last vs. Ohio State (4/11)
RBIs.....3, vs. NYIT (3/18)
Steals...1; 8x, last vs. Ohio State (4/11)
Total Bases.....5, vs. WVU (4/8)

CAREER HIGHS

Hits.....4; 6x, last vs. Hofstra (3/2/14)
Runs.....4, vs. MSU (4/30/10)
RBIs.....4, vs. HBU (3/9/13)
Steals..2; 4x, last vs. Cop. St. (3/28/12)
Total Bases...6; 2x, last vs. Iowa (5/7/10)

2014 SEASON

Multi-Hit Games.....14
Active Hit Streak.....6
Longest Hit Streak.....11
Extra Base Hits.....8
Home Runs.....-

CAREER

Multi-Hit Games.....61
Longest Hit Streak.....11, 2x
Extra Base Hits.....30
Home Runs.....-

SNYDER'S CAREER STATISTICS

| Year | Avg. | GP-GS | AB | R | H | 2B | 3B | HR | RBI | TB | SLG % | BB | HBP | SO | GDP | OB% | SF | SH | SB-ATT | PO | A | E | FLD% | |
|---------------|-------------|----------------|------------|------------|------------|-----------|----------|----------|-----------|------------|-------------|-----------|-----------|------------|-----------|-------------|----------|-----------|--------------|------------|----------|----------|-------------|--|
| 2010 | .355 | 46-42 | 166 | 31 | 59 | 4 | 4 | 0 | 37 | 71 | .428 | 16 | 1 | 35 | 3 | .415 | 0 | 1 | 12-16 | 119 | 2 | 5 | .960 | |
| 2011 | | | | | | | | | | | | | | | | | | | | | | | | |
| | | | | | | | | | | | | | | | | | | | | | | | | |
| | | | | | | | | | | | | | | | | | | | | | | | | |
| 2012 | .258 | 54-53 | 209 | 31 | 54 | 7 | 2 | 0 | 14 | 65 | .311 | 16 | 8 | 43 | 1 | .333 | 1 | 4 | 10-13 | 124 | 2 | 0 | 1.000 | |
| 2013 | .256 | 50-50 | 203 | 23 | 52 | 4 | 1 | 0 | 12 | 58 | .286 | 26 | 2 | 35 | 4 | .345 | 1 | 2 | 5-15 | 103 | 2 | 1 | .991 | |
| 2014 | .328 | 47-46 | 180 | 26 | 59 | 7 | 1 | 0 | 15 | 68 | .378 | 20 | 4 | 23 | 2 | .403 | 2 | 6 | 9-14 | 111 | 1 | 1 | .991 | |
| Career | .295 | 197-191 | 759 | 111 | 224 | 22 | 8 | 0 | 78 | 262 | .345 | 78 | 15 | 136 | 10 | .370 | 4 | 12 | 35-57 | 457 | 7 | 7 | .985 | |



Aaron NOVAK

Ambler, Pa.
Germantown Academy

Jr. • OF • R/R

8

2014 SEASON HIGHS

Hits.....2; 3x, last vs. Villanova (5/13)
Runs.....1; 4x, last vs. Villanova (5/13)
RBIs.....2, vs. YSU (4/1)
Steals...1; 2x, last vs. Villanova (5/13)
Total Bases....3; 2x, last vs. Nebraska (5/4)

CAREER HIGHS

Hits....2; 15x, last vs. Nebraska (5/4/14)
Runs...2; 4x, last vs. Villanova (5/14/13)
RBIs.....3; 2x, last vs. Purdue (4/1/12)
Steals...1; 4x, last vs. Villanova (5/13/14)
Total Bases....5; 2x, last vs. SFA (3/1/13)

2014 SEASON

Multi-Hit Games.....3
Active Hit Streak.....3
Longest Hit Streak.....3, 2x
Extra Base Hits.....2
Home Runs.....-

CAREER


Multi-Hit Games.....16
Longest Hit Streak.....8
Extra Base Hits.....18
Home Runs.....3

NOVAK'S CAREER STATISTICS

| Year | Avg. | GP-GS | AB | R | H | 2B | 3B | HR | RBI | TB | SLG % | BB | HBP | SO | GDP | OB% | SF | SH | SB-ATT | PO | A | E | FLD% |
|---------------|-------------|--------------|------------|-----------|-----------|-----------|----------|----------|-----------|-----------|-------------|-----------|-----------|-----------|----------|-------------|----------|----------|------------|------------|----------|----------|-------------|
| 2012 | .215 | 42-41 | 144 | 22 | 31 | 5 | 1 | 2 | 17 | 44 | .306 | 25 | 2 | 45 | 3 | .337 | 1 | 1 | 0-1 | 76 | 2 | 4 | .951 |
| 2013 | .252 | 34-32 | 111 | 19 | 28 | 7 | 0 | 1 | 8 | 38 | .342 | 12 | 4 | 37 | 1 | .344 | 1 | 1 | 2-2 | 61 | 3 | 3 | .955 |
| 2014 | .289 | 23-12 | 45 | 4 | 13 | 2 | 0 | 0 | 4 | 15 | .333 | 5 | 4 | 10 | 1 | .407 | 0 | 2 | 2-2 | 34 | 1 | 0 | 1.000 |
| Career | .240 | 99-85 | 300 | 45 | 72 | 14 | 1 | 3 | 29 | 97 | .323 | 42 | 10 | 92 | 5 | .350 | 2 | 4 | 4-5 | 171 | 6 | 7 | .962 |



PLAYER PAGES



Christian
MARCIN

9

Palmerton, Pa.
Palmerton/Penn State Berks

Jr. • RHP • R/R

2014 SEASON BESTS

Innings 1.0, at USF (2/21)
Hits Allowed 3, at USF (2/21)
Earned Runs 2, at USF (2/21)
Strikeouts 2, at USF (2/21)

2014 SEASON

Starts -
Relief App. 1
Complete Games -
Wins -
Saves -

CAREER BESTS (AT PSU)

Innings 1.0, at USF (2/21/14)
Hits Allowed 3, at USF (2/21/14)
Earned Runs 2, at USF (2/21/14)
Strikeouts 2, at USF (2/21/14)


CAREER (AT PSU)

Starts -
Relief App. 1
Complete Games -
Wins -
Saves -

MARCIN'S CAREER STATISTICS

| Year | ERA | W-L | APP | GS | CG | SHO | SV | IP | H | R | ER | BB | SO | 2B | 3B | HR | BF | BAA | WP | HBP | BK | SFA | SHA |
|---------------|-------------|------------|----------|----------|----------|------------|----------|------------|-----------|----------|----------|----------|----------|----------|----------|----------|-----------|-------------|----------|----------|----------|----------|----------|
| 2013* | 1.80 | 1-1 | 7 | 0 | 0 | 0/0 | 4 | 5.0 | 6 | 1 | 1 | 1 | 4 | 0 | 0 | 0 | 23 | .316 | 0 | 1 | 0 | 1 | 1 |
| 2014 | 10.80 | 0-0 | 2 | 0 | 0 | 0/0 | 0 | 1.2 | 5 | 7 | 2 | 2 | 3 | 1 | 0 | 1 | 14 | .417 | 2 | 0 | 0 | 0 | 0 |
| Career | 4.05 | 1-1 | 9 | 0 | 0 | 0/0 | 4 | 6.2 | 11 | 8 | 3 | 3 | 7 | 1 | 0 | 1 | 37 | .344 | 0 | 1 | 0 | 1 | 1 |

* denotes at Penn State Berks



Alex
FARKES

10

Boston, Mass.
Buckingham, Browne & Nichols

Sr. • C • R/R

2014 SEASON HIGHS

Hits 2; 3x, last vs. Illinois (4/20)
Runs 2, vs. Northwestern (3/29)
RBIs 1; 3x, last vs. WVU (4/8)
Steals 1, vs. NYIT (3/18)
Total Bases 3 vs. Illinois (4/18)

2014 SEASON

Multi-Hit Games 3
Active Hit Streak -
Longest Hit Streak 2
Extra Base Hits 2
Home Runs -

CAREER HIGHS

Hits 3; 2x, last vs. Wright St. (4/7/13)
Runs 2; 7x, last vs. Northwestern (3/29/14)
RBIs 2; 5x, last vs. Ill. (5/12/13)
Steals 1; 2x, last vs. NYIT (3/18/14)
Total Bases 6, vs. Purdue (4/1/12)

CAREER

Multi-Hit Games 14
Longest Hit Streak 10
Extra Base Hits 8
Home Runs 3

FARKES' CAREER STATISTICS

| Year | Avg. | GP-GS | AB | R | H | 2B | 3B | HR | RBI | TB | SLG % | BB | HBP | SO | GDP | OB% | SF | SH | SB-ATT | PO | A | E | FLD% |
|---------------|-------------|---------------|------------|-----------|-----------|----------|----------|----------|-----------|-----------|-------------|-----------|-----------|-----------|----------|-------------|----------|----------|------------|------------|-----------|-----------|-------------|
| 2011 | .233 | 20-14 | 43 | 5 | 10 | 1 | 0 | 0 | 5 | 11 | .256 | 10 | 4 | 10 | 0 | .421 | 0 | 0 | 0-1 | 79 | 3 | 1 | .988 |
| 2012 | .205 | 25-24 | 83 | 11 | 17 | 0 | 0 | 2 | 7 | 23 | .277 | 7 | 2 | 21 | 2 | .280 | 1 | 1 | 1-2 | 177 | 21 | 3 | .985 |
| 2013 | .259 | 37-32 | 116 | 18 | 30 | 2 | 0 | 1 | 12 | 35 | .302 | 6 | 5 | 21 | 1 | .323 | 0 | 5 | 0-1 | 193 | 26 | 5 | .978 |
| 2014 | .158 | 25-21 | 57 | 7 | 9 | 2 | 0 | 0 | 3 | 11 | .193 | 9 | 2 | 20 | 2 | .294 | 0 | 3 | 1-1 | 78 | 15 | 5 | .949 |
| Career | .221 | 107-91 | 299 | 41 | 66 | 5 | 0 | 3 | 27 | 80 | .268 | 32 | 13 | 72 | 5 | .322 | 1 | 9 | 2-5 | 527 | 65 | 14 | .977 |



Ryky
SMITH

11

York, Pa.
Eastern York

RS-So. • IF • R/R

2014 SEASON HIGHS

Hits 3, vs. Ohio State (4/13)
Runs 2, vs. Ohio State (4/13)
RBIs 2, vs. USF (2/23)
Steals 1; 2x, last vs. Villanova (5/13)
Total Bases 5, vs. Ohio State (4/13)

2014 SEASON

Multi-Hit Games 2
Active Hit Streak 1
Longest Hit Streak 2, 2x
Extra Base Hits 2
Home Runs -

CAREER HIGHS

Hits 3; 3x, last vs. Ohio State (4/13/14)
Runs 2; 4x, last vs. Ohio State (4/13/14)
RBIs 3; vs. OSU, (4/27/13)
Steals 1; 3x, last vs. Villanova (5/13/14)
Total Bases 5, vs. Ohio State (4/13/14)

CAREER

Multi-Hit Games 5
Longest Hit Streak 3
Extra Base Hits 4
Home Runs -

SMITH'S CAREER STATISTICS

| Year | Avg. | GP-GS | AB | R | H | 2B | 3B | HR | RBI | TB | SLG % | BB | HBP | SO | GDP | OB% | SF | SH | SB-ATT | PO | A | E | FLD% |
|---------------|-------------|--------------|------------|-----------|-----------|----------|----------|----------|-----------|-----------|-------------|----------|----------|-----------|----------|-------------|----------|----------|------------|-----------|-----------|----------|-------------|
| 2012 | .000 | 1-0 | 0 | 0 | 0 | 0 | 0 | 0 | 0 | 0 | .000 | 0 | 0 | 0 | 0 | .000 | 0 | 0 | 0-0 | 0 | 0 | 0 | .000 |
| 2013 | .208 | 23-20 | 77 | 9 | 16 | 2 | 0 | 0 | 7 | 18 | .234 | 5 | 1 | 13 | 1 | .265 | 0 | 4 | 1-1 | 72 | 23 | 4 | .960 |
| 2014 | .227 | 22-11 | 44 | 6 | 10 | 3 | 0 | 0 | 3 | 13 | .295 | 4 | 1 | 5 | 1 | .306 | 0 | 3 | 2-2 | 17 | 31 | 3 | .941 |
| Career | .215 | 46-31 | 121 | 15 | 26 | 5 | 0 | 0 | 10 | 31 | .256 | 9 | 2 | 18 | 2 | .280 | 0 | 7 | 3-3 | 89 | 54 | 7 | .953 |



PLAYER PAGES



Nick
RIOTTO

Washington, Pa.
Trinity

Fr. • OF • L/L

12

2014 SEASON HIGHS

Hits.....1; 10x, last vs. Indiana (5/11)
Runs.....1; 4x, last vs. Nebraska (5/4)
RBIs1, vs. Purdue (4/5)
Steals.....1, vs. Kent State (4/22)
Total Bases...1; 8x, last vs. Nebraska (5/4)

CAREER HIGHS

Hits.....1; 10x, last vs. Indiana (5/11)
Runs.....1; 4x, last vs. Nebraska (5/4)
RBIs1, vs. Purdue (4/5)
Steals.....1, vs. Kent State (4/22)
Total Bases...1; 8x, last vs. Nebraska (5/4)

2014 SEASON

Multi-Hit Games..... -
Active Hit Streak..... -
Longest Hit Streak.....3, 2x
Extra Base Hits1
Home Runs..... -

CAREER

Multi-Hit Games..... -
Longest Hit Streak.....3, 2x
Extra Base Hits1
Home Runs..... -

RIOTTO'S CAREER STATISTICS

| Year | Avg. | GP-GS | AB | R | H | 2B | 3B | HR | RBI | TB | SLG% | BB | HBP | SO | GDP | OB% | SF | SH | SB-ATT | PO | A | E | FLD% |
|--------|------|-------|----|---|----|----|----|----|-----|----|------|----|-----|----|-----|------|----|----|--------|----|---|---|------|
| 2014 | .164 | 24-15 | 61 | 5 | 10 | 1 | 0 | 0 | 1 | 11 | .180 | 6 | 0 | 19 | 0 | .239 | 0 | 0 | 1-2 | 21 | 2 | 1 | .958 |
| Career | .164 | 24-15 | 61 | 5 | 10 | 1 | 0 | 0 | 1 | 11 | .180 | 6 | 0 | 19 | 0 | .239 | 0 | 0 | 1-2 | 21 | 2 | 1 | .958 |



James
COATES

Girard, Ohio
Warren John F. Kennedy

So. • OF • L/L

14

2014 SEASON HIGHS

Hits.....3, vs. Ohio State (4/11)
Runs.....3, vs. Hofstra (3/2)
RBIs3, vs. Purdue (4/5)
Steals.....1; 5x, last vs. WVU (4/8)
Total Bases...4; 2x, last vs. Ohio State (4/11)

CAREER HIGHS

Hits..3; 2x, last vs. Ohio State (4/11/14)
Runs.....3; 2x, last vs. Hofstra (3/2/14)
RBIs3, vs. Purdue (4/5/14)
Steals.....2, vs. La Salle (4/23/13)
Total Bases...4; 3x, last vs. Ohio State (4/11/14)

2014 SEASON

Multi-Hit Games.....9
Active Hit Streak..... -
Longest Hit Streak.....9
Extra Base Hits8
Home Runs.....1

CAREER

Multi-Hit Games.....23
Longest Hit Streak.....10
Extra Base Hits11
Home Runs.....1

COATES' CAREER STATISTICS

| Year | Avg. | GP-GS | AB | R | H | 2B | 3B | HR | RBI | TB | SLG% | BB | HBP | SO | GDP | OB% | SF | SH | SB-ATT | PO | A | E | FLD% |
|--------|------|-------|-----|----|----|----|----|----|-----|-----|------|----|-----|----|-----|------|----|----|--------|-----|---|---|------|
| 2013 | .295 | 50-49 | 173 | 27 | 51 | 2 | 1 | 0 | 17 | 55 | .318 | 25 | 4 | 24 | 2 | .392 | 2 | 4 | 10-12 | 77 | 2 | 3 | .963 |
| 2014 | .277 | 38-38 | 137 | 20 | 38 | 6 | 1 | 1 | 15 | 49 | .358 | 25 | 3 | 19 | 4 | .393 | 3 | 4 | 5-10 | 63 | 3 | 3 | .957 |
| Career | .287 | 88-87 | 310 | 47 | 89 | 8 | 2 | 1 | 32 | 104 | .335 | 50 | 7 | 43 | 6 | .392 | 5 | 8 | 15-22 | 140 | 5 | 6 | .960 |



T.J.
JANN

Westford, Mass.
Westford Academy

RS-Jr. • RHP • R/R

15

2014 SEASON BESTS

Innings8.0, vs. Minnesota (4/26)
Hits Allowed.....4, vs. Bucknell (3/22)
Earned Runs...0; 2x, last vs. Bucknell (3/22)
Strikeouts7, vs. Santa Clara (3/14)

CAREER BESTS (AT PSU)

Innings8.0, vs. Minnesota (4/26/14)
Hits Allowed.....0; 3x, last vs. Hofstra (3/1/14)
Earned Runs...0; 4x, last vs. Bucknell (3/22/14)
Strikeouts ...7, vs. Santa Clara (3/14/14)

2014 SEASON

Starts13
Relief App..... -
Complete Games.....1
Wins1
Saves -

CAREER (AT PSU)

Starts21
Relief App.....3
Complete Games.....1
Wins2
Saves -

JANN'S CAREER STATISTICS

| Year | ERA | W-L | APP | GS | CG | SHO | SV | IP | H | R | ER | BB | SO | 2B | 3B | HR | BF | BAA | WP | HBP | BK | SFA | SHA |
|--------|------|------|-----|----|----|-----|----|-------|-----------------|----|----|----|----|----|----|----|-----|------|----|-----|----|-----|-----|
| 2011 | 0.00 | 0-0 | 1 | 0 | 0 | 0/0 | 0 | 1.2 | 0 | 0 | 0 | 3 | 0 | 0 | 0 | 0 | 8 | .000 | 0 | 0 | 0 | 0 | 0 |
| 2012 | | | | | | | | | | | | | | | | | | | | | | | |
| | | | | | | | | | Redshirt Season | | | | | | | | | | | | | | |
| 2013 | 5.29 | 1-6 | 11 | 8 | 0 | 0/0 | 0 | 49.1 | 41 | 32 | 29 | 26 | 16 | 8 | 0 | 1 | 214 | .241 | 3 | 8 | 1 | 2 | 8 |
| 2014 | 4.91 | 1-8 | 13 | 13 | 1 | 0/0 | 0 | 73.1 | 87 | 59 | 40 | 23 | 37 | 20 | 2 | 5 | 340 | .286 | 8 | 4 | 0 | 5 | 4 |
| Career | 4.99 | 2-14 | 25 | 21 | 1 | 0/0 | 0 | 124.1 | 128 | 91 | 69 | 52 | 53 | 28 | 2 | 6 | 562 | .267 | 11 | 12 | 1 | 7 | 12 |



PLAYER PAGES



Greg
WELSH

Holland, Pa.
Council Rock South

Sr. • LHP • L/L

16

2014 SEASON BESTS

Innings6.0; 2x, last vs. Bucknell (3/23)
Hits Allowed.....3; 2x, last vs. Bucknell (3/23)
Earned Runs.....0; 2x, last vs. Bucknell (3/23)
Strikeouts6, vs. NYIT (3/18)

CAREER BESTS

Innings9.0, vs. MSU (5/17/13)
Hits Allowed.....0; 9x, last vs. Ill. (5/11/13)
Earned Runs.....0; 36x, last vs. Bucknell (3/23/14)
Strikeouts11, vs. Purdue (3/31/13)

2014 SEASON

Starts7
Relief App.....-
Complete Games.....1
Wins-
Saves-

CAREER

Starts19
Relief App.....48
Complete Games.....2
Wins9
Saves3

WELSH'S CAREER STATISTICS

| Year | ERA | W-L | APP | GS | CG | SHO | SV | IP | H | R | ER | BB | SO | 2B | 3B | HR | BF | BAA | WP | HBP | BK | SFA | SHA |
|---------------|-------------|-------------|-----------|-----------|----------|------------|----------|------------|------------|------------|-----------|-----------|------------|-----------|----------|----------|------------|-------------|-----------|-----------|----------|----------|-----------|
| 2011 | 4.42 | 2-3 | 25 | 2 | 0 | 0/1 | 2 | 36.2 | 49 | 32 | 18 | 13 | 23 | 17 | 3 | 0 | 175 | .325 | 4 | 6 | 0 | 1 | 4 |
| 2012 | 3.68 | 4-2 | 25 | 1 | 0 | 0/0 | 1 | 36.2 | 36 | 20 | 15 | 22 | 26 | 1 | 0 | 0 | 177 | .252 | 5 | 6 | 1 | 0 | 6 |
| 2013 | 4.09 | 3-6 | 10 | 9 | 1 | 1/0 | 0 | 55.0 | 62 | 38 | 25 | 29 | 37 | 5 | 1 | 1 | 255 | .288 | 4 | 6 | 1 | 1 | 4 |
| 2014 | 5.34 | 0-4 | 7 | 7 | 1 | 0/0 | 0 | 28.2 | 42 | 25 | 17 | 7 | 22 | 3 | 0 | 3 | 136 | .362 | 4 | 2 | 1 | 2 | 8 |
| Career | 4.30 | 9-15 | 67 | 19 | 2 | 1/1 | 3 | 157 | 189 | 115 | 75 | 71 | 108 | 26 | 4 | 4 | 743 | .302 | 17 | 20 | 3 | 4 | 22 |



Alex
MALINSKY

Apex, N.C.
Panther Creek

So. • C • R/R

17

2014 SEASON HIGHS

Hits.....2; 5x, last vs. Villanova (5/13)
Runs.....2, vs. Bucknell (3/22)
RBIs2; 2x, last vs. Villanova (5/13)
Steals-
Total Bases...3; 2x, last vs. Villanova (5/13)

CAREER HIGHS

Hits.....2; 5x, last vs. Villanova (5/13)
Runs.....2, vs. Bucknell (3/22)
RBIs2; 2x, last vs. Villanova (5/13)
Steals-
Total Bases...3; 2x, last vs. Villanova (5/13)

2014 SEASON

Multi-Hit Games.....5
Active Hit Streak.....1
Longest Hit Streak.....3
Extra Base Hits3
Home Runs.....-

CAREER

Multi-Hit Games.....5
Longest Hit Streak.....3
Extra Base Hits3
Home Runs.....-

MALINSKY'S CAREER STATISTICS

| Year | Avg. | GP-GS | AB | R | H | 2B | 3B | HR | RBI | TB | SLG % | BB | HBP | SO | GDP | OB% | SF | SH | SB-ATT | PO | A | E | FLD% |
|---------------|-------------|--------------|-----------|-----------|-----------|----------|----------|----------|----------|-----------|-------------|----------|----------|----------|----------|-------------|----------|----------|------------|-----------|-----------|----------|-------------|
| 2014 | .270 | 24-20 | 63 | 10 | 17 | 3 | 0 | 0 | 9 | 20 | .317 | 7 | 2 | 6 | 2 | .356 | 1 | 2 | 0-0 | 99 | 11 | 1 | .991 |
| Career | .270 | 24-20 | 63 | 10 | 17 | 3 | 0 | 0 | 9 | 20 | .317 | 7 | 2 | 6 | 2 | .356 | 1 | 2 | 0-0 | 99 | 11 | 1 | .991 |



Tom
MULLIN

Springfield, Pa.
St. Joseph's Prep

Fr. • RHP • R/R

18

2014 SEASON BESTS

Innings3.2, vs. USF (2/21)
Hits Allowed..0; 3x, last vs. Illinois (4/18)
Earned Runs..0; 5x, last vs. Illinois (4/18)
Strikeouts2, vs. USF (2/21)

CAREER BESTS

Innings3.2, vs. USF (2/21)
Hits Allowed..0; 3x, last vs. Illinois (4/18)
Earned Runs..0; 5x, last vs. Illinois (4/18)
Strikeouts2, vs. USF (2/21)

2014 SEASON

Starts-
Relief App.....8
Complete Games.....-
Wins-
Saves-

CAREER


Starts-
Relief App.....8
Complete Games.....-
Wins-
Saves-

MULLIN'S CAREER STATISTICS

| Year | ERA | W-L | APP | GS | CG | SHO | SV | IP | H | R | ER | BB | SO | 2B | 3B | HR | BF | BAA | WP | HBP | BK | SFA | SHA |
|---------------|-------------|------------|-----------|----------|----------|------------|----------|-------------|-----------|-----------|----------|----------|----------|----------|----------|----------|-----------|-------------|----------|----------|----------|----------|----------|
| 2014 | 5.40 | 0-0 | 10 | 0 | 0 | 0/1 | 0 | 11.2 | 16 | 13 | 7 | 8 | 7 | 3 | 1 | 2 | 60 | .320 | 2 | 0 | 0 | 2 | 0 |
| Career | 5.40 | 0-0 | 10 | 0 | 0 | 0/1 | 0 | 11.2 | 16 | 13 | 7 | 8 | 7 | 3 | 1 | 2 | 60 | .320 | 2 | 0 | 0 | 2 | 0 |



PLAYER PAGES



Nick
HEDGE

Winnetka, Ill.
New Trier

So. • LHP • L/L

20

2014 SEASON BESTS

Innings..... 5.0, vs. Indiana (5/11)
Hits Allowed... 2; 3x, last vs. Nebraska (5/4)
Earned Runs ... 0, 5x, last vs. Minnesota (4/26)
Strikeouts..... 4, vs. GWU (2/16)

CAREER BESTS

Innings..... 6.2, vs. La Salle, 4/23/13
Hits Allowed... 0; 2x, last vs. Minn. (5/5/13)
Earned Runs ... 0, 13x, last vs. Minnesota (4/26/14)
Strikeouts..... 7, vs. La Salle, 4/23/13

2014 SEASON


Starts8
Relief App.....3
Complete Games..... -
Wins2
Saves -

CAREER

Starts13
Relief App.....14
Complete Games..... -
Wins2
Saves -

HEDGE'S CAREER STATISTICS

| Year | ERA | W-L | APP | GS | CG | SHO | SV | IP | H | R | ER | BB | SO | 2B | 3B | HR | BF | BAA | WP | HBP | BK | SFA | SHA |
|--------|------|-----|-----|----|----|-----|----|------|----|----|----|----|----|----|----|----|-----|------|----|-----|----|-----|-----|
| 2013 | 5.03 | 0-1 | 16 | 5 | 0 | 0/0 | 0 | 39.1 | 38 | 31 | 22 | 13 | 20 | 11 | 1 | 3 | 168 | .262 | 2 | 5 | 1 | 1 | 4 |
| 2014 | 6.54 | 2-4 | 11 | 8 | 0 | 0/1 | 0 | 31.2 | 46 | 27 | 23 | 9 | 19 | 16 | 1 | 2 | 154 | .341 | 2 | 4 | 0 | 3 | 3 |
| Career | 5.70 | 2-5 | 27 | 13 | 0 | 0/1 | 0 | 71.0 | 84 | 58 | 45 | 22 | 39 | 27 | 2 | 5 | 322 | .300 | 4 | 9 | 1 | 4 | 7 |



Zach
ELL

Plains, Pa.
Holy Redeemer

Sr. • OF • S/R

21

2014 SEASON HIGHS

Hits..... 3, vs. Bucknell (3/22)
Runs..... 2; 3x, last vs. Ohio State (4/11)
RBIs 2, vs. NYIT (3/18)
Steals..... 2, vs. NYIT (3/18)
Total Bases..... 4, vs. Bucknell (3/22)

CAREER HIGHS

Hits..... 3; 2x, last vs. Bucknell (3/22/14)
Runs..... 2; 8x, last vs. Ohio State (4/11/14)
RBIs 3, vs. UNC Green. (2/24/12)
Steals..... 2, vs. NYIT (3/18)
Total Bases..... 5, vs. OSU (4/27/13)

2014 SEASON

Multi-Hit Games.....7
Active Hit Streak.....6
Longest Hit Streak.....6, 3x
Extra Base Hits7
Home Runs..... -

CAREER

Multi-Hit Games.....14
Longest Hit Streak.....6, 3x
Extra Base Hits12
Home Runs.....1

ELL'S CAREER STATISTICS

| Year | Avg. | GP-GS | AB | R | H | 2B | 3B | HR | RBI | TB | SLG % | BB | HBP | SO | GDP | OB% | SF | SH | SB-ATT | PO | A | E | FLD% |
|--------|------|--------|-----|----|----|----|----|----|-----|----|-------|----|-----|----|-----|------|----|----|--------|-----|---|---|-------|
| 2011 | .150 | 15-5 | 20 | 3 | 3 | 0 | 0 | 0 | 1 | 3 | .150 | 4 | 1 | 6 | 0 | .320 | 0 | 0 | 0-0 | 13 | 0 | 1 | .929 |
| 2012 | .219 | 26-22 | 73 | 11 | 16 | 2 | 0 | 0 | 8 | 18 | .247 | 10 | 2 | 19 | 1 | .329 | 0 | 3 | 1-2 | 35 | 2 | 0 | 1.000 |
| 2013 | .241 | 27-21 | 79 | 6 | 19 | 3 | 0 | 1 | 10 | 25 | .316 | 8 | 1 | 26 | 1 | .318 | 0 | 1 | 0-1 | 52 | 3 | 0 | 1.000 |
| 2014 | .279 | 32-31 | 104 | 15 | 29 | 7 | 0 | 0 | 9 | 36 | .346 | 10 | 2 | 17 | 0 | .353 | 0 | 3 | 7-11 | 77 | 3 | 1 | .988 |
| Career | .243 | 100-79 | 276 | 35 | 67 | 12 | 0 | 1 | 28 | 82 | .297 | 32 | 6 | 68 | 2 | .334 | 0 | 7 | 8-14 | 177 | 8 | 2 | .989 |



Colin
KEEFE

Woodbury, Minn.
Des Moines Area C.C.

Sr. • C/IF • R/R

22

2014 SEASON HIGHS

Hits..... 2, vs. NYIT. (3/19)
Runs..... 1, vs. NYIT. (3/19)
RBIs 2, vs. NYIT. (3/19)
Steals..... 2, vs. NYIT. (3/19)
Total Bases..... 2, vs. NYIT. (3/19)

CAREER HIGHS (AT PSU)

Hits..... 2, vs. NYIT. (3/19/14)
Runs..... 1; 2x, last vs. NYIT (3/19/14)
RBIs 2, vs. NYIT. (3/19/14)
Steals..... 2, vs. NYIT. (3/19/14)
Total Bases..... 2; 2x, last vs. NYIT (3/19/14)

2014 SEASON

Multi-Hit Games.....1
Active Hit Streak..... -
Longest Hit Streak.....3
Extra Base Hits -
Home Runs..... -

CAREER (AT PSU)

Multi-Hit Games.....1
Longest Hit Streak.....3
Extra Base Hits1
Home Runs..... -

KEEFE'S CAREER STATISTICS

| Year | Avg. | GP-GS | AB | R | H | 2B | 3B | HR | RBI | TB | SLG % | BB | HBP | SO | GDP | OB% | SF | SH | SB-ATT | PO | A | E | FLD% |
|--------|------|-------|----|---|---|----|----|----|-----|----|-------|----|-----|----|-----|------|----|----|--------|----|---|---|-------|
| 2011 | | | | | | | | | | | | | | | | | | | | | | | |
| 2012 | | | | | | | | | | | | | | | | | | | | | | | |
| 2013 | .083 | 5-4 | 12 | 1 | 1 | 1 | 0 | 0 | 0 | 2 | .167 | 3 | 0 | 4 | 1 | .267 | 0 | 0 | 0-0 | 4 | 1 | 0 | 1.000 |
| 2014 | .190 | 13-4 | 21 | 1 | 4 | 0 | 0 | 0 | 4 | 4 | .190 | 1 | 2 | 8 | 0 | .280 | 1 | 0 | 2-2 | 9 | 0 | 0 | 1.000 |
| Career | .152 | 18-8 | 33 | 2 | 5 | 1 | 0 | 0 | 4 | 6 | .182 | 4 | 2 | 12 | 1 | .275 | 1 | 0 | 2-2 | 13 | 1 | 0 | 1.000 |



PLAYER PAGES



J.J.
White

Lansdowne, Va.
Stone Bridge

Jr. • IF • R/R

24

2014 SEASON HIGHS

Hits.....3, vs. Indiana (5/9)
Runs.....2; 2x, last vs. Nebraska (5/4)
RBIs3; 3x, last vs. Santa Clara (3/14)
Steals.....1, vs. Northwestern (3/29)
Total Bases.....5, vs. Santa Clara (3/14)

2014 SEASON

Multi-Hit Games.....10
Active Hit Streak.....6
Longest Hit Streak.....6
Extra Base Hits6
Home Runs.....2

CAREER HIGHS

Hits.....3; 2x, last vs. Indiana (5/9/14)
Runs.....2; 6x, last vs. Nebraska (5/4/14)
RBIs3; 3x, last vs. Santa Clara (3/14/14)
Steals...1; 3x, last vs. Northwestern (3/29/14)
Total Bases.....5, vs. Santa Clara (3/14/14)

CAREER

Multi-Hit Games.....23
Longest Hit Streak.....6
Extra Base Hits12
Home Runs.....2

WHITE'S CAREER STATISTICS

| Year | Avg. | GP-GS | AB | R | H | 2B | 3B | HR | RBI | TB | SLG % | BB | HBP | SO | GDP | OB% | SF | SH | SB-ATT | PO | A | E | FLD% |
|--------|------|---------|-----|----|-----|----|----|----|-----|-----|-------|----|-----|----|-----|------|----|----|--------|-----|----|----|------|
| 2012 | .215 | 33-32 | 107 | 8 | 23 | 0 | 0 | 0 | 12 | 23 | .215 | 13 | 2 | 29 | 3 | .306 | 2 | 0 | 1-1 | 0 | 0 | 0 | .000 |
| 2013 | .216 | 42-42 | 153 | 18 | 33 | 4 | 1 | 0 | 14 | 39 | .255 | 14 | 4 | 30 | 4 | .298 | 0 | 2 | 1-2 | 369 | 22 | 7 | .982 |
| 2014 | .265 | 47-45 | 170 | 15 | 45 | 4 | 1 | 2 | 24 | 57 | .335 | 20 | 5 | 31 | 3 | .355 | 2 | 0 | 1-3 | 412 | 34 | 5 | .989 |
| Career | .235 | 122-119 | 430 | 41 | 101 | 8 | 2 | 2 | 50 | 119 | .277 | 47 | 11 | 90 | 10 | .323 | 4 | 2 | 3-6 | 781 | 56 | 12 | .986 |



Ryan
HARPER

Texas City, Texas
Texas City/New Mexico J.C.

Jr. • RHP • R/R

25

2014 SEASON BESTS

Innings.....5.0, vs. Purdue (4/6)
Hits Allowed..0; 4x, last vs. Nebraska (5/4)
Earned Runs.....0; 8x, last vs. Indiana (5/9)
Strikeouts ...3; 2x, last vs. Villanova (5/13)

2014 SEASON

Starts-
Relief App.....17
Complete Games.....-
Wins1
Saves1

CAREER BESTS (AT PSU)

Innings.....7.0, vs. Omaha (3/3/13)
Hits Allowed..0; 4x, last vs. Nebraska (5/4/14)
Earned Runs....0; 7x, last vs. Nebraska (5/4/14)
Strikeouts ...3; 4x, last vs. Villanova (5/13/14)

CAREER (AT PSU)

Starts7
Relief App.....27
Complete Games.....-
Wins2
Saves1

HARPER'S CAREER STATISTICS

| Year | ERA | W-L | APP | GS | CG | SHO | SV | IP | H | R | ER | BB | SO | 2B | 3B | HR | AB | BAA | WP | HBP | BK | SFA | SHA |
|--------|------|-----|-----|----|----|-----|----|------|------------------------|----|----|----|----|----|----|----|-----|------|----|-----|----|-----|-----|
| 2012 | | | | | | | | | <i>New Mexico J.C.</i> | | | | | | | | | | | | | | |
| 2013 | 6.12 | 1-3 | 17 | 7 | 0 | 0/1 | 0 | 42.2 | 60 | 37 | 29 | 26 | 22 | 10 | 1 | 3 | 180 | .333 | 6 | 1 | 1 | 4 | 5 |
| 2014 | 7.33 | 1-0 | 17 | 0 | 0 | 0/1 | 1 | 27.0 | 33 | 24 | 22 | 11 | 15 | 2 | 3 | 3 | 124 | .306 | 2 | 2 | 0 | 2 | 1 |
| Career | 6.59 | 2-3 | 34 | 7 | 0 | 0/2 | 1 | 69.2 | 93 | 61 | 51 | 37 | 37 | 12 | 4 | 6 | 340 | .323 | 8 | 3 | 1 | 6 | 6 |



Steve
ROBINSON

Reading, Pa.
Malvern Prep

Fr. • C • S/R

26

2014 SEASON HIGHS

Hits.....1; 2x, last vs. Hofstra (3/1)
Runs.....-
RBIs1, vs. USF (2/23)
Steals.....-
Total Bases.....2 vs. Hofstra (3/1)

2014 SEASON

Multi-Hit Games.....-
Active Hit Streak.....-
Longest Hit Streak.....2
Extra Base Hits1
Home Runs.....-

CAREER HIGHS

Hits.....1; 2x, last vs. Hofstra (3/1)
Runs.....-
RBIs1, vs. USF (2/23)
Steals.....-
Total Bases.....2 vs. Hofstra (3/1)

CAREER

Multi-Hit Games.....-
Longest Hit Streak.....2
Extra Base Hits1
Home Runs.....-

ROBINSON'S CAREER STATISTICS

| Year | Avg. | GP-GS | AB | R | H | 2B | 3B | HR | RBI | TB | SLG % | BB | HBP | SO | GDP | OB% | SF | SH | SB-ATT | PO | A | E | FLD% |
|--------|------|-------|----|---|---|----|----|----|-----|----|-------|----|-----|----|-----|------|----|----|--------|----|---|---|------|
| 2014 | .091 | 9-5 | 22 | 0 | 2 | 1 | 0 | 0 | 1 | 3 | .136 | 1 | 1 | 6 | 1 | .167 | 0 | 0 | 0-0 | 28 | 6 | 3 | .919 |
| Career | .091 | 9-5 | 22 | 0 | 2 | 1 | 0 | 0 | 1 | 3 | .136 | 1 | 1 | 6 | 1 | .167 | 0 | 0 | 0-0 | 28 | 6 | 3 | .919 |



PLAYER PAGES



Jack
27
ANDERSON

Evanston, Ill.
Evanston Township

So. • RHP • R/R

2014 SEASON BESTS

Innings 5.2, vs. Saint Mary's (3/9)
Hits Allowed 0; 5x, last vs. Nebraska (5/4)
Earned Runs... 0; 16x, last vs. Villanova (5/13)
Strikeouts 6, vs. St. Mary's (3/9)

2014 SEASON

Starts -
Relief App. 24
Complete Games -
Wins 4
Saves 5

CAREER BESTS

Innings 5.2, vs. Saint Mary's (3/9/14)
Hits Allowed 0; 5x, last vs. Nebraska (5/4/14)
Earned Runs... 0; 16x, last vs. Villanova (5/13/14)
Strikeouts 6, vs. St. Mary's (3/9/14)

CAREER

Starts -
Relief App. 38
Complete Games -
Wins 4
Saves 7

ANDERSON'S CAREER STATISTICS

| Year | ERA | W-L | APP | GS | CG | SHO | SV | IP | H | R | ER | BB | SO | 2B | 3B | HR | BF | BAA | WP | HBP | BK | SFA | SHA |
|--------|------|-----|-----|----|----|-----|----|------|----|----|----|----|----|----|----|----|-----|------|----|-----|----|-----|-----|
| 2013 | 9.20 | 0-0 | 14 | 0 | 0 | 0/1 | 2 | 14.2 | 24 | 20 | 15 | 13 | 5 | 2 | 1 | 0 | 83 | .375 | 1 | 4 | 1 | 1 | 1 |
| 2014 | 5.58 | 4-2 | 24 | 0 | 0 | 0/0 | 5 | 40.1 | 49 | 26 | 25 | 13 | 32 | 4 | 0 | 0 | 184 | .301 | 3 | 7 | 0 | 0 | 1 |
| Career | 6.55 | 4-2 | 38 | 0 | 0 | 0/1 | 7 | 55.0 | 73 | 46 | 40 | 26 | 37 | 6 | 1 | 0 | 267 | .322 | 4 | 11 | 1 | 1 | 2 |



Tim
28
DUNN

Coto De Caza, Calif.
Tesoro

Sr. • LHP • L/L

2014 SEASON BESTS

Innings 8.0 vs. Minnesota (4/25)
Hits Allowed 0; 2x, last vs. YSU (4/1)
Earned Runs... 0; 6x, last vs. Illinois (4/18)
Strikeouts 5 vs. Illinois (4/18)

2014 SEASON

Starts 7
Relief App. 5
Complete Games 1
Wins 2
Saves -

CAREER BESTS

Innings 6.2 vs. Illinois (4/18/14)
Hits Allowed 0; 2x, last vs. YSU (4/1/14)
Earned Runs... 0; 6x, last vs. Illinois (4/18/14)
Strikeouts 6, vs. WVU (2/18/12)

CAREER

Starts 10
Relief App. 28
Complete Games 1
Wins 8
Saves -

DUNN'S CAREER STATISTICS

| Year | ERA | W-L | APP | GS | CG | SHO | SV | IP | H | R | ER | BB | SO | 2B | 3B | HR | BF | BAA | WP | HBP | BK | SFA | SHA |
|--------|------|-----|-----|----|----|-----|----|-------|-----|----|----|----|----|----|----|----|-----|------|----|-----|----|-----|-----|
| 2011 | 3.46 | 2-0 | 4 | 2 | 0 | 0/0 | 0 | 13.0 | 11 | 5 | 5 | 6 | 4 | 1 | 0 | 1 | 54 | .204 | 1 | 4 | 0 | 1 | 0 |
| 2012 | 4.39 | 3-1 | 15 | 0 | 0 | 0/0 | 0 | 26.2 | 27 | 15 | 13 | 9 | 24 | 2 | 1 | 1 | 120 | .225 | 0 | 4 | 0 | 2 | 2 |
| 2013 | 4.50 | 1-1 | 7 | 1 | 0 | 0/0 | 0 | 12.0 | 17 | 12 | 6 | 5 | 4 | 4 | 0 | 0 | 63 | .327 | 0 | 3 | 0 | 1 | 2 |
| 2014 | 2.68 | 2-3 | 12 | 7 | 1 | 0/1 | 0 | 50.1 | 47 | 22 | 15 | 17 | 19 | 5 | 2 | 2 | 219 | .250 | 3 | 6 | 0 | 4 | 4 |
| Career | 3.44 | 8-5 | 38 | 10 | 1 | 0/1 | 0 | 102.0 | 102 | 54 | 39 | 37 | 51 | 12 | 3 | 4 | 456 | .264 | 4 | 17 | 0 | 8 | 8 |



Greg
29
GUERS

Langhorne, Pa.
Germantown Academy/USC Upstate

RS-So. • OF • L/L

2014 SEASON HIGHS

Hits 3; 2x, last vs. Purdue (4/6)
Runs 2; 6x, last vs. YSU (4/1)
RBIs 3; 3x, last vs. YSU (4/1)
Steals -
Total Bases 6, vs. Nebraska (5/2)

2014 SEASON

Multi-Hit Games 9
Active Hit Streak 4
Longest Hit Streak 6, 2x
Extra Base Hits 13
Home Runs 1

CAREER HIGHS (AT PSU)

Hits 3; 2x, last vs. Purdue (4/6)
Runs 2; 6x, last vs. YSU (4/1/14)
RBIs 3; 3x, last vs. YSU (4/1/14)
Steals -
Total Bases 6, vs. Nebraska (5/2/14)

CAREER (AT PSU)

Multi-Hit Games 9
Longest Hit Streak 6, 2x
Extra Base Hits 13
Home Runs 1

GUERS' CAREER STATISTICS

| Year | Avg. | GP-GS | AB | R | H | 2B | 3B | HR | RBI | TB | SLG % | BB | HBP | SO | GDP | OB% | SF | SH | SB-ATT | PO | A | E | FLD% |
|------------------------|------|-------|-----|----|----|----|----|----|-----|-----|-------|----|-----|----|-----|------|----|----|--------|-----|----|---|-------|
| 2012 * | .309 | 46-42 | 175 | 37 | 54 | 11 | 1 | 4 | 36 | 79 | .451 | 13 | 0 | 32 | 3 | .351 | 3 | 2 | 1-2 | 151 | 14 | 1 | .994 |
| 2013 | | | | | | | | | | | | | | | | | | | | | | | |
| <i>Redshirt Season</i> | | | | | | | | | | | | | | | | | | | | | | | |
| 2014 | .244 | 46-45 | 172 | 24 | 42 | 9 | 3 | 1 | 25 | 60 | .349 | 16 | 1 | 31 | 3 | .306 | 4 | 1 | 0-1 | 38 | 3 | 0 | 1.000 |
| Career | .277 | 92-87 | 347 | 61 | 96 | 20 | 4 | 5 | 61 | 139 | .401 | 29 | 1 | 63 | 6 | .328 | 7 | 3 | 1-3 | 189 | 17 | 1 | .995 |

* denotes season at USC-Upstate



PLAYER PAGES



Dakota
FORSYTH

Bethel Park, Pa.
Bethel Park

Fr. • RHP • R/R

30

2014 SEASON BESTS

Innings 5.2, vs. Northwestern (3/29)
Hits Allowed ... 0; 4x, last vs. Indiana (5/11)
Earned Runs 0; 8x, last vs. Indiana (5/11)
Strikeouts ... 2; 2x, last vs. Indiana (5/11)

CAREER BESTS

Innings 5.2, vs. Northwestern (3/29)
Hits Allowed ... 0; 4x, last vs. Indiana (5/11)
Earned Runs 0; 8x, last vs. Indiana (5/11)
Strikeouts ... 2; 2x, last vs. Indiana (5/11)

2014 SEASON

Starts 2
Relief App. 13
Complete Games 1
Wins 1
Saves -

CAREER

Starts 2
Relief App. 13
Complete Games 1
Wins 1
Saves -

FORSYTH'S CAREER STATISTICS

| Year | ERA | W-L | APP | GS | CG | SHO | SV | IP | H | R | ER | BB | SO | 2B | 3B | HR | AB | BAA | WP | HBP | BK | SFA | SHA |
|--------|------|-----|-----|----|----|-----|----|------|----|----|----|----|----|----|----|----|-----|------|----|-----|----|-----|-----|
| 2014 | 4.66 | 2-3 | 15 | 2 | 0 | 0/1 | 1 | 36.2 | 33 | 22 | 19 | 10 | 14 | 5 | 1 | 1 | 156 | .246 | 1 | 4 | 0 | 6 | 2 |
| Career | 4.66 | 2-3 | 15 | 2 | 0 | 0/1 | 1 | 36.2 | 33 | 22 | 19 | 10 | 14 | 5 | 1 | 1 | 156 | .246 | 1 | 4 | 0 | 6 | 2 |



Geoff
BOYLSTON

West Chester, Pa.
Archmere Academy

RS-JR. • LHP • L/L

31

2014 SEASON BESTS

Innings ... 5.2; 2x, last vs. Villanova (5/13)
Hits Allowed .. 1; 3x, last vs. Minnesota (4/26)
Earned Runs ... 0; 3x, last vs. Minnesota (4/26)
Strikeouts 6, vs. Kent State (4/22)

CAREER BESTS

Innings ... 5.2; 2x, last vs. Villanova (5/13/14)
Hits Allowed .. 0, 11x, last vs. Iowa (4/20/13)
Earned Runs ... 0; 21x, last vs. Minnesota (4/26)
Strikeouts 6, vs. Kent State (4/22/11)

2014 SEASON

Starts 4
Relief App. 5
Complete Games -
Wins 2
Saves -

CAREER

Starts 4
Relief App. 32
Complete Games -
Wins 4
Saves 1

BOYLSTON'S CAREER STATISTICS

| Year | ERA | W-L | APP | GS | CG | SHO | SV | IP | H | R | ER | BB | SO | 2B | 3B | HR | BF | BAA | WP | HBP | BK | SFA | SHA |
|--------|------|-----|-----|----|----|-----|----|------|----|----|----|----|----|----|----|----|-----|------|----|-----|----|-----|-----|
| 2011 | 1.99 | 2-1 | 15 | 0 | 0 | 0/1 | 1 | 22.2 | 19 | 7 | 5 | 11 | 13 | 2 | 1 | 0 | 103 | .213 | 3 | 1 | 0 | 1 | 1 |
| 2012 | | | | | | | | | | | | | | | | | | | | | | | |
| | | | | | | | | | | | | | | | | | | | | | | | |
| 2013 | 5.84 | 0-0 | 12 | 0 | 0 | 0/1 | 0 | 12.1 | 8 | 12 | 8 | 12 | 10 | 0 | 0 | 0 | 68 | .178 | 4 | 8 | 1 | 2 | 1 |
| 2014 | 3.42 | 2-1 | 9 | 4 | 0 | 0/0 | 0 | 23.2 | 26 | 16 | 9 | 9 | 17 | 5 | 0 | 1 | 113 | .280 | 3 | 8 | 0 | 1 | 2 |
| Career | 3.38 | 4-2 | 36 | 4 | 0 | 0/2 | 1 | 58.2 | 53 | 35 | 22 | 32 | 40 | 7 | 1 | 1 | 284 | .233 | 10 | 17 | 1 | 4 | 4 |



Tyler
KENDALL

Boynton Beach, Fla.
Park Vista

So. • IF • R/R

32

2014 SEASON HIGHS

Hits 3, vs. St. Mary's (3/9)
Runs 2, vs. St. Mary's (3/9)
RBIs 3, vs. Santa Clara (3/13)
Steals 2, vs. St. Mary's (3/9)
Total Bases 4, vs. St. Mary's (3/9)

CAREER HIGHS

Hits 3; 3x, last vs. St. Mary's (3/9/14)
Runs 2, vs. St. Mary's (3/9/14)
RBIs 3, vs. Santa Clara (3/13)
Steals 2, vs. St. Mary's (3/9)
Total Bases 4; 2x, last vs. St. Mary's (3/9)

2014 SEASON

Multi-Hit Games 4
Active Hit Streak -
Longest Hit Streak 7
Extra Base Hits 3
Home Runs -

CAREER

Multi-Hit Games 9
Longest Hit Streak 7
Extra Base Hits 5
Home Runs -

KENDALL'S CAREER STATISTICS

| Year | Avg. | GP-GS | AB | R | H | 2B | 3B | HR | RBI | TB | SLG % | BB | HBP | SO | GDP | OB% | SF | SH | SB-ATT | PO | A | E | FLD% |
|--------|------|-------|-----|----|----|----|----|----|-----|----|-------|----|-----|----|-----|------|----|----|--------|----|----|----|------|
| 2013 | .306 | 23-16 | 62 | 7 | 19 | 2 | 0 | 0 | 11 | 21 | .339 | 3 | 1 | 16 | 1 | .343 | 1 | 2 | 1-1 | 11 | 31 | 4 | .913 |
| 2014 | .202 | 34-31 | 104 | 11 | 21 | 3 | 0 | 0 | 13 | 24 | .231 | 17 | 0 | 22 | 4 | .309 | 2 | 2 | 4-4 | 20 | 51 | 11 | .866 |
| Career | .241 | 57-47 | 166 | 18 | 40 | 5 | 0 | 0 | 24 | 45 | .271 | 20 | 1 | 38 | 5 | .321 | 3 | 4 | 5-5 | 31 | 82 | 15 | .883 |



PLAYER PAGES



Jake
PILEWICZ

Sewickley, Pa.
Quaker Valley

Fr. • RHP • R/R

34

2014 SEASON BESTS

Innings -
Hits Allowed -
Earned Runs -
Strikeouts -

2014 SEASON

Starts -
Relief App. -
Complete Games -
Wins -
Saves -

CAREER BESTS


Innings -
Hits Allowed -
Earned Runs -
Strikeouts -

CAREER

Starts -
Relief App. -
Complete Games -
Wins -
Saves -

PILEWICZ'S CAREER STATISTICS

| Year | ERA | W-L | APP | GS | CG | SHO | SV | IP | H | R | ER | BB | SO | 2B | 3B | HR | BF | BAA | WP | HBP | BK | SFA | SHA |
|--------|------|-----|-----|----|----|-----|----|-----|---|---|----|----|----|----|----|----|----|------|----|-----|----|-----|-----|
| 2014 | 0.00 | 0-0 | 0 | 0 | 0 | 0/0 | 0 | 0.0 | 0 | 0 | 0 | 0 | 0 | 0 | 0 | 0 | 0 | .000 | 0 | 0 | 0 | 0 | 0 |
| Career | 0.00 | 0-0 | 0 | 0 | 0 | 0/0 | 0 | 0.0 | 0 | 0 | 0 | 0 | 0 | 0 | 0 | 0 | 0 | .000 | 0 | 0 | 0 | 0 | 0 |



Ian
PARVIN

Irvine, Calif.
Northwood/Saddleback J.C.

Sr. • RHP • R/R

37

2014 SEASON BESTS

Innings 4.1, vs. Northwestern (3/28)
Hits Allowed 0; 2x, last vs. Bucknell (3/22)
Earned Runs... 0; 4x, last vs. Minnesota (4/26)
Strikeouts 7, vs. Bucknell (3/22)

2014 SEASON

Starts 1
Relief App. 16
Complete Games -
Wins 3
Saves 1

CAREER BESTS (AT PSU)

Innings 4.1, vs. Northwestern (3/28/14)
Hits Allowed 0; 5x, last vs. Bucknell (3/22/14)
Earned Runs.. 0; 12x, last vs. Minnesota (4/26/14)
Strikeouts 7, vs. Bucknell (3/22/14)

CAREER (AT PSU)

Starts 1
Relief App. 32
Complete Games -
Wins 5
Saves 1

PARVIN'S CAREER STATISTICS

| Year | ERA | W-L | APP | GS | CG | SHO | SV | IP | H | R | ER | BB | SO | 2B | 3B | HR | AB | BA | WP | HBP | BK | SFA | SHA |
|--------|------|-----|-----|----|----|-----|----|------|----|----|----|----|----|----|----|----|-----|------|----|-----|----|-----|-----|
| 2011 | | | | | | | | | | | | | | | | | | | | | | | |
| 2012 | | | | | | | | | | | | | | | | | | | | | | | |
| 2013 | 5.30 | 2-2 | 16 | 0 | 0 | 0/0 | 0 | 18.2 | 29 | 17 | 11 | 14 | 14 | 2 | 1 | 0 | 86 | .337 | 3 | 1 | 0 | 3 | 1 |
| 2014 | 4.47 | 3-3 | 17 | 1 | 0 | 0/0 | 1 | 46.1 | 49 | 29 | 23 | 19 | 33 | 11 | 0 | 3 | 202 | .282 | 3 | 7 | 1 | 2 | 0 |
| Career | 4.71 | 5-5 | 33 | 1 | 0 | 0/0 | 1 | 65.0 | 78 | 46 | 34 | 33 | 47 | 13 | 1 | 3 | 307 | .300 | 6 | 8 | 1 | 5 | 1 |



Jim
HALEY

Upper Darby, Pa.
Bonner-Prendie

Fr. • IF • R/R

38

2014 SEASON HIGHS

Hits 3; 2x, last vs. Bucknell (3/23)
Runs 3; 2x, last vs. Bucknell (3/23)
RBIs 2, vs. Santa Clara (3/14)
Steals 2, vs. NYIT (3/19)
Total Bases... 3; 2x, last vs. Bucknell (3/14)

2014 SEASON

Multi-Hit Games 10
Active Hit Streak 1
Longest Hit Streak 5, 2x
Extra Base Hits 5
Home Runs -

CAREER HIGHS

Hits 3; 2x, last vs. Bucknell (3/23/14)
Runs... 3; 2x, last vs. Bucknell (3/23/14)
RBIs 2, vs. Santa Clara (3/14/14)
Steals 2, vs. NYIT (3/19/14)
Total Bases... 3; 2x, last vs. Bucknell (3/14)

CAREER


Multi-Hit Games 10
Longest Hit Streak 5, 2x
Extra Base Hits 5
Home Runs -

HALEY'S CAREER STATISTICS

| Year | Avg. | GP-GS | AB | R | H | 2B | 3B | HR | RBI | TB | SLG % | BB | HBP | SO | GDP | OB% | SF | SH | SB-ATT | PO | A | E | FLD% |
|--------|------|-------|-----|----|----|----|----|----|-----|----|-------|----|-----|----|-----|------|----|----|--------|----|-----|----|------|
| 2014 | .263 | 41-39 | 137 | 16 | 36 | 5 | 0 | 0 | 11 | 41 | .299 | 7 | 8 | 28 | 1 | .336 | 0 | 5 | 4-7 | 51 | 109 | 18 | .899 |
| Career | .263 | 41-39 | 137 | 16 | 36 | 5 | 0 | 0 | 11 | 41 | .299 | 7 | 8 | 28 | 1 | .336 | 0 | 5 | 4-7 | 51 | 109 | 18 | .899 |



PLAYER PAGES



Patton
TAYLOR

Nichols, N.Y.
Tioga Central

Jr. • RHP • R/R

42

2014 SEASON BESTS

Innings 8.0, vs. GWU (2/17/14)
Hits Allowed 6; 2x, last vs. Santa Clara (3/15)
Earned Runs 2; 3x, last vs. Santa Clara (3/15)
Strikeouts 5, vs. GWU (2/17/14)

CAREER BESTS

Innings 8.0, vs. GWU (2/17/14)
Hits Allowed 0, vs. UNC Green. (2/24/13)
Earned Runs 0, 2x, last vs. Villanova (5/14/13)
Strikeouts 7, vs. Villanova (5/14/13)

2014 SEASON

Starts 5
Relief App. -
Complete Games -
Wins 1
Saves -

CAREER

Starts 10
Relief App. 3
Complete Games -
Wins 3
Saves -

TAYLOR'S CAREER STATISTICS

| Year | ERA | W-L | APP | GS | CG | SHO | SV | IP | H | R | ER | BB | SO | 2B | 3B | HR | AB | BA | WP | HBP | BK | SFA | SHA |
|--------|------|-----|-----|----|----|-----|----|------|----|----|----|----|----|----|----|----|-----|------|----|-----|----|-----|-----|
| 2012 | 6.23 | 1-0 | 3 | 1 | 0 | 0/0 | 0 | 4.1 | 6 | 3 | 3 | 2 | 4 | 2 | 0 | 0 | 18 | .333 | 0 | 1 | 0 | 0 | 0 |
| 2013 | 8.64 | 1-3 | 5 | 4 | 0 | 0/0 | 0 | 16.2 | 19 | 23 | 16 | 14 | 15 | 4 | 1 | 1 | 66 | .288 | 1 | 2 | 1 | 2 | 3 |
| 2014 | 5.64 | 1-1 | 5 | 5 | 0 | 0/0 | 0 | 22.1 | 31 | 18 | 14 | 6 | 9 | 5 | 0 | 0 | 105 | .323 | 2 | 2 | 1 | 1 | 0 |
| Career | 6.85 | 3-4 | 13 | 10 | 0 | 0/0 | 0 | 43.1 | 56 | 44 | 33 | 22 | 28 | 11 | 1 | 1 | 213 | .311 | 3 | 5 | 2 | 3 | 3 |



Tim
SCHOLLY

State College, Pa.
State College

So. • RHP • R/R

50

2014 SEASON BESTS

Innings 1.0, vs. YSU (4/1)
Hits Allowed 0, vs. Indiana (5/9)
Earned Runs 0; 2x, last vs. Indiana (5/9)
Strikeouts -

CAREER BESTS

Innings 1.0, vs. YSU (4/1/14)
Hits Allowed 2, vs. YSU (4/1/14)
Earned Runs 0, vs. YSU (4/1/14)
Strikeouts -

2014 SEASON

Starts -
Relief App. 2
Complete Games -
Wins -
Saves -

CAREER

Starts -
Relief App. 2
Complete Games -
Wins -
Saves -

SCHOLLY'S CAREER STATISTICS

| Year | ERA | W-L | APP | GS | CG | SHO | SV | IP | H | R | ER | BB | SO | 2B | 3B | HR | AB | BA | WP | HBP | BK | SFA | SHA |
|--------|------|-----|-----|----|----|-----|----|-----|---|---|----|----|----|----|----|----|----|------|----|-----|----|-----|-----|
| 2014 | 0.00 | 0-0 | 2 | 0 | 0 | 0/0 | 0 | 1.1 | 2 | 0 | 0 | 0 | 0 | 0 | 0 | 0 | 6 | .333 | 0 | 0 | 0 | 0 | 0 |
| Career | 0.00 | 0-0 | 2 | 0 | 0 | 0/0 | 0 | 1.1 | 2 | 0 | 0 | 0 | 0 | 0 | 0 | 0 | 6 | .333 | 0 | 0 | 0 | 0 | 0 |



2014 SEASON STATS



2014 Penn State Baseball Overall Statistics for Penn State (as of May 13, 2014) (All games Sorted by Batting avg)

Record: 18-29 Home: 8-6 Away: 9-21 Neutral: 1-2 Big Ten: 5-15

| Player | avg | gp-gs | ab | r | h | 2b | 3b | hr | rbi | tb | slg% | bb | hp | so | gdp | ob% | sf | sh | sb-att | po | a | e | fld% | |
|-----------------|-------|-------|------|-----|-----|----|----|----|-----|-----|-------|-----|----|-----|-----|-------|----|----|--------|------|-----|----|-------|--|
| Snyder, Steve | .328 | 47-46 | 180 | 26 | 59 | 7 | 1 | 0 | 15 | 68 | .378 | 20 | 4 | 23 | 2 | .403 | 2 | 6 | 9-14 | 111 | 1 | 1 | .991 | |
| Coates, James | .277 | 38-38 | 137 | 20 | 38 | 6 | 1 | 1 | 15 | 49 | .358 | 25 | 3 | 19 | 4 | .393 | 3 | 4 | 5-10 | 63 | 3 | 3 | .957 | |
| White, J.J. | .265 | 47-45 | 170 | 15 | 45 | 4 | 1 | 2 | 24 | 57 | .335 | 20 | 5 | 31 | 3 | .355 | 2 | 0 | 1-3 | 412 | 34 | 5 | .989 | |
| Haley, Jim | .263 | 41-39 | 137 | 16 | 36 | 5 | 0 | 0 | 11 | 41 | .299 | 7 | 8 | 28 | 1 | .336 | 0 | 5 | 4-7 | 51 | 109 | 18 | .899 | |
| Guers, Greg | .244 | 46-45 | 172 | 24 | 42 | 9 | 3 | 1 | 25 | 60 | .349 | 16 | 1 | 31 | 3 | .306 | 4 | 1 | 0-1 | 38 | 3 | 0 | 1.000 | |
| Skerpon, Taylor | .244 | 47-46 | 160 | 25 | 39 | 2 | 0 | 0 | 16 | 41 | .256 | 21 | 2 | 27 | 1 | .332 | 4 | 9 | 10-12 | 99 | 156 | 7 | .973 | |
| ----- | | | | | | | | | | | | | | | | | | | | | | | | |
| Wilcox, Mike | 1.000 | 2-0 | 1 | 0 | 1 | 0 | 0 | 0 | 0 | 1 | 1.000 | 1 | 0 | 0 | 0 | 1.000 | 0 | 0 | 0-0 | 1 | 0 | 0 | 1.000 | |
| Richter, Ryan | .294 | 22-14 | 51 | 6 | 15 | 2 | 1 | 0 | 9 | 19 | .373 | 6 | 2 | 19 | 0 | .390 | 0 | 0 | 0-0 | 15 | 31 | 1 | .979 | |
| Novak, Aaron | .289 | 23-12 | 45 | 4 | 13 | 2 | 0 | 0 | 4 | 15 | .333 | 5 | 4 | 10 | 1 | .407 | 0 | 2 | 2-2 | 34 | 1 | 0 | 1.000 | |
| Ell, Zach | .279 | 32-31 | 104 | 15 | 29 | 7 | 0 | 0 | 9 | 36 | .346 | 10 | 2 | 17 | 0 | .353 | 0 | 3 | 7-11 | 77 | 3 | 1 | .988 | |
| Malinsky, Alex | .270 | 24-20 | 63 | 10 | 17 | 3 | 0 | 0 | 9 | 20 | .317 | 7 | 2 | 6 | 2 | .356 | 1 | 2 | 0-0 | 99 | 11 | 1 | .991 | |
| Smith, Ryky | .227 | 22-11 | 44 | 6 | 10 | 3 | 0 | 0 | 3 | 13 | .295 | 4 | 1 | 5 | 1 | .306 | 0 | 3 | 2-2 | 17 | 31 | 3 | .941 | |
| Kendall, Tyler | .202 | 34-31 | 104 | 11 | 21 | 3 | 0 | 0 | 13 | 24 | .231 | 17 | 0 | 22 | 4 | .309 | 2 | 2 | 4-4 | 20 | 51 | 11 | .866 | |
| Keefe, Colin | .190 | 13-4 | 21 | 1 | 4 | 0 | 0 | 0 | 4 | 4 | .190 | 1 | 2 | 8 | 0 | .280 | 1 | 0 | 2-2 | 9 | 0 | 0 | 1.000 | |
| August, Sam | .182 | 10-0 | 11 | 0 | 2 | 0 | 0 | 0 | 1 | 2 | .182 | 0 | 0 | 5 | 0 | .182 | 0 | 0 | 0-0 | 1 | 0 | 0 | 1.000 | |
| Riotto, Nick | .164 | 24-15 | 61 | 5 | 10 | 1 | 0 | 0 | 1 | 11 | .180 | 6 | 0 | 19 | 0 | .239 | 0 | 0 | 1-2 | 21 | 2 | 1 | .958 | |
| Farkes, Alex | .158 | 25-21 | 57 | 7 | 9 | 2 | 0 | 0 | 3 | 11 | .193 | 9 | 2 | 20 | 2 | .294 | 0 | 3 | 1-1 | 78 | 15 | 5 | .949 | |
| Robinson, Steve | .091 | 9-5 | 22 | 0 | 2 | 1 | 0 | 0 | 1 | 3 | .136 | 1 | 1 | 6 | 1 | .167 | 0 | 0 | 0-0 | 28 | 6 | 3 | .919 | |
| Totals | .255 | 47 | 1540 | 191 | 392 | 57 | 7 | 4 | 163 | 475 | .308 | 176 | 39 | 296 | 25 | .342 | 19 | 40 | 48-71 | 1197 | 527 | 74 | .959 | |
| Opponents | .293 | 47 | 1592 | 289 | 467 | 80 | 10 | 24 | 254 | 639 | .401 | 135 | 46 | 231 | 33 | .360 | 28 | 25 | 72-89 | 1233 | 492 | 51 | .971 | |

LOB - Team (390), Opp (341). DPs turned - Team (37), Opp (30). TPs turned - Team (1). CI - Team (1), Farkes 1. IBB - Team (4), Guers 3, Kendall 1, Opp (5). Picked off - Coates 2, Ell 1, White 1.

(All games Sorted by Earned run avg)

| Player | era | w-l | app | gs | cg | sho | sv | ip | h | r | er | bb | so | 2b | 3b | hr | b/avg | wp | hp | bk | sfa | sha | | |
|-------------------|-------|-------|-----|----|----|-----|----|-------|-----|-----|-----|-----|-----|----|----|----|-------|----|----|----|-----|-----|--|--|
| Dunn, Tim | 2.68 | 2-3 | 12 | 7 | 1 | 0/1 | 0 | 50.1 | 47 | 22 | 15 | 17 | 19 | 5 | 2 | 2 | .250 | 3 | 6 | 0 | 4 | 4 | | |
| Boylston, Geoff | 3.42 | 2-1 | 9 | 4 | 0 | 0/0 | 0 | 23.2 | 26 | 16 | 9 | 9 | 17 | 5 | 0 | 1 | .280 | 3 | 8 | 0 | 1 | 2 | | |
| Parvin, Ian | 4.47 | 3-3 | 17 | 1 | 0 | 0/0 | 1 | 46.1 | 49 | 29 | 23 | 19 | 33 | 11 | 0 | 3 | .282 | 3 | 7 | 1 | 2 | 0 | | |
| Forsyth, Dakota | 4.66 | 2-3 | 15 | 2 | 0 | 0/1 | 1 | 36.2 | 33 | 22 | 19 | 10 | 14 | 5 | 1 | 1 | .246 | 1 | 4 | 0 | 6 | 2 | | |
| Jann, T.J. | 4.91 | 1-8 | 13 | 13 | 1 | 0/0 | 0 | 73.1 | 87 | 59 | 40 | 23 | 37 | 20 | 2 | 5 | .286 | 8 | 4 | 0 | 5 | 4 | | |
| Welsh, Greg | 5.34 | 0-4 | 7 | 7 | 1 | 0/0 | 0 | 28.2 | 42 | 25 | 17 | 7 | 22 | 3 | 0 | 3 | .362 | 4 | 2 | 1 | 2 | 8 | | |
| Anderson, Jack | 5.58 | 4-2 | 24 | 0 | 0 | 0/0 | 5 | 40.1 | 49 | 26 | 25 | 13 | 32 | 4 | 0 | 0 | .301 | 3 | 7 | 0 | 0 | 1 | | |
| Hedge, Nick | 6.54 | 2-4 | 11 | 8 | 0 | 0/1 | 0 | 31.2 | 46 | 27 | 23 | 9 | 19 | 16 | 1 | 2 | .341 | 2 | 4 | 0 | 3 | 3 | | |
| Harper, Ryan | 7.33 | 1-0 | 17 | 0 | 0 | 0/1 | 1 | 27.0 | 33 | 24 | 22 | 11 | 15 | 2 | 3 | 3 | .306 | 2 | 2 | 0 | 2 | 1 | | |
| ----- | | | | | | | | | | | | | | | | | | | | | | | | |
| Scholly, Tim | 0.00 | 0-0 | 2 | 0 | 0 | 0/0 | 0 | 1.1 | 2 | 0 | 0 | 0 | 0 | 0 | 0 | 0 | .333 | 0 | 0 | 0 | 0 | 0 | | |
| Ell, Zach | 2.25 | 0-0 | 4 | 0 | 0 | 0/0 | 0 | 4.0 | 1 | 1 | 1 | 1 | 4 | 0 | 0 | 1 | .077 | 0 | 0 | 0 | 0 | 0 | | |
| Mullin, Tom | 5.40 | 0-0 | 10 | 0 | 0 | 0/1 | 0 | 11.2 | 16 | 13 | 7 | 8 | 7 | 3 | 1 | 2 | .320 | 2 | 0 | 0 | 2 | 0 | | |
| Taylor, Patton | 5.64 | 1-1 | 5 | 5 | 0 | 0/0 | 0 | 22.1 | 31 | 18 | 14 | 6 | 9 | 5 | 0 | 0 | .323 | 2 | 2 | 1 | 1 | 0 | | |
| Marcin, Christian | 10.80 | 0-0 | 2 | 0 | 0 | 0/0 | 0 | 1.2 | 5 | 7 | 2 | 2 | 3 | 1 | 0 | 1 | .417 | 2 | 0 | 0 | 0 | 0 | | |
| Totals | 4.89 | 18-29 | 47 | 47 | 3 | 1/1 | 8 | 399.0 | 467 | 289 | 217 | 135 | 231 | 80 | 10 | 24 | .293 | 35 | 46 | 3 | 28 | 25 | | |
| Opponents | 3.28 | 29-18 | 47 | 47 | 3 | 8/5 | 12 | 411.0 | 392 | 191 | 150 | 176 | 296 | 57 | 7 | 4 | .255 | 40 | 39 | 9 | 19 | 40 | | |

PB - Team (10), Farkes 4, Robinson 3, Malinsky 2, Skerpon 1, Opp (9). Pickoffs - Team (6), Welsh 3, Parvin 1, Taylor 1, Anderson 1, Opp (4). SBA/ATT - Farkes (26-32), Malinsky (26-29), Jann (17-22), Robinson (12-15), Anderson (12-14), Dunn (10-11), Hedge (8-11), Welsh (7-10), Skerpon (7-7), Parvin (5-6), Harper (5-6), Taylor (4-4), Boylston (2-3), Forsyth (2-2).



2014 BIG TEN STATS



2014 Penn State Baseball Conference statistics for Penn State (as of May 12, 2014) (Big Ten games only Sorted by Batting avg)

Record: 5-15 Home: 2-6 Away: 3-9 Big Ten: 5-15

| Player | avg | gp-gs | ab | r | h | 2b | 3b | hr | rbi | tb | slg% | bb | hp | so | gdp | ob% | sf | sh | sb-att | po | a | e | fld% |
|-----------------|------|-------|-----|-----|-----|----|----|----|-----|-----|------|----|----|-----|-----|------|----|----|--------|-----|-----|----|-------|
| White, J.J. | .296 | 20-20 | 71 | 5 | 21 | 1 | 0 | 0 | 8 | 22 | .310 | 9 | 4 | 14 | 0 | .405 | 0 | 0 | 1-3 | 211 | 14 | 1 | .996 |
| Snyder, Steve | .266 | 20-19 | 79 | 9 | 21 | 3 | 0 | 0 | 2 | 24 | .304 | 6 | 0 | 10 | 2 | .318 | 0 | 4 | 2-5 | 50 | 0 | 0 | 1.000 |
| Haley, Jim | .260 | 20-20 | 73 | 5 | 19 | 3 | 0 | 0 | 6 | 22 | .301 | 5 | 5 | 12 | 1 | .349 | 0 | 2 | 1-2 | 34 | 65 | 9 | .917 |
| Guers, Greg | .257 | 20-20 | 74 | 7 | 19 | 2 | 0 | 1 | 9 | 24 | .324 | 5 | 0 | 14 | 0 | .300 | 1 | 1 | 0-1 | 0 | 0 | 0 | .000 |
| Skerpon, Taylor | .214 | 20-20 | 70 | 8 | 15 | 0 | 0 | 0 | 3 | 15 | .214 | 8 | 0 | 11 | 0 | .295 | 0 | 3 | 2-2 | 32 | 82 | 4 | .966 |
| ----- | | | | | | | | | | | | | | | | | | | | | | | |
| Smith, Ryky | .455 | 7-1 | 11 | 2 | 5 | 2 | 0 | 0 | 1 | 7 | .636 | 0 | 0 | 1 | 1 | .455 | 0 | 0 | 1-1 | 3 | 9 | 0 | 1.000 |
| Richter, Ryan | .304 | 8-6 | 23 | 1 | 7 | 2 | 0 | 0 | 5 | 9 | .391 | 1 | 0 | 8 | 0 | .333 | 0 | 0 | 0-0 | 4 | 8 | 1 | .923 |
| Novak, Aaron | .276 | 13-9 | 29 | 2 | 8 | 1 | 0 | 0 | 0 | 9 | .310 | 2 | 3 | 8 | 0 | .382 | 0 | 1 | 1-1 | 21 | 0 | 0 | 1.000 |
| Coates, James | .265 | 13-13 | 49 | 5 | 13 | 2 | 1 | 1 | 9 | 20 | .408 | 4 | 2 | 8 | 2 | .333 | 2 | 1 | 0-3 | 25 | 0 | 0 | 1.000 |
| Ell, Zach | .263 | 12-11 | 38 | 7 | 10 | 2 | 0 | 0 | 4 | 12 | .316 | 3 | 1 | 5 | 0 | .333 | 0 | 0 | 1-2 | 23 | 3 | 1 | .963 |
| Farkes, Alex | .194 | 13-12 | 31 | 5 | 6 | 1 | 0 | 0 | 1 | 7 | .226 | 5 | 2 | 10 | 1 | .342 | 0 | 2 | 0-0 | 43 | 8 | 3 | .944 |
| Riotto, Nick | .161 | 12-8 | 31 | 1 | 5 | 0 | 0 | 0 | 1 | 5 | .161 | 2 | 0 | 8 | 0 | .212 | 0 | 0 | 0-1 | 17 | 2 | 1 | .950 |
| Malinsky, Alex | .160 | 10-8 | 25 | 3 | 4 | 1 | 0 | 0 | 3 | 5 | .200 | 3 | 0 | 4 | 0 | .250 | 0 | 0 | 0-0 | 29 | 3 | 0 | 1.000 |
| August, Sam | .143 | 7-0 | 7 | 0 | 1 | 0 | 0 | 0 | 0 | 1 | .143 | 0 | 0 | 4 | 0 | .143 | 0 | 0 | 0-0 | 0 | 0 | 0 | .000 |
| Kendall, Tyler | .095 | 15-13 | 42 | 1 | 4 | 0 | 0 | 0 | 3 | 4 | .095 | 5 | 0 | 13 | 2 | .191 | 0 | 2 | 1-1 | 10 | 15 | 6 | .806 |
| Keefe, Colin | .000 | 3-0 | 6 | 0 | 0 | 0 | 0 | 0 | 0 | 0 | .000 | 0 | 0 | 4 | 0 | .000 | 0 | 0 | 0-0 | 0 | 0 | 0 | .000 |
| Totals | .240 | 20 | 659 | 61 | 158 | 20 | 1 | 2 | 55 | 186 | .282 | 58 | 17 | 134 | 9 | .316 | 3 | 16 | 10-22 | 513 | 240 | 32 | .959 |
| Opponents | .314 | 20 | 690 | 138 | 217 | 36 | 5 | 13 | 129 | 302 | .438 | 64 | 17 | 71 | 23 | .379 | 15 | 9 | 36-41 | 534 | 209 | 16 | .979 |

LOB - Team (158), Opp (145). DPs turned - Team (26), Opp (12). CI - Team (1), Farkes 1. IBB - Team (0), Opp (2). Picked off - White 1.

(Big Ten games only Sorted by Earned run avg)

| Player | era | w-l | app | gs | cg | sho | sv | ip | h | r | er | bb | so | 2b | 3b | hr | b/avg | wp | hp | bk | sfa | sha |
|-----------------|-------|------|-----|----|----|-----|----|-------|-----|-----|-----|----|-----|----|----|----|-------|----|----|----|-----|-----|
| Dunn, Tim | 3.47 | 1-3 | 6 | 6 | 1 | 0/0 | 0 | 36.1 | 39 | 20 | 14 | 12 | 14 | 5 | 2 | 2 | .281 | 2 | 4 | 0 | 3 | 3 |
| Harper, Ryan | 4.22 | 0-0 | 7 | 0 | 0 | 0/0 | 0 | 10.2 | 11 | 5 | 5 | 5 | 4 | 0 | 0 | 1 | .282 | 1 | 1 | 0 | 1 | 0 |
| Parvin, Ian | 5.49 | 2-2 | 8 | 1 | 0 | 0/0 | 0 | 19.2 | 27 | 16 | 12 | 11 | 8 | 6 | 0 | 2 | .342 | 1 | 3 | 0 | 1 | 0 |
| Forsyth, Dakota | 5.55 | 2-2 | 9 | 1 | 0 | 0/0 | 0 | 24.1 | 19 | 15 | 15 | 7 | 8 | 2 | 1 | 1 | .226 | 1 | 3 | 0 | 4 | 2 |
| Jann, T.J. | 6.75 | 0-4 | 7 | 7 | 1 | 0/0 | 0 | 40.0 | 52 | 33 | 30 | 14 | 11 | 9 | 1 | 3 | .313 | 6 | 1 | 0 | 4 | 2 |
| Hedge, Nick | 9.00 | 0-2 | 5 | 3 | 0 | 0/0 | 0 | 12.0 | 21 | 14 | 12 | 4 | 4 | 6 | 1 | 2 | .375 | 2 | 1 | 0 | 1 | 1 |
| Anderson, Jack | 12.00 | 0-2 | 11 | 0 | 0 | 0/0 | 2 | 15.0 | 27 | 20 | 20 | 3 | 14 | 4 | 0 | 0 | .391 | 1 | 2 | 0 | 0 | 1 |
| ----- | | | | | | | | | | | | | | | | | | | | | | |
| Ell, Zach | 0.00 | 0-0 | 1 | 0 | 0 | 0/0 | 0 | 1.0 | 0 | 0 | 0 | 0 | 0 | 0 | 0 | 0 | .000 | 0 | 0 | 0 | 0 | 0 |
| Scholly, Tim | 0.00 | 0-0 | 1 | 0 | 0 | 0/0 | 0 | 0.1 | 0 | 0 | 0 | 0 | 0 | 0 | 0 | 0 | .000 | 0 | 0 | 0 | 0 | 0 |
| Welsh, Greg | 3.86 | 0-0 | 1 | 1 | 0 | 0/0 | 0 | 2.1 | 8 | 4 | 1 | 1 | 3 | 1 | 0 | 0 | .533 | 1 | 0 | 0 | 0 | 0 |
| Boylston, Geoff | 5.79 | 0-0 | 2 | 1 | 0 | 0/0 | 0 | 4.2 | 5 | 3 | 3 | 3 | 3 | 2 | 0 | 0 | .278 | 1 | 2 | 0 | 0 | 0 |
| Mullin, Tom | 9.64 | 0-0 | 5 | 0 | 0 | 0/0 | 0 | 4.2 | 8 | 8 | 5 | 4 | 2 | 1 | 0 | 2 | .381 | 0 | 0 | 0 | 1 | 0 |
| Totals | 6.16 | 5-15 | 20 | 20 | 2 | 0/0 | 2 | 171.0 | 217 | 138 | 117 | 64 | 71 | 36 | 5 | 13 | .314 | 16 | 17 | 0 | 15 | 9 |
| Opponents | 2.68 | 15-5 | 20 | 20 | 1 | 5/4 | 5 | 178.0 | 158 | 61 | 53 | 58 | 134 | 20 | 1 | 2 | .240 | 10 | 17 | 3 | 3 | 16 |



2014 STATS (LAST 10 GAMES)



2014 Penn State Baseball Overall Statistics for Penn State (as of May 13, 2014) (Sorted by Batting avg)

Record: 1-9 Home: 0-3 Away: 1-6 Big Ten: 0-9

| Player | avg | gp-gs | ab | r | h | 2b | 3b | hr | rbi | tb | slg% | bb | hp | so | gdp | ob% | sf | sh | sb-att | po | a | e | fld% | |
|-----------------|------|-------|-----|----|-----|----|----|----|-----|-----|------|----|----|----|-----|-------|----|----|--------|-----|-----|----|-------|--|
| White, J.J. | .371 | 10-10 | 35 | 2 | 13 | 1 | 0 | 0 | 3 | 14 | .400 | 4 | 2 | 8 | 0 | .463 | 0 | 0 | 0-1 | 102 | 8 | 0 | 1.000 | |
| Novak, Aaron | .313 | 10-9 | 32 | 2 | 10 | 1 | 0 | 0 | 0 | 11 | .344 | 2 | 2 | 7 | 0 | .389 | 0 | 1 | 1-1 | 19 | 0 | 0 | 1.000 | |
| Snyder, Steve | .250 | 10-10 | 40 | 2 | 10 | 2 | 0 | 0 | 1 | 12 | .300 | 2 | 0 | 5 | 2 | .286 | 0 | 1 | 1-1 | 20 | 0 | 0 | 1.000 | |
| Haley, Jim | .243 | 10-10 | 37 | 3 | 9 | 2 | 0 | 0 | 2 | 11 | .297 | 3 | 1 | 7 | 0 | .317 | 0 | 1 | 0-1 | 21 | 24 | 4 | .918 | |
| Skerpon, Taylor | .205 | 10-10 | 39 | 3 | 8 | 1 | 0 | 0 | 1 | 9 | .231 | 2 | 0 | 5 | 0 | .244 | 0 | 1 | 1-1 | 20 | 52 | 2 | .973 | |
| Guers, Greg | .182 | 10-10 | 33 | 2 | 6 | 1 | 1 | 1 | 5 | 12 | .364 | 2 | 0 | 8 | 0 | .222 | 1 | 1 | 0-1 | 0 | 0 | 0 | .000 | |
| Riotto, Nick | .103 | 9-8 | 29 | 1 | 3 | 0 | 0 | 0 | 0 | 3 | .103 | 2 | 0 | 9 | 0 | .161 | 0 | 0 | 0-1 | 16 | 2 | 1 | .947 | |
| ----- | | | | | | | | | | | | | | | | | | | | | | | | |
| Malinsky, Alex | .364 | 5-4 | 11 | 1 | 4 | 1 | 0 | 0 | 3 | 5 | .455 | 2 | 1 | 1 | 0 | .500 | 0 | 0 | 0-0 | 23 | 2 | 0 | 1.000 | |
| Smith, Ryky | .200 | 5-2 | 10 | 1 | 2 | 1 | 0 | 0 | 0 | 3 | .300 | 1 | 0 | 2 | 1 | .273 | 0 | 0 | 1-1 | 3 | 7 | 0 | 1.000 | |
| Richter, Ryan | .125 | 4-2 | 8 | 0 | 1 | 0 | 0 | 0 | 0 | 1 | .125 | 0 | 0 | 3 | 0 | .125 | 0 | 0 | 0-0 | 3 | 2 | 0 | 1.000 | |
| Farkes, Alex | .071 | 6-6 | 14 | 1 | 1 | 0 | 0 | 0 | 0 | 1 | .071 | 4 | 1 | 6 | 1 | .316 | 0 | 0 | 0-0 | 13 | 3 | 2 | .889 | |
| Kendall, Tyler | .000 | 7-6 | 17 | 0 | 0 | 0 | 0 | 0 | 1 | 0 | .000 | 3 | 0 | 8 | 0 | .150 | 0 | 0 | 1-1 | 6 | 6 | 3 | .800 | |
| Coates, James | .000 | 2-2 | 7 | 0 | 0 | 0 | 0 | 0 | 0 | 0 | .000 | 0 | 0 | 2 | 1 | .000 | 0 | 0 | 0-0 | 2 | 0 | 0 | 1.000 | |
| Keefe, Colin | .000 | 3-0 | 6 | 0 | 0 | 0 | 0 | 0 | 0 | 0 | .000 | 0 | 0 | 4 | 0 | .000 | 0 | 0 | 0-0 | 0 | 0 | 0 | .000 | |
| August, Sam | .000 | 5-0 | 5 | 0 | 0 | 0 | 0 | 0 | 0 | 0 | .000 | 0 | 0 | 4 | 0 | .000 | 0 | 0 | 0-0 | 0 | 0 | 0 | .000 | |
| Ell, Zach | .000 | 1-1 | 0 | 0 | 0 | 0 | 0 | 0 | 0 | 0 | .000 | 1 | 0 | 0 | 0 | 1.000 | 0 | 0 | 0-0 | 0 | 0 | 0 | .000 | |
| Totals | .207 | 10 | 323 | 18 | 67 | 10 | 1 | 1 | 16 | 82 | .254 | 28 | 7 | 79 | 5 | .284 | 1 | 5 | 5-9 | 252 | 116 | 14 | .963 | |
| Opponents | .346 | 10 | 353 | 79 | 122 | 21 | 3 | 9 | 74 | 176 | .499 | 30 | 9 | 38 | 13 | .405 | 6 | 4 | 15-19 | 270 | 108 | 4 | .990 | |

LOB - Team (76), Opp (71). DPs turned - Team (15), Opp (6). IBB - Team (0), Opp (1).

(Sorted by Earned run avg)

| Player | era | w-l | app | gs | cg | sho | sv | ip | h | r | er | bb | so | 2b | 3b | hr | b/avg | wp | hp | bk | sfa | sha |
|-----------------|-------|-----|-----|----|----|-----|----|------|-----|----|----|----|----|----|----|----|-------|----|----|----|-----|-----|
| Boylston, Geoff | 3.48 | 1-0 | 3 | 2 | 0 | 0/0 | 0 | 10.1 | 10 | 4 | 4 | 4 | 7 | 3 | 0 | 0 | .263 | 2 | 4 | 0 | 0 | 0 |
| Dunn, Tim | 5.03 | 0-3 | 3 | 3 | 1 | 0/0 | 0 | 19.2 | 28 | 14 | 11 | 5 | 5 | 4 | 2 | 2 | .350 | 2 | 1 | 0 | 2 | 2 |
| Harper, Ryan | 5.40 | 0-0 | 4 | 0 | 0 | 0/0 | 0 | 5.0 | 6 | 3 | 3 | 2 | 4 | 1 | 0 | 0 | .300 | 1 | 0 | 0 | 0 | 0 |
| Hedge, Nick | 6.00 | 0-1 | 3 | 1 | 0 | 0/0 | 0 | 9.0 | 11 | 7 | 6 | 4 | 3 | 4 | 0 | 1 | .306 | 1 | 0 | 0 | 1 | 1 |
| Parvin, Ian | 6.00 | 0-1 | 3 | 0 | 0 | 0/0 | 0 | 6.0 | 9 | 8 | 4 | 3 | 4 | 1 | 0 | 1 | .333 | 1 | 1 | 0 | 0 | 0 |
| Jann, T.J. | 7.32 | 0-3 | 3 | 3 | 1 | 0/0 | 0 | 19.2 | 29 | 17 | 16 | 6 | 4 | 4 | 1 | 2 | .354 | 2 | 1 | 0 | 2 | 1 |
| Anderson, Jack | 13.50 | 0-0 | 5 | 0 | 0 | 0/0 | 1 | 6.0 | 12 | 9 | 9 | 1 | 6 | 3 | 0 | 0 | .414 | 1 | 1 | 0 | 0 | 0 |
| Forsyth, Dakota | 14.29 | 0-1 | 4 | 1 | 0 | 0/0 | 0 | 5.2 | 10 | 9 | 9 | 2 | 4 | 0 | 0 | 1 | .385 | 0 | 1 | 0 | 0 | 0 |
| ----- | | | | | | | | | | | | | | | | | | | | | | |
| Scholly, Tim | 0.00 | 0-0 | 1 | 0 | 0 | 0/0 | 0 | 0.1 | 0 | 0 | 0 | 0 | 0 | 0 | 0 | 0 | .000 | 0 | 0 | 0 | 0 | 0 |
| Mullin, Tom | 19.29 | 0-0 | 3 | 0 | 0 | 0/0 | 0 | 2.1 | 7 | 8 | 5 | 3 | 1 | 1 | 0 | 2 | .500 | 0 | 0 | 0 | 1 | 0 |
| Totals | 7.18 | 1-9 | 10 | 10 | 2 | 0/0 | 1 | 84.0 | 122 | 79 | 67 | 30 | 38 | 21 | 3 | 9 | .346 | 10 | 9 | 0 | 6 | 4 |
| Opponents | 1.60 | 9-1 | 10 | 10 | 0 | 3/3 | 2 | 90.0 | 67 | 18 | 16 | 28 | 79 | 10 | 1 | 1 | .207 | 5 | 7 | 0 | 1 | 5 |

PB - Team (1), Farkes 1, Opp (2). Pickoffs - Team (2), Parvin 1, Anderson 1. SBA/ATT - Malinsky (10-11), Farkes (5-7), Jann (4-6), Dunn (4-4), Parvin (3-3), Hedge (2-3), Forsyth (1-1), Anderson (1-1), Boylston (0-1).



2014 GAME HIGHS



2014 Penn State Baseball Season Game Highs for Penn State (as of May 13, 2014) (All games)

TEAM GAME HIGHS

Batting

| | | | |
|------------------|----|---|---|
| At bats: | 39 | - | vs Illinois (Apr 20, 2014) |
| Runs scored: | 15 | - | vs Youngstown State (Apr 01, 2014) |
| Hits: | 15 | - | vs Hofstra (Mar 02, 2014 at Asheboro, NC) |
| | 15 | - | vs Bucknell (Mar 22, 2014) |
| | 15 | - | vs Youngstown State (Apr 01, 2014) |
| RBIs: | 13 | - | vs Youngstown State (Apr 01, 2014) |
| Doubles: | 6 | - | at Ohio State (Apr 13, 2014) |
| Triples: | 1 | - | (7 times) |
| Home runs: | 1 | - | (4 times) |
| Total bases: | 19 | - | vs Hofstra (Mar 02, 2014 at Asheboro, NC) |
| | 19 | - | vs Bucknell (Mar 22, 2014) |
| | 19 | - | at Ohio State (Apr 13, 2014) |
| Walks: | 12 | - | vs Northwestern (Mar 28, 2014) |
| Strikeouts: | 14 | - | at Gardner-Webb (Feb 16, 2014) |
| Sac hits: | 4 | - | at Saint Mary's (Mar 09, 2014) |
| | 4 | - | vs Bucknell (Mar 22, 2014) |
| Sac flies: | 2 | - | at USF (Feb 22, 2014) |
| | 2 | - | at Saint Mary's (Mar 09, 2014) |
| Stolen bases: | 8 | - | vs NYIT (Mar 19, 2014) |
| Hit by pitch: | 4 | - | vs Illinois (Apr 18, 2014) |
| Caught stealing: | 4 | - | vs Northwestern (Mar 28, 2014) |
| Runners LOB: | 13 | - | at Gardner-Webb (Feb 16, 2014) |
| | 13 | - | at Saint Mary's (Mar 09, 2014) |
| Hit into DP: | 3 | - | vs Hofstra (Mar 02, 2014 at Asheboro, NC) |

Fielding

| | | | |
|---------------|----|---|--------------------------------|
| Putouts: | 30 | - | at Gardner-Webb (Feb 17, 2014) |
| Assists: | 19 | - | at Santa Clara (Mar 13, 2014) |
| Errors: | 6 | - | at USF (Feb 21, 2014) |
| Passed balls: | 1 | - | (10 times) |
| DPs turned: | 3 | - | vs Northwestern (Mar 28, 2014) |

Pitching

| | | | |
|------------------|------|---|--------------------------------|
| Innings pitched: | 10.0 | - | at Gardner-Webb (Feb 17, 2014) |
| Runs allowed: | 19 | - | at USF (Feb 21, 2014) |
| Earned runs: | 13 | - | at Fresno State (Mar 11, 2014) |
| Walks allowed: | 9 | - | at Nebraska (May 04, 2014) |
| Strikeouts: | 13 | - | vs Bucknell (Mar 22, 2014) |
| Hits allowed: | 21 | - | at Nebraska (May 02, 2014) |
| Doubles allowed: | 6 | - | at Fresno State (Mar 11, 2014) |
| Triples allowed: | 2 | - | (4 times) |
| Homers allowed: | 2 | - | (7 times) |
| Wild pitches: | 3 | - | at Minnesota (Apr 26, 2014) |
| Hit batters: | 4 | - | at Kent State (Apr 22, 2014) |



2014 SEASON SUMMARY



2014 Penn State Baseball Games Summary for Penn State (as of May 13, 2014) (All games)

| Score by innings | 1 | 2 | 3 | 4 | 5 | 6 | 7 | 8 | 9 | EX | Total |
|------------------|----|----|----|----|----|----|----|----|---|----|-------|
| Penn State | 25 | 29 | 24 | 29 | 27 | 26 | 13 | 10 | 7 | 1 | 191 |
| Opponents | 40 | 30 | 48 | 37 | 21 | 33 | 43 | 30 | 7 | 0 | 289 |

Record when ...

| | | | |
|----------------------|-------|----------------------|-------|
| Overall | 18-29 | After 6 leading | 15-2 |
| Conference | 5-15 | trailing | 1-26 |
| Non-Conference | 13-14 | tied | 2-1 |
| Home games | 8-6 | After 7 leading | 14-1 |
| Away games | 9-21 | trailing | 0-27 |
| Neutral site | 1-2 | tied | 3-0 |
| Day games | 12-18 | After 8 leading | 15-0 |
| Night games | 6-11 | trailing | 0-28 |
| vs Left starter | 6-5 | tied | 2-0 |
| vs Right starter | 12-24 | | |
| 1-Run games | 7-4 | Hit 0 home runs | 17-26 |
| 2-Run games | 1-0 | ... 1 home run | 1-3 |
| 5+Run games | 4-14 | ... 2+ home runs | 0-0 |
| Extra innings | 1-0 | | |
| Shutouts | 1-8 | Opponent 0 home runs | 18-12 |
| | | 1 home run | 0-10 |
| | | 2+ HRs | 0-7 |
| Scoring 0-2 runs | 1-16 | | |
| 3-5 runs | 4-10 | | |
| 6-9 runs | 10-3 | Made 0 errors | 8-8 |
| 10+ runs | 3-0 | 1 error | 2-4 |
| | | 2+ errors | 8-17 |
| Opponent 0-2 runs | 5-2 | | |
| 3-5 runs | 11-6 | Opp. made 0 errors | 3-15 |
| 6-9 runs | 2-12 | 1 error | 5-10 |
| 10+ runs | 0-9 | 2+ errors | 10-4 |
| Scored in 1st inning | 9-5 | Out-hit opponent | 11-6 |
| Opp. scored in 1st | 6-16 | Out-hit by opponent | 5-21 |
| Scores first | 10-5 | Hits are tied | 2-2 |
| Opp. scores first | 8-24 | | |

Record when team scores:

| | | | | | | | | | | | |
|------|-----|-----|-----|-----|-----|-----|-----|-----|-----|-----|-----|
| Runs | 0 | 1 | 2 | 3 | 4 | 5 | 6 | 7 | 8 | 9 | 10+ |
| W-L | 0-8 | 0-4 | 1-4 | 0-7 | 2-1 | 2-2 | 4-2 | 3-1 | 2-0 | 1-0 | 3-0 |

Record when opponent scores:

| | | | | | | | | | | | |
|------|-----|-----|-----|-----|-----|-----|-----|-----|-----|-----|-----|
| Runs | 0 | 1 | 2 | 3 | 4 | 5 | 6 | 7 | 8 | 9 | 10+ |
| W-L | 1-0 | 1-1 | 3-1 | 4-0 | 5-4 | 2-2 | 2-4 | 0-3 | 0-3 | 0-2 | 0-9 |

Record when leading after:

| | | | | | | | | |
|------|-----|------|------|------|------|------|------|------|
| Inn. | 1 | 2 | 3 | 4 | 5 | 6 | 7 | 8 |
| W-L | 6-4 | 10-4 | 12-2 | 13-2 | 15-3 | 15-2 | 14-1 | 15-0 |

Record when trailing after:

| | | | | | | | | |
|------|------|------|------|------|------|------|------|------|
| Inn. | 1 | 2 | 3 | 4 | 5 | 6 | 7 | 8 |
| W-L | 4-15 | 4-19 | 4-20 | 3-25 | 0-25 | 1-26 | 0-27 | 0-28 |

Record when tied after:

| | | | | | | | | |
|------|------|-----|-----|-----|-----|-----|-----|-----|
| Inn. | 1 | 2 | 3 | 4 | 5 | 6 | 7 | 8 |
| W-L | 8-10 | 4-6 | 2-7 | 2-2 | 3-1 | 2-1 | 3-0 | 2-0 |

Current winning streak: 1
 Longest winning streak: 6
 Longest losing streak: 15

Home attendance : 16063 (13 dates avg = 1235)
 Away attendance : 31625 (30 dates avg = 1054)
 Total attendance: 47688 (43 dates avg = 1109)



INDIVIDUAL HITTING BREAKDOWN



2014 Penn State Baseball AB-R-H-RBI Breakdown for Penn State (as of May 13, 2014) (All games)

| Opponent | Date | #14 | #21 | #10 | #29 | #38 | #22 | #32 | #17 | #8 | #2 | #12 | #5 | #11 | #7 | #24 |
|------------------|--------|---------|---------|---------|---------|---------|---------|---------|----------|---------|---------|---------|---------|---------|---------|---------|
| Gardner-Webb | Feb 16 | 2-2-0-0 | 4-0-0-0 | Def | 3-1-0-1 | Def | 0-0-0-0 | 5-0-2-1 | Malinsky | Novak | Richier | Riotto | Sterpon | Smith | Snyder | White |
| Gardner-Webb | Feb 16 | 2-1-1-0 | | | 4-0-1-0 | 4-1-1-0 | 0-0-0-0 | 4-0-0-0 | | | 3-0-2-1 | 3-0-1-0 | 5-0-1-0 | | 4-2-1-0 | 2-1-3 |
| Gardner-Webb | Feb 17 | 4-1-2-1 | 2-0-0-0 | | 4-0-1-1 | 4-1-1-0 | 0-0-0-0 | 4-0-0-0 | | 0-0-0-0 | 3-1-2-1 | | 3-1-1-0 | | 4-0-1-0 | 4-0-2-0 |
| USF | Feb 21 | 3-0-1-0 | 2-0-0-0 | | 4-0-0-0 | 4-0-0-0 | 0-0-0-1 | 4-0-1-0 | 1-0-0-0 | 0-0-0-0 | | 2-1-1-0 | 3-0-1-0 | 3-0-1-0 | 4-0-1-0 | 5-0-0-0 |
| USF | Feb 22 | 5-1-1-0 | | | 4-1-1-0 | 3-0-0-0 | 1-0-0-0 | 3-1-1-2 | | 2-0-0-1 | | 2-1-1-0 | 2-0-1-2 | Def | 3-2-2-1 | 2-0-0-0 |
| USF | Feb 23 | 3-1-1-0 | 4-1-2-0 | | 5-0-0-0 | | | 4-1-1-0 | | | 1-0-0-0 | | 4-1-1-0 | 3-1-2-2 | 2-0-1-1 | 4-0-1-1 |
| Hostra | Mar 01 | 5-0-1-0 | 3-1-1-0 | | 4-0-1-0 | | | 3-0-2-0 | | 3-0-0-0 | | 4-0-0-0 | 3-0-1-0 | 3-0-0-0 | 5-0-4-0 | 4-0-0-0 |
| Hostra | Mar 02 | 3-3-1-0 | 3-0-1-0 | | 4-2-1-2 | | 1-0-0-1 | | 2-1-0-0 | | 5-1-1-0 | | 4-1-1-0 | 3-0-1-0 | 5-2-4-1 | 5-1-2-0 |
| Hostra | Mar 07 | 4-1-1-0 | 4-0-1-1 | | 4-0-0-0 | | | 3-1-0-0 | 3-0-0-0 | | | | 3-0-1-0 | 3-0-0-0 | 4-0-1-0 | 3-0-1-0 |
| Saint Mary's | Mar 08 | 3-0-0-0 | | | | | | | | | | | | | | |
| Saint Mary's | Mar 09 | 3-0-1-0 | 4-1-1-0 | 4-0-0-0 | 4-1-2-3 | | | 4-2-3-2 | 4-0-2-0 | | 1-0-0-0 | 0-0-0-0 | 3-3-1-1 | 2-1-0-0 | 5-1-1-1 | Def |
| Fresno State | Mar 11 | 3-0-2-0 | 3-0-2-0 | 1-0-0-0 | 3-0-1-0 | 3-0-0-0 | | 3-0-0-0 | 3-0-0-0 | | | 3-0-0-0 | 4-1-1-0 | 4-0-1-0 | 4-1-2-0 | 4-1-3 |
| Fresno State | Mar 12 | 3-0-0-0 | 3-0-0-0 | 1-0-0-0 | 3-0-1-1 | 1-0-0-0 | 1-0-1-0 | 2-0-1-0 | 3-0-0-0 | 3-0-0-1 | 1-0-0-0 | 3-1-0-0 | 2-1-0-0 | 3-0-0-0 | 2-0-1-0 | 3-1-2-0 |
| Santa Clara | Mar 13 | 4-0-1-0 | 3-2-1-0 | 4-0-0-0 | 5-2-2-0 | 4-0-1-1 | | 4-0-1-3 | | | | | 3-0-0-1 | | 4-1-2-1 | 4-1-1-0 |
| Santa Clara | Mar 14 | 5-0-1-0 | 4-0-1-0 | | 5-1-1-0 | 4-0-3-2 | | 3-1-1-0 | | | | | | | 3-1-0-0 | 5-1-2-3 |
| Santa Clara | Mar 15 | 3-0-1-2 | 4-0-1-0 | | 4-0-0-0 | 4-1-2-0 | | | 4-1-2-0 | | 3-1-1-0 | | 4-1-0-0 | | 4-0-1-0 | 4-0-1-0 |
| NYIT | Mar 18 | 3-0-1-0 | 4-1-2-2 | 2-1-1-1 | 5-2-2-0 | 3-2-0-0 | | | | | | | 5-0-0-0 | | 4-0-1-3 | 5-0-0-0 |
| NYIT | Mar 19 | 4-0-0-0 | 3-1-1-1 | | 3-2-1-0 | 1-1-0-0 | 4-1-2-2 | 1-0-1-0 | 3-0-0-1 | 1-0-1-0 | Def | | 3-1-2-0 | | 5-0-2-0 | 5-0-1-0 |
| Bucknell | Mar 22 | 5-2-1-0 | 4-0-3-1 | 2-0-0-0 | 4-2-3-3 | 4-1-1-0 | 2-0-1-0 | 1-0-1-0 | 0-0-0-0 | | | 0-1-0-0 | 4-0-3-1 | | 4-1-1-0 | 5-0-1-0 |
| Bucknell | Mar 22 | 2-0-2-2 | 3-0-0-0 | | 2-0-0-0 | 3-0-1-0 | | 2-1-2-0 | 2-2-1-0 | | | | 1-0-0-1 | | 3-1-2-0 | 4-0-1-0 |
| Bucknell | Mar 23 | 3-0-0-0 | 2-0-0-0 | 2-0-0-0 | 3-0-1-0 | 2-0-0-0 | 3-0-0-0 | | | | | | 1-0-0-1 | | 3-0-2-0 | 4-0-1-0 |
| Bucknell | Mar 23 | 5-1-1-0 | 2-0-1-0 | | 5-0-1-0 | 4-2-3-0 | | | | | | | 3-0-0-0 | | 3-0-2-0 | 3-0-1-0 |
| Northwestern | Mar 28 | 4-0-1-1 | 4-0-0-0 | | 5-1-2-2 | 3-1-1-0 | | 4-1-1-2 | 4-1-2-1 | | | | 5-1-1-0 | | 2-2-1-0 | 3-1-2-2 |
| Northwestern | Mar 29 | 3-2-1-1 | 3-2-2-0 | 1-2-1-1 | 4-1-1-2 | 5-0-1-1 | | 5-0-1-0 | 1-0-0-0 | | | | 2-1-1-0 | | 2-2-0-0 | 5-0-1-2 |
| Youngstown State | Apr 01 | 3-2-2-0 | 5-1-1-0 | | 3-2-2-3 | 2-0-0-0 | 0-0-0-0 | 3-1-0-0 | 3-2-2-2 | 2-1-2-2 | Def | 1-0-0-0 | 4-1-2-4 | 2-0-0-0 | 3-3-2-1 | 4-2-1-1 |
| Purdue | Apr 05 | 4-0-0-0 | 1-0-0-0 | | 2-1-1-0 | 4-0-1-1 | | 3-0-0-0 | 3-0-0-0 | 1-1-0-0 | | 3-0-1-1 | 3-0-0-0 | | 2-0-0-0 | 4-0-1-0 |
| Purdue | Apr 05 | 4-1-1-3 | 4-1-1-1 | | 3-0-0-0 | 3-1-2-0 | | 4-1-1-1 | 3-1-1-1 | Def | | | 3-1-1-0 | | 5-0-0-0 | 4-0-0-0 |
| Purdue | Apr 06 | 5-0-2-0 | 3-0-0-0 | | 4-0-3-0 | 3-0-2-0 | | 3-0-0-0 | 3-0-0-0 | | | 1-0-1-0 | 4-0-0-0 | | 5-0-1-0 | 4-0-1-0 |
| West Virginia | Apr 08 | 5-0-2-1 | | 4-1-2-1 | 5-0-0-0 | 4-1-2-1 | | | | 0-0-0-0 | 1-2-1-0 | | 4-1-1-1 | | 4-2-2-2 | 4-1-2-1 |
| Ohio State | Apr 11 | 3-0-2-2 | 4-2-2-0 | 4-0-0-0 | 4-0-1-1 | 4-0-1-0 | | 3-0-1-0 | | Def | | | 4-0-1-0 | | 5-3-3-0 | 5-0-1-0 |
| Ohio State | Apr 12 | 3-0-0-0 | 3-0-1-0 | 2-0-0-0 | 4-0-2-0 | 4-0-0-0 | | 3-0-1-0 | 3-0-0-0 | | | | 1-0-1-0 | 3-2-3-1 | 4-0-0-0 | 4-1-1-1 |
| Ohio State | Apr 13 | 4-0-1-0 | 4-1-1-1 | Def | 5-1-1-0 | 4-0-0-0 | | | 3-0-0-0 | | | | 4-0-1-0 | Def | 5-1-3-0 | 4-0-1-1 |
| Illinois | Apr 18 | 4-1-2-0 | 4-0-1-1 | 4-1-2-0 | 5-1-1-0 | 3-0-1-1 | | | | | | | 4-1-1-2 | | 4-0-1-0 | 4-0-1-1 |
| Illinois | Apr 19 | 4-0-1-0 | 4-0-1-1 | 3-0-0-0 | 4-1-1-0 | 3-0-1-0 | | | | | | | 4-1-1-0 | | 5-0-2-0 | 2-1-1-0 |
| Illinois | Apr 20 | 4-1-2-2 | 4-1-1-1 | 3-1-2-0 | 5-0-1-1 | 4-1-2-1 | | | | Def | 5-1-3-1 | 1-0-0-0 | 4-1-2-0 | 1-0-1-0 | 5-0-0-0 | 3-0-0-0 |
| Kent State | Apr 22 | 2-0-1-0 | | | 1-0-0-0 | 4-0-0-0 | 3-0-0-0 | | 3-0-1-0 | | | 3-0-1-0 | | 3-0-0-0 | 3-0-0-0 | 0-0-0-0 |
| Minnesota | Apr 25 | 4-0-0-0 | 0-0-0-0 | | 4-0-0-0 | 4-1-2-0 | | 1-0-0-0 | | | | | 4-0-1-0 | | 4-0-1-0 | 3-0-2-1 |
| Minnesota | Apr 26 | 3-0-0-0 | | 4-0-1-0 | 4-0-0-0 | 3-0-0-0 | | | | 4-0-1-0 | 3-0-1-0 | | 4-0-3-0 | | 5-0-1-0 | 4-0-1-0 |
| Minnesota | Apr 26 | | | | 2-0-0-0 | 4-0-2-0 | 2-0-0-0 | 4-0-0-0 | 3-0-1-0 | 4-0-1-0 | | | 3-0-0-0 | 1-0-0-0 | 4-0-0-0 | 4-0-1-0 |
| Nebraska | May 02 | | | | 4-1-2-2 | 4-1-1-1 | 1-0-0-0 | 2-0-0-0 | 3-0-1-0 | 2-0-0-0 | | | 4-1-1-0 | 1-0-0-0 | 4-0-0-0 | 2-0-0-0 |
| Nebraska | May 03 | | | | 5-0-0-0 | 4-0-1-0 | 3-0-0-0 | 3-0-0-0 | Def | 2-1-1-0 | | | 4-0-0-0 | | 4-0-3-1 | 4-0-1-0 |
| Nebraska | May 04 | | | | 1-0-0-0 | 4-0-1-0 | | 2-0-0-1 | 2-1-1-1 | 3-0-2-0 | 1-0-0-0 | | 5-0-0-0 | | 4-0-1-0 | 2-2-1-0 |
| Nebraska | May 09 | | | | 3-0-1-0 | 4-0-0-0 | 3-0-0-0 | 3-0-0-0 | 3-0-0-0 | 4-0-1-0 | | 4-0-0-0 | 4-0-1-0 | | 4-0-1-0 | 4-0-3-0 |
| Indiana | May 10 | | | | 2-0-1-0 | 3-0-0-0 | | 2-0-0-0 | | 4-0-1-0 | | 3-0-0-0 | 4-0-0-0 | 2-0-1-0 | 4-1-1-0 | 4-0-2-1 |
| Indiana | May 11 | | | | 4-0-1-1 | 3-0-0-0 | | | | 4-0-1-0 | | 4-0-1-0 | | 3-0-0-0 | 4-1-1-0 | 3-0-1-0 |
| Indiana | May 11 | | | | 4-1-1-2 | 4-1-2-0 | | | 3-0-2-2 | 4-1-2-0 | Def | 4-0-0-0 | 3-1-1-0 | 3-1-1-0 | 5-0-1-0 | 5-0-1-1 |



INDIVIDUAL PITCHING BREAKDOWN



2014 Penn State Baseball IP-H-R-ER-BB-SO Breakdown for Penn State (as of May 13, 2014) (All games)

| Opponent | Date | #27 Anderson | #31 Boylston | #28 Dunn | #30 Forsyth | #25 Harper | #20 Hedge | #15 Jann | #18 Mullin | #37 Parvin | #50 Scholly |
|------------------|--------|-----------------|-----------------|----------------|----------------|---------------|----------------|-----------------|---------------|---------------|----------------|
| Gardner-Webb | Feb 16 | 2-0-1-0-1-0 | 1-0-1-1-1-0-0 | | | | *3-0-7-5-5-1-4 | *7-0-6-3-2-1-3 | | | |
| Gardner-Webb | Feb 17 | 1-0-2-0-0-2-1 | 0-2-2-4-0-1-0 | | | 1-0-0-0-0-0-1 | | | | 4-0-4-1-1-0-4 | |
| USF | Feb 21 | | | | | 1-0-1-0-0-0-1 | | | 3-2-5-5-2-3-2 | | |
| USF | Feb 22 | | | | | 2-1-4-3-3-1-3 | | | | | |
| USF | Feb 23 | 2-0-2-0-0-1-2 | | | | | | | | 3-0-3-3-2-1-2 | |
| USF | Mar 01 | | | 3-0-2-1-0-3-1 | | | | | | | |
| Hofstra | Mar 01 | | | | | | | 6-0-6-4-0-1-5 | | 3-0-1-1-1-0-2 | |
| Hofstra | Mar 02 | 1-0-0-0-0-0-1 | | | | 1-2-1-0-0-0-2 | | | | | |
| Saint Mary's | Mar 07 | 1-1-5-2-2-1-2 | | | 1-1-0-0-0-0-0 | | | | | | |
| Saint Mary's | Mar 08 | | | | | 2-0-1-1-1-0-0 | | 6-0-7-3-3-1-4 | | | |
| Saint Mary's | Mar 09 | 5-2-2-0-0-0-6 | | | | | | | | 1-1-5-2-2-1-1 | |
| Fresno State | Mar 11 | | 0-2-1-0-0-0-2 | | | 0-2-6-6-6-2-0 | *4-1-8-6-6-4-3 | | 0-2-0-0-0-0-0 | 1-2-2-1-1-0-1 | |
| Fresno State | Mar 12 | | 0-1-2-0-0-1-1 | | *2-0-6-6-3-1-0 | | | | 1-0-0-0-0-0-1 | | |
| Santa Clara | Mar 13 | 2-2-1-0-0-0-2 | | | | | | | | 3-0-0-1-0-3-1 | |
| Santa Clara | Mar 14 | | | | | 0-2-2-4-3-1-0 | | | | | |
| Santa Clara | Mar 15 | 1-1-1-0-0-0-0 | | | | | | 5-2-6-6-2-0-7 | | 3-2-2-2-2-1-4 | |
| Santa Clara | Mar 18 | 3-0-2-1-1-3-0 | | | | | | | | 3-0-5-2-2-1-3 | |
| NYIT | Mar 19 | | | 1-0-0-0-0-0-1 | | 3-0-2-0-0-0-2 | *3-0-3-0-0-0-1 | | | | |
| NYIT | Mar 22 | | | | | | | | | | |
| Bucknell | Mar 22 | 2-0-1-2-2-1-0 | | *5-0-5-1-1-0-2 | | | | | | | |
| Bucknell | Mar 23 | | | | | | | | | | |
| Bucknell | Mar 23 | | | | | | | | | | |
| Northwestern | Mar 28 | | | | | 2-1-2-0-0-0-1 | *4-0-3-0-0-0-3 | | | | |
| Northwestern | Mar 29 | 1-0-0-0-0-1-0 | | | | 5-2-4-2-2-1-1 | *4-2-8-3-3-1-2 | | | 4-1-2-0-0-2-1 | |
| Youngstown State | Apr 01 | | | | | | | | | | |
| Purdue | Apr 05 | | | 1-0-0-0-0-0-0 | | 2-2-1-0-0-0-0 | *3-1-2-2-0-0-1 | | | | 1-0-2-0-0-0-0 |
| Purdue | Apr 06 | | | *5-0-1-1-0-3-4 | | 4-0-0-0-0-1-0 | | | | | |
| Purdue | Apr 06 | 3-0-3-0-0-0-2 | | | | 5-0-3-1-1-2-1 | *2-0-5-3-2-0-0 | *3-2-5-4-4-1-0 | | | |
| West Virginia | Apr 08 | | | | | | | | | | |
| West Virginia | Apr 11 | | *5-2-6-3-2-1-1 | | | | | | | | |
| Ohio State | Apr 12 | | | | | | | | | | |
| Ohio State | Apr 13 | 1-0-6-5-5-0-0 | | | | 1-0-3-2-2-0-0 | | | | | |
| Ohio State | Apr 18 | 0-2-3-4-4-2-1 | | | | 2-1-3-2-2-1-2 | *1-0-5-4-4-0-1 | | | | |
| Illinois | Apr 19 | 1-0-3-2-2-0-1 | | | | 1-2-0-0-0-0-0 | | | | | |
| Illinois | Apr 20 | | | | | 0-2-2-2-2-2-1 | | | | | |
| Kent State | Apr 22 | 1-0-0-0-0-0-0 | *5-0-4-4-2-2-6 | | | 5-0-2-2-2-2-1 | | | | | |
| Minnesota | Apr 25 | | | *8-0-5-2-2-1-3 | | | | | | | |
| Minnesota | Apr 26 | | | | | | | | | | |
| Minnesota | Apr 26 | 1-0-1-0-0-0-2 | 1-2-1-0-0-0-1 | | | 0-2-2-0-0-0-0 | 1-0-2-0-0-0-1 | *8-0-11-4-4-2-2 | | | |
| Nebraska | May 02 | 0-2-5-5-5-0-0 | | | | 0-2-1-0-0-0-1 | | | | | |
| Nebraska | May 03 | | | | | 2-1-2-2-2-1-0 | | | | | |
| Nebraska | May 04 | | *3-0-4-3-3-3-2 | | | | | | | | |
| Nebraska | May 09 | 0-1-0-0-0-0-0 | | | | | | | | | |
| Indiana | May 10 | | | | | | | | | | |
| Indiana | May 11 | | | | | | | | | | |
| Indiana | May 11 | 2-1-5-4-4-0-2 | | | | | | | | | |
| Villanova | May 13 | 1-2-1-0-0-1-2 | *5-2-5-1-1-1-4 | | | 1-2-0-0-0-0-2 | | | | | |



2014 TV/RADIO ROSTER



MIKE WILCOX
Freshman • OF
Pittsburgh, Pa.



RYAN RICHTER
Sophomore • IF
Wayne, Pa.



TAYLOR SKERPON
Junior • IF
Selinsgrove, Pa.



SAM AUGUST
Senior • OF
Needham, Mass.



STEVE SNYDER
Senior • OF
West Chester, Pa.



AARON NOVAK
Junior • OF
Ambler, Pa.



CHRISTIAN MARCINI
Junior • RHP
Palmerton, Pa.



ALEX FARKES
Senior • C
Boston, Mass.



RYKY SMITH
Sophomore • IF
York, Pa.



NICK RIOTTA
Freshman • OF
Washington, Pa.



JAMES COATES
Sophomore • OF
Girard, Ohio



T.J. JANN
Junior • RHP
Westford, Mass.



GREG WELSH
Senior • LHP
Holland, Pa.



ALEX MALINSKY
Sophomore • C
Apex, N.C.



TOM MULLIN
Freshman • RHP
Springfield, Pa.



SCHUYLER BATES
Freshman • RHP
Ossining, N.Y.



NICK HEDGE
Sophomore • LHP
Winnetka, Ill.



ZACH ELL
Senior • OF
Plains, Pa.



COLLIN KEEFFE
Senior • IF
Woodbury, Minn.



JORDAN DONMOYER
Sophomore • LHP
Lititz, Pa.



J.J. WHITE
Junior • IF
Landsowne, Va.



RYAN HARPER
Junior • RHP
Texas City, Texas



STEVE ROBINSON
Freshman • C
Reading, Pa.



JACK ANDERSON
Sophomore • RHP
Evanston, Ill.



TIM DUNN
Senior • LHP
Coto De Caza, Calif.



GREG GUERS
Sophomore • IF/OF
Langhorne, Pa.



DAKOTA FORSYTH
Freshman • RHP
Bethel Park, Pa.



GEOFF BOYLSTON
Junior • LHP
West Chester, Pa.



TYLER KENDALL
Sophomore • IF
Boynton Beach, Fla.



JAKE PILEWICZ
Freshman • RHP
Sewickley, Pa.



JAKE PRIBANIC
Freshman • IF
West Huntingdon, Pa.



IAN PARVIN
Senior • RHP
Irvine, Calif.



JIM HALEY
Freshman • IF
Upper Darby, Pa.



PATTON TAYLOR
Junior • RHP
Nichols, N.Y.



TIM SCHOLLY
Sophomore • RHP
State College, Pa.