

PENN STATE

THE MATCHUP



PENN STATE NITTANY LIONS GOPSUSPORTS.COM



WILDCATS

Head Coach	
Rebounds Leader Assists Leader	

	เพออิหาดเอาตาแ
2016-17 Record:	11-2, 0-0 Big Ten
Last Game	. W, 72-63 vs. Houston Baptist (12/22/16)
Head Coach	Chris Collins
Career Record	60-50 / Fourth Season
Record @ Northweste	ern Same
Points Leader	Scottie Lindsey (14.9)
Rebounds Leader	Sanjay Lumpkin (7.5)
Assists	Bryant McIntosh (71 / 5.5)
Blocks	Gavin Skelly (27 / 2.1)

STORYLINES

- Penn State opens its 25th season of Big Ten play when it hosts Northwestern Tuesday. This is just the second time in eight years the Nittany Lions have opened the conference slate at home.
- This is the 47th meeting between the teams with Penn State owning a 29-17 advantage in the all-time series. The Nittany Lions also lead 15-5 all-time when playing in University Park.
- Penn State is coming off back-to-back high-scoring wins, averaging 94 ppg with +28.5 scoring margin in last two games.
- Five players are averaging in double figures for Penn State, led by junior captain Shep Garner (14.6) and freshman Lamar Stevens (12.5). Three freshmen are among the top five scorers and are each of top three rebounders.
- Mike Watkins earned Big Ten Freshman of the Week honors Dec. 19 after posting his third double-double of the season in a 92-76 win over St. John's. He had 15 points and 13 rebounds, plus four assists and three blocks. He is the first freshman since 2003 to produce three double-doubles.
- Tony Carr produced the team's fourth double-double with 11 points, 10 rebounds vs. Morgan State (12/21).

IN THESE NOTES

Roster & Info	
Gameday Info	
Notes	4-5
SEASON STATS	6
The Last Time	7
Charting PSU	8
Highs / Lows	9
Player Pages	. 10-20
Patrick Chambers	21
Recaps / Box Scores	22-26
Radio/TV Roster	27

AT A GLANCE



#10 TONY CARR

Fr. | G | 6-3 | 198 | **GP/GS: 13 / 13**

11.3 ppg 5.2 rpg 4.0 apg 31.5 mpg

- Has scored double digits in all but three games, with 20 vs. Duke / Duguesne Fourth on the team in scoring (11.3 ppg); Leads team in assists (4.0 apg)
- First career double-double vs. Morgan State (12/21) with 11 points, 10 rebounds
- Won back-to-back PIAA AAAA state titles at Roman Catholic



#33 SHEP GARNER CAPTAIN

Jr. | G | 6-2 | 187 | **GP/GS: 13 / 13**

14.6 ppg 2.8 rpg 3.1 apg 32.3 mpg

- Leads team in scoring (14.6 ppg), after 21-point outing vs. St. John's (12/18)
- Has 13 career games with 20+ points; last with 21 against St. John's (12/18)
- Leads team with 37 3-pointers, averaging 2.8 per game; 4.0 in last two games
- Led squad in assists (3.4) and steals (1.3) last season; Top returning scorer



#23 JOSH REAVES

So. | G | 6-4 | 210 | **GP/GS: 8 / 3**

7.1 ppg 5.0 rpg 2.6 spg 24.9 mpg

- Missed first five games of season with left knee injury; team is 6-2 since return
- Has started each of the last three games and has 23 career stats Four on team in rebounding (5.0) after tallying six in two of last three games
- Had career highs with 13 points and five steals vs. St. John's (12/18)

Two 20-plus point performances, last vs. Morgan State (12/21)

Won back-to-back PIAA AAAA state titles at Roman Catholic

Second on team in scoring (12.5) and rebounding (5.7)

Has led the team in scoring in three games this season



#11 LAMAR STEVENS

Fr. | F | 6-7 | 218 | GP/GS: 13 / 13

12.5 ppg 5.7 rpg 2.0 apg 25.8 mpg

#24 MIKE WATKINS

R-Fr. | C | 6-9 | 246 | **GP/GS: 13 / 13**

10.5 ppg 8.4 rpg 3.3 bpg 23.7 mpg

- Has three double-doubles, including one in each of last two games; First PSU freshman since 2003 to produce at least three d-ds
- Leads team in blocks (3.3) and rebounding (8.4); Fifth in scoring (10.5)
- No. 1 B1G/No. 3 in Div I in total blocks (43); 1st B1G/6th in Div I in bpg

#	PLAYER	GP-GS	PPG	RPG	MISC	MPG	NOTES
0	Payton Banks (6-6, 223, F, Jr.)	13-9	12.1	2.3	41 3FG%	25.5	3rd on team in scoring; 70% of FGs are 3s; Tied for team lead in 3s (2.8/gm)
1	Davis Zemgulis (6-6, 220, F, So.)	9-0	1.2	0.9	2 steals	8.3	Missed 2 games w/ sprained ankle; Missed GCU (11/15) w/ concussion
4	Nazeer Bostick (6-4, 187, G, Fr.)	7-0	2.1	1.0	3-3 FTs	8.6	Had 7 points, 3 rebounds in debut vs. Grand Canyon (11/15)
5	Terrence Samuel (6-3, 208, G, Jr.)	13-1	4.9	2.3	1.9 apg	18.8	Career-high 16 vs. Colgate w/ 1st 3FG; Had team-high 7 assts vs. GCU (11/15)
20	Alex Zhao (6-6, 220, F, So.)	2-0	0.0	0.5	2 FGA	2.0	Saw first career action vs. Wright St.(12/3); Joined team as walk-on in fall 2015
21	Isaiah Washington (6-2, 163, G, So.	.) 7-0	0.6	0.2	1-2 FTs	4.9	Adds spark off the bench, especially on defensive end
22	Grant Hazle (6-5, 192, F, Fr.)	2-0	1.0	1.0	1-1 FGs	0.5	First career points vs. Morgan State (12/21); Walk-on from Kingwood, Texas
32	Satchel Pierce (7-0, 258, C, Jr.)						Transfer from Va. Tech; Will sit out 2016-17 w/ two years of eligibility
44	Julian Moore (6-10, 235, C, Jr.)	13-0	2.5	3.0	7 blocks	13.8	Had season-high 10 points, 7 rebounds, 2 blocks vs. Morgan State (12/21)

OVERALL RECORD: 8-5

NON-CONFERENCE	8-5	HOME	6-2
BIG TEN	0-0	AWAY	2-0
		NFIITRAI	0-3

DATE	OPPONENT	TV	TIME/RESULT
N 4	LOCK HAVEN (exh)	BTN Plus	W, 91-65
N 11	ALBANY 1	ESPN3	L, 87-81
N 13	DUQUESNE	BTN	W, 82-74
N 15	GRAND CANYON 1	ESPN3	W, 85-76
N 19	vs. No. 1/1 Duke ²	ESPN3	L, 78-68
N 20	vs. No. 24/25 Cincinnati ²	ESPN2	L, 71-50
N 23	COLGATE	BTN	W, 72-59
N 26	at George Washington		W, 74-68
N 29	GEORGIA TECH ³	ESPNU	W, 67-60
D 3	WRIGHT STATE	BTN+	W, 72-50
D 7	GEORGE MASON	BTN	L, 85-66
D 10	vs. Pittsburgh ⁴	CBSSN	L, 81-73
D 18	vs. St. JOHN'S 5	FS1	W, 92-76
D 21	MORGAN STATE	BTN+	W, 96-55
D 27	NORTHWESTERN	ESPN2	3 PM
J1	at Rutgers	ESPNU	2:30 PM
J 4	at Michigan	BTN	8:30 PM
J 7	vs. MICHIGAN STATE ⁶	ESPN	1 PM
J 14	MINNESOTA	ESPNU	Noon
J 18	INDIANA	BTN	7 PM
J 21	at Purdue	BTN	Noon
J 24	at Wisconsin	BTN	9 PM
J 28	ILLINOIS	BTN	4:30 PM
F1	at Indiana	BTN	6:30 PM
F 4	RUTGERS	ESPNU	1 PM
F7	MARYLAND	BTN	6 PM
F 11	at Illinois	BTN	2 PM
F 14	at Nebraska	BTN	9 PM
F 21	PURDUE	BTN	6 PM
F 25/26	at Minnesota	TBA	TBA
F 28	OHIO STATE	BTN	8:30 PM
M 5	at lowa	BTN	1 PM

- 1 Hall of Fame Tip-Off Classic (University Park, Pa.)
- 2 Hall of Fame Tip-Off Classic (Uncasville, Conn.)
- 3 B1G/ACC Challenge (University Park, Pa.)
- 4 Never Forget Tribute Classic (Newark, N.J.)
- 5 Holiday Hoops Festival (New York; MSG)
- 6 Philadelphia, Pa. (The Palestra)

▶ HOW TO FOLLOW





Mike Corey (pxp) Jim Calhoun (analysis)



SPORTS NETWORK Steve Jones (pxp) Dick Jerardi (analysis) GoPSUNow



@PennStateMBB #PSUMBB

GoPSUsports.com

SID: Alissa Clendenen | Alissa C@psu.edu | 814-777-5126 @PennStateMBB | @GoPSUAlissaC

ROSTER & MEDIA INFO

					ROSTER		
#	NAME	POS.	ELG.	HGT.	WGT.	HOMETOWN	HIGH SCHOOL / LAST SCHOOL
0	Payton Banks	F	Jr.	6-6	223	Orange, Calif.	Lutheran
1	Deividas "Davis" Zemgulis	F	So.	6-6	213	Kaunas, Lithuania	St. Mary Ryken (Md.)
4	Nazeer Bostick	G	Fr.	6-4	187	Philadelphia, Pa.	Roman Catholic
5	Terrence Samuel	G	Jr.	6-3	208	Brooklyn, N.Y.	Victory Collegiate / UConn
10	Tony Carr	G	Fr.	6-3	198	Philadelphia, Pa.	Roman Catholic
11	Lamar Stevens	F	Fr.	6-7	218	North Wales, Pa.	Roman Catholic
20	Alex Zhao	F	So.	6-6	220	Shenyang, China	Bishop O'Dowd (Calif.)
21	Isaiah Washington	G	So.	6-2	163	Williamsport, Pa.	Williamsport
22	Grant Hazle	G	Fr.	6-5	192	Kingwood, Texas	Westbury Christian School
23	Josh Reaves	G	So.	6-4	210	Fairfax, Va.	Oak Hill Academy (Va.)
24	Mike Watkins	F	R-Fr.	6-9	246	Philadelphia, Pa.	Phelps School
32	Satchel Pierce #	F	Jr.	7-0	258	Baberton, Ohio	Kiski School (Pa.) / Virginia Tech
33	Shep Garner	G	Jr.	6-2	187	Chester, Pa.	Roman Catholic
44	Julian Moore	F	Jr.	6-10	235	Philadelphia, Pa.	Germantown Academy

▶ COACHING STAFF

Head Coach: Patrick Chambers (Philadelphia University '94) Associate Head Coach: Keith Urgo (Fairfield '02)

Assistant Coach: Dwayne Anderson (Villanova '09) Assistant Coach: Ross Condon (Villanova '07)

Director of Basketball Operations: David Caporaletti (Philadelphia '93) Director of Player Development: Ryan Devlin (Pittsburgh '05) **Director of On-Campus Recruiting:** Nicholas Colella (Penn State '13)

Athletic Trainer: Jon Salazer (Penn State '93) Strength Coach: Greg Miskinis (Penn State '08)

	PR	ONUN	CIAT	IONS
_				

Davis **ZEMGULIS** Zem-Goo-Liss Alex ZHAO low

Will sit out the 2016-17 season to satisfy NCAA transfer rules and have two years of eligibility remaining beginning in 2017-18

▶ BY MAINR

יוטנאווו וע י	
Payton Banks:	Integrative Arts
Nazeer Bostick:	Undecided
Tony Carr: Recreati	on, Park & Tourism Man.
Shep Garner:	English
Grant Hazle:	Biology
Julian Moore:	nfo. Systems Technology
Satchel Pierce:	International Politics
Josh Reaves:	Criminology
	Sociology
Lamar Stevens:	Business Management
Isaiah Washington:	Health Policy Admin.
Mike Watkins	Criminology
Davis Zemgulis:	Food Science
Alex Zhao:	Accounting

▶ BY HEIGHT Catchal Diarca

Julian Moore:	6-10
Mike Watkins	6-9
Lamar Stevens:	6-7
Payton Banks:	6-6
Davis Zemgulis:	6-6
Alex Zhao:	6-6
Grant Hazle:	6-5
Josh Reaves:	6-4
Nazeer Bostick:	6-4
Tony Carr:	6-3
Terrence Samuel:	6-3
Shep Garner:	6-2
Isaiah Washington	. 6 2

▶ BY ELIGIBILITY	▶ BY STA
JUNIORS (5)	CALIFORN
Payton Banks	Payton Ban
Shep Garner Julian Moore Satchel Pierce Terrence Samuel	PENNSYLV Nazeer Bost
SOPHOMORES (4) Josh Reaves Isaiah Washington Davis Zemgulis Alex Zhao	Tony Carr Shep Garne Julian Moor Lamar Steve Isaiah Wash
FRESHMEN (5) Nazeer Bostick Tony Carr Grant Hazle Lamar Stevens	Mike Watkii NEW YORK Terrence Sa
Edition Stevens	

► BY STATE/COUNT	RY
CALIFORNIA (1)	OHIO (1)
Payton Banks	Satchel Pierce
PENNSYLVANIA (7)	TEXAS (1) Grant Hazle
Nazeer Bostick	UIdIIL NAZIE
Tony Carr	VIRGINIA (1)
Shep Garner	Josh Reaves
Julian Moore	
Lamar Stevens	CHINA (1)
Isaiah Washington	Alex Zhao
Mike Watkins	LITHUANIA (1)
NEW YORK (1)	Davis Zemgulis
Terrence Samuel	

CHAMBERS AVAILABILITY

Coach Chambers will hold weekly press conferences and teleconferences during the season (schedule at right). All additional interview requests should be directed to Alissa Clendenen in the Strategic Communications office.

PLAYER INTERVIEWS

All player interviews must be arranged through Alissa Clendenen at least two days in advance. Players will generally be available on a weekly basis throughout the season, in conjunction with head coach Patrick Chambers' weekly press conference. Interviews will not be granted on game day prior to tip-off. Player phone numbers will not be released. Following games, requested Penn State players will be brought to the postgame media interview room. The Penn State locker room is closed.

CREDENTIALS

Single game and season press credentials are issued to accredited members of the working media only. Requests for credentials should be directed to Alissa Clendenen at least one week in advance of each game. Press credentials can be picked up at Media Will Call, which is located at the Media/Team entrance, on the south side of the Bryce Jordan Center.

PHOTOGRAPHERS

A photo pass must be issued to gain access courtside in the Bryce Jordan Center. Please contact Alissa Clendenen one week in advance for photo passes. Courtside photographers must follow NCAA guidelines, which prohibit entry to the bench areas and the stands, and must remain seated at all times.

Mike Watkins

MEDIA INFORMATION

RADIO NETWORKS

The Penn State Sports Network originates from the first row of Booth C23 in the press area. Visiting radio stations are located on the first row of Booth C22 in the press area. Visiting radio is provided one phone line and one ISDN line.

PRESS ROW SEATING

To access the press seating area, turn left out of the media room, walk down the hallway and take the elevator to the Concourse level. Please allow several minutes when taking the elevator to the press room or the media room. When leaving the elevator, turn right. The press area is at Portal 23.

WEEKLY RADIO SHOW

"The Penn State Coaches Show — Featuring Pat Chambers and Presented by Pepsi" with Steve Jones and Roger Corey, airs live from Lettermans Sports Grill in State College Thursday nights from $6:05-7:00\ pm$ beginning Dec. 1, 2015 and ending in early March.

▶ Tuesday, Dec. 27

GAMEDAY vs. Northwestern 3 p.m. | Bryce Jordan Center | ESPN2

Thursday, Dec. 29

Media Teleconference TBD | Contact Alissa for details



▶ Sunday, Jan. 1

GAMEDAY at Rutgers 2:30 p.m. | The RAC | ESPNU

▶ Tuesday, Jan. 3

Media Teleconference TBD | Contact Alissa for details

▶ Wednesday, Jan. 4

GAMEDAY at Michigan 8:30 p.m. | Crisler Center | BTN

► THE UNIVERSITY	
Name	The Pennsylvania State University
Location	University Park, Pa. 16802
Founded	1855
Enrollment	46,848
Nickname	Nittany Lions
Colors	Blue & White
Conference	Big Ten Conference
Division	NCAA Division I
Home Court (capacity)	Bryce Jordan Center (15,261 / 8,046 lower)
President	Dr. Eric Barron
Athletic Director	Sandy Barbour
Deputy Athletic Directo	r/COO Phil Esten
Sport Administrator	Lynn Holleran
Ticket Office Phone	1-800-NITTANY

► BASKETBALL HISTORY	
First Year of Basketball:	1897
No. of Seasons	120 (121st)
All-Time Record	1,430 - 1,142
Record In BJC	208-129 (21st Season)
Big Ten Record	192-359 (24 Seasons)
NCAA Tourney Years (Record)	9 (9-11); Last: 2011
NIT Years (Record)	10 (22-9); Last: 2009 Champs
CBI Years (Record)	1 (1-1); Last: 2014

► COACHING STAFF	
Head Coach	Patrick Chambers (Philadelphia '94)
Overall Record (yrs)	122-124 (8th year)
Record at Penn State	80-96 (6th year)
Basketball Office	814-865-5494
Contact	814-863-3163 (SID)
Associate Head Coach	Keith Urgo (Fairfield '02)
Assistant Coach	Dwayne Anderson (Villanova '09)
Assistant Coach	Ross Condon (Villanova '07)
Dir. of Operations	David Caporaletti (Philadelphia '93)
Director of Player Developn	nent Ryan Devlin
Director of On-Campus Recr	ruiting Nicholas Colella
Athletic Trainer	Jon Salazer
Strength & Conditioning Co	ach Greg Miskinis

▶ 2016-1/ IEAM	
Letterwinners Returning/Lo	ost 6/5
Starters Returning/Lost	3/2
Newcomers	5
2015-16	16-16 (H: 11-4; A: 4-9; N: 1-3)
2016 Big Ten Finish	7-11, 10th
2016 Big Ten Tournament	Second Round; L, 75-70 vs. Ohio State

► STRATEGIC COMMUNICATIONS Associate Director Strategic Communications/ MBB Contact: Alissa Clendenen E-Mail AlissaC@psu.edu Office / Cell 814-863-3163 / 814-777-5126 @PennStateMBB & @GoPSUAlissaC Twitter:

WRR 26CO	ondary Contact	Steven Sommer
E-Mail		sfs34@psu.edu
Cell		814-321-6478
Strategic	Communications Office	814-865-1757
Bryce Jor	dan Center Press Row	814-863-3294
Website		GoPSUsports.com
Address	101 D Bryce Jordan Center, Unive	ersity Park, PA 16802-7101

Assistant Director Strategic Communications/

GAMEDAY INFO

THE SERIES WITH NORTHWESTERN

	Previous 10	Meeti	ngs (5	5-5)	
All-Time Series	2/13/2011	Н	65	41	W
29-17	2/24/2011	Α	66	52	W
	1/1/2012	Α	56	68	L
First Meeting	2/25/2012	Н	66	67	L
Dec. 31, 1928	1/10/2013	Н	54	70	L
L, 41-17	3/7/2013	Α	66	59	W
Home 15-5	3/6/2014	Α	59	32	W
Away 13-10	2/21/2015	Α	39	60	L
Neutral 1-2	1/16/2016	Α	71	62	W
1-2	3/3/2016	Н	61	71	L

SETTING THE SCENE

- Penn State opens its 25th season of Big Ten play.
- This is just the second time in eight years the Nittany Lions have opened the conference slate at home.
- Penn State is 7-17 in 24 Big Ten lidlifters with the last win coming in the 2010-11 opener vs. Indiana.

SCOUTING NORTHWESTERN

- Northwestern is 11-2 on the season and currently on an eight-game winning streak, holding those eight opponents below 70 points. NU opponents are averaging 63.5 points per game on the season.
- The Wildcats' two losses have been by a combined six points to a pair of teams that are currently ranked (Butler, Notre Dame).
- The Wildcats concluded nonconference play with a 72-63 win over Houston Baptist last Thursday, coming back from a 12-point deficit. Scottie Lindsey scored a game-high 19 points for Northwestern.
- · Lindsey is the team's leading scorer with 14.9 ppg and is one of three players averaging double figures. Sanjay Lumpkin is top rebounder with 7.5 rpg.

SERIES HISTORY

- This is the 47th meeting between the teams with Penn State owning a 29-17 advantage in the all-time series. The Nittany Lions also lead 15-5 all-time when playing in University Park.
- This is the second meeting in a row to take place in the Bryce Jordan Center after Penn State made four-consecutive trips to Evanston.
- Penn State has won five of last 10 meetings and 13 of last 19.

LAST TIME AGAINST THE WILDCATS

UNIVERSITY PARK, Pa. (March 3, 2016) - Tre Demps scored 23 points to lead Northwestern to a 71-61 win over Penn State. Bryant McIntosh added 17 points to help the Wildcats (19-11, 7-10 Big Ten) to their second straight win and third in their last five.

Brandon Taylor scored 17 points for the Nittany Lions, who lost their second straight. Shep Garner added 13 points and Josh Reaves chipped in 11 for Penn State (15-15, 6-11).

Northwestern started hot. The Wildcats shot 63 percent from the field, making 17 of 27 shots, with Demps scoring 19 points in the first half. Demps made his second field goal 6:41 into the game to give his team the lead for good.

TALE OF THE TAPE

PSU	STAT	NU
75.2	Points Per Game	76.8
70.8	Opponent Points Per Game	63.5
42.0	Field-Goal Percentage	44.8
41.0	Opponent Field-Goal Percentage	37.8
7.5	3-Pointers Per Game	8.5
35.4	3-Point Field Goal Percentage	37.1
36.0	Opponent 3-point Field Goal %	31.9

NOTABLE GAMES IN THE SERIES

Feb. 25, 2012 (NU, 67-66): The Lions held a one-point lead for much of the final 2:48 until a foul call sent John Shurna to the free throw line with :03 to play. Shurna hit both to seal the win for the Wildcats, who hit 15 free throws in the contest.

Feb. 28, 2010 (PSU, 79-60): Talor Battle had 16 points to lead Penn State to what was the Lions' largest margin of victory since 2007. They shot 68 percent in the first half and ended the night at 57 percent.

Jan. 28, 2004 (PSU, 63-61-0T): The last of five overtime games between the teams went to Penn State when Marlon Smith posted 23 points and Ndu Egekeze converted on a lay-up with :01 remaining in the extra period.

UP NFXT

Penn State plays each of its next three games away from the Bryce Jordan Center, beginning New Year's Day at Rutgers. The Nittany Lions then travel to Ann Arbor for a Jan. 4 matchup with Michigan before taking the Big Ten to Philly and hosting Michigan State Jan. 7 in a soldout Palestra.

3-6 1-3 9-20 6-14 3-4 0-1 1-2 25-52 9-19 12-16 1st Half: 17-27 63.0% 2nd half: 8-25 32.0% Game: 25-52 48.1% 1st Half: 6-11 8-45% 2nd half: 3-8 37.5% Game: 9-19 47-4% 1st Half: 2-3 66.7% 2nd half: 10-13 76.9% Game: 12-16 75.0%

			Total	3-Ptr		Rel	ooun	ds							
••	Player		FG-FGA	FG-FGA	FT-FTA	Off	Def	Tot	PF	TP	A	TO	Blk	Stl	Min
05	Jack, Donovon	f	1-3	0-1	0-0	1	1	2	1	2	0	1	1	0	17
10	Taylor, Brandon	f	7-14	3-6	0-0	1	2	3	4	17	3	4	0	1	30
32	Dickerson, Jordan	c	0-1	0-0	0-0	3	3	6	1	0	1	1	1	1	17
03	Foster, Devin	g	2-4	0-1	0-0	0	1	1	3	4	1	1	0	0	13
33	Garner, Shep	9	2-9	2-5	7-8	1	4	5	1	13	7	4	0	1	39
00	Banks, Payton		2-9	2-8	0-0	0	3	3	5	6	0	0	1	0	31
01	Zemgulis, Davis		0-0	0-0	0-0	0	0	0	0	0	0	0	0	0	1
21	Washington, Isaiah		3-4	2-3	0-0	0	4	4	0	8	0	0	0	0	20
23	Reaves, Josh		4-8	0-1	3-4	2	2	4	4	11	5	2	2	3	29
44	Moore, Julian		0-0	0-0	0-0	0	1	1	1	0	0	0	0	0	3
	Team					0	2	2							
	Totals		21-52	9-25	10-12	8	23	31	20	61	17	13	5	6	200

Last FG - NU 2nd-01:55, PSU 2nd-00:18. Largest lead - NU by 20 2nd-16:54, PSU by 3 1st-19:36. NU led for 37-31 PSU led for 01:07 Game, was field for 01:07

▶ BIG TEN STANDINGS thru 12/22 games

STANDINGS	B1G	PCT.	PF	PA	OVER.	PCT.	PF	PA	Н	Α	N	L 10	STRK
Maryland	0-0	.000	0.0	0.0	12-1	.923	76.2	65.2	8-1	1-0	3-0	9-1	W5
Minnesota	0-0	.000	0.0	0.0	12-1	.923	77.1	64.7	11-0	0-1	1-0	9-1	W6
Northwestern	0-0	.000	0.0	0.0	11-2	.846	76.8	63.5	9-0	0-1	2-1	9-1	W8
Purdue	0-0	.000	0.0	0.0	11-2	.846	84.3	63.3	7-1	0-1	4-0	9-1	W6
Rutgers	0-0	.000	0.0	0.0	11-2	.846	73.4	61.8	8-0	2-2	1-0	8-2	L1
Wisconsin	0-0	.000	0.0	0.0	11-2	.846	78.0	59.3	8-0	1-1	2-1	9-1	W7
Indiana	0-0	.000	0.0	0.0	10-2	.833	88.8	66.0	9-0	0-1	1-1	8-2	W2
Illinois	0-0	.000	0.0	0.0	10-3	.769	79.8	70.3	7-1	0-0	3-2	7-3	W6
Michigan	0-0	.000	0.0	0.0	10-3	.769	74.6	60.8	8-1	0-2	2-0	7-3	W3
Ohio State	0-0	.000	0.0	0.0	10-3	.769	75.0	63.1	9-1	1-1	0-1	7-3	W2
lowa	0-0	.000	0.0	0.0	8-5	.615	84.6	76.0	7-2	0-1	1-2	6-4	W5
Michigan State	0-0	.000	0.0	0.0	8-5	.615	72.6	68.5	6-1	0-1	2-3	7-3	W1
Penn State	0-0	.000	0.0	0.0	8-5	.615	75.2	70.8	6-2	2-0	0-3	6-4	W2
Nebraska	0-0	.000	0.0	0.0	6-6	.500	69.2	67.7	5-2	0-2	1-2	4-6	W1

NU STAT

79.4	Free-Throw Percentage	75.4
37.5	Rebounds Per Game	39.0
39.2	Opponent Rebounds Per Game	35.5
15.6	Assists Per Game	18.2
13.5	Turnovers Per Game	10.8
7.4	Steals Per Game	5.0
5.9	Blocks Per Game	6.9

▶ VS. NON-CONFERE	ENCE OPP	ONENTS
Albany	0-1	ALB, 87-81 (11/11/2016)
Duquesne	27-20	PSU, 82-74 (11/13/2016)
Grand Canyon	1-0	PSU, 85-76 (11/15/2016)
Duke	1-9	DUKE, 78-68 (11/19/2016)
Cincinnati	1-1	UC, 71-50 (11/20/2016)
Colgate	51-24	PSU, 72-59 (11/23/2016)
George Washington	21-12	PSU, 76-68 (11/26/2016)
Georgia Tech	2-1	PSU, 67-60 (11/29/16)
Wright State	1-0	PSU, 72-50 (12/3/16)
George Mason	6-1	GMU, 85-66 (12/7/16)
Pittsburgh	74-72	PITT, 81-73 (12/10/16)
St. John's	2-1	PSU, 92-76 (12/18/16)
Morgan State	6-0	PSU, 96-55 (12/21/16)

► VS. BIG TEN OPPONENTS					
Illinois	14-28	PSU, 86-79 (2ot)(3/6/2016)			
Indiana	11-35	PSU, 63-63 (2/6/2016)			
lowa	14-28	PSU, 79-75 (2/17/2016)			
Maryland	8-11	MD, 70-64 (12/30/2015)			
Michigan	12-33	MICH, 79-72 (1/30/2016)			
Michigan State	7-36	MSU, 88-57 (2/28/2016)			
Minnesota	13-32	PSU, 86-77 (1/5/2016)			
Nebraska	7-6	PSU, 56-55 (2/25/2016)			
Northwestern	29-17	NU, 71-61 (3/3/2016			
Ohio State	15-36	OSU, 79-75 (3/10/2016)			
Purdue	12-33	PUR, 74-57 (1/13/2016)			
Rutgers	39-30	PSU, 70-58 (2/20/2016)			
Wisconsin	10-34	WIS, 66-60 (1/21/2016)			

▶ PENN STATE WINS OVER RANKED OPPONENTS

RK	TEAM	DATE	RK	TEAM	DATE
6	Iowa	2/17/2016	17	at Purdue	2/20/1999
22	Indiana	2/6/2016	10	Temple	12/1/1998
22	Ohio State	2/27/2014	5	Purdue	2/21/1998
24	at Ohio State	1/29/2014	16	lowa	1/28/1998
4	Michigan	2/27/2013	16	at lowa	2/3/1996
22	Illinois	1/19/2012	19	Purdue	1/24/1996
13	Wisconsin	3/11/2011	7	Purdue	1/27/1994
15	Wisconsin	1/29/2011	18	Minnesota	1/15/1994
16	Illinois	1/11/2011	16	UCLA - NCAA	3/7/1991
18	Michigan State	1/8/2011	25	Wake Forest	12/30/1989
23	Illinois	3/5/2009	23	Temple	12/9/1989
16	at Illinois	2/18/2009	13	West Virginia-A1	0 3/6/1989
9	Michigan State	2/1/2009	6	Syracuse	1/29/1975
14	Purdue	1/6/2009	7	Pittsburgh	2/23/1974
17	Indiana	3/9/2008	14	Syracuse	1/31/1973
7	Michigan State	2/2/2008	6	Virginia	2/16/1972
6	at Illinois	2/4/2006	16	Syracuse	2/28/1966
5	UNC-NCAA	3/18/2001	7	Syracuse	12/5/1964
2	vs. Mich. StBTT	3/9/2001	7	at West Virginia	12/12/1956
6	Illinois	1/31/2001	19	at West Virginia	2/2/1955
23	Temple	12/9/2000	11	S. Carolina-NCA	3/20/1954
21	at Kentucky	11/25/2000	6	Notre Dame-NCAA	3/13/1954
4	vs. OSU-BTT	3/10/2000	14	LSU - NCAA	3/12/1954
6	Illinois	1/31/2000	9	West Virginia	2/2/1952
10	Ohio State	2/27/1999	5	West Virginia	1/14/1948

* USA Today Coaches Poll Full results vs. ranked opponents: page 138 in media guide

CURRENT EVENTS

FRESHMAN FOCUS

- All four of the freshmen on the Penn State roster hail from Philadelphia. True freshmen Nazeer Bostick, Tony Carr and Lamar Stevens all attended Roman Catholic and captured each of the last two PIAA AAAA state titles. Redshirt freshmen Mike Watkins is a graduate of The Phelps School. In all, the Nittany Lions have six Philly-area players on the roster.
- Mike Watkins and Tony Carr are the lone members of the squad with a double-double and have three and one on the season, respectively. [MORE: Below]
- Lamar Stevens and Tony Carr are second and fourth on the team in scoring with 12.5 and 11.3 points per game, respectively. A rookie has led the team in scoring in six games this season. Mike Watkins is fifth with 10.5 ppg.
- With eight blocks vs. Wright State (12/3), Mike Watkins had the most in a PSU game since 1999 and the tied for the sixth-most all-time. He leads the Big Ten and is the top blocking freshman in DI (4th overall) with 3.3 per game.
- The freshmen trio of Tony Carr, Lamar Stevens and Mike Watkins accounted for 72 percent (58 points) of Penn State's total scoring in the Lions' 82-74 win over Duquesne Nov. 13.

- Against Duquesne (11/13), Lamar Stevens (24 points) and Tony Carr (20) became the first rookie duo since 1989 to produce 20 or more points apiece in a game since 1989. Freddie Barnes (24) and Monroe Brown (32) last pulled off the feat against Murray State in the opening round of the NIT March 15, 1989. Each have two 20-plus point outings this season.
- The freshmen are also making impressive showings on the boards.
 Mike Watkins (8.4 rpg) and Lamar Stevens (5.7) are the team's top-two rebounders. Watkins' career-high 15 rebounds vs. Pitt marked the first time that a Penn State player has had 15 or more rebounds since Geary Claxton did so against Purdue on Feb. 18, 2006.
- Tony Carr is leading the team in assists with 53/4.0 apg. He had eight
 of Penn State's 23 against Morgan State (12/21) and is averaging 7.0
 apg over the last two games.
- Through the first 13 games, rookies make up three of the top five scorers. Lamar Stevens is second (12.5), with Tony Carr (11.3) and Mike Watkins (10.5) in fourth and fifth, respectively.

STRENGTH OF SCHEDULE

 Penn State wrapped up non-conference play with the No. 36-ranked strength of schedule in the country, fourth in the Big Ten, according to ESPN.

HOT FROM CHARITY STRIPE

- Penn State has hit 79.4 percent (196-247) of its free throws attempts this season, including a season-high 91.7 percent effort (11-12) against Cincinnati (12/20). The season percentage is ranked seventh in Division I and second in the Big Ten.
- Four players are shooting 80 percent or higher from the FT line.
- Among players with more than 25 attempts, Tony Carr leads the way with a 88.4 (38-43) showing. He is third in the Big Ten.

BLOCK. THAT. SHOT.

- After posting eight vs. Wright State (12/3), Mike Watkins has the most blocks (43) of any player in the Big Ten and the third-most of an Division I player
- He leads the league and is fourth in Div. I with 3.3 blocks per game.
- Watkins' eight blocks are tied for the sixth-most all-time by a Penn State player and are the most since 1999. He is the only player besides Calvin Booth to tally at least eight blocks in a game.

UNDER 40 PERCENT

- The Nittany Lions are 5-0 this season when holding opponents under 40 percent shooting from the field.
- Penn State holds a 51-17 record under head coach Patrick Chambers when limiting opponents to a sub-40 percent field-goal percentage.

WATKINS NAMED FRESHMEN OF THE WEEK

- Mike Watkins earned Big Ten Freshman of the Week honors after leading Penn State over St. John's (12/18) in Madison Square Garden. The award is the first freshman of the week honor for the Nittany Lions since the rookie recognition began in 2010-11.
- Watkins tallied 15 points, 13 rebounds, four assists and three blocks in the Nittany Lions' win over the Red Storm.

DOUBLE-DOUBLES

 Mike Watkins and Tony Carr are the lone members of the squad with a double-double and have three and one on the season, respectively. Carr produced his first last Wednesday vs. Morgan State with 11 points, 10 rebounds and nearly made it a triple-double with eight assists.

DEFEND & REBOUND

- Head coach Patrick Chambers has long been a proponent of "defend and rebound" as the keys to success.
- In the team's eight wins, Penn State is outrebounding opponents by a +3.3 marin, compared to a -9.6 spread in games lost.

 The Lions also average more than two steals and three blocks more in victories compared to defeats.

SHARE THE LOVE

 Five players are averaging in double-figures through the first 13 games with all five leading the team in scoring at least once and posting 20 or more points in at least one game.

DROPPING DIMES

- Over 59 percent of the team's field goals are assisted so far this season (203/342), compared to 44 percent a year ago.
- The Nittany Lions have tallied 20 or more assists in four games this season, including 23 in each of the last two games.
- Prior to this season, the last time Penn State secured 20 assists in back-to-back contests was in three-consecutive games in the 2006-07 season (vs. Maine, VMI and Northwestern).
- Freshman Tony Carr leads the team in assists (4.0 apg) after tallying a season-high eight against Morgan State (12/21)

YOUTH MOVEMENT

- According to KenPom, Penn State is ranked No. 333 out of 351 Division I programs in terms of experience, with players averaging just 1.03 years.
- This average is second-lowest among Big Ten programs, trailing lowa, and the sixth-lowest among all 'Power 5' conference schools.

HIGH-SCORING OFFENSE

- Head coach Patrick Chambers stated in the preseason one of the team's goals was to score at least 80 points per game and they have done that in five games this season, including each of the last two.
- On the season, Penn State is averaging 75.2 ppg, compared to 67.3 through non-conference play last season.
- The Nittany Lions scored 52 points in the first half against St. John's (12/18). This is the most the team has scored in a first half since Dec. 30, 2006, when the Nittany Lions posted 62 against VMI.
- Penn State posted 90-plus points in consecutive games for the first time since opening the 1995-96 season.

CAREER STARTS						
PLAYER	14-15	15-16	16-17	TOTAL	STRK	GAMES
Shep Garner	33	32	13	78	48	79
Payton Banks	0	31	9	40		74
Josh Reaves		20	3	23	3	34
Julian Moore	1	12	0	13		84
Terrence Samuel	8*		1	9		78 (13 PSU)
Tony Carr			13	13	13	13
Lamar Stevens			13	13	13	13
Mike Watkins			13	13	13	13
Davis Zemgulis		1	0	1		35
* at UConn						

PLAYER ACCOMPLISHMENTS

SCORING 10+	16-17	CAREER
Shep Garner	12	48
Payton Banks	9	23
Tony Carr	10	10
Lamar Stevens	9	9
Josh Reaves	2	8
Mike Watkins	7	7
Julian Moore	1	5
Terrence Samuel	1	1
Davis Zemgulis	-	1

10+ REBOUNDS	16-17	CAREER
Mike Watkins	4	4
Tony Carr	2	2
Julian Moore	-	1

DOUBLE-DOUBLES	16-17	CAREER
Mike Watkins	3	3
Tony Carr	1	1

20-POINT GAMES	16-17	CAREER
Shep Garner	3	14
Payton Banks	2	4
Tony Carr	2	2
Lamar Stevens	2	2
Mike Watkins	1	1

30-POINT GAMES	16-17	CAREER
Shep Garner	_	1
LED TEAM: SCORING	16-17	CAREER
CI C		

ELD I LIMIN DOUBLING		C/111E-111
Shep Garner	5	16
Payton Banks	2	4
Lamar Stevens	3	3
Mike Watkins	2	2
Julian Moore	-	1
Tony Carr	1	1

LED TEAM: REBOUNDING	16-17	CAREER
Mike Watkins	7	7
Julian Moore	2	7
Payton Banks	-	6
Tony Carr	5	5
Shep Garner	-	3
Josh Reaves	1	3
Lamar Stevens	2	2
Terrence Samuel	1	1
Davis Zemgulis	-	1

LED TEAM: ASSISTS	16-17	CAREER
Shep Garner	26	38
Josh Reaves	9	9
Tony Carr	6	6
Payton Banks	4	4
Terrence Samuel	2	2
Julian Moore	2	2
Lamar Stevens	2	2

LED TEAM: BLOCKS	16-17	CAREER
Mike Watkins	11	11
Julian Moore	6	11
Josh Reaves	6	6
Isaiah Washington	2	2
Lamar Stevens	1	1

LED TEAM: STEALS	16-17	CAREER
Shep Garner	4	26
Josh Reaves	6	15
Payton Banks	3	7
Julian Moore	-	2
Terrence Samuel	3	3
Tony Carr	2	2
Mike Watkins	1	1
Lamar Stevens	1	1
aame-by-aame leaders: paae 8		

SEASON NOTES

GRADUATION SUCCESS RATE

- The Nittany Lions have once again earned a Graduation Success Rate (GSR) of 100 percent, according to statistical information released by the NCAA in mid-November.
- The program had a 100 percent success rate for the fourth-consecutive year and is the only Big Ten men's basketball team with a perfect score in the 2016 NCAA Graduation Rates report.
- For the 12th-consecutive year, every year the GSR data has been released, PSU basketball earned four-year Graduation Success Rates at least three points higher than the national average for its sport.

The men's basketball graduation figure was 24 points higher than the Division I average in the 2016 NCAA report and 20 points above the Big Ten sport average.

BACK IN BLACK (AND PINK)

- Penn State wore its black and pink throwback uniforms against Georgia Tech in the ACC/Big Ten Challenge Nov. 29. The uniforms honor the original school colors from 1887.
- The Lions are 4-0 in the unis since debuting them in 2014.
- The color pairing lasted just 2.5 years. Problems arose when the pink faded to white after several weeks of exposure to the sun.
- The students then opted for blue, rather than black, and white.
 The official announcement of the new choice was made on March 18, 1890.

SEASON OPENERS

With the loss to Albany Nov. 11, Penn State dropped its first season opener since 2004. It had won its last 11 season openers dating to 2005, including the previous five under Patrick Chambers. The Lions are 89-31 overall in season openers and 79-11 in home season openers.

▶ Openers Under Coach Chambers

11/11/2016	vs. Albany	L, 87-81
11/14/2015	vs. VMI	W, 62-50
11/14/2014	vs. Morgan State	W, 61-48
11/9/2013	vs. Wagner	W, 74-62
11/9/2012	vs. St. Francis (Pa.)	W, 65-58
11/12/2011	vs. Hartford	W, 70-55

EARLY-SEASON TOURNEYS

After the losses to Duke and Cincinnati, Penn State is 77-91 in early-season tournaments. The Lions have participated in at least one each season since 1981 and have captured 10 tourney championships, 12 second-place and 27 third-place finishes.

IN THE ACC/B1G CHALLENGE

After defeating Georgia Tech, 67-60, Nov. 29, Penn State has won each of its last three and seven of its last 10 Big Ten/ACC Challenge games and holds an 8-8 record in 15 challenge appearances. Big Ten men's basketball teams lost the Commissioner's Cup for the first time since 2008, falling to the ACC 8-5 in this year's challenge.

CHAMBERS TAKES ON YEAR SIX

The 2016-17 season marks the sixth year at the helm of the Nittany Lions for head coach Patrick Chambers. The Philly native is coming off one of his best coaching performances in University Park after leading the team to seven Big Ten wins, the most of his career, and 16 overall victories for the third year in a row. The Nittany Lions had not previously reached reached 16 wins in three-consecutive seasons since joining the Big Ten Conference.

#UNLOCKED

The Nittany Lions offered an unprecedented look into their program through a web series called #UNLOCKED, available through the team's social media accounts, as well as GoPSUsports.com / GoPSUnow (search men's basketball). In conjunction with WPSU, the videos feature never before seen access into the Nittany Lion players, coaches, staff and program.

SCORING THREATS

Penn State returns three of its top four scorers from a year ago: Shep Garner (14.8 ppg), Payton Banks (9.4 ppg) and Josh Reaves (6.4 ppg).

STARTER EXPERIENCE

Five of Penn State's returning letterwinners made at least one appearance in the starting lineup last season, including three who started more than 60 percent of the team's games: Shep Garner (32 starts), Payton Banks (31) and Josh Reaves (20).

TOUGH SLATE

Patrick Chambers and his staff have assembled one of the toughest non-conference slates in program history. The Nittany Lions will face Duke (11/19), Cincinnati or Rhode Island (11/20), George Washington (11/26), Georgia Tech (11/29), Pittsburgh (12/10) and St. John's (12/18).

PHILLY TOUGH

Six players hail from the Philadelphia area on this year's Penn State roster, including four from Roman Catholic High School. Freshmen Nazeer Bostick, Tony Carr and Lamar Stevens joined Shep Garner as PSU players from Roman. Mike Watkins (The Phelps School) and Julian Moore (Germantown Academy) round out the group.

ROMAN CATHOLIC x 4

The four players from Roman Catholic High School in Philadelphia - Shep Garner, Nazeer Bostick, Tony Carr and Lamar Stevens - are believed the only group of four players from the same high school on an active Division I men's basktball roster.

PALESTRA AS HOME COURT

Penn State is taking Big Ten basketball to the City of Brotherly Love, hosting Michigan State in a league matchup Saturday, Jan. 7, 2017 in Philadelphia's historic Palestra. It will count as a home game for the Nittany Lions, who boast six players from the Philly area on this year's roster, in addition to Chambers, a Delaware County native. The game sold out to the public in September.

OFFSEASON TRAINING

Penn State enlisted the SEAL Team Physical Training program for assistance in offseason workouts. The team was put through two days of physical and mental challenges designed to enhance physical and mental toughness. Check out the two-part video series on the workouts, as well as numerous other videos from the offseason on the team's Facebook page (/pennstatebasketball/ videos).

NEW FACES

In addition to the members of the freshman recruiting class, the Nittany Lions welcomed rookie walk-on Grant Hazle from Hous-

ton, Texas this fall. Satchel Pierce, a 7-footer from Virginia Tech, transferred to Happy Valley in the offseason and will sit out the upcoming campaign. Terrence Samuel, a backup guard on UConn's 2014 National Championship team, is coming off his year of sitting out and will be primed for action in 2016-17, joining redshirted freshman Mike Watkins, who was not eligible to compete last season.

NO SENIORS HERE

There is not a single senior on the Nittany Lions' 2016-17 roster. Juniors Shep Garner and Payton Banks are the veterans of the squad, along with UConn transfer Terrence Samuel. Virginia Tech transfer Satchel Pierce also is a junior and will have two years of eligibility remaining beginning next year. Ten of 14 players on the roster have freshman or sophomore year eligibility, including Pierce.

FREQUENT TRAVELERS

Head coach Patrick Chambers has not shied away from taking his squads away from home in the non-conference. The Lions have five road or neutral games before league play this year, following up six such contests a year ago.

Penn State's trips this season include stops in metro area hotbeds: New York (St. John's/MSG), Newark (Pitt/Prudential Center), Washington (GW/Smith Center), in addition to the Palestra stop to face Michigan State.

LIONS IN THE PROS

Tim Frazier signed a two-year, \$4.1-million contract with the NBA's New Orleans Pelicans in July following a stint with them late last season. He is Penn State's first NBA player since Calvin Booth finished a 10-year NBA career in 2009.

All four members of 2016 senior class are currently playing professionally overseas. Jordan Dickerson (Serbia), Devin Foster (Georgia), Donovon Jack (England) and Brandon Taylor (Greece) are all on teams to start the season. They join Nittany Lion legend D.J. Newbill (Belgium) and Sasa Borovnjak (Serbia) as PSU alums in Europe. All of Penn State's seven players currently playing pro earned their undergraduate degrees.

POSEY ENTERED NAISMITH HOF

Cumberland "Cum" Posey, Jr., recognized as the first African-American student-athlete in Penn State history, was inducted to the Naismith Memorial Basketball Hall of Fame Friday in Springfield, Massachusetts this summer. Posey enrolled at Penn State in 1909 and played forward on the freshman basketball team (1909-10) and the varsity basketball team (1910-11), while also playing on the freshman baseball team (1910). Although he did not play in enough games to earn a varsity letter as a Nittany Lion, Posey's impact and influence at Penn State goes well beyond the bound of official records.

121ST SEASON PENN STATE BASKETBALL

The Nittany Lions embark on the 121st season of basketball at Penn State and their 26th as a member of the Big Ten in 2016-17. The Lions began play in 1897 with a pair of contests vs. Bucknell. Penn State has made 13 postseason appearances in the last 28 years (4 NCAA, 8 NIT, 1 CBI) and a total of 20 (9 NCAA, 10 NIT, 1 CBI) overall.

2016-17 STATISTICS

OVERALL RECORD	8-5
NON-CONFERENCE	8-5
BIG TEN	0-0
HOME (BJC)	6-2
AWAY	2-0
NEUTRAL	0-3

▶ Points Leader	Shep Garner (14.6)
▶ Rebounds Leader	Mike Watkins (8.4)
Assists Leader	Tony Carr (53/ 4.1)
▶ Blocks Leader	Mike Watkins (43 / 3.3)

	INDIVIDUAL STATS																					
					Total		3-Poi	nt	F-Thro	w		Rebou	ınds									
##	Player	gp-gs	min	avg	fg-fga	fg%	3fg-fga	3fg%	ft-fta	ft%	off	def	tot	avg	pf	dq	а	to	blk	stl	pts	avg
33	Garner, Shep	13-13	420	32.3	64-157	.408	37-97	.381	25-29	.862	5	31	36	2.8	30	1	40	28	1	19	190	14.6
11	Stevens, Lamar	13-13	335	25.8	55-118	.466	0-4	.000	52-60	.867	27	47	74	5.7	34	1	26	22	12	9	162	12.5
00	Banks, Payton	13-9	331	25.5	53-127	.417	37-91	.407	14-18	.778	4	26	30	2.3	28	0	20	15	4	6	157	12.1
10	Carr, Tony	13-13	409	31.5	47-133	.353	15-41	.366	38-43	.884	9	58	67	5.2	27	0	53	33	2	13	147	11.3
24	Watkins, Mike	13-13	308	23.7	54-98	.551	0-0	.000	29-41	.707	33	76	109	8.4	28	0	8	22	43	10	137	10.5
23	Reaves, Josh	8-3	199	24.9	24-52	.462	2-12	.167	7-9	.778	13	27	40	5.0	21	0	20	13	3	21	57	7.1
05	Samuel, Terrence	13-1	244	18.8	21-53	.396	4-11	.364	18-26	.692	5	25	30	2.3	21	0	25	10	1	10	64	4.9
44	Moore, Julian	13-0	180	13.8	12-35	.343	0-0	.000	8-14	.571	15	28	43	3.3	19	0	5	16	9	3	32	2.5
04	Bostick, Nazeer	7-0	60	8.6	6-18	.333	0-5	.000	3-3	1.000	0	7	7	1.0	11	0	4	4	1	2	15	2.1
01	Zemgulis, Davis	9-0	75	8.3	4-15	.267	2-10	.200	1-2	.500	1	7	8	0.9	12	0	1	5	1	2	11	1.2
22	Hazle, Grant	2-0	1	0.5	1-1	1.000	0-0	.000	0-0	.000	0	0	0	0.0	0	0	0	0	0	0	2	1.0
21	Washington, Isaiah	7-0	34	4.9	1-5	.200	1-5	.200	1-2	.500	0	2	2	0.3	7	0	1	3	0	1	4	0.6
20	Zhao, Alex	2-0	4	2.0	0-2	.000	0-1	.000	0-0	.000	1	0	1	0.5	0	0	0	0	0	0	0	0.0
	Team										24	17	41					4				
	Total	13	2600		342-814	.420	98-277	.354	196-247	.794	137	351	488	37.5	238	2	203	175	77	96	978	75.2
	Opponents	13	2600		326-796	.410	94-261	.360	174-233	.747	151	359	510	39.2	234	4	161	205	55	85	920	70.8

TE <i>l</i>	STATS MA	
TEAM STATISTICS	PSU	OPP
SCORING	978	920
Points per game	75.2	70.8
Scoring margin	+4.5	-
FIELD GOALS-ATT	342-814	326-796
Field goal pct	.420	.410
3 POINT FG-ATT	98-277	94-261
3-point FG pct	.354	.360
3-pt FG made per game	7.5	7.2
FREE THROWS-ATT	196-247	174-233
Free throw pct	.794	.747
F-Throws made per game	15.1	13.4
REBOUNDS	488	510
Rebounds per game	37.5	39.2
Rebounding margin	-1.7	-
ASSISTS	203	161
Assists per game	15.6	12.4
TURNOVERS	175	205
Turnovers per game	13.5	15.8
Turnover margin	+2.3	-
Assist/turnover ratio	1.2	0.8
STEALS	96	85
Steals per game	7.4	6.5
BLOCKS	77	55
Blocks per game	5.9	4.2
ATTENDANCE	44838	18543
Home games-Avg/Game	8-5605	1-2378
Neutral site-Avg/Game	-	4-4041

Score by Periods	1st	2nd	Totals
Penn State	422	556	978
Opponents	427	493	920

2CHENOTE & KE2OT12						
Date	Opponent		Score	Att.		
11/11/16	ALBANY	L	81-87	6230		
11/13/16	DUQUESNE	W	82-74	5856		
11/15/16	GRAND CANYON	W	85-76	5678		
11/19/16	vs Duke	L	68-78	0		
11/20/16	vs Cincinnati	L	50-71	0		
11/23/16	COLGATE	W	72-59	5112		
11/26/16	at George Washington	W	74-68	2378		
11/29/16	GEORGIA TECH	W	67-60	6032		
12/3/16	WRIGHT STATE	W	72-50	6227		
12/7/16	GEORGE MASON	L	66-85	5694		
12/10/16	vs Pittsburgh	L	73-81	16165		
12/18/16	vs ST. JOHN'S	W	92-76	0		
12/21/16	MORGAN STATE	W	96-55	4009		

^{* -} Conference game

THE LAST TIME

TEAM \	WON / LOSS
BEAT TOP 25 TEAM	2/17/16 vs. No. 4/6 Iowa (79-75)
BEAT TOP 25 TEAM ROAD	1/29/14 at No. 24 Ohio State (71-70(ot))
BEAT TOP 10 TEAM	2/17/16 vs. No. 4/6 Iowa (79-75)
BEAT TOP 5 TEAM	2/17/16 vs. No. 4/6 Iowa (79-75)
BEAT A BIG TEN TEAM BY 20+	1/24/15 vs. Rutgers (28, 79-51)
WON IN OVERTIME	3/6/16 vs. Illinois (86-79 (2ot))
LOST IN OVERTIME	2/28/15 vs. lowa (81-77 (ot))
PLAYED DOUBLE OVERTIME	3/6/16 vs. Illinois (86-79 (2ot))
CAME FROM 20+ DOWN TO WIN	3/15/95 (NIT) vs Miami (62-56) (-20)
CAME FROM 15+ DOWN TO WIN	12/19/15 at Drexel (63-57) (-17)
CAME FROM 10-14 DOWN TO WIN	11/26/16 at George Washington (74-68) (-10)
WON BIG TEN ROAD	2/20/16 at Rutgers (70-58)
WON TOP 25 BIG TEN ROAD	1/29/14 at No. 24 Ohio State (71-70(ot))
WON NON-CONFERENCE ROAD	11/26/16 at George Washington (74-68)
WON NON-CONFERENCE NEUTRAL	12/18/16 vs. St. John's
LOST BIG TEN AT HOME	3/3/16 vs. Northwestern (71-61)
LOST NON-CONFERENCE AT BJC	12/7/16 vs. George Mason (12/8/16)
LOST NON-CONFERENCE AT REC HALL	12/14/13 vs. Princeton (71-69 (ot)) - at Rec Hall

LOST NON-CONFERENCE AT NEC HALL	12/14/13 VS. FIIIICELOII (71-09 (UL)) - AL NEC FIAII
	TEAM SCORING
SCORED 100+	12/19/09 vs. Gardner-Webb (104)
ALLOWED 100+	11/20/14 vs. Charlotte (106)
SCORED 90+	12/18/16 vs. St. John's (92); 12/21/16 vs. Morgan State (96)
ALLOWED 90+	1/10/16 vs. Michigan State (92)
SCORED 80-89	11/15/16 vs. Grand Canyon (85)
SCORED 80+ IN BIG TEN	3/6/16 vs. Illinois (86) (2ot))
CONSECUTIVE GAMES SCORING 80+	
3; 11/11/16 vs. Albany (81)	, 11/13/16 vs. Duquesne (82), 11/15/16 vs. Grand Canyon (85)
SCORED UNDER 50	1/25/16 at Ohio State (46)
SCORED UNDER 40	2/21/15 at Northwestern (39)
SCORED 60+ IN A HALF	12/19/09 vs. Gardner-Webb (60 2nd)
SCORED 50+ IN FIRST HALF	12/18/16 vs. St. John's (52)
SCORED 50+ IN SECOND HALF	12/10/16 vs. Pitt (51)
SCORED 45+ IN FIRST HALF	11/15/16 vs. Grand Canyon (48)
BENCH SCORED 50+	12/7/05 vs. UMKC (50)
OPP SCORED 45 OR LESS	2/7/15 vs. Nebraska (43)
CONSECUTIVE OPP BELOW 45	2009 at Temple (45) & UMBC (42)
OPP SCORED 40 OR LESS	3/6/14 at Northwestern (32)
CONSECUTIVE OPP BELOW 40	2007 vs. Princeton (38) & Denver (39)
OPP SCORED 10 OR LESS IN HALF	12/15/07 Denver (10)

	TEAM SHOOTING
SHOT 60%+ FG	11/25/09 vs. Sacred Heart (63.8%)
SHOT 60%+ FG IN BIG TEN	1/3/06 vs Northwestern (64.0%)
SHOT 50%+ FG IN BIG TEN	1/24/15 vs. Rutgers (29-57, 50.9%)
SHOT 70% IN HALF	12/30/06 vs. VMI (26-37, 70.3%)
SHOT 60% IN HALF	1/5/2016 vs. Minnesota (16-26, 61.5%)
SHOT UNDER 30%	11/20/15 at Duquesne (19-64, 29.7%)
SHOT 70%+ FROM 3PT	12/28/05 vs. St. Francis (9-12, 75.0%)
SHOT 60%+ FROM 3PT	11/28/10 vs. Furman (12-19, 63.2%)
SHOT 50%+ FROM 3PT	12/18/16 vs. St. John's (13-23, 56.5%)
SHOT 95%+ FROM FT	3/13/11 vs Ohio State (9-9, 100%)
SHOT 85%+ FROM FT	12/21/16 vs Morgan State (21-24, 87.5%)
SHOT 40% OR LESS FT	1/25/16 at Ohio State (2-5, 40%)
SHOT 0.0% FT	1/3/12 at Wisconsin (0-1, 0.0%)
OPP SHOT 60%+ FG	12/31/14 at Wisconsin (63.8%)
OPP SHOT BELOW 30% FG	12/3/16 vs. Wright State (16-66, 24.2%)
OPP SHOT 0.0% 3FG	12/14/14 vs. George Washington (0-8)

OPP SCORED 15 OR LESS IN HALF

TE	AM REBOUNDING
50+ REBOUNDS	12/29/12 vs. Duquesne (50)
45+ REBOUNDS	12/21/16 vs. Morgan State (49)
20+ OFFENSIVE REBS	12/7/11 vs. Lafayette (20)
20 OR LESS REBOUNDS	2/29/12 at Purdue (17)
OPP LESS THAN 20 REBS	1/19/11 vs. Purdue (19)

TEAM STEALS	S, ASSISTS, TURNOVERS, BLOCKS
15+ STEALS	11/12/11 vs. Hartford (15)
10+ STEALS	12/21/16 vs. Morgan State (11)
30+ ASSISTS	12/30/06 vs. VMI (36)
20+ ASSISTS	12/21/16 vs. Morgan State (23)
CONSECUTIVE GAMES/ 20+ ASSISTS	12/18/16 vs. St. John's (23), 12/2116 vs Morgan State (23)
	11/13/16 vs. Duquesne (20), 11/15/16 vs. Grand Canyon (20)
15-19 ASSISTS	3/3/16 vs. Northwestern (3/3/16)
5 OR FEWER TURNOVERS	11/24/15 vs. Radford (5)
20 + TURNOVERS	12/18/16 vs. St. John's (21)
OPP 25+ TURNOVERS	11/12/11 vs. Hartford (26)
10+ BLOCKS	11/13/16 vs. Duquesne (10)
10 PLAYERS 10+ MINUTES	12/19/09 vs. Gardner-Webb (10)

INDIVIDUAL SCORING		
PLAYER 40+ POINTS	Jesse Arnelle (40) vs. Temple, 1/29/1955	
PLAYER 35+ POINTS	D.J. Newbill (37) vs. Purdue, 1/17/2015 (BJC Record)	
PLAYER 30-34 POINTS	Shep Garner (31) at Boston College, 12/2/2015	
3 PLAYERS 20+ POINTS	Claxton, Cornley, Hassell vs. VMI, 12/30/06	
2 PLAYERS 20+ POINTS	Lamar Stevens (24) and Tony Carr (20) vs. Duquesne, 11/13/16	
6+ PLAYERS 10+ POINTS	12/21/16 vs. Morgan State (6)	
5+ PLAYERS 10+ POINTS	12/18/16 vs. St. John's (5)	

MISC. INDIVIDUAL			
PLAYER 20+ REBOUNDS	Aaron Johnson (20) vs. Sacred Heart, 11/27/04		
PLAYER 15+ REBOUNDS	Mike Watkins (15) vs. Pitt, 12/10/16		
PLAYER 10+ ASSISTS	Tim Frazier (13) at Duquesne, 12/11/13		
PLAYER 5+ STEALS	Josh Reaves (5) vs. St. John's , 12/18/16		
PLAYER 5+ BLOCKS	Mike Watkins (8) vs. Wright State, 12/3/16		
PLAYER 5+ BLOCKS, Consec. Games	Mike Watkins (5) vs. Albany, 11/11/16; Duquesne, 11/13/16		
PLAYER 6+ THREES	Shep Garner (6) vs. St. John's, 12/18/16		
	Shep Garner (8) at Boston College, 12/2/15		

2/7/15 Nebraska (13)

CHARTING PSU

On road

Neutral

vs. Top 25 teams

		GA	ME-BY-G/	AME STA	RTERS		
	OPP.	G	G	G/F	F	F/C	RECORD
11/11	ALBANY	CARR	GARNER	SAMUEL	STEVENS	WATKINS	0-1
11/13	DUQUESNE	CARR	GARNER	BANKS	STEVENS	WATKINS	1-0
11/15	GRAND CANYON	Carr	Garner	Banks	Stevens	Watkins	2-0
11/19	vs. Duke	Carr	Garner	Banks	Stevens	Watkins	2-1
11/20	vs. Cincinnati	Carr	Garner	Banks	Stevens	Watkins	2-2
11/23	COLGATE	Carr	Garner	Banks	Stevens	Watkins	3-2
11/26	@ Geo. Wash.	Carr	Garner	Banks	Stevens	Watkins	4-2
11/29	GA. TECH	Carr	Garner	Banks	Stevens	Watkins	5-2
12/3	WRIGHT ST.	Carr	Garner	Banks	Stevens	Watkins	6-2
12/7	GEO. MASON	Carr	Garner	Banks	Stevens	Watkins	6-3
12/10	vs. Pitt	CARR	GARNER	REAVES	STEVENS	WATKINS	0-1
12/18	@ St. John's	Carr	Garner	Reaves	Stevens	Watkins	1-1
12/23	MORGAN ST.	Carr	Garner	Reaves	Stevens	Watkins	2-1
12/27	N'WESTERN						
1/1	@ Rutgers						
1/4	@ Michigan						
1/7	vs. Michigan St.						
1/14	MINNESOTA						
1/18	INDIANA						
1/21	@ Purdue						
1/24	@ Wisconsin						
1/28	ILLINOIS						
2/1	@ Indiana						
2/4	RUTGERS						
2/7	MARYLAND						
2/11	at Illinois						
2/14	at Nebraska						
2/21	PURDUE						
2/25	at Minnesota						
2/28	OHIO STATE						
3/5	at Iowa						

		G	AME-BY-G	AME LEADEI	RS	
	OPP.	RESULT	POINTS	REBOUNDS	ASSISTS	BLOCKS
11/11	ALBANY	L, 87-81	Garner (25)	Watkins (7)	Carr/Garner (4)	Watkins (5)
11/13	DUQUESNE	W, 82-74	Stevens (24)	Carr (7)	Stevens/Garner (5)	Watkins (5)
11/15	GRAND CANYON	W, 85-76	Stevens (19)	Moore (9)	Samuel (7)	Watkins (5)
11/19	vs. Duke	L, 78-68	Carr (20)	Four w/6	Carr/Garner (3)	Stevens (3)
11/20	vs. Cincinnati	L, 71-50	Garner (20)	Watkins (11)	Carr (4)	Watkins (2)
11/23	COLGATE	W, 72-59	Banks (20)	Watkins/Carr (7)	Garner (4)	Moore (2)
11/26	@ Geo. Wash.	W, 74-68	Watkins (20)	Watkins/Reaves (8)	Carr (5)	Watkins (4)
11/29	GA. TECH	W, 67-60	Garner (17)	Watkins (12)	Garner (4)	Watkins (5)
12/3	WRIGHT ST.	W, 72-50	Garner (17)	Carr (12)	Carr (5)	Watkins (8)
12/7	GEO. MASON	L, 85-66	Banks (21)	Stevens (8)	Samuel (5)	Stevens/Watkins (2)
12/10	vs. Pitt	L, 81-73	Watkins (17)	Watkins (15)	Stevens (4)	Watkins (2)
12/18	@ St. John's	W, 92-76	Garner (21)	Watkins (13)	Carr (6)	Watkins (3)
12/23	MORGAN ST.	W, 96-55	Stevens (20)	Carr (10)	Carr (8)	Watkins (3)
12/27	N'WESTERN					
1/1	@ Rutgers					
1/4	@ Michigan					
1/7	vs. Michigan St.					
1/14	MINNESOTA					
1/18	INDIANA					
1/21	@ Purdue					
1/24	@ Wisconsin					
1/28	ILLINOIS					
2/1	@ Indiana					
2/4	RUTGERS					
2/7	MARYLAND					
2/11	at Illinois					
2/14	at Nebraska					
2/21	PURDUE					
2/25	at Minnesota					
2/28	OHIO STATE					
3/5	at lowa					

PENN STATE'S RECORD WHEN

6-2

2-0

0-3

0-2

Leading at the half	7-1
Trailing at the half	1-4
Tied at halftime	
Lead w/ 5:00 to play	8-0
Trail w/ 5:00 to play	0-5
Tied w/ 5:00 to play	
FG% over 40%	7-3
FG% less than 40%	1-2
Opp. FG% over 40%	4-4
Opp. FG% less than 40%	5-0
PSU outshoots opp. Opp. outshoots PSU	5-1 3-4
Teams same FG%	3-4
PSU outrebounds opp. Opp. outrebounds PSU	5-0 3-5
Rebounds are equal	J-J
	•••••••••••••••••••••••••••••••••••••••
PSU has more turnovers	0-2
Opp. has more turnovers Turnovers are equal	6-1 2-2
Turnovers are equal	7.7
Game decided by 1-5pts	
Game decided by 6-10pts	4-3
Game decided by 11-15pts Game decided by 16+ pts	1-0 3-2
	•
PSU scores less than 60pts	0-1
PSU scores 60-69pts PSU scores 70-79pts	1-2 3-1
PSU scores 80-89	2-1
PSU scores 90+ points	2-0
Opp. scores less than 60pts	3-0
Opp. scores 60-69pts	2-0
Opp. scores 70-79pts	3-2
Opp. scores 80+pts	0-3
In overtime(s)	
1 DCII player crores 10 L	
1 PSU player scores 10+ 2 PSU players score 10+	0-1
3 PSU players score 10+	2-1
4 PSU players score 10+	4-2
5 PSU players score 10+	1-1
6 PSU players score 10+	1-0
Wears white	4-3
Wears gray	1-0
Wears pink and black	2-2 1-0
In November	5-3
	3-2
In February	
In March	
	2-1
On Monday	
On Tuesday	2-0
On Wednesday	7.1
On Wednesday	2-1
On Wednesday On Thursday	2-1
On Wednesday	2-1 0-1

► POINT DIFFERENTIAL		
MARGIN	W	L
6	1	1
7	1	0
8	1	1
9	1	0
10	0	1
13	I	0
16	1	0
19	0	1
21	0	1
22	1	0
41	1	0

▶ BEN	CH POINTS		
	TEAM	PSU	OPP
11/11	ALBANY	18	30
11/13	DUQUESNE	8	27
11/15	GRAND CANYON	18	16
11/19	vs. Duke	19	5
11/20	vs. Cincinnati	5	17
11/23	COLGATE	24	32
11/26	@ Geo. Wash.	11	26
11/29	GA. TECH	20	16
12/3	WRIGHT ST.	17	10
12/7	GEO. MASON	8	13
12/10	vs. Pitt	15	9
12/18	@ St. John's	21	18
12/23	MORGAN ST.	39	12
12/27	N'WESTERN		
1/1	@ Rutgers		
1/4	@ Michigan		
1/7	vs. Michigan St.		
1/14	MINNESOTA		
1/18	INDIANA		
1/21	@ Purdue		
1/24	@ Wisconsin		
1/28	ILLINOIS		
2/1	@ Indiana		
2/4	RUTGERS		
2/7	MARYLAND		
2/11	at Illinois		
2/14	at Nebraska		
2/21	PURDUE		
2/25	at Minnesota		
2/28	OHIO STATE		
3/5	at Iowa		

HIGHS & LOWS

PENN STATE TOTALS

96	MORGAN STATE (12/21/16)
34	MORGAN STATE (12/21/16)
73	MORGAN STATE (12/21/16)
50.0 (32-64)	vs. St. John's (12/18/16)
13	vs. St. John's (12/18/16)
28	GEORGE MASON (12/7/16)
56.5 (13-23)	vs. St. John's (12/18/16)
21	MORGAN STATE (12/21/16)
24	MORGAN STATE (12/21/16)
91.7 (11-12)	vs. Cincinnati (11/20/16)
49	MORGAN STATE (12/21/16)
23	MORGAN STATE (12/21/16)
23	vs. St. John's (12/18/16)
11	MORGAN STATE (12/21/16)
11	vs. St. John's (12/18/16)
11	GEORGIA TECH (11/29/16)
10	WRIGHT STATE (12/3/16)
10	DUQUESNE (11/13/16)
21	vs. St. John's (12/18/16)
23	vs. Duke (11/19/16)
23	ALBANY (11/11/16)
	34 73 50.0 (32-64) 13 28 56.5 (13-23) 21 24 91.7 (11-12) 49 23 23 11 11 10 10 21 23

LOWS		
POINTS	50	vs. Cincinnati (11/20/16)
FGs MADE	17	vs. Cincinnati (11/20/16)
FG ATTEMPTS	49	vs. Cincinnati (11/20/16)
FG %	33.8 (22-65)	COLGATE (11/23/16)
3 FGs MADE	4	GEORGIA TECH (11/29/16
3 FG ATTEMPTS	13	at George Washington (11/26/16)
3 FG %	25.0 (5-20)	vs. Cincinnati (11/20/16)
FTs MADE	6	vs. Duke (11/19/16)
FT ATTEMPTS	11	vs. Duke (11/19/16)
FT %	54.5 (6-11)	vs. Duke (11/19/16)
REBOUNDS	26	vs. Cincinnati (11/20/16)
	26	ALBANY (11/11/16)
ASSISTS	8	vs. Cincinnati (11/20/16)
STEALS	3	vs. Duke (11/19/16)
BLOCKS	2	vs. Cincinnati (11/20/16)
TURNOVERS	8	MORGAN STATE (12/21/16)
FOULS	11	GEORGIA TECH (11/29/16

PLAYER HIG	HS	
Points	25	Garner, Shep vs Albany (11/11/16)
FGs Made	8	Stevens, Lamar vs Morgan State (12/21/16)
	8	Carr, Tony vs Duke (11/19/16)
	8	Garner, Shep vs Albany (11/11/16)
FG Att.	19	Carr, Tony vs Duke (11/19/16)
	19	Garner, Shep vs Albany (11/11/16)
FG % (min 5)	85.7 (6-7)	Watkins, Mike vs Duquesne (11/13/16)
	72.7 (8-11)	Stevens, Lamar vs Morgan State (12/21/16)
3 FG Made	6	Garner, Shep vs St. John's (12/18/16)
3 FG Att.	9	Banks, Payton vs St. John's (12/18/16)
	9	Garner, Shep vs St. John's (12/18/16)
	9	Banks, Payton vs Duquesne (11/13/16)
3 FG% (min 3)	66.7 (6-9)	Garner, Shep vs St. John's (12/18/16)
FTs Made	12	Stevens, Lamar vs Duquesne (11/13/16)
FT Att.	13	Stevens, Lamar vs Duquesne (11/13/16)
FT % (min 5)	1.000 (6-6)	Stevens, Lamar vs. Pitt (12/10/16)
	1.000 (6-6)	Watkins, Mike vs. Wright State (12/3/16)
	1.000 (6-6)	Garner, Shep vs Albany (11/11/16)
	1.000 (5-5)	Stevens, Lamar vs Grand Canyon (11/15/16)
Rebounds	15	Watkins, Mike vs. Pitt (12/10/16)
Assists	8	Carr, Tony vs Morgan State (12/21/16)
Steals	5	Reaves, Josh vs St. John's (12/18/16)
Blocked Shots	8	Watkins, Mike vs. Wright State (12/3/16)
Minutes	38	Garner, Shep vs Albany (11/11/16)


OPPONENT TOTALS

HIGHS		
POINTS	87	ALBANY (11/11/16)
FGs MADE	32	GEORGE MASON (12/7/16)
FG ATTEMPTS	67	vs St. John's (12/18/16)
	67	GRAND CANYON (11/15/16)
FG %	50.8 (32-63)	GEORGE MASON (12/7/16)
3 FG MADE	10	vs. Pitt (12/10/16)
	10	COLGATE (11/23/16)
3 FG ATTEMPTS	24	at George Washington (11/26/16)
	24	vs. Duke (11/19/16)
3 FG %	50.0 (7-14)	ALBANY (11/11/16)
FTs MADE	20	ALBANY (11/11/16)
FT ATTEMPTS	25	ALBANY (11/11/16)
FT %	82.4 (14-17)	MORGAN STATE (12/21/16)
REBOUNDS	44	GEORGE MASON (12/7/16)
	44	GRAND CANYON (11/15/16)
ASSISTS	16	ALBANY (11/11/16)
STEALS	12	vs St. John's (12/18/16)
BLOCKS	7	at George Washington (11/26/16)
TURNOVERS	21	vs St. John's (12/18/16)
FOULS	22	DUQUESNE (11/13/16)
	22	ALBANY (11/11/16)

LOWS		
POINTS	50	WRIGHT STATE (12/3/16)
FGs MADE	16	WRIGHT STATE (12/3/16)
FG ATTEMPTS	51	COLGATE (11/23/16)
FG %	24.2 (16-66)	WRIGHT STATE (12/3/16)
3 FGs MADE	5	MORGAN STATE (12/21/16)
	5	GEORGE MASON (12/7/16)
	5	at George Washington (11/26/16)
3 FG ATTEMPTS	14	GEORGE MASON (12/7/16)
	14	ALBANY (11/11/16)
3 FG %	20.8 (5-24)	at George Washington (11/26/16)
FTs MADE	5	GEORGIA TECH (11/29/16
	5	vs Cincinnati (11/20/16)
FT ATTEMPTS	7	GEORGIA TECH (11/29/16
FT %	73.7 (14-19)	DUQUESNE (11/13/16)
REBOUNDS	31	COLGATE (11/23/16)
ASSISTS	8	MORGAN STATE (12/21/16)
	8	WRIGHT STATE (12/3/16)
STEALS	3	vs. Duke (11/19/16)
BLOCKED SHOTS	1	DUQUESNE (11/13/16)
TURNOVERS	12	vs. Pitt (12/10/16)
FOULS	16	WRIGHT STATE (12/3/16)
	16	GEORGIA TECH (11/29/16
	16	at George Washington (11/26/16)
	16	vs Cincinnati (11/20/16)
	16	vs. Duke (11/19/16)
	16	GRAND CANYON (11/15/16)

Points	29	Young, Michael vs. Pitt (12/10/16)
FGs Made	10	Rayman, Will vs Colgate (11/23/16)
FG Att.	21	Okogie, Josh vs. Georgia Tech (11/29/16)
FG % (min 5)	83.3 (5-6)	Scott, Tre vs. Cincinnati (11/20/16)
	83.3 (5-6)	Lewis, Darius vs Duquesne (11/13/16)
3FG Made	5	Rayman, Will vs Colgate (11/23/16)
	5	Braun, Joshua vs Grand Canyon (11/15/16)
3FG Att.	10	Thomas, Kyle vs Morgan State (12/21/16)
	10	Braun, Joshua vs Grand Canyon (11/15/16)
3FG % (min 2)	1.000 (2-2)	Mike, Isiaha vs Duquesne (11/13/16)
	1.000 (2-2)	Grayson, Marqueese vs Albany (11/11/16)
FTs Made	11	Young, Michael vs. Pitt (12/10/16)
FT Att.	14	Young, Michael vs. Pitt (12/10/16)
FT % (min 5)	1.000 (7-7)	Alstork, Mark vs. Wright State (12/3/16)
	1.000 (6-6)	Cavenaugh, Tyler vs GW (11/26/16)
Rebounds	14	Clark, Darion vs Grand Canyon (11/15/16)
Assists	5	Artis, Jemel vs. Pitt (12/10/16)
	5 N	Noore, Marquise vs George Mason (12/3/16)
	5	Carr, Shaq vs Grand Canyon (11/15/16)
	5	Cremo, Joe vs Albany (11/11/16)
Steals	4	Ponds, Shamorie vs St. John's (12/18/16)
Blocked Shots	5	Jeter, Sheldon vs. Pitt (12/10/16)
Turnovers	8	Artis, Jamel vs. Pitt (12/10/16)
Fouls	5	Johnson, Cameron vs. Pitt (12/10/16)
	5	Lammers, Ben vs Georgia Tech (11/19/16)
	5	Rowley, Mike vs Albany (11/11/16)





JUNIOR | FORWARD 6-6 | 223 Orange, Calif. Lutheran HS

Major: Integrative Arts

SEASON/CAREER *Hights*

POINTS
5 21, vs. George Mason (12/7/1
C24, vs. Minnesota (1/5/1
REBOUNDS
5
C
ASSISTS
5
C 3, 8x, last vs. Morgan State (12/21/1
BLOCKS
5
C

STEALS	3-POINT FIELD GOALS
5	S 5, 2x,
C	C 5, 2x,
MINUTES	3-POINT FIELD GOALS
5	S 12,
2	C 12,
FIELD GOALS - MADE	FREE THROWS - MAD
5 7, vs. George Mason (12/7/16)	S
C8, vs. Minnesota (1/5/16)	C
FIELD GOALS - ATTEMPTED	FREE THROWS - ATTE
5	S
16, at Drexel (12/19/15)	C

3-POINT I	FIELD GOALS - MADE
S	5, 2x, last vs. St. John's (12/18/16)
C	5, 2x, last vs. St. John's (12/18/16)
3-POINT I	FIELD GOALS - ATTEMPTED
S	12, vs. George Mason (12/7/16)
C	12, vs. George Mason (12/7/16)
FREE THR	OWS - MADE
S	4, vs. Colgate (11/23/16)
C	6, vs. Minnesota (1/5/16)
FREE THR	OWS - ATTEMPTED
S	5, vs. Colgate (11/23/16)
C	

				Tota	ı	3-Poin	ters	Free th	rows		Rebou	nds	1							
Opponent	Date	gs	min	fg-fga	pct	3fg-fga	pct	ft-fta	pct	off	def	tot	avg	pf	а	t/o	blk	stl	pts	avg
ALBANY	11/11/16		22	5-11	.455	4-8	.500	0-0	.000	0	3	3	3.0	3	1	2	0	0	14	14.0
DUQUESNE	11/13/16	*	33	3-10	.300	3-9	.333	0-0	.000	1	3	4	3.5	2	1	1	2	0	9	11.5
GRAND CANYON	11/15/16	*	18	5-7	.714	3-5	.600	2-2	1.000	0	4	4	3.7	4	1	1	0	1	15	12.7
vs Duke	11/19/16	*	32	4-11	.364	3-8	.375	2-3	.667	0	2	2	3.3	1	2	1	0	0	13	12.8
vs Cincinnati	11/20/16	*	27	1-7	.143	0-5	.000	0-0	.000	0	0	0	2.6	3	1	0	0	0	2	10.6
COLGATE	11/23/16	*	28	6-12	.500	4-9	.444	4-5	.800	0	2	2	2.5	0	0	0	0	2	20	12.2
at George Washington	11/26/16	*	18	1-4	.250	1-3	.333	0-0	.000	0	0	0	2.1	4	2	2	1	0	3	10.9
GEORGIA TECH	11/29/16	*	22	2-6	.333	0-3	.000	0-0	.000	0	1	1	2.0	1	3	1	0	0	4	10.0
WRIGHT STATE	12/3/16	*	24	5-10	.500	3-6	.500	2-4	.500	1	2	3	2.1	1	0	1	0	2	15	10.6
GEORGE MASON	12/7/16	*	29	7-17	.412	5-12	.417	2-2	1.000	0	0	0	1.9	1	0	1	0	0	21	11.6
vs Pittsburgh	12/10/16		25	4-8	.500	3-6	.500	2-2	1.000	2	2	4	2.1	3	3	2	0	0	13	11.7
vs ST. JOHN'S	12/18/16		30	6-13	.462	5-9	.556	0-0	.000	0	3	3	2.2	3	3	2	0	0	17	12.2
MORGAN STATE	12/21/16		23	4-11	.364	3-8	.375	0-0	.000	0	4	4	2.3	2	3	1	1	1	11	12.1
Totals		9	331	53-127	417	37-91	407	14-18	778	4	26	30	2.3	28	20	15	4	6	157	12 1

Games played: 13 Minutes/game: 25.5 Points/game: 12.1 FG Pct: 41.7 3FG Pct: 40.7 FT Pct: 77.8 Rebounds/game: 2.3 Assists/game: 1.5 Turnovers/game: 1.2 Assist/turnover ratio: 1.3 Steals/game: 0.5 Blocks/game: 0.3

PAYTO	≫ BANI	KS					CA	REER												
			Total		3-Point		F-Throw	s		Rebo	unds	- 1							Scori	ng
Season	gp-gs	min/avg	fg-fga	pct	fg-fga	pct	ft-fta	pct	off	def	tot	avg	pf	fo	ast	to	blk	stl	pts	avg
2014-15	29-0	252/8.7	15-53	.283	11-39	.282	8-16	.500	6	32	38	1.3	24	0	2	12	2	7	49	1.7
2015-16	32-31	921/28.8	108-283	.382	40-123	.325	45-61	.738	36	102	138	4.3	73	2	37	45	3	26	301	9.4
2016-17	13-9	331/25.5	53-127	.417	37-91	.407	14-18	.778	4	26	30	2.3	28	0	20	15	4	6	157	12.1
TOTAL	74-40	1504/20.3	176-463	.380	88-253	.348	67-95	.705	46	160	206	2.8	125	2	59	72	9	39	507	6.9

BIG TEN

			Total		3-Poin	t	F-Throw	rs		Rebo	unds								Scori	ng
Season	gp-gs	min/avg	fg-fga	pct	fg-fga	pct	ft-fta	pct	off	def	tot	avg	pf	fo	ast	to	blk	stl	pts	avg
2014-15	17-1	157/9.2	15-29	.517	1-1	1.000	5-12	.417	14	21	35	2.1	22	0	0	12	6	2	36	2.1
2015-16	17-7	264/15.5	14-37	.378	0-0	.000	21-31	.677	8	41	49	2.9	30	0	2	13	8	5	49	2.9
TOTAL	34-8	421/12.4	29-66	.439	1-1	1.000	26-43	.605	22	62	84	2.5	52	0	2	25	14	7	85	2.5





FRESHMAN | GUARD 6-4 | 187 PHILADELPHIA, PA. ROMAN CATHOLIC HS

Major: Undecided

SEASON/CAREER HIGHS

DINTS	MINUTES	FREE THROWS - MADE
7, vs. Grand Canyon (11/15/16)	S 19, vs. Cincinnati (11/20/16)	S 2, vs. Morgan State (12/21/16)
EBOUNDS	FIELD GOALS - MADE	FREE THROWS - ATTEMPTED
3, vs.Cincinnati (11/20/16)	S 3, vs. Grand Canyon (11/15/16)	S
SSISTS	FIELD GOALS - ATTEMPTED	
	S 5, 2x, last vs.Cincinnati (11/20/16)	
LOCKS	3-POINT FIELD GOALS - MADE	
1, vs. Pitt (12/10/16)	S	
TEALS	3-POINT FIELD GOALS - ATTEMPTED	
	S 1, 4x, last vs. Pitt (12/10/16)	

					GAM	E-BY-(BAME												
Opponent	Date o	ıs min	Tota fg-fga	pct	3-Point 3fg-fga	ers	Free th	rows	off	Rebou	nds tot	avg	pf	а	t/o	blk	stl	pts	avg
ALBANY	11/11/16	dnp	-	-	-	-	-	-	-	-	-	-	-	-	-	-	_	-	
DUQUESNE	11/13/16	dnp	-	-	-	-	-	-	-	-	-	-	-	-	-	-	-	-	-
GRAND CANYON	11/15/16	17	3-5	.600	0-1	.000	1-1	1.000	0	2	2	2.0	3	1	0	0	1	7	7.0
vs Duke	11/19/16	4	0-0	.000	0-0	.000	0-0	.000	0	0	0	1.0	0	0	0	0	1	0	3.5
vs Cincinnati	11/20/16	19	1-5	.200	0-1	.000	0-0	.000	0	3	3	1.7	3	2	3	0	0	2	3.0
COLGATE	11/23/16	dnp	-	-	-	-	-	-	-	-	-	-	-	-	-	-	-	-	-
at George Washington	11/26/16	dnp	-	-	-	-	-	-	-	-	-	-	-	-	-	-	-	-	-
GEORGIA TECH	11/29/16	dnp	-	-	-	-	-	-	-	-	-	-	-	-	-	-	-	-	-
WRIGHT STATE	12/3/16	6	0-2	.000	0-1	.000	0-0	.000	0	1	1	1.5	1	1	1	0	0	0	2.3
GEORGE MASON	12/7/16	1	0-0	.000	0-0	.000	0-0	.000	0	0	0	1.2	0	0	0	0	0	0	1.8
vs Pittsburgh	12/10/16	6	1-3	.333	0-1	.000	0-0	.000	0	0	0	1.0	1	0	0	1	0	2	1.8
vs ST. JOHN'S	12/18/16	dnp	-	-	-	-	-	-	-	-	-	-	-	-	-	-	-	-	-
MORGAN STATE	12/21/16	7	1-3	.333	0-1	.000	2-2	1.000	0	1	1	1.0	3	0	0	0	0	4	2.1
Totals		0 60	6-18	.333	0-5	.000	3-3	1.000	0	7	7	1.0	11	4	4	1	2	15	2.1

Games played: 7 Minutes/game: 8.6 Points/game: 2.1 FG Pct: 33.3 3FG Pct: 0.0 FT Pct: 100.0

Rebounds/game: 1.0 Assists/game: 0.6 Turnovers/game: 0.6 Assist/turnover ratio: 1.0 Steals/game: 0.3 Blocks/game: 0.1

NAZE	缺 BOST	ICK					CAR	REER												
			Total		3-Point		F-Throw	ıs		Rebo									Scori	ng
Season	gp-gs	min/avg	fg-fga	pct	fg-fga	pct	ft-fta	pct	off	def	tot	avg	pf	fo	ast	to	blk	stl	pts	avg
2016-17	7-0	60/8.6	6-18	.333	0-5	.000	3-3	1.000	0	7	7	1.0	11	0	4	4	1	2	15	2.1
TOTAL	7-0	60/8.6	6-18	.333	0-5	.000	3-3	1.000	0	7	7	1.0	11	0	4	4	1	2	15	2.1

10 70/19 CARR



FRESHMAN | GUARD 6-3 | 198 Philadelphia, Pa. Roman Catholic HS

Major: Recreation, Park & Tourism Management

SEASON/CAREER HIGHS

POINTS	
S	20, 2x, last vs. Duke (11/19/16)
REBOUNDS	5
S	
ASSISTS	-
S	6, 2x, last vs. St. John's (12/18/16)
BLOCKS	
S	
STEALS	
S	2, 3x, last vs. Georgia Tech (11/29/16)

MINUTES	
S	36, 3x, last vs. St. John's (12/18/16)
FIELD GO	ALS - MADE
S	8, vs. Duke (11/19/16)
FIELD GO	ALS - ATTEMPTED

3-POINT FIELD GOALS - ATTEMPTED S6, 2x, last vs. Duke (11/19/16)

REE THROWS - MADE

S 5, 2x, last vs. Pitt (12/10/16)

DOUBLE-DOUBLES

12/21/16 .. 11 Points/10 Rebounds vs. Morgan St.

GAME-BY-GAME

				Total	1	3-Poin	ters	Free th	rows		Rebou	nds								
Opponent	Date	gs	min	fg-fga	pct	3fg-fga	pct	ft-fta	pct	off	def	tot	avg	pf	а	t/o	blk	stl	pts	avg
ALBANY	11/11/16	*	33	5-15	.333	2-6	.333	2-2	1.000	0	1	1	1.0	0	4	2	0	1	14	14.0
DUQUESNE	11/13/16	*	35	7-12	.583	2-3	.667	4-4	1.000	1	6	7	4.0	3	4	2	1	0	20	17.0
GRAND CANYON	11/15/16	*	36	3-9	.333	2-3	.667	2-2	1.000	0	3	3	3.7	2	6	2	1	2	10	14.7
vs Duke	11/19/16	*	36	8-19	.421	2-6	.333	2-2	1.000	1	5	6	4.3	2	3	3	0	0	20	16.0
vs Cincinnati	11/20/16	*	33	3-9	.333	0-2	.000	4-4	1.000	1	1	2	3.8	4	4	1	0	1	10	14.8
COLGATE	11/23/16	*	28	4-9	.444	2-2	1.000	4-5	.800	1	6	7	4.3	1	2	3	0	1	14	14.7
at George Washington	11/26/16	*	35	3-8	.375	1-1	1.000	5-6	.833	0	6	6	4.6	2	5	2	0	2	12	14.3
GEORGIA TECH	11/29/16	*	30	1-9	.111	0-1	.000	2-2	1.000	1	2	3	4.4	1	3	2	0	2	4	13.0
WRIGHT STATE	12/3/16	*	27	1-5	.200	0-3	.000	1-2	.500	1	11	12	5.2	3	5	4	0	1	3	11.9
GEORGE MASON	12/7/16	*	15	1-5	.200	1-3	.333	0-0	.000	1	1	2	4.9	4	1	3	0	0	3	11.0
vs Pittsburgh	12/10/16	*	31	4-14	.286	0-4	.000	5-6	.833	1	3	4	4.8	3	2	2	0	1	13	11.2
vs ST. JOHN'S	12/18/16	*	36	4-10	.400	2-3	.667	3-4	.750	1	3	4	4.8	0	6	4	0	0	13	11.3
MORGAN STATE	12/21/16	*	34	3-9	.333	1-4	.250	4-4	1.000	0	10	10	5.2	2	8	3	0	2	11	11.3
Totals		13	409	47-133	.353	15-41	.366	38-43	.884	9	58	67	5.2	27	53	33	2	13	147	11.3

Games played: 13 Minutes/game: 31.5 Points/game: 11.3 FG Pct: 35.3 3FG Pct: 36.6 FT Pct: 88.4 Rebounds/game: 5.2 Assists/game: 4.1 Turnovers/game: 2.5 Assist/turnover ratio: 1.6 Steals/game: 1.0 Blocks/game: 0.2

TONY	CARR						CAR	EER												
			Total		3-Point		F-Throw	s		Rebo	unds								Scoring	
Season	gp-gs	min/avg	fg-fga	pct	fg-fga	pct	ft-fta	pct	off	def	tot	avg	pf	fo	ast	to	blk	stl	pts avg	
2016-17	13-13	409/31.5	47-133	.353	15-41	.366	38-43	.884	9	58	67	5.2	27	0	53	33	2	13	147 11.3	
TOTAL	13-13	409/31.5	47-133	.353	15-41	.366	38-43	.884	9	58	67	5.2	27	0	53	33	2	13	147 11.3	

33 TEAM CAPTAIN SIEP GARNER



JUNIOR | GUARD 6-2 | 187 CHESTER, PA. ROMAN CATHOLIC HS

Major: English

	SEASON/CAREER <i>Hights</i>	
POINTS	STEALS	3-POINT FIELD GOALS - MADE
S 25, vs. Albany (11/11/16)	S	S 6, vs. St. John's (12/18/16)
C 30, at Boston College (12/2/15)	C	C8, at Boston College (12/2/15)
REBOUNDS	MINUTES	3-POINT FIELD GOALS - ATTEMPTED
S 5, vs. Grand Canyon (11/15/16)	S 38, vs. Albany (11/11/16)	S 11, vs.Cincinnati (11/20/16)
C	C 44, vs. Illinois (3/6/16)	C 12, 2x, last vs. Michigan (1/30/16)
ASSISTS	FIELD GOALS - MADE	FREE THROWS - MADE
S 5, vs. Duquesne, (11/13/16)	S	S 6, vs. Albany (11/11/16)
C 8, vs. Radford (11/24/15)	C10, at Boston College (12/2/15)	C8, 2x, last vs. Colorado (12/22/15)
BLOCKS	FIELD GOALS - ATTEMPTED	FREE THROWS - ATTEMPTED
S	S	S 6, vs. Albany (11/11/16)
C	C20, vs. Colorado (12/22/15)	C

						GAME	-BY-G	AME												
				Total		3-Point	ers	Free th	rows		Rebou	nds	1							
Opponent	Date	gs	min	fg-fga	pct	3fg-fga	pct	ft-fta	pct	off	def	tot	avg	pf	а	t/o	blk	stl	pts	avg
ALBANY	11/11/16	*	38	8-19	.421	3-8	.375	6-6	1.000	0	3	3	3.0	4	4	1	0	0	25	25.0
DUQUESNE	11/13/16	*	33	2-7	.286	2-5	.400	0-0	.000	0	2	2	2.5	3	5	3	0	0	6	15.5
GRAND CANYON	11/15/16	*	36	5-13	.385	3-8	.375	1-2	.500	0	5	5	3.3	0	3	2	0	2	14	15.0
vs Duke	11/19/16	*	35	7-14	.500	1-5	.200	0-0	.000	2	1	3	3.3	3	3	2	0	0	15	15.0
vs Cincinnati	11/20/16	*	35	7-16	.438	4-11	.364	2-2	1.000	0	3	3	3.2	3	1	3	0	2	20	16.0
COLGATE	11/23/16	*	35	3-9	.333	3-7	.429	1-2	.500	1	3	4	3.3	1	4	1	0	0	10	15.0
at George Washington	11/26/16	*	36	2-8	.250	2-5	.400	4-4	1.000	1	0	1	3.0	0	2	3	0	1	10	14.3
GEORGIA TECH	11/29/16	*	31	6-14	.429	3-8	.375	2-2	1.000	0	2	2	2.9	1	4	2	1	2	17	14.6
WRIGHT STATE	12/3/16	*	29	7-12	.583	3-7	.429	0-0	.000	0	2	2	2.8	2	3	3	0	2	17	14.9
GEORGE MASON	12/7/16	*	34	4-14	.286	2-9	.222	3-4	.750	0	3	3	2.8	3	3	1	0	2	13	14.7
vs Pittsburgh	12/10/16	*	32	3-10	.300	3-9	.333	3-4	.750	0	2	2	2.7	4	2	2	0	2	12	14.5
vs ST. JOHN'S	12/18/16	*	23	7-12	.583	6-9	.667	1-1	1.000	1	3	4	2.8	5	3	5	0	4	21	15.0
MORGAN STATE	12/21/16	*	23	3-9	.333	2-6	.333	2-2	1.000	0	2	2	2.8	1	3	0	0	2	10	14.6
Totals		13	420	64-157	.408	37-97	.381	25-29	.862	5	31	36	2.8	30	40	28	1	19	190	14.6

Games played: 13 Minutes/game: 32.3 Points/game: 14.6 FG Pct: 40.8 3FG Pct: 38.1 FT Pct: 86.2

Rebounds/game: 2.8 Assists/game: 3.1 Turnovers/game: 2.2 Assist/turnover ratio: 1.4 Steals/game: 1.5 Blocks/game: 0.1

SHEP	GARNER						CAF	REER												
			Total		3-Point		F-Throw	rs		Rebo	unds								Scori	1g
Season	gp-gs	min/avg	fg-fga	pct	fg-fga	pct	ft-fta	pct	off	def	tot	avg	pf	fo	ast	to	blk	stl	pts	avg
2014-15	34-33	979/28.8	104-286	.364	59-175	.337	46-58	.793	17	75	92	2.7	69	2	77	48	2	33	313	9.2
2015-16	32-32	1127/35.2	149-390	.382	75-205	.366	101-129	.783	9	94	103	3.2	59	1	109	65	7	42	474	14.8
2016-17	13-13	420/32.3	64-157	.408	37-97	.381	25-29	.862	5	31	36	2.8	30	1	40	28	1	19	190	14.6
TOTAL	79-78	2526/32.0	317-833	.381	171-477	.358	172-216	.796	31	200	231	2.9	158	4	226	141	10	94	977	12.4
							BIG	TEN												
			Total		3-Point	t	F-Throv	vs		Reb	ounds								Sco	ring

			Total		3-Point		F-Throw	s		Rebo	ounds								Scori	ing
Season	gp-gs	min/avg	fg-fga	pct	fg-fga	pct	ft-fta	pct	off	def	tot	avg	pf	fo	ast	to	blk	stl	pts	avg
2014-15	18-17	540/30.0	54-165	.327	28-97	.289	21-29	.724	11	44	55	3.1	45	2	43	25	0	19	157	8.7
2015-16	18-18	637/35.4	80-222	.360	41-123	.333	57-73	.781	6	57	63	3.5	34	1	69	41	5	21	258	14.3
TOTAL	36-35	1177/32.7	134-387	.346	69-220	.314	78-102	.765	17	101	118	3.3	79	3	112	66	5	40	415	11.5

44 JULIAN MOORE



JUNIOR | FORWARD 6-10 | 235 Philadelphia, Pa. Germantown Academy

Major: Information Systems Technology

	SEASON/CAREER <i>Hights</i>	
POINTS	STEALS	3-POINT FIELD GOALS - MADE
S 6, vs. Grand Canyon (11/15/16)	S 1, vs. Wright State (12/3/16)	S
C 16, vs. Radford (11/24/15)	C	C
REBOUNDS	MINUTES	3-POINT FIELD GOALS - ATTEMPTED
S 9, vs. Grand Canyon (11/15/16)	S 24, vs. Duke (11/19/16)	S
C 10, vs. Wisconsin (1/21/16)	C 34, vs. Wisconsin (1/21/16)	C
ASSISTS	FIELD GOALS - MADE	FREE THROWS - MADE
S 2, vs. Wright State (12/3/16)	S 3, 2x, last vs. Morgan State (12/21/16)	S 4, vs. Morgan State (12/21/16)
C 2, 2x, last vs. Wright State (12/3/16)	C	C 6, vs. Canisius (12/10/15)
BLOCKS	FIELD GOALS - ATTEMPTED	FREE THROWS - ATTEMPTED
S 2, 3x, last vs. Morgan State (12/21/16)	S 5, 3x, last vs. Morgan State (12/21/16)	S 4, 2x, last vs. Morgan State (12/21/16)
C 4, vs. Kent State (12/23/15)	C 11, vs. Radford (11/24/15)	C 7, vs. Michigan State (1/20/16)

					GAN	IE-DI	-uami	4											
			Total	al	3-Point	ters	Free th	rows		Rebou	nds	1							
Opponent	Date g	ıs min	fg-fga	pct	3fg-fga	pct	ft-fta	pct	off	def	tot	avg	pf	а	t/o	blk	stl	pts	avg
ALBANY	11/11/16	15	0-2	.000	0-0	.000	3-4	.750	0	0	0	0.0	2	0	1	1	0	3	3.0
DUQUESNE	11/13/16	7	1-1	1.000	0-0	.000	0-2	.000	0	1	1	0.5	4	0	1	0	0	2	2.5
GRAND CANYON	11/15/16	20	3-5	.600	0-0	.000	0-0	.000	4	5	9	3.3	1	1	2	2	0	6	3.7
vs Duke	11/19/16	24	1-2	.500	0-0	.000	0-3	.000	2	4	6	4.0	2	1	2	0	0	2	3.3
vs Cincinnati	11/20/16	11	0-2	.000	0-0	.000	0-0	.000	0	2	2	3.6	0	0	2	0	0	0	2.6
COLGATE	11/23/16	18	0-2	.000	0-0	.000	0-0	.000	3	2	5	3.8	0	1	2	2	0	0	2.2
at George Washington	11/26/16	8	2-5	.400	0-0	.000	0-0	.000	2	2	4	3.9	3	0	0	0	0	4	2.4
GEORGIA TECH	11/29/16	14	2-3	.667	0-0	.000	1-1	1.000	1	1	2	3.6	1	0	0	0	0	5	2.8
WRIGHT STATE	12/3/16	18	0-1	.000	0-0	.000	0-0	.000	0	3	3	3.6	3	2	3	1	1	0	2.4
GEORGE MASON	12/7/16	17	0-4	.000	0-0	.000	0-0	.000	2	1	3	3.5	2	0	2	1	0	0	2.2
vs Pittsburgh	12/10/16	7	0-1	.000	0-0	.000	0-0	.000	0	0	0	3.2	1	0	1	0	0	0	2.0
vs ST. JOHN'S	12/18/16	3	0-2	.000	0-0	.000	0-0	.000	0	1	1	3.0	0	0	0	0	1	0	1.8
MORGAN STATE	12/21/16	18	3-5	.600	0-0	.000	4-4	1.000	1	6	7	3.3	0	0	0	2	1	10	2.5
Totals		0 180	12-35	.343	0-0	.000	8-14	.571	15	28	43	3.3	19	5	16	9	3	32	2.5

Games played: 13 Minutes/game: 13.8 Points/game: 2.5 FG Pct: 34.3 FT Pct: 57.1 Rebounds/game: 3.3 Assists/game: 0.4 Turnovers/game: 1.2 Assist/turnover ratio: 0.3 Steals/game: 0.2 Blocks/game: 0.7

JULIAN	MOORE						CAR	EER												
			Total		3-Point	t	F-Throw	rs		Rebo	unds								Scori	ng
Season	gp-gs	min/avg	fg-fga	pct	fg-fga	pct	ft-fta	pct	off	def	tot	avg	pf	fo	ast	to	blk	stl	pts	avg
2013-14	7-0	68/9.7	2-6	.333	0-0	.000	4-4	1.000	1	10	11	1.6	12	1	1	0	3	2	8	1.1
2014-15	33-1	250/7.6	21-40	.525	1-1	1.000	7-18	.389	18	36	54	1.6	34	0	1	17	12	3	50	1.5
2015-16	31-12	480/15.5	41-92	.446	0-2	.000	37-55	.673	30	72	102	3.3	53	0	7	19	17	8	119	3.8
2016-17	13-0	180/13.8	12-35	.343	0-0	.000	8-14	.571	15	28	43	3.3	19	0	5	16	9	3	32	2.5
TOTAL	84-13	978/11.6	76-173	.439	1-3	.333	56-91	.615	64	146	210	2.5	118	1	14	52	41	16	209	2.5
·		·		·		·	BIG	TEN				·						·		
			Total		3-Poi	nt	F-Thro	ws		Reb	ounds								Sco	ring

			Total		3-Poin	t	F-Throw	s		Rebo	unds								Scori	ng
Season	gp-gs	min/avg	fg-fga	pct	fg-fga	pct	ft-fta	pct	off	def	tot	avg	pf	fo	ast	to	blk	stl	pts	avg
2014-15	17-1	157/9.2	15-29	.517	1-1	1.000	5-12	.417	14	21	35	2.1	22	0	0	12	6	2	36	2.1
2015-16	17-7	264/15.5	14-37	.378	0-0	.000	21-31	.677	8	41	49	2.9	30	0	2	13	8	5	49	2.9
TOTAL	34-8	421/12.4	29-66	.439	1-1	1.000	26-43	.605	22	62	84	2.5	52	0	2	25	14	7	85	2.5

23 JOSH REAVES



SOPHOMORE | GUARD 6-4 | 210 Fairfax, Va. Oak Hill Academy (Va.)

Major: Criminology

......3, 3x, last vs. Illinois (3/6/16)

SEAS	ON/CAREER <i>Hights</i>
STEALS	
S	5, vs. St. John's (12/18/16)
C	4, 2x, last vs. Georgia Tech (11/29/16)
MINUTES	
S	36, vs. St. John's (12/18/16)
C	37, vs. Radford (11/24/15)
FIELD GOAI	LS - MADE
S	6, vs. St. John's (12/18/16)
C	5, vs. Illinois (3/6/16)
FIELD GOAI	LS - ATTEMPTED
S	
C	13, vs. Louisiana-Monroe (12/12/15)

3-POINT FIEL	D GOALS - MADE
S	. 1, 2x, last vs. Wright State (12/3/16)
C	1, 5x, last vs. Wright State (12/3/16)
3-POINT FIEL	D GOALS - ATTEMPTED
S	
C 4, 2x,	last vs. Louisiana-Monroe (12/12/15)
FREE THROW	S - MADE
S	5, vs. Wright State (12/3/16)
C	5, vs. Wright State (12/3/16)
FREE THROW	S - ATTEMPTED
\$	6. vs. Wright State (12/3/16)

C 6, vs. Wright State (12/3/16)

nissed first five games with	ieri kriee injury	,																	
			Tot	al	3-Poin	ters	Free th	rows		Rebou	nds								
Opponent	Date g	s mi	n fg-fga	pct	3fg-fga	pct	ft-fta	pct	off	def	tot	avg	pf	а	t/o	blk	stl	pts	avg
ALBANY	11/11/16	dn	р -	-	-	-	-	-	-	-	-	-	-	-	-	-	-	-	-
DUQUESNE	11/13/16	dn	p -	-	-	-	-	-	-	-	-	-	-	-	-	-	-	-	-
GRAND CANYON	11/15/16	dn	p -	-	-	-	-	-	-	-	-	-	-	-	-	-	-	-	-
vs Duke	11/19/16	dn	p -	-	-	-	-	-	-	-	-	-	-	-	-	-	-	-	-
vs Cincinnati	11/20/16	dn	p -	-	-	-	-	-	-	-	-	-	-	-	-	-	-	-	-
COLGATE	11/23/16	17	2-7	.286	0-2	.000	1-1	1.000	4	0	4	4.0	2	1	2	0	1	5	5.0
at George Washington	11/26/16	23	3 1-4	.250	0-0	.000	0-1	.000	1	7	8	6.0	3	2	0	0	2	2	3.5
GEORGIA TECH	11/29/16	25	5 4-7	.571	1-3	.333	0-0	.000	1	4	5	5.7	3	1	2	1	4	9	5.3
WRIGHT STATE	12/3/16	25	3-6	.500	1-1	1.000	5-6	.833	2	2	4	5.3	1	1	2	0	2	12	7.0
GEORGE MASON	12/7/16	24	1-5	.200	0-2	.000	0-0	.000	1	2	3	4.8	2	1	1	1	0	2	6.0
vs Pittsburgh	12/10/16	* 28	3 4-8	.500	0-2	.000	0-0	.000	2	4	6	5.0	4	3	2	0	3	8	6.3
vs ST. JOHN'S	12/18/16 3	* 36	6-9	.667	0-2	.000	1-1	1.000	1	5	6	5.1	3	5	3	0	5	13	7.3
MORGAN STATE	12/21/16	* 21	3-6	.500	0-0	.000	0-0	.000	1	3	4	5.0	3	6	1	1	4	6	7.1
Totals	- 3	3 19	9 24-52	.462	2-12	.167	7-9	.778	13	27	40	5.0	21	20	13	3	21	57	7.1

GAME-BY-GAME

Games played: 8 Minutes/game: 24.9 Points/game: 7.1 FG Pct: 46.2 3FG Pct: 16.7 FT Pct: 77.8 Rebounds/game: 5.0 Assists/game: 2.5 Turnovers/game: 1.6 Assist/turnover ratio: 1.5 Steals/game: 2.6 Blocks/game: 0.4

TOSH	REAVES						CAR	EER												
			Total		3-Point		F-Throw	s		Rebo	unds								Scori	ng
Season	gp-gs	min/avg	fg-fga	pct	fg-fga	pct	ft-fta	pct	off	def	tot	avg	pf	fo	ast	to	blk	stl	pts	avg
2015-16	26-20	620/23.8	66-176	.375	3-39	.077	31-41	.756	34	62	96	3.7	68	2	50	36	23	36	166	6.4
2016-17	8-3	199/24.9	24-52	.462	2-12	.167	7-9	.778	13	27	40	5.0	21	0	20	13	3	21	57	7.1
TOTAL	34-23	819/24.1	90-228	.395	5-51	.098	38-50	.760	47	89	136	4.0	89	2	70	49	26	57	223	6.6

BIG TEN

			Total		3-Point	:	F-Throw	rs		Rebo	unds								Scori	ng
Season	gp-gs	min/avg	fg-fga	pct	fg-fga	pct	ft-fta	pct	off	def	tot	avg	pf	fo	ast	to	blk	stl	pts	avg
2015-16	12-9	254/21.2	26-65	.400	0-11	.000	18-24	.750	15	25	40	3.3	34	1	24	18	9	16	70	5.8
TOTAL	12-9	254/21.2	26-65	.400	0-11	.000	18-24	.750	15	25	40	3.3	34	1	24	18	9	16	70	5.8

TEAM CAPTAIN TERRENCE SAMUEL



JUNIOR | GUARD 6-3 | 208 BROOKLYN, N.Y. VICTORY COLLEGIATE HS UCONN

Major: Sociology

POINTS	
S	
C	
REBOUNDS	
S	6, vs. Duke (11/19/16)
C	
ASSISTS	
S	7, vs. Grand Canyon (11/15/16)
C	7, vs. Grand Canyon (11/15/16)
BLOCKS	
S	
C	1, vs. Duke (12/18/14)*

SEASUN/ GAREER FILGIES	
STEALS	3-POINT FIELD GO
5 3, vs. Duquesne, (11/13/16)	S
3, 4x*, last vs. Duquesne, (11/13/16)	C
MINUTES	3-POINT FIELD GO
5	S 2, 2x,
35, 2x*	C
FIELD GOALS - MADE	FREE THROWS - M
5 4, vs. Colgate (11/23/16)	S
	C
FIELD GOALS - ATTEMPTED	FREE THROWS - A
5 7, vs. Colgate (11/23/16)	S
	C 8
. , ,	

3-POINT FIEL	D GOALS - MADE
S	2, vs. George Mason (12/7/16)
C	2, vs. George Mason (12/7/16)
3-POINT FIEL	D GOALS - ATTEMPTED
S	2, 2x, last vs. George Mason (12/7/16)
C	2, 3x*. last vs. Colgate (11/23/16)
FREE THROW	S - MADE
S	7, vs. Colgate (11/23/16)
C	7, 2x*, last vs. Colgate (11/23/16)
FREE THROW	S - ATTEMPTED
S	8, vs. Colgate (11/23/16)
C	8, 2x*, last vs. Colgate (11/23/16)

Opponent Date gs min fg-fga pct 3-Pointers Free throws ft-fta Rebounds Rebounds pf a t/o blk st ps avg ALBANY 11/11/16 * 22 2-5 .400 0-1 .000 0-0 .000 1 2 3 3.0 3 0 0 2 4 4.0 DUQUESNE 11/13/16 20 2-6 .333 0-1 .000 0-0 .000 2 1 3 3.0 0 4 1 0 3 4 4.0 GRAND CANYON 11/15/16 26 2-5 .400 0-0 .000 1-2 .500 0 1 1 2.3 3 7 2 0 2 5 4.0 vs Duke 11/19/16 12 0-0 .000 0-0 .000 1 1 2 0 0 3 2 2 0 <td< th=""><th></th><th></th><th></th><th></th><th></th><th>GAM</th><th>E-BY-G</th><th>GAME</th><th></th><th></th><th></th><th></th><th></th><th></th><th></th><th></th><th></th><th></th><th></th><th></th></td<>						GAM	E-BY-G	GAME												
ALBANY 11/11/16 * 22 2.5 .400 0-1 .000 0-0 .000 1 2 3 3.0 3 0 0 0 2 4 4.0 DUQUESNE 11/13/16 20 2-6 .333 0-1 .000 0-0 .000 2 1 3 3.0 0 0 0 2 4 4.0 GRAND CANYON 11/15/16 26 2-5 .400 0-0 .000 1-2 .500 0 1 1 2 3 3.0 0 4 1 0 3 4 4.0 GRAND CANYON 11/15/16 26 1-5 .200 0-1 .000 1-2 .500 0 1 1 2 3 3 7 2 0 2 5 4.3 vs Duke 11/19/16 20 1-5 .200 0-1 .000 1-1 1.000 1 5 6 3.3 3 2 2 0 0 3 4.0 vs Cincinnati 11/20/16 12 0-0 .000 0-0 .000 0-0 .000 0 0 0 0 2 6 0 0 2 0 0 0 3.2 COLGATE 11/23/16 23 4-7 .571 1-2 .500 7-8 .875 1 4 5 3.0 3 3 0 0 0 16 5.3 at George Washington 11/26/16 14 1-3 .333 0-1 .000 0-0 .000 0 0 2 2 2 2.9 0 1 0 0 0 0 2 4.9 GEORGIA TECH 11/29/16 20 1-4 .250 0-0 .000 4-6 .667 0 2 2 2 2.8 1 0 0 1 1 6 5.0 GEORGIA TECH 11/29/16 20 1-4 .250 0-0 .000 4-6 .667 0 2 2 2 2.8 1 0 0 1 1 6 5.0 GEORGE MASON 12/71/6 24 2-3 .667 2-2 1.000 0-1 .000 0 3 3 3 2.5 1 5 1 0 1 6 5.1 vs Pittsburgh 12/10/16 9 0-2 .000 0-0 .000 0-0 .000 0 1 1 1 2.4 0 0 1 0 0 0 4.6																				
DUQUESNE 11/13/16 20 2-6 333 0-1 .000 0-0 .000 1 2 3 3 .0 0 4 1 0 3 4 4.0 GRAND CANYON 11/15/16 26 2-5 .400 0-0 .000 1-2 .500 0 1 1 1 2.3 3 7 2 0 2 5 4.3 vs Duke 11/19/16 20 1-5 .200 0-1 .000 1-1 1.000 1 5 6 3.3 3 2 2 0 0 3 4.0 vs Cincinnati 11/20/16 12 0-0 .000 0-0 .000 0-0 .000 0 0 0 0 0 0		<u>v</u> .								off				_	_	t/o	blk		· .	
GRAND CANYON 11/15/16 26 2-5 .400 0-0 .000 1-2 .500 0 1 1 1 2.3 3 7 2 0 2 5 4.3 vs Duke 11/19/16 20 1-5 .200 0-1 .000 1-1 1.000 1 5 6 3.3 3 2 2 0 0 3 3 4.0 vs Cincinnati 11/20/16 12 0-0 .000 0-0 .000 0-0 .000 0 0 0 0 0 0		01/11/11				٠.				1	2	•		3	0	0	0	_	4	
vs Duke 11/19/16 20 1-5 .200 0-1 .000 1-1 1.000 1 5 6 3.3 3 2 2 0 0 3 4.0 vs Cincinnati 11/20/16 12 0-0 .000 0-0 .000 0 0 0 2.6 0 0 2 0 0 3.2 COLGATE 11/23/16 23 4-7 .571 1-2 .500 7-8 .875 1 4 5 3.0 3 3 0 0 0 16 5.3 at George Washington 11/26/16 14 1-3 .333 0-1 .000 0-0 .000 0 2 2 2.9 0 1 0 0 2 4.9 9 0 1 0 0 0 2 2 2.9 0 1 0 0 2 2 2.8 1 0 0 1	DUQUESNE	11/13/16				0-1	.000	0-0	.000	2	1	3		0	4	1	0	3	4	4.0
vs Cincinnati 11/20/16 12 0-0 .000 0-0 .000 0 0 0 2.6 0 0 2 0 0 0 3.2 COLGATE 11/23/16 23 4-7 .571 1-2 .500 7-8 .875 1 4 5 3.0 3 3 0 0 0 0 2 2 0 0 0 0 0 0 0 0 0 0 0 0 0 0 0 0 0 0 0 0 0 0 0 0 0 0 0 0 0 0 0 0 0 0 0 0 0 0 0 0 0 0 0 0 0 0 0 0 0 0 0 0 0 0 0 0 0 0 0 0 0 0 0 0	GRAND CANYON	11/15/16	26	2-5	.400	0-0	.000	1-2	.500	0	1	1	2.3	3	7	2	0	2	5	4.3
COLGATE 11/23/16 23 4-7 .571 1-2 .500 7-8 .875 1 4 5 3.0 3 3 0 0 0 16 5.3 at George Washington 11/26/16 14 1-3 .333 0-1 .000 0-0 .000 0 2 2 2 2.9 0 1 0 0 0 2 4.9 GEORGIA TECH 11/29/16 20 1-4 .250 0-0 .000 4-6 .667 0 2 2 2 2.8 1 0 0 1 1 6 5.0 WRIGHT STATE 12/3/16 17 2-5 .400 0-1 .000 1-2 .500 0 0 0 2.4 3 1 0 0 1 5 5.0 GEORGE MASON 12/7/16 24 2-3 .667 2-2 1.000 0-1 .000 0 3 3 2.5 1 5 1 0 1 6 5.1 vs Pittsburgh 12/10/16 9 0-2 .000 0-0 .000 0-0 .000 0 1 1 2 2.4 0 0 1 0 0 0 4.6	vs Duke	11/19/16	20	1-5	.200	0-1	.000	1-1	1.000	1	5	6	3.3	3	2	2	0	0	3	4.0
at George Washington 11/26/16 14 1-3 .333 0-1 .000 0-0 .000 0 2 2 2 2.9 0 1 0 0 0 2 4.9 GEORGIA TECH 11/29/16 20 1-4 .250 0-0 .000 4-6 .667 0 2 2 2 2.8 1 0 0 1 1 6 5.0 WRIGHT STATE 12/3/16 17 2-5 .400 0-1 .000 1-2 .500 0 0 0 0 2.4 3 1 0 0 1 1 5 5.0 GEORGE MASON 12/7/16 24 2-3 .667 2-2 1.000 0-1 .500 0 3 3 2.5 1 5 1 0 1 6 5.1 vs Pittsburgh 12/10/16 9 0-2 .000 0-0 .000 0-0 .000 0 1 1 2 2.4 0 0 1 0 0 0 4.6	vs Cincinnati	11/20/16	12	0-0	.000	0-0	.000	0-0	.000	0	0	0	2.6	0	0	2	0	0	0	3.2
GEORGIA TECH 11/29/16 20 1.4 2.50 0.0 .000 4.6 .667 0 2 2 2 2.8 1 0 0 1 1 6 5.0 WRIGHT STATE 12/3/16 17 2.5 .400 0.1 .000 1.2 .500 0 0 0 2.4 3 1 0 0 1 5 5.0 GEORGE MASON 12/7/16 24 2.3 .667 2.2 1.000 0.1 .000 0 3 3 2.5 1 5 1 0 1 6 5.1 vs Pittsburgh 12/10/16 9 0.2 .000 0.0 0.00 0.00 0 0 1 1 2.4 0 0 1 0 0 0 4.6	COLGATE	11/23/16	23	4-7	.571	1-2	.500	7-8	.875	1	4	5	3.0	3	3	0	0	0	16	5.3
WRIGHT STATE 12/3/16 17 2-5 .400 0-1 .000 1-2 .500 0 0 0 2.4 3 1 0 0 1 5 5.0 GEORGE MASON 12/7/16 24 2-3 .667 2-2 1.000 0-1 .000 0 3 3 2.5 1 5 1 0 1 6 5.1 vs Pittsburgh 12/10/16 9 0-2 .000 0-0 .000 0-0 .000 0 1 1 2.4 0 0 1 0 0 0 4.6	at George Washington	11/26/16	14	1-3	.333	0-1	.000	0-0	.000	0	2	2	2.9	0	1	0	0	0	2	4.9
GEORGE MASON 12/7/16 24 2-3 .667 2-2 1.000 0-1 .000 0 3 3 2.5 1 5 1 0 1 6 5.1 vs Pittsburgh 12/10/16 9 0-2 .000 0-0 .000 0-0 .000 0 1 1 2.4 0 0 1 0 0 0 4.6	GEORGIA TECH	11/29/16	20	1-4	.250	0-0	.000	4-6	.667	0	2	2	2.8	1	0	0	1	1	6	5.0
vs Pittsburgh 12/10/16 9 0-2 .000 0-0 .000 0-0 .000 0 1 1 2.4 0 0 1 0 0 4.6	WRIGHT STATE	12/3/16	17	2-5	.400	0-1	.000	1-2	.500	0	0	0	2.4	3	1	0	0	1	5	5.0
	GEORGE MASON	12/7/16	24	2-3	.667	2-2	1.000	0-1	.000	0	3	3	2.5	1	5	1	0	1	6	5.1
VG ST IOLÍNIS 12/18/16 21 1.2 222 0.0 0.00 2.4 500 0.2 2.2.2.2.0.1.0.0.4.46	vs Pittsburgh	12/10/16	9	0-2	.000	0-0	.000	0-0	.000	0	1	1	2.4	0	0	1	0	0	0	4.6
vs 31. JUNIU	vs ST. JOHN'S	12/18/16	21	1-3	.333	0-0	.000	2-4	.500	0	2	2	2.3	2	0	1	0	0	4	4.6
MORGAN STATE 12/21/16 16 3-5 .600 1-2 .500 2-2 1.000 0 2 2 2.3 2 2 0 0 0 9 4.9	MORGAN STATE	12/21/16	16	3-5	.600	1-2	.500	2-2	1.000	0	2	2	2.3	2	2	0	0	0	9	4.9
Totals 1 244 21-53 .396 4-11 .364 18-26 .692 5 25 30 2.3 21 25 10 1 10 64 4.9	Totals	1	244	21-53	.396	4-11	.364	18-26	.692	5	25	30	2.3	21	25	10	1	10	64	4.9

Games played: 13 Minutes/game: 18.8 Points/game: 4.9 FG Pct: 39.6 3FG Pct: 36.4 FT Pct: 69.2 Rebounds/game: 2.3 Assists/game: 1.9 Turnovers/game: 0.8 Assist/turnover ratio: 2.5 Steals/game: 0.8 Blocks/game: 0.1

TERRE	NCE S	AMUEL					CAR	EER												
		1	Total		3-Point	1	F-Throw	s		Rebo	unds	- 1							Scori	ng
Season	gp-gs	min/avg	fg-fga	pct	fg-fga	pct	ft-fta	pct	off	def	tot	avg	pf	fo	ast	to	blk	stl	pts	avg
2013-14*	30-0	270/9.0	24-43	.558	0-1	.000	24-34	.706	3	24	27	0.9	14	0	24	18	0	12	72	2.4
2014-15*	35-8	715/20.4	43-111	.387	0-17	.000	40-52	.769	64	86	150	4.3	36	0	55	47	1	16	126	3.6
2016-17	13-1	244/18.8	21-53	.396	4-11	.364	18-26	.692	5	25	30	2.3	21	0	25	10	1	10	64	4.9
TOTAL	13-1	244/18.8	21-53	.396	4-11	.364	18-26	.692	5	25	30	2.3	21	0	25	10	1	10	64	4.9
All*	78-9	1229/15.8	88-207	.425	4-29	.138	82-112	.732	72	135	207	2.7	71	0	104	75	2	38	262	3.4

^{*} Statistics from prior team/school





FRESHMAN | FORWARD 6-7 | 218 North Wales, Pa. Roman Catholic HS

Major: Undecided

SEASON/CAREER HIGHS 3-POINT FIELD GOALS - MADE 24, vs. Duquesne, (11/13/16) **S** 2, 2x, last vs. George Mason (12/7/16) REBOUNDS MINUTES 3-POINT FIELD GOALS - ATTEMPTED 9, vs. Georgia Tech (11/29/16) .. 31, vs. Duke (11/19/16) FIELD GOALS - MADE ASSISTS FREE THROWS - MADE 5, vs. Duquesne, (11/13/16) **S** 8, vs. Morgan State (12/21/16) **S** 12, vs. Duquesne, (11/13/16) BLOCKS FIELD GOALS - ATTEMPTED FREE THROWS - ATTEMPTED ... 3, vs. Duke (11/19/16) **S** 16, vs. Grand Canyon (11/15/16)

						GAM	E-BY-(GAME												
				Tota	ıl	3-Point	ers	Free th	rows		Rebou	nds	- 1							
Opponent	Date	gs	min	fg-fga	pct	3fg-fga	pct	ft-fta	pct	off	def	tot	avg	pf	а	t/o	blk	stl	pts	avg
ALBANY	11/11/16	*	25	2-2	1.000	0-0	.000	6-7	.857	0	4	4	4.0	3	0	1	1	1	10	10.0
DUQUESNE	11/13/16	*	30	6-12	.500	0-1	.000	12-13	.923	1	5	6	5.0	3	5	2	2	1	24	17.0
GRAND CANYON	11/15/16	*	25	7-16	.438	0-2	.000	5-5	1.000	3	2	5	5.0	4	1	1	0	1	19	17.7
vs Duke	11/19/16	*	31	5-9	.556	0-1	.000	1-2	.500	3	3	6	5.3	5	1	2	3	1	11	16.0
vs Cincinnati	11/20/16	*	20	2-5	.400	0-0	.000	4-4	1.000	0	2	2	4.6	2	0	3	0	1	8	14.4
COLGATE	11/23/16	*	12	0-6	.000	0-0	.000	0-0	.000	1	1	2	4.2	3	0	1	0	0	0	12.0
at George Washington	11/26/16	*	27	7-11	.636	0-0	.000	4-4	1.000	1	6	7	4.6	3	3	4	2	0	18	12.9
GEORGIA TECH	11/29/16	*	32	5-10	.500	0-0	.000	0-0	.000	3	6	9	5.1	1	3	1	0	2	10	12.5
WRIGHT STATE	12/3/16	*	28	6-14	.429	0-0	.000	0-0	.000	1	7	8	5.4	0	2	0	1	0	12	12.4
GEORGE MASON	12/7/16	*	33	4-7	.571	0-0	.000	5-6	.833	2	6	8	5.7	1	4	2	2	2	13	12.5
vs Pittsburgh	12/10/16	*	32	1-10	.100	0-0	.000	6-6	1.000	3	2	5	5.6	3	4	1	1	0	8	12.1
vs ST. JOHN'S	12/18/16	*	17	2-5	.400	0-0	.000	5-8	.625	3	1	4	5.5	4	2	3	0	0	9	11.8
MORGAN STATE	12/21/16	*	23	8-11	.727	0-0	.000	4-5	.800	6	2	8	5.7	2	1	1	0	0	20	12.5
Totals		13	335	55-118	466	0-4	000	52-60	867	27	47	74	5.7	34	26	22	12	9	162	12.5

Games played: 13 Minutes/game: 25.8 Points/game: 12.5 FG Pct: 46.6 3FG Pct: 0.0 FT Pct: 86.7 Rebounds/game: 5.7 Assists/game: 2.0 Turnovers/game: 1.7 Assist/turnover ratio: 1.2 Steals/game: 0.7 Blocks/game: 0.9

LAMAR	STEVENS						CARE	ER												
			Total		3-Point		F-Throws	s		Rebo	unds								Scori	ng
Season	gp-gs	min/avg	fg-fga	pct	fg-fga	pct	ft-fta	pct	off	def	tot	avg	pf	fo	ast	to	blk	stl	pts	avg
2016-17	13-13	335/25.8	55-118	.466	0-4	.000	52-60	.867	27	47	74	5.7	34	1	26	22	12	9	162	12.5
TOTAL	13-13	335/25.8	55-118	.466	0-4	.000	52-60	.867	27	47	74	5.7	34	1	26	22	12	9	162	12.5

21 SAIAH WASHINGTON



SOPHOMORE | GUARD 6-2 | 163 WILLIAMSPORT, PA. WILLIAMSPORT

Major: Health Policy Administration

	SEASON/CAREER <i>Highs</i>	
POINTS	STEALS	3-POINT FIELD GOALS - MADE
S 3, vs.Cincinnati (11/20/16)	S	S 1, vs.Cincinnati (11/20/16)
C 9, 2x, last vs. lowa (2/17/16)	C 2, vs. lowa (2/17/16)	C 2, 3x, last vs. Illinois (3/6/16)
REBOUNDS	MINUTES	3-POINT FIELD GOALS - ATTEMPTED
S 1, 2x, last vs. Morgan State (12/21/16)	S 8, vs. Albany (11/11/16)	S 3, vs. Morgan State (12/21/16)
C8, vs. Nebraska (2/25/16)	C 26, vs. lowa (2/17/16)	C
ASSISTS	FIELD GOALS - MADE	FREE THROWS - MADE
S 1, vs. Duquesne, (11/13/16)	S 1, vs.Cincinnati (11/20/16)	S 1, vs. Morgan State (12/21/16)
C 2, vs. lowa (2/17/16)	C3, vs. Northwestern (3/3/16)	C 6, vs. lowa (2/17/16)
BLOCKS	FIELD GOALS - ATTEMPTED	FREE THROWS - ATTEMPTED
S	S	S 2, vs. Morgan State (12/21/16)
C 1, 4x, last vs. lowa (2/17/16)	C	C 6, vs. lowa (2/17/16)
	GAME-BY-GAME	

			Tota	al	3-Poin	ters	Free th	rows		Rebou	nds	1							
Opponent	Date g	s min	fg-fga	pct	3fg-fga	pct	ft-fta	pct	off	def	tot	avg	pf	а	t/o	blk	stl	pts	avg
ALBANY	11/11/16	8	0-0	.000	0-0	.000	0-0	.000	0	0	0	0.0	4	0	1	0	1	0	0.0
DUQUESNE	11/13/16	5	0-1	.000	0-1	.000	0-0	.000	0	0	0	0.0	0	1	0	0	0	0	0.0
GRAND CANYON	11/15/16	dnp	-	-	-	-	-	-	-	-	-	-	-	-	-	-	-	-	-
vs Duke	11/19/16	dnp	-	-	-	-	-	-	-	-	-	-	-	-	-	-	-	-	-
vs Cincinnati	11/20/16	6	1-1	1.000	1-1	1.000	0-0	.000	0	1	1	0.3	0	0	2	0	0	3	1.0
COLGATE	11/23/16	dnp	-	-	-	-	-	-	-	-	-	-	-	-	-	-	-	-	-
at George Washington	11/26/16	dnp	-	-	-	-	-	-	-	-	-	-	-	-	-	-	-	-	-
GEORGIA TECH	11/29/16	dnp	-	-	-	-	-	-	-	-	-	-	-	-	-	-	-	-	-
WRIGHT STATE	12/3/16	4	0-0	.000	0-0	.000	0-0	.000	0	0	0	0.3	1	0	0	0	0	0	8.0
GEORGE MASON	12/7/16	1	0-0	.000	0-0	.000	0-0	.000	0	0	0	0.2	0	0	0	0	0	0	0.6
vs Pittsburgh	12/10/16	dnp	-	-	-	-	-	-	-	-	-	-	-	-	-	-	-	-	-
vs ST. JOHN'S	12/18/16	2	0-0	.000	0-0	.000	0-0	.000	0	0	0	0.2	1	0	0	0	0	0	0.5
MORGAN STATE	12/21/16	8	0-3	.000	0-3	.000	1-2	.500	0	1	1	0.3	1	0	0	0	0	1	0.6
Totals	C	34	1-5	.200	1-5	.200	1-2	.500	0	2	2	0.3	7	1	3	0	1	4	0.6


Games played: 7 Minutes/game: 4.9 Points/game: 0.6 FG Pct: 20.0 Rebounds/game: 0.3 Assists/game: 0.1 Turnovers/game: 0.4 Assist/turnover ratio: 0.3

LSAIAH WASHINGTON

CAREER

			Total		3-Point		F-Throw	s		Rebo	unds								Scori	ng
Season	gp-gs	min/avg	fg-fga	pct	fg-fga	pct	ft-fta	pct	off	def	tot	avg	pf	fo	ast	to	blk	stl	pts	avg
2014-15	1-0	3/3.0	0-0	.000	0-0	.000	1-2	.500	0	0	0	0.0	0	0	0	0	0	0	1	1.0
2015-16	27-0	339/12.6	19-81	.235	11-56	.196	24-35	.686	13	36	49	1.8	38	1	7	19	4	7	73	2.7
2016-17	7-0	34/4.9	1-5	.200	1-5	.200	1-2	.500	0	2	2	0.3	7	0	1	3	0	1	4	0.6
TOTAL	35-0	376/10.7	20-86	.233	12-61	.197	26-39	.667	13	38	51	1.5	45	1	8	22	4	8	78	2.2
							BIG	TEN												
			Total		3-Point	:	F-Throw	rs		Rebo	unds								Scori	ng
Season	gp-gs	min/avg	fg-fga	pct	fg-fga	pct	ft-fta	pct	off	def	tot	avg	pf	fo	ast	to	blk	stl	pts	avg
2015-16	16-0	240/15.0	15-56	.268	10-38	.263	19-26	.731	8	30	38	2.4	20	0	6	12	3	6	59	3.7
TOTAL	16-0	240/15.0	15-56	.268	10-38	.263	19-26	.731	8	30	38	2.4	20	0	6	12	3	6	59	3.7

24 MIKE WATKINS



REDSHIRT - FRESHMAN
FORWARD
6-9 | 246
PHILADELPHIA, PA.
THE PHELPS SCHOOL

Major: Criminology

- With 15 points and 13 rebounds against St. John's (12/18), Mike Watkins
 posted his third double-double of the season and second in a row. It
 marks the first time a freshman has had three double-doubles since
 2003, when Aaron Johnson accomplished the feat.
- Watkins' 15 rebounds vs. Pitt (12/10) marked the first time that a Penn State player has had 15 or more rebounds since Geary Claxton did so against Purdue on Feb. 18, 2006.

SEASON/CAREER HIGHS POINTS MINUTES FREE THROWS - MADE . 20, at George Washington (11/26/16) **S** 6, 2x, last vs. Wright State (12/3/16) .32, vs. St. John's (12/18/16) REBOUNDS FIELD GOALS - MADE FREE THROWS - ATTEMPTED 15, vs. Pitt (12/10/16) **S** 7, 2x, last vs. Pitt (12/10/16) ASSISTS FIELD GOALS - ATTEMPTED **DOUBLE-DOUBLES** .. 14, at George Washington (11/26/16) 4, vs. St. John's (12/18/16) 11/29/16..... 12 Points/12 Rebounds vs. Ga. Tech BLOCKS 3-POINT FIELD GOALS - MADE 12/10/16......17 points/15 rebounds vs. Pitt 8, vs. Wright State (12/3/16) 12/18/16.....15 points/13 rebounds vs. St. John's STEALS 3-POINT FIELD GOALS - ATTEMPTED ... 2, Albany (11/11/16)

						UAMI	C-D I-U	IAME												
				Tota	al	3-Point	ers	Free th	rows		Rebou	nds	1							
Opponent	Date	gs	min	fg-fga	pct	3fg-fga	pct	ft-fta	pct	off	def	tot	avg	pf	а	t/o	blk	stl	pts	avg
ALBANY	11/11/16	*	25	5-7	.714	0-0	.000	0-1	.000	2	5	7	7.0	3	0	4	5	2	10	10.0
DUQUESNE	11/13/16	*	27	6-7	.857	0-0	.000	3-4	.750	1	5	6	6.5	4	0	3	5	1	15	12.5
GRAND CANYON	11/15/16	*	22	4-9	.444	0-0	.000	1-2	.500	4	2	6	6.3	3	0	1	3	0	9	11.3
vs Duke	11/19/16	*	10	2-4	.500	0-0	.000	0-0	.000	0	3	3	5.5	3	0	0	0	1	4	9.5
vs Cincinnati	11/20/16	*	29	2-2	1.000	0-0	.000	1-2	.500	2	9	11	6.6	0	0	2	2	1	5	8.6
COLGATE	11/23/16	*	21	2-8	.250	0-0	.000	0-0	.000	3	4	7	6.7	1	3	0	1	1	4	7.8
at George Washington	11/26/16	*	31	7-14	.500	0-0	.000	6-7	.857	3	5	8	6.9	0	1	1	4	1	20	9.6
GEORGIA TECH	11/29/16	*	26	5-8	.625	0-0	.000	2-4	.500	4	8	12	7.5	2	0	3	5	0	12	9.9
WRIGHT STATE	12/3/16	*	20	1-3	.333	0-0	.000	6-6	1.000	3	6	9	7.7	4	0	2	8	1	8	9.7
GEORGE MASON	12/7/16	*	18	3-6	.500	0-0	.000	2-3	.667	1	3	4	7.3	3	0	2	2	0	8	9.5
vs Pittsburgh	12/10/16	*	28	7-11	.636	0-0	.000	3-4	.750	3	12	15	8.0	2	0	1	2	0	17	10.2
vs ST. JOHN'S	12/18/16	*	32	6-10	.600	0-0	.000	3-5	.600	4	9	13	8.4	2	4	2	3	1	15	10.6
MORGAN STATE	12/21/16	*	19	4-9	.444	0-0	.000	2-3	.667	3	5	8	8.4	1	0	1	3	1	10	10.5
Totals		13	308	54-98	.551	0-0	.000	29-41	.707	33	76	109	8.4	28	8	22	43	10	137	10.5

Games played: 13 Minutes/game: 23.7 Points/game: 10.5 FG Pct: 55.1 FT Pct: 70.7 Rebounds/game: 8.4 Assists/game: 0.6 Turnovers/game: 1.7 Assist/turnover ratio: 0.4 Steals/game: 0.8 Blocks/game: 3.3

																					_
MIKE WA	ATKINS						CARE	FR													
· /// * · · · ·							0/1111	1-11													Ш
		1	Total	- 1	3-Point		F-Throw	s		Rebo	unds								Scori	ng	
Season	gp-gs	min/avg	fg-fga	pct	fg-fga	pct	ft-fta	pct	off	def	tot	avg	pf	fo	ast	to	blk	stl	pts	avg	
2016-17	13-13	308/23.7	54-98	.551	0-0	.000	29-41	.707	33	76	109	8.4	28	0	8	22	43	10	137	10.5	
ΤΩΤΔΙ	13_13	308/23 7	5/1_08	551	0-0	nnn	20_/11	707	33	76	100	8.4	28	Λ	R	22	13	10	137	10.5	

DAV/S ZEMGULIS



SOPHOMORE | FORWARD 6-6 | 220 Kaunas, Lithuania St. Mary Ryken (MD.)

Major: Food Science

gp-gs

16-1

16-1

min/avg

225/14.1

225/14.1

fg-fga

15-47

15-47

pct

.319

.319

fg-fga

6-27

6-27

.222

.222

Season

2015-16

TOTAL

	3-POINT FIELD GOALS - MADE S
	C 1, 10x, last at lowa (2/3/16)
ς	
-	3-POINT FIELD GOALS - ATTEMPTED
	S 4, vs. Colgate (11/23/16)
27, at Purdue (1/15/16)	C 4, vs. Colgate (11/23/16)
DALS - MADE	FREE THROWS - MADE
1, 4x, last vs. Morgan State (12/21/16)	S 1, vs. Albany (11/11/16)
4, vs. Kent State (12/23/15)	C4, vs. Minnesota (1/5/16)
DALS - ATTEMPTED	FREE THROWS - ATTEMPTED
5, vs. Colgate (11/23/16)	S 2, vs. Albany (11/11/16)
	C4, vs. Minnesota (1/5/16)

					GAM	E-BY-C	IAME												
Opponent	Date gs	min	Total	l pct	3-Point 3fg-fga	ers	Free th	rows	off	Reboui def	nds tot	avg	pf	а	t/o	blk	stl	pts	avg
ALBANY	11/11/16	12	0-2	.000	0-2	.000	1-2	.500	0	1	1	1.0	1	0	0	1	0	1	1.0
DUQUESNE	11/13/16	10	1-2	.500	0-1	.000	0-0	.000	0	1	1	1.0	1	0	0	0	1	2	1.5
GRAND CANYON	11/15/16	dnp	-	-	-	-	-	-	-	-	-	-	-	-	-	-	-	-	-
vs Duke	11/19/16	8	0-0	.000	0-0	.000	0-0	.000	0	1	1	1.0	4	0	2	0	0	0	1.0
vs Cincinnati	11/20/16	8	0-2	.000	0-0	.000	0-0	.000	0	0	0	0.8	0	0	1	0	0	0	8.0
COLGATE	11/23/16	18	1-5	.200	1-4	.250	0-0	.000	0	3	3	1.2	2	0	0	0	1	3	1.2
at George Washington	11/26/16	8	1-3	.333	1-3	.333	0-0	.000	0	1	1	1.2	1	1	2	0	0	3	1.5
GEORGIA TECH	11/29/16	dnp	-	-	-	-	-	-	-	-	-	-	-	-	-	-	-	-	-
WRIGHT STATE	12/3/16	dnp	-	-	-	-	-	-	-	-	-	-	-	-	-	-	-	-	-
GEORGE MASON	12/7/16	4	0-0	.000	0-0	.000	0-0	.000	0	0	0	1.0	0	0	0	0	0	0	1.3
vs Pittsburgh	12/10/16	2	0-0	.000	0-0	.000	0-0	.000	0	0	0	0.9	1	0	0	0	0	0	1.1
vs ST. JOHN'S	12/18/16	dnp	-	-	-	-	-	-	-	-	-	-	-	-	-	-	-	-	-
MORGAN STATE	12/21/16	5	1-1	1.000	0-0	.000	0-0	.000	1	0	1	0.9	2	0	0	0	0	2	1.2
Totals	0	75	4-15	.267	2-10	.200	1-2	.500	1	7	8	0.9	12	1	5	1	2	11	1.2

Games played: 9 Minutes/game: 8.3 Points/game: 1.2 FG Pct: 26.7 3FG Pct: 20.0 FT Pct: 50.0 Rebounds/game: 0.9 Assists/game: 0.1 Turnovers/game: 0.6 Assist/turnover ratio: 0.2 Steals/game: 0.2 Blocks/game: 0.1

DAVIS I	DAVIS ZEMGULIS																			
			Total	1	3-Point	1	F-Throw	s		Rebo	unds								Scori	ng
Season	gp-gs	min/avg	fg-fga	pct	fg-fga	pct	ft-fta	pct	off	def	tot	avg	pf	fo	ast	to	blk	stl	pts	avg
2015-16	26-1	318/12.2	26-68	.382	10-40	.250	13-19	.684	20	24	44	1.7	20	0	8	13	0	4	75	2.9
2016-17	9-0	75/8.3	4-15	.267	2-10	.200	1-2	.500	1	7	8	0.9	12	0	1	5	1	2	11	1.2
TOTAL	35-1	393/11.2	30-83	.361	12-50	.240	14-21	.667	21	31	52	1.5	32	0	9	18	1	6	86	2.5
	BIG TEN																			
			Total		3-Point		F-Throw	/s		Rebo	unds								Scor	ring

ft-fta

9-14

9-14

pct

.643

.643

def

13 15

13 15

tot

28

28

avg

1.8

1.8 13

13

to blk

8 7

stl

0

pts avg

45 2.8

45 2.8

PATRICK CHAMBERS

HEAD COACH





SIXTH SEASON Philadelphia '94

Career Record: 122-124 PSU Record: 80-96

▶ Hometown: Newtown Square, Pa.

► Family: Wife: Courtney Children: Grace, Caitlin, Ryan and Patrick Jr.

▶ Coaching Experience:

2011-pres.	Penn State (HC)
2009-11	Boston Univ. (HC)
2008-09	Villanova (Assoc. HC)
2005-08	Villanova (Asst.)
2004-05	Villanova (Dir. of Ops

▶ Playing Experience:

1990-94 Philadelphia all-time assists leader

► Postseason Experience: NCAA (1), CBI (2)

MILESTONE VICTORIES

1	Indiana (71-67)	11/20/2009							
25	Cornell (66-61)	11/27/2010							
43*	Hartford (70-55)	11/12/20011							
50	Cornell (74-67)	12/21/2011							
75	#23 Ohio State (71-70(o	t)) 1/29/2014							
100	DePaul (68-62)	11/17/2015							
*first win at Penn State									

Over the last five seasons, **PATRICK CHAMBERS** has reinvigorated Penn State basketball. Since being named the 12th head coach in program history June 6, 2011, the Philly native quickly energized his players and staff, as well as the Penn State fan base with his passion, enthusiasm and his team's all-out style of play.

The 2015-16 freshman class - the first Top 30 recruiting class in PSU history - clearly illustrates the progress Chambers and his staff have made during their time in Happy Valley. The future continues to be bright as Penn State will welcome a four-member consensus Top 15 class (at the time of signing) to begin their Nittany Lion careers in 2016-17.

Chambers has sent players into the professional ranks in each of the last two years with Tim Frazier (2010-14) spending time with the New Orleans Pelicans, Portland Trail Blazers and Philadelphia 76ers, and with D.J. Newbill (2013-15) playing professionally in Europe in Turkey. The 2014-15 senior class produced a Euroleague player (Newbill), a Kansas City Chiefs practice player (Ross Travis), a Ford engineer (Alan Wisniewski) and a Penn State graduate student in accounting with eight-consecutive semesters of a 4.0 GPA (Kevin Montminy), proving all venues of success are available.

Penn State has had 16 or more wins in a season six times since 2000-01, including each of the last three seasons under the direction of Chambers. The Nittany Lions had not previously reached 16 wins in three-consecutive seasons since joining the Big Ten Conference. These wins include five over Top 25-ranked teams in his tenure with two coming last season alone vs. Indiana and lowa.

In both victory and defeat, however, the Philly native's teams are heralded for their work ethic, perseverance and relentless attitude.

During his time with the Nittany Lions, Chambers has guided five players to a combined seven All-Big Ten honors, including Tim Frazier's first-team nod in 2011 and most recently with Brandon Taylor's third-team selection in 2016. Frazier ended his career as the all-time leader in assists at Penn State — a record Chambers also holds to this date at his alma mater Philadelphia. When D.J. Newbill's PSU career ended, he was the fourth-ranked scorer in Nittany Lion history, after just three seasons, and Ross Travis has the third-most rebounds of any player to ever don the Blue and White.

To Penn State students, Chambers is known around campus for his infectious energy. He ordered up a pair of golf carts and began making spur-of-the-moment trips around the University Park campus distributing t-shirts. In his first few years, he visited amusement parks, pep rallies, student groups, and classes and threw out first pitches. Chambers even went as far as to go behind the counter to serve free Big Macs to students at State College's downtown McDonald's and donned a Penn State football jersey and helmet to fire up the famed "Nittanyville" student campout.

COACHING HISTORY

DOCTON HANDEDCITY

ROZION	ONIVERSII	Y				
v					Season	
Year	Record	Pct.	Conf.	Pct.	Finish	Postseason
2009-10	21-14	60.0	11-5	68.84th		CBI Semifinals
2010-11	21-14	60.0	12-4	75.0	2nd	NCAA 2nd Round
TOTALS	42-28	60.0	23-9	71.9		
7	0 Games	3	2 Games			
PENN ST/	ATE					
Year	Record	Pct.	Conf.	Pct.	Finish	Postseason
2011-12	12-20	37.5	4-14	22.2	t-11th	
2012-13	10-21	32.2	2-16	11.1	12th	
2013-14	16-18	47.0	6-12	33.3	t-10th	CBI Quarterfinals
2014-15	18-16	52.9	4-14	22.2	13th	
2015-16	16-16	50.0	7-11	38.9	10th	
2016-17	7-5	54.5				
TOTALS	80-96	45.4	23-67	25.5		
17	6 Games	9	0 Games			
TOTALS						
		40.6	46-76	37.7	1 title	1 NCAA, 2 CBI
8th Year	122-124	49.6	40-70	37.7	1 Citic	1 110/1/1, 2 001

REC	CORDS VS. OPPONE	NTS
Akron 1-1	Illinois 2-4	Northeastern1-1
Albany4-1	Indiana3-7	Northwestern3-5
Army1-0	lona0-1	Ohio State2-6
Binghampton4-0	lowa3-6	Oregon State 1-0
Boston College 2-1	Kansas0-1	Penn2-0
Bucknell4-2	Kansas State0-1	Pittsburgh 0-2
Canisius2-0	Kent State 1-0	Princeton0-1
Charlotte 0-1	Kentucky 0-2	Providence1-0
Cincinnati0-1	Lafayette0-1	Purdue2-6
Colgate1-0	La Salle 1-2	Quinnipiac0-1
Colorado0-1	LIU 1-0	Radford1-1
Connecticut0-1	LaMonroe 1-0	Rutgers2-1
Cornell3-0	Longwood1-0	Saint Francis1-0
Dartmouth 1-0	Maine2-2	St. John's2-0
Dayton 0-1	Marist2-0	Saint Joseph's1-1
Delaware1-0	Marshall2-0	Siena 0-1
Delaware State1-0	Maryland 0-3	USC1-0
DePaul1-0	Massachusetts0-1	South Florida1-0
Drexel2-0	Michigan1-8	Stony Brook4-2
Duke0-1	Michigan State 0-7	UMBC3-1
Duquesne4-2	Minnesota3-5	VCU0-1
Eastern Michigan 1-0	Mississippi0-2	Vermont2-3
Fordham1-0	Monmouth1-0	Villanova 0-1
George Mason 0-1	Morehead State 1-0	VMI1-0
Geo. Washington 3-2	Morgan State2-0	Virginia Tech1-0
Georgia Tech1-1	Mount St. Mary's 3-0	Wagner 1-0
Grand Canyon1-0	Nebraska 5-5	Wisconsin0-8
Hampton1-1	Nevada1-0	Wright State 1-0
Hartford6-1	New Hampshire 5-1	Youngstown State 1-0
Harvard0-2	N.C. State 0-1	
5,000		

DYK PATRICK CHAMBERS ...

- Has three of his former student-athletes on staff: Dwayne Anderson (asst. coach), Ross Condon (asst. coach) and Nick Collela (on-campus recruting coord.).
- Has been on coaching staffs that have made six NCAA Tournament appearances (17 games) in his 10 seasons in collegiate coaching.
- Is the youngest of 12 children
- Has 3 of 11 siblings who graduated from Penn State.
- Spent 10 years as a highly-successful salesman and part owner of his family's printing business in Philadelphia.
- Was in collegiate coaching just five years before earning his first head coaching position at Boston University.
- Played in college for 2011 Naismith Hall of Fame inductee Herb Magee, also known as "The Shot Doctor."

- Helped lead Villanova to five straight NCAA Tournament appearances and the 2009 Final Four.
- Was instrumental in recruiting the No. 3 ranked recruiting class in the nation according to ESPN.com to Villanova in 2009.
- Has an older brother, Tim, who was the 1984 lvy League Player of the Year in football and led Penn to three-straight lvy League titles. He is now a writer, producer and director and released the film "Mighy Macs" about the Immaculata women's 1972 NCAA championship team.
- Has an older brother, Paul, who was a three-year starter at point guard for the Penn Quakers.

	W	INS OVER T	OP 25 TEAMS
RK.	TEAM	SCORE	DATE
4	Michigan	84-78	2/27/2013
6	lowa	79-75	2/17/2016
22	Indiana	68-63	2/6/2016
22	Ohio State	65-63	2/27/2014
22	Illinois	54-52	1/19/2012
23	@Ohio State	71-70 (OT)	1/29/2014

▶ EXH: PENN STATE 91, LOCK HAVEN 65

NOV. 4, 2016 | BRYCE JORDAN CENTER

		Tota	3-Ptr		Ret	oounds							
	Player	FG-FG	A FG-FGA	FT-FTA	Off	Def Tot	PF	TP	A	то	Blk	Stl	Min
21	JACKSON, Brahieme	2-9	0-0	4-5	1	3 4	3	8	1	2	0	1	31
23	HUNT, Ra'eese	3-11	0-2	0-0	0	3 3	4	6	0	1	0	1	23
03	RENNINGER, Cole	2-7	0-0	0-0	1	1 2	4	4	1	0	0	1	25
13	BARNES, Jihad		0-1	1-2	1	4 5	4	3	0	3	0	0	22
22	HINTON, Amir	10-2	3-7	9-10	1	3 4	4	32	4	2	0	0	37
01	CAMPBELL, Khaleeq	0-1	0-1	0-0	0	1 1	0	0	2	5	0	0	12
02	OXNER, Keinan	0-1	0-0	0-0	0	0 0	1	0	0	0	0	0	4
04	SLADE, Craig	3-4	0-0	3-4	0	5 5	2	9	0	1	1	0	19
10	SAINTILIUS, Alsmith	0-3	0-2	0-0	0	1 1	0	0	0	0	0	0	3
11	MCOUEEN, Jakwon	0-0	0-0	0-0	0	0 0	0	0	0	0	0	0	3
12	JACKSON, Fateem	1-1	0-0	1-2	1	0 1	1	3	0	0	0	1	3
20	BRAKE, Tarojae	0-2	0-0	0-0	0	1 1	0	0	1	3	0	0	15
32	BROWN, Scott	0-2	0-0	0-0	0	1 1	ī	0	0	0	0	0	3
	Team				2	3 9							
	Totals	22-6	3 3-13	18-23	7	26 33	24	65	9	17	- 1	4	200
_	nn State 91 • 0-0	Tota				oounds							
_	Player	FG-FG	A FG-FGA		Off	Def Tot		TP			Blk		
11	Player Stevens, Lamar	FG-F0	A FG-FGA 0-0	4-7	Off 5	Def Tot	1	14	0	0	0	0	22
11	Player Stevens, Lamar Moore, Julian	FG-FG 5-12 2-4	0-0 0-0	4-7 2-2	Off 5	Def Tot 7 12 2 5	1	14 6	0 2	0	0	0	22 19
11 14 10	Player Stevens, Lamar Moore, Julian Carr, Tony	5-12 2-4 5-11	0-0 0-0 0-2	4-7 2-2 5-7	Off 5 3 0	7 12 2 5 3 3	1 1 0	14 6 15	0 2 2	0 1 0	0 2 0	0 0 2	22 19 30
## 11 44 10 23	Player Stevens, Lamar Moore, Julian Carr, Tony Reaves, Josh	5-12 2-4 5-11 7-9	0-0 0-0 0-2 0-1	4-7 2-2 5-7 1-2	Off 5 3 0	7 12 2 5 3 3 3 3	1 1 0 2	14 6 15 15	0 2 2 1	0 1 0 3	0 2 0 2	0 0 2 3	22 19 30 21
## 11 44 10 23	Player Stevens, Lamar Moore, Julian Carr, Tony Reaves, Josh Garner, Shep	5-12 2-4 5-11 7-9 4-10	0-0 0-0 0-2 0-1 3-8	4-7 2-2 5-7 1-2 2-2	Off 5 3 0 0	7 12 2 5 3 3 3 3 5 5	1 1 0 2	14 6 15 15	0 2 2 1 3	0 1 0 3 2	0 2 0 2	0 2 3	22 19 30 21 25
11 14 10 23 33	Player Stevens, Lamar Moore, Julian Carr, Tony Reaves, Josh Garner, Shep Zemgulis, Davis	5-12 2-4 5-11 7-9 4-10	0-0 0-0 0-2 0-1 3-8 0-3	4-7 2-2 5-7 1-2 2-2 0-0	Off 5 3 0 0 0	7 12 2 5 3 3 3 3 5 5	1 1 0 2 1 5	14 6 15 15 13	0 2 2 1 3	0 1 0 3 2	0 2 0 2 0	0 2 3 0 3	22 19 30 21 25 15
11 14 10 23 33 31	Player Stevens, Lamar Moore, Julian Carr, Tony Reaves, Josh Garner, Shep Zemgulis, Davis Bostick, Nazeer	5-12 2-4 5-11 7-9 4-10 1-4 2-5	0-0 0-0 0-2 0-1 3-8 0-3 0-1	4-7 2-2 5-7 1-2 2-2 0-0 3-5	Off 5 3 0 0 0 1 1 1	Def Tot 7 12 2 5 3 3 3 3 5 5 1 2 3 4	1 1 0 2 1 5	14 6 15 15 13 2 7	0 2 2 1 3 1	0 1 0 3 2 0 5	0 2 0 2 0 1	0 0 2 3 0 3	22 19 30 21 25 15
11 14 10 23 33 31 34 35	Player Stevens, Lamar Moore, Julian Carr, Tony Reaves, Josh Garner, Shep Zemgulis, Davis Bostick, Nazeer Samuel, Terrence	5-12 2-4 5-11 7-9 4-10 1-4 2-5 1-6	0-0 0-0 0-2 0-1 3-8 0-3 0-1 0-1	4-7 2-2 5-7 1-2 2-2 0-0 3-5 1-1	Off 5 3 0 0 0 1 1 1 2	Def Tot 7 12 2 5 3 3 3 3 5 5 1 2 3 4 2 4	1 1 0 2 1 5 3	14 6 15 15 13 2 7	0 2 2 1 3 1 1 2	0 1 0 3 2 0 5	0 2 0 2 0 1 0	0 2 3 0 3 0 2	22 19 30 21 25 15 9
## 11 44 10 23 33 01 04 05 20	Player Stevens, Lamar Moore, Julian Carr, Tony Reaves, Josh Garner, Shep Zemgulis, Davis Bostick, Nazeer Samuel, Terrence Zhao, Alex	5-12 2-4 5-11 7-9 4-10 1-4 2-5 1-6 0-0	0-0 0-0 0-2 0-1 3-8 0-3 0-1 0-1 0-0	4-7 2-2 5-7 1-2 2-2 0-0 3-5 1-1 0-0	Off 5 3 0 0 0 1 1 1 2 0	Def Tot 7 12 2 5 3 3 3 3 5 5 1 2 3 4 2 4 1 1	1 0 2 1 5 3 3	14 6 15 15 13 2 7 3 0	0 2 2 1 3 1 1 2 0	0 1 0 3 2 0 5	0 2 0 2 0 1 0 1	0 0 2 3 0 3 0 2	22 19 30 21 25 15 9 23 2
## 11 44 10 23 33 33 01 04 05 20 21	Player Stevens, Lamar Moore, Julian Carr, Tony Reaves, Josh Garner, Shep Germeulis, Davis Bostick, Nazeer Samuel, Terence Zhao, Alex Washington, Isalah	FG-FG 5-12 2-4 5-11 7-9 4-10 1-4 2-5 1-6 0-0 0-2	0-0 0-0 0-2 0-1 3-8 0-3 0-1 0-1 0-0 0-2	4-7 2-2 5-7 1-2 2-2 0-0 3-5 1-1 0-0 1-2	Off 5 3 0 0 0 1 1 1 2 0 0 0	Def Tot 7 12 2 5 3 3 3 3 5 5 1 2 3 4 2 4 1 1	1 1 0 2 1 5 3 3 0	14 6 15 15 13 2 7 3 0	0 2 2 1 3 1 1 2 0	0 1 0 3 2 0 5 0 0	0 2 0 2 0 1 0 1 0	0 0 2 3 0 3 0 2 0	22 19 30 21 25 15 9 23 2
11 144 10 23 33 31 31 34 35 20 21 22	Player Stevens, Lamar Moore, Julian Carr, Tony Reaves, Josh Garner, Shep Zemgulis, Davis Bostick, Nazeer Samuel, Terrence Zhao, Alex Washington, Isalah Hazle, Grant	FG-FG 5-12 2-4 5-11 7-9 4-10 1-4 2-5 1-6 0-0 0-2 0-0	0-0 0-0 0-2 0-1 3-8 0-3 0-1 0-1 0-0 0-2 0-0	4-7 2-2 5-7 1-2 2-2 0-0 3-5 1-1 0-0 1-2 0-0	Off 5 3 0 0 0 1 1 2 0 0	Def Tot 7 12 2 5 3 3 3 5 5 5 1 2 2 4 1 1 0 0 0 0	1 1 0 2 1 5 3 0 1 0	14 6 15 15 13 2 7 3 0	0 2 2 1 3 1 1 2 0 0	0 1 0 3 2 0 5 0 0 0	0 2 0 2 0 1 0 1 0	0 0 2 3 0 3 0 2 0 1	22 19 30 21 25 15 9 23 2 12 2
11 144 10 23 33 31 31 34 35 20 21 22	Player Stevens, Lamar Moore, Julian Carr, Tony Reaves, Josh Gamer, Shosh Gamer, Shosh Gamer, Shosh Bostick, Nazeer Samuel, Terrence Zhao, Alex Washington, Isaiah Hazle, Grant Watkins, Mike	FG-FG 5-12 2-4 5-11 7-9 4-10 1-4 2-5 1-6 0-0 0-2	0-0 0-0 0-2 0-1 3-8 0-3 0-1 0-1 0-0 0-2	4-7 2-2 5-7 1-2 2-2 0-0 3-5 1-1 0-0 1-2	Off 5 3 0 0 0 1 1 1 2 0 0 4	Def Tot 7 12 2 5 3 3 3 5 5 5 1 2 3 4 1 1 0 0 0 0 5 9	1 1 0 2 1 5 3 3 0	14 6 15 15 13 2 7 3 0	0 2 2 1 3 1 1 2 0	0 1 0 3 2 0 5 0 0	0 2 0 2 0 1 0 1 0	0 0 2 3 0 3 0 2 0	22 19 30 21 25 15 9 23 2
11 14 10 13 13 11 14 15 10 11	Player Stevens, Lamar Moore, Julian Carr, Tony Reaves, Josh Garner, Shep Zemgulis, Davis Bostick, Nazeer Samuel, Terence Zhao, Alex Moore, Jesiah Watkins, Mike Team	FG-FG 5-12 2-4 5-11 7-9 4-10 1-4 2-5 1-6 0-0 0-2 0-0 7-11	0-0 0-0 0-2 0-1 3-8 0-3 0-1 0-1 0-0 0-2 0-0	4-7 2-2 5-7 1-2 2-2 0-0 3-5 1-1 0-0 1-2 0-0	Off 5 3 0 0 0 1 1 2 0 0 4 1	Def Tot 7 12 2 3 3 3 3 3 5 5 1 2 3 4 2 4 1 1 0 0 0 0 5 9 4 5	1 1 0 2 1 5 3 3 0 1 0 2	14 6 15 15 13 2 7 3 0 1 0 15	0 2 2 1 3 1 1 2 0 0 1 2	0 1 0 3 2 0 5 0 0 0 0	0 2 0 2 0 1 0 1 0 0 0	0 0 2 3 0 3 0 2 0 1	22 19 30 21 25 15 9 23 2 12 2 2
## 11 44 10 23 33 30 01 00 20 20 21 22 24	Player Stevens, Lamar Moore, Julian Carr, Tony Carr, Julian Carr, Jose Carr, Jose Carr, Jose Garner, Shep Campulis, Davis Bostick, Nazeer Samuel, Terence Zhao, Alex Washington, Isalah Hazle, Grant Watkins, Mike Team	FG-FG 5-12 2-4 5-11 7-9 4-10 1-4 2-5 1-6 0-0 0-2 0-0 7-11	A FG-FGA 0-0 0-0 0-2 0-1 3-8 0-3 0-1 0-1 0-0 0-2 0-3 0-1 0-1 0-0 0-2 0-3 0-1 0-1 0-0 0-3 0-1 0-1 0-1 0-1 0-1 0-1 0-1 0-1	4-7 2-2 5-7 1-2 2-2 0-0 3-5 1-1 0-0 1-2 0-0 1-2	Off 5 3 0 0 1 1 2 0 0 4 1 17	Def Tot 7 12 2 5 3 3 3 3 5 5 1 2 2 4 2 4 1 1 0 0 0 5 9 4 5 36 53	1 1 0 2 1 5 3 3 0 1 0 2	14 6 15 15 13 2 7 3 0	0 2 2 1 3 1 1 2 0 0 1 2	0 1 0 3 2 0 5 0 0 0	0 2 0 2 0 1 0 1 0	0 0 2 3 0 3 0 2 0 1 0 1	22 19 30 21 25 15 9 23 2 12 2 20
## 11 44 10 23 33 01 04 05 20 21 22 24	Player Stevens, Lamar Moore, Julian Carr, Tory Reaves, Josh Garner, Shep Zemgulis, Davis Bostick, Nazeer Samuel, Terrence Washington, Isaiah Hazle, Grant Watkins, Mike Team Totals	FG-FG 5-12 2-4 5-11 7-9 4-10 1-4 2-5 1-6 0-0 0-2 0-0 7-11 34-7	A FG-FGA 0-0 0-0 0-2 0-1 3-8 0-3 0-1 0-1 0-0 0-2 0-0 0-0 4 3-18	4-7 2-2 5-7 1-2 2-2 0-0 3-5 1-1 0-0 1-2 0-0 1-2 20-30	Off 5 3 0 0 0 1 1 2 0 0 4 1 17	Def Tot 7 12 2 5 3 3 3 3 5 5 1 2 2 4 1 1 0 0 0 0 5 9 4 5 36 53	1 1 0 2 1 5 3 3 0 1 0 2	14 6 15 15 13 2 7 3 0 1 0 15	0 2 2 1 3 1 1 2 0 0 1 2	0 1 0 3 2 0 5 0 0 0 0	0 2 0 2 0 1 0 1 0 0 0	0 0 2 3 0 3 0 2 0 1 0 1	22 19 30 21 25 15 9 23 2 12 2 20 200
## 11 44 10 23 33 33 01 04 05 20 21 22 24	Player Stevens, Lamar Moore, Julian Carr, Tony Reaves, Josh Garner, Shewic Carngulo, Shewic	FG-FG 5-12 2-4 5-11 7-9 4-10 1-4 2-5 1-6 0-0 0-2 0-0 7-11 34-7	A FG-FGA 0-0 0-0 0-2 0-1 3-8 0-3 0-1 0-1 0-0 0-2 0-0 0-3 19-36 52.1 3-9 33.3	4-7 2-2 5-7 1-2 2-2 0-0 3-5 1-1 0-0 1-2 0-0 1-2 20-30	Off 5 3 0 0 0 1 1 2 0 0 0 4 1 1 7	Def Tot 7 12 2 5 3 3 3 3 5 5 1 2 3 4 2 4 1 1 0 0 0 0 5 9 4 5 36 53 84-74 4 3-18 1	1 1 0 2 1 5 3 3 0 1 0 2 19 5.9%	14 6 15 15 13 2 7 3 0 1 0 15	0 2 2 1 3 1 1 2 0 0 1 2	0 1 0 3 2 0 5 0 0 0 0	0 2 0 2 0 1 0 1 0 0 0	0 0 2 3 0 3 0 2 0 1 0 1	22 19 30 21 25 15 9 23 2 12 2 20 200
## 11 44 10 23 33 33 01 04 05 20 21 22 24	Player Stevens, Lamar Moore, Julian Carr, Tony Reaves, Josh Garner, Shewic Carngulo, Shewic	FG-FG 5-12 2-4 5-11 7-9 4-10 1-4 2-5 1-6 0-0 0-2 0-0 7-11 34-7	A FG-FGA 0-0 0-0 0-2 0-1 3-8 0-3 0-1 0-1 0-0 0-2 0-0 0-0 4 3-18	4-7 2-2 5-7 1-2 2-2 0-0 3-5 1-1 0-0 1-2 0-0 1-2 20-30	Off 5 3 0 0 0 1 1 2 0 0 0 4 1 1 7	Def Tot 7 12 2 5 3 3 3 3 5 5 1 2 2 4 1 1 0 0 0 0 5 9 4 5 36 53	1 1 0 2 1 5 3 3 0 1 0 2 19 5.9%	14 6 15 15 13 2 7 3 0 1 0 15	0 2 2 1 3 1 1 2 0 0 1 2	0 1 0 3 2 0 5 0 0 0 0	0 2 0 2 0 1 0 1 0 0 0	0 0 2 3 0 3 0 2 0 1 0 1	22 19 30 21 25 15 9 23 2 12 2 20 200 Deadball ebound
## 11 44 10 23 33 01 04 05 20 21 22 24 FG 3FG FT	Player Stevens, Lamar Moore, Julian Carr, Tony Reaves, Josh Garner, Shepuis Bootick, Nazeer Samuel, Terrence Samuel, Terrence Samuel, Terrence Tano, Alex Washington, Isalah Hazle, Grant Tearn Totalis % 1st Half: 15-38 39.5% 22 % 1st Half: 7-13 53.8% 2 % 1st Half: 7-9 0.0% 2 % 1st Half: 7-13 53.8% 2 % 1st Half: 7-13 53.8	FG-FG 5-12 2-4 5-11 7-9 4-10 1-4 2-5 1-6 0-0 0-2 0-0 7-11 34-7 d half: d half:	A FG-FGA 0-0 0-0 0-0 0-1 3-8 0-3 0-1 0-1 0-0 0-2 0-0 0-0 4 3-18 19-36 523. 3-9 333. 13-17 76.	4-7 2-2 5-7 1-2 2-2 0-0 3-5 1-1 0-0 1-2 0-0 1-2 20-30	Off 5 3 0 0 0 1 1 2 0 0 0 4 1 1 7	Def Tot 7 12 2 5 3 3 3 3 5 5 1 2 3 4 2 4 1 1 0 0 0 0 5 9 4 5 36 53 84-74 4 3-18 1	1 1 0 2 1 5 3 3 0 1 0 2 19 5.9%	14 6 15 15 13 2 7 3 0 1 0 15	0 2 2 1 3 1 1 2 0 0 1 2	0 1 0 3 2 0 5 0 0 0 0	0 2 0 2 0 1 0 1 0 0 0	0 0 2 3 0 3 0 2 0 1 0 1	22 19 30 21 25 15 9 23 2 12 2 20 200 Deadball ebound
## 11 44 10 23 33 01 04 05 20 21 22 24 FG 3FG FT	Player Stevens, Lamar Moore, Julian Carr, Tory Garner, Tory Garner, Shep Zemgulis, Davis Bostick, Nazener Zemgulis, Davis Bostick, Nazener Zemgulis, Davis Bostick, Nazener Zemgulis, Davis Hazzle, Grant Hazzle, Grant Totals West Hatiff: 15-38 39-5% 22 % 1st Hatiff: 15-38 39-5% 28 % 1st Hatiff: 15-38 39-5% 28 % 1st Hatiff: 15-38 39-5% 28	FG-FG 5-12 2-4 5-11 7-9 4-10 1-4 2-5 1-6 0-0 0-2 0-0 7-11 34-7 d half: d half:	A FG-FGA 0-0 0-0 0-0 0-1 3-8 0-3 0-1 0-1 0-0 0-2 0-0 0-0 4 3-18 19-36 523. 3-9 333. 13-17 76.	4-7 2-2 5-7 1-2 2-2 0-0 3-5 1-1 0-0 1-2 0-0 1-2 20-30	Off 5 3 0 0 0 1 1 2 0 0 0 4 1 1 7	Def Tot 7 12 2 5 3 3 3 3 5 5 1 2 3 4 2 4 1 1 0 0 0 0 5 9 4 5 36 53 84-74 4 3-18 1	1 1 0 2 1 5 3 3 0 1 0 2 19 5.9%	14 6 15 15 13 2 7 3 0 1 0 15	0 2 2 1 3 1 1 2 0 0 1 2	0 1 0 3 2 0 5 0 0 0 0	0 2 0 2 0 1 0 1 0 0 0	0 0 2 3 0 3 0 2 0 1 0 1	22 19 30 21 25 15 9 23 2 12 2 20 200 Deadball ebound
## 11 44 10 23 33 01 04 05 20 21 22 24 FG FT Office Fech	Player Stevens, Lamar Moore, Julian Carr, Tory Reaves, John Garner, Slbawis Bostick, Nazeer Samuel, Terence Samuel, Terence Samuel, Terence Tana, Alex Washington, Isalah Samuel, Isalah Washington, Isalah Samuel, Isalah Samuel	FG-FG 5-12 2-4 5-11 7-9 4-10 1-4 2-5 1-6 0-0 0-2 0-0 7-11 34-7 d half: d half:	A FG-FGA 0-0 0-0 0-0 0-1 3-8 0-3 0-1 0-1 0-0 0-2 0-0 0-0 4 3-18 19-36 523. 3-9 333. 13-17 76.	4-7 2-2 5-7 1-2 2-2 0-0 3-5 1-1 0-0 1-2 0-0 1-2 20-30	Off 5 3 0 0 0 1 1 2 0 0 0 4 1 1 7	Def Tot 7 12 2 5 3 3 5 5 1 2 3 4 2 4 1 1 0 0 0 0 5 9 4 5 36 53 84-74 4 3-18 1 100-30 6	1 1 0 2 1 5 3 3 0 1 0 2 19 5 5.7%	14 6 15 15 13 2 7 3 0 0 15 15 91	0 2 2 2 1 3 1 1 1 2 0 0 1 2 2 1 5 15	0 1 0 3 2 0 5 0 0 0 0 0 0	0 2 0 2 0 1 0 0 0 0 0 0	0 0 2 3 0 3 0 2 0 1 1 12 R	22 19 30 21 25 15 9 23 2 2 2 2 20 200 200 200 200 200 200 2
## 111 444 100 233 333 301 004 005 220 221 222 224 FG FG FG FG FG FG FG FG FG FG FG FG FG	Player Stevens, Lamar Moore, Julian Carr, Tory Reaves, John Garner, Slbawis Bostick, Nazeer Samuel, Terence Samuel, Terence Samuel, Terence Tana, Alex Washington, Isalah Samuel, Isalah Washington, Isalah Samuel, Isalah Samuel	FG-FG 5-12 2-4 5-11 7-9 4-10 1-4 2-5 1-6 0-0 0-2 0-0 7-11 34-7 dd half: dd half:	A FG-FGA 0-0 0-0 0-0 0-2 0-1 3-8 0-3 0-1 0-1 0-0 0-2 0-3 0-1 0-1 0-7 0-7 0-7 0-7 0-7 0-7 0-7 0-7 0-7 0-7	4-7 2-2 5-7 1-2 2-2 0-0 3-5 1-1 0-0 1-2 0-0 1-2 20-30	Off 5 3 0 0 0 1 1 2 0 0 0 4 1 1 7	Def Tot 7 12 2 5 3 3 3 3 5 5 1 2 3 4 2 4 1 1 0 0 0 0 5 9 4 5 36 53 84-74 4 3-18 1	1 1 0 2 1 5 3 3 0 1 0 2 1 9 5 5.7%	14 6 15 15 13 2 7 3 0 0 1 1 0 15	0 2 2 1 3 1 1 1 2 0 0 1 1 2 15	0 1 0 3 2 0 5 0 0 0 0 0 0	0 2 0 0 2 0 0 1 0 0 0 0 0 6 Fr ee Britan	0 0 2 3 0 3 0 2 0 1 1 12 R	22 19 30 21 25 15 9 23 2 12 2 20 200 Deadball ebound

UNIVERSITY PARK, Pa. - Penn State downed Lock Haven, 91-65, in preseason exhibition action last Friday in the Bryce Jordan Center. Five players finished in double figures, including three freshmen, and all 10 scholarship players to see action scored at least one point.

Redshirt freshman forward Mike Watkins (Philadelphia, Pa.), freshman guard Tony Carr (Philadelphia, Pa.) and sophomore guard Josh Reaves (Fairfax, Va.) each finished with 15 points, with Watkins adding nine rebounds. Freshman forward Lamar Stevens (Jenkintown, Pa.) had a double-double with 14 points and a game-high 12 rebounds.

Shep Garner scored 11 of his 13 points in the second half, finishing with a trio of 3-pointers after the Nittany Lions went 0-9 from behind the arc in the first half.

Penn State shot 45.9 percent from the field, and sunk 66.7 percent of their attempts from the free throw line. Penn State capitalized on 17 turnovers, turning them into a collective 21 points and outscored Lock Haven 58-26 in the paint. Penn State also dominated the Eagles in fast break points, 19-4.

Entering halftime with an 11-point lead, the Nittany Lions outscored the Lock Haven Bald Eagles 54-37 in the second half. This pushed their lead to 26 points and captured the win in a 91-65 display by the final buzzer.

► GAME 1: ALBANY 87, PENN STATE 81

NOV. 11, 2016 | BRYCE JORDAN CENTER

	bany 87 • 1-0														
			Total	3-Ptr		Ret	oour	ids							
	Player		FG-FGA	FG-FGA	FT-FTA	Off	Def	Tot	PF	TP	Α	то	Blk	Stl	Min
10	ROWLEY, Mike	f	2-5	0-0	0-0	0	4	4	5	4	2	1	0	0	19
43	STIRE, Greig	f	2-4	0-0	0-0	2	3	5	3	4	0	0	1	1	27
03	CREMO, Joe	a	8-14	1-3	5-6	3	7	10	0	22	5	5	0	2	37
11	GRAYSON, Marqueese	9	2-3	2-2	2-2	0	3	3	4	8	2	0	0	0	21
13	NICHOLS, David	g	7-15	0-1	5-6	1	3	4	3	19	4	6	0	0	35
02	ANDREWS, Jamir		0-3	0-2	0-0	0	0	0	0	0	1	0	0	0	4
23	LANDS, Jaraan		1-4	0-0	2-4	2	5	7	1	4	1	2	0	0	23
24	ENNEMA, Dallas		6-8	4-6	4-5	0	4	4	3	20	1	0	1	1	23
30	CHARLES, Travis		2-5	0-0	2-2	2	1	3	3	6	0	0	1	0	11
	Team					2	1	3				1			
	Totals		30-61	7-14	20-25	12	31	43	22	87	16	15	3	4	200
EG	5 % 1st Half: 15-32 46.9%	2ni	1 half: 15	-29 51.7	7% Gan	ne: 3	n-61	49	2%						Deadhall
	% 1st Half: 5-9 55.6%			-5 40.0		ne:			1.0%						tebounds
FT	T % 1st Half: 6-8 75.0%	2no	half: 14	-17 82.4	1% Gan	ne: 2	0-25	80	1.0%						3,1
_	01-1- 04 - 0 4														
re	nn State 81 • 0-1			3-Ptr											
	e.		Total		l		ooun				١.				
22				FG-FGA						TP			Blk		
11	Stevens, Lamar	f	2-2	0-0	6-7	0	4	4	3	10	0	1	1	1	25
24	Watkins, Mike	f	5-7	0-0	0-1	2	5	7	3	10	0	4	5	2	25
05	Samuel, Terrence	q	2-5	0-1	0-0	1	2	3	3	4	0	0	0	2	22
10	Carr, Tony	9	5-15	2-6	2-2	0	1	1	0	14	4	2	0	1	33
			8-19	3-8				3	4	25	4	- 1	0	0	38
33	Garner, Shep	q			6-6	0									
00	Banks, Payton	q	5-11	4-8	0-0	0	3	3	3	14	1	2	0	0	22
00	Banks, Payton Zemgulis, Davis	q	5-11 0-2	4-8 0-2	0-0 1-2	0	3	3	1	14	0	2	0	0	12
00 01 21	Banks, Payton Zemgulis, Davis Washington, Isaiah	q	5-11 0-2 0-0	4-8 0-2 0-0	0-0 1-2 0-0	0 0	3 1 0	3 1 0	1	14	0	0	0 1 0	0	12
00	Banks, Payton Zemgulis, Davis Washington, Isaiah Moore, Julian	q	5-11 0-2	4-8 0-2	0-0 1-2	0 0 0	3 1 0 0	3 1 0 0	1	14	0	2	0	0	12
00 01 21	Banks, Payton Zemgulis, Davis Washington, Isaiah Moore, Julian Team	q	5-11 0-2 0-0 0-2	4-8 0-2 0-0 0-0	0-0 1-2 0-0 3-4	0 0 0 0 3	3 1 0 0	3 1 0 0 4	1 4 2	14 1 0 3	0	2 0 1	0 1 0 1	0 0 1 0	12 8 15
00 01 21	Banks, Payton Zemgulis, Davis Washington, Isaiah Moore, Julian	q	5-11 0-2 0-0	4-8 0-2 0-0	0-0 1-2 0-0	0 0 0	3 1 0 0	3 1 0 0	1	14	0	0	0 1 0	0	12 8 15
00 01 21 44	Banks, Payton Zemgulis, Davis Washington, Isaiah Moore, Julian Team Totals		5-11 0-2 0-0 0-2 27-63	4-8 0-2 0-0 0-0	0-0 1-2 0-0 3-4	0 0 0 0 3	3 1 0 0 1 20	3 1 0 0 4 26	1 4 2	14 1 0 3	0	2 0 1	0 1 0 1	0 0 1 0	12 8 15
00 01 21 44	Banks, Payton Zemgulis, Davis Washington, Isaiah Moore, Julian Team Totals	2ne	5-11 0-2 0-0 0-2 27-63	4-8 0-2 0-0 0-0 9-25	0-0 1-2 0-0 3-4 18-22	0 0 0 0 3	3 1 0 0 1 20	3 1 0 0 4 26	1 4 2	14 1 0 3	0	2 0 1	0 1 0 1	0 0 1 0	12 8 15 200 Deadball tebounds
00 01 21 44	Banks, Payton Zemgulis, Davis Washington, Isaiah Moore, Julian Team Totals	2ne 2ne	5-11 0-2 0-0 0-2 27-63 half: 18 half: 7	4-8 0-2 0-0 0-0 9-25	0-0 1-2 0-0 3-4 18-22	0 0 0 0 3 6	3 1 0 0 1 20 27-63 9-25	3 1 0 0 4 26 3 4 36	1 4 2 23	14 1 0 3	0	2 0 1	0 1 0 1	0 0 1 0	12 8 15 200 Deadball
00 01 21 44 FG 3FG	Banks, Payton Zemgulis, Davis Washington, Isaiah Moore, Julian Team Totals 3 % 1st Half: 9-27 33.3% 5 % 1st Half: 2-7 28.6% 6 % 1st Half: 5-7 71.4%	2ni 2ni 2ni	5-11 0-2 0-0 0-2 27-63 thaif: 18 thaif: 7 thaif: 13	4-8 0-2 0-0 0-0 9-25 8-36 50.0 1-15 86.7	0-0 1-2 0-0 3-4 18-22	0 0 0 0 3 6	3 1 0 0 1 20 27-63 9-25	3 1 0 0 4 26 3 4 36	1 4 2 23	14 1 0 3	0	2 0 1	0 1 0 1	0 0 1 0	12 8 15 200 Deadball tebounds
00 01 21 44 FG 3FG	Banks, Payton Zemgulis, Davis Washington, Isalah Moore, Julian Team Totals 5 % 1st Half: 9-27 28.6% 7 % 1st Half: 2-7 28.6% 6 % 1st Half: 5-7 71.4%	2ni 2ni 2ni	5-11 0-2 0-0 0-2 27-63 d half: 18 d half: 7 d half: 13	4-8 0-2 0-0 0-0 9-25 8-36 50.0 -18 38.9 8-15 86.7	0-0 1-2 0-0 3-4 18-22	0 0 0 0 3 6	3 1 0 0 1 20 27-63 9-25	3 1 0 0 4 26 3 4 36	1 4 2 23	14 1 0 3	0	2 0 1	0 1 0 1	0 0 1 0	12 8 15 200 Deadball tebounds
00 01 21 44 FG 3FG FT	Banks, Payton Zemgulis, Davis Washington, Isaiah Moore, Julian Team Totals 3 % 1st Half: 9-27 33.3% 5 % 1st Half: 2-7 28.6% 6 % 1st Half: 5-7 71.4%	2ni 2ni 2ni	5-11 0-2 0-0 0-2 27-63 d half: 18 d half: 7 d half: 13	4-8 0-2 0-0 0-0 9-25 8-36 50.0 -18 38.9 8-15 86.7	0-0 1-2 0-0 3-4 18-22	0 0 0 0 3 6	3 1 0 0 1 20 27-63 9-25	3 1 0 0 4 26 3 4 36	1 4 2 23	14 1 0 3	0	2 0 1	0 1 0 1	0 0 1 0	12 8 15 200 Deadball tebounds
FG 3FG FT Office Atte	Banks, Payton Zemgulis, Davis Washington, Isaiah Moore, Julian Team Totals 9% 1st Haff: 9-27 33.3% 9% 1st Haff: 2-7 28.6% 7% 1st Haff: 5-7 71.4% raisis: Gene Steratore, Lewis nincal fouls: Albany-None. Pendance: 6230	2nd 2nd 2nd 2nd Sarrie	5-11 0-2 0-0 0-2 27-63 d half: 18 d half: 13 son, Terry tate-None	9-25 3-36 50.0 -18 38.9 -15 86.7 Oglesby	0-0 1-2 0-0 3-4 18-22	0 0 0 0 3 6	3 1 0 0 1 20 27-63 9-25	3 1 0 0 4 26 3 4 36	1 4 2 23	14 1 0 3	0	2 0 1	0 1 0 1	0 0 1 0	12 8 15 200 Deadball tebounds
00 01 21 44 FG 3FG FT Office Tech	Banks, Payton Zemgulis, Davis Washington, Isaiah Moore, Julian Team Totals 5 % 1st Half: 9-27 33.3% 5 % 1st Half: 9-27 28.6% 7 % 1st Half: 9-7 71.4% clasis: Gene Steratore, Lewis Innical Fouls: Albany-None. Pendance: 6230	2nd 2nd 2nd Sarris	5-11 0-2 0-0 0-2 27-63 d half: 18 d half: 7 d half: 13 son, Terry tate-None	4+8 0-2 0-0 0-0 9-25 3-36 50.0 -18 38.9 1-15 86.7 Oglesby	0-0 1-2 0-0 3-4 18-22	0 0 0 0 3 6	3 1 0 0 1 20 27-63 9-25	3 1 0 0 4 26 3 4 36	1 4 2 23	14 1 0 3	0	2 0 1	0 1 0 1	0 0 1 0	12 8 15 200 Deadball tebounds
FG 3FG FT Office Tech	Banks, Payton Zemgulis, Davis Washington, Isaiah Moore, Julian Team Totals 5 % 1st Half: 9-27 33.3% 5 % 1st Half: 9-27 28.6% 7 % 1st Half: 9-7 71.4% clasis: Gene Steratore, Lewis Innical Fouls: Albany-None. Pendance: 6230	2nd 2nd 2nd 2nd Sarrie	5-11 0-2 0-0 0-2 27-63 d half: 18 d half: 7 d half: 13 son, Terry tate-None	9-25 3-36 50.0 -18 38.9 -15 86.7 Oglesby	0-0 1-2 0-0 3-4 18-22	0 0 0 0 3 6	3 1 0 0 1 20 27-63 9-25	3 1 0 0 4 26 3 4 36	1 4 2 23	14 1 0 3	0	2 0 1	0 1 0 1	0 0 1 0	12 8 15 200 Deadball tebounds

UNIVERSITY PARK, Pa. - Joe Cremo scored 22 points, Dallas Ennema had 20 points and David Nichols added 19 to lead Albany over Penn State 87-81 in the Hall of Fame Tip-Off tournament on Friday night.

Shep Garner made three free throws with 17 seconds left to pull Penn State to 82-79 but Cremo, Ennema and Marqueese Grayson combined to hit five free throws to ice the season opener for both teams.

The Great Danes dominated the first half, leading 41-25 at halftime. They fended off Penn State's late rally by controlling the glass and playing opportunistic offense.

Albany pulled down 43 rebounds to Penn State's 26 and scored 20 points off of fast breaks.

Garner scored 17 of Penn State's final 19 points and finished with 20.

▶ POSTGAME NOTES

- Penn State lost its season opener for the first time in the last 12 seasons, and its first under head coach Patrick Chambers who is now 5-1 in season lid-lifters. The Nittany Lions move to 89-31 all-time in season openers and 79-11 in home season openers
- Three players with freshman eligibility started Friday night vs. Albany: Tony Carr, Lamar Stevens and Mike Watkins. It is the first time in program history three rookies have started in the season opener, and the first time at least three freshmen have started in any game since the final three games of the 2007-08 season.
- This is the third straight season opener featuring at least one true freshman in the starting lineup with Josh Reaves starting last season and Shep Garner in 2014-15.
- Four players made their Penn State debut: freshmen Tony Carr, Lamar Stevens and Mike Watkins, along with junior transfer Terrence Samuel.
- Penn State cut the deficit down to 3 (79-82) with 0:17 left in the game but Albany went 5-6 in free throws in those final 17 seconds to close the game out.
- The Lions were outscored 25-41 in the first half, but posted an impressive 56 points in the second half and outscored Albany by 10 in an attempt to comeback. It was the first time Penn State scored at least 50 points in a half since scoring 55 on Dec. 22, 2013 vs Mount St. Mary's.
- Five Nittany Lions finished with double-digit points for the first time since Nov. 24, 2015 vs Radford (5).

▶ GAME 2: PENN STATE 82, DUQUESNE 74

NOV. 13, 2016 | BRYCE JORDAN CENTER

45 M 00 L 01 L 03 S 05 E	layer IKE, Isiaha r	Tot												
45 M 00 L 01 L 03 S 05 E	MIKE, Isiaha f					ooun								
00 L 01 L 03 S 05 E			GA FG-FGA						TP			Blk		
01 L 03 S 05 E				0-0	1	4	5	2	8	0	0	1	0	1
03 S	EWIS, Darius			2-2	3	1	4	4	12		1	0	0	1
05 E	EWIS II, Mike	6-1		4-5	0	2	2	4	19	2	3	0	1	
	SMITH, Tarin 9	3-1		2-2	1	5	6	0	8			0	1	1
02 J	BLACKMAN, Emile	0-!		0-0	0	1	1	3	0	2	2	0	1	
	AMES, Eric	2-!	5 1-2	0-0	2	2	4	1	5	0	3	0	1	
	ASTRO, Rene	1-2		0-0	1	1	2	2	2	0	3	0	0	
	SANDERS, Nakye	2-4		2-5	1	3	4	3	6	0	0	0	1	
	ITTLESON, Spencer	2-6		2-3	1	1	2	2	8	1	1	0	1	
55 F	ROBINSON, Jordan	2-:	0-0	2-2	1	1	2	1	6	0	0	0	0	
	eam				3	2	5				2			
Т	otals	26-6	3 8-22	14-19	14	23	37	22	74	10	18	1	6	2
	n State 82 • 1-1	Tot				ooun								
aa P	layer	FG-F	GA FG-FGA	FT-FTA	Off	Def	Tot	PF	TP		TO	Blk	Stl	N
11 S	Stevens, Lamar f	6-1	2 0-1	12-13	1	5	6	3	24	5	2	2	1	
	Vatkins, Mike f			3-4	1	5	6	4	15		3	5	1	
	Banks, Payton 9	3-1		0-0	1	3	4	2	9	1	1	2	0	
10 C	Carr, Tony g	7-1		4-4	1	6	7	3	20	4	2	1	0	
33 G	Sarner, Shep			0-0	0	2	2	3	6	5	3	0	0	
	emgulis, Davis	1-2		0-0	0	1	1	1	2	0	0	0	1	
05 S	Samuel, Terrence	2-6		0-0	2	1	3	0	4	4	1	0	3	
	Vashington, Isaiah	0-:		0-0	0	0	0	0	0	1	0	0	0	
		1 1-1	0-0	0-2										
44 N	Aoore, Julian Team	1 4-		0-2	0	1	1	4	2	0	1	0	0	

UNIVERSITY PARK, Pa. - Lamar Stevens scored 24 points, Tony Carr added 20, Mike Watkins netted 15 and Penn State beat Duquesne 82-74 on Sunday.

Mike Lewis II led Duquesne (0-2) with 19 points and Darius Lewis scored 12 for the Dukes who have lost 12 of their last 14 dating to Feb. 6.

An unremarkable first half that ended with Penn State up 33-29 gave way to a back-and-forth second. The teams swapped the lead six times before Penn State (1-1) went ahead for good on a Julian Moore slam dunk that made it 54-53 with 10:57 left.

The Nittany Lions made 48 percent of their field goals, hit 6 of 7 from long range in the second half and closed out the game with a 28-21 run. Carr led the team with seven rebounds.

- Penn State started Payton Banks, Tony Carr, Shep Garner, Lamar Stevens and Mike Watkins against Duquesne on Sunday evening. It was the first time in the 2016-17 season the Nittany Lions used said lineup.
- The freshmen trio Tony Carr, Lamar Stevens and Mike Watkins accounted for the majority of Penn State's scoring, ultimately responsible for 58 of Penn State's 82 total points. The freshman class was responsible for 72% of the team's total offensive output.
- Penn State saw two players in Lamar Stevens (24) and Tony Carr (20) score 20 or more points in a game for the first time since March 6 of last year, when Shep Garner (22) and Brandon Taylor (21) did so against Illinois.
- With Stevens' and Carr's 20-plus points, it marked the first time since March 15, 1989 that two Penn State freshmen posted 20 or more points in the same game, when Freddie Barnes (24) and Monroe Brown (32) pulled off the feat against Murray State in the opening round of the NIT.
- The three freshman also posted impressive numbers on the boards, with Carr grabbing a team-high seven boards and Stevens and Watkins tallying six apiece. The 18 total made up 59% of PSU's rebounding efforts.
- The Nittany Lions' passing game exceeded that of Duquesne's, as PSU had 20 assists to the Dukes' 10.
- Penn State took control shooting in the second half, firing at a 55.6% clip from the field while going 66.7% from the threepoint line. Junior Payton Banks led the team behind the arc with three 3-pointers.
- The Nittany Lions forced Duquesne to commit 18 turnovers, including 13 in the first half of action.

► GAME 3: PENN STATE 85, GRAND CANYON 76

NOV. 15, 2016 | BRYCE JORDAN CENTER

Gr	and Canyon 76 • 0-2														
			Total	3-Ptr		Rel	bour	nds							
	Player		FG-FGA	FG-FGA	FT-FTA	Off	Def	Tot	PF	TP	A	TO	Blk	Stl	Min
23	Clark, Darion	f	5-9	0-0	2-2	3	11	14	3	12	2	2	0	1	30
02	Braun, Joshua	g	6-15	5-10	8-10	1	1	2	2	25	2	1	2	1	40
04	Fraver, Oscar	g	5-15	0-6	3-3	3	4	7	3	13	0	3	0	0	31
10	Carr. Shag	a	4-12	2-3	0-0	2	3	5	3	10	5	5	1	0	36
42	Martin, Gerard	a	0-3	0-3	0-0	1	2	3	2	0	1	2	0	1	27
01	Aidoo, Fiifi		0-1	0-1	1-2	0	0	0	0	1	1	0	0	1	- 4
21	Smith, Kerwin		2-4	0-0	0-0	2	1	3	0	4	0	0	0	0	8
24	Vernon, Keonta		4-8	0-0	3-4	3	4	7	3	11	1	2	0	0	24
	Team					3	0	3				1			
	Totals		26-67	7-23	17-21	18	26	44	16	76	12	16	3	4	200
F	6 % 1st Half: 14-31 45.2% 6 % 1st Half: 4-11 36.4% 7 % 1st Half: 9-10 90.0% nn State 85 • 2-1	5 2nd	d half: 13 d half: 3 d half: 8	-12 25.0		ne:			.4%					F	leboui 2
			Total	3-Ptr		Rel	hour	nds							
	Player			FG-FGA	CT-CTA				DE	TP	١.	то	Blk	CHI	Mir
11	Stevens, Lamar	f	7-16	0-2	5-5	3	2	5	4	19	1	1	0	1	25
24	Watkins, Mike	f	4-9	0-0	1-2	4	2	6	3	9	0	1		0	22
00	Banks, Payton	9	5-7	3-5	2-2	ō	4	4	4	15	1	1		1	18
10	Carr. Tony	9	3-9	2-3	2-2	0	3	3	2	10	6	2		2	
33		9	5-13	3-8	1-2	0	5	5	ñ	14		5		2	36
04		,	3-5	0-1	1-1	l o	2	2	3	7	1	0		1	17
05	Samuel, Terrence		2-5	0-0	1-2	0	1	1	3	5	7	2		2	26
44	Moore, Julian		3-5	0-0	0-0	4	5	9	1	6	1	2	2	0	20
	Team					2	1	3							
	Totals		32-69	8-19	13-16	13	25	38	20	85	20	11	6	9	200
3F0 F	6 % 1st Half: 18-38 47.4% 6 % 1st Half: 6-14 42.9% 6 % 1st Half: 6-8 75.0% cials: Lamont Simpson, Pat	b 2no b 2no Drisco	f half: I f half: I II, Rob Ku		9% Gan	ne: : ne: ne: :	8-19	42	.1%						Deadb tebour 1
Atte	nnical fouls: Grand Canyon- ndance: 5678 re by periods			otal											
	nd Canvon	41		76											
	n State	48		85											

UNIVERSITY PARK, Pa. - Lamar Stevens scored 19 points, Payton Banks added 15 and Shep Garner chipped in 14 points to lead Penn State to an 85-76 victory over Grand Canyon in the Hall of Fame Tip-Off Tournament on Tuesday night.

Penn State used a 28-18 run to build a 48-41 halftime lead. That evaporated within the first 5 minutes of the second half. In that span, the Nittany Lions went 0-for-9 from the field as Grand Canyon jumped back in front.

The Nittany Lions (2-1) put together an impressive 13-7 run in which Banks and Stevens combined for all 13 points. Stevens tipped in a rebound with 6:06 left to put Penn State up 75-63 for its biggest lead of the game.

Joshua Braun made 5 of 10 3-pointers and led Grand Canyon (0-2) with 25 points. Oscar Frayer, Darion Clark, Keonta Vernon and Shaq Carr also finished in double figures for the Antelopes with 13, 12, 11 and 10 points, respectively.

▶ POSTGAME NOTES

- Penn State started Tony Carr, Shep Garner, Payton Banks, Lamar Stevens and Mike Watkins for the second-consecutive game Tuesday night. The lineup is 2-0 on the season.
- Penn State scored 85 points total, a season-high for the 2016-17 season.
- This is the third-consecutive game that the Nittany Lions scored 80+ points. The last time the Nittany Lions scored 80+ points in three-consecutive games was in the 2013-14 season (vs. Longwood, Monmouth and St. John's).
- The Nittany Lions scored 48 points in the first-half. This is the most first-half points since scoring 49 in the first half vs. Penn on Nov. 25. 2008.
- The Nittany Lions' passing game exceeded that of Grand Canyon's, as PSU had 20 assists to the Lopes' 12. This is the second-consecutive game to achieve 20+ assists.
- The last time Penn State secured 20 assists in back-to-back contests was in three-consecutive games in the 2006-07 season (vs. Maine, VMI and Northwestern).
- Payton Banks, Tony Carr, Lamar Stevens, and Shep Garner all scored in the double-digits. Stevens posted the team-high of 19 points
- The Nittany Lions forced Duquesne to commit 16 turnovers, including 9 in the first half of action. They converted the miscues for 20 points.
- Penn State shot a season-high of 42.1 percent from the 3-point line, with Payton Banks and Shep Garner leading the team scoring 75 percent of the 3-pointers.

▶ GAME 4: NO. 1 DUKE 78, PENN STATE 68

NOV. 19, 2016 | MOHEGAN SUN ARENA

			Total	3-Ptr			oun								
22	Player		FG-FGA	FG-FGA	FT-FTA	Off	Def	Tot	PF	TP	Α	TO	Blk	Stl	
00	Banks, Payton	f	4-11	3-8	2-3	0	2	2	1	13	2	1	0	0	32
11	Stevens, Lamar	f	5-9	0-1	1-2	3	3	6	5	11	1	2	3	1	31
24	Watkins, Mike	с	2-4	0-0	0-0	0	3	3	3	4	0	0	0	1	10
10	Carr, Tony	9	8-19	2-6	2-2	1	5	6	2	20	3	3	0	0	36
33	Garner, Shep	q	7-14	1-5	0-0	2	1	3	3	15	3	2	0	0	35
	Zemgulis, Davis		0-0	0-0	0-0	0	1	1	4	0	0	2	0	0	8
	Bostick, Nazeer		0-0	0-0	0-0	0	0	0	0	0	0	0	0	1	4
	Samuel, Terrence		1-5	0-1	1-1	1	5	6	3	3	2	2	0	0	20
44	Moore, Julian		1-2	0-0	0-3	2	4	6	2	2	1	2	0	0	24
	Team					3	1	4	-		_		_		
	Totals		28-64	6-21	6-11	12	25	37	23	68	12	14	3	3	200
Du	ike 78 • 3-1														
				3-Ptr		Pol	oun	de							
	Player		Total	3-Ptr	FT-FTA		oun Dof		DE	тр	Δ	то	RII	SH	Mir
		,	FG-FGA	FG-FGA		Off	Def	Tot		TP			Blk 4		
21	Player Amile Jefferson Chase Jeter	f			FT-FTA 4-10 1-2	Off			PF 4 0	TP 16	A 0 1	TO 1 0	Blk 4 0	Stl 0	37
21 02	Amile Jefferson		FG-FGA 6-9	FG-FGA 0-0	4-10	Off 5	Def 10 0 8	Tot 15	4	16	0	1	4	0 0 2	37 6
21 02 03	Amile Jefferson Chase Jeter	c	FG-FGA 6-9 0-0	0-0 0-0	4-10 1-2	Off 5 0	Def 10 0	Tot 15 0	4	16 1	0	1	4	0	37 6 35
03	Amile Jefferson Chase Jeter Grayson Allen	c q	6-9 0-0 4-10	FG-FGA 0-0 0-0 1-6	4-10 1-2 3-3	Off 5 0 0 1	Def 10 0 8 3	Tot 15 0 8 4	4 0 0 1 4	16 1 12 15 15	0 1 4 3	1 0 3 2 3	4 0 0 0	0 0 2 1	37 6 35 40 37
21 02 03 05 13	Amile Jefferson Chase Jeter Grayson Allen Luke Kennard Matt Jones Javin DeLaurier	q 9	FG-FGA 6-9 0-0 4-10 5-16 6-8 0-0	FG-FGA 0-0 0-0 1-6 3-8 3-4 0-0	4-10 1-2 3-3 2-2 0-0 0-0	Off 5 0 0 1 0	Def 10 0 8 3 1	Tot 15 0 8 4 1	4 0 0 1 4 2	16 1 12 15 15	0 1 4 3 1	1 0 3 2 3 0	4 0 0 0 0	0 0 2 1 0	37 6 35 40 37
21 02 03 05 13 12 15	Amile Jefferson Chase Jeter Grayson Allen Luke Kennard Matt Jones Javin DeLaurier Frank Jackson	q 9	FG-FGA 6-9 0-0 4-10 5-16 6-8 0-0 6-14	FG-FGA 0-0 0-0 1-6 3-8 3-4 0-0 2-6	4-10 1-2 3-3 2-2 0-0 0-0 3-4	Off 5 0 0 1 0 0 2	Def 10 0 8 3 1 0 2	Tot 15 0 8 4 1 0 4	4 0 0 1 4 2	16 1 12 15 15 15	0 1 4 3 1 0 3	1 0 3 2 3 0 2	4 0 0 0 0 0	0 0 2 1 0 0	37 6 35 40 37 3 35
21 02 03 05 13 12 15	Amile Jefferson Chase Jeter Grayson Allen Luke Kennard Matt Jones Javin DeLaurier Frank Jackson Antonio Vrankovic	q 9	FG-FGA 6-9 0-0 4-10 5-16 6-8 0-0	FG-FGA 0-0 0-0 1-6 3-8 3-4 0-0	4-10 1-2 3-3 2-2 0-0 0-0	Off 5 0 0 1 0 0 2 1	Def 10 0 8 3 1 0 2	Tot 15 0 8 4 1 0 4 3	4 0 0 1 4 2	16 1 12 15 15	0 1 4 3 1	1 0 3 2 3 0 2	4 0 0 0 0	0 0 2 1 0	37 6 35 40 37 3 35
21 02 03 05 13 12 15	Amile Jefferson Chase Jeter Grayson Allen Luke Kennard Matt Jones Javin DeLaurier Frank Jackson Antonio Vrankovic Team	q 9	FG-FGA 6-9 0-0 4-10 5-16 6-8 0-0 6-14 0-0	FG-FGA 0-0 0-0 1-6 3-8 3-4 0-0 2-6 0-0	4-10 1-2 3-3 2-2 0-0 0-0 3-4 2-2	Off 5 0 0 1 0 0 2 1 1 1	Def 10 0 8 3 1 0 2 2	Tot 15 0 8 4 1 0 4 3	4 0 0 1 4 2 2 3	16 1 12 15 15 0 17 2	0 1 4 3 1 0 3	1 0 3 2 3 0 2 1	4 0 0 0 0 0 0	0 0 2 1 0 0 0	37 6 35 40 37 3 35 7
21 02 03 05 13 12	Amile Jefferson Chase Jeter Grayson Allen Luke Kennard Matt Jones Javin DeLaurier Frank Jackson Antonio Vrankovic	q 9	FG-FGA 6-9 0-0 4-10 5-16 6-8 0-0 6-14	FG-FGA 0-0 0-0 1-6 3-8 3-4 0-0 2-6	4-10 1-2 3-3 2-2 0-0 0-0 3-4	Off 5 0 0 1 0 0 2 1	Def 10 0 8 3 1 0 2	Tot 15 0 8 4 1 0 4 3	4 0 0 1 4 2 2 3	16 1 12 15 15 0 17 2	0 1 4 3 1 0 3	1 0 3 2 3 0 2	4 0 0 0 0 0	0 0 2 1 0 0	3: 4(3: 3: 3:
21 02 03 05 13 12 15 30	Amile Jefferson Chase Jeter Grayson Allen Luke Kennard Matt Jones Javin DeLaurier Frank Jackson Antonio Vrankovic Team Totals	q q q	FG-FGA 6-9 0-0 4-10 5-16 6-8 0-0 6-14 0-0 27-57	FG-FGA 0-0 1-6 3-8 3-4 0-0 2-6 0-0 9-24	4-10 1-2 3-3 2-2 0-0 0-0 3-4 2-2 15-23	Off 5 0 0 1 0 0 2 1 1 1	Def 10 0 8 3 1 0 2 2 2 2 28	Tot 15 0 8 4 1 0 4 3 3 38	4 0 0 1 4 2 2 3	16 1 12 15 15 0 17 2	0 1 4 3 1 0 3	1 0 3 2 3 0 2 1	4 0 0 0 0 0 0	0 0 2 1 0 0 0	37 6 35 40 37 3 3 35 7
21 02 03 05 13 12 15 30	Amile Jefferson Chase Jeter Grayson Allen Luke Kennard Matt Jones Javin DeLaurier Frank Jackson Antonio Vrankovic Team Totals % 1st Half: 12-28 42.9% % 1st Half: 6-14 42.9%	9 9 9	FG-FGA 6-9 0-0 4-10 5-16 6-8 0-0 6-14 0-0 27-57 I half: 15 I half: 3	FG-FGA 0-0 0-0 1-6 3-8 3-4 0-0 2-6 0-0 9-24 -29 51.7 10 30.0	4-10 1-2 3-3 2-2 0-0 0-0 3-4 2-2 15-23	Off 5 0 0 1 0 0 2 1 1 10	Def 10 0 8 3 1 0 2 2 2 2 2 2 2 7-57	Tot 15 0 8 4 1 0 4 3 3 38 47 37	4 0 0 1 4 2 2 3 16 .4%	16 1 12 15 15 0 17 2	0 1 4 3 1 0 3	1 0 3 2 3 0 2 1	4 0 0 0 0 0 0	0 0 2 1 0 0 0	37 6 35 40 37 3 3 35 7 200 Deadb
21 02 03 05 13 12 15 30	Amile Jefferson Chase Jeter Grayson Allen Luke Kennard Matt Jones Javin DeLaurier Frank Jackson Antonio Vrankovic Team Totals % 1st Half: 12-28 42.9%	9 9 9	FG-FGA 6-9 0-0 4-10 5-16 6-8 0-0 6-14 0-0 27-57	FG-FGA 0-0 0-0 1-6 3-8 3-4 0-0 2-6 0-0 9-24 -29 51.7 10 30.0	4-10 1-2 3-3 2-2 0-0 0-0 3-4 2-2 15-23	Off 5 0 0 1 0 0 2 1 1 1	Def 10 0 8 3 1 0 2 2 2 2 2 2 2 7-57	Tot 15 0 8 4 1 0 4 3 3 38 47 37	4 0 0 1 4 2 2 3 16 .4%	16 1 12 15 15 0 17 2	0 1 4 3 1 0 3	1 0 3 2 3 0 2 1	4 0 0 0 0 0 0	0 0 2 1 0 0 0	35 40 35 35 35 200 200
21 02 03 05 13 12 15 30	Amile Jefferson Chase Jeter Grayson Allen Luke Kennard Matt Jones Javin DeLaurier Frank Jackson Antonio Vrankovic Team Totals % 1st Half: 12-28 42.9% % 1st Half: 6-14 42.9%	2nd 2nd 2nd 2nd 2nd 2nd	FG-FGA 6-9 0-0 4-10 5-16 6-8 0-0 6-14 0-0 27-57 5 half: 15 6 half: 9	FG-FGA 0-0 0-0 1-6 3-8 3-4 0-0 2-6 0-0 9-24 29 51.7 -10 30.0 12 75.0	4-10 1-2 3-3 2-2 0-0 0-0 3-4 2-2 15-23	Off 5 0 0 1 0 0 2 1 1 10	Def 10 0 8 3 1 0 2 2 2 2 2 2 2 7-57	Tot 15 0 8 4 1 0 4 3 3 38 47 37	4 0 0 1 4 2 2 3 16 .4%	16 1 12 15 15 0 17 2	0 1 4 3 1 0 3	1 0 3 2 3 0 2 1	4 0 0 0 0 0 0	0 0 2 1 0 0 0	37 6 35 40 37 3 3 35 7 200 Deadb
21 02 03 05 13 12 15 30 FI	Amile Jefferson Chase Jeter Grayson Allen Luke Kennard Matt Jones Javin Delaurier Frank Jackson Antonio Vrankovic Team Totals % 1st Haff: 61-4 42.9% % 1st Haff: 61-4 42.9% 1st Haff: 61-1 54.5% Liaks: Ron Tyburski, DJ Carste	g g q 2nd 2nd 2nd 2nd 2nd 2nd	FG-FGA 6-9 0-0 4-10 5-16 6-8 0-0 6-14 0-0 27-57 d half: 15 d half: 3-1 half: 3-1 half: 9-1 Larry So	FG-FGA 0-0 0-0 1-6 3-8 3-4 0-0 2-6 0-0 9-24 29 51.7 -10 30.0 12 75.0	4-10 1-2 3-3 2-2 0-0 0-0 3-4 2-2 15-23	Off 5 0 0 1 0 0 2 1 1 10	Def 10 0 8 3 1 0 2 2 2 2 2 2 2 7-57	Tot 15 0 8 4 1 0 4 3 3 38 47 37	4 0 0 1 4 2 2 3 16 .4%	16 1 12 15 15 0 17 2	0 1 4 3 1 0 3	1 0 3 2 3 0 2 1	4 0 0 0 0 0 0	0 0 2 1 0 0 0	37 6 35 40 37 3 3 35 7 200 Deadb
21 02 03 05 13 12 15 30 FI	Amile Jefferson Chase Jeter Grayson Allen Luke Kennard Matt Jones Javin DeLaurier Frank Jackson Antonio Vrankovic Team Totals 5 % 1st haff: 5-12 42.5% % 1st haff: 6-14 42.9% % 1st haff: 6-14 64.5%	g g q 2nd 2nd 2nd 2nd 2nd 2nd	FG-FGA 6-9 0-0 4-10 5-16 6-8 0-0 6-14 0-0 27-57 d half: 15 d half: 3-1 half: 3-1 half: 9-1 Larry So	FG-FGA 0-0 0-0 1-6 3-8 3-4 0-0 2-6 0-0 9-24 -29 51.7 10 30.0 12 75.0	4-10 1-2 3-3 2-2 0-0 0-0 3-4 2-2 15-23	Off 5 0 0 1 0 0 2 1 1 10	Def 10 0 8 3 1 0 2 2 2 2 2 2 2 7-57	Tot 15 0 8 4 1 0 4 3 3 38 47 37	4 0 0 1 4 2 2 3 16 .4%	16 1 12 15 15 0 17 2	0 1 4 3 1 0 3	1 0 3 2 3 0 2 1	4 0 0 0 0 0 0	0 0 2 1 0 0 0	37 6 35 40 37 3 3 35 7 200 Deadb
21 02 03 05 13 12 15 30 FG 3FG Tech	Amile Jefferson Chase Jeter Grayson Allen Luke Kennard Matt Jones Javin DeLaurier Frank Jackson Antonio Vrankovic Team 70 totals % 1st Haff: 12-28 42-9% % 1st Haff: 6-14 42-9% % 1st Haff: 6-14 61-96 hickal foolis: Ron Tybursi, DI Carstel hinkal foolis: Penn State-None-nidence:	g g g q 2no 2no 2no 2no	FG-FGA 6-9 0-0 4-10 5-16 6-8 0-0 6-14 0-0 27-57 3 half: 15 3 half: 3- 4 half: 9- 4, Larry Sce-None.	FG-FGA 0-0 0-0 1-6 3-8 3-4 0-0 2-6 0-0 9-24 -29 51.7 10 30.0 12 75.0	4-10 1-2 3-3 2-2 0-0 0-0 3-4 2-2 15-23	Off 5 0 0 1 0 0 2 1 1 10	Def 10 0 8 3 1 0 2 2 2 2 2 2 2 7-57	Tot 15 0 8 4 1 0 4 3 3 38 47 37	4 0 0 1 4 2 2 3 16 .4%	16 1 12 15 15 0 17 2	0 1 4 3 1 0 3	1 0 3 2 3 0 2 1	4 0 0 0 0 0 0	0 0 2 1 0 0 0	37 6 35 40 37 3 3 35 7 200 Deadba
21 02 03 05 13 12 15 30 FC 3FC FC Atte	Amile Jefferson Chase Jeter Grayson Allen Luke Kennard Matt Jones Javin DeLaurier Frank Jackson Antonio Vrankovic Team Totals % 1st Haff: 12-28 42-9% % 1st Haff: 6-14 42-9% % 1st Haff: 6-14 13-15 mixed Jouist Penn State-None mixed foots: Penn State	g g g q 2no 2no 2no 2no	FG-FGA 6-9 0-0 4-10 5-16 6-8 0-0 6-14 0-0 27-57 I half: 15 I half: 3-3 I half: 9- I, Larry Sce-None.	FG-FGA 0-0 0-0 1-6 3-8 0-0 2-6 0-0 9-24 29 51.7 29 51.7 29 51.7 29 51.7 29 51.7 29 51.7	4-10 1-2 3-3 2-2 0-0 0-0 3-4 2-2 15-23	Off 5 0 0 1 0 0 2 1 1 1 10	Def 10 0 8 3 1 0 2 2 2 2 2 2 2 7-57	Tot 15 0 8 4 1 0 4 3 3 38 47 37	4 0 0 1 4 2 2 3 16 .4%	16 1 12 15 15 0 17 2	0 1 4 3 1 0 3	1 0 3 2 3 0 2 1	4 0 0 0 0 0 0	0 0 2 1 0 0 0	Deadba

UNCASVILLE, Conn. - Freshman Frank Jackson led five players in double figures with 17 points and top-ranked Duke defeated Penn State 78-68 Saturday in the Hall of Fame Tip-Off tournament.

Amile Jefferson added 16 points and 16 rebounds for the Blue Devils (3-1), who lost forward Chase Jeter to injury early in the game. The 6-foot-10 sophomore rolled his left ankle in the first half and didn't return.

Tony Carr had 20 points and Shep Garner added 15 to lead Penn State (2-2).

Grayson Allen finished with 12 points. He needs just three more to become the 65th Duke player with 1,000 points for his career.

Matt Jones and Luke Kennard added 15 points each for Duke.

▶ POSTGAME NOTES

- Penn State is now 2-2 on the season after falling to No. 1/1 Duke, 78-68.
- The Nittany Lions started the lineup or Tony Carr, Shep Garner, Payton Banks, Lamar Stevens and Mike Watkins for the third time in 2016 against the Blue Devils. PSU is now 2-1 with said lineup starting.
- Penn State took the lead at the 17:01 mark of the first half, as a
 jumper from Payton Banks made the score 6-5. PSU held the lead
 for 1:38 before a layup from Duke's Amile Jefferson gave the Blue
 Devils the lead. Penn State would not take the lead again.
- After trailing by as much as 17 at 47-30 with 17:25 left on the clock, Penn State made continued to chip away at the defense with a 36-17 run over 16 minutes to tighten the gap to just eight points (68-74) with 0:36 remaining.
- Freshman guard Tony Carr led all scorers in the game with 20 points. The scoring output matched Carr's season best, set against Duquesne (11/13).
- The Nittany Lions had four players who ended the game scoring in double-figures: Stevens (20), junior guard Shep Garner (15), junior forward Payton Banks (13) and freshman Forward Lamar Stevens (11).
- Penn State was aggressive on the boards, tying the country's top team in rebounding, with both sides grabbing 39 each. The Nittany Lions held an edge grabbing 14 offensive rebounds to Duke's 11 — the 14 offensive boards matched a season high as a team.
- Penn State now has a 0-14 record all-time against teams ranked No. 1 in the USA Today Coaches Poll.

► GAME 5: NO. 24 CINCINNATI 71, PENN STATE 50

			Total	3-Ptr			ooun								
22	Player		FG-FGA	FG-FGA	FT-FTA	Off	Def	Tot	PF	TP		TO	Blk		Min
11	CLARK, Gary	f	4-4	1-1	0-0	2	4	6	4	9	2	1	2	3	20
24		f	7-16	0-0	2-2	3	14	17	3	16	2	4	1	0	34
01	EVANS, Jacob	q	5-7	2-4	2-2	2	3	5	2	14	0	3	0	2	29
10	CAUPAIN, Troy	9	5-13	1-5	1-2	0	3	3	1	12	4	1	0	0	29
25		q	1-4	1-3	0-2	0	1	1	1	3	1	1	0	2	25
00	MOORE, Quadri		1-1	0-0	0-0	0	0	0	1	2	0	0	0	0	6
03	JENIFER, Justin		1-4	1-2	0-1	0	1	1	1	3	1	1	0	0	23
13			5-6	0-0	0-0	2	1	3	1	10	1	0	1	0	18
33	BROOKS, Nysier		0-2	0-0	0-0	0	1	1	2	0	0	1	0	1	4
34	CUMBERLAND, Jarron		1-3	0-2	0-1	0	1	1	0	2	3	0	0	1	12
	Team					1	1	2				2			
	Totals	٦	30-60	6-17	5-10	10	30	40	16	71	14	14	4	9	200
			Total												
	Plaver	ı		3-Ptr FG-FGA	FT-FTA		ooun Def		PF	TP	Α	то	Blk	Stil	Min
	Player Banks, Payton	f			FT-FTA 0-0				PF 3	TP 2	A 1	TO 0	Blk 0	Stl 0	
00	Banks, Payton		FG-FGA	FG-FGA		Off	Def 0 2	Tot		2		0			27
00 11	Banks, Payton Stevens, Lamar Watkins, Mike	f	FG-FGA 1-7	FG-FGA 0-5	0-0	Off 0	0 2 9	Tot 0 2 11	3 2 0	2	1 0 0	0	0 0 2	0 1 1	27
00 11 24	Banks, Payton Stevens, Lamar Watkins, Mike Carr, Tony	f f	FG-FGA 1-7 2-5	FG-FGA 0-5 0-0	0-0 4-4	Off 0	Def 0 2 9	Tot 0 2 11 2	3 2 0 4	2	1	0	0	0 1 1	27 20 29
00 11 24 10	Banks, Payton Stevens, Lamar Watkins, Mike Carr, Tony Garner, Shep	f f f	1-7 2-5 2-2 3-9 7-16	0-5 0-0 0-0	0-0 4-4 1-2 4-4 2-2	Off 0 0 2 1	0 2 9 1	Tot 0 2 11 2 3	3 2 0 4 3	2 8 5 10 20	1 0 0 4 1	0 3 2 1 3	0 0 2 0	0 1 1 1 2	27 20 29 33 35
00 11 24 10 33	Banks, Payton Stevens, Lamar Watkins, Mike Carr, Tony Garner, Shep Zemgulis, Davis	f f f	1-7 2-5 2-2 3-9 7-16 0-2	FG-FGA 0-5 0-0 0-0 0-2 4-11 0-0	0-0 4-4 1-2 4-4 2-2 0-0	Off 0 0 2 1 0	Def 0 2 9 1 3	Tot 0 2 11 2 3 0	3 2 0 4 3 0	2 8 5 10 20	1 0 0 4 1	0 3 2 1 3	0 0 2 0 0	0 1 1 1 2 0	27 20 29 33 35
00 11 24 10 33 01	Banks, Payton Stevens, Lamar Watkins, Mike Carr, Tony Garner, Shep Zemgulis, Davis Bostick, Nazeer	f f f	FG-FGA 1-7 2-5 2-2 3-9 7-16 0-2 1-5	FG-FGA 0-5 0-0 0-0 0-2 4-11 0-0 0-1	0-0 4-4 1-2 4-4 2-2 0-0 0-0	Off 0 0 2 1 0 0	Def 0 2 9 1 3 0 3	Tot 0 2 11 2 3 0 3	3 2 0 4 3 0 3	2 8 5 10 20 0 2	1 0 0 4 1 0 2	0 3 2 1 3 1 3	0 0 2 0 0 0	0 1 1 1 2 0 0	27 20 29 33 35 8
00 11 24 10 33 01	Banks, Payton Stevens, Lamar Watkins, Mike Carr, Tony Garner, Shep Zemgulis, Davis Bostick, Nazeer Samuel, Terrence	f f f	FG-FGA 1-7 2-5 2-2 3-9 7-16 0-2 1-5 0-0	FG-FGA 0-5 0-0 0-0 0-2 4-11 0-0 0-1	0-0 4-4 1-2 4-4 2-2 0-0 0-0 0-0	Off 0 0 2 1 0 0 0	Def 0 2 9 1 3 0 3	Tot 0 2 11 2 3 0 3	3 2 0 4 3 0 3	2 8 5 10 20 0 2	1 0 0 4 1 0 2	0 3 2 1 3 1 3	0 0 2 0 0 0	0 1 1 1 2 0 0	27 20 29 33 35 8 19
00 11 24 10 33 01 04 05	Banks, Payton Stevens, Lamar Watkins, Mike Carr, Tony Garner, Shep Zemgulis, Davis Bostick, Nazeer Samuel, Terrence Washington, Isaiah	f f f	FG-FGA 1-7 2-5 2-2 3-9 7-16 0-2 1-5 0-0 1-1	FG-FGA 0-5 0-0 0-0 0-2 4-11 0-0 0-1 0-0 1-1	0-0 4-4 1-2 4-4 2-2 0-0 0-0 0-0	Off 0 0 2 1 0 0 0 0	Def 0 2 9 1 3 0 3	Tot 0 2 11 2 3 0 3 0	3 2 0 4 3 0 3 0	2 8 5 10 20 0 2 0 3	1 0 0 4 1 0 2 0	0 3 2 1 3 1 3 2 2	0 0 2 0 0 0 0	0 1 1 1 2 0 0 0	27 20 29 33 35 8 19
00 11 24 10 33 01 04 05	Banks, Payton Stevens, Lamar Watkins, Mike Carr, Tony Garner, Shep Zemgulis, Davis Bostick, Nazeer Samuel, Terrence Washington, Isaiah Moore, Julian	f f f	FG-FGA 1-7 2-5 2-2 3-9 7-16 0-2 1-5 0-0	FG-FGA 0-5 0-0 0-0 0-2 4-11 0-0 0-1	0-0 4-4 1-2 4-4 2-2 0-0 0-0 0-0	Off 0 2 1 0 0 0 0 0	Def 0 2 9 1 3 0 3 0 1 2	Tot 0 2 11 2 3 0 3 0 1 2	3 2 0 4 3 0 3	2 8 5 10 20 0 2	1 0 0 4 1 0 2	0 3 2 1 3 1 3	0 0 2 0 0 0	0 1 1 1 2 0 0	27 20 29 33 35 8 19 12
00 11 24 10 33 01 04 05	Banks, Payton Stevens, Lamar Watkins, Mike Carr, Tony Garner, Shep Zemgulis, Davis Bostick, Nazeer Samuel, Terrence Washington, Isaiah Moore, Julian Team	f f f	FG-FGA 1-7 2-5 2-2 3-9 7-16 0-2 1-5 0-0 1-1 0-2	FG-FGA 0-5 0-0 0-0 0-2 4-11 0-0 0-1 0-0 1-1 0-0	0-0 4-4 1-2 4-4 2-2 0-0 0-0 0-0 0-0	Off 0 0 2 1 0 0 0 0 0	Def 0 2 9 1 3 0 3 0 1 2 2	Tot 0 2 11 2 3 0 3 0 1 2 2	3 2 0 4 3 0 3 0 0	2 8 5 10 20 0 2 0 3 0	1 0 0 4 1 0 2 0 0	0 3 2 1 3 1 3 2 2 2	0 0 2 0 0 0 0 0	0 1 1 1 2 0 0 0	27 20 29 33 35 8 19 12 6
00 11 24 10 33 01 04 05	Banks, Payton Stevens, Lamar Watkins, Mike Carr, Tony Garner, Shep Zemgulis, Davis Bostick, Nazeer Samuel, Terrence Washington, Isaiah Moore, Julian	f f f	FG-FGA 1-7 2-5 2-2 3-9 7-16 0-2 1-5 0-0 1-1	FG-FGA 0-5 0-0 0-0 0-2 4-11 0-0 0-1 0-0 1-1	0-0 4-4 1-2 4-4 2-2 0-0 0-0 0-0	Off 0 2 1 0 0 0 0 0	Def 0 2 9 1 3 0 3 0 1 2	Tot 0 2 11 2 3 0 3 0 1 2	3 2 0 4 3 0 3 0 0	2 8 5 10 20 0 2 0 3	1 0 0 4 1 0 2 0 0	0 3 2 1 3 1 3 2 2	0 0 2 0 0 0 0	0 1 1 1 2 0 0 0	27 20 29 33 35 8 19 12 6
00 11 24 10 33 30 01 04 05 21 44	Banks, Payton Stevens, Lamar Watkins, Mike Carr, Tony Garner, Shep Lemgulis, Davis Bostick, Nazeer Samuel, Terrence Washington, Isaiah Moore, Julian Team Totals % Ist Half: 6-21 28.6% 2	f f g g	FG-FGA 1-7 2-5 2-2 3-9 7-16 0-2 1-5 0-0 1-1 0-2 17-49 half: 11	FG-FGA 0-5 0-0 0-0 0-2 4-11 0-0 0-1 1-1 0-0 5-20 -28 39.3	0-0 4-4 1-2 4-4 2-2 0-0 0-0 0-0 0-0 0-0	Off 0 0 2 1 0 0 0 0 0 0 0	Def 0 2 9 1 3 0 3 0 1 2 2 2 23	Tot 0 2 111 2 3 0 3 0 1 2 2 26	3 2 0 4 3 0 3 0 0 0	2 8 5 10 20 0 2 0 3 0	1 0 0 4 1 0 2 0 0	0 3 2 1 3 1 3 2 2 2	0 0 2 0 0 0 0 0	0 1 1 1 2 0 0 0 0	27 20 29 33 35 8 19 12 6 11
00 11 24 10 33 01 04 05 21 44	Banks, Payton Stevens, Lamar Watkins, Mike Carr, Tony Garner, Shep Zemgulis, Davis Bostick, Nazeer Samuel, Terrence Washington, Isalah Moore, Julian Team Totals	f f f g g	FG-FGA 1-7 2-5 2-2 3-9 7-16 0-2 1-5 0-0 1-1 0-2 17-49 half: 11 half: 3	FG-FGA 0-5 0-0 0-0 0-2 4-11 0-0 0-1 0-0 1-1 0-0 5-20 -28 39.3 10 30.0	0-0 4-4 1-2 4-4 2-2 0-0 0-0 0-0 0-0 0-0 11-12	Off 0 0 2 1 0 0 0 0 0 0 0 3	Def 0 2 9 1 3 0 3 0 1 2 2 2 23	Tot 0 2 111 2 3 0 3 0 1 1 2 2 2 2 2 2 6	3 2 0 4 3 0 3 0 0 0 0	2 8 5 10 20 0 2 0 3 0	1 0 0 4 1 0 2 0 0	0 3 2 1 3 1 3 2 2 2	0 0 2 0 0 0 0 0	0 1 1 1 2 0 0 0 0	27 20 29 33 35 8 19 12 6 11
3FC	Banks, Payton Stevens, Lamar Watkins, Mike Carr, Tony Garner, Shep Zemgulis, Davis Bostick, Nazeer Samuel, Terrence Washington, Isalah Moore, Julian Team Totals	f f f g g	FG-FGA 1-7 2-5 2-2 3-9 7-16 0-2 1-5 0-0 1-1 0-2 17-49 half: 11 half: 3	FG-FGA 0-5 0-0 0-0 0-2 4-11 0-0 0-1 1-1 0-0 5-20 -28 39.3	0-0 4-4 1-2 4-4 2-2 0-0 0-0 0-0 0-0 0-0 11-12	Off 0 0 2 1 0 0 0 0 0 0 0	Def 0 2 9 1 3 0 3 0 1 2 2 2 23	Tot 0 2 111 2 3 0 3 0 1 1 2 2 2 2 2 2 6	3 2 0 4 3 0 3 0 0 0 0	2 8 5 10 20 0 2 0 3 0	1 0 0 4 1 0 2 0 0	0 3 2 1 3 1 3 2 2 2	0 0 2 0 0 0 0 0	0 1 1 1 2 0 0 0 0	27 20 29 33 35 8 19 12 6 11
00 11 24 10 33 01 04 05 21 44	Banks, Payton Stevens, Lamar Watkins, Mike Carr, Tony Garner, Shep Zemgulis, Davis Bostick, Nazeer Samuel, Terrence Washington, Isalah Moore, Julian Team Totals % ist Half: 6-21 28.6% 21 % ist Half: 5-6 83.3% 20 % ist Half: 5-6 83.3% 20	f f g g nd nd nd	FG-FGA 1-7 2-5 2-2 3-9 7-16 0-2 1-5 0-0 1-1 0-2 17-49 half: 11 half: 3 half: 6	FG-FGA 0-5 0-0 0-0 0-2 4-11 0-0 0-1 0-0 1-1 0-0 5-20 -28 39.3 -6 100 rotto	0-0 4-4 1-2 4-4 2-2 0-0 0-0 0-0 0-0 0-0 11-12	Off 0 0 2 1 0 0 0 0 0 0 0 3	Def 0 2 9 1 3 0 3 0 1 2 2 2 23	Tot 0 2 111 2 3 0 3 0 1 1 2 2 2 2 2 2 6	3 2 0 4 3 0 3 0 0 0 0	2 8 5 10 20 0 2 0 3 0	1 0 0 4 1 0 2 0 0	0 3 2 1 3 1 3 2 2 2	0 0 2 0 0 0 0 0	0 1 1 1 2 0 0 0 0	27 20 29 33 35 8 19 12 6 11
00 111 224 10 333 001 004 005 21 444 FC 3FC FC	Banks, Payton Stevens, Lamar Watkins, Mike Carr, Tony Garner, Shep Zemgulis, Davis Bostick, Nazeer Somuel, Terrence Somuel, Terrence Somuel, Terrence Somuel, Terrence Moore, Julian Totals % 1st half: 6-21 28.6% 26 % 1st half: 2-10 20.0% 26 % 1st half: 2-10 20.0% 26 1st	f f g g nd nd nd	FG-FGA 1-7 2-5 2-2 3-9 7-16 0-2 1-5 0-0 1-1 0-2 17-49 half: 11 half: 3 half: 6	FG-FGA 0-5 0-0 0-0 0-2 4-11 0-0 0-1 0-0 1-1 0-0 5-20 -28 39.3 -6 100 rotto	0-0 4-4 1-2 4-4 2-2 0-0 0-0 0-0 0-0 0-0 11-12	Off 0 0 2 1 0 0 0 0 0 0 0 3	Def 0 2 9 1 3 0 3 0 1 2 2 2 23	Tot 0 2 111 2 3 0 3 0 1 1 2 2 2 2 2 2 6	3 2 0 4 3 0 3 0 0 0 0	2 8 5 10 20 0 2 0 3 0	1 0 0 4 1 0 2 0 0	0 3 2 1 3 1 3 2 2 2	0 0 2 0 0 0 0 0	0 1 1 1 2 0 0 0 0	27 20 29 33 35 8 19 12 6 11
00 111 224 10 333 001 004 005 21 444 FC 3FC FC	Banks, Payton Stevens, Lamar Watkins, Mike Carr, Tony Garner, Shep Zemgulis, Davis Bostick, Nazeer Samuel, Terrence Washington, Isalah Moore, Julian Team Totals % ist Half: 6-21 28.6% 21 % ist Half: 5-6 83.3% 20 % ist Half: 5-6 83.3% 20	f f g g nd nd nd	FG-FGA 1-7 2-5 2-2 3-9 7-16 0-2 1-5 0-0 1-1 0-2 17-49 half: 11 half: 3 half: 6	FG-FGA 0-5 0-0 0-0 0-2 4-11 0-0 0-1 0-0 1-1 0-0 5-20 -28 39.3 -6 100 rotto	0-0 4-4 1-2 4-4 2-2 0-0 0-0 0-0 0-0 0-0 11-12	Off 0 0 2 1 0 0 0 0 0 0 0 3	Def 0 2 9 1 3 0 3 0 1 2 2 2 23	Tot 0 2 111 2 3 0 3 0 1 1 2 2 2 2 2 2 6	3 2 0 4 3 0 3 0 0 0 0	2 8 5 10 20 0 2 0 3 0	1 0 0 4 1 0 2 0 0	0 3 2 1 3 1 3 2 2 2	0 0 2 0 0 0 0 0	0 1 1 1 2 0 0 0 0	27 20 29 33 35 8 19 12 6 11
00 11 24 10 33 01 04 05 21 44 FC 3FC FI	Banks, Payton Stevens, Lamar Watkins, Mike Carr, Tony Garner, Shep Zemgulis, Davis Bostick, Nazeer Somuel, Terrence Somuel, Terrence Somuel, Terrence Somuel, Terrence Moore, Julian Totals % 1st half: 6-21 28.6% 26 % 1st half: 2-10 20.0% 26 % 1st half: 2-10 20.0% 26 1st	f f g g nd nd nd	FG-FGA 1-7 2-5 2-2 3-9 7-16 0-2 1-5 0-0 1-1 0-2 17-49 half: 11 half: 3 half: 6 Larry Scii State-No	FG-FGA 0-5 0-0 0-0 0-2 4-11 0-0 0-1 0-0 1-1 0-0 5-20 -28 39.3 -6 100 rotto	0-0 4-4 1-2 4-4 2-2 0-0 0-0 0-0 0-0 0-0 11-12	Off 0 0 2 1 0 0 0 0 0 0 0 3	Def 0 2 9 1 3 0 3 0 1 2 2 2 23	Tot 0 2 111 2 3 0 3 0 1 1 2 2 2 2 2 2 6	3 2 0 4 3 0 3 0 0 0 0	2 8 5 10 20 0 2 0 3 0	1 0 0 4 1 0 2 0 0	0 3 2 1 3 1 3 2 2 2	0 0 2 0 0 0 0 0	0 1 1 1 2 0 0 0 0	27 20 29 33 35 8 19 12 6 11
00 11 24 10 33 01 04 05 21 44 FC 3FC File Office Feel	Banks, Payton Stevens, Lamar Watkins, Mike Carr, Tony Carr, Tony Description, March Carr, Tony Description, March Carr, Tony Description, March Carr, Tony Description, March Carr, March	f f f g g nd nd nd	FG-FGA 1-7 2-5 2-2 3-9 7-16 0-2 1-5 0-0 1-1 0-2 17-49 half: 11 half: 3 half: 6 Larry Scit State-No	FG-FGA 0-5 0-0 0-0 0-2 4-11 0-0 0-1 1-1 0-0 5-20 -28 39.3 10 30.0 -6 100	0-0 4-4 1-2 4-4 2-2 0-0 0-0 0-0 0-0 0-0 11-12	Off 0 0 2 1 0 0 0 0 0 0 0 3	Def 0 2 9 1 3 0 3 0 1 2 2 2 23	Tot 0 2 111 2 3 0 3 0 1 1 2 2 2 2 2 2 6	3 2 0 4 3 0 3 0 0 0 0	2 8 5 10 20 0 2 0 3 0	1 0 0 4 1 0 2 0 0	0 3 2 1 3 1 3 2 2 2	0 0 2 0 0 0 0 0	0 1 1 1 2 0 0 0 0	27 20 29 33 35 8 19 12 6 11

UNCASVILLE, Conn. - Kyle Washington had 16 points and 17 rebounds and No. 24 Cincinnati beat Penn State 71-50 on Sunday in the consolation game of the Hall of Fame Tip-Off. Jacob Evans added 14 points for the Bearcats (3-1). They bounced back from a loss to No. 21 Rhode Island on Saturday by dominating the Nittany Lions.

Shep Garner had 20 points to lead Penn State (2-3), after scoring 15 in the team's 10-point loss Saturday to top-ranked Duke.

This one wasn't as competitive. The Bearcats put the game away early, using an 18-1 run to build a 32-10 advantage. Washington had 10 of his points and seven rebounds in the first half and Bearcats shot 59 percent from the field, getting inside almost at will. They went into halftime leading 34-19.

- Penn State is now 2-3 on the season after the setback against No. 24/25 Cincinnati, 71-50.
- The Nittany Lions started the lineup or Tony Carr, Shep Garner, Payton Banks, Lamar Stevens and Mike Watkins for the fourth time in 2016 against the Bearcats. PSU is now 2-2 while starting the lineup.
- Garner led Penn State's scoring efforts, netting 20 points in the game on 7-of-16 shooting from the field. Freshman guard Tony Carr joined Garner in double figure scoring with 10 points on 3-of-9 shooting and a perfect 4-of-4 from the free throw
- Freshman Mike Watkins set a new single-game high for rebounding, posting 11 boards in the game against Cincinnati.
- Penn State posted its best showing from the free throw line this season, going 11-of-12 (91.7%) from the charity stripe.
- After a scoring drought spanning just over six minutes, Penn State closed out the final 2:36 of the first half on a 9-2 run, highlighted by a three-pointer from junior Garner. Garner led Penn State's scoring efforts through the first half with eight points in the first 20 minutes.
- Penn State now sits at 1-7 all-time against teams ranked No. 25 in the USA Today Coaches Poll.

▶ GAME 6: PENN STATE 72, COLGATE 59

NOV. 23, 2016 | BRYCE JORDAN CENTER

			Total	3-Ptr		Reb	ooun	ds							
	Player			FG-FGA	FT-FTA	Off				TP	Α	TO	Blk	Stl	Min
14	Rivard,Tom	f	2-5	2-3	0-0	1	2	3	3	6	1	1	0	0	23
15		f	3-8	2-4	0-0	1	2	3	1	8	2	0	1	0	25
05	Regisford, Malcolm	с	0-2	0-0	0-2	1	8	9	3	0	1	6	0	0	18
00	O'Brien,Sean	g	3-6	1-2	2-2	0	0	0	3	9	4	4	0	1	38
25	Robertson, Jordan	q	2-7	0-2	0-0	0	5	5	3	4	0	1	2	0	27
02	Harries,Nathan		0-1	0-0	0-0	0	1	1	0	0	1	0	0	0	5
10	Rayman,Will		10-16	5-8	3-4	0	2	2	3	28	1	2	0	1	31
12			1-2	0-0	0-0	0	2	2	2	2	0	0	1	1	14
30	Amiel,Francisco		0-4	0-2	2-2	0	2	2	1	2	1	2	0	3	19
	Team					1	3	4				1			
	Totals		21-51	10-21	7-10	4	27	31	19	59	11	17	4	6	200
F			half: 5- half: 5	-12 41.7 -8 62.5		ne: 1								R	eboui 2
re	nn State /2 • 3-3		Total	3-Ptr		Reb	oun	ds							
	Player		FG-FGA	FG-FGA	FT-FTA	Off	Def		PF	TP	Α	то	Blk		Mir
	Banks, Payton	6	6-12	4-9	4-5	0	2	2	0	20	0	0	0	2	28
00															
	Stevens, Lamar	f	0-6	0-0	0-0	1	1	2	3	0	0	1	0	0	12
11		f			0-0	1 3	1	7	3		0	1	0	0	12
11 24	Stevens, Lamar Watkins, Mike Carr, Tony		0-6	0-0 0-0 2-2	0-0 4-5	1 3 1	1 4 6	2 7 7	3 1 1	0 4 14	0 3 2	0 3	0 1 0	0 1 1	21
11 24 10	Stevens, Lamar Watkins, Mike Carr, Tony Garner, Shep	f	0-6 2-8 4-9 3-9	0-0 0-0 2-2 3-7	0-0 4-5 1-2	1 3 1	1 4 6 3	2 7 7 4	3 1 1	0 4 14 10	0 3 2 4	1 0 3 1	0 1 0 0	0 1 1 0	12 21 28 35
11 24 10 33 01	Stevens, Lamar Watkins, Mike Carr, Tony Garner, Shep Zemgulis, Davis	f g	0-6 2-8 4-9 3-9 1-5	0-0 0-0 2-2 3-7 1-4	0-0 4-5 1-2 0-0	1 3 1 1 0	1 4 6 3	7 7 4 3	3 1 1 1 2	0 4 14 10 3	0 3 2 4 0	1 0 3 1	0 1 0 0	0 1 1 0	12 21 28 35 18
11 24 10 33 01	Stevens, Lamar Watkins, Mike Carr, Tony Garner, Shep Zemgulis, Davis Samuel, Terrence	f g	0-6 2-8 4-9 3-9 1-5 4-7	0-0 0-0 2-2 3-7 1-4 1-2	0-0 4-5 1-2 0-0 7-8	1 3 1 1 0	1 4 6 3 4	2 7 7 4 3 5	3 1 1 1 2 3	0 4 14 10 3 16	0 3 2 4 0 3	1 0 3 1 0 0	0 1 0 0 0	0 1 1 0 1	12 21 28 35 18 23
11 24 10 33 01 05 23	Stevens, Lamar Watkins, Mike Carr, Tony Garner, Shep Zemgulis, Davis Samuel, Terrence Reaves, Josh	f g	0-6 2-8 4-9 3-9 1-5 4-7 2-7	0-0 0-0 2-2 3-7 1-4 1-2 0-2	0-0 4-5 1-2 0-0 7-8 1-1	1 3 1 1 0 1 4	1 4 6 3 4 0	2 7 7 4 3 5 4	3 1 1 1 2 3 2	0 4 14 10 3 16 5	0 3 2 4 0 3	1 0 3 1 0 0 2	0 1 0 0 0 0 0 0	0 1 1 0 1 0	12 21 28 35 18 23
11 24 10 33 01 05 23	Stevens, Lamar Watkins, Mike Carr, Tony Garner, Shep Zemgulis, Davis Samuel, Terrence Reaves, Josh Moore, Julian	f g	0-6 2-8 4-9 3-9 1-5 4-7	0-0 0-0 2-2 3-7 1-4 1-2	0-0 4-5 1-2 0-0 7-8	1 3 1 1 0 1 4 3	1 4 6 3 4 0 2	2 7 7 4 3 5 4 5	3 1 1 1 2 3	0 4 14 10 3 16	0 3 2 4 0 3	1 0 3 1 0 0	0 1 0 0 0	0 1 1 0 1	12 21 28 35 18 23
11 24 10 33 01 05 23	Stevens, Lamar Watkins, Mike Carr, Tony Garner, Shep Zemgulis, Davis Samuel, Terrence Reaves, Josh Moore, Julian Team	f g	0-6 2-8 4-9 3-9 1-5 4-7 2-7 0-2	0-0 0-0 2-2 3-7 1-4 1-2 0-2 0-0	0-0 4-5 1-2 0-0 7-8 1-1 0-0	1 3 1 1 0 1 4 3 2	1 4 6 3 4 0 2	2 7 4 3 5 4 5 4	3 1 1 1 2 3 2 0	0 4 14 10 3 16 5 0	0 3 2 4 0 3 1	1 0 3 1 0 0 2 2	0 1 0 0 0 0 0	0 1 0 1 0 1 0	12 28 35 18 23 17 18
3F0 F Offi Tec	Stevens, Lamar Watkins, Mike Carr, Tony Garner, Shep Zemgulis, Davis Samuel, Terrence Reaves, Josh Moore, Julian Team Totals 76 vi 1st Haif: 10-36 27.8% 2 % 1st Haif: 6-15 40.0% 2 76 ist Haif: 4-5 80.0% 2 clais: Gene Steratore, Steve Mchinical fouls: Colgate-None, Pennical fouls	f g g g	0-6 2-8 4-9 3-9 1-5 4-7 0-2 22-65 half: 12 half: 5-1 half: 13	0-0 0-0 2-2 3-7 1-4 1-2 0-2 0-0 11-26 -29 41.4 11 45.5 -16 81.3 y Pfeifer	0-0 4-5 1-2 0-0 7-8 1-1 0-0 17-21	1 3 1 1 0 1 4 3	1 4 6 3 4 0 2 2 27	2 7 7 4 3 5 4 5 4 43	3 1 1 1 2 3 2 0	0 4 14 10 3 16 5 0	0 3 2 4 0 3	1 0 3 1 0 0 2	0 1 0 0 0 0 0 0	0 1 0 1 0 1 0	12 21 28 35 18 23 17 18
11 24 10 33 01 05 23 44 FG 3FG F Offit Tech	Stevens, Lamar Watkins, Mike Carr, Tony Garner, Shep Zemgulis, Davis Garner, Shep Zemgulis, Davis Moore, Julian Team Todals Todals Water Half 10-36 27.8% 2 % 1st Half 4-5 80.0% 2 % 1s	f g g g g g g g g g	0-6 2-8 4-9 3-9 1-5 4-7 2-7 0-2 22-65 half: 12 half: 5- half: 13 kkins, Kell tate-None	0-0 0-0 2-2 3-7 1-4 1-2 0-2 0-0 11-26 1-29 41.4 11 45.5 -16 81.3 y Pfeifer	0-0 4-5 1-2 0-0 7-8 1-1 0-0 17-21	1 3 1 1 0 1 4 3 2 16	1 4 6 3 4 0 2 2 27	2 7 7 4 3 5 4 5 4 43	3 1 1 1 2 3 2 0	0 4 14 10 3 16 5 0	0 3 2 4 0 3 1	1 0 3 1 0 0 2 2	0 1 0 0 0 0 0	0 1 0 1 0 1 0	12 21 28 35 18 23 17 18 200 Readbebour
11 24 10 33 01 05 23 44 FG 3FG F Offi Tec Atte	Stevens, Lamar Watkins, Mike Carr, Tony Garner, Shep Zemgulis, Davis Garner, Shep Zemgulis, Davis Moore, Julian Team Todals Todals Water Half 10-36 27.8% 2 % 1st Half 4-5 80.0% 2 % 1s	f g g g g g g g g g g g	0-6 2-8 4-9 3-9 1-5 4-7 2-7 0-2 22-65 half: 12 half: 5- half: 15 half: 5-	0-0 0-0 2-2 3-7 1-4 1-2 0-2 0-0 11-26 -29 41.4 11 45.5 -16 81.3 y Pfeifer	0-0 4-5 1-2 0-0 7-8 1-1 0-0 17-21	1 3 1 1 0 1 4 3 2 16	1 4 6 3 4 0 2 2 27	2 7 7 4 3 5 4 5 4 43	3 1 1 1 2 3 2 0	0 4 14 10 3 16 5 0	0 3 2 4 0 3 1	1 0 3 1 0 0 2 2	0 1 0 0 0 0 0	0 1 0 1 0 1 0	12 21 28 35 18 23 17 18 200 Readbebour

UNIVERSITY PARK, Pa. - Payton Banks scored 20 points, Terrence Samuel added 16, Tony Carr 14 and Penn State beat Colgate 72-59 on Wednesday.

The win snapped a two-game skid for the Nittany Lions (3-3).

Will Rayman led Colgate with 28 points. He made 10-of-16 field goals and drained five 3-pointers as the two teams combined for 21 3s in a game Penn State controlled most of the way.

The Nittany Lions led 30-23 at halftime thanks to timely 3-point shooting.

Banks drained four of his team's six first-half 3-pointers which came in handy as high-percentage shots refused to fall. Penn State made 4 of 21 2-pointers and were just 4-for-14 on tip-ins or layups in the first half.

▶ POSTGAME NOTES

- Penn State moved to 3-3 after defeating Colgate, 72-59, Wednesday night.
- The 13-point margin of victory is Penn State's largest this season.
- Penn State started Payton Banks, Tony Carr, Shep Garner, Lamar Stevens and Mike Watkins against Colgate on Wednesday evening. It was the fifth time in the 2016-17 season the Nittany Lions used said lineup, with the lineup carrying a 3-2 record with the group starting the game.
- Four players scored in double-figures for the Nittany Lions in Payton Banks (20), Terrance Samuel (16), Tony Carr (14), and Shep Garner (10).
- Penn State had its best outing on the boards of 2016 against Colgate, pulling down 43 total. The Nittany Lions had four players with five or more rebounds: Mike Watkins (7), Tony Carr (7), Terrance Samuel (5) and Julian Moore (5)
- Penn State held the edge on the offensive boards during the game, posting 16 to Colagte's five. The 11-rebound margin on the offensive glass is the widest in Penn State's favor this season.
- Penn State used an 11-0 run over 1:53 to take a 26-21 lead in the first half. PSU extended the lead to 30-23 heading into the locker room, holding Colgate scoreless over 5:25 of the last 5:31 in the first half. The Nittany Lions would not trail again.
- Junior guard Terrence Samuel logged a career high and his first double-figure scoring game wearing a Penn State uniform against the Raiders, putting up 16 in the contest.
- Sophomore guard Josh Reaves made his 2016 debut against the Raiders, logging five points, four rebounds and an assist in 17 minutes of play minutes of play.

► GAME 7: PENN STATE 74, GEO. WASHINGTON 68

NOV. 26, 2016 | CHARLES E. SMITH CENTER

	nn State 74 • (4-3)	Total	3-Ptr		Rel	boun	ıds							
	Player	FG-FGA		FT-FTA		Def		PF	TP	l a	TO	Blk	Stil	Min
0	Banks, Payton		1-3	0-0	0	0	0	4	3	2	2	1	0	18
1	Stevens, Lamar	7-11	0-0	4-4	1	6	7	3	18	3	4	2	0	27
4	Watkins, Mike	7-14	0-0	6-7	3	5	8	0	20	1	1	4	1	31
10			1-1	5-6	0	6	6	2	12	5	2	0	2	35
			2-5	4-4	1	0	1	0	10	2	3	0	1	36
33		1-3	1-3	0-0	0	1	1	1	3	1	2	0	0	8
11	Zemgulis, Davis													
)5	Samuel, Terrence	1-3	0-1	0-0	0	2	2	0	2	1	0	0	0	14
23	Reaves, Josh	1-4	0-0	0-1	1	7	8	3	2	2	0	0	2	23
14	Moore, Julian	2-5	0-0	0-0	2	2	4	3	4	0	0	0	0	8
	Team				2	0	2				_1		_	
	Totals	25-60	5-13	19-22	10	29	39	16	74	17	15	7	6	200
	7 % 1st Half: 1-2 50.0% 2i orge Washington 68 • (8-20 90.0 3-Ptr		ne: :	boun								
	Player		FG-FGA	LET. ETA		Def		PF	TP		то	Blk	Stl	Min
÷			0-3	2-2					4				1	31
10	STEEVES, Patrick TORO, Arnaldo			0-0	2	5	5	2	2	3	1	0		14
11		1-1	0-0 1-4	6-6	0	2	4	0	15	0	5	1	0	27
34	CAVANAUGH, Tyler					2	2	4				1	1	
23	SINA, Jaren		3-6 1-4	0-0	0	3	4	2	13	2	0	0	1	37 23
30	HART, Matt			1-2		0	1							
)3	BOLDEN, Jair	1-2	0-0	0-0	1	3	3	0	. 2	0	1	0	0	7 24
14	ROLAND, Jordan	4-11	0-5	3-4	0	5	5	1	11	1	2	4	1	27
15	SMITH, Collin	4-8					4	1	11		0	1	0	
10	MARFO, Kevin	1-2	0-0	0-2	0	4		1	- 2	0		1	U	10
_	Team Totals	24-56	5-24	15-20	7	28	2 35	16		14	15	7	7	200
BFG	6 % 1st Half: 12-24 50.0% 2r	d half: 1 d half: 4	2-32 37.5 I-17 23.5	5% Gan 5% Gan	ne: I	24-56 5-24	42	.9%	00	117	13	,		eadball abounds
tte	cials: Brian Dorsey, Nate Green, nnical fouls: Penn State-None. G ndance: 2378 are by periods 1st	orge Was	ing hington-M	ARFO, Ke	vin.			In	0	ff	2nd	Fa	ıst	
	n State 23		74			Poin	ts	Paint	T/	0 0	hanc	e Bro	eak	Bench
	rge Washington 32		68			PSU		34 28	1 2		13 13		5 7	11 26
						-**		20	•	-				

WASHINGTON - Penn State's youth movement is starting to pay dividends. Redshirt freshman Mike Watkins scored a career-high 20 points and added eight rebounds and four blocks to lead the Nittany Lions to a 74-68 victory at George Washington on Saturday.

Fellow freshman Lamar Stevens had 18 points for Penn State (4-3), which erased a nine-point halftime deficit. Freshman Tony Carr had 12 points.

George Washington committed 15 turnovers, leading to 14 Penn State points. It also struggled from the perimeter, shooting 5 of 24 on its 3-point attempts.

The Colonials (3-3) played without junior guard Yuta Watanabe, who sat out with a lower leg injury suffered in practice. Watanabe's 13.4 points per game rank second on the team.

▶ POSTGAME NOTES

- The Nittany Lions have now won back-to-back games
- Penn State ended George Washington's 27-game non-conference home winning streak. The Colonials' previous nonleague setback at Smith Center was a 65-62 loss to Kansas State on Dec. 8, 2012.
- Penn State opened the second half on a 15-2 run, taking the lead for good on junior Payton Banks' 3-pointer with 15:52 to play
- The Nittany Lions converted 15 GW turnovers into 14 points.
- The Colonials shot 5 of 24 (20.8%) from behind the arc, a season low for a Penn State opponent to date
- Mike Watkins' 20 points are a career high and marks the fourth 20-plus point game by a Penn State freshman this season. Tony Carr has done so twice, Lamar Stevens once.

► GAME 8: PENN STATE 67, GEORGIA TECH 60

NOV. 29, 2016 | BRYCE JORDAN CENTER

			Total	3-Ptr			ooun	ds							
22	Player		FG-FGA	FG-FGA	FT-FTA	Off	Def	Tot	PF	TP	Α	TO	Blk	Stl	Min
12	Stephens, Quinton	f	5-11	3-8	0-0	1	10	11	0	13	2	2	1	1	38
44	Lammers, Ben	c	6-12	0-0	0-0	3	7	10	5	12	2	3	4	2	35
00	Moore, Justin	g	3-5	0-0	0-0	1	0	1	1	6	4	4	1	0	30
05	Okogie, Josh	9	5-21	2-4	1-2	2	1	3	3	13	1	1	0	1	27
30	Heyward, Corey	g	0-0	0-0	0-0	0	0	0	1	0	0	2	0	0	13
01	Jackson, Tadric		2-9	1-3	2-3	0	2	2	2	7	3	2	0	0	24
11	Heath, Josh		3-6	1-1	0-0	0	2	2	3	7	3	0	2	2	26
23	Matthews, Christian		0-0	0-0	0-0	0	0	0	0	0	0	0	0	0	0+
24	Ogbonda, Sylvester		0-0	0-0	2-2	0	0	0	1	2	0	0	0	0	3
32	McCormick, Kellen		0-0	0-0	0-0	0	0	0	0	0	0	0	0	0	0+
34	Gueye, Abdoulaye		0-2	0-0	0-0	4	2	6	0	0	0	2	0	0	4
	Team					5	3	8				1			
	Totals		24-66	7-16	5-7	16	27	43	16	60	15	17	8	6	200
EC	3 % 1st Half: 11-33 33.3%	200	half: 13	-33 39.4	10/ Car	ne: 7	1 66	26	4%)eadh:
	5 % 1st Half: 11-33 33.3%			-9 44.4		ne: 2			1.8%						eboun
	T % 1st Half: 3-3 100.0			-4 50.0			5-7		.4%						1
Pe	nn State 67 • 5-3			0.00											
			Total	3-Ptr			ooun			- 1					
22	Player				FT-FTA					TP			Blk		Min
00	Banks, Payton	f	2-6	0-3	0-0	0	1	1	1	4	3	1	0	0	22
11	Stevens, Lamar	f	5-10	0-0	0-0	3	6	9	1	10	3	1	0	2	32
24	Watkins, Mike	f	5-8	0-0	2-4	4	8	12	2	12	0	3	5	0	26
10	Carr, Tony	9	1-9	0-1	2-2	1	2						0	2	30
								3	1	4	3	2			
33	Garner, Shep	g	6-14	3-8	2-2	0	2	2	1	17	4	2	1	2	31
33 05	Garner, Shep Samuel, Terrence	9	1-4	0-0	2-2 4-6	0	2	2	1	17 6	4	0	1	2	20
33 05 23	Garner, Shep Samuel, Terrence Reaves, Josh	9	1-4 4-7	0-0 1-3	2-2 4-6 0-0	0 0 1	2 4	2 5	1 1 3	17 6 9	0	0 2	1 1 1	2 1 4	20
33 05 23	Garner, Shep Samuel, Terrence Reaves, Josh Moore, Julian	g	1-4	0-0	2-2 4-6	0 0 1 1	2 2 4 1	2 5 2	1	17 6	4	2 0 2 0	1	2	20 25 14
33 05 23	Garner, Shep Samuel, Terrence Reaves, Josh Moore, Julian Team	9	1-4 4-7 2-3	0-0 1-3 0-0	2-2 4-6 0-0 1-1	0 0 1 1	2 4 1	2 5 2 2	1 3 1	17 6 9 5	4 0 1 0	2 0 2 0 1	1 1 1 0	2 1 4 0	20 25 14
33 05 23	Garner, Shep Samuel, Terrence Reaves, Josh Moore, Julian	9	1-4 4-7	0-0 1-3	2-2 4-6 0-0	0 0 1 1	2 2 4 1	2 5 2	1 3 1	17 6 9	4 0 1 0	2 0 2 0	1 1 1	2 1 4 0	20 25 14
33 05 23 44	Garner, Shep Samuel, Terrence Reaves, Josh Moore, Julian Team		1-4 4-7 2-3	0-0 1-3 0-0 4-15	2-2 4-6 0-0 1-1	0 0 1 1	2 4 1 1	2 5 2 2 38	1 1 3 1	17 6 9 5	4 0 1 0	2 0 2 0 1	1 1 1 0	1 4 0	20 25 14
33 05 23 44 FG 3FG	Garner, Shep Samuel, Terrence Reaves, Josh Moore, Julian Team Totals 5 % 1st Half: 12-30 40.0% 5 % 1st Half: 2-10 20.0%	2nc 2nc	1-4 4-7 2-3 26-61 half: 14 half: 2	0-0 1-3 0-0 4-15 -31 45.2 -5 40.0	2-2 4-6 0-0 1-1 11-15 2% Gan	0 0 1 1 1 1 11	2 4 1 1 27 26-61 4-15	2 5 2 2 38 42 26	1 1 3 1 11 1.6%	17 6 9 5	4 0 1 0	2 0 2 0 1	1 1 1 0	2 1 4 0	20 25 14 200 Deadba
33 05 23 44 FG 3FG	Garner, Shep Samuel, Terrence Reaves, Josh Moore, Julian Team Totals	2nc 2nc	1-4 4-7 2-3 26-61 half: 14	0-0 1-3 0-0 4-15 -31 45.2 -5 40.0	2-2 4-6 0-0 1-1 11-15 2% Gan	0 0 1 1 1 1 11	2 4 1 1 27 26-61 4-15	2 5 2 2 38 42 26	1 1 3 1 11 1.6%	17 6 9 5	4 0 1 0	2 0 2 0 1	1 1 1 0	2 1 4 0	20 25 14 200 Deadba
33 05 23 44 F0 3F0	Garner, Shep Samuel, Terrence Reaves, Josh Moore, Julian Team Totals 3% 1st Half: 12-30 40.0% 3% 1st Half: 2-10 20.0% 7% 1st Half: 4-5 80.0%	2nd 2nd 2nd	1-4 4-7 2-3 26-61 I half: 14 I half: 2 I half: 7	0-0 1-3 0-0 4-15 -31 45.2 -5 40.0	2-2 4-6 0-0 1-1 11-15 2% Gan	0 0 1 1 1 1 11	2 4 1 1 27 26-61 4-15	2 5 2 2 38 42 26	1 1 3 1 11 1.6%	17 6 9 5	4 0 1 0	2 0 2 0 1	1 1 1 0	2 1 4 0	20 25 14 200 Deadba
33 05 23 44 FG 3FG FT	Garmer, Shep Samuel, Terrence Reaves, Josh Moore, Julian Team Totals 3% 1st Half: 12-30 40.0% 5% 1st Half: 2-10 20.0% 5% 1st Half: 4-5 80.0% clabis: Lamont Simpson, Bill Enhical fouis: Georgia Tech-Naical	2nd 2nd 2nd k, Do	1-4 4-7 2-3 26-61 I half: 14 I half: 2 I half: 7-	0-0 1-3 0-0 4-15 -31 45.2 -5 40.0 -10 70.0	2-2 4-6 0-0 1-1 11-15 2% Gan	0 0 1 1 1 1 11	2 4 1 1 27 26-61 4-15	2 5 2 2 38 42 26	1 1 3 1 11 1.6%	17 6 9 5	4 0 1 0	2 0 2 0 1	1 1 1 0	2 1 4 0	20 25 14 200 Deadba
33 05 23 44 FG 3FG FT	Garner, Shep Samuel, Terrence Reaves, Josh Moore, Julian Team Totals 5 % 1st Half: 12-30 40.0% 5 % 1st Half: 2-10 20.0% 7 % 1st Half: 4-5 80.0% cials: Lamont Simpson, Bill Edit	2nd 2nd 2nd k, Do	1-4 4-7 2-3 26-61 I half: 14 I half: 2 I half: 7-	0-0 1-3 0-0 4-15 -31 45.2 -5 40.0 -10 70.0	2-2 4-6 0-0 1-1 11-15 2% Gan	0 0 1 1 1 1 11	2 4 1 1 27 26-61 4-15	2 5 2 2 38 42 26	1 1 3 1 11 1.6%	17 6 9 5	4 0 1 0	2 0 2 0 1	1 1 1 0	2 1 4 0	20 25 14 200 Deadba
93 95 23 44 FG 3FG FI Officit	Garmer, Shep Samuel, Terrence Reaves, Josh Moore, Julian Team Totals 9% 1st Half: 12-30 40.0% 9% 1st Half: 2-10 20.0% 9% 1st Half: 4-5 80.0% clasis: Lamont Simpson, Bill Enhancel fouis: Georgia Tech-Nendance: 6032	2nd 2nd 2nd k, Do ine. P	1-4 4-7 2-3 26-61 1 half: 14 1 half: 2 1 half: 7- nnie Epplienn State	0-0 1-3 0-0 4-15 -31 45.2 -5 40.0 -10 70.0 ey	2-2 4-6 0-0 1-1 11-15 2% Gan	0 0 1 1 1 1 11	2 4 1 1 27 26-61 4-15	2 5 2 2 38 42 26	1 1 3 1 11 1.6% i.7% i.3%	17 6 9 5	4 0 1 0	2 0 2 0 1 12	1 1 1 0 8	1 4 0	20 25 14 200 Deadba
33 05 23 44 FG 3FG FI Offici Atte	Garmer, Shep Samuel, Terrence Reaves, Josh Moore, Julian Team Totals 3% 1st Half: 12-30 40.0% 5% 1st Half: 2-10 20.0% 5% 1st Half: 4-5 80.0% clabis: Lamont Simpson, Bill Enhical fouis: Georgia Tech-Naical	2nd 2nd 2nd k, Do	1-4 4-7 2-3 26-61 1 half: 14 1 half: 2 1 half: 7- nnie Eppleenn State	0-0 1-3 0-0 4-15 -31 45.2 -5 40.0 -10 70.0	2-2 4-6 0-0 1-1 11-15 2% Gan	0 0 1 1 1 1 11	2 4 1 1 27 26-61 4-15	2 2 5 2 2 38 42 26 73	1 1 3 1 11 1.6% 5.7% 6.3%	17 6 9 5	4 0 1 0 14	2 0 2 0 1 12	1 1 1 0 8	1 4 0 11 E	200 25 14 200 Deadba eboun 1
33 05 23 44 FG 3FG FI Offici Atte	Garner, Shep Samuel, Terrence Reaves, Josh Moore, Julian Totals % 1st Half: 12-30 40.0% % 1st Half: 2-10 20.0% % 1st Half: 45-80.0% clais: Lamont Simpson, Balf endance: 60:Gorgia Tech-% indicate: 60:Gorgia Tech-% ordence: 60:Gorgia Tech-%	2nd 2nd 2nd k, Do nne. P	1-4 4-7 2-3 26-61 5 half: 14 6 half: 2 6 half: 7- nnie Eppleenn State	0-0 1-3 0-0 4-15 -31 45.2 -5 40.0 10 70.0 ey	2-2 4-6 0-0 1-1 11-15 2% Gan	0 0 1 1 1 1 11	2 4 1 1 27 26-61 4-15 1-15	2 2 5 2 2 38 42 26 73	1 1 3 1 11 1.6% i.7% i.3%	17 6 9 5	4 0 1 0 14	2 0 2 0 1 12	1 1 1 1 0 8	2 1 4 0 11 8	200 25 14 200 Deadba eboun 1
33 05 23 44 FG 3FG FI Offici Atte	Garner, Shep Samuel, Terrence Reaves, Josh Moore, Julian Team Totals 56 list Half: 12-30 40.0% 56 list Half: 2-10 20.0% 56 list Half: 4-5 80.0% 56 lists: Lamont Simpson, Bill Enhical flouis: Georgia Tech-Nicolates: Georgia Tech-Nicolates: Georgia Tech-Nicolates: Georgia Tech-Nicolates	2nd 2nd 2nd k, Do one. P	1-4 4-7 2-3 26-61 5 half: 14 6 half: 2 6 half: 7- nnie Eppleenn State	0-0 1-3 0-0 4-15 -31 45.3 -5 40.0 10 70.0 ey -None.	2-2 4-6 0-0 1-1 11-15 2% Gan	0 0 1 1 1 1 11	2 4 1 1 27 26-61 4-15	2 2 5 2 2 38 42 26 73	1 1 3 1 11 1.6% 5.7% 6.3%	17 6 9 5	4 0 1 0 14	2 0 2 0 1 12	1 1 1 1 0 8	1 4 0 11 E	200 25 14 200 Deadba eboun 1
33 05 23 44 FG 3FG FI Offici Atte	Garner, Shep Samuel, Terrence Reaves, Josh Moore, Julian Totals % 1st Half: 12-30 40.0% % 1st Half: 2-10 20.0% % 1st Half: 45-80.0% clais: Lamont Simpson, Balf endance: 60:Gorgia Tech-% indicate: 60:Gorgia Tech-% ordence: 60:Gorgia Tech-%	2nc 2nc 2nc k, Do nne. P	1-4 4-7 2-3 26-61 3 half: 14 5 half: 2 5 half: 2 7 nnie Eppleenn State	0-0 1-3 0-0 4-15 -31 45.2 -5-5 40.6 10 70.6 ey -None.	2-2 4-6 0-0 1-1 11-15 2% Gan	0 0 1 1 1 1 11	2 4 1 1 27 26-61 4-15 1-15	2 2 5 2 2 38 42 26 73	1 1 3 1 11 1.6% 5.7% 1.3%	17 6 9 5	4 0 1 1 0 0 14 14 16 16 16 16 16 16 16 16 16 16 16 16 16	2 0 2 0 1 1 12 2nd 2hanc 5 14 6 time	1 1 1 1 0 8	2 1 4 0 11 11 R	200 25 14 200 Deadba eboun 1

UNIVERSITY PARK, Pa. - Shep Garner scored 17 points and Mike Watkins added 12 and grabbed 12 rebounds to lead Penn State to a 67-60 win over Georgia Tech in an ACC/Big Ten Challenge game on Tuesday.

The Nittany Lions (5-3) won their third straight after leading the Yellow Jackets for 20:57 including most of the second half.

Quinton Stephens led Georgia Tech (4-2) with 13 points and 11 rebounds while Josh Okogie also scored 13. The teams spent more than six minutes tied and swapped the lead seven times in the first half before Penn State took control with a 7-0 run.

Okogie gave Georgia Tech its last lead on the first shot of the second half. His 3-pointer put the Yellow Jackets up 31-30 before Penn State jumped back out front. The Yellow Jackets were within two with 2:07 to play before Penn State finished with a 10-5 run.

- With 12 points and 12 rebounds, Mike Watkins posted his first career double-double. It also marked the first double-double since Brandon Taylor (21 pts, 11 reb) did so on March 6 against Illinois. Watkins' 12 rebounds also marked a new season and career best.
- Garner (17), Watkins (12) and Stevens (10) all reached double figures scoring for Penn State, making up 58.2% of the team offensive output. It marked Garner's seventh game of the season in double figures, Stevens' sixth and Watkins' fourth. Garner leads all active players in career games with 10 or more points, recording his 43rd such game against the Yellow Jackets.
- Penn State played the Yellow Jackets as a part of the annual ACC/ Big Ten Challenge. Penn State is now 8-8 in ACC/Big Ten Challenge games after earning the victory against Georgia Tech.
- The game with Georgia Tech marked Penn State's annual Back in Black (and Pink) game, with the Nittany Lions wearing black and pink throwback uniforms in honor of the school's original school colors in 1887. Penn State is now 4-0 in the black and pink uniforms since debuting them in 2014.
- During the first half, Penn State held Georgia Tech scoreless for 5:55 from the 14:14 mark until a pair of made layups at the 8:19 mark. During the stretch Georgia Tech went 0-for-11 from the floor.
- Penn State closed out the final 2:29 of the first half on a 7-0 run, with a layup by Tony Carr with three seconds left on the clock giving PSU a 30-28 lead heading into the half.

► GAME 9: PENN STATE 72, WRIGHT STATE 50

DEC. 3, 2016 | BRYCE JORDAN CENTER

			Total	3-Ptr			ooun								
22	Player			FG-FGA					PF	TP		TO			Min
00	DAVIS, Steven	f	3-12	3-5	0-0	2	1	3	0	9	1	2	0	2	29
01	MITCHELL, Justin	g	3-10	0-1	3-5	1	10	11	4	9	0	3	0	0	28
05	La TULIP, Mike	q	1-5	1-4	0-0	0	1	1	3	3	2	0	0	1	18
13	BENZINGER, Grant	g	2-10	0-3	0-0	2	4	6	3	4	0	1	0	2	24
24	ALSTORK, Mark	q	3-18	2-5	7-7	2	3	5	3	15	1	7	0	1	29
03	HUGHES, Mark		1-4	0-3	0-0	0	3	3	1	2	1	3	0	2	25
04	VEST, Alan		0-1	0-1	0-0	1	1	2	0	0	2	0	0	0	11
12	WILBURN, Tye		0-0	0-0	0-0	1	2	3	0	0	0	0	0	1	4
22	ERNSTHAUSEN, Parker		2-3	0-0	2-3	3	0	3	2	6	0	1	1	1	20
33			1-3	0-1	0-0	1	0	1	0	2	1	0	0	0	12
	Team					1	2	3							
	Totals		16-66	6-23	12-15	14	27	41	16	50	8	17	1	10	200
3FC FT	6 % 1st Half: 3-9 33.3%	2nd	half: 3-	-35 25.7 -14 21.4 I-6 50.0	% Gan	ne: 1 ne: 1	6-23	26	.1%						Deadboun eboun 1,1
			Total	3-Ptr		Reb	ooun	ds							
	Player		FG-FGA	FG-FGA	FT-FTA	Off	Def	Tot	PF	TP	Α	то	Blk	Stl	Min
nn	Banks, Payton	f	5-10	3-6	2-4	1	2	3	1	15	0	1	0	2	24
11	Stevens, Lamar	f	6-14	0-0	0-0	1	7	8	0	12	2	0	1	õ	28
24	Watkins, Mike	f	1-3	0-0	6-6	3	6	9	4	8	0	2	8	1	20
10	Carr, Tony	g	1-5	0-3	1-2	1	11	12	3	3	5	4	0	1	27
33	Garner, Shep	g	7-12	3-7	0-0	0	2	2	2	17	3	3	0	2	29
04	Bostick, Nazeer	,	0-2	0-1	0-0	0	1	1	1	0	1	1	0	0	6
05	Samuel, Terrence		2-5	0-1	1-2	0	0	0	3	5	1	0	0	1	17
20	Zhao, Alex		0-2	0-1	0-0	1	0	1	0	0	0	0	0	0	2
	Washington, Isaiah		0-0	0-0	0-0	Ô	0	0	1	0	0	0	0	0	4
21	Hazle, Grant		0-0	0-0 0-0	0-0 0-0		0	0	1	0	0	0		0	
21 22	Hazle, Grant Reaves, Josh					0 0 2	0 0 2	0 0 4	0	12	0	0	0	0 0 2	0+
21 22 23	Hazle, Grant		0-0	0-0	0-0	0 0 2 0	0 0 2 3	0 0 4 3	0	0	0	0	0	0	0+
21 22 23	Hazle, Grant Reaves, Josh Moore, Julian Team		0-0 3-6 0-1	0-0 1-1 0-0	0-0 5-6 0-0	0 0 2 0 0	0 0 2 3 4	0 4 3 4	0 1 3	0 12 0	0 1 2	0 2 3	0 0 0 1	0 0 2 1	0+ 25 18
21 22 23 44	Hazle, Grant Reaves, Josh Moore, Julian		0-0 3-6	0-0 1-1	0-0 5-6	0 0 2 0	0 0 2 3	0 0 4 3	0 1 3	0 12 0	0 1 2	0	0 0 0 1	0 0 2 1	0+ 25 18
21 22 23 44 FG 3FG FT	Hazle, Grant Reaves, Josh Moore, Julian Team Totals % list Half: 10-29 34.5% % list Half: 3-10 30.0% % list Half: 6-10 60.0% clials: Glenn Mayborg, Ron Tyb inical fouls: Wright State-None	2nd 2nd	0-0 3-6 0-1 25-60 I half: 15 I half: 9-	7-20 7-20 7-20 7-20 7-20 7-20 7-20 7-20 7-20 7-20 7-20 7-20 7-20	0-0 5-6 0-0 15-20 % Gan % Gan	0 0 2 0 0	0 0 2 3 4 38	0 4 3 4 47 47	0 1 3 19 .7%	0 12 0	0 1 2	0 2 3	0 0 0 1	0 0 2 1	0+ 25 18 200
21 22 23 44 FG 3FG FI	Hazle, Grant Reaves, Josh Moore, Julian Team Totals % 1st Half: 10-29 34.5% % 1st Half: 3-10 30.0% % 1st Half: 6-10 60.0%	2nd 2nd	0-0 3-6 0-1 25-60 I half: 15 I half: 9-	7-20 7-20 7-20 7-20 7-20 7-20 7-20 7-20 7-20 7-20 7-20 7-20 7-20	0-0 5-6 0-0 15-20 % Gan % Gan	0 0 2 0 0 9	0 0 2 3 4 38	0 4 3 4 47 47	0 1 3 19 .7%	0 12 0	0 1 2	0 2 3	0 0 0 1	0 0 2 1	0+ 25 18 200 Deadba
21 22 23 44 FG 3FG FI Offici	Hazle, Grant Reaves, Josh Moore, Julian Team Totals 5% 1st Half: 10-29 34.5% % 1st Half: 6-10 30.0% shift Half: 6-10 60.0% Lais: Glenn Mayborg, Ron Tyb minical fouls: Wright State-None indance: 6227	2nd 2nd ursk	0-0 3-6 0-1 25-60 I half: 15 I half: 4- I half: 9- ci, Andy Oenn State	7-20 7-20 7-20 7-20 7-20 7-20 7-20 7-20 7-20 7-20 7-20 7-20 7-20	0-0 5-6 0-0 15-20 % Gan % Gan	0 0 2 0 0 9	0 0 2 3 4 38 25-60 7-20	0 4 3 4 47 47 35 75	0 1 3 19 .7% .0%	0 12 0 72	0 1 2 15	0 2 3 16	0 0 0 1	0 0 2 1 10 R	0+ 25 18 200 Deadba eboun 3
21 22 23 44 FG 3FG FI Office Tech	Hazle, Grant Reaves, Josh Moore, Julian Team Totals % 1st Half: 10-29 34.5% % 1st Half: 3-10 30.0% % 1st Half: 6-10 60.0% tals: Glenn Maybor, Bon Tyb nical fouls: Wright State-Norn dance: 6227	2nd 2nd ursk	0-0 3-6 0-1 25-60 I half: 15 I half: 4- I half: 9- xi, Andy Oenn State	0-0 1-1 0-0 7-20 i-31 48.4 -10 40.0 -10 90.0 VBrien -None.	0-0 5-6 0-0 15-20 % Gan % Gan	0 0 2 0 0 9	0 0 2 3 4 38	0 0 4 3 4 47 47 35 75	0 1 3 19 .7% .0%	0 12 0 72	1 2 15	0 2 3	0 0 0 1 10	0 0 2 1 10 R	Deadba

UNIVERSITY PARK, Pa. - Shep Garner scored 17 points, Payton Banks added 15 and Penn State beat Wright State 72-50 on Saturday.

Score tied - 1 time.

Last FG - WSU 2nd-00:22, PSU 2nd-03:25. Largest lead - WSU None, PSU by 27 2nd-04:02. WSII led for 00:00. PSU led for 39:04. Game was tied for 00:56

Josh Reaves and Lamar Stevens added 12 points apiece for the Nittany Lions (6-3) who won their fourth straight. Tony Carr grabbed 12 rebounds.

Mark Alstork led Wright State (6-3) with 15 points while Justin Mitchell and Steven Davis added nine each. Mitchell led the Raiders with 11 rehounds

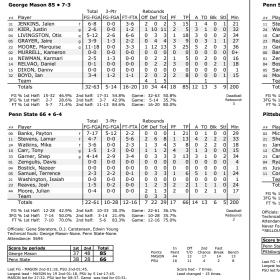
The Nittany Lions led for all but 56 seconds and pulled away after leading 29-26 at halftime. Penn State opened the second half with a 13-2 run and steadily increased it as the game wore on. The Raiders weren't able to cut Penn State's lead by any more than 13 points and did so when Grant Benzinger tipped in a rebound to make it 45-32 with 14:42 left.

▶ POSTGAME NOTES

- Penn State moved to 6-3 after defeating Wright State, 72-50, on Saturday.
- Penn State started Payton Banks, Tony Carr, Shep Garner, Lamar Stevens and Mike Watkins against Wright State on Saturday. PSU started the lineup for the eighth time in 2016, making the group 6-2 when taking the floor to begin the game.
- Penn State moves to a four-game win streak, the first since the 2014-15 non-conference season when the Nittany Lions won 10-consecutive games.
- Garner (17), Banks (15), Reaves (12) and Stevens (12) all reached double-digit scoring against the Raiders. Garner led the team in points for a second-consecutive game and fourth time this season.
- The Nittany Lions grabbed 47 rebounds, the most since nabbing the same number against Virginia Tech exactly two years ago today, Dec. 3, 2014.
- Freshman Mike Watkins posted a career-high eight blocks, tied
 for the sixth-most in a single game in Penn State program history and are the most since Calvin Booth had nine in 1999. Watkins
 is the only player besides Booth to post at least eight blocks in a
 game.
- Wright State shot 24.2 percent (16-66) from the field, the lowest field-goal percentage by a Penn State opponent since Northwestern shot 23.3 percent (10-43) on March 6, 2014. The Raiders' is the third-lowest percentage by an opponent under head coach Patrick Chambers.

▶ GAME 10: GEORGE MASON 85, PENN STATE 66

DEC. 7, 2016 | BRYCE JORDAN CENTER



UNIVERSITY PARK, Pa. - Marquise Moore scored 25 points and grabbed 13 rebounds, Otis Livingston added 18 points and George Mason beat Penn State 85-66 on Wednesday.

Jalen Jenkins added 15 points for the Patriots (7-3) who won their sixth straight for the first time since the 2011-12 season. Payton Banks led Penn State (6-4) with 21 points as the Nittany Lions' fourgame winning streak was snapped.

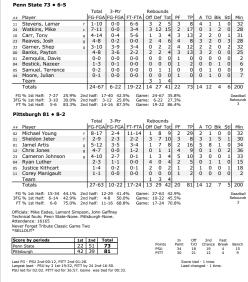
Penn State led 38-37 after a wild first half that featured 12 lead changes. But the Raiders took control starting with Livingston's 3-pointer that made it 42-40 early in the second. George Mason led the rest of the way, shot 50 percent and outscored Penn State 44-16 in the paint.

▶ POSTGAME NOTES

- Penn State moved to 6-4 in the 2016-17 season with the 85-66 loss to George Mason (7-3).
- Penn State started Payton Banks, Tony Carr, Shep Garner, Lamar Stevens, and Mike Watkins against George Mason on Wednesday. PSU started the lineup for the ninth time in 2016, making the group 6-3 when taking the floor to begin the game.
- The loss ended a four-game win streak for the Nittany Lions.
- Payton Banks, Lamar Stevens, and Shep Garner all scored in the double-digits. Banks posted the team-high of 21 points.
- The game against George Mason is the seventh time these men's basketball programs are facing each other. With the win, PSU's record now stands at 6-1 against the Patriots.
- Head coach Patrick Chambers now sits at 0-1 in meetings against George Mason.
- Following the game with George Mason, Penn State's record against current Atlantic 10 conference opponents is 117-80.
- Payton Banks scored a career-high of five three-pointers. He ended the game with a season-high 21 points.
- It is the second 20-plus scoring output of the season for Banks and fourth of his career.

▶ GAME 11: PITT 81, PENN STATE 73

DEC. 10, 2016 | PRUDENTIAL CENTER



NEWARK, N.J. - Michael Young had 29 points and nine rebounds as Pittsburgh held on to defeat Penn State 81-73 on Saturday in the Never Forget Tribute Classic.

Jamel Artis had 16 points and eight rebounds, Cameron Johnson scored 10 and Sheldon Jeter added eight points, 10 rebounds and five blocked shots for Pitt.

A 3-pointer by Ryan Luther gave the Panthers (8-2) a 50-26 lead with 16:50 to play but Penn State used an 11-2 run to trim its deficit to 15 about four minutes later. Shep Garner scored four points during a 6-0 spurt that pulled the Nittany Lions within five with 1:50 left but Jeter answered with a 3-pointer and they would get no closer.

Mike Watkins had 17 points and a career-high 15 rebounds, while Tony Carr and Payton Banks scored 13 points apiece for Penn State (6-5). Garner added 12.

- After trailing by as many as 24, Penn State outscored the Panthers 51-39 in the second half, to come within five points of Pitt with less than two minutes to play.
- Penn State started Tony Carr, Shep Garner, Josh Reaves, Lamar Stevens and Mike Watkins against Pittsburgh, marking the first time Penn State has ran the lineup this season. PSU is now 0-1 with said starting five.
- The game against Pitt marked Reaves' first start of the season.
- Four players scored in double figures for Penn State —Mike Watkins (17), Tony Carr (13), Payton Banks (13) and Shep Garner (12). It marked Garner's 10th game in double-figures this season to lead the team. Carr has had eight such games; Banks has had seven while Watkins has had five.
- With 17 points and 15 rebounds, Mike Watkins posted his second double-double of his rookie campaign. It marked the first time the feat has happened since the 2004-2005 season when Geary Claxton achieved the milestone.
- Watkins' 15 rebounds marked the first time that a Penn State player has had 15 or more rebounds since Geary Claxton did so against Purdue on Feb. 18, 2006.
- Penn State edged Pitt in points in the paint (34-30) and bench points (15-9). Banks led all bench scorers with 13.

▶ GAME 12: PENN STATE 92. ST. JOHN'S 76

		Total	3-Ptr		Reb	ounds							
	Player	FG-FGA	FG-FGA	FT-FTA	Off	Def To	t PF	TP	A	TO	Blk	Stl	Mi
11	Stevens, Lamar f	2-5	0-0	5-8	3		4 4	9	2	3	0	0	1
23	Reaves, Josh f	6-9	0-2	1-1	1		6 3	13	5	3	0	5	3
24	Watkins, Mike f	6-10	0-0	3-5	4	9 1		15	4	2	3	1	3
10	Carr, Tony g	4-10	2-3	3-4	1		4 0	13	6	4	0	0	3
33	Garner, Shep q	7-12	6-9	1-1	1	3	4 5	21	3	5	0	4	2
00	Banks, Payton	6-13	5-9	0-0	0		3 3	17	3	2	0	0	31
05	Samuel, Terrence	1-3	0-0	2-4	0	2	2 2	4	0	1	0	0	2
21	Washington, Isaiah	0-0	0-0	0-0	0		0 1	0	0	0	0	0	
44	Moore, Julian	0-2	0-0	0-0	0		1 0	0	0	0	0	1	
	Team	32-64			5		6			1			
3FG FT	6 % 1st Half: 9-14 64.3% 2nd 7 % 1st Half: 7-10 70.0% 2nd	i half: 14 i half: 4		1% Gan	ne: 1	28 4 2-64 3-23 5-23	50.0% 56.5%	92	23	21	3		Deadl
3FG FT	6 % 1st Half: 18-37 48.6% 2nd % 1st Half: 9-14 64.3% 2nd 7 % 1st Half: 7-10 70.0% 2nd . JOHN'S 76	i half: 14 i half: 4 i half: 8	i-27 51.9 i-9 44.4 -13 61.5	9% Gan 1% Gan 5% Gan	ne: 3 ne: 1 ne: 1	2-64 3-23 5-23 ounds	50.0% 56.5% 55.2%					F	Deadt tebou 3
3FG FT	96 1st Half: 18-37 48.6% 2nd 96 1st Half: 9-14 64.3% 2nd 76 1st Half: 7-10 70.0% 2nd JOHN'S 76	1 half: 14 1 half: 4 1 half: 8 Total FG-FGA	1-27 51.9 1-9 44.4 -13 61.5 3-Ptr FG-FGA	9% Gan 1% Gan 5% Gan	ne: 3 ne: 1 ne: 1 Reb	2-64 3-23 5-23 ounds	50.0% 56.5% 55.2%	TP	A	то	Blk	Sti	Deadt tebou 3
ST.	9% 1st Half: 18-37 48.6% 2nd 5% 1st Half: 9-14 64.3% 2nd 7% 1st Half: 7-10 70.0% 2nd . JOHN'S 76 Player ELLISON,MALIK f	Total FG-FGA	-27 51.9 -9 44.4 -13 61.5 3-Ptr FG-FGA 5-6	9% Gan 1% Gan 5% Gan FT-FTA 1-1	ne: 3 ne: 1 ne: 1 Ret Off	2-64 3-23 5-23 ounds Def To	50.0% 56.5% 55.2%	TP 22	A 3	<u>то</u> 3	Blk 0	Sti 2	Deadli tebou 3
ST.	% 1st Half: 18-37 48.6% 2n. % 1st Half: 9-14 64.3% 2n. % 1st Half: 9-10 70.0% 2n. JOHN'S 76 Player ELLISON,MALIK f AHMED,BASHIR f	Total FG-FGA 8-11 2-9	-27 51.9 -9 44.4 -13 61.5 3-Ptr FG-FGA 5-6 1-2	9% Gan 1% Gan 5% Gan FT-FTA 1-1 1-1	ne: 3 ne: 1 ne: 1 Ret Off 0	2-64 3-23 5-23 ounds Def To	50.0% 56.5% 55.2%	TP 22 6	A 3 0	TO 3 5	Blk 0 0	Stl 2	Mi 3 Mi 31
3FG FT ST .	% 1st Half: 18-37 48.6% 2nd % 1st Half: 9-14 64.3% 2nd % 1st Half: 7-10 70.0% 2nd JOHN'S 76 Player ELLISON,MALIK f AHMED,BASHIR f YAKWE,KASSOUM f	Total FG-FGA 8-11 2-9 3-6	3-Ptr FG-FGA 5-6 1-2 0-0	9% Gan 1% Gan 5% Gan 1-1 1-1 2-3	ne: 3 ne: 1 ne: 1 Ret Off 0 1 4	2-64 3-23 5-23 ounds Def To 1 2	50.0% 56.5% 55.2% t PF 1 1 3 0 7 4	TP 22 6 8	A 3 0 3	TO 3 5 0	Blk 0 0 1	Stl 2 0 0	Mil 31 21
3FG FT ST. 00 01 14 02	% 1st Half: 18-37 48.6% 2nd % 1st Half: 9-14 64.3% 2nd % 1st Half: 9-10 70.0% 2nd JOHN'S 76 Player ELLISON,MALIK f AHMED,BASHIR f YAKWE,KASSOUM c PONDS,SHAMORIE g	Total FG-FGA 8-11 2-9 3-6 3-17	3-Ptr FG-FGA 5-6 1-2 0-0 2-7	9% Gan 1% Gan 5% Gan 1-1 1-1 2-3 4-6	ne: 3 ne: 1 ne: 1 Ret Off 0 1 4 1	2-64 3-23 5-23 ounds Def To 1 2 3	50.0% 56.5% 55.2% 1 1 1 3 0 7 4 5 3	TP 22 6 8 12	A 3 0 3 4	TO 3 5 0 3	Blk 0 0 1 1	Stl 2 0 0 4	Mi 31 21 21
3FG FT ST. ## 00 01 14	% 1st Half: 18-37 48.6% 2nd % 1st Half: 9-14 64.3% 2nd % 1st Half: 9-14 64.3% 2nd % 1st Half: 70.0% 2nd JOHN'S 76 Player ELLISON_MALIK r AHMED_BASHIR r YAKWE_KASSOUM c PONDS_SHAMORIE 9 LOVETT_MARCUS 9	Total FG-FGA 8-11 2-9 3-6 3-17 3-9	3-Ptr FG-FGA 5-6 1-2 0-0 2-7 0-3	FT-FTA 1-1 1-1 1-1 2-3 4-6 4-4	ne: 3 ne: 1 ne: 1 Ret Off 0 1 4 1 0	2-64 3-23 5-23 ounds Def To 1 2 3 4 2	50.0% 56.5% 55.2% PF 1 1 3 0 7 4 5 3 2 1	TP 22 6 8 12 10	A 3 0 3 4 1	TO 3 5 0 3 6	Blk 0 0 1 1	Stl 2 0 0 4 2	Mil 31 21 34 33
3FG FT ST. 00 01 14 02 15 04	% 1st Half: 18-37 48.6% 2nd % 1st Half: 914 64.3% 2nd % 1st Half: 914	Total FG-FGA 8-11 2-9 3-6 3-17 3-9 1-4	3-Ptr FG-FGA 5-6 1-2 0-0 2-7 0-3	FT-FTA 1-1 1-1 1-1 2-3 4-6 4-4 0-0	ne: 3 ne: 1 ne: 1 Ret Off 0 1 4 1 0 0	2-64 3-23 5-23 ounds Def To 1 2 3 4 2 2	50.0% 56.5% 55.2% 1 1 1 3 0 7 4 5 3 2 1 2 0	TP 22 6 8 12 10 2	A 3 0 3 4 1	TO 3 5 0 3 6	Blk 0 0 1 1 0	Stl 2 0 0 4 2 1	Mi 31 21 21 33 31
3FG FT ST. 00 01 14 02 15	% 1st Half: 18-37 48.6% 2nd % 1st Half: 18-37 48.6% 2nd % 1st Half: 9-14 64.3% 2nd % 1st Half: 9-14 64	Total FG-FGA 8-11 2-9 3-6 3-17 3-9 1-4 4-7	3-Ptr FG-FGA 5-6 1-2 0-0 2-7 0-3 0-3 0-0	FT-FTA 1-1 1-1 1-1 2-3 4-6 4-4 0-0 3-5	Ret Off 0 1 4 1 0 0 6	2-64 3-23 5-23 ounds Def To 1 2 3 4 2 2 5 1	50.0% 56.5% 55.2% 1 1 1 3 0 7 4 5 3 2 1 2 0 1 5	TP 22 6 8 12 10 2	A 3 0 3 4 1 0 3	TO 3 5 0 3 6 0 3	Blk 0 0 1 1 0 0	Stl 2 0 0 4 2 1 3	Mii 31 21 34 3 3 1 2 2 1 2 1 2 1 2 1 2 1 2 1 2 1 2 1
3FG FT ST. 00 01 14 02 15 04 11 20	1% 12t Haff: 18-37 48.5% 27c 9% 12t Haff: 24 64.3% 27c 9% 12t Haff: 7-10 70.0% 2nc JOHN'S 76 Player ELLISON,MALIK r AHHED, BASHIR r CONDS,SHAMUME LOVETT, MARCUS MUSSINI, FEDERICO OWENS, TARIQ FREUDENBERG,RICHAR	Total FG-FGA 8-11 2-9 3-6 3-17 3-9 1-4 4-7 1-4	3-Ptr FG-FGA 5-6 1-2 0-0 2-7 0-3 0-3 0-0 1-3	FT-FTA 1-1 1-1 2-3 4-6 4-4 0-0 3-5 2-2	Ret Off 0 1 4 1 0 0 6 2	2-64 3-23 5-23 ounds Def To 1 2 3 4 2 2 5 1 2	50.0% 56.5% 55.2% 1 1 1 3 0 7 4 5 3 2 1 2 0 1 5 4 4	TP 22 6 8 12 10 2 11 5	A 3 0 3 4 1 0 3 1	TO 3 5 0 3 6 0 3 0	Blk 0 0 1 1 0 0	Stil 2 0 0 0 4 2 1 3 3 0	Mii 30 20 21 34 33 31 22 20 20 34 34 35 36 36 36 36 36 36 36 36 36 36 36 36 36
## 00 01 14 02 15 04 11	% 1st Half: 18-37 48.6% 2nd % 1st Half: 18-37 48.6% 2nd % 1st Half: 9-14 64.3% 2nd % 1st Half: 9-14 64	Total FG-FGA 8-11 2-9 3-6 3-17 3-9 1-4 4-7	3-Ptr FG-FGA 5-6 1-2 0-0 2-7 0-3 0-3 0-0	FT-FTA 1-1 1-1 1-1 2-3 4-6 4-4 0-0 3-5	Reti Off 0 1 4 1 0 6 2 0	2-64 3-23 5-23 ounds Def To 1 2 3 4 2 2 5 1 2	50.0% 56.5% 55.2% 1 1 1 3 0 7 4 5 3 2 1 2 0 1 5 4 4 0 0	TP 22 6 8 12 10 2	A 3 0 3 4 1 0 3	TO 3 5 0 3 6 0 3 0 0 0	Blk 0 0 1 1 0 0	Stl 2 0 0 4 2 1 3	Deadt tebou 3
3FG FT ST. 00 01 14 02 15 04 11 20	18, 12 Half, 18,37, 48,0%, 20, 58, 18 Half, 19,47, 48,0%, 20, 58, 18 Half, 19,40, 70,0%, 2nd 19, 19, 19, 19, 19, 19, 19, 19, 19, 19,	Total FG-FGA 8-11 2-9 3-6 3-17 3-9 1-4 4-7 1-4 0-0	3-Ptr FG-FGA 5-6 1-2 0-0 2-7 0-3 0-3 0-0 1-3 0-0	FT-FTA 1-1 1-1 1-1 2-3 4-6 4-4 0-0 3-5 2-2 0-0	Ret Off 0 1 4 1 0 0 6 2 0 4	2-64 3-23 5-23 sounds Def To 1 2 3 4 2 2 5 1 2	50.0% 56.5% 55.2% 1 1 1 3 0 7 4 5 3 2 1 2 0 1 5 4 4 0 0	TP 22 6 8 12 10 2 11 5	A 3 0 3 4 1 0 3 1 0	TO 3 5 0 3 6 0 3 0 0 1	Blk 0 0 1 1 1 0 0 1 1 0 0 0 0	Sti 2 0 0 4 2 1 3 3 0 0	Mil 31 21 21 3 3 3 1 2 2 2 1 4
3FG FT ST. 00 01 14 02 15 04 11 20	% 1st Half: 18-37 48.6% 2nd % 1st Half: 18-37 48.6% 2nd % 1st Half: 9-14 64.3% 2nd % 1st Half: 9-14 64	Total FG-FGA 8-11 2-9 3-6 3-17 3-9 1-4 4-7 1-4	3-Ptr FG-FGA 5-6 1-2 0-0 2-7 0-3 0-3 0-0 1-3	FT-FTA 1-1 1-1 2-3 4-6 4-4 0-0 3-5 2-2	Reti Off 0 1 4 1 0 6 2 0	2-64 3-23 5-23 ounds Def To 1 2 3 4 2 2 5 1 2	50.0% 56.5% 55.2% 1 1 1 3 0 7 4 5 3 2 1 2 0 1 5 4 4 0 0	TP 22 6 8 12 10 2 11 5	A 3 0 3 4 1 0 3 1	TO 3 5 0 3 6 0 3 0 0 0	Blk 0 0 1 1 0 0	Stil 2 0 0 0 4 2 1 3 3 0	Mil 3 2 2 3 3 1 2 2
3FG FT ST. 00 01 14 02 15 04 11 20 45	18, 12 + Mar. 18-37 - 48.0%, 20. 18. 18-18. 18-18. 18-18. 18-18. 18-18. 18-18. 18-18. 18-18. 18-18. 18-18. 18-18. 18-18. 18-18. 18-18. 18-18. 18-18. 18-18. 18-18. 18-18. 18-18. 18-18. 18-18. 18-18. 18-18. 18-18. 18-18. 18-18. 18-18. 18-18. 18-18. 18-18. 18-18. 18-18. 18-18. 18-18. 18-18. 18-18. 18-18. 18-18. 18-18. 18-18. 18-18. 18-18. 18-18. 18-18. 18-18. 18-18. 18-18. 18-18. 18-18. 18-18. 18-18. 18-18. 18-18. 18-18. 18-18. 18-18. 18-18. 18-18. 18-18. 18-18. 18-18. 18-18. 18-18. 18-18. 18-18. 18-18. 18-18. 18-18. 18-18. 18-18. 18-18. 18-18. 18-18. 18-18. 18-18. 18-18. 18-18. 18-18. 18-18. 18-18. 18-18. 18-18. 18-18. 18-18. 18-18. 18-18. 18-18. 18-18. 18-18. 18-18. 18-18. 18-18. 18-18. 18-18. 18-18. 18-18. 18-18. 18-18. 18-18. 18-18. 18-18. 18-18. 18-18. 18-18. 18-18. 18-18. 18-18. 18-18. 18-18. 18-18. 18-18. 18-18. 18-18. 18-18. 18-18. 18-18. 18-18. 18-18. 18-18. 18-18. 18-18. 18-18. 18-18. 18-18. 18-18. 18-18. 18-18. 18-18. 18-18. 18-18. 18-18. 18-18. 18-18. 18-18. 18-18. 18-18. 18-18. 18-18. 18-18. 18-18. 18-18. 18-18. 18-18. 18-18. 18-18. 18-18. 18-18. 18-18. 18-18. 18-18. 18-18. 18-18. 18-18. 18-18. 18-18. 18-18. 18-18. 18-18. 18-18. 18-18. 18-18. 18-18. 18-18. 18-18. 18-18. 18-18. 18-18. 18-18. 18-18. 18-18. 18-18. 18-18. 18-18. 18-18. 18-18. 18-18. 18-18. 18-18. 18-18. 18-18. 18-18. 18-18. 18-18. 18-18. 18-18. 18-18. 18-18. 18-18. 18-18. 18-18. 18-18. 18-18. 18-18. 18-18. 18-18. 18-18. 18-18. 18-18. 18-18. 18-18. 18-18. 18-18. 18-18. 18-18. 18-18. 18-18. 18-18. 18-18. 18-18. 18-18. 18-18. 18-18. 18-18. 18-18. 18-18. 18-18. 18-18. 18-18. 18-18. 18-18. 18-18. 18-18. 18-18. 18-18. 18-18. 18-18. 18-18. 18-18. 18-18. 18-18. 18-18. 18-18. 18-18. 18-18. 18-18. 18-18. 18-18. 18-18. 18-18. 18-18. 18-18. 18-18. 18-18. 18-18. 18-18. 18-18. 18-18. 18-18. 18-18. 18-18. 18-18. 18-18. 18-18. 18-18. 18-18. 18-18. 18-18. 18-18. 18-18. 18-18. 18-18. 18-18. 18-18. 18-18. 18-18. 18-18. 18-18. 18-18. 18-18. 18-18. 18-18. 18-18. 18-18. 18-18. 18-18. 18-18. 18-18. 18-18. 18-18. 18-18. 18-18. 18-18. 18-18. 18-18. 18-18. 18-18.	Total FG-FGA 8-11 2-9 3-6 3-17 3-9 1-4 4-7 1-4 0-0 25-67 their 16 fall fall fall fall fall fall fall fal	3-Ptr FG-FGA 5-6 1-2 0-0 2-7 0-3 0-0 9-24	FT-FTA 1-1 1-1 2-3 4-6 4-4 0-0 3-5 2-2 0-0 17-22	Ret Off 0 1 4 1 0 0 6 2 0 4	2-64 3-23 5-23 ounds Def To 1 2 3 4 2 2 5 1 2 0 1 22 4 5-67	50.0% 56.5% 55.2% 1 1 1 3 0 7 4 5 3 2 1 2 0 1 5 4 4 0 0	TP 22 6 8 12 10 2 11 5	A 3 0 3 4 1 0 3 1 0	TO 3 5 0 3 6 0 3 0 0 1	Blk 0 0 1 1 1 0 0 1 1 0 0 0 0	Stil 2 0 0 0 4 2 1 3 0 0 0 12	M 3 2 2 3 3 3 1 2 2 2

NEW YORK - Shep Garner scored 21 points and was 6 for 9 from 3-point range to lead Penn State to a 92-76 victory over St. John's on Sunday in the Holiday Festival at Madison Square Garden.

The Nittany Lions (7-5) took control early by closing the first half on a 35-5 run for a 52-29 lead. Garner had two 3s early in the surge as St. John's (5-7) didn't have a field goal over the final 9:45, missing 10 shots from the field and committing six turnovers.

Garner's effort from beyond the 3-point arc was part of Penn State shooting 13 for 23 from long range (56.5 percent), well above the 33 percent it was hitting this season.

Malik Ellison led the Red Storm with 22 points.

▶ POSTGAME NOTES

- Penn State used a 35-5 run over the final 8:36 of the first half to take a 52-29 lead into halftime. St. John's was held without a field goal for a stretch of 10:31, from 9:47 left in the first half to the 19:16 mark of the second half.
- Penn State's defense stifled the St. John's offense in the back end of the first half, holding the Red Storm from scoring a field goal from 9:47 in the first half until 19:16 in the second - a total of 10:31.
- Penn State's 13 3-point field goals marked the most by the team in a single game since 2008. The Nittany Lions tallied 13 vs. NJIT on Nov. 17, 2008. Shep Garner had six, with Payton Banks adding five and Tony Carr two.
- Penn State's 52 points in the first half was the most the team has scored in a first half since Dec. 30, 2006, when the Nittany Lions posted 62 against VMI.
- Mike Watkins posted his third double-double of the season with 15 points and 13 rebounds. It marks the first time a freshman has had three double-doubles since 2003, when Aaron Johnson accomplished the feat.
- Five players scored in double figures against St. John's, marking the first time since the team did so on Nov. 11 against Albany. Shep Garner led the way with 21 points, marking his fifth time this season leading the team in scoring.
- With 92 points scored, Penn State eclipsed the 90-point mark for the first time since Nov. 20, 2014, when the Nittany Lions posted 97 against Charlotte.
- Penn State tallied assists on 72 percent of field goals (23-32), with six players recording multiple assists. Tony Carr led the team with six.

▶ GAME 13: PENN STATE 96. MORGAN STATE 55

DEC. 21, 2016 | BRYCE JORDAN CENTER

Player Thomas, Kyle Carr, Phillip Syfax, David Byers, Tyjhai Cameron, Martez Davis, Stanley Graves, Islah Gillespie, Antonio Ennis, Alex Team Totals W 1st Half: 14-8 50.0% 1st Half: 48-50.0% 1st Half: 35-60.0%	2nd	Total FG-FGA 4-18 6-11 1-7 0-0 2-4 1-5 1-3 0-3 3-5	3-Ptr FG-FGA 4-10 0-0 1-3 0-0 0-0 0-1 0-3 0-0 5-17	2-2 7-8 2-2 0-0 1-3 0-0 2-2 0-0 0-0		Def 1 8 4 4 1 3 1 1 2 2	Tot 9 4 4 1 3 2 1 2 5	PF 2 3 1 4 2 3 3 0 1	TP 14 19 5 0 5 2 4 0 6	A 0 2 0 2 1 1 1	3 1 5 0 5 1 0 0	2 0 2 2 0 0 0 0	Stl 0 0 0 0 2 1 0 0	Min 39 29 13 25 10 13
Thomas, Kyle Carr, Phillip Syfax, David Byers, Tyjhai Cameron, Martez Davis, Stanley Graves, Isiah Gillespie, Antonio Ennis, Alex Team Totals % 1st Half: 11-31 35.5% % 1st Half: 4-8 50.0%	f f c q	4-18 6-11 1-7 0-0 2-4 1-5 1-3 0-3 3-5	4-10 0-0 1-3 0-0 0-0 0-0 0-1 0-3 0-0	2-2 7-8 2-2 0-0 1-3 0-0 2-2 0-0	1 0 0 0 0 1 0 0 3	8 4 4 1 3 1 1 2 2	9 4 4 1 3 2 1 2 5	2 3 1 4 2 3 3	14 19 5 0 5 2 4 0	1 0 2 0 2 1 1	3 1 5 0 5 1 0 0	2 0 2 2 0 0 0	0 0 0 0 2 1 0	39 29 29 13 25 10 13
Carr, Phillip Syfax, David Byers, Tyjhai Cameron, Martez Davis, Stanley Graves, Isiah Gillespie, Antonio Ennis, Alex Team Totals % 1st Half: 11-31 35.5% % 1st Half: 4-8 50.0%	f f c q	6-11 1-7 0-0 2-4 1-5 1-3 0-3 3-5	0-0 1-3 0-0 0-0 0-0 0-1 0-3 0-0	7-8 2-2 0-0 1-3 0-0 2-2 0-0 0-0	0 0 0 0 1 0 0 3	4 4 1 3 1 1 2 2	4 4 1 3 2 1 2 5	3 1 4 2 3 3 0	19 5 0 5 2 4 0	0 2 0 2 1 1	1 5 0 5 1 0 0	0 2 2 0 0 0	0 0 0 2 1 0	29 29 13 25 10 13
Syfax, David Byers, Tyjhai Cameron, Martez Davis, Stanley Graves, Isiah Gillespie, Antonio Ennis, Alex Team Totals % 1st Half: 11-31 35.5% % 1st Half: 4-8 50.0%	f c q	1-7 0-0 2-4 1-5 1-3 0-3 3-5	1-3 0-0 0-0 0-0 0-1 0-3 0-0	2-2 0-0 1-3 0-0 2-2 0-0 0-0	0 0 0 1 0 0 3	4 1 3 1 1 2 2	4 1 3 2 1 2 5	1 4 2 3 3 0	5 0 5 2 4 0	2 0 2 1 1	5 0 5 1 0 0	2 0 0 0	0 0 2 1 0	29 13 25 10 13 16
Byers, Tyjhai Cameron, Martez Davis, Stanley Graves, Isiah Gillespie, Antonio Ennis, Alex Team Totals % 1st Half: 11-31 35.5% % 1st Half: 4-8 50.0%	c q 2no 2no 2no	0-0 2-4 1-5 1-3 0-3 3-5	0-0 0-0 0-0 0-1 0-3 0-0	0-0 1-3 0-0 2-2 0-0 0-0	0 0 1 0 0 3	1 3 1 1 2 2	1 3 2 1 2 5	4 2 3 3 0	0 5 2 4 0	0 2 1 1	0 5 1 0 0	0 0 0 0	0 2 1 0	13 25 10 13 16
Cameron, Martez Davis, Stanley Graves, Isiah Gillespie, Antonio Ennis, Alex Team Totals % 1st Half: 11-31 35.5% % 1st Half: 4-8 50.0%	q 2no 2no 2no	2-4 1-5 1-3 0-3 3-5	0-0 0-0 0-1 0-3 0-0	1-3 0-0 2-2 0-0 0-0	0 1 0 0 3	3 1 1 2 2	3 2 1 2 5 1	2 3 3 0	5 2 4 0	1 1 1	5 1 0 0	0 0 0	2 1 0 0	25 10 13 16
Davis, Stanley Graves, Isiah Gillespie, Antonio Ennis, Alex Team Totals % 1st Half: 11-31 35.5% % 1st Half: 4-8 50.0%	2no 2no 2no	1-5 1-3 0-3 3-5	0-0 0-1 0-3 0-0	0-0 2-2 0-0 0-0	1 0 0 3 0	1 1 2 2 1	2 1 2 5	3 3 0	2 4 0	1 1	0 0 1	0	1 0 0	10 13 16
Graves, Isiah Gillespie, Antonio Ennis, Alex Team Totals % 1st Half: 11-31 35.5% % 1st Half: 4-8 50.0%	2nd	1-3 0-3 3-5	0-1 0-3 0-0	2-2 0-0 0-0	0 0 3 0	1 2 2 1	1 2 5 1	0	4 0	1	0 0	0	0	13 16
Gillespie, Antonio Ennis, Alex Team Totals % 1st Half: 11-31 35.5% % 1st Half: 4-8 50.0%	2nd	0-3 3-5 18-56	0-3 0-0 5-17	0-0 0-0	3 0	2 2 1	2 5 1	0	0	1	0	0	0	16
Ennis, Alex Team Totals % 1st Half: 11-31 35.5% % 1st Half: 4-8 50.0%	2nd	3-5 18-56	0-0	0-0	3	2	5				1			
Team Totals % 1st Half: 11-31 35.5% % 1st Half: 4-8 50.0%	2nd	18-56	5-17		0	1	1	1	6	0		1		
Totals % 1st Half: 11-31 35.5% % 1st Half: 4-8 50.0%	2nd			14-17									- 1	26
% 1st Half: 11-31 35.5% % 1st Half: 4-8 50.0%	2nd			14-1/	- >			19	55	8	17	7	-	200
% 1st Half: 4-8 50.0%	2nd	half: 7				21	22	19	ادد	0	1/	/	41	200
n State 96 • 8-5	2nd	1 half: 11			ne: 1	4-17	82	.4% .4%					R	eboun 0
														Min
	f													23
	f													19
	9													34
	g													21
	9													23
								2						23
														5
														7
														16
Zhao, Alex										0	0		n	
														2
Washington, Isaiah		0-3	0-3	1-2	0	1	1	1	1	0	Ö	0	0	8
Hazle, Grant		1-1	0-0	0-0	0	0	0	0	2	0	0	0	0	8
												0	0	8
000000000000000000000000000000000000000	Player Stevens, Lamar Watkins, Mike Larr, Tony Reaves, Josh Garner, Shep Banks, Payton Zemgulis, Davis Bostick, Nazeer Samuel, Terrence Zhao, Alex	Stevens, Lamar r Watkins, Mike f Zarr, Tony g Reaves, Josh g Sarner, Shep g Sanks, Payton Zemgulis, Davis Sostick, Nazeer Samuel, Terrence Zhao, Alex	Stevens, Lamar f 8-11 Matkins, Mike f 4-9 Zarr, Tony g 3-9 Reaves, Josh g 3-6 Sarner, Shep g 3-9 Sanks, Payton 4-11 Zemgulis, Davis 1-1 Sostick, Nazeer 1-3 Samuel, Terrence 3-5 Thao, Alex 0-0				Nayer FG-FGA FG-FGA FT-FTA Off Def							

UNIVERSITY PARK, Pa. - Lamar Stevens scored 20 points and Penn State beat Morgan State 96-55. Tony Carr and Payton Banks added 11 apiece and Mike Watkins, Shep Garner and Julian Moore scored 10 each for Penn State (8-5), which has won two straight.

Phillip Carr led Morgan State (3-8) with 19 points and Kyle Thomas added 14.It was the sixth loss in the last seven games for the Bears, who played their second straight without leading scorer Tiwian Kend-

Penn State used a 23-10 run to take a 49-29 halftime lead and never led by less than 18 in the second half.

- Penn State posted 90-plus points in consecutive games for the first time since opening the 1995-96 season with at least 90 points vs. its first three opponents (99, vs. VMI, 11/30/95; 99, vs. Vermont, 11/27/95).
- This is the 40th game in program history the Nittany Lions have won by 41 points or more. It is the largest margin of victory (+41) since defeating Gardner Webb by 47 (104-57) on Dec. 19, 2009.
- The Nittany Lions had 27 fast-break points, helped out by season-high tying 11 steals for the second-consecutive game. The fast-break points are the most since tallying 48 against VMI in the 129-111 win on Dec. 30, 2006.
- Penn State outscored Morgan State in the paint, 52-12. The 52 points in the paint are the most since the Lions produced 62 against Mount St. Mary's on Dec. 22, 2013.
- The Nittany Lions finished with 23 assists, their fourth game this season with at least 20 assists. Nearly 60 percent of the team's field goals are off assists, with a 70 percent connection rate over the last two games. Tony Carr leads Penn State with 4.1 assists per game.
- The Nittany Lions forced a five-plus minute scoring drought for the opposing team for the second straight game, holding Morgan State without a point for 5:36 midway through the first half. PSU held St. John's scoreless for 10:31 in the game prior.
- Six players scored in double figures for the first time since Jan. 13, 2015, when the team did so against Indiana.
- With 49 in the first half and 47 in the second, Penn State has scored 40 or more in the last five halves of play.
- The Lions have at least eight regular-season, non-conference wins in each of Chambers' seasons as well. The last time Penn State ended with a loss and failed to reach at least eight wins was in 2010-11.
- With 11 points and 10 rebounds, Tony Carr recorded his first career double-double.

RADIO / TV ROSTER



PAYTON BANKS

Jr. | F | 6-6 | 223

Orange, Calif.



DAVIS ZEMGULISSo. | F | 6-6 | 220
Kaunas, Lithuania



NAZEER BOSTICK Fr. | G | 6-4 | 187 Philadelphia, Pa.



TERRENCE SAMUEL
Jr. | G | 6-3 | 208
Brooklyn, N.Y.



TONY CARRFr. | G | 6-3 | 198
Philadelphia, Pa.



LAMAR STEVENSFr. | F | 6-7 | 218
Philadelphia, Pa.



ALEX ZHAOSo. | F | 6-6 | 220
Shenyang, China



ISAIAH WASHINGTON So. | G | 6-2 | 163 Williamsport, Pa.



GRANT HAZLE
Fr. | F | 6-5 | 192
Kingwood, Texas



JOSH REAVESSo. | G | 6-4 | 210
Fairfax, Va.



MIKE WATKINS R-Fr. | F | 6-9 | 246 Philadelphia, Pa.



SATCHEL PIERCE

Jr. | C | 7-0 | 258

Barberton, Ohio



SHEP GARNER Jr. | G | 6-2 | 187 Chester, Pa.



JULIAN MOORE

Jr. | F | 6-10 | 235

Philadelphia, Pa.



PATRICK CHAMBERS

Head Coach

Sixth Season



KEITH URGO Associate Head Coach Sixth Season



DWAYNE ANDERSON
Assistant Coach
Fourth Season



ROSS CONDON Assistant Coach Sixth Season



DAVID CAPORALETTIDir. of Operations
Sixth Season



RYAN DEVLINDir. of Player Development
Fourth Season



JON SALAZER Athletic Trainer 20th Season



GREG MISKINIS Strength Coach First Season



DR. GREG BILLY Team Physician Sixth Season



NICHOLAS COLELLA

Dir. of Recruiting

Second Season