

Communications Contact: John Hanna (jrh486@psu.edu) 💟 @GoPSUJHanna • C: (814) 441-3218

D

PENN STATE NITTANY LIONS

WISCONSIN BADGERS

December 8-9, 2023 • 9 p.m. / 8 p.m. • Kohl Center • Madison, Wisconsin

GAME DAY INFORMATION

VENUE (CAPACITY) ΤV TALENT STREAMING VIDEO RADIO • STREAMING AUDIO TALENT SERIES RECORD LAST MEETING

#6

Kohl Center (15,359) Fri: B1G Network | Sat: N/A Dan Kelly (pxp), Ben Clymer (analysis) Fri: Fox Sports App | Sat: B1G+ Legends 104.3 • Penn State Sports Network • LionVision Brian Tripp (pxp), Eric Ohlson (analysis) Penn State - 27-19-3 February 24-23, 2023 - Split - PSU 6-1 | WIS 2-1

Lucius (14)

Lucius (8)

2-Tied (11)

Tassy (4) 2-Tied (2)

Bantle (3)

Dyck (15)

Horbach (7)

Whitelaw (58)

Palodichuk (+14)

McClellan (15)

McClellan (15)

McClellan (11)

McClellan (369)

McClellan (.934)

McClellan (1.74)

McClellan (11-4-3)

Gramme (1-0-0)

McClellan (3)

PENN STATE VS. WISCONSIN COMPARISON

TEAM STATSSKATERSOverall record9-5-312-4-0Conference record2-3-36-2-0Goals scored6853Goals scored per game4.03.3Goals allowed5327SHGLaubach (1)Goals allowed per game3.11.7Goals allowed per game3.11.7Goals allowed per game3.11.7Goals allowed per game3.11.7Goals allowed per game3.11.7GwGKirwan (3)First period goals2920PIMLamppa (18)Third period goals2201Yovertime goals01+/-Gratton (+14)Shots708Shot pct096Assists115Shot pct096Power-plays15-61Power-plays15-61Power-play pct246.179SavesSouliere (209)Power-play pct246.766.898RecordsSouliere (6-3-1)Saves378394Grannan (2.60)RecordsSouliere (6-3-1)Grannan (3-2-2)Shutouts04Shutouts					
Conference record 2-3-3 6-2-0 Goals Fink, Kirwan (9) Goals scored 68 53 Assists Fink, Kirwan (9) Goals scored per game 4.0 3.3 PPG Bouquot (4) Goals allowed 53 27 SHG Laubach (1) Goals allowed per game 3.1 1.7 GWG Kirwan (3) First period goals 17 14 Penalties Lamppa (9) Second period goals 29 20 PIM Lamppa (18) Third period goals 22 18 SOG Kirwan (88) Overtime goals 0 1 +/- Gratton (+14) Shots 708 562 Souliere (11) Assists 115 89 Starts Souliere (11) Assists 115 89 Starts Souliere (6) Power-plays 15-61 12-67 Saves Souliere (209) Power-play pct. .246 .179 Saves Souliere (6- Penalty kills 36-47 53-59 GAA Grannan (2.60)	TEAM STATS			SKATERS	
Goals scored6853AssistsFink (13)Goals scored per game4.03.3PPGBouquot (4)Goals allowed5327SHGLaubach (1)Goals allowed per game3.11.7GWGKirwan (3)First period goals1714PenaltiesLamppa (9)Second period goals2920PIMLamppa (18)Third period goals2218SOGKirwan (88)Overtime goals01+/-Gratton (+14)Shots708562Image: Souliere (11)Shots per game41.735.1GOALLESShot pct096.094GamesSouliere (11)Assists11589StartsSouliere (6)Power-plays15-6112-67SavesSouliere (209)Power-play pct246.179Save Pct.Grannan (.909)Penalty kills36-4753-59GAAGrannan (2.60)Penalty-kill pct766.898RecordsSouliere (6-3-1)Saves378394Grannan (3-2-2)	Overall record	9-5-3	12-4-0	Points	Fink (21)
Goals scored per game4.03.3PPGBouquot (4)Goals allowed5327SHGLaubach (1)Goals allowed per game3.11.7GWGKirwan (3)First period goals1714PenaltiesLamppa (9)Second period goals2920PIMLamppa (18)Third period goals2218SOGKirwan (88)Overtime goals01+/-Gratton (+14)Shots708562SolitiesSolitiesShot pct096.094GamesSouliere (11)Assists11589StartsSouliere (11)Penalties per game3.44.5WinsSouliere (6)Power-plays15-6112-67SavesSouliere (209)Power-play pct246.179Save Pct.Grannan (.909)Penalty kills36-4753-59GAAGrannan (2.60)Penalty-kill pct766.898RecordsSouliere (6-3-1)Saves378394Grannan (3-2-2)	Conference record	2-3-3	6-2-0	Goals	Fink, Kirwan (9)
Goals allowed5327SHGLaubach (1)Goals allowed per game3.11.7GWGKirwan (3)First period goals1714PenaltiesLamppa (9)Second period goals2920PIMLamppa (18)Third period goals2218SOGKirwan (88)Overtime goals01+/-Gratton (+14)Shots708562Solution (+14)Shots per game41.735.1GOALLESShot pct096.094GamesSouliere (11)Assists11589StartsSouliere (11)Penalties per game3.44.5WinsSouliere (6)Power-plays15-6112-67SavesSouliere (209)Power-play pct246.179Save Pct.Grannan (.909)Penalty kills36-4753-59GAAGrannan (2.60)Penalty-kill pct766.898RecordsSouliere (6-3-1)Saves378394Grannan (3-2-2)	Goals scored	68	53	Assists	Fink (13)
Goals allowed per game 3.1 1.7 GWG Kirwan (3) First period goals 17 14 Penalties Lamppa (9) Second period goals 29 20 PIM Lamppa (18) Third period goals 22 18 SOG Kirwan (88) Overtime goals 0 1 +/- Gratton (+14) Shots 708 562 Image: Source (11) Shot pct. .096 .094 Games Souliere (11) Assists 115 89 Starts Souliere (6) Power-plays 15-61 12-67 Saves Souliere (209) Power-play pct. .246 .179 Saves Souliere (209) Penalty kills 36-47 53-59 GAA Grannan (.909) Penalty-kill pct. .766 .898 Records Souliere (6-3-1) Saves 378 394 Grannan (3-2-2)	Goals scored per game	4.0	3.3	PPG	Bouquot (4)
First period goals1714PenaltiesLamppa (9)Second period goals2920PIMLamppa (18)Third period goals2218SOGKirwan (88)Overtime goals01+/-Gratton (+14)Shots708562Image: Social science (11)Shots per game41.735.1GDALIESShot pct096.094GamesSouliere (11)Assists11589StartsSouliere (6)Power-plays15-6112-67SavesSouliere (209)Power-play pct246.179Save Pct.Grannan (.909)Penalty kills36-4753-59GAAGrannan (2.60)Penalty-kill pct766.898RecordsSouliere (6-3-1)Saves378394Grannan (3-2-2)	Goals allowed	53	27	SHG	Laubach (1)
Second period goals2920PIMLamppa (18)Third period goals2218SOGKirwan (88)Overtime goals01+/-Gratton (+14)Shots708562Image: Comparison of the comparis	Goals allowed per game	3.1	1.7	GWG	Kirwan (3)
Third period goals 22 18 SOG Kirwan (88) Overtime goals 0 1 +/- Gratton (+14) Shots 708 562 Image: Social science (11) Shots per game 41.7 35.1 GOALLES Shot pct. .096 .094 Games Souliere (11) Assists 115 89 Starts Souliere (6) Power-plays 15-61 12-67 Saves Souliere (209) Power-play pct. .246 .179 Save Pct. Grannan (.909) Penalty kills 36-47 53-59 GAA Grannan (2.60) Penalty-kill pct. .766 .898 Records Souliere (6-3-1) Saves 378 394 Grannan (3-2-2)	First period goals	17	14	Penalties	Lamppa (9)
Overtime goals 0 1 +/- Gratton (+14) Shots 708 562 Image: Constraint of the state of th	Second period goals	29	20	PIM	Lamppa (18)
Shots 708 562 Shots per game 41.7 35.1 GOALLIES Shot pct. .096 .094 Games Souliere (11) Assists 115 89 Starts Souliere (11) Penalties per game 3.4 4.5 Wins Souliere (6) Power-plays 15-61 12-67 Saves Souliere (209) Power-play pct. .246 .179 Save Pct. Grannan (.909) Penalty kills 36-47 53-59 GAA Grannan (2.60) Penalty-kill pct. .766 .898 Records Souliere (6-3-1) Saves 378 394 Grannan (3-2-2)	Third period goals	22	18	SOG	Kirwan (88)
Shots per game 41.7 35.1 GOALLES Shot pct. .096 .094 Games Souliere (11) Assists 115 89 Starts Souliere (11) Penalties per game 3.4 4.5 Wins Souliere (6) Power-plays 15-61 12-67 Saves Souliere (209) Power-play pct. .246 .179 Save Pct. Grannan (.909) Penalty kills 36-47 53-59 GAA Grannan (2.60) Penalty-kill pct. .766 .898 Records Souliere (6-3-1) Saves 378 394 Grannan (3-2-2)	Overtime goals	0	1	+/-	Gratton (+14)
Shot pct. .096 .094 Games Souliere (11) Assists 115 89 Starts Souliere (11) Penalties per game 3.4 4.5 Wins Souliere (6) Power-plays 15-61 12-67 Saves Souliere (209) Power-play pct. .246 .179 Save Pct. Grannan (.909) Penalty kills 36-47 53-59 GAA Grannan (2.60) Penalty-kill pct. .766 .898 Records Souliere (6-3-1) Saves 378 394 Grannan (3-2-2)	Shots	708	562		
Assists 115 89 Starts Souliere (11) Penalties per game 3.4 4.5 Wins Souliere (6) Power-plays 15-61 12-67 Saves Souliere (209) Power-play pct. .246 .179 Save Pct. Grannan (.909) Penalty kills 36-47 53-59 GAA Grannan (2.60) Penalty-kill pct. .766 .898 Records Souliere (6-3-1) Saves 378 394 Grannan (3-2-2)	Shots per game	41.7	35.1	GOALIES	
Penalties per game 3.4 4.5 Wins Souliere (6) Power-plays 15-61 12-67 Saves Souliere (209) Power-play pct. .246 .179 Save Pct. Grannan (.909) Penalty kills 36-47 53-59 GAA Grannan (2.60) Penalty-kill pct. .766 .898 Records Souliere (6-3-1) Saves 378 394 Grannan (3-2-2)	Shot pct.	.096	.094	Games	Souliere (11)
Power-plays 15-61 12-67 Saves Souliere (209) Power-play pct. .246 .179 Save Pct. Grannan (.909) Penalty kills 36-47 53-59 GAA Grannan (2.60) Penalty-kill pct. .766 .898 Records Souliere (6-3-1) Saves 378 394 Grannan (3-2-2)	Assists	115	89	Starts	Souliere (11)
Power-play pct. .246 .179 Save Pct. Grannan (.909) Penalty kills 36-47 53-59 GAA Grannan (2.60) Penalty-kill pct. .766 .898 Records Souliere (6-3-1) Saves 378 394 Grannan (.92-2)	Penalties per game	3.4	4.5	Wins	Souliere (6)
Penalty kills 36-47 53-59 GAA Grannan (2.60) Penalty-kill pct. .766 .898 Records Souliere (6-3-1) Saves 378 394 Grannan (3-2-2)	Power-plays	15-61	12-67	Saves	Souliere (209)
Penalty-kill pct. .766 .898 Records Souliere (6-3-1) Saves 378 394 Grannan (3-2-2)	Power-play pct.	.246	.179	Save Pct.	Grannan (.909)
Saves 378 394 Grannan (3-2-2)	Penalty kills	36-47	53-59	GAA	Grannan (2.60)
	Penalty-kill pct.	.766	.898	Records	Souliere (6-3-1)
Shutouts04ShutoutsN/A	Saves	378	394		Grannan (3-2-2)
	Shutouts	0	4	Shutouts	N/A

25% of	analia	timo	nlavad	to	auglif

TABLE OF CONTENTS

Opponent Preview
Penn State Broadcast Schedule
2023-24 Big Ten Standings
Nittany Lions' Record When
Honors & Awards
The Last Time Penn State
National Rankings6
Scoring Breakdown & Shootout Results
Lineup Breakdown
Point Streaks & Multi-Point Games
2023-24 Nittany Lion Roster
Penn State Head Coach Guy Gadowsky 10-13

Player Pages
Team Statistics. 27-28
ndividual Statistics
ndividual game-by-game
2023-24 Goaltending
Feam game-by-game
Game-by-game comparison
Season/Career Stats
2023-24 box scores
Record Book
Radio/TV Roster45

20	2	3-24 SCHED	ULE
Overall: 9 B1G: 2-3	-5- 3-3	• 3 • Home: 5-3-2 • Away: 4-2-1 • • 0-0-2 • Home: 1-1-2-0-0-1 • Away	Neutral: 0-0-0 : 1-2-1-0-0-1
Date		Opponent	Result/Time
Oct 7		at LIU	W, 3-2
Oct. 13		at Clarkson	W, 4-2
Oct. 14		at St. Lawrence	W, 4-1
Oct. 20		AIC	W, 3-2
Oct. 21		AIC	L, 4-6
Oct. 26		ALASKA ANCHORAGE	W, 2-1
Oct. 27		ALASKA ANCHORAGE	L, 5-6
Nov. 4	*	NOTRE DAME	T, 3-3 (SOL)
Nov. 5	*	NOTRE DAME	T, 2-2 (SOW)
Nov. 10	*	at No. 11/11 Michigan State	T, 3-3 (SOW)
Nov. 11	*	at No. 11/11 Michigan State	L, 3-5
Nov. 17	*	at No. 12/12 Michigan	L, 4-6
Nov. 18	*	at No. 12/12 Michigan	W, 5-3
Nov. 24		LINDENWOOD	W, 9-3
Nov. 25		LINDENWOOD	W, 7-1
Dec. 1	*	No. 7/6 MINNESOTA	L, 1-4
Dec. 2	*	No. 7/6 MINNESOTA	W, 6-3
Dec. 8	*	at No. 6/6 Wisconsin 🛛 📕	9 p.m.
Dec. 9	*	at No. 6/6 Wisconsin	8 p.m.
Jan. 6		ARMY WEST POINT	6 p.m.
Jan. 12	*	MICHIGAN STATE	7 p.m.
Jan. 13	*	MICHIGAN STATE	4:30 p.m.
Jan. 19	*	at Notre Dame	7:30 p.m.
Jan. 20	*	at Notre Dame	6 p.m.
Jan. 26	*	OHIO STATE	7 p.m.
Jan. 27	*	OHIO STATE	6 p.m.
Feb. 9	*	at Minnesota	7 p.m.
Feb. 10	*	at Minnesota BIC	4 p.m.
Feb. 16	*	MICHIGAN	7 p.m.
Feb. 17	*	MICHIGAN BLC	7 p.m.
Feb. 23	*	WISCONSIN	7 p.m.
Feb. 24	*	WISCONSIN	5 p.m.
Mar. 1	*	at Ohio State	6 p.m.
Mar. 2	*	at Ohio State	5 p.m.
	;	2024 BIG TEN TOURNAMEI	T
March 8	_	B1G Quarterfinals	TBA
March 9		B1G Quarterfinals	TBA
March 10		B1G Quarterfinals (If Necessary)	TBA
March 16		B1G Semifinals	TBA
March 23		B1G Championship	TBA
		2024 NCAA REGIONALS	
/larch 28-32		TBA	TBA

	2024 NCAA REGIUNALS	
March 28-32	ТВА	TBA
	2024 NCAA FROZEN FOUR	l
April 11-13	Minneapolis, Minn.	TBA
0	n BOLD CAPS at Pegula Ice Arer nference game	a
All Times Easte	ern and subject to change	
Schedule sub for up-to-date	iject to change, visit GoPSUsp e information	oorts.com

Rankings based on USA Today/USA Hockey & USCHO polls

GAMES 18-19

 @PennStateMHKY PennStateMensHockey



THIS WEEK'S MATCHUP

• Wisconsin is Penn State's most common opponent as this weekend marks the 50th and 51st meetings all-time between the two programs with the Nittany Lions holding the 27-19-3 advantage. The teams have evenly split the 22 previous matchups in Madison with each winning 10 to go along with a pair of ties. In those ties the shootouts were also split with each team winning one.

 Penn State swept Wisconsin in Madison last season winning 2-1 in the opening game and a 4-0 shutout the following night. The Nittany Lions have won three-straight games at the Kohl Center dating back to a 5-4 overtime win nearly two years ago to the day on December 11, 2021.

• Including that overtime win in 2021, Penn State is 6-1-0 in its last seven games against the Badgers, however, Wisconsin snapped a six-game losing skid in the last meeting between the two schools last season, a 2-1 victory for the Badgers in Hockey Valley on February 25.

• This weekend marks just the sixth series that both teams have been ranked and the first since Halloween weekend 2019, a series sweep for the Nittany Lions in Hockey Valley. Penn State is 7-2-2 all-time against the Badgers while both teams are ranked in the top-20 including a 2-1-1 record in Madison. Five of the previous 11 meetings with both teams ranked came during the 2016-17 season with Penn State going 4-1-0 including a 2-1 double OT victory in the Big Ten Tournament Championship.

• Wisconsin is tied with Michigan State as the youngest team in the Big Ten and fourth youngest in the nation with an average age of 21 years and 4 months. Penn State is the oldest team in the Big Ten with an average age of 22 years 2 months.

• Junior Danny Dzhaniyev has had good success in his career against the Badgers as he leads Penn State with seven points on four goals and three assists in eight games while classmate Ryan Kirwan has added a teambest four goals with two assists for six points in eight games against Wisconsin.

• Senior goaltender Liam Souliere has seen his best success against the Badgers posting a 4-2-0 record in six starts with a 1.85 goalsagainst average and .938 save percentage.

• After last Saturday's 6-3 victory against Minnesota, sophomore goaltender Noah Grannan has now started at least one game against each Big Ten team except for the Badgers. The Germantown, Wisconsin native should cross that off the list in at least one of the games this weekend in Madison.

CAN'T SCORE IF YOU PASS

• Penn State has won four of its last five games scoring at least five goals in each win. The Nittany Lions are currently tied with Michigan for second in the Big Ten and fourth in the nation in scoring offense averaging 4.0 goals per game.

• The Nittany Lions have scored 68 goals through the first 17 games of the season to rank third in the Big Ten behind Michigan and Michigan State and fifth in the nation.

GET AHEAD, STAY AHEAD

• Penn State has opened the scoring in fourstraight games after going six-straight without the opening goal. Penn State is 7-2-0 in such games this season after going 17-7-1 when scoring first last season.

• Wisconsin has scored first in 10 of its first 16 games this season with a perfect 10-0-0 record when doing so.

• Both teams are also unbeaten when leading after two periods as Penn State stands at 7-0-1 and the Badgers are a perfect 7-0-0.

FIVE IN FOUR

• After starting the season with goals in fourstraight games, junior Ryan Kirwan was held without a goal for nine game in-a-row, before snapping that streak with a multi-goal effort in a 9-3 victory over Lindenwood two weeks ago.

• Kirwan added his second multi-goal effort in the past four games in last Saturday's 6-3 victory over Minnesota and the junior has now scored in three of his last four games with five goals during that stretch.

• Kirwan's nine goals are already more than he had last season while his 17 points in 17 games this season match his 2022-23 total which he achieved in 28 games.

• Kirwan is tied with freshman Aiden Fink for the team lead with his nine goals which rank tied for fourth in the Big Ten and 18th nationally.

• Penn State is 23-2-0 all-time when Kirwan scores a goal including a 14-0-0 mark over the past two seasons with a 7-0-0 record so far this year in such games.

YOUTH MOVEMENT

• Penn State's "Kid Line" consisting of Aiden Fink, Reese Laubach and Matt DiMarsico has paced the Nittany Lion offense over the last month netting 15 goals with 21 assists for 36 points and a plus-19 rating in 10 games.

• In the eight Big Ten games, the kids have scored 10 goals while adding 13 assists for 23 points and are a plus-7. The 10 goals account for 37 percent of Penn State's goals in Big Ten play.

SCOUTING WISCONSIN

• The Badgers enter the weekend 12-4-0 and ranked sixth in the nation. Wisconsin is 6-2-0 in Big Ten play after a sweep last weekend against Ohio State and sit just one point behind Michigan State for first in the Big Ten standings.

Τ.

 Wisconsin is under the direction of new head coach Mike Hastings this season after parting ways with Tony Granato last spring. Hastings joins the Badgers after serving as Bench Boss for Minnesota State for the past Il seasons guiding the Mavericks to eight NCAA Tournaments, two Frozen Fours and advancing all the way to the National Championship game in 2022. Hastings eclipsed 300 NCAA wins earlier this season and currently ranks as the 49th winningest coach in Division I history and the 14th among active coaches with 311 victories while his .720 winning percentage is the best among active coaches and ranks third all-time.

• Wisconsin has lost just once on home ice this season and that came two weeks ago at the hands of Alaska-Anchorage, a common non-conference opponent between the two teams. The Badgers enter the weekend 7-1-0 at the Kohl Center this season and winners of threestraight.

• The Badgers have surrendered just 1.69 goals per game this season to lead the nation and have allowed just two goals over the past four games with a pair of shutouts from senior goaltender Kyle McClellan.

• McClellan, who transferred in last season from Mercyhurst, leads the nation with a 1.74 goals-against average and ranks second with a .934 save percentage which tops the Big Ten. McClellan has started 15 of the 16 games this season after taking the starting reigns from the departed Jared Moe who started 28 of Wisconsin's 36 games a season ago.

• The Badgers return three of their top-5 scorers from a season ago including leading scorer Cruz Lucius who paces Wisconsin once again with eight goals and six assists for 14 points a year after scoring 11 goals while adding a team-best 23 assists for 34 points. Mathieu De St. Phalle led the Badgers with 13 goals in 2022-23 and has contributed five goals and seven assists for 12 points so far this season. Owen Lindmark is second on the team with a career-best seven goals in just 11 games this season.

• Wisconsin's strong defensive start to the season has translated well to specialty teams as the Badgers have the top-rated penalty kill in the Big Ten at 89.8 percent (53-for-59), a mark good for fifth in the nation.

PennStateMensHockey

œ

@PennStateMHKY

WELCOME TO HOCKEY VALLEY

PENN STATE GAME NOTES



GAMES

18-19

THE DANE TRAIN

• Freshman Dane Dowiak is beginning to find his footing with goals in three-straight series openers for the Nittany Lions.

A NOVEMBER TO REMEMBER

• Last Friday, freshman Aiden Fink was named the Hockey Commissioners Association National Division I Rookie of the Month for November. He became just the second Nittany Lion ever to earn HCA laurels joining Evan Barratt who was named the Co-Player of the Month for his play during the month of November as a sophomore in 2018.

• The Calgary, Alberta native registered at least one point in six of eight games throughout the month, finishing November on a career-best five-game heater (7-6-13) including fourstraight multi-point efforts.

• Fink paced the Big Ten and tied for the national lead in goals and assists during the month of November with eight and 14, respectively, while his five-game goal and point streaks were both career-bests. The rookie averaged 1.00 goals per game and 1.75 points per game in eight games in November.

• Fink is currently tied for second in the Big Ten with 22 points to lead all conference rookies while ranking tied for seventh in the nation and third among first-year players. His nine goals lead all Big Ten rookies and are tied for fourth in the conference and 18th in the nation, fifth among freshmen.

SEVENTH HEAVEN

• Two weeks ago Penn State put up 16 goals in a sweep over Lindenwood, the second-most in a single series in program history just two shy of the 18 they tallied in a home-and-home sweep of Robert Morris on November 9-10, 2018.

• The Lindenwood series also marked the third time Penn State has reached the seven-goal mark in both games of a series and first since that series against Bobby Mo in 2018. The Nittany Lions have now scored seven or more goals in a game on 29 occasions.

JACQUES JAMS

 Graduate transfer Jacques Bouquot has registered at least one point in eight of his last nine games with goals in four of his last six including a hat-trick two weeks ago against Lindenwood.

• Bouquot's eight goals this season are already a career-best while his 16 points tie his career-high of 16 from last season.



· Penn State has the next month off before returning to action on January 6 in a single game against Army West Point in Hockey Valley.

Date		Opponent	Time	ΤV	Stream	Audio	Radio
Dct. 7		at LIU	7 p.m.	-	B1G+	LionVision	PSSN
Oct. 13		at Clarkson	7 p.m.	-	B1G+	LionVision	PSSN
Dct. 14		at St. Lawrence	7 p.m.	-	B1G+	LionVision	PSSN
Oct. 20		AIC	7 p.m.	-	B1G+	LionVision	PSSN
Oct. 21		AIC	TBA	-	B1G+	LionVision	PSSN
Oct. 26		ALASKA ANCHORAGE	7 p.m.	-	B1G+	LionVision	PSSN
Oct. 27		ALASKA ANCHORAGE	7 p.m.	-	B1G+	LionVision	PSSN
Nov. 4	*	NOTRE DAME	7:30 p.m.	-	B1G+	LionVision	PSSN
lov. 5	*	NOTRE DAME	4:30 p.m.	B1G	Fox Sports App	LionVision	PSSN
lov. 10	*	at Michigan State	TBA	-	B1G+	LionVision	PSSN
lov. 11	*	at Michigan State	TBA	-	B1G+	LionVision	PSSN
lov. 17	*	at Michigan	7 p.m.	-	B1G+	LionVision	PSSN
lov. 18	*	at Michigan	7 p.m.	-	B1G+	LionVision	PSSN
lov. 24		LINDENWOOD	4 p.m.	-	B1G+	LionVision	PSSN
lov. 25		LINDENWOOD	4 p.m.	-	B1G+	LionVision	PSSN
Dec. 1	*	MINNESOTA	7 p.m.	-	B1G+	LionVision	PSSN
ec. 2	*	MINNESOTA	6 p.m.	B1G	Fox Sports App	LionVision	PSSN
Dec. 8	*	at Wisconsin	9 p.m.	B1G	Fox Sports App	LionVision	PSSN
Dec. 9	*	at Wisconsin	8 p.m.	-	B1G+	LionVision	PSSN
lan. 6		ARMY WEST POINT	6 p.m.	-	B1G+	LionVision	PSSN
lan. 12	*	MICHIGAN STATE	TBA	-	B1G+	LionVision	PSSN
an. 13	*	MICHIGAN STATE	4:30 p.m.	B1G	Fox Sports App	LionVision	PSSN
lan. 19	*	at Notre Dame	TBA	-	Peacock	LionVision	PSSN
lan. 20	*	at Notre Dame	TBA	-	Peacock	LionVision	PSSN
lan. 26	*	OHIO STATE	TBA	-	B1G+	LionVision	PSSN
lan. 27	*	OHIO STATE	TBA	-	B1G+	LionVision	PSSN
eb. 9	*	at Minnesota	7 p.m.	FS1	Fox Sports App	LionVision	PSSN
eb. 10	*	at Minnesota	4 p.m.	B1G	Fox Sports App	LionVision	PSSN
eb. 16	*	MICHIGAN	TBA	-	B1G+	LionVision	PSSN
eb. 17	*	MICHIGAN	7 p.m.	B1G	Fox Sports App	LionVision	PSSN
eb. 23	*	WISCONSIN	TBA	-	B1G+	LionVision	PSSN
eb. 24	*	WISCONSIN	TBA	-	B1G+	LionVision	PSSN
Mar. 1	*	at Ohio State	6 p.m.	B1G	Fox Sports App	LionVision	PSSN
Mar. 2	*	at Ohio State	TBA	-	B1G+	LionVision	PSSN

All Times Eastern and subject to change Home games in BOLD CAPS at Pegula Ice Arena * Big Ten Conference game

Rankings based on USA Today/USA Hockey & USCHO polls

20	123-24	4 BIG	G TEN C	ONFEF	RENCE	: STA	NDING	5	
BIC			(as of De	ecember 7	, 2023)				
	GP	Pts.	B1G	GF	GA		Overall	GF	GA
Michigan State	8	19	5-1-2-0-1	-1 35	23		10-4-2	69	53
Wisconsin	8	18	6-2-0-0-0)-0 28	17		12-4-0	53	27
Notre Dame	8	15	4-2-2-0-0)-1 24	15		8-6-2	44	39
Minnesota	10	13	4-4-2-1-0)-0 32	33		8-5-3	54	44
Michigan	10	12	3-5-2-0-0)-1 31	32		8-7-3	72	53
Penn State	8	11	2-3-3-0-0)-2 27	29		9-5-3	68	53
Ohio State	8	2	0-7-1-0-0)-1 9	37		5-7-3	35	52
Three points for a	win, two	o for a (DT/shootou	t win, one	for a OT,	shootc	ut loss		
THE		COULL							
THIS W	EEV.2	SCUEN	ULE		NE2		K'S SCHE	DULE	
December 8		0.00		Fina	ls/Holid	ay Bre	ak		
December 8 Ohio State vs. Min Michigan State vs.	S. Notre	<u>. 6:30 p</u> <u>Da</u> me,	7 p.m.				*All	times E	asterr

Wisconsin vs. PENN STATE, 9 p.m.

December 9 Michigan State vs. Notre Dame, 6 p.m. Ohio State vs. Minnesota, 8 p.m. Wisconsin vs. PENN STATE, 8 p.m.

n



PENN STATE'S RECORD IS...

113-64-16 all-time at Pegula Ice Arena
5-3-2at home
4-2-1 on the road
0-0-0on neutral ice
5-3-0 after a win
3-1-1after a loss
0-1-2 after a tie
7-2-0when scoring first
2-3-3 when opponent scores first
5-1-0 when leading after the 1st period
1-4-1 when trailing after the 1st period
3-0-2when tied after the 1st period
7-0-1 when leading after the 2nd period
1-4-2 when trailing after the 2nd period
1-1-0 when tied after the 2nd period
0-0-3 james
2-1-0in shootouts
9-4-3 when out-shooting opponent
0-1-0 when out-shot by opponent
4-3-0when winning more faceoffs
5-2-3 when losing more faceoffs
1-2-1 when taking more penalties
7-2-2 when taking fewer penalties
1-1-0 when taking the same # of penalties
8-2-1 when scoring a power play goal
1-3-2 when not scoring a power play goal
3-3-1 when allowing a power play goal
5-1-2 when not allowing a power play goal
0-0-0
0-1-0when scoring 1 goal
1-0-1
3-1-2
2-2-0
4-1-0when scoring 5+ goals
104-2-2all-time when scoring 5+ goals
0-0-0 when allowing 0 goals
3-0-0 when allowing 1 goal
3-0-1 when allowing 2 goals
3-0-2 when allowing 3 goals
0-1-0 goals
0-4-0 when allowing 5+ goals
5-2-0 in October
3-2-3 in November
1-1-0 in December
0-0-0 in January
0-0-0in February
0-0-0in March
0-0-0on Monday
0-0-0 on Tuesday
0-0-0on Wednesday
1-0-0on Thursday
3-3-1 on Friday
5-2-1on Saturday
0-0-1 on Sunday
2-1-1 during the day
7-4-3at night
2-3-3vs. Big Ten
104-130-19all-time vs. Big Ten
2-3-1vs. USCHO.com ranked opponents
2-3-1 vs. USA Hockey ranked opponents
63-98-11 all-time vs. ranked opponents
7-2-2 vs. unranked opponents
6-5-2 when a freshman scores
3-1-3 games decided by a goal or less

BIG JIM

· Senior defenseman Jimmy Dowd Jr. tallied one assist last weekend against Minnesota giving him 47 assists and 56 points in his Nittany Lion career.

• Dowd's 56 points move him past Trevor Hamilton '18 for sixth on the Penn State alltime list for points by defensemen while his 47 assists rank fourth fourth.

· His nine goals rank as the seventh-most among defensemen all-time and are one shy of tying Clayton Phillips '22 and Paul DeNaples '23 for sixth.

A NEW SWISS ARMY KNIFE

• Freshman defenseman Casey Aman has spent most of his time in Hockey Valley playing forward this season due to injuries sustained up front. Two weeks ago against Lindenwood, this was magnified as Aman took at least one shift at each of the five skating positions rotating between right defense, left defense, right wing, left wing and center.

• Five-year player and former alternate captain Adam Pilewicz '22 spent most of his collegiate career shifting between forward and defense as the original Nittany Lion Swiss Army Knife.

HOCKEY VALLEY HAT-TRICKS

· Last month, Penn State registered a pair of hat-tricks in back-to-back games for the first time ever as Fink scored a trio of goals at Michigan on Saturday, November 18 and Bouquot tipped the hat in the very next game against Lindenwood just six days later.

• The hat-tricks marked the 11th and 12th in program history with Fink's being just the second-ever on the road and first on the road in Big Ten play. Fink's was also just the fourth all-time in conference play and first since Evan Barratt nearly five years ago to the day back on November 17, 2018.

· Bouquot's hat-trick was the 10th all-time in Hockey Valley and first at Pegula Ice Arena since Kevin Wall '23 against Niagara on October 22, 2021.

• The two hat-tricks mark just the third time the Nittany Lions have had multiple hat-tricks in the same season joining the 2017-18 and 2019-20 squads.

2023-24 HONORS

Ryan Kirwan Big Ten Third Star of the Week - 10/17/23

Aiden Fink

Ten Second Star of the Week - 11/21/23 Ten Third Star of the Week - 11/28/23 A National Rookie of the Month - 12/01/23

Matt DiMarsico

Big Ten Third Star of the Week - 11/21/23

2022-23 HONORS

Ryan Kirwan Big Ten Third Star of the Week - 10/11/22

Ben Schoen Big Ten First Star of the Week - 10/18/22

Liam Souliere Big Ten Second Star of the Week - 11/1/22

Kevin Wall Big Ten First Star of the Week - 1/4/23

Liam Souliere Big Ten Second Star of the Week - 1/4/23

2021-22 HONORS

Jimmy Dowd Jr. Big Ten Third Star of the Week - 11/23/21

Ryan Kirwan Big Ten Second Star of the Week - 1/26/22

Connor MacEachern Big Ten Third Star of the Week - 11/2/21

Tyler Paquette Big Ten Second Star of the Week - 12/1/21

Clayton Phillips Big Ten First Star of the Week - 11/2/21 Kevin Wall

Big Ten First Star of the Week - 10/26/21

GOPSUSPORTS.COM

PENN STATE GAME NOTES



• For just the fifth time in Penn State history and third time in Big Ten play, the Nittany Lions had a series where both games went to overtime earlier this season against Notre Dame and it marked the first time in program history that both games advanced to a shootout.

• The Nittany Lions kept with the trend in their opening game the following week in East Lansing coming back from three goals down to force overtime and eventually a shootout marking three-straight games with a shootout for the first time in program history.

• Prior to that stretch, Penn State had just one game advance all the way to a shootout over the past three seasons. The Nittany Lions have competed in multiple shootouts in a season for just the third time in program history and first since the 2019-20 season. Penn State advanced to a program-record five shootouts during the 2017-18 season.

• Penn State is now 7-10 all-time in shootouts and have multiple shootout victories in a season for just the second time in program history (2017-18).

OFFENSIVE OPPORTUNITY

• A year after returning each of its top-12 scorers, Penn State enters the 2023-24 season without the services of six of its top-12 scorers including each of its top-4 from last season leaving opportunity for new faces to step up offensively.

• The Nittany Lions lost 45 percent of its scoring from last season's NCAA Tournament team including 54 percent of their goal scoring (70 goals).

DIMINUTIVE DANNY

 Standing just 5 foot 4 inches tall, junior Danny Dzhaniyev has the distinction as shortest player in college hockey for the second consecutive season. Dzhaniyev, who wears No. 13, is a full 16 inches shorter than the last player to don No. 13 for the Blue & White, Nikita Pavlychev, who at 6 foot 8 inches tall spent many years as the tallest player in college hockey.

THE B1G GADOWSKY

• In his 12th season behind the Nittany Lion bench, head coach Guy Gadowsky enters the week with 203 victories at Penn State. Under his guidance PSU has posted five 20+ win seasons and reached the NCAA Tournament on three occasions with a pair of Big Ten Championships mixed in.

• With 376 total wins in his 24-year coaching career, Gadowsky moves past long-time Minnesota-Duluth head man Mike Sertich for 34th among Division I coaches all-time. He ranks 11th among active NCAA Division I coaches.

THE LAST	TIME	PENN STATE
Scored six goals	12/02/23	$v_{\rm S}$ No. 7 Minnesota (M/ 6-3)
Scored eight goals Scored nine goals	11/25/23 11/24/23 11/24/23	vs. Lindenwood (W, 9-3) vs. Lindenwood (W, 9-3) vs. Lindenwood (W, 9-3) at Robert Morris (W, 11-6) at Robert Morris (W, 11-6) or Z Michigan (W, 9-5)
Scored 10 goals	11/24/23 11/10/18 11/10/18	at Robert Morris (W, 11-6) at Robert Morris (W, 11-6)
Scored five goals in a period	12/3/20	Second, vs. No. 7 Michigan (W, 9-5)*
Scored five goals in a period Allowed seven goals Allowed eight goals	12/1/18	at Wisconsin (L, 8-2)
Allowed five goals in a period Had a shutout	3/24/23	vs. No. 13 Michigan Tech (W. 8-0)
Had a shutout at home Had a shutout on the road	10/29/22	vs. No. T Michigan (W, 3-0) at Wisconsin (W, 4-0)
Had a shutout on neutral ice Had a shutout in the Big Ten	3/24/23	vs. No. 13 Michigan Tech (W, 8-0) vs. No. 1 Michigan (W, 3-0)
Had back-to-back shutouts Was shut out	10/29/22, 1/29/22	11/4/22 at Wisconsin (4-0), vs. Michigan (3-0) vs. Notre Dame (L, 6-0)
Was shut out at home Was shut out on the road	1/29/22 2/5/22	vs. Notre Dame (L, 6-0) at No. 1 <u>3</u> Notre Dame (L, 3-0)
Was shut out on neutral ice Was shut out in the Big Ten	2/5/22 12/28/12 2/5/22	at Robert Morris (W, 11-6) Second, vs. No. 7 Michigan (W, 9-5) vs. No. 2 Minnesota (L, 7-2) at Wisconsin (L, 8-5) Second vs. No. 2 Minnesota (L, 7-2) vs. No. 1 Michigan Tech (W, 8-0) vs. No. 1 Michigan (W, 3-0) at Wisconsin (W, 4-0) vs. No. 1 Michigan Tech (W, 8-0) vs. No. 1 Michigan (G, 3-0) vs. No. 1 Michigan (G, 3-0) vs. Notre Dame (L, 6-0) at No. 13 Notre Dame (L, 6-0) at No. 13 Notre Dame (L, 3-0) No. **
Was shut out in the Big Ten Was ranked in USCHO Top 20 Was ranked in USCHO Top 10 Was ranked in USCHO Top 5	12/04/23 4/10/23	No. ** No. 8
Was ranked in USCHO lop 5	1/9/23	No. 5 No. **
Was ranked in USA Hockey Top 20 Was ranked in USA Hockey Top 10 Was ranked in USA Hockey Top 5	12/04/23 4/10/23 1/9/23	No. 8
Beat a ranked opponent Beat a ranked opponent on the road	12/02/23 11/18/23	vs. No. 7 Minnesota (W, 6-3) at No. 12 Michigan (W, 5-3)
Beat a top-10 ranked opponent	12/02/23 11/10/22	No. 5 vs. No. 7 Minnesota (W, 6-3) at No. 12 Michigan (W, 6-3) vs. No. 7 Minnesota (W, 6-3) at No. 1 Minnesota (W, 4-2) vs. No. 13 Michigan Tech (W, 8-0) at Ohio State (2-1 - GWG: Wall) vs. St. Thomas (3-2 - GWG: McMenamin) at Ohio State (2-1 - GWG: Wall) vs. No. 18 Wisconsin (2-1, 2OT: GWG: Folkes) 20 vs. No. 20 Arizona State
Beat a ranked foe on neutral ice Won an OT game	11/10/22 3/24/23 3/4/23	vs. No. 13 Michigan Tech (W, 8-0) at Ohio State (2-1 - GWG: Wall)
Won an OT game at home Won an OT game on the road	10/21/22 3/4/23 3/18/17	vs. St. Thomas (3-2 - GWG: McMenamin) at Ohio State (2-1 - GWG: Wall)
Won an OT ğame on neutral ice Won back-to-back OT Games	3/18/17 12/11-13/	vs. No. 18 Wisconsin (2-1, 2OT: GWG: Folkes) 20 vs. No. 20 Arizona State
Tied a game Tied a game at home	11/10/23 11/5/23	at No. 11 Michigan State (T, 3-3) vs. Notre Dame (T, 2-2)
Tied back-to-back games Tied three games in-a-row	11/4-5/23	vs. Notre Dame (T, 3-3` ´2-2)* 3 vs. ND (3-3) vs. ND (2-2) at MSU (3-3)*
Lost a game in OT Lost a game in OT at home	3/24/23 2/18/23	ýs. No. 2 Michigan (L, 1-2 OT) vs. No. 2 Minnesota (L, 2-3 OT)
Lost a game in OT at home Lost a game in OT on the road Lost a game in OT on neutral ice	2/18/23 1/13/23 3/24/23	at No. 17 Michigan State (L, 2-3 OT) vs. No. 2 Michigan (L, 1-2 OT)
Won a shootout Won back-to-back shootouts	11/10/23 11/5-10/2	at No. 11 MSU (T, 3-3 OT; W, 2-1 in 4 rounds) 3 vs. ND (1-0, 3 rounds) at MSU (2-1, 3 rounds)
Lost a shootout Player scored a hat trick	11/4/23	vs. No. 18 Wisconsin (2-1, 2O1: GWG: Folkes) 20 vs. No. 20 Arizona State at No. 11 Michigan State (T, 3-3) vs. Notre Dame (T, 2-2) 3 vs. ND (3-3) vs. ND (2-2) at MSU (3-3)* vs. No. 2 Michigan (L, 1-2 OT) vs. No. 2 Minnesota (L, 2-3 OT) at No. 17 Michigan State (L, 2-3 OT) vs. No. 2 Michigan (L, 1-2 OT) vs. No. 11 MSU (T, 3-3 OT; W, 2-1 in 4 rounds) vs. Notre Dame (T, 3-3; L, 1-0 in 3 rounds) Jacques Bouquot vs. Lindenwood (W, 9-3)
Had back-to-back hat trick's Opponent player had a hat trick	Aid 1/28/23 never 1/28/23 3/13/15 11/5/23 11/24/23 3/4/23 never 11/24/23 12/3/20	Jacques Bouquot vs. Lindenwood (W, 9-3) len Fink (11/18/23) & Jacques Bouquot (11/24/23) Luke Hughes, at No. 7 Michigan (L, 4-5)
Player scored four goals in a game	never 1/28/23	Luke Hughes, at No. 7 Michigan (L. 4-5)
Opponent player had four goals Attempted less than 20 shots Had 50-59 shots	3/13/15 11/5/23	18 at No. 15 Minnesota (L, 5-0) 50 vs. Notre Dame (T, 2-2)
Had 60+ shots Allowed 50+ shots	11/24/23 3/4/23	Luke Hughes, at No. 7 Michigan (L, 4-5) 18 at No. 15 Minnesota (L, 5-0) 50 vs. Notre Dame (T, 2-2) 60 vs. Lindenwood (W, 9-3) 56 at No. 9 Ohio State (W, 2-1, OT)
Held opponent without a shot in a period Scored 3 power play goals Scored 4 power play goals	11/24/23	vs. Lindenwood (W, 9-3)
Scored 3 power play goals Scored 4 power play goals Scored 5 power play goals Allowed 4 power play goals Scored a 5-on-3 PPG Scored two 5-on-3 PPG Allowed a 5-on-3 PPG Allowed two 5-on-3 goals	12/3/20	vs. No. 7 Michigan (W, 9-5, 4-for-6 PPG) vs. Sacred Heart (W, 8-2, 5-for-7 PPG)*
Allowed 4 power play goals Scored a 5-on-3 PPG	1/19/19 1/13/23	vs. No. 7 Michigan (W, 9-5, 4-for-6 PPG) vs. Sacred Heart (W, 8-2, 5-for-7 PPG)* vs. Ohio State (L, 6-4, 4-for-10 PPG)* Ture Linden at Michigan State (L, 2-3) Jarod Crespo & Ture Linden at MSU (L, 2-3) Maddox Fleming vs. Notre Dame (T, 3-3)
Scored two 5-on-3 goals Allowed a 5-on-3 PPG	1/13/23	Jarod Crespo & Ture Linden at MSU (L, 2-3) Maddox Eleming vs. Notre Dame (L, 3-3)
Allowed two 5-on-3 goals Scored a 5-on-3 PPG in back-to-back games	never 1/21-22/2	2 vs. Wisconsin
Allowed a 5-on-3 PPG in back-to-back games Scored a short-handed goal	1/18-19/1	VS (DDIO STATE
Scored two short-handed goals Same player scored SHG in back-to-back gms.	10/27/23 1/19/19 12/28-29/	Reese Laubach vs. Alaska-Anchorage (L, 5-6) E. Barratt & L. Larsson vs. Ohio State (L, 4-6) Scheid vs. RMU (L, 6-4) & Clarkson (W, 5-1) Ehett Pitlick vs. No. 7 Minnesota (W, 6-3)
Allowed a short-handed goal Allowed 3 short-handed goals	12/02/23 1/9/16	H Eaching (2) Klone Minnecota II (-1)
Allowed a short-handed goal in back-to-back games Scored & allowed a short-handed goal in	12/30-31/	22 Tyler Mahan (RIT) game October 9, 2021 vs. Canisius (W, 5-2)
Scored an empty-net goal Allowed an empty-net goal	12/02/23 11/17/23	Danny Dzhaniyev vs. No. 7 Minnesota (W, 8-3) Garrett Schifsky at No. 12 Michigan (L, 4-6) D. Gratton, P. DeNaples at Notre Dame(W, 5-2)* A Fantilia I. Hughes at No. 7 Michigan (L, 3-7)*
Scored two empty-net goals	12/9/22 1/27/23	D. Gratton, P. DeNaples at Notre Dame(W, 5-2)* A. Fantilli, L. Hughes at No. 7 Michigan (L. 3-7)*
Allowed two empty-net goals Attempted a penalty shot Scored a penalty shot	10/22/21 10/22/21	A. Fantilli, L. Hughes at No. 7 Michigan (L, 3-7)* Kevin Wall vs. Niagara (Make) Kevin Wall vs. Niagara (Make) Kevin Wall vs. Niagara (Make) G. Brindley, at No. 12 Michigan (J. 4-6, 18:12 3rd) L. Folkes & K. Myllari at Michigan (L, 3-2)*
Detended a penalty shot Scored an extra attacker goal	11/17/23	G. Brindley, at No. 12 Michigan (goal; U-M win, 6-4) Aiden Fink at No. 12 Michigan (L. 4-6, 18:12 3rd)
Scored two extra attacker goals Scored an extra attacker goal in back-to-	1/20/18 back game	L. Folkes & K. Myllari at Michigan (L, 3-2) ⁴ s 1/18/2020 - 1/24/2020
Allowed an extra attacker goal Allowed two extra attacker goals	12/02/23 11/2/18 J	Bryce Brodzinski vs. No. 7 Minnesota (W, 6-3) Maniscalco, J. Walker, vs. Arizona State (W. 6-5)*
Had 8 different goal scorers	3/24/23	L. Folkes & K. Myllari at Michigan (L, 3-2) s 1/18/2020 - 1/24/2020 Bryce Brodzinski vs. No. 7 Minnesota (W, 6-3) Maniscalco, J. Walker, vs. Arizona State (W, 6-5) Paquette, Crespo, Calder, Berger, Wall, McLane, McMenamin, Kirwan vs. Michigan Tech (W, 8-0) Hults, Myllari, Limoges, Sauve, Pavlychev, Folkes,
Had 9 different goal scorers	11/10/18	Sucese, Barrall, Sternschein vs. Riviu (vv. 11-0)
Committed zero penalties Opponent committed zero penalties	10/26/23 2/19/22	vs. Alaska-Anchorage (W, 2-1) vs. No. 5 Minnesota (L, 6-4)
Teams combined for zero penalties	2/21/20	vs. No. 18 Minnesota (T, 3-3) * school record

GAMES 18-19

τ



2023-24 MEN'S HOCKEY POLLS

USCHO.com Poll - December 4, 2023

				Last
<u>Ran</u>	k School (FPV)	Record	Points	Poll
1	North Dakota (33)	12-3-1	947	2
2	Boston College (4)	12-3-1	890	1
2	Boston University (8)	11-4-1	890	4
4	Denver (2)	11-4-1	871	3
5	Quinnipiac (3)	11-4-1	818	5
6	Wisconsin	12-4-0	745	6
7	Michigan State	10-4-2	656	8
8	Maine	8-3-1	636	11
9	Providence	9-4-2	595	9
10	Minnesota	8-5-3	594	7
11	Massachusetts	9-4-1	474	10
12	Arizona State	11-3-2	435	12
13	Western Michigan	10-3-1	407	14
14	Michigan	8-7-3	337	13
15	St. Cloud	8-5-1	235	17
16	New Hampshire	7-4-1	229	15
17	Penn State	9-5-3	209	18
18	Cornell	6-4-1	185	16
19	RIT	10-4-0	142	19
20	Notre Dame	8-6-2	98	NR

Other Receiving Votes: Omaha 52, AlC 14, Alaska 14, Michigan Tech 10, Sacred Heart 8, Holy Cross 3, St. Thomas 3, Merrimack 2, Colorado College 1.

USA Hockey/The Rink Live Poll - December 4, 2023								
	-		Last					
Ran	k School (FPV)	Points	Poll	Record				
1	North Dakota (23)	649	2	12-3-1				
2	Boston University (6)	620	5	11-4-1				
3	Boston College (1)	607	1	12-3-1				
4	Quinnipiac (3)	585	4	11-4-1				
5	Denver (1)	584	3	11-4-1				
6	Wisconsin	494	8	12-4-0				
7	Michigan State	461	7	10-4-2				
8	Maine	412	11	8-3-1				
9	Minnesota	411	6	8-5-3				
10	Providence	382	9	9-4-2				
11	Massachusetts	324	10	9-4-1				
12	Arizona State	289	13	11-3-2				
13	Western Michigan	279	15	10-3-1				
14	Michigan	234	12	8-7-3				
15	St Cloud State	181	17	8-5-1				
16	New Hampshire	168	14	7-4-1				
17	Penn State	149	18	9-5-3				
18	Cornell	142	16	6-4-1				
19	RIT	71	19	10-4-0				
20	Notre Dame	53	20	8-6-2				

Others receiving votes: University of Nebraska Omaha 29, University of Alaska 7, Clarkson University 3, Michigan Tech University 3, Merrimack College 2, American International College 1.

PA PUCK

• Nine Nittany Lions live in the Keystone State.

• A pair of forwards reside in the greater Philadelphia region as senior **Tyler Paquette** hails from Collegeville and sophomore **Dylan Gratton** calls Pottstown home.

• Seven call the Pittsburgh area home: senior **Doug Dorr** (Pittsburgh), graduate transfer **Tanner Palocsik** (Aliquippa), sophomore classmates **Carter Schade** (Mars), and **Alex Servagno** (Gibsonia) and three of the five incoming freshmen in **Casey Aman** (Johnstown), **Matt DiMarsico** (Wexford) and **Dane Dowiak** (Pittsburgh).

CANADIAN INFLUENCE

• Four Nittany Lions call Canada home.

• A pair each from Ontario and Alberta as senior **Liam Souliere** (Brampton), and junior **Simon Mack** (Brockville) hail from the East while junior **Carson Dyck** (Lethbridge) and freshman **Aiden Fink** (Calgary) call Western Canada home.

PACKING THE PEG

• Penn State once again played in front of the highest capacity crowds in the nation in 2022-23 with a 106.4 percent capacity. Pegula Ice Arena was sold out for 17 of the 20 regular season home games last year and has been filled for 179 of its 199 games hosted all-time, excluding the 2020-21 season when fans were prohibited from attending games due to the COVID-19 pandemic.

• Penn State had a streak of 104-consecutive regular-season sell-outs from March 14, 2014 through November 22, 2019.

• More than 6,000 fans have filed into the arena on 125 occasions including 15 games in 2022-23. Seven games in 2022-23 cracked the top-10 all-time for attendance including the current topthree.

• The attendance record for Pegula lce Arena occured against Notre Dame on January 21, 2023 where a crowd of 6,566 fans attended breaking the record set the previous night when 6,558 fans entered the building.

• Penn State celebrated its 1,000,000th fan at Pegula Ice Arena on January 20, 2023 against Notre Dame.

• Penn State saw a single-season record 133,422 fans come through the gates during the 2018-19 season.

WELCOME HOME

• Penn State opened the 5,704-seat Pegula lce Arena with a 4-1 win against Army Oct. 11, 2013.

• The arena was brought to fruition through an initial \$88 million donation—the largest in University history—in September 2010 from Penn State alumnus Terry Pegula and his wife, Kim. The Pegulas added to that figure to bring their total donation to \$102, supplying \$90 million for the facility.

• The \$90 million facility broke ground in early February 2012 and was turned over to Penn State in September 2013.

THIS IS BIG TEN HOCKEY

• The Big Ten is in its 11th season entering 2023-24. In league action, each Big Ten team will play 24 league games, including 12 home contests.

• The Big Ten is comprised of seven total universities with the University of Notre Dame becoming an official affiliate member at the start of the 2017-18 season.

• Big Ten teams are awarded three points for a regulation victory, two points for a 3-on-3 overtime or shootout win and one point for a 3-on-3 overtime or shootout loss.

• The 2018-19 season was the first season the Big Ten instituted a 3-on-3 overtime period joining the NCHC and WCHA. Continuing in 2022-23, regulation games that end in a tie will go straight to a 3-on-3 overtime where the winner is awarded the extra conference point.

• Big Ten schools have won a combined 23 national championships, more than any other league.

• The Big Ten Hockey Conference is the only Power 5 conference to sponsor men's hockey.

GOPSUSPORTS.COM

2023-24 MISCELLANEOUS STATISTICS

PENN STATE GAME NOTES

Power Play

Home

7

1

5

2

З

6

1

4

4

4

1

5

2

45

SCORING BY CLASS

Class	G	Α	Points
Freshmen	22	31	53
Sophomores	4	10	14
Juniors	23	29	52
Seniors	19	45	64
Totals	68	115	183

SCORING BY POSITION

Position	G	Α	Points
Forwards	61	82	143
Defensemen	7	33	40
Goaltenders	0	0	0
Totals	68	115	183

SITUATIONAL SCORING

Situation	GF	GA	GD
6-on-5	1	1	0
6-on-4	2	0	+2
6-on-3	0	0	0
5-on-6	4	0	+4
5-on-5	46	38	+8
5-on-4	13	2	+11
5-on-3	0	0	0
4-on-6	0	2	-2
4-on-5	1	8	-7
4-on-4	1	0	+1
4-on-3	0	0	0
3-on-6	0	0	0
3-on-5	0	1	-1
3-on-4	0	0	0
3-on-3	0	0	0
Penalty Shot	0	1	-1
Totals	68	53	+15

POWER PLAY SCORING Player G Α Points

4

1

0

0

0

З

0

З

0

3

0

0

1

З

0

5

2

3

З

1

1

4

1

1

5

1

Jacques Bouquot

Jarod Crespo

Aiden Fink

Dylan Gratton

Ryan Kirwan

Dylan Lugris

Simon Mack

Totals

Xander Lamppa

Tanner Palocsik

Christian Sarlo

Matt DiMarsico

Jimmy Dowd Jr.

Danny Dzhaniyev

S	15	30
SHORT-HA	NDED	SCORING

Player G Α Points Reese Laubach 1 0 1 Totals 0 0 0

Totals	15	61
Big Ten Tournament	0	0
Big Ten Reg. Season	4	24
Non-Conference	11	37
Neutral	0	0
Away	6	24

SPECIAL TEAMS

G

9

Att.

37

Pct.

.243

.250

.000

.297

.167

.000

.246

Penalty Kill	Kills	Att.	Pct.
Home	18	25	.720
Away	18	22	.818
Neutral	0	0	.000
Non-Conference	16	20	.800
Big Ten Reg. Seas	on 20	27	.741
Big Ten Tourname	nt 0	0	.000
Totals	36	47	.766

FACEOFFS

				_
Player	GP	W	L	Pct.
Xander Lamppa	17	178	151	.541
Danny Dzhaniyev	14	31	27	.534
Chase McLane	17	142	124	.534
Jacques Bouquot	15	48	57	.457
Reese Laubach	16	60	93	.392
Casey Aman	11	1	0	1.000
Alex Servagno	13	2	0	1.000
Tyler Paquette	8	2	1	.667
Dane Dowiak	16	37	29	.561
Dylan Lugris	17	1	1	.500
Carson Dyck	14	33	40	.452
Aiden Fink	17	9	21	.300
Totals	17	544	544	.500
Must average 6 face	offs pe	r game fo	r catego	ry lead

2023-24 SHOOTOUT RESULTS

Date	Opponent	Result	Rounds	Goalie	Shooters	Goals	Opp.	Pct.	Last Attempt
11/4/23	vs. Notre Dame	L, 1-0	3	Noah Grannan	Matt DiMarsico	0	1	.000	at MSU - Nov. 10
11/5/23	vs. Notre Dame	W, 1-0	3	Liam Souliere	Jimmy Dowd Jr.	0	1	.000	vs. ND - Nov. 5
11/10/23	at No. 11 MSU	W, 2-1	4	Noah Grannan	Danny Dzhaniyev	0	1	.000	vs. ND - Nov. 4
					Aiden Fink	0	1	.000	vs. ND - Nov. 5
					Dylan Gratton	0	1	.000	at MSU - Nov. 10
					Ryan Kirwan	1	2	.500	at MSU - Nov. 10
					Xander Lamppa	2	2	1.000	at MSU - Nov. 10
					Dylan Lugris	0	1	.000	vs. ND - Nov. 4
					Team	3	10	.300	
					Opponents	2	10	.200	
					Goaltenders	Saves	Opp.	Pct.	
					Liam Souliere	3	3	1.000	
					Noah Grannan	5	7	.714	
					Team	8	10	.800	
					Opponents	7	10	.700	



+19 -5 EV -4 EV EV -8 +3 -2 -3

1-1-2

2-0-2

2023-24 PENN STATE HOCKEY

Servagno

Bouquot

Servagno

Dowiak

McLane

Dowiak

Lugris

Lugris

Paquette

FORWARD LINES						
LW	С	RW	GP	Record	Points	+/-
Sarlo	Lamppa	Servagno	1	1-0-0	0-0-0	EV
Kirwan	Dzhaniyev	Fink	5	4-1-0	6-11-17	+7
Bouquot	Laubach	Lugris	1	1-0-0	1-0-1	-4
DiMarsico	McLane	Dyck	6	5-1-0	2-3-5	-7
Sarlo	Lamppa	Lugris	2	2-0-0	1-4-5	+1
Bouquot	Laubach	Servagno	1	1-0-0	0-1-1	+1
Dowiak	Bouquot	Servagno	1	1-0-0	2-2-4	+3
Servagno	Bouquot	Lugris	1	1-0-0	0-1-1	+3
Sarlo	Lamppa	Laubach	1	1-0-0	0-3-3	+2
Dowiak	McLane	Dyck	1	0-1-0	1-2-3	+1
DiMarsico	Lamppa	Sarlo	1	0-1-0	0-1-1	-6
Servagno	Laubach	Bouquot	1	0-1-0	1-1-2	EV
Kirwan	Lamppa	Dzhaniyev	9	4-2-3	12-17-39	+22
Sarlo	Bouquot	Fink	2	1-1-0	2-4-6	+2
Dowiak	Laubach	Lugris	2	1-1-0	2-0-2	EV
*DiMarsico	Laubach	Fink	10	4-3-3	15-21-36	+19
Dowiak	McLane	Lugris	2	0-0-2	2-0-2	-5
Servagno	Dyck	Aman	2	0-0-2	0-0-0	EV
Dowiak	Dyck	Lugris	1	0-0-1	0-0-0	-4
Dowiak	Dyck	Aman	3	1-2-0	1-0-1	EV
Kirwan	Lamppa	Lugris	3	1-2-0	1-2-3	EV
Bouquot	McLane	Paquette	5	2-2-1	7-7-14	-8

2023-24 LINEUP BREAKDOWNS

Name	Games	Start	Last	Points
Jacques Bouquot	4	10/13/23	10/21/23	1-4-5
Jacques Bouquot	7**	10/27/23	11/25/23	6-4-10
Matt DiMarsico	2 5**	11/5/23	11/10/23	1-1-2
Matt DiMarsico		11/17/23	12/1/23	3-9-12
Jimmy Dowd Jr.	3*	11/10/23	11/17/23	0-3-3
Jimmy Dowd Jr.	2	11/24/23	11/25/23	0-2-2
Danny Dzhaniyev	3	10/7/23	10/14/23	0-4-4
Danny Dzhaniyev	5**	10/21/23	11/5/23	4-3-7
Danny Dzhaniyev	2 3* 5**	11/24/23	11/25/23	1-3-4
Aiden Fink	3*	10/14/23	10/21/23	1-3-4
Aiden Fink	5**	11/11/23	11/25/23	7-6-13
Dylan Gratton	2	10/21/23	10/26/23	0-3-3
Dylan Gratton	3**	11/18/23	11/25/23	1-4-5
Ryan Kirwan	5	10/7/23	10/21/23	4-3-7
Ryan Kirwan	5 3 2 3 2 2 3**	11/5/23	11/11/23	0-3-3
Ryan Kirwan	2	11/24/23	11/25/23	3-1-4
Xander Lamppa	3	10/14/23	10/21/23	0-4-4
Xander Lamppa	2	11/10/23	11/11/23	1-1-2
Xander Lamppa	2	11/24/23	11/25/23	0-3-3
Reese Laubach		11/18/23	11/25/23	2-2-4
Dylan Lugris	2	10/7/23	10/13/23	1-2-3
Dylan Lugris	3*	10/27/23	11/5/23	3-0-3
Simon Mack	4**	11/17/23	11/25/23	0-5-5
Chase McLane	2* 2*	10/7/23	10/13/23	1-1-2
Chase McLane	2*	11/10/23	11/11/23	1-1-2
Tanner Palocsik	2	10/27/23	11/4/23	0-3-3
Tanner Palocsik	2	11/24/23	12/1/23	0-3-3
Tyler Paquette	2 2 2 3 2	11/10/23	11/11/23	1-1-2
Christian Sarlo	3	10/13/23	10/20/23	1-2-3
Christian Sarlo	2	10/26/23		1-2-3
Alex Servagno	2**	11/24/23	11/25/23	0-2-2

2023-24 POINT STREAKS

BOLD indicates most recent pairings * Members on the line have played in multiple positions

1-0-0

2-1-0 2-1-0

1

3 3

DEFENSIVE PAIRS					
D	D	GP	Record	Points	+/-
Gratton	Mack	17	9-5-3	4-13-17	+26
Berger	Crespo	3	3-0-0	1-0-1	-1
Schade	Dowd Jr.	1	1-0-0	0-0-0	-1
Schade	Palocsik	2	2-0-0	0-0-0	+3
Berger	Palocsik	14	6-5-3	2-11-13	+6
Schade	Crespo	4	2-1-1	0-0-0	-3
Schade	Aman	1	0-1-0	0-0-0	-2
*Dowd Jr.	Crespo	9	4-3-2	0-7-7	EV

BOLD indicates most recent pairings

*Pairing stats remain even if sides switch

BOLD indicates current streak

0-2-2

0-2-2

Streaks continue through missed games; * ties career best; ** career best

2023-24 MULTI-POINT GAMES				
Name	Games	Last	Season High	
Jacques Bouquot	3	11/24/23	3-0-3 (CH)	
Matt DiMarsico	3	11/24/23	0-4-4 (CH)	
Danny Dzhaniyev	6	12/2/23	1-1-2	
Aiden Fink	6	11/25/23	3-1-4 (CH)	
Dylan Gratton	3	11/25/23	0-2-2 (t-CH)	
Ryan Kirwan	5	12/2/23	2-1-3 (t-CH)	
Xánder Lamppa	3	11/25/23	1-2-3 (CH)	
Reese Laubach	1	11/18/23	1-1-2 (CH)	
Dylan Lugris	1	10/13/23	0-2-2 (CH)	
Simon Mack	1	11/24/23	0-2-2 (t-CH)	

1

1

(CH) career high; (t-CH) ties career high

Tanner Palocsik

Christian Sarlo

WELCOME TO HOCKEY VALLEY

10/27/23

11/4/23



GAMES

18-19

PENN STATE GAME NOTES

GOPSUSPORTS.COM

2023-24 PENN STATE ROSTER

No.	Name	Yr.	Pos.	S/C	Ht.	Wt.	Hometown / Last Team (League)
2	Carter Schade	So.	D	L	5-11	185	Mars, Pa. / Lincoln Stars (USHL)
3	Casey Aman	Fr.	D	R	6-0	185	Johnstown, Pa. / Powell River Kings (BCHL)
4	Simon Mack	Jr.	D	R	5-10	180	Brockville, Ontario / Des Moines Buccaneers (USHL)
5	Christian Berger	Sr.	D	L	6-0	182	St. Louis, Mo. / Omaha Lancers (USHL)
6	Jimmy Dowd Jr.	Sr.	D	R	5-9	161	Point Pleasant Beach, N.J. / Chicago Steel (USHL)
7	Carson Dyck	Jr.	F	R	6-0	180	Lethbridge, Alberta / Okotoks Oilers (AJHL)
8	Alex Servagno	So.	F	L	5-9	170	Gibsonia, Pa. / Green Bay Gamblers (USHL)
9	Xander Lamppa	Sr.	F	L	6-1	205	Rochester, Minn. / Waterloo Blackhawks (USHL)
11	Ryan Kirwan	Jr.	F	L	6-2	195	DeWitt, N.Y. / Green Bay Gamblers (USHL)
12	Ben Schoen	Jr.	F	R	5-8	150	Maumee, Ohio / Youngstown Phantoms (USHL)
13	Danny Dzhaniyev	Jr.	F	L	5-5	150	Brooklyn, N.Y. / Dubuque Fighting Saints (USHL)
14	Matt DiMarsico	Fr.	F	L	6-0	180	Wexford, Pa. / Lincoln Stars (USHL)
15	Christian Sarlo	Sr.	F	L	6-0	188	Lynbrook, N.Y. / Lincoln Stars (USHL)
16	Dylan Lugris	Jr.	F	R	6-2	185	Buffalo, N.Y. / Jersey Hitmen (NCDC)
17	Chase McLane	Sr.	F	R	6-2	183	Trenton, Mich. / Tri-City Storm (USHL)
18	Aiden Fink	Fr.	F	R	5-10	160	Calgary, Alberta / Brooks Bandits (AJHL)
19	Dane Dowiak	Fr.	F	L	5-10	180	Pittsburgh, Pa. / Tri-City Storm (USHL)
22	Tanner Palocsik	Gr.	D	R	5-11	190	Aliquippa, Pa. / Dartmouth (ECAC)
23	Tyler Paquette	Sr.	F	R	6-3	215	Collegeville, Pa. / Green Bay Gamblers (USHL)
24	Jarod Crespo	So.	D	R	6-0	190	Eastampton, N.J. / Green Bay Gamblers (USHL)
25	Dylan Gratton	So.	D	L	6-0	180	Pottstown, Pa. / Sioux City Musketeers (USHL)
27	Jacques Bouquot	Gr.	F	L	6-2	185	South Windsor, Conn. / Vermont (Hockey East)
29	Reese Laubach	Fr.	F	R	6-0	170	San Jose, Calif. / Omaha Lancers (USHL)
30	Doug Dorr	Sr.	G	R	6-4	200	Pittsburgh, Pa. / Youngstown Phantoms (USHL)
31	Liam Souliere	Sr.	G	L	5-11	180	Brampton, Ontario / Victoria Grizzlies (BCHL)
33	Noah Grannan	So.	G	L	6-2	190	Germantown, Wis. / Sioux Falls Stampede (USHL)

CAPTAIN: Christian Berger ALTERNATE CAPTAINS: Xander Lamppa, Christian Sarlo

HEAD COACH: Guy Gadowsky (Colorado College '89, 12th season) ASSOCIATE HEAD COACH: Keith Fisher (St. Cloud State '00, 12th season) ASSOCIATE HEAD COACH: Juliano Pagliero (Niagara '09, Third season) ASSISTANT COACH: Andrew Sturtz (Penn State '20, First season)

ALPHABETICAL ROSTER PRONUNCIATION GUIDE

No.	Name
3	Casey Aman
5	Christian Berger
3 5 27	Jacques Bouquot
24	Jarod Crespo
14	Matt DiMarsico
30	Doug Dorr
6	Jimmy Dowd Jr.
19	Dane Dowiak.
7	Carson Dyck
13	Danny Dzhaniyev
18	Aidan Fink
33	Noah Grannan
25	Dylan Gratton
11	Ryan Kirwan
9	Xander Lamppa
29	Reese Laubach
16	Dylan Lugris
4	Simon Mack
17	Chase McLane
23	Tyler Paquette
22	Tanner Palocsik
10	Christian Sarlo
	Carter Schade
2 12	Ben Schoen
8	Alex Servagno
31	Liam Soulière
01	

Aman Ah-man Berger Burr-gur (Burger) Jacques Bouquot Jock Boo-co Dowiak Dough-ee-ack Dick Dyck Juh-NEE-yev Gah-DOW-skee Dzhaniyev Gadowsky Kirwan Ker-win Laubach Law-back LOO-Gris Lugris Palocsik Pal-a-sick Paquette Puh-ket Shh-OWN (Shown) Schoen Servagno Soulière Sir-vahn-yo SUUL-ee-air

LIONS BY ELIGIBILITY

Seniors (10): Berger, Bouquot, Dorr, Dowd, Lamppa, McLane, Palocsik, Paquette, Sarlo, Souliere

Juniors (6): Dzhaniyev, Dyck, Kirwan, Lugris, Mack, Schoen

Sophomores (5): Crespo, Grannan, Gratton, Schade, Servagno

Freshmen (5): Aman, DiMarsico, Dowiak, Fink, Laubach

LIONS BY LOCATION

Alberta (2): Dyck, Fink

California (1): Laubach Connecticut (1): Bouquot

Michigan (1): McLane

Minnesota (1): Lamppa,

Missouri (1): Berger

New Jersey (2): Crespo, Dowd

New York (4): Dzhaniyev, Kirwan, Lugris, Sarlo

Ohio (1): Schoen

Pennsylvania (9): Aman, DiMarsico, Dorr, Dowiak, D. Gratton, Palocsik, Paquette, Schade, Servaqno

Ontario (2): Mack, Soulière

Wisconsin (1): Grannan

LIONS BY POSITION

Forwards (15): Bouquot, DiMarsico, Dowiak, Dyck, Dzhaniyev, Fink, Kirwan, Lamppa, Laubach, Lugris, McLane, Paquette, Sarlo, Schoen, Servagno,

Defensemen (8): Aman, Crespo, Berger, Dowd, D. Gratton, Mack, Palocsik, Schade

Goalies (3): Dorr, Grannan, Soulière

ENN STATE SS-Wisconsin

τ





MEET COACH GADOWSKY

Guy Gadowsky guides the Nittany Lions in his 24th collegiate season at the helm of an NCAA Division I program and his 12th at Penn State in 2023-24.

AT PENN STATE

This past season, Gadowsky led the Nittany Lions to their third NCAA Tournament appearance over the past six that have been played (The 2020 postseason was canceled due to the COVID-19 pandemic with Penn State sitting No. 7 in the Pair-Wise). Penn State advanced to the Allentown' Regional Final following an 8-0 victory over Michigan Tech, the largest shutout in NCAA Tournament history. The Nittany Lions finished the year 22-16-1 registering the second-most wins in a single-season in program history and it was also the fifth



GUY GADOWSKY

Head Coach · 12th Season · Colorado College '89

- Enters his 24th season as an NCAA Division I Head Coach
- Overall Record: 376-371-65 (.504)
- Penn State Record: 203-173-28 (.539)
- Led Penn State back to the NCAA Tournament in 2023
- Back-to-Back NCAA Tournament Appearances in 2017 and 2018
- 2017 Big Ten Tournament Champion | 2019-20 Big Ten Regular Season Champion
- 2014-15 Big Ten Coach of the Year
- Inducted into the Alaska Nanook Hall of Fame in September 2014
- 2007-08 ECAC Hockey Coach of the Year (Princeton)
- 2001-02 CCHA Coach of the Year (Alaska Fairbanks)

20+-win season over the past eight years for Penn State under Gadowsky.

Led by goaltender Liam Souliere, Penn State improved drastically on the defensive side of the puck lowering its goals-against average by nearly a half goal per game from the 2021-22 campaign. Souliere had one of the best seasons in program history between the pipes as his 2.43 goalsagainst average set a new Penn State single-season record while his 19 wins are the second-most all time and his .917 save percentage is the third best mark.

Penn State climbed to as high as No. 5 during the 2022-23 season and became the first team in NCAA history to defeat separate No. 1 ranked teams in back-toback weeks when they defeated No. 1 Michigan and No. 1 Minnesota on consecutive weekends in November. The Nittany Lions finished the year with a No. 8 final ranking in both national polls to tie their highest finish all-time.

In 2021-22, Gadowsky led the Nittany Lions back to the Big Ten semifinals for the seventh-straight season and the eighth time overall in the nine-year history of the conference. Both marks tie for the most all-time.

Penn State became the first road team in league history to win a best-of-three guarterfinal series defeating No. 12 Ohio State in back-to-back games after starting in a one-game hole following an opening game loss.

Throughout the 2021-22 season, Penn State had marquee wins against No. 6 North Dakota in the first-ever meeting between the two schools. The Nittany Lions defeated the Fighting Hawks, 6-4, in front of a sold-out crowd at Bridgestone Arena in Nashville, Tennessee during the 2021 US Hockey Hall of Fame Game. The Nittany Lions also defeated No. 7 Minnesota on the road for just the sixth time in program history.

Gadowsky also saw former captain Brandon Biro '20 make his NHL debut as he suited up for the Buffalo Sabres back in February becoming the third former Nittany Lion to lace 'em up in the show.

HC

In a season unlike any other in 2020-21, Gadowsky led Penn State back to the Big Ten semifinals for the sixth consecutive season and the seventh time overall as he became the winningest coach in the history of the tournament after securing his 11th victory in B1G tournament play.

The Bench Boss registered his 150th career victory at Penn State in his 300th game as Nittany Lion head coach on January 9, 2021 at Ohio State.

Penn State captain Alex Limoges went on to sign an AHL contract with the San Diego Gulls and in just 23 games scored 11 goals while adding 10 assists for 21 points.

Following the season Aarne Talvitie inked his entry-level, NHL contract with the New Jersey Devils while earlier in the season former Nittany Lion Peyton Jones also put pen to paper on an NHL contract giving Penn State six NHL signees in the past two seasons and 10 overall.

Near the conclusion of the 2020-21 NHL season former Penn State forward Brett Murray (2017-18) made his NHL debut with the Buffalo Sabres becoming the second Nittany Lions to skate in an NHL contest.

Gadowsky led Penn State to its first-ever Big Ten regular-season championship during the 2019-20 season with a single-season program record 12 conference victories and 41 points. The Penn State bench boss was named a finalist for the Big Ten Coach of the Year award while leading the Nittany Lions to the Big Ten Tournament semifinals for the sixth time in the seven-year history of the conference. Penn State earned a first-round bye straight to the semifinals.

Gadowsky secured his seventh career 20-

WELCOME TO HOCKEY VALLEY

PennStateMensHockey

œ

C C PennStateMHKY



win season and his fourth in the past five years at Penn State in 2019-20 becoming one of just two Big Ten programs to have four 20-win seasons over the past five years. He also had the Nittany Lions in line for their third NCAA Tournament appearance before the postseason was canceled due to the Covid-19 pandemic with Penn State finishing the season No. 7 in the final PairWise rankings marking the highest finish in program history.

Gadowsky registered his 300th career victory in October against Sacred Heart.

In 2019-20 he coached Penn State's first-ever CCM/AHCA All-Americans as both Cole Hults and Nate Sucese landed on the Second-Team West while also being named First-Team All-Big Ten. Hults earned Penn State's first-ever Big Ten Player of the Year honors while also garnering Big Ten Defensive Player of the Year while Sucese took over as the program's all-time leader in goals (61) and points (140) during the 2019-20 season.

At the conclusion of the season the Nittany Lions saw four players sign NHL entry-level contracts while three others signed AHL deals.

In 2018-19, Gadowsky led Penn State to its second-highest win total in program history with 22, and became the winningest coach in Big Ten Tournament history, compiling a 10-6 record over six seasons. The Nittany Lions returned to the Big Ten Championship game for the second time in the past three seasons, but dropped a tough 3-2 decision at Notre Dame.

Penn State secured its most Big Ten wins in program history with 11 while its 35 points were also the most in a single season. The Nittany Lions once again led the nation in goals per game with a new single-season record of 4.54 while also setting single-season records for goals (177), assists (301) and points (478), each of which were also tops in the nation.

Gadowsky saw sophomore Alex Limoges become the first Nittany Lion ever to lead the nation in points as he set a single-season program record with 50 while his 23 goals were also a new program standard and ranked tied for second in the nation.

Sophomore Evan Barratt became just the fourth player in program history and third in the last three seasons to earn first-team All-Big Ten honors. Barratt, along with teammate Aarne Talvitie, also became the first Nittany Lions ever to represent their countries at the IIHF World Junior Championship. Talvitie captained Finland to the gold medal while Barratt helped Team USA take home the silver.

Despite the win total and records the Nittany Lions fell one spot short of the NCAA Tournament, finishing the season at No. 16 in the PairWise rankings.

Gadowsky led his Nittany Lions to their

second-straight NCAA Tournament in 2017-18. Penn State was able to take the short drive down to Allentown, Pennsylvania, as it served as host for the Midwest Regional. The Nittany Lions' season was cut short at the hands of the Denver Pioneers, 5-1, in the NCAA Midwest Regional semifinal.

Earlier in the 2017-18 season, Gadowsky secured his 100th career victory at Penn State, also the 100th victory for the program, a 5-1 win over Minnesota on February 23, 2018. That victory was the start of the Nittany Lions first-ever sweep of the Golden Gophers, which secured home ice for Penn State in the Big Ten Tournament quarterfinals. Penn State went on to sweep Minnesota in two games, clinching the series and its fourth B1G Semifinal appearance in five years.

Junior Andrew Sturtz became just the second member of the 100-point club at Penn State in 2017-18 and the all-time leading goal scorer in program history. Sturtz graduated early and signed an NHL deal with the Ottawa Senators.

Gadowsky also coached Trevor Hamilton to a Big Ten Defensive Player of the Year award, the first major conference honor awarded to a Nittany Lion. To that point, Hamilton joined Casey Bailey and Vince Pedrie as the only first-team All-Conference members in program history.

In 2016-17, Gadowsky led Penn State to its most successful season ever, compiling a record of 25-12-2. Penn State won the 2017 Big Ten Tournament and earned its first-ever NCAA Tournament appearance, falling one game shy of the Frozen Four. The Nittany Lions defeated Union 10-3, tying the record for most goals in a team's tournament debut, before bowing out to eventual national champion Denver, 6-3, in the Midwest Regional final.

Penn State opened the 2016-17 season 13-1-1 using a program-best 11-game winning streak. The Nittany Lions also earned their first-ever uscho.com No. 1 national ranking on Jan. 17, 2017, with a 16-2-1 record. Penn State finished the season as the highest-scoring team in the country, averaging 4.10 goals per game.

The 2016-17 Nittany Lions also set numerous single-season team records on offense, including most goals (160), assists (265), points (425), shots (1,719), goals/gm (4.10) and shots/gm (44.1) to go along with the program-best 25 victories.

Penn State had its first 20-win season under Gadowsky in 2015-16, finishing third in the Big Ten with a 21-13-4-1 overall record.

Penn State rose as high as 14th in the uscho.com National Poll in the 2015-16 campaign. On February 6, the Nittany Lions earned their first-ever victory at Minnesota's Mariucci Arena as they defeated the Gophers 5-3.

PSU secured a 5-2 triumph over Wisconsin

in the Big Ten quarterfinals before a loss to eventual champion Michigan in the semifinals.

Of Gadowsky's 24 players on the 2015-16 roster, eight signed professional contracts in the off-season ranging from the ECHL, AHL, NHL and Europe.

His 2014-15 Nittany Lions exceeded expectations all season, with a winning record in overall action (18-15-4) and Big Ten play (10-9-1-0), while earning the program's first national ranking. Despite being picked sixth in the preseason, Gadowsky's team was in the hunt for a Big Ten title until the final weekend of the season.

Under Gadowsky's tutelage, junior Casey Bailey led the Big Ten in scoring and parlayed his outstanding season into a twoyear contract with the Toronto Maple Leafs. Bailey was an All-Big Ten first-team honoree, while six other Nittany Lions earned honorable-mention recognition from the league coaches.

The 2014-15 season also saw Gadowsky reach the 200-win plateau in historic fashion when his Lions knocked off No. 4 UMass Lowell, 4-1 on Nov. 15, 2014. The program's rise from its first year in the Big Ten to its sophomore campaign saw gains of 10 wins overall and seven wins in conference play.

Penn State earned wins over every Big Ten team in 2014-15 including a season sweep of perennial power Wisconsin and a first win over Big Ten champion Minnesota on THON Night.

During the 2013-14 campaign, the bench boss guided the Nittany Lions in its first season of Big Ten Conference play. Penn State faced seven NCAA tournament teams and three Frozen Four participants, and capped its season with a 2-1 double-overtime victory against Michigan in the Big Ten quarterfinals.





ble-digit wins (13-14-0) during their inaugu- professional contracts, with Kevin Westgarth ral NCAA Division I season in 2012-13, with playing for the Stanley Cup champion Los The Edmonton, Alberta, native played colseveral marquee victories, including wins Angeles Kings in 2011-12. Gadowsky also legiately at Colorado College from 1985-against three future Big Ten opponents coached two ECAC and Ivy League Players 89, serving as team captain as a senior, (Michigan State, Ohio State, Wisconsin). of the Year as Lee Jubinville (2008) and Zane while also earning the team's Rodman Penn State also topped Vermont at Well's Kalemba (2009) each won the award in their Award, given for outstanding leadership Fargo Arena in front of the largest crowd junior seasons. to watch a college hockey game in an NHL barn (19,529).

Gadowsky steered Penn State's final season AT ALASKA in the ACHA in 2011-12, while recruiting for Gadowsky spent five seasons as head coach on a seven-year professional career that the future. That team went 29-5-0. of Alaska (1999-2004), where he took a team included stops with the ECHL's Richmond

AT PRINCETON

2023-24 PENN STATE HOCKEY

Before arriving in Happy Valley, Gadowsky served as Princeton's bench boss for seven seasons. In his first five years as head coach, the Tigers improved their win total in each season. In 2008-09, Princeton captured a program-record 22 victories and earned its last season. second-straight NCAA Tournament appearance.

Gadowsky took a program that had a won a combined eight games in the two seasons prior to his arrival and guided it to both the crowns in 2007-08. The team earned its first NCAA Tournament berth since 1998, and Gadowsky garnered ECAC Hockey Coach of the Year honors and was a finalist for the Spencer Penrose Award, presented Before joining the collegiate ranks, Gadowsto Division I hockey's top coach. He was ky spent three seasons (1996-99) as head also named Inside College Hockey National coach and director of hockey operations Coach of the Year.

Gadowsky led the Nittany Lions to dou- More than 20 Tiger players went on to sign PLAYING CAREER

that had not won more than 14 games in any Renegades, the IHL's San Diego Gulls of the previous five seasons since joining and the AHL's St. John's Maple Leafs and the then-Central Collegiate Hockey Association. After two rebuilding seasons, the 2002 saved his best season for last as he totaled CCHA Coach of the Year led the Nanooks, 52 goals and 29 assists for the Fresno Falranked 11th nationally at the end of the sea- cons in 1995-96. He earned league MVP son, to their only 20-win campaign since and first-team all-star recognition. joining the conference. He followed that up Gadowsky also competed with the Canadiwith 15 wins in 2002-03 and 16 victories his an National Team and played professionally

Alaska twice hosted the first round of the during the 1993-94 season. CCHA playoffs in a three-year span, a feat never accomplished prior to Gadowsky's arrival. During his tenure with the Nanooks, PERSONAL LIFE his teams set school records for team grade-

BEFORE COLLEGE COACHING

for the Fresno Falcons of the West Coast Hockey League. He led the squad to the playoffs in each season and left the team as the winningest coach in franchise history. In his first season, Gadowsky posted a 38-win campaign and garnered WCHL Coach of the Year accolades.

and sportsmanship. A three-time WCHA All-Academic team member, he collected 46 points in 134 career games.

Upon graduation, Gadowsky embarked Prince Edward Island Senators. Gadowsky

in Austria, the Netherlands and Sweden

Gadowsky and his wife, Melissa, have two sons, Mac and Magnus, and a daughter, Mia

GADOWSKY CAREER COLLEGE COACHING RECORD

At Alaska		Pct.	Conference	Pct.	Finish	Postseason	At Penn S	State
1999-2000	6-25-3	.221	4-22-2	.200	12th	-	2012-13	13-14
2000-01	9-19-8	.361	7-14-7	.375	T-9th		2013-14	8-26-
2001-02	22-12-3	.635	15-10-3	.589	4th	CCHA Semifinals	2014-15	18-15
2002-03	15-14-7	.514	10-11-7	.482	T-8th	CCHA First Round	2015-16 2016-17	21-13 25-12
2003-04	16-19-1	.458	14-13-1	.518	6th	CCHA First Round	2010-17	18-15
At UAF	68-89-22	.441	50-70-20	.462		3 CCHA Tourneys	2018-19	22-15
						<u> </u>	2019-20	20-10
At Princeto	on	Pct.	Conference	Pct.	Finish	Postseason	2020-21	10-12
2004-05	8-20-3	.306	6-14-2	.318	10th	ECAC First Round	2021-22	17-20
2005-06	10-18-3	.371	7-12-3	.386	T-9th	ECAC First Round	2022-23	22-16
2006-07	15-16-3	.485	10-10-2	.500	T-6th	ECAC Quarters	2023-24 At PSU	9-5-3 203-173
2007-08	21-14-0	.600	14-8-0	.636	2nd*	NCAA First Round	Career	376-371
2008-09	22-12-1	.643	14-8-0	.636	2nd	NCAA First Round	Gareer	370-371
2009-10	12-16-3	.435	8-12-2	.409	8th	ECAC First Round		
2010-11	17-13-2	.562	11-9-2	.545	T-4th	ECAC First Round	1	_
at PU	105-109-15	.491	70-73-11	.490		2 NCAA Tourneys	<u>50</u>	
						To some over a set state	10	

Von ECAC Tournament title

At Penn S	tate	Pct.	Conference	Pct.	Finish	Postseason
2012-13	13-14-0	.481	-	-	-	-
2013-14	8-26-2	.250	3-16-1-0	.175	6th	Big Ten Semifinals
2014-15	18-15-4	.541	10-9-1	.525	4th	Big Ten Quarters
2015-16	21-13-4	.605	10-9-1-1	.525	3rd	Big Ten Semifinals
2016-17	25-12-2	.676	10-9-1-0	.525	4th	NCAA Regional Final
2017-18	18-15-5	.539	9-10-5-2	.479	4th	NCAA Regional Semis
2018-19	22-15-2	.605	11-12-1-1	.479	4th	Big Ten Final
2019-20	20-10-4	.647	12-8-4-1	.583	1st	Canceled - COVID
2020-21	10-12-0	.455	7-11-0-2-1-0	.389	5th	Big Ten Semifinals
2021-22	17-20-1	.474	6-17-1-1-1	.292	5th	Big Ten Semifinals
2022-23	22-16-1	.595	10-13-1-0-3-0	.458	6th	NCAA Regional Final
2023-24	9-5-3	.618	2-3-3-0-0-2	.438		
At PSU	203-173-28	.539	90-117-19-9-5-3	3.434		
Career	376-371-65	.504	209-259-50-9-5-	3.446		

MILESTONE VICTORIES

	Oct. 9, 1999
_	Feb. 23, 2003
	March 3, 2007
<u>ן</u>	Jan. 4, 2010
Q	Nov. 15, 2014
D	Feb. 10, 2017
Ū	Oct. 12, 2019
0	Oct. 20, 2022

3Ō

35

5-1 vs. Ohio State 2-1 vs. Miami 2-1 (OT) vs. Brown 4-3 (OT) vs. #12 Quinnipiac 4-1 at #4 UMass Lowell 6-3 at #17 Wisconsin 5-4 vs. Sacred Heart 6-2 vs. St. Thomas

GOPSUSPORTS.COM

GOPSUSPORTS.COM

GADOWSKY NOTES

PENN STATE (2011-present)

- Named Nittany Lion bench boss April 2011
- Back-to-Back NCAA Tournaments, 2017
 & 2018

• Four 20-win seasons, 2015-16, 2016-17, 2018-19 & 2019-20

• 2014-15 B1G Coach of the Year

• 2019-20 B1G Coach of the Year Finalist 33 Big Ten Distinguished Scholars, including a Big Ten best six in 2019-20 and seven in 2021-22

6 First-Team All-Big Ten honorees

31 All-Big Ten honorees

25 wins in 2016-17, a school record **143** Academic All-Big Ten members, including leading totals in 2013-14 (15), 2014-15 (18) and 2015-16 (16)

1 CoSIDA Academic All-District honoree

1 Big Ten Tournament Championship in 2017
1 B1G regular-season Championship in 2019-20

1 NCAA Victory in 2017

PRINCETON (2004-11)

• Served as Princeton's head coach for 7 years

• 2007-08 ECAC Hockey Coach of the Year

• Coached Rhodes Scholar Landis Stankievech, Hockey Humanitarian Award winner Eric Leroux and Stanley Cup champion Kevin Westgarth

• Left Princeton with highest winning percentage among all Tiger head coaches since 1934

• Guided Princeton to two of its three NCAA tournaments since 1947-48

1 ECAC Hockey Championship (2008)

1 Outright Ivy League Championship (2007-08)

First in Princeton hockey history

2 NCAA Tournament Appearances2 Hobey Baker Memorial Award finalists

4 All-Americans

21 Wins in 2007-08, a school record

22 Wins in 2008-09, another school record

65 ECAC Hockey All-Academic Team honors

ALASKA (1999-2004)

• Led Alaska to its only 20-win season in 2001-02 since joining the then-CCHA in 1994-95

• 2001-02 CCHA Coach of the Year and Spencer Penrose Award finalist

• Set school records for team GPA, wins and attendance

PENN STATE GAME NOTES HEAD COACH GUY GADOWSKY





Fresh

CASEY AMAN

Bll Piver Kings (PCHI)

5

Freshman • D • 6-0 • 185 • Johnstown, Pa. • Powell River Kings (BCHL)

CAREER STATS

Year	GP	G	Α	PTS	+/-	P-PIM	PP	SH	GW
2023-24	11	0	1	1	0	0-0	0	0	0
Total	11	0	1	1	0	0-0	0	0	0

NHL: FREE AGENT

<u>Career Stats vs. Big Ten Teams</u>								
Team	Games	Goals	Assists	Points				
Minnesota	1	0	0	0				
Ohio State	0	0	0	0				
Michigan	2	0	0	0				
Michigan State	2	0	0	0				
Wisconsin	0	0	0	0				
Notre Dame	2	0	0	0				
Totals	5	0	0	0				

Career Highs Points 1 (vs. Lindenwood - 11/24/23) Goals N/A Assists 1 (vs. Lindenwood - 11/24/23) Point Streak N/A Goal Streak N/A

<u>Miscellaneous</u>

Multi-Point Games	N/A
Multi-Goal Games	N/A
First Pointvs. Lindenwood (1	1/24/23)
First Goal	N/A
First Assistvs. Lindenwood (1	1/24/23)
Last Pointvs. Lindenwood (1	1/24/23)
Last Goal	N/A
Last Assistvs. Lindenwood (1	1/25/23)

CHRISTIAN BERGER

Senior • D • 6-0 • 195 • St. Louis, Mo. • Omaha Lancers (USHL)

CAREER STATS

	Year	GP	G	Α	PTS	+/-	P-PIM	PP	SH	GW
7/	2020-21	22	0	1	1	-10	5-21	0	0	0
	2021-22	38	2	13	15	-2	3-6	1	0	0
	2022-23	39	5	15	20	+8	8-16	1	0	0
	2023-24	17	1	3	4	+1	1-2	0	0	0
ENT	Total	116	8	32	40	-3	17-45	2	0	0
	1									

NHL: FREE AGENT

<u>Career Stats vs. Big Ten Teams</u>							
Team	Games	Goals	Assists	Points			
Minnesota	13	0	2	2			
Ohio State	16	0	3	3			
Michigan	13	0	6	6			
Michigan State	14	2	5	7			
Wisconsin	13	0	4	4			
Notre Dame	15	0	3	3			
Totals	84	2	23	25			

<u>Career Highs</u>

Points	2 (6x, Last vs. MTU - 3/24/23)
Goals 2 (v	vs. Michigan State - 11/18/22)
Assists 2 (3	x, Last at Michigan - 1/28/23)
Point Streak	3 (2x, Last 10/7/22 -10/13/22)
Goal Streak	
Assist Streak	

<u>Miscellaneous</u>

Multi-Point Games	0/6 (Last, 3/24/23)
Multi-Goal Games	0/1 (Last, 11/18/22)
First Pointvs. N	Aichigan State (1/16/21)
First Goal	vs. LIU (10/4/21)
First Assistvs. M	Aichigan State (1/16/21)
Last Point	at Michigan (11/18/23)
Last Goal vs. Alask	a-Anchorage (10/27/23)
Last Assist	at Michigan (11/18/23)



PENN STATE GAME NOTES



GAMES

18-19



NHL: FREE AGENT

JACQUES BOUQUOT

Graduate Student • F • 6-2 • 190 • South Windsor, Conn. • Vermont (Hockey East)

CAREER STATS

	Year	GP	G	Α	PTS	+/-	P-PIM	PP	SH	GW
	2019-20*	33	3	11	14	-4	6-12	1	0	0
	2020-21*	12	2	3	5	2	1-2	0	0	0
	2021-22*	35	6	9	15	-2	6-12	0	1	0
	2022-23*	29	6	10	16	-4	2-4	5	0	1
r I	2023-24	15	8	8	16	+2	4-16	4	0	1
	Total	124	25	41	66	-4	19-46	10	1	2

*at Vermont

24

27

<u>Career Stats vs. Big Ten Teams</u>									
Team	Games	Goals	Assists	Points					
Minnesota	2	1	0	1					
Ohio State	0	0	0	0					
Michigan	2	1	2	3					
Michigan State	2	0	2	2					
Wisconsin	0	0	0	0					
Notre Dame	0	0	0	0					
Totals	6	2	4	6					

<u>Career Highs</u>

Points 3 (vs. Lindenwood - 11/24/23)	
Goals	
Assists2 (4x, Last vs. Holy Cross - 10/22/22)	
Point Streak	
Goal Streak	
Assist Streak.4 (2x, Last 11/10/23 - 11/18/23)	

Miscellaneous

Multi-Point Games 3/11 (Last, 11/24/23)	1
Multi-Goal Games 1/1 (Last, 11/24/23))
First Point at Clarkson (10/18/19))
First Goal at UConn (12/7/19))
First Assistat Clarkson (10/18/19))
Last Pointvs. Minnesota (12/2/23))
Last Goalvs. Minnesota (12/2/23)	1
Last Assistat Michigan (11/18/23))

JAROD C Sophomore · D · 6-0 · 19

35

AR	OD	CRI	ESP	0	

Sophomore • D • 6-0 • 190 • Seven Lakes, N.C. • Green Bay G (USHL)

CAREER STATS

Year	GP	G	Α	PTS	+/-	P-PIM	PP	SH	GW
2022-23	33	2	8	10	-1	6-15	1	0	0
2023-24	16	1	1	2	-5	7-14	1	0	1
Total	49	3	9	12	-6	13-29	2	0	1

NHL: FREE AGENT

Career Stats vs. Big Ten Teams								
Team	Games	Goals	Assists	Points				
Minnesota	6	0	1	1				
Ohio State	6	0	1	1				
Michigan	6	0	0	0				
Michigan State	6	1	2	3				
Wisconsin	4	0	3	3				
Notre Dame	4	0	1	1				
Totals	32	1	8	9				

<u>Career Highs</u>

Points	2 (2x, Last vs. MTU - 3/24/23)
Goals1	(3x, Last vs. SLU - 10/14/23)
Assists	2 (vs. Wisconsin - 2/24/23)
Point Streak	
	N/Á
Assist Streak	
	Goals1 Assists Point Streak Goal Streak

<u>Miscellaneous</u>

Multi-Point Games 0/2 (Last, 3/24/23)
First Pointat Wisconsin (10/28/22)
First Goal N/A
First Assistat Wisconsin (10/28/22)
Last Pointvs. Minnesota (12/2/23)
Last Goal at St. Lawrence (10/14/23)
Last Assistvs. Minnesota (12/2/23)



14

30

MATT DIMARSICO

Freshman • F • 6-0 • 180 • Wexford, Pa. • Green Bay Gamblers (USHL)

CAREER STATS

Year	GP	G	А	PTS	+/-	P-PIM	PP	SH	GW
2023-24	17	5	11	16	+4	4-8	0	0	0
Total	17	5	11	16	+4	4-8	0	0	0

NHL: FREE AGENT

<u>Career Stats vs. Big Ten Teams</u>									
Team	Games	Goals	Assists	Points					
Minnesota	2	0	1	1					
Ohio State	0	0	0	0					
Michigan	2	1	5	6					
Michigan State	2	1	0	1					
Wisconsin	0	0	0	0					
Notre Dame	2	0	1	1					
Totals	8	2	7	9					

Career Highs

Points 4 (2x, Last vs. Lir	ndenwood - 11/24/23)
Goals .1 (5x, Last vs. Lir	ndenwood - 11/25/23)
Assists 4 (at	t Michigan - 11/18/23)
Point Streak	5 (11/17/23 - 12/2/23)
Goal Streak 2	(11/24/23 - 11/25/23)
Assist Streak 3	(11/17/23 - 11/24/23)

Miscellaneous

Multi-Point Games 3/3 (Last, 11/24/23)
Multi-Goal Games N/A
First Pointat LIU (10/7/23)
First Goalat LIU (10/7/23)
First Assist. vs. Alaska-Anchorage (10/26/23)
Last Pointvs. Minnesota (12/1/23)
Last Goalvs. Lindenwood (11/25/23)
Last Assistvs. Minnesota (12/1/23)

D	Ú	G	D	R	R

Senior • G • 6-4 • 200 • Pittsburgh, Pa. • Youngstown Phantoms (USHL)

CAREER STATS

Year	GP-GS	MIN	GA	SV	GAA	SV%	W-L-T	SO
2021-22	1-0	05:19	0	1	0.00	1.000	0-0-0	0
2022-23	0-0	0:00	0	0	0.00	0.00	0-0-0	0
2023-24	0-0	0:00	0	0	0.00	0.00	0-0-0	0
Total	1-0	05:19	0	1	0.00	1.000	0-0-0	0

NHL: FREE AGENT

ļ	Career	Stats	VS.	Big	Ten	Tear	ns	
Year	GP-GS	MIN	GA	sv	GAA	SV%	W-L-T	SO
Minnesota	0-0	00:00	0	0	0.00	.000	0-0-0	0
Ohio State	1-0	5:19	0	1	0.00	1.000	0-0-0	0
Michigan	0-0	00:00	0	0	0.00	.000	0-0-0	0
Michigan Stat	e 0-0	00:00	0	0	0.00	.000	0-0-0	0
Wisconsin	0-0	00:00	0	0	0.00	.000	0-0-0	0
Notre Dame	0-0	00:00	0	0	0.00	.000	0-0-0	0
Total	1-0	5:19	0	1	0.00	1.000	0-0-0	0

Career Highs

	(vs. Ohio State - 1/29/22)
Saves/Per 1	(vs. Ohio State - 1/29/22)
Shutouts	
Assists	n/a

Starting Streakr	n/a
Appearance Streakr	n/a

PENN STATE GAME NOTES 🍋



GAMES

18-19



	D JR.

6

19

Senior • D • 5-9 • 161 • Point Pleasant Beach. N.J. • Chicago Steel (USHL)

CAREER STATS

Year	GP	G	Α	PTS	+/-	P-PIM	PP	SH	GW
2020-21	20	2	8	10	+7	2-4	1	0	0
2021-22	37	3	18	21	-10	12-32	1	0	0
2022-23	38	4	15	19	+10	11-36	0	0	2
2023-24	11	0	6	7	+1	2-15	0	0	0
Total	106	9	47	56	+8	27-87	2	0	2

NHL: FREE AGENT

Car	eer Stat	s vs. Big	Ten Tea	<u>ms</u>
Team	Games	Goals	Assists	Points
Minnesota	11	1	5	6
Ohio State	16	3	8	11
Michigan	13	1	4	5
Michigan State	14	1	8	9
Wisconsin	13	0	6	6
Notre Dame	15	2	1	3
Totals	82	8	32	40

Career Highs

Points3 (2x, last vs. Wisconsin, 1/22/22)	l
Goals 2 (vs. Notre Dame, 1/8/22)	
Assists	
Point Streak3 (4x, Last 11/10/23 - 11/17/23)	
Goal Streakn/a	
Assist Streak.3 (3x, Last 11/10/23 - 11/17/23)	

Miscellaneous

Multi-Point Games 0/13 (Last, 3/24/23)
Multi-Goal Games 0/1 (Last, 1/8/22)
First Pointat Wisconsin (11/24/20)
First Goalvs. Michigan (12/3/20)
First Assistat Wisconsin (11/24/20)
Last Pointvs. Minnesota (12/2/23)
Last Goal at Ohio State (2/4/23)
Last Assistvs. Minnesota (12/2/23)

DANE DOWIAK

Freshman • F • 5-10 • 180 • Pittsburgh, Pa. • Tri-City Storm (USHL)

CAREER STATS

Year	GP	G	А	PTS	+/-	P-PIM	PP	SH	GW
2023-24									
Total	16	3	2	5	-4	2-4	0	0	0

NHL: FREE AGENT

Team	Games	Goals	Assists	Points
	udiiit5	uudis	A221212	ruiiite
Minnesota	2	1	0	1
Ohio State	0	0	0	0
Michigan	2	1	0	1
Michigan State	2	0	0	0
Wisconsin	0	0	0	0
Notre Dame	2	0	0	0
Totals	8	2	0	2

Career Highs

Points1 (5x, Last vs. Minnesota - 12/1/23)
Goals1 (3x, Last vs. Minnesota - 12/1/23)
Assists1 (2x, Last vs. AIC - 10/21/23)
Point StreakN/A
Goal StreakN/A
Assist StreakN/A

Multi-Point Games	N/A
Multi-Goal Games	N/A
First Point at S	St. Lawrence (10/14/23)
First Goal	at Michigan (11/17/23)
First Assist at S	St. Lawrence (10/14/23)
Last Point	vs. Minnesota (12/1/23)
Last Goal	vs. Minnesota (12/1/23)
Last Assist	vs. AIC (10/21/23)



CARSON DYCK

7

Junior • F • 6-0 • 180 • Lethbridge, Alberta • Okotoks Oilers (AJHL)

CAREER STATS

	Year	GP	G	Α	PTS	+/-	P-PIM	PP	SH	GW
	2021-22	29	1	10	11	-1	8-16	0	0	0
	2022-23	2	0	0	0	-1	0-0	0	0	0
٦	2023-24	14	0	2	2	-1	3-6	0	0	0
	Total	45	1	12	13	-3	11-22	0	0	0

<u>Career Highs</u>

Points2 (2x, Last at St. Thomas - 11/23/21)
Goals 1 (vs. Michigan State 12/4/21)
Assists2 (2x, Last at St. Thomas - 11/23/21)
Point Streak2 (2x, Last 2/18/22 - 2/19/22)
Goal Streakn/a
Assist Streak 2 (2/18/22 - 2/19/22)

Miscellaneous

Multi-Point Games 0/2 (Last, 11/23/21)
Multi-Goal Gamesn/a
First Pointvs. Canisius (10/9/21)
First Goalvs. Michigan State (12/4/21)
First Assistvs. Canisius (10/9/21)
Last Pointvs. AIC (10/21/23)
Last Goalvs. Michigan State (12/4/21)
Last Assistvs. AIC (10/21/23)

NHL: FREE AGENT

<u>Career Stats vs. Big Ten Teams</u>						
Team	Games	Goals	Assists	Points		
Minnesota	4	0	2	2		
Ohio State	5	0	1	1		
Michigan	6	0	0	0		
Michigan State	6	1	0	1		
Wisconsin	3	0	1	1		
Notre Dame	4	0	0	0		
Totals	28	1	4	5		

DANNY DZHANIYEV 13

Junior • F • 5-4 • 145 • Brooklyn, N.Y. • Dubuque Fighting Saints (USHL)

CAREER STATS

	Year	GP	G	Α	PTS	+/-	P-PIM	PP	SH	GW
	2021-22	36	6	12	18	-3	3-6	0	0	0
	2022-23	37	7	8	15	-2	6-12	1	0	0
	2023-24	14	6	11	17	+12	1-2	0	0	1
	Total	87	19	31	50	+7	10-20	1	0	1
17										

NHL: FREE AGENT

<u>Career Stats vs. Big Ten Teams</u>					
Team	Games	Goals	Assists	Points	
Minnesota	10	3	1	4	
Ohio State	14	2	1	3	
Michigan	8	1	1	2	
Michigan State	9	1	4	5	
Wisconsin	8	3	4	7	
Notre Dame	9	2	2	4	
Totals	58	12	13	25	

Career Highs

Points	l
Goals1 (19x, Last vs. Minnesota - 12/1/23)	l
Assists2 (5x, Last vs. Lindenwood - 11/24/23)	l
Point Streak 5 (10/21/23 - 11/5/23)	l
Goal Streak 4 (10/21/23 - 11/4/23)	l
Assist Streak 3 (2x, Last 10/27-23 - 11/5/23)	l
	н

Multi-Point Games	. 6/14 (Last, 12/2/23)
Multi-Goal Games	n/a
First Point	vs. LIU (10/3/21)
First Goal	vs. LIU (10/4/21)
First Assist	vs. LIU (10/3/21)
Last Pointvs.	Minnesota (12/2/23)
Last Goalvs.	Minnesota (12/2/23)
Last Assistvs.	Minnesota (12/2/23)



PENN STATE GAME NOTES 🍥



GAMES

18-19



AHL:

AIDEN FINK		19
reshman • F • 5-10 • 160 • Calgary, Alberta • Brooks Ba	ndits	(AJHL)

	CAREER STATS										
Year	GP	G	Α	PTS	+/-	P-PIM	PP	SH	GW		
2023-24	17	9	13	22	+10	3-14	3	0	0		
Total	17	9	13	22	+10	3-14	3	0	0		

Care	eer Stat	s vs. Big	Ten Teal	ms
Team	Games	Goals	Assists	Points
Minnesota	2	0	1	1
Ohio State	0	0	0	0
Michigan	2	4	2	6
Michigan State	2	1	0	1
Wisconsin	0	0	0	0
Notre Dame	2	1	0	1
Totals	8	6	3	9

<u>Career</u>	<u>Highs</u>	

Points4 (at Michigan - 11/18/23)
Goals
Assists2 (4x, Last vs. Lindenwood - 11/25/23)
Point Streak 5 (11/11/23 - 11/25/23)
Goal Streak 5 (11/11/23 - 11/25/23)
Assist Streak 4 (11/17/23 - 11/25/23)

<u>Miscellaneous</u>

Multi-Point Games 6/6 (Last, 11/25/23)
Multi-Goal Games 1/1 (Last, 11/18/23)
First Pointat LIU (10/7/23)
First Goalvs. AIC (10/20/23)
First Assistat LIU (10/7/23)
_ast Pointvs. Minnesota (12/2/23)
_ast Goalvs. Lindenwood (11/25/23)
_ast Assistvs. Minnesota (12/2/23)



NOAH GRANNAN

MIN

299:48

392.52

692:40

CAREER STATS

SV

131

169

300

GA

17

17

34

GAA SV%

.885

909

.898

3.40

2.60

2.95

W-L-T

3-1-0

3-2-2

6-3-2

SO

0

0

0

Career Highs
Saves/Gm
Saves/Per 15 (at Michigan - 11/17/23)
Shutoutsn/a
Assists1 (vs. St. Thomas - 10/21/22)

....

Miscellaneous

Starting Streak	n/a
Appearance Streak	n/a

NHL: FREE AGENT

[Career	Stats	vs.	Big	Ten	Tear	ns	
Year	GP-GS	MIN	GA	sv	GAA	SV%	W-L-T	SO
Minnesota	2-1	97:00	6	39	3.71	.867	1-0-0	0
Ohio State	1-1	59:55	3	32	3.00	.914	1-0-0	0
Michigan	2-1	85:49	6	48	4.19	.889	0-1-0	0
Michigan State	e 2-1	115:06	6	53	3.13	.898	0-1-1	0
Wisconsin	0-0	00:00	0	0	0.00	.000	0-0-0	0
Notre Dame	1-1	65:00	3	26	2.77	.897	0-0-1	0
Total	8-5	422:50	24	195	3.40	.890	2-2-2	0

GP-GS

6-3

7-6

13-9

Year

Total

2022-23

2023-24



DYLAN GRATTON

25

11

Sophomore • D • 6-0 • 180 • Pottstown, Pa. • Sioux City Musketeers (USHL)

CAREER STATS

	Year	GP	G	А	PTS	+/-	P-PIM	PP	SH	GW
	2022-23	33	2	9	11	+15	1-2	0	0	1
	2023-24	17	2	7	9	+14	0-0	0	0	0
1	Total	50	4	16	20	+29	1-2	0	0	1

NHL: FREE AGENT

Car	eer Stat	s vs. Big	Ten Teal	<u>ms</u>
Team	Games	Goals	Assists	Points
Minnesota	6	1	0	1
Ohio State	6	0	3	3
Michigan	7	0	2	2
Michigan State	5	0	1	1
Wisconsin	3	0	1	1
Notre Dame	6	1	0	1
Totals	33	2	7	9

Career Highs

Points 2 (4x, Last vs. Lindenwood - 11/25/23)
Goals1 (4x, Last vs. Minnesota - 12/2/23)
Assists2 (2x, Last vs. Lindenwood - 11/24/23)
Point Streak
Goal Streakn/a
Assist Streak

<u>Miscellaneous</u>

3/4 (Last, 10/21/23)
n/a
Mercyhurst (10/13/22)
Mercyhurst (10/13/22)
Mercyhurst (10/13/22)
s. Minnesota (12/2/23)
s. Minnesota (12/2/23)
indenwood (11/25/23)

RYAN	KIRV	NAN

Junior • F • 6-2 • 195 • Dewitt, N.Y. • Green Bay Gamblers (USHL)

CAREER STATS

	Year	GP	G	А	PTS	+/-	P-PIM	PP	SH	GW
	2021-22	36	13	13	26	+4	4-8	2	0	3
	2022-23	28	8	9	17	+21	2-4	2	0	0
	2023-24	17	9	8	17	+9	3-6	3	0	3
ENT	Total	81	30	30	60	+34	9-18	7	0	6

NHL: FREE AGENT

Car	eer Stat	s vs. Big	Ten Teal	ms
Team	Games	Goals	Assists	Points
Minnesota	10	5	2	7
Ohio State	12	3	3	6
Michigan	9	0	4	4
Michigan State	7	1	2	3
Wisconsin	8	4	2	6
Notre Dame	6	0	3	3
Totals	52	13	16	29

<u>Career Highs</u>

<u>Miscellaneous</u>

Multi-Point Games 5/14 (Last, 12/2/2	3)
Multi-Goal Games 2/5 (Last, 12/2/2	3)
First Point vs. LIU (10/3/2	1)
First Goal vs. LIU (10/3/2	1)
First Assist vs. LIU (10/3/2	1)
Last Pointvs. Minnesota (12/2/2	3)
Last Goalvs. Minnesota (12/2/2	3)
Last Assistvs. Minnesota (12/2/2	3)

PENN STATE GAME NOTES 🍋



GAMES

18-19



GOPSUSPORTS.COM

┟┼┛		\ i]	i = i =]	LA	ЪЛ		1
	T T 1					_	

Senior • F • 6-1 • 205 • Rochester, Minn. • Waterloo Blackhawks (USHL)

CAREER STATS

9

29

Year	GP	G	Α	PTS	+/-	P-PIM	PP	SH	GW
2020-21	13	1	1	2	-4	5-10	0	0	0
2021-22	29	2	6	8	-9	1-2	0	0	0
2022-23	37	6	13	19	+5	10-20	1	0	0
2023-24	17	2	11	13	+4	9-18	0	0	0
Total	96	11	31	42	-4	25-50	1	0	0

NHL: FREE AGENT

Car	eer Stat	s vs. Big	Ten Tea	<u>ms</u>
Team	Games	Goals	Assists	Points
Minnesota	8	1	3	4
Ohio State	15	0	2	2
Michigan	12	5	3	8
Michigan State	12	0	3	3
Wisconsin	9	2	4	6
Notre Dame	10	1	4	5
Totals	68	9	19	28

<u>Career Highs</u>	
Points	
Goals 2 (at Michigan - 1/27/23)	
Assists2 (3x, Last vs. Lindenwood - 11/24/23)	
Point Streak 4 (10/28/22 - 11/5/22)	
Goal Streak 3 (10/29/22 - 11/5/22)	
Assist Streak 3 (10/14/23 - 10/21/23)	

Miscellaneous

Multi-Point Games 3/7 (Last, 11/25/23)
Multi-Goal Games 0/1 (Last, 1/27/23)
First Pointat Wisconsin (11/24/20)
First Goalat Wisconsin (11/24/20)
First Assistvs. Michigan (12/3/20)
Last Pointvs. Minnesota (12/2/23)
Last Goal at Michigan State (11/10/23)
Last Assistvs. Minnesota (12/2/23)

REESE LAUBACH

Freshman • F • 6-0 • 170 • San Jose, Calif. • Omaha Lancers (USHL)

CAREER STATS

Year	GP	G	Α	PTS	+/-	P-PIM	PP	SH	GW
2023-24	16	5	4	9	+6	6-12	0	1	1
Year 2023-24 Total	16	5	4	9	+6	6-12	0	1	1



<u>Career Stats vs. Big Ten Teams</u>									
Team	Games	Goals	Assists	Points					
Minnesota	2	1	0	1					
Ohio State	0	0	0	0					
Michigan	2	1	1	2					
Michigan State	2	0	1	1					
Wisconsin	0	0	0	0					
Notre Dame	2	0	1	1					
Totals	8	2	3	5					

Career Highs

Points 2 (at Michigan - 11/18/23)
Goals1 (5x, Last vs. Minnesota - 12/2/23)
Assists1 (4x, Last vs. Lindenwood - 11/25/23)
Point Streak
Goal Streak 2 (11/18/23 - 11/24/23)
Assist Streak 2 (11/5/23 - 11/10/23)

Multi-Point Games 1/1 (Last, 11/18/23)
Multi-Goal Games N/A
First Pointvs. AIC (10/21/23)
First Goalvs. AIC (10/21/23)
First Assist vs. Notre Dame (11/5/23)
Last Pointvs. Minnesota (12/2/23)
Last Goalvs. Minnesota (12/2/23)
Last Assistvs. Lindenwood (11/25/23)



16

DYLAN LUGRIS



Junior • F • 6-2 • 185 • Buffalo, N.Y. • Jersey Hitmen (NCDC)

CAREER STATS

	Year	GP	G	Α	PTS	+/-	P-PIM	PP	SH	GW
	2021-22	17	4	1	5	0	2-4	1	0	1
	2022-23	8	0	2	2	0	0-0	0	0	0
	2023-24	17	5	2	7	-2	1-2	3	0	1
	Total	42	9	5	14	-2	3-6	4	0	2
- 1										

NHL: FREE AGENT

<u>Career Stats vs. Big Ten Teams</u>								
Team	Games	Goals	Assists	Points				
Minnesota	5	1	1	2				
Ohio State	7	2	0	2				
Michigan	3	0	0	0				
Michigan State	5	1	0	1				
Wisconsin	2	0	0	0				
Notre Dame	7	2	1	3				
Totals	29	6	2	8				

Career Highs

1 (9x, Last at MSU - 11/11/23)
3 (2x, Last 10/27/23 - 11/5/23)
3 (2x, Last 10/27/23 - 11/5/23)
N/A

Miscellaneous

Multi-Point Games 1/1 (La	ast, 10/13/23)
Multi-Goal Games	0/0
First Pointat /	Army (1/1/22)
First Goalat /	Army (1/1/22)
First Assistvs. Minnes	ota (2/19/22)
Last Point at Michigan Sta	ate (11/11/23)
Last Goal at Michigan Sta	ate (11/11/23)
Last Assistat Clarks	on (10/13/23)

SIMON MACK

Junior • D • 5-10 • 180 • Brockville, Ontario • Des Moines Buccaneers (USHL)

CAREER STATS

	Year	GP	G	Α	PTS	+/-	P-PIM	PP	SH	GW
	2021-22	37	0	7	7	0	7-14	0	0	0
	2022-23	36	4	8	12	+14	1-2	0	0	0
	2023-24	17	2	6	8	+12	0-0	0	0	0
	Total	90	6	21	27	+26	8-16	0	0	0
- MIT										

NHL: FREE AGENT

<u>Career Stats vs. Big Ten Teams</u>								
Team	Games	Goals	Assists	Points				
Minnesota	11	0	2	2				
Ohio State	14	0	3	3				
Michigan	11	0	4	4				
Michigan State	9	1	0	1				
Wisconsin	8	1	2	3				
Notre Dame	9	1	0	1				
Totals	62	3	11	14				

Career Highs

Points 2 (2x, Last vs. Lindenwood - 11/24/23)	
Goals1 (6x, Last vs. AIC - 10/21/23)	
Assists 2 (2x, Last vs. Lindenwood - 11/24/23)	
Point Streak	
Goal Streakn/a	
Assist Streak 4 (11/17/23 - 11/25/23)	

Multi-Point Games 1/2 (Last, 11/24/23)
Multi-Goal Gamesn/a
First Point vs. LIU (10/3/21)
First Goal vs. St. Thomas (10/20/22)
First Assistvs. LIU (10/3/21)
Last Pointvs. Minnesota (12/2/23)
Last Goalvs. AIC (10/21/23)
Last Assistvs. Minnesota (12/2/23)



GAMES

18-19

GOPSUSPORTS.COM



NHL:

CHASI	E McLA	NE



22

<u>Career Highs</u>

Points 2 (2x, last vs. Notre Dame - 3/14/21)
Goals2 (vs. Notre Dame - 3/14/21)
Assists .1 (18x, Last vs. Lindenwood - 11/24/23)
Point Streak 2 (5x; Last 11/10/23- 11/11/23)
Goal Streakn/a
Assist Streak 2 (1/8/22 - 1/14/22)

Miscellaneous

Multi-Point Games 0/2 (last, 3/14/21)
Multi-Goal Games 0/0
First Pointvs. Michigan (12/3/20)
First Goal vs. Michigan (12/3/20)
First Assistvs. Michigan (12/3/20)
Last Pointvs. Lindenwood (11/24/23)
Last Goal at Michigan State (11/11/23)
Last Assistvs. Lindenwood (11/24/23)

CAREER STATS

GP	G	Α	PTS	+/-	P-PIM	PP	SH	GW
19	3	2	5	-8	2-4	1	0	0
30	3	10	13	-1	11-22	0	0	1
21	2	3	5	+2	5-18	0	0	0
17	3	3	6	-11	4-11	0	0	0
87	11	18	29	-18	22-55	1	0	1
	19 30 21 17	19 3 30 3 21 2 17 3	19 3 2 30 3 10 21 2 3 17 3 3	19 3 2 5 30 3 10 13 21 2 3 5 17 3 3 6	19 3 2 5 -8 30 3 10 13 -1 21 2 3 5 +2 17 3 3 6 -11	19 3 2 5 -8 2-4 30 3 10 13 -1 11-22 21 2 3 5 +2 5-18 17 3 3 6 -11 4-11	19 3 2 5 -8 2-4 1 30 3 10 13 -1 11-22 0 21 2 3 5 +2 5-18 0 17 3 3 6 -11 4-11 0	19 3 2 5 -8 2-4 1 0 30 3 10 13 -1 11-22 0 0 21 2 3 5 +2 5-18 0 0 17 3 3 6 -11 4-11 0 0

Care	eer Stat	s vs. Big	Ten Tear	<u>ms</u>
Team	Games	Goals	Assists	Points
Minnesota	8	1	0	0
Ohio State	12	0	2	2
Michigan	10	1	2	3
Michigan State	12	2	3	5
Wisconsin	7	0	1	1
Notre Dame	13	2	3	5
Totals	62	6	11	17

<u>Career Highs</u>

<u></u>
Points
Goals2 (vs. Princeton - 3/7/23)
Assists
Point Streak 7 (1/13/23 - 2/3/23)
Goal Streak N/A
Assist Streak6 (2x, Last 1/14/23 - 2/3/23)

<u>Miscellaneous</u>

Multi-Point Games	1/16 (Last, 11/4/23)
Multi-Goal Games	0/1 (Last, 3/7/20)
First Point	at UNH (11/2/19)
First Goal	at Cornell (1/24/20)
First Assist	at UNH (11/2/19)
Last Pointvs.	Minnesota (12/1/23)
Last Goal	vs. AIC (10/20/23)
Last Assistvs.	Minnesota (12/1/23)

PENN STATE vs. Wisconsin

	T.
001	Gra
	Ye 20 20
	20

NHL: FREE AGENT

TANNER PALOCSIK

Graduate Student • D • 5-11 • 190 • Aliquippa, Pa. • Dartmouth (ECAC)

CAREER STATS

	Year	GP	G	Α	PTS	+/-	P-PIM	PP	SH	GW
7	2019-20*	31	5	19	24	2	6-12	1	0	2
	2020-21*		**Iv	vy Leagu	e did not	play - C	Covid-19**			
٦	2021-22*	32	4	16	20	-18	5-10	1	0	0
	2022-23*	30	4	18	22	-13	11-22	0	0	0
	2023-24	17	1	9	10	+7	2-4	0	0	1
	Total	110	14	62	76	-22	24-48	2	0	3

*at Dartmouth

<u>Career Stats vs. Big Ten Teams</u>								
Team	Games	Goals	Assists	Points				
Minnesota	2	0	1	1				
Ohio State	0	0	0	0				
Michigan	2	0	1	1				
Michigan State	2	0	1	1				
Wisconsin	0	0	0	0				
Notre Dame	2	0	2	2				
Totals	8	0	5	5				



TYLER PAQUETTE

Senior • F • 6-3 • 200 • Collegeville, Pa. • Green Bay Gamblers (USHL)

CAREER STATS

23

Year	GP	G	Α	PTS	+/-	P-PIM	PP	SH	GW
2020-21	6	0	1	1	-3	0-0	0	0	0
2021-22	36	11	4	14	+1	3-6	0	1	2
2022-23	36	7	8	15	-2	4-8	1	0	3
2023-24	8	3	1	4	-5	1-2	0	0	0
Total	86	21	14	35	-9	8-16	1	1	5
	2020-21 2021-22 2022-23 2023-24	2020-21 6 2021-22 36 2022-23 36 2023-24 8	2020-21 6 0 2021-22 36 11 2022-23 36 7 2023-24 8 3	2020-21 6 0 1 2021-22 36 11 4 2022-23 36 7 8 2023-24 8 3 1	2020-21 6 0 1 1 2021-22 36 11 4 14 2022-23 36 7 8 15 2023-24 8 3 1 4	2020-21 6 0 1 1 -3 2021-22 36 11 4 14 +1 2022-23 36 7 8 15 -2 2023-24 8 3 1 4 -5	2020-21 6 0 1 1 -3 0-0 2021-22 36 11 4 14 +1 3-6 2022-23 36 7 8 15 -2 4-8 2023-24 8 3 1 4 -5 1-2	2020-21 6 0 1 1 -3 0-0 0 2021-22 36 11 4 14 +1 3-6 0 2022-23 36 7 8 15 -2 4-8 1 2023-24 8 3 1 4 -5 1-2 0	2020-21 6 0 1 1 -3 0-0 0 0 2021-22 36 11 4 14 +1 3-6 0 1 2022-23 36 7 8 15 -2 4-8 1 0 2023-24 8 3 1 4 -5 1-2 0 0

NHL: FREE AGENT

Car	eer Stat	s vs. Big	Ten Tea	<u>ns</u>
Team	Games	Goals	Assists	Points
Minnesota	12	2	1	3
Ohio State	12	1	0	1
Michigan	11	3	2	5
Michigan State	10	2	4	6
Wisconsin	9	1	1	2
Notre Dame	9	1	4	5
Totals	63	10	12	22

Career Highs

Points2 (5x, Last vs. Alaska - 11/22/22)
Goals2 (2x, Last at St. Thomas - 11/23/21)
Assists 1 (14x, Last at MSU - 11/11/23)
Point Streak4 (2x, Last 1/1/22 - 1/14/22)
Goal Streak2 (2x, Last 1/1/22 - 1/7/22)
Assist Streak 2 (12/3/21 - 12/4/21)

Miscellaneous

Multi-Point Games 0/5 (Last, 11/22/22)
Multi-Goal Games 0/2 (Last, 11/23/21)
First Point vs. Notre Dame (1/29/21)
First Goal vs. Niagara (10/22/21)
First Assist vs. Notre Dame (1/29/21)
Last Pointvs. Lindenwood (11/25/23)
Last Goalvs. Lindenwood (11/25/23)
Last Assist at Michigan State (11/11/23)

15 **CHRISTIAN SARLO**

Senior • F • 6-0 • 188 • Lynnbrook, N.Y. • Lincoln Stars (USHL)

CAREER STATS

	Year	GP	G	Α	PTS	+/-	P-PIM	PP	SH	GW
	2020-21	21	5	6	11	-1	1-2	0	0	0
	2021-22	38	5	7	12	-4	8-16	1	0	3
	2022-23	38	7	10	17	+9	9-29	1	1	2
	2023-24	7	2	4	6	-1	1-2	1	0	0
ENT	Total	104	19	27	46	+3	19-49	3	1	5

NHL: FREE AGE

Car	eer Stat	s vs. Big	Ten Tea	<u>ms</u>
Team	Games	Goals	Assists	Points
Minnesota	11	5	3	8
Ohio State	16	0	3	3
Michigan	11	1	4	5
Michigan State	12	3	2	5
Wisconsin	10	0	5	5
Notre Dame	13	4	0	4
Totals	73	13	17	30

Career Highs

Points	
Goals 1 (19x, Last vs. UAA - 10/26/23)	l
Assists	l
Point Streak 4 (11/4/22 - 11/11/22)	l
Goal Streak2 (2x, Last 11/19/22 - 11/22/22)	l
Assist Streak	l
	L

Multi-Point Games 1/6 (Last, 10/27/23)
Multi-Goal Gamesn/a
First Pointat Minnesota (11/20/20)
First Goalat Minnesota (11/20/20)
First Assistvs. Michigan (12/3/20)
Last Point vs. Alaska-Anchorage (10/27/23)
Last Goal vs. Alaska-Anchorage (10/26/23)
Last Assist.vs. Alaska-Anchorage (10/27/23)





GOPSUSPORTS.COM

CARTER SCHADE

2 Sophomore • D • 5-11 • 185• Mars, Pa. • Lincoln Stars (USHL)

12

CAREER STATS

Year	GP	G	Α	PTS	+/-	P-PIM	PP	SH	GW
2022-23	36	0	9	9	-3	9-18	0	0	0
2023-24	8	0	0	0	0	2-4	0	0	0
Total	44	0	9	9	-3	11-22	0	0	0

NHL: FREE AGENT

Card	eer Stat	s vs. Big	Ten Tea	<u>ms</u>
Team	Games	Goals	Assists	Points
Minnesota	4	0	1	1
Ohio State	7	0	1	1
Michigan	5	0	1	1
Michigan State	4	0	3	3
Wisconsin	3	0	0	0
Notre Dame	5	0	0	0
Totals	28	0	6	6

<u>Career Highs</u>	L
Points2 (vs. Michigan Tech - 3/24/23)	l
Goalsn/a	l
Assists	l
Point Streak 2 (2x, Last 1/13/23 - 1/14/23)	l
Goal Streakn/a	l
Assist Streak2 (2x, Last 1/13/23 - 1/14/23)	l
	Points2 (vs. Michigan Tech - 3/24/23) Goalsn/a Assists2 (vs. Michigan Tech - 3/24/23) Point Streak2 (2x, Last 1/13/23 - 1/14/23) Goal Streakn/a

Miscellaneous

Multi-Point Games 0/1 (Last, 3/24/23)
Multi-Goal Gamesn/a
First Pointvs. Mercyhurst (10/13/22)
First Goaln/a
First Assistvs. Mercyhurst (10/13/22)
Last Point vs. Michigan Tech (3/24/23)
Last Goaln/a
Last Assist vs. Michigan Tech (3/24/23)

BEN SCHOEN

Junior • F • 5-8 • 150 • Maumee, Ohio • Youngstown Phantoms (USHL)

CAREER STATS

Year	GP	G	Α	PTS	+/-	P-PIM	PP	SH	GW
2021-22	37	6	16	22	+8	14-39	1	0	0
2022-23	24	3	12	15	+5	8-16	1	0	1
2023-24	0	0	0	0	0	0-0	0	0	0
Total	61	9	28	37	+13	22-55	2	0	1

NHL: FREE AGENT

<u>Career Stats vs. Big Ten Teams</u>								
Team	Games	Goals	Assists	Points				
Minnesota	6	0	4	4				
Ohio State	9	1	6	7				
Michigan	7	0	0	0				
Michigan State	6	0	5	5				
Wisconsin	6	3	3	6				
Notre Dame	7	0	2	2				
Totals	41	4	20	24				

Career Highs

Points . 3 (2x, Last vs. Mercyhurst - 10/13/22)
Goals2 (vs. Wisconsin - 1/22/22)
Assists 2 (5x; Last vs. Ohio State - 12/3/22)
Point Streak
Goal Streak 2 (1/22/22 - 1/28/22)
Assist Streak

Miscellaneous

Multi-Point Games	0/9 (Last - 12/3/22)
Multi-Goal Games	0/1 (1/22/22)
First Point	.vs. Canisius (10/9/21)
First Goal	vs. Niagara (10/21/21)
First Assist	.vs. Canisius (10/9/21)
Last Pointat I	Notre Dame (12/10/22)
Last Goal	vs. Alaska (11/23/22)
Last Assistat I	Notre Dame (12/10/22)



GAMES 18-19



8

31

ALEX SERVAGNO

Sophomore • F • 5-9 • 170 • Gibsonia, Pa. • Green Bay Gamblers (USHL)

CAREER STATS

Year	GP	G	Α	PTS	+/-	P-PIM	PP	SH	GW
2022-23	19	2	2	4	0	3-6	0	0	1
2023-24	13	1	2	3	+2	1-2	0	0	0
Total	32	3	4	7	+2	4-8	0	0	1

NHL: FREE AGENT

<u>Career Stats vs. Big Ten Teams</u>									
Team Games Goals Assists Points									
Minnesota	5	0	0	0					
Ohio State	3	0	0	0					
Michigan	3	1	0	1					
Michigan State	1	0	0	0					
Wisconsin	3	0	1	1					
Notre Dame	3	0	0	0					
Totals	18	1	1	2					

Career Highs

Points1 (7x	, Last vs. Lindenwood - 11/25/23)
Goals	1 (3x, Last at SLU - 10/14/23)
Assists1 (4x	, Last vs. Lindenwood - 11/25/23)
Point Streak	2 (11/24/23 - current)
Goal Streak	N/Á
Assist Streak.	2 (11/24/23 - current)

Miscellaneous

Multi-Point Gar	nes N/A
First Point	vs. St. Thomas (10/20/22)
First Goal	vs. RIT (12/31/22)
First Assist	vs. St. Thomas (10/20/22)
Last Point	vs. Lindenwood (11/25/23)
Last Goal	at St. Lawrence (10/14/23)
Last Assist	vs. Lindenwood (11/25/23)

LIAM SOULIÉRE

Senior • G • 5-11 • 180 • Brampton, Ontario. • Victoria Grizzlies (BCHL)

CAREER STATS

	Year	GP-GS	MIN	GA	SV	GAA	SV%	W-L-T	SO
	2020-21	5-4	247:52	19	103	4.60	.844	1-3-0	0
	2021-22	15-15	896:59	43	409	2.88	.905	7-7-1	0
_	2022-23	36-36	2047:52	83	918	2.43	.917	19-15-1	3
	2023-24	11-11	632:31	33	209	3.13	.864	6-3-1	0
ENT	Total	67-66	3825:14	178	1639	2.79	.902	33-28-3	3

NHL: FREE AG

l	Career	Stats	VS.	Big	Ten '	Tear	ns	
Year	GP-GS	MIN	GA	sv	GAA	SV%	W-L-T	SO
Minnesota	8-8	437:31	24	186	3.29	.886	1-7-0	0
Ohio State	11-11	668:21	30	332	2.69	.917	4-6-1	0
Michigan	7-7	383:11	24	160	3.76	.870	2-5-0	1
Michigan Stat	e 8-8	429:29	26	178	3.63	.873	2-4-1	0
Wisconsin	6-6	355:53	11	167	1.85	.938	4-2-0	1
Notre Dame	7-6	373:13	21	156	3.38	.881	2-3-1	0
Total	47-46	2647:38	135	1179	3.06	.897	15-27-3	2

Career Highs

Saves/Gm......55 (at Ohio State - 3/4/23) Shutouts .3 (Last vs. Michigan Tech - 3/24/23) Assists1 (vs. Arizona State, 12/13/20)

Starting Str	eak22	(10/28/22 - 1/28/23)
Appearance	e Streak22	(10/28/22 - 1/28/23)
Point Strea	k	n/a

PENN STATE GAME NOTES 🍥



GAMES 18-19

2023-24 COMBINED STATISTICS



2023-24 Penn St. Men's Ice Hockey **Combined Team Statistics** All games

Page 1/1 as of Dec 03, 2023

Те	am Results							
	Date	Opponent			Sc	ore	Att.	
	10/07/2023	at LIU		W		3-2	1862	
	10/13/2023	at Clarkson		w	4	-2	3177	
	10/14/2023	at St. Lawren	ce	w	4	I-1	1223	
	10/20/2023	American Int		W	3-2		6170	
	10/21/2023	American Int		L	4-6		6318	
	10/26/2023			w		2-1	6127	
	10/27/2023	Alas. Anchora		L	-	-6	6365	
*	11/04/2023	Notre Dame	ge	Tot		3-3	6499	
*	11/05/2023	Notre Dame		Tot		-2	6262	
*	11/10/2023	at Michigan S	+	Tot		3-3	6200	
*	11/11/2023	at Michigan S		L		8-5	6288	
*	11/17/2023	at Michigan	ι.	L		-6	5800	
*		-		W		5-3	5800	
Ŧ	11/18/2023	at Michigan						
	11/24/2023			W	-	-3	5641	
	11/25/2023	Lindenwood		W		'-1	5802	
*	12/01/2023	Minnesota		L	-	4	6300	
*	12/02/2023	Minnesota		W	6	5-3	6421	
Те	am Statisti	cs		-				
-	IOT CTATICT			PS	50		OPP	
51	HOT STATIST					-		
	Goals-Shot a	attempts		68-70		5	3-431	
	Shot pct.			.09			.123	
	Goals/Game			4.0			3.12	
	Shots/Game			41.65		25.35		
P	OWER PLAYS							
	Goals-Power			15-6			11-47	
	Conversion	pct.		.24			.234	
	Shot Attemp	ots		_	17		61	
	Shot pct.			.102			.180	
Sł	HORT-HANDE	D						
	Goals-Shot a	attempts	1-14				3-12	
	Shot pct.		.071				.250	
G	OAL BREAKD	OWN						
	Power Play		15				11	
	Short-hande	d	1				3	
	Empty net		4				3	
	Penalty		0				1	
	Unassisted		6				2	
	Overtime				0		0	
	Delayed Per	alty			0		0	
	Game winni				9		5	
	First Goal				9		8	
	Game Tying	Goal			2		1	
	Extra Attack				3		1	
BI	LOCKS				-		-	
	Blocks			10	94		312	
Blocks/Game				194 11.41			18.35	
PENALTIES							_0.00	
	Number			58			70	
	Minutes			146			209	
	Penalties/Game			3.41			4.12	
	Pen minutes/Game			8.5			12.29	
E 1	ACEOFFS (W-		F	0.: 44-54			4-544	
F/	•		54		_	54		
<u> </u>	Faceoff W-L			.50			.500	
S	HOOTOUTS (I	Made-Att)		3-3	10		2-10	

	ord						erall		Hon		_	Awa			Neutra
	GAMES						-5-3		5-3-			4-2-1			0-0-
	IFERENCE I-CONFERENCE						-3-3		1-1- 4-2-	-		1-2-1 3-0-0	-		0-0-
	Comencia					,	20			•		500	-		
	1				Shot	5		Penalt				Blocks	-	aceo	
	Player	GP	G	A		SH	SH%			PP			FOW		
18	Fink, Aiden	17	9	13	22	54	.167	3-14		3	0	6	9	21	.30
11		17	9	8	17	88	.102	3-6	_	3	0	2	0	0	.00
13	Dzhaniyev, Danny		6	11	17	47	.128	1-2		0	0	1	31	27	.53
27	Bouquot, Jacques	15	8	8	16	29	.276	4-16		4	0	6	48	57	.45
14		17	5	11	16	47	.106	4-8		0	0	2	0	0	.00
9	Lamppa, Xander	17	2	11	13	55	.036	9-18		0	0	9	178	151	.54
22	Palocsik, Tanner	17	1	9	10	30	.033	2-4		0	0	8	0	0	.00
29		16	5	4	9	32	.156	6-12	-	0	1	14	60	93	.39
25	Gratton, Dylan	17	2	7	9	35	.057	0-0		0	0	23	0	0	.00
4		17	2	6	8	28	.071	0-0	_	0	0	20	0	0	.00
16	Lugris, Dylan	17	5	2	7	38	.132	1-2		3	0	6	1	1	.50
17		17	3	3	6	28	.107	4-11		0	0	9	142	124	.53
15	Sarlo, Christian	7	2	4	6	17	.118	1-2		1	0	2	0	0	.00
6	Dowd, Jr., Jimmy	11	0	6	6	23	.000	2-15	_	0	0	11	0	0	.00
19	Dowiak, Dane	16	3	2	5	35	.086	2-4		0	0	4	37	29	.56
23		8	3	1	4	23	.130	1-2	_	0	0	3	2	1	.66
5	Berger, Christian	17	1	3	4	21	.048	1-2		0	0	18	0	0	.00
8	Servagno, Alex	13	1	2	3	18	.056	1-2	_	0	0	6	2	0	1.00
24	Crespo, Jarod	16	1	1	2	23	.043	7-14		1	0	23	0	0	.00
7	Dyck, Carson	14	0	2	2	17	.000	3-6	_	0	0	4	33	40	.45
3	Aman, Casey	11	0	1	1	6	.000	0-0		0	0	12	1	0	1.00
2	Schade, Carter	8	0	0	0	14	.000	2-4	_	0	0	5	0	0	.00
33	Grannan, Noah	7	0	0	0	0	.000	0-0		0	0	0	0	0	.00
31	Souliere, Liam	11	0	0	0	0	.000	0-0		0	0	0	0	0	.00
ТΜ	TEAM	17	0	0	0	0	.000	1-2		0	0	0	0	0	.00
	als	17	68	115	183	708	.096	58-14	-	15	1	194	544	544	.50
Up	ponents	17	53	89	142	431	.123	70-20	9	11	3	312	544	544	.50
	# Player		GP		MI	NG	ia g	iAAVG	S	AVE	5	SAVES	%	W-L-	T-SH
													_		
_	3 Grannan, Noah		7		392:52		.7	2.60		169		.90	-		
3			7 11		392:52 632:32		.7 3	2.60 3.13		169 209		.90 .86	-		
3 3	3 Grannan, Noah					13)		4	e	5-3-1-
3 3 TI	3 Grannan, Noah 1 Souliere, Liam		11		632:3	1 3 7	3	3.13		209)	.86	i4 10	e	5-3-1-)-0-0-
3 3 Tr Tot	3 Grannan, Noah 1 Souliere, Liam 8 EMPTY NET		11	10	632:33 09:33	1 3 7) 5	3 3	3.13 18.72		209)) }	.86 .00	64 00 7	6 (9	5-3-1-)-0-0- -5-3-
3 Ti Tot Op	3 Grannan, Noah 1 Souliere, Liam 4 EMPTY NET cals ponents		11 - 17	10	632:33 09:33	1 3 7) 5	3 3 3	3.13 18.72 3.07		209 (378)) }	.86 .00 .87	64 00 7	6 (9	5-3-1-)-0-0- -5-3-
3 ∏⊺ Tot Op	3 Grannan, Noah 1 Souliere, Liam M EMPTY NET cals		11 - 17	10	632:33 09:33	1 3 7) 5	3 3 3	3.13 18.72 3.07		209 (378		.86 .00 .87	64 00 7	6 () 9 5	5-3-1-)-0-0- -5-3- (-9-3- (
3 Th Tot Op	3 Grannan, Noah 1 Souliere, Liam M EMPTY NET cals ponents		11 - 17	10	632:33 09:33	1 3 7) 5	3 3 3	3.13 18.72 3.07	6	209 (378 640		.86 .00 .87	64 00 7	6 () 9 5 0ppc	5-3-1-)-0-0- - 5-3- - 9-3- onent
3 Th Tot Op	3 Grannan, Noah 1 Souliere, Liam M EMPTY NET cals ponents		11 - 17	10	632:33 09:33	1 3 7) 5	3 3 3	3.13 18.72 3.07 3.94		209 378 640 PSL		.86 .00 .87	64 00 7	6 () 9 5 0ppc	5-3-1-)-0-0- - 5-3- - 9-3- onent 3035
3 Th Tot Op	3 Grannan, Noah 1 Souliere, Liam M EMPTY NET tals ponents endance Summary al		11 - 17	10	632:33 09:33	1 3 7) 5	3 3 3	3.13 18.72 3.07 3.94		209 (7 378 640 PSL		.86 .00 .87	64 00 7	6 () 9 5 0ppc	5-3-1-)-0-0- - 5-3- - 9-3- onent 3035
3 Th Tot Op Atte Tota Dat	3 Grannan, Noah 1 Souliere, Liam M EMPTY NET rais ponents endance Summary al res/Avg Per Date		11 - 17	10	632:33 09:33	1 3 7) 5	3 3 3	3.13 18.72 3.07 3.94		209 (7 378 640 PSL 1905 6191		.86 .00 .87	64 00 7	6 () 9 5 0ppc	5-3-1-)-0-0- -5-3- -9-3- onent
3 3 Th Tot Op Atte Tot Dat Dat Neu Goa	3 Grannan, Noah 1 Souliere, Liam M EMPTY NET tals ponents endance Summary al les/Avg Per Date ttral Site #/Avg Is by Periods		11 - 17	10	632:3: 09:3 335:0 0 35:0	1 3 7) 5	3 3 3	3.13 18.72 3.07 3.94		209 (7 378 640 PSL 1905 6191		.86 .00 .87	64 00 77 14	6 0 9 5 0 0 9 7	5-3-1-)-0-0- - 5-3- - 9-3- - 9-3- 0nent 3035 / 433
3 Th Tot Opp Atte Tot Dat Dat Neu Goa	3 Grannan, Noah 1 Souliere, Liam M EMPTY NET tals ponents endance Summary al tes/Avg Per Date ttral Site #/Avg Is by Periods m		11 - 17	10	632:3: 09:3 335:0 0 35:0	1 3 7 0 5 0 6	3 3 3	3.13 18.72 3.07 3.94		209 (0 378 640 PSL 1905 6191 0 / 0		.86 .00 .87 .90	T	6 0 9 5 0 0 9 7	5-3-1-1 -0-0-1 -5-3-0 -9-3-
3 3 Th Tot Op Atte Dat Dat Neu Goa Tea PSU	3 Grannan, Noah 1 Souliere, Liam M EMPTY NET tals ponents endance Summary al tes/Avg Per Date ttral Site #/Avg Is by Periods m		11 - 17	10	632:3: 09:3 335:0 0 35:0	1 3 7 5 0 6 1 st	3 3 3	3.13 18.72 3.07 3.94		209 (1 378 640 PSU 1905 6191 0 / 0 30 2))))))))))))))))))))))))))))))))))))))	.86 .00 .87 .90	T	6 0 9 5 0 0 9 7	5-3-1-)-0-0- -5-3- -9-3- -9-3- 0nent 3035 / 433 / 433
3 3 Th Tot Opp Atte Tota Dat Dat Neu Goa PSU Opp	3 Grannan, Noah 1 Souliere, Liam M EMPTY NET Tals ponents al tes/Avg Per Date tral Site #/Avg Is by Periods m		11 - 17	10	632:3: 09:3: 035:00 035:00	L 3 7 D 5 D 6 Ist 17 17	333388	3.13 18.72 3.07 3.94		209 (378 640 1905 6191 0 / 0 31 2 1	rd 2 1	.86 .00 .87 .90	T	е (9 5 Оррс 7 7	5-3-1- -0-0- -5-3-1 -9-3-1 3035 / 433 TOTA 6 5
3 Th Tot Op Tot Dat Dat Dat Dat PSU Opp Sho	3 Grannan, Noah 1 Souliere, Liam M EMPTY NET Tals ponents and and tes/Avg Per Date tral Site #/Avg Is by Periods m Joonents ts by Periods m		11 - 17	10	632:3 09:3 335:00 335:00	L 3 7 D 5 D 6 S Lst 17 17 17	333388	3.13 18.72 3.07 3.94		209 (378 640 1905 6191 0 / 0 31 2 1 1 3r	9) 3) 3) 3) 4) 4) 4) 4) 4) 4) 4) 4) 4) 4	.86 .00 .87 .90	T	е (9 5 Оррс 7 7	5-3-1-
3 Th Tot Opp Atte Tot Dat Dat Dat Neu Soa PSU Opp Sho Tea PSU	3 Grannan, Noah 1 Souliere, Liam M EMPTY NET Tals ponents endance Summary al tes/Avg Per Date utral Site #/Avg Is by Periods im J ponents ts by Periods im J		11 - 17	10	632:3: 09:33 035:00 035:00	L 3 7 D 5 D 6 Lst 17 17 17 17 44	333388	3.13 18.72 3.07 3.94		209 (378 640 PSL 1905 6191 0 / 0 3 1 3 7 2 2 3 7 22	9) 3 3 3 3 3 4 4	.86 .00 .87 .90	Image: red with the second	е (9 5 Оррс 7 7	5-3-1- -0-0- -5-3-1 -9-3-1
3 Th Tot Opp Atte Tot Dat Dat Dat Neu Soa PSU Opp Sho Tea PSU	3 Grannan, Noah 1 Souliere, Liam M EMPTY NET Tals ponents and and tes/Avg Per Date tral Site #/Avg Is by Periods m Joonents ts by Periods m		11 - 17	10	632:3 09:3 335:00 335:00	L 3 7 D 5 D 6 Lst 17 17 17 17 44	333388	3.13 18.72 3.07 3.94		209 (378 640 1905 6191 0 / 0 31 2 1 1 3r	9) 3 3 3 3 3 4 4	.86 .00 .87 .90	Image: red with the second	е (9 5 Оррс 7 7	5-3-1-
3 3 Th Tot Opp Atte Dat Dat Dat Neu Soa PSU Opp Sho Opp Sav	3 Grannan, Noah 1 Souliere, Liam M EMPTY NET Tals ponents endance Summary al tes/Avg Per Date tral Site #/Avg Is by Periods m J ponents ts by Periods m J ponents es by Periods		11 - 17	10	632:3: 09:3 ³ 035:00 035:00 1 1 24 14	1 3 7 5 0 5 0 6 1 17 17 17 17 14 44	3 3 3 8	3.13 18.72 3.07 3.94 1 29 25 25 225 223 163		209 (378 640 1905 6191 0 / 0 31 2 1 1 3r 22 11	J J J I I I I I I I I I I	.86 .00 .87 .90 .90 .90	4 0 7 4 0 7 4	6 () 9 5 0ppc 7	5-3-1- -0-0- -5-3-1 -9-3-1 3035 / 433 TOTA 6 5 TOTA 70 43
3 3 Tr Tot Opp Atte Tot: Dat Dat Tot: Dat Soa PSU Opp Sho Tea PSU Opp Sav	3 Grannan, Noah 1 Souliere, Liam M EMPTY NET Tals ponents al tes/Avg Per Date tral Site #/Avg Is by Periods m J ponents ts by Periods m J ponents es by Periods m J ponents ts by Periods m J ponents ts by Periods m		11 - 17	10	632:3: 09:3 ³ 035:00 035:00 1 1 24 14	1 3 7 5 0 5 0 6 1 17 17 17 17 17 14 44 44	3 3 3 8	3.13 18.72 3.07 3.94 29 25 20 233 163 203 233		209 (378 640 1905 6191 0 / 0 3 1 2 2 1 1 3 r 22 11 3 r 3 r	a a b b c <t< td=""><td>.86 .00 .87 .90</td><td>4 00 7 4 4 7 0 0 0 0 0 0 0 0 0 7</td><td>6 () 9 5 0ppc 7</td><td>3-2-2-1 -3-3-1-1 -0-0-1- -5-3-1 -9-3-1 -9-3-1 30355 / 4331 TOTA 67 52 TOTA 707 43 </td></t<>	.86 .00 .87 .90	4 00 7 4 4 7 0 0 0 0 0 0 0 0 0 7	6 () 9 5 0ppc 7	3-2-2-1 -3-3-1-1 -0-0-1- -5-3-1 -9-3-1 -9-3-1 30355 / 4331 TOTA 67 52 TOTA 707 43
3 Th Tot Opp Atte Tot: Dat Dat Dat Neu Opp Sho Opp Sho Opp Sho Opp Sho Opp PSU Opp	3 Grannan, Noah 1 Souliere, Liam M EMPTY NET Tals ponents al tes/Avg Per Date tral Site #/Avg Is by Periods m J ponents ts by Periods m J ponents es by Periods m J ponents ts by Periods m J ponents ts by Periods m		11 - 17	10	632:3: 09:3 ³ 035:00 035:00 1 1 24 14	1 3 7 7 7 7 7 7 7 7 7 7 7 7 7 7	3 3 3 8	3.13 18.72 3.07 3.94 1 29 25 25 225 223 163		209 (378 640 1905 6191 0 / 0 31 2 1 1 3r 22 11	a) b) b) cd cd cd cd cd	.86 .00 .87 .90 .90 .90	Image: relation of the second seco	6 () 9 5 0ppc 7	5-3-1)-0-0 -5-3-(-9-3





2023-24 TEAM STATISTICS



Team statistics

2023-24 Penn St. Men's Ice Hockey Overall Team Statistics All games

Page 1/2 as of Dec 03, 2023

s of Dec 03,

	PSU	OP
SHOT STATISTICS		
Goals-Shot attempts	68-708	53-431
Shot pct.	.096	.123
Goals/Game	4.00	3.12
Shots/Game	41.65	25.35
Assists	115	89
POWER PLAYS		
Goals-Power Plays	15-61	11-47
Conversion Percent	.246	.234
Shot Attempts	147	61
Shot Percent	.102	.180
SHORT-HANDED		
Goals-Shot attempts	1-14	3-12
Shot Percent	.071	.250
GOAL BREAKDOWN		
Total Goals	68	53
Power Play	15	11
Short-handed	1	
Empty net	4	3
Penalty	0	1
Unassisted	6	2
Overtime	0	
Delayed Penalty	0	(
Game winning	9	
First Goal	9	
Game Tying Goal	2	1
Extra Attacker	3	1
BLOCKS	5	
Blocks	194	312
Blocks/Game	11.41	18.35
PENALTIES	11.41	10.5.
Number	58	7(
Minutes	146	209
Penalties/Game	3.41	4.12
	8.59	
Penalty minutes/Game	53	12.29 57
Minor		
Major	2	7
10-minute Misconduct	2	(
Game Misconduct	1	6
Gross Misconduct	0	(
Match	0	(
FACEOFFS (W-L)	544-544	544-544
Faceoff W-L pct.	.500	.500
SHOOTOUTS (Made-Att)	3-10	2-10
ATTENDANCE		
Total	61905	30350
Dates/Avg Per Date	10/6191	7/4336
Dates/Avy Fer Date		

Goa	le h	NV DA	arin	de
GUa	เรม	V F9	erio	us

eeals wy i erieas					
Team	1st	2nd	3rd	ОТ	TOTAL
PSU	17	29	22	0	68
Opponents	17	25	11	0	53

Shots by Periods

Team	1st	2nd	3rd	ОТ	TOTAL
PSU	244	233	224	7	708
Opponents	144	163	114	10	431

Saves by Periods

Team	1st	2nd	3rd	ОТ	TOTAL
PSU	127	138	103	10	378
Opponents	227	204	202	7	640

2023-24 PENN STATE HOCKEY

° O



PENN STATE GAME NOTES 🥯





2023-24 Penn St. Men's Ice Hockey Overall Individual Statistics All games

Page 1/2 as of Dec 03, 2023

Game Records

	Overall			Co	nferen	ce			Home				Awa	ay					Ne	utra	1	
	9 - 5 - 3			2	2 - 3 - 3				5 - 3 - 2				4 - 2	- 1					0 -	0 - 0		
									_													
			ļ,		Shot					naltie							bals					
#	Player	GP	G	A	PTS	SH		+/-	PEN-MIN	MIN	MAJ	отн	PP	SH	FG	GW	GΤ	от	ΗT	PN	UA	BLK
18	Fink, Aiden	17	9	13	22	54	.167	+10	3-14	2	0	1	3	0	1	0	0	0	1	0	0	6
11	Kirwan, Ryan	17	9	8	17	88	.102	+9	3-6	3	0	0	3	0	1	3	0	0	0	0	0	2
13	Dzhaniyev, Danny	14	6	11	17	47	.128	+12	1-2	1	0	0	0	0	0	1	0	0	0	0	2	1
27	Bouquot, Jacques	15	8	8	16	29	.276	+2	4-16	3	0	1	4	0	1	1	0	0	1	0	1	6
14	DiMarsico, Matt	17	5	11	16	47	.106	+4	4-8	4	0	0	0	0	1	0	1	0	0	0	0	2
9	Lamppa, Xander	17	2	11	13	55	.036	+4	9-18	9	0	0	0	0	0	0	0	0	0	0	0	9
22	Palocsik, Tanner	17	1	9	10	30	.033	+7	2-4	2	0	0	0	0	0	1	0	0	0	0	0	8
29	Laubach, Reese	16	5	4	9	32	.156	+6	6-12	6	0	0	0	1	1	1	0	0	0	0	1	14
25	Gratton, Dylan	17	2	7	9	35	.057	+14	0-0	0	0	0	0	0	0	0	0	0	0	0	1	23
4	Mack, Simon	17	2	6	8	28	.071	+12	0-0	0	0	0	0	0	1	0	0	0	0	0	0	20
16	Lugris, Dylan	17	5	2	7	38	.132	-2	1-2	1	0	0	3	0	0	1	1	0	0	0	0	6
17	McLane, Chase	17	3	3	6	28	.107	-11	4-11	3	1	0	0	0	0	0	0	0	0	0	1	9
15	Sarlo, Christian	7	2	4	6	17	.118	-1	1-2	1	0	0	1	0	1	0	0	0	0	0	0	2
6	Dowd, Jr., Jimmy	11	0	6	6	23	.000	+1	2-15	0	1	1	0	0	0	0	0	0	0	0	0	11
19	Dowiak, Dane	16	3	2	5	35	.086	-4	2-4	2	0	0	0	0	1	0	0	0	0	0	0	4
23	Paquette, Tyler	8	3	1	4	23	.130	-5	1-2	1	0	0	0	0	1	0	0	0	0	0	0	3
5	Berger, Christian	17	1	3	4	21	.048	+1	1-2	1	0	0	0	0	0	0	0	0	0	0	0	18
8	Servagno, Alex	13	1	2	3	18	.056	+2	1-2	1	0	0	0	0	0	0	0	0	0	0	0	6
24	Crespo, Jarod	16	1	1	2	23	.043	-5	7-14	7	0	0	1	0	0	1	0	0	0	0	0	23
7	Dyck, Carson	14	0	2	2	17	.000	-1	3-6	3	0	0	0	0	0	0	0	0	0	0	0	4
3	Aman, Casey	11	0	1	1	6	.000	0	0-0	0	0	0	0	0	0	0	0	0	0	0	0	12
2	Schade, Carter	8	0	0	0	14	.000	0	2-4	2	0	0	0	0	0	0	0	0	0	0	0	5
33	Grannan, Noah	7	0	0	0	0	.000	0	0-0	0	0	0	0	0	0	0	0	0	0	0	0	0
31	Souliere, Liam	11	0	0	0	0	.000	0	0-0	0	0	0	0	0	0	0	0	0	0	0	0	0
ΤМ	TEAM	17	0	0	0	0	.000	0	1-2	0	0	0	0	0	0	0	0	0	0	0	0	0
Tot	als	17	68	115	183	708	.096	+55	58-146	53	2	3	15	1	9	9	2	0	2	0	6	194
Ор	ponents	17	53	89	142	431	.123	-66	70-209	57	7	6	11	3	8	5	1	0	0	1	2	312

			Goal A	verag	je 🛛	Sav	es		Re	cor	d		Goa	ls Al	lowed	I
#	Player	GP-GS	MINUTES	GA	AVG	SAVES	РСТ	W	L	т	SHO	PP	SH	EN	PEN	SOG
33	Grannan, Noah	7-6	392:52	17	2.60	169	.909	3	2	2	0	4	2	2	1	2
31	Souliere, Liam	11-11	632:31	33	3.13	209	.864	6	3	1	0	6	0	1	0	0
TM	EMPTY NET	-	09:37	3	18.72	0	.000	0	0	0	0	1	1	0	0	0
Tota	ls	17	1035:00	53	3.07	378	.877	9	5	3	0	11	3	3	1	2
Opp	onents	17	1035:00	68	3.94	640	.904	5	9	3	0	15	1	4	0	3



GAMES 18-19



2023-24 INDIVIDUAL OVERALL/CONFERENCE STATISTICS



2023-24 Penn St. Men's Ice Hockey Team Overall/Conference Statistics All games

Page 1/1 as of Dec 03, 2023

	Overall				Conf	erence				H	lome					Away				Neu	ıtral		
	9 - 5 - 3				2 -	3 - 3				5	- 3 - 2	2			4	- 2 -	1			0 - 0	0 - 0		
Dve	rall												Cor	nfere	ence								
#	Player	GP	G	A	PTS	SH	+/-	PEN-MIN	PP	SH	GW	BLK	GP	G	A	PTS	SH	+/-	PEN-MIN	I PP	SH	GW	BLK
18	Fink, Aiden	17	9	13	22	54	+10	3-14	3	0	0	6	8	6	3	9	25	+2	3-14	2	0	0	2
11	Kirwan, Ryan	17	9	8	17	88	+9	3-6	3	0	3	2	8	2	4	6	34	+5	0-0	0	0	0	1
13	Dzhaniyev, Danny	14	6	11	17	47	+12	1-2	0	0	1	1	5	2	3	5	17	+7	0-0	0	0	0	1
27	Bouquot, Jacques	15	8	8	16	29	+2	4-16	4	0	1	6	6	2	4	6	9	0	2-4	1	0	1	3
14	DiMarsico, Matt	17	5	11	16	47	+4	4-8	0	0	0	2	8	2	7	9	23	+2	3-6	0	0	0	2
9	Lamppa, Xander	17	2	11	13	55	+4	9-18	0	0	0	9	8	2	4	6	30	+5	5-10	0	0	0	6
22	Palocsik, Tanner	17	1	9	10	30	+7	2-4	0	0	1	8	8	0	5	5	17	+6	1-2	0	0	0	5
29	Laubach, Reese	16	5	4	9	32	+6	6-12	0	1	1	14	8	2	3	5	12	+1	5-10	0	0	1	8
25	Gratton, Dylan	17	2	7	9	35	+14	0-0	0	0	0	23	8	1	1	2	14	0	0-0	0	0	0	14
4	Mack, Simon	17	2	6	8	28	+12	0-0	0	0	0	20	8	0	3	3	6	0	0-0	0	0	0	7
16	Lugris, Dylan	17	5	2	7	38	-2	1-2	3	0	1	6	8	3	0	3	13	-3	1-2	1	0	0	3
17	McLane, Chase	17	3	3	6	28	-11	4-11	0	0	0	9	8	1	1	2	10	-6	3-9	0	0	0	4
15	Sarlo, Christian	7	2	4	6	17	-1	1-2	1	0	0	2	0	0	0	0	0	0	0-0	0	0	0	0
6	Dowd, Jr., Jimmy	11	0	6	6	23	+1	2-15	0	0	0	11	8	0	4	4	18	+1	2-15	0	0	0	7
19	Dowiak, Dane	16	3	2	5	35	-4	2-4	0	0	0	4	8	2	0	2	16	-5	1-2	0	0	0	3
23	Paquette, Tyler	8	3	1	4	23	-5	1-2	0	0	0	3	6	2	1	3	19	-4	1-2	0	0	0	3
5	Berger, Christian	17	1	3	4	21	+1	1-2	0	0	0	18	8	0	2	2	11	+3	1-2	0	0	0	9
8	Servagno, Alex	13	1	2	3	18	+2	1-2	0	0	0	6	4	0	0	0	5	-2	0-0	0	0	0	1
24	Crespo, Jarod	16	1	1	2	23	-5	7-14	1	0	1	23	8	0	1	1	13	-2	5-10	0	0	0	10
7	Dyck, Carson	14	0	2	2	17	-1	3-6	0	0	0	4	7	0	0	0	5	0	2-4	0	0	0	2
3	Aman, Casey	11	0	1	1	6	0	0-0	0	0	0	12	7	0	0	0	6	-1	0-0	0	0	0	6
2	Schade, Carter	8	0	0	0	14	0	2-4	0	0	0	5	1	0	0	0	0	0	1-2	0	0	0	0
33	Grannan, Noah	7	0	0	0	0	0	0-0	0	0	0	0	4	0	0	0	0	0	0-0	0	0	0	0
31	Souliere, Liam	11	0	0	0	0	0	0-0	0	0	0	0	4	0	0	0	0	0	0-0	0	0	0	0
тм	TEAM	17	0	0	0	0	0	1-2	0	0	0	0	8	0	0	0	0	0	0-0	0	0	0	0
Tot	als	17	68	115	183	708	+55	58-146	15	1	9	194	8	27	46	73	303	+9	36-94	4	0	2	97
Op	ponents	17	53	89	142	431	-66	70-209	11	3	5	312	8	29	46	75	239	-15	34-98	7	3	3	115
<u> </u>	-												L										
	rall													nfere		,							
#	Player	GP		MIN.	GA	GAA	VGS	SAVES P	СТ	W	LT	SHO	GP	1	MIN.	GA	GAA	VGS	SAVES I	рст	W	LT	SHC
33	Grannan, Noah	7	3	92:52	17	2.	60	169 .9	09	3 2	2 2	0	4	24	7:42	14	3.	39	119 .8	395	1	1 2	0

Overall											COL	rerence								
# Player	GP	MIN.	GA	GAAVG	SAVES	РСТ	w	L	Т	SHO	GP	MIN.	GA	GAAVG	SAVES	РСТ	w	L	Т	SHO
33 Grannan, Noah	7	392:52	17	2.60	169	.909	3	2	2	0	4	247:42	14	3.39	119	.895	1	1	2	0
31 Souliere, Liam	11	632:31	33	3.13	209	.864	6	3	1	0	4	243:07	13	3.21	91	.875	1	2	1	0
TM EMPTY NET	-	09:37	3	18.72	0	.000	0	0	0	0	-	04:11	3	28.69	0	.000	0	0	0	0
Totals	17	1035:00	53	3.07	378	.877	9	5	3	0	8	495:00	29	3.52	210	.879	2	3	3	0
Opponents	17	1035:00	68	3.94	640	.904	5	9	3	0	8	495:00	27	3.27	276	.911	3	2	3	0

Shots on Goal				Shots on Goal			
	SHOTS	AVG/G	SHOT%		SHOTS	AVG/G	SHOT%
PSU	708	41.65	.096	PSU	303	37.88	.089
Opponents	431	25.35	.123	Opponents	239	29.88	.121
Power Plays				Power Plays			
	GOALS	CHANCE	PP%		GOALS	CHANCE	PP%
PSU	15	61	.246	PSU	4	24	.167
Opponents	11	47	.234	Opponents	7	27	.259

Goals by Periods						Goals by Periods					
Team	1st	2nd	3rd	ОТ	TOTAL	Team	1st	2nd	3rd	ОТ	TOTAL
PSU	17	29	22	0	68	PSU	8	10	9	0	27
Opponents	17	25	11	0	53	Opponents	8	15	6	0	29





2023-24 INDIVIDUAL GAME-BY-GAME

2023-24 Penn State Men's Hockey Penn St. Game-by-Game Goals-Assists-Points (as of Dec 03, 2023) All games

				2	3	4	5	6	7	8	9	11	13	14
Opponent	Date	Score		SCHADE,CAR	AMAN,CASEY	MACK,SIMON	BERGER,CHR	DOWD, JR, JI	DYCK,CARSO	SERVAGNO,A	LAMPPA,XAN	KIRWAN,RYA	DZHANIYEV,D	DIMARSICO,M
at LIU	Oct 07	3-2	W	0 - 0 - 0	DNP	0 - 0 - 0	0 - 0 - 0	0 - 0 - 0	0 - 0 - 0	0 - 0 - 0	0 - 0 - 0	1 - 1 - 2	0 - 2 - 2	1-0-1
at CLARKSON	Oct 13	4-2	W	0 - 0 - 0	DNP	1 - 0 - 1	0 - 0 - 0	DNP	0 - 0 - 0	0 - 0 - 0	0 - 0 - 0	1 - 1 - 2	0 - 1 - 1	0 - 0 - 0
at SLU	Oct 14	4-1	W	0 - 0 - 0	0 - 0 - 0	0 - 0 - 0	0 - 0 - 0	DNP	0 - 1 - 1	1 - 0 - 1	0 - 1 - 1	1 - 0 - 1	0 - 1 - 1	0 - 0 - 0
AIC	Oct 20	3-2	W	0 - 0 - 0	DNP	0 - 0 - 0	0 - 1 - 1	DNP	0 - 0 - 0	0 - 0 - 0	0 - 2 - 2	1 - 0 - 1	0 - 0 - 0	0 - 0 - 0
AIC	Oct 21	4-6	L	0 - 0 - 0	0 - 0 - 0	1 - 0 - 1	0 - 0 - 0	DNP	0 - 1 - 1	0 - 0 - 0	0 - 1 - 1	0 - 1 - 1	1 - 0 - 1	0 - 0 - 0
UAA	Oct 26	2-1	W	0 - 0 - 0	DNP	0 - 0 - 0	0 - 0 - 0	DNP	0 - 0 - 0	0 - 0 - 0	0 - 0 - 0	0 - 0 - 0	1 - 0 - 1	0 - 1 - 1
UAA	Oct 27	5-6	L	0 - 0 - 0	DNP	0 - 0 - 0	1 - 0 - 1	DNP	0 - 0 - 0	0 - 0 - 0	0 - 0 - 0	0 - 0 - 0	1 - 1 - 2	0 - 0 - 0
ND	Nov 04	3-3	t	0 - 0 - 0	0 - 0 - 0	0 - 0 - 0	0 - 0 - 0	0 - 0 - 0	0 - 0 - 0	0 - 0 - 0	1 - 2 - 3	0 - 0 - 0	1 - 1 - 2	0 - 0 - 0
ND	Nov 05	2-2	t	DNP	0 - 0 - 0	0 - 0 - 0	0 - 0 - 0	0 - 0 - 0	0 - 0 - 0	0 - 0 - 0	0 - 0 - 0	0 - 1 - 1	0 - 1 - 1	0 - 1 - 1
at MSU	Nov 10	3-3	t	DNP	0 - 0 - 0	0 - 0 - 0	0 - 0 - 0	0 - 1 - 1	0 - 0 - 0	DNP	1 - 0 - 1	0 - 1 - 1	0 - 0 - 0	1 - 0 - 1
at MSU	Nov 11	3-5	L	DNP	0 - 0 - 0	0 - 0 - 0	0 - 1 - 1	0 - 1 - 1	0 - 0 - 0	DNP	0 - 1 - 1	0 - 1 - 1	DNP	0 - 0 - 0
at MICH	Nov 17	4-6	L	DNP	0 - 0 - 0	0 - 1 - 1	0 - 0 - 0	0 - 1 - 1	0 - 0 - 0	DNP	0 - 0 - 0	0 - 0 - 0	DNP	1 - 1 - 2
at MICH	Nov 18	5-3	W	DNP	0 - 0 - 0	0 - 1 - 1	0 - 1 - 1	0 - 0 - 0	0 - 0 - 0	DNP	0 - 0 - 0	0 - 0 - 0	DNP	0 - 4 - 4
LIN	Nov 24	9-3	W	DNP	0 - 1 - 1	0 - 2 - 2	0 - 0 - 0	0 - 1 - 1	DNP	0 - 1 - 1	0 - 1 - 1	2 - 0 - 2	0 - 2 - 2	1 - 3 - 4
LIN	Nov 25	7-1	W	DNP	0 - 0 - 0	0 - 1 - 1	0 - 0 - 0	0 - 1 - 1	DNP	0 - 1 - 1	0 - 2 - 2	1 - 1 - 2	1 - 1 - 2	1 - 0 - 1
MINN	Dec 01	1-4	L	DNP	0 - 0 - 0	0 - 0 - 0	0 - 0 - 0	0 - 0 - 0	DNP	0 - 0 - 0	0 - 0 - 0	0 - 0 - 0	0 - 0 - 0	0 - 1 - 1
MINN	Dec 02	6-3	W	DNP	DNP	0 - 1 - 1	0 - 0 - 0	0 - 1 - 1	0 - 0 - 0	0 - 0 - 0	0 - 1 - 1	2 - 1 - 3	1 - 1 - 2	0 - 0 - 0

			15	16	17	18	19	22	23	24	25	27	29
Opponent	Date	Score	SARLO,CHRI	LUGRIS, DYLA	MCLANE,CHA	FINK, AIDEN	DOWIAK,DAN	PALOCSIK, TA	PAQUETTE,T	CRESPO, JAR	GRATTON, DY	BOUQUOT, JA	LAUBACH,RE
at LIU	Oct 07	3-2 W	0 - 0 - 0	1 - 0 - 1	0 - 1 - 1	0 - 1 - 1	DNP	0 - 1 - 1	DNP	0 - 0 - 0	0 - 0 - 0	0 - 0 - 0	0 - 0 - 0
at CLARKSON	Oct 13	4-2 W	1 - 0 - 1	0 - 2 - 2	1 - 0 - 1	0 - 0 - 0	0 - 0 - 0	0 - 0 - 0	DNP	0 - 0 - 0	0 - 0 - 0	0 - 1 - 1	0 - 0 - 0
at SLU	Oct 14	4-1 W	0 - 1 - 1	0 - 0 - 0	0 - 0 - 0	0 - 2 - 2	0 - 1 - 1	0 - 0 - 0	DNP	1 - 0 - 1	0 - 0 - 0	1 - 1 - 2	DNP
AIC	Oct 20	3-2 W	0 - 1 - 1	0 - 0 - 0	0 - 0 - 0	1 - 0 - 1	0 - 0 - 0	1 - 0 - 1	DNP	0 - 0 - 0	0 - 0 - 0	0 - 1 - 1	0 - 0 - 0
AIC	Oct 21	4-6 L	0 - 0 - 0	0 - 0 - 0	1 - 0 - 1	0 - 1 - 1	0 - 1 - 1	0 - 0 - 0	DNP	DNP	0 - 2 - 2	0 - 1 - 1	1 - 0 - 1
UAA	Oct 26	2-1 W	1 - 0 - 1	0 - 0 - 0	0 - 0 - 0	0 - 0 - 0	0 - 0 - 0	0 - 0 - 0	DNP	0 - 0 - 0	0 - 1 - 1	0 - 0 - 0	0 - 0 - 0
UAA	Oct 27	5-6 L	0 - 2 - 2	1 - 0 - 1	0 - 0 - 0	0 - 2 - 2	0 - 0 - 0	0 - 1 - 1	DNP	0 - 0 - 0	0 - 0 - 0	1 - 0 - 1	1 - 0 - 1
ND	Nov 04	3-3 t	DNP	1 - 0 - 1	0 - 0 - 0	0 - 0 - 0	0 - 0 - 0	0 - 2 - 2	DNP	0 - 0 - 0	0 - 0 - 0	DNP	0 - 0 - 0
ND	Nov 05	2-2 t	DNP	1 - 0 - 1	0 - 0 - 0	1 - 0 - 1	0 - 0 - 0	0 - 0 - 0	DNP	0 - 0 - 0	0 - 0 - 0	DNP	0 - 1 - 1
at MSU	Nov 10	3-3 t	DNP	0 - 0 - 0	0 - 1 - 1	0 - 0 - 0	0 - 0 - 0	0 - 1 - 1	1 - 0 - 1	0 - 0 - 0	0 - 0 - 0	0 - 1 - 1	0 - 1 - 1
at MSU	Nov 11	3-5 L	DNP	1 - 0 - 1	1 - 0 - 1	1 - 0 - 1	0 - 0 - 0	0 - 0 - 0	0 - 1 - 1	0 - 0 - 0	0 - 0 - 0	0 - 1 - 1	0 - 0 - 0
at MICH	Nov 17	4-6 L	DNP	0 - 0 - 0	0 - 0 - 0	1 - 1 - 2	1 - 0 - 1	0 - 1 - 1	0 - 0 - 0	0 - 0 - 0	0 - 0 - 0	1 - 1 - 2	0 - 0 - 0
at MICH	Nov 18	5-3 W	DNP	0 - 0 - 0	0 - 0 - 0	3 - 1 - 4	0 - 0 - 0	0 - 0 - 0	1 - 0 - 1	0 - 0 - 0	0 - 1 - 1	0 - 1 - 1	1 - 1 - 2
LIN	Nov 24	9-3 W	DNP	0 - 0 - 0	0 - 1 - 1	1 - 2 - 3	1 - 0 - 1	0 - 1 - 1	0 - 0 - 0	0 - 0 - 0	0 - 2 - 2	3 - 0 - 3	1 - 0 - 1
LIN	Nov 25	7-1 W	DNP	0 - 0 - 0	0 - 0 - 0	1 - 2 - 3	0 - 0 - 0	0 - 1 - 1	1 - 0 - 1	0 - 0 - 0	1 - 1 - 2	1 - 0 - 1	0 - 1 - 1
MINN	Dec 01	1-4 1	DNP	0 - 0 - 0	0 - 0 - 0	0 - 0 - 0	1 - 0 - 1	0 - 1 - 1	0 - 0 - 0	0 - 0 - 0	0 - 0 - 0	0 - 0 - 0	0 - 0 - 0

GAMES 18-19

COCKEY

2023-24 PENN STATE HOCKEY

PENN STATE HOCKEY

2023-24 GOALTENDING

LIAM SOULIERE #31

Date	Opponent	Score	Minutes	GA	GAAvg	Saves	Save%	W	L	Т	PP	SH	EN	PN	SO
Oct 07, 2023	at LIU	3-2	60:00	2	2.00	16	.889	1	0	0	0	0	0	0	0
Oct 13, 2023	at Clarkson	4-2	59:48	2	2.00	21	.902	2	0	0	1	0	0	0	0
Oct 14, 2023	at St. Lawrence	4-1	59:53	1	1.67	24	.924	3	0	0	0	0	0	0	0
Oct 20, 2023	AMERICAN INT'L	3-2	60:00	2	1.75	10	.910	4	0	0	1	0	0	0	0
Oct 21, 2023	AMERICAN INT'L	4-6	32:55	4	2.42	11	.882	4	0	0	1	0	0	0	0
Oct 27, 2023	ALASKA-ANCHORAGE	5-6	56:48	6	3.10	18	.855	4	1	0	0	0	0	0	0
Nov 05, 2023	NOTRE DAME	2-2	63:50	2	2.90	29	.872	4	1	1	0	0	0	0	0
Nov 11, 2023	at Michigan St.	3-5	59:17	4	3.05	23	.869	4	2	1	1	0	0	0	0
Nov 18, 2023	at Michigan	5-3	60:00	3	3.04	22	.870	5	2	1	0	0	0	0	0
Nov 24, 2023	LINDENWOOD	9-3	60:00	3	3.04	18	.869	6	2	1	1	0	0	0	0
Dec 01, 2023	MINNESOTA	1-4	60:00	4	3.13	17	.864	6	3	1	1	0	0	0	0
Totals			632:31	33	3.13	209	.864	6	3	1	6	0	0	0	0

10

NOAH GRANNAN #33

Date	Opponent	Score	Minutes	GA	GAAvg	Saves	Save%	W	L	Т	PP	SH	EN	PN	SO
Oct 21, 2023	AMERICAN INT'L	4-6	25:24	1	2.36	7	.875	0	1	0	0	0	0	0	0
Oct 26, 2023	ALASKA-ANCHORAGE	2-1	59:46	1	1.41	25	.941	1	1	0	0	0	0	0	0
Nov 04, 2023	NOTRE DAME	3-3	65:00	3	2.00	26	.921	1	1	1	1	0	0	0	0
Nov 10, 2023	at Michigan St.	3-3	65:00	3	2.23	32	.918	1	1	2	0	1	0	0	0
Nov 17, 2023	at Michigan	4-6	57:42	5	2.86	38	.908	1	2	2	1	0	0	1	0
Nov 25, 2023	LINDENWOOD	7-1	60:00	1	2.52	18	.913	2	2	2	0	0	0	0	0
Dec 02, 2023	MINNESOTA	6-3	60:00	3	2.60	23	.909	3	2	2	1	1	0	0	0
Totals			392:52	17	2.60	169	.909	3	2	2	3	2	0	1	0

PENN STATE GAME NOTES 🕥



GAMES 18-19

2023-24 TEAM GAME-BY-GAME

NCAA			20			n St. M Game- All gan	by-Ga		ockey				as	of	Dec		ge 1/ 202
Date	Opponent	Score	G	A	PTS	SHOTS	SH%	+/-	PEN-MIN	PP	SH	EN	GW	GT	НАТ	UA	BLI
10/07/2023	at LIU	3-2	3	6	9	32	.094	-1	3-6	1	0	0	1	0	0	0	6
10/13/2023	at Clarkson	4-2	4	5	9	43	.093	+10	4-8	1	0	1	1	0	0	1	16
10/14/2023	at St. Lawrence	4-1	4	8	12	39	.103	+10	2-4	1	0	1	1	0	0	0	ç
10/20/2023	American Int'l	3-2	3	5	8	45	.067	+5	1-2	1	0	0	1	0	0	0	12
10/21/2023	American Int'l	4-6	4	8	12	40	.100	-6	2-4	0	0	0	0	0	0	0	13
10/26/2023	Alas. Anchorage	2-1	2	2	4	54	.037	0	0-0	1	0	0	1	0	0	1	10
10/27/2023	Alas. Anchorage	5-6	5	6	11	44	.114	-11	2-4	1	1	0	0	0	0	2	9
11/04/2023	Notre Dame	3-3	3	5	8	31	.097	+5	9-26	1	0	0	0	0	0	0	1(
11/05/2023	Notre Dame	2-2	2	4	6	50	.040	+1	2-4	0	0	0	0	1	0	0	10
11/10/2023	at Michigan St.	3-3	3	6	9	40	.075	0	2-4	0	0	0	0	1	0	0	16
11/11/2023	at Michigan St.	3-5	3	6	9	37	.081	0	5-21	0	0	0	0	0	0	0	13
11/17/2023	at Michigan	4-6	4	6	10	37	.108	-11	6-15	2	0	0	0	0	0	0	13
11/18/2023	at Michigan	5-3	5	10	15	31	.161	+4	7-14	1	0	1	1	0	1	0	19
11/24/2023	Lindenwood	9-3	9	17	26	60	.150	+19	5-18	3	0	0	1	0	1	0	10
11/25/2023	Lindenwood	7-1	7	12	19	48	.146	+20	3-6	2	0	0	1	0	0	0	12
12/01/2023	Minnesota	1-4	1	2	3	34	.029	-10	3-6	0	0	0	0	0	0	0	-
12/02/2023	Minnesota	6-3	6	7	13	43	.140	+20	2-4	0	0	1	1	0	0	2	9
PSU			68	115	183	708	.096	+55	58-146	15	1	4	9	2	2	6	194
Opponents	5		53	89	142	431	.123	-66	70-209	11	3	3	5	1	0	2	312

TEAM PER-GAME

Games played	Shots per game	Goals per game	Assists per game	Points per game
17	41.65	4.00	6.76	10.76

Date	Opponent	Score	MINUTES	GA	GAAVG	SAVES	SAVES%	W	L	Т	PP	SH	EN	PN	SO
10/07/2023	at LIU	3-2	60:00	2	2.00	16	.889	1	0	0	0	0	0	0	0
10/13/2023	at Clarkson	4-2	60:00	2	2.00	21	.902	1	0	0	1	0	0	0	0
10/14/2023	at St. Lawrence	4-1	60:00	1	1.67	24	.924	1	0	0	0	0	0	0	0
10/20/2023	American Int'l	3-2	60:00	2	1.75	10	.910	1	0	0	1	0	0	0	0
10/21/2023	American Int'l	4-6	60:00	6	2.60	18	.873	0	1	0	1	0	1	0	0
10/26/2023	Alas. Anchorage	2-1	60:00	1	2.33	25	.891	1	0	0	0	0	0	0	0
10/27/2023	Alas. Anchorage	5-6	60:00	6	2.86	18	.868	0	1	0	0	0	0	0	0
11/04/2023	Notre Dame	3-3	65:00	3	2.85	26	.873	0	0	1	2	0	0	0	1
11/05/2023	Notre Dame	2-2	65:00	2	2.73	29	.882	0	0	1	0	0	0	0	0
11/10/2023	at Michigan St.	3-3	65:00	3	2.73	32	.887	0	0	1	0	1	0	0	1
11/11/2023	at Michigan St.	3-5	60:00	5	2.93	23	.880	0	1	0	2	0	1	0	0
11/17/2023	at Michigan	4-6	60:00	6	3.18	38	.878	0	1	0	1	1	1	1	0
11/18/2023	at Michigan	5-3	60:00	3	3.17	22	.878	1	0	0	0	0	0	0	0
11/24/2023	Lindenwood	9-3	60:00	3	3.16	18	.877	1	0	0	1	0	0	0	0
11/25/2023	Lindenwood	7-1	60:00	1	3.02	18	.880	1	0	0	0	0	0	0	0
12/01/2023	Minnesota	1-4	60:00	4	3.08	17	.877	0	1	0	1	0	0	0	0
12/02/2023	Minnesota	6-3	60:00	3	3.07	23	.877	1	0	0	1	1	0	0	0
PSU			1035:00	53	3.07	378	.877	9	5	3	11	3	3	1	2
Opponents			1035:00	68	3.94	640	.904	5	9	3	15	1	4	0	3





2023-24 TEAM COMPARISON

2023-24 Penn State Men's Hockey Penn St. Team Game-by-Game Comparison (as of Dec 03, 2023) All games

				Shots		Pe	nalt	ies	Pow	ver P	lays
Date	Opponent	Score	Goals	Assists	Shots	Pen-Min		Pen-Min	G-Ch		G-Ch
Oct 07	at LIU	3-2	3/2	6/4	32 / 18	3-6	/	4-19	1-4	/	0-3
Oct 13	at Clarkson	4-2	4/2	5/4	43 / 23	4-8	/	4-8	1-4	1	1-4
Oct 14	at St. Lawrence	4-1	4 / 1	8/2	39 / 25	2-4	/	5-10	1-5	1	0-2
Oct 20	AMERICAN INT'L	3-2	3/2	5/4	45 / 12	1-2	1	4-8	1-4	1	1-1
Oct 21	AMERICAN INT'L	4-6	4/6	8/7	40 / 24	2-4	1	2-7	0-2	1	1-2
Oct 26	ALASKA-ANCHORAGE	2-1	2/1	2/2	54 / 26	0-0	1	2-4	1-2	1	0-0
Oct 27	ALASKA-ANCHORAGE	5-6	5/6	6/11	44 / 24	2-4	1	4-11	1-5	1	0-2
Nov 04	NOTRE DAME	3-3	3/3	5/6	31 / 29	9-26	1	4-8	1-4	1	1-8
Nov 05	NOTRE DAME	2-2	2/2	4 / 4	50 / 31	2-4	1	5-10	0-4	1	0-2
Nov 10	at Michigan St.	3-3	3/3	6/4	40 / 35	2-4	1	3-6	0-2	1	0-1
Nov 11	at Michigan St.	3-5	3/5	6 / 10	37 / 28	5-21	1	3-6	0-2	1	2-3
Nov 17	at Michigan	4-6	4/6	6/6	37 / 44	6-15	1	8-35	2-4	1	1-4
Nov 18	at Michigan	5-3	5/3	10 / 6	31 / 25	7-14	1	5-10	1-4	1	0-5
Nov 24	LINDENWOOD	9-3	9/3	17 / 6	60 / 21	5-18	1	7-25	3-6	1	1-3
Nov 25	LINDENWOOD	7-1	7/1	12 / 1	48 / 19	3-6	1	4-19	2-5	1	0-3
Dec 01	MINNESOTA	1-4	1/4	2/7	34 / 21	3-6	1	2-4	0-2	1	1-3
Dec 02	MINNESOTA	6-3	6/3	7/3	43 / 26	2-4	1	4-19	0-3	1	1-2
		68-53	68 / 53	115 / 87	708 / 431	58-146	/	70-209	15-62	/	10-48

Note: Game totals are displayed in the format TEAM/OPPONENT for each category



SEASON/CAREER STATISTICS

# Player	ß	U	A PTS		SH SF	+ %HS	+/- PEN-MIN		PP SH	5 F	β	5	OTH	HT UA	A BLK	ß	0	A	PTS		SH SH%		+/- PEN-MIN		PP S	SH FG	ND D	V GT	TOT	토	AU	BLK
2 Schade, Carter	80	0	0		14 .0	000	0 2-4		6	0	0	0	0	0	2	4	0	6	6	81	1.000	Ψ.	11-22	2	0	0	0	0	0	0	0	43
3 Aman, Casey	1	0	-	_	6.0	000			0	0	0	0	0	0	12	11	0	Ч	-		6 .000		0-0	~	0	0	_	0	0	0	0	12
4 Mack, Simon	17	2	9	8	28 .0	071 +12		_	0	٦	0	0	0	0	20	60	9	21	27	139	9 .043	3 +27	8-16	9	0	0	_	0	0	0	0	91
5 Berger, Christian	17	-	m		21 .0	048 +1	1 1-2		0	0	0	0	0	0	18	3 116	80	32	40	175	5 .046	e, S	17-45	15	2	0	0	0	0	0	0	176
6 Dowd, Jr., Jimmy	1	0	9		23 .0	000 +1		5	0	0	0	0	0	0	11	106	6	47	56	187	7 .048	8 4 8		5	2	0	~	2	0	0	0	8
7 Dyck, Carson	14	0	2	2 1	17 .0	- 000	-1 3-6		0	0	0	0	0	0	4		-	12	13	4	3 .023	8-4	11-22	52	0	0	_	0	0	0	0	25
8 Servagno, Alex	13	1	2		18 .0	056 +	+2 1-2		0	0	0	0	0	0		6 32	m	4	~	46	6 .065	+2	4-8	~	0	0		1	0	0	0	Ξ
9 Lamppa, Xander	17	2 1	1 13		55 .0	036 +4	4 9-18		0	0	0	0	0	0	6	-	11	31	42	200	0 .055	Ψ.	~	0	1	0		0	0	0	Ч	24
11 Kirwan, Ryan	17	6	8	7 8	88 .1	102 +9			6	٦	m	0	0	0	2	-	R	R	99	350	0 .086	6 +33		∞	2	0	~	9	0	0	ч	26
13 Dzhaniyev, Danny	14	6 1	1 17		47 .1	128 +12	2 1-2		0	0	1	0	0	0		L 87	19	31	50	261	1 .073	8+	10-20	0	1	0	10	1	0	0	m	11
14 DiMarsico, Matt	17	5	1 16		47 .1	106 +4	4 4-8		0	Ч	0	Ч	0	0		2 17	ŝ	Ξ	16	47	7 .106	6+4		~	0	0	_	0	0	0	0	2
15 Sarlo, Christian	7	2	4		17 .1	118 -1	1 1-2		1	-	0	0	0	0			1 19	27	46	203	3 .094	4 +2		61	m	1		5	0	0	0	24
16 Lugris, Dylan	17	2	2	7 3	38 .1	132 -	-2 1-2		0	0	٦	٦	0	0	9	_	6	S	14	58	8 .155	-2	з-е		4	0		2	0	0	0	Ξ
17 McLane, Chase	17	m	m		28 .1	.107 -11		_	0	0	0	0	0	0		87	11	18	29	137	7 .080	0 -16		55	1	0		1	0	0	Ч	52
18 Fink, Aiden	17	9	3 22		54 .1	.167 +10	0 3-14	4	6	٦	0	0	0	10		_	6	13	22		4 .167	7 +10		4	m	0	_	0	0	٦	0	9
19 Dowiak, Dane	16	e	2 5			- 980			0	٦	0	0	0	0	4	1 16	m	2	2	35	5 .086	5			0	0	_	0	0	0	0	4
22 Palocsik, Tanner	17	-	9 1(30.0	033 +7			0	0	٦	0	0	0		3 110	14	62	76	252	2 .056	5 -22	24-48	8	2	4	_	m	0	0	ч	94
23 Paquette, Tyler	80	m	1		23 .1	130	-5 1-2		0	-	0	0	0	0	е О	86	21	14	35	189	111. 0	1 -10		9	1	1 4	_	5	0	0	2	22
24 Crespo, Jarod	16	-	1 2		23 .0	043	-5 7-14	4	1	0	٦	0	0	0	5	_	m	6	12	93	3 .032	-9		6	2	0	_	1	0	0	0	69
25 Gratton, Dylan	17	2	2		35 .0	057 +14	4 0-0		0	0	0	0	0	0	23	_	4	16			7 .052	2 +29	1-2	~	0	0	_	1	0	0	ч	61
27 Bouquot, Jacques	15	80	8		29 .2	276 +	2 4-16		4	ч	٦	0	0	-	9	5 124	1 25	41	99	231	1.108	4	19-46		2	1	_	2	0	٦	m	57
29 Laubach, Reese	16	2	4		32 .1	156 +	+6 6-12	~	0	Ч	-	0	0	0	14	1 16	2	4	6	32	2 .156	9+	6-12	2	0	-		1	0	0	ч	14
31 Souliere, Liam	:	0	0	0	0.	000	0-0		0	0	0	0	0	0		0 67	0	٦	-	_	000.0	Ψ.	0-0	~	0	0	_	0	0	0	0	0
33 Grannan, Noah	7	0	0	0	0.	000	0-0 0		0	0	0	0	0	0		0 13	0	Ч	-		000.0	0	6	~	0	0	_	0	0	0	0	0
Totals	17 68 115	8 11	5 183	3 708		.096 +55	5 58-146	46 15	5	6	6	2	•	2 6	194	-																
Opponents	17 53	3 89	9 142	2 431		.123 -66	6 70-209	1 60	-	8	ŝ	-	•	0	312																	
# Player	GP-GS		MINUTES	ES	GA	GAAVG	G SAVES		ŗ	3	-	SHO		4	SH EN		GP-GS	Σ	MINUTES	ES	GA 0	GAAVG	SAVES		ŗ	≥	-	⊢	SHO	4	HS o	EN
31 Souliere, Liam	11-11		632:31	31	33	3.13			864	9	3 1		0	9	0	_	67-66	ñ	3825:14		178	2.79	1639		902	33	28	m	m	38	9	9
33 Grannan, Noah	7-6		392:52	:52	17	2.60	0 169		606	ŝ	2 2		0	4	2 2	_	13-9		692:40	10	34	2.95		300 .8	868	9	m		0			
Totals	17-0	-	1025:23	23	23	3.07	7 378	L .	877	6	m S		0	E	m																	

2023-24 Penn St. Men's Ice Hockey Individual Season/Career Statistics All games

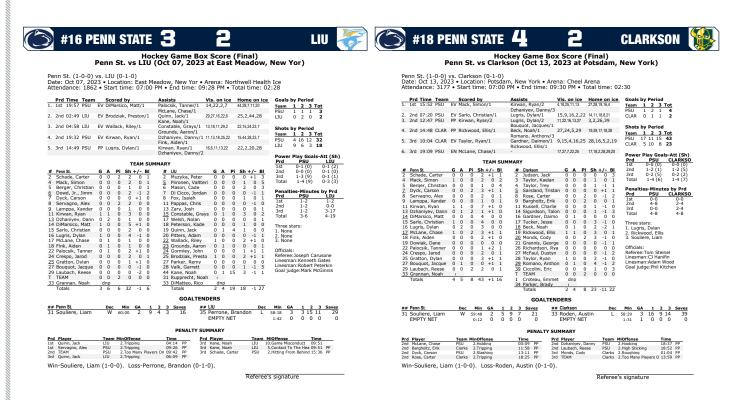
Page 1/1 as of Dec 03, 2023



PENN STATE vs. Wisconsin



2023-24 BOX SCORES



4 **#18 PENN STATE**

Hockey Game Box Score (Final) Penn St. vs St. Lawrence (Oct 14, 2023 at Canton, New York)

ST. LAWRENCE

Penn St. (3-0-0) vs. St. Lawrence (1-2-0) Date: Oct 14, 2023 • Location: Canton, New York • Arena: Appleton Arena

	Prd Time Tean	n	Sco	ored	bv			Assi	sts		Vis. o	n ic	е	Hom	e on i	ce (Goa	ls by	/ Pe	riod		
1.	1st 11:11 SLU	EV	Gav	/ars,	Feli	kss/2			er, Josh/1		7,5,24	,17,	19	25,9,28	,34,16		Tear		2	3	Tot	
									k, Jan/2								PSU	(4	
2.	2nd 04:41 PSU					cques	5/1	Sarle	<, Carson/1 o, Christian/	1	27,25,24				22,9,		SLU	1	0	0	1	
3.	2nd 10:10 PSU	PP	Cre	spo,	Jaro	id/1			ppa, Xander	/1 :	24,9,18;	25,15		22,28	1,9,16		Sho	ts b	/ Pe	riod		
									, Aiden/2								Tear	n 1	2	3	Tot	
	3rd 15:06 PSU		Kin					Fink	aniyev, Danr , Aiden/3						1,17,7		PSU SLU	12			39 25	
5.	3rd 17:40 PSU	EN	Ser	vagn	10, A	lex/1			quot, Jacque iak, Dane/1	5/2	5,27,1	9,4,	25	22,25,3	4,9,18,1							
																	Pow Prd	rer F		Goa	ls-A	tt (S
					т	EAM	SU	IMAR	Y								1st		0-1)-0 (
	Penn St.	G	Α			+/-		#				Α			-/- E		2nd			(2))-1 (
2	Schade, Carter	0	0	0	3	0	1	3	Erickson, L		0	0	2	0			3rd			(0))-1 (
3	Aman, Casey	0	0	0	0	0	2	4	Waite, Mas		0	0	0	0			Tota	11	1-5	6 (9))-2 (
4	Mack, Simon	0	0	0	2	+2	2	Z	Salem, Luc		0	0	0	1		4	n	- 141 -				
5			0	0	1	-1	0	9	Chapleau,		0	0	0	0			Pen Prd	altie		linu SU	es t	SLL
7	Dyck, Carson	0	1	0	1	0	0		Mazura, To		0	0	0	3		1 .	1st	_		-0	_	2-4
В	Servagno, Alex	1	0	0	2	+1	0		Arquiett, W		0	0	0	0		U	2nd			-2		3-6
9	Lamppa, Xander		1	0	2	0	0		Paul, Justin		0	0	0	6		1	3rd			-2		0-0
	Kirwan, Ryan	1	0	0		+1	0		Mitchell, E		0	0	0	0		0.	Tota	el 🛛		-4		5-1
	Dzhaniyev, Dann		1	0	2	+1	0		Burgin, Dr		0	0	2	1		0						
	DiMarsico, Matt	0	0	2	2	0	0		Moran, Rei		0	0	2	0				e sta	irs:			
	Sarlo, Christian	0	1	2	1	+1	1		Cristall, Ty		0	0	0	2			1. N					
	Lugris, Dylan	0	0	0	3	0	0		Dorrington			0	2	1			2. N					
	McLane, Chase	0	0	0	1	-1 +1	0		Naaykens,		0	0	2	2			3. N	one				
	Fink, Aiden Dowiak, Dane	0	1	0	3	+1	0		McIntosh, Gavars, Fe		e 0 1	0	0	0		1	Offic	ials:				
	Palocsik, Tanner	0	0	0	4	0	0		Ritchie, Lo		0	0	0	2				ree:	<u>с</u> 1 н	ana	in	
	Crespo, Jarod	1	0	0	2	0	3		Bover, Jos		0	1	0	2				smar				۶r
	Gratton, Dylan	0	0	0	1	+3	0		Thoreson.		0	0	0	0				smar				
	Bouquot, Jacque		1	0	2	+2	0		Lasak, Jan	Guilli	0	1	0	1		1 (Goa	jude	ie:P	hil K	itche	n
	Grannan, Noah	-		0	-	72	0		Adams, Gr	ant		-	0	-	0	-						
	Totals	4	8	4	39	+1	9	55	Totals	anc	1	2	10	25	-11 1	7						
									GOAL	TEN	DERS	;										
	Penn St.		Dec		4in	GA	1		Saves		St. La						Min	GA	1			
31	Souliere, Liam		W		:53	1	12	4 8		33	Krav				1		:45	3	13		13	- 1
	EMPTY NET			0	:07	0	0	0 0	0		EMP	IYN	IET			3	:15	1	0	0	0	
									PENALT	Y SU	ммаі	RY										
	Player		Теал						ime	Pro	Play	er			Tean	1 MiO					ime	
1st 1st	Burgin, Drake Naaykens, Ty		SLU		Knee Inter	ting feren	~		8:33 PP 9:26 PP	200	Mora Dorri	n, Re	a Mi	iv.	SLU		bugh	ng rence			6:49 9:09	PP pp
	Erickson, Luke		SLU		Boar		ue		1:46 PP		DiMa				PSU		ashir				0:34	
	Sarlo, Christian		PSU			feren	ce		2:23 PP	510				-		2.00						
w:	n-Souliere, Lia	m /	1-0	ı-n،	1	nss-	Krav		en (0-1-0	`												

#12 PENN STATE

Hockey Game Box Score (Final) American Int'l vs Penn St. (Oct 20, 2023 at University Park, Pen)

2

AIC

American Int'l (0-4-0) vs. Penn St. (4-0-0) Date: Oct 20, 2023 • Location: University Park, Pen • Arena: Pegula Ice Arena

3

	Prd Time	Team		Sco	red	by			A	ssis	sts		/is. c	on ic	е	Ноп	ne o	n ice	Goa	als b	y Per	riod		
	2nd 02:50		EV	Kirw	an,	Rya	n/4		Li	amp	ipa, Xand	ler/2 2	2,44,1	1,37,4		11,9	,29,	4,25	Tear	m	i 2		Tot	
2.	2nd 04:27	AIC	EV	Biro	, Joi	dan,	/1				, Dustin/		9,7,	5,10	,6	24,1	7,7,	14,2	AIC		0 2	0	2	
											anen, Tor								PSU		0 1	2	3	
3.	2nd 05:38	AIC	PP	Barr	nes,	Josh	1/2				, Dustin/		27,7,	10,3	,37	8,5,2	22,2	9						
											vine, Log								Sho	ots b	y Pe	riod		
4.	3rd 03:19	PSU	PP	Fink	, Ai	len/	1				, Christia		51,37	,4,1	0	18,25,	24,9,1	15	Tear		1 2			
						-					ipa, Xand								AIC		5 6			
5.	3rd 15:45	PSU	EV	Palo	csik	, Tai	nner/	/1			er, Christ		1,37,1	9,4,10		22,5	,8,1	6,27	PSU	1	2 20	13	45	
									в	ouq	uot, Jacq	lues/3												
						т	FAM	ı su	мм		,												ls-A	tt (S
#	American Int'l		G	•	в;		+/-			#	Penn St.			А		Sh	±/-	ы	Prd 1st		AI 0-0			PSU 0-0 (0
	Somerville.		0	0	0	0	+/-	2		2	Schade,	Cartor	0	0	0	1	-1	1	2nd		1-1			D-1 (3
	Jenuwine, I		0		0	0	0	2			Mack, Si		0	0	0		+1		3rd		0-0			1-3 (5
	Callahan, B		0	0	0	2	-2	1		* 5	Berger,			1	0	0	+1		Tota		1-1			1-4 (1
ŧ	Leppanen,	Tomi	0	1	0			3			Dyck, Ca		ŏ	ô	0		-1					• •		
	Rickard, Ma		ŏ	ô	ŏ	1	+1	1		8	Servagn		ŏ	ŏ	ŏ		+1	ŏ	Pen	alti	es-Mi	inut	es t	y Pre
	Kramer, Br		0	Ő	2	Ô	+1	1			Lamppa.			2	ő		+1		Pro		AI			PSU
	Manz, Dust		0	2	õ	1	0	î.			Kirwan,		1	õ	ő		+1		1st		0-			0-0
	Janhonen,		0	0	0	2	-1				Dzhanive			ő	ő	2	Ô		2nd		2-			1-2
	Amousse, A		ŏ	ŏ	ŏ	õ	Ô	õ			DiMarsic		ŏ	ŏ	ŏ	4	-1		3rd		2-			0-0
	Biro, Jorda		1	Ő	Ō	4		0			Sarlo, Cl		Ő	1	Ő	2	0		Tota	aı	4-	8		1-2
	Khokhlache		0	0	2	0	-1	0			Lugris, D		0	0	0	3	+1	1	Thr	e st				
	Wells, Blak		0	0	0	0	0	0			McLane.		0	0	0	2	-1	1			sik. T	anna	or	
	Malinowski		0	0	4	1	0	1		18	Fink, Aid	len	1	0	0	3	0	0			pa, X			
27	Barnes, Jos	sh	1	0	0	1	0	1			Dowiak.		0	0	0	3	0	0			Aiden			
29	Lakoduk, D	arwin	0	0	0	0	0	1		22	Palocsik,	, Tanner	1	0	0	1	+1	0						
37	Stella, Evan	n	0	0	0	0	-2	0		24	Crespo,	Jarod	0	0	2	1	-1	5		cials				
14	Long, Aust	en	0	0	0	0	-1	1		25	Gratton,	Dylan	0	0	0	2	+1	1			Brett			
55	Rylance, Br	rett	0	0	0	0	0	0		27	Bouquot	, Jacque	0	1	0	2	+1	0			n:Tor			
51	McDonald,	Casey	0	0	0	0	-1	0		29	Laubach	, Reese	0	0	0	3	+1	0			n:Tor			
	Aslanidis, A									30	Dorr, Do	puq	- 1						Goa	i jua	lge:Jo	inn i	wale	SKI
30	Hudson, Co	ole		Inp						33	Grannan	i, Noah		inp										
	Totals		2	4	8	12	-5	17			Totals		3	5	2	45	+5	12						
											GO/		DERS	5										
	American Int	1		Dec		1in	GA	1	2	3	Saves		Penn	St				Dec	Min	GA	1	2	3	Save
	Wallstrom			1		29	3		19		42		Sou		11	am		W	60:00	2			1	1
	EMPTY NE			-		31	ő	0		0	0	51	500	ii ci c	,				00.00	~			-	
					-			5	5	5	5													
											PENA	LTY SU	мма	RY										
Prd	Player			Team	Mir	Offe	nse				ime		Play						MiOffen				ime	
	Crespo, Jaro			SU		Tripp		_	_		1:27 PP					lexand			2.Trippir					PP
	Malinowski,			AIC		Tripp					9:40 PP	3rd	Khol	chlac	hev,	Timof	ei AI	C	2.Trippir	ng		0	9:38	PP
:nd	Kramer, Bri	an		AIC	2	inter	feren	ice		19	9:03 PP													
	n-Souliere				~			14/-1	1		A111- /	0 1 O												

WELCOME TO HOCKEY VALLEY



GOPSUSPORTS.COM

2023-24 BOX SCORES

Hockey Game Box Score (Final) American Int'l vs Penn St. (Oct 21, 2023 at University Park, Pen)	Hockey Game Box Score (Final) Alaska-Anchorage vs Penn St. (Oct 26, 2023 at University Park, Pen)		
American Int'l (1-4-0) vs. Penn St. (4-1-0) Date: Oct 21, 2202 - Location: Diversity PArk, Pen + Arena: Pegula Ice Arena Attendance: 6318 + Start time: 05:07 PM + End time: 07:18 PM = Total time: 07:11 Date: Oct 21, 2202 + Location: Diversity PArk, Pen + Arena: Pegula Ice Arena Attendance: 6318 + Start time: 05:07 PM + End time: 07:18 PM = Total time: 07:11 Date: Oct 21, 220 + Location: Diversity PArket 1 ist 0:37 CM PM Exits, Simon/2 Grade MP Priod 1 ist 0:37 CM PM Exits, Simon/2 Grade MP Priod 1 ist 0:37 CM PM Exits, Simon/2 Grade MP Priod 1 ist 0:37 CM PM Exits, Simon/2 Grade MP Priod 1 ist 0:37 CM PM Exits, Simon/2 Grade MP Priod 1 ist 0:37 CM PM Exits, Simon/2 Grade MP Priod 1 ist 0:37 CM PM Exits, Simon/2 Grade MP Priod 1 ist 0:37 CM PM Exits, Simon/2 Grade MP Priod 1 ist 0:37 CM PM Exits, Simon/2 Grade MP Priod 1 ist 0:37 CM PM Exits, Simon/2 Grade MP Priod 1 ist 0:37 CM PM Exits, Simon/2 Grade MP Priod <th <="" colspan="2" th=""><th>Alaska-Anchorage (3-4-0) vs. Penn St. (5-1-0) Date: Oct 26, 2023 • Location: University Park, Pen • Arena: Pegula Ice Arena Attendance: 6127 • Start time: 'O': Or PM • Fold time: 'O': 1PM • Total time: 'O:: 0d' Pd Time Team Scored by Assist Vis. on ice Home on ice Gals by Period 1. 1st 01:33 FSU PP Sarlo, Christian/2 DiMarsico, Mat/1 37, 22, 17, 77 15, 14, 827, 25 Tatility Park, 20, 10, 10, 10, 10 Tatility Park, 20, 10, 10 Tatility Park, 20, 10, 10, 10</th></th>	<th>Alaska-Anchorage (3-4-0) vs. Penn St. (5-1-0) Date: Oct 26, 2023 • Location: University Park, Pen • Arena: Pegula Ice Arena Attendance: 6127 • Start time: 'O': Or PM • Fold time: 'O': 1PM • Total time: 'O:: 0d' Pd Time Team Scored by Assist Vis. on ice Home on ice Gals by Period 1. 1st 01:33 FSU PP Sarlo, Christian/2 DiMarsico, Mat/1 37, 22, 17, 77 15, 14, 827, 25 Tatility Park, 20, 10, 10, 10, 10 Tatility Park, 20, 10, 10 Tatility Park, 20, 10, 10, 10</th>		Alaska-Anchorage (3-4-0) vs. Penn St. (5-1-0) Date: Oct 26, 2023 • Location: University Park, Pen • Arena: Pegula Ice Arena Attendance: 6127 • Start time: 'O': Or PM • Fold time: 'O': 1PM • Total time: 'O:: 0d' Pd Time Team Scored by Assist Vis. on ice Home on ice Gals by Period 1. 1st 01:33 FSU PP Sarlo, Christian/2 DiMarsico, Mat/1 37, 22, 17, 77 15, 14, 827, 25 Tatility Park, 20, 10, 10, 10, 10 Tatility Park, 20, 10, 10 Tatility Park, 20, 10, 10, 10
Totals 6 7 7 24 +5 20	GOALTENDERS		
GOALTENDERS gr American Intil Dec Nin GA 1 Aslandis, Alexandr W 60:00 4 14 9 Simulation Dec Nin GA 1 3 Simulation 2::::::::::::::::::::::::::::::::::	## AlaksAnchorage Dec Min GA 1 2 3 Saves ## Penn %L Dec Min GA 1 2 3 Saves 30 Whale, Jared L 50:21 218 17 72 33 Grannan, Noah W 59:46 1 612 7 25 EMPTY NET 0:39 0 0 0 EMPTY NET 0:40 0		
PENALTY SUMMARY	PENALTY SUMMARY		
Prd Player Team MinOffense Time Prd Player Team MiOffense Time 1st Kinwan, Ryan PSU 2.1nterference 0.22.43 PP 1st Lampa, Xander PSU 2.1nterference 0.22.43 PP 1st Lampa, Xander PSU 2.1nterference 0.22.43 PP 1st Lampa, Xander PSU 2.1nterference 0.22.33 14.38 PP 1st Lepsaner, Tomi ALC S.String 17.32 PP	Prd Player Team MiOffense Time Prd Player Team MiOffense Time 1st Finlay, Dylan UAA 2.Cross-Checking 01:11 PP 3rd Huffman, Caleb UAA 2.Hooking 11:40 PP		
Win-Aslanidis, Alexandro (1-0-0). Loss-Grannan, Noah (0-1-0).	Win-Grannan, Noah (1-0-0). Loss-Whale, Jared (0-1-0).		
Referee's signature	Referee's signature		

#15 PENN STATE 5	6	UAA
Hockey Game E	Box Score (Final)	anaity Davis Dav

 \bigcirc

Alaska-Anchorage vs Penn St. (Oct 27, 2023 at University Park, Pen)

Prd Time Team 1. 1st 01:23 PSU		red by quot, Jac	que	s/2		Aiden/5		Vis. c 7,29,2			Hom 27,18,2		ice	Tean	<u>i</u>	2		Tot		
. 1st 04:01 UAA	EV Held	aeson, M	axim	ilion	Scha	o, Christiar chle, Porte uist, Ben/	er/3 1	23,77,7	9,11,17		2,7,9	,24,1	.7	UAA PSU	4		1 1	6 5		
. 1st 08:31 PSU	EV Dzb	anivev. I	Danr	v/3	Auric	luist, ben		25.23	9.74	1.7	13,25	. 11.4	1.9			Per				
. 1st 10:17 UAA	EV Tisd	ale, Ada	m/1		West	e, Jarred/2 tin, Aiden/	2 2	9,17,77	7,22,86	3	14,7,	22,17	7,5	Tean UAA		2	3 '	<u>Tot</u> 24		
. 1st 14:06 UAA	EV Tisd	ale, Ada	m/2			tin, Aiden/.		9,8,25,	,86,22		4,15,18	,27,25		PSU		14		44		
5. 1st 19:55 UAA	EV Alle	n, Matt/3	3			npson, Rile		20,10,77	7,79,8		11,13	,4,9,	25							
7. 2nd 01:27 PSU	EV Ber	ger, Chri	stiar	/1		Aiden/6		22,86	,8,29	9,7	5,22,18	,17,15		Prd		ÚA.	A		tt (SI PSU	
3. 2nd 04:39 PSU	SH Laul	bach. Re	ese/	2	-	,		9.19.23	3.11.8		29.5.	19.22	2	1st 2nd		0-0 ()-1 (1)-1 (3	
		ritt, Con		1	Aller	npson, Rile , Matt/2		4,25,11			17,7,	24,19	9,9	3rd Tota		0-1 (i O i	1	-3 (1 -5 (1	ź١
10.3rd 01:14 UAA	EV Wes	tin, Aide	n/2			e, Jarred/		2,26,7,	86,29		11,9,	4,25,	22							
11.3rd 19:48 PSU	00 1.00	ris. Dvla	./2			ale, Adam/ sik. Tanne		11.17	77 1	4	16.13.1	0 11 2	2.0		altie			es b	y Pre	
11.3rd 19:48 PSU	PP Lug	ns, Dyiai	1/2			niyev, Dar		11,17	,//,1	4	10,13,1	9,11,24	2,9	Prd 1st		UA 1-2	<u> </u>		PSU 0:0	-
														2nd		1-2	2		2-4	
		т	EAN	I SU	MMAR	Y								3rd Tota		2-7			0-0	
# Alaska-Anchorage	GA		+/-		#	Penn St.		G	Α	Pi		F/- I		1008		4-1	+		2-4	
4 Goukler, Davis 7 Kosobud, Carson	0 0	2 0	-1	0	2	Schade, (Mack, Sir		0	0	0	1		0		e sta					
Gilson, William	0 1	0 0	+1	4		Berger, C			0	0			0			, Ada				
9 Cole, Conor	0 0	0 1	-1	0	7	Dvck, Ca		0	ŏ	õ	1		ŏ		nk. A		en			
10 Thompson, Riley	0 2	0 1	+2	1	8	Servagno		0	0	0	1	0	1							
11 Almquist, Ben	0 1	0 3	0	2	2	Lamppa,			0	2	2		0	Offic		Colin				
14 Marritt, Connor	1 0	0 3 2 1	+1 +2	4		Kirwan, R		0	0	0	8	-1	0	Line	ree:C	.:Jake	R Re	ntor: kucl	st	
17 VanDamme, Gun 19 Miller, Rowan	0 0	0 0	+2	4	13			n 1 0	0	0	3		0	Line	man	:Mike	e Da	ltre	Y	
20 Allen, Matt	1 1	0 2	+2	Ö	15	Sarlo, Ch		Ő	2	Ō			1	Goal	judg	e:Bil	I Ha	nco	:k	
22 Westin, Aiden	1 2	5 1	+1	1	16			1	0	0	3	0	0							
23 Helgeson, Maxim	1 0	0 2	-1	0		McLane,		0	0	0	1		0							
25 Huffman, Caleb 26 Finlay, Dylan	0 0	0 1	+1	3	10			0	0	0	3	+1	1							
29 Tisdale, Adam	2 1	0 3	0	1		Palocsik,			1	2		+1	ô							
74 Gomez, Alex	0 0	0 1	-1	0		Crespo, J		0	0	0	0		1							
77 Bamber, Brett	0 0	0 1	+3	4		Gratton,		0	0	0	1		1							
79 Schachle, Porter 86 White, Jarred	0 1 0 2	0 1	+2	0		Bouquot, Laubach.		1 1 1	0	0	4		1							
30 Whale, Jared	(0 1		9		Dorr, Dou		1	5	3	2	. 1	•							
Totals	6 11	11 24	+1	28		Grannan, Totals		5	inp 6	4	44 -	11	9							
								-		4	44 .	-11	a							
							LTENI		-											
## Alaska-Anchorage 33 Orosz, Greg	Dec W	Min 60:00	GA	1	2 3			Penn Soul		1.12			lec	Min 56:48	GA	7	2	3	Save 1	
55 Grosz, Greg	vv	00:00	5	0	12 19	29	51		TY N		a(-	3:12	0	ó	õ	0		Ô
						PENAL	TY SU	мма	RY											
Prd Player	Team	MinOffe	nse		т	ime	Pro	Play	er			Tea	m Þ	liOffens	c		ті	me		
1st Goukler, Davis 2nd Lamppa, Xander	UAA PSU	2.Hook 2.Slas				1:23 PP 3:40 PP		Palos Koso				PSU		2.Boardii 2.Hookin				9:14	PP	
2nd Lamppa, xander 2nd VanDamme, Gunnai		2.Slast 2.Hold				0:00 PP		West			011	UAA		2.Hookin 5.Contac		be He				

() #17 PENN STATE

Hockey Game Box Score (Final) Notre Dame vs Penn St. (Nov 04, 2023 at University Park, Pa.)

3

3

Notre Dame (4-3-1, 0-0-1) vs. Penn St. (5-2-1, 0-0-1) Date: Nov 04, 2023 • Location: University Park, Pa. • Arena: Pegula Ice Arena

	Prd Time Tea	m		Score	d	by			Assi	sts		v	/is. o	n ic	e	Hon	ne oi	ı ice	Goals	by Period			
1.	1st 01:35 ND	E	V	Ali, B	en	nan,	/2		Mast	rod	omenico,/	/1 1	3,2,4	1,9,:	10	17,16	,19,2,2	4	Team	123	от о	2 Те	ot
									Siliar	noff	, Grant/4								ND	1 1 1	0	0	3
2.	1st 17:50 PSU	E	v	Dzhai	ive	ev. E	Dann	v/4	Paloo	sik	. Tanner/	3 2	6.11.2	18.19	3	13.9	0.11.	5.22	PSU	1 2 0			3
									Lam	opa	, Xander/	5							1.50			·	-
3.	2nd 06:37 ND	P	>	Janick	æ.	Trev	/or/2	2			Hunter/2		7.8.2	2.22	.10	4,25	5.7.9		Chata	by Period			
									Siede	em.	Rvan/5												
٤.	2nd 13:00 PSU	P	>	Luaris	. r	vlar	1/3				, Tanner/	4 2	,19,2	2.2	6	16.22	13.9.1	1		1 2 3			
											, Xander/										3		9
5.	2nd 16:50 PSU	E	v	Lamp	pa.	. Xar	nder/	1			ev, Danny		3.16.24	.9.10)	9.24	,13,:	1.2	PSU	12 10 9	0	0 3	1
5.	3rd 10:58 ND			Flemi							Drew/4		4.11.24			25,4							
											Danny/3						/			Play Goa			
										,									Prd	ND		PSU	
						т	EAM	SUN	IMAR	Y									1st	0-1 (1)	0	-1 (1)
																			2nd	1-3 (3)		-3 (
	Notre Dame						+/-		#		nn St.		G			Sh			3rd OT	1-3 (1)	U U	-0 (1	22
2	Siedem, Ryan	0			0	1	0	2	2		hade, Car		0	0	2		0	0	02	0-1 (2) 0-0 (0)		-0 (1	
	Mastrodomenic				2	0	+1		3		nan, Case		0	0	0		0	0	Total	2-8 (7)	1	-4 (1	27
	Janicke, Justin				0	1	0	0	4		ack, Simo			0	0		0	1	Total	2-0(7)	-	-4 ()	"
	Silianoff, Grant				0	1	0	1	5		erger, Chri				0		+1		Penalt	ies-Minut	oc h		A
	Strand, Hunter				0	2	0	0	6		owd, Jr., J			0	0		0	3	Prd	ND		PSU	
	Nelson, Danny				0	3	-1		7		ck, Carso		0	0	0		0		1st	1-2		1-2	
	Nelson, Henry	0			0	2	0	0	8		ervagno, A		0	0	0		0	0	2nd	3-6		3-6	
	Ali, Brennan				0	1		1			mppa, Xa				6				3rd	0-0		3-6	
	Fleming, Maddo				0	3	0	0			rwan, Rya		0	0	0		+2		OT	0-0		2-12	2
	Fischer, Paul	0			2	1	-1				zhaniyev,				0				02	0-0		0-0	
	Helliwell, Ryan	0			0	0	0	0			Marsico, N		0	0	0		0	0	Total	4-8		9-26	ė
18	Moynihan, Patri	c (2	1	-1				gris, Dyla		1		0		-1						
	Slaggert, Lando				0	1	-1	2			Lane, Chi		0	0	2		-1		Three s				
	Knuble, Cole				0	2		0			nk, Aiden		0	0	12			1		ppa, Xand	er		
	Bavaro, Drew	0			0	6	-1	0			owiak, Dai			0	0		-1	0		hel, Ryan			
	Slaggert, Carter				0	0		0			locsik, Ta			2	0				3. Dzna	aniyev, Da	nny		
	Plucinski, Zach				0	1		4			espo, Jaro			0	0	2	0	1	Official				
	Janicke, Trevor				2	3		0			atton, Dy			0		2		2		s: e:Andrew I	Pruce	0.000	
	Carpenter, Tyle				0	0	0	0			ubach, Re	eese	0	0	- 4	0	0	1		an:Kevin (
	Williams, Jack		r.								orr, Doug									an:Bill Har			
33	Graziano, Josh			np				_	31		ouliere, Lia	am		np				_		dge:John			
	Totals		\$	6	8	29	-5	13		To	tals		3	5	26	31	+5	10	Goul ju	uge.sonn	murc.		
											GOALT	rend	ERS										
• •	Notre Dame		n	ec 1	410	G/		1 2	3.07	0	Saves	**	Penn S				n	ec	Min GA	1 2 3	07.0	12 6	
	Bischel, Rvan		-				3 1			0			Gran		No	ah					3		av
,,,,	Discrici, Rydii						. 1	• 0	- 0		, 20		G, all	- dit	,					10 0 7	2		
											PENALTY		4 14 4 1	v									
											FEMALIT												
	Player			eam I						ime			Play						liOffense		ime		
lst	Fischer, Paul			D				cking		8:3			Janic			or	ND			o The Hea 1		PP	
	Lamppa, Xander			SU			feren			2:5			Fink,				PS		Tripping		7:22		
	Mastrodomenico,						feren	ce		4:1			Laub				PSI PSI		Cross-Che		0:19		
	Lamppa, Xander			SU		Slash				4:2	8 PP		McLa							iolation 1			

Referee's signature

1


NOTRE DAME

GAMES

ſ



2023-24 BOX SCORES



- · ·	Lansing)	Penn St. vs Michi	gan (Nov 17, 2023 at Ànn Aŕbo	r, Michigan)
St. (8-3-1, 3-0-1) Lansing • Arena: Munn Ice Arena 0 PM • End time: 06:19 PM • Total time: 02	2:19	Date: Nov 17, 2023 • Location: Ann A	rbor, Michigan • Arena: Yost Ice Arena	2:29
M?nnist?, Tommi/3 17,27,23,5,22 26,2,9,10,13	Team 1 2 3 Tot	Prd Time Team Scored by 1. 1st 02:02 MICH EV Lapointe, Philippe/1 2. tot 02:01 MICH EV Lapointe, Philippe/1	Assists Vis. on ice Home on ice Draper, Kienan/2 29,7,18,25,4 23,15,77,33,22	Goals by Period Team 1 2 3 Tot PSU 1 2 1 4
Bouquot, Jacques/6 18,29,14,5,22 4,5,20,22,28	MSU 1 2 2 5	1st 16:09 PSU EV DiMarsico, Matt/3	Fink, Aiden/7 14,6,18,24,16 23,91,15,77,22	MICH 2 3 1 6
Berger, Christia/2 17,27,23,5,22 4,5,22,20,28	Shots by Period		Casey, Seamus/14	Shots by Period
Levshunov, Artyo/7 11,24,23,27,17 19,2,23,4,5	PSU 17 6 14 37		Moldenhauer, Nick/5	Team 1 2 3 Tot PSU 15 10 12 37
Savage, Red/9 29,14,18,4,25 29,21,26,5,9	MSU 7 11 10 28	 2nd 12:14 PSU EV Dowlak, Dane/1 2nd 15:48 PSU PP Bouquot, Jacques/3 	DiMarsico, Matt/3 27,14,22,17,19 26,5,33,6	MICH 16 18 10 44
Kirwan, Ryan/6 16,11,9,5,22 2,9,26,13,10	Power Play Goals-Att (Sh) Prd PSU MSU	8. 2nd 17:19 MICH EV Duke, Dylan/6	Warren, Marshall/8 29,24,6,14,18 25,77,15,91,17	Power Play Goals-Att (Sh Prd PSU MICH
Howard, Isaac/11 7,19,5,4 29,22,20,28,9	1st 0-1 (4) 0-1 (1)		Mack, Simon/1	1st 0-0 (0) 0-1 (4 2nd 1-2 (6) 1-2 (7
/4 Davidson, Jeremy/5 11,9,22,25,16 5,11,21,4,23	3rd 0-1 (4) 2-2 (2) Total 0-2 (8) 2-3 (3)			3rd 1-2 (5) 0-1 (3 Total 2-4 (11) 1-4 (14
	Penalties-Minutes by Prd			Penalties-Minutes by Pro
	1st 2-15 1-2	3 Aman, Casey 0 0 0 2 +1 1	2 McGroarty, Rutg 0 0 0 7 0 1	Prd PSU MICH 1st 2-4 0-0
3 <u>2</u> Geary, Patrick 0 0 2 1 +1 0	3rd 3-6 2-4	5 Berger, Christian 0 0 0 4 0 0	5 Duke, Tyler 0 0 14 3 0 0	2nd 2-4 2-4 3rd 2-7 6-31
4 Nienhuis, Nash 0 1 2 0 -1 0	Total 5-21 3-6	7 Dyck, Carson 0 0 0 1 0 2	9 Moldenhauer, Ni 0 1 0 1 0 2	Total 6-15 8-35
0 5 Levshunov, Arty 1 1 0 2 0 0 6 Oravetz, Austin 0 0 0 1 0 1	Three stars: 1. O'Connell, Gavin	9 Lamppa, Xander 0 0 0 3 -1 2	13 Hughes, T.J. 0 0 0 6 0 1	Three stars: 1. Nazar III. Frank
9 Basgall, Matt 0 0 0 0 +1 3	2. Dorwart, Karsen	14 DiMarsico, Matt 1 1 2 1 -1 0	17 Schifsky, Garrett 1 1 0 2 +2 1	Schifsky, Garrett
11 Davidson, Jerem 0 1 0 0 0 0		16 Lugris, Dylan 0 0 0 0 0 0 17 McLane, Chase 0 0 5 0 -2 2	20 Rowe, Tanner 0 0 0 0 0 1 22 Lapointe, Philipp 1 0 2 1 0 0	3. DiMarsico, Matt
16 Baker, Owen 0 0 0 0 0 0	Referee:Brett Desrosiers	18 Fink, Aiden 1 1 0 4 -1 0 19 Dowiak Dane 1 0 0 3 +1 1	23 Pletzke, Chase 0 0 0 0 0 1 24 Holtz Steven 0 0 0 0 0 1	Officials: Referee:Jake Rekucki
18 Larson, Joey 0 0 0 2 0 0	Linesman: Jake Davis	22 Palocsik, Tanner 0 1 2 3 0 0	25 Duke, Dylan 1 0 0 4 +1 1	Linesman: Andy Thackaberry Linesman: Pat Richardson
20 Russell, Daniel 0 0 2 1 -2 0	Goal judge:Christopher Libbett	24 Crespo, Jarod 0 0 4 2 +1 0	33 Draper, Kienan 0 1 0 2 +1 2	Goal judge:Logan Bellgraph
2 22 Howard, Isaac 0 1 0 1 -2 0				
23 Lebster, Reed 0 0 0 4 +1 0 26 Kelly, Tanner 1 1 0 5 +1 0		29 Laubach, Reese 0 0 0 2 -2 1	91 Nazar III, Frank 1 1 0 4 0 2	
28 Dorwart, Karsen 0 1 0 1 -2 0		Totals 4 6 15 37 -11 13	31 West, Noah	
3 30 Mor, Jon (
Totals 5 10 6 28 0 5		an Dava Da an an an an an		Min GA 1 2 3 Save
GOALTENDERS		33 Grannan, Noah L 57:42 5 14	15 9 38 30 Barczewski, Jake W	Min GA 1 2 3 Save
		EMPTY NET 2:18 1 0	0 0 0	
0 0 0 0 1 Augustine, Trey W	60:00 3 15 5 14 34		PENALTY SUMMARY	
PENALTY SUMMARY		1st Bouquot, Jacques PSU 2.Tripping	04:31 PP 3rd Eemisse Josh MICH	5.Contact To The Hea 17:51 PP
Time Prd Player Team M		2nd Truscott, Jacob MICH 2.Interference	02:06 PP 3rd Palocsik, Tanner PSU	0.Game Misconduct 17:51 2.Roughing 17:51
	LHolding 09:43 PP Roughing 18:44 PP	2nd Crespo, Jarod PSU 2.Holding 2nd DiMarsico, Matt PSU 2.Hooking	08:32 PP 3rd Duke Tyler MICH	2.Roughing 17:51 2.Roughing 20:00
	Roughing Atw 20:00	2nd Lapointe, Philippe MICH 2.Cross-Checkin 3rd McLane, Chase PSU 5.Contact To Th	g 14:01 PP 3rd Duke, Tyler MICH Head 08:03 PP 3rd Duke, Tyler MICH 1	2.Roughing 20:00 0.Game Misconduct 20:00
nduct 11:41 3rd Paquette, Tyler PSU 2	Roughing Atw 20:00			
nduct 11:41 3rd Paquette, Tyler PSU 2	Roughing Atw 20:00	Win-Barczewski, Jake (5-4-2). Loss-	Grannan, Noah (1-2-2).	
	chigán St. (Nov 11, 2023 at East St. (8-3, 3-0-1) Linning - Arena: Kimn Toc Arena DYM - End time: 05:19 PM - Focal time: 02 DYM - End time: 05:19 PM - Focal time: 02 PM - End time: 05:19 PM - Focal time: 02 Marcia - Arena Minital, Tommya 12/1322 Deval, T. Jammya Benedic, Marcia - Marcia Benedic, Marcia Deval, T. Jammya Benedic, Marcia Deval, T. Jammya Benedic, Marcia Benedico, Marci Benedico, M	$ \begin{array}{c c c c c c c c c c c c c c c c c c c $	Chigan St. (Nov 11, 2023 at East Lansing) Penn St. vs Michigan St. (8-1, 3-0-1) Lammang 4-renz lumm toc Arena OPM + thol time: 06:1970 + Tocal time: 02:19 Penn St. (5-4-3, 0,2-3) vs. Michigan Date: Nov 17, 2023 + Localiton: Ann A Attendance: 5800 - Start time: 07:19 Markati, Tommy 2 Vis. out come on toc Minital, Tommy 2 Golds by Period Table 2, 2, 2, 3 Penn St. (5-4-3, 0,2-3) vs. Michigan Date: Nov 17, 2023 + Localiton: Ann A Attendance: 5800 - Start time: 07:19 Markati, Tommy 2 Vis. out come on toc Minital, Tommy 2 Golds by Period Table 2, 2, 2 Period Table 2, 2, 2 Period Table 2, 2, 2 Devel, J., Jimmy 2 Base 3, 2, 2, 2, 2, 2, 2, 2, 2, 2, 2, 2, 2, 2,	Chigan St. (Nov 11, 2023 at East Lansing) Penn St. (8-1, 3-0-1) Denn St. (8-3, 1, 3-0-1) Denn St. (8-3, 1, 3-0-1) Jimming + nerm: 00:19 PM + Total time: 02:19 A rests Vis. nic D monon ins Signa - 1, 3 - 01 Signa - 1, 3 - 01

4 6 **#12 MICHIGAN**

	Prd Time				ored				As	sist	s		Vis. d			Hom			e Goa	ls b	y Per	iod		
	1st 02:02							e/1			r, Kienan/	/2 :	29,7,	18,2	5,4	23,15,	77,33,3	12	Tear		12			
	1st 07:48										TY SHOT								PSU		12	1	-4	
	1st 16:09						fatt/:				Viden/7		14,6,18			23,91,			MIC	н	23	1	6	
٩	2nd 01:39	MICH	EV	Naz	ar II	II, Fi	rank/	7			ky, Garre		23,14,4	,17,2	5	91,17,	26,25,5	i .						
				-							Seamus				-				Sho	ts b	y Per	riod		
٥.	2nd 10:17	MICH	PP	Iru	scott	t, Jai	COD/1				III, Frank		23,24	,1/,	5	15,22,	17,9,9		Tear	n :	i 2	3 1	Γot	
				-		-					nhauer, N			-					PSU	1	5 10	12	37	
	2nd 12:14				viak,						Jr., Jimn					17,25,			MIC	н 1	6 18	10	44	
<i>'</i> .	2nd 15:48	P50	PP	BOU	duoi	с, ја	cque	5/3			sico, Matt ik, Tanne		27,14,2	2,17,	19	26,5	, 22,0							
	2nd 17:19	MICH	EV/	Duil		udon.	16				n. Marsha		29.24.6	14.11		25.77.	15.01 -	7	Pov	ver F	Play (Goal	s-A	tt (:
	3rd 18:12				k, Aid						ot, Jacqu					15,7			Prd	÷	Ý S	U	- I	MIC
	JIU 10.12	F30	LA	1.000	с, <i>н</i> а	ueny	4				Simon/1	es//	10,25,2	6.002	4, 14	13,7	/,**,-	2	1st		0-0)-1 (
10	3rd 19:42	MICH	EN	Sch	ifela	/ Ga	arnatt	/6	1-10	ш,	3111011/1		5.9.11.2	13.16	17	17,4	15.7	7	2nd		1-2			L-2 (
	510 15.42	Pach	1.14	Jun		, 00	men	,0					,,,,,,,,,	.0,10,		11,14	,13,1	<i>'</i>	3rd		1-2)-1 (
							EAN	1 511	мма	v									Tota	31	2-4 ((11)	1	-4 (
	Penn St.		G	А	Pi		+/-				Aichigan		G	А	Pi	C 1-	+/-		Pen	altie	es-Mi	inute	s b	v P
3	Aman, Cas		0	0	0	2	+/-	1			AlcGroarty	. Dute		0	0	7	+/-	1	Prd		PS			MIG
4	Mack, Simo		0	1	0	0	-2	0	4		Brindley, 9		1	0	0	2	+1	0	1st		2-			0-
5	Berger, Ch		ŏ	Ô	ŏ	4	-2	ŏ	5		Duke, Tyle		ô	0	14	3	- 0	0	2nd		2-			2-4
	Dowd, Jr.,		0	1	Ő	4	Ő	0	6		Eernisse,		ŏ	0	15	ő	0	ő	3rd		2-			6-3
7	Dvck. Cars		0	ô	0	1	ő	2	2		foldenha			1	0	1	ő	2	Tota	اف	6-1	.5		8-3
	Lamppa, X		ō	ŏ	0	3	-1	2			lughes. T		ŏ	Ô	0	6	ő	î	71	e st				
	Kirwan, Ry		ŏ	ŏ	ŏ	ž	-1	ô			ruscott.		1	ŏ	ž	5	+2	ô			III. F	Frank		
	DiMarsico.		1	1	2	1	-1				Schifsky,			1	0	2	+2	1			ky, G			
	Luaris, Dyl		ō	0	0	0	0	ō			Rowe, Tar		0	0	õ	0	0	1			sico.			
	McLane, Ch		ō	Ö	5	Ő	-2	ž			apointe,			Ö	ž	1	Ő	Ō			,			
	Fink, Aiden		1	1	0	4	-1	0			letzke. C		0	0	0	0	0	1	Offic	ials:				
19	Dowiak, Da	ane	1	0	0	3	+1	1	2	4 F	loltz, Ste	ven	0	0	0	0	0	1			Jake			
	Palocsik, Ta		0	1	2	3	0	0			Duke, Dyl		1	0	0	- 4	+1	1			n:Anc			
23	Paquette, 1	Fyler	0	0	0	3	-2	2	2	6 0	Casey, Se	amus	0	1	2	5	0	1			n:Pat			
	Crespo, Jan		0	0	- 4	2	+1	0			Draper, K		0	1	0	2	+1	2	G0a	Jua	ge:Lo	gan	Dell	gra
25	Gratton, D		0	0	0	0	-2		6		antilli, Lu		0	0	0	1	0	2						
27	Bouquot, Ja		1	1	2	3	0	0			Narren, M			1	0	1	+2	3						
	Laubach, R		0	0	0	2	-2	1			Vazar III,			1	0	- 4	0	2						
31	Souliere, Li	iam		Inp				_			Estapa, M		0	0	0	0	0	0						
	Totals		-4	6	15	37	-11	13	3		Nest, Noa	ah		_			_							
											Totals		6	6	35	44	+9	19						
											GOAI	LTENI	DER	5										
	Penn St.			Dec		Min	GA	1	2	3	Saves	##	Mich	igan				Dec	Min	GA	1	2	3	Sa
33	Grannan,	Noah		L	57	:42	5	14	15	9	38	30	Baro	zev	vski,	, Jak	e	W	60:00	4	14	8 :	11	
	EMPTY NE	т			2	:18	1	0	0	0	0													
											PENAL													
	Player				n Mir					Tin			Piay				T	_	MiOffen			Tir		
Lst	Bouquot, Ja	cours		SU		.Trip		_	_	04:			Eern		losh		MIC		5.Contac		The H			PP
lst	Crespo, Jaro	od	5	SU	2	.Hold	ling			07:	48	3rd	Eern	isse,	Josh		MIC	н	10.Game	Misco		17	:51	
۲nd	Truscott, Ja			4ICH			rferen	ce		02:		3rd	Palo	csik,	Tann	er	PSL		2.Rough				:51	
	Crespo, Jaro			SU		.Hold					21 PP		Case			IS	MIC		2.Rough				:51	
2nd				SU		.Hool				08:			Duk				MIC		2.Rough				:00	
2nd 3rd	Lapointe, Ph McLane, Ch			4ICH			s-Che		Head	14:			Duk				MIC		2.Rough 10.Game		educt		:00	
<i>*</i> •u	n-Barczev													., iy			2410		ro.odine	rnatit		20		





GAMES

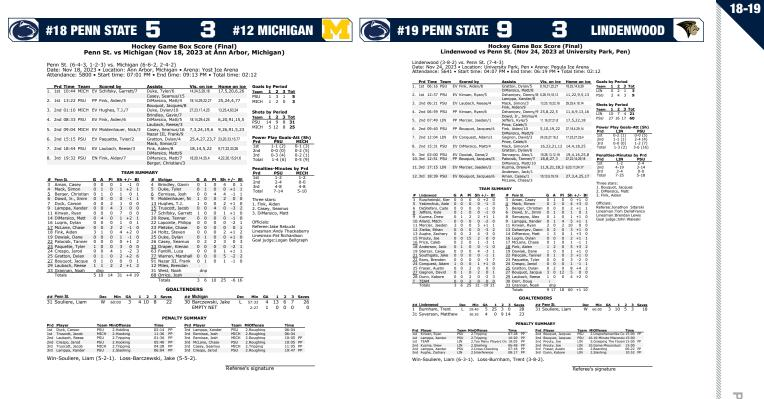
GOPSUSPORTS.COM

#19 PENN STATE

7

Hockey Game Box Score (Final) Lindenwood vs Penn St. (Nov 25, 2023 at University Park, Pen)

2023-24 BOX SCORES



烝

#7 MINNESOTA

Lindenwood (3-9- Date: Nov 25, 202 Attendance: 5802	23 •	Loc	atic	in:	Unive	rsity Park, Per	n • Arei ie: 06:0	na: P)8 PN	egul 1 • T	a Ice Aren otal time:	a 02:0	1	D	linnesota ate: Dec ttendanc	01, 20)23•	L
Prd Time Team			ed b			Assists	v	is. on	ice	Home on i	ce (Goals by Period					
	EV P					Servagno, Ale				23,4,3,19,8		feam 1 2 3 Tot	_	Prd Tim			50
	EV Z					Prouty, Joe/3		,15,19,5		5,11,9,22,1		IN 1 0 0 1	1.	1st 05:3	30 PSU	EV D)01
2nd 01:32 PSU	PP K	irwa	n, R	yan/	7	Lamppa, Xand		2,5,22	,21	11,6,9,16,1	3 p	PSU 1 4 2 7					
						Dowd, Jr., Jim	my/5							1st 16:3			
2nd 02:02 PSU	PP B	ouqu	uot, .	Jacq	ues/7	Fink, Aiden/11		3,18,1	5,8	27,22,29,18,14		Shots by Period	3.	1st 18:0	07 MINN	EV B	sro
						Palocsik, Tann						feam 1 2 3 Tot					
	EV F					Gratton, Dylar		9,17,16		18,29,25,4,14	— ī	IN 8 9 2 19	4.	2nd 09:0	06 MINN	EV K	ίur
6. 2nd 17:57 PSU	EV D	zhai	niyev	, Da	anny/5	Kirwan, Ryan/		,10,16,8	,22	13,4,11,25		PSU 14 23 11 48					
						Mack, Simon/							5	2nd 11:4	2 MINN	PP P	itl
7. 3rd 04:54 PSU	EV G	ratti	on, E	yla	n/1	Lamppa, Xand		,11,9,13	,15	25,13,4,11	9	Power Play Goals-Att (Sh)					
	-					Dzhaniyev, Da						Prd LIN PSU					
8. 3rd 19:57 PSU	EV D	iMar	rsico,	, ма	tt/5	Laubach, Rees		10,5,25	(24	14,29,6,24,18		1st 0-1 (2) 0-1 (5)					
						Fink, Aiden/12						2nd 0-1 (0) 2-4 (9)					
						MMARY						3rd 0-1 (0) 0-0 (0)	#	 Minnesota 		1 3	
				16	AM SU	MMAKT						Total 0-3 (2) 2-5 (14)	4			0 1	
					/- BI	# Penn St.				i Sh + / - B			5	Rinzel, S	am	1 1	
	0 0			0	0 0	3 Aman, C		0				Penalties-Minutes by Prd Prd LIN PSU	6	Thomas,	Cal	0	
5 Yakimchuk, Aide	0 0			0	0 3	<u>4</u> Mack, Si		0				Prd LIN PSU 1st 3-17 1-2	7	Huglen,	Aaron	1 1	0
8 Jeffers, Kyle	0 0				-2 0	5 Berger, (0				2nd 1-2 1-2	1	0 Kurth, C	onnor	0	1
9 Kuzma, Drew	0 0				-3 1	6 Dowd, Jr		0				3rd 0-0 1-2	1	1 Moore, C	Dliver	0	1
10 Allard, Mitch	0 0				-2 2	8 Servagn		0				Total 4-19 3-6	1	3 Pinoniem	ni. Garre	0	0
11 Mercier, Jaeden	0 0				-2 0	9 Lamppa,		0					1	5 Rud, Ma:	x	0	Ó.
12 Zielke, Ethan	1 (+1 1	11 Kirwan, I		1				Three stars:		7 Lamb, B		0	
13 Aughe, Zachary	0 0			1	0 3	13 Dzhaniye		1				L. Fink, Aiden		8 Nevers.		ŏ	
15 Prouty, Joe	0 1				-2 2	14 DiMarsic		1				2. Kirwan, Ryan		9 Mittelsta		ŏ	
16 Price, Caleb	0 0				-2 3	16 Lugris, D		0				3. Mack, Simon		0 Mittelsta			
17 Schmiedlin, Patri	0 0				-1 2	17 McLane,		0				Officials:		2 Brodzins		1	
18 Anderson, Jack	0 0				-1 3 +1 0	18 Fink, Aid 19 Dowiak.		1				Referee: Ionathon Sitarski		3 Clark, Jir		0	
19 Sterzer, Caige	0 0				-2 1	22 Palocsik.		0		2 6 +1 0 0 1 -1 0		Jnesman: Tom DellaFranco					
21 Southgate, Jake 22 Rons, Brenden	0 0				-2 3	22 Palocsik, 23 Paquette						inesman:Brendan Lewis		4 Nelson,		0	
	0 0				-2 3	23 Paquette 24 Crespo.		0				Soal judge:John Waleski		6 Fish, Car 1 Chesley		0	
24 Conquest, Adam																	

LINDENWOOD

17 Schmiedlin, Patri 0 0 0 1 2 18 Anderson, Jack 0 0 2 1 3 19 Sterzer, Calqe 0 15 0 1 2 1 0 21 Southgate, Jack 0 0 0 1 2 1 0 22 Southgate, Jack 0 0 0 1 2 1 2 23 Southgate, Jack 0 0 0 2 2 3 24 South, Stabilito 0 0 0 2 2 3 25 Fraser, Austin 0 0 0 2 0 1 1 25 Burn, Kabore 0 0 0 3 2 1 1 1 1 9 -20 2 1 28 Burn, Kabore 0 0 3 1 2 1 1 19 Dowiak, Uane 0 0 2 6 +1 0 22 Paiocsik, Tanner 1 0 1 -1 0 23 Paquette, Tvier 1 0 0 1 +1 0 24 0 1 +1 0 24 0 1 1 0 3 +3 2 2 Fourto, Jacque 1 0 1 0 3 +3 2 27 Bouquo, Jacque 1 0 1</ 29 30 31 dnp 7 12 6 48 +2 12 GOALTENDERS ## Lindenwood Dec Min GA 1 2 3 Saves ## Penn St. 31 Syverson, Matthew L 60:00 7 13 19 9 41 33 Grannan, Noah Dec Min GA 1 2 3 Saves W 60:00 1 7 9 2 18 DENALTY SUMMARY Prd Player Team MinOffense Time PSU 2.Slashing 07:43 PP LIN 2.Roughing 10:14 PP LIN 5.litting From Behind 17:43 PP LIN 10.Game Misconduct 17:43 Prd Player Team MiOffense 1st Fraser, Austin 1st Sterzer, Caige 1st Sterzer, Caige 2nd Dowlak, Dane 2nd Zielke, Ethan 3rd Kirwan, Ryan LIN 2.Tripping 14:53 PP PSU 2.Cross-Checking 15:41 PP Win-Grannan, Noah (2-2-2), Loss-Syverson, Matthew (0-4-0).

Referee's signature

#18 PENN STATE 1

Hockey Game Box Score (Final) Minnesota vs Penn St. (Dec 01, 2023 at University Park, Pa.)

4

Minnesota (8-4-3, 4-3-2) vs. Penn St. (8-5-3, 1-3-3) Date: Dec 01, 2023 • Location: University Park, Pa. • Arena: Pegula Ice Arena Attendance: 6300 • Start time: 07:07 PM • End time: 09:05 PM • Total time: 01:58

Prd Time Team			red b			A	ssi	sts		/is. o				me or		Goa	als	by	Per	iod		
. 1st 05:30 PSU	EV	Dov	viak, I	Dan	ne/3			sik, Tanner/		1,17,7,	81,1	5	19,	5,8,23	,22	Tea			2			
								rsico, Matt/1								MIN	١N	2	2	0	4	
2. 1st 16:35 MINN								k, Rhett/7		6,20,10,				6,9,11		PSL	J	1	0	0	1	
1st 18:07 MINN	EV	Bro	dzinsl	ci, E	Вгусе	/9 N	lelso	on, Jaxon/9	2	2,18,24	4,26,	71	6,1	9,23,8	,24							
						N	leve	ers, Mason/5								She	nte	hv	Per	hoi		
 2nd 09:06 MINN 	EV	Kur	th, Co	Inni	or/3	M	loor	e, Oliver/9	- 1	10,77	,11	5,6	27,16	5,22,5,11	7	Tea			2		Tot	
						P	itlic	k, Rhett/8								MIN			11			
5. 2nd 11:42 MINN	PP	Pitli	ck, Rl	nett	:/7	S	nuc	gerud, Jimm	y/47	7.5.20.	81,2	2	27,	5,22,2	3	PSI						
						M	litte	Istadt, Luke/	5							PSU	,	13	11	10	34	
				-		SUMM										Pov	ver	ы	av (Goal	s-A	tt (S
				-		SUMM										Pro	4		MIN	IN	-	PŜU
# Minnesota	1		3 To					Penn St.		1			Tot			1st			D-0 ()-0 (0
4 Koster, Mike	0	0		0	0		3	Aman, Case		0	0	0	0	-1		2nc			1-1 ()-1 (1
5 Rinzel, Sam	1	0			+2		4	Mack, Simo		0	1	0	1	0		3rd Tot)-2 ()-1 (4
6 Thomas, Cal	0	1			+1		5	Berger, Chri			0	0	0	0		100	aı		1-3	(3)	U,)-2 (5
7 Huglen, Aaron	1	0			-1		6	Dowd, Jr., J			0	0	1	-1		Bor			- Mi		ac b	v Pro
10 Kurth, Connor	0	1			+2		8	Servagno, A		0	0	0	0	0		Per			MIN		es u	PSU
11 Moore, Oliver	0	1			+2		9	Lamppa, Xa			3	0	3	-1		1st		-	0-0			0-0
13 Pinoniemi, Garre	0	0		0	0			Kirwan, Rya		2	1	0	3	-1		200			1-2			1-2
15 Rud, Max	0	0		0	-1			Dzhaniyev,				0	3	0		3rd	ĩ		1-2			2-4
17 Lamb, Brody	0	1		1	-1			DiMarsico, N		0	1	1	2	0		Tot	al		2-4	4		3-6
18 Nevers, Mason	0	1			+1			Lugris, Dyla		1	0	2	3	-2								
19 Mittelstadt, John	0	0		0	0			McLane, Cha	ase	1	0	1	2	-1			ee s					
20 Mittelstadt, Luke	0	1			+1			Fink, Aiden		2		1	5	0					Rhet			
22 Brodzinski, Bryc	1	1			+1			Dowiak, Dar		2	1	0	3	0					luste			
23 Clark, Jimmy	0	0		0	0			Palocsik, Ta			0	2	2	0		3. E	Dow	iak	, Da	ne		
24 Nelson, Jaxon	0	2			+1			Paquette, Ty		1	0	0	1	0								
26 Fish, Carl	0	0			+1			Crespo, Jaro		0	0	1	1	-2			cial					
71 Chesley, Ryan	0	0		1	0			Gratton, Dy		0	0	2	2	0					rian			indez
77 Pitlick, Rhett	0	2			+2			Bouquot, Ja			0	0	1	-1								orae
81 Snuggerud, Jim	0	0	1	1	-1			Laubach, Re	ese	0	1	0	1	0					e:Joi			
29 Airey, Nathan	- 0							Dorr, Doug								000	ii ju	uye	:		vale	361
30 Wiese, Zach		Inp			_		33	Grannan, No	bah		inp											
Totals	3	11	72	1	+1			Totals		13	11	10	34	-10								
								GOALT	ENI	DERS	5											
## Minnesota		Dec	м	in	GA	1 2		Saves		Penn					Dec	Min	G	A	1	2	3	Save
L Close, Justen		W	60:0	00	1	12 11	10	33	31	Soul	lier	e, L	iam		L	60:00		4	1	9	7	1
								PENALTY	su	MMAI	RY											
Prd Player	1	ſeam	Mind	Offe	nse		т	ime	Prd	Play	er			Теа	m	MiOffen	ise			ті	me	
nd Laubach, Reese		SU			s-Che	cking		0:51 PP		DiMa			att	PSL		2.Slashi					3:16	
and Mittelstadt, John		IINN			hing			5:34 PP	3rd	Fink,	Aid	en		PSL	J	2.Interf	eren	ce		16	5:45	PP
Brd Nevers, Mason		4INN	2.5	last	hing		0	4:01 PP														

Referee's signature

2023-24 PENN STATE HOCKEY



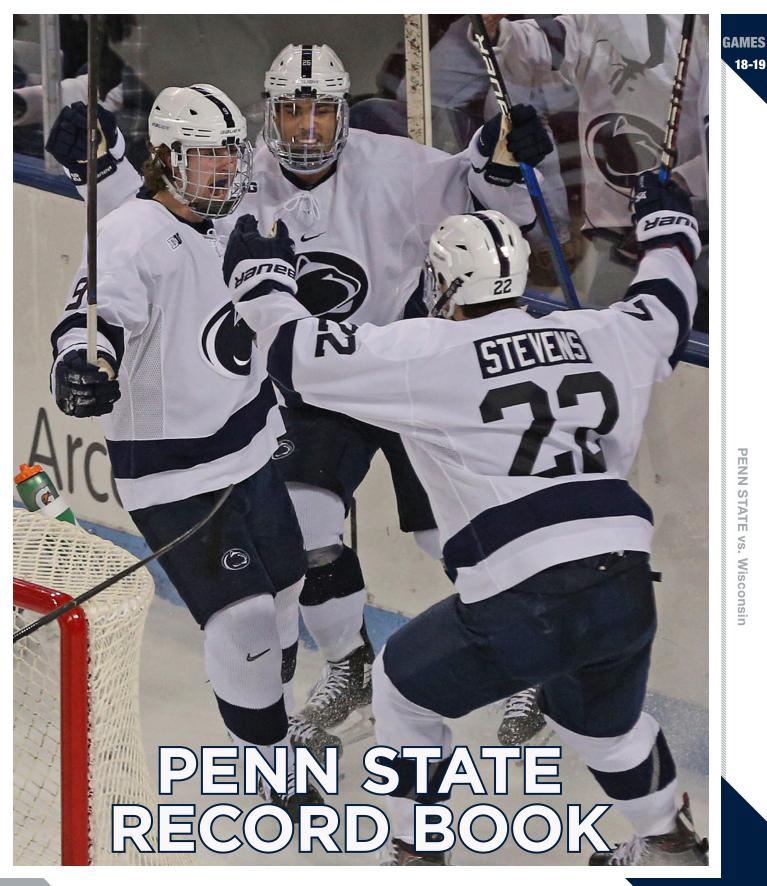
2023-24 BOX SCORES

-					Hoc	key	Ga	me	Box	Sc	ore	(Fi	nal)			
	MI	nn	eso	ta v	s Penn	St.	(D	ec u	12, 2	02.	s at	Un	iversi	ty Park	, Pen))
Minnesot	a (8-5-3	, 4	4-2)	vs. F	Penn St. (9-5	3, 2	2-3-3) .							
Date: De	c 02, 20 ce: 647	1.	 LOC Start 	ation	: Univers	ity i M	Park, End	, Pen I time	 Are 08 	na: 07 P	Pegul M • T	a Io otal	e Arena I time: I	12.03		
/ tecentaan			Start	cirric			2110					otai	, anner ,	52.05		
Prd Tir 1. 1st 11	ne Team		Score			Ass		1			n ice		me on ic 4.18.6.24		by Period	
1. 1st 11	07 PS0	EV	Lauba	сп, к	eese/5			en/13	ny/6 8	1,10,71	,17,20	29,1	4,10,0,24	MINN	1 2 3 0 1 2	
2. 1st 12	01 PSU	EV	Kirwa	n, Rya	an/8	Mac	k, Sin	non/6		1,77	5,6,10	11,	13,9,25,4		2 1 3	
3. 2nd 10	10 PSII	EV.	Kirwa	n Pv:	an /9			Xande	r/11 ny/1 8	1 26 71	7 17	9.6	.24.11.13			
5. 2110 10	19 1 50		iui iiu	,,.	11, 5			arod/1		1,20,11		5,0	,,,	Shots	by Perior 1 2 3	
4. 2nd 19 5. 3rd 10						Clar	k, Jin	nmy/3		7,20,			9,23,5,24	MINN	10 6 10	
6. 3rd 10			Snug	perud.	acques/8 Jimmy/9								23,19,8,5		9 22 12	43
7. 3rd 15	23 PSU	EV	Gratte	on, Dy	/lan/2	-			2	2,71,10	17,26	25,	11,4,9,13	2	Play Go	als-Att (Sh)
8. 3rd 17	07 MINN	EX	Brodz	inski,	Bryce/10			nett/9 it. Luk		2,5,20,	81,77,10	5,2	4,9,8	Prd	MINN	PSU
9. 3rd 19	59 PSU	EN	Dzhar	niyev,	Danny/6			tyan/8		0,22,24	,23,10,4	13,	11,5,9,22	2 1st 2 2nd	0-1 (0) 0-0 (0)	
					TEAM SUM		~							3rd	1-1 (1)	0-1(2)
# Minnesot		1	23				Penr			1	23	-		Total	1-2 (1)) 0-3 (13)
4 Koster,		0	2 1	3	-2	4		k, Sim	non	0	1 0	1	+2			tes by Prd
5 Rinzel,		1	0 0		+1	5			hristiar		1 1	2	-1	Prd 1st	0-0	PSU 1-2
6 Thoma: 7 Huglen		0	0 0	0	-1	6		vd, Jr., :k, Car	, Jimm son	0	3 1	4	+3	2nd	3-17	0-0
10 Kurth,	Connor	1	0 1	2	-3	8	Ser	vagno,	, Alex	1	1 0	2	-2	3rd Total	1-2	1-2
11 Moore, 13 Pinonie		0	0 0	0	-1	9		nppa,) van, R	Kander	0	0 1 2 3	1	+4			
15 Pinome 15 Rud, M			0 0	0	0				, Danr	0 1	4 1	5	+4	Three : 1. Kirw	stars: /an, Ryan	
17 Lamb,		0	0 0		-3			larsico		0	2 0	2		2. Bou	quót, Jacq	
18 Nevers 20 Mittelst		1	0 0		-1			ris, Dy ane, C		0	0 1	2	+1	3. Dzh	aniyev, Da	anny
22 Brodzin	ski, Bryc	1	0 2	3	-1	18	B Fink	, Aide	n	0	1 1	2		Official	s: e:Brian Aa	
23 Clark, J 24 Nelson,			0 0		-1			viak, D)ane Tanner		0 0 2 0	0				Fernandez
26 Fish, C	arl	1	0 1	2	-3	23	Paq	uette,	Tyler	3	1 0	- 4	-2		an:Tomm	
27 Strobel 71 Chesley			0 0		-3	24	Cre	spo, Ja tton, D	arod	0	1 1 0 1		+2 +2	GOal Ju	idge:John	waleski
77 Pitlick,			2 1		- 5				Jacque		1 1		+2			
81 Snugge			0 3	4	-2			bach, I		1	0 0	1	+1			
29 Airey, f 30 Wiese,		1	Inp					r, Dou iliere, I		d	np					
Totals			6 10	26	-22	-	Tota				22 12	43	+2			
								GOAI	TEND	FRS						
## Minneso	ta		Dec	Min	GA 1	2 :				Penn			Dec	: Min G	A 1 2	2 3 Saves
1 Close,				57:26		1 9		37			inan, I	Noah	n W		3 10 5	
EMPTY				2:34	1 0	0 0)	0								
							P		ry sur	4MA	v					
Prd Player		,	ream M	linOff	ense	,	rime.			Play			Team	MiOffense		Time
1st Bouque		F	SU	2.Trip	ping	(38:47	PP	2nd	Hugk	en, Aaro		MINN	10.Game Mis	conduct :	14:48
2nd Rinzel, 2nd Huglen,			4INN 4INN		erference ing From Beh		11:03	PP			rs, Ması s, Dylar		PSU	2.Hooking 2.Hooking		11:53 PP 16:38 PP

2023-24 PENN STATE HOCKEY



GOPSUSPORTS.COM





0.98 0.97 0.95

0.94 0.87

0.84

0.84

0.83

0.82

0.77

2013-17

2016-20

2017-21

2023-24 PENN STATE HOCKEY

POINTS1Nate Sucese2016-202David Goodwin2013-173Alex Limoges2017-214Chase Berger2015-195Brandon Biro2016-206Denis Smirnov2016-20	14 12 12 11 11
7 Andrew Sturtz 2015-18 8 Liam Folkes 2016-20 9 Evan Barratt 2017-20 10 Kevin Wall 2019-23	11: 10: 10: 9: 8:
POINTS PER GAME (Minimum 20 g	(somer
1 Alex Limoges (128) 2017-21 2 Evan Barratt (98) 2017-20 3 Nate Sucese (147) 2016-20 4 Andrew Sturtz (111) 2015-18 5 David Goodwin (147) 2013-17 6 Brandon Biro (138) 2016-20 7 Denis Smirnov (137) 2016-20 8 Casey Bailey (96) 2012-15 9 Tim Doherty (22) 2020-21 10 Chase Berger (154) 2015-19	0.9 0.9 0.9 0.9 0.9 0.9 0.9 0.8 0.8 0.8 0.8 0.8 0.8 0.8
GOALS	
1Nate Sucese2016-202Andrew Sturtz2015-183Alex Limoges2017-21Chase Berger2015-195Denis Smirnov2016-206Liam Folkes2016-207Casey Bailey2012-158David Goodwin2013-179Kevin Wall2019-2310Brandon Biro2016-20	6 5- 5 5- 4- 4- 4- 4- 4- 4- 4-
ASSISTS	
Abolb 13 2013-17 1 David Goodwin 2013-17 2 Nate Sucese 2016-20 3 Brandon Biro 2016-20 4 Alex Limoges 2017-21 5 Chase Berger 2015-19 6 Denis Smirnov 2016-20 7 Cole Hults 2017-20 8 Evan Barratt 2017-20 9 Liam Folkes 2016-20 10 Andrew Sturtz 2015-18 Erik Autio 2014-18	8-71 71 6 6 5 5 5 5
GAME-WINNING GOALS	
1Denis Smirnov2016-202Connor McMenamin2019-23Evan Barratt2017-20Andrew Sturtz2015-18Alex Limoges2017-216Liam Folkes2016-20Tommy Olczyk2012-16David Goodwin2013-17Connor MacEachern2019-2310Ricky DeRosa2013-17	

CAREER SCORING RECORDS

З

PO	WER-PLAY GOALS										
1	Alex Limoges	2017-21									
	Casey Bailey	2012-15									
	Chase Berger	2015-19									
	Denis Smirnov	2016-20									
	Evan Barratt	2017-20									
6	Nikita Pavlychev	2016-20									
7	Dylan Richard	2013-17									
	David Goodwin	2013-17									
9	Luke Juha	2012-16									
	Andrew Sturtz	2015-18									
	Brandon Biro	2016-20									
	Nate Sucese	2016-20									
	Connor MacEachern	2019-23									
SH											

παιτυ UUALJ 0015 10

1	Andrew Sturtz	2015-18
2	Nate Sucese	2016-20
3	Tommy Olczyk	2012-16
	Eric Scheid	2013-16.
5	Dylan Richard	2013-17
6	Nikita Pavlychev	2016-20
	Alex Limoges	2017-21
	Taylor Holstrom	2012-15
	David Glen	2012-16
9	14 others tied	
SH	OTS	

2015-19 Chase Berger Nate Sucese 2016-20 З Casey Bailey 2012-15 Kevin Wall 2019-23 Andrew Sturtz 2015-18 David Goodwin 2013-17 Denis Smirnov 2016-20 Liam Folkes 2016-20 Brandon Biro 2016-20 David Glen 2012-16

POINTS BY A DEFENSEMAN

1	Cole Hults	2017-20	78
2	Kris Myllari	2016-20	62
З	Luke Juha	2012-16	60
4	Erik Autio	2014-18	58
5	Kevin Kerr	2015-19	57
6	Jimmy Dowd Jr.	2020-pres.	56
7	Trevor Hamilton	2016-18	55
8	Vince Pedrie	2015-17	52
9	Paul DeNaples	2018-23	44
10	Christian Berger	2020-pres.	40

GOALS BY A DEFENSEMAN

1	Kris Myllari	2016-20	19
2	Cole Hults	2017-20	17
3	Vince Pedrie	2015-17	16
4	Luke Juha	2012-16	15
5	Trevor Hamilton	2016-18	12
6	Clayton Phillips	2019-22	10
	Paul DeNaples	2018-23	10
7	Jimmy Dowd Jr.	2020-pres.	9
8	Christian Berger	2020-pres.	8
	Connor Varley	2012-16	8
	Erik Autio	2014-18	8
	Kevin Kerr	2015-19	8

1	Cole Hults	2017-20	61
2	Erik Autio	2014-18	50
3	Kevin Kerr	2015-19	49
4	Jimmy Dowd Jr.	2020-pres.	47
5	Luke Juha	2012-16	45
6	Trevor Hamilton	2016-18	43
	Kris Myllari	2016-20	43
8	Vince Pedrie	2015-17	36
9	Paul DeNaples	2018-23	34
10	Christian Berger	2020-pres.	32
	Christian Berger	2020-pres.	32
		2020-pres. 2016-20	32 320
BL(OCKED SHOTS		
BL (DCKED SHOTS Kris Myllari	2016-20	320
BL(1 2	DCKED SHOTS Kris Myllari Paul DeNaples	2016-20 2018-23	320 269
BL(1 2 3	DCKED SHOTS Kris Myllari Paul DeNaples Trevor Hamilton	2016-20 2018-23 2016-18	320 269 216

ASSISTS BY A DEFENSEMAN

5	Cole Hults	2017-20	178
6	Christian Berger	202-pres.	176
7	Erik Autio	2014-18	172
8	David Thompson	2013-17	170
9	Kevin Kerr	2015-19	168
10	Connor Varley	2012-16	154

Bold indicates current Nittany Lion

All records represent NCAA Division I era only



NATE SUCESE

F PennStateMensHockey O S PennStateMHKY

Dylan Richard

Brandon Biro

Sam Sternschein

PENN STATE GAME NOTES

133

77

67

49

45

30 21



GAMES

18-19

CAREER MISCELLANEOUS & GOALTENDING RECORDS

2016-20

GAMES PLAYED BY SKATERS Paul DeNaples 2018-23 1 Chase Berger 2 2015-19 Kris Myllari 3 2016-20 4 David Goodwin 2013-17 Nate Sucese 2016-20 6 **Ricky DeRosa** 2013-17 7 Erik Autio 2014-18 Brandon Biro 2016-20 Denis Smirnov 2016-20 9 Nikita Pavlychev 2016-20 Liam Folkes 2016-20 PLUS-MINUS (Minimum 30 games) Paul DeNaples (172) 2018-23 1 2 Andrew Sturtz (111) 2015-18 З Cole Hults (111) 2017-20 Nate Sucese (147) 2016-20 4 5 Chase Berger (154) 2015-19 6 Liam Folkes (137) 2016-20 7 Denis Smirnov (137) 2016-20 8 Vince Pedrie (71) 2015-17 Evan Barratt (98) 2017-20 10 Alex Limoges (128) 2017-21 PENALTIES Nikita Pavlychev 2016-20 1 David Glen 2012-16 2 3 2013-17 Zach Saar 4 Evan Barratt 2017-20 5 Casey Bailey 2012-15 2015-19 6 Alec Marsh 7 Connor Varley 2012-16 8 Andrew Sturtz 2015-18 9 Kenny Brooks 2012-16 10 Cole Hults 2017-20 **PENALTY MINUTES** Nikita Pavlychev 2016-20 1 2 David Glen 2012-16 З Zach Saar 2013-17 Evan Barratt 2017-20 4 Kenny Brooks 2012-16 5 6 Andrew Sturtz 2015-18 7 Connor Varley 2012-16 8 **Casey Bailey** 2012-15 Alec Marsh 2015-19 9 Cole Hults 2017-20 10

1 2 3 4 5 6 7	Matthew Skoff Liam Souliere Oskar Autio Eamon McAdam PJ Musico Chris Funkey	2010-20 2012-16 2020-pres. 2018-22 2013-16 2012-15 2015-19
1	MES STARTED I Peyton Jones	2016-20
2 3 4 5 6	Matthew Skoff Liam Souliere Oskar Autio Eamon McAdam PJ Musico	2012-16 2020-pres. 2018-22 2013-16 2012-15
1 2 3 4 5 6 7	NUTES PLAYED Peyton Jones Matthew Skoff Liam Souliere Oskar Autio Eamon McAdam PJ Musico Chris Funkey	BY GOALIES 2016-20 78 2012-16 44 2020- 38 2018-22 2 2013-16 24 2012-15 11 2015-19 8
1 2 3 4 5 6 7	TORIES Peyton Jones Liam Souliere Matthew Skoff Oskar Autio Eamon McAdam PJ Musico Chris Funkey	2016-20 2020-pres. 2012-16 2018-22 2013-16 2012-15 2015-19
1 2 3 4 5 6 7	VES Peyton Jones Matthew Skoff Liam Souliere Eamon McAdam Oskar Autio PJ Musico Chris Funkey	2016-20 2012-16 2020-pres. 2013-16 2018-22 2012-15 2015-19
1 3	UTOUTS Peyton Jones Oskar Autio Liam Souliere Matthew Skoff Chris Funkey	2016-20 2018-22 2020-pres. 2012-16 2015-19

G

GAMES PLAYED BY GOALIES

Pevton Jones

172

154

149

147

147

139

138

138

137

137

137

+58

+50

+48

+47

+45

+36

+34

+31

+31

+27

79

68

57

53

44

43

41

40

39

37

183

169

141

117

111

105

104 9

91

86

85

6

1

1	Peyton Jones	2016-20	133
2	Matthew Skoff	2012-16	73
З	Liam Souliere	2020-pres.	66
4	Oskar Autio	2018-22	46
5	Eamon McAdam	2013-16	43
6	PJ Musico	2012-15	21

Ν

1	Peyton Jones	2016-20
2	Matthew Skoff	2012-16
3	Liam Souliere	2020-
4	Oskar Autio	2018-22
5	Eamon McAdam	2013-16
6	PJ Musico	2012-15
7	Chris Funkey	2015-19
	TIDIEC	

V

1	Peyton Jones
2	Liam Souliere
3	Matthew Skoff
4	Oskar Autio
5	Eamon McAdam
6	PJ Musico
7	Chris Funkey

S

1	Peyton Jones
2	Matthew Skoff
3	Liam Souliere
4	Eamon McAdam
5	Oskar Autio
6	PJ Musico
7	Chris Funkey
SH	UTOUTS
	D

Peyton Jones
Oskar Autio
Liam Souliere
Matthew Skoff
Chris Funkey
PJ Musico
Eamon McAdam

	2012-16 2020-pre 2018-22 2013-16 2012-15	73 73 46 43 21
BY		7866:20 4420:36 3825:14 2818:41 2420:08 1415:02 889:10
	2016-20 2020-pre 2012-16 2018-22 2013-16 2012-15 2015-19	32 21 18
	2016-20 2012-16 2020-pre 2013-16 2018-22 2012-15 2012-19	2,114
	2016-20 2018-22 2020-pre 2012-16 2015-19	4 4 3 2

GO	ALS-AGAINST AVE	RAGE (Min 500) mins)
1	Liam Souliere	2020-pres.	2.79
2 3	Chris Funkey	2015-19	2.77
J	Matthew Skoff Peyton Jones	2012-16 2016-20	2.88 2.88
5	Oskar Autio	2016-20 2018-22	2.88
5 6	Eamon McAdam	2018-22	3.02
6 7	PJ Musico	2013-16 2012-15	3.27
	VE PERCENTAGE (M		
1	Matthew Skoff	2012-16	.909
2	Peyton Jones	2016-20	.907
3	Eamon McAdam	2013-16	.905
4	Liam Souliere	2020-pres.	
5	PJ Musico	2012-15	.899
7	Chris Funkey Oskar Autio	2015-19	.899
(USKAI AULIO	2018-pres.	.897
RE	CORD		
1	Peyton Jones	2016-20	.622
			44-11)
2	Chris Funkey	2015-19	.577
3	Liam Souliere		7-5-1)
3	Liam Sounere	2020-pres. (33-	.550 28-3)
4	Matthew Skoff	2012-16	.500
		(32-	-32-7)
5	Eamon McAdam	2013-16	.463
			-21-2)
6	Oskar Autio	2018-22	.456
-	DIMusica		-25-1)
7	PJ Musico	2012-15	.404
		(10	-15-1)
PO	INTS BY GOALIES		
1	_	2016-20	8
2		2013-16	4
	Oskar Autio	2018-pres.	4
4	Chris Funkey	2015-19	1
	Liam Souliere	2020-pres.	1

Noah Grannan **ASSISTS BY GOALIES**

	Noah Grannan	2022-pres.	1
	Liam Souliere	2020-pres.	1
З	Chris Funkey	2015-19	1
	Oskar Autio	2018-pres.	4
2	Eamon McAdam	2013-16	4
1	Peyton Jones	2016-20	8

2022-pres.

Bold indicates current Nittany Lion.



PEYTON JONES

2012-15

2013-16

1

1

2023-24 PENN STATE HOCKEY

1

τ



1.34

1.28 1.21

1.12

1.10

1.08

1.08

1.08 1.08

1.07

2015-16

2016-17

2018-19

2018-19

2023-24 PENN STATE HOCKEY

PO	INTS		
1 2 3 4	Alex Limoges Denis Smirnov Evan Barratt Liam Folkes	2018-19 2016-17 2018-19 2018-19	5 4 4 4
5 8	Andrew Sturtz Casey Bailey Brandon Biro David Goodwin	2017-18 2014-15 2018-19 2015-16	4 4 3
	David Goodwin Nate Sucese	2016-17 2019-20	3 3
	INTS PER GAME (N		
1 2 3 4	Evan Barratt (32) Alex Limoges (39) Denis Smirnov (39) Nate Sucese (34)	2018-19 2018-19 2016-17 2019-20	1.3 1.2 1.2 1.1
5 6	Taylor Holstrom (30) Casey Bailey (37) Brandon Biro (37) Andrew Sturtz (37)	2014-15 2014-15 2018-19 2017-18	1.1 1.0 1.0 1.0
9 10	Liam Folkes (39) Alex Limoges (30)	2018-19 2019-20	1.0 1.0
GO	ALS		
1 2	Alex Limoges Casey Bailey Andrew Sturtz	2018-19 2014-15 2016-17	2 2 2
4 6	Denis Smirnov Nate Sucese Andrew Sturtz	2016-17 2018-19 2015-16	1 1 1
8	Liam Folkes Nate Sucese	2018-19 2016-17	1 1
10	Kevin Wall David Glen Evan Barratt Brandon Biro Kevin Wall	2022-23 2012-13 2018-19 2018-19 2021-22	1 1 1 1
AS	SISTS		
1 2	Denis Smirnov Nate Sucese David Goodwin David Goodwin Alex Limoges	2016-17 2019-20 2015-16 2016-17 2018-19	2 2 2 2 2
7	Evan Barratt Taylor Holstrom Andrew Sturtz	2018-19 2014-15 2017-18	2 2 2
9	Liam Folkes Brandon Biro	2017-18 2018-19 2018-19	2 2 2
GA	ME-WINNING GOA	LS	
1	Evan Barratt David Goodwin Bieley DeBoog	2019-20 2014-15 2015_16	

5	David Goodwin Denis Smirnov Evan Barratt Connor MacEachern Andrew Sturtz Casey Bailey Dylan Richard Nikita Pavlychev Alex Limoges 11 others tied	2015-16 2017-18 2017-18 2021-22 2016-17 2014-15 2015-16 2018-19 2018-19
SH	ORT-HANDED GOAL	S
1	Eric Scheid	2015-16
	Andrew Sturtz	2015-16
	Andrew Sturtz	2016-17
	Andrew Sturtz	2017-18
_	Nate Sucese	2018-19
5	Alex Limoges	2018-19
7	Nikita Pavlychev 30 players with	2016-17
ЭП 1	OTS	0014 15
2	Casey Bailey Vince Pedrie	2014-15 2016-17
3	Kevin Wall	2021-22
4	Ryan Kirwan	2021-22
5	Andrew Sturtz	2016-17
	Nate Sucese	2018-19
7	Chase Berger	2016-17
8	Andrew Sturtz	2017-18
		2012 14
9	Casey Bailey	2013-14 2021-22
9 10	Casey Bailey Connor MacEachern	2021-22
9 10 PO	Casey Bailey Connor MacEachern	2021-22 EMAN
9 10	Casey Bailey Connor MacEachern INTS BY A DEFENS Cole Hults	2021-22 EMAN 2019-20
9 10 PO	Casey Bailey Connor MacEachern	2021-22 EMAN
9 10 PO 1 3 4	Casey Bailey Connor MacEachern INTS BY A DEFENS Cole Hults Vince Pedrie Trevor Hamilton Cole Hults	2021-22 EMAN 2019-20 2016-17 2017-18 2018-19
9 10 PO 1 3 4 5	Casey Bailey Connor MacEachern INTS BY A DEFENS Cole Hults Vince Pedrie Trevor Hamilton Cole Hults Trevor Hamilton	2021-22 EMAN 2019-20 2016-17 2017-18 2018-19 2016-17
9 10 PO 1 3 4 5 6	Casey Bailey Connor MacEachern INTS BY A DEFENS Cole Hults Vince Pedrie Trevor Hamilton Cole Hults Trevor Hamilton Luke Juha	2021-22 EMAN 2019-20 2016-17 2017-18 2018-19 2016-17 2015-16
9 10 PO 1 3 4 5 6 7	Casey Bailey Connor MacEachern INTS BY A DEFENS Cole Hults Vince Pedrie Trevor Hamilton Cole Hults Trevor Hamilton Luke Juha Vince Pedrie	2021-22 EMAN 2019-20 2016-17 2017-18 2018-19 2016-17 2015-16 2015-16
9 10 PO 1 3 4 5 6	Casey Bailey Connor MacEachern INTS BY A DEFENS Cole Hults Vince Pedrie Trevor Hamilton Cole Hults Trevor Hamilton Luke Juha Vince Pedrie Kris Myllari	2021-22 EMAN 2019-20 2016-17 2017-18 2018-19 2016-17 2015-16 2015-16 2015-16
9 10 1 1 3 4 5 6 7 8	Casey Bailey Connor MacEachern INTS BY A DEFENS Cole Hults Vince Pedrie Trevor Hamilton Cole Hults Trevor Hamilton Luke Juha Vince Pedrie Kris Myllari Jimmy Dowd Jr.	2021-22 EMAN 2019-20 2016-17 2017-18 2018-19 2016-17 2015-16 2015-16 2018-19 2021-22
9 10 PO 1 3 4 5 6 7	Casey Bailey Connor MacEachern INTS BY A DEFENS Cole Hults Vince Pedrie Trevor Hamilton Cole Hults Trevor Hamilton Luke Juha Vince Pedrie Kris Myllari	2021-22 EMAN 2019-20 2016-17 2017-18 2018-19 2016-17 2015-16 2015-16 2015-16
9 10 1 1 3 4 5 6 7 8	Casey Bailey Connor MacEachern INTS BY A DEFENS Cole Hults Vince Pedrie Trevor Hamilton Cole Hults Trevor Hamilton Luke Juha Vince Pedrie Kris Myllari Jimmy Dowd Jr. Cole Hults	2021-22 EMAN 2019-20 2016-17 2017-18 2018-19 2016-17 2015-16 2015-16 2018-19 2021-22 2017-18
9 10 PO 1 3 4 5 6 7 8 10	Casey Bailey Connor MacEachern INTS BY A DEFENS Cole Hults Vince Pedrie Trevor Hamilton Cole Hults Trevor Hamilton Luke Juha Vince Pedrie Kris Myllari Jimmy Dowd Jr. Cole Hults Christian Berger	2021-22 EMAN 2019-20 2016-17 2017-18 2018-19 2016-17 2015-16 2015-16 2015-16 2018-19 2021-22 2017-18 2022-23
9 10 PO 1 3 4 5 6 7 8 10	Casey Bailey Connor MacEachern INTS BY A DEFENS Cole Hults Vince Pedrie Trevor Hamilton Cole Hults Trevor Hamilton Luke Juha Vince Pedrie Kris Myllari Jimmy Dowd Jr. Cole Hults Christian Berger	2021-22 EMAN 2019-20 2016-17 2017-18 2018-19 2016-17 2015-16 2015-16 2015-16 2018-19 2021-22 2017-18 2022-23
9 10 POI 1 3 4 5 6 7 8 10 GO	Casey Bailey Connor MacEachern INTS BY A DEFENS Cole Hults Vince Pedrie Trevor Hamilton Cole Hults Trevor Hamilton Luke Juha Vince Pedrie Kris Myllari Jimmy Dowd Jr. Cole Hults Christian Berger ALS BY A DEFENSE Cole Hults Vince Pedrie	2021-22 EMAN 2019-20 2016-17 2017-18 2018-19 2016-17 2015-16 2015-16 2015-16 2018-19 2021-22 2017-18 2022-23 EMAN
9 10 POI 1 3 4 5 6 7 8 10 GO	Casey Bailey Connor MacEachern INTS BY A DEFENS Cole Hults Vince Pedrie Trevor Hamilton Cole Hults Trevor Hamilton Luke Juha Vince Pedrie Kris Myllari Jimmy Dowd Jr. Cole Hults Christian Berger ALS BY A DEFENSE Cole Hults Vince Pedrie Vince Pedrie	2021-22 EMAN 2019-20 2016-17 2017-18 2018-19 2016-17 2015-16 2015-16 2015-16 2015-16 2021-22 2017-18 2022-23 EMAN 2019-20 2015-16 2019-20 2015-16 2019-20
9 10 POI 1 3 4 5 6 7 8 10 GO	Casey Bailey Connor MacEachern INTS BY A DEFENS Cole Hults Trevor Hamilton Cole Hults Trevor Hamilton Luke Juha Vince Pedrie Kris Myllari Jimmy Dowd Jr. Cole Hults Christian Berger ALS BY A DEFENSE Cole Hults Vince Pedrie Vince Pedrie Luke Juha	2021-22 EMAN 2019-20 2016-17 2017-18 2018-19 2016-17 2015-16 2015-16 2015-16 2015-16 2021-22 2017-18 2022-23 EMAN 2019-20 2015-16 2019-20 2015-16 2019-20
9 10 PO 1 3 4 5 6 7 8 10 GO 1	Casey Bailey Connor MacEachern INTS BY A DEFENSI Cole Hults Vince Pedrie Trevor Hamilton Cole Hults Trevor Hamilton Luke Juha Vince Pedrie Kris Myllari Jimmy Dowd Jr. Cole Hults Christian Berger ALS BY A DEFENSE Cole Hults Vince Pedrie Vince Pedrie Unce Pedrie Luke Juha Kris Myllari	2021-22 EMAN 2019-20 2016-17 2017-18 2018-19 2016-17 2015-16 2015-16 2018-19 2021-22 2017-18 2022-23 EMAN 2019-20 2015-16 2019-20 2015-16 2019-20 2015-16 2019-20
9 10 POI 1 3 4 5 6 7 8 10 GO	Casey Bailey Connor MacEachern INTS BY A DEFENSI Cole Hults Vince Pedrie Trevor Hamilton Cole Hults Trevor Hamilton Luke Juha Vince Pedrie Kris Myllari Jimmy Dowd Jr. Cole Hults Christian Berger ALS BY A DEFENSE Cole Hults Vince Pedrie Vince Pedrie Unce Pedrie Luke Juha Kris Myllari Trevor Hamilton	2021-22 EMAN 2019-20 2016-17 2017-18 2018-19 2016-17 2015-16 2015-16 2015-16 2012-22 2017-18 2022-23 EMAN 2019-20 2015-16 2015-17 2015-16 2015-16 2015-16 2015-17 2015-16
9 10 PO 1 3 4 5 6 7 8 10 GO 1	Casey Bailey Connor MacEachern INTS BY A DEFENSI Cole Hults Vince Pedrie Trevor Hamilton Cole Hults Trevor Hamilton Luke Juha Vince Pedrie Kris Myllari Jimmy Dowd Jr. Cole Hults Christian Berger ALS BY A DEFENSE Cole Hults Vince Pedrie Vince Pedrie Unce Pedrie Luke Juha Kris Myllari	2021-22 EMAN 2019-20 2016-17 2017-18 2018-19 2016-17 2015-16 2015-16 2015-16 2017-18 2022-23 EMAN 2019-20 2015-16 2015-17 2015-16 2015-17 2015-17 2015-17 2015-16 2015-17 2015-17 2015-17 2015-17 2015-17 2015-17 2015-17 2015-17 2015-17 2015-17 2015-17 2015-16 2015-17 2015-17 2015-17 2015-16 2015-17 2015-16 2015-17 2015-16 2015-17 2015-16 2015-17 2015-16 2015-17 2015-17 2015-17 2015-17 2015-17 2015-17 2015-17 2015-17 2015-17 2015-17 2015-17 2015-17
9 10 PO 1 3 4 5 6 7 8 10 GO 1	Casey Bailey Connor MacEachern INTS BY A DEFENSI Cole Hults Vince Pedrie Trevor Hamilton Cole Hults Trevor Hamilton Luke Juha Vince Pedrie Kris Myllari Jimmy Dowd Jr. Cole Hults Christian Berger ALS BY A DEFENSE Cole Hults Vince Pedrie Luke Juha Kris Myllari Trevor Hamilton Trevor Hamilton Cole Hults Kris Myllari	2021-22 EMAN 2019-20 2016-17 2017-18 2018-19 2016-17 2015-16 2015-16 2015-16 2012-22 2017-18 2022-23 EMAN 2019-20 2015-16 2015-17 2015-16 2015-16 2015-16 2015-17 2015-16
9 10 POI 1 3 4 5 6 7 8 10 GO 1	Casey Bailey Connor MacEachern INTS BY A DEFENSI Cole Hults Vince Pedrie Trevor Hamilton Luke Juha Vince Pedrie Kris Myllari Jimmy Dowd Jr. Cole Hults Christian Berger ALS BY A DEFENSE Cole Hults Vince Pedrie Luke Juha Kris Myllari Trevor Hamilton Trevor Hamilton Cole Hults	2021-22 EMAN 2019-20 2016-17 2017-18 2018-19 2016-17 2015-16 2015-16 2015-16 2012-22 2017-18 2022-23 EMAN 2019-20 2015-16 2016-17 2015-16 2016-17 2015-16 2016-17 2015-16 2016-17 2015-16 2016-17 2015-16 2016-17 2015-16 2016-17 2017-18 2019-20 2016-17 2015-16 2015-17 2015-16 2015-16 2015-16 2015-17 2015-16 2015-16 2015-16 2015-17 2015-16 2015-16 2015-17 2015-16 2015-17 2015-16 2015-17 2015-18 2015-16 2015-17 2015-17 2015-17 2015-16 2015-17

SI	NGL	E-SEASON SCO	DRING R	ECOR	DS			
	PO	WER-PLAY GOALS			AS	SISTS BY A DEFE	NSEMAN	
50	1	Chase Berger	2016-17	6	1	Trevor Hamilton	2017-18	23
47		David Goodwin	2015-16	6	2	Cole Hults	2019-20	22
43		Denis Smirnov	2017-18	6		Vince Pedrie	2016-17	22
42		Evan Barratt	2017-18	6		Cole Hults	2018-19	22
40		Connor MacEachern	2021-22	6	5	Trevor Hamilton	2016-17	20
40	5	Andrew Sturtz	2016-17	5	6	Jimmy Dowd Jr.	2021-22	18
40		Casey Bailey	2014-15	5	7	Cole Hults	2017-18	17
38		Dylan Richard	2015-16	5	_	Kris Myllari	2018-19	17
38		Nikita Pavlychev	2018-19	5	9	Luke Juha	2015-16	16
38	10	Alex Limoges	2018-19	5	10	Erik Autio	2015-16	15
	10	11 others tied		4		Christian Berger	2022-23	15 15
es) 1.34	SH	ORT-HANDED GOAL	S			Jimmy Dowd Jr.	2022-23	15
1.28	1	Eric Scheid	2015-16	3	BL	OCKED SHOTS		
1.21		Andrew Sturtz	2015-16	3	1	Trevor Hamilton	2017-18	109
1.12		Andrew Sturtz	2016-17	3	2	Trevor Hamilton	2016-17	107
1.10		Andrew Sturtz	2017-18	3	3	Kris Myllari	2018-19	90
1.08		Nate Sucese	2018-19	3	4	Kris Myllari	2017-18	82
1.08	5	Alex Limoges	2018-19	2		Kris Myllari	2016-17	82
1.08		Nikita Pavlychev	2016-17	2	6	Patrick Koudys	2013-14	79
1.08	7	30 players with		1		Paul DeNaples	2018-19	79
1.07	SH	OTS			8	Christian Berger	2022-23	70
	1	Casey Bailey	2014-15	211	9	Luke Juha	2015-16	68
	2	Vince Pedrie	2014-13	167		Cole Hults	2018-19	68
23	3	Kevin Wall	2021-22	162	DO	INTO DV A EDECU		
22	4	Ryan Kirwan	2021-22	152	-	INTS BY A FRESH		47
22	5	Andrew Sturtz	2016-17	146	1	Denis Smirnov	2016-17	47
19		Nate Sucese	2018-19	146	2	Nate Sucese	2016-17	36
19	7	Chase Berger	2016-17	145	3	Casey Bailey	2012-13	27
18	8	Andrew Sturtz	2017-18	140	5	Andrew Sturtz Scott Conway	2015-16 2014-15	27 26
18	9	Casey Bailey	2013-14	130	5	Chase Berger	2014-15	20 26
17	10	Connor MacEachern	2021-22	127		Ryan Kirwan	2021-22	20
17	PO	INTS BY A DEFENS	ΕΜΔΝ		8	David Glen	2012-13	25
16 16	1	Cole Hults	2019-20	30	9	Vince Pedrie	2015-16	22
16		Vince Pedrie	2016-17	30		Ben Schoen	2021-22	22
16	3	Trevor Hamilton	2017-18	29	10	Alec Marsh	2015-16	21
10	4	Cole Hults	2018-19	28		Alex Limoges	2017-18	21
	5	Trevor Hamilton	2016-17	26				
00	6	Luke Juha	2015-16	24	CU	ALS BY A FRESH	ΜΛΝ	
28	7	Vince Pedrie	2015-16	22	1	Denis Smirnov	2016-17	19
27 27	8	Kris Myllari	2018-19	21	2	Andrew Sturtz	2015-16	19
27		Jimmy Dowd Jr.	2021-22	21	3	Nate Sucese	2016-17	17
27	10	Cole Hults	2017-18	20	4	David Glen	2012-13	16
27		Christian Berger	2022-23	20	5	Casey Bailey	2012-13	14
26					6	Chase Berger	2015-16	13
26	GO	ALS BY A DEFENSE	MAN			Ryan Kirwan	2021-22	13
24	1	Cole Hults	2019-20	8	8	Evan Barratt	2017-18	11
24		Vince Pedrie	2015-16	8	9	Scott Conway	2014-15	10
		Vince Pedrie	2016-17	8	10	Vince Pedrie	2015-16	8
		Luke Juha	2015-16	8		Kris Myllari	2016-17	8
4		Kris Myllari	2016-17	8	ΔS	SISTS BY A FRES	ΗΜΑΝ	
4	6	Trevor Hamilton	2016-17	6	AJ	Denis Smirnov	2016-17	28
4		Trevor Hamilton	2017-18	6	2	Nate Sucese	2016-17	19
4		Cole Hults	2018-19	6	3	Cole Hults	2017-18	17
4	9	Kris Myllari	2017-18	5	4	Scott Conway	2014-15	16
4		Clayton Phillips	2021-22	5		Ben Schoen	2021-22	16
3		Christian Berger	2022-23	5	6	Brandon Biro	2016-17	14
					-	Alec Marsh	2015-16	14
						Vince Pedrie	2015-16	14
						Kevin Kerr	2015-16	14
						Alex Limoges	2017-18	1/

F PennStateMensHockey SennStateMHKY

Ricky DeRosa

Denis Smirnov

Brandon Biro

Alex Limoges

19 others tied

Alex Limoges

2017-18

PENN STATE GAME NOTES

2.98

3.03



SINGLE-SEASON MISCELLANEOUS & GOALTENDING RECORDS

39

+27

+24

23

23

23

22

21

20

20

20

18

18

62

62

57

57

55

53

51

49

47

46

46

36

35

32

30

23

18

18

GAMES PLAYED BY SKATERS 22 players tied with ... 1 PLUS-MINUS (Min. 50 pct. of team games) Erik Autio 2016-17 +33 1 2 Paul DeNaples 2018-19 +31 3 Vince Pedrie 2016-17 4 Andrew Sturtz 2016-17 +26 5 Denis Smirnov 2016-17 6 Cole Hults 2019-20 +23 Alex Limoges 2018-19 +23 Ryan Kirwan 2022-23 +21 8 9 Liam Folkes 2018-19 +20 Kevin Wall 2022-23 +20 **PENALTIES** David Glen 2012-13 1 Nikita Pavlychev 2016-17 Nikita Pavlychev 2018-19 4 Evan Barratt 2018-19 James Robinson 2017-18 5 6 David Glen 2013-14 Zach Saar 2013-14 Andrew Sturtz 2017-18 Kenny Brooks 2015-16 9 Nikita Pavlychev 2017-18 **PENALTY MINUTES** 2013-14 David Glen 1 Andrew Sturtz 2017-18 3 David Glen 2012-13 2018-19 Nikita Pavlychev 5 Evan Barratt 2018-19 6 James Robinson 2017-18 7 Scott Conway 2014-15 8 Mark Yanis 2013-14 9 Kenny Brooks 2015-16 10 Nikita Pavlychev 2016-17 Kenny Johnson 2021-22 **GAMES PLAYED BY GOALIES** Peyton Jones 2016-17 2 Peyton Jones 2017-18 З Peyton Jones 2018-19 4 Peyton Jones 2019-20 5 Matthew Skoff 2013-14 Oskar Autio 2021-22

7	Eamon McAdam	2015-16
8	Oskar Autio	2020-21
	Matthew Skoff	2012-13
	Matthew Skoff	2014-15
	Matthew Skoff	2015-16

GAMES STARTED BY GOALIES

1	Peyton Jones	2016-17	36
	Liam Souliere	2022-23	36
З	Peyton Jones	2017-18	35
4	Peyton Jones	2018-19	32
5	Peyton Jones	2019-20	30
6	Matthew Skoff	2013-14	23
	Oskar Autio	2021-22	23
8	Eamon McAdam	2015-16	22
9	Oskar Autio	2020-21	18
	Matthew Skoff	2015-16	18

VIC	TORIES	
1 2 3 5 6 7 8 10	Peyton Jones Liam Souliere Peyton Jones Peyton Jones Eamon McAdam Oskar Autio Oskar Autio Matthew Skoff Matthew Skoff Matthew Skoff	2016-17 2022-23 2019-20 2018-19 2017-18 2015-16 2021-22 2020-21 2012-13 2013-14 2015-16
SAN 1 2	IES Peyton Jones Peyton Jones	2017-18 2018-19
3 4 5 6 7 8 9 10	Liam Souliere Peyton Jones Peyton Jones Matthew Skoff Eamon McAdam Oskar Autio Matthew Skoff Matthew Skoff	2012-13 2016-17 2019-20 2013-14 2015-16 2021-22 2015-16 2012-13
	SISTS BY A GOALIE Peyton Jones	2017-18
2 3	Oskar Autio Eamon McAdam Peyton Jones	2021-22 2015-16 2016-17
4 5	Peyton Jones Eamon McAdam Chris Funkey	2019-20 2014-15 2017-18
	Liam Souliere Noah Granna	2020-21 2022-23
-	JTOUTS	
1 2 5	Liam Souliere Peyton Jones Matthew Skoff Oskar Autio PJ Musico Matthew Skoff Eamon McAdam Chris Funkey Chris Funkey Peyton Jones Oskar Autio	2022-23 2016-17 2012-13 2019-20 2012-13 2013-14 2015-16 2016-17 2017-18 2017-18 2020-21
<u> </u>	Oskar Autio	2021-22
GO /	Liam Souliere	2022-23
2 3	Matthew Skoff Peyton Jones Peyton Jones	2012-13 2016-17 2019-20
5 6 7	Matthew Skoff Liam Souliere	2014-15 2021-22
7 8 9	Matthew Skoff Chris Funkey Eamon McAdam	2013-14 2017-18 2015-16
10	Peyton Jones	2017-18

					GAMES
23 19 18 18 17 13 10 9 9 8 8	1 2 3 4 5 6 7 8 9	VE PERCENTAGE Matthew Skoff Peyton Jones Liam Souliere Eamon McAdam PJ Musico Matthew Skoff Matthew Skoff Peyton Jones Liam Souliere	2012-13 2019-20 2022-23 2015-16 2014-15 2014-15 2014-15 2013-14 2017-18 2021-22	.921 .919 .917 .913 .910 .909 .907 .906 .905 .905	18-19
	RE	CORD			
983	1	Peyton Jones	2016-17	.686 (2-10-2	
942 918	2	Eamon McAdam	2015-16	.614	
884 876	3	Peyton Jones	2018-19	.594 8-12-2)	
656 631 591	4	Matthew Skoff	2015-16	.594 (8-5-3)	
560 513	5	Peyton Jones	2017-18	.559	
010		Liam Souliere	2022-23	7-13-4) .559	
4 4	7	Eamon McAdam	2014-15	9-15-1) .550	
3 2	8	PJ Musico	2014-15	(5-4-1) .542	
2 1 1	9	Liam Souliere	2021-22	(6-5-1) .500 (7-7-1)	
1 1 3 2 2 2 1 1 1 1 1 1 1		All records represent	NCAA Division I	era only	PENN STATE vs. Wisconsin
2.43 2.48 2.60 2.60 2.81 2.88 2.95 2.96					

ANNUAL SCORING LEADERS

Year	Goals		Assists		Points		PPG	GWG	
2012-13	David Glen	16	Max Gardiner	19	Casey Bailey	27	Casey Bailey 4	Taylor Holstrom	3
2013-14	Eric Scheid	11	Goodwin, Juha	11	Eric Scheid	20	Bailey, Juha, Scheid 4	Zach Saar	2
2014-15	Casey Bailey	22	Taylor Holstrom	26	Casey Bailey	40	Casey Bailey 5	David Goodwin	4
2015-16	Andrew Sturtz	18	David Goodwin	27	David Goodwin	38	David Goodwin 6	Ricky DeRosa	4
2016-17	Andrew Sturtz	21	Denis Smirnov	28	Denis Smirnov	45	Chase Berger 6	Denis Smirnov	4
2017-18	Denis Smirnov	15	Andrew Sturtz	26	Andrew Sturtz	40	Smirnov, Barratt 6	Smirnov, Barratt	3
2018-19	Alex Limoges	23	Limoges, Barratt	27	Alex Limoges	50	Limoges, Pavlychev 5	Limoges, Biro	4
2019-20	Barratt, Sternsch	nein12	Nate Sucese	27	Nate Sucese	38	Sucese, Sternschein4	Evan Barratt	4
2020-21	Alex Limoges	10	Alex Limoges	12	Alex Limoges	22	Alex Limoges 4	3-Tied	3
2021-22	Kevin Wall	16	Jimmy Dowd Jr.	18	Kevin Wall	29	Connor MacEachern6	3-Tied	3
2022-23	Kevin Wall	17	Ture Linden	18	Kevin Wall	31	Linden, Calder 3	3-Tied	3

ANNUAL GOALTENDING LEADERS

Year	GAA		Save Percentag	ge	Saves		Shutouts		Victories	
2012-13	Matthew Skoff	2.48	Matthew Skoff	.921	Matthew Skoff	513	Matthew Skoff	2	Matthew Skoff	9
2013-14	Matthew Skoff	2.95	Matthew Skoff	.906	Matthew Skoff	656	Matthew Skoff	1	Matthew Skoff	8
2014-15	Matthew Skoff	2.81	Eamon McAdam	.910	Matthew Skoff	440	n/a		Matthew Skoff	7
2015-16	Eamon McAdam	2.98	Eamon McAdam	.913	Eamon McAdam	631	Eamon McAdam	1	Eamon McAdam	13
2016-17	Peyton Jones	2.60	Peyton Jones	.904	Peyton Jones	884	Peyton Jones	2	Peyton Jones	23
2017-18	Peyton Jones	3.03	Peyton Jones	.905	Peyton Jones	983	Jones, Funkey	1	Peyton Jones	17
2018-19	Peyton Jones	3.32	Peyton Jones	.901	Peyton Jones	942	N/A		Peyton Jones	18
2019-20	Peyton Jones	2.60	Peyton Jones	.919	Peyton Jones	876	Oskar Autio	2	Peyton Jones	18
2020-21	Oskar Autio	3.13	Oskar Autio	.894	Oskar Autio	474	Oskar Autio	1	Oskar Autio	9
2021-22	Liam Souliere	2.88	Liam Souliere	.905	Oskar Autio	591	Oskar Autio	1	Oskar Autio	10
2022-23	Liam Souliere	2.43	Liam Souliere	.917	Liam Souliere	918	Liam Souliere	3	Liam Souliere	19



GAMES

18-19

GOPSUSPORTS.COM

PENN STATE GAME NOTES

SINGLE-SEASON RECORDS

Points	478	2018-19
Goals Scored	177	2018-19
Goals Scored/Gm.	4.54	2018-19
Fewest Goals Allowed	80	2012-13
Fewest Goals Allowed/Gn		2019-20
Power-Play Goals	35	2016-17
Short-Handed Goals	12	2015-16
Assists	301	2018-19
Shots	1,719	2016-17
Shots/Gm.	44.1	2016-17
Penalties	191	2013-14
Penalty Minutes	443	2013-14
Wins	25	2016-17
Home Wins	15	2018-19
Road Wins	9	2019-20
Neutral Ice Wins	4	2016-17
Losses	26	2013-14
Home Losses	12	2013-14
Road Losses	11	2013-14
		2021-22
Neutral Ice Losses	4	2014-15
Overtime Games	7	2015-16
		2017-18
		2022-23
Overtime Wins	4	2020-21
Overtime Losses	4	2022-23
Best Winning Pct.	.667	2016-17
Worst Winning Pct.	.250	2013-14
Ties	5	2017-18
Saves	1,164 39	2015-16
Games Played	39	2016-17 2018-19
		2018-19
Shutouts	3	2022-23
Shutouts	0	2012-13
		2010-17
		2019-20
		2022-20

SINGLE-GAME TEAM RECORDS

Goals
11/10/18 at Robert Morris (W, 11-6)
Assists
11/10/18 vs. Robert Morris
Points
11/10/18 at Robert Morris Shots
11/13/15 vs. Sacred Heart
Fewest Shots
3/13/15 at Minnesota
Most Shots Allowed
3/12/16 at Michigan
Fewest Shots Allowed
10/20/23 vs. AIC
Power-Play Goals
11/13/15 vs. Sacred Heart
Short-Handed Goals
Penalties
10/18/12 at Buffalo State
Penalty Minutes41
10/18/12 at Buffalo State
Largest Margin of Victory
11/19/16 vs. Arizona State, 8-0
3/24/23 vs. Michigan Tech, 8-0
Saves

TEAM RECORDS

I EAIWI NEGUNUƏ
Fewest Saves
TEAM GAME STREAKS Unbeaten Streak
5 (4-0-1) 11/17/17 12/8/17 Winning Streak11 10/22/16 12/2/16 Home Winning Streak12 10/28/16 1/14/17
Road Winning Streak 4 2/10/17 2/25/17 Losing Streak 9 12/28/13 2/7/14 Home Losing Streak 8 11/14/13 2/7/14
Consecutive Goals 12/6/13 2/1/14 11/18/16 12/2/16 Shutout Streak

INDIVIDUAL STREAKS

Consecutive Games with a Point 11 Evan Barratt 10/12/18 11/23/18

Consecutive Games with Multiple-Points 5 Evan Barratt 11/9/18 11/23/18 Alex Limoges 11/2/18 11/16/18

Consecutive Games with a Goal 7 Evan Barratt 11/2/18 11/23/18

Consecutive Games with an Assist 8 Trevor Hamilton 10/6/16 11/3/16 8 3/5/22 10/20/22

Ben Schoen

Consecutive Games with a Point (D)

8	Trevor Hamilton	10/6/16	11/3/16
	Cole Hults	10/13/17	11/4/17

Consecutive Games with a Penalty

6 Zach Saar 10/25/13 12/1/13

Shutout Streak (in Minutes)

184:55 Liam Souliere 10/28/22 11/5/22

All records represent NCAA Division I era only.

EVAN BARRATT



DAVID GOODWIN

2023-24 PENN STATE HOCKEY



2023-24 PENN STATE HOCKEY

PENN STATE HOCKEY

TEAM RECORDS

NDIVIDUAL GAME RECORDS

Assists......4 Andrew Sturtz (11/4/17 vs. Mercyhurst) Alex Limoges (12/1/18 at Wisconsin) Connor McMenamin (1/22/21 vs. Wisconsin) Matt DiMarsico (11/18/23 at Michigan)

MISCELLANEOUS GAME RECORDS

Fastest Back-to-Back Goals (Road) . 0:06 T. Gratton, Lamppa (1/28/23 at MICH, 1st)

Fastest Back-to-Back Goals (Home) . 0:09 Richard, Berger (1/14/17 vs. MSU, 3rd)

- Fastest Back-to-Back Goals (Player) . . 1:09 Casey Bailey (1/9/15 vs. Ohio State, 3rd)
- Fastest Goal to Start a Period 0:06 Sam Sternschein (11/17/18 vs. Michigan, OT)

Fastest Goal to Start a Game 0:07 Ture Linden (10/13/22 vs. Mercyhurst, 1st)

Fastest Goal to Start a Playoff Game . . 0:16 Trevor Hamilton (3/3/18 vs. Minnesota, 1st)

Fastest Goal to Start an NCAA Game . . 2:12 Tyler Paquette (3/24/23 vs. Michigan Tech, 1st)

TEAM PERIOD RECORDS

Goals
10/11/14 vs. UConn, 2nd
10/26/14 vs. Holy Cross, 3rd
11/19/16 vs. Arizona State, 1st
3/25/17 vs. Union, 3rd
11/10/18 at RMU, 2nd
10/11/19 vs. Sacred Heart, 3rd
12/3/20 vs. No. 7 Michigan, 2nd
Assists
11/10/18 at RMU, 2nd
12/3/20 vs. No. 7 Michigan, 2nd
Points
11/10/18 at RMU, 2nd
12/3/20 vs. No. 7 Michigan, 2nd
Shots
10/28/16 vs. Canisius, 1st
Shots Allowed
2/24/13 at Wisconsin, 3rd
Saves
11/13/15 vs. Sacred Heart, 1st (E. McAdam)
1/26/19 vs. Michigan, 1st (P. Jones)
Penalties
10/25/13 vs. RIT, 1st
Penalty Minutes
10/25/13 vs. RIT, 1st
Margin of Goals
11/19/16 vs. Arizona State, 1st (5-0)
3/25/17 vs. Union, 3rd (5-0)
Goals Against
3/11/16 at Michigan, 3rd
Fewest Shots Allowed1 12/14/19 at Notre Dame. 3rd
10/20/23 vs. AIC, 3rd
INDIVIDUAL PERIOD RECORDS

THE FIRST VARSITY ERA

Penn State sponsored varsity hockey for five seasons (1940-44, 1946-47) before dissolving due to limited facilities.

1940-41 (6-3-1) **Head Coach:** Arthur Davis **Captain:** George Wolbert

GOAL LEADERSJohn Dufford14Penny Gates7Earl Johnson5

Earl Johnson George Wolbert	5
Mike Fedock	2

1941-42 (5-3-0) **Head Coach:** Arthur Davis **Captain:** Larry Lightbody

GOAL LEADERS

John Dufford	14
Ted Cauffman	6
Earl Johnson	6
Art Gladstone	3
Mike Fedock	1
Bert Anthony	1
T.J. Goodwin	1

1942-43 (2-2-0) Head Coach: Arthur Davis Captain: Ted Cauffman

GOAL LEADERS

Ted Cauffman	4
Fred Bernbaum	2
Don Steva	1
Bill Levy	1

1943-44 (0-2-0) **Head Coach:** Arthur Davis **Captain:** Art Gladstone

GOAL LEADERS

Art Gladstone	1
F. Rainear	1
C. Bair	1
R. Nelson	1

1946-47 (0-3-0) Head Coach: James O'Hara Captains: Fred Bernbaum, Art Gladstone

GOAL LEADERS

Fred Bernbaum	3
J. Egan	2
Ted Cauffman	1
R. Nelson	1

EARLY VARSITY GOAL LEADERS

WELCOME TO HOCKEY VALLEY

John Dufford	1940-42	28
Earl Johnson	1940-42	11
Ted Cauffman	1941-47	11
Penny Gates	1940-41	7
Fred Bernbaum	1942-47	5
Art Gladstone	1941-47	4
	Earl Johnson Ted Cauffman Penny Gates Fred Bernbaum	Earl Johnson1940-42Ted Cauffman1941-47Penny Gates1940-41Fred Bernbaum1942-47

PennStateMensHockey

œ

O @PennStateMHKY

GOPSUSPORTS.COM

PENN STATE GAME NOTES



CARTER SCHADE So. • D • 5-11 • 185 Mars, Pa.



Fr. • D • 6-0 • 185 Johnstown, Pa.



Jr. • D • 5-10 • 180 Brockville, Ontario



Sr. • D • 6-0 • 182 St. Louis, Mo.

BEN SCHOEN

Jr. • F • 5-8 • 150

Maumee, Ohio



Sr. • D • 5-9 • 161 Point Pleasant Beach, N.J.



Jr. • F • 6-0 • 180 Lethbridge, Alberta





ALEX SERVAGNO So. • F • 5-9 • 170 Gibsonia, Pa



CHRISTIAN SARLO Sr. • F • 6-0 • 188



TYLER PAQUETTE Sr. • F • 6-3 • 200 Collegeville, Pa



LIAM SOULIERE Sr. • G • 5-11 • 180 Brampton, Ontario



XANDER LAMPPA sr. • F • 6-1 • 205 Rochester, Minn



DYLAN LUGRIS Jr. • F • 6-2 • 185 Buffalo, N.Y.



JAROD CRESPO So. • D • 6-0 • 190 Seven Lakes, N.C.



NOAH GRANNAN So. • G • 6-2 • 190 Germantown, Wis.



RYAN KIRWAN Jr. • F • 6-2 • 195 Dewitt, N.Y.



CHASE MCLANE Sr. • F • 6-2 • 183 Trenton, Mich



So. • D • 6-0 • 180 Pottstown, Pa.



12th Season Colorado College '89



JACQUES BOUQUOT Gr. • F • 6-2 • 190



KEITH FISHER 12th Season St. Cloud State '00



DANNY DZHANIYEV Jr. • F • 5-4 • 150 Brooklyn, N.Y.



DANE DOWIAK Fr. • F • 5-10 • 180 Pittsburgh, Pa.

B



REESE LAUBACH Fr. • F • 6-0 • 170 San Jose, Calif.



JULIANO PAGLIERO Third Season Niagara '09



MATT DIMARSICO Fr. • F • 6-0 • 180

Wexford, Pa





TANNER PALOCSIK Gr. • D • 5-11 • 190 Aliquippa, Pa



Sr. • G • 6-4 • 200 Pittsburgh, Pa



ANDREW STURTZ First Season Penn State '20





PENN STATE vs. Wisconsin