# PENN STATE BASEBALL

5 COLLEGE WORLD SERIES APPEARANCES 19 NCAA TOURNAMENT APPEARANCES 1 BIG TEN CHAMPIONSHIP

### 2018 GAME NOTES/#47-49 PENNSTATEBASEBALL/@PENNSTATEBASE/GOPSUSPORTS.COM

#### OPPONENT DATE TIME/RES. TV/STR. FEBRUARY (3-3) Fri. 16 at Flon W 2-1 W1 Sat. 17 at Elon W, 8-6 W2 W 3-2 W3 Sun 18 at Flon vs. UMBC 1 Fri. 23 L, 1-2 L1 Sat. 24 vs. Monmouth 1 L, 8-9 L2 25 vs. No. 23 St. John's 1 L. 4-18 L3 MARCH (4-12) at UC Santa Barbara L, 4-10 Sat. 3 L4 Sun. 4 at UC Santa Barbara L. 0-4 L5 5 at UC Santa Barbara W, 8-7 W1 Mon. Thu. at Grand Canyon L, 1-8 1.1 9 at Grand Canyon L, 7-8 L2 Fri. Sat 10 at Grand Canvon L. 7-8 (11) 1.3 W1 SAT. 17 NJIT W. 4-3 NJIT W, 5-3 W2 SUN. 18 L. 6-8 L1 TUE. 20 **BUCKNELL** CANCELED **PITTSBURGH CANCELED** WED. 21 12 Fri. 23 at Rutgers \* L, 1-4 at Rutgers \* Sat. 24 L. 0-1 L3 Sun. 25 at Rutgers\* W, 9-3 W1 WED. 28 CORNELL L. 6-10 (8) L1 **PURDUE** \* FRI. 30 L. 2-3 L2 **PURDUE** \* SAT. 31 L, 3-6 L3 **PURDUE \*** L. 0-9 L4 APRIL (2-13) WEST VIRGINIA TUE. 3 **CANCELED** 6 vs. Minnesota \* L. 6-7 L5 Fri. vs. Minnesota \*4 L. 2-17 Sat 16 vs. Minnesota \*4 L, 2-8 Sun. 8 L7 Tue. 10 vs. West Virginia 2 L, 2-3 (10) L8 BINGHAMTON CANCELED WED. 11 FRI. 13 OHIO STATE \* L. 0-1 L9 OHIO STATE \* L. 1-5 L10 SAT. 14 OHIO STATE \* L. 8-19 L11 **WED. 18** MOUNT ST. MARY'S W, 7-2 W<sub>1</sub> Fri. 20 at Michigan \* L, 5-19 L1 Sat. 21 at Michigan \* L, 7-8 (11) L2 22 at Michigan \* 1.3 Sun 1 2-14 TUF. 24 BUCKNELL CANCELED Wed 25 vs. Lafavette 3 W. 8-1 W1 L, 6-7 FRI. 27 **NORTHWESTERN \*** L1 28 **NORTHWESTERN** \* SAT. L, 7-8 L2 **SUN. 29 NORTHWESTERN \*** L3 L. 3-6 MAY (6-3) FRI. MICHIGAN STATE \* W, 13-1 W1 SAT. 5 **MICHIGAN STATE \*** W. 6-1 W2 **MICHIGAN STATE \*** L, 4-6 L1 8 at Pittsburgh 1 2-3 12 Tue **XAVIER** W. 6-5 W1 THU. 10 FRI. 11 **XAVIER** L, 1-11 (7) L1 11 **XAVIER** W, 13-1 (7) W1 **MON. 14** ST. BONAVENTURE W, 10-2 W2 W3 at Villanova W. 7-4 (8) Tue. 15 BTN Plus Thur. 17 7:05 p.m. at Iowa \* **RTN Plus** Fri. 18 at Iowa \* 7:05 p.m. Sat. 19 at Iowa \* 7:30 p.m. **ESPNU**

SCHEDULE/RESULTS 15-31 OVERALL/3-18 BIG TEN

All times Eastern and subject to change

HOME GAMES | \* Big Ten game

1 - USA Baseball National Training Center - Cary, N.C.
2 - PNC Park - Pittsburgh, Pa.
3 - Coca-Cola Park - Allentown, Pa.
4 - Purdue University - West Lafayette, Ind.

# PENN STATE (15-31, 3-18 B1G) VS. IOWA (30-18, 10-9 BIG TEN)



Thursday, May 17 - 7:05 p.m. ET Friday, May 18 - 7:05 p.m. ET Saturday, May 19 - 7:30 p.m. ET IOWA CITY. IDWA

DUANE BANKS FIELD (3,000)



Comparison IOWA **PSU** Overall 15-31 30-18 Conference 3-18 10-9 .236 .273 Ava. 337 480 Runs 217 296 Hits 361 443 2R 74 86 3B 17 8 21 HR 41 RBI 197 264 SB-ATT 47-60 38-56 **Errors** 66 54 Fielding Pct. .960 .970 ERA 5.50 4.31 365 447 RR 210 212

.273

	ESSENTIALS
Live Video:	BTN Plus (ThuFri)
Live Audio:	GoPSUsports.com
Live Stats:	HawkeyeSports.com
TV:	ESPNU (Sat.)
Radio:	State College's ESPN Radio 1450
Series Histor	<b>y:</b> Penn State, 39-33
Last Series:	lowa, 3-0 (2017)
Streak:	L3
Thursday Pro	obables
PSU	RHP Bailey Dees (1-2, 6.26 ERA)
ΙΟ\Λ/Δ	LLID Niels Allegayor (F. 4, 0, 74)
10 v v/ \	LHP Nick Allgeyer (5-4, 2.71)
Friday Proba	bles
Friday Proba	bles HP Justin Hagenman (3-6, 4.26 ERA)
Friday Proba	bles
Friday Proba	bles IHP Justin Hagenman (3-6, 4.26 ERA) RHP Cole McDonald (3-1, 3.61 ERA)
Friday Proba PSUR IOWA	bles IHP Justin Hagenman (3-6, 4.26 ERA) RHP Cole McDonald (3-1, 3.61 ERA)

OFFENSIVE LEADERS					
Batting	On-Base	RBI	HR	SB	
		PSU Sloniger, 30 IOWA Cropley, 45			
PITCHING LEADERS					

256

PITCHING LEADERS					
ERA	I	W-L	IP	<b>K</b>	Saves
PSU Hagenman, 4.26	PSU	Biasi, 3-5	PSU Hagenman, 74.0	PSU Hagenman, 72	PSU Mellott, 4
IOWA Allgeyer, 2.71	IOWA	Daniels, 5-1	IOWA Allgeyer, 52.0	IOWA Allgeyer, 80	XU Daniels, 5

#### STORYLINES

#### Up to Bat

Opp BA

Penn State will conclude its 2018 baseball season with a three-game series at Iowa in Duane Banks Field Thursday-Saturday. First pitch is set for 7:05 p.m. ET Thursday and Friday, while Saturday's game is set to start at 7:30 p.m. ET and will be televised live on ESPNU.

#### Finishing on a High Note

- Penn State enters the lowa series on a three-game winning streak, which is its longest since winning three in a row at Elon to open the season.
- Penn State has won six of its last nine games, which is its winningest stretch since also winning six of nine games Feb. 26-Mar. 11, 2017.
- Penn State won consecutive three-game series (Michigan State (5/4-5); Xavier (5/10-11) for the first time since early in the 2017 season against Pacific (3/4-6/17) and Sacramento State (3/9-11/17).
- Penn State's six wins in the month of May are the most wins in any month this season. Penn State's previous high was four wins in all of March.
- Penn State is hitting and pitching well above its season averages over the last 13 games.
- The Lions were batting just .218 with 131 runs scored (3.97 per game) in their first 33 games, but are hitting at a .284 clip with 86 runs scored (6.62 per game) in their last 13. In their last three games, the Lions are batting .367 (36-for-98) with 30 runs scored (10 per game).
- Penn State's ERA after 33 games was nearly a season-high 6.23, but the Lions' ERA over the last 13 is 3.60. It was a minuscule 1.33 against Michigan State two weekends ago, Penn State's last Big Ten series, and 1.96 in the last three games.

#### Weather Woes

- Like many teams across the country Penn State was affected by inclement weather.
- The Nittany Lions had five games canceled due to weather this season, including two national television appearances on BTN, and had a series at Minnesota moved to Purdue.
- Weather shortened a pair of games, a loss to Cornell was reduced to eight innings in March due to fog, while Penn State won a rain-shortened game at Villanova Tuesday.

# **NUMERICAL ROSTER**

	HOWEINGAL HOUTEN						
	Name	Pos.	Yr.	Ht.	Wt.	B/T	Hometown/High School/Last College
2	Conlin Hughes	IF	R/R	Jr.	5-10	190	Holly Springs, N.C./Holly Springs
3	Cole Bartels	RHP	R/R	So.	6-3	195	Belmont, Mass./Belmont
4	Connor Klemann	IF	R/R	Jr.	5-10	185	Royersford, Pa./Spring-Ford
5	Tommy Gibson	IF	R/R	Fr.	5-10	175	Williamstown, N.J./Williamstown
6	Logan Goodnight	IF	R/R	So.	6-2	200	Wheeling, W.Va./The Linsly School
7	Nick Distasio	RHP	R/R	Sr.	5-11	205	Oley, Pa./Oley Valley
8	Conor Larkin	RHP	R/R	Fr.	6-1	205	Royersford, Pa./Spring-Ford
9	Parker Hendershot	IF	R/R	Fr.	6-2	205	Barton, N.Y./Tioga Central
10	Taylor Lehman	LHP	L/L	Sr.	6-8	240	Pittsburgh, Pa./Keystone Oaks
11	Ryan Sloniger	С	L/R	Jr.	5-11	200	Punxsutawney, Pa./Punxsutawney Area
12	Eric Mock	RHP	R/R	R-So.	6-2	220	Shillington, Pa./Governor Mifflin
13	Jordan Bowersox	OF	R/R	Jr.	5-10	180	Winter Springs, Fla./Winter Springs
14	Mac Hippenhammer	IF/OF	S/R	Fr.	5-11	178	Fort Wayne, Ind./R. Nelson Snider
15	Austin Riggins	OF	R/R	Jr.	6-0	176	Greer, S.C./Riverside
17	Curtis Robison	IF/OF	L/L	Fr.	6-2	220	Dillsburg, Pa./Northern York
18	Mason Mellott	RHP	R/R	Fr.	6-0	190	State College, Pa./State College Area
20	Mason Nadeau	OF	L/R	So.	5-10	175	Lansdale, Pa./North Penn
21	Jeff Taylor	LHP	L/L	Fr.	6-1	190	Lancaster, Pa./Penn Manor
22	Derek Orndorff	UTIL	R/R	Fr.	6-0	195	Mill Run, Pa./Connellsville Area
23	Braxton Giavedoni	OF	R/R	So.	5-11	195	Punxsutawney, Pa./Punxsutawney Area
24	Joe Weisenseel	IF	R/R	So.	5-9	170	Strongsville, Ohio/St. Edward
25	Jake Pilewicz	RHP	R/R	Sr.	6-2	220	Sewickley, Pa./Quaker Valley
26	Marko Boricich	LHP	L/L	R-Jr.	6-3	195	Chicago, III./Mount Carmel
27	Tucker Triebold	RHP	R/R	So.	6-0	215	State College, Pa./State College Area
28	Shea Sbranti	C/IF	L/R	Jr.	6-0	205	Oakley, Calif./Freedom/San Joaquin Delta
30	Matt McCutcheon	С	R/R	Sr.	5-8	197	Apollo, Pa./Kiski Area
31	Justin Hagenman	RHP	R/R	Jr.	6-3	205	Voorhees, N.J./Bishop Eustace
33	Myles Gayman	RHP	R/R	So.	6-4	205	Greencastle, Pa./Greencastle-Antrim
34	Colin Macon	LHP	L/L	Sr.	6-8	225	Freedom, Pa./Freedom Area
37	Kris Kremer	IF	R/R	Fr.	5-10	165	Hershey, Pa./Hershey
38	Dante Biasi	LHP	L/L	R-Fr.	6-0	200	Hazle Township, Pa./Hazleton Area
41	Blake Hodgens	LHP	L/L	R-So.	6-1	195	Tampa, Fla./Gaither
42	Kyle Virbitsky	RHP	R/R	Fr.	6-6	235	Media, Pa./Episcopal Academy
43	Ralph Gambino	RHP	R/R	Fr.	5-10	185	Freehold, N.J./Freehold Township
44	Bailey Dees	RHP	R/R	Fr.	6-7	240	Charlotte, N.C./Hough
0							

Fifth Season

First Season

Third Season

WISE-en-seel

ALF	PHABETICAL ROS	<u>STER</u>
3	Cole Bartels	RHP
38	Dante Biasi	LHP
26	Marko Boricich	LHP
13	Jordan Bowersox	OF
44	Bailey Dees	RHP
7	Nick Distasio	RHP
43	Ralph Gambino	RHP
33	Myles Gayman	RHP
23	Braxton Giavedoni	OF
5	Tommy Gibson	IF
6	Logan Goodnight	IF
31	Justin Hagenman	RHP
9	Parker Hendershot	IF
14	Mac Hippenhammer	IF/OF
41	Blake Hodgens	LHP
2	Conlin Hughes	IF
4	Connor Klemann	IF
37	Kris Kremer	IF
8	Conor Larkin	RHP
10	Taylor Lehman	LHP
34	Colin Macon	LHP
30	Matt McCutcheon	С
18	Mason Mellott	RHP
15	Eric Mock	RHP
20	Mason Nadeau	OF
22	Derek Orndorff	UTIL
25	Jake Pilewicz	RHP
15	Austin Riggins	OF
17	Curtis Robison	OF
28	Shea Sbranti	C/IF
11	Ryan Sloniger	С
21	Jeff Taylor	LHP
27	Tucker Triebold	RHP
42	Kyle Virbitsky	RHP
24	Joe Weisenseel	IF

#### Coaches 16 Rob Cooper

Josh Newman

Andre Butler

	PRONUNCI	ATION GUIDE
3	8 Dante <b>Biasi</b>	bee-AH-zee
2	6 Marko <b>Boricich</b>	BORE-i-sich
	7 Nick <b>Distasio</b>	Di-STAH-zio
2	3 Braxton <b>Giavedoni</b>	JEV-uh-DOHN-ee
3	1 Justin <b>Hagenman</b>	hay-GHEN-mun
	4 Connor <b>Klemann</b>	KLEE-mun
3	7 Kris <b>Kremer</b>	Cramer
1	8 Mason <b>Mellott</b>	MEL-lot
2	O Mason <b>Nadeau</b>	NAY-doh
2	5 Jake <b>Pilewicz</b>	PILL-uh-witz
1	7 Curtis <b>Robison</b>	ROB-i-son
2	8 Shea <b>Sbranti</b>	Seh-branti
1	1 Ryan <b>Sloniger</b>	SLON-i-gur
2	7 Tucker <b>Triebold</b>	TREE-bold

Head Coach

Assistant Coach, Pitching

Assistant Coach, Hitting

# BY STATE

California -1	New York - 1
Florida - 2	North Carolina - 2
Illinois - 1	Ohio - 1
Indiana -1	Pennsylvania - 20
Massachusetts - 1	South Carolina - 1
New Jersey - 3	West Virginia - 1

# BY POSITION

Catchers - 3	Utility - 1
Infielders - 8	Left-Handed Pitchers - 6
Outfielders - 6	Right-Handed Pitchers - 12

# **BY CLASS**

Freshmen - 13 Sophomores - 9 Juniors - 8 Seniors - 5

24

Joe Weisenseel

#### **OUICK FACTS**

GENERAL INFORMATION

GENERAL INFORMATION	
Location	University Park, Pa.
Founded	1855
Enrollment	
Colors	Blue and White
Fight Song	
Conference	Big Ten
Nickname	Nittany Lions
President	Eric J. Barron
Director of Athletics	Sandy Barbour

	-
TEAM INFORMATION	
2017 Record	18-37
2017 Big Ten Record/Finish	4-20/13th
Postseason	None
Letterwinners Returning/Lost	18/11
Starters Returning/Lost	6/3
Pitchers Returning/Lost	2/1
Newcomers	14
All-Time Record (Years)	2029-1460-21 (129)
All-Time Big Ten Record (Years)	318-405 (26)
NCAA Tournament Appearances	19
NCAA Tournament Record	25-24
NCAA Super Regional Appearances	s 1
<b>College World Series Appearances</b>	5
(1952, 195	7, 1959, 1963, 1973)

#### **COACHING STAFF**

Rob Cooper
97-157 (4)
383-387 (13)
Josh Newman (Pitching)
Andre Butler (Hitting/Outfield)

Best CWS Finish ...... Second (1957)

Last NCAA Tournament Appearance ...... 2000

#### STADIUM INFORMATION

Home Stadium	Medlar Field at Lubrano Park
First Season	2007
All-Time Record	150-111 (.575)
Capacity	5,406
Dimensions	325-399-320
Press Box Phone	(814) 441-9145

#### MEDIA RELATIONS INFORMATION

Baseball Contact	Mark Brumbaugh
Office Phone	(814) 863-1377
Cell Phone	(814) 441-9145
Fax	(814) 863-3165
Email	mgb28@psu.edu
Website	GoPSUsports.com
Twitter, Instagram	
Facebook Page	facebook.com/pennstatebaseball

# **BIG TEN STANDINGS** (as of May 15)

	— - <i></i> -		(as o.	widy i	υ,
	B1G	%	Overall	%	Stk
Minnesota	16-4-0	.800	35-13-0	.729	W3
Michigan	15-5-0	.750	32-16-0	.667	W1
Purdue	14-6-0	.700	31-18-0	.633	W1
Ohio State	13-8-0	.619	33-18-0	.647	L1
Illinois	13-8-0	.619	29-17-0	.630	L1
Indiana	11-9-0	.550	34-15-0	.694	W3
lowa	10-9-0	.526	30-18-0	.625	W2
Maryland	9-11-0	.450	24-27-0	.471	W4
Michigan State	9-11-0	.450	18-29-0	.383	L3
Nebraska	7-12-0	.368	23-26-0	.469	L2
Rutgers	7-14-0	.333	25-23-0	.521	W1
Northwestern	6-18-0	.250	16-30-0	.348	L2
Penn State	3-18-0	.143	15-31-0	.326	W3
Top eight teams	qualify for	Big Ten	Tournamen	t	

#### **PROGRAM NOTES**

#### First Varsity Sport

Baseball was Penn State's first varsity sport, playing its first games in 1875.

#### **Five College World Series Appearances**

Penn State has made five trips to the College World Series, placing as high as second in 1957. The Nittany Lions reached the CWS in 1952, 1957, 1959, 1963 and 1973. Penn State has reached the NCAA Tournament 19 times.

#### 1996 Big Ten Champions

The 2016 season marked the 20th anniversary of Penn State's first Big Ten Championship.

#### Nittany Lions in Cuba

Penn State participated in a weeklong, fourgame tour of Cuba, Nov. 21-28, 2015. The Nittany Lions went 1-3 in the "Cuba Baseball Friendship Tournament." The Lions played against teams from Cuba's top "professional" league, the National Series, becoming the first United States team to play multiple teams from the league and the first to earn a victory.

The team also participated in lectures about Cuban baseball, Jose Marti and the history of Cuban sports and U.S. relations.

Penn State first played Industriales in Havana's Estadio Latinamericano, falling 2-1. With the game, Penn State became the first NCAA Division I team to compete against a Cuban National Series team, the first U.S. baseball team to play in Cuba since restoration of diplomatic ties with Cuba, the second NCAA team to play in Cuba since restoration of diplomatic ties (Coastal Carolina men's basketball, August 2015) and the fifth NCAA Division I baseball team to compete in post-revolutionary Cuba.

Penn State next played Ciego de Avila, the league's defending champion. Starting pitcher Victor Garcia had pitched for Cuba in the 2009 World Baseball Classic, and the Lions were defeated, 2-0.

Penn State earned the first victory for a United States team at any level over a Cuban National Series team in game three, defeating Mayabeque, 9-3.

#### Nittany Lions in the Pros

According to Baseball-Almanac.com, 27 Nittany Lions have gone on to play Major League Baseball. A total of 75 have been drafted.

Three Nittany Lions are in Major League organizations. Two 2016 draft picks are entering their third pro seasons. Pitcher Jack Anderson is in the Seattle Mariners organization and infielder Jim Haley is in the Tampa Bay Rays organization.

Penn State's most recent draft pick, pitcher Sal Biasi, is entering his second season and first full season in the Kansas City Royals organization.

#### Did you know?

O.J. McDuffie is mostly known for his stellar career on the gridiron for Penn State and in the NFL, but he also played baseball in 1990. He stole 20 bases (t-3rd, single season-school history) on 21 attempts (96 percent clip), hit .336 and had a .969 fielding percentage. He was drafted by the California Angels in the 41st round of the 1991 MLB June Amateur Draft.

#### Medlar Field at Lubrano Park

Situated in the shadow of Beaver Stadium, the facility -- completed in June of 2006 -- is arguably one of the premier collegiate stadiums in the country.

The ballpark's signature is the breathtaking view of legendary Mt. Nittany, a local landmark that is near and dear to the heart of every Penn Stater. With the stadium opening to the east, spectators can peer unencumbered down the Nittany Valley for miles and on a clear day Tussey Mountain Ski Resort can be seen from 10 miles away.

Seating capacity for Medlar Field is 5,406 and 20 luxury suites allow area companies to treat clients and friends to an unmatched baseball experience. A party deck along the right field line provides a good place for friends to gather and the picnic pavilion beyond the left field fence is perfect for birthday parties and group outings.

Much like the rest of the park, the dimensions of the playing field are unique as well. A relatively short 325 feet to the left field pole stretches out to the deepest part of the park, the 410 foot nook in left center field. Straightaway center is 399 feet and the 320 foot right field fence is made more daunting with an 18.55 feet high wall, which commemorates the year Penn State was founded.

A 2,500 square foot press box can accommodate traveling and local media and has private broadcast booths for up to three radio teams. A large video scoreboard towers above the left field wall capable of providing up to the minute stats and video replays.

The stadium is named for 1982 Penn State graduate Anthony Lubrano and former Nittany Lion Head Coach Charles "Chuck" Medlar. Lubrano chose to honor Coach Medlar with a generous financial gift toward the realization of the long-discussed project. Coach Medlar served at the helm of the Penn State program for 19 years and guided the Lions to two College World Series appearances.

#### Team No. 130

Penn State is playing its 130th baseball season in program history.

#### SERIES NOTES

#### All-Time vs. lowa

Penn State holds a 39-33 lead in the all-time series against the Hawkeyes, but in lowa, the series is tied 17-17, and lowa has won seven out of the last 10 meetings, including a series sweep in lowa City last season. The Hawkeyes and Nittany Lions are concluding their regular seasons against each other for the third time in the last two seasons. In 2016, Penn State hosted lowa to conclude the regular season, and the Hawkeyes took two of three to earn a berth in the Big Ten Tournament, bouncing the Nittany Lions. The all-time series dates back to 1994.

#### **Head Coach Rick Heller**

Rick Heller was named the Hawkeye head coach before the 2014 season. He has led the Hawkeyes to the best four-year stretch in program history, winning 140 games, advancing to two NCAA Regionals, and claiming the first Big Ten Tournament title in program history In 2015, he led the Hawkeyes to an at-large bid in the NCAA Regional field and guided lowa to its first tournament game win since 1972. Heller previously led Indiana State and Northern Iowa to the NCAA Regional and is one of five active coaches to lead three different Division I teams to regional play.

#### Scouting Iowa

lowa is 30-18 overall and 10-9 in Big Ten play, ranking seventh in the Big Ten standings. The Hawkeyes will be looking to secure a position in the top eight of the conference standings to advance to the Blg Ten tournament. The Hawkeyes have won seven of their last nine Big Ten series with splits in weather-shortened series against Indiana and Nebraska, but dropped their last series on the road at Northwestern. Additionally, Iowa is 17-6 at home this season. With 447 strikeouts, Iowa is the only team in the Big Ten with more than 400, and its 9.5 strikeouts per nine innings not only lead the Big Ten, but rank 20th in the NCAA, Pitcher Nick Allgever ranks second in the Big Ten with 80 strikeouts and ranks fourth in the league with a 2.71 ERA. At the plate, catcher/outfielder Tyler Cropley leads the way, ranking 10th in the Big Ten with a .364 batting average, second with 17 doubles and sixth with a .618 slugging percentage. Robert Neustrom is also in the top 10 in the conference in slugging percentage (.573) and third with 11 home runs.

# **GAME NOTES**

#### Freshmen and Newcomers Step Up

- Penn State's freshmen and newcomers have been particularly impressive in its last four wins.
- Penn State's top-three hitters over the stretch are all newcomers. Playing in three of the games, freshman middle infielder Tommy Gibson has gone a teambest 6-for-10 (.600) with a double four RBIs and four runs scored. Classmate Parker Hendershot has seen similar success, going 7-for-15 (.467) with a game-winning home run, two doubles, six RBIs and six runs scored. Junior transfer Shea Sbranti trails the pair batting .364 (4-for-11), but is reaching base at a team-best .588 clip with a homer, double, five RBIs, four hit by pitches, four runs and two walks.
- Freshmen started on the mound in three of the four wins. In the two wins over Xavier, Penn State used seven pitchers, of which six were freshmen who pitched 15 2/3 out of 16 possible innings pitched.
- Thursday, senior Jake Pilewicz was the lone veteran to pitch, but it was for just one out. RHP Kyle Virbitsky earned his first career win with a scoreless eighth and RHP Mason Mellott picked up his fourth save of the season. RHP Bailey Dees made his third start of the season and went a career-high 4 1/3 innings, striking out a career-high nine but allowing four runs on three hits and two walks. RHP Conor Larkin got the Lions out of a jam in the fifth and pitched into the seventh, and playing matchups LHP Jeff Taylor got the final out of the seventh.
- In the second game of a doubleheader Friday, LHP Dante Biasi threw a seven-inning complete game, allowing just an unearned run on three hits and four walks with three strikeouts.
- At the plate in the two wins over Xavier, freshmen Hendershot, Gibson, Curtis Robison and Derek Orndorff combined to bat .500 with nine of the 21 hits, five of nine extra base hits, nine of 19 RBIs and 12 of the 19 runs scored.
- Thursday, Hendershot drove in a career-high four runs and broke a deadlocked game in the eighth inning with his first career home run. Led by Hendershot, the Nittany Lion freshmen drove in five of the six runs. Hendershot and Robison accounted for half of Penn State's eight hits, as they both posted two each.
- In the second game of a doubleheader Friday, Gibson reached base four times and scored all four times, going a career-high 3-for-3 with a double and RBI.

#### Finding a Way

- Freshman Derek Orndorff holds the team's longest active reached base streak at eight despite having hits in just three of the games, batting .176 (3-for-17).
- Orndorff has been plunked four times and drawn five walks for a team-best .462 on-base percentage in the eight games.

#### Hendershot Heating Up at the Dish

- Freshman Parker Hendershot has been Penn State's hottest hitter over the last 18 games.
- Over the last 18, Hendershot is batting a team-best .375 (24-for-64), 42 points higher than the next highest average on the team (Ryan Sloniger, .333). with a team-high 24 hits.
- Hendershot's 20 RBIs are nine more than the next highest figures (Sloniger and Jordan Bowersox, 11).
- Despite just making 27 starts and 32 appearances in 46 games, Hendershot is third on the team with 23 RBIs and second on the team with seven multi-RBI games).
- Hendershot's .468 on-base percentage over the last 18 games is 39 points higher than the next highest total (Sloniger, .429). Hendershot also has a teamhest 11 walks
- Hendershot hit his first career home run in the Xavier series opener. It came in the bottom of the eighth inning and gave Penn State a 6-5 win.

#### **Slugging Sloniger**

- Catcher Ryan Sloniger has been the team's leading hitter all season.
- Sloniger currently leads the team with a .306 batting average, five home runs, 12 doubles, 30 RBIs, 49 hits, 80 total bases, a .500 slugging percentage and .406 on-base percentage.
- Sloniger's five home runs, 12 doubles and 26 RBIs surpass his 2017 totals of one home run, four doubles and seven RBIs. He had two career home runs, 10 doubles and 24 RBIs in 78 games played over his first two seasons.
- He has started 82.6 percent (38-of-46) of Penn State's games behind the plate this season, including the first 18-straight. Overall, he started the first 29 consecutive games of the season o with 28 starts at catcher and one at designated hitter.
- Over the last 10 games, Sloniger and fellow Punxsutawney product **Braxton Giavedoni** are the team's leading hitters with .355 and .321 batting averages, respectively
- Sloniger had a hit in 17 of the first 19 games this season. He opened the season on a nine-game hitting streak. It was the longest hitting streak to start a season since Jim Haley tallied at least one hit in the first 10 games of 2016 and it remains the longest hitting streak by a Nittany Lion this season.

#### (Penn State, 39-33) 17-17 At Iowa At Penn State 21-16 At Neutral Site 1-0 Big Ten Tournament 1-0 Game-Bv-Game 4/29/17 L, 1-9 4/28/17 Α L, 2-8 4/28/17 Α L. 2-4 5/20/16 Н W, 5-4 (12) 5/20/16 Н L, 0-8 5/19/16 Н L, 2-3 4/21/13 Н W, 7-4 4/20/13 L, 2-5 Н 4/20/13 Н W, 8-7 4/22/12 L, 2-4 4/21/12 Α W, 2-0 4/20/12 W, 5-2 5/8/11 Α L, 1-2 (10) 5/7/11 Α W, 3-2 5/6/11 Α L. 4-11 5/9/10 Ĺ 9-13 5/8/10 Н L 3-9 5/7/10 Н W 6-2 5/10/09 Α L, 3-5 5/9/09 Α W, 5-4 (11) 5/8/09 Α W, 8-6 Н 5/11/08 W, 11-8 5/10/08 Н W. 13-9 5/10/08 Н Ŵ, 6-5 Н 5/9/08 W. 6-5 (10) 5/24/07 Ν W, 5-3 4/8/07 Α 1.2-6 Α 4/7/07 L. 0-1 4/6/07 A W, 6-1 4/9/06 W. 11-10 4/8/06 Н L. 1-2 4/8/06 Н L, 3-11 4/7/06 Н L. 1-6 4/24/05 Α L, 3-10 4/23/05 Α L, 3-13 4/23/05 Α W. 5-4 4/22/05 Α L, 5-6 4/25/04 Н L, 2-6 4/24/04 Н W, 4-1 4/24/04 Н W, 2-1 4/23/04 Н L, 3-6 4/8/01 Н L, 3-10 4/7/01 Н W, 1-0 4/7/01 Н L, 6-7 4/6/01 Н W, 3-1 4/16/00 W, 8-1 Α 4/15/00 Α W, 3-0 Α W, 15-2 4/15/00 W, 15-11 4/14/00 5/2/99 Н W, 15-10 5/1/99 Н L, 1-4 Н 5/1/99 W, 10-0 4/30/99 Н W, 9-1 4/19/98 Α W, 15-9 4/18/98 Α L, 2-6 4/18/98 Α L, 4-5 L, 2-3 4/17/98 Α 4/6/97 Α W, 21-15 L, 6-7 4/5/97 Α 4/4/97 Α W 11-5 Н 4/7/96 W, 7-3 4/7/96 Н L, 4-7 4/6/96 Н W 5-1 4/6/96 Н W. 6-1 5/15/95 Н L, 9-10 5/15/95 Н L. 1-15 5/14/95 Н W, 3-1 5/14/95 Н W, 2-0 4/24/94 Α L. 2-16 4/23/94 Α W, 14-13 4/23/94 Α W, 8-4 4/22/94 W, 6-4

SERIES HISTORY

# **NATIONAL RANKINGS**

#### **BASEBALL AMERICA**

#### **D1BASEBALL.COM**

#### **USA TODAY**

	(May 14	!)		(May 14)						(May 14)		
No.	Team	Record	Last	No.	Team	Record	Last	No.	Team	Record	Last	
1.	Florida	41-12	1	1.	Florida	41-12	1	1.	Florida	41-12	1	
2.	Oregon State	38-8-1	4	2.	Oregon State	38-8-1	3	2.	Oregon State	38-8-1	3	
3.	Stanford	39-8	2	3.	Stanford	39-8	2	3.	Stanford	39-8	2	
4.	Ole Miss	39-13	5	4.	NC State	39-12	5	4.	North Carolina State	39-12	5	
5.	Arkansas	36-15	6	5.	Ole Miss	39-13	6	5.	Mississippi	39-13	8	
6.	North Carolina	34-16	3	6.	Arkansas	36-15	7	6.	Arkansas	36-15	6	
7.	NC State	39-12	7	7.	North Carolina	34-16	4	7.	Clemson	39-13	6	
8.	Duke	38-12	9	8.	Clemson	39-13	8	8.	North Carolina	34-16	4	
9.	Clemson	39-13	8	9.	East Carolina	37-13	10	9.	Duke	38-12	11	
10.	Texas Tech	35-15	10	10.	Duke	38-12	13	10.	East Carolina	37-13	12	
11.	Minnesota*	34-13	15	11.	Florida State	37-16	14	11.	Texas Tech	35-15	10	
12.	Georgia	35-16	12	12.	Minnesota*	34-13	15	12.	Florida State	37-16	13	
13.	East Carolina	37-13	14	13.	Stetson	40-11	20	13.	Georgia	35-16	15	
14.	Florida State	37-16	16	14.	Southern Miss	36-14	9	14.	Southern Mississippi	36-14	9	
15.	Texas	33-18	17	15.	Texas Tech	35-15	12	15.	Minnesota	34-13	16	
16.	Coastal Carolina	36-16	19	16.	Georgia	35-16	16	16.	Texas	33-18	18	
17.	UCLA	31-16	11	17.	Texas	33-18	17	17.	Stetson	40-11	25	
18.	Southern Miss	36-14	13	18.	UCLA	31-16	11	18.	UCLA	31-16	14	
19.	Kentucky	33-18	21	19.	Kentucky	33-18	21	19.	Kentucky	33-18	19	
20.	Houston	31-20	NR	20.	Tennessee Tech	44-6	23	20.	Coastal Carolina	36-16	23	
21.	Stetson	40-11	22	21.	Coastal Carolina	36-16	25	21.	Tennessee Tech	44-6	24	
22.	Tennessee Tech	44-6	24	22.	Houston	31-20	NR	22.	Auburn	35-17	17	
23.	South Carolina	30-21	NR	23.	Connecticut	30-16-1	18	23.	Connecticut	30-16-1	21	
24.	Auburn	35-17	18	24.	Oklahoma State	29-19-1	22	24.	Oklahoma State	29-19-1	22	
25.	Oklahoma State	29-19-1	20	25.	South Carolina	30-21	NR	25.	Houston	31-20	NR	

**COLLEGIATE BASEBALL** 

# **NCBWA**

**Bold** indicates 2018 opponent \* indicates Big Ten team

	(May 14)	_	(May 14)						
No.	Team	Record	Last	No.	( ) /		Last		
1.	Florida	41-12	2	1	Florida	41-12	2		
2.	Oregon St.	38-8-1	4	2	Oregon State	38-8-1	3		
3.	Stanford	39-8	1	3	Stanford	39-8	1		
4.	Clemson	39-13	5	4	NC State	39-12	5		
5.	Arkansas	36-15	6	5	Arkansas	36-15	6		
6.	North Carolina	34-16	3	6	Ole Miss	39-13	8		
7.	N.C. State	39-12	7	7	Clemson	39-13	7		
8.	Georgia	35-16	9	8	North Carolina	34-16	4		
9.	Duke	38-12	10	9	Duke	38-12	T-11		
10.	Mississippi	39-13	12	10	East Carolina	37-13	13		
11.	South Carolina	30-21	11	11	Florida State	37-16	14		
12.	St. John's	34-12	17	12.	Minnesota	33-13	16		
13.	Southern Mississippi	36-14	13	13.	Southern Miss	36-14	9		
14.	Oklahoma St.	29-19-1	14	14.	Texas Tech	35-15	10		
15.	Minnesota*	34-13	18	15.	Stetson	40-11	23		
16.	Texas	33-18	16	16.	Georgia	35-16	15		
17.	Michigan*	32-16	15		Tennessee Tech	44-6	19		
18.	Tennessee Tech.	44-6	22	18.	Texas Tech	33-18	17		
19.	Texas Tech.	35-15	19	19.	UCLA	31-16	T-11		
20.	Houston	31-20	20	20.	Kentucky	33-18	18		
21.	East Carolina	37-13	21	21.	Coastal Carolina	36-16	21		
22.	Florida St.	37-16	25	22.	Connecticut	30-16-1	22		
23.	Stetson	40-11	27	23.	Auburn	35-17	19		
24.	Coastal Carolina	36-16	28	24.	Houston	31-20	NR		
25.	Louisville	37-15	29	25	Oklahoma State	29-19-1	25		
26.	Oklahoma	33-19	26	26.	Louisville	37-15	28		
27.	Baylor	30-18	_	27.	Texas A&M	34-17	24		
28.	Louisiana St.	31-21	_	28.	Florida Atlantic	34-15-1	NR		
29.	Missouri St.	33-14	_	29.	Saint John's	34-12	30		
~ ~	0 1 01 5 11 1	0= 01			0 11 0 11	00.01			

#### Penn State vs. Ranked Teams

 This Season:
 0-1

 Streak:
 L3

 Last Road Win:
 #19 Purdue, 16-6
 4/1/12

 Last Home Win:
 #22 Nebraska, 8-7 5/18/17

30.

Cal. St. Fullerton

27-21

30

South Carolina

NR

30-21

# MULTIPLES & STREAKS MULTIPLE HIT GAMES

	2	3	4	5+	Tot
Bowersox, Jordan	9	5	-	-	14
Sloniger, Ryan	8	3	1	-	12
Giavedoni, Braxton	6	4	-	-	10
Klemann, Connor	8	2	-	-	10
Hendershot, Parker	5	4	-	-	9
Sbranti, Shea	6	-	-	-	6
Robison, Curtis	5	-	-	-	5
Gibson, Tommy	4	1	-	-	5
Weisenseel, Joe	4	1	-	-	5
Hughes, Conlin	3	1	-	-	4
Nadeau, Mason	3	-	-	-	3
Goodnight, Logan	2	-	-	-	2
37 Kremer, Kris	2	-	-	-	2
TEAM	65	21	1	0	27

#### **MULTIPLE RBI GAMES**

	2	3	4	5+	Tot
Sloniger, Ryan	6	2	1	-	9
Hendershot, Parker	5	1	1	-	7
Bowersox, Jordan	5	1	-	-	6
Sbranti, Shea	5	1	-	-	6
Klemann, Connor	2	1	-	-	3
Nadeau, Mason	2	1	-	-	3
Giavedoni, Braxton	1	1	-	-	2
Gibson, Tommy	2	-	-	-	2
Hughes, Conlin	2	-	-	-	2
Kremer, Kris	-	1	-	-	1
Goodnight, Logan	1	-	-	-	1
Weisenseel, Joe	1	-	-	-	1
Orndorff, Derek	1	-	-	-	1
Robison, Curtis	1	-	-	-	11
TEAM	34	9	2	0	45

#### HITTING STREAKS

	Longest	Current
Sloniger, Ryan	9	3
Bowersox, Jordan	8	-
Hendershot, Parker	8	3
Hughes, Conlin	6	1
Kremer, Kris	5	-
Sbranti, Shea	5	3
Weisenseel, Joe	4	2
Giavedoni, Braxton	4	1
Klemann, Connor	4	-
Gibson, Tommy	3	3
Goodnight, Logan	3	-
Robison, Curtis	3	1
Nadeau, Mason	3	2
Orndorff, Derek	2	-
Riggins, Austin	1	1
Hippenhammer, Mac	1	-

#### **REACHED BASE STREAKS**

	Longest	Current
Bowersox, Jordan	12	-
Robison, Curtis	12	3
Sloniger, Ryan	9	3
Orndorff, Derek	8	8
Hughes, Conlin	8	1
Hendershot, Parker	8	3
Sbranti, Shea	7	3
Kremer, Kris	7	-
Nadeau, Mason	7	2
Klemann, Connor	7	-
Gibson, Tommy	5	3
Weisenseel, Joe	4	2
Goodnight, Logan	4	-
Giavedoni, Braxton	4	1
Riggins, Austin	1	1
Hippenhammer, Mac	1	-

#### **Hagenman Leads Rotation**

- Junior RHP Justin Hagenman leads the Nittany Lions with a 4.26 ERA and 72 strikeouts (4th in Big Ten) in 68 2/3 innings pitched (t-9th in Big Ten).
- Hagenman is particularly adept at striking out hitters looking, as he ranks second in the conference with 34 backwards K's.
- Hagenman is 3-5 on the season in 12 starts, leaving with the lead three times and in a tie game once in four no decisions. Two of his losses have come when Penn State scored one or fewer runs.
- In his last Big Ten start, which was against Michigan State, Hagenman threw seven shutout innings with seven strikeouts to earn his first win since Mar. 17 against NJIT.
- The week prior against Northwestern, Hagenman worked eight innings, allowing four runs (two earned) and striking out eight. Despite leaving with a two-run lead, Penn State was unable to secure the win.
- If not for an uncharacteristic outings at Michigan (4/20) and against Xavier (5/11) in which he gave up a combined 16 runs in 6 2/3 innings, Hagenman would have a 2.54 ERA for the season. The 16 earned runs allowed represent 45.7 percent (16-of-35) of the runs he's allowed in 13 starts this season.

#### **Biasi Complete**

- In the series finale against Xavier, freshman LHP Dante Biasi threw Penn State's first complete game win (7.0 IP) since Greg Welsh did the same on May 17, 2013 against Michigan State.
- It was Penn State's first complete game overall since current junior RHP Justin Hagenman went the distance (8.0 IP) in a loss at Indiana on May 13, 2017.
- Biasi's complete game was the first for Penn State this season. Two were thrown last season, as in addition to Hagenman's, Dante's older brother Sal Biasi threw a complete game against Maryland (8.1 IP).
- Biasi is the first Penn State freshman to throw a complete game since Sean Stidfole went nine innings in a complete game win over Ohio State on April 6, 2003. It was Stidfole's first career start.
- Biasi has been Penn State's most dominant pitcher the past three weekends, going 2-0 with a 0.90 ERA in 20.0 innings pitched. He has allowed just three runs (two earned) on 10 hits and 10 walks with 12 strikeouts.

#### Freshmen On the Mound

- Freshmen have pitched 178 1/3 of the 397 2/3 innings pitched (45 percent) for Penn State this season and started 19 of 46 games (41 percent) this season.
- Two of Penn State's starters in the Xavier series were freshman, led by RHP Bailey Dees making his third career start Thursday and Dante Biasi making his 13th Friday. Kyle Virbitsky made his first career start at Villanova (5/15).
- Dees, Biasi and Virbitsky are three of five freshmen to draw starts on the mound along with Conor Larkin (2) and Jeff Taylor (1).
- Biasi has been a regular in the weekend rotation and ranks second on the team with 57.0 innings pitched.
- Freshman RHP Mason Mellott leads the team with four saves. His four saves are the most by a Penn State freshman since Ryan Ignas saved five games in 2009.

#### **Tight Games**

- An NCAA-leading (courtesy Chris Rash, Elon) 39 percent of Penn State's games this season (18 of 44) have been decided by one run, with Penn State going 5-13 in those 18 games.
- Penn State's 18 one-run games are its most since playing in a program-record 19 one-run games in 2006.
- Penn State's 13 one-run losses are its most in program history, surpassing the record of 12 set in 2006.
- Five of Penn State's 13 wins have been by one run, and seven have been decided by two runs or less.
- Twenty-two of Penn State's 44 games played this season have been decided by two runs or less. Penn State is 8-14 in those games.

#### **Increasing Power**

- Junior catcher **Ryan Sloniger** leads the team with five home runs.
- Following Sloniger are redshirt sophomore infielder Connor Klemann and sophomore outfielder Braxton Giavedoni with four each.
- Sloniger had two home runs in his first two seasons and Klemann had not hit a home run prior to this season. Giavedoni's four home runs this season best his total for all of last season.
- Penn State has 21 homers this season hit by nine different players. Parker Hendershot hit his first career home run in the series opener against Xavier.

#### **Record Watch**

- A trio of Nittany Lions are making their mark on the program's career records list.
- Junior catcher Ryan Sloniger ranks ninth alltime at Penn State with 748 putouts. He is trailing Todd Stoner, who totaled 871, (1986-89) for eighth.
- Junior pitcher Justin Hagenman ranks tied for fourth sixth all-time at 41 career starts. with Craig Clark (2004-07) and Dan Goebler (1997-00).
- Senior LHP **Taylor Lehman** is the only Nittany Lion pitcher to rank on both the Penn State career appearances and career starts top-10 lists. With 65, Lehman has moved into eighth, while with 38 starts, he has tied Steven Hill (2010-12) for seventh.
- Junior transfer Shea Sbranti ranks second in the Big Ten with 0.33 hit by pitches per game and third overall with 12 this season. The figure ranks him fourth all-time at Penn State in a single-season. Half of his 12 HBPs have come in his last nine games. Sbranti trails Chris Frank's 1984 season and Michael Campo's 1999 season (14) for second.
- With four saves this season, freshman pitcher Mason Mellott is one save shy of joining an eight-way tie for eighth all-time at Penn State for saves in a single-season.

#### See Record Watch on Page 9

#### Triple Threat

- Penn State's 17 triples lead the Big Ten and rank 22nd in the NCAA.
- A total of 12 different Nittany Lions have a least one triple. **Jordan Bowersox** leads the team and ranks fourth in the Big Ten with four triples.
- The first career hits for freshmen Derek Orndorff and Kris Kremer were both triples.

#### Bats Break Scoring, Big Ten Slumps

- Penn State matched its season high of 13 runs in the series finale against Xavier.
- Penn State's 13 runs in a series opening win against Michigan State were its most overall since scoring 20 in a win at Lafayette on April 6, 2016, most at home since scoring 16 in a win over Niagara on March 19, 2016 and most in a Big Ten game since scoring 15 in a win over Indiana on March 22, 2015.
- Penn State's 15 hits were its most since May 16, 2017 against Villanova.
- The Michigan State win snapped a 15-game Big Ten losing streak for Penn State, and its second win over Michigan State secured its first series win since sweeping Northwestern in April 2016.

#### SEASON NOTES

#### **Debuts**

- With 14 newcomers on the team, many fresh faces have seen action for the Nittany Lions.
- All 14 newcomers have seen action with 10 earning starts.
- Junior college transfer Shea Sbranti (1B) and freshman Curtis Robison (DH) were Opening Day starters for Penn State.
- Freshman Mac Hippenhammer debuted as a pinch runner on Opening Day (at Elon), and then was replaced in the field by classmate Tommy Gibson.
- Freshman Derek Orndorff debuted as a pinch hitter in the Lions' second game of the season (at Elon). Freshman relief pitchers Conor Larkin and Mason Mellott also debuted, with Mellott debuting in the ninth and earning his first career save.
- Orndorff (1B) and Gibson (SS) made their first career starts in the third game of the season at Elon. Redshirt freshman **Dante Biasi** started on the mound in his first collegiate action, and he carried a no-hitter into the fifth.
- Larkin made his first start in Penn State's fifth game of the season (vs. Monmouth).
- Freshmen Kris Kremer and Parker

**Hendershot** made their debuts off the bench in the sixth game of the season (vs. No. 23 St. John's). Hendershot went 2-for-2 with two runs scored. Pitchers **Kyle Virbitsky** and **Bailey Dees** debuted in relief.

- Hippenhammer made his first career start (CF) in the eighth game of the year (at UCSB).
- Hendershot made his first career start in the series finale at UCSB (Game 9). He went 2-for-5 with a double and two RBIs.
- LHP Jeff Taylor made his collegiate debut in Game 10, the series opener at Grand Canyon. He was perfect in two innings, striking out two.
- Dees made his first career start on the mound against Cornell. Orndorff also made his first start at catcher.
- Taylor made his first career start against Minnesota.
- Kremer made his first career start at Michigan.
- Matt McCutcheon, and All-American wrestler for Penn State who joined the team as a senior, made his first career plate appearance on Senior Day.
- Virbitsky made his first career start on the mound at Villanova.

#### **Congrats Seniors**

- Penn State honored five seniors on Senior Day: RHP Nick Distasio, LHP Taylor Lehman, LHP Colin Macon, C Matt McCutcheon an RHP Jake Pilewicz.
- Distasio unfortunately saw his final season in Blue and White abbreviated after seven appearances due to injury, but his career included nine wins, four saves and nine in 57 appearances and nine starts. He totaled 127 2/3 innings pitched struck out 113 batters and graduated with degrees in communications arts & sciences and labor employment relations.
- Lehman, the first recruit to commit to head coach Rob Cooper at Penn State, ranks on Penn State's all-time top-10 list for

### HONORS & AWARDS

#### JORDAN BOWERSOX

Big Ten Players to Watch List

#### JUSTIN HAGENMAN

Big Ten Players to Watch List

#### MASON NADEAU

Big Ten Players to Watch List

#### RYAN SLONIGER

Johnny Bench Award Watch List (Top C)

#### HOME RUN TRACKER

#	Player	Gm	Date	Opponent	Pitcher	On	Inn Out	Ct	Score Final
1.	Sloniger	1	Feb 16	at Elon	Kirby	* 0	4 0	1-1	0-0 W 2-1
2.	Klemann	2	Feb 17	at Elon	Brnovich	* 0	4 0	0-1	0-0 W 8-6
3.	Goodnigh	t 2	Feb 17	at Elon	Welhaf	.1	6 2	0-1	1-1 W 8-6
4.	Giavedoni	3	Feb 18	at Elon	Lorenz	.1	5 2	1-0	1-0 W 3-2
5.	Sloniger	7	Mar 03	at UCSB	Dashwood	.1	2 0	0-1	0-1 L 4-10
6.	Klemann	9	Mar 05	at UCSB	Brecht	0	3 1	1-0	1-0 W 8-7
7.	Robison	10	Mar 08	at GCU	Wynne	0	9 1	0-0	0-8 L 1-8
8.	Giavedoni	12	Mar 10	at GCU	Repavich	0	4 1	3-2	0-4 L 7-8
9.	Klemann	15	Mar 18	NJIT	STAFFLINGE	R0	6 1	0-0	1-0 L 6-8
10.	Sloniger	15	Mar 18	NJIT	MALATESTA	3	7 1	2-1	2-7 L 6-8
11.	Klemann	18	Mar 26	at Rutgers	Heatter	* 0	3 0	2-1	0-0 W 9-3
12.	Giavedoni	21	Mar 31	Purdue	STROH	0	3 2	2-1	2-5 L 3-6
13.	Nadeau	24	Apr 07	vs Minnesota	Stevenson	0	9 1	1-0	1-17L 2-17
14.	Bowersox	26	Apr 10	vs West Virgini	a Wolf, J.	0	3 2	1-1	0-2 L 2-3
15.	Sbranti	29	Apr 14	Ohio State	Niemeyer	2.	2 1	1-0	0-4 L 8-19
16.	Giavedoni	32	Apr 21	at Michigan	Tribucher	0	9 1	-	6-7 L 7-8
17.	Robison	34	Apr 25	vs Lafayette	Giusti, D.	0	8 1	-	6-0 W 8-1
18.	Sloniger	39	May 05	Michigan State	e Erla, Mason	0	5 2	2-0	0-1 W 6-1
19.	Sloniger	41	May 08	at Pittsburgh	West	*0	6 0	0-0	0-1 L 2-3
20.	Hendersh	ot42	May 10	Xavier	KENT	0	8 2	1-1	5-5 W 6-5
21.	Sbranti	44	May 11	Xavier	MILLER, E.	.1	2 0	0-0	0-0 W 13-1
* -  6	eadoff hom	erur							

#### STARTERS SUMMARY

						Po	sition	1								Batti	ng Or	der			
Player	GS	р	С	1b	2b	3b	SS	lf	cf	rf	of	dh	1st	2nd	3rd	4th	5th	6th	7th	8th	9th
13 Bowersox, Jorda	45								31	14			38	2	4	1					
4 Klemann, Connor	45			1		42						2	4	1	34	2	2	2			
11 Sloniger, Ryan	44		38									6		38	1	2	3				
23 Giavedoni, Braxto	39							33		5		1		1	2	10	21	5			
28 Sbranti, Shea	35			30								5		3	2	21	3		4	2	
2 Hughes, Conlin	34		1		26		7							1				7	10	6	10
17 Robison, Curtis	34			8				1		22		3				2	7	14	8	3	
20 Nadeau, Mason	29							9	12			8	3			1	4	8	6	7	
9 Hendershot, Park	27			6		1		3				17			3	7	5	9	1	2	
24 Weisenseel, Joe	25				7		17					1	1						11	7	6
5 Gibson, Tommy	18				6		11					1							2	10	6
6 Goodnight, Logan	15					3	11					1							2	2	11
31 Hagenman, Justi	13	13																			
37 Kremer, Kris	12				7					4		1					1	1	2	6	2
38 Biasi, Dante	12	12																			
10 Lehman, Taylor	10	10																			
22 Orndorff, Derek	9		7	1						1										1	8
12 Mock, Eric	4	4																			
44 Dees, Bailey	3	3																			
14 Hippenhammer,	3								3												3
8 Larkin, Conor	2	2																			
21 Taylor, Jeff	1	1																			
42 Virbitsky, Kyle	1	1											.								

Win-loss Total Confere	e el in			JRL	7 N	/HE	N			
Confere								4	5-3	1
Non-Co	nf									
Home										
Away										
Neutral .										
Day										
Night										
vs Left										
vs Right										
1-Run g										
2-Run g	ames	S							2-	2
5+Run ç										
Extra inr	ns								0-	3
Shutout	s								0-	4
Scoring										
Scoring	3-5 r	uns.							3-	6
Scoring										
Scoring										
Oppone										
Oppone										
Oppone										
Oppone										
Scored i										
Scores f										
Opp. sc										
After 6 le										
After 6 to										
After 6 ti										
After 7 le										
After 7 to										
After 7 ti										
After 8 le										
After 8 to	,	_								
After 8 ti Hit 0 hoi										
Hit 1 hoi										
Hit 2+ h										
Oppone										
Oppone										
Oppone										
									( )-	
Made 0	error	S								
									6-	7
Made 0 Made 1 Made 2-	error								6- .4-1	7
Made 1 Made 2-	error + erro	 ors							6- .4-1 .5-1	7 1 3
Made 1 Made 2- Opp. ma	error + erro ade C	ors erro	 ors						6- .4-1 .5-1 7-	7 1 3 9
Made 1 Made 2- Opp. ma Opp. ma	error + erro ade C ade 1	ors erro	ors						6- .4-1 .5-1 7-	7 1 3 9
Made 1 Made 2- Opp. ma Opp. ma Opp. ma	error + erro ade C ade 1 ade 2	ors erro erro erro	ors or						6- .4-1 .5-1 7- .7-1	7 1 3 9 0 2
Made 1 Made 2- Opp. ma Opp. ma Opp. ma Out-hit c Out-hit k	error + erro ade C ade 1 ade 2 oppoi	ors erro erro + er nent	ors or rors 						6- .4-1 .5-1 7- .7-1 .1-1 .12-	7 1 3 9 0 2 6
Made 1 Made 2- Opp. ma Opp. ma Opp. ma Out-hit c Out-hit k	error + erro ade C ade 1 ade 2 oppoi	ors erro erro + er nent	ors or rors 						6- .4-1 .5-1 7- .7-1 .1-1	7 1 3 9 0 2 6
Made 1 Made 2- Dpp. ma Dpp. ma Dpp. ma Dut-hit c Dut-hit k Hits are	error + erro ade 0 ade 1 ade 2 oppo oy op tied.	ors erro erro + er nent pon	ors or rors  ent.						6- .4-1 .5-1 7- .7-1 .1-1	7 1 3 9 0 2 6
Made 1 Made 2- Opp. ma Opp. ma Opp. ma Out-hit o Out-hit d Hits are	error + erro ade 0 ade 1 ade 2 oppo by op tied.	ors erro erro 2+ er nent pon	ors or rors ent.	······································					6- .4-1 .5-1 7- .1-1 .12- .2-2	7 1 3 9 0 2 6 2 3
Made 1 Made 2- Dpp. ma Dpp. ma Dpp. ma Dut-hit c Dut-hit k Hits are	error + error ade 0 ade 1 ade 2 oppoi by op tied. -inning 2	ors erro erro erro enent pon pon g sun	ors or rors ent ent.	y 5	6	7	8	9	6- .4-1 .5-1 7- .7-1 .1-1 .12- .2-2 1-	7 1 3 9 0 2 6 2 3
Made 1 Made 2- Dpp. ma Dpp. ma Dpp. ma Dpp. ma Dut-hit c Dut-hit k Hits are	error + error ade 0 ade 1 ade 2 oppoi by op tied. -inning 2 35	ors erro erro erro enent pon- pon- g sun 3 24	ors ors rors ent emt.	y 5 32	6 33	7 31	8 7	9	6- .4-1 .5-1 7- .7-1 .1-1 .12- .2-2 1-	7 1 3 9 0 2 6 2 3 Total 217
Made 1 Made 2- Dpp. ma Dpp. ma Dpp. ma Dpp. ma Dut-hit c Dut-hit k Hits are	error + error ade 0 ade 1 ade 2 oppoi by op tied. -inning 2 35	ors erro erro erro enent pon- pon- g sun 3 24	ors ors rors ent emt.	y 5 32	6 33	7	8 7	9	6- .4-1 .5-1 7- .7-1 .1-1 .12- .2-2 1-	7 1 3 9 0 2 6 2 3 Total 217
Made 1 Made 2- Opp. ma Opp. ma Opp. ma Out-hit c Out-hit k Hits are Inning-by 1 PSU 11 OPP 31	error + error ade 0 ade 1 ade 2 oppoi oy op tied. -inning 2 35 27	ors erro erro + er nent pon 3 24 37	ors ors or ent ent 4 26 38	y 5 32 36	6 33	7 31	8 7	9	6- .4-1 .5-1 7- .7-1 .1-1 .12- .2-2 1-	7 1 3 9 0 2 6 2 3 Total 217
Made 1 Made 2- Dpp. ma Dpp. ma Dpp. ma Dut-hit c Dut-hit k Hits are  Inning-by 1 PSU 11 DPP 31	error + erro ade 0 ade 1 ade 2 oppo by op tied. -inning 2 35 27	prs erro erro erro erro nent pon 3 24 37	pors	y 5 32 36	6 33 31	7 31 42	8 7 27	9 18 20	6- .4-1 .5-1 7- .7-1 .1-1 .12- .2-2 1- Ex 0 3	7 1 3 9 0 2 6 2 3 Total 217 292
Made 1 Made 2- Dpp. ma Dpp. ma Dpp. ma Dpp. ma Dpp. ma Dut-hit t Hits are  nning-by 1 PSU 11 DPP 31 Record wi Runs 0	error + error ade 0 ade 1 ade 2 oppoi by op tied. -inning 2 35 27 hen te	pors errceerrceerrceerrceerrceerrceerrce	pors	y 5 32 36	6 33 31	7 31 42	8 7 27	9 18 20	6- .4-1 .5-1 7- .7-1 .1-1 .12- .2-2 1- Ex 0 3	7 1 3 9 0 2 6 2 3 Total 217 292
Made 1 Made 2- Opp. ma Opp. ma Opp. ma Opp. ma Opp. thit the Hits are  Inning-by 1 PSU 11 DPP 31  Record will Rans 0	error + error ade 0 ade 1 ade 2 oppoi by op tied. -inning 2 35 27 hen te	pors errceerrceerrceerrceerrceerrceerrce	pors	y 5 32 36	6 33 31	7 31 42	8 7 27	9 18 20	6- .4-1 .5-1 7- .7-1 .1-1 .12- .2-2 1- Ex 0 3	7 1 3 9 0 2 6 2 3 Total 217 292
Made 1 Made 2- Opp. ma Opp. ma Opp. ma Opp. ma Opp. thit c Out-hit c Out-hit s Hits are  Inning-by 1 PSU 11 OPP 31  Record wi Runs 0 N-L 0-4	error + error + error ade 2 2 ppppo py op tied. 2 35 27 1 0-5	oprs errc errc errc errc y- err nent pon 3 24 37  am s 2 1-6	pors ent . 26 38 cores 3 1-2	y 5 32 36 8: 4 1-3	6 33 31 5 1-1	7 31 42	8 7 27	9 18 20	6- .4-1 .5-1 7- .7-1 .1-1 .12- .2-2 1- Ex 0 3	7 1 3 9 0 2 6 2 3 Total 217 292
Made 1 Made 2- Opp. ma Opp. ma Opp. ma Opp. ma Out-hit c Out-hit k Hits are Inning-by 1 PSU 11 OPP 31 Record wi Runs 0 N-L 0-4	error + error + error ade 2 2 ppppo py op tied. 2 35 27 hen te 1 0-5	oprs errc errc errc errc y- err nent pon 3 24 37  am s 2 1-6	pors ent . 26 38 cores 3 1-2	y 5 32 36 8: 4 1-3	6 33 31 5 1-1	7 31 42	8 7 27 7 2-4	9 18 20	64-1 .5-1 7- .7-1 .122-2 1- Ex 0 3	7 1 3 9 0 2 6 2 3 Total 217 292
Made 1 Made 2- Dpp. ma Dpp. ma Dpp. ma Dpp. ma Dut-hit c Dut-hit k Hits are Inning-by- SU 11 DPP 31 Record wl Runs 0 N-L 0-4 Record wl Runs 0	error + error ade C ade 1 ade 2 pppo py op tied. 2 35 27 hen te 1 0-5	ors errorette errorett	Drs pr	y 5 32 36 1-3 <b>cores</b> .	6 33 31 5 1-1	7 31 42 6 2-4	8 7 27 7 2-4	9 18 20 8 3-2	6- .4-1 .5-1 7- .7-1 .1-1 .12- 1- Ex 0 3	7 1 3 9 0 2 6 2 3 3 Total 217 292 10+ 3-0
Made 1 Made 2- Dpp. ma Dpp. ma Dpp. ma Dpp. ma Dut-hit c Dut-hit k Hits are Inning-by- SU 11 DPP 31 Record wl Runs 0 N-L 0-4 Record wl Runs 0	error + error ade C ade 1 ade 2 pppo py op tied. 2 35 27 hen te 1 0-5	ors errorette errorett	Drs pr	y 5 32 36 1-3 <b>cores</b> .	6 33 31 5 1-1	7 31 42 6 2-4	8 7 27 7 2-4	9 18 20 8 3-2	6- 4-1 5-1 7- .7-1 .1-1 .12- 2-2 1- Ex 0 3	7 1 3 9 0 2 6 2 3 3 Total 217 292 10+ 3-0
Made 1 Made 2- Dpp. ma 1 PSU 11 DPP 31 Record wi Runs 0 N-L 0-4 Record wi Runs 0 N-L 0-0	error + error + error ade C ade 1 2 ppppol by op tied.    	prs ) errc errc errc ?+ er nent pon 3 24 37 2 1-6 ppone 2 3-1	prs prs prs prs prs prs prs prs ent ent 4 26 38 1-2 ent so 3 3-3	y 5 32 36 1-3 cores. 4 1-2	6 33 31 5 1-1	7 31 42 6 2-4	8 7 27 7 2-4	9 18 20 8 3-2	6- 4-1 5-1 7- .7-1 .1-1 .12- 2-2 1- Ex 0 3	7 1 3 9 0 2 6 2 3 3 Total 217 292 10+ 3-0
Made 1 Made 2- Opp. ma I selected with the selected with	error + error + error ade C ade 1 2 ppppol by op tied.    	prs) errce err	prs prs prs prs prs prs prs prs ent ent 4 26 38 1-2 ent so 3 3-3	y 5 32 36 1-3 cores. 4 1-2	6 33 31 5 1-1	7 31 42 6 2-4	8 7 27 7 2-4	9 18 20 8 3-2	6- 4-1 5-1 7- .7-1 .1-1 .12- 2-2 1- Ex 0 3	7 1 3 9 0 2 6 2 3 3 Total 217 292 10+ 3-0
Made 1 Made 2- Opp. ma I make the the the the the the the the the th	error + error + error ade C ade 1 2 ppppol py op tied. - innin, 2 35 27 0-5 hen te 1 5-2 hen le 2	ors) error err	prs prrors prors prors prors prors prors prors and prors prors and	y 5 32 36 4 1-3 ccores. 4 1-2 rr. 5	6 33 31 5 1-1 5	7 31 42 6 2-4 6 1-3	8 7 27 7 2-4	9 18 20 8 3-2	6- 4-1 5-1 7- .7-1 .1-1 .12- 2-2 1- Ex 0 3	7 1 3 9 0 2 6 2 3 3 Total 217 292 10+ 3-0
Made 1 Made 2- Opp. ma Opp. ma Opp. ma Opp. ma Opp. ma Opp. thit k Hits are Inning-by 1 PSU 11 OPP 31 Record wI Runs 0 W-L 0-4 Record wI Runs 0 W-L 0-0 Record wI nn. 1 W-L 4-5	error + error + error ade C ade 1 ade 2 ppppo tied. 2 35 27 	prs) error err	pors pors pors por	y 5 32 36 1-3 cores. 4 1-2 5 10-8	6 33 31 5 1-1 5	7 31 42 6 2-4 6 1-3	8 7 27 7 2-4	9 18 20 8 3-2	6- 4-1 5-1 7- .7-1 .1-1 .12- 2-2 1- Ex 0 3	7 1 3 9 0 2 6 2 3 3 Total 217 292 10+ 3-0
Made 1 Made 2- Opp. ma India o	error + error + error ade C ade 1 ade 2 ppppop tied. 2 35 27 hen te 1 0-5 hen le 2 7-6	prs errore e	Drs	y 5 32 36 1-3 ccores. 4 1-2 5 10-8 r:	6 33 31 5 1-1 5 1-1	7 31 42 6 2-4 6 1-3	8 7 27 7 2-4 7 1-2 8 13-2	9 18 20 8 3-2	6- 4-1 5-1 7- .7-1 .1-1 .12- 2-2 1- Ex 0 3	7 1 3 9 0 2 6 2 3 3 Total 217 292 10+ 3-0
Made 1 Made 2- Opp. ma Opp. ma Opp. ma Opp. ma Out-hit c Out-hit k Hits are  Inning-by- PSU 11 OPP 31  Record wi Runs 0 W-L 0-4  Record wi Runs 0 W-L 0-0  Record wi Inn. 1 Record wi Inn. 1	error + error + error ade C ade 1 ade 2 pppool tied. 2 35 27 hen te 1 0-5 hen op 1 5-2 hen le 2 7-6 hen tr. 2	ors	Drs	y 5 32 36 1-3 cores. 4 1-2 5 10-8 r: 5	6 33 31 5 1-1 : 5 1-1 6 13-8	7 31 42 6 2-4 6 1-3 7 13-4	8 7 27 7 2-4 7 1-2 8 13-2 8	9 18 20 8 3-2	6- 4-1 5-1 7- .7-1 .1-1 .12- 2-2 1- Ex 0 3	7 1 3 9 0 2 6 2 3 3 Total 217 292 10+ 3-0
Made 1 Made 2- Opp. ma India o	error + error + error ade C ade 1 ade 2 pppool tied. 2 35 27 hen te 1 0-5 hen op 1 5-2 hen le 2 7-6 hen tr. 2	ors	Drs	y 5 32 36 1-3 cores. 4 1-2 5 10-8 r: 5	6 33 31 5 1-1 : 5 1-1 6 13-8	7 31 42 6 2-4 6 1-3 7 13-4	8 7 27 7 2-4 7 1-2 8 13-2 8	9 18 20 8 3-2	6- 4-1 5-1 7- .7-1 .1-1 .12- 2-2 1- Ex 0 3	7 1 3 9 0 2 6 2 3 3 Total 217 292 10+ 3-0
Made 1 Made 2- Opp. ma I Male man I M-L 0-4  Record wi Reuns 0 W-L 0-0  Record wi Inn. 1 W-L 4-5  Record wi Inn. 1 W-L 2-10	error + error + error ade C ade 1 ade 1 ade 2 ppppool by op tited. 	ors erroretroretroretroretroretroretroretro	Drs prors prors rors ent . 26 38 26 38 27 411-5 411-5 41-21	y 5 32 36 1-3 cores. 4 1-2 5 10-8 r: 5	6 33 31 5 1-1 : 5 1-1 6 13-8	7 31 42 6 2-4 6 1-3 7 13-4	8 7 27 7 2-4 7 1-2 8 13-2 8	9 18 20 8 3-2	6- 4-1 5-1 7- .7-1 .1-1 .12- 2-2 1- Ex 0 3	7 1 3 9 0 2 6 2 3 3 Total 217 292 10+ 3-0
Made 1 Made 2- Dpp. ma Inning-by 1 PSU 11 DPP 31 Record wl Runs 0 N-L 0-4 Record wl Runs 0 N-L 0-0 Record wl N-L 0-0 Record wl N-L 0-1 N-L 2-10 Record wl	error + error + error ade C ade 1 ade 2 ppppo yo op tited. 	ors	ors	5 32 36 1-3 ccores. 4 1-2 5 10-8 r: 5 1-22	6 33 31 5 1-1 5 1-1 6 13-8	7 31 42 6 2-4 6 1-3 7 13-4	8 7 27 7 2-4 7 1-2 8 13-2 8 0-25	9 18 20 8 3-2	6- 4-1 5-1 7- .7-1 .1-1 .12- 2-2 1- Ex 0 3	7 1 3 9 0 2 6 2 3 3 Total 217 292 10+ 3-0
Made 1 Made 2- Opp. ma I make the the the the the the the the the th	error + error + error - error	2 3-1 aading 3 9-5 3-17 3 2-17 3	Drs Dr prors prors ent nman, 4 26 38 1-2 3 3-3 3-3 4 11-5 4 11-21 ter: 4	5 32 36 1-3 <b>ccores.</b> 4 1-2 5 10-8	6 33 31 5 1-1 6 13-8 6 0-22	7 31 42 6 2-4 6 1-3 7 13-4 7 0-24	8 7 27 7 2-4 7 1-2 8 13-2 8 0-25 8	9 18 20 8 3-2	6- .4-1 .5-1 7- .7-1 .1-1 .12- 1- Ex 0 3	7 1 3 9 0 2 6 2 3 3 Total 217 292 10+ 3-0

- appearances and starts with 64 and 38, respectively, entering the week. He also enters with 153 strikeouts in 199 2/3 innings pitched and graduated with a degree in agricultural business management.
- Macon, transfered to Penn State prior to his junior season, and has made a pair of appearances in both of his seasons on the team. A recent graduate with a degree in economics, Macon will become a second generation Penn State baseball alum, following his father, Mike.
- McCutcheon has been limited to one atbat on Senior Day due to an injury suffered during his wrestling season. However, the All-American wrestler still finds ways to contribute, coaching first base during games, catching bullpens and mentoring teammates with the Penn State wrestling team's National Championship culture. McCutcheon graduated with a degree in kinesiology.
- Pilewicz, an Academic All-Big Ten selection throughout his career, has made 39 appearances over four seasons. He has stepped up into a leadership role as a senior and earned a win in a start as a junior. Pilewicz graduated with a degree in supply chain and information systems.

#### Happy Valley to Lehigh Valley

- Penn State defeated Lafayette, 8-1, on Apr. 25, in the first collegiate game played in Coca-Cola Park in Allentown, Pa., home of the Triple-A Lehigh Valley IronPigs.
- Penn State Lehigh Valley cheered on the Nittany Lions. Additionally, Former Penn State pitcher Nate Bump '98, the Nittany Lions' career wins and strikeouts record holder, a member of the Florida Marlins' 2003 World Series team and a former member of the IronPigs, was in attendance and threw out the first pitch.

# 30 MLB Ballparks Left For Bowersox to Homer In

- Junior Jordan Bowersox has now homered in two Major League ballparks, homering most recently in PNC Park, home of the Pittsburgh Pirates, on April 10 against West Virginia.
- Over the summer, Bowersox hit a home run in Tropicana Field, home of the Tampa Bay Rays, in a summer ball game.

#### **Return to PNC Park**

- Penn State and West Virginia battled to an extra-inning, 3-2 decision in favor of the Mountaineers Tuesday, April 10.
- It was Penn State's second time playing in PNC Park.

#### Pride of Punxsutawney

- Childhood friends and teammates, Punxsutawney, Pennsylvania natives Ryan Sloniger and Braxton Giavedoni are among the team leaders at the plate.
- The pair have been teammates for the majority of their careers from youth baseball to high school to Penn State, with both of their dads serving as Little League coaches.

#### **Double Trouble**

- Penn State has two multi-sport student athletes on its roster, senior wrestler Matt McCutcheon and freshman football player Mac Hippenhammer.
- McCutcheon, a three-time NCAA Wrestling Championships qualifier, played baseball through his sophomore season at high school before devoting his full attention to wrestling.
- McCutcheon has been limited to one at-bat this season due to injury, but has recently served as the team's first base coach.
- Hippenhammer, a wide receiver who redshirted as a true freshman in 2017, joined baseball at the start of the spring semester. Hippenhammer earned three letters playing shortstop at Snider High School, helping the team to a sectional championship in 2017 by batting .431 with 19 runs scored and 15 stolen bases for the year.
- Hippenhammer has returned to the baseball team after devoting his full attention to football during spring practice, and appeared in his first game since Mar. 10 at Lafayette (4/25) PSU is one of five NCAA Division I schools with two multi-sport athletes on its roster.

roster.			
Teams with	Multiple Multi-Spor	t Stude	nt-Athletes
School	Name	CI.	2nd Sport
Cailfornia	Brandon McIlwain	So.	Football
	Conor Neumann	Sr.	Water Polo
Lamar	Kirkland Banks	Fr.	Football
	Jack Dallas	Fr.	Football
Minnesota	Jacob Herbers	R-So.	Football
	Drew Hmielewski	R-Fr.	Football*
Penn State	Mac Hippenhamme	er Fr.	Football
	Matt McCutcheon	Sr.	Wrestling
W. Illinois	Justin Fitzpatrick	Jr.	Football
	Steve McShane	Jr.	Football

\*Member of 2017 football team but no longer member of program

#### Welcome Aboard

- The Lions remain a young team in 2018 with 14 newcomers, of which none had played in an NCAA Division I baseball game entering the season. The group features 11 true freshmen who have been with the team since the fall, two dual sport student-athletes and one transfer.
- The freshmen were ranked as the 42nd-best recruiting class in 2017 by leading recruiting service Perfect Game. Seven of the freshmen are in-state products.

#### Eight Sign NLIs for 2019 Season

- The initial 2019 class includes one transfer and seven incoming freshmen, a distinct regional footprint with seven of the eight attending high school in either the eastern half of Pennsylvania or in New Jersey, and it breaks down to four pitchers, three infielders and a catcher.
- Transferring to Penn State will be left-handed pitcher Joe Baran (West Hazleton, Pa./ Hazleton Area), who played at Stony Brook the past two seasons.
- Joining Baran as Pennsylvania natives are incoming freshmen catcher Cole Chesnet (Coatesville, Pa./Archbishop Carroll), pitcher Hutch Gagnon (Downingtown, Pa./ Downingtown East), infielder Isaiah Payton (Newerk, Del./The Episcopal Academy) and infielder Justin Williams (Mechanicsburg, Pa./ Cumberland Valley).
- Hailing from New Jersey are infielder Ryan Ford (Freehold, N.J./Freehold Township) and pitcher Brendan Mullins (Toms River, N.J./ Toms River North), while Tyler Shingledecker (Huntersville, N.C.) is the second pitcher

- in as many years to sign out of Hough High School, which is located just north of Charlotte, North Carolina.
- The Nittany Lions will announce additional members of the Class of 2022 later in the academic year.

#### Biasi Signs with Royals

- Former Penn State pitcher Sal Biasi became the highest Penn State draft pick since 2012 when the Royals called his name in the 11th round with the 330th overall pick of the 2017 MLB first-Year Player Draft. Biasi is the highest pick of Penn State head coach Rob Cooper's four-year tenure at Penn State. Biasi was a member of Cooper's first full recruiting class.
- Biasi's pick marked the second consecutive draft featuring Nittany Lions. In 2016, the Tampa Bay Rays selected Jim Haley in the 19th round with the 570th pick and Jack Anderson was taken by the Seattle Mariners in the 23rd round with the 687th pick.
- Cooper, who arrived at Penn State prior to the 2014 season after nine seasons at Wright State, has now coached 10 MLB draft picks as a head coach.
- Biasi is currently pitching for the Single-A Lexington Legends, Anderson is pitching for the Single-A Advanced Modesto Nuts, and Haley is playing for the Single-A Bowling Green Hot Rods.

#### RECORD WATCH

Career Futouts												
1.	1903	Cory Wine	2006-09									
2.	1193	Phil Bertolotti	1993-96									
3.	1119	Clint Eury	2002-05									
4.	1058	Joey DeBernardis	2009-12									
5.	1041	J.J. White	2012-15									
6.	1015	Chris Netwall	1998-01									
7.	907	Matt Harter	2001-04									
8.	871	Todd Stoner	1986-89									
9.	748	Ryan Sloniger	2016-pres.									
10.	634	Jared Sadlowski	1994-97									

#### **Career Appearances**

Career Putouts

1.	98	Jack Anderson	2013-16
2.	85	David Lutz	2007-10
3.	78	Dakota Forsyth	2014-17
4.	76	Jeff Emerich	1993-96
5.	74	Matt Ogrodnik	2005-07
6.	68	Greg Welsh	2011-14
7.	67	Greg Young	1987-90
8.	65	Taylor Lehman	2015-pres.
9.	64	Josh Palm	2002-05
		Mike Watson	1999-02

# Career Starts \_

1.	53	Pete Yodis	1998-01
2.	52	Nate Bump	1995-98
3.	43	Matt Weimer	1994-97
4.	41	Craig Clark	2004-07
		Dan Goebler	1997-00
		Justin Hagenman	2016-pres.
7.	38	<b>Justin Hagenman</b> Steven Hill	<b>2016-pres.</b> 2010-12
7.	38	•	
7. 9.	38 37	Steven Hill	2010-12
		Steven Hill <b>Taylor Lehman</b>	2010-12 <b>2015-pres.</b>

#### **Career Innings Pitched**

	236.1	Justin Hagenman	2015-pres.
10.	243.0	Dan Goebler	1997-00
9.	249.2	Aaron Tressler	2001-04
	250.0	Dan McCall	1997-01
7.	255.0	Mike Bellaman	1982-85
6.	255.1	Keith Vesling	1952-54
5.	270.1	Steven Hill	2010-12
4.	273.2	Craig Clark	2004-07
3.	285.0	Ed Drapcho	1955-57
2.	291.2	Pete Yodis	1998-01
1.	349.1	Nate Bump	1995-98

#### **Season Hit By Pitches**

١.	10	Scott Guillino	2000
2.	14	Michael Campo	1999
		Chris Franks	1984
4.	12	Shea Sbranti	2018
5.	11	Michael Campo	1998
6.	10	Michael Campo	2000
		James Coates	2016
8.	9	Joey DeBernardis	2012
		Michael Milliron	2005
		Jim Haley	2014

#### Season Saves

1.	13	Jack Anderson	2016
2.	11	Drew O'Neil	2008
		Drew O'Neil	2007
4.	7	Dave Walkling	2012
		Shawn Fagan	1998
6.	6	Scott Russo	2000
		Clint Eury	2004
8.	5	Jeff Emerich	1995
		Mike Watson	2000
		Clint Eury	2005
		Josh Palm	2005
		Ryan Ignas	2009
		Ryan Ignas	2011
		Jack Anderson	2014
		Jack Anderson	2015
	4	Mason Mellott	2018

#### MEDLAR FIELD AT LUBRANO PARK

	W	L	GP	%
2007	17	6	23	.739
2008	15	9	24	.625
2009	10	11	21	.476
2010	13	9	22	.591
2011	14	7	21	.667
2012	18	5	23	.783
2013	9	11	20	.450
2014	8	9	17	.471
2015	13	7	20	.650
2016	15	11	26	.577
2017	10	13	23	.435
2018	8	13	20	.350
TOTAL	150	111	261	.595

#### TOP MEDLAR CROWDS

	Date	Opponent	Result	Total
1.	Apr. 21, 2007	N'western* (DH)	W, 1-0; W, 11-5	3,946
2.	Apr. 19, 2008	Indiana* (DH)	W, 8-1; W, 3-2	3,739
3.	Apr. 24, 2009	Illinois*	L, 3-7	3,279
4.	Apr. 25, 2009	Illinois*	L, 5-11	2,749
5.	Apr. 18, 2008	Indiana*	W, 7-3	2,596
6.	Apr. 20, 2007	Northwestern*	W, 7-6	2,232
7.	May 7, 2016	#10 TCU (DH)	L, 2-6; L, 4-5	2,185
8.	Apr. 22, 2017	Northwestern	L, 4-7	2,074
9.	May 1, 2010	Michigan State*	W, 22-5	2,061
10.	Apr. 5, 2008	#22 Michigan* (DH)	L, 0-1; L, 3-6	2,026



The 2018 baseball season will be Rob Cooper's fifth as head coach of the Nittany Lion baseball program. Cooper was selected as the 14th head baseball coach in Penn State history on August 9, 2013. Not shy about stating his ultimate goal of returning Penn State to Omaha in June, the Lions have made significant strides under his leadership.

Recent program highlights under his guidance include three players drafted by MLB teams in the last two seasons after a three-year drought, while in 2016 he guided the team to its most wins since 2012. However, his strong belief in the first part of the term "student-athlete" is perhaps the top reason he has proven to be an excellent fit at Penn State. Even with state-of-the-art facilities, the chance to take on elite competition and a program history that includes five trips to the College World Series, Cooper cites the value of a Penn State degree as one of the top reasons to play baseball at Penn State.

In 2017, Sal Biasi joined 2016 MLB draftees Jim Haley and Jack Anderson as recent Nittany Lion draft selections, as the Kansas City Royals tabbed him in the 11th round, making him the earliest- selected Lion in five years. A member of Cooper's first full recruiting class, Biasi led Penn State during the 2017 season, earning All-Big Ten second team honors following a career year with a 3.48 ERA in 14 starts and 72 1/3 innings pitched and 88 strikeouts – the most by a Nittany Lion pitcher since 2009 and tied for the ninth-most in a single-season all-time at Penn State.

Biasi is the 10th player to be drafted during Cooper's career as a head coach. During a successful nine-year stint as the head coach at Wright State, seven of the players he coached were drafted, including eventual Major Leaguer Joe Smith, and 12 more signed professional free agent contracts. Haley played all three seasons at Penn State under Cooper, while Anderson dramatically improved over his final three seasons to become Penn State's all-time leader in appearances and saves.

Penn State baseball's trip to Cuba prior to the 2016 season is perhaps the best example of Cooper's commitment to the first part of the "student-athlete" term. The Nittany Lions attended academic lectures and toured Havana, becoming the first NCAA Division I team to compete against a Cuban National Series team, the first U.S. team at any level to defeat a Cuban National Series team, the first U.S. baseball team to play in Cuba since restoration of diplomatic ties with Cuba, the second NCAA team to play in Cuba since restoration of diplomatic ties (Coastal Carolina men's basketball, August 2015) and the fifth NCAA Division I baseball team to compete in post-revolutionary Cuba. The harmony between academics and athletics was on full display, as multiple Penn State professors and a group of journalism students also joined the travel party.

The rare, once-in-a-lifetime experience helped bring a young Penn State team together, and the Lions went on to earn their first winning record (overall and in conference) since 2012. The starting lineup included at least three freshmen in all but six games and five to six freshmen in 19 games, and took on nine eventual NCAA tournament teams, including a threegame series at home against College World Series participant TCU. The Lions' 28 wins were a 10-win improvement over the previous season, and its 12 Big Ten wins doubled the 2015 total and was one more than the previous two seasons combined. The season ended with a 12-inning, walk-off victory. Haley and Anderson were the first drafted out of Penn State since 2012, and Anderson and senior outfielder Greg Guers became the program's first All-Big Ten picks also since 2012. Pitcher Justin . Hagenman became Penn State's first Louisville Slugger All-American since 1997.

With four completed seasons at Penn State, his student-athletes have earned Academic All-Big Ten honors 39 times, including Anderson, who in 2016 became the first Nittany Lion in six years to be named to the CoSIDA Academic All-District team. As a military history buff, Cooper's speeches to the team often include historical references. He even arranged to have the team visit the headquarters of the Navy SEAL Team VI

headquarters and speak with a pair of Navy SEALs - one a Penn State alum - during a travel day on the team's 2015 spring break trip.

The Lions started making gains during his second season in Happy Valley in 2015. Penn State totaled 18 wins against

a schedule ranking in the bottom third nationally during his inaugural campaign in 2014, but rose to the challenge the following season, matching the previous season's 18 wins despite playing a schedule that ranked in the upper third difficulty and involved 10 games against top-25 opponents. The Nittany Lions rallied from a 7-0 deficit against No. 21 Indiana for their first win over a ranked opponent in three seasons and gave eighth-ranked Illinois its biggest scare during its record winning streak, battling for 15 innings. Penn State ultimately won one more conference game than the year before, despite the Big Ten enjoying arguably its most competitive season to date with a league-record five teams earning NCAA tournament bids.

A major part of Cooper's scheduling philosophy involves getting the Lions in "NCAA Regional environments" to prepare them for success beyond Memorial Day. The Lions have certainly done that the past three seasons, travelling to traditional powers Texas A&M and South Carolina (twice), while participating in a home-and-home series with TCU. ACC and Big 12 schools have also dotted the Lions' slate, as the Big Ten as a whole has staked its ground as one of the premier baseball conferences in the country despite notions that Northern schools cannot be successful.

Shortly after Cooper accepted the PSU head coaching position in 2014, the California native traveled to Taichung, Taiwan to serve as the head coach of USA Baseball's 18U National Team at the IBAF U18 World Cup. Cooper steered Team USA to an 8-1 record in World Cup play, including seven consecutive victories to win the gold medal.

Not long after the triumph in Taiwan, Cooper received one of the highest honors bestowed in the profession, as he was announced as the Rod Dedeaux USA Baseball Coach of the Year. With the honor, Cooper became just the 16th individual in the award's history to receive the accolade, joining the likes of Scott Brosius. Davey Johnson and Tommy Lasorda.

Cooper was also a member of the coaching staff for the 2007 and 2009 USA College National teams. The 2007 team earned a silver medal at the Pan Am Games in Rio de Janeiro, Brazil. Fourteen of the 20 players on the 2007 team reached the Major Leagues, including 2013 All-Star Pedro Alvarez. Fourteen of the 22 members of the 2009 team have also reached the Major Leagues, including 2015 All-Stars Gerrit Cole and Yasmani Grandall.

Cooper brought an accomplished resume to Penn State that included three NCAA Tournament appearances as a head coach at Wright State and five more at various stops as an assistant coach, including two trips to the College World Series with Miami (Florida). Cooper was twice named the Horizon League Coach of the Year and guided Wright State to three league tournament championships and two regular-season championships after the team suffered six losing seasons in the seven years before his arrival.

Cooper methodically built Wright State into a perennial contender in the Horizon League with seven 30-win seasons, two Horizon League regular-season titles, three Horizon League Tournament crowns and six Horizon League Championship game appearances. In nine seasons starting in 2005, Cooper accumulated a 286-230 record, including a pair of wins over No. 1-ranked opponents Virginia (3/5/10) and Georgia (3/24/09). He was named the Horizon League Coach of the Year in 2010 and 2011.

#### THE COOPER FILE

B.A. Miami University
In Fourth Season as Penn State's Head Coach
In 13th Season as a Head Coach at the Collegiate Level
Three NCAA Tournament Appearances
Four Horizon League Championships
One Gold Medal with USA Baseball
Rod Dedeaux USA Baseball Coach of the Year

School	Year	Overall	Win%	Conference	Win%
Wright State	2005	26-33	.441	11-9 Horizon	.550
Wright State	2006	32-27	.593	17-13 Horizon	.567
Wright State	2007	36-22	.621	21-9 Horizon	.700
Wright State	2008	30-23	.566	16-6 Horizon	.727
Wright State	2009	33-30	.524	14-12 Horizon	.538
Wright State	2010	31-25	.554	17-6 Horizon	.739
Wright State	2011	36-19	.655	16-7 Horizon	.696
Wright State	2012	37-21	.638	20-10 Horizon	.667
Wright State	2013	25-30	.455	9-12 Horizon	.429
Penn State	2014	18-32	.360	5-18 Big Ten	.217
Penn State	2015	18-30	.375	6-16 Big Ten	.273
Penn State	2016	28-27	.599	12-12 Big Ten	.500
Penn State	2017	18-37	.327	4-20 Big Ten	.167
Penn State	2018	15-31	.326	3-18 Big Ten	.143
Penn State	5 Seasons	97-157	.382	30-84 Big Ten	.263
Career	14 Seasons	383-387	.497	171-168	.504

Cooper saw 47 players earn all-conference accolades and 18 garner all-newcomer honors. He also produced five Horizon League Players of the Year, one Pitcher of the Year, three Relief Pitchers of the Year and two Newcomers of the Year.

The 2011 season saw Cooper record his 200th coaching victory and earn the Horizon League Coach of the Year award for the second consecutive year. The Raiders won their second-straight Horizon League regular season title with a 16-7 record, claimed the league tournament crown by winning three-straight games and advanced to the NCAA Regionals in College Station, Texas. In 2010, the Raiders won the Horizon League regular-season title with a mark of 17-6, the first regular-season conference crown for the program since the 1997 squad won the Midwestern Collegiate Conference title. The 2009 Wright State Raiders compiled a 33-30 overall record and returned to the NCAA Tournament following a Horizon League tournament championship.

At season's end in 2008, Cooper watched as a school and Horizon League-record three players were drafted during the 2008 Major League Baseball First Year Player Draft. In 2007, Wright State enjoyed one of the most prolific offensive seasons in school history as it broke three career records and 11 single-season school records. Ross Oeder, a former assistant coach on Cooper's staff, was named the Horizon League Player of the Year and garnered second-team All-America Honors. The 2006 edition of the Raiders set six school records and posted the most season wins in five years. Cooper's squad defeated nationally-ranked TCU on the road, topped national-powerhouse Notre Dame in South Bend and was on the brink of an upset against eventual National Champion Oregon State in the NCAA Corvallis Regional.

Before arriving at Wright State, Cooper served as the hitting coach, recruiting coordinator and bench coach at Oral Roberts University. A perennial power of the Mid-Continent Conference (now Summit League), ORU advanced to the finals of the NCAA Austin Regional in 2004, beating TCU twice before falling to Texas, 7-3 and 7-5. The Golden Eagles finished with an overall mark of 50-11 in 2004 and had five players selected in the Major League Baseball draft, two honored as All-Americans by the ABCA and three named All-Americans by the College Baseball Insiders website.

Cooper began his coaching career at national power Miami, spending two seasons (1994-95) as a student/graduate assistant on the Hurricanes' staff. While at Miami, Cooper elped the Hurricanes to College World Series berths in 1994 and 1995. Cooper spent the 1996 season as an assistant and team academic coordinator at Wake Forest, then moved on to Tulane for the next two seasons, serving as the Green Wave's hitting coach. In 1997, the Green Wave won the Conference USA regular-season crown, and in 1998, they advanced to the NCAA Tournament. Cooper left Tulane following the 1998 season and returned to Sacramento City College, where he starred in the early 1990's before lettering at Miami in 1993.

Along with his college coaching experience, Cooper also was an associate scout for the Los Angeles Dodgers from 1990-92 and has been selected to four coaching stints with USA Baseball in 2000, 2007, 2009 and 2013.

Cooper earned his bachelor's degree in psychology from Miami in 1994 and a master's in sports sciences/administration from Miami in 1996. He is married to his wife, Maureen, and has two sons, Jake and Tyson.

10

#### STARTING PITCHERS



CG SV IP H R **ERA** W-L G/GS ER BB K B/avg Has not appeared.

#### **SEASON NOTES**

Vs. No. 23 St. John's (2/25): Made collegiate and Penn State debut in relief, pitching two innings. At UCSB (3/3): Stuck out one and yielded just a walk in 1 1/3 innings. Cornell (3/28): Struck out three in 2 2/3 innings in first career start. Vs. West Virginia (4/10): Worked 2/3 of an inning in PNC Park, walking one. Mount St. Mary's (4/18): Earned first career win in second start, pitching three innings and allowing just two unearned runs on three hits and two walks with a career-high five strikeouts. At Michigan (4/22): Pitched 1 1/3 scoreless innings in relief yielding just one hit and one walk with two strikeouts. Vs. Lafayette (4/26): Pitched 1 1/3 scoreless innings in relief yielding just one hit and one walk with two strikeouts. Northwestern (4/29): Worked out of a bases loaded jam after entering with no outs in the first inning. Michigan State (5/5, G2): Pitched a careerhigh 3 1/3 innings in long relief, striking out three and allowing a run on three hits. Xavier (5/10): Struck out a career-high nine batters in just 4 1/3 innings, allowing four runs on three hits and two walks.



**CAREER VS. IOWA** ERA W-L G/GS CG SV IP H R ER BB K B/avg 12.79 0-1 2/2 0 6.1 15 10 9

#### **SEASON NOTES**

At Elon (2/16): Started season opener, pitching five scoreless innings to earn win, allowing four hits and two walks while striking out seven. Vs. UMBC (2/23): Threw six innings allowing five hits, no walks and a run in a no decision outing. At GCU (3/9): Left with lead striking out four and yielding four runs on seven hits and two walks. NJIT (3/17, G1): Went six innings allowing two earned runs on seven hits and two walks with five strikeouts to pick up his second win of the season. At Rutgers (3/23): Held the Scarlet Knights scoreless through five innings before allowing four runs in the sixth. Purdue (3/30): Pitched seven innings, allowing one earned run on five hits and two walks with nine strikeouts. Ohio State (4/13): Pitched 6 1/3 innings allowing no earned runs on four hits and two walks with seven strikeouts. Northwestern (4/27): Worked a season-high eight innings, leaving with two-run lead after striking out eight and surrendering four runs (two earned) on 10 hits with no walks. Michigan State (5/4): Threw seven shutout innings to earn the win, striking out seven and allowing just three hits and a walk.

#### **SEASON BESTS**

: 4.1.. (Xavier, 5/10) H: ... 0.. (2x; last vs. West Virginia, 4/10) R: .... 0.. (4x; last vs. Lafayette, 4/25)

ER: . 0.. (5x; last vs. Lafayette, 4/25) K: .... 9.. (Xavier, 5/10)

BB:.. 0.. (3x; last Michigan State, 5/5)

#### **CAREER BESTS**

IP: .4.1 .. (Xavier, 5/10/18) H: .... 0...(2x: last vs. West Virginia, 4/10/18)

R: .....0 .. (4x; last vs. Lafayette, 4/25/18) ER: ..0 .. (5x; last vs. Lafayette, 4/25/18)

K: .....9 .. (Xavier, 5/10/18)

BB:.. 0.. (3x; last Michigan State. 5/5/18)

#### **NOTABLE**

- Making first career Big Ten start.
- Has made 11 appearances and three starts. One of five freshmen to start on the mound for Penn State this season.
- Ranked No. 270 recruit in the country by Perfect Game.
- One of two players from North Carolina on the roster.

#### **2018 SEASON**

Date	Opponent	GS	IP	Н	R	ER	BB	SO	2B	3B	HR	WP	BK	HBP	IBB	Score	W-L	Sv	ERA	NP
Feb 25	vs St. John's		2.0	7	4	4	1	2	1	0	0	0	0	0	0	4-18	0-0	0	18.00	53
Mar 03	at UC Santa Barbara		1.1	0	0	0	1	1	0	0	0	1	0	- 1	0	4-10	0-0	0	10.80	26
Mar 28	CORNELL	*	2.2	3	3	3	2	3	0	0	1	0	0	- 1	0	6-10	0-0	0	10.50	65
Apr 10	vs West Virginia		0.2	0	0	0	- 1	0	0	0	0	0	0	0	0	2-3	0-0	0	9.45	15
Apr 14	OHIO STATE-2		1.0	3	2	2	2	2	0	0	0	1	0	0	0	8-19	0-0	0	10.57	41
Apr 18	MOUNT ST. MARY'S	*	3.0	3	2	0	2	5	1	0	0	0	0	0	0	7-2	1-0	0	7.59	54
Apr 22	at Michigan		1.1	1	0	0	1	2	0	0	0	0	0	0	0	2-14	1-0	0	6.75	28
Apr 25	vs Lafayette		1.0	1	0	0	0	3	0	0	0	0	0	- 1	0	8-1	1-0	0	6.23	-
Apr 29	NORTHWESTERN		2.1	4	2	2	0	0	2	0	0	0	0	0	0	3-6	1-1	0	6.46	36
May 05	MICHIGAN STATE-2		3.1	3	1	- 1	0	3	1	0	0	0	0	0	0	4-6	1-2	0	5.79	53
May 10	XAVIER	*	4.1	3	4	4	2	9	0	1	0	0	0	0	0	6-5	1-2	0	6.26	70
Totals		3	23.0	28	18	16	12	30	5	1	1	2	0	3	0	54-94	1-2	0	6.26	_

#### **CAREER**

Year	era	W-I	app	.gs	cq	SDD	SV	ip	n		er	DD	50	2D	- 30	nr	DI	Dava	WD	пор	DK	sta	sna
2018	6.26	1-2	11	3	0	0/0	0	23.0	28	18	16	12	30	5	1	1	113	.298	2	3	0	3	1
TOTAL	6.26	1-2	11	3	0	0/0	0	23.0	28	18	16	12	30	5	1	1	113	.298	2	3	0	3	1

#### **SEASON BESTS**

IP: 8.0.. (Northwestern, 4/27) H:.... 3.. (vs. Minnesota, 4/6)

R: .... 0.. (2x; last Michigan State, 5/4)

ER:.. 0.. (3x; last Michigan State, 5/4)

K: .... 9.. (Purdue, 3/30)

BB:.. 0.. (2x; last Northwestern, 4/27)

# IP: ..8.1 .. (at Illinois, 3/26/16)

**CAREER BESTS** H:.....3.. (2x; last vs. Minnesota, 4/6/18)

R: .....0 .. (6x last at Elon, 2/16/18)

ER:.. 0.. (7x; last Ohio State, 4/13/18)

K: ...10 .. (at Delaware, 3/18/17)

BB:....0 .. (7x; last Northwestern, 4/27/18)

#### **NOTABLE**

- Team leader in innings pitched the last two seasons and this season (74.0).
- Fourth in the Big Ten with 72 K's and second with 34 K's looking.
- Tied with Dante Biasi for the team lead with three wins.
- Went 1-11 in 2017, receiving two or less runs of support in eight of 14 starts, and three or less in 11 of 14 starts.

#### 2018 SEASON

Date	Opponent	GS	IP	Н	R	ER	BB	SO	2B	3B	HR	WP	BK	HBP	IBB	Score	W-L	Sv	ERA	NP	
Feb 16	at Elon	*	5.0	4	0	0	2	7	1	0	0	0	0	0	0	2-1	1-0	0	0.00	82	
Feb 23	vs UMBC	*	6.0	5	1	1	0	5	0	0	0	0	0	0	0	1-2	1-0	0	0.82	91	
Mar 03	at UC Santa Barbara	*	5.0	7	4	3	2	2	2	0	1	0	0	1	0	4-10	1-1	0	2.25	91	
Mar 09	at Grand Canyon	*	6.0	7	4	4	2	4	0	0	2	0	0	1	0	7-8	1-1	0	3.27	103	
Mar 17	NJIT-1	*	6.0	7	3	2	1	6	1	0	0	1	0	0	0	4-3	2-1	0	3.21	104	
Mar 23	at Rutgers	*	6.0	6	4	4	2	3	0	0	0	0	0	0	0	1-4	2-2	0	3.71	97	
Mar 30	PURDŬE	*	7.0	5	3	- 1	2	9	0	0	0	0	0	0	0	2-3	2-3	0	3.29	104	
Apr 06	vs Minnesota	*	5.0	3	4	2	4	6	0	0	0	1	0	0	0	6-7	2-3	0	3.33	113	
Apr 13	OHIO STATE	*	6.1	4	- 1	0	2	7	1	0	0	0	0	1	0	0-1	2-4	0	2.92	112	
Apr 20 Apr 27	at Michigan	*	1.1	6	9	9	4	1	2	0	- 1	0	0	1	0	5-19	2-5	0	4.36	51	
Apr 27	NORTHWESTERN	*	8.0	10	4	2	0	8	4	0	0	0	0	1	0	6-7	2-5	0	4.09	110	
May 04	MICHIGAN STATE	*	7.0	3	0	0	1	7	0	0	0	1	0	0	0	13-1	3-5	0	3.67	104	
May 11	XAVIER-1	*	5.1	9	7	7	1	7	1	0	1	0	0	0	0	1-11	3-6	0	4.26	90	
Totals		13	74 N	76	44	35	23	72	12	0	5	3	0	5	0	52-77	3-6	0	4 26		

2016	3.84	6-3	14	14	0	0/1	0	82.0	99	53	35	19	39	11	1	2	365	.306	4	4	3	7	10
2017	5.49	1-11	14	14	1	0/0	0	80.1	100	64	49	25	75	17	3	3	362	.308	8	2	1	5	5
2018	4.26	3-6	13	13	0	0/0	0	74.0	76	44	35	23	72	12	0	5	327	.262	3	5	0	3	6
TOTAL	4.53	10-20	41	41	1	0/1	0	236.1	275	161	119	67	186	40	4	10	1054	.293	15	11	4	15	21

#### STARTING PITCHERS



CAREER VS. IOWA
ERA W-L G/GS CG SV IP H R ER BB K B/avg
Has not appeared.

#### **SEASON NOTES**

At Elon (2/18): Started in his Nittany Lion debut and pitched 4 1/3 innings, allowing two runs on two hits and two walks and striking out three ... Carried a no-hitter into the fifth inning. At UCSB (3/5): Started and worked 3 2/3 innings, allowing one run on three hits and two walks with three strikeouts. At GCU (3/9): Made first career relief appearance. NJIT (3/18): Pitched six scoreless innings with seven strikeouts and allowed no runs, one hit and one walk in home debut. At Rutgers (3/25): Pitched six innings and allowed one run on eight hits and no walks to earn first collegiate win. At Michigan (4/21): Left with the lead after five innings. Northwestern (4/28): Left with a lead after pitching a season-high matching six innings, striking out five and allowing just one run on four hits and two walks. Michigan State (5/5, G1): Pitched a career-high seven innings and struck out four to earn second win, allowing just one run on three hits and four walks. Xavier (5/11, G1): Pitched a complete seven-inning (10-run rule) game, allowing just one unearned run on three hits and four walks with three strikeouts ... First complete game thrown by a Penn State freshman since 2003.

#### SEASON BESTS

IP: 7.0.. (2x; last Xavier, 5/11) H: .... 1.. (2x; last NJIT, 3/18) R: .... 0.. (NJIT, 3/18) ER: ... 0.. (2x; last Xavier, 5/11)

K: .... 7.. (NJIT, 3/18) BB:...0.. (at Rutgers, 3/25)

#### **CAREER BESTS**

IP: 7.0.. (2x; last Xavier, 5/11/18) H:.... 1.. (2x; last NJIT, 3/18/18)

R: ... 0.. (NJIT, 3/18/18) ER: .. 0.. (2x; last Xavier, 5/11/18) K: ... 7.. (NJIT, 3/18/18)

BB:...0 .. (at Rutgers, 3/25/18)

#### NOTABLE

- Has limited opponents to one run in each of his last two starts.
- One of five freshmen to start on the mound for Penn State this season.
- Medical redshirt as a true freshman in 2017.
- Younger brother of three-year Penn State and current Kansas City Royals organization pitcher Sal Biasi.
- Drafted by the Chicago Cubs in the 22nd round, 674th overall in 2016.

# ### 2018 SEASON ### 20

# CAREER era wil app gs cg sho sv ip h r er bb so 2b 3b hr bf bavg wp hbp bk sfa sha 4.89 3.5 13 12 1 00 0 57.0 45 32 31 34 45 8 1 4 252 215 4 4 0 3 2 4.89 3.5 13 12 1 00 0 57.0 45 32 31 34 45 8 1 4 252 215 4 4 0 3 2



ERA W-L G/GS CG SV IP H R ER BB K B/avg 0.00 0-0 1/1 0 0 5.0 4 0 0 1 6 .211

#### **SEASON NOTES**

At Elon (2/16-18): Made two appearances totaling four innings of hitless work with four strikeouts and two saves. At GCU (3/10): Pitched two innings in relief allowing one run on two hits and a walk with three strikeouts. NJIT (3/17, G2): Pitched final three innings in relief allowing only a solo home run and no walks to earn his third save of the season. At Rutgers (3/24): Pitched two scoreless innings in relief, yielding just one hit and one walk. Vs. West Virginia (4/10): Made first start of the season, striking out five in three innings in PNC Park. Vs. Lafayette (4/25): Earned first career win starting and working two innings on a staff day, striking out three and allowing just one hit. At Pittsburgh (5/8): Struck out two and allowed only one run in three innings. St. Bonaventure (5/14): Earned second win and pitched a season-high five innings, allowing two runs (one earned) on four hits and three walks.

#### SEASON BESTS

IP: 3.0.. (4x; last at Pitt, 5/8) H:.... 0.. (2x; last at Elon, 2/18) R:.... 0.. (4x; last vs. Lafayette, 4/25) ER:... 0.. (4x; last vs. Lafayette, 4/25) K:.... 5.. (vs. West Virginia, 4/10)

K: .... 5.. (vs. West Virginia, 4/10) BB:.. 0.. (4x: last vs. Lafayette, 4/25)

#### **CAREER BESTS**

IP: ..6.0 .. (Northwestern, 4/23/17) H: ......0 .. (4x; last at Elon 2/18/18)) R: .....0 .. (9x; last vs. Lafayette, 4/25/18) ER: ....0 .. (9x; last vs. Lafayette, 4/25/18)

K: .....7 .. (Columbia, 3/26/17)

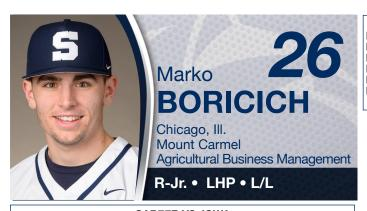
BB:....0 .. (7x; last vs. Lafayette, 4/25/18)

#### **NOTABLE**

- Earned first two wins of career this season.
- Has started four of last six appearances.
- Made first start of the season vs. West Virginia in PNC Park after appearing in relief in eight games and totaling three saves.
- Earned first career save in season opener at Elon and is tied for the team lead with three saves.

					4	20 <sup>-</sup>	18	SE	AS	10	I									
Date	Opponent	GS	, IP	Н	R	ER	BB	SO	2B	3B	HR	WP	BK I	HBP	IBB	Score	W-L	Sv	ERA	NP
Feb 16	at Elon		1.0	Ū	Ū	Ū	Ų	3	Ū	Ū	Ū	Ū	Ū	Ū	Ū	2-1	0-0	1	0.00	19
Feb 18	at Elon		3.0	0	0	0	1	4	0	0	0	0	0	0	0	3-2	0-0	2	0.00	43
Feb 24	vs Monmouth		2.1	- 5	4	4	2	2	2	0	- 1	1	0	0	0	8-9	0-0	2	5.68	52
Mar 05	at UC Santa Barbara		0.0	2	1	- 1	0	0	1	0	0	0	0	0	0	8-7	0-0	2	7.11	7
Mar 10	at Grand Canyon		2.0	2	1	1	1	3	0	0	0	0	0	0	0	7-8	0-0	2	6.48	33
Mar 17	NJIT-2		3.0	- 1	1	- 1	Ó	4	Ō	Ō	1	Ō	Ō	Ō	Õ	5-3	0-0	3	5.56	26
Mar 24	at Rutgers		2.0	- 1	Ó	0	- 1	1	Õ	0	Ó	Õ	Õ	Õ	Õ	0-1	0-0	3	4.72	27
Mar 31	PURDUE-2		1.2	4	2	2	2	2	Ō	Ō	Ō	1	Ō	Ō	Õ	0-9	0-0	3	5.40	47
Apr 10	vs West Virginia	*	3.0	3	2	2	3	5	Õ	0	Õ	Ó	Õ	Õ	Õ	2-3	0-0	3	5.50	59
Apr 14	OHIO STATE-2		1.0	4	4	3	- 1	Ō	1	Ō	1	2	Ō	2	Õ	8-19	0-0	3	6.63	33
Apr 25	vs Lafavette	*	2.0	- 1	0	0	0	3	0	0	0	1	0	0	0	8-1	1-0	3	6.00	-
Apr 28	NORTHWESTERN		1.1	7	7	5	- 1	2	0	0	1	1	0	- 1	0	7-8	1-1	3	7.66	46
May 08	at Pittsburgh	*	3.0	2	1	1	3	2	0	0	0	1	0	- 1	0	2-3	1-1	3	7.11	65
May 14	ST. BONAVENTURE	*	5.0	4	2	- 1	3	4	0	0	0	1	0	0	0	10-2	2-1	3	6.23	83
Takala		4	20.4	20	25	24	40	25	-	^	4	0	Δ.	-	_	70.70	2.4	2	0.00	_

								CA	RE	ΕEI	R												
Year	era	w-l	app	qs	cq	sho	SV	ip	h	г	er	bb	SO	2b	3b	hr	bf	bavg	WD	hbp	bk	sfa	sha
2017	7.75	0-6	15	8	0	0/0	0	40.2	39	37	35	21	45	11	3	4	188	.252	9	9	1	1	2
2018	6.23	2-1	14	4	0	0/0	3	30.1	36	25	21	18	35	4	0	4	148	.290	8	4	0	0	2
TOTAL	7.10	2-7	29	12	0	0/0	3	71.0	75	62	56	39	80	15	3	8	336	.269	17	13	- 1	1	4



CAREER VS. IOWA
ERA W-L G/GS CG SV IP H R ER BB K B/avg
Has not appeared.

#### **SEASON NOTES**

At Elon (2/16-18): Made two appearances in relief in the series, totaling 1 1/3 innings in which he allowed one run on one hit and had a strikeout. Vs. UMBC (2/23): Pitched two innings in relief, allowing one hit, one walk and one run while striking out four. At GCU (3/10): Allowed two runs, one earned, on two hits with two strikeouts in 1 1/3 inning. NJIT (3/17, G1): Pitched a perfect inning in relief to set up for a save. At Rutgers (3/23): Pitched a scoreless inning in relief with two strikeouts. Purdue (3/31, G2): Pitched a perfect 2/3 of an inning in relief in the series finale. Vs. Minnesota (4/7): Pitched three innings in relief yielding two runs on three hits and a walk with three strikeouts. Vs. West Virginia (4/10): Pitched two hitless innings of relief in PNC Park, striking out four. Ohio State (4/13): Pitched 2 1/3 scoreless innings in relief in the series opener, yielding two hits and three walks with a pair of strikeouts. Mount St. Mary's (4/18): Pitched two scoreless innings, striking out two. Vs. Lafayette (4/25): Worked two perfect innings in relief, matching career high for strikeouts with four. Northwestern (4/29): Struck out three in two perfect innings of relief. At Pitt (5/8): Held Pitt scoreless for 1 2/3 innings, allowing just a hit and a walk.

# SEASON BESTS IP: 3.0.. (vs. Minnesota, 4/7) IP: ..4.1.. (at Charleston Southern, 3/8/15) H: ... 0.. (6x; last Northwestern, 4/29) IP: ..4.1.. (at Charleston Southern, 3/8/15) H: ... 0.. (13x; last vs. Lafayette, 4/25/18) IP: ...4.1.. (at Charleston Southern, 3/8/15) H: .... 0.. (13x; last vs. Lafayette, 4/25/18) IP: ...4.1.. (at Charleston Southern, 3/8/15) H: .... 0.. (13x; last vs. Lafayette, 4/25/18) IP: ...4.1.. (at Charleston Southern, 3/8/15) H: .... 0.. (13x; last vs. Lafayette, 4/25/18) IP: ...4.1.. (at Charleston Southern, 3/8/15) H: .... 0.. (13x; last vs. Lafayette, 4/25/18) IP: ...4.1.. (at Charleston Southern, 3/8/15) H: .... 0.. (13x; last vs. Lafayette, 4/25/18) IP: ...4.1.. (at Charleston Southern, 3/8/15) H: .... 0.. (10x; last Northwestern, 4/29/18) IP: ...4.1.. (at Charleston Southern, 3/8/15) H: .... 0.. (13x; last vs. Lafayette, 4/25/18) IP: ...4.1.. (at Charleston Southern, 3/8/15) H: .... 0.. (12x; last vs. Lafayette, 4/25/18) IP: ...4.1.. (at Charleston Southern, 3/8/15) H: .... 0.. (12x; last vs. Lafayette, 4/25/18) IP: ...4.1.. (at Charleston Southern, 3/8/15) H: .... 0.. (11x; last vs. Lafayette, 4/25/18) IP: ...4.1.. (at Charleston Southern, 3/8/15) H: .... 0.. (22x; last Northwestern, 4/29/18) IP: ...4.1.. (at Charleston Southern, 3/8/15)

#### **NOTABLE**

- Second on the team with a career-high 21 appearances.
- Has not allowed an earned run in last five appearances (7.2 IP), striking out nine and allowing just three hits and a walk.
- Missed the entire 2017 season recovering from injury suffered in April of 2016.
- Second on the team in appearances in 2015 with 18.

					- :	20.	18	SE	AS	ОИ	1									
Date	Opponent	GS	IP.	Н	R	ER	BB	SO	2B	3B	HR	WP	BK	HBP	IBB	Score	W-L	Sy	ERA	NP
Feb 16	at Elon		1.0	0	1	1	4	1	Ŭ	Ŭ	Ŭ	1	Ŭ	Ŭ	0	2-1	0-0	0	9.00	26
Feb 18	Feb 23         vs UMBC         2.0         1         1         1         4         0         0         0         0         1:2         0:1         0         5,40         36           Mar 10         at UC Santa Barbara         1.2         5         6         3         2         3         2         0         0         0         0         1.0         0         7.8         0.1         0         9.0         58           Mar 17         NUIT-1         1.0         0 <td< td=""></td<>																			
Feb 23	Mar 03         at UC Santa Barbara         1.2         5         6         3         2         3         2         0         0         0         0         4-10         0-1         0         9,00         58           Mar 10         at Grand Caryon         1.1         2         2         1         0         2         0         0         0         0         0         7.36         13           Mar 17         NUIT-1         1.0         0         0         0         0         0         0         0         0         4.3         0.1         0         7.36         13           Mar 18         NJIT         0.0         3         4         4         0         0         0         0         0         0         4.4         0         0         0         0         0         0         0         10         6.8         0.2         0         12.27         14           Mar 18         Mar 18         2.1         0         0         0         0         0         0         0         0         0         0         0         0         0         0         0         0         0         0         0																			
Mar U3	Mar 03         at UC Santa Barbara         1.2         5         6         3         2         3         2         0         0         0         0         4-10         0-1         0         9,00         58           Mar 17         at Grand Canyon         1.1         2         2         1         0																			
	Mar 10         at Grand Canyon         1.1         2         2         1         0         0         0         1         0         0         7.36         13           Mar 17         NJT-1         1.0         0																			
Mar 17	Mar 10         at Grand Canyon         1.1         2         2         1         0         0         0         1         0         0         7.36         13           Mar 17         NJT-1         1.0         0																			
Mar 18	Mar 10         al Grand Caryon         1.1         2         2         1         0																			
Mar 23	Mar 10         al Grand Canyon         1.1         2         2         1         0         2         0         0         1         0         0         7.8         0.1         0         8.53         25           Mar 17         NUIT-1         1.0         0																			
Mor 21	Mar 17         NUIT-1         1.0         <																			
Apr 07	vs Minnesota		3.0	2	v	2	1	2	1	0	1	V	0	0	0	2-17	0-3	Ů,	10.66	52
Apr 10	vs West Virginia		2.0	0	6	- 6	2	3	,	0	,	0	0	ŏ	1	2-17	0-3	Ŭ	9.20	44
	OHIO STATE		2.1	2	ň	ň	3	2	1	1	0	Ň	0	1	- 1	0-1	0-3	ň	7.94	50
Apr 18	MOUNT ST. MARY'S		2.0	3	ň	ň	ň	2	'n	'n	ň	ň	ň	ó	'n	7-2	0-3	ň	7.11	28
Apr 21	at Michigan		0.0	0	1	1	ň	ń	ň	ň	ň	ň	0	1	ň	7-8	0-3	ň	7.58	20
Apr 22	at Michigan		1.2	6	5	- 5	1	2	ň	ň	ň	1	ñ	'n	ň	2-14	0-3	ň	9.15	36
Apr 18 Apr 21 Apr 22 Apr 25 Apr 28 Apr 29	vs Lafavette		1.2	ň	ň	ň	'n	ā	ň	ň	ň	Ó	ň	ň	ň	8-1	0-3	ň	9.15 8.34	-
Apr 28	NORTHWESTERN		0.0	ĭ	ŏ	Õ	Õ	Ó	ŏ	Õ	Õ	ŏ	Õ	Ŏ	Ŏ	7-8	0-3	ŏ	8.34	3
Apr 29	NORTHWESTERN		2.0	Ó	ŏ	ŏ	ŏ	3	ŏ	ŏ	Õ	ŏ	Õ	Õ	ŏ	3-6	0-3	ŏ	7.66	26
May 04	MICHIGAN STATE		2.0	ĭ	1	Õ	Õ	2	ŏ	Õ	Õ	Ŏ	Õ	1	Ŏ	13-1	0-3	ŏ	7.09	30
May 08	at Pittsburgh		1.2	- 1	Ó	Õ	1	ō	ō	Ō	Õ	ō	Ō	Ó	Ō	2-3	0-3	Ō	6.67	27
Totals		0	28.1	31	26	21	20	35	4	1	2	3	Ō	4	2	87-121	0-3	Ö	6.67	-

								CA	RE	E	R												
Year	era	w-l	app	qs	cq	sho	SV	ip	h	г	er	bb	SO	2b	3b	hr	bf	bavq	WD	hbp	bk	sfa	sha
2015	5.79	2-0	18	0	0	0/0	0	23.1	20	17	15	20	17	5	1	4	114	.241	- 1	8	1	- 1	2
2016	6.57	0-1	7	1	0	0/0	0	12.1	13	11	9	4	8	1	1	- 1	59	.265	2	5	- 1	0	1
2018	6.67	0-3	21	0	0	0/0	0	28.1	31	26	21	20	35	4	1	2	141	.267	3	4	0	0	1
TOTAL	6.33	2-4	46	1	0	0/0	0	64.0	64	54	45	44	60	10	3	7	314	.258	6	17	2	- 1	4



CAREER VS. IOWA
ERA W-L G/GS CG SV IP H R ER BB K B/avg
Has not appeared.

#### **SEASON NOTES**

At Pitt (5/8): Made season debut.

SEASON BESTS	CAREER BESTS
IP: 0.0 (at Pitt, 5/8/)	IP:1.1 (Minnesota, 5/7/17)
H: 0 (at Pitt, 5/8)	H:0 (4x; last at Pitt, 5/8/18)
R: 0 (at Pitt, 5/8)	R:0 (3x; last at Pitt, 5/8/18)
ER: 0 (at Pitt, 5/8)	ER: 0 (3x; last at Pitt, 5/8/18)
K: 0 (at Pitt, 5/8)	K:2 (at Sacramento State, 3/10/17)
BB: 1 (at Pitt, 5/8)	BB:0 (2x; last at TCU, 2/18/17)

#### **NOTABLE**

- Big Ten Distinguished Scholar
- Made seven appearances in 2017.

					- 2	20	18	SE	AS	10	1									
Date	Opponent	GS	IP	Н	R	ER	BB	SO	2B	3B	HR	WP		HBP	IBB	Score	W-L	Sv	ERA	NP
May U8	at Pittsburgh		0.0				_1			_0		0_	_ 0			2-3	0-0		0.00	
May 08 Totals		0	0.0	0	0	0	1	0	0	0	0	Ō	0	0	0	2-3	0-0	0	0.00	-

								CA	RE	Ε	3												
Year	era	W-I	app	gs	cg	sho	SV	ip	h	r	er	bb	SO	2b	3b	hr	bf	bavg	wp	hbp	bk	sfa	sha
2017	14.73	0-0	7	0	0	0/0	0	3.2	5	6	6	8	2	0	0	0	25	.313	7	1	0	0	0
2018	0.00	0-0	1	0	0	0/0	0	0.0	0	0	0	1	0	0	0	0	1	.000	0	0	0	0	0
TOTAL	14.73	0-0	8	0	0	0/0	0	3.2	5	6	6	9	2	0	0	0	26	.313	7	1	0	0	0



**CAREER VS. IOWA** CG SV IP H R **ERA** G/GS ER BB K B/avg W-L Has not appeared.

#### **SEASON NOTES**

At Elon (2/17): Made his collegiate debut with 1 1/3 innings in relief. Vs. Monmouth (2/24): Made his first collegiate start and went four innings, allowing two runs on five hits and no walks in the no decision outing. At UCSB (3/4): Worked two scoreless innings of relief, striking out two and yielding just one hit. Vs. Minnesota (4/8): Pitched 1 2/3 scoreless innings in relief, yielding just one hit and one walk with two strikeouts. Vs. West Virginia (4/10): Pitched a perfect inning in PNC Park. Ohio State (4/14 G1): Pitched 4 1/3 scoreless innings in relief allowing two hits and a walk with three strikeouts. Mount St. Mary's (4/18): Worked a scoreless inning, striking out one. Vs. Lafayette (4/25): Struck out two in a scoreless inning. Northwestern (4/29): Struck out two and allowed just one hit in 1 2/3 innings pitched. Xavier (5/10): Worked two scoreless innings, striking out two and allowing just two hits and a walk. At Villanova (5/15): Struck out a season-high four in 2 2/3 innings to earn win in relief, allowing a run on three hits and two walks.

#### SEASON BESTS

IP: 4.2.. (Ohio State, 4/14) H: .... 0.. (4x; last vs. Lafayette, 4/25) R: .... 0.. (8x; last Xavier, 5/10)

ER:.. 0.. (8x; last Xavier, 5/10) K: .... 4.. (at Villanova, 5/15)

BB:.. 0.. (8x; last Michigan State, 5/5)

#### **CAREER BESTS**

IP: ...4.2 ...(Ohio State, 4/14/18) H:.....0 ...(4x; last vs. Lafayette, 4/25/18) R:.....0 ...(8x; last Xavier, 5/10/18))

ER:....0 ...(8x; last Xavier, 5/10/18) K: ......4 ...(at Villanova, 5/15/18)

BB:.....0 ...(8x; last Michigan State, 5/5/18)

#### **NOTABLE**

- Over the last 22 games, leads the team with a 2.82 ERA and tied for third with 23 strikeouts.
- Earned first career win in last appearance (Villanova, 5/15).
- Third on team with 19 appearances, and has also made two starts.
- One of five freshmen to start on the mound for Penn State this season.

					- 1	201	18	SE	ASC	DΝ											
Date	Opponent	GS	.IP	H	R	EŖ	BB	SO	2B	3B	HR	WP	BK	HBP	IBB	Score	W-L	Sy	ERA	NP	
Feb 17	at Elon		1.1	5	4	4	3	3	0	0	Ü	1	0	Ü	0	8-6	0-0	0	27.00	53	
Feb 24	vs Monmouth	*	4.0	5	2	2	0	2	2	0	0	0	0	- 1	0	8-9	0-0	0	10.12	49	
Mar 04	at UC Santa Barbara		2.0	- 1	0	0	0	2	0	0	0	0	0	0	0	0-4	0-0	0	7.36	28	
Mar 08	at Grand Canyon	*	1.1	6	5	5	0	1	3	0	0	0	0	0	0	1-8	0-1	0	11.42	36	
Mar 18	NJIT		2.1	2	- 1	1	1	1	1	0	0	1	0	0	0	6-8	0-1	0	9.82	42	
Mar 28	CORNELL		2.0	0	2	2	2	3	0	0	0	2	0	- 1	0	6-10	0-1	0	9.69	36	
Mar 31	PURDUE-2		0.1	3	3	3	1	0	0	0	0	0	0	0	0	0-9	0-1	0	11.48	15	
Apr 08	vs Minnesota		1.2	1	0	0	1	2	0	0	0	1	0	0	0	2-8	0-1	0	10.20	27	
Apr 10	vs West Virginia		1.0	0	0	0	0	0	0	0	0	0	0	0	0	2-3	0-1	0	9.56	10	
Apr 14	OHIO STATE-1		4.2	2	0	0	1	3	0	0	0	0	0	0	0	1-5	0-1	0	7.40	58	
Apr 18	MOUNT ST. MARY'S		1.0	0	0	0	1	- 1	0	0	0	0	0	0	0	7-2	0-1	0	7.06	18	
Apr 21 Apr 22	at Michigan		1.2	1	1	1	0	2	0	0	0	0	0	0	0	7-8	0-1	0	6.94	21	
Apr 22	at Michigan		0.2	3	2	2	0	0	0	0	1	0	0	0	0	2-14	0-1	0	7.50	10	
Apr 25	vs Lafayette		1.0	0	0	0	1	2	0	0	0	0	0	0	0	8-1	0-1	0	7.20	-	
Apr 28	NORTHWESTERN		1.2	1	0	0	0	2	- 1	0	0	0	0	0	0	7-8	0-1	0	6.75	26	
May 05	MICHIGAN STATE-2		3.0	4	1	1	0	3	1	0	0	0	0	0	0	4-6	0-1	0	6.37	45	
May 08	at Pittsburgh		1.1	2	2	2	2	2	0	0	1	0	0	0	0	2-3	0-2	0	6.68	32	
May 10	XAVIER		2.0	2	0	0	1	2	0	0	0	0	0	0	0	6-5	0-2	0	6.27	31	
May 15	at Villanova		2.2	3	- 1	1	2	4	0	0	0	0	0	- 1	0	7-4	1-2	0	6.06	57	
Totals		2	35.2	41	24	24	16	35	8	0	2	- 5	0	3	0	84-121	1-2	0	6.06	-	

								CA	RE	E	3												
Year	era	w-l	app	gs	cg	sho	SV	ip	h	r	er	bb	SO	2b	3b	hr	bf	bavg	wp	hbp	bk	sfa	sha
2018 TOTAL		1-2 1-2	19 19	2	0	0,0	0	35.2 35.2						8						3			



			C/	AREE	:R VS	i. 10\	NA				
ERA	W-L	G/GS	CG	SV	IΡ	Н	R	ER	BB	K B/avg	
1.29	1-0	2/0	0	0	7.0	6	2	1	5	5 .240	

#### **SEASON NOTES**

At Elon (2/17): Started and pitched five innings in season debut, allowing just one run on three hits and a walk to earn his first win of the season ... At UCSB (3/4): Faced the minimum the first time through the order, ultimately working five innings and striking out for, yielding three runs (two earned) on five hits and a walk. NJIT (3/17 (G2): Pitched six innings allowing just one earned run on three hits in game two of the double header to earn his second win of the season At Rutgers (3/24): Pitched six innings and allowed no earned runs and only yielded three hits and a walk in a 1-0 loss ... Fewest hits allowed in a six-plus inning start since allowing just one over seven innings as a freshman in 2015 against Central Connecticut State. Vs. Minnesota (4/6): Pitched three innings in relief with six strikeouts, "starting" a suspended game in the sixth inning. St. Bonaventure (5/14): Worked two scoreless innings in relief in final appearance at home, allowing just three hits and striking out one.

# **SEASON BESTS**

IP: 6.0.. (3x; last Purdue, 3/31) H: .... 2.. (Northwestern, 4/29) R: .... 0.. (St. Bonaventure, 5/14)

ER: .. 0.. (2x; last St. Bonaventure, 5/14) K: .... 6.. (2x; last vs. Minnesota, 4/6)

BB:.. 0.. (St. Bonaventure, 5/14)

#### CAREER BESTS

IP: ..7.1 .. (at UNCW, 3/5/16) H: .... 0 .. (9x; last Northwestern, 4/21/17) R: ..... 0 .. (14x; last St. Bonaventure, 5/14/18) ER: .... 0 .. (18x; last St. Bonaventure, 5/14/18)

K: ....11 .. (at UNCW, 3/5/16) BB:....0 .. (15x; last St. Bonaventure, 5/14/18)

#### **NOTABLE**

- · Active career leader in appearances with 65.
- Led team with 26 appearances in 2017.
- Served as a starter as a freshman, sophomore, start of junior year, and made 10 starts this season.
- One of five seniors on the team.
- 34th round selection by the Miami Marlins in the 2014 MLB Draft.

#### **2018 SEASON**

Date Feb 17	Opponent at Elon	GS *	5.0	3	R 1	ER 1	BB 1	SO 1	2B <b>1</b>	3B 1	HR 0	WP 0	BK 0	HBP 0	IBB 0	Score 8-6	W-L 1-0	Sv 0	1.80	NP 69
Mar 04	at UC Santa Barbara		5.0	5	3	2	1	4	2	0	0	0	0	0	0	0-4	1-1	0	2.70	64
Mar 10	at Grand Canyon		3.2	5	4	4	- 4	4	0	0	0	- 2	0	0	0	7-8	1-1	0	4.61	85
Mar 17	NJIT-2	*	6.0	3	2	- 1	5	3	2	0	0	- 1	0	0	0	5-3	2-1	0	3.66	90
Mar 24	at Rutgers	*	6.0	3	1	0	- 1	2	2	0	0	- 1	0	0	0	0-1	2-2	0	2.81	101
Mar 31	PURDUE-1	*	6.0	5	6	5	4	6	0	0	1	0	0	0	0	3-6	2-3	0	3.69	113
Apr 06	vs Minnesota		3.0	3	3	3	4	6	0	0	0	0	0	0	0	6-7	2-4	0	4.15	72
Apr 14	OHIO STATE-1	*	3.1	7	5	3	2	1	1	0	2	1	0	0	0	1-5	2-5	0	4.50	57
Apr 22	at Michigan	*	3.1	3	7	5	5	2	0	0	1	- 1	0	0	0	2-14	2-6	0	5.23	79
Apr 29	NORTHWESTERN	*	0.0	2	1	1	2	0	0	0	0	1	0	0	0	3-6	2-6	0	5.44	19
May 05	MICHIGAN STATE-2		1.0	3	4	- 1	- 1	- 1	0	0	0	- 1	0	0	0	4-6	2-6	0	5.53	30
May 14	ST. BONAVENTURE		2.0	3	0	0	0	1	0	0	0	0	0	_ 1	0	10-2	2-6	0	5.28	17
Totale		10	44.1	45	37	26	30	31	8	1	- 1	8	Λ.	- 1	0	10 68	2.6	0	5.28	_

Year	era	W-	app	gs	cg	sho	SV	ip	h	г	er	bb	SO	2b	3b	hr	bf	bavg	WP	hbp	bk	sfa	sha
2015	6.40	1-4	13	13	0	0/0	0	57.2	73	46	41	31	41	14	1	6	281	.309	3	10	3	1	2
2016	4.79	2-9	14	12	0	0/0	0	67.2	84	41	36	31	47	11	1	3	317	.311	14	4	0	1	11
2017	8.16	0-3	26	3	0	0/0	1	32.0	41	37	29	21	35	10	2	1	162	.311	8	2	0	5	2
2018	5.28	2-6	12	10	0	0/0	0	44.1	45	37	26	30	31	8	1	4	206	.263	8	1	0	2	2
TOTAL	5.89	5-22	65	38	0	0/0	1	201.2	243	161	132	113	154	43	5	14	966	.300	33	17	3	9	17



**CAREER VS. IOWA ERA** G/GS CG SV IP H R ER BB W-L K B/avg Has not appeared.

**SEASON NOTES** At Elon (2/17): Made collegiate debut and earned the save in a 8-6 victory by pitching a hitless and scoreless inning with one strikeout. Vs. Monmouth (2/24): Pitched two innings in relief allowing one earned run on one hit and one walk while striking out four. At UCSB (3/4-5): Made appearances on back-to-back days ... Allowed a run in one inning of work in first appearance (3/4) ... Earned save in series finale, holding the Gauchos scoreless over the final 2 2/3 innings ... Struck out one and worked around three hits and two walks. At GCU (3/9-10): Pitched a total of 4 1/3 scoreless innings in two relief appearances yielding only two hits and one walk with four strikeouts. NJIT (3/17, G1): Pitched two scoreless innings to earn his third save of the season in game one of the doubleheader. At Rutgers (3/23,25): Made appearances in the series opener and finale, pitching an inning each ... Yielded just a hit in the opener and struck out one, and yielded a run on two hits in the finale. Purdue (3/31, G1): Pitched two scoreless innings in relief yielding one hit and one walk while striking out three. Ohio State (4/13-14): Pitched a total of three innings in the series including a big final out in the series opener. Mount St. Mary's (4/18): Struck out one in a perfect inning to finish off the win. At Michigan (4/21): Pitched 3 1/3 innings in relief allowing no earned runs in a tie game that went into extra innings. Michigan State (5/5): Struck out two and walked one in finishing out win over the Spartans. At Pittsburgh (5/8): Struck out one in a perfect inning. Xavier (5/10): Earned fourth save of the season, striking out one and allowing just one hit.

# Jake PILEWICZ Sewickley, Pa. Quaker Valley Supply Chain & Information Systems Sr. • RHP • R/R

			C/	<b>AREE</b>	R VS	. IO\	NΑ				
ERA	W-L	G/GS	CG	SV	IΡ	Н	R	ER	BB	K B/avg	
9.00	0-0	1/0	0	0	1.0	1	1	1	0	1 .250	

#### **SEASON NOTES**

At Elon (2/17): Made season debut and pitched 1 2/3 innings in relief allowing a run on one hit and no walks ... Vs. No. 23 St. John's (2/25): Pitched three perfect innings in relief. At Rutgers (3/25): Pitched two innings in relief allowing just two hits and an unearned run. Purdue (3/31, G1): Pitched a scoreless inning allowing two hits and no walks with a strikeout. At Michigan (4/20): Pitched a strong 4 1/3 innings in relief allowing no earned runs on two hits and no walks with four strikeouts. Vs. Lafayette (4/25): Struck out one and allowed only a hit in one inning. St. Bonaventure (5/14): Worked a perfect inning in final home appearance.

#### **SEASON BESTS**

IP: 3.1.. (at Michigan, 4/21) H: .... 0.. (4x; last Mt. St. Mary's, 4/18) R: .... 0.. (14x; last Xavier 5/10

ER: .. 0 .. (14x; last Xavier 5/10) K: .... 5.. (at Michigan, 4/21)

BB:.. 0.. (12x; last Xavier, 5/10)

#### **CAREER BESTS**

IP: 3.1.. (at Michigan, 4/21/18) H: .... 0.. (4x; last Mt. St. Mary's, 4/18/18) R: .... 0.. (14x; last at Xavier 5/10/18)

ER: .. 0.. (14x; last at Xavier 5/10/18) K: .... 5.. (at Michigan, 4/21/18) BB:... 0 .. (12x; last Xavier, 5/10/18)

#### **NOTABLE**

- Team leader with 22 appearances
- Has not allowed an earned run in eight of last 10 appearances.
- Team leader with four saves. Most saves by a freshman at Penn State since Ryan Ignas had five in 2009.
- One of two local, State College products on the team (Tucker Triebold).

# 2018 SEASON Opponent at Elon vs Monmouth at UC Santa Barbara at UC Santa Barbara at Grand Canyon at Grand Canyon NJIT-1 NJIT at Rutgers at Rutgers PURDUE-1 vs Minnesota 2.70 2.70 2.25 1.64 1.38 3.31 3.52 3.79 3.72 3.66 3.63 3.47 3.04 2.93 3.77 3.52 15 30 28 56 18 39 29 16 12 18 31 38 9 5 36 8 76 8-6 8-9 0-4 7-8 7-8 4-3 6-8 1-4 19-3 3-6 8-19 7-2 8-1 7-8 8-1 6-7 7-8 PURDÜE-1 vs Minnesota vs Mest Virginia OHIO STATE OHIO STATE-2 MOUNT ST. MARY'S at Michigan vs Lafayette NORTHWESTERN MICHIGAN STATE-1 at Pittsburgh YAVIEP

								CA	RE	EF	1												
Year	era	w-l	app	gs	cg	sho	SV	ip	h	Г	er	bb	SO	2b	3b	hr	bf	bavg	wp	hbp	bk	sfa	sha
2018	3.31	0-1	23	0	0	0/0	4	32.2	36	16	12	13	27	4	1	0	148	.293	3	5	2	3	4
TOTAL	3.31	0-1	23	0	0	0/0	4	32.2	36	16	12	13	27	4	1	0	148	.293	3	5	2	3	4

#### **SEASON BESTS**

IP: 4.1 . (at Michigan, 4/20) H: .... 0.. (6x; last St. Bonaventure, 5/14) R: .... 0.. (7x; last St. Bonaventure, 5/14)

ER: .. 0.. (8x; last St. Bonaventure, 5/14)

BB:...0.. (10x; last Xavier, 5/10)

# K: .... 4.. (at Michigan, 4/20)

#### **CAREER BESTS**

IP: ..5.0... (Bucknell, 4/12/17)

H: .....0... (14x; last St. Bonaventure, 5/14/18) R: .....0... (19x; last St. Bonaventure, 5/14/18) ER: ....0... (20x; last St. Bonaventure, 5/14/18)

K: .....4... (2x; last at Michigan, 4/20/18) BB:....0... (23x; last Xavier, 5/10/18)

#### **NOTABLE**

- Set career highs with 18 appearances and 29 innings pitched in 2017.
- One of five seniors on the team.

2018 SEASON  Date Opponent GS IP H R ER BB SO 2B 3B HR WP BK HBP IBB Score W-L SV ERA NP																				
		GS	IP	H	R	ER		SO		3B	HR	WP	BK	HBP	IBB					
Feb 17 at E Feb 25 vs S	ion		1.2	1	1	1	0	2	0	Ü	1	1	Ü	Ü	Ų	8-6 4-18	0-0	0	5.40 1.93	23
Mar 05 at U	ar 0.5 at UC Santa Barbara 0.2 3 4 4 1 0 1 0 0 0 0 0 8-7 0-0 0 8.44 ar 18 NJIT 0.1 0 0 0 0 0 0 0 6-8 0-0 7.94															17				
	ar 18 NJIT 0.1 0 0 0 0 0 0 0 0 0 0 6-8 0-0 0 7.94															7.04	5			
Mar 25 at R	ar 18 NJIT 0.1 0 0 0 0 0 0 0 0 0 0 6-8 0-0 0 7.94 ar 25 at Rutoers 2.0 2 1 0 0 0 1 0 0 0 0 0 9-3 0-0 0 5.87															32				
Mar 28 COI	RNFLL		0.1	2	2	2	1	ŏ	2	ñ	ň	ŏ	ň	1	ň	6-10	0-0	Õ	7.88	16
	RDUF-1		1.0	2	ñ	ñ	ó	ĭ	õ	ñ	ň	ň	ň	ó	ň	3-6	0-0	ŏ	7.00	16
	Minnesota		1.0	3	4	4	1	- 1	Ŏ	Õ	1	ĭ	Õ	ĭ	Õ	2-17	0-0	ŏ	9.90	27
Apr 10 vs V	Vest Virginia		0.0	Õ	Ó	Ó	- 1	Ó	Õ	Õ	Ó	Ó	Õ	Ó	Õ	2-3	0-0	ō	9.90	4
Apr 14 OHI	IO STATE-2		1.0	2	2	2	1	0	1	0	0	1	0	0	0	8-19	0-0	0	10.64	23
Apr 20 at N	Michigan		4.1	2	- 1	0	0	4	1	0	0	0	0	1	0	5-19	0-0	0	7.63	62
Apr 25 vs L	_afayette		1.0	0	0	0	0	1	0	0	0	0	0	0	0	8-1	0-0	0	7.16	
	RTHWESTERN		2.0	2	3	- 1	3	2	0	0	0	0	0	0	0	3-6	0-0	0	6.87	44
May 05 MIC	CHIGAN STATE-2		0.2	Ō	0	0	0	Ō	0	0	0	0	0	0	0	4-6	0-0	0	6.63	7
	ittsburgh		0.1	- 1	Ü	Ų	Ũ	1	Ų	Ü	Ü	Ų.	Ũ	Ų.	Ü	2-3	0-0	0	6.52	.8
May 10 XAV	/IER		0.1	1	1	1	0	0	1	Ü	0	1	Ü	1	0	6-5	0-0	Ŭ.	6.86	10
	BONAVENTURE	^	1.0 20.2	21	19	15	- 8	13	<u> </u>	<u> </u>	2	- ý	- V	4	- V	10-2 94-139	0-0	- V	6.53	
Totals		0	20.2	21	19	15	ŏ	13	- /	U	2	4	U	4	U	94-139	0-0	0	0.53	-

								CA	RE	EF	3												
Year	era	W-I	app	qs	cq	sho	SV	ip	h	г	er	bb	SO	2b	3b	hr	bf	bavq	WD	hbp	bk	sfa	sha
2015	0.00	0-0	3	0	0	0/0	0	3.1	2	0	0	- 1	3	0	0	0	11	.200	- 1	0	0	0	0
2016	2.70	0-0	3	0	0	0/1	0	3.1	1	1	1	0	1	0	1	0	11	.100	0	0	0	1	0
2017	7.14	1-1	18	1	0	0/0	1	29.0	43	25	23	12	17	7	6	2	139	.355	4	2	0	2	2
2018	6.53	0-0	17	0	0	0/0	0	20.2	21	19	15	8	13	7	0	2	96	.266	4	4	0	4	- 1
TOTAL	6.23	1-1	41	1	0	0/1	1	56.1	67	45	39	21	34	14	7	4	257	.305	9	6	0	7	3



**CAREER VS. IOWA** G/GS

FRA

CG SV IP H R ER BB K B/avg Has not appeared.

#### **SEASON NOTES**

At GCU (3/8): Pitched two perfect innings with two strikeouts in collegiate debut. Cornell (3/28): Had two strikeouts in 1 2/3 innings pitched, yielding no runs. Purdue (3/30): Pitched two scoreless innings only allowing one hit with two strikeouts. Vs. Minnesota (4/7): Made his first collegiate start. Vs. West Virginia (4/10): Perfect facing a pair of batters in PNC Park.

#### **SEASON BESTS**

IP: 2.0.. (2x; last Purdue, 3/30) H: .... 0.. (4x; last Xavier, 5/10) R: .... 0.. (6x; last Xavier, 5/10) ER:.. 0.. (6x; last Xavier, 5/10)

K: .... 2.. (4x; last vs. Minnesota 4/7)

BB:.. 0.. (4x; last Xavier, 5/10)

#### **CAREER BESTS**

IP: 2.0.. (2x; last Purdue, 3/30/18) H: .... 0.. (4x; last Xavier, 5/10/18) R: .... 0.. (6x; last Xavier, 5/10/18) ER: .. 0.. (6x; last Xavier, 5/10/18)

K: .....2 .. (4x; last vs. Minnesota 4/7/18) BB:.. 0.. (5x; last Xavier, 5/10/18)

#### **NOTABLE**

- Has struck out 10 in 12.1 innings pitched.
- Made debut at GCU and was perfect in two innings of work with two strikeouts.
- Made first collegiate start against Minnesota and is one of five freshmen to start on the mound for Penn State this season.

# 2018 SEASON Mar 08 Mar 28 Mar 30 Apr 07 Apr 10 Apr 14 Apr 20 May 08 May 10 May 11 at Grand Canyor CORNELL PURDUE vs Minnesota vs West Virginia OHIO STATE-2 at Michigan at Pittsburgh XAVIER 1-8 6-10 2-3 2-17 2-3 8-19 5-19 2-3 6-5

#### **CAREER**

2018	8.76	0-1	10	1	0	0/0	0	12.1	21	17	12	7	11	2	0	1	66	.389	2	- 1	0	3	1
TOTAL	8.76	0-1	10	1	0	0/0	0	12.1	21	17	12	7	11	2	0	1	66	.389	2	1	0	3	1



#### **SEASON NOTES**

Vs. No. 23 St. John's (2/25): Made collegiate debut, 2/3 of an inning. At GCU (3/8): Struck out three and allowed one run on one hit and three walks in 1 1/3 inning. Purdue (3/31, G2): Pitched one scoreless inning, yielding one hit and no walks while striking out two. Vs. West Virginia (4/10): Pitched two innings of late inning relief at PNC Park. Ohio State (4/14 G1): Pitched one scoreless inning in relief against the Buckeyes allowing just one hit. Mount St. Mary's (4/18): Allowed just a hit and a walk over two innings. At Michigan (4/22): Pitched a scoreless inning in relief yielding just one hit. Northwestern (4/29): Pitched a career-high 2 2/3 innings, striking out one and allowing just a hit and a walk. Michigan State (5/5): Struck out one in a perfect inning. At Villanova (5/15): Made first collegiate start, pitching a career-high 4 1/3 innings and matching career high of three strikeouts.

#### SEASON BESTS

IP: 4.1.. (at Villanova, 5/15) H: .... 0.. (3x; last Xavier, 5/10) R: .... 0.. (8x; last Xavier, 5/10)

ER: .. 0.. (8x; last Xavier, 5/10) K: .... 3.. (2x; last at Villanova, 5/15)

BB:.. 0.. (5x; last Michigan State, 5/5)

#### **CAREER BESTS**

IP: 2.2.. (Northwestern, 4/29/18) H:.... 0.. (3x; last Xavier, 5/10/18) R: .... 0.. (8x; last Xavier, 5/10/18) ER: ... 0.. (8x; last Xavier, 5/10/18)

K: .... 3.. (2x; last at Villanova, 5/15/18) BB:...0 .. (5x; last Michigan State, 5/5/18)

#### **NOTABLE**

- Became the fifth Penn State freshman pitcher to start this season at Villanova (5/15).
- In last 9 2/3 innings (eight appearances) of relief, allowed just two runs on eight hits and three walks while striking out five.
- Has made 14 appearances in relief on the season.

#### **2018 SEASON**



Year	era	W-I	app	QS.	cg	SDD	SV	- ID	_ n		er	00	50	ZD	- 50	nr_	DT	pavg	WD	nop	DK	S19	sna
2018	5.40	1-2	15	1	0	0/0	0	21.2	25	13	13	14	15	6	2	1	104	.294	2	2	0	2	1
TOTAL	5.40	1-2	15	1	0	0/0	0	21.2	25	13	13	14	15	6	2	1	104	.294	2	2	0	2	1



CAREER VS. IOWA

G-GS AVG AB R H 2B 3B HR RBI BB K SB-A 2-1 .333 6 1 2 0 0 0 2 1 1 0-0

#### **SEASON NOTES**

At Elon (2/16-18): Had two doubles, two runs and an RBI in the series sweep. At UCSB (3/3-5): Batted 3-for-5 in series opener with a run, RBI and stolen base ... Scored both times he reached base in the series finale, an 8-7 win, doubling and walking once each and stealing second base to move into scoring position. At GCU (3/8-10): Went 6-for-13 in the series with two runs, five RBIs, and a double ... Matched career high of RBIs in Game 2, going 3-for-4 with a double, run and sacrifice fly. At Rutgers (3/23-25): Went 4-for-13 at the plate with three runs, an RBI, and a stolen base. Vs. Minnesota (4/6-8): Went 4-for-12 in the series with two runs and two RBIs, highlighted by a 3-for-5 effort in the first game. Vs. West Virginia (4/10): Went 2-for-5 in PNC Park with first home run of the season. Ohio State (4/13): Went 3-for-3 in the series opener with a double, walk and two stolen bases. At Michigan (4/20-22): Went 5-for-15 in the series with two runs, two RBIs, a double, and his first triple of the season. Vs. Lafayette (4/25): Scored twice following a single and walk, and drove in a run on a sacrifice fly. Northwestern (4/27-29): Doubled, walked and hit a sacrifice fly in the series opener, scoring twice and driving in two runs ... Tripled and walked with an RBI in second game, extending hitting streak to eight games. Michigan State (5/4-5): Batted 6-for-14 (.428) with two RBIs and two runs scored for the series ... Went 3-for-4 with a walk and two runs scored in the finale. Xavier (5/11): Doubled, tripled and tallied an RBI. St. Bonaventure (5/14): Tripled for a second consecutive game, tallied two RBIs and scored two runs in a 2-for-4 effort at the dish.

#### SEASON BESTS

AB:.. 6.. (2x; last at Michigan, 4/21) R:.... 2.. (7x; last Michigan State, 5/5) H:.... 3.. (5x; last Michigan State, 5/5)

RBI: . 3 .. (at GCU, 3/9) 2B: .. 1 .. (8x; last Xavier, 5/10)

2B: .. 1 .. (8x; last Xavier, 5/10) 3B: .. 1 .. (2x; last Xavier, 5/11) HR: 1 .. (vs. West Virginia, 4/10)

SB: . 2.. (Ohio State, 4/13)

#### CAREER BESTS

AB:....6.. (3x; last at Michigan, 4/21/18)

R: .....3 .. (at Pacific, 3/5/17) H: .....4 .. (at Pacific, 3/5/17)

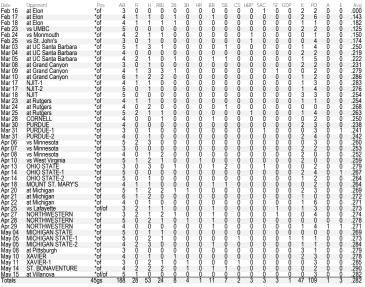
RBI: ...3 .. (2x; last at GCU, 3/9/18)

2B: ...1.. (19x; last Xavier, 5/10/18)

3B: ....1.. (2x; last Xavier, 5/11/18) HR:....1 .. (4x; last vs. West Virginia, 4/10/18)

SB:....2.. (2x; last Ohio State, 4/13/18)

#### 2018 SEASON



On base pct. .327 • Slugging pct. .383

Teal	avy	gp-gs	du			20	30	- 111	101	LU	51470	UU	HUD	50	qup	UU76	- 51	211	2D-GII	pu	d	- 6	11076
2016	.244	42-34	131	19	32	4	0	0	12	36	.275	10	3	24	3	.310	1	2	4-5	79	1	1	.988
2017	.333	33-33	123	16	41	7	1	3	18	59	.480	14	4	34	0	.418	0	0	9-13	70	0	5	.933
2018	.282	45-45	188	28	53	8	4	- 1	24	72	.383	11	3	47	1	.327	3	3	7-9	109	- 1	3	.973
TOTAL	.285	120-112	442	63	126	19	5	4	54	167	.378	35	10	105	4	.348	4	5	20-27	258	2	9	.967



G-GS AVG AB R H 2B 3B HR RBI BB K SB-A 3-3 .455 11 1 5 0 0 0 0 2 2 0-0

#### **SEASON NOTES**

At Elon (2/16-18): Went 5-for-13 in the series with a series high three hits in the second game and what proved to be the winning home run in the series finale. At UCSB (3/3-5): In the series finale, went 2-for-4 with a double and walk and two runs scored in an 8-7 win. At GCU (3/10): Went 3-for-6 with a home run. NJIT (3/17-18): Went 3-for-10 in the weekend series with a run, triple, walk, hit by pitch and stolen base. Cornell (3/28): Went 2-for-4 with two runs after a career-high two doubles. Purdue (3/31, G1): Went 1-for-3 plus a walk with a solo home run. Ohio State (4/14, G1): Drove in Penn State's lone run with a base hit. At Michigan (4/21): Came in the game off the bench and hit a solo home run. **Northwestern** (4/27-29): Off the bench, went 3-for-4 with a double, RBI and run scored ... Drove in a run with a sacrifice fly in the series finale. Michigan State (5/4): Off the bench, went 2-for-3 with an RBI and run. At Pittsburgh (5/8): Went 3-for-4 with an RBI-triple. Xavier (5/10-11): Drove in a run with a sacrifice fly and scored after a base hit in the series opener ... Drove in three runs with a bases-clearing double and later scored as part of a seven-run inning in the finale.

#### SEASON BESTS

AB:..6.. (at GCU 3/10)
R:...2..(2x; last vs. Cornell 3/28)
H:...3.. (4x; last at Pitt 5/8)
RBI: 3.. (Xavier, 5/11)
2B:.2.. (Cornell, 3/28)
3B: 1.. (2x; last at Pitt, 5/8)

HR:. 1.. (4x; last at Michigan, 4/21) SB: 1.. (5x; last Northwestern, 4/29)

2B: ....2 .. (Cornell, 3/28/18) 3B: ....1 .. (4x; last at Pitt, 5/8/18) Shigan, 4/21) HR:....2 .. (Maryland, 4/16/17)

SB:....1 .. (8x; last Northwestern, 4/29/18)

**CAREER BESTS** 

AB:....6 .. (at GCU 3/10/17)

R: .....3 .. (Xavier, 2/24/17) H: .....3 .. (9x; last at Pitt, 5/8/18)

RBI:...3.. (Xavier, 5/11/18)

#### 2018 SEASON

Date	Opponent	Pos	AB	R	H	RBI	2B	3B	HR	BB	SB	CS		AC.		GDP	K	PO	A	Ē	Avg
Feb 16	at Elon	*of	4	0	0	Õ	0	0	0	0	0	0	Ŏ	Õ	0	0	3	_1_	0	0	.000
Feb 17	at Elon	*of	5	- 1	3	0	0	0	0	0	0	0	0	0	0	0	1	1	0	0	.333
Feb 18	at Elon_	*of	4	1	2	2	0	0	- 1	0	1	0	0	0	0	0	0	Ų	0	0	.385
Feb 23	vs UMBC	*of	4	0	0	0	0	0	0	0	0	0	0	0	0	0	- 1	- 1	0	0	.294
Feb 24	vs Monmouth	*of	5	- 1	2	0	0	0	0	0	- 1	- 1	0	0	0	0	2	4	0	0	.318
Feb 25	vs St. John's	*of	5	0	1	- 1	0	0	0	0	0	0	0	0	1	0	2	2	0	0	.296
Mar 03	at UC Santa Barbara	*of	4	- 1	1	0	0	0	0	0	0	0	0	0	0	1	2	5	0	1	.296
Mar 04	at UC Santa Barbara	*of	4	0	0	0	0	0	0	0	0	0	0	0	0	0	3	1	0	0	.257
Mar 05	at UC Santa Barbara	*of	4	2	2	Õ	1	0	Õ	1	Ō	Õ	Õ	Õ	0	Ō	1	3	Õ	Õ	.282
Mar 08	at Grand Canyon	*of	2	0	- 1	Ō	0	Ō	Ō	Ó	Ō	Õ	Ö	Õ	Ō	Ō	- 1	Ō	Õ	Ō	.293
Mar 09	at Grand Canyon	*ďh	5	ň	Ó	ň	ñ	ň	ň	ŏ	ň	ň	ŏ	ň	ň	ň	- 1	ň	ň	ŏ	.261
Mar 10	at Grand Canyon	*of	6	1	š	1	Õ	Ŏ	1	Ŏ	ň	ň	Ŏ	Õ	Ŏ	Õ	2	ĭ	Õ	Ŏ	288
Mar 17	NJIT-1	*of	3	ń	ň	ó	ŏ	ñ	ó	ŏ	ň	ň	1	Õ	ŏ	ŏ	2	ń	ŏ	ŏ	.288
Mar 17	NJIT-2	*of	ĭ	1	ž	Õ	Õ	1	ň	ŏ	Õ	ň	Ó	Õ	ŏ	ő	- 1	2	Õ	ŏ	.288
Mar 18	NJIT	*of	3	'n	1	ň	ñ	ó	ň	1	1	ň	ŏ	Õ	ŏ	ñ	- 1	1	ň	ŏ	.290
Mar 23	at Rutgers	*of	4	Õ	- 6	Õ	Õ	ŏ	ň	Ó	Ó	ň	Ŏ	0	ŏ	ő	2		ő	ŏ	.273
Mar 24	at Ruigers	*of	4	0	1	ñ	0	ň	Ŭ	ő	0	0	Ö	0	0	V	ő	1	0	ŏ	.271
Mar 25	at Rutgers	*of	- 4	4	- 1	0	0	ő	ň	ų	0	0	0	0	ő	4	0	,	4	1	.270
	at Rutgers	*of	4		2	Ü	2	Ö	Ų	ó	Ų	Ü	0	0	0	1	Ų	V	0	ó	.282
Mar 28	CORNELL		4	ζ.	2				Ų		Ň	0				Ň		Ų			.202
Mar 30	PURDUE	*of	4	0	Ų	0	0	0	Ų	0	0		0	0	0	0	0	1	0	0	.268
Mar 31	PURDUE-1	*of	3	1	1	1	0	0	- 1	1	Ų	0	Ō.	0	0	0	1	Ų	0	0	.271
Mar 31	PURDUE-2	*of	3	Ų	Ų	0	0	0	0	0	1	0	1	0	0	0	2	1	0	0	.261
Apr 06	vs Minnesota	*of	3	1	1	0	0	0	0	1	0	Ū	1	0	0	0	- 2	4	0	0	.264
Apr 07	vs Minnesota	*of	2	0	0	0	0	0	0	0	0	0	0	0	0	0	- 1	1	0	0	.258
Apr 08	vs Minnesota	*of	3	0	0	0	0	0	0	0	0	0	1	0	0	0	0	4	0	0	.250
Apr 10	vs West Virginia	*of/of	2	0	0	0	0	0	0	1	0	- 1	1	0	0	0	0	3	0	0	.245
Apr 13	OHIO STATE	*of	3	0	0	0	0	0	0	1	0	0	0	0	0	0	2	1	0	0	.238
Apr 14	OHIO STATE-1	*of	4	0	1	- 1	0	0	0	0	0	0	0	0	0	0	2	2	0	1	.238
Apr 14	OHIO STATE-2	of	3	0	0	0	0	0	0	0	0	0	0	0	0	0	2	4	0	0	.231
Apr 20	at Michigan	*of	4	0	0	0	0	0	0	0	0	0	0	0	0	0	2	1	0	0	.223
Apr 21	at Michigan	ph/of	2	1	1	1	0	0	- 1	0	0	0	0	0	0	0	0	0	0	0	.228
Apr 22	at Michigan	*of/of	4	- 1	1	Ó	- 1	Ō	Ó	Ō	Ō	Ō	Ō	Õ	Ō	Ō	2	2	Õ	Ō	.229
Apr 25	vs Lafayette	*of	4	Ó	Ó	Õ	0	Õ	Ō	Õ	Õ	Ō	Õ	Õ	0	Ō	2	2	Õ	Õ	.221
Apr 27	NORTHWESTERN	*of	5	ň	ň	ň	ň	Ŏ	ň	Ŏ	ň	ň	Ŏ	Õ	ň	ň	ī	3	Õ	Ŏ	.213
Apr 28	NORTHWESTERN	of	Ă	1	3	1	1	ň	ň	ŏ	1	ň	ŏ	ŏ	ň	ň	Ó	ň	ň	ň	229
Apr 29	NORTHWESTERN	*of	7	'n	1	- 1	Ó	ŏ	ő	ŏ	Ó	ň	ŏ	Õ	1	ő	Õ	2	Õ	1	.229
May 04	MICHIGAN STATE	ph/of	3	1	2	- i	ň	ň	ň	ŏ	ň	ň	ŏ	Õ	ó	ň	ň	1	ň	- 1	.239
May 05	MICHIGAN STATE-1	*of/of	4	'n	1	'n	Õ	ŏ	ň	ŏ	ň	ň	ŏ	0	ő	ñ	Õ	- 1	ő	Ó	230
May 05	MICHIGAN STATE-2	*of	7	ő		ŏ	ő	ň	ň	ŏ	ő	0	ŏ	Õ	ŏ	ő	1		ŏ	ŏ	.239
May 08	at Pittsburgh	*of	7	Õ	2	1	Õ	1	ň	ŏ	ő	1	ŏ	0	ň	ő	Ó	6	ň	ŏ	.247
May 00	XAVIER	*of	4	4	3	- 1	0	ó	ň	ŏ	V		Ö	0	4	4	0	0	ő	ŏ	.248
May 10	XAVIER XAVIER-1	*of	2			1	0	ŏ	0	0	V	U	0	0	,	1	1	2	ŭ	0	.245
May 11	AAVIER-I	*of	4	U	Ų	3	U	Ö	Ų	ŏ	V	U	0	0	0	Ų	1	4	U	Ų	.245
May 11	XAVIER-2		159	19	39	15	1	3	Ų	<u>U</u>	<u> </u>	<u> </u>	<u> </u>	0	3	1	48	67	<u> </u>	1	.245
Totals		39gs	109	19	აყ	15	0	2	4	- /	5	3	0	U	3	4	40	0/	- 1	0	.245

On base pct. .293 . Slugging pct. .384

#### **CAREER**

2017	.287	52-49	188	30	54	10	2	3	18	77	.410	15	6	45	2	.355	2	1	3-5	83	1	4	.955
2018	.245	43-39	159	19	39	6	2	4	15	61	.384	7	5	48	4	.293	3	0	5-8	67	1	6	.919
TOTAL	.268	95-88	347	49	93	16	4	7	33	138	.398	22	11	93	6	.327	5	1	8-13	150	2	10	.938



G-GS AVG AB R H 2B 3B HR RBI BB K SB-A Has not appeared.

#### **SEASON NOTES**

At Elon (2/16-18): Made collegiate debut in series opener as a defensive replacement at third base ... Started the series finale at shortstop for his first collegiate start and went 2-for-4 with a double and a run. At UCSB (3/3-5): Started all three games of the series at shortstop ... Went 2-for-4 with a run scored in series opener. At GCU (3/8-10): Started all three games at shortstop and had three hits, three runs, and a pair of RBIs in the series ... Excelled in second game going 2-for-4 with first two career RBIs and a run scored. St. Bonaventure (5/14): Drove in a run on a sacrifice fly and also singled and stole a base. At Villanova (5/15): Went 2-for-3 with two RBIs.

#### **SEASON BESTS**

AB:..4.. (6x; last St. Bonaventure, 5/14)

R: .... 4.. (Xavier, 5/11) H: .... 3.. (Xavier, 5/11)

RBI: . 2.. (2x; last at Villanova, 5/15) 2B: . 1.. (2x; last at Xavier, 5/11)

3B: N/A

HR: N/A

SB: . 2.. (Northwestern, 4/29)

#### **CAREER BESTS**

AB: ... 4 .. (6x; last St. Bonaventure, 5/14/18)

R: .... 4.. (Xavier, 5/11/18)

H: .... 3.. (Xavier, 5/11/18)


RBI: . 2.. (2x; last at Villanova, 5/15/18) 2B: . 1.. (2x; last at Xavier, 5/11/18)

3B: N/A

HR: N/A

SB: . 2.. (Northwestern, 4/29/18)

#### 2018 SEASON



On base pct. .329 • Slugging pct. .254

2018	.222	25-18	63	13	14	2	0	0	8	16	.254	6	5	24	0	.329	2	0	3-4	28	36	8	.889
TOTAL	.222	25-18	63	13	14	2	0	0	8	16	.254	6	5	24	0	.329	2	0	3-4	28	36	8	.889



2B 3B HR RBI BB K SB-A 0 0 0 2 0-01

#### **SEASON NOTES**

G-GS AVG

.111

3-3

AB

9

At Elon (2/17): Hit a two run home run for his first hit of the season. Vs. No. 23 St. John's (2/25): Went 1-for-2 with his first double of the season. NJIT (3/17, G2): Added an insurance run with an RBI-double in the eighth inning. Purdue (3/31, G2): Came off the bench to pinch hit and play third base and went 1-for-2. Ohio State (4/13-14): Went 5-for-12 in the series, plus a walk with a double and a run scored ... Opened series with back-toback two-hit games.

#### **SEASON BESTS**

AB:..5.. (2x; last Ohio State, 4/14) R: .....1 .. (6x; last at Michigan, 4/21) .....2 .. (2x; last Ohio State, 4/14) RBI: . 2 .. (at Elon, 2/17)

2B: .. 1 .. (3x; last Ohio State, 4/14)

3B: N/A

HR:.. 1 .. (at Elon, 2/17) SB: N/A

#### **CAREER BESTS**

AB:....5.. (2x; last Ohio State, 4/14/18) R:...... 1... (19x,last at Michigan, 4/21/18) H: .....2 .. (4x; last Ohio State, 4/14/18)

RBI:...3.. (at WVU, 5/9/17)

2B: .... 1 .. (7x; last Ohio State 4/14/18) 3B: .... 1 .. (at Indiana, 5/12/17)

HR:....1 .. (2x; last at Elon, 2/17/18) SB:....1.. (at Sacramento State, 3/9/17)

#### **2018 SEASON**

Feb 16	at Elon	*ss	4	0	0	0	0	0	0	0	0	0	0	0	0	0	2	0	1	Ö	.000
Feb 17	at Elon	*ss	5	1	1	2	0	0	1	0	0	0	0	0	0	0	4	0	0	0	.111
Feb 23	vs UMBC	*ss	2	0	0	0	0	0	0	2	0	0	0	0	0	0	2	2	4	0	.091
Feb 24	vs Monmouth	*dh/3b	3	1	1	1	0	0	0	0	0	0	1	0	0	0	2	0	0	0	.143
Feb 25	vs St. John's	*3b	2	0	- 1	0	- 1	0	0	0	0	0	0	0	0	0	0	0	0	- 1	.188
Mar 03	at UC Santa Barbara	*3b	3	0	0	0	0	0	0	0	0	0	0	0	0	0	2	0	2	1	.158
Mar 05	at UC Santa Barbara	ph/ss	0	0	0	0	0	0	0	0	0	0	0	0	0	0	0	0	1	0	.158
Mar 08	at Grand Canyon	Зb	- 1	Ō	0	0	0	0	0	0	0	0	0	0	0	0	1	0	0	0	.150
Mar 09	at Grand Canyon	of	0	Ō	0	0	0	0	0	0	0	0	0	0	0	0	0	0	0	0	.150
Mar 17	NJIT-2	*SS	4	Ō	1	1	1	0	0	0	0	1	0	0	0	0	- 1	2	3	0	.167
Mar 18	NJIT	*ss	2	1	0	1	0	0	0	1	0	0	1	0	0	0	1	2	1	Ō	.154
Mar 28	CORNELL	SS	1	1	Ö	0	0	0	0	0	0	0	1	0	0	0	0	2	3	1	.148
Mar 31	PURDUE-2	ph/3b	2	0	1	0	0	0	0	0	0	0	0	0	0	0	0	0	1	0	.172
Apr 07	vs Minnesota	C.	1	Ü	Ü	1	Ü	Ü	Ü	Ü	Ü	Ü	Ü	Ü	Ü	Ü	Ų	2	Ü	Ų	.167
Apr 08	vs Minnesota	3b	2	Ũ	Ũ	Ü	Ü	Ũ	Ũ	Ü	Ü	Ü	Ų	Ũ	Ü	Ü	1	1	0	1	.156
Apr 10	vs West Virginia	*ss/3b	3	Ü	Ü	Ü	Ü	Ü	Ü	Ü	Ü	0	1	Ü	Ü	Ü	- 2	3	2	Ü	.143
Apr 13	OHIO STATE	*ss	4	Ũ	2	Ü	Ų	Ü	Ũ	Ų	Ü	Ü	Ũ	Ũ	Ü	Ü	1	1	- 2	Ũ	.179
Apr 14	OHIO STATE-1	*ss	3	Q	- 2	Ŏ	1	0	Ŏ	1	0	Ŏ	0	Ü	Ü	Ü	Ų	Ų	1	Ŏ	.214
Apr 14	OHIO STATE-2	*SS	5	1	1	Ŭ.	Ŭ	Ŭ.	Ŭ	Ü	Ŭ	Ü	Ŏ	Ŭ.	Ŭ	Ü	1	_1_	3	Ų	.213
Apr 20	at Michigan	*ss	2	Ų	Ų	Ŏ	Ŏ	Ŭ	Ŏ	Ų	Ŭ	Ŏ	Ŭ	Ŭ	Ŏ	Ŭ	2	1	- 2	1	.204
Apr 21	at Michigan	*3b	5	1	1	Ň	Ň	Ŭ	Ŏ	1	Ŏ	Ŭ	Ň	Ŭ	Ň	Ŭ	2	Ų	_1_	Ŭ	.204
Apr 22	at Michigan	*ss	2	Ŭ	Ŭ	Ŏ	Ŏ	Ŭ	Ŏ	Ŭ	Ŭ	Ŏ	Ŭ	Ŭ	Ŏ	Ŭ	2	1	- 1	Ŭ	.196
May 14 Totals	ST. BONAVENTURE	3b	56	6	11	6	<u> </u>	- V	- 0	- P	<u> </u>	- 0	Ÿ	- V	<u> </u>	- V	26	18	29	5	.196
rotals		15gs	96	0	-11	0	3	U	- 1	5	0	1	4	U	U	0	26	10	29	5	.196

On base pct. .308 • Slugging pct. .304

#### **CAREER**

2017	.153	45-42	137	13	21	4	1	1	12	30	.219	9	5	58	1	.230	1	1	1-1	31	67	16	.860
2018	.196	23-15	56	6	11	3	0	1	6	17	.304	5	4	26	0	.308	0	0	0-1	18	29	5	.904
TOTAL	.166	68-57	193	19	32	7	1	2	18	47	.244	14	9	84	1	.253	1	1	1-2	49	96	21	.873

# Parker HENDERSHOT Barton, N.Y. Tioga Central **Business** BIL Fr. • IF • R/R

**CAREER VS. IOWA** G-GS AVG

AB H 2B 3B HR RBI BB K SB-A R Has not appeared.

#### **SEASON NOTES**

Vs. No. 23 St. John's (2/25): Made collegiate debut and went 2-for-2 off the bench. At UCSB (3/3, 5): Singled as a pinch hitter in the series opener to improve to 3-for-3 at the plate ... Made first collegiate start and doubled in first at bat ... Ultimately 2-for-5 with first two RBIs for the game. Vs. West Virginia (4/10): Started and singled in PNC Park. Ohio State (4/13-14): Went 4-for-12 in the series ... Shined in he finale going 3-for-4 plus a walk with two runs and two RBIs. Mount St. Mary's (4/18): Ignited a six-run second inning, with two hits including a double, a run and an RBI. At Michigan (4/20-22): Went 5-for-11 plus four walks in the series with a run, four RBIs, and a double ... Had a career-best three hits and three RBIs in the second game of the series. Vs. Lafayette (4/25): Drove in two with a base hit. Northwestern (4/27-29): Extended season-long hitting streak to eight with a pair of multi-hit games to open the series ... Went 3-for-4 with two RBIs in the opener and 2-for-4 with a double and two RBIs in the second game. Xavier (5/10): Doubled to drive in three runs and hit the game-winning home run in the eighth inning, totaling a career-high four RBIs. At Villanova (5/15): Went 3-for-4 with a double, RBI and run scored.

#### **SEASON BESTS**

(3x; last Northwestern, 4/29) R: .... 2.. (5x; last Xavier, 5/11)

H: .... 3.. (4x; last at Villanova, 5/15) RBI: . 4.. (Xavier, 5/10)

2B: .. 1 .. (5x; last Xavier, 5/10)

3B:N/A

HR:.. 1.. (Xavier, 5/10)

SB: ..1.. (vs. Lafayette, 4/25)

#### **CAREER BESTS**

AB:...5 .. (3x; last Northwestern, 4/29/18)

R: ....2 .. (5x; last Xavier, 5/11/18)

H:.....3 .. (4x; last at Villanova, 5/15/18) RBI:..4..(Xavier, 5/10/18)


2B: ...1 .. (5x; last Xavier, 5/10/18)

3B:N/A

HR:.. 1.. (Xavier, 5/10/18)

SB:.. 1.. (vs. Lafayette, 4/25/18)

#### **2018 SEASON**



On base pct. .408 • Slugging pct. .402

Year	avg	gp-gs	ab	_ [	n	ZD	- 30	nr	LDI	- ID	SIQ76	00	пор	SO	gap	00%	SI	SN	SD-att	po	a	е_	11036
2018	.314	32-27	102	16	32	6	0	1	23	41	.402	16	1	31	1	.408	1	1	1-1	54	5	4	.937
TOTAL	.314	32-27	102	16	32	6	0	1	23	41	.402	16	1	31	1	.408	1	1	1-1	54	5	4	.937



G-GS AVG AB R H 2B 3B HR RBI BB K SB-A 4-4 .143 14 1 2 0 0 0 1 1 3 0-0

#### **SEASON NOTES**

UMBC (2/23): Went 1-for-2 with a double and a pair of walks. At UCSB (3/3-5): In series finale, drove in two runs, including one on a sacrifice bunt and one on a triple, as part of a 2-for-3 day at the plate that included a walk. NJIT (3/17, G2): Went 1-for-3 with a run and a sacrifice fly that drove in what proved to be the game-winning run. Purdue (3/30, G2): Went 1-for-1 plus a walk with a double. Ohio State (4/14, G2): Made first career start and appearance at catcher. Vs. Lafayette (4/25): Went a season-high 3-for-4 with an RBI and a career-best two doubles. Northwestern (4/28): Scored a career-high three runs and drove in another as part of a 2-for-4 day at the plate that included a walk and stolen base. Michigan State (5/4-5): Had one hit in each of the three games, driving in two and scoring twice in the opener and doubling and scoring in the second game. Xavier (5/11): Doubled and scored twice in a 2-for-4 effort in the series finale.

#### **SEASON BESTS**

AB:... 6.. (at Michigan, 4/21) R:.... 3.. (Northwestern, 4/28) H:.... 3.. (vs. Lafayette, 4/25)

RBI: . 2.. (at UCSB, 3/5) 2B: . . 2.. (vs. Lafayette, 4/25) 3B: . 1.. (at UCSB, 3/5)

HR: N/A

SB:.. 1.. (4x; last Pitt, 5/8)

#### **CAREER BESTS**

AB:....6 .. (5x; last at Michigan, 4/21) R:....3 .. (Northwestern, 4/28/18) H:....4 .. (Niagara, 3/18/16) RBI:...3 .. (Bucknell, 4/12/17)

2B:... 2.. (vs. Lafayette, 4/25/18) 3B:....1.. (6x; last at UCSB, 3/5/18) HR:....1.. (4x; last at Indiana 5/12/17) SB:....1.. (17x; last Pitt, 5/8/18)

#### **2018 SEASON**

Date	Opponent	Pos	AB	R	Н	RBI	2B	3B	HR	BB	SB	CS	HBP S	SAC	SF G	SDP	K	PO	Α	E	Ava
Feb 16	at Elon	*2b *2b	3	0	0	0	0	0	0	0	0	0	1	0	0	0	1	1	2	0	.000
Feb 17	at Elon	*2b	4	0	0	0	0	0	0	- 1	1	Ō	0	Ō	Ō	Ō	0	0	3	0	.000
Feb 18	at Elon	*2b	4	0	0	0	0	0	0	0	0	0	0	0	0	0	- 1	2	4	0	.000
Feb 23	vs UMBC	*2b	2	0	1	0	1	0	0	2	0	0	0	0	0	0	0	0	1	0	.077
Feb 24	vs Monmouth	*2b	4	1	1	0	0	0	0	1	1	0	0	0	0	0	0	3	3	0	.118
Feb 25	vs St. John's	*2b	2	Ó	Ó	Ō	Ō	Ō	Ō	Ó	Ó	Ō	Ō	Ō	Ō	Ō	Ō	1	5	Ō	.105
Mar 03	at UC Santa Barbara	*2b	4	Õ	Ō	Õ	Ō	Õ	Õ	Õ	Õ	Õ	Õ	0	Ō	0	1	3	Õ	Õ	.087
Mar 04	at UC Santa Barbara	*2b	3	ň	Ŏ	ň	ň	ň	ň	ň	ň	Ŏ	ň	Õ	ň	Õ	- 1	1	1	ň	.077
Mar 05	at UC Santa Barbara	*2h	ž	ň	2	2	ň	1	ň	1	ň	ŏ	ň	1	ň	ŏ	ń	À	ż	ň	.138
Mar 08	at Grand Canyon	*2b	2	ň	ō	ō	ő	Ó	ő	Ó	ő	ŏ	Õ	Ó	Õ	ŏ	1	- 7	4	ň	.129
Mar 09	at Grand Canyon	*2b	Ā	1	ň	ň	ň	ň	ň	1	ñ	1	ň	ň	ň	ň	- i	2	5	ň	.114
Mar 10	at Grand Canyon	2b	- 7	ó	ň	ň	ň	ŏ	ő	ó	ő	Ó	Õ	ŏ	Õ	ŏ	'n	- 2	2	ň	.111
Mar 17	N.JIT-1	*2b	3	ň	1	ň	ň	ň	ñ	1	ñ	ŏ	ň	ŏ	ň	ñ	1	1	6	ň	.128
Mar 17	NJIT-2	*2b	3	1	- 1	1	ň	ŏ	ő	'n	ő	ŏ	Õ	Ŏ	1	Ŏ	'n	7	2	ň	.143
Mar 18	NJIT	*2b	2	- 1	'n		ň	ŏ	ñ	1	ñ	ŏ	ŏ	ŏ	ó	ŏ	1	7	3	ň	.133
Mar 23	at Rutgers	*2b	3		Ŭ	0	0	ő	0		0	ŏ	0	Ö	0	Ö		4	ő	0	.125
Mar 24	at Ruigers	*2b	3	V	1	0	ň	Ů.	0	0	Ň	ŏ	Ň	Õ	Ŏ.	ñ	2	ė	Ď.	V	.135
Mar 25	at Rutgers at Rutgers	*2b	4	1	- 1	0	0	ő	0	1	Ů	ŏ	ñ	Ö	0	0	2	4	2	V	.143
Mar 28	CORNELL	*2b	4	- 1		ų	ň	ŏ	0	- 1	ñ	ŏ	ň	Õ	Ů	ñ	4	4	4	, o	.136
Mar 30	PURDUE	*2b	3	0	Ų	- 1	0	0	0	1	0	0	0	Ų	0	0	- 1	Ų		Ų	.145
	PURDUE-1	*2b	3	Ü	1	U	Ü	ő	Ü	Ų	0	ő	0	0	0	0	- 1	1	0	0	.136
Mar 31 Mar 31	PURDUE-1 PURDUE-2	*2b	4	0	Ų	Ų	Ų	0	Ü	Ų	0		0	0	0	0	- 1	4	4	Ü	
Mar 31	PURDUE-2	20	- 1	Ņ	0	Ų	0	Ų	Ü	ļ	Ü	0	0	0	Ů.	0	Ŭ	- !	- 1	Ŭ.	.149
Apr 07	vs Minnesota	2b	1	Ŭ		Ŭ		Ŭ	Ŏ	Ų	Ŏ	0			Ŏ		Ų	-1	1	Ŭ	.147
Apr 08	vs Minnesota	*2b	3	0	0	0	0	0	0	- ]	0	0	0	0	0	0	1	1	2	Ŭ	.141
Apr 10	vs West Virginia	2b	Ü	Ũ	0	0	0	0	0	1	0	0	0	0	0	0	0	Ũ	0	0	.141
Apr 14	OHIO STATE-2	*c	2	0	0	0	0	0	0	Ų	0	0	0	0	0	0	0	3	0	0	.137
Apr 20	at Michigan	2b	1	1	1	Ŏ	Õ	Ŏ	Ŏ	1	Ŏ	Õ	Ŏ	Q	Ŏ	Q	Ŏ	- 2	2	Ŏ	.149
Apr 21	at Michigan	*2b	þ	ŭ	Ŭ	Ü	0	0	0	ŭ	0	0	0	Ō	0	Ō	3	1	2	Ü	.138
Apr 22	at Michigan	ph/2b	1	Ũ	Ũ	Ų	0	Ũ	Ü	Ũ	0	0	0	0	0	0	1	Ų	Ų	Ũ	.136
Apr 25	vs Lafayette	*2b	4	2	3	1	2	Ŏ	Ü	Ŏ	0	0	0	0	0	0	Ų	1	1	Ü	.165
Apr 27	NORTHWESTERN	*2b	4	Ü	1	Ų	Ū	Ü	Ū	Ų	Ų	0	0	0	0	Ū	- 1	Ü	3	2	.169
Apr 28	NORTHWESTERN	*2b/ss	4	3	2	1	0	0	0	1	1	0	0	0	Ō	0	- 1	0	3	0	.183
May 04	MICHIGAN STATE	*ss	3	- 1	- 1	2	Ó	Ō	0	Ō	0	0	0	0	1	0	Ō	- 1	0	1	.188
May 05	MICHIGAN STATE-1	*ss	3	1	- 1	0	- 1	0	0	- 1	0	0	0	0	0	0	0	- 1	5	0	.192
May 05	MICHIGAN STATE-2	*ss	4	0	- 1	0	0	0	0	0	0	- 1	0	0	0	0	- 1	2	3	0	.194
May 08	at Pittsburgh	*ss	2	0	0	0	0	0	0	2	- 1	0	0	0	0	0	0	- 1	1	0	.190
May 10	XAVIER -	*ss	3	0	1	0	0	0	0	1	0	0	0	0	0	0	2	- 1	2	0	.194
May 11	XAVIER-1	*ss	2	0	0	0	0	0	0	0	0	0	0	0	0	0	0	0	2	0	.191
May 11	XAVIER-2	*ss	4	2	2	0	1	0	0	0	0	0	0	0	0	0	0	- 1	1	0	.202
Totals		34gs	114	16	23	8	6	1	0	19	4	2	1	2	2	0	25	61	77	4	.202

On base pct. .316 • Slugging pct. .272

Year	avg	gp-gs	ab	r	h	2b	3b	hr	rbi	tb	slg%	bb	hbp	SO	gdp	ob%	sf	sh	sb-att	ро	а	е	fld%
2016	.213	53-52	202	24	43	4	2	0	11	51	.252	11	2	39	0	.257	3	8	6-8	74	144	18	.924
2017	.255	49-49	196	29	50	9	3	4	19	77	.393	15	2	34	4	.315	0	1	7-11	91	127	10	.956
2018	.202	39-34	114	16	23	6	- 1	0	8	31	.272	19	1	25	0	.316	2	2	4-6	61	77	4	.972
TOTAL	.227	141-135	512	69	116	19	6	4	38	159	.311	45	5	98	4	.293	5	11	17-25	226	348	32	.947



**CAREER VS. IOWA** G-GS AVG AB H 2B 3B HR RBI BB K SB-A 1-1 .250 4 0 0 0 1 0-0 **SEASON NOTES** 

At Elon (2/16-18): Went 4-for-12 in the opening series with a double, home run, and three RBIs. Vs. No. 23 St. John's (2/25): Went 2-for-4 with a double plus an RBI and hit by pitch. At UCSB (3/3-5): Drove in a run in the series opener on a base hit ... Scored twice in the series finale, blasting an estimated 382-foot home run and walking three times. At GCU (3/8-9): Went 3-for-8 in the first two games of the series with a double in the series opener. NJIT (3/17-18): Went 3-for-9 in the series with four walks, three runs, two RBIs, and a home run. At Rutgers (3/23-25): Went 4-for-10 in the series with a run, three RBIs and home run ... Tallied a career-high three hits in the finale, driving in two runs on a home run and sacrifice fly, and walked once. Mount St. Mary's (4/18): Hit first career triple as part of a 3-for-5 night with a run and RBI. At Michigan (4/20-22): Totaled three RBIs and two doubles in the first two games. Northwestern (4/27-29): Scored one run in each game of the series and drew four walks total ... Drove in a run on a sacrifice fly in the finale. Michigan State (5/4-5): Went 5-for-9 with three runs, three RBIs and three walks (.667 OBP) in the threegame series ... Had two hits in each of the first two games and an RBI in each game.

SEASON BESTS	CAREER BESTS
AB:5 (9x; last Northwestern, 4/28)	AB:5 (9x; last Northwestern, 4/28/18)
R: 2 (2x; last NJIT, 3/17)	R:2 (3x; last vs. NJIT, 3/18/18)
H: 3 (2x; last at Mt. St. Mary's, 4/18)	H:3 (2x; last at Mt. St. Mary's, 4/18/18)
RBI: . 3 (at Elon, 2/17)	RBI: 3 (at Elon, 2/17/18)
2B: 1 (5x; last at Michigan, 4/21)	2B:1 (9x; last at Michigan, 4/21/18)
3B: . 1 (Mount St. Mary's, 4/18)	3B: 1 (Mount St. Mary's 4/18/18)
HR: 1 (4x; last at Rutgers; 3/25)	HR: 1 (4x; last at Rutgers; 3/25/18)
SB:1 (4x; last Northwestern, 4/29)	SB:1 (6x; last Northwestern, 4/29/18)

	. ,						_												_		- '
					20	<b>)18</b>	S	EΑ	SC	N											
Date	Opponent	Pos	AB	R	H	RBI	2B	3B	HR	BB	SB			SAC		SDP	K	PO	A	E	Avg
Feb 16	at Elon	*3b	4	0	2	1	0	0	0	0	0	0	0	0	0	0	1	0	1	0	.500
Feb 17	at Elon	*3b	5	1	2	3	1	0	1	0	0	0	0	0	0	0	3	0	5	0	.444
Feb 18	at Elon	*3b	3	0	0	0	0	0	0	1	0	0	0	0	0	0	2	0	1	0	.333
Feb 23	vs UMBC	*3b	3	0	- 1	0	0	0	0	1	0	0	0	0	0	0	- 1	0	0	1	.333
Feb 24	vs Monmouth	*3b	5	1	1	1	0	0	0	0	1	0	0	0	0	0	1	0	1	1	.300
Feb 25	vs St. John's	*dh	4	0	2	- 1	0	0	0	0	0	0	1	0	0	0	0	0	0	0	.333
Mar 03	at UC Santa Barbara	*dh	4	0	1	1	0	0	0	1	0	0	0	0	0	0	1	0	0	0	.321
Mar 04	at UC Santa Barbara	*3b	4	0	0	0	0	0	0	0	0	0	0	0	0	0	3	0	1	0	.281
Mar 05	at UC Santa Barbara	*3b	2	2	1	1	0	0	- 1	3	1	0	0	0	0	0	0	0	1	0	.294
Mar 08	at Grand Canyon	*3b	3	0	1	0	1	0	0	0	0	0	0	0	0	0	0	0	2	0	.297
Mar 09	at Grand Canyon	*3b	5	0	2	0	0	0	0	0	0	0	0	0	0	0	2	0	- 1	0	.310
Mar 10	at Grand Canyon	*3b	5	0	0	0	0	0	0	- 1	0	0	0	0	0	0	1	0	0	0	.277
Mar 17	NJIT-1	*3b	3	2	2	1	0	0	0	1	0	1	0	0	0	0	Ō	1	0	0	.300
Mar 17	NJIT-2	*3b	2	0	0	0	0	0	0	2	0	0	0	0	0	0	0	2	1	0	.288
Mar 18	NJIT	*3b	4	1	1	- 1	0	0	1	1	0	0	0	0	0	Ó	1	- 1	1	2	.286
Mar 23	at Rutgers	*3b	3	0	0	1	0	0	0	0	0	0	0	0	1	1	Ų	1	2	0	.271
Mar 24	at Rutgers	*3b	3	0	1	0	0	0	0	0	0	0	1	0	0	0	- 1	2		0	.274
Mar 25	at Rutgers	*3b	4	1	3	2	0	0	1	1	0	0	0	0	1	0	1	1	1	0	.303
Mar 28	CORNELL	*3b	3	0	0	0	0	0	0	1	0	0	0	0	0	0	0	0	Ō	0	.290
Mar 30	PURDUE	*3b	5	0	2	0	0	0	0	0	0	0	0	0	0	0	1	0	1	0	.297
Mar 31	PURDUE-1	*3b		1	1	0	0	0	0	0	0	0	Ŏ	0	0	0	2	Ų	0	Õ	.291
Mar 31	PURDUE-2	*3b	3	0	0	0	0	0	0	0	0	0	0	0	0	0	0	- 1	1	0	.280
Apr 06	vs Minnesota	*3b	4	1	1	0	0	0	0	1	0	0	0		0	0	1	1	0	Õ	.279
Apr 07	vs Minnesota	*3b	3	0	0	0	0	0	0	0	0	0		0	0	0	0	0 5	1	0	.270
Apr 08	vs Minnesota	*3b/1b *3b	3	0	0	0	0	0	0	- 1	0	0	0	0	0	2	0	0	0	Ö	.272
Apr 10	vs West Virginia OHIO STATE	*3b	4	0	0	0	0	0	0	0	0	0	0	0	0	4	Ų	Ų	2	0	.253
Apr 13 Apr 14	OHIO STATE-1	*3b	4	0	0	0	0	0	0	0	0	0	0	0	0	- 1	0	- 1	1	0	.243
Apr 14 Apr 14	OHIO STATE-1	*3b	4	1	1	0	Ü	Ŭ	Ü	0	0	0	0	0	0	0	2	- 1	ó	Ö	.243
Apr 18	MOUNT ST. MARY'S	*3b		- 1	3	1	0	1	0	ŏ	0	ŏ	0	0	ŏ	Ö	0	- 1	1	1	.259
Apr 20	at Michigan	*3b	5	- 1	1	- 1	1	ó	0	0	Ö	ŏ	ő	0	0	ő	1	Ó	2	2	.256
Apr 21	at Michigan	*1b	6	- 1	1	2	- 1	0	0	0	0	ő	0	0	0	Ö	0	8	0	0	.252
Apr 22	at Michigan	*3b	3	ó	ó	0	ó	ő	0	0	Ö	ŏ	ő	0	0	ő	3	1	1	1	.246
Apr 25	vs Lafavette	*3b	4	0	0	0	0	0	0	1	0	ő	0	0	ŏ	Ö	1	Ó	ó	Ó	.238
Apr 27	NORTHWESTERN	*3b	3	1	1	ő	ő	ő	ő	2	ŏ	ŏ	ŏ	ő	ő	ŏ	- 1	3	Õ	ŏ	.241
Apr 28	NORTHWESTERN	*3b	5	- 1	Ó	Õ	ő	ő	ő	1	1	ŏ	Õ	Õ	ő	ő	- 1	ő	3	ŏ	.232
Apr 29	NORTHWESTERN	*3b	3	- 1	1	1	ő	ő	ő	- 1	- 1	ŏ	1	ő	1	ŏ	ó	2	ő	ŏ	.236
May 04	MICHIGAN STATE	*3b	5 2 2	2	2	- 1	ő	ő	ő	2	Ó	ŏ	Ó	Ö	Ó	ő	ő	1	Ŏ	ŏ	.246
May 05	MICHIGAN STATE-1	*3b	3	1	2	- 1	ő	ő	ő	1	ŏ	ŏ	ŏ	ő	ő	ň	ő	ó	3	ŏ	.255
May 05	MICHIGAN STATE-2	*3b	4	Ó	1	- 1	ő	ő	ő	Ó	ő	ŏ	Õ	Ö	ŏ	ő	ő	ő	1	ŏ	.255
May 08	at Pittsburgh	*3b	3	0	ó	Ó	ő	ő	0	0	Ö	ŏ	ő	0	0	1	1	Ö	0	ő	.250
May 10	XAVIER	*3b	3	1	0	0	0	0	0	1	0	ő	0	0	0	0	2	1	1	Ö	.245
May 10	XAVIER XAVIER-1	*3b	2	ó	ő	0	ő	ň	0	0	Ö	ŏ	ő	0	0	ň	ő	1	0	ő	.242
May 14	ST. BONAVENTURE	*3b	4	ő	1	Õ	ő	ő	ő	1	ő	ŏ	Õ	Õ	ő	ő	ő	Ó	2	ŏ	.242
May 15	at Villanova	*3b	4	1	ó	ő	ő	ő	ő	ó	1	ŏ	ŏ	ŏ	ő	1	2	ő	ő	ŏ	.236
Totals	at vilariova	45qs	165	22	39	21	- 5	- ĭ	- 4	26	- 5	- 1	3	ň	3	<del>- †</del>	37	36	41	- ă	.236
. 0.010		.090	.50		00	-1			7	20	0			J		,	01			9	.200

On base pct. .345 . Slugging pct. .352

								0		_													
Year	avg	gp-gs	ab	r	h	2b	3b	hr	rbi	tb	slg%	bb	hbp	SO	gdp	ob%	sf	sh	sb-att	po	а	е	fld%
2016	16																						
2017	.129	10-8	31	3	4	2	0	0	2	6	.194	4	- 1	10	- 1	.250	0	0	1-1	0	0	0	.000
2018	.236	45-45	165	22	39	5	1	4	21	58	.352	26	3	37	7	.345	3	0	5-6	36	41	8	.906
TOTAL	.231	83-76	273	30	63	9	1	4	31	86	.315	36	8	64	8	.334	3	2	7-8	80	92	9	.950

CARFER



**CAREER VS. IOWA** H 2B 3B HR RBI BB K SB-A G-GS AVG AΒ Has not appeared. **SEASON NOTES** 

Vs. No. 23 St. John's (2/25): Drew a walk in first career plate appearance. Ohio State (4/14, G2): Had a pinch-hit, RBI-triple and scored for his first collegiate hit, run, and RBI. At Michigan (4/21-22): Went 3-for-9 in the series with an RBI-double and made first two collegiate starts, both in right field. Vs. Lafayette (4/25): Singled and scored. Northwestern (4/27-29): Doubled once in each of the first two games and scored a run in each of the three games. **Michigan State (5/4):** Doubled twice and drove in three runs

**SEASON BESTS** 

AB:.. 5.. (at Michigan, 4/21) R: .... 1.. (3x; last Michigan State, 5/4) H: .... 2.. (2x; last Michigan State, 5/4)

RBI: . 3.. (Michigan State, 5/4) 2B: .. 2.. (Michigan State, 5/6) 3B: .. 1.. (Ohio State, 4/14)

HR:N/A SB:N/A **CAREER BESTS** 

AB:...5.. (at Michigan, 4/21/18) R:....1.. (3x; last Michigan State, 5/4/18) H: .... 2.. (2x; last Michigan State, 5/4/18)

RBI: ..3 .. (Michigan State, 5/4/18)

2B: .. 2.. (Michigan State, 5/4/18) 3B: .. 1.. (Ohio State, 4/14/18) HR:N/A

SB:N/A



On base pct. .269 . Slugging pct. .354

								C	٩R	EE	R												
/ear	avq	qp-qs	ab	r	h	2b	3b	hr	rbi	tb	slq%	bb	hbp	SO	qdp	ob%	sf	sh	sb-att	po	а	е	fld%
		20-12 20-12									.354 .354									28 28		-	



CAREER VS. IOWA G-GS AVG AΒ Н 2B 3B HR RBI BB K SB-A 3-3 .154 13 0 1 0 0 6 0-0 1

#### **SEASON NOTES**

At Elon (2/16-18): Singled and scored in second game of the series. Vs. Monmouth (2/24): Went 1-for-4 with a two-RBI triple, a walk, and a stolen base. At GCU (3/8-9): Started the first two games of the series and went 3-for-7 ... Went 2-for-4 with walk, stolen base and three runs scored in second game of series ... Walked and scored a run off the bench in series finale. NJIT (3/17-18): Had two hits in a doubleheader plus a run, two RBIs and a double, and also walked and scored in the series finale. At Rutgers (3/25): Had a career high three stolen bases in the series finale helping the team push two runs across and ultimately earning the win. Cornell (3/28): Went 2-for-4 with two RBIs. Purdue (3/30): Went 1-for-3 plus a walk and scored a run. Vs. Minnesota (4/7): Went 1-for-1 coming off the bench with a solo home run. Michigan State (5/4-5): Went 2-for-5 in two games, scoring twice and driving in a run. Xavier (5/11): Drove in a season-high three runs and doubled, going 2-for-5 at the plate in the series finale.

#### **SEASON BESTS**

AB:.. 5.. (at Elon, 2/17) 3.. (at GCU, 3/9) H: .... 2.. (3x; last Xavier, 5/11) RBI: . 3.. (Xavier, 5/11)

2B: .. 1 .. (2x; last Xavier, 5/11) 3B: .. 1 .. (vs. Monmouth, 2/24)

SB:.. 3.. (at Rutgers, 3/25)

# HR:.. 1.. (vs. Minnesota, 4/7)

#### **CAREER BESTS**

AB:....5 .. (10x; last at Elon, 2/17/18) R: .....3 .. (2x; last at GCU, 3/9/18)

H:.....3 . (2x; last Northwestern, 4/22/17)

RBI:...2 .. (Xavier, 511)

2B: ....1 .. (6x; last Xavier, 5/11/18) 3B: .... 1 .. (2x; last vs. Monmouth 2/24/18) HR:....1 .. (3x; last vs. Minnesota 4/7/18)

SB:....3.. (at Rutgers 3/25/18)

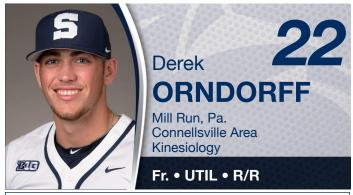
# 2018 SEASON at Elon at Elon at Elon at Elon at Elon sel Elon Feb 16 Feb 17 Feb 18 Feb 23 Feb 25 Mar 03 Mar 05 Mar 08 Mar 09 Mar 17 Mar 17 Mar 17 Mar 18 Mar 23 Mar 24 Mar 25 Mar 26 Mar 31 Ma

On base pct. .319 • Slugging pct. .260

Pittsburgh AVIER-2 I. BONAVENTURE Villanova

#### **CAREER**

Year	avq	gp-gs	ab		n	20	30	nr	- IOI	ID	SIG%	00	пор	50	gap	00%	SI	SN	SD-BIT	po po	_ a	е.	110%
2017	.308	35-34	130	24	40	4	1	2	14	52	.400	11	1	28	0	.366	0	1	10-11	103	3	3	.972
2018	.190	39-29	100	14	19	2	1	1	12	26	.260	18	1	28	0	.319	0	1	7-7	49	0	5	.907
TOTAL	.257	74-63	230	38	59	6	2	3	26	78	.339	29	2	56	0	.345	0	2	17-18	152	3	8	.951



**CAREER VS. IOWA** G-GS AVG AB H 2B 3B HR RBI BB K SB-A Has not appeared.

#### **SEASON NOTES**

At Elon (2/17-18): Made his collegiate debut as a pinch hitter and started the following day going 1-for-3 with a triple in his first collegiate start. Cornell (3/28): Made first start at catcher and walked four times. Vs. Lafayette (4/25): Drove in first career RBI with a sacrifice fly. At Pitt (5/8): Hit an infield single and started at catcher. Xavier (5/11): Reached base three times and drove in a season-high two runs with a double in the series finale. St. Bonaventure (5/14): Drove in a run and scored.

#### **SEASON BESTS**

(St. Bonaventure, 5/14) R: ... 1.. (7x; last at VIIIanova, 5/15) H: .... 1.. (5x; last St. Bonaventure, 5/14)

RBI: 2.. (Xavier, 5/11) 2B:..1.. (Xavier, 5/11 3B: .. 1 .. (at Elon, 2/18) HR: N/A

SB:.. 1.. (Mt. St. Mary's, 4/18)


#### **CAREER BESTS**

AB:.. 4.. (St. Bonaventure, 5/14/18) R: ....1 .. (7x; last at Villanova, 5/15/18) H: .... 1 .. (5x; last St. Bonaventure, 5/14/18)

RBI: .2.. (Xavier, 5/11/18) 2B: . 1.. (Xavier, 5/11/18)


3B: .. 1.. (at Elon, 2/18/18) HR: N/A

SB: . 1.. (Mt. St. Mary's, 4/18/18)



On base pct. .434 • Slugging pct. .235

2018	.147	24-9	34	7	5	1	1	0	4	8	.235	11	7	18	0	.434	1	0	1-1	81	7	1	.989
TOTAL	.147	24-9	34	7	5	1	1	0	4	8	.235	11	7	18	0	.434	1	0	1-1	81	7	1	.989



G-GS AVG AB **CAREER VS. IOWA** 

H 2B 3B HR RBI BB K SB-A Has not appeared.

#### **SEASON NOTES**

At Elon (2/16): Made his collegiate debut in the season opener as the starting designated hitter. Vs. No. 23 St. John's (2/25): Hit an RBI-single for first collegiate hit. At GCU (3/8-10): Went 3-for-8 in the series with his first collegiate double and home run ... Reached base in all three plate appearances off the bench in the series finale, going 2-for-2 with a double and walk. NJIT (3/17-18): Went 3-for-6 in the doubleheader plus a pair of walks and doubles with a run, RBI and stolen base ... Walked twice and scored a run in the series finale. Purdue (3/30-31): Went 2-for-3 with a double a run, and an RBI in the series opener ... Drew a bases-loaded walk in second game of the series. Vs. Minnesota (4/6-8): Scored a run in each game of the series ... Broke up a no-hitter and extended his reached base streak to 12 games with a double in the eighth inning of the series' second game. Ohio State (4/13-14): Went 3-for-8 in the series, tallying a hit in each game, plus two walks with a double and a run. Northwestern (4/27): Hit first career triple. Michigan State (5/4): Drove in two runs with a double. Xavier (5/10-11): Went 2-for-4 with an RBI-double in the series opener ... Scored twice and drove in a run with a sacrifice fly in the series finale.



**CAREER VS. IOWA** 

H 2B 3B HR RBI BB K SB-A G-GS AVG AB Has not appeared.

#### **SEASON NOTES**

At Elon (2/16-17): Made his Division I and Penn State debut in the season opener. Started the first two games and went 2-for-5 with two runs and RBIs. At UCSB (3/3-5): Went 2-for-4 with a walk in the series opener. At GCU (3/8-10): Drew a bases-loaded walk in Game 2 and went 2-for-6 with a run scored in the finale. NJIT (3/17): Went 3-for-6 in the doubleheader plus two walks with a triple and three RBIs. At Rutgers (3/23-25): Had a hit in all three games in the series including a double in the series opener. Ohio State (4/14, G2): Went 2-for-3 plus a walk with a double and a threerun home run in the series finale. Northwestern (4/29): Drove in a run on a sacrifice fly. Michigan State (5/4-5): Went 4-for-11 with three RBIs, three runs and two doubles for the series ... Drove in a run, doubled, singled and also scored twice in the opener ... Drove in two runs in the finale. At Pitt (5/8): Walked and scored a run. Xavier (5/10-11): Reached base three times without a hit in the opener, getting plunked twice and walking once, resulting in one run scored ... Hit a two-run home as part of a 2-for-3 day at the plate. St. Bonaventure (5/14): Reached base three times on a single, walk and hit by pitch, driving in one run. At Villanova (5/14): Doubled, drove in a run and scored.

#### **SEASON BESTS** AB:...5.. (5x; last St. Bonaventure, 5/14)

R: .... 2.. (Xavier, 5/11) H: .... 2.. (5x; last Xavier, 5/11) RBI: . 2.. (Michigan State, 5/4)

2B: .. 1 .. (8x; Xavier, 5/11) 3B: . 1.. (Northwestern, 4/27)

HR: . 1.. (2x; last vs. Lafayette, 4/25) SB:.. 1.. (6x; last Xavier, 5/10)

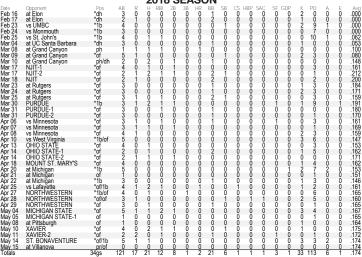
#### **CAREER BESTS**

AB:...6.. (4x; last St. Bonaventure, 5/14) R: .... 2.. (Xavier, 5/11/18)

H: .... 2.. (5x; last Xavier, 5/11/18) RBI: . 2.. (Michigan State, 5/4) 2B: ... 1 .. (8x; Xavier, 5/11/18)

3B: . 1.. (Northwestern, 4/27/18) HR: . 1.. (2x; last vs. Lafayette, 4/25/18) SB:.. 1.. (6x; last Xavier, 5/10/18)

2018 SEASON



On base pct. .295 • Slugging pct. .306

#### **CAREER**

121 17 21 8 1 2 12 37 .306 21 1 33 1 .295 3 1 6-7 121 17 21 8 1 2 12 37 .306 21 1 33 1 .295 3 1 6-7

#### **SEASON BESTS**

AB: 6.. (at GCU 3/10) R: .. 1.. (14x; last at Villanova, 5/15)

H: .. 2.. (6x; last Xavier, 5/11) RBI: 3.. (Ohio State, 4/14)

2B: 1.. (6x; last at Villanova, 5/15) 3B: 1.. (NJIT, 3/17)

HR: 1.. (2x; last Xavier, 5/11) SB: N/A

#### **CAREER BESTS**

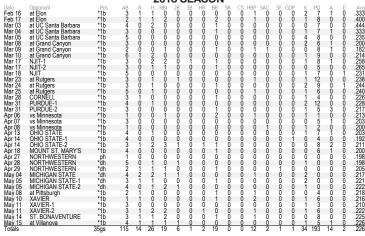
AB:.. 6.. (at GCU, 3/10/18) R: .... 1.. (14x; last at Villanova, 5/15/18)

H: .... 2.. (6x; last Xavier, 5/11/18) RBI: . 3.. (Ohio State, 4/14/18)

2B: .. 1 .. (5x; last at Villanova, 5/15/18) 3B: .. 1 .. (NJIT, 3/17/18)

HR:.. 1.. (2x; last Xavier, 5/11/18)

#### **2018 SEASON**



On base pct. .388 • Slugging pct. .348

#### **CAREER**

19 40 .348 19 12 34 19 40 .348 19 12 34



			C,	4KE	:H V	). IUI	NA					
G-GS	AVG	AB	R	Н	2B	3B	HR	RBI	BB	K	SB-A	
2-2	.167	6	0	1	0	0	0	0	0	2	0-0	

#### **SEASON NOTES**

At Elon (2/16-18): Started all three games behind the plate in the opening series with a hit in each game including a solo home run in the season opener. Vs. UMBC (2/23): Went 1-for-3 plus a walk and run. Vs. Monmouth (2/24): Went 1-for-4 with a two-RBI double and a walk. No. 23 St. John's (2/25): Went 1-for-3 with a double plus a walk, run and RBI. At UCSB (3/3-5): Extended hitting streak to nine games ... Hit a two-run home run in the series opener ... Singled, walked and stole a base in the second game. Went 2-for-5 with three RBIs and a run scored in an 8-7 win in the series finale. At GCU (3/8-10): Went 3-for-10 for the series, including three walks in the finale with a bases-clearing, three-RBI double in the finale. NJIT (3/17-18): Had a hit and run in all three games of the series and hit a grand slam in the series finale. At Rutgers (3/23-25): Went 7-for-14 in the series with one run, two RBIs, and two doubles ... Had three hits in the opener and a career-high four hits in the finale. Vs. Minnesota (4/8): Went 2-for-4 with a double in the series finale. Vs. Minnesota (4/8): Went 3-for-5 in game in PNC Park. Ohio State (4/14 G1): Went 2-for-3 plus a walk with his first triple of the season. At Michigan (4/21): Posted a 3-for-6 effort including two runs, a double and a triple. Northwestern (4/27): Went 2-for-4 with an RBI, run scored and walk. Michigan State (5/4-5): Went 5-for-10 with six runs, two RBIs, a double, a home run and three walks in the series ... Opened series going 2-for-4 with a double, RBI, walk and two runs ... Hit a solo home run in second game of the series, going 2-for-3 also with two runs, a walk and stolen base. At Pitt (5/8): Hit a solo home run to tie the game in the sixth inning. St. Bonaventure (5/14): Singled twice, scored twice, drove in two runs and stole two bases. Villanova (5/15): Doubled and drove in two runs.

#### **SEASON BESTS**

AB:... 6.. (2x; last at Michigan, 4/21) R:.... 2.. (5x; St. Bonaventure, 5/14) H:.... 4.. (at Rutgers, 3/25)

RBI: . 4.. (NJIT, 3/18)

2B: .. 1.. (12x; last at Villanova, 5/15) 3B: .. 1.. (2x; last at Michigan, 4/21) HR:.. 1.. (5x; last Pitt, 5/8)

SB:.. 2.. (St. Bonaventure, 5/14)

#### CAREER BESTS

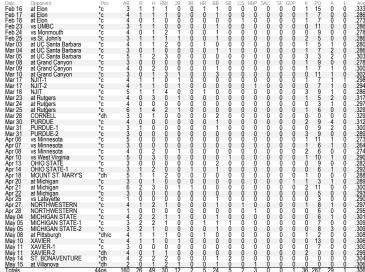
AB: ....6 .. (2x; last at Michigan, 4/21/18) R: .....3 .. (at Lafayette, 4/6/16)

R: .....3 .. (at Lafayette, 4/6/16) H: .....4 .. (at Rutgers, 3/25/18)

RBI: ...4 .. (4x; last NJIT, 3/18/18) 2B: ....1 .. (22x; last at Villanova, 5/15/18) 3B: ....1 .. (4x; last at Michigan, 4/21/18)

HR:....1 .. (7x; last at Pitt, 5/8/18) SB:....2 .. (St. Bonaventure, 5/14/18)

#### 2018 SEASON



On base pct. .406 • Slugging pct. .500

2016	.224	32-32	98	9	22	6	0	1	17	31	.316	7	0	26	1	.274	1	2	3-4	164	19	6	.968
2017	.215	46-43	144	14	31	4	2	1	7	42	.292	19	4	46	4	.321	1	3	1-1	297	24	3	.991
2018	.306	44-44	160	26	49	12	2	5	30	80	.500	24	3	36	- 1	.406	0	0	5-7	287	29	1	.997
TOTAL	.254	122-119	402	49	102	22	4	7	54	153	.381	50	7	108	6	.345	2	5	9-12	748	72	10	.988



AΒ G-GS AVG

**CAREER VS. IOWA** 

H 2B 3B HR RBI BB K SB-A Has not appeared.

#### **SEASON NOTES**

At Elon (2/18): Made season debut, starting at designated hitter. At GCU (3/8-10): Went 2-for-5 in the series with two doubles, a run and an RBI. At Rutgers (3/23-25): Started all three games at Rutgers ... Went 2-for-4 plus a hit by pitch in the series finale with an RBI. Purdue (3/30-31): Went 3-for-10 in the series plus a walk with two RBIs. Vs. Minnesota (4/6): Went 1-for-3 plus a walk with two RBIs in the series opener. Mount St. Mary's (4/6): Scored twice, drove in one and doubled during a 2-for-4 night at the plate. St. Bonaventure (5/14): Went a career-best 3-for-5 with an RBI, stolen base and run scored. At Villanova (5/15): Hit first career triple and tallied an RBI on it, going 2-for-3 with a run scored and stolen base.

#### **SEASON BESTS**

AB: . 4.. (7x; last Mt. St. Mary's, 4/18) R: ... 2.. (Mt. St. Mary's, 4/18) H: .. 3.. (St. Bonaventure, 5/15)

RBI: 2.. (vs. Minnesota, 4/6) 2B: 1.. (4x; last at Michigan, 4/21)

3B: 1.. (at Villanova, 5/15)

HR: N/A

SB: 1.. (3x; last at Villanova, 5/15)


#### **CAREER BESTS**

AB: ....4 .. (15x; last Mt. St. Mary's, 4/18/18) R: .....2 .. (4x; last vs. Mt. St. Mary's 4/18/18) H: .....3 .. (2x; last St. Bonaventure, 5/15/18) RBI:...2.. (vs. Minnesota 4/6/18)

2B: .. 1.. (4x; last at Michigan, 4/21/18)

3B: ...1 .. (at Villanova, 5/15/18) HR: N/A SB:....2.. (Columbia 3/26/17)

#### 2018 SEASON



On base pct. .292 • Slugging pct. .279

Year	avg	gp-gs	ab		n_	ZD	3D	nr_	LDI	- ID	SIQ76	00	прр	SO	gap	00%	SI	SN	SD-att	po	a .	е_	11036
2017	.171	23-22	70	10	12	0	0	0	6	12	.171	9	0	17	1	.259	2	1	3-3	35	40	7	.915
2018	.209	30-25	86	10	18	4	1	0	10	24	.279	6	4	11	2	.292	0	2	3-3	40	60	5	.952
TOTAL	.192	53-47	156	20	30	4	1	0	16	36	.231	15	4	28	3	.277	2	3	6-6	75	100	12	.936

# **DEFENSIVE LINEUPS**

Date	Opponent	Pitcher	Catcher	First	Second	Second Third S		Left	Center	Right	DH
2/16	at Elon	Hagenman	Sloniger	Sbranti	Hughes	Klemann	Goodnight	Giavedoni	Nadeau	Bowersox	Robison
2/17	at Elon	Lehman	Sloniger	Sbranti	Hughes	Klemann	Goodnight	Giavedoni	Nadeau	Bowersox	Robison
2/18	at Elon	Biasi	Sloniger	Orndorff	Hughes	Klemann	Gibson	Giavedoni	Nadeau	Bowersox	Weisenseel
2/23	vs. UMBC	Hagenman	Sloniger	Robison	Hughes	Klemann	Goodnight	Giavedoni	Nadeau	Bowersox	Gibson
2/24	vs. Monmouth	Larkin	Sloniger	Robison	Hughes	Klemann	Gibson	Giavedoni	Nadeau	Bowersox	Goodnight
2/25	vs. #23 St. John's	Biasi	Sloniger	Robison	Hughes	Goodnight	Gibson	Giavedoni	Nadeau	Bowersox	Klemann
3/3	at UCSB	Hagenman	Sloniger	Sbranti	Hughes	Goodnight	Gibson	Giavedoni	Nadeau	Bowersox	Klemann
3/4	at UCSB	Lehman	Sloniger	Sbranti	Hughes	Klemann	Gibson	Giavedoni	Hippenhammer	Bowersox	Robison
3/5	at UCSB	Biasi	Sloniger	Sbranti	Hughes	Klemann	Gibson	Giavedoni	Hippenhammer	Bowersox	Hendershot
3/8	at GCU	Larkin	Sloniger	Sbranti	Hughes	Klemann	Gibson	Giavedoni	Nadeau	Bowersox	Hendershot
3/9	at GCU	Hagenman	Sloniger	Sbranti	Hughes	Klemann	Gibson	Nadeau	Bowersox	Robison	Giavedoni
3/10	at GCU	Lehman	Sloniger	Sbranti	Weisense	el Klemann	Gibson	Giavedoni	Hippenhammer	Bowersox	Hendershot
3/17	NJIT	Hagenman	Sloniger	Sbranti	Hughes	Klemann	Gibson	Giavedoni	Bowersox	Robison	Nadeau
3/17	NJIT	Lehman	Sloniger	Sbranti	Hughes	Klemann	Goodnight	Giavedoni	Bowersox	Robison	Nadeau
3/18	NJIT	Biasi	Sloniger	Sbranti	Hughes	Klemann	Goodnight	Giavedoni	Bowersox	Robison	Nadeau
3/23	at Rutgers	Hagenman	Sloniger	Sbranti	Hughes	Klemann	Weisenseel	Giavedoni	Bowersox	Robison	Nadeau
3/24	at Rutgers	Lehman	Sloniger	Sbranti	Hughes	Klemann	Weisenseel	Giavedoni	Bowersox	Robison	Hendershot
3/25	at Rutgers	Biasi	Sloniger	Sbranti	Hughes	Klemann	Weisenseel	Giavedoni	Bowersox	Robison	Nadeau
3/28	Cornell	Dees	Orndorff	Sbranti	Hughes	Klemann	Weisenseel	Giavedoni	Nadeau	Bowersox	Sloniger
3/30	Purdue	Hagenman	Sloniger	Robison	Hughes	Klemann	Weisenseel	Giavedoni	Nadeau	Bowersox	Hendershot
3/31	Purdue	Lehman	Sloniger	Sbranti	Hughes	Klemann	Weisenseel	Giavedoni	Bowersox	Robison	Nadeau
3/31	Purdue	Biasi	Sloniger	Sbranti	Hughes	Klemann	Weisenseel	Giavedoni	Bowersox	Robison	Nadeau
4/6	vs. Minnesota	Hagenman	Sloniger	Sbranti	Gibson	Klemann	Weisenseel	Giavedoni	Bowersox	Robison	Hendershot
4/7	vs. Minnesota	Taylor	Sloniger	Sbranti	Gibson	Klemann	Weisenseel	Giavedoni	Bowersox	Robison	Hendershot
4/8	vs. Minnesota	Biasi	Sloniger	Sbranti	Hughes	Klemann	Weisenseel	Giavedoni	Bowersox	Robison	Nadeau
4/10	vs. West Virginia	aMock	Sloniger	Robison	Weisense	el Klemann	Goodnight	Nadeau	Bowersox	Giavedoni	Hendershot
4/13	Ohio State	Hagenman	Sloniger	Sbranti	Weisense	el Klemann	Goodnight	Giavedoni	Bowersox	Robison	Hendershot
4/14	Ohio State	Lehman	Sloniger	Sbranti	Weisense	el Klemann	Goodnight	Giavedoni	Bowersox	Robison	Hendershot
4/14	Ohio State	Biasi	Hughes	Sbranti	Weisense	el Klemann	Goodnight	Nadeau	Bowersox	Robison	Hendershot
4/18	Mt. St. Mary's	Dees	Orndorff	Sbranti	Gibson	Klemann	Weisenseel	Hendershot	Bowersox	Robison	Sloniger
4/20	at Michigan	Hagenman	Sloniger	Robison	Weisense	el Klemann	Goodnight	Nadeau	Bowersox	Giavedoni	Hendershot
4/21	at Michigan	Lehman	Sloniger	Klemann	Hughes	Goodnight	Weisenseel	Nadeau	Bowersox	Kremer	Hendershot
4/22	at Michigan	Biasi	Sloniger	Robison	Weisense	el Klemann	Goodnight	Giavedoni	Bowersox	Kremer	Hendershot
4/25	vs. Lafayette	Mock	Sloniger	Hendersh	otHughes	Klemann	Weisenseel	Giavedoni	Bowersox	Robison	Kremer
4/27	Northwestern	Hagenman	Sloniger	Robison	Hughes	Klemann	Weisenseel	Giavedoni	Bowersox	Kremer	Hendershot
4/28	Northwestern	Biasi	Sloniger	Hendersh	otHughes	Klemann	Weisenseel	Robison	Bowersox	Kremer	Sbranti
4/29	Northwestern	Lehman	Orndorff	Hendersh	ot Kremer	Klemann	Gibson	Giavedoni	Bowersox	Robison	Sbranti
5/4	Michigan State	Hagenman	Sloniger	Hendersh	ot Kremer	Klemann	Hughes	Nadeau	Bowersox	Robison	Sbranti
5/5	Michigan State	Biasi	Sloniger	Hendersh	ot Kremer	Klemann	Hughes	Nadeau	Bowersox	Giavedoni	Sbranti
5/5	Michigan State	Lehman	Sloniger	Hendersh	ot Kremer	Klemann	Hughes	Nadeau	Bowersox	Giavedoni	Sbranti
5/8	at Pitt	Mock	Orndorff	Sbranti	Kremer	Klemann	Hughes	Nadeau	Bowersox	Giavedoni	Sloniger
5/10	Xavier	Dees	Sloniger	Sbranti	Kremer	Klemann	Hughes	Giavedoni	Bowersox	Robison	Hendershot
5/11	Xavier	Hagenman	Sloniger	Sbranti	Kremer	Klemann	Hughes	Giavedoni	Bowersox	Orndorff	Hendershot
5/11	Xavier	Biasi	Orndorff	Sbranti	Gibson	Hendershot	Hughes	Giavedoni	Nadeau	Robison	Sloniger
5/14	St. Bonaventure	Mock	Orndorff	Sbranti	Gibson	Klemann	Weisenseel	Hendershot	Bowersox	Robison	Sloniger
5/15	at Villanova	Virbitsky	Orndorff	Sbranti	Gibson	Klemann	Weisenseel	Hendershot	Nadeau	Bowersox	Sloniger

# RESULTS

_	Date	Opponent		Score	Inns	Overall	Big Ten	Pitcher of record	Attend	Time
	Feb 16, 2018	at Elon	W	2-1	9	1-0-0	0-0-0	Hagenman (W 1-0)	525	3:02
	Feb 17, 2018	at Elon	W	8-6	9	2-0-0	0-0-0	Lehman (W 1-0)	447	3:11
	Feb 18, 2018	at Elon	W	3-2	9	3-0-0	0-0-0	Distasio (W 1-0)	599	2:29
	Feb 23, 2018	vs UMBC	L	1-2	9	3-1-0	0-0-0	Boricich (L 0-1)	222	2:53
	Feb 24, 2018	vs Monmouth	L	8-9	9	3-2-0	0-0-0	Distasio (L 1-1)	201	3:09
	Feb 25, 2018	vs #23 St. John's	L	4-18	9	3-3-0	0-0-0	Biasi (L 0-1)	378	3:26
	Mar 03, 2018	at UC Santa Barbara	L	4-10	9	3-4-0	0-0-0	Hagenman (L 1-1)	200	3:06
	Mar 04, 2018	at UC Santa Barbara	L	0-4	9	3-5-0	0-0-0	Lehman (L 1-1)	300	2:29
	Mar 05, 2018	at UC Santa Barbara	W	8-7	9	4-5-0	0-0-0	Distasio (W 1-1)	250	3:50
	Mar 08, 2018	at Grand Canyon	L	1-8	9	4-6-0	0-0-0	Larkin (L 0-1)	772	2:50
	Mar 09, 2018	at Grand Canyon	L	7-8	9	4-7-0	0-0-0	Biasi (L 0-2)	844	3:20
	Mar 10, 2018	at Grand Canyon	L	7-8	(11)	4-8-0	0-0-0	Distasio (L 2-2)	739	3:49
	Mar 17, 2018	NJIT-1	W	4-3	9	5-8-0	0-0-0	Hagenman (W 2-1)	-	2:24
	Mar 17, 2018	NJIT-2	W	5-3	9	6-8-0	0-0-0	Lehman (W 2-1)	626	2:46
	Mar 18, 2018	NJIT	L	6-8	9	6-9-0	0-0-0	Boricich (L 0-2)	592	3:02
	* Mar 23, 2018	at Rutgers	L	1-4	9	6-10-0	0-1-0	Hagenman (L 2-2)	266	2:17
	* Mar 24, 2018	at Rutgers	L	0-1	9	6-11-0	0-2-0	Lehman (L 2-2)	566	2:42
	* Mar 25, 2018	at Rutgers	W	9-3	9	7-11-0	1-2-0	Biasi (W 1-2)	213	3:12
	Mar 28, 2018	CORNELL	L	6-10	8	7-12-0	1-2-0	Boricich (L 0-3)	405	3:26
	* Mar 30, 2018	PURDUE	L	2-3	9	7-13-0	1-3-0	Hagenman (L 2-3)	638	2:40
	* Mar 31, 2018	PURDUE-1	L	3-6	9	7-14-0	1-4-0	Lehman (L 2-3)	-	2:41
	* Mar 31, 2018	PURDUE-2	L	0-9	9	7-15-0	1-5-0	Biasi (L 1-3)	1002	3:15
	* Apr 06, 2018	vs Minnesota	L	6-7	9	7-16-0	1-6-0	Lehman (L 2-4)	23	3:40
	* Apr 07, 2018	vs Minnesota	L	2-17	9	7-17-0	1-7-0	Taylor (L 0-1)	23	3:02
	* Apr 08, 2018	vs Minnesota	L	2-8	9	7-18-0	1-8-0	Biasi (L 1-4)	32	3:15
	Apr 10, 2018	vs West Virginia	L	2-3	(10)	7-19-0	1-8-0	Virbitsky (L 0-1)	1160	3:28
	* Apr 13, 2018	OHIO STATE	L	0-1	9	7-20-0	1-9-0	Hagenman (L 2-4)	1214	3:00
	* Apr 14, 2018	OHIO STATE-1	L	1-5	9	7-21-0	1-10-0	Lehman (L 2-5)	-	2:42
	* Apr 14, 2018	OHIO STATE-2	L	8-19	9	7-22-0	1-11-0	Biasi (L 1-5)	1412	3:33
	Apr 18, 2018	MOUNT ST. MARY'S	W	7-2	9	8-22-0	1-11-0	Dees (W 1-0)	497	3:00
	* Apr 20, 2018	at Michigan	L	5-19	9	8-23-0	1-12-0	Hagenman (L 2-5)	680	3:11
	* Apr 21, 2018	at Michigan	L	7-8	(11)	8-24-0	1-13-0	Virbitsky (L 0-2)	1116	4:06
	* Apr 22, 2018	at Michigan	L	2-14	9	8-25-0	1-14-0	Lehman (L 2-6)	1811	2:59
	Apr 25, 2018	vs Lafayette	W	8-1	9	9-25-0	1-14-0	Mock (W 1-0)	377	2:50
	* Apr 27, 2018	NORTHWESTERN	L	6-7	9	9-26-0	1-15-0	Mellott (L 0-1)	652	2:41
	* Apr 28, 2018	NORTHWESTERN	L	7-8	9	9-27-0	1-16-0	Mock (L 1-1)	1019	3:24
	* Apr 29, 2018	NORTHWESTERN	L	3-6	9	9-28-0	1-17-0	Dees (L 1-1)	733	3:10
	* May 04, 2018	MICHIGAN STATE	W	13-1	9	10-28-0	2-17-0	Hagenman (W 3-5)	541	2:54
	* May 05, 2018	MICHIGAN STATE-1	W	6-1	9	11-28-0	3-17-0	Biasi (W 2-5)	-	2:48
	* May 05, 2018	MICHIGAN STATE-2	L	4-6	9	11-29-0	3-18-0	Dees (L 1-2)	1088	2:54
	May 08, 2018	at Pittsburgh	L	2-3	9	11-30-0	3-18-0	Larkin (L 0-2)	802	3:02
	May 10, 2018	XAVIER	W	6-5	9	12-30-0	3-18-0	Virbitsky (W 1-2)	427	2:48
	May 11, 2018	XAVIER-1	L	1-11	7	12-31-0	3-18-0	Hagenman (L 3-6)	-	2:20
	May 11, 2018	XAVIER-2	W	13-1	7	13-31-0	3-18-0	Biasi (W 3-5)	573	2:23
	May 14, 2018	ST. BONAVENTURE	W	10-2	9	14-31-0	3-18-0	Mock (W 2-1)	525	2:45
	May 15, 2018	at Villanova	W	7-4	8	15-31-0	3-18-0	Larkin (W 1-2)	481	2:37
	•							, ,		

<sup>\* =</sup> Conference game

<sup>()</sup> extra inning game

# LINE SCORES

Feb 16, 2018 at Elon, N.C.

Penn State. 000 101 000 - 2 4 0 (1-0)

Elon...... 000 000 100 - 1 5 0 (0-1)

WP-Hagenman, Justin (1-0) Save-Mock,

Eric(1) LP-Kirby, George (0-1) T-3:02 A-525

HR PSU - Sloniger, Ryan (1)

Feb 17, 2018 at Elon, N.C.
Penn State. 000 107 000 - 8 10 0 (2-0)
Elon...... 000 010 410 - 6 9 0 (0-2)
WP-Lehman, Taylor (1-0) Save-Mellott,
Mason(1) LP-Welhaf, Robbie (0-1) T-3:11
A-447 HR PSU - Klemann, Connor (1),
Goodnight, Logan (1)
HR ELON - Blake, Shawn (1)

Feb 18, 2018 at Elon, N.C.
Penn State. 000 030 000 - 3 7 0 (3-0)
Elon..... 000 020 000 - 2 3 1 (0-3)
WP-Distasio, Nick (1-0) Save-Mock, Eric(2)
LP-Lorenz, Owen (0-1) T-2:29 A-599
HR PSU - Giavedoni, Braxton (1)
HR ELON - Devanney, Cam (1)

Feb 23, 2018 at Cary, N.C.
UMBC...... 000 010 100 - 2 6 1 (1-0)
Penn State. 100 000 000 - 1 3 1 (3-1)
WP-Jacob Christian (1-0) Save-Stephen
Schoch(1) LP-Marko Boricich (0-1) T-2:53
A-222 HR UMBC - Dalton Stewart

Feb 24, 2018 at Cary, N.C.

Monmouth... 002 002 005 - 9 12 2 (1-4)

Penn State. 020 303 000 - 8 8 1 (3-2)

WP-Ajjan, Kyle (1-0) Save-Long, Danny(1)

LP-Distasio, Nick (1-1) T-3:09 A-201 HR

MON - Andreessen, JD (1), Papcun, Pete (1)

Feb 25, 2018 at Cary, N.C. 23 StJohns. 810 040 023 - 18 18 0 (7-0) Penn State. 000 100 201 - 4 9 2 (3-3) WP-LoPRESTI, Michael (2-0) LP-Biasi, Dante (0-1) T-3:26 A-378

Mar 03, 2018 at Santa Barbara, Calif.
Penn State. 021 000 001 - 4 12 5 (3-4)
UCSB...... 101 112 40X - 10 12 0 (3-6)
WP-Patterson, Alex (1-1) LP-Hagenman,
Justin (1-1) T-3:06 A-200
HR PSU - Sloniger, Ryan (2)
HR UCSB - Williams, Drew (1)

Mar 04, 2018 at Santa Barbara, Calif.

Penn State. 000 000 000 - 0 1 0 (3-5)

UCSB...... 000 121 00X - 4 8 2 (4-6)

WP-Davis, Noah (1-1) Save-Clements,

Chris(1) LP-Lehman, Taylor (1-1) T-2:29

Mar 05, 2018 at Santa Barbara, Calif.
Penn State. 101 050 100 - 8 11 2 (4-5)
UCSB...... 000 101 500 - 7 12 0 (4-7)
WP-Distasio, Nick (1-1) Save-Mellott,
Mason(2) LP-Brecht, Ben (0-1) T-3:50
A-250 HR PSU - Klemann, Connor (2)

Mar 08, 2018 at Phoenix, Ariz.

Penn State. 000 000 001 - 1 6 0 (4-6)

GCU...... 140 021 00X - 8 9 1 (4-8)

WP-Wong, Jake (2-0) LP-Larkin, Conor (0-1)

T-2:50 A-772 HR PSU - Robison, Curtis (1)

Mar 09, 2018 at Phoenix, Ariz.
Penn State. 110 300 200 - 7 11 0 (4-7)
GCU....... 010 030 301 - 8 11 3 (5-8)
WP-Vorhof, Mick (1-2) LP-Biasi, Dante (0-2)
T-3:20 A-844
HR GCU - Quiggle, Kona (1), Malis, Zach (1)

Mar 10, 2018 at Phoenix, Ariz.

Penn State. 000 115 000 00 - 7 13 2 (4-8)

GCU...... 013 001 020 01 - 8 12 1 (6-8)

WP-Vorhof, Mick (2-2) LP-Distasio, Nick (2-2) T-3:49 A-739

HR PSU - Giavedoni, Braxton (2)

Mar 17, 2018 at University Park, Pa,
NJIT...... 000 102 000 - 3 8 0 (7-6)
Penn State. 101 020 00X - 4 9 2 (5-8)
WP-Hagenman, Justin (2-1) Save-Mellott,
Mason(3) LP-LUBRESKI, Sean (2-1) T-2:24

Mar 17, 2018 at University Park, Pa.

NJIT...... 010 100 010 - 3 4 0 (7-7)

Penn State. 110 002 01X - 5 10 1 (6-8)

WP-Lehman, Taylor (2-1) Save-Mock, Eric(3)

LP-SONDERGARD, Brian (1-2) T-2:46 A-626

HR NJIT - UTTENDORFER, Jesse (1)

Mar 18, 2018 at University Park, Pa.
NJIT...... 000 000 701 - 8 11 2 (8-7)
Penn State. 000 011 400 - 6 3 3 (6-9)
WP-STAFFLINGER, Tyler (3-1) Save-DERER,
Tommy(1) LP-Marko Boricich (0-2) T-3:02
A-592
HR PSU - Sloniger, Ryan, Klemann, Connor

Mar 23, 2018 at Piscataway, N.J.
Penn State. 100 000 000 - 1 5 1 (6-10)
Rutgers... 000 004 00X - 4 8 1 (12-7)
WP-O'Reilly, John (2-1) LP-Hagenman, Justin
(2-2) T-2:17 A-266

Mar 24, 2018 at Piscataway, N.J.
Penn State. 000 000 000 - 0 6 1 (6-11)
Rutgers... 010 000 00X - 1 4 0 (13-7)
WP-Rutkowski, Harry (3-0) Save-Brito,
Serafino(3) LP-Lehman, Taylor (2-2) T-2:
A-566 A-566 or

Mar 25, 2018 at Piscataway, N.J.
Penn State. 002 400 102 - 9 13 2 (7-11)
Rutgers... 000 100 101 - 3 12 1 (13-8)
WP-Biasi, Dante (1-2) LP-Heatter, Eric (11) T-3:12 A-213
HR PSU - Klemann, Connor (4)
HR RU - Matera, Nick (2)

Mar 28, 2018 at University Park, Pa.
Cornell.... 021 302 02 - 10 7 3 (3-9)
Penn State. 021 020 1X - 6 6 1 (7-12)
WP-Bemiss, Jeb (1-1) Save-Wyatt, Colby(1)
LP-Boricich, Marko (0-3) T-3:26 A-405
HR COR - Matton, Kalani (1)

Mar 30, 2018 at University Park, Pa.
Purdue.... 102 000 000 - 3 6 2 (12-10)
Penn State. 000 000 110 - 2 8 2 (7-13)
WP-ANDREWS (3-3) Save-LEARNARD(3) LPHagenman, Justin (2-3) T-2:40 A-638

Mar 31, 2018 at University Park, Pa.
Purdue..... 032 100 000 - 6 8 0 (13-10)
Penn State. 201 000 000 - 3 6 1 (7-14)
WP-STROH (4-0) Save-CHEANEY(1) LP-Lehman,
Taylor (2-3) T-2:41 A-0
HR PUR - McGOWAN (8)
HR PSU - Giavedoni, Braxton (3)

Mar 31, 2018 at University Park, Pa.
Purdue.... 000 041 103 - 9 11 0 (14-10)
Penn State. 000 000 000 - 0 3 0 (7-15)
WP-JOHNSON (1-1) LP-Biasi, Dante (1-3)
T-3:15 A-1002

Apr 06, 2018 at West Lafayette, Ind.

Penn State. 000 050 001 - 6 6 2 (7-16)

Minnesota.. 000 313 00X - 7 6 0 (19-10)

WP-Schulze, Brett (6-0) Save-Meyer, Max(8)

LP-Lehman, Taylor (2-4) T-3:40 A-23

Apr 07, 2018 at West Lafayette, Ind.

Penn State. 000 000 011 - 2 2 1 (7-17)

Minnesota.. 211 610 15X - 17 17 3 (20-10)

WP-Fredrickson, Patri (4-0) LP-Taylor, Jeff
(0-1) T-3:02 A-23

HR PSU - Nadeau, Mason (1)

HR MINN - Vavra, Terrin (3), Coffey, Micah
(3), Boxwell, Alex (3)

Apr 08, 2018 at West Lafayette, Ind.
Penn State. 000 000 200 - 2 4 1 (7-18)
Minnesota. 002 021 30X - 8 11 1 (21-10)
WP-Meyer, Reggie (3-2) LP-Biasi, Dante (1-4)
T-3:15 A-32

Apr 10, 2018 at Pittsburgh, Pa.
Penn State. 001 000 001 0 - 2 7 0 (7-19)
West Va. . . 200 000 000 1 - 3 6 1 (14-15)
WP-Kessler, Sam (2-0) LP-Virbitsky, Kyle
(0-1) T-3:28 A-1160
HR PSU - Bowersox, Jordan (1)

Apr 13, 2018 at University Park, Pa. Ohio State. 000 010 000 - 1 6 1 (22-10) Penn State. 000 000 000 - 0 8 2 (7-20) WP-Michalik, Kyle (1-1) Save-Kinker, Seth(8) LP-Hagenman, Justin (2-4) T-3:00 A-1214

Apr 14, 2018 at University Park, Pa.
Ohio State. 001 400 000 - 5 10 2 (23-10)
Penn State. 000 000 010 - 1 7 3 (7-21)
WP-Feltner, Ryan (4-2) LP-Lehman, Taylor
(2-5) T-2:42 A-0 HR OSU - Cherry, Brady
(2), Dingler, Dillon (3)

Apr 14, 2018 at University Park, Pa.
Ohio State. 404 310 232 - 19 16 1 (24-10)
Penn State. 032 000 012 - 8 10 1 (7-22)
WP-Niemeyer, Adam (3-2) LP-Biasi, Dante (1-5) T-3:33 A-1412
HR OSU - Pohl, Conner (5), Cowles, Tyler (4)
HR PSU - Sbranti, Shea (1)

Apr 18, 2018 at University Park, Pa.
MtStMary's. 002 000 000 - 2 7 1 (10-22)
Penn State. 061 000 00X - 7 11 2 (8-22)
WP-Dees, Bailey (1-0) LP-MCGOUGH, Trey (2-3) T-3:00 A-497

Apr 20, 2018 at Ann Arbor, Mich.
Penn State. 000 000 005 - 5 6 4 (8-23)
Michigan... 552 601 00X - 19 18 1 (22-11)
WP-Henry, Tommy (7-0) LP-Hagenman, Justin
(2-5) T-3:11 A-680
HR MICH - Engelmann, Jonatha (5), Franklin,
Jesse (7)

Apr 21, 2018 at Ann Arbor, Mich.
Penn State. 001 040 101 00 - 7 14 1 (8-24)
Michigan... 012 010 210 01 - 8 13 1 (23-11)
WP-Tribucher, William (3-2) LP-Virbitsky,
Kyle (0-2) T-4:06 A-1116
HR PSU - Giavedoni, Braxton (4)
HR MICH - Bullock, Christan (1)

Apr 22, 2018 at Ann Arbor, Mich.
Penn State. 000 000 101 - 2 4 5 (8-25)
Michigan... 301 505 00X - 14 14 2 (24-11)
WP-Kauffmann, Karl (5-2) LP-Lehman, Taylor
(2-6) T-2:59 A-1811 HR MICH - Franklin,
Jesse (8), Nwogu, Jordan (2)

Apr 25, 2018 at Allentown, Pa.
Penn State. 001 040 111 - 8 8 0 (9-25)
Lafayette. 000 000 010 - 1 5 1 (13-29)
WP-Mock, Eric (1-0) LP-Jones, Connor (0-2)
T-2:50 A-377 HR PSU - Robison, Curtis (2)

Apr 27, 2018 at University Park, Pa.
N'western.. 010 100 023 - 7 14 0 (11-24)
Penn State. 001 020 300 - 6 10 2 (9-26)
WP-Gannon, Matt (2-0) LP-Mellott, Mason (01) T-2:41 A-652

Apr 28, 2018 at University Park, Pa.
N'western.. 000 001 160 - 8 13 3 (12-24)
Penn State. 020 111 200 - 7 11 1 (9-27)
WP-Katz, Danny (1-3) Save-Fordon, Richard(3) LP-Mock, Eric (1-1) T-3:24 A-1019
HR NU - Maxwell, Charlie (2)

Apr 29, 2018 at University Park, Pa.
N'western.. 102 030 000 - 6 9 3 (13-24)
Penn State. 011 000 100 - 3 4 4 (9-28)
WP-Alepra, Anthony (2-0) Save-Bordignon,
Tommy(5) LP-Dees, Bailey (1-1) T-3:10
A-733 A-733

May 04, 2018 at University Park, Pa.
Mich State. 000 000 001 - 1 4 1 (16-24)
Penn State. 114 700 00X - 13 15 3 (10-28)
WP-Hagenman, Justin (3-5) LP-Landon, Ethan
(3-6) T-2:54 A-541

#### LINE SCORES

May 05, 2018 at	University Park,	Pa.
Mich State. 001	000 000 - 1 3	3 (16-25)
Penn State. 000	014 10X - 6 10	0 (11-28)
WP-Biasi, Dante	(2-5) LP-Erla, Ma	ason (5-4)
T-2:48 Á-0 HR	PSU - Sloniger, I	Ryan (4)

May 05, 2018 at University Park, Pa.
Mich State. 130 010 010 - 6 10 0 (17-25)
Penn State. 202 000 000 - 4 8 4 (11-29)
WP-Lowery, Jake (4-2) Save-McCauley, Riley(4)
LP-Dees, Bailey (1-2) T-2:54 A-1088

May 08, 2018 at Pittsburgh, Pa.

Penn State. 000 002 000 - 2 5 0 (11-30)
Pittsburgh. 001 000 20X - 3 6 2 (27-19)
WP-TJ Pagan (4-0) Save-Yaya Chentouf(8)
LP-Larkin, Conor (0-2) T-3:02 A-802
HR PSU - Sloniger, Ryan (5)
HR UP - Liam Sabino (13)

May 10, 2018 at University Park, Pa.

Xavier..... 020 030 000 - 5 7 1 (16-33)
Penn State. 000 203 01X - 6 8 1 (12-30)
WP-Virbitsky, Kyle (1-2) Save-Mellott,
Mason(4) LP-KENT, Matt (4-2) T-2:48 A-427
HR PSU - Hendershot, Parker (1)

May 11, 2018 at University Park, Pa.

Xavier..... 006 002 3 - 11 15 0 (17-33)
Penn State. 000 001 0 - 1 3 0 (12-31)
WP-ZWACK, Nick (2-5) LP-Hagenman, Justin
(3-6) T-2:20 A-0
HR XU - GELLENBECK, Joe (8), FOURNIER, Ryan
(2)

May 11, 2018 at University Park, Pa.

Xavier..... 000 001 0 - 1 3 0 (17-34)
Penn State. 063 013 X - 13 13 1 (13-31)
WP-Biasi, Dante (3-5) LP-MILLER, Evan (1-3)
T-2:23 A-573
HR PSU - Sbranti, Shea (2)

May 14, 2018 at University Park, Pa. St. Bona... 101 000 000 - 2 7 1 (9-31) Penn State. 070 000 30X - 10 13 1 (14-31) WP-Mock, Eric (2-1) LP-VINCENT, Casey (4-3) T-2:45 A-525

May 15, 2018 at Plymouth Meeting, PA
Penn State. 010 200 40 - 7 10 0 (15-31)
Villanova.. 100 020 10 - 4 10 0 (8-37)
WP-Larkin, Conor (1-2) LP-Jake Esp (0-1)
T-2:37 A-481

# **TEAM GAME HIGHS**

1	EAM GAME HIGHS	
<b>Batting</b> At bats: Runs scored:	48 at Michigan (Apr 21, 201 13 vs Michigan State (May 04, 201 13 vs Xavier (May 11, 201	8)
Hits: RBIs: Doubles:	15 vs Michigan State (May 04, 201 13 vs Xavier (May 11, 201 5 vs Michigan State (May 04, 201 5 vs Xavier (May 11, 201	8) 8) 8)
Triples: Home runs:	2 vs Xavier (May 11, 201 2 vs Xavier (May 11, 201 2 at Elon (Feb 17, 201 2 vs NJIT (Mar 18, 201	8) 8)
Total bases: Walks: Strikeouts: Sac hits: Sac flies: Stolen bases: Hit by pitch:	23 at Michigan (Apr 21, 201 10 vs Cornell (Mar 28, 201 19 at Grand Canyon (Mar 08, 201 2 at Rutgers (Mar 24, 201 3 vs Northwestern (Apr 29, 201 5 vs St. Bonaventure (May 14, 201 4 vs Monmouth (Feb 24, 2018 at Cary, NC 4 vs Northwestern (Apr 28, 201 4 vs Northwestern (Apr 29, 201 4 vs Northwestern (Apr 29, 201	8) 8) 8) 8) 8) 8) 2)
Caught stealing: Runners LOB: Hit into DP: Fielding	1 (13 games 14 vs Northwestern (Apr 28, 2011 2 (5 games	s) 8)
Putouts: Assists:	31 at Michigan (Apr 21, 201 14 vs St. John's (Feb 25, 2018 at Cary, N.C 14 at Rutgers (Mar 24, 201 14 vs St. Bonaventure (May 14, 201	).) 8)
Errors:	<ul> <li>at UC Santa Barbara (Mar 03, 201)</li> <li>at Michigan (Apr 22, 201)</li> </ul>	8) 8)
Passed balls: DPs turned: <b>Pitching</b>	3 vs St. Bonaventure (May 14, 2018 3 vs St. Bonaventure (May 14, 2018	
Innings pitched: Runs allowed:	10.1 at Michigan (Apr 21, 2018 19 vs Ohio State (Apr 14, 2018 19 at Michigan (Apr 20, 2018	8)
Earned runs: Walks allowed:	18 vs Ohio State (Apr 14, 2018 10 vs Cornell (Mar 28, 2018 10vs West Virginia (Apr 10, 2018 at Pittsburgh, Pa	8)
Strikeouts:	at Elon (Feb 16, 2018 15 vs Lafayette (Apr 25, 2018 at Allentown, Pa	8)
Hits allowed:	18 vs St. John's (Feb 25, 2018 at Cary, N.C 18 at Michigan (Apr 20, 2018	).)
Doubles allowed:	5 vs Monmouth (Feb 24, 2018 at Cary, NC vs St. John's (Feb 25, 2018 at Cary, N.C	C)
Triples allowed: Homers allowed: Wild pitches: Hit batters:	1 (8 games 3vs Minnesota (Apr 07, 2018 at West Lafayette, In 5 vs Ohio State (Apr 14, 201 4 vs Ohio State (Apr 14, 201	d.) 8)

i iii battoror		10 01110 01010 ( Ipi 1 1) 20 10)
IND	IVII	DUAL GAME HIGHS
<b>Batting</b> At bats:	6	(8 games)
Runs scored:	4	Gibson, Tommy vs Xavier (May 11, 2018)
Hits:	4	Sloniger, Ryan at Rutgers (Mar 25, 2018)
RBIs:	4	Sloniger, Ryan vs NJIT (Mar 18, 2018)
	4	Hendershot, Parker vs Xavier (May 10, 2018)
Doubles:	2	Giavedoni, Braxton vs Cornell (Mar 28, 2018)
	2Hugl	hes, Conlin vs Lafayette (Apr 25, 2018 at Allentown, Pa.)
	2	Kremer, Kris vs Michigan State (May 04, 2018)
Triples:	1	(17 games )
Home runs:	1	(21 games )
Total bases: Walks:	6 4	(6 games ) Orndorff, Derek vs Cornell (Mar 28, 2018)
Strikeouts:	4	Goodnight, Logan at Elon (Feb 17, 2018)
Ottinoouts.	4	Sbranti, Shea at UC Santa Barbara (Mar 05, 2018)
Sac hits:	1	(12 games)
Sac flies:	i	(19 games)
Stolen bases:	3	Nadeau, Mason at Rutgers (Mar 25, 2018)
Hit by pitch:	2	(4 games )
Caught stealing:	1	(13 games )
Runners LOB:	7	Robison, Curtis vs St. Bonaventure (May 14, 2018)
Fielding	4.5	Olasiasa Dura et Elea (Esta 10, 0010)
Putouts: Assists:	15 9	Sloniger, Ryan at Elon (Feb 16, 2018) Weisenseel, Joe at Rutgers (Mar 24, 2018)
Assists: Errors:	2	(8 games )
Passed balls:	3	Orndorff, Derek vs St. Bonaventure (May 14, 2018)
Pitching	0	Official in Borott vo ot. Boriavoritaro (May 11, 2010)
Innings pitched:	8.0	Hagenman, Justin vs Northwestern (Apr 27, 2018)
Runs allowed:	9	Hagenman, Justin at Michigan (Apr 20, 2018)
	9	Taylor, Jeff at Michigan (Apr 20, 2018)
Earned runs:	9	Hagenman, Justin at Michigan (Apr 20, 2018)
Walks allowed:		asi, Dante vs Minnesota (Apr 08, 2018 at West Lafayette, Ind.)
Strikeouts:	9	Hagenman, Justin vs Purdue (Mar 30, 2018)
Hits allowed:	9 10	Dees, Bailey vs Xavier (May 10, 2018)
nits allowed:	10	Taylor, Jeff at Michigan (Apr 20, 2018) Hagenman, Justin vs Northwestern (Apr 27, 2018)
Doubles allowed:	4	Hagenman, Justin vs Northwestern (Apr 27, 2016)
Triples allowed:	1	(8 games)
Homers allowed:	2	Hagenman, Justin at Grand Canyon (Mar 09, 2018)
		Lehman, Taylor vs Ohio State (Apr 14, 2018)
Wild pitches:	2	Lehman, Taylor at Grand Canyon (Mar 10, 2018)
	2	Larkin, Conor vs Cornell (Mar 28, 2018)
LPCL II	2 2 2 2 2 Virt	Mock, Eric vs Ohio State (Apr 14, 2018)
Hit batters:		oitsky, Kyle vs Minnesota (Apr 07, 2018 at West Lafayette, Ind.)
	2	Mock, Eric vs Ohio State (Apr 14, 2018)

Mellott, Mason vs Michigan State (May 05, 2018)

#### OPPONENT TEAM GAME HIGHS

DPFUI	IEI	VI IEAW DAWE NIONS
Batting At bats:	46	us Ct. John's /Fob 0F 0010 at Com. N.C.)
Runs scored:	19	vs St. John's (Feb 25, 2018 at Cary, N.C.) vs Ohio State (Apr 14, 2018)
nulis scoleu.	19	at Michigan (Apr 20, 2018)
Hits:	18	vs St. John's (Feb 25, 2018 at Cary, N.C.)
11113.	18	at Michigan (Apr 20, 2018)
RBIs:	19	at Michigan (Apr 20, 2018)
Doubles:	5	vs Monmouth (Feb 24, 2018 at Cary, NC)
Doubles.	5	vs St. John's (Feb 25, 2018 at Cary, N.C.)
Triples:	1	(8 games)
Home runs:		s Minnesota (Apr 07, 2018 at West Lafayette, Ind.)
Total bases:		vs Minnesota (Apr 07, 2018 at West Lafayette, Ind.)
Walks:	10	vs Cornell (Mar 28, 2018)
vvano.		vs West Virginia (Apr 10, 2018 at Pittsburgh, Pa.)
Strikeouts:	15	at Elon (Feb 16, 2018)
Ottinoodio.	15	vs Lafayette (Apr 25, 2018 at Allentown, Pa.)
Sac hits:	2	(6 games )
Sac flies:	3	vs Ohio State (Apr 14, 2018)
Stolen bases:	6	vs Michigan State (May 05, 2018)
Hit by pitch:	4	vs Ohio State (Apr 14, 2018)
Caught stealing:	2	(4 games )
Runners LOB:	15	at Michigan (Apr 21, 2018)
Hit into DP:	3	vs St. Bonaventure (May 14, 2018)
Fielding		, , , , , , , , , , , , , , , , , , , ,
Putouts:	33	at Grand Canyon (Mar 10, 2018)
	33	at Michigan (Apr 21, 2018)
Assists:	13	(5 games)
Errors:	3	(6 games )
Passed balls:	3	at Michigan (Apr 20, 2018)
DPs turned:	2	(5 games)
Pitching		
Innings pitched:	11.0	
	11.0	
Runs allowed:	13	vs Michigan State (May 04, 2018)
	13	vs Xavier (May 11, 2018)
Earned runs:	13	vs Xavier (May 11, 2018)
Walks allowed:	10	vs Cornell (Mar 28, 2018)
Strikeouts:	19	at Grand Canyon (Mar 08, 2018)
Hits allowed:	15	vs Michigan State (May 04, 2018)
Doubles allowed:	5	vs Michigan State (May 04, 2018)
T: 1	5	vs Xavier (May 11, 2018)
Triples allowed:	2	vs Xavier (May 11, 2018)
Homers allowed:	2	at Elon (Feb 17, 2018)
Wild nitabası	2 2 2 3 v	vs NJIT (Mar 18, 2018)
Wild pitches:	3	s Minnesota (Apr 06, 2018 at West Lafayette, Ind.) vs Mount St. Mary's (Apr 18, 2018)
	3	vs Mount St. Mary's (Apr 18, 2018) vs Northwestern (Apr 28, 2018)
Hit batters:	3 4	vs Monmouth (Feb 24, 2018 at Cary, NC)
i iii Dalleis.	4	vs Northwestern (Apr 28, 2018)
	4	vs Northwestern (Apr 29, 2018)
	4	va Northwestern (Apr 29, 2010)

# OPPONENT INDIV. GAME HIGHS

UPPUN	E	NI INDIV. GAME HIGHS
Batting	_	(5)
At bats:	6	(5 games )
Runs scored:	4	Clementi at Michigan (Apr 20, 2018)
Hits:	4	(4 games)
RBIs:	6	Nelson at Michigan (Apr 20, 2018)
Doubles:	3	Nelson at Michigan (Apr 20, 2018)
Triples:	1	(8 games )
Home runs:	1	(28 games)
Total bases:	8	Maxwell vs Northwestern (Apr 28, 2018)
Walks:	4	Zarbnisky, B vs West Virginia (Apr 10, 2018 at Pittsburgh, Pa.)
Strikeouts:	3	(12 games)
Sac hits:	2	Smith, R. vs Minnesota (Apr 08, 2018 at West Lafayette, Ind.)
Sac flies:	2 3 2 2	Foppe vs Ohio State (Apr 14, 2018)
Stolen bases:	3	Gleaves,D vs Michigan State (May 05, 2018)
Hit by pitch:	2	Bitar vs Cornell (Mar 28, 2018)
Caught stealing:	5	SHIPLEY vs Purdue (Mar 31, 2018)
Runners LOB:	Ö	Mezzenga vs Minnesota (Apr 08, 2018 at West Lafayette, Ind.)
Fielding Putouts:	17	Platt at Elon (Feb 16, 2018)
rulouis.	17	
Assists:		Pettersen vs Minnesota (Apr 06, 2018 at West Lafayette, Ind.)
Assists.	6	CAUSA vs Mount St. Mary's (Apr 18, 2018)
Errors:	2	(6 games)
Passed balls:		BONNER vs Purdue (Mar 31, 2018)
i asseu bails.	2	Keener at Michigan (Apr 20, 2018)
Pitching	_	receive at whorligan (ripi 20, 2010)
Innings pitched:	9.	O'Reilly at Rutgers (Mar 23, 2018)
Runs allowed:	10	
Earned runs:	9	Landon, Evs Michigan State (May 04, 2018)
Walks allowed:	4	(6 games)
Strikeouts:	11	
ou moodio.	11	Kauffmann at Michigan (Apr 22, 2018)
Hits allowed:	9	Niemeyer vs Ohio State (Apr 14, 2018)
	9	Vincent vs St. Bonaventure (May 14, 2018)
Doubles allowed:	4	Landon, E vs Michigan State (May 04, 2018)
Triples allowed:	2	ZWACK vs Xavier (May 11, 2018)
Homers allowed:	1	(21 games)
Wild pitches:	2	Horton vs Minnesota (Apr 06, 2018 at West Lafayette, Ind.)
*	2	Christie vs Northwestern (Apr 28, 2018)
Hit batters:	4	Molettiere vs Monmouth (Feb 24, 2018 at Cary, NC)

# LAST TIME

INDIVIDUAL	
4 Hits in a Game	Ryan Sloniger (4); at Rutgers, Mar. 25, 2018J.C. Coban (5); at Houston Baptist, Mar. 8, 2013
7 At Bats in a Game Aaron Nova	ak (7), James Coates (7), Greg Guers (7); Illinois, Apr. 25, 2015
5 Runs in a Game	Tommy Gibson (4); Xavier, May 11, 2018 Ben Heath (5); Michigan State, May 1, 2010 Derek Bochna (6); vs. Chicago State, Mar. 9, 1993
2 Doubles in a Game	Kris Kremer (2); Michigan State, May 4, 2018 Cory Wine (3); Bucknell, Apr. 25, 2006
·	Lance Thompson (2); Illinois, May 1, 2005
3 Home Runs in a Game	
7 RBIs in a Game	Aaron Novak (8); at Charleston Southern, Mar. 8, 2015 Aaron Novak (8); at Charleston Southern, Mar. 8, 2015 Aaron Novak (8); at Charleston Southern, Mar. 8, 2015
	Aaron Novak (11); at Charleston Southern, Mar. 8, 2015
4 Strikeouts in a Game	
	Mason Nadeau (3); at Rutgers, Mar. 25, 2018 Ray Lopez (4); Lock Haven, Apr. 4, 1991
2 Hit By Pitch in a Game3+ Hit By Pitch in a Game	Shea Sbranti (2); Xavier, May 10, 2018 J.J. White (3); vs. Stephen F. Austin, Mar. 1, 2013
Complete Game Win Complete Game Shutout Complete Game in a Big Ten Game Complete Game by a Freshman Individual No Hitter 9 innings Combined ShutoutSal Biasi,	Dante Biasi (7.0 IP); Xavier, May 11, 2018 Dante Biasi (7.0 IP); Xavier, May 11, 2018 Greg Welsh (9.0 IP); Michigan State, May 17, 2013 Justin Hagenman (8.0 IP); at Indiana, May 13, 2017 Dante Biasi (7.0 IP); Xavier, May 11, 2018 Stephen Hill (9.0 IP); lowa, Apr. 21, 2012 Dakota Forsyth, and Jack Anderson; Maryland, Apr. 30, 2016
10 Strikeouts in a Game	
TEAM Scored 20+ Runs Scored 30+ Runs	20; at Lafayette, Apr. 6, 2016 33; Army, May 5, 1966
	19 at Grand Canyon, Mar. 8, 2018 10; Cornell, Mar. 28, 2018
2+ Triples	
	8; NYIT, Mar. 19, 2014
Shut Out – At home	
Was Shut Out - At home	
Swept a Conference Series Were Swept in a Conference Series	
Swept a Non-Conference Series Were Swept in a Non-Conference Series	at Elon, Feb. 15-17, 2018 at GCU, Mar. 8-10, 2018
Walked 10+	
Struck Out 10+ Struck Out 15+	
Walk Off Win at Mich	No. 22 Nebraska (9th - Double - Nick Riotto), May 18, 2017 igan (11th - Suicide Squeeze - Jack Blomgren), Apr. 21, 2018
Turned a Triple Play Turned 2 Triple Plays in a Game	Michigan State, May 6, 2014 Michigan State, May 6, 2014
Won Both Games in a Doubleheader Lost Both Games in a Doubleheader	
, ,	vs. NYIT, Mar. 11, 2016
Lost in Extra Innings	
Game Shortened Due to Weather - At he Game Shortened Due to Weather - Awa	

# STARTING LINEUP

BY POSITION (Team W-L PITCHER:	. record wi	hen starter)
31 Hagenman, Justin	13	(3-10)
38 Biasi, Dante	10	(5 7)
10 Lehman, Taylor		
12 Mock, Eric	Λ	(2-0)
44 Dees, Bailey	o	(Z-1)
8 Larkin, Conor	∠	(U-Z)
42 Virbitsky, Kyle		(1-0)
21 Taylor, Jeff		(U-1)
11 Sloniger, Ryan	20	(11.07)
22 Orndorff Dorok	7	(۱۲ <u>-</u> ۲۱)
22 Orndorff, Derek 2 Hughes, Conlin	/	(4-5) (0 1)
FIRST BASE:		
28 Sbranti, Shea	30	(11-19)
17 Robison, Curtis		
9 Hendershot, Parke	6	(3-3)
4 Klemann, Connor	1	(0-1)
22 Orndorff, Derek SECOND BASE:	1	(1-0)
2 Hughes, Conlin	06	(0.40)
37 Kremer, Kris	20	(0-10)
04 Weiner, Mis	/	(0.7)
24 Weisenseel, Joe	/	(U-7)
5 Gibson, Tommy THIRD BASE:	0	(4-2)
4 Klemann, Connor	40	(4.4.00)
6 Goodnight, Logan	4Z	(14-20)
9 Hendershot, Parke	3	(U-3)
		(1-0)
SHORTSTOP:	47	(5.40)
24 Weisenseel, Joe	17	(2-12)(3-12)
5 Gibson, Tommy		(3-8)(3-8)
6 Goodnight, Logan		(3-8)
2 Hughes, Conlin	/	(4-3)
LEFT FIELD:	00	(40.00)
23 Giavedoni, Braxto		
20 Nadeau, Mason	9	(2-7)
9 Hendershot, Parke 17 Robison, Curtis	3	(3-0)
17 Hobison, Curtis	1	(0-1)
CENTER FIELD:	04	(0, 00)
13 Bowersox, Jordan		
20 Nadeau, Mason		
14 Hippenhammer, Mac	3	(1-2)
RIGHT FIELD:	00	(0.40)
17 Robison, Curtis	22	(9-13)
13 Bowersox, Jordan	14	(5-9)
23 Giavedoni, Braxto	5	(1-4)
37 Kremer, Kris	4	(0-4)
22 Orndorff, Derek	1	(0-1)
DESIGNATED HITTER:		(=\
9 Hendershot, Parke	17	(2-15)
20 Nadeau, Mason	8	(3-5)
11 Sloniger, Ryan	6	(4-2)
28 Sbranti, Shea	5	(2-3)
17 Robison, Curtis	3	(2-1)
4 Klemann, Connor	2	(0-2)
24 Weisenseel, Joe	1	(1-0)
37 Kremer, Kris	1	(1-0)
6 Goodnight, Logan	1	(0-1)
5 Gibson, Tommy	1	(0-1)
23 Giavedoni, Braxto	1	(0-1)

LINEUI	
BY LINEUP SPOT (Team	W-L record when starter)
13 Bowersox, Jordan	
	4(0-4)
20 Nadeau, Mason	
24 Weisenseel, Joe	1(0-1)
2ND SPOT:	00 (44.07)
11 Sloniger, Ryan 28 Sbranti, Shea	38(11-27)
13 Bowersox, Jordan	(1-2) 2 (2-0)
	1(0-1)
23 Giavedoni, Braxto	1 (1-0)
4 Klemann, Connor	1(0-1)
3RD SPOT:	(- /
4 Klemann, Connor	34(9-25)
13 Bowersox, Jordan	4(0-4)
	3(2-1)
23 Giavedoni, Braxto	2(1-1)
28 Sbranti, Shea	2(2-0)
11 Sloniger, Ryan	1(1-0)
CLEANUP:	04 (0.40)
28 Sbranti, Shea	21(9-12)
23 Giavedoni, Braxto	
4 Klomann Connor	7(2-5) 2(1-1)
11 Sloniger, Ryan	
17 Robison, Curtis	
13 Bowersox, Jordan	1 (0-1)
20 Nadeau, Mason	
5TH SPOT:	
23 Giavedoni, Braxto	21(6-15)
17 Robison, Curtis	
9 Hendershot, Parke	5(3-2)
20 Nadeau, Mason	4(1-3)
28 Sbranti, Shea	3(1-2)
11 Sloniger, Ryan	3(2-1)
4 Klemann, Connor	2(2-0)
37 Kremer, Kris 6TH SPOT:	1(0-1)
17 Robison, Curtis	1/ (5.0)
	9(2-7)
20 Nadeau, Mason	
2 Hughes, Conlin	7(2-5)
23 Giavedoni, Braxto	5(1-4)
4 Klemann, Connor	2(2-0)
37 Kremer, Kris	1(0-1)
7TH SPOT:	
24 Weisenseel, Joe	11(4-7)
	10(4-6)
17 Robison, Curtis	
20 Nadeau, Mason	6(1-5)
28 Sbranti, Shea	
37 Kremer, Kris	2(1-1)
6 Goodnight Logan	2(0-2)
	1(0-1)
8TH SPOT:	(0 1)
	10(4-6)
24 Weisenseel, Joe	7(2-5)
20 Nadeau, Mason	7(2-5)
37 Kremer, Kris	6(1-5)
	6(3-3)
17 Robison, Curtis	
	2(0-2)
	2(0-2)
28 Sbranti, Shea	
22 Orndorff, Derek	(1-0)
9TH SPOT:	11 (0.0)
	11(3-8)
22 Orndorff, Derek	
	6(2-4)
24 Weisenseel, Joe	6(0-6)
14 Hippenhammer, Mac	
37 Kremer, Kris	2(2-0)

# **TEAM GAME-BY-GAME**Batting (All games)

Date	Opponent	ab	r	h	rbi	2b	3b	hr	tb	bb	ibb	sb	CS	hbp	sac	sf	qdp	k	ро	а	е	lob	avg
Feb 16	at Elon	30	2	4	2	0	0	1	7	4	0	0	0	2	1	0	0	16	27	7	0	8	.133
Feb 17	at Elon	37	8	10	8	2	0	2	18	8	0	1	0	1	0	0	0	17	27	8	0	11	.209
Feb 18	at Elon	34	3	7	3	2	1	1	14	2	0	1	1	0	0	0	0	10	27	8	0	6	.208
Feb 23	vs UMBC	30	1	3	0	1	0	0	4	7	0	1	0	0	0	0	0	9	27	9	1	9	.183
Feb 24	vs Monmouth	35	8	8	7	1	1	0	11	3	0	4	1	4	0	0	0	9	27	9	1	7	.193
Feb 25	vs St. John's	35	4	9	4	2	0	0	11	4	0	0	0	2	0	1	0	10	27	14	2	11	.204
Mar 03	at UC Santa Barbara	37	4	12	4	0	0	1	15	2	0	1	0	0	0	0	1	9	24	8	5	8	.223
Mar 04	at UC Santa Barbara	30	0	1	0	0	0	0	1	3	0	1	0	0	0	0	0	14	24	9	0	6	.201
Mar 05	at UC Santa Barbara	36	8	11	8	3	1	1	19	7	0	2	0	0	1	0	0	14	27	11	2	9	.214
Mar 08	at Grand Canyon	33	1	6	1	2	0	1	11	0	0	0	0	0	0	0	0	19	24	9	0	5	.211
Mar 09	at Grand Canyon	37	7	11	6	1	0	0	12	4	0	2	1	2	1	1	0	10	25	10	0	11	.219
Mar 10	at Grand Canyon	44	7	13	7	3	0	1	19	7	0	0	0	0	0	0	0	11	30	12	2	11	.227
Mar 17	NJIT	31	4	9	4	2	1	0	13	3	0	0	1	1	0	0	0	9	27	9	2	7	.232
Mar 17	NJIT	31	5	10	5	4	1	0	16	5	0	1	1	1	0	1	0	3	27	7	1	9	.237
Mar 18	NJIT	32	6	3	6	0	0	2	9	7	0	1	0	1	0	0	0	11	27	9	3	7	.229
*Mar 23	at Rutgers	31	1	5	1	2	0	0	7	2	0	0	0	1	0	1	1	6	24	11	1	7	.225
*Mar 24	at Rutgers	31	0	6	0	0	0	0	6	2	0	1	0	1	2	0	0	9	24	14	1	9	.223
*Mar 25	at Rutgers	39	9	13	7	1	0	1	17	6	0	4	0	3	0	1	1	8	27	10	2	13	.230
Mar 28	CORNELL	26	6	6	4	2	0	0	8	10	0	1	0	2	0	0	0	5	22	5	1	11	.230
*Mar 30	PURDUE	34	2	8	2	1	0	0	9	2	0	0	0	0	1	1	0	8	27	9	2	9	.230
*Mar 31	PURDUE	32	3	6	3	0	0	1	9	4	0	0	0	0	1	0	0	7	27	12	1	7	.228
*Mar 31	PURDUE	30	0	3	0	1	0	0	4	6	0	1	0	1	0	0	0	11	27	12	0	10	.223
*Apr 06	vs Minnesota	31	6	6	5	0	0	0	6	8	0	0	0	2	0	1	1	6	24	1	2	9	.222
*Apr 07	vs Minnesota	30	2	2	2	1	0	1	6	1	0	0	0	0	0	0	0	9	24	6	1	2	.216
*Apr 08	vs Minnesota	31	2	4	2	2	0	0	6	3	0	0	0	1	1	0	0	10	24	8	1	7	.213
Apr 10	vs West Virginia	35	2	7	1	0	0	1	10	3	0	1	1	2	0	0	2	12	29	8	0	8	.212
*Apr 13	OHIO STATE	32	0	8	0	1	0	0	9	4	0	2	0	1	1	0	2	5	27	8	2	11	.214
*Apr 14	OHIO STATE	33	1	7	1	1	1	0	10	4	0	0	0	0	0	0	2	7	27	7	3	9	.214
*Apr 14	OHIO STATE	37	8	10	8	2	1	1	17	5	0	0	0	0	1	0	0	9	27	6	1	8	.216
Apr 18	MOUNT ST. MARY'S	35	7	11	6	2	1	0	15	3	0	2	1	2	0	0	0	2	27	6	2	9	.219
*Apr 20	at Michigan	33	5	6	4	2	1	0	10	6	0	0	0	2	0	0	2	14	24	11	4	9	.218
*Apr 21	at Michigan	48	7	14	7	4	1	1	23	5	0	0	0	0	0	0	0	12	31	7	1	13	.221
*Apr 22	at Michigan	33	2	4	1	2	0	0	6	1	0	0	0	0	0	0	0	14	24	3	5	5	.218
Apr 25	vs Lafayette	32	8	8	6	2	0	1	13	4	0	2	1	1	0	2	0	11	27	6	0	4	.219
*Apr 27	NORTHWESTERN	33	6	10	5	2	1	0	14	6	0	0	1	0	1	1	0	4	27	6	2	8	.222
*Apr 28	NORTHWESTERN	38	7	11	5	4	1	0	17	5	0	4	0	4	1	0	0	8	27	9	1	14	.224
*Apr 29	NORTHWESTERN	28	3	4	3	0	0	0	4	6	0	3	0	4	0	3	0	5	27	11	4	11	.222
*May 04	MICHIGAN STATE	38	13	15	12	5	0	0	20	3	0	0	0	2	0	1	1	8	27	8	3	7	.227
*May 05	MICHIGAN STATE	33	6	10	4	1	0	1	14	4	0	2	1	0	0	0	1	7	27	13	0	7	.229
*May 05	MICHIGAN STATE	33	4	8	4	1	0	0	9	3	0	0	1	0	0	1	0	8	27	9	4	6	.229
May 08	at Pittsburgh	30	2	5	2	0	1	1	10	3	0	1	1	1	0	0	1	9	24	4	0	7	.228
May 10	XAVIER	29	6	8	6	4	0	1	15	3	0	1	0	2	0	1	2	9	27	7	1	5	.229
May 11	XAVIER	23	1	3	1	0	2	0	7	1	0	0	1	0	0	0	0	4	21	2	0	2	.227
May 11	XAVIER	30	13	13	13	5	0	1	21	3	0	0	0	3	0	1	1	7	21	7	1	6	.232
May 14	ST. BONAVENTURE	37	10	13	10	0	1	0	15	6	0	5	0	1	0	1	0	6	27	14	1	11	.234
May 15	at Villanova	31	7	10	7	3	1	0	15	4	0	2	0	1_	0	1	1	6	21	4	0	6	.236
Totals		1528	217	361	197	74	17	21	532	192	0	47	13	51	12	19	19	417	1193	383	66	375	.236

# TEAM GAME-BY-GAME

Pitching (All games)

Date	Opponent	ip	h	r	er	bb	SO	2b	3b	hr	wp	bk	hbp	dp	ibb	score	W-l	SV	era
Feb 16	at Elon	9.0	5	1	1	6	15	1	0	0	1	0	0	1	0	2-1	1-0	1	1.00
Feb 17	at Elon	9.0	9	6	6	6	7	1	1	1	2	0	0	0	0	8-6	2-0	2	3.50
Feb 18	at Elon	9.0	3	2	2	3	7	0	0	1	0	0	0	0	0	3-2	3-0	3	3.00
Feb 23	vs UMBC	9.0	6	2	2	2	11	0	0	1	0	0	0	1	0	1-2	3-1	3	2.75
Feb 24	vs Monmouth	9.0	12	9	8	3	9	5	0	2	1	0	1	2	0	8-9	3-2	3	3.80
Feb 25	vs St. John's	9.0	18	18	16	6	4	5	1	0	2	0	1	0	0	4-18	3-3	3	5.83
Mar 03	at UC Santa Barbara	8.0	12	10	6	5	6	4	0	1	1	0	2	0	0	4-10	3-4	3	5.95
Mar 04	at UC Santa Barbara	8.0	8	4	3	1	7	2	0	0	0	1	1	0	0	0-4	3-5	3	5.66
Mar 05	at UC Santa Barbara	9.0	12	7	6	6	5	2	0	0	0	0	2	1	0	8-7	4-5	4	5.70
Mar 08	at Grand Canyon	8.0	9	8	8	7	9	3	0	0	3	0	1	0	0	1-8	4-6	4	6.00
Mar 09	at Grand Canyon	8.1	11	8	8	6	7	0	0	2	1	0	1	1	1	7-8	4-7	4	6.23
Mar 10	at Grand Canyon	10.0	12	8	7	6	11	2	0	0	4	0	0	1	1	7-8	4-8	4	6.24
Mar 17	NJIT	9.0	8	3	2	2	7	1	0	0	1	0	0	0	0	4-3	5-8	5	5.90
Mar 17	NJIT	9.0	4	3	2	5	7	2	0	1	1	0	0	1	0	5-3	6-8	6	5.62
Mar 18	NJIT	9.0	11	8	8	2	9	1	0	0	1	0	1	0	0	6-8	6-9	6	5.78
*Mar 23	at Rutgers	8.0	8	4	4	2	6	0	0	0	0	0	0	1	0	1-4	6-10	6	5.71
*Mar 24	at Rutgers	8.0	4	1	0	2	3	2	0	0	1	0	0	0	0	0-1	6-11	6	5.40
*Mar 25	at Rutgers	9.0	12	3	2	0	6	2	0	1	1	0	0	0	0	9-3	7-11	6	5.21
Mar 28	CORNELL	7.1	7	10	10	10	9	2	0	1	2	0	3	1	0	6-10	7-12	6	5.52
*Mar 30	PURDUE	9.0	6	3	1	2	11	0	0	0	0	0	0	0	0	2-3	7-13	6	5.29
*Mar 31	PURDUE	9.0	8	6	5	5	10	0	0	1	0	0	0	1	0	3-6	7-14	6	5.27
*Mar 31	PURDUE	9.0	11	9	9	7	9	1	0	0	1	0	1	0	0	0-9	7-15	6	5.45
*Apr 06	vs Minnesota	8.0	6	7	5	8	12	0	0	0	1	0	0	0	0	6-7	7-16	6	5.45
*Apr 07	vs Minnesota	8.0	17	17	16	8	8	3	0	3	2	0	3	0	0	2-17	7-17	6	5.94
*Apr 08	vs Minnesota	8.0	11	8	6	8	6	3	0	0	2	0	0	0	0	2-8	7-18	6	5.97
Apr 10	vs West Virginia	9.2	6	3	3	10	10	0	0	0	0	0	0	1	3	2-3	7-19	6	5.83
*Apr 13	OHIO STATE	9.0	6	1	0	5	9	2	1	0	0	0	2	0	1	0-1	7-20	6	5.61
*Apr 14	OHIO STATE	9.0	10	5	3	3	5	2	0	2	1	0	0	1	0	1-5	7-21	6	5.51
*Apr 14	OHIO STATE	9.0	16	19	18	9	5	3	0	2	5	1	4	1	0	8-19	7-22	6	5.96
Apr 18	MOUNT ST. MARY'S	9.0	7	2	0	4	9	1	0	0	0	0	0	1	0	7-2	8-22	6	5.75
*Apr 20	at Michigan	8.0	18	19	13	5	6	4	0	2	0	0	2	0	0	5-19	8-23	6	6.01
*Apr 21	at Michigan	10.1	13	8	7	5	11	3	0	1	0	0	3	0	0	7-8	8-24	6	6.02
*Apr 22	at Michigan	8.0	14	14	12	7	6	1	0	2	2	0	0	0	0	2-14	8-25	6	6.23
Apr 25	vs Lafayette	9.0	5	1	1	2	15	1	0	0	1	0	1	1	0	8-1	9-25	6	6.07
*Apr 27	NORTHWESTERN	9.0	14	7	5	0	8	4	1	0	0	0	1	1	0	6-7	9-26	6	6.04
*Apr 28	NORTHWESTERN	9.0	13	8	6	3	9	2	0	1	2	0	1	0	0	7-8	9-27	6	6.03
*Apr 29	NORTHWESTERN	9.0	9	6	4	6	6	2	0	0	1	0	0	1	0	3-6	9-28	6	5.98
*May 04	MICHIGAN STATE	9.0	4	1	0	1	9	0	0	0	1	0	1	0	0	13-1	10-28	6	5.82
*May 05	MICHIGAN STATE	9.0	3	1	1	5	6	0	0	0	0	0	2	0	0	6-1	11-28	6	5.69
*May 05	MICHIGAN STATE	9.0	10	6	3	1	8	2	0	0	1	0	0	1	0	4-6	11-29	6	5.62
May 08	at Pittsburgh	8.0	6	3	3	8	7	0	0	1	2	0	1	2	0	2-3	11-30	6	5.57
May 10	XAVIER	9.0	7	5	5	5	13	1	1	0	1	0	1	1	0	6-5	12-30	7	5.56
May 11	XAVIER	7.0	15	11	11	2	7	2	1	2	2	0	0	0	0	1-11	12-31	7	5.72
May 11	XAVIER	7.0	3	1	0	4	3	1	1	0	1	0	0	0	0	13-1	13-31	7	5.61
May 14	ST. BONAVENTURE	9.0	7	2	1	5	5	0	0	0	2	0	1	3	0	10-2	14-31	7	5.51
May 15	at Villanova	7.0	10	4	4	2	7	1	1	0	0	0	1	0	0	7-4	15-31	7	5.50
Totals		397.2	426	292	243	210	365	74	8	28	50	2	38	25	6	217-292	15-31	7	5.50

LAST 10

Record: 6-4 Home: 5-3 Away: 1-1 Big Ten: 2-2

Player	avg	gp-gs	ab	r	h	2b	3b	hr	rbi	tb	slg%	bb	hp	so	gdp	ob%	sf	sh	sb-att	ро	а	е	fld%
11 Sloniger, Ryan	.355	9-9	31	10	11	3	0	2	8	20	.645	5	1	3	0	.459	0	0	3-3	43	4	0	1.000
23 Giavedoni, Braxton	.321	8-7	28	3	9	1	1	0	7	12	.429	0	0	3	2	.300	2	0	0-1	15	0	3	.833
28 Sbranti, Shea	.310	10-10	29	9	9	3	0	1	9	15	.517	5	6	9	0	.488	1	0	0-0	32	1	0	1.000
13 Bowersox, Jordan	.297	9-9	37	5	11	1	2	0	5	16	.432	3	0	8	1	.350	0	0	1-3	18	1	1	.950
4 Klemann, Connor	.259	9-9	27	6	7	0	0	0	4	7	.259	6	1	5	2	.400	1	0	2-2	5	7	0	1.000
9 Hendershot, Parker	.235	10-9	34	8	8	2	0	1	7	13	.382	3	1	9	1	.308	1	0	0-0	39	4	3	.935
15 Riggins, Austin	1.000	1-0	1	0	1	0	1	0	0	3	3.000	0	0	0	0	1.000	0	0	0-0	0	0	0	.000
24 Weisenseel, Joe	.500	4-2	10	3	5	0	1	0	2	7	.700	1	0	1	0	.545	0	0	2-2	5	6	0	1.000
5 Gibson, Tommy	.462	5-4	13	4	6	1	0	0	4	7	.538	1	2	4	0	.500	2	0	3-3	9	6	0	1.000
2 Hughes, Conlin	.286	7-7	21	4	6	2	0	0	2	8	.381	4	0	3	0	.385	1	0	1-2	7	14	1	.955
20 Nadeau, Mason	.250	7-6	20	3	5	1	0	0	4	6	.300	1	0	6	0	.286	0	0	1-1	14	0	0	1.000
17 Robison, Curtis	.238	8-5	21	4	5	2	0	0	4	7	.333	2	0	8	0	.292	1	0	1-1	10	2	0	1.000
22 Orndorff, Derek	.200	7-6	15	4	3	1	0	0	3	4	.267	5	2	4	0	.455	0	0	0-0	33	5	0	1.000
37 Kremer, Kris	.125	9-7	24	2	3	2	0	0	3	5	.208	0	1	6	1	.160	0	0	0-0	16	16	1	.970
30 Matt McCutcheon	.000	1-0	1	0	0	0	0	0	0	0	.000	0	0	0	0	.000	0	0	0-0	0	0	0	.000
6 Goodnight, Logan	.000	1-0	0	0	0	0	0	0	0	0	.000	0	0	0	0	.000	0	0	0-0	0	1	0	1.000
14 Hippenhammer, Mac	.000	1-0	0	0	0	0	0	0	0	0	.000	0	0	0	0	.000	0	0	0-0	0	0	0	.000
Totals	.285	10	312	65	89	19	5	4	62	130	.417	36	14	69	7	.375	9	0	14-18	249	79	14	.959
Opponents	.242	10	306	40	74	9	4	3	34	100	.327	39	7	71	7	.334	7	4	12-17	240	76	11	.966

LOB - Team (68), Opp (74). DPs turned - Team (8), Opp (7). CI - Team (0), Opp (2). Picked off - Bowersox 1.

# (Last 10 Sorted by Earned run avg)

Player	era	w-l	арр	gs	cg	sho	sv	ip	h	r	er	bb	so	2b	3b	hr	b/avg	wp	hp	bk	sfa	sha
38 Biasi, Dante	0.64	2-0	2	2	1	0/0	0	14.0	6	2	1	8	7	1	1	0	.128	1	0	0	1	0
31 Hagenman, Justin	5.11	1-1	2	2	0	0/0	0	12.1	12	7	7	2	14	1	0	1	.235	1	0	0	0	1
44 Dees, Bailey	6.30	0-2	3	1	0	0/0	0	10.0	10	7	7	2	12	3	1	0	.278	0	0	0	1	1
26 Boricich, Marko	0.00	0-0	3	0	0	0/0	0	5.2	2	1	0	1	5	0	0	0	.105	0	1	0	0	0
18 Mellott, Mason	0.00	0-0	3	0	0	0/0	1	4.0	1	0	0	1	4	0	0	0	.083	0	2	0	0	0
34 Macon, Colin	0.00	0-0	1	0	0	0/0	0	1.0	0	0	0	2	0	0	0	0	.000	1	0	0	0	0
41 Hodgens, Blake	0.00	0-0	1	0	0	0/0	0	0.0	0	0	0	1	0	0	0	0		0	0	0	0	0
12 Mock, Eric	2.25	1-0	2	2	0	0/0	0	8.0	6	3	2	6	6	0	0	0	.200	2	1	0	0	0
42 Virbitsky, Kyle	2.89	1-0	5	1	0	0/0	0	9.1	8	3	3	4	5	1	1	0	.235	1	0	0	2	0
8 Larkin, Conor	4.00	1-1	4	0	0	0/0	0	9.0	11	4	4	5	11	1	0	1	.324	0	1	0	1	1
25 Pilewicz, Jake	4.15	0-0	5	0	0	0/0	0	4.1	4	4	2	3	3	1	0	0	.267	1	1	0	1	0
10 Lehman, Taylor	6.00	0-0	3	2	0	0/0	0	3.0	8	5	2	3	2	0	0	0	.571	2	1	0	0	1
21 Taylor, Jeff	10.80	0-0	3	0	0	0/0	0	1.2	2	2	2	1	2	1	0	0	.333	1	0	0	1	0
27 Triebold, Tucker	27.00	0-0	1	0	0	0/0	0	0.2	4	2	2	0	0	0	1	1	.667	1	0	0	0	0
Totals	3.47	6-4	10	10	1	0/0	1	83.0	74	40	32	39	71	9	4	3	.242	11	7	0	7	4
Opponents	6.86	4-6	10	10	1	0/0	3	80.0	89	65	61	36	69	19	5	4	.285	5	14	3	9	0

PB - Team (4), Orndorff 4. Pickoffs - Team (1), Larkin 1, Opp (1). SBA/ATT - Sloniger (10-12), Dees (2-4), Pilewicz (2-4), Orndorff (2-3), Larkin (2-3), Lehman (2-2), Biasi (1-1), Virbitsky (1-1), Mock (1-1), Taylor (1-1).

# **BIG TEN**

Record: 3-18 Home: 2-10 Away: 1-5 Neutral: 0-3 Big Ten: 3-18

Player	avg	gp-gs	ab	r	h	2b	3b	hr	rbi	tb	slg%	bb	hp	so	gdp	ob%	sf	sh	sb-att	ро	а	е	fld%
11 Sloniger, Ryan	.319	19-19	69	12	22	5	2	1	5	34	.493	9	1	15	1	.405	0	0	1-2	133	18	0	1.000
13 Bowersox, Jordan	.311	21-21	90	11	28	3	2	0	10	35	.389	5	1	20	1	.351	1	2	3-4	47	1	3	.941
9 Hendershot, Parker	.259	18-16	58	7	15	2	0	0	12	17	.293	13	1	18	1	.397	1	1	0-0	45	2	4	.922
28 Sbranti, Shea	.245	17-16	53	5	13	5	0	1	8	21	.396	7	4	16	1	.369	1	1	0-0	71	7	1	.987
4 Klemann, Connor	.244	21-21	78	12	19	3	0	1	10	25	.321	10	2	15	3	.333	3	0	2-2	29	22	3	.944
23 Giavedoni, Braxton	.189	21-17	74	7	14	2	0	2	6	22	.297	4	3	20	1	.256	1	0	2-2	29	1	4	.882
24 Weisenseel, Joe	.148	19-17	54	2	8	1	0	0	6	9	.167	4	3	5	2	.246	0	2	0-0	24	43	5	.931
17 Robison, Curtis	.148	20-18	61	8	9	4	1	0	6	15	.246	11	1	15	1	.280	2	1	2-2	62	2	1	.985
37 Kremer, Kris	.281	11-8	32	5	9	5	1	0	5	16	.500	2	1	5	0	.343	0	0	0-0	22	13	3	.921
6 Goodnight, Logan	.269	9-6	26	2	7	1	0	0	1	8	.308	2	0	9	0	.321	0	0	0-0	7	11	2	.900
2 Hughes, Conlin	.216	17-14	51	7	11	2	0	0	3	13	.255	6	0	14	0	.293	1	1	1-2	26	26	4	.929
20 Nadeau, Mason	.139	18-12	36	6	5	0	0	1	3	8	.222	9	1	9	0	.326	0	1	4-4	17	0	4	.810
5 Gibson, Tommy	.000	8-3	15	0	0	0	0	0	1	0	.000	2	1	7	0	.167	0	0	2-2	8	3	1	.917
22 Orndorff, Derek	.000	10-1	11	2	0	0	0	0	0	0	.000	2	3	7	0	.313	0	0	0-0	18	2	0	1.000
14 Hippenhammer, Mac	.000	1-0	0	0	0	0	0	0	0	0	.000	0	0	0	0	.000	0	0	0-0	0	0	0	.000
8 Larkin, Conor	.000	1-0	0	1	0	0	0	0	0	0	.000	0	0	0	0	.000	0	0	0-0	0	2	0	1.000
Totals	.226	21	708	87	160	33	6	6	76	223	.315	86	22	175	11	.324	10	9	17-20	550	181	41	.947
Opponents	.289	21	736	153	213	36	2	15	135	298	.405	92	20	159	5	.377	13	15	21-33	567	202	26	.967

LOB - Team (181), Opp (173). DPs turned - Team (7), Opp (12). IBB - Team (0), Opp (1). Picked off - Goodnight 1, Bowersox 1.

### (Big Ten games only Sorted by Earned run avg)

Player	era	w-l	арр	gs	cg	sho	sv	ip	h	r	er	bb	so	2b	3b	hr	b/avg	wp	hp	bk	sfa	sha
31 Hagenman, Justin	3.98	1-4	7	7	0	0/0	0	40.2	37	25	18	15	41	7	0	1	.231	2	3	0	2	3
38 Biasi, Dante	5.35	2-3	7	7	0	0/0	0	35.1	32	21	21	21	30	6	0	3	.246	2	2	0	2	2
10 Lehman, Taylor	7.15	0-5	7	6	0	0/0	0	22.2	26	27	18	19	18	3	0	4	.283	5	0	0	1	2
42 Virbitsky, Kyle	4.00	0-1	7	0	0	0/0	0	9.0	9	4	4	3	6	3	0	1	.273	0	2	0	1	0
18 Mellott, Mason	4.20	0-1	9	0	0	0/0	0	15.0	19	10	7	5	11	3	1	0	.333	2	4	1	3	3
8 Larkin, Conor	4.61	0-0	7	0	0	0/0	0	13.2	15	7	7	3	12	2	0	1	.288	1	0	0	1	1
25 Pilewicz, Jake	5.25	0-0	7	0	0	0/0	0	12.0	13	11	7	5	8	3	0	1	.271	2	2	0	1	1
44 Dees, Bailey	5.62	0-2	4	0	0	0/0	0	8.0	11	5	5	3	7	3	0	0	.344	1	0	0	0	1
26 Boricich, Marko	5.68	0-0	9	0	0	0/0	0	12.2	14	9	8	5	14	2	1	1	.264	1	3	0	0	0
34 Macon, Colin	13.50	0-0	1	0	0	0/0	0	0.2	1	1	1	1	1	1	0	0	.333	0	0	0	0	0
21 Taylor, Jeff	14.21	0-1	4	1	0	0/0	0	6.1	18	15	10	5	5	1	0	1	.514	1	1	0	2	1
12 Mock, Eric	15.00	0-1	4	0	0	0/0	0	6.0	16	13	10	5	5	1	0	2	.471	4	3	0	0	1
27 Triebold, Tucker	27.00	0-0	2	0	0	0/0	0	1.1	2	5	4	2	1	1	0	0	.286	0	0	0	0	0
Totals	5.89	3-18	21	21	0	0/0	0	183.1	213	153	120	92	159	36	2	15	.289	21	20	1	13	15
Opponents	3.33	18-3	21	21	1	3/3	8	189.0	160	87	70	86	175	33	6	6	.226	18	22	3	10	9

PB - Team (12), Sloniger 5, Orndorff 5, Hughes 2, Opp (8). Pickoffs - Team (5), Virbitsky 2, Mellott 1, Biasi 1, Sloniger 1, Opp (2). SBA/ATT - Sloniger (20-26), Lehman (5-7), Hagenman (4-5), Larkin (4-5), Dees (2-4), Biasi (2-4), Pilewicz (1-3), Orndorff (1-2), Virbitsky (0-2), Boricich (1-1), Triebold (1-1), Taylor (1-1).

# **SEASON STATS**

Record: 15-31 Home: 8-13 Away: 6-11 Neutral: 1-7 Big Ten: 3-18

Player	avg	gp-gs	ab	r	h	2b	3b	hr	rbi	tb	slg%	bb	hp	so	gdp	ob%	sf	sh	sb-att	ро	а	е	fld%
11 Sloniger, Ryan	.306	44-44	160	26	49	12	2	5	30	80	.500	24	3	36	1	.406	0	0	5-7	287	29	1	.997
13 Bowersox, Jordan	.282	45-45	188	28	53	8	4	1	24	72	.383	11	3	47	1	.327	3	3	7-9	109	1	3	.973
23 Giavedoni, Braxton	.245	43-39	159	19	39	6	2	4	15	61	.384	7	5	48	4	.293	3	0	5-8	67	1	6	.919
4 Klemann, Connor	.236	45-45	165	22	39	5	1	4	21	58	.352	26	3	37	7	.345	3	0	5-6	36	41	8	.906
28 Sbranti, Shea	.226	36-35	115	14	26	6	1	2	19	40	.348	19	12	34	1	.388	1	2	0-0	193	14	2	.990
2 Hughes, Conlin	.202	39-34	114	16	23	6	1	0	8	31	.272	19	1	25	0	.316	2	2	4-6	61	77	4	.972
17 Robison, Curtis	.174	40-34	121	17	21	8	1	2	12	37	.306	21	1	33	1	.295	3	1	6-7	113	6	1	.992
9 Hendershot, Parker	.314	32-27	102	16	32	6	0	1	23	41	.402	16	1	31	1	.408	1	1	1-1	54	5	4	.937
5 Gibson, Tommy	.222	25-18	63	13	14	2	0	0	8	16	.254	6	5	24	0	.329	2	0	3-4	28	36	8	.889
24 Weisenseel, Joe	.209	30-25	86	10	18	4	1	0	10	24	.279	6	4	11	2	.292	0	2	3-3	40	60	5	.952
37 Kremer, Kris	.208	20-12	48	6	10	5	1	0	5	17	.354	3	1	11	1	.269	0	0	0-0	28	17	3	.938
6 Goodnight, Logan	.196	23-15	56	6	11	3	0	1	6	17	.304	5	4	26	0	.308	0	0	0-1	18	29	5	.904
20 Nadeau, Mason	.190	39-29	100	14	19	2	1	1	12	26	.260	18	1	28	0	.319	0	1	7-7	49	0	5	.907
15 Riggins, Austin	.167	4-0	6	1	1	0	1	0	0	3	.500	0	0	4	0	.167	0	0	0-0	1	0	0	1.000
22 Orndorff, Derek	.147	24-9	34	7	5	1	1	0	4	8	.235	11	7	18	0	.434	1	0	1-1	81	7	1	.989
14 Hippenhammer, Mac	.100	7-3	10	1	1	0	0	0	0	1	.100	0	0	4	0	.100	0	0	0-0	7	0	0	1.000
30 Matt McCutcheon	.000	1-0	1	0	0	0	0	0	0	0	.000	0	0	0	0	.000	0	0	0-0	0	0	0	.000
8 Larkin, Conor	.000	1-0	0	1	0	0	0	0	0	0	.000	0	0	0	0	.000	0	0	0-0	1	8	0	1.000
Totals	.236	46	1528	217	361	74	17	21	197	532	.348	192	51	417	19	.337	19	12	47-60	1193	383	66	.960
Opponents	.273	46	1559	292	426	74	8	28	261	600	.385	210	38	365	21	.368	26	25	48-67	1212	383	49	.970

LOB - Team (375), Opp (373). DPs turned - Team (25), Opp (23). CI - Team (0), Opp (2). IBB - Team (0), Opp (6). Picked off - Bowersox 2, Nadeau 2, Goodnight 1, Sbranti 1, Sloniger 1.

### (All games Sorted by Earned run avg)

Player	era	w-l	app g	ıs	cg	sho	sv	ip	h	r	er	bb	so	2b	3b	hr	b/avg	wp	hp	bk	sfa	sha
31 Hagenman, Justin	4.26	3-6	13 1	3	0	0/0	0	74.0	76	44	35	23	72	12	0	5	.262	3	5	0	3	6
38 Biasi, Dante	4.89	3-5	13 1	2	1	0/0	0	57.0	45	32	31	34	45	8	1	4	.215	4	4	0	3	2
41 Hodgens, Blake	0.00	0-0	1	0	0	0/0	0	0.0	0	0	0	1	0	0	0	0		0	0	0	0	0
18 Mellott, Mason	3.31	0-1	22	0	0	0/0	4	32.2	36	16	12	13	27	4	1	0	.293	3	5	2	3	4
10 Lehman, Taylor	5.28	2-6	12 1	0	0	0/0	0	44.1	45	37	26	30	31	8	1	4	.263	8	1	0	2	2
42 Virbitsky, Kyle	5.40	1-2	15	1	0	0/0	0	21.2	25	13	13	14	15	6	2	1	.294	2	2	0	2	1
34 Macon, Colin	5.40	0-0	3	0	0	0/0	0	1.2	1	1	1	4	1	1	0	0	.200	2	0	0	0	0
7 Distasio, Nick	5.87	2-2	7	0	0	0/0	0	7.2	7	6	5	4	10	2	0	1	.226	1	1	0	0	1
8 Larkin, Conor	6.06	1-2	19	2	0	0/0	0	35.2	41	24	24	16	35	8	0	2	.297	5	3	0	3	3
12 Mock, Eric	6.23	2-1	14	4	0	0/0	3	30.1	36	25	21	18	35	4	0	4	.290	8	4	0	0	2
44 Dees, Bailey	6.26	1-2	11	3	0	0/0	0	23.0	28	18	16	12	30	5	1	1	.298	2	3	0	3	1
25 Pilewicz, Jake	6.53	0-0	17	0	0	0/0	0	20.2	21	19	15	8	13	7	0	2	.266	4	4	0	4	1
26 Boricich, Marko	6.67	0-3	21	0	0	0/0	0	28.1	31	26	21	20	35	4	1	2	.267	3	4	0	0	1
33 Gayman, Myles	6.75	0-0	2	0	0	0/0	0	5.1	4	4	4	4	4	0	0	0	.200	2	1	0	0	0
21 Taylor, Jeff	8.76	0-1	10	1	0	0/0	0	12.1	21	17	12	7	11	2	0	1	.389	2	1	0	3	1
27 Triebold, Tucker	21.00	0-0	4	0	0	0/0	0	3.0	9	10	7	2	1	3	1	1	.450	1	0	0	0	0
Totals	5.50	15-31	46 4	16	1	0/0	7	397.2	426	292	243	210	365	74	8	28	.273	50	38	2	26	25
Opponents	4.23	31-15	46 4	16	2	4/4	14	404.0	361	217	190	192	417	74	17	21	.236	31	51	11	19	12

PB - Team (19), Orndorff 9, Sloniger 8, Hughes 2, Opp (9). Pickoffs - Team (10), Hagenman 3, Mellott 2, Virbitsky 2, Sloniger 1, Larkin 1, Biasi 1, Opp (7). SBA/ATT - Sloniger (38-49), Orndorff (10-11), Lehman (7-10), Hagenman (6-9), Dees (6-8), Larkin (5-7), Pilewicz (3-5), Virbitsky (3-5), Biasi (3-5), Taylor (3-4), Mock (3-4), Boricich (3-3), Gayman (3-3), Mellott (1-2), Triebold (1-1), Distasio (1-1).