

# PENN STATE

## MATCHUP



# PENN STATE NITTANY LIONS



# COADI ETVALICATO COM



	uoi 303i 01113.00m	ONIVERSI
2016-17 Record	12-1	0, 4-5 Big Ten
Last Game	W, 71-67 vs. Illir	nois (1/28/17)
Head Coach	Patı	rick Chambers
Career Record	126-129 / 1	Eighth Season
Record @ Penn Stat	e 84-101 ,	/ Sixth Season
Points Leader	Shep	Garner (12.5)
Rebounds Leader	Mike	Watkins (8.1)
Assists Leader	Tony	Carr (93 / 4.0)
Blocks Leader	Mike Wa	tkins (60 /2.6)

	SUANLE I KINIUH I S. GUIVI
2016-17 Record:	12-11, 1-8 Big Ten
	L, 83-63 vs. lowa (1/31/17)
Head Coach	Steve Pikiell
Career Record	204-167 / 12th Season
Record @ Rutger	rs12-11 / First Season
Points Leader	
Rebounds Leader.	Deshawn Freeman (8.5)
Assists	Corey Sanders (77 / 3.3)
Blocks	Candido Sa (27 / 1.2)

- Penn State completes the season series with Rutgers, hosting the Scarlet Knights at 1 p.m. Saturday in the Bryce Jordan Center. The Nittany Lions won a 60-47 New Years Day matchup in Piscataway.
- The Lions are coming off a triple-overtime loss at Indiana, 110-102, Wednesday. It was the first 30T game for Penn State since 1982 and marked the first 100-point game in Big Ten play. Rutgers has lost each of its last three games and all five Big Ten road contests.
- Saturday marks the Fourth Annual Team Ream Day. The Team Ream Foundation assists local financially-disadvantaged individuals who have been affected by cancer and serious medical conditions. [MORE: Page 3]
- Penn State leads the Big Ten in forced turnovers. PSU opponents average 15.4 turnovers on the season.
- Four players are averaging in double figures for Penn State, led by junior captain Shep Garner (12.5 ppg) and freshman Tony Carr (12.0). Three freshmen are among the top five scorers and are each of top-three rebounders.
- $\cdot$  Carr is the team's leading scorer in Big Ten action with 12.9 ppg after tallying 23 points vs. Indiana Wednesday. He added 14 assists, the tying for the second-most in a game in program history.

## IN THESE NOTES

Roster & Info	2
Gameday Info	3
Notes	4-8
SEASON/B1G STATS	9-10
The Last Time	11
Charting PSU	12
PSU in B1G/NCAA	13
Highs / Lows	14
Player Pages	. 15-25
Patrick Chambers	26
Recaps / Box Scores	27-34
Radio/TV Roster	35

## LAST GAME STARTERS



## **#10** TONY **CARR**

Fr. | G | 6-3 | 198 | **GP/GS: 23 / 23** 

12.0 ppg 4.8 rpg 4.0 apg 31.9 mpg

#33 SHEP **GARNER** TEAM Jr. | G | 6-2 | 187 | **GP/GS: 23 / 21** 

12.5 ppg 2.5 rpg 2.7 apg 32.8 mpg

- **#23** JOSH **REAVES** 
  - So. | G | 6-4 | 210 | **GP/GS:18 / 13** 7.9 ppg 4.5 rpg 2.3 spg 26.8 mpg
- Second on team with 57 3-pointers, averaging 2.4 per game • Leads Big Ten steals per game (2.3); Only B1G with more than 2.0
- In Big Ten play, second on team with 2.4 assists per game
- Had career day vs. Northwestern (12/27) w/ 22 points, 4 assists, 3 steals, 2 blocks

Four 20-plus point games, last w/ 23 at Indiana (2/1); 23.5 ppg vs. Hoosiers

Had 14 assists at Indiana, the 2nd-most in program history/most since 1973

Second career double-double at IU (2/1) with 23 points, 14 assists; First PSU

Passed 1,000 career points vs. Michigan State; now has 1,075 (No. 25 all-time)

Has 13 career games with 20+ points; last with 21 against St. John's (12/18)

Leads team in scoring (12.5 ppg); Second in assists (2.5) and steals (1.3)

Missed first five games with left knee injury

double-double with assists since 2013.

**#11 LAMAR STEVENS** 

Fr. | F | 6-7 | 218 | GP/GS: 23 / 23

11.7 ppg 5.6 rpg 80.0 FT% 25.7 mpg

Has led the team in scoring in six games this season; three Big Ten games

Fourth on team in scoring (11.7 ppg); Second in rebounding (5.6)

- Three 20-plus point performances, last w/ career-high 26 points at IU (2/1)
- Has taken more free throws than any other player (100)

## **#44** JULIAN **MOORE**

*Jr* | *C* | 6-10 | 235 | **GP/GS: 23 / 8** 

- 2.8 ppg 3.1 rpg 19 blcks 15.4 mpg
- Has started eight of last nine games; Has made 21 career starts
- Averaging 3.8 ppg in eight games as a starter
- Has scored 20 out of 32 points in B1G play off dunks
- Had season-high 10 points, seven rebounds, two blocks vs. Morgan St. (12/21)

## **KEY RESERVES**

#	PLAYER	GP-GS	PPG	RPG	MISC	MPG	NOTES
0	Payton Banks (6-6, 223, F, Jr.)	23-11	11.9	2.1	62 3FGs	26.7	Second on team in scoring; One of top 3-point scoring threats in B1G
24	Mike Watkins (6-9, 246, F/C, R-Fr.)	23-15	9.5	8.1	2.6 bpg	22.4	Top blocking frosh in NCAA, Second in the league in total/blocks per game
5	Terrence Samuel (6-3, 208, G, Jr.)	23-1	4.2	2.4	1.8 apg	17.9	Career-high 16 vs. Colgate w/ 1st 3FG; Had team-high 7 assts vs. GCU (11/15)
1	Davis Zemgulis (6-6, 220, F, So.)	11-0	1.3	0.9	2 steals	7.6	Has seen action in 2 of last 5 games; Limited by injuries this season
4	Nazeer Bostick (6-4, 187, G, Fr.)	14-0	1.1	0.7	3-3 FTs	5.9	Has seen action in last 6 gms; Had 7 pts, 3 rbds in debut vs. Grand Canyon (11/15)
21	Isaiah Washington (6-2, 163, G, So.	.) 10-0	0.4	0.2	1-2 FTs	3.8	Adds spark off the bench, especially on defensive end
FUI	L ROSTER: PAGE 2	.) 10-0	0.4	0.2	1-7 L12	3.0	Adds spain on the bench, especially on determine end

OVERALL DECORD, 13

OVERALL RECORD	: 12-11		
BIG TEN	4-6	HOME	8-4
NON-CONFERENCE	8-5	AWAY	3-4
		MEHTDAL	1 1

DATE	OPPONENT	TV	TIME/RESULT
N 4	LOCK HAVEN (exh)	BTN Plus	W, 91-65
N 11	ALBANY 1	ESPN3	L, 87-81
N 13	DUQUESNE	BTN	W, 82-74
N 15	GRAND CANYON 1	ESPN3	W, 85-76
N 19	vs. No. 1/1 Duke <sup>2</sup>	ESPN3	L, 78-68
N 20	vs. No. 24/25 Cincinnati <sup>2</sup>	ESPN2	L, 71-50
N 23	COLGATE	BTN	W, 72-59
N 26	at George Washington		W, 74-68
N 29	GEORGIA TECH <sup>3</sup>	ESPNU	W, 67-60
D 3	WRIGHT STATE	BTN+	W, 72-50
D 7	GEORGE MASON	BTN	L, 85-66
D 10	vs. Pittsburgh <sup>4</sup>	CBSSN	L, 81-73
D 18	vs. St. JOHN'S 5	FS1	W, 92-76
D 21	MORGAN STATE	BTN+	W, 96-55
D 27	NORTHWESTERN	ESPN2	L, 87-77
J1	at Rutgers	ESPNU	W, 60-47
J 4	at Michigan	BTN	L, 72-69
J 7	vs. MICHIGAN STATE <sup>6</sup>	ESPN	W, 72-63
J 14	No. 24/24 MINNESOTA	ESPNU	W, 52-50
J 18	INDIANA	BTN	L, 78-75
J 21	at No. 21/22 Purdue	BTN	L, 77-52
J 24	at No. 15/15 Wisconsin	BTN	L, 82-55
J 28	ILLINOIS	BTN	W, 71-67
F1	at Indiana		., 110-102 (3ot)
F 4	RUTGERS	ESPNU	1 PM
F 7	MARYLAND	BTN	6 PM
F 11	at Illinois	BTN	2 PM
F 14	at Nebraska	BTN	9 PM
F 21	PURDUE	BTN	6 PM
F 25/26	at Minnesota	TBA	TBA
F 28	OHIO STATE	BTN	8:30 PM
M 5	at lowa	BTN	1 PM

- 1 Hall of Fame Tip-Off Classic (University Park, Pa.)
- 2 Hall of Fame Tip-Off Classic (Uncasville, Conn.)
- 3 B1G/ACC Challenge (University Park, Pa.)
- 4 Never Forget Tribute Classic (Newark, N.J.)
- 5 Holiday Hoops Festival (New York; MSG) 6 - Philadelphia, Pa. (The Palestra)

# ► HOW TO FOLLOW

# WATCH

Clay Matvick (pxp) Sean Harrington (analysis) WATCH ESTI

SPORTS NETWORK Steve Jones (pxp) Dick Jerardi (analysis)





**PENN STATE** @PennStateMBB #PSUMBB

> GoPSUsports.com Live Stats

**SID**: Alissa Clendenen | Alissa C@psu.edu | 814-777-5126 @PennStateMBB | @GoPSUAlissaC

GoPSUNow 🥞

## ROSTER & MEDIA INFO

					ROSTER		
#	NAME	POS.	ELG.	HGT.	WGT.	HOMETOWN	HIGH SCHOOL / LAST SCHOOL
0	Payton Banks	F	Jr.	6-6	223	Orange, Calif.	Lutheran
1	Deividas "Davis" Zemgulis	F	So.	6-6	213	Kaunas, Lithuania	St. Mary Ryken (Md.)
4	Nazeer Bostick	G	Fr.	6-4	187	Philadelphia, Pa.	Roman Catholic
5	Terrence Samuel	G	Jr.	6-3	208	Brooklyn, N.Y.	Victory Collegiate / UConn
10	Tony Carr	G	Fr.	6-3	198	Philadelphia, Pa.	Roman Catholic
11	Lamar Stevens	F	Fr.	6-7	218	North Wales, Pa.	Roman Catholic
20	Alex Zhao	F	So.	6-6	220	Shenyang, China	Bishop O'Dowd (Calif.)
21	Isaiah Washington	G	So.	6-2	163	Williamsport, Pa.	Williamsport
22	Grant Hazle	G	Fr.	6-5	192	Kingwood, Texas	Westbury Christian School
23	Josh Reaves	G	So.	6-4	210	Fairfax, Va.	Oak Hill Academy (Va.)
24	Mike Watkins	F	R-Fr.	6-9	246	Philadelphia, Pa.	Phelps School
32	Satchel Pierce #	F	Jr.	7-0	258	Baberton, Ohio	Kiski School (Pa.) / Virginia Tech
33	Shep Garner	G	Jr.	6-2	187	Chester, Pa.	Roman Catholic
44	Julian Moore	F	Jr.	6-10	235	Philadelphia, Pa.	Germantown Academy

## **▶ COACHING STAFF**

Head Coach: Patrick Chambers (Philadelphia University '94) Associate Head Coach: Keith Urgo (Fairfield '02)

Assistant Coach: Dwayne Anderson (Villanova '09) Assistant Coach: Ross Condon (Villanova '07)

Director of Basketball Operations: David Caporaletti (Philadelphia '93) Director of Player Development: Ryan Devlin (Pittsburgh '05)

**Director of On-Campus Recruiting:** Nicholas Colella (Penn State '13) Athletic Trainer: Jon Salazer (Penn State '93) Strength Coach: Greg Miskinis (Penn State '08)

Alex ZHAO low

**▶ PRONUNCIATIONS** 

Davis **ZEMGULIS** 

# Will sit out the 2016-17 season to satisfy NCAA transfer rules and have two years of eligibility remaining beginning in 2017-18

Zem-Goo-Liss

## N DV MAIOD

▶ BI MIAJUK	
Payton Banks:	Integrative Arts
Nazeer Bostick:	Undecided
Tony Carr: Recreatio	n, Park & Tourism Man.
Shep Garner:	English
Grant Hazle:	Biology
Julian Moore: In	fo. Systems Technology
Satchel Pierce:	International Politics
Josh Reaves:	Criminology
Terrence Samuel:	Sociology
Lamar Stevens:	<b>Business Management</b>
Isaiah Washington:	Health Policy Admin.
Mike Watkins	Criminology
Davis Zemgulis:	Food Science
A.I. 71	Accounting

## **▶** BY HEIGHT Satchel Pierce: 7-0 Julian Moore:

Julian Moure.	ט־וט
Mike Watkins	6-9
Lamar Stevens:	6-7
Payton Banks:	6-6
Davis Zemgulis:	6-6
Alex Zhao:	6-6
Grant Hazle:	6-5
Josh Reaves:	6-4
Nazeer Bostick:	6-4
Tony Carr:	6-3
Terrence Samuel:	6-3
Shep Garner:	6-2
Isaiah Washington	: 6-2

# **▶** BY ELIGIBILITY JUNIORS (5) Payton Banks Shep Garner Julian Moore Satchel Pierce Terrence Samuel SOPHOMORES (4)

Josh Reaves Isaiah Washington Davis Zemgulis Alex Zhao
FRESHMEN (5) Nazeer Bostick
Tony Carr Grant Hazle
Lamar Stevens
Mike Watkins

► BY STATE/COUNTRY				
CALIFORNIA (1)	OHIO (1)			
Payton Banks	Satchel Pierce			
PENNSYLVANIA (7)	TEXAS (1)			
Nazeer Bostick	Grant Hazle			
Tony Carr Shep Garner Julian Moore	VIRGINIA (1) Josh Reaves			
Lamar Stevens	CHINA (1)			
Isaiah Washington	Alex Zhao			
Mike Watkins	LITHUANIA (1)			
NEW YORK (1)	Davis Zemgulis			
Terrence Samuel				

## CHAMBERS AVAILABILITY

Coach Chambers will hold weekly press conferences and teleconferences during the season (schedule at right). All additional interview requests should be directed to Alissa Clendenen in the Strategic Communications office.

## PLAYER INTERVIEWS

All player interviews must be arranged through Alissa Clendenen at least two days in advance. Players will generally be available on a weekly basis throughout the season, in conjunction with head coach Patrick Chambers' weekly press conference. Interviews will not be granted on game day prior to tip-off. Player phone numbers will not be released. Following games, requested Penn State players will be brought to the postgame media interview room. The Penn State locker room is closed.

## CREDENTIALS

Single game and season press credentials are issued to accredited members of the working media only. Requests for credentials should be directed to Alissa Clendenen at least one week in advance of each game. Press credentials can be picked up at Media Will Call, which is located at the Media/Team entrance, on the south side of the Bryce Jordan Center.

## **PHOTOGRAPHERS**

A photo pass must be issued to gain access courtside in the Bryce Jordan Center. Please contact Alissa Clendenen one week in advance for photo passes. Courtside photographers must follow NCAA guidelines, which prohibit entry to the bench areas and the stands, and must remain seated at all times.

**MEDIA INFORMATION** 

## RADIO NETWORKS

The Penn State Sports Network originates from the first row of Booth C23 in the press area. Visiting radio stations are located on the first row of Booth C22 in the press area. Visiting radio is provided one phone line and one ISDN line.

## PRESS ROW SEATING

To access the press seating area, turn left out of the media room, walk down the hallway and take the elevator to the Concourse level. Please allow several minutes when taking the elevator to the press room or the media room. When leaving the elevator, turn right. The press area is at Portal 23.

## **WEEKLY RADIO SHOW**

"The Penn State Coaches Show — Featuring Pat Chambers and Presented by Pepsi" with Steve Jones and Roger Corey, airs live from Lettermans Sports Grill in State College Thursday nights from 6:05-7:00~pm beginning Dec. 1, 2015 and ending in early March.

## ▶ Saturday, Feb. 4

**GAMEDAY vs. Rutgers** 1 p.m. | Bryce Jordan Center | ESPNU

## Monday, Feb. 6

Weekly Media Availability 2 p.m. | BJC Green Room

## ▶ Tuesday, Feb. 7

GAMEDAY vs. Maryland 6 p.m. | Bryce Jordan Center | BTN

## ▶ Thursday, Feb. 9

Penn State Coaches Show 6 p.m. | Lettermans

## ▶ Friday, Feb. 10

Media Teleconference 11 a.m. | Contact Alissa for Details

## Saturday, Feb. 11

**GAMEDAY at Illinois** 2 p.m. ET | State Farm Center | BTN

► THE UNIVERSITY	
Name	The Pennsylvania State University
Location	University Park, Pa. 16802
Founded	1855
Enrollment	46,848
Nickname	Nittany Lions
Colors	Blue & White
Conference	Big Ten Conference
Division	NCAA Division I
Home Court (capacity)	Bryce Jordan Center (15,261 / 8,046 lower)
President	Dr. Eric Barron
Athletic Director	Sandy Barbour
Deputy Athletic Directo	or/COO Phil Esten
Sport Administrator	Lynn Holleran
Ticket Office Phone	1-800-NITTANY

► BASKETBALL HISTORY	
First Year of Basketball:	1897
No. of Seasons	121st
All-Time Record	1,434 - 1,148
Record In BJC	210-131 (21st Season)
Big Ten Record	196-365 (25th Season)
NCAA Tourney Years (Record)	9 (9-11); Last: 2011
NIT Years (Record)	10 (22-9); Last: 2009 Champs
CBI Years (Record)	1 (1-1); Last: 2014

► COACHING STAFF	
Head Coach	Patrick Chambers (Philadelphia '94)
Overall Record (yrs)	126-130 (8th year)
Record at Penn State	84-102 (6th year)
Basketball Office	814-865-5494
Contact	814-863-3163 (SID)
Associate Head Coach	Keith Urgo (Fairfield '02)
Assistant Coach	Dwayne Anderson (Villanova '09)
Assistant Coach	Ross Condon (Villanova '07)
Dir. of Operations	David Caporaletti (Philadelphia '93)
Director of Player Developmen	nt Ryan Devlin
Director of On-Campus Recruit	ing Nicholas Colella
Athletic Trainer	Jon Salazer
Strength & Conditioning Coach	n Greg Miskinis

► ZUID-I/ IEAM	
Letterwinners Returning/Lo	ost 6/5
Starters Returning/Lost	3/2
Newcomers	5
2015-16	16-16 (H: 11-4; A: 4-9; N: 1-3)
2016 Big Ten Finish	7-11, 10th
2016 Big Ten Tournament	Second Round; L, 75-70 vs. Ohio State

### ► STRATEGIC COMMUNICATIONS **Associate Director Strategic Communications/** MBB Contact: Alissa Clendenen E-Mail AlissaC@psu.edu 814-863-3163 / 814-777-5126 Office / Cell @PennStateMBB & @GoPSUAlissaC Twitter:

Assistant Director Strategic communication	LIUIIJ
MBB Secondary Contact	Steven Sommer
E-Mail	sfs34@psu.edu
Cell	814-321-6478
Strategic Communications Office	814-865-1757
Bryce Jordan Center Press Row	814-863-3294
Website	GoPSUsports.com

101 D Bryce Jordan Center, University Park, PA 16802-7101

Assistant Director Strategic Communications/

Address

## GAMEDAY INFO

THE SERIES WITH RUTGERS

	Previous 10 M	/leeti	ngs (5	5-5)	
All-Time Series	3/21/1990	Α	58	55	W
40-30	1/28/1991	Н	78	79	L
	2/27/1991	Α	70	92	L
First Meeting	12/10/2003	Н	47	60	L
Feb. 24, 1922	12/1/2004	Α	83	80	W
L, 35-28	3/14/2006	Н	71	76	L-NIT
Home 25-8	1/3/2015	Α	46	50	L
Away 15-22	1/24/2015	Н	79	51	W
Neutral 0-0	2/20/2016	Α	70	58	W
11Cutiui	1/1/2017	Α	60	47	W

## **SETTING THE SCENE**

- · Saturday is highlighted by the Fourth Annual Team Ream Day. The mission of the Team Ream Foundation is to assist the everyday lives of financially-disadvantaged individuals in State College and surrounding areas who have been affected by cancer and serious medical conditions.
- · It was founded in memory of Brandon Ream, a former Penn State punter and avid PSU basketball supporter who passed away in November 2013 at the age of 29 after a two-year battle with cancer. For more information, visit teamream.org.
- The Nittany Lions earned four Big Ten wins in the month of January for the first time since 2008-09.

## **SCOUTING RUTGERS**

- The Scarlet Knights have gone 1-8 since facing the Nittany Lions on New Years Day in Piscataway and sit at 12-11 on the season, 1-9 in the Big Ten. The lone league win to date came against Nebraska, 65-64, on Jan. 21.
- Rutgers is fourth nationally in rebounds per game (42.3), 15th in blocks (5.6), 18th in rebound margin (+7.2) and 22nd in field goal percentage defense (39.6).
- Three players are averaging in double figures for Rutgers, led by Corey Sanders' 12.4 points per game on the season and 14.7 ppg in Big Ten play.

## **SERIES HISTORY**

- Penn State and Rutgers have met 70 times previously with the Lions holding a 40-30 advantage in the series. Penn State is 25-8 at home and leads the series 3-1 since Rutgers joined the Big Ten in 2014-15.
- The Lions have captured each of the last three meetings.
- The Scarlet Knights and Nittany Lions were both members of the Atlantic 10 Conference from 1976-79 and from 1982-1991. Penn State was 11-12 vs. Rutgers as an A10 conference foe.

## **CURRENT ROSTER VS. RUTGERS**

Ten players have seen action against the Scarlet Knights. Both Shep Garner and Payton Banks have 20-point performances in their four career games in the series.

Player	GP-GS	PPG	RPG	SERIES HIGH
T. Carr	1-1	15.0	7.0	15, at RU (1/1/17)
S. Garner	4-3	10.3	2.0	20, at RU (1/1/17)
P. Banks	4-2	8.3	3.0	20, at RU (1/1/17)
L. Stevens	1-1	8.0	8.0	8, at RU (1/1/17)

## **TALE OF THE TAPE**

STAT	RU
Points Per Game	66.7
Opponent Points Per Game	65.9
Field-Goal Percentage	41.2
Opponent Field-Goal Percentage	39.6
3-Pointers Per Game	4.1
3-Point Field Goal Percentage	28.7
Opponent 3-point Field Goal %	32.0
	Points Per Game Opponent Points Per Game Field-Goal Percentage Opponent Field-Goal Percentage 3-Pointers Per Game 3-Point Field Goal Percentage

J. Reaves	2-2	8.0	5.0	12, at RU (2/20/16)
M. Watkins	1-0	5.0	8.0	5, at RU (1/1/17)
J. Moore	4-1	2.0	2.0	8, at RU (1/1/17)
T. Samuel	1-0	2.0	3.0	2, at RU (1/1/17)
I. Washington	2-0	1.5	2.0	3, at RU (2/20/16)
D. Zemgulis	1-0	0.0	2.0	

## LAST TIME AGAINST THE SCARLET KNIGHTS

PISCATAWAY, N.J. (Jan. 1, 2017) - Payton Banks had 20 points and Tony Carr had 15 points to lead Penn State past Rutgers 60-47 in a New Year's Day matinee.

Penn State (9-6, 1-1) struggled out for the gate. The Nittany Lions went 0 of 10 from the field before Carr made a 3-pointer with 12:51 left in the first half. From that 7-5 deficit, the Lions reached halftime with a 27-23 lead.

Penn State would lead by as many as 18 leading 47-29 11:57 to play. While Penn State would go on a seven minute stretch without a field goal midway through the half, the closest Rutgers was able to get was 49-38 with 5:26 to play. Mike Williams had 16 points for Rutgers (11-

## OTHER MEMORABLE MATCHUPS

Dec. 1, 2004 (PSU, 83-80): Then-freshman Geary Claxton scored 10 of his 17 points in the second half, including two decisive late-game foul shots, to give Penn State its third-consecutive win of the 2003-04 season. This was Penn State's last visit to the RAC.

Feb. 27, 1991 (RU, 92-70): Rutgers handed Penn State its largest loss of the season in the regular-season finale in Piscataway before the Nittany Lions went on a four-game winning streak through the Atlantic 10 tournament and the second round of the NCAA tournament.

March 21, 1990 (PSU, 58-55): In the National Invitational Tournament quarterfinal in Piscataway, Penn State rallied from a second-half deficit to defeat Rutgers for its first trip to the NIT semifinals.

Penn State hosts No. 17/17 Maryland at 6 p.m. Tuesday before returning to the road for back-to-back games. The Nittany Lions close out the season with four of their final six games away from home.

## ▶ BIG TEN STANDINGS thru 2/2 games

STANDINGS	B1G	PCT.	PF	PA	OVER.	PCT.	PF	PA	Н	Α	N	L 10	STRK
Maryland	8-1	.889	75.1	67.1	20-2	.909	75.8	66.0	11-2	6-0	3-0	9-1	W7
Wisconsin	8-1	.889	70.8	60.4	19-3	.864	75.0	59.8	12-0	4-2	3-1	9-1	W6
Northwestern	7-3	.700	71.1	65.6	18-5	.783	74.3	64.4	12-1	4-3	2-1	7-3	L1
Purdue	7-3	.700	80.3	70.6	18-5	.783	82.6	66.5	12-2	2-3	4-0	7-3	W1
Michigan State	6-4	.600	71.4	67.1	14-9	.609	72.1	67.9	10-2	2-3	2-4	6-4	W2
Indiana	5-5	.500	78.0	78.4	15-8	.652	83.0	71.9	13-2	1-4	1-2	5-5	W1
lowa	5-5	.500	75.6	78.9	13-10	.565	80.7	77.3	11-3	1-5	1-2	5-5	W2
Michigan	4-5	.444	74.1	73.0	14-8	.636	74.4	65.8	12-2	0-6	2-0	5-5	L1
PENN STATE	4-6	.400	68.5	73.3	12-11	.522	72.3	71.9	8-4	3-4	1-3	4-6	L1
Nebraska	4-6	.400	73.3	76.0	10-12	.455	71.0	71.5	7-5	2-5	1-2	4-6	L1
Minnesota	3-6	.333	70.7	72.1	15-7	.682	74.5	67.7	12-3	2-4	1-0	4-6	L5
Illinois	3-7	.300	66.6	73.0	13-10	.565	74.1	71.5	10-3	0-5	3-2	3-7	L2
Ohio State	3-7	.300	71.1	75.9	13-10	.565	73.3	68.7	11-4	2-5	0-1	3-7	L2
Rutgers	1-9	.100	58.0	71.3	12-11	.522	66.7	65.9	9-3	2-7	1-1	1-9	L3

PSU	STAT	RU
74.0	Free-Throw Percentage	62.8
36.1	Rebounds Per Game	42.3
38.9	Opponent Rebounds Per Game	35.1
14.6	Assists Per Game	11.7
13.7	Turnovers Per Game	14.3
6.9	Steals Per Game	6.7
5.4	Blocks Per Game	5.6
***************************************		

# PENN STATE WINS OVER RANKED OPPONENTS

RK	TEAM	DATE
24	Minnesota	1/14/2017
6	lowa	
22		2/6/2016
22		2/27/2014
24	at Ohio State	1/29/2014
4	Michigan	2/27/2013
22	Illinois	1/19/2012
13	Wisconsin	3/11/2011
15	Wisconsin	1/29/2011
16	Illinois	1/11/2011
18	Michigan State	1/8/2011
23	Illinois	3/5/2009
16	at Illinois	2/18/2009
9	Michigan State	2/1/2009
14	Purdue	1/6/2009
17	Indiana	3/0/2008
7	Michigan State	2/2/2008
6	at Illinois	2/4/2006
5	UNC-NCAA	3/18/2001
2	vs. Mich. StBTT	3/9/2001
6	Illinois	1/31/2001
23	Temple	12/9/2000
21	at Kentucky	11/25/2000
4	vs. OSU-BTT	3/10/2000
6	Illinois	4 /24 /2000
10	Ohio State	2/27/1999
		* IISA Toda

RK	TEAM	DATE
17	at Purdue	2/20/1999
10	Temple	12/1/1998
5	Purdue	2/21/1998
16	lowa	1/28/1998
16	at lowa	2/3/1996
19	Purdue	1/24/1996
7	Purdue	1/27/1994
18	Minnesota	1/15/1994
16	UCLA - NCAA	3/7/1991
25	Wake Forest	
23	Temple	12/9/1989
13	West Virginia-A1	
6	Syracuse	1/29/1975
7	Pittsburgh	
14	Syracuse	1/31/1973
6	Virginia	2/16/1972
16	Syracuse	2/28/1966
7	Syracuse	12/5/1964
7	at West Virginia	12/12/1956
19		2/2/1955
11	S. Carolina-NCAA	3/20/1954
6	Notre Dame-NCAA	3/13/1954
14	LSU - NCAA	3/12/1954
9	West Virginia	2/2/1952
5	West Virginia	1/14/1948

\* USA Today Coaches Poll Full results vs. ranked opponents: page 138 in media quide

## **▶ AROUND THE BIG TEN**

## Tuesday, Jan. 31

lowa at Rutgers	BTN	IOWA, 83-63
17/17 Maryland at Ohio State	ESPN	MD, 77-71
#10/9 Wisconsin at Illinois	BTN	WIS, 57-43

## Wednesday, Feb. 1

Penn State at Indiana	. BIN IND, 1	10-102 (3ot)
#25/rv Northwestern at #23/24 Purdue	. BTN	PUR, 80-59

## Thursday, Feb. 2

Michigan State at Nebraska	ESPN	MSU, 72-61

## Saturday, Feb. 3

#23/24 Purdue at #17/17 Maryland	ESPN	NOON
Rutgers at Penn State	ESPNU	1 PM
Minnesota at Illinois		
Ohio State at Michigan	FSPN2	6 PM

## Sunday, Feb. 4

Indiana at #10/9 Wisconsin	CBS Sports	. 1 PM
Nebraska at Iowa	BTN	2 PM
All times FT		

Five different Big Ten teams received votes in Monday's Associated Press (AP) or USA Today Coaches' Top 25 polls, including a pair of top-20 teams. Wisconsin leads the way at No. 10/9 (AP/USA Today), followed by No. 17/17 Maryland, No. 23/24 Purdue and Northwestern. which debuted at No. 25 in the AP poll. The Wildcats also received votes in the coaches ballot, along with Indiana. Northwestern is ranked in the AP poll for the first time since the 2009-10 season, and for just the second time since the 1968-69 campaign.

## TAHT & 21HT

SCORING 10+	16-17	CAREER
Shep Garner	16	52
Payton Banks	17	31
Tony Carr	17 13	17
.amar Stevens Mike Watkins	11	13 11
losh Reaves	5	11
Julian Moore	1	5
Terrence Samuel	1	1
Davis Zemgulis	-	1
10+ REBOUNDS	16-17	CAREER
Mike Watkins	6	6
Tony Carr	2	2
Julian Moore	_	1
10+ ASSISTS	16-17	CAREER
Tony Carr	1	1
DOUBLE-DOUBLES Mike Watkins	<b>16-17</b> 5	CAREER 5
VIIKE WATKINS Tony Carr	2	
		2
20-POINT GAMES	16-17	CAREER
Shep Garner	3	14
Payton Banks Tony Carr	3	5
iony Carr Lamar Stevens	3	4 3
Mike Watkins	3 1	3 1
Shan Garner	16-17	CAREER
Shep Garner	-	11
LED TEAM: SCORING	16-17	CAREER
Shep Garner	6	17
amar Stevens	6	6
Payton Banks	4	6
Mike Watkins Tony Carr	3	3
losh Reaves	3 2	2
Julian Moore	-	1
	16-17	CABEED
LED TEAM: REBOUNDING White Watkins	<b>16-17</b> 14	CAREER 14
Iulian Moore	2	7
Lamar Stevens	6	6
Tony Carr	6	6
Payton Banks	-	6
Josh Reaves	2	4
Shep Garner	-	3
Terrence Samuel	1	1
Davis Zemgulis	-	I
LED TEAM: ASSISTS	16-17	CAREER
Shep Garner	6	40
losh Reaves	5	14
Tony Carr	13	13
Payton Banks Terrence Samuel	3	3
Lamar Stevens	2	2
Julian Moore	-	2
LED TEAM, DIACUS	16-17	CAREER
	16	1.6
Mike Watkins	16 3	16 13
Mike Watkins Iulian Moore	3	13
Mike Watkins Julian Moore Josh Reaves		
Mike Watkins Julian Moore Josh Reaves Lamar Stevens	3 3 3	13 9
Mike Watkins Julian Moore Josh Reaves Lamar Stevens saiah Washington	3 3 3	13 9 3 2
Mike Watkins Julian Moore Josh Reaves Lamar Stevens Isaiah Washington LED TEAM: STEALS	3 3 3 - 16-17	13 9 3 2 CAREER
Mike Watkins Julian Moore Josh Reaves Lamar Stevens Isaiah Washington LED TEAM: STEALS Shep Garner	3 3 3	13 9 3 2
LED TEAM: BLOCKS Mike Watkins Julian Moore Josh Reaves Lamar Stevens Isaiah Washington LED TEAM: STEALS Shep Garner Josh Reaves Payton Banks	3 3 3 - 16-17 6 12 4	13 9 3 2 <b>CAREER</b> 28 21
Mike Watkins Julian Moore Josh Reaves Lamar Stevens Isaiah Washington LED TEAM: STEALS Shep Garner Josh Reaves Payton Banks	3 3 3 - 16-17 6 12 4	13 9 3 2 <b>CAREER</b> 28 21 9
Mike Watkins Julian Moore Josh Reaves Lamar Stevens Isaiah Washington LED TEAM: STEALS Shep Garner Josh Reaves Payton Banks Terrence Samuel Tony Carr	3 3 3 - 16-17 6 12 4 5	13 9 3 2 <b>CAREER</b> 28 21 9 5
Mike Watkins Julian Moore Josh Reaves Lamar Stevens Isaiah Washington LED TEAM: STEALS Shep Garner Josh Reaves Payton Banks Terrence Samuel Tony Carr Lamar Stevens	3 3 3 - 16-17 6 12 4 5 3	13 9 3 2 <b>CAREER</b> 28 21 9 5 3
Mike Watkins Julian Moore Josh Reaves Lamar Stevens Isaiah Washington LED TEAM: STEALS Shep Garner Josh Reaves	3 3 3 - 16-17 6 12 4 5	13 9 3 2 <b>CAREER</b> 28 21 9 5

game-by-game leaders: page 11

	ESPN	NCAA	RealTime	KenPom
PSU RPI	70	76	76	92
PSU SOS	17	20	25	29
B1G SOS	5			

Penn State has played the fifth-toughest league schedule of any conference team. The Nittany Lions' overall schedule is the 17th in the country, according to ESPN.

## STARTER SHUFFLE

- Head coach Patrick Chambers has used five different starting lineup combinations this season with eight different players seeing at least one start.
- Freshmen **Tony Carr** and **Lamar Stevens** are the only players to start in all 23 games to date.

## **B1G START**

- At 3-3, Penn State had its best Big Ten start under Patrick Chambers and overall since 2010-11.
- The Nittany Lions earned four Big Ten wins in the month of January for the first since 2008-09.
- The Nittany Lions used a 14-point comeback for its third league win vs. Minnesota (1/14). It was the third-biggest comeback under **Patrick Chambers** and largest since coming back from a 17-point deficit against Drexel (12/19/15). [MORE: Page 7]

## TRIPLE THE OT

- Penn State's loss at Indiana was the first triple-overtime game for the Nittany Lions since 1982 and the only one in Big Ten play. It also set records for points scored in league play (102) and well as points allowed (110). [More: Page 7]
- Penn State's game at Indiana was just the fifth game in Division I this season to reach triple overtime and the first game between two Power 5 teams to reach three overtime periods.

## **DROPPING DIMES**

- Freshman **Tony Carr** leads the team in assists (4.0 apg) with a season-high 14 in the loss at Indiana (2/1).
- The 14 assists are tied for the second-most in a game in program history and the most since 1973, standing as a freshman single-game record.
- Carr needs 22 assists to break the rookie record for season assists. He currently has 93 on the year with Ben Luber holding the record with 114 in the 2003-04 season.

## **DOUBLE TROUBLE**

- Mike Watkins and Tony Carr are the lone members of the squad with a double-double and have five and two on the season, respectively.
- They each produced one in the triple-overtime game vs. Indiana, marking the first time two players had a double-double in the same game since since Geary Claxton (11p, 11r) and Jamelle Cornley (22p, 11r) did so at Northwestern on Jan. 2, 2008.
- Watkins' five double-doubles are sixth in the league and were secured against Georgia Tech, Pitt, St. John's, Minnesota and Indiana. [MORE: Page 24].
- Carr produced his first vs. Morgan State (12/21) with 11 points, 10 rebounds and nearly earned a triple-double with eight assists. His second featured 23 points and 14 assists, marking the first PSU double-double with assists since Tim Frazier against Duquesne in the 2013-14 season.

## **KEEP THEM UNDER 70**

 Penn State is 9-0 when keeping its opponents below 70 points.
 The opposition averages 62.1 points in the 12 games won by the Nittany Lions with a +12.5 PSU scoring margin.

## **UNDER 40 PERCENT**

- The Nittany Lions are 7-0 this season when holding opponents under 40 percent shooting from the field.
- Penn State holds a 53-17 record under head coach Patrick Chambers when limiting opponents to a sub-40 percent FG%.
- Penn State limited Rutgers (1/1) to 28.6 percent shooting, the lowest field-goal percentage by a Big Ten opponent since March 6, 2014 when Northwestern shot 23.3 percent in Evanston.

## MAN OF STEAL

- Josh Reaves has the third-most steals in the Big Ten (42), despite only playing in 18 games. He leads the league with 2.3 per game, which also stands as 13th in the NCAA.
- $\bullet$  Reaves is the only Big Ten player averaging more than 2.0 spg.
- He had a career-high five steals at St. John's in MSG (12/18) and again against vs. Minnesota (1/14).

## **MONEY IN THE BANKS**

- **Payton Banks** is in the Top 4 in the Big Ten in total 3-pointers (62), 3-point percentage (39.5) and 3-pointers per game (2.7).
- Over 70 percent of Banks' field goals this season (62-88) are from behind the arc.
- He has had four or more 3-pointers in seven games this season

## **TOPS IN TURNOVERS**

- Penn State leads the Big Ten in forced turnovers. PSU opponents average 15.5 turnovers on the season and 15.1 since the start of Big Ten play.
- Penn State forces 1.4 more turnovers per game than the next squad's defense, Nebraska (14.1).
- $\bullet$  The Nittany Lions are third in the Big Ten in turnover margin (+1.8)

## MICHAEL SWAT-KINS

- Mike Watkins has the second-most blocks (60) of any player in the Big Ten and the 12th-most of any Division I player (first among freshmen).
- He is second in the league and 16th (first among freshmen) in the NCAA with 2.6 blocks per game.
- Watkins is ranked eighth all-time in single-season blocks at the Penn State with 60. He is one of just three PSU players to tally 54 or more blocks in a season, joining Calvin Booth and John Amaechi.
- Penn State has now had at least one player with 50 or more blocks in each of the last four seasons, a feat not achieved by the program since Calvin Booth in 1996-99.

► LAST FIVE GAMES (1-4)							
PLAYER	GP-GS	PPG	RPG	ASSTS	BLKS	STLS	
T. Carr	5-5	15.6	3.6	27	3	2	
S. Garner	5-5	12.8	2.6	11	0	4	
P. Banks	5-0	12.0	1.0	4	1	4	
L. Stevens	5-5	9.6	4.6	7	0	3	
J. Reaves	5-5	6.8	3.8	9	5	10	
M. Watkins	5-1	6.6	5.6	2	10	3	
T. Samuel	5-0	3.8	2.4	11	0	5	
J. Moore	5-4	3.2	3.2	3	4	2	
D. Zemgulis	2-0	1.5	1.0	0	0	0	
I. Washington	1-0	0.0	0.0	0	0	0	
N. Bostick	5-0	0.0	0.4	0	1	2	

## TAHT & 21HT

- Watkins had eight blocks vs. Wright State (12/3), which is tied for the sixth-most all-time by a Penn State player and are the most since 1999.
- He is one of just 13 Division I players to tally eight-plus blocks in a game this season, and the only player besides Calvin Booth to tally at least eight blocks in a game in Penn State history.

## 1,000-POINT CLUB

- With a made jumper at the 12:19 mark in the first half against Michigan State (1/7), Shep Garner became the 33rd Penn State player all-time to eclipse 1,000 career points.
- He now has 1,075 career points with a scoring average of 12.0 points per game over the last three seasons. He is ranked 25th all-time in Penn State career scoring. [Scoring chart: Page 6]

## **BOARD GAMES**

- Penn State is 7-1 on the season when outrebounding its opponent.
- Penn State has a +3.6 rebound margin in 12 games won, compared to a -8.3 spread in games lost.
- Mike Watkins leads Penn State with 8.1 rebounds per game on the season and 7.7 in Big Ten play, seventh among all league players in conference games (second among freshmen). Watkins averages 9.2 rpg in games won.

## **SHARE THE LOVE**

- Seven players have led the team in scoring at least once this season.
- After posting a career-high 22 points vs. Northwestern, Josh Reaves became the sixth player to tally 20 or more points this season.
- According to research done by Memphis, Penn State, UMass and Memphis are the only three schools with six players to tally at least 20 points this season.

## **ASSISTS TO WINS**

- Nearly 58 percent of the team's field goals are assisted so far this season (335/579), compared to just 44 percent a year ago.
- This ratio increases to 63 percent in games won.
- Penn State is 5-1 on the season with more than 65 percent of made field goals are assisted.
- The Nittany Lions have tallied 20 or more assists in five games this season, including 24 against Indiana (2/1).
- In the back-to-back wins over St. John's (12/18) and Morgan State (Morgan State), nearly 70 percent of all made field goals were assisted.
- Six players have 25 or more assists on the season.

## WATKINS NAMED FRESHMEN OF THE WEEK X 2

- Mike Watkins earned his second Big Ten FOW honor Jan.16
   after producing a double-double (15 pts, 15 rbds) in the comeback win over Minnesota (1/14). It was his fourth double-double of the season, breaking the PSU freshman record.
- He shot 67 percent (6-9) from the field with three dunks, marking sixth game this season with three or more slam dunks. Watkins is among the league leaders in field-goal percentage, converting on nearly 58 percent of shots over the last five games.
- Watkins previously earned FOW honors after producing 15 points, 13 rebounds, four assists and three blocks in the Nittany Lions' win over St. John's (12/18) in Madison Square Garden.

## DUNKS ON DUNKS ON <u>DUNKS</u>

- Penn State has 88 dunks through 23 games this season, passing last year's mark (58) after 17 games. The Lions are averaging 3.8 dunks per game with opponents throwing down just 1.6.
- Last season, Penn State did not have more than four dunks in a single game, averaging 1.8 per outing.
- The Lions have had five or more dunks in eight games, with a season-high eight against Morgan State and again at Indiana, and five or more in five league games.
- The Lions have had at least one dunk in all but one game.
- Comparatively, only one opponents have had more than four dunks vs. Penn State this season. Indiana posted five in the triple-overtime decision in Bloomington (2/1)
- Mike Watkins leads the way with 41 total dunks and an average of 1.8 per game. He has had a season-high four in two games, in wins over St. John's (12/18) and Illinois (1/28).
- Relatedly, the Nittany Lions average 8.7 fast-break points per game after producing just 4.0 points off the break last season.
   Opponents are scoring 6.5 points per game in transition this season.

# **DUNK** TRACKER

OPPONENT	PSU DUNKS	OPP DUNKS	BOSTICK	MOORE	REAVES	STEVENS	WATKINS
11/11 - Albany	3	0	0	0	0	0	3
11/13 - Duquesne	3	1	0	1	0	1	1
11/15 - Grand Canyon	5	4	0	2	0	0	3
11/19 - vs. Duke	1	2	0	0	0	1	0
11/20 - vs. Cincinnati	1	0	0	0	0	0	1
11/23 - Colgate	1	0	0	1	0	0	0
11/26 - at George Washington	4	3	0	0	0	1	3
11/29 - Georgia Tech	4	2	0	1	1	2	0
12/3 - Wright State	3	0	0	0	1	1	1
12/7 - George Mason	2	1	0	0	0	1	1
12/10 - vs. Pittsburgh	2	1	0	0	0	0	2
12/18 - at St. John's	5	2	0	0	1	0	4
12/21 - Morgan State	8	0	1	1	1	2	3
12/27 - Northwestern	4	2	0	1	1	0	2
1/1 - at Rutgers	6	1	0	2	0	2	2
1/4 - at Michigan	1	3	0	0	1	0	0
1/7 - vs. Michigan State	6	0	0	1	3	0	2
1/14 - Minnesota	7	2	0	2	1	1	3
1/18 - Indiana	3	3	0	0	1	1	1
1/21 - at Purdue	2	2	0	0	0	0	2
1/24 - at Wisconsin	0	1	0	0	0	0	0
1/28 - Illinois	5	2	0	0	1	0	4
2/1 - at Indiana	8	5	0	4	0	1	3
2/4 - Rutgers							
2/7 - Maryland							
2/11 - at Illinois							
2/14 - at Nebraska							
2/21 - Purdue							
2/25 or 26 - at Minnesota							
2/28 - Ohio State							
3/5 - Iowa							
TOTAL	88	37	1	16	12	14	41
AVERAGE	3.8	1.6	0.07	0.7	0.7	0.6	1.8
Games Played	23	23	14	23	18	23	23

 The first award was the first freshman of the week honor for the Nittany Lions since the rookie recognition began in 2010-11.

## PHILLY PRODUCTION IN PALESTRA

• In the win over Michigan State (1/7), Penn State's six Philadelphia natives showed out in front of the home crowd, providing 76 percent of the teams scoring. Three of the Philadelphians (Stevens, Carr and Moore) finished in double figures scoring.

## **HIGH(ER)-SCORING OFFENSE**

- The Nittany Lions are averaging 68.5 points per game in Big Ten play, a mark that ranks sixth all-time among league scoring averages (at the end of the season) and the higheset since 2000-01.
- Penn State averaged 75.2 ppg in non-conference play, compared to 67.3 prior to league play last season.
- Penn State posted 90-plus points in consecutive games (at St. John's, vs. Morgan State) for the first time since opening the 1995-96 season.

## **YOUTH MOVEMENT**

- According to KenPom, Penn State is ranked No. 333 out of 351 Division I programs in terms of experience, with players averaging just 1.03 years.
- This average is second-lowest among Big Ten programs, trailing lowa, and the sixth-lowest among all 'Power 5' conference

## FRESHMAN FOCUS

- Four of the freshmen on the Penn State roster hail from Philadelphia. True freshmen Nazeer Bostick, Tony Carr and Lamar Stevens all attended Roman Catholic and captured each of the last two PIAA AAAA state titles. Redshirt freshmen Mike Watkins is a graduate of The Phelps School. In all, the Nittany Lions have six Philly-area players on the roster.
- · Mike Watkins and Tony Carr are the lone members of the squad with a double-double and have five and two on the season, respectively.
- Tony Carr, Lamar Stevens and Mike Watkins are second, fourth and fith on the team in scoring. A rookie has led the team in scoring in 12 games this season.
- Tony Carr is leading the team in assists with 93/4.0 apg. He had 14 in the triple overtime loss at Indiana, the second-most in a game in PSU history and the most since 1973.
- Mike Watkins is one of just three players to producer 54 or more blocks in a season, joining John Amaechi and Calvin Booth. Watkins' 60 blocks are ranked seventh alltime
- With eight blocks vs. Wright State (12/3), Mike Watkins had the most in a PSU game since 1999 and the tied for the sixth-most all-time. He is second in the Big Ten and is the top blocking freshman in DI (13th overall) with 2.6 per game.
- The freshmen are also making impressive showings on the boards. Mike Watkins (8.1 rpg), Lamar Stevens (5.6) and **Tony Carr** (4.8) are the team's top-three rebounders. Watkins' 15 rebounds against MInnesota (1/14) and Pitt (12/10) are the first multiple showings with 15+ boards by a PSU player since 2004-05.
- The freshmen trio of Tony Carr, Lamar Stevens and Mike Watkins accounted for 72 percent (58 points) of Penn State's total scoring in the Lions' 82-74 win over Duquesne Nov. 13.
- Against Duquesne (11/13), Lamar Stevens (24 points) and Tony Carr (20) became the first rookie duo since 1989 to produce 20 or more points apiece in a game. They did it again against Indiana (2/1).

CAREER STARTS							
PLAYER	14-15	15-16	16-17	TOTAL	STRK	GAMES	
Shep Garner	33	32	21	86	7	89	
Payton Banks	0	31	11	42		84	
Josh Reaves		20	13	33	13	44	
Julian Moore	1	12	8	21	3	94	
Terrence Samuel	8*		1	9		88 (23 PSU)	
Tony Carr			23	23	23	23	
Lamar Stevens			23	23	23	23	
Mike Watkins			15	15		23	
Davis Zemgulis		1	0	1		37	
* at UConn							

AMES	-	OPPON
89	17	at Dre
84		
44	16	at Illino
94	15	vs. Mic
(23 PSU)	15	vs. Seto
23		
23	15	vs. UMI
23	15	vs. Nort
37	14	vs. Miı

► COMEBACK WINS (SINCE 2000-01)							
_	OPPONENT	DEFICIT	TIME	FINAL			
17	at Drexel, 12/19/15	15-32	5:53 (1st)	63-57			
16	at Illinois, 2/4/06	20-36	3:58 (1st)	66-65			
15	vs. Michigan, 2/27/13	51-64	10:39 (2nd)	84-78			
15	vs. Seton Hall, 12/8/07	35-50	1:34 (1st)	89-86			
15	vs. UMKC, 12/7/05	0-15	12:26 (1st)	75-71			
15	vs. Northeastern, 12/4/02	6-21	8:58 (1st)	79-67			
14	vs. Minnesota, 1/14/17	18-32	1:43 (1st)	52-50			

	OPPONENT	DEFICIT	TIME	FINAL
14	vs. Akron, 11/25/14	18-32	6:30 (1st)	78-72
14	vs. Iowa, 1/24/09	33-47	12:35 (2nd)	63-59
14	vs. Buffalo, 1/4/03	24-38	1:52 (1st)	68-60
14	vs. Northwestern, 1/13/01	33-47	16:31 (2nd)	73-66

**BOLD**under head coach Patrick Chambers

# **RECORDS WATCH**

# INDIVIDUAL

## CAREER SCORING

PTS	FGM	FTM	
on Page 123	on the med	ia guide	
1,184	521	142	Ron Brown, 1972-74
1,165	485	185	Carver Clinton, 1964-66
1,139	431	277	Mark DuMars, 1959-61
1,091	430	231	Bob Weiss, 1963-65
1,090	419	252	Jeff Persson, 1966-68
1,075	349	188	Shep Garner, 2015-pres.
1,058	377	303	Gyasi Cline-Heard, 1998-01
1,057	429	199	Steve Kuhn, 1977-80
1,025	357	309	James Barnes, 1987-91
1,020	345	230	Tony Ward, 1985-88
1,019	429	161	Mike Edelman, 1979-82
1,018	420	178	Gene Harris, 1960-62
1,014	381	252	Mike Lang, 1980-83
1,008	431	146	Jeff Miller, 1975-78
	nn Page 123 1,184 1,165 1,139 1,091 1,090 1,075 1,058 1,057 1,025 1,020 1,019 1,018	on Page 123 on the med 1,184 521 1,165 485 1,139 431 1,091 430 1,090 419 1,075 349 1,058 377 1,057 429 1,025 357 1,020 345 1,019 429 1,018 420 1,014 381	n Page 123 on the media guide 1,184 521 142 1,165 485 185 1,139 431 277 1,091 430 231 1,090 419 252 1,075 349 188 1,058 377 303 1,057 429 199 1,025 357 309 1,020 345 230 1,019 429 161 1,018 420 178 1,014 381 252

<sup>\* 3-</sup>year player record

## SEASON BLOCKS

	BLK	BPG	
1.	140	4.4	Calvin Booth, 1997-98
2.	101	3.6	Calvin Booth, 1995-96
3.	95	3.5	Calvin Booth, 1998-99
4.	92	3.4	Calvin Booth, 1996-97
5.	68	2.1	John Amaechi, 1994-95
6.	65	2.4	J ohn Amaechi, 1992-93
7.	60	2.6	Mike Watkins, 2016-17
	58	2.3	John Amaechi, 1993-94
9.	53	1.6	Jordan Dickerson, 2012-15
	53	1.6	Donovon Jack, 2013-14
•••••			

## **GAME BLOCKS**

BLK	
10	Calvin Booth, Dayton, 1998
10	Calvin Booth, Geo. Mason, 1998
9	Calvin Booth, BYU, 1998
9	Calvin Booth, Lehigh, 1998
9	Calvin Booth, Bucknell, 1996
8	Mike Watkins, Morgan State, 2016-17
8	Calvin Booth, Morgan St., 1996
8	Calvin Booth, UT-Chattanooga,1996
8	Calvin Booth, N'western, 1998
8	Calvin Booth, Indiana, 1999
	10

## **GAME ASSISTS**

	ASSI	
1.	15	Tom Doaty, Syracuse, 1975
2.	14	Tony Carr, at Indiana, 2017
	14	Ron Brown, Bucknell, 1973
4.	13	Dan Earl, at Iowa, 1995
	13	Tim Frazier, at Duquesne, 2014
6.	12	Tom Wilkinson, Rochester, 1978
	12	Tom Wilkinson, Marquette, 1978
	12	Dan Earl, Pennsylvania, 1996
	12	Dan Earl, at Iowa, 1996
8.	11	15 times last, Tim Frazier vs. La Salle, 2014

# **TEAM**

SCO	RING AV	G - B1G	OPP	ONENT F	G %	BLO	BLOCKS						
1.	75.4	2000-01	1.	39.0	1968-69	1.	180	1997-98					
2.	73.8	1999-00	2.	39.1	1964-65	2.	143	1995-96					
3.	72.1	1997-98	3.	39.9	2014-15	3.	141	2015-16					
4.	70.4	1998-99	_	40.5	1994-95	4.	138	2014-15					
5.	69.9	1995-96	5.	40.6	1973-74	5.	131	1998-99					
6.	68.5	2016-17	6.	40.9	1980-81	_	131	1996-97					
7.	68.4	1994-95	_	40.9	1966-67	7.	125	2016-17					
	68.4	1993-94	8.	41.3	1995-96	8.	118	2012-13					
9.	65.3	2013-14	9.	41.5	1979-80	9.	117	2000-01					
10.	64.3	2015-16		42.5	2016-17	10.	110	1994-95					
1.	76.5	2000-01	. 1	43.0	1994-95	-							
<u> </u>	E THROW	,-	. UFF	•	<u>G% - B1G</u>	-							
2.	75.9	1990-91	2	43.1	2014-15								
3.	74.6	1998-99		43.1	1995-96								
4.	74.2	1975-76	. 4.	44.7	1998-99	_							
5.	74.1	2013-14	5.	44.4	2016-17	_							
6.	74.0	2016-17	6.	44.1	2015-16								
	74.0	1997-98	7.	45.1	2008-09	_							
	74.0	1984-85	8.	45.2	2009-10	_							
9.	73.6	2002-03	9.	45.7	2010-11								
10.	73.5	1983-84	10.	46.4	2011-12	_							
				46.4	1996-97								

## **GAME RECORDS**

- ► **Big Ten Points:** 102, at Indiana (2/1/2017) (3ot)
- ▶ Big Ten Opponent Points: 110, at Indiana (2/1/2017) (3ot)
- ▶ Big Ten Field Goals: 37, at Indiana (2/1/2017) (3ot)
- ▶ Big Ten FG Attempts: 80, at Indiana (2/1/2017) (3ot)
- ▶ Big Ten Player Assists: 14, Tony Carr, at Indiana (2/1/2017) (3ot)

▶ PENN STATE FRESHMAN RECORDS						
Games:	35	Brandon Watkins, 2000				
Points:	492	Jesse Arnelle, 1952				
Field Goals:	184	Jesse Arnelle, 1952				
Field Goal Attempts:	307	Talor Battle, 2008				
Field Goal %:	60.2(56-93)	Phil Williams, 1994				
Free Throws:	124	Jesse Arnelle, 1952				
Free Throw Attempts:	217	Jesse Arnelle, 1952				
Free Throw %:	29-31(93.6)	Mike Collins, 1986				
Consecutive FTs:	23	Joe Crispin, 1998				
Rebounds:	254	Jesse Arnelle, 1952				
Rebound Average:	9.8	Jesse Arnelle, 1952				
Assists:	114	Ben Luber, 2004				
Blocks:	101	Calvin Booth, 1996				

## **SEASON NOTES**

### **GRADUATION SUCCESS RATE**

- The Nittany Lions have once again earned a Graduation Success Rate (GSR) of 100 percent, according to statistical information released by the NCAA in mid-November.
- The program had a 100 percent success rate for the fourth-consecutive year and is the only Big Ten men's basketball team with a perfect score in the 2016 NCAA Graduation Rates report.
- For the 12th-consecutive year, every year the GSR data has been released, PSU basketball earned four-year Graduation Success Rates at least three points higher than the national average for its sport.

The men's basketball graduation figure was 24 points higher than the Division I average in the 2016 NCAA report and 20 points above the Big Ten sport average.

## **BACK IN BLACK (AND PINK)**

- Penn State wore its black and pink throwback uniforms against Georgia Tech in the ACC/Big Ten Challenge Nov. 29. The uniforms honor the original school colors from 1887.
- The Lions are 4-0 in the unis since debuting them in 2014.
- The color pairing lasted just 2.5 years. Problems arose when the pink faded to white after several weeks of exposure to the sun.
- The students then opted for blue, rather than black, and white.
   The official announcement of the new choice was made on March 18, 1890.

## **SEASON OPENERS**

With the loss to Albany Nov. 11, Penn State dropped its first season opener since 2004. It had won its last 11 season openers dating to 2005, including the previous five under Patrick Chambers. The Lions are 89-31 overall in season openers and 79-11 in home season openers.

## ▶ Openers Under Coach Chambers

11/11/2016	vs. Albany	L, 87-81
11/14/2015	vs. VMI	W, 62-50
11/14/2014	vs. Morgan State	W, 61-48
11/9/2013	vs. Wagner	W, 74-62
11/9/2012	vs. St. Francis (Pa.)	W, 65-58
11/12/2011	vs. Hartford	W, 70-55

## **EARLY-SEASON TOURNEYS**

After the losses to Duke and Cincinnati, Penn State is 77-91 in early-season tournaments. The Lions have participated in at least one each season since 1981 and have captured 10 tourney championships, 12 second-place and 27 third-place finishes.

## IN THE ACC/B1G CHALLENGE

After defeating Georgia Tech, 67-60, Nov. 29, Penn State has won each of its last three and seven of its last 10 Big Ten/ACC Challenge games and holds an 8-8 record in 15 challenge appearances. Big Ten men's basketball teams lost the Commissioner's Cup for the first time since 2008, falling to the ACC 8-5 in this year's challenge.

## **CHAMBERS TAKES ON YEAR SIX**

The 2016-17 season marks the sixth year at the helm of the Nittany Lions for head coach Patrick Chambers. The Philly native is coming off one of his best coaching performances in University Park after leading the team to seven Big Ten wins, the most of his career, and 16 overall victories for the third year in a row. The Nittany Lions had not previously reached reached 16 wins in three-consecutive seasons since joining the Big Ten Conference.

### **#UNLOCKED**

The Nittany Lions offered an unprecedented look into their program through a web series called #UNLOCKED, available through the team's social media accounts, as well as GoPSUsports.com / GoPSUnow (search men's basketball). In conjunction with WPSU, the videos feature never before seen access into the Nittany Lion players, coaches, staff and program.

## **SCORING THREATS**

Penn State returns three of its top four scorers from a year ago: Shep Garner (14.8 ppg), Payton Banks (9.4 ppg) and Josh Reaves (6.4 ppg).

## STARTER EXPERIENCE

Five of Penn State's returning letterwinners made at least one appearance in the starting lineup last season, including three who started more than 60 percent of the team's games: Shep Garner (32 starts), Payton Banks (31) and Josh Reaves (20).

## **TOUGH SLATE**

Patrick Chambers and his staff have assembled one of the toughest non-conference slates in program history. The Nittany Lions will face Duke (11/19), Cincinnati or Rhode Island (11/20), George Washington (11/26), Georgia Tech (11/29), Pittsburgh (12/10) and St. John's (12/18).

## **PHILLY TOUGH**

Six players hail from the Philadelphia area on this year's Penn State roster, including four from Roman Catholic High School. Freshmen Nazeer Bostick, Tony Carr and Lamar Stevens joined Shep Garner as PSU players from Roman. Mike Watkins (The Phelps School) and Julian Moore (Germantown Academy) round out the group.

## **ROMAN CATHOLIC x 4**

The four players from Roman Catholic High School in Philadelphia - Shep Garner, Nazeer Bostick, Tony Carr and Lamar Stevens - are believed the only group of four players from the same high school on an active Division I men's basktball roster.

## PALESTRA AS HOME COURT

Penn State is taking Big Ten basketball to the City of Brotherly Love, hosting Michigan State in a league matchup Saturday, Jan. 7, 2017 in Philadelphia's historic Palestra. It will count as a home game for the Nittany Lions, who boast six players from the Philly area on this year's roster, in addition to Chambers, a Delaware County native. The game sold out to the public in September.

## OFFSEASON TRAINING

Penn State enlisted the SEAL Team Physical Training program for assistance in offseason workouts. The team was put through two days of physical and mental challenges designed to enhance physical and mental toughness. Check out the two-part video series on the workouts, as well as numerous other videos from the offseason on the team's Facebook page (/pennstatebasketball/ videos).

### **NEW FACES**

In addition to the members of the freshman recruiting class, the Nittany Lions welcomed rookie walk-on Grant Hazle from Houston, Texas this fall. Satchel Pierce, a 7-footer from Virginia Tech, transferred to Happy Valley in the offseason and will sit out the upcoming campaign. Terrence Samuel, a backup guard on UConn's 2014 National Championship team, is coming off his year of sitting out and will be primed for action in 2016-17, joining redshirted freshman Mike Watkins, who was not eligible to compete last season.

## **NO SENIORS HERE**

There is not a single senior on the Nittany Lions' 2016-17 roster. Juniors Shep Garner and Payton Banks are the veterans of the squad, along with UConn transfer Terrence Samuel. Virginia Tech transfer Satchel Pierce also is a junior and will have two years of eligibility remaining beginning next year. Ten of 14 players on the roster have freshman or sophomore year eligibility, including Pierce.

## **FREQUENT TRAVELERS**

Head coach Patrick Chambers has not shied away from taking his squads away from home in the non-conference. The Lions have five road or neutral games before league play this year, following up six such contests a year ago.

Penn State's trips this season include stops in metro area hotbeds: New York (St. John's/MSG), Newark (Pitt/Prudential Center), Washington (GW/Smith Center), in addition to the Palestra stop to face Michigan State.

## **LIONS IN THE PROS**

Tim Frazier signed a two-year, \$4.1-million contract with the NBA's New Orleans Pelicans in July following a stint with them late last season. He is Penn State's first NBA player since Calvin Booth finished a 10-year NBA career in 2009.

All four members of 2016 senior class are currently playing professionally overseas. Jordan Dickerson (Serbia), Devin Foster (Georgia), Donovon Jack (England) and Brandon Taylor (Greece) are all on teams to start the season. They join Nittany Lion legend D.J. Newbill (Belgium) and Sasa Borovnjak (Serbia) as PSU alums in Europe. All of Penn State's seven players currently playing pro earned their undergraduate degrees.

## **POSEY ENTERED NAISMITH HOF**

Cumberland "Cum" Posey, Jr., recognized as the first African-American student-athlete in Penn State history, was inducted to the Naismith Memorial Basketball Hall of Fame Friday in Springfield, Massachusetts this summer. Posey enrolled at Penn State in 1909 and played forward on the freshman basketball team (1909-10) and the varsity basketball team (1910-11), while also playing on the freshman baseball team (1910). Although he did not play in enough games to earn a varsity letter as a Nittany Lion, Posey's impact and influence at Penn State goes well beyond the bound of official records.

## 121ST SEASON PENN STATE BASKETBALL

The Nittany Lions embark on the 121st season of basketball at Penn State and their 26th as a member of the Big Ten in 2016-17. The Lions began play in 1897 with a pair of contests vs. Bucknell. Penn State has made 13 postseason appearances in the last 28 years (4 NCAA, 8 NIT, 1 CBI) and a total of 20 (9 NCAA, 10 NIT, 1 CBI) overall.

# **2016-17 STATISTICS**

OVERALL RECORD	12-11
BIG TEN	4-6
NON-CONFERENCE	8-5
HOME (BJC)	8-4
AWAY	3-4
NEUTRAL	1-3

▶ Points Leader	Shep Garner (12.5)
▶ Rebounds Leader	•
Assists Leader	Tony Carr (93/ 4.0)
▶ Blocks Loador	Miko Watkins (60 / 2.6)

INDIVIDUAL STATS																						
					Total		3-Poir	nt	F-Thro	w		Rebou	ınds									
##	Player	gp-gs	min	avg	fg-fga	fg%	3fg-fga	3fg%	ft-fta	ft%	off	def	tot	avg	pf	dq	а	to	blk	stl	pts	avg
33	Garner, Shep	23-21	754	32.8	95-245	.388	57-158	.361	41-54	.759	7	50	57	2.5	41	1	62	47	1	29	288	12.5
10	Carr, Tony	23-23	733	31.9	88-240	.367	27-73	.370	73-93	.785	14	97	111	4.8	53	1	93	60	5	15	276	12.0
00	Banks, Payton	23-11	614	26.7	88-225	.391	62-157	.395	36-44	.818	6	43	49	2.1	51	1	27	24	7	13	274	11.9
11	Stevens, Lamar	23-23	592	25.7	93-214	.435	2-7	.286	80-100	.800	39	89	128	5.6	61	2	39	48	14	14	268	11.7
24	Watkins, Mike	23-15	522	22.7	88-156	.564	0-0	.000	42-66	.636	54	132	186	8.1	56	0	13	33	60	16	218	9.5
23	Reaves, Josh	18-13	483	26.8	54-130	.415	11-40	.275	24-37	.649	29	52	81	4.5	51	1	44	39	15	42	143	7.9
05	Samuel, Terrence	23-1	411	17.9	33-80	.413	6-17	.353	25-36	.694	10	45	55	2.4	28	0	41	20	1	18	97	4.2
44	Moore, Julian	23-8	355	15.4	27-58	.466	0-0	.000	10-17	.588	29	43	72	3.1	45	1	9	22	19	5	64	2.8
01	Zemgulis, Davis	11-0	84	7.6	5-18	.278	3-11	.273	1-2	.500	2	8	10	0.9	13	0	1	5	1	2	14	1.3
04	Bostick, Nazeer	14-0	82	5.9	6-22	.273	0-6	.000	3-3	1.000	1	9	10	0.7	12	0	5	7	2	4	15	1.1
22	Hazle, Grant	3-0	2	0.7	1-1	1.000	0-0	.000	0-0	.000	0	0	0	0.0	0	0	0	0	0	0	2	0.7
21	Washington, Isaiah	10-0	38	3.8	1-6	.167	1-5	.200	1-2	.500	0	2	2	0.2	8	0	1	3	0	1	4	0.4
20	Zhao, Alex	3-0	5	1.7	0-2	.000	0-1	.000	0-0	.000	1	0	1	0.3	0	0	0	0	0	0	0	0.0
	Team										43	26	69					7				
	Total	23	4675		579-1397	.414	169-475	.356	336-454	.740	235	596	831	36.1	419	7	335	315	125	159	1663	72.3
	Opponents	23	4675		594-1399	.425	163-469	.348	302-417	.724	259	636	895	38.9	423	9	292	356	98	155	1653	71.9

ILAI		
TEAM STATISTICS	PSU	OPP
SCORING	1663	1653
Points per game	72.3	71.9
Scoring margin	+0.4	-
FIELD GOALS-ATT	579-1397	594-1399
Field goal pct	.414	.425
3 POINT FG-ATT	169-475	163-469
3-point FG pct	.356	.348
3-pt FG made per game	7.3	7.1
FREE THROWS-ATT	336-454	302-417
Free throw pct	.740	.724
F-Throws made per game	14.6	13.1
REBOUNDS	831	895
Rebounds per game	36.1	38.9
Rebounding margin	-2.8	-
ASSISTS	335	292
Assists per game	14.6	12.7
TURNOVERS	315	356
Turnovers per game	13.7	15.5
Turnover margin	+1.8	-
Assist/turnover ratio	1.1	0.8
STEALS	159	155
Steals per game	6.9	6.7
BLOCKS	125	98
Blocks per game	5.4	4.3
ATTENDANCE	80428	120550
Home games-Avg/Game	12-6702	7-11051
Neutral site-Avg/Game	-	4-10799

Score by Periods	1st	2nd	ОТ	OT2	OT3	<u>Totals</u>
Penn State	758	875	8	13	9	1663
Opponents	786	829	8	13	17	1653

		OUIILDULL & REGUL			
	Date	Opponent		Score	Att.
	11/11/16	ALBANY	L	81-87	6230
	11/13/16	DUQUESNE	W	82-74	5856
	11/15/16	GRAND CANYON	W	85-76	5678
	11/19/16	vs Duke	L	68-78	9189
	11/20/16	vs Cincinnati	L	50-71	9119
	11/23/16	COLGATE	W	72-59	5112
	11/26/16	at George Washington	W	74-68	2378
	11/29/16	GEORGIA TECH	W	67-60	6032
	12/03/16	WRIGHT STATE	W	72-50	6227
	12/07/16	GEORGE MASON	L	66-85	5694
	12/10/16	vs Pittsburgh	L	73-81	16165
	12/18/16	at St. John's	W	92-76	8200
	12/21/16	MORGAN STATE	W	96-55	4009
*	12/27/16	NORTHWESTERN	L	77-87	5811
*	01/01/17	at Rutgers	W	60-47	6079
*	01/04/17	at Michigan	L	69-72	11385
*	01/07/17	vs Michigan State	W	72-63	8722
*	01/14/17	MINNESOTA	W	52-50	11759
*	01/18/17	INDIANA	L	75-78	7818
*	01/21/17	at Purdue	L	52-77	14804
*	01/24/17	at Wisconsin	L	55-82	17287
*	01/28/17	ILLINOIS	W	71-67	10202
*	02/01/17	at Indiana	Lo3	102-110	17222

<sup>\* -</sup> Conference game

# **2016-17 BIG TEN STATISTICS**

								INDIV	IDUAL S	TATS												
					Total		3-Poi	nt	F-Thro	w		Rebou	nds									
##	Player	gp-gs	min	avg	fg-fga	fg%	3fg-fga	3fg%	ft-fta	ft%	off	def	tot	avg	pf	dq	а	to	blk	stl	pts	avg
10	Carr, Tony	10-10	324	32.4	41-107	.383	12-32	.375	35-50	.700	5	39	44	4.4	26	1	40	27	3	2	129	12.9
00	Banks, Payton	10-2	283	28.3	35-98	.357	25-66	.379	22-26	.846	2	17	19	1.9	23	1	7	9	3	7	117	11.7
11	Stevens, Lamar	10-10	257	25.7	38-96	.396	2-3	.667	28-40	.700	12	42	54	5.4	27	1	13	26	2	5	106	10.6
33	Garner, Shep	10-8	334	33.4	31-88	.352	20-61	.328	16-25	.640	2	19	21	2.1	11	0	22	19	0	10	98	9.8
23	Reaves, Josh	10-10	284	28.4	30-78	.385	9-28	.321	17-28	.607	16	25	41	4.1	30	1	24	26	12	21	86	8.6
24	Watkins, Mike	10-2	214	21.4	34-58	.586	0-0	.000	13-25	.520	21	56	77	7.7	28	0	5	11	17	6	81	8.1
05	Samuel, Terrence	10-0	167	16.7	12-27	.444	2-6	.333	7-10	.700	5	20	25	2.5	7	0	16	10	0	8	33	3.3
44	Moore, Julian	10-8	175	17.5	15-23	.652	0-0	.000	2-3	.667	14	15	29	2.9	26	1	4	6	10	2	32	3.2
01	Zemgulis, Davis	2-0	9	4.5	1-3	.333	1-1	1.000	0-0	.000	1	1	2	1.0	1	0	0	0	0	0	3	1.5
20	Zhao, Alex	1-0	1	1.0	0-0	.000	0-0	.000	0-0	.000	0	0	0	0.0	0	0	0	0	0	0	0	0.0
04	Bostick, Nazeer	7-0	22	3.1	0-4	.000	0-1	.000	0-0	.000	1	2	3	0.4	1	0	1	3	1	2	0	0.0
22	Hazle, Grant	1-0	1	1.0	0-0	.000	0-0	.000	0-0	.000	0	0	0	0.0	0	0	0	0	0	0	0	0.0
21	Washington, Isaiah	3-0	4	1.3	0-1	.000	0-0	.000	0-0	.000	0	0	0	0.0	1	0	0	0	0	0	0	0.0
	Team										19	9	28					3				
	Total	10	2075		237-583	.407	71-198	.359	140-207	.676	98	245	343	34.3	181	5	132	140	48	63	685	68.5
	Opponents	10	2075		268-603	.444	69-208	.332	128-184	.696	108	277	385	38.5	189	5	131	151	43	70	733	73.3

TEA	M STATS	
TEAM STATISTICS	PSU	OPP
SCORING	685	733
Points per game	68.5	73.3
Scoring margin	-4.8	-
FIELD GOALS-ATT	237-583	268-603
Field goal pct	.407	.444
3 POINT FG-ATT	71-198	69-208
3-point FG pct	.359	.332
3-pt FG made per game	7.1	6.9
FREE THROWS-ATT	140-207	128-184
Free throw pct	.676	.696
F-Throws made per game	14.0	12.8
REBOUNDS	343	385
Rebounds per game	34.3	38.5
Rebounding margin	-4.2	-
ASSISTS	132	131
Assists per game	13.2	13.1
TURNOVERS	140	151
Turnovers per game	14.0	15.1
Turnover margin	+1.1	-
Assist/turnover ratio	0.9	0.9
STEALS	63	70
Steals per game	6.3	7.0
BLOCKS	48	43
Blocks per game	4.8	4.3
ATTENDANCE	35590	75499
Home games-Avg/Game	4-8898	5-13355
Neutral site-Avg/Game	-	1-8722

Score by Periods	1st	2nd	OT	OT2	OT3	Totals
Penn State	336	319	8	13	9	685
Opponents	359	336	8	13	17	733

	SCHEDULE & RESULTS						
	Date	Opponent		Score	Att.		
*	12/27/16	NORTHWESTERN	L	77-87	5811		
*	01/01/17	at Rutgers	W	60-47	6079		
*	01/04/17	at Michigan	L	69-72	11385		
*	01/07/17	vs Michigan State	W	72-63	8722		
*	01/14/17	MINNESOTA	W	52-50	11759		
*	01/18/17	INDIANA	L	75-78	7818		
*	01/21/17	at Purdue	L	52-77	14804		
*	01/24/17	at Wisconsin	L	55-82	17287		
*	01/28/17	ILLINOIS	W	71-67	10202		
*	02/01/17	at Indiana	Lo3	102-110	17222		

<sup>\* -</sup> Conference game

# THE LAST TIME

TEAM '	WON / LOSS
BEAT TOP 25 TEAM	1/14/17 vs. No. 24 Minnesota (52-50)
BEAT TOP 25 TEAM ROAD	1/29/14 at No. 24 Ohio State (71-70(ot))
BEAT TOP 10 TEAM	2/17/16 vs. No. 4/6 Iowa (79-75)
BEAT TOP 5 TEAM	2/17/16 vs. No. 4/6 Iowa (79-75)
BEAT A BIG TEN TEAM BY 20+	1/24/15 vs. Rutgers (28, 79-51)
WON IN OVERTIME	3/6/16 vs. Illinois (86-79 (20t))
LOST IN OVERTIME	2/28/15 vs. lowa (81-77 (ot))
PLAYED DOUBLE OVERTIME	3/6/16 vs. Illinois (W, 86-79 (2ot))
PLAYED TRIPLE OVERTIME	2/1/17 at Indiana (L, 110-102 (3ot))
CAME FROM 20+ DOWN TO WIN	3/15/95 (NIT) vs Miami (62-56) (-20)
CAME FROM 15+ DOWN TO WIN	12/19/15 at Drexel (63-57) (-17)
CAME FROM 10-14 DOWN TO WIN	1/14/17 vs. No. 24 Minnesota (52-50) (-14)
WON BIG TEN ROAD	1/1/17 at Rutgers (60-47)
WON BIG TEN NEUTRAL	1/7/17 vs. Michigan State (The Palestra) (72-63)
WON TOP 25 BIG TEN ROAD	1/29/14 at No. 24 Ohio State (71-70(ot))
WON NON-CONFERENCE ROAD	11/26/16 at George Washington (74-68)
WON NON-CONFERENCE NEUTRAL	12/18/16 vs. St. John's
LOST BIG TEN AT HOME	1/18/17 vs. Indiana (1/18/17)
LOST NON-CONFERENCE AT BJC	12/7/16 vs. George Mason (12/8/16)
LOST NON-CONFERENCE AT REC HALL	12/14/13 vs. Princeton (71-69 (ot)) - at Rec Hall

	TEAM SCORING
SCORED 100+	2/1/17 at Indiana (102 (3ot))
ALLOWED 100+	2/1/17 at Indiana (110 (3ot))
BOTH TEAMS SCORED 100+	2/1/17 at Indiana (L, 110-102 (3ot))
SCORED 90+	12/18/16 vs. St. John's (92); 12/21/16 vs. Morgan State (96)
ALLOWED 90+	1/10/16 vs. Michigan State (92)
SCORED 80+	11/15/16 vs. Grand Canyon (85)
CONSECUTIVE GAMES SCORING 80+	•
3; 11/11/16 vs. Albany (8	31), 11/13/16 vs. Duquesne (82), 11/15/16 vs. Grand Canyon (85)
SCORED UNDER 50	1/25/16 at Ohio State (46)
SCORED UNDER 40	2/21/15 at Northwestern (39)
SCORED 60+ IN A HALF	12/19/09 vs. Gardner-Webb (60 2nd)
SCORED 50+ IN FIRST HALF	12/18/16 vs. St. John's (52)
SCORED 50+ IN SECOND HALF	12/10/16 vs. Pitt (51)
SCORED 45+ IN FIRST HALF	1/28/17 vs. Illinois (45)
BENCH SCORED 50+	12/7/05 vs. UMKC (50)
OPP SCORED 45 OR LESS	2/7/15 vs. Nebraska (43)
CONSECUTIVE OPP BELOW 45	2009 at Temple (45) & UMBC (42)
OPP SCORED 40 OR LESS	3/6/14 at Northwestern (32)
CONSECUTIVE OPP BELOW 40	2007 vs. Princeton (38) & Denver (39)
OPP SCORED 10 OR LESS IN HALF	12/15/07 Denver (10)
OPP SCORED 15 OR LESS IN HALF	2/7/15 Nebraska (13)

	TEAM SHOOTING
SHOT 60%+ FG	11/25/09 vs. Sacred Heart (63.8%)
SHOT 60%+ FG IN BIG TEN	1/3/06 vs Northwestern (64.0%)
SHOT 50%+ FG IN BIG TEN	1/24/15 vs. Rutgers (29-57, 50.9%)
SHOT 70% IN HALF	12/30/06 vs. VMI (26-37, 70.3%)
SHOT 60% IN HALF	1/28/17 vs. Illinois (First, 18-30, 60.0%)
SHOT UNDER 30%	11/20/15 at Duquesne (19-64, 29.7%)
SHOT 70%+ FROM 3PT	12/28/05 vs. St. Francis (9-12, 75.0%)
SHOT 60%+ FROM 3PT	11/28/10 vs. Furman (12-19, 63.2%)
SHOT 50%+ FROM 3PT	1/24/17 at Wisconsin (9-18, 50.0%)
SHOT 95%+ FROM FT	3/13/11 vs Ohio State (9-9, 100%)
SHOT 85%+ FROM FT	12/21/16 vs Morgan State (21-24, 87.5%)
SHOT 40% OR LESS FT	1/25/16 at Ohio State (2-5, 40%)
SHOT 0.0% FT	1/3/12 at Wisconsin (0-1, 0.0%)
OPP SHOT 60%+ FG	12/31/14 at Wisconsin (63.8%)
OPP SHOT BELOW 30% FG	1/1/17 at Rutgers (18-63, 28.6%)
OPP SHOT 0.0% 3FG	12/14/14 vs. George Washington (0-8)

TEAM RE	BOUNDING
50+ REBOUNDS	12/29/12 vs. Duquesne (50)
45+ REBOUNDS	12/21/16 vs. Morgan State (49)
20+ OFFENSIVE REBS	12/7/11 vs. Lafayette (20)
20 OR LESS REBOUNDS	2/29/12 at Purdue (17)
OPP LESS THAN 20 REBS	1/19/11 vs. Purdue (19)

TEAM STEALS	, ASSISTS, TURNOVERS, BLOCKS
15+ STEALS	11/12/11 vs. Hartford (15)
10+ STEALS	12/21/16 vs. Morgan State (11)
30+ ASSISTS	12/30/06 vs. VMI (36)
20+ ASSISTS	2/1/17 at Indiana (24 (3ot))
CONSECUTIVE GAMES/ 20+ ASSISTS	12/18/16 vs. St. John's (23), 12/2116 vs Morgan State (23)
	11/13/16 vs. Duquesne (20), 11/15/16 vs. Grand Canyon (20)
15-19 ASSISTS	3/3/16 vs. Northwestern (3/3/16)
5 OR FEWER TURNOVERS	11/24/15 vs. Radford (5)
20 + TURNOVERS	12/18/16 vs. St. John's (21)
OPP 25+ TURNOVERS	11/12/11 vs. Hartford (26)
10+ BLOCKS	11/13/16 vs. Duquesne (10)
10 PLAYERS 10+ MINUTES	12/19/09 vs. Gardner-Webb (10)

	INDIVIDUAL SCORING
PLAYER 40+ POINTS	Jesse Arnelle (40) vs. Temple, 1/29/1955
PLAYER 35+ POINTS	D.J. Newbill (37) vs. Purdue, 1/17/2015 (BJC Record)
PLAYER 30-34 POINTS	Shep Garner (31) at Boston College, 12/2/2015
3 PLAYERS 20+ POINTS	Claxton, Cornley, Hassell vs. VMI, 12/30/2006
2 PLAYERS 20+ POINTS	Lamar Stevens (26) and Tony Carr (23) at Indiana, 2/1/17 (3ot)
6+ PLAYERS 10+ POINTS	12/21/2016 vs. Morgan State (6)
5+ PLAYERS 10+ POINTS	2/1/17 at Indiana (5 -3ot)

	MISC. INDIVIDUAL
PLAYER 20+ REBOUNDS	Aaron Johnson (20) vs. Sacred Heart, 11/27/04
PLAYER 15+ REBOUNDS	Mike Watkins (15) vs. Minnesota, 1/14/17
	Mike Watkins (15) vs. Pitt, 12/10/16
PLAYER 10+ ASSISTS	Tony Carr (14) at Indiana (3ot), 2/1/17
PLAYER 5+ STEALS	Josh Reaves (5) vs. St. John's , 12/18/16
PLAYER 5+ BLOCKS	Mike Watkins (8) vs. Wright State, 12/3/16
PLAYER 5+ BLOCKS, Consec. Games	Mike Watkins (5) vs. Albany, 11/11/16; Duquesne, 11/13/16
PLAYER 6+ THREES	Shep Garner (6) vs. St. John's, 12/18/16
	Shep Garner (8) at Boston College, 12/2/15

# **CHARTING PSU**

On road

Neutral

vs. Top 25 teams

	GAME-BY-GAME STARTERS						
	OPP.	G	G	G/F	F	F/C	RECORD
11/11	ALBANY	CARR	GARNER	SAMUEL	STEVENS	WATKINS	0-1
11/13	DUQUESNE	CARR	GARNER	BANKS	STEVENS	WATKINS	1-0
11/15	GRAND CANYON	Carr	Garner	Banks	Stevens	Watkins	2-0
11/19	vs. Duke	Carr	Garner	Banks	Stevens	Watkins	2-1
11/20	vs. Cincinnati	Carr	Garner	Banks	Stevens	Watkins	2-2
11/23	COLGATE	Carr	Garner	Banks	Stevens	Watkins	3-2
11/26	@ Geo. Wash.	Carr	Garner	Banks	Stevens	Watkins	4-2
11/29	GA. TECH	Carr	Garner	Banks	Stevens	Watkins	5-2
12/3	WRIGHT ST.	Carr	Garner	Banks	Stevens	Watkins	6-2
12/7	GEO. MASON	Carr	Garner	Banks	Stevens	Watkins	6-3
12/10	vs. Pitt	CARR	GARNER	REAVES	STEVENS	WATKINS	0-1
12/18	@ St. John's	Carr	Garner	Reaves	Stevens	Watkins	1-1
12/23	MORGAN ST.	Carr	Garner	Reaves	Stevens	Watkins	2-1
12/27	N'WESTERN	Carr	Garner	Reaves	Stevens	Watkins	2-2
1/1	@ Rutgers	CARR	REAVES	BANKS	STEVENS	MOORE	1-0
1/4	@ Michigan	Carr	Reaves	Banks	Stevens	Moore	1-1
1/7	vs. Michigan St.	CARR	GARNER	REAVES	STEVENS	MOORE	1-0
1/14	MINNESOTA	Carr	Garner	Reaves	Stevens	Moore	2-0
1/18	INDIANA	Carr	Garner	Reaves	Stevens	Moore	2-1
1/21	@ Purdue	Carr	Garner	Reaves	Stevens	Watkins	2-3
1/24	@ Wisconsin	Carr	Garner	Reaves	Stevens	Moore	2-2
1/28	ILLINOIS	Carr	Garner	Reaves	Stevens	Moore	3-2
2/1	@ Indiana	Carr	Garner	Reaves	Stevens	Moore	3-3
2/4	RUTGERS						
2/7	MARYLAND						
2/11	at Illinois						
2/14	at Nebraska						
2/21	PURDUE						
2/25	at Minnesota						
2/28	OHIO STATE						
3/5	at lowa						

	OPP.	RESULT	POINTS	REBOUNDS	ASSISTS	BLOCKS
11/11	ALBANY	L. 87-81	Garner (25)	Watkins (7)	Carr/Garner (4)	Watkins (5)
11/13	DUOUESNE	W, 82-74	Stevens (24)	Carr (7)	Stevens/Garner (5)	
11/15	GRAND CANYON	W, 85-76	Stevens (19)	Moore (9)	Samuel (7)	Watkins (5)
11/19	vs. Duke	L, 78-68	Carr (20)	Four w/ 6	Carr/Garner (3)	Stevens (3)
11/20	vs. Cincinnati	L, 71-50	Garner (20)	Watkins (11)	Carr (4)	Watkins (2)
11/23	COLGATE	W. 72-59	Banks (20)	Watkins/Carr (7)	Garner (4)	Moore (2)
11/26	@ Geo. Wash.	W, 74-68		Watkins/Reaves (8)	Carr (5)	Watkins (4)
11/29	GA. TECH	W, 67-60	Garner (17)	Watkins (12)	Garner (4)	Watkins (5)
12/3	WRIGHT ST.	W, 72-50	Garner (17)	Carr (12)	Carr (5)	Watkins (8)
12/7	GEO. MASON	L, 85-66	Banks (21)	Stevens (8)	Samuel (5)	Stevens/Watkins (2)
12/10	vs. Pitt	L, 81-73	Watkins (17)	Watkins (15)	Stevens (4)	Watkins (2)
12/18	@ St. John's	W, 92-76	Garner (21)	Watkins (13)	Carr (6)	Watkins (3)
12/23	MORGAN ST.	W, 96-55	Stevens (20)	Carr (10)	Carr (8)	Watkins (3)
12/27	N'WESTERN	L, 87-77	Reaves (23)	Watkins (8)	Reaves (4)	Watkins (3)
1/1	@ Rutgers	W, 60-47	Banks (20)	Stevens/Watkins (8)	Carr/Garner (3)	Moore (2)
1/4	@ Michigan	L, 72-69	Stevens (16)	Stevens/Watkins (9)		Reaves/Watkins (2)
1/7	vs. Michigan St.	W, 72-63	Stevens (18)	Watkins (9)	Reaves (6)	Reaves/Moore (2)
1/14	MINNESOTA	W, 52-50	Watkins (15)	Watkins (15)	Reaves (3)	Stevens (2)
1/18	INDIANA	L, 78-75	Carr (24)	Stevens (6)	Reaves (3)	Five w/1
1/21	@ Purdue	L, 77-52	Reaves (12)	Carr (6)	Carr (4)	Watkins (3)
1/24	@ Wisconsin	L, 82-55	Carr/Banks (12)	Reaves/Stevens(6)	Carr (4)	Watkins (2)
1/28	ILLINOIS	W, 71-67	Garner (18)	Watkins (9)	Three w/ 3	Reaves (3)
2/1	@ Indiana	L, 110-102 (3o	t) Stevens (26)	Watkins (11)	Carr (14)	Watkins (2)
2/4	RUTGERS					
2/7	MARYLAND					
2/11	at Illinois					
2/14	at Nebraska					
2/21	PURDUE					
2/25	at Minnesota					
2/28	OHIO STATE					
3/5	at Iowa					

## PENN STATE'S RECORD WHEN

8-4

3-3

1-3

1-3

Leading at the half	10-2
Trailing at the half	2-8
Tied at halftime	
Load / Fr00 to mlan	11 1
Lead w/ 5:00 to play	11-1
Trail w/ 5:00 to play	1-9
Tied w/ 5:00 to play	
FG% over 40%	9-6
FG% less than 40%	3-4
Opp. FG% over 40%	5-9
Opp. FG% less than 40%	7-0
PSU outshoots opp.	8-2
Opp. outshoots PSU	4-8
Teams same FG%	
icanis sainc i G/0	
PSU outrebounds opp.	7-1
Opp. outrebounds PSU	5-9
Rebounds are equal	
***************************************	······································
PSU has more turnovers	0-3
Opp. has more turnovers	10-5
Turnovers are equal	2-2
Game decided by 1-5 points	2-2
Game decided by 6-10 points	5-5
Game decided by 11-15 points	2-0
Game decided by 16+ points	3-3
DCII l th CO	1.3
PSU scores less than 60 points	1-2
PSU scores 60-69 points	2-3
PSU scores 70-79 points	5-3
PSU scores 80-89 points	2-1
PSU scores 90+ points	2-0
PSU scores 100+ points	0-1
Opp. scores less than 60 points	5-0
Opp. scores 60-69 points	4-0
Opp. scores 70-79 points Opp. scores 80+ points	3-5 0-4
Opp. scores 100+ points	0-4
Opp. scores 100+ points	······
In overtime(s)	
III over tillie(3)	0-1
in over unie(s)	0-1
1 PSU player scores 10+	0-1
1 PSU player scores 10+ 2 PSU players score 10+	0-1
1 PSU player scores 10+ 2 PSU players score 10+ 3 PSU players score 10+	0-1 2-1 2-3 6-3
1 PSU player scores 10+ 2 PSU players score 10+ 3 PSU players score 10+ 4 PSU players score 10+	0-1 2-1 2-3 6-3 1-2
1 PSU player scores 10+ 2 PSU players score 10+ 3 PSU players score 10+	0-1 2-1 2-3 6-3 1-2
1 PSU player scores 10+ 2 PSU players score 10+ 3 PSU players score 10+ 4 PSU players score 10+ 5 PSU players score 10+ 6 PSU players score 10+	0-1 2-1 2-3 6-3 1-2 1-0
1 PSU player scores 10+ 2 PSU players score 10+ 3 PSU players score 10+ 4 PSU players score 10+ 5 PSU players score 10+ 6 PSU players score 10+ Wears white	0-1 2-1 2-3 6-3 1-2 1-0
1 PSU player scores 10+ 2 PSU players score 10+ 3 PSU players score 10+ 4 PSU players score 10+ 5 PSU players score 10+ 6 PSU players score 10+ Wears white Wears gray	0-1 2-1 2-3 6-3 1-2 1-0 6-5 2-0
1 PSU player scores 10+ 2 PSU players score 10+ 3 PSU players score 10+ 4 PSU players score 10+ 5 PSU players score 10+ 6 PSU players score 10+ Wears white Wears gray Wears blue	0-1 2-1 2-3 6-3 1-2 1-0 6-5 2-0 3-5
1 PSU player scores 10+ 2 PSU players score 10+ 3 PSU players score 10+ 4 PSU players score 10+ 5 PSU players score 10+ 6 PSU players score 10+ Wears white	0-1 2-1 2-3 6-3 1-2 1-0 6-5 2-0 3-5
1 PSU player scores 10+ 2 PSU players score 10+ 3 PSU players score 10+ 4 PSU players score 10+ 5 PSU players score 10+ 6 PSU players score 10+ Wears white Wears gray Wears pink and black	0-1 2-1 2-3 6-3 1-2 1-0 6-5 2-0 3-5 1-0
1 PSU player scores 10+ 2 PSU players score 10+ 3 PSU players score 10+ 4 PSU players score 10+ 5 PSU players score 10+ 6 PSU players score 10+ Wears white Wears gray Wears plue Wears plue Wears pink and black In November	0-1 2-1 2-3 6-3 1-2 1-0 6-5 2-0 3-5 1-0
1 PSU player scores 10+ 2 PSU players score 10+ 3 PSU players score 10+ 4 PSU players score 10+ 5 PSU players score 10+ 6 PSU players score 10+ Wears white Wears gray Wears pink and black In November In December	0-1 2-1 2-3 6-3 1-2 1-0 6-5 2-0 3-5 1-0 5-3 3-3
1 PSU player scores 10+ 2 PSU players score 10+ 3 PSU players score 10+ 4 PSU players score 10+ 5 PSU players score 10+ 6 PSU players score 10+ Wears white Wears gray Wears plue Wears pink and black In November In December In January	0-1 2-1 2-3 6-3 1-2 1-0 6-5 2-0 3-5 1-0 5-3 3-3 4-4
1 PSU player scores 10+ 2 PSU players score 10+ 3 PSU players score 10+ 4 PSU players score 10+ 5 PSU players score 10+ 6 PSU players score 10+ Wears white Wears gray Wears plue Wears pink and black In November In December In January In February	0-1 2-1 2-3 6-3 1-2 1-0 6-5 2-0 3-5 1-0 5-3 3-3
1 PSU player scores 10+ 2 PSU players score 10+ 3 PSU players score 10+ 4 PSU players score 10+ 5 PSU players score 10+ 6 PSU players score 10+ Wears white Wears gray Wears plue Wears pink and black In November In December In January	0-1 2-1 2-3 6-3 1-2 1-0 6-5 2-0 3-5 1-0 5-3 3-3 4-4
1 PSU player scores 10+ 2 PSU players score 10+ 3 PSU players score 10+ 4 PSU players score 10+ 5 PSU players score 10+ 6 PSU players score 10+ Wears white Wears gray Wears blue Wears pink and black In November In December In January In February In March	0-1 2-1 2-3 6-3 1-2 1-0 6-5 2-0 3-5 1-0 5-3 3-3 4-4 0-1
1 PSU player scores 10+ 2 PSU players score 10+ 3 PSU players score 10+ 4 PSU players score 10+ 5 PSU players score 10+ 6 PSU players score 10+ Wears white Wears gray Wears blue Wears pink and black In November In December In January In February In March On Sunday	0-1 2-1 2-3 6-3 1-2 1-0 6-5 2-0 3-5 1-0 5-3 3-3 4-4 0-1
1 PSU player scores 10+ 2 PSU players score 10+ 3 PSU players score 10+ 4 PSU players score 10+ 5 PSU players score 10+ 6 PSU players score 10+ Wears white Wears gray Wears blue Wears pink and black In November In December In January In February In March On Sunday On Monday	0-1 2-1 2-3 6-3 1-2 1-0 6-5 2-0 3-5 1-0 5-3 3-3 4-4 0-1
1 PSU player scores 10+ 2 PSU players score 10+ 3 PSU players score 10+ 4 PSU players score 10+ 5 PSU players score 10+ 6 PSU players score 10+ Wears white Wears gray Wears blue Wears pink and black In November In December In January In February In March On Sunday On Monday On Tuesday	0-1 2-1 2-3 6-3 1-2 1-0 6-5 2-0 3-5 1-0 5-3 3-3 4-4 0-1 2-1
1 PSU player scores 10+ 2 PSU players score 10+ 3 PSU players score 10+ 4 PSU players score 10+ 5 PSU players score 10+ 6 PSU players score 10+ Wears white Wears gray Wears blue Wears pink and black In November In December In January In February In March On Sunday On Monday On Tuesday On Wednesday	0-1 2-1 2-3 6-3 1-2 1-0 6-5 2-0 3-5 1-0 5-3 3-3 4-4 0-1 2-1 2-4
1 PSU player scores 10+ 2 PSU players score 10+ 3 PSU players score 10+ 4 PSU players score 10+ 5 PSU players score 10+ 6 PSU players score 10+ Wears white Wears gray Wears blue Wears pink and black In November In December In January In February In March On Sunday On Monday On Tuesday On Wednesday On Thursday	0-1 2-1 2-3 6-3 1-2 1-0 6-5 2-0 3-5 1-0 5-3 3-3 4-4 0-1 2-1 2-4
1 PSU player scores 10+ 2 PSU players score 10+ 3 PSU players score 10+ 4 PSU players score 10+ 5 PSU players score 10+ 6 PSU players score 10+ Wears white Wears gray Wears blue Wears pink and black In November In December In January In February In March On Sunday On Monday On Tuesday On Wednesday	0-1 2-1 2-3 6-3 1-2 1-0 6-5 2-0 3-5 1-0 5-3 3-3 4-4 0-1 2-1 2-4 0-1

▶ POINT DIFFE	ERENTIAL	
MARGIN	W	L
2	1	0
3	0	2
4	1	0
6	1	1
7	1	0
8	1	2
9	2	0
10	0	2
13	2	0
16	1	0
19	0	1
21	0	1
22	1	0
25	0	1
27	0	1
41	1	0

<b>▶</b> BEN	CH POINTS		
	TEAM	PSU	OPP
11/11	ALBANY	18	30
11/13	DUQUESNE	8	27
11/15	GRAND CANYON	18	16
11/19	vs. Duke	19	5
11/20	vs. Cincinnati	5	17
11/23	COLGATE	24	32
11/26	@ Geo. Wash.	11	26
11/29	GA. TECH	20	16
12/3	WRIGHT ST.	17	10
12/7	GEO. MASON	8	13
12/10	vs. Pitt	15	9
12/18	@ St. John's	21	18
12/23	MORGAN ST.	39	12
12/27	N'WESTERN	12	24
1/1	@ Rutgers	7	19
1/4	@ Michigan	27	13
1/7	vs. Michigan St.	22	25
1/14	MINNESOTA	27	13
1/18	INDIANA	14	18
1/21	@ Purdue	18	22
1/24	@ Wisconsin	21	16
1/28	ILLINOIS	29	17
2/1	@ Indiana	27	13
2/4	RUTGERS		
2/7	MARYLAND		
2/11	at Illinois		
2/14	at Nebraska		
2/21	PURDUE		
2/25	at Minnesota		
2/28	OHIO STATE		
3/5	at lowa		
DCII D -	l. A .l 4 7	A	

PSU Bench Advantage: 7-4 Opp. Bench Advantage: 5-7

# IN THE B1G/NCAA

## thru 2/2 games

Statistic	National Rank	Conference Rank	Value
3-pt Field Goal Attempts (347 ranked)	157	8	475
Assist Turnover Ratio (347 ranked)	154	9	1.06
Assists Per Game (347 ranked)	113	8	14.6
Blocked Shots Per Game (347 ranked)	20	4	5.4
Defensive Rebounds per Game (347 ranked)	142	10	25.91
Fewest Fouls (347 ranked)	167	10	419
Fewest Turnovers (347 ranked)	255	11	315
Field-Goal Percentage (347 ranked)	299	13	41.4
Field-Goal Percentage Defense (347 ranked)	116	10	42.5
Free Throw Attempts (347 ranked)	186	8	454
Free Throws Made (347 ranked)	124	6	336
Free-Throw Percentage (347 ranked)	57	4	74.0
Offensive Rebounds Per Game (347 ranked)	207	11	10.22
Personal Fouls Per Game (347 ranked)	109	9	18.2
Rebound Margin (347 ranked)	289	14	-2.8
Scoring Defense (347 ranked)	174	12	71.9
Scoring Margin (347 ranked)	202	13	0.4
Scoring Offense (347 ranked)	213	11	72.3
Steals Per Game (347 ranked)	100	4	6.9
Three Pt FG Defense (347 ranked)	186	9	34.8
Three-Point Field Goals Per Game (347 ranked)	178	9	7.3
Three-Point Field-Goal Percentage (347 ranked)	161	8	35.6
Total 3-point FGM (346 ranked)	150	9	169
Total Assists (347 ranked)	90	7	335
Total Blocks (346 ranked)	15	4	125
Total Rebounds (347 ranked)	122	9	831
Total Rebounds Per Game (347 ranked)	173	12	36.13
Total Steals (346 ranked)	84	2	159
Turnover Margin (346 ranked)	70	3	1.8
Turnovers Forced (347 ranked)	41	1	15.48
Turnovers Per Game (347 ranked)	209	10	13.7
Won-Lost Percentage (347 ranked)	181	12	52.2

# INDIVIDUAL STATS

Statistic	Player	National Rank	Conference Rank	Value
3-pt Field Goal Attempts (249 ranked)	Shep Garner Payton Banks	55 58	2	158 157
Assist Turnover Ratio (250 ranked)	Tony Carr	248	15	1.55
Assists Per Game (248 ranked)	Tony Carr	160	6	4.0
Blocked Shots Per Game (247 ranked)	Mike Watkins	15	2	2.61
Defensive Rebounds per Game (249 ranked)	Mike Watkins	95	4	5.74
Double Doubles (208 ranked)	Mike Watkins	108	6	5
Field-Goal Percentage (250 ranked)				
Free Throw Attempts (243 ranked)				
Free Throws Made (244 ranked)	Lamar Stevens	195	11	80
Free-Throw Percentage (249 ranked)	Lamar Stevens Tony Carr	182 237	4 8	80.0 78.5
Minutes Per Game (250 ranked)	Shep Garner	221	7	32:46
Offensive Rebounds Per Game (249 ranked)	Mike Watkins	194	7	2.35
Points Per Game (250 ranked)				
Rebounds Per Game (250 ranked)	Mike Watkins	95	5	8.1
Steals Per Game (249 ranked)	Josh Reaves	12	1	2.33
Three-Point Field Goals Per Game (247 ranked)	Payton Banks Shep Garner	66 113	4 5	2.70 2.48
Three-Point Field-Goal Percentage (111 ranked)	Payton Banks	56	2	39.5
Total 3-point FGM (227 ranked)	Payton Banks Shep Garner	47 85	2 5	62 57
Total Assists (250 ranked)	Tony Carr	129	6	93
Total Blocks (224 ranked)	Mike Watkins	10	2	60
Total Field Goal Attempts (245 ranked)				
Total Field Goals Made (242 ranked)				
Total Minutes (249 ranked)	Shep Garner Tony Carr	132 200	4 8	754:00 733:00
Total Points (247 ranked)				
Total Rebounds (246 ranked)	Mike Watkins	72	5	186
Total Steals (250 ranked)	Josh Reaves Shep Garner	43 250	2 10	42 29
Triple Doubles (2 ranked)				

# HIGHS & LOWS

# PENN STATE TOTALS

POINTS	102	at Indiana - 3ot (2/1/17)
	96	MORGAN STATE (12/21/16)
FGs MADE	37	at Indiana - 3ot (2/1/17)
	34	MORGAN STATE (12/21/16)
FG ATTEMPTS	80	at Indiana - 3ot (2/1/17)
	73	MORGAN STATE (12/21/16)
FG %	50.0 (32-64)	vs. St. John's (12/18/16)
3FGs MADE	13	vs. St. John's (12/18/16)
3 FG ATTEMPTS	32	at Indiana - 3ot (2/1/17)
	28	GEORGE MASON (12/7/16)
3 FG %	56.5 (13-23)	vs. St. John's (12/18/16)
FTs MADE	23	NORTHWESTERN (12/27/16)
FT ATTEMPTS	34	NORTHWESTERN (12/27/16)
FT %	91.7 (11-12)	vs. Cincinnati (11/20/16)
REBOUNDS	49	MORGAN STATE (12/21/16)
ASSISTS	24	at Indiana - 3ot (2/1/17)
	23	MORGAN STATE (12/21/16)
	23	vs. St. John's (12/18/16)
STEALS	11	MORGAN STATE (12/21/16)
	11	vs. St. John's (12/18/16)
	11	GEORGIA TECH (11/29/16)
BLOCKS	10	WRIGHT STATE (12/3/16)
	10	DUQUESNE (11/13/16)
TURNOVERS	21	vs. St. John's (12/18/16)
FOULS	28	at Indiana - 3ot (2/1/17)
	23	vs. Duke (11/19/16)
	23	ALBANY (11/11/16)

LOWS		
POINTS	50	vs. Cincinnati (11/20/16)
FGs MADE	17	MINNESOTA (1/14/17)
	17	vs. Cincinnati (11/20/16)
FG ATTEMPTS	49	at Wisconsin (1/24/17)
	49	vs. Cincinnati (11/20/16)
FG %	30.4 (17-56)	MINNESOTA (1/14/17)
3 FGs MADE	2	MINNESOTA (1/14/17)
3 FG ATTEMPTS	13	at George Washington (11/26/16)
3 FG %	14.3 (2-14)	MINNESOTA (1/14/17)
FTs MADE	4	at Purdue (1/21/17)
FT ATTEMPTS	6	at Purdue (1/21/17)
FT %	54.5 (6-11)	vs. Duke (11/19/16)
REBOUNDS	26	vs. Cincinnati (11/20/16)
	26	ALBANY (11/11/16)
ASSISTS	8	MINNESOTA (1/14/17)
	8	vs. Cincinnati (11/20/16)
STEALS	2	at Michigan (1/4/17)
BLOCKS	2	vs. Cincinnati (11/20/16)
TURNOVERS	8	MORGAN STATE (12/21/16)
FOULS	11	MINNESOTA (1/14/17)
	11	GEORGIA TECH (11/29/16

<b>PLAYER HIG</b>	HS	
Points	26	Stevens, Lamar at Indiana - 3ot (2/1/17)
	25	Garner, Shep vs Albany (11/11/16)
FGs Made	9	Stevens, Lamar at Indiana - 3ot (2/1/17)
	8	Stevens, Lamar vs Morgan State (12/21/16)
	8	Carr, Tony vs Duke (11/19/16)
	8	Garner, Shep vs Albany (11/11/16)
FG Att.	19	Carr, Tony vs Duke (11/19/16)
	19	Garner, Shep vs Albany (11/11/16)
FG % (min 5)	85.7 (6-7)	Watkins, Mike vs Duquesne (11/13/16)
	72.7 (8-11)	Stevens, Lamar vs Morgan State (12/21/16)
3 FG Made	6	Garner, Shep vs St. John's (12/18/16)
3 FG Att.	11	Garner, Shep at Indiana - 3ot (2/1/17)
	9	Banks, Payton vs St. John's (12/18/16)
	9	Garner, Shep vs St. John's (12/18/16)
	9	Banks, Payton vs Duquesne (11/13/16)
3 FG% (min 3)	66.7 (6-9)	Garner, Shep vs St. John's (12/18/16)
FTs Made	12	Stevens, Lamar vs Duquesne (11/13/16)
FT Att.	13	Stevens, Lamar vs Duquesne (11/13/16)
FT % (min 5)	1.000 (6-6)	Stevens, Lamar vs. Pitt (12/10/16)
	1.000 (6-6)	Watkins, Mike vs. Wright State (12/3/16)
	1.000 (6-6)	Garner, Shep vs Albany (11/11/16)
	1.000 (5-5)	Stevens, Lamar vs Grand Canyon (11/15/16)
Rebounds	15	Watkins, Mike vs. Minnesota (1/14/17)
	15	Watkins, Mike vs. Pitt (12/10/16)
Assists	14	Carr, Tony at Indiana - 3ot (2/1/17)
	8	Carr, Tony vs Morgan State (12/21/16)
Steals	5	Reaves, Josh vs Minnesota (1/14/17)
	5	Reaves, Josh vs St. John's (12/18/16)
Blocked Shots	8	Watkins, Mike vs. Wright State (12/3/16)
Minutes	50	Garner, Shep at Indiana - 3ot (2/1/17)
	38	Garner, Shep vs MInnesota (1/14/17)
***************************************	38	Garner, Shep vs Albany (11/11/16)

# OPPONENT TOTALS

HIGHS		
POINTS	110	at Indiana - 3ot (2/1/17)
	87	NORTHWESTERN (12/27/16)
	87	ALBANY (11/11/16)
FGs MADE	41	at Indiana - 3ot (2/1/17)
	32	GEORGE MASON (12/7/16)
FG ATTEMPTS	78	at Indiana - 3ot (2/1/17)
	67	vs St. John's (12/18/16)
	67	GRAND CANYON (11/15/16)
FG %	56.6 (30-53)	at Purdue (1/21/17)
3 FG MADE	11	NORTHWESTERN (12/27/16)
3 FG ATTEMPTS	26	NORTHWESTERN (12/27/16)
3 FG %	50.0 (7-14)	ALBANY (11/11/16)
FTs MADE	22	at Indiana - 3ot (2/1/17)
	20	NORTHWESTERN (12/27/16)
	20	ALBANY (11/11/16)
FT ATTEMPTS	32	at Indiana - 3ot (2/1/17)
	26	NORTHWESTERN (12/27/16)
FT %	82.4 (14-17)	MORGAN STATE (12/21/16)
REBOUNDS	56	at Indiana - 3ot (2/1/17)
	44	GEORGE MASON (12/7/16)
	44	GRAND CANYON (11/15/16)
ASSISTS	23	at Purdue (1/21/17)
STEALS	12	vs St. John's (12/18/16)
BLOCKS	7	at Indiana - 3ot (2/1/17)
	7	at George Washington (11/26/16)
TURNOVERS	23	at Indiana - 3ot (2/1/17)
	21	vs St. John's (12/18/16)
FOULS	27	NORTHWESTERN (12/27/16)

LOWS		
POINTS	47	at Rutgers (1/1/17)
FGs MADE	16	WRIGHT STATE (12/3/16)
FG ATTEMPTS	51	COLGATE (11/23/16)
FG %	24.2 (16-66)	WRIGHT STATE (12/3/16)
3 FGs MADE	2	MINNESOTA (1/14/17)
3 FG ATTEMPTS	7	MINNESOTA (1/14/17)
3 FG %	15.0 (3-20)	at Rutgers (1/1/17)
FTs MADE	5	ILLINOIS (1/28/17)
	5	GEORGIA TECH (11/29/16
	5	vs Cincinnati (11/20/16)
FT ATTEMPTS	7	GEORGIA TECH (11/29/16
FT %	73.7 (14-19)	DUQUESNE (11/13/16)
REBOUNDS	27	at Michigan (1/4/17)
ASSISTS	6	at Rutgers (1/1/17)
STEALS	3	vs. Duke (11/19/16)
BLOCKED SHOTS	1	at Wisconsin (1/24/17)
	1	WRIGHT STATE (12/3/16)
	1	DUQUESNE (11/13/16)
TURNOVERS	12	NORTHWESTERN (12/27/16)
	12	vs. Pitt (12/10/16)
FOULS	14	at Michigan (1/4/17)

<b>PLAYER HIG</b>	HS	
Points	31 Bryant, Thomas at Indiana - 3ot (2/1/17	7)
	31 Lindsey, Scottie vs Northwestern (12/27/16	ó)
FGs Made	13 Bryant, Thomas at Indiana - 3ot (2/1/17	7)
	10 Rayman, Will vs Colgate (11/23/16	5)
FG Att.	21 Okogie, Josh vs. Georgia Tech (11/29/16	5)
FG % (min 5)	83.3 (5-6) Scott, Tre vs. Cincinnati (11/20/16	5)
	83.3 (5-6) Lewis, Darius vs Duquesne (11/13/16	5)
3FG Made	5 Lindsey, Scottie vs Northwestern (12/27/16	5)
	5 Rayman, Will vs Colgate (11/23/16	5)
	5 Braun, Joshua vs Grand Canyon (11/15/16	5)
3FG Att.	10 Williams, Mike at Rutgers (1/1/17	7)
	10 Thomas, Kyle vs Morgan State (12/21/16	5)
	10 Braun, Joshua vs Grand Canyon (11/15/16	
3FG % (min 2)	1.000 (2-2) Mike, Isiaha vs Duquesne (11/13/16	5)
	1.000 (2-2) Grayson, Marqueese vs Albany (11/11/16	
FTs Made	11 Young, Michael vs. Pitt (12/10/16	
FT Att.	14 Young, Michael vs. Pitt (12/10/16	
FT % (min 5)	1.000 (7-7) Alstork, Mark vs. Wright State (12/3/16	
	1.000 (6-6) Cavenaugh, Tyler vs GW (11/26/16	
Rebounds	14 Clark, Darion vs Grand Canyon (11/15/16	
Assists	8 McIntosh, Bryant vs Northwestern (12/27/16	
Steals	4 Ponds, Shamorie vs St. John's (12/18/16	
Blocked Shots	5 Ward, Nick vs Michigan State (1/7/17	
	5 Jeter, Sheldon vs. Pitt (12/10/16	
Turnovers	8 Johnson, Robert at Indiana - 3ot (2/1/17	
	8 Artis, Jamel vs. Pitt (12/10/16	
Fouls	5 Morgan, Juwan at Indiana - 3ot (2/1/17	
	5 Bryant, Thomas at Indiana - 3ot (2/1/17	
	5 Ellis III, Alvin vs Michigan State (1/7/17	
	5 Law, Vic vs Northwestern (12/27/16	
	5 Owens, Tariq vs St. John's (12/18/16	
	5 Johnson, Cameron vs. Pitt (12/10/16	
	5 Lammers, Ben vs Georgia Tech (11/19/16	
	5 Rowley, Mike vs Albany (11/11/16	)





# JUNIOR | FORWARD 6-6 | 223 ORANGE, CALIF. **LUTHERAN HS**

**Major: Integrative Arts** 

	SEASUN/CAREER HIGHS	
POINTS	STEALS	3-POINT FIELD GOALS - MADE
<b>S</b> 21, vs. George Mason (12/7/16)	<b>S</b>	<b>S</b> 5, 3x, last at Rutgers (1/1/17)
<b>C</b> 24, vs. Minnesota (1/5/16)	C	<b>C</b> 5, 3x, last at Rutgers (1/1/17)
REBOUNDS	MINUTES	3-POINT FIELD GOALS - ATTEMPTED
<b>S</b> 4, 6x, last vs. Minnesota (1/14/17)	<b>S</b> 46, at Indiana (2/1/17-3ot)	<b>S</b> 12, vs. George Mason (12/7/16)
<b>C</b>	C46, at Indiana (2/1/17-3ot)	<b>C</b> 12, vs. George Mason (12/7/16)
ASSISTS	FIELD GOALS - MADE	FREE THROWS - MADE
<b>S</b> 3, 4x, last vs. Morgan State (12/21/16)	<b>S</b> 7, vs. George Mason (12/7/16)	<b>S</b>
C 3, 8x, last vs. Morgan State (12/21/16)	C8, vs. Minnesota (1/5/16)	C6, vs. Minnesota (1/5/16)
BLOCKS	FIELD GOALS - ATTEMPTED	FREE THROWS - ATTEMPTED
<b>S</b> 2, vs. Duquesne, (11/13/16)	<b>S</b> 12, vs. Colgate (11/23/16)	<b>S</b> 5, vs. Colgate (11/23/16)
<b>C</b>	<b>C</b> 16, at Drexel (12/19/15)	<b>C</b>

						GAM	E-BY-C	GAME												
				Total	1	3-Point	ers	Free th	rows		Rebou	nds								
Opponent	Date	gs	min	fg-fga	pct	3fg-fga	pct	ft-fta	pct	off	def	tot	avg	pf	a	t/o	blk	stl	pts	avg
ALBANY	11/11/16		22	5-11	.455	4-8	.500	0-0	.000	0	3	3	3.0	3	1	2	0	0	14	14.0
DUQUESNE	11/13/16	*	33	3-10	.300	3-9	.333	0-0	.000	1	3	4	3.5	2	1	1	2	0	9	11.5
GRAND CANYON	11/15/16	*	18	5-7	.714	3-5	.600	2-2	1.000	0	4	4	3.7	4	1	1	0	1	15	12.7
vs Duke	11/19/16	*	32	4-11	.364	3-8	.375	2-3	.667	0	2	2	3.3	1	2	1	0	0	13	12.8
vs Cincinnati	11/20/16	*	27	1-7	.143	0-5	.000	0-0	.000	0	0	0	2.6	3	1	0	0	0	2	10.6
COLGATE	11/23/16	*	28	6-12	.500	4-9	.444	4-5	.800	0	2	2	2.5	0	0	0	0	2	20	12.2
at George Washington	11/26/16	*	18	1-4	.250	1-3	.333	0-0	.000	0	0	0	2.1	4	2	2	1	0	3	10.9
GEORGIA TECH	11/29/16	*	22	2-6	.333	0-3	.000	0-0	.000	0	1	1	2.0	1	3	1	0	0	4	10.0
WRIGHT STATE	12/03/16	*	24	5-10	.500	3-6	.500	2-4	.500	1	2	3	2.1	1	0	1	0	2	15	10.6
GEORGE MASON	12/07/16	*	29	7-17	.412	5-12	.417	2-2	1.000	0	0	0	1.9	1	0	1	0	0	21	11.6
vs Pittsburgh	12/10/16		25	4-8	.500	3-6	.500	2-2	1.000	2	2	4	2.1	3	3	2	0	0	13	11.7
at St. John's	12/18/16		30	6-13	.462	5-9	.556	0-0	.000	0	3	3	2.2	3	3	2	0	0	17	12.2
MORGAN STATE	12/21/16		23	4-11	.364	3-8	.375	0-0	.000	0	4	4	2.3	2	3	1	1	1	11	12.1
NORTHWESTERN	12/27/16		21	1-3	.333	0-1	.000	4-4	1.000	0	1	1	2.2	4	0	1	0	0	6	11.6
at Rutgers	01/01/17	*	31	6-15	.400	5-10	.500	3-4	.750	0	2	2	2.2	2	0	3	0	1	20	12.2
at Michigan	01/04/17	*	32	3-12	.250	2-7	.286	2-2	1.000	0	4	4	2.3	1	1	0	1	0	10	12.1
vs Michigan State	01/07/17		27	3-6	.500	2-5	.400	3-4	.750	0	3	3	2.4	1	1	0	1	1	11	12.0
MINNESOTA	01/14/17		29	3-8	.375	2-7	.286	2-3	.667	1	3	4	2.4	0	1	0	0	1	10	11.9
INDIANA	01/18/17		26	3-12	.250	2-8	.250	2-2	1.000	0	2	2	2.4	4	1	1	0	1	10	11.8
at Purdue	01/21/17		24	3-9	.333	2-6	.333	1-2	.500	0	1	1	2.4	5	0	2	0	1	9	11.7
at Wisconsin	01/24/17		20	4-12	.333	4-9	.444	0-0	.000	0	0	0	2.2	2	1	1	0	0	12	11.7
ILLINOIS	01/28/17		27	5-8	.625	4-5	.800	3-3	1.000	1	0	1	2.2	1	1	0	1	0	17	11.9
at Indiana	02/01/17		46	4-13	.308	2-8	.250	2-2	1.000	0	1	1	2.1	3	1	1	0	2	12	11.9
Totals		11	614	88-225	.391	62-157	.395	36-44	.818	6	43	49	2.1	51	27	24	7	13	274	11.9

Games played: 23 Minutes/game: 26.7 Points/game: 11.9 FG Pct: 39.1 3FG Pct: 39.5 FT Pct: 81.8

Rebounds/game: 2.1 Assists/game: 1.2 Turnovers/game: 1.0 Assist/turnover ratio: 1.1 Steals/game: 0.6 Blocks/game: 0.3

PAYTO	<b>W</b> BAN	KS					CA	REER												
			Total		3-Point		F-Throw	s		Rebo	unds								Scori	ng
Season	gp-gs	min/avg	fg-fga	pct	fg-fga	pct	ft-fta	pct	off	def	tot	avg	pf	fo	ast	to	blk	stl	pts	avg
2014-15	29-0	252/8.7	15-53	.283	11-39	.282	8-16	.500	6	32	38	1.3	24	0	2	12	2	7	49	1.7
2015-16	32-31	921/28.8	108-283	.382	40-123	.325	45-61	.738	36	102	138	4.3	73	2	37	45	3	26	301	9.4
2016-17	23-11	614/26.7	88-225	.391	62-157	.395	36-44	.818	6	43	49	2.1	51	1	27	24	7	13	274	11.9
TOTAL	84-42	1787/21.3	211-561	.376	113-319	.354	89-121	.736	48	177	225	2.7	148	3	66	81	12	46	624	7.4
							BIG	TEN												

		1	Total		3-Point	:	F-Throw	s		Rebo	unds								Scori	ng
Season	gp-gs	min/avg	fg-fga	pct	fg-fga	pct	ft-fta	pct	off	def	tot	avg	pf	fo	ast	to	blk	stl	pts	avg
2014-15	17-0	185/10.9	11-39	.282	8-28	.286	2-6	.333	4	23	27	1.6	17	0	1	10	1	4	32	1.9
2015-16	18-17	515/28.6	50-147	.340	26-72	.361	18-24	.750	18	49	67	3.7	40	2	20	23	2	16	144	8.0
2016-17	10-2	283/28.3	35-98	.357	25-66	.379	22-26	.846	2	17	19	1.9	23	1	7	9	3	7	117	11.7
TOTAL	45-19	983/21.8	96-284	.338	59-166	.355	42-56	.750	24	89	113	2.5	80	3	28	42	6	27	293	6.5





# FRESHMAN | GUARD 6-4 | 187 Philadelphia, Pa. Roman Catholic HS

**Major: Undecided** 

## SEASON/CAREER HIGHS

7, vs. Grand Canyon (11/15/16)
3, vs.Cincinnati (11/20/16)
2, vs.Cincinnati (11/20/16)
. 1, 2x, last vs. Indiana (1/18/17)

... 1, 4x, last at Wisconsin (1/24/17)

| MINUTES | 19, vs. Cincinnati (11/20/16) | FIELD GOALS - MADE | 3, vs. Grand Canyon (11/15/16) | FIELD GOALS - ATTEMPTED | 5, 2x, last vs. Cincinnati (11/20/16) | 3-POINT FIELD GOALS - MADE

 FREE THROWS - MADE

**S** ...... 2, vs. Morgan State (12/21/16)

						GAMI	E-BY-(	GAME												
				Total	- 1	3-Pointe	ers	Free th	rows		Rebour	nds	- 1							
Opponent	Date	gs	min	fg-fga	pct	3fg-fga	pct	ft-fta	pct	off	def	tot	avg	pf	а	t/o	blk	stl	pts	avg
ALBANY	11/11/16		dnp	-	-	-	-	-	-	-	-	-	-	-	-	-	-	-	-	-
DUQUESNE	11/13/16		dnp	-	-	-	-	-	-	-	-	-	-	-	-	-	-	-	-	-
GRAND CANYON	11/15/16		17	3-5	.600	0-1	.000	1-1	1.000	0	2	2	2.0	3	1	0	0	1	7	7.0
vs Duke	11/19/16		4	0-0	.000	0-0	.000	0-0	.000	0	0	0	1.0	0	0	0	0	1	0	3.5
vs Cincinnati	11/20/16		19	1-5	.200	0-1	.000	0-0	.000	0	3	3	1.7	3	2	3	0	0	2	3.0
COLGATE	11/23/16		dnp	-	-	-	-	-	-	-	-	-	-	-	-	-	-	-	-	-
at George Washington	11/26/16		dnp	-	-	-	-	-	-	-	-	-	-	-	-	-	-	-	-	-
GEORGIA TECH	11/29/16		dnp	-	-	-	-	-	-	-	-	-	-	-	-	-	-	-	-	-
WRIGHT STATE	12/03/16		6	0-2	.000	0-1	.000	0-0	.000	0	1	1	1.5	1	1	1	0	0	0	2.3
GEORGE MASON	12/07/16		1	0-0	.000	0-0	.000	0-0	.000	0	0	0	1.2	0	0	0	0	0	0	1.8
vs Pittsburgh	12/10/16		6	1-3	.333	0-1	.000	0-0	.000	0	0	0	1.0	1	0	0	1	0	2	1.8
at St. John's	12/18/16		dnp	-	-	-	-	-	-	-	-	-	-	-	-	-	-	-	-	-
MORGAN STATE	12/21/16		7	1-3	.333	0-1	.000	2-2	1.000	0	1	1	1.0	3	0	0	0	0	4	2.1
NORTHWESTERN	12/27/16		dnp	-	-	-	-	-	-	-	-	-	-	-	-	-	-	-	-	-
at Rutgers	01/01/17		dnp	-	-	-	-	-	-	-	-	-	-	-	-	-	-	-	-	-
at Michigan	01/04/17		1	0-0	.000	0-0	.000	0-0	.000	0	0	0	0.9	0	0	0	0	0	0	1.9
vs Michigan State	01/07/17		dnp	-	-	-	-	-	-	-	-	-	-	-	-	-	-	-	-	-
MINNESOTA	01/14/17		5	0-0	.000	0-0	.000	0-0	.000	0	1	1	0.9	0	1	1	0	0	0	1.7
INDIANA	01/18/17		7	0-1	.000	0-0	.000	0-0	.000	1	1	2	1.0	0	0	1	1	0	0	1.5
at Purdue	01/21/17		4	0-1	.000	0-0	.000	0-0	.000	0	0	0	0.9	0	0	0	0	1	0	1.4
at Wisconsin	01/24/17		3	0-1	.000	0-0	.000	0-0	.000	0	0	0	8.0	0	0	1	0	1	0	1.3
ILLINOIS	01/28/17		2	0-0	.000	0-0	.000	0-0	.000	0	0	0	8.0	0	0	0	0	0	0	1.2
at Indiana	02/01/17		0	0-1	.000	0-1	.000	0-0	.000	0	0	0	0.7	1	0	0	0	0	0	1.1
Totals		0	82	6-22	.273	0-6	.000	3-3	1.000	1	9	10	0.7	12	5	7	2	4	15	1.1

Games played: 14 Minutes/game: 5.9 Rebounds/game: 0.7 Assists/game: 0.4

### **CAREER** *VAZEER* BOSTICK Scoring 3-Point F-Throws Rebounds Total ft-fta off Season min/avg fg-fga fg-fga def avg pf to blk pts avg gp-gs pct 2016-17 14-0 82/5.9 6-22 .273 0-6 .000 3-3 1.000 9 10 0.7 12 0 5 7 2 15 1.1 TOTAL 14-0 82/5.9 6-22 .273 0-6 .000 3-3 1.000 9 10 15 1.1 **BIG TEN** 3-Point F-Throws Total Rebounds Scoring pts avg Season min/avg fg-fga fg-fga ft-fta off def tot avg to blk stl gp-gs 2 7-0 22/3.1 0-1 .000 .000 3 0.4 0.0 2016-17 0-4 .000 0-0 1 0 0 TOTAL 7-0 22/3.1 .000 0-0 .000 2 3 0.4 3 0.0 0-4 .000 0-1 1 1 1



FRESHMAN | GUARD 6-3 | 198 PHILADELPHIA, PA. ROMAN CATHOLIC HS

Major: Recreation, Park & **Tourism Management** 

## SEASON/CAREER HIGHS

POINTS	MINUTES
<b>S</b> 24, vs. Indiana (1/18/17)	<b>S</b> 42, at Indiana (2/1/17-3ot)
REBOUNDS	FIELD GOALS - MADE
<b>S</b> 12, vs. Wright State (12/3/16)	<b>S</b> 8, vs. Duke (11/19/16)
ASSISTS	FIELD GOALS - ATTEMPTED
<b>S</b> 14, at Indiana (2/1/17-3ot)	<b>S</b> 19, vs. Duke (11/19/16)
BLOCKS	3-POINT FIELD GOALS - MADE
<b>S</b> 1, 5x, last vs. Illinois (1/28/17)	<b>S</b> 2, 11x, at Indiana (2/1/17-3ot)
STEALS	3-POINT FIELD GOALS - ATTEMPTED
<b>S</b>	<b>S</b>

FREE THROWS - MADE

10, vs. Indiana (1/18/17) FREE THROWS - ATTEMPTED

..... 11, vs. Indiana (1/18/17)

DOUBLE-DOUBLES

12/21/16 ... 11 points/10 rebounds vs. Morgan St. ....23 points / 14 assists at Indiana

## **GAME-BY-GAME**

				Total		3-Poin	ters	Free th	rows		Rebou	nds	- 1							
Opponent	Date	gs	min	fg-fga	pct	3fg-fga	pct	ft-fta	pct	off	def	tot	avg	pf	а	t/o	blk	stl	pts	avg
ALBANY	11/11/16	*	33	5-15	.333	2-6	.333	2-2	1.000	0	1	1	1.0	0	4	2	0	1	14	14.0
DUQUESNE	11/13/16	*	35	7-12	.583	2-3	.667	4-4	1.000	1	6	7	4.0	3	4	2	1	0	20	17.0
GRAND CANYON	11/15/16	*	36	3-9	.333	2-3	.667	2-2	1.000	0	3	3	3.7	2	6	2	1	2	10	14.7
vs Duke	11/19/16	*	36	8-19	.421	2-6	.333	2-2	1.000	1	5	6	4.3	2	3	3	0	0	20	16.0
vs Cincinnati	11/20/16	*	33	3-9	.333	0-2	.000	4-4	1.000	1	1	2	3.8	4	4	1	0	1	10	14.8
COLGATE	11/23/16	*	28	4-9	.444	2-2	1.000	4-5	.800	1	6	7	4.3	1	2	3	0	1	14	14.7
at George Washington	11/26/16	*	35	3-8	.375	1-1	1.000	5-6	.833	0	6	6	4.6	2	5	2	0	2	12	14.3
GEORGIA TECH	11/29/16	*	30	1-9	.111	0-1	.000	2-2	1.000	1	2	3	4.4	1	3	2	0	2	4	13.0
WRIGHT STATE	12/03/16	*	27	1-5	.200	0-3	.000	1-2	.500	1	11	12	5.2	3	5	4	0	1	3	11.9
GEORGE MASON	12/07/16	*	15	1-5	.200	1-3	.333	0-0	.000	1	1	2	4.9	4	1	3	0	0	3	11.0
vs Pittsburgh	12/10/16	*	31	4-14	.286	0-4	.000	5-6	.833	1	3	4	4.8	3	2	2	0	1	13	11.2
at St. John's	12/18/16	*	36	4-10	.400	2-3	.667	3-4	.750	1	3	4	4.8	0	6	4	0	0	13	11.3
MORGAN STATE	12/21/16	*	34	3-9	.333	1-4	.250	4-4	1.000	0	10	10	5.2	2	8	3	0	2	11	11.3
NORTHWESTERN	12/27/16	*	35	5-13	.385	1-4	.250	4-5	.800	0	7	7	5.3	4	3	3	0	0	15	11.6
at Rutgers	01/01/17	*	30	4-10	.400	2-4	.500	5-7	.714	1	6	7	5.4	2	3	1	0	0	15	11.8
at Michigan	01/04/17	*	33	2-9	.222	0-3	.000	1-3	.333	0	5	5	5.4	2	3	3	0	0	5	11.4
vs Michigan State	01/07/17	*	33	5-10	.500	2-5	.400	2-4	.500	1	5	6	5.4	2	3	2	0	0	14	11.5
MINNESOTA	01/14/17	*	21	0-6	.000	0-1	.000	2-2	1.000	0	1	1	5.2	2	1	6	0	0	2	11.0
INDIANA	01/18/17	*	36	6-13	.462	2-2	1.000	10-11	.909	1	3	4	5.1	4	2	2	1	0	24	11.7
at Purdue	01/21/17	*	30	2-11	.182	0-2	.000	2-2	1.000	1	5	6	5.2	1	4	2	0	0	6	11.4
at Wisconsin	01/24/17	*	32	4-7	.571	2-2	1.000	2-4	.500	1	1	2	5.0	2	4	3	1	2	12	11.4
ILLINOIS	01/28/17	*	32	6-11	.545	1-2	.500	0-2	.000	0	1	1	4.8	2	3	1	1	0	13	11.5
at Indiana	02/01/17	*	42	7-17	.412	2-7	.286	7-10	.700	0	5	5	4.8	5	14	4	0	0	23	12.0
Totals		23	733	88-240	.367	27-73	.370	73-93	.785	14	97	111	4.8	53	93	60	5	15	276	12.0

Games played: 23 Minutes/game: 31.9 Points/game: 12.0 FG Pct: 36.7 3FG Pct: 37.0 FT Pct: 78.5

Rebounds/game: 4.8 Assists/game: 4.0 Turnovers/game: 2.6 Assist/turnover ratio: 1.6 Steals/game: 0.7 Blocks/game: 0.2

### CAREER TONY CARR Total 3-Point F-Throws Rebounds Scoring min/avg fg-fga fg-fga ft-fta off def tot blk pts avg Season pct pct avg pf fo stl gp-gs pct ast 2016-17 733/31.9 88-240 .367 .370 73-93 15 276 12.0 23-23 27-73 .785 14 97 111 4.8 53 93 60 5 88-240 .370 15 TOTAL 23-23 733/31.9 .367 27-73 73-93 .785 14 97 111 4.8 53 93 60 5 276 12.0

## **BIG TEN**

			Total		3-Point		F-Throw	s		Rebo	unds								Scori	ng
Season	gp-gs	min/avg	fg-fga	pct	fg-fga	pct	ft-fta	pct	off	def	tot	avg	pf	fo	ast	to	blk	stl	pts	avg
2016-17	10-10	324/32.4	41-107	.383	12-32	.375	35-50	.700	5	39	44	4.4	26	1	40	27	3	2	129	12.9
TOTAL	10-10	324/32.4	41-107	.383	12-32	.375	35-50	.700	5	39	44	4.4	26	1	40	27	3	2	129	12.9

# TEAM CAPTAIN SHEAM GARNER



JUNIOR | GUARD 6-2 | 187 CHESTER, PA. ROMAN CATHOLIC HS

**Major: English** 

### SEASON/CAREER HIGHS POINTS 3-POINT FIELD GOALS - MADE STEALS ... 25, vs. Albany (11/11/16) **S** ...... 6, vs. St. John's (12/18/16) ... 4, vs. St. John's (12/18/16) .30, at Boston College (12/2/15) **C** ......8, at Boston College (12/2/15) ...4, 2x, last vs. St. John's (12/18/16) REBOUNDS 3-POINT FIELD GOALS - ATTEMPTED MINUTES . 5, vs. Grand Canyon (11/15/16) ... 50, at Indiana (2/1/17-3ot) **S** ...... 11, 2x, last at Indiana (2/1/17-3ot) **C** ...... 12, 2x, last vs. Michigan (1/30/16) 6, 8x, last at Nebraska (2/13/16) ...... 50, at Indiana (2/1/17-3ot) ASSISTS FREE THROWS - MADE FIELD GOALS - MADE 5, vs. Duquesne, (11/13/16) .. 8, vs. Albany (11/11/16) **S** ......6, vs. Albany (11/11/16) C ..... ......8, vs. Radford (11/24/15) **C** ......8, 2x, last vs. Colorado (12/22/15) .....10, at Boston College (12/2/15) **BLOCKS** FIELD GOALS - ATTEMPTED FREE THROWS - ATTEMPTED .. 1, vs. Georgia Tech (11/29/16) **S** .......19, vs. Albany (11/11/16) ....6, vs. Albany (11/11/16) ......9, 2x, last vs. Illinois (3/6/16) C ......20, vs. Colorado (12/22/15)

GAMF-RY-GAMF

						UNIVIL	יוע דע	AIVIL												
				Total	١	3-Point	ers	Free th	rows		Rebou	nds	1							
Opponent	Date	gs	min	fg-fga	pct	3fg-fga	pct	ft-fta	pct	off	def	tot	avg	pf	а	t/o	blk	stl	pts	avg
ALBANY	11/11/16	*	38	8-19	.421	3-8	.375	6-6	1.000	0	3	3	3.0	4	4	1	0	0	25	25.0
DUQUESNE	11/13/16	*	33	2-7	.286	2-5	.400	0-0	.000	0	2	2	2.5	3	5	3	0	0	6	15.5
GRAND CANYON	11/15/16	*	36	5-13	.385	3-8	.375	1-2	.500	0	5	5	3.3	0	3	2	0	2	14	15.0
vs Duke	11/19/16	*	35	7-14	.500	1-5	.200	0-0	.000	2	1	3	3.3	3	3	2	0	0	15	15.0
vs Cincinnati	11/20/16	*	35	7-16	.438	4-11	.364	2-2	1.000	0	3	3	3.2	3	1	3	0	2	20	16.0
COLGATE	11/23/16	*	35	3-9	.333	3-7	.429	1-2	.500	1	3	4	3.3	1	4	1	0	0	10	15.0
at George Washington	11/26/16	*	36	2-8	.250	2-5	.400	4-4	1.000	1	0	1	3.0	0	2	3	0	1	10	14.3
GEORGIA TECH	11/29/16	*	31	6-14	.429	3-8	.375	2-2	1.000	0	2	2	2.9	1	4	2	1	2	17	14.6
WRIGHT STATE	12/03/16	*	29	7-12	.583	3-7	.429	0-0	.000	0	2	2	2.8	2	3	3	0	2	17	14.9
GEORGE MASON	12/07/16	*	34	4-14	.286	2-9	.222	3-4	.750	0	3	3	2.8	3	3	1	0	2	13	14.7
vs Pittsburgh	12/10/16	*	32	3-10	.300	3-9	.333	3-4	.750	0	2	2	2.7	4	2	2	0	2	12	14.5
at St. John's	12/18/16	*	23	7-12	.583	6-9	.667	1-1	1.000	1	3	4	2.8	5	3	5	0	4	21	15.0
MORGAN STATE	12/21/16	*	23	3-9	.333	2-6	.333	2-2	1.000	0	2	2	2.8	1	3	0	0	2	10	14.6
NORTHWESTERN	12/27/16	*	35	2-9	.222	0-3	.000	4-8	.500	1	3	4	2.9	0	1	1	0	1	8	14.1
at Rutgers	01/01/17		24	0-6	.000	0-6	.000	0-0	.000	0	2	2	2.8	0	3	2	0	2	0	13.2
at Michigan	01/04/17		32	4-6	.667	4-6	.667	0-0	.000	0	1	1	2.7	1	2	3	0	1	12	13.1
vs Michigan State	01/07/17	*	31	2-8	.250	1-6	.167	3-4	.750	0	1	1	2.6	1	4	1	0	0	8	12.8
MINNESOTA	01/14/17	*	38	2-7	.286	0-3	.000	2-2	1.000	0	0	0	2.4	1	1	2	0	2	6	12.4
INDIANA	01/18/17	*	33	5-10	.500	4-7	.571	1-2	.500	1	2	3	2.5	0	2	2	0	2	15	12.6
at Purdue	01/21/17	*	32	3-9	.333	0-5	.000	0-0	.000	0	3	3	2.5	1	3	0	0	0	6	12.3
at Wisconsin	01/24/17	*	27	3-7	.429	3-5	.600	0-0	.000	0	1	1	2.4	2	2	4	0	0	9	12.1
ILLINOIS	01/28/17	*	32	5-11	.455	4-9	.444	4-4	1.000	0	3	3	2.5	2	1	2	0	1	18	12.4
at Indiana	02/01/17	*	50	5-15	.333	4-11	.364	2-5	.400	0	3	3	2.5	3	3	2	0	1_	16	12.5
Totals		21	754	95-245	.388	57-158	.361	41-54	.759	7	50	57	2.5	41	62	47	1	29	288	12.5

Games played: 23 Minutes/game: 32.8 Points/game: 12.5 FG Pct: 38.8 3FG Pct: 36.1 FT Pct: 75.9 Rebounds/game: 2.5 Assists/game: 2.7 Turnovers/game: 2.0 Assist/turnover ratio: 1.3 Steals/game: 1.3 Blocks/game: 0.0

# CAREER

			Total		3-Point		F-Throw	s		Rebo	unds								Scori	ng
Season	gp-gs	min/avg	fg-fga	pct	fg-fga	pct	ft-fta	pct	off	def	tot	avg	pf	fo	ast	to	blk	stl	pts	avg
2014-15	34-33	979/28.8	104-286	.364	59-175	.337	46-58	.793	17	75	92	2.7	69	2	77	48	2	33	313	9.2
2015-16	32-32	1127/35.2	149-390	.382	75-205	.366	101-129	.783	9	94	103	3.2	59	1	109	65	7	42	474	14.8
2016-17	23-21	754/32.8	95-245	.388	57-158	.361	41-54	.759	7	50	57	2.5	41	1	62	47	1	29	288	12.5
TOTAL	89-86	2860/32.1	348-921	.378	191-538	.355	188-241	.780	33	219	252	2.8	169	4	248	160	10	104	1075	12.1

# **BIG TEN**

			Total		3-Point	:	F-Throw	s		Rebo	unds								Scori	ng
Season	gp-gs	min/avg	fg-fga	pct	fg-fga	pct	ft-fta	pct	off	def	tot	avg	pf	fo	ast	to	blk	stl	pts	avg
2014-15	18-17	540/30.0	54-165	.327	28-97	.289	21-29	.724	11	44	55	3.1	45	2	43	25	0	19	157	8.7
2015-16	18-18	637/35.4	80-222	.360	41-123	.333	57-73	.781	6	57	63	3.5	34	1	69	41	5	21	258	14.3
2016-17	10-8	334/33.4	31-88	.352	20-61	.328	16-25	.640	2	19	21	2.1	11	0	22	19	0	10	98	9.8
TOTAL	46-43	1511/32.8	165-475	.347	89-281	.317	94-127	.740	19	120	139	3.0	90	3	134	85	5	50	513	11.2

# 44 JULIAN MOORE



# JUNIOR | FORWARD 6-10 | 235 PHILADELPHIA, PA. GERMANTOWN ACADEMY

Major: Information Systems Technology

	SEASON/CAREER #116HS	
POINTS	STEALS	3-POINT FIELD GOALS - MADE
<b>S</b> 10, vs. Morgan State (12/21/16)	<b>S</b> 1, 5x, last at Indiana (2/1/17-3ot)	S
<b>C</b> 16, vs. Radford (11/24/15)	C	C
REBOUNDS	MINUTES	3-POINT FIELD GOALS - ATTEMPTED
<b>S</b> 9, vs. Grand Canyon (11/15/16)	<b>S</b> 25, 2x, last at Indiana (2/1/17-3ot)	S
<b>C</b> 10, vs. Wisconsin (1/21/16)	C 34, vs. Wisconsin (1/21/16)	C
ASSISTS	FIELD GOALS - MADE	FREE THROWS - MADE
<b>S</b> 2, vs. Wright State (12/3/16)	<b>S</b> 4, at Indiana (2/1/17-3ot)	\$4, vs. Morgan State (12/21/16)
<b>C</b> 2, 2x, last vs. Wright State (12/3/16)	<b>C</b> 7, vs. Radford (11/24/15)	C6, vs. Canisius (12/10/15)
BLOCKS	FIELD GOALS - ATTEMPTED	FREE THROWS - ATTEMPTED
<b>S</b>	<b>S</b> 6, vs. Michigan State (1/7/17)	\$4, 2x, last vs. Morgan State (12/21/16)
<b>C</b> 4, vs. Kent State (12/23/15)	C	C7, vs. Michigan State (1/20/16)

						GAN	NE-BY	GAMI												
				Tota	al	3-Point	ers	Free th	rows		Rebou	nds	1							
Opponent		gs	min	fg-fga	pct	3fg-fga	pct	ft-fta	pct	off	def	tot	avg	pf	a	t/o	blk	stl	pts	avg
ALBANY	11/11/16		15	0-2	.000	0-0	.000	3-4	.750	0	0	0	0.0	2	0	1	1	0	3	3.0
DUQUESNE	11/13/16		7	1-1	1.000	0-0	.000	0-2	.000	0	1	1	0.5	4	0	1	0	0	2	2.5
GRAND CANYON	11/15/16		20	3-5	.600	0-0	.000	0-0	.000	4	5	9	3.3	1	1	2	2	0	6	3.7
vs Duke	11/19/16		24	1-2	.500	0-0	.000	0-3	.000	2	4	6	4.0	2	1	2	0	0	2	3.3
vs Cincinnati	11/20/16		11	0-2	.000	0-0	.000	0-0	.000	0	2	2	3.6	0	0	2	0	0	0	2.6
COLGATE	11/23/16		18	0-2	.000	0-0	.000	0-0	.000	3	2	5	3.8	0	1	2	2	0	0	2.2
at George Washington	11/26/16		8	2-5	.400	0-0	.000	0-0	.000	2	2	4	3.9	3	0	0	0	0	4	2.4
GEORGIA TECH	11/29/16		14	2-3	.667	0-0	.000	1-1	1.000	1	1	2	3.6	1	0	0	0	0	5	2.8
WRIGHT STATE	12/03/16		18	0-1	.000	0-0	.000	0-0	.000	0	3	3	3.6	3	2	3	1	1	0	2.4
GEORGE MASON	12/07/16		17	0-4	.000	0-0	.000	0-0	.000	2	1	3	3.5	2	0	2	1	0	0	2.2
vs Pittsburgh	12/10/16		7	0-1	.000	0-0	.000	0-0	.000	0	0	0	3.2	1	0	1	0	0	0	2.0
at St. John's	12/18/16		3	0-2	.000	0-0	.000	0-0	.000	0	1	1	3.0	0	0	0	0	1	0	1.8
MORGAN STATE	12/21/16		18	3-5	.600	0-0	.000	4-4	1.000	1	6	7	3.3	0	0	0	2	1	10	2.5
NORTHWESTERN	12/27/16		9	1-1	1.000	0-0	.000	0-0	.000	1	0	1	3.1	2	0	1	0	0	2	2.4
at Rutgers	01/01/17	*	21	3-4	.750	0-0	.000	0-1	.000	0	3	3	3.1	1	0	1	2	0	6	2.7
at Michigan	01/04/17	*	17	0-0	.000	0-0	.000	0-0	.000	0	2	2	3.1	3	1	0	1	0	0	2.5
vs Michigan State	01/07/17	*	14	2-6	.333	0-0	.000	0-0	.000	2	2	4	3.1	4	0	1	2	0	4	2.6
MINNESOTA	01/14/17	*	16	2-3	.667	0-0	.000	0-0	.000	2	1	3	3.1	0	0	2	1	0	4	2.7
INDIANA	01/18/17	*	25	3-3	1.000	0-0	.000	2-2	1.000	4	0	4	3.2	2	1	0	1	0	8	2.9
at Purdue	01/21/17		18	0-1	.000	0-0	.000	0-0	.000	3	1	4	3.2	4	0	1	0	0	0	2.8
at Wisconsin	01/24/17	*	13	0-0	.000	0-0	.000	0-0	.000	1	0	1	3.1	4	0	0	1	0	0	2.7
ILLINOIS	01/28/17	*	17	0-0	.000	0-0	.000	0-0	.000	0	5	5	3.2	1	1	0	1	1	0	2.5
at Indiana	02/01/17	*	25	4-5	.800	0-0	.000	0-0	.000	1	1	2	3.1	5	1	0	1	1	8	2.8
Totals	32,31/11	8	355	27-58	.466	0-0	.000	10-17	.588	29	43	72	3.1	45	9	22	19	5	64	2.8

Games played: 23 Minutes/game: 15.4 Points/game: 2.8 FG Pct: 46.6 FT Pct: 58.8 Rebounds/game: 3.1 Assists/game: 0.4 Turnovers/game: 1.0 Assist/turnover ratio: 0.4 Steals/game: 0.2 Blocks/game: 0.8

TULIAN	MOORE						CAR	EER												
		.,	Total		3-Point		F-Throw				unds								Scorin	•
Season	gp-gs	min/avg	fg-fga	pct	fg-fga	pct	ft-fta	pct	off	def	tot	avg	pf	fo	ast	to	blk	stl	pts	avg
2013-14	7-0	68/9.7	2-6	.333	0-0	.000	4-4	1.000	1	10	11	1.6	12	1	1	0	3	2	8	1.1
2014-15	33-1	250/7.6	21-40	.525	1-1	1.000	7-18	.389	18	36	54	1.6	34	0	1	17	12	3	50	1.5
2015-16	31-12	480/15.5	41-92	.446	0-2	.000	37-55	.673	30	72	102	3.3	53	0	7	19	17	8	119	3.8
2016-17	23-8	355/15.4	27-58	.466	0-0	.000	10-17	.588	29	43	72	3.1	45	1	9	22	19	5	64	2.8
TOTAL	94-21	1153/12.3	91-196	.464	1-3	.333	58-94	.617	78	161	239	2.5	144	2	18	58	51	18	241	2.6
							BIG	TEN												
			Total		3-Point	t	F-Throw	s		Rebo	ounds								Scor	ing
Season	gp-gs	min/avg	fg-fga	pct	fg-fga	pct	ft-fta	pct	off	def	tot	avg	pf	fo	ast	to	blk	stl	pts	avg
2014-15	17-1	157/9.2	15-29	.517	1-1	1.000	5-12	.417	14	21	35	2.1	22	0	0	12	6	2	36	2.1
2015-16	17-7	264/15.5	14-37	.378	0-0	.000	21-31	.677	8	41	49	2.9	30	0	2	13	8	5	49	2.9
2016-17	10-8	175/17.5	15-23	.652	0-0	.000	2-3	.667	14	15	29	2.9	26	1	4	6	10	2	32	3.2
TOTAL	44-16	596/13.5	44-89	.494	1-1	1.000	28-46	.609	36	77	113	2.6	78	1	6	31	24	9	117	2.7

# 23 JOSH REAVES



# SOPHOMORE | GUARD 6-4 | 210 Fairfax, Va. Oak Hill Academy (Va.)

**Major: Criminology** 

	SEASON/CAREER <i>Hights</i>	
POINTS	STEALS	3-POINT FIELD GOALS - MADE
<b>S</b> 22, vs. Northwestern (12/27/16)	<b>S</b> 5, 2x, last vs. Minnesota (1/14/17)	<b>S</b>
<b>C</b> 22, vs. Northwestern (12/27/16)	<b>C</b> 5, 2x, last vs. Minnesota (1/14/17)	C
REBOUNDS	MINUTES	3-POINT FIELD GOALS - ATTEMPTED
<b>S</b> 8, at George Washington (11/26/16)	<b>S</b> 37, vs. Northwestern (12/27/16)	<b>S</b> 6, 2x, last at Purdue (1/21/17)
<b>C</b> 10, vs. Canisius (12/10/15)	C 37, 2x, last vs. Northwestern (12/27/16)	C 6, 2x, last at Purdue (1/21/17)
ASSISTS	FIELD GOALS - MADE	FREE THROWS - MADE
<b>S</b> 6, vs. Morgan State (12/21/16)	<b>S</b> 7, vs. Northwestern (12/27/16)	\$ 5,2x, last vs. Northwestern (12/27/16)
<b>C</b> 7, vs. Canisius (12/10/15)	C 7, vs. Northwestern (12/27/16)	C 5, 2x, last vs. Northwestern (12/27/16)
BLOCKS	FIELD GOALS - ATTEMPTED	FREE THROWS - ATTEMPTED
<b>S</b> 3, vs. Illinois (1/28/17)	<b>S</b> 16, vs. Northwestern (12/27/16)	<b>S</b> 7, vs. Northwestern (12/27/16)
<b>C</b> 3, 4x, last vs. Illinois (1/28/17)	C 16, vs. Northwestern (12/27/16)	C

						UAIVI	E-D I -U	AWIE												
missed first five games with	left knee inju	iry																		
				Total	1	3-Poin	ters	Free th	rows		Rebou	nds								
Opponent	Date	gs	min	fg-fga	pct	3fg-fga	pct	ft-fta	pct	off	def	tot	avg	pf	а	t/o	blk	stl	pts	avg
ALBANY	11/11/16		dnp	-	-	-	-	-	-	-	-	-	-	-	-	-	-	-	-	-
DUQUESNE	11/13/16		dnp	-	-	-	-	-	-	-	-	-	-	-	-	-	-	-	-	-
GRAND CANYON	11/15/16		dnp	-	-	-	-	-	-	-	-	-	-	-	-	-	-	-		-
vs Duke	11/19/16		dnp	-	-	-	-	-	-	-	-	-	-	-	-	-	-	-	-	-
vs Cincinnati	11/20/16		dnp	-	-	-	-	-	-	-	-	-	-	-	-	-	-	-	-	-
COLGATE	11/23/16		17	2-7	.286	0-2	.000	1-1	1.000	4	0	4	4.0	2	1	2	0	1	5	5.0
at George Washington	11/26/16		23	1-4	.250	0-0	.000	0-1	.000	1	7	8	6.0	3	2	0	0	2	2	3.5
GEORGIA TECH	11/29/16		25	4-7	.571	1-3	.333	0-0	.000	1	4	5	5.7	3	1	2	1	4	9	5.3
WRIGHT STATE	12/03/16		25	3-6	.500	1-1	1.000	5-6	.833	2	2	4	5.3	1	1	2	0	2	12	7.0
GEORGE MASON	12/07/16		24	1-5	.200	0-2	.000	0-0	.000	1	2	3	4.8	2	1	1	1	0	2	6.0
vs Pittsburgh	12/10/16	*	28	4-8	.500	0-2	.000	0-0	.000	2	4	6	5.0	4	3	2	0	3	8	6.3
at St. John's	12/18/16	*	36	6-9	.667	0-2	.000	1-1	1.000	1	5	6	5.1	3	5	3	0	5	13	7.3
MORGAN STATE	12/21/16	*	21	3-6	.500	0-0	.000	0-0	.000	1	3	4	5.0	3	6	1	1	4	6	7.1
NORTHWESTERN	12/27/16	*	37	7-16	.438	3-6	.500	5-7	.714	2	2	4	4.9	3	4	2	2	3	22	8.8
at Rutgers	01/01/17	*	30	2-7	.286	0-2	.000	0-0	.000	1	3	4	4.8	4	2	4	0	1	4	8.3
at Michigan	01/04/17	*	22	3-5	.600	2-3	.667	3-4	.750	1	1	2	4.5	4	0	0	2	0	11	8.5
vs Michigan State	01/07/17	*	30	3-5	.600	0-2	.000	0-0	.000	1	3	4	4.5	1	6	2	2	2	6	8.3
MINNESOTA	01/14/17	*	31	2-11	.182	0-2	.000	5-8	.625	2	6	8	4.8	3	3	2	1	5	9	8.4
INDIANA	01/18/17	*	29	2-8	.250	0-2	.000	2-6	.333	1	3	4	4.7	4	3	3	1	4	6	8.2
at Purdue	01/21/17	*	26	4-11	.364	4-6	.667	0-0	.000	2	1	3	4.6	0	1	2	0	2	12	8.5
at Wisconsin	01/24/17	*	26	3-6	.500	0-2	.000	0-0	.000	3	3	6	4.7	4	0	5	0	1	6	8.3
ILLINOIS	01/28/17	*	30	3-6	.500	0-2	.000	2-2	1.000	2	1	3	4.6	2	3	5	3	2	8	8.3
at Indiana	02/01/17	*	23	1-3	.333	0-1	.000	0-1	.000	1	2	3	4.5	5	2	1	1	1	2	7.9
Totals		13	483	54-130	.415	11-40	.275	24-37	.649	29	52	81	4.5	51	44	39	15	42	143	7.9

Games played: 18 Minutes/game: 26.8 Points/game: 7.9 FG Pct: 41.5 3FG Pct: 27.5 FT Pct: 64.9 Rebounds/game: 4.5 Assists/game: 2.4 Turnovers/game: 2.2 Assist/turnover ratio: 1.1 Steals/game: 2.3 Blocks/game: 0.8

JOSH R	EAVES						CAR	EER												
		1	Total		3-Point		F-Throw	s		Rebo	unds								Scori	ng
Season	gp-gs	min/avg	fg-fga	pct	fg-fga	pct	ft-fta	pct	off	def	tot	avg	pf	fo	ast	to	blk	stl	pts	avg
2015-16	26-20	620/23.8	66-176	.375	3-39	.077	31-41	.756	34	62	96	3.7	68	2	50	36	23	36	166	6.4
2016-17	18-13	483/26.8	54-130	.415	11-40	.275	24-37	.649	29	52	81	4.5	51	1	44	39	15	42	143	7.9
TOTAL	44-33	1103/25.1	120-306	.392	14-79	.177	55-78	.705	63	114	177	4.0	119	3	94	75	38	78	309	7.0

# **BIG TEN**

			Total		3-Point		F-Throw	s		Rebo	unds								Scori	ng
Season	gp-gs	min/avg	fg-fga	pct	fg-fga	pct	ft-fta	pct	off	def	tot	avg	pf	fo	ast	to	blk	stl	pts	avg
2015-16	12-9	254/21.2	26-65	.400	0-11	.000	18-24	.750	15	25	40	3.3	34	1	24	18	9	16	70	5.8
2016-17	10-10	284/28.4	30-78	.385	9-28	.321	17-28	.607	16	25	41	4.1	30	1	24	26	12	21	86	8.6
TOTAL	22-19	538/24.5	56-143	.392	9-39	.231	35-52	.673	31	50	81	3.7	64	2	48	44	21	37	156	7.1





# JUNIOR | GUARD 6-3 | 208 BROOKLYN, N.Y. VICTORY COLLEGIATE HS UCONN

**Major: Sociology** 

POINTS	
S	16, vs. Colgate (11/23/16)
C	16, vs. Colgate (11/23/16)
REBOUNDS	-
S	6, vs. Duke (11/19/16)
C	7, 3x*
ASSISTS	
S	7, vs. Grand Canyon (11/15/16)
C	7, vs. Grand Canyon (11/15/16)
BLOCKS	
S	
C	1, vs. Duke (12/18/14)*

SEAS	ON/CAREER <i>Hights</i>
STEALS	
S	
C	3, 4x*, last vs. Duquesne, (11/13/16)
MINUTES	
S	26, vs. Grand Canyon (11/15/16)
C	35, 2x*
FIELD GOAL	LS - MADE
S	4, vs. Colgate (11/23/16)
C	4, 5x*, last vs. Colgate (11/23/16)
FIELD GOAL	LS - ATTEMPTED
S	
C	10, vs. West Virginia (11/23/14)*
	•

3-POINT	FIELD GOALS - MADE
S	
C	2, vs. George Mason (12/7/16
3-POINT	FIELD GOALS - ATTEMPTED
S	2, 2x, last vs. George Mason (12/7/16
C	
FREE TH	ROWS - MADE
S	7, vs. Colgate (11/23/16
C	7, 2x*, last vs. Colgate (11/23/16
FREE TH	ROWS - ATTEMPTED
S	8, vs. Colgate (11/23/16
C	

						GAM	F-RA-ſ	iAMŁ												
_				Tota		3-Poin		Free th			Rebou		1							
Opponent	Date	gs *	min	fg-fga	pct	3fg-fga	pct	ft-fta	pct	off	def	tot	avg	pf	a	t/o	blk	stl	pts	avg
ALBANY	11/11/16	*	22	2-5	.400	0-1	.000	0-0	.000	1	2	3	3.0	3	0	0	0	2	4	4.0
DUQUESNE	11/13/16		20	2-6	.333	0-1	.000	0-0	.000	2	1	3	3.0	0	4	1	0	3	4	4.0
GRAND CANYON	11/15/16		26	2-5	.400	0-0	.000	1-2	.500	0	1	1	2.3	3	/	2	0	2	5	4.3
vs Duke	11/19/16		20	1-5	.200	0-1	.000	1-1	1.000	1	5	6	3.3	3	2	2	0	0	3	4.0
vs Cincinnati	11/20/16		12	0-0	.000	0-0	.000	0-0	.000	0	0	0	2.6	0	0	2	0	0	0	3.2
COLGATE	11/23/16		23	4-7	.571	1-2	.500	7-8	.875	1	4	5	3.0	3	3	0	0	0	16	5.3
at George Washington	11/26/16		14	1-3	.333	0-1	.000	0-0	.000	0	2	2	2.9	0	1	0	0	0	2	4.9
GEORGIA TECH	11/29/16		20	1-4	.250	0-0	.000	4-6	.667	0	2	2	2.8	1	0	0	1	1	6	5.0
WRIGHT STATE	12/03/16		17	2-5	.400	0-1	.000	1-2	.500	0	0	0	2.4	3	1	0	0	1	5	5.0
GEORGE MASON	12/07/16		24	2-3	.667	2-2	1.000	0-1	.000	0	3	3	2.5	1	5	1	0	1	6	5.1
vs Pittsburgh	12/10/16		9	0-2	.000	0-0	.000	0-0	.000	0	1	1	2.4	0	0	1	0	0	0	4.6
at St. John's	12/18/16		21	1-3	.333	0-0	.000	2-4	.500	0	2	2	2.3	2	0	1	0	0	4	4.6
MORGAN STATE	12/21/16		16	3-5	.600	1-2	.500	2-2	1.000	0	2	2	2.3	2	2	0	0	0	9	4.9
NORTHWESTERN	12/27/16		11	1-4	.250	0-1	.000	2-2	1.000	1	1	2	2.3	0	0	0	0	1	4	4.9
at Rutgers	01/01/17		15	1-1	1.000	0-0	.000	0-0	.000	0	3	3	2.3	3	2	1	0	1	2	4.7
at Michigan	01/04/17		21	2-3	.667	0-0	.000	2-2	1.000	0	4	4	2.4	0	2	2	0	1	6	4.8
vs Michigan State	01/07/17		15	0-1	.000	0-1	.000	0-0	.000	0	3	3	2.5	1	1	2	0	0	0	4.5
MINNESOTA	01/14/17		14	1-3	.333	0-1	.000	0-0	.000	0	1	1	2.4	0	0	0	0	0	2	4.3
INDIANA	01/18/17		11	0-2	.000	0-1	.000	0-0	.000	3	2	5	2.5	0	2	1	0	1	0	4.1
at Purdue	01/21/17		24	2-6	.333	1-1	1.000	1-2	.500	1	2	3	2.6	1	3	1	0	2	6	4.2
at Wisconsin	01/24/17		22	3-3	1.000	0-0	.000	2-2	1.000	0	1	1	2.5	1	2	2	0	1	8	4.4
ILLINOIS	01/28/17		16	1-2	.500	0-0	.000	0-0	.000	0	2	2	2.5	1	3	0	0	1	2	4.3
at Indiana	02/01/17		18	1-2	.500	1-1	1.000	0-2	.000	0	1	1	2.4	0	1	1	0	0	3	4.2
Totals		1	411	33-80	.413	6-17	.353	25-36	.694	10	45	55	2.4	28	41	20	1	18	97	4.2

Games played: 23 Minutes/game: 17.9 Points/game: 4.2 FG Pct: 41.3 3FG Pct: 35.3 FT Pct: 69.4 Rebounds/game: 2.4 Assists/game: 1.8 Turnovers/game: 0.9 Assist/turnover ratio: 2.1 Steals/game: 0.8 Blocks/game: 0.0

# TERRENCE SAMUEL

			Total		3-Point		F-Throw	s		Rebo	unds	- 1							Scorin	ıg
Season	gp-gs	min/avg	fg-fga	pct	fg-fga	pct	ft-fta	pct	off	def	tot	avg	pf	fo	ast	to	blk	stl	pts	avg
2013-14*	30-0	270/9.0	24-43	.558	0-1	.000	24-34	.706	3	24	27	0.9	14	0	24	18	0	12	72	2.4
2014-15*	26-7	556/21.4	35-88	.398	0-12	.000	30-39	.769	16	52	68	2.6	30	0	42	39	1	14	100	3.8
2016-17	23-1	411/17.9	33-80	.413	6-17	.353	25-36	.694	10	45	55	2.4	28	0	41	20	1	18	97	4.2
TOTAL	23-1	411/17.9	33-80	.413	6-17	.353	25-36	.694	10	45	55	2.4	28	0	41	20	1	18	97	4.2
All*	79-8	1237/15.7	92-211	.436	6-30	.200	79-109	.725	29	121	150	1.9	72	0	107	77	2	44	269	3.4

CAREER

\* at UConn

# **BIG TEN**

			Total		3-Point		F-Throw	s		Rebo	unds								Scori	ng
Season	gp-gs	min/avg	fg-fga	pct	fg-fga	pct	ft-fta	pct	off	def	tot	avg	pf	fo	ast	to	blk	stl	pts	avg
2016-17	10-0	167/16.7	12-27	.444	2-6	.333	7-10	.700	5	20	25	2.5	7	0	16	10	0	8	33	3.3
TOTAL	10-0	167/16.7	12-27	.444	2-6	.333	7-10	.700	5	20	25	2.5	7	0	16	10	0	8	33	3.3

# 11 LAMAR STEVENS



# FRESHMAN | FORWARD 6-7 | 218 North Wales, Pa. Roman Catholic HS

**Major: Undecided** 

# SEASON/CAREER HIGHS

POINTS	
S	26, at Indiana (2/1/17-3ot)
REBOUND	S
S	
ASSISTS	-
S	5, vs. Duquesne, (11/13/16)
BLOCKS	
S	3, vs. Duke (11/19/16)

STEALS	
<b>S</b> 2, 2x, last	vs. George Mason (12/7/16)
MINUTES	
S	42, at Indiana (2/1/17-3ot)
FIELD GOALS - MADE	
S	9, at Indiana (2/1/17-3ot)

FIELD GOALS - ATTEMPTED

S ....... 17, at Indiana (2/1/17-3ot)

.... 2, at Indiana (2/1/17-3ot)

3-POINT FIELD GOALS - MADE

						GAMI	E-BY-(	GAME												
				Tota	al	3-Point	ers	Free th	rows		Rebou	nds	ı							
Opponent	Date	gs	min	fg-fga	pct	3fg-fga	pct	ft-fta	pct	off	def	tot	avg	pf	а	t/o	blk	stl	pts	avg
ALBANY	11/11/16	*	25	2-2	1.000	0-0	.000	6-7	.857	0	4	4	4.0	3	0	1	1	1	10	10.0
DUQUESNE	11/13/16	*	30	6-12	.500	0-1	.000	12-13	.923	1	5	6	5.0	3	5	2	2	1	24	17.0
GRAND CANYON	11/15/16	*	25	7-16	.438	0-2	.000	5-5	1.000	3	2	5	5.0	4	1	1	0	1	19	17.7
vs Duke	11/19/16	*	31	5-9	.556	0-1	.000	1-2	.500	3	3	6	5.3	5	1	2	3	1	11	16.0
vs Cincinnati	11/20/16	*	20	2-5	.400	0-0	.000	4-4	1.000	0	2	2	4.6	2	0	3	0	1	8	14.4
COLGATE	11/23/16	*	12	0-6	.000	0-0	.000	0-0	.000	1	1	2	4.2	3	0	1	0	0	0	12.0
at George Washington	11/26/16	*	27	7-11	.636	0-0	.000	4-4	1.000	1	6	7	4.6	3	3	4	2	0	18	12.9
GEORGIA TECH	11/29/16	*	32	5-10	.500	0-0	.000	0-0	.000	3	6	9	5.1	1	3	1	0	2	10	12.5
WRIGHT STATE	12/03/16	*	28	6-14	.429	0-0	.000	0-0	.000	1	7	8	5.4	0	2	0	1	0	12	12.4
GEORGE MASON	12/07/16	*	33	4-7	.571	0-0	.000	5-6	.833	2	6	8	5.7	1	4	2	2	2	13	12.5
vs Pittsburgh	12/10/16	*	32	1-10	.100	0-0	.000	6-6	1.000	3	2	5	5.6	3	4	1	1	0	8	12.1
at St. John's	12/18/16	*	17	2-5	.400	0-0	.000	5-8	.625	3	1	4	5.5	4	2	3	0	0	9	11.8
MORGAN STATE	12/21/16	*	23	8-11	.727	0-0	.000	4-5	.800	6	2	8	5.7	2	1	1	0	0	20	12.5
NORTHWESTERN	12/27/16	*	27	5-10	.500	0-0	.000	2-2	1.000	1	3	4	5.6	1	1	2	0	0	12	12.4
at Rutgers	01/01/17	*	30	2-6	.333	0-0	.000	4-4	1.000	0	8	8	5.7	4	2	2	0	2	8	12.1
at Michigan	01/04/17	*	19	6-9	.667	0-0	.000	4-6	.667	3	6	9	5.9	5	1	5	0	0	16	12.4
vs Michigan State	01/07/17	*	29	7-12	.583	0-0	.000	4-6	.667	1	5	6	5.9	4	2	3	0	0	18	12.7
MINNESOTA	01/14/17	*	22	1-9	.111	0-0	.000	2-2	1.000	2	2	4	5.8	2	0	2	2	0	4	12.2
INDIANA	01/18/17	*	20	3-9	.333	0-0	.000	2-4	.500	1	5	6	5.8	2	0	1	0	2	8	12.0
at Purdue	01/21/17	*	17	2-7	.286	0-0	.000	0-0	.000	0	1	1	5.6	2	1	3	0	0	4	11.6
at Wisconsin	01/24/17	*	29	2-10	.200	0-0	.000	3-4	.750	1	5	6	5.6	3	3	0	0	0	7	11.4
ILLINOIS	01/28/17	*	22	1-7	.143	0-0	.000	1-3	.333	0	2	2	5.5	0	1	2	0	0	3	11.0
at Indiana	02/01/17	*	42	9-17	.529	2-3	.667	6-9	.667	3	5	8	5.6	4	2	6	0	1	26	11.7
Totals		23	592	93-214	.435	2-7	.286	80-100	.800	39	89	128	5.6	61	39	48	14	14	268	11.7

Games played: 23 Minutes/game: 25.7 Points/game: 11.7 FG Pct: 43.5 3FG Pct: 28.6 FT Pct: 80.0 Rebounds/game: 5.6 Assists/game: 1.7 Turnovers/game: 2.1 Assist/turnover ratio: 0.8 Steals/game: 0.6 Blocks/game: 0.6

LAMAR	STEVENS						CARE	ER											
			Total	1	3-Point		F-Throw	s		Rebo	unds								Scoring
Season	gp-gs	min/avg	fg-fga	pct	fg-fga	pct	ft-fta	pct	off	def	tot	avg	pf	fo	ast	to	blk	stl	pts avg
2016-17	23-23	592/25.7	93-214	.435	2-7	.286	80-100	.800	39	89	128	5.6	61	2	39	48	14	14	268 11.7
TOTAL	23-23	592/25.7	93-214	.435	2-7	.286	80-100	.800	39	89	128	5.6	61	2	39	48	14	14	268 11.7
							BIG T												
		F-Throw	s		Rebo	unds								Scoring					
Season	gp-gs	min/avg	fg-fga	pct	fg-fga	pct	ft-fta	pct	off	def	tot	avg	pf	fo	ast	to	blk	stl	pts avg
2016-17	10-10	257/25.7	38-96	.396	2-3	.667	28-40	.700	12	42	54	5.4	27	1	13	26	2	5	106 10.6
TOTAL	10-10	257/25.7	38-96	.396	2-3	.667	28-40	.700	12	42	54	5.4	27	1	13	26	2	5	106 10.6

# 21 SAIAH WASHINGTON



# SOPHOMORE | GUARD 6-2 | 163 WILLIAMSPORT, PA. WILLIAMSPORT

Major: Health Policy Administration

### SEASON/CAREER HIGHS STEALS POINTS 3-POINT FIELD GOALS - MADE ..3, vs.Cincinnati (11/20/16) . 1, vs. Albany (11/11/16) .9, 2x, last vs. lowa (2/17/16) ...2, vs. Iowa (2/17/16) **C** ......2, 3x, last vs. Illinois (3/6/16) REBOUNDS MINUTES 3-POINT FIELD GOALS - ATTEMPTED .8, vs. Albany (11/11/16) **S** ...... 3, vs. Morgan State (12/21/16) **S** ...... 1, 2x, last vs. Morgan State (12/21/16) \$ ...... 8, vs. Nebraska (2/25/16) ....26, vs. Iowa (2/17/16) ......7, vs. lowa (2/17/16) ASSISTS FIELD GOALS - MADE FREE THROWS - MADE 1, vs. Duquesne, (11/13/16) ..... 1, vs.Cincinnati (11/20/16) .....3, vs. Northwestern (3/3/16) .....6, vs. lowa (2/17/16) .2, vs. lowa (2/17/16) BLOCKS FIELD GOALS - ATTEMPTED FREE THROWS - ATTEMPTED **S** ...... 2, vs. Morgan State (12/21/16) .1, 4x, last vs. lowa (2/17/16) ... 7, vs. lowa (2/17/16) ...6, vs. lowa (2/17/16)

					G. H.														
			Tota	ıl	3-Poin	ters	Free th	rows		Rebou	nds	1							
Opponent	Date g	s min	fg-fga	pct	3fg-fga	pct	ft-fta	pct	off	def	tot	avg	pf	а	t/o	blk	stl	pts	avg
ALBANY	11/11/16	8	0-0	.000	0-0	.000	0-0	.000	0	0	0	0.0	4	0	1	0	1	0	0.0
DUQUESNE	11/13/16	5	0-1	.000	0-1	.000	0-0	.000	0	0	0	0.0	0	1	0	0	0	0	0.0
GRAND CANYON	11/15/16	dnp	-	-	-	-	-	-	-	-	-	-	-	-	-	-	-	-	-
vs Duke	11/19/16	dnp	-	-	-	-	-	-	-	-	-	-	-	-	-	-	-	-	-
vs Cincinnati	11/20/16	6	1-1	1.000	1-1	1.000	0-0	.000	0	1	1	0.3	0	0	2	0	0	3	1.0
COLGATE	11/23/16	dnp	-	-	-	-	-	-	-	-	-	-	-	-	-	-	-	-	-
at George Washington	11/26/16	dnp	-	-	-	-	-	-	-	-	-	-	-	-	-	-	-	-	-
GEORGIA TECH	11/29/16	dnp	-	-	-	-	-	-	-	-	-	-	-	-	-	-	-	-	-
WRIGHT STATE	12/03/16	4	0-0	.000	0-0	.000	0-0	.000	0	0	0	0.3	1	0	0	0	0	0	8.0
GEORGE MASON	12/07/16	1	0-0	.000	0-0	.000	0-0	.000	0	0	0	0.2	0	0	0	0	0	0	0.6
vs Pittsburgh	12/10/16	dnp	-	-	-	-	-	-	-	-	-	-	-	-	-	-	-	-	-
at St. John's	12/18/16	2	0-0	.000	0-0	.000	0-0	.000	0	0	0	0.2	1	0	0	0	0	0	0.5
MORGAN STATE	12/21/16	8	0-3	.000	0-3	.000	1-2	.500	0	1	1	0.3	1	0	0	0	0	1	0.6
NORTHWESTERN	12/27/16	1	0-0	.000	0-0	.000	0-0	.000	0	0	0	0.3	1	0	0	0	0	0	0.5
at Rutgers	01/01/17	1	0-0	.000	0-0	.000	0-0	.000	0	0	0	0.2	0	0	0	0	0	0	0.4
at Michigan	01/04/17	dnp	-	-	-	-	-	-	-	-	-	-	-	-	-	-	-	-	-
vs Michigan State	01/07/17	dnp	-	-	-	-	-	-	-	-	-	-	-	-	-	-	-	-	-
MINNESOTA	01/14/17	dnp	-	-	-	-	-	-	-	-	-	-	-	-	-	-	-	-	-
INDIANA	01/18/17	dnp	-	-	-	-	-	-	-	-	-	-	-	-	-	-	-	-	-
at Purdue	01/21/17	2	0-1	.000	0-0	.000	0-0	.000	0	0	0	0.2	0	0	0	0	0	0	0.4
at Wisconsin	01/24/17	dnp	-	-	-	-	-	-	-	-	-	-	-	-	-	-	-	-	-
ILLINOIS	01/28/17	dnp	-	-	-	-	-	-	-	-	-	-	-	-	-	-	-	-	-
at Indiana	02/01/17	dnp	-	-	-	-	-	-	-	-	-	-	-	-	-	-	-	-	
Totals	(	38	1-6	.167	1-5	.200	1-2	.500	0	2	2	0.2	8	1	3	0	1	4	0.4

**GAME-BY-GAME** 

Games played: 10 Minutes/game: 3.8 Points/game: 0.4 FG Pct: 16.7 Rebounds/game: 0.2 Assists/game: 0.1 Turnovers/game: 0.3 Assist/turnover ratio: 0.3

<i>LSAJAH</i> WASHINGTON	ASHINGTON
--------------------------	-----------

J.	A	K	Ľ	Ľ	K
----	---	---	---	---	---

			Total		3-Point	t	F-Throw	s		Rebo	unds								Scori	ng
Season	gp-gs	min/avg	fg-fga	pct	fg-fga	pct	ft-fta	pct	off	def	tot	avg	pf	fo	ast	to	blk	stl	pts	avg
2014-15	1-0	3/3.0	0-0	.000	0-0	.000	1-2	.500	0	0	0	0.0	0	0	0	0	0	0	1	1.0
2015-16	27-0	339/12.6	19-81	.235	11-56	.196	24-35	.686	13	36	49	1.8	38	1	7	19	4	7	73	2.7
2016-17	10-0	38/3.8	1-6	.167	1-5	.200	1-2	.500	0	2	2	0.2	8	0	1	3	0	1	4	0.4
TOTAL	38-0	380/10.0	20-87	.230	12-61	.197	26-39	.667	13	38	51	1.3	46	1	8	22	4	8	78	2.1

# **BIG TEN**

			Total		3-Point		F-Throw	s	Rebounds								Scori	ng		
Season	gp-gs	min/avg	fg-fga	pct	fg-fga	pct	ft-fta	pct	off	def	tot	avg	pf	fo	ast	to	blk	stl	pts	avg
2015-16	16-0	240/15.0	15-56	.268	10-38	.263	19-26	.731	8	30	38	2.4	20	0	6	12	3	6	59	3.7
2016-17	3-0	4/1.3	0-1	.000	0-0	.000	0-0	.000	0	0	0	0.0	1	0	0	0	0	0	0	0.0
TOTAL	19-0	244/12.8	15-57	.263	10-38	.263	19-26	.731	8	30	38	2.0	21	0	6	12	3	6	59	3.1

# 24 M/KE WATKINS



# REDSHIRT - FRESHMAN FORWARD 6-9 | 246 PHILADELPHIA, PA. THE PHELPS SCHOOL

**Major: Criminology** 

## **BIG TEN FRESHMAN OF THE WEEK:** 12/19/2016 | 1/16/2017

- With 15 points and 15 rebounds against Minnesota (1/14/17), Mike Watkins posted his fourth double-double of the season and first in Big Ten play. The four double-doubles are a record for a PSU freshman.
- Watkins' 15 rebounds against Pitt (12/10/16) marked the first time that a Penn State player has had 15 or more rebounds since Geary Claxton did so against Purdue on Feb. 18, 2006.
- The two 15-rebound performances are a first since Aaron Johnson in 2004-05.

# SEASON/CAREER #11GHS MINUTES

 S
 20, at George Washington (11/26/16)

 REBOUNDS
 15, 2x, last vs. Minnesota (1/14/17)

 ASSISTS
 4, vs. St. John's (12/18/16)

MINUTES
S ......32, vs. St. John's (12/18/16)
FIELD GOALS - MADE

**S** ...... 7, 2x, last vs. Pitt (12/10/16)

FIELD GOALS - ATTEMPTED

**S** ...... 14, at George Washington (11/26/16)

3-POINT FIELD GOALS - MADE

3-POINT FIELD GOALS - ATTEMPTED

FREE THROWS - MADE

**S** ...... 6, 2x, last vs. Wright State (12/3/16)

FREE THROWS - ATTEMPTED

**S** ...... 7, at George Washington (11/26/16)

**DOUBLE-DOUBLES** 

**11/29/16.**..... 12 points/12 rebounds vs. Ga. Tech **12/10/16.**.......17 points/15 rebounds vs. Pitt **12/18/16.**..... 15 points/13 rebounds at St. John's **1/14/17.**... 15 points/15 rebounds vs. Minnesota **2/1/17.**................ 12 points/11 rebounds at Indiana

GAM	E-B	Y-GAN	Œ

				Tota	ıl	3-Point	ters	Free th	rows		Rebou	nds	- 1							
Opponent	Date	gs	min	fg-fga	pct	3fg-fga	pct	ft-fta	pct	off	def	tot	avg	pf	а	t/o	blk	stl	pts	avg
ALBANY	11/11/16	*	25	5-7	.714	0-0	.000	0-1	.000	2	5	7	7.0	3	0	4	5	2	10	10.0
DUQUESNE	11/13/16	*	27	6-7	.857	0-0	.000	3-4	.750	1	5	6	6.5	4	0	3	5	1	15	12.5
GRAND CANYON	11/15/16	*	22	4-9	.444	0-0	.000	1-2	.500	4	2	6	6.3	3	0	1	3	0	9	11.3
vs Duke	11/19/16	*	10	2-4	.500	0-0	.000	0-0	.000	0	3	3	5.5	3	0	0	0	1	4	9.5
vs Cincinnati	11/20/16	*	29	2-2	1.000	0-0	.000	1-2	.500	2	9	11	6.6	0	0	2	2	1	5	8.6
COLGATE	11/23/16	*	21	2-8	.250	0-0	.000	0-0	.000	3	4	7	6.7	1	3	0	1	1	4	7.8
at George Washington	11/26/16	*	31	7-14	.500	0-0	.000	6-7	.857	3	5	8	6.9	0	1	1	4	1	20	9.6
GEORGIA TECH	11/29/16	*	26	5-8	.625	0-0	.000	2-4	.500	4	8	12	7.5	2	0	3	5	0	12	9.9
WRIGHT STATE	12/03/16	*	20	1-3	.333	0-0	.000	6-6	1.000	3	6	9	7.7	4	0	2	8	1	8	9.7
GEORGE MASON	12/07/16	*	18	3-6	.500	0-0	.000	2-3	.667	1	3	4	7.3	3	0	2	2	0	8	9.5
vs Pittsburgh	12/10/16	*	28	7-11	.636	0-0	.000	3-4	.750	3	12	15	8.0	2	0	1	2	0	17	10.2
at St. John's	12/18/16	*	32	6-10	.600	0-0	.000	3-5	.600	4	9	13	8.4	2	4	2	3	1	15	10.6
MORGAN STATE	12/21/16	*	19	4-9	.444	0-0	.000	2-3	.667	3	5	8	8.4	1	0	1	3	1	10	10.5
NORTHWESTERN	12/27/16	*	24	3-4	.750	0-0	.000	2-6	.333	2	6	8	8.4	4	1	1	3	1	8	10.4
at Rutgers	01/01/17		18	2-6	.333	0-0	.000	1-2	.500	3	5	8	8.3	1	0	0	1	0	5	10.0
at Michigan	01/04/17		23	4-6	.667	0-0	.000	1-2	.500	3	6	9	8.4	1	0	0	2	0	9	9.9
vs Michigan State	01/07/17		21	4-8	.500	0-0	.000	3-6	.500	3	6	9	8.4	4	1	2	0	1	11	10.0
MINNESOTA	01/14/17		24	6-9	.667	0-0	.000	3-3	1.000	5	10	15	8.8	3	1	2	1	1	15	10.3
INDIANA	01/18/17		13	1-2	.500	0-0	.000	2-4	.500	0	0	0	8.3	3	0	0	1	0	4	9.9
at Purdue	01/21/17	*	17	3-5	.600	0-0	.000	0-0	.000	1	2	3	8.1	3	1	2	3	1	6	9.8
at Wisconsin	01/24/17		23	0-3	.000	0-0	.000	1-2	.500	1	4	5	7.9	4	1	1	2	0	1	9.3
ILLINOIS	01/28/17		22	5-8	.625	0-0	.000	0-0	.000	2	7	9	8.0	3	0	2	2	2	10	9.4
at Indiana	02/01/17		29	6-7	.857	0-0	.000	0-0	.000	1	10	11	8.1	2	0	1	2	0	12	9.5
Totals		15	522	88-156	.564	0-0	.000	42-66	.636	54	132	186	8.1	56	13	33	60	16	218	9.5

Games played: 23 Minutes/game: 22.7 Points/game: 9.5 FG Pct: 56.4 FT Pct: 63.6 Rebounds/game: 8.1 Assists/game: 0.6 Turnovers/game: 1.4 Assist/turnover ratio: 0.4 Steals/game: 0.7 Blocks/game: 2.6

# MIKE WATKINS

# CAREER

			Total		3-Point		F-Throw	s	Rebounds									Scori	ng	
Season	gp-gs	min/avg	fg-fga	pct	fg-fga	pct	ft-fta	pct	off	def	tot	avg	pf	fo	ast	to	blk	stl	pts	avg
2016-17	23-15	522/22.7	88-156	.564	0-0	.000	42-66	.636	54	132	186	8.1	56	0	13	33	60	16	218	9.5
TOTAL	23-15	522/22.7	88-156	.564	0-0	.000	42-66	.636	54	132	186	8.1	56	0	13	33	60	16	218	9.5

## **BIG TEN**

			Total		3-Point	:	F-Throw	s	Rebounds								Scori	ng		
Season	gp-gs	min/avg	fg-fga	pct	fg-fga	pct	ft-fta	pct	off	def	tot	avg	pf	fo	ast	to	blk	stl	pts	avg
2016-17	10-2	214/21.4	34-58	.586	0-0	.000	13-25	.520	21	56	77	7.7	28	0	5	11	17	6	81	8.1
TOTAL	10-2	214/21.4	34-58	.586	0-0	.000	13-25	.520	21	56	77	7.7	28	0	5	11	17	6	81	8.1

# DAV/S ZEMGULIS



SOPHOMORE | FORWARD 6-6 | 220 Kaunas, Lithuania St. Mary Ryken (MD.)

**Major: Food Science** 

SEASON/CAREER <i>HIGHES</i>										
POINTS	STEALS	3-POINT FIELD GOALS - MADE								
<b>S</b> 3, 3x, last at Purdue (1/21/17)	<b>S</b> 1, 2x, last vs. Colgate (11/23/16)	<b>S</b> 1, 3x, last at Purdue (1/21/17)								
C 11, vs. Kent State (12/23/15)	<b>C</b> 1, 5x, last vs. Duquesne, (11/13/16)	<b>C</b> 1, 13x, last at Purdue (1/21/17)								
REBOUNDS	MINUTES	3-POINT FIELD GOALS - ATTEMPTED								
<b>S</b> 3, vs. Colgate (11/23/16)	<b>S</b> 18, vs. Colgate (11/23/16)	<b>S</b> 4, vs. Colgate (11/23/16)								
<b>C</b> 5, at Purdue (1/15/16)	<b>C</b> 27, at Purdue (1/15/16)	<b>C</b> 4, vs. Colgate (11/23/16)								
ASSISTS	FIELD GOALS - MADE	FREE THROWS - MADE								
<b>S</b> 1, at George Washington (11/26/16)	<b>S</b> 1, 5x, last at Purdue (1/21/17)	<b>S</b>								
<b>C</b>	<b>C</b> 4, vs. Kent State (12/23/15)	<b>C</b> 4, vs. Minnesota (1/5/16)								
BLOCKS	FIELD GOALS - ATTEMPTED	FREE THROWS - ATTEMPTED								
<b>S</b> 1, vs. Albany (11/11/16)	<b>S</b> 5, vs. Colgate (11/23/16)	<b>S</b> 2, vs. Albany (11/11/16)								
<b>C</b> 1, vs. Albany (11/11/16)	<b>C</b> 7, at Ohio State (1/25/16)	<b>C</b> 4, vs. Minnesota (1/5/16)								

					GAM	IE-BY-(	IAME												
			то	otal	3-Poir	nters	Free th	hrows		Rebou	nds								
Opponent		gs mi			3fg-fga	pct	ft-fta	pct	off	def	tot	avg	pf	а	t/o	blk	stl	pts	avg
ALBANY	11/11/16	12		.000	0-2	.000	1-2	.500	0	1	1	1.0	1	0	0	1	0	1	1.0
DUQUESNE	11/13/16	10	) 1-2	.500	0-1	.000	0-0	.000	0	1	1	1.0	1	0	0	0	1	2	1.5
GRAND CANYON	11/15/16	dn	р -	-	-	-	-	-	-	-	-	-	-	-	-	-	-	-	-
vs Duke	11/19/16	8	0-0	.000	0-0	.000	0-0	.000	0	1	1	1.0	4	0	2	0	0	0	1.0
vs Cincinnati	11/20/16	8	0-2	.000	0-0	.000	0-0	.000	0	0	0	0.8	0	0	1	0	0	0	0.8
COLGATE	11/23/16	18	3 1-5	.200	1-4	.250	0-0	.000	0	3	3	1.2	2	0	0	0	1	3	1.2
at George Washington	11/26/16	8	1-3	.333	1-3	.333	0-0	.000	0	1	1	1.2	1	1	2	0	0	3	1.5
GEORGIA TECH	11/29/16	dn	р -	-	-	-	-	-	-	-	-	-	-	-	-	-	-	-	-
WRIGHT STATE	12/03/16	dn	p -	-	-	-	-	-	-	-	-	-	-	-	-	-	-	-	-
GEORGE MASON	12/07/16	4	0-0	.000	0-0	.000	0-0	.000	0	0	0	1.0	0	0	0	0	0	0	1.3
vs Pittsburgh	12/10/16	2	0-0	.000	0-0	.000	0-0	.000	0	0	0	0.9	1	0	0	0	0	0	1.1
at St. John's	12/18/16	dn	р -	-	-	-	-	-	-	-	-	-	-	-	-	-	-	-	-
MORGAN STATE	12/21/16	5	1-1	1.000	0-0	.000	0-0	.000	1	0	1	0.9	2	0	0	0	0	2	1.2
NORTHWESTERN	12/27/16	dn	р -	-	-	-	-	-	-	-	-	-	-	-	-	-	-	-	-
at Rutgers	01/01/17	dn	p -	-	-	-	-	-	-	-	-	-	-	-	-	-	-	-	-
at Michigan	01/04/17	dn	p -	-	-	-	-	-	-	-	-	-	-	-	-	-	-	-	-
vs Michigan State	01/07/17	dn	p -	-	-	-	-	-	-	-	-	-	-	-	-	-	-	-	-
MINNESOTA	01/14/17	dn	p -	-	-	-	-	-	-	-	-	-	-	-	-	-	-	-	-
INDIANA	01/18/17	dn	р -	-	-	-	-	-	-	-	-	-	-	-	-	-	-	-	-
at Purdue	01/21/17	4	1-3	.333	1-1	1.000	0-0	.000	1	0	1	0.9	1	0	0	0	0	3	1.4
at Wisconsin	01/24/17	5	0-0	.000	0-0	.000	0-0	.000	0	1	1	0.9	0	0	0	0	0	0	1.3
ILLINOIS	01/28/17	dn	р -	-	-	-	-	-	-	-	-	-	-	-	-	-	-	-	-
at Indiana	02/01/17	dn	р -	-	-	-	-	-	-	-	-	-	-	-	-	-	-	-	-
Totals		0 84	5-18	.278	3-11	.273	1-2	.500	2	8	10	0.9	13	1	5	1	2	14	1.3

Games played: 11 Minutes/game: 7.6 Points/game: 1.3 FG Pct: 27.8 3FG Pct: 27.3 FT Pct: 50.0 Rebounds/game: 0.9 Assists/game: 0.1 Turnovers/game: 0.5 Assist/turnover ratio: 0.2 Steals/game: 0.2 Blocks/game: 0.1

DAVIS ZEMGULIS CAREER																				
PAVIS I	LMGULI:	2					GAK	<b>LLK</b>												
		1	Total		3-Point		F-Throw	rs		Rebo	unds	-						1	Scorin	ıg
Season	gp-gs	min/avg	fg-fga	pct	fg-fga	pct	ft-fta	pct	off	def	tot	avg	pf	fo	ast	to	blk	stl	pts	avg
2015-16	26-1	318/12.2	26-68	.382	10-40	.250	13-19	.684	20	24	44	1.7	20	0	8	13	0	4	75	2.9
2016-17	11-0	84/7.6	5-18	.278	3-11	.273	1-2	.500	2	8	10	0.9	13	0	1	5	1	2	14	1.3
TOTAL	37-1	402/10.9	31-86	.360	13-51	.255	14-21	.667	22	32	54	1.5	33	0	9	18	1	6	89	2.4
							DIO:	TEN.												
							BIG T	IEN												
			Total		3-Point	t	F-Throv	vs		Rebo	ounds								Scor	ing
Season	gp-gs	min/avg	fg-fga	pct	fg-fga	pct	ft-fta	pct	off	def	tot	avg	pf	fo	ast	to	blk	stl	pts	avg
2015-16	16-1	225/14.1	15-47	.319	6-27	.222	9-14	.643	13	15	28	1.8	13	0	8	7	0	3	45	2.8
2016-17	2-0	9/4.5	1-3	.333	1-1	1.000	0-0	.000	1	1	2	1.0	1	0	0	0	0	0	3	1.5
TOTAL	18-1	234/13.0	16-50	.320	7-28	.250	9-14	.643	14	16	30	1.7	14	0	8	7	0	3	48	2.7

## **PATRICK CHAMBERS**

## **HEAD COACH**





SIXTH SEASON Philadelphia '94

Career Record: 126-130 PSU Record: 84-102

▶ Hometown: Newtown Square, Pa.

 Family: Wife: Courtney
 Children: Grace, Caitlin, Ryan and Patrick Jr.

## **▶** Coaching Experience:

2011-pres.	Penn State (HC)
2009-11	Boston Univ. (HC)
2008-09	Villanova (Assoc. HC)
2005-08	Villanova (Asst.)
2004-05	Villanova (Dir. of Ops

## ▶ Playing Experience:

1990-94 Philadelphia all-time assists leader

► Postseason Experience: NCAA (1), CBI (2)

## **MILESTONE VICTORIES**

\*first win at Penn State

1	Indiana (71-67)	11/20/2009
25	Cornell (66-61)	11/27/2010
43*	Hartford (70-55)	11/12/20011
50	Cornell (74-67)	12/21/2011
75	#23 Ohio State (71-70(of	t)) 1/29/2014
100	DePaul (68-62)	11/17/2015
125	#24 Minnesota (52-50)	1/14/2017

Over the last five-plus seasons, **PATRICK CHAMBERS** has reinvigorated Penn State basketball. Since being named the 12th head coach in program history June 6, 2011, the Philly native quickly energized his players and staff, as well as the Penn State fan base with his passion, enthusiasm and his team's all-out style of play.

The 2015-16 freshman class - the first Top 30 recruiting class in PSU history - clearly illustrates the progress Chambers and his staff have made during their time in Happy Valley. The future continues to be bright as Penn State will welcome a four-member consensus Top 15 class (at the time of signing) to begin their Nittany Lion careers in 2016-17.

Chambers has sent players into the professional ranks in each of the last two years with Tim Frazier (2010-14) spending time with the New Orleans Pelicans, Portland Trail Blazers and Philadelphia 76ers, and with D.J. Newbill (2013-15) playing professionally in Europe in Turkey. The 2014-15 senior class produced a Euroleague player (Newbill), a Kansas City Chiefs practice player (Ross Travis), a Ford engineer (Alan Wisniewski) and a Penn State graduate student in accounting with eight-consecutive semesters of a 4.0 GPA (Kevin Montminy), proving all venues of success are available.

Penn State has had 16 or more wins in a season six times since 2000-01, including each of the last three seasons under the direction of Chambers. The Nittany Lions had not previously reached 16 wins in three-consecutive seasons since joining the Big Ten Conference. These wins include five over Top 25-ranked teams in his tenure with two coming last season alone vs. Indiana and lowa.

In both victory and defeat, however, the Philly native's teams are heralded for their work ethic, perseverance and relentless attitude.

During his time with the Nittany Lions, Chambers has guided five players to a combined seven All-Big Ten honors, including Tim Frazier's first-team nod in 2011 and most recently with Brandon Taylor's third-team selection in 2016. Frazier ended his career as the all-time leader in assists at Penn State — a record Chambers also holds to this date at his alma mater Philadelphia. When D.J. Newbill's PSU career ended, he was the fourth-ranked scorer in Nittany Lion history, after just three seasons, and Ross Travis has the third-most rebounds of any player to ever don the Blue and White.

To Penn State students, Chambers is known around campus for his infectious energy. He ordered up a pair of golf carts and began making spur-of-the-moment trips around the University Park campus distributing t-shirts. In his first few years, he visited amusement parks, pep rallies, student groups, and classes and threw out first pitches. Chambers even went as far as to go behind the counter to serve free Big Macs to students at State College's downtown McDonald's and donned a Penn State football jersey and helmet to fire up the famed "Nittanyville" student campout.

## **COACHING HISTORY**

BOSTON	UNIVERSIT	Y				
					Season	
Year	Record	Pct.	Conf.	Pct.	Finish	Postseason
2009-10	21-14	60.0	11-5	68.84th		CBI Semifinals
2010-11	21-14	60.0	12-4	75.0	2nd	NCAA 2nd Round
TOTALS	42-28	60.0	23-9	71.9		
7	0 Games	3	2 Games			
PENN STA	ATE					
Year	Record	Pct.	Conf.	Pct.	Finish	Postseason
2011-12	12-20	37.5	4-14	22.2	t-11th	
2012-13	10-21	32.2	2-16	11.1	12th	
2013-14	16-18	47.0	6-12	33.3	t-10th	CBI Quarterfinals
2014-15	18-16	52.9	4-14	22.2	13th	
2015-16	16-16	50.0	7-11	38.9	10th	
2016-17	11-7	58.8	3-2	50.0		
TOTALS	84-102	45.1	27-73	27.0		
18	6 Games	10	0 Games			
TOTALS						
8th Year	126-130	49.2	50-82	37.9	1 title	1 NCAA, 2 CBI
25	6 Games	13	2 Games			

RECORDS VS. OPPONENTS										
Akron 1-1	Illinois3-4	Northeastern1-1								
Albany4-1	Indiana3-9	Northwestern3-6								
Army 1-0	lona0-1	Ohio State2-6								
Binghampton4-0	lowa3-6	Oregon State1-0								
Boston College 2-1	Kansas0-1	Penn2-0								
Bucknell 4-2	Kansas State0-1	Pittsburgh0-2								
Canisius2-0	Kent State 1-0	Princeton0-1								
Charlotte 0-1	Kentucky 0-2	Providence1-0								
Cincinnati0-1	Lafayette0-1	Purdue2-7								
Colgate1-0	La Salle1-2	Quinnipiac0-1								
Colorado0-1	LIU1-0	Radford1-1								
Connecticut0-1	LaMonroe 1-0	Rutgers3-1								
Cornell3-0	Longwood1-0	Saint Francis1-0								
Dartmouth 1-0	Maine2-2	St. John's2-0								
Dayton 0-1	Marist2-0	Saint Joseph's1-1								
Delaware1-0	Marshall2-0	Siena0-1								
Delaware State 1-0	Maryland 0-3	USC1-0								
DePaul1-0	Massachusetts0-1	South Florida1-0								
Drexel2-0	Michigan1-9	Stony Brook4-2								
Duke0-1	Michigan State 1-7	UMBC3-1								
Duquesne4-2	Minnesota3-5	VCU0-1								
Eastern Michigan 1-0	Mississippi0-2	Vermont2-3								
Fordham 1-0	Monmouth1-0	Villanova 0-1								
George Mason 0-1	Morehead State 1-0	VMI1-0								
Geo. Washington 3-2	Morgan State 2-0	Virginia Tech1-0								
Georgia Tech1-1	Mount St. Mary's 3-0	Wagner 1-0								
Grand Canyon1-0	Nebraska 5-5	Wisconsin0-9								
Hampton1-1	Nevada1-0	Wright State 1-0								
Hartford6-1	New Hampshire 5-1	Youngstown State 1-0								
Harvard 0-2	N.C. State 0-1									
DVI/	DATRION OUAMBER									

## DYK PATRICK CHAMBERS ...

- Has three of his former student-athletes on staff: Dwayne Anderson (asst. coach), Ross Condon (asst. coach) and Nick Collela (on-campus recruting coord).
- Has been on coaching staffs that have made six NCAA Tournament appearances (17 games) in his 10 seasons in collegiate coaching.
- Is the youngest of 12 children
- Has 3 of 11 siblings who graduated from Penn State.
- Spent 10 years as a highly-successful salesman and part owner of his family's printing business in Philadelphia.
- Was in collegiate coaching just five years before earning his first head coaching position at Boston University.

- Played in college for 2011 Naismith Hall of Fame inductee Herb Magee, also known as "The Shot Doctor."
- Helped lead Villanova to five straight NCAA Tournament appearances and the 2009 Final Four.
- Was instrumental in recruiting the No. 3 ranked recruiting class in the nation according to ESPN.com to Villanova in 2009.
- Has an older brother, Tim, who was the 1984 lvy League Player of the Year in football and led Penn to three-straight lvy League titles. He is now a writer, producer and director and released the film "Mighy Macs" about the Immaculata women's 1972 NCAA championship team.
- Has an older brother, Paul, who was a three-year starter at point guard for the Penn Quakers.

	V	INS OVER T	OP 25 TEAMS	
RK.	TEAM	SCORE	DATE	
4	Michigan	84-78	2/27/2013	
6	lowa	79-75	2/17/2016	
22	Indiana	68-63	2/6/2016	
22	Ohio State	65-63	2/27/2014	
22	Illinois	54-52	1/19/2012	
23	@Ohio State	71-70 (OT)	1/29/2014	
24	Minnesota	52-50	1/14/2017	

## ▶ EXH: PENN STATE 91, LOCK HAVEN 65

NOV. 4, 2016 | BRYCE JORDAN CENTER

		Tota	3-Ptr		Ret	oounds							
	Player	FG-FG	A FG-FGA	FT-FTA	Off	Def Tot	PF	TP	A	то	Blk	Stl	Min
21	JACKSON, Brahieme	2-9	0-0	4-5	1	3 4	3	8	1	2	0	1	31
23	HUNT, Ra'eese	3-11	0-2	0-0	0	3 3	4	6	0	1	0	1	23
03	RENNINGER, Cole	2-7	0-0	0-0	1	1 2	4	4	1	0	0	1	25
13	BARNES, Jihad		0-1	1-2	1	4 5	4	3	0	3	0	0	22
22	HINTON, Amir	10-2	3-7	9-10	1	3 4	4	32	4	2	0	0	37
01	CAMPBELL, Khaleeq	0-1	0-1	0-0	0	1 1	0	0	2	5	0	0	12
02	OXNER, Keinan	0-1	0-0	0-0	0	0 0	1	0	0	0	0	0	4
04	SLADE, Craig	3-4	0-0	3-4	0	5 5	2	9	0	1	1	0	19
10	SAINTILIUS, Alsmith	0-3	0-2	0-0	0	1 1	0	0	0	0	0	0	3
11	MCOUEEN, Jakwon	0-0	0-0	0-0	0	0 0	0	0	0	0	0	0	3
12	JACKSON, Fateem	1-1	0-0	1-2	1	0 1	1	3	0	0	0	1	3
20	BRAKE, Tarojae	0-2	0-0	0-0	0	1 1	0	0	1	3	0	0	15
32	BROWN, Scott	0-2	0-0	0-0	0	1 1	ī	0	0	0	0	0	3
	Team				2	3 9							
	Totals	22-6	3 3-13	18-23	7	26 33	24	65	9	17	- 1	4	200
_	nn State 91 • 0-0	Tota				oounds							
_	Player	FG-FG	A FG-FGA		Off	Def Tot		TP			Blk		
11	Player Stevens, Lamar	FG-F0	A FG-FGA 0-0	4-7	Off 5	Def Tot	1	14	0	0	0	0	22
11	Player Stevens, Lamar Moore, Julian	FG-FG 5-12 2-4	0-0 0-0	4-7 2-2	Off 5	Def Tot 7 12 2 5	1	14 6	0 2	0	0	0	22 19
11 14 10	Player Stevens, Lamar Moore, Julian Carr, Tony	5-12 2-4 5-11	0-0 0-0 0-2	4-7 2-2 5-7	Off 5 3 0	7 12 2 5 3 3	1 1 0	14 6 15	0 2 2	0 1 0	0 2 0	0 0 2	22 19 30
## 11 44 10 23	Player Stevens, Lamar Moore, Julian Carr, Tony Reaves, Josh	5-12 2-4 5-11 7-9	0-0 0-0 0-2 0-1	4-7 2-2 5-7 1-2	Off 5 3 0	7 12 2 5 3 3 3 3	1 1 0 2	14 6 15 15	0 2 2 1	0 1 0 3	0 2 0 2	0 0 2 3	22 19 30 21
## 11 44 10 23	Player Stevens, Lamar Moore, Julian Carr, Tony Reaves, Josh Garner, Shep	5-12 2-4 5-11 7-9 4-10	0-0 0-0 0-2 0-1 3-8	4-7 2-2 5-7 1-2 2-2	Off 5 3 0 0	7 12 2 5 3 3 3 3 5 5	1 1 0 2	14 6 15 15	0 2 2 1 3	0 1 0 3 2	0 2 0 2	0 2 3	22 19 30 21 25
11 14 10 23 33	Player Stevens, Lamar Moore, Julian Carr, Tony Reaves, Josh Garner, Shep Zemgulis, Davis	5-12 2-4 5-11 7-9 4-10	0-0 0-0 0-2 0-1 3-8 0-3	4-7 2-2 5-7 1-2 2-2 0-0	Off 5 3 0 0 0	7 12 2 5 3 3 3 3 5 5	1 1 0 2 1 5	14 6 15 15 13	0 2 2 1 3	0 1 0 3 2	0 2 0 2 0	0 2 3 0 3	22 19 30 21 25 15
11 14 10 23 33 31	Player Stevens, Lamar Moore, Julian Carr, Tony Reaves, Josh Garner, Shep Zemgulis, Davis Bostick, Nazeer	5-12 2-4 5-11 7-9 4-10 1-4 2-5	0-0 0-0 0-2 0-1 3-8 0-3 0-1	4-7 2-2 5-7 1-2 2-2 0-0 3-5	Off 5 3 0 0 0 1 1 1	Def Tot 7 12 2 5 3 3 3 3 5 5 1 2 3 4	1 1 0 2 1 5	14 6 15 15 13 2 7	0 2 2 1 3 1	0 1 0 3 2 0 5	0 2 0 2 0 1	0 0 2 3 0 3	22 19 30 21 25 15
11 14 10 23 33 31 34 35	Player Stevens, Lamar Moore, Julian Carr, Tony Reaves, Josh Garner, Shep Zemgulis, Davis Bostick, Nazeer Samuel, Terrence	5-12 2-4 5-11 7-9 4-10 1-4 2-5 1-6	0-0 0-0 0-2 0-1 3-8 0-3 0-1 0-1	4-7 2-2 5-7 1-2 2-2 0-0 3-5 1-1	Off 5 3 0 0 0 1 1 1 2	Def Tot 7 12 2 5 3 3 3 3 5 5 1 2 3 4 2 4	1 1 0 2 1 5 3	14 6 15 15 13 2 7	0 2 2 1 3 1 1 2	0 1 0 3 2 0 5	0 2 0 2 0 1 0	0 2 3 0 3 0 2	22 19 30 21 25 15 9
## 11 44 10 23 33 01 04 05 20	Player Stevens, Lamar Moore, Julian Carr, Tony Reaves, Josh Garner, Shep Zemgulis, Davis Bostick, Nazeer Samuel, Terrence Zhao, Alex	5-12 2-4 5-11 7-9 4-10 1-4 2-5 1-6 0-0	0-0 0-0 0-2 0-1 3-8 0-3 0-1 0-1 0-0	4-7 2-2 5-7 1-2 2-2 0-0 3-5 1-1 0-0	Off 5 3 0 0 0 1 1 1 2 0	Def Tot 7 12 2 5 3 3 3 3 5 5 1 2 3 4 2 4 1 1	1 0 2 1 5 3 3	14 6 15 15 13 2 7 3 0	0 2 2 1 3 1 1 2 0	0 1 0 3 2 0 5	0 2 0 2 0 1 0 1	0 0 2 3 0 3 0 2	22 19 30 21 25 15 9 23 2
## 11 44 10 23 33 33 01 04 05 20 21	Player Stevens, Lamar Moore, Julian Carr, Tony Reaves, Josh Garner, Shep Germgulis, Davis Bostick, Nazeer Samuel, Terence Zhao, Alex Washington, Isalah	FG-FG 5-12 2-4 5-11 7-9 4-10 1-4 2-5 1-6 0-0 0-2	0-0 0-0 0-2 0-1 3-8 0-3 0-1 0-1 0-0 0-2	4-7 2-2 5-7 1-2 2-2 0-0 3-5 1-1 0-0 1-2	Off 5 3 0 0 0 1 1 1 2 0 0 0	Def Tot 7 12 2 5 3 3 3 3 5 5 1 2 3 4 2 4 1 1	1 1 0 2 1 5 3 3 0	14 6 15 15 13 2 7 3 0	0 2 2 1 3 1 1 2 0	0 1 0 3 2 0 5 0 0	0 2 0 2 0 1 0 1 0	0 0 2 3 0 3 0 2 0	22 19 30 21 25 15 9 23 2
11 144 10 23 33 31 31 34 35 20 21 22	Player Stevens, Lamar Moore, Julian Carr, Tony Reaves, Josh Garner, Shep Zemgulis, Davis Bostick, Nazeer Samuel, Terrence Zhao, Alex Washington, Isalah Hazle, Grant	FG-FG 5-12 2-4 5-11 7-9 4-10 1-4 2-5 1-6 0-0 0-2 0-0	0-0 0-0 0-2 0-1 3-8 0-3 0-1 0-1 0-0 0-2 0-0	4-7 2-2 5-7 1-2 2-2 0-0 3-5 1-1 0-0 1-2 0-0	Off 5 3 0 0 0 1 1 2 0 0	Def Tot 7 12 2 5 3 3 3 5 5 5 1 2 2 4 1 1 0 0 0 0	1 1 0 2 1 5 3 0 1 0	14 6 15 15 13 2 7 3 0	0 2 2 1 3 1 1 2 0 0	0 1 0 3 2 0 5 0 0 0	0 2 0 2 0 1 0 1 0	0 0 2 3 0 3 0 2 0 1	22 19 30 21 25 15 9 23 2 12 2
11 144 10 23 33 31 31 34 35 20 21 22	Player Stevens, Lamar Moore, Julian Carr, Tony Reaves, Josh Gamer, Shosh Gamer, Shosh Gamer, Shosh Bostick, Nazeer Samuel, Terrence Zhao, Alex Washington, Isaiah Hazle, Grant Watkins, Mike	FG-FG 5-12 2-4 5-11 7-9 4-10 1-4 2-5 1-6 0-0 0-2	0-0 0-0 0-2 0-1 3-8 0-3 0-1 0-1 0-0 0-2	4-7 2-2 5-7 1-2 2-2 0-0 3-5 1-1 0-0 1-2	Off 5 3 0 0 0 1 1 1 2 0 0 4	Def Tot 7 12 2 5 3 3 3 5 5 5 1 2 3 4 1 1 0 0 0 0 5 9	1 1 0 2 1 5 3 3 0	14 6 15 15 13 2 7 3 0	0 2 2 1 3 1 1 2 0	0 1 0 3 2 0 5 0 0	0 2 0 2 0 1 0 1 0	0 0 2 3 0 3 0 2 0	22 19 30 21 25 15 9 23 2
11 14 10 13 13 11 14 15 10 11	Player Stevens, Lamar Moore, Julian Carr, Tony Reaves, Josh Garner, Shep Zemgulis, Davis Bostick, Nazeer Samuel, Terence Zhao, Alex Moore, Jesiah Watkins, Mike Team	FG-FG 5-12 2-4 5-11 7-9 4-10 1-4 2-5 1-6 0-0 0-2 0-0 7-11	0-0 0-0 0-2 0-1 3-8 0-3 0-1 0-1 0-0 0-2 0-0	4-7 2-2 5-7 1-2 2-2 0-0 3-5 1-1 0-0 1-2 0-0	Off 5 3 0 0 0 1 1 2 0 0 0 4 1	Def Tot 7 12 2 3 3 3 3 3 5 5 1 2 3 4 2 4 1 1 0 0 0 0 5 9 4 5	1 1 0 2 1 5 3 3 0 1 0 2	14 6 15 15 13 2 7 3 0 1 0 15	0 2 2 1 3 1 1 2 0 0 1 2	0 1 0 3 2 0 5 0 0 0 0	0 2 0 2 0 1 0 1 0 0 0	0 0 2 3 0 3 0 2 0 1	22 19 30 21 25 15 9 23 2 12 2 2
## 11 44 10 23 33 30 01 00 20 20 21 22 24	Player Stevens, Lamar Moore, Julian Carr, Tony Carr, Julian Carr, Jose Carr, Jose Carr, Jose Garner, Shep Campulis, Davis Bostick, Nazeer Samuel, Terence Zhao, Alex Washington, Isalah Hazle, Grant Watkins, Mike Team	FG-FG 5-12 2-4 5-11 7-9 4-10 1-4 2-5 1-6 0-0 0-2 0-0 7-11	A FG-FGA 0-0 0-0 0-2 0-1 3-8 0-3 0-1 0-1 0-0 0-2 0-3 0-1 0-1 0-0 0-2 0-3 0-1 0-1 0-0 0-3 0-1 0-1 0-1 0-1 0-1 0-1 0-1 0-1	4-7 2-2 5-7 1-2 2-2 0-0 3-5 1-1 0-0 1-2 0-0 1-2	Off 5 3 0 0 1 1 2 0 0 4 1 17	Def Tot 7 12 2 5 3 3 3 3 5 5 1 2 2 4 2 4 1 1 0 0 0 5 9 4 5 36 53	1 1 0 2 1 5 3 3 0 1 0 2	14 6 15 15 13 2 7 3 0	0 2 2 1 3 1 1 2 0 0 1 2	0 1 0 3 2 0 5 0 0 0	0 2 0 2 0 1 0 1 0	0 0 2 3 0 3 0 2 0 1 0 1	22 19 30 21 25 15 9 23 2 12 2 20
## 11 44 10 23 33 01 04 05 20 21 22 24	Player Stevens, Lamar Moore, Julian Carr, Tory Reaves, Josh Garner, Shep Zemgulis, Davis Bostick, Nazeer Samuel, Terrence Washington, Isaiah Hazle, Grant Watkins, Mike Team Totals	FG-FG 5-12 2-4 5-11 7-9 4-10 1-4 2-5 1-6 0-0 0-2 0-0 7-11 34-7	A FG-FGA 0-0 0-0 0-2 0-1 3-8 0-3 0-1 0-1 0-0 0-2 0-0 0-0 4 3-18	4-7 2-2 5-7 1-2 2-2 0-0 3-5 1-1 0-0 1-2 0-0 1-2 20-30	Off 5 3 0 0 0 1 1 2 0 0 4 1 17	Def Tot 7 12 2 5 3 3 3 3 5 5 1 2 2 4 1 1 0 0 0 0 5 9 4 5 36 53	1 1 0 2 1 5 3 3 0 1 0 2	14 6 15 15 13 2 7 3 0 1 0 15	0 2 2 1 3 1 1 2 0 0 1 2	0 1 0 3 2 0 5 0 0 0 0	0 2 0 2 0 1 0 1 0 0 0	0 0 2 3 0 3 0 2 0 1 0 1	22 19 30 21 25 15 9 23 2 12 2 20 200
## 11 44 10 23 33 33 01 04 05 20 21 22 24	Player Stevens, Lamar Moore, Julian Carr, Tony Reaves, Josh Garner, Shewic Carngulo, Shewic	FG-FG 5-12 2-4 5-11 7-9 4-10 1-4 2-5 1-6 0-0 0-2 0-0 7-11 34-7	A FG-FGA  0-0 0-0 0-2 0-1 3-8 0-3 0-1 0-1 0-0 0-2 0-0 0-3 19-36 52.1 3-9 33.3	4-7 2-2 5-7 1-2 2-2 0-0 3-5 1-1 0-0 1-2 0-0 1-2 20-30	Off 5 3 0 0 0 1 1 2 0 0 0 4 1 1 7	Def Tot 7 12 2 5 3 3 3 3 5 5 1 2 3 4 2 4 1 1 0 0 0 0 5 9 4 5 36 53 84-74 4 3-18 1	1 1 0 2 1 5 3 3 0 1 0 2 19 5.9%	14 6 15 15 13 2 7 3 0 1 0 15	0 2 2 1 3 1 1 2 0 0 1 2	0 1 0 3 2 0 5 0 0 0 0	0 2 0 2 0 1 0 1 0 0 0	0 0 2 3 0 3 0 2 0 1 0 1	22 19 30 21 25 15 9 23 2 12 2 20 200
## 11 44 10 23 33 33 01 04 05 20 21 22 24	Player Stevens, Lamar Moore, Julian Carr, Tony Reaves, Josh Garner, Shewic Carngulo, Shewic	FG-FG 5-12 2-4 5-11 7-9 4-10 1-4 2-5 1-6 0-0 0-2 0-0 7-11 34-7	A FG-FGA 0-0 0-0 0-2 0-1 3-8 0-3 0-1 0-1 0-0 0-2 0-0 0-0 4 3-18	4-7 2-2 5-7 1-2 2-2 0-0 3-5 1-1 0-0 1-2 0-0 1-2 20-30	Off 5 3 0 0 0 1 1 2 0 0 0 4 1 1 7	Def Tot 7 12 2 5 3 3 3 3 5 5 1 2 2 4 1 1 0 0 0 0 5 9 4 5 36 53	1 1 0 2 1 5 3 3 0 1 0 2 19 5.9%	14 6 15 15 13 2 7 3 0 1 0 15	0 2 2 1 3 1 1 2 0 0 1 2	0 1 0 3 2 0 5 0 0 0 0	0 2 0 2 0 1 0 1 0 0 0	0 0 2 3 0 3 0 2 0 1 0 1	22 19 30 21 25 15 9 23 2 12 2 20 200 Deadball ebound
## 11 44 10 23 33 01 04 05 20 21 22 24 FG 3FG FT	Player Stevens, Lamar Moore, Julian Carr, Tony Reaves, Josh Garner, Shepuis Bootick, Nazeer Samuel, Terrence Samuel, Terrence Samuel, Terrence Tano, Alex Washington, Isalah Hazle, Grant Tearn Totalis % 1st Half: 15-38 39.5% 22 % 1st Half: 7-13 53.8% 2 % 1st Half: 7-9 0.0% 2 % 1st Half: 7-13 53.8% 2 % 1st Half: 7-13 53.8	FG-FG 5-12 2-4 5-11 7-9 4-10 1-4 2-5 1-6 0-0 0-2 0-0 7-11 34-7 d half: d half:	A FG-FGA  0-0 0-0 0-0 0-1 3-8 0-3 0-1 0-1 0-0 0-2 0-0 0-0 4 3-18 19-36 523 3-9 333 13-17 76.	4-7 2-2 5-7 1-2 2-2 0-0 3-5 1-1 0-0 1-2 0-0 1-2 20-30	Off 5 3 0 0 0 1 1 2 0 0 0 4 1 1 7	Def Tot 7 12 2 5 3 3 3 3 5 5 1 2 3 4 2 4 1 1 0 0 0 0 5 9 4 5 36 53 84-74 4 3-18 1	1 1 0 2 1 5 3 3 0 1 0 2 19 5.9%	14 6 15 15 13 2 7 3 0 1 0 15	0 2 2 1 3 1 1 2 0 0 1 2	0 1 0 3 2 0 5 0 0 0 0	0 2 0 2 0 1 0 1 0 0 0	0 0 2 3 0 3 0 2 0 1 0 1	22 19 30 21 25 15 9 23 2 12 2 20 200 Deadball ebound
## 11 44 10 23 33 01 04 05 20 21 22 24 FG 3FG FT	Player Stevens, Lamar Moore, Julian Carr, Tory Garner, Tory Garner, Shep Zemgulis, Davis Bostick, Nazener Zemgulis, Davis Bostick, Nazener Zemgulis, Davis Bostick, Nazener Zhao, Alex Most Alex Grant Totals West Haff: 15-38 39-5% 28 % 1st Haff: 0-9 0.0% 25 % 1st Haff: 0-9 5.05% 28 % 1st Haff: 0-9 5.05% 28	FG-FG 5-12 2-4 5-11 7-9 4-10 1-4 2-5 1-6 0-0 0-2 0-0 7-11 34-7 d half: d half:	A FG-FGA  0-0 0-0 0-0 0-1 3-8 0-3 0-1 0-1 0-0 0-2 0-0 0-0 4 3-18 19-36 523 3-9 333 13-17 76.	4-7 2-2 5-7 1-2 2-2 0-0 3-5 1-1 0-0 1-2 0-0 1-2 20-30	Off 5 3 0 0 0 1 1 2 0 0 0 4 1 1 7	Def Tot 7 12 2 5 3 3 3 3 5 5 1 2 3 4 2 4 1 1 0 0 0 0 5 9 4 5 36 53 84-74 4 3-18 1	1 1 0 2 1 5 3 3 0 1 0 2 19 5.9%	14 6 15 15 13 2 7 3 0 1 0 15	0 2 2 1 3 1 1 2 0 0 1 2	0 1 0 3 2 0 5 0 0 0 0	0 2 0 2 0 1 0 1 0 0 0	0 0 2 3 0 3 0 2 0 1 0 1	22 19 30 21 25 15 9 23 2 12 2 20 200 Deadball ebound
## 11 44 10 23 33 01 04 05 20 21 22 24 FG FT Office Fech	Player Stevens, Lamar Moore, Julian Carr, Tory Reaves, John Garner, Slbawis Bostick, Nazeer Samuel, Terence Samuel, Terence Samuel, Terence Tana, Alex Washington, Isalah Samuel, Isalah Washington, Isalah Samuel, Isalah Samuel	FG-FG 5-12 2-4 5-11 7-9 4-10 1-4 2-5 1-6 0-0 0-2 0-0 7-11 34-7 d half: d half:	A FG-FGA  0-0 0-0 0-0 0-1 3-8 0-3 0-1 0-1 0-0 0-2 0-0 0-0 4 3-18 19-36 523 3-9 333 13-17 76.	4-7 2-2 5-7 1-2 2-2 0-0 3-5 1-1 0-0 1-2 0-0 1-2 20-30	Off 5 3 0 0 0 1 1 2 0 0 0 4 1 1 7	Def Tot 7 12 2 5 3 3 5 5 1 2 3 4 2 4 1 1 0 0 0 0 5 9 4 5 36 53 84-74 4 3-18 1 100-30 6	1 1 0 2 1 5 3 3 0 1 0 2 19 5 5.7%	14 6 15 15 13 2 7 3 0 0 15 15 91	0 2 2 2 1 3 1 1 1 2 0 0 1 2 2 1 5 15	0 1 0 3 2 0 5 0 0 0 0 0 0	0 2 0 2 0 1 0 0 0 0 0 0	0 0 2 3 0 3 0 2 0 1 1 12 R	22 19 30 21 25 15 9 23 2 2 2 2 20 200 200 200 200 200 200 2
## 111 444 100 233 333 301 004 005 220 221 222 224 FG FG FG FG FG FG FG FG FG FG FG FG FG	Player Stevens, Lamar Moore, Julian Carr, Tory Reaves, John Garner, Slbawis Bostick, Nazeer Samuel, Terence Samuel, Terence Samuel, Terence Tana, Alex Washington, Isalah Samuel, Isalah Washington, Isalah Samuel, Isalah Samuel	FG-FG 5-12 2-4 5-11 7-9 4-10 1-4 2-5 1-6 0-0 0-2 0-0 7-11 34-7 dd half: dd half:	A FG-FGA  0-0 0-0 0-0 0-2 0-1 3-8 0-3 0-1 0-1 0-0 0-2 0-3 0-1 0-1 0-7 0-7 0-7 0-7 0-7 0-7 0-7 0-7 0-7 0-7	4-7 2-2 5-7 1-2 2-2 0-0 3-5 1-1 0-0 1-2 0-0 1-2 20-30	Off 5 3 0 0 0 1 1 2 0 0 0 4 1 1 7	Def Tot 7 12 2 5 3 3 3 3 5 5 1 2 3 4 2 4 1 1 0 0 0 0 5 9 4 5 36 53 44-74 4 3-18 1	1 1 0 2 1 5 3 3 0 1 0 2 1 9 5 5.7%	14 6 15 15 13 2 7 3 0 0 1 1 0 15	0 2 2 1 3 1 1 1 2 0 0 1 1 2 15	0 1 0 3 2 0 5 0 0 0 0 0 0	0 2 0 0 2 0 0 1 0 0 0 0 0 6	0 0 2 3 0 3 0 2 0 1 1 12 R	22 19 30 21 25 15 9 23 2 12 2 20 200 Deadball ebound

**UNIVERSITY PARK, Pa.** - Penn State downed Lock Haven, 91-65, in preseason exhibition action last Friday in the Bryce Jordan Center. Five players finished in double figures, including three freshmen, and all 10 scholarship players to see action scored at least one point.

Redshirt freshman forward Mike Watkins (Philadelphia, Pa.), freshman guard Tony Carr (Philadelphia, Pa.) and sophomore guard Josh Reaves (Fairfax, Va.) each finished with 15 points, with Watkins adding nine rebounds. Freshman forward Lamar Stevens (Jenkintown, Pa.) had a double-double with 14 points and a game-high 12 rebounds.

Shep Garner scored 11 of his 13 points in the second half, finishing with a trio of 3-pointers after the Nittany Lions went 0-9 from behind the arc in the first half.

Penn State shot 45.9 percent from the field, and sunk 66.7 percent of their attempts from the free throw line. Penn State capitalized on 17 turnovers, turning them into a collective 21 points and outscored Lock Haven 58-26 in the paint. Penn State also dominated the Eagles in fast break points, 19-4.

Entering halftime with an 11-point lead, the Nittany Lions outscored the Lock Haven Bald Eagles 54-37 in the second half. This pushed their lead to 26 points and captured the win in a 91-65 display by the final buzzer.

## ▶ GAME 1: ALBANY 87, PENN STATE 81

NOV. 11, 2016 | BRYCE JORDAN CENTER

	bany 87 • 1-0		Total	3-Ptr		Pol	OUL	nde							
	Player			FG-FGA	FT-FTA				PF	TP	l A	то	Blk	Stl	Min
10	ROWLEY, Mike	f	2-5	0-0	0-0	0	4	4	5	4	2	1	0	0	19
43	STIRE, Greig	f	2-4	0-0	0-0	2	3	5	3	4	0	0	1	1	27
03		a	8-14	1-3	5-6	3	7	10	0	22	5	5	0	2	37
11	GRAYSON, Marqueese	9	2-3	2-2	2-2	0	3	3	4	8	2	0	0	0	21
13	NICHOLS.David		7-15	0-1	5-6	1	3	4	3	19	4	6	0	0	35
02	ANDREWS, Jamir		0-3	0-2	0-0	0	0	0	0	0	1	0	0	0	4
23	LANDS, Jaraan		1-4	0-0	2-4	2	5	7	1	4	1	2	0	0	23
24	ENNEMA, Dallas		6-8	4-6	4-5	0	4	4	3	20	1	0	1	1	23
30	CHARLES, Travis		2-5	0-0	2-2	2	1	3	3	6	0	0	1	0	11
	Team					2	1	3				1			
	Totals		30-61	7-14	20-25	12	31	43	22	87	16	15	3	4	200
F	6 % 1st Half: 5-9 55.6% 6 % 1st Half: 6-8 75.0% 7 % 1st Half: 6-8 75.0%		half: 14	!-5 40.0 I-17 82.4		ne: 2	0-25	5 80	1.0%						3,1
			Total	3-Ptr			ooun								
22	Player			FG-FGA						TP			Blk		Min
11	Stevens, Lamar	f	2-2	0-0	6-7	0	4	4	3	10	0	1	1	1	25
24	Watkins, Mike	f	5-7	0-0	0-1	2	5	7	3	10	0	4		2	25
05	Samuel, Terrence	q	2-5	0-1	0-0	1	2	3	3	4	0	0	0	2	22 33
10		9	5-15	2-6	2-2	0	3	1	4	14	4	2		0	
33	Garner, Shep	q	8-19	3-8 4-8	6-6	0	3	3	3	25 14	4	1 2	0	0	38 22
00	Banks, Payton Zemgulis, Davis		0-2	0-2	1-2	0	1	1	3	14	0	0	1	0	12
21			0-2	0-2	0-0	0	0	0	4	0	0	1	0	1	8
44	Moore, Julian		0-0	0-0	3-4	0	0	0	2	3	0	1	1	0	15
44	Team		0-2	0.70	3**	3	1	4	-	٥	U	1	1	U	13
-		_	27-62	0-25	19-22				22	91	0	17	8	7	200
3F0 F Offi Tecl	Totals 3 % 1st Half: 9-27 33.3% 5 % 1st Half: 2-7 28.6% 6 % 1st Half: 5-7 71.4% cials: Gene Steratore, Lewis C hnical fouls: Albany-None. Pe modance: 6230	2ni 2ni Sarrii nn S	d half: 7 d half: 13 son, Terry tate-None	I-15 86.7 Oglesby	9% Gan	ne: 2 ne: 2 ne: 1	9-25	36	.0%	81	9	12	8		200 Deadbal lebound 2,1
Sco															
	any	41 25		37 31											

**UNIVERSITY PARK, Pa.** - Joe Cremo scored 22 points, Dallas Ennema had 20 points and David Nichols added 19 to lead Albany over Penn State 87-81 in the Hall of Fame Tip-Off tournament on Friday night.

Shep Garner made three free throws with 17 seconds left to pull Penn State to 82-79 but Cremo, Ennema and Marqueese Grayson combined to hit five free throws to ice the season opener for both teams.

The Great Danes dominated the first half, leading 41-25 at halftime. They fended off Penn State's late rally by controlling the glass and playing opportunistic offense.

Albany pulled down 43 rebounds to Penn State's 26 and scored 20 points off of fast breaks.

Garner scored 17 of Penn State's final 19 points and finished with 20.

## **▶ POSTGAME NOTES**

- Penn State lost its season opener for the first time in the last 12 seasons, and its first under head coach Patrick Chambers who is now 5-1 in season lid-lifters. The Nittany Lions move to 89-31 all-time in season openers and 79-11 in home season openers
- Three players with freshman eligibility started Friday night vs.
   Albany: Tony Carr, Lamar Stevens and Mike Watkins. It is the first
   time in program history three rookies have started in the season
   opener, and the first time at least three freshmen have started in
   any game since the final three games of the 2007-08 season.
- This is the third straight season opener featuring at least one true freshman in the starting lineup with Josh Reaves starting last season and Shep Garner in 2014-15.
- Four players made their Penn State debut: freshmen Tony Carr, Lamar Stevens and Mike Watkins, along with junior transfer Terrence Samuel.
- Penn State cut the deficit down to 3 (79-82) with 0:17 left in the game but Albany went 5-6 in free throws in those final 17 seconds to close the game out.
- The Lions were outscored 25-41 in the first half, but posted an impressive 56 points in the second half and outscored Albany by 10 in an attempt to comeback. It was the first time Penn State scored at least 50 points in a half since scoring 55 on Dec. 22, 2013 vs Mount St. Mary's.
- Five Nittany Lions finished with double-digit points for the first time since Nov. 24, 2015 vs Radford (5).

## ▶ GAME 2: PENN STATE 82, DUQUESNE 74

NOV. 13, 2016 | BRYCE JORDAN CENTER

45 MIKE, Isishia				Total	3-Ptr		Reb	ound	s							
Section   Color   Co		Player		FG-FGA	FG-FGA	FT-FTA	Off	Def T	ot	PF	TP	Α	то	Blk	Stl	Mi
01 LEWIS II, Mike	45	MIKE, Isiaha	f		2-2	0-0										2
32 SMTH, Tarin	00	LEWIS, Darius	с		0-0	2-2								0	0	2
os BLACKMAN, Emile         o         0-5         0-1         0-0         0         1         3         0         2         2         0         1           oz JAMES, Fric         2-5         1-2         0-1         0-0         0         1         1         5         0         0         3         0         1         3         0         2         2         0         3         0         1         3         0 </td <td>01</td> <td>LEWIS II, Mike</td> <td>g</td> <td>6-13</td> <td>3-8</td> <td>4-5</td> <td>0</td> <td></td> <td>2</td> <td></td> <td></td> <td></td> <td>3</td> <td></td> <td></td> <td>3</td>	01	LEWIS II, Mike	g	6-13	3-8	4-5	0		2				3			3
22 JAMES, Eric 2 - 2 - 1 - 2 - 0 - 0 2 2 4 1 5 0 3 0 1 0 1	03	SMITH, Tarin	9	3-15	0-3	2-2	1							0	1	3
04 CASTRO, Rene	05		q								0					1
20 SANDERS, Nakye 22 SANDERS, Nakye 23 SANDERS, Nakye 24 0-0 2-5 1 1 1 2 2 8 1 1 0 1 25 ROBINSON, Jordan 2-6 2-5 2-5 2 1 1 2 2 8 1 1 0 1 25 ROBINSON, Jordan 2-3 0-0 2-2 1 1 1 2 1 6 0 0 0 0 0 2-7 Totals 2-8 Totals 2-7 Totals 2-8 Tot	02															1
28 LITITLESON, Spencer 2-6 2-5 2-3 1 1 2 2 8 1 1 0 0 1	04								2	2	2					1
2-3   0-0   2-2   1   1   2   1   6   0   0   0   0   0   0   0   0   0	20															1
Team									2							2
Totals   26-63   8-22   14-19   14 - 23   37   22   74   10   18   1   6   12   16   16   16   16   16	55			2-3	0-0	2-2				1	6	0		0	0	
Fig. 12 Limit 11-28 19.3% 2nd half 15-35 2-2% Came: 26-63 41.3% Pens 376% sixthest 31 12 73% 2nd half: 5-11 65.5% Came: 26-63 41.3% And State 82 • 1-1  Total 3-Ptr Rebounds  Fig. 12 Rebounds  Fig. 12 Rebounds  Fig. 12 Rebounds  Fig. 12 Rebounds  Fig. 13 Rebounds  Fig. 13 Rebounds  Fig. 14 Rebounds  Fig. 15 Rebounds  Fig. 15 Rebounds  Fig. 15 Rebounds  Fig. 16 Rebounds  Fig. 16 Rebounds  Fig. 16 Rebounds  Fig. 16 Rebounds  Fig. 17 Rebounds  Fig. 17 Rebounds  Fig. 17 Rebounds  Fig. 18 Rebounds	_															
3FG % Ist Haft: 3-11   27.3%   2nd haft: 5-11   45.5%   Came: 6-22   36.4%   Fife % Ist Haft: 7-7   57.1%   2nd haft: 5-11   45.5%   Came: 6-22   36.4%   Fife % Ist Haft: 7-7   57.1%   2nd haft: 5-12   3-12   Came: 14-19   73.7%   4   2nd haft: 5-12   3-12   Came: 14-19   73.7%   4   2nd haft: 5-12   3-12   Came: 14-19   73.7%   4   2nd haft: 5-12   3-12		Totals		26-63	8-22	14-19	14	23	37	22	74	10	18	1	6	20
11 Stevens, Lamar	Pe	nn State 82 • 1-1														
113 Stevens, Lamar r 6-12 0-1 12-13 1 5 6 3 24 5 2 2 11 2 2 Watkins, Mike r 6-7 0-0 3 4-4 1 5 6 4 15 0 3 5 1 1 2 2 2 2 2 2 2 2 3 6 5 3 2 2 2 1 3 2 2 2 2 3 3 6 3 2 2 2 3 3 6 3 2 2 2 3 3 6 3 2 3 2				Total	3-Ptr		Reb	ound	s							
00 Banks, Payton         9         3-10         3-9         0-0         1         3         4         2         9         1         1         2         1         1         2         1         1         2         1         1         2         1         1         2         1         1         2         1         1         2         1         1         2         1         1         2         0         0         0         2         2         3         6         5         3         0		Player				FT-FTA				PF	TP	А	то	Blk	StI	М
10 Carr, Tony 9 7-12 2-3 4-4 1 6 7 3 20 4 2 1 0 1 3 Garner, Shep 9 2-7 2-5 0-0 0 2 2 3 6 5 3 0 0 0 1 2 Garguis, Davis 9 1-2 0-1 0-0 0 2 1 1 1 2 0 0 0 1 1 1 0 3 0 0 0 1 1 1 0 0 0 0 1 1 1 0 0 0 0			f	FG-FGA	FG-FGA		Off	Def T	ot 6				2	2	1	M 3
33 Gamer, Shep 9 2-7 2-5 0-0 0 2 2 3 6 5 3 0 0 0 1 2 Zenguis, Davis 1-2 0-1 0-0 0 1 1 1 2 0 0 0 1 0 1 0 1 0 1 0 1 0 1	11	Stevens, Lamar		FG-FGA 6-12	FG-FGA 0-1	12-13	Off 1	Def T	ot 6	3	24 15	5	2	2 5	1	3
01     Zemgulis, Davis     1-2     0-1     0-0     0     1     1     1     2     0     0     0     1     1     1     2     0     0     0     0     1     1     0 <t< td=""><td>11 24</td><td>Stevens, Lamar Watkins, Mike</td><td>f</td><td>FG-FGA 6-12 6-7</td><td>FG-FGA 0-1 0-0</td><td>12-13 3-4</td><td>Off 1 1 1</td><td>Def 1 5 5 3</td><td>ot 6 6</td><td>3 4 2</td><td>24 15 9</td><td>5 0 1</td><td>2 3 1</td><td>2 5 2</td><td>1 1 0</td><td>2</td></t<>	11 24	Stevens, Lamar Watkins, Mike	f	FG-FGA 6-12 6-7	FG-FGA 0-1 0-0	12-13 3-4	Off 1 1 1	Def 1 5 5 3	ot 6 6	3 4 2	24 15 9	5 0 1	2 3 1	2 5 2	1 1 0	2
os Samuel, Terrence 2-6 0-1 0-0 2 1 3 0 4 4 1 0 3 2 2 Washington, Isalah 0-1 0-1 0-0 0 0 0 0 0 0 1 0 0 0 0 4 4 0 0 0 0 0 0	11 24 00	Stevens, Lamar Watkins, Mike Banks, Payton Carr, Tony	f g	FG-FGA 6-12 6-7 3-10 7-12	0-1 0-0 3-9 2-3	12-13 3-4 0-0 4-4	Off 1 1 1 1 1 1	5 5 5 3 6	ot 6 6 4 7	3 4 2 3	24 15 9 20	5 0 1 4	2 3 1 2	2 5 2 1	1 1 0	3 3
21     Washington, Isalah     0-1     0-1     0-0     0-0     0     0     0     1     0     0     0       4     Moore, Julian     1-1     0-0     0-2     0     1     4     2     0     1     0     0     0       Team     20     2     0     1     0	11 24 00 10	Stevens, Lamar Watkins, Mike Banks, Payton Carr, Tony Garner, Shep	f 9	FG-FGA 6-12 6-7 3-10 7-12 2-7	FG-FGA 0-1 0-0 3-9 2-3 2-5	12-13 3-4 0-0 4-4 0-0	0ff 1 1 1 1 0	5 5 5 3 6 2	ot 6 4 7 2	3 4 2 3 3	24 15 9 20 6	5 0 1 4 5	2 3 1 2 3	2 5 2 1 0	1 0 0	3 2 3 3
44 Moore, Julian 1-1 0-0 0-2 0 1 1 4 2 0 1 0 0 Team 2 0 2 0 2 Totals 28-58 7-21 19-23 8 24 32 20 82 20 13 10 6 2 F6 % 1st Half: 13-31 41.9% 2nd half: 15-27 55.6% Game: 28-58 48.3% Das	11 24 00 10 33 01	Stevens, Lamar Watkins, Mike Banks, Payton Carr, Tony Garner, Shep Zemgulis, Davis	f 9	FG-FGA 6-12 6-7 3-10 7-12 2-7 1-2	FG-FGA 0-1 0-0 3-9 2-3 2-5 0-1	12-13 3-4 0-0 4-4 0-0 0-0	1 1 1 1 0 0	Def T 5 5 3 6 2	ot 6 4 7 2 1	3 4 2 3 3	24 15 9 20 6 2	5 0 1 4 5 0	2 3 1 2 3 0	2 5 2 1 0	1 0 0 0	3 3 3 1
Team	11 24 00 10 33 01 05	Stevens, Lamar Watkins, Mike Banks, Payton Carr, Tony Garner, Shep Zemgulis, Davis Samuel, Terrence	f 9	FG-FGA 6-12 6-7 3-10 7-12 2-7 1-2 2-6	FG-FGA 0-1 0-0 3-9 2-3 2-5 0-1 0-1	12-13 3-4 0-0 4-4 0-0 0-0 0-0	0ff 1 1 1 1 0 0 0 2	Def T 5 5 3 6 2 1	ot 6 4 7 2 1 3	3 4 2 3 3 1	24 15 9 20 6 2 4	5 0 1 4 5 0 4	2 3 1 2 3 0 1	2 5 2 1 0 0	1 0 0 0 1 3	3 3 3 1 2
Totals 28-58 7-21 19-23 8 24 32 20 82 20 13 10 6 20 FG % 1st Half: 13-31 41.9% 2nd half: 15-27 55.6% Game: 28-58 48.3% Des	11 24 00 10 33 01 05 21	Stevens, Lamar Watkins, Mike Banks, Payton Carr, Tony Garner, Shep Zemgulis, Davis Samuel, Terrence Washington, Isaiah	f 9	FG-FGA 6-12 6-7 3-10 7-12 2-7 1-2 2-6 0-1	FG-FGA 0-1 0-0 3-9 2-3 2-5 0-1 0-1	12-13 3-4 0-0 4-4 0-0 0-0 0-0	0ff 1 1 1 1 0 0 2	Def T 5 5 3 6 2 1 1	ot 6 6 4 7 2 1 3 0	3 4 2 3 3 1 0	24 15 9 20 6 2 4 0	5 0 1 4 5 0 4 1	2 3 1 2 3 0 1 0	2 5 2 1 0 0 0	1 0 0 0 1 3	3 3 3 1
FG % 1st Half: 13-31 41.9% 2nd half: 15-27 55.6% Game: 28-58 48.3% Dea	11 24 00 10 33 01 05 21	Stevens, Lamar Watkins, Mike Banks, Payton Carr, Tony Garner, Shep Zemgulis, Davis Samuel, Terrence Washington, Isaiah Moore, Julian	f 9	FG-FGA 6-12 6-7 3-10 7-12 2-7 1-2 2-6 0-1	FG-FGA 0-1 0-0 3-9 2-3 2-5 0-1 0-1	12-13 3-4 0-0 4-4 0-0 0-0 0-0	0ff 1 1 1 1 0 0 2 0	Def 7 5 5 3 6 2 1 1 0	ot 6 6 4 7 2 1 3 0 1	3 4 2 3 3 1 0	24 15 9 20 6 2 4 0	5 0 1 4 5 0 4	2 3 1 2 3 0 1 0	2 5 2 1 0 0 0	1 0 0 0 1 3	3 3 3 1 2
	11 24 00 10 33 01 05 21	Stevens, Lamar Watkins, Mike Banks, Payton Carr, Tony Garner, Shep Zemgulis, Davis Samuel, Terrence Washington, Isaiah Moore, Julian Team	f 9	FG-FGA 6-12 6-7 3-10 7-12 2-7 1-2 2-6 0-1 1-1	FG-FGA 0-1 0-0 3-9 2-3 2-5 0-1 0-1 0-0	12-13 3-4 0-0 4-4 0-0 0-0 0-0 0-0	0ff 1 1 1 1 0 0 2 0 0 2	Def 1 5 5 3 6 2 1 1 0	ot 6 6 4 7 2 1 3 0 1 2	3 4 2 3 3 1 0 0 4	24 15 9 20 6 2 4 0 2	5 0 1 4 5 0 4 1 0	2 3 1 2 3 0 1 0 1	2 5 2 1 0 0 0 0	1 0 0 0 1 3 0	1 1 2
	11 24 00 10 33 01 05 21 44	Stevens, Lamar Watkins, Mike Banks, Payton Carr, Tony Garner, Shep Zemgulis, Davis Samuel, Terrence Washington, Isalah Moore, Julian Team Totals	f 9 9	FG-FGA 6-12 6-7 3-10 7-12 2-7 1-2 2-6 0-1 1-1	FG-FGA 0-1 0-0 3-9 2-3 2-5 0-1 0-1 0-0 7-21	12-13 3-4 0-0 4-4 0-0 0-0 0-0 0-2	Off 1 1 1 1 0 0 2 0 0 2 8	Def 1 5 5 3 6 2 1 1 0 1 0	ot 6 6 4 7 2 1 3 0 1 2 32	3 4 2 3 3 1 0 0 4	24 15 9 20 6 2 4 0 2	5 0 1 4 5 0 4 1 0	2 3 1 2 3 0 1 0 1	2 5 2 1 0 0 0 0	1 0 0 0 1 3 0 0	20
	11 24 00 10 33 01 05 21 44	Stevens, Lamar Watkins, Mike Banks, Payton Carr, Tony Garner, Shep Zemgulis, Davis Samuel, Terrence Washington, Isalah Moore, Julian Team Totals	9 9 9 2nd	FG-FGA 6-12 6-7 3-10 7-12 2-7 1-2 2-6 0-1 1-1 28-58	FG-FGA 0-1 0-0 3-9 2-3 2-5 0-1 0-1 0-0 7-21 -27 55.6 -9 66.7	12-13 3-4 0-0 4-4 0-0 0-0 0-0 0-2 19-23	Off 1 1 1 1 0 0 2 0 0 2 8 ne: 2 ne: 2	Def 1 5 5 3 6 2 1 1 0 1 0 24 8-58 7-21	7 2 1 3 0 1 2 32 48 33	3 4 2 3 3 1 0 4 20 .3%	24 15 9 20 6 2 4 0 2	5 0 1 4 5 0 4 1 0	2 3 1 2 3 0 1 0 1	2 5 2 1 0 0 0 0	1 0 0 0 1 3 0 0	20 Dear
Officials: Terry Wymer, Mike Eades, Edwin Young	11 24 00 10 33 01 05 21 44	Stevens, Lamar Watkins, Mike Banks, Payton Carr, Tony Garner, Shep Zengulis, Davis Samuel, Terence Washington, Isaih Moore, Julian Totals  5% 1st Haff: 1:12 8.3% 9% 1st Haff: 1:12 8.3% 1st Haff: 6:7 85.7	f g g g g	FG-FGA 6-12 6-7 3-10 7-12 2-7 1-2 2-6 0-1 1-1 28-58 I half: 15 I half: 15 I half: 15 I half: 15	FG-FGA 0-1 0-0 3-9 2-3 2-5 0-1 0-1 0-1 0-0 7-21 6-27 55.6 9 66.7 10 10	12-13 3-4 0-0 4-4 0-0 0-0 0-0 0-2 19-23	Off 1 1 1 1 0 0 2 0 0 2 8 ne: 2 ne: 2	Def 1 5 5 3 6 2 1 1 0 1 0 24 8-58 7-21	7 2 1 3 0 1 2 32 48 33	3 4 2 3 3 1 0 4 20 .3%	24 15 9 20 6 2 4 0 2	5 0 1 4 5 0 4 1 0	2 3 1 2 3 0 1 0 1	2 5 2 1 0 0 0 0	1 0 0 0 1 3 0 0	20 Dead ebo
Officials: Terry Wymer, Mike Eades, Edwin Young Technical fouls: Duquesne-None. Penn State-None. Attendance: 3856	11 24 00 10 33 01 05 21 44 FG 3FG FI	Stevens, Lamar Watkins, Mike Banks, Payton Carr, Tony Garner, Shep Zemgulis, Davis Samuel, Terrence Washington, Isalah Moore, Julian Totals General State St	f g g g g	FG-FGA 6-12 6-7 3-10 7-12 2-7 1-2 2-6 0-1 1-1 28-58 I half: 15 I half: 15 I half: 15 I half: 15	FG-FGA 0-1 0-0 3-9 2-3 2-5 0-1 0-1 0-1 0-0 7-21 6-27 55.6 9 66.7 10 10	12-13 3-4 0-0 4-4 0-0 0-0 0-0 0-2 19-23	Off 1 1 1 1 0 0 2 0 0 2 8 ne: 2 ne: 2	Def 1 5 5 3 6 2 1 1 0 1 0 24 8-58 7-21	7 2 1 3 0 1 2 32 48 33	3 4 2 3 3 1 0 4 20 .3%	24 15 9 20 6 2 4 0 2	5 0 1 4 5 0 4 1 0	2 3 1 2 3 0 1 0 1	2 5 2 1 0 0 0 0	1 0 0 0 1 3 0 0	20 20 20 20 20
Technical fouls: Duquesne-None. Penn State-None.	11 24 00 10 33 01 05 21 44 FG 3FG FI Offici Atte	Stevens, Lamar Watkins, Milke Banks, Payton Carr, Tony Garner, Shep Garner, Shep Zerngulis, Davids Carry, Shep Car	f g g g	FG-FGA 6-12 6-7 3-10 7-12 2-7 1-2 2-6 0-1 1-1 28-58 I half: 15 I half: 6 I half: 6 I half: 6 I half: 6 I half: 15	FG-FGA 0-1 0-0 3-9 2-3 2-5 0-1 0-1 0-0 7-21 -27 55.6.7 -16 81.3	12-13 3-4 0-0 4-4 0-0 0-0 0-0 0-2 19-23	Off 1 1 1 1 0 0 2 0 0 2 8 ne: 2 ne: 2	Def 1 5 5 3 6 2 1 1 0 1 0 24 8-58 7-21	7 2 1 3 0 1 2 32 48 33	3 4 2 3 3 1 0 4 20 .3%	24 15 9 20 6 2 4 0 2	5 0 1 4 5 0 4 1 0	2 3 1 2 3 0 1 0 1	2 5 2 1 0 0 0 0	1 0 0 0 1 3 0 0	20 20 20 20 20
Technical fouls: Duquesne-None. Penn State-None. Attendance: 5856	11 24 00 10 33 01 05 21 44 FG 3FG FI Offici Atte	Stevens, Lamar Watkins, Mike Banks, Payton Carr, Tony Garner, Shep Zemgulis, Davis Samuel, Terrence Washington, Isalah Moore, Julian Totals % Ist Haff: 13-31 41.9% % Ist Haff: 11-2 8.3% % Ist Haff: 11-2 8.3% Calab: Terry Wymer, Mike Eade Charter Wymer, Wike Eade Charter Wymer, Mike Eade Charter Wymer, Wike Eade Charter	f g g g g g 2nc 2nc 2nc 2nc 2nc	FG-FGA 6-12 6-7 3-10 7-12 2-7 1-2 2-6 0-1 1-1 28-58 5 half: 15 6 half: 15 6 half: 13 dwin Youn 5 State-N	FG-FGA 0-1 0-0 3-9 2-3 2-5 0-1 0-1 0-0 7-21 	12-13 3-4 0-0 4-4 0-0 0-0 0-0 0-2 19-23	Off 1 1 1 1 0 0 2 0 0 2 8 ne: 2 ne: 2	Def 1 5 5 3 6 2 1 1 0 1 0 24 8-58 7-21	7 2 1 3 0 1 2 32 48 33	3 4 2 3 3 1 0 4 20 .3%	24 15 9 20 6 2 4 0 2	5 0 1 4 5 0 4 1 0	2 3 1 2 3 0 1 0 1	2 5 2 1 0 0 0 0	1 0 0 0 1 3 0 0	3 3 3 3 1 2

**UNIVERSITY PARK, Pa.** - Lamar Stevens scored 24 points, Tony Carr added 20, Mike Watkins netted 15 and Penn State beat Duquesne 82-74 on Sunday.

Mike Lewis II led Duquesne (0-2) with 19 points and Darius Lewis scored 12 for the Dukes who have lost 12 of their last 14 dating to Feb. 6.

An unremarkable first half that ended with Penn State up 33-29 gave way to a back-and-forth second. The teams swapped the lead six times before Penn State (1-1) went ahead for good on a Julian Moore slam dunk that made it 54-53 with 10:57 left.

The Nittany Lions made 48 percent of their field goals, hit 6 of 7 from long range in the second half and closed out the game with a 28-21 run. Carr led the team with seven rebounds.

- Penn State started Payton Banks, Tony Carr, Shep Garner, Lamar Stevens and Mike Watkins against Duquesne on Sunday evening. It was the first time in the 2016-17 season the Nittany Lions used said lineup.
- The freshmen trio Tony Carr, Lamar Stevens and Mike Watkins accounted for the majority of Penn State's scoring, ultimately responsible for 58 of Penn State's 82 total points. The freshman class was responsible for 72% of the team's total offensive output.
- Penn State saw two players in Lamar Stevens (24) and Tony Carr (20) score 20 or more points in a game for the first time since March 6 of last year, when Shep Garner (22) and Brandon Taylor (21) did so against Illinois.
- With Stevens' and Carr's 20-plus points, it marked the first time since March 15, 1989 that two Penn State freshmen posted 20 or more points in the same game, when Freddie Barnes (24) and Monroe Brown (32) pulled off the feat against Murray State in the opening round of the NIT.
- The three freshman also posted impressive numbers on the boards, with Carr grabbing a team-high seven boards and Stevens and Watkins tallying six apiece. The 18 total made up 59% of PSU's rebounding efforts.
- The Nittany Lions' passing game exceeded that of Duquesne's, as PSU had 20 assists to the Dukes' 10.
- Penn State took control shooting in the second half, firing at a 55.6% clip from the field while going 66.7% from the threepoint line. Junior Payton Banks led the team behind the arc with three 3-pointers.
- The Nittany Lions forced Duquesne to commit 18 turnovers, including 13 in the first half of action.

# ► GAME 3: PENN STATE 85, GRAND CANYON 76

NOV. 15, 2016 | BRYCE JORDAN CENTER

	and Canvon 76 • 0-	2													
			Total	3-Ptr		Rel	bour	ıds							
	Player			FG-FGA	FT-FTA	Off	Def	Tot	PF	TP	A	то	Blk	Stl	Mi
23	Clark, Darion	f	5-9	0-0	2-2	3	11	14	3	12	2	2	0	1	3
02	Braun, Joshua	q	6-15	5-10	8-10	1	1	2	2	25	2	1		1	4
04	Frayer, Oscar	q	5-15	0-6	3-3	3	4	7	3	13	0	3	0	0	3
10	Carr, Shaq	g	4-12	2-3	0-0	2	3	5	3	10	5	5	1	0	3
42	Martin, Gerard	g	0-3	0-3	0-0	1	2	3	2	0	1	2	0	1	2
01	Aidoo, Fiifi		0-1	0-1	1-2	0	0	0	0	1	1	0	0	1	
21	Smith, Kerwin		2-4	0-0	0-0	2	1	3	0	4	0	0	0	0	
24	Vernon, Keonta		4-8	0-0	3-4	3	4	7	3	11	1	2	0	0	2
	Team					3	0	3				1			
	Totals		26-67	7-23	17-21	18	26	44	16	76	12	16	3	4	20
3F0	6 % 1st Half: 14-31 45.2 6 % 1st Half: 4-11 36.4 7 % 1st Half: 9-10 90.0 nn State 85 • 2-1	% 2nd	d half: 13 d half: 3 d half: 8	-12 25.0	0% Gan	ne:	7-23 17-21	30	1.8% 1.4% 0%						ebo 2
re	iiii 3tate 65 • 2-1		Total	3-Ptr		Pal	hour	de							
	Player			FG-FGA	CT-CTA				PF	TP	١.	то	Blk	CHI	М
11	Stevens, Lamar	f	7-16	0-2	5-5	3	2	5	4	19	1	1	0	1	2
24	Watkins, Mike	f	4-9	0-2	1-2	4	2	6		9	0	1	3	0	2
	Banks, Payton	9	5-7	3-5	2-2	0	4	4		15	1	1	0	1	1
									2	10					
10			3-9	2-3	2-2	ln					6	2	- 1		
10	Carr, Tony	9	3-9 5-13	2-3	2-2 1-2	0	3	3	0		6			2	
10	Carr, Tony Garner, Shep		3-9 5-13 3-5	2-3 3-8 0-1			5	5	0	14		2	0	2	3
10 33 04	Carr, Tony Garner, Shep Bostick, Nazeer	9	5-13 3-5	3-8	1-2	0	3 5 2	5 2		14 7	3	0	0	2	3
10 33 04 05	Carr, Tony Garner, Shep	9	5-13	3-8 0-1	1-2	0	5	5	0	14	3	2	0	2	1 2
10 33 04 05	Carr, Tony Garner, Shep Bostick, Nazeer Samuel, Terrence	9	5-13 3-5 2-5	3-8 0-1 0-0	1-2 1-1 1-2	0	5 2 1	5 2 1	3	14 7 5	3 1 7	0 2	0	1 2	3 3 1 2 2
10 33 04 05	Carr, Tony Garner, Shep Bostick, Nazeer Samuel, Terrence Moore, Julian	9	5-13 3-5 2-5	3-8 0-1 0-0 0-0	1-2 1-1 1-2	0 0 0 4 2	5 2 1 5	5 2 1 9	3	14 7 5 6	3 1 7	2 0 2 2	0	1 2	1
10 33 04 05 44 FC 3FC F	Carr, Tony Garner, Shep Bostick, Nazeer Samuel, Terrence Moore, Julian Team	9 9 9 % 2nr % 2nr	5-13 3-5 2-5 3-5 32-69 4 half: 14 5 half: 15 6 half: 15	3-8 0-1 0-0 0-0 8-19 8-19 4-31 45.2 2-5 40.0 7-8 87.5	1-2 1-1 1-2 0-0 13-16 2% Gan	0 0 0 4 2 13	5 2 1 5	5 2 1 9 3 38 46 42	0 3 3 1 20 .4%	14 7 5 6	3 1 7 1	2 0 2 2	0 0 0 2	2 1 2 0	20 20 20 20 20
10 33 04 05 44 FO 3FO F	Carr, Tony Garner, Shep Bostick, Nazeer Samuel, Terrence Moore, Julian Team Totals 5 % 1st Half: 18-38 47.4 5 % 1st Half: 6-14 42.9 6 % 1st Half: 6-8 75.0 claim to the same t	9 9 9 % 2nr % 2nr t Drisco -None.	5-13 3-5 2-5 3-5 32-69 d half: 1-d half:	3-8 0-1 0-0 0-0 8-19 8-19 4-31 45.2 2-5 40.0 7-8 87.5	1-2 1-1 1-2 0-0 13-16 2% Gan	0 0 0 4 2 13	5 2 1 5 1 25 32-69 8-19	5 2 1 9 3 38 46 42	0 3 3 1 20 .4%	14 7 5 6	3 1 7 1	2 0 2 2	0 0 0 2	2 1 2 0	1 2 2
10 33 04 05 44 FO 3FO F Offi Ted Atte	Carr, Tony Garner, Shep Bostick, Nazeer Samuel, Terrence Moore, Julian Team Totals 5 % 1st Half: 6-14 42.9 % 1st Half: 6-8 75.0 cials: Lament Simpson, Pa Initical fouls: Grand Caryon indance: 5678	9 9 9 % 2nr % 2nr t Drisco -None.	5-13 3-5 2-5 3-5 32-69 3 half: 14 1 half: 3 1 half: 15 1 half: 15 1 half: 2 1 half: 3 1 half: 3	3-8 0-1 0-0 0-0 8-19 4-31 45.2 2-5 40.0 7-8 87.5 seneman te-None.	1-2 1-1 1-2 0-0 13-16 2% Gan	0 0 0 4 2 13	5 2 1 5 1 25 32-69 8-19	5 2 1 9 3 38 46 42	0 3 3 1 20 .4%	14 7 5 6	3 1 7 1	2 0 2 2	0 0 0 2	2 1 2 0	20 20 20 20 20 20 20

**UNIVERSITY PARK, Pa.** - Lamar Stevens scored 19 points, Payton Banks added 15 and Shep Garner chipped in 14 points to lead Penn State to an 85-76 victory over Grand Canyon in the Hall of Fame Tip-Off Tournament on Tuesday night.

Penn State used a 28-18 run to build a 48-41 halftime lead. That evaporated within the first 5 minutes of the second half. In that span, the Nittany Lions went 0-for-9 from the field as Grand Canyon jumped back in front.

The Nittany Lions (2-1) put together an impressive 13-7 run in which Banks and Stevens combined for all 13 points. Stevens tipped in a rebound with 6:06 left to put Penn State up 75-63 for its biggest lead of the game.

Joshua Braun made 5 of 10 3-pointers and led Grand Canyon (0-2) with 25 points. Oscar Frayer, Darion Clark, Keonta Vernon and Shaq Carr also finished in double figures for the Antelopes with 13, 12, 11 and 10 points, respectively.

## **▶ POSTGAME NOTES**

- Penn State started Tony Carr, Shep Garner, Payton Banks, Lamar Stevens and Mike Watkins for the second-consecutive game Tuesday night. The lineup is 2-0 on the season.
- Penn State scored 85 points total, a season-high for the 2016-17 season.
- This is the third-consecutive game that the Nittany Lions scored 80+ points. The last time the Nittany Lions scored 80+ points in three-consecutive games was in the 2013-14 season (vs. Longwood, Monmouth and St. John's).
- The Nittany Lions scored 48 points in the first-half. This is the most first-half points since scoring 49 in the first half vs. Penn on Nov. 25, 2008.
- The Nittany Lions' passing game exceeded that of Grand Canyon's, as PSU had 20 assists to the Lopes' 12. This is the second-consecutive game to achieve 20+ assists.
- The last time Penn State secured 20 assists in back-to-back contests was in three-consecutive games in the 2006-07 season (vs. Maine, VMI and Northwestern).
- Payton Banks, Tony Carr, Lamar Stevens, and Shep Garner all scored in the double-digits. Stevens posted the team-high of 19 points.
- The Nittany Lions forced Duquesne to commit 16 turnovers, including 9 in the first half of action. They converted the miscues for 20 points.
- Penn State shot a season-high of 42.1 percent from the 3-point line, with Payton Banks and Shep Garner leading the team scoring 75 percent of the 3-pointers.

## ▶ GAME 4: NO. 1 DUKE 78, PENN STATE 68

NOV. 19, 2016 | MOHEGAN SUN ARENA

			Total	3-Ptr		Reb	ound	ds							
	Player		FG-FGA	FG-FGA	FT-FTA	Off	Def '	Tot	PF	TP	Α	то	Blk	Stl	Min
00	Banks, Payton	f	4-11	3-8	2-3	0	2	2	1	13	2	1	0	0	32
11	Stevens, Lamar	f	5-9	0-1	1-2	3	3	6	5	11	1	2	3	1	31
24	Watkins, Mike	c	2-4	0-0	0-0	0	3	3	3	4	0	0	0	1	10
10	Carr, Tony	g	8-19	2-6	2-2	1	5	6	2	20	3	3	0	0	36
33	Garner, Shep	g	7-14	1-5	0-0	2	1	3	3	15	3	2	0	0	35
01	Zemgulis, Davis		0-0	0-0	0-0	0	1	1	4	0	0	2	0	0	8
	Bostick, Nazeer		0-0	0-0	0-0	0	0	0	0	0	0	0	0	1	4
	Samuel, Terrence		1-5	0-1	1-1	1	5	6	3	3	2	2	0	0	20
			1-2	0-0	0-3	2	4	6	2	2	1	2	0	0	24
	Team					3	1	4							
	Totals		28-64	6-21	6-11	12	25	37	23	68	12	14	3	3	200
	ke 78 • 3-1														
Dul				0.00											
			Total	3-Ptr			ound		05	Tol		то.	DII.	Chi	L
	Player		FG-FGA	FG-FGA		Off	Def '	Tot	PF	TP			Blk		
## 21	Player Amile Jefferson	f	FG-FGA 6-9	FG-FGA 0-0	4-10	Off I	Def 1	Tot 15	4	16	0	1	4	0	37
## 21 02	Player Amile Jefferson Chase Jeter	с	FG-FGA 6-9 0-0	FG-FGA 0-0 0-0	4-10 1-2	Off 5 0	Def '	Tot 15 0	4	16 1	0	1	4	0	37 6
## 21 02 03	Player Amile Jefferson Chase Jeter Grayson Allen	c q	6-9 0-0 4-10	FG-FGA 0-0 0-0 1-6	4-10 1-2 3-3	Off   5 0 0	Def '	Tot 15 0 8	4 0 0	16 1 12	0 1 4	0 3	4 0 0	0 0 2	37 6 35
## 21 02 03 05	Player Amile Jefferson Chase Jeter Grayson Allen Luke Kennard	q 9	6-9 0-0 4-10 5-16	0-0 0-0 1-6 3-8	4-10 1-2 3-3 2-2	Off   5   0   0   1	Def 10 0 8 3	15 0 8 4	4 0 0	16 1 12 15	0 1 4 3	1 0 3 2	4 0 0 0	0 0 2 1	37 6 35 40
## 21 02 03 05	Player Amile Jefferson Chase Jeter Grayson Allen	c q	6-9 0-0 4-10	FG-FGA 0-0 0-0 1-6	4-10 1-2 3-3	Off   5 0 0	Def '0 0 8 3	Tot 15 0 8 4	4 0 0 1 4	16 1 12 15 15	0 1 4	1 0 3 2 3	4 0 0 0 0	0 0 2	37 6 35 40 37
## 21 02 03 05 13	Player Amile Jefferson Chase Jeter Grayson Allen Luke Kennard Matt Jones	q 9	6-9 0-0 4-10 5-16 6-8	0-0 0-0 1-6 3-8 3-4	4-10 1-2 3-3 2-2 0-0	Off 5 0 0 1	Def '0 0 8 3 1 0 2	15 0 8 4	4 0 0 1 4 2	16 1 12 15	0 1 4 3	1 0 3 2	4 0 0 0	0 0 2 1	37 6 35 40 37
21 02 03 05 13 12	Player Amile Jefferson Chase Jeter Grayson Allen Luke Kennard Matt Jones Javin DeLaurier	q 9	FG-FGA 6-9 0-0 4-10 5-16 6-8 0-0	FG-FGA 0-0 0-0 1-6 3-8 3-4 0-0	4-10 1-2 3-3 2-2 0-0 0-0	Off   5   0   0   1   0   0   0	Def '0 0 8 3 1	Tot 15 0 8 4 1	4 0 0 1 4 2	16 1 12 15 15	0 1 4 3 1	1 0 3 2 3 0	4 0 0 0 0	0 0 2 1 0	37 6 35 40 37 33
21 02 03 05 13 12 15	Player Amile Jefferson Chase Jeter Grayson Allen Luke Kennard Matt Jones Javin DeLaurier Frank Jackson	q 9	FG-FGA 6-9 0-0 4-10 5-16 6-8 0-0 6-14	FG-FGA 0-0 0-0 1-6 3-8 3-4 0-0 2-6	4-10 1-2 3-3 2-2 0-0 0-0 3-4	5 0 0 1 0 0 2 1	Def '0 8 3 1 0 2 2 2 2	Tot 15 0 8 4 1 0 4	4 0 0 1 4 2	16 1 12 15 15 15	0 1 4 3 1 0 3 0	1 0 3 2 3 0 2	4 0 0 0 0 0	0 0 2 1 0 0	37 6 35 40 37 3 35 7

**UNCASVILLE, Conn.** - Freshman Frank Jackson led five players in double figures with 17 points and top-ranked Duke defeated Penn State 78-68 Saturday in the Hall of Fame Tip-Off tournament.

Amile Jefferson added 16 points and 16 rebounds for the Blue Devils (3-1), who lost forward Chase Jeter to injury early in the game. The 6-foot-10 sophomore rolled his left ankle in the first half and didn't return.

Tony Carr had 20 points and Shep Garner added 15 to lead Penn State (2-2).

Grayson Allen finished with 12 points. He needs just three more to become the 65th Duke player with 1,000 points for his career.

Matt Jones and Luke Kennard added 15 points each for Duke.

## **▶ POSTGAME NOTES**

- Penn State is now 2-2 on the season after falling to No. 1/1 Duke, 78-68.
- The Nittany Lions started the lineup or Tony Carr, Shep Garner, Payton Banks, Lamar Stevens and Mike Watkins for the third time in 2016 against the Blue Devils. PSU is now 2-1 with said lineup starting.
- Penn State took the lead at the 17:01 mark of the first half, as a
  jumper from Payton Banks made the score 6-5. PSU held the lead
  for 1:38 before a layup from Duke's Amile Jefferson gave the Blue
  Devils the lead. Penn State would not take the lead again.
- After trailing by as much as 17 at 47-30 with 17:25 left on the clock, Penn State made continued to chip away at the defense with a 36-17 run over 16 minutes to tighten the gap to just eight points (68-74) with 0:36 remaining.
- Freshman guard Tony Carr led all scorers in the game with 20 points. The scoring output matched Carr's season best, set against Duquesne (11/13).
- The Nittany Lions had four players who ended the game scoring in double-figures: Stevens (20), junior guard Shep Garner (15), junior forward Payton Banks (13) and freshman Forward Lamar Stevens (11).
- Penn State was aggressive on the boards, tying the country's top team in rebounding, with both sides grabbing 39 each. The Nittany Lions held an edge grabbing 14 offensive rebounds to Duke's 11 — the 14 offensive boards matched a season high as a team.
- Penn State now has a 0-14 record all-time against teams ranked No. 1 in the USA Today Coaches Poll.

# ► GAME 5: NO. 24 CINCINNATI 71, PENN STATE 50

			Total	3-Ptr			oour								
22	Player		FG-FGA	FG-FGA	FT-FTA	Off	Def	Tot	PF	TP	Α	TO	Blk	Stl	Min
11	CLARK, Gary	f	4-4	1-1	0-0	2	4	6	4	9	2	1	2	3	20
24	WASHINGTON, Kyle	f	7-16	0-0	2-2	3	14	17	3	16	2	4	1	0	34
01	EVANS, Jacob	۹	5-7	2-4	2-2	2	3	5	2	14	0	3	0	2	29
10	CAUPAIN, Troy	۹	5-13	1-5	1-2	0	3	3	1	12	4	1	0	0	29
25	JOHNSON, Kevin	٩	1-4	1-3	0-2	0	1	1	1	3	1	1	0	2	25
00	MOORE, Quadri	1	1-1	0-0	0-0	0	0	0	1	2	0	0	0	0	6
03	JENIFER, Justin	П	1-4	1-2	0-1	0	1	1	1	3	1	1	0	0	23
13	SCOTT, Tre	1	5-6	0-0	0-0	2	1	3	1	10	1	0	1	0	18
33	BROOKS, Nysier	П	0-2	0-0	0-0	0	1	1	2	0	0	1	0	1	4
34	CUMBERLAND, Jarron	1	1-3	0-2	0-1	0	1	1	0	2	3	0	0	1	12
	Team					1	1	2				2			
	Totals	1	30-60	6-17	5-10	10	30	40	16	71	14	14	4	9	200
			Total	3-Ptr		Rel	oour	ıds							
	Diaman	- 1	FC FCA	FC FCA	CT CT4				DE	TO		то.	DIII.	CHI	
	Player Banke Payton			FG-FGA		Off	Def	Tot		TP			Blk		
00	Banks, Payton	f	1-7	0-5	0-0	Off 0	Def 0	Tot 0	3	2	1	0	0	0	27
00 11	Banks, Payton Stevens, Lamar	f f	1-7 2-5	0-5 0-0	0-0 4-4	Off 0 0	Def 0 2	Tot 0 2	3	2	1	0	0	0	27 20
00 11 24	Banks, Payton Stevens, Lamar Watkins, Mike	f f	1-7 2-5 2-2	0-5 0-0 0-0	0-0 4-4 1-2	0 0 0 2	0 2 9	Tot 0 2 11	3 2 0	2 8 5	1 0 0	0 3 2	0 0 2	0 1 1	27 20 29
00 11 24 10	Banks, Payton Stevens, Lamar Watkins, Mike Carr, Tony	f f g	1-7 2-5	0-5 0-0 0-0 0-2	0-0 4-4	Off 0 0	0 2 9	Tot 0 2 11 2	3	2 8 5 10	1	0	0	0 1 1	27 20 29 33
00 11 24 10 33	Banks, Payton Stevens, Lamar Watkins, Mike Carr, Tony	f f	1-7 2-5 2-2 3-9	0-5 0-0 0-0	0-0 4-4 1-2 4-4	Off 0 0 2	0 2 9	Tot 0 2 11	3 2 0 4	2 8 5	1 0 0 4	0 3 2	0 0 2 0	0 1 1	27 20 29 33 35
00 11 24 10 33 01	Banks, Payton Stevens, Lamar Watkins, Mike Carr, Tony Garner, Shep	f f g	1-7 2-5 2-2 3-9 7-16	0-5 0-0 0-0 0-2 4-11	0-0 4-4 1-2 4-4 2-2	Off 0 0 2 1	0 2 9 1	Tot 0 2 11 2 3	3 2 0 4 3	2 8 5 10 20	1 0 0 4 1	0 3 2 1 3	0 0 2 0	0 1 1 1 2	27 20 29 33 35 8
00 11 24 10 33 01 04 05	Banks, Payton Stevens, Lamar Watkins, Mike Carr, Tony Garner, Shep Zemgulis, Davis	f f g	1-7 2-5 2-2 3-9 7-16 0-2	0-5 0-0 0-0 0-2 4-11 0-0	0-0 4-4 1-2 4-4 2-2 0-0	Off 0 0 2 1 0	Def 0 2 9 1 3	Tot 0 2 11 2 3 0	3 2 0 4 3 0	2 8 5 10 20 0	1 0 0 4 1	0 3 2 1 3	0 0 2 0 0	0 1 1 1 2 0	27 20 29 33 35 8
00 11 24 10 33 01 04 05	Banks, Payton Stevens, Lamar Matkins, Mike Carr, Tony Garner, Shep Zemgulis, Davis Bostick, Nazeer Samuel, Terrence Washington, Isaiah	f f g	1-7 2-5 2-2 3-9 7-16 0-2 1-5	0-5 0-0 0-0 0-2 4-11 0-0 0-1	0-0 4-4 1-2 4-4 2-2 0-0 0-0	Off 0 0 2 1 0 0	Def 0 2 9 1 3 0 3	Tot 0 2 11 2 3 0 3 0	3 2 0 4 3 0 3 0	2 8 5 10 20 0 2 0 3	1 0 0 4 1 0 2 0	0 3 2 1 3 1 3 2 2	0 0 2 0 0 0	0 1 1 1 2 0	27 20 29 33 35 8 19
00 11 24 10 33 01 04 05 21	Banks, Payton Stevens, Lamar Watkins, Mike Carr, Tony Garner, Shep Zemgulis, Davis Bostick, Nazeer Samuel, Terrence	f f g	1-7 2-5 2-2 3-9 7-16 0-2 1-5 0-0	0-5 0-0 0-0 0-2 4-11 0-0 0-1	0-0 4-4 1-2 4-4 2-2 0-0 0-0 0-0	Off 0 0 2 1 0 0 0	Def 0 2 9 1 3 0 3 0 1 2	Tot 0 2 11 2 3 0 3 0 1 2	3 2 0 4 3 0 3	2 8 5 10 20 0 2	1 0 0 4 1 0 2	0 3 2 1 3 1 3 2	0 0 2 0 0 0	0 1 1 1 2 0 0	27 20 29 33 35 8 19 12
00 11 24 10 33 01 04 05 21	Banks, Payton Stevens, Lamar Watkins, Mike Carr, Tony Garner, Shep Zemgulis, Davis Bostick, Nazeer Samuel, Terrence Washington, Isaiah Moore, Julian Team	f f g	1-7 2-5 2-2 3-9 7-16 0-2 1-5 0-0 1-1 0-2	0-5 0-0 0-0 0-2 4-11 0-0 0-1 0-0 1-1 0-0	0-0 4-4 1-2 4-4 2-2 0-0 0-0 0-0 0-0	Off 0 0 2 1 0 0 0 0 0	Def 0 2 9 1 3 0 3 0 1 2 2	Tot 0 2 11 2 3 0 3 0 1 2 2	3 2 0 4 3 0 3 0 0	2 8 5 10 20 0 2 0 3 0	1 0 4 1 0 2 0 0	0 3 2 1 3 1 3 2 2 2	0 0 2 0 0 0 0 0	0 1 1 1 2 0 0 0 0	27 20 29 33 35 8 19 12 6
00 11 24 10 33 01 04 05	Banks, Payton Stevens, Lamar Watkins, Mike Carr, Tony Garner, Shep Zemgulis, Davis Bostick, Nazeer Samuel, Terrence Washington, Isalah Moore, Julian	f f g	1-7 2-5 2-2 3-9 7-16 0-2 1-5 0-0 1-1	0-5 0-0 0-0 0-2 4-11 0-0 0-1 0-0	0-0 4-4 1-2 4-4 2-2 0-0 0-0 0-0	Off 0 0 2 1 0 0 0 0 0	Def 0 2 9 1 3 0 3 0 1 2	Tot 0 2 11 2 3 0 3 0 1 2	3 2 0 4 3 0 3 0 0	2 8 5 10 20 0 2 0 3	1 0 0 4 1 0 2 0	0 3 2 1 3 1 3 2 2	0 0 2 0 0 0 0	0 1 1 1 2 0 0 0 0	27 20 29 33 35 8 19 12
00 11 24 10 33 01 04 05 21	Banks, Payton Stevens, Lamar Watkins, Mike Carr, Tony Garner, Shep Zemgulis, Davis Bostick, Nazeer Samuel, Terrence Washington, Isalah Moore, Julian Team Totals	f f g g	1-7 2-5 2-2 3-9 7-16 0-2 1-5 0-0 1-1 0-2	0-5 0-0 0-0 0-2 4-11 0-0 0-1 0-0 1-1 0-0	0-0 4-4 1-2 4-4 2-2 0-0 0-0 0-0 0-0 0-0	Off 0 0 2 1 0 0 0 0 0	Def 0 2 9 1 3 0 3 0 1 2 2	Tot 0 2 11 2 3 0 3 0 1 2 2 2	3 2 0 4 3 0 3 0 0 0	2 8 5 10 20 0 2 0 3 0	1 0 4 1 0 2 0 0	0 3 2 1 3 1 3 2 2 2	0 0 2 0 0 0 0 0	0 1 1 1 2 0 0 0 0	27 20 29 33 35 8 19 12 6 11
00 11 24 10 33 01 04 05 21 44	Banks, Payton Stevens, Lamar Watkins, Mike Carr, Tony Garner, Shep Semgulis, Davis Bostick, Nazeer Samuel, Terrence Washington, Isalah Moore, Julian Team Team Washington, 186,5% Wash Halff: 6-21 Washington, 186,5% Wash Semuel, Teal Washington, 186,5% Wash Semuel, Teal Washington, 186,5% Washington, 186,5% Washington, 186,5% Washington, 186,5% Washington, 186,5%	f f f g g	1-7 2-5 2-2 3-9 7-16 0-2 1-5 0-0 1-1 0-2 17-49 half: 11 half: 3	0-5 0-0 0-0 0-2 4-11 0-0 0-1 0-0 1-1 0-0 5-20	0-0 4-4 1-2 4-4 2-2 0-0 0-0 0-0 0-0 0-0 11-12	Off 0 0 2 1 0 0 0 0 0 0 0 0 3	Def 0 2 9 1 3 0 3 0 1 2 2 2 2 3 1,7-49 5-20	Tot 0 2 11 2 3 0 3 0 1 2 2 2 2 2 2 3	3 2 0 4 3 0 3 0 0 0 0	2 8 5 10 20 0 2 0 3 0	1 0 4 1 0 2 0 0	0 3 2 1 3 1 3 2 2 2	0 0 2 0 0 0 0 0	0 1 1 1 2 0 0 0 0	27 20 29 33 35 8 19 12 6 11
00 11 24 10 33 01 04 05 21 44	Banks, Payton Stevens, Lamar Watkins, Mike Carr, Tony Garner, Shep Semgulis, Davis Bostick, Nazeer Samuel, Terrence Washington, Isalah Moore, Julian Team Team Washington, 186,5% Wash Halff: 6-21 Washington, 186,5% Wash Semuel, Teal Washington, 186,5% Wash Semuel, Teal Washington, 186,5% Washington, 186,5% Washington, 186,5% Washington, 186,5% Washington, 186,5%	f f f g g	1-7 2-5 2-2 3-9 7-16 0-2 1-5 0-0 1-1 0-2 17-49 half: 11 half: 3	0-5 0-0 0-0 0-2 4-11 0-0 0-1 0-0 1-1 0-0 5-20	0-0 4-4 1-2 4-4 2-2 0-0 0-0 0-0 0-0 0-0 11-12	Off 0 0 2 1 0 0 0 0 0 0 0 3	Def 0 2 9 1 3 0 3 0 1 2 2 2 2 3 1,7-49 5-20	Tot 0 2 11 2 3 0 3 0 1 2 2 2 2 2 2 3	3 2 0 4 3 0 3 0 0 0 0	2 8 5 10 20 0 2 0 3 0	1 0 4 1 0 2 0 0	0 3 2 1 3 1 3 2 2 2	0 0 2 0 0 0 0 0	0 1 1 1 2 0 0 0 0	27 20 29 33 35 8 19 12 6 11
00 11 24 10 33 01 04 05 21 44	Banks, Payton Stevens, Lamar Watkins, Mike Carr, Tony Garner, Shep Gar	f f f g g	1-7 2-5 2-2 3-9 7-16 0-2 1-5 0-0 1-1 0-2 17-49 half: 11 half: 3 half: 6	0-5 0-0 0-0 0-2 4-11 0-0 0-1 0-0 1-1 0-0 5-20 5-20 -28 39.3 10 30.6 -6 100	0-0 4-4 1-2 4-4 2-2 0-0 0-0 0-0 0-0 0-0 11-12	Off 0 0 2 1 0 0 0 0 0 0 0 0 3	Def 0 2 9 1 3 0 3 0 1 2 2 2 2 3 1,7-49 5-20	Tot 0 2 11 2 3 0 3 0 1 2 2 2 2 2 2 3	3 2 0 4 3 0 3 0 0 0 0	2 8 5 10 20 0 2 0 3 0	1 0 4 1 0 2 0 0	0 3 2 1 3 1 3 2 2 2	0 0 2 0 0 0 0 0	0 1 1 1 2 0 0 0 0	27 20 29 33 35 8 19 12 6 11
00 11 24 10 33 01 04 05 21 44 FC 3FC FI	Banks, Payton Stevens, Lamar Watkins, Mike Carr, Tony Garner, Shep Germer, Shep Garner, Shep Gar	f f f g g nd nd	1-7 2-5 2-2 3-9 7-16 0-2 1-5 0-0 1-1 0-2 17-49 half: 11 half: 3 half: 6	0-5 0-0 0-0 0-2 4-11 0-0 0-1 0-0 1-1 0-0 5-20 5-20 -28 39.3 -10 30.6 -6 100	0-0 4-4 1-2 4-4 2-2 0-0 0-0 0-0 0-0 0-0 11-12	Off 0 0 2 1 0 0 0 0 0 0 0 0 3	Def 0 2 9 1 3 0 3 0 1 2 2 2 2 3 1,7-49 5-20	Tot 0 2 11 2 3 0 3 0 1 2 2 2 2 2 2 3	3 2 0 4 3 0 3 0 0 0 0	2 8 5 10 20 0 2 0 3 0	1 0 4 1 0 2 0 0	0 3 2 1 3 1 3 2 2 2	0 0 2 0 0 0 0 0	0 1 1 1 2 0 0 0 0	27 20 29 33 35 8 19 12 6 11
00 11 24 10 33 01 04 05 21 44 FC 3FC FI	Banks, Payton Stevens, Lamar Watkins, Mike Carr, Tony Garner, Shep Gar	f f f g g nd nd	1-7 2-5 2-2 3-9 7-16 0-2 1-5 0-0 1-1 0-2 17-49 half: 11 half: 3 half: 6	0-5 0-0 0-0 0-2 4-11 0-0 0-1 0-0 1-1 0-0 5-20 5-20 -28 39.3 -10 30.6 -6 100	0-0 4-4 1-2 4-4 2-2 0-0 0-0 0-0 0-0 0-0 11-12	Off 0 0 2 1 0 0 0 0 0 0 0 0 3	Def 0 2 9 1 3 0 3 0 1 2 2 2 2 3 1,7-49 5-20	Tot 0 2 11 2 3 0 3 0 1 2 2 2 2 2 2 3	3 2 0 4 3 0 3 0 0 0 0	2 8 5 10 20 0 2 0 3 0	1 0 4 1 0 2 0 0	0 3 2 1 3 1 3 2 2 2	0 0 2 0 0 0 0 0	0 1 1 1 2 0 0 0 0	27 20 29 33 35 8 19 12 6 11
00 11 24 10 33 01 04 05 21 44 FC 3FC FI	Banks, Payton Stevens, Lamar Watkins, Mike Carr, Tony Garr, Tony Garry Garr	f f f g g	1-7 2-5 2-2 3-9 7-16 0-2 1-5 0-0 1-1 0-2 17-49 half: 11 half: 3 half: 6 Larry Scii	0-5 0-0 0-0 0-2 4-11 0-0 0-1 0-0 1-1 0-0 5-20 5-20 -28 39.3 -10 30.6 -6 100 ooten.	0-0 4-4 1-2 4-4 2-2 0-0 0-0 0-0 0-0 0-0 11-12	Off 0 0 2 1 0 0 0 0 0 0 0 0 3	Def 0 2 9 1 3 0 3 0 1 2 2 2 2 3 1,7-49 5-20	Tot 0 2 11 2 3 0 3 0 1 2 2 2 2 2 2 3	3 2 0 4 3 0 3 0 0 0 0	2 8 5 10 20 0 2 0 3 0	1 0 4 1 0 2 0 0	0 3 2 1 3 1 3 2 2 2	0 0 2 0 0 0 0 0	0 1 1 1 2 0 0 0 0	27 20 29 33 35 8 19 12 6 11
00 11 24 10 33 01 04 05 21 44 FC 3FC FI	Banks, Payton Stevens, Lamar Watkins, Mike Carr, Tony Garner, Shep Germer, Shep Garner, Shep Gar	f f g g nd nd ii, nn	1-7 2-5 2-2 3-9 7-16 0-2 1-5 0-0 1-1 0-2 17-49 half: 11 half: 3 half: 6 Larry Scius State-No	0-5 0-0 0-0 0-2 4-11 0-0 0-1 0-0 1-1 0-0 5-20 5-20 -28 39.3 -10 30.6 -6 100	0-0 4-4 1-2 4-4 2-2 0-0 0-0 0-0 0-0 0-0 11-12	Off 0 0 2 1 0 0 0 0 0 0 0 0 3	Def 0 2 9 1 3 0 3 0 1 2 2 2 2 3 1,7-49 5-20	Tot 0 2 11 2 3 0 3 0 1 2 2 2 2 2 2 3	3 2 0 4 3 0 3 0 0 0 0	2 8 5 10 20 0 2 0 3 0	1 0 4 1 0 2 0 0	0 3 2 1 3 1 3 2 2 2	0 0 2 0 0 0 0 0	0 1 1 1 2 0 0 0 0	27 20 29 33 35 8 19 12 6 11

**UNCASVILLE, Conn.** - Kyle Washington had 16 points and 17 rebounds and No. 24 Cincinnati beat Penn State 71-50 on Sunday in the consolation game of the Hall of Fame Tip-Off. Jacob Evans added 14 points for the Bearcats (3-1). They bounced back from a loss to No. 21 Rhode Island on Saturday by dominating the Nittany Lions.

Shep Garner had 20 points to lead Penn State (2-3), after scoring 15 in the team's 10-point loss Saturday to top-ranked Duke.

This one wasn't as competitive. The Bearcats put the game away early, using an 18-1 run to build a 32-10 advantage. Washington had 10 of his points and seven rebounds in the first half and Bearcats shot 59 percent from the field, getting inside almost at will. They went into halftime leading 34-19.

- Penn State is now 2-3 on the season after the setback against No. 24/25 Cincinnati, 71-50.
- The Nittany Lions started the lineup or Tony Carr, Shep Garner, Payton Banks, Lamar Stevens and Mike Watkins for the fourth time in 2016 against the Bearcats. PSU is now 2-2 while starting the lineup.
- Garner led Penn State's scoring efforts, netting 20 points in the game on 7-of-16 shooting from the field. Freshman guard Tony Carr joined Garner in double figure scoring with 10 points on 3-of-9 shooting and a perfect 4-of-4 from the free throw line.
- Freshman Mike Watkins set a new single-game high for rebounding, posting 11 boards in the game against Cincinnati.
- Penn State posted its best showing from the free throw line this season, going 11-of-12 (91.7%) from the charity stripe.
- After a scoring drought spanning just over six minutes, Penn State closed out the final 2:36 of the first half on a 9-2 run, highlighted by a three-pointer from junior Garner. Garner led Penn State's scoring efforts through the first half with eight points in the first 20 minutes.
- Penn State now sits at 1-7 all-time against teams ranked No. 25 in the USA Today Coaches Poll.

# ▶ GAME 6: PENN STATE 72, COLGATE 59

NOV. 23, 2016 | BRYCE JORDAN CENTER

			Total	3-Ptr			oun								
	Player			FG-FGA	FT-FTA	Off				TP	Α	TO	Blk	Stl	Min
14	Rivard,Tom	f	2-5	2-3	0-0	1	2	3	3	6	1	1	0	0	23
15		f	3-8	2-4	0-0	1	2	3	1	8	2	0	1	0	25
05	Regisford,Malcolm	с	0-2	0-0	0-2	1	8	9	3	0	1	6	0	0	18
00		g	3-6	1-2	2-2	0	0	0	3	9	4	4	0	1	38
25		q	2-7	0-2	0-0	0	5	5	3	4	0	1	2	0	27
02			0-1	0-0	0-0	0	1	1	0	0	1	0	0	0	5
10	Rayman,Will		10-16	5-8	3-4	0	2	2	3	28	1	2	0	1	31
12			1-2	0-0	0-0	0	2	2	2	2	0	0	1	1	14
30	Amiel,Francisco		0-4	0-2	2-2	0	2	2	1	2	1	2	0	3	19
	Team	_				1	3	4				1	_	_	
	Totals		21-51	10-21	7-10	4	27	31	19	59	11	17	4	ы	200
F	% 1st Half: 8-23 34.8% 2	nc	half: 13	-28 46.4	% Gan	ne: 2	1-51	41	.2%						Deadba
3F(	6 % 1st Half: 5-9 55.6% 2	nc	half: 5-	12 41.7	% Gan	ne: 1	0-21	47	.6%					R	eboun
F	Г % 1st Half: 2-2 100.0 2	nc	half: 5	-8 62.5	% Gan	ne:	7-10	70	.0%						2
Da	nn State 72 • 3-3														
ге	IIII State 72 • 5-5		Total	3-Ptr		Dob	noun	de							
	Player			FG-FGA	ET-ETA				DE	TP		то	Blk	CHI	Min
nn	Banks, Payton	f	6-12	4-9	4-5	011	2	2	0	20	0	0	U.	2	28
00		f	0-12	0-0	0-0	1	1	2	3	0	0	1	0	0	12
							4	7	1	4				1	21
24	Watkins, Mike	f	2-8	0-0	0-0	3					3	0	1		20
24 10	Watkins, Mike Carr, Tony	g	4-9	2-2	4-5	1	6	7	1	14	2	3	0	1	28
24 10 33	Watkins, Mike Carr, Tony Garner, Shep		4-9 3-9	2-2 3-7	4-5 1-2	1	6	7	1	14	2	3	0	1	35
24 10 33 01	Watkins, Mike Carr, Tony Garner, Shep Zemgulis, Davis	g	4-9 3-9 1-5	2-2 3-7 1-4	4-5 1-2 0-0	1 1 0	6 3 3	7 4 3	1 1 2	14 10 3	4	3 1 0	0	1 0 1	35 18
24 10 33 01 05	Watkins, Mike Carr, Tony Garner, Shep Zemgulis, Davis Samuel, Terrence	g	4-9 3-9 1-5 4-7	2-2 3-7 1-4 1-2	4-5 1-2 0-0 7-8	1 1 0 1	6 3 3 4	7 4 3 5	1 1 2 3	14 10 3 16	2 4 0 3	3 1 0 0	0 0 0	1 0 1 0	35 18 23
24 10 33 01 05 23	Watkins, Mike Carr, Tony Garner, Shep Zemgulis, Davis Samuel, Terrence Reaves, Josh	g	4-9 3-9 1-5 4-7 2-7	2-2 3-7 1-4 1-2 0-2	4-5 1-2 0-0 7-8 1-1	1 1 0 1 4	6 3 4 0	7 4 3 5 4	1 1 2 3 2	14 10 3 16 5	2 4 0 3	3 1 0 0 2	0 0 0	1 0 1 0	35 18 23 17
24 10 33 01 05 23	Watkins, Mike Carr, Tony Gamer, Shep Zemgulis, Davis Samuel, Terrence Reaves, Josh Moore, Julian	g	4-9 3-9 1-5 4-7	2-2 3-7 1-4 1-2	4-5 1-2 0-0 7-8	1 1 0 1 4 3	6 3 4 0 2	7 4 3 5 4 5	1 1 2 3	14 10 3 16	2 4 0 3	3 1 0 0	0 0 0	1 0 1 0	35 18 23 17
24 10 33 01 05 23	Watkins, Mike Carr, Tony Garner, Shep Zemgulis, Davis Samuel, Terrence Reaves, Josh Moore, Julian Team	g	4-9 3-9 1-5 4-7 2-7 0-2	2-2 3-7 1-4 1-2 0-2 0-0	4-5 1-2 0-0 7-8 1-1 0-0	1 0 1 4 3	6 3 4 0 2	7 4 3 5 4 5 4	1 2 3 2 0	14 10 3 16 5 0	2 4 0 3 1	3 1 0 0 2 2	0 0 0 0 0	1 0 1 0 1 0	35 18 23 17 18
24 10 33 01 05 23	Watkins, Mike Carr, Tony Garner, Shep Zemgulis, Davis Samuel, Terrence Reaves, Josh Moore, Julian Team Totals	g g	4-9 3-9 1-5 4-7 2-7 0-2	2-2 3-7 1-4 1-2 0-2 0-0	4-5 1-2 0-0 7-8 1-1 0-0	1 0 1 4 3 2	6 3 3 4 0 2 2 2	7 4 3 5 4 5 4	1 1 2 3 2 0	14 10 3 16 5 0	2 4 0 3	3 1 0 0 2	0 0 0	1 0 1 0 1 0	35 18 23 17 18
24 10 33 01 05 23 44	Watkins, Mike Carr, Tony Garner, Shep Zemgulis, Davis Samuel, Terrence Reaves, Josh Moore, Julian Team Totals 5 % 1st Half: 10-36 27.8% 2	g g	4-9 3-9 1-5 4-7 2-7 0-2 22-65 half: 12	2-2 3-7 1-4 1-2 0-2 0-0 11-26	4-5 1-2 0-0 7-8 1-1 0-0 17-21	1 0 1 4 3 2 16	6 3 4 0 2 2 2 27 2-65	7 4 3 5 4 5 4 4 3 3 3	1 1 2 3 2 0	14 10 3 16 5 0	2 4 0 3 1	3 1 0 0 2 2	0 0 0 0 0	1 0 1 0 1 0	35 18 23 17 18 200
24 10 33 01 05 23 44	Watkins, Mike Carr, Tony Garner, Shep Zemgulis, Davis Samuel, Terrence Reaves, Josh Moore, Julian Team Totals % 1st Half: 10-36 27.8% 2 % 1st Half: 6-15 40.0% 2	g g	4-9 3-9 1-5 4-7 2-7 0-2 22-65 half: 12 half: 5-	2-2 3-7 1-4 1-2 0-2 0-0 11-26	4-5 1-2 0-0 7-8 1-1 0-0 17-21 % Gan	1 0 1 4 3 2 16	6 3 4 0 2 2 27 2-65 1-26	7 4 3 5 4 5 4 4 43	1 1 2 3 2 0	14 10 3 16 5 0	2 4 0 3 1	3 1 0 0 2 2	0 0 0 0 0	1 0 1 0 1 0	35 18 23 17 18 200 Seadba
24 10 33 01 05 23 44	Watkins, Mike Carr, Tony Garner, Shep Zemgulis, Davis Samuel, Terrence Reaves, Josh Moore, Julian Team Totals % 1st Half: 10-36 27.8% 2 % 1st Half: 6-15 40.0% 2	g g	4-9 3-9 1-5 4-7 2-7 0-2 22-65 half: 12 half: 5-	2-2 3-7 1-4 1-2 0-2 0-0 11-26	4-5 1-2 0-0 7-8 1-1 0-0 17-21 % Gan	1 0 1 4 3 2 16	6 3 4 0 2 2 27 2-65 1-26	7 4 3 5 4 5 4 4 43	1 1 2 3 2 0	14 10 3 16 5 0	2 4 0 3 1	3 1 0 0 2 2	0 0 0 0 0	1 0 1 0 1 0	35 18 23 17 18 200
24 10 33 01 05 23 44 F6 3F6 F	Watkins, Mike Carr, Tony Garner, Shep Zemgulis, Davis Samuel, Terrence Reaves, Josh Moore, Julian Team Totals % 1st Half: 10-36 27.8% 2 % 1st Half: 6-15 40.0% 2 % 1st Half: 6-5 80.0% 2 Calais: Gene Steatore, Steve Mc.	g g the	4-9 3-9 1-5 4-7 2-7 0-2 22-65 half: 12 half: 5- half: 13	2-2 3-7 1-4 1-2 0-2 0-0 11-26 -29 41.4 11 45.5 -16 81.3	4-5 1-2 0-0 7-8 1-1 0-0 17-21 % Gan	1 0 1 4 3 2 16	6 3 4 0 2 2 27 2-65 1-26	7 4 3 5 4 5 4 4 43	1 1 2 3 2 0	14 10 3 16 5 0	2 4 0 3 1	3 1 0 0 2 2	0 0 0 0 0	1 0 1 0 1 0	35 18 23 17 18 200 Readba
24 10 33 01 05 23 44 FO 3FG FO Offi Tec	Watkins, Mike Carr, Tony Garner, Shep Zemgulis, Davis Samuel, Terrence Reaves, Josh Moore, Julian Team Totals  %% 1st Half: 10-36 27.8% 2 %% 1st Half: 6-15 40.0% 2 %% 1st Half: 45 80.0% 2 claik: Gene Steratore, Steve Mc	g g the	4-9 3-9 1-5 4-7 2-7 0-2 22-65 half: 12 half: 5- half: 13	2-2 3-7 1-4 1-2 0-2 0-0 11-26 -29 41.4 11 45.5 -16 81.3	4-5 1-2 0-0 7-8 1-1 0-0 17-21 % Gan	1 0 1 4 3 2 16	6 3 4 0 2 2 27 2-65 1-26	7 4 3 5 4 5 4 4 43	1 1 2 3 2 0	14 10 3 16 5 0	2 4 0 3 1	3 1 0 0 2 2	0 0 0 0 0	1 0 1 0 1 0	35 18 23 17 18 200 Readba
24 10 33 01 05 23 44 FO 3FG FO Offi Tec	Watkins, Mike Carr, Tony Garner, Shep Zemgulis, Davis Samuel, Terrence Reaves, Josh Moore, Julian Team Totals % 1st Half: 10-36 27.8% 2 % 1st Half: 6-15 40.0% 2 % 1st Half: 6-5 80.0% 2 Calais: Gene Steatore, Steve Mc.	g g the	4-9 3-9 1-5 4-7 2-7 0-2 22-65 half: 12 half: 5- half: 13	2-2 3-7 1-4 1-2 0-2 0-0 11-26 -29 41.4 11 45.5 -16 81.3	4-5 1-2 0-0 7-8 1-1 0-0 17-21 % Gan	1 0 1 4 3 2 16	6 3 4 0 2 2 27 2-65 1-26	7 4 3 5 4 5 4 4 43	1 1 2 3 2 0	14 10 3 16 5 0	2 4 0 3 1	3 1 0 0 2 2	0 0 0 0 0	1 0 1 0 1 0	35 18 23 17 18 200 Readba
24 10 33 01 05 23 44 FG 3FG F Offi Tec	Watkins, Mike Carr, Tony Garner, Shep Zemgulis, Davis Samuel, Terrence Reaves, Josh Moore, Julian Team Totals (%) 12 Holf 10-36 22 8% 2 8% 18 Half 6-15 40.0% 2 80.0% 2 60.0%	g g g the the	4-9 3-9 1-5 4-7 2-7 0-2 22-65 half: 12 half: 5- half: 13 kins, Kell tate-None	2-2 3-7 1-4 1-2 0-2 0-0 11-26 -29 41.4 11 45.5 -16 81.3	4-5 1-2 0-0 7-8 1-1 0-0 17-21 % Gan	1 0 1 4 3 2 16	6 3 4 0 2 2 27 2-65 1-26	7 4 3 5 4 5 4 4 43	1 1 2 3 2 0	14 10 3 16 5 0	2 4 0 3 1	3 1 0 0 2 2	0 0 0 0 0	1 0 1 0 1 0	35 18 23 17 18 200 Readba
3F0 F Offi Tec Atte	Watkins, Mike Carr, Tony Garner, Shep Zemgulis, Davis Samuel, Terrence Reaves, Josh Moore, Julian Team Totals (%) 12 Holf 10-36 22 8% 2 8% 18 Half 6-15 40.0% 2 80.0% 2 60.0%	g g g tnc tnc	4-9 3-9 1-5 4-7 2-7 0-2 22-65 half: 12 half: 5- half: 13 ikins, Kell tate-None	2-2 3-7 1-4 1-2 0-0 11-26 -29 41.4 11 45.5 -16 81.3 y Pfeifer	4-5 1-2 0-0 7-8 1-1 0-0 17-21 % Gan	1 0 1 4 3 2 16	6 3 4 0 2 2 27 2-65 1-26	7 4 3 5 4 5 4 4 43	1 1 2 3 2 0	14 10 3 16 5 0	2 4 0 3 1	3 1 0 0 2 2	0 0 0 0 0	1 0 1 0 1 0	35 18 23 17 18 200 Readba

**UNIVERSITY PARK, Pa.** - Payton Banks scored 20 points, Terrence Samuel added 16, Tony Carr 14 and Penn State beat Colgate 72-59 on Wednesday.

The win snapped a two-game skid for the Nittany Lions (3-3).

Will Rayman led Colgate with 28 points. He made 10-of-16 field goals and drained five 3-pointers as the two teams combined for 21 3s in a game Penn State controlled most of the way.

The Nittany Lions led 30-23 at halftime thanks to timely 3-point shooting.

Banks drained four of his team's six first-half 3-pointers which came in handy as high-percentage shots refused to fall. Penn State made 4 of 21 2-pointers and were just 4-for-14 on tip-ins or layups in the first half.

## **▶ POSTGAME NOTES**

- Penn State moved to 3-3 after defeating Colgate, 72-59, Wednesday night.
- The 13-point margin of victory is Penn State's largest this season.
- Penn State started Payton Banks, Tony Carr, Shep Garner, Lamar Stevens and Mike Watkins against Colgate on Wednesday evening. It was the fifth time in the 2016-17 season the Nittany Lions used said lineup, with the lineup carrying a 3-2 record with the group starting the game.
- Four players scored in double-figures for the Nittany Lions in Payton Banks (20), Terrance Samuel (16), Tony Carr (14), and Shep Garner (10).
- Penn State had its best outing on the boards of 2016 against Colgate, pulling down 43 total. The Nittany Lions had four players with five or more rebounds: Mike Watkins (7), Tony Carr (7), Terrance Samuel (5) and Julian Moore (5)
- Penn State held the edge on the offensive boards during the game, posting 16 to Colagte's five. The 11-rebound margin on the offensive glass is the widest in Penn State's favor this season.
- Penn State used an 11-0 run over 1:53 to take a 26-21 lead in the
  first half. PSU extended the lead to 30-23 heading into the locker
  room, holding Colgate scoreless over 5:25 of the last 5:31 in the
  first half. The Nittany Lions would not trail again.
- Junior guard Terrence Samuel logged a career high and his first double-figure scoring game wearing a Penn State uniform against the Raiders, putting up 16 in the contest.
- Sophomore guard Josh Reaves made his 2016 debut against the Raiders, logging five points, four rebounds and an assist in 17 minutes of play minutes of play.

# ► GAME 7: PENN STATE 74, GEO. WASHINGTON 68

NOV. 26, 2016 | CHARLES E. SMITH CENTER

			Total	3-Ptr			boun							1	
; ;	Player				FT-FTA		Def			TP			Blk		Min
00	Banks, Payton	f	1-4	1-3	0-0	0	0	0	4	3	2	2	1	0	18
11	Stevens, Lamar	f	7-11	0-0	4-4	1	6	7	3	18	3	4	2	0	27
24	Watkins, Mike	f	7-14	0-0	6-7	3	5	8	0	20	1	1	4	1	31
10	Carr, Tony	g	3-8	1-1	5-6	0	6	6	2	12	5	2	0	2	35
33	Garner, Shep	q	2-8	2-5	4-4	1	0	1	0	10	2	3	0	1	36
)1	Zemgulis, Davis		1-3	1-3	0-0	0	1	1	1	3	1	2	0	0	8
05	Samuel, Terrence		1-3	0-1	0-0	0	2	2	0	2	1	0	0	0	14
23	Reaves, Josh		1-4	0-0	0-1	1	7	8	3	2	2	0	0	2	23
14	Moore, Julian		2-5	0-0	0-0	2	2	4	3	4	0	0	0	0	8
	Team					2	0	2				1			
	Totals		25-60	5-13	19-22	10	29	39	16	74	17	15	7	6	200
	「% 1st Half: 1-2 50.0% : orge Washington 68 ●		I half: 18  -3)  Total	3-Ptr	Jan	ne: :	boun								
	Player				FT-FTA		Def		PF	TP	Δ.	то	RIL	StI	Min
10	STEEVES, Patrick	f	1-6	0-3	2-2	2	3	5	2	4	3	1	U.	1	31
11	TORO, Arnaldo	f	1-0	0-0	0-0	0	5	5	0	2	0	1	1	0	14
34	CAVANAUGH, Tyler	ř	4-9	1-4	6-6	2	2	4	4	15	3	5	1	1	27
	SINA, Jaren		5-9	3-6	0-0	0	2	2	2	13	2	0	0	2	37
23		9	3-8	1-4	1-2	1	3	4	3	8	2	3	0	1	23
30	HART, Matt	9			0-0	1	0	1	0	2	0	1		0	
)3	BOLDEN, Jair		1-2 4-11	0-0 0-5	3-4	0	3	3	3	11	3	1	0	1	7 24
14	ROLAND, Jordan					0	5	5			1				
15	SMITH, Collin		4-8 1-2	0-2	3-4 0-2	0	4	4	1	11	0	2	4	1	27 10
10	MARFO, Kevin		1-2	0-0	0-2	1	1		1	- 4	U	1	1	U	10
-	Team Totals	_	24-56	5-24	15-20	+	28	2 35	16		14	15	7	7	200
	lotais		24-56	5-24	15-20	/	28	35	16	68	14	15	/	/	200
3F0		2nc 2nc		-8 100	5% Gan	ne: I	5-24	20	.8%						Readball ebounds 1
	nnical fouls: Penn State-None.	Geo	orge Wash	ington-M	ARFO, Ke	vin.			In	0		2nd		ıst	
tte	re by periode						Point	te	Paint	T/		∠na :hano			Bench
Atte	ore by periods 1s		51 7												
Tec Atte Sci Per	ore by periods 1s on State 2 orge Washington 3	3		74 58			PSU		34 28	2		13 13		5	11 26

**WASHINGTON** - Penn State's youth movement is starting to pay dividends. Redshirt freshman Mike Watkins scored a career-high 20 points and added eight rebounds and four blocks to lead the Nittany Lions to a 74-68 victory at George Washington on Saturday.

Fellow freshman Lamar Stevens had 18 points for Penn State (4-3), which erased a nine-point halftime deficit. Freshman Tony Carr had 12 points.

George Washington committed 15 turnovers, leading to 14 Penn State points. It also struggled from the perimeter, shooting 5 of 24 on its 3-point attempts.

The Colonials (3-3) played without junior guard Yuta Watanabe, who sat out with a lower leg injury suffered in practice. Watanabe's 13.4 points per game rank second on the team.

## **▶ POSTGAME NOTES**

- The Nittany Lions have now won back-to-back games
- Penn State ended George Washington's 27-game non-conference home winning streak. The Colonials' previous nonleague setback at Smith Center was a 65-62 loss to Kansas State on Dec. 8, 2012.
- Penn State opened the second half on a 15-2 run, taking the lead for good on junior Payton Banks' 3-pointer with 15:52 to play
- The Nittany Lions converted 15 GW turnovers into 14 points.
- The Colonials shot 5 of 24 (20.8%) from behind the arc, a season low for a Penn State opponent to date
- Mike Watkins' 20 points are a career high and marks the fourth 20-plus point game by a Penn State freshman this season. Tony Carr has done so twice, Lamar Stevens once.

# ► GAME 8: PENN STATE 67, GEORGIA TECH 60

NOV. 29, 2016 | BRYCE JORDAN CENTER

		Total	3-Ptr		Rel	boun	ds .							
22	Player	FG-FGA	FG-FGA	FT-FTA	Off		Tot	PF	TP	Α	TO	Blk	Stl	٨
12	Stephens, Quinton	5-11	3-8	0-0	1	10	11	0	13	2	2	1	1	
44			0-0	0-0	3	7	10	5	12	2	3	4	2	
00	Moore, Justin	3-5	0-0	0-0	1	0	1	1	6	4	4	1	0	
05	Okogie, Josh	5-21	2-4	1-2	2	1	3	3	13	1	1	0	1	
30	Heyward, Corey	0-0	0-0	0-0	0	0	0	1	0	0	2	0	0	
01	Jackson, Tadric	2-9	1-3	2-3	0	2	2	2	7	3	2	0	0	
11	Heath, Josh	3-6	1-1	0-0	0	2	2	3	7	3	0	2	2	
23	Matthews, Christian	0-0	0-0	0-0	0	0	0	0	0	0	0	0	0	(
24	Oqbonda, Sylvester	0-0	0-0	2-2	0	0	0	1	2	0	0	0	0	
32	McCormick, Kellen	0-0	0-0	0-0	0	0	0	0	0	0	0	0	0	(
34	Gueye, Abdoulaye	0-2	0-0	0-0	4	2	6	0	0	0	2	0	0	
	Team				5	3	8				1			
	Totals	24-66	7-16	5-7	16	27	43	16	60	15	17	8	6	2
	Player	Total	3-Ptr	FT-FTA		boun		PF	TP	۵	то	Blk	Stl	۱ĸ
00	Banks, Pavton	2-6	0-3	0-0	011	Der 1	100	1	4	A 3	10	BIK	0	_
		E 10	0.0	0.0	2	6	0	4	10	2	- 1	0	2	
11	Stevens, Lamar	5-10	0-0	0-0	3	6	9	1	10	3	1	0	2	
24	Stevens, Lamar Watkins, Mike	5-8	0-0	2-4	4	8	12	2	12	0	3	5	0	
24 10	Stevens, Lamar Watkins, Mike Carr, Tony	5-8 1-9	0-0 0-1	2-4 2-2	4	8	12	2	12	0	3	5	0	
24 10 33	Stevens, Lamar Watkins, Mike Carr, Tony Garner, Shep	5-8 1-9 6-14	0-0 0-1 3-8	2-4 2-2 2-2	4 1 0	2 2	12 3 2	1	12 4 17	0 3 4	2 2	5 0 1	2 2	
24 10 33 05	Stevens, Lamar Watkins, Mike Carr, Tony Garner, Shep Samuel, Terrence	5-8 1-9 6-14 1-4	0-0 0-1	2-4 2-2	4	8	12 3 2 2	2	12	0	3 2 2 0	5 0 1	0	
24 10 33	Stevens, Lamar Watkins, Mike Carr, Tony Garner, Shep Samuel, Terrence Reaves, Josh	5-8 1-9 6-14	0-0 0-1 3-8 0-0	2-4 2-2 2-2 4-6	4 1 0 0	8 2 2 2	12 3 2 2 5	2 1 1	12 4 17 6	0 3 4 0	2 2	5 0 1	0 2 2 1	
24 10 33 05 23	Stevens, Lamar Watkins, Mike Carr, Tony Garner, Shep Samuel, Terrence Reaves, Josh	5-8 1-9 6-14 1-4 4-7	0-0 0-1 3-8 0-0 1-3	2-4 2-2 2-2 4-6 0-0	4 1 0 0	8 2 2 2 4	12 3 2 2	2 1 1 1 3	12 4 17 6 9	0 3 4 0 1	2 2 0 2	5 0 1 1	0 2 2 1 4	
24 10 33 05 23	Stevens, Lamar Watkins, Mike Carr, Tony Garner, Shep Samuel, Terrence Reaves, Josh Moore, Julian	5-8 1-9 6-14 1-4 4-7	0-0 0-1 3-8 0-0 1-3	2-4 2-2 2-2 4-6 0-0	4 1 0 0 1 1	8 2 2 2 4 1	12 3 2 2 5	2 1 1 1 3	12 4 17 6 9	0 3 4 0 1	3 2 2 0 2 0	5 0 1 1	0 2 2 1 4	
24 10 33 05 23 44 FO FO Tech	Stevens, Lamar   Watkins, Mike   Carr, Tony   Garner, Shep   Samuel, Terrence   Samuel,	5-8 1-9 6-14 1-4 4-7 2-3 26-61 d half: 14 d half: 2 d half: 7	0-0 0-1 3-8 0-0 1-3 0-0 4-15 4-15 4-15 4-10 70.0	2-4 2-2 2-2 4-6 0-0 1-1 11-15 2% Gan	4 1 0 0 1 1 1	8 2 2 4 1 1 27 26-61 4-15	12 2 2 5 2 2 38 42 26	2 1 1 3 1 11 .6%	12 4 17 6 9 5	0 3 4 0 1	3 2 2 0 2 0 1	5 0 1 1 1 0	0 2 2 1 4 0	2 Dea
24 10 33 05 23 44 FO 3FO FO Office Atte	Stevens, Lamar Watkins, Mike   Carr, Tony Garner, Shep   Samuel, Terence Reaves, Josh Moore, Julian Totals Totals Totals % 1st Half: 12-30 40.0% 27 % 1st Half: 2-10 20.0% 27 % 1st Half: 2-10 10.0% 27 mincal foul: Georgia Tech-None.	5-8 1-9 6-14 1-4 4-7 2-3 26-61 d half: 14 d half: 2 d half: 5 d half: 5	0-0 0-1 3-8 0-0 1-3 0-0 4-15 1-31 45.2 1-31 45.2 1-10 70.0 ey	2-4 2-2 2-2 4-6 0-0 1-1 11-15 2% Gan	4 1 0 0 1 1 1 1 11	8 2 2 4 1 1 27 26-61 4-15 11-15	12 3 2 5 5 2 2 38 42 26 73	2 1 1 3 1 11 .6% .7% .3%	12 4 17 6 9 5	0 3 4 0 1 0	3 2 2 0 2 0 1 12	5 0 1 1 1 1 0	0 2 2 1 4 0	2 Dea
24 10 33 05 23 44 FO 3FO FO Offi- Teci Atte	Stevens, Lamar Watkins, Mike   Carr, Tony   Garmer, Shep   Garmer,	5-8 1-9 6-14 1-4 4-7 2-3 26-61 d half: 14 d half: 2 d half: 7 Dennie Eppl Penn State	0-0 0-1 3-8 0-0 1-3 0-0 4-15 1-31 45.2 1-31 45.2 1-10 70.0 ey 1-None.	2-4 2-2 2-2 4-6 0-0 1-1 11-15 2% Gan	4 1 0 0 1 1 1 1 11	8 2 2 4 1 1 27 26-61 4-15 11-15	12 3 2 5 5 2 2 38 42 26 73	2 1 1 1 3 1 11 .6% .7% .3%	12 4 17 6 9 5	0 3 4 0 1 0	3 2 2 0 2 0 1 1 12	5 0 1 1 1 1 0	0 2 2 1 4 0	2 Dea
24 10 33 05 23 44 FC 3FC F Offici Atte	Stevens, Lamar Watkins, Mike Carr, Tony Garner, Shep Garner, Shep Garner, Shep Garner, Shep Garner, Julian Totals Totals Weight 12-30 40.0% 27 Weight 12-3	5-8 1-9 6-14 1-4 4-7 2-3 26-61 d half: 14 d half: 2 d half: 7 Dennie Eppl Penn State	0-0 0-1 3-8 0-0 1-3 0-0 4-15 1-31 45.2 1-31 45.2 1-10 70.0 ey	2-4 2-2 2-2 4-6 0-0 1-1 11-15 2% Gan	4 1 0 0 1 1 1 1 11	8 2 2 4 1 1 27 26-61 4-15 11-15	12 3 2 5 5 2 2 38 42 26 73	2 1 1 3 1 11 .6% .7% .3%	12 4 17 6 9 5	0 3 4 0 1 0 14	3 2 2 0 2 0 1 12	5 0 1 1 1 1 0 8	0 2 2 1 4 0	

**UNIVERSITY PARK, Pa.** - Shep Garner scored 17 points and Mike Watkins added 12 and grabbed 12 rebounds to lead Penn State to a 67-60 win over Georgia Tech in an ACC/Big Ten Challenge game on Tuesday.

The Nittany Lions (5-3) won their third straight after leading the Yellow Jackets for 20:57 including most of the second half.

Quinton Stephens led Georgia Tech (4-2) with 13 points and 11 rebounds while Josh Okogie also scored 13. The teams spent more than six minutes tied and swapped the lead seven times in the first half before Penn State took control with a 7-0 run.

Okogie gave Georgia Tech its last lead on the first shot of the second half. His 3-pointer put the Yellow Jackets up 31-30 before Penn State jumped back out front. The Yellow Jackets were within two with 2:07 to play before Penn State finished with a 10-5 run.

- With 12 points and 12 rebounds, Mike Watkins posted his first career double-double. It also marked the first double-double since Brandon Taylor (21 pts, 11 reb) did so on March 6 against Illinois. Watkins' 12 rebounds also marked a new season and career best.
- Garner (17), Watkins (12) and Stevens (10) all reached double figures scoring for Penn State, making up 58.2% of the team offensive output. It marked Garner's seventh game of the season in double figures, Stevens' sixth and Watkins' fourth. Garner leads all active players in career games with 10 or more points, recording his 43rd such game against the Yellow Jackets.
- Penn State played the Yellow Jackets as a part of the annual ACC/ Big Ten Challenge. Penn State is now 8-8 in ACC/Big Ten Challenge games after earning the victory against Georgia Tech.
- The game with Georgia Tech marked Penn State's annual Back in Black (and Pink) game, with the Nittany Lions wearing black and pink throwback uniforms in honor of the school's original school colors in 1887. Penn State is now 4-0 in the black and pink uniforms since debuting them in 2014.
- During the first half, Penn State held Georgia Tech scoreless for 5:55 from the 14:14 mark until a pair of made layups at the 8:19 mark. During the stretch Georgia Tech went 0-for-11 from the floor.
- Penn State closed out the final 2:29 of the first half on a 7-0 run, with a layup by Tony Carr with three seconds left on the clock giving PSU a 30-28 lead heading into the half.

# ► GAME 9: PENN STATE 72, WRIGHT STATE 50

DEC. 3, 2016 | BRYCE JORDAN CENTER

L, Justin , Mike iER, Grant , Mark , Mark , Mark , In , Tye  1, Tye  22.6% 2 3.9 33.3% 2 72 • 6-3  asyton Lamar Mike iy	f 3-12 g 3-10 q 1-5 g 2-10 q 3-18 1-4 0-1 0-0 2-3 1-3 16-66	3-Ptr FG-FGA 3-5 0-1 1-4 0-3 2-5 0-3 0-1 0-0 0-0 0-1 6-23 3-35 2-5 3-5 2-5 3-5 3-5 3-5 2-5 3-6 3-6 3-6 3-6 3-6 3-6 3-6 3-6 3-6 3-6	0-0 3-5 0-0 0-0 7-7 0-0 0-0 0-0 2-3 0-0 12-15 Garn 9% Garn	Off 2 1 0 2 2 0 1 1 3 1 1 1 1 1 1 1 1 1 1 1 1 1 1 1 1	1 10 1 1 4 3 3 1 2 0 0 2 27 4 6-66 5-23	ot PF 3 0 1 4 1 3 6 3 5 3 3 1 2 0 3 0 3 2 1 0 3 1 1 16 24.2% 26.1% 80.0%	TP 9 9 3 4 15 2 0 0 6 2 50	A 1 0 2 0 1 1 2 0 0 1 1 2 8	TO 2 3 0 1 7 3 0 0 1 0 1 1 7	Blk 0 0 0 0 0 0 0 0 1 0 0 1	2 0 1 2 1 2 0 1 1 0	Min 29 28 18 24 29 25 11 4 20 12 200 Deadbour 1,1
L, Justin , Mike , Mike , Mike , Mark , Mark , Mark , Jrye , Mark , Tye , 100.0 2  72 • 6-3	f 3-12 g 3-10 q 1-5 g 2-10 q 3-18 1-4 0-1 0-0 2-3 1-3 16-66 2nd half: 2nd half: 2nd half:	3-5 0-1 1-4 0-3 2-5 0-3 0-1 0-0 0-0 0-1 6-23 3-3-5 50.0 3-Ptr FG-FGA	0-0 3-5 0-0 0-0 7-7 0-0 0-0 0-0 2-3 0-0 12-15 Garn 9% Garn	2 1 0 2 2 0 1 1 3 1 1 1 14 ne: 1	1 10 1 4 3 3 1 2 0 0 0 2 27 4 6-66 5-23 2-15	3 0 1 4 1 3 6 3 5 3 3 1 2 0 3 0 3 2 1 0 3 1 1 16 24.2% 26.1% 80.0%	9 9 3 4 15 2 0 0 6	1 0 2 0 1 1 2 0 0	2 3 0 1 7 3 0 0 1	0 0 0 0 0 0 0	2 0 1 2 1 2 0 1 1 0	29 28 18 24 29 25 11 4 20 12
L, Justin , Mike , Mike , Mike , Mark , Mark , Mark , Jrye , Mark , Tye , 100.0 2  72 • 6-3	g 3-10 q 1-5 g 2-10 q 3-18 1-4 0-1 0-0 2-3 1-3 16-66 2nd half: 2nd half: 2nd half: 2nd half:	0-1 1-4 0-3 2-5 0-3 0-1 0-0 0-0 0-1 6-23 9-35 25.3 3-14 21.4 3-6 50.6	3-5 0-0 0-0 7-7 0-0 0-0 0-0 2-3 0-0 12-15	1 0 2 2 0 1 1 3 1 1 1 14	10 1 1 4 3 3 1 2 0 0 2 27 4 6-66 5-23 2-15	1 4 1 3 6 3 5 3 3 1 2 0 3 0 3 2 1 0 3 1 1 16 24.2% 26.1% 80.0%	9 3 4 15 2 0 0 6 2	0 2 0 1 1 2 0 0	3 0 1 7 3 0 0 1 0	0 0 0 0 0 0 0	0 1 2 1 2 0 1 1 0	28 18 24 29 25 11 4 20 12
Mike ER, Grant , Mark	q 1-5 g 2-10 q 3-18 1-4 0-1 0-0 2-3 1-3 16-66 2nd half: 2nd half: 2nd half:	1-4 0-3 2-5 0-3 0-1 0-0 0-0 0-1 6-23 3-14 21.4 3-6 50.0 3-Ptr	0-0 0-0 7-7 0-0 0-0 0-0 2-3 0-0 12-15	0 2 2 0 1 1 3 1 1 1 14 ne: 1	1 4 3 3 1 2 0 0 2 27 4 6-66 5-23 2-15	1 3 6 3 5 3 1 1 2 0 3 0 3 2 1 0 3 1 1 16 24.2% 80.0%	3 4 15 2 0 0 6 2	2 0 1 1 2 0 0	0 1 7 3 0 0 1	0 0 0 0 0 0 1	1 2 1 2 0 1 1 0	18 24 29 25 11 20 12 200 Deadbebour
iER, Grant , Mark , Mark , Tye , USEN, Parker Ryan  2.7-31 22.6% 2 2.9-9 100.0 2  72 • 6-3  ayton Lamar Mike , Y	9 2-10 9 3-18 1-4 0-1 0-0 2-3 1-3 16-66 2nd half: 2nd half: 2nd half:	0-3 2-5 0-3 0-1 0-0 0-1 6-23 3-3-4 21.4 3-6 50.6	0-0 7-7 0-0 0-0 0-0 2-3 0-0 12-15 7% Gan	2 0 1 1 3 1 1 1 14 ne: 1	4 3 3 1 2 0 0 2 27 4 6-66 5-23 2-15	6 3 5 3 3 1 2 0 3 0 3 2 1 0 3 1 16 24.2% 80.0%	4 15 2 0 0 6 2	0 1 1 2 0 0	1 7 3 0 0 1	0 0 0 0 0 0	2 1 2 0 1 1 0	24 29 25 11 4 20 12 200 200 200 200
, Mark Mark Mark Mark 1, Tye UUSEN, Parker Ryan  7-31 22.6% 2 3-9 33.3% 2 9-9 100.0 2  72 • 6-3  ayton Lamar Mike	9 3-18 1-4 0-1 0-0 2-3 1-3 16-66 half: half: half: half: half: half: fG-FG	2-5 0-3 0-1 0-0 0-0 0-1 6-23 3-35 25.7 3-14 21.4 3-6 50.0 3-Ptr	7-7 0-0 0-0 0-0 2-3 0-0 12-15 7% Gan 1% Gan	2 0 1 1 3 1 1 14 ne: 1 ne: 1	3 1 2 0 0 2 27 4 6-66 5-23 2-15	5 3 3 1 2 0 3 0 3 2 1 0 3 1 1 16 24.2% 26.1% 80.0%	15 2 0 0 6 2	1 2 0 0	7 3 0 0 1	0 0 0 1 0	1 2 0 1 1 0	29 25 11 4 20 12 200 eadburned
Mark J. Tye LUSEN, Parker Ryan 22.6% 2 3-9 33.3% 2 9-9 100.0 2 72 • 6-3 ayton Lamar Mike	1-4 0-1 0-0 2-3 1-3 16-66 2nd half: 2nd half: 2nd half: 2nd half: 3nd half:	0-3 0-1 0-0 0-0 0-1 6-23 9-35 25.7 3-14 21.4 3-6 50.0 3-Ptr	0-0 0-0 2-3 0-0 12-15 7% Garn 1% Garn	0 1 3 1 1 14 ne: 1 ne: 1	3 1 2 0 0 2 27 4 6-66 5-23 2-15	3 1 2 0 3 0 3 2 1 0 3 1 16 24.2% 26.1% 80.0%	0 0 6 2	1 2 0 0	0 0 1 0	0 0 1 0	2 0 1 1 0	25 11 4 20 12 200 eadburn
an , , Tye , , Tye , , Tye , , Tye , , , , , , , , , , , , , , , , , , ,	0-0 2-3 1-3 16-66 2nd half: 2nd half: 2nd half: Total FG-FG f 5-10	0-0 0-0 0-1 6-23 3-35 25.3 3-14 21.4 3-6 50.0 3-Ptr	0-0 2-3 0-0 12-15 7% Gan 1% Gan 57 Gan	1 3 1 1 14 ne: 1 ne: 0	2 0 0 2 27 4 6-66 5-23 2-15	3 0 3 2 1 0 3 1 1 16 24.2% 26.1% 80.0%	6 2	0 0 1	0 1 0	0 1 0	1 0 10	200 12 200 Deadb
27-31 22.6% 2 3-9 33.3% 2 9-9 100.0 2 72 • 6-3 ayton Lamar Mike	2-3 1-3 16-66 2nd half: 2nd half: 2nd half: Total FG-FG f 5-10	0-0 0-1 6-23 9-35 25.3 3-14 21.4 3-6 50.0 3-Ptr	2-3 0-0 12-15 7% Gan 1% Gan 0% Gan	3 1 1 14 ne: 1 ne: 6 ne: 1	0 0 2 27 4 6-66 5-23 2-15	3 2 1 0 3 1 1 16 24.2% 26.1% 80.0%	6	0	0	0	10	200 200 eadb
27-31 22.6% 2 3-9 33.3% 2 9-9 100.0 2 72 • 6-3 ayton Lamar Mike	1-3 16-66 2nd half: 2nd half: 2nd half: Total FG-FG f 5-10	0-1 6-23 9-35 25.3 3-14 21.4 3-6 50.0 3-Ptr	0-0 12-15 7% Gan 1% Gan 0% Gan	1 1 14 ne: 1 ne: 1	0 2 27 4 6-66 5-23 2-15	1 0 3 1 16 24.2% 26.1% 80.0%	2	1	Ō	0	10	200 Deadb
: 7-31 22.6% 2 : 3-9 33.3% 2 : 9-9 100.0 2 72 • 6-3 ayton Lamar Mike	16-66 and half: and half: and half: Total FG-FG f 5-10	9-35 25.7 3-14 21.4 3-6 50.0 3-Ptr	12-15 7% Gan 1% Gan 0% Gan	1 14 ne: 1 ne: 1 ne: 1	27 4 6-66 5-23 2-15	3 1 16 24.2% 26.1% 80.0%			_	_	10	200 Deadb
3-9 33.3% 2 9-9 100.0 2 72 • 6-3 ayton Lamar Mike	Pnd half: 2nd half: 2nd half: Total FG-FG f 5-10	9-35 25.7 3-14 21.4 3-6 50.0 3-Ptr	7% Gan 1% Gan 1% Gan	14 ne: 1 ne: 1 ne: 1	27 4 6-66 5-23 2-15	1 16 24.2% 26.1% 80.0%	50	8	17	1		Deadb
3-9 33.3% 2 9-9 100.0 2 72 • 6-3 ayton Lamar Mike	Pnd half: 2nd half: 2nd half: Total FG-FG f 5-10	9-35 25.7 3-14 21.4 3-6 50.0 3-Ptr	7% Gan 1% Gan 1% Gan	ne: 1 ne: 1 ne: 1	6-66 5-23 2-15	24.2% 26.1% 80.0%	50	8	17	1		Deadb
3-9 33.3% 2 9-9 100.0 2 72 • 6-3 ayton Lamar Mike	Total FG-FG	3-14 21.4 3-6 50.0 3-Ptr	I% Gan I% Gan	ne: 1	5-23 2-15	26.1% 80.0%						ebour
Lamar Mike Iy	FG-FG	FG-FGA			nunda							
Lamar Mike Iy	f 5-10											
Lamar Mike Iy		3-6		Off	Def To	ot PF	TP	Α	TO	Blk	StI	Mir
Lamar Mike Iy			2-4	1	2	3 1	15	Ω	1	Ω	2	24
ıy		0-0	0-0	1	7	8 0	12	2	0	1	0	28
	f 1-3	0-0	6-6	3		9 4	8	0	2	8	1	20
	g 1-5	0-3	1-2	1	11 1	2 3	3	5	4	0	1	27
	g 7-12	3-7	0-0	0	2	2 2	17	3	3	0	2	29
Vazeer	0-2	0-1	0-0	0		1 1	0	1	1	0	0	6
Terrence	2-5	0-1	1-2	0		0 3	5	1	0	0	1	17
2X	0-2	0-1	0-0	1	0	1 0	0	0	0	0	0	2
on, Isaiah	0-0	0-0	0-0	0		0 1	0	0	0	0	0	_ 4
												0+
					2							25
ıllan	0-1	0-0	0-0				0	2	3	1	1	18
	25.60	7-20	15-20				72	15	16	10	10	200
osh ulian 10-2 3-1		9 34.5% 2nd half: 1	3-6 1-1 0-1 0-0 25-60 7-20 19 34.5% 2nd half: 15-31 48.4	3-6 1-1 5-6 0-1 0-0 0-0 25-60 7-20 15-20 19 34.5% 2nd half: 15-31 48.4% Gan	3-6 1-1 5-6 2 0-1 0-0 0-0 0 0 25-60 7-20 15-20 9 9 34.5% 2nd half: 15-31 48.4% Game: 2	3-6 1-1 5-6 2 2 0-1 0-0 0-0 0 3 0 4 25-60 7-20 15-20 9 38 4 19 34.5% 2nd half: 15-31 48.4% Game: 25-60	3-6 1-1 5-6 2 2 4 1 1 0-1 0-0 0-0 0 3 3 3 3 0 4 4 4 25-60 7-20 15-20 9 38 47 19 19 34.5% 2nd half: 15-31 48.4% Game: 25-60 41.7%	3-6 1-1 5-6 2 2 4 1 12 0-1 0-0 0-0 0 3 3 3 0 25-60 7-20 15-20 9 38 47 19 72 19 34.5% 2nd half: 15-31 48.4% Game: 25-60 41.7%	3-6 1-1 5-6 2 2 4 1 12 1 1 1 1 1 1 1 1 1 1 1 1 1 1	3-6 1-1 5-6 2 2 4 1 12 1 2 0-1 0-1 0-0 0-0 0 3 3 3 0 2 3 0 2 3 0 4 4 1 12 1 1 2 1 2 0 0 1 1 1 1 1 1 1 1 1 1	3-6 1-1 5-6 2 2 4 1 12 1 2 0 0-1 0-0 0-0 3 3 3 0 2 3 1 0-1 0-0 0-0 9 3 3 3 0 2 3 1 0 4 4 0 7 15 1 1 1 1 1 1 1 1 1 1 1 1 1 1 1 1 1	3-6 1-1 5-6 2 2 4 1 12 1 2 0 2 0-1 0-0 0-0 0 3 3 3 0 2 3 1 1 25-60 7-20 15-20 9 38 47 19 72 15 16 10 10

**UNIVERSITY PARK, Pa.** - Shep Garner scored 17 points, Payton Banks added 15 and Penn State beat Wright State 72-50 on Saturday.

Score tied - 1 time.

Last FG - WSU 2nd-00:22, PSU 2nd-03:25. Largest lead - WSU None, PSU by 27 2nd-04:02. WSII led for 00:00. PSU led for 39:04. Game was tied for 00:56

Josh Reaves and Lamar Stevens added 12 points apiece for the Nittany Lions (6-3) who won their fourth straight. Tony Carr grabbed 12 rebounds.

Mark Alstork led Wright State (6-3) with 15 points while Justin Mitchell and Steven Davis added nine each. Mitchell led the Raiders with 11 rehounds

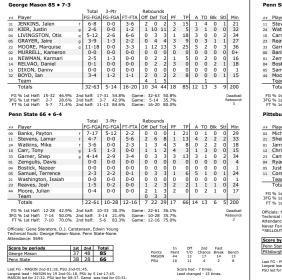
The Nittany Lions led for all but 56 seconds and pulled away after leading 29-26 at halftime. Penn State opened the second half with a 13-2 run and steadily increased it as the game wore on. The Raiders weren't able to cut Penn State's lead by any more than 13 points and did so when Grant Benzinger tipped in a rebound to make it 45-32 with 14:42 left.

## **▶ POSTGAME NOTES**

- Penn State moved to 6-3 after defeating Wright State, 72-50, on Saturday.
- Penn State started Payton Banks, Tony Carr, Shep Garner, Lamar Stevens and Mike Watkins against Wright State on Saturday. PSU started the lineup for the eighth time in 2016, making the group 6-2 when taking the floor to begin the game.
- Penn State moves to a four-game win streak, the first since the 2014-15 non-conference season when the Nittany Lions won 10-consecutive games.
- Garner (17), Banks (15), Reaves (12) and Stevens (12) all reached double-digit scoring against the Raiders. Garner led the team in points for a second-consecutive game and fourth time this season
- The Nittany Lions grabbed 47 rebounds, the most since nabbing the same number against Virginia Tech exactly two years ago today, Dec. 3, 2014.
- Freshman Mike Watkins posted a career-high eight blocks, tied for the sixth-most in a single game in Penn State program history and are the most since Calvin Booth had nine in 1999. Watkins is the only player besides Booth to post at least eight blocks in a game.
- Wright State shot 24.2 percent (16-66) from the field, the lowest field-goal percentage by a Penn State opponent since Northwestern shot 23.3 percent (10-43) on March 6, 2014. The Raiders' is the third-lowest percentage by an opponent under head coach Patrick Chambers.

## ▶ GAME 10: GEORGE MASON 85, PENN STATE 66

DEC. 7, 2016 | BRYCE JORDAN CENTER



**UNIVERSITY PARK, Pa.** - Marquise Moore scored 25 points and grabbed 13 rebounds, Otis Livingston added 18 points and George Mason beat Penn State 85-66 on Wednesday.

Jalen Jenkins added 15 points for the Patriots (7-3) who won their sixth straight for the first time since the 2011-12 season. Payton Banks led Penn State (6-4) with 21 points as the Nittany Lions' fourgame winning streak was snapped.

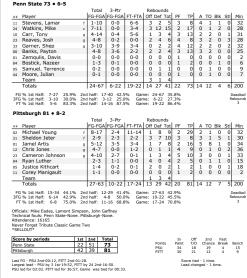
Penn State led 38-37 after a wild first half that featured 12 lead changes. But the Raiders took control starting with Livingston's 3-pointer that made it 42-40 early in the second. George Mason led the rest of the way, shot 50 percent and outscored Penn State 44-16 in the paint.

## **▶ POSTGAME NOTES**

- Penn State moved to 6-4 in the 2016-17 season with the 85-66 loss to George Mason (7-3).
- Penn State started Payton Banks, Tony Carr, Shep Garner, Lamar Stevens, and Mike Watkins against George Mason on Wednesday. PSU started the lineup for the ninth time in 2016, making the group 6-3 when taking the floor to begin the game.
- The loss ended a four-game win streak for the Nittany Lions.
- Payton Banks, Lamar Stevens, and Shep Garner all scored in the double-digits. Banks posted the team-high of 21 points.
- The game against George Mason is the seventh time these men's basketball programs are facing each other. With the win, PSU's record now stands at 6-1 against the Patriots.
- Head coach Patrick Chambers now sits at 0-1 in meetings against George Mason.
- Following the game with George Mason, Penn State's record against current Atlantic 10 conference opponents is 117-80.
- Payton Banks scored a career-high of five three-pointers. He ended the game with a season-high 21 points.
- It is the second 20-plus scoring output of the season for Banks and fourth of his career.

## ▶ GAME 11: PITT 81, PENN STATE 73

DEC. 10, 2016 | PRUDENTIAL CENTER



**NEWARK, N.J.** - Michael Young had 29 points and nine rebounds as Pittsburgh held on to defeat Penn State 81-73 on Saturday in the Never Forget Tribute Classic.

Jamel Artis had 16 points and eight rebounds, Cameron Johnson scored 10 and Sheldon Jeter added eight points, 10 rebounds and five blocked shots for Pitt.

A 3-pointer by Ryan Luther gave the Panthers (8-2) a 50-26 lead with 16:50 to play but Penn State used an 11-2 run to trim its deficit to 15 about four minutes later. Shep Garner scored four points during a 6-0 spurt that pulled the Nittany Lions within five with 1:50 left but Jeter answered with a 3-pointer and they would get no closer.

Mike Watkins had 17 points and a career-high 15 rebounds, while Tony Carr and Payton Banks scored 13 points apiece for Penn State (6-5). Garner added 12.

- After trailing by as many as 24, Penn State outscored the Panthers 51-39 in the second half, to come within five points of Pitt with less than two minutes to play.
- Penn State started Tony Carr, Shep Garner, Josh Reaves, Lamar Stevens and Mike Watkins against Pittsburgh, marking the first time Penn State has ran the lineup this season. PSU is now 0-1 with said starting five.
- The game against Pitt marked Reaves' first start of the season.
- Four players scored in double figures for Penn State —Mike Watkins (17), Tony Carr (13), Payton Banks (13) and Shep Garner (12). It marked Garner's 10th game in double-figures this season to lead the team. Carr has had eight such games; Banks has had seven while Watkins has had five.
- With 17 points and 15 rebounds, Mike Watkins posted his second double-double of his rookie campaign. It marked the first time the feat has happened since the 2004-2005 season when Geary Claxton achieved the milestone.
- Watkins' 15 rebounds marked the first time that a Penn State player has had 15 or more rebounds since Geary Claxton did so against Purdue on Feb. 18, 2006.
- Penn State edged Pitt in points in the paint (34-30) and bench points (15-9). Banks led all bench scorers with 13.

# ▶ GAME 12: PENN STATE 92. ST. JOHN'S 76

		Total	3-Ptr		Reb	ounds							
	Player	FG-FGA	FG-FGA	FT-FTA	Off	Def Tot	PF	TP	l a	то	Blk	Stl	Mi
11	Stevens, Lamar f	2-5	0-0	5-8	3	1 4	4	9	2	3	0	0	1
23	Reaves, Josh f	6-9	0-2	1-1	1	5 6	3	13	5	3	0	5	3
24	Watkins, Mike f	6-10	0-0	3-5	4	9 13	2	15	4	2	3	1	3
10	Carr, Tony g	4-10	2-3	3-4	1	3 4	0	13	6	4	0	0	3
33	Garner, Shep g	7-12	6-9	1-1	1	3 4	5	21	3	5	0	4	2
00	Banks, Payton	6-13	5-9	0-0	0	3 3		17	3	2	0	0	3
05	Samuel, Terrence	1-3	0-0	2-4	0	2 2	2	4	Ιo	1	0	0	2
21	Washington, Isaiah	0-0	0-0	0-0	0	0 0	1	0	0	0	0	0	
44	Moore, Julian	0-2	0-0	0-0	0	1 1	0	0	Ιo	0	0	1	
	Team				5	1 6				1			
3FG FT	% 1st Half: 9-14 64.3% 2nd	d half: 8	I-27 51.9 I-9 44.4 -13 61.5	1% Gan	ne: 1	28 43 2-64 5 3-23 5 5-23 6	0.0%	92	23	21	3		Dead
ST.	6 % 1st Half: 18-37 48.6% 2n: % 1st Half: 9-14 64.3% 2n: % 1st Half: 7-10 70.0% 2n: JOHN'S 76	d half: 14 d half: 4 d half: 8	i-27 51.9 i-9 44.4 -13 61.5	9% Gan 1% Gan 5% Gan	ne: 3 ne: 1 ne: 1	2-64 5 3-23 5 5-23 6 ounds	0.0% 5.5% 5.2%					F	Dead tebo
3FG FT	96 1st Half: 18-37 48.6% 2n 96 1st Half: 9-14 64.3% 2n 96 1st Half: 7-10 70.0% 2n 1.JOHN'S 76	d half: 14 d half: 4 d half: 8 Total	-27 51.9 -9 44.4 -13 61.5 3-Ptr FG-FGA	9% Gan 1% Gan 5% Gan	ne: 3 ne: 1 ne: 1 Reb	2-64 5 3-23 5 5-23 6 ounds	0.0% 5.5% 5.2%	TP	A	то	Blk	Sti	Deac tebo
ST.	9% 1st Half: 18-37 48.6% 2n 5% 1st Half: 9-14 64.3% 2n 7% 1st Half: 7-10 70.0% 2n JOHN'S 76 Player ELLISON, MALIK f	d half: 14 d half: 4 d half: 8 Total FG-FGA 8-11	-27 51.9 -9 44.4 -13 61.5 3-Ptr FG-FGA 5-6	9% Gan 1% Gan 5% Gan FT-FTA 1-1	ne: 3 ne: 1 ne: 1 Ret Off	2-64 5 3-23 5 5-23 6 ounds Def Tot	0.0% 5.5% 5.2%	TP 22	A 3	<u>то</u> 3	Blk 0	Sti 2	Dead tebo
3FG FT <b>ST.</b> 00 01	% 1st Half: 18-37 48.6% 2n. % 1st Half: 9-14 64.3% 2n. % 1st Half: 9-10 70.0% 2n. JOHN'S 76 Player  ELLISON,MALIK f. AHMED,BASHIR f.	d half: 14 d half: 4 d half: 8 Total FG-FGA 8-11 2-9	3-Ptr FG-FGA 5-6 1-2	9% Gan 1% Gan 5% Gan FT-FTA 1-1 1-1	ne: 3 ne: 1 ne: 1 Ret Off 0 1	2-64 5 3-23 5 5-23 6 ounds Def Tot	0.0% 5.5% 5.2%	TP 22 6	A 3 0	TO 3 5	Blk 0 0	Stl 2	M
3FG FT <b>ST.</b>	% 1st Half: 18-37 48.6% 2n % 1st Half: 9-14 64.3% 2n % 1st Half: 7-10 70.0% 2n JOHN'S 76 Player ELLISON,MALIK f AHMED,BASHIR f YAKWE,KASSOUM f	d half: 14 d half: 4 d half: 8 Total FG-FGA 8-11 2-9 3-6	3-Ptr FG-FGA 5-6 1-2 0-0	9% Gan 1% Gan 5% Gan 1-1 1-1 2-3	ne: 3 ne: 1 ne: 1 Ret Off 0 1 4	2-64 5 3-23 5 5-23 6 ounds Def Tot 1 1 2 3 3 7	0.0% 5.5% 5.2%	TP 22 6 8	A 3 0 3	TO 3 5 0	Blk 0 0	Stl 2 0 0	M
3FG FT <b>ST.</b> 00 01	% 1st Half: 18-37 48.6% 2n, % 1st Half: 9-14 64.3% 2n, % 1st Half: 9-10 70.0% 2n  JOHN'S 76  Player  ELLISON,MALIK f AHMED,BASHIR f YAKWE,KASSOUM c PONDS,SHAMORIE c	Total FG-FGA 8-11 2-9 3-6 3-17	3-Ptr FG-FGA 5-6 1-2 0-0 2-7	9% Gan 1% Gan 5% Gan 1-1 1-1 2-3 4-6	ne: 3 ne: 1 ne: 1 Ret Off 0 1 4 1	2-64 5 3-23 5 5-23 6 ounds Def Tot 1 1 2 3 3 7 4 5	0.0% 5.5% 5.2% PF 1 0 4 3	TP 22 6 8 12	A 3 0 3 4	TO 3 5 0 3	Blk 0 0 1 1	Stl 2 0 0 4	M
3FG FT <b>ST.</b> 00 01 14	% 1st Half: 18-37 48.6% 2n % 1st Half: 9-14 64.3% 2n % 1st Half: 9-14 64.3% 2n JOHN'S 76 Player ELLISON, MALIK r AHMED, BASHIR r YAKWE, KASSOUM c PONDS, SHAMORIE 9 LOVETT, MARCUS 9	Total FG-FGA 8-11 2-9 3-6 3-17 3-9	3-Ptr FG-FGA 5-6 1-2 0-0 2-7 0-3	FT-FTA 1-1 1-1 1-1 2-3 4-6 4-4	ne: 3 ne: 1 ne: 1  Ret Off 0 1 4 1 0	2-64 5 3-23 5 5-23 6 ounds Def Tot 1 1 2 3 3 7 4 5 2 2	0.0% 5.5% 5.2% PF 1 0 4 3 1	TP 22 6 8 12 10	A 3 0 3 4 1	TO 3 5 0 3 6	Blk 0 0 1 1	Stl 2 0 0 4 2	M 3
3FG FT ST. 00 01 14 02	% 1st Half: 18-37 48.6% 2m % 1st Half: 9-14 64.3% 2m /% 1st Half: 7-10 70.0% 2m JOHN'S 76 Player ELLISON,MALIK f YAKWE,KASSOUM c PONDS,SHAMORIE LOVETT,MARCUS g MUSSINI,FEDERICO g	d half: 14 d half: 4 d half: 8 Total FG-FGA 8-11 2-9 3-6 3-17 3-9 1-4	3-Ptr FG-FGA 5-6 1-2 0-0 2-7 0-3	FT-FTA 1-1 1-1 1-1 2-3 4-6 4-4 0-0	Ret Off 0 1 4 1 0 0	2-64 5 3-23 5 5-23 6 ounds Def Tot 1 1 2 3 3 7 4 5 2 2	0.0% 5.5% 5.2% PF 1 0 4 3 1	TP 22 6 8 12 10 2	A 3 0 3 4 1	TO 3 5 0 3 6	Blk 0 0 1 1 0 0	Stl 2 0 0 4 2 1	M 3
## 00 01 14 02 15	% 1st Half: 18-37 48.6% 2n. % 1st Half: 18-37 48.6% 2n. % 1st Half: 9-14 64.3% 2n. % 1st Half: 9-14 64.3% 2n. 3DHN'S 76  Player  ELLISON,MALIK f. AHMED,BASHIR f. YAKWE,KASOUM F. PONDS,SHAMORIE 9. DONDS,SHAMORIE 9. WUSSINI,FEDERICO 9. WUSSINI,FEDERICO 0. WENS,TARIQ	d half: 14 d half: 4 d half: 8 Total FG-FGA 8-11 2-9 3-6 3-17 3-9 1-4 4-7	3-Ptr FG-FGA 5-6 1-2 0-0 2-7 0-3 0-3 0-0	FT-FTA 1-1 1-1 1-1 2-3 4-6 4-4 0-0 3-5	Ret Off 0 1 4 1 0 0 6	2-64 5 3-23 5 5-23 6 ounds Def Tot 1 1 2 3 3 7 4 5 2 2 2 2 5 11	0.0% 5.5% 5.2% PF 1 0 4 3 1 0 5	TP 22 6 8 12 10 2	A 3 0 3 4 1 0 3	TO 3 5 0 3 6 0 3	Blk 0 0 1 1 0 0	Stl 2 0 0 4 2 1 3	M M
3FG FT ST. 00 01 14 02 15 04	1% 121 HHF: 18-37 48 65% 27: 5% 121 HHF: 19-37 48 65% 27: 5% 121 HHF: 19-16 64.3% 27: 5% 121 HHF: 7-10 70.0% 27: 5% 121 HHF: 7-10 HHF:	d half: 14 d half: 8 Total FG-FGA 8-11 2-9 3-6 3-17 3-9 1-4 4-7	3-Ptr FG-FGA 5-6 1-2 0-0 2-7 0-3 0-3 0-0 1-3	FT-FTA 1-1 1-1 2-3 4-6 4-4 0-0 3-5 2-2	Ret Off 0 1 4 1 0 0 6 2	2-64 5 3-23 5 5-23 6 ounds Def Tot 1 1 2 3 3 7 4 5 2 2 2 2 5 11 2 4	0.0% 5.5% 5.2% PF 1 0 4 3 1 0 5	TP 22 6 8 12 10 2 11 5	A 3 0 3 4 1 0 3	TO 3 5 0 3 6 0 3 0	Blk 0 0 1 1 0 0 1 1 0 0	Stil 2 0 0 0 4 2 1 3 3 0	M 3
3FG FT ST. ## 00 01 14 02 15 04 11	% 1st Half: 18-37 48.6% 2n. % 1st Half: 91-46 64.3% 2n. %	d half: 14 d half: 4 d half: 8 Total FG-FGA 8-11 2-9 3-6 3-17 3-9 1-4 4-7	3-Ptr FG-FGA 5-6 1-2 0-0 2-7 0-3 0-3 0-0	FT-FTA 1-1 1-1 1-1 2-3 4-6 4-4 0-0 3-5	Ret Off 0 1 4 1 0 6 2 0	2-64 5 3-23 5 5-23 6 ounds Def Tot 1 1 2 3 3 7 4 5 2 2 2 2 2 2 2 4 0 0	0.0% 5.5% 5.2% PF 1 0 4 3 1 0 5	TP 22 6 8 12 10 2	A 3 0 3 4 1 0 3	TO 3 5 0 3 6 0 3 0 0	Blk 0 0 1 1 0 0	Stl 2 0 0 4 2 1 3	M M
3FG FT ST. ## 00 01 14 02 15 04 11 20	18, 12 Half. 18-37 48.0%, 20 % 18 Half. 19-37 69.0% 2n JOHN'S 76 Player ELLISON, MALIK r FAKNE KASSOUM c FONES, SHAMONIE MUSSIM, FEDERICO OWENS, TARIQ FREUDENBERG, RICHAR WILLIAMS, DARIEN Team	Total FG-FGA 8-11 2-9 3-6 3-17 3-9 1-4 4-7 1-4 0-0	3-Ptr FG-FGA 5-6 1-2 0-0 2-7 0-3 0-3 0-0 1-3 0-0	FT-FTA 1-1 1-1 1-1 2-3 4-6 4-4 0-0 3-5 2-2 0-0	Ret Off 0 1 4 1 0 0 6 2 0 4	2-64 5 3-23 5 5-23 6 ounds Def Tot 1 1 2 3 3 7 4 5 2 2 2 2 5 11 2 4 0 0	0.0% 5.5% 5.2% PF 1 0 4 3 1 0 5 4 0	TP 22 6 8 12 10 2 11 5	A 3 0 3 4 1 0 3 1 0	TO 3 5 0 3 6 0 3 0 0 1	Blk 0 0 1 1 0 0 1 0 0	Sti 2 0 0 4 2 1 3 3 0 0	M M 2 2 3
3FG FT ST. ## 00 01 14 02 15 04 11 20	% 1st Half: 18-37 48.6% 2n. % 1st Half: 91-46 64.3% 2n. %	d half: 14 d half: 8 Total FG-FGA 8-11 2-9 3-6 3-17 3-9 1-4 4-7	3-Ptr FG-FGA 5-6 1-2 0-0 2-7 0-3 0-3 0-0 1-3	FT-FTA 1-1 1-1 2-3 4-6 4-4 0-0 3-5 2-2	Ret Off 0 1 4 1 0 6 2 0	2-64 5 3-23 5 5-23 6 ounds Def Tot 1 1 2 3 3 7 4 5 2 2 2 2 2 2 2 4 0 0	0.0% 5.5% 5.2% PF 1 0 4 3 1 0 5 4 0	TP 22 6 8 12 10 2 11 5	A 3 0 3 4 1 0 3	TO 3 5 0 3 6 0 3 0 0	Blk 0 0 1 1 0 0 1 1 0 0	Stil 2 0 0 0 4 2 1 3 3 0	M M
## 00 01 14 002 15 004 11 20 45	19, 121 Hart. 18-37 48-59, 30 14 14 14 14 14 14 14 14 14 14 14 14 14	Total FG-FGA 8-11 2-9 3-6 3-17 3-9 1-4 4-7 1-4 0-0	3-Ptr FG-FGA 5-6 1-2 0-0 2-7 0-3 0-0 1-3 0-0 9-24	FT-FTA  1-1 1-1 1-1 2-3 4-6 4-4 0-0 3-5 2-2 0-0	Ret Off 0 1 4 1 0 0 6 2 0 4	2-64 5 3-23 5 5-23 6 ounds Def Tot 1 1 2 3 3 7 4 5 2 2 2 2 5 11 2 4 0 0 1 5 22 40	0.0% 5.5% 5.2% PF 1 0 4 3 1 0 5 4 0	TP 22 6 8 12 10 2 11 5	A 3 0 3 4 1 0 3 1 0	TO 3 5 0 3 6 0 3 0 0 1	Blk 0 0 1 1 0 0 1 0 0	Stl 2 0 0 4 4 2 1 3 3 0 0 0 12	M M

NEW YORK - Shep Garner scored 21 points and was 6 for 9 from 3-point range to lead Penn State to a 92-76 victory over St. John's on Sunday in the Holiday Festival at Madison Square Garden.

The Nittany Lions (7-5) took control early by closing the first half on a 35-5 run for a 52-29 lead. Garner had two 3s early in the surge as St. John's (5-7) didn't have a field goal over the final 9:45, missing 10 shots from the field and committing six turnovers.

Garner's effort from beyond the 3-point arc was part of Penn State shooting 13 for 23 from long range (56.5 percent), well above the 33 percent it was hitting this season.

Malik Ellison led the Red Storm with 22 points.

## **▶ POSTGAME NOTES**

- Penn State used a 35-5 run over the final 8:36 of the first half to take a 52-29 lead into halftime. St. John's was held without a field goal for a stretch of 10:31, from 9:47 left in the first half to the 19:16 mark of the second half.
- Penn State's defense stifled the St. John's offense in the back end of the first half, holding the Red Storm from scoring a field goal from 9:47 in the first half until 19:16 in the second - a total of 10:31
- Penn State's 13 3-point field goals marked the most by the team in a single game since 2008. The Nittany Lions tallied 13 vs. NJIT on Nov. 17, 2008. Shep Garner had six, with Payton Banks adding five and Tony Carr two.
- Penn State's 52 points in the first half was the most the team has scored in a first half since Dec. 30, 2006, when the Nittany Lions posted 62 against VMI.
- Mike Watkins posted his third double-double of the season with 15 points and 13 rebounds. It marks the first time a freshman has had three double-doubles since 2003, when Aaron Johnson accomplished the feat.
- Five players scored in double figures against St. John's, marking the first time since the team did so on Nov. 11 against Albany. Shep Garner led the way with 21 points, marking his fifth time this season leading the team in scoring.
- With 92 points scored, Penn State eclipsed the 90-point mark for the first time since Nov. 20, 2014, when the Nittany Lions posted 97 against Charlotte.
- Penn State tallied assists on 72 percent of field goals (23-32), with six players recording multiple assists. Tony Carr led the team with six.

# ▶ GAME 13: PENN STATE 96. MORGAN STATE 55

DEC. 21, 2016 | BRYCE JORDAN CENTER

	organ State 55 • 3-8														
			Total	3-Ptr			oun	ds .							
z	Player			FG-FGA	FT-FTA	Off	Def	Tot	PF	TP	Α	TO	Blk	Stl	Min
21	Thomas, Kyle	f	4-18	4-10	2-2	1	8	9	2	14	1	3	2	0	39
22	Carr, Phillip	f	6-11	0-0	7-8	0	4	4	3	19	0	1	0	0	29
32	Syfax, David	f	1-7	1-3	2-2	0	4	4	1	5	2	5	2	0	29
14	Byers, Tyjhai	С	0-0	0-0	0-0	0	1	1	4	0	0	0	2	0	13
02	Cameron, Martez	g	2-4	0-0	1-3	0	3	3	2	5	2	5	0	2	25
00	Davis, Stanley		1-5	0-0	0-0	1	1	2	3	2	1	1	0	1	10
01	Graves, Isiah		1-3	0-1	2-2	0	1	1	3	4	1	0	0	0	13
0	Gillespie, Antonio		0-3	0-3	0-0	0	2	2	0	0	1	0	0	0	16
12	Ennis, Alex		3-5	0-0	0-0	3	2	5	1	6	0	1	1	1	26
	Team					0	1	1				1			
	Totals		18-56	5-17	14-17	5	27	32	19	55	8	17	7	4	200
	Γ% 1st Half: 3-5 60.0% nn State 96 ◆ 8-5	2nd	Total	-12 91.7	™ Gar	ne: 1	.4-17	-	.4%						0
	Plaver				FT-FTA		oun Def		PF	TP	٨	то	DII	СН	Min
		-	8-11	0-0	4-5	6	2	8	2	20	1	1	O O	0	23
1	Stevens, Lamar Watkins, Mike	f	4-9	0-0	2-3	3	5	8	1	10	0	1	3	1	19
0	Carr. Tony		3-9	1-4	4-4	0	10	10	2	11	8	3	0	2	34
10	Reaves, Josh	9	3-9	0-0	0-0	1	3	4	3	6	6	1	1	4	21
13	Garner, Shep	9	3-9	2-6	2-2	0	2	2	1	10	3	0	0	2	23
00	Banks, Payton	9	4-11	3-8	0-0	0	4	4	2	11	3	1	1	1	23
11	Zemgulis, Davis		1-1	0-0	0-0	1	0	1	2	2	0	0	0	0	5
14	Bostick, Nazeer		1-3	0-1	2-2	0	1	1	3	4	0	0	0	0	7
15	Samuel, Terrence		3-5	1-2	2-2	0	2	2	2	9	2	0	0	0	16
20	Zhao, Alex		0-0	0-0	0-0	0	0	0	0	0	0	0	0	0	2
1	Washington, Isaiah		0-3	0-3	1-2	0	1	1	1	1	0	0	0	0	8
	Hazle, Grant		1-1	0-0	0-0	0	0	0	0	2	0	0	0	0	1
22				0-0	4-4	1	6	7	n	10	0	0	2	1	18
			3-5												10
	Moore, Julian		3-5	0-0	4-4							1			
22 44	Moore, Julian		3-5	0-0	4-4										
FC 3FC	Mooré, Julian Team Totals 5 % 1st Half: 16-36 44.4% 5 % 1st Half: 5-12 41.7% 6 % 1st Half: 12-13 92.3%	2nd 2nd	34-73 half: 18 half: 2- half: 9-	7-24 -37 48.6 -12 16.7 -11 81.8	21-24 % Gar % Gar	13 ne: 3 ne: 2	0 36 14-73 7-24	49 46 29	.2%	96	23	8	7		200 Deadball Sebounds 2
FC 3FC FI Officect Atte	Moore, Julian Team Totals 70 tals 9 % 1st Half: 16-36 44.4% 9 % 1st Half: 5-12 41.7% 7 % 1st Half: 12-13 92.3% tals: Gene Steratore, Tom Ea nical fouls: Morgan State-Cas ndance: 4009	2nd 2nd des, merc	34-73 half: 18 half: 2- half: 9- Kelly Pfei n, Martez	7-24 -37 48.6 12 16.7 11 81.8 fer . Penn St	21-24 5% Gar 5% Gar 5% Gar	1 13 ne: 3 ne: ne: 2	0 36 4-73 7-24	49 46 29	.6% .2% '.5%	96		8		R	Deadball Sebounds
FO SFO Fi Officect Mtte	Moore, Julian Team Totals 5 % 1st Half: 16-36 44.4% 5 % 1st Half: 5-12 41.7% 6 % 1st Half: 12-13 92.3% cials: Gene Steratore, Tom Ea nnical fouls: Morgan State-Candance: 4009 pere by periods	2nd 2nd des, merc	34-73 half: 18 half: 2- half: 9- Kelly Pfei in, Martez	7-24 -37 48.6 12 16.7 11 81.8 fer . Penn St	21-24 5% Gar 5% Gar 5% Gar	1 13 ne: 3 ne: ne: 2	0 36 14-73 7-24 !1-24	1 49 46 29 87	i.6% i.2% i.5%	96	f	8 2nd	Fi	I R	Deadball lebounds 2
FC 3FC Fi Officect Atte	Moore, Julian Team Totals % 1st Half: 16-36 44.4% % 1st Half: 5-12 41.7% % 1st Half: 5-12 41.7% % 1st Half: 12-13 92.3% clash: Gene Steratore, Tom Eanincial Folus: Morgan State-Candance: 4009 pre by periods gan State  [3	2nd 2nd des, merc	34-73   half: 18   half: 2-   half: 9-   Kelly Pfei   n, Martez	7-24 -37 48.6 12 16.7 11 81.8 fer . Penn St	21-24 5% Gar 5% Gar 5% Gar	1 13 ne: 3 ne: ne: 2	0 36 4-73 7-24	1 49 46 29 87	.6% .2% '.5%	96	ř c	8	Fa e Br	I R	Deadball Sebounds

UNIVERSITY PARK, Pa. - Lamar Stevens scored 20 points and Penn State beat Morgan State 96-55. Tony Carr and Payton Banks added 11 apiece and Mike Watkins, Shep Garner and Julian Moore scored 10 each for Penn State (8-5), which has won two straight.

Phillip Carr led Morgan State (3-8) with 19 points and Kyle Thomas added 14.It was the sixth loss in the last seven games for the Bears, who played their second straight without leading scorer Tiwian Kend-

Penn State used a 23-10 run to take a 49-29 halftime lead and never led by less than 18 in the second half.

## **▶ POSTGAME NOTES**

- Penn State posted 90-plus points in consecutive games for the first time since opening the 1995-96 season with at least 90 points vs. its first three opponents (99, vs. VMI, 11/30/95; 99, vs. Vermont, 11/27/95).
- This is the 40th game in program history the Nittany Lions have won by 41 points or more. It is the largest margin of victory (+41) since defeating Gardner Webb by 47 (104-57) on Dec. 19, 2009.
- The Nittany Lions had 27 fast-break points, helped out by season-high tying 11 steals for the second-consecutive game. The fast-break points are the most since tallying 48 against VMI in the 129-111 win on Dec. 30, 2006.
- Penn State outscored Morgan State in the paint, 52-12. The 52 points in the paint are the most since the Lions produced 62 against Mount St. Mary's on Dec. 22, 2013.
- The Nittany Lions finished with 23 assists, their fourth game this season with at least 20 assists. Nearly 60 percent of the team's field goals are off assists, with a 70 percent connection rate over the last two games. Tony Carr leads Penn State with 4.1 assists per game.
- The Nittany Lions forced a five-plus minute scoring drought for the opposing team for the second straight game, holding Morgan State without a point for 5:36 midway through the first half. PSU held St. John's scoreless for 10:31 in the game prior.
- Six players scored in double figures for the first time since Jan. 13, 2015, when the team did so against Indiana.
- With 49 in the first half and 47 in the second, Penn State has scored 40 or more in the last five halves of play.
- The Lions have at least eight regular-season, non-conference wins in each of Chambers' seasons as well. The last time Penn State ended with a loss and failed to reach at least eight wins was in 2010-11.
- · With 11 points and 10 rebounds, Tony Carr recorded his first career double-double.

## ▶ GAME 14: NORTHWESTERN 87, PENN STATE 77 DEC. 27, 2016 | BRYCE JORDAN CENTER

98 Player

O4 Law, Vic

Lumpkin, Sanjay

Endsey, Scottie

McIntosh, Bryant

Brown, Isiah 1-4 3-4 0-0 1-2 0-0 2-5 5-8 8-9 1-4 0-0 1-4 4-4 0-0 0-0 1-4 0-0 2-2 2-2 4-9 1-1 2-4 9-14 5-13 2-9 0-0 1-4 4-9

	Totals		28-63	11-26	20-26	14	27	41	27	87	19	12	5	5	200
FC	3 % 1st Half: 19-34 55.9	% 2nd	1 half: 9	29 31.0	0% Gan	ne: :	28-63	44	.4%						Deadb
3F0	5 % 1st Half: 6-12 50.0	% 2nd	1 half: 5	14 35 7	7% Gan	ne:	11-26	42	396					R	ebou
	T % 1st Half: 7-10 70.0		half: 13				0-26								4
Pe	nn State 77 • 8-6, 0	-1													
			Total	3-Ptr			boun								
00	Player		FG-FGA	FG-FGA	FT-FTA	Off		Tot	PF	TP	A	TO	Blk	Stl	
11	Stevens, Lamar	f	5-10	0-0	2-2	1	3	4	1	12	1	2	0	0	2
24	Watkins, Mike	f	3-4	0-0	2-6	2	6	8	4	8	1	1	3	1	24
10	Carr, Tony	9	5-13	1-4	4-5	0	7	7	4	15	3	3	0	0	3
23	Reaves, Josh	g	7-16	3-6	5-7	2	2	4	3	22	4	2	2	3	3
33	Garner, Shep	9	2-9	0-3	4-8	1		4	0	8	1	1	0	1	3
00	Banks, Payton		1-3	0-1	4-4	0	1	1	4	6	0	1	0	0	2
05	Samuel, Terrence		1-4	0-1	2-2	1	1	2	0	4	0	0	0	1	1
21	Washington, Isaiah		0-0	0-0	0-0	0	0	0	1	0	0	0	0	0	
44	Moore, Julian		1-1	0-0	0-0	1	0	1	2	2	0	1	0	0	
	Team					4	0	4							
	Totals		25-60	4-15	23-34	12	23	35	19	77	10	11	5	6	20
_	5 % 1st Half: 10-33 30.3			-27 55 f		٠.	25-60							- 1	Deadl
	3 % 1st Half: 10-33 30.3 5 % 1st Half: 2-10 20.0		i half: 15	-27 55.0 -5 40.0			4-15		.7%						ebou
	T % 1st Half: 10-15 66.7		1 half: 13				3-34								7
	1 70 13t Hull. 10 15 00.7	20 2110	, man. 1.	15 00	rio Guii			0,	.070						
Offic	cials: Lamont Simpson, Dor	nnie Ep	olev. Stev	e McJunk	ins										
	hnical fouls: Northwestern-	None. I	enn State	-None.											
Atte	endance: 5811														
See	ore by periods	1st	2nd Te	otal					In	0	"	2nd	Fa	urt.	
	thwestern	51		37			Point	s	Paint	T/	0 0	Chano	e Bre	ak	Beno
	n State	32		77			NU		22	1.		15	1		24
rei	III State	32	73 .	,			PSU		38	1	0	13	9	9	12
act	FG - NU 2nd-00:23. PSU 2nd-	00-18							S	core ti	led -	2 time			
	est lead - NU by 24 2nd-05:29		ione									d - 0			

UNIVERSITY PARK, Pa. - Scottie Lindsey scored 17 of his 31 points in the first half and Northwestern beat Penn State 87-77 in the Big Ten opener for both teams.

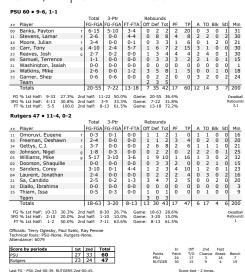
Vic Law added 12 points and grabbed 12 rebounds for the Wildcats (12-2), who won their ninth straight. Josh Reaves led Penn State (8-6) with 22 points while Tony Carr and Lamar Stevens added 15 and 12, respectively.

Penn State mounted a 20-7 run over the final 5:16, capped by a layup and free throw from Shep Garner.

- Penn State moved to 8-6 after Tuesday's 87-77 loss to Northwestern. Penn State is now 0-1 in Big Ten play and 6-3 in home games this season.
- Penn State is now 6-19 in Big Ten openers and is 3-1 when playing Northwestern to open the Big Ten slate. The game also marked the beginning of Penn State's 25th season competing in the Big Ten conference in basketball.
- Penn State's starting lineup consisted of Tony Carr, Shep Garner, Josh Reaves, Lamar Stevens and Mike Watkins for the fourth consecutive game. Penn State is now 2-2 with said starting five.
- After trailing by as many as 24, Penn State made a 17-4 run late in the second half to cut the deficit to single digits with 18.1 seconds remaining.
- PSU won the battle in the paint for its fourth consecutive game, scoring 38 to Northwestern's 22.
- Sophomore guard Josh Reaves led Penn State in scoring for the first time in his career, posting a career-high 22 points for the Nittany Lions.
- Penn State's 23 made free throws were the most the team has made in a game this season.

## ▶ GAME 15: PENN STATE 60, RUTGERS 47

JAN. 1, 2017 | RUTGERS ATHLETICS CENTER



**PISCATAWAY, N.J. (AP)** - Payton Banks had 20 points and Tony Carr had 15 points to lead Penn State past Rutgers 60-47 on Sunday in a New Year's Day matinee.

Penn State (9-6, 1-1) struggled out for the gate. The Nittany Lions went 0 of 10 from the field before Carr made a 3-pointer with 12:51 left in the first half. From that 7-5 deficit, the Lions reached halftime with a 27-23 lead.

Penn State would lead by as many as 18 leading 47-29 11:57 to play. While Penn State would go on a seven minute stretch without a field goal midway through the half, the closest Rutgers was able to get was 49-38 with 5:26 to play.

 $\label{eq:mike-williams} \ \text{Mike Williams had 16 points for Rutgers (11-3, 0-1)}.$ 

## **▶ POSTGAME NOTES**

- Penn State moved to 9-6 following the 60-47 win against Rutgers on Sunday afternoon. Penn State is now 1-1 in Big Ten play and hold a 3-0 record in true road games.
- Penn State started the lineup of Payton Banks, Tony Carr, Julian Moore, Josh Reaves and Lamar Stevens for the first time in the 2016-2017 season. PSU is now 1-0 with the starting five.
- Two Penn State players scored in double figures against Rutgers. Junior Payton Banks led the way with 20 points on a career-high tying five three pointers. Freshman Tony Carr scored 10 of Penn State's first 12 points, posting 15 total against the Scarlet Knights.
- With the win over Rutgers, Penn State earned its earliest Big Ten win since the 2010-2011 season.
- The Nittany Lions continued to find success through the passing, notching assists on 60 percent of the team's field goals, dishing out 12 helpers on 20 field goals.
- Penn State earned a 16-4 advantage in fast break points.
- Penn State is now 4-2 all-time in games played on New Years Day.
- Payton Banks led all players in scoring, going 6-of-15 and 5-of-10 from deep for 20 points, his third 20-plus scoring output of the season
- With five 3-pointers, Banks tied his career-best output from beyond the arc.
- Banks has averaged a team-high 14.7 points per game over the last six games.

# ▶ GAME 16: MICHIGAN 72, PENN STATE 69

JAN. 4, 2017 | CRISLER CENTER

Last FG - PSU 2nd-00:05, MICH 2nd-00:57. Largest lead - PSU by 14 2nd-13:20, MICH by 5 2nd-00:57. PSU led for 30:31. MICH led for 03:35. Game, was field for 01:54.

						Reb									
าก	Player		FG-FGA	FG-FGA	FT-FTA	Off I	Def	Tot	PF	TP	Α	TO	Blk	Stl	Min
	Banks, Payton	f	3-12	2-7	2-2	0	4	4	1	10	1	0	1	0	32
11	Stevens, Lamar	f	6-9	0-0	4-6	3	6	9	5	16	1	5	0	0	19
44	Moore, Julian	с	0-0	0-0	0-0	0	2	2	3	0	1	0	1	0	17
10	Carr, Tony	9	2-9	0-3	1-3	0	5	5	2	5	3	3	0	0	33
23	Reaves, Josh	g	3-5	2-3	3-4	1	1	2	4	11	0	0	2	0	22
04	Bostick, Nazeer		0-0	0-0	0-0	0	0	0	0	0	0	0	0	0	1
	Samuel, Terrence		2-3	0-0	2-2	0	4	4	0	6	2	2	0	1	21
24	Watkins, Mike		4-6	0-0	1-2	3	6	9	1	9	0	0	2	0	23
33	Garner, Shep		4-6	4-6	0-0	0	1	1	1	12	2	3	0	1	32
	Team					2	0	2				1			
	Totals		24-50	8-19	13-19	9	29	38	17	69	10	14	6	2	200
	% 1st Half: 5-6 83.3%	2nd	half: 8	13 61.5		ne: 1		00	.4%						1
	% 1st Hall: 5-6 83.3% higan 72 • 11-4 (1-1		I half: 8-	3-Ptr	no dui		3-19		.4%						•
Mic	higan 72 • 11-4 (1-1		Total			Reb	oun	ds		тр	A	TO	Blk	Sti	
Mic	higan 72 • 11-4 (1-1	)	Total FG-FGA	3-Ptr FG-FGA	FT-FTA	Reb Off I	oun Def	ds Tot	PF		A		Blk 3		Min
Mic	higan 72 • 11-4 (1-1  Player  Wilson, DJ		Total FG-FGA 5-9	3-Ptr		Reb	oun Def	ds Tot		TP 12 12	A 0 1	TO 0 1	Blk 3	1	
Mic ## 05 13	higan 72 • 11-4 (1-1	) f	Total FG-FGA	3-Ptr FG-FGA 0-1	FT-FTA 2-2	Reb Off	oun Def	ds Tot	PF 2	12	0	0	3		Min 38
## 05 13 21	higan 72 • 11-4 (1-1 Player Wilson, DJ Wagner, Moritz Irvin, Zak	f f f	Total FG-FGA 5-9 4-9	3-Ptr FG-FGA 0-1 1-2	FT-FTA 2-2 3-3	Reb Off	Def 3	ds Tot 4 5 4	PF 2 2	12	0	0	3	1 3	Min 38 28
Mic ## 05 13 21 10	higan 72 • 11-4 (1-1 Player Wilson, DJ Wagner, Moritz	f f	Total FG-FGA 5-9 4-9 6-12	3-Ptr FG-FGA 0-1 1-2 0-3	FT-FTA 2-2 3-3 2-4	Reb Off 1 0	Def 3 5	ds Tot 4 5	PF 2 2 1	12 12 14	0 1 4	0 1 1	3 0 0	3 2	Min 38 28 38
## 05 13 21 10	higan 72 • 11-4 (1-1 Player Wilson, DJ Wagner, Moritz Irvin, Zak Walton Jr., Derrick Abdur-Rahkman, M-A	f f f	Total FG-FGA 5-9 4-9 6-12 3-10	3-Ptr FG-FGA 0-1 1-2 0-3 2-6	FT-FTA 2-2 3-3 2-4 6-6	Reb Off I 0 1	Def 3 5 3	ds Tot 4 5 4 6	PF 2 2 1 0	12 12 14 14	0 1 4 2	0 1 1	3 0 0	1 3 2 2	Min 38 28 38 37
Mic 05 13 21 10 12	higan 72 • 11-4 (1-1 Player Wilson, DJ Wagner, Moritz Irvin, Zak Walton Jr., Derrick	f f f	Total FG-FGA 5-9 4-9 6-12 3-10 2-7	3-Ptr FG-FGA 0-1 1-2 0-3 2-6 1-4	FT-FTA 2-2 3-3 2-4 6-6 2-2	Reb Off 1 0 1 0	Def 3 5 3 6 2	ds Tot 4 5 4 6 3	PF 2 2 1 0 4	12 12 14 14 7	0 1 4 2	0 1 1 1	3 0 0 0	1 3 2 2 0	Min 38 28 38 37 21
## 05 13 21 10 12 03 20	higan 72 • 11-4 (1-1 Player Wilson, DJ Wagner, Moritz Irvin, Zak Walton Jr., Derrick Abdur-Rahkman, M-A Simpson, Xavier	f f f	Total FG-FGA 5-9 4-9 6-12 3-10 2-7 1-2	3-Ptr FG-FGA 0-1 1-2 0-3 2-6 1-4 0-1	FT-FTA 2-2 3-3 2-4 6-6 2-2 0-1	Reb Off 1 0 1 0 1	3 5 3 6 2	ds Tot 4 5 4 6 3	PF 2 2 1 0 4 1	12 12 14 14 7 2	0 1 4 2 1	0 1 1 1 1 0	3 0 0 0 0	1 3 2 2 0 1	Min 38 28 38 37 21
Mic 05 13 21 10 12 03 20 22	higan 72 • 11-4 (1-1 Player Wilson, DJ Wagner, Moritz Irvin, Zak Walton Jr., Derrick Abdur-Rahkman, M-A Simpson, Xavier Lonergan, Sean	f f f	Total FG-FGA 5-9 4-9 6-12 3-10 2-7 1-2 0-0	3-Ptr FG-FGA 0-1 1-2 0-3 2-6 1-4 0-1 0-0	FT-FTA 2-2 3-3 2-4 6-6 2-2 0-1 0-0	Reb Off 1 0 1 0 1 1 0	3 5 3 6 2 0	ds Tot 4 5 4 6 3 1	PF 2 2 1 0 4 1 0	12 12 14 14 7 2	0 1 4 2 1 2 0	0 1 1 1 1 0 0	3 0 0 0 0 0	1 3 2 2 0 1	Min 38 28 38 37 21 11
## 05 13 21 10 12 03 20 22 34	higan 72 • 11-4 (1-1 Player Wilson, DJ Wagner, Moritz Irvin, Zak Walton Jr., Derrick Abdur-Rahkman, M-A Simpson, Xavier Lonergan, Sean Robinson, Duncan	f f f	Total FG-FGA 5-9 4-9 6-12 3-10 2-7 1-2 0-0 3-6	3-Ptr FG-FGA 0-1 1-2 0-3 2-6 1-4 0-1 0-0 2-4	FT-FTA 2-2 3-3 2-4 6-6 2-2 0-1 0-0 0-0	Reb Off 1 0 1 0 1 1 0 0	3 5 3 6 2 0 0	ds Tot 4 5 4 6 3 1 0	PF 2 2 1 0 4 1 0 4 4	12 12 14 14 7 2 0 8	0 1 4 2 1 2 0 0	0 1 1 1 1 0 0	3 0 0 0 0 0 0	1 3 2 2 0 1 0 0	Min 38 28 38 37 21 11 1 15 11

**ANN ARBOR, Mich. (AP)** - Derrick Walton scored 12 of his 14 points in the second half, and Michigan stormed back from a 14-point deficit to beat Penn State 72-69. The Wolverines (11-4, 1-1 Big Ten) trailed 54-40 with 12:41 remaining, but Walton helped Michigan snap out of its funk, and there was enough time left to overtake the Nittany Lions (9-7, 1-2). The Wolverines were down 55-42 before a 10-0 run cut into Penn State's lead.

Michigan trailed 61-60 after a 3-pointer by Walton, and moments later, the senior point guard found D.J. Wilson for an alley-oop dunk in transition, giving the Wolverines the lead with 3:28 to go.Michigan led 68-66 in the final minute, but a turnover gave Penn State the ball with 24.2 seconds left. Tony Carr missed a 3-pointer, and Walton made two free throws at the other end to help the Wolverines hold on.

Lamar Stevens had 16 points and nine rebounds for Penn State, but he fouled out late in the second half.

## **▶ POSTGAME NOTES**

- Penn State went on an 8-2 run to take a 14-9 lead at the 11:55 mark in the first half – they would not trail until 3:28 remaining in the second half when Michigan took a 62-61 lead before eventually earning the three-point victory.
- Penn State saw four players finish with 10 or more points Lamar Stevens led with 16, Shep Garner posted 12, Josh Reaves added 11 and Payton Banks posted 10. Penn State is now 4-3 in the 2016-17 season when four Nittany Lions score 10 or more points
- The Nittany Lions saw a large contribution scoring from the bench, with 27 points coming from non-starters. It was the second largest total of bench points this season, behind only the Morgan State game (34 bench points).
- Shooting 48 percent from the field, Penn State had its highest shooting percentage since Dec. 18, when the team shot 50 percent against St. John's.
- Penn State bested Michigan on the boards, pulling down 38 rebounds to Michigan's 27. The 11-plus rebounding margin was Penn State's third highest of the season.
- Following his 12-point performance, junior Shep Garner is now three points shy of becoming Penn State's 32nd 1,000 point scorer.
- With two more blocks, freshman Mike Watkins will climb in to the top 10 in single season blocks.

# ► GAME 17: PENN STATE 72, MICHIGAN STATE 63

JAN. 7, 2017 | THE PALESTRA

		Total	3-Ptr		Rel	oounc	ls							
	Plaver	FG-FGA	FG-FGA	FT-FTA	Off	Def 1	Tot	PF	TP	l a	то	Blk	Stl	Mi
22	Bridges, Miles	2-8	0-3	0-0	0	6	6	4	4	2	3	1	1	2
44	Ward, Nick	6-10	0-0	4-7	1	3	4	1	16	1	2	5	1	2
01	Langford, Joshua	2-6	1-3	0-0	0	2	2	4	5	2	3	0	0	2
05	Winston, Cassius	2-5	1-3	0-0	0	0	0	4	5	3	3	0	1	1
14	Harris, Eron	2-6	2-6	2-2	0	2	2	0	8	1	3	ō	0	2
00	Ahrens, Kyle	0-0	0-0	0-0	0	1	1	0	0	0	0	o	0	-
03	Ellis III. Alvin	2-8	2-4	0-0	0	2	2	5	6	0	2	0	1	1
11	Nairn Jr., Lourawls	6-8	0-2	1-1	0	4	4	1	13	2	0	0	1	2
20	McOuaid, Matt	1-5	1-2	0-0	1	1	2	3	3	0	1	0	1	1
25	Goins, Kenny	0-0	0-0	2-2	Ô	ō	0	1	2	0	0	0	0	1
30	Van Dyk, Matt	0-0	0-0	1-2	0	2	2	3	1	0	0	0	1	
30	Team	0-0	0-0	1-2	2	1	3	,	-		0		_	
_	Totals	23-56	7-23	10-14	4		28	26	62	11	17	6	7	20
	Totals	23-30	7-23	10-14	۱ 4	24	20	20	0.5	111	1/	0	,	20
		d half: 10				3-56		.1%						Deadl
			-13 38.5		ne:			.4%					F	ebou
F	Г % 1st Half: 4-5 80.0% 2r	d half: 6	-9 66.7	7% Gan	ne: 1	0-14	71.	.4%						3
11	Stevens, Lamar	7-12	0-0	4-6	1	5	6	4	18	2	3	0	0	2
44	Moore, Julian	2-6	0-0	0-0	2	2	4	4	4	0	1	2	0	1
		5-10	2-5	2-4					14				0	3
10	Carr, Tony				1	5	6	2	14	3	2	0	0	
10	Carr, Tony Reaves, Josh	3-5	0-2	0-0	1	5	6	2	14	6	2	0	2	3
10 23 33	Carr, Tony Reaves, Josh Garner, Shep	3-5 2-8	0-2 1-6	0-0 3-4	1 1 0	5 3 1	6 4 1	1	14 6 8	3 6 4	2	2	0	3
10 23 33 00	Carr, Tony Reaves, Josh Garner, Shep Banks, Payton	3-5 2-8 3-6	0-2 1-6 2-5	0-0 3-4 3-4	1 0 0	5 3 1 3	6 4 1 3	1 1 1	14 6 8 11	3 6 4 1	2 1 0	0 2 0 1	0	3 2
10 23 33 00 05	Carr, Tony Reaves, Josh Garner, Shep Banks, Payton Samuel, Terrence	3-5 2-8 3-6 0-1	0-2 1-6 2-5 0-1	0-0 3-4 3-4 0-0	1 1 0 0	5 3 1 3 3	6 4 1 3 3	2 1 1 1	14 6 8 11 0	3 6 4 1	2 1 0 2	0 2 0 1	2 0 1 0	3 2 1
10 23 33 00	Carr, Tony Reaves, Josh Garner, Shep Banks, Payton Samuel, Terrence Watkins, Mike	3-5 2-8 3-6	0-2 1-6 2-5	0-0 3-4 3-4	1 0 0	5 3 1 3	6 4 1 3 3 9	1 1 1	14 6 8 11	3 6 4 1	2 1 0	0 2 0 1	0	3 2 1
10 23 33 00 05	Carr, Tony Reaves, Josh Garner, Shep Banks, Payton Samuel, Terrence	3-5 2-8 3-6 0-1	0-2 1-6 2-5 0-1	0-0 3-4 3-4 0-0	1 1 0 0 0 3	5 3 1 3 6 1	6 4 1 3 3	2 1 1 1	14 6 8 11 0	3 6 4 1	2 1 0 2	0 2 0 1	2 0 1 0	3 3 2 1 2
10 23 33 00 05 24	Carr, Tony Reaves, Josh Garner, Shep Banks, Payton Samuel, Terrence Watkins, Mike Team Totals	3-5 2-8 3-6 0-1 4-8	0-2 1-6 2-5 0-1 0-0	0-0 3-4 3-4 0-0 3-6	1 1 0 0 0 3 1	5 3 1 3 6 1	6 4 1 3 9 2	2 1 1 1 4	14 6 8 11 0	3 6 4 1 1	2 2 1 0 2 2	0 2 0 1 0	2 0 1 0 1	3 2 1 2
10 23 33 00 05 24	Carr, Tony Reaves, Josh Garner, Shep Banks, Payton Samuel, Terrence Watkins, Mike Team Totals % 1st Half: 18-30 60.0% 2r	3-5 2-8 3-6 0-1 4-8 26-56 d half: 8	0-2 1-6 2-5 0-1 0-0	0-0 3-4 3-4 0-0 3-6 15-24	1 1 0 0 0 3 1	5 3 1 3 6 1 29	6 4 1 3 3 9 2 38	1 1 1 1 4	14 6 8 11 0	3 6 4 1 1	2 2 1 0 2 2	0 2 0 1 0	2 0 1 0 1	3 3 2 1 2 20 Dead
10 23 33 00 05 24	Carr, Tony Reaves, Josh Garner, Shep Banks, Payton Samuel, Terrence Watkins, Mike Team Totals 3% 1st Half: 18-30 60.0% 27 9% 1st Half: 4-8 50.0% 27	3-5 2-8 3-6 0-1 4-8 26-56 d half: 8	0-2 1-6 2-5 0-1 0-0 5-19 -26 30.8 -11 9.1	0-0 3-4 3-4 0-0 3-6 15-24 3% Gan	1 0 0 0 3 1 9	5 3 1 3 6 1 29	6 4 1 3 3 9 2 38 46.	2 1 1 1 4 18 .4%	14 6 8 11 0	3 6 4 1 1	2 2 1 0 2 2	0 2 0 1 0	2 0 1 0 1	20 20 20 20 20
10 23 33 00 05 24 FG 3FG	Carr, Tony Reaves, Josh Garner, Shep Banks, Payton Samuel, Terrence Watkins, Mike Team Totals % 1st Half: 18-30 60.0% 27 % 1st Half: 4-8 50.0% 27 % 1st Half: 4-6 66.7% 27	3-5 2-8 3-6 0-1 4-8 26-56 d half: 8 d half: 1 d half: 1	0-2 1-6 2-5 0-1 0-0 5-19 -26 30.8 -11 9.1 -18 61.1	0-0 3-4 3-4 0-0 3-6 15-24 1% Gan 1% Gan	1 0 0 0 3 1 9	5 3 1 3 6 1 29	6 4 1 3 3 9 2 38 46.	2 1 1 1 4 18 .4%	14 6 8 11 0	3 6 4 1 1	2 2 1 0 2 2	0 2 0 1 0	2 0 1 0 1	20 20 20 20 20
10 23 33 00 05 24 FO 3FO FI	Carr, Tony Reaves, Josh Garner, Shep Banks, Payton Samuel, Terrence Watkins, Mike Team Totals 5 % 1st Half: 18-30 60.0% 2² 5% 1st Half: 4-8 50.0% 2² 5% 1st Half: 4-8 66.7% 2² 6.18 ist Jacksense, Brian Doralesis: D.J. Carstense, D.J. C	3-5 2-8 3-6 0-1 4-8 26-56 d half: 8 d half: 1 d half: 11 ey, Steve	0-2 1-6 2-5 0-1 0-0 5-19 -26 30.8 -11 9.1 -18 61.1	0-0 3-4 3-4 0-0 3-6 15-24 1% Gan 1% Gan	1 0 0 0 3 1 9	5 3 1 3 6 1 29	6 4 1 3 3 9 2 38 46.	2 1 1 1 4 18 .4%	14 6 8 11 0	3 6 4 1 1	2 2 1 0 2 2	0 2 0 1 0	2 0 1 0 1	20 20 20 20 20
10 23 33 00 05 24 FG 3FG FI	Carr, Tony Reaves, Josh Garner, Shep Sanks, Payton Samuel, Terrence Watkins, Mike Team Totals Totals Se 1st Half: 18-30 60.0% 27 % 1st Half: 4-8 50.0% 27 % 1st Half: 4-6 66.7% 22 Liaks: D.J. Carstensen, Brian Dornincial fouls: Miniogan State-Nomi	3-5 2-8 3-6 0-1 4-8 26-56 d half: 8 d half: 1 d half: 11 ey, Steve	0-2 1-6 2-5 0-1 0-0 5-19 -26 30.8 -11 9.1 -18 61.1	0-0 3-4 3-4 0-0 3-6 15-24 1% Gan 1% Gan	1 0 0 0 3 1 9	5 3 1 3 6 1 29	6 4 1 3 3 9 2 38 46.	2 1 1 1 4 18 .4%	14 6 8 11 0	3 6 4 1 1	2 2 1 0 2 2	0 2 0 1 0	2 0 1 0 1	20 20 20 20 20
10 23 33 00 05 24 FG 3FG FI	Carr, Tony Reaves, Josh Garner, Shep Banks, Payton Samuel, Terrence Watkins, Mike Team Totals 5 % 1st Half: 18-30 60.0% 2² 5% 1st Half: 4-8 50.0% 2² 5% 1st Half: 4-8 66.7% 2² 6.18 ist Jacksense, Brian Doralesis: D.J. Carstense, D.J. C	3-5 2-8 3-6 0-1 4-8 26-56 d half: 8 d half: 1 d half: 11 ey, Steve	0-2 1-6 2-5 0-1 0-0 5-19 -26 30.8 -11 9.1 -18 61.1	0-0 3-4 3-4 0-0 3-6 15-24 1% Gan 1% Gan	1 0 0 0 3 1 9	5 3 1 3 6 1 29	6 4 1 3 3 9 2 38 46.	2 1 1 1 4 18 .4%	14 6 8 11 0	3 6 4 1 1	2 2 1 0 2 2	0 2 0 1 0	2 0 1 0 1	3 3 2 1 2 20 Deadli
10 23 33 00 05 24 FG 3FG FI Office Atte	Carr, Tony Reaves, Josh Garner, Shep Sanks, Payton Samuel, Terrence Watkins, Mike Team Totals 5% 1st Half: 18-30 60.0% 2: 7% 1st Half: 4-8 50.0% 2: 7% 1st Half: 4-8 66.7% 2: 7% 1st Half: 6-8 50.0% conditions of the conditions of	3-5 2-8 3-6 0-1 4-8 26-56 d half: 1 d half: 11 ey, Steve Penn Sta	0-2 1-6 2-5 0-1 0-0 5-19 -26 30.8 -11 9.1 -18 61.1 McJunkinste-None.	0-0 3-4 3-4 0-0 3-6 15-24 1% Gan 1% Gan	1 0 0 0 3 1 9	5 3 1 3 6 1 29 29 26-56 5-19	6 4 1 3 9 2 38 46. 26. 62.	2 1 1 1 1 4 18 .4% .3%	14 6 8 11 0 11 72	3 6 4 1 1 1 1 18	2 2 1 0 2 2 2	0 2 0 1 0 0	2 0 1 0 1 4	3 3 2 1 2 20 20 20 20 6,1
10 23 33 00 05 24 FG 3FG FI Offici Atte	Carr, Tony Reaves, Josh Garner, Shep Sanks, Payton Samuel, Terrence Watkins, Mike Team Totals % 1st Half: 18-30 60.0% 27 % 1st Half: 4-8 60.7% 27 claist . J. Caresteen, Brian Dornincial fouls, Michigan State-Nonndance: 6722	3-5 2-8 3-6 0-1 4-8 26-56 d half: 1 d half: 11 ey, Steve Penn Sta	0-2 1-6 2-5 0-1 0-0 5-19 -26 30.8 -11 9.1 -18 61.1 McJunkinste-None.	0-0 3-4 3-4 0-0 3-6 15-24 1% Gan 1% Gan	1 0 0 0 3 1 9	5 3 1 3 6 1 29 26-56 5-19 15-24	6 4 1 3 9 2 38 46. 26. 62.	2 1 1 1 1 4 18 .4% .3% .5%	14 6 8 11 0 11 72	3 6 4 1 1 1 1 1 18	2 2 1 0 2 2 2	0 2 0 1 0 0	2 0 1 0 1 4	Deadi tebou 6,1
10 23 33 00 05 24 FG 3FG FI Office Mice	Carr, Tony Reaves, Josh Garner, Shep Sanks, Payton Samuel, Terrence Watkins, Mike Team Totals 5% 1st Half: 18-30 60.0% 2: 7% 1st Half: 4-8 50.0% 2: 7% 1st Half: 4-8 66.7% 2: 7% 1st Half: 6-8 50.0% conditions of the conditions of	3-5 2-8 3-6 0-1 4-8 26-56 d half: 1 d half: 1 ey, Steve Penn Sta	0-2 1-6 2-5 0-1 0-0 5-19 -26 30.8 -11 9.1 -18 61.1 McJunkinste-None.	0-0 3-4 3-4 0-0 3-6 15-24 1% Gan 1% Gan	1 0 0 0 3 1 9	5 3 1 3 6 1 29 26-56 5-19 5-24	6 4 1 3 9 2 38 46. 26. 62.	2 1 1 1 1 4 18 .4% .3% .5%	14 6 8 11 0 11 72	3 6 4 1 1 1 1 1 1 1 8	2 2 1 0 2 2 2 13	0 2 0 1 0 0	2 0 1 0 1 4	3 3 2 1 2 20 Deadl tebou 6,1
10 23 33 00 05 24 FG 3FG FI Office Mice	Carr, Tony Reaves, Josh Garner, Shep Banks, Payton Samuel, Terrence Watkins, Mike Team Totals Totals 7, %s 1st Maif: 18-30 60.0% 22 7, %s 1st Maif: 48-5 60.0% 27 7, micklinds: D.C. arstense, Pinn Dermical flouis: Michigan State-Nonnical Flouis: Michigan State Nonnical Flouis: Michigan	3-5 2-8 3-6 0-1 4-8 26-56 d half: 1 d half: 1 ey, Steve Penn Sta	0-2 1-6 2-5 0-1 0-0 5-19 -26 30.8 -11 9.1 -18 61.1 McJunkins te-None.	0-0 3-4 3-4 0-0 3-6 15-24 1% Gan 1% Gan	1 0 0 0 3 1 9	5 3 1 3 6 1 29 26-56 5-19 15-24	6 4 1 3 9 2 38 46. 26. 62.	2 1 1 1 1 4 18 .4% .3% .5%	14 6 8 11 0 11 72	3 6 4 1 1 1 1 1 1 1 8	2 2 1 0 2 2 2	0 2 0 1 0 0	2 0 1 0 1 4	3 3 2 1 2 20 20 20 6,1
10 23 33 00 05 24 FC 3FC FI Offfic Tech Atte	Carr, Tony Reaves, Josh Garner, Shep Banks, Payton Samuel, Terrence Watkins, Mike Team Totals Totals 7, %s 1st Maif: 18-30 60.0% 22 7, %s 1st Maif: 48-5 60.0% 27 7, micklinds: D.C. arstense, Pinn Dermical flouis: Michigan State-Nonnical Flouis: Michigan State Nonnical Flouis: Michigan	3-5 2-8 3-6 0-1 4-8 26-56 d half: 8 d half: 11 d half: 11 ey, Steve Penn Sta	0-2 1-6 2-5 0-1 0-0 5-19 -26 30.8 11 9.1 -18 61.1 McJunkins te-None.	0-0 3-4 3-4 0-0 3-6 15-24 1% Gan 1% Gan	1 0 0 0 3 1 9	5 3 1 3 6 1 29 26-56 5-19 5-24	6 4 1 3 9 2 38 46. 26. 62.	2 1 1 1 1 4 18 4% 3% 5.5%	14 6 8 11 0 11 72	3 6 4 1 1 1 1 1 1 1 8	2 2 1 0 2 2 2 13 13 2nd 2hanc 5 8 1 tim	0 2 0 1 0 0 0 5 5	2 0 1 0 1 4	20 20 20 20 20 20 20 20 20 20 20 20 20 2

**PHILADELPHIA (AP)** - Lamar Stevens scored 18 points and Tony Carr had 14 to lead Penn State to a 72-63 win over Michigan State at the Palestra on Saturday.

The Nittany Lions (10-7, 2-2 Big Ten) pulled off a big win for the program at the famed Philly gym and beat the Spartans for the first time since 2011. The Nittany Lions led almost the entire game and gave thousands of fans who came out in the snow a reason to bellow "We Are!" in the waning minutes.

Nick Ward scored 16 points and was the only player to have a decent game for the Spartans (11-6, 3-1). Michigan State coach Tom Izzo had called his program playing a game at the Palestra one of the few items left on his basketball bucket list.

The Spartans missed too many buckets instead, missing 16 of 23 3s and they shot 37 percent from the floor overall in the second half.

- Penn State earned its first win over Michigan State since 2011 and the first under head coach Patrick Chambers. The Nittany Lions are 3-0 all-time against the Spartans on neutral courts.
- The Nittany Lions have won each of their last three games played in the Palestra.
- With a made jumper at the 12:19 mark in the first half, junior guard Shep Garner became the 33rd Penn State player all-time to eclipse 1,000 career points.
- Penn State effectively distributed the ball, making assists on 69 percent of its field goals – 18 of the 26 Penn State baskets were assisted. Sophomore guard Josh Reaves posted a season-high tying six assists
- Penn State claimed the edge on the boards for the second game in a row, holding a 38-28 advantage in rebounding. The Nittany Lions are 6-1 when out-rebounding their opponent.
- Penn State is now 7-0 this season when holding opponents below 70 points.
- Penn State's six Philadelphia natives showed out in front of the home crowd, providing 76 percent of the teams scoring. Three of the Philadelphians (Stevens, Carr and Moore) finished in double-figure scoring.
- The Nittany Lions keyed in on Michigan State's top player in Miles Bridges to earn the win. The freshman, who leads MSU's scoring efforts with 15.4 points per game, was limited to four points on 25% shooting from the floor.

## ▶ GAME 18: PENN STATE 52. NO. 24 MINNESOTA 50 JAN. 14, 2017 | BRYCE JORDAN CENTER

			Total	3-Ptr			ooun								
00	Player		FG-FGA	FG-FGA	FT-FTA	Off		Tot	PF	TP	Α	TO	Blk		Min
03		f	3-5	0-0	1-2	0	4	4	4	7	0	3	0	2	17
22	Lynch, Reggie	c	5-9	0-0	2-2	1	5	6	1	12	1	2	2	0	32
01	McBrayer, Dupree	9	2-8	1-1	0-0	0	4	4	1	5	1	3	0	2	27
02	Mason, Nate	۹	3-13	0-1	1-2	0	2	2	4	7	4	3	0	3	30
05	Coffey, Amir		2-4	0-1	2-2	1	6	7	1	6	2	4	0	1	34
00	Springs, Akeem		2-8	1-4	0-0	0	2	2	0	5	0	2	0	0	23
21	Konate, Bakary		1-1	0-0	1-1	1	0	1	2	3	0	1	1	0	8
24	Curry, Eric		2-5	0-0	1-2	2	3	5	2	5	0	0	2	0	23
12	Hurt, Michael		0-0	0-0	0-0	0	0	0	0	0	0	1	0	0	6
-	Team					4	0	4		- 1	Ť	1	_	_	
_	Totals	_	20-53	2-7	8-11	9	26	35	15	50	8	20	5	8	200
	i % 1st Half: 2-3 66.7% 2i ' % 1st Half: 4-5 80.0% 2i nn State 52 • 11-7, 3-2		1G	-6 66.7	% Gan	ne:			.7%						1
			Total	3-Ptr			ooun	ds .							
	Player		FG-FGA	FG-FGA	FT-FTA	Off	Def	Tot	PF	TP	Α	TO	Blk	Stl	Mir
11	Stevens, Lamar	f	1-9	0-0	2-2	2	2	4	2	4	0	2	2	0	22
44		f	2-3	0-0	0-0	2	1	3	0	4	0	2	1	0	16
10		9	0-6	0-1	2-2	0	1	1	2	2	1	6	0	Ö	21
23		9	2-11	0-2	5-8	2	6	8	3	9	3	2	1	5	31
33		9	2-7	0-3	2-2	0	ō	ō	1	6	1	2	0	2	38
nn	Banks, Payton	1	3-8	2-7	2-3	1	3	4	0	10	1	0	0	1	29
04	Bostick, Nazeer		0-0	0-0	0-0	0	1	1	ō	0	1	1	0	0	- 5
05	Samuel, Terrence		1-3	0-1	0-0	ō	1	1	0	2	0	0	0	0	14
24	Watkins, Mike		6-9	0-0	3-3	5	10	15	3	15	1	2	1	1	24
	Team					2	1	3	-	-1	ū	1	-	-	
_	Totals		17-56	2-14	16-20	14	26	40	11	52	8	18	5	9	200
3FG FT	% 1st Half: 0-6 0.0% 2	nd	half: 2 half: 10 on, John		% Gan	ne: 1 ne: 1	2-14	14	.3%						Deadb ebour 3
Sco	re by periods 1st		2nd To	otal			Point	_	In Paint	Off T/O		2nd	Fa		Bench
	nesota 32	4		0			Point		30	T/O		5	- 1	3	13
Pen	n State 22	1	30 5	52			PSU		26	12		17	- 1		27

UNIVERSITY PARK, Pa. (AP) - Tony Carr drew a foul on a final drive to the basket and made two free throws with five seconds left to lift Penn State to a 52-50 win over No. 24 Minnesota on Saturday.

Mike Watkins scored 15 points and grabbed 15 rebounds and Payton Banks added 10 points for the Nittany Lions (11-7, 3-2 Big Ten) who recovered from a 32-22 halftime deficit. It was Penn State's first win over a ranked opponent since Feb. 17 when the Nittany Lions beat then-No. 4 Iowa at the Bryce Jordan Center.

Reggie Lynch scored 12 points for the Golden Gophers (15-4, 3-3) who were outscored 26-15 over the final 17 minutes. Minnesota led by as many as 14 in first half.

## **▶ POSTGAME NOTES**

- The Nittany Lions are 3-2 in Big Ten play for the first time under Patrick Chambers, and the first time overall since opening the league slate 3-2 in 2010-11.
- Following the win, Penn State earned its 53rd over a ranked opponent in program history and first this season. The win marked Chambers' seventh win over a ranked opponent.
- The Nittany Lions out-rebounded the Gophers 40-35, improving to 7-1 on the season when coming out on top in boards.
- · Penn State has now won four in a row against the Golden Gophers, the longest win streak vs. a league opponent since the Nittany Lions bested Northwestern in six-consecutive meetings in 2008-11.
- After posting 15 points and career-high tying 15 rebounds, Mike Watkins logged his fourth career double-double. The four double-doubles are a Penn State freshman record.
- The home crowd of 11,759 is the largest Bryce Jordan Center crowd since 2012.
- Penn State started the lineup of Tony Carr, Shep Garner, Julian Moore, Josh Reaves and Lamar Stevens for the second time this season. PSU is now 2-0 with said lineup.
- With 5.2 seconds left on the clock, freshman guard Tony Carr was sent to the free throw line with the game tied 50-50. He made both free throws of the one-and-one to win the game, despite being his only two points.
- · Penn State made its 11th comeback win since 2001 after trailing by at least 14 points and its fourth under Chambers' direction. It was Penn State's first comeback from a deficit of 14 or more points since Dec. 19, 2015 when the Lions rallied from down 17 against Drexel.

## ▶ GAME 19: INDIANA 78. PENN STATE 75

JAN. 18, 2017 | BRYCE JORDAN CENTER

TIME	nana 70 • 13-0, 3-3														
			Total	3-Ptr		Ret	oun	ıds							
	Player		FG-FGA	FG-FGA	FT-FTA	Off	Def	Tot	PF	TP	A	TO	Blk	Stl	Min
03	Anunoby, OG	f	3-7	0-1	0-0	2	1	3	1	6	1	2	1	0	15
31	Bryant, Thomas	с	7-10	0-1	3-3	4	5	9	3	17	1	5	1	0	32
01	Blackmon Jr., James	q	6-14	5-11	0-2	0	5	5	0	17	3	3	0	1	36
02	Newkirk, Josh	9	1-1	0-0	1-2	0	1	1	4	3	0	1	0	0	18
04	Johnson, Robert	q	7-14	3-6	0-0	1	6	7	1	17	3	2	0	0	35
00	Jones, Curtis		2-6	0-1	0-2	0	0	0	3	4	0	0	0	1	14
11	Green, Devonte		2-4	1-3	0-0	0	2	2	3	5	1	1	0	0	14
15	McRoberts, Zach		0-2	0-2	0-0	1	1	2		0	2	1	2	2	15
20	Davis, De'Ron		1-2	0-0	5-6	2	2	4	5	7	0	0	1	1	14
21	McSwain Jr., Freddie		1-1	0-0	0-0	1	1	2	1	2	0	0	0	0	7
	Team					2	0	2				2			
	Totals		30-61	9-25	9-15	13	24	37	23	78	11	17	5	5	200
3FG	% 1st Half: 15-30 50.0% % 1st Half: 5-12 41.7% % 1st Half: 9-13 69.2%	2nd		-31 48.4 -13 30.8 -2 0.0	3% Gar		0-61 9-25 9-15	36	9.2% 5.0% 9.0%						Deadball sebound: 5,1
Pe	nn State 75 • 11-8, 3-	3													
			Total	3-Ptr			oun								
	Player		FG-FGA	FG-FGA	FT-FTA	Off	Def	Tot	PF	TP	A	TO	Blk	Stl	Min
11	Stevens, Lamar	f	3-9	0-0	2-4	1	5	6	2	8	0	1	0	2	20
44	Moore, Julian	f	3-3	0-0	2-2	4	0	4		8	1	0	1	0	25
10	Carr, Tony	g	6-13	2-2	10-11	1	3	4	4	24		2	1	0	36
23	Reaves, Josh	g	2-8	0-2	2-6	1	3	4	4	6	3	3	1	4	29
33	Garner, Shep	a	5-10	4-7	1-2	1	2	3	0	15	2	2	0	2	33

by periods	1st	2nd	Total		In	Off	2nd	Fast
ana	44	34	78	Points IND	Paint 38	T/O	Chance 23	Break
n State	37	38	75	PSU	28	17	17	13
	U 2nd-00:39.				So	ore tied	- 3 times	

FG % 1st Half: 11-34 32.4% 2nd half: 12-26 46.2% Game: 23-60 38.3% SFG % 1st Half: 4-12 33.3% 2nd half: 4-8 50.0% Game: 8-20 40.0% FT % 1st Half: 11-13 84.6% 2nd half: 10-18 55.6% Game: 21-31 67.7%

UNIVERSITY PARK, Pa. (AP) - James Blackmon finished with 17 points and hit a 3-pointer at the buzzer to lift Indiana to a 78-75 win over Penn State. Thomas Bryant and Robert Johnson also scored 17 points each as Indiana (13-6, 3-3 Big Ten) survived a late Penn State rally.

Tony Carr scored a career-best 24 points and Shep Garner added 15 for the Nittany Lions (11-8, 3-3) who trailed by 14 with 9:19 left. It was the second straight win for the Hoosiers (13-6, 3-3 Big Ten) who took control by halftime and led the entire second half until a pair of Lamar Stevens free throws tied the game with less than five seconds left.

The Hoosiers were up 67-53 before Penn State used a short run and an Indiana shooting lull that lasted over four minutes to cut the lead to 75-73 when Garner hit a 3-pointer with 39 seconds left. Stevens stole the ball from Bryant and was fouled on his way down the court to set up the tying shots.

## **▶ POSTGAME NOTES**

- · After trailing by as many as 14, Penn State used a 17-4 run over a 4:33 period late in the second half to tie the game at 75-75, with a pair of Lamar Stevens free throws knotting it up with 4.6 seconds remaining. Indiana's James Blackmon Jr. hit the game-winner as the clock expired.
- Each of the last five games in the Penn State Indiana series have been decided by five or fewer points.
- Penn State forced 17 Indiana turnovers with 10 coming as a result of steals, marking the highest team steal total in Big Ten play this season.
- Freshman Tony Carr set a career high in scoring on 6-of-13 shooting and 10-of-11 free throws, good for 24 points.
- · Juniors Shep Garner and Payton Banks both joined Carr in double figures, scoring 15 and 10 respectively.
- · Following his single-block performance, Mike Watkins ranks tied for 10th in Penn State's single season blocks list with 51.
- Penn State held a 13-6 advantage in fast break points.
- Penn State started the lineup of Tony Carr, Shep Garner, Julian Moore, Josh Reaves and Lamar Stevens for the third straight game. PSU is now 2-1 with said lineup.

# ▶ GAME 20: NO 21 PURDUE 77, PENN STATE 52

JAN. 21, 2017 | MACKEY ARENA

Penn State 52 • 11-9, 3-4 B1G

	Stevens, Land	-		0 0	0 0		-		-	- 1	-	-	-		
24	Watkins, Mike	f	3-5	0-0	0-0	1	2	3	3	6	1	2	3	1	17
10	Carr, Tony	q	2-11	0-2	2-2	1	5	6	1	6	4	2	0	0	30
23	Reaves, Josh	9	4-11	4-6	0-0	2	1	3	0	12	1	2	0	2	26
33	Garner, Shep	q	3-9	0-5	0-0	0	3	3	1	6	3	0	0	0	32
00	Banks, Payton		3-9	2-6	1-2	0	1	1	5	9	0	2	0	1	24
01	Zemgulis, Davis		1-3	1-1	0-0	1	0	1	1	3	0	0	0	0	4
04	Bostick, Nazeer		0-1	0-0	0-0	0	0	0	0	0	0	0	0	1	4
05	Samuel, Terrence		2-6	1-1	1-2	1	2	3	1	6	3	1	0	2	24
20	Zhao, Alex		0-0	0-0	0-0	0	0	0	0	0	0	0	0	0	1
21	Washington, Isaiah		0-1	0-0	0-0	0	0	0	0	0	0	0	0	0	2
22	Hazle, Grant		0-0	0-0	0-0	0	0	0	0	0	0	0	0	0	1
44	Moore, Julian		0-1	0-0	0-0	3	1	4	4	0	0	1	0	0	18
	Team		0.1		0.0	4	1	5		·		1			10
_	Totals		20-64	8-21	4-6	13	17	30	18	52	13	14	3	7	200
	101013									22	13		_	- 1	200
	% 1st Half: 9-32 28.19		half: 11				20-64								Deadball
	6 % 1st Half: 4-10 40.09			11 36.4		ne:	8-21		.1%					R	ebounds
FI	% 1st Half: 1-2 50.09	% 2nd	half: 3	-4 75.0	0% Gar	ne:	4-6	66	.7%						0,1
Pu	rdue 77 • 16-4, 5-2	B1G													
			Total	3-Ptr		Rel	ooun	ds							
	Player		FG-FGA	FG-FGA	FT-FTA	Off	Dof	Tot	PF	TP	Δ	то	RIV	StI	Min
_	Edwards, Vincent	f	4-7	0-0	2-4	2	5	7	2	10	3	1	0	0	27
12															
50	Swanigan, Caleb	f	8-12	1-2	2-4	1	11	12	1	19	4	4	1	1	29
03	Edwards, Carsen	9	5-8	2-4	1-1	0	2	2	2	13	2	3	0	1	25
11	Thompson, P.J.	9	1-4	1-3	0-0	1	2	3	2	3	3	2	0	2	23
31	Mathias, Dakota	9	4-9	2-4	0-0	1	3	4	0	10	4	0	0	0	31
02	McKeeman, Jon		0-0	0-0	0-0	0	0	0	0	0	0	0	0	0	3
05	Smotherman, Basil		1-3	1-3	0-0	0	1	1	1	3	0	0	0	1	7
14	Cline, Ryan		1-4	0-3	0-0	0	2	2	0	2	1	1	0	0	19
15	Luce, Tommy		0-0	0-0	0-0	0	0	0	0	0	2	1	0	0	2
24	Eifert, Grady		2-2	0-0	0-0	0	2	2	0	4	0	0	1	0	3
44	Haas, Isaac		3-3	0-0	2-4	1	1	2	2	8	0	3	3	0	14
55	Albrecht, Spike		1-1	1-1	2-2	1	1	2	2	5	4	1	0	1	17
	Team					0	2	2	-			-	- 3	-	.,
_	Totals		30-53	8-20	9-15	7	32		12	77	23	16	5	6	200
										//	23	10	- >	O	200
	% 1st Half: 15-26 57.79		half: 15				80-53								Deadball
	6 % 1st Half: 6-13 46.29			-7 28.6		ne:			.0%					R	ebounds
FI	% 1st Half: 5-9 55.69	% 2nd	half: 4	-6 66.7	7% Gar	ne:	9-15	60	.0%						4,1
Jefic	ials: D.J. Carstensen, Rob	Riley, I	Bill Ek												
	nnical fouls: Penn State-No	ne. Pur	aue-None												
atte	ndance: 14804														
		1st	2nd To	otal						0					
	re by periods						Point		In Paint	T/	n c	2nd hano		ist	Bench
	n State	23		2			PSU	-	18	ï		9		2 2	18
Pun	due	41	36 7	7			PURI	DUE	34	1		8		5	22
	FG - PSU 2nd-01:50, PURDUE											) time			
arg	est lead - PSU by 2 1st-19:47,	PURDU	E by 26 2n	d-16:28.					Le	ad ch	ange	d - 1	time.		

WEST LAFAYETTE, Ind. (AP) - Caleb Swanigan had 19 points and 12 rebounds, and No. 21 Purdue built an 18-point halftime lead and coasted to a 77-52 victory over Penn State on Saturday.

The Boilermakers (16-4, 5-2 Big Ten) got 13 points from freshman guard Carsen Edwards and 10 each from Dakota Mathias and Vince Edwards.

Josh Reaves led Penn State (11-9, 3-4) with 12 points. The Nittany Lions made only 20 of 64 field goal attempts (31.3 percent) and were outrebounded 39-30. Purdue, which shot 56.6 percent (30 of 53).

- Penn State moved to 11-9 following the 77-52 loss against Purdue on Saturday afternoon. PSU is now 3-4 in Big Ten play and hold a 3-2 record in true road games this season.
- Penn State started the lineup of Tony Carr, Shep Garner, Josh Reaves, Lamar Stevens and Mike Watkins for the first time since Dec. 27 when the team faced Northwestern. Penn State is now 2-3 with said group starting the game.
- Freshman Mike Watkins continued to climb in the single-season record books, moving to sole possession of eighth place in single season blocks after contributing three against Purdue. Watkins now has 54 total blocks this season, needing four more to tie John Amaechi's output in the 1993-94 season.
- Watkins, Amaechi and Calvin Booth are the only three players in Penn State history to have 54 or more blocks in a single season.
- Penn State found success with passing the ball, with 65 percent (13 of 20) of its field goals coming off assists.
- Sophomore Josh Reaves set a career-high in 3-point field goals, scoring 4-of-6 from deep. It was his fifth game of the season in double figures and his second leading the team in scoring.
- Davis Zemgulis, Alex Zhao and Grant Hazle made their first appearances in a Big Ten game this season.

## ► GAME 21: NO. 15 WISCONSIN 82, PENN STATE 55 JAN. 24, 2017 | KOHL CENTER

			Total	3-Ptr			boun								
00	Player		FG-FGA	FG-FGA	FT-FTA	Off	Def	Tot	PF	TP	Α	TO	Blk	Stl	Min
11	Stevens, Lamar	f	2-10	0-0	3-4	1	5	6	3	7	3	0	0	0	29
44	Moore, Julian	f	0-0	0-0	0-0	1	0	1	4	0	0	0	1	0	13
10	Carr, Tony	g	4-7	2-2	2-4	1	1	6	2	12	4	3	1	2	32
23	Reaves, Josh	9	3-6	0-2	0-0	3	3		4	6	0	5	0	1	26
33	Garner, Shep	g	3-7	3-5	0-0	0	1	1	2	9	2	4	0	0	27
00	Banks, Payton		4-12	4-9	0-0	0	0	0	2	12	1	1	0	0	20
01	Zemgulis, Davis		0-0	0-0	0-0	0	1	1	0	0	0	0	0	0	5
04	Bostick, Nazeer		0-1	0-0	0-0	0	0	0	0	0	0	1	0	1	3
05	Samuel, Terrence		3-3	0-0	2-2	0	1	1	1	8	2	2	0	1	22
24	Watkins, Mike		0-3	0-0	1-2	1	4	5	4	1	1	1	2	0	23
	Team					0	2	2							
	Totals		19-49	9-18	8-12	7	18					17	4	5	200
3FC	6 % 1st Half: 12-23 52.2% 6 % 1st Half: 6-10 60.0% F % 1st Half: 3-4 75.0%	2nd	half: 7- half: 3	26 26.9 -8 37.5 -8 62.5	% Gan	ne: 1		50	.8% .0% .7%	55	13	17	*		eadball
3FC	6 % 1st Half: 6-10 60.0%	2nd 2nd	i half: 7- i half: 3 i half: 5	26 26.9 -8 37.5 -8 62.5	% Gan	ne: 1 ne: ne:	19-49 9-18 8-12	38 50 66	.8%	55	13	1/	*		eadball ebounds
3FC	5 % 1st Half: 6-10 60.0% F % 1st Half: 3-4 75.0% sconsin 82 • 17-3, 6-	2nd 2nd	thalf: 7- thalf: 3 thalf: 5	26 26.9 -8 37.5 -8 62.5	% Gan % Gan % Gan	ne: 1 ne: ne:	19-49 9-18 8-12 boun	38 50 66	.8% .0% .7%					R	ebound: 2,2
3F0 F	6 % 1st Half: 6-10 60.0% F % 1st Half: 3-4 75.0%	2nd 2nd	half: 7- half: 3 half: 5 Total FG-FGA	26 26.9 -8 37.9 -8 62.9 3-Ptr FG-FGA	% Gan % Gan % Gan	ne: 1 ne: ne:	19-49 9-18 8-12	38 50 66 ds Tot	.8% .0% .7%	TP	A	то	Blk	Sti	Neadball ebound: 2,2 Min
3F0 F Wi	3 % 1st Half: 6-10 60.0% F % 1st Half: 3-4 75.0% (sconsin 82 ◆ 17-3, 6- Player Hayes, Nigel	2nd 2nd 1	thalf: 7- thalf: 3 thalf: 5 Total FG-FGA	26 26.5 -8 37.5 -8 62.5 3-Ptr FG-FGA	% Gan % Gan % Gan	ne: 1 ne: Rel	19-49 9-18 8-12 boun Def	38 50 66 ds Tot	.8% .0% .7%	TP 9	A 4	TO 0	Blk 0	Sti 2	Min 31
3F0 F Wi	3 % 1st Half: 6-10 60.0% 1 % 1st Half: 3-4 75.0% sconsin 82 ● 17-3, 6- Player Hayes, Nigel Happ, Ethan	2nd 2nd	Total FG-FGA	26 26.5 -8 37.5 -8 62.5 3-Ptr FG-FGA 1-2 0-0	% Gan % Gan % Gan #FT-FTA 4-8 4-8	Ret Off	19-49 9-18 8-12 boun Def 7	38 50 66 ds Tot 8	.8% .0% .7%	TP 9 14	A 4 1	TO 0 4	Blk 0 0	Sti 2	Min 31 26
3F0 F Wi	3 % 1st Half: 6-10 60.0% F % 1st Half: 3-4 75.0% (sconsin 82 ◆ 17-3, 6- Player Hayes, Nigel	2nd 2nd 1	Total FG-FGA 2-7 5-9 6-8	26 26.9 -8 37.5 -8 62.5 3-Ptr FG-FGA 1-2 0-0 2-4	9% Gan 9% Gan 9% Gan 4-8 4-8 2-2	Rel Off	19-49 9-18 8-12 boun Def 7 6	38 50 66 ds Tot 8 8	.8% .0% .7% PF 1 0 2	TP 9 14 16	A 4 1	TO 0 4 2	Blk 0 0	Sti 2 3 0	Min 31 26 21
## 10 22 30	3 % 1st Half: 6-10 60.0% 1 % 1st Half: 3-4 75.0% sconsin 82 ● 17-3, 6- Player Hayes, Nigel Happ, Ethan	2nd 2nd	Total FG-FGA	26 26.5 -8 37.5 -8 62.5 3-Ptr FG-FGA 1-2 0-0	% Gan % Gan % Gan #FT-FTA 4-8 4-8	Ret Off	19-49 9-18 8-12 boun Def 7	38 50 66 ds Tot 8 8 6	.8% .0% .7%	TP 9 14 16 7	A 4 1 1	TO 0 4	Blk 0 0	Sti 2	Min 31 26
3F0 F Wi 10 22 30 03	3 % 1st Half: 6-10 60.0% f % 1st Half: 3-4 75.0% (sconsin 82 • 17-3, 6- Player Hayes, Nigel Happ, Ethan Brown, Vitto	2nd 2nd 1	Total FG-FGA 2-7 5-9 6-8 1-5 8-13	26 26.9 -8 37.5 -8 62.5 3-Ptr FG-FGA 1-2 0-0 2-4 1-3 4-9	FT-FTA 4-8 4-8 2-2 4-4 0-0	Ret Off	19-49 9-18 8-12 boun Def 7 6 3 1 2	38 50 66 ds Tot 8 8 6 3 2	.8% .0% .7% PF 1 0 2 3	TP 9 14 16 7 20	A 4 1 1 1 3	TO 0 4 2 0 2	Blk 0 0 0	Stl 2 3 0 1 0	Min 31 26 21 26 29
## 10 22 30 03 24	3 % 1st Half: 6-10 60.0% f % 1st Half: 3-4 75.0% sconsin 82 • 17-3, 6- Player Hayes, Nigel Happ, Ethan Brown, Vitto Showalter, Zak	2nd 2nd 1	Total FG-FGA 2-7 5-9 6-8 1-5	26 26.9 -8 37.5 -8 62.5 3-Ptr FG-FGA 1-2 0-0 2-4 1-3	9% Gan 9% Gan 9% Gan 4-8 4-8 2-2 4-4	Ret Off	19-49 9-18 8-12 boun Def 7 6 3	38 50 66 ds Tot 8 8 6	.8% .0% .7% PF 1 0 2 3	TP 9 14 16 7	A 4 1 1	TO 0 4 2 0	Blk 0 0 0	Stl 2 3 0 1	Min 31 26 21
## 10 22 30 03 24 00	3 % 1st Half: 6-10 60.0% F % 1st Half: 3-4 75.0% Sconsin 82 ● 17-3, 6- Player Hayes, Nigel Happ, Ethan Brown, Vitto Showalter, Zak Koenid, Bronson	2nd 2nd 1	Total FG-FGA 2-7 5-9 6-8 1-5 8-13 1-6 0-0	26 26.9 -8 37.9 -8 62.9 3-Ptr FG-FGA 1-2 0-0 2-4 1-3 4-9 0-3 0-0	FT-FTA  4-8 4-8 2-2 4-4 0-0 5-5 0-0	Ret Off 1 2 3 2 0 0	19-49 9-18 8-12 boun Def 7 6 3 1 2 0	38 50 66 ds Tot 8 8 6 3 2 0	.8% .0% .7% PF 1 0 2 3 1 3 0	TP 9 14 16 7 20 7	A 1 1 1 3 4 0	TO 0 4 2 0 2 0	Blk 0 0 0 0 0	Stl 2 3 0 1 0 0 0 0	Min 31 26 21 26 29 16 3
3FC	5% 1st Half: 6-10 60.0% f% 1st Half: 3-4 75.0% sconsin 82 • 17-3, 6- Player Hayes, Nigel Happ, Ethan Brown, Vitto Showalter, Zak Koenid, Bronson Trice, D'Mitrik	2nd 2nd 1	Total FG-FGA 2-7 5-9 6-8 1-5 8-13 1-6	26 26.9 -8 37.5 -8 62.5 3-Ptr FG-FGA 1-2 0-0 2-4 1-3 4-9 0-3	FT-FTA 4-8 4-8 2-2 4-4 0-0 5-5	Ret Off 1 2 3 2 0 0	19-49 9-18 8-12 boun Def 7 6 3 1 2 0	38 50 66 ds Tot 8 8 6 3 2	.8% .0% .7% PF 1 0 2 3 1 3	TP 9 14 16 7 20 7	A 4 1 1 1 3 4	TO 0 4 2 0 2	Blk 0 0 0 0	Stl 2 3 0 1 0 0	Min 31 26 21 26 29
## 10 22 30 30 32 4 00 00 1 00 4	i % 1st Half: 6-10 60.0% % 1st Half: 3-4 75.0% sconsin 82 ● 17-3, 6- Player Hayes, Nigel Happ, Ethan Brown, Vitto Showalter, Zak Koeniq, Bronson Trice, D'Mitrik Pritzl, Brevin Ferris, Matt Moesch, Aaron	2nd 2nd 1	Total FG-FGA 2-7 5-9 6-8 1-5 8-13 1-6 0-0 0-0 0-0	26 26.5 -8 37.5 -8 62.5 3-Ptr FG-FGA 1-2 0-0 2-4 1-3 4-9 0-3 0-0 0-0	FT-FTA 4-8 2-2 4-4 0-0 5-5 0-0 0-0	Ret Off 1 2 3 2 0 0 0 0 0 0	19-49 9-18 8-12 boun Def 7 6 3 1 2 0 0 0	38 50 66 ds Tot 8 8 8 6 6 3 2 0 0 0 0	.8% .0% .7% PF 1 0 2 3 1 3 0 0	TP 9 14 16 7 20 7 0 0	A 4 1 1 1 1 3 4 0 0 0 0 0	TO 0 4 2 0 0 1 1 0 0 0	Blk 0 0 0 0 0 0 0 0	Stl 2 3 0 1 0 0 0 0 0 0 0	Min 31 26 21 26 29 16 3 0+ 2
## 10 22 30 33 24 00 01 04 05	;% ist Half: 6-10 60.0% % ist Half: 3-4 75.0% sconsin 82 ● 17-3, 6- Player Hayes, Nigel Happ, Ethan Brown, Vitto Showalter, Zak Koenia, Bronson Trice, D'Mitrik Pritzl, Brevin Ferris, Matt Moesch, Aaron Hill, Jordan	2nd 2nd 1	Total FG-FGA 2-7 5-9 6-8 1-5 8-13 1-6 0-0 0-0	26 26.5 -8 37.5 -8 62.5 3-Ptr FG-FGA 1-2 0-0 2-4 1-3 0-0 0-3 0-0 0-0 0-0	% Gan % Gan FT-FTA 4-8 4-8 2-2 4-4 0-0 5-5 0-0 0-0 0-0	Rel Off 1 2 3 2 0 0 0 0 0 0 0 0 0 0 0 0 0 0 0 0 0	19-49 9-18 8-12 bounn Def 7 6 3 1 2 0 0 0 0	38 50 66 ds Tot 8 8 8 6 3 2 0 0 0 0	.8% .0% .7% PF 1 0 2 3 1 3 0	TP 9 14 16 7 20 7 0 0 0	A 4 1 1 1 1 3 4 0 0 0 0	TO 0 4 2 2 0 0 1 0 0 0 0 0	Blk 0 0 0 0 0 0 0 0 0	Stl 2 3 0 1 0 0 0 0 0	Min 31 26 21 26 29 16 3 0+ 2
## 10 22 30 03 24 00 01	i % 1st Half: 6-10 60.0% % 1st Half: 3-4 75.0% sconsin 82 ● 17-3, 6- Player Hayes, Nigel Happ, Ethan Brown, Vitto Showalter, Zak Koeniq, Bronson Trice, D'Mitrik Pritzl, Brevin Ferris, Matt Moesch, Aaron	2nd 2nd 1	Total FG-FGA 2-7 5-9 6-8 1-5 8-13 1-6 0-0 0-0 0-0	26 26.5 -8 37.5 -8 62.5 3-Ptr FG-FGA 1-2 0-0 2-4 1-3 4-9 0-3 0-0 0-0	FT-FTA 4-8 2-2 4-4 0-0 5-5 0-0 0-0	Ret Off 1 2 3 2 0 0 0 0 0 0	19-49 9-18 8-12 boun Def 7 6 3 1 2 0 0 0	38 50 66 ds Tot 8 8 8 6 6 3 2 0 0 0 0	.8% .0% .7% PF 1 0 2 3 1 3 0 0	TP 9 14 16 7 20 7 0 0	A 4 1 1 1 1 3 4 0 0 0 0 0	TO 0 4 2 0 0 1 1 0 0 0	Blk 0 0 0 0 0 0 0 0	Stl 2 3 0 1 0 0 0 0 0 0 0	Min 31 26 21 26 29 16 3 0+ 2

FG % 1st Half: 11-28 39.3% 2nd half: 15-27 55.6% Game: 26-55 47.3% 3FG % 1st Half: 4-12 33.3% 2nd half: 5-11 45.5% Game: 9-23 39.1% FT % 1st Half: 10-16 62.5% 2nd half: 11-13 84.6% Game: 21-29 72.4% Officials: Terry Oglestby, Firc Curry, Ted Valentine Technical fouls: Penn State-None. Wisconsin-None.

Fast	2nd	Off	In		Total	2nd	1st	Score by periods
	Chance	T/O	Paint	Points	55	22	33	Penn State
2 1	18	17	10 28	PSU WIS	82	46	36	Wisconsin
2	18 - 0 times.	17		WIS	82			Wisconsin Last FG - PSU 2nd-02:11. WIS 2nd

**MADISON, Wis. (AP)** - Bronson Koenig scored 20 points and No. 15 Wisconsin shut down Penn State in the second half on its way to an 82-55 victory. The Badgers (17-3, 6-1 Big Ten) started to shake off the Nittany Lions (11-10, 3-5) after Ethan Happ came alive.

He struggled in the first half, shooting 2 of 6 from the field, in part because Penn State's Mike Watkins blocked him twice in the span of about 5 minutes. But Happ asserted himself to open the second half, scoring on the Badgers' first two possessions to spark a 13-2 run that put Wisconsin up 52-38 on Vitto Brown's 3-pointer. They wouldn't be threatened the rest of the way.

Brown finished with 16 points, while Happ added 14 and eight re-

## **▶ POSTGAME NOTES**

- Penn State moved to 11-10 following the 88-55 loss against Wisconsin on Tuesday evening. Penn State is now 3-5 in Big Ten play and hold a 3-2 record in true road games this season.
- Penn State started the lineup of Tony Carr, Shep Garner, Julian Moore, Josh Reaves and Lamar Stevens against the Badgers, marking the fourth time starting the lineup this season. Penn State is now 2-2 with the starting five.
- With four team blocks tonight, Penn State moved to ninth place all-time in single season team blocks, as the team reached 113 on the year. The 2016-17 Penn State team is now four away blocks from eighth place, in which the 2000-2001 team posted 117 total blocks. PSU out-blocked Wisconsin, 4-1.
- Shooting 50 percent from deep, Penn State earned its highest
   3-point shooting percentage in Big Ten play so far this season.
- Penn State continued to earn most of its points in large part to assists, hitting 68.4 percent of its field goals (13-of-19) coming off assists.
- The Nittany Lions saw a strong bench contribution, out-scoring the Badgers' bench 21-16. Juniors Payton Banks and Terrence Samuel provided 20 of the 21 points.
- Penn State's coaching staff joined more than 4,000 college coaches in sporting sneakers for the annual Coaches vs. Cancer Suits and Sneakers Awareness Week.

## ▶ GAME 22: PENN STATE 71, ILLINOIS 67

JAN. 28, 2017 | BRYCE JORDAN CENTER

		Total	3-Ptr		Dob	nund	le.							
	Player		FG-FGA	FT-FTA				DF	TP	Δ	то	Blk	Stil	Min
12	Black, Leron f	2-6	0-0	0-0	2	3	5	4	4	0	1	0	1	17
22	Morgan, Maverick c	4-7	0-0	2-2	1	0	1	1	10	0	2	0	Ô	22
03	Lucas, Te'Jon	2-8	0-3	0-0	1	1	2	1	4	3	1	0	3	25
05	Coleman-Lands, Jalen o	5-9	3-5	0-0	3	4	7	1	13	0	3	0	2	25
21	Hill, Malcolm	7-15	3-9	2-2	0	6	6	1	19	7	2	0	0	37
01	Tate, Jaylon	0-1	0-0	0-0	0	0	0	1	0	3	1	1	0	15
02	Nichols, Kipper	3-5	1-1	1-1	2	4	6	3	8	0	1	0	0	16
13	Abrams, Tracy	1-5	0-1	0-0	0	1	1	0	2	1	1	0	1	15
33	Thorne Jr., Mike	1-3	0-0	0-3	1	1	2	2	2	0	1	1	0	11
43	Finke, Michael	2-6	1-3	0-0	4	3	7	2	5	1	0	0	0	17
	Team				2	1	3							
	Totals	27-65	8-22	5-8	16	24 4	40	16	67	15	13	2	7	200
Pe	enn State 71 • 12-10, 4-5	Total	3-Ptr			ound								
::	Player	FG-FGA	FG-FGA	FT-FTA	Off I			PF	TP			Blk		Min
11	Stevens, Lamar f	1-7	0-0	1-3	0	2	2	0	3	1	2	0	0	22
44	Moore, Julian f	0-0	0-0	0-0	0	5	5	1	0	1	0	1	1	17
10	Carr, Tony g	6-11	1-2	0-2	0	1	1	2	13	3	1	1	0	32
23	Reaves, Josh g Garner, Shep g	3-6 5-11	0-2	2-2	2	1	3	2	8	3	5	3		30
33														
			4-9	4-4	0	3	3	2	18	1	2	0	1	32
	Banks, Payton	5-8	4-5	3-3	1	0	1	1	17	1	0	1	1	32 27
04	Banks, Payton Bostick, Nazeer	5-8 0-0	4-5 0-0	3-3	1	0	1	1	17	1	0	1	1 0 0	32 27 2
04 05	Banks, Payton Bostick, Nazeer Samuel, Terrence	5-8 0-0 1-2	4-5 0-0 0-0	3-3 0-0 0-0	0 0	0 0 2	0 2	1 0 1	17 0 2	0 3	0	0 0	1 0 0	32 27 2 16
04 05	Banks, Payton Bostick, Nazeer Samuel, Terrence Watkins, Mike	5-8 0-0	4-5 0-0	3-3	1	0	1	1	17	1	0	1	1 0 0	32 27 2
04 05	Banks, Payton Bostick, Nazeer Samuel, Terrence	5-8 0-0 1-2	4-5 0-0 0-0	3-3 0-0 0-0	1 0 0 2 0	0 0 2 7 1	1 0 2 9	1 0 1 3	17 0 2 10	1 0 3 0	0	0 0	1 0 0	32 27 2 16 22
3F	Banks, Payton Bostick, Nazeer Samuel, Terrence Watkins, Mike Team Totals 3 % 1st Half: 18-30 60.0% 2ni 3 % 1st Half: 6-11 54.5% 2ni	5-8 0-0 1-2 5-8 26-53 half: 8	4-5 0-0 0-0 0-0	3-3 0-0 0-0 0-0 10-14 % Gan	1 0 0 2 0 5	0 0 2 7 1 22 2 6-53	1 0 2 9 1 27	1 0 1 3 12 .1%	17 0 2	1 0 3 0	0 0 0 2	1 0 0 2	1 0 0 1 2	32 27 2 16 22
04 05 24 Fr 3Fr F	Banks, Payton Bostick, Nazeer Samuel, Terrence Watkins, Mike Team Totals 3 % 1st Half: 18-30 60.0% 2nd 3 % 1st Half: 6-11 54.5% 2nd	5-8 0-0 1-2 5-8 26-53 I half: 8 I half: 7 om Eades ate-None	4-5 0-0 0-0 0-0 9-18 -7 42.9 -7 42.9	3-3 0-0 0-0 0-0 10-14 % Gan	1 0 0 2 0 5	0 0 2 7 1 22 6-53 9-18	1 0 2 9 1 27	1 0 1 3 12 .1%	17 0 2 10	1 0 3 0	0 0 0 2	1 0 0 2	1 0 0 1 2	32 27 2 16 22 200 Deadball ebounds
04 05 24 Fr 3Fr F Offi Tec Atte	Banks, Payton Bostick, Nazeer Samuel, Terrence Watkins, Mike Team Totals 5 % 1st Half: 18-30 60.0% 2m % 1st Half: 18-30 100.0% 2m // % 1st Half: 3-3 100.0 2m class: Terry Wymer, Pat Driscoll, Thenical foul: Illinois-None. Penol Sendance: 10202	5-8 0-0 1-2 5-8 26-53 8 half: 8 8 half: 3 half: 7 oom Eades ate-None	4-5 0-0 0-0 0-0 9-18 -23 34.8 -7 42.9 -11 63.6	3-3 0-0 0-0 0-0 10-14 % Gan	1 0 0 2 0 5	0 0 2 7 1 22 6-53 9-18	1 0 2 9 1 27	1 0 1 3 12 .1% .0%	17 0 2 10 71	1 0 3 0	0 0 0 2 12	8	1 0 0 1 2 7	32 27 2 16 22 200 Deadball ebounds
04 05 24 Fr 3Fr F Offic Attre Inte	Banks, Payton Bostick, Nazeer Samuel, Terrence Watkins, Mike Team Totals 3 % Ist Helf: 18-30 60.0% 2m 3 % Ist Helf: 18-30 100.0 2m cials: Terry Wann-Pat Driscoll, Thinked Touls: Illinois-None. Penn Sindance: 1020	5-8 0-0 1-2 5-8 26-53 3 half: 8 4 half: 3 6 half: 3 6 half: 3 7 half: 3	4-5 0-0 0-0 0-0 9-18 -7 42.9 -7 42.9	3-3 0-0 0-0 0-0 10-14 % Gan	1 0 0 2 0 5	0 0 2 7 1 22 6-53 9-18	1 0 2 9 1 27 49 50 71	1 0 1 3 12 .1%	17 0 2 10	1 0 3 0	0 0 0 2 12	8	1 0 0 1 2 7	32 27 2 16 22 200 Deadball ebounds

**UNIVERSITY PARK, Pa. (AP)** - Shep Garner scored 18 points, Payton Banks added 17 and Penn State beat Illinois 71-67. Tony Carr and Mike Watkins chipped in 13 and 10 points, respectively, and Watkins pulled down nine rebounds for the Nittany Lions who held on after leading by 20 at halftime. The win snapped a 3-game losing skid for Penn State.

Malcolm Hill led Illinois with 19 points and Jalen Colman-Lands added 13. Penn State (12-10, 4-5 Big Ten) led for all but 1:15 and took control early with pinpoint shooting.

The Nittany Lions made 60 percent of their first half shots and Garner hit the first of his team's nine 3-pointers on his first attempt of the game. Meanwhile, the Illini (13-9, 3-6) endured two scoreless stretches in the first 20 minutes to trail 45-25 at halftime.

## **▶ POSTGAME NOTES**

Last FG - ILL 2nd-00:02, PSU 2nd-02:35. Largest lead - ILL by 2 1st-18:48, PSU by 22 2nd-17:46. ILL led for 01:15, PSU led for 37:33. Game, was tied for 01:12

- With the win, Penn State has four wins in the month of January for the first time since the 2008-09 season.
- With eight team blocks, Penn State moved to seventh all-time in single season team rejections (121 total). The 2016-17 Nittany Lions need 10 more to tie the 1996-97 and 1998-99 squads with 131 blocks, good for fifth all-time.
- Shooting 60 percent from the field in the first half, Penn State tied its best first half efficiency during Big Ten play this season, matching the 60 percent shooting in the first half of the Jan. 7 win over Michigan State.
- Penn State's 29 bench points were the highest total for PSU this season during conference play. Junior forward Payton Banks led the way with 17, while redshirt-freshman forward Mike Watkins added 10 of his own.
- The Nittany Lions capitalized on Illinois' turnovers, scoring on nine of 13 turnovers for 18 points.
- Penn State is now 9-0 in the 2016-17 season when holding opponents under 70 points.
- Twelve of the last 16 meetings between the teams have been decided by five or fewer points.
- With his pair of blocks, Mike Watkins ties John Amaechi's 1993-94 season for seventh all-time in single season blocks (58). Another block will give him sole possession of seventh, while seven more would make his performance this season tied for sixth best all-time.

# ► GAME 23: INDIANA 110, PENN STATE 102 (30T)

FEB. 1, 2017 | ASSEMBLY HALL

Pe	nn State 102 • 1:	2-11, 4-	6 B1G												
			Total	3-Ptr			ooun								
	Player		FG-FGA	FG-FGA	FT-FTA	Off	Def	Tot	PF	TP	Α	TO	Blk	Stl	Min
11	Stevens, Lamar	f	9-17	2-3	6-9	3	5	8	4	26	2	6	0	1	42
44	Moore, Julian	f		0-0	0-0	1	1	2	5	8	1	0	1	1	25
10	Carr, Tony	q	7-17	2-7	7-10	0	5	5	5	23	14	4	0	0	42
23	Reaves, Josh	g		0-1	0-1	1	2	3	5	2	2	1	1	1	23
33	Garner, Shep	q	5-15	4-11	2-5	0	3	3	3	16	3	2	0	1	50
00	Banks, Payton		4-13	2-8	2-2	0	1	1	3	12	1	1	0	2	46
04	Bostick, Nazeer		0-1	0-1	0-0	0	0	0	1	0	0	0	0	0	0+
05	Samuel, Terrence		1-2	1-1	0-2	0	1	1	0	3	1	1	0	0	18
24	Watkins, Mike		6-7	0-0	0-0	1	10	11	2	12	0	1	2	0	29
	Team					1	0	1							
	Totals		37-80	11-32	17-29	7	28	35	28	102	24	16	4	6	275
FG	% 1st Half: 15-30 5	50.0% 2n	d half: 12	-25 48.0	9% OT:	10-2	25 4	0.09	6 (	Same:	37-	80 4	46.39	6 1	Deadball
				-9 33.3		1-8		2.59		Same:			34.49		ebounds
F	% 1st Half: 0-5	0.0% 2n	d half: 8	-10 80.0	0% OT:	9-1	4 6	4.39	6 (	Same:	17-	29	58.69	6	4,2
In	diana 110 • 15-8	. 5-5 B1	G												
		,	Total	3-Ptr		Rel	ooun	ıds							
	Player		FG-FGA	FG-FGA	FT-FTA	Off	Def	Tot	PF	TP	Α	TO	Blk	Stl	Min
13	Morgan, Juwan	f	1-4	0-1	0-1	2	3	5	5	2	0	1	0	1	21
31	Bryant, Thomas	c		1-1	4-8	4	7	11	5	31	1	5	1	2	44
02	Newkirk, Josh	9	9-14	4-8	5-8	0	3	3	4	27	2	4	2	1	46

FG % 1st Half:	18-31	58.1%	2n	d half:	10-	22 4	5.5%	OT:	13-2	5 52.0%	o Gar	ne: 4	11-78	52.6%	Deadbal
3FG % 1st Half:	4-9	44.4%	2n	d half:	1-	6 1	6.7%	OT:	1-6	16.7%	Gar	ne:	6-21	28.6%	Rebounds
FT % 1st Half:	6-9	66.7%	2n	d half:	5-	7 7	1.4%	OT:	11-1	6 68.8%	Gar	ne: 2	2-32	68.8%	4,1
Officials: Gene Steratore, Bo Boroski, Larry Scirotto Senen Steratore, Bo Boroski, Larry Scirotto Steratore Senen State-None. Indiana-None. Steratore 17222															
Score by period	is		1st	2nd	OT	OT2	OT3	Tot	al		In	Off	2no	Fast	
Penn State			37	35	8	13	9	10		Points	Paint	T/O	Chan		
			46	26	8	13	17	11	_	PSU	40	29	10	8	27
Indiana			40	20		13	11/	- 11		IND	66	17	14	8	

**BLOOMINGTON, Ind.** - Indiana and Penn State battled it out in the first triple overtime game between two Power Five teams this season, as the Hoosiers needed career highs from three players to defeat Penn State, 110-102. Sophomore center Thomas Bryant scored 31 points, eight more than his previous best, and grabbed 11 rebounds for the Hoosiers (15-8, 5-5).

Penn State freshman guard Lamar Stevens had a career-high 26 points, while classmate Tony Carr poured in 23 to lead the Penn State attack. Carr added 14 assists, the second most ever in a single game for a Penn State player to log his second double-double of the season. Redshirt freshman Mike Watkins added his sixth double-double of the season coming off the bench with 12 points and a team-high 11 boards.

Newkirk hit a go-ahead 3-pointer for a 98-95 lead with 3:05 remaining in 30T. Indiana freshman guard Devonte Green stole the ensuing inbounds pass and scored on a layup for a five-point lead. The Hoosiers led by as many as 10 points in the final overtime.

- The game against Indiana was Penn State's first triple overtime game since Dec. 11, 1982 when the Nittany Lions lost to Alabama, 75-67.
- Penn State's game at Indiana was just the fifth game in Division I this season to reach triple overtime and the first game between two Power 5 teams to reach three overtime periods.
- The duo of Lamar Stevens and Tony Carr scored 20-plus in the same game for the second time this season, posting 26 and 23 respectively. The freshmen accounted for 48 percent of Penn State's total scoring.
- Penn State saw five players (Stevens, 24; Carr, 23; Shep Garner, 16; Payton Banks, 12; Mike Watkins, 12) reach double figures in the scoring column en route to its highest scoring game of the season. PSU is now 1-2 in games in which five Nittany Lions score 10 or more points.
- The loss marked the first time a Penn State team has scored 100 or more since Dec. 19, 2009, when Penn State took down Gardner-Webb, 104-57. It was the first time Penn State scored 100 points in a Big Ten contest.
- The contest also marked the first time since 2006 that two Big Ten teams each scored over 100 points in the same game.
- Tony Carr (23p, 14a) and Mike Watkins (12p, 11r) became the first Nittany Lion duo to log double-doubles in the same game since Geary Claxton (11p, 11r) and Jamelle Cornley (22p, 11r) did so at Northwestern on Jan. 2, 2008.
- Carr's 14 assists were the second-most in a game in Penn State history and the most since 1973.

# RADIO / TV ROSTER



PAYTON BANKS

Jr. | F | 6-6 | 223

Orange, Calif.



**DAVIS ZEMGULIS**So. | F | 6-6 | 220
Kaunas, Lithuania



NAZEER BOSTICK
Fr. | G | 6-4 | 187
Philadelphia, Pa.



TERRENCE SAMUEL
Jr. | G | 6-3 | 208
Brooklyn, N.Y.



**TONY CARR**Fr. | G | 6-3 | 198
Philadelphia, Pa.



Fr. | F | 6-7 | 218 North Wales, Pa.



**ALEX ZHAO**So. | F | 6-6 | 220

Shenyang, China



ISAIAH WASHINGTON So. | G | 6-2 | 163 Williamsport, Pa.



**GRANT HAZLE**Fr. | F | 6-5 | 192
Kingwood, Texas



**JOSH REAVES**So. | G | 6-4 | 210
Fairfax, Va.



**MIKE WATKINS** R-Fr. | F | 6-9 | 246 Philadelphia, Pa.



SATCHEL PIERCE

Jr. | C | 7-0 | 258

Barberton, Ohio



SHEP GARNER

Jr. | G | 6-2 | 187

Chester, Pa.



**JULIAN MOORE**Jr. | F | 6-10 | 235

Philadelphia, Pa.



PATRICK CHAMBERS

Head Coach

Sixth Season



KEITH URGO Associate Head Coach Sixth Season



DWAYNE ANDERSON
Assistant Coach
Fourth Season



ROSS CONDON Assistant Coach Sixth Season



**DAVID CAPORALETTI**Dir. of Operations
Sixth Season



RYAN DEVLIN Dir. of Player Development Fourth Season



JON SALAZER Athletic Trainer 20th Season



GREG MISKINIS Strength Coach First Season



**DR. GREG BILLY** Team Physician Sixth Season



NICHOLAS COLELLA

Dir. of Recruiting

Second Season