

#### SCORE BY QUARTERS

Team	1st	2nd	3rd	4th	Total
Penn St.	14	7	3	27	51
Maryland	0	7	0	8	15

#### SCORING SUMMARY

Qtr	Time	Scoring Play	V-H
1st	08:41	PSU - #3 D.Cephas 6 yd pass from #15 D.Allar (#91 A.Felkins kick), 8-44, 03:45	7-0
1st	00:02	PSU - #84 T.Johnson 2 yd pass from #15 D.Allar (#91 A.Felkins kick), 8-79, 03:58	14-0
2nd	07:59	UMD - #24 R.Hemby 7 yd pass from #3 T.Tagovailoa (#91 J.Howes kick), 13-75, 07:03	14-7
2nd	02:34	PSU - #44 T.Warren 8 yd pass from #15 D.Allar (#91 A.Felkins kick), 12-75, 05:25	21-7
3rd	09:26	PSU - #91 A.Felkins 30 yd FG, 11-70, 05:30	24-7
4th	13:55	PSU - #3 D.Cephas 15 yd pass from #15 D.Allar (#91 A.Felkins kick), 13-88, 06:15	31-7
4th	11:27	UMD - #6 J.Jones 1 yd pass from #3 T.Tagovailoa (#7 A.Littleton II rush), 7-75, 02:28	31-15
4th	09:14	PSU - #13 K.Allen 10 yd rush (#91 A.Felkins kick), 5-41, 02:03	38-15
4th	07:38	PSU - #91 A.Felkins 35 yd FG, 4-2, 01:26	41-15
4th	02:51	PSU - #91 A.Felkins 39 yd FG, 8-4, 04:41	44-15
4th	01:25	PSU - #9 B.Pribula 6 yd rush (#91 A.Felkins kick), 3-12, 00:47	51-15

#### TIME DETAILS

Kickoff time: 03:40 PM End of Game: 07:12 PM Total elapsed: 03:31

#### OFFICIALS

Referee: Jeffrey Servinski Umpire: James Robinson Linesman: Ryan MacDonald Line judge: John Wiercinski Back judge: Bob Stinson Field judge: Phil Hicks Side judge: Todd Ransom Center judge: Jason Nickleby Replay Official: Tom Herbert

#### WEATHER

Weather: Clear 68 F Wind: South West 5 mph





#### PENN ST.

RUSHING		No.	Gain	Loss	Net	TD	Lg	Avg
Kaytron Allen		14	91	0	91	1	19	6.5
Drew Allar		4	39	0	39	0	21	9.8
Nicholas Singleton		8	22	2	20	0	6	2.5
Beau Pribula		9	27	15	12	1	6	1.3
Tank Smith		1	1	0	1	0	1	1.0
TEAM		1	0	5	-5	0	0	-5.0
	Totals:	37	180	22	158	2	21	4.3
PASSING		C	-A-I	Yds	TD	Lor	ng	Sack
Drew Allar		25-	·34-0	240	4	38	3	0
Beau Pribula		1-	4-0	6	0	6		1
KeAndre Lambert-Smith		0-	1-0	0	0	0		0
	Totals:	26-	·39-0	246	4	38	3	1
RECEIVING		TAF	R No.	Yard	s Y/	<b>۰</b> ۲	TD	Long
KeAndre Lambert-Smith		12	8	95	7	2	0	38
Dante Cephas		7	6	53	1	6	2	15
Tyler Warren		8	4	51	2	2	1	18
Theo Johnson		5	4	19	1	3	1	12
Khalil Dinkins		1	1	16	1	5	0	16
Trey Potts		2	1	6	9	Э	0	6
Omari Evans		1	1	5		1	0	5
Kaytron Allen		1	1	1	(	6	0	1
Kaden Saunders		1	0	0	(	)	0	0
	Totals:	38	26	246	1	19	4	38

PUNTING			No.	Yds	Avg	Lo	ng	In20	тв	
Riley Thompson			2	89	44.5	4	6	1	0	
	Tot	als:	2	89	44.5	4	6	1	0	
RETURNS		Pun	nt Kickoff					Intercept		
	No	Yds	s Lg	No	Yds	Lg	No	Yd	s Lg	
Daequan Hardy	1	3	3	0	0	0	0	0	0	
Nicholas Singleton	0	0	0	2	68	51	0	0	0	
Dominic DeLuca	0	0	0	0	0	0	1	35	35	
Tony Rojas	0	0	0	0	0	0	1	20	20	
Totals:	1	3	3	2	68	51	2	55	5 35	
FIELD GOALS	-		Qtr	Т	ime	Di	st	Re	sult	
Alex Felkins			3rd	09	9:26	30	C	G	DOD	
Alex Felkins			4th	0	7:38	3	5	G	DOD	
Alex Felkins			4th	02	2:51	39	Э	G	DOD	
KICKOFFS			No.	Ya	rds	Avg		тв	OB	
Gabe Nwosu			10	62	26	62.6	5	8	1	
ALL-PURPOSE			Rush	Rc	v KR	P	R	IR	Total	
KeAndre Lambert-Smith			0	95	0	C	)	0	95	
Kaytron Allen			91	1	0	C	)	0	92	
Nicholas Singleton			20	0	68	C	)	0	88	
Dante Cephas			0	53	0	C	)	0	53	
FUMBLES				-	-					

Penn St. - None

Maryland - Tai Felton 1-1, Taulia Tagovailoa 1-1

#### MARYLAND

Billy Edwards Jr.         1         4         0         4         0         4         4.0           Roman Hemby         5         2         2         0         0         1         0.0           Antwain Littleton II         1         0         3         -3         0         0         -3.0           Colby McDonald         1         0         3         -3         0         0         2         5.9           Taulia Tagovailoa         1         6         9         58         -47         0         4         -3.1           PASSING         C-A-I         Yds         TD         Long         Sack           Taulia Tagovailoa         29-39-1         286         2         30         5           Billy Edwards Jr.         2-3-1         -3         0         0         0         0           Totals:         31-42-2         283         2         30         5         5           Billy Edwards Jr.         6         5         31         13         0         20           Octavian Smith Jr.         6         5         31         13         0         20           Jeshan Jones         6         <	RUSHING			No.	G	ain	Loss	N	let	TD	)	Lg	Avg
Antwain Littleton II         1         0         3         3         0         0         -3.0           Colby McDonald         1         0         3         -3         0         0         -3.0           Taulia Tagovailoa         8         3         50         47         0         2         -5.9           Totals:         16         9         58         -49         0         4         -3.1           PASSING         C-A-         Yds         TD         Long         Sack           Taulia Tagovailoa         29-39-1         286         2         30         5           Totals:         31-42-2         283         2         30         5           Totals:         31-42-2         283         2         30         5           RECEIVING         TAR         No.         YAC         TD         Long           Corey Dyches         9         8         60         13         0         0         20           Octavian Smith Jr.         6         5         31         13         0         20         28           Preston Howard         2         1         3	Billy Edwards Jr.			1		4	0		4	0		4	4.0
Colby McDonald         1         0         3         -3         0         0         -3.0           Taulia Tagovailoa         8         3         50         -47         0         2         -5.9           Totals:         16         9         58         -49         0         4         -3.1           PASSING         C-A-I         Yds         TD         Long         Sack           Taulia Tagovailoa         29-39-1         286         2         30         5           Billy Edwards Jr.         2-3-1         3         0         0         0         0           Corey Dyches         9         8         60         19         0         20           Octavian Smith Jr.         6         5         31         13         0         30           Jeshan Jones         6         4         25         11         1         11           Kaden Prather         4         3         58         27         0         28           Preston Howard         2         1         5         1         0         3         12           Rober Smith Jr.         1         1         0         0         0	Roman Hemby			5		2	2		0	0		1	0.0
Taulia Tagovailoa         8         3         50         47         0         2         -5.9           Totals:         16         9         58         49         0         4         -3.1           PASSING         C-A-I         Yds         TD         Long         Sack           Taulia Tagovailoa         29-39-1         286         2         30         5           Billy Edwards Jr.         2.3-1         -3         0         0         0           Totals:         31-42-2         283         2         30         5           RECEIVING         TAR         No.         Yards         YAC         TO         Long           Corey Dyches         9         8         60         19         0         20           Octavian Smith Jr.         6         5         31         13         0         20           Tai Felton         5         4         75         36         0         30           Jeshaun Jones         6         4         25         11         1         11           Kaden Prather         4         2         10         11         1         7           Preston Howard	Antwain Littleton II			1		0	3	- 1	.3	0		0	-3.0
Totals:         16         9         58         -49         0         4         -3.1           PASSING         C-A-I         Yds         TD         Long         Sack           Taulia Tagovailoa         29-39-1         286         2         30         5           Billy Edwards Jr.         2-3-1         -3         0         0         0           Totals:         31-42-2         283         2         30         5           RECEIVING         TAR         No.         Yards         YAC         TD         Long           Corey Dyches         9         8         60         19         0         20           Octavian Smith Jr.         6         5         31         13         0         20           Tai Felton         5         4         75         36         0         30           Jeshaun Jones         6         4         25         11         1         11           Kaden Prather         4         3         58         27         0         28           Preston Howard         2         1         5         1         0         5           Golby McDonald         2         1	Colby McDonald			1		0	3	-	.3	0		0	-3.0
Totals:         16         9         58         -49         0         4         -3.1           PASSING         C-A-I         Yds         TD         Long         Sack           Taulia Tagovailoa         29-39-1         286         2         30         5           Billy Edwards Jr.         2-3-1         -3         0         0         0           Totals:         31-42-2         283         2         30         5           RECEIVING         TAR         No.         Yards         YAC         TD         Long           Corey Dyches         9         8         60         19         0         20           Octavian Smith Jr.         6         5         31         13         0         20           Tai Felton         5         4         75         36         0         30           Jeshaun Jones         6         4         25         11         1         11           Kaden Prather         4         3         58         27         0         28           Preston Howard         2         1         5         1         0         5           Golby McDonald         2         1	Taulia Tagovailoa			8		3	50	-4	47	0		2	-5.9
PASSING         C-A-I         Yds         TD         Long         Sack           Taulia Tagovailoa         29-39-1         286         2         30         5           Billy Edwards Jr.         2-3-1         -3         0         0         0           Totals:         31-42-2         283         2         30         5           RECEIVING         TAR         No.         Yards         YAC         TD         Long           Corey Dyches         0         8         60         19         0         20           Octavian Smith Jr.         5         4         75         36         0         30           Jeshaun Jones         6         4         25         11         1         11           Kaden Prather         4         3         58         27         0         28           Preston Howard         2         1         5         1         0         5         1         11         1           Shaleak Knotts         2         1         3         10         0         0         0         0           Robert Smith Jr.         1         1         0         0         0         0		Tota	ls:	16		9	58	-4	49	0	+	4	-3.1
Taulia Tagovailoa       29-39-1       286       2       30       5         Billy Edwards Jr.       2-3-1       -3       0       0       0       0         Totals:       31-42-2       283       2       30       5         RECEIVING       TAR       No.       Yards       YAC       TD       Long         Corey Dyches       9       8       60       19       0       20         Catavian Smith Jr.       6       5       31       13       0       20         Tai Felton       5       4       75       36       0       30         Jeshaun Jones       6       4       25       11       1       11         Kaden Prather       4       3       58       27       0       28         Preston Howard       2       1       5       1       0       5       11       11       1       7         Shaleak Knotts       2       1       3       10       0       3       3       12       30         Antwain Littleton II       1       1       0       0       0       0       0       0       0       0			I	I	I	I		1	I		1		I
Billy Edwards Jr.       2-3-1       -3       0       0       0         Totals:       31-42-2       283       2       30       5         RECEIVING       TAR       No.       Yards       YAC       TD       Long         Corey Dyches       9       8       60       19       0       20         Octavian Smith Jr.       6       5       31       13       0       20         Tai Felton       5       4       75       36       0       30         Jeshaun Jones       6       4       25       11       1       11         Kaden Prather       4       3       58       27       0       28         Preston Howard       2       2       16       5       0       12         Roman Hemby       4       2       10       11       1       7         Shaleak Knotts       2       1       3       100       0       3         Robert Smith Jr.       1       1       0       0       0       0       0         Antwain Littleton II       1       0       0       0       0       0       0       0       0 </td <td>PASSING</td> <td></td> <td></td> <td>С</td> <td>-A-</td> <td>-1</td> <td>Yds</td> <td>Т</td> <td>D</td> <td>Lo</td> <td>ong</td> <td>1</td> <td>Sack</td>	PASSING			С	-A-	-1	Yds	Т	D	Lo	ong	1	Sack
Totals:         31-42-2         283         2         30         5           RECEIVING         TAR         No.         Yards         YAC         TD         Long           Corey Dyches         9         8         60         19         0         20           Octavian Smith Jr.         6         5         31         13         0         20           Tai Felton         5         4         75         36         0         30           Jeshaun Jones         6         4         25         11         1         11           Kaden Prather         4         3         58         27         0         28           Preston Howard         2         2         16         5         0         12           Roman Hemby         4         2         10         11         1         7           Shaleak Knotts         2         1         3         100         0         3           Robert Smith Jr.         1         1         0         0         0         0         0           Autwain Littleton II         1         0         0         0         0         0         0         0	Taulia Tagovailoa			29	-39	9-1	286	2	2	3	30		5
RECEIVING       TAR       No.       Yards       YAC       TD       Long         Corey Dyches       9       8       60       19       0       20         Octavian Smith Jr.       6       5       31       13       0       20         Tai Felton       5       4       75       36       0       30         Jeshaun Jones       6       4       25       11       1       11         Kaden Prather       4       3       58       27       0       28         Preston Howard       2       2       16       5       0       12         Roman Hemby       4       2       10       11       1       7         Shaleak Knotts       2       1       3       10       0       3         Robert Smith Jr.       1       1       0       0       0       0         Antwain Littleton II       1       0       0       0       0       0         Totals:       4       180       45.0       51       2       0         Colton Spangler       4       180       45.0       51       2       0         RETURNS	Billy Edwards Jr.			2	-3-	1	-3	(	0		0		0
Corey Dyches         9         8         60         19         0         20           Octavian Smith Jr.         6         5         31         13         0         20           Tai Felton         5         4         75         36         0         30           Jeshaun Jones         6         4         25         11         1         11           Kaden Prather         4         3         58         27         0         28           Preston Howard         2         2         16         5         0         12           Roman Hemby         4         2         10         11         1         7           Shaleak Knotts         2         1         3         10         0         3           Robert Smith Jr.         1         1         0         0         0         0           Attwain Litleton II         1         0         0         0         0         0         0           PUNTING         No.         Yds         Avg         Log         No         TB           Colton Spangler         4         180         45.0         51         2         0		Tota	als:	31	-42	2-2	283	1	2	3	30		5
Corey Dyches         9         8         60         19         0         20           Octavian Smith Jr.         6         5         31         13         0         20           Tai Felton         5         4         75         36         0         30           Jeshaun Jones         6         4         25         11         1         11           Kaden Prather         4         3         58         27         0         28           Preston Howard         2         2         16         5         0         12           Roman Hemby         4         2         10         11         1         7           Shaleak Knotts         2         1         3         10         0         3           Robert Smith Jr.         1         1         0         0         0         0           Antwain Litleton II         1         0         0         0         0         0         0           Colton Spangler         4         180         45.0         51         2         0           RETURNS         Punt         No         Yds         Lg         No         0         0	PECEIVING			ТЛІ	D	No	Vara		v		т	<b>_</b>	long
Octavian Smith Jr.       6       5       31       13       0       20         Tai Felton       5       4       75       36       0       30         Jeshaun Jones       6       4       25       11       1       11         Kaden Prather       4       3       58       27       0       28         Preston Howard       2       2       16       5       0       12         Roman Hemby       4       2       10       11       1       7         Shaleak Knotts       2       1       3       10       0       3         Robert Smith Jr.       1       1       0       0       0       0         Antwain Littleton II       1       0       0       0       0       0         Totals:       42       31       283       135       2       30         PUNTING       No.       Yds       Avg       Long       nl20       TB         Colton Spangler       4       180       45.0       51       2       0         Tarheeb Still       1       2       2       0       0       0       0       0      <				1		-	1	15		-		- T	-
Tai Felton       5       4       75       36       0       30         Jeshaun Jones       6       4       25       11       1       11         Kaden Prather       4       3       58       27       0       28         Preston Howard       2       2       16       5       0       12         Roman Hemby       4       2       10       11       1       7         Shaleak Knotts       2       1       3       10       0       3         Robert Smith Jr.       1       1       0       0       0       0         Antwain Littleton II       1       0       0       0       0       0         Totals:       42       18       45.0       51       2       0         Colton Spangler       4       180       45.0       51       2       0         RETURNS       Punt       Kickoff       No.       Yds       Lg       No       Yds       Lg       No       0       0       0       0         Colton Spangler       4       180       45.0       51       2       0       0       0       0       0       <						-				-	-		
Jeshaun Jones         6         4         25         111         1         111           Kaden Prather         4         3         58         27         0         28           Preston Howard         2         2         16         5         0         12           Roman Hemby         4         2         10         11         1         7           Shaleak Knotts         2         1         5         1         0         5           Colby McDonald         2         1         1         0         0         0         0           Antwain Littleton II         1         0         0         0         0         0         0           Antwain Littleton II         1         0         0         0         0         0         0           Colton Spangler         4         180         45.0         51         2         0           RETURNS         Punt         Kickoff         No.         Yds         Lg         No         Yds         Lg         No         0         0         0         0         0         0         0         0         0         0         0         0         0<				-			-			-	-		-
Kaden Prather       4       3       58       27       0       28         Preston Howard       2       2       16       55       0       12         Roman Hemby       4       2       10       11       1       7         Shaleak Knotts       2       1       55       1       0       55         Colby McDonald       2       1       3       10       0       3         Robert Smith Jr.       1       1       0       0       0       0         Antwain Littleton II       1       0       0       0       0       0         PUNTING       No.       Yds       Avg       Long       In20       TB         Colton Spangler       4       180       45.0       51       2       0         RETURNS       Punt       Kickoff       Intercept       No       Yds       Lg       No       0       0       0       0         Tarheeb Still       1       2       2       0       0       0       0       0       0       0       0       0       0       0       0       0       0       0       0       0       0				-		-	-		-	-	-		
Preston Howard       2       2       16       5       0       12         Roman Hemby       4       2       10       11       1       7         Shaleak Knotts       2       1       5       1       0       5         Colby McDonald       2       1       3       10       0       3         Robert Smith Jr.       1       1       0       0       0       0       0         Antwain Littleton II       1       0       0       0       0       0       0         PUNTING       No.       Yds       Avg       Long       In20       TB         Colton Spangler       4       180       45.0       51       2       0         RETURNS       Punt       Kickoft       Intercept       0       0       0       0         Tarheeb Still       1       2       2       0       0       0       0       0       0         Tarheeb Still       1       2       2       1       0       0       0       0       0         Tarheeb Still       1       2       2       1       0       0       0       0       0 <td></td> <td></td> <td></td> <td>-</td> <td></td> <td>-</td> <td>-</td> <td></td> <td></td> <td></td> <td></td> <td></td> <td></td>				-		-	-						
Roman Hemby       I <thi< th=""> <thi< td=""><td></td><td></td><td></td><td></td><td></td><td>-</td><td></td><td></td><td>-</td><td></td><td>-</td><td></td><td>-</td></thi<></thi<>						-			-		-		-
Shaleak Knotts       2       1       5       1       0       5         Colby McDonald       2       1       3       10       0       3         Robert Smith Jr.       1       1       1       0       2       0       0         Antwain Littleton II       1       0       0       0       0       0       0         Totals:       42       31       283       135       2       30         PUNTING       No.       Yds       Avg       Long       In20       TB         Colton Spangler       4       180       45.0       51       2       0         Totals:       1       2       2       0       0       0       0       0       0         Tarheeb Still       1       2       2       1       0       0       0       0						_	-				-		
Colby McDonald         2         1         3         10         0         3           Robert Smith Jr.         1         1         0         0         0         0         0           Antwain Littleton II         1         0         0         0         0         0         0         0           Totals:         42         31         283         135         2         30           PUNTING         No.         Yds         Avg         Long         In20         TB           Colton Spangler         4         180         45.0         51         2         0           RETURNS         Punt         Kickoff         Intercept           No         Yds         Lg         No         Yds         Lg         No         0						_							-
Robert Smith Jr.       1       1       1       0       2       0       0         Antwain Littleton II       1       0       0       0       0       0       0         Totals:       42       31       283       135       2       30         PUNTING       No.       Yds       Avg       Long       In20       TB         Colton Spangler       4       180       45.0       51       2       0         RETURNS       Punt       Kickoff       Intercept         No       Yds       Lg       No       Yds       Lg       No       Yds       Lg         Tarheeb Still       1       2       2       0       0       0       0       0       0       0         Totals:       1       2       2       0       0       0       0       0       0       0       0         Tarheeb Still       1       2       2       1       0       0       0       0       0       0         Totals:       1       2       2       1       0       0       0       0       0       0         FIELD GOALS       No. <td></td> <td></td> <td></td> <td></td> <td></td> <td></td> <td>-</td> <td></td> <td></td> <td></td> <td>-</td> <td></td> <td></td>							-				-		
Antwain Littleton II       1       0       0       0       0       0         Totals:       42       31       283       135       2       30         PUNTING       No.       Yds       Avg       Long       In20       TB         Colton Spangler       4       180       45.0       51       2       0         RETURNS       Punt       Kickoff       Intercept         No       Yds       Lg       No       Yds       Lg       No       90       <				-			-			-	-		-
Totals:         42         31         283         135         2         30            No.         Yds         Avg         Long         In20         TB           Colton Spangler         4         180         45.0         51         2         0           RETURNS         Punt         Kickoff         Intercept           No         Yds         Lg         No         Yds         Lg         No         Yds         Lg         No         Yds         Lg         0				-			-		_	_	-		-
PUNTING         No.         Yds         Avg         Long         In20         TB           Colton Spangler         4         180         45.0         51         2         0           Totals:         4         180         45.0         51         2         0           RETURNS         Punt         Kickoff         Intercept           No         Yds         Lg         No         Yds         Lg         No         Yds         Lg           Tarheeb Still         1         2         2         0		Tot	als:	42		31	283	2	13	35	2	2	
Colton Spangler         4         180         45.0         51         2         0           Totals:         4         180         45.0         51         2         0           RETURNS         Punt         Kickoff         Intercept           No         Yds         Lg         No         Ø <thø< th="">         Ø         <thø<< td=""><td>PUNTING</td><td></td><td></td><td></td><td>- 1</td><td></td><td>1</td><td></td><td></td><td></td><td></td><td></td><td></td></thø<<></thø<>	PUNTING				- 1		1						
RETURNS         Punt         Kickoff         Intercept           No         Yds         Lg         No         Yds         Lg         No         Yds         Lg           Tarheeb Still         1         2         2         0 <td< td=""><td>Colton Spangler</td><td></td><td></td><td>4</td><td></td><td>180</td><td>45.0</td><td>)</td><td>5</td><td>1</td><td></td><td>2</td><td>0</td></td<>	Colton Spangler			4		180	45.0	)	5	1		2	0
No         Yds         Lg         No         Yds         Lg         No         Yds         Lg           Tarheeb Still         1         2         2         0 <td></td> <td>Tota</td> <td>als:</td> <td>4</td> <td></td> <td>180</td> <td>45.0</td> <td>)</td> <td>5</td> <td>1</td> <td></td> <td>2</td> <td>0</td>		Tota	als:	4		180	45.0	)	5	1		2	0
Tarheeb Still         1         2         2         0         <	RETURNS		Pur	nt			Kicko	ff			Int	erc	ept
Caleb Wheatland         0         0         1         0		No	Yd	s L	g	No	Yds	L	.g	No	) '	Yds	s Lg
Totals:         1         2         2         1         0 </td <td>Tarheeb Still</td> <td>1</td> <td>2</td> <td>2</td> <td></td> <td>0</td> <td>0</td> <td>(</td> <td>0</td> <td>0</td> <td></td> <td>0</td> <td>0</td>	Tarheeb Still	1	2	2		0	0	(	0	0		0	0
FIELD GOALS         Qtr         Time         Dist         Result           KICKOFFS         No.         Yards         Avg         TB         OB           Jack Howes         3         187         62.3         1         0           ALL-PURPOSE         Rush         Rcv         KR         PR         IR         Total           Tai Felton         0         75         0         0         0         75           Corey Dyches         0         60         0         0         0         58	Caleb Wheatland	0	0	C	)	1	0	(	0	0		0	0
KICKOFFS         No.         Yards         Avg         TB         OB           Jack Howes         3         187         62.3         1         0           ALL-PURPOSE         Rush         Rcv         KR         PR         IR         Total           Tai Felton         0         75         0         0         0         75           Corey Dyches         0         60         0         0         0         60           Kaden Prather         0         58         0         0         0         58	Totals:	1	2	2	2	1	0		0	0		0	0
KICKOFFS         No.         Yards         Avg         TB         OB           Jack Howes         3         187         62.3         1         0           ALL-PURPOSE         Rush         Rcv         KR         PR         IR         Total           Tai Felton         0         75         0         0         0         75           Corey Dyches         0         60         0         0         0         60           Kaden Prather         0         58         0         0         0         58													
KICKOFFS         No.         Yards         Avg         TB         OB           Jack Howes         3         187         62.3         1         0           ALL-PURPOSE         Rush         Rcv         KR         PR         IR         Total           Tai Felton         0         75         0         0         0         75           Corey Dyches         0         60         0         0         0         60           Kaden Prather         0         58         0         0         0         58	FIELD GOALS			Oi	h <b>r</b>	т	imo		Die	st		Ro	eult
Jack Howes         3         187         62.3         1         0           ALL-PURPOSE         Rush         Rcv         KR         PR         IR         Total           Tai Felton         0         75         0         0         0         75           Corey Dyches         0         60         0         0         0         60           Kaden Prather         0         58         0         0         0         58				G		- 1	inic			51		TIC.	sun
Jack Howes         3         187         62.3         1         0           ALL-PURPOSE         Rush         Rcv         KR         PR         IR         Total           Tai Felton         0         75         0         0         0         75           Corey Dyches         0         60         0         0         0         60           Kaden Prather         0         58         0         0         0         58													
Jack Howes         3         187         62.3         1         0           ALL-PURPOSE         Rush         Rcv         KR         PR         IR         Total           Tai Felton         0         75         0         0         0         75           Corey Dyches         0         60         0         0         0         60           Kaden Prather         0         58         0         0         0         58													
ALL-PURPOSE         Rush         Rcv         KR         PR         IR         Total           Tai Felton         0         75         0         0         0         75           Corey Dyches         0         60         0         0         0         60           Kaden Prather         0         58         0         0         58	KICKOFFS			No		Ya	ards	A	٩vg		TE	3	OB
Tai Felton         0         75         0         0         75           Corey Dyches         0         60         0         0         60         60         60         60         60         60         60         60         60         60         60         58         60         60         58         60         60         58         60         60         58         60         60         58         60         60         58         60         60         58         60         60         58         60         60         58         60         60         58         60         60         58         60         60         60         58         60         60         58         60         60         58         60         60         58         60         60         58         60         60         58         60         60         58         60         60         58         60         60         58         60         60         58         60         60         58         60         60         58         60         60         58         60         60         58         60         60         58         60	Jack Howes			3		1	87	6	62.3	3	1		0
Corey Dyches         0         60         0         0         60           Kaden Prather         0         58         0         0         58	ALL-PURPOSE			Ru	sh	Ro	v K	R	P	R	IR		Total
Kaden Prather         0         58         0         0         58	Tai Felton			0	)	7	5 0	)	0		0		75
	• •			0	)	6	0 0	)	0	)	0		60
Octavian Smith Jr. 0 31 0 0 31								)	0		0		58
	Octavian Smith Jr.			0	)	3	1 (	)	0	)	0		31





FULL GAME	PSU	UMD
FIRST DOWNS	25	15
Rushing	11	0
Passing	13	11
Penalty	1	4
NET YARDS RUSHING	158	-49
Rushing Attempts	37	16
Average Per Rush	4.3	-3.1
Rushing Touchdowns	2	0
Yards Gained Rushing	180	9
Yards Lost Rushing	22	58
NET YARDS PASSING	246	283
Completions-Attempts-Int	26-39-0	31-42-2
Average Per Attempt	6.3	6.7
Average Per Completion	9.5	9.1
Passing Touchdowns	4	2
TOTAL OFFENSE YARDS	404	234
Total offense plays	76	58
Average Gain Per Play	5.3	4.0
Fumbles: Number-Lost	0-0	2-2
Penalties: Number-Lost	7-76	4-45
PUNTS-YARDS	2-89	4-45
Average Yards Per Punt	44.5	45.0
Net Yards Per Punt	44.5	43.0
Inside 20		2
50+ Yards	1	2
	0	
Touchbacks Fair catch	0	0
KICKOFF-YARDS		
	10-626 62.6	3-187 62.3
Average Yards Per Kickoff		
Net Yards Per Kickoff	37.7	31.3
Touchbacks	8	1
Fair Catch Yards	0	0
Punt returns: Number-Yards-TD	1-3-0	1-2-0
Average Per Return	3.0	2.0
Kickoff returns: Number-Yds-TD	2-68-0	1-0-0
Average Per Return	34.0	0.0
Interceptions: Number-Yds-TD	2-55-0	0-0-0
Fumble Returns: Number-Yds-TD	1-14-0	0-0-0
Miscellaneous Yards	0	0
Possession Time	37:14	22:46
1st Quarter	08:59	06:01
2nd Quarter	05:45	09:15
3rd Quarter	12:18	02:42
4th Quarter	10:12	04:48
Third-Down Conversions	7-15	4-12
Fourth-Down Conversions	3-3	0-1
Red-Zone Scores-Chances	9-9	2-2
Touchdowns	6-9	2-2
Field goals	3-9	0-2
Sacks By: Number-Yards	5-46	1-13
PAT Kicks	6-6	1-1
2Pts Conversions	0-0	1-1
Field Goals	3-3	0-0
Points off Turnover	13	0





#	Name	Solo	Ast	Total	Sacks-Yds	TFL-Yds	FF	FR-Yds	Int-Yds	BrUp	Blks	QBH
11	Abdul Carter	4	2	6	1.0-5	1.0-5	0	0-0	0-0	1	0	0
4	Kalen King	4	1	5	0.0-0	0.0-0	0	0-0	0-0	0	0	0
21	Kevin Winston	4	1	5	0.0-0	1.0-2	0	0-0	0-0	0	0	0
33	Dani Dennis-Sutton	2	1	3	0.0-0	0.0-0	0	0-0	0-0	0	0	0
23	Curtis Jacobs	2	1	3	0.0-0	1.5-4	0	0-0	0-0	0	0	0
1	Jaylen Reed	2	1	3	0.0-0	0.5-1	0	0-0	0-0	0	0	0
20	Adisa Isaac	2	1	3	1.0-9	1.0-9	1	0-0	0-0	0	0	0
41	Kobe King	1	2	3	0.0-0	0.0-0	0	0-0	0-0	0	0	0
3	Johnny Dixon	2	0	2	1.0-12	1.0-12	0	0-0	0-0	0	0	0
32	Keon Wylie	2	0	2	1.0-12	2.0-15	0	0-0	0-0	0	0	0
36	Zuriah Fisher	1	1	2	0.0-0	0.0-0	0	0-0	0-0	0	0	0
5	Cam Miller	1	1	2	0.0-0	0.0-0	0	0-0	0-0	0	0	0
91	Dvon Ellies	0	2	2	0.0-0	0.5-2	0	0-0	0-0	0	0	0
0	Dominic DeLuca	1	0	1	0.0-0	0.0-0	0	0-0	1-35	0	0	0
51	Hakeem Beamon	1	0	1	1.0-8	1.0-8	0	0-0	0-0	0	0	0
2	Keaton Ellis	1	0	1	0.0-0	0.0-0	0	0-0	0-0	0	0	0
43	Tyler Elsdon	1	0	1	0.0-0	1.0-3	0	0-0	0-0	0	0	0
13	Tony Rojas	1	0	1	0.0-0	0.0-0	1	0-0	1-20	0	0	0
99	Coziah Izzard	0	1	1	0.0-0	0.0-0	0	0-0	0-0	0	0	0
25	Daequan Hardy	0	1	1	0.0-0	0.5-1	0	0-0	0-0	1	0	0
6	Zakee Wheatley	0	1	1	0.0-0	0.0-0	0	0-0	0-0	0	0	0
19	Jameial Lyons	0	1	1	0.0-0	0.0-0	0	0-0	0-0	0	0	0
28	Zane Durant	0	0	0	0.0-0	0.0-0	0	1-14	0-0	0	0	0
52	Jordan van den Berg	0	0	0	0.0-0	0.0-0	0	1-0	0-0	0	0	0
	Totals	32	18	50	5.0-46	11.0-62	2	2-14	2-55	2	0	0

## MARYLAND

#	Name	Solo	Ast	Total	Sacks-Yds	TFL-Yds	FF	FR-Yds	Int-Yds	BrUp	Blks	QBH
13	Glendon Miller	7	1	8	0.0-0	0.0-0	0	0-0	0-0	1	0	0
45	Kellan Wyatt	5	2	7	0.0-0	0.0-0	0	0-0	0-0	0	0	0
11	Ruben Hyppolite II	3	1	4	0.0-0	0.0-0	0	0-0	0-0	0	0	0
8	Jordan Phillips	3	1	4	0.0-0	0.0-0	0	0-0	0-0	0	0	0
4	Tarheeb Still	3	1	4	0.0-0	0.0-0	0	0-0	0-0	0	0	0
12	Dante Trader Jr.	3	0	3	0.0-0	0.0-0	0	0-0	0-0	1	0	0
19	Donnell Brown	3	0	3	0.0-0	0.0-0	0	0-0	0-0	0	0	0
2	Beau Brade	3	0	3	0.0-0	0.0-0	0	0-0	0-0	0	0	0
3	Jaquan Sheppard	3	0	3	0.0-0	0.0-0	0	0-0	0-0	0	0	0
7	Tommy Akingbesote	2	1	3	0.0-0	0.0-0	0	0-0	0-0	0	0	0
93	Tre'Darius Colbert	1	2	3	0.0-0	0.0-0	0	0-0	0-0	0	0	0
6	Corey Coley Jr.	2	0	2	0.0-0	0.0-0	0	0-0	0-0	0	0	0
5	Quashon Fuller	2	0	2	1.0-13	2.0-15	0	0-0	0-0	0	0	0
44	Caleb Wheatland	1	1	2	0.0-0	0.0-0	0	0-0	0-0	0	0	0
9	Fa'Najae Gotay	1	1	2	0.0-0	0.0-0	0	0-0	0-0	0	0	0
21	Gereme Spraggins	1	1	2	0.0-0	0.0-0	0	0-0	0-0	0	0	0
92	Christian Teague	1	1	2	0.0-0	0.0-0	0	0-0	0-0	0	0	0
40	Taizse Johnson	1	0	1	0.0-0	0.0-0	0	0-0	0-0	0	0	0
52	Mike Purcell	1	0	1	0.0-0	0.0-0	0	0-0	0-0	0	0	0
10	Tai Felton	1	0	1	0.0-0	0.0-0	0	0-0	0-0	0	0	0
20	Perry Fisher	1	0	1	0.0-0	0.0-0	0	0-0	0-0	0	0	0
17	Lionell Whitaker	1	0	1	0.0-0	0.0-0	0	0-0	0-0	0	0	0
1	Jaishawn Barham	1	0	1	0.0-0	0.0-0	0	0-0	0-0	0	0	0
3	Taulia Tagovailoa	1	0	1	0.0-0	0.0-0	0	0-0	0-0	0	0	0
66	Aric Harris	1	0	1	0.0-0	0.0-0	0	0-0	0-0	0	0	0





57 Isaac Bunyun		0	1	1	0.0-0	0.0-0	0	0-0	0-0	0	0	0
	Totals	52	14	66	1.0-13	2.0-15	0	0-0	0-0	2	0	0





#### PENN ST.

Pos	##	OFFENSE	Pos	##	OFFENSE
WR	1	Lambert-Smith, KeAndre	WR	1	Prather, Kaden
RB	13	Allen, Kaytron	WR	10	Felton, Tai
QB	15	Allar, Drew	TE	2	Dyches, Corey
WR	3	Cephas, Dante	RB	24	Hemby, Roman
TE	44	Warren, Tyler	QB	3	Tagovailoa, Taulia
OL	56	Nelson, JB	OL	51	Bullock, Corey
OL	64	Nourzad, Hunter	OL	52	Purcell, Mike
OL	73	Wallace, Caedan	WR	6	Jones, Jeshaun
OL	74	Fashanu, Olumuyiwa	OL	70	Moran, Amelio
OL	77	Wormley, Sal	OL	72	Ayedze, Gottlieb
TE	84	Johnson, Theo	OL	74	Glaze, Delmar
Pos	##	DEFENSE	Pos	##	DEFENSE
Pos S	<b>##</b> 1	DEFENSE Reed, Jaylen	Pos LB	## 1	<b>DEFENSE</b> Barham, Jaishawn
		-			-
S	1	Reed, Jaylen	LB	1	Barham, Jaishawn
S LB	1 11	Reed, Jaylen Carter, Abdul	LB LB	1 11	Barham, Jaishawn Hyppolite II, Ruben
S LB DE	1 11 20	Reed, Jaylen Carter, Abdul Isaac, Adisa	LB LB DB	1 11 12	Barham, Jaishawn Hyppolite II, Ruben Trader Jr., Dante
S LB DE S	1 11 20 21	Reed, Jaylen Carter, Abdul Isaac, Adisa Winston, Kevin	LB LB DB DL	1 11 12 19	Barham, Jaishawn Hyppolite II, Ruben Trader Jr., Dante Brown, Donnell
S LB DE S LB	1 11 20 21 23	Reed, Jaylen Carter, Abdul Isaac, Adisa Winston, Kevin Jacobs, Curtis	LB LB DB DL DB	1 11 12 19 2	Barham, Jaishawn Hyppolite II, Ruben Trader Jr., Dante Brown, Donnell Brade, Beau
S LB DE S LB CB	1 11 20 21 23 25	Reed, Jaylen Carter, Abdul Isaac, Adisa Winston, Kevin Jacobs, Curtis Hardy, Daequan	LB LB DB DL DB DB	1 11 12 19 2 3	Barham, Jaishawn Hyppolite II, Ruben Trader Jr., Dante Brown, Donnell Brade, Beau Sheppard, Jaquan
S LB DE S LB CB DT	1 11 20 21 23 25 28	Reed, Jaylen Carter, Abdul Isaac, Adisa Winston, Kevin Jacobs, Curtis Hardy, Daequan Durant, Zane	LB LB DB DL DB DB DB	1 11 12 19 2 3 4	Barham, Jaishawn Hyppolite II, Ruben Trader Jr., Dante Brown, Donnell Brade, Beau Sheppard, Jaquan Still, Tarheeb
S LB DE S LB CB DT DE	1 11 20 21 23 25 28 33	Reed, Jaylen Carter, Abdul Isaac, Adisa Winston, Kevin Jacobs, Curtis Hardy, Daequan Durant, Zane Dennis-Sutton, Dani	LB DB DL DB DB DB DL	1 11 12 19 2 3 4 40	Barham, Jaishawn Hyppolite II, Ruben Trader Jr., Dante Brown, Donnell Brade, Beau Sheppard, Jaquan Still, Tarheeb Johnson, Taizse

MARYLAND

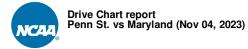
#### Penn St.

0-DeLuca, Dominic, 10-Singleton, Nicholas, 11-McClain, Malik, 12-Tracy, Zion, 13-Rojas, Tony, 16-Dinkins, Khalil, 19-Lyons, Jameial, 2-Ellis, Keaton, 2-Clifford, Liam, 23-Potts, Trey, 3-Dixon, Johnny, 31-Dinkins, Kolin, 32-Wylie, Keon, 36-Fisher, Zuriah, 38-Smith, Tank, 4-Meiga, Malick, 43-Elsdon, Tyler, 48-Duzansky, Tyler, 5-Miller, Cam, 5-Evans, Omari, 51-Beamon, Hakeem, 52-van den Berg, Jordan, 53-Dawkins, Nick, 58-Artis, Kaleb, 6-Wheatley, Zakee, 66-Shelton, Drew, 7-Saunders, Kaden, 71-Ioane, Olaivavega, 78-Israel-Achumba, Golden, 80-Driver, Cristian, 9-Pribula, Beau, 9-Mack, King, 91-Felkins, Alex, 94-Wilson, Jake, 95-Thompson, Riley, 99-Nwosu, Gabe, 99-Izzard, Coziah

#### Maryland

13-Miller, Glendon, 15-Wilmot, Riyad, 16-Wingate, Daniel, 17-Whitaker, Lionell, 17-Walker, Rico, 18-Moore, Alex, 19-Wisloski, Braeden, 20-Fisher, Perry, 21-Spraggins, Gereme, 22-Greeley, Sean, 22-Avit, Ezekial, 23-McDonald, Colby, 27-Mason, Eli, 34-Scruggs, Lavain, 4-Knotts, Shaleak, 41-Fleming, Rex, 44-Wheatland, Caleb, 5-Smith Jr., Octavian, 5-Fuller, Quashon, 51-Morris, Josh, 55-Roye Jr., Andre, 58-Dumervil, Marcus, 59-Gough, Ethan, 6-Coley Jr., Corey, 66-Harris, Aric, 68-Wilkins, Sean, 7-Littleton II, Antwain, 7-Akingbesote, Tommy, 76-Long, Kyle, 8-Phillips, Jordan, 85-Howard, Preston, 87-Smith Jr., Robert, 89-Szymanski, AJ, 9-Gotay, Fa'Najae, 9-Edwards Jr., Billy, 91-Howes, Jack, 92-Teague, Christian, 99-Spangler, Colton





#### PENN ST.

			Drive Star	ted		Drive E	Ended	Consu	ned
Team	Qtr	Spot	Time	Obtained	Spot	Time	How lost	PI - Yds	TOP
PSU	1st	UMD44	12:26	Downs	UMD00	08:41	*TOUCHDOWN	8 - 44	03:45
PSU		PSU37	07:12	Fumble	PSU28	05:56	Punt	39	01:16
PSU		PSU21	04:00	Punt	UMD00	00:02	<b>*TOUCHDOWN</b>	8 - 79	03:58
PSU	2nd	PSU25	07:59	Kickoff	UMD00	02:34	<b>*TOUCHDOWN</b>	12 - 75	05:25
PSU		PSU15	00:20	Punt	PSU10	00:00	End of half	15	00:20
PSU	3rd	PSU17	14:56	Kickoff	UMD13	09:26	*FIELD GOAL	11 - 70	05:30
PSU		PSU29	07:42	Punt	PSU37	06:08	Punt	3 - 8	01:34
PSU		PSU12	05:10	Punt	UMD00	13:55	<b>*TOUCHDOWN</b>	13 - 88	06:15
PSU	4th	UMD41	11:17	Kickoff	UMD00	09:14	<b>*TOUCHDOWN</b>	5 - 41	02:03
PSU		UMD20	09:04	Interception	UMD18	07:38	*FIELD GOAL	4 - 2	01:26
PSU		UMD26	07:32	Fumble	UMD22	02:51	*FIELD GOAL	8 - 4	04:41
PSU		UMD12	02:12	Interception	UMD00	01:25	*TOUCHDOWN	3 - 12	00:47

Penn St.	Q1	Q2	Q3	Q4	H1	H2	Total
Time of possession	08:59	05:45	12:18	10:12	14:44	22:30	37:14
3rd down conversions	2-3	2-2	1-5	2-5	4-5	3-10	7-15
Average field position	PSU38	PSU20	PSU19	UMD25	PSU31	UMD49	PSU43
4th down conversions	0-0	0-0	2-2	1-1	0-0	3-3	3-3

#### MARYLAND

			Drive Started		Drive Ended				Cons	umed
Team	Qtr	Spot	Time	Obtained	Spot	Time		How lost	PI - Yds	TOP
UMD	1st	UMD25	15:00	Kickoff	UMD44	12:26		Downs	6 - 19	02:34
UMD		UMD25	08:41	Kickoff	PSU23	07:12		Fumble	5 - 52	01:29
UMD		UMD31	05:56	Punt	UMD37	04:00		Punt	3 - 6	01:56
UMD		UMD25	00:02	Kickoff	PSU00	07:59	*	TOUCHDOWN	13 - 75	07:03
UMD	2nd	UMD25	02:34	Kickoff	PSU48	00:20		Punt	9 - 27	02:14
UMD	3rd	UMD25	09:26	Kickoff	UMD20	07:42		Punt	35	01:44
UMD		UMD17	06:08	Punt	UMD37	05:10		Punt	5 - 20	00:58
UMD	4th	UMD25	13:55	Kickoff	PSU00	11:27	*	TOUCHDOWN	7 - 75	02:28
UMD		PSU50	09:14	Kickoff	PSU50	09:04		Interception	1 - 0	00:10
UMD		UMD25	07:38	Kickoff	UMD26	07:32		Fumble	1 - 1	00:06
UMD		UMD25	02:51	Kickoff	UMD22	02:12		Interception	23	00:39
UMD		UMD23	01:24	Kickoff	UMD24	00:00		End of half	3 - 1	01:24
Maryland			Q1	Q2	Q3		Q4	H1	H2	Total
Time of po	ssession		06:01	09:15	02:42	(	04:48	15:16	07:30	22:46
3rd down c	conversions		2-5	2-3	0-2		0-2	4-8	0-4	4-12
Average fie	eld position		UMD27	UMD25	UMD21	U	JMD30	UMD26	UMD27	UMD27
4th down c	onversions		0-1	0-0	0-0		0-0	0-1	0-0	0-1





			Drive Star	ted		Drive E	Ended	Consu	med
Team	Qtr	Spot	Time	Obtained	Spot	Time	How lost	PI - Yds	TOP
UMD	1st	UMD25	15:00	Kickoff	UMD44	12:26	Downs	6 - 19	02:34
PSU		UMD44	12:26	Downs	UMD00	08:41	<b>*TOUCHDOWN</b>	8 - 44	03:45
UMD		UMD25	08:41	Kickoff	PSU23	07:12	Fumble	5 - 52	01:29
PSU		PSU37	07:12	Fumble	PSU28	05:56	Punt	39	01:16
UMD		UMD31	05:56	Punt	UMD37	04:00	Punt	3 - 6	01:56
PSU		PSU21	04:00	Punt	UMD00	00:02	<b>*TOUCHDOWN</b>	8 - 79	03:58
UMD		UMD25	00:02	Kickoff	PSU00	07:59	<b>*TOUCHDOWN</b>	13 - 75	07:03
PSU	2nd	PSU25	07:59	Kickoff	UMD00	02:34	<b>*TOUCHDOWN</b>	12 - 75	05:25
UMD		UMD25	02:34	Kickoff	PSU48	00:20	Punt	9 - 27	02:14
PSU		PSU15	00:20	Punt	PSU10	00:00	End of half	15	00:20
PSU	3rd	PSU17	14:56	Kickoff	UMD13	09:26	*FIELD GOAL	11 - 70	05:30
UMD		UMD25	09:26	Kickoff	UMD20	07:42	Punt	35	01:44
PSU		PSU29	07:42	Punt	PSU37	06:08	Punt	3 - 8	01:34
UMD		UMD17	06:08	Punt	UMD37	05:10	Punt	5 - 20	00:58
PSU		PSU12	05:10	Punt	UMD00	13:55	<b>*TOUCHDOWN</b>	13 - 88	06:15
UMD	4th	UMD25	13:55	Kickoff	PSU00	11:27	<b>*TOUCHDOWN</b>	7 - 75	02:28
PSU		UMD41	11:17	Kickoff	UMD00	09:14	<b>*TOUCHDOWN</b>	5 - 41	02:03
UMD		PSU50	09:14	Kickoff	PSU50	09:04	Interception	1 - 0	00:10
PSU		UMD20	09:04	Interception	UMD18	07:38	*FIELD GOAL	4 - 2	01:26
UMD		UMD25	07:38	Kickoff	UMD26	07:32	Fumble	1 - 1	00:06
PSU		UMD26	07:32	Fumble	UMD22	02:51	*FIELD GOAL	8 - 4	04:41
UMD		UMD25	02:51	Kickoff	UMD22	02:12	Interception	23	00:39
PSU		UMD12	02:12	Interception	UMD00	01:25	<b>*TOUCHDOWN</b>	3 - 12	00:47
UMD		UMD23	01:24	Kickoff	UMD24	00:00	End of half	3 - 1	01:24



### **1st Quarter**

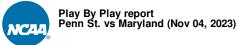
Penn St. wins toss and defers; UMD will receive; PSU will defend West end-zone. #99 G.Nwosu kickoff 65 yards to the UMD00, Touchback. Marvland drive starts at 15:00

		No Huddle-Shotgun #3 T.Tagovailoa pass complete short left to #24 R.Hemby for 3 yards to the UMD28 (#33 D.Dennis-	
2-7		Sutton), out of bounds. No Huddle-Shotgun #3 T.Tagovailoa pass complete short left to #2 C.Dyches for 8 yards to the UMD36 (#4 K.King), 1ST	P1
		DOWN.	• •
1-10 2-9	UMD36 UMD37	No Huddle-Shotgun #24 R.Hemby rush middle for 1 yard gain to the UMD37 (#11 A.Carter; #33 D.Dennis-Sutton). No Huddle-Shotgun #3 T.Tagovailoa pass incomplete short right to #2 C.Dyches PENALTY UMD Personal Foul (#6 J.Jones) 15 yards from UMD37 to UMD22. NO PLAY.	
		No Huddle-Shotgun #3 T.Tagovailoa pass complete short middle to #85 P.Howard for 12 yards to the UMD34 (#4 K.King).	
3-12 4-1		No Huddle-Shotgun #3 T.Tagovailoa pass complete short right to #6 J.Jones for 11 yards to the UMD45 (#23 C.Jacobs). Shotgun #3 T.Tagovailoa pass complete short left to #2 C.Dyches for 1 yard loss to the UMD44 (#1 J.Reed; #23 C.Jacobs). 6 plays, 19 yards, 02:34	
-		starts at 12:26	
1-10 2-9		No Huddle-Shotgun #15 D.Allar pass complete short left to #1 K.Lambert-Smith for 1 yard to the UMD43 (#12 D.Trader Jr.). No Huddle-Shotgun #13 K.Allen rush middle for 6 yards gain to the UMD37 (#11 R.Hyppolite II).	
3-3		No Huddle-Shotgun #15 D.Allar pass complete short right to #1 K.Lambert-Smith for 7 yards to the UMD30 (#13 G.Miller), 1ST DOWN.	P1
		No Huddle-Shotgun #13 K.Allen rush middle for 1 yard gain to the UMD29 (#40 T.Johnson).	R2
		No Huddle-Shotgun #13 K.Allen rush left for 13 yards gain to the UMD16 (#11 R.Hyppolite II), 1ST DOWN. No Huddle-Shotgun #15 D.Allar pass complete short right to #13 K.Allen for 1 yard to the UMD15, End Of Play.	ΠZ
2-9	UMD15	No Huddle-Shotgun #13 K.Allen rush middle for 9 yards gain to the UMD06 (#13 G.Miller), 1ST DOWN.	R3
I-G	UMD06	No Huddle-Shotgun #15 D.Allar pass complete short right to #3 D.Cephas for 6 yards to the UMD00 TOUCHDOWN, clock 08:41. The previous play is under review. The ruling on the field has been overturned. The pass was complete	
		(OVERTURNED PLAY: No Huddle-Shotgun #15 D.Ållar pass incomplete short right to #3 D.Cephas).	
	UMD03	#91 A.Felkins kick attempt good (H: #95 R.Thompson, LS: #48 T.Duzansky). Penn St. 7, Maryland 0.	
<u> </u>		8 plays, 44 yards, 03:45	
Many	land driv	#99 G.Nwosu kickoff 65 yards to the UMD00, Touchback.	
		e starts at 08:41 No Huddle-Shotgun #3 T.Tagovailoa rush middle for 2 yards gain to the UMD27 (#41 K.King).	
2-8	UMD27	No Huddle-Shotgun #3 T.Tagovailoa pass complete deep middle to #10 T.Felton for 30 yards to the PSU43 (#1 J.Reed), 1ST DOWN, PENALTY PSU Offside declined.	P2
		No Huddle-Shotgun #3 T.Tagovailoa pass complete short left to #4 S.Knotts for 5 yards to the PSU38 (#4 K.King). No Huddle-Shotgun #3 T.Tagovailoa pass complete short left to #5 O.Smith Jr. for 6 yards to the PSU32 (#33 D.Dennis- Sutton), 1ST DOWN.	P3
1-10	PSU32	No Huddle-Shotgun #3 T.Tagovailoa pass complete short left to #10 T.Felton for 9 yards to the PSU23 fumbled by #10 T.Felton at PSU23 forced by #20 A.Isaac recovered by PSU #28 Z.Durant at PSU23 #28 Z.Durant return 14 yards to the PSU37 (#52 M.Purcell).	
_		5 plays, 52 yards, 01:29	
		e starts at 07:12 No Huddle Shetaun #15 D Aller nees complete chart right to #94 T. Johnson for 5 yords to the DSI 49, (#9 D Brade)	
		No Huddle-Shotgun #15 D.Allar pass complete short right to #84 T.Johnson for 5 yards to the PSU42 (#2 B.Brade) PENALTY PSU Holding (#73 C.Wallace) 10 yards from PSU37 to PSU27. NO PLAY.	
	PSU27 PSU28	No Huddle-Shotgun #15 D.Allar pass complete short right to #84 T.Johnson for 1 yard to the PSU28 (#44 C.Wheatland). No Huddle-Shotgun #15 D.Allar pass incomplete deep right to #1 K.Lambert-Smith.	
3-19	PSU28	No Huddle-Shotgun #15 D.Allar pass incomplete deep right.	
4-19	PSU28	#95 R.Thompson punt 43 yards to the UMD29 #4 T.Still return 2 yards to the UMD31 (#21 K.Winston). 3 plays, -9 yards, 01:16	
Mary	land driv	e starts at 05:56	
		No Huddle-Shotgun #24 R.Hemby rush middle for 0 yards to the UMD31 (#36 Z.Fisher; #99 C.Izzard).	
2-10 3-1		No Huddle-Shotgun #3 T.Tagovailoa pass complete short middle to #2 C.Dyches for 9 yards to the UMD40 (#0 D.DeLuca). No Huddle-Shotgun #7 A.Littleton II rush middle for 3 yards loss to the UMD37 (#91 D.Ellies; #25 D.Hardy).	
4-4		#99 C.Spangler punt 45 yards to the PSU18 #25 D.Hardy return 3 yards to the PSU21 (#10 T.Felton).	
Penn	St. drive	3 plays, 6 yards, 01:56 starts at 04:00	
	PSU21	No Huddle-Shotgun #15 D.Allar pass complete short left to #1 K.Lambert-Smith for 7 yards to the PSU28 (#13 G.Miller).	
2-3		No Huddle-Shotgun #15 D.Allar rush middle for 7 yards gain to the PSU35 (#19 D.Brown), 1ST DOWN.	R4
2-7		No Huddle-Shotgun #10 N.Singleton rush middle for 3 yards gain to the PSU38 (#8 J.Phillips). No Huddle-Shotgun #15 D.Allar pass complete short middle to #1 K.Lambert-Smith for 38 yards to the UMD24 (#6 C.Coley Jr.), 1ST DOWN.	P5
1-10	UMD24	No Huddle-Shotgun #15 D.Allar pass complete short left to #44 T.Warren for 18 yards to the UMD06 (#9 F.Gotay), 1ST DOWN.	P6
1-G		No Huddle-Shotgun #10 N.Singleton rush middle for 3 yards gain to the UMD03 (#19 D.Brown).	
2-G		No Huddle-Shotgun #9 B.Pribula rush middle for 1 yard gain to the UMD02 (#7 T.Akingbesote). Shotgun #15 D.Allar pass complete short middle to #84 T.Johnson for 2 yards to the UMD00 TOUCHDOWN, clock 00:02.	
3-G	UMD02	#91 A.Felkins kick attempt good (H: #95 R.Thompson, LS: #48 T.Duzansky).	
		Penn St. 14, Maryland 0.	
		8 plays, 79 yards, 03:58	

#99 G.Nwosu kickoff 65 yards to the UMD00, Touchback. Maryland drive starts at 00:02

1-10 UMD25 No Huddle-Shotgun #3 T.Tagovailoa sacked for loss of 5 yards to the UMD20 (#11 A.Carter).





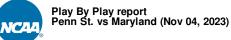
		Time		1st D	owns		Conve	ersions			
Summary	Score	Poss	R	Р	Х	Т	3rd	4td	Rushing	Passing	Penalties
Penn St.	14	08:59	3	3	0	6	2-3	0-0	8-43	9-11-0-81	1-10
Maryland	0	06:01	0	3	0	3	0-2	0-1	55	10-10-0-92	1-15





FIRST QUARTER									PSU				UMD		
Score									14				0		
FIRST DOWNS									6				3		
RUSHES-YARDS (NET)	)								8-43				55		
PASSING YDS (NET)									81				92		
Passes Cmp-Att-Int									9-11-0				10-10-	0	
TOTAL OFFENSE PLA	YS-YAF	DS							19-124				15-87	,	
Fumble Returns-Yards									1-14				0-0		
Punt Returns-Yards									1-3				1-2		
Kickoff Returns-Yards									0-0				0-0		
Interception Returns-Yar	rds								0-0				0-0		
Punts (Number-Avg)									1-43.0				1-45.0	)	
Fumbles-Lost									0-0				1-1		
Penalties-Yards									1-10				1-15		
Possession Time									08:59				06:01		
Third-Down Conversions									2 of 3				0 of 2	2	
Fourth-Down Conversion	ıs								0 of 0				0 of 1		
Red-Zone Scores-Chanc	es								2-2				1-1		
	1	PENN	IST.							MARY	LAND				
Rushing	No.	Gain	Loss	Net	TD	Lg	Avg	Rushing	No.	Gain	Loss	Net	TD	Lg	Avg
Kaytron Allen	4	29	0	29	0	13	7.2	Roman Hemby	2	1	0	1	0	1	0.5
Drew Allar	1	7	0	7	0	7	7.0	Taulia Tagovailoa	2	2	5	-3	0	2	-1.5
Nicholas Singleton	2	6	0	6	0	3	3.0	Antwain Littleton II	1	0	3	-3	0	0	-3.0
Beau Pribula	1	1	0	1	0	1	1.0								
Passing	C-A-I		Yds	TD	Lon	g	Sack	Passing	C-	A-I	Yds	TD	Lon	g	Sack
Drew Allar	9-11-0	)	81	2	38		0	Taulia Tagovailoa	10-	10-0	92	0	30		1
Receiving	TAR	No.	Yards	s YA	AC	TD	Long	Receiving	TAR	No.	Yards	YA	C .	TD	Long
KeAndre Lambert-Smith	5	4	53	4	4	0	38	Corey Dyches	3	3	16	9		0	9
Theo Johnson	2	2	3	1	I	1	2	Tai Felton	2	2	39	1(	)	0	30
Tyler Warren	1	1	18	1	0	0	18	Preston Howard	1	1	12	1		0	12
Dante Cephas	1	1	6	(	)	1	6	Jeshaun Jones	1	1	11	1	1	0	11
Punting	No.	Yds	Avg	Lon	g	In20	тв	Punting	No.	Yds	Avg	Lon	g	In20	тв
Riley Thompson	1	43	43.0	43		0	0	Colton Spangler	1	45	45.0	45		0	0
Punt Returns	No.		Yards	٦	D	L	ong	Punt Returns	No		Yards	٦	D	L	ong
Daequan Hardy	1		3		0		3	Tarheeb Still	1		2		0		2
Kick Returns	No.		Yards	٦	D	L	ong	Kick Returns	No		Yards	٦	D	L	ong
Tackles	UA-A	1	Total	S	acks		TFL	Tackles	UA	-A	Total	5	Sacks		TFL
Dani Dennis-Sutton	2-1		3		0.0		0.0	Glendon Miller	3-	0	3		0.0		0.0
Kalen King	3-0		3		0.0		0.0	Donnell Brown	2-	0	2		0.0		0.0
Abdul Carter	1-1		2		1.0		1.0	Ruben Hyppolite II	2-		2		0.0		0.0
Curtis Jacobs	1-1		2		0.0		0.5	Caleb Wheatland	1-	0	1		0.0		0.0
Qtr Time Scoring Pla															V-H
1st 08:41 PSU - #3 D		6 vd r	bass from	#15 D	Allar	(#91 A	.Felkins k	ck), 8-44, 03:45							7-0
		~ . ~ +						,, •, ••••••							





#### 2nd Quarter

Penn Maryl		7 7	05:45 09:15	1 0	3 5	0 2	4 7	2-2 4-6	0-0 0-0	7-27 635	4-6-0-43 12-15-0-119	2-23 1-0	
Sum		Score	Poss	R	Р	Х	Т	3rd	4td	Rushing	Passing	Penaltie	es
			Time		1st Do			Convei					
1-10	PSU15	Kneel down	by #15 D./	Allar at PS	SU10 fo			5 yards, 00:	20				
		e starts at 00				,		7 yards, 02:	14				
3-7 4-7		#99 C.Spang				SU15 fai	r catch b	y #25 D.Ha	ardy at PSL				
3-7		(00:30) Time	eout by UN	1D. Ŭ	•		•				("	,	
		No Huddle-S No Huddle-S									the PSU48 (#11 A.C	Carter).	
		UMD49, 1ST	DOWN.	•	·					-	the UMD49, out of	bounds at	PIU
2 10		(00:44) Time	eout by ŬN	1D. É	ailea a	200.00-	nloto de	on right to f	10 C Duck-	o for 20 vorde to		bounds at	D10
2-6			Shotgun #3	3 T.Tagov							ENALTY UMD Inter		
1-10	UMD37	DOWN. No Huddle-S	Shotgun #3	3 T.Taqov	ailoa pa	ass com	plete sho	ort right to #	#85 P.Howa	ard for 4 yards to	o the UMD41 (#21 K	(Winston).	
2-10 3-9		No Huddle-S									ne UMD26 (#21 K.W he UMD37, End Of		P9
1-10	UMD25	No Huddle-S	Shotgun #3	T.Tagov	ailoa pa	ass incor	mplete s	hort middle	to #1 K.Pr	ather.		lington)	
Marv	land driv	#99 G.Nwos ve starts at 0	u kickoff 6 <b>2:34</b>	5 yards to	the UN	MD00, T	ouchbac	:k.					
L						12	plays, 7	<b>1, Marylan</b> 75 yards, 05					
r	UMD03	#91 A.Felkin	s kick atte	mpt good	(H: #9								
2-G	UMD08	No Huddle-S 02:34.	Shotgun #1	5 D.Allar	pass co	omplete	short lef	t to #44 T.V	Varren for	8 yards to the U	ND00 TOUCHDOW	N, clock	
1-G		No Huddle-S (02:36) Time	eout by UN	1D.						•			
		DOWN.	•		•	•				-		,, 101	1 10
	UMD22	No Huddle-S	Shotgun #1	0 N.Singl	eton ru	ush middl	le for 2 y	vards gain t	o the UMD	20 (#7 T.Akingbo	esote). MD06 (#13 G.Miller	), 1ST	P10
		DOWN. No Huddle-S											
2-8	UMD36	No Huddle-S	Shotgun #1	5 D.Allar	pass co	omplete	short mi	ddle to #44	T.Warren	for 14 yards to t	he UMD22 (#2 B.Br	ade), 1ST	P9
	PSU41 UMD38	No Huddle-S	Shotgun #1 Shotaun #1	5 D.Allar 0 N.Singl	rush m eton ru	iddle for Ish middl	21 yard le for 2 v	s gain to th ards gain t	e UMD38, o the UMD	End Of Play, 1S 36 (#19 D.Browr	T DOWN. 1).		R8
2-10	PSU35	No Huddle-S No Huddle-S	Shotgun #1	0 N.Sing	eton ru	ush middl	le for 6 y	ards gain t	o the PSU4	41 (#45 K.Wvatt)			
		DOWN.	•		•	•				-		,,	. /
											t; #57 I.Bunyun). o the PSU35 (#4 T.:	Still), 1ST	P7
		#91 J.Howes starts at 07	:59	,		,							
L		"04 !!!				13	plays, 7	5 yards, 07					I
	PSU03	#91 J.Howes	s kick atter	npt good	(H: #99			: #59 E.Gou 4 <b>. Marylan</b> o					
1-G	PSU07	No Huddle-S clock 07:59.	Shotgun #3	3 T.Tagov	ailoa pa	ass com	plete sho	ort left to #2	24 R.Hemb	y for 7 yards to t	he PSU00 TOUCHE	DOWN,	
		PSU07, 1ST	DOWŇ.							,	8 yards from PSU15		
1-10	PSU21	No Huddle-S									e PSU15 (#3 J.Dixo		X8
3-9	PSU38	No Huddle-S DOWN.	Shotgun #3	T.Tagov	ailoa pa	ass com	plete sho	ort right to #	#1 K.Prathe	er for 17 yards to	the PSU21, End Of	f Play, 1ST	P7
	PSU39 PSU39	No Huddle-S	Shotgun #2	4 R.Hem	by rush	n middle '	for 0 yar 1 yard o	ds to the P	SU39 (#41 SU38 (#20	K.King; #11 A.C A.Isaac; #91 D.	arter). Ellies).		
4-21			gler punt 5	4 yards to	o the PS	SU00, To					(#2 L.Clifford) 15 y	ards from	X6
2-5 3-9										(#23 C.Jacobs). 46 (#3 J.Dixon).			
1-10		#41 K.King).	-	-	-		-			-	the PSU38 (#6 Z.W	heatley;	
		DOWN.	•	•	•			•		-	the PSU43 (#4 K.K	•	P5
										9 (#51 H.Beamor			
3-3	UMD32	K.Winston). No Huddle-S	Shotgun #3	3 T.Tagov	ailoa pa	ass com	plete sho	ort left to #2	2 C.Dyches	for 5 yards to th	e UMD37 (#11 A.C.	arter), 1ST	P4
2-15	UMD20	No Huddle-S	Shotgun #3	3 T.Tagov	ailoa pa	ass com	plete sho	ort right to #	#2 C.Dyche	es for 12 yards to	the UMD32 (#4 K.I	King; #21	



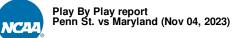






SECOND QUARTER									PSU				UMD	)	
Score									7				7		
FIRST DOWNS									4				7		
RUSHES-YARDS (NET)									7-27				635	5	
PASSING YDS (NET)									43				119		
Passes Cmp-Att-Int									4-6-0				12-15-	-0	
TOTAL OFFENSE PLAY	S-YAF	RDS							13-70				21-84	1	
Fumble Returns-Yards									0-0				0-0		
Punt Returns-Yards									0-0				0-0		
Kickoff Returns-Yards									0-0				0-0		
Interception Returns-Yard	ds								0-0				0-0		
Punts (Number-Avg)									0-0.0				1-33.0	0	
Fumbles-Lost									0-0				0-0		
Penalties-Yards									2-23				1-0		
Possession Time									05:45				09:15	5	
Third-Down Conversions									2 of 2				4 of 6	6	
Fourth-Down Conversion	S								0 of 0				0 of 0	)	
Red-Zone Scores-Chance	es								1-1				0-0		
	I	PENN	ST.						N	IARY	LAND				
Rushing	No.	Gain	Loss	Net	TD	Lg	Avg	Rushing	No.	Gain	Loss	Net	TD	Lg	Avg
Drew Allar	1	21	0	21	0	21	21.0	Roman Hemby	2	1	0	1	0	1	0.5
Nicholas Singleton	4	13	0	13	0	6	3.2	Taulia Tagovailoa	4	0	36	-36	0	0	-9.0
Beau Pribula	1	0	2	-2	0	0	-2.0								
TEAM	1	0	5	-5	0	0	-5.0								
Passing	C-A-	·I	Yds	TD	Lon	g	Sack	Passing	C-A	<b>\-I</b>	Yds	TD	Lon	g	Sack
Drew Allar	4-5-	0	43	1	14		0	Taulia Tagovailoa	12-1	5-0	119	1	28		3
KeAndre Lambert-Smith	0-1-	0	0	0	0		0								
Receiving	TAR	No.	Yard	s Y	AC	TD	Long	Receiving	TAR	No.	Yards	YA	C	TD	Long
Tyler Warren	3	2	22		2	1	14	Corey Dyches	4	4	38	8	;	0	20
Dante Cephas	1	1	14		8	0	14	Kaden Prather	3	2	45	1.	4	0	28
KeAndre Lambert-Smith	1	1	7		0	0	7	Octavian Smith Jr.	2	2	8	5	;	0	5
Theo Johnson	1	0	0		0	0	0	Jeshaun Jones	2	1	11	C	)	0	11
Punting	No.	Yds	Avg	Lo	ng	In20	тв	Punting	No.	Yds	Avg	Lor	g	In20	тв
-					-			Colton Spangler	1	33	33.0	33	-	1	0
Punt Returns	No.		Yards		TD	L	.ong	Punt Returns	No.		Yards	-	ГD	L	ong
Kick Returns	No.		Yards		TD		.ong	Kick Returns	No.		Yards	-	ГD		.ong
Tackles	UA-A	4	Total		Sacks		TFL	Tackles	UA-	A	Total		Sacks		TFL
Abdul Carter	2-1		3		0.0		0.0	Beau Brade	1-(		1		0.0		0.0
Kevin Winston	2-1		3		0.0		0.0	Donnell Brown	1-(		1		0.0		0.0
Johnny Dixon	2-0		2		1.0		1.0	Glendon Miller	1-0		1		0.0		0.0
Kalen King	1-1		2		0.0		0.0	Isaac Bunyun	0-1		1		0.0		0.0
Qtr Time Scoring Pla			_					· · · · · · · · · · · · · · · · · · ·							V-H
2nd 07:59 UMD - #24 F		v 7 vd	nace fro	m #2 T	Tager	ailoa	(#01   Llow	ne kick) 13-75 07:02							0-7
LING UI.00 UIVID - #24 F	UIIID	y r yu	Pass 110	#0 I	. 1 ayu	anua	("01 0.1 IOW	0.0  MON, 10.70, 07.00							0-1





### **3rd Quarter**

		3rd C	Nuarter	
		#91 J.Howes kickoff 65 yards to the PSU00 #10 N.Single	eton return 17 yards to the PSU17 (#20 P.Fisher).	
		ve starts at 14:56		
	10 PSU17			
	5 PSU22		gain to the PSU28 (#93 T.Colbert; #11 R.Hyppolite II), 1ST DOWN.	
1-	10 PSU28	3 No Huddle-Shotgun #15 D.Allar pass complete short rigi 1ST DOWN.	nt to #84 T.Johnson for 12 yards to the PSU40 (#12 D.Trader Jr.),	P12
1-	10 PSU40	5 1 1 1	0 0	X13
		(#40 T.Johnson) 15 yards from PSU40 to UMD45, 1ST I		
	10 UMD45	5 No Huddle-Shotgun #13 K.Allen rush right for 6 yards ga	in to the UMD39 (#4 T.Still).	
2-		9 No Huddle-Shotgun #15 D.Allar pass incomplete short ri		
3-		9 No Huddle-Shotgun #13 K.Allen rush left for 3 yards gain C. Na Huddle Shotgun #15 D.Aller page complete short right		
4-		of bounds, 1ST DOWN.	nt to #16 K.Dinkins for 16 yards to the UMD20 (#3 J.Sheppard), out	F14
		0 No Huddle-Shotgun #15 D.Allar pass incomplete deep le		
		0 No Huddle-Shotgun #15 D.Allar pass complete short rigi		
			to #1 K.Lambert-Smith for 7 yards to the UMD13 (#3 J.Sheppard).	
4-		3 #91 A.Felkins field goal attempt from 30 yards GOOD (H		
			, Maryland 7.	
			) yards, 05:30	
М	arvland dri	#99 G.Nwosu kickoff 65 yards to the UMD00, Touchbac ive starts at 09:26	Λ.	
	•	5 No Huddle-Shotgun #24 R.Hemby rush right for 2 yards	loss to the LIMD23 (#21 K Winston)	
			rt right to #2 C.Dyches for 6 yards to the UMD29 (#11 A.Carter).	
3-		9 No Huddle-Shotgun #3 T.Tagovailoa sacked for loss of 9		
		0 #99 C.Spangler punt 51 yards to the PSU29.	<b>, ,</b>	
			yards, 01:44	
		ve starts at 07:42		
		No Huddle-Shotgun #10 N.Singleton rush middle for 3 years		
2-			t to #5 O.Evans for 5 yards to the PSU37 (#4 T.Still; #13 G.Miller).	
		No Huddle-Shotgun #15 D.Allar pass incomplete deep le		
4-	2 PSU37	#95 R.Thompson punt 46 yards to the UMD17 fair catch		
54	and and dr		yards, 01:34	
		ive starts at 06:08 7. No Huddlo Shataun #2 T Tagoyailaa paga incomplete at	port loft to #7 A Littleton II	
		7 No Huddle-Shotgun #3 T.Tagovailoa pass incomplete sl 7 No Huddle Shotgun #3 T.Tagovailoa pass complete dec	p middle to #5 O.Smith Jr. for 20 yards to the UMD37, End Of Play,	D11
		1ST DOWN, PEŇALTY PSU Offside declined.		ГП
		7 No Huddle-Shotgun #3 T.Tagovailoa pass incomplete sl		
		7 No Huddle-Shotgun #3 T.Tagovailoa pass incomplete sh		
			ort middle to #4 S.Knotts PENALTY UMD Holding declined.	
4-		7 #99 C.Spangler punt 51 yards to the PSU12.	yards, 00:58	
Pe	nn St. driv	ve starts at 05:10	yaius, 00.50	
			s gain to the PSU31 (#21 G.Spraggins; #92 C.Teague), 1ST	R15
•		DOWN.		
1-	10 PSU31	-	ain to the PSU32 (#93 T.Colbert).	
	9 PSU32	5	nt to #3 D.Cephas for 10 yards to the PSU42 (#3 J.Sheppard), 1ST	P16
		DOWN.		
1-	10 PSU42	2 No Huddle-Shotgun #15 D.Allar pass incomplete short ri	ght to #44 T.Warren.	
	10 PSU42		to #3 D.Cephas for 8 yards to the PSU50 (#13 G.Miller).	
3-	2 PSU50	No Huddle-Shotgun #13 K.Allen rush middle for 4 yards		R17
		6 No Huddle-Shotgun #15 D.Allar pass complete short left		
2-	6 UMD42		nt to #1 K.Lambert-Smith for 8 yards to the UMD34 (#13 G.Miller),	P18
		1ST DOWN.		
1-	IU UMD34	4 No Huddle-Shotgun #13 K.Allen rush middle for 6 yards	gain to the UMD28 (#45 K.Wyatt; #8 J.Phillips).	
		Time 1st Downs	Conversions	

		lime		1st D	owns		Conve	ersions			
Summary	Score	Poss	R	Р	Х	Т	3rd	4td	Rushing	Passing	Penalties
Penn St.	3	12:18	3	4	1	8	1-4	1-1	9-53	9-13-0-70	0-0
Maryland	0	02:42	0	1	0	1	0-2	0-0	211	2-6-0-26	1-15





THIRD QUARTER	PSU	UMD
Score	3	0
FIRST DOWNS	8	1
RUSHES-YARDS (NET)	9-53	211
PASSING YDS (NET)	70	26
Passes Cmp-Att-Int	9-13-0	2-6-0
TOTAL OFFENSE PLAYS-YARDS	22-123	8-15
Fumble Returns-Yards	0-0	0-0
Punt Returns-Yards	0-0	0-0
Kickoff Returns-Yards	1-17	0-0
Interception Returns-Yards	0-0	0-0
Punts (Number-Avg)	1-46.0	2-51.0
Fumbles-Lost	0-0	0-0
Penalties-Yards	0-0	1-15
Possession Time	12:18	02:42
Third-Down Conversions	1 of 4	0 of 2
Fourth-Down Conversions	1 of 1	0 of 0
Red-Zone Scores-Chances	2-2	0-0
PENN ST.	MARYLAND	

Rushing	No.	Gain	Loss	Net	TD	Lg	Avg
Kaytron Allen	8	50	0	50	0	19	6.2
Nicholas Singleton	1	3	0	3	0	3	3.0
Passing	C-A-I		Yds	TD	Lor	ng	Sack
Drew Allar	9-13-0	)	70	0	16	6	0
Receiving	TAR	No.	Yard	s Y	AC	TD	Long
Dante Cephas	4	3	18		8	0	10
Theo Johnson	2	2	16		7	0	12
KeAndre Lambert-Smith	3	2	15		20	0	8
Khalil Dinkins	1	1	16		15	0	16
Punting	No.	Yds	Avg	Lo	ng	In20	тв
Riley Thompson	1	46	46.0	4	6	1	0
Punt Returns	No.		Yards		TD	L	ong
Kick Returns	No.		Yards		TD	L	ong
Nicholas Singleton	1		17		0		17
Nicholae enigioten					Ũ		
Tackles	UA-A	۱	Total		Sacks	6	TFL
Ŭ	•	١			-	3	<b>TFL</b> 0.0
Tackles	UA-A	1	Total		Sacks	3	

	Μ	ARYL	AND				
Rushing	No.	Gain	Loss	Net	TD	Lg	Avg
Roman Hemby	1	0	2	-2	0	0	-2.0
Taulia Tagovailoa	1	0	9	-9	0	0	-9.0
Passing	C-A-I	Y	ds <sup>.</sup>	TD	Long	J	Sack
Taulia Tagovailoa	2-6-0	2	26	0	20		1
Receiving	TAR	No.	Yards	s YA	C	TD	Long
Octavian Smith Jr.	2	1	20	C	)	0	20
Corey Dyches	2	1	6	2	2	0	6
Antwain Littleton II	1	0	0	0	)	0	0
Shaleak Knotts	1	0	0	0	)	0	0
Punting	No.	Yds	Avg	Lon	ıg	In20	тв
Colton Spangler	2	102	51.0	51		1	0
Punt Returns	No.		Yards		ГD	L	ong
Kick Returns	No.		Yards		ΓD	L	ong
Tackles	UA-A	4	Total	9	Sacks		TFL
Glendon Miller	3-1		4		0.0		0.0
Jaquan Sheppard	3-0		3		0.0		0.0
Kellan Wyatt	1-2		3		0.0		0.0
Tarheeb Still	2-1		3		0.0		0.0
							V-H
							3-0

# Qtr Time Scoring Play

3rd 09:26 PSU - #91 A.Felkins 30 yd FG, 11-70, 05:30





#### UMD28 No Huddle-Shotgun #15 D.Allar pass incomplete short right to #1 K.Lambert-Smith. 2-4 UMD28 No Huddle-Shotgun #13 K.Allen rush middle for 2 yards gain to the UMD26 (#44 C.Wheatland; #7 T.Akingbesote). 3-4 4-2 UMD26 No Huddle-Shotgun #15 D.Allar pass complete short right to #44 T.Warren for 11 yards to the UMD15 (#2 B.Brade), 1ST P19 DOWN 1-10 UMD15 No Huddle-Shotgun #15 D.Allar pass complete short left to #3 D.Cephas for 15 yards to the UMD00 TOUCHDOWN, clock P20 13:55, 1ST DOWN. UMD03 #91 A.Felkins kick attempt good (H: #95 R.Thompson, LS: #48 T.Duzansky). Penn St. 31, Maryland 7. 13 plays, 88 yards, 06:15 #99 G.Nwosu kickoff 65 yards to the UMD00, Touchback. Maryland drive starts at 13:55 1-10 UMD25 No Huddle-Shotgun #3 T.Tagovailoa pass incomplete short right to #23 C.McDonald. 2-10 UMD25 No Huddle-Shotgun #3 T.Tagovailoa pass incomplete short left to #10 T.Felton broken up by #11 A.Carter. 3-10 UMD25 No Huddle-Shotgun #3 T.Tagovailoa pass complete short left to #23 C.McDonald for 3 yards to the UMD28 (#5 C.Miller), out of bounds. UMD28 No Huddle-Shotgun #3 T.Tagovailoa pass incomplete short left to #85 P.Howard, 1ST DOWN, PENALTY PSU Pass 4-7 X12 Interference (#3 J.Dixon) 11 yard from UMD28 to UMD39, 1ST DOWN. NO PLAY. 1-10 UMD39 No Huddle-Shotgun #3 T.Tagovailoa pass complete short middle to #6 J.Jones for 2 yards to the UMD41, End Of Play X13 PENALTY PSU Roughing The Passer (#33 D.Dennis-Sutton) 15 yards from UMD41 to PSU44, 1ST DOWN. 1-10 PSU44 No Huddle-Shotgun #3 T.Tagovailoa pass complete short right to #1 K.Prather for 13 yards to the PSU31 (#2 K.Ellis), 1ST P14 DOWN 1-10 PSU31 No Huddle-Shotgun #3 T.Tagovailoa pass complete short left to #10 T.Felton for 30 yards to the PSU01 (#1 J.Reed), 1ST P15 DOWN. 1-G PSU01 No Huddle-Shotgun #3 T.Tagovailoa pass complete short right to #6 J.Jones for 1 yard to the PSU00 TOUCHDOWN, clock 11:27. PSU03 #3 T.Tagovailoa pass attempt failed PENALTY PSU Pass Interference (#3 J.Dixon) 2 yards from PSU03 to PSU01. NO PLAY. PSU01 #7 A.Littleton II rush attempt Successful Penn St. 31, Maryland 15. 7 plays, 75 yards, 02:28 #91 J.Howes kickoff 57 yards to the PSU08 #10 N.Singleton return 51 yards to the UMD41 (#17 L.Whitaker), out of bounds. Penn St. drive starts at 11:17 1-10 UMD41 No Huddle-Shotgun #15 D.Allar pass complete short middle to #1 K.Lambert-Smith for 20 yards to the UMD21 (#45 P21 K.Wyatt), 1ST DOWN. 1-10 UMD21 No Huddle-Shotgun #15 D.Allar pass incomplete deep left to #44 T.Warren. 2-10 UMD21 No Huddle-Shotgun #15 D.Allar rush middle for 9 yards gain to the UMD12 (#11 R.Hyppolite II). No Huddle #15 D.Allar rush middle for 2 yards gain to the UMD10 (#1 J.Barham), 1ST DOWN. 3-1 UMD12 R22 UMD10 No Huddle #13 K.Allen rush middle for 10 yards gain to the UMD00 TOUCHDOWN, clock 09:14, 1ST DOWN, PENALTY 1-G R23 PSU UNS: Unsportsmanlike Conduct (#84 T.Johnson) 15 yards from UMD00 to UMD03. UMD03 #91 A.Felkins kick attempt good (H: #95 R.Thompson, LS: #48 T.Duzansky). Penn St. 38, Maryland 15. 5 plays, 41 yards, 02:03 #99 G.Nwosu kickoff 79 yards to the UMD01, out of bounds at UMD01. Maryland drive starts at 09:14 1-10 PSU50 No Huddle-Shotgun #3 T.Tagovailoa pass intercepted by #0 D.DeLuca at PSU45 #0 D.DeLuca return 35 yards to the UMD20 (#3 T.Tagovailoa) PENALTY UMD Holding declined. 1 plays, 0 yards, 00:10 Penn St. drive starts at 09:04 1-10 UMD20 No Huddle #9 B.Pribula rush middle for 4 yards gain to the UMD16 (#8 J.Phillips). 2-6 UMD16 No Huddle #10 N.Singleton rush right for 2 yards loss to the UMD18 (#5 Q.Fuller). 3-8 UMD18 No Huddle-Shotgun #9 B.Pribula pass incomplete short left to #1 K.Lambert-Smith broken up by #12 D.Trader Jr.. UMD18 #91 A.Felkins field goal attempt from 35 yards GOOD (H: #95 R.Thompson, LS: #48 T.Duzansky), clock 07:38. 4-8 Penn St. 41, Maryland 15. 4 plays, 2 yards, 01:26 #99 G.Nwosu kickoff 65 yards to the UMD00, Touchback. Maryland drive starts at 07:38 1-10 UMD25 No Huddle-Shotgun #3 T.Tagovailoa rush middle for 1 yard gain to the UMD26 fumbled by #3 T.Tagovailoa at UMD18 forced by #13 T.Rojas recovered by PSU #52 J.van den Berg at UMD26, End Of Play. 1 plays, 1 yards, 00:06 Penn St. drive starts at 07:32 1-10 UMD26 No Huddle-Shotgun #9 B.Pribula pass incomplete short right to #23 T.Potts. No Huddle-Shotgun #9 B.Pribula rush left for 5 yards gain to the UMD21 (#8 J.Phillips). 2-10 UMD26 No Huddle-Shotgun #9 B.Pribula rush middle for 4 yards gain to the UMD17 (#21 G.Spraggins). UMD21 3-5 UMD17 No Huddle #9 B.Pribula rush middle for 2 yards gain to the UMD15 (#45 K.Wyatt), 1ST DOWN. R24 4-1 1-10 UMD15 No Huddle #38 T.Smith rush middle for 1 yard gain to the UMD14 (#45 K.Wyatt). No Huddle #9 B.Pribula sacked for loss of 13 yards to the UMD27 (#5 Q.Fuller). 2-9 UMD14 3-22 UMD27 No Huddle #9 B.Pribula rush middle for 5 yards gain to the UMD22 (#6 C.Coley Jr.). #91 A.Felkins field goal attempt from 39 yards GOOD (H: #95 R.Thompson, LS: #48 T.Duzansky), clock 02:51. 4-17 UMD22 Penn St. 44, Maryland 15.

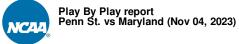
4th Quarter

*8 plays, 4 yards, 04:41* #99 G.Nwosu kickoff 65 yards to the UMD00, Touchback.

#### Maryland drive starts at 02:51

1-10 UMD25 No Huddle-Shotgun #23 C.McDonald rush right for 3 yards loss to the UMD22 (#43 T.Elsdon).

POWERED BY genius sports



2-13 UMD22 No Huddle-Shotgun #9 B.Edwards Jr. pass intercepted by #13 T.Rojas at UMD32 #13 T.Rojas return 20 yards to the UMD12 (#66 A.Harris).

#### 2 plays, -3 yards, 00:39

Penn St. drive starts at 02:12 1-10 UMD12 No Huddle #9 B.Pribula pass complete short left to #23 T.Potts for 6 yards to the UMD06 (#12 D.Trader Jr.).

2-4 UMD06 No Huddle #9 B.Pribula pass incomplete short left to #44 T.Warren.

3-4 UMD06 No Huddle-Shotgun #9 B.Pribula rush middle for 6 yards gain to the UMD00 TOUCHDOWN, clock 01:25, 1ST DOWN.
 R25 UMD03 #91 A.Felkins kick attempt good (H: #95 R.Thompson, LS: #48 T.Duzansky) PENALTY UMD UNS: Unsportsmanlike Conduct (#19 D.Brown) 15 yards from UMD00 to PSU50.

Penn St. 51, Maryland 15. 3 plays, 12 yards, 00:47

#99 G.Nwosu kickoff 27 yards to the UMD23 #44 C.Wheatland return 0 yards to the UMD23, End Of Play.

Maryland drive starts at 01:24

1-10 UMD23 No Huddle-Shotgun #9 B.Edwards Jr. pass complete short left to #87 R.Smith Jr. for 0 yards to the UMD23 (#5 C.Miller; #19 J.Lyons).

2-10 UMD23 No Huddle-Shotgun #9 B.Edwards Jr. pass complete short right to #5 O.Smith Jr. for 3 yards loss to the UMD20 (#32 K.Wylie).

3-13 UMD20 No Huddle-Shotgun #9 B.Edwards Jr. rush left for 4 yards gain to the UMD24 (#36 Z.Fisher).

3 plays, 1 yards, 01:24

		Time		1st D	owns		Conve	ersions			
Summary	Score	Poss	R	Р	Х	Т	3rd	4td	Rushing	Passing	Penalties
Penn St.	27	10:12	4	3	0	7	2-6	2-2	13-35	4-9-0-52	4-43
Maryland	8	04:48	0	2	2	4	0-2	0-0	3-2	7-11-2-46	1-15





14-8

17-8

20-8

27-8

													711101	laanoo	. 0100
FOURTH QUARTER									PSU				UMD	)	
Score									27				8		
FIRST DOWNS									7				4		
RUSHES-YARDS (NET)									13-35				3-2		
PASSING YDS (NET)									52				46		
Passes Cmp-Att-Int									4-9-0				7-11-	2	
TOTAL OFFENSE PLA	YS-YAF	RDS							22-87				14-48	3	
Fumble Returns-Yards									0-0				0-0		
Punt Returns-Yards									0-0				0-0		
Kickoff Returns-Yards									1-51				1-0		
Interception Returns-Yar	ds								2-55				0-0		
Punts (Number-Avg)									0-0.0				0-0.0	)	
Fumbles-Lost									0-0				1-1		
Penalties-Yards									4-43				1-15		
Possession Time									10:12				04:48	3	
Third-Down Conversions									2 of 6				0 of 2	2	
Fourth-Down Conversion	IS								2 of 2				0 of (	)	
Red-Zone Scores-Chanc	es								4-4				1-1		
		PENN	ST.						М	ARYL					
Rushing	No.	Gain	Loss	Net	TD	Lg	Avg	Rushing	No.	Gain	Loss	Net	TD	Lg	Av
Beau Pribula	7	26	13	13	1	6	1.9	Billy Edwards Jr.	1	4	0	4	0	4	4.
Kaytron Allen	2	12	0	12	1	10	6.0	Taulia Tagovailoa	1	1	0	1	0	1	1.
Drew Allar	2	11	0	11	0	9	5.5	Colby McDonald	1	0	3	-3	0	0	-3.
Tank Smith	1	1	0	1	0	1	1.0								
Passing	C-A-I	Y	′ds 1	D	Long	g	Sack	Passing	C-A-I	Y	′ds	TD	Long	J	Sack
Drew Allar	3-5-0	4	46	1	20		0	Taulia Tagovailoa	5-8-1	4	49	1	30		0
Beau Pribula	1-4-0		6	0	6		1	Billy Edwards Jr.	2-3-1		-3	0	0		0
Receiving	TAR	No.	Yard	s Y	AC	TD	Long	Receiving	TAR	No.	Yard	s Y	AC	TD	Long
KeAndre Lambert-Smith	3	1	20		8	0	20	Jeshaun Jones	3	2	3		0	1	2
Dante Cephas	1	1	15		0	1	15	Tai Felton	2	1	30	2	24	0	30
Tyler Warren	3	1	11		10	0	11	Kaden Prather	1	1	13	1	3	0	13
Trey Potts	2	1	6		9	0	6	Colby McDonald	2	1	3	1	0	0	3
Punting	No.	Yds	Avg	Lo	ng	In20	тв	Punting	No.	Yds	Avg	Lo	ng	In20	Т
Punt Returns	No.		Yards		TD	L	ong	Punt Returns	No.		Yards		TD	L	.ong
Kick Returns	No.		Yards		TD	L	ong	Kick Returns	No.		Yards		TD	L	.ong
Nicholas Singleton	1		51		0		51	Caleb Wheatland	1		0		0		0
Tackles	UA-A	1	Total		Sacks	;	TFL	Tackles	UA-A		Total		Sacks		TFL
Cam Miller	1-1		2		0.0		0.0	Kellan Wyatt	3-0		3		0.0		0.0
Jameial Lyons	0-1		1		0.0		0.0	Jordan Phillips	2-0		2		0.0		0.0
Jaylen Reed	1-0		1		0.0		0.0	Quashon Fuller	2-0		2		1.0		2.0
Keaton Ellis	1-0		1		0.0		0.0	Aric Harris	1-0		1		0.0		0.0
Qtr Time Scoring Pla															V-I
4th 13:55 PSU - #3 D.	-	15 vd	pass from	n #15	D.Alla	r (#91	A.Felkins	kick), 13-88, 06:15							7-(
4th 11:27 UMD - #6 J.	•		•			`		,							7-8
		, ya pa				.54 (11									, ,

|--|

4th 07:38 PSU - #91 A.Felkins 35 yd FG, 4-2, 01:26

4th 02:51 PSU - #91 A.Felkins 39 yd FG, 8-4, 04:41

4th 01:25 PSU - #9 B.Pribula 6 yd rush (#91 A.Felkins kick), 3-12, 00:47

