2023-24 MARYLAND BASKETBALL

GAMF 9

FFRDIIADV

MADON

VS. PENN STATE | DEC. 6, 2023 | 7:00 PM | XFINITY CENTER | BTN

2023-24 SCHEDULE NOVEMBER Date Day UMD Opponent TV Time/Result MOUNT ST. MARY'S TUE. RV B1G+ W, 68-53 10 vs. Davidson 1 Fri. RV **ESPNU** L, 61-64 12 Sun. RV vs. UAB 1 ESPN2 L, 63-66 17 Fri. at #21 Villanova 2 FS1 L. 40-57 TUE. 21 UMBC BTN W, 92-68 SAT. **SOUTH ALABAMA** 25 BTN W, 68-55 28 TUE. RIDER B1G+ W, 103-76 DECEMBER

Date	Day UMD	Opponent	TV	Time/Result	
1	Fri.	at Indiana*	BTN	L, 53-65	
6	WED.	PENN STATE*	BTN	7 PM	
12	TUE.	ALCORN STATE	BTN	7 PM	
19	TUE.	NICHOLLS STATE	BTN	8:30 PM	
22	Fri.	at RV UCLA	ESPN2	9 PM	
28	THUR.	COPPIN STATE	BTN	7 PM	
JANIIADV					

JAI	JANUAKY						
Date	e Day UMD	Opponent	TV	Time/Result			
2	TUES.	#4 PURDUE*	PEACOCK	7 PM			
7	Sun.	at Minnesota*	BTN	TBA			
11	THUR.	MICHIGAN*	FS1	7 PM			
14	Sun.	at #20 Illinois*	BTN	2/6 PM			
17	Wed.	at RV Northwestern*	BTN	9 PM			
21	SUN.	RV MICHIGAN STATE*	CBS	12 PM			
24	Wed.	at lowa*	BTN	7 PM			
27	SAT.	NEBRASKA*	BTN	12 PM			

ILL	ILUNUANI							
Date Day UMD		Opponent	TV	Time/Result				
3	Sat.	at RV Michigan State*	FOX	5:30/8 PM				
6	TUE.	RUTGERS*	BTN	6:30 PM				
10	Sat.	at RV Ohio State*	FS1	4 PM				
14	WED.	IOWA*	BTN	8:30 PM				
17	SAT.	#20 ILLINOIS*	FOX	5:30 PM				
20	Tue.	at #23 Wisconsin*	Peacock	9 PM				
25	Sun.	at Rutgers*	BTN	12 PM				
28	WED.	RV NORTHWESTERN*	BTN	7 PM				

MAKUN							
Date	e Day UMD	Opponent	TV	Time/Result			
3	SUN.	INDIANA*	CBS	2 PM			
10	Sun.	at Penn State*	BTN	7:30 PM			
13	Wed.	B1G First Round 3	Peacock	TBA			
14	Thur.	B1G Second Round 3	BTN	TBA			
15	Fri.	B1G Quarterfinals 3	BTN	TBA			
16	Sat.	B1G Semifinals 3	CBS	1/3:30 PM			
17	Sun.	B1G Championship 3	CBS	3:30 PM			
All Times EST: Home names at XEINITY Center in BOLD CAPS: 1 - 2023 Asheville Championship							

Tournament (Asheville, NC): 2 - Gavitt Games, Philadelphia, PA: 3 - Big Ten Tournament, Minneapo lis, MN; * Indicates Big Ten Conference Game; [xx] indicates Maryland's AP ranking

MEDIA CONTACTS

Primary Contact:		John Sinnett
Assistant AD - S	trategic Communications	& Content Dev.
Email / Phone:	isinnett@umd.edu / (c) 413-687-2237

Secondary Contact	: Bryant Avery
	Strategic Communications Assistant
Email / Phone:	baverv1@umd.edu / (c) 404-429-9873

THE MATCHUP



MARYLAND TERRAPINS

2023-24 Record: 4-4 - KENPOM: 70 Head Coach: Kevin Willard (Pittsburgh '97) Years / Record at UMD: 2nd / 26-17 (.605) Overall Years / Record: 17th / 296-227 (.566) 2023-24 Top Scorer: Young / 16.4 ppg / 131 pts **2023-24 Top Rebounder:** Reese / 9.6 rpg / 77 rebs 2023-24 Top Assists: Young / 4.0 apg / 32 ast 2023-24 Top Blocks: Reese / 2.3 bpg / 18 blocks



PENN STATE NITTANY LIONS

2023-24 Record: 4-4 - KENPOM: 127 Head Coach: Mike Rhoades (Lebanon Valley '95) Years / Record at PSU: 1st / 4-4 (.500) Overall Years / Record: 180-117 (.606)

2023-24 Top Scorer: Clary / 15.1 ppg / 121 pts **2023-24 Top Rebounder:** Wahab / 9.4 rpg / 75 reb 2023-24 Top Assists: Baldwin / 3.3 apg / 26 ast 2023-24 Top Blocks: Wahab / 1.4 bpg / 11 blocks

COVERAGE

Radio:	Johnny Holliday (pxp), Chris Knoche (analyst),	TV:
	Walt Williams (analyst),	Tom Marchitto (engineer)	
Marylan	d Sports Network:	One Maryland App,	Stream:

Walt Williams (analyst),	Tom Marchitto (engineer)		Kevin Kugler, Stephen Bardo
nd Sports Network:	One Maryland App,	Stream:	www.FoxSports.com
Z-FM 105.7 FM (Baltimore)	The TEAM 980 AM (DC)	SiriusXM:	Channel 386, SiriusXM App

SERIES INFORMATION

/			
Overall Record	Maryland leads 16-14	Longest Maryland Streak	Won 4 (twice)
Home / Away / Neutral	10-2 / 2-11 / 4-1	Longest PSU Streak	Won 4
Willard vs. Penn State	2-1	Largest Maryland Win	12/1/10 - 62-39 (+23)
Current Streak	Penn State won 1	Largest PSU Win	12/7/63 - 91-62 (+29)
Last Meeting	3/5/23 - L, 64-65		

RIGHT HERE, RIGHT NOW



BTN

WHERE WE ARE ...

WJZ-

- After dropping a tough road Big Ten opener at Indiana on Friday, Maryland looks to bounce back in the friendly confines of the XFINITY Center as the Terps welcome Penn State to kickoff a three-game home stand. The game will tip at 7:00 PM and will be televised on BTN. Fans can listen to the game on the Maryland Sports Radio Network with Voice of the Terps Johnny Holliday calling the action alongside Chris Knoche and Walt Williams. The Terps look to remain unbeaten at home this year with a 15-game win streak in place (8th-longest overall).
- The game will also be Maryland's annual Red Out presented by Weis Markets. All 4,000 students in attendance will receive a Red Out t-shirt and commemorative newspaper.

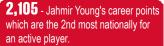
WHERE WE'VE BEEN ...

- Maryland fell 65-53 last Friday night at Indiana to open Big Ten play. Jahmir Young scored 20 points to lead the Terps, while Julian Reese added 14 points and a team-best eight rebounds. For Young, it was his third 20-point outing in the last four games where his is averaging 19.5 points in that stretch.
- Reese has also been stellar this season with four double-doubles while averaging a career-best 14.9 points and 9.6 rebounds per game. He has five games with 15+ points including a seasonhigh 22 points.
- Defensively, Maryland is allowing just 63.0 points per game which ranks 31st nationally. The Terps have given up under 60 three times: Mount St. Mary's (53), Villanova (57), and South Alabama (55).

THE BIG NOTE ... LOOKING TO CONTINUE THE STREAK

- Maryland has won 15 straight home games which is the 8th-longest streak nationally. The Terps won 11 straight home games last season after falling to UCLA and are 4-0 at the XFINITY Center this season.
- In terms of conference win streaks, Maryland has won 13 consecutive league games dating back to Feb. 21, 2022 and thanks in part to last season's 10-0 mark in Big Ten home games. That streak is the seventh-best streak nationally spanning multiple seasons.
- After going 16-1 at home last season, Maryland is 20-1 heading into Wednesday's game.

BIG NUMBERS



63.0 - Average points allowed this season which is 31st nationally.

15 - Maryland's current home game win streak (8th longest nationally).

4 - Number of wins head coach Kevin Willard needs for 300 career victories.

1 - Jahmir Young is the only active NCAA player to have 2,000+ points, 600+ rebounds, and 350+ assists.

2023-24 NUMERICAL ROSTER Cl. Pos. Ht. Wt. Hometown / High School / Previous School Twitter No. Name Instagram Jahnathan Lamothe 192 Baltimore, Md. / St. Frances Academy JahnathanLamot1 Fr. G 6-4 jahnlamothe5 Upper Marlboro, Md. / DeMatha Catholic / Charlotte Jahmir Young G 6-1 185 Flyymir 5th jahm1ryoung 2 Jahari Long Sr. G 6-5 200 Houston, Texas / Episcopal / Seton Hall iahari2 iboogi 4 Braden Pierce Fr. С 7-0 230 Woodstock, Ga. / River Ridge / IMG Academy bradenpiercee bradenpierce24 DeShawn Harris-Smith Woodbridge, Va. / Paul VI Catholic 5 Fr. G 6-5 215 thatdogdeshawn dcincooo Baltimore, Md. / St. Frances Academy 10 Julian Reese Jr. F 6-9 230 shifty ju reese10julian Frederick, Md. / Glenelg Country School / IMG Academy 11 Noah Batchelor 185 noahbatchelorr noah_batchelor_ So. G/F 6-6 12 205 Burke, Va. / Bishop Ireton / IMG Academy Jamie Kaiser, Jr. 6-6 J Kaiser53 Fr. jamie_.kaiser So. Riverside, Calif. / Riverside Poytechnic / Loyola Marymount (Calif.) 13 Chance Stephens G 6-3 185 chance_the_sniper sniperstephens3 Paris, France / Believe Prep (S.C.) / New Mexico State 14 Mady Traore F 6-11 195 madytraore08 So. thessnake_ 22 6-6 225 Newark, N.J. / St. Paul's School (N.H.) / Indiana jordangeronimo22 jordangeronimo2 Jordan Geronimo Sr. 24 Donta Scott 5th 6-8 230 Philadelphia, Pa. / Imhotep Charter donta_4 30 Lukas Sotell Fr. G 6-3 170 Stamford, Conn. / Stamford / Montverde Academy lukassotell LukasSotell 35 Caelum Swanton-Rodger 220 Calgary, Alberta / Edge School So. С 6-11 r.caelum caelumswanton 193 Reisterstown Md. / Franklin / Howard Community College ben10murphy Ben Murphy Jr. G 6-1 benwmurphy

Head Coach: Kevin Willard (Pittsburgh '97) 2nd season at Maryland / 17th season overall

Associate Head Coach: David Cox (William & Mary '95), 2nd season Assistant Coach: Mike Jones (Old Dominion '95), 1st season Assistant Coach: Greg Manning, Jr. (Loyola '08), 6th season

Director of Basketball Operations: Charlie Butler (Seton Hall '15), 2nd season Coordinator of Basketball Operations: Chris Robinson (Maryland '19), 7th season Director of Player Personnel: Ricky Harris (Massachusetts '10), 1st season

Video Coordinator: Brenton Petty (Fordham '18), 5th season

Director of Basketball Performance: Kyle Tarp (UC Davis '06), 14th season

2023-24 ALPHABETICAL ROSTER								
No.	Name	CI.	Pos.	Ht.	Wt.	Hometown / High School / Previous School	Instagram	Twitter
11	Noah Batchelor	So.	G/F	6-6	185	Frederick, Md. / Glenelg Country School / IMG Academy	noahbatchelorr	noah_batchelor_
22	Jordan Geronimo	Sr.	F	6-6	225	Newark, N.J. / St. Paul's School (N.H.) / Indiana	jordangeronimo22	jordangeronimo2
5	DeShawn Harris-Smith	Fr.	G	6-5	215	Woodbridge, Va. / Paul VI Catholic	thatdogdeshawn	dcincooo
12	Jamie Kaiser, Jr.	Fr.	F	6-6	205	Burke, Va. / Bishop Ireton / IMG Academy	jamiekaiser	J_Kaiser53
0	Jahnathan Lamothe	Fr.	G	6-4	192	Baltimore, Md. / St. Frances Academy	jahnlamothe5	JahnathanLamot1
2	Jahari Long	Sr.	G	6-5	200	Houston, Texas / Episcopal / Seton Hall	jbooqi	jahari2_
40	Ben Murphy	Jr.	G	6-1	193	Reisterstown Md. / Franklin / Howard Community College	benwmurphy	ben10murphy
4	Braden Pierce	Fr.	С	7-0	230	Woodstock, Ga. / River Ridge / IMG Academy	bradenpiercee	bradenpierce24
10	Julian Reese	Jr.	F	6-9	230	Baltimore, Md. / St. Frances Academy	shifty_ju	reese10julian
24	Donta Scott	5th	F	6-8	230	Philadelphia, Pa. / Imhotep Charter	donta_4	-
30	Lukas Sotell	Fr.	G	6-3	170	Stamford, Conn. / Stamford / Monteverde Academy	lukassotell	LukasSotell
13	Chance Stephens	So.	G	6-3	185	Riverside, Calif. / Riverside Poytechnic / Loyola Marymount (Calif.)	chance_the_sniper	sniperstephens3
35	Caelum Swanton-Rodger	So.	С	6-11	220	Calgary, Alberta / Edge School	r.caelum	caelumswanton
14	Mady Traore	So.	F	6-11	195	Paris, France / Believe Prep (S.C.) / New Mexico State	thessnake_	madytraore08
1	Jahmir Young	5th	G	6-1	185	Upper Marlboro, Md. / DeMatha Catholic / Charlotte	jahm1ryoung	Flyymir_

<u> </u>	
#0 Jahanthan Lamothe	Jonathan la-moeth
#1 Jahmir Young	jah-meer
#2 Jahari Long	jah-har-ee
#5 DeShawn Harris-Smith	day-shawn
#12 Jamie Kaiser	kai-zer
#14 Mady Traore	mad-ee tra-or-eh
#24 Donta Scott	Don-tay
#30 Lukas Sotell	so-TELL

#35 Caelum Swanton-Rodger

PRONUNCIATIONS

	·
Location	College Park, Md.
Conference	Big Ten
Enrollment	40,709
Founded	1856
Colors	Red, White, Black, Gold
Nickname	Terrapins, Terps
Arena (Capacity)	XFINITY Center (17,950)
President	Dr. Darryll J. Pines (California '86)
Athletics Director	Damon Evans (Georgia '92)
2022-23 Overall Record	22-13
2022-23 Big Ten Record	11-9 (T5th)
2023 Big Ten Tournamer	nt Finish 2nd Round
Postseason Finish	NCAA 2nd Round

First Year of Basketball:	1910-11
Overall All-Time Record:	1,651-1,127 (.591) / 105th Year
NCAA Tournament Appea	rances/Last: 30 / 2023
National Championships:	1 (2002)
NCAA Final Fours:	2 (2001, 2002)
NCAA Elite Eights:	4 (1973, 1975, 2001, 2002)
NCAA Sweet 16:	14
(1958, 197	3, 1975, 1980, 1984, 1985, 1994,
1995, 1998	8, 1999, 2001, 2002, 2003, 2016)
Conference Championshi	ps: 11
Tourname	nt (4) — 1931, 1958, 1984, 2004;
Regular S	Season (7)— T-1932, 1975, 1980,
	T-1995, 2002, T-2010, T-2020)

OUICK FACTS

CAL-um

RK School

19

20

22

Oklahoma

Texas A&M

Wisconsin³

San Diego State

Clemson

Illinois*

Duke

Prev

25

24

14

7

NR

40

27

355

322

306

296

227

DONTA SCOTT CONTINUES RECORD BOOK CLIMB

- Donta Scott became the 59th player in program history to reach 1,000 points last season. Through eight games this year, he now has 1,394 points and 737 rebounds. He is also the 17th Terp to post 1,300 points and 600 rebounds in a career.
- Darryl Morsell (1,090 points / 510 rebounds / 2018-21) and Anthony Cowan (1,881 points / 508 rebounds / 2017-20) were the most recent Terps to post 1,000/500.
- Scott is now 24th all-time in scoring and needs five points to move past Dez Wells (1386, 2012-15) for 23rd. He needs nine more boards to pass Maryland all-time great Len Bias (745, 1982-86) for No. 12 all-time.
- Additionally, thanks to his fifth season, Scott (137 GP t6th most, 122 GS 6th most, 3984 MIN 9th most) will have a chance to set Maryland's games played record (141, Jake Layman, 2012-16), the games started record (136, Steve Blake, 1999-03), and minutes played record (4568, Greivis Vasquez, 2006-10).

CAR	EER S	CORING LEADERS		CAREER REBOUNDING LEADERS							
19.	1458	Derrick Lewis (127 games)	1984-88	9.	795	Al Bunge (75 games)	1957-60				
20.	1449	Eric Ayala (125 games)	2018-22	10.	783	James Gist (130 games)	2004-08				
21.	1436	Jake Layman (141 games)	2012-16	11.	781	Ekene Ibekwe (127 games)	2003-07				
22.	1414	James Gist (130 games)	2004-08	12.	745	Len Bias (131 games)	1982-86				
23.	1398	Dez Wells (98 games)	2012-15	13.	737	Donta Scott (137 games)	2019-pr.				
24.	1394	Donta Scott (137 games)	2019-pr.	14.	722	Tony Massenburg (112 games)	1985-90				

FEAR THE JAHMIR

- Entering his first year at Maryland, many questioned Jahmir Young's ability to translate his scoring from C-USA to Power 5 play. Young's response was a teambest 15.9 points and 3.1 assists per game. Last season, he had eight 20-point games including a season-high 30 against No. 24 Ohio State. In Big Ten play, Young was magnificent averaging 17.7 points. He was also the third-leading rebounder (4.6) overall, led the team in steals (44) and had the fourth-most blocked shots (13).
- Young is the 2nd-ranked active player for overall scoring with 2,085 points and is ninth for scoring average at 16.4 points.

2023-24 NCAA PLAYERS (1900+ PTS, 600 REB, 350 AST)

Rk	Player	School	G	REB	AST	PTS
1_	Jahmir Young	Maryland	128	642	398	2105
2	Baylor Scheierman	Creighton	134	991	466	1716
3	Max Fiedler	Rice	123	911	431	1156

2023-24 ACTIVE NCAA SCORING LEADERS (TOTAL POINTS)

1	Max Abmas , Texas	2,679
2	Jahmir Young , Maryland	2,105
3	Armando Bacot , North Carolina	1,926
4	John-Michael Wright , Oklahoma St.	1,914
5	Isaiah Stevens , Colorado St.	1,899

HONORS STACKING UP FOR YOUNG

- After a standout season in 2022-23, Jahmir Young, one of the top point guards in the country, has racked up the preseason accolades. He has been named to the Wooden Award Preseason Top 50 and is a member of the Bob Cousy Award Watch List as well. Young was also a unanimous selection to the Preseason All-Big Ten Team, the first unanimous pick for Maryland since Cowan in 2019.
- Additionally, Young picked up Preseason All-America honors from Blue Ribbon and Lindy's, while The Field of 68 had him on the All-Big Ten Preseason Team and ranked him as the No. 35 of 100 top players nationally entering 2023-24.
- Last season, Young was a second team All-Big Ten selection, was named to the USBWA All-District Team, and selected to the NABC All-District Second Team. Additionally, he was choosen as the Pigskin Club of Washington Collegiate Player of the Year.

JUJU BEAST

- After a breakout sophomore campaign that saw Julian Reese become one of the top big men in the Big Ten, the Baltimore native enters 2023-24 with high praise. Reese joined Jahmir Young on the Preseason All-Big Ten Team and was named to the Karl Malone Power Forward of the Year Award Watch List.
- Reese showed his impact for the Terps in 2022-23 as he scored in double-figures in 22 games with a career-high 24 points against Coppin State. He had seven double-doubles on the year including 17 points, 12 rebounds at Ohio State.
- Had one of his best league outings going toe-to-toe with Purdue's Big Ten Player of the Year Zach Edey where Reese scored 19 points on 8-of-11 shooting while adding three rebounds and committing zero turnovers.
- Reese finished 2022-23 tied for second on the team in scoring at 11.4 points and led the Terps in rebounds (7.2).
- In two NCAA Tournament games last year, Reese averaged 15.5 points against West Virginia and No. 1 Alabama.
- His 63.2 field goal percentage last season stands as the third-best mark in Maryland program history for a single season.

FRESHMAN CLASS BEST SINCE 2018

- Maryland's freshman class of DeShawn Harris-Smith, Jamie Kaiser, Jr., and Jahnathan Lamothe ranked as the No. 15 recruiting class in the country during the offseason. They were later joined in the spring by the addition of 7-foot center Braden Pierce who played at IMG Academy last year.
- Harris-Smith, widely regarded as one of the top-10 freshmen in the country this year, collected a number of individual honors after a standout year at Paul VI High School - Virginia Gatorade Player of the Year, Naismith High School All-American, WCAC Player of the Year, All-MET Player of the Year.
- Harris-Smith, Kaiser, and Lamothe make up one of the best DMV trios to sign with Maryland since 2002 when Travis Garrison, John Gilchrist, and Chris McCray joined the Terps. It's the most DMV players to sign with Maryland in 15 years.
- As a group, they represent the highest ranked class for Maryland since 2018 when the Terps ranked 7th overall.

	•••••			
1	Arizona (59)	7-0	1571	2
2	Kansas (1)	6-1	1460	5 6
3	Houston (3)	8-0	1432	6
4	Purdue*	7-1	1407	1
4 5 6	Connecticut	7-1	1340	1 4 9 11
6	Baylor	7-0	1234	9
7	Gonzaga	5-1	1146	11
8	Marquette	6-2	1134	3
9	North Carolina	7-1	1004	17
10	Creighton	7-1	921	15
11	FAU	7-1	901	13
12	Texas	6-1	763	16
13	Colorado State	8-0	755	20
14	BYU	7-0	732	19
15	Miami (FL)	6-1	638	8
16	Kentucky	6-2	544	12
17	Tennessee	4-3	509	10
18	James Madison	7-0	381	22

7-0

6-1

6-2

5-3

7-0

6-1

Record

Votes

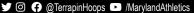
ASSOCIATED PRESS POLL (12/4/23)

USA TODAY COACHES POLL (12/4/23)

RK	School	Record	Votes	Prev
1	Arizona (26)	7-0	792	2
2	Houston (5)	8-0	742	5 6
3	Kansas (1)	6-1	738	6
2 3 4 5 6 7	Purdue*	7-1	706	1
5	Connecticut	7-1	668	4
6	Baylor	7-0	630	9
	Marquette	6-2	583	3
8 9	Gonzaga	5-1	579	10
9	FAU	7-1	477	17
10	North Carolina	7-1	476	16
11	Creighton	7-1	475	14
12	Colorado State	8-0	376	21
13	Tennessee	4-3	352	11
13	BYU	7-0	352	19
15	Miami (FL)	6-1	263	8
16	Texas	6-1	252	18
17	Kentucky	6-2	229	12
18	Illinois*	6-1	207	24
19	Texas A&M	6-2	194	13
20	Clemson	7-0	180	34
21	Duke	5-3	175	7
22	Oklahoma	7-0	136	31
23	Virginia	7-1	134	27
24	James Madison	7-0	132	23
25	Ohio State*	7-1	101	33

^{*-}Big Ten opponent • Bold are Terps' 2023-24 opponents

2 0	23-2	4 B1	G STA	NDIN	GS	*
Team	B1G	Pct.	Overall	Pct.	Streak	Last 10
Ohio State	1-0	1.000	7-1	.875	W6	7-1
Illinois	1-0	1.000	6-1	.857	W4	6-1
Indiana	1-0	1.000	6-1	.857	W3	6-1
Northwestern	1-0	1.000	6-1	.857	W2	6-1
Nebraska	0-0	.000	7-1	.875	L1	7-1
Purdue	0-1	.000	7-1	.875	L1	7-1
Wisconsin	0-0	.000	6-2	.750	W5	6-2
lowa	0-0	.000	5-2	.714	W2	5-2
Rutgers	0-1	.000	4-2	.667	L1	4-2
Minnesota	0-1	.000	5-3	.625	L1	5-3
Michigan State	0-0	.000	4-3	.571	W1	4-3
Michigan	0-0	.000	4-4	.500	L2	4-4
Penn State	0-0	.000	4-4	.500	L4	4-4
Maryland	0-1	.000	4-4	.500	L1	4-4



LAST TIME THEY MET - MARCH. 5. 2023

UNIVERSITY PARK, PA - Camren Wynter's putback layup with 0:00.5 left in the game gave Penn State a 65-64 comeback win in the regular-season finale.

Jahmir Young scored 26 points, his ninth game this season with 20-plus points as he shot 9-of-17 from the field. He also grabbed eight rebounds

Reese scored 12 points, including a layup with 19.2 seconds left that gave the Terps a 64-63 lead. .

lan Martinez, who has been red-hot from three-point range recently knocked down 3-of-4 triples and finished with 11 points. Don Carey, who has been on a roll recently too, scored in double-figures for the fourth game in a row with 11 points.

After trailing 10-6, a quick five points by Young following the under-16 media timeout gave the Terps their first lead of the game 11-10 at the 14:37 mark.

A triple by Don Carey on the next possession capped a 10-0 run for Maryland as it built out a 14-10 lead. Another spurt of 14-0 keyed by three Martinez triples put the Terps ahead 28-15 with 3:45 left in the first half. Overall, Maryland outscored Penn State 24-5 over a span of more than 11 minutes. The Nittany Lions were held scoreless for a span of 8:37 missing 10 field goals in a row.

Defensively Maryland held Penn State to just 3-of-15 from the field over a 12-minute stretch and four points overall taking a 35-22 lead into the intermission. It was the Terps' second-largest lead at halftime on the road this season (41-21 at Minnesota).

The Terps maintained a double-figure lead for the first 10 minutes of the second half. Pickett's layup with 9:42 left in the game cut

Penn State continued to threaten cutting the deficit to 59-54 with 4:12 remaining on a Myles Dread three-pointer. The Nittany Lions pulled within one, 62-61, on a jumper by Andrew Funk with 1:27 remaining.

Penn State took a 63-62 lead with 42 seconds to go as part of a 15-3 run over a four-minute stretch. Reese's layup with 19.2 gave the Terps a lead before Wynter's winning shot.



Official Basketball Box Score - Final Maryland at Penn St. 03/05/23 Bryce Jordan Center, State College

2022-23 Men's Basketball

Officials: Brian Dorsey, Rob Riley, Courtney Green

3PT% 1-5

3PT% 8-22

1st FG%

Shooting By Period

12-29 3PT% 7-17

11-21

6-8

23-50

10-12

Game Time: 12:00 PM

41.4

41.29 1009

52.49

20.0%

75%

46.0%

36.49

83.3% Dead Ball Rebounds: 2, 0

36.0%

Mary	land - 64		Re	cord: 20)-11 (1:	1-9)													
				FG	3P	FT	Re	bou	nds	Fo	uls	ТР	۸.	то	СТ	Blo	cks	+/-	Shooti
NO.	Name		Min	M-A	M-A	M-A	OR	DR	TOT	PF	FD	117	AS	10	31	BS	ВА	+/-	1st FG%
10	Julian Reese	F	21:08	4-7	0-0	4-4	2	3	5	2	4	12	2	2	2	1	0	6	3PT%
24	Donta Scott	F	31:58	0-5	0-3	1-2	0	5	5	2	1	1	2	0	0	0	0	-2	FT%
0	Donald Carey	G	30:23	5-11	1-4	0-0	2	1	3	2	1	11	2	1	0	0	0	-1	2 nd FG%
1	Jahmir Young	G	35:20	9-17	3-6	5-6	1	7	8	1	5	26	1	1	1	0	0	-4	3PT%
13	Hakim Hart	G	33:32	1-5	1-5	0-0	0	4	4	3	2	3	2	5	1	0	0	-9	FT%
15	Patrick Emilien		25:52	0-0	0-0	0-0	0	1	1	1	1	0	1	0	1	1	0	-2	GM FG%
23	Ian Martinez		17:49	4-5	3-4	0-0	0	2	2	2	0	11	0	3	0	0	0	2	3PT%
2	Jahari Long		03:58	0-0	0-0	0-0	0	0	0	1	0	0	0	0	0	0	0	5	FT%
Tear	m						0	0	0			0		1					Dead
Tota	als			23-50	8-22	10-12	5	23	28	14	14	64	10	13	5	2	0	-1	

		Technical Fouls::NO
Penn St 65	Record: 19-12 (10-10)	

			FG	3P	FT	Re	bou	ınds	Fo	uls	TP	AS	Τ0	СТ	Blo	cks	+/-
NO.	Name	Min	M-A	M-A	M-A	OR	DR	тот	PF	FD	11	AS	2	5	BS	ВА	+/-
1	Seth Lundy F	33:35	2-8	0-4	3-3	0	5	5	2	1	7	2	1	1	0	0	-2
3	Kebba Njie F	10:38	3-3	0-0	0-0	1	0	1	1	0	6	0	0	0	0	0	3
10	Andrew Funk G	37:12	5-10	4-9	0-0	0	3	3	1	0	14	0	1	0	0	0	8
11	Camren Wynter G	32:25	3-5	0-0	0-0	2	1	3	4	2	6	1	1	1	0	1	2
22	Jalen Pickett G	40:00	7-12	2-4	0-1	1	6	7	3	7	16	7	3	4	0	0	1
24	Michael Henn	05:15	1-1	1-1	0-0	0	0	0	0	0	3	0	2	0	0	0	-6
0	Kanye Clary	12:52	1-6	0-2	0-0	0	1	1	1	1	2	0	0	0	0	1	-4
2	Myles Dread	23:46	4-9	3-7	0-0	0	4	4	1	1	11	3	0	1	0	0	13
12	Evan Mahaffey	04:17	0-0	0-0	0-1	0	0	0	1	2	0	0	1	0	0	0	-10
Tear	n					1	1	2			0		1				
Tota	ls		26-54	10-27	3-5	5	21	26	15	14	65	13	10	7	0	2	1

Technical Fouls: Coach 1st 10:20

	UMD PSU									
Biggest lead	16 (1 st 0:05)	6 (1 st 16:25)								
Best Scoring Run	14(1 st 5:19)	7(2 nd 10:03)								
Lead Changes	6									
Times Tied	1									
Time with Lead	32:31	06:32								

Points from	UMD	PSU	Period by Period Scoring				coring
Turnovers	14	11			1st	2nd	TOT
Paint	24	26			٥٦	-00	0.4
Second Chance	11	8		UMD	35	29	64
Fast Breaks	7	6		PSU	22	43	65
Bench	11	16		P50	22	43	65

3PT% FT%	4-11 0-2	36.4% 0%		
2 nd FG%	17-29	58.6%		
3PT%	6-16	37.5%		
FT%	3-3	100%		
GM FG%	26-54	48.1%		
3PT%	10-27	37.0%		
FT%	3-5	60.0%		
Dead Ball Rebounds: 2, 1				

Shooting By Period

9-25

MARYLAND LEADS 16-14

Date	Location	W/L	Score		
12-1-60	Н	W	64-47		
12-2-61	Α	L	65-71		
12-1-62	Н	L	61-62		
12-7-63	Α	L	62-91		
12-2-64	Н	W	72-71		
12-1-65	Α	L	61-65		
12-1-66	Н	W	76-53		
12-2-67	Α	L	71-76		
11-30-68	Н	W	66-56		
12-1-77	N ¹	W	89-80		
12-7-78	N ¹	W	69-61		
12-3-79	N ¹	W	56-55		
11-27-82	N^2	L	79-97		
12-6-83	N ¹	W	67-58		
3-19-90	A^3	L	78-80		
12-1-10	A^4	W	62-39		
2-4-15	Н	W	64-58		
2-14-15	Α	W	76-63		
12-30-15	Н	W	70-64		
2-7-17	Α	L	64-70		
1-2-18	Н	W	68-63		
2-7-18	Α	L	74-70		
12-1-18	Н	W	66-59		
2-27-19	Α	L	61-78		
12-10-19	Α	L	69-76		
2-5-21	Α	L	50-55		
3-7-21	Н	L	61-66		
2-21-22	Н	W	67-61		
2-11-23	Н	W	74-68		
3-5-23	Α	L	64-65		
1-at Hershey, Pa. (Hershey Park Arena); 2-at Baltimore, Md. (Baltimore Arena);					

3-National Invitation Tournament at State College, Pa. (Recreation Building); 4-ACC/Big Ten Challenge at State College, Pa. (Bryce Jordan Center)

SERIES PROFILE

Terps at Home:	10-2
Terps at Cole Field House:	4-1
Terps at XFINITY Center:	6-1
Terps on the Road:	2-11
Terps at Neutral Site:	4-1
Terps since 2014-15:	7-7
Last 10 Games:	4-6
Current Streak:	Penn State won 1
Longest UMD Win Streak:	4 (twice)
Longest PSU Win Streak:	4
Largest Win Margin:	23 (62-39 on 12/1/10)
Largest Loss Margin:	29 (91-62 on 12/7/63)
Most UMD Points Scored:	89 (89-80 on 12/1/77)
Most PSU Points Scored:	97 (97-79 on 11/28/82)



2023-24 RECORD WHEN ...



15-GAME OVERALL HOME WIN STREAK

- Dating back to last season, Maryland has a 15-game overall home win streak after starting the year 4-0 in the
- Home has been especially advantageous for the Terps this year as they have a +28.5 scoring difference compared to road/neutral games. Maryland is averaging 82.8 points at home and 54.3 points on the road.
- The program record for an overall home win streak is 27 from Dec. 6, 2015-Feb. 13, 2016.
- Following a loss at home to No. 16 UCLA last December, the Terps then won 11 straight including nine Big Ten games at XFINITY.
- Overall, the 15-game home win streak is the 8th longest nationally. Among 'major' conferences, it is the third longest streak behind UCLA (29).

School	Home Win Streak	2023-24 Home Record
UCLA	29	4-0
Liberty	19	2-0
Oral Roberts	19	3-0
UMass Lowell	18	1-0
Lousiana	18	3-0
Vermont	16	5-0
Boise State	16	2-0
Virginia	15	5-0
Maryland	15	4-0
Marquette	14	3-0

WILLARD ON THE CUSP OF 300 WINS

- This season, Willard needs just four more wins to hit 300 for his career - that would make him the fifth active coach in the Big Ten to hit that mark. Rutgers' Steve Pikiell did so last year in his 18th overall season meaning Willard would be a year faster.
- Willard will also look to join his father, Ralph Willard, who won 336 games between his time at Western Kentucky, Pittsburgh, and Holy Cross.
- Active Big Ten Coaches With 300 Career Wins

Coach	Wins	Years
Tom Izzo	691	29th
Fran McCaffery	517	28th
Matt Painter	445	20th
Steve Pikiell	314	19th
Kevin Willard	296	17 th

MARYLAND ONE OF THE TOP PRODUCERS OF 1.000 POINT SCORERS Most 1.000-Point

- With Donta Scott reaching the 1,000 point mark for his career last season, Maryland's 59 alltime 1,000 point scorers ranks as the 11th most among all schools.
- The Terps have two 1.000 point scorers on this season's roster but Jahmir Young (2,105 pts) hit the mark at his previous institutions, Charlotte.
- Young could have the honor of scoring 1,000 points at two different institutions. After scoring
 - 553 points last season for the Terps, if Young has a similar season in 2023-24, he could reach that plateau at Maryland as well.
- Julian Reese could become the 60th 1,000-point scorer for Maryland this year, but needs 310 more points.

SCOTT, YOUNG EXTEND SCORING STREAKS

- Donta Scott extended his scoring streak to 107 consecutive games in the loss at Indiana. The fifth-year senior was last held without a point on March 3, 2020 at
- Scott has been so consistent for the Terps throughout his career, he has only been held scoreless once in 133 games played. In half of his games played (68), Scott has reached double-figures.
- Young leads the Terps having scored in all 128 career games played. Only six times has he been held under 5 points in that stretch. Overall, Young has 113 doublefigure scoring games with 44 20-point efforts.
- Young's 44 20-point games are the most among all active Big Ten players.

YOUNG LOOKING TO DOUBLE UP ON 1K POINTS

- Jahmir Young is looking to become just the sixth NCAA player since 2006 to post 1,000 points at two different institutions during his career. Prior to the the extra year of eligibity due to COVID-19, only three players had achieved the feat in the past 20 years.
- Young's 2,105 career points ranks 2nd among active players in the NCAA behind Max Abmas of Texas (2,679

SEASON	PLAYER	TEAMS
2018-22	Matt Bradley	Cal (1289); SDSU (1033)
2018-22	Jalen Pickett	Siena (1139); Penn State (1068)
2013-17	Andrew Rowsey	UNC Ash. (1244); Marquette (1087)
2011-15	Juan'ya Green	Hofstra (1186); Niagara (1131)
2002-06	Gary Neal	Towson (1254); La Salle (1041)
2019-pr.	Jahmir Young	Charlotte (1421), Maryland (684)

HARRIS-SMITH IMPRESSIVE IN 1ST START

DeShawn Harris-Smith was the first true freshman to start a season-opener for the Terps since Jalen Smith and Aaron Wiggins both did so against Delaware in 2018. He became the sixth freshman Terp since 1999 to reach double-figures in their season-opening debut.

Season-Opener Freshman Starters Since 1999-00

	- p	• • •							
Date	Name	Team	Pts	Reb	Ast	FG	Stl	Blk	Min
11/17/99	Steve Blake	San Francisco	4	1	6	1-3	1	0	26
11/7/06	Eric Hayes	Hampton	2	2	5	1-3	1	0	20
11/11/07	Cliff Tucker	UNF	8	7	2	3-4	0	1	28
11/13/09	Jordan Williams	Charleston So.	12	9	0	5-9	0	0	26
11/13/11	Nick Faust	UNCW	7	6	2	1-4	3	1	30
11/14/14	Melo Trimble	Wagner	13	1	0	3-8	0	0	22
11/13/15	Diamond Stone	Mt. St. Mary's	10	7	1	4-9	0	0	19
11/11/16	Anthony Cowan Jr.	American	12	9	0	3-4	1	0	27
11/11/16	Kevin Huerter	American	6	6	1	2-6	0	1	30
11/6/18	Jalen Smith	Delaware	19	13	1	8-15	0	2	31
11/6/18	Aaron Wiggins	Delaware	7	7	3	1-8	5	0	37
11/7/23	D. Harris-Smith	Mt. St. Mary's	12	4	2	4-6	2	1	27

FIRST ROOKIE DUO TO START SINCE 2018-19

- In the game at No. 21 Villanova, DeShawn Harris-Smith and Jamie Kaiser became the first true freshman duo to start a game since Eric Ayala and Jalen Smith in 2018-
- In 2018-19, Ayala and Smith each started 33 of the 34 games played.

ZUZJ-Z4 KEUURU WHEN	
Overall	4-4
Overall In B1G Games	0-0
In Non-conference Games	4-4
THORECONCIONES Games	
At Home	4-0
Away	0-2
Neutral Sites	0-2
Day Games	0-1
Night Games	4-3
vs. Top 5 opponents	0-0
vs. Top 10 opponents	0-0
vs. Top 25 opponents	0-1
vs. unranked opponents	4-3
Leading at halftime	4-1
Trailing at halftime	0-3
Tied at halftime	0-0
Overtime	0-0
Chartier FOO as hatter	4.0
Shooting .500 or better	1-0
Shooting .451 to .499	2-0
Shooting .400 to .450	1-0
Shooting below .400	0-4
Opponent shooting .500 or better	0-0
Opponent shooting .500 or better Opponent shooting .451 to .499	1-1
Opponent shooting.400 to .450	0-3
Opponent shooting below .400	3-0
Opponent shooting below .400	3-0
Higher FG% than opponent	4-0
Lower FG% than opponent	0-4
2010 1 070 than opposition	
More 3-point FGs	3-1
Fewer 3-point FGs	0-3
Making more free throws	4-2
Making fewer free throws	0-2
Outrebounding opponent	3-2
Outrebounded by opponent	1-2
More turnovers than opponent	2-1
Fewer turnovers than opponent	2-3
Scoring more bench points	1-1
Scoring fewer bench points	3-3
Conservational burg on forman	0.0
Games decided by 3 or fewer	0-2
Games decided by 4 to 8	0-0
Games decided by 9 to 12	<u>0-1</u> <u>2-1</u>
Games decided by 13 to 19	2-1
Games decided by 20 or more	2-0
Player scores 30+ points	0-0
Player scores 20+ points	2-1
Terps score under 60 points	0-2
Terps score 60-69 points	2-2
Terps score 70-79 points	0-0
Terps score 80-89 points	0-0
Terps score 90-99 points	1-0
Terps score 80+ points	0-0
Terps score 90+ points	0-0
Terps score 100+ points	1-0
Torpo socio 100 - pointo	10
Opp. player scores 30+ points	0-0
Opp. player scores 20+ points	1-1
Opponents score under 60 points	2-1
Opponents score 60-69 points	1-3
Opponents score 70-79 points	1-0
Opponents score 80-89 points	0-0
Opponents score 90-99 points	0-0
Opponents score over 100 points	0-0





Scorers by School

North Carolina

No.

81

69

67

67

67

66

65

61

60

60

59

School

Louisville

Notre Dame

Villanova

Kansas

Syracuse

Kentucky

UCLA

Ohio State

Marvland

Duke

HOME COOKIN'

- Maryland has won a program-record 13 consecutive Big Ten conference games at XFINITY, including all 10 games last season and the final three of 2021-22. The Terps previous record of nine consecutive home Big Ten wins was in 2014-15. The Terps were 16-1 at home overall last season with the lone loss coming to UCLA.
- Maryland's 13-game home conference win streak is its longest since winning 16 consecutive ACC games from the 2000-01 through 2002-03 seasons.
- Maryland's 10-0 home conference game record marked just the second time for that to occur in Big Ten history -Purdue was 10-0 during the 2018-19 season.
- Maryland's 16-1 home record was the best since 2019-20 and the eighth time overall to win 16-or-more at home. In both 2012-13 and 2014-15, the Terps won 18 games at home going 18-3 and 18-1, respectively.

UNDEFEATED HOME CONFERENCE SEASONS

Maryland went undefeated at home in conference play last season for the first time since 2014-15 (its first Big Ten season) and for the eighth time overall. On top of that, the Terps went 10-0 in home conference games for the first time ever.

2022-23:	10-0 Big Ten
2014-15:	9-0 Big Ten
2009-10:	8-0 ACC
2001-02:	8-0 ACC
1994-95:	8-0 ACC
1979-80:	7-0 ACC
1974-75:	5-0 ACC
1972-73:	6-0 ACC

TERPS TOP B1G WITH HOME WIN STREAK

Maryland's 13-game home win streak for league games, highlighted by the 10-0 record last season in Big Ten play, is the longest active streak in the conference and 7th nationally.

ooo aa		
Team	Stk	Start
Colgate	22	01/16/2021
Vermont	22	01/03/2021
Marquette	18	01/04/2022
UCLA	18	01/15/2022
Saint Mary's	17	02/22/2021
Kent State	16	01/14/2022
Maryland	13	02/21/2022
Boise State	12	02/19/2022
Texas A&M	12	02/15/2022
Florida Atlantic	11	03/05/2022

TERPS 3RD FOR HOME OPENING WIN STREAK

- Maryland's 47 game win streak in home openers is the third-longest active streak nationally. The streak began during the 1977 season with the Terps tied alongside Michigan State.
- The last time Maryland lost a home opener was on Nov. 27, 1976 to Notre Dame, 80-79, in overtime.
- Prior to the Notre Dame loss, the Terps had won eight consecutive home openers dating back to 1968-69. Since 1963-64, Maryland has won 58-of-60.

Team	Wins	Streak
Villanova	56	12/3/1968
Arkansas	50	11/30/1974
Maryland	47	11/25/1977
Colorado State	43	11/28/1981
Duke	42	11/27/1982

WILLARD 2.0

- Head coach Kevin Willard energized and excited the fan base in leading the Terps back to the NCAA Tournament last season. In his first season at the helm, the 16-year veteran led the Terps to a 22-13 overall record, a NCAA Tournament Second Round appearance, and a national Top-25 ranking throughout the season.
 - Willard became the first coach in program history to achieve 20 wins, a national ranking, and a berth to the NCAA Tournament in his first season. Additionally, he was also the first coach in Maryland history to start their tenure 8-0 and was the first coach in Big Ten history to win each of his first seven games by at least 15 points.
- The 2022-23 campaign was also highlighted by five Top 25 wins including a 68-54 sellout win over No. 3 Purdue, a perfect 10-0 record in home Big Ten games, and a 16-1 mark at the XFINITY Center which saw three sellouts overall. The Terps finished the year ranked No. 32 in the NET (NCAA Evaluation Tool) after being as high as No. 6 and spent 11 weeks ranked or receiving votes in the Top 25 with a high of No. 13 in the AP Poll.

COACHING STAFF UPDATES

- Maryland was one of two schools (Alabama) last season to have three coaching staff members move on to become head coaches. Tony Skinn was named the head coach at his alma mater George Mason, while Grant Billmeier was chosen to lead NJIT. Director of Player Development Tevon Saddler was also tabbed to lead his alma mater. Nicholls State.
- Returning assistant coach David Cox was promoted to associate head coach, while veteran staff member Greg Manning, Jr., was promoted to assistant coach after serving as the director of operations.
- Longtime DeMatha High School head coach Mike Jones, who had spent two seasons as an associate head coach at Virginia Tech, was brought back home as an assistant coach.
- Charlie Butler was elevated to Director of Operations, while Ricky Harris, one of the top all-time players in University of Massachusetts history, was tabbed the Director of Player Development.

YOUNG, REESE EARN PRESEASON BIG HONORS

- Jahmir Young and Julian Reese were named to the All-Big Ten Preseason Team ahead of the 2023-24 campaign. This marked the first time that Maryland has had a pair of players on the preseason team since 2019-20 when Anthony Cowan Jr. and Jalen Smith were selected to the preseason squad.
- Young was a unanimous selection after last season where the fifth-year player earned All-B1G Second Team honors by the media and the coaches. Young was the first unanimous selection to the All-Big Ten preseason team for the Terps since Anthony Cowan Jr. in 2019. Reese also features on the All-Big Ten preseason list following a sophomore campaign that saw the Baltimore native earn honorable mention All-Big Ten honors after the 2022-23 season.
- The duo's selection also marked the third time since 2015-16 that a pair of Terps were named to the All-Preseason Team. For this year's All-B1G Preseason Team, only Maryland and Michigan State had two players represented.

TOP TERPS +/- FOR 2023-24

PLAYER	PF	PA	+/-
GERONIMO, JORDAN	301	236	65
HARRIS-SMITH,D	401	346	55
YOUNG, JAHMIR	441	394	47
SCOTT,DONTA	378	336	42
REESE,JULIAN	398	362	36
SWANTON-RODGER,C	91	72	19
LAMOTHE, JAHNATHAN	82	81	1
	GERONIMO,JORDAN HARRIS-SMITH,D YOUNG,JAHMIR SCOTT,DONTA REESE,JULIAN SWANTON-RODGER,C	GERONIMO,JORDAN 301 HARRIS-SMITH,D 401 YOUNG,JAHMIR 441 SCOTT,DONTA 378 REESE,JULIAN 398 SWANTON-RODGER,C 91	GERONIMO,JORDAN 301 236 HARRIS-SMITH,D 401 346 YOUNG,JAHMIR 441 394 SCOTT,DONTA 378 336 REESE,JULIAN 398 362 SWANTON-RODGER,C 91 72

2023-2	4 TEAM RANKINGS	4
Category	UMD	Nat / B1G
Points Per Game	68.5	288 / 14
Scoring Defense	63.0	31/4
Assists Per Game	10.6	315 / 12
Assist/TO Ratio	0.84	301 / 14
Blocks Per Game	5.0	39/3
Steals Per Game	8.9	50 / 1
Turnovers Per Game	12.6	189 / 10
FG Percentage	41.2	297 / 13
3FG Percentage	22.7	349 / 14
FT Percentage	67.7	252 / 10
Rebound Margin	-0.5	231 / 12

ALL AROUND HOOPS SUCCESS

- Maryland was one of 26 schools last year to have teams in both the men's and women's NCAA Tourna-
- Only 12 schools had men's and women's teams that were among the Top 8 seeds in both NCAA Tournaments (Arizona, Baylor, Connecticut, Creighton, Duke, Indiana, Iowa, Iowa State, Maryland, Tennessee, Texas,
- Maryland is one of five schools in history to win men's and women's NCAA Championships, along with Baylor, Connecticut, North Carolina and Stanford.
- Maryland and Stanford are the only schools to win the national championship in men's basketball, women's basketball and football.

TERPS UNVEIL NEW UNIFORMS FOR 2023-24

- In partnership with Under Armour, Maryland unveiled new uniforms for the basketball programs in September. Each team will have four sets of uniforms in each official color: white, red, black, and gold.
- The design of the uniform incorporates a blend of nostalgic elements that will excite all die-hard Terp fans, while also adding new, modern elements.
- All four uniforms feature the arch Maryland word mark on the chest and a prominent Under Armour logo at the neckline. This placement will allow Maryland to utilize other special patches on the uniform such as the Graduate patch which was recently announced.
- The white and red uniforms incorporate black and gold trim along the sides and arms of the uniforms, while alternating red and white on each opposite colored set. Additionally, the shorts carry that look around the waist, down the side and around the bottom.
- The black and gold uniforms add a touch of flair with the Maryland flag along the bottom of the shorts with the M-Bar logo on the sides. The tops are trimmed with a solid color stripe, while the front waistline of the shorts also carries the primary logo.



IMPACT TRANSFERS FOR 2023-24

- The Terps added a trio of transfers in the off-season led by veteran Jordan Geronimo who played three seasons at Indiana. Mady Traore and Chance Stephens, both highly talented underclassmen, are both high-potential transfers who add depth to the roster for multiple years.
- Geronimo, who has a 7-foot wingspan, played 82 games for the Hoosiers where he averaged 4.2 points and 2.7 rebounds. His mother, Dawn Royster Geronimo, was a standout at North Carolina where she was an All-America honorable mention as a senior in 1987. She was the 1985 ACC Tournament MVP.
- Traore is an athletic 6-foot-11 wing who can play above the rim both in transition and defensively. The native of Paris, France was a highly-recruited three-star recruit despite a relatively late start with the game.
- Stephens played in 28 games with four starts for Loyola Marymount (CA) last season averaging 6.0 points in 17.1 minutes as a true freshman. He hit 49 threepointers (out of 52 total made field goals) at a clip of 37.4 percent from beyond the arc. His 49 treys were third-most on the team. In LMU's win over Wake Forest in the Jamaica Classic Championship game, Stephens was 7-of-10 from deep for a career high 23 points earning MVP honors.

TELEVISION SCHEDULE

- In addition to coverage on the Big Ten Network and FS1, Maryland will have a total of four games carried nationally this year on CBS and FOX as well as three others on ESPN networks.
- Maryland will appear twice on CBS this season, both home games, against Michigan State (Jan. 21, 12 PM) and against Indiana (March 3, 2 PM). The Terps will also have two games on FOX – at Michigan State on Feb. 3 (5:30 or 8 PM) and at home against Illinois on Feb. 17 (5:30 PM). With three games from the XFINITY Center on CBS and FOX, Maryland has the secondmost home nationally televised games in the league behind Michigan State (4).
- The Terps will receive major national exposure for both its basketball teams on Feb. 3 as the women's team will also appear on FOX when it hosts lowa at the XFINITY Center.

WILLARD ICE CREAM FLAVOR MAKES DEBUT

- Head coach Kevin Willard became the newest Maryland coach to receive an ice cream flavor from the UMD Dairy. The name for the ice cream, as selected in an online fan vote, will be Willard's Full Court Press.
- Coach Willard's ice cream is made up of blackberry, peanut butter cups, banana and vanilla. The flavor will officially be available on Nov. 6 before the home opener against Mount Saint Mary's.
- Select Maryland head coaches enjoy the unique perk of having their own custom ice cream flavor created in their honor. While not every coach has one, there is no hard-and-fast rule on who gets one, success of the program does play a role.
- Current head coaches who have their own flavor include Mike Locksley (Pop, #LockedIn, Drop It), women's basketball head coach Brenda Frese (Brenda's Peanut butter Frese), women's lacrosse head coach Cathy Reese (Cathy Reese's Victory Swirl), men's soccer head coach Sasho Cirovski (Sasho's Crew Crunch), and field hockey head coach Missy Meharg (Terpresso).
- The ice creams are created by University Dining Services' Executive Pastry Chef Jeff Russo for the Maryland Dairy. Housed in the student union, the Dairy uses milk from local cows along with the specialized ingredients for each head coach. The first coach-inspired variation actually began in 2004 with Ralph Friedgen (vanilla, fudge, brownies, chocolate-covered cashews).

ITALY TRIP JUMP STARTS 2023-24

- The Terps embarked on a 10-day training tour in Italy from July 31-August 10 which gave Maryland an early start to the season. The trip spaned four cities and featured three exhibition games for the Terps.
- During the trip. Maryland toured several historic sites such as the Vatican, the Sistine Chapel, and St. Peter's Basilica in Rome; St. Mark's Square and Grand Canal gondola rides in Venice; and boat tours of Lake Como and Lake Maggiore along with visiting the island of Bellagio in Lake Como.
- Aside from the benefit of the team bonding and seeing all the cultural history of Rome, Florence, Venice and Lake Como, the tour also had an important benefit before Maryland even left the United States - the Terps were able to hold 10 official full practices during the offseason period before departing which gave the team a significant head start on the year.

FATHER/SON COACHING DUOS

Kevin Willard is one of 12 current head coaches who also had fathers who were also Division I head coaches.

Son	Wins	Father	Wins
Brian Barone, SIUE	52	Tony Barone, Sr	. 178
Tony Bennett, Virginia	417	Dick Bennett	316
Jeff Capel III, Pitt	255	Jeff Capel II	138
Bryce Drew, Grand Canyon	234	Homer Drew	370
Scott Drew, Baylor	450	Homer Drew	370
Brian Dutcher, San Diego St.	158	Jim Dutcher	190
Kevin Kruger, UNLV	40	Lon Kruger	674
Dan Monson, Long Beach St.	429	Don Monson	216
Eric Musselman, Arkansas	210	Bill Musselman	104
Ryan Odom, VCU	153	Dave Odom	405
Richard Pitino, New Mexico	201	Rick Pitino	839
Kevin Willard, Maryland	296	Ralph Willard	336

FIRST FIRST-YEAR TERP COACH TO HIT 20 WINS

Kevin Willard's first season at Maryland had many notable firsts - The first coach to start 8-0 in his first season; The first coach to be nationally ranked in his first season; The first coach in Big Ten history to win first seven games by at least 15 points. Added to that is the first coach in Maryland history to reach 20 wins in their inaugural season as well.

H. Burton Shipley	1923-24	5-7
Flucie Stewart	1947-48	11-14
Bud Millikan	1950-51	16-11
Frank Fellows	1967-68	8-16
Lefty Driesell	1969-70	13-13
Bob Wade	1986-87	9-17
Gary Williams	1989-90	19-14
Mark Turgeon	2011-12	17-15
Kevin Willard	2022-23	22-13

COACHES AT NEW PROGRAMS IN 2022-23

Kevin Willard produced one of the top seasons last year among head coaches at new programs.

Coach	School	Overall	Cont.
Jon Scheyer	Duke	27-9	14-6
Sean Miller	Xavier	27-10	15-5
Jerome Tang	Kansas State	26-10	11-7
Dennis Gates	Missouri	25-10	11-7
Kevin Willard	Maryland	22-13	11-9
Chris Jans	Mississippi State	21-13	8-10
Shaheen Holloway	Seton Hall	17-16	10-10
Kyle Neptune	Villanova	17-17	10-10
Mike White	Georgia	16-16	6-12
Todd Golden	Florida	16-17	9-9
Thad Matta	Butler	14-18	6-14

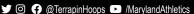
THE BIG NOTE ... FOUR SCORE AND THE WIN

- No matter how you view it, good or bad, winning with just four players scoring is a pretty rare feat in basketball. In the win over South Alabama, it was the first time going back through box score data through 1996-97 that it has happened for Maryland.
- Maryland Wins With 4 or Fewer Players Scoring, Since 1996-97

11/25/23 vs. So. Alabama Scott (19), Reese (19), Young (16), Geronimo (14)

Big Ten Wins With 4 or Fewer Players Scoring, Since 1996-97

11/25/23 MD 68, USA 55 Scott (19), Reese (19), Young (16), Geronimo (14) 2/20/16 OSU 65, NEB 62 Lyle (19), Bates-Diop (16), Tate (15), Loving (15) MINN 64, NW 56 Lewis (25), Jacobson (23), Harris (11), Clark (5)



DEFENSE IS THE STANDARD

- Maryland allowed just 63.5 points per game in Kevin Willard's first year, putting together one of its best defensive seasons since 2014-15.
- The last season giving up fewer than 63 points was 1981-82 (58.8) - a year before the ACC used the threepoint line and three before the shot clock (1985-86). Best Defense Since 1960

Year	Opponent PPG
2014-15:	63.4
2022-23:	63.5
2012-13:	64.0
1984-85:	65.0
1981-82:	58.8
1966-67:	65.1

20 WINS!

- Maryland won 20 games in a season for the 31st time in program history last year.
- The last time Maryland won 20 games was in the 2019-20, when the Terps went 24-7.
- This was the 6th time Maryland had won 20-plus games since joining the Big Ten: 2014-15 (28-7), 2015-16 (27-9), 2016-17 (24-9), 2018-19 (23-11) and 2019-20 (24-7).
- Maryland won a school record 32 games in the 2001-02 national championship season.

LOOKING BACK AT 2022-23

- Last year, the Terps won 22 games and reached the NCAA Tournament Second Round before falling to No. 1 Alabama.
- The Terps were ranked as high as No. 6 in the NET and as high as No. 13 in the AP Top 25 Poll last season.
- Maryland went 8-0 to open last season before winning 8-of-10 in the heart of the Big Ten schedule. Home court was huge for Maryland as the Terps posted a 16-1 record at XFINITY including 10-0 in Big Ten games.
- Willard's defensive focus was a hallmark of the Terps last year but more so over the last 18 games where Maryland allowed just 62.3 points per game including 54 against No. 3 Purdue (a season-low for the Boilermakers). The 46 points allowed at Minnesota were the second fewest for any Big Ten opponent in Maryland's history since Nebraska scored 45 on Feb. 6, 2019.

FRATERNITY OF GREATNESS

- One of Willard's early initiatives at Maryland has been to reconnect and embrace the tradition of excellence. As part of that alumni outreach, he has dubbed those in the Terp family as the "Fraternity of Greatness".
- Within the team hallway, alumni now have a walloutline of the state to sign with the message "A Lasting Legacy". Additionally, custom-made shirts are provided to alumni and current team-members only with the "Fraternity of Greatness" slogan.
- Prior to the 2022-23 season's start, the Terps hosted an alumni dinner with over 30 former players in attendance.

TERPS IN THE PROS

- Maryland currently has five players on NBA rosters: Bruno Fernando (Atlanta), Kevin Huerter (Sacramento), Alex Len (Sacramento), Jalen Smith (Indiana), and Aaron Wiggins (Oklahoma City).
- Huerter made a major impact on the Kings last season averaging 15.2 points shooting .402 from three-point range in 75 games. Smith played in 68 games for the Pacers averaging 9.4 points and 5.8 rebounds per game. Wiggins saw action in 70 games last year for Oklahoma City averaging 6.8 points and 3.0 rebounds per game highlighted by a 17-point, seven-assist night against Toronto on Dec. 11. He also had a double-double with 11 points, 10 rebounds against the LA Clippers.
- Maryland has produced 67 all-time NBA draftees including 13 top-10 selections. Both John Lucas (1976) and Joe Smith (1995) were No. 1 picks.
- Jalen Smith was the most recent top-10 selection going 10th overall in the first round to Phoenix.
- Walt Williams, now a member of the Maryland radio crew, was the No. 7 overall pick by Sacramento in the 1992 draft.

MARYLAND RADIO GREW

- Maryland Sports Radio Network play-by-play announcer Johnny Holliday is in his 45th season of broadcasting Maryland basketball this season. Holiday is the 8th longest-tenured broadcaster in the country for NCAA basketball and the second-longest serving play-by-play man in the Big Ten behind Indiana's Don Fischer.
- Holliday's partners on the call are Chris Knoche, who was the head coach at American (1990-97) in his 24th season as Maryland's color analyst, and Terrapin legend, Walt "The Wizard" Williams, who averaged 26.8 points as a senior in 1991-92 and went on to play 11 seasons in the NBA.
- ► Holliday has broadcast over 1,500 University of Maryland games during his Hall of Fame career, including 17 bowl games, 12 Sweet 16s, two Final Fours and Maryland's 2002 National Championship.
- ► Knoche played basketball at American University under HOF coach Gary Williams from 1979-81, and he later coached there from 1990-97 before joining the Maryland Sports Radio Network crew.
- Williams set numerous Maryland records during his playing days from 1988 to 1992, including his incredible streak of seven consecutive 30-point games. He was selected with the seventh pick of the 1992 NBA Draft and would go on to play 11 seasons.

MARYLAND SPORTS RADIO NETWORK

Market	Stations
Baltimore, MD (Flagship)	WJZ FM 105.7
	WJZ AM 1300
Washington, DC (Flagship)	The TEAM 980 AM
Hagerstown, MD	WARK 1490 AM
	WARK 98.9 FM
Cumberland, MD	WTBO AM 560
	WTBO AM 1450
Salisbury, MD	WTGM AM 960
Lexington Park, MD	WPTX AM 1690
	WPTX FM 100.7
Cambridge, MD	WCEM 1240 AM
Frederick, MD	930 AM

ONE MARYLAND COLLECTIVE

- In September 2023, Maryland announced its partnership with Blueprint Sports, the industry leader in full-service Name, Image, and Likeness (NIL) collectives, to unveil the 'One Maryland Collective' - the official NIL collective supporting more than 550 studentathletes across all 20 sports at the University of Maryland. Until then, various collectives and other efforts had been underway to support NIL opportunities for Maryland studentathletes. The One Maryland Collective is the first collective to create a united and conscious effort to elevate the level of NIL opportunities in the market.
- Maryland Athletics has been a leader in the NIL space since its inception. Since NIL was instituted in 2021, our student-athletes have signed 1,522 NIL agreements covering all of our 20 programs, conducted hundreds of hours of community service, and engaged in meaningful opportunities to leverage their individual brands.
- The One Maryland Collective will be operated by Blueprint Sports, staffed by a dedicated full-time team to manage the daily operations of the collective, fundraising campaigns, corporate partnerships and more.

BREAKING GROUND ON THE NEW BARRY P. GOSSETT BASKETBALL PERFORMANCE CENTER

- On June 22, 2023, Maryland officially broke ground on the new Barry P. Gossett Basketball Performance Center - the new dedicated home and practice facility for the men's and women's programs.
- The ceremony was highlighted by head coaches Kevin Willard and Brenda Frese operating backhoes to dig out the first pieces of dirt.
- The 44,000 square foot facility will be located adjacent to the XFINITY Center creating a new landmark on the northern edge of the Maryland campus. It will feature a dedicated practice court for the teams, a centrally located strength and conditioning facility, expanded locker rooms with cutting-edge technology, state-of-the-art athletic training areas with hydrotherapy, dedicated space for film study and game-planning as well as large lounge areas and office space for both coaching staffs.
- Current spaces in the XFINITY Center will be repurposed to support other athletics programs for Maryland.













HEAD COACH KEVIN WILLARD

Coming off one of the best inaugural seasons for a Maryland head coach, Kevin Willard enters his second season leading the Terns in 2023-24

Willard was named the new head coach of the Maryland men's basketball program by Damon Evans, Barry P. Gossett Director of Athletics on March 21, 2022.

In his first season at the helm, the 16-year veteran led the Terps to a 22-13 overall record, a NCAA Tournament Second Round appearance, and a national Top-25 ranking throughout the season. Willard became the first coach in program history to achieve 20 wins, a national ranking, and a berth to the NCAA Tournament in his first season. Additionally, he was also the first coach in Maryland history to start their tenure 8-0 and was the first coach in Big Ten history to win each of his first seven games by at least 15 points.

The 2022-23 campaign was also highlighted by five Top 25 wins including a 68-54 sellout win over No. 3 Purdue, a perfect 10-0 record in home Big Ten games, and a 16-1 mark at the XFINITY Center which saw three sellouts overall. The Terps finished the year ranked No. 32 in the NET (NCAA Evaluation Tool) after being as high as No. 6 and spent 11 weeks ranked or receiving votes in the Top 25 with a high of No. 13 in the AP Poll.

With a renewed focus on recruiting the DMV, Willard and his staff assembled a top-15 recruiting class leading into the 2023-24 season and has found success through the transfer portal in players like Jahmir Young, Patrick Emilien, and Don Carey who all played key roles in 2022-23

Over the last five seasons, Willard has been one of the winningest coaches in terms of NET Quad 1 victories. His teams have combined for 29 Quad 1 wins in that span which ranks among the Top 15 for active coaches since 2018-19.

In his career as a head coach, his teams have 33 wins over Associated Press Top-25 teams including 19 wins over Top-15 teams, 15 wins over Top-10 teams and seven wins over Top-5 teams.

Overall, teams under Willard have reached the NCAA Tournament seven times with nine 20-win seasons. He has posted 10 consecutive .500-or-better records and 12 total during his career.

In 2023-24, he will look to become the fifth active Big Ten head coach to amass 300-or-more career victories as he enters the season with a 292-223 mark.

Before taking over in College Park, Willard returned Seton Hall to its status as one of the premier programs in the Big East during his tenure from 2010-22. He reached five NCAA Tournament appearances in the last six events that were played. He led the Pirates to the Big East Tournament Title in 2015-16 and the regular-season title in 2019-20. He was the 2016 Big East Coach of the Year and the 2020 USBWA District II Coach of the Year during those runs. Additionally, he was a three-time Peter A. Carlesimo Met Writers Coach of the Year (2016, 2017, 2019) and the 2019 NABC District 5 Coach of the year. He also has the most non-conference wins of any coach in the nation against Big Ten teams since 2014-15.

In addition to his coach of the year accolades, he was also named one of Forbes Top 10 NCAA Basketball Coaches for the Next 10 Years in 2017. His teams won the prestigious NABC Team Academic Excellence Award for five straight years (2016-20) and earned three NCAA Academic Progress Rate Public Recognition Awards.

In a six-year span from 2016-17 through 2021-22, he was one of 10 active head coaches in the Power 6 conferences to achieve a regular-season championship, a conference tournament championship, and a conference coach of the year honor. He also finished in the top-four in the Big East on six occasions. In 2018, he led the Pirates to their first victory in an NCAA Tournament since 2004.

Through his 12 seasons at Seton Hall, Willard produced a 225-161 overall record. He ranks second all-time in victories (225) in Seton Hall basketball history and has the most wins in conference play in program history (110). He is also the 11th all-time winningest coach in Big East history, dating to the conference's inception in 1979. The Pirates also had 82 combined wins between the Big East regularseason and postseason, second only to Villanova in the conference, since the 2015-16 season.

His teams at Seton Hall were ranked in the Top 25 in five of his last eight seasons with a high ranking of No. 8 in the 2019-20 season. In 2020-21 the Pirates were ranked as high as No. 15 and spent eight weeks in the nolls

Willard's Seton Hall teams also posted an 11-5 record against Big Ten teams over his last eight seasons, which included wins over Maryland in 2018 and 2019. Willard's teams also won road games at Michigan, Iowa, Penn State and Rutgers and beat Indiana at home. Willard held the most non-conference wins over Big Ten teams of any coach since 2014-15.

In 2021-22, Willard led the Pirates to a 21-11 overall record and an 11-8 mark in conference play. That included wins over No. 4 Michigan and No. 7 Texas as part of six NET Quad 1 victories.

Willard coached the Big East Player of the Year in two of his last three years in Myles Powell (2020) and Sandro Mamukelashvili (2021). He mentored two Big East Most Improved Players of the Year in Powell (2018) and Romaro Gill (2020). He coached the Big East Tournament MVP, Isaiah Whitehead (2016); the Big East Defensive Player of the Year, Fuguan Edwin (2014) and Gill (2020); the Big East Rookie of the Year, Angel Delgado (2015) and the Big East Scholar-Athlete of the Year, Michael Nzei (2019) and Ike Obiagu (2021).

Whitehead, Delgado, Powell and Mamukelashvili all earned All-American honors and Consensus First-Team All-Big East honors. and all in the last seven years. All four went on to play in the NBA with Powell playing for the Philadelphia 76ers this season and Mamukelashvili playing for the Milwaukee Bucks.

Powell was Seton Hall's first Consensus First-Team All-American since 1953. This past season, Jared Rhoden was named to the All-Big East First Team marking the sixth time in seven years that Willard coached a first-team all-conference honoree. Overall, he mentored 15 All-Big East selections and three Big East All-Rookie Team hon-

Making a huge emphasis on effort in the classroom, Willard's student-athletes combined for 72 BIG EAST All-Academic team selections, and the program boasted a perfect single-year academic progress rate in six of the nine NCAA reports since he served as head coach as well as perfect multi-year APR scores in 2016 and 2017. The NCAA has also recognized Seton Hall with NCAA APR Public Recognition awards for boasting an APR in the top 10 percent in the country three consecutive years from 2015-17. The National Association of Basketball Coaches (NABC) gave the program the Team Academic Excellence Award for five consecutive years from 2016-20 after finishing the academic year with a grade-point-average above 3.0.

Willard showed to be a strong evaluator and recruiter of talent, as he brought in a consensus top-15 national recruiting class in 2014, led by Whitehead, the program's first McDonald's All-American since 2001 and just the fifth all-time. His 2021-22 recruiting class was also rated in the top 25 by 247Sports.

The 2020-21 season marked Seton Hall and Willard's sixth consecutive top-four finish in the Big East Conference, one of the best basketball conferences in the country. Only Villanova also completed six straight top-four finishes in the same span.

Willard was named head coach of the Seton Hall men's basketball program on March 29, 2010. He became the 19th head coach in Seton Hall history joining the Pirates after three years serving as the head coach at Iona. In 2007, he had inherited a Gaels team that had won just two games the prior season. In his first year at the helm, the Gaels had a 10-win improvement, ranking as one of the top turnarounds in NCAA Div. I. Then in year three in 2009-10, Willard guided Iona to a 21-10 overall record, and he was named MAAC Coach of the Year.

Prior to the start of his career as a head coach, Willard was an assistant and associate head coach for six years at Louisville, where he was mentored by Naismith Basketball Hall of Famer Rick Pitino. Willard also credits his father, Ralph, as one of his coaching influences. Ralph Willard enjoyed a successful 19-year run as the head coach at Western Kentucky, Pittsburgh and Holy Cross, winning 336 games and advancing to six NCAA Tournaments.

2023-24 MARYLAND MEN'S BASKETBALL

THE WILLARD FILE

Full Name	Kevin Willard
Date of Birth	April 6, 1975
Hometown	Huntington, N.Y.
Alma Mater	Pittsburgh '97
Family	Wife, Julie;
	Children: Colin, Chase
Playing Experience	Point Guard: Western Kentucky,
	Pittsburgh
Years in Coaching (College	23



WILLARD'S EARLY MILESTONES

- First coach in program history to lead Maryland to NCAA Tournament in first year.
- First coach in Maryland history to post 20 wins during his inaugural season.
- First coach in program history to have Maryland ranked nationally during a coach's first season.
- First coach in Maryland history to start 8-0 in his first season.
- Willard is also the first coach in Big Ten history to win each of the first seven games of his tenure by at least 15 points.

At Louisville, Willard was responsible for assisting with the Cardinals' game preparations, scouting and preparing game plans. He also served as chief recruiting coordinator. During his tenure, Louisville was ranked in the Top 25 for five seasons and reached the postseason in each of his six years. The squad reached the NCAA Tournament on four occasions including a visit to the 2005 Final Four, the first time in 19 years that the Cardinals had advanced that deep into the postseason. In his six seasons at Louisville, the Cardinals posted a phenomenal 142-58 record averaging nearly 24 wins per season

Prior to Louisville, Willard worked with Pitino as a coaching associate with the Boston Celtics for four years. His duties with the Celtics included game and practice preparation, scouting and assisting the coaching staff in all facets of basketball operations. He also provided advance scouting, videotape breakdowns and assisted with individual workouts prior to games.

A basketball lifer, Willard played point guard on the Division I level for four years; the last three coming at the University of Pittsburgh. He earned Big East All-Academic honors while appearing in 60 games for the Panthers. He spent his freshman season at Western Kentucky, where he played in the backcourt and sank over 40 percent of his three-point field goal attempts.

Willard hails from New York and was born in Huntington on Long Island, but played his high school basketball at Bowling Green High School (Ky.) while his father was the head coach at Western Kentucky. He earned second-team All-State honors as a senior and helped his team to a combined 76-15 record in his final three prep seasons.

Willard is married to the former Julie Wagner and they have two sons, Colin, who was born in August 2006 and Chase born in June

WILLARD VS. OPPONENTS / COACHING RECORD / CAREER HIGHLIGHTS

			,
	_	L	ì
C		_	
	ĭ		Ċ

Opponent	Overall	Maryland	Seton Hall	lona	Last Meeting
Alabama	1-1	0-1	1-0		2022-13
Albany	1-0			1-0	2009-10
Arkansas	0-2		0-2		2016-17
Auburn	1-0		1-0		2011-12
Baylor	0-1			0-1	2009-10
Bethune-Cookman	1-0		1-0		2021-22
Binghamton	1-0	1-0			2022-23
Boston University	1-1			1-1	2009-10
Bradley	1-0		1-0		2015-16
Butler	10-10		10-10		2021-22
California	2-0		2-0		2021-22
Canisius	5-2			5-2	2009-10
Central Connecticu			1-0		2016-17
Cincinnati	0-3		0-3		2012-13
Clemson	0-1		0-1		2010-11
Columbia	1-0		1-0		2016-17
Connecticut	3-7		3-6	0-1	2021-22
Coppin State	1-0	1-0			2022-23
Cornell	1-0		1-0		2010-11
Creighton	11-9		10-9	1-0	2021-22
Dartmouth	1-0		1-0		2015-16
Davidson	0-1	0-1			2023-24
Dayton	1-1		1-1		2011-12
Delaware	2-0		1-0	1-0	2016-17
DePaul	15-7		15-7		2021-22
Eastern Washingto			1-0		2013-14
Fairfield	3-3			3-3	2009-10
Fairleigh Dickinson			3-1	1-0	2021-22
Florida	0-1		0-1		2016-17
Florida A&M	1-0		1-0		2019-20
Florida State	0-1			0-1	2009-10
Gardner-Webb	1-0		1-0		2014-15
Georgetown	16-10		16-10		2021-22
Georgia	1-1		1-1		2015-16
George Washington			1-1		2015-16
Gonzaga	0-1		0-1		2015-16
Grand Canyon	1-0		1-0		2018-19
Hampton	2-0			2-0	2009-10
Hawaii	2-0		2-0		2018-19
Hofstra	1-1			1-1	2008-09
Illinois	1-0	1-0			2022-23
Illinois State	1-0		1-0		2014-15
Indiana	2-2	1-2	1-0		2023-24
lona	1-0		1-0		2020-21
lowa	1-1	0-1	1-0		2022-23
Iowa State	1-1		1-1		2019-20
Jackson State	0-1			0-1	2007-08
Kansas	0-1		0-1		2017-18
Kent State	1-0		1-0		2017-10
Kentucky	1-0		1-0		2013-14
NOTILUONY	1-0		1-0		ZU 10-13

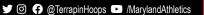
Opponent	Overall	Manuland	Seton Hall	lona	Last Meeting
Lafavette	1-0	wai yiaiiu	1-0	1011a	2013-14
LIU-Brooklyn	4-0		2-0	2-0	2013-14
Longwood	3-0		3-0		2012-13
Long Beach State	0-1		0-1		2015-16
LSU	0-1		0-1		2012-13
Louisville	3-7	1-0	1-7	0-1	2022-23
Loyola Maryland	4-2			4-2	2009-10
Maine	2-0		2-0		2014-15
Manhattan	5-2		1-0	4-2	2017-18
Marist	3-4			3-4	2009-10
Marquette	12-14		12-14		2021-22
Maryland	2-0		2-0		2019-20
Massachusetts	1-1		1-1		2011-12
Mercer	2-1		2-1		2014-15
Miami	2-0	1-0	1-0		2022-23
Michigan	2-1	1-1	1-0		2022-23
Michigan State	0-2	0-1	0-1		2022-23
Minnesota	3-0	3-0			2022-23
Mississippi	1-0		1-0		2015-16
Monmouth	2-0		2-0		2017-18
Mount St. Mary's	2-0	1-0	1-0		2023-24
Nebraska	1-2	1-1	0-1		2022-23
Nevada	1-0		1-0		2014-15
New Hampshire	2-0		1-0	1-0	2018-19
Niagara	5-4	1-0	1-0	3-4	2022-23
NJIT	5-0		5-0		2017-18
Norfolk State	2-0		1-0	1-0	2012-13
Northwestern	1-1	1-0	0-1		2022-23
North Carolina	0-1			0-1	2007-08
North Carolina A&			1-0		2012-13
North Carolina Sta			1-0		2017-18
Notre Dame	0-3		0-3		2012-13
Nyack College	1-0		1-0		2021-22
Ohio State	1-3	1-1	0-1	0-1	2022-23
Oklahoma	0-1		0-1		2013-14
Old Dominion	0-1			0-1	2007-08
Oregon	0-2		0-2		2020-21
Penn State	2-1	1-1	1-0		2022-23
Pittsburgh	1-2		1-2		2012-13
Prairie View A&M	1-0		1-0		2019-20
Princeton	0-1			0-1	2007-08
Providence	13-11		12-11	1-0	2021-22
Purdue	1-1	1-1			2022-23
Quinnipiac	1-0		1-0		2016-17
Rhode Island	1-2		1-2		2020-21
Richmond	0-1		0-1		2010-11
Rider	3-4	1-0		2-4	2023-24
Robert Morris	0-2			0-2	2008-09
Rutgers	8-8	0-1	8-7		2022-23
Sacred Heart	1-0		1-0		2018-19
Saint Joseph's	1-0		1-0		2011-12
	-				

;	→ HEAD COACHING REGORD →							
Season	School	Overall	Pct.	Conf.	Pct.	Finish	Conf. Tournament	Postseason
2007-08	lona	12-20	.375	8-10	.444	7th	MAAC First Round	
2008-09	lona	12-19	.387	7-11	.389	7th	MAAC First Round	
2009-10	Iona	21-10	.677	12-6	.667	3rd !	MAAC Quarterfinals	
2010-11	Seton Hall	13-18	.419	7-11	.389	12th	BIG EAST First Round	
2011-12	Seton Hall	21-13	.618	8-10	.444	T-9th	BIG EAST Second Round	NIT Second Round
2012-13	Seton Hall	15-18	.455	3-15	.167	T-13th	BIG EAST Second Round	
2013-14	Seton Hall	17-17	.500	6-12	.333	8th	BIG EAST Semifinals	
2014-15	Seton Hall	16-15	.516	6-12	.333	T-7th	BIG EAST First Round	
2015-16	Seton Hall	25-9	.735	12-6	.667	3rd#	BIG EAST Champions	NCAA First Round
2016-17	Seton Hall	21-12	.636	10-8	.556	T-3rd	BIG EAST Semifinals	NCAA First Round
2017-18	Seton Hall	22-12	.647	10-8	.556	T-3rd	BIG EAST Quarterfinals	NCAA Second Round
2018-19	Seton Hall	20-14	.588	9-9	.500	T-3rd	BIG EAST Final	NCAA First Round
2019-20	Seton Hall	20-9	.690	13-5	.722	T-1st	Canceled, COVID-19	Canceled, COVID-19
2020-21	Seton Hall	14-13	.519	10-9	.526	T-4th	BIG EAST Semifinals	
2021-22	Seton Hall	21-11	.656	11-8	.579	T-5th	BIG EAST Quarterfinals	NCAA First Round
2022-23	Maryland	22-13	.629	11-9	.550	T-5th	Big Ten Quarterfinals	NCAA Second Round
2023-24	Maryland	4-4	.500	0-0	.000			
	Total	296-227	.566	143-149	.490			

Opponent	Overall	Maryland	Seton Hall	lona	Last Meeting
Saint Louis	2-1	1-0	1-1		2022
Saint Peter's	10-4	1-0	6-1	3-3	2022-23
Siena	0-6			0-6	2009-10
South Alabama	1-0	1-0			2023-24
South Carolina	1-0		1-0		2016-17
South Carolina Sta	te 0-1			0-1	2007-08
South Florida	5-2		5-1	0-1	2015-16
Southern Miss	1-1		1-0	0-1	2019-20
St. Francis Brookly	n 1-0		1-0		2011-12
St. Francis (PA)	2-0			2-0	2008-09
St. John's	14-8		14-8		2021-22
Stanford	0-1		0-1		2016-17
Stony Brook	3-0		3-0		2019-20
Syracuse	1-4		1-4		2012-13
TCU	0-1		0-1		2021-22
Temple	0-1		0-1		2010-11
Tennessee	0-1	0-1			2022-23
Texas	1-0		1-0		2021-22
Texas Tech	1-0		1-0		2017-18
Troy	1-0		1-0		2015-16
UAB	0-1	0-1			2023-24
UCLA	0-1	0-1			2022-23
UMBC	2-0	2-0			2023-24
UMKC	1-0		1-0		2012-13
Valparaiso	1-0			1-0	2008-09
Vanderbilt	1-1		1-0	0-1	2017-18
VCU	2-0		2-0		2017-18
Villanova	6-20	0-1	6-19		2023-24
Virginia Tech	1-0		1-0		2013-14
Wagner	6-0		6-0		2021-22
Wake Forest	2-0		2-0		2012-13
Washington	0-1		0-1		2012-13
Western Carolina	1-0	1-0			2022-23
Western Michigan	1-1			1-1	2008-09
West Virginia	2-1	1-0	1-1		2022-23
Wichita State	1-1		1-1		2015-16
William & Mary	1-0			1-0	2009-10
Wisconsin	1-2	1-1		0-1	2022-23
Wofford	0-1		0-1		2018-19
Xavier	11-8		11-8		2021-22
Yale	2-0		2-0		2021-22

CAREER HIGHLIGHTS

- 6 NCAA Tournament Appearances (2016, 2017, 2018, 2019, 2020* (COVID), 2022, 2023)
- 2020 Big East Conference Regular-Season Championship
- 2016 Big East Conference Tournament Championship
- 2016 Big East Coach of the Year
- 2020 USBWA District II Coach of the Year
- 2016, 2017, 2019 Peter A. Carlesimo Met Writers Coach of the Year
- 2019 NABC District 5 Coach of the Year
- 2017 Forbes Top 10 NCAA Basketball Coaches For The Next 10 Years
- 10 Consecutive seasons of .500-or-better record
- 9 20-win seasons
- 7 Top-5 Big East finishes
- 7 seasons ranked in the AP Top 25
- 72 All-Big East Academic Team selections
- 15 All-Big East selections
- 6 All-Big East First-Team selections
- 4 Haggerty Metropolitan Players of the Year
- · 2 Big East Players of the Year
- 2 Big East Defensive Players of the Year
- 2 Big East Most Improved Players of the Year
- 2 Big East Scholar-Athletes of the Year







DAVID COX Associate Head Coach William & Mary '95 Second Year at Maryland



MIKE JONES Assistant Coach Old Dominion '95 First Year at Maryland



GREG MANNING JR. **Assistant Coach** Loyola '08 Sixth Year at Maryland



CHARLIE BUTLER Director of Basketball Operations Seton Hall '15 Second Year at Maryland



CHRIS ROBINSON Coordinator of Basketball Operations Maryland '19 Seventh Year at Maryland



RICKY HARRIS Director of Player Personnel Massachusetts '10 First Year at Maryland



BRENTON PETTY Video Coordinator Fordham '18 Fifth Year at Maryland



KYLE TARP Director of Basketball Performance UC Davis '06 14th Year at Maryland



MATT CHARVAT Associate Head Athletic Trainer Baldwin-Wallace '96 23rd Year at Maryland





GUARD • 6-4• 192 • FR.• BALTIMORE. MD • ST. FRANCES ACADEMY □ JAHNLAMOTHE5 /
 ☑ JAHNATHANLAMOT1

• JONATHAN LA-MOETH



BEFORE COLLEGE:

- Was chosen to play in the prestigious 50th Annual Hoop Culture Capital Classic in April 2023 where he was team captain of the Capital All-Stars
- Senior season in 2022-23 was highlighted by a St. Francis Academy record 57-point performance including 16 three-pointers, also a school record, against John Carroll
- Also had 30 points and seven rebounds in leading the Panthers to the MIAA AA Conference Championship.
- Named MIAA MVP and was chosen to the BCL First Team as a senior
- Finished his prep career with over 1,000 career points after averaging 20 points, 11 rebounds, 8 assists, and 2 steals per game - became the first player in St. Frances history to average a triple double during the regular season
- Two-time all-conference first team selection
- · Capital All-American as a senior in 2023
- Selected to the City Is Mine Basketball All-Star Game in 2023
- · Four-star recruit who ranked as the No. 3 recruit overall in Maryland and was as high as No. 122 nationally
- The combo guard chose Maryland over Georgetown, UCF, and Penn State
- Played on Team Durant on the AAU circuit
- As a junior, led St. Frances to a 35-8 record and a No. 2 ranking in The Baltimore Sun high school poll
- National Honor Society inductee
- Joins current Terp Julian Reese who also played at St. Frances

PERSONAL:

- · Son of Danielle and Ernst Lamothe
- · Has four siblings: Jahson, Jahsiah, Jahshua, and Jahair
- · Spends free time coaching area youth
- Last name is pronounced "la-moeth"
- · Intends to major in business management

► 2023-24 GAME-BY-GAME

				Tota	al	3-Pointe	ers	Free th	rows	- 1	Rebo	unds	5							
Opponent	Date	GS	MIN	FG-FGA	PCT	3FG-3FGA	PCT	FT-FTA	PCT	OFF	DEF	тот	AVG	PF	Α	то	BLK	STL	PTS	AVG
Mount St. Mary's	11/07/2023		02:42	0-0	.000	0-0	.000	0-0	.000	0	0	0	0.0	0	0	0	0	0	0	0.0
at Villanova	11/17/2023		13:00	0-2	.000	0-2	.000	0-0	.000	1	1	2	1.0	1	0	2	0	3	0	0.0
UMBC	11/21/2023		13:16	0-2	.000	0-1	.000	1-2	.500	0	0	0	0.7	1	2	1	0	0	1	0.3
Rider	11/28/2023		14:53	0-1	.000	0-1	.000	1-2	.500	0	2	2	1.0	2	1	0	0	0	1	0.5
Totals		0	43:51	0-5	.000	0-4	.000	2-4	.500	1	3	4	1.0	4	3	3	0	3	2	0.5

Player A	werages										
Games Played	Minutes/ game	Points/ game	FG Pct	3FG Pct	FT Pct	Rebounds/ game	Assists/ game	Turnovers/ game	Assist/Turnover ratio	Steals/ game	Blocks/ game
4	11.0	0.5	0.0	0.0	50.0	1.0	0.8	0.8	1.0	0.8	0.0

► SEASON/CAREER HIGHS

	2023-24 SEASON	CAREER HIGHS	
POINTS	1, 2x, last vs. Rider (11/28/23)	Same	
REBOUNDS	2, 2x, last vs. Rider (11/28/23)	Same	
FG MADE	-	-	
FG ATT.	2, 2x, last vs. UMBC (11/21/23)	Same	
3 FG MADE	-	-	
3 FG ATT.	2 at #21 Villanova (11/17/23)	Same	
FT MADE	1, 2x, last vs. Rider (11/28/23)	Same	
FT ATT.	2, 2x, vs. Rider (11/28/23)	Same	
ASSISTS	2 vs. UMBC (11/21/23)	Same	
BLOCKS	-	-	
STEALS	3 at #21 Villanova (11/17/23)	Same	
MINUTES	15 vs. Rider (11/28/23)	Same	

MISCELLANEOUS STATS

Category	Season	Career	Last Time
Double-Figure Scoring	-	-	-
20-plus Points	-	-	-
10-plus Rebounds	-	-	-
10-plus Assists	-	-	-
5 3FG Games	-	-	-
Double-Doubles	-	-	-

					ioals	3-Poi	nt	F-Thr	ows	R	ebo	unds						Scoring
SEASON	TEAM	GP-GS	MIN/AVG	FG-FGA	FG%	3FG-3FGA	3FG%	FT-FTA	FT%	OFF I	DEF	TOT AVG	PF-FO	Α	TO E	BLK	STL	PTS AVG
2023-24	MD	4-0	44/11.0	0-5	.000	0-4	.000	2-4	.500	1	3	4 1.0	4-0	3	3	0	3	2 0.5
TOTA	AL .	4-0	44/11.0	0-5	.000	0-4	.000	2-4	.500	1	3	4 1.0	4-0	3	3	0	3	2 0.5







#1 JAHMIR YOUN

GUARD = 6-1 = 185 = 5TH YEAR = UPPER MARLBORO, MD (DEMATHA CATHOLIC / CHARLOTTE)

9 JAH-MEER



▶ 2023-24 GAMF-RV-GAME

LOLO				W/ 1111E																
				Tota	al	3-Point			nrows	-	Rebo	und	5							
Opponent	Date	GS	MIN	FG-FGA	PCT	3FG-3FGA	PCT	FT-FTA	PCT	OFF	DEF	тот	AVG	PF	Α	то	BLK	STL	PTS	AVG
Mount St. Mary's	11/07/2023	*	33:06	4-11	.364	0-3	.000	4-4	1.000	0	5	5	5.0	1	4	4	2	3	12	12.0
vs Davidson	11/10/2023	*	35:44	6-15	.400	3-6	.500	3-3	1.000	1	1	2	3.5	3	7	3	1	1	18	15.0
vs UAB	11/12/2023	*	37:04	5-13	.385	1-4	.250	3-4	.750	1	5	6	4.3	2	6	3	0	1	14	14.7
at Villanova	11/17/2023	*	28:09	3-10	.300	3-7	.429	0-0	.000	0	2	2	3.8	1	2	4	1	2	9	13.3
UMBC	11/21/2023	*	28:44	5-13	.385	1-3	.333	9-11	.818	1	2	3	3.6	1	2	4	0	4	20	14.6
South Alabama	11/25/2023	*	34:24	5-16	.313	2-11	.182	4-4	1.000	0	1	1	3.2	1	4	3	0	1	16	14.8
Rider	11/28/2023	*	28:47	6-10	.600	4-7	.571	6-7	.857	0	1	1	2.9	1	5	1	0	2	22	15.9
at Indiana	12/01/2023	*	36:17	6-14	.429	1-7	.143	7-8	.875	2	1	3	2.9	1	2	1	1	2	20	16.4
Totals		8	262:15	40-102	.392	15-48	.313	36-41	.878	5	18	23	2.9	11	32	23	5	16	131	16.4

2023-24 JOHN WOODEN PRESEASON TOP 50

2022-23 NABC ALL-DISTRICT SECOND TEAM

2023-24 ALL-BIG PRESEASON TEAM (UNANIMOUS) 2023-24 LINDY'S PRESEASON ALL-AMERICAN 2023-24 BLUE RIBBON PRESEASON ALL-AMERICAN

2023-24 BOB COUSY WATCH LIST

2022-23 ALL-BIG TEN SECOND TEAM

2022-23 USBWA ALL-DISTRICT

- 3	iuyei z															
	Games Played	Minutes/ game	Points/ game	FG Pct	3FG Pct	FT Pct	Rebounds/ game	Assists/ game	Turnovers/ game	Assist/Turnover ratio	Steals/ game	Blocks/ game				
	8	32.8	16.4	39.2	31.3	87.8	2.9	4.0	2.9	1.4	2.0	0.6				

2022-23 SEASON (MARYLAND):

- 2023 All-Big Ten Second Team selection: 2023 NABC All-District Second Team honoree: 2023 USBWA All-District selection.
- One of 10 active NCAA players with 1900+ pts, 600+ reb and 350+ ast (1974, 619, 366).
- Reached double figures in 31 games during the season (106 for his career).
- Hit 20 or more points in nine games (41 for career).
- Started 120 career games (Charlotte and Maryland combined) posting a 16.5 scoring average.
- His 553 points during the year ranks 30th for single-season scoring at Maryland.
- Had 26 points and eight rebounds in loss at Penn State (3/5).
- Scored 18 points hitting 4-of-7 from deep in win over No. 21 Northwestern (2/26).
- Scored 20 points to go with five rebounds and four assists in win over No. 3 Purdue (2/16).
- Posted 18 points, four rebounds, and four assists in win over Penn State (2/11).
- Scored 20 points with six boards in win over No. 21 Indiana (1/31).
- Scored 18 points with 7 assists and 6 steals in win over Nebraska (1/28) becoming just the second Big Ten player since 2002-03 to have at least 18/7/6 for a game.
- Against Wisconsin (1/25), scored 22 points with eight rebounds and five assists.
- Scored 10 points at Purdue (1/22) while adding seven rebounds and tying his season-high with seven assists; also tied his season high with three steals while committing just two turnovers.
- In a three-game stretch against Ohio State, Iowa, and Michigan, averaged 25.3 points per game.
- Scored a game-high 26 points in win over Michigan becoming the first Terp since Fatts Russell in 2021-22 to post three consecutive 20-point games (2/10-18/2022).
- Became the first Maryland guard since Greivis Vasquesz to score 30 points while adding 10-ormore rebounds in game with his career-high tying 30 points, 11 rebounds against No. 24 Ohio State. Vasquez's performance was part of a triple double against North Carolina in 2009.
- Led team with 18 points while tallying seven assists, two blocks and one steal against No. 7 Tennessee (12/11).
- Scored 24 points including the game-clinching three with 14 seconds remaining in a win over No. 16 Illinois (12/2)
- Tallied 21 points while contributing five rebounds and five assists against Coppin State (11/25).

NOTABLES:

- As a senior, he earned All-Conference and honorable-mention Washington Post All-METS honors.
- Ranked as one of the Top-10 seniors in the state of Maryland.
- Played an integral role in helping DeMatha High school win three championships in 2018, including a state championship.
- Earned All-Conference honors as a junior after averaging 11.7 points, 3.7 rebounds and 3.3 assists per game.
- Played his freshman and sophomore years for St. Mary's Ryken High School.
- Was a four-year starter in his high school career.
- In the summer of 2018, he helped his D.C. based AAU program, Team Takeover, capture the Peach Jam title.

SEASON/CAREER HIGHS

	2023-24 SEASON	CAREER HIGHS
POINTS	22 vs. Rider (11/28/23)	30, 2x, last vs. #24 Ohio State (1/8/23)
REBOUNDS	6 vs. UAB (11/12/23)	12 at Marshall (2/19/22)
FG MADE	6, 3x, last at Indiana (12/1/23)	12 vs. Wake Forest (12/17/21)
FG ATT.	15 vs. Davidson (11/10/23)	21 vs. Wake Forest (12/17/21)
3 FG MADE	4 vs. Rider (11/28/23)	4 (13x), last vs. #21 Northwestern (2/26/23)
3 FG ATT.	11 vs. South Alabama (11/25/23)	11 vs. South Alabama (11/25/23)
FT MADE	9 vs. UMBC (11/21/23)	13, 2x, last vs. #24 Ohio State (1/8/23)
FT ATT.	11 vs. UMBC (11/21/23)	16 at Florida Atlantic (1/23/21)
ASSISTS	7 vs. Davidson (11/10/23)	9 vs. USC Upstate (11/12/21)
BLOCKS	2 vs. Mount St. Mary's (11/7/23)	3 vs. LA Tech (2/10/22)
STEALS	4 vs. UMBC (11/21/23)	6 vs. Nebraska (1/28/23)
MINUTES	37 vs. UAB (11/12/23)	44 vs. FIU (1/29/21)

► MISCELLANEOUS STATS

Category	Season	Career	Last Time
Double-Figure Scoring	7	113	20 at Indiana (12/1/23)
20-plus Points	3	44	20 at Indiana (12/1/23)
10-plus Rebounds	-	7	11 vs. #24 Ohio State (1/8/23)
5-plus Rebounds	1	64	6 vs. UAB (11/12/23)
5-plus Assists	3	30	5 vs. Rider (11/28/23)
3-plus Steals	1	16	4 vs. UMBC (11/21/23)
Double-Doubles	-	7	30 pts, 11 reb vs. #24 Ohio State (1/8/23)

				Field Go	als	3-Poii	nt	F-Thro	ws		Rebo	unds							Sco	ring
SEASON	TEAM	GP-GS	MIN/AVG	FG-FGA	FG%	3FG-3FGA	3FG%	FT-FTA	FT%	OFF	DEF	TOT	AVG	PF-FO	Α	TO	BLK	STL	PTS	AVG
2019-20	CLT	29-29	939/32.4	118-277	.426	47-126	.373	79-107	.738	16	135	151	5.2	34-0	82	54	10	45	362	12.5
2020-21	CLT	25-25	936/37.4	140-331	.423	45-133	.338	126-151	.834	19	104	123	4.9	22-0	63	61	7	26	451	18.0
2021-22	CLT	31-31	1111/35.8	210-449	.468	56-164	.341	132-148	.892	21	162	183	5.9	32-0	114	66	14	34	608	19.6
2022-23	MD	35-35	1095/31.3	184-443	.415	42-135	.311	143-172	.831	40	122	162	4.6	42-0	107	79	13	44	553	15.8
2023-24	MD	8-8	262/32.8	40-102	.392	15-48	.313	36-41	.878	5	18	23	2.9	11-0	32	23	5	16	131	16.4
TOTAL FO	OR MD	43-43	1357/31.6	224-545	.411	57-183	.311	179-213	.840	45	140	185	4.3	53-0	139	102	18	60	684	15.9
TOTA	٩L	128-128	4343/33.9	692-1602	.432	205-606	.338	516-619	.834	101	541	642	5.0	141-0	398	283	49	165	2105	16.4





#2 JAHARI LONG

GUARD - 6-5 - 200 - SR. - HOUSTON, TX (EPISCOPAL/SETON HALL) JB00QI /

 JAHARI2







2022-23 SEASON (AT MARYLAND):

- Reserve point guard who averaged 2.1 points and 0.7 rebounds per game.
- Averaged 9.9 minutes in 35 games played.
- Had 38 assists to just 18 turnovers while adding nine steals.
- Shot .400 from deep hitting 10-of-25 for the year.
- Tallied six points at Nebraska (2/19) bolstered by a 4-of-5 effort at the free throw line.
- In road win at Minnesota (2/4), had five points, four rebounds and four assists.
- Notched five points in home win over Nebraska (1/28).
- Scored seven points at Iowa (1/15).
- Scored a season-high nine points at Michigan (1/1)
- Scored eight points going perfect from the floor (2-of-2 FG, 1-1 3FG, 3-3 FT) against Saint Peter's (12/22)
- Scored six points while recording four assists in a victory over Saint Louis (11/19).
- Matched his career high with five points in a pair of wins over Niagara (11/7) and Western Carolina

2021-22 SEASON (AT SETON HALL):

- Appeared in five games before an injury ended his season early; averaged 0.8 points and 2.2 assists per game
- Recorded a career-high six assists in the season opener against FDU (11/10)
- Inserted into the starting lineup against Cal at the Fort Myers Tip-Off (11/24)
- Recorded three points, three rebounds, three assists, and one steal in his other start of the season against Bethune-Cookman (11/28)

2020-21 SEASON (AT SETON HALL):

- Appeared in 19 games for the Pirates, averaging 1.0 points per game
- Made his first collegiate field goal in a win over Iona (11/30)
- Had a season-high three assists in a season-high 18 minutes played in a win over Wagner (12/8)
- Made all four of his free throw attempts and issued two assists in a win at DePaul (1/9)
- Gave the Pirates 15 solid minutes and finished with three points, an assist and zero turnovers in the team's BIG EAST quarterfinal win over St. John's (3/11)

NOTABLES:

- Attended Episcopal High School for four years, playing under head coach Wayan Jones
- Named All-Private School by the Houston Chronicle, Dallas Morning News and VYPE
- Was a two-time finalist for the Guy V. Lewis Award, given to the top high school player in the city of Houston
- Three-time All-Southwest Preparatory Conference selection
- Helped lead Bellaire to a District championship in 2020.
- Full name is Jahari Akil Long
- Son of Marchanel Wilson and Jamaal Long
- Has four siblings
- Member of the Rytes Warriors, Gooz Elite and Texas Showcase summer and AAU club

► 2023-24 GAME-BY-GAME

				Tota	al	3-Point	ers	Free th	nrows	- 1	Rebo	unds	5							
Opponent	Date	GS	MIN	FG-FGA	PCT	3FG-3FGA	PCT	FT-FTA	PCT	OFF	DEF	тот	AVG	PF	Α	то	BLK	STL	PTS	AVG
Mount St. Mary's	11/07/2023		15:13	2-5	.400	1-3	.333	0-0	.000	0	0	0	0.0	1	0	1	0	2	5	5.0
vs Davidson	11/10/2023		28:56	1-4	.250	0-1	.000	3-3	1.000	1	0	1	0.5	2	1	2	0	3	5	5.0
vs UAB	11/12/2023		16:36	2-6	.333	1-5	.200	0-0	.000	0	2	2	1.0	2	1	2	0	0	5	5.0
at Villanova	11/17/2023		18:43	1-2	.500	0-1	.000	2-2	1.000	1	0	1	1.0	3	3	0	0	1	4	4.8
UMBC	11/21/2023		16:47	1-2	.500	0-1	.000	2-2	1.000	0	1	1	1.0	1	0	1	0	0	4	4.6
South Alabama	11/25/2023		19:10	0-2	.000	0-2	.000	0-0	.000	0	1	1	1.0	1	0	0	0	1	0	3.8
Rider	11/28/2023		11:35	3-6	.500	0-2	.000	1-3	.333	1	0	1	1.0	2	3	0	0	0	7	4.3
at Indiana	12/01/2023		18:51	4-5	.800	0-1	.000	0-1	.000	0	2	2	1.1	0	2	1	0	0	8	4.8
Totals		0	145:51	14-32	.438	2-16	.125	8-11	.727	3	6	9	1.1	12	10	7	0	7	38	4.8

	layer F	werayes										
	Games Played	Minutes/ game	Points/ game	FG Pct	3FG Pct	FT Pct	Rebounds/ game	Assists/ game	Turnovers/ game	Assist/Turnover ratio	Steals/ game	Blocks/ game
ſ	8	18.2	4.8	43.8	12.5	72.7	1.1	1.3	0.9	1.4	0.9	0.0

► SEASON/CAREER HIGHS

	2023-24 SEASON	CAREER HIGHS
POINTS	8 at Indiana (12/1/23)	9 at Michigan (1/1/23)
REBOUNDS	2, 2x, last at Indiana (12/1/23)	4, 2x, last at Minnesota (2/4/23)
FG MADE	4 at Indiana (12/1/23)	4, 2x, last at Indiana (12/1/23)
FG ATT.	6, 2x, last vs. Rider (11/28/23)	9 at Michigan (1/1/23)
3 FG MADE	1, 2x, last vs. UAB (11/12/23)	1, 11x, last vs. Mount St. Mary's (11/7/23)
3 FG ATT.	5 vs. UAB (11/12/23)	3 vs. Bethune-Cookman (11/28/21)
FT MADE	3 vs. Davidson (11/10/23)	4 at DePaul (1/9/21)
FT ATT.	3, 2x, last vs. Rider (11/28/23)	4, 2x, last vs. Saint Louis (11/19/22)
ASSISTS	3, 2x, last vs. Rider (11/28/23)	6 vs. Fairleigh Dickinson (11/10/21)
BLOCKS	-	1 vs. #1 Alabama (3/18/23)
STEALS	3 vs. Davidson (11/10/23)	3 vs. Davidson (11/10/23)
MINUTES	29 vs. Davidson (11/10/23)	29 vs. Davidson (11/10/23)

MISCELLANEOUS STATS

Category	Season	Career	Last Time
Double-Figure Scoring		-	-
20-plus Points	-	-	-
10-plus Rebounds		-	-
5-plus Rebounds	-	-	-
5-plus Assists		1	6 vs. Fairleigh Dickinson (11/10/21)
3-plus Steals	1	1	3 vs. Davidson (11/10/23)
Double-Doubles	-	-	-

					ioals	3-Poii	nt	F-Thr	ows	ı	Rebo	unds	5						Scoring				
SEASON	TEAM	GP-GS	MIN/AVG	FG-FGA	FG%	3FG-3FGA	3FG%	FT-FTA	FT%	OFF	DEF	тот	AVG	PF-FO	Α	то	BLK	STL	PTS	AVG			
2020-21	SHU	19-0	129/6.8	6-19	.316	2-8	.250	5-5	1.000	1	10	11	0.6	5-0	6	13	0	2	19	1.0			
2021-22	SHU	5-2	62/12.5	1-7	.143	1-5	.200	1-3	.333	2	3	5	1.0	5-0	11	5	0	2	4	0.8			
2022-23	MD	35-0	345/9.9	26-64	.406	10-25	.400	13-21	.619	7	18	25	0.7	36-0	38	18	1	9	75	2.1			
2023-24	MD	8-0	146/18.2	14-32	.438	2-16	.125	8-11	.727	3	6	9	1.1	12-0	10	7	0	7	38	4.8			
TOTAL F	OR MD	43-0	491/11.4	40-96	.417	12-41	.293	21-32	.656	10	24	34	8.0	48-0	48	25	1	16	113	2.6			
TOT	ΔL	67-2	683/10.2	47-122	.385	15-54	.278	27-40	.675	13	37	50	0.7	58-0	65	43	1	20	136	2.0			

2023-24 STATISTICS



#4 BRADEN PIERCE

CENTER - 7-0 - 230 - FR. - WOODSTOCK, GA (IMG ACADEMY) **◎ BRADENPIERCEE / → BRADENPIERCE24**



▶ 2023-24 GAME-BY-GAME

BEFORE COLLEGE:

- Was chosen to play in the prestigious 50th Annual Hoop Culture Capital Classic in April 2023
- Played the 2022-23 season at IMG Academy as part of their post-graduate national team
- Averaged a double-double along with four blocks per game
- A three-star prospect by 247sports.com as well as On3.com
- Played at River Ridge High School asw well as on the AAU circuit with the Atlanta Xpress before taking his postgraduate year at IMG Academy
- Was a First Team All-Region selection as well as Second Team All-State honoree after averaging 15 points, 12 rebounds and six blocks.
- · Played baseball as well
- In addition to Maryland, was also recruited by Missouri, Vanderbilt, Pitt, N.C. State, and Rutgers

PERSONAL:

- Son of Ashleigh and Brit
- · Has one sister, Ansley
- · Major is undecided

► SEASON/CAREER HIGHS

	2023-24 SEASON	CAREER HIGHS
POINTS	-	-
REBOUNDS	-	-
FG MADE	-	-
FG ATT.	-	-
3 FG MADE	-	-
3 FG ATT.	-	-
FT MADE	-	-
FT ATT.	-	-
ASSISTS	-	-
BLOCKS	-	-
STEALS	-	-

► MISCELLANEOUS STATS

Category	Season	Career	Last Time
Double-Figure Scoring	-	-	-
20-plus Points	-	-	-
10-plus Rebounds	-	-	-
10-plus Assists	-	-	-
5 3FG Games	-	-	-
Double-Doubles	-	-	-





#5 Deshawn Harris-Smith

GUARD = 6-5 = 215 = FR. = WOODBRIDGE, VA (PAUL VI CATHOLIC) ○ THATDOGDESHAWN / ▼ DCINCOOO

• DAY-SHAWN



BEFORE COLLEGE:

- Selected as one of 35 players nationally to take part in the USA Basketball Under-19 Men's National Team Training Camp.
- Played in the Iverson All-American Game.
- Collected a number of individual honors after a standout year at Paul VI High School Virginia Gatorade Player of the Year, Naismith High School All-American, WCAC Player of the Year, All-MET Player of the Year, VISAA Player of the Year, and Max Preps Virginia Player of the Year.
- Four-star recruit ranked No. 26 nationally and as the top prospect out of Virginia.
- As a senior, averaged 17.8 points, 8.0 rebounds, 7.0 assists, and 2.6 steals per game.
- · Led Paul VI to the VISAA Division I State Championship and the WCAC Tournament final.
- Known for his toughness with the ability to play through heavy contact and ultra-competitiveness.
- As a junior was also named the Virginia Independent Schools Athletic Association Division I State Player of the Year after averaging 14.4 points, 7.8 rebounds, 4.5 assists and 2.2 steals.
- Played on the AAU circuit with Team Takeover where he was named first-team all-tournament at Peach Jam after averaging 12.3 points, 8.0 rebounds, and 3.6 assists.

PERSONAL:

- · Son of Ericka Smith and Darius Harris.
- · Has three siblings: Darius, Dominique, and Kyree.

► 2023-24 GAME-BY-GAME

					al	3-Point	ers	Free t	hrows	- 1	Rebo	unds	5							
Opponent	Date	GS	MIN	FG-FGA	PCT	3FG-3FGA	PCT	FT-FTA	PCT	OFF	DEF	тот	AVG	PF	Α	то	BLK	STL	PTS	AVG
Mount St. Mary's	11/07/2023	*	27:38	4-6	.667	0-2	.000	4-6	.667	1	3	4	4.0	1	2	2	1	2	12	12.0
vs Davidson	11/10/2023	*	25:47	2-9	.222	0-3	.000	4-4	1.000	2	3	5	4.5	4	1	2	0	2	8	10.0
vs UAB	11/12/2023	*	28:33	4-12	.333	1-4	.250	4-4	1.000	5	1	6	5.0	3	2	3	0	1	13	11.0
at Villanova	11/17/2023	*	30:24	1-6	.167	0-1	.000	0-2	.000	0	2	2	4.3	0	2	0	1	1	2	8.8
UMBC	11/21/2023	*	28:33	5-9	.556	0-3	.000	2-8	.250	2	6	8	5.0	2	2	3	0	1	12	9.4
South Alabama	11/25/2023	*	31:12	0-5	.000	0-5	.000	0-2	.000	0	5	5	5.0	3	5	4	0	1	0	7.8
Rider	11/28/2023	*	24:21	4-8	.500	0-1	.000	1-5	.200	2	4	6	5.1	2	4	2	0	3	9	8.0
at Indiana	12/01/2023	*	35:46	4-9	.444	1-2	.500	0-0	.000	1	2	3	4.9	4	1	1	0	1	9	8.1
Totals		8	232:14	24-64	.375	2-21	.095	15-31	.484	13	26	39	4.9	19	19	17	2	12	65	8.1

Player	Averages
--------	-----------------

ridyel Avelages												
Games Played	Minutes/ game	Points/ game	FG Pct	3FG Pct	FT Pct	Rebounds/ game	Assists/ game	Turnovers/ game	Assist/Turnover ratio	Steals/ game	Blocks/ game	
8	29.0	8.1	37.5	9.5	48.4	4.9	2.4	2.1	1.1	1.5	0.3	

► SEASON/CAREER HIGHS

	2023-24 SEASON	CAREER HIGHS
POINTS	13 vs. UAB (11/12/23)	Same
REBOUNDS	8 vs. UMBC (11/21/23)	Same
FG MADE	5 vs. UMBC (11/21/23)	Same
FG ATT.	12 vs. UAB (11/12/23)	Same
3 FG MADE	1, 2x, last at Indiana (12/1/23)	Same
3 FG ATT.	5 vs. South Alabama (11/25/23)	Same
FT MADE	4, 3x, last vs. UAB (11/12/23)	Same
FT ATT.	8 vs. UMBC (11/21/23)	Same
ASSISTS	5 vs. South Alabama (11/25/23)	Same
BLOCKS	1, 2x, last at #21 Villanova (11/17/23)	Same
STEALS	3 vs. Rider (11/28/23)	Same
MINUTES	36 at Indiana (12/1/23)	Same

► MISCELLANEOUS STATS

Category	Season	Career	Last Time
Double-Figure Scoring	3	3	12 vs. UMBC (11/21/23)
20-plus Points	-	-	-
10-plus Rebounds	-	-	-
5-plus Assists	1	1	5 vs. South Alabama (11/25/23)
3-plus Steals	1	1	3 vs. Rider (11/28/23)
Double-Doubles	-	-	-

			Field G	ioals	3-Poii	nt	F-Thr	ows	ı	Rebo	unds	6						Sco	Scoring	
SEASON	TEAM	GP-GS	MIN/AVG	FG-FGA	FG%	3FG-3FGA	3FG%	FT-FTA	FT%	OFF	DEF	тот	AVG	PF-FO	Α	то	BLK	STL	PTS	AVG
2023-24	MD	8-8	232/29.0	24-64	.375	2-21	.095	15-31	.484	13	26	39	4.9	19-0	19	17	2	12	65	8.1
ТОТ	٩L	8-8	232/29.0	24-64	.375	2-21	.095	15-31	.484	13	26	39	4.9	19-0	19	17	2	12	65	8.1







#10 JULIAN REESE

★ 2023-24 KARL MALONE WATCH LIST

★ 2023-24 ALL-BIG TEN PRESEASON TEAM

★ 2023 ALL-BIG TEN HONORABLE MENTION

FORWARD = 6-9 = 230 = JR. = BALTIMORE, MD (ST. FRANCES ACADEMY) ◎ SHIFTY_JU/ ¥ REESE10JULIAN



2022-23 SEASON:

- 2023 All-Big Ten Honorable Mention.
- Posted the third-best single-season field goal percentage (.632) in program history.
- Developed into one of the top big men in the league averaging 11.4 points, second on the team, while leading the Terps with 7.2 rebounds per game; Started 33 of 34 games played missing just one due to injury; Shot .632 from the field (158-250); Led the team in blocked shots (42) while adding 34 assists and 27 steals.
- Scored 14 points (6-10 FG) against No. 1 Alabama (3/18) in NCAA Second Round.
- Posted 17 points (6-9 FG) and nine rebounds in win over West Virginia (3/16) in NCAA Tournament First Round.
- Notched fourth-straight double double (seventh of the season) with 17 points and 12 rebounds at Ohio State (3/1) - also blocked three shots.
- Had his sixth double-double of the season, the third straight, in win over No. 21 Northwestern (2/26) with 12 points and 10 rebounds - also tied his season-high with three blocked shots.
- In win over Minnesota (2/22), had a monster game with 21 points and 12 rebounds his best career Big Ten game - shot 9-of-11 from the floor and had two blocks.
- Posted his fourth double-double of the year with 16 rebounds and 16 points at Nebraska (2/19).
- Fifth straight double-figure scoring game in win over Penn State (2/11) with five rebounds and three blocked shots
- Scored a game-high 16 points in win at Minnesota (2/4) going 8-of-10 from the floor.
- Posted his third double-double of the season with 10 points, 11 rebounds in win over No. 21
- Had his best Big Ten game with a 19-point effort going 8-of-11 from the floor at No. 3 Purdue (1/22) where he added three rebounds and had a steal.
- Notched his second double-double, setting a new career high 24 points and tallying 10 rebounds in a win over Coppin State (11/25).
- His 22 points in the first half against Coppin State (11/25) make him the first Terp to score 20-plus points in a half since Anthony Cowan Jr. scored 20 against Temple (11/28/19).
- Scored 19 points while adding seven rebounds in a win over Binghamton (11/15)
- Posted his first career double-double with 19 points, 12 rebounds vs. Western Carolina (11/10).
- Opened the year with seven points and seven assists in the win against Niagara (11/7).

NOTABLES:

- · A consensus four-star recruit across all national recruiting outlets
- Ranked the 44th overall player, 10th at his position and No. 1 in Maryland by 247Sports
- Ranked the 49th overall player and 15th at his position via ESPN
- Attended St. Frances Academy in Baltimore
- Received BCL Defensive Player of the Year honors
- Honorable Mention All-BCL honors
- The son of Angel Reese
- Sister, also named Angel, is currently a member of the LSU women's basketball team after beginning her career at Maryland and was the No. 2 overall recruit in the Class of 2020
- Nickname is "JuJu"

► 2023-24 GAME-BY-GAME

				Tota	al	3-Pointe	ers	Free th	rows	-	Rebo	und	s							
Opponent	Date	GS	MIN	FG-FGA	PCT	3FG-3FGA	PCT	FT-FTA	PCT	OFF	DEF	TOT	AVG	PF	Α	то	BLK	STL	PTS	AVG
Mount St. Mary's	11/07/2023	*	22:44	8-11	.727	0-0	.000	2-7	.286	3	5	8	8.0	4	0	4	2	0	18	18.0
vs Davidson	11/10/2023	*	34:56	7-12	.583	0-0	.000	2-5	.400	5	6	11	9.5	2	1	2	2	0	16	17.0
vs UAB	11/12/2023	*	27:46	1-4	.250	0-0	.000	3-4	.750	1	3	4	7.7	5	0	2	2	0	5	13.0
at Villanova	11/17/2023	*	30:10	2-8	.250	0-0	.000	6-8	.750	2	4	6	7.3	3	1	2	2	2	10	12.3
UMBC	11/21/2023	*	25:42	5-10	.500	0-0	.000	5-8	.625	4	9	13	8.4	2	1	1	2	1	15	12.8
South Alabama	11/25/2023	*	33:07	7-8	.875	0-0	.000	5-7	.714	7	8	15	9.5	2	1	2	4	1	19	13.8
Rider	11/28/2023	*	28:02	4-7	.571	0-0	.000	14-17	.824	3	9	12	9.9	3	1	0	4	3	22	15.0
at Indiana	12/01/2023	*	31:44	5-11	.455	0-0	.000	4-6	.667	1	7	8	9.6	4	1	1	0	2	14	14.9
Totals		8	234:11	39-71	.549	0-0	.000	41-62	.661	26	51	77	9.6	25	6	14	18	9	119	14.9

riayer A	averages										
Games Played	Minutes/ game	Points/ game	FG Pct	3FG Pct	FT Pct	Rebounds/ game	Assists/ game	Turnovers/ game	Assist/Turnover ratio	Steals/ game	Blocks/ game
8	29.3	14.9	54.9	0.0	66.1	9.6	0.8	1.8	0.4	1.1	2.3

► SEASON/CAREER HIGHS

	2023-24 SEASON	CAREER HIGHS
POINTS	22 vs. Rider (11/28/23)	24 vs. Coppin State (11/25/22)
REBOUNDS	15 vs. South Alabama (11/25/23)	16 at Nebraska (2/19/23)
FG MADE	8 vs. Mount St. Mary's (11/7/23)	10 vs. Coppin State (11/25/22)
FG ATT.	12 vs. Davidson (11/10/23)	12 vs. Coppin State (11/25/22)
3 FG MADE	-	2 (2x), last vs. #17 Illinois (1/21/22)
3 FG ATT.	-	3 vs. #17 Illinois (1/21/22)
FT MADE	14 vs. Rider (11/28/23)	14 vs. Rider (11/28/23)
FT ATT.	17 vs. Rider (11/28/23)	17 vs. Rider (11/28/23)
ASSISTS	1, 6x, last at Indiana (12/1/23)	3, 4x, last vs. West Virginia (3/16/23)
BLOCKS	4, 2x, last vs. Rider (11/28/23)	4, 3x, last vs. Rider (11/28/23)
STEALS	3 vs. Rider (11/28/23)	3, 3x, last vs. Rider (11/28/23)
MINUTES	35 vs. Davidson (11/10/23)	37 vs. West Virginia (3/16/23)

MISCELLANEOUS STATS

Category	Season	Career	Last Time
Double-Figure Scoring	7	36	14 at Indiana (12/1/23)
20-plus Points	1	3	22 vs. Rider (11/28/23)
10-plus Rebounds	4	11	12 vs. Rider (11/28/23)
5-plus Rebounds	7	52	8 at Indiana (12/1/23)
3-plus Blocks	2	9	4 vs. Rider (11/28/23)
5-plus Assists	-	1	3 vs. Hofstra (11/19/21)
3-plus Steals	1	2	3 vs. Rider (11/28/23)
Double-Doubles	4	11	22 pts, 12 reb vs. Rider (11/28/23)

				Field G	oals	3-Poir	nt	F-Thro	ws		Rebo	unds		S PF-FO A TO BLK S					Sco	ring
SEASON	TEAM	GP-GS	MIN/AVG	FG-FGA	FG%	3FG-3FGA	3FG%	FT-FTA	FT%	OFF	DEF	TOT	AVG	PF-FO	Α	TO	BLK	STL	PTS	AVG
2021-22	MD	32-1	563/17.6	67-147	.456	7-23	.304	41-51	.804	69	73	142	4.4	84-4	13	39	23	14	182	5.7
2022-23	MD	34-33	919/27.0	158-250	.632	0-0	.000	73-137	.533	90	155	245	7.2	112-3	34	65	42	27	389	11.4
2023-24	MD	8-8	234/29.3	39-71	.549	0-0	.000	41-62	.661	26	51	77	9.6	25-1	6	14	18	9	119	14.9
TOT	AL	74-42	1716/23.2	264-468	.564	7-23	.304	155-250	.620	185	279	464	6.3	221-8	53	118	83	50	690	9.3





#11 NOAH BATCHELOR

GUARD/FORWARD = 6-6 = 185 = SO. = FREDERICK, MD (GLENELG COUNTRY SCHOOL/IMG ACADEMY) ○ NOAHBATCHELORR / ➤ NOAH_BATCHELOR



2022-23 SEASON:

- Played in 22 games with one start as a true freshman.
- Averaged 1.6 points and 1.2 rebounds with six assists and two steals.
- Made his collegiate debut against Niagara (11/7) hitting his first career triple.
- Made his first collegiate start at Rutgers (1/5).
- Scored a season-high six points against No. 16 UCLA (12/14).
- Played a season-high 22 minutes at Michigan (1/1) where he had a season-high five rebounds. Scored three points and had four rebounds at Louisville (11/29).
- Played 14 minutes and scored four points in a victory over Binghamton (11/15).
- Appeared as a reserve against Western Carolina (11/10) where he was 1-for-3 from deep.

NOTABLES:

- First player signed by head coach Kevin Willard at Maryland
- Ranked as high the No. 22 small forward prospect in the nation by Rivals in 2021
- Played at powerhouse IMG Academy in Bradenton, Florida in 2021-22 after playing at Glenelg Country School in Ellicott City and St. Maria Goretti Catholic High School in Hagerstown prior to that
- Participated in two USA Basketball camps and played for coach Eddie Green with Team Thrill on the Under Armour circuit in the spring and summer of 2021
- After playing his freshman season at St. Maria Goretti, was named first-team All-Howard County after the 2019-20 season averaging a team-high 13.5 points per game in the highly-competitive Maryland Interscholastic Athletic Association of Maryland A Conference
- Made 62 three-point field goals that season and had 20-or-more points on six occasions
- In a big win over Archbishop Spaulding, made six three-pointers and hit a buzzer-beater to send the game into overtime while eventually leading his team to victory.

► 2023-24 GAME-BY-GAME

				Tota	al	3-Point	ers	Free t	hrows		Rebo	unds								
Opponent	Date	GS	MIN	FG-FGA	PCT	3FG-3FGA	PCT	FT-FTA	PCT	OFF	DEF	тот	AVG	PF	Α	то	BLK	STL	PTS	AVG
Mount St. Mary's	11/07/2023		11:17	0-2	.000	0-2	.000	3-3	1.000	1	0	1	1.0	0	0	0	0	0	3	3.0
vs Davidson	11/10/2023		19:40	2-7	.286	2-7	.286	0-0	.000	0	3	3	2.0	3	0	0	0	0	6	4.5
vs UAB	11/12/2023	*	11:23	0-2	.000	0-2	.000	0-0	.000	0	1	1	1.7	0	0	3	0	0	0	3.0
at Villanova	11/17/2023		12:11	1-2	.500	0-1	.000	2-2	1.000	0	0	0	1.3	0	0	1	0	0	4	3.3
UMBC	11/21/2023		06:13	1-2	.500	1-2	.500	0-0	.000	0	0	0	1.0	1	0	1	0	0	3	3.2
South Alabama	11/25/2023		05:24	0-0	.000	0-0	.000	0-0	.000	0	0	0	0.8	2	0	0	0	0	0	2.7
Rider	11/28/2023		10:24	2-4	.500	2-4	.500	0-0	.000	0	0	0	0.7	0	0	0	0	0	6	3.1
at Indiana	12/01/2023		01:20	0-0	.000	0-0	.000	0-0	.000	0	0	0	0.6	0	0	0	1	0	0	2.8
Totals		1	77:52	6-19	.316	5-18	.278	5-5	1.000	1	4	5	0.6	6	0	5	1	0	22	2.8

Player	Averages
--------	----------

Games Played	Minutes/ game	Points/ game	FG Pct	3FG Pct	FT Pct	Rebounds/ game	Assists/ game	Turnovers/ game	Assist/Turnover ratio	Steals/ game	Blocks/ game
8	9.7	2.8	31.6	27.8	100.0	0.6	0.0	0.6	0.0	0.0	0.1

► SEASON/CAREER HIGHS

	2023-24 SEASON	CAREER HIGHS
POINTS	6, 2x, last vs. Rider (11/28/23)	6, 3x, last vs. Rider (11/28/23)
REBOUNDS	3 vs. Davidson (11/10/23)	5 at Michigan (1/1/23)
FG MADE	2, 2x, last vs. Rider (11/28/23)	2, 3x, last vs. Rider (11/28/23)
FG ATT.	7 vs. Davidson (11/10/23)	7 vs. Davidson (11/10/23)
3 FG MADE	2 vs. Davidson (11/10/23)	2, 2x, last vs. Davidson (11/10/23)
3 FG ATT.	7 vs. Davidson (11/10/23)	7 vs. Davidson (11/10/23)
FT MADE	3 vs. Mount St. Mary's (11/7/23)	3 vs. Mount St. Mary's (11/7/23)
FT ATT.	3 vs. Mount St. Mary's (11/7/23)	5 at Michigan (1/1/23)
ASSISTS	-	2, 2x, last at Michigan (1/1/23)
BLOCKS	1 at Indiana (12/1/23)	1, 3x, last at Indiana (12/1/23)
STEALS	-	1, 2x, last at Michigan (1/1/23)
MINUTES	20 vs. Davidson (11/10/23)	21 at Michigan (1/1/23)

► MISCELLANEOUS STATS

Category	Season	Career	Last Time
Double-Figure Scoring			
20-plus Points			
10-plus Rebounds			
5-plus Rebounds	1	1	5 at Michigan (1/1/23)
5-plus Assists			
3-plus Steals			
Double-Doubles			

				Field G	oals	3-Poi	nt	F-Thr	ows	F	Rebo	unds	5						Sco	ring
SEASO	I TEAM	GP-GS	MIN/AVG	FG-FGA	FG%	3FG-3FGA	3FG%	FT-FTA	FT%	OFF	DEF	тот	AVG	PF-FO	Α	то	BLK	STL	PTS	AVG
2022-23	MD	22-1	148/6.7	10-36	.278	8-31	.258	7-12	.583	2	24	26	1.2	15-0	6	8	2	2	35	1.6
2023-24	MD	8-1	78/9.7	6-19	.316	5-18	.278	5-5	1.000	1	4	5	0.6	6-0	0	5	1	0	22	2.8
TOT	AL	30-2	226/7.5	16-55	.291	13-49	.265	12-17	.706	3	28	31	1.0	21-0	6	13	3	2	57	1.9





#12 JAMIE KAISER, JR.

FORWARD - 6-6 - 205 - FR. - BURKE, VA (IMG ACADEMY)

• KAI-ZER



BEFORE COLLEGE:

- Selected to the prestigious 50thAnnual Hoop Culture Capital Classic.
- Led IMG to the Geico High School National Championship Tournament.
- · Four-star recruit who ranked as the No. 4 recruit overall in Virginia and as high as No. 48 nationally by 247sports.com.
- Ranked as the No. 2 recruit from Virginia by ESPN and 65th among their top-100 recruits.
- Chose Maryland over Indiana and Virginia.
- · New World 3SSB Adidas Champion.
- In 2021-22, played at Bishop Ireton in Alexandria, VA, where he averaged 20.7 points and seven rebounds before playing his final season at IMG Academy.
- Averaged 28 points and 10 rebounds as a sophomore and 16 points, 5 rebounds as a freshman.
- One of the top shooters in the country.
- Also played football where he received offers from Power 5 programs.
- First Terp since Anthony Cowan, Jr., to commit to Maryland from the Washington Catholic Athletic
- Played for New World AAU program.
- · Life-long Maryland fan who has attended games since childhood.

PERSONAL:

- Son of Jamie, Sr., and Patricia.
- Has one sibling, Gina.
- · Father played football at Slippery Rock University.
- · Intends to major in business.

► 2023-24 GAME-BY-GAME

						3-Point	ers	Free th	rows		Rebo	und	5							
Opponent	Date	GS	MIN	FG-FGA	PCT	3FG-3FGA	PCT	FT-FTA	PCT	OFF	DEF	тот	AVG	PF	Α	то	BLK	STL	PTS	AVG
Mount St. Mary's	11/07/2023		14:20	2-4	.500	1-2	.500	0-0	.000	2	0	2	2.0	4	0	1	0	0	5	5.0
vs Davidson	11/10/2023		11:07	0-3	.000	0-3	.000	0-0	.000	0	1	1	1.5	0	0	0	0	0	0	2.5
vs UAB	11/12/2023		22:10	3-7	.429	1-4	.250	0-0	.000	1	0	1	1.3	1	0	0	0	1	7	4.0
at Villanova	11/17/2023	*	17:37	0-4	.000	0-4	.000	0-0	.000	0	0	0	1.0	3	0	0	0	1	0	3.0
UMBC	11/21/2023		12:26	3-10	.300	1-5	.200	1-2	.500	0	2	2	1.2	1	0	0	0	3	8	4.0
South Alabama	11/25/2023		15:14	0-5	.000	0-5	.000	0-0	.000	1	2	3	1.5	1	0	1	0	0	0	3.3
Rider	11/28/2023		18:01	2-3	.667	2-3	.667	0-0	.000	0	0	0	1.3	0	0	1	0	0	6	3.7
at Indiana	12/01/2023		19:23	0-4	.000	0-2	.000	0-0	.000	4	2	6	1.9	4	1	1	0	2	0	3.3
Totals		1	130:17	10-40	.250	5-28	.179	1-2	.500	8	7	15	1.9	14	1	4	0	7	26	3.3

Player <i>l</i>	Averages										
Games Played	Minutes/ game	Points/ game	FG Pct	3FG Pct	FT Pct	Rebounds/ game	Assists/ game	Turnovers/ game	Assist/Turnover ratio	Steals/ game	Blocks/ game
8	8 16.3 3.3 25.0 17.9 5		50.0	1.9	0.1	0.5	0.3	0.9	0.0		

► SEASON/CAREER HIGHS

	2023-24 SEASON	CAREER HIGHS
POINTS	8 vs. UMBC (11/21/23)	Same
REBOUNDS	6 at Indiana (12/1/23)	Same
FG MADE	3, 2x, last vs. UMBC (11/21/23)	Same
FG ATT.	10 vs. UMBC (11/21/23)	Same
3 FG MADE	2 vs. Rider (11/28/23)	Same
3 FG ATT.	5, 2x, last vs. South Alabama (11/25/23)	Same
FT MADE	1 vs. UMBC (11/21/23)	Same
FT ATT.	2 vs. UMBC (11/21/23)	Same
ASSISTS	1 at Indiana (12/1/23)	-
BLOCKS	-	
STEALS	3 vs. UMBC (11/21/23)	Same
MINUTES	22 vs. UAB (11/12/23)	Same

CADEED HIGHS

MISCELLANEOUS STATS

Category	Season	Career	Last Time
Double-Figure Scoring	-	-	-
20-plus Points	-	-	-
10-plus Rebounds	-	-	-
10-plus Assists	-	-	-
5 3FG Games	-	-	-
Double-Doubles	-	-	-

				Field G	ioals	3-Point		F-Thr	ows	F	Rebo	unds	;						Scoring		
9	EASON	TEAM	GP-GS	MIN/AVG	FG-FGA	FG%	3FG-3FGA	3FG%	FT-FTA	FT%	OFF	DEF	тот	AVG	PF-FO	Α	то	BLK	STL	PTS A	VG
[:	2023-24	MD	8-1	130/16.3	10-40	.250	5-28	.179	1-2	.500	8	7	15	1.9	14-0	1	4	0	7	26	3.3
	TOT	٩L	8-1	130/16.3	10-40	.250	5-28	.179	1-2	.500	8	7	15	1.9	14-0	1	4	0	7	26 3	3.3





#13 CHANCE STEPHENS

GUARD - 6-3 - 185 - SO. - RIVERSIDE, CA (RIVERSIDE POLYTECHNIC/LOYOLA MARYMOUNT) **⊙ CHANCE_THE_SNIPER / → SNIPERSTEPHENS3**



► 2023-24 GAME-BY-GAME

2022-23 SEASON (AT LOYOLA MARYMOUNT):

- Played in 28 of 31 games, including making four starts as a true freshman.
- Scored 167 points and averaged 6.0 points per game.
- Third on the team with 49 made threes and fourth on the team at 37.4 percent shooting from deep.
- 49 of 52 made shots came from three-point range.
- LMU went 7-0 in games when Stephens scored in double digits.
- Hit a team-high seven threes and season-high 23 points in LMU's Jamaica Classic Championship game win over Wake Forest (11/20/22), leading to Tournament MVP and WCC Freshman of the Week honors.
- Hit five threes and 17 points in LMU's win over San Diego (1/14/23).

BEFORE COLLEGE:

- Played four seasons of basketball at Riverside Poly.
- Three-time all-conference selection.
- All-CIF selection as a senior.

PERSONAL:

- · Native of Riverside, Calif.
- Son of Benjamin and Latwanas Denise Stephens.
- · Has four siblings, Kennedy, Kaden, and Chloe.

► SEASON/CAREER HIGHS

	2022-23 SEASON	CAREER HIGHS
POINTS	23 vs. Wake Forest (11/20/22)	Same
REBOUNDS	4 vs. Life Pacific (11/7/22)	Same
FG MADE	7 vs. Wake Forest (11/20/22)	Same
FG ATT.	12 vs. Life Pacific (11/7/22)	Same
3 FG MADE	7 vs. Wake Forest (11/20/22)	Same
3 FG ATT.	12 vs. Life Pacific (11/7/22)	Same
FT MADE	4 vs. Bellarmine (11/25/22)	Same
FT ATT.	5 vs. Bellarmine (11/25/22)	Same
ASSISTS	2, 2x, last vs. Morgan State (11/23/22)	Same
BLOCKS	-	-
STEALS	1, 2x, last vs. Bellarmine (11/25/22)	Same
MINUTES	23 vs. Wake Forest (11/20/22)	Same

► MISCELLANEOUS STATS

Category	Season	Career	Last Time
Double-Figure Scoring	7	7	12 vs. Pepperdine (1/28/23)
20-plus Points	1	1	23 vs. Wake Forest (11/20/22)
10-plus Rebounds	-	-	-
5-plus Rebounds	-	-	-
5-plus Assists	-	-	-
3-plus Steals	-	-	-
Double-Doubles	-	-	-

• • • • • • • • • • • • • • • • • • • •																				
				Field G	ioals	3-Poii	nt	F-Thr	ows	ı	Rebo	unds	;						Sco	ring
SEASON	TEAM	GP-GS	MIN/AVG	FG-FGA	FG%	3FG-3FGA	3FG%	FT-FTA	FT%	OFF	DEF	TOT	AVG	PF-FO	Α	то	BLK	STL	PTS	AVG
2022-23	LMU	28-4	483/17.3	52-145	.359	49-131	.374	14-19	.737	2	27	29	1.0	37-0	13	18	0	2	167	6.0
TOTAL FO	OR MD	0-0	0/0.0	0-0	.000	0-0	.000	0-0	.000	0	0	0	0.0	0-0	0	0	0	0	0	0.0
TOTA	٩L	28-4	483/17.3	52-145	.359	49-131	.374	14-19	.737	2	27	29	1.0	37-0	13	18	0	2	167	6.0





#14 MADY TRAORE

FORWARD - 6-11 - 195 - SO. - PARIS, FRANCE (BELIEVE PREP (S.C.) / NEW MEXICO STATE) **⊙** THESSNAKE_/**→** MADYTRAOREO8 MAD-EE TRA-OR-EH



► 2023-24 GAME-BY-GAME

				Tot	al	3-Point	ers	Free th	rows	1	Rebo	unds								
Opponent	Date	GS	MIN	FG-FGA	PCT	3FG-3FGA	PCT	FT-FTA	PCT	OFF	DEF	TOT #	١VG	PF	Α	то в	3LK S	STL F	TS.	AVG
Mount St. Mary's	11/07/2023		09:49	0-1	.000	0-1	.000	0-0	.000	0	0	0	0.0	0	0	0	1	0	0	0.0
UMBC	11/21/2023		13:54	1-1	1.000	0-0	.000	0-0	.000	0	1	1	0.5	0	1	0	0	0	2	1.0
Rider	11/28/2023		09:38	1-2	.500	0-0	.000	0-0	.000	0	0	0	0.3	2	0	0	0	0	2	1.3
at Indiana	12/01/2023		00:46	0-0	.000	0-0	.000	0-0	.000	0	0	0	0.3	0	0	1	0	0	0	1.0
Totals		0	34:07	2-4	.500	0-1	.000	0-0	.000	0	1	1	0.3	2	1	1	1	0	4	1.0

Player A	verages										
Games Played	Minutes/ game	Points/ game	FG Pct	3FG Pct	FT Pct	Rebounds/ game	Assists/ game	Turnovers/ game	Assist/Turnover ratio	Steals/ game	Blocks/ game
4	8.5	1.0	50.0	0.0	0.0	0.3	0.3	0.3	1.0	0.0	0.3

2022-23 SEASON (AT NEW MEXICO STATE):

- Officially joined the Aggies in January 2023
- Played in seven games with one start averaging 1.4 points and 0.4 rebounds per game
- Played just 51 minutes total going 4-of-7 from the field (.571)
- Made first collegiate appearance against Stephen F. Austin (1/4) where he scored five points and had two rebounds in 11 minutes
- Earned first career start at Southern Utah (1/19)

BEFORE COLLEGE:

- Originally from Paris, France; moved to Cumberland, Maryland, where he attended both the Bishop Walsh School and National Christian Academy in Washington, D.C.
- Then attended Believe Prep in Rock Hill, S.C., before beginning his collegiate career at NMSU
- Was heavily recruited with offers from N.C. State, Arizona State, Florida, Kansas, Auburn, Oregon, and USC among others
- Was a three-star recruit in the class of 2022 who was a Top 150 prospect, including the No. 6 overall in the state of Maryland, according to 247sports

► SEASON/CAREER HIGHS

	2023-24 SEASON	CAREER HIGHS
POINTS	2, 2x, last vs. Rider (11/28/23)	5 at Stephen F. Austin (1/4/23)
REBOUNDS	1 vs. UMBC (11/21/23)	2 at Stephen F. Austin (1/4/23)
FG MADE	1, 2x, last vs. Rider (11/28/23)	2, 2x, last vs. California Baptist (1/7/23)
FG ATT.	2 vs. Rider (11/28/23)	3 vs. California Baptist (1/7/23)
3 FG MADE	-	1 at Stephen F. Austin (1/4/23)
3 FG ATT.	1 vs. Mount St. Mary's (11/7/23)	1, 4x, last vs. Mount St. Mary's (11/7/23)
FT MADE	-	1 at Southern Utah (1/19/23)
FT ATT.	-	3 at Stephen F. Austin (1/4/23)
ASSISTS	1 vs. UMBC (11/21/23)	1 vs. UMBC (11/21/23)
BLOCKS	1 vs. Mount St. Mary's (11/7/23)	1, 2x, last vs. Mount St. Mary's (11/7/23)
STEALS	-	-
MINUTES	14 vs. UMBC (11/21/23)	15 vs. California Baptist (1/7/23)

► MISCELLANEOUS STATS

Category	Season	Career	Last Time
Double-Figure Scoring	-	-	-
20-plus Points	-	-	-
10-plus Rebounds	-	-	-
5-plus Rebounds	-	-	-
5-plus Assists	-	-	-
3-plus Steals	-	-	-
Double-Doubles	-	-	-

				Field G	oals	3-Point		F-Throws		I	Rebo	unds	5						Scoring		
SEASON	TEAM	GP-GS	MIN/AVG	FG-FGA	FG%	3FG-3FGA	3FG%	FT-FTA	FT%	OFF	DEF	тот	AVG	PF-FO	Α	то	BLK	STL	PTS	AVG	
2022-23	NMSU	7-1	51/7.3	4-7	.571	1-3	.333	1-5	.200	2	1	3	0.4	11-0	0	0	1	0	10	1.4	
2023-24	MD	4-0	34/8.5	2-4	.500	0-1	.000	0-0	.000	0	1	1	0.3	2-0	1	1	1	0	4	1.0	
TOTAL FO	R MD	4-0	34/8.5	2-4	.500	0-1	.000	0-0	.000	0	1	1	0.3	2-0	1	1	1	0	4	1.0	
TOTA	\L	11-1	85/7.8	6-11	.545	1-4	.250	1-5	.200	2	2	4	0.4	13-0	1	1	2	0	14	1.3	



#22 JORDAN GERONIMO

GUARD/FORWARD - 6-6 - 225 - SR. - NEWARK, NJ (ST. PAUL'S SCHOOL (N.H.) / INDIANA)



2022-23 SEASON (AT INDIANA):

- Played in 27 games with six starts averaging 4.2 points and 2.4 rebounds per game.
- Notched second career double-double with 12 points, 11 rebounds, and one block against No. 18/18 Wisconsin (Jan. 14).
- Scored 13 points to go along with eight rebounds and three blocks at No. RV/23 Illinois (Jan. 19).
- Tallied 10 points and two rebounds in the season-opener against Morehead State (Nov. 7).
- Compiled 11 points on 4-of-5 shooting, four rebounds, and two steals in 12 minutes in the win over Bethune-Cookman (Nov. 10).
- Posted 11 points, two rebounds, and five blocks in the win over Little Rock (Nov. 23).
- Had nine points, five rebounds, three assists, two blocks, and one steal at lowa (Jan. 5).
- Grabbed two rebounds in his first career start against Northwestern (Jan. 8).

2021-22 SEASON (AT INDIANA):

- Academic All-Big Ten Honoree
- Played in all 34 games off the bench averaging 4.4 points and 3.6 rebounds while finishing tied for second on the team with 24 blocked shots.
- Recorded a career-high 15 points and added seven rebounds against Wyoming.
- Notched a career-day against Merrimack with his first double-double with 13 points and 13 rebounds, while also having an assist, a block and a steal.
- Posted 10 points and eight rebounds at Nebraska.

2020-21 SEASON (AT INDIANA):

- Played in 21 games off the Hoosier bench averaging 2.2 points and 1.8 rebounds while shooting 51.4% from the floor
- Tallied seven points and an assist in 10 minutes of action at lowa.
- · Notched a season-high eight points and hit two treys at Rutgers.

BEFORE COLLEGE:

- · A 2020 graduate of St. Paul's School in Concord, N.H.
- Named that state's Gatorade Player of the Year.
- Ranked No. 90 by Rivals.com and No. 96 by 247Sports and ESPN.com.
- Has a 7-foot wingspan.
- Averaged 18.0 points, 9.0 rebounds, 2.0 assists, 2.0 steals and 2.0 blocks per game as a senior.
- Two-time Lakes Region League All-Star and was a 2020 All-New England Class A honoree.
- Averaged 14.2 points per game as a junior while shooting 52% on two-pointers and 38% from three-point range while adding 8.0 rebounds, 3.0 blocks, 2.0 assists and 2.0 steals per contest.
- Coached by Maxwell Gordon.
- Played AAU ball for Mass Rivals and coach Vin Pastore where they advanced to the Adidas
- Averaged 9.1 points per game and shot 56% from the field and 36.4% from behind the 3-point line.

PERSONAL:

- Born December 5, 2001.
- Son of Jose and Dawn Geronimo.
- His mother Dawn (Royster) was a standout basketball player at North Carolina.

► 2023-24 GAME-BY-GAME

				Tot	al	3-Point	ers	Free t	nrows		Rebo	und	s							
Opponent	Date	GS	MIN	FG-FGA	PCT	3FG-3FGA	PCT	FT-FTA	PCT	OFF	DEF	тот	AVG	PF	Α	TO	BLK	STL	PTS	AVG
Mount St. Mary's	11/07/2023	*	17:12	1-1	1.000	0-0	.000	0-1	.000	2	3	5	5.0	3	0	2	0	0	2	2.0
vs Davidson	11/10/2023	*	17:04	1-2	.500	0-1	.000	2-4	.500	2	1	3	4.0	0	1	3	2	2	4	3.0
vs UAB	11/12/2023		21:51	1-1	1.000	0-0	.000	2-4	.500	0	1	1	3.0	1	0	0	1	1	4	3.3
at Villanova	11/17/2023		14:26	1-9	.111	0-5	.000	0-0	.000	3	2	5	3.5	3	0	0	0	0	2	3.0
UMBC	11/21/2023	*	18:46	2-3	.667	1-1	1.000	4-4	1.000	2	6	8	4.4	5	1	1	1	1	9	4.2
South Alabama	11/25/2023	*	28:35	5-8	.625	0-0	.000	4-5	.800	3	3	6	4.7	3	3	3	0	2	14	5.8
Rider	11/28/2023	*	22:53	6-6	1.000	0-0	.000	3-5	.600	0	1	1	4.1	3	1	1	0	2	15	7.1
at Indiana	12/01/2023	*	27:27	0-5	.000	0-3	.000	0-1	.000	2	2	4	4.1	3	0	3	1	2	0	6.3
Totals		6	168:15	17-35	.486	1-10	.100	15-24	.625	14	19	33	4.1	21	6	13	5	10	50	6.3

riayei A	werages										
Games Played	Minutes/ game	Points/ game	FG Pct	3FG Pct	FT Pct	Rebounds/ game	Assists/ game	Turnovers/ game	Assist/Turnover ratio	Steals/ game	Blocks/ game
8	21.0	6.3	48.6	10.0	62.5	4.1	0.8	1.6	0.5	1.3	0.6

► SEASON/CAREER HIGHS

,	
2023-24 SEASON	CAREER HIGHS
15 vs. Rider (11/28/23)	15, 2x, last vs. Rider (11/28/23)
8 vs. UMBC (11/21/23)	13 vs. Merrimack (12/12/21)
6 vs. Rider (11/28/23)	7 vs. Wyoming (3/15/22)
9 at #21 Villanova (11/17/23)	11 vs. Wyoming (3/15/22)
1 vs. UMBC (11/21/23)	2 at Rutgers (2/24/21)
5 at #21 Villanova (11/17/23)	4 vs. Wyoming (3/15/22)
4, 2x, last vs. South Alabama (11/25/23)	5 vs. Kennesaw State (12/23/22)
5, 2x, last vs. Rider (11/28/23)	8, 2x, last vs. Kennesaw State (12/23/22)
3 vs. South Alabama (11/25/23)	3, 2x, last vs. South Alabama (11/25/23)
2 vs. Davidson (11/10/23)	5 vs. Miami (OH) (11/20/22)
2, 4x, last at Indiana (12/1/23)	2, 9x, last at Indiana (12/1/23)
29 vs. South Alabama (11/25/23)	30 at Illinois (1/19/23)
	15 vs. Rider (11/28/23) 8 vs. UMBC (11/21/23) 6 vs. Rider (11/28/23) 9 at #21 Villanova (11/17/23) 1 vs. UMBC (11/21/23) 5 at #21 Villanova (11/17/23) 4, 2x, last vs. South Alabama (11/25/23) 5, 2x, last vs. Rider (11/28/23) 3 vs. South Alabama (11/25/23) 2 vs. Davidson (11/10/23) 2, 4x, last at Indiana (12/1/23)

MISCELLANEOUS STATS

Category	Season	Career	Last Time
Double-Figure Scoring	2	11	15 vs. Rider (11/28/23)
20-plus Points		-	-
10-plus Rebounds	-	2	11 vs. Wisconsin (1/14/23)
5-plus Rebounds	3	18	6 vs. South Alabama (11/25/23)
5-plus Assists	-	-	-
3-plus Steals	-	-	-
Double-Doubles	-	2	12 pts, 11 reb vs. Wisconsin (1/14/23)

				Field G	oals	3-Poi	nt	F-Thre	ows		Rebo	unds							Sco	ring
SEASON	TEAM	GP-GS	MIN/AVG	FG-FGA	FG%	3FG-3FGA	3FG%	FT-FTA	FT%	OFF	DEF	TOT	AVG	PF-FO	Α	то	BLK	STL	PTS	AVG
2020-21	IND	21-0	168/8.0	19-37	.514	4-10	.400	5-18	.278	12	25	37	1.8	22-0	5	10	2	6	47	2.2
2021-22	IND	34-0	426/12.5	57-110	.518	9-29	.310	25-44	.568	42	79	121	3.6	49-0	9	31	24	9	148	4.4
2022-23	IND	27-6	335/12.4	46-84	.548	5-19	.263	16-26	.615	22	44	66	2.4	49-1	8	17	23	13	113	4.2
2023-24	MD	8-6	168/21.0	17-35	.486	1-10	.100	15-24	.625	14	19	33	4.1	21-1	6	13	5	10	50	6.3
TOTAL FO	OR MD	8-6	168/21.0	17-35	.486	1-10	.100	15-24	.625	14	19	33	4.1	21-1	6	13	5	10	50	6.3
ТОТ	AL	90-12	1097/12.2	139-266	.523	19-68	.279	61-112	.545	90	167	257	2.9	141-2	28	71	54	38	358	4.0



#24 DONTA SCOTT

★ 2022-23 ALL-BIG TEN HONORABLE MENTION

★ 2022-23 KARL MALONE AWARD WATCH LIST

★ 2021-22 KARL MALONE AWARD WATCH LIST

FORWARD = 6-8 = 205 = 5TH YEAR = PHILADELPHIA. PA (IMHOTEP CHARTER) © DONTA 4

DON-TAY



2022-23 SEASON:

- 2023 All-Big Ten Honorable Mention
- For his career, ranked 28th on the career scoring list with 1,320 points.
- Also tied for 15th in career rebounds (704) alongside Johnny Rhodes (1992-96).
- Ranked fourth on the team averaging 11.3 points while adding 6.0 rebounds per game; Averaged 31.4 minutes while starting all 35 games played; Had 55 assists, 27 blocks, and 23 steals for the year.
- Posted 11 points and eight rebounds in win over West Virginia (3/16) in NCAA First Round.
- Notched 20 points with eight rebounds and three assists in win over Minnesota (3/9) in Big Ten Second Round.
- Scored 18 points (7-9 FG) to go with five rebounds in win over Minnesota (2/22).
- Had 19 points and five rebounds in win over No. 21 Indiana (1/31).
- Posted his second double-double of the season with 14 points, 11 rebounds in win over Wisconsin (1/25).
- Recorded 18 points while contributing five rebounds and two blocks in an ACC/B1G Challenge victory over Louisville (11/29).
- Named to the Basketball Hall of Fame Tip-Off All-Tournament Team.
- Poured in 24 points against Miami (11/20) in the Hall of Fame Tip-Off Championship title game, marking the fifth 20-plus point performance of his career and second this season.
- Netted a career-high tying 25 points against Saint Louis (11/19).
- Opened the season with 18 points and six rebounds against Niagara (11/7); was 7-of-13 from the floor including 4-of-5 from deep.

2021-22 SEASON:

- Third-leading scorer on the team with a career-best 12.6 points per game
- Also averaged a team-best and career-best 6.2 rebounds while tied for team lead in blocks (24)
- Recorded 23 games in double figure scoring including a pair of 25 point games
- Had one double-double with 18 points and 10 rebounds against George Mason (11/17)
- Matched career-high with 25 points at #16 Ohio State (2/6) knocking down five three-pointers
- Notched career-high 25 points (9-12 FG) vs. #17 Illinois (1/21)
- Scored 12 points vs. #20 Florida (12/12) including the game-winning bucket with 16 seconds remaining
- Set program's deadlift record (645 lbs) in offseason

NOTABLES:

- A 4-star recruit according to ESPN and Rivals; Ranked the 23rd overall player at position by Rivals and fifth overall player in Pennsylvania by ESPN
- Helped lead Imhotep to three straight PIAA Class 4A State Championships and three straight Philadelphia Public League championships; Twice named PIAA Class 4A Player of the Year
- Played various positions at Imhotep, including forward, point guard and shooting guard
- Scored 20 points in the state championship as a senior
- Also as a senior, scored 25 points in the City of Palms Classic semifinals to help Imhotep upset Cole Anthony and top-seeded Oak Hill Academy
- As a sophomore, helped Imhotep snap Montverde Academy's 55-game home winning streak
- Mother's name is Sandra ... the youngest (and tallest) of four brothers and four sisters
- In September of 2021, his childhood home in Philadelphia was destroyed by Hurricane Ida and nearly all of his family's possessions were lost; Nearly \$60,000 was raised by the Maryland and basketball communities to help the Scott's family recover
- Authored his first book, WIRED DIFFERENTLY: My School Journey, a short story which uses his own firsthand experience to encourage young people who learn differently to overcome the obstacles in front
- Major is family science

► 2023-24 GAME-BY-GAME

				Tota	al	3-Pointe	ers	Free t	hrows	- 1	Rebo	unds	s							
Opponent	Date	GS	MIN	FG-FGA	PCT	3FG-3FGA	PCT	FT-FTA	PCT	OFF	DEF	тот	AVG	PF	Α	то	BLK	STL	PTS	AVG
Mount St. Mary's	11/07/2023	*	35:00	3-8	.375	1-3	.333	2-2	1.000	0	2	2	2.0	1	0	0	0	1	9	9.0
vs Davidson	11/10/2023	*	26:46	1-5	.200	0-2	.000	2-2	1.000	3	3	6	4.0	4	2	1	0	0	4	6.5
vs UAB	11/12/2023	*	25:41	5-10	.500	2-4	.500	1-2	.500	1	6	7	5.0	2	1	1	0	2	13	8.7
at Villanova	11/17/2023	*	27:16	2-5	.400	2-5	.400	1-2	.500	0	1	1	4.0	1	1	1	0	1	7	8.3
UMBC	11/21/2023	*	21:33	6-11	.545	2-5	.400	0-0	.000	3	0	3	3.8	0	0	0	0	1	14	9.4
South Alabama	11/25/2023	*	32:53	7-13	.538	3-8	.375	2-2	1.000	3	4	7	4.3	1	0	1	0	0	19	11.0
Rider	11/28/2023	*	20:38	2-6	.333	0-2	.000	2-2	1.000	1	3	4	4.3	0	1	1	1	0	6	10.3
at Indiana	12/01/2023	*	21:32	1-8	.125	0-1	.000	0-1	.000	0	3	3	4.1	2	1	2	1	0	2	9.3
Totals		8	211:19	27-66	.409	10-30	.333	10-13	.769	11	22	33	4.1	11	6	7	2	5	74	9.3

Player F	iverages										
Games Played	Minutes/ game	Points/ game	FG Pct	3FG Pct	FT Pct	Rebounds/ game	Assists/ game	Turnovers/ game	Assist/Turnover ratio	Steals/ game	Blocks/ game
8	26.4	9.3	40.9	33.3	76.9	4.1	0.8	0.9	0.9	0.6	0.3

SEASON/CAREER HIGHS

	2023-24 SEASON	CAREER HIGHS
POINTS	19 vs. South Alabama (11/25/23)	25 (3x), last vs. Saint Louis (11/19/22)
REBOUNDS	7, 2x, last vs. South Alabama (11/25/23)	12 (2x), last at Indiana (1/4/21)
FG MADE	7 vs. South Alabama (11/25/23)	9, 2x, last vs. Miami (11/20/22)
FG ATT.	13 vs. South Alabama (11/25/23)	18 vs. #21 Indiana (1/31/23)
3 FG MADE	3 vs. South Alabama (11/25/23)	5 (2x), last at #16 Ohio State (2/6/22)
3 FG ATT.	8 vs. South Alabama (11/25/23)	9 vs. #14 Wisconsin (1/27/21)
FT MADE	2, 4x, last vs. Rider (11/28/23)	7 vs. Saint Louis (11/19/22)
FT ATT.	2, 6x, last vs. Rider (11/28/23)	8 (3x), last at #17 Minnesota (1/23/21)
ASSISTS	2 vs. Davidson (11/10/23)	8 vs. Nebraska (2/17/21)
BLOCKS	1, 2x, last at Indiana (12/1/23)	3 (5x), last at Wisconsin (12/6/22)
STEALS	2 vs. UAB (11/12/23)	4 vs. #24 Purdue (2/2/21)
MINUTES	35 vs. Mount St. Mary's (11/7/23)	39 vs. #16 Michigan (12/31/20)

CADEED HIGHS

MISCELLANEOUS STATS

Category	Season	Career	Last Time
Double-Figure Scoring	3	68	19 vs. South Alabama (11/25/23)
20-plus Points	-	6	20 vs. Minnesota (3/9/23)
10-plus Rebounds	-	11	10 vs. Penn State (2/11/23)
5-plus Rebounds	3	78	7 vs. South Alabama (11/25/23)
5-plus Assists	-	5	3 vs. Richmond (11/25/21)
3-plus Steals	-	13	3 at Michigan State (3/6/22)
Double-Doubles	-	6	14 pts, 11 rebs vs. Wisconsin (1/25/23)

	UNITEL		-		Field Go	als	3-Poi	nt	F-Thro	ws		Rebo	unds							Sco	ring
SE	ASON	TEAM	GP-GS	MIN/AVG	FG-FGA	FG%	3FG-3FGA	3FG%	FT-FTA	FT%	OFF	DEF	TOT	AVG	PF-FO	Α	то	BLK	STL	PTS	AVG
20	19-20	MD	31-21	674/21.7	68-155	.439	25-79	.316	22-26	.846	41	72	113	3.6	57-0	17	16	4	14	183	5.9
20	20-21	MD	31-27	938/30.3	118-237	.498	49-112	.438	55-83	.663	32	150	182	5.9	50-0	63	46	25	22	340	11.0
20	21-22	MD	32-31	1070/33.4	144-337	.427	39-134	.291	76-95	.800	53	145	198	6.2	63-1	39	52	24	26	403	12.6
20)22-23	MD	35-35	1097/31.4	148-379	.391	45-146	.308	53-68	.779	59	152	211	6.0	64-0	55	46	27	23	394	11.3
20)23-24	MD	8-8	211/26.4	27-66	.409	10-30	.333	10-13	.769	11	22	33	4.1	11-0	6	7	2	5	74	9.3
	TOTA	ΔL	137-122	3990/29.1	505-1174	.430	168-501	.335	216-285	.758	196	541	737	5.4	245-1	180	167	82	90	1394	10.2





#35 CAELUM SWANTON-RODGER

CENTER - 6-11 - 220 - SO. - CALGARY, ALBERTA (EDGE SCHOOL)

• GAI-IIM



2022-23 SEASON:

- Played in 21 games during his true freshman campaign averaging 3.7 minutes per contest.
- Averaged just under a point (0.9) and a rebound (0.8) per game.
- Had three blocks for the year.
- · Was 7-of-10 from the floor.
- Scored a point on a free throw and had three rebounds against No. 1 Alabama (3/18) in the NCAA Tournament Second Round.
- Played a key seven minutes against Michigan (1/19) where he scored four points (including a highlight reel dunk), hauled down a career-high three rebounds, and blocked a shot.
- Scored a season-high four points with a rebound and a blocked shot at Michigan (1/1).
- Saw season-high 10 minutes of action where he had two rebounds against Saint Peter's (12/22).
- Scored two points and added a pair of rebounds against No. 8 UCLA (12/14).
- Played four minutes against No. 7 Tennessee (12/11).
- Made his collegiate debut against Niagara (11/7) where he notched his first career points.

NOTABLES:

- Member of the Canadian National Team
- Played for the Edge School and club ball with UPlay Canada
- Participated in the 2022 BioSteel All-Canadian All-Star Game
- Averaged 21.0 points per game, 11.0 rebounds per game along with 4.0 blocks per game on the Marquee Hoops circuit
- Named MVP of the 2022 Genesis Classic
- Maryland's first Canadian men's basketball player since Toronto native Justin Jackson played with the Terps from 2016-18 before he was drafted by the Denver Nuggets in 2018.

► 2023-24 GAME-BY-GAME

				Tota	al	3-Pointe	ers	Free ti	irows	- 1	Rebo	und	5							
Opponent	Date	GS	MIN	FG-FGA	PCT	3FG-3FGA	PCT	FT-FTA	PCT	OFF	DEF	тот	AVG	PF	Α	то	BLK	STL	PTS	AVG
Mount St. Mary's	11/07/2023		10:59	0-0	.000	0-0	.000	2-2	1.000	0	4	4	4.0	2	0	1	0	0	2	2.0
vs UAB	11/12/2023		08:56	1-2	.500	0-0	.000	0-2	.000	1	4	5	4.5	1	0	0	0	0	2	2.0
at Villanova	11/17/2023		08:04	1-2	.500	0-0	.000	0-0	.000	0	0	0	3.0	2	0	0	0	0	2	2.0
UMBC	11/21/2023		10:45	1-4	.250	0-0	.000	0-0	.000	2	0	2	2.8	2	0	1	1	1	2	2.0
Rider	11/28/2023		06:50	2-3	.667	0-0	.000	1-4	.250	2	1	3	2.8	5	0	0	2	1	5	2.6
at Indiana	12/01/2023		06:54	0-0	.000	0-0	.000	0-0	.000	0	0	0	2.3	3	0	1	3	0	0	2.2
Totals		0	52:28	5-11	.455	0-0	.000	3-8	.375	5	9	14	2.3	15	0	3	6	2	13	2.2

riayei A	werages										
Games Played	Minutes/ game	Points/ game	FG Pct	3FG Pct	FT Pct	Rebounds/ game	Assists/ game	Turnovers/ game	Assist/Turnover ratio	Steals/ game	Blocks/ game
6	8.7	2.2	45.5	0.0	37.5	2.3	0.0	0.5	0.0	0.3	1.0

► SEASON/GAREER HIGHS

2023-24 SEASON	CAREER HIGHS
5 vs. Rider (11/28/23)	5 vs. Rider (11/28/23)
5 vs. UAB (11/12/23)	5 vs. UAB (11/12/23)
2 vs. Rider (11/28/23)	2, 3x, last vs. Rider (11/28/23)
4 vs. UMBC (11/21/23)	4 vs. UMBC (11/21/23)
-	-
-	-
2 vs. Mount St. Mary's (11/7/23)	2 vs. Mount St. Mary's (11/7/23)
4 vs. Rider (11/28/23)	4 vs. Rider (11/28/23)
-	<u> </u>
3 at Indiana (12/1/23)	3 at Indiana (12/1/23)
1, 2x, last vs. Rider (11/28/23)	1, 2x, last vs. Rider (11/28/23)
11, 2x, last vs. UMBC (11/21/23)	11, 2x, last vs. UMBC (11/21/23)
	5 vs. Rider (11/28/23) 5 vs. UAB (11/12/23) 2 vs. Rider (11/28/23) 4 vs. UMBC (11/21/23) 2 vs. Mount St. Mary's (11/7/23) 4 vs. Rider (11/28/23) - 3 at Indiana (12/1/23) 1, 2x, last vs. Rider (11/28/23)

MISCELLANEOUS STATS

Category	Season	Career	Last Time
Double-Figure Scoring	-	-	-
20-plus Points	-	-	-
10-plus Rebounds	-	-	-
5-plus Rebounds	1	1	5 vs. UAB (11/12/23)
5-plus Assists	-	-	-
3-plus Steals	-	-	-
Double-Doubles	-	-	-

				Field G	ioals	3-Poir	nt	F-Thr	ows	F	Rebo	unds	5						Sco	ring
SEASON	TEAM	GP-GS	MIN/AVG	FG-FGA	FG%	3FG-3FGA	3FG%	FT-FTA	FT%	OFF	DEF	тот	AVG	PF-FO	Α	то	BLK	STL	PTS	AVG
2022-23	MD	21-0	79/3.7	7-10	.700	0-0	.000	3-8	.375	9	9	18	0.9	25-0	0	4	3	0	17	0.8
2023-24	MD	6-0	52/8.7	5-11	.455	0-0	.000	3-8	.375	5	9	14	2.3	15-1	0	3	6	2	13	2.2
TOTA	AL	27-0	131/4.9	12-21	.571	0-0	.000	6-16	.375	14	18	32	1.2	40-1	0	7	9	2	30	1.1





#30 LUKAS SOTELL

GUARD - 6-3 - 170 - FR. - STAMFORD, CONN. (STAMFORD HS / MONTVERDE ACADEMY) **◎ LUKASSOTELL/ ¥ LUKASSOTELL**

• SO-TELL



NOTABLES:

- · Walk-on who joined the Terps in the summer of 2023
- Was a Third Team All-State selection
- · Earned All-FCIAC and Scholar-Athlete of the Year honors
- · Averaged 15 points, seven assists, and four rebounds during prep career
- Also played baseball
- Son of Chris and Anna
- · Has one sibling: Chloe
- · Father, Chris, played college basketball at St. Lawrence
- · Intends to major in economics

► 2023-24 GAME-BY-GAME

				Tot	:al	3-Point	ers	Free th	rows		Rebo	und	5							
Opponent	Date	GS	MIN	FG-FGA	PCT	3FG-3FGA	PCT	FT-FTA	PCT	OFF	DEF	тот	AVG	PF	Α	то	BLK	STL	PTS	AVG
UMBC	11/21/2023		01:11	0-0	.000	0-0	.000	0-0	.000	0	0	0	0.0	1	0	0	0	0	0	0.0
Rider	11/28/2023		01:59	1-1	1.000	0-0	.000	0-0	.000	0	1	1	0.5	1	0	0	0	0	2	1.0
Totals		0	03:10	1-1	1.000	0-0	.000	0-0	.000	0	1	1	0.5	2	0	0	0	0	2	1.0

Player A	verages										
Games Played	Minutes/ game	Points/ game	FG Pct	3FG Pct	FT Pct	Rebounds/ game	Assists/ game	Turnovers/ game	Assist/Turnover ratio	Steals/ game	Blocks/ game
2	1.6	1.0	100.0	0.0	0.0	0.5	0.0	0.0	0.0	0.0	0.0

► SEASON/CAREER HIGHS

	2023-24 SEASON	CAREER HIGHS
POINTS	2 vs. Rider (11/28/23)	Same
REBOUNDS	1 vs. Rider (11/28/23)	Same
FG MADE	1 vs. Rider (11/28/23)	Same
FG ATT.	1 vs. Rider (11/28/23)	Same
3 FG MADE	-	-
3 FG ATT.	-	-
FT MADE	-	-
FT ATT.	-	-
ASSISTS	-	-
BLOCKS	-	-
STEALS	-	-
MINUTES	2 vs. Rider (11/28/23)	Same

► MISCELLANEOUS STATS

Category	Season	Career	Last Time
Double-Figure Scoring	-	-	-
20-plus Points	-	-	-
10-plus Rebounds	-	-	-
5-plus Rebounds	-	-	-
5-plus Assists	-	-	-
3-plus Steals	-	-	-
Double-Doubles	-	-	-

- 0/1111																
				Field (Goals	3-Poi	nt	F-Thr	ows	R	ebou	ınds				Scoring
SEASON	TEAM	GP-GS	MIN/AVG	FG-FGA	FG%	3FG-3FGA	3FG%	FT-FTA	FT%	OFF D	EF T	OT AVG	PF-FO A	то в	LK ST	PTS AVG
2023-24	MD	2-0	3/1.6	1-1	1.000	0-0	.000	0-0	.000	0	1	1 0.5	2-0 0	0	0 0	2 1.0
TOT	AL	2-0	3/1.6	1-1	1.000	0-0	.000	0-0	.000	0	1	1 0.5	2-0 0	0	0 0	2 1.0





#40 BEN MURPHY

GUARD - 6-1 - 193 - JR. - REISTERSTOWN, MD. (FRANKLIN HS / HOWARD COMMUNITY COLLEGE) **◎ BENWMURPHY / → BEN10MURPHY**



NOTABLES:

- · Walk-on who joined the program in summer 2023
- Played at Howard Community College before transferring to Maryland
- Averaged nine points, five rebounds, four assists, and two steals at Howard CC
- · Was a two-time All-County selection in high school
- Averaged 16 points, eight rebounds, three assists, and three steals during his prep career
- Son of Mona Gorman and Ronnie Murphy
- Has two siblings: Cara Murphy and Amanda Murphy
- Father, Ronnie, played basketball at Jacksonville University and was later drafted to the Portland Trailblazers
- Sister, Amanda, competed for the track and field program at the University of South Carolina
- · Intends to major in economics

► 2023-24 GAME-BY-GAME

				Tot	:al	3-Point	ers	Free th	rows	F	Rebo	unds	5							
Opponent	Date	GS	MIN	FG-FGA	PCT	3FG-3FGA	PCT	FT-FTA	PCT	OFF	DEF	тот	AVG	PF	Α	то	BLK	STL	PTS	AVG
UMBC	11/21/2023		02:10	1-1	1.000	0-0	.000	0-0	.000	0	0	0	0.0	0	0	0	0	0	2	2.0
Rider	11/28/2023		01:59	0-0	.000	0-0	.000	0-0	.000	0	0	0	0.0	0	1	0	0	0	0	1.0
Totals		0	04:09	1-1	1.000	0-0	.000	0-0	.000	0	0	0	0.0	0	1	0	0	0	2	1.0

Player A	verages										
Games Played	Minutes/ game	Points/ game	FG Pct	3FG Pct	FT Pct	Rebounds/ game	Assists/ game	Turnovers/ game	Assist/Turnover ratio	Steals/ game	Blocks/ game
2	2.1	1.0	100.0	0.0	0.0	0.0	0.5	0.0	1.0	0.0	0.0

► SEASON/CAREER HIGHS

	2023-24 SEASON	CAREER HIGHS	
POINTS	2 vs. UMBC (11/21/23)	Same	
REBOUNDS	-	-	
FG MADE	1 vs. UMBC (11/21/23)	Same	
FG ATT.	1 vs. UMBC (11/21/23)	Same	
3 FG MADE	-	-	
3 FG ATT.	-	-	
FT MADE	-	-	
FT ATT.	-	-	
ASSISTS	1 vs. Rider (11/28/23)	Same	
BLOCKS	-	-	
STEALS	-	-	
MINUTES	2, 2x, last vs. Rider (11/28/23)	Same	

► MISCELLANEOUS STATS

Category	Season	Career	Last Time
Double-Figure Scoring	-	-	-
20-plus Points	-	-	-
10-plus Rebounds	-	-	-
5-plus Rebounds	-	-	-
5-plus Assists	-	-	-
3-plus Steals	-	-	-
Double-Doubles	-	-	-

VIIILEN OITHO																			
				Field (Goals	3-Poii	nt	F-Thr	ows	R	ebo	unds						Scoring	
	SEASON	TEAM	GP-GS	MIN/AVG	FG-FGA	FG%	3FG-3FGA	3FG%	FT-FTA	FT%	OFF I	DEF	TOT AV	PF-FO	Α.	го в	LK S	TL	PTS AVG
	2023-24	MD	2-0	4/2.1	1-1	1.000	0-0	.000	0-0	.000	0	0	0 0.0	0-0	1	0	0	0	2 1.0
	TOTA	AL.	2-0	4/2.1	1-1	1.000	0-0	.000	0-0	.000	0	0	0 0.0	0-0	1	0	0	0	2 1.0



CAREER RECORDS 1000-POINT SCORERS

1. 2269	Juan Dixon (141 games)	1998-02
2. 2171	Greivis Vasquez (136 games)	2006-10
3. 2149	Len Bias (131 games)	1982-86
4. 2058	Albert King (118 games)	1977-81
5. 2017	Adrian Branch (123 games)	1981-85
21.1436	Jake Layman (141 games)	2012-16
22.1414	James Gist (130 games)	2004-08
23.1398	Dez Wells (98 games)	2012-15
24, 1394	Donta Scott (137 games)	2019-pr.

CAREER SCORING AVERAGE

Minimum 2 seasons, 1,000 points, 16.0 ppg					
1. 20.5	Tom McMillen (88 games)	1971-74			
2. 20.2	Joe Smith (64 games)	1993-95			
3. 18.7	Gene Shue (74 games)	1951-54			
4. 18.3	John Lucas (110 games)	1972-76			
5. 18.0	Will Hetzel (76 games)	1967-70			

CAREER FIELD GOAL PERCENTAGE

ı 2 seasons, 250 FG	
Buck Williams (446-725)	1978-81
Bruno Fernando (291-489)	2018-19
Ben Coleman (376-638)	1982-84
Greg Manning (623-1068)	1977-81
Lee Brawley (428-736)	1948-52
	Buck Williams (446-725) Bruno Fernando (291-489) Ben Coleman (376-638) Greg Manning (623-1068)

CAREER 3-POINT FG MADE

2006-10
2016-20
2003-07
2012-16

CAREER REBOUND LEADERS

(Mi	n.	50	0)

1.	1053	Len Elmore (86 games)	1971-74
2.	998	Lonny Baxter (138 games)	1998-02
3.	948	Derrick Lewis (127 games)	1984-88
4.	928	Buck Williams (85 games)	1978-81
5.	925	Terence Morris (136 games)	1997-01
12.	745	Len Bias (131 games)	1982-86
13.	737	Donta Scott (137 games)	2019-pr.

CAREER ASSISTS

1.	972	Steve Blake	1999-03
2.	772	Greivis Vasquez	2006-10
3.	649	Keith Gatlin	1983-86,87-88
4.	590	Terrell Stokes	1995-99
5.	584	Anthony Cowan Jr.	2016-20

CAREER STEALS

1.	344	Johnny Rhodes	1992-96
2.	333	Juan Dixon	1998-02
3.	252	Laron Profit	1995-99
4.	234	Steve Blake	1999-03
5.	202	D.J. Strawberry	2003-07

CAREER BLOCKED SHOTS

1. 339	Derrick Lewis	1984-88
2. 256	Terence Morris	1997-01
3. 239	Cedric Lewis	1987-91
4. 231	James Gist	2004-08
5. 230	Ekene Ibekwe	2003-07

SEASON RECORDS

500-POIN	 	

1. //6	Walt Williams (29 games)	1991-92
2. 743	Len Bias (32 games)	1985-86
3. 735	Juan Dixon (36 games)	2001-02
23.564	John Lucas (28 games)	1973-74
24.561	Lonny Baxter (36 games)	2000-01
25.559	Albert King (31 games)	1980-81
26.557	3 players tied	_
29.556	Melo Trimble (33 games)	2016-17
30. 553	Jahmir Young (35 games)	2022-23

THE RECORD BOOK

SEASON SCORING AVERAGE

1.	26.8	Walt Williams (29 games)	1991-92
2.	23.3	Will Hetzel (26 games)	1968-69
3.	23.2	Len Bias (32 games)	1985-86
4.	22.1	Gene Shue (23 games)	1952-53
5.	21.8	Gene Shue (30 games)	1953-54

SEASON FIELD GOAL PERCENTAGE

Minimum 100 FGs			
1647	Buck Williams (183-283)	1980-81	
2643	Greg Manning (196-305)	1979-80	
3632	Julian Reese (158-250)	2022-23	
4631	Johnny Rhodes (197-312)	1995-96	
5611	Charles Pittman (102-167)	1981-82	
6608	Ben Coleman (194-319)	1983-84	

SEASON 3-POINT FG MADE

1.	92	Juan Dixon (36 games)	2001-02
2.	91	Terrell Stoglin (32 games)	2011-12
3.	89	Walt Williams (29 games)	1991-92
4.	81	Mike Jones (34 games)	2006-07
5.	73	Kevin Huerter (32 games)	2017-18
	73	Drew Nicholas (31 games)	2002-03

SINGLE-SEASON REBOUNDS

1.	412	Len Elmore (28 games)	19/3-/4
2.	388	Jordan Williams (33 games)	2010-11
3.	363	Buck Williams (31 games)	1980-81
4.	362	Joe Smith (34 games)	1994-95
	362	Bruno Fernando (34 games)	2018-19

SEASON ASSISTS

Available	since	1969-70

1.	286	Steve Blake	2001-02
2.	248	Steve Blake	2000-01
3.	231	Greivis Vasquez	2007-08
4.	221	Steve Blake	2002-03
	221	Keith Gatlin	1984-85

50-STEAL SEASONS

Available since 1977-78; Minimum 50

1.	110	Johnny Rhodes	1995-96
2.	96	Juan Dixon	1999-00
3.	95	Steve Francis	1998-99
	95	Juan Dixon	2000-01
5.	92	Juan Dixon	2001-02

SEASON BLOCKED SHOTS

since 1977-78	
Cedric Lewis	1990-91
Derrick Lewis	1986-87
Derrick Lewis	1984-85
Joe Smith	1994-95
Joe Smith	1993-94
	Cedric Lewis Derrick Lewis Derrick Lewis Joe Smith

GAME RECORDS 30-POINT GAMES

1. 44	Ernest Graham vs. NC State (12/20/78)	
2. 43	Al Bunge vs. Yale (1/4/60)	
3. 41	3. 41 Greivis Vasquez at Virginia Tech (2/27/10 - 2ot)	
	Len Bias at Duke (1/25/86)	
	Gene Shue vs. Washington & Lee (2/12/53)	

20-REBOUND GAMES

1.	26	Len Elmore at Wake Forest (2/27/74)
2.	24	Len Elmore vs. Kent State (1/2/73)
		Will Hetzel vs. West Virginia (12/4/68)
4.	23	Derrick Lewis at James Madison (1/28/87)
5.	22	Buck Williams vs. Louisville (12/13/80)
		Buck Williams at UNLV (12/4/78)
		Al Bunge vs. Georgetown (2/26/58)
		Bob Kessler vs. Georgetown (2/25/56)

SINGLE-GAME ASSISTS

1.	15	Greivis Vasquez vs. NC State (2/9/08)
	15	Terrell Stokes vs. Western Carolina (11/14/98)
3.	14	Steve Blake vs. North Carolina (1/9/02)
	14	Terrell Stokes vs. Towson State (11/30/96)
5.	13	Many times (last: Pe'Shon Howard vs.
		LIU Brooklyn (11/16/12))

SINGLE-GAME BLOCKED SHOTS

1. 12	Cedric Lewis at South Florida (1/20/91)
	Derrick Lewis at James Madison (1/28/87)
3. 10	Derrick Lewis vs. UMES (2/27/87)
	Derrick Lewis vs. UMBC (2/18/87)
	Derrick Lewis vs. Towson State (2/21/85)
	Derrick Lewis vs. Tennessee (11/24/84)

SINGLE-GAME STEALS

1.	9	Johnny Rhodes at North Carolina (2/7/96)
	9	Johnny Rhodes vs. American (12/23/95)
3.	8	Juan Dixon vs. Florida State (1/26/02)
	8	Juan Dixon vs. North Carolina (1/9/02)
	8	Juan Dixon vs. Georgia Tech (1/6/01)
	8	Terrell Stokes vs. S.C. State (12/27/98)

SINGLE-GAME FREE THROWS MADE

Diamond Stone vs. Penn State (12/30/15) Consecutive FT in Single Game 15 Albert King vs. Boston University (2/11/80) Consecutive FT Over Multiple Games 40 Juan Dixon 2000-01

SINGLE-GAME 3-POINT FG MADE

Mike Jones vs. Missouri-Kansas City (12/13/06)

SINGLE-GAME FIELD GOALS

18	Ernest Graham vs. NC State (12/20/78)
Consecutiv	ve in Single Game
10	Ryan Randle vs. Wagner (1/4/03)
	Lonny Baxter vs. North Texas (12/23/98)
	Keith Gatlin vs. Clemson (2/17/85)
	Barry Yates vs. Miami (12/29/70)
0	ilina Orran Multipla Camaa

Consecutive Over Multiple Games

Ryan Randle, three games in 2003 season, also a then-ACC Record





SCORING

A Player Scored 40 Points: Greivis Vasquez (41) at Virginia Tech, 2/27/2010.

A Player Scored 35 Points: Diamond Stone (39) vs. Penn State, 12/30/2015.

A Player Scored 30 Points: Jahmir Young (30), vs. No. 24 Ohio State, 1/8/2023.

A Player Scored 20 Points in a Half: Julian Reese (20), vs. Coppin State, 11/25/22.

A Player Scored At Least 30 Points in Back-to-Back Games: Nik Caner-Medley, 33 at Georgia Tech, 1/25/2006 and 30 at Temple, 1/28/2006.

Two Players Scored 30 points in the Same Game: Never

Two Players Scored 20 points in the Same Game: Julian Reese (21) & Hakim Hart (20). vs. Minnesota, 2/22/2023.

A Player Scored 20+ Points in 4 Consecutive Games: Anthony Cowan Jr. (Jan. 8 - Jan.

Same Two Players Scored 20 points in Back-to-Back Games: Lonny Baxter (32) and Juan Dixon (26) vs. Norfolk State, 3/23/2000; Lonny Baxter (21) and Juan Dixon (24) vs. Chicago State, 3/27/2000.

Three Players Scored 20 Points in the Same Game: Julian Reese (24), Hakim Hart (22), Jahmir Young (21) vs. Coppin State, 11/25/22.

Five Players Scored in Double Figures in a Game: Jahmir Young (18), Don Carey (13), Julian Reese (12), Donta Scott (11), Hakim Hart (10) vs. #21 Northwestern, 2/26/23

Six Players Scored in Double Figures in a Game: Anthony Cowan Jr. (23), Jalen Smith (20), Eric Ayala (13), Bruno Fernando (11), Aaron Wiggins (11), Serrel Smith Jr. (10) vs. Loyola Maryland, 12/11/2018.

Seven Players Scored in Double Figures in a Game: Joe Smith (25), Johnny Rhodes (19), Sarunas Jasikevicius (18), Exree Hipp (16), Wayne Bristol (12), Keith Booth (11), Mario Lucas (10), Duane Simpkins (10) vs. Towson State, 12/23/1995.

Eight Players Scored in Double Figures in a Game: Joe Smith (25), Johnny Rhodes (19), Sarunas Jasikevicius (18), Exree Hipp (16), Wayne Bristol (12), Keith Booth (11), Mario Lucas (10), Duane Simpkins (10) vs. Towson State, 12/23/1995.

A Player had 20 points and 20 Rebounds in the Same Game: Joe Smith (31 pts, 21 rebs) vs. Texas, NCAA Second Round, 3/18/95. (Also had 7 blocks).

REBOUNDS

A Player Had 15 Rebounds: Julian Reese (15) vs. South Alabama, 11/25/2023.

A Player Had 16 Rebounds: Julian Reese (16) at Nebraska, 2/19/2023.

A Player Had 17 Rebounds: Jalen Smith (19) vs. Northwestern, 2/18/2020.

A Player Had 18 Rebounds: Jalen Smith (19) vs. Northwestern, 2/18/2020.

A Player Had 19 Rebounds: Jalen Smith (19) vs. Northwestern, 2/18/2020.

A Player Had 20 Rebounds: Joe Smith (21) vs. Texas, 3/18/1995.

A Player Had 25 Rebounds: Len Elmore (26) at Wake Forest, 2/27/1974.

A Guard Had 10 Rebounds: Jahmir Young (11) vs. No. 24 Ohio State, 1/8/2023.

Two Players Had Double-Figure Rebounds in the Same Game: Qudus Wahab (15) and Donta Scott (10) vs. George Washington, 11/9/2021.

Three Players Had Double-Figure Rebounds in the Same Game: Laron Profit (12), Keith Booth (11), Obinna Ekezie (10) vs. Chicago State, 12/2/1996.

DOUBLE-DOUBLES/TRIPLE-DOUBLES

A Player Had a Double/Double in Points and Rebounds: Julian Reese (19 points, 15 rebounds) vs. South Alabama (11/25/23).

A Guard Had a Double/Double in Points and Rebounds: Jahmir Young (30 points, 11 rebounds) vs. No. 24 Ohio State, 1/8/23.

A Player Had a Double/Double in Points and Assists: Anthony Cowan Jr. (13 points, 10 assists) vs. Nebraska, 2/11/20.

Two Players Had Double/Doubles in Points and Rebounds in the Same Game: Jalen Smith (12 pts. 10 rbs) and Donta Scott (10 pts. 10 rbs) vs. Nebraska. 2/11/20.

Three Players Had Double/Doubles in the Same Game: Jalen Smith (16 pts. 13 rebs). Donta Scott (10 pts, 10 rebs) and Anthony Cowan Jr. (13 pts, 10 asts) vs. Nebraska,

A Player Had A Double/Double In The First Half: Julian Reese (12 points, 10 reb) vs. Rider (11/28/23 - Finished with 22 points, 12 rebounds

A Player Had Back-to-Back Double/Doubles: Julian Reese (2), 11/21/23 - 11/25/23.

A Player Had 3 Double/Doubles in a Row: Julian Reese (3), 2/19/23 - 2/26/23.

A Player Had 4 Double/Doubles in a Row: Julian Reese (4), 2/19/23 - 2/26/23.

A Player Had 5 Double/Doubles in a Row: Jalen Smith (9), 1/18/20 - 2/18/20.

A Player Had 6 Double/Doubles in a Row: Jalen Smith (9), 1/18/20 - 2/18/20.

A Player Had 7 Double /Doubles in a Row: Jalen Smith (9), 1/18/20 - 2/18/20.

A Player Had 8 Double /Doubles in a Row: Jalen Smith (9), 1/18/20 - 2/18/20.

A Player Had 9 Double /Doubles in a Row: Jalen Smith (9), 1/18/20 - 2/18/20.

ALL-TIMETRIPLE/DOUBLES:

Greivis Vasquez vs. North Carolina (35 points, 11 rebounds, 10 assists), 2/21/2009 Derrick Lewis vs. UMBC (32 points, 10 rebounds, 10 blocked shots), 2/17/1987 Derrick Lewis vs. James Madison (29 points, 23 rebounds, 12 blocked shots), 1/28/1987

ASSISTS

A Player Had 10 Assists in a Game: Anthony Cowan Jr. vs. Nebraska, 2/11/2020.

A Player Had 11 Assists in a Game: Melo Trimble (12) at North Carolina, 12/1/2015.

A Player Had 12 Assists in a Game: Melo Trimble (12) at North Carolina, 12/1/2015.

A Player Had 13 Assists in a Game: Pe'Shon Howard (13) vs. LIU Brooklyn, 11/16/2012.

A Player Had 14 Assists in a Game: Greivis Vasquez (15) vs. NC State, 2/9/2008.

A Player Had 15 Assists in a Game: Greivis Vasquez (15) vs. NC State, 2/9/2008.

BLOCKS

A Player Had 5 Blocks in a Game: Jalen Smith (6) vs. Rutgers (2/4/2020).

A Player Had 6 Blocks in a Game: Jalen Smith (6) vs. Rutgers (2/4/2020).

A Player Had 7 Blocks in a Game: Diamond Stone (8) at Nebraska (2/3/2016).

A Player Had 8 Blocks in a Game: Diamond Stone (8) at Nebraska (2/3/2016).

A Player Had 10 Blocks in a Game: Derrick Lewis (10) vs. UMES, 2/27/1987.

A Player Had 12 Blocks in a Game: Cedric Lewis (12) vs. South Florida, 1/20/1991

A Player Had 5 Steals in a Game: Ian Martinez (5) vs. Niagara, 11/7/2022.

A Player Had 6 Steals in a Game: Jahmir Young (6) vs. Nebraska, 1/28/2023.

A Player Had 7 Steals in a Game: Chris McCray (7) vs. Wagner, 1/4/2003.

A Player Had 8 Steals in a Game: Juan Dixon (8) vs. Florida State, 1/26/2002.

A Player Had 9 Steals in a Game: Johnny Rhodes (9) at North Carolina, 2/7/1996

MISCELLANEOUS

A Player Topped the Team in Scoring, Rebounding and Assists for a Game: Donta Scott (20 points, 8 rebounds, 3 assists vs. Minnesota, 3/9/23).

A Player Hit a Shot with <5 seconds left to Win a Game: Darryl Morsell hit a deep 3-pointer at Minnesota with 1 second remaining, 2/26/20.

A Player Hit Last-Second Free Throws to Win a Game: Ian Martinez vs. Hofstra (11/19/21) hit two free throws with 4 seconds remaining to clinch a 69-67 win

An Opposing Player Hit a Last-Second Shot to Win a Game: Malik Hall (MSU) hit a gamewinning lay-up with 2 seconds left for a 65-63 win, 2/1/2022.

Player Played Every Minute of a Game: Anthony Cowan Jr. vs. Illinois (12/7/19)

Three True Freshmen Started A Game: Eric Ayala, Aaron Wiggins and Jalen Smith, 11/9/18 vs. Navy

THE LAST TIME (CONT.)



TEAM

Maryland Ranked No. 1 in AP Top-25: Never.

Maryland Ranked No. 1 in Coaches Top-25: April 2, 2002

Maryland Defeated A No. 1-Ranked Opponent: 2/16/2013 at Comcast Center - Maryland 83, [2/1] Duke 81.

Maryland Defeated A Top-5 Ranked Opponent: 2/16/23 at XFINITY Center - Maryland 68, #3 Purdue 54

Maryland Defeated Back-to-Back Ranked Opponents at Home: 1/2/19 at XFINITY Center - Maryland 74, #24 Nebraska 72 and 1/11/19 at XFINITY Center - Maryland 78, #22 IU

Last Overtime Game: 2/19/23 - Nebraska 70, Maryland 66 (OT)

Last Overtime Victory at Home: 1/19/2016 - #5 Maryland 62, Northwestern 56 Last Overtime Victory on the Road: 1/12/22 - Maryland 94, Northwestern 87 (2OT)

Maryland Scored 100 Points or more: 1/15/21 - Maryland 100, Wingate 58

Maryland Had A Run of 20 Points: 11/29/20 - 21 pts - Maryland 79, Mount St. Mary's 61 Maryland Had A Run of 25 Points: 11/13/13 - 29 pts - at Maryland 67, ACU 44

Maryland Erased a 15-Point Deficit to Win: at Minnesota - trailed 47-30 with 0:43 left in the first half, 2/26/20

Maryland Erased a 16-Point Deficit to Win: at Minnesota - trailed 47-30 with 0:43 left in the first half, 2/26/20

Maryland Erased a 17-Point Deficit to Win: at Minnesota - trailed 47-30 with 0:43 left in the first half, 2/26/20

Maryland Erased a 18-Point Deficit to Win: vs. NC State (3/13/04, ACC Tournament) Maryland Erased a 19-Point Deficit to Win: vs. NC State (3/13/04, ACC Tournament) Maryland Erased a 20-Point Deficit to Win: vs. NC State (3/13/04, ACC Tournament) Maryland Erased a 21-Point Deficit to Win: vs. NC State (3/13/04, ACC Tournament) Maryland Erased a 22-Point Deficit to Win: at North Carolina, 1/8/97

Items in BOLD occurred in 2023-24

;						2023-2	4 STARTING LINEUPS												
Date	Opponent		Score	Starters				FG	%	3FG %	FT	%	reb	а	stl	to	a/to	pts	pt%
11-07-23	Mount St. Mary's	W	68-53	01 YOUNG,J	05 HARRIS-SMITH,D	10 REESE,J	22 GERONIMO,J 24 SCOTT,D	20-37	54	1-8 13	12-20	60	24	6	6	12	0.5	53	77.9
11-10-23	vs. Davidson	L	61-64	01 YOUNG,J	05 HARRIS-SMITH,D	10 REESE,J	22 GERONIMO,J 24 SCOTT,D	17-43	40	3-12 25	13-18	72	27	12	5	11	1.1	50	82.0
11-12-23	vs. UAB	L	63-66	01 YOUNG,J	05 HARRIS-SMITH,D	10 REESE,J	11 BATCHELOR 24 SCOTT,D	15-41	37	4-14 29	11-14	79	24	9	4	12	8.0	45	71.4
11-17-23	at Villanova	L	40-57	01 YOUNG,J	05 HARRIS-SMITH,D	10 REESE,J	12 KAISER, 24 SCOTT,D	8-33	24	5-17 29	7-12	58	11	6	7	7	0.9	28	70.0
11-21-23	UMBC	W	92-68	01 YOUNG,J	05 HARRIS-SMITH,D	10 REESE,J	22 GERONIMO,J 24 SCOTT,D	23-46	50	4-12 33	20-31	65	35	6	8	9	0.7	70	76.1
11-25-23	South Alabama	W	68-55	01 YOUNG,J	05 HARRIS-SMITH,D	10 REESE,J	22 GERONIMO,J 24 SCOTT,D	24-50	48	5-24 21	15-20	75	34	13	5	13	1.0	68	100.0
11-28-23	Rider	W	103-76	01 YOUNG,J	05 HARRIS-SMITH,D	10 REESE,J	22 GERONIMO,J 24 SCOTT,D	22-37	59	4-10 40	26-36	72	24	12	10	5	2.4	74	71.8
12-01-23	at Indiana	L	53-65	01 YOUNG,J	05 HARRIS-SMITH,D	10 REESE,J	22 GERONIMO,J 24 SCOTT,D	16-47	34	2-13 15	11-16	69	21	5	7	8	0.6	45	84.9
	Starter Averages							18-42	43	4-14 25	14-21	69	25.0	8.6	6.5	9.6	0.9	54.1	79.0
	Bench Averages							5-15	35	2-8 18	3-4	62	10.9	2.0	2.4	3.0	0.7	14.4	21.0

Starting Lineup U	sed				Games	Record
01 YOUNG,J	05 HARRIS-SMITH,D	10 REESE,J	22 GERONIMO,J	24 SCOTT,D	6	4-2
01 YOUNG,J	05 HARRIS-SMITH,D	10 REESE,J	11 BATCHELOR,N	24 SCOTT,D	1	0-1
01 YOUNG,J	05 HARRIS-SMITH,D	10 REESE,J	12 KAISER,	24 SCOTT,D	1	0-1



2023-24 MISCELLANEOUS STATISTICS



,	INDIVIDUAL		
LED MARYLAND	IN SCORING		
(includes ties)		Overall	B1G
Julian Reese		4	-
Donta Scott		1	-
Jahmir Young		5	1
LED MARYLAND	IN REBOUNDING		

LED MARYLAND IN REBOUNDING		
	Overall	B1G
Julian Reese	7	1
Donta Scott	1	-

LED MARYLAND IN ASSISTS		
	Overall	B1G
DeShawn Harris-Smith	2	-
Jahnathan Lamothe	1	-
Jahari Long	2	1
Jahmir Young	6	1

LED MARYLAND IN BLOCKS		
	Overall	B1G
Jordan Geronimo	1	
Julian Reese	7	
Caelum Swanton-Rodger	1	1
Jahmir Young	1	
I FN MARVI ANN IN STFALS		

LED IMAK I LAND IN DI EALD		
	Overall	B1G
Jordan Geronimo	2	1
DeShawn Harris-Smith	1	-
Jamie Kaiser, Jr.	1	1
Jahnathan Lamothe	1	-
Jahari Long	1	-
Julian Reese	2	1
Donta Scott	1	-
Jahmir Young	3	1

Double-figure scoring gms — Young 7, Reese 7, Harris-S	Smith 3,
Scott 3, Geronimo 2	

Scott 3, Geronimo 2	
20-point scoring games — Young 3, Reese 1	
30-point scoring games — n/a	
Double-figure rebounding games — Reese 4	
Double-figure assists games — n/a	

DOUBLE-DOUBLES

Player	Statistics	Opponent
Julian Reese	16 pts, 11 reb	vs. Davidson
Julian Reese	15 pts, 13 reb	vs. UMBC
Julian Reese	19 pts, 15 reb	vs. South Alabama
Julian Reese	22 pts, 12 reb	vs. Rider

;			TERP TENDENC
Maryland's Record	Overall	Strk.	Streak Started
Overall Record	4-4	L1	at Indiana, 12/1/23
Home	4-0	W15	Saint Peter's, 12/22/22
Road	0-2	L6a	at Michigan State, 2/7/23
Neutral	0-2	L3	vs. Alabama, 3/18/23
Leading at the half	4-1	W3	UMBC, 11/21/23
Trailing at the half	0-3	L9	at Iowa, 1/15/23
Leading with 5:00 to play	4-0	W4	Mt. St. Mary's
Trailing with 5:00 to play	0-4	L5	Alabama, 3/18/23
In overtime	0-0	L1	at Nebraska, 2/19/23
In double overtime	0-0	W1 a	at Northwestern, 1/12/22
Shooting .500 or better	1-0	W14	Illinois, 1/21/22
Shooting.451499	2-0	W2	Mt. St. Mary's, 11/7/23
Shooting .400450	1-0	W2	vs. Minnesota, 3/9/23
Shooting below .400	0-4	L7	at Michigan St., 2/7/23
Opp. shooting .500 or bette	er 0-0	L1	vs. Indiana, 3/10/23
Opp. shooting.451499	0-1	L3	Ohio State, 3/1/23
Opp. shooting.400450	0-3	L3	vs. Davidson, 11/10/23
Opp. shooting below .400	4-0	W4	Mt. St. Mary's, 11/7/23
Higher FG% than opp.	4-0	W15	St. Peter's, 12/22/22
Lower FG% than opp.	0-4	L10	at Michigan St, 2/7/23
More 3-point FGs	3-2	L1	at Indiana, 12/1/23
Fewer 3-point FGs	0-3	L3	vs. Alabama, 3/18/23
Making more free throws	4-1	W3	UMBC, 11/21/23
Making fewer free throws	0-3	L6	at Ohio St, 3/1/23
Outrebounding opponent	3-2	W2	UMBC, 11/21/23
Outrebounded by opp.	1-2	L1	at Indiana, 12/1/23
More turnovers than opp.	2-1	W1	S. Alabama, 11/25/23
Fewer turnovers than opp.	2-3	L1	at Indiana, 12/1/23
Scoring more bench pts.	2-1	W1	Rider, 11/28/23
Scoring fewer bench pts.	2-3	L1	at Indiana, 12/1/23

ES & STREAKS			
Maryland's Record	Overall	Strk.	Streak Started
Games decided by <3	0-2	L2	vs. Davidson, 11/10/23
Games decided by 4-8	0-0	L1	at Nebraska, 2/19/23
Games decided by 9-12	0-1	L3	at Ohio State, 3/1/23
Games decided by 13-19	2-1	W1	S. Alabama, 11/25/23
Games decided by 20+	2-0	W2	UMBC, 11/21/23
vs. Top-10 opponent	0-0	L1	vs. #1 Alabama, 3/18/23
vs. Top-25 opponent	0-1	L3	vs. #19 Indiana, 3/10/23
vs. Unranked opponent	4-3	L1	at Indiana, 12/1/23
Player scores 30+ pts.	0-0	W8	vs. Duke, 3/15/13
Player scores 20+ pts.	2-1	L1	at Indiana, 12/1/23
Terps score under 60 pts.	0-2	L18	at Clemson, 12/9/20
Terps score 60-69 pts.	2-2	W1	S. Alabama, 11/25/23
Terps score 70-79 pts.	0-0	W10	vs. Michigan St, 3/10/22
Terps score 80-89 pts.	0-0	W7	lowa, 2/10/22
Terps score 90-99 pts.	1-0	W27	at UNC, 2/3/09
Terps score 80+ pts.	1-0	W11	lowa, 2/10/22
Terps score 90+ pts.	2-0	W36	at UNC, 2/3/09
Terps score 100+ pts.	1-0	W53	Duke, 2/10/90
Opp. player scores 30+ pts		L1	at Michigan, 1/1/23
Opp. player scores 20+ pts	s. 1-1	W1	Rider, 11/28/23
Opp. score under 60 pts.	2-1	W1	S. Alabama, 11/25/23
Opp. score 60-69 pts.	1-3	L1	at Indiana, 12/1/23
Opp. score 70-79 pts.	1-0	W1	Rider, 11/28/23
Opp, score 80-89 pts.	0-0	L5	at Michigan, 1/18/22
Opp. score 90-99 pts.	0-0	L3	at Michigan St, 1/4/18
Opp. score 100+ pts.	0-0	L1	lowa, 2/10/22
In November	4-3	W3	Rider, 11/28/23
In December	0-1	L1	at Indiana, 12/1/23
In January	0-0	W3	at Purdue, 1/22/23
In February	0-0	W2	Minnesota, 2/22/23
In March	0-0	L1	vs. Alabama, 3/18/23

MARYLAND'S LARGEST



LEAD

Overall: 36 (2nd-17:02, 64-28, vs. UMBC, 11/21/23)

DEFICIT

Overall: 32 (2nd-13:31, 49-17, at Villanova, 11/17/23) **B1G:** 23 (2nd-11:24, 58-35, at Indiana, 12/1/23)

DEFICIT IN VICTORY

Overall: 5 (1st-14:12, 10-5, vs. South Alabama, 11/25/23)

B1G: -

MARGIN OF VICTORY

Overall: 27 (103-76) vs. Rider, 11/28/23

B1G: -

MARGIN OF DEFEAT

Overall: 17 (57-40) at Villanova, 11/17/23 **B1G**: 12 (65-53) at Indiana, 12/1/23

HALFTIME LEAD

Overall: 33 vs. UMBC, 11/21/23

B1G: -

HALFTIME DEFICIT

Overall: 24 at Villanova, 11/17/23 **B1G:** 12 (40-28) at Indiana, 12/1/23

HOME CROWD

Overall: 14,044 vs. Mount St. Mary's, 11/7/23

B1G: -

ROAD CROWD

Overall: 17,222 at Indiana, 12/1/23 **B1G**: 17,222 at Indiana, 12/1/23

NEUTRAL CROWD

Overall: 3,114 vs. Davidson, 11/10/23









2023-24 Maryland Men's Basketball **Combined Team Statistics** All games

Page 1/1 as of Dec 02, 2023

Game Records

Record	Overall	Home	Away	Neutral
ALL GAMES	4-4	4-0	0-2	0-2
CONFERENCE	0-1	0-0	0-1	0-0
NON-CONFERENCE	4-3	4-0	0-1	0-2

Score by Periods

Team	1st	2nd	ОТ	тот
Maryland	278	270	0	548
Opponents	232	272	0	504

Team Box Score

NI.	Diamer				Tota	al	3-Poir	3-Point		ow		Rebo	unds	;								
NO.	Player	GP-GS	MIN	AVG	FG-FGA	FG%	3FG-3FGA	3FG%	FT-FTA	FT%	OFF	DEF	тот	AVG	PF	DQ	Α	то	BLK	STL	PTS	AVG
1	YOUNG, Jahmir	8-8	262:15	32.8	40-102	.392	15-48	.313	36-41	.878	5	18	23	2.9	11	0	32	23	5	16	131	16.4
10	REESE, Julian	8-8	234:11	29.3	39-71	.549	0-0	.000	41-62	.661	26	51	77	9.6	25	1	6	14	18	9	119	14.9
24	SCOTT, Donta	8-8	211:19	26.4	27-66	.409	10-30	.333	10-13	.769	11	22	33	4.1	11	0	6	7	2	5	74	9.3
5	HARRIS-SMITH, DeShawn	8-8	232:14	29.0	24-64	.375	2-21	.095	15-31	.484	13	26	39	4.9	19	0	19	17	2	12	65	8.1
22	GERONIMO, Jordan	8-6	168:15	21.0	17-35	.486	1-10	.100	15-24	.625	14	19	33	4.1	21	1	6	13	5	10	50	6.3
2	LONG, Jahari	8-0	145:51	18.2	14-32	.438	2-16	.125	8-11	.727	3	6	9	1.1	12	0	10	7	0	7	38	4.8
12	KAISER, JR., Jamie	8-1	130:17	16.3	10-40	.250	5-28	.179	1-2	.500	8	7	15	1.9	14	0	1	4	0	7	26	3.3
11	BATCHELOR, Noah	8-1	77:52	9.7	6-19	.316	5-18	.278	5-5	1.000	1	4	5	0.6	6	0	0	5	1	0	22	2.8
35	SWANTON-RODGER, Caelum	6-0	52:28	8.7	5-11	.455	0-0	.000	3-8	.375	5	9	14	2.3	15	1	0	3	6	2	13	2.2
14	TRAORE, Mady	4-0	34:07	8.5	2-4	.500	0-1	.000	0-0	.000	0	1	1	0.3	2	0	1	1	1	0	4	1.0
30	SOTELL, Lukas	2-0	03:10	1.6	1-1	1.000	0-0	.000	0-0	.000	0	1	1	0.5	2	0	0	0	0	0	2	1.0
40	MURPHY, Ben	2-0	04:09	2.1	1-1	1.000	0-0	.000	0-0	.000	0	0	0	0.0	0	0	1	0	0	0	2	1.0
0	LAMOTHE, Jahnathan	4-0	43:51	11.0	0-5	.000	0-4	.000	2-4	.500	1	3	4	1.0	4	0	3	3	0	3	2	0.5
Tea	ım										14	19	33					4				
Tot	al	8	1600		186-451	.412	40-176	.227	136-201	.677	101	186	287	35.9	142	3	85	101	40	71	548	68.5
Op	ponents	8	1600		183-439	.417	33-106	.311	105-141	.745	90	201	291	36.4	164	6	84	125	27	51	504	63.0

Team Statistics

	MD	OPF
Scoring	548	504
Points per game	68.5	63.0
Scoring margin	+5.5	-
Field goals-att	186-451	183-439
Field goal pct	.412	.417
3 point fg-att	40-176	33-106
3-point FG pct	.227	.311
3-pt FG made per game	5.0	4.1
Free throws-att	136-201	105-141
Free throw pct	.677	.745
F-Throws made per game	17.0	13.1
Rebounds	287	291
Rebounds per game	35.9	36.4
Rebounding margin	-0.5	-
Assists	85	84
Assists per game	10.6	10.5
Turnovers	101	125
Turnovers per game	12.6	15.6
Turnover margin	+3.0	-
Assist/turnover ratio	0.8	0.7
Steals	71	51
Steals per game	8.9	6.4
Blocks	40	27
Blocks per game	5.0	3.4
Winning streak	0	
Home win streak	4	-
Attendance	49980	23723
Home games-Avg/Game	4-12495	2-11862
Neutral site-Avg/Game	-	2-2311

Team Results

	Date	Opponent		Score	Att.
	11/07/2023	Mount St. Mary's	W	68-53	14044
	11/10/2023	vs Davidson	L	61-64	3114
	11/12/2023	vs UAB	L	63-66	1507
1	11/17/2023	at Villanova	L	40-57	6501
ĺ	11/21/2023	UMBC	w	92-68	13146
ĺ	11/25/2023	South Alabama	W	68-55	12358
l	11/28/2023	Rider	W	103-76	10432
	12/01/2023	at Indiana	L	53-65	17222







2023-24 Maryland Men's Basketball **Season/Career Statistics** All games

Page 1/1 as of Dec 02, 2023

Summary

	Season Statistics						Career Statistics													
Player	GP-GS	MIN/G	FG%	3FG%	FT%	R/G	A/G	STL	BLK	PTS/G	GP-GS	MIN/G	FG%	3FG%	FT%	R/G	A/G	STL	BLK	PTS/G
BATCHELOR, Noah	8-1	9.7	.316	.278	1.000	0.6	0.0	0	1	2.8	30-2	7.5	.291	.265	.706	1.0	0.2	2	3	1.9
GERONIMO, Jordan	8-6	21.0	.486	.100	.625	4.1	8.0	10	5	6.3	90-12	12.2	.523	.279	.545	2.9	0.3	38	54	4.0
HARRIS-SMITH, DeShawn	8-8	29.0	.375	.095	.484	4.9	2.4	12	2	8.1	8-8	29.0	.375	.095	.484	4.9	2.4	12	2	8.1
KAISER, JR., Jamie	8-1	16.3	.250	.179	.500	1.9	0.1	7	0	3.3	8-1	16.3	.250	.179	.500	1.9	0.1	7	0	3.3
LAMOTHE, Jahnathan	4-0	11.0	.000	.000	.500	1.0	0.8	3	0	0.5	4-0	11.0	.000	.000	.500	1.0	0.8	3	0	0.5
LONG, Jahari	8-0	18.2	.438	.125	.727	1.1	1.3	7	0	4.8	67-2	10.2	.385	.278	.675	0.7	1.0	20	1	2.0
MURPHY, Ben	2-0	2.1	1.000	.000	.000	0.0	0.5	0	0	1.0	2-0	2.1	1.000	.000	.000	0.0	0.5	0	0	1.0
REESE, Julian	8-8	29.3	.549	.000	.661	9.6	0.8	9	18	14.9	74-42	23.2	.564	.304	.620	6.3	0.7	50	83	9.3
SCOTT, Donta	8-8	26.4	.409	.333	.769	4.1	0.8	5	2	9.3	137-122	29.1	.430	.335	.758	5.4	1.3	90	82	10.2
SOTELL, Lukas	2-0	1.6	1.000	.000	.000	0.5	0.0	0	0	1.0	2-0	1.6	1.000	.000	.000	0.5	0.0	0	0	1.0
SWANTON-RODGER, Caelum	6-0	8.7	.455	.000	.375	2.3	0.0	2	6	2.2	27-0	4.9	.571	.000	.375	1.2	0.0	2	9	1.1
TRAORE, Mady	4-0	8.5	.500	.000	.000	0.3	0.3	0	1	1.0	11-1	7.8	.545	.250	.200	0.4	0.1	0	2	1.3
YOUNG, Jahmir	8-8	32.8	.392	.313	.878	2.9	4.0	16	5	16.4	128-128	33.9	.432	.338	.834	5.0	3.1	165	49	16.4

Scoring																
			Seaso	n Stat	tistics				Career Statistics							
Player	FG-FGA	FG%	3FG-3FGA	3FG%	FT-FTA	FT%	PTS	PTS/G	FG-FGA	FG%	3FG-3FGA	3FG%	FT-FTA	FT%	PTS	PTS/G
BATCHELOR, Noah	6-19	.316	5-18	.278	5-5	1.000	22	2.8	16-55	.291	13-49	.265	12-17	.706	57	1.9
GERONIMO, Jordan	17-35	.486	1-10	.100	15-24	.625	50	6.3	139-266	.523	19-68	.279	61-112	.545	358	4.0
HARRIS-SMITH, DeShawn	24-64	.375	2-21	.095	15-31	.484	65	8.1	24-64	.375	2-21	.095	15-31	.484	65	8.1
KAISER, JR., Jamie	10-40	.250	5-28	.179	1-2	.500	26	3.3	10-40	.250	5-28	.179	1-2	.500	26	3.3
LAMOTHE, Jahnathan	0-5	.000	0-4	.000	2-4	.500	2	0.5	0-5	.000	0-4	.000	2-4	.500	2	0.5
LONG, Jahari	14-32	.438	2-16	.125	8-11	.727	38	4.8	47-122	.385	15-54	.278	27-40	.675	136	2.0
MURPHY, Ben	1-1	1.000	0-0	.000	0-0	.000	2	1.0	1-1	1.000	0-0	.000	0-0	.000	2	1.0
REESE, Julian	39-71	.549	0-0	.000	41-62	.661	119	14.9	264-468	.564	7-23	.304	155-250	.620	690	9.3
SCOTT, Donta	27-66	.409	10-30	.333	10-13	.769	74	9.3	505-1174	.430	168-501	.335	216-285	.758	1394	10.2
SOTELL, Lukas	1-1	1.000	0-0	.000	0-0	.000	2	1.0	1-1	1.000	0-0	.000	0-0	.000	2	1.0
SWANTON-RODGER, Caelum	5-11	.455	0-0	.000	3-8	.375	13	2.2	12-21	.571	0-0	.000	6-16	.375	30	1.1
TRAORE, Mady	2-4	.500	0-1	.000	0-0	.000	4	1.0	6-11	.545	1-4	.250	1-5	.200	14	1.3
YOUNG, Jahmir	40-102	.392	15-48	.313	36-41	.878	131	16.4	692-1602	.432	205-606	.338	516-619	.834	2105	16.4

Totals																
			S	eason S	tatistic	S			Career Statistics							
Player	O-REB	D-REB	TOTAL	PF	FO	Α	TO	A/TO	O-REB	D-REB	TOTAL	PF	FO	Α	TO	A/TO
BATCHELOR, Noah	1	4	5	6	0	0	5	0.0	3	28	31	21	0	6	13	0.5
GERONIMO, Jordan	14	19	33	21	1	6	13	0.5	90	167	257	141	2	28	71	0.4
HARRIS-SMITH, DeShawn	13	26	39	19	0	19	17	1.1	13	26	39	19	0	19	17	1.1
KAISER, JR., Jamie	8	7	15	14	0	1	4	0.3	8	7	15	14	0	1	4	0.3
LAMOTHE, Jahnathan	1	3	4	4	0	3	3	1.0	1	3	4	4	0	3	3	1.0
LONG, Jahari	3	6	9	12	0	10	7	1.4	13	37	50	58	0	65	43	1.5
MURPHY, Ben	0	0	0	0	0	1	0	0.0	0	0	0	0	0	1	0	0.0
REESE, Julian	26	51	77	25	1	6	14	0.4	185	279	464	221	8	53	118	0.4
SCOTT, Donta	11	22	33	11	0	6	7	0.9	196	541	737	245	1	180	167	1.1
SOTELL, Lukas	0	1	1	2	0	0	0	0.0	0	1	1	2	0	0	0	0.0
SWANTON-RODGER, Caelum	5	9	14	15	1	0	3	0.0	14	18	32	40	1	0	7	0.0
TRAORE, Mady	0	1	1	2	0	1	1	1.0	2	2	4	13	0	1	1	1.0
YOUNG, Jahmir	5	18	23	11	0	32	23	1.4	101	541	642	141	0	398	283	1.4

2023-24 STATISTICS





2023-24 Maryland Men's Basketball Team High/Low Analysis All games

as

Maryland - Game Highs			
POINTS	103		Rider (11/28/2023)
	92		UMBC (11/21/2023)
	68		South Alabama (11/25/2023)
	68		Mount St. Mary's (11/07/2023)
	63		vs UAB (N) (11/12/2023)
FIELD GOALS MADE	33		Rider (11/28/2023)
	31		UMBC (11/21/2023)
FIELD GOAL ATTEMPTS	68		UMBC (11/21/2023)
	57		Rider (11/28/2023)
	57		South Alabama (11/25/2023)
	57		vs UAB (N) (11/12/2023)
	57		vs Davidson (N) (11/10/2023)
FIELD GOAL PERCENTAGE	.579	(33-57)	Rider (11/28/2023)
	.490	(24-49)	Mount St. Mary's (11/07/2023)
3 PT FG MADE	8		Rider (11/28/2023)
	6		UMBC (11/21/2023)
	6		vs UAB (N) (11/12/2023)
3 PT FG ATTEMPTS	31		South Alabama (11/25/2023)
	26		at Villanova (11/17/2023)
3 PT FG PERCENTAGE	.400	(8-20)	Rider (11/28/2023)
	.286	(6-21)	UMBC (11/21/2023)
FREE THROWS MADE	29		Rider (11/28/2023)
	24		UMBC (11/21/2023)
FREE THROW ATTEMPTS	45		Rider (11/28/2023)
	37		UMBC (11/21/2023)
FREE THROW PERCENTAGE	.762	(16-21)	vs Davidson (N) (11/10/2023)
	.750	(15-20)	South Alabama (11/25/2023)
REBOUNDS	46		UMBC (11/21/2023)
	42		South Alabama (11/25/2023)
ASSISTS	17		Rider (11/28/2023)
	13		South Alabama (11/25/2023)
	13		vs Davidson (N) (11/10/2023)
STEALS	12		UMBC (11/21/2023)
	11		Rider (11/28/2023)
	11		at Villanova (11/17/2023)
BLOCKED SHOTS	7		at Indiana (12/01/2023)
	7		Rider (11/28/2023)
TURNOVERS	15		South Alabama (11/25/2023)
	15		vs UAB (N) (11/12/2023)
	15		Mount St. Mary's (11/07/2023)
FOULS	21		at Indiana (12/01/2023)
	21		Rider (11/28/2023)

On	ponent -	Game	High

POINTS	76		Rider (11/28/2023)
	68		UMBC (11/21/2023)
	66		vs UAB (N) (11/12/2023)
	65		at Indiana (12/01/2023)
	64		vs Davidson (N) (11/10/2023)
FIELD GOALS MADE	28		Rider (11/28/2023)
	27		UMBC (11/21/2023)
FIELD GOAL ATTEMPTS	68		UMBC (11/21/2023)
	61		Rider (11/28/2023)
FIELD GOAL PERCENTAGE	.459	(28-61)	Rider (11/28/2023)
	.456	(26-57)	at Indiana (12/01/2023)
3 PT FG MADE	8		vs Davidson (N) (11/10/2023)
	7		at Villanova (11/17/2023)
3 PT FG ATTEMPTS	18		at Villanova (11/17/2023)
	17		South Alabama (11/25/2023)
	17		UMBC (11/21/2023)
3 PT FG PERCENTAGE	.533	(8-15)	vs Davidson (N) (11/10/2023)
	.389	(7-18)	at Villanova (11/17/2023)
FREE THROWS MADE	21		vs UAB (N) (11/12/2023)
	18		Rider (11/28/2023)
FREE THROW ATTEMPTS	24		Rider (11/28/2023)
	23		vs UAB (N) (11/12/2023)
FREE THROW PERCENTAGE	1.000	(10-10)	South Alabama (11/25/2023)
	.913	(21-23)	vs UAB (N) (11/12/2023)
REBOUNDS	46		at Indiana (12/01/2023)
	42		UMBC (11/21/2023)
ASSISTS	17		at Indiana (12/01/2023)
	15		vs Davidson (N) (11/10/2023)
STEALS	11		vs Davidson (N) (11/10/2023)
	10		vs UAB (N) (11/12/2023)
BLOCKED SHOTS	9		vs UAB (N) (11/12/2023)
	4		at Indiana (12/01/2023)
TURNOVERS	23		UMBC (11/21/2023)
	17		at Villanova (11/17/2023)
FOULS	30		Rider (11/28/2023)
	23		UMBC (11/21/2023)

Maryland - Game Lows

Mai yiailu - Gaille Lows			
POINTS	40		at Villanova (11/17/2023)
	53		at Indiana (12/01/2023)
	61		vs Davidson (N) (11/10/2023)
	63		vs UAB (N) (11/12/2023)
	68		South Alabama (11/25/2023)
	68		Mount St. Mary's (11/07/2023)
FIELD GOALS MADE	12		at Villanova (11/17/2023)
	20		at Indiana (12/01/2023)
	20		vs Davidson (N) (11/10/2023)
FIELD GOAL ATTEMPTS	49		Mount St. Mary's (11/07/2023)
	50		at Villanova (11/17/2023)
FIELD GOAL PERCENTAGE	.240	(12-50)	at Villanova (11/17/2023)
	.351	(20-57)	vs Davidson (N) (11/10/2023)
3 PT FG MADE	2		at Indiana (12/01/2023)
	3		Mount St. Mary's (11/07/2023)
3 PT FG ATTEMPTS	16		at Indiana (12/01/2023)
	16		Mount St. Mary's (11/07/2023)
3 PT FG PERCENTAGE	.125	(2-16)	at Indiana (12/01/2023)
	.161	(5-31)	South Alabama (11/25/2023)
FREE THROWS MADE	11	,,	at Indiana (12/01/2023)
	11		at Villanova (11/17/2023)
FREE THROW ATTEMPTS	16		at Villanova (11/17/2023)
	17		at Indiana (12/01/2023)
FREE THROW PERCENTAGE	.644	(29-45)	
	.647	(11-17)	at Indiana (12/01/2023)
REBOUNDS	28	,	at Villanova (11/17/2023)
	30		at Indiana (12/01/2023)
ASSISTS	6		Mount St. Mary's (11/07/2023)
	8		at Indiana (12/01/2023)
STEALS	6		South Alabama (11/25/2023)
	6		vs UAB (N) (11/12/2023)
BLOCKED SHOTS	3		vs UAB (N) (11/12/2023)
	4		South Alabama (11/25/2023)
	4		UMBC (11/21/2023)
	4		at Villanova (11/17/2023)
TURNOVERS	6		Rider (11/28/2023)
	12		at Indiana (12/01/2023)
	12		at Villanova (11/17/2023)
FOULS	14		South Alabama (11/25/2023)
. 5525	17		UMBC (11/21/2023)
	17		at Villanova (11/17/2023)
	17		vs UAB (N) (11/12/2023)
	17		Mount St. Mary's (11/07/2023)
	17		1100116 36. 1101 y 3 (11/01/2023)

	Opponent	-	Game	Lows
--	----------	---	------	------

53		Mount St. Mary's (11/07/2023)
55		South Alabama (11/25/2023)
57		at Villanova (11/17/2023)
64		vs Davidson (N) (11/10/2023)
65		at Indiana (12/01/2023)
18		at Villanova (11/17/2023)
20		South Alabama (11/25/2023)
40		at Villanova (11/17/2023)
49		vs Davidson (N) (11/10/2023)
.356	(21-59)	Mount St. Mary's (11/07/2023)
.392	(20-51)	South Alabama (11/25/2023)
1		vs UAB (N) (11/12/2023)
2		Rider (11/28/2023)
2		Mount St. Mary's (11/07/2023)
9		at Indiana (12/01/2023)
9		Rider (11/28/2023)
9		vs UAB (N) (11/12/2023)
.111	(1-9)	vs UAB (N) (11/12/2023)
.167	(2-12)	Mount St. Mary's (11/07/2023)
9		UMBC (11/21/2023)
9		Mount St. Mary's (11/07/2023)
10		South Alabama (11/25/2023)
12		Mount St. Mary's (11/07/2023)
.556	(10-18)	at Indiana (12/01/2023)
.643	(9-14)	UMBC (11/21/2023)
26		South Alabama (11/25/2023)
33		vs UAB (N) (11/12/2023)
33		Mount St. Mary's (11/07/2023)
6		South Alabama (11/25/2023)
7		at Villanova (11/17/2023)
7		Mount St. Mary's (11/07/2023)
1		UMBC (11/21/2023)
2		Rider (11/28/2023)
1		at Villanova (11/17/2023)
2		Rider (11/28/2023)
		South Alabama (11/25/2023)
2		
2 11		South Alabama (11/25/2023)
		South Alabama (11/25/2023)
11 14		South Alabama (11/25/2023) vs UAB (N) (11/12/2023)
11		South Alabama (11/25/2023)
	57 64 655 18 20 40 .356 .392 2 2 2 9 9 9 9 1.11 1.167 9 10 12 2.556 643 26 33 33 36 7 7 7	55 57 64 65 18 20 40 49 .356 (21-59) .392 (20-51) 1 2 2 9 9 .111 (1-9) .167 (2-12) 9 9 10 12 .556 (10-18) .643 (9-14) 26 33 33 6 7 7 7



2023-24 STATISTICS





2023-24 Maryland Men's Basketball Season Schedule/Results & Leaders All games

Page 1/1 as of Dec 02, 2023

Game Records

Record	Overall	Home	Away	Neutral
ALL GAMES	4-4	4-0	0-2	0-2
CONFERENCE	0-1	0-0	0-1	0-0
NON-CONFERENCE	4-3	4-0	0-1	0-2

Team Results

Date	Opponent		Score	Att.	High Points	High Rebounds
11/07/2023	Mount St. Mary's	W	68-53	14044	(18) REESE, Julian	(8) REESE, Julian
11/10/2023	vs Davidson	L	61-64	3114	(18) YOUNG, Jahmir	(11) REESE, Julian
11/12/2023	vs UAB	L	63-66	1507	(14) YOUNG, Jahmir	(7) SCOTT, Donta
11/17/2023	at Villanova	L	40-57	6501	(10) REESE, Julian	(6) REESE, Julian
11/21/2023	UMBC	W	92-68	13146	(20) YOUNG, Jahmir	(13) REESE, Julian
11/25/2023	South Alabama	W	68-55	12358	(19) SCOTT, Donta	(15) REESE, Julian
					(19) REESE, Julian	
11/28/2023	Rider	W	103-76	10432	(22) YOUNG, Jahmir	(12) REESE, Julian
		•			(22) REESE, Julian	
12/01/2023	at Indiana	L	53-65	17222	(20) YOUNG, Jahmir	(8) REESE, Julian

Attendance Summary

	Games	Attend	Avg/Game
Home	4	49980	12495
Away	2	23723	11862
Neutral	2	4621	2311
Total	8	78324	9791











2023-24 Maryland Men's Basketball Team Game-by-Game All games

Page 1/1 as of Dec 02, 2023

				Tota	l	3-Pointe	ers	Free thi	rows		Rebo	unds	;							
Opponent	Date	Score		FG-FGA	PCT	3FG-3FGA	PCT	FT-FTA	PCT	OFF	DEF	TOT	AVG	PF	Α	то	BLK	STL	PTS	AVG
Mount St. Mary's	11/07/2023	68-53	W	24-49	.490	3-16	.188	17-25	.680	10	26	36	36.0	17	6	15	6	8	68	68.0
vs Davidson	11/10/2023	61-64	L	20-57	.351	5-23	.217	16-21	.762	16	22	38	37.0	18	13	13	5	8	61	64.5
vs UAB	11/12/2023	63-66	L	22-57	.386	6-23	.261	13-20	.650	12	24	36	36.7	17	10	15	3	6	63	64.0
at Villanova	11/17/2023	40-57	L	12-50	.240	5-26	.192	11-16	.688	11	17	28	34.5	17	9	12	4	11	40	58.0
UMBC	11/21/2023	92-68	W	31-68	.456	6-21	.286	24-37	.649	16	30	46	36.8	17	9	13	4	12	92	64.8
South Alabama	11/25/2023	68-55	W	24-57	.421	5-31	.161	15-20	.750	17	25	42	37.7	14	13	15	4	6	68	65.3
Rider	11/28/2023	103-76	W	33-57	.579	8-20	.400	29-45	.644	9	22	31	36.7	21	17	6	7	11	103	70.7
at Indiana	12/01/2023	53-65	L	20-56	.357	2-16	.125	11-17	.647	10	20	30	35.9	21	8	12	7	9	53	68.5
Total		548		186-451	.412	40-176	.227	136-201	.677	101	186	287	35.9	142	85	101	40	71	548	68.5
Opponents		504		183-439	.417	33-106	.311	105-141	.745	90	201	291	36.4	164	84	125	27	51	504	63.0

Maryland Averages

Game Playe	_	Points/ game	FG Pct	3FG Pct	FT Pct	Rebounds/ game	Assists/ game	Turnovers/ game	Assist/Turnover ratio	Steals/ game	Blocks/ game
	8	68.5	41.2	22.7	67.7	35.9	10.6	12.6	0.8	8.9	5.0





2023-24 STATISTICS





2023-24 Maryland Men's Basketball **Opponents Game-by-Game** All games

Page 1/1 as of Dec 02, 2023

				Tota	I	3-Point	ers	Free th	rows		Rebo	ounds	6							
Opponent	Date	Score		FG-FGA	PCT	3FG-3FGA	PCT	FT-FTA	PCT	OFF	DEF	TOT	AVG	PF	Α	то	BLK	STL	PTS	AVG
Mount St. Mary's	11/07/2023	68-53	W	21-59	.356	2-12	.167	9-12	.750	13	20	33	33.0	21	7	14	3	6	53	53.0
vs Davidson	11/10/2023	61-64	L	21-49	.429	8-15	.533	14-21	.667	11	25	36	34.5	21	15	15	3	11	64	58.5
vs UAB	11/12/2023	63-66	L	22-54	.407	1-9	.111	21-23	.913	8	25	33	34.0	17	8	14	9	10	66	61.0
at Villanova	11/17/2023	40-57	L	18-40	.450	7-18	.389	14-19	.737	7	28	35	34.3	18	7	17	1	6	57	60.0
UMBC	11/21/2023	92-68	W	27-68	.397	5-17	.294	9-14	.643	14	28	42	35.8	23	14	23	3	1	68	61.6
South Alabama	11/25/2023	68-55	W	20-51	.392	5-17	.294	10-10	1.000	6	20	26	34.2	18	6	11	2	8	55	60.5
Rider	11/28/2023	103-76	W	28-61	.459	2-9	.222	18-24	.750	16	24	40	35.0	29	10	15	2	2	76	62.7
at Indiana	12/01/2023	53-65	L	26-57	.456	3-9	.333	10-18	.556	15	31	46	36.4	17	17	16	4	7	65	63.0
Total		504		183-439	.417	33-106	.311	105-141	.745	90	201	291	36.4	164	84	125	27	51	504	63.0
Maryland		548		186-451	.412	40-176	.227	136-201	.677	101	186	287	35.9	142	85	101	40	71	548	68.5

Opponents Averages

Games Played	Points/ game	FG Pct	3FG Pct	FT Pct	Rebounds/ game	Assists/ game	Turnovers/ game	Assist/Turnover ratio	Steals/ game	Blocks/ game
8	63.0	41.7	31.1	74.5	36.4	10.5	15.6	0.7	6.4	3.4





2023-24 BOX SCORES





Official Basketball Box Score - Final Mount St. Mary's at Maryland 11/07/23 XFINITY Center, Colege Park 2023-24 Men's Basketball



Official Basketball Box Score - Final **Maryland at Davidson** 11/10/23 Harrah's Cherokee Center, Ashevile, N.C. 2023-24 Men's Basketball

woul	t St. Mary's - 53	_	ne	cord: 0-	_		-		-	_								_													
				FG	3P	FT	Rebounds			Fouls		TP	AS	то	ст	Blo	cks	+/-													
NO.	Name		Min	M-A	M-A	M-A	OR	DR	TOT	PF	FD				٥.	BS	BA	T/-													
11	George Tinsley	F	28:03	1-5	0-3	0-0	4	3	7	1	2	2	0	2	0	0	0	-9													
12	Jedy Cordilia	F	13:49	2-5	0-0	0-0	2	4	6	5	2	4	0	1	0	0	0	-18													
1	Dakota Leffew	G	33:35	3-14	0-4	2-2	0	2	2	3	1	8	2	4	1	0	0	-8													
23	Joshua Reaves	G	27:39	4-8	2-3	0-0	0	1	1	3	2	10	0	1	0	0	1	-20													
45	Xavier Lipscomb	G	17:57	0-3	0-1	0-0	0	2	2	2	0	0	3	1	2	0	2	-24													
24	Frantisek Barton		12:48	2-4	0-0	0-0	1	1	2	1	0	4	1	1	0	1	0	-4													
2	De'Shayne Montgomery		18:33	3-5	0-0	2-2	1	0	1	3	3	8	0	2	2	0	2	-2													
4	Dola Adebayo		18:06	0-1	0-0	1-3	0	2	2	0	3	1	0	0	0	2	0	-3													
13	Dallas Hobbs		22:16	4-11	0-1	1-1	0	1	1	2	2	9	1	1	1	0	1	9													
21	Ron Jessamy		07:14	2-3	0-0	3-4	4	2	6	1	2	7	0	0	0	0	0	4													
Tear	n		1	2	3			0		1				-																	
Tota	ls			21-59	2-12	9-12	13	20	33	21	17	53	7	14	6	3	6	-15													
													T	echr	nical	Fou	ls::N	Technical Fouls::NONE													

-			
. I		ng By Pe	riod
	1st FG%	9-30	30.0%
9	3PT%	1-7	14.3%
8	FT%	0-0	0%
3	2 nd FG%	12-29	41.4%
)	3PT%	1-5	20.0%
4	FT%	9-12	75%
	GM FG%	21-59	35.6%
	3PT%	2-12	16.7%
3	FT%	9-12	75.0%
	Dead	Ball Rebo	unds: 2, 0

ime lian Reese rdan Geronimo enta Scott	F	Min 34:56 17:04	FG M-A 7-12	3P M-A	FT M-A	Re	bou DR	nds	Fo		TP	AS	то	СТ	Blo	cks	
lian Reese rdan Geronimo	F	34:56				OR	DD										+/
rdan Geronimo	F		7-12	0.0			Dh	101	PF	FD	••	~~	10	31	BS	BA	+/
		47.04		0-0	2-5	5	6	11	2	4	16	1	2	0	2	0	-4
inta Scott		17:04	1-2	0-1	2-4	2	1	3	0	3	4	1	3	2	2	0	-7
	F	26:46	1-5	0-2	2-2	3	3	6	4	2	4	2	1	0	0	0	1
hmir Young	G	35:44	6-15	3-6	3-3	1	1	2	3	5	18	7	3	1	1	1	7
Shawn Harris-Smith	G	25:47	2-9	0-3	4-4	2	3	5	4	3	8	1	2	2	0	2	-3
hari Long		28:56	1-4	0-1	3-3	1	0	1	2	3	5	1	2	3	0	0	-2
mie Kaiser, Jr.		11:07	0-3	0-3	0-0	0	1	1	0	1	0	0	0	0	0	0	-5
ah Batchelor		19:40	2-7	2-7	0-0	0	3	3	3	0	6	0	0	0	0	0	-2
						2	4	6			0		0				
			20-57	5-23	16-21	16	22	38	18	21	61	13	13	8	5	3	-3
						•							-				
n	nie Kaiser, Jr.	nie Kaiser, Jr.	nie Kaiser, Jr. 11:07	nie Kaiser, Jr. 11:07 0-3 ah Batchelor 19:40 2-7	nie Kaiser, Jr. 11:07 0-3 0-3 ah Batchelor 19:40 2-7 2-7	nie Kaiser, Jr. 11:07 0-3 0-3 0-0 ah Batchelor 19:40 2-7 2-7 0-0	nie Kaiser, Jr. 11:07 0-3 0-3 0-0 0 ah Batchelor 19:40 2-7 2-7 0-0 0 2	nie Kaiser, Jr. 11:07 0-3 0-3 0-0 0 1 ah Batchelor 19:40 2-7 2-7 0-0 0 3 2 4	nie Kaiser, Jr. 11:07 0-3 0-3 0-0 0 1 1 ah Batchelor 19:40 2-7 2-7 0-0 0 3 3 2 4 6	nie Kaiser, Jr. 11:07 0-3 0-3 0-0 0 1 1 0 0 1 1 0 1 0 1 1 0 1 0 1 1 1 0 1 1 1 0 1 1 1 1 0 1	nie Kaiser, Jr. 11:07 0-3 0-3 0-0 0 1 1 0 1 ah Batchelor 19:40 2-7 2-7 0-0 0 3 3 3 0 0 2 4 6	nie Kaiser, Jr. 11:07 0-3 0-3 0-0 0 1 1 0 1 0 ah Batchelor 19:40 2-7 2-7 0-0 0 3 3 3 0 6 E	nie Kaiser, Jr. 11:07 0-3 0-3 0-0 0 1 1 0 0 0 0 ah Batchelor 19:40 2-7 2-7 0-0 0 3 3 3 0 0 6 0 0 0 0 0 0 0 0 0 0 0 0	nie Kaiser, Jr. 11:07 0-3 0-3 0-0 0 1 1 0 0 0 0 0 ah Batchelor 19:40 2-7 2-7 0-0 0 3 3 3 0 0 6 0 0 0 0 0 0 0 0 0 0 0 0	nie Kaiser, Jr. 11:07 0-3 0-3 0-0 0 1 1 0 0 1 0 0 0 0 ah Batchelor 19:40 2-7 2-7 0-0 0 3 3 3 0 0 6 0 0 0 0 0 0 0 0 0 0 0 0	nie Kaiser, Jr. 11:07 0-3 0-3 0-0 0 1 1 0 1 0 0 0 0 0 0 1 ah Batchelor 19:40 2-7 2-7 0-0 0 3 3 3 0 0 6 0 0 0 0 0 0 0 0 0 0 0 0	nie Kaiser, Jr. 11:07 0-3 03 0-0 0 1 1 0 1 0 0 0 0 0 0 0 1 1 0 0 0 0

Shooti	ng By Pe	riod
1st FG%	12-31	38.7%
3PT%	3-15	20.0%
FT%	5-5	100%
2nd FG%	8-26	30.8%
3PT%	2-8	25.0%
FT%	11-16	68.8%
GM FG%	20-57	35.1%
3PT%	5-23	21.7%
FT%	16-21	76.2%
Dead	Ball Rebo	unds: 1. 0

																. ou.	· · · · ·	OIVE
Maryl	and - 68		Re	cord: 1-	0													
				FG	3P	FT	Re	bοι	nds	Fo	uls	TP	۸.	то	ст	Blo	cks	+/-
NO.	Name		Min	M-A	M-A	M-A	OR	DR	TOT	PF	FD	11-	AS	10	31	BS	BA	+/-
10	Julian Reese	Т	22:44	8-11	0-0	2-7	3	5	8	4	7	18	0	4	0	2	1	4
22	Jordan Geronimo	F	17:12	1-1	0-0	0-1	2	3	5	3	2	2	0	2	0	0	0	12
24	Donta Scott	F	35:00	3-8	1-3	2-2	0	2	2	1	1	9	0	0	1	0	1	22
1	Jahmir Young	G	33:06	4-11	0-3	4-4	0	5	5	1	4	12	4	4	3	2	0	16
5	DeShawn Harris-Smith	G	27:38	4-6	0-2	4-6	1	3	4	1	4	12	2	2	2	1	0	22
2	Jahari Long		15:13	2-5	1-3	0-0	0	0	0	1	0	5	0	1	2	0	0	3
11	Noah Batchelor		11:17	0-2	0-2	3-3	1	0	1	0	1	3	0	0	0	0	0	0
35	Caelum Swanton-Rodger		10:59	0-0	0-0	2-2	0	4	4	2	2	2	0	1	0	0	0	9
14	Mady Traore		09:49	0-1	0-1	0-0	0	0	0	0	0	0	0	0	0	1	0	-3
12	Jamie Kaiser, Jr.		14:20	2-4	1-2	0-0	2	0	2	4	0	5	0	1	0	0	1	-6
0	Jahnathan Lamothe		02:42	0-0	0-0	0-0	0	0	0	0	0	0	0	0	0	0	0	-4
Tean	n						1	4	5			0		0				
Tota	ls			24-49	3-16	17-25	10	26	36	17	21	68	6	15	8	6	3	15

Shooti	ng By Pe	riod
1 st FG%	14-28	50.0%
3PT%	2-9	22.2%
FT%	3-7	42.9%
2 nd FG%	10-21	47.6%
3PT%	1-7	14.3%
FT%	14-18	77.8%
GM FG%	24-49	49.0%
3PT%	3-16	18.8%
FT%	17-25	68.0%

avid	son - 64		Re	cord: 2-	0													
				FG	3P	FT	Re	bou	ınds	Fo	uls	TP	46	то	СТ	Blo	cks	+/
NO.	Name		Min	M-A	M-A	M-A	OR	DR	TOT	PF	FD	IP	AS	10	31	BS	BA	+/
1	Reed Bailey	F	18:30	2-3	0-0	0-0	2	2	4	4	0	4	0	1	0	0	0	2
42	David Skogman	F	26:29	3-6	1-2	2-4	2	6	8	3	5	9	1	2	0	1	1	-2
5	Grant Huffman	G	36:19	3-8	0-0	1-4	1	6	7	4	2	7	7	4	0	0	1	9
14	Angelo Brizzi	G	26:46	1-7	0-2	8-9	0	1	1	2	7	10	4	4	6	1	0	5
23	Connor Kochera	G	18:37	3-7	1-3	0-0	1	2	3	0	1	7	1	0	2	0	1	-6
2	Bobby Durkin		25:40	5-8	4-5	2-2	1	1	2	2	2	16	0	0	0	0	0	3
3	Achile Spadone		09:42	1-4	0-0	0-0	0	0	0	2	0	2	1	1	1	0	0	0
15	Sean Logan		18:06	2-4	2-2	1-2	1	4	5	3	1	7	1	0	1	1	1	7
12	Hunter Adam		15:43	1-2	0-1	0-0	0	1	1	1	0	2	0	2	1	0	1	3
0	Jarvis Moss		02:56	0-0	0-0	0-0	0	0	0	0	0	0	0	0	0	0	0	-2
4	Mike Loughnane		01:12	0-0	0-0	0-0	0	0	0	0	0	0	0	0	0	0	0	-4
Tean	n				•	•	3	2	5			0		1				
Tota	ls			21-49	8-15	14-21	11	25	36	21	18	64	15	15	11	3	5	3

1-25 4-8 7-12 0-24 4-7	44.0% 50.0% 58.3% 41.7% 57.1%
7-12 0-24	58.3% 41.7%
0-24	41.7%
4-7	57.1%
7-9	77.8%
1-49	42.9%
B-15	53.3%
4-21	66.7%
	8-15 4-21

	MSM	UMD			
Biggest lead	1 (1 st 18:25)	22 (2 nd 10:14)			
Best Scoring Run	6(2 nd 5:09)	8(2 nd 19:11)			
Lead Changes	2				
Times Tied	0				
Time with Lead	00:13	38:58			

Points from	MSM	UMD	1
Turnovers	14	12	
Paint	28	40	
Second Chance	12	7	
Fast Breaks	4	11	
Bench	29	15	

	1601		00.0
Period	by Pe	riod S	coring
	1st	2nd	TOT
MSM	19	34	53
UMD	33	35	68

	MAR	DAV	P		
Biggest lead	4 (1st 17:23)	9 (2 nd 14:26)	Ti		
Best Scoring Run	7(1 st 5:23)	10(1 st 11:45)	Pa		
Lead Changes	5				
Times Tied	2				
Time with Lead	05:16	33:23	В		

oints from	MAR	DAV	Period	by Pe	by Period Scoring						
urnovers	16	16		1st	2nd	TOT					
aint	28	22	MAR	32	29	04					
econd Chance	14	6	MAR	32	29	61					
ast Breaks	15	5	DAV		31	64					
ench	11	27	DAV	33	31	04					

NC44

Official Basketball Box Score - Final Maryland at UAB

NC44

fficial Basketball Box Score - Final Maryland at Villanova

Mary	and - 63		Re	cord: 1-	2													
				FG	3P	FT	Re	bou	ınds	Fo	uls	TD	AS	то.	СТ	Blo	cks	. ,
NO.	Name		Min	M-A	M-A	M-A	OR	DR	TOT	PF	FD	IP	AS	10	31	BS	BA	+/-
10	Julian Reese	F	27:46	1-4	0-0	3-4	1	3	4	5	7	5	0	2	0	2	1	-7
24	Donta Scott	F	25:41	5-10	2-4	1-2	1	6	7	2	2	13	1	1	2	0	1	5
1	Jahmir Young	G	37:04	5-13	1-4	3-4	1	5	6	2	2	14	6	3	1	0	2	-1
5	DeShawn Harris-Smith	G	28:33	4-12	1-4	4-4	5	1	6	3	2	13	2	3	1	0	5	-4
11	Noah Batchelor	G	11:23	0-2	0-2	0-0	0	1	1	0	0	0	0	3	0	0	0	-10
22	Jordan Geronimo		21:51	1-1	0-0	2-4	0	1	1	1	2	4	0	0	1	1	0	0
2	Jahari Long		16:36	2-6	1-5	0-0	0	2	2	2	0	5	1	2	0	0	0	-3
12	Jamie Kaiser, Jr.		22:10	3-7	1-4	0-0	1	0	1	1	1	7	0	0	1	0	0	4
35	Caelum Swanton-Rodger		08:56	1-2	0-0	0-2	1	4	5	1	1	2	0	0	0	0	0	1
Tear	n						2	1	3			0		1				
Tota	ls			22-57	6-23	13-20	12	24	36	17	17	63	10	15	6	3	9	-3
													To	echn	ical	Fou	ls::N	ONE

Shooti	ng By Pe	riod
1st FG%	12-27	44.4%
3PT%	4-12	33.3%
FT%	2-4	50%
2 nd FG%	10-30	33.3%
3PT%	2-11	18.2%
FT%	11-16	68.8%
GM FG%	22-57	38.6%
3PT%	6-23	26.1%
FT%	13-20	65.0%
Dead	Ball Rebo	unds: 4, 0

																	Offic	ials: Je
Maryl	and - 40		Re	cord: 1-	3													
				FG	3P	FT	Re	bου	ınds	Fo	uls	TP	46	то	СТ	Blo	cks	. /
NO.	Name		Min	M-A	M-A	M-A	OR	DR	TOT	PF	FD	IP	AS	10	31	BS	BA	+/-
10	Julian Reese	F	30:10	2-8	0-0	6-8	2	4	6	3	9	10	1	2	2	2	1	-17
12	Jamie Kaiser, Jr.	F	17:37	0-4	0-4	0-0	0	0	0	3	1	0	0	0	1	0	0	-18
24	Donta Scott	F	27:16	2-5	2-5	1-2	0	1	1	1	1	7	1	1	1	0	0	-18
1	Jahmir Young	G	28:09	3-10	3-7	0-0	0	2	2	1	2	9	2	4	2	1	0	-26
5	DeShawn Harris-Smith	G	30:24	1-6	0-1	0-2	0	2	2	0	1	2	2	0	1	1	0	-20
2	Jahari Long		18:43	1-2	0-1	2-2	1	0	1	3	2	4	3	0	1	0	0	-1
22	Jordan Geronimo		14:26	1-9	0-5	0-0	3	2	5	3	0	2	0	0	0	0	0	-6
35	Caelum Swanton-Rodge		08:04	1-2	0-0	0-0	0	0	0	2	0	2	0	0	0	0	0	4
11	Noah Batchelor		12:11	1-2	0-1	2-2	0	0	0	0	1	4	0	1	0	0	0	7
0	Jahnathan Lamothe		13:00	0-2	0-2	0-0	1	1	2	1	1	0	0	2	3	0	0	10
Tear	n						4	5	9			0		2				
Tota	ls			12-50	5-26	11-16	11	17	28	17	18	40	9	12	11	4	1	-17

Shooti	ng By Pe	riod
1st FG%	4-27	14.8%
3PT%	2-14	14.3%
FT%	5-8	62.5%
2 nd FG%	8-23	34.8%
3PT%	3-12	25.0%
FT%	6-8	75%
GM FG%	12-50	24.0%
3PT%	5-26	19.2%
FT%	11-16	68.8%

Dead Ball Rebounds: 4, 0

JAB -	66		Rec	ord: 1-2	2													
				FG	3P	FT	Rebounds		Fouls		TP	۸۵	то	ст	Blo	cks	+/-	
NO.	Name		Min	M-A	M-A	M-A	OR	DR	TOT	PF	FD	11-	AS	10	31	BS	BA	+/-
0	Javian Davis	F	23:03	2-5	0-0	0-0	3	4	7	5	1	4	2	3	1	0	0	-7
13	Christian Coleman	F	28:48	1-4	0-0	4-4	0	5	5	4	2	6	1	2	1	4	1	14
4	Eric Gaines	G	33:01	8-13	1-4	3-5	0	3	3	1	2	20	3	4	4	0	0	4
5	James White	G	08:34	0-1	0-0	0-0	0	1	1	0	1	0	0	0	1	0	0	-3
12	Tony Toney	G	13:41	3-5	0-1	2-2	0	1	1	1	1	8	0	0	1	0	0	-3
24	Efrem Johnson		32:07	2-8	0-1	2-2	0	3	3	0	2	6	1	2	0	0	1	8
10	Alejandro Vasquez		22:02	3-9	0-1	8-8	3	2	5	1	5	14	1	0	1	1	0	4
3	Yaxel Lendeborg		24:41	3-7	0-0	2-2	1	5	6	4	2	8	0	2	0	4	1	0
2	Daniel Ortiz		10:35	0-1	0-1	0-0	0	0	0	1	1	0	0	0	1	0	0	-1
22	Barry Dunning Jr.		03:28	0-1	0-1	0-0	0	0	0	0	0	0	0	0	0	0	0	-1
Tear	n		•			•	1	1	2			0		1				
Tota	ls			22-54	1-9	21-23	8	25	33	17	17	66	8	14	10	9	3	3
Technical Fouls::NONE																		

Shooti	ng By Pe	riod
1st FG%	9-27	33.3%
3PT%	0-4	0.0%
FT%	6-6	100%
2 nd FG%	13-27	48.1%
3PT%	1-5	20.0%
FT%	15-17	88.2%
GM FG%	22-54	40.7%
3PT%	1-9	11.1%
FT%	21-23	91.3%

27	33.3%	
-4	0.0%	١
i-6	100%	
3-27	48.1%	
-5	20.0%	
-17	88.2%	
-54	40.7%	
-9	11.1%	
-23	91.3%	
Rebo	unds: 2, 1	

													SCIIII	icai	· ou	3	OIVE			
Villan	iova - 57	Re	cord: 3-	1																
			FG	3P	FT	T Rebounds		Fouls		Fouls ,		TP AS	TD 40	40	TD 40	то.	СТ	Blocks		
NO.	Name	Min	M-A	M-A	M-A	OR	DR	TOT	PF	FD	IP	AS	10	31	BS	BA	+/-			
23	Tyler Burton	19:59	4-5	2-3	5-6	2	4	6	2	5	15	0	2	1	0	1	23			
43	Eric Dixon	24:59	2-5	1-1	2-2	1	7	8	2	1	7	2	4	0	0	1	18			
0	TJ Bamba (26:39	4-9	1-3	2-3	1	2	3	1	2	11	1	1	2	0	1	29			
2	Mark Armstrong (19:53	3-4	0-0	0-2	0	2	2	3	2	6	2	5	0	0	1	18			
5	Justin Moore (29:23	2-5	2-4	2-2	0	3	3	0	1	8	2	2	1	0	0	20			
13	Hakim Hart	24:02	2-6	1-3	2-2	0	2	2	3	1	7	0	0	1	0	0	-3			
14	Lance Ware	15:06	0-0	0-0	0-0	0	4	4	2	1	0	0	0	1	1	0	4			
15	Jordan Longino	16:41	1-3	0-1	1-2	0	1	1	2	3	3	0	1	0	0	0	-5			
1	Brendan Hausen	19:20	0-3	0-3	0-0	0	1	1	1	1	0	0	1	0	0	0	-9			
21	Nnanna Njoku	03:58	0-0	0-0	0-0	1	0	1	2	0	0	0	1	0	0	0	-10			
Team						2	2	4			0		0							
Tata	la.		10.40	7 10	14 10	7	00	2E	10	17	E7	7	17	0	4	4	17			

Shooti	ng By Pe	riod
1st FG%	13-21	61.9%
3PT%	6-11	54.5%
FT%	7-11	63.6%
2 nd FG%	5-19	26.3%
3PT%	1-7	14.3%
FT%	7-8	87.5%
GM FG%	18-40	45.0%
3PT%	7-18	38.9%
FT%	14-19	73.7%

	UMD	UAB
Biggest lead	11 (1 st 5:52)	12 (2 nd 10:28)
Best Scoring Run	11(1st 8:06)	13(2 nd 12:39)
Lead Changes		3
Times Tied		4
Time with Lead	18:49	16:27

oints from	UMD	UAB	Period by Period Scori									
urnovers	12	22			1st	2nd	TOT					
aint	30	38			-00	-00	00					
econd Chance	9	12		UMD	30	33	63					
ast Breaks	9	17		UAB	24	42	66					
lench	18	28		UAB	24	42	00					

	MARY	VIL
Biggest lead	0 (1 st 20:00)	32 (2 nd 12:31)
Best Scoring Run	9(2 nd 1:14)	13(2 nd 16:54)
Lead Changes		0
Times Tied		0
Time with Lead	00:00	39:52

				CIIII	carre	/ui3v
Points from	MARY	VIL	Period b	y Pei	riod S	coring
Turnovers	17	11		1st	2nd	TOT
Paint	12	22	MARY	45	05	40
Second Chance	3	6	MARY	15	25	40
Fast Breaks	13	7	VIL	39	18	57
Bench	12	10	VIL	39	10	5/

2023-24 BOX SCORES





UMBC at Maryland
11/21/23 XFINITY Center, College Park
2023-24 Men's Basketball



Official Basketball Box Score - Final **South Alabama at Maryland** 11/25/23 XFINITY Center, College Park 2023-24 Men's Basketball

Officials: Doug Sirmons, Keith Patterson, Chad Barlow

											Officia	ls: Rob	Riley,	Sr., Tim C	omer,
Т	Re	bou	ınds	Fouls		TP AS TO		Blocks		. /-		Shootin	ng B		
-A	OR	DR	TOT	PF	FD	IP	AS	10	31	BS	BA	+/-	1 st	FG%	9-3
-3	1	2	3	5	2	7	0	3	0	0	0	-8		3PT%	4-1
-1	1	3	4	3	2	7	0	3	0	0	1	-19		FT%	2-3
-0	2	3	5	1	3	10	1	2	0	0	0	-28	2 nd	FG%	18-3
-3	4	3	7	3	3	13	4	5	1	0	1	-22		3PT%	1-4

														•	cord: 3-	110		C - 68	JIVID
Shooting By Peri	,	cks	Blo	от.	то	•	ΤP	uls	Fo	ınds	bou	Re	FT	3P	FG				
1 st FG% 9-35	+/-	BA	BS	51	10	AS	IP	FD	PF	тот	DR	OR	M-A	M-A	M-A	Min		. Name	NO.
3PT% 4-13	-8	0	0	0	3	0	7	2	5	3	2	1	1-3	0-1	3-6	12:43	F	Khydarius Smith	11
FT% 2-3	-19	1	0	0	3	0	7	2	3	4	3	1	1-1	0-1	3-11	28:45	G	Marlon Short	4
2 nd FG% 18-33	-28	0	0	0	2	1	10	3	1	5	3	2	0-0	2-5	4-9	25:56	G	Devan Sapp	10
3PT% 1-4	-22	1	0	1	5	4	13	3	3	7	3	4	2-3	1-4	5-15	27:40	G	Dion Brown	13
FT% 7-11	-19	0	0	0	2	1	4	1	1	0	0	0	0-0	0-1	2-7	17:09	G	Marcus Banks	24
GM FG% 27-68	-5	0	2	0	2	4	5	3	2	4	2	2	1-2	0-0	2-3	16:52		Max Lorca-Lloyd	5
3PT% 5-17	-17	0	1	0	1	0	3	0	3	2	2	0	0-0	1-2	1-4	22:30		Ashton Reese	15
FT% 9-14	9	1	0	0	2	2	15	2	1	6	5	1	2-3	1-1	6-8	22:15		Ace Valentine	1
Dead Ball Rebou	-5	0	0	0	2	2	2	1	1	6	5	1	2-2	0-1	0-1	15:50		Alpha Chibambe	14
	-9	0	0	0	1	0	0	0	1	0	0	0	0-0	0-1	0-2	04:13		Franck Emmou	21
	1	1	0	0	0	0	0	0	1	2	2	0	0-0	0-0	0-1	03:57		Regimantas Ciunys	0
	4	0	0	0	0	0	2	0	1	0	0	0	0-0	0-0	1-1	02:10		Marcel Gardner	12
					0		0			3	1	2						m	Tear
	-24	4	3	1	23	14	68	17	23	42	28	14	9-14	5-17	27-68			als	Tota
	ONE	ls::N	Fou	ical	echr	Т													
	-17 9 -5 -9 1 4	0 1 0 0 1 0	1 0 0 0 0	0 0 0 0 0 0	1 2 2 1 0 0 0	0 2 2 0 0 0	3 15 2 0 0 2	0 2 1 0 0	3 1 1 1 1 1	2 6 6 0 2 0	2 5 5 0 2 0	0 1 1 0 0 0	0-0 2-3 2-2 0-0 0-0 0-0	1-2 1-1 0-1 0-1 0-0 0-0	1-4 6-8 0-1 0-2 0-1 1-1	22:30 22:15 15:50 04:13 03:57		Ashton Reese Ace Valentine Alpha Chibambe Franck Emmou Regimantas Ciunys Marcel Gardner	15 1 14 21 0 12 Tear

	,,,		,
+/-	Shoot	ing By Pe	eriod
	1st FG%	9-35	25.7%
-8	3PT%	4-13	30.8%
19	FT%	2-3	66.7%
28	2 nd FG%	18-33	54.5%
22	3PT%	1-4	25.0%
19	FT%	7-11	63.6%
-5	GM FG%	27-68	39.7%
17	3PT%	5-17	29.4%
9	FT%	9-14	64.3%
-5	Dead	Ball Rebo	unds: 2, 0

			FG		3P	FT	Re	bou	ınds	Fo	uls	TP	40	то	CT.	Blo	cks	+/-
NO.	Name		Min	M-A	M-A	M-A	OR	DR	TOT	PF	FD	IP	AS	10	31	BS	ВА	+/-
12	Julian Margrave	F	37:55	8-13	2-7	0-0	1	3	4	3	3	18	0	1	0	1	0	-10
13	Thomas Howell	F	28:46	2-3	0-0	2-2	0	0	0	3	2	6	0	1	1	0	1	1
2	Isiah Gaiter	G	34:05	6-14	1-3	4-4	1	4	5	1	6	17	1	4	1	0	1	-7
4	Marcus Millender	G	30:08	1-8	0-0	2-2	0	2	2	2	1	4	1	1	2	0	0	-13
10	Maxwell Land	G	30:11	1-4	0-2	2-2	1	6	7	4	1	4	2	1	3	1	0	0
0	Tyrell Jones		19:42	0-5	0-2	0-0	0	2	2	1	1	0	1	2	1	0	2	-16
20	Marshall Kearing		11:14	1-2	1-1	0-0	0	1	1	3	0	3	0	0	0	0	0	-14
21	Ethan Kizer		06:33	1-2	1-2	0-0	0	1	1	1	0	3	1	1	0	0	0	-10
45	Samuel Tabe		01:26	0-0	0-0	0-0	0	0	0	0	0	0	0	0	0	0	0	4
Tear	n			•			3	1	4			0		0				
Tota	ıls			20-51	5-17	10-10	6	20	26	18	14	55	6	11	8	2	4	-13

Shooti	ng By P	eriod
1st FG%	10-20	50.0%
3PT%	4-7	57.1%
FT%	2-2	100%
2 nd FG%	10-31	32.3%
3PT%	1-10	10.0%
FT%	8-8	100%
GM FG%	20-51	39.2%
3PT%	5-17	29.4%
FT%	10-10	100.0%
		100.0% ounds: 0.

		Technical	Fouls:Kearing	2 ^{na} 14:31

Maryl	and - 92		Re	cord: 2-	3													
				FG	3P	FT	Re	bou	nds	Fo	uls	ΤP	AS	Τ0	СТ	Blocks		+/-
NO.	Name		Min	M-A	M-A	M-A	OR	DR	TOT	PF	FD	IP	AS	10	31	BS	BA	+/-
10	Julian Reese	F	25:42	5-10	0-0	5-8	4	9	13	2	5	15	1	1	1	2	1	25
22	Jordan Geronimo	F	18:46	2-3	1-1	4-4	2	6	8	5	2	9	1	1	1	1	1	24
24	Donta Scott	F	21:33	6-11	2-5	0-0	3	0	3	0	0	14	0	0	1	0	0	24
1	Jahmir Young	G	28:44	5-13	1-3	9-11	1	2	3	1	8	20	2	4	4	0	0	28
5	DeShawn Harris-Smith	G	28:33	5-9	0-3	2-8	2	6	8	2	5	12	2	3	1	0	0	26
35	Caelum Swanton-Rodger		10:45	1-4	0-0	0-0	2	0	2	2	0	2	0	1	1	1	1	2
2	Jahari Long		16:47	1-2	0-1	2-2	0	1	1	1	1	4	0	1	0	0	0	5
12	Jamie Kaiser, Jr.		12:26	3-10	1-5	1-2	0	2	2	1	1	8	0	0	3	0	0	10
14	Mady Traore		13:54	1-1	0-0	0-0	0	1	1	0	0	2	1	0	0	0	0	-4
0	Jahnathan Lamothe		13:16	0-2	0-1	1-2	0	0	0	1	1	1	2	1	0	0	0	-10
11	Noah Batchelor		06:13	1-2	1-2	0-0	0	0	0	1	0	3	0	1	0	0	0	-3
40	Ben Murphy		02:10	1-1	0-0	0-0	0	0	0	0	0	2	0	0	0	0	0	-5
30	Lukas Sotell		01:11	0-0	0-0	0-0	0	0	0	1	0	0	0	0	0	0	0	-2
Tear	n			•		•	2	3	5			0		0				
Tota	ls			31-68	6-21	24-37	16	30	46	17	23	92	9	13	12	4	3	24
													т.		iaal	Ea	lo::NI	ONE

	Shooti	ng By Pe	eriod
	1st FG%	19-39	48.7%
	3PT%	5-12	41.7%
	FT%	14-17	82.4%
	2 nd FG%	12-29	41.4%
	3PT%	1-9	11.1%
	FT%	10-20	50%
	GM FG%	31-68	45.6%
	3PT%	6-21	28.6%
ı	FT%	24-37	64.9%
Ш	Dead	Ball Rebo	unds: 6, 0

Mary	and - 68		Re	cord: 3-	3													
		FG 3P FT Rebounds Fouls TP AS TO			СТ	Blo	cks	+/-										
NO.	Name		Min	M-A	M-A	M-A	OR	DR	TOT	PF	FD	IP	AS	10	31	BS	BA	+/-
10	Julian Reese	F	33:07	7-8	0-0	5-7	7	8	15	2	6	19	1	2	1	4	1	19
22	Jordan Geronimo	F	28:35	5-8	0-0	4-5	3	3	6	3	3	14	3	3	2	0	1	9
24	Donta Scott	F	32:53	7-13	3-8	2-2	3	4	7	1	4	19	0	1	0	0	0	18
1	Jahmir Young	G	34:24	5-16	2-11	4-4	0	1	1	1	2	16	4	3	1	0	0	15
5	DeShawn Harris-Smith	G	31:12	0-5	0-5	0-2	0	5	5	3	1	0	5	4	1	0	0	19
2	Jahari Long		19:10	0-2	0-2	0-0	0	1	1	1	1	0	0	0	1	0	0	-9
12	Jamie Kaiser, Jr.		15:14	0-5	0-5	0-0	1	2	3	1	0	0	0	1	0	0	0	-5
11	Noah Batchelor		05:24	0-0	0-0	0-0	0	0	0	2	0	0	0	0	0	0	0	-1
Tea	n			•			3	1	4			0		1				
Tota	ıls			24-57	5-31	15-20	17	25	42	14	17	68	13	15	6	4	2	13
													Te	chn	ical	Foul	s::N	ONE

Shooti	ng By Pe	riod
1st FG%	11-28	39.3%
3PT%	3-17	17.6%
FT%	4-4	100%
2 nd FG%	13-29	44.8%
3PT%	2-14	14.3%
FT%	11-16	68.8%
GM FG%	24-57	42.1%
3PT%	5-31	16.1%
FT%	15-20	75.0%
Dead	Rall Reho	unds:1 (

13
13

	UMBC	UMD
Biggest lead	0 (1 st 20:00)	36 (2 nd 18:40)
Best Scoring Run	5(1st 13:45)	14(2 nd 18:40)
Lead Changes		0
Times Tied		3
Time with Lead	00:00	39:03

Points from	UMBC	UMD	Period by	/ Per	iod S	coring
Turnovers	6	24		1st	2nd	TOT
Paint	30	48				
Second Chance	9	9	OWRC	24	44	68
Fast Breaks	6	11	LIMAD		٥.	92
Bench	27	22	UMD	5/	35	92
Fast Breaks	6	11	UMBC	24 57		35

HEA	HMD	
		Points f
5 (1 st 14:56)	22 (2 nd 13:48)	Turnove
6(2 nd 5:13)	11(2 nd 13:48)	Paint
	1	Second
	4	Fast Bre
08:54	27:07	Bench
	6(2 nd 5:13)	5 (1 st 14:56) 22 (2 nd 13:48) 6(2 nd 5:13) 11(2 nd 13:48) 1

from	USA	UMD	Period	by Pe	eriod S	coring
vers	11	18		1st	2nd	TOT
	20	36	USA	-00		
d Chance	5	16	USA	26	29	55
reaks	2	10	UMD	29	39	68
	6	0	OWID	25	33	00

NC44

Official Basketball Box Score - I Rider at Maryland

NC44

Official Basketball Box Score - Final Maryland at Indiana 12/01/23 Simon Skjodt Assembly Hall, Bloomington, IN 2023-24 Men's Basketball Game Time: 7:00 PM Game Duration: 1:59 Attendance: 17,222

ider	- 76		Re	cord: 1-	_													
				FG	3P	FT	Re	bou	nds	Fo	uls	ТР	۸.	то	ет	Blo	cks	+/-
NO.	Name		Min	M-A	M-A	M-A	OR	DR	TOT	PF	FD	11-	AS	10	31	BS	BA	+/-
5	Mervin James	F	29:01	10-15	0-0	8-10	4	4	8	5	7	28	0	2	1	0	2	-17
33	Tariq Ingraham	F	26:23	4-7	0-0	3-4	3	3	6	3	4	11	0	2	0	0	2	-37
2	Allen Powell	G	17:33	1-5	0-1	0-0	0	0	0	1	0	2	4	2	0	0	0	-20
3	Corey McKeithan	G	30:40	6-11	1-1	0-1	0	3	3	3	2	13	3	1	0	0	0	-17
35	T.J. Weeks Jr.	G	22:36	1-6	0-2	0-0	0	3	3	1	1	2	0	2	0	0	0	-24
14	JT Langston Jr.		10:30	2-3	0-0	0-0	3	1	4	5	0	4	0	1	1	1	1	1
0	DJ Dudley		17:35	1-4	0-0	3-4	1	1	2	2	2	5	1	3	0	1	1	-24
23	Anthony McCall		06:43	0-1	0-1	0-0	0	1	1	5	1	0	0	0	0	0	0	-5
13	Ife West-Ingram		11:15	1-3	0-0	0-0	1	2	3	3	1	2	0	0	0	0	1	4
12	Ruben Rodriguez		14:48	1-3	1-2	2-2	0	2	2	0	1	5	2	2	0	0	0	2
11	Moustapha Sanoh		04:43	0-0	0-0	1-2	1	2	3	0	1	1	0	0	0	0	0	1
31	Tyriek Weeks		04:43	0-1	0-1	0-0	0	0	0	0	0	0	0	0	0	0	0	1
24	Nic Anthony		03:30	1-2	0-1	1-1	0	0	0	1	1	3	0	0	0	0	0	0
Tear	n						3	2	5			0		0				
Tota	otals 28-61 2-9 18-24 16 24 40 30 21 76 10 15 2 2 7 -27																	

/-	Shootii	ng By Pe	riod
-	1st FG%	11-29	37.9%
7	3PT%	0-3	0.0%
7	FT%	5-8	62.5%
0	2 nd FG%	17-32	53.1%
7	3PT%	2-6	33.3%
4	FT%	13-16	81.3%
	GM FG%	28-61	45.9%
4	3PT%	2-9	22.2%
5	FT%	18-24	75.0%
ŀ	Dead	Ball Rebo	unds: 1, 1

Maryl	and - 53																
			FG	3P	FT	Re	bοι	ınds	Fo	uls	TP	46	то	СТ	Blo	cks	+/-
NO.	Name	Mi	n M-A	M-A	M-A	OR	DR	TOT	PF	FD	IP	AS	10	31	BS	BA	+/-
10	Julian Reese	31:4	4 5-1	1 0-0	4-6	1	7	8	4	5	14	1	1	2	0	1	-6
22	Jordan Geronimo	27:2	7 0-5	0-3	0-1	2	2	4	3	1	0	0	3	2	1	1	1
24	Donta Scott I	21:3	2 1-8	0-1	0-1	0	3	3	2	2	2	1	2	0	1	0	-25
1	Jahmir Young C	36:	7 6-1	4 1-7	7-8	2	1	3	1	5	20	2	1	2	1	1	-6
5	DeShawn Harris-Smith C	35:4	6 4-9	1-2	0-0	1	2	3	4	2	9	1	1	1	0	1	-7
12	Jamie Kaiser, Jr.	19:2	3 0-4	0-2	0-0	4	2	6	4	1	0	1	1	2	0	0	2
2	Jahari Long	18:5	1 4-5	0-1	0-1	0	2	2	0	1	8	2	1	0	0	0	-15
35	Caelum Swanton-Rodger	06:5	4 0-0	0-0	0-0	0	0	0	3	0	0	0	1	0	3	0	-2
14	Mady Traore	00:4	6 0-0	0-0	0-0	0	0	0	0	0	0	0	1	0	0	0	-4
11	Noah Batchelor	01:2	0-0	0-0	0-0	0	0	0	0	0	0	0	0	0	1	0	2
Tear	[eam							1			0		0				
Tota	le		20-5	6 2-16	11-17	10	20	30	21	17	53	Ω	12	a	7	4	-12

Shooti	ng By Pe	riod
1st FG%	12-28	42.9%
3PT%	1-8	12.5%
FT%	3-7	42.9%
2 nd FG%	8-28	28.6%
3PT%	1-8	12.5%
FT%	8-10	80%
GM FG%	20-56	35.7%
3PT%	2-16	12.5%
FT%	11-17	64.7%

Dead Ball Rebounds: 0, 0

als	28-61	2-9	18-24	16	24	40	30	21	76	10	15	2	2	7
									Tec	hnic	al Fo	ouls	:Coa	ch 1
land - 103 Re	ecord: 4-	3												

Maryl	Maryland - 103 Record: 4-3																		
				FG	3P	FT	Re	bοι	ınds	Fo	uls	TP	40	то	СТ	Blo	cks	+/-	H
NO.	Name		Min	M-A	M-A	M-A	OR	DR	TOT	PF	FD	IP	AS	10	31	BS	BA	+/-	H
10	Julian Reese	F	28:02	4-7	0-0	14-17	3	9	12	3	11	22	1	0	3	4	1	22	H
22	Jordan Geronimo	F	22:53	6-6	0-0	3-5	0	1	1	3	4	15	1	1	2	0	0	32	H
24	Donta Scott	F	20:38	2-6	0-2	2-2	1	3	4	0	2	6	1	1	0	1	0	16	
1	Jahmir Young	G	28:47	6-10	4-7	6-7	0	1	1	1	5	22	5	1	2	0	0	30	
5	DeShawn Harris-Smith	G	24:21	4-8	0-1	1-5	2	4	6	2	2	9	4	2	3	0	1	21	
12	Jamie Kaiser, Jr.		18:01	2-3	2-3	0-0	0	0	0	0	0	6	0	1	0	0	0	14	
2	Jahari Long		11:35	3-6	0-2	1-3	1	0	1	2	2	7	3	0	0	0	0	1	
14	Mady Traore		09:38	1-2	0-0	0-0	0	0	0	2	0	2	0	0	0	0	0	-7	
35	Caelum Swanton-Rodger		06:50	2-3	0-0	1-4	2	1	3	5	2	5	0	0	1	2	0	5	ľ
0	Jahnathan Lamothe		14:53	0-1	0-1	1-2	0	2	2	2	1	1	1	0	0	0	0	2	
11	Noah Batchelor		10:24	2-4	2-4	0-0	0	0	0	0	0	6	0	0	0	0	0	3	
30	Lukas Sotell		01:59	1-1	0-0	0-0	0	1	1	1	0	2	0	0	0	0	0	-2	l
40	Ben Murphy		01:59	0-0	0-0	0-0	0	0	0	0	0	0	1	0	0	0	0	-2	l
Tear	n						0	0	0			0		0					l
Tota	ls			33-57	8-20	29-45	9	22	31	21	29	103	17	6	11	7	2	27	

Shooti	ng By Pe	eriod
1st FG%	15-26	57.7%
3PT%	3-8	37.5%
FT%	21-32	65.6%
2 nd FG%	18-31	58.1%
3PT%	5-12	41.7%
FT%	8-13	61.5%
GM FG%	33-57	57.9%
3PT%	8-20	40.0%
FT%	29-45	64.4%
Dead	Ball Rebo	unds: 6, 0

	Technical Fouls::NONE																		
India	na - 65		Re	cord: 6-	1 (1-0)														
				FG	3P	FT	Re	bou	nds	Fo	uls	ΤP	AS	то	СТ	Blo	cks	+/-	łſ
NO.	Name		Min	M-A	M-A	M-A	OR	DR	TOT	PF	FD	IP	AS	10	31	BS	BA	+/-	Н
5	Malik Reneau	F	19:29	4-6	1-2	2-2	1	4	5	4	2	11	2	4	0	1	0	2	Н
21	Mackenzie Mgbako	F	26:17	4-9	1-2	4-4	3	4	7	1	3	13	3	0	1	0	0	13	Н
1	Kel'el Ware	С	33:25	8-12	1-1	1-2	2	12	14	2	4	18	1	1	0	1	1	20	Н
2	Gabe Cupps	G	23:30	0-2	0-1	0-0	0	1	1	3	1	0	0	2	2	0	0	13	Н
32	Trey Galloway	G	33:48	6-10	0-1	0-2	3	3	6	1	1	12	6	2	0	1	0	20	Н
11	CJ Gunn		14:58	0-4	0-0	2-4	0	0	0	2	2	2	1	0	3	0	1	-6	Н
4	Anthony Walker		20:31	3-5	0-0	0-0	0	1	1	0	2	6	1	2	1	0	1	10	Н
10	Kaleb Banks		13:43	1-5	0-1	0-0	2	1	3	1	3	2	2	0	0	1	3	-1	Н
24	Payton Sparks		06:36	0-3	0-0	1-4	2	2	4	2	3	1	0	0	0	0	1	-8	ľ
3	Anthony Leal		07:45	0-1	0-1	0-0	0	1	1	1	0	0	1	2	0	0	0	-3	
Tear	n						2	2	4			0		3					
Tota	ls			26-57	3-9	10-18	15	31	46	17	21	65	17	16	7	4	7	12	
													Te	echn	ical	Foul	s::N	ONE	

Shootii	ng By Pe	eriod
1st FG%	16-34	47.1%
3PT%	3-6	50.0%
FT%	5-8	62.5%
2 nd FG%	10-23	43.5%
3PT%	0-3	0.0%
FT%	5-10	50%
GM FG%	26-57	45.6%
3PT%	3-9	33.3%
FT%	10-18	55.6%
Dead	Ball Rebo	unds: 4, 1

	Rider	UMD	Ti
Biggest lead	3 (1 st 17:50)	31 (2 nd 14:26)	ŀ
Best Scoring Run	6(2 nd 10:04)	10(1st 7:27)	ħ
Lead Changes		2	I
Times Tied		2	ĮĪ
Time with Lead	01:08	37:38	Ī

Points from	Rider	UMD	Р
Turnovers	11	23	t
Paint	34	50	t.
Second Chance	15	13	1
Fast Breaks	8	23	П
Bench	20	29	Ι'

Period by Period Scoring	1				
	ı				
1st 2nd TOT		TOT	2	1st	
Rider 27 49 76		76		27	Rider
UMD 54 49 103		103		54	UMD

	UMD	IU				
Biggest lead	0 (1 st 20:00)	23 (2 nd 11:24)				
Best Scoring Run	10(2 nd 5:09)	10(2 nd 14:57)				
Lead Changes		0				
Times Tied	0					
Time with Lead	00:00	39:40				

Points from	UMD	IU	Period by Period Scorin							
Turnovers	18	13		1st	2nd	TOT				
Paint	26	40		-00	05					
Second Chance	8	14	UMD	28	25	53				
Fast Breaks	9	11	IU	40	25	65				
Bench	8	11	10	40	25	05				







2023-24 NGAA / BIG TEN RANKINGS



Statistic	Player	National Co Rank	onference Rank	Value National Leader	Value Conference Leader	Value
Assist/Turnover Ratio (350 ranked)	Jahmir Young	305	16	1.39 Darius Brown II, Utah St.	7.00 Dasonte Bowen, Iowa	5.75
Assists (331 ranked)	Jahmir Young	129	5	32 Savion Lewis, Quinnipiac	65 Braden Smith, Purdue	56
Assists Per Game (340 ranked)	Jahmir Young	136	7	4.0 Savion Lewis, Quinnipiac	8.1 Braden Smith, Purdue	7.0
Blocks (313 ranked)	Julian Reese	25	4	18 Isaiah Cozart, Eastern Ky.	37 Clifford Omoruyi, Rutgers	24
Blocks Per Game (336 ranked)	Julian Reese Caelum Swanton-Rodger	26 238	4 14	2.25 Isaiah Cozart, Eastern Ky. 1.00	6.17 Clifford Omoruyi, Rutgers	3.43
Double Doubles (174 ranked)	Julian Reese	10	2	4 Michael Ajayi, Pepperdine Nana Owusu-Anane, Brown Zach Edey, Purdue	6 Zach Edey, Purdue 6 6	6
Field Goal Attempts (332 ranked)	Jahmir Young	154	4	102 Demarcus Sharp, Austin Peay	165 Dug McDaniel, Michigan	117
Field Goal Percentage (348 ranked)				Aubin Gateretse, Stetson	76.4 Kel'el Ware, Indiana	64.4
Field Goals (335 ranked)	Jahmir Young	335	13	40 Michael Ajayi, Pepperdine	74 Zach Edey, Purdue Dug McDaniel, Michigan	59 59
Free Throw Attempts (340 ranked)	Julian Reese Jahmir Young	13 147	2 5	62 Zach Edey, Purdue 41	96 Zach Edey, Purdue	96
Free Throw Percentage (348 ranked)	Jahmir Young	95	7	87.8 5 players tied	100.0 Payton Sandfort, Iowa	95.0
Free Throws (336 ranked)	Julian Reese Jahmir Young	35 85	4 5	41 Zach Edey, Purdue 36	70 Zach Edey, Purdue	70
Minutes Per Game (349 ranked)	Jahmir Young	174	6	32:47 Kareem Thompson, Oral Roberts	40:28 Dug McDaniel, Michigan	36:11
Points (343 ranked)	Jahmir Young Julian Reese	172 280	8 13	131 Tommy Bruner, Denver 119	212 Zach Edey, Purdue	188
Points Per Game (348 ranked)	Jahmir Young Julian Reese	183 292	11 14	16.4 Tyler Thomas, Hofstra 14.9	25.0 Zach Edey, Purdue	23.5
Rebounds (321 ranked)	Julian Reese	30	3	77 Michael Ajayi, Pepperdine	104 Zach Edey, Purdue	89
Rebounds (Defensive) Per Game (349 ranked)	Julian Reese	50	4	6.38 Dillon Jones, Weber St.	11.40 Kel'el Ware, Indiana	7.71
Rebounds (Offensive) Per Game (324 ranked)	Julian Reese	50	5	3.25 Isaiah Cozart, Eastern Ky.	5.00 Zach Edey, Purdue	4.12
Rebounds Per Game (347 ranked)	Julian Reese	27	3	9.6 Hunter Dickinson, Kansas	12.2 Zach Edey, Purdue	11.1
Steals (314 ranked)	Jahmir Young DeShawn Harris-Smith	75 253	2 9	16 Arturo Dean, FIU 12	44 Ace Baldwin Jr., Penn St.	19
Steals Per Game (333 ranked)	Jahmir Young DeShawn Harris-Smith	79 266	2 10	2.00 Arturo Dean, FIU 1.50	4.40 Ace Baldwin Jr., Penn St.	2.38
Three Point Attempts (343 ranked)	Jahmir Young	150	4	48 Jack Gohlke, Oakland	103 Dug McDaniel, Michigan	51
Three Point Percentage (120 ranked)				Reed Sheppard, Kentucky	61.1 Terrence Shannon Jr., Illinois	45.8
Three Pointers Per Game (325 ranked)	Jahmir Young	325	12	1.88 Tyler Thomas, Hofstra	4.86 Terrence Shannon Jr., Illinois	3.14
Total 3-point FGM (288 ranked)	Jahmir Young	288	8	15 Gabe Dorsey, William & Mary	35 Terrence Shannon Jr., Illinois	22
Triple Doubles (2 ranked)				Kevin McCullar Jr., Kansas	2	

2023-24 NCAA / BIG TEN RANKINGS



Statistic	National C	onference	Value	National Leader	Value Conference Leader		
Statistic	Rank	Rank	value	National Leader	value	Leader	value
Assist/Turnover Ratio (351 ranked)	301	14	0.84	Kentucky	2.29	Iowa	2.08
Assists Per Game (351 ranked)	315	12	10.6	Kansas	22.8	Iowa	18.7
Bench Points per game (351 ranked)	319	13	14.38	Cornell	40.50	Minnesota	31.12
Blocks Per Game (351 ranked)	39	2	5.0	Eastern Ky.	8.7	Rutgers	6.0
Effective FG pct (351 ranked)	316	14	0.457	Indiana St.	0.627	Michigan	0.573
Fastbreak Points (351 ranked)	95	4	12.62	TCU	29.00	Rutgers	19.57
Field Goal Percentage (351 ranked)	297	13	41.2	Kansas	53.6	Indiana	50.1
Field Goal Percentage Defense (351 ranked)	139	9	41.7	Illinois	33.9	Illinois	33.9
Fouls Per Game (351 ranked)	206	13	17.8	Creighton	9.8	Nebraska	12.8
Free Throw Attempts Per Game (351 ranked)	32	4	25.1	Tulane	31.4	Purdue	28.4
Free Throw Percentage (351 ranked)	252	10	67.7	Weber St.	82.5	Ohio St.	77.2
Free Throws Made Per Game (351 ranked)	55	5	17.0	Tulane	24.4	Purdue	20.0
Rebound Margin (351 ranked)	231	11	-0.5	Arizona	19.0	Illinois	14.6
Rebounds (Defensive) Per Game (351 ranked)	290	11	23.25	Illinois	35.57	Illinois	35.57
Rebounds (Offensive) Per Game (351 ranked)	72	2	12.62	Texas A&M	18.00	Illinois	13.71
Rebounds Per Game (351 ranked)	221	10	35.88	Illinois	49.29	Illinois	49.29
Scoring Defense (351 ranked)	31	4	63.0	Houston	50.4	Rutgers	58.4
Scoring Margin (351 ranked)	163	13	5.5	BYU	31.7	Illinois	19.0
Scoring Offense (351 ranked)	288	14	68.5	James Madison	95.4	Iowa	90.7
Steals Per Game (351 ranked)	50	1	8.9	Bethune-Cookman	14.6	Maryland	8.9
Three Point Attempts Per Game (351 ranked)	182	6	22.0	BYU	33.0	Nebraska	27.0
Three Point Percentage (351 ranked)	349	14	22.7	Baylor	42.9	Purdue	40.9
Three Point Percentage Defense (351 ranked)	137	6	31.1	UIC	22.5	Purdue	26.4
Three Pointers Per Game (351 ranked)	325	12	5.0	BYU	12.7	Michigan	9.5
Turnover Margin (351 ranked)	69	6	3.0	Purdue Fort Wayne	8.4	Northwestern	7.4
Turnovers Forced Per Game (351 ranked)	46	3	15.62	Bethune-Cookman	21.62	Rutgers	17.29
Turnovers Per Game (351 ranked)	189	10	12.6	Richmond	7.4	Northwestern	8.0
Winning Percentage (345 ranked)	196	12	50.0	14 teams tied	100.0	Nebraska Ohio St. Purdue	87.5 87.5 87.5

TERPS VS. AP TOP 5 (SINCE 2010-11)

H/A/N Score

Date Opponent

3/18/23	#1 Alabama	N	L, 51-73
2/16/23	#3 Purdue	Н	W, 68-54
1/22/23	#3 Purdue	@	L, 55-58
2/13/22	#3 Purdue	@	L, 61-62
3/22/21	#5 Alabama	N	L, 77-96
3/12/21	#4 Michigan	N	L, 66-79
2/8/21	#4 Ohio State	Н	L, 65-73
1/7/21	#5 lowa	Н	L, 67-89
11/28/18	#4 Virginia	Н	L, 71-76
1/31/18	#3 Purdue	@	L, 67-75
1/4/18	#1 Michigan St.	@	L, 61-91
3/24/16	#1 Kansas	N	L, 63-79
3/12/16	#2 Michigan St.	N	L, 61-64
1/28/16	#3 lowa	Н	W, 74-68
2/24/15	#5 Wisconsin	Н	W, 59-53
2/24/15 3/9/14	#5 Wisconsin #5 Virginia		W, 59-53 75-69 (ot)
3/9/14	#5 Virginia	H W	75-69 (ot)
3/9/14 2/24/14	#5 Virginia #4 Syracuse	H W ,	75-69 (ot) L, 55-57
3/9/14 2/24/14 12/4/13	#5 Virginia #4 Syracuse #5 Ohio State	H W,	75-69 (ot) L, 55-57 L, 60-76
3/9/14 2/24/14 12/4/13 3/15/13	#5 Virginia #4 Syracuse #5 Ohio State #2 Duke	H W, (2) (3) (4) (7) (7) (8) (8) (9) (9) (9) (9) (9) (9) (9) (9	75-69 (ot) L, 55-57 L, 60-76 W, 83-74
3/9/14 2/24/14 12/4/13 3/15/13 2/16/13	#5 Virginia #4 Syracuse #5 Ohio State #2 Duke #2 Duke	H W, @ N H	75-69 (ot) L, 55-57 L, 60-76 W, 83-74 W, 83-81
3/9/14 2/24/14 12/4/13 3/15/13 2/16/13	#5 Virginia #4 Syracuse #5 Ohio State #2 Duke #1 Duke	H W, H @ N H @	75-69 (ot) L, 55-57 L, 60-76 W, 83-74 W, 83-81 L, 64-84
3/9/14 2/24/14 12/4/13 3/15/13 2/16/13 1/26/13 11/9/12	#5 Virginia #4 Syracuse #5 Ohio State #2 Duke #2 Duke #1 Duke #3 Kentucky	H W, H @ N H @ N	75-69 (ot) L, 55-57 L, 60-76 W, 83-74 W, 83-81 L, 64-84 L, 69-72
3/9/14 2/24/14 12/4/13 3/15/13 2/16/13 1/26/13 11/9/12 3/9/12	#5 Virginia #4 Syracuse #5 Ohio State #2 Duke #1 Duke #3 Kentucky #4 UNC	H W, H @ N H @ N N	T5-69 (ot) L, 55-57 L, 60-76 W, 83-74 W, 83-81 L, 64-84 L, 69-72 L, 69-85
3/9/14 2/24/14 12/4/13 3/15/13 2/16/13 1/26/13 11/9/12 3/9/12 2/4/12	#5 Virginia #4 Syracuse #5 Ohio State #2 Duke #1 Duke #3 Kentucky #4 UNC #5 UNC	H W, M N H @ N N N N H	T5-69 (ot) L, 55-57 L, 60-76 W, 83-74 W, 83-81 L, 64-84 L, 69-72 L, 69-85 L, 74-83
3/9/14 2/24/14 12/4/13 3/15/13 2/16/13 1/26/13 11/9/12 3/9/12 2/4/12	#5 Virginia #4 Syracuse #5 Ohio State #2 Duke #1 Duke #1 Duke #3 Kentucky #4 UNC #5 UNC #5 Duke	H W, H @ N N N N N N N N N N N N N N N N N N	75-69 (ot) L, 55-57 L, 60-76 W, 83-74 W, 83-81 L, 64-84 L, 69-72 L, 69-85 L, 74-83 L, 71-87

AP TOP 25 POLL TRACKING

Pre 11/13 11/20 11/27 12/4 12/11 12/18 12/25 1/1 1/8 1/15 1/22 1/29 2/5 2/12 2/19 2/26 3/4 3/11

Орропоп	110	11/10	11/20	11/21	12/7	12/11	12/10	ILILO	., .	1/0	1/10	1/22	1/20	LIU	2/12	2/10	LILO	017	0/11
Illinois	25	23	RV	24	20														
Indiana	RV	-	-	-	-														
Maryland	RV				-														
Michigan	-	RV	RV	-	-														
Michigan State	4	18	21	RV	RV														
Northwestern	-	-	-	-	RV														
Ohio State	-	-	-	RV	RV														
Purdue	3	2	2	1	4														
UCLA	RV	RV	RV	RV	RV														
Villanova	22	21	RV	18	RV														
Wisconsin	RV	RV	-	-	23														

2023-24 MARYLAND TV / RADIO CHART = AP RANK: - = USA TODAY RANK: - = KENPOM: 70 = NGAA NET: 210

.675

FT%

.484

.620

1.000

FT%

.500

.000

.200

095

3FG%

Stl: 3

9€ KAI-ZER

.250

9€ MAD-EE TRA-OR-EH

FG%

Stl:

000 .661

Blk: 4 Min: 36

Blk: 1 Min: 22

3FG%

.179

Blk: 0 Min: 23

Blk: 1 Min: 15

Blk: 0 Min: 29





	JAHNATI G • 6-4 • 192				_		HAN LA-N	OETH
ı		GP/GS	PPG	RPG	APG	FG%	3FG%	FT%
ı	2023-24	4-0	0.5	1.0	0.7	.000	.000	.500
1	Career	4-0	0.5	1.0	0.7	.000	.000	.500
	Career Highs	Pts: 1	3FG : 0	Reb: 2	Ast: 2	Stl : 3	Blk: -	Min: 13



KEVIN WILLARD

Head Coach • Pittsburgh '97 Years at Maryland: 2nd / 17th Overall Career Record/at UMD: 296-227 (.566) / 26-17 (.605)



Young - the 2nd leading active

the only active player with over 2,000 points, 600+ rebounds, and

350+ assists for a career

scorer in the NCAA currently and

500 - Jahmir Young was the 50th

JAHMIR YOUNG			• JAH-MEER				
G • 6-1 • 185	• 5th Yr •	Upper M	arlboro,	MD (DeMa	atha Catho	olic/Charle	otte)
	GP/GS	PPG	RPG	APG	FG%	3FG%	FT%
2023-24	8-8	16.4	2.9	4.0	.392	.313	.878
Career	128-128	16.4	5.0	3.1	.432	.338	.834
Career Highs	Pts: 30	3FG: 4	Reb : 12	Ast: 9	Stl : 6	Blk : 3	Min: 39

9€ JAH-HAR-EE



Associate Head Coach William & Mary '95 Second Year at Maryland



MIKE JONES

Assistant Coach

Old Dominion '95



Terp to score 500 points in a season; ranks No. 30 (553) for single-season points (2022-23) 105th - Maryland opened its 105th season of basketeball in 2023-24; the Terps hold a 1,651-1,127 record all-time

BRADEN PIERCE F • 7-0 • 230 • Fr. • Woodstock, GA (River Ridge HS / IMG Academy)

GP/GS PPG RPG BPG FG% 3FG% GP/GS 2023-24 Career Career Highs Min: 3FG: -Stl: Blk: Reh:

Reb: 4

Reb: 8

9.6

G/F • 6-6 • 185 • So. • Frederick, MD (GleneIg Country School/IMG Acad.)
GP/GS PPG RPG BPG FG% 3FG%

Reb: 5

1.9

Reb: 6

0.8

BPG

Ast:

BPG

Ast: 1

APG

G • 6-5 • 200 • Sr. • Houston, TX (Episcopal/Seton Hall)

GP/GS PPG RPG APG F0

3FG: 1

G • 6-5 • 215 • Fr. • Woodbridge, VA (Paul VI Catholic)

3FG: 1

F • 6-9 • 230 • Jr. • Baltimore, MD (St. Frances Academy GP/GS PPG RPG BPG FG

14 9

3FG: 2

F • 6-6 • 205 • Fr. • Burke, Va. (Bishop Ireton / IMG Academy)

GP/GS PPG RPG SPG FG%

3.3

G • 6-3 • 185 • So. • Riverside, CA (Riverside Polytechnic/LMU)

F • 6-11 • 195 • So. • Paris, France (Believe Prep / New Mexico State)

RPG

Reb: 2

3FG: 2

3FG: 7

3FG: 1

3FG: 2 Reb: 16

DeSHAWN HARRIS-SMITH

GP/GS

Career Highs Pts: 13

JULIAN REESE

Career Highs Pts: 24

Career Highs Pts: 6

Career Highs Pts: 7

Career Highs Pts: 23

MADY TRAORE

JAMIE KAISER. JR.

CHANCE STEPHENS

8-1

NOAH BATCHELOR

Career

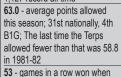
JAHARI LONG

Career Highs Pts: 9



GREG MANNING JR.

Assistant Coach Loyola '08



51 - since 2010-11. Maryland has

scoring 100+

Sixth Year at Maryland



CHARLIE BUTLER

Director of Basketball Operations Second Year at Maryland



CHRIS ROBINSON

Coordinator of Basketball Operations Maryland '19 Seventh Year at Maryland



RICKY HARRIS

Director of Player Personnel Massachusetts '10 First Year at Maryland



BRENTON PETTY

Video Coordinator Fordham '18 Fifth Year at Maryland



KYLE TARP

Director of Basketball Performance UC Davis '06

14th Year at Maryland



Associate Head Athletic Trainer Baldwin-Wallace '96

or since zo to 11, maryland had
allowed 51-or-fewer points in 34
games including four last season
46 - Maryland has won 47
consecutive home openers dating
back to 1977-78
36 - games in a row won when
scoring 90+
22 - Kevin Willard was the first
coach in Maryland history to win
20 games in their first year
17th - Donta Scott is the 17th
Terp since 1995 to reach 1,000
points/500 rebounds for a career
15 - Maryland's recruiting class
ranked No. 15 overall nationally
headlined by the DMV trio of
Harris-Smith, Kaiser, Jr., and
Lamothe
15 - Maryland holds a 15-game
home win streak dating back to
last season.
10-0 - Maryland was just the
2nd team to post a 10-0 home
record in Big Ten Games; Purdue
in 2018-19 was the other; 8th

perfect home conference season

1st - Kevin Willard was the first

coach in program history to lead

the Terps to a national ranking in

their first season at the helm

for Maryland.

MATT CHARVAT

23rd Year at Maryland

4	

22

13

5

10



JORDAN GERONIMO

GP/GS

F • 6-6 • 225 • Sr. • Newark, NJ (St. Paul's School/Indiana)							
	GP/GS	PPG	RPG	BPG	FG%	3FG%	FT%
2023-24	8-6	6.3	4.1	0.8	.486	.100	.625
Career	90-12	4.0	2.9	0.6	.523	.279	.545
Career Highs	Pts: 15	3FG : 2	Reb : 13	Ast: 3	Stl: 2	Blk: 5	Min: 30

DONTA SCOTT **Q** E DON-TAY

F • 6-8 • 205 • 5th Yr. • Philadelphia, PA (Imhotep Charter)							
	GP/GS	PPG	RPG	SPG	FG%	3FG%	FT%
2023-24	8-8	9.3	4.1	1.0	.409	.333	.769
Career	137-122	10.2	5.4	0.7	.430	.335	.758
Career Highs	Pts: 25	3FG : 5	Reb: 12	Ast: 8	Stl: 4	Blk: 3	Min: 39



CAELUM SWANTON-RODGER

C • 6-11 • 220 • So. • Calgary, Alberta (Edge School)							
	GP/GS	PPG	RPG	BPG	FG%	3FG%	FT%
2023-24	6-0	2.2	2.3	1.0	.455	0	.375
Career	27-0	1.1	1.2	0.3	.571	0	.375
Career Highs	Pts: 4	3FG : 0	Reb: 5	Ast: 0	Stl: 1	Blk: 1	Min: 10



LUKAS SOTELL SO-TELL





OUICK FACTS

2	Joion
Location	College Park, Md.
Conference	Big Ten
Enrollment	40,709
Founded	1856
Colors	Red, White, Black, Gold
Nickname	Terrapins, Terps
Arena (Capacity)	XFINITY Center (17,950)
President Dr.	Darryll J. Pines (California '86)
Athletics Director	r Damon Evans (Georgia '92)
2022-23 Overall R	Record 22-13
2022-23 Big Ten F	Record 11-9 (T5th)
2023 Big Ten Tou	rnament Finish 2nd Round
Postseason Finis	h NCAA 2nd Round
First Year of Basi	ketball: 1910-11

Overall All-Time Record:

1.651-1.127 (.591) / 105th Year NCAA Tournament Appearances/Last:

			30 /	2023
National Champions		1 (2	2002)	
NCAA Final Fours:		2 (2001, 2	2002)
NCAA Elite Eights:	4 (1973,	1975,	2001, 2	2002)
NCAA Sweet 16:				14
(1958 1973 1	975 1980	1984	1985	1994

1995, 1998, 1999, 2001, 2002, 2003, 2016)

Conference Championships:

Tournament (4) — 1931, 1958, 1984, 2004; Regular Season (7)— T-1932, 1975, 1980. T-1995, 2002, T-2010, T-2020)