2023-24 PENN STATE MEN'S BASKETBALL



GAME 17 | PENN STATE AT #1 PURDUE | JAN. 13, 2024 | WEST LAFAYETTE, IND.

2023-24 SCHEDULE

| OCTOBER | | | | | | | |
|-----------------------|----------------|----------|--|--|--|--|--|
| 27 at Robert Morris # | | W, 68-5 | | | | | |
| NOVEMBER | | | | | | | |
| 6 | DELAWARE STATE | W, 79-45 | | | | | |

| 6 | DELAWARE STATE | W, 79-45 |
|----|---------------------|----------|
| 10 | LEHIGH | W, 74-65 |
| 14 | ST. FRANCIS (PA.) | W, 83-53 |
| 17 | MOREHEAD STATE | W, 74-51 |
| 23 | vs. #12 Texas A&M % | L, 77-89 |
| 24 | vs. Butler % | L, 78-88 |
| 26 | vs. VCU % | L, 74-86 |

DECEMBER

| 2 | BUCKNELL | L, 67-76 |
|----|--------------------|---------------|
| 6 | at Maryland* | L, 75-81 (OT) |
| 9 | OHIO STATE* | W, 83-80 |
| 16 | vs. Georgia Tech ^ | L, 81-82 (OT) |
| 21 | LE MOYNE | W, 72-55 |
| 29 | RIDER | W, 90-63 |

| JANU | <u>JARY</u> | |
|------|--------------------|----------|
| 4 | at Michigan State* | L, 61-92 |
| 7 | MICHIGAN* & | W, 79-73 |
| 10 | NORTHWESTERN* | L, 72-76 |
| 13 | at #1 Purdue* | 2:15 PM |
| 16 | #15 WISCONSIN* | 9 PM |
| 20 | at Ohio State* | Noon |
| 27 | MINNESOTA* | 6:30 PM |
| 31 | at Rutgers* | 8:30 PM |
| | | |

FEBRUARY

| 3 | at Indiana* | Noon |
|----|------------------|---------|
| 8 | IOWA* | 7 PM |
| 11 | at Northwestern* | 1 PM |
| 14 | MICHIGAN STATE* | 6:30 PM |
| 17 | at Nebraska* | Noon |
| 21 | #10 ILLINOIS*! | 6:30 PM |
| 24 | INDIANA* | Noon |
| 27 | at Iowa* | 9 PM |
| | | |

MARCH

| 2 | at Minnesota* | 3:15 PM |
|-------|--------------------|---------|
| 10 | MARYLAND* | 7:30 PM |
| 13-17 | Big Ten Tournament | |

- # Charity Exhibition Game benefiting Coaches vs. Cancer
 - % ESPN Events Invitational (Kissimmee, Fla.) ^ - Madison Square Garden (New York, N.Y.)
 - 8 The Palestra (Philadelphia, Pa.)
 - ! Rec Hall (University Park, Pa.)
 - * Big Ten Opponent HOME GAMES IN CAPS

STRATEGIC COMMUNICATIONS

| MBB Primary Contact Cell Phone Email | 610-937-4035 |
|--|--------------|
| MBB Secondary Contact | |

GAME DAY INFORMATION PENN STATE NITTANY LIONS

8-8 | 2-3 Big Ten





#1/1 PURDUE BOILERMAKERS

14-2 | 3-2 Big Ten

PENN STATE NITTANY LIONS

| Head Coach | Mike Rhoades (1st) |
|----------------|------------------------|
| 11000 000011 | Penn State Record: 8-8 |
| | Career Record: 381-197 |
| | 00.00000.0. 001.10. |
| NET Ranking | 126 |
| KenPom Ranking | 113 |
| | L1 |

#1/1 PURDUE BOILERMAKERS

| Head Coach | Matt Painter (19th) Purdue Record: 427-200 |
|----------------|--|
| NFT Ranking | Career Record: 452-205 |
| KenPom Ranking | L1 |

GAME COVERAGE

TV | Big Ten Network - Dave Revsine (pxp) & Robbie Hummel (analyst) RADIO | Penn State Sports Network - 103.7 FM & 1450 AM - Steve Jones & Dick Jerardi NATIONAL RADIO | Sirius XM Ch. 382 & SXM App Ch. 972

OPENING TIPS

- The Nittany Lions look to make history Saturday afternoon when Penn State travels to Mackey Arena to face #1 Purdue.
- Penn State sits 2-3 in Big Ten play with conference wins over Ohio State and Michigan. The Nittany Lions have erased double-digit deficits in both of their Big Ten wins this season.
- Kanye Clary is averaging a team-best 18.8 points per game, while Ace Baldwin Jr. has contributed 13.1 points, a team-best 4.4 assists and a Big Ten-best 2.9 steals per game. Baldwin Jr.'s 2.9 steals per game ranks fifth in the country.

IF PENN STATE BEATS #1 PURDUE

- Penn State would defeat the #1 team in the nation for the first time in program history.
 - The Nittany Lions would earn their first true road win of the Mike Rhoades era.

LAST GAME STARTING LINEUP

| #O KANYE CLARY | PPG | RPG | APG | MPG |
|---------------------------|------------|------------|----------------|------------|
| So. G 5-11 195 | 18.8 | 3.4 | 2.8 | 31.0 |
| #1 ACE BALDWIN JR. | PPG | RPG | APG | MPG |
| Sr. G 6-1 190 | 13.1 | 1.9 | 4.4 | 33.2 |
| #4 PUFF JOHNSON | PPG | RPG | APG | MPG |
| Sr. G/F 6-8 205 | 6.6 | 3.3 | 0.2 | 21.1 |
| #22 QUDUS WAHAB | PPG | RPG | APG | MPG |
| Gr. F 6-11 245 | 9.9 | 8.6 | 0.6 | 25.3 |
| #24 ZACH HICKS | PPG | RPG | APG 1.1 | MPG |
| Jr. F 6-8 200 | 6.3 | 3.3 | | 24.3 |

| NITTANY LION RESERVES | | | | | | | | |
|-----------------------|----------------------|------|----------|-------|-----|-----|-----|------|
| No. | Name | Pos. | Ht./Wt. | Elig. | PPG | RPG | APG | MPG |
| 2 | D'Marco Dunn | G | 6-5/195 | Jr. | 7.3 | 1.9 | 0.5 | 16.9 |
| 3 | Nick Kern Jr. | G | 6-6/200 | Jr. | 6.5 | 4.7 | 1.5 | 22.9 |
| 5 | Jameel Brown | G | 6-4/188 | So. | 3.7 | 0.3 | 0.0 | 8.0 |
| 6 | Bragi Guðmundsson | G | 6-5/175 | Fr. | 1.2 | 0.4 | 0.2 | 2.0 |
| 11 | Leo O'Boyle | F | 6-7/225 | Gr. | 2.6 | 1.3 | 0.3 | 13.5 |
| 12 | Favour Aire | F | 6-11/220 | So. | 0.7 | 0.3 | 0.0 | 2.2 |
| <u>14</u> | Demetrius Lilley | F | 6-10/245 | So. | 2.1 | 2.1 | 0.1 | 7.2 |
| <u>15</u> | Dan Conlan | G | 6-4/186 | Sr. | 0.4 | 0.4 | 0.0 | 1.6 |
| 21 | RayQuawndis Mitchell | G | 6-5/195 | Gr. | 2.5 | 1.3 | 0.2 | 9.4 |
| 33 | Andy Christos | G | 6-5/186 | Sr. | 0.0 | 0.3 | 0.0 | 1.4 |

PENN STATE QUICK FACTS

UNIVERSITY INFORMATION

| Location | University Park, Pa. |
|-----------------------------------|--------------------------|
| Founded | 1855 |
| Enrollment | |
| Nickname | Nittany Lions |
| School Colors | Blue and White |
| Conference | Big Ten |
| President | Dr. Neeli Bendapudi |
| VP For Intercollegiate Athletics. | Dr. Patrick Kraft |
| Deputy AD (MBB Administrator). | Adam Miller |
| Facility (Capacity)Bryo | e Jordan Center (15,261) |
| All-Time Record at BJC | 286-161 (28th season) |
| | |

MEN'S BASKETBALL STAFF

Head Coach....Mike Rhoades (Lebanon Valley College '95) Penn State Record: 8-8 (1st season) Career Record: 381-199 (20th season) Assoc. Head Coach......Jamal Brunt (Randolph-Macon '03) Assistant Coach..... Brent Scott (Rice '03) Assistant Coach.....Jimmy Martelli (Dickinson '05) Assistant to Head Coach Joe Crispin (Penn State '01) Chief of Staff.....Tiana Myers Rich (George Wash. '12) Dir. of Player Dev.....Clay Conner (Shippinsburg '18) Dir. of Operations Pat Dorney (Lebanon Valley Coll. '93) Dir. of Recruiting.....Brandon Rozzell (VCU '11) Video Coord.....Jake Szczecina (Misericordia '18) Grad. Assistant...... Cedric Blossom (Morgan State '16) Grad. Assistant......David Duda (East Stroudsburg '23) Justin Pisapia (West Virginia '23) Grad. Assistant..... Strength & Conditioning.....Greg Goldin (Canisius '11) Athletic Trainer..... ...Justin Pomar (Iowa State '14)

PROGRAM HISTORY

| First Year of Men's Basketba | II1897 |
|------------------------------|------------------------|
| No. of Seasons | 127 (128th in 2023-24) |
| All-Time Record | 1,553-1,250 |
| All-Time Big Ten Record | 185-367 |
| NCAA Tournament App./Last. | 10/2023 |
| NCAA Tournament Record | 10-12 |
| NIT App./Last | 11/2018 - champs |
| NIT Record | 27-9 |
| CBI App./Last | 1/2014 |
| CBI Record | 1-1 |
| | |

TEAM INFORMATION

| 2022-23 Record | 23-14 |
|------------------------------|---------------|
| | Home - 13-4 |
| | Away - 4-7 |
| | Neutral - 6-3 |
| Big Ten Record (finish) | 10-10 (t-9) |
| | Home - 6-4 |
| | Away - 4-6 |
| Letterwinners Returning/Lost | 5/11 |
| Starters Returning/Lost | 0/5 |
| Big Ten TournamentCham | pionship Game |
| PostseasonNCAA Tournament | Second Round |

#WEARE

| Men's Basketball (Witter | @PennStateWBB |
|-------------------------------|-----------------------|
| Men's Basketball Instagram | pennstateMBB |
| Men's Basketball Facebook | Penn State Basketball |
| Penn State Athletics Twitter | @GoPSUSports |
| Penn State Athletics Website. | gopsusports.com |
| Hashtags | #WeAre |
| | |

CONTACT

| Ticket Office Phone | 1-800-NITTANY |
|---------------------------------|---------------|
| Bryce Jordan Center Press Row | 814-863-3294 |
| Strategic Communications Office | 814-865-1757 |

HISTORIC OPPORTUNITY

The Nittany Lions have an opportunity to make history Saturday as Penn State looks for its first-ever win against the nation's top-ranked team.

Penn State is 0-14 all-time against the number one team in the nation. Penn State has come close before. The Nittany Lions took #1 Indiana to double-overtime in an 84-88 loss in 1993, fell by one point (49-50) at #1 Temple in 1988 and dropped a 50-56 game in overtime to #1 North Carolina in 1981.

COMEBACK CATS

Both of the Nittany Lions' conference victories have seen Penn State erase a double-digit deficit to come back and win.

The Nittany Lions trailed Michigan by 14 with 3:15 left in the first half on Jan. 7 at The Palestra in Philadelphia. Penn State spent the first 10 minutes of the second half on a 29-12 run to erase the double-digit Michigan advantage and rally back to win 79-73.

Penn State's first conference win of the season saw the Nittany Lions erase an 18-point second-half deficit to come back and beat Ohio State 83-80 on Dec. 9 in Happy Valley. Penn State caught fire for a 46-25 run in the game's final 15:30.

ALL ABOUT THE DEFENSE

Penn State's defense has been its biggest predictor of success so far this season. The Nittany Lions have allowed 60.6 points per game in their eight wins, compared to 83.8 points per game in their eight losses.

Penn State owns a +7.8 turnover margin and has held its opponents to a 38.3 FG% in its eight wins. The Nittany Lions have allowed their opponents to shoot 51.4% from the field in their eight losses, with a slim +2.8 turnover margin.

TURN UP THE PRESSURE

The Nittany Lions have forced their opponents into 16.75 turnovers per game, a mark that leads the Big Ten and ranks 14th in the nation. Penn State forced a season-high 29 turnovers in its win over Morehead State on Nov. 17.

The Nittany Lions have scored an average of 17.8 points off turnovers per game thus far this season, while Penn State's opponents have only scored 11.1 points per game off Nittany Lion turnovers. Penn State's +5.2 turnover margin ranks seventh in the country.

BENCH POINTS

The Nittany Lions are 6-0 this season when Penn State's bench scores more than 25 points. Penn State is 2-8 when its bench scores 25 or less points.

SOPHOMORE LEAP

Sophomore guard Kanye Clary has seen the largest increase in scoring production by any Big Ten player between last season and this season. The Virginia Beach, Va. native played limited minutes as a freshman behind Penn State's veteran 2022-23 backcourt that included two 2023 NBA Draft picks and five 1,000-point scorers.

Clary's 18.8 points per game leads the team and ranks fifth in the Big Ten. He has scored in double figures in 13 games this season, including nine 20-plus point efforts, while leading the team in scoring in 13 of Penn State's 16 games.

| Clary Stat | 23-24 | 22-23 | Increase |
|------------|-------|-------|----------|
| PPG | 18.8 | 3.7 | +15.1 |
| FG% | 48.7% | 43.4% | +5.3% |
| RPG | 3.4 | 0.9 | +2.5 |
| APG | 2.8 | 0.7 | +2.1 |
| MPG | 31.0 | 10.4 | +20.6 |
| | | | |

GOT AN ACE UP OUR SLEEVE

Senior point guard Ace Baldwin Jr. has stuffed the stat sheet through his first 16 games as a Nittany Lion, averaging 13.1 points per game, a team-best 4.4 assists per contest and a Big Ten-best 2.9 steals per game. His 2.9 steals per game ranks fifth in the nation. Baldwin Jr. collected a Bryce Jordan Center facility record and Penn State single-game program recordtying eight steals in Penn State's most recent game against Northwestern.

He scored his 1,000th career point on Dec. 29 in Penn State's win over Rider. Baldwin Jr. sits just 11 assists away from reaching the 500 career assists mark. His 229 career steals rank third amongst active Division I players.

Baldwin Jr. has come up clutch as of late. He made a pair of game-tying free throws with four seconds to play to force overtime on the road at Maryland on Dec. 6. The guard then scored both the game-tying and go-ahead baskets in the final minute of Penn State's 83-80 comeback victory over Ohio State on Dec. 9. Baldwin Jr. then came up with a clutch steal with 13 seconds left in regulation to help force overtime against Georgia Tech on Dec. 16.

BIG O

Graduate student Qudus Wahab owns career marks of 1,188 points and 875 rebounds, making him one of just 25 active Division I players with upwards of 1,000 points and 800 rebounds.

Wahab is shooting a team-best and career-high 66.7 percent from the field this season. He tallied his first double-double of conference play in Penn State's most recent game against Northwestern, finishing with 13 points and 10 rebounds.

GAME 17 | PENN STATE AT #1 PURDUE | PAGE 3

ALL RHOADES LEAD TO HAPPY VALLEY

Mike Rhoades was announced as the 15th men's basketball head coach in Penn State history on March 29, 2023.

Rhoades came to Penn State following a six-year stint as the head coach at VCU in which he guided the Rams to three NCAA Tournament appearances, a 129-60 overall record and 72-32 Atlantic 10 Conference record.

In his 19 seasons as a collegiate head coach prior to arrival at Penn State, Rhoades, a Mahanoy City, Pennsylvania native, produced a 373-189 record, a winning percentage of .664, seven NCAA Tournament appearances and nine national postseason appearances.

ALLOW US TO REINTRODUCE OURSELVES

Mike Rhoades and his Nittany Lion coaching staff signed 10 players in a matter of 59 days upon arrival to Happy Valley this spring to build the 2023-24 Penn State roster.

Penn State returns just three scholarship players (Jameel Brown, Kanye Clary and Demetrius Lilley) and two walk-ons (Andy Christos and Dan Conlan) from the 2022-23 roster.

Rhoades and his staff signed nine transfers and one freshman in a span of 59 days from April to June, listed in order from first to last signing below:

Ace Baldwin Jr. - VCU Nick Kern Jr. - VCU Zach Hicks - Temple Puff Johnson - North Carolina Qudus Wahab - Georgetown Leo O'Boyle - Lafayette RayQuawndis Mitchell - Kansas City Bragi Guðmundsson - Freshman Favour Aire - Miami (Fla.) D'Marco Dunn - North Carolina

LIONS IN THE LEAGUE

Penn State is well-represented on 2023-24 NBA rosters. Three Nittany Lion alumni are on NBA rosters, while two others are in the front office and coaching ranks:

Lamar Stevens '20 - Boston Celtics - Fourth season in NBA

- Signed with Boston in September after 3 seasons with Cleveland Jalen Pickett '23 - Denver Nuggets - Rookie season
- Drafted as No. 32 overall pick by Nuggets in 2023 NBA Draft Seth Lundy '23 - Atlanta Hawks - Rookie season
- Drafted as No. 46 overall pick by Hawks in 2023 NBA Draft Calvin Booth '98 - General Manager - Denver Nuggets
- Front office mastermind behind Denver's first title run in franchise history in 2023

Andrew Jones '11 - Assistant Coach - Toronto Raptors

- First season with Raptors after previous stops with Pistons, 76ers

The Nittany Lions also currently have three players on NBA G League rosters:

Andrew Funk M'23 - Grand Rapids Gold - Affiliate of Denver Nuggets Josh Reaves '19 - Rio Grand Valley Vipers - Affiliate of Houston Rockets Izaiah Brockington '21 - Birmingham Squadron - Affiliate of New Orleans Pelicans

THE OPPOSITION

SCOUTING #1 PURDUE

- The top-ranked Boilermakers are 14-2 on the season and 3-2 in conference play. Purdue is coming off its second loss of the season in its most recent game, a 72-88 road loss at Nebraska. The Boilermakers' only other loss of the season came in the form of an 88-92 overtime defeat at Northwestern on Dec. 1.
- Defending National Player of the Year Zach Edey leads Purdue with 21.8 points and 10.4 rebounds per game. Braden Smith (12.8 ppg), Lance Jones (11.1 ppg) and Fletcher Loyer (11.0 ppg) follow.

AGAINST THE BOILERMAKERS

- Penn State and Purdue meet for the first time since last season's Big Ten Tournament Championship game.
- The Boilermakers own a 46-13 advantage in the all-time series, including a 24-3 edge in West Lafayette, Ind.
- Purdue has won each of the last seven matchups between the two teams.
- Penn State trimmed a 17-point deficit down to one in the final minute, but came up just short of completing the comeback in a 67-65 loss to top-seeded Purdue in the 2023 Big Ten Tournament Championship game at the United Center in Chicago. The Boilermakers also won both of last season's regular-season meetings.

BY THE NUMBERS

| STATISTIC | PENN STATE | PURDUE |
|-------------------------|------------|--------|
| Scoring Offense | 76.2 | 84.4 |
| Scoring Defense | 72.2 | 69.0 |
| Scoring Margin | +4.0 | +15.4 |
| Field Goal Pct. | 43.2 | 48.9 |
| Field Goal Pct. Defense | 44.9 | 40.3 |
| Free Throw Pct. | 74.3 | 72.4 |
| 3FG Made Per Game | 7.4 | 8.7 |
| 3FG Pct. | 29.7 | 39.4 |
| 3FG Pct. Defense | 31.6 | 30.7 |
| Rebounding | 33.1 | 40.8 |
| Rebounding Allowed | 38.0 | 30.1 |
| Rebounding Margin | -4.9 | +10.7 |
| Assists | 11.5 | 18.6 |
| <u>Steals</u> | 9.4 | 5.8 |
| Turnovers | 11.5 | 12.1 |

INSIDE THE SERIES

| Overall: | Purdue leads, 46-13 |
|--------------------------|-------------------------------|
| Last Meeting: | March 12, 2023 - Purdue 67-65 |
| Current Streak: | Purdue, 7 |
| Against Purdue at Home | e: 10-16 |
| Against Purdue on the I | Road: 3-24 |
| Neutral Locations vs. Po | urdue: 0-6 |

Last Five Meetings:

| Purdue 67-65 |
|--------------|
| Purdue 80-60 |
| Purdue 76-63 |
| Purdue 69-61 |
| Purdue 74-67 |
| |

PAGE 4 | GAME 17 | PENN STATE AT #1 PURDUE

FUTURE SURE LOOKS BRIGHT

Mike Rhoades and his Penn State staff signed the 31st-ranked recruiting class in the nation (per Rivals) on National Signing Day on Nov. 8.

Jahvin Carter: 6-3 Guard - Alcoa, Tenn. Ranked as No. 2 player in state of Tennessee. 2,000-point scorer who led Alcoa High School to first state championship in 56 years as tournament MVP.

Miles Goodman - 6-11 Forward - Seattle, Wash. Second-highest ranked signee in program history. Rivals Top-100 prospect out of SoCal Academy.

Dominick Stewart - 6-5 Guard - Ocean Springs, Miss.

Sharpshooter that ranks as a top-35 combo guard in the 2024 class. Earned All-Breakout Team honors at 2023 Peach Jam.

ISLAND TIME

Penn State got a valuable head start on the 2023-24 campaign as the Nittany Lions took a seven-day foreign tour to the Bahamas this August for two exhibition games. Penn State opened the foreign tour with a 113-65 win over the Bahamas Pirates on Aug. 8, before earning a 103-77 victory over University of Victoria (Canada) on Aug. 10.

HISTORIC 2022-23 SEASON

The Nittany Lions completed one of the finest seasons in program history in 2022-23 as Penn State finished 23-14 overall and advanced to the second round of the NCAA Tournament.

Penn State won its first NCAA Tournament game since 2001 when the 10th-seeded Nittany Lions dismantled seventh-seeded Texas A&M 76-59 in the first round of the Midwest Regional in Des Moines, Iowa on March 16. The Nittany Lions made their first NCAA Tournament appearance since 2011.

Penn State also advanced to the Big Ten Tournament Championship game for the first time since 2011, and put together just the 12th 20-plus win season in program history.

CAREER MILESTONE WATCH

855

1.200 Points **Current Mark** Qudus Wahab 1.188 1,100 Points **Current Mark** Leo O'Boyle 1,069 Ace Baldwin Jr. 1.039 1.000 Points **Current Mark**

Current Mark 900 Rebounds Qudus Wahab 875

RayQuawndis Mitchell

500 Assists **Current Mark** Ace Baldwin Jr. 489

250 Steals **Current Mark** Ace Baldwin Jr. 229

250 3-Pointers **Current Mark** Leo O'Bovle 205

200 3-Pointers **Current Mark** Zach Hicks 166

MEDIA INFORMATION

RHOADES AVAILABILITY

Penn State head coach Mike Rhoades will be available for weekly media sessions during the regular season. Interview requests outside of these availabilities should be arranged through Chelsea Vielhauer in the Strategic Communications office.

PLAYER INTERVIEWS

All student-athlete interviews must be arranged through Chelsea Vielhauer at least 72 hours in advance. Interviews will not be granted on game day prior to tip-off. Player phone numbers will not be released. Following games, requested Penn State student-athletes will be made available. The Penn State locker room is closed.

CREDENTIALS

Press credentials are issued to accredited members of the working media only. Requests for credentials should be directed to Chelsea Vielhauer at least one week in advance of each game. Press credentials can be picked up at the media entrance to the Bryce Iordan Center

PHOTOGRAPHERS

A photo pass must be issued to gain access courtside in the Bryce Jordan Center. Please contact Chelsea Vielhauer one week in advance for photo passes. Courtside photographers must follow NCAA guidelines.

RADIO NETWORKS

The Penn State Sports Network originates from the first row of Booth C23 in the press area. Visiting radio stations are located on the first row of Booth C22 in the press area. Visiting radio is provided Ethernet, POTS and ISDN connections.

PRESS ROW SEATING

The press seating area is located atop section 122 and 123 of the Bryce Jordan Center. Please allow several minutes when taking the elevator to the press room or media seating areas.

GAME NOTES

Game notes will be provided at least 24 hours in advance of each game. Penn State, Big Ten and opposing team game notes will be available online. If you would like to receive game notes via email, please contact Chelsea Vielhauer in the Strategic Communications office.

MEDIA SCHEDULE: JANUARY 8-14

| MONDAY | TUESDAY | WEDNESDAY | THURSDAY | FRIDAY | SATURDAY | SUNDAY |
|--------|---|-----------------------------------|----------|--------|-------------------------------|--------|
| | Weekly Media Availability | Penn State vs. Northwestern | | | Penn State at #1 Purdue | |
| | 1:45 PM: Mike Rhoades 2:05 PM: Players | 6:30 PM Big Ten Network | | | 2:15 PM Big Ten Network | |
| | BJC Green Room | Postgame Availability | | | Postgame Availability | |

NATIONAL POLLS

APTOP25

| Rank | Team | Record | Pts. | Prev. | | | |
|------------|---|--------|------|-----------|--|--|--|
| 1. | Purdue (54) | 14-1 | 1566 | 1 | | | |
| 2. | Houston (7) | 14-0 | 1486 | 3 | | | |
| 3. | Kansas (2) | 13-1 | 1481 | 2 | | | |
| 4. | UConn | 13-2 | 1335 | 4 | | | |
| 5. | Tennessee | 11-3 | 1291 | 5 | | | |
| 6. | Kentucky | 11-2 | 1253 | 6 | | | |
| 7. | North Carolina | 11-3 | 1213 | 8 | | | |
| 8. | Arizona | 12-3 | 1107 | 9 | | | |
| 9. | Oklahoma | 13-1 | 1023 | 11 | | | |
| 10. | Illinois | 11-3 | 924 | 9 | | | |
| 11. | Marquette | 11-4 | 869 | 7 | | | |
| | Duke | 11-3 | 869 | 14 | | | |
| 13. | Memphis | 13-2 | 843 | <u>15</u> | | | |
| 14. | Baylor | 12-2 | 787 | 18 | | | |
| <u>15.</u> | Wisconsin | 11-3 | 663 | 21 | | | |
| 16. | Auburn | 12-2 | 559 | 25 | | | |
| 17. | Colorado State | 13-2 | 436 | 13 | | | |
| 18. | BYU | 12-2 | 426 | 12 | | | |
| 19. | San Diego State | 13-2 | 386 | RV | | | |
| 20. | Utah State | 14-1 | 241 | RV | | | |
| 21. | Clemson | 11-3 | 219 | 16 | | | |
| 22. | Creighton | 11-4 | 187 | RV | | | |
| 23. | Gonzaga | 11-4 | 185 | 24 | | | |
| <u>24.</u> | Florida Atlantic | 11-4 | 165 | 17 | | | |
| 25. | Texas | 11-3 | 148 | 20 | | | |
| Others | Others receiving votes: Dayton 126, Ole Miss 125, James | | | | | | |

Others receiving votes: Dayton 126, Ole Miss 125, James Madison 98, Cincinnati 79, Nevada 77, Texas Tech 62, Wake Forest 38, Grand Canyon 35, Seton Hall 34, South Carolina 29, Miami 27, St. John's 18, Iowa State 16, Colorado 8, Alabama 7, NC State 7, **Michigan State 7**, Providence 6, Caron / LTDL3 Northwestern 2 Ltd - 6, Priving Caro Oregon 4, TCU 3, **Northwestern 3**, Utah 2, Princeton 2

COACHES POLL

| Rank | Team | Record | Pts. | Prev. |
|---|------------------|--------|------|----------|
| 1. | Purdue (21) | 14-1 | 788 | 1 |
| <u>2.</u> | Houston (10) | 14-0 | 762 | 3 |
| <u>3.</u> | Kansas (1) | 13-1 | 754 | 2 |
| 4. | UConn | 13-2 | 685 | 4 |
| 5. | Tennessee | 11-3 | 661 | 5 |
| 6. | Kentucky | 11-2 | 628 | <u>6</u> |
| 7. | North Carolina | 11-3 | 592 | 9 |
| 8. | Arizona | 12-3 | 556 | 10 |
| 9. | Oklahoma | 13-1 | 490 | 11 |
| <u> 10.</u> | Illinois | 11-3 | 455 | <u>8</u> |
| 11. | Duke | 11-3 | 446 | 13 |
| 12. | Marquette | 11-4 | 428 | 7 |
| 13. | Memphis | 13-2 | 410 | 15 |
| 14. | Baylor | 12-2 | 378 | 18 |
| <u> 15. </u> | Wisconsin | 11-3 | 341 | 21 |
| 16. | Auburn | 12-2 | 301 | 24 |
| 17. | BYU | 12-2 | 251 | 12 |
| 18. | Colorado State | 13-2 | 221 | 14 |
| 19. | San Diego State | 13-2 | 198 | RV |
| 20. | Creighton | 11-4 | 147 | RV |
| 21. | Gonzaga | 11-4 | 146 | RV |
| <u>22.</u> | Clemson | 11-3 | 133 | 16 |
| 23. | Utah State | 14-1 | 77 | RV |
| | Ole Miss | 13-1 | 77 | 19 |
| <u>25.</u> | Florida Atlantic | 11-4 | 58 | 17 |

Others receiving votes: Texas 55, Nevada 45, Cincinnati 36, Dayton 33, Iowa State 33, James Madison 32, Grand Canyon 30, Miami 24, TCU 23, Wake Forest 21, Texas Tech 18, **Ohio State 12**, Seton Hall 11, Alabama 9, St. John's 8, Providence 7, Michigan State 7, Indiana State 5, South Carolina 3, Princeton 2, Villanova 1, New Mexico 1, Northwestern 1

STARTING LINEUPS

| OPP. | G | G | G | G/F | F | Rec |
|-------------------|-------------|-------|----------|---------|-------|-----|
| at RMU (Exh.) | Baldwin Jr. | Clary | Kern Jr. | Hicks | Wahab | |
| Delaware State | Baldwin Jr. | Clary | Kern Jr. | Hicks | Wahab | 1-0 |
| Lehigh | Clary | Dunn | Kern Jr. | Hicks | Wahab | 1-0 |
| St. Francis (Pa.) | Baldwin Jr. | Clary | Kern Jr. | Hicks | Wahab | 2-0 |
| Morehead State | Baldwin Jr. | Clary | Kern Jr. | Hicks | Wahab | 3-0 |
| vs. #12 Texas A&M | Baldwin Jr. | Clary | Kern Jr. | Hicks | Wahab | 3-1 |
| vs. Butler | Baldwin Jr. | Clary | Kern Jr. | Hicks | Wahab | 3-2 |
| vs. VCU | Baldwin Jr. | Clary | Kern Jr. | Hicks | Wahab | 3-3 |
| Bucknell | Clary | Hicks | Johnson | O'Boyle | Wahab | 0-1 |
| at Maryland | Baldwin Jr. | Clary | Johnson | Hicks | Wahab | 0-1 |
| Ohio State | Baldwin Jr. | Clary | Johnson | Hicks | Wahab | 1-1 |
| vs. Georgia Tech | Baldwin Jr. | Clary | Johnson | Hicks | Wahab | 1-2 |
| Le Moyne | Baldwin Jr. | Clary | Johnson | Hicks | Wahab | 2-2 |
| Rider | Baldwin Jr. | Clary | Johnson | Hicks | Wahab | 3-2 |
| at Michigan St. | Baldwin Jr. | Clary | Johnson | Hicks | Wahab | 3-3 |
| Michigan | Baldwin Jr. | Clary | Johnson | Hicks | Wahab | 4-3 |
| Northwestern | Baldwin Jr. | Clary | Johnson | Hicks | Wahab | 4-4 |

MISCELLANEOUS STATISTICS

| Games Led Penn State in Scoring* | |
|-----------------------------------|----|
| Clary | |
| Baldwin Jr. | |
| Wahab | |
| Games Led Penn State in Rebounds* | |
| Wahab | 13 |
| Hicks | |
| Kern Jr | |
| Games Led Penn State in Assists* | |
| Baldwin Jr | 1 |
| Clary | 6 |
| Hicks | |
| Games Double-Figure Scoring | |
| Clary | 13 |
| Baldwin Jr. | |
| Dunn | |
| Wahab | |
| Hicks | |
| Johnson | 5 |
| Kern Jr | 5 |
| Brown | |
| O'Boyle | |
| Games With 20 or more Points | |
| Clary | Ę |
| Baldwin Jr | |
| Brown | |
| Games With 10 or more Rebounds | |
| Wahab | |
| Games With 5 or more Assists | |
| Baldwin Jr | 8 |
| Clary | |
| Double-Doubles | |
| | |

^{* -} includes tied for team lead

PAGE 6 | GAME 17 | PENN STATE AT #1 PURDUE

2-5 6-3

4-3 3-3 1-2 0-0 0-0

1-1 1-0 1-0 0-2 1-2 3-1 1-2

8-3 0-4 0-1

0-1 0-1 2-3 1-0 1-0 2-0 1-1 0-1

| PENN STATE WHEN | | NITTANY LIONS |
|------------------------------------|-----|-------------------------|
| Played at home (BJC) | 7-2 | By Time |
| Played on the road | 0-2 | |
| Played at a neutral location | 1-4 | |
| vs. Top 10 teams | 0-0 | By Month |
| vs. Top 25 teams | 0-1 | November |
| • | | December |
| Games decided by 3 points or less | 1-1 | January |
| Games decided by 4-10 points | 2-4 | February |
| Games decided by 11-19 points | 1-2 | March |
| Games decided by 20 points or more | 4-1 | Du Dav |
| Led at the half | F-9 | By Day Sunday |
| Trailed at the half | 2-5 | |
| Was tied at the half | 1-0 | |
| Went to overtime | 0-2 | - |
| Went to double overtime | 0-0 | Thursday |
| Welle to double over time | 0.0 | Friday |
| Scored 90 or more points | 1-0 | Saturday |
| Scored 80-89 points | 2-1 | Saturday |
| Scored 70-79 points | 5-5 | By Uniform Color |
| Scored 60-69 points | 0-2 | _ |
| Scored 50-59 points | 0-0 | |
| Scored fewer than 50 points | 0-0 | 5 |
| Allowed 90 or more points | Π-1 | Vs. The Conferences |
| Allowed 80-89 | 1-5 | |
| Allowed 70-79 | 1-2 | Atlantic 10 |
| Allowed 60-69 | 2-0 | |
| Allowed 50-59 | 3-0 | Big Ten |
| Allowed fewer than 50 points | 1-0 | MAAC MEAC |
| Shot 50% or more | 1-1 | |
| Shot 40-49% | 5-4 | * * = = |
| Shot 30-39% | 1-3 | |
| Shot under 30% | 1-0 | SEC |
| Allowed 50% or more | 1-6 | |
| Allowed 40-49% | 1-1 | |
| Allowed 30-39% | 5-1 | |
| Allowed under 30% | 1-0 | |
| Shot better from the field | 6-1 | |
| Shot same/worse from the field | 2-7 | |
| Shot better from the FT line | 4-4 | |
| Shot same/worse from the FT line | 4-4 | |
| Outrebounded opponents | 2-2 | |
| Was outrebounded | 5-6 | |
| Tied opponent in rebounding | 1-0 | |
| Committed fewer turnovers | 7-6 | |
| Committed more turnovers | 1-2 | |
| Turnovers are even | 0-0 | |
| Committed 15 or more turnovers | 3-1 | |
| Committed 14 or less turnovers | 5-7 | |
| Records 7 or more steals | 8-4 | |
| Records 6 or less steals | 0-4 | |
| PSU wins the tip | 4-5 | |
| Opponent wins the tip | 4-3 | |
| | | |

BIG TEN STANDINGS

Through games on Jan. 11

| | Big Ten | | Overall | |
|--------------|---------|------|---------|------|
| | W-L | Pct. | W-L | Pct. |
| Wisconsin | 4-0 | 1.00 | 12-3 | .800 |
| Illinois | 3-1 | .750 | 12-3 | .800 |
| Minnesota | 3-1 | .750 | 12-3 | .800 |
| Northwestern | 3-1 | .750 | 12-3 | .800 |
| Nebraska | 3-2 | .600 | 13-3 | .813 |
| Purdue | 3-2 | .600 | 14-2 | .875 |
| Indiana | 3-2 | .600 | 11-5 | .688 |
| Maryland | 2-3 | .400 | 10-6 | .625 |
| Penn State | 2-3 | .400 | 8-8 | .500 |
| Ohio State | 2-3 | .400 | 12-4 | .750 |
| Iowa | 1-3 | .250 | 9-6 | .600 |
| Rutgers | 1-3 | .250 | 9-6 | .600 |
| Michigan St. | 1-4 | .200 | 9-7 | .563 |
| Michigan | 1-4 | .200 | 6-10 | .375 |



This Week Around the B1G

| Saturday, Jan. 13 Northwestern at WisconsinNoon Penn State at Purdue2:15 PM |
|--|
| Sunday, Jan. 14 Rutgers at Michigan StateNoon Maryland at Illinois2 PM |
| Monday, Jan. 15 Ohio State at Michigan |
| Tuesday, Jan. 16 Purdue at Indiana |
| Wednesday, Jan. 17 Nebraska at Rutgers |
| Thursday, Jan. 18 Minnesota at Michigan State |

B1G Media Services

Big Ten Weekly Release/Statistics

The Big Ten Conference men's basketball release, with standings and statistics, is available at www. bigten.org.

Big Ten Player of the Week

The Big Ten Conference announces Players of the Week every Monday during the regular season.

Big Ten Tournament

The 2024 Big Ten Men's Basketball Tournament is scheduled for March 13-17 at the Target Center in Minneapolis. For media credential information, contact the Big Ten Conference office at (847) 696-1010 ext. 146.

THE LAST TIME...

| TEAM | WON / LOSS |
|-------------------------------|--|
| PLAYED TOP 25 TEAM | 11/23/23 vs. No. 12 Texas A&M (77-89) |
| BEAT TOP 25 TEAM | 3/16/23 vs. No. 17 Texas A&M (76-59) |
| BEAT TOP 25 TEAM ROAD | 12/10/22 at No. 17 Illinois (74-59) |
| BEAT TOP 10 TEAM | 2/12/19 vs. No. 6 Michigan (75-69) |
| BEAT TOP 5 TEAM | 12/10/19 vs. No. 4 Maryland (76-69) |
| BEAT A BIG TEN TEAM BY 20+ | 1/29/23 vs. Michigan (83-61) |
| WON IN OVERTIME | 3/10/23 vs. Northwestern (67-65 (ot)) |
| LOST IN OVERTIME | 12/16/23 vs. Georgia Tech (L, 82-81 (ot)) |
| PLAYED DOUBLE OVERTIME | 11/29/22 at Clemson (L, 101-94 (2ot)) |
| PLAYED TRIPLE OVERTIME | 2/1/17 at indiana (L, 110-102 (30t)) |
| NEVER TRAILED | 12/29/23 vs. Rider (90-63) |
| CAME FROM 20+ DOWN TO WIN | 3/15/95 (NIT) vs Miami (62-56) (-20) |
| CAME FROM 15+ DOWN TO WIN | 12/9/23 vs. Ohio State (55-37, 15:31 2H) (-18) |
| CAME FROM 10-14 DOWN TO WIN | 1/7/24 vs. Michigan (22-36) (-14) |
| WON BIG TEN ROAD | 3/1/23 at Northwestern (68-65 (ot)) |
| | 3/11/23 vs. No. 19 Indiana (77-73) |
| WON TOP 25 BIG TEN ROAD | 12/10/22 at No. 17 Illinois (74-59) |
| WON NON-CONFERENCE ROAD | 12/8/20 at No. 15 Virginia Tech (75-55) |
| | 3/16/23 vs. No. 17 Texas A&M, NCAAT (76-59) |
| LOST BIG TEN AT HOME | 1/10/24 vs. Northwestern (72-76) |
| LOST NON-CONFERENCE AT BJC | 12/2/23 vs. Bucknell (67-76) |
| LOST NON-CONFERENCE AT REC HA | LL 12/14/13 vs. Princeton (71-69 (ot)) |

| TEAM 9 | CORING |
|--|---|
| SCORED 100+ | 2/1/17 at Indiana (102 (3ot)) |
| ALLOWED 100+ | 11/29/22 at Clemson, (101 (2ot)) |
| BOTH TEAMS SCORED 100+ | 2/1/17 at Indiana (L, 110-102 (3ot)) |
| SCORED 90+ | 12/29/23 vs. Rider (90) |
| ALLOWED 90+ | 1/4/24 at Michigan State (92) |
| SCORED 80+ | 12/29/23 vs. Rider (90) |
| CONSECUTIVE GAMES SCORING 80+ | |
| 3: 12/20/19 vs. Central Conn. State (87), 12 | 2/20/19 vs. Cornell (90) & 1/4/20 vs. lowa (89) |
| | d Eastern Shore (84), 11/9/19 vs. Wagner (91) |
| | Georgetown (81) & 11/19/19 vs. Bucknell (98) |
| SCORED UNDER 50 | 1/24/23 at Rutgers (45) |
| SCORED UNDER 40 | 2/21/15 at Northwestern (39) |
| SCORED 60+ IN A HALF | |
| SCORED 50+ IN FIRST HALF | 2/14/23 vs. Illinois (53) |
| SCORED 50+ IN SECOND HALF | 1/7/24 vs. Michigan (52) |
| SCORED 45+ IN FIRST HALF | 11/14/23 vs. St. Francis (Pa.) (46) |
| | 12/7/05 vs. UMKC (50) |
| OPP SCORED 45 OR LESS | 11/6/23 vs. Delaware State (45) |
| CONSECUTIVE OPP BELOW 45 | 2009 at Temple (45) & UMBC (42) |
| OPP SCORED 40 OR LESS | 3/6/14 at Northwestern (32) |
| CONSECUTIVE OPP BELOW 40 | 2007 vs. Princeton (38) & Denver (39) |
| OPP SCORED 10 OR LESS IN HALF | 12/15/07 Denver (10) |
| OPP SCORED 15 OR LESS IN HALF | 2/7/15 Nebraska (13) |

| INDIVIDUAL SCORING | | |
|---|---|--|
| PLAYER 40+ POINTS | Jalen Pickett (41) vs. Illinois, 2/14/23 | |
| PLAYER 35+ POINTS | Jalen Pickett (41) vs. Illinois, 2/14/23 | |
| PLAYER 30-34 POINTS | Jalen Pickett (32) at Minnesota, 2/18/23 | |
| 3 PLAYERS 20+ POINTS | Wynter, Lundy & Pickett at Clemson, 11/29/22 (2ot) | |
| 2 PLAYERS 20+ POINTS | Kanye Clary (22) & Jameel Brown (20) vs. Delaware State, 11/6/23 | |
| 6+ PLAYERS 10+ POINTS | 12/6/20 vs. Seton Hall (6) | |
| 5+ PLAYERS 10+ POINTS | 12/9/23 vs. Ohio State (5) | |
| 2+ PLAYERS DOUBLE-DOUBLES | 1/31/22 vs. lowa | |
| John Harrar (19 pts/10 reb) & Seth Lundy (17 pts/11 reb | | |
| NITTANY LION TRIPLE DOUBLE | 11/14/22 by Jalen Pickett vs. Butler | |
| | (15 points, 10 rebounds, 11 assists) | |

| TEAM SHOOTING PERCENTAGES | | | |
|---------------------------|--|--|--|
| SHOT 60%+ FG | 11/19/19 vs. Bucknell (60.0%) | | |
| SHOT 60%+ FG IN BIG TEN | 1/3/06 vs Northwestern (64.0%) | | |
| SHOT 50%+ FG IN BIG TEN | 3/9/23 vs. Illinois (51.8%) | | |
| SHOT 70% IN HALF | 11/10/22 vs. Loyola Maryland (19-27, 70.4%) | | |
| SHOT 60% IN HALF | 12/9/23 vs. Ohio State (20-33, 60.6%) | | |
| SHOT UNDER 30% | 11/17/23 vs. Morehead State (19-64, 29.7%) | | |
| SHOT 70%+ FROM 3PT | PSU record - 1/25/18 at 13/13 Ohio State, (11-14, 78.6%) | | |
| SHOT 60%+ FROM 3PT | 11/28/10 vs. Furman (12-19, 63.2%) | | |
| SHOT 50%+ FROM 3PT | 3/16/23 vs. Texas A&M (13-22, 59.1%) | | |
| SHOT 95%+ FROM FT | 1/8/23 vs. Purdue (3-3, 100%) | | |
| SHOT 90%+ FROM FT | 12/6/23 at Maryland (19-21, 90.5%) | | |
| SHOT 85% FROM FT | 12/6/23 at Maryland (19-21, 90.5%) | | |
| SHOT 40% OR LESS FT | 2/5/23 at Nebraska (1-4, 25.0%) | | |
| SHOT 0.0% FT | 1/3/12 at Wisconsin (0-1, 0.0%) | | |
| OPP SHOT 60%+ FG | 1/10/24 vs. Northwestern (61.4%) | | |
| OPP SHOT BELOW 30% FG | 11/6/23 vs. Delaware State (19-66, 28.8%) | | |
| OPP SHOT 0.0% 3FG | 12/17/17 at George Mason (0-14) | | |

| T) |
|-----|
| 15) |
| 23) |
| 20) |
| 20) |
| |

TEAM STEALS, ASSISTS, TURNOVERS & BLOCKS

| 15+ STEALS | 11/28/20 vs VMI (18) |
|---------------------------------|---|
| 10+ STEALS | 1/10/24 vs. Northwestern (14) |
| 30+ ASSISTS | 12/30/06 vs. VMI (36) |
| 20+ ASSISTS | 1/29/23 vs. Michigan (20) |
| CONSEC. GAMES/ 20+ ASSISTS: | |
| 11/10/22 vs. Loy | ola Maryland (21), 11/7/22 vs. Winthrop (24) |
| 5 OR FEWER TURNOVERS | 2/23/23 at Ohio State (4) |
| CONSEC. GAMES/ 5 OR FEWER TURNO | VERS: |
| 12/18/22 | vs. Canisius (3), 12/22/22 vs. Quinnipiac (3) |
| 20 + TURNOVERS | 11/6/23 vs. Delaware State (21) |
| OPP 25+ TURNOVERS | 11/17/23 Morehead State (29) |
| 10+ BLOCKS | 12/20/19 vs. Central Conn. (10) |
| 10 PLAYERS 10+ MINUTES | 11/17/23 vs. Morehead State (10) |
| NITTANY LION TRIPLE DOUBLE | 11/14/22 by Jalen Pickett vs. Butler |
| | |

| MISCELLANEOUS INDIVIDUAL STATS | | |
|---------------------------------|---|--|
| PLAYER 20+ REBOUNDS | John Harrar (20) vs. Northwestern, 2/25/22 | |
| PLAYER 15+ REBOUNDS | Qudus Wahab (18) vs. Lehigh, 11/10/23 | |
| PLAYER 10+ ASSISTS | Jalen Pickett (11) at Northwestern, 3/1/23 | |
| PLAYER 5+ STEALS | Jamari Wheeler (5) vs. VMI, 11/28/20 | |
| PLAYER 5+ BLOCKS Mike | Watkins (5) vs. Central Conn. State, 12/20/19 | |
| PLAYER 5+ BLOCKS, Consec. Games | Mike Watkins (5) vs. Albany, 11/11/16; | |
| | Duquesne, 11/13/16 | |
| PLAYER 6+ THREES | Jameel Brown (6) vs. Delaware State, 11/6/23 | |
| | | |

(15 points, 10 rebounds, 11 assists)

| MISCELLANEOUS TEAM INFORMATION | | |
|---|------------------|--|
| PENN STATE RANKED ASSOCIATED PRESS | 3/2/2020, No. 20 | |
| PENN STATE RANKED ASSOCIATED PRESS TOP 10 | 2/17/2020, No. 9 | |

PAGE 8 | GAME 17 | PENN STATE AT #1 PURDUE

| | NUMERICAL ROSTER | | | | | | | | | | | |
|----|--------------------|-------|-----|------|-----|---------------------|--------------------------------------|--|--|--|--|--|
| # | NAME | POS | CL | HT | WT | HOMETOWN | HIGH SCHOOL / LAST SCHOOL | | | | | |
| 0 | Kanye Clary | G | So. | 5-11 | 195 | Virginia Beach, Va. | Massanutten Military Academy | | | | | |
| _1 | Ace Baldwin Jr. | G | Sr. | 6-1 | 190 | Baltimore, Md. | St. Frances Academy/VCU | | | | | |
| _2 | D'Marco Dunn | G | Jr. | 6-5 | 195 | Tucson, Ariz. | Westover (N.C.)/North Carolina | | | | | |
| _3 | Nick Kern Jr. | G | Jr. | 6-6 | 200 | St. Louis, Mo. | Vashon/VCU | | | | | |
| 4 | 4 Puff Johnson G/ | | Sr. | 6-8 | 205 | Moon Township, Pa. | Hillcrest Prep (Az.)/North Carolina | | | | | |
| _5 | 5 Jameel Brown | | So. | 6-4 | 188 | Philadelphia, Pa. | Westtown School | | | | | |
| _6 | Bragi Guðmundsson | G | Fr. | 6-5 | 175 | Grindavik, Iceland | Sudurnes Comprehensive | | | | | |
| 11 | Leo O'Boyle | F | Gr. | 6-7 | 225 | Scranton, Pa. | Scraton Prep/Lafayette | | | | | |
| 12 | Favour Aire | F | So. | 6-11 | 220 | Ekpoma, Nigeria | Bishop McNamara (Md.)/Miami | | | | | |
| 14 | Demetrius Lilley | F | So. | 6-10 | 245 | Philadelphia, Pa. | Lower Merion | | | | | |
| 15 | Dan Conlan | G | Sr. | 6-4 | 186 | Sewickley, Pa. | Quaker Valley/Dickinson | | | | | |
| 21 | RayQuawndis Mitche | ell G | Gr. | 6-5 | 195 | Blaine, Minn. | Blaine/Kansas City/UIC/Otero/Idaho | | | | | |
| 22 | Qudus Wahab | F | Gr. | 6-11 | 245 | Lagos, Nigeria | Flint Hill (Va.)/Georgetown/Maryland | | | | | |
| 24 | Zach Hicks | F | Jr. | 6-8 | 200 | Camden, N.J. | Camden Catholic/Temple | | | | | |
| 33 | Andy Christos | G | Sr. | 6-5 | 186 | Madison, N.J. | Madison/Vermont Academy | | | | | |

| | ALPHABETICAL ROSTER | | | | | | | | | | | | |
|----|---------------------|-------|-----|------|-----|---------------------|--------------------------------------|--|--|--|--|--|--|
| # | NAME | POS | CL | нт | WT | HOMETOWN | HIGH SCHOOL / LAST SCHOOL | | | | | | |
| 12 | Favour Aire | F | So. | 6-11 | 220 | Ekpoma, Nigeria | Bishop McNamara (Md.)/Miami | | | | | | |
| _1 | Ace Baldwin Jr. | G | Sr. | 6-1 | 190 | Baltimore, Md. | St. Frances Academy/VCU | | | | | | |
| 5 | Jameel Brown | G | So. | 6-4 | 188 | Philadelphia, Pa. | Westtown School | | | | | | |
| 33 | Andy Christos | G | Sr. | 6-5 | 186 | Madison, N.J. | Madison/Vermont Academy | | | | | | |
| 0 | Kanye Clary | G | So. | 5-11 | 195 | Virginia Beach, Va. | Massanutten Military Academy | | | | | | |
| 15 | Dan Conlan | G | Sr. | 6-4 | 186 | Sewickley, Pa. | Quaker Valley/Dickinson | | | | | | |
| 2 | D'Marco Dunn | G | Jr. | 6-5 | 195 | Tucson, Ariz. | Westover (N.C.)/North Carolina | | | | | | |
| 6 | Bragi Guðmundsson | G | Fr. | 6-5 | 175 | Grindavik, Iceland | Sudurnes Comprehensive | | | | | | |
| 24 | Zach Hicks | F | Jr. | 6-8 | 200 | Camden, N.J. | Camden Catholic/Temple | | | | | | |
| 4 | Puff Johnson | G/F | Sr. | 6-8 | 205 | Moon Township, Pa. | Hillcrest Prep (Az.)/North Carolina | | | | | | |
| 3 | Nick Kern Jr. | G | Jr. | 6-6 | 200 | St. Louis, Mo. | Vashon/VCU | | | | | | |
| 14 | Demetrius Lilley | F | So. | 6-10 | 245 | Philadelphia, Pa. | Lower Merion | | | | | | |
| 21 | RayQuawndis Mitche | ell G | Gr. | 6-5 | 195 | Blaine, Minn. | Blaine/Kansas City/UIC/Otero/Idaho | | | | | | |
| 11 | Leo O'Boyle | F | Gr. | 6-7 | 225 | Scranton, Pa. | Scraton Prep/Lafayette | | | | | | |
| 22 | Qudus Wahab | F | Gr. | 6-11 | 245 | Lagos, Nigeria | Flint Hill (Va.)/Georgetown/Maryland | | | | | | |

COACHING STAFF

Peter and Ann Tombros Endowed Head Coach: Mike Rhoades (Lebanon Valley College '95)

Associate Head Coach: Jamal Brunt (Randolph-Macon '03)

Assistant Coach: Brent Scott (Rice '03)

Assistant Coach: Jimmy Martelli (Dickinson '05)

Assistant to the Head Coach: Joe Crispin (Penn State '01) Chief of Staff: Tiana Myers Rich (George Washington '12)

Director of Player Development: Clay Conner (Shippensburg '18) Director of Operations: Patrick Dorney (Lebanon Valley College '93)

Director of Recruiting: Brandon Rozzell (VCU '11) Video Coordinator: Jake Szczecina (Misericordia '18) Graduate Assistant: Cedric Blossom (Morgan State '16) Graduate Assistant: David Duda (East Stroudsburg '23) Graduate Assistant: Justin Pisapia (West Virginia '23) Strength & Conditioning Coach: Greg Goldin (Canisius '11)

Athletic Trainer: Justin Pomar (Iowa State '14)

PRONUNCIATIONS

#O Kanye Clary: Con-yay CLAIRE-ee

#6 Bragi Guðmundsson: BRAH-gee (hard g)

#12 Favour Aire: FAY-vurr EYE-ray

#21 RayQuawndis Mitchell: Ray-KWAN-dis #22 Qudus Wahab: KWOO-dis Wah-hob

BY ELIGIBILITY

11 Leo O'Boyle

| | ADI | LIAT | | (0) |
|------|-----|------|---|-----|
| 1514 | | UAT | - | |
| | | | | |

| _ 22 | Qudus Wahab | F |
|-------|-----------------|-----|
| SENIO | R (4) | |
| 1 | Ace Baldwin Jr. | G |
| 4 | Puff Johnson | G/F |
| 15 | Dan Conlan | G |
| 33 | Andy Christos | G |

21 RayQuawndis Mitchell G

JUNIOR (3)

| 2 | D'Marco Dunn | G |
|----|---------------|---|
| 3 | Nick Kern Jr. | G |
| 24 | Zach Hicks | F |

SOPHOMORE (4)

| Kanye Clary | G |
|------------------|-----------------------------|
| Jameel Brown | G |
| Favour Aire | F |
| Demetrius Lilley | F |
| | Jameel Brown Favour Aire |

FRESHMAN (1)

6 Bragi Guðmundsson G

BY STATE/COUNTRY

ARIZONA (1)

| 2 | D'Marco Dunn | G |
|---|--------------|---|
| | | |

ICELAND (1)

6 Bragi Guðmundsson G

MARYLAND (1)

1 Ace Baldwin Jr. G

MINNESOTA (1)

21 RayQuawndis Mitchell G

MISSOURI (1)

3 Nick Kern Jr.

NEW JERSEY (2)

| 24 | Zach Hicks | F |
|----|---------------|---|
| 33 | Andy Christos | G |

NIGERIA (2)

| 12 | Favour Aire | F |
|----|-------------|---|
| 22 | Qudus Wahab | F |

PENNSYLVANIA (5)

| 4 | Puff Johnson | G/F |
|----|------------------|-----|
| 5 | Jameel Brown | G |
| 11 | Leo O'Boyle | F |
| 14 | Demetrius Lilley | F |
| 15 | Dan Conlan | F |

VTRGTNTA (1)

| 0 | Kanye Clary | G | | | | | |
|---|-------------|---|--|--|--|--|--|

PETER AND ANN TOMBROS ENDOWED HEAD COACH

MIKE RHOAD

Mike Rhoades was announced as the 15th men's basketball head coach in Penn State history on March 29, 2023, and enters his first season in Happy Valley in 2023-24. In 19 seasons as a collegiate head coach, Rhoades, a Mahanoy City, Pennsylvania native, has produced a 373-189 record, a winning percentage of .664, seven NCAA Tournament appearances and nine national postseason appearances.

Rhoades comes to Penn State following a six-year stint as the head coach at VCU in which he guided the Rams to three NCAA Tournament appearances, a 129-60 overall record and 72-32 Atlantic 10 Conference record. He is the fourth-winningest coach in VCU history. Rhoades developed a pair of Atlantic 10 Players of the Year and 13 all-conference selections throughout his six years in Richmond. On the recruiting trail, Rhoades has signed the Atlantic 10's top-ranked recruiting class in three of the past four years. In his time as an assistant and head coach at VCU, he was responsible for signing eight of the top nine all-time Ram recruits per 247Sports.

The Rams won both the Atlantic 10 regular-season and tournament championships during the 2022-23 season, making their third NCAA Tournament appearance under Rhoades and finishing 27-8 overall. The Rams' 27 wins were the most under Rhoades and the most for VCU since the 2012-13 season. Rhoades mentored VCU junior point guard Ace Baldwin Jr. to Atlantic 10 Player of the Year and Defensive Player of the Year honors in the 2022-23 season.

In just his second season in 2018-19, Rhoades led the Rams back to the NCAA Tournament, as well as their first Atlantic 10 Conference outright regularseason championship. VCU's 25 total wins, including 16 conference victories, tied program regular-season marks. For his efforts, he was named Atlantic 10 Coach of the Year and was a finalist for the Jim Phelan National Coach of the Year award. Rhoades led the Rams back to the NCAA Tournament in 2020-21 following a 19-7 campaign in which the Black and Gold reached the A-10 Championship Game.

Under Rhoades tutelage, VCU saw players selected in back-to-back NBA Drafts, when Nah'Shon "Bones" Hyland was selected 26th overall by the Denver Nuggets in 2021, and Vince Williams Jr. was picked 47th overall by the Memphis Grizzlies in 2022. Justin Tillman also spent time with the Atlanta Hawks active roster during the 2021-22 season. Additionally, former VCU players Larry Sanders, Troy Daniels, Briante Weber and Treveon Graham, who each played for Rhoades during his days as an assistant coach at VCU from 2009-14, all spent time in the NBA. Mo Alie-Cox played basketball for Rhoades at VCU and has gone on to be a tight end for the NFL's Indianapolis Colts.

Prior to his six years in the head chair at VCU, Rhoades engineered a stunning turnaround at Rice as head coach of the Owls from 2014-17. Rhoades led Rice to its first 20-win campaign since 2003-04 and the program's first postseason appearance since 2011-12. Rice's 23-12 mark in 2016-17 was an 11-win improvement over the 2015-16 season and the 23 wins were the second-most in Owls' history. Rhoades assumed the reins at Rice in 2014-15 and led the school to an immediate five-win improvement. The Owls were a combined 12-49 in the two seasons prior to his arrival.

Rhoades spent 2009-14 as an assistant coach and associate head coach at VCU prior to taking the head coaching job at Rice. VCU reached the NCAA Tournament four times and appeared in the postseason all five years of that stretch. The Rams were 137-46 during that period and won the 2012 CAA Championship. He was integral in recruiting and developing the players that would lead the Rams to a historic Final Four appearance in 2010-11. In 2012, after VCU toppled Wichita State in the First Round of the NCAA Tournament, Rhoades was named one of the top 10 assistant coaches under 40 in the country by ESPN.com.

Prior to his VCU tenure, Rhoades enjoyed a wildly successful run at Division III Randolph-Macon in Ashland, Virginia. In 10 seasons as head coach of the Yellow Jackets, Rhoades compiled a 197-76 record (.722 win percentage) and led RMC to four NCAA Tournament appearances, including trips to the Sweet 16 in 2002 and 2003. Rhoades' teams won six Old Dominion Athletic Conference (ODAC) championships and earned national No. 1 rankings in two seasons. He was named ODAC Coach of the Year in three-straight seasons from 2001-03. coached three ODAC Players of the Year, five ODAC Freshmen of the Year, as well as 17 All-ODAC selections. In 2003, he was named NABC South District Coach of the Year and State Coach of the Year by the Richmond Times-Dispatch.

He began his coaching career at age 23 as an assistant at Randolph-Macon in 1996 under long-time head coach Hal Nunnally. The Yellow Jackets posted winning records in all three seasons with Rhoades on staff before he was elevated to head coach in 1999 at age 25.

Rhoades played collegiately under coaches Pat Flannery and Brad McAlester at Lebanon Valley College in his home state of Pennsylvania. Rhoades guided the Flying Dutchmen to the 1994 NCAA Division III National Championship with a 66-59 overtime win over NYU. He was named the tournament's Co-Outstanding Player. The entire team was inducted into the school's Athletic Hall of Fame in October 2014, the 20th anniversary of the title. The guard was the USA Today Division III National Player of the Year in 1995, two-time NABC All-American, threetime NABC All-Region and three-time Middle Atlantic Conference Player of the Year. He was the school's alltime scoring leader (2,050) until 1999, but still holds Lebanon Valley records in free-throw percentage (.845), assists (668) and steals (212). His No. 5 jersey is one of five basketball jerseys retired by LVC.

Rhoades is a member of the Mahanoy Area High School Hall of Fame, Lebanon Valley College Hall of Fame (team and individual), Middle Atlantic Conference (MAC) Hall of Fame, Central Chapter Pennsylvania Sports Hall of Fame, Eastern Chapter Pennsylvania Sports Hall of Fame and Jerry Wolman, Northern Anthracite Chapter of the Pennsylvania Sports Hall of Fame.

Rhoades graduated from Lebanon Valley with a degree in history in 1995 and earned his masters from VCU's Center for Sport Leadership in 2002.

The Mahanoy City, Pennsylvania native and his wife, Jodie, have two sons, Logan and Chase, and one daughter, Porter.



RECORD Penn State: 8-8 (first season) Career: 381-197 (20th season)

SEASON

First

ALMA MATER

Lebanon Valley College '95 (B.A.) VCU '02 (M.S.)

HOMETOWN

Mahanoy City, Pa.

FAMILY Wife: Jodie

Children: Logan, Porter and Chase

COACHING EXPERIENCE

2023-PRESENT

Penn State Head Coach 8-8

2017-23

VCU Head Coach

129-61; .679

2014-17 Rice Head Coach

47-52; .475 2009-14

VCU

Associate Head Coach - 2011-14 Assistant Coach - 2009-11

1999-2009

Randolph-Macon College Head Coach 197-76; .722

1996-1999

Randolph-Macon College Assistant Coach

PLAYING EXPERIENCE

1991-95

Lebanon Valley College 1995 Division III National Player of the Year 1994 National Championship team Two-time NABC All-American

OKANYE CLARY

So. • Guard • 5-11 • 195 lbs.

Virginia Beach, Va./Massanutten Military Academy

Major: Telecommunications

CAREER STATS

| | | | | Field G | oals | 3-Poir | nt | F-Thr | ows | Rebounds | | | 5 | | | | | | Scoring | |
|---------|--------|-------|----------|---------|------|----------|------|--------|------|----------|-----|-----|-----|-------|----|----|-----|-----|---------|------|
| SEASON | I TEAM | GP-GS | MIN/AVG | FG-FGA | FG% | 3FG-3FGA | 3FG% | FT-FTA | FT% | OFF | DEF | тот | AVG | PF-FO | Α | то | BLK | STL | PTS | AVG |
| 2022-23 | PSU | 32-0 | 332/10.4 | 49-113 | .434 | 5-17 | .294 | 14-20 | .700 | 4 | 24 | 28 | 0.9 | 28-0 | 21 | 21 | 0 | 11 | 117 | 3.7 |
| 2023-24 | PSU | 16-16 | 495/31.0 | 109-224 | .487 | 22-60 | .367 | 61-71 | .859 | 8 | 46 | 54 | 3.4 | 25-0 | 45 | 34 | 1 | 19 | 301 | 18.8 |
| тот | AL | 48-16 | 827/17.2 | 158-337 | .469 | 27-77 | .351 | 75-91 | .824 | 12 | 70 | 82 | 1.7 | 53-0 | 66 | 55 | 1 | 30 | 418 | 8.7 |

2023-24 GAME-BY-GAME STATS

| | | | | Tota | I | 3-Pointe | ers | Free t | hrows | I | Rebo | und | 5 | | | | | | | |
|--------------------|------------|----|--------|---------|------|----------|------|--------|-------|-----|------|-----|-----|----|----|----|-----|-----|-----|------|
| Opponent | Date | GS | MIN | FG-FGA | PCT | 3FG-3FGA | PCT | FT-FTA | PCT | OFF | DEF | тот | AVG | PF | Α | то | BLK | STL | PTS | AVG |
| Delaware St. | 11/06/2023 | * | 27:56 | 7-11 | .636 | 1-2 | .500 | 7-9 | .778 | 1 | 6 | 7 | 7.0 | 2 | 1 | 4 | 0 | 1 | 22 | 22.0 |
| Lehigh | 11/10/2023 | * | 27:49 | 8-14 | .571 | 2-4 | .500 | 2-4 | .500 | 0 | 2 | 2 | 4.5 | 2 | 2 | 7 | 1 | 3 | 20 | 21.0 |
| Saint Francis (PA) | 11/14/2023 | * | 28:07 | 6-12 | .500 | 2-6 | .333 | 0-0 | .000 | 0 | 1 | 1 | 3.3 | 0 | 3 | 2 | 0 | 1 | 14 | 18.7 |
| Morehead St. | 11/17/2023 | * | 26:32 | 3-14 | .214 | 0-2 | .000 | 8-9 | .889 | 0 | 4 | 4 | 3.5 | 0 | 2 | 2 | 0 | 2 | 14 | 17.5 |
| vs Texas A&M | 11/23/2023 | * | 32:45 | 8-14 | .571 | 0-2 | .000 | 3-4 | .750 | 0 | 2 | 2 | 3.2 | 1 | 4 | 3 | 0 | 1 | 19 | 17.8 |
| vs Butler | 11/24/2023 | * | 34:52 | 13-22 | .591 | 2-8 | .250 | 0-0 | .000 | 1 | 4 | 5 | 3.5 | 1 | 3 | 2 | 0 | 2 | 28 | 19.5 |
| vs VCU | 11/26/2023 | * | 09:20 | 0-1 | .000 | 0-0 | .000 | 0-0 | .000 | 0 | 0 | 0 | 3.0 | 1 | 0 | 0 | 0 | 0 | 0 | 16.7 |
| Bucknell | 12/02/2023 | * | 29:12 | 2-8 | .250 | 0-3 | .000 | 0-0 | .000 | 0 | 0 | 0 | 2.6 | 3 | 6 | 1 | 0 | 1 | 4 | 15.1 |
| at Maryland | 12/06/2023 | * | 40:37 | 8-17 | .471 | 2-5 | .400 | 7-7 | 1.000 | 1 | 3 | 4 | 2.8 | 2 | 2 | 2 | 0 | 1 | 25 | 16.2 |
| Ohio St. | 12/09/2023 | * | 32:43 | 7-17 | .412 | 1-3 | .333 | 4-6 | .667 | 2 | 3 | 5 | 3.0 | 2 | 1 | 1 | 0 | 1 | 19 | 16.5 |
| vs Georgia Tech | 12/16/2023 | * | 38:06 | 10-19 | .526 | 2-3 | .667 | 1-1 | 1.000 | 1 | 6 | 7 | 3.4 | 1 | 3 | 2 | 0 | 1 | 23 | 17.1 |
| Le Moyne | 12/21/2023 | * | 34:42 | 8-16 | .500 | 4-8 | .500 | 0-0 | .000 | 0 | 5 | 5 | 3.5 | 3 | 6 | 3 | 0 | 1 | 20 | 17.3 |
| Rider | 12/29/2023 | * | 30:59 | 12-16 | .750 | 2-3 | .667 | 3-3 | 1.000 | 0 | 1 | 1 | 3.3 | 2 | 3 | 0 | 0 | 1 | 29 | 18.2 |
| at Michigan St. | 01/04/2024 | * | 33:17 | 5-10 | .500 | 1-3 | .333 | 10-10 | 1.000 | 0 | 2 | 2 | 3.2 | 2 | 5 | 3 | 0 | 1 | 21 | 18.4 |
| Michigan | 01/07/2024 | * | 34:38 | 5-20 | .250 | 2-6 | .333 | 6-8 | .750 | 1 | 4 | 5 | 3.3 | 2 | 2 | 0 | 0 | 1 | 18 | 18.4 |
| Northwestern | 01/10/2024 | * | 33:47 | 7-13 | .538 | 1-2 | .500 | 10-10 | 1.000 | 1 | 3 | 4 | 3.4 | 1 | 2 | 2 | 0 | 1 | 25 | 18.8 |
| Totals | | 16 | 495:22 | 109-224 | .487 | 22-60 | .367 | 61-71 | .859 | 8 | 46 | 54 | 3.4 | 25 | 45 | 34 | 1 | 19 | 301 | 18.8 |

2023-24 NOTES

- Scored 15 of his 18 points in the second half in come-from-behind win over Michigan (1/7) to help Nittany Lions erase 14-point deficit at The Palestra.
- Was a perfect 10-for-10 from the free throw line en route to fourth-straight 20-point game at Michigan State (1/4), finishing with 21 points and five assists.
- Shot 75 percent (12-16) from the field en route to a career-best 29 points in win over Rider (12/29)...Added three assists with zero turnovers in 31 minutes.
- Scored 20 points behind a career-best four made triples, while adding five rebounds and six assists against Le Moyne (12/21).
- Turned in 23-point effort against Georgia Tech (12/16), while adding seven rebounds and three
 assists.
- · Had team-best 19 points in comeback win over Ohio State (12/9).
- Led the Nittany Lions with 25 points at Maryland (12/6).
- Had 28 points on 13-of-22 (59.1%) shooting and added five rebounds and three assists against Butler (11/24).
- Contributed 19 points, four assists and two rebounds vs. #12 Texas A&M (11/23).
- Tallied team-best 14 points to go along with three assists in win over St. Francis (Pa.) (11/14).
- Had second-straight 20-point game against Lehigh (11/10) with 20 points, three steals, two
 assists and a block.
- Went for game-high 22 points behind a 7-for-11 showing from the field and adding seven rebounds against Delaware State (11/6).
- Returns for sophomore season after playing in 32 games in true freshman season at Penn State...Averaged 3.7 points per game, 0.9 rebounds per game and 0.7 assists per game in an average of 10.4 minutes per contest...Tallied four double-digit scoring efforts.
- Former ESPN 4-star recruit who ranked as the No. 36 point guard in the country...2,000-point scorer, four-year captain and four-time team MVP in high school career at Princess Ann High School and Massanutten Military Academy.



| SEASON | /CAREER | HIGHS |
|--------|---------|-------|
| | | |

| Р | | | |
|---|--|--|--|
| | | | |
| | | | |

 Season
 29 vs. Rider (12/29/23)

 Big Ten
 25, 2 times (last: 1/10/24)

 Career
 29 vs. Rider (12/29/23)

Rebounds

 Season
 7, 2 times (last: 12/16/23)

 Big Ten
 5, 2 times (last: 1/7/24)

 Career
 7, 2 times (last: 12/16/23)

Assists

 Season
 6, 2 times (last: 12/21/23)

 Big Ten
 5 at Mich. St (1/4/24)

 Career
 6, 2 times (last: 12/21/23)

Steals

 Season
 3 vs. Lehigh (11/10/23)

 Big Ten
 1, 12 times (last: 1/10/24)

 Career
 3 vs. Lehigh (11/10/23)

Blocks

 Season
 1 vs. Lehigh (11/10/23)

 Big Ten
 -

 Career
 1 vs. Lehigh (11/10/23)

FG Made

 Season
 13 vs. Butler (11/24/23)

 Big Ten
 8, 2 times (last:12/6/23)

 Career
 13 vs. Butler (11/24/23)

FG Attempted

 Season
 22 vs. Butler (11/24/23)

 Big Ten
 20 vs. Michigan (1/7/24)

 Career
 22 vs. Butler (11/24/23)

3FG Made

 Season
 4 vs. Le Moyne (12/21/23)

 Big Ten
 2, 2 times (last: 1/7/24)

 Career
 4 vs. Le Moyne (12/21/23)

3FG Attempted

 Season
 8, 2 times (last: 12/21/23)

 Big Ten
 6 vs. Michigan (1/7/24)

 Career
 8, 2 times (last: 12/21/23)

FT Made

 Season
 10, 2 times (last: 1/10/24)

 Big Ten
 10, 2 times (last: 1/10/24)

 Career
 10, 2 times (last: 1/10/24)

FT Attempted

 Season
 10, 2 times (last: 1/10/24)

 Big Ten
 10, 2 times (last: 1/10/24)

 Career
 10, 2 times (last: 1/10/24)

Minutes

 Season
 40 at Maryland (12/6/23)

 Big Ten
 40 at Maryland (12/6/23)

 Career
 40 at Maryland (12/6/23)

1 ACE BALDWIN JR.

Sr. • Guard • 6-1 • 190 lbs.

Baltimore, Md./St. Frances Academy

VCU

Major: Criminology 2023-24 AWARDS

Bob Cousy Point Guard of the Year - Preseason Top 20 Finalist

CAREER STATS

| | - | | | | | , | | | | | | | | , | | | | | | |
|----------|-------|-------|-----------|---------|------|----------|------|---------|------|-----|------|------|-----|-------|-----|-----|-----|-----|------|------|
| | | | | Field G | oals | 3-Poir | nt | F-Thro | ws | | Rebo | unds | | | | | | | Scor | ring |
| SEASON | TEAM | GP-GS | MIN/AVG | FG-FGA | FG% | 3FG-3FGA | 3FG% | FT-FTA | FT% | OFF | DEF | TOT | AVG | PF-FO | Α | то | BLK | STL | PTS | AVG |
| 2020-21 | VCU | 26-26 | 777/29.9 | 61-164 | .372 | 13-50 | .260 | 40-52 | .769 | 23 | 61 | 84 | 3.2 | 53-0 | 114 | 63 | 1 | 55 | 175 | 6.7 |
| 2021-22 | VCU | 24-24 | 803/33.4 | 95-228 | .417 | 31-75 | .413 | 52-70 | .743 | 15 | 70 | 85 | 3.5 | 59-2 | 132 | 78 | 5 | 61 | 273 | 11.4 |
| 2022-23 | VCU | 30-30 | 1046/34.9 | 125-297 | .421 | 38-111 | .342 | 93-117 | .795 | 18 | 69 | 87 | 2.9 | 66-1 | 173 | 80 | 4 | 67 | 381 | 12.7 |
| 2023-24 | PSU | 16-14 | 531/33.2 | 64-178 | .360 | 20-74 | .270 | 62-76 | .816 | 7 | 23 | 30 | 1.9 | 33-0 | 70 | 36 | 4 | 46 | 210 | 13.1 |
| TOTAL FO | R PSU | 16-14 | 531/33.2 | 64-178 | .360 | 20-74 | .270 | 62-76 | .816 | 7 | 23 | 30 | 1.9 | 33-0 | 70 | 36 | 4 | 46 | 210 | 13.1 |
| TOTA | AL. | 96-94 | 3157/32.9 | 345-867 | .398 | 102-310 | .329 | 247-315 | .784 | 63 | 223 | 286 | 3.0 | 211-3 | 489 | 257 | 14 | 229 | 1039 | 10.8 |

2023-24 GAME-BY-GAME STATS

| | - | | | Tota | ıl | 3-Point | ers | Free tl | hrows | | Rebo | unds | 5 | | | | | | | |
|--------------------|------------|----|--------|--------|------|----------|------|---------|-------|-----|------|------|-----|----|----|----|-----|-----|-----|------|
| Opponent | Date | GS | MIN | FG-FGA | PCT | 3FG-3FGA | PCT | FT-FTA | PCT | OFF | DEF | тот | AVG | PF | Α | то | BLK | STL | PTS | AVG |
| Delaware St. | 11/06/2023 | * | 26:04 | 1-8 | .125 | 0-4 | .000 | 3-4 | .750 | 0 | 2 | 2 | 2.0 | 1 | 5 | 2 | 1 | 4 | 5 | 5.0 |
| Lehigh | 11/10/2023 | | 33:53 | 6-14 | .429 | 2-5 | .400 | 2-2 | 1.000 | 0 | 1 | 1 | 1.5 | 3 | 2 | 3 | 0 | 3 | 16 | 10.5 |
| Saint Francis (PA) | 11/14/2023 | * | 24:09 | 4-9 | .444 | 1-4 | .250 | 2-2 | 1.000 | 1 | 3 | 4 | 2.3 | 2 | 4 | 1 | 0 | 3 | 11 | 10.7 |
| Morehead St. | 11/17/2023 | * | 31:28 | 4-13 | .308 | 1-5 | .200 | 3-5 | .600 | 1 | 4 | 5 | 3.0 | 1 | 4 | 2 | 0 | 2 | 12 | 11.0 |
| vs Texas A&M | 11/23/2023 | * | 35:20 | 4-10 | .400 | 3-6 | .500 | 1-2 | .500 | 0 | 0 | 0 | 2.4 | 2 | 2 | 1 | 0 | 1 | 12 | 11.2 |
| vs Butler | 11/24/2023 | * | 31:43 | 4-12 | .333 | 3-8 | .375 | 4-4 | 1.000 | 0 | 1 | 1 | 2.2 | 3 | 1 | 2 | 0 | 0 | 15 | 11.8 |
| vs VCU | 11/26/2023 | * | 40:00 | 8-19 | .421 | 2-7 | .286 | 9-13 | .692 | 1 | 2 | 3 | 2.3 | 1 | 5 | 3 | 1 | 2 | 27 | 14.0 |
| Bucknell | 12/02/2023 | | 33:04 | 5-10 | .500 | 0-3 | .000 | 7-7 | 1.000 | 0 | 1 | 1 | 2.1 | 0 | 3 | 3 | 0 | 4 | 17 | 14.4 |
| at Maryland | 12/06/2023 | * | 37:51 | 3-13 | .231 | 1-5 | .200 | 9-9 | 1.000 | 0 | 0 | 0 | 1.9 | 4 | 5 | 4 | 0 | 2 | 16 | 14.6 |
| Ohio St. | 12/09/2023 | * | 34:59 | 4-11 | .364 | 1-5 | .200 | 0-0 | .000 | 2 | 1 | 3 | 2.0 | 4 | 5 | 0 | 0 | 3 | 9 | 14.0 |
| vs Georgia Tech | 12/16/2023 | * | 43:27 | 7-16 | .438 | 4-8 | .500 | 0-2 | .000 | 1 | 0 | 1 | 1.9 | 2 | 7 | 2 | 0 | 4 | 18 | 14.4 |
| Le Moyne | 12/21/2023 | * | 27:53 | 2-6 | .333 | 2-4 | .500 | 3-4 | .750 | 0 | 1 | 1 | 1.8 | 3 | 6 | 3 | 0 | 4 | 9 | 13.9 |
| Rider | 12/29/2023 | * | 32:15 | 2-8 | .250 | 0-3 | .000 | 6-8 | .750 | 0 | 1 | 1 | 1.8 | 3 | 9 | 3 | 0 | 3 | 10 | 13.6 |
| at Michigan St. | 01/04/2024 | * | 24:12 | 0-7 | .000 | 0-2 | .000 | 2-2 | 1.000 | 0 | 2 | 2 | 1.8 | 1 | 3 | 2 | 1 | 0 | 2 | 12.8 |
| Michigan | 01/07/2024 | * | 37:20 | 8-13 | .615 | 0-2 | .000 | 9-10 | .900 | 1 | 1 | 2 | 1.8 | 1 | 4 | 2 | 1 | 3 | 25 | 13.6 |
| Northwestern | 01/10/2024 | * | 37:28 | 2-9 | .222 | 0-3 | .000 | 2-2 | 1.000 | 0 | 3 | 3 | 1.9 | 2 | 5 | 3 | 0 | 8 | 6 | 13.1 |
| Totals | | 14 | 531:07 | 64-178 | .360 | 20-74 | .270 | 62-76 | .816 | 7 | 23 | 30 | 1.9 | 33 | 70 | 36 | 4 | 46 | 210 | 13.1 |

2023-24 NOTES

- Tied single-game program record and set Bryce Jordan Center facility record with eight steals against Northwestern (1/10).
- Went off for 25 points on 8-of-13 shooting and 9-for-10 showing from free throw line in come-frombehind win over Michigan (1/7).
- Scored 1,000th career point with a free throw with 19.7 seconds remaining in the first half of win over Rider (12/29)...Finished with 10 points and season-high nine assists.
- Had 18 points, seven assists and four steals in one-point overtime loss to Georgia Tech (12/16).
- Nailed game-tying basket and go-ahead triple in final minutes of comeback win against Ohio State (12/9)...Finished with nine points, three rebounds, five assists and three steals.
- Finished with 16 points behind a perfect 9-for-9 showing from the free throw line and added five assists and two steals in Big Ten opener at Maryland (12/6).
- Had 17 points, four steals and three assists against Bucknell (12/2).
- Tallied season-high 27 points while adding team-best five assists, three rebounds, two steals and a block against VCU (11/26).
- Contributed 15 points, a rebound and an assist vs. Butler (11/24).
- Had 12 points and two assists vs. #12 Texas A&M (11/23).
- Tallied 12 points, five rebounds, four assists and two steals against Morehead State (11/17).
- Stuffed the stat sheet with 11 points, four rebounds, four assists and three steals in win over St. Francis (Pa.) (11/14).
- Registered first double-digit scoring game as a Nittany Lion with 16 points and three steals against Lehigh (11/10).
- Enters his first season at Penn State after transferring from VCU to rejoin Penn State head coach Mike Rhoades...Put together three standout seasons at VCU as a two-time all-conference pick and the 2023 Atlantic 10 Player of the Year and Defensive Player of the Year.
- Averaged double-digit points during both his sophomore and junior seasons and led the Rams in assists in all three of his seasons at VCU, while guiding the Rams to a 68-25 record, two NCAA Tournaments and one NIT appearance through his three seasons at VCU.



| | - | |
|--------|---------|-------|
| SEASON | /CADEED | utcue |
| JEAJUN | CAREER | urous |

| Points | |
|--------|--|
|--------|--|

Season 27 vs. VCU (11/26/23) Big Ten 25 vs. Michigan (1/7/24) Career 37 at Saint Louis (2/3/23)

Season 5 vs. Morehead (11/17/23) Big Ten 3, 2 times (last: 1/10/24) 9 vs. GMU (1/25/23) Career

Season 9 vs. Rider (12/29/23) Big Ten 5, 3 times (last: 1/10/24) Career 10, 3 times (last: 2/18/23)

Season 8 vs. NWestern (1/10/24) Big Ten 8 vs. NWestern (1/10/24) Career 8 vs. NWestern (1/10/24)

1, 4 times (last: 1/7/24) Season Big Ten 1, 2 times (last: 1/7/24) Career 2 vs. Richmond (2/24/23)

FG Made

Season 8, 2 times (last: 1/7/24) Big Ten 8 vs. Michigan (1/7/24) Career 12 at Saint Louis (2/3/23)

FG Attempted

19 vs. VCU (11/26/23) Big Ten 13, 2 times (last: 1/7/24) Career 21 vs. Dayton (2/7/23)

3FG Made

Season 4 vs. GA Tech (12/16/23) Big Ten 1, 2 times (last: 12/9/23) Career 5 vs. La Salle (12/31/22)

3FG Attempted

Season 8, 2 times (last: 12/16/23) Big Ten 5, 2 times (last: 12/9/23) Career 8, 3 times (last: 12/16/23)

FT Made

9, 3 times (last: 1/7/24) Season Big Ten 9, 2 times (last: 1/7/24) Career 10 vs. Vanderbilt (11/30/22)

Season 13 vs. VCU (11/26/23) 10 vs. Michigan (1/7/24) 13 vs. VCU (11/26/23) Career

Minutes

Season 43 vs. GA Tech (12/16/23) Big Ten 37 at Maryland (12/6/23) Career 43 vs. GA Tech (12/16/23)

2 D'MARCO DUNN

Jr. • Guard • 6-5 • 195 lbs. Tucson, Ariz./Westover (N.C.) North Carolina

Major: African American Studies

CAREER STATS

| | | | | Field G | ioals | 3-Poir | nt | F-Thr | ows | ı | Rebo | und | 5 | | | | | | Sco | ring |
|----------|-----------|-------|----------|---------|-------|----------|------|--------|------|-----|------|-----|-----|-------|----|----|-----|-----|-----|------|
| SEASON | TEAM | GP-GS | MIN/AVG | FG-FGA | FG% | 3FG-3FGA | 3FG% | FT-FTA | FT% | OFF | DEF | тот | AVG | PF-FO | Α | то | BLK | STL | PTS | AVG |
| 2021-22 | UNC | 23-0 | 94/4.1 | 9-31 | .290 | 3-15 | .200 | 1-3 | .333 | 1 | 6 | 7 | 0.3 | 8-0 | 7 | 6 | 0 | 1 | 22 | 1.0 |
| 2022-23 | UNC | 27-0 | 276/10.2 | 28-66 | .424 | 12-37 | .324 | 6-10 | .600 | 7 | 13 | 20 | 0.7 | 31-0 | 6 | 6 | 6 | 7 | 74 | 2.7 |
| 2023-24 | PSU | 16-1 | 270/16.9 | 41-95 | .432 | 17-45 | .378 | 18-28 | .643 | 9 | 21 | 30 | 1.9 | 15-0 | 8 | 15 | 0 | 11 | 117 | 7.3 |
| TOTAL FO | R PSU | 16-1 | 270/16.9 | 41-95 | .432 | 17-45 | .378 | 18-28 | .643 | 9 | 21 | 30 | 1.9 | 15-0 | 8 | 15 | 0 | 11 | 117 | 7.3 |
| TOTA | AL | 66-1 | 641/9.7 | 78-192 | .406 | 32-97 | .330 | 25-41 | .610 | 17 | 40 | 57 | 0.9 | 54-0 | 21 | 27 | 6 | 19 | 213 | 3.2 |

2023-24 GAME-BY-GAME STATS

| | | | | Tot | al | 3-Point | ers | Free th | rows | | Rebo | unds | 5 | | | | | | | |
|--------------------|------------|----|--------|--------|-------|----------|-------|---------|------|-----|------|------|-----|----|---|----|-----|-----|-----|-----|
| Opponent | Date | GS | MIN | FG-FGA | PCT | 3FG-3FGA | PCT | FT-FTA | PCT | OFF | DEF | тот | AVG | PF | A | то | BLK | STL | PTS | AVG |
| Delaware St. | 11/06/2023 | | 15:50 | 1-4 | .250 | 1-3 | .333 | 0-0 | .000 | 1 | 1 | 2 | 2.0 | 1 | 2 | 1 | 0 | 1 | 3 | 3.0 |
| Lehigh | 11/10/2023 | * | 19:18 | 4-7 | .571 | 1-2 | .500 | 0-0 | .000 | 0 | 1 | 1 | 1.5 | 0 | 1 | 0 | 0 | 0 | 9 | 6.0 |
| Saint Francis (PA) | 11/14/2023 | | 17:25 | 3-7 | .429 | 0-1 | .000 | 1-2 | .500 | 1 | 2 | 3 | 2.0 | 3 | 0 | 0 | 0 | 0 | 7 | 6.3 |
| Morehead St. | 11/17/2023 | | 13:33 | 1-4 | .250 | 0-2 | .000 | 0-0 | .000 | 0 | 0 | 0 | 1.5 | 0 | 0 | 0 | 0 | 0 | 2 | 5.3 |
| vs Texas A&M | 11/23/2023 | | 07:45 | 2-2 | 1.000 | 1-1 | 1.000 | 0-0 | .000 | 0 | 1 | 1 | 1.4 | 2 | 0 | 0 | 0 | 0 | 5 | 5.2 |
| vs Butler | 11/24/2023 | | 14:57 | 1-7 | .143 | 0-3 | .000 | 0-0 | .000 | 2 | 2 | 4 | 1.8 | 0 | 0 | 0 | 0 | 1 | 2 | 4.7 |
| vs VCU | 11/26/2023 | | 16:12 | 4-7 | .571 | 3-3 | 1.000 | 0-0 | .000 | 0 | 1 | 1 | 1.7 | 3 | 0 | 3 | 0 | 0 | 11 | 5.6 |
| Bucknell | 12/02/2023 | | 10:26 | 0-2 | .000 | 0-1 | .000 | 0-0 | .000 | 0 | 1 | 1 | 1.6 | 2 | 0 | 1 | 0 | 0 | 0 | 4.9 |
| at Maryland | 12/06/2023 | | 00:40 | 0-0 | .000 | 0-0 | .000 | 0-0 | .000 | 0 | 1 | 1 | 1.6 | 0 | 0 | 1 | 0 | 0 | 0 | 4.3 |
| Ohio St. | 12/09/2023 | | 19:51 | 7-11 | .636 | 2-4 | .500 | 0-3 | .000 | 2 | 2 | 4 | 1.8 | 1 | 1 | 1 | 0 | 3 | 16 | 5.5 |
| vs Georgia Tech | 12/16/2023 | | 29:32 | 5-12 | .417 | 3-7 | .429 | 4-6 | .667 | 2 | 1 | 3 | 1.9 | 0 | 3 | 1 | 0 | 2 | 17 | 6.5 |
| Le Moyne | 12/21/2023 | | 25:29 | 3-9 | .333 | 1-4 | .250 | 3-4 | .750 | 0 | 2 | 2 | 1.9 | 0 | 0 | 1 | 0 | 1 | 10 | 6.8 |
| Rider | 12/29/2023 | | 19:30 | 2-4 | .500 | 1-2 | .500 | 7-8 | .875 | 0 | 2 | 2 | 1.9 | 1 | 0 | 2 | 0 | 1 | 12 | 7.2 |
| at Michigan St. | 01/04/2024 | | 18:56 | 2-7 | .286 | 0-5 | .000 | 0-0 | .000 | 1 | 1 | 2 | 1.9 | 0 | 1 | 1 | 0 | 0 | 4 | 7.0 |
| Michigan | 01/07/2024 | | 17:43 | 4-7 | .571 | 2-4 | .500 | 3-5 | .600 | 0 | 2 | 2 | 1.9 | 1 | 0 | 1 | 0 | 2 | 13 | 7.4 |
| Northwestern | 01/10/2024 | | 23:07 | 2-5 | .400 | 2-3 | .667 | 0-0 | .000 | 0 | 1 | 1 | 1.9 | 1 | 0 | 2 | 0 | 0 | 6 | 7.3 |
| Totals | | 1 | 270:14 | 41-95 | .432 | 17-45 | .378 | 18-28 | .643 | 9 | 21 | 30 | 1.9 | 15 | 8 | 15 | 0 | 11 | 117 | 7.3 |

2023-24 NOTES

- Had a personal 8-0 run that helped complete Penn State's 14-point rally in win over Michigan at the Palestra (1/7)...Scored go-ahead 3-pointer in second half as part of 13-point performance.
- Had fourth-straight double-digit scoring game with 12 points behind a 7-for-8 showing from the charity stripe in win over Rider (12/29).
- Registered third-straight double-digit scoring effort with 10 points in win over Le Moyne (12/21).
- Had second-straight career-best effort with 17 points in one-point overtime loss to Georgia Tech (12/16).
- Scored career-best 16 points behind 7-for-11 shooting in comeback win over Ohio State (12/9)... Added four rebounds, an assist and career-high three steals.
- Was 3-for-3 from beyond the arc to finish with season-high 11 points against VCU (11/26).
- Tallied seven points and three rebounds in 17 minutes in win over St. Francis (Pa.) (11/14).
- Started first collegiate game against Lehigh (11/10) and finished with nine points and a rebound in 19 minutes of action.
- Scored first points in a Penn State uniform with a 3-pointer in season opener against Delaware State (11/6).
- Enters his first season at Penn State after playing first two collegiate seasons at North Carolina where he saw action in 50 career games...Played in 27 games during sophomore season at UNC, averaging 2.7 points per game in 2022-23...Played in 23 games during Tarheels' 2021-22 run to the National Championship game.
- Was the No. 68 recruit in his class coming out of high school per the 247Sports composite rankings.



| SEASON/0 | CAREER | HIGHS |
|----------|--------|--------------|
|----------|--------|--------------|

| Season | 17 vs. GA Tech (12/16/23 |
|---------|--------------------------|
| Big Ten | 16 vs. Ohio St. (12/9/23 |
| Career | 17 vs. GA Tech (12/16/23 |

Rebounds

| Season | 4, 2 times (last: 12/9/23 |
|---------|---------------------------|
| Big Ten | 4 vs. Ohio St. (12/9/23 |
| Career | 5 at Louisville (1/14/23 |

Assists

| Season | 3 vs. GA Tech (12/16/23) |
|---------|----------------------------|
| Big Ten | 1 at Mich. St. (1/4/24) |
| Caroor | 2 2 times (last, 12/18/22) |

Steals

| Season | 3 vs. Ohio St. (12/9/23) |
|---------|--------------------------|
| Big Ten | 3 vs. Ohio St. (12/9/23) |
| Carpor | 3 ve Ohio St (12/9/23) |

Blocks

| Season | | - |
|---------|-----------------|---------|
| Big Ten | | |
| Carpor | 1 6 timpe (lact | 5/22/23 |

FG Made

| Season | 7 vs. Ohio St. (12/9/23) |
|---------|--------------------------|
| Big Ten | 7 vs. Ohio St. (12/9/23) |
| Career | 7 vs. Ohio St. (12/9/23) |

FG Attempted

| Season | 12 vs. GA Tech (12/6/23) |
|---------|---------------------------|
| Big Ten | 11 vs. Ohio St. (12/9/23) |
| Caroor | 12 vc GA Toch (12/6/23) |

3FG Made

| 0.0 | |
|---------|-----------------------------|
| Season | 3, 2 times (last: 12/16/23) |
| Big Ten | 2, 3 times (last: 1/10/24) |
| Career | 3 2 times (last-12/16/23) |

3FG Attempted

| Season | 7 vs. GA Tech (12/16/23) |
|---------|--------------------------|
| Big Ten | 5 at Mich. St. (1/4/24) |
| Career | 7 vs. GA Tech (12/16/23) |

FT Made

| Season | 7 vs. Rider (12/29/23 |
|---------|------------------------|
| Big Ten | 3 vs. Michigan (1/7/24 |
| Career | 7 vs. Rider (12/29/23 |

FT Attempted

| Season | 8 vs. Rider (12/29/23 |
|---------|------------------------|
| Big Ten | 5 vs. Michigan (1/7/24 |
| Career | 8 vs. Rider (12/29/23 |

Minutes

| <u>Season</u> | 29 vs. GA Tech (12/16/23) |
|---------------|---------------------------|
| Big Ten | 23 vs. NWestern (1/10/24) |
| Career | 29 vs. GA Tech (12/16/23) |

3 NICK KERNJR.

Jr. • Guard • 6-6 • 200 lbs. St. Louis, Mo./Vashon

VCU

Major: Rehabilitation Human Services

CAREER STATS


| | | | | Field G | oals | 3-Poi | nt | F-Thr | ows | | Rebo | unds | | | | | | | Scoring | |
|----------|-------|-------|-----------|---------|------|----------|------|--------|------|-----|------|------|-----|-------|----|----|-----|-----|---------|-----|
| SEASON | TEAM | GP-GS | MIN/AVG | FG-FGA | FG% | 3FG-3FGA | 3FG% | FT-FTA | FT% | OFF | DEF | TOT | AVG | PF-FO | Α | то | BLK | STL | PTS | AVG |
| 2021-22 | VCU | 31-0 | 314/10.1 | 24-62 | .387 | 0-7 | .000 | 13-16 | .813 | 13 | 29 | 42 | 1.4 | 30-0 | 9 | 17 | 3 | 12 | 61 | 2.0 |
| 2022-23 | VCU | 35-19 | 617/17.6 | 80-129 | .620 | 2-8 | .250 | 23-38 | .605 | 26 | 68 | 94 | 2.7 | 64-0 | 29 | 32 | 9 | 24 | 185 | 5.3 |
| 2023-24 | PSU | 15-7 | 344/22.9 | 37-70 | .529 | 0-7 | .000 | 23-34 | .676 | 19 | 51 | 70 | 4.7 | 37-0 | 22 | 32 | 11 | 15 | 97 | 6.5 |
| TOTAL FO | R PSU | 15-7 | 344/22.9 | 37-70 | .529 | 0-7 | .000 | 23-34 | .676 | 19 | 51 | 70 | 4.7 | 37-0 | 22 | 32 | 11 | 15 | 97 | 6.5 |
| TOTA | \L | 81-26 | 1274/15.7 | 141-261 | .540 | 2-22 | .091 | 59-88 | .670 | 58 | 148 | 206 | 2.5 | 131-0 | 60 | 81 | 23 | 51 | 343 | 4.2 |

2023-24 GAME-BY-GAME STATS

| | | | | Tota | al | 3-Point | ers | Free t | hrows | | Rebo | und | 5 | | | | | | | |
|--------------------|------------|----|--------|--------|------|----------|------|--------|-------|-----|------|-----|-----|----|----|----|-----|-----|-----|-----|
| Opponent | Date | GS | MIN | FG-FGA | PCT | 3FG-3FGA | PCT | FT-FTA | PCT | OFF | DEF | тот | AVG | PF | Α | то | BLK | STL | PTS | AVG |
| Delaware St. | 11/06/2023 | * | 22:40 | 1-2 | .500 | 0-1 | .000 | 2-4 | .500 | 2 | 3 | 5 | 5.0 | 2 | 3 | 4 | 3 | 1 | 4 | 4.0 |
| Lehigh | 11/10/2023 | * | 27:32 | 2-4 | .500 | 0-1 | .000 | 2-2 | 1.000 | 0 | 4 | 4 | 4.5 | 3 | 1 | 2 | 2 | 1 | 6 | 5.0 |
| Saint Francis (PA) | 11/14/2023 | * | 22:45 | 2-6 | .333 | 0-1 | .000 | 2-2 | 1.000 | 1 | 4 | 5 | 4.7 | 1 | 2 | 1 | 1 | 1 | 6 | 5.3 |
| Morehead St. | 11/17/2023 | * | 22:35 | 2-6 | .333 | 0-0 | .000 | 0-0 | .000 | 1 | 4 | 5 | 4.8 | 1 | 2 | 1 | 0 | 2 | 4 | 5.0 |
| vs Texas A&M | 11/23/2023 | * | 24:19 | 3-5 | .600 | 0-1 | .000 | 3-5 | .600 | 0 | 2 | 2 | 4.2 | 3 | 2 | 1 | 0 | 1 | 9 | 5.8 |
| vs Butler | 11/24/2023 | * | 25:39 | 6-9 | .667 | 0-0 | .000 | 0-0 | .000 | 2 | 3 | 5 | 4.3 | 3 | 1 | 4 | 0 | 1 | 12 | 6.8 |
| vs VCU | 11/26/2023 | * | 24:43 | 2-5 | .400 | 0-1 | .000 | 3-4 | .750 | 1 | 4 | 5 | 4.4 | 4 | 1 | 2 | 1 | 1 | 7 | 6.9 |
| Bucknell | 12/02/2023 | | 21:40 | 2-4 | .500 | 0-1 | .000 | 0-1 | .000 | 0 | 3 | 3 | 4.3 | 1 | 1 | 4 | 0 | 0 | 4 | 6.5 |
| at Maryland | 12/06/2023 | | 32:40 | 4-7 | .571 | 0-0 | .000 | 1-2 | .500 | 3 | 5 | 8 | 4.7 | 1 | 4 | 0 | 2 | 0 | 9 | 6.8 |
| Ohio St. | 12/09/2023 | | 14:37 | 1-2 | .500 | 0-0 | .000 | 0-0 | .000 | 0 | 1 | 1 | 4.3 | 4 | 2 | 3 | 0 | 1 | 2 | 6.3 |
| vs Georgia Tech | 12/16/2023 | | 11:26 | 0-0 | .000 | 0-0 | .000 | 2-2 | 1.000 | 0 | 0 | 0 | 3.9 | 3 | 0 | 1 | 0 | 3 | 2 | 5.9 |
| Le Moyne | 12/21/2023 | | 22:50 | 1-3 | .333 | 0-0 | .000 | 2-2 | 1.000 | 3 | 5 | 8 | 4.3 | 1 | 1 | 2 | 0 | 1 | 4 | 5.8 |
| at Michigan St. | 01/04/2024 | | 22:02 | 4-6 | .667 | 0-0 | .000 | 2-3 | .667 | 1 | 3 | 4 | 4.2 | 2 | 0 | 3 | 1 | 2 | 10 | 6.1 |
| Michigan | 01/07/2024 | | 24:12 | 1-2 | .500 | 0-0 | .000 | 2-3 | .667 | 2 | 6 | 8 | 4.5 | 4 | 1 | 1 | 1 | 0 | 4 | 5.9 |
| Northwestern | 01/10/2024 | | 24:01 | 6-9 | .667 | 0-1 | .000 | 2-4 | .500 | 3 | 4 | 7 | 4.7 | 4 | 1 | 3 | 0 | 0 | 14 | 6.5 |
| Totals | | 7 | 343:42 | 37-70 | .529 | 0-7 | .000 | 23-34 | .676 | 19 | 51 | 70 | 4.7 | 37 | 22 | 32 | 11 | 15 | 97 | 6.5 |

2023-24 NOTES

- Had 10 points, four rebounds, two steals and a block at Michigan State (1/4).
- Stuffed the stat sheet with nine points, eight rebounds, four assists and two blocks at
- Contributed 12 points on 6-of-9 shooting and five rebounds against Butler (11/24).
- Registered nine points, two rebounds, two assists and a steal against #12 Texas A&M (11/23).
- Had six points, five rebounds, two assists, a block and a steal in win over St. Francis (Pa.)
- Registered six points, four rebounds, two blocks and a steal against Lehigh (11/10).
- Tallied four points, five rebounds, three assists and three blocks in Penn State debut against Delaware State (11/6)
- Enters his first season at Penn State after transferring from VCU to rejoin Penn State head coach Mike Rhoades...Played in 66 games throughout freshman and sophomore seasons at VCU, including starting the final 19 games of the 2022-23 campaign...Appeared in all 35 games as a sophomore at VCU and shot 66.7 percent (60-90) from the field in his 19 starts as he helped lead the Rams to the 2023 Atlantic 10 regular-season and tournament championships and an NCAA Tournament appearance.



| SEAS | | | |
|------|--|--|--|
| | | | |
| | | | |

| P | o | i | r | ľ | t | s | |
|---|---|---|---|---|---|---|--|
| | | | | | | | |

Season 14 vs. NWestern (1/10/24) Big Ten 14 vs. NWestern (1/10/24) Career 17 vs. Fordham (2/18/23)

Season 8, 3 times (last: 1/7/24) 8, 2 times (last: 1/7/24) Bia Ten 9 vs. Davidson (3/9/23) Career

Assists

Season 4 at Maryland (12/6/23) 4 at Maryland (12/6/23) Bia Ten Career 4, 2 times (last: 12/6/23)

Season 3 vs. GA Tech (12/16/23) Big Ten 2 at Mich. St. (1/4/24) Career 3 vs. GA Tech (12/16/23)

3 vs. Del. St. (11/6/23) Season Big Ten 2 at Maryland (12/6/23) 3 vs. Del. St. (11/6/23)

FG Made

Season 6, 2 times (last: 1/10/24) Big Ten 6 vs. NWestern (1/10/24) Career 8 vs. Fordham (2/18/23)

FG Attempted

Season 9, 2 times (last: 1/10/24) Big Ten 9 vs. NWestern (1/10/24) Career 9, 3 times (last: 1/10/24)

3FG Made

Season Big Ten Career 1, 2 times (last: 3/12/23)

3FG Attempted

Season 1, 7 times (last: 1/10/24) Big Ten 1 vs. NWestern (1/10/24) Career 1. 21 times, last (1/10/24)

FT Made

Season 3, 2 times (last: 11/26/23) Big Ten 2, 4 times (last: 1/10/24) Career 4 vs. Richmond (2/24/23)

FT Attempted

Season 5 vs. Texas A&M (11/23/23) Big Ten 4 vs. NWestern (1/10/24) Career 5, 3 times (last: 11/23/23)

Season 32 at Maryland (12/6/23) Big Ten 32 at Maryland (12/6/23) Career 32 at Maryland (12/6/23)

4 PUFFJOHNSON

Sr. • Guard/Forward • 6-8 • 205 lbs.

Moon Township, Pa./Hillcrest Prep (Ariz.)/Moon Area High School **North Carolina**

Major: African American Studies

CAREER STATS

| | | | | Field G | oals | 3-Poi | nt | F-Thr | ows | | Rebo | unds | | | | | | | Sco | ring |
|----------|--------|-------|-----------|---------|------|----------|------|--------|-------|-----|------|------|-----|-------|----|----|-----|-----|-----|------|
| SEASON | TEAM | GP-GS | MIN/AVG | FG-FGA | FG% | 3FG-3FGA | 3FG% | FT-FTA | FT% | OFF | DEF | TOT | AVG | PF-FO | Α | то | BLK | STL | PTS | AVG |
| 2020-21 | UNC | 14-0 | 59/4.2 | 6-14 | .429 | 1-9 | .111 | 2-2 | 1.000 | 1 | 6 | 7 | 0.5 | 5-0 | 1 | 2 | 1 | 1 | 15 | 1.1 |
| 2021-22 | UNC | 24-0 | 251/10.4 | 28-61 | .459 | 6-26 | .231 | 13-18 | .722 | 18 | 29 | 47 | 2.0 | 26-0 | 11 | 3 | 4 | 7 | 75 | 3.1 |
| 2022-23 | UNC | 27-2 | 432/16.0 | 36-93 | .387 | 13-46 | .283 | 25-38 | .658 | 29 | 43 | 72 | 2.7 | 55-0 | 10 | 9 | 1 | 16 | 110 | 4.1 |
| 2023-24 | PSU | 14-9 | 295/21.1 | 31-90 | .344 | 11-47 | .234 | 20-31 | .645 | 21 | 25 | 46 | 3.3 | 34-0 | 2 | 1 | 3 | 13 | 93 | 6.6 |
| TOTAL FO | OR PSU | 14-9 | 295/21.1 | 31-90 | .344 | 11-47 | .234 | 20-31 | .645 | 21 | 25 | 46 | 3.3 | 34-0 | 2 | 1 | 3 | 13 | 93 | 6.6 |
| TOTA | ٩L | 79-11 | 1037/13.1 | 101-258 | .391 | 31-128 | .242 | 60-89 | .674 | 69 | 103 | 172 | 2.2 | 120-0 | 24 | 15 | 9 | 37 | 293 | 3.7 |

2023-24 GAME-BY-GAME STATS

| _ | | | | Tota | al | 3-Point | ers | Free ti | nrows | ı | Rebo | unds | 5 | | | | | | | |
|--------------------|------------|----|--------|--------|------|----------|------|---------|-------|-----|------|------|-----|----|---|----|-----|-----|-----|-----|
| Opponent | Date | GS | MIN | FG-FGA | PCT | 3FG-3FGA | PCT | FT-FTA | PCT | OFF | DEF | тот | AVG | PF | A | то | BLK | STL | PTS | AVG |
| Saint Francis (PA) | 11/14/2023 | | 15:40 | 2-4 | .500 | 1-2 | .500 | 1-3 | .333 | 3 | 1 | 4 | 4.0 | 1 | 0 | 0 | 0 | 0 | 6 | 6.0 |
| Morehead St. | 11/17/2023 | | 16:12 | 1-4 | .250 | 0-2 | .000 | 2-2 | 1.000 | 0 | 0 | 0 | 2.0 | 4 | 0 | 0 | 1 | 1 | 4 | 5.0 |
| vs Texas A&M | 11/23/2023 | | 29:42 | 5-8 | .625 | 1-2 | .500 | 4-5 | .800 | 4 | 0 | 4 | 2.7 | 3 | 0 | 0 | 0 | 0 | 15 | 8.3 |
| vs Butler | 11/24/2023 | | 21:05 | 1-5 | .200 | 1-2 | .500 | 1-2 | .500 | 1 | 1 | 2 | 2.5 | 2 | 0 | 0 | 0 | 0 | 4 | 7.3 |
| vs VCU | 11/26/2023 | | 21:51 | 2-4 | .500 | 0-1 | .000 | 3-4 | .750 | 1 | 1 | 2 | 2.4 | 0 | 0 | 0 | 0 | 2 | 7 | 7.2 |
| Bucknell | 12/02/2023 | * | 22:36 | 2-7 | .286 | 1-4 | .250 | 2-4 | .500 | 2 | 1 | 3 | 2.5 | 1 | 0 | 0 | 0 | 1 | 7 | 7.2 |
| at Maryland | 12/06/2023 | * | 13:39 | 0-4 | .000 | 0-2 | .000 | 0-0 | .000 | 1 | 1 | 2 | 2.4 | 1 | 0 | 0 | 0 | 1 | 0 | 6.1 |
| Ohio St. | 12/09/2023 | * | 18:40 | 0-5 | .000 | 0-2 | .000 | 1-3 | .333 | 0 | 2 | 2 | 2.4 | 2 | 1 | 0 | 0 | 0 | 1 | 5.5 |
| vs Georgia Tech | 12/16/2023 | * | 33:24 | 6-16 | .375 | 3-12 | .250 | 0-0 | .000 | 1 | 3 | 4 | 2.6 | 4 | 0 | 0 | 0 | 2 | 15 | 6.6 |
| Le Moyne | 12/21/2023 | * | 20:07 | 3-7 | .429 | 2-5 | .400 | 0-0 | .000 | 4 | 4 | 8 | 3.1 | 2 | 1 | 0 | 1 | 0 | 8 | 6.7 |
| Rider | 12/29/2023 | * | 24:56 | 3-8 | .375 | 0-4 | .000 | 4-4 | 1.000 | 1 | 5 | 6 | 3.4 | 3 | 0 | 0 | 0 | 4 | 10 | 7.0 |
| at Michigan St. | 01/04/2024 | * | 19:28 | 1-7 | .143 | 1-3 | .333 | 2-2 | 1.000 | 2 | 3 | 5 | 3.5 | 4 | 0 | 1 | 0 | 0 | 5 | 6.8 |
| Michigan | 01/07/2024 | * | 20:22 | 2-6 | .333 | 1-4 | .250 | 0-0 | .000 | 1 | 2 | 3 | 3.5 | 4 | 0 | 0 | 1 | 1 | 5 | 6.7 |
| Northwestern | 01/10/2024 | * | 17:02 | 3-5 | .600 | 0-2 | .000 | 0-2 | .000 | 0 | 1 | 1 | 3.3 | 3 | 0 | 0 | 0 | 1 | 6 | 6.6 |
| Totals | | 9 | 294:45 | 31-90 | .344 | 11-47 | .234 | 20-31 | .645 | 21 | 25 | 46 | 3.3 | 34 | 2 | 1 | 3 | 13 | 93 | 6.6 |

2023-24 NOTES

- Had 10 points, six rebounds and career-high four steals in win over Rider (12/29).
- Pulled down career-best eight rebounds to go along with eight points against Le Moyne (12/21).
- Had season high-tying 15 points, four rebounds and two steals in overtime loss to Georgia Tech (12/16).
- Started first game in the Blue & White against Bucknell (12/2).
- Tallied 15 points on 5-of-8 shooting and added four rebounds against #12 Texas A&M (11/23).
- Made Penn State debut in win over St. Francis (Pa.) (11/14), finishing with six points and four rebounds in 15 minutes of action.
- Enters his first season at Penn State after appearing in 68 games through the first three seasons of his collegiate career at North Carolina...Helped Tarheels to 2022 National Championship game, tallying 11 points and six rebounds in title contest... North Carolina's leading scorer off the bench and played the most minutes among the non-starters as a junior
- A top 100 recruit in the 2020 class and the 2019 Pennsylvania Class 5A Player of the Year.



SEASON/CAREER HIGHS

Season 15, 2 times (last: 12/16/23) Big Ten 6 vs. NWestern (1/10/24) Career 16 at NC State (2/26/22)

Season 8 vs. Le Moyne (12/21/23) Big Ten 5 at Mich. St. (1/4/24) Career 8 vs. Le Moyne (12/21/23)

Season 1, 2 times (last: 12/21/23) Big Ten 1 vs. Ohio St. (12/9/23) Career 2, 3 times (last: 2/11/23)

4 vs. Rider (12/29/23) Season Big Ten 1, 3 times (last: 1/10/24) 4 vs. Rider (12/29/23)

Blocks

Season 1, 3 times (last: 1/7/24) Big Ten 1 vs. Michigan (1/7/24) Career 1, 8 times (last: 12/21/23)

FG Made

6 vs. GA Tech (12/16/23) Season Big Ten 3 vs. NWestern (1/10/24) Career 6 vs. GA Tech (12/16/23)

FG Attempted

Season 12 vs. GA Tech (12/16/23) 7 at Mich. St. (1/4/24) Career 12, 2 times (last: 12/16/23)

3FG Made

Season 3 vs. GA Tech (12/16/23) 1, 2 times (last: 1/7/24) Big Ten Career 3 vs. GA Tech (12/16/23)

3FG Attempted

Season 12 vs. GA Tech (12/16/23) Big Ten 4 vs. Michigan (1/7/24) Career 12 vs. GA Tech (12/16/23)

FT Made

Season 4, 2 times (last: 12/29/23) Big Ten 2 at Mich. St. (1/4/24) Career 6, 2 times (last: 11/30/22)

FT Attempted

Season 5 vs. Texas A&M (11/23/23) Big Ten 3 vs. Ohio St. (12/9/23) Career 7, 2 times (last: 11/30/22)

Season 33 vs. GA Tech (12/16/23) Big Ten 20 vs. Michigan (1/7/24) Career 48 vs. Alabama (11/27/22)

5 JAMEEL BROWN

So. • Guard • 6-4 • 188 lbs. Philadelphia, Pa./Westtown School **Major: Rehabilitation Human Services**

CAREER STATS

| | | | | Field G | ioals | 3-Poir | nt | F-Thr | ows | ı | Rebo | und | 5 | | | | | | Sco | ring |
|---------|------|-------|---------|---------|-------|----------|------|--------|------|-----|------|-----|-----|-------|---|----|-----|-----|-----|------|
| SEASON | TEAM | GP-GS | MIN/AVG | FG-FGA | FG% | 3FG-3FGA | 3FG% | FT-FTA | FT% | OFF | DEF | тот | AVG | PF-FO | Α | то | BLK | STL | PTS | AVG |
| 2022-23 | PSU | 14-0 | 64/4.6 | 3-16 | .188 | 2-14 | .143 | 4-5 | .800 | 0 | 14 | 14 | 1.0 | 5-0 | 3 | 2 | 1 | 2 | 12 | 0.9 |
| 2023-24 | PSU | 10-0 | 80/8.0 | 13-32 | .406 | 11-27 | .407 | 0-0 | .000 | 0 | 3 | 3 | 0.3 | 6-0 | 0 | 3 | 1 | 4 | 37 | 3.7 |
| TOTA | AL. | 24-0 | 144/6.0 | 16-48 | .333 | 13-41 | .317 | 4-5 | .800 | 0 | 17 | 17 | 0.7 | 11-0 | 3 | 5 | 2 | 6 | 49 | 2.0 |

2023-24 GAME-BY-GAME STATS

| | | | | Tota | al | 3-Point | ers | Free th | rows | F | Rebo | unds | 5 | | | | | | | |
|--------------------|------------|----|-------|--------|------|----------|-------|---------|------|-----|------|------|-----|----|---|----|-----|-----|-----|------|
| Opponent | Date | GS | MIN | FG-FGA | PCT | 3FG-3FGA | PCT | FT-FTA | PCT | OFF | DEF | тот | AVG | PF | A | то | BLK | STL | PTS | AVG |
| Delaware St. | 11/06/2023 | | 17:28 | 7-9 | .778 | 6-8 | .750 | 0-0 | .000 | 0 | 0 | 0 | 0.0 | 0 | 0 | 1 | 1 | 1 | 20 | 20.0 |
| Lehigh | 11/10/2023 | | 14:38 | 3-4 | .750 | 2-2 | 1.000 | 0-0 | .000 | 0 | 2 | 2 | 1.0 | 1 | 0 | 0 | 0 | 1 | 8 | 14.0 |
| Saint Francis (PA) | 11/14/2023 | | 06:11 | 0-0 | .000 | 0-0 | .000 | 0-0 | .000 | 0 | 0 | 0 | 0.7 | 0 | 0 | 0 | 0 | 0 | 0 | 9.3 |
| Morehead St. | 11/17/2023 | | 11:09 | 3-7 | .429 | 3-6 | .500 | 0-0 | .000 | 0 | 0 | 0 | 0.5 | 2 | 0 | 0 | 0 | 2 | 9 | 9.3 |
| vs Texas A&M | 11/23/2023 | | 05:21 | 0-1 | .000 | 0-1 | .000 | 0-0 | .000 | 0 | 0 | 0 | 0.4 | 0 | 0 | 0 | 0 | 0 | 0 | 7.4 |
| vs Butler | 11/24/2023 | | 06:43 | 0-2 | .000 | 0-1 | .000 | 0-0 | .000 | 0 | 0 | 0 | 0.3 | 0 | 0 | 0 | 0 | 0 | 0 | 6.2 |
| vs VCU | 11/26/2023 | | 06:06 | 0-0 | .000 | 0-0 | .000 | 0-0 | .000 | 0 | 0 | 0 | 0.3 | 0 | 0 | 1 | 0 | 0 | 0 | 5.3 |
| Rider | 12/29/2023 | | 02:56 | 0-1 | .000 | 0-1 | .000 | 0-0 | .000 | 0 | 1 | 1 | 0.4 | 1 | 0 | 1 | 0 | 0 | 0 | 4.6 |
| at Michigan St. | 01/04/2024 | | 07:15 | 0-7 | .000 | 0-7 | .000 | 0-0 | .000 | 0 | 0 | 0 | 0.3 | 0 | 0 | 0 | 0 | 0 | 0 | 4.1 |
| Michigan | 01/07/2024 | | 02:22 | 0-1 | .000 | 0-1 | .000 | 0-0 | .000 | 0 | 0 | 0 | 0.3 | 2 | 0 | 0 | 0 | 0 | 0 | 3.7 |
| Totals | | 0 | 80:09 | 13-32 | .406 | 11-27 | .407 | 0-0 | .000 | 0 | 3 | 3 | 0.3 | 6 | 0 | 3 | 1 | 4 | 37 | 3.7 |

2023-24 NOTES

- Drilled three 3-pointers and added two steals in win over Morehead State (11/17).
- Was 2-for-2 from downtown en route to eight points against Lehigh (11/10).
- Went off for career-high 20 points behind a 6-for-8 showing from 3-point range in season opener against Delaware State (11/6).
- Returns to Penn State after playing in 14 games in true freshman season, tallying 12 points and 14 rebounds in 64 minutes of playing time.
- Former ESPN 4-star prospect and the No. 24 shooting guard in his class...Helped lead Team Final to 2021 Nike EYBL Peach Jam Championship in summer 2021.



| SEAS | ON/CAREER HIGHS |
|----------------|--|
| Points | |
| Season | 20 vs. Del. St. (11/6/23) |
| Big Ten | 2 at Purdue (2/1/23) |
| Career | 2 at Purdue (2/1/23) 20 vs. Del. St. (11/6/23) |
| | |
| Rebound | |
| 0:-: T-:- | 2 vs. Lehigh (11/10/23) 1, 2 times (last: 2/1/23) |
| | 3, 2 times (last: 12/29/22) |
| <u> Pareer</u> | 3, E LIMES (IBSL: 16/69/66) |
| Assists | |
| <u>Season</u> | |
| Big Ten | 1, 2 times (last: 2/14/23) |
| Career | 1, 3 times (last: 2/14/23) |
| Steals | |
| Season | 2 vs. Morehead (11/17/23) |
| Big Ten | 1 at Purdue (2/1/23) |
| Career | 1 at Purdue (2/1/23) 2 vs. Morehead (11/17/23) |
| Blocks | |
| | 1 vs. Del. St. (11/6/23) |
| Big Ten | |
| | 1, 2 times (last: 11/6/23) |
| | |
| FG Made |) |
| jeason | 7 vs. Del. St. (11/6/23) |
| Big Ten | |
| Jareer | 7 vs. Del. St. (11/6/23) |
| FG Atter | noted |
| | 9 vs. Del. St. (11/6/23) |
| Big Ten | 7 at Mich. St (1/4/24) |
| Career | 7 at Mich. St (1/4/24) 9 vs. Del. St. (11/6/23) |
| | |
| BFG Mad | |
| | 6 vs. Del. St. (11/6/23) |
| Big Ten | 6 vs. Del. St. (11/6/23) |
| | |
| BFG Atte | empted |
| <u>beason</u> | 8 vs. Del. St. (11/6/23) |
| oreor | 7 at Mich. St. (1/4/24) 8 vs. Del. St. (11/6/23) |
| Sai eei | U VS. DEI. 3L. (11/0/23) |
| FT Made | |
| <u>Season</u> | |
| Big Ten | 2 at Purdue (2/1/23) |
| Career | 2, 2 times (last: 2/1/23) |
| FT Atten | npted |
| Season | |
| Big Ten | 3 at Purdue (2/1/23) |
| Career | 3 at Purdue (2/1/23) |
| Minutes | |
| Season | |
| Big Ten | 7 at Mich. St. (1/4/24) |
| Career | 17 vs. Del. St. (11/6/23) |
| | |



Fr. • Guard • 6-5 • 175 lbs.

Grindavik, Iceland/Sudurnes Comprehensive Major: Division of Undergraduate Studies

CAREER STATS

| | | | | Field G | ioals | 3-Poi | nt | F-Thr | ows | F | Rebo | und | 5 | | | | | | Sco | ring |
|---------|------|-------|---------|---------|-------|----------|------|--------|------|-----|------|-----|-----|-------|---|----|-----|-----|-----|------|
| SEASON | TEAM | GP-GS | MIN/AVG | FG-FGA | FG% | 3FG-3FGA | 3FG% | FT-FTA | FT% | OFF | DEF | тот | AVG | PF-FO | Α | то | BLK | STL | PTS | AVG |
| 2023-24 | PSU | 5-0 | 10/2.0 | 3-6 | .500 | 0-2 | .000 | 0-1 | .000 | 2 | 0 | 2 | 0.4 | 1-0 | 1 | 2 | 1 | 0 | 6 | 1.2 |
| тот | 4L | 5-0 | 10/2.0 | 3-6 | .500 | 0-2 | .000 | 0-1 | .000 | 2 | 0 | 2 | 0.4 | 1-0 | 1 | 2 | 1 | 0 | 6 | 1.2 |

2023-24 GAME-BY-GAME STATS

| | | | | Tot | al | 3-Point | ers | Free th | rows | ı | Rebo | unds | • | | | | | | | |
|--------------------|------------|----|-------|--------|-------|----------|------|---------|------|-----|------|------|-----|----|---|----|-------|-----|-----|-----|
| Opponent | Date | GS | MIN | FG-FGA | PCT | 3FG-3FGA | PCT | FT-FTA | PCT | OFF | DEF | тот | AVG | PF | Α | то | BLK S | STL | PTS | AVG |
| Delaware St. | 11/06/2023 | | 02:01 | 1-1 | 1.000 | 0-0 | .000 | 0-0 | .000 | 0 | 0 | 0 | 0.0 | 0 | 0 | 0 | 0 | 0 | 2 | 2.0 |
| Saint Francis (PA) | 11/14/2023 | | 02:45 | 0-2 | .000 | 0-1 | .000 | 0-0 | .000 | 0 | 0 | 0 | 0.0 | 0 | 0 | 1 | 0 | 0 | 0 | 1.0 |
| Morehead St. | 11/17/2023 | | 01:51 | 0-0 | .000 | 0-0 | .000 | 0-0 | .000 | 1 | 0 | 1 | 0.3 | 0 | 1 | 0 | 0 | 0 | 0 | 0.7 |
| Rider | 12/29/2023 | | 01:21 | 0-0 | .000 | 0-0 | .000 | 0-0 | .000 | 0 | 0 | 0 | 0.3 | 1 | 0 | 1 | 0 | 0 | 0 | 0.5 |
| at Michigan St. | 01/04/2024 | | 02:12 | 2-3 | .667 | 0-1 | .000 | 0-1 | .000 | 1 | 0 | 1 | 0.4 | 0 | 0 | 0 | 1 | 0 | 4 | 1.2 |
| Totals | | 0 | 10:10 | 3-6 | .500 | 0-2 | .000 | 0-1 | .000 | 2 | 0 | 2 | 0.4 | 1 | 1 | 2 | 1 | 0 | 6 | 1.2 |

2023-24 NOTES

- Tallied four points, a rebound and a block in two minutes of action at Michigan State (1/4).
- Had a rebound and an assist in win over Morehead State (11/17).
- Scored first collegiate points in season opener against Delaware State (11/6).
- Played for U.M.F. Grindavik in the Iceland-Subway League, the top professional league and highest level of competition in Iceland...Averaged 10.0 points, 4.0 rebounds and 1.8 assists over 25 games during the most recent regular season...Tallied 34 points, eight assists and seven rebounds per game while playing with the U23 Grindavik team before moving up to the top level of competition...Has played for the U16 and U18 Icelandic National Team and was invited to compete with the U20 National Team in the summer of 2023.



| SEAS | ON/CAREER HIGHS |
|--------------------------|---|
| Points | • |
| | 4 at Mich. St. (1/4/24) |
| Ria Ten | 4 at Mich St (1/4/24) |
| Career | 4 at Mich. St. (1/4/24) 4 at Mich. St. (1/4/24) |
| 001001 | 1 de 14110111. Oc. (1) 1/2 1/3 |
| Reboun - | |
| <u>Season</u> | 1, 2 times (last: 1/4/24) |
| Big Ten | 1 at Mich. St. (1/4/24) 1, 2 times (last: 1/4/24) |
| Career | 1, 2 times (last: 1/4/24) |
| Assists | |
| Season | 1 vs. Morehead (11/17/23) |
| Big Ten | |
| Career | 1 vs. Morehead (11/17/23) |
| | |
| Steals Season | _ |
| Big Ten | |
| Career | |
| | |
| Blocks | 1 1 1 1 2 2 2 11 1 1 1 |
| Season | 1 at Mich. St. (1/4/24) |
| Big Ten | 1 at Mich. St. (1/4/24) |
| Career | 1 at Mich. St. (1/4/24) |
| FG Mad | е |
| Season | 2 at Mich. St. (1/4/24) |
| Big Ten | 2 at Mich. St. (1/4/24) |
| Career | 2 at Mich. St. (1/4/24) 2 at Mich. St. (1/4/24) 2 at Mich. St. (1/4/24) |
| FG Atte | mnted |
| | 3 at Mich. St. (1/4/24) |
| Ria Ten | 3 at Mich St (1/4/24) |
| Career | 3 at Mich. St. (1/4/24) 3 at Mich. St. (1/4/24) |
| | |
| 3FG Ma | |
| <u>Season</u> Big Ten | |
| Career | |
| | |
| | empted |
| <u> </u> | 1, 2 times (last: 1/4/24) |
| Big Ien | 1 at Mich. St. (1/4/24) 1, 2 times (last: 1/4/24) |
| Lareer | 1, 2 times (last: 1/4/24) |
| FT Mad | |
| Season | |
| Big Ten | |
| Career | |
| FT Atter | mpted |
| | 1 at Mich. St. (1/4/24) |
| | 1 at Mich. St. (1/4/24) |
| Career | 1 at Mich. St. (1/4/24) |
| Minutes | |
| | 2 vs. St. Francis (11/14/23) |
| Rin Ten | 2 at Mich St (1/4/24) |
| Career | 2 at Mich. St. (1/4/24) 2 vs. St. Francis (11/14/23) |
| <u>oareer</u> | L VO. OL. I I GIIGIO (11/14/EO) |

11 LEO O'BOYLE

Gr. • Forward • 6-7 • 225 lbs. Scranton, Pa./Scranton Prep Lafayette

Graduate Certificate: Counterterrorism

CAREER STATS

| | | | | Field G | oals | 3-Poir | nt | F-Thro | ws | | Rebo | unds | | | | | | | Scor | ing |
|----------|-------|--------|-----------|---------|------|----------|------|---------|------|-----|------|------|-----|-------|-----|-----|-----|-----|------|------|
| SEASON | TEAM | GP-GS | MIN/AVG | FG-FGA | FG% | 3FG-3FGA | 3FG% | FT-FTA | FT% | OFF | DEF | TOT | AVG | PF-FO | Α | то | BLK | STL | PTS | AVG |
| 2019-20 | Laf | 31-12 | 512/16.5 | 68-173 | .393 | 40-113 | .354 | 43-55 | .782 | 22 | 43 | 65 | 2.1 | 44-0 | 30 | 17 | 3 | 10 | 219 | 7.1 |
| 2020-21 | Laf | 15-14 | 371/24.7 | 39-111 | .351 | 26-70 | .371 | 23-27 | .852 | 10 | 35 | 45 | 3.0 | 36-1 | 22 | 14 | 3 | 9 | 127 | 8.5 |
| 2021-22 | Laf | 30-30 | 843/28.1 | 97-255 | .380 | 56-157 | .357 | 47-63 | .746 | 19 | 61 | 80 | 2.7 | 84-2 | 42 | 35 | 4 | 21 | 297 | 9.9 |
| 2022-23 | Laf | 33-32 | 1030/31.2 | 120-283 | .424 | 74-182 | .407 | 70-81 | .864 | 34 | 85 | 119 | 3.6 | 79-0 | 53 | 34 | 10 | 31 | 384 | 11.6 |
| 2023-24 | PSU | 16-1 | 215/13.5 | 12-38 | .316 | 9-32 | .281 | 9-10 | .900 | 7 | 13 | 20 | 1.3 | 35-1 | 4 | 4 | 3 | 9 | 42 | 2.6 |
| TOTAL FO | R PSU | 16-1 | 215/13.5 | 12-38 | .316 | 9-32 | .281 | 9-10 | .900 | 7 | 13 | 20 | 1.3 | 35-1 | 4 | 4 | 3 | 9 | 42 | 2.6 |
| TOTA | 4L | 125-89 | 2971/23.8 | 336-860 | .391 | 205-554 | .370 | 192-236 | .814 | 92 | 237 | 329 | 2.6 | 278-4 | 151 | 104 | 23 | 80 | 1069 | 8.6 |

2023-24 GAME-BY-GAME STATS

| | | | | Tot | al | 3-Point | ers | Free t | hrows | | Rebo | unds | 5 | | | | | | | |
|--------------------|------------|----|--------|--------|-------|----------|-------|--------|-------|-----|------|------|-----|----|---|----|-----|-----|-----|-----|
| Opponent | Date | GS | MIN | FG-FGA | PCT | 3FG-3FGA | PCT | FT-FTA | PCT | OFF | DEF | тот | AVG | PF | Α | то | BLK | STL | PTS | AVG |
| Delaware St. | 11/06/2023 | | 13:08 | 1-5 | .200 | 0-4 | .000 | 0-0 | .000 | 0 | 1 | 1 | 1.0 | 4 | 0 | 0 | 0 | 1 | 2 | 2.0 |
| Lehigh | 11/10/2023 | | 12:52 | 0-2 | .000 | 0-2 | .000 | 0-0 | .000 | 0 | 2 | 2 | 1.5 | 1 | 0 | 1 | 1 | 0 | 0 | 1.0 |
| Saint Francis (PA) | 11/14/2023 | | 15:15 | 1-5 | .200 | 0-3 | .000 | 2-2 | 1.000 | 1 | 0 | 1 | 1.3 | 2 | 1 | 0 | 0 | 0 | 4 | 2.0 |
| Morehead St. | 11/17/2023 | | 12:21 | 1-1 | 1.000 | 1-1 | 1.000 | 0-0 | .000 | 1 | 1 | 2 | 1.5 | 2 | 0 | 2 | 1 | 2 | 3 | 2.3 |
| vs Texas A&M | 11/23/2023 | | 08:07 | 0-0 | .000 | 0-0 | .000 | 0-0 | .000 | 0 | 1 | 1 | 1.4 | 2 | 0 | 0 | 0 | 0 | 0 | 1.8 |
| vs Butler | 11/24/2023 | | 14:09 | 1-4 | .250 | 1-4 | .250 | 0-0 | .000 | 0 | 1 | 1 | 1.3 | 3 | 0 | 0 | 0 | 0 | 3 | 2.0 |
| vs VCU | 11/26/2023 | | 08:06 | 0-0 | .000 | 0-0 | .000 | 2-2 | 1.000 | 0 | 0 | 0 | 1.1 | 1 | 0 | 0 | 0 | 0 | 2 | 2.0 |
| Bucknell | 12/02/2023 | * | 07:13 | 0-1 | .000 | 0-1 | .000 | 0-0 | .000 | 0 | 1 | 1 | 1.1 | 3 | 0 | 0 | 0 | 0 | 0 | 1.8 |
| at Maryland | 12/06/2023 | | 18:47 | 2-4 | .500 | 2-4 | .500 | 1-1 | 1.000 | 0 | 0 | 0 | 1.0 | 5 | 0 | 0 | 0 | 1 | 7 | 2.3 |
| Ohio St. | 12/09/2023 | | 24:60 | 4-5 | .800 | 4-5 | .800 | 3-3 | 1.000 | 1 | 3 | 4 | 1.3 | 2 | 0 | 0 | 0 | 1 | 15 | 3.6 |
| vs Georgia Tech | 12/16/2023 | | 13:04 | 0-1 | .000 | 0-1 | .000 | 0-0 | .000 | 1 | 0 | 1 | 1.3 | 4 | 0 | 0 | 1 | 0 | 0 | 3.3 |
| Le Moyne | 12/21/2023 | | 13:20 | 0-4 | .000 | 0-3 | .000 | 1-2 | .500 | 1 | 1 | 2 | 1.3 | 1 | 0 | 0 | 0 | 1 | 1 | 3.1 |
| Rider | 12/29/2023 | | 18:06 | 1-2 | .500 | 1-2 | .500 | 0-0 | .000 | 1 | 1 | 2 | 1.4 | 1 | 1 | 0 | 0 | 0 | 3 | 3.1 |
| at Michigan St. | 01/04/2024 | | 12:50 | 1-4 | .250 | 0-2 | .000 | 0-0 | .000 | 0 | 1 | 1 | 1.4 | 1 | 0 | 1 | 0 | 1 | 2 | 3.0 |
| Michigan | 01/07/2024 | | 10:50 | 0-0 | .000 | 0-0 | .000 | 0-0 | .000 | 1 | 0 | 1 | 1.3 | 1 | 2 | 0 | 0 | 1 | 0 | 2.8 |
| Northwestern | 01/10/2024 | | 12:20 | 0-0 | .000 | 0-0 | .000 | 0-0 | .000 | 0 | 0 | 0 | 1.3 | 2 | 0 | 0 | 0 | 1 | 0 | 2.6 |
| Totals | | 1 | 215:28 | 12-38 | .316 | 9-32 | .281 | 9-10 | .900 | 7 | 13 | 20 | 1.3 | 35 | 4 | 4 | 3 | 9 | 42 | 2.6 |

2023-24 NOTES

- Went off for a 4-for-5 showing from beyond the arc to finish with 15 points and four rebounds in comeback win over Ohio State (12/9).
- Contributed seven points behind a pair of 3-pointers in Big Ten opener at Maryland (12/6).
- Started first game in a Penn State uniform against Bucknell (12/2).
- Made first 3-pointer in the Blue & White and added two rebounds and two steals against Morehead State (11/17).
- Scored four points and added a rebound and an assist in win over St. Francis (Pa.) (11/14/23).
- Enters his first season at Penn State after tallying 1,027 career points, 309 career rebounds and 196 career 3-pointers through strong four-year career at Lafayette...Played in 109 games while making 88 starts.



| SEAS | DN/CAREER HIGHS |
|--------|--------------------------|
| Points | |
| Season | 15 vs. Ohio St. (12/9/23 |

15 vs. Ohio St. (12/9/23) 24 vs. Bucknell (1/8/23) Career

Rehounds

Season 4 vs. Ohio St. (12/9/23) 4 vs. Ohio St. (12/9/23) Bia Ten Career 9, 2 times (last: 3/2/23)

Assists

Season 2 vs. Michigan (1/7/24) Big Ten 2 vs. Michigan (1/7/24) 4, 6 times (last: 12/4/22) Career

Season 2 vs. Morehead (11/17/23) Big Ten 1, 5 times (last: 1/10/24) Career 3, 6 times (last: 1/25/23)

Blocks

Season 1, 3 times (last: 12/16/23) Big Ten Career 3 at Quinnipiac (12/10/22)

FG Made

Season 4 vs. Ohio St. (12/9/23) 4 vs. Ohio St. (12/9/23) Big Ten Career 8, 3 times (last: 1/8/23)

FG Attempted

Season 5, 3 times (last: 12/9/23) 5 vs. Ohio St. (12/9/23) Career 17 at UMBC (11/18/22)

3FG Made

Season 4 vs. Ohio St. (12/9/23) 4 vs. Ohio St. (12/9/23) Big Ten 6 vs. American (3/5/23) Career

3FG Attempted

Season 5 vs. Ohio St. [12/9/23] Big Ten 5 vs. Ohio St. (12/9/23) Career 10, 5 times (last: 12/2/21)

FT Made

Season 3 vs. Ohio St. (12/9/23) 3 vs. Ohio St. (12/9/23) 8 at Rutgers (11/22/21) Career

FT Attempted

3 vs. Ohio St. (12/9/23) Season Bia Ten 3 vs. Ohio St. (12/9/23) 9 at Rutgers (11/22/21)

Season 24 vs. Ohio St. (12/9/23) Big Ten 24 vs. Ohio St. (12/9/23) Career 44 vs. American (3/5/23)

12 FAVOUR AIRE

So. • Forward • 6-11 • 220 lbs.

Ekpoma, Nigeria/Bishop McNamara (Md.)

Miami (Fla.)

Major: Telecommunications

CAREER STATS

| | | | | Field G | ioals | 3-Poir | nt | F-Thr | ows | | Rebo | und | s | | | | | | Sco | ring |
|----------|-------|-------|---------|---------|-------|----------|------|--------|------|-----|------|-----|-----|-------|---|----|-----|-----|-----|------|
| SEASON | TEAM | GP-GS | MIN/AVG | FG-FGA | FG% | 3FG-3FGA | 3FG% | FT-FTA | FT% | OFF | DEF | тот | AVG | PF-FO | A | то | BLK | STL | PTS | AVG |
| 2022-23 | UM | 14-0 | 38/2.7 | 3-7 | .429 | 0-0 | .000 | 3-7 | .429 | 4 | 4 | 8 | 0.6 | 13-0 | 0 | 3 | 2 | 2 | 9 | 0.6 |
| 2023-24 | PSU | 3-0 | 7/2.2 | 1-2 | .500 | 0-0 | .000 | 0-1 | .000 | 1 | 0 | 1 | 0.3 | 2-0 | 0 | 0 | 0 | 1 | 2 | 0.7 |
| TOTAL FO | R PSU | 3-0 | 7/2.2 | 1-2 | .500 | 0-0 | .000 | 0-1 | .000 | 1 | 0 | 1 | 0.3 | 2-0 | 0 | 0 | 0 | 1 | 2 | 0.7 |
| TOTA | ۸L | 17-0 | 45/2.6 | 4-9 | .444 | 0-0 | .000 | 3-8 | .375 | 5 | 4 | 9 | 0.5 | 15-0 | 0 | 3 | 2 | 3 | 11 | 0.6 |

2023-24 GAME-BY-GAME STATS

| | | | | Tota | al | 3-Pointe | ers | Free th | rows | | Rebo | unds | | | | | | | |
|-----------------|------------|----|-------|--------|------|----------|------|---------|------|-----|------|-------|-----|------|------|-----|-----|-------|-----|
| Opponent | Date | GS | MIN | FG-FGA | PCT | 3FG-3FGA | PCT | FT-FTA | PCT | OFF | DEF | TOT A | AVG | PF / | 4 то | BLK | STL | PTS A | ۷G |
| Rider | 12/29/2023 | | 03:48 | 1-2 | .500 | 0-0 | .000 | 0-1 | .000 | 1 | 0 | 1 | 1.0 | 1 | 0 0 | 0 | 1 | 2 2 | 2.0 |
| at Michigan St. | 01/04/2024 | | 00:31 | 0-0 | .000 | 0-0 | .000 | 0-0 | .000 | 0 | 0 | 0 | 0.5 | 0 | 0 0 | 0 | 0 | 0 1 | 1.0 |
| Northwestern | 01/10/2024 | | 02:25 | 0-0 | .000 | 0-0 | .000 | 0-0 | .000 | 0 | 0 | 0 | 0.3 | 1 | 0 0 | 0 | 0 | 0 0 |).7 |
| Totals | | 0 | 06:44 | 1-2 | .500 | 0-0 | .000 | 0-1 | .000 | 1 | 0 | 1 | 0.3 | 2 (| 0 | 0 | 1 | 2 0 | .7 |

2023-24 NOTES

- Returned from injury to make season debut against Rider (12/29), finishing with two points, a rebound and a steal in three minutes of action.
- Begins first season at Penn State after playing freshman year at Miami (Fla.)... Saw action in 14 games in Hurricanes' 2022-23 run to the Final Four...Registered a total of nine points, eight rebounds, two blocks and two steals in 38 minutes.
- Former four-star prospect who was ranked as the No. 61 recruit in his class by Rivals.



| many of a | A |
|--------------------------|-----------------------------|
| SEAS | ON/CAREER HIGHS |
| Points | |
| | 2 vs. Rider (12/29/23) |
| Bia Ten | |
| Career | 6 at Louisville (12/4/22) |
| <u> </u> | 0 00 2001011110 (22) 1/22) |
| Rebound | s |
| Season | 1 vs. Rider (12/29/23) |
| Big Ten | <u>-</u> |
| Career | 3 at Louisville (12/4/22) |
| A ' - 4 - | |
| Assists | |
| Season D: T | |
| Big Ten | |
| Career | |
| Steals | |
| Season | 1 vs. Rider (12/29/23) |
| Big Ten | |
| Career | 1, 3 times (last: 12/29/23) |
| | |
| Blocks | |
| Season | |
| Big Ten | |
| Career | 1, 2 times (last: 1/4/23) |
| | |
| FG Made | |
| <u>Season</u> | 1 vs. Rider (12/29/23) |
| Big Ten | |
| Career | 2 at Louisville (12/4/22) |
| FC A++ | |
| FG Attem | 2 vs. Rider (12/29/23) |
| Dia Ton | c vs. niuei (1c/c3/c3) |
| Dig IEII Caroor | 3 at Louisville (12/4/22) |
| Career | 3 at Louisville (IL/4/LL) |
| 3FG Mad | le |
| Season | |
| Big Ten | |
| Career | <u> </u> |
| DEC V++- | mated |
| 3FG Atte | |
| <u>Season</u> | |
| <u>Big Ten</u> Career | |
| Career | |
| FT Made | |
| Season | _ |
| Big Ten | _ |
| Career | 2 at Louisville (12/4/22) |
| | |
| FT Attem | |
| | 1 vs. Rider (12/29/23) |
| Big Ten | |
| Career | 3 at Louisville (12/4/22) |
| Minutes | |
| Season | 3 vs. Rider (12/29/23) |
| | 2 vs. NWestern (1/10/24) |
| | 10 at Louisville (12/4/22) |
| <u> </u> | 10 at Louisville (1L/T/LL) |

14 DEMETRIUS LILLEY

So. • Forward • 6-10 • 245 lbs. Philadelphia, Pa./Lower Merion **Major: Rehabilitation Human Services**

CAREER STATS

| | | | | Field G | ioals | 3-Poir | nt | F-Thr | ows | ı | Rebo | unds | 5 | | | | | | Sco | ring |
|---------|------|-------|---------|---------|-------|----------|------|--------|------|-----|------|------|-----|-------|---|----|-----|-----|-----|------|
| SEASON | TEAM | GP-GS | MIN/AVG | FG-FGA | FG% | 3FG-3FGA | 3FG% | FT-FTA | FT% | OFF | DEF | тот | AVG | PF-FO | Α | то | BLK | STL | PTS | AVG |
| 2022-23 | PSU | 5-0 | 14/2.9 | 2-3 | .667 | 0-0 | .000 | 0-3 | .000 | 0 | 2 | 2 | 0.4 | 4-0 | 0 | 2 | 1 | 0 | 4 | 0.8 |
| 2023-24 | PSU | 10-0 | 72/7.2 | 9-14 | .643 | 0-1 | .000 | 3-6 | .500 | 8 | 13 | 21 | 2.1 | 12-1 | 1 | 4 | 1 | 1 | 21 | 2.1 |
| тоти | AL | 15-0 | 87/5.8 | 11-17 | .647 | 0-1 | .000 | 3-9 | .333 | 8 | 15 | 23 | 1.5 | 16-1 | 1 | 6 | 2 | 1 | 25 | 1.7 |

2023-24 GAME-BY-GAME STATS

| | | | | Tot | al | 3-Pointe | ers | Free th | rows | | Rebo | unds | 5 | | | | | | | |
|--------------------|------------|----|-------|--------|-------|----------|------|---------|------|-----|------|------|-----|----|---|----|-----|-------|-----|-----|
| Opponent | Date | GS | MIN | FG-FGA | PCT | 3FG-3FGA | PCT | FT-FTA | PCT | OFF | DEF | тот | AVG | PF | Α | то | BLK | STL I | PTS | AVG |
| Delaware St. | 11/06/2023 | | 09:47 | 1-1 | 1.000 | 0-0 | .000 | 0-0 | .000 | 0 | 4 | 4 | 4.0 | 1 | 0 | 2 | 0 | 0 | 2 | 2.0 |
| Lehigh | 11/10/2023 | | 04:50 | 1-1 | 1.000 | 0-0 | .000 | 0-1 | .000 | 1 | 0 | 1 | 2.5 | 0 | 0 | 0 | 0 | 0 | 2 | 2.0 |
| Saint Francis (PA) | 11/14/2023 | | 10:44 | 3-3 | 1.000 | 0-0 | .000 | 2-3 | .667 | 4 | 1 | 5 | 3.3 | 0 | 0 | 0 | 0 | 1 | 8 | 4.0 |
| Morehead St. | 11/17/2023 | | 05:34 | 1-2 | .500 | 0-1 | .000 | 0-0 | .000 | 0 | 2 | 2 | 3.0 | 1 | 0 | 0 | 0 | 0 | 2 | 3.5 |
| at Maryland | 12/06/2023 | | 07:53 | 1-1 | 1.000 | 0-0 | .000 | 0-0 | .000 | 2 | 0 | 2 | 2.8 | 5 | 0 | 0 | 0 | 0 | 2 | 3.2 |
| vs Georgia Tech | 12/16/2023 | | 05:59 | 0-2 | .000 | 0-0 | .000 | 0-0 | .000 | 1 | 0 | 1 | 2.5 | 1 | 0 | 0 | 0 | 0 | 0 | 2.7 |
| Le Moyne | 12/21/2023 | | 07:58 | 1-1 | 1.000 | 0-0 | .000 | 0-0 | .000 | 0 | 2 | 2 | 2.4 | 0 | 0 | 1 | 0 | 0 | 2 | 2.6 |
| Rider | 12/29/2023 | | 08:24 | 1-2 | .500 | 0-0 | .000 | 1-2 | .500 | 0 | 2 | 2 | 2.4 | 3 | 0 | 0 | 0 | 0 | 3 | 2.6 |
| at Michigan St. | 01/04/2024 | | 09:39 | 0-1 | .000 | 0-0 | .000 | 0-0 | .000 | 0 | 2 | 2 | 2.3 | 1 | 1 | 1 | 1 | 0 | 0 | 2.3 |
| Michigan | 01/07/2024 | | 01:32 | 0-0 | .000 | 0-0 | .000 | 0-0 | .000 | 0 | 0 | 0 | 2.1 | 0 | 0 | 0 | 0 | 0 | 0 | 2.1 |
| Totals | | 0 | 72:20 | 9-14 | .643 | 0-1 | .000 | 3-6 | .500 | 8 | 13 | 21 | 2.1 | 12 | 1 | 4 | 1 | 1 | 21 | 2.1 |

2023-24 NOTES

- Tallied three points and two rebounds in eight minutes of action against Rider (12/29).
- Had two points and two rebounds in Big Ten opener at Maryland (12/6).
- Had career-best marks in points (8) and rebounds (5) in win over St. Francis (Pa.) (11/14).
- Tallied four rebounds and two points in nine minutes of action in season opener vs. Delaware
- Returns to Penn State after playing in five games in true freshman season.
- Former three-star prospect out of Lower Merion High School where he led the Aces to backto-back PIAA District 1 6A championships as a junior and senior... First Lower Merion player to average a double-double in three consecutive seasons since Kobe Bryant.



SEASON/CAREER HIGHS

Season 8 vs. St. Francis (11/14/23) Big Ten 2 at Maryland (12/6/23) Career 8 vs. St. Francis (11/14/23)

Season 5 vs. St. Francis (11/14/23) Big Ten 2, 2 times (last: 1/4/24) Career 5 vs. St. Francis (11/14/23)

Assists

Season 1 at Mich. St (1/4/24) Big Ten 1 at Mich. St (1/4/24) 1 at Mich. St (1/4/24) Career

Steals

Season 1 vs. St. Francis (11/14/23) Big Ten Career 1 vs. St. Francis (11/14/23)

1 at Mich. St (1/4/24) Season Big Ten 1 at Mich. St (1/4/24) 1, 2 times (last: 1/4/24) Career

FG Made

Season 3 vs. St. Francis (11/14/23) Big Ten 1 at Maryland (12/6/23) Career 3 vs. St. Francis (11/14/23)

FG Attempted

Season 3 vs. St. Francis (11/14/23) Big Ten 1, 2 times (last: 1/4/24) Career 3 vs. St. Francis (11/14/23)

3FG Made

Season Bia Ten Career

3FG Attempted

Season 1 vs. Morehead (11/17/23) Big Ten Career 1 vs. Morehead, 11/17/23

FT Made

Season 2 vs. St. Francis (11/14/23) Bia Ten Career 2 vs. St. Francis (11/14/23)

FT Attempted

Season 3 vs. St. Francis (11/14/23) Big Ten Career 3 vs. St. Francis (11/14/23)

Minutes

<u>Season 10 vs. St. Francis (11/14/23)</u> 9 at Mich. St. (1/4/24) Big Ten Career 10 vs. St. Francis (11/14/23)

15 DAN CONLAN

Sr. • Guard • 6-4 • 186 lbs. Sewickley, Pa./Quaker Valley Dickinson

Masters Program: Real Estate

CAREER STATS

| | | | | Field G | oals | 3-Poir | nt | F-Th | rows | F | Rebo | und | 5 | | | | | | Sco | ring |
|----------|-------|-------|----------|---------|------|----------|------|--------|-------|-----|------|-----|-----|-------|----|----|-----|-----|-----|------|
| SEASON | TEAM | GP-GS | MIN/AVG | FG-FGA | FG% | 3FG-3FGA | 3FG% | FT-FTA | FT% | OFF | DEF | тот | AVG | PF-FO | Α | то | BLK | STL | PTS | AVG |
| 2019-20 | DC | 21-4 | 376/17.9 | 40-107 | .374 | 24-69 | .348 | 21-37 | .568 | 5 | 35 | 40 | 1.9 | 27-0 | 12 | 20 | 7 | 7 | 125 | 6.0 |
| 2021-22 | PSU | 3-0 | 5/1.6 | 0-0 | .000 | 0-0 | .000 | 0-0 | .000 | 0 | 0 | 0 | 0.0 | 0-0 | 0 | 0 | 0 | 0 | 0 | 0.0 |
| 2022-23 | PSU | 6-0 | 13/2.1 | 0-3 | .000 | 0-0 | .000 | 0-0 | .000 | 0 | 1 | 1 | 0.2 | 1-0 | 0 | 0 | 0 | 1 | 0 | 0.0 |
| 2023-24 | PSU | 5-0 | 8/1.6 | 0-1 | .000 | 0-1 | .000 | 2-2 | 1.000 | 1 | 1 | 2 | 0.4 | 0-0 | 0 | 0 | 0 | 0 | 2 | 0.4 |
| TOTAL FO | R PSU | 14-0 | 26/1.8 | 0-4 | .000 | 0-1 | .000 | 2-2 | 1.000 | 1 | 2 | 3 | 0.2 | 1-0 | 0 | 0 | 0 | 1 | 2 | 0.1 |
| TOTA | ۱L | 35-4 | 401/11.5 | 40-111 | .360 | 24-70 | .343 | 23-39 | .590 | 6 | 37 | 43 | 1.2 | 28-0 | 12 | 20 | 7 | 8 | 127 | 3.6 |

2023-24 GAME-BY-GAME STATS

| | | | | Tota | al | 3-Pointe | ers | Free tl | nrows | | Rebo | unds | 5 | | | | | | | |
|--------------------|------------|----|-------|--------|------|----------|------|---------|-------|-----|------|------|-----|----|---|----|-----|-------|-----|-----|
| Opponent | Date | GS | MIN | FG-FGA | PCT | 3FG-3FGA | PCT | FT-FTA | PCT | OFF | DEF | тот | AVG | PF | Α | то | BLK | STL F | ۲S، | AVG |
| Delaware St. | 11/06/2023 | | 00:33 | 0-0 | .000 | 0-0 | .000 | 0-0 | .000 | 0 | 0 | 0 | 0.0 | 0 | 0 | 0 | 0 | 0 | 0 | 0.0 |
| Saint Francis (PA) | 11/14/2023 | | 01:58 | 0-0 | .000 | 0-0 | .000 | 0-0 | .000 | 0 | 0 | 0 | 0.0 | 0 | 0 | 0 | 0 | 0 | 0 | 0.0 |
| Morehead St. | 11/17/2023 | | 01:51 | 0-1 | .000 | 0-1 | .000 | 0-0 | .000 | 0 | 0 | 0 | 0.0 | 0 | 0 | 0 | 0 | 0 | 0 | 0.0 |
| Rider | 12/29/2023 | | 01:21 | 0-0 | .000 | 0-0 | .000 | 2-2 | 1.000 | 0 | 1 | 1 | 0.3 | 0 | 0 | 0 | 0 | 0 | 2 | 0.5 |
| at Michigan St. | 01/04/2024 | | 02:12 | 0-0 | .000 | 0-0 | .000 | 0-0 | .000 | 1 | 0 | 1 | 0.4 | 0 | 0 | 0 | 0 | 0 | 0 | 0.4 |
| Totals | | 0 | 07:56 | 0-1 | .000 | 0-1 | .000 | 2-2 | 1.000 | 1 | 1 | 2 | 0.4 | 0 | 0 | 0 | 0 | 0 | 2 | 0.4 |

2023-24 NOTES

- Scored first points as a Nittany Lion with a pair of free throws in win over Rider (12/29).
- Third season as a walk-on at Penn State...Has seen action in 14 games in the Blue & White... Two-time Big Ten Distinguished Scholar and two-time Academic All-Big Ten selection.
- Played one season at Dickinson in 2019-20...Son of Shane Conlan, who won two national championships as an All-American linebacker on the Penn State football team in 1982 and 1986 before going on to have an illustrious NFL career and being inducted into the College Football Hall of Fame in 2014.



| SEASON/CAREER HIGHS |
|--|
| Points |
| Season 2 vs. Rider (12/29/23) |
| Big Ten - |
| Dig Tell |
| Career 16, 2 times (last: 2/22/20) |
| Rebounds |
| Season 1, 2 times (last 1/4/24) |
| Big Ten 1 at Mich. St. (1/4/24) |
| |
| Career 7 vs. Johns Hopkins (1/9/20) |
| Assists |
| Season - |
| Big Ten - |
| Career 2, 3 times (last: 2/15/20) |
| Career c, 5 times (last: c/15/c0) |
| Steals |
| Season - |
| Big Ten - |
| Career 2 vs. Ursinus (2/8/20) |
| Career E vs. Orsinus (E/O/EO) |
| Blocks |
| Season |
| Big Ten - |
| Career 1, 7 times (last: 2/19/20) |
| 1, 1 (11166 (1666, 2/16/26) |
| FG Made |
| Season - |
| Big Ten |
| Career 6 at Wash. Col. (2/22/20) |
| <u> </u> |
| FG Attempted |
| Season 1 vs. Morehead (11/17/23) |
| Big Ten |
| Career10 at Mt. Aloysius (11/23/19) |
| Sur Corito de Me. 7 Noyordo (11/20/10) |
| 3FG Made |
| Season - |
| Big Ten |
| Career 4 at Wash. Col. (2/22/20) |
| |
| 3FG Attempted |
| Season 1 vs. Morehead (11/17/23) |
| Big Ten |
| Career 7 at Wash. Col. (2/22/20) |
| |
| FT Made |
| Season 2 vs. Rider (12/29/23) |
| Big Ten |
| Career 5 at Swarthmore (2/15/20) |
| FT Attempted |
| FI Attempted |
| <u>Season</u> 2 vs. Rider (12/29/23) |
| Big Ten (1/0/00) |
| Career 7 at Johns Hopkins (1/9/20) |
| Minutes |
| <u>Season</u> 2 at Mich. St. (1/4/24) |
| Big Ten 3 vs. Minnesota (2/17/22) |
| Career 36 at Wash. Col. (2/22/20) |
| |

21 RAYQUAWNDIS MITCHELL

Gr. • Guard • 6-5 • 195 lbs. Blaine, Minn./Blaine

Kansas City/UIC/Otero JC/Idaho

Graduate Certificate: Business Architechure

CAREER STATS

| | | | | Field G | oals | 3-Poir | nt | F-Thro | ws | | Rebo | unds | | | | | | | Sco | ring |
|----------|-------|-------|-----------|---------|------|----------|------|---------|------|-----|------|------|-----|-------|-----|-----|-----|-----|-----|------|
| SEASON | TEAM | GP-GS | MIN/AVG | FG-FGA | FG% | 3FG-3FGA | 3FG% | FT-FTA | FT% | OFF | DEF | тот | AVG | PF-FO | Α | то | BLK | STL | PTS | AVG |
| 2018-19 | UI | 31-10 | 564/18.2 | 39-113 | .345 | 27-80 | .338 | 31-38 | .816 | 5 | 50 | 55 | 1.8 | 31-0 | 37 | 31 | 0 | 6 | 136 | 4.4 |
| 2020-21 | UIC | 16-8 | 459/28.7 | 41-122 | .336 | 29-95 | .305 | 22-27 | .815 | 7 | 39 | 46 | 2.9 | 30-1 | 15 | 17 | 1 | 5 | 133 | 8.3 |
| 2022-23 | KC | 32-32 | 1135/35.5 | 161-467 | .345 | 79-259 | .305 | 152-182 | .835 | 29 | 91 | 120 | 3.8 | 67-2 | 52 | 98 | 2 | 26 | 553 | 17.3 |
| 2023-24 | PSU | 13-0 | 122/9.4 | 6-22 | .273 | 3-13 | .231 | 18-28 | .643 | 3 | 14 | 17 | 1.3 | 13-0 | 3 | 7 | 0 | 8 | 33 | 2.5 |
| TOTAL FO | R PSU | 13-0 | 122/9.4 | 6-22 | .273 | 3-13 | .231 | 18-28 | .643 | 3 | 14 | 17 | 1.3 | 13-0 | 3 | 7 | 0 | 8 | 33 | 2.5 |
| TOTA | ۱L | 92-50 | 2281/24.8 | 247-724 | .341 | 138-447 | .309 | 223-275 | .811 | 44 | 194 | 238 | 2.6 | 141-3 | 107 | 153 | 3 | 45 | 855 | 9.3 |

2023-24 GAME-BY-GAME STATS

| | | | | Tot | al | 3-Point | ers | Free ti | nrows | F | Rebo | unds | ; | | | | | | | |
|--------------------|------------|----|--------|--------|-------|----------|-------|---------|-------|-----|------|------|-----|----|---|----|-----|-----|-----|-----|
| Opponent | Date | GS | MIN | FG-FGA | PCT | 3FG-3FGA | PCT | FT-FTA | PCT | OFF | DEF | тот | AVG | PF | Α | то | BLK | STL | PTS | AVG |
| Delaware St. | 11/06/2023 | | 13:24 | 0-2 | .000 | 0-1 | .000 | 0-2 | .000 | 0 | 0 | 0 | 0.0 | 0 | 1 | 0 | 0 | 1 | 0 | 0.0 |
| Lehigh | 11/10/2023 | | 05:00 | 0-0 | .000 | 0-0 | .000 | 0-0 | .000 | 0 | 1 | 1 | 0.5 | 1 | 0 | 1 | 0 | 0 | 0 | 0.0 |
| Saint Francis (PA) | 11/14/2023 | | 13:56 | 0-3 | .000 | 0-2 | .000 | 3-4 | .750 | 0 | 2 | 2 | 1.0 | 0 | 1 | 2 | 0 | 1 | 3 | 1.0 |
| Morehead St. | 11/17/2023 | | 10:28 | 0-1 | .000 | 0-1 | .000 | 7-9 | .778 | 1 | 1 | 2 | 1.3 | 2 | 0 | 0 | 0 | 3 | 7 | 2.5 |
| vs Texas A&M | 11/23/2023 | | 06:12 | 0-0 | .000 | 0-0 | .000 | 3-4 | .750 | 0 | 1 | 1 | 1.2 | 0 | 0 | 1 | 0 | 0 | 3 | 2.6 |
| vs VCU | 11/26/2023 | | 18:52 | 1-2 | .500 | 0-0 | .000 | 1-2 | .500 | 1 | 3 | 4 | 1.7 | 3 | 1 | 0 | 0 | 0 | 3 | 2.7 |
| Bucknell | 12/02/2023 | | 07:45 | 1-3 | .333 | 0-1 | .000 | 2-2 | 1.000 | 0 | 0 | 0 | 1.4 | 2 | 0 | 0 | 0 | 0 | 4 | 2.9 |
| at Maryland | 12/06/2023 | | 10:52 | 0-1 | .000 | 0-0 | .000 | 1-2 | .500 | 0 | 3 | 3 | 1.6 | 3 | 0 | 0 | 0 | 1 | 1 | 2.6 |
| Ohio St. | 12/09/2023 | | 03:09 | 0-2 | .000 | 0-1 | .000 | 0-0 | .000 | 0 | 0 | 0 | 1.4 | 0 | 0 | 0 | 0 | 0 | 0 | 2.3 |
| vs Georgia Tech | 12/16/2023 | | 01:37 | 0-1 | .000 | 0-1 | .000 | 0-0 | .000 | 0 | 0 | 0 | 1.3 | 0 | 0 | 0 | 0 | 0 | 0 | 2.1 |
| Le Moyne | 12/21/2023 | | 12:08 | 2-4 | .500 | 2-4 | .500 | 1-2 | .500 | 1 | 1 | 2 | 1.4 | 0 | 0 | 1 | 0 | 0 | 7 | 2.5 |
| Rider | 12/29/2023 | | 13:50 | 2-2 | 1.000 | 1-1 | 1.000 | 0-0 | .000 | 0 | 2 | 2 | 1.4 | 1 | 0 | 2 | 0 | 2 | 5 | 2.8 |
| at Michigan St. | 01/04/2024 | | 05:18 | 0-1 | .000 | 0-1 | .000 | 0-1 | .000 | 0 | 0 | 0 | 1.3 | 1 | 0 | 0 | 0 | 0 | 0 | 2.5 |
| Totals | | 0 | 122:30 | 6-22 | .273 | 3-13 | .231 | 18-28 | .643 | 3 | 14 | 17 | 1.3 | 13 | 3 | 7 | 0 | 8 | 33 | 2.5 |

2023-24 NOTES

- Drilled two 3-pointers to finish with seven points in win over Le Moyne (12/21).
- Tallied seven points behind a 7-for-9 effort from the free throw line in win over Morehead State
- Scored first points as a Nittany Lion with a 3-for-4 showing from the free throw line to finish with three points, two rebounds and an assist against St. Francis (Pa.) (11/14).
- Enters his first season at Penn State after strong senior season at Kansas City... Led the Roos with 17.3 points per game in addition to his 3.8 rebounds and 1.6 assists per contest to earn second-team All-Summit League honors as well as a spot on the Summit League All-Newcomer team. Made previous stops at UIC (2020-21), Otero Junior College (2019-20) and Idaho (2018-19).



| SEASON/ | CAREER | HIGHS |
|---------|--------|--------------|
| , | | |

| μ | റ | ın | ıt | _ |
|---|---|----|----|---|
| | | | | |

Season 7, 2 times (last: 12/21/23) Big Ten 1 at Maryland (12/6/23) Career 35 vs. Toledo (11/21/22)

Rebounds

4 vs. VCU (11/26/23) Season Big Ten 3 at Maryland (12/6/23) Career 7, 3 times (last: 12/3/22)

Assists

Season 1, 3 times (last: 11/26/23) Big Ten Career 6 at Denver (12/29/22)

Season 3 vs. Morehead (11/17/23) Big Ten 1 at Maryland (12/6/23) Career 3, 3 times (last: 11/17/23)

Season Career 1, 3 times (last: 11/26/22)

Season 2, 2 times (last: 12/29/23) Bia Ten Career 9, 2 times (last: 11/23/22)

FG Attempted

Season 4 vs. Le Moyne (12/21/23) Big Ten 2 vs. Ohio St. (12/9/23) Career 26 vs Western III. (1/14/23)

Season 2 vs. Le Moyne (12/21/23) Big Ten Career 6, 2 times (last: 12/31/22)

3FG Attempted

Season 4 vs. Le Moyne (12/21/23) Big Ten 1, 2 times (last: 1/4/24) Career 17 vs. Western III. (1/14/23)

FT Made

Season 7 vs. Morehead (11/17/23) Big Ten 1 at Maryland (12/6/23) Career 18 vs. Toledo (11/21/22)

FT Attempted

Season 9 vs. Morehead (11/17/23) Big Ten 2 at Maryland (12/6/23) Career 20 vs. Toledo (11/21/22)

18 vs. VCU (11/26/23) Season Big Ten 10 at Maryland (12/6/23) Career 40, 7 times (last: 2/16/23)

22 QUDUS WAHAB

Gr. • Forward • 6-11 • 245 lbs. Lagos, Nigeria/Flint Hill (Va.) Georgetown/Maryland

Masters Program: International Affairs

CAREER STATS


| | | oals | 3-Point F-Throws | | | | | Rebo | unds | | | Scoring | | | | | | | | |
|---------|--------|---------|------------------|---------|------|----------|------|---------|------|-----|-----|---------|-----|-------|----|-----|-----|-----|------|------|
| SEASON | TEAM | GP-GS | MIN/AVG | FG-FGA | FG% | 3FG-3FGA | 3FG% | FT-FTA | FT% | OFF | DEF | TOT | AVG | PF-FO | Α | то | BLK | STL | PTS | AVG |
| 2019-20 | GTown | 32-7 | 469/14.7 | 70-120 | .583 | 0-0 | .000 | 36-57 | .632 | 46 | 92 | 138 | 4.3 | 76-1 | 11 | 26 | 30 | 8 | 176 | 5.5 |
| 2020-21 | GTown | 26-25 | 722/27.8 | 127-215 | .591 | 0-0 | .000 | 76-113 | .673 | 67 | 146 | 213 | 8.2 | 81-2 | 5 | 51 | 41 | 10 | 330 | 12.7 |
| 2021-22 | MD | 32-31 | 618/19.3 | 95-170 | .559 | 0-2 | .000 | 56-84 | .667 | 54 | 126 | 180 | 5.6 | 62-1 | 12 | 41 | 24 | 7 | 246 | 7.7 |
| 2022-23 | GTown | 29-25 | 680/23.5 | 97-190 | .511 | 0-1 | .000 | 84-118 | .712 | 81 | 125 | 206 | 7.1 | 71-3 | 13 | 36 | 21 | 17 | 278 | 9.6 |
| 2023-24 | PSU | 16-16 | 405/25.3 | 58-87 | .667 | 0-0 | .000 | 42-58 | .724 | 48 | 90 | 138 | 8.6 | 39-1 | 10 | 20 | 22 | 11 | 158 | 9.9 |
| TOTAL F | OR PSU | 16-16 | 405/25.3 | 58-87 | .667 | 0-0 | .000 | 42-58 | .724 | 48 | 90 | 138 | 8.6 | 39-1 | 10 | 20 | 22 | 11 | 158 | 9.9 |
| тот | AL | 135-104 | 2894/21.4 | 447-782 | .572 | 0-3 | .000 | 294-430 | .684 | 296 | 579 | 875 | 6.5 | 329-8 | 51 | 174 | 138 | 53 | 1188 | 8.8 |

2023-24 GAME-BY-GAME STATS

| | | | | Total | al | 3-Pointe | ers | Free ti | hrows | | Reb | ounds | 5 | | | | | | | |
|--------------------|------------|----|--------|--------|-------|----------|------|---------|-------|-----|-----|-------|------|----|----|----|-----|-----|-----|------|
| Opponent | Date | GS | MIN | FG-FGA | PCT | 3FG-3FGA | PCT | FT-FTA | PCT | OFF | DEF | TOT | AVG | PF | Α | то | BLK | STL | PTS | AVG |
| Delaware St. | 11/06/2023 | * | 25:37 | 3-3 | 1.000 | 0-0 | .000 | 1-2 | .500 | 4 | 9 | 13 | 13.0 | 3 | 0 | 4 | 2 | 0 | 7 | 7.0 |
| Lehigh | 11/10/2023 | * | 25:27 | 4-7 | .571 | 0-0 | .000 | 3-3 | 1.000 | 4 | 14 | 18 | 15.5 | 2 | 1 | 1 | 2 | 1 | 11 | 9.0 |
| Saint Francis (PA) | 11/14/2023 | * | 18:35 | 4-5 | .800 | 0-0 | .000 | 4-4 | 1.000 | 2 | 4 | 6 | 12.3 | 3 | 0 | 0 | 2 | 0 | 12 | 10.0 |
| Morehead St. | 11/17/2023 | * | 23:35 | 2-5 | .400 | 0-0 | .000 | 10-13 | .769 | 6 | 6 | 12 | 12.3 | 3 | 1 | 0 | 1 | 0 | 14 | 11.0 |
| vs Texas A&M | 11/23/2023 | * | 23:40 | 4-5 | .800 | 0-0 | .000 | 1-2 | .500 | 2 | 3 | 5 | 10.8 | 4 | 1 | 1 | 1 | 2 | 9 | 10.6 |
| vs Butler | 11/24/2023 | * | 22:04 | 1-3 | .333 | 0-0 | .000 | 1-2 | .500 | 5 | 2 | 7 | 10.2 | 2 | 1 | 0 | 1 | 1 | 3 | 9.3 |
| vs VCU | 11/26/2023 | * | 26:48 | 5-7 | .714 | 0-0 | .000 | 4-7 | .571 | 2 | 4 | 6 | 9.6 | 3 | 0 | 1 | 2 | 0 | 14 | 10.0 |
| Bucknell | 12/02/2023 | * | 31:35 | 7-8 | .875 | 0-0 | .000 | 4-6 | .667 | 2 | 6 | 8 | 9.4 | 2 | 3 | 2 | 0 | 0 | 18 | 11.0 |
| at Maryland | 12/06/2023 | * | 27:46 | 3-5 | .600 | 0-0 | .000 | 0-0 | .000 | 1 | 8 | 9 | 9.3 | 5 | 0 | 3 | 3 | 1 | 6 | 10.4 |
| Ohio St. | 12/09/2023 | * | 21:41 | 4-5 | .800 | 0-0 | .000 | 2-2 | 1.000 | 3 | 2 | 5 | 8.9 | 2 | 0 | 1 | 1 | 1 | 10 | 10.4 |
| vs Georgia Tech | 12/16/2023 | * | 34:22 | 1-6 | .167 | 0-0 | .000 | 4-6 | .667 | 3 | 7 | 10 | 9.0 | 2 | 1 | 0 | 2 | 1 | 6 | 10.0 |
| Le Moyne | 12/21/2023 | * | 24:13 | 5-9 | .556 | 0-0 | .000 | 1-2 | .500 | 3 | 6 | 9 | 9.0 | 1 | 0 | 0 | 1 | 1 | 11 | 10.1 |
| Rider | 12/29/2023 | * | 22:04 | 4-5 | .800 | 0-0 | .000 | 0-0 | .000 | 3 | 4 | 7 | 8.8 | 2 | 0 | 2 | 0 | 0 | 8 | 9.9 |
| at Michigan St. | 01/04/2024 | * | 22:55 | 3-3 | 1.000 | 0-0 | .000 | 2-3 | .667 | 4 | 4 | 8 | 8.8 | 3 | 0 | 1 | 1 | 0 | 8 | 9.8 |
| Michigan | 01/07/2024 | * | 29:43 | 4-6 | .667 | 0-0 | .000 | 0-0 | .000 | 1 | 4 | 5 | 8.5 | 2 | 1 | 2 | 2 | 2 | 8 | 9.7 |
| Northwestern | 01/10/2024 | * | 24:39 | 4-5 | .800 | 0-0 | .000 | 5-6 | .833 | 3 | 7 | 10 | 8.6 | 0 | 1 | 2 | 1 | 1 | 13 | 9.9 |
| Totals | | 16 | 404:43 | 58-87 | .667 | 0-0 | .000 | 42-58 | .724 | 48 | 90 | 138 | 8.6 | 39 | 10 | 20 | 22 | 11 | 158 | 9.9 |

2023-24 NOTES

- Had first double-double of conference play against Northwestern (1/10), finishing with 13 points and 10 rebounds.
- Finished with 10 points, five rebounds, a block and a steal in comeback win over Ohio State (12/9).
- Had season-best 18 points while adding eight rebounds and a career-best three assists against Bucknell (12/2).
- Tallied 14 points on 5-of-7 shooting and added six rebounds and two blocks vs. VCU (11/26).
- Notched second double-double of the season 14 points and 12 rebounds against Morehead State (11/17)...Made a career-best 10 free throws on a 10-for-13 effort from the charity stripe.
- · Had 12 points on 4-of-5 shooting and six rebounds in win over St. Francis (Pa.) (11/14).
- Registered first double-double at Penn State with 11 points and career-best 18 rebounds against Lehigh (11/10).
- Pulled down game-high 13 rebounds to go along with seven points in season opener vs.
 Delaware State (11/6).
- Enters his first season at Penn State... Owns 1,030 career points and 737 career rebounds...Has
 played in 119 collegiate games while making 88 starts between three seasons at Georgetown
 and one at Maryland...Coming off a 2022-23 season at Georgetown in which he averaged 9.6
 points and a team-best 7.1 rebounds per game in 23.5 minutes per game while shooting 51.1
 percent from the field and 71.2 percent from the free throw line.



| | | 4IGHS |
|--|--|-------|
| | | |
| | | |

 Season
 18 vs. Bucknell (12/2/23)

 Big Ten
 13 vs. NWestern (1/10/24)

 Career
 23 vs. La Salle (11/20/22)

Rehounds

 Season
 18 vs. Lehigh (11/10/23)

 Big Ten
 10 vs. NWestern (1/10/24)

 Career
 18 vs. Lehigh (11/10/23)

Assists

 Season
 3 vs. Bucknell (12/2/23)

 Big Ten
 1, 9 times (last: 1/10/24)

 Career
 3 vs. Bucknell (12/2/23)

Steals

 Season
 2, 2 times (last: 1/7/24)

 Big Ten
 2 vs. Michigan (1/7/24)

 Career
 4 vs. American (11/23/22)

Blocks

 Season
 3 at Maryland (12/6/23)

 Big Ten
 3 at Maryland (12/6/23)

 Career
 9 vs. St. John's (12/13/20)

FG Made

 Season
 7 vs. Bucknell (12/2/23)

 Big Ten
 5, 4 times (last: 3/2/22)

 Career
 8, 3 times (last: 11/20/22)

FG Attempted

 Season
 9 vs. Le Moyne (12/21/23)

 Big Ten
 9 vs. Indiana (1/29/22)

 Career
 14, 2 times (last: 11/20/22)

3FG Made

Season
Big Ten
Career

3FG Attempted

Big Ten 1, 2 times (last: 3/2/22)
Career 1, 3 times (last: 12/20/22)

FT Made

Season 10 vs. Morehead (11/17/23)

Big Ten 5 vs. NWestern (12/5/21)

Career 10 vs. Morehead (11/17/23)

FT Attempted

Season 13 vs. Morehead (11/17/23)
Big Ten 8 vs. NWestern (12/5/21)
Career 13 vs. Morehead (11/17/23)

Minutes

 Season
 34 vs. GA Tech (12/16/23)

 Big Ten
 29 vs. Michiga (1/7/24)

 Career
 38 vs. St. John's (12/13/20)

24 ZACH HICKS

Jr. • Forward • 6-8 • 200 lbs. Camden, N.J./Camden Catholic **Temple**

Major: Labor and Human Resources

CAREER STATS


| | Field Goals | | | | | 3-Point F-Throws | | | | Rebounds | | | | | | | | | | ring |
|---------|-------------|-------|-----------|---------|------|------------------|------|--------|------|----------|-----|-----|-----|-------|----|----|-----|-----|-----|------|
| SEASON | TEAM | GP-GS | MIN/AVG | FG-FGA | FG% | 3FG-3FGA | 3FG% | FT-FTA | FT% | OFF | DEF | TOT | AVG | PF-FO | Α | то | BLK | STL | PTS | AVG |
| 2021-22 | Temple | 28-0 | 599/21.4 | 77-207 | .372 | 61-163 | .374 | 16-26 | .615 | 14 | 101 | 115 | 4.1 | 30-0 | 17 | 14 | 10 | 19 | 231 | 8.3 |
| 2022-23 | Temple | 32-32 | 1033/32.3 | 102-293 | .348 | 80-225 | .356 | 22-32 | .688 | 22 | 142 | 164 | 5.1 | 54-0 | 51 | 45 | 20 | 22 | 306 | 9.6 |
| 2023-24 | PSU | 16-16 | 389/24.3 | 35-112 | .313 | 25-88 | .284 | 5-8 | .625 | 13 | 39 | 52 | 3.3 | 27-0 | 18 | 17 | 2 | 12 | 100 | 6.3 |
| TOTAL F | OR PSU | 16-16 | 389/24.3 | 35-112 | .313 | 25-88 | .284 | 5-8 | .625 | 13 | 39 | 52 | 3.3 | 27-0 | 18 | 17 | 2 | 12 | 100 | 6.3 |
| TOT | ΓAL | 76-48 | 2021/26.6 | 214-612 | .350 | 166-476 | .349 | 43-66 | .652 | 49 | 282 | 331 | 4.4 | 111-0 | 86 | 76 | 32 | 53 | 637 | 8.4 |

2023-24 GAME-BY-GAME STATS

| | | | | Tota | al | 3-Point | ers | Free tl | nrows | | Rebo | unds | 5 | | | | | | | |
|--------------------|------------|----|--------|--------|------|----------|------|---------|-------|-----|------|------|-----|----|----|----|-----|-----|-----|------|
| Opponent | Date | GS | MIN | FG-FGA | PCT | 3FG-3FGA | PCT | FT-FTA | PCT | OFF | DEF | тот | AVG | PF | Α | то | BLK | STL | PTS | AVG |
| Delaware St. | 11/06/2023 | * | 24:58 | 4-9 | .444 | 4-9 | .444 | 0-0 | .000 | 1 | 3 | 4 | 4.0 | 0 | 1 | 3 | 0 | 1 | 12 | 12.0 |
| Lehigh | 11/10/2023 | * | 28:41 | 1-11 | .091 | 0-7 | .000 | 0-0 | .000 | 0 | 1 | 1 | 2.5 | 2 | 2 | 0 | 1 | 2 | 2 | 7.0 |
| Saint Francis (PA) | 11/14/2023 | * | 20:32 | 4-10 | .400 | 3-8 | .375 | 1-1 | 1.000 | 2 | 2 | 4 | 3.0 | 2 | 1 | 1 | 0 | 0 | 12 | 8.7 |
| Morehead St. | 11/17/2023 | * | 21:00 | 1-6 | .167 | 1-4 | .250 | 0-0 | .000 | 1 | 1 | 2 | 2.8 | 4 | 0 | 1 | 0 | 0 | 3 | 7.3 |
| vs Texas A&M | 11/23/2023 | * | 26:49 | 2-8 | .250 | 1-6 | .167 | 0-0 | .000 | 1 | 1 | 2 | 2.6 | 2 | 0 | 1 | 0 | 0 | 5 | 6.8 |
| vs Butler | 11/24/2023 | * | 28:48 | 4-7 | .571 | 3-5 | .600 | 0-0 | .000 | 2 | 6 | 8 | 3.5 | 1 | 3 | 2 | 0 | 0 | 11 | 7.5 |
| vs VCU | 11/26/2023 | * | 28:02 | 1-7 | .143 | 0-5 | .000 | 1-3 | .333 | 0 | 6 | 6 | 3.9 | 3 | 1 | 0 | 0 | 3 | 3 | 6.9 |
| Bucknell | 12/02/2023 | * | 36:29 | 4-6 | .667 | 3-5 | .600 | 2-2 | 1.000 | 2 | 5 | 7 | 4.3 | 0 | 2 | 1 | 1 | 0 | 13 | 7.6 |
| at Maryland | 12/06/2023 | * | 34:15 | 3-10 | .300 | 3-9 | .333 | 0-0 | .000 | 0 | 1 | 1 | 3.9 | 4 | 1 | 0 | 0 | 2 | 9 | 7.8 |
| Ohio St. | 12/09/2023 | * | 29:20 | 4-7 | .571 | 2-4 | .500 | 1-2 | .500 | 2 | 4 | 6 | 4.1 | 1 | 1 | 2 | 0 | 0 | 11 | 8.1 |
| vs Georgia Tech | 12/16/2023 | * | 14:03 | 0-1 | .000 | 0-1 | .000 | 0-0 | .000 | 0 | 0 | 0 | 3.7 | 1 | 1 | 0 | 0 | 0 | 0 | 7.4 |
| Le Moyne | 12/21/2023 | * | 11:20 | 0-4 | .000 | 0-4 | .000 | 0-0 | .000 | 0 | 2 | 2 | 3.6 | 1 | 2 | 0 | 0 | 0 | 0 | 6.8 |
| Rider | 12/29/2023 | * | 19:09 | 2-5 | .400 | 2-4 | .500 | 0-0 | .000 | 0 | 1 | 1 | 3.4 | 2 | 0 | 3 | 0 | 1 | 6 | 6.7 |
| at Michigan St. | 01/04/2024 | * | 19:13 | 2-6 | .333 | 1-5 | .200 | 0-0 | .000 | 1 | 3 | 4 | 3.4 | 1 | 0 | 2 | 0 | 0 | 5 | 6.6 |
| Michigan | 01/07/2024 | * | 21:18 | 2-7 | .286 | 2-6 | .333 | 0-0 | .000 | 0 | 1 | 1 | 3.3 | 2 | 1 | 0 | 0 | 1 | 6 | 6.5 |
| Northwestern | 01/10/2024 | * | 25:11 | 1-8 | .125 | 0-6 | .000 | 0-0 | .000 | 1 | 2 | 3 | 3.3 | 1 | 2 | 1 | 0 | 2 | 2 | 6.3 |
| Totals | | 16 | 389:08 | 35-112 | .313 | 25-88 | .284 | 5-8 | .625 | 13 | 39 | 52 | 3.3 | 27 | 18 | 17 | 2 | 12 | 100 | 6.3 |

2023-24 NOTES

- Finished with 11 points and six rebounds in comeback victory over Ohio State (12/9).
- Contributed 13 points and seven rebounds against Bucknell (12/2).
- Had 11 points, a team-high eight rebounds and three assists against Butler (11/24).
- Tallied 12 points, four rebounds and an assist vs. St. Francis (Pa.) (11/14).
- Scored 12 points behind four 3-pointers in season opener vs. Delaware State (11/6).
- Begins first season at Penn State after playing in 60 games throughout freshman and sophomore seasons at Temple...Led the Owls in 3-point field goals in both years, drilling 141 triples at a 36.3 percent clip during his freshman and sophomore campaigns...Owns collegiate career marks of 537 points (9.0 ppg) and 279 rebounds (4.1 rpg).



| Season | 13 vs. Bucknell (12/2/23 |
|---------|---------------------------|
| Big Ten | 11 vs. Ohio St. (12/9/23 |
| Career | 35 vs. Del. St. (12/22/2) |

Rebounds

| Season | 8 vs. Butler (11/24/23) |
|---------|--------------------------|
| Big Ten | 6 vs. Ohio St. (12/9/23) |
| Career | 11 at SMU (2/8/23) |
| | |

Assists

| Season | 3 vs. Butler (11/24/23) |
|---------|-----------------------------|
| Big Ten | 2 vs. NWestern (1/10/24) |
| Career | 5 vs. St. John's (11/21/22) |

Steals

| Season | 3 vs. VCU (11/26/23 |
|---------|----------------------------|
| Big Ten | 2, 2 times (last: 1/10/24 |
| _ | 4, 2 times (last: 11/11/22 |

Blocks

| Season | 1, 2 times (last: 12/2/23) |
|---------|----------------------------|
| Big Ten | <u> </u> |
| Career | 2, 6 times (last: 2/19/23) |

FG Made

| Season | 4, 5 times (last: 12/9/23) |
|---------|----------------------------|
| Big Ten | 4 vs. Ohio St. (12/9/23) |
| Career | 12 vs. Del. St. (12/22/21) |

FG Attempted

| <u>Season</u> | 11 vs. Lehigh (11/10/23 |
|---------------|---------------------------|
| Big Ten | 10 at Maryland (12/6/23 |
| Career | 18 vs. Del. St. (12/22/21 |

| JOEG IVIAUI | 5 |
|-------------|-------------------------|
| Season | 4 vs. Del. St. (11/6/23 |
| Big Ten | 3 at Maryland (12/6/23 |
| Career | 10 vs Del St (12/22/21 |

3FG Attempted

| Season | 9, 2 times (last: 12/6/23 |
|---------|----------------------------|
| Big Ten | 9 at Maryland (12/6/23) |
| Career | 16 vs. Del. St. (12/22/21) |

FT Made

| Season | 2 vs. Bucknell (12/2/23 |
|---------|---------------------------|
| Big Ten | 1 vs. Ohio St. (12/9/23 |
| Career | 5 vs. Villanova (11/11/22 |

FT Attempted

| Season | 3 vs. VCU (11/26/23 |
|---------|---------------------------|
| Big Ten | 2 vs. Ohio St. (12/9/23 |
| Career | 6 vs. Villanova (11/11/22 |

Minutes

| Season | 36 vs. Bucknell (12/2/23) |
|--------|----------------------------|
| | 34 at Maryland (12/6/23) |
| Career | 43 at Cincinnati (2/22/23) |

33 ANDY CHRISTOS

Sr. • Guard • 6-5 • 186 lbs.
Madison, N.J./Vermont Academy/Madison
Major: Marketing

CAREER STATS

| | | | | Field G | ioals | 3-Poir | nt | F-Thr | ows | R | ebo | unds | 5 | | | | | | Scoring |
|---------|------|-------|---------|---------|-------|----------|------|--------|------|-------|-----|------|-----|-------|---|----|-----|-----|---------|
| SEASON | TEAM | GP-GS | MIN/AVG | FG-FGA | FG% | 3FG-3FGA | 3FG% | FT-FTA | FT% | OFF [| DEF | тот | AVG | PF-FO | Α | то | BLK | STL | PTS AVG |
| 2021-22 | PSU | 4-0 | 9/2.3 | 0-1 | .000 | 0-1 | .000 | 0-0 | .000 | 0 | 1 | 1 | 0.3 | 1-0 | 0 | 0 | 0 | 0 | 0.0 |
| 2022-23 | PSU | 2-0 | 3/1.7 | 0-1 | .000 | 0-1 | .000 | 0-0 | .000 | 0 | 0 | 0 | 0.0 | 0-0 | 0 | 0 | 0 | 0 | 0.0 |
| 2023-24 | PSU | 4-0 | 6/1.4 | 0-0 | .000 | 0-0 | .000 | 0-0 | .000 | 0 | 1 | 1 | 0.3 | 1-0 | 0 | 0 | 0 | 0 | 0.0 |
| TOTA | λL | 10-0 | 18/1.8 | 0-2 | .000 | 0-2 | .000 | 0-0 | .000 | 0 | 2 | 2 | 0.2 | 2-0 | 0 | 0 | 0 | 0 | 0.0 |

2023-24 GAME-BY-GAME STATS

| | | | | Tota | al | 3-Pointers | | Free throws | | Rebounds | | | | | | | | | | |
|--------------------|------------|----|-------|--------|------|------------|------|-------------|------|----------|-----|-----|-----|----|---|----|-----|-------|-------|-----|
| Opponent | Date | GS | MIN | FG-FGA | PCT | 3FG-3FGA | PCT | FT-FTA | PCT | OFF | DEF | тот | AVG | PF | Α | то | BLK | STL I | PTS / | AVG |
| Delaware St. | 11/06/2023 | | 00:33 | 0-0 | .000 | 0-0 | .000 | 0-0 | .000 | 0 | 0 | 0 | 0.0 | 0 | 0 | 0 | 0 | 0 | 0 | 0.0 |
| Saint Francis (PA) | 11/14/2023 | | 01:58 | 0-0 | .000 | 0-0 | .000 | 0-0 | .000 | 0 | 1 | 1 | 0.5 | 1 | 0 | 0 | 0 | 0 | 0 | 0.0 |
| Morehead St. | 11/17/2023 | | 01:51 | 0-0 | .000 | 0-0 | .000 | 0-0 | .000 | 0 | 0 | 0 | 0.3 | 0 | 0 | 0 | 0 | 0 | 0 | 0.0 |
| Rider | 12/29/2023 | | 01:21 | 0-0 | .000 | 0-0 | .000 | 0-0 | .000 | 0 | 0 | 0 | 0.3 | 0 | 0 | 0 | 0 | 0 | 0 | 0.0 |
| Totals | | 0 | 05:44 | 0-0 | .000 | 0-0 | .000 | 0-0 | .000 | 0 | 1 | 1 | 0.3 | 1 | 0 | 0 | 0 | 0 | 0 | 0.0 |

2023-24 NOTES

• Enters fourth season as a walk-on with Penn State...Has seen action in 10 career games...Two-time Academic All-Big Ten selection.



| SEASON/CAREER HIGHS |
|--|
| Points |
| Season - |
| Big Ten - |
| Career - |
| |
| Rebounds |
| Season 1 vs. St. Francis (11/14/23) |
| Big Ten 1 vs. Minnesota (2/17/22) Career 1, 2 times (last: 11/14/23) |
| Lareer 1, 2 times (last: 11/14/23) |
| Assists |
| Season - |
| Big Ten - |
| <u>Career</u> – |
| Steals |
| Season – |
| Big Ten – |
| Career - |
| |
| Blocks |
| Season – |
| Big Ten – |
| <u>Career</u> |
| FG Made |
| Season – |
| Big Ten - |
| <u>Career</u> – |
| FG Attempted |
| |
| Season - Big Ten - |
| Career 1, 2 times (last: 12/18/22) |
| <u> </u> |
| 3FG Made |
| Season - |
| Big Ten - |
| Career - |
| 3FG Attempted |
| Season - |
| Big Ten - |
| Career 1, 2 times (last: 12/18/22) |
| FT Made |
| Season - |
| Big Ten - |
| <u>Career</u> |
| FT Attempted |
| Season – |
| Big Ten – |
| Career – |
| |
| Minutes Canada 1 va Ct Francia (11/1///22) |
| Season 1 vs. St. Francis (11/14/23) |
| Big Ten 3 vs. Nebraska (2/27/22) Career 3 vs. Nebraska (2/27/22) |
| Jareer 3 vs. Neuraska (č/č1/čč) |

GAME 17 | PENN STATE AT #1 PURDUE | PAGE 25

EXHIBITION: Penn State 68, Robert Morris 58

Oct. 27, 2023 - UPMC Events Center - Moon Township, Pa.

| Penn | St 68 | | Re | cord: 0- | 0 | | | | | | | | | | | | | | | - | | |
|------|----------------------|-----|-------|----------|------|-------|----|------|------|----|-----|----|----|----|----|-----|-----|-----|-----|--------|----------|--------|
| | | | | FG | 3P | FT | Re | ebou | ınds | Fo | uls | тр | AS | то | ст | Blo | cks | +/- | lΓ | Shoot | ing By P | eriod |
| NO. | Name | | Min | M-A | M-A | M-A | OR | DR | TOT | PF | FD | 11 | AS | 10 | 31 | BS | BA | +/- | 1 | st FG% | 14-33 | 42.4 |
| 22 | Qudus Wahab | F 2 | 24:08 | 6-8 | 0-0 | 3-4 | 4 | 6 | 10 | 1 | 2 | 15 | 0 | 0 | 1 | 1 | 0 | 3 | Ш | 3PT% | 2-9 | 22.2 |
| 24 | Zach Hicks | F | 32:42 | 4-13 | 2-10 | 1-3 | 0 | 3 | 3 | 1 | 2 | 11 | 1 | 1 | 2 | 0 | 0 | 12 | Ш | FT% | 5-8 | 62.5 |
| 0 | Kanye Clary | G 2 | 25:47 | 3-8 | 0-0 | 4-6 | 1 | 4 | 5 | 1 | 4 | 10 | 0 | 3 | 2 | 0 | 3 | 7 | 2 | nd FG% | 12-27 | 44.4 |
| 1 | Ace Baldwin Jr. | G | 33:04 | 6-14 | 1-2 | 0-0 | 0 | 3 | 3 | 2 | 4 | 13 | 6 | 3 | 1 | 0 | 0 | 7 | Ш | 3PT% | 3-9 | 33.3 |
| 3 | Nick Kern | G | 31:36 | 3-7 | 0-1 | 3-4 | 0 | 3 | 3 | 2 | 2 | 9 | 3 | 1 | 1 | 0 | 0 | 9 | Ш | FT% | 6-9 | 66.7 |
| 12 | Favour Aire | - | 13:55 | 0-1 | 0-0 | 0-0 | 2 | 4 | 6 | 1 | 1 | 0 | 0 | 1 | 0 | 1 | 0 | 6 | l c | M FG% | 26-60 | 43.3 |
| 2 | D'Marco Dunn | 2 | 25:20 | 3-4 | 2-2 | 0-0 | 0 | 2 | 2 | 0 | 1 | 8 | 1 | 2 | 1 | 0 | 0 | 6 | Ш | 3PT% | 5-18 | 27.8 |
| 21 | RayQuawndis Mitchell | (| 06:16 | 0-2 | 0-1 | 0-0 | 0 | 1 | 1 | 1 | 0 | 0 | 0 | 1 | 0 | 0 | 0 | -1 | Ш | FT% | 11-17 | 64.7 |
| 14 | Demetrius Lilley | (| 01:54 | 0-0 | 0-0 | 0-0 | 0 | 1 | 1 | 0 | 0 | 0 | 0 | 0 | 0 | 0 | 0 | 1 | _ | Dead | Ball Reb | ounds: |
| 5 | Jameel Brown | (| 05:18 | 1-3 | 0-2 | 0-0 | 1 | 1 | 2 | 2 | 1 | 2 | 0 | 0 | 0 | 0 | 0 | 0 | | | | |
| Tear | n | | | | | • | 2 | 1 | 3 | | | 0 | | 0 | | | | • | | | | |
| Tota | ls | | | 26-60 | 5-18 | 11-17 | 10 | 29 | 39 | 11 | 17 | 68 | 11 | 12 | 8 | 2 | 3 | 10 | ĺ | | | |
| | | | | | | | | | | | | | _ | | | _ | | | | | | |

| Robe | rt Morris - 58 | | Red | ord: 0-0 |) | | | | | | | | | | | | | | | | |
|------|-------------------|---|-------|----------|------|-----|----|------|------|----|-----|-----|----|----|----|-----|-----|-----|---------------------|-----------|-------------|
| | | | | FG | 3P | FT | Re | eboυ | ınds | Fo | uls | ΤP | ۸e | то | ст | Blo | cks | +/- | Shooti | ng By Pe | riod |
| NO. | Name | | Min | M-A | M-A | M-A | OR | DR | TOT | PF | FD | 11- | AS | 10 | 31 | BS | BA | +/- | 1st FG% | 11-28 | 39.3% |
| 7 | Alvaro Folgueiras | Н | 19:50 | 0-5 | 0-2 | 0-0 | 0 | 5 | 5 | 0 | 3 | 0 | 2 | 1 | 1 | 0 | 0 | -1 | 3PT% | 5-15 | 33.3% |
| 0 | Markeese Hastings | G | 30:14 | 5-7 | 0-0 | 1-2 | 5 | 8 | 13 | 3 | 3 | 11 | 2 | 1 | 3 | 1 | 0 | -9 | FT% | 3-3 | 100% |
| 1 | Justice Williams | G | 33:58 | 4-15 | 0-2 | 1-1 | 1 | 3 | 4 | 1 | 1 | 9 | 3 | 3 | 1 | 0 | 0 | -7 | 2 nd FG% | 11-32 | 34.4% |
| 12 | Jackson Last | G | 24:57 | 2-9 | 1-5 | 0-0 | 1 | 1 | 2 | 4 | 1 | 5 | 1 | 0 | 1 | 1 | 2 | -12 | 3PT% | 4-11 | 36.4% |
| 32 | Josh Corbin | G | 34:51 | 4-12 | 3-9 | 2-2 | 0 | 2 | 2 | 1 | 1 | 13 | 3 | 3 | 1 | 0 | 0 | -10 | FT% | 2-4 | 50% |
| 5 | TJ Wainwright | | 26:01 | 5-9 | 4-6 | 1-2 | 0 | 4 | 4 | 3 | 2 | 15 | 1 | 5 | 0 | 0 | 0 | -4 | GM FG% | 22-60 | 36.7% |
| 23 | Chris Ford | | 23:39 | 2-3 | 1-2 | 0-0 | 3 | 3 | 6 | 4 | 0 | 5 | 0 | 2 | 1 | 1 | 0 | -4 | 3PT% | 9-26 | 34.6% |
| 50 | Trey James | | 06:30 | 0-0 | 0-0 | 0-0 | 0 | 0 | 0 | 1 | 0 | 0 | 0 | 1 | 0 | 0 | 0 | -3 | FT% | 5-7 | 71.4% |
| Tear | n | | | | | | 0 | 1 | 1 | | | 0 | | 0 | | | | | Dead | Ball Rebo | ounds: 1, 0 |
| T-4- | 12 | | | 00.00 | 0.00 | E 7 | 10 | 07 | 07 | 17 | 44 | EO | 10 | 10 | 0 | 0 | 0 | 10 | | | |

| | PSU | RMU |
|------------------|---------------------------|---------------|
| Biggest lead | 12 (2 nd 7:34) | 0 (1st 20:00) |
| Best Scoring Run | 9(1st 12:56) | 6(1st 4:31) |
| Lead Changes | (| |
| Times Tied | 1 | |
| Time with Lead | 38:32 | 00:00 |

| Points from | PSU | RMU | E | Period I | ру Ре | eriod S | coring |
|---------------|-----|-----|---|----------|-------|---------|--------|
| Turnovers | 12 | 5 | T | | 1st | 2nd | TOT |
| Paint | 40 | 22 | r | PSU | 05 | 33 | -00 |
| Second Chance | 9 | 16 | | P50 | 35 | 33 | 68 |
| Fast Breaks | 6 | 7 | ľ | RMU | 30 | 28 | 58 |
| Bench | 10 | 20 | | HINU | 30 | 26 | 36 |
| Bench | 10 | 20 | L | | 00 | 0 | ••• |

Technical Fouls::NONE

15-32 5-12 3-5 46.9% 41.7% 60%

GAME 1: Penn State 79, Delaware State 45

Nov. 6, 2023 - Bryce Jordan Center - University Park, Pa.

| | | | | | | | | | | | | | | | | | | - | | | - |
|-------|--------------------|---|-------|-----------|------|-----|----|-----|-----|----|-----|----------|----|------|-------|-----|-------|-----|---------------------|-----------|-------------|
| Delaw | vare St 45 | | Rec | cord: 0-1 | | | | | | | | | | | | | | | | | |
| | | | | FG | 3P | FT | Re | bou | nds | Fo | uls | TD | ۸. | то | ст | Blo | cks | +/- | Shooti | ng By Pe | eriod |
| NO. | Name | | Min | M-A | M-A | M-A | OR | DR | тот | PF | FD | <u>.</u> | ž | 10 | 31 | BS | BA | +/- | 1 st FG% | 8-27 | 29.6% |
| 1 | Alston Andrews | F | 20:54 | 1-5 | 0-0 | 2-2 | 2 | 6 | 8 | 2 | 2 | 4 | 1 | 1 | 1 | 1 | 0 | -20 | 3PT% | 1-7 | 14.3% |
| 23 | Brandon Stone | С | 18:41 | 1-5 | 0-1 | 0-0 | 2 | 2 | 4 | 3 | 2 | 2 | 0 | 1 | 1 | 0 | 0 | -19 | FT% | 1-1 | 100% |
| 2 | Corey Perkins | G | 30:50 | 4-7 | 0-2 | 1-1 | 0 | 1 | 1 | 3 | 2 | 9 | 1 | 5 | 0 | 0 | 0 | -22 | 2 nd FG% | 11-39 | 28.2% |
| 3 | Martaz Robinson | G | 24:59 | 4-10 | 0-0 | 1-2 | 1 | 1 | 2 | 3 | 3 | 9 | 0 | 8 | 3 | 0 | 1 | -21 | 3PT% | 0-9 | 0.0% |
| 5 | Jevin Muniz | G | 23:58 | 1-6 | 0-2 | 0-0 | 1 | 1 | 2 | 1 | 0 | 2 | 3 | 1 | 2 | 0 | 1 | -20 | FT% | 5-6 | 83.3% |
| 11 | Khyrie Staten | | 17:23 | 3-14 | 1-7 | 0-0 | 2 | 1 | 3 | 0 | 0 | 7 | 0 | 2 | 0 | 0 | 2 | -23 | GM FG% | 19-66 | 28.8% |
| 0 | Deywilk Tavarez | | 10:24 | 1-6 | 0-1 | 0-0 | 2 | 0 | 2 | 1 | 1 | 2 | 0 | 0 | 1 | 0 | 1 | -13 | 3PT% | 1-16 | 6.3% |
| 24 | Raymond Somerville | | 14:08 | 1-4 | 0-0 | 0-0 | 2 | 2 | 4 | 1 | 1 | 2 | 0 | 1 | 0 | 2 | 0 | -4 | FT% | 6-7 | 85.7% |
| 15 | Wesley Oba | | 10:31 | 1-2 | 0-0 | 0-0 | 0 | 2 | 2 | 1 | 1 | 2 | 1 | 1 | 1 | 0 | 1 | -8 | Dead | Ball Rebo | ounds: 0, 0 |
| 4 | Kyle Johnson | | 14:37 | 1-3 | 0-0 | 0-0 | 0 | 2 | 2 | 0 | 1 | 2 | 1 | 1 | 2 | 0 | 1 | -11 | | | |
| 10 | Cameron Stitt | | 09:27 | 1-4 | 0-3 | 2-2 | 1 | 2 | 3 | 1 | 1 | 4 | 0 | 0 | 0 | 0 | 0 | -9 | | | |
| 22 | Dean Shepherd | | 04:08 | 0-0 | 0-0 | 0-0 | 0 | 0 | 0 | 0 | 0 | 0 | 0 | 0 | 0 | 0 | 0 | 0 | | | |
| Tear | n | | | | | | 4 | 2 | 6 | | | 0 | | 2 | | | | | | | |
| Tota | ils | | | 19-66 | 1-16 | 6-7 | 17 | 22 | 39 | 16 | 14 | 45 | 7 | 23 | 11 | 3 | 7 | -34 | | | |
| | | | | | | | | | | | | | 1 | echi | nical | Fou | ls::N | ONE | | | |

| Penn | St 79 | | Re | cord: 1- | -0 | | | | | | | | | | | | | | | | |
|------|----------------------|---|-------|----------|-------|-------|----|-----|-----|----|-----|----|----|------|-----|------|------|-----|---------------------|-----------|--------------|
| | | | | FG | 3P | FT | Re | bou | nds | Fo | uls | Ŧ | AS | τ0 | СТ | Blo | cks | +/- | Shoo | ting By I | Period |
| NO. | Name | | Min | M-A | M-A | M-A | OR | DR | TOT | PF | FD | IP | AS | 10 | 31 | BS | BA | +/- | 1st FG% | 13-29 | 44.8% |
| 22 | Qudus Wahab | F | 25:37 | 3-3 | 0-0 | 1-2 | 4 | 9 | 13 | 3 | 2 | 7 | 0 | 4 | 0 | 2 | 0 | 20 | 3PT% | 6-17 | 35.3% |
| 24 | Zach Hicks | F | 24:58 | 4-9 | 4-9 | 0-0 | 1 | 3 | 4 | 0 | 0 | 12 | 1 | 3 | 1 | 0 | 0 | 30 | FT% | 7-8 | 87.5% |
| 0 | Kanye Clary | G | 27:56 | 7-11 | 1-2 | 7-9 | 1 | 6 | 7 | 2 | 5 | 22 | 1 | 4 | 1 | 0 | 1 | 24 | 2 nd FG% | 14-26 | 53.8% |
| 1 | Ace Baldwin Jr. | G | 26:04 | 1-8 | 0-4 | 3-4 | 0 | 2 | 2 | 1 | 3 | 5 | 5 | 2 | 4 | 1 | 1 | 25 | 3PT% | 6-15 | 40.0% |
| 3 | Nick Kern | G | 22:40 | 1-2 | 0-1 | 2-4 | 2 | 3 | 5 | 2 | 4 | 4 | 3 | 4 | 1 | 3 | 0 | 14 | FT% | 6-13 | 46.2% |
| 2 | D'Marco Dunn | | 15:50 | 1-4 | 1-3 | 0-0 | 1 | 1 | 2 | 1 | 1 | 3 | 2 | 1 | 1 | 0 | 1 | 6 | GM FG% | 27-55 | 49.1% |
| 11 | Leo O'Boyle | | 13:08 | 1-5 | 0-4 | 0-0 | 0 | 1 | 1 | 4 | 0 | 2 | 0 | 0 | 1 | 0 | 0 | 16 | 3PT% | 12-32 | 37.5% |
| 14 | Demetrius Lilley | | 09:47 | 1-1 | 0-0 | 0-0 | 0 | 4 | 4 | 1 | 0 | 2 | 0 | 2 | 0 | 0 | 0 | 4 | FT% | 13-21 | 61.9% |
| 5 | Jameel Brown | | 17:28 | 7-9 | 6-8 | 0-0 | 0 | 0 | 0 | 0 | 0 | 20 | 0 | 1 | 1 | 1 | 0 | 20 | Dea | d Ball Re | oounds: 4, 0 |
| 21 | RayQuawndis Mitchell | | 13:24 | 0-2 | 0-1 | 0-2 | 0 | 0 | 0 | 0 | 1 | 0 | 1 | 0 | 1 | 0 | 0 | 11 | | | |
| 6 | Bragi Gudmundsson | | 02:01 | 1-1 | 0-0 | 0-0 | 0 | 0 | 0 | 0 | 0 | 2 | 0 | 0 | 0 | 0 | 0 | 2 | | | |
| 15 | Dan Conlan | | 00:34 | 0-0 | 0-0 | 0-0 | 0 | 0 | 0 | 0 | 0 | 0 | 0 | 0 | 0 | 0 | 0 | -1 | | | |
| 33 | Andy Christos | | 00:34 | 0-0 | 0-0 | 0-0 | 0 | 0 | 0 | 0 | 0 | 0 | 0 | 0 | 0 | 0 | 0 | -1 | | | |
| Tea | n | | | | | | 1 | 2 | 3 | | | 0 | | 0 | | | | | | | |
| Tota | ls | | | 27-55 | 12-32 | 13-21 | 10 | 31 | 41 | 14 | 16 | 79 | 13 | 21 | 11 | 7 | 3 | 34 | | | |
| | | | | | | | | | | | | | Te | chni | cal | Foul | s::N | ONE | | | |

| | DSU | PSU | | | | | | | |
|------------------|---------------------------|---------------------------|---------------|-----|-----|--------|------|---------|--------|
| | | | Points from | DSU | PSU | Period | hy P | eriod S | corina |
| Biggest lead | 0 (1 st 20:00) | 36 (2 nd 0:18) | Turnovers | 8 | 10 | . 000 | 1st | 2nd | TOT |
| Best Scoring Run | 4(2 nd 11:06) | 12(1st 7:05) | Paint | 26 | 28 | | | | |
| Lead Changes | , | 0 | Second Chance | 18 | 11 | DSU | 18 | 27 | 45 |
| Times Tied | | 1 | Fast Breaks | 9 | 11 | DOLL | -00 | 40 | 70 |
| Time with Lead | 00:00 | 38:23 | Bench | 19 | 29 | PSU | 39 | 40 | 79 |

GAME 2: Penn State 74, Lehigh 65

Nov. 10, 2023 - Bryce Jordan Center - University Park, Pa.

| | | | | FG | 3P | FT | Re | bou | nds | Fo | uls | TD | AS | ΤΛ. | СТ | Blo | cks | +/- | Shooti | ng By Pe | riod |
|------|----------------------|---|-------|-------|------|-------|----|-----|-----|----|-----|----|----|-----|----|-----|-----|-----|---------------------|-----------|---------|
| NO. | Name | | Min | M-A | M-A | M-A | OR | DR | тот | PF | FD | IP | AS | 10 | 31 | BS | BA | +/- | 1st FG% | 15-33 | 45.5 |
| 23 | Bube Momah | F | 23:07 | 2-7 | 0-0 | 4-4 | 0 | 2 | 2 | 3 | 2 | 8 | 2 | 0 | 1 | 0 | 0 | -10 | 3PT% | 1-4 | 25.0 |
| 35 | Dominic Parolin | С | 25:55 | 2-8 | 0-1 | 0-0 | 3 | 4 | 7 | 3 | 1 | 4 | 0 | 3 | 1 | 1 | 0 | -25 | FT% | 7-8 | 87.5 |
| 13 | Keith Higgins Jr. | G | 30:32 | 9-16 | 2-7 | 3-4 | 2 | 6 | 8 | 1 | 4 | 23 | 2 | 0 | 1 | 0 | 0 | -13 | 2 nd FG% | 9-30 | 30.0 |
| 22 | Tyler Whitney-Sidney | G | 25:19 | 4-13 | 0-2 | 1-4 | 1 | 4 | 5 | 1 | 2 | 9 | 1 | 4 | 3 | 0 | 4 | -10 | 3PT% | 2-9 | 22.2 |
| 55 | Jalin Sinclair | G | 17:18 | 1-6 | 0-1 | 0-0 | 0 | 4 | 4 | 0 | 0 | 2 | 2 | 1 | 0 | 0 | 0 | -5 | FT% | 7-11 | 63.6 |
| 0 | Cam Gillus | | 22:42 | 2-3 | 1-1 | 2-2 | 1 | 2 | 3 | 1 | 2 | 7 | 3 | 4 | 1 | 0 | 0 | -4 | GM FG% | 24-63 | 38.1 |
| 4 | Joshua Ingram | | 10:57 | 2-2 | 0-0 | 0-0 | 1 | 2 | 3 | 1 | 0 | 4 | 1 | 1 | 1 | 0 | 0 | 0 | 3PT% | 3-13 | 23.1 |
| 42 | JT Tan | | 07:53 | 1-3 | 0-0 | 4-4 | 1 | 0 | 1 | 4 | 3 | 6 | 0 | 0 | 1 | 0 | 1 | 4 | FT% | 14-19 | 73.7 |
| 1 | Nasir Whitlock | | 13:12 | 1-3 | 0-1 | 0-0 | 0 | 0 | 0 | 0 | 0 | 2 | 0 | 0 | 0 | 0 | 1 | 5 | Dead | Ball Rebo | unds: 3 |
| 21 | Burke Chebuhar | | 01:23 | 0-0 | 0-0 | 0-0 | 0 | 0 | 0 | 0 | 0 | 0 | 0 | 0 | 0 | 0 | 0 | 0 | | | |
| 2 | Ben Knostman | | 21:21 | 0-2 | 0-0 | 0-1 | 0 | 2 | 2 | 1 | 1 | 0 | 1 | 1 | 0 | 1 | 1 | 13 | | | |
| 32 | Henri Adiassa | | 00:22 | 0-0 | 0-0 | 0-0 | 0 | 0 | 0 | 0 | 0 | 0 | 0 | 0 | 0 | 0 | 0 | 0 | | | |
| Tear | n | | | | | | 2 | 3 | 5 | | | 0 | | 0 | | | | | | | |
| Tota | ls | | | 24-63 | 3-13 | 14-19 | 11 | 29 | 40 | 15 | 15 | 65 | 12 | 14 | 9 | 2 | 7 | -9 | | | |

| | | | | FG | 3P | FT | Re | bou | nds | Fo | uls | ΤP | 40 | то | СТ | Blo | cks | . 1 |
|------|----------------------|---|-------|-------|------|------|----|-----|-----|----|-----|----|----|----|----|-----|-----|-----|
| NO. | Name | | Min | M-A | M-A | M-A | OR | DR | тот | PF | FD | IP | AS | 10 | 51 | BS | ВА | +/- |
| 22 | Qudus Wahab | F | 25:27 | 4-7 | 0-0 | 3-3 | 4 | 14 | 18 | 2 | 5 | 11 | 1 | 1 | 1 | 2 | 0 | 16 |
| 24 | Zach Hicks | F | 28:41 | 1-11 | 0-7 | 0-0 | 0 | 1 | 1 | 2 | 0 | 2 | 2 | 0 | 2 | 1 | 0 | 13 |
| 0 | Kanye Clary | G | 27:49 | 8-14 | 2-4 | 2-4 | 0 | 2 | 2 | 2 | 3 | 20 | 2 | 7 | 3 | 1 | 1 | 9 |
| 2 | D'Marco Dunn | G | 19:18 | 4-7 | 1-2 | 0-0 | 0 | 1 | 1 | 0 | 0 | 9 | 1 | 0 | 0 | 0 | 0 | -1 |
| 3 | Nick Kern | G | 27:32 | 2-4 | 0-1 | 2-2 | 0 | 4 | 4 | 3 | 1 | 6 | 1 | 2 | 1 | 2 | 0 | 8 |
| 1 | Ace Baldwin Jr. | | 33:53 | 6-14 | 2-5 | 2-2 | 0 | 1 | 1 | 3 | 1 | 16 | 2 | 3 | 3 | 0 | 0 | 3 |
| 5 | Jameel Brown | | 14:38 | 3-4 | 2-2 | 0-0 | 0 | 2 | 2 | 1 | 0 | 8 | 0 | 0 | 1 | 0 | 1 | -4 |
| 11 | Leo O'Boyle | | 12:52 | 0-2 | 0-2 | 0-0 | 0 | 2 | 2 | 1 | 3 | 0 | 0 | 1 | 0 | 1 | 0 | 3 |
| 21 | RayQuawndis Mitchell | | 05:00 | 0-0 | 0-0 | 0-0 | 0 | 1 | 1 | 1 | 1 | 0 | 0 | 1 | 0 | 0 | 0 | 4 |
| 14 | Demetrius Lilley | | 04:50 | 1-1 | 0-0 | 0-1 | 1 | 0 | 1 | 0 | 1 | 2 | 0 | 0 | 0 | 0 | 0 | -6 |
| Tean | n | | | | | | 3 | 2 | 5 | | | 0 | | 0 | | | | |
| Tota | ls | | | 29-64 | 7-23 | 9-12 | 8 | 30 | 38 | 15 | 15 | 74 | 9 | 15 | 11 | 7 | 2 | 9 |

| | LEH | PSU | Points from | I EU | PSU | | | | |
|------------------|--------------|---------------------------|---------------|------|-----|--------|------|---------|--------|
| Biggest lead | c (48t 0.00) | 11 (2 nd 7:43) | | LEN | | Period | by P | eriod S | coring |
| Diggest lead | 6 (1**9:22) | 11 (2.5 7:43) | Turnovers | 17 | 16 | | 1st | 2nd | TOT |
| Best Scoring Run | 13(1st 9:22) | 7(2 nd 7:43) | Paint | 36 | 30 | | | | |
| Lead Changes | | 2 | Second Chance | 12 | 8 | LEH | 38 | 27 | 65 |
| Times Tied | | 5 | Fast Breaks | 9 | 14 | PSU | 38 | 36 | 74 |
| Time with Lead | 09:34 | 26:34 | Bench | 19 | 26 | -50 | 36 | 30 | 74 |
| | | | | | | | | | |

GAME 3: Penn State 83, St. Francis (Pa.) 53

Nov. 14, 2023 - Bryce Jordan Center - University Park, Pa.

| | | | | FG | 3P | FT | Re | bou | nds | Fo | uls | Ŧ | AS | Τ0 | 7 | Blo | cks | +/- | Shooti | ng By Pe | eriod |
|------|----------------------|---|-------|-------|------|-----|----|-----|-----|----|-----|----|----|----|----|-----|-----|-----|---------------------|-----------|-----------|
| NO. | Name | | Min | M-A | M-A | M-A | OR | DR | тот | PF | FD | IP | AS | 10 | 31 | BS | BA | +/- | 1st FG% | 7-25 | 28.0% |
| 3 | Miles Webb | F | 07:22 | 0-0 | 0-0 | 0-0 | 0 | 1 | 1 | 1 | 1 | 0 | 0 | 0 | 0 | 0 | 0 | -7 | 3PT% | 1-10 | 10.0% |
| 21 | Gestin Liberis | F | 18:22 | 2-6 | 0-0 | 0-0 | 1 | 1 | 2 | 2 | 0 | 4 | 0 | 2 | 0 | 0 | 1 | -20 | FT% | 3-4 | 75% |
| 0 | Cam Gregory | G | 27:23 | 2-10 | 2-4 | 0-0 | 1 | 4 | 5 | 2 | 1 | 6 | 0 | 2 | 0 | 1 | 0 | -30 | 2 nd FG% | 14-35 | 40.0% |
| 11 | Chris Moncrief | G | 24:22 | 0-4 | 0-1 | 3-4 | 1 | 2 | 3 | 0 | 3 | 3 | 3 | 2 | 0 | 1 | 1 | -25 | 3PT% | 4-9 | 44.4% |
| 23 | Wisler Sanon | G | 23:51 | 2-7 | 0-2 | 0-0 | 1 | 5 | 6 | 3 | 4 | 4 | 4 | 6 | 0 | 0 | 0 | -24 | FT% | 3-4 | 75% |
| 4 | Carlos Lopez, Jr. | | 13:48 | 2-5 | 0-3 | 0-0 | 1 | 1 | 2 | 1 | 0 | 4 | 2 | 2 | 0 | 0 | 0 | -16 | GM FG% | 21-60 | 35.0% |
| 5 | Eli Wilborn | | 23:40 | 3-8 | 0-1 | 0-0 | 3 | 3 | 6 | 3 | 1 | 6 | 2 | 0 | 0 | 0 | 0 | -10 | 3PT% | 5-19 | 26.3% |
| 32 | Aidan Harris | | 10:06 | 2-3 | 0-1 | 0-0 | 0 | 1 | 1 | 3 | 1 | 4 | 0 | 1 | 0 | 0 | 1 | -10 | FT% | 6-8 | 75.0% |
| 2 | Aaron Talbert | | 17:40 | 0-4 | 0-0 | 0-0 | 2 | 1 | 3 | 0 | 2 | 0 | 1 | 1 | 0 | 1 | 0 | -7 | Dead | Ball Rebo | ounds: 1, |
| 14 | Bobby Rosenberger | | 18:44 | 7-10 | 3-5 | 2-2 | 5 | 3 | 8 | 4 | 1 | 19 | 1 | 0 | 1 | 0 | 0 | 1 | | | |
| 1 | Braylen Blue | | 06:17 | 0-1 | 0-1 | 0-0 | 0 | 0 | 0 | 0 | 0 | 0 | 0 | 0 | 0 | 0 | 0 | -2 | | | |
| 15 | Aaron Humphries, Jr. | | 08:25 | 1-2 | 0-1 | 1-2 | 0 | 0 | 0 | 1 | 1 | 3 | 0 | 1 | 0 | 0 | 0 | 0 | | | |
| Tean | n | | | | | | 1 | 2 | 3 | | | 0 | | 3 | | | | | | | |
| Tota | ls | | | 21-60 | 5-19 | 6-8 | 16 | 24 | 40 | 20 | 15 | 53 | 13 | 20 | 1 | 3 | 3 | -30 | | | |

| | | | | FG | 3P | FT | Re | bou | nds | Fo | uls | | •• | | ~= | Blo | cks | | Shooti | ng By Pe | riod |
|------|----------------------|---|-------|-------|------|-------|----|-----|-----|----|-----|----|----|----|----|-----|-----|-----|---------------------|-----------|---------|
| NO. | Name | | Min | M-A | M-A | M-A | OR | DR | тот | PF | FD | IΡ | AS | 10 | SI | BS | ВА | +/- | 1 st FG% | 17-31 | 54.89 |
| 22 | Qudus Wahab | F | 18:35 | 4-5 | 0-0 | 4-4 | 2 | 4 | 6 | 3 | 2 | 12 | 0 | 0 | 0 | 2 | 0 | 17 | 3PT% | 5-13 | 38.5 |
| 24 | Zach Hicks | F | 20:32 | 4-10 | 3-8 | 1-1 | 2 | 2 | 4 | 2 | 2 | 12 | 1 | 1 | 0 | 0 | 0 | 25 | FT% | 7-10 | 709 |
| 0 | Kanye Clary | G | 28:07 | 6-12 | 2-6 | 0-0 | 0 | 1 | 1 | 0 | 1 | 14 | 3 | 2 | 1 | 0 | 0 | 28 | 2 nd FG% | 12-35 | 34.39 |
| 1 | Ace Baldwin Jr. | G | 24:09 | 4-9 | 1-4 | 2-2 | 1 | 3 | 4 | 2 | 1 | 11 | 4 | 1 | 3 | 0 | 0 | 23 | 3PT% | 2-15 | 13.39 |
| 3 | Nick Kern | G | 22:45 | 2-6 | 0-1 | 2-2 | 1 | 4 | 5 | 1 | 3 | 6 | 2 | 1 | 1 | 1 | 1 | 16 | FT% | 11-13 | 84.69 |
| 4 | Puff Johnson | | 15:40 | 2-4 | 1-2 | 1-3 | 3 | 1 | 4 | 1 | 2 | 6 | 0 | 0 | 0 | 0 | 0 | 19 | GM FG% | 29-66 | 43.9 |
| 2 | D'Marco Dunn | | 17:25 | 3-7 | 0-1 | 1-2 | 1 | 2 | 3 | 3 | 1 | 7 | 0 | 0 | 0 | 0 | 1 | 4 | 3PT% | 7-28 | 25.09 |
| 11 | Leo O'Boyle | | 15:15 | 1-5 | 0-3 | 2-2 | 1 | 0 | 1 | 2 | 3 | 4 | 1 | 0 | 0 | 0 | 0 | 2 | FT% | 18-23 | 78.39 |
| 5 | Jameel Brown | | 06:11 | 0-0 | 0-0 | 0-0 | 0 | 0 | 0 | 0 | 0 | 0 | 0 | 0 | 0 | 0 | 0 | 11 | Dead | Ball Rebo | unds: 2 |
| 21 | RayQuawndis Mitchell | | 13:56 | 0-3 | 0-2 | 3-4 | 0 | 2 | 2 | 0 | 3 | 3 | 1 | 2 | 1 | 0 | 1 | 16 | | | |
| 14 | Demetrius Lilley | | 10:44 | 3-3 | 0-0 | 2-3 | 4 | 1 | 5 | 0 | 2 | 8 | 0 | 0 | 1 | 0 | 0 | 7 | | | |
| 6 | Bragi Gudmundsson | | 02:45 | 0-2 | 0-1 | 0-0 | 0 | 0 | 0 | 0 | 0 | 0 | 0 | 1 | 0 | 0 | 0 | -6 | | | |
| 15 | Dan Conlan | | 01:58 | 0-0 | 0-0 | 0-0 | 0 | 0 | 0 | 0 | 0 | 0 | 0 | 0 | 0 | 0 | 0 | -6 | | | |
| 33 | Andy Christos | | 01:58 | 0-0 | 0-0 | 0-0 | 0 | 1 | 1 | 1 | 0 | 0 | 0 | 0 | 0 | 0 | 0 | -6 | | | |
| Tear | n | | | | | | 1 | 3 | 4 | | | 0 | | 0 | | | | | | | |
| Tota | ls | | | 29-66 | 7-28 | 18-23 | 16 | 24 | 40 | 15 | 20 | 83 | 12 | 8 | 7 | 3 | 3 | 30 | | | |

| | SFU | PSU | Points from | CEII | PSU | | | | |
|------------------|-------------------------|---------------------------|---------------|------|-----|--------|-------|---------|--------|
| Biggest lead | 0 (48) 00-00) | 39 (2 nd 3:56) | | 3FU | | Period | by Pe | eriod S | coring |
| Diggest lead | 0 (15-20:00) | 39 (2 3:36) | Turnovers | 8 | 28 | | 1st | 2nd | TOT |
| Best Scoring Run | 7(2 nd 0:21) | 12(1st 9:13) | Paint | 26 | 38 | | | | |
| Lead Changes | | 0 | Second Chance | 8 | 22 | SFU | 18 | 35 | 53 |
| Times Tied | | 0 | Fast Breaks | 5 | 12 | PSU | 46 | 37 | 83 |
| Time with Lead | 00:00 | 39:39 | Bench | 36 | 28 | F30 | 40 | 31 | 03 |

PAGE 26 | GAME 17 | PENN STATE AT #1 PURDUE

GAME 4: Penn State 74, Morehead State 51

Nov. 17, 2023 - Bryce Jordan Center - University Park, Pa.

| Norel | nead St 51 | | Re | cord: 2- | 3 | | | | | | | | | | | | | |
|--------------|-----------------|---|-------|----------|------|-------|----|-----|-----|----|-----|----|----|------|------|-----|-------|-----|
| | | | | FG | 3P | FT | Re | bou | nds | Fo | uls | TP | | то | | Blo | cks | |
| NO. | Name | | Min | M-A | M-A | M-A | OR | DR | тот | PF | FD | IP | AS | 10 | 51 | BS | BA | +/- |
| 22 | Riley Minix | F | 22:57 | 3-10 | 0-3 | 1-2 | 0 | 6 | 6 | 5 | 4 | 7 | 1 | 3 | 0 | 1 | 1 | -1 |
| 23 | Dieonte Miles | F | 24:42 | 2-4 | 0-0 | 0-0 | 1 | 5 | 6 | 2 | 0 | 4 | 0 | 2 | 0 | 2 | 0 | -25 |
| 2 | Jordan Lathon | G | 08:55 | 0-1 | 0-1 | 0-0 | 0 | 2 | 2 | 2 | 0 | 0 | 1 | 1 | 0 | 0 | 0 | -5 |
| 3 | Drew Thelwell | G | 33:57 | 2-6 | 1-5 | 2-2 | 0 | 1 | 1 | 0 | 2 | 7 | 3 | 4 | 1 | 0 | 0 | -22 |
| 15 | Kalil Thomas | G | 36:06 | 5-9 | 3-6 | 1-2 | 1 | 10 | 11 | 0 | 2 | 14 | 0 | 3 | 1 | 0 | 1 | -19 |
| 4 | Eddie Ricks III | | 28:56 | 1-5 | 0-2 | 8-10 | 0 | 6 | 6 | 3 | 7 | 10 | 1 | 4 | 0 | 0 | 0 | -14 |
| 11 | Trent Scott | | 20:53 | 2-5 | 0-1 | 1-4 | 0 | 3 | 3 | 4 | 3 | 5 | 0 | 7 | 1 | 1 | 1 | -22 |
| 5 | Zach lyeyemi | | 05:08 | 0-0 | 0-0 | 2-4 | 0 | 2 | 2 | 4 | 2 | 2 | 0 | 1 | 0 | 0 | 0 | -4 |
| 1 | Jerone Morton | | 06:05 | 0-0 | 0-0 | 0-0 | 0 | 0 | 0 | 4 | 0 | 0 | 1 | 0 | 0 | 0 | 0 | 3 |
| 12 | George Marshall | | 12:21 | 1-2 | 0-0 | 0-0 | 0 | 1 | 1 | 3 | 0 | 2 | 0 | 2 | 0 | 0 | 0 | -6 |
| Tean | n | | | | | | 4 | 0 | 4 | | | 0 | | 2 | | | | |
| Tota | ls | | | 16-42 | 4-18 | 15-24 | 6 | 36 | 42 | 27 | 20 | 51 | 7 | 29 | 3 | 4 | 3 | -23 |
| | | | | | | | • | | | | | | To | echn | ical | Fou | ls::N | ONE |

| Shooti | ng By Pe | eriod |
|---------------------|----------|-------|
| 1 st FG% | 11-23 | 47.8% |
| 3PT% | 3-11 | 27.3% |
| FT% | 1-4 | 25% |
| 2 nd FG% | 5-19 | 26.3% |
| 3PT% | 1-7 | 14.3% |
| FT% | 14-20 | 70% |
| GM FG% | 16-42 | 38.1% |
| 3PT% | 4-18 | 22.2% |
| FT% | 15-24 | 62.5% |

| | | | | FG | 3P | FT | Re | bou | nds | Fo | uls | | | | | Blo | cks | ١. |
|-----|----------------------|---|-------|-------|------|-------|----|-----|------|----|-----|----|----|-----|------|------|------|-----|
| NO. | Name | | Min | M-A | M-A | M-A | OR | DR | тот | PF | FD | TP | AS | то | SI | BS | ВА | +/- |
| 22 | Qudus Wahab | F | 23:35 | 2-5 | 0-0 | 10-13 | 6 | 6 | 12 | 3 | 7 | 14 | 1 | 0 | 0 | 1 | 0 | 23 |
| 24 | Zach Hicks | F | 21:00 | 1-6 | 1-4 | 0-0 | 1 | 1 | 2 | 4 | 0 | 3 | 0 | 1 | 0 | 0 | 1 | 25 |
| 0 | Kanye Clary | G | 26:32 | 3-14 | 0-2 | 8-9 | 0 | 4 | 4 | 0 | 7 | 14 | 2 | 2 | 2 | 0 | 1 | 32 |
| 1 | Ace Baldwin Jr. | G | 31:28 | 4-13 | 1-5 | 3-5 | 1 | 4 | 5 | 1 | 4 | 12 | 4 | 2 | 2 | 0 | 1 | 17 |
| 3 | Nick Kern | G | 22:35 | 2-6 | 0-0 | 0-0 | 1 | 4 | 5 | 1 | 0 | 4 | 2 | 1 | 2 | 0 | 1 | 20 |
| 2 | D'Marco Dunn | | 13:33 | 1-4 | 0-2 | 0-0 | 0 | 0 | 0 | 0 | 0 | 2 | 0 | 0 | 0 | 0 | 0 | 1 |
| 11 | Leo O'Boyle | | 12:21 | 1-1 | 1-1 | 0-0 | 1 | 1 | 2 | 2 | 1 | 3 | 0 | 2 | 2 | 1 | 0 | 0 |
| 4 | Puff Johnson | | 16:12 | 1-4 | 0-2 | 2-2 | 0 | 0 | 0 | 4 | 2 | 4 | 0 | 0 | 1 | 1 | 0 | -2 |
| 5 | Jameel Brown | | 11:09 | 3-7 | 3-6 | 0-0 | 0 | 0 | 0 | 2 | 0 | 9 | 0 | 0 | 2 | 0 | 0 | -3 |
| 21 | RayQuawndis Mitchell | | 10:28 | 0-1 | 0-1 | 7-9 | 1 | 1 | 2 | 2 | 6 | 7 | 0 | 0 | 3 | 0 | 0 | 7 |
| 14 | Demetrius Lilley | | 05:34 | 1-2 | 0-1 | 0-0 | 0 | 2 | 2 | 1 | 0 | 2 | 0 | 0 | 0 | 0 | 0 | 4 |
| 6 | Bragi Gudmundsson | | 01:51 | 0-0 | 0-0 | 0-0 | 1 | 0 | 1 | 0 | 0 | 0 | 1 | 0 | 0 | 0 | 0 | -3 |
| 15 | Dan Conlan | | 01:51 | 0-1 | 0-1 | 0-0 | 0 | 0 | 0 | 0 | 0 | 0 | 0 | 0 | 0 | 0 | 0 | -3 |
| 33 | Andy Christos | | 01:51 | 0-0 | 0-0 | 0-0 | 0 | 0 | 0 | 0 | 0 | 0 | 0 | 0 | 0 | 0 | 0 | -3 |
| ear | n | | | | | | 2 | 1 | 3 | | | 0 | | 0 | | | | |
| ota | ls | | | 19-64 | 6-25 | 30-38 | 14 | 24 | 38 | 20 | 27 | 74 | 10 | 8 | 14 | 3 | 4 | 23 |
| | | | | | | | | | | | | | Te | chn | ical | Foul | s::N | ONI |
| | MSU | Т | PS | | | | | | SU P | | | | | | | | | |

| 1 st FG% 3PT% FT% | 10-33 1-9 | 30.3% |
|------------------------------------|--------------|------------|
| , . | 1-9 | 11 1% |
| FT% | | |
| | 16-19 | 84.2% |
| 2 nd FG% | 9-31 | 29.0% |
| 3PT% | 5-16 | 31.3% |
| FT% | 14-19 | 73.7% |
| GM FG% | 19-64 | 29.7% |
| 3PT% | 6-25 | 24.0% |
| FT% | 30-38 | 78.9% |
| Dead | Ball Rebo | unds: 3, 0 |
| | | |

| <u>.</u> | | Shooti | ng By Pe | eriod |
|----------|-----------------|--------|-----------|------------|
| | 1 st | FG% | 10-33 | 30.3% |
| 3 | | 3PT% | 1-9 | 11.1% |
| 5 | | FT% | 16-19 | 84.2% |
| 2 | 2 ^{ne} | FG% | 9-31 | 29.0% |
| 7 | | 3PT% | 5-16 | 31.3% |
| О | | FT% | 14-19 | 73.7% |
| | GN | IFG% | 19-64 | 29.7% |
| 1 | | 3PT% | 6-25 | 24.0% |
| 2 | | FT% | 30-38 | 78.9% |
| 3 | | Dead | Ball Rebo | unds: 3. 0 |

GAME 5: #12 Texas A&M 89, Penn State 77

Nov. 23, 2023 - State Farm Field House - Kissimmee, Fla. **ESPN** Events Invitational

| enn | St 77 | | Re | cord: 4- | 1 | | | | | | | | | | | | | |
|------|----------------------|---|-------|----------|------|-------|----|-----|-----|----|-----|----|----|------|------|-----|-------|-----|
| | | | | FG | 3P | FT | Re | bou | nds | Fo | uls | TP | AS | Τ0 | СТ | Blo | cks | +/ |
| NO. | Name | | Min | M-A | M-A | M-A | OR | DR | TOT | PF | FD | IP | AS | 10 | 31 | BS | ВА | +/ |
| 22 | Qudus Wahab | F | 23:40 | 4-5 | 0-0 | 1-2 | 2 | 3 | 5 | 4 | 2 | 9 | 1 | 1 | 2 | 1 | 1 | -1 |
| 24 | Zach Hicks | F | 26:49 | 2-8 | 1-6 | 0-0 | 1 | 1 | 2 | 2 | 1 | 5 | 0 | 1 | 0 | 0 | 0 | -1 |
| 0 | Kanye Clary | G | 32:45 | 8-14 | 0-2 | 3-4 | 0 | 2 | 2 | 1 | 4 | 19 | 4 | 3 | 1 | 0 | 0 | -1 |
| 1 | Ace Baldwin Jr. | G | 35:20 | 4-10 | 3-6 | 1-2 | 0 | 0 | 0 | 2 | 1 | 12 | 2 | 1 | 1 | 0 | 0 | -1 |
| 3 | Nick Kern | G | 24:19 | 3-5 | 0-1 | 3-5 | 0 | 2 | 2 | 3 | 3 | 9 | 2 | 1 | 1 | 0 | 0 | 4 |
| 4 | Puff Johnson | | 29:42 | 5-8 | 1-2 | 4-5 | 4 | 0 | 4 | 3 | 4 | 15 | 0 | 0 | 0 | 0 | 0 | -6 |
| 11 | Leo O'Boyle | | 08:07 | 0-0 | 0-0 | 0-0 | 0 | 1 | 1 | 2 | 0 | 0 | 0 | 0 | 0 | 0 | 0 | 1 |
| 2 | D'Marco Dunn | | 07:45 | 2-2 | 1-1 | 0-0 | 0 | 1 | 1 | 2 | 0 | 5 | 0 | 0 | 0 | 0 | 0 | -3 |
| 5 | Jameel Brown | | 05:21 | 0-1 | 0-1 | 0-0 | 0 | 0 | 0 | 0 | 0 | 0 | 0 | 0 | 0 | 0 | 0 | -7 |
| 21 | RayQuawndis Mitchell | | 06:12 | 0-0 | 0-0 | 3-4 | 0 | 1 | 1 | 0 | 2 | 3 | 0 | 1 | 0 | 0 | 0 | -6 |
| Tear | n | | | | | | 0 | 2 | 2 | | | 0 | | 1 | | | | |
| Tota | ls | | | 28-53 | 6-19 | 15-22 | 7 | 13 | 20 | 19 | 17 | 77 | 9 | 9 | 5 | 1 | 1 | -13 |
| | | | | • | • | | | | | • | | | To | echn | ical | Fou | ls::N | NO |

| Shootii | ng By Pe | riod |
|---------------------|-----------|------------|
| 1st FG% | 10-26 | 38.5% |
| 3PT% | 3-9 | 33.3% |
| FT% | 9-12 | 75% |
| 2 nd FG% | 18-27 | 66.7% |
| 3PT% | 3-10 | 30.0% |
| FT% | 6-10 | 60% |
| GM FG% | 28-53 | 52.8% |
| 3PT% | 6-19 | 31.6% |
| FT% | 15-22 | 68.2% |
| Dead | Ball Rebo | unds: 4. 0 |

| Texas | A&M - 89 | | Re | cord: 5- | _ | | _ | | | _ | | | | | | | | |
|-------|--------------------|---|-------|----------|------|-------|----|-----|------|----|-----|----|----|------|------|------|------|-----|
| | | | | FG | 3P | FT | Re | bου | ınds | Fo | uls | ТР | ۸۹ | то | ςт | Blo | cks | +/- |
| NO. | Name | | Min | M-A | M-A | M-A | OR | DR | TOT | PF | FD | | ~ | | ٥. | BS | BA | T/- |
| 10 | Wildens Leveque | T | 05:55 | 0-0 | 0-0 | 2-2 | 1 | 0 | 1 | 0 | 1 | 2 | 0 | 0 | 0 | 1 | 0 | 2 |
| 15 | Henry Coleman III | F | 32:19 | 8-11 | 0-0 | 8-10 | 2 | 4 | 6 | 1 | 8 | 24 | 1 | 0 | 1 | 0 | 1 | 16 |
| 2 | Hayden Hefner | G | 15:24 | 2-3 | 1-2 | 0-0 | 0 | 0 | 0 | 3 | 0 | 5 | 1 | 2 | 0 | 0 | 0 | 3 |
| 4 | Wade Taylor IV | G | 31:30 | 8-13 | 2-5 | 5-7 | 0 | 6 | 6 | 3 | 6 | 23 | 3 | 6 | 1 | 0 | 0 | 14 |
| 23 | Tyrece Radford | G | 33:34 | 7-12 | 0-2 | 0-0 | 2 | 4 | 6 | 1 | 1 | 14 | 1 | 0 | 0 | 0 | 0 | 10 |
| 11 | Andersson Garcia | | 28:14 | 1-1 | 0-0 | 0-0 | 4 | 1 | 5 | 2 | 0 | 2 | 4 | 0 | 1 | 0 | 0 | 4 |
| 0 | Jace Carter | | 23:22 | 2-9 | 1-3 | 1-2 | 1 | 3 | 4 | 3 | 1 | 6 | 0 | 1 | 0 | 0 | 0 | 9 |
| 5 | Eli Lawrence | | 07:45 | 1-2 | 1-2 | 0-0 | 0 | 1 | 1 | 0 | 1 | 3 | 1 | 0 | 0 | 0 | 0 | -3 |
| 13 | Solomon Washington | | 14:46 | 3-3 | 0-0 | 0-0 | 2 | 1 | 3 | 3 | 1 | 6 | 1 | 0 | 0 | 0 | 0 | 2 |
| 35 | Manny Obaseki | | 07:11 | 2-3 | 0-0 | 0-0 | 0 | 0 | 0 | 1 | 0 | 4 | 0 | 1 | 0 | 0 | 0 | 3 |
| Tear | n | | | | • | | 0 | 1 | 1 | | | 0 | | 0 | | | | • |
| Tota | ls | | | 34-57 | 5-14 | 16-21 | 12 | 21 | 33 | 17 | 19 | 89 | 12 | 10 | 3 | 1 | 1 | 12 |
| | | | | | | | | | | | | | Te | chni | ical | Foul | s::N | ONE |

| | Shooti | ing By Pe | riod |
|-----|---------------------|-----------|------------|
| +/- | 1st FG% | 14-25 | 56.0% |
| 2 | 3PT% | 2-8 | 25.0% |
| 16 | FT% | 9-11 | 81.8% |
| 3 | 2 nd FG% | 20-32 | 62.5% |
| 14 | 3PT% | 3-6 | 50.0% |
| 10 | FT% | 7-10 | 70% |
| 4 | GM FG% | 34-57 | 59.6% |
| 9 | 3PT% | 5-14 | 35.7% |
| -3 | FT% | 16-21 | 76.2% |
| 2 | Dead | Ball Rebo | unds: 3, 0 |
| | | | |

| | PSU | TAM | 100 |
|------------------|---------------|---------------------------|-----|
| Biggest lead | 4 (1st 11:36) | 12 (2 nd 0:37) | ī |
| Best Scoring Run | 7(1st 15:32) | 10(1st 3:44) | F |
| Lead Changes | | 8 | S |
| Times Tied | | 4 | F |
| Time with Lead | 06:48 | 31:48 | Е |

| oints from | PSU | TAM | Ī | Period | by Pe | riod S | coring |
|--------------|-----|-----|----|--------|-------|--------|--------|
| urnovers | 13 | 10 | ΙŤ | | 1st | 2nd | TOT |
| aint | 38 | 56 | Ιt | PSU | -00 | | |
| econd Chance | 7 | 23 | | PSU | 32 | 45 | 77 |
| ast Breaks | 13 | 2 | ſŢ | TAM | 39 | 50 | 89 |
| ench | 23 | 21 | ſΙ | IAW | 33 | 30 | 65 |

| Biggest lead | 4 (1 st 11:16) | 27 (2 nd 2:29) | i | i |
|------------------|---------------------------|---------------------------|---|---|
| Best Scoring Run | 10(1 st 11:16) | 12(2 nd 16:52) | 1 | i |
| Lead Changes | | 2 | 1 | i |
| Times Tied | | 3 | 1 | ĺ |
| Time with Lead | 03:04 | 33:50 | 1 | ĺ |
| | | | | |

| Points from | MSU | PSU | Period | by Pe | riod S | coring |
|---------------|-----|-----|--------|-------|--------|--------|
| Turnovers | 2 | 32 | | 1st | 2nd | TOT |
| Paint | 22 | 20 | | | | |
| Second Chance | 5 | 21 | MSU | 26 | 25 | 51 |
| Fast Breaks | 4 | 14 | PSU | 37 | 37 | 74 |
| Bench | 19 | 27 | P30 | 3/ | 3/ | /4 |

GAME 6: Butler 88, Penn State 78

Nov. 24, 2023 - State Farm Field House - Kissimmee, Fla. **ESPN Events Invitational**

| | St 78 | | - 110 | cord: 4- | | | - | | | | | | | | | ъ. | | | 01 | D D. | |
|------|-----------------|---|-------|----------|-------|-----|----|-----|-----|----|-----|----|----|----|----|----|-----|-------------|---------------------|-----------|---------|
| | | | | FG | 3P | FT | Re | bou | nds | Fo | uls | тр | AS | то | ст | | cks | +/- | Shooti | ng By Pe | eriod |
| NO. | Name | | Min | M-A | M-A | M-A | OR | DR | TOT | PF | FD | | 70 | | ٥. | BS | BA | - /- | 1st FG% | 16-35 | 45.79 |
| 22 | Qudus Wahab | H | 22:04 | 1-3 | 0-0 | 1-2 | 5 | 2 | 7 | 2 | 2 | 3 | 1 | 0 | 1 | 1 | 0 | -6 | 3PT% | 4-12 | 33.39 |
| 24 | Zach Hicks | F | 28:48 | 4-7 | 3-5 | 0-0 | 2 | 6 | 8 | 1 | 0 | 11 | 3 | 2 | 0 | 0 | 0 | -4 | FT% | 3-4 | 759 |
| 0 | Kanye Clary | G | 34:52 | 13-22 | 2-8 | 0-0 | 1 | 4 | 5 | 1 | 2 | 28 | 3 | 2 | 2 | 0 | 0 | -5 | 2 nd FG% | 15-36 | 41.7 |
| 1 | Ace Baldwin Jr. | G | 31:43 | 4-12 | 3-8 | 4-4 | 0 | 1 | 1 | 3 | 2 | 15 | 1 | 2 | 0 | 0 | 0 | -16 | 3PT% | 6-19 | 31.6 |
| 3 | Nick Kern | G | 25:39 | 6-9 | 0-0 | 0-0 | 2 | 3 | 5 | 3 | 2 | 12 | 1 | 4 | 1 | 0 | 1 | -19 | FT% | 3-4 | 75 |
| 4 | Puff Johnson | | 21:05 | 1-5 | 1-2 | 1-2 | 1 | 1 | 2 | 2 | 1 | 4 | 0 | 0 | 0 | 0 | 1 | -12 | GM FG% | 31-71 | 43.7 |
| 11 | Leo O'Boyle | | 14:09 | 1-4 | 1-4 | 0-0 | 0 | 1 | 1 | 3 | 0 | 3 | 0 | 0 | 0 | 0 | 0 | -1 | 3PT% | 10-31 | 32.3 |
| 2 | D'Marco Dunn | | 14:57 | 1-7 | 0-3 | 0-0 | 2 | 2 | 4 | 0 | 1 | 2 | 0 | 0 | 1 | 0 | 1 | 5 | FT% | 6-8 | 75.0 |
| 5 | Jameel Brown | | 06:43 | 0-2 | 0-1 | 0-0 | 0 | 0 | 0 | 0 | 0 | 0 | 0 | 0 | 0 | 0 | 0 | 8 | Dead | Ball Rebo | unds: 2 |
| Tear | n | | | • | • | • | 1 | 2 | 3 | | | 0 | | 0 | | | | | | | |
| Tota | ls | | | 31-71 | 10-31 | 6-8 | 14 | 22 | 36 | 15 | 10 | 78 | 9 | 10 | 5 | 1 | 3 | -10 | | | |

| +/- | | Shooti | ng By Pe | eriod |
|-----|-----------------|--------|-----------|------------|
| +/- | 1 st | FG% | 16-35 | 45.7% |
| -6 | | 3PT% | 4-12 | 33.3% |
| -4 | | FT% | 3-4 | 75% |
| -5 | 2 ^{nc} | FG% | 15-36 | 41.7% |
| -16 | | зрт% | 6-19 | 31.6% |
| -19 | | FT% | 3-4 | 75% |
| -12 | GN | IFG% | 31-71 | 43.7% |
| -1 | | 3PT% | 10-31 | 32.3% |
| 5 | | FT% | 6-8 | 75.0% |
| 8 | | Dead | Ball Rebo | unds: 2, 0 |
| | | | | |

| GAME 7: VCU 86, Penn State 74 |
|--|
| Nov. 26, 2023 - State Farm Field House - Kissimmee, Fla. |
| ESPN Events Invitational |

| ne dus Wahab h Hicks ye Clary Baldwin Jr. | | | - | 3P M-A 0-0 0-5 | FT M-A 4-7 | OR 2 | DR 4 | nds TOT 6 | PF 3 | FD 5 | TP | AS 0 | TO | ST O | Blo BS | BA 0 | +/- |
|---|-------------------|-------------------------|-------------------------|---|---|-------------------------------------|---|---|---|---|---|---|---|---|--|---|---|
| dus Wahab h Hicks ye Clary Baldwin Jr. | F G | 26:48 28:02 09:20 | 5-7 1-7 | 0-0 | 4-7 | 2 | 4 | | _ | | | | 1 | | | | -14 |
| h Hicks ye Clary Baldwin Jr. | F G | 28:02 09:20 | 1-7 | | | _ | | 6 | 3 | 5 | 14 | С | 1 | 0 | 2 | 0 | -14 |
| ye Clary Baldwin Jr. | G | 09:20 | | 0-5 | 1-3 | _ | | | | | | | | | | | |
| Baldwin Jr. | - | | 0-1 | | | 0 | 6 | 6 | 3 | 2 | 3 | 1 | 0 | 3 | 0 | 1 | -10 |
| | G | 40.00 | | 0-0 | 0-0 | 0 | 0 | 0 | 1 | 0 | 0 | 0 | 0 | 0 | 0 | 0 | -11 |
| | | | 8-19 | 2-7 | 9-13 | 1 | 2 | 3 | 1 | 7 | 27 | 5 | 3 | 2 | 1 | 3 | -12 |
| k Kern | G | 24:43 | 2-5 | 0-1 | 3-4 | 1 | 4 | 5 | 4 | 2 | 7 | 1 | 2 | 1 | 1 | 0 | -11 |
| arco Dunn | | 16:12 | 4-7 | 3-3 | 0-0 | 0 | 1 | 1 | 3 | 1 | 11 | 0 | 3 | 0 | 0 | 2 | 3 |
| Johnson | | 21:51 | 2-4 | 0-1 | 3-4 | 1 | 1 | 2 | 0 | 2 | 7 | 0 | 0 | 2 | 0 | 0 | -3 |
| O'Boyle | | 08:06 | 0-0 | 0-0 | 2-2 | 0 | 0 | 0 | 1 | 1 | 2 | 0 | 0 | 0 | 0 | 0 | 1 |
| Quawndis Mitchell | | 18:52 | 1-2 | 0-0 | 1-2 | 1 | 3 | 4 | 3 | 2 | 3 | 1 | 0 | 0 | 0 | 0 | 1 |
| neel Brown | | 06:06 | 0-0 | 0-0 | 0-0 | 0 | 0 | 0 | 0 | 0 | 0 | 0 | 1 | 0 | 0 | 0 | -4 |
| | | | | | | 1 | 1 | 2 | | | 0 | | 1 | | | | |
| | | | 23-52 | 5-17 | 23-35 | 7 | 22 | 20 | 20 | 00 | 7. | 0 | 44 | 0 | 4 | 6 | -12 |
| | Quawndis Mitchell | Quawndis Mitchell | Quawndis Mitchell 18:52 | Quawndis Mitchell 18:52 1-2 eel Brown 06:06 0-0 | Quawndis Mitchell 18:52 1-2 0-0 eel Brown 06:06 0-0 0-0 | Quawndis Mitchell 18:52 1-2 0-0 1-2 | Quawndis Mitchell 18:52 1-2 0-0 1-2 1 eel Brown 06:06 0-0 0-0 0-0 0 1 1 1 1 1 | Quawndis Mitchell 18:52 1-2 0-0 1-2 1 3 eel Brown 06:06 0-0 0-0 0-0 0 0 0 0 1 1 1 | Quawridis Mitchell 18:52 1-2 0-0 1-2 1 3 4 eel Brown 06:06 0-0 0-0 0-0 0 0 0 0 1 1 2 2 2 2 2 2 3 4< | Quawridis Mitchell 18:52 1-2 0-0 1-2 1 3 4 3 eel Brown 06:06 0-0 0-0 0-0 0< | Quawrdis Mitchell 18:52 1 -2 0 -0 1 -2 1 3 4 3 2 eel Brown 06:06 0 -0 0 -0 0 -0 0 0 0 | Quawrdis Mitchell 18:52 1 -2 0 -0 1 -2 1 3 4 3 2 3 eel Brown 06:06 0 -0 0 -0 0 -0 0 | Quawridis Mitchell 18:52 1-2 0-0 1-2 1 3 4 3 2 3 1 eel Brown 06:06 0-0 0-0 0-0 0< | Quawndis Mitchell 18:52 1-2 0-0 1-2 1 3 4 3 2 3 1 0 eel Brown 06:06 0-0 0-0 0-0 0 </td <td>Quawndis Mitchell 18:52 1-2 0-0 1-2 1 3 4 3 2 3 1 0 0 eel Brown 06:06 0-0 0-0 0-0 0 0 0 0 0 0 0 0 0 0 0 0 1 0 1 0 0 1 1 0<!--</td--><td>Quawndis Mitchell 18:52 1-2 0-0 1-2 1 3 4 3 2 3 1 0 0 0 0 eel Brown 06:06 0-0 0-0 0-0 0 0 0 0 0 0 0 0 0 0 1 0<!--</td--><td>Quawndis Mitchell 18:52 1-2 0-0 1-2 1 3 4 3 2 3 1 0 0 0 0 eel Brown 06:06 0-0 0-0 0</td></td></td> | Quawndis Mitchell 18:52 1-2 0-0 1-2 1 3 4 3 2 3 1 0 0 eel Brown 06:06 0-0 0-0 0-0 0 0 0 0 0 0 0 0 0 0 0 0 1 0 1 0 0 1 1 0 </td <td>Quawndis Mitchell 18:52 1-2 0-0 1-2 1 3 4 3 2 3 1 0 0 0 0 eel Brown 06:06 0-0 0-0 0-0 0 0 0 0 0 0 0 0 0 0 1 0<!--</td--><td>Quawndis Mitchell 18:52 1-2 0-0 1-2 1 3 4 3 2 3 1 0 0 0 0 eel Brown 06:06 0-0 0-0 0</td></td> | Quawndis Mitchell 18:52 1-2 0-0 1-2 1 3 4 3 2 3 1 0 0 0 0 eel Brown 06:06 0-0 0-0 0-0 0 0 0 0 0 0 0 0 0 0 1 0 </td <td>Quawndis Mitchell 18:52 1-2 0-0 1-2 1 3 4 3 2 3 1 0 0 0 0 eel Brown 06:06 0-0 0-0 0</td> | Quawndis Mitchell 18:52 1-2 0-0 1-2 1 3 4 3 2 3 1 0 0 0 0 eel Brown 06:06 0-0 0-0 0 |

| | Shooti | ng By Pe | riod |
|-----------------|--------|-----------|------------|
| 1 st | FG% | 12-25 | 48.0% |
| | 3PT% | 3-7 | 42.9% |
| | FT% | 13-18 | 72.2% |
| 2 ^{no} | FG% | 11-27 | 40.7% |
| | зрт% | 2-10 | 20.0% |
| | FT% | 10-17 | 58.8% |
| GN | IFG% | 23-52 | 44.2% |
| | 3PT% | 5-17 | 29.4% |
| | FT% | 23-35 | 65.7% |
| | Dead | Ball Rebo | unds: 4, 0 |

| | | ì | _ | | | _ | • • | ١ | | - | |
|-----|------|------|-----|-----|-----|----------------|------|-----|------|-----------------|-----|
| Tec | hnic | al F | oul | s:D | unn | 1 ^s | t13: | 10C | oach | 2 nd | 15: |

| /CU - | · 86 | Re | cord: 4- | 3 | | | | | | | | | | | | | | | | |
|-------|----------------------|-------|----------|------|-------|----|-----|-----|-------|-----|-----|------|-----|----|-----|------|------|---------------------|-----------|------|
| | | | FG | 3P | FT | Re | bou | nds | Fo | uls | TD | AS | то | ет | Blo | cks | +/- | Shootii | ng By Pe | riod |
| NO. | Name | Min | M-A | M-A | M-A | OR | DR | тот | PF | FD | 11- | AS | 10 | 31 | BS | BA | +/- | 1st FG% | 16-26 | 61 |
| 8 | Michael Belle F | 37:42 | 2-5 | 0-0 | 3-4 | 3 | 6 | 9 | 2 | 2 | 7 | 2 | 3 | 1 | 1 | 1 | 9 | 3PT% | 1-4 | 25 |
| 13 | Kuany Kuany F | 13:27 | 1-2 | 0-0 | 0-0 | 0 | 3 | 3 | 3 | 0 | 2 | 0 | 1 | 0 | 0 | 0 | 4 | FT% | 13-17 | 76 |
| 21 | Christian Fermin C | 17:23 | 0-3 | 0-0 | 0-0 | 2 | 1 | 3 | 5 | 0 | 0 | 1 | 1 | 1 | 1 | 1 | 10 | 2 nd FG% | 12-26 | 46 |
| 2 | Zeb Jackson G | 36:06 | 8-18 | 2-5 | 4-7 | 1 | 6 | 7 | 3 | 6 | 22 | 6 | 2 | 1 | 0 | 2 | 13 | 3PT% | 7-11 | 63 |
| 11 | Max Shulga G | 36:47 | 4-10 | 1-4 | 10-10 | 0 | 6 | 6 | 1 | 5 | 19 | 2 | 3 | 2 | 1 | 0 | 10 | FT% | 9-11 | 81 |
| 5 | Alphonzo Billups III | 27:23 | 8-9 | 5-6 | 2-3 | 0 | 0 | 0 | 2 | 3 | 23 | 0 | 1 | 1 | 2 | 0 | 12 | GM FG% | 28-52 | 53 |
| 10 | Toibu Lawal | 24:55 | 4-4 | 0-0 | 3-4 | 0 | 2 | 2 | 4 | 2 | 11 | 0 | 2 | 0 | 1 | 0 | 2 | 3PT% | 8-15 | 53 |
| 4 | Roosevelt Wheeler | 06:17 | 1-1 | 0-0 | 0-0 | 0 | 1 | 1 | 4 | 0 | 2 | 0 | 0 | 0 | 0 | 0 | 0 | FT% | 22-28 | 78 |
| Tear | n | | | | | 1 | 4 | 5 | | | 0 | | 2 | | | | | Dead | Ball Rebo | und |
| Tota | ls | | 28-52 | 8-15 | 22-28 | 7 | 29 | 36 | 25 | 18 | 86 | 11 | 15 | 6 | 6 | 4 | 12 | | | |
| | | | | T | | | | | sto . | | | - an | dan | | 1. | and. | 0.40 | | | |

| | | | Technical Fouls | :Kuan | y 1 st 9:1 | 12Wheele | er 2 nd | 15:58C | oach 2 nd |
|------------------|---------------------------|---------------------------|-----------------|-------|-----------------------|----------|--------------------|--------|----------------------|
| | PSU | VCU | Points from | DCII | vcu | | | | corina |
| Biggest lead | 3 (2 nd 13:37) | 14 (2 nd 3:53) | Turnovers | 13 | 12 | Perioa | 1st | 2nd | TOT |
| Best Scoring Run | 8(1st 13:12) | 8(2 nd 4:22) | Paint | 34 | 32 | 2011 | | | |
| Lead Changes | | 3 | Second Chance | 4 | 6 | PSU | 40 | 34 | 74 |
| Times Tied | 1 | 0 | Fast Breaks | 12 | 20 | vcu | 46 | 40 | 86 |
| Time with Lead | 01:30 | 34:06 | Bench | 23 | 36 | VCU | 40 | 40 | 00 |
| | | | | | | | | | |

| sutie | r - 88 | | He | cora: 4- | 2 | | | | | | | | | | | | | | |
|-------|-----------------|---|-------|----------|------|-------|----|------|------|----|-----|----|----|------|------|------|------|-----|---|
| | | | | FG | 3P | FT | Re | ebou | ınds | Fo | uls | TP | 40 | то | СТ | Blo | cks | . 1 | ı |
| NO. | Name | | Min | M-A | M-A | M-A | OR | DR | TOT | PF | FD | IP | AS | 10 | 31 | BS | BA | +/- | ı |
| 1 | Jalen Thomas | С | 21:11 | 3-6 | 0-0 | 0-0 | 0 | 4 | 4 | 2 | 0 | 6 | 0 | 1 | 0 | 1 | 0 | 2 | ı |
| 4 | DJ Davis | G | 31:30 | 4-11 | 2-7 | 4-4 | 0 | 7 | 7 | 3 | 3 | 14 | 3 | 0 | 1 | 0 | 0 | 14 | ı |
| 5 | Posh Alexander | G | 17:46 | 2-4 | 0-2 | 0-0 | 0 | 1 | 1 | 4 | 0 | 4 | 2 | 0 | 0 | 0 | 0 | 8 | ı |
| 11 | Jahmyl Telfort | G | 36:29 | 7-14 | 1-4 | 3-3 | 1 | 7 | 8 | 0 | 4 | 18 | 2 | 1 | 1 | 0 | 1 | 9 | ı |
| 21 | Pierre Brooks | G | 37:55 | 9-13 | 5-9 | 3-4 | 1 | 2 | 3 | 0 | 3 | 26 | 2 | 2 | 2 | 0 | 0 | 14 | ı |
| 14 | Landon Moore | | 23:34 | 2-5 | 0-3 | 2-2 | 0 | 1 | 1 | 1 | 1 | 6 | 3 | 2 | 0 | 0 | 0 | 4 | ı |
| 22 | Connor Turnbull | | 05:36 | 1-4 | 1-2 | 0-0 | 0 | 0 | 0 | 0 | 0 | 3 | 0 | 0 | 0 | 2 | 0 | -3 | ı |
| 23 | Andre Screen | | 11:13 | 2-3 | 0-0 | 5-6 | 4 | 4 | 8 | 0 | 4 | 9 | 0 | 1 | 0 | 0 | 0 | 2 | ı |
| 13 | Finley Bizjack | | 07:10 | 0-1 | 0-1 | 0-0 | 0 | 0 | 0 | 0 | 0 | 0 | 0 | 1 | 0 | 0 | 0 | -6 | ı |
| 33 | Boden Kapke | | 07:36 | 1-1 | 0-0 | 0-0 | 1 | 0 | 1 | 0 | 0 | 2 | 1 | 1 | 0 | 0 | 0 | 6 | ı |
| Tear | n | | | | | | 2 | 0 | 2 | | | 0 | | 0 | | | | | |
| Tota | ls | | | 31-62 | 9-28 | 17-19 | 9 | 26 | 35 | 10 | 15 | 88 | 13 | 9 | 4 | 3 | 1 | 10 | ı |
| | | | | | | | | | | | | | Te | echn | ical | Foul | s::N | ONE | i |

| | PSU | BUT | Б |
|------------------|--------------------------|---------------------------|---|
| Biggest lead | 9 (1 st 7:09) | 14 (2 nd 2:33) | T |
| Best Scoring Run | 8(1 st 7:09) | 9(2 nd 18:50) | P |
| Lead Changes | | 12 | S |
| Times Tied | | 4 | F |
| Time with I and | 13:08 | 24:41 | B |

| | | | | | | u ou |
|---------------|-----|-----|--------|------|---------|--------|
| Points from | PSU | BUT | Period | by P | eriod S | coring |
| Turnovers | 9 | 12 | | 1st | 2nd | TOT |
| Paint | 38 | 42 | PSU | | -00 | 70 |
| Second Chance | 14 | 11 | PSU | 39 | 39 | 78 |
| ast Breaks | 6 | 15 | BUT | 42 | 46 | 88 |
| Ponch | 0 | 20 | BUI | 42 | 46 | 88 |

GAME 17 | PENN STATE AT #1 PURDUE | PAGE 27

GAME 8: Bucknell 76, Penn State 67

Dec. 2, 2023 - Bryce Jordan Center - University Park, Pa.

NO. Name 22 Ruot Bijiek 3 Noah Williamson 2 Brady Bascoe 3 Josh Bascoe 2-4 0-0 2 2 4 1-3 2-2 0 2 2 0-1 0-0 0 0 0 1-4 4-6 0 5 5 5-7 2-2 0 4 4 0-1 0-0 0 1 1 0-0 0-1 1 0 1 0-0 0-0 0 1 1 1-1 0-0 0 3 3 4 2 8 2 3 21 1 0 0 2 5 11 2 3 23 0 0 0 5 1 8 2 0 2 0 0 0 2 1 2 0 2 1 0 0 0 10 4 3 2 3 3 0 0 0 1 1 1 0 2 0 0 1 0 F 36:30 C 35:15 G 05:14 G 35:38 G 35:51 08:03 9-13 0-1 3-7 8-14 0-1 4-4 1-1 0-0 0 0 0 0 0 0 0 0 0 0 1 0 1 0 0 0 0 0 24 Jack Forrest 11 Josh Adoh 1 Ian Motta 23 Pip Ajayi 10 Brandon McCreesh 12 Quin Berger

| | Shooti | ng By Pe | eriod |
|-----------------|--------|-----------|----------|
| 1 st | FG% | 11-24 | 45.8% |
| | 3PT% | 5-12 | 41.7% |
| | FT% | 0-0 | 0% |
| 2 nd | FG% | 18-26 | 69.2% |
| | 3PT% | 5-9 | 55.6% |
| | FT% | 8-11 | 72.7% |
| GM | FG% | 29-50 | 58.0% |
| 1 | 3PT% | 10-21 | 47.6% |
| | FT% | 8-11 | 72.7% |
| _ | Dead | Ball Rebo | unds: 1, |

| | | | | | | | | | | | | | Te | echn | ical | Fou | ls::N | ONE | |
|------|----------------------|---|-------|----------|------|-------|----|-----|------|----|-----|----|----|------|------|-----|-------|-----|----|
| Penn | St 67 | | Re | cord: 4- | 4 | | | | | | | | | | | | | | _ |
| | | | | FG | 3P | FT | Re | bou | ınds | Fo | uls | TP | AS | Τ0 | СТ | Blo | cks | +/- | łſ |
| NO. | Name | | Min | M-A | M-A | M-A | OR | DR | TOT | PF | FD | IP | AS | 10 | 31 | BS | BA | +/- | ŀ |
| 11 | Leo O'Boyle | F | 07:13 | 0-1 | 0-1 | 0-0 | 0 | 1 | 1 | 3 | 0 | 0 | 0 | 0 | 0 | 0 | 0 | 6 | Н |
| 22 | Qudus Wahab | F | 31:35 | 7-8 | 0-0 | 4-6 | 2 | 6 | 8 | 2 | 5 | 18 | 3 | 2 | 0 | 0 | 0 | -5 | Н |
| 24 | Zach Hicks | F | 36:29 | 4-6 | 3-5 | 2-2 | 2 | 5 | 7 | 0 | 1 | 13 | 2 | 1 | 0 | 1 | 0 | -9 | 1 |
| 0 | Kanye Clary | G | 29:12 | 2-8 | 0-3 | 0-0 | 0 | 0 | 0 | 3 | 0 | 4 | 6 | 1 | 1 | 0 | 1 | -6 | Н |
| 4 | Puff Johnson | G | 22:36 | 2-7 | 1-4 | 2-4 | 2 | 1 | 3 | 1 | 4 | 7 | 0 | 0 | 1 | 0 | 0 | -2 | Н |
| 1 | Ace Baldwin Jr. | | 33:04 | 5-10 | 0-3 | 7-7 | 0 | 1 | 1 | 0 | 4 | 17 | 3 | 3 | 4 | 0 | 0 | -12 | |
| 2 | D'Marco Dunn | | 10:26 | 0-2 | 0-1 | 0-0 | 0 | 1 | 1 | 2 | 1 | 0 | 0 | 1 | 0 | 0 | 0 | -2 | Н |
| 3 | Nick Kern | | 21:40 | 2-4 | 0-1 | 0-1 | 0 | 3 | 3 | 1 | 1 | 4 | 1 | 4 | 0 | 0 | 0 | -12 | Н |
| 21 | RayQuawndis Mitchell | | 07:45 | 1-3 | 0-1 | 2-2 | 0 | 0 | 0 | 2 | 2 | 4 | 0 | 0 | 0 | 0 | 1 | -3 | - |
| Tear | n | | | | | | 0 | 0 | 0 | | | 0 | | 0 | | | | | |
| Tota | do | | | 22.40 | 4 10 | 17 22 | 6 | 10 | 24 | 14 | 10 | 67 | 15 | 10 | 6 | 1 | 2 | 0 | 1 |

| , | Shooti | ng By Pe | riod |
|----|--------|-----------|----------|
| | t FG% | 12-25 | 48.0% |
| 6 | 3PT% | 3-11 | 27.3% |
| 5 | FT% | 6-7 | 85.7% |
| | d FG% | 11-24 | 45.8% |
| 6 | 3PT% | 1-8 | 12.5% |
| 2 | FT% | 11-15 | 73.3% |
| | M FG% | 23-49 | 46.9% |
| 2 | 3PT% | 4-19 | 21.1% |
| 12 | FT% | 17-22 | 77.3% |
| 3 | Dead | Ball Rebo | unds: 4, |

| | ٥ | | | | |
|----|------|------|-----|-------|-----|
| 5 | 12 | 6 | 1 | 2 | -9 |
| Te | echn | ical | Fou | ls::N | ONE |

| | BUCK | PSU |
|------------------|--------------------------|----------------------------|
| Biggest lead | 9 (2 nd 0:07) | 10 (2 nd 18:38) |
| Best Scoring Run | 6(2 nd 11:38) | 9(2 nd 18:38) |
| Lead Changes | | 13 |
| Times Tied | | 3 |
| Time with Lead | 08:36 | 30:33 |

| Points from | BUCK | PSU | Period by | / Per | iod S | coring |
|---------------|------|-----|-----------|-------|-------|--------|
| Turnovers | 18 | 12 | | 1st | 2nd | TOT |
| Paint | 32 | 34 | | 27 | | |
| Second Chance | 7 | 5 | BUCK | 2/ | 49 | 76 |
| Fast Breaks | 13 | 12 | PSU | 33 | 34 | 67 |
| Bench | 13 | 25 | P50 | 33 | 34 | 6/ |

GAME 9: Maryland 81, Penn State 75 (OT)

Dec. 6, 2023 - XFinity Center - College Park, Md.

| Penn | St 75 | | Re | cord: 4- | 5 (0-1) | | | | | | | | | | | | | | | | - |
|------|----------------------|---|-------|----------|---------|-------|----|-----|-----|----|-----|----|----|-----|----|-----|-----|-----|---------------------|-----------|-------------|
| | | | | FG | 3P | FT | Re | bou | nds | Fo | uls | TD | AS | то. | СТ | Blo | cks | +/- | Shooti | ng By Pe | eriod |
| NO. | Name | | Min | M-A | M-A | M-A | OR | DR | тот | PF | FD | IP | AS | 10 | 31 | BS | BA | +/- | 1st FG% | 12-26 | 46.2% |
| 22 | Qudus Wahab | F | 27:46 | 3-5 | 0-0 | 0-0 | 1 | 8 | 9 | 5 | 1 | 6 | 0 | 3 | 1 | 3 | 1 | 5 | 3PT% | 2-6 | 33.3% |
| 24 | Zach Hicks | F | 34:15 | 3-10 | 3-9 | 0-0 | 0 | 1 | 1 | 4 | 0 | 9 | 1 | 0 | 2 | 0 | 0 | -6 | FT% | 4-5 | 80% |
| 0 | Kanye Clary | G | 40:37 | 8-17 | 2-5 | 7-7 | 1 | 3 | 4 | 2 | 4 | 25 | 2 | 2 | 1 | 0 | 1 | 6 | 2 nd FG% | 12-28 | 42.9% |
| 1 | Ace Baldwin Jr. | G | 37:52 | 3-13 | 1-5 | 9-9 | 0 | 0 | 0 | 4 | 6 | 16 | 5 | 4 | 2 | 0 | 0 | -17 | 3PT% | 6-15 | 40.0% |
| 4 | Puff Johnson | G | 13:40 | 0-4 | 0-2 | 0-0 | 1 | 1 | 2 | 1 | 0 | 0 | 0 | 0 | 1 | 0 | 0 | -5 | FT% | 11-12 | 91.7% |
| 3 | Nick Kern | | 32:40 | 4-7 | 0-0 | 1-2 | 3 | 5 | 8 | 1 | 4 | 9 | 4 | 0 | 0 | 2 | 1 | -6 | :OT FG% | 0-8 | 0.0% |
| 11 | Leo O'Boyle | | 18:47 | 2-4 | 2-4 | 1-1 | 0 | 0 | 0 | 5 | 2 | 7 | 0 | 0 | 1 | 0 | 0 | -6 | 3PT% | 0-4 | 0.0% |
| 14 | Demetrius Lilley | | 07:53 | 1-1 | 0-0 | 0-0 | 2 | 0 | 2 | 5 | 2 | 2 | 0 | 0 | 0 | 0 | 0 | 0 | FT% | 4-4 | 100% |
| 21 | RayQuawndis Mitchell | | 10:52 | 0-1 | 0-0 | 1-2 | 0 | 3 | 3 | 3 | 2 | 1 | 0 | 0 | 1 | 0 | 0 | 1 | GM FG% | 24-62 | 38.7% |
| 2 | D'Marco Dunn | | 00:40 | 0-0 | 0-0 | 0-0 | 0 | 1 | 1 | 0 | 0 | 0 | 0 | 1 | 0 | 0 | 0 | -2 | 3PT% | 8-25 | 32.0% |
| Tear | n | | | | | | 1 | 0 | 1 | | | 0 | | 2 | | | | | FT% | 19-21 | 90.5% |
| Tota | ls | | | 24-62 | 8-25 | 19-21 | 9 | 22 | 31 | 30 | 21 | 75 | 12 | 12 | 9 | 5 | 3 | -6 | Dead | Ball Rebo | ounds: 1, 1 |

| | | | | | | | | | | | eci | nnic | ai Fo | uis: | sala | win J | ır. 1" | 5:48 | | | |
|------|-----------------------|---|-------|----------|---------|-------|----|-----|-----|----|-----|------|-------|------|------|-------|--------|------|---------------------|-----------|-------|
| Mary | and - 81 | | Re | cord: 5- | 4 (1-1) | | | | | | | | | | | | | | | | |
| | | | | FG | 3P | FT | Re | bou | nds | Fo | uls | Ŧ | 40 | то | CT. | Blo | cks | | Shooti | ing By Pe | eriod |
| NO. | Name | | Min | M-A | M-A | M-A | OR | DR | тот | PF | FD | IP | AS | 10 | 31 | BS | BA | +/- | 1 st FG% | 9-32 | 28.1% |
| 10 | Julian Reese | F | 41:51 | 7-11 | 0-0 | 10-15 | 6 | 9 | 15 | 2 | 13 | 24 | 2 | 2 | 1 | 0 | 1 | 1 | 3PT% | 3-14 | 21.4% |
| 22 | Jordan Geronimo | F | 36:14 | 2-8 | 0-3 | 0-0 | 2 | 2 | 4 | 4 | 0 | 4 | 0 | 1 | 0 | 2 | 1 | 12 | FT% | 7-11 | 63.6% |
| 24 | Donta Scott | F | 27:23 | 2-11 | 0-4 | 0-1 | 4 | 6 | 10 | 3 | 2 | 4 | 0 | 2 | 0 | 1 | 3 | -3 | 2 nd FG% | 11-27 | 40.7% |
| 1 | Jahmir Young | G | 43:52 | 7-19 | 2-7 | 12-12 | 1 | 7 | 8 | 2 | 7 | 28 | 3 | 6 | 1 | 0 | 0 | 12 | 3PT% | 2-8 | 25.0% |
| 5 | DeShawn Harris-Smith | G | 35:51 | 2-6 | 0-1 | 3-5 | 4 | 4 | 8 | 4 | 3 | 7 | 4 | 2 | 1 | 0 | 0 | 8 | FT% | 19-22 | 86.4% |
| 2 | Jahari Long | | 10:02 | 1-4 | 1-3 | 1-2 | 0 | 0 | 0 | 2 | 1 | 4 | 0 | 1 | 0 | 0 | 0 | -2 | :OT FG% | 3-8 | 37.5% |
| 12 | Jamie Kaiser, Jr. | | 27:23 | 2-8 | 2-7 | 4-4 | 2 | 1 | 3 | 5 | 3 | 10 | 0 | 1 | 4 | 0 | 0 | 9 | 3PT% | 0-3 | 0.0% |
| 11 | Noah Batchelor | | 01:55 | 0-0 | 0-0 | 0-0 | 0 | 0 | 0 | 0 | 0 | 0 | 0 | 0 | 0 | 0 | 0 | -5 | FT% | 4-6 | 66.7% |
| 35 | Caelum Swanton-Rodger | | 00:29 | 0-0 | 0-0 | 0-0 | 0 | 0 | 0 | 0 | 0 | 0 | 0 | 0 | 0 | 0 | 0 | -2 | GM FG% | 23-67 | 34.3% |
| Tear | n | | | | | | 4 | 1 | 5 | | | 0 | | 1 | | | | | 3PT% | 5-25 | 20.0% |
| T-4- | 1- | | | 00.07 | F 0F | 20.20 | 00 | 20 | EO | 00 | 20 | č | ^ | 10 | 7 | 0 | - | - | FT% | 30.39 | 76 9% |

| | recrimean rouns.cong r | 3.40 |
|---|--------------------------|------|
| - | | |
| 1 | Period by Period Scoring | |
| | | |

| IMD | Perio | d by | Perio | od Sc | oring |
|----------|-------|------|-------|-------|-------|
| 10 | | 1st | 2nd | OT1 | TOT |
| 28 18 | PSU | 30 | 41 | 4 | 75 |
| 5 14 | UMD | 28 | 43 | 10 | 81 |

GAME 10: Penn State 83, Ohio State 80

Dec. 9, 2023 - Bryce Jordan Center - University Park, Pa.

| Ohio | St 80 | Re | cord: 8- | 2 (1-1) | | | | | | | | | | | | | | | | |
|------|-------------------|-------|----------|---------|-------|----|-----|-----|----|-----|----|----|----|----|-----|-----|-----|---------------------|-----------|------------|
| | | | FG | 3P | FT | Re | bou | nds | Fo | uls | TD | AS | то | ет | Blo | cks | +/- | Shooti | ng By Pe | riod |
| NO. | Name | Min | M-A | M-A | M-A | OR | DR | TOT | PF | FD | 11 | AS | 10 | 31 | BS | BA | +/- | 1st FG% | 15-28 | 53.6% |
| 10 | Jamison Battle F | 33:33 | 5-10 | 3-8 | 0-0 | 2 | 2 | 4 | 3 | 1 | 13 | 3 | 3 | 1 | 0 | 0 | 3 | 3PT% | 6-14 | 42.9% |
| 34 | Felix Okpara C | 19:59 | 4-5 | 0-0 | 1-2 | 3 | 5 | 8 | 3 | 1 | 9 | 0 | 1 | 0 | 1 | 1 | 7 | FT% | 5-9 | 55.6% |
| 1 | Roddy Gayle Jr. G | 26:31 | 3-8 | 3-4 | 2-2 | 2 | 1 | 3 | 2 | 2 | 11 | 4 | 3 | 1 | 0 | 0 | -6 | 2 nd FG% | 12-32 | 37.5% |
| 2 | Bruce Thornton G | 32:15 | 4-11 | 3-6 | 6-7 | 0 | 1 | 1 | 3 | 6 | 17 | 4 | 1 | 0 | 0 | 0 | -10 | 3PT% | 5-12 | 41.7% |
| 12 | Evan Mahaffey G | 31:22 | 2-5 | 0-0 | 1-2 | 2 | 3 | 5 | 3 | 2 | 5 | 6 | 3 | 0 | 1 | 0 | -2 | FT% | 10-13 | 76.9% |
| 4 | Dale Bonner | 21:24 | 2-7 | 0-3 | 0-1 | 0 | 4 | 4 | 3 | 1 | 4 | 3 | 2 | 0 | 0 | 0 | 3 | GM FG% | 27-60 | 45.0% |
| 23 | Zed Key | 19:09 | 4-7 | 0-0 | 4-6 | 4 | 7 | 11 | 0 | 4 | 12 | 1 | 1 | 0 | 0 | 0 | -9 | 3PT% | 11-26 | 42.3% |
| 0 | Scotty Middleton | 15:47 | 3-7 | 2-5 | 1-2 | 0 | 5 | 5 | 1 | 1 | 9 | 0 | 1 | 0 | 1 | 0 | -1 | FT% | 15-22 | 68.2% |
| Tear | n | | | | | 2 | 0 | 2 | | | 0 | | 1 | | | | | Dead | Ball Rebo | unds: 6, 0 |
| Tota | ıls | | 27-60 | 11-26 | 15-22 | 15 | 28 | 43 | 18 | 18 | 80 | 21 | 16 | 2 | 3 | 1 | -3 | | | |

| | | | | | | | | | Te | echn | ical | Fou | ls::N | ONE | | | | | | | | |
|------|----------------------|---|-------|----------|---------|-----|----|-----|------|------|------|-----|-------|-----|----|-----|-----|-----|----------------|---------|-----------|------------|
| Penn | St 83 | | Re | cord: 5- | 5 (1-1) | | | | | | | | | | | | | | | | | |
| | | | | FG | 3P | FT | Re | bοι | ınds | Fo | uls | TP | 46 | то | СТ | Blo | cks | +/- | | Shootii | ng By Pe | riod |
| NO. | Name | | Min | M-A | M-A | M-A | OR | DR | TOT | PF | FD | IP | AS | 10 | 31 | BS | BA | +/- | 1 ^s | FG% | 11-32 | 34.4% |
| 22 | Qudus Wahab | F | 21:41 | 4-5 | 0-0 | 2-2 | 3 | 2 | 5 | 2 | 2 | 10 | 0 | 1 | 1 | 1 | 0 | -8 | | 3PT% | 2-9 | 22.2% |
| 24 | Zach Hicks | F | 29:20 | 4-7 | 2-4 | 1-2 | 2 | 4 | 6 | 1 | 2 | 11 | 1 | 2 | 0 | 0 | 0 | 2 | | FT% | 5-8 | 62.5% |
| 0 | Kanye Clary | G | 32:43 | 7-17 | 1-3 | 4-6 | 2 | 3 | 5 | 2 | 7 | 19 | 1 | 1 | 1 | 0 | 0 | -2 | 2 ⁿ | d FG% | 20-33 | 60.6% |
| 1 | Ace Baldwin Jr. | G | 34:59 | 4-11 | 1-5 | 0-0 | 2 | 1 | 3 | 4 | 2 | 9 | 5 | 0 | 3 | 0 | 0 | 1 | | 3PT% | 8-15 | 53.3% |
| 4 | Puff Johnson | G | 18:40 | 0-5 | 0-2 | 1-3 | 0 | 2 | 2 | 2 | 2 | 1 | 1 | 0 | 0 | 0 | 2 | -16 | | FT% | 6-11 | 54.5% |
| 3 | Nick Kern | | 14:37 | 1-2 | 0-0 | 0-0 | 0 | 1 | 1 | 4 | 0 | 2 | 2 | 3 | 1 | 0 | 0 | 2 | GI | II FG% | 31-65 | 47.7% |
| 11 | Leo O'Boyle | | 24:60 | 4-5 | 4-5 | 3-3 | 1 | 3 | 4 | 2 | 1 | 15 | 0 | 0 | 1 | 0 | 0 | 16 | 1 | 3PT% | 10-24 | 41.7% |
| 21 | RayQuawndis Mitchell | | 03:09 | 0-2 | 0-1 | 0-0 | 0 | 0 | 0 | 0 | 0 | 0 | 0 | 0 | 0 | 0 | 0 | 5 | | FT% | 11-19 | 57.9% |
| 2 | D'Marco Dunn | | 19:51 | 7-11 | 2-4 | 0-3 | 2 | 2 | 4 | 1 | 2 | 16 | 1 | 1 | 3 | 0 | 1 | 15 | | Dead | Ball Rebo | unds: 2, 0 |
| T | _ | | | | | | 0 | 4 | • | | | 0 | | 5 | | | | | | | | |

| ισαιιι | | | | | 0 | | | | | 0 | | 0 | | | |
|------------------|----------------------------|--------------------------|-------|--------|------|----|----|----|-----|-------|------|-----|-------|---------|------|
| Totals | | 31-65 | 10-24 | 11-19 | 12 | 19 | 31 | 18 | 18 | 83 | 11 | 8 | 10 | 1 3 | 3 |
| | | | | | | | | | | | Te | chr | nical | Fouls:: | NONE |
| | OSU | PSU | Point | s from | | os | UF | SU | Б | orio | d by | Dor | ind S | coring | a |
| Biggest lead | 18 (2 nd 15:31) | 4 (2 nd 0:07) | Turno | overs | | 8 | | 12 | Ħ | 61101 | 15 | | 2nd | TOT | 1 |
| Best Scoring Run | 9(2 nd 18:48) | 11(2 nd 7:23) | Paint | | | 28 | 3 | 24 | it. | 2011 | + | + | _ | | 1 |
| Lead Changes | 3 | | Seco | nd Cha | ınce | 20 |) | 16 | 11 | osu | 4 | 1 | 39 | 80 | |
| Times Tied | 4 | | Fast | Breaks | | 5 | | 4 | | PSU | 25 | | 54 | 83 | 1 |
| Time with Lead | 35:51 | 00:58 | Benc | h | | 25 | 5 | 33 | П' | 30 | 2 | 1 | J-1 | - 00 | |

GAME 11: Georgia Tech 82, Penn State 81 (OT)

Fast Breaks 9 Bench 19

Dec. 16, 2023 - Madison Square Garden - New York, N.Y.

PSU UMD 11 (1st 10:15) 6 (1^{st OT}0:10)

est Scoring Run 9(2nd 12:11) 8(2nd 6:52)

Lead Changes

Times Tied

| Geor | gia Tech - 82 | | Rec | cord: 6- | 3 | | | | | | | | | | | | | | | | | |
|------|------------------------|---|-------|----------|-------|-----|----|-----|-----|-----|------|-----|-------|-----|----|-----|-----|-----|------|-----------|------------|-------|
| | | | | FG | 3P | FT | Re | bou | nds | Fo | uls | ĵ | AS | | | Blo | cks | , | Γ | Shootin | ng By Pe | riod |
| NO. | Name | | Min | M-A | M-A | M-A | OR | DR | тот | PF | FD | IP | AS | 10 | 51 | BS | BA | +/- | 1 | st FG% | 16-33 | 48.5% |
| 11 | Baye Ndongo | F | 34:58 | 5-7 | 0-0 | 2-3 | 4 | 15 | 19 | 3 | 5 | 12 | 1 | 0 | 0 | 1 | 0 | -2 | ı | 3PT% | 3-12 | 25.0% |
| 10 | Ebenezer Dowuona | С | 10:22 | 1-4 | 0-0 | 0-0 | 2 | 1 | 3 | 1 | 0 | 2 | 1 | 1 | 0 | 0 | 1 | -8 | ı | FT% | 4-7 | 57.1% |
| 2 | Naithan George | G | 33:15 | 4-6 | 0-0 | 0-0 | 0 | 1 | 1 | 1 | 0 | 8 | 8 | 3 | 0 | 0 | 0 | -10 | 2 | nd FG% | 13-30 | 43.3% |
| 13 | Miles Kelly | G | 37:02 | 3-13 | 0-7 | 4-6 | 3 | 2 | 5 | 3 | 4 | 10 | 6 | 2 | 2 | 0 | 0 | 0 | ı | 3PT% | 2-8 | 25.0% |
| 14 | Kowacie Reeves | G | 31:52 | 5-12 | 1-5 | 4-6 | 1 | 4 | 5 | 1 | 4 | 15 | 0 | 5 | 0 | 1 | 1 | -5 | ı | FT% | 5-8 | 62.5% |
| 1 | Kyle Sturdivant | | 14:09 | 4-6 | 0-0 | 0-0 | 0 | 2 | 2 | 1 | 0 | 8 | 3 | 5 | 0 | 0 | 0 | 6 | :0 | OT FG% | 3-8 | 37.5% |
| 3 | Dallan "Deebo" Coleman | | 23:59 | 2-4 | 1-3 | 0-0 | 3 | 2 | 5 | 3 | 2 | 5 | 3 | 0 | 0 | 1 | 0 | 10 | ı | 3PT% | 0-2 | 0.0% |
| 5 | Tafara Gapare | | 28:36 | 7-16 | 3-6 | 3-4 | 2 | 4 | 6 | 2 | 3 | 20 | 0 | 1 | 0 | 1 | 0 | 11 | ı | FT% | 4-4 | 100% |
| 12 | Tyzhaun Claude | | 06:49 | 1-2 | 0-0 | 0-0 | 2 | 0 | 2 | 1 | 0 | 2 | 1 | 0 | 1 | 1 | 1 | 2 | G | M FG% | 32-71 | 45.1% |
| 24 | Amaree Abram | | 03:58 | 0-1 | 0-1 | 0-0 | 0 | 0 | 0 | 0 | 0 | 0 | 2 | 0 | 0 | 0 | 0 | 1 | ı | 3PT% | 5-22 | 22.7% |
| Tear | n | | | | | | 3 | 3 | 6 | | | 0 | | 0 | | | | | L | FT% | 13-19 | 68.4% |
| Tota | ls | | 32-71 | 5-22 | 13-19 | 20 | 34 | 54 | 16 | 18 | 82 | 25 | 17 | 3 | 5 | 3 | 1 | _ | Dead | Ball Rebo | unds: 7, 0 | |
| | • | | | | | | | | Te | chn | ical | Fou | le::N | ONE | | | | | | | | |

| | | | | | | | | | | CIIII | icai | rou | 1514 | OIVE | | | | | | | | |
|------|----------------------|---|-------|---------|-------|-----|----|-----|-----|-------|------|-----|------|------|----|-----|-----|-----|----------------|-----------|------------|-------|
| enn | St 81 | | Re | cord: 5 | -6 | | | | | | | | | | | | | | | | | |
| | | | | FG | 3P | FT | Re | bou | nds | Fo | uls | | AS | | | Blo | cks | , | | Shooti | ng By Pe | riod |
| NO. | Name | | Min | M-A | M-A | M-A | OR | DR | тот | PF | FD | IP | AS | 10 | 51 | BS | ВА | +/- | 151 | FG% | 12-27 | 44.4% |
| 22 | Qudus Wahab | F | 34:22 | 1-6 | 0-0 | 4-6 | 3 | 7 | 10 | 2 | 5 | 6 | 1 | 0 | 1 | 2 | 1 | 3 | | 3PT% | 6-14 | 42.9% |
| 24 | Zach Hicks | F | 14:03 | 0-1 | 0-1 | 0-0 | 0 | 0 | 0 | 1 | 0 | 0 | 1 | 0 | 0 | 0 | 0 | 3 | | FT% | 7-9 | 77.8% |
| 0 | Kanye Clary | G | 38:06 | 10-19 | 2-3 | 1-1 | 1 | 6 | 7 | 1 | 2 | 23 | 3 | 2 | 1 | 0 | 0 | 4 | 2 ⁿ | d FG% | 13-35 | 37.1% |
| 1 | Ace Baldwin Jr. | G | 43:27 | 7-16 | 4-8 | 0-2 | 1 | 0 | 1 | 2 | 4 | 18 | 7 | 2 | 4 | 0 | 2 | 2 | | 3PT% | 5-14 | 35.7% |
| 4 | Puff Johnson | G | 33:24 | 6-16 | 3-12 | 0-0 | 1 | 3 | 4 | 4 | 1 | 15 | 0 | 0 | 2 | 0 | 1 | 13 | | FT% | 4-8 | 50% |
| 2 | D'Marco Dunn | | 29:32 | 5-12 | 3-7 | 4-6 | 2 | 1 | 3 | 0 | 3 | 17 | 3 | 1 | 2 | 0 | 1 | -1 | :0 | TFG% | 4-12 | 33.3% |
| 3 | Nick Kern | | 11:26 | 0-0 | 0-0 | 2-2 | 0 | 0 | 0 | 3 | 1 | 2 | 0 | 1 | 3 | 0 | 0 | -13 | | 3PT% | 1-5 | 20.0% |
| 11 | Leo O'Boyle | | 13:04 | 0-1 | 0-1 | 0-0 | 1 | 0 | 1 | 4 | 0 | 0 | 0 | 0 | 0 | 1 | 0 | -4 | | FT% | 0-0 | 0% |
| 14 | Demetrius Lilley | | 05:59 | 0-2 | 0-0 | 0-0 | 1 | 0 | 1 | 1 | 0 | 0 | 0 | 0 | 0 | 0 | 0 | -7 | GI | IFG% | 29-74 | 39.2% |
| 21 | RayQuawndis Mitchell | | 01:37 | 0-1 | 0-1 | 0-0 | 0 | 0 | 0 | 0 | 0 | 0 | 0 | 0 | 0 | 0 | 0 | -5 | | 3PT% | 12-33 | 36.4% |
| Tear | n | | | | | 4 | 1 | 5 | | | 0 | | 0 | | | | | | FT% | 11-17 | 64.7% | |
| Tota | ıls | | 29-74 | 12-33 | 11-17 | 14 | 18 | 32 | 18 | 16 | 81 | 15 | 6 | 13 | 3 | 5 | -1 | | Dead | Ball Rebo | unds: 3, 0 | |

| | | | | | | | | recii | ilicai | rouis. |
|------------------|---------------------------|-------------------------|---------------|----|-----|-------|------|-------|--------|--------|
| | GT | PSU | Points from | GT | PSU | _ | | | | |
| Biggest lead | 10 (2 nd 8:38) | 5 (481 47 50) | | ū | | Perio | d by | Peri | od Sc | oring |
| biggest lead | 10 (210 8:38) | 5 (15, 17:52) | Turnovers | 9 | 27 | | 1st | 2nd | OT1 | TOT |
| Best Scoring Run | 9(2 nd 13:51) | 8(2 nd 1:19) | Paint | 42 | 28 | | | | | |
| Lead Changes | 1 | 1 | Second Chance | 24 | 20 | GT | 39 | 33 | 10 | 82 |
| Times Tied | 1 | 0 | Fast Breaks | 4 | 10 | PSU | 27 | 35 | 9 | 81 |
| Time with Lead | 22:02 | 14:39 | Bench | 35 | 19 | F30 | 31 | 33 | 9 | 01 |

PAGE 28 | GAME 17 | PENN STATE AT #1 PURDUE

GAME 12: Penn State 72, Le Moyne 55

Dec. 21, 2023 - Bryce Jordan Center - University Park, Pa.

| Le M | oyne - 55 | Re | cord: 5- | В | | | | | | | | | | | | | | | | | |
|------|-------------------|-------|----------|------|------|----|-----|-----|----|-----|----|----|----|----|-----|-----|-----|---------------------|---------|-------|------------|
| | | | FG | 3P | FT | Re | bοι | nds | Fo | uls | TP | AS | Τ0 | СТ | Blo | cks | +/- | Sho | oting E | y Per | riod |
| NO. | Name | Min | M-A | M-A | M-A | OR | DR | TOT | PF | FD | IP | AS | 10 | 31 | BS | BA | +/- | 1 st FG% | 10 | -31 | 32.3% |
| 23 | Luke Sutherland F | 33:18 | 2-12 | 0-5 | 0-0 | 0 | 5 | 5 | 2 | 1 | 4 | 3 | 0 | 0 | 0 | 0 | -23 | 3PT | % 1- | 12 | 8.3% |
| 24 | Ocypher Owens F | 35:03 | 5-12 | 1-4 | 2-2 | 1 | 5 | 6 | 3 | 3 | 13 | 3 | 3 | 1 | 1 | 2 | -13 | FT% | 7 | -9 | 77.8% |
| 2 | Kaiyem Cleary G | 33:30 | 5-11 | 2-4 | 2-2 | 1 | 6 | 7 | 3 | 2 | 14 | 1 | 3 | 1 | 0 | 0 | -6 | 2 nd FG% | 10 | -24 | 41.7% |
| 3 | Mike DePersia G | 27:06 | 1-3 | 0-1 | 0-0 | 0 | 2 | 2 | 3 | 2 | 2 | 2 | 3 | 3 | 0 | 0 | -16 | 3PT | % 5- | 11 | 45.5% |
| 35 | Nate McClure G | 32:52 | 5-8 | 2-4 | 0-0 | 1 | 3 | 4 | 3 | 0 | 12 | 2 | 0 | 0 | 0 | 0 | -8 | FT% | 2 | -2 | 100% |
| 21 | Trent Mosquera | 20:11 | 2-6 | 1-3 | 2-3 | 0 | 1 | 1 | 2 | 1 | 7 | 2 | 2 | 1 | 1 | 0 | -10 | GM FG% | 20 | -55 | 36.4% |
| 5 | Isaiah Salter | 14:57 | 0-1 | 0-1 | 3-4 | 0 | 1 | 1 | 0 | 3 | 3 | 2 | 1 | 0 | 0 | 0 | -1 | 3PT | % 6- | 23 | 26.1% |
| 11 | AJ Dancler | 03:03 | 0-2 | 0-1 | 0-0 | 0 | 0 | 0 | 0 | 0 | 0 | 0 | 0 | 0 | 0 | 0 | -8 | FT% | 9- | 11 | 81.8% |
| Tear | n | | | | | 3 | 2 | 5 | | | 0 | | 1 | | | | | De | ad Ball | Rebou | unds: 2, 0 |
| Tota | ile | | 20-55 | 6-23 | 9-11 | 6 | 25 | 31 | 16 | 12 | 55 | 15 | 13 | 6 | 2 | 2 | -17 | | | | |

| Penn | St 72 | | Re | cord: 6- | 6 | | | | | | | | | | | | | | |
|------|----------------------|---|-------|----------|-------|-------|----|-----|-----|----|-----|----|----|----|----|-----|-----|-----|---|
| | | | | FG | 3P | FT | Re | bou | nds | Fo | uls | TD | AS | то | СТ | Blo | cks | . 1 | ı |
| NO. | Name | | Min | M-A | M-A | M-A | OR | DR | TOT | PF | FD | IP | AS | 10 | 31 | BS | BA | +/- | ı |
| 22 | Qudus Wahab | F | 24:13 | 5-9 | 0-0 | 1-2 | 3 | 6 | 9 | 1 | 4 | 11 | 0 | 0 | 1 | 1 | 0 | 14 | İ |
| 24 | Zach Hicks | F | 11:20 | 0-4 | 0-4 | 0-0 | 0 | 2 | 2 | 1 | 0 | 0 | 2 | 0 | 0 | 0 | 0 | 7 | İ |
| 0 | Kanye Clary | G | 34:42 | 8-16 | 4-8 | 0-0 | 0 | 5 | 5 | 3 | 3 | 20 | 6 | 3 | 1 | 0 | 0 | 13 | |
| 1 | Ace Baldwin Jr. | G | 27:53 | 2-6 | 2-4 | 3-4 | 0 | 1 | 1 | 3 | 2 | 9 | 6 | 3 | 4 | 0 | 1 | 22 | ı |
| 4 | Puff Johnson | G | 20:07 | 3-7 | 2-5 | 0-0 | 4 | 4 | 8 | 2 | 0 | 8 | 1 | 0 | 0 | 1 | 0 | -1 | i |
| 14 | Demetrius Lilley | | 07:58 | 1-1 | 0-0 | 0-0 | 0 | 2 | 2 | 0 | 0 | 2 | 0 | 1 | 0 | 0 | 0 | 2 | l |
| 2 | D'Marco Dunn | | 25:29 | 3-9 | 1-4 | 3-4 | 0 | 2 | 2 | 0 | 3 | 10 | 0 | 1 | 1 | 0 | 1 | 12 | i |
| 3 | Nick Kern | | 22:50 | 1-3 | 0-0 | 2-2 | 3 | 5 | 8 | 1 | 1 | 4 | 1 | 2 | 1 | 0 | 0 | 6 | ı |
| 11 | Leo O'Boyle | | 13:20 | 0-4 | 0-3 | 1-2 | 1 | 1 | 2 | 1 | 1 | 1 | 0 | 0 | 1 | 0 | 0 | 12 | i |
| 21 | RayQuawndis Mitchell | | 12:08 | 2-4 | 2-4 | 1-2 | 1 | 1 | 2 | 0 | 1 | 7 | 0 | 1 | 0 | 0 | 0 | -2 | i |
| Tear | n | | | | | | 2 | 0 | 2 | | | 0 | | 1 | | | | | ĺ |
| Tota | ils | | | 25-63 | 11-32 | 11-16 | 14 | 29 | 43 | 12 | 15 | 72 | 16 | 12 | 9 | 2 | 2 | 17 | ı |

| 1 st FG% | 13-34 | 38.2% |
|---------------------|-----------|------------|
| 3PT% | 9-20 | 45.0% |
| FT% | 5-8 | 62.5% |
| 2 nd FG% | 12-29 | 41.4% |
| 3PT% | 2-12 | 16.7% |
| FT% | 6-8 | 75% |
| GM FG% | 25-63 | 39.7% |
| 3PT% | 11-32 | 34.4% |
| FT% | 11-16 | 68.8% |
| Dead | Ball Rebo | unds: 4, 0 |
| | | |

Shooting By Period

Technical Fouls::NONE

| | LMC | PSU | | | | | | | | |
|------------------|---------------|--------------|---------------|-----|-----|--------|-------|---------|--------|---|
| Biggest lead | | | Points from | LMC | PSU | Period | by Pe | eriod S | coring | |
| oiggest lead | 0 (1st 20:00) | 21 (15 6:27) | Turnovers | 12 | 18 | | 1st | 2nd | TOT | ۰ |
| Best Scoring Run | 6(1st 2:23) | 9(1st 10:16) | Paint | 28 | 20 | | | | | • |
| ead Changes | (|) | Second Chance | 4 | 21 | LMC | 28 | 27 | 55 | |
| Times Tied | (|) | Fast Breaks | 12 | 0 | PSU | 40 | 32 | 72 | |
| Time with Lead | 00:00 | 39:29 | Bench | 10 | 24 | F30 | 40 | 32 | 12 | |

GAME 13: Penn State 90, Rider 63

Dec. 29, 2023 - Bryce Jordan Center - University Park, Pa.

| Rider | - 63 | | Re | cord: 3- | 10 | | | | | | | | | | | | | | | |
|-------|-----------------|---|-------|----------|------|-------|----|-----|-------|------|-------|------|-----|--------------------|-------|-----|-------|-------|---------|--------|
| | | | | FG | 3P | FT | Re | bοι | nds | Fo | uls | ΤP | 40 | то | СТ | Blo | cks | +/- | Shooti | ing By |
| NO. | Name | | Min | M-A | M-A | M-A | OR | DR | TOT | PF | FD | IP | AS | 10 | 31 | BS | ВА | +/- | 1st FG% | 10-2 |
| 5 | Mervin James | F | 35:28 | 7-17 | 0-1 | 5-6 | 1 | 5 | 6 | 4 | 6 | 19 | 1 | 5 | 2 | 0 | 0 | -22 | 3PT% | 0-5 |
| 33 | Tariq Ingraham | F | 27:25 | 3-4 | 0-0 | 1-2 | 4 | 2 | 6 | 3 | 4 | 7 | 0 | 3 | 0 | 0 | 0 | -13 | FT% | 4-4 |
| 2 | Allen Powell | G | 37:34 | 3-10 | 0-5 | 4-4 | 0 | 2 | 2 | 1 | 3 | 10 | 4 | 2 | 1 | 0 | 0 | -28 | 2nd FG% | 12-3 |
| 3 | Corey McKeithan | G | 25:12 | 1-7 | 1-4 | 0-0 | 2 | 2 | 4 | 3 | 1 | 3 | 1 | 0 | 0 | 0 | 0 | -20 | 3PT% | 2-1 |
| 35 | T.J. Weeks Jr. | G | 23:41 | 2-4 | 1-2 | 2-2 | 2 | 0 | 2 | 4 | 1 | 7 | 0 | 1 | 1 | 0 | 0 | -20 | FT% | 13-1 |
| 0 | DJ Dudley | | 24:35 | 2-9 | 0-2 | 2-2 | 0 | 4 | 4 | 4 | 2 | 6 | 3 | 5 | 2 | 0 | 0 | -7 | GM FG% | 22-5 |
| 12 | Ruben Rodriguez | | 01:53 | 0-0 | 0-0 | 0-0 | 0 | 0 | 0 | 0 | 0 | 0 | 0 | 0 | 0 | 0 | 0 | -4 | 3PT% | 2-1 |
| 14 | JT Langston Jr. | | 08:48 | 1-1 | 0-0 | 0-0 | 1 | 3 | 4 | 2 | 1 | 2 | 0 | 2 | 1 | 1 | 0 | -11 | FT% | 17-1 |
| 23 | Anthony McCall | | 03:06 | 1-2 | 0-1 | 0-0 | 1 | 0 | 1 | 0 | 0 | 2 | 0 | 1 | 0 | 0 | 0 | 1 | Dead | Ball R |
| 13 | Ife West-Ingram | | 06:56 | 1-3 | 0-0 | 2-2 | 0 | 1 | 1 | 0 | 1 | 4 | 1 | 2 | 1 | 1 | 0 | -10 | | |
| 11 | Moustapha Sanoh | | 02:56 | 1-1 | 0-0 | 1-1 | 0 | 0 | 0 | 1 | 1 | 3 | 0 | 0 | 0 | 0 | 0 | -2 | | |
| 31 | Tyriek Weeks | | 02:26 | 0-1 | 0-1 | 0-0 | 0 | 0 | 0 | 0 | 0 | 0 | 0 | 0 | 0 | 0 | 0 | 1 | | |
| Tear | n | | | | | | 2 | 1 | 3 | | | 0 | | 2 | | | | 1 | | |
| Tota | ls | | | 22-59 | 2-16 | 17-19 | 13 | 20 | 33 | 23 | 20 | 63 | 10 | 23 | 8 | 2 | 0 | -27 | | |
| | | | | | | | | Та | chnic | ol I | - Out | e-Ro | nch | 1 St 2. | 35 14 | mac | , ond | 12:18 | | |

| Toohnio | ol Equil | o.Do | noh | sto. | 25 14 | maa | and. | 12 |
|---------|----------|------|-----|------|-------|-----|------|----|

| Penn | St 90 | | Re | cord: 7- | 6 | | | | | | | | | | | | | |
|------|----------------------|---|-------|----------|------|-------|----|-----|-----|----|-----|----|----|-------|---------|------|------|------|
| | | | | FG | 3P | FT | Re | bοι | nds | Fo | uls | TP | 46 | то | СТ | Blo | cks | +/- |
| NO. | Name | | Min | M-A | M-A | M-A | OR | DR | тот | PF | FD | IP | AS | 10 | 31 | BS | BA | +/- |
| 22 | Qudus Wahab | F | 22:04 | 4-5 | 0-0 | 0-0 | 3 | 4 | 7 | 2 | 0 | 8 | 0 | 2 | 0 | 0 | 1 | 19 |
| 24 | Zach Hicks | F | 19:09 | 2-5 | 2-4 | 0-0 | 0 | 1 | 1 | 2 | 0 | 6 | 0 | 3 | 1 | 0 | 0 | 10 |
| 0 | Kanye Clary | G | 30:59 | 12-16 | 2-3 | 3-3 | 0 | 1 | 1 | 2 | 4 | 29 | 3 | 0 | 1 | 0 | 0 | 25 |
| 1 | Ace Baldwin Jr. | G | 32:15 | 2-8 | 0-3 | 6-8 | 0 | 1 | 1 | 3 | 5 | 10 | 9 | 3 | 3 | 0 | 0 | 25 |
| 4 | Puff Johnson | G | 24:56 | 3-8 | 0-4 | 4-4 | 1 | 5 | 6 | 3 | 3 | 10 | 0 | 0 | 4 | 0 | 1 | 21 |
| 2 | D'Marco Dunn | | 19:30 | 2-4 | 1-2 | 7-8 | 0 | 2 | 2 | 1 | 5 | 12 | 0 | 2 | 1 | 0 | 0 | 11 |
| 11 | Leo O'Boyle | | 18:06 | 1-2 | 1-2 | 0-0 | 1 | 1 | 2 | 1 | 1 | 3 | 1 | 0 | 0 | 0 | 0 | 5 |
| 14 | Demetrius Lilley | | 08:24 | 1-2 | 0-0 | 1-2 | 0 | 2 | 2 | 3 | 1 | 3 | 0 | 0 | 0 | 0 | 0 | 13 |
| 21 | RayQuawndis Mitchell | | 13:50 | 2-2 | 1-1 | 0-0 | 0 | 2 | 2 | 1 | 0 | 5 | 0 | 2 | 2 | 0 | 0 | 12 |
| 12 | Favour Aire | | 03:48 | 1-2 | 0-0 | 0-1 | 1 | 0 | 1 | 1 | 1 | 2 | 0 | 0 | 1 | 0 | 0 | 2 |
| 5 | Jameel Brown | | 02:56 | 0-1 | 0-1 | 0-0 | 0 | 1 | 1 | 1 | 0 | 0 | 0 | 1 | 0 | 0 | 0 | 1 |
| 6 | Bragi Gudmundsson | | 01:21 | 0-0 | 0-0 | 0-0 | 0 | 0 | 0 | 1 | 0 | 0 | 0 | 1 | 0 | 0 | 0 | -3 |
| 15 | Dan Conlan | | 01:21 | 0-0 | 0-0 | 2-2 | 0 | 1 | 1 | 0 | 1 | 2 | 0 | 0 | 0 | 0 | 0 | -3 |
| 33 | Andy Christos | | 01:21 | 0-0 | 0-0 | 0-0 | 0 | 0 | 0 | 0 | 0 | 0 | 0 | 0 | 0 | 0 | 0 | -3 |
| Tear | n | | | | | | 1 | 2 | 3 | | | 0 | | 2 | | | | |
| Tota | ls | | | 30-55 | 7-20 | 23-28 | 7 | 23 | 30 | 21 | 21 | 90 | 13 | 16 | 13 | 0 | 2 | 27 |
| | | | | | | | | | | т. | | :1 | F | I D - | . I ali | - 1- | ond. | 0.10 |

| 5 | 2 nd FG% | 15-26 | 57.7% |
|---|---------------------|-----------|------------|
| 5 | 3PT% | 4-11 | 36.4% |
| 1 | FT% | 12-14 | 85.7% |
| 1 | GM FG% | 30-55 | 54.5% |
| 5 | 3PT% | 7-20 | 35.0% |
| 3 | FT% | 23-28 | 82.1% |
| 2 | Dead | Ball Rebo | unds: 3, 0 |
| | | | |

| | RIDER | PSU | Points |
|------------------|---------------|---------------------------|---------|
| Biggest lead | 0 (1st 20:00) | 30 (2 nd 1:21) | |
| | | | |
| Best Scoring Run | 6(1st 5:01) | 15(2 nd 3:03) | Paint |
| Lead Changes | | 0 | Second |
| Times Tied | | 1 | Fast Bi |
| Time with Lead | 00:00 | 38:30 | Bench |

| Points from | RIDER | PSU | Per |
|---------------|-------|-----|-----|
| urnovers | 11 | 27 | |
| Paint | 30 | 40 | - |
| Second Chance | 19 | 6 | HI |
| ast Breaks | 6 | 16 | _ |
| Bench | 17 | 27 | P |
| | | | |

| 1 | Period by | y Per | iod S | coring |
|---|-----------|-------|-------|--------|
| 1 | | 1st | 2nd | TOT |
| ł | RIDER | 24 | 39 | 63 |
| 7 | PSU | 44 | 46 | 90 |

GAME 14: Michigan State 92, Penn State 61 Jan. 4, 2024 - Breslin Center - East Lansing, Mich.

| Penn | St 61 | | Re | cord: 7- | 7 (1-2) | | | | | | | | | | | | | |
|------|----------------------|---|-------|----------|---------|-------|----|-----|-----|----|-----|----|----|----|----|-----|-----|-----|
| | | | | FG | 3P | FT | Re | bou | nds | Fo | uls | TD | AS | Τ0 | СТ | Blo | cks | +/- |
| NO. | Name | | Min | M-A | M-A | M-A | OR | DR | TOT | PF | FD | IP | AS | 10 | 31 | BS | ВА | +/- |
| 22 | Qudus Wahab | F | 22:55 | 3-3 | 0-0 | 2-3 | 4 | 4 | 8 | 3 | 4 | 8 | 0 | 1 | 0 | 1 | 0 | -17 |
| 24 | Zach Hicks | F | 19:13 | 2-6 | 1-5 | 0-0 | 1 | 3 | 4 | 1 | 0 | 5 | 0 | 2 | 0 | 0 | 0 | -11 |
| 0 | Kanye Clary | G | 33:17 | 5-10 | 1-3 | 10-10 | 0 | 2 | 2 | 2 | 7 | 21 | 5 | 3 | 1 | 0 | 0 | -24 |
| 1 | Ace Baldwin Jr. | G | 24:12 | 0-7 | 0-2 | 2-2 | 0 | 2 | 2 | 1 | 1 | 2 | 3 | 2 | 0 | 1 | 1 | -34 |
| 4 | Puff Johnson | G | 19:28 | 1-7 | 1-3 | 2-2 | 2 | 3 | 5 | 4 | 1 | 5 | 0 | 1 | 0 | 0 | 0 | -22 |
| 2 | D'Marco Dunn | | 18:56 | 2-7 | 0-5 | 0-0 | 1 | 1 | 2 | 0 | 0 | 4 | 1 | 1 | 0 | 0 | 0 | -6 |
| 3 | Nick Kern | | 22:02 | 4-6 | 0-0 | 2-3 | 1 | 3 | 4 | 2 | 2 | 10 | 0 | 3 | 2 | 1 | 0 | -24 |
| 11 | Leo O'Boyle | | 12:50 | 1-4 | 0-2 | 0-0 | 0 | 1 | 1 | 1 | 0 | 2 | 0 | 1 | 1 | 0 | 0 | -4 |
| 21 | RayQuawndis Mitchell | | 05:18 | 0-1 | 0-1 | 0-1 | 0 | 0 | 0 | 1 | 1 | 0 | 0 | 0 | 0 | 0 | 1 | -9 |
| 12 | Favour Aire | | 00:31 | 0-0 | 0-0 | 0-0 | 0 | 0 | 0 | 0 | 0 | 0 | 0 | 0 | 0 | 0 | 0 | -2 |
| 5 | Jameel Brown | | 07:15 | 0-7 | 0-7 | 0-0 | 0 | 0 | 0 | 0 | 0 | 0 | 0 | 0 | 0 | 0 | 1 | -3 |
| 14 | Demetrius Lilley | | 09:39 | 0-1 | 0-0 | 0-0 | 0 | 2 | 2 | 1 | 0 | 0 | 1 | 1 | 0 | 1 | 0 | -3 |
| 6 | Bragi Gudmundsson | | 02:12 | 2-3 | 0-1 | 0-1 | 1 | 0 | 1 | 0 | 1 | 4 | 0 | 0 | 0 | 1 | 0 | 2 |
| 15 | Dan Conlan | | 02:12 | 0-0 | 0-0 | 0-0 | 1 | 0 | 1 | 0 | 0 | 0 | 0 | 0 | 0 | 0 | 0 | 2 |
| Tear | n | | | | | | 3 | 1 | 4 | | | 0 | | 1 | | | | |
| Tota | ls | | | 20-62 | 3-29 | 18-22 | 14 | 22 | 36 | 16 | 17 | 61 | 10 | 16 | 4 | 5 | 3 | -31 |

| Shoo | ting By Pe | eriod | | | | | | | | |
|--------------------------|------------|-------|--|--|--|--|--|--|--|--|
| 1 st FG% | 10-26 | 38.5% | | | | | | | | |
| 3PT% | 1-10 | 10.0% | | | | | | | | |
| FT% | 5-6 | 83.3% | | | | | | | | |
| 2 nd FG% | 10-36 | 27.8% | | | | | | | | |
| 3PT% | 2-19 | 10.5% | | | | | | | | |
| FT% | 13-16 | 81.3% | | | | | | | | |
| GM FG% | 20-62 | 32.3% | | | | | | | | |
| 3PT% | 3-29 | 10.3% | | | | | | | | |
| FT% | 18-22 | 81.8% | | | | | | | | |
| Dead Ball Rebounds: 1, 0 | | | | | | | | | | |
| | | | | | | | | | | |

Technical Fouls::NONE

| | | | | | 00 | FT | ъ. | L | | F . | | | | | | DI. | | |
|------|---------------|---|-------|-------|-------|-------|----|-----|-----|------------|-----|----|----|----|----|-----|-----|----|
| | | | | FG | 3P | FT | He | DOU | nds | FO | uis | TP | AS | TΩ | ST | Blo | CKS | +/ |
| NO. | Name | | Min | M-A | M-A | M-A | OR | DR | TOT | PF | FD | | ~~ | | ٠. | BS | BA | ., |
| 25 | Malik Hall | F | 27:39 | 9-12 | 2-2 | 4-5 | 0 | 5 | 5 | 1 | 6 | 24 | 4 | 1 | 3 | 0 | 1 | 35 |
| 22 | Mady Sissoko | С | 21:17 | 2-4 | 0-0 | 1-1 | 2 | 10 | 12 | 2 | 4 | 5 | 0 | 2 | 0 | 0 | 0 | 1 |
| 2 | Tyson Walker | G | 29:04 | 9-14 | 3-4 | 1-2 | 1 | 2 | 3 | 2 | 2 | 22 | 5 | 3 | 6 | 0 | 0 | 2 |
| 3 | Jaden Akins | G | 22:46 | 3-8 | 2-5 | 2-2 | 0 | 2 | 2 | 3 | 1 | 10 | 4 | 0 | 1 | 0 | 1 | 3 |
| 11 | A.J. Hoggard | G | 20:03 | 4-7 | 2-4 | 0-0 | 0 | 2 | 2 | 3 | 1 | 10 | 4 | 4 | 0 | 1 | 1 | 1 |
| 15 | Carson Cooper | | 14:39 | 0-1 | 0-1 | 0-0 | 0 | 3 | 3 | 1 | 0 | 0 | 1 | 2 | 2 | 1 | 0 | 2 |
| 5 | Tre Holloman | | 23:18 | 5-7 | 0-1 | 0-0 | 1 | 0 | 1 | 0 | 0 | 10 | 6 | 0 | 0 | 0 | 0 | 9 |
| 34 | Xavier Booker | | 14:09 | 2-6 | 1-3 | 0-1 | 2 | 1 | 3 | 4 | 1 | 5 | 0 | 0 | 0 | 0 | 1 | |
| 55 | Coen Carr | | 19:18 | 1-2 | 0-0 | 2-2 | 0 | 1 | 1 | 0 | 1 | 4 | 1 | 0 | 1 | 0 | 0 | 7 |
| 14 | Davis Smith | | 03:23 | 1-2 | 0-1 | 0-0 | 0 | 1 | 1 | 1 | 0 | 2 | 0 | 0 | 0 | 1 | 0 | 2 |
| 13 | Steven Izzo | | 02:12 | 0-1 | 0-0 | 0-0 | 1 | 1 | 2 | 0 | 0 | 0 | 0 | 0 | 0 | 0 | 1 | -: |
| 20 | Nick Sanders | | 02:12 | 0-0 | 0-0 | 0-0 | 0 | 0 | 0 | 0 | 0 | 0 | 0 | 0 | 0 | 0 | 0 | -2 |
| Tear | n | | | | | • | 2 | 3 | 5 | | | 0 | | 0 | | | | _ |
| Tota | ıls | | | 36-64 | 10-21 | 10-13 | 9 | 31 | 40 | 17 | 16 | 92 | 25 | 12 | 13 | 3 | 5 | 3 |

| 31100 | ung by Pe | mou | ı |
|---------------------|-------------|------------|---|
| 1st FG% | 20-31 | 64.5% | ı |
| 3PT% | 5-8 | 62.5% | ı |
| FT% | 6-7 | 85.7% | ı |
| 2 nd FG% | 16-33 | 48.5% | ı |
| 3PT% | 5-13 | 38.5% | ı |
| FT% | 4-6 | 66.7% | ı |
| GM FG% | 36-64 | 56.3% | ı |
| 3PT% | 6 10-21 | 47.6% | ı |
| FT% | 10-13 | 76.9% | ı |
| Dea | d Ball Rebo | unds: 0, 0 | ı |
| | | | |

| | PSU | MSU | | | | | | | |
|-----------------|-------------------------|---------------------------|---------------|-----|-----|--------|-------|---------|--------|
| | | | Points from | PSU | MSU | Period | by Pe | eriod S | coring |
| | , | 33 (2 nd 2:16) | Turnovers | 10 | 24 | | 1st | 2nd | TOT |
| est Scoring Run | 7(2 nd 9:56) | 11(1st 5:11) | Paint | 32 | 42 | | | | |
| ead Changes | | 0 | Second Chance | 16 | 11 | PSU | 26 | 35 | 61 |
| imes Tied | | 0 | Fast Breaks | 8 | 20 | MSU | 51 | 41 | 92 |
| ime with Lead | 00:00 | 39:48 | Bench | 20 | 21 | WISO | 31 | Ŧ | 32 |

GAME 15: Penn State 79, Michigan 73 Jan. 7, 2024 - The Palestra - Philadelphia, Pa.

| Michi | gan - 73 | | Re | cord: 6- | 9 (1-3) | | | | | | | | | | | | | |
|-------|----------------------|---|-------|----------|---------|-------|----|-----|-----|----|-----|----|----|-----|----|-----|-----|-----|
| | | | | FG | 3P | FT | Re | bou | nds | Fo | uls | TP | AS | то | ςт | Blo | cks | +/- |
| NO. | Name | | Min | M-A | M-A | M-A | OR | DR | TOT | PF | FD | | 70 | ١.٠ | ٥. | BS | BA | T/- |
| 5 | Terrance Williams II | F | 36:06 | 8-14 | 3-7 | 5-5 | 1 | 4 | 5 | 4 | 3 | 24 | 1 | 3 | 1 | 0 | 1 | -4 |
| 13 | Olivier Nkamhoua | F | 38:06 | 6-10 | 0-4 | 1-2 | 2 | 7 | 9 | 4 | 5 | 13 | 3 | 3 | 0 | 0 | 0 | -7 |
| 32 | Tarris Reed Jr. | F | 15:44 | 2-2 | 0-0 | 1-1 | 0 | 4 | 4 | 1 | 2 | 5 | 1 | 3 | 0 | 0 | 0 | 4 |
| 0 | Dug McDaniel | G | 30:39 | 4-7 | 1-3 | 2-4 | 0 | 2 | 2 | 4 | 2 | 11 | 5 | 4 | 0 | 0 | 1 | -4 |
| 4 | Nimari Burnett | G | 33:57 | 3-8 | 2-6 | 2-3 | 1 | 5 | 6 | 4 | 2 | 10 | 6 | 1 | 2 | 1 | 2 | -2 |
| 42 | Will Tschetter | | 15:42 | 1-4 | 1-2 | 1-2 | 0 | 0 | 0 | 3 | 1 | 4 | 0 | 1 | 0 | 0 | 0 | -5 |
| 2 | Tray Jackson | | 19:20 | 2-4 | 1-1 | 0-0 | 0 | 4 | 4 | 2 | 1 | 5 | 1 | 1 | 0 | 0 | 0 | -12 |
| 3 | Jaelin Llewellyn | | 06:31 | 0-2 | 0-1 | 0-0 | 0 | 0 | 0 | 0 | 2 | 0 | 0 | 1 | 0 | 0 | 0 | -3 |
| 24 | Youssef Khayat | | 03:55 | 0-1 | 0-0 | 1-3 | 0 | 1 | 1 | 1 | 1 | 1 | 0 | 1 | 0 | 1 | 1 | 3 |
| Tean | n | | | | • | • | 4 | 4 | 8 | | | 0 | | 1 | | | | |
| Tota | ls | | | 26-52 | 8-24 | 13-20 | 8 | 31 | 39 | 23 | 19 | 73 | 17 | 19 | 3 | 2 | 5 | -6 |

| +/- | Shooti | ng By Pe | eriod |
|-----|---------------------|-----------|------------|
| +/- | 1st FG% | 14-28 | 50.0% |
| -4 | 3PT% | 4-13 | 30.8% |
| -7 | FT% | 5-8 | 62.5% |
| 4 | 2 nd FG% | 12-24 | 50.0% |
| -4 | 3PT% | 4-11 | 36.4% |
| -2 | FT% | 8-12 | 66.7% |
| -5 | GM FG% | 26-52 | 50.0% |
| -12 | 3PT% | 8-24 | 33.3% |
| -3 | FT% | 13-20 | 65.0% |
| 3 | Dead | Ball Rebo | unds: 4, 0 |
| | | | |

| - 17 | 2 | 5 | 4 | , | ņ |
|------|------|------|-----|-------|-----|
| Te | echn | ical | Fou | ls::N | ONE |

| enn | St 79 | | Re | cord: 8-7 | 7 (2-2) | | | | | | | | | | | | | |
|------|------------------|---|-------|-----------|---------|-------|----|-----|------|----|-----|-----|----|----|----|-----|-----|-----|
| | | | | FG | 3P | FT | Re | bou | ınds | Fo | uls | TP | AS | то | ет | Blo | cks | +/- |
| NO. | Name | | Min | M-A | M-A | M-A | OR | DR | TOT | PF | FD | 11- | АЗ | 10 | 31 | BS | BA | +/- |
| 22 | Qudus Wahab | F | 29:43 | 4-6 | 0-0 | 0-0 | 1 | 4 | 5 | 2 | 0 | 8 | 1 | 2 | 2 | 2 | 0 | -2 |
| 24 | Zach Hicks | F | 21:18 | 2-7 | 2-6 | 0-0 | 0 | 1 | 1 | 2 | 1 | 6 | 1 | 0 | 1 | 0 | 0 | 8 |
| 0 | Kanye Clary | G | 34:38 | 5-20 | 2-6 | 6-8 | 1 | 4 | 5 | 2 | 6 | 18 | 2 | 0 | 1 | 0 | 1 | -4 |
| 1 | Ace Baldwin Jr. | G | 37:20 | 8-13 | 0-2 | 9-10 | 1 | 1 | 2 | 1 | 8 | 25 | 4 | 2 | 3 | 1 | 0 | 7 |
| 4 | Puff Johnson | G | 20:22 | 2-6 | 1-4 | 0-0 | 1 | 2 | 3 | 4 | 2 | 5 | 0 | 0 | 1 | 1 | 1 | 7 |
| 2 | D'Marco Dunn | | 17:43 | 4-7 | 2-4 | 3-5 | 0 | 2 | 2 | 1 | 3 | 13 | 0 | 1 | 2 | 0 | 0 | 2 |
| 3 | Nick Kern | | 24:12 | 1-2 | 0-0 | 2-3 | 2 | 6 | 8 | 4 | 3 | 4 | 1 | 1 | 0 | 1 | 0 | 2 |
| 11 | Leo O'Boyle | | 10:50 | 0-0 | 0-0 | 0-0 | 1 | 0 | 1 | 1 | 0 | 0 | 2 | 0 | 1 | 0 | 0 | 5 |
| 14 | Demetrius Lilley | | 01:32 | 0-0 | 0-0 | 0-0 | 0 | 0 | 0 | 0 | 0 | 0 | 0 | 0 | 0 | 0 | 0 | 1 |
| 5 | Jameel Brown | | 02:22 | 0-1 | 0-1 | 0-0 | 0 | 0 | 0 | 2 | 0 | 0 | 0 | 0 | 0 | 0 | 0 | 4 |
| Tear | n | | | | | | 3 | 1 | 4 | | | 0 | | 1 | | | | |
| Γota | ls | | | 26-62 | 7-23 | 20-26 | 10 | 21 | 31 | 19 | 23 | 79 | 11 | 7 | 11 | 5 | 2 | 6 |

| | Shooti | ng By Pe | eriod |
|---|---------------------|-----------|------------|
| 1 | 1st FG% | 10-33 | 30.3% |
| 1 | 3PT% | 2-13 | 15.4% |
| Ш | FT% | 5-9 | 55.6% |
| П | 2 nd FG% | 16-29 | 55.2% |
| Ш | 3PT% | 5-10 | 50.0% |
| ı | FT% | 15-17 | 88.2% |
| ı | GM FG% | 26-62 | 41.9% |
| ı | 3PT% | 7-23 | 30.4% |
| | FT% | 20-26 | 76.9% |
| П | Dead | Ball Rebo | unds: 1, 0 |
| | | | |

Technical Fouls::NONE

| | MICH | PSU | | | | | | | |
|------------------|--------------|---------------------------|---------------|------|----|----------|-------|--------|--------|
| Biggest lead | 44 (4810 45) | 11 (2 nd 5:03) | | MICH | | Period I | оу Ре | riod S | coring |
| biggest lead | 14 (15.3:15) | 11 (210 5:03) | Turnovers | 6 | 23 | | 1st | 2nd | TOT |
| Best Scoring Run | 7(1st 16:24) | 10(2 nd 10:13) | Paint | 26 | 34 | | | | |
| Lead Changes | | 1 | Second Chance | 8 | 10 | MICH | 37 | 36 | 73 |
| Times Tied | | 0 | Fast Breaks | 0 | 7 | PSU | 27 | 52 | 79 |
| Time with Lead | 26:06 | 11:36 | Bench | 10 | 17 | P50 | 21 | 52 | 79 |

GAME 16: Northwestern 76, Penn State 72

Jan. 10, 2023 - Bryce Jordan Center - University Park, Pa.

| North | western - 76 | | Re | cord: 12 | -3 (3-1 |) | | | | | | | | | | | | | | | |
|-------|-------------------|---|-------|----------|---------|-------|----|-----|-----|----|-----|----|----|----|----|-----|-----|-----|---------------------|------------|-----------|
| | | | | FG | 3P | FT | Re | bou | nds | Fo | uls | TD | 40 | то | СТ | Blo | cks | . , | Shoo | ting By P | eriod |
| NO. | . Name | | Min | M-A | M-A | M-A | OR | DR | TOT | PF | FD | IP | AS | 10 | 31 | BS | ВА | +/- | 1 st FG% | 12-25 | 48.0% |
| 33 | Luke Hunger | F | 11:12 | 1-3 | 0-0 | 0-0 | 2 | 1 | 3 | 1 | 1 | 2 | 2 | 1 | 0 | 1 | 0 | -6 | 3PT% | 5-9 | 55.6% |
| 0 | Boo Buie | G | 36:07 | 6-9 | 2-3 | 3-5 | 0 | 5 | 5 | 3 | 3 | 17 | 8 | 3 | 1 | 0 | 0 | 10 | FT% | 3-4 | 75% |
| 3 | Ty Berry | G | 35:13 | 5-8 | 4-5 | 2-2 | 0 | 5 | 5 | 2 | 1 | 16 | 2 | 3 | 4 | 0 | 1 | 5 | 2 nd FG% | 15-19 | 78.9% |
| 5 | Ryan Langborg | G | 29:51 | 2-7 | 0-2 | 1-3 | 0 | 0 | 0 | 3 | 3 | 5 | 1 | 3 | 2 | 0 | 0 | -1 | 3PT% | 2-3 | 66.7% |
| 13 | Brooks Barnhizer | G | 35:24 | 8-11 | 1-2 | 6-7 | 0 | 4 | 4 | 1 | 4 | 23 | 1 | 5 | 1 | 1 | 0 | 2 | FT% | 12-17 | 70.6% |
| 34 | Matthew Nicholson | | 21:48 | 2-2 | 0-0 | 1-2 | 0 | 2 | 2 | 1 | 1 | 5 | 1 | 2 | 0 | 1 | 0 | 4 | GM FG% | 27-44 | 61.4% |
| 2 | Nick Martinelli | | 28:59 | 3-4 | 0-0 | 0-0 | 0 | 4 | 4 | 4 | 1 | 6 | 2 | 1 | 1 | 0 | 0 | 5 | 3PT% | 7-12 | 58.3% |
| 32 | Blake Preston | | 01:26 | 0-0 | 0-0 | 2-2 | 0 | 0 | 0 | 1 | 1 | 2 | 0 | 0 | 0 | 0 | 0 | 1 | FT% | 15-21 | 71.4% |
| Tear | m | | | | | | 0 | 2 | 2 | | | 0 | | 0 | | | | | Dea | d Ball Reb | ounds: 0, |
| Tota | als | | | 27-44 | 7-12 | 15-21 | 2 | 23 | 25 | 17 | 15 | 76 | 17 | 18 | 9 | 3 | 1 | 4 | | | |

| Task | -:! | Faula | D | 4St 4.0 |
|------|-----|-------|---|---------|

| Penn | St 72 | Re | cord: 8- | 8 (2-3) | | | | | | | | | | | | | | | | |
|------|-------------------|-------|----------|---------|-------|----|-----|-----|----|-----|----|----|----|----|-----|-----|-----|---------------------|-----------|------------|
| | | | FG | 3P | FT | Re | bou | nds | Fo | uls | TD | AS | Τ0 | СТ | Blo | cks | . , | Shooti | ng By Pe | eriod |
| NO. | Name | Min | M-A | M-A | M-A | OR | DR | TOT | PF | FD | IP | AS | 10 | 31 | BS | ВА | +/- | 1st FG% | 15-27 | 55.6% |
| 22 | Qudus Wahab F | 24:39 | 4-5 | 0-0 | 5-6 | 3 | 7 | 10 | 0 | 3 | 13 | 1 | 2 | 1 | 1 | 1 | -8 | 3PT% | 1-10 | 10.0% |
| 24 | Zach Hicks F | 25:11 | 1-8 | 0-6 | 0-0 | 1 | 2 | 3 | 1 | 0 | 2 | 2 | 1 | 2 | 0 | 0 | -1 | FT% | 9-10 | 90% |
| 0 | Kanye Clary G | 33:47 | 7-13 | 1-2 | 10-10 | 1 | 3 | 4 | 1 | 6 | 25 | 2 | 2 | 1 | 0 | 0 | -1 | 2 nd FG% | 10-27 | 37.0% |
| 1 | Ace Baldwin Jr. G | 37:28 | 2-9 | 0-3 | 2-2 | 0 | 3 | 3 | 2 | 2 | 6 | 5 | 3 | 8 | 0 | 1 | 0 | 3PT% | 2-7 | 28.6% |
| 4 | Puff Johnson G | 17:02 | 3-5 | 0-2 | 0-2 | 0 | 1 | 1 | 3 | 2 | 6 | 0 | 0 | 1 | 0 | 0 | -6 | FT% | 10-14 | 71.4% |
| 2 | D'Marco Dunn | 23:07 | 2-5 | 2-3 | 0-0 | 0 | 1 | 1 | 1 | 0 | 6 | 0 | 2 | 0 | 0 | 0 | -3 | GM FG% | 25-54 | 46.3% |
| 3 | Nick Kern | 24:01 | 6-9 | 0-1 | 2-4 | 3 | 4 | 7 | 4 | 3 | 14 | 1 | 3 | 0 | 0 | 1 | -3 | 3PT% | 3-17 | 17.6% |
| 11 | Leo O'Boyle | 12:20 | 0-0 | 0-0 | 0-0 | 0 | 0 | 0 | 2 | 0 | 0 | 0 | 0 | 1 | 0 | 0 | -5 | FT% | 19-24 | 79.2% |
| 12 | Favour Aire | 02:25 | 0-0 | 0-0 | 0-0 | 0 | 0 | 0 | 1 | 0 | 0 | 0 | 0 | 0 | 0 | 0 | 7 | Dead | Ball Rebo | unds: 1, (|
| Tear | n | | | • | | 1 | 0 | 1 | | | 0 | | 0 | | | | | | | |
| Tota | ıls | | 25-54 | 3-17 | 19-24 | 9 | 21 | 30 | 16 | 16 | 72 | 11 | 13 | 14 | 1 | 3 | -4 | | | |

| T b | Fouls:Coach | ond o co |
|-----|-------------|----------|
| | | |

| | | | | | | Techni | cal Fo | ouls:Co | oach 2 nd |
|------------------|--------------------------|----------------------------|---------------|----|-----|--------|--------|---------|----------------------|
| | NU | PSU | Points from | NU | PSU | Period | hy D | ariad S | corina |
| Biggest lead | 7 (2 nd 9:18) | 10 (2 nd 16:34) | Turnovers | 11 | 19 | renou | 1st | 2nd | TOT |
| Best Scoring Run | 15(2 nd 9:18) | 6(1st 18:30) | Paint | 34 | 36 | | -00 | | 70 |
| Lead Changes | | 1 | Second Chance | 2 | 10 | NU | 32 | 44 | 76 |
| Times Tied | | 1 | Fast Breaks | 6 | 10 | PSU | 40 | 32 | 72 |
| Time with Lead | 11:25 | 26:59 | Bench | 13 | 20 | F30 | 40 | 32 | 12 |
| | | | | | | | | | |



2023-24 Penn St. Men's Basketball Season Schedule/Results & Leaders All games

Page 1/1 as of Jan 11, 2024

Game Records

| Record | Overall | Home | Away | Neutral |
|----------------|---------|------|------|---------|
| ALL GAMES | 8-8 | 8-2 | 0-2 | 0-4 |
| CONFERENCE | 2-3 | 2-1 | 0-2 | 0-0 |
| NON-CONFERENCE | 6-5 | 6-1 | 0-0 | 0-4 |

Team Results

| Date | Opponent | | Score | Att. | High Points | High Rebounds |
|------------|--------------------|-----|-------|-------|-----------------------|-------------------|
| 11/06/2023 | Delaware St. | W | 79-45 | 7345 | (22) CLARY, Kanye | (13) WAHAB, Qudus |
| 11/10/2023 | Lehigh | W | 74-65 | 10272 | (20) CLARY, Kanye | (18) WAHAB, Qudus |
| 11/14/2023 | Saint Francis (PA) | W | 83-53 | 7546 | (14) CLARY, Kanye | (6) WAHAB, Qudus |
| 11/17/2023 | Morehead St. | W | 74-51 | 7558 | (14) WAHAB, Qudus | (12) WAHAB, Qudus |
| | | | | | (14) CLARY, Kanye | |
| 11/23/2023 | vs Texas A&M | L | 77-89 | 3061 | (19) CLARY, Kanye | (5) WAHAB, Qudus |
| 11/24/2023 | vs Butler | L | 78-88 | 2194 | (28) CLARY, Kanye | (8) HICKS, Zach |
| 11/26/2023 | vs VCU | L | 74-86 | 2528 | (27) BALDWIN JR., Ace | (6) WAHAB, Qudus |
| | | | | | | (6) HICKS, Zach |
| 12/02/2023 | Bucknell | L | 67-76 | 8590 | (18) WAHAB, Qudus | (8) WAHAB, Qudus |
| 12/06/2023 | at Maryland | Lot | 75-81 | 15290 | (25) CLARY, Kanye | (9) WAHAB, Qudus |
| 12/09/2023 | Ohio St. | W | 83-80 | 9732 | (19) CLARY, Kanye | (6) HICKS, Zach |
| 12/16/2023 | vs Georgia Tech | Lot | 81-82 | 0 | (23) CLARY, Kanye | (10) WAHAB, Qudus |
| 12/21/2023 | Le Moyne | W | 72-55 | 5023 | (20) CLARY, Kanye | (9) WAHAB, Qudus |
| 12/29/2023 | Rider | W | 90-63 | 6807 | (29) CLARY, Kanye | (7) WAHAB, Qudus |
| 01/04/2024 | at Michigan St. | L | 61-92 | 14797 | (21) CLARY, Kanye | (8) WAHAB, Qudus |
| 01/07/2024 | Michigan | W | 79-73 | 6200 | (25) BALDWIN JR., Ace | (8) KERN, Nick |
| 01/10/2024 | Northwestern | L | 72-76 | 7822 | (25) CLARY, Kanye | (10) WAHAB, Qudus |

Attendance Summary

| | Games | Attend | Avg/Game |
|---------|-------|--------|----------|
| Home | 10 | 76895 | 7690 |
| Away | 2 | 30087 | 15044 |
| Neutral | 4 | 7783 | 1946 |
| Total | 16 | 114765 | 7173 |



2023-24 Penn St. Men's Basketball Team Game-by-Game All games

Page 1/1 as of Jan 11, 2024

| | | | | Tota | I | 3-Pointe | ers | Free thi | ows | | Rebo | unds | | | | | | | | |
|--------------------|------------|-------|-----|---------|------|----------|------|----------|------|-----|------|------|------|-----|-----|-----|-----|-----|------|------|
| Opponent | Date | Score | | FG-FGA | PCT | 3FG-3FGA | PCT | FT-FTA | PCT | OFF | DEF | тот | AVG | PF | Α | то | BLK | STL | PTS | AVG |
| Delaware St. | 11/06/2023 | 79-45 | W | 27-55 | .491 | 12-32 | .375 | 13-21 | .619 | 10 | 31 | 41 | 41.0 | 14 | 13 | 21 | 7 | 11 | 79 | 79.0 |
| Lehigh | 11/10/2023 | 74-65 | W | 29-64 | .453 | 7-23 | .304 | 9-12 | .750 | 8 | 30 | 38 | 39.5 | 15 | 9 | 15 | 7 | 11 | 74 | 76.5 |
| Saint Francis (PA) | 11/14/2023 | 83-53 | W | 29-66 | .439 | 7-28 | .250 | 18-23 | .783 | 16 | 24 | 40 | 39.7 | 15 | 12 | 8 | 3 | 7 | 83 | 78.7 |
| Morehead St. | 11/17/2023 | 74-51 | W | 19-64 | .297 | 6-25 | .240 | 30-38 | .789 | 14 | 24 | 38 | 39.3 | 20 | 10 | 8 | 3 | 14 | 74 | 77.5 |
| vs Texas A&M | 11/23/2023 | 77-89 | L | 28-53 | .528 | 6-19 | .316 | 15-22 | .682 | 7 | 13 | 20 | 35.4 | 19 | 9 | 9 | 1 | 5 | 77 | 77.4 |
| vs Butler | 11/24/2023 | 78-88 | L | 31-71 | .437 | 10-31 | .323 | 6-8 | .750 | 14 | 22 | 36 | 35.5 | 15 | 9 | 10 | 1 | 5 | 78 | 77.5 |
| vs VCU | 11/26/2023 | 74-86 | L | 23-52 | .442 | 5-17 | .294 | 23-35 | .657 | 7 | 22 | 29 | 34.6 | 19 | 8 | 11 | 4 | 8 | 74 | 77.0 |
| Bucknell | 12/02/2023 | 67-76 | L | 23-49 | .469 | 4-19 | .211 | 17-22 | .773 | 6 | 18 | 24 | 33.3 | 14 | 15 | 12 | 1 | 6 | 67 | 75.8 |
| at Maryland | 12/06/2023 | 75-81 | Lot | 24-62 | .387 | 8-25 | .320 | 19-21 | .905 | 9 | 22 | 31 | 33.0 | 30 | 12 | 12 | 5 | 9 | 75 | 75.7 |
| Ohio St. | 12/09/2023 | 83-80 | W | 31-65 | .477 | 10-24 | .417 | 11-19 | .579 | 12 | 19 | 31 | 32.8 | 18 | 11 | 8 | 1 | 10 | 83 | 76.4 |
| vs Georgia Tech | 12/16/2023 | 81-82 | Lot | 29-74 | .392 | 12-33 | .364 | 11-17 | .647 | 14 | 18 | 32 | 32.7 | 18 | 15 | 6 | 3 | 13 | 81 | 76.8 |
| Le Moyne | 12/21/2023 | 72-55 | W | 25-63 | .397 | 11-32 | .344 | 11-16 | .688 | 14 | 29 | 43 | 33.6 | 12 | 16 | 12 | 2 | 9 | 72 | 76.4 |
| Rider | 12/29/2023 | 90-63 | W | 30-55 | .545 | 7-20 | .350 | 23-28 | .821 | 7 | 23 | 30 | 33.3 | 21 | 13 | 16 | 0 | 13 | 90 | 77.5 |
| at Michigan St. | 01/04/2024 | 61-92 | L | 20-62 | .323 | 3-29 | .103 | 18-22 | .818 | 14 | 22 | 36 | 33.5 | 16 | 10 | 16 | 5 | 4 | 61 | 76.3 |
| Michigan | 01/07/2024 | 79-73 | W | 26-62 | .419 | 7-23 | .304 | 20-26 | .769 | 10 | 21 | 31 | 33.3 | 19 | 11 | 7 | 5 | 11 | 79 | 76.5 |
| Northwestern | 01/10/2024 | 72-76 | L | 25-54 | .463 | 3-17 | .176 | 19-24 | .792 | 9 | 21 | 30 | 33.1 | 15 | 11 | 13 | 1 | 14 | 72 | 76.2 |
| Total | | 1219 | | 419-971 | .432 | 118-397 | .297 | 263-354 | .743 | 171 | 359 | 530 | 33.1 | 280 | 184 | 184 | 49 | 150 | 1219 | 76.2 |
| Opponents | | 1155 | | 415-924 | .449 | 99-313 | .316 | 226-301 | .751 | 178 | 430 | 608 | 38.0 | 297 | 229 | 268 | 47 | 98 | 1155 | 72.2 |

Penn St. Averages

| Games Played | Points/ game | FG Pct | 3FG Pct | FT Pct | Rebounds/ game | Assists/ game | Turnovers/ game | Assist/Turnover ratio | Steals/ game | Blocks/ game |
|-----------------|-----------------|--------|------------|--------|-------------------|------------------|--------------------|-----------------------|-----------------|-----------------|
| 16 | 76.2 | 43.2 | 29.7 | 74.3 | 33.1 | 11.5 | 11.5 | 1.0 | 9.4 | 3.1 |



2023-24 Penn St. Men's Basketball Team High/Low Analysis All games

Page 1/4 as of Jan 11, 2024

Penn St. - Game Highs

| Penn St Game Highs | | | |
|-----------------------|------|---------|----------------------------------|
| POINTS | 90 | | Rider (12/29/2023) |
| | 83 | | Ohio St. (12/09/2023) |
| | 83 | | Saint Francis (PA) (11/14/2023) |
| | 81 | | vs Georgia Tech (N) (12/16/2023) |
| | 79 | | Michigan (01/07/2024) |
| | 79 | | Delaware St. (11/06/2023) |
| FIELD GOALS MADE | 31 | | Ohio St. (12/09/2023) |
| | 31 | | vs Butler (N) (11/24/2023) |
| FIELD GOAL ATTEMPTS | 74 | | vs Georgia Tech (N) (12/16/2023) |
| | 71 | | vs Butler (N) (11/24/2023) |
| FIELD GOAL PERCENTAGE | .545 | (30-55) | Rider (12/29/2023) |
| | .528 | (28-53) | vs Texas A&M (N) (11/23/2023) |
| 3 PT FG MADE | 12 | | vs Georgia Tech (N) (12/16/2023) |
| | 12 | | Delaware St. (11/06/2023) |
| 3 PT FG ATTEMPTS | 33 | | vs Georgia Tech (N) (12/16/2023) |
| | 32 | | Le Moyne (12/21/2023) |
| | 32 | | Delaware St. (11/06/2023) |
| 3 PT FG PERCENTAGE | .417 | (10-24) | Ohio St. (12/09/2023) |
| | .375 | (12-32) | Delaware St. (11/06/2023) |
| FREE THROWS MADE | 30 | | Morehead St. (11/17/2023) |
| | 23 | | Rider (12/29/2023) |
| | 23 | | vs VCU (N) (11/26/2023) |
| FREE THROW ATTEMPTS | 38 | | Morehead St. (11/17/2023) |
| | 35 | | vs VCU (N) (11/26/2023) |
| FREE THROW PERCENTAGE | .905 | (19-21) | at Maryland (12/06/2023) |
| | .821 | (23-28) | Rider (12/29/2023) |
| REBOUNDS | 43 | | Le Moyne (12/21/2023) |
| | 41 | | Delaware St. (11/06/2023) |
| ASSISTS | 16 | | Le Moyne (12/21/2023) |
| | 15 | | vs Georgia Tech (N) (12/16/2023) |
| | 15 | | Bucknell (12/02/2023) |
| STEALS | 14 | | Northwestern (01/10/2024) |
| | 14 | | Morehead St. (11/17/2023) |
| BLOCKED SHOTS | 7 | | Lehigh (11/10/2023) |
| | 7 | | Delaware St. (11/06/2023) |
| TURNOVERS | 21 | | Delaware St. (11/06/2023) |
| | 16 | | at Michigan St. (01/04/2024) |
| | 16 | | Rider (12/29/2023) |
| FOULS | 30 | | at Maryland (12/06/2023) |
| | 21 | | Rider (12/29/2023) |



2023-24 Penn St. Men's Basketball Team High/Low Analysis All games

Page 2/4 as of Jan 11, 2024

Opponent - Game Highs

| Opponent - Game Highs | | | |
|-----------------------|------|---------|----------------------------------|
| POINTS | 92 | | at Michigan St. (01/04/2024) |
| | 89 | | vs Texas A&M (N) (11/23/2023) |
| | 88 | | vs Butler (N) (11/24/2023) |
| | 86 | | vs VCU (N) (11/26/2023) |
| | 82 | | vs Georgia Tech (N) (12/16/2023) |
| FIELD GOALS MADE | 36 | | at Michigan St. (01/04/2024) |
| | 34 | | vs Texas A&M (N) (11/23/2023) |
| FIELD GOAL ATTEMPTS | 71 | | vs Georgia Tech (N) (12/16/2023) |
| | 67 | | at Maryland (12/06/2023) |
| FIELD GOAL PERCENTAGE | .614 | (27-44) | Northwestern (01/10/2024) |
| | .596 | (34-57) | vs Texas A&M (N) (11/23/2023) |
| 3 PT FG MADE | 11 | | Ohio St. (12/09/2023) |
| | 10 | | at Michigan St. (01/04/2024) |
| | 10 | | Bucknell (12/02/2023) |
| 3 PT FG ATTEMPTS | 28 | | vs Butler (N) (11/24/2023) |
| | 26 | | Ohio St. (12/09/2023) |
| 3 PT FG PERCENTAGE | .583 | (7-12) | Northwestern (01/10/2024) |
| | .533 | (8-15) | vs VCU (N) (11/26/2023) |
| FREE THROWS MADE | 30 | | at Maryland (12/06/2023) |
| | 22 | | vs VCU (N) (11/26/2023) |
| FREE THROW ATTEMPTS | 39 | | at Maryland (12/06/2023) |
| | 28 | | vs VCU (N) (11/26/2023) |
| FREE THROW PERCENTAGE | .895 | (17-19) | Rider (12/29/2023) |
| | .895 | (17-19) | vs Butler (N) (11/24/2023) |
| REBOUNDS | 54 | | vs Georgia Tech (N) (12/16/2023) |
| | 53 | | at Maryland (12/06/2023) |
| ASSISTS | 25 | | at Michigan St. (01/04/2024) |
| | 25 | | vs Georgia Tech (N) (12/16/2023) |
| STEALS | 13 | | at Michigan St. (01/04/2024) |
| | 11 | | Delaware St. (11/06/2023) |
| BLOCKED SHOTS | 6 | | vs VCU (N) (11/26/2023) |
| | 5 | | vs Georgia Tech (N) (12/16/2023) |
| TURNOVERS | 29 | | Morehead St. (11/17/2023) |
| | 23 | | Rider (12/29/2023) |
| | 23 | | Delaware St. (11/06/2023) |
| FOULS | 27 | | Morehead St. (11/17/2023) |
| | 25 | | vs VCU (N) (11/26/2023) |



2023-24 Penn St. Men's Basketball Player Highs Analysis All games

Page 1/3 as of Jan 11, 2024

Penn St. - Individual Game Highs

| Penn St Individual Game Highs | | | |
|---------------------------------------|-------|---------|--|
| POINTS | 29 | | Kanye Clary vs Rider (12/29/2023) |
| | 28 | | Kanye Clary vs Butler (N) (11/24/2023) |
| | 27 | | Ace Baldwin Jr. vs VCU (N) (11/26/2023) |
| | 25 | | Kanye Clary vs Northwestern (01/10/2024) |
| | 25 | | Ace Baldwin Jr. vs Michigan (01/07/2024) |
| | 25 | | Kanye Clary at Maryland (12/06/2023) |
| FIELD GOALS MADE | 13 | | Kanye Clary vs Butler (N) (11/24/2023) |
| | 12 | | Kanye Clary vs Rider (12/29/2023) |
| FIELD GOAL ATTEMPTS | 22 | | Kanye Clary vs Butler (N) (11/24/2023) |
| | 20 | | Kanye Clary vs Michigan (01/07/2024) |
| FIELD GOAL PERCENTAGE (min 5 made) | .875 | (7-8) | Qudus Wahab vs Bucknell (12/02/2023) |
| · · · · | .778 | (7-9) | Jameel Brown vs Delaware St. (11/06/2023) |
| 3 PT FG MADE | 6 | (- / | Jameel Brown vs Delaware St. (11/06/2023) |
| | 4 | | Kanye Clary vs Le Moyne (12/21/2023) |
| | 4 | | Ace Baldwin Jr. vs Georgia Tech (N) (12/16/2023) |
| | 4 | | Leo O'Boyle vs Ohio St. (12/09/2023) |
| | 4 | | Zach Hicks vs Delaware St. (11/06/2023) |
| 3 PT FG ATTEMPTS | 12 | | Puff Johnson vs Georgia Tech (N) (12/16/2023) |
| STITE ATTEMNE | 9 | | Zach Hicks at Maryland (12/06/2023) |
| | 9 | | Zach Hicks vs Delaware St. (11/06/2023) |
| 3 PT FG PERCENTAGE (min 2 made) | 1.000 | (3-3) | D'Marco Dunn vs VCU (N) (11/26/2023) |
| 5 T T G T ERCERTAGE (IIIII E III dae) | 1.000 | (2-2) | Jameel Brown vs Lehigh (11/10/2023) |
| FREE THROWS MADE | 10 | (2 2) | Kanye Clary vs Northwestern (01/10/2024) |
| THE THRONG PLANE | 10 | | Kanye Clary at Michigan St. (01/04/2024) |
| | 10 | | Qudus Wahab vs Morehead St. (11/17/2023) |
| FREE THROW ATTEMPTS | 13 | | Ace Baldwin Jr. vs VCU (N) (11/26/2023) |
| TREE THROW ATTEMITS | 13 | | Qudus Wahab vs Morehead St. (11/17/2023) |
| FREE THROW PERCENTAGE (min 3 made) | 1.000 | (10-10) | Kanye Clary vs Northwestern (01/10/2024) |
| · · · · · · · · · · · · · · · · · · · | 1.000 | (10-10) | Kanye Clary at Michigan St. (01/04/2024) |
| | 1.000 | (9-9) | Ace Baldwin Jr. at Maryland (12/06/2023) |
| | 1.000 | (7-7) | Kanye Clary at Maryland (12/06/2023) |
| | 1.000 | (7-7) | Ace Baldwin Jr. vs Bucknell (12/02/2023) |
| | 1.000 | (4-4) | Puff Johnson vs Rider (12/29/2023) |
| | 1.000 | (4-4) | Ace Baldwin Jr. vs Butler (N) (11/24/2023) |
| | 1.000 | (4-4) | Qudus Wahab vs Saint Francis (PA) (11/14/2023) |
| | 1.000 | (3-3) | Kanye Clary vs Rider (12/29/2023) |
| | 1.000 | (3-3) | Leo O'Boyle vs Ohio St. (12/09/2023) |
| | 1.000 | (3-3) | Qudus Wahab vs Lehigh (11/10/2023) |
| REBOUNDS | 18 | (/ | Qudus Wahab vs Lehigh (11/10/2023) |
| | 13 | | Qudus Wahab vs Delaware St. (11/06/2023) |
| ASSISTS | 9 | | Ace Baldwin Jr. vs Rider (12/29/2023) |
| A001010 | 7 | | Ace Baldwin Jr. vs Georgia Tech (N) (12/16/2023) |
| STEALS | 8 | | Ace Baldwin Jr. vs Northwestern (01/10/2024) |
| - · - · - · | 4 | | Puff Johnson vs Rider (12/29/2023) |
| | 4 | | Ace Baldwin Jr. vs Le Moyne (12/21/2023) |
| | 4 | | Ace Baldwin Jr. vs Georgia Tech (N) (12/16/2023) |
| | 4 | | Ace Baldwin Jr. vs Bucknell (12/02/2023) |
| | 4 | | Ace Baldwin Jr. vs Delaware St. (11/06/2023) |
| BLOCKED SHOTS | 3 | | Qudus Wahab at Maryland (12/06/2023) |
| DLUCKLU SHUIS | | | Nick Kern vs Delaware St. (11/06/2023) |
| | 3 | | INICK REITI VS DEIAWATE St. (11/00/2023) |



2023-24 Penn St. Men's Basketball Player Highs Analysis All games

Page 3/3 as of Jan 11, 2024

| Opponent - Individual Game Highs | | | |
|-------------------------------------|--------|---------|--|
| POINTS | 28 | | Jahmir Young at Maryland (12/06/2023) |
| | 26 | | Pierre Brooks vs Butler (N) (11/24/2023) |
| | 24 | | Terrance Williams II vs Michigan (01/07/2024) |
| | 24 | | Malik Hall at Michigan St. (01/04/2024) |
| | 24 | | Julian Reese at Maryland (12/06/2023) |
| | 24 | | Henry Coleman III vs Texas A&M (N) (11/23/2023) |
| FIELD GOALS MADE | 9 | | Tyson Walker at Michigan St. (01/04/2024) |
| 1.225 60/126 1 1/1/22 | 9 | | Malik Hall at Michigan St. (01/04/2024) |
| | 9 | | Noah Williamson vs Bucknell (12/02/2023) |
| | 9 | | Pierre Brooks vs Butler (N) (11/24/2023) |
| | 9 | | Keith Higgins Jr. vs Lehigh (11/10/2023) |
| FIELD GOAL ATTEMPTS | 19 | | Jahmir Young at Maryland (12/06/2023) |
| FIELD GOAL ATTEMPTS | 18 | | Zeb Jackson vs VCU (N) (11/26/2023) |
| FIFT D COAL DEDCENTAGE (min E made) | | (0.0) | |
| FIELD GOAL PERCENTAGE (min 5 made) | .889 | (8-9) | Alphonzo Billups III vs VCU (N) (11/26/2023) |
| | .750 | (9-12) | Malik Hall at Michigan St. (01/04/2024) |
| 3 PT FG MADE | 5 | | Jack Forrest vs Bucknell (12/02/2023) |
| | 5 | | Alphonzo Billups III vs VCU (N) (11/26/2023) |
| | 5 | | Pierre Brooks vs Butler (N) (11/24/2023) |
| 3 PT FG ATTEMPTS | 9 | | Pierre Brooks vs Butler (N) (11/24/2023) |
| | 8 | | Jamison Battle vs Ohio St. (12/09/2023) |
| 3 PT FG PERCENTAGE (min 2 made) | 1.000 | (2-2) | Malik Hall at Michigan St. (01/04/2024) |
| | .833 | (5-6) | Alphonzo Billups III vs VCU (N) (11/26/2023) |
| FREE THROWS MADE | 12 | | Jahmir Young at Maryland (12/06/2023) |
| | 10 | | Julian Reese at Maryland (12/06/2023) |
| | 10 | | Max Shulga vs VCU (N) (11/26/2023) |
| FREE THROW ATTEMPTS | 15 | | Julian Reese at Maryland (12/06/2023) |
| | 12 | | Jahmir Young at Maryland (12/06/2023) |
| FREE THROW PERCENTAGE (min 3 made) | 1.000 | (12-12) | Jahmir Young at Maryland (12/06/2023) |
| · · · | 1.000 | (10-10) | Max Shulga vs VCU (N) (11/26/2023) |
| | 1.000 | (5-5) | Terrance Williams II vs Michigan (01/07/2024) |
| | 1.000 | (4-4) | Allen Powell vs Rider (12/29/2023) |
| | 1.000 | (4-4) | Jamie Kaiser, Jr. at Maryland (12/06/2023) |
| | 1.000 | (4-4) | DJ Davis vs Butler (N) (11/24/2023) |
| | 1.000 | (4-4) | JT Tan vs Lehigh (11/10/2023) |
| | 1.000 | (4-4) | Bube Momah vs Lehigh (11/10/2023) |
| | 1.000 | (3-3) | Jahmyl Telfort vs Butler (N) (11/24/2023) |
| REBOUNDS | 19 | (3 3) | Baye Ndongo vs Georgia Tech (N) (12/16/2023) |
| REDOUNDS | 15 | | Julian Reese at Maryland (12/06/2023) |
| ASSISTS | 10 | | Josh Bascoe vs Bucknell (12/02/2023) |
| A331313 | 8 | | Boo Buie vs Northwestern (01/10/2024) |
| | 8 | | Naithan George vs Georgia Tech (N) (12/16/2023) |
| CTEALC | | | |
| STEALS | 6 | | Tyson Walker at Michigan St. (01/04/2024) Ty Berry vs Northwestern (01/10/2024) |
| | 4 | | |
| DI OCUED CHOTO | 4 | | Jamie Kaiser, Jr. at Maryland (12/06/2023) |
| BLOCKED SHOTS | 2 | | Jordan Geronimo at Maryland (12/06/2023) |
| | 2 | | Alphonzo Billups III vs VCU (N) (11/26/2023) |
| | 2 | | Connor Turnbull vs Butler (N) (11/24/2023) |
| | 2 | | Dieonte Miles vs Morehead St. (11/17/2023) |
| | 2 | | Raymond Somerville vs Delaware St. (11/06/2023) |
| | | | Martaz Robinson vs Delaware St. (11/06/2023) |
| TURNOVERS | 8 | | |
| | 7 | | Trent Scott vs Morehead St. (11/17/2023) |
| TURNOVERS FOULS | 1 | | Trent Scott vs Morehead St. (11/17/2023) Jamie Kaiser, Jr. at Maryland (12/06/2023) |
| | 7 | | Trent Scott vs Morehead St. (11/17/2023) Jamie Kaiser, Jr. at Maryland (12/06/2023) Ian Motta vs Bucknell (12/02/2023) |
| | 7 5 | | Trent Scott vs Morehead St. (11/17/2023) Jamie Kaiser, Jr. at Maryland (12/06/2023) |

PAGE 36 | GAME 17 | PENN STATE AT #1 PURDUE



2023-24 Penn St. Men's Basketball Points-rebounds-assists All games

Page 1/1 as of Jan 11, 2024

| at | n | 6 | | 0 | 1 | 2 | 3 | 4 | 5 | 6 | 11 | 12 | 14 | 15 |
|--------------------|------------|----------|-----|-------------|------------|------------|------------|------------|------------|------------|------------|-------------|-------------|------------|
| Opponent | Date | Score | | CLARY, KANY | BALDWIN JR | DUNN,D'MAR | KERN, NICK | JOHNSON,PL | BROWN,JAME | GUDMUNDSSO | O'BOYLE,LE | AIRE, FAVOU | LILLEY, DEM | CONLAN,DAN |
| Delaware St. | 11/06/2023 | 79-45 | W | 22-7-1 | 5-2-5 | 3-2-2 | 4-5-3 | DNP | 20-0-0 | 2-0-0 | 2-1-0 | DNP | 2-4-0 | 0-0-0 |
| Lehigh | 11/10/2023 | 74-65 | W | 20-2-2 | 16-1-2 | 9-1-1 | 6-4-1 | DNP | 8-2-0 | DNP | 0-2-0 | DNP | 2-1-0 | DNP |
| Saint Francis (PA) | 11/14/2023 | 83-53 | W | 14-1-3 | 11-4-4 | 7-3-0 | 6-5-2 | 6-4-0 | 0-0-0 | 0-0-0 | 4-1-1 | DNP | 8-5-0 | 0-0-0 |
| Morehead St. | 11/17/2023 | 74-51 | W | 14-4-2 | 12-5-4 | 2-0-0 | 4-5-2 | 4-0-0 | 9-0-0 | 0-1-1 | 3-2-0 | DNP | 2-2-0 | 0-0-0 |
| vs Texas A&M | 11/23/2023 | 77-89 | L | 19-2-4 | 12-0-2 | 5-1-0 | 9-2-2 | 15-4-0 | 0-0-0 | DNP | 0-1-0 | DNP | DNP | DNP |
| vs Butler | 11/24/2023 | 78-88 | L | 28-5-3 | 15-1-1 | 2-4-0 | 12-5-1 | 4-2-0 | 0-0-0 | DNP | 3-1-0 | DNP | DNP | DNP |
| vs VCU | 11/26/2023 | 74-86 | L | 0-0-0 | 27-3-5 | 11-1-0 | 7-5-1 | 7-2-0 | 0-0-0 | DNP | 2-0-0 | DNP | DNP | DNP |
| Bucknell | 12/02/2023 | 67-76 | L | 4-0-6 | 17-1-3 | 0-1-0 | 4-3-1 | 7-3-0 | DNP | DNP | 0-1-0 | DNP | DNP | DNP |
| at Maryland | 12/06/2023 | 75-81 | Lot | 25-4-2 | 16-0-5 | 0-1-0 | 9-8-4 | 0-2-0 | DNP | DNP | 7-0-0 | DNP | 2-2-0 | DNP |
| Ohio St. | 12/09/2023 | 83-80 | W | 19-5-1 | 9-3-5 | 16-4-1 | 2-1-2 | 1-2-1 | DNP | DNP | 15-4-0 | DNP | DNP | DNP |
| vs Georgia Tech | 12/16/2023 | 81-82 | Lot | 23-7-3 | 18-1-7 | 17-3-3 | 2-0-0 | 15-4-0 | DNP | DNP | 0-1-0 | DNP | 0-1-0 | DNP |
| Le Moyne | 12/21/2023 | 72-55 | W | 20-5-6 | 9-1-6 | 10-2-0 | 4-8-1 | 8-8-1 | DNP | DNP | 1-2-0 | DNP | 2-2-0 | DNP |
| Rider | 12/29/2023 | 90-63 | W | 29-1-3 | 10-1-9 | 12-2-0 | DNP | 10-6-0 | 0-1-0 | 0-0-0 | 3-2-1 | 2-1-0 | 3-2-0 | 2-1-0 |
| at Michigan St. | 01/04/2024 | 61-92 | L | 21-2-5 | 2-2-3 | 4-2-1 | 10-4-0 | 5-5-0 | 0-0-0 | 4-1-0 | 2-1-0 | 0-0-0 | 0-2-1 | 0-1-0 |
| Michigan | 01/07/2024 | 79-73 | W | 18-5-2 | 25-2-4 | 13-2-0 | 4-8-1 | 5-3-0 | 0-0-0 | DNP | 0-1-2 | DNP | 0-0-0 | DNP |
| Northwestern | 01/10/2024 | 72-76 | L | 25-4-2 | 6-3-5 | 6-1-0 | 14-7-1 | 6-1-0 | DNP | DNP | 0-0-0 | 0-0-0 | DNP | DNP |

| O | Date | Score | | 21 | 22 | 24 | 33 |
|--------------------|------------|-------|-----|------------|------------|------------|------------|
| Opponent | Date | Score | | MITCHELL,R | WAHAB,QUDU | HICKS,ZACH | CHRISTOS,A |
| Delaware St. | 11/06/2023 | 79-45 | W | 0-0-1 | 7-13-0 | 12-4-1 | 0-0-0 |
| Lehigh | 11/10/2023 | 74-65 | W | 0-1-0 | 11-18-1 | 2-1-2 | DNP |
| Saint Francis (PA) | 11/14/2023 | 83-53 | W | 3-2-1 | 12-6-0 | 12-4-1 | 0-1-0 |
| Morehead St. | 11/17/2023 | 74-51 | W | 7-2-0 | 14-12-1 | 3-2-0 | 0-0-0 |
| vs Texas A&M | 11/23/2023 | 77-89 | L | 3-1-0 | 9-5-1 | 5-2-0 | DNP |
| vs Butler | 11/24/2023 | 78-88 | L | DNP | 3-7-1 | 11-8-3 | DNP |
| vs VCU | 11/26/2023 | 74-86 | L | 3-4-1 | 14-6-0 | 3-6-1 | DNP |
| Bucknell | 12/02/2023 | 67-76 | L | 4-0-0 | 18-8-3 | 13-7-2 | DNP |
| at Maryland | 12/06/2023 | 75-81 | Lot | 1-3-0 | 6-9-0 | 9-1-1 | DNP |
| Ohio St. | 12/09/2023 | 83-80 | W | 0-0-0 | 10-5-0 | 11-6-1 | DNP |
| vs Georgia Tech | 12/16/2023 | 81-82 | Lot | 0-0-0 | 6-10-1 | 0-0-1 | DNP |
| Le Moyne | 12/21/2023 | 72-55 | W | 7-2-0 | 11-9-0 | 0-2-2 | DNP |
| Rider | 12/29/2023 | 90-63 | W | 5-2-0 | 8-7-0 | 6-1-0 | 0-0-0 |
| at Michigan St. | 01/04/2024 | 61-92 | L | 0-0-0 | 8-8-0 | 5-4-0 | DNP |
| Michigan | 01/07/2024 | 79-73 | W | DNP | 8-5-1 | 6-1-1 | DNP |
| Northwestern | 01/10/2024 | 72-76 | L | DNP | 13-10-1 | 2-3-2 | DNP |



2023-24 Penn St. Men's Basketball Combined Team Statistics Specific games

Page 1/1 as of Jan 11, 2024

Game Records

| Record | Overall | Home | Away | Neutral | | | | | | | | |
|----------------|---------|------|------|---------|--|--|--|--|--|--|--|--|
| ALL GAMES | 2-3 | 2-1 | 0-2 | 0-0 | | | | | | | | |
| CONFERENCE | 2-3 | 2-1 | 0-2 | 0-0 | | | | | | | | |
| NON-CONFERENCE | 0-0 | 0-0 | 0-0 | 0-0 | | | | | | | | |

|--|

| Team | 1st | 2nd | ОТ | тот |
|-----------|-----|-----|----|-----|
| Penn St. | 152 | 214 | 4 | 370 |
| Opponents | 189 | 203 | 10 | 402 |

Team Box Score

| NI - | Diaman | | | | Tota | ı | 3-Poir | nt | F-Thr | ow | | Reb | ounds | 5 | | | | | | | | |
|------|-----------------------|-------|--------|------|---------|------|----------|------|--------|-------|-----|-----|-------|------|----|----|----|----|-----|-----|-----|------|
| NO. | Player | GP-GS | MIN | AVG | FG-FGA | FG% | 3FG-3FGA | 3FG% | FT-FTA | FT% | OFF | DEF | тот | AVG | PF | DQ | Α | то | BLK | STL | PTS | AVG |
| 0 | CLARY, Kanye | 5-5 | 175:02 | 35.0 | 32-77 | .416 | 7-19 | .368 | 37-41 | .902 | 5 | 15 | 20 | 4.0 | 9 | 0 | 12 | 8 | 0 | 5 | 108 | 21.6 |
| 1 | BALDWIN JR., Ace | 5-5 | 171:50 | 34.4 | 17-53 | .321 | 2-17 | .118 | 22-23 | .957 | 3 | 7 | 10 | 2.0 | 12 | 0 | 22 | 11 | 2 | 16 | 58 | 11.6 |
| 22 | WAHAB, Qudus | 5-5 | 126:44 | 25.3 | 18-24 | .750 | 0-0 | .000 | 9-11 | .818 | 12 | 25 | 37 | 7.4 | 12 | 1 | 2 | 9 | 8 | 5 | 45 | 9.0 |
| 2 | DUNN, D'Marco | 5-0 | 80:17 | 16.1 | 15-30 | .500 | 6-16 | .375 | 3-8 | .375 | 3 | 7 | 10 | 2.0 | 3 | 0 | 2 | 6 | 0 | 5 | 39 | 7.8 |
| 3 | KERN, Nick | 5-0 | 117:32 | 23.5 | 16-26 | .615 | 0-1 | .000 | 7-12 | .583 | 9 | 19 | 28 | 5.6 | 15 | 0 | 8 | 10 | 4 | 3 | 39 | 7.8 |
| 24 | HICKS, Zach | 5-5 | 129:17 | 25.9 | 12-38 | .316 | 8-30 | .267 | 1-2 | .500 | 4 | 11 | 15 | 3.0 | 9 | 0 | 5 | 5 | 0 | 5 | 33 | 6.6 |
| 11 | O'BOYLE, Leo | 5-0 | 79:47 | 16.0 | 7-13 | .538 | 6-11 | .545 | 4-4 | 1.000 | 2 | 4 | 6 | 1.2 | 11 | 1 | 2 | 1 | 0 | 5 | 24 | 4.8 |
| 6 | GUDMUNDSSON, Bragi | 1-0 | 02:12 | 2.2 | 2-3 | .667 | 0-1 | .000 | 0-1 | .000 | 1 | 0 | 1 | 1.0 | 0 | 0 | 0 | 0 | 1 | 0 | 4 | 4.0 |
| 4 | JOHNSON, Puff | 5-5 | 89:12 | 17.8 | 6-27 | .222 | 2-13 | .154 | 3-7 | .429 | 4 | 9 | 13 | 2.6 | 14 | 0 | 1 | 1 | 1 | 3 | 17 | 3.4 |
| 14 | LILLEY, Demetrius | 3-0 | 19:04 | 6.4 | 1-2 | .500 | 0-0 | .000 | 0-0 | .000 | 2 | 2 | 4 | 1.3 | 6 | 1 | 1 | 1 | 1 | 0 | 2 | 0.7 |
| 21 | MITCHELL, RayQuawndis | 3-0 | 19:19 | 6.4 | 0-4 | .000 | 0-2 | .000 | 1-3 | .333 | 0 | 3 | 3 | 1.0 | 4 | 0 | 0 | 0 | 0 | 1 | 1 | 0.3 |
| 5 | BROWN, Jameel | 2-0 | 09:37 | 4.8 | 0-8 | .000 | 0-8 | .000 | 0-0 | .000 | 0 | 0 | 0 | 0.0 | 2 | 0 | 0 | 0 | 0 | 0 | 0 | 0.0 |
| 15 | CONLAN, Dan | 1-0 | 02:12 | 2.2 | 0-0 | .000 | 0-0 | .000 | 0-0 | .000 | 1 | 0 | 1 | 1.0 | 0 | 0 | 0 | 0 | 0 | 0 | 0 | 0.0 |
| 12 | AIRE, Favour | 2-0 | 02:56 | 1.5 | 0-0 | .000 | 0-0 | .000 | 0-0 | .000 | 0 | 0 | 0 | 0.0 | 1 | 0 | 0 | 0 | 0 | 0 | 0 | 0.0 |
| Tea | am | | | | | | | | | | 8 | 3 | 11 | | | | | 4 | | | | |
| Tot | tal | 5 | 1025 | | 126-305 | .413 | 31-118 | .263 | 87-112 | .777 | 54 | 105 | 159 | 31.8 | 98 | 3 | 55 | 56 | 17 | 48 | 370 | 74.0 |
| Op | ponents | 5 | 1025 | | 139-287 | .484 | 41-108 | .380 | 83-115 | .722 | 57 | 143 | 200 | 40.0 | 96 | 1 | 89 | 81 | 14 | 34 | 402 | 80.4 |

Team Statistics

| | PSU | OPP |
|------------------------|---------|---------|
| Scoring | 370 | 402 |
| Points per game | 74.0 | 80.4 |
| Scoring margin | -6.4 | - |
| Field goals-att | 126-305 | 139-287 |
| Field goal pct | .413 | .484 |
| 3 point fg-att | 31-118 | 41-108 |
| 3-point FG pct | .263 | .380 |
| 3-pt FG made per game | 6.2 | 8.2 |
| Free throws-att | 87-112 | 83-115 |
| Free throw pct | .777 | .722 |
| F-Throws made per game | 17.4 | 16.6 |
| Rebounds | 159 | 200 |
| Rebounds per game | 31.8 | 40.0 |
| Rebounding margin | -8.2 | - |
| Assists | 55 | 89 |
| Assists per game | 11.0 | 17.8 |
| Turnovers | 56 | 81 |
| Turnovers per game | 11.2 | 16.2 |
| Turnover margin | +5.0 | - |
| Assist/turnover ratio | 1.0 | 1.1 |
| Steals | 48 | 34 |
| Steals per game | 9.6 | 6.8 |
| Blocks | 17 | 14 |
| Blocks per game | 3.4 | 2.8 |
| Winning streak | 0 | - |
| Home win streak | 0 | - |
| Attendance | 23754 | 30087 |
| Home games-Avg/Game | 3-7918 | 2-15044 |
| Neutral site-Avg/Game | - | 0-0 |

Team Results

| Date | Opponent | | Score | Att. |
|------------|-----------------|-----|-------|-------|
| 12/06/2023 | at Maryland | Lot | 75-81 | 15290 |
| 12/09/2023 | Ohio St. | w | 83-80 | 9732 |
| 01/04/2024 | at Michigan St. | L | 61-92 | 14797 |
| 01/07/2024 | Michigan | W | 79-73 | 6200 |
| 01/10/2024 | Northwestern | L | 72-76 | 7822 |



2023-24 Penn St. Men's Basketball Combined Team Statistics All games

Page 1/1 as of Jan 11, 2024

 Game Records

 Record
 Overall
 Home
 Away
 Neutral

 ALL GAMES
 8-8
 8-2
 0-2
 0-4

 CONFERENCE
 2-3
 2-1
 0-2
 0-0

 NON-CONFERENCE
 6-5
 6-1
 0-0
 0-4

| | Score by Periods | | | | |
|---|------------------|-----|-----|----|------|
| | Team | 1st | 2nd | ОТ | тот |
| l | Penn St. | 577 | 629 | 13 | 1219 |
| l | Opponents | 534 | 601 | 20 | 1155 |
| | | | | | |

Team Box Score

| | Diaman | | | Total | | | | Point F-Throw | | | Rebounds | | | | | | | | | | | |
|-----|-----------------------|-------|--------|-------|---------|------|----------|---------------|---------|-------|----------|-----|-----|------|-----|----|-----|-----|-----|-----|------|------|
| NO. | Player | GP-GS | MIN | AVG | FG-FGA | FG% | 3FG-3FGA | 3FG% | FT-FTA | FT% | OFF | DEF | TOT | AVG | PF | DQ | Α | то | BLK | STL | PTS | AVG |
| 0 | CLARY, Kanye | 16-16 | 495:22 | 31.0 | 109-224 | .487 | 22-60 | .367 | 61-71 | .859 | 8 | 46 | 54 | 3.4 | 25 | 0 | 45 | 34 | 1 | 19 | 301 | 18.8 |
| 1 | BALDWIN JR., Ace | 16-14 | 531:07 | 33.2 | 64-178 | .360 | 20-74 | .270 | 62-76 | .816 | 7 | 23 | 30 | 1.9 | 33 | 0 | 70 | 36 | 4 | 46 | 210 | 13.1 |
| 22 | WAHAB, Qudus | 16-16 | 404:43 | 25.3 | 58-87 | .667 | 0-0 | .000 | 42-58 | .724 | 48 | 90 | 138 | 8.6 | 39 | 1 | 10 | 20 | 22 | 11 | 158 | 9.9 |
| 2 | DUNN, D'Marco | 16-1 | 270:14 | 16.9 | 41-95 | .432 | 17-45 | .378 | 18-28 | .643 | 9 | 21 | 30 | 1.9 | 15 | 0 | 8 | 15 | 0 | 11 | 117 | 7.3 |
| 4 | JOHNSON, Puff | 14-9 | 294:45 | 21.1 | 31-90 | .344 | 11-47 | .234 | 20-31 | .645 | 21 | 25 | 46 | 3.3 | 34 | 0 | 2 | 1 | 3 | 13 | 93 | 6.6 |
| 3 | KERN, Nick | 15-7 | 343:42 | 22.9 | 37-70 | .529 | 0-7 | .000 | 23-34 | .676 | 19 | 51 | 70 | 4.7 | 37 | 0 | 22 | 32 | 11 | 15 | 97 | 6.5 |
| 24 | HICKS, Zach | 16-16 | 389:08 | 24.3 | 35-112 | .313 | 25-88 | .284 | 5-8 | .625 | 13 | 39 | 52 | 3.3 | 27 | 0 | 18 | 17 | 2 | 12 | 100 | 6.3 |
| 5 | BROWN, Jameel | 10-0 | 80:09 | 8.0 | 13-32 | .406 | 11-27 | .407 | 0-0 | .000 | 0 | 3 | 3 | 0.3 | 6 | 0 | 0 | 3 | 1 | 4 | 37 | 3.7 |
| 11 | O'BOYLE, Leo | 16-1 | 215:28 | 13.5 | 12-38 | .316 | 9-32 | .281 | 9-10 | .900 | 7 | 13 | 20 | 1.3 | 35 | 1 | 4 | 4 | 3 | 9 | 42 | 2.6 |
| 21 | MITCHELL, RayQuawndis | 13-0 | 122:30 | 9.4 | 6-22 | .273 | 3-13 | .231 | 18-28 | .643 | 3 | 14 | 17 | 1.3 | 13 | 0 | 3 | 7 | 0 | 8 | 33 | 2.5 |
| 14 | LILLEY, Demetrius | 10-0 | 72:20 | 7.2 | 9-14 | .643 | 0-1 | .000 | 3-6 | .500 | 8 | 13 | 21 | 2.1 | 12 | 1 | 1 | 4 | 1 | 1 | 21 | 2.1 |
| 6 | GUDMUNDSSON, Bragi | 5-0 | 10:10 | 2.0 | 3-6 | .500 | 0-2 | .000 | 0-1 | .000 | 2 | 0 | 2 | 0.4 | 1 | 0 | 1 | 2 | 1 | 0 | 6 | 1.2 |
| 12 | AIRE, Favour | 3-0 | 06:44 | 2.2 | 1-2 | .500 | 0-0 | .000 | 0-1 | .000 | 1 | 0 | 1 | 0.3 | 2 | 0 | 0 | 0 | 0 | 1 | 2 | 0.7 |
| 15 | CONLAN, Dan | 5-0 | 07:56 | 1.6 | 0-1 | .000 | 0-1 | .000 | 2-2 | 1.000 | 1 | 1 | 2 | 0.4 | 0 | 0 | 0 | 0 | 0 | 0 | 2 | 0.4 |
| 33 | CHRISTOS, Andy | 4-0 | 05:44 | 1.4 | 0-0 | .000 | 0-0 | .000 | 0-0 | .000 | 0 | 1 | 1 | 0.3 | 1 | 0 | 0 | 0 | 0 | 0 | 0 | 0.0 |
| Tea | ım | | | | | | | | | | 24 | 19 | 43 | | | | | 9 | | | | |
| Tot | al | 16 | 3250 | | 419-971 | .432 | 118-397 | .297 | 263-354 | .743 | 171 | 359 | 530 | 33.1 | 280 | 3 | 184 | 184 | 49 | 150 | 1219 | 76.2 |
| Op | ponents | 16 | 3250 | | 415-924 | .449 | 99-313 | .316 | 226-301 | .751 | 178 | 430 | 608 | 38.0 | 297 | 4 | 229 | 268 | 47 | 98 | 1155 | 72.2 |

Team Statistics

| | PSU | OPF |
|------------------------|---------|---------|
| Scoring | 1219 | 1155 |
| Points per game | 76.2 | 72.2 |
| Scoring margin | +4.0 | - |
| Field goals-att | 419-971 | 415-924 |
| Field goal pct | .432 | .449 |
| 3 point fg-att | 118-397 | 99-313 |
| 3-point FG pct | .297 | .316 |
| 3-pt FG made per game | 7.4 | 6.2 |
| Free throws-att | 263-354 | 226-301 |
| Free throw pct | .743 | .751 |
| F-Throws made per game | 16.4 | 14.1 |
| Rebounds | 530 | 608 |
| Rebounds per game | 33.1 | 38.0 |
| Rebounding margin | -4.9 | - |
| Assists | 184 | 229 |
| Assists per game | 11.5 | 14.3 |
| Turnovers | 184 | 268 |
| Turnovers per game | 11.5 | 16.8 |
| Turnover margin | +5.3 | - |
| Assist/turnover ratio | 1.0 | 0.9 |
| Steals | 150 | 98 |
| Steals per game | 9.4 | 6.1 |
| Blocks | 49 | 47 |
| Blocks per game | 3.1 | 2.9 |
| Winning streak | 0 | - |
| Home win streak | 0 | - |
| Attendance | 76895 | 30087 |
| Home games-Avg/Game | 10-7690 | 2-15044 |
| Neutral site-Avg/Game | - | 4-1946 |

Team Results

| | ream kesuits | | | | |
|---|--------------|--------------------|-----|-------|-------|
| I | Date | Opponent | | Score | Att. |
| I | 11/06/2023 | Delaware St. | w | 79-45 | 7345 |
| I | 11/10/2023 | Lehigh | w | 74-65 | 10272 |
| I | 11/14/2023 | Saint Francis (PA) | w | 83-53 | 7546 |
| ı | 11/17/2023 | Morehead St. | W | 74-51 | 7558 |
| I | 11/23/2023 | vs Texas A&M | L | 77-89 | 3061 |
| I | 11/24/2023 | vs Butler | L | 78-88 | 2194 |
| ı | 11/26/2023 | vs VCU | L | 74-86 | 2528 |
| I | 12/02/2023 | Bucknell | L | 67-76 | 8590 |
| I | 12/06/2023 | at Maryland | Lot | 75-81 | 15290 |
| ı | 12/09/2023 | Ohio St. | w | 83-80 | 9732 |
| I | 12/16/2023 | vs Georgia Tech | Lot | 81-82 | 0 |
| I | 12/21/2023 | Le Moyne | w | 72-55 | 5023 |
| ı | 12/29/2023 | Rider | w | 90-63 | 6807 |
| I | 01/04/2024 | at Michigan St. | L | 61-92 | 14797 |
| I | 01/07/2024 | Michigan | w | 79-73 | 6200 |
| ı | 01/10/2024 | Northwestern | L | 72-76 | 7822 |

2023-24 PENN STATE NITTANY LIONS



KANYE CLARY SO. | G | 5-11 | 195 VIRGINIA BEACH, VA.



ACE BALDWIN JR. SR. | G | 6-1 | 190 BALTIMORE, MD.



D'MARCO DUNN JR. | G | 6-5 | 195



NICK KERN JR. JR. | G | 6-6 | 200 ST. LOUIS, MO.



PUFF JOHNSON SR. | G/F | 6-8 | 205 MOON TOWNSHIP, PA.



JAMEEL BROWN SO. | G | 6-4 | 188 PHILADELPHIA, PA.



BRAGI GUÐMUNDSSON FR. | G | 6-5 | 175



LEO O'BOYLE GR. | F | 6-7 | 225 SCRANTON, PA.



FAVOUR AIRE SO. | F | 6-11 | 220 EKPOMA, NIGERIA



DEMETRIUS LILLEY SO. | F | 6-10 | 245 PHILADELPHIA, PA.



DAN CONLAN SR. | G | 6-4 | 186 SEWICKLEY, PA.



GR. | G | 6-5 | 195 BLAINE, MINN.



QUDUS WAHAB GR. | F | 6-11 | 245 LAGOS, NIGERIA



ZACH HICKS JR. | F | 6-8 | 200 CAMDEN, N.J.



ANDY CHRISTOS SR. | G | 6-5 | 186 MADISON, N.J.

MEN'S BASKETBALL STAFF



MIKE RHOADES HEAD COACH



JAMAL BRUNT ASSOCIATE HEAD COACH



BRENT SCOTT







TIANA MYERS RICH CHEIF OF STAFF



PATRICK DORNEY DIRECTOR OF OPERATIONS



CLAY CONNER DIRECTOR OF PLAYER DEVELOPMENT



BRANDON ROZZELL DIRECTOR OF RECRUITING



JAKE SZCZECINA VIDEO COORDINATOR