

2020-21 WOMEN'S VOLLEYBALL

@PennStateVBALL | f PennStateWomensVolleyball | GoPSUsports.com

MN

MEDIA GUIDE

PENN STATE
23

PENN STAT

A WINNING TRADITION




39 CONSECUTIVE NCAA TOURNAMENT APPEARANCES

104-32 all-time NCAA Tournament record

SEVEN-TIME NATIONAL CHAMPIONS



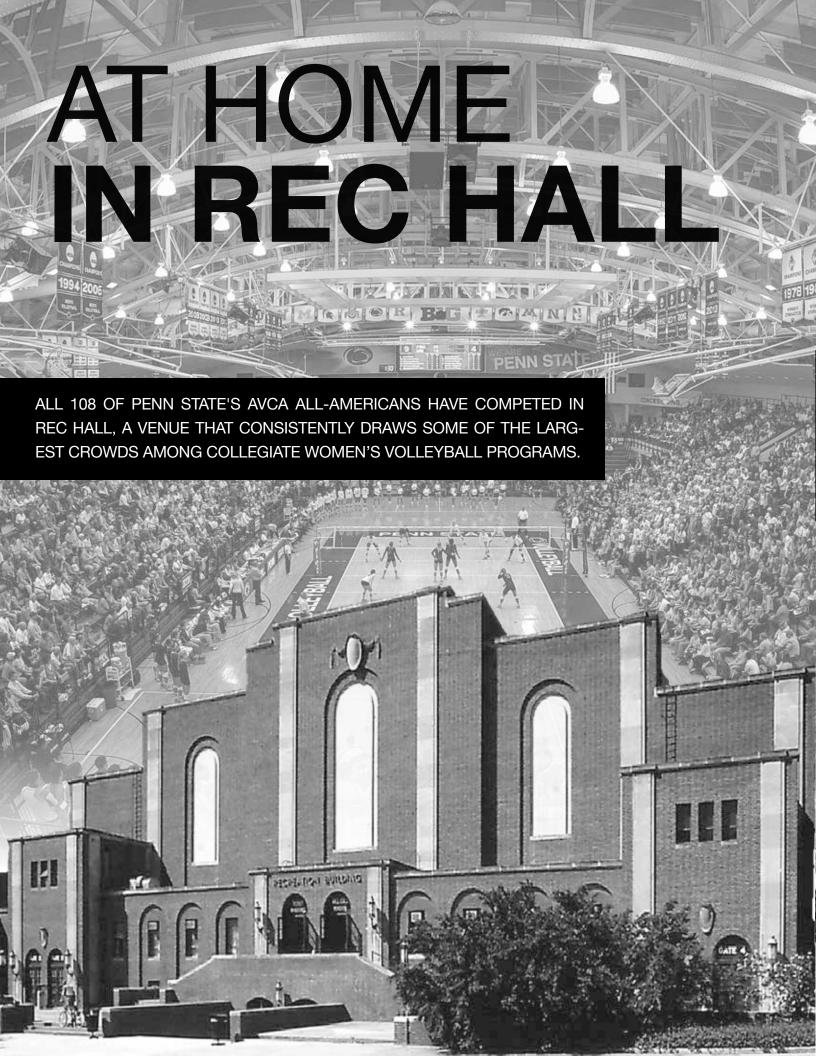
















WORLDWIDE SUCCESS

CHRISTA (HARMOTTO) DIETZEN AND ALISHA (GLASS) CHILDRESS MAINTAINED PENN STATE'S OLYMPIC SUCCESS, EARNING BRONZE AT THE 2016 GAMES IN RIO DE JANEIRO WITH TEAM USA. NICOLE FAWCETT AND MEGAN (HODGE) EASY SERVED AS ALTERNATES.



TABLE OF CONTENTS

MEDIA INFORMATION AND INTERVIEWS Interview & Credential Policies, Quick Facts	
·	
2020-21 SEASON	
Schedule, Notes and Roster Breakdown	
2020-21 Outlook	10-12
COACHING STAFF	13-24
Head Coach Russ Rose	
Russ Rose Coaching Philosophy	
In the Coaching Ranks After Penn State	
Coaching & Support Staff	22-24
MEET THE 2020-21 NITTANY LIONS	25-41
Hannah Flowers, Gabby Blossom	26-27
Keatan Broughton, Serena Gray	28-29
Jenna Hampton, Kaitlyn Hord	30-31
Jonni Parker, Sophie Walls	32-33
Anastasiya Kudryashova, Lauren Clark	34-35
Allyson Cathey, Macall Peed	36-37
Molly Russell, Maddy Bilinovic, Annie Cate Fitzpatrick	38-39
Allie Holland, Sam McCool, Macy Van Den Elzen	
2019 IN REVIEW	42-61
Big Ten in Review	
Highlights	
Results and Final Stats	
Match-by-Match Highs and Superlatives	
Match Summaries	
PENN STATE VOLLEYBALL HISTORY AND RECORDS	90-189
Winning Traditions and Postseason History	
All-Time NCAA Tournament Results	
1999 National Champions	
2007 National Champions	
2008 National Champions	
2009 National Champions	
2010 National Champions	
2013 National Champions	
2014 National Champions	
109 Matches of Dominance	
Letterwinners	
All-Time National Champion Teams and 2019 AVCA All-Americans	
Penn State All-Time All-Americans	
Honors and Awards	
Single-Match, Season, Career and Team Records, Rec Hall Record	
All-Time Series Records	
Year-by-Year Results	
All-Time AVCA Final Season Polls	
2000 Tour to Cuba	
2005 Tour of Slovenia and Italy	
2009 Tour to Brazil	
2013 Tour of Europe	
2017 Tour of Brazil	
PENN STATE VOLLEYBALL SUPPORTERS	167-165
Nittany Lion Club	
Booster Club	

CREDITS

The 2020-21 Penn State Women's Volleyball Yearbook was compiled, written, and designed Matt Jackson; Cover Art. Photos by: Mark Selders, Steve Manuel, Craig Houtz, Sean Davie, Jen Armson-Dyer, Susan Bedsworth, Arielle Sargent, USA Volleyball, FIVB. Special thanks to Kevin Fiorenzo, Jeff Warner, Bill Kauffman (USA Volleyball), Kelly Mengel and opponent SIDs.

STATEMENT OF

NON-DISCRIMINATION

The Pennsylvania State University is committed to the policy that all persons shall have equal access to programs, facilities, admission, and employment without regard to personal characteristics not related to ability, performance, or qualifications as determined by University policy or by state or federal authorities. It is the policy of the University to maintain an academic and work environment free of discrimination, including harassment.

The Pennsylvania State University prohibits discrimination and harassment against any person because of age, ancestry, color, disability or handicap, national origin, race, religious creed, sex, sexual orientation, or veteran status. Discrimination or harassment against faculty, staff, or students will not be tolerated at The Pennsylvania State University. Send all inquiries regarding the nondiscrimination policy to the Affirmative Action Director, The Pennsylvania State University, 328 Boucke Building, University Park, PA 16802-5901; Tel 814-865-4700/V, 814-863-1150/TTY.

STRATEGIC COMMUNICATIONS

The Penn State Strategic Communications Office is located in 101 of the Bryce Jordan Center. The entrance is located off of Dauer Drive at the guest entrance.

MEDIA RELATIONS

Contact: Matt Jackson 101-K Bryce Jordan Center University Park, Pa. 16802

Cell Phone: 814-876-2710 Fax: 814-863-3165 E-mail: mjj5328@psu.edu

NITTANY LIONS ON TV

Several of Penn State's matches are broadcast on television each year, including the Big Ten Network, ESPNU, ESPN2 and ESPN. Be sure to check your local listings or visit www.GoPSUsports.com for a full schedule detailing which games will be featured on television.

CREDENTIALS

Members of the media should contact the Penn State Strategic Communications Office to request season or individual game credentials for Nittany Lion volleyball home matches. Press row at Rec Hall is located on the upper track level of the building on the south side. Individual match requests should be made no later than noon the day prior to the match and should be directed to Matt Jackson, Assistant Director of Strategic Communications. Credentials will be available for pick-up at the Rec Hall "Will Call" desk the day of the contest. Parking is located the Nittany Parking Deck adjacent to the Nittany Lion Inn, and is free of charge with a valid credential.

MEDIA OPPORTUNITIES

Please direct all requests for interviews with coaches or players to Matt Jackson, Assistant Director of Strategic Communications. Members of the Penn State coaching staff are usually available weekday mornings, afternoon practices and following matches.

Members of the team will be available for interviews before and after scheduled practices, but will not be available for interviews on the day of a match, home or away, until the post-match press conference. After home matches, head coach Russ Rose and selected student-athletes will be available for interviews in the media room located inside Rec Hall. Contact Matt Jackson, Assistant Director of Strategic Communications, for individual post-match interviews and away match requests. For opposing student-athletes and coaches, please contact Matt Jackson, Assistant Director of Strategic Communication, who will alert the visiting SID, if available, or set up interviews if possible. Penn State adheres to the NCAA photography policies. Photographers are permitted on the volleyball court but must remain in the designated area. Photographers are also allowed in the stands as long as fan viewing is not obstructed, and anywhere along the upper track level of Rec Hall.

E-MAIL AND WEB UPDATES

While game notes and updated stats will be distributed to local media via email and the web on a regular basis, members of the media may request that they be added to the Penn State Strategic Communications women's volleyball e-mail group. Subscribers will receive game notes, game stories and other information via e-mail. Please identify yourself and organization in your request as this service is only available to members of the media.

TELEPHONES AND WIRELESS INTERNET

There will be at least one phone provided on press row for media to make calling card or collect phone calls. Free unrestricted wireless is also available in Rec Hall. Please alert Matt Jackson, Assistant Director of Strategic Communications if additional arrangements need to be made.

GAME DAY MEDIA SERVICES

The Penn State Strategic Communications staff will provide prematch notes, scorecards, rosters, updated statistics and results for each team in the Rec Hall Media Room (Room 301, adjacent to press row off of the track) prior to each match. Box scores will be distributed at the post-match press conference in Room 112.

JOIN THE CONVERSATION!

Penn State fans can connect with women's volleyball on multiple social media platforms. Join the conversation on Facebook, Twitter or Instagram for an exclusive behind-the-scenes look at what your Penn State Nittany Lions are up to! Be sure and check out exclusive videos, highlights and interviews on YouTube at GoPSUTV.



QUICK FACTS

THE UNIVERSITY	
Location:	University Park, Pa.
Founded:	1855
Enrollment:	45,901
Colors:	Blue & White
Nickname:	Nittany Lions
Conference:	Big Ten
President:	Dr. Eric Barron
Director of Athletics:	Sandy Barbour
Facility (capacity):	Rec Hall (5.812)

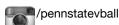
VOLLEYBALL STAFF

Hoad Coach:	Russ Rose (42nd season)
Alma Mater:	George Williams, 1975
Overall Record (Yrs./Pct.)	1,299-212 (41/.860)
School Record:	same
Assistant Coach:	Katie Schumacher-Cawley
Assistant Coach:	Dennis Hohenshelt
Director of Operations:	Brian Toron
Volunteer Assistant:	Jeremy Garcia
Office Phone:	(814) 863-7474
Office Fax:	(814) 865-1746
Office Address:	235 Rec Hall

SEASON IN REVIEW

2019 Record:	27-6
Home:	15-3
Away:	10-3
Neutral:	2-0
Big Ten record (finish):	17-3 (t-2nd)
Final AVCA Ranking:	No. 7
Postseason:	NCAA Regional Final
First round:	Defeated Princeton, 3-0
Second round:	Defeated Towson, 3-1
Regional semifinal:	Defeated Cincinnati, 3-2
Regional final	Lost to Stanford, 3-0

THE HISTORY
First Year of Volleyball:1976
All-Time Record (Years/Pct.):
Years/Win Pct.:43/.842
All-Time Big Ten Record504-75
Years/Win Pct.:
Big Ten Titles:
('92, '93, '96, '97, '98, '99, '03, '04, '05,
'06, '07, '08, '09, '10, '12, '13, '17)
NCAA Tournament Appearances:39
NCAA Tournament Record:104-32
NCAA National Championships:7
(1999, 2007, 2008, 2009, 2010, 2013, 2014)







2020-21 OUTLOOK



SCHEDULE, ROSTER, QUICK FACTS, PREVIEW

JANUARY

Fri.	22	at Michigan*	Ann Arbor, Mich.	6 p.m.
Sat.	23	at Michigan*	Ann Arbor, Mich.	6 p.m.
Tue.	26	Ohio State* (BTN)	University Park, Pa.	7 p.m.
Sun.	31	at Ohio State* (BTN)	Columbus, Ohio	4:30 pm.

FEBRUARY

		_		
Fri.	5	Illinois* (BTN)	University Park, Pa.	9 p.m.
Sat.	6	Illinois* (BTN)	University Park, Pa.	6:30 p.m.
Sat.	13	at Minnesota* (BTN)	Minneapolis, Minn.	8 p.m.
Sun.	14	at Minnesota* BTN)	Minneapolis, Minn.	7:30 p.m.
Fri.	19	Indiana*	University Park, Pa.	TBD
Sat.	20	Indiana*	University Park, Pa.	TBD
Fri.	26	at Maryland	College Park, Md.	TBD
Sat.	27	at Maryland	College Park, Md.	TBD

MARCH

Fri.	5	Purdue* (BTN)	University Park, Pa.	TBD
Sat.	6	Purdue* (ESPNU)	University Park, Pa.	2 p.m.
Fri.	12	Rutgers*	University Park, Pa.	TBD
Sat.	13	Rutgers*	University Park, Pa.	TBD
Fri.	19	at Michigan State*	East Lansing, Mich.	TBD
Sat.	20	at Michigan State*	East Lansing, Mich.	TBD
Fri.	26	Wisconsin* (BTN)	University Park, Pa.	TBD
Sat.	27	Wisconsin* (BTN)	University Park, Pa.	TBD

APRIL

Thu.	1	at Nebraska* (BTN)	Lincoln. Neb.	9 p.m.
Fri.	2	at Nebraska* (BTN)	Lincoln, Neb.	9 p.m.

*NCAA Tournament is April 13-24 in Omaham, Neb.

Home matches in Rec Hall are listed in **BOLD** • *Indicates Big Ten Match
All times are Eastern and subject to change. Visit GoPSUSports.com for the most up to date schedule and TV information.

SCHEDULE NOTES

- Despite playing only Big Ten competition this season, Penn State still has 10 matches scheduled against teams that appeared in the AVCA Preseason Coaches Top 25 two against No. 1 Wisconsin, two against No. 5 Nebraska, two against No. 7 Minnesota, two against No. 13 Purdue and two against No. 24 Michigan.
- More than 60 percent of the Lions' matches are scheduled to be on TV this season, with 12 scheduled to appear on Big Ten Network and one
 Feb. 6 against Purdue at Rec Hall on ESPNU.
- The end of Penn State's regular season schedule is as challenging as it gets and could determine the winner of the conference title. The Lions host preseason No. 1 Wisconsin for a pair of matches before closing things out with two matches at preseson No. 5 Nebraska.
- The NCAA Tournament will have a different look this season. It will be a 48-team bracket. Each conference still gets its automatic bid, so the fight for at-large bids will be something to keep an eye on. Penn State has played in all 39 NCAA Tournaments, all coming under the direction of head coach Russ Rose.

ROSTER BREAKDOWN

BY CLASS

Graduate Student (1): Flowers

Juniors (7): Blossom, Broughton, Gray,

Hampton, Hord, Parker, Walls

RS Sophomore (1): Kudryashova

Sophomores (4): Clark, Oerther, Peed,

Freshmen (5): Bilinovic, Fitzpatrick, Hol-

land, McCool, Van Den Elzen

BY POSITION

Setters (3): Blossom, Oerther, Walls

Libero/DS (6): Bilinovic, Broughton, Hamp-

ton, McCool, Peed, Russell

Middles (3): Gray, Holland, Hord

Outsides (4): Clark, Fitzpatrick, Kudryasho-

va, Van Den Elzen

Opposites (2): Flowers, Parker

BY STATE/COUNTRY

California (2): Gray, Peed

Florida (3): Hampton, Fitzpatrick, Oerther

Georgia (1): McCool Illinois (1): Russell Kentucky (1): Hord Minnesota (1): Clark

Missouri (2): Blossom, Flowers Ohio (3): Bilinovic, Holland, Parker Pennsylvania (1): Van Den Elzen

Russia (1): Kudryashova

Texas (1): Walls

West Virginia (1): Broughtonl

RETURNING STARTERS (2019 STATS)

No.	Pos.	Name	Yr.	SP	K/S	Pct.	A/S	SA/S	D/S	B/S	PTS
9	RS/S	Jonni Parker	Jr.	117	3.53	.264	0.11	.0.36	1.67	0.62	4.21
13	S	Gabby Blossom	Jr.	117	0.46	.293	11.38	0.21	2.33	0.32	0.85
15	DS/L	Jenna Hampton	Jr.	114	0.01	143	0.22	0.00	1.61	0.00	0.01
16	MB	Serena Gray	Jr.	117	2.71	.382	0.03	0.29	0.51	0.79	3.47
23	MB	Kaitlyn Hord	Jr.	117	2.65	.440	0.04	0.00	0.15	1.27	3.38

RETURNING STARTERS (CAREER TOTALS)

No.	Pos.	Name	Yr.	SP	Kills	Pct.	Α	SA	Digs	Blocks	Pts
9	RS/S	Jonni Parker	Jr.	234	764	.263	31	66	398	163	914.5
13	S	Gabby Blossom	Jr.	212	56	.271	1418	36	372	40	114.0
15	DS/L	Jenna Hampton	Jr.	231	3	071	58	27	372	0	30.0
16	MB	Serena Gray	Jr.	213	494	.354	8	47	100	211	659.5
23	MB	Kaitlyn Hord	Jr.	221	530	.416	7	0	34	278	683.5

NEWCOMERS

No.	Name	Yr.	Pos.	Ht.	Hometown/High School/Last College
0	Annie Cate Fizpatrick	Fr.	ОН	5-11	Ocala, Fla./Trinity Catholic
2	Maddy Bilinovic	Fr.	DS	5-7	Independence, Ohio/Independence
3	Keatan Broughton	Jr.	DS	5-5	Charleston, W.Va./George Washington
7	Macy Van Den Elzen	Fr.	ОН	6-3	Macungie, Pa./Emmaus
8	Hannah Flowers	Gr.	RS	6-3	Wildwood, Mo./Lafayette
12	Sam McCool	Fr.	DS	5-9	Atlanta, Ga./Woodward Academy
18	Anastasiya Kudrashova	R-So.	ОН	6-4	Novosibirsk, Russia/Gimnazium No. 1798
20	Allie Holland	Fr.	MB	6-3	Hilliard, Ohio/Hilliard Bradley

2020 NUMERICAL ROSTER

No.	Name	Yr.	Pos.	Ht.	Hometown/High School/Last College
1	Lauren Clark	OH	So.	6-0	Champlin, Minn./Champlin Park
2	Maddy Bilinovic	DS	Fr.	5-7	Independence, Ohio/Independence
3	Keatan Broughton	DS	Jr.	5-5	Charleston, W.Va./George Washington/WVU
6	Sophie Walls	S	So.	5-11	The Woodlands, Texas/The Woodlands/Miami
7	Macy Van Den Elzen	OH/MH	Fr.	6-3	Macungie, Pa./Emmaus
8	Hannah Flowers	RS	Gr.	6-3	Wildwood, Mo./Lafayette/Memphis
9	Jonni Parker	RS/S	Jr.	6-0	Casstown, Ohio / Miami East
11	Annie Cate Fitzpatrick	ОН	Fr.	5-11	Ocala, Fla./Trinity Catholic
12	Sam McCool	DS	Fr.	5-9	Atlanta, Ga./Woodward Academy
13	Gabby Blossom	S	Jr.	5-9	St. Louis, Mo. / St. Joseph's Academy
15	Jenna Hampton	DS	Jr.	5-7	Tampa, Fla. / Berkeley Prep
16	Serena Gray	MB	Jr.	6-2	Temple City, Calif. / Temple City
17	Molly Russell	DS	So.	5-10	Naperville, III./Naperville North
18	Anastasiya Kudryashova	OH/RS	So.	6-4	Novosibirsk, Russia/Gimnazium No. 1798/Rutgers
19	Emily Oerther	S	So.	5-10	Windermere, Fla./The First Academy
20	Allie Holland	MB	Fr.	6-3	Hilliard, Ohio/Hilliard Bradley
21	Macall Peed	DS	So.	5-7	San Diego, Calif./Torrey Pines
23	Kaitlyn Hord	MB	Jr.	6-4	Lexington, Ky. / Henry Clay

CAREER AWARDS

Gabby Blossom

One-time All-American (third team in 2019...one-time All-Northeast Region...one-time All-Big Ten (second team in 2019)...three-time Big Ten Setter of the Week

Serena Grav

Two-time All-American (honorable mention in 2018 and 2019)...Two-time All-Northeast Region honorable mention

Kaitlyn Hord

Two-time All-American (first team in 2019 and honorable mention in 2018). Two-time All-Northeast Region...Two-time All-Big Ten (first team in 2019 and second team in 2018)...One-time Big Ten Player of the Week...One-time Big Ten Freshman of the Week.

Jonni Parker

Two-time All-American (third in 2018, honorable mention in 2019)...Two-time All-Northeast Region...Two-time All-Big Ten (first team in 2018 and 2019)...2018 Northeast Region and Big Ten Freshman of the Year...Three-time Big Ten Freshman of the Week

2020-21 OUTLOOK

In a season that is expected to be full of uncertainty that has nothing to do with the strength of the roster, one thing is known for the 2020-21 Penn State women's volleyball team. The junior class is undeniably good. The group has combined for seven All-America awards, seven All-Northeast Region honors and five All-Big Ten awards.

But, of course, more than any other season, no one really knows how their team will look or perform on a week-to-



week basis. The Nittany Lions know what they're getting with the junior class, but questions still remain. Will the team be able to fill a couple of huge holes caused by graduation? Who will step up as vocal on-court leaders? Which sophomores put in the work to make the jump in their second season, and which newcomers are ready for the gauntlet that is Big Ten women's volleyball?

And that will be one of the biggest challenges of the 2020-21 season. There is no warmup. There are no nonconference tests to gauge where the team stands at a national level and what needs to be worked on before league play starts. The most competitive conference in the nation starts its battle right away. For Penn State, that challenge begins with two matches at Michigan on Jan. 22-23.

"Normally we have about four weeks in the regular season to kind of ease our way into Big Ten play. In this situation

all 14 Big Ten teams are playing Big Ten competition for 11-straight weeks. Everyone is going to have to be ready to go. It's going to be a little different physically and emotionally right out of the gate for some players," Penn State head coach Russ Rose said.

Each team will play 22 Big Ten matches against 11 opponents. Not including Penn State, five Big Ten teams appear in the AVCA Division I Coaches Top 25 Preseason Poll, and the ninth-ranked Lions play all five. That list of opponents includes No. 1 Wisconsin, No. 5 Nebraska, No. 7 Minnesota, No. 13 Purdue and No. 24 Michigan. The Lions close the regular season with two home matches against the Badgers and two road matches against the Huskers.

Penn State has the most experienced coach in the nation, but despite having 41 years of work in his rearview mirror, even Rose hasn't coached during a situation such as the one brought on by the COVID 19 pandemic. Of course, day-to-day life has changed this season, but relating just to changes on the structure of women's college volleyball, one of the biggest is that this year's NCAA Tournament will feature 48 teams instead of the usual 64. Each conference still gets its automatic bid, so it will be the teams fighting for the at-large spots that will have their eyes on that smaller number.

Rose has never had a problem making the NCAA Tournament. Literally, zero problem. He has led Penn State to an appearance in the championship tournament in all 39 years of its existence. Last year he led the team to a spot in the NCAA Regional Final. The Luons finished seventh in the nation, marking their 17th-straight year with a top-10 finish,

The current junior class played a large part in making that happen. Kaitlyn Hord had a breakout year while earning a spot on the All-America first team. Gabby Blossom took over as the team's starting setter and landed a spot on the All-America third team. Jonni Parker and Serena Gray were each honorable mentions. Jenna Hampton started 15 matches in the back row and is now ready to step up as the team's starting libero.

But the Lions have two huge holes to fill with the graduation of Kendall White, one of the best liberos in league history, and Tori Gorrell, a former middle blocker that made the transition to outside hitter and was possibly the team's best player on the court in the NCAA Tournament.

Joining the team this year are a group of eight newcomers that enter with a wide-range of experience. Five of them are freshmen, while three are transfers - a redshirt sophomore, a junior and a graduate student.

Penn State will turn to Parker and Bloosom for leadership this season, as the two were named captains during the offseason.



"They're very strong, competitive women that others respond well, too," Rose said. "Some of the players are independent and more than capable of taking care of themselves, but then there's always that need for younger plays to have that veteran leadership for direction. I think Jonni and Gabby can certainly provide that."



SETTERS

Blossom had to wait her turn to be the team's starting setter, spending her freshman season playing as a defensive specialist, but she sure made the most of the opportunity when it came. Her sophomore season resulted in an All-America nod after ranking second in the Big Ten with 11.36 assists/set. She added 2.33 digs/set and 0.32 blocks/set.

The Lions know what they are getting from Blossom's play, but the next step for her is to become the vocal leader on the court, a role that was often filled by White from her libero position last season.

The good news for Penn State is the team's depth at the position is in a better spot than it was last year. That is fueled by the play of sophomore Emily Oerther, who Rose stated is one of the most improved players on the team

"Gabby was an All-Big Ten player last year, and we expect Emily to continue to make contributions for us. Sophie Walls is also capable of making contributions."

Walls, a junior, is in her second season with the team after transferring in from the University of Miami following her rookie campaign.

MIDDLE BLOCKERS

It would be tough to find any team in the country that is as strong in the middle as Penn State is this season. The Lions are the only team in the nation that return two players from last year's All-America squad. Hord was a first-team honoree, while Gray was an honorable mention for the second-

straight year.

"We return two All-Americans in Serena and Kaitlyn, and I think both are continuing to get better," Rose said. "They're both stronger physically. The fact that both have worked with Gabby for a couple of years now, they're increasing their range and ability to hit both in front and behind the setter. They continue to develop as offensive players and have already been established as strong blockers."

Hord ranked second in the Big Ten and third in the nation in hitting percentage (.440) while averaging 2.65 kills/set last season. She ranked 23rd in the nation in total blocks (149) and 40th in blocks/set (1.27). Hord improved in nearly every statistical category in her second season, averaging more kills/set, hitting a higher percentage, and averaging more blocks/set. She was the most consistent player on the team, hitting over .300 in 27 of the team's 33 matches. She hit over .500 in 14 matches and had at least five total blocks 18 times.

Gray was 31st in the nation with a .382 hitting percentage that was bolstered by an outstanding performance in the NCAA Tournament. She was voted to the Stanford Regional All-Tournament Team after hitting .636 with 21 kills while not committing a single error on her 33 swings.

Allie Holland, a 6-3 freshman, will provide depth behind the two All-Americans.

"Allie's blocking is ahead of her attacking right now, but she's been working hard. She's a competitive player with a good feel for the game."


PINS

Parker is unquestionably the leader at this position, where she returns as a right side player with the ability to make the move to multiple other positions. She followed up a rookie season that saw her win the Big Ten Freshman of the Year award by earning her second-straight All-America nod.

Parker continued to be one the most versatile players in the conference last season. She was a unanimous first-team All-Big Ten selection while averaging 3.53 kills/set on .264 hitting, 1.67 digs/set, 0.38 aces/set and 0.63 blocks/set.



"Jonni continues to develop her game. She has great range as an attacker," Rose said.



Joining Parker as potential right side players that can also make the switch to the outside are Hannah Flowers, a graduate student that transferred to Penn State from Memphis, and freshman Macy Van Den Elzen, the Pennsylvania Gatorade Player of the Year in high school last season.

"Hannah had a different role on her team at Memphis. I think she's a good attacker. We will see how she can do in the conference," Rose said. "Macy is a versatile player that could also be a fourth middle for us."

Lauren Clark is the only other returning outside hitter for the Lions. The sophomore played in 40 sets over 21 matches as a freshman. Rose noted her along with Oerther as the team's most improved players and that she may be the team's strongest hitter.

A transfer and a freshman could play key roles in the team's success this season. Anastasiya Kudryashova, a redshirt sophomore, comes to Penn State after spending two years at Rutgers, while Annie Cate Fitzpatrick comes in as a highly-touted rookie.

"Anastasiya is coming off an injury while she was at Rutgers. Getting her healthy and transitioning from playing middle to the outside is what we have been working on with her. I think she has potential to be a successful outside attacker in the Big Ten. She has good size and good touch on the ball." Rose said.

"AC is a six-rotation player," Rose said. "Although she's undersized, she plays hard. She will habe to develop the shots and knowledge necessary to play at this competitive level. A great deal of our success will be based on how she learns and what the rate of her knowledge curve is.".

DEFENSIVE SPECIALIST/LIBERO

White graduated and is now playing professionally in France, but the situation at libero is far from dire for the Lions. Jenna Hampton has put in two solid seasons in the back row and is ready to take over as the leader of the defense.

"Right now, Jenna is the player most likely to be at the libro position," Rose said. "She has the most experience and confidence."

Hampton was one of the team's top servers with 27 aces as a freshman but an injury prevented her from showcasing that part of her game last year. Now recovered, she could display that strength again this season.

Helping fill out the back row will be sophomore Macall Peed, junior Keatan Broughton and freshman Maddy Bilinovic. Peed played in 44 sets over 25 matches as a freshman, while Broughton is a transfer from West Virginia. Rose said he expects Bilinovic to transition into a larger role in the future. but that she will first need to adapt to the speed and physicality of the college game.

Also providing depth in the back row, including at the service line, will be sophomore Molly Russell and Sam McCool. Russell saw time in five matches last season.



CLOSING THOUGHTS

"Losing Kendall White and Keaton Holcomb to graduation is a big challenge, because those two passed the most number of balls for us," Rose said. "It will be interesting to see how we do there. Also, losing Tori Gorrell is a challenge because she had such a good year for us last year as an outside hitter. We'll see how we can replace the contributions that she made."

"We're all excited to start the season. It's been a long preseason. That's how I would refer to the August-Janurary timeline," Rose said. "The players are enthusiastic and excited about the opportunity to play some new opponents and see where they stand. From a coaching standpoint we are looking forward to seeing the development of some of our players It's been a challenging period of time, and it's great that everyone even gets an opportunity to play. We're appreciative of that opportunity and hope that the players embrace it and play really hard."

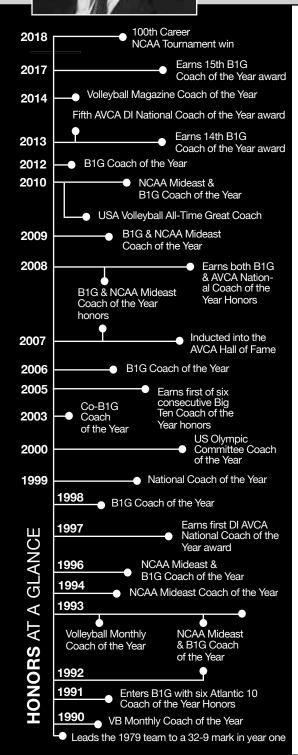
NITTANY LION COACHING STAFF



RUSS ROSE, COACHES & SUPPORT STAFF



42nd year | George Williams '75 Career record: 1.299-212



It's been more than four decades since Russ Rose arrived on campus in Happy Valley. Entering his 42nd season at the helm of the Penn State women's volleyball, his name has become synonymous with the pride and tradition of the storied program. The leader of arguably the nation's most elite women's volleyball program, his recordsetting seven NCAA national titles and 17 Big Ten championships speak directly to the confidence and character he's passed along throughout his career.

Few have come close to matching Rose's impressive win total, as he's collected victories at a staggering pace. Having never posted less than 22 wins in a season, his 1,299 career wins rank first all-time among NCAA DI head coaches.

As each year passes, his list of accomplishments continue to swell, but a quick snapshot of his legendary tenure might read something like this: The leader of a women's volleyball powerhouse who has kept his program among the nation's elite for 42 years, amassing a stunning career record of 1,299-212. He has guided his teams to a record-setting seven NCAA titles, including an unprecedented four consecutive championships from 2007-10. Along with 17 Big Ten titles, his program is one of only two women's volleyball schools to compete in all 39 NCAA Division I Women's Volleyball National Championship tournaments. He has produced multiple Olympians, four AVCA National Players of the Year, 14 Big Ten Conference Players of the Year and at least one AVCA All-American in 40-of-41 seasons. His student-athletes excel in the classroom as well, with an outstanding 199 Academic All-Big Ten selections and 12 Academic All-Americans, who have earned 19 selections.

>> HE PREFERS NOT FOCUS ON PERSONAL ACCOLADES

Rose is the first to tell anyone who asks that he prefers to place the focus on the student-athlete, rather than his own personal accolades. As both a coach and an educator, Rose's impact at Penn State runs much deeper than women's volleyball. He teaches a yearly course in coaching ethics that regularly meets capacity each fall. He has also opened up several cultural opportunities for his student-athletes, taking his teams on five foreign trips to five different countries in the last 19 years.

>> AMONG THE ELITE: THE WINNINGEST DI COACH OF ALL TIME

It seemed only fitting that Rose's 1,000th career victory came against Hawaii's Dave Shoji, who was the only other active DI head coach to reach the milestone mark. It was December 18, 2009 when the top-ranked Nittany Lions advanced to the NCAA National Championship match with a 3-1 win against the No. 12 Rainbow Warriors. Victory number 1,001 came just two days later as Rose guided Penn State to its third consecutive National Championship with a thrilling come-from-behind five-set victory against No. 2 Texas.

Another 132 wins later, Rose entered the fourth week of the 2014 season just one win shy of tying Shoji for first place on the list of winningest active Division I head coaches with 1,132 victories. After a 4-0 weekend at home, he moved into first place, ahead of Shoji with 1,136 career wins. The two went back and forth throughout the season, but Penn State's run to its seventh National Championship in 2014 vaulted Rose 11 wins ahead of Shoji, placing him firmly atop the active Division I career standings at the conclusion of the season.

Prior to topping the list of Division I winningest active coaches by victories, his .861 career winning clip ranked first on the percentage chart for several years. Now at the top of both lists, he's one of just two active NCAA Division I coaches to amass more than 1,200 career wins and one of four active coaches across all three divisions to join the 1,000 victories club.

>> HE'S WON SEVEN NATIONAL CHAMPIONSHIPS

After reaching the NCAA title match for two consecutive seasons from 1997-98, Penn State swept past top-ranked Stanford in the 1999 national final to earn the program's first NCAA Championship. It had been seven years since the Nittany Lions reached the field of final four teams when Penn State arrived in Sacramento, California for the 2007 national semifinals. Having already won their fifth consecutive Big Ten title with a perfect 20-0 mark in conference play, Penn State's group of four AVCA All-Americans helped the Nittany Lions to a thrilling five-set victory against Stanford for the program's second NCAA National Championship crown.

Rose's Nittany Lions improved upon 2007's result the very next season, winning their third national title to become the sixth women's volleyball program to win back-to-back championships and the fourth team to win it with an undefeated record. The 2008 team featured an entire starting front row of AVCA All-Americans, including National Player of the Year, Nicole Fawcett, who helped Penn State to a yet another perfect 38-0 record.

The Nittany Lions had won a record-breaking 111 consecutive sets on their way to the title before entering 2009 on a NCAA recordbreaking 64-match winning streak. Penn State had set the scene once again in 2009 with another 20-0 record in conference play, helped out by four returning All-Americans in Megan Hodge, Alisha Glass. Arielle Wilson and Blair Brown.

YEAR-BY-YEAR														
YEAR-BY-YEAR OVERALL BIG TEN BIG TEN NATIONAL FINISH YEAR W L W L FINISH														
YEAR			W	L	FINISH									
1979	32	9				None								
1980	34	11				13th, AIAW								
1981	44	5				NCAA Mideast Semi								
1982	26	15				NCAA First Round								
1983	36	10				NCAA Mideast Semi								
1984	30	6				NCAA Mideast Semi								
1985	31	5				NCAA First Round								
1986	38	5				NCAA Mideast Reg. Semi								
1987	27	9				NCAA First Round								
1988	36	4				NCAA First Round								
1989	34	7				NCAA First Round								
1990	44	1				NCAA Mideast Final								
1991	26	6	15	5	Second (tie)	NCAA Mideast Semi								
1992	28	4	19	1	First (tie)	NCAA Mideast Semi								
1993	31	5	18	2	First	NCAA Championship Final								
1994	31	4	17	3	Second	NCAA Championship Semi								
1995	27	8	14	6	Third	NCAA Central Reg. Semi								
		18	2	First (tie)	NCAA East Reg. Final									
1997	34	2	19	1	First (tie)	NCAA Championship Final								
1998	35	1	20	0	First	NCAA Championship Final								
1999	36	1	20	0	First	NCAA National Champions								
2000	30	6	16	4	Third	NCAA Pacific Reg. Final								
2001	22	8	14	6	Third	NCAA Second Round								
2002	25	8	14	6	Second (tie)	NCAA Second Round								
2003	31	5	17	3	First	NCAA East Reg. Final								
2004	29	3	18	2	First	NCAA West Reg. Semi								
2005	31	3	20	0	First	NCAA East Reg. Semi								
2006	32	3	18	2	First	NCAA West Reg. Final								
2007	34	2	20	0	First	NCAA National Champions								
2008	38	0	20	0	First	NCAA National Champions								
2009	38	0	20	0	First	NCAA National Champions								
2010	32	5	16	4	First	NCAA National Champions								
2011	25	8	16	4	Second (tie)	NCAA East Reg. Semi								
2012	33	3	19	1	First	NCAA National Semi								
2013	34	2	19	1	First	NCAA National Champions								
2014	36	3	18	2	Second	NCAA National Champions								
2015	28	6	15	5	Fourth	NCAA Regional Semi								
2016	24	10	13	6	Fourth	NCAA Regional Semi								
2017	33	2	19	1	First (tie)	NCAA National Semi								
2018	26	8	14	6	Fifth	NCAA Regional Final								
2019	27	6	17	3	Second (tie)	NCAA Regional Final								
Total	1,299	212	504	76	17 titles	42 seasons (.860)								
						7 NCAA titles								

Back-to-back national titles proved not enough for the Nittany Lions, who became the first team in Division I women's volleyball history to win three in a row with a come-from-behind triumph against No. 2 Texas in the 2009 national final. Along the way, Rose guided Penn State to a 38-0 record for the second-straight season, helping the team extend its record-breaking streak to 102-consecutive matches, a feat that has never been accomplished by any other team in NCAA women's volleyball history. He also mentored Hodge to AVCA National Player of the Year honors.

Aside from those who believed Penn State's luck had run out, the Nittany Lions were unfazed and

Rose was inducted into the AVCA Hall of Fame, held in conjunction with the 2007 NCAA National Championship in Sacramento, California.

began a quest for a fourth-straight NCAA National Championship in 2010. In an unfortunate turn of events early in the season, Penn State's record-breaking winning streak came to an end at 109 consecutive matches. Stanford, the last team to defeat PSU in 2007, upended the Nittany Lions September 11, 2010 in the Nike Big Four Classic.

The Nittany Lions regrouped and won their eighth-straight and 14th overall Big Ten title to earn an automatic berth to NCAA Tournament. Proving unstoppable through tournament play, Penn State stormed past Texas in the national semifinal before capturing a 3-0 win against No. 8 California for an unprecedented fourth consecutive crown.

Just two seasons passed before the Nittany Lions were back in the NCAA final match, this time on the heels of their 16th Big Ten title in program history. Penn State was taking on fellow conference opponent Wisconsin in the first-ever all Big Ten title match in 2013. Penn State held off the Badgers in four sets to earn the program's sixth NCAA National Championship. Seniors Deja McClendon, Ariel Scott, Katie Slay and Maddie Martin rounded out their careers with two NCAA National Championships and a total of 10 AVCA All-America honors between the four of them.

With such key departures, many counted the Nittany Lions out of contention for the 2014 NCAA National Championship. Led by AVCA DI National Player of the Year Micha Hancock, the Nittany Lions pushed past top-ranked Stanford in the national semifinal before sweeping BYU to win its seventh NCAA National Championship.

Penn State's seven NCAA national championships stand as the second most of any women's volleyball program in history. With Rose at the helm of the program for all seven titles, he's the only Division I head coach in NCAA women's volleyball history to collect seven crowns at one school.

>> HE'S A GREAT DANCER

The Nittany Lions are one of only two NCAA Division I women's volleyball programs to compete in all 39 NCAA Championship postseason tournaments since 1981. In tournament play, the Nittany Lions own a 104-32 all-time record, having made 13 appearances in the final four.

Since 2007, Penn State has made more appearances in the NCAA national semifinals than any other program. PSU has participated in eight of the last 13 final fours.



In 2014, Penn State's renowned Berkey Creamery unveiled a new "Hall of Fame" ice cream flavor, Russ "digs" Roseberry in honor of Coach Rose.

Having never lost a first round matchup, the Nittany Lions are regular contenders in the later rounds of the event. Rose has guided his tournament teams to a total of 10 appearances in the NCAA national final. In the 2014 NCAA national final, Penn State captured a straight-set victory against BYU for its sixth NCAA National Championship in a span of eight years. PSU has not lost an NCAA title match since 1998. The BYU victory also marked the third time in history Penn State swept its national final opponent.

>> BY THE NUMBERS

Among all the victories, honors, title and awards, perhaps one of the most astounding set of numbers is Penn State's impressive home court record at Rec Hall. Rose has guided his teams to a total of 17 undefeated regular-season slates at home. The Nittany Lions have also put together a combined home court record of 655-42 across all 41 years of women's volleyball at Penn State, including a 287-24 record in home matches against current Big Ten opponents under the direction of Rose. Only one current Big Ten school has been able to top Penn State more than three times at home since joining the conference in 1991.

To date, Rose has guided his teams to no less than 22 wins per year, while also earning 30 or more wins in 27 seasons. Averaging it out, Rose's teams win 31.7 matches per year, while surrendering less than six losses (5.1) per season.

Rose's year-end finishes include: 39 consecutive trips to the NCAA Tournament, wins in every single first round matchup, 10 national final appearances, 12 trips to the national semifinals and seven National Championships. In conference action, he guided his teams to eight consecutive Atlantic 10 championships from 1983-90, while also earning 17 Big Ten titles since joining the league in 1991.

>> COACHING HONORS

Across his tenure as head coach, Rose has been honored with a plethora of coaching awards. Most recently, Rose was honored as the Big Ten Coach of the Year in 2019. That award was not the first for Rose, who's earned National Coach of the Year honors five times and Big Ten Coach of the Year laurels on 16 occasions. Rose has also earned both national and conference Coach of the Year awards in the same season three times during his career..

In 2007, Rose was one of three coaches inducted into the America Volleyball Coaches Association (AVCA) Hall of Fame. In the same year, he was also honored as the AVCA DI National Coach of the Year, the AVCA Mideast Region Coach of the Year and the Big Ten Coach of The Year. In 2008, Rose repeated with the same trio of prestigious honors.

From 2005-10, Rose earned six consecutive Big Ten Coach of the Year awards, while also earning the back-to-back national recognition in 2007 and 2008. In the last 16 years, he's been voted the Big Ten Coach of the Year 10 times, receiving two-straight selections from 2012-13. Additionally, Rose has earned AVCA Regional Coach of the Year honors a total of 11 times.

Prior to the Big Ten Conference, Rose earned Atlantic 10 Coach of the Year honors six times, while guiding his teams to eight consecutive championships. In seven seasons of round-robin play, the Nittany Lions never lost a conference match, putting together a string of 49 consecutive wins before heading into the Big Ten Conference in 1991.

>> HE HAS AN ICE CREAM FLAVOR

In 2014, Penn State's renowned Berkey Creamery unveiled a new "Hall of Fame" ice cream flavor named after Rose. The flavor, Russ "digs" Roseberry, joins the creamery's lineup of "Hall of Fame" permanent flavors, which pay tribute to Penn State people and institutions that have had significant impact on the university and wider community.

The ice cream variety is made with black raspberry puree, whole strawberries, red raspberry sauce and Wilbur's chocolate in a strawberry base. The addition of Rose's flavor marked the first time in more than 20 years that the Berkey Creamery released a "Hall of Fame" flavor, with the last release being "Peachy Paterno" in honor of Joe Paterno.

>> INTERNATIONAL INVOLVEMENT & OTHER NOTABLE AWARDS

Throughout his career, Rose has been called upon to share his expertise with the coaches and players who represent the United States in international competition. Rose served as head coach of the United States men's team, which won the bronze medal at the 1985 Maccabiah Games, and the United States women's silver medal team in the 1981 Maccabiah Games. He won bronze medals as an assistant coach of the women's team in the 1982 National Sports Festival and as the East women's head coach at the 1983 Festival.

In 1989, he was an assistant coach with the United States men's national team for an exhibition series with Canada and the Soviet Union.

In 1990, Rose worked with members of the men's national and developmental teams during training camp in San Diego. In 1993, he assisted in the U.S. men's matches with Canada and the women's team against China. He also assisted the U.S. men as they prepared for the 2000 Olympics in Sydney.

In the summer of 2002, Rose assisted the U.S. men's team on a 13-day tour of Italy where they competed against the world's top teams, including Brazil, Italy, Yugoslavia, Russia and Holland. In 2014, he went with the U.S. men's team to the World League matches against Bulgaria.

He also served as team manager for the U.S. men's team at the Four Nations Tournament in Leipzig, Germany, in May of 2008. Rose was also inducted into the National Jewish Sports Hall of Fame in 2010.

In June 2011, Rose served as the team leader to the U.S. Women's National Team at the Montreux Volley Masters in Montreux, Switzerland. He joined former Nittany Lions, Megan Hodge, Alisha Glass and Nicole Fawcett. The squad went 2-1 in pool play and finished fourth overall.

An instructor in the USVBA coaches certification program, Rose has previously served as a national referee and evaluator and state director for volleyball for the Special Olympics. In 2005, USA Volleyball named Rose one of their All-Time Great Coaches, making him the first Big Ten coach to ever receive the honor.

An active clinician, Rose also coached professional men's volleyball in the Superior League in Puerto Rico in 1976 and has continued to do clinics on the island as well as in the United States and

Europe. Rose was also member of the NCAA Division I Volleyball Committee for six years and the NCAA representative to the United States Volleyball Association Rules Committee.

Rose was selected as the recipient of the 2013 Honorary Penn State Alumni award. A prestigious honor, the Honorary Alumni Awards are presented to individuals who are not Penn State graduates, but have made significant contributions to the welfare, reputation and prestige of the institution. The award is only given when the Alumni Association wishes to honor an exceptional person.

>> A ROSE IN HAPPY VALLEY

Rose graduated from George Williams College in 1975, having played volleyball on the school's 1974 National Association for Intercollegiate Athletics National Championship team.

Following graduation, Rose remained at George Williams for two

MILESTONE VICTORIES vs. Navy Sept. 21, 1979 vs. Southern Conn. **50** Oct. 18, 1980 vs. GWU 100 Oct. 24, 1981 vs. West Virginia 200 Nov. 17, 1984 300 vs. Duquesne Sept. 3, 1988 vs. Southern Illinois 400 Oct. 29, 1990 vs. Rutgers **500** Sept. 3, 1994 600 vs. Illinois Oct. 3, 1997

vs. West Virginia

Sept. 15, 2000

vs. Rutgers

Sept. 3, 2004

vs. Michigan State

vs. Hawaii

Dec. 17, 2009

vs. Michigan

Sept. 28, 2013

vs. Michigan State

Sept. 30, 2016

Sept. 21, 2007

700

800

900

1,000

1,100

1,200

years as a part time coach, helping the women's team win two state titles, as well as a sixth-place finish in national competition.

also served as an assistant for the men's team that won the NAIA national championship in 1977.

In 1978, he completed his master's degree at Nebraska, while also serving as the defensive coach for the Cornhuskers.

While writing his thesis on volleyball statistics, he led the junior varsity team to a two-year varsity mark of 52-

After leaving Nebraska, Rose had plans to continue his postgraduate education at BYU before a last minute change of plans brought him to Happy Valley.

"I was accepted at BYU to get my EdD," Rose said. received a teaching assistantship. I was ready to go. I met with the resident bishop and then I was offered the Penn State job."

It was 1979 when Rose arrived on campus, set to take the reigns of the women's volleyball program from legendary Penn State men's and women's volleyball head coach Tom Tait.

"I had just turned 25," Rose said. "I was happy I had a coaching job, I didn't know what I didn't know. I didn't have an office. I didn't have a telephone, I didn't have anything. I had 16 or 18 classes to teach a year, no assistant coach. I thought I had a good deal."

His first career victory at Penn State came September




In 2013, Rose was named an Honorary Penn State Alumni. In honor of earning one of Penn State's most prestigious awards, he was presented with an engraved bench outside Rec Hall.

21, 1979, when Rose guided the Nittany Lions to a 2-0 (17-15, 15-13) win against Navy in the season opener at the George Washington Invitational.

Rose led the 1979 Penn State women's volleyball team to a 32-9 overall record in his first season at the helm of the program. The result of a successful season? A \$400 raise.

Rose married Lori Barberich, a former three-time All-American at Penn State, in 1986. Together, they have four sons, Jonathan, Michael, Christopher and Nicholas.



The Rose family: Nicholas, Christopher, Lori, Coach Rose, Jonathan and Michael.

Russ Rose has taken Penn State from the regionally competitive level to that of an NCAA power since he took over the Penn State women's volleyball program in 1979. The development has been complete and successful, because of excellent talent and an equally sound method. The following is "the Russ Rose coaching philosophy."

COACH'S ROLE

"I believe the coach has numerous roles that require constant review and attention. First, and foremost, is the recruitment of quality student-athletes. With effective coaching, athletes have always been the key to a team's success."

"Secondly, we as a staff have to relate to the players what we feel is important for their growth and success. All the knowledge in the world will prove to be useless if we can't prepare our team for competition. We've shown this to be one of our strengths. I have great confidence that Katie, having played for me as well as Dennis and Chris understand me and the program. I know they will do whatever it takes to help the players improve and pursue their dreams."

"Third, we have to prepare the team, physically, tactically and mentally. The physical preparation is easy, as the entire Penn State environment encourages the pursuit of excellence as shown by our years of high finishes in the Director's Cup results. The fact that all of our fall sports teams have won Big Ten titles more than reinforces that school of thought. The mental aspect of our players' development is one of the areas that I feel has separated us from our competition. We are committed as a group to reaching the highest levels possible - year in and year out. The team understands the need to be accountable, and I'm not hesitant to get their focus headed in the right direction."

"Certainly our time in the Big Ten has demonstrated to us the importance of making sure that the players are aware of what is going to be expected of them in a conference as strong as the Big Ten. It's been the strongest conference in the country as determined by the RPI and has led the nation in attendance for a number of years."

"Outside the Big Ten, we commit to play a competitive non-conference schedule. We continually strive to meet teams during the regular-season that have advanced in the national championship playoffs. It is a goal of mine for Penn State to always be in the top five in strength of schedule. We reached that goal in 2018 as we finished at No. 5 in the RPI."

"I contend that the best way to see where our team is and where we aspire to be, is to play the nation's best teams. Our administration has allowed us to compete annually for the national championship. Universities enable teams to compete for the national championship. I have been blessed to have an administration that possessed the vision to support our program and I feel we have been able to deliver. It starts at the top with a University President and Athletic Director and staff who guide and assist the program."

"I think our role here is to attract the type of player who wants to be at Penn State, understands what we are about and knows what it will take to fit into our program. I refuse to be in the position where we are going to be saying one thing to get a player interested in Penn State and then change our story once the athlete arrives on campus. I am interested in players who are willing to be up front, committed and passionate in what they see in their own development and what we can do to help them succeed. I want players that want to be at Penn State rather than telling players what they

"In turn, players must be willing to commit to the process and accept the culture of our program. They must work to be the best they can be every day in training, at practice and in matches. When those things happen, the results speak for themselves. It is a collaborative effort. Every team is different and has its own methods and paths to follow with the ultimate goal of being successful."



"Over the years I have been contacted by numerous schools as well as the U.S. National Team and foreign professional teams regarding vacant coaching positions, however I feel that the support I receive from the administration at Penn State is perfect for me, and I have no interest in coaching anywhere but Penn State. The opportunity to work and travel with our men's and women's national teams is perfect and it has allowed me to see the best volleyball played in the world."

TEAM PLAY

"Team play really deals with volleyball being the ultimate team sport. The last few years, we've not only had outstanding talent but we've had a great team spirit. Talent can get you only so far. If players aren't working together and committed to achieve great things, sacrificing and willing to embrace the needs of the team, then the team isn't going to shine. I can't guarantee recruits that we're going to win a conference championship or play for a national championship, albeit our goals should be along those lines. I guarantee them they're going to get better, be treated fairly and will receive an opportunity to play. We have multiple players in the USA program and that showcases our product."

"The team that is willing to emphasize the pursuit of excellence at its own personal expense is the team that most often succeeds. Our success over the years, where we have won numerous conference titles and advanced to the national semifinal and championship matches, continues to reinforce these beliefs. The seven national championships are clearly the icing on the cake. A national championship does not validate a coach, a player or their program and its alumni. It highlights the efforts of many and allows the community to celebrate the actions of the team. Our goal is to remain at that level and even if we fall short, we know that we are in the game. The pursuit is the challenge and getting to the final match is the reward."

FUNDAMENTALS

"Fundamentals and the player's development of them are the most important aspect of the game. The game is played by players who have to be able to execute the basic skills of the game. We try to recruit student-athletes who are great volleyball players but the game always comes down to the execution of the core fundamentals."

"I will not sacrifice the time necessary to develop a strong foundation. This is where a team's discipline and confidence is first introduced and developed. Our commitment to each team is for every one of our players to be challenged to become the best they can be every day. I know our players are constantly improving their game here. I can't guarantee victories but I can guarantee a player will improve at Penn State, and that is evidenced by the number of athletes who have received individual awards or chosen to further their careers with the national team or receive the opportunity to play professionally. The fact that no school has more players playing professionally speaks for the training they receive.

TEAM DEFENSE

"Team defense is always an area we pride ourselves on and has always been one of the staples of our program. The pursuit of the ball in a game can only occur through preparation and repetition. I believe that everyone in the program has to rally around certain principles. At Penn State, we play hard, controlled defense, which means every player pursues every ball or they are taken out. I believe if you train hard, then the game itself begins to appear easy. If a player starts making decisions on what ball they think they can get and what they think is somebody else's ball, that's when we try to make some adjustments and get someone else involved in the play. Our defensive philosophy is to keep every ball in play - every day of each season in practice as well as games. I believe we have shown this works over the long haul. Defense and winning are an attitude and we attempt to do the latter by emphasizing the former. I feel our defense and grit in multiple title matches was the key to our victories."

STUDENT-ATHLETE

"The term student-athlete is a very valid one here at Penn State and in the Big Ten. We recruit not only quality athletes, but quality students as well. There is no question in my mind that the well-rounded individual will be better prepared to deal with the numerous challenges faced in life. The programs available at Penn State are geared for success. The opportunity to pursue your potential, both academically and athletically, is in place and working well at Penn State. The student support services at Penn State and the job Jim Weaver does with our team is outstanding. It is a reflection of the entire athletic department's commitment to provide the necessary services for the student-athletes to pursue and achieve their dreams."

"I expect a commitment both to academics and athletics. I take great pride in the fact that every young woman who has entered our program and completed her playing eligibility has received or is working toward her degree. Rankings of the 31 athletic programs on campus reveal that the women's volleyball team annually posts one of the highest cumulative grade-point averages. With proper emphasis on the importance of maintaining high academic standards, I know we will achieve continual success. At Penn State, we have had the most members of the Academic All-Big Ten team as a sport and an institution since joining the conference, and we take great pride in always have two or three academic All-Americans each year. That speaks volumes about our student-athletes as well as our academic advising staff."

THE BIG TEN CONFERENCE

"The Big Ten, in my opinion, continues to be the strongest conferences in the country in both fan support and performance. It is a conference that is totally committed to the pursuit of excellence. The opportunity to play volleyball in the Big Ten truly enhances our program. The excitement generated by the athletes and fans at matches is great for the sport. It continues to be a great environment in which to compete. The conference has been ranked No. 1 in the volleyball RPI ratings since 1998 and has been a national leader in attendance the past ten years Additionally, no conference has had more teams advance to the final four."

PENN STATE UNIVERSITY

"Penn State as a school has been very fortunate and good for women's volleyball. I don't think there is another school in the country that has the support of everyone from the president of the university and the athletic director, to the residents of State College. Our players really reap the benefits of being at Penn State. I am extremely optimistic on the future of Penn State women's volleyball and there is no place in the country I'd rather be than Penn State. The community has supported us during our development and the university's commitment is to be the best in everything it offers, from academics and research to music and the arts as well as athletics."

RECRUITING

"Recruiting is the life blood of a program and a team. It is our goal to encourage quality student athletes to visit Penn State with their parents to get a realistic view of what is really entailed with what we refer to as the 'Penn State Experience.' The campus, the environment and face of State College truly separates us from many of the other schools in the country as we exemplify the meaning of a 'college town.' The chemistry that exists between the team members is what has kept us competitive and the energy that exists between the university and the town of State College keeps the juices flowing. We want players that want to make a commitment to be the best that they can be. We also want players to be aware of the fact that I am looking for a level of accountability from them as well. I'm not looking for a situation where I'm going to spend 24 hours a day, seven days a week trying to monitor their lifestyles or get involved in preventing them from having a good time. I believe the college experience at this time in their lives is the greatest opportunity to have fun and explore. I think you live hard and play hard and at Penn State, the students have a great opportunity to have fun in multiple areas."

STAFF

"I feel great about our staff. Some people would think that having people who are from their alma mater would be a negative but I see it as a positive. It's a positive thing to have people with experience involved because they know in this program, they are going to be encouraged to have an opinion and their opinions are going to be heard. I respect what my former players have to say and the players can turn to them and get good feedback and not be dependent on having to interact with me all of the time. An additional benefit that is important in our philosophy is that we try and look at the strengths of the players and how best to get them to contribute as well as continue to meet their goals. We think it's a tremendous bonus."

"I am thrilled to have Katie Schumacher-Cawley return to Penn State as an assistant. She was a terrific student-athlete here for both women's volleyball and women's basketball, and has had an extended career as a head coach at both the University of Illinois-Chicago as well as a season at Penn. Katie brings a great awareness of the history and the demands of being a Penn State women's volleyball student-athlete. She will make great contributions in working with the players with their transition to college as she is a person that the players will naturally gravitate towards. I have great confidence that she will be able to share with the players about being a student-athlete and being a young women, and contributing to our program."

"One of the great things about Dennis Hohenshelt returning as an assistant is that we have worked together before. We know each other's strengths and weaknesses. I have a great confidence in Dennis and his abilities to work with the players. I believe he is a far smarter coach from his five years as a head coach at Virginia, and I think those years and experiences will make him even more valuable to the Penn State volleyball community."

"We're one of five schools in the country who have had a men's and a women's team that have won a national championship in volleyball and the only school outside of California and Hawaii that can make that claim and I think it's terrific that volleyball is on the map here year round. The interaction between the men's and women's programs here is exceptional. Both schools winning the national title's during the same academic year allow the sport to be recognized nationally and valued here by our many fans and the great student support."

BOOSTER CLUB

"Our Booster Club has been outstanding with everything we've asked them to be involved in. They funded our five foreign trips (Cuba, Italy and Brazil and Europe), pay for our banquet and support us at home and on the road. They also provide a welcoming environment for the players away from home where they can go for dinner and can interact with people who are supportive of the program. The Boosters are incredibly welcoming. I always get comments from parents of recruits about how welcoming everyone is. I think that's a part of Penn State and State College and it's been a big part of our program. The program has a lot of moving parts, but we are lucky that they are all moving in the right direction."

IN THE COACHING RANKS AFTER PENN STATE

Head coach Russ Rose has produced many of the nation's top players in his 42 years at the helm of the Penn State program. However, his players and staff don't end their paths once they graduate or move away. A great number of Nittany Lion alumni have successful professional volleyball careers and are also pursuing coaching careers at high schools, clubs and universities across the country. Listed to the right are the names of former staff members and student-athletes who have entered the coaching ranks after spending time at Penn State.

After three seasons as an assistant coach at the University of Texas at San Antonio, two-time national champion Dominique Gonzalez was hired as an assistant coach at Michigan State in January 2020. Gonzalez wrapped up her career at Penn State ranked fourth on the Nittany Lion career digs list with 1,474 all-time.

Stanford head women's volleyball coach Kevin Hambly announced the hiring of Alisha Childress (Glass) as an assistant coach on January 18, 2019. Childress helped the Cardinal win the 2020 national title. She was a three-time All-American setter while leading Penn State to three consecutive national titles (2007-09).

In conjunction with Penn State's 50 years of Women in Sport celebration during the 2014 season, the Nittany Lions hosted the first-ever Penn State Alumni Classic. The tournament featured four opponents who were all former Nittany Lions including: former Eastern Illinois head coach Kate Price (2008), former DePaul head coach Nadia Edwards (2001), former University of Illinois-Chicago head coach Katie Shumacher-Cawley (2002) and East Carolina's Julie Torbett (1990).



2014 were honored during the intermission.

All Penn State women's volleyball alumni attending the 50th Anniversary of Women in Sport celebration in











Steve Aird Lindsay Anderson Erin Appleman Fatima Balza Lori Barberich Shannon Bortner Bonnie Bremner Blair Brown Kris Brown Jen Burdis Kevin Burch Lauren Cacciamani Laura Caraway Kristen Steadman Chris Carter Maggie Case Christy Cochran Colleen Cody Owen Conroy Tracy Coon Ellen Crandall Kaleena Davidson Ron Davis Alyssa D'Errico Abby Detering Darcy Dorton Craig Dyer Tomuke Ebuwei Nadia Edwards JoAnne Ellwell Tabitha Eshleman Julie Firth Carol Ford Alex Fortna

Lacy Fuller Alisha Glass Jay Goddu Dominique Gonzalez Emily Gerega Maggie Harding Cindy Harris Jess Hayden Nikki Higly Kevin Hodge Dennis Hohenshelt Roberta Holehouse Laura Holloway Kirk Hoover Adam Hughes Tina Huisenga Erin Iceman Michelle Jaworski Samantha Johns Katie Kabbes Angie Kammer Vida Kernich Leanne Kling Taylor Krause Kim Kumfer Marcia Leap Stevie Lieber Ali Longo Laurie Lokash Deja McClendon Julie Miller Amy Morris Stevie Mussie John Perry

Heidi Pilecki Clare Powers Kate Price Salima Rockwell Heidi Rottinghaus Chris Rose Shawn Sangrey Cassy Salver Mike Schall **Ariel Scott** Carrie Schonveld Jen Schuller Katie Schumacher Hilary Sexton Megan Shiflett Patty Skadeland Katie Slay Erika Spencer Josh Steinbach Susan Svensen Parker Thompson Heather Tice Jesse Tupac Jessica Ullrich Darren Van Horn Melissa Walbridge John Wasielewski Samantha Weakland Arielle Wilson Teri Wroblewski Teri Zemaitis

Ashley Peterson



COACHING RESUME

PENN STATE

2018-Pres. - Assistant Coach 2017 - Volunteer Assistant Coach 2006-2011 - Assistant Coach

VIRGINIA

2011-13 - Head Coach (69-88) Eight All-ACC selections 2013 ACC Freshman of the Year 2015 East Coast Freshman of the Year

PENN STATE MEN'S VOLLEYBALL

1996-2006 - Assistant Coach

JUNIATA

1996 - Head Coach (18-8) 1994-95 - Assistant Coach

HUNTINGDON (PA.) HIGH SCHOOL

2001-03 - Assistant Coach

Dennis Hohenshelt rejoined the Penn State women's volleyball staff as a volunteer assistant prior to the 2017 season and then was promoted to assistant coach prior to the 2018 season. Hohenshelt spent 16 seasons at Penn State with the men's and women's volleyball teams prior to a five-year stint as the women's volleyball coach at Virginia.

Hohenshelt spent the 2017 season as the volunteer assistant coach for the Nittany Lions, and was a key component to Penn State's NCAA Tournament semifinal run. The team then went 53-14 and advanced to back-to-back NCAA Regional Finals in the two seasons since he was promoted to his current assistant coach position.

Prior to his return to Happy Valley, Hohenshelt spent five seasons as the head coach at the University of Virginia, being named head coach in January 2012. Hohenshelt led the Cavaliers to three .500-plus seasons, in both ACC play and on the season.

In his second season at UVa, the Cavaliers doubled their win total from the previous season and finished with an 18-14 record and an 11-9 record in ACC play. The Cavaliers' 18 overall and 11 conference wins were the most since 2007, when the team finished 18-13, 13-9 ACC.

Under his direction, the Cavaliers had eight All-ACC selections, the 2013 ACC Freshman of the Year, 2015 East Coast Region Freshman of the Year and four All-ACC Freshman team honorees. Virginia also had its first AVCA All-American since 2007 when Lauren Fuller was named to the honorable mention team in 2015. Additionally, four Hoos claimed AVCA All-Region accolades during Hohenshelt's tenure.

Before taking the reins at UVa, Hohenshelt was an assistant coach with the Penn State women's team for six seasons after spending 10 campaigns with the Nittany Lion men's team.

With the women's program at Penn State, which won four consecutive NCAA titles from 2007-10, Hohenshelt was involved in match preparation, player development and recruiting. He helped guide Arielle Wilson to set the NCAA Division I record for career hitting percentage at .468 and earn 2007 Big Ten Freshman of the Year and University Park NCAA Regional Championship Most Outstanding Player honors.

Hohenshelt helped the Penn State men's team to the 2006 National Championship match for the first time in 11 years and assisted in recruiting the core of the 2008 team that won the NCAA crown.

During Hohenshelt's tenure, the women's program compiled a 199-18 (.917) record, while the men's team went 237-82 (.743) with Hohenshelt on staff.

A native of Harrisburg, Pennsylvania, Hohenshelt received his bachelor's degree in secondary education and social studies from Juniata College in 1993, where he led the Eagles to consecutive Eastern Intercollegiate Volleyball Association (EIVA) titles in 1992 and 1993 and earned Most Valuable Player honors his senior year.

Hohenshelt began his coaching career as an assistant coach at Huntingdon (Pa.) High School from 1993-95 and was an assistant at Juniata from 1994-95. After being promoted to head coach in 1996, he led the Eagles to an 18-8 record and a second-place finish in the EIVA Division III Tournament.



He currently resides in State College with his wife, Tara, and three children, Jacob, Reese and Axl. Tara, formerly Rowlyk, was a four-year defender for the women's lacrosse team at Penn State. She helped lead the Lions to the 1995 NCAA National Semifinals and the quarterfinals in both 1996 and 1997.



COACHING RESUME

PENN STATE

2018-Pres. - Assistant Coach

\mathbf{PENN}

2017 - Head Coach (12-11)

ILLINOIS-CHICAGO

2009-16 - Head Coach (113-135)

2014 Horizon League Player of the Year 2015 Horizon League Player of the Year

2003-19 - Assistant Coach

ILLINOIS

2002 - Volunteer Assistant



Katie Schumacher-Cawley, a two-time All-American and a member of Penn State's 1999 National Championship team, recently finished her second season as an assistant coach on the Nittany Lions' women's volleyball staff. She returned to State College after serving as a head coach for the previous nine seasons at Penn and Illinois-Chicago (UIC).

Penn State advanced to the NCAA Regional Final in each of the two seasons that Schumacher-Cawley returned to Penn State, finishing sixth in the 2018 national rankings and seventh in 2019. Seven Nittany Lions combined for 11 All-America honors as the team went 53-14 over those two seasons.

During the 2017 season at Penn, Schumacher-Cawley led the Quakers to a 12-11 record, while going 7-7 in Ivy League play. The seven wins in the Ivy League were the most by a Penn head coach in their first year. She also guided the Quakers to notable conference wins, including defeating Yale for the first time since 2010.

Prior to her tenure at Penn, Schumacher-Cawley spent 14 years coaching at UIC, including eight as the head coach (2009-16). She recorded 113 wins as the Flames' head coach, which is third on the program's all-time list, and oversaw UIC's run to the Horizon League Championship match and a runner-up finish in 2012.

While at UIC, she mentored a two-time Horizon League Player of the Year in Stephanee Yancy (2014 & 2015), along with 11 All-Horizon League selections and three Horizon League All-Newcomer Team recipients.

A 2002 graduate of Penn State, Schumacher-Cawley helped lead the Nittany Lions to the 1999 NCAA Women's Volleyball Championship, the program's first national title, and three Big Ten Conference crowns during her career. She was a two-time American Volleyball Coaches Association (AVCA) All-American, three-time All-Big Ten selection and three-time AVCA All-Region selection. Schumacher ended her career with 1,310 kills, 772 digs and 299 blocks. Schumacher-Cawley also played basketball for the Lady Lion Basketball team in 2001-02.

A Chicago native, Schumacher-Cawley played volleyball and basketball at Mother McAuley High School and led the Mighty Macs to state and national titles in volleyball. She was inducted into both the Girls Catholic Athletic Conference (GCAC) Hall of Fame and the Catholic League Hall of Fame in 2003. In 2008, a resolution in the Illinois House of Representatives congratulated Schumacher-Cawley for her achievements. On October 15, 2008, she was inducted into the prestigious Chicagoland Sports Hall of Fame for her contributions to the sport of volleyball as an athlete and a coach. She was part of a class that also included Pro Football Hall of Famers Dick Butkus, Gale Sayers and Marv Levy; Chicago Cubs great Andre Dawson and Chicago Mayor Richard M. Daley.

Schumacher-Cawley earned her Bachelor of Arts in communications from Penn State in May 2002. She is married to Mike Cawley, who was a James Madison University football student-athlete from 1993-95, and they have three daughters, Stella, Nora and Shea.





Jeremy Garcia enters his first season as a volunteer assistant coach with the Penn State women's volleyball program. He arrives after spending four years working with the University of Texa team as a student manager/volunteer assistant while pursuing his undergraduate degree.

During his time working at Texas, the Longhorns were a perenially nationally-ranked team. They won four straight Big XII titles and were a two-time NCAA Regional finalist.

In addition to his work with Texas, Garcia was an assistant coach with the Austin Junior Volleyball program from 2017-20. He helped guide teams to a USA Volleyball Girls' Junior Nationals bronze medal in 2018 and to a fifth-place finish in 2019.

Garcia earned a bachelor's degree in business administration from Texas in 2020.



SCOTT CAMPBELL ATHLETIC TRAINER 10th year | Penn State '09

Scott Campbell enters his seventh season with Penn State women's volleyball. His duties include injury and illness assessment, rehabilitation, therapeutic treatments and various manual therapies, as well as working closely with the team physicians and strength and conditioning staffs.

Campbell arrived at Penn State after serving as a graduate assistant at LSU. Prior to his tenure at LSU, he was a summer intern with the Chicago Bears in 2007 before spending time as a seasonal intern from 2008-10.

Campbell earned his bachelor's degree in athletic training from Penn State University. He later earned a master's degree in sciences and sport pedagogy while working in the athletic department at LSU.

He is a member of the National Athletic Trainers' Association (NATA) and is BOC certified. He currently resides in State College.



BRIAN TORON DIRECTOR OF OPERATIONS 1st year | Delaware '15

Brian Toron is in his first year as the director of operations for the Penn State women's volleyball team. He arrived in State College after spending the past two seasons as an assistant coach at Hofstra.

Hofstra went 42-20 overall and 23-9 in the CAA during the two seasons with Toron on staff. In his first season as an assistant coach, the Pride went 25-8 overall and earned a berth in the NCAA Tournament after winning the CAA regular season and Tournament titles. It was the team's first CAA title since 2014.

Prior to his time at Hofstra, Toron worked as a technical coordinator with the Northwestern volleyball team.

Toron began his coaching career at Delaware, where he served in a variety of roles from 2014-2016. He started as a volunteer assistant before moving up the coaching ladder to become the director of volleyball operations for a year before being named the interim head coach during the 2016 campaign. After being named the interim head coach, Toron led Delaware to a 10-3 record and a spot in the CAAChampionship match.

Toron has extensive experience with USA Volleyball as he works with the A2 HP program.

Toron earned his degree in political science from Delaware in 2015.



CAM DAVIDSON Performance Enhancement 12th year | Wyoming '05

Cam Davidson began working as the coordinator of sports performance for Penn State in 2010.


Davidson graduated from the University of Wyoming in 2005 with a bachelor's degree, and then received his master's degree from Marshall University in 2006. Upon graduation, Davidson served as an assistant sports performance coach at Clemson University.

Prior to his work at Penn State, Davidson was the director of sports performance at the College of Charleston from 2007-09.

As the coordinator of sports performance. Davidson works with men's hockey, women's volleyball and track and field. He is originally from Salida, Colorado.

Davidson, is married to former Penn State women's volleyball player Kaleena Davidson. The two reside in State College with their daughters. Ansley and Adalyn.

MEET THE TEAM



2020-21 NITTANY LIONS



HANNAH FLOWERS

6-3 • Graduate Student • Right Side • Master's in Accounting Wildwood, Mo./Lafayette

CAREER

Two-time All-AAC selection (first team in 2019, second team in 2018)...Three-time AAC All-Academic Team honoree.

2019 • JUNIOR SEASON (AT MEMPHIS)

Voted first-team All-AAC...Was a Preseason All-AAC selection...Won one AAC Offensive Player of the Week award (10/21)...Appeared in 106 sets while playing in 27 of the team's 28 matches, including 23 starts...Hit .325 with 375 kills, 48 aces, 69 digs and 64 blocks...Had 22 matches with double-digit kills, including a season-high 22 in a five-set win over UConn (10/18)...Tallied a season-high seven aces in a four-set win over UT-Martin...Earned a spot on the AAC All-Academic

2018 • SOPHOMORE SEASON (AT MEMPHIS)

Earned a spot on the All-AAC second team... Played in all 114 sets over 20 matches, including 29 starts...Led team in kills (373) and service aces (45)...Ranked among American Athletic Conference statistical leaders in kills (6th), hitting percentage (14th) and aces (2nd)... Improved her hitting percentage to .264 from

.210 as a freshman...Improved her kills output by over 100 from her freshman campaign...Had 23 matches with double-digit kills...Put together two 11-Posted seven double-doubles of kills and digs... Ranked second on the team with 75 total blocks... Logged a season-best 20 kills three times vs. Ole Miss and SMU twice...Earned a spot on the AAC All-Academic Team.

2017 • FRESHMAN SEASON (AT MEMPHIS)

Appeared in 99 sets while playing in 27 of the team's 32 matches, missing five with an illness... Led team with 257 kills and ranked third on the team with 56 total blocks...Added 28 digs...Had 12 matches with double-digit kills...Had a seasonbest 17 kills in a home match vs. UCF Credited with a season-high five total blocks twice vs. UT Martin and Nicholls...Had a season-best four aces in a neutral-site match vs. Arkansas-Pine Bluff... Earned a spot on the AAC All-Academic Team.

HIGH SCHOOL

Was a four-year player at Lafayette High School... Helped team win four-straight Missouri State High School Activities Association (MHSAA) Class 4 state titles...Helped Lancers post a combined

record of 122-21-3 over those four seasons, including a perfect 37-0 mark in league action... Earned Class 4 all-state honors as a senior... Picked up all-region and all-district accolades... In 2016, played in 77 sets and recorded a teamhigh 241 kills and a .334 hitting percentage in addition to 60 total blocks...Had 30 total kills in the state tournament...As a junior in 2015, was named to the All-Suburban West Conference second team...Posted 128 kills and 59 total blocks in 75 sets played...Named Lafayette High School's Best Offensive Player as a sophomore and Best All-Around Player as a freshman.

PERSONAL

Born Hannah Lee Flowers in St. Louis, Missouri, on September 3, 1999...Parents are Jerry and Phyllis Flowers...Father played water polo at Missouri S&T...Has one older sister, Lauren, who played volleyball at Missouri S&T...Hobbies include music, working out and skiing...Graduated with a bachelor's degree in accounting from Memphis in 2020...Pursuing a master's in accounting at Penn State.

FLOWERS'S CAREER STATS

SEASON	SP-MP	K	K/S	E	TA	PCT	Α	A/S	SA	SA/S	DIG	D/S	BS	ВА	тв	B/S
2017	99-27	257	2.60	112	692	.210	6	0.06	5	0.05	28	0.28	3	53	56	0.57
2018	114-30	373	3.27	130	922	.264	18	0.16	45	0.39	184	1.61	2	73	75	0.66
2019	106-27	375	3.54	114	804	.325	6	0.06	48	0.45	69	0.65	2	62	64	0.60
TOTAL	319-84	1005	3.15	356	2418	.268	30	0.09	98	0.31	281	0.88	7	188	195	0.61

CAREER HIGHS

Kills: 22, vs. UConn (10/18/19) **Digs:** 13, vs. Houston (10/12/18) Aces: 7, vs. UT Martin (9/7/19)

Blocks: 6, 4x, last vs. UConn (10/18/19)

GABBY BLOSSOM 5-9 · Junior · Setter · Psychology

St. Louis, Mo./Saint Joseph's Academy

CAREER

Awards: Earned one AVCA All-America honor (third team in 2019)...Named to All-Northeast Region Team one time (2019)...Voted to All-Big Ten second team in 2019...Won three Big Ten Setter of the Week awards...Earned one Academic All-Big Ten honor.

2019 • SOPHOMORE SEASON

Awards: Named an AVCA third-team All-American...Selected to All-Northeast Region Team...Voted to the All-Big Ten second team...Won three Big Ten Setter of the Week awards (10/21, 10/28, 11/11)...Earned a spot on the Academic All-Big Ten Team.

Season: Started all 33 matches and played all 117 sets at setter...Led the team in assists (1,332) and assists/set (11.38)...Added 54 kills, 25 aces, 273 digs (2.33/set) and 38 blocks...Totaled 40plus assists in 15 matches and 50-plus assists in six matches, including a season-high 58 in a fiveset win over Illinois (10/23)...Posted 11 doubledoubles in assists and digs.

Rankings: Ranked second in the Big Ten in 15th nationally in assists (1,332) and assists/set (11.38).

Holy Cross (8/31): Totaled 38 assists. Wichita State (8/31): Tallied 36 assists, three aces and two blocks. at Iowa State (9/6): Finished with 32 assists, seven digs and two blocks. vs. LSU (9/7): Contributed 35 assists and nine digs. Stanford (9/13): Posted a double-double with 52 assists and 10 digs in a four-set match. Oregon (9/14): Posted a double-double with 40 assists and 10 digs in a three-set win. Pitt (9/20): Recorded 30 assists and five digs. at Pitt (9/22): Posted a double-double with 46 assists and 17 digs while adding five blocks. Rutgers (9/28): Registered 31 assists and seven digs. at Wisconsin (10/2): Posted a double-double with 37 assists and 10 digs. Iowa (10/5): Totaled 36 assists and five digs in a three-set win. Maryland (10/11): Posted a double-double with 43 assists, 12 digs and two blocks. Ohio State (10/12): Tallied 35 assists and six digs. at Michigan (10/18): Finished with 51 assists, seven digs and two blocks. at Michigan State (10/20): Contributed 34 assists and nine digs. Illinois (10/23): Posted a double-double with a season-high 58 assists and 13 digs in a reverse-sweep win. at Maryland (10/26): Recorded 40 assists and six digs in a three-set win. at Iowa (11/1): Registered 45 assists and nine digs in a three-set win. at Nebraska (11/2): Posted a double-double with 49 assists and 13 digs. Indiana (11/8): Posted a double-double with 37 assists and 12 digs and two blocks in a three-set win. Purdue (11/9): Totaled 53 assists and seven digs in a four-set win. at Illinois (11/15): Tallied 35 assists and eight digs. at Northwestern (11/17): Finished with 42 assists in a three-set win. at Indiana (11/20): Contributed 38 assists in a threeset win, at Rutgers (11/24): Recorded 31 assists and six digs. Wisconsin (11/29): Posted a doubledouble with 48 assists and 10 digs in a reversesweep win. Minnesota (11/30): Registered 50 assists and nine digs in a four-set match. Princeton (12/6): Posted a double-double with 39 assists and 10 digs in the NCAA First Round. Towson (12/7): Posted a double-double with 47 assists and 11 digs in the NCAA Second Round. vs. Cincinnati (12/13): Totaled 54 assists, nine digs, four blocks and five kills on .714 hitting in the NCAA Regional Semifinal. at Stanford (12/14): Finished with 33 assists and six digs in the NCAA Regional Final.

2018 • FRESHMAN SEASON

Season: Played in 95 sets, and 34 matches... Earned first-career start vs. Indiana (10/26)... Finished the season with 99 digs, 86 assists and 11 aces...Played most of the season as a service and defensive specialist...Dished out 41 assists and added 12 digs for her first career double-double while making her first start at setter.

Eastern Kentucky (8/24): Made collegiate debut and finished with 10 assists and five digs. at Stanford (9/7): Totaled eight digs. vs. Oregon (9/8): Contributed five digs. at American (9/15): Tallied two aces and four digs. at Minnesota (9/19): Had one ace. Nebraska (10/13): Finished with seven digs. at Rutgers (10/20): Had one ace. Indiana (10/26): Made first career start at setter and dished out 41 assists and 12 digs for her first career double-double. Purdue (10/27): Contributed one ace. at Nebraska (11/2): Finished with 10 digs. at Illinois (11/10): Totaled seven digs. Northwestern (11/17): Tallied two aces. Howard (11/30): Had two aces in the NCAA First Round.

PRIOR TO PENN STATE

Was the No. 28 2018 PrepVolleyball.com Senior Ace...Voted the 2018 Missouri Gatorade Player of the Year and was one of three finalists for the National Gatorade Player of the Year...Named a 2017 Under Armour first team All-American... Was the recipient of the 2018 Andi Collins Award for the nation's top setter...Named a MaxPreps second team All-American...Led St. Joseph's Academy to a 33-3 record and the Class 4 state championship in 2017...Recorded 794 assists, 184 digs, 69 kills and 36 blocks while posting a hitting percentage of .366...Was a four-year starter... Selected twice for first-team All-Metro and allstate honors... Was a three-time all-conference and all-district honoree...Was the St. Louis Post Dispatch All-Metro Player of the Year in 2017.

Born Gabrielle Marie Blossom on August 4, 1999, in Saint Louis, Missouri...Parents are Jay and Julie Blossom...Has one older sister. Danielle...Majoring in psychology.

BLOSSOM'S CAREER STATS

SEASON SP-MP K K/S E TA A/S SA SA/S DIG D/S B/S 2018 95-34 2 0.02 0 4 .500 86 0.91 11 0.12 99 1.04 0 2 0.02 2019 117-33 54 0.46 13 140 .293 1332 11.38 0.32 34 38 TOTAL 212-67 56 0.26 13 144 .298 1418 6.69 36 0.17 372 1.75 4 36 40 .189

CAREER HIGHS

Kills: 5, 2x, last vs. Cincinnati (12/13/19)

Assists: 58, vs. Illinois (10/23/19)

Digs: 17, at Pitt (9/22/19)

Aces: 3, vs. Wichita State (8/31/19)

Blocks: 5, at Pitt (9/22/19)



KEATAN BROUGHTON

5-5 • Junior • Defensive Specialist • Integrative Arts Charleston, W.Va../George Washington



2019 • SOPHOMORE SEASON (AT WVU)

Season: Played in 96 sets while appearing in all 29 of the team's matches, including 10 starts... Finished third on the team with 156 digs (1.63/ set)...Added 25 assists and six aces...Had two matches with double-digit digs, including a season-high 12 in a four-set match at Arizona (9/7).

2018 • FRESHMAN SEASON (AT WVU)

Season: Played in 60 sets while playing in 22 of the team's 30 matches, including two starts... Finished with 94 digs (1.57/set), 12 assists and five aces...Had two matches with double-digit digs. including a season high 14 in a four-set match against Wright State (8/25).

PRIOR TO PENN STATE

Played first two years of varsity volleyball at Winfield High School and final two seasons at George Washington High School...Earned all-conference honors while leading George Washington to state championship match in 2017...Played club volleyball with RiverCities Thunder for four years, WVSU Swarm for one year and Putnam Volleyball for two years...Won 2018 national championship with George Washington while earning MVP honors...Also ran track and played basketball in high school...Helped track team win back-to-back Class AAA state titles in 2015-16...Won 2016 state title in shuttle hurdles and was a first-team all-state selection in 2018.

Born Keatan Marie Broughton in Charleston, West Virginia, on October 21, 1999...Parents are Robin and Paul Broughton...Has one older brother, Tristan...Paul, Robin and Tristan race mountain bikes, with Paul having 30 years pro experience and Robin having 20 years expert experience... Hobbies include riding horses, international travel and cooking...Competed on the WV Synchro Ice Skating Team...Majoring in integrative arts.

BROUGHTON'S CAREER STATS

SEASON	SP-MP	K	K/S	E	TA	PCT	Α	A/S	SA	SA/S	DIG	D/S	BS	ВА	тв	B/S
2018	60-22	1	0.02	1	3	.000	12	0.20	5	0.08	94	1.57	0	0	0	0.00
2019	96-29	1	0.01	3	6	333	25	0.26	6	0.06	156	1.63	0	0	0	0.00
TOTAL	156-51	2	0.01	4	9	222	37	0.24	11	0.07	250	1.60	0	0	0	0.00

CAREER HIGHS

Digs: 14, vs. Wright State (8/25/18) Assists: 4, vs. WIchita State (8/31/18) Aces: 2, 2x, last vs. E. Kentucky (9/21/19)

SERENA GRAY

6-2 • Junior • Middle Blocker • Psychology Temple City, Calif./Temple City

CAREER

Awards: Earned two honorable-mention All-America honors (2018, 2019)...Is a two-time All-Northeast Region honorable mention...Earned one Academic All-Big Ten honor...Voted to 2019 NCAA Stanford Regional All-Tournament Team...Won one Big Ten Freshman of the Week award.

2019 · SOPHOMORE SEASON

Awards: Named an honorable-mention All-American and honorable-mention All-Northeast Region...Voted to Stanford Regional All-Tournament Team...Earned a spot on the Academic All-Big Ten Team... Named the MVP of the Penn State Classic.

Season: Started all 33 matches and played in all 117 sets at middle blocker...Was second on the team in kills (317), kills/set (2.71), aces (34), blocks (92) and blocks/ set (0.79)...Recorded double-digit kills in 14 matches...Hit over .700 in three of those matches, over .500 in five those matches and over .300 in 12 of those matches...Had a season-high 18 kills on .708 hitting in a three-set win over Wichita State...Hit .636 with 21 kills and no errors in two matches at the Stanford Regional of the NCAA Tournament...Had five or more blocks five times, including a season-high seven twice.

Holy Cross (8/31): Hit .765 with 13 kills and two blocks in a three-set win. Wichita State (8/31): Hit .765 with a season-high 18 kills in a three-set win. at Iowa State (9/6): Hit .500 with nine kills. vs. LSU (9/7): Hit .667 with six kills and three blocks. Stanford (9/13): Hit .368 with 10 kills and two blocks. Pitt (9/20): Hit .438 with eight kills and four blocks. at Pitt (9/22): Totaled 10 kills, six blocks and two aces. Michigan State (9/25): Hit .333 with six kills and four blocks. Rutgers (9/28): Hit .583 with eight kills, two blocks and one ace. Iowa (10/5): Hit .500 with nine kills, three blocks and two aces. Maryland (10/11): Tallied 13 kills and four blocks. Ohio State (10/12): Hit .368 with nine kills, five blocks and one ace. at Michigan State (10/20): Hit .389 with nine kills, two blocks and one ace. Illinois (10/23): Finished with 17 kills on .378 hitting and added three blocks and five digs. at Nebraska (11/2): Posted a season-high seven blocks and added seven kills. Indiana (11/8): Hit .500 with 10 kills and two aces. at Rutgers (11/24): Hit .313 with seven kills, three aces and one block. Wisconsin (11/29): Hit .333 with 13 kills and five blocks. Minnesota (11/30): Hit .435 with 13 kills and three blocks. Princeton (12/6): Hit .450 with 11 kills, two blocks and one ace in the NCAA First Round. Towson (12/7): Matched a season high with seven blocks in the NCAA Second Round. vs. Cincinnati (12/13): Hit .700 with 14 kills, four blocks and three aces in the NCAA Regional Semifinal. at Stanford (12/14): Hit .538 with seven kills and two aces in the NCAA Regional Final.

2018 • FRESHMAN SEASON

Awards: Named an honorable-mention All-American and honorable-mention All-Northeast Region honoree...Selected to the American Volleyball Classic All-Tournament Team...Earned one Big Ten Freshman of the Week award (11/26).

Season: Played in 95 sets over 30 matches before having her season cut short due to injury...Finished with 171 kills. 119 blocks (1.24/set) and 13 aces while hitting .325... Had three matches with double-digit kills, including a season-high 12 against Wisconsin (11/24)...Tallied five-plus blocks in a match 14 times, including a seasonhigh seven in a three-set win over Texas A&M (9/1).

Eastern Kentucky (8/24): Made collegiate debut and tallied three blocks. UMBC (8/25): Hit .545 with seven kills. Temple (8/31): Totaled six blocks and hit .333 with five kills. Texas A&M (9/1): Tallied a seasonhigh seven blocks and hit .600 with six kills. vs. Oregon (9/8): Finished with six blocks and hit .333 with six kills. vs. Buffalo

(9/14): Hit .667 with 11 kills and three blocks. at Howard (9/14): Posted six kills. at American (9/15): Totaled 10 kills on .300 hitting and added six blocks. at Minnesota (9/19): Contributed four blocks and four kills. at Ohio State (9/23): Tallied six blocks. at Michigan State (9/28): Finished with six blocks and hit .500 with five kills. at Michigan (9/30): Hit .571 with nine kills and had six blocks for the second-straight match, at Purdue (10/10): Contributed four blocks and seven kills. Nebraska (10/13): Totaled six blocks and nine kills. at Rutgers (10/20): Hit .333 with six kills. Indiana (10/26): Registered four blocks. Purdue (10/27): Totaled seven kills and five blocks. at lowa (11/3): Hit .300 with eight kills and five blocks. at Illinois (11/10): Hit .500 with eight kills and five blocks. Northwestern (11/17): Hit .889 with eight kills on nine attacks and added three blocks. Minnesota (11/23): Hit .318 with nine kills and five blocks. Wisconsin (11/24): Hit .647 with a season-high 12 kills and added six blocks.

PRIOR TO PENN STATE

Was the No. 5 ranked 2018 PrepVolleyball. com Senior Ace...Was a member of the 2016 U.S. Girls' Youth National Training Team...Was the runner-up with club SG Elite for Girls' Junior National Championship in 15 Open, and finished in third place in 2017 for the 17 Open age group...Named the TCHS Varsity Defender of the Year and Rio Hondo League 2014 Second Team All-League as a freshman...Did not play her sophomore season...Named the TCHS MVP in her junior and senior seasons and was Rio Hondo League 2016 and 2017 First Team All-League.

PERSONAL

Born Serena Nicole Gray on January 21, 2000, in Glendale, California...Parents are Terence and Kristen Gray...Has one older sibling, Cameron...Majoring in psychology.

GRAY'S CAREER STATS

SEASON SP-MP K K/S E TA PCT A/S SA SA/S DIG D/S BS BA TB B/S 96-31 177 1.84 62 354 .325 0.04 13 0.14 40 0.42 9 110 1.24 0.79 2019 117-33 317 2.71 77 628 .382 0.03 34 0.29 60 0.51 17 75 92 TOTAL 213-64 4942.32 139 982 .362 8 0.22 100 0.47 26 185 211 0.99 0.04 47

CAREER HIGHS

Kills: 18, vs. Wichita State (8/31/19) Attacks: 37, vs. Illinois (10/23/19) Hitting Percentage: .889, vs. Northwestern

(8-0-9), 11/17/18

Aces: 3, 3x, last vs. Cincinnati (12/13/19) **Assists:** 1, 5x, last at Rutgers (11/24/19) **Digs:** 5, 2x, last at Rutgers (11/24/19) Total Blocks: 7, 3x, last vs. Towson (12/7/19)

ENNA HAMPTON

5-7 • Junior • Defensive Specialist • Communication Arts and Sciences





Season: Played in 32 of the team's 33 matches, including 15 starts, and appeared in 114 of the team's 117 sets as a defensive specialist...Finished with 183 digs (1.61/set) and added 25 assists...Tallied double-digit digs six times, including a season-high 15 at Nebraska (11/2).

Wichita State (8/31): Totaled six digs. Stanford (9/13): Tallied 11 digs. Pitt (9/20): Finished with five digs. Rutgers (9/28): Contributed six digs. at Wisconsin (10/2): Had six digs for the second-straight match. at Michigan (10/18): Totaled 12 digs in a four-set win. at Maryland (10/26): Tallied 11 digs in a three-set win, at lowa (11/1): Finished with six digs. at Nebraska (11/2): Contributed a season-high 15 digs in a fiveset match. Purdue (11/9): Had 11 digs. at Rutgers (11/24): Totaled 11 digs. Wisconsin (11/29): Tallied eight digs. Minnesota (11/30): Finished with seven digs. Princeton (12/6): Contributed nine digs in a threeset win in the NCAA First Round. Towson (12/7): Had seven digs in the NCAA Second Round. vs. Cincinnati (12/13): Totaled five digs in the NCAA Regional Semifinal.

2018 • FRESHMAN SEASON

Season: Played in 117 sets and all 34 matches as a defensive specialist...Recorded 189 digs and was second on the team with 27 aces... Added 33 assists...Posted double-digit digs four times, including a season-high 13 against Minnesota (9/19)...Registered a season-high four aces against Ohio State (9/23).

Eastern Kentucky (8/24): Totaled eight digs. Navy (8/25): Tallied six digs. Temple (8/31): Finished with five digs and two aces. at Stanford (9/7): Contributed six digs. vs. Buffalo (9/14): Had five digs and one ace. at American (9/15): Totaled eight digs and one ace. at Minnesota (9/19): Tallied 13 digs in a three-set match. Maryland (10/5): Finished with eight digs and one ace. Ohio State (10/6): Served for a season-high four aces in a three-set win. at Purdue (10/10): Had 10 digs. Nebraska (10/13): Totaled seven digs. Indiana (10/26): Tallied five digs. Purdue (10/27): Finished with five digs and one ace. at Nebraska (11/2): Contributed 12 digs and one ace, at lowa (11/3): Had five digs and one ace. at Illinois (11/10): Totaled nine digs and one ace. Michigan (11/14): Tallied six digs and two aces. Minnesota (11/23): Finished with nine digs and five aces.

Wisconsin (11/24): Contributed 10 digs and one ace. vs. Washington (12/7): Had six digs in the NCAA Regional Semifinal. at Stanford (12/8): Totaled seven digs in the NCAA Regional Final.

PRIOR TO PENN STATE

Was the No. 31 ranked 2018 PrepVolleyball. com Senior Ace...Named to the 2017 Under Armour All-America second team...Played outside for Berkeley Prep, registering 224 kills, 44 aces and 344 digs, helping the team go 30-2 on the year on its way to the Class 5 State Championship...Named the 2017 Hillsborough Player of the Year by the Tampa Bay Times...Finished her career with 1068 digs (4.2 per set), 910 kills, 60 blocks and 102 aces...Played libero for Orlando Tampa Volleyball Academy.

PERSONAL

Born Jenna Lynn Hampton on September 15, 1999, in Fort Knox, Kentucky...Parents are Joe and Angie Hampton...Joe played football at Army West Point...Has one older brother. Jake, who played football at Gardner-Webb...Majoring in communication arts and sciences.

HAMPTON'S CAREER STATS

SEASON	SP-MP	K	K/S	Ε	TA	PCT	Α	A/S	SA	SA/S	DIG	D/S	BS	ВА	ТВ	B/S
2018	117-34	2	0.02	2	7	.000	33	0.28	27	0.23	189	1.62	0	0	0	0.00
2019	114-32	1	0.01	2	7	143	25	0.22	0	0.00	183	1.61	0	0	0	0.00
TOTAL	231-66	3	0.01	4	14	071	58	0.25	27	0.12	372	1.61	0	0	0	0.00

CAREER HIGHS

Kills: 1, 2x, last vs. Purdue (11/9/19) Assists: 5, vs. Minnesota (11/23/18) Attacks: 3, at Iowa (11/1/19) Aces: 4, vs. Ohio State (10/6/18) **Digs:** 15, at Nebraska (11/2/19)

KAITLYN HORD

6-4 • Junior • Middle Blocker • Criminology Lexington, Ky./Henry Clay

CAREER NOTES & RECORDS

Career: Won two All-American awards, making the first team in 2019 and honorable mention in 2018...Named to All-Northeast Region Team twice (2018, 2019)...Won two All-Big Ten honors, making the first team in 2019 and second team in 2018...Made Big Ten All-Freshman Team in 2018...Earned two Academic All-Big Ten honors...Won one Big Ten Player of the Week award and one Big Ten Freshman of the Week award.

2019 • SOPHOMORE SEASON

Awards: Earned a spot on the AVCA All-America first team and All-Big Ten first team...Selected to All-Northeast Region Team...Earned a spot on the Academic All-Big Ten Team...won one Big Ten Player of the Week award (9/9)...Named the MVP of the Cyclone Invitational at Iowa State.

Season: Started all 33 matches and played all 117 sets at middle blocker...Led the team with a .440 hitting percentage while totaling 310 kills (2.65/set)...Led the team in blocks (149) and blocks/set (1.27)... Posted double-digit kills 15 times, including a season-high 17 on .727 hitting in a sweep over Holy Cross (8/31)...Hit over .400 with double-digit kills 14 times, including over .500 11 times, over .600 five times, and over .700 one time...Totaled a season-high nine blocks in a five-set win over Cincinnati in the NCAA Regional Semifinal (12/13).

Hofstra (8/30): Hit .400 with six kills and five blocks. Holy Cross (8/31): Hit a season-best .727 while finishing with a season-high 17 kills and added four blocks. at Iowa State (9/6): Hit .647 with 12 kills and two blocks in a three-set win. vs. LSU (9/7): Hit .438 with eight kills and five blocks. Stanford (9/13): Hit .517 with 16 kills and six blocks in a four-set match. Oregon (9/14): Totaled eight kills and six blocks. at Pitt (9/22): Hit .316 with nine kills and six blocks. Rutgers (9/28): Hit .500 with seven kills and five blocks. at Wisconsin (10/2): Hit .563 with 10 kills and five blocks. Iowa (10/5): Hit .688 with 11 kills and five blocks. Maryland (10/11): Hit .368 with eight kills and six blocks. . at Michigan (10/18): Hit .419 with 16 kills and six blocks in a fourset win. at Michigan State (10/20): Hit .467 with eight kills and eight blocks in a threeset win. Illinois (10/23): Totaled 11 kills and four blocks. at Iowa (11/1): Hit .591 with 14 kills and three blocks in a three-set win. at Nebraska (11/2): Tallied nine kills and four blocks. Indiana (11/8): Hit .611 with 12 kills and six blocks. Purdue (11/9): Contributed nine kills on .333 hitting and added six blocks. at Illinois (11/15): Hit .429 with 10 kills and eight blocks. at Northwestern (4/17): Hit .500 with 10 kills and four blocks. at Indiana (11/20): Totaled seven kills and six blocks. Wisconsin (11/29): Hit .647 with 11 kills and six blocks. Minnesota (11/30): Hit .522 with 13 kills and six blocks. Princeton (12/6): Hit .444 with 10 kills and three blocks in the NCAA First Round. Towson (12/7): Hit .545 with 13 kills in the NCAA Second Round. vs. Cincinnati (12/13): Finished with a season-high nine blocks and added nine kills on .389 hitting in the NCAA Regional Semifinal.

2018 • FRESHMAN SEASON

Awards: Named an AVCA honorablemention All-American...Voted to AVCA All-Northeast Region Team...Selected to All-Big Ten second team and Big Ten All-Freshman Team...Named to Penn State Invitational All-Tournament Team...Earned a spot on the Academic All-Big Ten Team... Won one Big Ten Freshman of the Week award (9/10).

Season: Played in 104 sets over 32 matches... Led the team in hitting percentage (.383)... Finished with 220 kills (2.12/set) and 129 blocks (1.24)...Had six matches with double-digit kills, including a season-high 16 on .556 hitting in a three-set win over Oregon (9/8).

Eastern Kentucky (8/24): Contributed three blocks in collegiate debut. Texas A&M (9/1): Hit .500 with seven kills and three blocks. at Stanford (9/7): Hit .500 for the third-straight match while totaling seven kills and five blocks. vs. Oregon

(9/8): Totaled a season-high 16 kills on .556 hitting and added seven blocks in a threeset win. vs. Buffalo (9/14): Hit .375 with five kills and four blocks. at Howard (9/14): Finished with a season-high eight blocks and added five kills in a three-set win. at Ohio State (9/23): Hit .364 with 10 kills and five blocks. at Michigan State (9/28): Hit .818 with nine kills. at Michigan (9/30): Hit .412 with 10 kills. Maryland (10/5): Tallied five blocks. at Rutgers (10/20): Hit .667 with six kills with three blocks. Indiana (10/26): Hit .778 with seven kills and three blocks. Purdue (10/27): Hit .421 with 10 kills and three blocks. at Nebraska (11/2): Finished with 15 kills and six blocks. at Iowa (11/3): Matched a season high with eight blocks and added nine kills on .533 hitting in a three-set win. at Illinois (10/10): Had seven blocks. Michigan (11/14): Hit .538 with eight kills and four blocks. Minnesota (11/23): Had 12 kills and seven blocks. Wisconsin (11/24): Hit .429 with six kills and six blocks. Howard (11/30): Hit .583 with seven kills and five blocks in the NCAA First Round. Syracuse (12/1): Contributed five blocks in the NCAA Second Round. at Stanford (12/8): Hit .389 with eight kills and six blocks in the NCAA Regional Final.

PRIOR TO PENN STATE

Was the No. 3 ranked 2018 PrepVolleyball. com Senior Ace...Was a member of the 2016 U.S. Girls' Youth National Training Team and the USA Girls' U18 World Championship 2017 team...Did not play in 2017...Went 37-7 in her junior season and finished runner-up with Henry Clay HS in the KHSA State Tournament...Finished her high school career with 468 kills, a .397 hitting percentage and 248 blocks...Played club volleyball with Lexington United.

PERSONAL

Born Kaitlyn Hord on June 14, 2000, in Lexington, Kentucky...Parents are Lisa Higgins-Hord and Derrick Hord...Father played basketball at Kentucky and was a third-round pick by the Cleveland Cavaliers in the 1983 NBA Draft...Majoring in criminology.

HORD'S CAREER STATS

SEASON SP-MP K K/S E TA PCT A/S SA SA/S DIG D/S BS BA TB B/S 2018 104-32 220 2.12 45 457 .383 2 0.02 0 0.00 16 0.15 7 122 129 1.24 2019 117-33 310 2.65 44 605 .440 0.04 Ω 0.00 12 0.15 22 127 149 1.27 TOTAL 221-65 530 2.40 89 1062 .415 7 .032 0 0.00 34 0.15 29 249 278 1.26

CAREER HIGHS

Kills: 17, vs. Holy Cross (8/31/19)
Attacks: 33, at Nebraska (11/2/18)
Hitting Percentage: .818, (9-0-11)
at Michigan State (9/28/18)
Total Blocks: 9, vs. Cincinnati (12/13/19)

Digs: 4, at Illinois (11/10/18)

JONNI PARKER

6-0 • Junior • Right Side/Setter • Education Casstown, Ohio/Miami East

CAREER NOTES & RECORDS

Awards: Is a two-time AVCA All-American (third team in 2018, honorable mention in 2019), a two-time All-Northeast Region selection and a two-time All-Big Ten honoree (first team in 2018 and 2019)... Was the 2018 Northeast Region Freshman of the Year and Big Ten Freshman of the Year...Earned a spot on the 2018 Big Ten All-Freshman Team...Won three Big Ten Freshman of the Week Awards...Earned one Academic All-Big Ten award.

2019 • SOPHOMORE SEASON

Awards: Named an AVCA honorable mention All-American...Voted to the All-Northeast Region Team...Was a unanimous first-team All-Big Ten selection...Earned a spot on the Academic All-Big Ten Team.

Season: Played all 117 sets and started all 33 matches...Led the team in kills (413), kills/set (3.53) and points (493.0) and aces (42) while hitting .264...Was third in digs (195) and digs/set (1.67) and blocks (73)... Recorded double-digit kills in 29 matches... Posted double-digit digs seven times... Registered six double-doubles in kills and digs...Tallied multiple aces four times.

Rankings: Ranked fifth in the Big Ten in total attacks (1,070), sixth in aces (42), sixth in aces/set (0/36), sixth in points (493.0), sixth in points/set (4.21), sixth in kills (413) and eighth in kills/set (3.53).

Hofstra (8/30): Hit .667 with 14 kills, two aces and seven digs. Holy Cross (8/31): Totaled 12 digs. Wichita State (8/31): Hit .389 with eight kills and two blocks. at lowa State (9/6): Hit .391 with 10 kills. vs. LSU (9/7): Hit .391 with 11 kills. Stanford (9/13): Finished with 14 kills and three blocks. Oregon (9/14): Tallied 15 kills and four blocks. at Pitt (9/22): Had 17 kills, eight digs and three aces. Michigan State (9/25): Hit .343 with 16 kills, two aces and three blocks. Rutgers (9/28): Registered 12 kills and two aces. at Wisconsin (10/2): Posted 15 kills and two blocks. Maryland (10/11): Posted a double-double with 13 kills and 11 digs...Added three aces. Ohio State (10/12): Hit .393 with 12 kills and two blocks. at Michigan (10/18): Posted a double-double with 15 kills and 11 digs... Added three aces and two blocks. at Michigan State (10/20): Hit .375 with 10 kills and three blocks. Illinois (10/23): Posted a double-double with 17 kills and

15 digs...Added three aces and four blocks. at Maryland (10/26): Totaled 14 kills. at Iowa (11/1): Hit .304 with 11 kills, three aces and three blocks. at Nebraska (11/2): Posted a double-double with 16 kills and 10 digs...Added three blocks. Purdue (11/9): Finished with 17 kills, seven digs, two aces and two blocks. at Illinois (11/15): Posted a double-double with 12 kills and 10 digs while hitting .462. at Northwestern (11/17): Hit .400 with 13 kills. at Indiana (11/20): Hit .304 with 10 kills, seven digs and a seasonhigh six blocks. Wisconsin (11/29): Posted a double-double with 12 kills and 10 digs... Added two aces and four blocks. **Princeton** (12/6): Hit .313 with 14 kills and seven digs in the NCAA First Round. Towson (12/7): Hit .447 with a season-high 19 kills and four blocks in a four-set win in the NCAA Second Round, vs. Cincinnati (12/13): Hit .341 with 17 kills and three blocks in a fiveset win in the NCAA Regional Semifinal. at Stanford (12/14): Finished with 10 kills in the NCAA Regional Final.

2018 • FRESHMAN SEASON

Awards: Named an AVCA third-team All-American...Voted the Northeast Region Freshman of the Year...Earned a spot on the All-Northeast Team...Named the Volleyball Magazine Freshman of the Year...Selected as the Big Ten Freshman of the Year...Was an All-Big Ten and Big Ten All-Freshman honoree... Named the MVP of the American Volleyball Classic...Won three Big Ten Freshman of the Week awards (9/17, 10/15, 11/19).

Season: Started all 34 matches and played in 117 of the team's 118 sets...Led the team in kills with 351 (3.00/set) while hitting .260... Added 24 aces, 203 digs (1.74) and 90 blocks (0.77)...Posted two double-doubles with kills and digs...Had double-digit kills 18 times, including a season-high 29 in a five-set win over Minnesota (11/23)...Had double-digit digs three times, including a season-high 14 in a five-set match at Nebraska (11/2).

UMBC (8/25): Hit .348 with 11 kills and two aces. Texas A&M (9/1): Hit .400 with 11 kills, six digs and two blocks. vs. Buffalo (9/14): Hit .471 with nine kills, six digs and two blocks. at Howard (9/14): Hit .357 with six kills, a season-high four aces and four blocks. at American (9/15): Hit .341 with 17 kills and three blocks. at Ohio State (9/23): Posted a double-double with 12 kills and 11 digs. Maryland (10/5): Hit .524 with 11 kills,

seven digs and three blocks. at Purdue (10/10): Finished with 18 kills, three aces and three blocks in a four-set win. Rutgers (10/17): Hit .318 with 10 kills. at Rutgers (10/20): Hit. 421 with 10 kills and two blocks. Indiana (10/26): Registered 16 kills, eight digs and two blocks. at Nebraska (11/2): Totaled a season-high 14 digs and added four blocks. at Iowa (11/3): Hit .480 with 13 kills and four blocks in a three-set win. at Northwestern (11/9): Hit .391 with 11 kills.. at Illinois (11/10): Hit .302 with 16 kills, eight digs and three blocks in a fiveset match. Michigan (11/14): Hit .440 with 13 kills in a three-set win. Northwestern (11/17): Hit .579 with 11 kills, seven digs and three blocks. Minnesota (11/23): Tallied a season-high 29 kills and added five blocks in a five-set win. Wisconsin (11/24): Posted a double-double with 11 kills and 10 digs. Howard (11/30): Hit .444 with nine kills, seven digs and five blocks in the NCAA First Round. Syracuse (12/1): Finished with 10 kills, eight digs and two blocks in the NCAA Second Round. vs. Washington (12/7): Totaled 10 kills and five blocks in a three-set win in the NCAA Regional Semifinal. at Stanford (12/8): Recorded 11 kills, eight digs and two blocks in the NCAA Regional Final.

PRIOR TO PENN STATE

Was the No. 14 ranked 2018 PrepVolleyball. com Senior Ace...Named the 2018 Ohio Gatorade Player of the Year...Was a 2017 Under Armour First Team All-American... Was a four-year varsity captain...Was a fourtime All-District 9 first team selection...Was a two-time District 9 Player of the Year... Named to All-Ohio Division II first team twice...Led team to Ohio Division II 2016 state title...Totaled 449 kills with a .467 hitting percentage, adding 315 assists and 153 aces in her senior season...Concluded her high school career with school-record 1,697 kills and Ohio record 505 service aces...Played club volleyball with Munciana Volleyball and helped the team win a national championship.

PERSONAL

Born Jonni Nicole Parker on July 28, 1999, in Springfield, Ohio...Parents are Jill McCullough and Steve Peck...Has two older brothers, Ryan Peck and Travis Peck, and one older sister, Paige Parker...Paige played volleyball at Wooster...Majoring in education.


PARKER'S CAREER STATS

SEASON SP-MP K K/S E TA PCT A/S SA SA/S DIG D/S BS BA TB B/S 2018 117-34 351 3.00 121 884 .260 18 0.15 24 0.21 203 1.74 3 87 90 0.77 2019 413 3 53 130 1070 264 0.11 0.36 195 167 70 0.62 TOTAL 234-67 764 3.26 251 1954 .263 31 0.13 66 0.28 398 1.70 6 157 163 0.70

CAREER HIGHS

Kills: 29, vs. Minnesota (11/23/18) Attacks: 68, vs. Minnesota (11/23/18) Hitting %: .667, (14-0-21), vs. Hofstra (8/30/19) Assists: 3. 3x. last vs. Wisc. (11/29/19)

Aces: 4, at Howard (9/14/18) Digs: 15, vs. Illinois (10/23/19) Total Blocks: 6, at Indiana (11/20/19)



2019 • SOPHOMORE SEASON

Season: Appeared in one match...Tallied one ace.

Holy Cross (8/31): Recorded an ace in her collegiate debut.

2018 • FRESHMAN SEASON • AT MIAMI

Appeared in one match for the Hurricanes, making her collegiate debut in a 3-0 win over Texas Southern...Finished with two assists and one kill.

PRIOR TO PENN STATE

Set high school record for career assists at Woodlands High School...Finished three-year varsity career with 3,596 assists, 985 digs, 126 aces, 146 blocks and 289 kills...Averaged 10.6 assists/set over final two seasons...Named a 2017 PrepVolleyball Under Armour All-American...Was an all-state selection in Texas by PrepVolleyball... Was a two-time academic all-district honoree... Played club volleyball for the Texas Tornados and for the Houston Skyline...Was voted a Top 12 Female Athlete of the Year and Volleyball Co-Player of the year in 2017 by Vype Houston.

PERSONAL

Born Sophia Grace Walls in Texarkana, Texas, on January 30, 2000...Parents are Mike and Laurie Walls...Laurie played tennis at McLennan College and Sam Houston State...Has one older brother, Harrison...Majoring in kinesiology.

WALLS'S CAREER STATS

SEASON	SP-MP	K	K/S	Ε	TA	PCT	Α	A/S	SA	SA/S	DIG	D/S	BS	ВА	ТВ	B/S
2018	1-1	1	1.00	0	1	1.000	2	2.00	0	0.00	0	0.00	0	0	0	0.0
2019	1-1	0	0.00	0	0	0.00	0	0.00	1	1.00	0	0.00	0	0	0	0.0
TOTAL	2-2	1	0.50	0	1	1.000	2	1.00	1	0.50	0	0.00	0	0	0	0.0

CAREER HIGHS

Kills: 1 vs. Texas Southern (9/8/18)* Attacks: 1 vs. Texas Southern (9/8/18)* Assists: 2 vs. Texas Southern (9/8/18)*

Aces: 1, vs. Holy Cross (8/31/19)

*at Miami



ANASTASIYA KU

Novosibirs, Russia/Gimnazium No. 1798

2019 • SOPHOMORE SEASON (AT RUTGERS)

Played in 26 sets over 10 matches, including five starts...Finished with 72 kills on .176 hitting and added six aces, 12 blocks and 35 digs...Tallied double-digit kills three times, including a seasonhigh 16 twice -- vs. Northern Colorado (8/30) and vs. Grand Canyon (8/31)...Earned a spot on the Academic All-Big Ten Team.

2018 • FRESHMAN SEASON (AT RUTGERS)

Appeared in 36 sets over 18 matches, including three starts...Totaled 62 kills on .108 hitting and added seven aces, 14 blocks and 28 digs...Tallied season-high 10 kills on .389 hitting in a three-set match at Michigan State (9/29).

KUDRYS	KUDRYSHOVA'S CAREER STATS															
SEASON	SP-MP	Κ	K/S	Ε	TA	PCT	Α	A/S	SA	SA/S	DIG	D/S	BS	ВА	тв	B/S
2018	36-18	62	1.72	40	203	.108	4	0.11	7	0.19	28	0.78	0	14	14	0.39
2019	26-10	72	2.77	39	188	.176	3	0.12	6	0.23	35	1.35	3	9	12	0.46
TOTAL	62-28	134	2.16	79	391	.141	7	0.11	13	0.21	63	1.02	3	23	26	0.42

CAREER HIGHS

Kills: 16, 2x, last vs. Grand Canyon (8/31/19)

Aces: 3, vs. Indiana (10/27/18)

Digs: 7, vs. Grand Canyon (8/31/19)

Blocks: 4, vs. Northern Colorado (8/30/19)



2019 • FRESHMAN SEASON

Season: Played in 40 sets while appearing in 21 of the team's 33 matches, including four starts...Hit .117 with 44 kills (1.10/set), 14 blocks (0.35/set), 16 digs and three aces.

Holy Cross (8/31): Made collegiate debut in a 3-0 win...Tallied three kills, two blocks and two digs. vs. LSU (9/7): Finished with three blocks, two kills and one dig. Pittsburgh (9/20): Tallied three kills. at Pitt (9/22): Recorded two blocks and two kills. at Maryland (10/26): Posted season highs in kills (6) and digs (4). at Iowa (11/1): Matched season high with six kills on .556 hitting and added three digs. Princeton (12/6): Tallied three kills in firstcareer NCAA Tournament match. Towson (12/7) Had her best match of the season, posting season highs in aces (3) and blocks (4) while adding five kills. vs. Cincinnati (12/13): Finished with four kills and two blocks in NCAA Regional Semifinal. at Stanford (12/14): Contributed three kills in NCAA Regional Final.

PRIOR TO PENN STATE

Was the No. 31 ranked 2018 PrepVolleyball. com Senior Ace... Selected as a 2018 Women's Junior National Team alternate... Voted 2018 Under Armour First Team All-American ... Was a four-time all-conference

and four-time all-area selection...Played first three years for Robbinsdale Armstrong High School and final year for Champlin Park High School...Led Champlin Park to 2018 Minnesota state title...Played club volleyball for Minnesota Select Volleyball Club and the Crossfire Volleyball Club...Was a three-time USAV All-American.

Champlin, Minn./Champlin Park

PERSONAL

Born Lauren Genae Clark in San Antonio, Texas, on September 18, 2001...Parents are Sara Peterson and George Clark...Majoring in health and human development.

CLARK'S CAREER STATS

D/S BS BA TB B/S PCT A/S SA SA/S DIG 28 0.40 2 TOTAL 40-21 44 1.10 28 137

CAREER HIGHS

Kills: 6, at lowa (11/1/19) Aces: 3, vs. Towson (12/7/19) Digs: 4, at Maryland (10/26/19) **Blocks:** 4, vs. Towson (12/7/19)



2019 • FRESHMAN SEASON

Season: Played in three sets over three matches. Finished with seven assists and two blocks.

Holy Cross (8/31): Made collegiate debut and finished with three assists and two blocks. Rutgers (9/28): Contributed three assists. Maryland (10/11): Had one assist.

PRIOR TO PENN STATE

Named honorable-mention all-state in Florida...Earned third-team all-area and first-team all-district honors...Led the state in kills with 538 her senior season...Finished career with 991 kills, 88 aces, 525 digs and a .351 hitting percentage...Played outside hitter for her high school team and was a setter for her club team.

PERSONAL

Born Emily Marie Oerther on February 24, 2001, in Windermere, Florida...Parents are Gregg and Dorothy Oerther...Has two older brothers, Travis and Cody...Cody played baseball at High Point and Rollins College... Majoring in science.

OERTHER'S CAREER STATS

SEASON	SP-MP	Κ	K/S	Ε	TA	PCT	Α	A/S	SA	SA/S	DIG	D/S	BS	ВА	тв	B/S
2019	3-3	0	0.00	1	2	500	7	2.33	0	0.00	0	0.00	0	2	2	0.67
TOTAL	7-7	0	0.00	1	2	- 500	7	2 33	0	0.00	0	0.00	0	2	2	0.67

CAREER HIGHS

Assists: 3, 2x, last vs. Rutgers (9/28/19) Blocks: 2, vs. Holy Cross (8/31/19)

5-10 • Sophomore • Setter • Science Windermere, Fla./The First Academy

MACALL PEED

5-7 • Sophomore • Defensive Specialist • Liberal Arts San Diego, Calif./Torrey Pines

2019 • FRESHMAN SEASON

Season: Played in 44 sets over 24 matches as a defensive specialist...Finished with 29 digs and six aces.

Hofstra (8/30): Made collegiate debut. at Iowa State (9/6): Finished with seasonhigh four digs. vs. LSU (9/7): Recorded first career ace. Stanford (9/13): Matched season high with four digs. Rutgers (9/28): Served one ace. lowa (10/5): Tallied season-high two aces. Maryland (10/11): Had one ace. at Michigan State (10/20): Contributed three digs and one ace.

PRIOR TO PENN STATE

Set Torrey Pines High School record for most digs...Named all-state in Californi as a senior...Awarded the TPHS Defensive Player of the Year award as a senior... Was an All-CIF second team honoree...Was a two-time All-Academic Team Captain...Helped team win the CIF San Diego Open Division in both 2017 and 2018...Played club volleyball for the Coast Volleyball Club.

PERSONAL

Born Macall Peed on December 12, 2000, in San Diego, California...Parents are Garland and Carol Peed...Has three older sisters: Malone, Mclane and Monroe, and one older brother, Garland V, who played volleyball at UCLA...Majoring in liberal arts.

PEED'S CAREER STATS

SEASON	SP-MP	K	K/S	E	TA	PCT	Α	A/S	SA	SA/S	DIG	D/S	BS	ВА	тв	B/S
2019	44-25	0	0.00	0	1	.000	4	0.09	6	0.14	29	0.66	0	0	0	0.00
TOTAL	44-2E	^	0.00	^	1	000	4	0.00	6	014	20	0.66	^	^	^	0.00

CAREER HIGHS

Assists: 1, 4x, last vs. Cincinnati (12/13/19) **Aces:** 2, vs. lowa (10/5/19) Digs: 4, 2x, last vs. Stanford (9/13/19)



Season: Played in five sets over five matches...Finished with three digs.

Holy Cross (8/31): Made collegiate debut and contributed one dig in a sweep over the Crusaders. at Iowa (11/1): Finished with one dig. at Illinois (11/15): Tallied one dig.

PRIOR TO PENN STATE

Finished second all-time in digs at Naperville High School...Led her team with 38 aces as a senior...Was selected to the Naperville Sun All-Area Team... Was a two-time Regional Championship Team selection...Was an academic all-conference

Volleyball Club for seven years and helped the team take first in the American Division at the Mid-East Qualifier...Earned 4.0 Academic Achievement Award every year in high school.

PERSONAL

Born Molly Catherine Russell on March 4, 2001, in Naperville, Illinois...Parents are Jim and Kelly Russell...Has one older sister, Claire, who is a swimmer at Bryant... Aunt, Bonnie Bremner played volleyball at Penn State and was on the program's first national championship team in 1999...Aunt, Julie Bremner, won a volleyball national to play for the U.S. National Team...Uncle, John Bremner, played tennis at Western Illinois and professionally...Enrolled in the Division of Undergraduate Studies.

RUSSELL'S CAREER STATS

SEASON	SP-MP	K	K/S	Ε	TA	PCT	Α	A/S	SA	SA/S	DIG	D/S	BS	ВА	ТВ	B/S
2019	5-5	0	0.00	0	0	.000	0	0.00	0	0.00	3	0.60	0	0	0	0.00
TOTAL	5-5	0	0.00	0	0	.000	0	0.00	0	0.00	3	0.60	0	0	0	0.00

CAREER HIGHS

Digs: 1, at Illinois (11/15/19)

MADDY BILINOVIC

5-7 • Freshman • Defensive Specialist • Division of Undergraduate Studies Independence, Ohio/Independence



PRIOR TO PENN STATE

Led Independence High School to two Ohio state runner-up finishes, a state semifinal appearance and a 95-15 record... Was a one-time Ohio Division 3 Player of the Year and a two-time Chagrin Valley Conference Player of the Year...Named All-Ohio twice...Served as team captain as a senior...Named to Fab 50 list, a Senior Ace and an All-American by PrepVolleyball... Finished with a school-record 1,383 digs and 232 aces...Played club volleyball for Academy Volleyball Cleveland for six years and Maverick for two years...Finished third at nationals and was named to the All-American Team in 2016.

PERSONAL

Born Madelyn Rose Bilinovic in Cleveland, Ohio, on April 19, 2002...Parents are Kelly

Bilinovic and Wayne Bilinovic...Wayne played basketball at Baldwin-Wallace and is a member of the school's Athletics Hall of Fame...Has two older sisters. Kalee and Olivia...Hobbies include working out, reading and yoga...Enrolled in the Division of Undergraduate Studies.

NNIE CATE FITZPATRICK

5-11 • Freshman • Outside Hitter • Division of Undergraduate Studies Ocala, Fla./Trinity Catholic



PRIOR TO PENN STATE

Named the 2020 Florida Gatorade Player of the Year. following her final season at Trinity Catholic High School...Won the Florida 3A Player of the Year award following her senior season and the Florida 5A Player of the Year award following her junior season...Named 2019 Florida Miss Volleyball and a 2019 Under Armour All-American...Finished career with 1.868 kills,

875 digs, 166 blocks and 221 aces while leading team to 80-27 record...Led team to 3A state title in 2018, regional titles in 2018 and 2019 and district titles all four years... Played club volleyball for Ocala Power United for nine years and for the Top Select Volleyball Academy for one year...Helped teams qualify for nationals seven times.

Born Anne Catherine Fitzpatrick in Ocala, Florida, on November 6, 2001...Parents are John and Catherine Fitzpatrick...Has one younger sister, Amelia...Hobbies include guitar, piano and hunting...Enrolled in the Division of Undergraduate Studies.

ALLIE HOLLAND

6-3 • Freshman • Middle Blocker • College of Science Hilliard, Ohio/Hilliard Bradley



Was a 2019 honorable-mention all-state selection while leading Hilliard Bradley to conference and sectional titles...Was also the 2019 Ohio Capital Conference Player of the Year, a Central Ohio All-Star and an AVCA all-region honoree...Was a fourtime all-conference selection and threetime all-district honoree...Holds the school record for kills in a season (403) and

blocks in a season (119)...Finished career with 1,019 kills...Played club volleyball with Elite VBTC...Was on the 2019 USA Youth National Training Team.

PERSONAL

Born Allison Anne Holland on May 30, 2002, in Columbus, Ohio...Parents are Mike and Karen Holland...Mike played football at Ohio Northern and Karen played volleyball



and softball at Ohio Northern...Has one older brother, Jack, and one younger brother, Nick...Hobbies include cooking, reading and running...Enrolled in the College of Science.

SAM MCCOOL

5-9 • Freshman • Defensive Specialist • Division of Undergraduate Studies Atlanta, Ga./Woodward Academy

PRIOR TO PENN STATE

Was a two-year team captain for Woodward Academy in Georgia...Earned all-state recognition as a senior...Named first-team all-region as a junior and senior...Led team to four regional titles...Helped team qualify for the state final once, the state semifinal once and the state quarterfinal twice...Played club volleyball for Tsunami Volleyball for five years.

PERSONAL

Born Samantha Ann McCool in Atlanta, Georgia, on January 29, 2002...Parents are Lyn and Mike McCool...Mike was on the swim team at Columbia...Has one older sister, Maddie, who played beach volleyball at Cal Poly...Cousin, Katherine Brown, played volleyball at Cal Berkeley...Uncle, Chris McCool, was on the swim team at Kansas... Cousin, Acton Pifer, was a wrestler at



Appalachian State...Cousin, Aidan McCool is a freshman on the Maryland basketball team...Hobbies include workout classes, baking and watching movies...Enrolled in the Division of Undergraduate Studies.

MACY VAN DEN ELZEN

6-3 • Freshman • Outside Hitter/Middle Blocker • Division of Undergraduate Studies Ocala, Fla./Trinity Catholic



PRIOR TO PENN STATE

Named the Pennsylvania Gatorade Player of the Year following her final season... Was a four-year varsity starter while leading Emmaus High School to first two appearances in state tournament as a junior and senior...Was a three-time allstate selection, three-time all-district honoree and three-time all-conference winner...Named conference and district MVP as a senior and was a first-team All-

American...Finished career with 1,499 kills, 198 blocks and 386 digs...Set school record for kills in a season (542) and kills in a match (35) as a junior...Set school record for aces in a season (71) as a senior...Played club volleyball with Synergy Volleyball for one year and East Coast Power Volleyball for six years...Won Mizuno Boston National Qualifier in 2020.

PERSONAL

Born Macy Grace Van Den Elzen in Allentown, Pennsylvania, on December 17, 2001...Parents are Micheal and Jennifer Van Den Elzen...Both parents attended Penn State...Has one younger brother, Reid... Runs a yearly fundraiser that raises money for her brother Reid, who has autism, and his classroom...Hobbies include painting, swimming and working out...Enrolled in the Division of Undergraduate Studies.

2019 IN REVIEW



HIGHLIGHTS, STATS, GAME SUMMARIES

BIG TEN VOLLEYBALL IN REVIEW

2019 FINAL STANDINGS

	(CONFERI	ENCE	ALL MATCHES			
TEAMS	W	L	PCT.	W	<u>L</u>	PCT.	
Wisconsin Penn State	18 17	2 3	.900 .850	27 27	7 6	.794 .818	
Nebraska	17	3	.850	28	5	.848	
Minnesota	17	3	.850	27	6	.818	
Purdue	14	6	.700	24	8	.750	
Michigan	13	7	.650	21	11	.656	
illinois	11	9	.550	16	14	.533	
Ohio State	8	12	.400	15	17	.469	
Michigan State	6	14	.300	15	15	.500	
Northwestern	5	15	.250	14	18	.438	
Maryland	5	15	.250	13	19	.406	
lowa	4	16	.200	10	21	.323	
Indiana	3	17	.150	14	19	.424	
Rutgers	2	18	.100	8	23	.258	

ALL-BIG TEN

ALL-BIG TEN FIRST TEAM

NAME	CL.	POS.	SCHOOL
Jacqueline Quade	Sr.	ОН	Illinois
Katie Myers	So.	MB	Maryland
PAIGE JONES	SO.	ОН	MICHIGAN
Mackenzi Welsh	Sr.	S	Michigan
CC McGraw	So.	L	Minnesota
REGAN PITTMAN	JR.	MB	MINNESOTA
Stephanie Samedy	Jr.	ОН	Minnesota
Nicklin Hames	So.	S	Nebraska
LAUREN STIVRINS	JR.	MB	NEBRASKA
Lexi Sun	Jr.	ОН	Nebraska
KAITLYN HORD	SO.	MB	PENN STATE
JONNI PARKER	SO.	RS	PENN STATE
KENDALL WHITE	SR.	L	PENN STATE
GRACE CLEVELAND	SO.	ОН	PURDUE
Blake Mohler	Sr.	MB	Purdue
SYDNEY HILLEY	JR.	S	WISCONSIN
Grace Loberg	Jr.	ОН	Wisconsin
DANA RETTKE	JR.	MB	WISCONSIN
ALL-BIG TEN SECOND TEAM			

Ashlvn	Flemina		

Breana Edwards	So.	ОН	Indiana
Cori Crocker	Sr.	MB	Michigan
Alexis Hart	Sr.	OH	Minnesota
Taylor Morgan	Sr.	MB	Minnesota
Madi Kubik	Fr.	ОН	Nebraska
Temi Thomas-Ailara	Fr.	ОН	Northwestern
Kvlie Murr	Fr.	DS	Ohio State
Kylic Pluli	1 1.	D3	Offic State
Gabby Blossom	So.	S	Penn State
3			
Gabby Blossom	So.	S	Penn State
Gabby Blossom Caitlyn Newton	So. Jr.	S OH	Penn State Purdue
Gabby Blossom Caitlyn Newton Madison Duello	So. Jr. Sr.	S OH OH	Penn State Purdue Wisconsin

MB

Illinois

ALL-FRESHMAN TEAM

Diana Brown	S	Illinois
May Pertofsky	MB	Michigan
Jess Robinson	MB	Michigan
Kenzie Knuckles	L	Nebraska
Madi Kubik	ОН	Nebraska
Temi Thomas-Ailara	ОН	Northwestern
Jenaisya Moore	ОН	Ohio State
Kylie Murr	DS	Ohio State

BIG TEN PLAYER OF THE YEAR: Dane Rettke, Jr., Wisconsin BIG TEN SETTER OF THE YEAR: Sydney Hilley, Jr., Wisconsin BIG TEN FRESHMAN OF THE YEAR: Madi Kubik, Fr., Nebraska **DEFENSIVE PLAYER OF THE YEAR:** Kendall White, Penn State COACH OF THE YEAR (COACHES): Russ Rose, Penn State COACH OF THE YEAR (MEDIA): Kelly Sheffield, Wisconsin

CAPS indicates unanimous selection

ALL-TIME BIG TEN CHAMPIONS

Penn State has captured 17 Big Ten conference championships since it joined the league in 1991, including 13 outright and three shared.

2019:	Wisconsin	2004:	Penn State
2018:	Minnesota	2003:	Penn State
2017:	Penn State/Nebraska	2002:	Minnesota
2016:	Nebraska	2001:	Wisconsin
2015:	Minnesota	2000:	Wisconsin
2014:	Wisconsin	1999:	Penn State
2013:	Penn State	1998:	Penn State
2012:	Penn State	1997:	Penn State/Wisconsin
2011:	Nebraska	1996:	Penn State/Mich. State
2010:	Penn State	1995:	Wisconsin
2009:	Penn State	1994:	Ohio State
2008:	Penn State	1993:	Penn State
2007:	Penn State	1992:	Penn State/Illinois
2006:	Penn State	1991:	Ohio State
2005	Penn State		

2019 NCAA TOURNAMENT RESULTS

FIRST ROUND

#16 Purdue 3. Wright State 0 Michigan 3, Northern Kentucky 0 #5 Nebraska 3, Ball State 0 #4 Wisconsin 3, Illinois State 0 Utah 3. Illinois 0 #11 Penn State 3, Princeton O

#7 Minnesota 3, Fairfield 0

SECOND ROUND

#16 Purdue 3. Marquette 1 #9 Kentucky 3, Michigan 0 #5 Nebraska 3, Missouri 1 #4 Wisconsin 3, UCLA 0 #11 Penn State 3, Towson 1 #7 Minnesota 3, Creighton 2

REGIONAL SEMIFINALS

#1 Baylor 3, Purdue 1 #5 Nebraska 3, #12 Hawaii 0 #4 Wisconsin 3, #13 Texas A&M O #11 Penn State 3, Cincinnati 0 #7 Minnesota 3. #10 Florida 2

REGIONAL FINAL

#4 Wisconsin 3, #5 Nebraska 0 #3 Stanford 3, #11 Penn State 0 #7 Minnesota 3, Louisville 0

NATIONAL SEMIFINALS

PPG Paints Arena - Pittsburgh, Pa. #4 Wisconsin 3, #1 Baylor 1 #3 Stanford 3, #7 Minnesota 0

CHAMPIONSHIP MATCH

#3 Stanford 3, #4 Wisconsin O

THE BIG TEN AT THE BIG DANCE

Seven Big Ten volleyball teams were selected to the 2019 NCAA Volleyball Tournament, with first and second round matches held Dec. 6-7. The seven bids mark the 27th consecutive season that at least six Big Ten volleyball teams have been selected for the tournament. Three of the top eight seeds were Big Ten programs.

2019 PLAYER OF THE WEEK AWARDS

Sept. 3

P: Dana Rettke, WIS

D: Jayme Cox, MSU

S: Sydney Hilley, WIS

F: Kenzie Knuckles, NEB

Sept. 9 P: Kaitlyn Hord, PSU

D: Karysa Swackenberg, RU

S: Kylie Miller, MINN

F: Temi Thomas-Ailara, NU

Sept. 16

P: Stephanie Samedy, MINN

D: Regan Pittman, MINN

S: Kylie Miller, MINN

F: Temi Thomas-Ailara, NU

Sept. 23

P: Grace Cleveland, PUR

D: Kylie Murr, OSU

S: Hayley Bush, PUR

F: Biamba Kabengele, MSU

Sept. 30

P: Stephanie Samedy, MINN

D: CC McGraw, MINN

S: Bayley McMenimen, MINN

F: May Pertofsky, MICH

Oct. 7

P/S: Sydney Hilley, WIS

D: Ashlyn Fleming, ILL

F: Diana Brown, ILL

F: May Pertofsky, MICH

Oct. 14

P: Dana Rettke, WIS

D: Kendall White, PSU

S: Sydney Hilley, WIS

F: Temi Thomas-Ailara, NU

Oct. 21

P/F: Madi Kubik, NEB

D: CC McGraw, MINN

S: Gabby Blossom, PSU

Oct. 28

P: Grace Cleveland, PUR

D: Regan Pittman, MINN

S: Gabby Blossom, PSU

F: Biamba Kabengele, MSU

Nov. 4

P: Dana Rettke, WIS

D: Kenzie Knuckles, NEB

D: Tiffany Clark, WIS

S: Sydney Hilley, WIS

F: Jenaisya Moore, OSU

Nov. 11

P: Paige Jones, MICH

D: Kendall White, PSU

S: Gabby Blossom, PSU

F: Kylie Murr, OSU

Nov. 18

P: Molly Haggerty, WIS

D: Morgan O'Brien, ILL

S: Sydney Hilley, WIS

F: Madi Kubik, NEB

Nov. 25

P: Dana Rettke, WIS

D: Marissa Hornung, PUR

S: Sydney Hilley, WIS

F: Diana Brown, ILL

Dec. 2

P: Stephanie Samedy, MINN

D: Marissa Hornung, PUR

S: Kylie Miller, MINN

F: Temi Thomas-Ailara, NU

BIG TEN WEEKLY AWARDS

Penn State collected a total of six Big Ten Weekly honors in 2019. Gabby Blossom took home three Big Ten Setter of the Week honors, while Kendall White won two Big Ten Defensive Player of the Week awards. Kaitlyn Hord won the team's lone Big Ten Player of the Week honor

September 9 - Kaitlyn Hord - Player of the Week

Cyclone Invitational MVP

at Iowa State: 12-1-17, .647, 2 blocks

vs. LSU: 8-1-16, .438, 5 blocks

October 14 - Kendall White - Defensive Player of the Week

vs. Maryland: 21 digs, 5 assists

vs. Ohio State, 11 digs, 4 assists, 1 ace

October 21 - Gabby Blossom - Setter of the Week

at Michigan: 35 assists, 6 digs, 1 block, 1 kill

at Michigan State: 34 assists, 9 digs, 2 kills, 1 block

October 28 - Gabby Blossom - Setter of the Week

vs. Illinois: 58 assists, 13 digs, 4 kills, 1 block at Maryland: 40 assists, 6 digs, 2 kills, 1 ace


November 11 - Gabby Blossom - Setter of the Week

vs. Indiana: 37 assists, 12 digs, 2 blocks, 1 kill

vs. Purdue: 53 assists, 7 digs, 2 kills, 1 ace

Kendall White - Defensive Player of the Week

vs. Indiana: 14 digs, 1 assist vs. Purdue: 29 digs, 4 assists



Kaitlyn Hord won Penn State's Ione Big Ten Player of the Week award in 2019, She went on to earn firstteam AVCA All-America recognition, was a unanimous selection on the All-Big Ten first team and earned a spot on the AVCA All-Northeast Region Team.



Kaitlyn Hord's outstanding sophomore season earned her a spot on the ACVA All-America first team. She was an honorable mention in 2018.



In her first season as the starting setter, Gabby Blossom was voted to the ACVA All-America third team.



Jonni Parker was a third-team AVCA All-America selection as a freshman and was named an honorable mention as a sophomore.



Serena Gray was an honorable-mention AVCA All-American as a freshman in 2018 and then again as a sophomoe in 2019.

AVCA ALL-AMERICANS

Five Nittany Lions were selected to the AVCA DI All-America teams in 2019. Kaitlyn Hord was named a first-team All-American, Kendall White was voted to the second team, Gabby Blossom made the third team, and Jonni Parker and Serena Gray were honorable mentions.

Penn State now has 50 All-American athletes who have collected 108 All-America honors since 1979.

Hord, a middle blocker, made a huge jump in her second season with the Nittany Lions, moving all the way up to the first team after receiving honorable mention recognition in 2018. She ranked second in the Big Ten and third in the nation in hitting percentage (.440) while averaging 2.65 kills/set. She ranked 23rd in the nation in total blocks (149) and 40th in blocks/set (1.27).

White left Penn State as the most prolific libero in program history with a record 1,994 career digs. That number, as well as her reception and passing abilities, led to her becoming the first libero in program history to earn three All-America honors, adding to her first team award as a junior and her third team award as a sophomore.

Blossom earned a spot on the third team in her first season as the team's starting setter after guiding Penn State to the second-highest hitting percentage in the Big Ten. She averaged 11.36 assists/ set, good enough for second in the Big Ten, and added 25 aces, 2.33 digs/set, and 0.32 blocks/set.

Parker averaged more kills/set (3.53 to 3.00), a higher hitting percentage (.264 to .260) and more aces/set (0.38 to 0.21) than she did when she made the third team in 2018. She added 1.67 digs/ set and 0.63 blocks/set.

Gray, a middle blocker, was 31st in the nation with a .382 hitting percentage that was bolstered by an outstanding performance in the NCAA Tournament. She was voted to the Stanford Regional All-Tournament Team after hitting .636 with 21 kills while not committing a single error on her 33 swings.

BIG TEN POSTSEASON AWARDS

Penn State women's volleyball picked up two major awards from the Big Ten and had four players make all-conference teams on Wednesday. Senior Kendall White was voted the Defensive Player of the Year for the second-straight season, while Russ Rose was named the Coach of the Year in a vote of the league's 14 head coaches.

Joining White as unanimous first team All-Big Ten selections were sophomores Kaitlyn Hord and Jonni Parker. Gabby Blossom earned a spot on the second team. Emily Sciorra received a Big Ten Sportsmanship Award.

three-time All-America White. а selection at libero, is the first two-time Big Ten Defensive Player of the Year in Penn State history. The award was first handed out in 2001. It is the fifth time a Penn State player has earned the award and the third-straight year the award was given to a Nittany Lion player.

Rose was voted the Big Ten Coach of the Year for the 16th time in the 37 years the award has existed. Penn State was picked fourth in the league's preseason poll but finished tied for second in the final standings with a 24-5 overall record and a 17-3 mark in the conference. Rose had the Lions in a position for a chance to win the Big Ten heading into the final match of the season.

Penn State made the NCAA Tournament for a 39th consecutive season. The Lions are one of just two programs to compete in every NCAA Tournament, while Rose is the only head coach to lead a team in all 39 championship tournaments.

AVCA TOP 25 2019 COACHES POLL

Penn State opened the season at No. 8 and rose to as high at No. 4 in the poll. The Nittany Lions finished the season at No. 7 in the poll.

2019 NCAA TOURNAMENT IN REVIEW

With a 104-32 all-time record in the NCAA tournament. Penn State made its 17th consecutive trip to the NCAA regional semifinal ... Penn State advanced to the regional final game for the third-straight year, with the Blue & White falling at the hands of the eventual National Champion, Stanford. The Nittany Lions' streak of appearances in the round of 16 remains the longest active DI stretch.

Penn State improved to 25-5 all-time in true second round matches (beginning in 1998) of the NCAA Tournament after a four-set victory over Towson. The win against the Tigers also marked PSU's 17th consecutive second-round victory, since 2002, when Temple knocked PSU out of the tourney.

PSU has hosted the first two rounds of the NCAA Tournament 33 times since 1981, welcoming three teams to Rec Hall for 30 consecutive years. Penn State improved to 34-5 all-time in opening matches of the tourney, after topping Princeton.



Penn State welcomed 6,305 fans Saturday, Nov. 11, 2017, for a matchup against Maryland. The Nittany Lions swept past the Maryland for its first sell out of the year, and the largest crowd since welcoming USC to Rec Hall Aug. 27, 2011 for the AVCA Showcase.

CONFERENCE-WIDE SUCCESSES

The Big Ten advanced two programs to the NCAA national semifnals, No. 4-seed Wisconsin and No. 7-seed Minnesota. Wisconsin and Minnesota's national semifinal berths mark the 17th-straight year that the Big Ten has had at least one team in the national semifnals. Since 1981, at least one conference team has reached the national semifinals 21 times and two teams have appeared a total of 12 times. Wisconsin advanced to the NCAA women's volleyball national championship match.

Four active Big Ten coaches have recorded at least 600 career wins: Penn State's Russ Rose (1,299), Nebraska's John Cook (749), Michigan State's

Cathy George (653) and Michigan's Mark Rosen (638).

Thirteen Big Ten volleyball student-athletes were selected as AVCA (American Volleyball Coaches Association) All-Americans, as announced by the AVCA. Four Big Ten student-athletes were frst-team All-America selections. Represented on the frst team were Penn State's Kaitlyn Hord, Wisconsin's Sydney Hilley and Dana Rettke, and Minnesota's Regan Pittman.

NCAA RPI TOP 25 **2019 FINAL RELEASE**

EUI	.5 FINAL RELEASE
1	Baylor
2	Stanford
2 3 4	Wisconsin
	Texas
5	Pittsburgh
6 7	Minnesota
	Nebraska
8 9	Washington
9	Kentucky
10	Florida
11	Penn State
12	Hawaii
13	Texas A&M
14	Purdue
15	Louisville
16	Marquette
17	Utah
18	Cincinnati
19	Rice
20	Western Kentucky
21	BYU
22	Missouri

23 Creighton 24 UCF 25 UCLA

AVCA COACHES TOP 25

ı	2019	9 FINAL POLL		
	NO.	SCHOOL	PTS	REC.
	1	Stanford (64)	1600	30-4
	2	Wisconsin	1536	27-7
	2 3	Baylor	1469	29-2
	4	Minnesota	1408	27-6
	5	Nebraska	1318	28-5
	6	Washington	1236	27-7
	7	Penn State	1206	27-6
	8	Texas	1097	23-4
	9	Utah	1031	24-10
	10	Florida	984	27-5
	11	Pittsburgh	928	30-2
	12	Kentucky	895	25-7
	13	Purdue	835	24-8
	14	Louisville	754	22-10
	15	Hawai'i	708	26-4
	16	Creighton	610	25-6
	17	BYU	544	26-5
	18	Texas A&M	509	23-8
	19	Cincinnati	475	27-7
	20	Marquette	402	28-6
	21	San Diego	299	25-6
	22	Western Kentucky		32-2
	23	Colorado State	181	29-2
	24	Rice	133	27-4
ı	25	UCLA	105	19-12

Others receiving Votes: Michigan 81; UC Santa Barbara 52; Missouri 43; Washington State 31; Southern California 18; Georgia Tech 8; Cal Poly 5; South Carolina 4; UCF 3

PENN STATE PRESENCE IN THE COACHES POLL

Aug. 13	#8	Oct. 28	#7
Sept. 2	#6	Nov. 4	#8
Sept. 9	#4	Nov. 11	#8
Sept. 16	#4	Nov. 18	#8
Sept. 23	#5	Nov. 25	#7
Sept. 30	#5	Dec. 2	#8
Oct. 7	#8	Dec. 23	#7
Oct. 14	#8		
Oct. 21	#8		

2019 HONORS & AWARDS

GARRY BLOSSOM

AVCA Third-Team All-America AVCA All-Northeast Region All-Big Ten Second Team 3x Big Ten Setter of the Week (10/21, 10/28, 11/11)

TORI GORRELL

Stanford Regional All-Tournament Team

SERENA GRAY

AVCA All-America Honorable Mention AVCA All-Northeast Region Honorable Mention Stanford Regional All-Tournament Team Penn State Classic MVP

KAITLYN HORD

AVCA First-Team All-America AVCA All-Northeast Region All-Big Ten First Team Cyclone Invitational MVP Big Ten Player of the Week (9/9)

JONNI PARKER

AVCA Honorable-Mention All-America AVCA All-Northeast Region All-Big Ten First Team Cyclone Invitational All-Tournament Team

EMILY SCIORRA

Big Ten Sportsmanship Honoree

AVCA Second-Team All-America

KENDALL WHITE

AVCA All-Northeast Region Big Ten Defensive Player of the Year All-Big Ten First Team Preseason All-Big Ten 2x Big Ten Defensive Player of the Week (10/14, 11/9) Cyclone Invitational All-Tournament Team

CURRENT PLAYER DOUBLE-DOUBLES

Two Nittany Lions have combined for 20 double-doubles during their careers.

GABBY BLOSSOM (12 CAREER)

- vs. Indiana, 10/29/18 (41 assists, 12 digs)
- vs. Stanford, 9/13/19 (52 assists, 10 digs)
- vs. Oregon, 9/14/19 (40 assists, 10 digs)
- at Pittsburgh, 9/22/19 (46 assists, 17 digs)
- at Wisconsin, 10/2/19 (38 assists, 10 digs)
- vs. Maryland, 10/11/19 (43 assists, 12 digs)
- vs. Illinois, 10/23/19 (58 assists, 13 digs)
- at Nebraska, 11/2/19 (49 assists, 13 digs) • vs. Indiana, 11/8/19 (37 assists, 12 digs)
- vs. Wisconsin, 11/29/19 (48 assists, 10 digs)
- vs. Princeton, 12/6/19 (39 assists, 10 digs)
- vs. Towson, 12/7/17 (47 assists, 11 digs)

JONNI PARKER (8 CAREER)

- at Ohio State, 9/23/18 (12 kills, 11 digs)
- vs. Wisconsin, 11/24/18 (11 kills, 10 digs)
- vs. Maryland, 10/11/19 (13 kills, 11 digs)
- at Michigan, 10/18/19 (15 kills, 11 digs)
- vs. Illinois, 10/23/19 (17 kills, 15 digs) • at Nebraska, 11/2/19 (16 kills, 10 digs)
- at Illinois, 11/15/19 (12 kills, 10 digs)
- vs. Wisconsin, 11/29/19 (12 kills, 10 digs)

THE LAST TIME A NITTANY LION...

Had 30 or more kills	
Had 10 or more blocks1	0 - Haleigh Washington vs. Michigan State (12/9/17)
Had eight or more aces	8 - Micha Hancock at Maryland (11/22/14)
Had 30 or more digs	32 - Kendall White vs. Nebraska (11/4/16)
Had 80 or more assists	82 - Samantha Spink vs. Illinois (11/24/95)
Hit .800 or better (min. 12 kills)	

THE LAST TIME PENN STATE...

VS. NONCONFERENCE OPPONENTS (REGULAR-SEASON MATCHES)

Won a matchat Pittsbi	urgh, 9/22/19 (28-26, 21-25, 25-21, 20-25, 16-14)
Lost a match	vs. Pittsburgh, 9/20/19 (25-17, 25-21, 25-23)
Won at home	vs. Oregon, 9/14/19 (25-21, 29-27, 25-19)
Lost at home	vs. Pittsburgh, 9/20/19 (25-17, 25-21, 25-23)
Won 3-0 at home	vs. Oregon, 9/14/19 (25-21, 29-27, 25-19)
Lost 3-0 at home	vs. Pittsburgh, 9/20/19 (25-17, 25-21, 25-23)
Won 3-0 on the road	vs. LSU, 9/7/19 (25-16, 25-11, 25-16)
Lost 3-0 on the road	vs. Stanford, 9/7/18 (25-23, 25-20, 25-20)

VS. BIG TEN OPPONENTS (REGULAR-SEASON MATCHES)

Won a matchvs. Wisco	onsin, 11/29/19 (19-25, 15-25, 25-12, 25-22, 15-11)
Lost a matchat Neb	raska, 11/2/19 (18-25, 25-18, 21-25, 25-21, 13-15)
Won at homevs. Wisco	nsin, 11/29/19 (19-25, 15-25, 25-12, 25-22, 15-11)
Lost at homevs. Wiscons	sin, 11/24/18 (25-20, 22-25, 25-23, 19-25, 21-19)
Won 3-0 at home	vs. Indiana, 11/8/19 (25-21, 25-13, 25-18)
Lost 3-0 at home	vs. Nebraska, 9/22/17 (24-26, 19-25, 20-25)
Won 3-0 on the road	at Rutgers, 11/24/19 (25-14, 25-19, 25-12)
Lost 3-0 on the road	at Indiana. 11/20/19 (25-16, 25-20, 28-26)

ALL MATCHES

Won a matchv	s. Cincinnati, 12/13/19 (20-25, 25-17, 23-25, 25-12, 15-11)
Lost a match	at Stanford, 12/14/19 ((25-22, 25-15, 25-17)
Won at home	vs. Purdue, 11/9/19 (25-17, 21-25, 25-18, 25-15)
Lost at home	vs. Pittsburgh, 9/20/19 (25-17, 25-21, 25-23)
	vs. Indiana, 11/8/19 (25-21, 25-13, 25-18)
Lost 3-0 at home	vs. Pittsburgh, 9/20/19 (25-17, 25-21, 25-23)
Won 3-0 on the road.	at Rutgers, 11/24/19 (25-14, 25-19, 25-12)
Lost 3-0 on the road	at Indiana, 11/20/19 (25-16, 25-20, 28-26)

2019 SCHEDULE AND RESULTS

DATE	OPPONENT	W/L	SCORE	SET SCORES	RECORD	B1G	TIME	ATT.
Aug. 30	Hofstra	W	3-0	25- 13, 25-18, 25-19	1-0	0-0	1:28	3324
Aug. 31	Holy Cross	W	3-0	25-5, 25-12, 25-14	2-0	0-0	0:58	4121
Aug. 31	Wichita State	W	3-0	25-14, 25-14, 25-7	3-0	0-0	1:08	4121
Sept. 6	at Iowa State	W	3-0	25-22, 25-16, 25-16	4-0	0-0	1:26	2445
Sept. 7	vs. LSU	W	3-0	25-16, 25-11, 25-16	5-0	0-0	1:19	160
Sept. 13	No. 1 Stanford	L	3-1	27-29, 25-23, 25-23, 25-21	5-1	0-0	2:39	5178
Sept. 14	No. 10 Oregon	W	3-0	25-21, 29-27, 25-19	6-1	0-0	1:31	3879
Sept. 20	No. 6 Pitt	L	3-0	25-17, 25-21, 25-23	6-2	0-0	1:37	3478
Sept. 22	at No. 6 Pitt	W	3-2	28-26, 21-25, 25-21, 20-25, 16-14	7-2	0-0	2:47	5195
Sept. 25	Michigan State	W	3-0	26-24, 25-21, 25-18	8-2	1-0	1:34	2320
Sept. 28	Rutgers	W	3-0	25-15, 25-20, 25-14	9-2	2-0	1:19	3574
Oct. 2	at No. 13 Wisconsin	L	3-1	23-25, 25-23, 25-13, 25-13	9-3	2-1	2:09	7052
Oct. 5	lowa	W	3-0	25-19, 25-17, 25-21	10-3	3-1	1:20	4104
Oct. 11	Maryland	W	3-2	18-25, 25-20, 25-19, 14-25, 15-6	11-3	4-1	2:14	3195
Oct. 12	Ohio State	W	3-0	25-12, 25-20, 25-19	12-3	5-1	1:27	4046
Oct. 18	at Michigan	W	3-1	25-23, 25-20, 25-16, 25-22	13-3	6-1	1:59	4870
Oct. 20	at Michigan State	W	3-0	26-24, 25-11, 25-19	14-3	7-1	1:31	4261
Oct. 23	No. 17 Illinois	W	3-2	18-25, 24-26, 25-15, 30-28, 15-13	15-3	8-1	2:48	2172
Oct. 26	at Maryland	W	3-0	25-19, 25-20, 25-22	16-3	9-1	1:23	3110
Nov. 1	at Iowa	W	3-0	25-12, 25-22, 25-19	17-3	10-1	1:23	1500
Nov. 2	at No. 8 Nebraska	L	3-0	18-25, 25-18, 21-25, 25-21, 13-15	17-4	10-2	2:50	8373
Nov. 9	Indiana	W	3-0	25-21, 25-13, 25-18	18-4	11-2	1:20	2877
Nov. 10	No. 15 Purdue	W	3-1	25-17, 21-25, 25-18, 25-15	19-4	12-2	1:45	4273
Nov. 15	No. 25 Illinois	W	3-0	25-15, 25-22, 25-18	20-4	13-2	1:25	3216
Nov. 17	Northwestern	W	3-0	25-15, 25-18, 25-15	21-4	14-2	1:14	1425
Nov. 20	at Indiana	W	3-0	25-16, 25-20, 28-26	22-4	15-2	1:34	1952
Nov. 24	at Rutgers	W	3-0	25-14, 25-19, 25-12	23-4	16-2	1:19	1073
Nov. 29	No. 5 Wisconsin	W	3-2	19-25, 15-25, 25-12, 25-22, 15-11	24-4	17-2	2:16	4927
Nov. 30	No. 8 Minnesota	L	3-1	25-19, 25-20, 25-20, 25-23	24-5	17-3	2:05	4059
Dec. 6	Princeton	W	3-0	25-21, 25-20, 25-19	25-5	17-3	1:33	2142
Dec. 7	Towson	W	3-1	22-25, 25-16, 25-17, 25-20	26-5	17-3	2:03	1908
Dec. 13	vs. Cincinnati	W	3-2	20-25, 25-17, 23-25, 25-12, 15-11	27-5	17-3	2:36	2382
Dec. 14	at #3 Stanford	L	3-0	22-25, 15-25, 17-25	27-6	17-3	1:22	2946

2019 ATTENDANCE

	TOTALS	AVG.
All:	113,518 (33 matches)	3,540
Home:	18 matches*	3,186
Neutral:	2 matches	1,191

The Big Ten led all Division I conferences in overall and average attendance:

LEAGUE	MATCHES	TOTAL	AVG.
Big Ten	205	676,546	2,937
Big West	98	173,374	1,769
Big 12	118	208,142	1,764
Pac-12	152	263,085	1,731
SEC	171	234,708	1,373

^{*}Includes two NCAA Tournament matches at Rec Hall.

PACKING REC HALL ONCE AGAIN

Penn State closed out the regular season as one of the nation's leaders in attendance, ranking top 10 in the country with an average of 3,440 fans per match, with other Big Ten schools - Nebraska, Wisconsin, Minnesota, Michigan State and Illinois.

	SCHOOL	TOTAL ATTEN.	AVG. ATTEN.	HOME DATES		SCHOOL	TOTAL ATTEN	AVG.	HOME DATES
1				19	16				
1.	Nebraska	155,531	8,186			Utah	31,065	•	14
2.	Wisconsin	119,884	7,052	17		Kentucky	32,554	•	15
3.	Hawaii	120.318	6,684	18	18.	Oregon	25.174	2,098	12
4.	Minnesota	82,065	5,471	15	19.	Michigan	30.884	2,059	15
5.	Texas	58.099	3,873	15	20.	UNI	28.794	2,057	14
6.	Penn State	63,718	3,540	18	21.	Baylor	34,649	2,038	17
7.	Mich. State	46,510	3,101	15	22.	Creighton	25,615	1,970	13
8.	Illinois	33,003	3,000	11	23.	Ariz. State	17.528	1,948	9
9.	Florida	54.643	2,876	19	24.	lowa	20.790	1,890	11
10.	Stanford	48,578	2,858	17	25.	Wich. State	20,221	1,838	11
11.	Washington	36,582	2,814	13	26.	Indiana	27.362	1,824	15
12.	BYU	46,214	2,718	17	27.	Georgia	19.630	1,785	11
13.	Col. State	41,282	2,580	16	28.	Ohio State	28.411	1,776	16
14.	Purdue	34,993	2,333	15	29.	Kansas	19,630	1,785	11
15.	Iowa State	27.077	2,256	12	30.	Texas A&M	24,899	1,660	15

0 0.00 0 0

.191 | 1321 | 11.29 | 91 | 220 | 0.78 | 164 | 1479 | 12.64 | 22 | 365 | 204.5 | 1.75

1.40

164 256

0.00 0 0

68 411 273.5

91 1558 13.32

2019 OVERALL STATISTICS

RECORD: 27-6 B1G: 17-3				I	HOME: 15-3 AWAY: 10-3						NEUTRAL: 2-0										
				Attac	k		5	Set		Serve	e			Dig			Blockir	ng			
Player	SP	К	K/S	E	TA	Pct	Α	A/S	SA	SE	SA/S	RE	DIG	DIG/S	BS	ВА	BLK	BLK/S	BE	BHE	PΊ
Clark, Lauren	40	44	1.10	28	137	.117	0	0.00	3	7	0.08	1	16	0.40	2	12	14.0	0.35	0	0	55
Sciorra, Emily	69	0	0.00	1	2	500	3	0.04	6	6	0.09	4	32	0.46	0	0	0	0.00	0	0	6.
White, Kendall	117	4	0.03	1	14	.214	109	0.93	22	19	0.19	13	474	4.05	0	0	0	0.00	0	0	26
Bailey, Gabi	3	4	1.33	4	10	.000	0	0.00	0	0	0.00	1	1	0.33	0	0	0	0.00	0	0	4.
Walls, Sophie	1	0	0.00	0	0	.000	0	0.00	1	0	1.00	0	0	0.00	0	0	0	0.00	0	0	1.
Phegley, Amanda	5	6	1.20	2	12	.333	0	0.00	0	1	0.00	0	0	0.00	0	2	2.0	0.40	1	0	7.
Hill, Brooklynn	7	0	0.00	0	0	.000	0	0.00	0	1	0.00	0	1	0.14	0	0	0	0.00	0	0	(
Hill, Brooklynn	4	0	0.00	0	0	.000	0	0.00	3	0	0.75	0	2	0.50	0	0	0	0.00	0	0	3.
Parker, Jonni	117	413	3.53	130	1070	.264	13	0.11	42	88	0.36	9	195	1.67	3	70	73.0	0.62	5	2	49:
Gorrell, Tori	115	278	2.42	99	653	.274	5	0.04	11	26	0.10	3	45	0.39	11	62	73.0	0.63	10	1	33:
Holcomb, Keeton	109	0	0.00	0	1	.000	19	0.17	9	22	0.08	31	165	1.51	0	0	0	0.00	0	0	9.
Blossom, Gabby	117	54	0.46	13	140	.293	133 2	11.38	25	14	0.21	1	273	2.33	4	34	38.0	0.32	3	3	100
Krause, Kristin	13	0	0.00	0	0	.000	0	0.00	0	3	0.00	0	4	0.31	0	0	0	0.00	0	1	(
Hampton, Jenna	114	1	0.01	2	7	143	25	0.22	0	0	0.00	21	183	1.61	0	0	0	0.00	0	0	1.
Gray, Serena	117	317	2.71	77	628	.382	4	0.03	34	54	0.29	1	60	0.51	17	75	92.0	0.79	10	2	40!
Russell, Molly	5	0	0.00	0	0	.000	0	0.00	0	0	0.00	0	3	0.60	0	0	0	0.00	0	0	(
Oerther , Emily	3	0	0.00	1	2	500	7	2.33	0	1	0.00	0	0	0.00	0	2	2.0	0.67	0	0	1.
Peed, Macall	44	0	0.00	0	1	.000	4	0.09	6	10	0.14	4	29	0.66	0	0	0	0.00	0	0	6.
Cathey, Allyson	93	186	2.00	110	571	.133	3	0.03	2	4	0.02	2	57	0.61	9	27	36.0	0.39	2	0	210
Hord, Kaitlyn	117	310	2.65	44	605	.440	5	0.04	0	0	0.00	0	18	0.15	22	127	149.0	1.27	3	0	39!

.000 0 0.00 0

1529 13.07

.287

2019 BIG STATISTICS

I Team

ponents

:als

B1G: 17-3	HOME: 9-1	AWAY: 8-2

0.00

117 1401 11.97 665 3862

1617 13.82 512 3853

			Attack				Set Serve					Dig				Blocking						
##	Player	sp	k	k/s	е	ta	pct	а	a/s	sa	se	sa/s	re	dig	dig/s	bs	ba	total	blk/s	be	bhe	points
1	Lauren Clark	14	17	1.21	12	45	.111	0	0.00	0	1	0.00	1	7	0.50	0	1	1	0.07	0	0	-
2	Emily Sciorra	45	0	0.00	0	1	.000	2	0.04	3	5	0.07	2	20	0.44	0	0	0	0.00	0	0	-
3	Kendall White	72	3	0.04	0	12	.250	65	0.90	17	10	0.24	13	306	4.25	0	0	0	0.00	0	0	-
4	Gabi Bailey	2	3	1.50	3	8	.000	0	0.00	0	0	0.00	1	1	0.50	0	0	0	0.00	0	0	-
7	Amanda Phegley	5	6	1.20	2	12	.333	0	0.00	0	1	0.00	0	0	0.00	0	2	2	0.40	1	0	-
8	Brooklyn Hill	4	0	0.00	0	0	.000	0	0.00	0	1	0.00	0	1	0.25	0	0	0	0.00	0	0	-
9	Jonni Parker	72	250	3.47	84	673	.247	10	0.14	30	55	0.42	2	122	1.69	2	49	51	0.71	2	2	-
11	Tori Gorrell	72	184	2.56	69	437	.263	4	0.06	10	21	0.14	2	32	0.44	3	39	42	0.58	6	0	-
12	Keeton Holcomb	65	0	0.00	0	1	.000	13	0.20	5	17	0.08	21	110	1.69	0	0	0	0.00	0	0	-
13	Gabby Blossom	72	39	0.54	8	87	.356	822	11.42	14	7	0.19	1	169	2.35	3	17	20	0.28	1	1	-
14	Kristin Krause	7	0	0.00	0	0	.000	0	0.00	0	2	0.00	0	1	0.14	0	0	0	0.00	0	0	-
15	Jenna Hampton	72	1	0.01	2	6	167	13	0.18	0	0	0.00	15	123	1.71	0	0	0	0.00	0	0	-
16	Serena Gray	72	195	2.71	55	414	.338	2	0.03	19	35	0.26	1	47	0.65	11	45	56	0.78	3	1	-
17	Molly Russell	4	0	0.00	0	0	.000	0	0.00	0	0	0.00	0	2	0.50	0	0	0	0.00	0	0	-
19	Emily Oerther	2	0	0.00	0	1	.000	4	2.00	0	1	0.00	0	0	0.00	0	0	0	0.00	0	0	-
21	Macall Peed	27	0	0.00	0	1	.000	3	0.11	5	7	0.19	2	17	0.63	0	0	0	0.00	0	0	-
22	Allyson Cathey	63	111	1.76	69	364	.115	2	0.03	0	0	0.00	0	27	0.43	7	21	28	0.44	2	0	-
23	Kaitlyn Hord	72	188	2.61	27	371	.434	4	0.06	0	0	0.00	0	8	0.11	15	82	97	1.35	3	0	-
	PENN STATE	72	997	13.85	331	2433	.274	944	13.11	103	163	1.43	61	993	13.79	41	256	169.0	2.35	18	4	
	Opponents	72	843	11.71	401	2385	.185	797	11.07	61	130	0.85	103	938	13.03	15	247	138.5	1.92	29	15	-

Date	IVIDUAL MATCH-BY- Opp.	Kills	Attacks	Aces	Assists	Digs	Blocks
Aug. 30	Hofstra	Parker - 14	Parker - 21	Parker - 2	Blossom - 29	White - 8	Hord - 5
Aug. 31	Holy Cross	Hord - 17	Hord - 22	Sciorra - 2	Blossom - 38	Parker - 12	Hord - 4
Aug. 31	Wichita State	Gray - 18	Gray - 24	Blossom - 3	Blossom - 36	White - 10	Hord - 3
Sept. 6	at Iowa State	Hord - 12	Parker - 23	Parker - 1	Blossom - 32	White - 13	Blossom - 2
осри. о	at lowa state	11010 12	ranci 20	Gray - 1	B10330111 32	Willie 10	Hord - 2
				Blossom - 1			Gorrell - 2
				White - 1			Gray - 2
Sept. 7	vs. LSU	Parker - 11	Cathey - 24	Parker - 1	Blossom - 35	White - 13	Hord - 5
Jept. 7	V3. L30	T GIRCI II	Cutility 24	Holcomb - 1	B10330111 33	Willie 13	nord 5
				Peed - 1			
Sept. 13	Stanford	Hord - 16	Parker - 38	N/A	Blossom - 52	White - 22	Hord - 6
Sept. 13	Oregon	Parker - 15	Parker - 36	Parker - 1	Blossom - 40	White - 12	Hord - 6
Sept. 14	Oregon	Parker - 15	Parker - 30	Blossom - 1	Biossoiii - 40	vviiite - 12	noru - o
Camt 20	Pitt	Parker - 13	Parker - 31	<u>Gray - 1</u> Parker - 1	Blossom - 30	White - 13	Cuav. 1
Sept. 20	PILL	Parker - 15	Parker - 31		Biossoiii - 30	write - 15	Gray - 4
C+ 22	-+ D:++	D 17	DI C2	Gray - 1	DI 46	DI 17	
Sept. 22	at Pitt	Parker - 17	Parker - 62	Parker - 3	Blossom - 46	Blossom - 17	Hord - 6
							<u>Gray - 6</u>
Sept. 25	Michigan State	Parker - 16	Parker - 35	Parker - 2	Blossom - 28	White - 14	<u>Gray - 3</u>
Sept. 28	Rutgers	Parker - 12	Parker - 30	Parker - 2	Blossom - 31	White - 9	Hord - 5
				White - 2			
Oct. 2	at Wisconsin	Parker - 15	Parker - 52	Gray - 1	Blossom - 38	White - 16	<u> Hord - 5</u>
Oct. 5	lowa	Hord - 11	Parker - 18	Gray - 2	Blossom - 36	White - 8	Hord - 5
				Parker - 2			
				Peed - 2			
Oct. 11	Maryland	Parker - 13	Cathey - 44	Parker - 3	Blossom - 43	White - 21	Hord - 6
	-	Gray - 13	-				
Oct. 12	Ohio State	Parker - 12	Parker - 28	Parker - 1	Blossom - 35	White - 11	Gray - 5
				Gray - 1			
				Blossom - 1			
				White - 1			
Oct. 18	at Michigan	Hord - 16	Parker - 46	Parker - 3	Blossom - 51	White - 21	Hord - 6
Oct. 20	at Mich. State	Parker - 10	Parker - 24	White - 4	Blossom - 34	White - 18	Hord - 8
Oct. 23	Illinois	Parker - 17	Parker - 49	White - 4	Blossom - 58	White - 21	Hord - 4
OCt. 25	11111013	Gray - 17	Turker 45	Willie 4	B10330111 30	Willie Zi	Parker - 4
Oct. 26	at Maryland	Parker - 14	Parker - 39	Parker - 1	Blossom - 40	White - 12	Hord - 4
OCt. 20	at Mai yiana	raikei - 14	Faikei - 33	Blossom - 1	BI0330III - 40	Willie - IZ	11010 - 4
				Gray - 1			
				-			
Nav. 1	at lawa	lland 14	Carrell 24	Holcomb - 1	Diagona 45	White - 13	Hord - 3
Nov. 1	at Iowa	Hord - 14	Gorrell - 24	Parker - 3	Blossom - 45	wnite - 13	
<u> </u>		D 1 10	D 57	11.1	DI 40	14/1/1 17	Parker - 3
Nov. 2	at Nebraska	Parker - 16	Parker - 53	Holcomb - 2	Blossom - 49	White - 17	<u>Gray - 7</u>
Nov. 9	Indiana	Hord - 12	Gorrell - 28	Gorrell - 2	Blossom - 37	White - 14	Hord - 5
		5 1 47	5 1 44	<u>Gray - 2</u>			
Nov. 10	Purdue	Parker - 17	Parker - 41	Parker - 2	Blossom - 53	White - 29	Hord - 6
							Gorrell - 6
Nov. 15	at Illinois	Parker - 12	Parker - 26	White - 1	Blossom - 35	White - 15	Hord - 8
				Holcomb - 1			
Nov. 17	at Northwestern	Parker - 13	Parker - 25	Parker - 1	Blossom - 42	White - 13	Hord - 4
				Gorrell - 1			
Nov. 20	at Indiana	Gray - 14	Gray - 24	Gray - 1	Blossom - 38	White - 13	Parker - 6
				Blossom - 1			<u> Hord - 6</u>
Nov. 24	at Rutgers	Gorrell - 12	Parker - 27	Gray - 3	Blossom - 31	Hampton - 11	Gorrell - 2
							Hord - 2
Nov. 29	Wisconsin	Gray - 13	Parker - 42	Parker - 2	Blossom - 48	White - 14	Hord - 6
		Gorrell - 13					
Nov. 30	Minnesota	Gorrell - 17	Gorrell - 43	Parker - 2	Blossom - 50	White - 19	Hord - 6
Dec. 6	Princeton	Parker - 14	Parker - 32	Blossom - 2	Blossom - 39	White - 13	Hord - 3
Dec. 7	Towson	Parker - 19	Parker - 38	Clark - 3	Blossom - 47	White - 14	Gray 7
200.7				Hill - 3	2.0000		0.4,
TOTALS	(INCLD. TIES)	Parker - 19	Parker - 22	Parker - 18	Blossom - 31	White - 28	Hord - 25
		Hord - 7	Gorrell - 3	Gray - 9	210000111 01	Parker - 1	Gray - 7
		Gray - 5	Cathey - 2	Blossom - 7		Blossom - 1	Parker - 3
		Gorrell - 3	Gray - 2	White - 6		Hampton - 1	Gorrell - 3
				Holcomb - 4			Blossom - 1
				Peed - 2			
				Sciorra - 1			
				Gorrell - 1			
				Clark - 1			
				Hill - 1			
				1 1111 1			

2019 T Opponent Hofstra	3-0	SP	Kills	Errors							State/Opp			
Hofstra	3-0				TA	Hit Pct.	Assists	SA	SE	RE	Digs	BS/BA	BE	Total
		3	38/33	8/20	72/87	.417/.149	33/32	6/1	6/11	1/6	32/21	2-8/0-4	2/2	6/2
Holy Cross	3-0	3	49/20	6/15	80/82	.538/.061	43/20	6/0	4/4	0/6	43/23	0-12/0-0	1/1	6/0
Wichita State	3-0	3	44/22	8/20	76/78	.474/.026	39/21	6/0	5/4	0/5	33/23	0-8/1-2	1/1	4/2
at Iowa State	3-0	3	41/31	10/19	95/95	.326/.126	37/29	4/2	11/7	2/4	37/39	2-6/0-6	1/0	5/3
vs. LSU	3-0	3	44/26	6/20	89/100	.427/.060	43/24	3/1	9/6	1/3	49/36	2-12/1-4	0/3	8/3
Stanford	1-3	4	62/63	27/20	155/158	.226/,272	59/55	0/5	7/13	5/0	65/56	2-17/1-20	2/1	10/11
Oregon	3-0	3	46/42	18/23	123/116	.228/.164	44/42	3/1	6/7	1/3	45/50	3-12/2-15	1/3	9/9
Pitt	0-3	3	34/45	21/13	101/95	.129/.337	33/43	2/4	5/9	4/2	32/39	2-9/0-17	0/0	6/8
at Pitt	3-2	5	53/64	34/37	169/176	.112/.153	51/58	7/2	8/9	2/7	62/73	7-20/0-33	2/6	17/16
Michigan State	3-0	3	39/34	16/22	89/95	.258/.126	35/33	3/3	9/12	3/3	35/30	4-10/0-12	3/3	9/6
Rutgers	3-0	3	40/29	12/21	89/88	.315/.091	39/28	8/1	7/3	1/8	33/35	4-8/1-8	0/0	8/5
at Wisconsin	1-3	4	46/57	23/18	138/126	.167/.310	46/55	1/7	11/7	7/1	48/64	2-12/1-18	2/0	8/10
lowa	3-0	3	40/37	5/21	83/97	.422/.165	38/34	7/2	13/7	2/7	33/32	2-12/1-2	1/1	8/2
Maryland	3-2	5	56/63	19/22	156/150	.237/.273	52/59	6/3	10/12	3/6	57/64	4-1/14-14	1/3	11/8
Ohio State	3-0	3	41/30	9/23	87/96	.368/.073	41/28	4/6	5/7	6/4	36/32	2-1/10-1	0/1	7/23
Michigan	3-1	4	57/58	20/17	162/151	.228/.272	54/56	8/4	8/7	4/8	65/70	1-0/16-14	2/2	9/7
Michigan State	3-0	3	42/35	14/20	97/102	.289/.147	39/35	8/2	3/4	2/8	43./35	2-0/16-16	0/3	10/8
Illinois	3-2	5	69/68	25/29	176/185	.250/.211	64/62	8/5	9/6	5/8	69/72	5-10/0-18	1/0	10/9
Maryland	3-0	3	45/31	15/15	103/92	.291/.174	44/31	4/3	11/8	3/4	42/35	1-10/1-8	1/2	6/5
Illinois	3-0	3	51/29	15/12	104/99	.346/.172	49/28	7/5	4/4	5/7	46/30	0-6/0-12	0/0	3/6
Nebraska	2-3	5	54/66	24/29	181/176	.166/.210	53/60	4/0	13/9	0/4	75/85	6-14/3-22	2/3	13/14
Indiana	3-0	3	44/30	13/17	103/104	.301/.125	42/30	5/1	5/7	2/5	52/40	1-12/0-14	0/1	7/7
Purdue	3-1	4	64/48	18/20	151/144	.305/.194	60/42	4/3	6/7	3/4	69/61	2-14/0-12	2/1	9/6
Illinois	3-0	3	42/33	9/24	107/111	.308/.081	41/31	2/3	8/5	3/2	51/47	2-18/1-2	1/1	11/2
Northwestern	3-0	3	55/27	15/14	101/94	.396/.138	50/25	2/0	6/0	0/2	37/22	0-12/1-2	2/1	6/2
Indiana	3-0	3	45/28	21/23	107/101	.224/.050	43/26	2/2	10/8	2/2	45/33	0-20/1-12	0/0	10/7
Rutgers	3-0	3	44/23	11/11	94/79	.351/.152	37/22	10/4	7/7	4/10	41/32	0-4/1-4	2/2	2/3
Wisconsin	3-2	5	62/60	24/26	156/154	.244/.221	60/58	6/1	10/4	1/6	59/62	3-19/2-26	1/2	12/15
Minnesota	1-3	4	60/57	23/17	148/141	.250/.284	58/54	4/5	8/6	5/4	57/57	0-19/0-27	0/3	9/13
Princeton	3-0	3	48/26	15/15	111/102	.297/.206	46/35	4/2	7/5	2/4	42/40	2-6/1-4	0/1	5/3
Towson	3-1	4	56/57	13/28	128/145	.336/.200	54/53	11/4	4/2	4/11	49/53	4-18/1-2	2/2	13/2
Cincinnati	3-2	5	65/62	8/29	128/144	.445/.229	64/59	4/3	16/9	3/4	45/47	2-25/0-2	2/1	14/1
Stanford	0-3	3	41/57	8/5	95/99	.347/.525	39/54	4/5	5/4	4/5	42/32	0-9/0-2	1-1	1/4
Total	89-33	3 117	1617/1401	512/665	3853/3862	.287/.191	1529/1321	164/91	256/22	0 91/164	1558/1479	68-411/22-365	34/52	273.5/204.5

2019 PENN STATE SUPERLATIVES

THREE SETS MIDNUDUAL TEAM STEVEN STEVE			
Attacks:			
Attack Percentage	Kills:	18 - Serena Gray vs. Wichita State (8/31)	55, vs. Northwestern (11/17)
Assists:	Attacks:	36 - Jonni Parker, vs. Oregon (9/14)	123, vs. Oregon (9/14)
Aces: 4 - Kendall White vs. Michigan State (10/20)			
Digs			
Solo Blocks: 2 - Kaitlyn Hord, 2x, last vs. Michigan State (IO/20) 4, 2x, last vs. Rutgers (9/28) Block Assists: 8 - Kaitlyn Hord, vs. Illinois (II/15) 1, 18, vs. Illinois (I			
Block Assists:			
Total Blocks: 8 - Kaitlyn Hord, vs. Illinois (II/15). 20, vs. Illinois (II/15) TEAM KIIIs: 19 - Jonni Parker vs. Towson (12/6). 64, vs. Purdue (11/9) Attacks: 52 - Jonni Parker at Wisconsin (10/2). 162, at Michigan (10/18) Attack Percentage. 545 - Kaitlyn Hord vs. Towson (12/6). 356, vs. Purdue (10/9) Assists: 53 - Gabby Blossom vs. Purdue (11/9). 60, vs. Purdue (10/9) Assists: 53 - Gabby Blossom vs. Purdue (11/9). 63, vs. Purdue (11/9). 18, vs. Towson (12/6). 19, vs. Purdue (11/9). 64, vs. Purdue (11/9). 19, vs. Purdue (11/9). 64, vs. Purdue (11/9). 19, vs. Purdue (1			
FOUR SETS INDIVIDUAL TEAM Kills 19 - Jonni Parker vs. Towson (12/6) 64, vs. Purdue (11/9) 65, vs. Towson (12/6) 336, vs. Towson (12/6) 336, vs. Towson (12/6) 336, vs. Towson (12/6) 69, vs. Purdue (11/9) 60, vs. Purdue (11/9)			
Kills: 19 - Jonni Parker vs. Towson (12/6). 64, vs. Purclue (11/9). 162, att Michigan (10/18). 163, vs. Towson (12/6). 336, vs. Towson (12/6). 336, vs. Towson (12/6). 17, vs. Towson (12/6). 18, vs. Towson (12/6). 19, vs. Purclue (11/9). 19, vs. Towson (12/6). 18, vs. Towson (12/6). 19, vs. T	TOTAL BIOCKS	8 - Kaitiyii Hora, vs. IIIInois (11/15)	20, vs. IIII1015 (11/15)
Kills: 19 - Jonni Parker vs. Towson (12/6). 64, vs. Purclue (11/9). 162, att Michigan (10/18). 163, vs. Towson (12/6). 336, vs. Towson (12/6). 336, vs. Towson (12/6). 17, vs. Towson (12/6). 18, vs. Towson (12/6). 19, vs. Purclue (11/9). 19, vs. Towson (12/6). 18, vs. Towson (12/6). 19, vs. T	FOUR SETS	INDIVIDUAL	TEAM
Attacks: 52 - Jonni Parker at Wisconsin (10/2)			
Assists: 5- Gabby Blossom vs. Purdue (11/9)			
Aces: 3 - 2x, last vs Towson (12/6)	Attack Percentage	545 - Kaitlyn Hord vs. Towson (12/6)	336, vs. Towson (12/6)
Digs:			
Solo Blocks:			
Block Assists:			
Tetal Blocks:			
FIVE SETS			
Kills:	Total Blocks:	7- Serena Gray vs. Towson (12/6)	22, vs. Towson (12/6)
Kills:	FIVE SETS	INDIVIDITAL	TEAM
Attack Percentage — 700 - Serena Gray (14-0-20) vs. Cincinnati (12/13)			
Attack Percentage. 700 - Serena Gray (14-0-20) vs. Cincinnati (12/13)			
Assists: 58 - Gabby Blossom vs. Illinois (10/23)			
Aces:	Acciete:	58 - Gabby Blossom vs. Illinois (10/23)	64 2v last vs Cincinnati (12/13)
Digs: 21- Kendall White, 2x, last vs. Illinois (10/23) 69, vs. Illinois (10/23) Solo Blocks: 2 - Tori Gorrell, 2x, last vs. Illinois (10/23) 7, vs. Pittsburgh (9/22) Block Assists: 8 - Kaitlyn Hord vs. Cincinnati (12/13) 25, vs. Cincinnati (12/13) Total Blocks: 9 - Kaitlyn Hord vs. Cincinnati (12/13) 17, vs. Pittsburgh (9/22) 2019 PENN STATE OPPONENT SUPERLATIVES THREE SETS INDIVIDUAL TEAM Kills: 24 - Kathryn Plummer, Stanford (12/14) .57, Stanford (12/14) Attacks: .43 - Kathryn Plummer, Stanford (12/14) .57, Stanford (12/14) Attack Percentage: .833 - Karil Rose, LSU (9/7) .525, Stanford (12/14) Assists: .46 - Jenna Gray, Stanford (12/14) .54, Stanford (12/14) Assists: .46 - Jenna Gray, Stanford (12/14) .50, Oregon (9/14) Digs: .14 - 2x, last Morgan Hentz, Stanford (12/14) .50, Oregon (9/14) Solo Blocks: .1 - Nine times, last vs. Princeton (12/5) .2 2x, last vs. Oregon (9/14) Block Assists: .6 - Karson Bacon, Oregon (9/14) .17, Pittsburgh (9/20) Total Blocks: .7 - Karson Bacon, Oregon (9/14) .17, Pittsbu	Λος:	1 - Kendall White vs. Illinois (10/23)	8 vs. Illinois (10/23)
Solo Blocks: 2 - Tori Gorrell, 2x, last vs. Illinois (10/23) 7, vs. Pittsburgh (9/22) Block Assists: 8 - Kaitlyn Hord vs. Cincinnati (12/13) 25, vs. Cincinnati (12/23) Total Blocks: 9 - Kaitlyn Hord vs. Cincinnati (12/13) 17, vs. Pittsburgh (9/22) 2019 PENN STATE OPPONENT SUPERLATIVES THREE SETS INDIVIDUAL TEAM Kills: 24 - Kathryn Plummer, Stanford (12/14) 57, Stanford (12/14) Attacks: 43 - Kathryn Plummer, Stanford (12/14) 116, Oregon (9/14) Attacks: 43 - Kathryn Plummer, Stanford (12/14) 525, Stanford (12/14) Attacks Percentage: 833 - Karli Rose, LSU (9/7) 525, Stanford (12/14) Active Preventage: Five times. 6, Ohio State (10/12) Digs: 14 - 2x, last Morgan Hentz, Stanford (12/14) 50, Oregon (9/14) Solo Blocks: 1 - Nine times, last vs. Princeton (12/5) 2, 2x, last vs. Oregon (9/14) Slock Assists: 6 - Karson Bacon, Oregon (9/14) 17, Pittsburgh (9/20) Total Blocks: 7 - Karson Bacon, Oregon (9/14) 17, Pittsburgh (9/20) FOUR SETS INDIVIDUAL<	Dias.	21- Kendall White, vs. Illinois (10/23)	69 vs. Illinois (10/23)
Block Assists:			
Total Blocks: 9 - Kaitlyn Hord vs. Cincinnati (12/13) 17, vs. Pittsburgh (9/22)			
### Collaboration Team Kills: 24 - Kathryn Plummer, Stanford (12/14) 57, Stanford (12/14) 57, Stanford (12/14) 116, Oregon (9/14) 116, Oregon (12/14) 117, Oregon (12/1			
THREE SETS INDIVIDUAL TEAM Kills: 24 - Kathryn Plummer, Stanford (12/14) .57, Stanford (12/14) Attacks: 43 - Kathryn Plummer, Stanford (12/14) .116, Oregon (9/14) Attack Percentage: .833 - Karli Rose, LSU (9/7) .525, Stanford (12/14) Assists: .46 - Jenna Gray, Stanford (12/14) .54, Stanford (12/14) Aces: .Five times. .6, Ohio State (10/12) Digs: .14 - 2x, last Morgan Hentz, Stanford (12/14) .50, Oregon (9/14) Solo Blocks: .1 - Nine times, last vs. Princeton (12/5) .2 x, last vs. Oregon (9/14) Slock Assists: .6 - Karson Bacon, Oregon (9/14) .17, Pittsburgh (9/20) Total Blocks: .7 - Karson Bacon, Oregon (9/14) .8, Pittsburgh (9/20) Total Blocks: .7 - Karson Bacon, Oregon (9/14) .8, Pittsburgh (9/20) Total Blocks: .7 - Karson Bacon, Oregon (9/14) .8, Pittsburgh (9/20) Total Blocks: .7 - Karson Bacon, Oregon (9/14) .17, Pittsburgh (9/20) Total Blocks: .1 - Grace Loberg, Wisconsin (10/2) .63, Stanford (9/13) Attacks: .46 - Kathryn Plummer, Stanford (9/13) .158, Stanford (9/13) <tr< th=""><th></th><th></th><th></th></tr<>			
Kills: 24 - Kathryn Plummer, Stanford (12/14) 57, Stanford (12/14) Attacks: 43 - Kathryn Plummer, Stanford (12/14) 116, Oregon (9/14) Attack Percentage: 833 - Karli Rose, LSU (9/7) 525, Stanford (12/14) 54, Stasists: 46 - Jenna Gray, Stanford (12/14) 54, Stanford (12/14) 554, Stanford (12/14) 50, Oregon (9/14) 50, Oregon (9/14) 50, Oregon (9/14) 51, Pittsburgh (9/20) 52, 2x, last vs. Oregon (9/14) 50, Oregon (9/14) 51, Pittsburgh (9/20) 51, Pittsburgh (9/20) 52, Arason Bacon, Oregon (9/14) 51, Pittsburgh (9/20) 51, Pittsburgh (9/20) 52, Arason Bacon, Oregon (9/14) 51, Pittsburgh (9/20) 51, Pittsburgh (9/20) 51, Pittsburgh (9/20) 52, Arason Bacon, Oregon (9/14) 51, Pittsburgh (9/20) 51, Pittsburg	OOIO DEXIX CO	rame opposiesim cithent amittec	
Attacks:	2019 PENN 51	TATE OPPONENT SUPERLATIVES	
Attack Percentage: 833 - Karli Rose, LSU (9/7)			TEAM
Assists:	THREE SETS	INDIVIDUAL 24 - Kathryn Plummer, Stanford (12/14)	57, Stanford (12/14)
Aces: Five times. .6, Ohio State (10/12) Digs: 14 - 2x, last Morgan Hentz, Stanford (12/14) 50, Oregon (9/14) Solo Blocks: 1 - Nine times, last vs. Princeton (12/5) 2, 2x, last vs. Oregon (9/14) Block Assists: 6- Karson Bacon, Oregon (9/14) 17, Pittsburgh (9/20) Total Blocks: 7 - Karson Bacon, Oregon (9/14) 8, Pittsburgh (9/20) FOUR SETS INDIVIDUAL TEAM Kills: 21 - Grace Loberg, Wisconsin (10/2) 63, Stanford (9/13) Attacks: 46 - Kathryn Plummer, Stanford (9/13) 158, Stanford (9/13) Attack Percentage: .667 - Jenna Gray, Stanford (9/13) 310, Wisconsin (10/2) Assists: .48 - Mackenzi Welsh, Michigan (10/18) .56, Michigan (10/18) Aces: .3 - two times. .7, Wisconsin (10/2) Digs: .22 - Morgan Hentz, Stanford (9/13) .70, Michigan (10/18) Solo Blocks: .1 - two times. .1, two times Block Assists: .6 - Jenna Gray, Stanford (9/13) .20, Stanford (9/13) Total Blocks: .7 - Jenna Gray, Stanford (9/13) .20, Stanford (9/13) Total Blocks: .7 - Jenna Gray, Stanford (9/13) .1,	THREE SETSKills:Attacks:	INDIVIDUAL24 - Kathryn Plummer, Stanford (12/14)43 - Kathryn Plummer, Stanford (12/14)	57, Stanford (12/14) 116, Oregon (9/14)
Digs: 14 - 2x, last Morgan Hentz, Stanford (12/14) 50, Oregon (9/14) Solo Blocks: 1 - Nine times, last vs. Princeton (12/5) 2, 2x, last vs. Oregon (9/14) Block Assists: 6 - Karson Bacon, Oregon (9/14) 17, Pittsburgh (9/20) Total Blocks: 7 - Karson Bacon, Oregon (9/14) 8, Pittsburgh (9/20) FOUR SETS INDIVIDUAL TEAM Kills: 21 - Grace Loberg, Wisconsin (10/2) 63, Stanford (9/13) Attacks: 46 - Kathryn Plummer, Stanford (9/13) 158, Stanford (9/13) Attack Percentage: .667 - Jenna Gray, Stanford (9/13) 310, Wisconsin (10/2) Assists: 48 - Mackenzi Welsh, Michigan (10/18) 56, Michigan (10/18) Aces: 3 - two times 7, Wisconsin (10/2) Digs: 22 - Morgan Hentz, Stanford (9/13) 70, Michigan (10/18) Solo Blocks: 1 - two times 1, two times Block Assists: 6 - Jenna Gray, Stanford (9/13) 20, Stanford (9/13) Total Blocks: 7 - Jenna Gray, Stanford (9/13) 20, Stanford (9/13) Total Blocks: 7 - Jenna Gray, Stanford (9/13) 11, Stanford (9/13) Total Blocks: 7 - Jenna Gray, Stanford (9/13) 18, Illinois (10/23)	THREE SETS Kills: Attacks: Attack Percentage:	INDIVIDUAL	
Solo Blocks: 1 - Nine times, last vs. Princeton (12/5) 2, 2x, last vs. Oregon (9/14) Block Assists: 6- Karson Bacon, Oregon (9/14) 17, Pittsburgh (9/20) Total Blocks: 7 - Karson Bacon, Oregon (9/14) 8, Pittsburgh (9/20) FOUR SETS INDIVIDUAL TEAM Kills: 21 - Grace Loberg, Wisconsin (10/2) 63, Stanford (9/13) Attacks: 46 - Kathryn Plummer, Stanford (9/13) 158, Stanford (9/13) Attack Percentage: 667 - Jenna Gray, Stanford (9/13) 310, Wisconsin (10/2) Assists: 48 - Mackenzi Welsh, Michigan (10/18) 56, Michigan (10/18) Aces: 3 - two times 7, Wisconsin (10/2) Digs: 22 - Morgan Hentz, Stanford (9/13) 70, Michigan (10/18) Solo Blocks: 1 - two times 1, two times Block Assists: 6 - Jenna Gray, Stanford (9/13) 20, Stanford (9/13) Total Blocks: 7 - Jenna Gray, Stanford (9/13) 20, Stanford (9/13) Total Blocks: 7 - Jenna Gray, Stanford (9/13) 11, stanford (9/13) FIVE SETS INDIVIDUAL TEAM Kills: 30 - Jordan Thompson, Cincinnati (12/13) 68, Illinois (10/23) Attacks: <td< td=""><td>THREE SETS</td><td>24 - Kathryn Plummer, Stanford (12/14)</td><td></td></td<>	THREE SETS	24 - Kathryn Plummer, Stanford (12/14)	
Block Assists: 6- Karson Bacon, Oregon (9/14) 17, Pittsburgh (9/20) Total Blocks: 7 - Karson Bacon, Oregon (9/14) 8, Pittsburgh (9/20) FOUR SETS INDIVIDUAL TEAM Kills: 21 - Grace Loberg, Wisconsin (10/2) 63, Stanford (9/13) Attacks: 46 - Kathryn Plummer, Stanford (9/13) 158, Stanford (9/13) Attack Percentage: 667 - Jenna Gray, Stanford (9/13) 310, Wisconsin (10/2) Assists: 48 - Mackenzi Welsh, Michigan (10/18) 56, Michigan (10/18) Aces: 3 - two times 7, Wisconsin (10/2) Digs: 22 - Morgan Hentz, Stanford (9/13) 70, Michigan (10/18) Solo Blocks: 1 - two times 1, two times Block Assists: 6 - Jenna Gray, Stanford (9/13) 20, Stanford (9/13) Total Blocks: 7 - Jenna Gray, Stanford (9/13) 20, Stanford (9/13) Total Blocks: 7 - Jenna Gray, Stanford (9/13) 11, Stanford (9/13) Total Blocks: 7 - Jordan Thompson, Cincinnati (12/13) 68, Illinois (10/23) Attacks: 71 - Jordan Thompson, Cincinnati (12/13) 185, Illinois (10/23) Attacks: 71 - Jordan Thompson, Cincinnati (12/13) 62, Illinois (10/23)	THREE SETS	INDIVIDUAL	
Total Blocks: 7 - Karson Bacon, Oregon (9/14) 8, Pittsburgh (9/20) FOUR SETS INDIVIDUAL TEAM Kills: 21 - Grace Loberg, Wisconsin (10/2) .63, Stanford (9/13) Attacks: .46 - Kathryn Plummer, Stanford (9/13) .158, Stanford (9/13) Attack Percentage: .667 - Jenna Gray, Stanford (9/13) .310, Wisconsin (10/2) Assists: .48 - Mackenzi Welsh, Michigan (10/18) .56, Michigan (10/18) Aces: .3 - two times .7, Wisconsin (10/2) Digs: .22 - Morgan Hentz, Stanford (9/13) .70, Michigan (10/18) Solo Blocks: .1 - two times .1, two times Block Assists: .6 - Jenna Gray, Stanford (9/13) .20, Stanford (9/13) Total Blocks: .7 - Jenna Gray, Stanford (9/13) .20, Stanford (9/13) Total Blocks: .7 - Jenna Gray, Stanford (9/13) .11, Stanford (9/13) FIVE SETS INDIVIDUAL TEAM Kills: .30 - Jordan Thompson, Cincinnati (12/13) .68, Illinois (10/23) Attacks: .71 - Jordan Thompson, Cincinnati (12/13) .185, Illinois (10/23) Attack Percentage .435 - Katie Myers, Maryland (10/11) .273, Maryland (10/11) Ass	THREE SETS	INDIVIDUAL	
FOUR SETS	THREE SETS	INDIVIDUAL24 - Kathryn Plummer, Stanford (12/14)	
Kills: 21 - Grace Loberg, Wisconsin (10/2) 63, Stanford (9/13) Attacks: 46 - Kathryn Plummer, Stanford (9/13) 158, Stanford (9/13) Attack Percentage: 667 - Jenna Gray, Stanford (9/13) 310, Wisconsin (10/2) Assists: 48 - Mackenzi Welsh, Michigan (10/18) 56, Michigan (10/18) Aces: 3 - two times 7, Wisconsin (10/2) Digs: 22 - Morgan Hentz, Stanford (9/13) 70, Michigan (10/18) Solo Blocks: 1 - two times 1, two times Block Assists: 6 - Jenna Gray, Stanford (9/13) 20, Stanford (9/13) Total Blocks: 7 - Jenna Gray, Stanford (9/13) 11, Stanford (9/13) FIVE SETS INDIVIDUAL TEAM Kills: 30 - Jordan Thompson, Cincinnati (12/13) 68, Illinois (10/23) Attacks: 71 - Jordan Thompson, Cincinnati (12/13) 185, Illinois (10/23) Attack Percentage 435 - Katie Myers, Maryland (10/11) 273, Maryland (10/11) Assists: 54 - Nicklin Hames, Nebraska (11/2) 62, Illinois (10/23) Aces: 1 - Eight times 5, Illinois (10/23) Digs: 24 - two times 85, Nebraska (11/2) Solo Blocks: 1 - seven times	THREE SETS	INDIVIDUAL24 - Kathryn Plummer, Stanford (12/14)	
Kills: 21 - Grace Loberg, Wisconsin (10/2) 63, Stanford (9/13) Attacks: 46 - Kathryn Plummer, Stanford (9/13) 158, Stanford (9/13) Attack Percentage: 667 - Jenna Gray, Stanford (9/13) 310, Wisconsin (10/2) Assists: 48 - Mackenzi Welsh, Michigan (10/18) 56, Michigan (10/18) Aces: 3 - two times 7, Wisconsin (10/2) Digs: 22 - Morgan Hentz, Stanford (9/13) 70, Michigan (10/18) Solo Blocks: 1 - two times 1, two times Block Assists: 6 - Jenna Gray, Stanford (9/13) 20, Stanford (9/13) Total Blocks: 7 - Jenna Gray, Stanford (9/13) 11, Stanford (9/13) FIVE SETS INDIVIDUAL TEAM Kills: 30 - Jordan Thompson, Cincinnati (12/13) 68, Illinois (10/23) Attacks: 71 - Jordan Thompson, Cincinnati (12/13) 185, Illinois (10/23) Attack Percentage 435 - Katie Myers, Maryland (10/11) 273, Maryland (10/11) Assists: 54 - Nicklin Hames, Nebraska (11/2) 62, Illinois (10/23) Aces: 1 - Eight times 5, Illinois (10/23) Digs: 24 - two times 85, Nebraska (11/2) Solo Blocks: 1 - seven times	THREE SETS	INDIVIDUAL24 - Kathryn Plummer, Stanford (12/14)	
Attacks: 46 - Kathryn Plummer, Stanford (9/13)	THREE SETS	INDIVIDUAL24 - Kathryn Plummer, Stanford (12/14)43 - Kathryn Plummer, Stanford (12/14)833 - Karli Rose, LSU (9/7)46 - Jenna Gray, Stanford (12/14)Five times14 - 2x, last Morgan Hentz, Stanford (12/14)1 - Nine times, last vs. Princeton (12/5)6- Karson Bacon, Oregon (9/14)7 - Karson Bacon, Oregon (9/14)	
Attack Percentage: .667 - Jenna Gray, Stanford (9/13) .310, Wisconsin (10/2) Assists: .48 - Mackenzi Welsh, Michigan (10/18) .56, Michigan (10/18) Aces: .3 - two times .7, Wisconsin (10/2) Digs: .22 - Morgan Hentz, Stanford (9/13) .70, Michigan (10/18) Solo Blocks: .1 - two times .1, two times Block Assists: .6 - Jenna Gray, Stanford (9/13) .20, Stanford (9/13) Total Blocks: .7 - Jenna Gray, Stanford (9/13) .11, Stanford (9/13) FIVE SETS INDIVIDUAL TEAM Kills: .30 - Jordan Thompson, Cincinnati (12/13) .68, Illinois (10/23) Attacks: .71 - Jordan Thompson, Cincinnati (12/13) .185, Illinois (10/23) Attack Percentage .435 - Katie Myers, Maryland (10/11) .273, Maryland (10/11) Assists: .54 - Nicklin Hames, Nebraska (11/2) .62, Illinois (10/23) Aces: .1 - Eight times .5, Illinois (10/23) Digs: .24 - two times .85, Nebraska (11/2) Solo Blocks: .1 - seven times .3, 2x, last vs. Cincinnati (12/13) Block Assists: .10 - Chinaza Ndee, Pittsburgh (9/22) .33, Pittsburgh (9/22)	THREE SETS	INDIVIDUAL24 - Kathryn Plummer, Stanford (12/14)	
Assists: 48 - Mackenzi Welsh, Michigan (10/18) 56, Michigan (10/18) Aces: 3 - two times 7, Wisconsin (10/2) Digs: 22 - Morgan Hentz, Stanford (9/13) 70, Michigan (10/18) Solo Blocks: 1 - two times 1, two times Block Assists: 6 - Jenna Gray, Stanford (9/13) 20, Stanford (9/13) Total Blocks: 7 - Jenna Gray, Stanford (9/13) 11, Stanford (9/13) FIVE SETS INDIVIDUAL TEAM Kills: 30 - Jordan Thompson, Cincinnati (12/13) 68, Illinois (10/23) Attacks: 71 - Jordan Thompson, Cincinnati (12/13) 185, Illinois (10/23) Attack Percentage .435 - Katie Myers, Maryland (10/11) 273, Maryland (10/11) Assists: .54 - Nicklin Hames, Nebraska (11/2) 62, Illinois (10/23) Aces: .1 - Eight times .5, Illinois (10/23) Digs: .24 - two times .85, Nebraska (11/2) Solo Blocks: .1 - seven times .3, 2x, last vs. Cincinnati (12/13) Block Assists: .10 - Chinaza Ndee, Pittsburgh (9/22) .33, Pittsburgh (9/22)	THREE SETS	INDIVIDUAL24 - Kathryn Plummer, Stanford (12/14)	
Aces: 3 - two times 7, Wisconsin (10/2) Digs: 22 - Morgan Hentz, Stanford (9/13) 70, Michigan (10/18) Solo Blocks: 1 - two times 1, two times Block Assists: 6 - Jenna Gray, Stanford (9/13) 20, Stanford (9/13) Total Blocks: 7 - Jenna Gray, Stanford (9/13) 11, Stanford (9/13) FIVE SETS INDIVIDUAL TEAM Kills: 30 - Jordan Thompson, Cincinnati (12/13) 68, Illinois (10/23) Attacks: 71 - Jordan Thompson, Cincinnati (12/13) 185, Illinois (10/23) Attack Percentage .435 - Katie Myers, Maryland (10/11) 273, Maryland (10/11) Assists: .54 - Nicklin Hames, Nebraska (11/2) 62, Illinois (10/23) Aces: .1 - Eight times .5, Illinois (10/23) Digs: .24 - two times .5, Nebraska (11/2) Solo Blocks: .1 - seven times .3, 2x, last vs. Cincinnati (12/13) Block Assists: .10 - Chinaza Ndee, Pittsburgh (9/22) .33, Pittsburgh (9/22)	THREE SETS Kills: Attacks: Attack Percentage: Assists: Aces: Digs: Solo Blocks: Block Assists: Total Blocks: FOUR SETS Kills: Attacks:	INDIVIDUAL24 - Kathryn Plummer, Stanford (12/14)	
Digs: 22 - Morgan Hentz, Stanford (9/13) 70, Michigan (10/18) Solo Blocks: 1 - two times 1, two times Block Assists: 6 - Jenna Gray, Stanford (9/13) 20, Stanford (9/13) Total Blocks: 7 - Jenna Gray, Stanford (9/13) 11, Stanford (9/13) FIVE SETS INDIVIDUAL TEAM Kills: 30 - Jordan Thompson, Cincinnati (12/13) 68, Illinois (10/23) Attacks: 71 - Jordan Thompson, Cincinnati (12/13) 185, Illinois (10/23) Attack Percentage 435 - Katie Myers, Maryland (10/11) 273, Maryland (10/11) Assists: 54 - Nicklin Hames, Nebraska (11/2) 62, Illinois (10/23) Aces: 1 - Eight times 5, Illinois (10/23) Digs: 24 - two times 85, Nebraska (11/2) Solo Blocks: 1 - seven times 3, 2x, last vs. Cincinnati (12/13) Block Assists: 10 - Chinaza Ndee, Pittsburgh (9/22) 33, Pittsburgh (9/22)	THREE SETS	INDIVIDUAL 24 - Kathryn Plummer, Stanford (12/14) 43 - Kathryn Plummer, Stanford (12/14) 833 - Karli Rose, LSU (9/7) 46 - Jenna Gray, Stanford (12/14) Five times 14 - 2x, last Morgan Hentz, Stanford (12/14) 1 - Nine times, last vs. Princeton (12/5) 6- Karson Bacon, Oregon (9/14) 7 - Karson Bacon, Oregon (9/14) INDIVIDUAL 21 - Grace Loberg, Wisconsin (10/2) 46 - Kathryn Plummer, Stanford (9/13) 667 - Jenna Gray, Stanford (9/13)	
Solo Blocks: 1 - two times 1, two times Block Assists: 6 - Jenna Gray, Stanford (9/13) 20, Stanford (9/13) Total Blocks: 7 - Jenna Gray, Stanford (9/13) 11, Stanford (9/13) FIVE SETS INDIVIDUAL TEAM Kills: 30 - Jordan Thompson, Cincinnati (12/13) 68, Illinois (10/23) Attacks: 71 - Jordan Thompson, Cincinnati (12/13) 185, Illinois (10/23) Attack Percentage .435 - Katie Myers, Maryland (10/11) 273, Maryland (10/11) Assists: .54 - Nicklin Hames, Nebraska (11/2) 62, Illinois (10/23) Aces: .1 - Eight times .5, Illinois (10/23) Digs: .24 - two times .85, Nebraska (11/2) Solo Blocks: .1 - seven times .3, 2x, last vs. Cincinnati (12/13) Block Assists: .10 - Chinaza Ndee, Pittsburgh (9/22) 33, Pittsburgh (9/22)	THREE SETS Kills: Attacks: Attack Percentage: Assists: Aces: Digs: Solo Blocks: Block Assists: Total Blocks: FOUR SETS Kills: Attacks: Attack Percentage: Assists:	INDIVIDUAL	
Total Blocks: 7 - Jenna Gray, Stanford (9/13) 11, Stanford (9/13) FIVE SETS INDIVIDUAL TEAM Kills: 30 - Jordan Thompson, Cincinnati (12/13) 68, Illinois (10/23) Attacks: 71 - Jordan Thompson, Cincinnati (12/13) 185, Illinois (10/23) Attack Percentage .435 - Katie Myers, Maryland (10/11) 273, Maryland (10/11) Assists: .54 - Nicklin Hames, Nebraska (11/2) 62, Illinois (10/23) Aces: .1 - Eight times .5, Illinois (10/23) Digs: .24 - two times .85, Nebraska (11/2) Solo Blocks: .1 - seven times .3, 2x, last vs. Cincinnati (12/13) Block Assists: .10 - Chinaza Ndee, Pittsburgh (9/22) 33, Pittsburgh (9/22)	THREE SETS	INDIVIDUAL 24 - Kathryn Plummer, Stanford (12/14) 43 - Kathryn Plummer, Stanford (12/14) 833 - Karli Rose, LSU (9/7) 46 - Jenna Gray, Stanford (12/14) Five times 14 - 2x, last Morgan Hentz, Stanford (12/14) 1 - Nine times, last vs. Princeton (12/5) 6- Karson Bacon, Oregon (9/14) 7 - Karson Bacon, Oregon (9/14) INDIVIDUAL 21 - Grace Loberg, Wisconsin (10/2) 46 - Kathryn Plummer, Stanford (9/13) 667 - Jenna Gray, Stanford (9/13) 48 - Mackenzi Welsh, Michigan (10/18) 3 - two times	
FIVE SETS INDIVIDUAL TEAM Kills: 30 - Jordan Thompson, Cincinnati (12/13) 68, Illinois (10/23) Attacks: 71 - Jordan Thompson, Cincinnati (12/13) 185, Illinois (10/23) Attack Percentage .435 - Katie Myers, Maryland (10/11) 273, Maryland (10/11) Assists: 54 - Nicklin Hames, Nebraska (11/2) 62, Illinois (10/23) Aces: 1 - Eight times 5, Illinois (10/23) Digs: 24 - two times 85, Nebraska (11/2) Solo Blocks: 1 - seven times 3, 2x, last vs. Cincinnati (12/13) Block Assists: 10 - Chinaza Ndee, Pittsburgh (9/22) 33, Pittsburgh (9/22)	THREE SETS	INDIVIDUAL 24 - Kathryn Plummer, Stanford (12/14)	
Kills: 30 - Jordan Thompson, Cincinnati (12/13) 68, Illinois (10/23) Attacks: 71 - Jordan Thompson, Cincinnati (12/13) 185, Illinois (10/23) Attack Percentage .435 - Katie Myers, Maryland (10/11) 273, Maryland (10/11) Assists: .54 - Nicklin Hames, Nebraska (11/2) 62, Illinois (10/23) Aces: .1 - Eight times .5, Illinois (10/23) Digs: .24 - two times .85, Nebraska (11/2) Solo Blocks: .1 - seven times 3, 2x, last vs. Cincinnati (12/13) Block Assists: .10 - Chinaza Ndee, Pittsburgh (9/22) 33, Pittsburgh (9/22)	THREE SETS	INDIVIDUAL 24 - Kathryn Plummer, Stanford (12/14) 43 - Kathryn Plummer, Stanford (12/14) 833 - Karli Rose, LSU (9/7) 46 - Jenna Gray, Stanford (12/14) Five times 14 - 2x, last Morgan Hentz, Stanford (12/14) 1 - Nine times, last vs. Princeton (12/5) 6- Karson Bacon, Oregon (9/14) 7 - Karson Bacon, Oregon (9/14) INDIVIDUAL 21 - Grace Loberg, Wisconsin (10/2) 46 - Kathryn Plummer, Stanford (9/13) 667 - Jenna Gray, Stanford (9/13) 48 - Mackenzi Welsh, Michigan (10/18) 3 - two times 22 - Morgan Hentz, Stanford (9/13) 1 - two times	
Kills: 30 - Jordan Thompson, Cincinnati (12/13) 68, Illinois (10/23) Attacks: 71 - Jordan Thompson, Cincinnati (12/13) 185, Illinois (10/23) Attack Percentage .435 - Katie Myers, Maryland (10/11) 273, Maryland (10/11) Assists: .54 - Nicklin Hames, Nebraska (11/2) 62, Illinois (10/23) Aces: .1 - Eight times .5, Illinois (10/23) Digs: .24 - two times .85, Nebraska (11/2) Solo Blocks: .1 - seven times 3, 2x, last vs. Cincinnati (12/13) Block Assists: .10 - Chinaza Ndee, Pittsburgh (9/22) 33, Pittsburgh (9/22)	THREE SETS Kills: Attacks: Attack Percentage: Assists: Aces: Digs: Solo Blocks: Block Assists: Total Blocks: FOUR SETS Kills: Attacks: Attack Percentage: Assists: Odd Blocks: Block Assists: Solo Blocks: Block Assists:	INDIVIDUAL 24 - Kathryn Plummer, Stanford (12/14)	
Attacks: 71 - Jordan Thompson, Cincinnati (12/13) 185, Illinois (10/23) Attack Percentage .435 - Katie Myers, Maryland (10/11) 273, Maryland (10/11) Assists: .54 - Nicklin Hames, Nebraska (11/2) 62, Illinois (10/23) Aces: .1 - Eight times 5, Illinois (10/23) Digs: .24 - two times 85, Nebraska (11/2) Solo Blocks: .1 - seven times 3, 2x, last vs. Cincinnati (12/13) Block Assists: .10 - Chinaza Ndee, Pittsburgh (9/22) 33, Pittsburgh (9/22)	THREE SETS Kills: Attacks: Attack Percentage: Assists: Aces: Digs: Solo Blocks: Block Assists: Total Blocks: FOUR SETS Kills: Attacks: Attack Percentage: Assists: Odd Blocks: Block Assists: Total Blocks: Attack Percentage: Assists: Aces: Digs: Solo Blocks: Block Assists: Total Blocks:	INDIVIDUAL 24 - Kathryn Plummer, Stanford (12/14)	
Attack Percentage .435 - Katie Myers, Maryland (10/11) .273, Maryland (10/11) Assists: .54 - Nicklin Hames, Nebraska (11/2) .62, Illinois (10/23) Aces: .1 - Eight times .5, Illinois (10/23) Digs: .24 - two times .85, Nebraska (11/2) Solo Blocks: .1 - seven times .3, 2x, last vs. Cincinnati (12/13) Block Assists: .10 - Chinaza Ndee, Pittsburgh (9/22) .33, Pittsburgh (9/22)	THREE SETS Kills: Attacks: Attack Percentage: Assists: Aces: Digs: Solo Blocks: Block Assists: Total Blocks: Kills: Attacks: Attack Percentage: Attack Percentage: Assists: Total Blocks: FOUR SETS Kills: Attacks: Attack Percentage: Assists: Aces: Digs: Solo Blocks: Block Assists: Total Blocks: FIVE SETS	INDIVIDUAL 24 - Kathryn Plummer, Stanford (12/14) 43 - Kathryn Plummer, Stanford (12/14) 833 - Karli Rose, LSU (9/7) 46 - Jenna Gray, Stanford (12/14) Five times 14 - 2x, last Morgan Hentz, Stanford (12/14) 1 - Nine times, last vs. Princeton (12/5) 6- Karson Bacon, Oregon (9/14) 7 - Karson Bacon, Oregon (9/14) INDIVIDUAL 21 - Grace Loberg, Wisconsin (10/2) 46 - Kathryn Plummer, Stanford (9/13) 667 - Jenna Gray, Stanford (9/13) 48 - Mackenzi Welsh, Michigan (10/18) 3 - two times 22 - Morgan Hentz, Stanford (9/13) 1 - two times 6 - Jenna Gray, Stanford (9/13) 7 - Jenna Gray, Stanford (9/13) INDIVIDUAL	
Assists: 54 - Nicklin Hames, Nebraska (11/2) 62, Illinois (10/23) Aces: 1 - Eight times 5, Illinois (10/23) Digs: 24 - two times 85, Nebraska (11/2) Solo Blocks: 1 - seven times 3, 2x, last vs. Cincinnati (12/13) Block Assists: 10 - Chinaza Ndee, Pittsburgh (9/22) 33, Pittsburgh (9/22)	THREE SETS Kills: Attacks: Attack Percentage: Assists: Aces: Digs: Solo Blocks: Block Assists: Total Blocks: FOUR SETS Kills: Attack Percentage: Assists: Attack Percentage: Assists: Total Blocks: FIVE SETS Kills:	INDIVIDUAL 24 - Kathryn Plummer, Stanford (12/14) 43 - Kathryn Plummer, Stanford (12/14) 833 - Karli Rose, LSU (9/7) 46 - Jenna Gray, Stanford (12/14) Five times 14 - 2x, last Morgan Hentz, Stanford (12/14) 1 - Nine times, last vs. Princeton (12/5) 6- Karson Bacon, Oregon (9/14) 7 - Karson Bacon, Oregon (9/14) INDIVIDUAL 21 - Grace Loberg, Wisconsin (10/2) 46 - Kathryn Plummer, Stanford (9/13) 667 - Jenna Gray, Stanford (9/13) 48 - Mackenzi Welsh, Michigan (10/18) 3 - two times 22 - Morgan Hentz, Stanford (9/13) 1 - two times 6 - Jenna Gray, Stanford (9/13) 7 - Jenna Gray, Stanford (9/13) INDIVIDUAL INDIVIDUAL INDIVIDUAL 30 - Jordan Thompson, Cincinnati (12/13)	
Aces: 1 - Eight times 5, Illinois (10/23) Digs: 24 - two times 85, Nebraska (11/2) Solo Blocks: 1 - seven times 3, 2x, last vs. Cincinnati (12/13) Block Assists: 10 - Chinaza Ndee, Pittsburgh (9/22) 33, Pittsburgh (9/22)	THREE SETS Kills: Attacks: Attack Percentage: Assists: Aces: Digs: Solo Blocks: Block Assists: Total Blocks: FOUR SETS Kills: Attack Percentage: Assists: Attack Percentage: Assists: Total Blocks: FOUR SETS Kills: Attacks: Attack Percentage: Assists: Total Blocks: Block Assists: Total Blocks: Block Assists: Total Blocks: Block Assists: Total Blocks: FIVE SETS Kills: Attacks:	INDIVIDUAL 24 - Kathryn Plummer, Stanford (12/14) 43 - Kathryn Plummer, Stanford (12/14) 833 - Karli Rose, LSU (9/7) 46 - Jenna Gray, Stanford (12/14) Five times 14 - 2x, last Morgan Hentz, Stanford (12/14) 1 - Nine times, last vs. Princeton (12/5) 6- Karson Bacon, Oregon (9/14) 7 - Karson Bacon, Oregon (9/14) INDIVIDUAL 21 - Grace Loberg, Wisconsin (10/2) 46 - Kathryn Plummer, Stanford (9/13) 667 - Jenna Gray, Stanford (9/13) 48 - Mackenzi Welsh, Michigan (10/18) 3 - two times 22 - Morgan Hentz, Stanford (9/13) 1 - two times 6 - Jenna Gray, Stanford (9/13) 7 - Jenna Gray, Stanford (9/13) INDIVIDUAL INDIVIDUAL 30 - Jordan Thompson, Cincinnati (12/13) 71 - Jordan Thompson, Cincinnati (12/13)	
Digs:	THREE SETS Kills: Attacks: Attack Percentage: Assists: Aces: Digs: Solo Blocks: Block Assists: Total Blocks: FOUR SETS Kills: Attack Percentage: Assists: Aces: Digs: Solo Blocks: FIVE SETS Kills: Attacks: Attacks: Attack Percentage: Assists: Aces: Digs: Solo Blocks: Block Assists: Total Blocks: Block Assists: Total Blocks: Attack Percentage: Attacks: Attack	INDIVIDUAL 24 - Kathryn Plummer, Stanford (12/14) 43 - Kathryn Plummer, Stanford (12/14) 833 - Karli Rose, LSU (9/7) 46 - Jenna Gray, Stanford (12/14) Five times 14 - 2x, last Morgan Hentz, Stanford (12/14) 1 - Nine times, last vs. Princeton (12/5) 6- Karson Bacon, Oregon (9/14) 7 - Karson Bacon, Oregon (9/14) INDIVIDUAL 21 - Grace Loberg, Wisconsin (10/2) 46 - Kathryn Plummer, Stanford (9/13) 667 - Jenna Gray, Stanford (9/13) 48 - Mackenzi Welsh, Michigan (10/18) 3 - two times 22 - Morgan Hentz, Stanford (9/13) 1 - two times 6 - Jenna Gray, Stanford (9/13) 7 - Jenna Gray, Stanford (9/13) INDIVIDUAL 30 - Jordan Thompson, Cincinnati (12/13) 71 - Jordan Thompson, Cincinnati (12/13)	
Solo Blocks:	THREE SETS Kills: Attacks: Attack Percentage: Assists: Aces: Digs: Solo Blocks: Block Assists: Total Blocks: FOUR SETS Kills: Attack Percentage: Assists: Aces: Digs: Solo Blocks: Block Assists: Total Blocks: FFUE SETS Kills: Attacks: Attack Percentage: Assists: Aces: Digs: Solo Blocks: Block Assists: Total Blocks: Block Assists: Total Blocks: Attack Percentage: Attacks: Attacks: Attacks: Attacks: Attack Percentage: Assists:	INDIVIDUAL 24 - Kathryn Plummer, Stanford (12/14) 43 - Kathryn Plummer, Stanford (12/14) 833 - Karli Rose, LSU (9/7) 46 - Jenna Gray, Stanford (12/14) Five times 14 - 2x, last Morgan Hentz, Stanford (12/14) 1 - Nine times, last vs. Princeton (12/5) 6- Karson Bacon, Oregon (9/14) 7 - Karson Bacon, Oregon (9/14) INDIVIDUAL 21 - Grace Loberg, Wisconsin (10/2) 46 - Kathryn Plummer, Stanford (9/13) 667 - Jenna Gray, Stanford (9/13) 48 - Mackenzi Welsh, Michigan (10/18) 3 - two times 22 - Morgan Hentz, Stanford (9/13) 1 - two times 6 - Jenna Gray, Stanford (9/13) 7 - Jenna Gray, Stanford (9/13) INDIVIDUAL 30 - Jordan Thompson, Cincinnati (12/13) 71 - Jordan Thompson, Cincinnati (12/13) 435 - Katie Myers, Maryland (10/11) 54 - Nicklin Hames, Nebraska (11/2)	
Block Assists:10- Chinaza Ndee, Pittsburgh (9/22)	THREE SETS Kills: Attacks: Attack Percentage: Assists: Aces: Digs: Solo Blocks: Block Assists: Total Blocks: FOUR SETS Kills: Attacks: Attack Percentage: Assists: Total Blocks: FOUR SETS Kills: Attacks: Attack Percentage: Assists: Total Blocks: Block Assists: Total Blocks: Block Assists: Total Blocks: Aces: Attacks: Attack Percentage Assists: Aces:	INDIVIDUAL 24 - Kathryn Plummer, Stanford (12/14) 43 - Kathryn Plummer, Stanford (12/14) 833 - Karli Rose, LSU (9/7) 46 - Jenna Gray, Stanford (12/14) Five times 14 - 2x, last Morgan Hentz, Stanford (12/14) 1 - Nine times, last vs. Princeton (12/5) 6- Karson Bacon, Oregon (9/14) 7 - Karson Bacon, Oregon (9/14) INDIVIDUAL 21 - Grace Loberg, Wisconsin (10/2) 46 - Kathryn Plummer, Stanford (9/13) 667 - Jenna Gray, Stanford (9/13) 48 - Mackenzi Welsh, Michigan (10/18) 3 - two times 22 - Morgan Hentz, Stanford (9/13) 1 - two times 6 - Jenna Gray, Stanford (9/13) 7 - Jenna Gray, Stanford (9/13) INDIVIDUAL 30 - Jordan Thompson, Cincinnati (12/13) 71 - Jordan Thompson, Cincinnati (12/13) 435 - Katie Myers, Maryland (10/11) 54 - Nicklin Hames, Nebraska (11/2) 1 - Eight times	
Total Blocks:	THREE SETS Kills: Attacks: Attack Percentage: Assists: Aces: Digs: Solo Blocks: Block Assists: Total Blocks: FOUR SETS Kills: Attacks: Attack Percentage: Assists: Total Blocks: FOUR SETS Kills: Attacks: Attack Percentage: Assists: Total Blocks: FIVE SETS Kills: Attacks: Attack Percentage: Assists: Total Blocks: Block Assists: Total Blocks: Block Assists: Total Blocks: Block Assists: Total Blocks: Solo Blocks: Attacks: Attacks: Attacks: Attacks: Attacks: Attacks: Attacks: Assists: Aces: Digs: Solo Blocks:	INDIVIDUAL	
	THREE SETS Kills: Attacks: Attack Percentage: Assists: Aces: Digs: Solo Blocks: Block Assists: Total Blocks: FOUR SETS Kills: Attacks: Attack Percentage: Assists: Total Blocks: FOUR SETS Kills: Attacks: Attack Percentage: Assists: Total Blocks: FIVE SETS Kills: Attacks: Attack Percentage: Assists: Total Blocks: Block Assists: Total Blocks: Block Assists: Total Blocks: Block Assists: Attacks: Attack Percentage Assists: Aces: Digs: Solo Blocks: Block Assists:	INDIVIDUAL	

MATCH 1 - PENN STATE 3. HOFSTRA O





Hofstra vs #8 Penn State (Aug 30, 2019 at University Park, Pa.)

		Attack				Sei	ve			E	Block	(
#	Hofstra s	;	K	E	TA	Pct	Ast	SA	SE	RE	Dig	BS	ВА	BE	ВН	Pts
1	Masciullo,Laura 3	3	9	4	21	.238	0	0	3	1	6	0	0	0	0	9.0
2	Martinovic, Ana 3	3	5	4	13	.077	2	1	1	2	4	0	0	0	0	6.0
3	Sydlik,Luisa 3	3	2	0	6	.333	26	0	2	0	2	0	0	0	0	2.0
9	Maring,Sanne 3	3	6	1	13	.385	0	0	0	0	0	0	1	1	0	6.5
13	Dimitriadis, Athina 3	3	5	5	15	.000	0	0	1	0	0	0	1	0	0	5.5
15	Nunez Sierra,Luz Di 3	3	6	4	17	.118	0	0	0	0	1	0	2	1	0	7.0
5	Matheny, Madeline 2	2	0	0	0	.000	0	0	1	0	0	0	0	0	0	0.0
7	Vaz,Juliana 2	2	0	0	0	.000	4	0	1	2	5	0	0	0	0	0.0
8	Truneckova, Eliska 2	2	0	2	2	-1.000	0	0	0	0	1	0	0	0	0	0.0
21	Appleton, Maddie 3	3	0	0	0	.000	0	0	2	1	2	0	0	0	0	0.0
	Totals 3	3	33	20	87	.149	32	1	11	6	21	0	4	2	0	36.0

Team Attack By Set

 Set
 K
 E
 TA
 Pct
 Sideout
 Pct

 1
 6
 12
 30
 -200
 11-24
 45%

 2
 14
 3
 27
 .407
 14-25
 56%

 3
 13
 5
 30
 .267
 13-24
 54%

SET SCORES

1 2 3 Team Records: 13 19 18 0-1 25 25 25 1-0

TOTAL TEAM BLOCKS: 2.0

		Attack					Sei	ve			E	Block	c			
#	Penn State	s	K	E	TA	Pct	Ast	SA	SE	RE	Dig	BS	ВА	BE	ВН	Pts
9	Jonni Parker	3	14	0	21	.667	0	2	1	0	7	0	1	0	0	16.5
11	Tori Gorrell	3	6	3	11	.273	0	0	0	0	2	0	3	1	0	7.5
13	Gabby Blossom	3	0	0	1	.000	29	1	0	0	7	0	0	0	1	1.0
16	Serena Gray	3	3	0	6	.500	0	1	2	0	1	0	1	1	0	4.5
22	Allyson Cathey	3	9	5	18	.222	0	1	0	0	2	0	0	0	0	10.0
23	Kaitlyn Hord	3	6	0	15	.400	0	0	0	0	1	2	3	0	0	9.5
2	Emily Sciorra	1	0	0	0	.000	0	0	0	0	0	0	0	0	0	0.0
3	Kendall White	3	0	0	0	.000	3	1	1	0	8	0	0	0	0	1.0
8	Brooklyn Hill	1	0	0	0	.000	0	0	0	0	0	0	0	0	0	0.0
12	Keeton Holcomb	3	0	0	0	.000	1	0	1	1	3	0	0	0	0	0.0
15	Jenna Hampton	3	0	0	0	.000	0	0	0	0	1	0	0	0	0	0.0
21	Macall Peed	2	0	0	0	.000	0	0	1	0	0	0	0	0	0	0.0
	Totals	3	38	8	72	.417	33	6	6	1	32	2	8	2	1	50.0

 Set by Set

 Set
 K
 E TA
 Pct
 Sideout

 1
 11
 3 22
 .364
 12-14

 2
 13
 1 22
 .545
 14-19

 3
 14
 4 28
 .357
 14-19
 Sideout Pct 12-14 85% 14-19 73% 14-19 73% 40-52 76%

TOTAL TEAM BLOCKS: 6.0

Site: University Park, Pa. (Rec Hall) Date: Aug 30, 2019 Attend: 3324 Time: 1:28 Referees: Chuck Fleet, Todd Karolczak

Tie scores 2 3 Lead change 1 2

MATCH 2 - PENN STATE 3, HOLY CROSS O





Holy Cross vs Penn State (Aug 31, 2019 at University Park, Pa.)

			Attack				Sei	rve			1	Block	k			
#	Holy Cross	s	K	E	TA	Pct	Ast	SA	SE	RE	Dig	BS	BA	BE	ВН	Pts
3	Leblanc,Renee	3	2	1	7	.143	0	0	0	0	0	0	0	0	0	2.0
5	Harding,Rachel	3	4	5	27	037	0	0	0	3	6	0	0	0	0	4.0
9	Honan,Clare	3	3	1	8	.250	1	0	0	0	0	0	0	1	0	3.0
15	Philo,Kathleen	3	0	1	1	-1.000	9	0	0	0	1	0	0	0	1	0.0
17	Benck,Gracyn	3	8	2	21	.286	0	0	0	2	0	0	0	0	0	8.0
19	Smith,Emmerson	3	2	1	9	.111	0	0	0	0	2	0	0	0	0	2.0
2	Arendt,Kathryn	1	0	0	0	.000	0	0	0	0	0	0	0	0	0	0.0
6	Detels,Tera	2	1	0	5	.200	0	0	0	0	0	0	0	0	0	1.0
10	Daval-Santos,Skye	2	0	0	0	.000	0	0	0	1	2	0	0	0	0	0.0
13	Kenkel,Grace	3	0	2	2	-1.000	7	0	2	0	5	0	0	0	0	0.0
18	VanSeveren,Emma	1	0	1	1	-1.000	0	0	0	0	0	0	0	0	0	0.0
20	Rasic,Courtney	1	0	0	0	.000	1	0	0	0	1	0	0	0	0	0.0
21	Dewers,Peyton	1	0	1	1	-1.000	0	0	0	0	0	0	0	0	0	0.0
22	VanSeveren,Sophie	3	0	0	0	.000	2	0	2	0	6	0	0	0	0	0.0
	Totals	3	20	15	82	.061	20	0	4	6	23	0	0	1	1	20.0

 Set Meta-ek By Set

 Set
 K
 E TA
 Pct Sideout
 Pct

 1
 5
 5
 28
 .000
 5-25
 20%

 2
 8
 3
 26
 .192
 9-24
 37%

 3
 7
 7
 28
 .000
 11-25
 43%

TOTAL TEAM BLOCKS: 0.0

1 2 3 Team Records: 5 12 14 0-2 25 25 25 25 2-0 SET SCORES Holy Cross (0) Penn State (3)

		- 1	Attack						1						- 1	
									rve				Block			
#	Penn State	S	K	E	TA	Pct	Ast	SA			Dig	BS	BA	BE	ВН	Pts
9	Jonni Parker	3	1	0	6	.167	0	0	2	0	12	0	0	0	0	1.0
11	Tori Gorrell	2	3	0	6	.500	0	0	0	0	0	0	0	0	0	3.0
13	Gabby Blossom	3	1	1	2	.000	38	1	1	0	2	0	1	1	0	2.5
16	Serena Gray	3	13	0	17	.765	0	0	1	0	2	0	2	0	0	14.0
22	Allyson Cathey	3	10	1	16	.562	0	0	0	0	4	0	1	0	0	10.5
23	Kaitlyn Hord	3	17	1	22	.727	0	0	0	0	2	0	4	0	0	19.0
1	Lauren Clark	3	3	1	8	.250	0	0	0	0	2	0	2	0	0	4.0
2	Emily Sciorra	2	0	0	0	.000	0	2	0	0	0	0	0	0	0	2.0
3	Kendall White	3	0	0	0	.000	2	1	0	0	10	0	0	0	0	1.0
4	Gabi Bailey	1	1	1	2	.000	0	0	0	0	0	0	0	0	0	1.0
6	Sophie Walls	1	0	0	0	.000	0	1	0	0	0	0	0	0	0	1.0
12	Keeton Holcomb	3	0	0	0	.000	0	1	0	0	7	0	0	0	0	1.0
14	Kristin Krause	1	0	0	0	.000	0	0	0	0	0	0	0	0	1	0.0
17	Molly Russell	1	0	0	0	.000	0	0	0	0	1	0	0	0	0	0.0
19	Emily Oerther	1	0	1	1	-1.000	3	0	0	0	0	0	2	0	0	1.0
21	Macall Peed	1	0	0	0	.000	0	0	0	0	1	0	0	0	0	0.0
	Totals	3	49	6	80	.538	43	6	4	0	43	0	12	1	1	61.0

TOTAL TEAM BLOCKS: 6.0

Site: University Park, Pa. (Rec Hall) Date: Aug 31, 2019 Attend: Tim Referees: Todd Karolczak, Pati Rolf

1 2 3 Total 0 0 0 0 0 0 0 Lead change

MATCH 3 - PENN STATE 3, WICHITA STATE O





Wichita State vs #8 Penn State (Aug 31, 2019 at University Park, Pa.)

			Attack					Sei	rve			E	Block			
#	Wichita State	s	K	E	TA	Pct	Ast	SA	SE	RE	Dig	BS	ВА	BE	ВН	Pts
6	WRIGHT, Emma	3	3	3	6	.000	0	0	1	0	2	1	0	1	0	4.0
7	ANDERSON, Nicole	3	3	2	15	.067	0	0	0	3	5	0	0	1	0	3.0
10	ULUAVE, Sina	3	1	5	14	286	0	0	1	1	3	0	0	0	0	1.0
14	WUENSCH, McKayla	3	0	2	2	-1.000	11	0	0	0	0	0	0	0	0	0.0
20	ROHLING, Sophia	3	5	2	13	.231	0	0	0	0	0	0	1	0	0	5.5
21	TAFLINGER, Megan	3	4	2	15	.133	0	0	2	2	2	0	0	0	0	4.0
3	KELLY, Brylee	1	2	0	3	.667	0	0	0	0	0	0	0	0	0	2.0
5	LITZAU, Kayce	3	0	2	2	-1.000	10	0	0	0	2	0	0	0	0	0.0
16	BOWN, Kara	3	0	0	0	.000	0	0	0	0	9	0	0	0	0	0.0
17	JOHNSON, Damadj	3	4	2	8	.250	0	0	0	0	0	0	1	0	0	4.5
	Totals	3	22	20	78	.026	21	0	4	6	23	1	2	2	0	24.0

Team Attack By Set

 Set
 K
 E TA
 Pct Sideout
 Pct

 1
 7
 5 21
 .095
 9-25
 36%

 2
 11
 6 34
 .147
 12-24
 50%

 3
 4
 9 23
 .217
 6-25
 23%

Wichita State (0) Penn State (3)

1 2 3 Team Records: 14 14 7 2-1 25 25 25 3-0

TOTAL TEAM BLOCKS: 2.0

BS BA BE
0 2 0
0 0 0 0
0 2 0
0 1 1
0 0 0 0
0 3 0
0 0 0 0
0 0 0 0
0 0 0 0
0 0 0 0
0 0 0 0
0 0 0 0
0 0 0 0
0 0 0 0 9.0 5.0 5.0 8 5 1 0 0 0 0 0 0 0 0 .556 Tori Gorrell 9 Gabby Blossom Serena Grav 18 5 19.5 5.0 7.5 1.0 0.0 0.0 2.0 0.0 0.0 54.0 Allyson Cathey 0 0 0 0 0 0 0 0 0 0 2 0 0 0 0 0 0 0 0 2 0 0 Kaitlyn Hord Lauren Clark .667 .000 .000 .000 .000 .000 1 Lauren Clark
2 Emily Sciorra
3 Kendall White
12 Keeton Holcomb
15 Jenna Hampton
21 Macall Peed 0 0 0 0 0 0 0 0 0

Totals

Team Attack By Set
Set K E TA Pct Sideout Pct
1 14 5 28 .321 9-14 64%
2 15 1 26 .538 13-15 86%
3 15 2 22 .591 6-7 85%
28-36 77%

TOTAL TEAM BLOCKS: 4.0

Site: University Park, Pa. (Rec Hall) Date: Aug 31, 2019 Attend: 4131 Time: 1:08 Referees: Pati Rolf, Todd Karolczak

Lead change

MATCH 4 - PENN STATE 3, IOWA STATE O





#6 Penn State vs Iowa State (Sep 06, 2019 at Ames, Iowa)

				Att	ack			Ser	rve		l	В	lock			
#	Penn State	s	K	E	TA	Pct	Ast	SA	SE	RE	Dig	BS	ВА	BE	ВН	Pts
9	Jonni Parker	3	10	1	23	.391	0	1	4	0	5	0	0	1	0	11.0
11	Tori Gorrell	3	4	2	14	.143	0	0	0	0	1	1	1	0	0	5.5
13	Gabby Blossom	3	0	0	3	.000	32	1	0	0	7	0	2	0	0	2.0
16	Serena Gray	3	9	1	16	.500	0	1	3	0	0	1	1	0	0	11.5
22	Allyson Cathey	3	6	5	21	.048	0	0	2	0	1	0	0	0	0	6.0
23	Kaitlyn Hord	3	12	1	17	.647	0	0	0	0	0	0	2	0	0	13.0
2	Emily Sciorra	1	0	0	0	.000	0	0	0	0	1	0	0	0	0	0.0
3	Kendall White	3	0	0	0	.000	3	1	0	0	13	0	0	0	0	1.0
12	Keeton Holcomb	3	0	0	0	.000	1	0	1	1	2	0	0	0	0	0.0
15	Jenna Hampton	3	0	0	1	.000	1	0	0	0	3	0	0	0	0	0.0
21	Macall Peed	3	0	0	0	.000	0	0	1	1	4	0	0	0	0	0.0
	Totals	3	41	10	95	.326	37	4	11	2	37	2	6	1	0	50.0

Team Attack By Set

 Set
 K
 E TA
 Pct
 Sideout
 Pct

 1
 14
 4
 30
 .333
 14-22
 63%

 2
 11
 5
 32
 .188
 10-17
 58%

 3
 16
 1
 33
 .455
 14-16
 87%

SET SCORES Penn State (3) Iowa State (0)

TOTAL TEAM BLOCKS: 5.0 **1 2 3 Team Records:** 25 25 25 4-0 22 16 16 2-2

Iowa State
4 Herbs* 1-2.0 7.5 1.0 3.0 7.0 10.5 0.0 0.0 5.0 0 0 0 2 0 0 1 0 0 .000 .500 .333 Holthaus, Eleanor 23 8 Schuler, Michal 11 Mauck, Piper 3 13 1 15 0 ' 0 0 0 0 0 0 0 1 1 1 Rhodes, Avery 6 10 17 Herrera, Candelaria 5 Andersen, Brooke .600 0 0 0 0 0 0 4 6 27 0 0 0 0 0 3 Enna, Izzy .000 Hatch, Annie 1 1 0 2 14 Centeno, Jaiden .000 7 4 39 0 6 19 95 126 29 2

Team Attack By Set

 Set
 K
 E TA
 Pct Sideout
 Pct

 1
 13
 5 29
 .276
 14-25
 56%

 2
 9
 7 32
 .062
 9-24
 37%

 3
 9
 7 34
 .059
 14-25
 56%

TOTAL TEAM BLOCKS: 3.0

Site: Ames, Iowa (Hilton Coliseum) Date: Sep 06, 2019 Attend: 2445 Time: 1:26 Referees: Todd Karolczak, Daryl Korinek Line judges: Charles Chase, Vince Werkman Upheld: 1

MATCH 5 - PENN STATE 3, LSU O



LSU vs #6 Penn State (Sep 07, 2019 at Ames, Iowa)

		- 1	Attack				Se	rve				Block	•			
##	LSU	s	K	Е	TA	Pct	Ast	SA	SE	RE	Dig	BS	BA	BE	BHE	Pts
1	Samarah Hill	3	5	5	23	.000	1	1	- 1	0	5	0	0	1	0	6.0
4	Whitney Foreman	3	4	3	15	.067	0	0	2	0	2	1	- 1	0	0	5.5
7	Taylor Bannister	3	9	4	26	.192	0	0	0	0	1	0	- 1	0	0	9.5
8	Emmaline Walters	3	0	0	0	.000	0	0	- 1	0	7	0	0	0	0	0.0
11	Anita Anwusi	2	0	2	4	500	0	0	0	0	0	0	0	0	0	0.0
18	Karli Rose	3	5	0	6	.833	13	0	0	0	3	0	- 1	- 1	- 1	5.5
5	Raigen Cianciulli	3	0	1	1	-1.000	3	0	- 1	0	13	0	0	0	0	0.0
6	Darian Goins	1	0	0	1	.000	5	0	0	0	1	0	0	0	- 1	0.0
10	Jill Bohnet	3	0	0	0	.000	1	0	- 1	0	4	0	0	0	0	0.0
14	Allee Morris	2	0	0	4	.000	0	0	0	0	0	0	- 1	- 1	0	0.5
17	Milan Stokes	1	1	2	7	143	0	0	0	1	0	0	0	0	0	1.0
19	Sydney Mukes	3	2	3	13	077	1	0	0	1	0	0	0	0	0	2.0
	Team									1						ì
	Totals	3	26	20	100	.060	24	1	6	3	36	1	4	3	2	30.0

TOTAL TEAM BLOCKS: 3.0

TOTAL TEAM BLOCKS: 8.0

				At	tack			Se	rve			E	Block			
##	Penn State	s	K	Е	TA	Pct	Ast	SA	SE	RE	Dig	BS	ВА	BE	BHE	Pts
9	Jonni Parker	3	11	2	23	.391	0	1	4	0	5	0	0	0	0	12.0
11	Tori Gorrell	3	7	1	12	.500	0	0	0	0	- 1	0	3	0	0	8.5
13	Gabby Blossom	3	1	0	2	.500	35	0	0	0	9	0	0	0	0	1.0
16	Serena Gray	3	6	0	9	.667	0	0	- 1	0	1	- 1	2	0	- 1	8.0
22	Allyson Cathey	3	9	2	24	.292	0	0	0	1	5	0	0	0	0	9.0
23	Kaitlyn Hord	3	8	1	16	.438	1	0	0	0	2	1	4	0	0	11.0
1	Lauren Clark	1	2	0	3	.667	0	0	0	0	1	0	3	0	0	3.5
2	Emily Sciorra	1	0	0	0	.000	0	0	0	0	0	0	0	0	0	0.0
3	Kendall White	3	0	0	0	.000	3	0	2	0	13	0	0	0	0	0.0
12	Keeton Holcomb	3	0	0	0	.000	1	1	- 1	0	6	0	0	0	0	1.0
14	Kristin Krause	1	0	0	0	.000	0	0	- 1	0	0	0	0	0	0	0.0
15	Jenna Hampton	3	0	0	0	.000	3	0	0	0	4	0	0	0	0	0.0
21	Macall Peed	1	0	0	0	.000	0	1	0	0	2	0	0	0	0	1.0
	Totals	3	44	6	89	.427	43	3	9	1	49	2	12	0	1	55.0

Site: Ames, Iowa (Hilton Coliseum)
Date: Sep 07, 2019 Attend: Time: 1:19
Referees: Daryl Korinek, Todd Karoiczak
Line judges: Charles Chase, Greg Boekhoff
Challenges: 1
Upheld: 1
Reversed: 0

1 2 3 Total 2 1 3 6 1 0 1 2

MATCH 6 - STANFORD 3, PENN STATE 1





Volleyball Box Score 2019 Penn State Women's Volleyball #1 Stanford vs #4 Penn State (Sep 13, 2019 at University Park, Pa.)

		Attack				Sei	rve			E	Block	k				
#	Stanford	s	K	E	TA	Pct	Ast	SA	SE	RE	Dig	BS	ВА	BE	ВН	Pts
1	Gray, Jenna	4	4	0	6	.667	45	0	3	0	6	1	6	1	1	8.0
2	Plummer, Kathryn	4	18	8	46	.217	2	0	1	0	9	0	1	0	0	18.5
3	Campbell, Holly	4	2	2	11	.000	0	0	0	0	1	0	5	0	0	4.5
4	McClure, Meghan	4	1	0	4	.250	1	1	3	0	10	0	0	0	0	2.0
12	Fitzmorris, Audriana	4	18	4	41	.341	0	0	0	0	0	0	3	0	0	19.5
15	Gates, Madeleine	4	10	1	20	.450	0	0	2	0	1	0	5	0	0	12.5
9	Hentz, Morgan	4	0	0	0	.000	5	3	2	0	22	0	0	0	0	3.0
10	Kipp, Kendall	4	10	5	30	.167	0	0	0	0	2	0	0	0	0	10.0
11	Formico, Kate	4	0	0	0	.000	2	1	1	0	5	0	0	0	0	1.0
21	Wilson, Sidney	3	0	0	0	.000	0	0	1	0	0	0	0	0	0	0.0
	Totals	4	63	20	158	.272	55	5	13	0	56	1	20	1	1	79.0

Team Attack By Set

TOTAL TEAM BLOCKS: 11.0
 K
 E
 TA
 Pct
 Sideout
 Pct

 17
 4
 36
 .361
 19-29
 65%

 15
 6
 40
 .225
 15-23
 65%

 15
 6
 44
 .205
 18-24
 75%

 16
 4
 38
 .316
 15-21
 71%
 1 2 3 4 Team Records: 27 25 25 25 5-0 29 23 23 21 5-1 SET SCORES Stanford (3) Penn State (1)

BH Pts
0 15.5
0 12.0
0 2.0
0 11.0
0 11.0
0 19.0
0 0.0
0 0.0
0 0.0
0 0.0 Attack 7 38 6 33 Pct Ast SA SE RE Dig BS BA BE
.184 1 0 3 4 4 2 0 3 0
.091 0 0 0 0 1 1 4 1 Jonni Parker
 Tori Gorrell 14 9 1 5 3 19 9 26 Gabby Blossom .200 .368 0 0 0 0 0 0 0 10 3 4 0 2 1 22 5 11 0 1 0 0 0 0 0 0 10 Serena Gray Allyson Cathey .000 9 26 1 29 0 5 0 0 0 0 0 0 .517 .400 .000 .000 16 2 0 0 0 23 Kaitlyn Hord Lauren Clark Emily Sciorra Kendall White Keeton Holcomb Jenna Hampton 21 Macall Peed .000

Team Attack By Set

 K
 E
 TA
 Pct
 Sideout
 Pct

 21
 7
 41
 .341
 19-27
 70%

 15
 7
 37
 .216
 15-25
 60%

 14
 8
 39
 .154
 17-24
 70%
 5 38 .184 15-25 60%

TOTAL TEAM BLOCKS: 10.5

Site: University Park, Pa. (Rec Hall)
Date: Sep 13, 2019 Attend: 5178 Time: 2:39
Referees: Laurie Prater, Devonie McLarty

MATCH 7 - PENN STATE 3, OREGON O



#10 Oregon vs #4 Penn State (Sep 14, 2019 at University Park, Pa.)

			Attack					Sei	rve			E	Block				
#	Oregon	s	K	E	TA	Pct	Ast	SA	SE	RE	Dig	BS	ВА	BE	ВН	Pts	
2	Wetton, Bea	3	0	1	1	-1.000	0	0	2	0	9	0	0	0	0	0.0	
5	Nuneviller, Brooke	3	10	10	39	.000	1	1	1	1	10	0	2	1	0	12.0	
7	Stone, Ronika	3	9	2	14	.500	0	0	2	0	3	1	1	0	0	10.5	
13	Lewis, Morgan	3	7	4	16	.188	0	0	0	0	2	0	0	0	0	7.0	
21	Robinson, Kylie	3	0	0	3	.000	38	0	1	0	5	0	1	0	0	0.5	
42	Bacon, Karson	3	6	3	14	.214	0	0	0	0	0	1	6	1	0	10.0	
1	Ferreira, Elise	3	0	0	0	.000	0	0	0	0	6	0	0	0	0	0.0	
8	Williams, Taylor	3	10	3	29	.241	0	0	0	1	1	0	5	1	0	12.5	
10	Murphy, Georgia	3	0	0	0	.000	3	0	1	1	14	0	0	0	0	0.0	
	Totals	3	42	23	116	164	42	1	7	3	50	2	15	3	0	52.5	

Team Attack By Set

K E TA Pct Sideout Pct
13 5 26 .308 16-24 66%
16 7 50 .180 19-29 65%
13 11 40 .050 11-24 45%

SET SCORES Penn State (3) **1 2 3 Team Records:** 21 27 19 2-3 25 29 25

TOTAL TEAM BLOCKS: 9.5

		- 1		At	tack			Se	rve			E	Block	•		
#	Penn State	s	K	E	TA	Pct	Ast	SA	SE	RE	Dig	BS	ВА	BE	ВН	Pts
9	Jonni Parker	3	15	6	36	.250	0	1	2	0	8	1	3	1	0	18.5
11	Tori Gorrell	3	6	1	13	.385	0	0	0	0	1	0	3	0	0	7.5
13	Gabby Blossom	3	1	0	3	.333	40	1	2	0	10	0	0	0	0	2.0
16	Serena Gray	3	7	4	18	.167	1	1	1	0	0	1	1	0	0	9.5
22	Allyson Cathey	3	8	5	27	.111	0	0	0	0	1	0	0	0	0	8.0
23	Kaitlyn Hord	3	8	2	24	.250	0	0	0	0	1	1	5	0	0	11.5
1	Lauren Clark	1	0	0	1	.000	0	0	0	0	0	0	0	0	0	0.0
2	Emily Sciorra	3	0	0	0	.000	0	0	0	0	0	0	0	0	0	0.0
3	Kendall White	3	1	0	1	1.000	1	0	1	0	12	0	0	0	0	1.0
12	Keeton Holcomb	3	0	0	0	.000	0	0	0	1	8	0	0	0	0	0.0
15	Jenna Hampton	3	0	0	0	.000	2	0	0	0	4	0	0	0	0	0.0
	Totals	3	46	18	123	.228	44	3	6	1	45	3	12	1	0	58.0

 Set
 K
 E TA
 Pct Sideout
 Pct

 1
 16
 4 29
 .414
 17-22
 77%

 2
 19
 8 57
 .193
 19-27
 70%

 3
 11
 6 37
 .135
 12-20
 60%

Site: University Park, Pa. (Rec Hall) Date: Sep 14, 2019 Attend: 3879 Time: 1:31 Referees: Devonie McLarty, Laurie Prater

1 0 0 2 11 4 Lead change

MATCH 8 - PITT 3, PENN STATE 0



#6 Pittsburgh vs #4 Penn State (Sep 20, 2019 at University Park, Pa.)

				Att	tack			Sei	ve		Ì	E	Block			
#	Pittsburgh	s	K	E	TA	Pct	Ast	SA	SE	RE	Dig	BS	ВА	BE	ВН	Pts
1	Lexis Akeo	3	1	0	2	.500	33	1	2	0	7	0	2	0	2	3.0
5	Chinaza Ndee	3	12	1	18	.611	0	0	0	0	2	0	3	0	0	13.5
7	Layne Van Buskirk	3	4	2	8	.250	0	0	0	0	0	0	4	0	0	6.0
11	Sabrina Starks	3	3	3	11	.000	0	0	0	0	0	0	4	0	0	5.0
13	Stephanie Williams	3	9	2	17	.412	2	1	3	2	10	0	2	0	0	11.0
23	Kayla Lund	3	14	4	35	.286	3	0	2	0	8	0	2	0	1	15.0
3	Maddie Soboleski	2	0	0	0	.000	1	0	0	0	1	0	0	0	0	0.0
10	Zoi Faki	3	0	0	0	.000	0	0	0	0	2	0	0	0	0	0.0
16	Hali Hillegas	3	0	0	0	.000	4	1	1	0	8	0	0	0	0	1.0
17	Nika Markovic	3	1	1	2	.000	0	1	1	0	1	0	0	0	0	2.0
20	Chiamaka Nwokolo	1	1	0	2	.500	0	0	0	0	0	0	0	0	0	1.0
	Totals	3	45	13	95	.337	43	4	9	2	39	0	17	0	3	57.5

Team Attack By Set

 Set K E TA Pct Sideout Pct

 1
 16
 3 28
 .464
 13-17
 76%

 2
 17
 3 34
 .412
 13-22
 59%

 3
 12
 7 33
 .152
 11-23
 47%

TOTAL TEAM BLOCKS: 8.5

SET SCORES

Attack Penn State Jonni Parker Tori Gorrell 9 31 3 20 15.5 7.5 0.5 11.0 5 0 8 3 2 3 0 0 0 Gabby Blossom Serena Gray 0 5 1 16 Allyson Cathey Kaitlyn Hord Lauren Clark Emily Sciorra Kendall White 11 10 8 0 0 0 3.0 2.0 3.0 0.0 0.0 0.0 0 0 0 Keeton Holcomb Jenna Hampton 21 Macall Peed 0.0 42.5

Team Attack By Set

Set K E TA Pct Sideout Pct

1 11 6 33 .152 13-25 51%

2 10 6 34 .118 12-24 50% 13 9 34 .118 11-25 43% TOTAL TEAM BLOCKS: 6.5

Site: University Park, Pa. (Rec Hall)
Date: Sep 20, 2019 Attend: 3478 Time: 1:37 Referees: Jung Park, Kurt Fulmer

Tie scores Lead change

MATCH 9 - PENN STATE 3, PITT 2



Volleyball Box Score The Automated ScoreBook #4 Penn State vs #6 Pittsburgh (09/22/19 at Pittsburgh, Pa.)

		- 1		At	tack			Se	rve			1	Hoc	k		
	Penn State	s	K		TA	Pct	Ast	SA	SE	RE	Dig	85	BA.	BE	BH	Pts
9	Jonni Parker	5	17	5	62	.194	0	3	5	0	- 8	0	1	0	0	
11	Tori Gorrell	4	0	5	7	714	0	0	0	1	3	2	1	0	0	-
13	Gabby Blossom	5	0	0	- 2	.000	46	0	1	0	17	1	4	0	1	
16	Serena Gray	5	10	7	22	.136	0	2	1	0	0	1	5	2	0	-
22	Allyson Cathey	5	15	9	45	.133	0	1	1	0	6	1	3	0	0	
23	Kaitlyn Hord	5	9	3	19	.316	0	0	0	0	1	1	5	0	0	
1	Lauren Clark	2	2	4	11	182	0	0	0	0	0	1	1	0	0	
2	Emily Sciorra	5	0	1	1	-1.000	1	1	0	1	8	0	0	0	0	-
3	Kendall White	5	0	0	- 0	.000	- 4	0	0	0	16	0	0	0	- 0	-
12	Keeton Holcomb	4	0	0	0	.000	0	0	0	0	0	0	0	0	0	
15	Jenna Hampton	5	0	0	0	.000	0	0	0	0	3	0	- 0	0	0	-
	Totals		5.3	24	100	112	E4	7	D	- 2	63	7	20	- 2	- 4	_

Totals	5 5	3 34 169	.112 5	1 7	8 2	62 7	20 2 1	
Team Attack By Set					TOTA	L TEAM E	BLOCKS: 17.0	
Set K E TA Pct								
1 14 8 37 .162		SET SCOR	RES	1	2 3	4 5	Team Records	3:
2 11 8 35 .086		Penn State	≘ (3)	28	21 25	20 16	7-2	
3 9 6 32 .094		Pittsburgh	(2)	26	25 21	25 14	11-1	
4 12 10 47 .043								
5 7 2 18 .278								
		****		Lea			see I I	

		- 1		At	tack			Ser	rve				Hod	k		
	Pittsburgh	s	K		TA	Pct	Ast	SA	SE	RE	Dig	85	BA.	BE	вн	Pts
1	Lexis Akeo	5	1	0	4	.250	47	0	0	0	7	0	3	1	2	-
5	Chinaza Ndee	5	16	6	34	.294	0	0	0	0	2	0	10	0	0	-
7	Layne Van Buskirk	5	13	9	34	.118	0	0	0	0	1	0	- 5	2	0	
11	Sabrina Starks	5	3	2	13	.077	0	0	0	0	0	0	9	1	0	
13	Stephanie Williams	4	3	7	21	190	2	1	1	5	9	0	2	0	0	
23	Kayla Lund	5	23	11	58	.207	2	0	2	1	17	0	3	1	0	-
3	Maddie Soboleski	4	0	0	0	.000	- 5	0	- 2	0	3	0	0	0	0	
10	Zoi Faki	4	3	2	9	.111	0	0	3	0	5	0	1	1	0	-
12	Avery Perosa	1	0	0	0	.000	0	0	0	0	0	0	0	0	0	-
16	Hali Hillegas	5	0	0	0	.000	1	0	1	1	24	0	0	0	0	-
17	Nika Markovic	5	2	0	3	.667	1	1	0	0	- 5	0	0	0	0	
20	Chiamaka Nwokolo	3	0	0	0	.000	0	0	0	0	0	0	0	0	0	-
	Totals	- 6	6.6	32	126	153	50	- 2	- 0	- 7	72	0	22	- 6	- 2	-

Totals	5 64 37 176 .153 58 2 9 7 73 0 33 6 2
Team Attack By Set Set K E TA Pct	TOTAL TEAM BLOCKS: 16.5
1 13 11 42 .048 2 15 3 31 .387 3 12 10 37 .054 4 13 6 40 .175 5 11 7 26 .154	Site: Pittsburgh, Pa. (Petersen Events Cen.) Date: 09/22/19 - Attend: 5195 Time: 2:47 Referees: Jung Park, Nathan Mahaven Line judges: Timothy Rough, Kenneth Strellein

MATCH 10 - PENN STATE 3, MICHIGAN STATE O







Volleyball Box Score The Automated ScoreBook Michigan State vs #5 Penn State (Sep 25, 2019 at University Park, Pa.)

				Att	tack			Ser	rve				Block	k	- 1	
	Michigan State	s	ĸ		TA	Pct	Ast	SA	SE	RE	Dig	85	BA	8Æ	ВН	Pts
2	Alford, Audrey	3	0	2	2	-1.000	15	0	0	0	2	0	0	0	0	
3	Norris, Meredith	3	10	6	27	.148	0	0	1	0	6	0	0	0	0	
17	Gros,Naya	3	2	4	9	222	0	0	0	0	1	0	2	0	0	
18	Johnson, Molly	3	4	1	16	.188	0	0	0	0	0	0	2	1	0	
21	Poljan,Rebecka	3	7	2	12	.417	0	1	3	0	1	0	4	1	0	
22	McLean, Samantha	3	0	0	0	.000	1	1	2	2	5	0	0	0	0	
	Cox, Jamye	3	0	0	0	.000	4	1	2	0	7	0	0	0	0	
	Kabengele, Biamba	1	1	2	5	200	0	0	0	0	1	0	1	1	0	
,	Midgette, Maggie	2	0	- 0	0	.000	- 6	0	4	0	3	0	0	0	0	
10	Gibbs, Lauryn	1	0	0	1	.000	0	0	0	0	0	0	0	0	0	
11	Chronowski, Alyssa	2	4	4	12	.000	0	0	0	0	0	0	2	0	0	
12	Shklyar, Elena	3	0	0	0	.000	7	0	0	1	0	0	0	0	0	
15	Swartz, Lauren	3	6	1	11	.455	0	0	0	0	4	0	1	0	0	
	Totals	3	34	22	95	.126	33	3	12	3	30	0	12	3	0	-

Totals	3	34	22	95	.126	33	3	12	3	30	0	12	3	
Team Attack By Set								TO	DTAL	TEA	МВ	LOC	KS:	6.0
Set K E TA Pct														
1 14 11 38 .079			SET	SCOR	ES		1	2	3	Τe	am	Rec	ords:	:
2 7 7 29 .000			Mich	igan S	tate (0)		24	21	18	9-	2 (0)-1 E	1G)	
3 13 4 28 .321			Penr	State	(3)		26	25	25	8-	2 (1	-0 E	1G)	

				At	tack			Ser	ve				Block	k	- 1	
	Penn State	s	K	E	TA	Pct	Ast	SA	SE	RE	Dig	BS	BA	B-E	ВН	Pts
9	Jonni Parker	3	16	4	35	.343	0	2	3	0	4	1	2	0	0	
11	Tori Gorrell	3	6	1	11	.455	1	0	0	0	0	0	1	0	0	
13	Gabby Blossom	3	2	1	5	.200	28	1	0	0	8	1	1	0	0	
15	Jenna Hampton	3	0	0	0	.000	1	0	0	2	3	0	0	0	0	
16	Serena Gray	3	- 6	2	12	.333	0	0	4	0	2	1	3	0	0	
23	Kaitlyn Hord	3	3	2	7	.143	0	0	0	0	1	1	2	0	0	
2	Emily Sciorra	1	0	0	0	.000	0	0	1	0	0	0	0	0	0	
3	Kendall White	3	0	0	0	.000	4	0	0	0	14	0	0	0	0	
8	Brooklyn Hill	1	0	0	0	.000	0	0	0	0	0	0	0	0	0	
12	Keeton Holcomb	3	0	0	1	.000	1	0	1	1	0	0	0	0	0	-
21	Macall Peed	1	0	0	0	.000	0	0	0	0	0	0	0	0	0	
22	Allyson Cathey	3	6	6	18	.000	0	0	0	0	3	0	1	0	0	
	Totals	3	39	16	89	.258	35	3	9	3	35	4	10	0	0	

Tear	n Ati	tack B	y Set
Set	K	E TA	Pct
1	12	6 32	.188
2	10	8 30	.067
3	17	2 27	.556
	Set 1 2	Set K 1 12 2 10	1 12 6 32 2 10 8 30

TOTAL TEAM BLOCKS: 9.0

Site: University Park, Pa. (Rec Hall) Date: Sep 25, 2019 Attend: 2320 Time: 1:34 Referees: Gary Hajek, Jung Park

MATCH 11 - PENN STATE 3, RUTGERS 0





Volleyball Box Score 2019 Penn State Women's Volleyball Rutgers vs #5 Penn State (Sep 28, 2019 at University Park, Pa.)

				At	tack			Sei	rve				Block	k		
#	Rutgers	s	K	E	TA	Pct	Ast	SA	SE	RE	Dig	BS	ВА	BE	ВН	Pts
1	Beka Kojadinovic	3	4	2	15	.133	0	0	0	0	1	0	2	0	0	5.0
4	Tali Marmen	3	4	4	20	.000	0	0	2	4	7	0	1	0	0	4.5
7	Anastasiia Maksimova	3	4	5	17	059	0	0	0	2	8	0	0	0	0	4.0
10	Inna Balyko	3	0	1	1	-1.000	14	0	0	0	1	0	0	0	0	0.0
11	Merle Weidt	2	3	2	6	.167	0	0	1	0	1	0	0	0	0	3.0
18	Jasmine Stackhouse	3	6	1	10	.500	0	0	0	0	0	1	3	0	0	8.5
5	Stasa Miljevic	2	0	2	2	-1.000	1	0	0	0	1	0	1	0	0	0.5
8	Yana Kamshilina	1	0	1	1	-1.000	0	0	0	0	0	0	0	0	0	0.0
12	Caitlin Kikta	3	1	1	2	.000	13	0	0	0	2	0	0	0	2	1.0
13	Kamila Cieslik	3	7	2	14	.357	0	0	0	0	1	0	1	0	1	7.5
15	Karysa Swackenberg	3	0	0	0	.000	0	1	0	2	13	0	0	0	0	1.0
	Totale	3	20	21	22	001	28	1	3	Ω	35	- 1	Ω	0	3	35 N

Tear	n At	tac	k B	y Set					TC	TAL	TEAM BLOCKS: 5.0
Set	K	Е	TA	Pct	Sideout	Pct					
1	10	7	28	.107	12-25	47%	SET SCORES	1	2	3	Team Records:
2	12	9	37	.081	11-24	45%	Rutgers (0)	15	20	14	6-7, 0-2
3	7	5	23	.087	11-25	43%	Penn State (3)	25	25	25	9-2, 2-0
					34-74	45%					

				At	tack			Sei	rve			E	Block	۱ ۱		1
ŧ	Penn State	s	K	E	TA	Pct	Ast	SA	SE	RE	Dig	BS	BA	BE	BH	Pts
	Jonni Parker	3	12	6	30	.200	0	2	3	0	0	0	0	0	0	14.0
1	Tori Gorrell	3	3	2	9	.111	0	1	1	0	5	0	2	0	0	5.0
2	Keeton Holcomb	2	0	0	0	.000	0	0	0	0	3	0	0	0	0	0.0
3	Gabby Blossom	3	3	0	4	.750	31	1	1	0	7	0	1	0	0	4.5
6	Serena Gray	3	8	1	12	.583	0	1	1	0	0	1	1	0	0	10.5
3	Kaitlyn Hord	3	7	0	14	.500	0	0	0	0	0	2	3	0	0	10.5
	Lauren Clark	1	0	0	2	.000	0	0	1	0	0	0	0	0	0	0.0
	Emily Sciorra	1	0	0	0	.000	0	0	0	0	3	0	0	0	0	0.0
	Kendall White	3	0	0	0	.000	4	2	0	1	9	0	0	0	0	2.0
4	Kristin Krause	1	0	0	0	.000	0	0	0	0	0	0	0	0	0	0.0
5	Jenna Hampton	3	0	0	0	.000	1	0	0	0	6	0	0	0	0	0.0
7	Molly Russell	1	0	0	0	.000	0	0	0	0	0	0	0	0	0	0.0
9	Emily Oerther	1	0	0	1	.000	3	0	0	0	0	0	0	0	0	0.0
1	Macall Peed	1	0	0	0	.000	0	1	0	0	0	0	0	0	0	1.0
2	Allyson Cathey	3	7	3	17	.235	0	0	0	0	0	1	1	0	0	8.5
	Totals	3	40	12	89	.315	39	8	7	1	33	4	8	0	0	56

To	tals					3	40	12	89	.315	
Tear	n At	tac	kВ	y Set							
Set	K	Е	TΑ	Pct	Sideout	Pct					
1	12	4	27	.296	12-15	80%		Site:	Univ	ersity F	a
2	14	5	37	.243	12-21	57%		Date	: Sep	28, 20	1
3	14	3	25	.440	11-14	78%		Refe	rees:	Mara V	٧a
					35-50	69%					

TOTAL TEAM BLOCKS: 8.0

ark, Pa. (Rec Hall) 19 Attend: 3574 Time: 1:19 ager, William Carson

MATCH 12 - WISCONSIN 3, PENN STATE 1





Volleyball Box Score 2019 Wisconsin Volleyball #5 Penn State vs #13 Wisconsin (Oct 02, 2019 at Madison, Wis.)

		- 1		ΔΤΤ	ACK			SET			SE	RVE	- 1	pe	CEI	ve I		l _{Bi}	.oci	. 1		ı
**	Penn State	s	к	E	TA	Pct	Ast	TA	Pct	SA		TA	Pct		RE	Pct	Dig				BHE	Point
9	Jonni Parker	4	15	8	52	.135	0	1	.000	0	2	11	.818	8	0	1000	4	1	2	0	0	17.0
11	Tori Gorrell	4	3	4	18	056	0	- 1	.000	0	1	14	.929	2	0	1000	2	0	2	1	0	4.0
12	Keeton Holcomb	4	0	0	0	.000	4	9	.444	0	3	8	.625	35	2	.946	6	0	0	0	0	0.0
13	Gabby Blossom	4	2	0	3	.667	38	111	.342	0	1	13	.923	- 1	1	.500	10	0	0	0	0	2.0
16	Serena Gray	4	6	4	18	.111	0	0	.000	1	4	16	.750	8	0	1000	- 1	1	1	1	0	8.5
23	Kaitlyn Hord	4	10	2	17	.471	0	0	.000	0	0	0	.000	0	0	.000	1	0	5	0	0	12.5
1	Lauren Clark	- 1	0	0	0	.000	0	0	.000	0	0	1	1000	0	0	.000	0	0	0	0	0	0.0
2	Emily Sciorra	2	0	0	0	.000	0	0	.000	0	0	- 1	1000	0	0	.000	0	0	0	0	0	0.0
3	Kendall White	4	0	0	1	.000	3	16	.188	0	0	10	1000	8	0	1000	16	0	0	0	0	0.0
7	Amanda Phegley	- 1	0	0	0	.000	0	0	.000	0	0	0	.000	0	0	.000	0	0	1	0	0	0.5
15	Jenna Hampton	4	0	0	0	.000	0	0	.000	0	0	0	.000	17	2	.895	6	0	0	0	0	0.0
21	Macall Peed	2	0	0	0	.000	- 1	- 1	1000	0	0	1	1000	3	2	.600	- 1	0	0	0	0	0.0
22	Allyson Cathey	4	10	5	29	.172	0	0	.000	0	0	0	.000	0	0	.000	1	0	1	0	0	10.5

4 46 23 138 .167 46 139 .331 1 11 75 .853 83 7 .922 48 2 12 2 0 55.0 Totals TOTAL TEAM BLOCKS: 8.0 1 2 3 4 Team Records: 25 23 13 13 9-2, 2-1 23 25 25 25 7-4, 3-0 Wisconsin (3)

		- 1		AT	FACK	1		SET			SE	RVE		RE	CEI	VE		В	LOCH	(
**	Wisconsin	s	K	Е	TA	Pct	Ast	TA	Pct	SA	SE	TA	Pct	0	RE	Pct	Dig	BS	BA	BE	BHE	Points
1	Barnes,Lauren	4	0	0	0	.000	0	- 1	.000	2	1	17	.941	15	0	1000	9	0	0	0	0	2.0
2	Hilley,Sydney	4	2	0	3	.667	46	102	.451	3	1	18	.944	0	0	.000	10	0	2	0	- 1	6.0
14	Duello,Madison	4	11	4	27	.259	0	0	.000	0	0	0	.000	0	0	.000	2	0	4	0	0	13.0
16	Rettke,Dana	4	14	4	31	.323	0	- 1	.000	0	3	14	.786	0	0	.000	5	1	5	0	0	17.5
18	Hart,Danielle	4	3	- 1	8	.250	0	2	.000	0	0	0	.000	0	0	.000	- 1	0	4	0	0	5.0
23	Haggerty, Molly	4	6	5	22	.045	- 1	2	.500	1	0	16	1000	8	1	.889	5	0	2	0	0	8.0
9	Gorum, Courtney	- 1	0	0	0	.000	0	0	.000	0	0	0	.000	0	0	.000	- 1	0	0	0	0	0.0
11	Ashburn,Izzy	4	0	0	0	.000	0	- 1	.000	1	1	15	.933	0	0	.000	12	0	0	0	0	1.0
17	Clark, Tiffany	4	0	0	0	.000	6	15	.400	0	0	16	1000	11	0	1000	12	0	0	0	0	0.0
19	Dodge,M.E.	4	0	0	0	.000	- 1	2	.500	0	0	0	.000	10	0	1000	3	0	0	0	0	0.0
21	Loberg, Grace	4	21	4	35	.486	- 1	3	.333	0	1	- 1	.000	17	0	1000	4	0	1	0	0	21.5
	Totals	4	57	18	126	.310	55	129	.426	7	7	97	.928	62	1	.984	64	1	18	0	1	74.0

Team Attack By Set TOTAL TEAM BLOCKS: 10.0 | Nation | N Site: Madison, Wis. (UW Field House) Date: Oct 02, 2019 Attend: 7052 Time: 2:09 Referees: Jim Kuziela, Paul Albright Line judges: Scott Prox, Chris Haworth

	1	2	3	4	<u>Total</u>
Tie scores	9	8	2	0	19
Lead changes	4	4	2	0	10

MATCH 13 - PENN STATE 3, IOWA O





Volleyball Box Score 2019 Penn State Women's Volleyball Iowa vs #5 Penn State (Oct 05, 2019 at University Park, Pa.)

				Att	tack			Sei	rve			E	Block	ĸ		
#	Iowa	s	K	E	TA	Pct	Ast	SA	SE	RE	Dig	BS	ВА	BE	ВН	Pts
1	Boyer, Joslyn	3	0	0	0	.000	0	0	1	1	5	0	0	0	0	0.0
2	Buzzerio, Courtney	3	13	5	23	.348	0	0	3	0	3	0	0	0	0	13.0
7	Orr, Gabrielle	3	0	1	6	167	32	0	1	1	5	0	0	0	0	0.0
9	Jones, Amiya	3	6	4	13	.154	0	0	0	0	0	0	1	1	0	6.5
10	Hughes, Griere	3	4	3	16	.062	0	0	0	1	1	1	1	0	0	5.5
20	Schmidt, Edina	3	6	3	22	.136	0	0	1	1	3	0	0	0	0	6.0
4	Johnston, Halle	3	0	0	0	.000	2	1	1	3	10	0	0	0	0	1.0
8	Hansen, Kyndra	2	1	2	3	333	0	0	0	0	0	0	0	0	0	1.0
15	Slagle, Maddie	3	0	0	1	.000	0	1	0	0	4	0	0	0	0	1.0
18	Clayton, Hannah	3	7	3	13	.308	0	0	0	0	1	0	0	0	0	7.0
	Totals	3	37	21	97	.165	34	2	7	7	32	1	- 2	- 1	0	41.0

K E TA Pct Sideout Pct
14 7 28 .250 14-25 56%
13 8 33 .152 14-24 58%
10 6 36 .111 15-25 60%

Iowa (0) Penn State (3)

1 2 3 Team Records: 19 17 21 7-7. 1-3 25 25 25 10-3, 3-1

TOTAL TEAM BLOCKS: 2.0

		- 1		Att	tack			Ser	ve	1 1		E	Block	c		
#	Penn State	s	K	Е	TA	Pct	Ast	SA	SE	RE	Dig	BS	ВА	BE	вн	Pts
9	Jonni Parker	3	8	0	18	.444	1	2	4	0	6	0	2	0	0	11.0
11	Tori Gorrell	3	3	1	11	.182	0	0	2	0	0	0	1	0	0	3.5
12	Keeton Holcomb	3	0	0	0	.000	0	0	1	2	5	0	0	0	0	0.0
13	Gabby Blossom	3	1	2	4	250	36	1	1	0	5	0	0	0	0	2.0
16	Serena Gray	3	9	2	14	.500	0	2	2	0	1	0	3	0	0	12.5
23	Kaitlyn Hord	3	11	0	16	.688	0	0	0	0	0	2	3	0	0	14.5
2	Emily Sciorra	3	0	0	0	.000	0	0	0	0	0	0	0	0	0	0.0
3	Kendall White	3	0	0	0	.000	1	0	2	0	8	0	0	0	0	0.0
7	Amanda Phegley	1	3	0	3	1.000	0	0	1	0	0	0	0	1	0	3.0
15	Jenna Hampton	3	0	0	0	.000	0	0	0	0	3	0	0	0	0	0.0
21	Macall Peed	2	0	0	1	.000	0	2	0	0	2	0	0	0	0	2.0
22	Allyson Cathey	3	5	0	16	.312	0	0	0	0	3	0	3	0	0	6.5
	Totals	3	40	5	83	.422	38	7	13	2	33	2	12	1	0	55.0

Team Attack By Set

Set K E TA Pct Sideout

1 13 0 24 542 14-19

2 11 0 22 500 15-18

3 16 5 37 297 15-21

TOTAL TEAM BLOCKS: 8.0

Site: University Park, Pa. (Rec Hall)
Date: Oct 05, 2019 Attend: 4104 Time: 1:20
Referees: William Carson, Chuck Fleet

 1
 2
 3
 Total

 Tie scores
 4
 0
 9
 13

 Lead change
 3
 0
 2
 5

MATCH 14 - PENN STATE 3, MARYLAND 2





Volleyball Box Score 2019 Penn State Women's Volleyball Maryland vs #8 Penn State (Oct 11, 2019 at University Park, Pa.)

				At	tack			Se	rve			E	Block	•		
#	Maryland	s	K	E	TA	Pct	Ast	SA	SE	RE	Dig	BS	ВА	BE	ВН	Pts
1	Alford, Nicole	5	0	0	0	.000	27	0	0	0	9	0	0	1	1	0.0
2	Jones,Rainelle	5	8	2	15	.400	0	0	0	0	1	1	4	1	0	11.0
4	Gardner,Jada	5	6	3	15	.200	0	0	0	0	0	0	2	0	0	7.0
9	Pritchard, Erika	5	19	8	47	.234	2	0	2	1	16	0	1	1	0	19.5
17	Burgio,Sam	5	0	0	0	.000	0	0	1	1	7	0	0	0	0	0.0
23	Myers,Katie	5	12	2	23	.435	1	1	3	0	3	0	3	0	0	14.5
3	Schriner,Emma	5	3	2	14	.071	1	0	0	0	0	0	3	0	0	4.5
11	Rath,Rebekah	5	14	3	33	.333	0	0	2	2	5	0	1	0	0	14.5
15	Rivas, Allegra	5	1	0	1	1.000	5	1	0	2	16	0	0	0	0	2.0
16	Snyder,Samantha	5	0	2	2	-1.000	23	1	4	0	7	0	0	0	0	1.0
	Totals	5	63	22	150	273	50	٦	12	6	64	1	14	3	- 1	74.0

Team Attack By Set

TOTAL TEAM BLOCKS: 8.0

 1
 2
 3
 4
 5
 Team Records:

 25
 20
 19
 25
 6
 9-8, 1-4

 18
 25
 25
 14
 15
 11-3, 4-1
 SET SCORES Maryland (2) Penn State (3)

		- 1		At	tack			Se	rve			E	Block	k		
#	Penn State	S	K	E	TA	Pct	Ast	SA	SE	RE	Dig	BS	ВА	BE	ВН	Pts
9	Jonni Parker	5	13	5	37	.216	0	3	3	1	11	0	1	0	0	16.5
11	Tori Gorrell	5	9	1	14	.571	1	1	2	0	2	0	1	1	0	10.5
12	Keeton Holcomb	5	0	0	0	.000	0	0	0	1	4	0	0	0	0	0.0
13	Gabby Blossom	5	2	0	3	.667	43	1	1	0	12	0	2	0	0	4.0
16	Serena Gray	5	13	5	36	.222	0	0	1	0	2	2	2	0	0	16.0
23	Kaitlyn Hord	5	8	1	19	.368	0	0	0	0	0	1	5	0	0	11.5
2	Emily Sciorra	3	0	0	0	.000	0	1	0	0	1	0	0	0	0	1.0
3	Kendall White	5	0	0	1	.000	5	0	1	0	21	0	0	0	0	0.0
7	Amanda Phegley	1	0	0	2	.000	0	0	0	0	0	0	0	0	0	0.0
15	Jenna Hampton	5	0	0	0	.000	0	0	0	1	2	0	0	0	0	0.0
19	Emily Oerther	1	0	0	0	.000	1	0	1	0	0	0	0	0	0	0.0
21	Macall Peed	2	0	0	0	.000	1	0	1	0	1	0	0	0	0	0.0
22	Allyson Cathey	5	11	7	44	.091	1	0	0	0	1	1	3	0	0	13.5
	Totals	5	56	19	156	.237	52	6	10	3	57	4	14	1	0	73.0

Team Attack By Set

Set K E TA Pct Sideout Pct 1 13 5 42 .190 14-24 58% 14 4 38 .263 14-21 66% 14 2 32 .375 16-19 84% 7 7 28 .000 10-25 40% 8 1 16 .438 6-6 100% TOTAL TEAM BLOCKS: 11.0

Site: University Park, Pa. (Rec Hall) Date: Oct 11, 2019 Attend: 3195 Time: 2:14 Referees: Christina Fiebich, Marty Prochko

MATCH 15 - PENN STATE 3, OHIO STATE O





Volleyball Box Score 2019 Penn State Women's Volleyball Ohio State vs #8 Penn State (Oct 12, 2019 at University Park, Pa.)

				Att	ack			Sei	ve			E	Block	:	- 1	
#	Ohio State	s	K	E	TA	Pct	Ast	SA	SE	RE	Dig	BS	BA	BE	вн	Pts
1	Mauer, Becca	2	0	0	1	.000	17	1	0	0	2	0	0	0	0	1.0
4	Smeathers, Madison	2	3	3	12	.000	0	0	0	0	0	0	0	0	0	3.0
7	Gruensfelder, Hannah	3	0	0	0	.000	0	1	1	0	3	0	0	0	0	1.0
11	Fry, Jordan	3	3	3	10	.000	0	0	0	0	0	0	2	0	0	4.0
18	Moore, Jenaisya	3	12	4	32	.250	0	0	3	0	2	1	0	1	0	13.0
19	Sandbothe, Elle	3	3	3	11	.000	0	0	2	0	0	0	0	0	0	3.0
2	Moeller, Camryn	3	0	0	0	.000	0	0	0	0	3	0	0	0	0	0.0
6	Murr, Kylie	3	0	0	0	.000	4	0	0	4	8	0	0	0	0	0.0
8	Gonzales, Gabby	2	3	5	13	154	0	2	0	0	2	0	0	0	0	5.0
10	Podraza, Mac	1	0	0	0	.000	7	0	1	0	6	0	1	0	0	0.5
13	Bukilic, Vanja	2	4	2	9	.222	0	2	0	0	0	0	0	0	0	6.0
14	Halm, Camry	3	0	0	1	.000	0	0	0	0	5	0	0	0	0	0.0
16	Powell, Adria	2	2	3	7	143	0	0	0	0	1	0	1	0	0	2.5
17	Franklin, Bia	1	0	0	0	.000	0	0	0	0	0	0	0	0	0	0.0
	Totals	3	30	23	96	.073	28	6	7	4	32	1	4	1	0	39.0

TOTAL TEAM BLOCKS: 3.0

1 2 3 Team Records: 12 20 19 9-9, 2-4 25 25 25 12-3, 5-1 SET SCORES Penn State (3)

				At	tack			Sei	rve			E	Block		- 1	
#	Penn State	s	K	Е	TA	Pct	Ast	SA	SE	RE	Dig	BS	ВА	BE	вн	Pts
9	Jonni Parker	3	12	1	28	.393	1	1	2	0	3	0	2	0	0	14.0
11	Tori Gorrell	3	9	1	14	.571	0	0	1	1	3	0	1	0	0	9.5
12	Keeton Holcomb	3	0	0	0	.000	1	0	2	4	6	0	0	0	0	0.0
13	Gabby Blossom	3	1	0	3	.333	35	1	0	0	6	0	1	0	0	2.5
16	Serena Gray	3	9	2	19	.368	0	1	0	0	2	1	4	0	0	13.0
23	Kaitlyn Hord	3	7	2	15	.333	0	0	0	0	0	0	1	0	0	7.5
2	Emily Sciorra	2	0	0	0	.000	0	0	0	0	2	0	0	0	0	0.0
3	Kendall White	3	0	0	0	.000	4	1	0	1	11	0	0	0	0	1.0
15	Jenna Hampton	3	0	0	0	.000	0	0	0	0	2	0	0	0	0	0.0
22	Allyson Cathey	3	3	3	8	.000	0	0	0	0	1	1	1	0	0	4.5
	Totals	3	41	9	87	.368	41	4	5	6	36	2	10	0	0	52.0

Team Attack By Set

TOTAL TEAM BLOCKS: 7.0

Site: University Park, Pa. (Rec Hall)
Date: Oct 12, 2019 Attend: 4046 Time: 1:27
Referees: Marty Prochko, Christina Fiebich

 1
 2
 3
 Total

 Tie scores
 3
 13
 8
 24

 Lead change
 1
 7
 4
 12

MATCH 16 - PENN STATE 3, MICHIGAN 1





Volleyball Box Score 2019 Penn State Women's Volleyball #8 Penn State vs Michigan (10/18/19 at Ann Arbor, Mich.)

				At	tack	- 1		Ser	ve			6	Block	r		
#	Penn State	S	K	E	TA	Pct	Ast	SA	SE	RE	Dig	BS	BA	BE	ВН	Pts
1	Lauren Clark	1	0	1	2	500	0	0	0	0	0	0	0	0	0	0.0
2	Emily Sciorra	3	0	0	0	.000	0	0	0	0	1	0	0	0	0	0.0
3	Kendall White	4	2	0	2	1.000	3	0	1	1	21	0	0	0	0	2.0
9	Jonni Parker	4	15	6	46	.196	0	3	1	0	11	0	2	0	0	19.0
11	Tori Gorrell	4	10	2	26	.308	0	0	3	0	1	0	4	0	0	12.0
12	Keeton Holcomb	4	0	0	0	.000	0	1	1	0	8	0	0	0	0	1.0
13	Gabby Blossom	4	2	0	6	.333	51	2	0	0	7	0	2	0	0	5.0
15	Jenna Hampton	4	0	0	0	.000	0	0	0	3	12	0	0	0	0	0.0
16	Serena Gray	4	8	4	26	.154	0	2	2	0	1	0	3	1	0	11.5
22	Allyson Cathey	4	5	4	24	.042	0	0	0	0	3	0	0	1	0	5.0
23	Kaitlyn Hord	4	16	3	31	.419	0	0	0	0	0	1	5	0	0	19.5
	Totals	4	58	20	163	.233	54	8	8	4	65	1	16	2	0	75.0

Team Attack By Set

TOTAL TEAM BLOCKS: 9.0

 1
 2
 3
 4
 Team Records:

 25
 25
 16
 25
 12-4,6-1 Big Ten

 23
 20
 25
 22
 12-5,5-2 Big Ten
 SET SCORES

			Attack		Serve				E	Block						
#	Michigan	S	K	E	TA	Pct	Ast	SA	SE	RE	Dig	BS	BA	BE	ВН	Pts
1	Jones, Paige	4	16	5	46	.239	1	2	0	2	8	0	3	0	0	19.5
3	Hamacher, Kyleigh	4	0	0	0	.000	1	0	0	1	10	0	0	0	0	0.0
4	Rocafort, Katerina	4	0	0	0	.000	0	2	2	0	4	0	0	0	0	2.0
8	Smith, Natalie	4	0	0	0	.000	5	0	1	5	17	0	0	0	0	0.0
9	Welsh, Mackenzi	4	4	0	12	.333	48	0	2	0	12	0	1	0	0	4.5
13	Bair, Kayla	1	1	1	2	.000	0	0	0	0	0	0	0	0	0	1.0
14	Robinson, Jess	4	7	1	13	.462	0	0	0	0	1	0	4	0	0	9.0
15	Wetterstrom, Sydney	4	16	4	43	.279	1	0	1	0	13	0	3	0	0	17.5
16	Crocker, Cori	3	4	1	10	.300	0	0	0	0	0	0	3	0	0	5.5
18	Pertofsky, May	4	10	5	25	.200	0	0	1	0	5	0	0	2	0	10.0
	Totals	4	58	17	151	.272	56	4	7	8	70	0	14	2	0	69.0

 Set K E TA Pct Sideout
 Pct

 1
 14
 6
 46
 .174
 14-24
 58%

 2
 12
 6
 39
 .154
 13-25
 51%

 3
 17
 1
 30
 .533
 11-16
 68%

 4
 15
 4
 36
 .306
 12-25
 47%

Site: Ann Arbor, Mich. (Crisler Center) Date: 10/18/19 Attend: 48970 Time: 1:59 Referees: Jim Werner, Suzanne Lowry Line judges: Bruce McDiarmid, Mary Gray

MATCH 17 - PENN STATE 3, MICH. STATE 0





Volleyball Box Score 2019 Penn State Women's Volleyball Penn State vs Michigan State (10/20/19 at)

		Attack		Serve				Block		•						
#	Penn State	s	K	E	TA	Pct	Ast	SA	SE	RE	Dig	BS	ВА	BE	ВН	Pts
2	Emily Sciorra	3	0	0	0	.000	1	0	0	1	4	0	0	0	0	0.0
3	Kendall White	3	0	0	0	.000	3	4	0	0	18	0	0	0	0	4.0
4	Gabi Bailey	1	0	3	4	750	0	0	0	0	0	0	0	0	0	0.0
9	Jonni Parker	3	10	1	24	.375	0	0	2	0	2	0	3	0	0	11.5
11	Tori Gorrell	3	8	5	20	.150	0	2	0	0	1	0	3	0	0	11.5
12	Keeton Holcomb	1	0	0	0	.000	0	0	0	1	0	0	0	0	0	0.0
13	Gabby Blossom	3	2	0	2	1.000	34	0	0	0	9	0	1	0	0	2.5
15	Jenna Hampton	3	0	0	0	.000	0	0	0	0	4	0	0	0	0	0.0
16	Serena Gray	3	9	2	18	.389	0	1	1	0	1	0	2	0	0	11.0
21	Macall Peed	3	0	0	0	.000	1	1	0	0	3	0	0	0	0	1.0
22	Allyson Cathey	3	5	2	14	.214	0	0	0	0	1	0	1	0	0	5.5
23	Kaitlyn Hord	3	8	1	15	.467	0	0	0	0	0	2	6	0	0	13.0
	Totals	3	42	14	97	.289	39	8	3	2	43	2	16	0	0	60.0

Tear	n Atl	ac	k B	y Set		
Set	K	Ε	TA	Pct	Sideout	Pct
1	15	5	39	.256	16-24	66%
2	14	3	25	.440	10-12	83%
3	13	6	33	212	12-10	63%

TOTAL TEAM BLOCKS: 10.0

39	.256	16-24	66%	SET SCORES	1	2	3	Team Records:
25	.440	10-12	83%	Penn State (3)	26	25	25	12-5,6-2 Big Ten
33	.212	12-19	63%	Michigan State (0)	24	11	19	13-5,7-1 Big Ten
		20.55	60%					

			Attack		Serve			E	Block	k						
#	Michigan State	s	K	E	TA	Pct	Ast	SA	SE	RE	Dig	BS	BA	BE	ВН	Pts
2	Alford, Audrey	3	0	0	0	.000	18	0	0	0	5	0	0	0	0	0.0
3	Norris, Meredith	3	9	7	28	.071	0	0	2	3	4	0	1	0	0	9.5
4	Cox,Jamye	3	0	0	0	.000	1	0	0	2	13	0	0	0	0	0.0
10	Gibbs,Lauryn	2	0	0	0	.000	1	0	0	0	0	0	0	0	0	0.0
11	Chronowski, Alyssa	3	7	4	16	.188	0	0	0	1	0	0	1	0	0	7.5
12	Shklyar,Elena	3	1	0	1	1.000	14	0	2	0	7	0	0	0	0	1.0
15	Swartz,Lauren	3	4	4	19	.000	0	0	0	1	0	0	2	0	0	5.0
17	Gros,Naya	3	3	2	10	.100	1	0	0	0	0	0	4	2	0	5.0
18	Johnson, Molly	3	7	2	16	.312	0	0	0	0	1	0	4	1	0	9.0
21	Poljan,Rebecka	3	4	1	12	.250	0	1	0	0	1	0	4	0	0	7.0
22	McLean,Samantha	3	0	0	0	.000	0	1	0	1	4	0	0	0	0	1.0
	Totals	3	35	20	102	.147	35	2	4	8	35	0	16	3	0	45.0

Team Attack By Set														
Set	K	Ε	TA	Pct	Sideout	Pct								
1	16	7	44	.205	18-26	69%								
2	7	7	27	.000	9-24	37%								
2	10	-	21	101	12 25	470/								

TOTAL TEAM BLOCKS: 8.0

Site: (Jenison Field	d House)	
Date: 10/20/19	Attend: 165	Time: 1:31
Poforocc:		

MATCH 18 - PENN STATE 3, ILLINOIS 2







Volleyball Box Score 2019 Penn State Women's Volleyball #17 Illinois vs #8 Penn State (Oct 23, 2019 at University Park, Pa.)

			Attack				Sei	rve			E	Block	:		i	
#	Illinois	s	K	E	TA	Pct	Ast	SA	SE	RE	Dig	BS	BA	BE	ВН	Pts
1	Collins, Kennedy	5	7	5	18	.111	1	0	0	0	1	0	4	0	0	9.0
3	Kuper, Taylor	5	0	0	0	.000	2	1	0	1	10	0	0	0	0	1.0
5	Brown, Diana	5	0	1	6	167	48	1	1	0	16	0	3	0	0	2.5
7	Quade, Jacqueline	5	18	7	57	.193	0	1	1	1	15	0	1	0	0	19.5
12	Fleming, Ashlyn	5	10	5	22	.227	1	1	3	0	3	0	5	0	0	13.5
21	Welsh, Caroline	5	0	0	0	.000	0	1	0	0	7	0	0	0	0	1.0
8	Prince, Beth	5	11	3	23	.348	0	0	0	0	1	0	1	0	0	11.5
13	Allison, Mica	5	9	1	22	.364	0	0	0	0	0	0	3	0	0	10.5
15	Cooney, Megan	5	13	7	37	.162	0	0	0	0	5	0	1	0	0	13.5
16	O'Brien, Morgan	5	0	0	0	.000	10	0	1	6	14	0	0	0	0	0.0
	Totals	5	68	29	185	.211	62	5	6	8	72	0	18	0	0	82.0

Team	Αt	tack	Ву	Set	
Set	K	FT	Δ	Pct	Side

TOTAL TEAM BLOCKS: 9.0 SET SCORES

15 4 31 .355 17 7 44 .227 8 9 35 -.029 19 6 55 .236 9 3 20 .300

 SET SCORES
 1
 2
 3
 4
 5
 Team Records:

 Illinois (2)
 25
 26
 15
 28
 13
 9-9, 4-5

 Penn State (3)
 18
 24
 25
 30
 15
 15-3, 8-1

				At	tack			Se	rve			E	Block	k		
#	Penn State	s	K	E	TA	Pct	Ast	SA	SE	RE	Dig	BS	BA	BE	ВН	Pts
9	Jonni Parker	5	17	5	49	.245	1	3	3	0	15	0	4	0	0	22.0
13	Gabby Blossom	5	4	1	7	.429	58	0	1	0	13	1	0	0	0	5.0
15	Jenna Hampton	5	0	0	0	.000	0	0	0	2	4	0	0	0	0	0.0
16	Serena Gray	5	17	3	37	.378	0	0	1	0	5	1	2	0	0	19.0
22	Allyson Cathey	5	6	5	18	.056	0	0	0	0	0	0	1	0	0	6.5
23	Kaitlyn Hord	5	11	3	28	.286	1	0	0	0	0	1	3	0	0	13.5
2	Emily Sciorra	4	0	0	0	.000	0	0	0	0	1	0	0	0	0	0.0
3	Kendall White	5	0	0	0	.000	2	4	0	1	21	0	0	0	0	4.0
11	Tori Gorrell	5	14	8	37	.162	0	1	1	0	1	2	0	1	0	17.0
12	Keeton Holcomb	5	0	0	0	.000	2	0	2	2	7	0	0	0	0	0.0
21	Macall Peed	3	0	0	0	.000	0	0	1	0	2	0	0	0	0	0.0
	Totals	5	69	25	176	.250	64	8	9	5	69	5	10	1	0	87.0

Totals

Team Attack By Set
Set K E TA Pct Sideout Pct
1 12 6 32 188 11-24 45%
2 15 5 41 244 15-26 57%
4 21 9 59 203 17-29 58%
5 10 3 19 .368 11-13 84%
64-107 59%

TOTAL TEAM BLOCKS: 10.0

Site: University Park, Pa. (Rec Hall) Date: Oct 23, 2019 Attend: 2172 Time: 2:48 Referees: Dan Houser, Paul Albright

	1	2	3	4	5	Total
Tie scores	3	7	0	12	6	28
Lead change	2	3	0	7	1	1.3

MATCH 19 - PENN STATE 3, MARYLAND O





Volleyball Box Score 2019 Maryland Volleyball #8 Penn State vs Maryland (Oct 26, 2019 at College Park, Md.)

			Attack		Serve				E	loci						
#	Penn State	s	K	E	TA	Pct	Ast	SA	SE	RE	Dig	BS	BA	BE	вн	Pts
1	Lauren Clark	3	6	3	17	.176	0	0	0	0	4	0	1	0	0	6.5
9	Jonni Parker	3	14	5	39	.231	0	1	4	0	1	0	2	0	0	16.0
13	Gabby Blossom	3	2	1	3	.333	40	1	0	0	6	0	0	0	0	3.0
15	Jenna Hampton	3	0	0	0	.000	1	0	0	1	11	0	0	0	0	0.0
16	Serena Gray	3	6	2	14	.286	0	1	3	0	1	0	2	0	0	8.0
23	Kaitlyn Hord	3	7	0	13	.538	0	0	0	0	1	1	3	0	0	9.5
2	Emily Sciorra	2	0	0	0	.000	0	0	1	0	0	0	0	0	0	0.0
3	Kendall White	3	0	0	0	.000	2	0	1	1	12	0	0	0	0	0.0
11	Tori Gorrell	3	10	4	17	.353	0	0	1	0	1	0	2	1	0	11.0
12	Keeton Holcomb	3	0	0	0	.000	1	1	0	1	5	0	0	0	0	1.0
21	Macall Peed	1	0	0	0	.000	0	0	1	0	0	0	0	0	0	0.0
	Totals	3	45	15	103	.291	44	4	11	3	42	1	10	1	0	55.0

Tea	m At	tack B	y Set					Т	DTAL	TEAM BLOCKS: 6.0
Set	K	E TA	Pct	Sideout	Pct					
1	17	4 31	.419	14-20	69%	SET SCORES	1	2	3	Team Records:
2	16	4 32	.375	15-20	75%	Penn State (3)	25	25	25	16-3, 9-1 B1G
3	12	7 40	.125	13-23	56%	Maryland (0)	19	20	22	12-10, 4-6 B1G
				42-63	66%					

		Attack S K E TA Pct Ast			Se	rve			Block							
#	Maryland	s	K	E	TA	Pct	Ast	SA	SE	RE	Dig	BS	BA	BE	вн	Pts
1	Alford, Nicole	3	0	0	0	.000	16	0	1	0	3	0	0	0	3	0.0
2	Jones,Rainelle	3	1	2	14	071	0	0	0	0	0	1	1	2	0	2.5
4	Gardner,Jada	3	4	2	13	.154	1	0	0	0	2	0	0	0	0	4.0
9	Pritchard,Erika	3	9	5	19	.211	0	0	0	1	8	0	1	0	0	9.5
17	Burgio,Sam	3	0	0	0	.000	0	0	0	0	4	0	0	0	0	0.0
23	Myers,Katie	3	9	1	18	.444	0	1	4	0	0	0	3	0	0	11.5
3	Schriner,Emma	3	3	2	9	.111	0	0	0	0	0	0	1	0	0	3.5
11	Rath,Rebekah	3	5	3	19	.105	1	1	0	0	4	0	2	0	0	7.0
15	Rivas, Allegra	3	0	0	0	.000	2	1	0	1	11	0	0	0	0	1.0
16	Snyder,Samantha	3	0	0	0	.000	11	0	3	0	3	0	0	0	0	0.0
22	Naumann, Maddie	1	0	0	0	.000	0	0	0	0	0	0	0	0	0	0.0
	Team									2						
	Totals	3	31	15	92	.174	31	3	8	4	35	1	8	2	3	39.0

Team Attack By Set

Set	K	E TA	Pct	Sideout	Pct
1	8	5 28	.107	13-24	54%
2	10	3 28	.250	15-25	60%
3	13	7 36	.167	12-24	50%
				40.72	E 40/

TOTAL TEAM BLOCKS: 5.0

Site: College Park, Md. (XFINITY Center)
Date: Oct 26, 2019 Attend: 3110 Time: 1:23
Referees: Mary Farahger, Carla Bunner
Line judges: Mike Cerny, Brenda Kirk

MATCH 20 - PENN STATE 3, IOWA O





Penn St. (15-5,8-3 Big Ten) -vs- Iowa (9-13,3-8 Big Ten) 11/1/2019 at IA, Iowa City, 52242

IA, Iowa City, 52242	Set Scores	1	2	3
s: 11/1/2019 Attendance: 1500 Time: 7:05 pm	Penn St. (3)	25	25	25
3815;	Iowa (0)	12	22	19

Penn St. (15-5,8-3 Big Ten)

			l	•	lttack		S	et	Se	rve		Block		Defi	ense	Rec	
*	Player	SP	K	E	TA	PCT	A	E	SA	SE	BS	BA	BE	DIG	BHE	RE	PTS
11	Gorrell, Tori	3	11	4	24	.292	0	0	1	0	0	0	0	3	0	0	12
3	White, Kendall	3	0	0	0	.000	3	0	2	1	0	0	0	13	0	1	2
13	Blossom, Gabby	3	0	0	4	.000	45	0	0	0	0	0	0	9	0	0	0
9	Parker, Jonni	3	11	4	23	.304	0	0	3	1	0	3	0	4	0	0	15.5
23	Hord, Kaitlyn	3	14	1	22	.591	0	0	0	0	0	3	0	0	0	0	15.5
15	Hampton, Jenna	3	0	1	3	333	1	0	0	0	0	0	0	6	0	1	0
16	Gray, Serena	3	9	4	19	.263	0	0	1	0	0	0	0	1	0	0	10
1	Clark, Lauren	3	6	1	9	.556	0	0	0	0	0	0	0	3	0	1	6
12	Holcomb, Keeton	3	0	0	0	.000	0	0	0	0	0	0	0	3	0	2	0
TM	TEAM	3	0	0	0	.000	0	0	0	0	0	0	0	0	0	0	0
21	Peed, Macall	2	0	0	0	.000	0	0	0	1	0	0	0	2	0	0	0
2	Sciorra, Emily	1	0	0	0	.000	0	0	0	1	0	0	0	0	0	0	0
14	Krause, Kristin	1	0	0	0	.000	0	0	0	0	0	0	0	1	0	0	0
17	Russell, Molly	. 1	0	0	. 0	.000	0	0	0	0	0	. 0	0	1	0	0	0
	Totals	35	51	15	104	.346	49	0	7	4	0	- 6	0	46	0	5	61.0

Set		K	E	TA	%
	1	16	5	33	0.333
	2	17	5	30	0.4
	3	18	5	41	0.317
				404	246

Iowa (9-13,3-8 Blg Ten)

			l		ttack		S	et	Ser	ve		Block		Defi	ense	Rec	
*	Player	SP	K	E	TA	PCT	A	E	SA	SE	BS	BA	BE	DIG	BHE	RE	PTS
4	Johnston, Halle	3	1	0	1	1.000	3	0	0	0	0	0	0	11	0	3	1
9	Jones, Amiya	3	3	2	10	.100	0	0	0	1	0	3	0	1	0	0	4.5
2	Buzzerio, Courtney	3	2	0	3	.667	22	0	1	2	0	2	0	5	0	0	4
10	Hughes, Griere	3	10	4	32	.188	0	0	0	0	0	1	0	3	0	0	10.5
15	Slagle, Maddie	3	0	2	4	500	1	0	0	0	0	0	0	4	0	0	0
1	Boyer, Joslyn	3	0	0	0	.000	0	1	1	0	0	0	0	5	0	0	1
8	Hansen, Kyndra	3	5	4	26	.038	0	0	2	1	0	2	0	1	0	1	8
11	Rients, Blythe	3	5	0	10	.500	0	0	0	0	0	2	0	0	0	0	6
22	Evans, Jaedynn	3	0	0	0	.000	2	0	1	0	0	0	0	0	0	1	1
TM	TEAM	3	0	0	0	.000	0	0	0	0	0	0	0	0	0	2	0
18	Clayton, Hannah	2	2	0	5	.400	0	0	0	0	0	2	0	0	0	0	3
20	Schmidt, Edina	. 1	1	0	8	.125	0	0	0	0	0	. 0	0	0	0	0	1
	Totals	33	29	12	99	.172	28	1	5	4	0	12	0	30	0	7	40.0

Set		ĸ	E	TA	%		1	2	3	Total
	1	7	3	35	0.114	Tie scores	1	13	2	16
	2	11	4	30	0.233	Lead changes	1	13	2	16
	3	11	5	34	0.176					

MATCH 21 - NEBRASKA 3, PENN STATE 2





Penn State (17-4, 10-2 Big Ten) -vs- Nebraska (18-3, 10-2 Big Ten) 11/2/2019 at Lincoln, Nebraska

Site: Lincoln, Nebraska	Set Scores
Date: 11/2/2019 Attendance: 8373 Time: 7:35 pm Officials: 1st Referee: Mike Hamilton, 2nd Referee: Robyn	Penn State (2)
Courchane, Line Judge: Nathan Wagner, Line Judge: Mike Behrens	Nebraska (3)

n State (17-4, 10-2 Big Ten)

					S	et	Se	rve		Block		Def	ense	Rec			
	Player	SP	K	E	TA	PCT	A	E	SA	SE	BS	BA	BE	DIG	BHE	RE	PTS
9	Jonni Parker	5	16	2	53	.264	0	0	1	6	0	3	1	10	0	0	18.5
13	Gabby Blossom	5	0	1	3	333	49	0	0	0	0	1	0	13	0	0	0.5
15	Jenna Hampton	5	0	0	0	.000	2	0	0	0	0	0	0	15	0	0	0.0
16	Serena Gray	5	8	4	28	.143	0	0	1	2	3	4	0	4	0	0	14.0
22	Allyson Cathey	5	9	7	42	.048	0	0	0	0	2	0	1	2	0	0	11.0
23	Kaitlyn Hord	5	9	4	21	.238	0	0	0	0	1	3	0	0	0	0	11.5
3	Kendall White	5	0	0	2	.000	2	0	0	0	0	0	0	17	0	0	0.0
11	Tori Gorrell	5	12	5	30	.233	0	0	0	2	0	3	0	2	0	0	13.5
12	Keeton Holcomb	5	0	0	0	.000	0	0	2	1	0	0	0	11	0	0	2.0
2	Emily Sciorra	3	0	0	0	.000	0	0	0	0	0	0	0	0	0	0	0.0
21	Macall Peed	2	0	0	0	.000	0	1	0	2	0	0	0	1	0	0	0.0
1	Lauren Clark	1	0	1	2	500	0	0	0	0	0	0	0	0	0	0	0.0
14	Kristin Krause	. 1	0	0	. 0	.000	0	0	0	. 0	0	. 0	0	0	0	0	0.0

Set		K	E	TA	%
	1	10	7	33	.091
	2	13	5	48	.167
	3	14	5	38	.237
	4	11	3	29	.276
	5	6	4	33	.061
		54	24	181	.166

Nebraska (18-3, 10-2 Big Ten)

			l	,	tttack		s	et	Se	rve	1	Block		Def	ense	Rec	1
	Player	SP	İκ	E	TA	PCT	A	Е	SA	SE	BS	BA	BE	DIG	BHE	RE	PTS
1	Hames, Nicklin	5	0	0	4	.000	54	4	0	1	1	3	3	22	1	0	2.5
10	Kubik,Madi	5	15	5	44	.227	1	1	0	2	0	1	0	9	0	0	15.5
11	Sun,Lexi	5	20	11	54	.167	0	0	0	1	0	4	0	7	0	2	22.0
12	Sweet,Jazz	5	13	3	34	.294	0	0	0	0	0	3	0	5	0	0	14.5
25	Schwarzenbach, Callie	5	4	4	13	.000	0	0	0	0	1	8	0	0	0	0	9.0
26	Stivrins,Lauren	5	14	6	26	.308	1	0	0	2	1	3	0	0	0	0	16.5
2	Knuckles, Kenzie	5	0	0	1	.000	2	0	0	0	0	0	0	24	0	1	0.0
3	Miller, Megan	5	0	0	0	.000	0	0	0	2	0	0	0	18	0	0	0.0
43	Densberger, Hayley	3	0	0	0	.000	1	0	0	0	0	0	0	0	0	0	0.0
5	Szabo,Anezka	1	0	0	0	.000	0	0	0	0	0	0	0	0	0	0	0.0
14	Drewnick, Nicole	1	0	0	0	.000	1	0	0	1	0	0	0	0	0	0	0.0
TM	TEAM	1	0	0	0	.000	0	0	0	0	0	0	0	0	0	1	0.0
	Totals	46	66	29	176	.210	60	5	0	9	3	22	3	85	1	4	80.0
Set	: к	e	т/		,	6					1	. 2	:	3	4	5	Total
	1 16	3	32	2	.40	6 Ti	e scon	es			7	7 1		7	7	2	24
	2 12	10	49	9	.04	1 Le	ad chi	ange	8		- 2			4	4	1	11

MATCH 22 - PENN STATE 3, INDIANA O





Volleyball Box Score 2019 Penn State Women's Volleyball Indiana vs #8 Penn State (Nov 08, 2019 at University Park, Pa.)

				At	tack			Sei	rve			E	Block	•		
#	Indiana	S	K	E	TA	Pct	Ast	SA	SE	RE	Dig	BS	BA	BE	ВН	Pts
2	Hayden Huybers	3	1	1	6	.000	0	0	0	0	0	0	5	0	0	3.5
11	Breana Edwards	3	12	6	37	.162	0	1	0	2	6	0	3	0	0	14.5
13	Jacqui Armer	3	8	1	13	.538	1	0	0	0	0	0	2	0	0	9.0
15	Megan Sloan	3	3	3	18	.000	0	0	0	0	4	0	1	0	0	3.5
16	Deyshia Lofton	3	2	5	19	158	0	0	0	0	1	0	1	0	0	2.5
21	Emily Fitzner	3	2	1	5	.200	28	0	2	0	5	0	2	1	2	3.0
4	Bayli Lebo	3	0	0	0	.000	0	0	0	1	7	0	0	0	0	0.0
8	Meaghan Koors	1	0	0	0	.000	0	0	0	0	1	0	0	0	0	0.0
9	Klaire Thoman	2	0	0	0	.000	0	0	0	0	0	0	0	0	0	0.0
14	Haley Armstrong	3	0	0	0	.000	0	0	2	2	8	0	0	0	0	0.0
22	Kamryn Malloy	3	2	0	6	.333	1	1	3	0	8	0	0	0	0	3.0
27	Nora Meehan	1	0	0	0	.000	0	0	0	0	0	0	0	0	0	0.0
	Tetale	- 1	20	17	104	125	20	1		-	40	_	1.4		2	20.0

Tear	n Ati	tac	k By	/ Set	
Set	K	Е	TA	Pct	Side
- 1	1//	- 4	44	227	1 5

Set	K	E TA	Pct	Sideout	Pct
1	14	4 44	.227	15-24	62%
2	5	8 25	120	11-25	43%
3	11	5 35	.171	14-24	58%
				40-73	54%

SET SCORES Indiana (0) Penn State (3) TOTAL TEAM BLOCKS: 7.0

		- 1	Attack				Sei	rve			E	Block	k			
#	Penn State	s	K	E	TA	Pct	Ast	SA	SE	RE	Dig	BS	BA	BE	вн	Pts
9	Jonni Parker	3	5	3	20	.100	1	0	2	0	6	0	3	0	1	6.5
13	Gabby Blossom	3	1	0	2	.500	37	0	1	0	12	0	2	0	1	2.0
15	Jenna Hampton	3	0	0	0	.000	3	0	0	0	4	0	0	0	0	0.0
16	Serena Gray	3	10	1	18	.500	0	2	1	0	4	0	1	0	0	12.5
22	Allyson Cathey	3	5	2	14	.214	0	0	0	0	2	0	0	0	0	5.0
23	Kaitlyn Hord	3	12	1	18	.611	0	0	0	0	0	1	5	0	0	15.5
1	Lauren Clark	1	1	0	1	1.000	0	0	0	0	0	0	0	0	0	1.0
2	Emily Sciorra	1	0	0	0	.000	0	0	0	0	1	0	0	0	0	0.0
3	Kendall White	3	0	0	0	.000	1	0	0	2	14	0	0	0	0	0.0
7	Amanda Phegley	1	0	2	2	-1.000	0	0	0	0	0	0	0	0	0	0.0
11	Tori Gorrell	3	10	4	28	.214	0	2	0	0	1	0	1	0	0	12.5
12	Keeton Holcomb	3	0	0	0	.000	0	0	1	0	7	0	0	0	0	0.0
14	Kristin Krause	1	0	0	0	.000	0	0	0	0	0	0	0	0	0	0.0
21	Macall Peed	1	0	0	0	.000	0	1	0	0	1	0	0	0	0	1.0
	Totals	3	44	13	103	.301	42	5	5	2	52	1	12	0	2	56.0

TOTAL TEAM BLOCKS: 7.0

Site: University Park, Pa. (Rec Hall) Date: Nov 08, 2019 Attend: 2877 Time: 1:20 Referees: Mara Wager, Carla Bunner

 1
 2
 3
 Total

 Tie scores
 12
 1
 4
 17

 Lead change
 7
 1
 0
 8

MATCH 23 - PENN STATE 3, PURDUE 1



Volleyball Box Score 2019 Penn State Women's Volleyhall #15 Purdue vs #8 Penn State (Nov 09, 2019 at University Park, Pa.)

			Attack				Sei	rve			E	Block	k			
#	Purdue	s	K	E	TA	Pct	Ast	SA	SE	RE	Dig	BS	BA	BE	ВН	Pts
2	Bush, Hayley	4	1	0	7	.143	37	1	0	0	10	0	2	0	1	3.0
4	Newton, Caitlyn	4	12	10	41	.049	1	0	1	1	6	0	0	0	0	12.0
9	Cuttino, Shavona	4	4	2	12	.167	0	0	0	0	1	0	2	1	0	5.0
17	Mohler, Blake	4	13	4	25	.360	1	0	0	0	5	0	4	0	0	15.0
19	Otec, Jena	4	0	1	1	-1.000	0	1	3	1	10	0	0	0	0	1.0
20	Cleveland, Grace	4	10	1	33	.273	0	1	1	0	2	0	3	0	0	12.5
8	Schermerhorn, Maddie	4	0	0	0	.000	1	0	0	0	1	0	0	0	0	0.0
10	Hornung, Marissa	4	0	0	0	.000	2	0	1	2	26	0	0	0	0	0.0
11	Terwilliger, Emma	3	0	0	0	.000	0	0	1	0	0	0	0	0	0	0.0
12	Ellis, Emma	4	7	2	24	.208	0	0	0	0	0	0	1	0	0	7.5
18	Johnson, Jael	1	1 0 1 1.000		0	0	0	0	0	0	0	0	0	1.0		
	Totals	4	48	20	144	.194	42	3	7	4	61	0	12	1	1	57.0

I Call	II AU	Lack D	Jec			
Set	K	E TA	Pct	Sideout	Pct	
1	11	4 33	.212	13-25	51%	SET SCORES
2	17	3 31	.452	16-21	76%	Purdue (1)
3	9	7 48	.042	11-25	43%	Penn State (3)
4	11	6 32	.156	12-24	50%	
				52-95	54%	

TOTAL TEAM BLOCKS: 6.0

1	2	3	4	Team Records
17	25	18	15	16-7, 8-6
25	21	25	25	19-4, 12-2

			Attack				Sei	rve		Block			c			
#	Penn State	s	K	E	TA	Pct	Ast	SA	SE	RE	Dig	BS	BA	BE	ВН	Pts
9	Jonni Parker	4	17	7	41	.244	1	2	2	0	7	0	2	0	0	20.0
13	Gabby Blossom	4	2	0	6	.333	53	1	0	0	7	0	0	0	0	3.0
15	Jenna Hampton	4	1	0	1	1.000	1	0	0	0	11	0	0	0	0	1.0
16	Serena Gray	4	13	3	25	.400	0	1	1	0	4	0	2	0	0	15.0
22	Allyson Cathey	4	8	3	23	.217	0	0	0	0	0	1	0	0	0	9.0
23	Kaitlyn Hord	4	9	1	24	.333	0	0	0	0	1	1	5	1	0	12.5
2	Emily Sciorra	3	0	0	0	.000	0	0	0	0	0	0	0	0	0	0.0
3	Kendall White	4	0	0	1	.000	4	0	0	2	29	0	0	0	0	0.0
11	Tori Gorrell	4	14	4	30	.333	0	0	2	0	3	0	5	1	0	16.5
12	Keeton Holcomb	4	0	0	0	.000	1	0	0	1	7	0	0	0	0	0.0
14	Kristin Krause	1	0	0	0	.000	0	0	1	0	0	0	0	0	0	0.0
	Totals	4	64	18	151	.305	60	4	6	3	69	2	14	2	0	77.0

Set	K	E IA	PCt	Sideout	PCt
1	18	4 38	.368	13-17	76%
2	15	5 35	.286	16-25	63%
3	16	7 46	.196	11-18	61%
4	15	2 32	.406	13-16	81%
				53-76	69%

TOTAL TEAM BLOCKS: 9.0

Site: University Park, Pa. (Rec Hall)
Date: Nov 09, 2019 Attend: 4273 Time: 1:45
Referees: Michael O'Connor, Nathan Mahaven

 1
 2
 3
 4
 Total

 Tie scores
 0
 2
 0
 4
 6

 Lead change
 0
 0
 0
 2
 2

MATCH 24 - PENN STATE 3, ILLINOIS O





Penn State (20-4, 13-2 Big Ten) -vs- Illinois (12-12,7-8 Big Ten) 11/15/2019 at Champaign, IL (Huff Hall)

Site: Champaign, IL (Huff Hall)
Date: 11/15/2019 Attendance: 3216 Time: 7:00 pm
Officials: 1st Referee: Devonie McLarty, 2nd Referee: Chad
klunck, Line Judge: Jennifer Leffler, Line Judge: Jeff Morris

Set Scores	1	2	3
Penn State (3)	25	25	25
Illinois (0)	15	22	18

Penn State (20-4, 13-2 Big Ten)

				- 1	Attack		S	et	Se	rve		Block		Defi	ense	Rec	
	Player	SP	K	E	TA	PCT	A	Е	SA	SE	BS	BA	BE	DIG	BHE	RE	PTS
2	Emily Sciorra	3	0	0	0	.000	0	0	0	0	0	0	0	0	0	0	0.0
3	Kendall White	3	1	0	2	.500	3	0	1	2	0	0	0	15	0	2	2.0
9	Jonni Parker	3	12	0	26	.462	0	0	0	1	0	3	0	10	0	0	13.5
11	Tori Gorrell	3	4	3	22	.045	1	0	0	1	1	4	0	0	0	0	7.0
12	Keeton Holcomb	3	0	0	0	.000	0	0	1	2	0	0	0	9	0	1	1.0
13	Gabby Blossom	3	1	0	4	.250	35	1	0	0	0	0	1	8	0	0	1.0
15	Jenna Hampton	3	0	0	0	.000	2	0	0	0	0	0	0	3	0	0	0.0
16	Serena Gray	3	7	2	15	.333	0	0	0	2	0	1	0	2	1	0	7.5
22	Allyson Cathey	3	7	3	17	.235	0	0	0	0	1	2	0	2	0	0	9.0
23	Kaitlyn Hord	3	10	1	21	.429	0	0	0	0	0	8	0	1	0	0	14.0
TM	TEAM	3	0	0	0	.000	0	0	0	0	0	0	0	0	0	0	0.0
8	Brooklyn Hill	1	0	0	0	.000	0	0	0	0	0	0	0	0	0	0	0.0
17	Molly Russell	. 1	0	0	. 0	.000	0	0	0	0	0	0	0	1	0	0	0.0
	Totals	35	42	9	107	.308	41	1	2	8	2	18	1	51	1	3	55.0

Set		K	E	TA	%
	1	11	2	34	.265
	2	17	6	45	.265
	3	14	1	28	.464

Illinois (12-12,7-8 Big Ten)

					ttack		Se	et :	Ser	ve		Block		Defi	ense	Rec	
*	Player	SP	K	E	TA	PCT	A	E	SA	SE	BS	BA	BE	DIG	BHE	RE	PTS
1	Collins, Kennedy	3	3	3	8	.000	0	0	0	0	1	1	0	1	0	0	4.5
3	Kuper, Taylor	3	0	0	0	.000	0	0	0	0	0	0	0	2	0	1	0.0
5	Brown, Diana	3	1	0	3	.333	30	1	0	1	0	1	1	5	0	0	1.5
7	Quade, Jacqueline	3	11	4	33	.212	0	0	2	1	0	0	0	9	0	0	13.0
8	Prince, Beth	3	8	4	27	.148	0	0	0	0	0	0	0	1	0	0	8.0
12	Fleming, Ashlyn	3	2	3	11	091	0	0	1	0	0	0	0	0	0	0	3.0
15	Cooney, Megan	3	6	4	16	.125	0	0	0	0	0	0	0	0	0	1	6.0
16	O'Brien, Morgan	3	0	0	0	.000	1	1	0	2	0	0	0	24	0	0	0.0
21	Welsh, Caroline	3	0	0	0	.000	0	0	0	0	0	0	0	2	0	0	0.0
TM	TEAM	3	0	0	0	.000	0	0	0	0	0	0	0	0	0	0	0.0
13	Allison, Mica	2	2	6	13	308	0	0	0	1	0	0	0	2	0	0	2.0
18	Eske, Alyssa	1	0	0	0	.000	0	0	0	0	0	0	0	1	0	0	0.0
	Totals	33	33	24	111	.081	31	2	3	5	1	2	1	47	0	2	38.0

Set		K	E	TA	%		1	2	3	Total
	1	10	10	40	.000	Tie scores	0	2	3	5
	2	12	6	40	.150	Lead changes	0	0	1	1
	3	11	8	31	.097					
		22	24	111	081					


MATCH 25 - PENN STATE 3, NORTHWESTERN O





Penn St. (20-5,13-3 Big Ten) -vs- Northwestern (11-15,2-12 Big Ten) 11/17/2019 at Evanston, IL (Welsh-Ryan Arena)

Site: Evanston, IL (Welsh-Ryan Arena)
Date: 11/17/2019 Attendance: 1425 Time: 1:02 pm



Penn St. (20-5,13-3 Big Ten)

				,	Attack		s	et	Se	rve	l	Block		Def	ense	Rec	
	Player	SP	K	E	TA	PCT	A	E	SA	SE	BS	BA	BE	DIG	BHE	RE	PTS
11	Gorrell, Tori	3	11	2	20	.450	0	0	1	0	0	2	0	0	0	0	13
3	White, Kendall	3	0	0	1	.000	3	0	0	0	0	0	0	13	0	0	0
13	Blossom, Gabby	3	1	1	4	.000	42	0	0	0	0	1	0	8	0	0	1.5
9	Parker, Jonni	3	13	3	25	.400	1	0	1	3	0	1	1	5	0	0	14.5
23	Hord, Kaitlyn	3	10	2	16	.500	2	0	0	0	0	4	1	0	0	0	12
15	Hampton, Jenna	3	0	1	2	500	0	0	0	0	0	0	0	2	0	0	0
16	Gray, Serena	3	10	2	16	.500	1	0	0	1	0	2	0	4	0	0	11
22	Cathey, Allyson	3	8	2	13	.462	0	0	0	0	0	2	0	1	0	0	9
12	Holcomb, Keeton	3	0	0	0	.000	1	0	0	1	0	0	0	4	0	0	0
TM	TEAM	3	0	0	0	.000	0	0	0	0	0	0	0	0	0	0	0
2	Sciorra, Emily	1	0	0	0	.000	0	0	0	0	0	0	0	0	0	0	0
14	Krause, Kristin	1	0	0	0	.000	0	0	0	0	0	0	0	0	0	0	0
1	Clark, Lauren	1	2	2	4	.000	0	0	0	0	0	0	0	0	0	0	2
21	Peed, Macall	1	0	0	0	.000	0	0	0	1	0	0	0	0	0	0	0
17	Russell, Molly	1	0	0	0	.000	0	0	0	0	0	0	0	0	0	0	0
	Totals	35	55	15	101	.396	50	0	2	6	0	12	2	37	_	0	63.0

Set		K	E	TA	%
	1	16	4	32	0.375
	2	20	6	36	0.389
	3	19	5	33	0.424
		55	15	101	.396

Northwestern (11-15,2-12 Big Ten)

			1	,	Attack		s	et	Se	rve		Block		Def	ense	Rec	
	Player	SP	K	E	TA	PCT	A	E	SA	SE	BS	BA	BE	DIG	BHE	RE	PTS
5	Ehman, Emily	3	0	0	0	.000	0	0	0	0	0	0	0	1	0	0	0
9	Johnson, Sarah	3	0	0	1	.000	0	0	0	0	0	0	0	3	0	0	0
7	Pitsas, Lexi	3	0	0	1	.000	2	1	0	0	0	0	0	5	0	0	0
15	Williams, Danyelle	3	5	1	16	.250	0	0	0	0	1	0	0	1	0	0	6
18	Robinson, Nia	3	12	6	36	.167	0	2	0	0	0	1	0	1	0	0	12.5
20	Walker, Alana	3	4	2	9	.222	1	0	0	0	0	0	0	0	0	0	4
16	Grbac, Ella	3	4	3	16	.063	0	1	0	0	0	0	0	1	0	0	4
14	Cronister, Charlotte	3	0	0	0	.000	0	0	0	0	0	0	0	7	0	0	0
21	Becker, Desiree	3	2	2	10	.000	0	0	0	0	0	1	1	0	0	0	2.5
17	Chang, Payton	3	0	0	5	.000	22	0	0	0	0	0	0	3	0	0	0
TM	TEAM	3	0	0	0	.000	0	0	0	0	0	0	0	0	0	2	0
1	Lee, Michelle	. 1	0	0	0	.000	0	0	0	. 0	0	. 0	0	0	0	0	0
	Totals	34	27	14	94	.138	25	4	0	0	1	2	1	22	0	2	29.0
Set	: к	E	т.	A		*							1	2	3		Total
_	1 8	4	3:	3	0.12	1 Ti	e scon	es					0	5	4		9
	2 11	4	3.	3	0.21	2 14	ad ch	anne	e e				0	5	4		۰

MATCH 26 - PENN STATE 3, INDIANA O





Penn St. (21-5,14-3 Big Ten) -vs- Indiana (13-17,2-15 Big Ten) 11/20/2019 at Bloomington, IN (Wilkinson Hali)

Site: Bloomington, IN (Wilkinson Hall)
Date: 11/20/2019 Attendance: 1952 Time: 8:06 pm

Set Scores	1	2	3
Penn St. (3)	25	25	28
Indiana (0)	16	20	26

Penn St. (21-5,14-3 Blg Ten)

				- 4	Ittack		S	et	Se	rve		Block		Def	ense	Rec	
	Player	SP	K	E	TA	PCT	A	E	SA	SE	BS	BA	BE	DIG	BHE	RE	PTS
11	Gorrell, Tori	3	5	6	18	056	1	0	0	0	0	1	0	2	0	0	5.5
3	White, Kendall	3	0	0	0	.000	3	0	0	1	0	0	0	13	0	1	0
13	Blossom, Gabby	3	2	0	3	.667	38	1	1	0	0	2	0	4	0	0	4
9	Parker, Jonni	3	10	3	23	.304	0	0	0	4	0	6	0	7	0	0	13
23	Hord, Kaitlyn	3	7	2	20	.250	0	0	0	0	0	6	0	3	0	0	10
15	Hampton, Jenna	3	0	0	0	.000	0	0	0	0	0	0	0	3	0	0	0
16	Gray, Serena	3	14	2	24	.500	0	0	1	3	0	4	0	1	0	0	17
22	Cathey, Allyson	3	7	8	19	053	1	0	0	0	0	1	0	3	0	0	7.5
12	Holcomb, Keeton	3	0	0	0	.000	0	0	0	1	0	0	0	7	0	1	0
TM	TEAM	3	0	0	0	.000	0	0	0	0	0	0	0	0	0	0	0
2	Sciorra, Emily	1	0	0	0	.000	0	0	0	1	0	0	0	0	0	0	0
21	Peed, Macall	1	0	0	0	.000	0	0	0	0	0	0	0	2	0	0	0
	Totals	32	45	21	107	.224	43	1	2	10	0	20	0	45	0	2	57.0

Set		K	E	TA	%
	1	12	5	34	0.206
	2	15	6	30	0.3
	3	18	10	43	0.186
		45	21	107	.224

Indiana (13-17.2-15 Big Ten)

				,	Attack		S	et	Se	rve		Block		Defi	ense	Rec	
	Player	SP	K	E	TA	PCT	A	E	SA	SE	BS	BA	BE	DIG	BHE	RE	PTS
17	Beerman, Kendall	3	5	9	25	160	0	0	0	1	1	1	0	2	0	0	6.5
2	Huybers, Hayden	3	7	2	14	.357	1	0	0	0	0	1	0	1	0	0	7.5
8	Koors, Meaghan	3	0	0	0	.000	0	0	0	2	0	0	0	3	0	0	0
4	Lebo, Bayli	3	0	0	0	.000	0	0	0	1	0	0	0	11	0	0	0
22	Malloy, Kamryn	3	8	7	38	.026	0	0	0	2	0	2	0	9	0	0	9
9	Thoman, Klaire	3	0	0	0	.000	1	0	0	0	0	0	0	3	0	0	0
21	Fitzner, Emily	3	1	1	5	.000	24	0	2	2	0	0	0	2	0	0	3
13	Armer, Jacqui	3	6	2	13	.308	0	0	0	0	0	5	0	0	0	0	8.5
TM	TEAM	3	0	0	0	.000	0	0	0	0	0	0	0	0	0	2	0
27	Meehan, Nora	2	0	0	0	.000	0	0	0	0	0	0	0	1	0	0	0
15	Sloan, Megan	2	1	2	6	167	0	0	0	0	0	3	0	1	0	0	2.5
16	Lofton, Deyshia	1	0	0	0	.000	0	0	0	0	0	0	0	0	0	0	0
	Totals	32	28	23	101	.050	26	0	2	8	1	12	0	33	0	2	37.0
Set	: к		T			%							1	2	3		Total
	1 9	9	3				score						1	7	14		22

MATCH 27 - PENN STATE 3, RUTGERS O





Penn State (23-4, 16-2 B1G) -vs- Rutgers (8-21, 2-16 B1G) 11/24/2019 at New Brunswick, N.J. (College Ave. Gym)

Site: New Brunswick, N.J. (College Ave. Gym)
Date: 11/24/2019 Attendance: 1073 Time: Noon
Officials: 1st Referee: Charles Fleet, 2nd Referee: Elisabeth
McHugh, Line Judge: Paul Johnson, Line Judge: Rhine Almonacy

Set Scores	. 1	2	
Penn State (3)	25	25	2!
Rutgers (0)	14	19	13

Penn State (23-4, 16-2 B1G)

				,	Attack		S	et	Se	rve		Block		Defi	ense	Rec	
	Player	SP	ĸ	E	TA	PCT	A	E	SA	SE	BS	BA	BE	DIG	BHE	RE	PTS
9	Jonni Parker	3	11	3	27	.296	0	0	2	2	0	0	0	3	0	0	13.0
13	Gabby Blossom	3	2	0	4	.500	31	0	2	0	0	0	0	6	0	0	4.0
15	Jenna Hampton	3	0	0	0	.000	1	0	0	0	0	0	0	11	0	1	0.0
16	Serena Gray	3	7	2	16	.313	1	0	3	2	0	1	0	5	0	1	10.5
23	Kaitlyn Hord	3	5	0	14	.357	0	0	0	0	0	1	1	0	0	0	5.5
3	Kendall White	3	0	0	1	.000	3	0	2	0	0	0	0	8	0	0	2.0
11	Tori Gorrell	3	12	3	17	.529	0	0	0	1	0	1	1	2	0	0	12.5
2	Emily Sciorra	2	0	0	0	.000	1	0	1	0	0	0	0	0	0	0	1.0
12	Keeton Holcomb	2	0	0	0	.000	0	0	0	1	0	0	0	4	0	1	0.0
1	Lauren Clark	1	1	3	6	333	0	0	0	0	0	0	0	0	0	0	1.0
4	Gabi Bailey	1	3	0	4	.750	0	0	0	0	0	0	0	1	0	1	3.0
7	Amanda Phegley	1	3	0	5	.600	0	0	0	0	0	1	0	0	0	0	3.5
14	Kristin Krause	1	0	0	0	.000	0	0	0	1	0	0	0	0	0	0	0.0
21	Macall Peed	. 1	0	0	. 0	.000	0	0	0	0	0	0	0	1	0	0	0.0
	Totals	30	44	11	94	.351	37	0	10	7	0	4	2	41	0	4	56.0

Set		K	E	TA	%
	1	17	4	41	.317
	2	15	5	33	.303
	3	12	2	20	.500
				- 04	254

Rutgers (8-21, 2-16 B1G)

					- 1	Attack		s	et	Se	rve		Block		Defi	ense	Rec	
#	Player		SP	K	E	TA	PCT	A	E	SA	SE	BS	BA	BE	DIG	BHE	RE	PTS
1	Beka Kojadinovi	с	3	5	2	17	.176	1	0	0	2	0	0	1	4	0	2	5.0
4	Tali Marmen		3	6	6	25	.000	0	0	0	2	0	2	0	4	0	1	7.0
7	Anastasiia Maks	imova	3	6	2	21	.190	2	0	1	1	0	0	0	5	0	3	7.0
10	Inna Balyko		3	1	0	1	1.000	18	0	2	1	1	0	0	7	2	0	4.0
11	Merle Weidt		3	3	1	6	.333	0	0	0	1	0	2	0	0	0	0	4.0
18	Jasmine Stackho	ouse	3	2	0	9	.222	0	0	0	0	0	0	1	0	0	0	2.0
15	Karysa Swacker	iberg	3	0	0	0	.000	1	1	1	0	0	0	0	12	0	3	1.0
TM	TEAM		1	0	0	. 0	.000	0	0	0	0	0	0	0	0	. 0	1	0.0
	Totals		22	23	11	79	.152	22	1	4	7	1	4	2	32	2	10	30.
Set	:	ĸ	E	т.	Α		%							1	2	3		Tota
	1	8	2	3	2	.1	88 Ti	e scon	es					2	5	0		
	2	8	3	2	4	.2	08 Le	ad cha	ange:	5				0	1	0		
	3	7	6	2	3	.0	43_											

MATCH 28 - PENN STATE 3. WISCONSIN 2





onsin (21-6 (17-2 B1G)) -vs- Penn State (24-4 (17-2 B1G)) 11/29/2019 at University Park, Pa. (Rec Hall)

Site: University Park, Pa. (Rec Hall)
Date: 11/29/2019 Attendance: 4927 Time: 6:35 pm
Officials: 1st Referee: Jung Park, 2nd Referee: William Stanley

Set Scores	1	2	3	4	5
Wisconsin (2)	25	25	12	22	11
Penn State (3)	19	15	25	25	15

Wisconsin (21-6 (17-2 B1G))

			l	- 1	Attack		S	et	Se	rve		Block		Def	ense	Rec	
	Player	SP	K	E	TA	PCT	A	E	SA	SE	BS	BA	BE	DIG	BHE	RE	PT
1	Barnes,Lauren	5	0	0	0	.000	0	0	0	1	0	0	0	15	0	2	0.0
2	Hilley,Sydney	5	1	1	5	.000	53	1	0	0	0	5	0	11	0	1	3.5
14	Duello, Madison	5	8	2	19	.316	0	0	0	0	0	2	1	4	0	0	9.0
16	Rettke,Dana	5	15	4	35	.314	0	0	0	2	1	12	1	3	0	0	22.
18	Hart,Danielle	5	9	5	19	.211	1	0	0	0	1	1	0	0	0	0	10.
23	Haggerty, Molly	5	16	4	38	.316	0	0	0	1	0	4	0	2	0	0	18.
11	Ashburn,Izzy	5	0	0	2	.000	2	0	1	0	0	0	0	3	0	0	1.0
17	Clark,Tiffany	5	0	0	0	.000	2	0	0	0	0	0	0	20	0	0	0.0
19	Dodge, M.E.	5	0	0	0	.000	0	0	0	0	0	0	0	3	0	2	0.0
21	Loberg,Grace	5	11	10	36	.028	0	0	0	0	0	2	0	1	0	1	12.
	Totals	50	60	26	154	.221	58	1	1	4	2	26	2	62	0	6	76.

Set		К	E	TA	%
	1	18	2	25	.640
	2	17	2	38	.395
	3	8	8	29	.000
	4	9	9	34	.000
	5	8	5	28	.107

Penn State (24-4 (17-2 B1G))

				1		Attack			et	ء ا	rve	I	Block		Def	ense	Rec	1
	Player		SP	k	E	TA	PCT	A	E	SA	SE	BS	BA	BE	DIG		RE	PTS
,	Jonni Parker		5	12	8	42	.095	3	0	2	3	0	4	0	10	0	0	16.0
13	Gabby Blossom		5	5	1	11	.364	48	0	1	0	1	2	0	10	0	0	8.0
15	Jenna Hampton		5	0	0	0	.000	1	0	0	0	0	0	0	8	0	0	0.0
6	Serena Gray		5	13	5	24	.333	0	0	1	4	1	4	1	3	0	0	17.0
2	Allyson Cathey		5	7	6	30	.033	0	0	0	0	0	0	0	1	0	0	7.0
3	Kaitlyn Hord		5	11	0	17	.647	1	0	0	0	1	5	0	0	0	0	14.5
	Emily Sciorra		5	0	0	1	.000	0	0	1	0	0	0	0	7	0	0	1.0
	Kendall White		5	0	0	1	.000	7	0	0	1	0	0	0	14	0	0	0.0
1	Tori Gorrell		5	13	3	28	.357	0	0	1	1	0	4	0	2	0	1	16.
2	Keeton Holcomb		2	0	0	0	.000	0	0	0	0	0	0	0	2	0	0	0.0
1	Macall Peed		2	0	0	0	.000	0	0	0	0	0	0	0	1	0	0	0.0
	Lauren Clark		1	1	1	2	.000	0	0	0	0	0	0	0	0	0	0	1.0
	Brooklyn Hill		1	0	0	0	.000	0	0	0	1	0	0	0	1	0	0	0.0
	Totals		51	62	24	156	.244	60	0	6	10	3	19	1	59	0	1	80.5
Set	:	ĸ		τ.	A	,	6						. 2	:	3	4	5	Tota
	1	14	4	3	0	.33	3 Tie	scon	es			9	1		3	8	3	24
	2	11	7	3	8	.10	5 Le	ad ch	ange:	s		2	1		2	2	0	
	3	17	2	2	7	.55	6											
		11	10	2	-	0.2	7											

MATCH 29 - MINNESOTA 3, PENN STATE 1





Volleyball Box Score 2019 Penn State Women's Volleyball #8 Minnesota vs #7 Penn State (Nov 30, 2019 at University Park, Pa.)

		-		At	tack			Se	rve			1	Block	(
#	Minnesota	5	K	E	TA	Pct	Ast	SA	SE	RE	Dig	BS	ВА	BE	ВН	Pts
10	Samedy, Stephanie	4	21	2	40	.475	0	1	0	0	12	0	1	0	0	22.5
12	Morgan, Taylor	4	7	4	18	.167	1	0	0	0	4	0	6	0	0	10.0
14	Miller, Kylie	4	0	0	1	.000	49	1	0	0	10	0	5	1	1	3.5
19	Hart, Alexis	4	12	6	33	.182	0	0	0	0	3	0	5	0	0	14.5
20	Rollins, Adanna	4	11	4	34	.206	1	0	1	1	7	0	3	0	0	12.5
21	Pittman, Regan	4	6	1	15	.333	0	1	2	0	2	0	7	2	0	10.5
6	Kilkelly, Rachel	4	0	0	0	.000	1	2	2	2	8	0	0	0	0	2.0
7	McGraw, CC	4	0	0	0	.000	2	0	1	1	11	0	0	0	0	0.0
8	Miyabe, Airi	1	0	0	0	.000	0	0	0	0	0	0	0	0	0	0.0
9	Rubright, Shea	1	0	0	0	.000	0	0	0	0	0	0	0	0	0	0.0
	Totals	4	57	17	141	284	54	5	6	4	57	n	27	3	- 1	75.5

Team Attack By Set

Penn State (1)

1 2 3 4 Team Records: 19 25 25 25 25 23-5 (17-3 B1G) 25 20 20 23 24-5 (17-3 B1G)

TOTAL TEAM BLOCKS: 13.5

				At	tack			Sei	ve			Е	lock	ι	- 1	
#	Penn State	s	K	E	TA	Pct	Ast	SA	SE	RE	Dig	BS	ВА	BE	вн	Pts
9	Jonni Parker	4	11	10	35	.029	1	2	4	1	3	0	4	0	1	15.0
13	Gabby Blossom	4	4	0	6	.667	50	1	1	0	9	0	1	0	0	5.5
15	Jenna Hampton	4	0	0	0	.000	0	0	0	2	7	0	0	0	0	0.0
16	Serena Gray	4	13	3	23	.435	0	0	0	0	3	0	3	0	0	14.5
22	Allyson Cathey	4	2	3	18	056	0	0	0	0	3	0	4	0	0	4.0
23	Kaitlyn Hord	4	13	1	23	.522	0	0	0	0	0	0	6	0	0	16.0
2	Emily Sciorra	1	0	0	0	.000	0	0	1	1	0	0	0	0	0	0.0
3	Kendall White	4	0	0	0	.000	5	1	0	0	19	0	0	0	0	1.0
8	Brooklyn Hill	1	0	0	0	.000	0	0	0	0	0	0	0	0	0	0.0
11	Tori Gorrell	4	17	6	43	.256	0	0	2	0	1	0	1	0	0	17.5
12	Keeton Holcomb	4	0	0	0	.000	2	0	0	1	12	0	0	0	0	0.0
21	Macall Peed	2	0	0	0	.000	0	0	0	0	0	0	0	0	0	0.0
	Totals	4	60	23	148	.250	58	4	8	5	57	0	19	0	1	73.5

 Set But States
 Attack by Set

 Set
 K
 E TA
 Pct Sideout
 Pct

 1
 17
 3
 2
 438
 16-20
 80%

 2
 11
 4
 22
 219
 11-24
 45%

 3
 14
 10
 45
 089
 12-25
 47%

 4
 18
 6
 39
 308
 17-24
 70%

TOTAL TEAM BLOCKS: 9.5

Site: University Park, Pa. (Rec Hall) Date: Nov 30, 2019 Attend: 4059 Time: 2:05 Referees: William Stanley, Jung Park

 1
 2
 3
 4
 Total

 Tie scores
 5
 5
 4
 9
 23

 Lead change
 1
 2
 3
 2
 8

MATCH 30 - PENN STATE 3, PRINCETON O





Volleyball Box Score 2019 Penn State Women's Volleyball Princeton vs #11 Penn State (Dec 06, 2019 at University Park, Pa.)

		- 1		At	tack			Sei	rve	I I			SIOCI	١ ١			
#	Princeton	s	K	E	TA	Pct	Ast	SA	SE	RE	Dig	BS	ВА	BE	ВН	Pts	
3	Lenihan, Clare	3	8	3	13	.385	1	2	1	0	0	0	0	0	0	10.0	
4	Harris, Jessie	3	2	0	6	.333	32	0	1	0	8	0	0	0	3	2.0	
7	Schewe, Olivia	3	2	0	8	.250	0	0	0	1	0	1	2	1	0	4.0	
10	Peterkin, Devon	3	7	5	27	.074	0	0	1	1	6	0	0	0	0	7.0	
11	Skov, Natasha	1	0	5	12	417	0	0	0	1	2	0	0	0	0	0.0	
17	O'Connell, Maggie	3	10	1	16	.562	0	0	0	0	0	0	2	0	0	11.0	
2	Dames, Cameron	3	0	0	0	.000	1	0	0	0	12	0	0	0	0	0.0	
9	Klepetka, Grace	2	0	0	1	.000	0	0	1	0	1	0	0	0	0	0.0	
12	Kelly, Lindsey	3	0	0	0	.000	1	0	1	1	6	0	0	0	0	0.0	
19	Montgomery, Elena	2	7	1	19	.316	0	0	0	0	5	0	0	0	0	7.0	
	Totals	3	36	15	102	206	35	1 2	- 5	4	40	1	4	1	3	41.0	

Team Attack By Set

K E TA Pct Sideout Pct
11 8 37 .081 13-25 51%
14 2 27 .444 15-24 62%
11 5 38 .158 12-25 47%

TOTAL TEAM BLOCKS: 3.0

| | Samue | | | Block | |

1 2 3 Team Records:21 20 19 17-8
25 25 25 25-5 SET SCORES Princeton (0) Penn State (3)

		- 1		At	tack			Sei	rve			E	Block			
#	Penn State	s	K	E	TA	Pct	Ast	SA	SE	RE	Dig	BS	ВА	BE	ВН	Pts
9	Jonni Parker	3	14	4	32	.312	0	0	2	0	7	0	1	0	0	14.5
11	Tori Gorrell	3	9	5	21	.190	0	0	2	0	0	0	1	0	0	9.5
12	Keeton Holcomb	3	0	0	0	.000	0	0	1	0	3	0	0	0	0	0.0
13	Gabby Blossom	3	1	0	6	.167	39	2	0	0	10	0	1	0	0	3.5
16	Serena Gray	3	11	2	20	.450	0	1	1	0	0	1	1	0	0	13.5
23	Kaitlyn Hord	3	10	2	18	.444	0	0	0	0	0	1	2	0	0	12.0
1	Lauren Clark	3	3	2	14	.071	0	0	0	0	0	0	0	0	0	3.0
2	Emily Sciorra	2	0	0	0	.000	0	0	0	0	0	0	0	0	0	0.0
3	Kendall White	3	0	0	0	.000	6	1	1	0	13	0	0	0	0	1.0
8	Brooklyn Hill	2	0	0	0	.000	0	0	0	0	0	0	0	0	0	0.0
15	Jenna Hampton	3	0	0	0	.000	1	0	0	2	9	0	0	0	0	0.0
	Totals	3	48	15	111	.297	46	4	7	2	42	2	6	0	0	57.0

Team Attack By Set

 Set
 K
 E TA
 Pct Sideout
 Pct

 1
 13
 7
 36
 .167
 13-21
 61%

 2
 17
 2
 30
 .500
 16-21
 76%

 3
 18
 6
 45
 .267
 12-19
 63%

TOTAL TEAM BLOCKS: 5.0

Site: University Park, Pa. (Rec Hall) Date: Dec 06, 2019 Attend: 2142 Referees: Mara Wager, Chuck Fleet NCAA First Round.

Tie scores 11 Lead change 7

MATCH 31 - PENN STATE 3, TOWSON 1



Towson (29-3) -vs- Penn State (26-5)

Site: University Park, Pa. (Rec Hall)
Date: 12/7/2019 Attendance: 1908 Time: 6:35 pm
Officials: 1st Referee: Mara Wager, 2nd Referee: Chuck Fleet

Towson (29-3)

					Attack		S	et	Se	rve		Block		Defi	ense	Rec	
	Player	SP	K	E	TA	PCT	A	E	SA	SE	BS	BA	BE	DIG	BHE	RE	PTS
6	Wiers, Lydia	4	10	3	20	.350	0	0	0	0	0	1	0	0	0	0	10.5
9	Grassini, Silvia	4	11	3	22	.364	1	0	1	0	1	0	1	2	0	0	13.0
10	Goins, Asia	4	0	0	0	.000	1	0	0	0	0	0	0	11	0	0	0.0
12	Wonders, Marrisa	4	2	0	10	.200	41	0	1	0	0	0	0	9	0	0	3.0
16	Jarome, Emily	4	19	10	42	.214	1	0	0	1	0	0	0	7	0	3	19.0
19	Ertz, Annie	4	4	4	17	.000	1	0	1	0	0	0	1	13	0	4	5.0
2	Allen, Camryn	4	0	0	0	.000	5	0	1	1	0	0	0	11	0	4	1.0
11	Finckel, Olivia	4	11	5	30	.200	0	0	0	0	0	1	0	0	0	0	11.5
13	Bakodimou, Fay	2	0	3	3	-1.000	0	0	0	0	0	0	0	0	0	0	0.0
15	Spengler, Kristin	2	0	0	0	.000	3	0	0	0	0	0	0	0	0	0	0.0
1	Tomasevic, Marija	1	0	0	1	.000	0	0	0	0	0	0	0	0	0	0	0.0
	Totale	27	67	20	145	200	E-3	_	4	-	1	_	_	E2	_	11	£2 0

Set		K	E	TA	%
	1	18	9	44	.205
	2	13	6	28	.250
	3	11	7	37	.108
	4	15	6	36	.250
		67	20	140	200

Penn State (26-5)

					- 1	Attack		s	et	Se	rve		Block		Defe	ense	Rec	
	Player		SP	K	E	TA	PCT	A	E	SA	SE	BS	BA	BE	DIG	BHE	RE	PTS
9	Jonni Parker		4	19	2	38	.447	1	0	2	2	1	3	0	5	0	1	23.5
11	Tori Gorrell		4	12	2	26	.385	0	0	0	0	1	2	1	0	0	0	14.0
12	Keeton Holcomb		4	0	0	0	.000	0	0	0	0	0	0	0	4	0	2	0.0
13	Gabby Blossom		4	1	1	8	.000	47	0	1	0	0	2	1	11	0	0	3.0
16	Serena Gray		4	6	3	16	.188	0	0	2	1	1	6	0	2	0	0	12.0
23	Kaitlyn Hord		4	13	1	22	.545	0	0	0	0	0	2	0	1	0	0	14.0
1	Lauren Clark		4	5	3	17	.118	0	0	3	1	1	3	0	2	0	0	10.5
3	Kendall White		4	0	1	1	-1.000	4	0	0	0	0	0	0	14	0	0	0.0
8	Brooklynn Hill		4	0	0	0	.000	0	0	3	0	0	0	0	2	0	0	3.0
15	Jenna Hampton		4	0	0	0	.000	2	0	0	0	0	0	0	7	0	1	0.0
2	Emily Sciorra		1	0	0	0	.000	0	0	0	0	0	0	0	1	0	0	0.0
14	Kristin Krause		1	0	0	0	.000	0	0	0	0	0	0	0	0	0	0	0.0
	Totals		42	56	13	128	.336	54	0	11	4	4	18	2	49	0	4	80.0
Set	1	ĸ	E	T/	١		<u> </u>						1	2	3			Total
	1	13	5	3	5	.2	29 Tie	score	es.				4	2	1		3	15
	2	13	2	21	3	31	33 16	ad cha	nnae				2	2	0			۰

MATCH 32 - PENN STATE 3, CINCINNATI 2





Volleyball Box Score The Automated ScoreBook Cincinnati vs #11 Penn State (Dec 13, 2019 at Stanford, Calif.)

			Attack			Serve				Block						
#	Cincinnati	s	K	E	TA	Pct	Ast	SA	SE	RE	Dig	BS	BA	BE	ВН	Pts
5	MALLON, Maria	5	19	8	38	.289	0	1	1	3	15	0	0	0	0	20.0
7	CABARKAPA, Damjana	4	1	1	3	.000	0	0	0	0	1	0	1	1	0	1.5
12	FAUSKE, Karoline	5	5	5	15	.000	0	1	3	0	5	0	0	0	0	6.0
15	HECKENMUELLER, A	5	0	1	1	-1.000	52	0	1	0	7	0	0	0	0	0.0
21	OLIVER, Adria	5	7	4	15	.200	1	0	0	0	1	0	0	0	0	7.0
23	THOMPSON, Jordan	5	30	10	71	.282	2	0	1	0	3	0	0	0	0	30.0
1	WILLIAMS, Shannon	2	0	0	0	.000	0	0	0	0	0	0	0	0	0	0.0
2	FICKER, Kerstin	5	0	0	0	.000	0	1	2	0	1	0	0	0	0	1.0
3	CONNER, Mackenzie	5	0	0	0	.000	4	0	1	1	14	0	0	0	0	0.0
4	TZIARLI, Dimitra	5	0	0	1	.000	0	0	0	0	0	0	1	0	0	0.5
15 21	HECKENMUELLER, A OLIVER, Adria THOMPSON, Jordan WILLIAMS, Shannon FICKER, Kerstin CONNER, Mackenzie	5 5 5 2 5 5 5	7 30 0 0	10 0 0	1 15 71 0	-1.000 .200 .282 .000 .000	1 2 0	0 0 0 1	1 0 2 1	0 0 0	0 1 14	0 0 0 0	0 0 0 0	0 0 0 0 0	0 0 0 0 0	0 7 30 0 1

Team Attack By Set TOTAL TEAM BLOCKS: 1.0 | K E TA Pct Sideout Pct | 13 7 24 .250 17-21 80% | 10 6 30 .133 12-24 50% | 19 2 35 .486 18-24 75% | 10 9 31 .032 11-24 45% | 10 5 24 .208 8-15 53% |
 1
 2
 3
 4
 5
 Team Records:

 25
 17
 25
 12
 11
 27-7

 20
 25
 23
 25
 15
 27-5
 SET SCORES Cincinnati (2) Penn State (3)

				At	tack			Ser	rve			E	Block	۱ ۱		
#	Penn State	s	K	E	TA	Pct	Ast	SA	SE	RE	Dig	BS	ВА	BE	ВН	Pts
1	Lauren Clark	5	4	2	14	.143	0	0	2	0	2	0	2	0	0	5.0
9	Jonni Parker	5	17	3	41	.341	0	0	4	0	4	0	3	0	0	18.5
13	Gabby Blossom	5	5	0	7	.714	54	0	0	0	9	0	4	0	0	7.0
15	Jenna Hampton	5	0	0	0	.000	1	0	0	1	5	0	0	0	0	0.0
16	Serena Gray	5	14	0	20	.700	0	3	3	0	3	0	4	2	0	19.0
23	Kaitlyn Hord	5	9	2	18	.389	0	0	0	0	0	1	8	0	0	14.0
2	Emily Sciorra	2	0	0	0	.000	0	0	1	1	1	0	0	0	0	0.0
3	Kendall White	5	1	0	1	1.000	6	1	3	0	14	0	0	0	0	2.0
11	Tori Gorrell	5	15	1	27	.519	0	0	2	0	0	1	4	0	1	18.0
12	Keeton Holcomb	5	0	0	0	.000	2	0	0	1	5	0	0	0	0	0.0
14	Kristin Krause	2	0	0	0	.000	0	0	0	0	2	0	0	0	0	0.0
21	Macall Peed	2	0	0	0	.000	1	0	1	0	0	0	0	0	0	0.0
	Totals	5	65	8	128	.445	64	4	16	3	45	2	25	2	1	83.5

TOTAL TEAM BLOCKS: 14.5

Site: Stanford, Calif. (Maples Pavilion) Date: Dec 13, 2019 Attend: 2382 Time: 2:36 Referees: Sergio Gonzalez, Julie Voeck

MATCH 33 - STANFORD 3, PENN STATE O





Penn State (27-6) -vs- Stanford (28-4) 12/14/2019 at Stanford, Calif. (Maples Pavilion)

Site: Stanford, Calif. (Maples Pavilion)
Date: 12/14/2019 Attendance: 2946 Time: 7:03 pm
Officials: 1st Referee: Kevin Cull, 2nd Referee: Kaili Kimura

Set Scores	1	2	3
Penn State (0)	22	15	17
Stanford (3)	25	25	25

Penn State (27-6)

				,	ttack		S	et	Sei	ve		Block		Defe	ense	Rec	
	Player	SP	K	E	TA	PCT	A	E	SA	SE	BS	BA	BE	DIG	BHE	RE	PTS
9	Jonni Parker	3	10	6	28	.143	1	0	1	1	0	1	1	3	0	1	11.5
13	Gabby Blossom	3	2	0	4	.500	33	0	1	0	0	0	0	6	0	0	3.0
15	Jenna Hampton	3	0	0	0	.000	0	0	0	0	0	0	0	2	0	1	0.0
16	Serena Gray	3	7	0	13	.538	0	0	2	1	0	0	0	0	0	0	9.0
23	Kaitlyn Hord	3	6	1	16	.313	0	0	0	0	0	1	0	2	0	0	6.5
1	Lauren Clark	3	2	0	8	.250	0	0	0	2	0	0	0	0	0	0	2.0
3	Kendall White	3	0	0	0	.000	5	0	0	0	0	0	0	11	0	0	0.0
11	Tori Gorrell	3	13	1	18	.667	0	0	0	1	0	0	0	3	0	0	13.0
12	Keeton Holcomb	3	0	0	0	.000	0	0	0	0	0	0	0	2	0	3	0.0
22	Allyson Cathey	1	1	0	8	.125	0	0	0	0	0	0	0	1	0	0	1.0
2	Emily Sciorra	1	0	0	0	.000	0	0	0	0	0	0	0	0	0	0	0.0
14	Kristin Krause	1	0	0	0	.000	0	0	0	0	0	0	0	1	0	0	0.0
21	Macall Peed	1	0	0	0	.000	0	0	0	0	0	0	0	1	0	0	0.0
	Totals	31	41	8	95	.347	39	0	4	5	0	2	1	32	0	5	46.0


Set		ĸ	E	TA	%
	1	16	3	35	.371
	2	11	3	31	.258
	3	14	2	29	.414
		44	•	0.5	247

Stanford (28-4)

				,	Attack		- 54	et	Se	rve		BIOCK		Den	ense	Kec	
	Player	SP	K	E	TA	PCT	A	E	SA	SE	BS	BA	BE	DIG	BHE	RE	PTS
1	Gray, Jenna	3	1	0	4	.250	46	0	2	0	0	0	0	5	0	0	3.0
2	Plummer, Kathryn	3	24	2	43	.512	1	0	0	1	0	2	0	5	0	1	25.0
3	Campbell, Holly	3	8	0	11	.727	0	0	0	0	0	2	0	0	0	0	9.0
4	McClure, Meghan	3	4	1	7	.429	3	0	0	0	0	0	0	12	0	1	4.0
11	Formico, Kate	3	0	0	0	.000	0	0	0	2	0	0	0	4	0	2	0.0
15	Gates, Madeleine	3	11	0	15	.733	1	0	0	0	0	2	1	0	0	0	12.0
9	Hentz, Morgan	3	0	0	0	.000	2	0	1	1	0	0	0	14	0	0	1.0
12	Fitzmorris, Audriana	3	9	2	19	.368	1	0	0	0	0	3	0	0	0	0	10.5
21	Wilson, Sidney	3	0	0	0	.000	0	0	2	0	0	0	0	2	0	0	2.0
	Totals	27	57	5	99	.525	54	0	5	4	0	9	1	42	0	4	66.5

Set		K	E	TA	%		111	2	3	Total
	1	21	3	37	.486	Tie scores	2	1	1	4
	2	17	0	28	.607	Lead changes	1	1	0	2
	3	19	2	34	.500					
		57		- 00	525					

HISTORY AND RECORDS



NATIONAL CHAMPIONSHIPS, ALL-AMERICANS, RECORDS & RESULTS

INSIDE THE NUMBERS...

.842

All-Time Winning Percentage

1.350

Program Wins in 44 years

8

Atlantic 10 Conference Championships (1983-90)

17

Big Ten Conference Championships (1992, '93, '96, '97, '98, '99, 2003, '04, '05, '06, '07, '08, '09, '10, '12, '13, '17)

14

Big Ten Players of the Year

Big Ten Defensive Players of the Year

13

Big Ten Freshmen of the Year

66-3

Penn State's All-Time Record at Home in NCAA Tournament Matches, Including a 200-20 Mark in Individual Sets.

13

National Semifinal Appearances (1993, '94, '97, '98, '99, '07, '08, '09, '10, '12, '13, '14, '17)

10

NCAA National Final Appearances (1993, '97, '98, '99, 2007, '08, '09, '10, '13, '14)

NCAA National Championships (1999, 2007, '08, '09, '10, '13, '14)

50

Student-Athletes Earning 108 All-America Honors

NCAA Championship Most Outstanding Players

AVCA National Freshmen of the Year

AVCA DI National Players of the Year

YEAR-BY-YEAR ALL-TIME RESULTS

YEAR	HEAD COAC	H REC.	PCT.	CONFERENCE/NATIONAL FINISH
1976	Tom Tait	6-11-3	.375	N/A
1977	Tom Tait	25-18	.581	EAIAW Participant
1978	Tom Tait	20-14-1	.586	EAIAW Participant
1979	Russ Rose	32-9	.780	EAIAW Participant
1980	Russ Rose	34-11	.756	EAIAW & AIAW Participant
1981	Russ Rose	44-5	.898	NCAA regional semifinalist
1982	Russ Rose	26-15	.634	NCAA participant
1983	Russ Rose	36-10	.783	Atlantic 10 Champions/NCAA regional semifinalist
1984	Russ Rose	30-6	.833	Atlantic 10 Champions/NCAA regional semifinalist
1985	Russ Rose	31-5	.861	Atlantic 10 Champions/NCAA regional semifinalist
1986	Russ Rose	38-5	.884	Atlantic 10 Champions/NCAA regional semifinalist
1987	Russ Rose	27-9	.750	Atlantic 10 Champions/NCAA regional participant
1988	Russ Rose	36-4	.900	Atlantic 10 Champions/NCAA regional participant
1989	Russ Rose	34-7	.829	Atlantic 10 Champions/NCAA regional participant
1990	Russ Rose	44-1	.978	Atlantic 10 Champions/NCAA regional semifinalist
1991	Russ Rose	26-6	.813	NCAA regional semifinalist
1992	Russ Rose	28-4	.875	Big Ten Co-Champions/NCAA regional semifinalist
1993	Russ Rose	31-5	.861	Big Ten Champions/NCAA national runner-up
1994	Russ Rose	31-4	.886	NCAA national semifinalist
1995	Russ Rose	27-8	.771	NCAA regional semifinalist
1996	Russ Rose	31-3	.912	Big Ten Co-Champions/NCAA regional finalist
1997	Russ Rose	34-2	.944	Big Ten Co-Champions/NCAA national runner-up
1998	Russ Rose	35-1	.972	Big Ten Champions/NCAA national runner-up
1999	Russ Rose	36-1	.973	Big Ten Champions/NCAA national champions
2000	Russ Rose	30-6	.833	NCAA regional finalist
2001	Russ Rose	22-8	.733	NCAA second round
2002	Russ Rose	25-8	.758	NCAA second round
2003	Russ Rose	31-5	.861	Big Ten Champions/NCAA regional finalist
2004	Russ Rose	29-3	.906	Big Ten Champions/NCAA regional semifinalist
2005	Russ Rose	31-3	.912	Big Ten Champions/NCAA regional semifinalist
2006	Russ Rose	32-3	.914	Big Ten Champions/NCAA regional finalist
2007	Russ Rose	34-2	.944	Big Ten Champions/NCAA national champions
2008	Russ Rose	38-0	1.000	Big Ten Champions/NCAA national champions
2009	Russ Rose	38-0	1.000	Big Ten Champions/NCAA national champions
2010	Russ Rose	32-5	.865	Big Ten Champions/NCAA national champions
2011	Russ Rose	25-8	.848	NCAA regional semifinalist
2012	Russ Rose	33-3	.917	Big Ten Champions/NCAA national semifinalist
2013	Russ Rose	34-2	.944	Big Ten Champions/NCAA national champions
2014	Russ Rose	36-3	.923	NCAA National Champions
2015	Russ Rose	28-6	824	NCAA regional semifinals
2016	Russ Rose	24-10	.706	NCAA regional semifinals
2017	Russ Rose	33-2	.943	Big Ten Champions/NCAA national semifinalist
2018	Russ Rose	26-8	.765	NCAA regional finalist
2019	Russ Rose	27-6	.818	NCAA regional finalist
44 Yea	ars	1350-252-4	.842	25 conference titles, 7 National Championships

ALL-TIME NCAA TOURNAMENT RESULTS (104-32)

1981 1982 1983 1984 1985	THE III		donn i column		100	110 (10-1 CL)			
Paudic 1									
MINNESTOR 1,3-0 13-15,5-15,13-15 MINNESTOR 1,3-0 15-1,15-15 15-1, 15-15 15		,			,				
Microsophic	Pacific (1)	L, 3-2	10-15, 15-13, 15-10, 12-15, 13-15						
Pacific (1) Vis. 2 14-16, 15-5, 15-6, 15-7, 15, 15-12 Vis. 2 14-16, 15-5, 15-6, 15-7, 15, 15-12 Vis. 2 Vis	1982						• • •		
Page	at Nebraska	L, 3-0	13-15, 5-15, 13-15		,		` '		
PROVIDENCE M. 3-0 1-15, 1-14-16, 1-15-3 2000	1000	•	,				Oregon (21)	L, 3-1	25-21, 28-30, 22-25, 19-25
Section Sect		W 2 0	15 10 15 0 15 0	Stanford (10)	vv, 3-0	15-2, 15-10, 15-7	2013		
Seal Nowsteen Washer Was				2000			LIU BROOKLYN W	<i>I</i> , 3-0 25-	-21, 25-21, 25-14
A Newstorn M N 20 71-5, 15-9, 15-4, 15-15, 12-15 Colorado St. (1 W), 3-1 9-15, 15-11, 15-12, 15-7 Stanford (19) W 3-2 22-28, 29-28, 18-28, 15-11 1986 Colorado St. (1 W), 3-1 3-15, 15-15, 12-15 Colorado St. (1 W), 3-1 3-15, 15-15, 15-15 Colo	UCLA (2)	L, 3-0	1-15, 14-16, 11-15	J. MADISON	W, 3-0	15-12, 15-11, 15-7	UTAH W	<i>I</i> , 3-0 25-	-14, 25-15, 25-11
Pacific C 1,30	1984			WASH. STATE	W, 3-1	15-6, 15-7, 9-15, 15-3	Michigan St. (19) W	<i>I</i> , 3-1 22-	-25, 25-17, 25-17, 25-23
Seal Nebmaks L, 3-0 8-15, 7-15, 12-15 PEINFEILD W, 3-0 30-21, 30-24, 30-24 20-24				Colorado St. (11)W, 3-1	9-15, 15-11, 15-12, 15-7	Stanford (19) W	<i>I</i> , 3-2 22-	25, 25-22, 28-26, 18-25, 15-11
1986 1986 1987 1987 1988 1988 1988 1989	Pacific (3)	L, 3-0	4-15, 8-15, 12-15	at USC	L, 3-0	11-15, 9-15, 4-15	Washington (21) W	<i>I</i> , 3-0 25-	-14, 25-13, 25-16
Marting Mart	1985			2001			Wisconsin (21) W	<i>I</i> , 3-1 25-	-19, 26-24, 20-25, 25-23
WYOMING WOMING W. 34		L. 3-0	8-15, 7-15, 12-15		W 3-0	30-21 30-24 30-24	2014		
MYCHING W. 3-1 3-15, 15-2, 15-7, 15-4 2002 Section Sec		_,			,			W. 3-0	25-17, 25-10, 25-5
Analysis of the Part of the Common (a) and Part of the Common (b) (b) and part of the Common (c)		W 0 1	10 15 15 0 15 7 15 1		_,				
1997 1997 1998 1998 1998 1999 1990 1990 1990 1991 1990 1991 1991 1991 1992 1992 1992 1992 1993 1993 1993 1993 1993 1994 1994 1994 1994 1995 1994 1995 1996					W 0 0	00.00.00.10.00.00	UCLA (21)		
1987 1987 1987 2003 1989 2004 2005	at Nebraska	L, 3-2	7-15, 15-4, 16-14, 16-18, 9-15		,				
AP	1987			TEMPLE	L, 3-1	24-30, 26-30, 30-26, 23-30	, ,		
In Notice Dame 1, 3-1 13-15, 10-15, 16-14, 10-15 PirTSBURGH Kanasas K; (12) W, 3-1 25-03, 30-27, 30-21 30-21 40-Ward Marking (12) 12-10 22-25, 25-17, 12-5 20-10 20-	at Purdue	L, 3-0	4-15, 9-15, 15-17	2003					
A Note Dame L 3-1 13-15, 10-15, 16-14, 10-15 Finds (1/5) 13-15 13-15, 10-15, 16-14, 10-15 Finds (1/5) 13-15	1088			ROB. MORRIS	W, 3-0	30-10, 30-18, 30-11			
Rankas St. (1z) 1, 3		I 3_1	13-15 10-15 16-1/ 10-15	PITTSBURGH	W, 3-1	25-30, 33-31, 30-21, 30-21		W 2 0	05 16 05 9 05 17
Find tillinois 1,3-0 5-15, 9-15, 2-15 2004 22-25, 25-27, 16-25 2019 22-25, 25-27, 16-25 2019 22-25, 25-27, 16-25 2019 22-25, 25-27, 16-25 2019 22-25, 25-27, 16-25 2019 22-25, 25-27, 16-25 2019 22-25, 25-27, 16-25 2019 22-25, 25-27, 16-25 2019 22-25, 25-27, 16-25 2019 22-25, 25-27, 16-25 2019 22-25, 25-27, 16-25 2019 22-25, 25-27, 16-25 2019 22-25, 25-27, 16-25 2019 22-25, 25-27, 16-25 2019 22-25, 25-27, 16-25 2019 22-25, 25-27, 16-25 22-25, 25-27, 25-25 22-25, 25-27, 25-2		L, U-1	10-10, 10-10, 10-14, 10-15	Kansas St. (12)	W, 3-1	12-30, 30-27, 30-21, 31-29			
1990 1990 1990 1990 1990 1990 1990 1990 1990 1990 1990 1990 1990 1990 1990 1990 1990 1990 1991 1991 1991 1991 1991 1991 1991 1991 1991 1991 1991 1991 1991 1991 1991 1991 1991 1991 1991 1992	1989			Florida (12)	L, 3-0	21-30, 24-30, 16-30			
1990 1990 1991 1991 1992 1992 1993 1994 1993 1994	at Illinois	L, 3-0	5-15, 9-15, 2-15	2004			nawaii (24)	L, 3-0	22-25, 25-27, 16-25
PURDUE W. 3-0 15-8, 16-14, 15-4 MARYLAND W. 3-0 34-32, 30-27, 31-29 MARYLAND W. 3-0 34-32, 30-27, 31-29 MARYLAND W. 3-0 34-32, 30-27, 31-29 MARYLAND W. 3-0 34-32, 30-27, 31-39 MARYLAND W. 3-0 34-30, 30-27, 30-30 34 MARYLAND W. 3-0 34-30, 30-27, 30-30 34 MARYLAND W. 3-0 30-15, 30-10, 30-10 MISSINGHI W. 3-0 30-15, 30-10, 30-10 MISSINGHI W. 3-1 32-32,	1990				W 3 O	20 19 20 19 25 22	2016		
Wisconsin (4) Wisconsin (4) Wisconsin (5) Wisconsin (6) Wisconsin (6) Wisconsin (7) Wisconsin (7		W 3-0	15-8 16-14 15-4					W 2 0	25 9 25 16 25 9
A Nebraska Canal 12-15, 14-16, 15-10, 5-15 2005 2005 2005 2004 2005									
Second Colorado (b) Colorado (c)	` '	,		, ,	L, 3-1	24-30, 30-22, 23-30, 20-30			
COLDADO COLD		_, 0 .	12 10, 11 10, 10 10, 0 10				at Nebraska (23)	L, 3-2	20-20, 20-20, 24-20, 19-20, 0-10
Chio State (4) Chio State (5) Chio State (7) Chio							2017		
1992 1992 1993 1994 1995								W 3-1	25_10 22_25 25_15 25_16
1992 NOTRE DATE NOTRE DAT	Ohio State (4)	L, 3-2	15-13, 9-15, 15-11, 5-15, 11-15	TENNESSEE	L, 3-1	27-30, 30-14, 27-30, 31-33			
Note Dame (a) Note Dame (b) Note Dame (b) Note Dame (c) Note Dame (c	1992			2006				,	
Stanford (s) 1,3-0 13-15, 6-15, 13-15 HOFSTRA W,3-0 30-20, 30-12, 30-19 Nebraska (18) 1,3-2 18-25, 25-20, 26-24, 26-28, 11-15 1993 Numbers Num		W. 3-0	15-13. 15-8. 15-9		W. 3-0	30-16, 30-27, 30-15			
1993 N. ILLINOIS								,	
N. ILLINOIS W. 3-0 15-5, 15-8, 15-8 (Colorado (6) W. 3-0 15-5, 15-16, 11-14, 16-18, 15-8, 15-7 (Notre Dame) (6) W. 3-0 15-10, 15-12, 15-5, 15-12 (PVU (7) W. 3-1 15-13, 6-15, 16-14, 15-12 (PVU (7) W. 3-1 15-15, 15-15, 15-12 (PVU (7) W. 3-1 15-13, 15-15, 15-15 (PVU (7) W. 3-1 15-13, 15-15, 15-13 (PV) W. 3-1 15-13, 15-14, 15-15 (PV) W. 3-1 15-14, 15-15 (PV) W.	* *	,					Nebrasila (10)	L, 0 Z	10 20, 20 20, 20 24,20 20, 11 10
Colorado (6) (8) 4,3-2 9-15, 16-14, 16-18, 15-8, 15-7 Notre Dame (6) W,3-0 15-12, 15-5, 15-12 SEM (7) LBSU (7) L,3-1 13-15, 15-12, 11-15, 14-16 SPU (7) LBSU (7) L,3-1 13-15, 15-12, 11-15, 14-16 SPU (7) LBSU (7) L,3-1 13-15, 15-12, 11-15, 14-16 SPU (7) LBSU (7) L,3-1 13-15, 15-12, 11-15, 14-16 SPU (7) LBSU (7) L,3-1 13-15, 15-12, 11-15, 14-16 SPU (7) LBSU (7) LB		W 0 0	15 5 45 0 45 0	, ,			2018		
Notre Dame (6) W, 3-0 15-12, 15-5, 15-12 SIENA W, 3-0 30-19, 30-11, 30-14 Washington (26) W, 3-0 25-12, 25-20, 25-16 BYU (7) W, 3-1 15-13, 6-15, 16-14, 15-12 ALBANY W, 3-0 30-15, 30-18, 30-18 BYU W, 3-0 30-15, 30-18 BYU W, 3-0 30-23, 30-25, 30-16 BYU W, 3-0 15-4, 15-5, 15-5 BYU W, 3-0 15-8, 15-1, 15-5 BYU W, 3-0 15-4, 15-1, 15-5 BYU W, 3-0 15-4, 15-1, 15-5 BYU W, 3-0 15-6, 15-12, 15-10 BYU W, 3-0 15-6, 15-15, 15-15 BYU W, 3-0 15-6, 15-16, 15-10 BYU W, 3-0 15-6, 15-6, 15-7, 15				• ,	_,	2. 33, 2. 33, 33 23, 23 33		W 3-0	25-9 25-9 25-8
BYU (7) L3 1 15-13, 6-15, 16-14, 15-12 ALBANY (N. 3-0 30-15, 30-18, 30-18 BYU (N. 3-0 30-23, 30-15, 30-18 BYU (N. 3-0 30-23, 30-13, 30-18 BYU (N. 3-0 15-4, 15-6, 15-2 BYU (N. 3-0 15-4, 15-6, 15-2 BYU (N. 3-0 15-4, 15-8, 15-15 BYU (N. 3-0 15-4, 15-8, 15-15 BYU (N. 3-0 15-4, 15-15, 15-10 BYU (N. 3-0 15-4, 15-10 BYU (N. 3-0 15-4, 15-10 BYU (N. 3-0 15-11, 15-12, 15-11 BYU (N. 3-0 15-11, 15-12, 15-11 BYU (N. 3-0 15-11, 15-1	` '								
LIBSU (7) L, 3-1 13-15, 15-12, 11-15, 14-16 MICHIGAN W, 3-0 30-15, 30-18, 30-18 BYU W, 3-0 30-15, 30-15, 30-18 BYU W, 3-0 15-11, 15-19, 15-8 BYU W, 3-0 15-5, 15-5 BYU W, 3-0 15-15, 15-10, 15-13 BYU M, 3-0 15-14, 15-5 BYU W, 3-0 15-15, 15-11, 15-5 BYU W, 3-0 15-5, 15-1, 15-5 BYU W, 3-0 15-5, 15-8, 15-2 BYU W, 3-0 15-5, 15-8, 15-2 BYU W, 3-0 15-5, 15-8, 15-2 BYU W, 3-0 15-1, 15-15, 15-10 BUCKNELL BUCKNEL BUCKNE								,	
1994 1994 1994 15-8, 15-5, 18-16 15-1, 15-19 15-8, 15-5, 18-16 15-1, 15-9, 15-8 15-1, 15-19 15-8, 15-5, 15-5 15-1, 15-5 15-10, 15-13 15-1, 15-8, 15-5, 15-5 15-1, 15-5, 15-5 15-1, 15-5, 15-5 15-1, 15-5, 15-5 15-1, 15-5, 15-5 15-1, 15-6, 15-2 15-3, 15-5, 15-5 15-1, 15-5, 15-5 15-1, 15-6, 15-5 15-1, 15-5 15-1, 15-5, 15-5 15-1, 15-5, 15-5 15-1, 15-5, 15-5 15-1, 15-					,				
SALL STATE Notro Dame (4) W3-0 15-4, 15-6, 15-2 15-14, 15-9, 15-8 15-2, 15-15 15-3, 4-15, 9-15, 15-5 15-5 15-5 15-5 15-5 15-5 15-6 15-2 15-4, 15-5 15-5 15-5 15-6 15-2 15-4, 15-5 15-5 15-5 15-6 15-2 15-4 15-4 15-5 15-5 15-5 15-6 15-2 15-4	LBSU (7)	L, 3-1	13-15, 15-12, 11-15, 14-16				at otamora (20)	L, 0 1	10 20, 20 20, 20 20, 20 10
California (14) W. 3-0 15-8, 15-5, 18-16 Stanford (14) W. 3-0 30-28, 30-25, 30-25, 30-16 At Nebraska UCLA (8) L. 3-2 15-3, 4-15, 9-15, 15-5, 11-15 YALE W. 3-0 25-14, 25-15, 25-15 YALE W. 3-0 25-14, 25-19 YALE W. 3-0 25-14, 25-15, 25-15 YALE W. 3-0 25-14, 25-15, 25-16 YALE W. 3-0 25-14, 25-15, 25-15 YALE W. 3-0 25-14, 25-19 YALE YAL	1994						2019		
Note Dame (4) W, 3-0 15-4, 15-6, 15-2 20 2008 UCLA (8) U	BALL STATE	W, 3-0	15-8, 15-5, 18-16		,			W. 3-0	25-21, 25-20, 25-19
Act Nebraska U. Cl.A (8)	Notre Dame (4)	W, 3-0	15-4, 15-6, 15-2	Stanford (14)	VV, 3-2	30-25, 30-26, 23-30, 19-30, 15-8		,	
UCLA (8)		W, 3-1	12-15, 15-11, 15-9, 15-8	2008					
GA TECH at Nebraska L, 3-1 7-15, 6-15, 15-5 CALIFORNIA W, 3-0 25-17, 25-12, 25-19 W, 3-0 25-21, 25-17 Nebraska (15) Stanford (15) W, 3-0 15-7, 15-10, 15-13 Wsconsin (4) W, 3-0 15-7, 15-10, 15-13 Wsconsin (4) W, 3-0 15-17, 15-8, 13-15, 15-9, 18-20 BINGHAMTON PENN W, 3-0 25-12, 25-18, 25-12 CALIFORNIA W, 3-0 15-13, 15-15, 15-8, 13-15, 15-9, 18-20 BINGHAMTON PENN W, 3-0 25-12, 25-13, 25-14 PENN W, 3-0 15-8, 15-7, 15-4 CALIFORNIA W, 3-0 25-12, 25-13, 25-14 PENN W, 3-0 15-12, 15-10 PENN W, 3-0 15-13, 15-12, 15-10 PENN W, 3-0 15-12, 15-10 PENN W, 3-0 15-12, 15-13 PENN W, 3-0 15-12, 15-15 PENN W, 3-0 15-12, 15-10 PENN W, 3-0 15-13, 15-15, 15-2, 15-10 PENN W, 3-0 15-12, 15-10 PENN W, 3-0 15-13, 15-14, 15-5 PENN W, 3-0 15-12, 15-10 PENN W, 3-0 15-12, 15-11 PENN W, 3-0 15-12, 15-13, 16-14, 12-15 PENN W, 3-0 15-12, 15-11, 15-8, 8-15, 15-11 PENN W, 3-0 15-12, 15-11, 15-8, 8-15, 15-11 PENN W, 3-0 15-12, 15-11, 15-8, 8-15, 15-11 PENN W, 3-0 15-12, 15-13, 16-14, 12-15 PENN W, 3-0 15-12, 15-11, 15-8, 8-15, 15-11 PENN W, 3-1 15-6, 15-7, 9-15, 15-3	UCLA (8)	L, 3-2	15-3, 4-15, 9-15, 15-5, 11-15	LIU BROOKLYN	W, 3-0	25-14, 25-15, 25-15		,	
GA TECH at Nebraska L, 3-1 7-15, 6-15, 15-5	1005			YALE	W, 3-0	25-18, 25-11, 25-12		L, 3-0	22-25, 15-25, 17-25
at Nebraska L, 3-1 7-15, 6-15, 16-14, 2-15 CALIFORNIA Nebraska (15) Ng. 25-21, 25-21 25-17 Nebraska (15) Ng. 25-20, 26-24, 25-23 25-17, 25-18, 15-25, 22-25, 15-11 Nebraska (15) Ng. 3-0 15-11, 15-5, 15-5 Ng. 3-0 15-11, 15-5, 15-5 Ng. 3-0 15-11, 15-5, 15-5 Ng. 3-0 15-11, 15-12, 15-10 Ng. 3-0 Ng. 3-15-11, 15-15 Ng. 3-15, 15-11 Ng. 3-15, 15-11 Ng. 3-15, 15-13, 16-14, 12-15 Ng. 3-15, 10-15, 15-13, 16-14, 12-15 Ng. 3-15, 15-14, 15-5 Ng. 3-15, 15-13, 16-14, 12-15 Ng. 3-15, 1		W 3-0	15-8 15-5 15-5	W. MICHIGAN	W, 3-0	25-17, 25-12, 25-19	,		
Nebraska (15) Stanford (15) W, 3-2 25-17, 25-18, 15-25, 22-25, 15-11 Stanford (15) W, 3-0 25-20, 26-24, 25-23 Misconsin (4) at Nebraska L, 3-2 12-15, 15-8, 13-15, 15-9, 18-20 BINGHAMTON PENN W, 3-0 25-20, 25-17, 25-16 PENN W, 3-0 25-9, 25-13, 25-14 PENN W, 3-0 25-20, 25-17, 25-16 PENN W, 3-0 25-9, 25-13, 25-14 PENN W, 3-0 25-20, 25-17, 25-16 PENN W, 3-0 25-9, 25-13, 25-14 PENN W, 3-0 25-9, 25-18, 25-17 PENN W, 3-0 25-12, 25-18, 25-21 California (16) W, 3-0 25-12, 25-18, 25-17 BYU W, 3-0 15-4, 15-4, 15-10 Hawai'i (17) W, 3-1 23-25, 25-18, 25-17, 25-22 OHIO STATE W, 3-0 15-12, 15-10 Texas (17) W, 3-1 23-25, 25-18, 25-17, 25-18 BYU W, 3-0 15-11, 15-12, 15-13 Stanford (9) L, 3-2 10-15, 6-15, 15-2, 17-15, 9-15 BUCKNELL W, 3-0 15-5, 15-1, 15-5 CLEMSON W, 3-0 15-5, 15-8, 15-2 BYU W, 3-0 15-5, 15-8, 15-2 California (18) W, 3-0 25-22, 25-23, 25-21, 15-13 DUKE W, 3-1 25-19, 25-15 DUKE W, 3-1 25-19, 25-15 DUKE W, 3-1 25-19, 25-18, 23-25, 25-17 LOUISVILLE W, 3-0 15-5, 15-8, 15-2 BYU W, 3-1 15-11, 15-5 DUKE W, 3-1 25-19, 25-18, 23-25, 25-17 LOUISVILLE W, 3-1 15-11, 15-8, 8-15, 15-11 LBSU (7) L, 3-2 3-15, 10-15, 15-13, 16-14, 12-15 DUKE W, 3-1 15-11, 15-7 DELAWARE W, 3-1 15-12, 15-13 BYD W, 3-1 15-11, 15-8, 8-15, 15-11 LBSU (7) L, 3-2 3-15, 10-15, 15-13, 16-14, 12-15 DELAWARE W, 3-1 15-16, 7-7, 9-15, 15-3				CALIFORNIA	W, 3-0	25-21, 25-21 25-17			
GA TECH W; 3-0 15-7, 15-10, 15-13 W; 3-0 15-11, 15-5, 15-5 BillingHamton penns (14) w; 3-0 15-11, 15-5, 15-5 BillingHamton penns (17) w; 3-0 15-11, 15-5, 15-10 BillingHamton penns (17) w; 3-0 15-11, 15-12, 15-10 BillingHamton penns (18) w; 3-0 15-11, 15-12, 15-10 BillingHamton penns (18) w; 3-0 15-11, 15-12, 15-13 BillingHamton penns (18) w; 3-0 15-12, 15-10 BillingHamton penns (18) w; 3-0 15-13, 15-11, 15-12, 15-13 BillingHamton penns (18) w; 3-0 15-13, 15-13, 15-13, 15-14 BillingHamton penns (18) w; 3-0 15-13, 15-13, 15-13, 15-14 BillingHamton penns (18) w; 3-0 15-13, 15-13, 15-13, 15-14 BillingHamton penns (18) w; 3-0 15-13, 15-13, 15-13, 15-14, 12-15 BillingHamton penns (18) w; 3-0 15-13, 15-13, 15-13, 15-14 BillingHamton penns (18) w; 3-0 15-13, 15-13, 15-13, 15-14, 12-15 BillingHamton penns (18) w; 3-0 15-13, 15-13, 15-13, 15-14, 12-15 BillingHamton penns (18) w; 3-0 15-12, 15-13, 15-13, 15-13, 15-14 BillingHamton penns (18) w; 3-0 15-12, 15-13, 15-13, 15-14 BillingHamton penns (18) w; 3-0 15-12, 15-13, 15-13, 15-13, 15-14, 12-15 BillingHamton penns (18) w; 3-0 15-12, 15-13, 15-13, 15-14, 12-15 BillingHamton penns (18) w; 3-0 15-12, 15-11, 15-7 BillingHamton penns (18) w; 3-0 15-12, 15-13, 15-13, 15-13, 15-14 BillingHamton penns (18) w; 3-0 15-12, 15-13, 15-13, 15-13, 15-14, 12-15 BillingHamton penns (18) w; 3-0 15-12, 15-13, 15-13, 15-14 BillingHamton penns (18) w; 3-0 15-12, 15-13, 15-13, 15-14 BillingHamton penns (18) w; 3-0 15-12, 15-13, 15-13, 15-13, 15-14 BillingHamton penns (18) w; 3-0 15-12, 15-13, 15-13, 15-14 BillingHamton penns (18) w; 3-0 15-12, 15-13, 15-13, 15-13, 15-14 BillingHamton penns (18) w; 3-0 15-13, 15-13, 15-13, 15-13, 15-13		_,	,,	Nebraska (15)	W, 3-2	25-17, 25-18, 15-25, 22-25, 15-11			
Wisconsin (4) W, 3-0 15-11, 15-5, 15-5		\A\	45.7.45.40.45.40	Stanford (15)	W, 3-0	25-20, 26-24, 25-23			
Millinois W, 3-0 15-11, 15-15, 15-9, 18-20 BINGHAMTON PENN W, 3-0 25-9, 25-13, 25-14 PENN PENN W, 3-0 25-20, 25-17, 25-16 PIorida (16) W, 3-0 15-4, 15-4, 15-10 Hawaiii (17) W, 3-1 23-25, 25-18, 25-21, 15-13 Piorida (9) W, 3-0 15-11, 15-12, 15-13 Piorida (9) W, 3-0 15-15, 15-1, 15-5 Piorida (16) W, 3-0 25-12, 25-18, 25-15 Piorida (16) W, 3-0 25-12, 25-18, 25-15 Piorida (16) W, 3-0 25-12, 25-18, 25-15 Piorida (16) W, 3-0 25-12, 25-18, 25-15, 25-18 Piorida (16) W, 3-0 25-12, 25-18, 25-15, 25-18 Piorida (16) W, 3-0 25-22, 25-23, 25-21, 15-13 Piorida (16) W, 3-0 25-12, 25-18, 25-15 Piorida (16) W, 3-0 25-12, 25-18, 25-15 Piorida (16) W, 3-0 25-12, 25-19, 25-15 Piorida (16) W, 3-0 25-22, 25-23, 25-21, 15-13 Piorida (16) W, 3-0 25-12, 25-19, 25-15 Piorida (16) W, 3-0 25-22, 25-23, 25-21, 15-13 Piorida (16) W, 3-0 25-12, 25-19, 25-15 Piorida (16) W, 3-0 25-12, 25-19, 25-15 Piorida (16) W, 3-0 25-22, 25-23, 25-21, 15-13 Piorida (16) W, 3-0 25-22, 25-23, 25-23, 25-21, 15-13 Piorida (16) W, 3-0 25-22, 25-23, 25-23, 25-23, 25-15 Piorida (16) W, 3-0 25-22, 25-22, 25-23, 25-15 Piorida (16) W, 3-0 25-12, 25-13, 25-15 Piorida (16) W, 3-0 25-12, 25-13, 25-15 Piorida (16) W, 3-0 25-12, 25-13, 25-15 Piorida (16) W, 3-0 25-20, 27-25, 25-20 Piorida (16) W, 3-0 25-20, 27-25,				2009					
PENN W, 3-0 25-20, 25-17, 25-16 1997 N. ILLINOIS W, 3-0 15-8, 15-7, 15-4 OHIO STATE BYU W, 3-0 15-0, 15-12, 15-10 Florida (9) W, 3-0 15-11, 15-12, 15-13 Stanford (9) L, 3-2 10-15, 6-15, 15-2, 17-15, 9-15 BUCKNELL W, 3-0 15-5, 15-1, 15-5 CLEMSON W, 3-0 15-2, 15-11, 15-5 LOUISVILLE BYU W, 3-0 18-16, 15-2, 15-10 Nebraska (7) W, 3-1 15-11, 15-18, 8-15, 15-11 LBSU (7) LBSU (7) PENN W, 3-0 25-20, 25-17, 25-16 Florida (16) W, 3-0 25-18, 25-21 Florida (16) W, 3-0 25-18, 25-15, 25-18 Florida (16) W, 3-0 25-25, 25-18, 25-15, 25-18 PENN W, 3-0 25-18, 25-21 Florida (16) W, 3-0 25-18, 25-15, 25-18 PENN W, 3-0 25-18, 25-21 Florida (16) W, 3-0 25-18, 25-15, 25-18 PENN W, 3-0 25-12, 25-16 Florida (16) W, 3-0 25-18, 25-15, 25-18 PENN W, 3-0 25-12, 25-16 Florida (16) W, 3-0 25-18, 25-15, 25-18 PENN W, 3-0 25-18, 25-21 Florida (16) W, 3-0 25-18, 25-15, 25-18 PENN W, 3-0 25-12, 25-16 Florida (16) W, 3-0 25-18, 25-15, 25-18 PENN W, 3-0 25-18, 25-21 PENN W, 3-0 25-18, 25-15 PENN W, 3-0 25-18, 25-15, 25-18 PENN W, 3-0 25-18, 25-15 PENN W, 3-0 25-18, 25-15, 25-18 PENN W, 3-0 25-18, 25-15 PENN W, 3-0 25-18, 25-15, 25-18 PENN W, 3-0 25-18, 25-15 PENN W, 3-0 25-18, 25-15, 25-18 PENN W, 3-0 25-18, 25-15 PENN W, 3-0 25-18, 25-15, 25-18 PENN W, 3-0 25-18, 25-15 PENN W, 3-0 25-18, 25-15, 25-18 PENN W, 3-0 25-18, 25-15 PENN W, 3-0 25-18, 25-15 PENN W, 3-0 25-18, 25-15, 25-18 PENN W, 3-0 25-18, 25-15 PEN W, 3-0 25-18, 25-15 PENN W, 3-0 25-18, 25-15 PEN W, 3-0 25-18	` '				W. 3-0	25-9 25-13 25-14			
1997 N. ILLINOIS W, 3-0 15-8, 15-7, 15-4 OHIO STATE BYU W, 3-0 15-0, 15-12, 15-10 Florida (9) W, 3-0 15-11, 15-12, 15-13 Stanford (9) L, 3-2 10-15, 6-15, 15-2, 15-15 BUCKNELL W, 3-0 15-5, 15-1, 15-5 CLEMSON W, 3-0 15-5, 15-1, 15-5 LOUISVILLE W, 3-0 15-15, 15-15, 15-15 BYU W, 3-1 15-11, 15-8, 8-15, 15-11 LBSU (7) Florida (16) W, 3-0 25-12, 25-18, 25-21 W, 3-0 25-12, 25-18, 25-17, 25-22 Hawai'i (17) W, 3-1 23-25, 25-18, 25-15, 25-18 W, 3-0 25-25, 25-23, 25-21, 15-13 2010 NIAGARA W, 3-0 25-12, 25-19, 25-15 VA. TECH W, 3-0 25-22, 25-22, 25-13 OKLAHOMA W, 3-0 25-22, 25-23, 25-25 DUKE W, 3-0 15-5, 15-8, 15-2 BYU W, 3-0 15-5, 15-8, 15-2 BYU W, 3-0 15-11, 15-8, 8-15, 15-11 LBSU (7) Nebraska (7) L, 3-2 3-15, 10-15, 15-13, 16-14, 12-15 DIAMARE W, 3-0 15-12, 15-11, 15-7 DELAWARE W, 3-1 15-6, 15-7, 9-15, 15-3	at Nebraska	L, 3-2	12-15, 15-8, 13-15, 15-9, 18-20						
N. ILLINOIS W, 3-0 15-8, 15-7, 15-4 California (16) W, 3-0 25-18, 25-17, 25-22 OHIO STATE W, 3-0 15-4, 15-4, 15-10 Hawai'i (17) W, 3-1 23-25, 25-18, 25-15, 25-18 BYU W, 3-0 15-0, 15-12, 15-10 Texas (17) W, 3-2 22-25, 20-25, 25-23, 25-21, 15-13 Florida (9) W, 3-0 15-11, 15-12, 15-13 Stanford (9) L, 3-2 10-15, 6-15, 15-2, 17-15, 9-15 BUCKNELL W, 3-0 15-5, 15-1, 15-5 OKLAHOMA W, 3-0 25-22, 25-22, 25-13 BUCKNELL W, 3-0 15-2, 15-11, 15-5 DUKE W, 3-0 15-2, 15-11, 15-5 DUKE W, 3-0 15-2, 15-10 Nebraska (7) W, 3-1 15-11, 15-8, 8-15, 15-11 LBSU (7) W, 3-1 15-11, 15-8, 8-15, 15-11 LBSU (7) W, 3-0 15-4, 15-15, 15-14 (17) W, 3-0 25-18, 25-17, 25-22 DHAWAIT (17) W, 3-1 23-25, 25-18, 25-15, 25-18 DUK W, 3-0 25-25, 25-23, 25-21, 15-13 DUK W, 3-0 25-12, 25-19, 25-15 DUK W, 3-0 25-22, 25-23, 25-21 California (18) W, 3-0 25-13, 25-13, 25-22 California (18) W, 3-0 25-20, 27-25, 25-20 Nebraska (7) W, 3-1 15-11, 15-8, 8-15, 15-11 LBSU (7) L, 3-2 3-15, 10-15, 15-13, 16-14, 12-15 DELAWARE W, 3-1 15-6, 15-7, 9-15, 15-3	1997								
OHIO STATE W, 3-0 15-4, 15-4, 15-10 Hawai'i (17) W, 3-1 23-25, 25-18, 25-15, 25-18 BYU W, 3-0 15-0, 15-12, 15-10 Texas (17) W, 3-2 Florida (9) W, 3-0 15-11, 15-12, 15-13 Stanford (9) L, 3-2 10-15, 6-15, 15-2, 17-15, 9-15 BUCKNELL W, 3-0 15-5, 15-1, 15-5 OKLAHOMA W, 3-0 25-22, 25-23, 25-15 BUCKNELL W, 3-0 15-2, 15-11, 15-5 DUKE W, 3-0 15-2, 15-11, 15-5 DUKE W, 3-0 15-2, 15-11, 15-8, 15-2 Texas (18) W, 3-0 25-20, 27-25, 25-20 Nebraska (7) W, 3-1 15-11, 15-8, 8-15, 15-11 LBSU (7) W, 3-0 15-4, 15-10 Hawai'i (17) W, 3-1 23-25, 25-18, 25-15, 25-18 UW, 3-0 15-10, 15-13, 16-14, 12-15 BYU W, 3-0 15-5, 15-8, 15-2 Texas (18) W, 3-0 25-13, 25-13, 25-22 California (18) W, 3-0 25-20, 27-25, 25-20 Nebraska (7) L, 3-2 3-15, 10-15, 15-13, 16-14, 12-15 LBSU (7) W, 3-1 15-11, 15-8, 8-15, 15-11 LBSU (7) L, 3-2 3-15, 10-15, 15-13, 16-14, 12-15 BYU W, 3-0 15-2, 15-10 Figure W, 3-0 15-12, 15-11, 15-7 DELAWARE W, 3-1 15-6, 15-7, 9-15, 15-3	N. ILLINOIS	W. 3-0	15-8, 15-7, 15-4	, ,					
BYU W, 3-0 15-0, 15-12, 15-10 Florida (9) W, 3-0 15-11, 15-12, 15-13 Stanford (9) L, 3-2 10-15, 6-15, 15-2, 17-15, 9-15 BUCKNELL W, 3-0 15-5, 15-1, 15-5 CLEMSON W, 3-0 15-5, 15-8, 15-2 BYU W, 3-0 15-5, 15-8, 15-2 BYU W, 3-0 18-16, 15-2, 15-10 Nebraska (7) W, 3-1 15-11, 15-8, 8-15, 15-11 LBSU (7) BY W, 3-0 15-0, 15-10, 15-10 Texas (17) W, 3-2 22-25, 25-23, 25-21, 15-13 BOCK (17) W, 3-2 22-25, 20-25, 25-23, 25-21, 15-13 BOCK (18) W, 3-0 25-22, 25-13 BOCK (18) W, 3-0 25-22, 25-23, 25-15 BYU W, 3-0 15-5, 15-8, 15-2 BYU W, 3-0 18-16, 15-2, 15-10 Nebraska (7) W, 3-1 15-11, 15-8, 8-15, 15-11 LIBERTY W, 3-0 15-12, 15-11, 15-7 DELAWARE W, 3-1 15-12, 15-13, 16-14, 12-15				, ,					
Florida (9) W, 3-0 15-11, 15-12, 15-13 2010 Stanford (9) L, 3-2 10-15, 6-15, 15-2, 17-15, 9-15 1998 VA. TECH W, 3-0 25-22, 25-22, 25-13 OKLAHOMA W, 3-0 25-22, 25-23, 25-15 CLEMSON W, 3-0 15-2, 15-11, 15-5 OKLAHOMA W, 3-0 25-23, 25-23, 25-15 CUISVILLE W, 3-0 15-5, 15-8, 15-2 Texas (18) W, 3-0 25-13, 25-13, 25-22 EYU W, 3-0 18-16, 15-2, 15-10 California (18) W, 3-0 25-20, 27-25, 25-20 Nebraska (7) W, 3-1 15-11, 15-8, 8-15, 15-11 LBSU (7) L, 3-2 3-15, 10-15, 15-13, 16-14, 12-15 UIBERTY W, 3-0 15-12, 15-11, 15-7 DELAWARE W, 3-1 15-6, 15-7, 9-15, 15-3				, ,					
Stanford (9) L, 3-2 10-15, 6-15, 15-2, 17-15, 9-15 1998 BUCKNELL W, 3-0 15-5, 15-1, 15-5 VA. TECH W, 3-0 25-22, 25-13 VA. TECH W, 3-0 25-23, 25-23, 25-15 VA. TECH W, 3-0 25-23, 25-23, 25-15 VA. TECH W, 3-0 25-23, 25-23, 25-15 VA. TECH W, 3-0 25-23, 25-25, 25-17 VA. TECH W, 3-0 25-23, 25-15 VA. TECH W, 3-				` '	,				
Stanford (9) L, 3-2 10-15, 6-15, 15-2, 17-15, 9-15 1998 BUCKNELL W, 3-0 15-5, 15-1, 15-5 CLEMSON W, 3-0 15-2, 15-11, 15-5 DUKE W, 3-0 15-2, 15-11, 15-8, 15-2 BYU W, 3-0 18-16, 15-2, 15-10 Nebraska (7) L, 3-2 Nebraska (7) L, 3-2 Stanford (9) L, 3-2 VA. TECH W, 3-0 25-12, 25-19, 25-15 VA. TECH W, 3-0 25-22, 25-22, 25-13 DUKE W, 3-0 25-13, 25-18, 23-25, 25-17 Texas (18) W, 3-0 25-13, 25-13, 25-22 California (18) W, 3-0 25-20, 27-25, 25-20 California (18) W, 3-0 25-20, 27-25, 25-20 Nebraska (7) L, 3-2 Stanford (9) L, 3-2 VA. TECH W, 3-0 25-12, 25-19, 25-15 VA. TECH W, 3-0 25-22, 25-22, 25-15 California (18) W, 3-0 25-12, 25-19, 25-15 VA. TECH W, 3-0 25-22, 25-22, 25-15 California (18) W, 3-0 25-20, 27-25, 25-20 VA. TECH W, 3-0 25-12, 25-19, 25-15 VA. TECH W, 3-0 25-12, 25-19, 25-15 VA. TECH W, 3-0 25-22, 25-22, 25-15 California (18) W, 3-0 25-12, 25-19, 25-15 VA. TECH W, 3-0 25-22, 25-22, 25-15 VA. TECH W, 3-0 25-12, 25-19, 25-15 VA. TECH V, 3-0 25-12, 25-19, 25-15 VA. TECH VA. TE	. ,			2010					
1998 BUCKNELL W, 3-0 15-5, 15-1, 15-5 OKLAHOMA W, 3-0 25-22, 25-23, 25-13 CLEMSON W, 3-0 15-2, 15-11, 15-5 DUKE W, 3-1 25-19, 25-18, 23-25, 25-17 LOUISVILLE W, 3-0 15-5, 15-8, 15-2 Texas (18) W, 3-0 25-13, 25-13, 25-22 BYU W, 3-0 18-16, 15-2, 15-10 California (18) W, 3-0 25-20, 27-25, 25-20 Nebraska (7) W, 3-1 15-11, 15-8, 8-15, 15-11 LBSU (7) L, 3-2 3-15, 10-15, 15-13, 16-14, 12-15 DELAWARE W, 3-1 15-6, 15-7, 9-15, 15-3	Stanford (9)	L, 3-2	10-15, 6-15, 15-2, 17-15, 9-15	NIAGARA	W, 3-0	25-12, 25-19, 25-15			
CLEMSON W, 3-0 15-2, 15-11, 15-5 DUKE W, 3-1 25-19, 25-18, 23-25, 25-17 LOUISVILLE W, 3-0 15-5, 15-8, 15-2 Texas (18) W, 3-0 25-13, 25-13, 25-22 BYU W, 3-0 18-16, 15-2, 15-10 California (18) W, 3-0 25-20, 27-25, 25-20 Nebraska (7) W, 3-1 15-11, 15-8, 8-15, 15-11 LBSU (7) L, 3-2 3-15, 10-15, 15-13, 16-14, 12-15 DUKE W, 3-1 25-19, 25-18, 23-25, 25-17 Texas (18) W, 3-0 25-20, 27-25, 25-20 2011 LIBERTY W, 3-0 15-12, 15-11, 15-7 DELAWARE W, 3-1 15-6, 15-7, 9-15, 15-3	1998			VA. TECH	W, 3-0	25-22, 25-22, 25-13			
CLEMSON W, 3-0 15-2, 15-11, 15-5 DUKE W, 3-1 25-19, 25-18, 23-25, 25-17 LOUISVILLE W, 3-0 15-5, 15-8, 15-2 Texas (18) W, 3-0 25-13, 25-13, 25-22 BYU W, 3-0 18-16, 15-2, 15-10 California (18) W, 3-0 25-20, 27-25, 25-20 Nebraska (7) W, 3-1 15-11, 15-8, 8-15, 15-11 LBSU (7) L, 3-2 3-15, 10-15, 15-13, 16-14, 12-15 DUKE W, 3-1 25-19, 25-18, 23-25, 25-17 Texas (18) W, 3-0 25-13, 25-13, 25-22 California (18) W, 3-0 25-20, 27-25, 25-20 2011 LIBERTY W, 3-0 15-12, 15-11, 15-7 DELAWARE W, 3-1 15-6, 15-7, 9-15, 15-3	BUCKNELL	W, 3-0	15-5, 15-1, 15-5	OKLAHOMA	W, 3-0	25-23, 25-23, 25-15			
BYU W, 3-0 18-16, 15-2, 15-10 California (18) W, 3-0 25-20, 27-25, 25-20 Nebraska (7) W, 3-1 15-11, 15-8, 8-15, 15-11 LBSU (7) L, 3-2 3-15, 10-15, 15-13, 16-14, 12-15 LIBERTY W, 3-0 15-12, 15-11, 15-7 DELAWARE W, 3-1 15-6, 15-7, 9-15, 15-3	CLEMSON	W, 3-0	15-2, 15-11, 15-5	DUKE	W, 3-1	25-19, 25-18, 23-25, 25-17			
Nebraska (7) W, 3-1 15-11, 15-8, 8-15, 15-11 2011 LBSU (7) L, 3-2 3-15, 10-15, 15-13, 16-14, 12-15 LIBERTY W, 3-0 15-12, 15-11, 15-7 DELAWARE W, 3-1 15-6, 15-7, 9-15, 15-3	LOUISVILLE	W, 3-0	15-5, 15-8, 15-2	Texas (18)	W, 3-0	25-13, 25-13, 25-22			
LBSU (7) L, 3-2 3-15, 10-15, 15-13, 16-14, 12-15 LIBERTY W, 3-0 15-12, 15-11, 15-7 DELAWARE W, 3-1 15-6, 15-7, 9-15, 15-3	BYU	W, 3-0	18-16, 15-2, 15-10	California (18)	W, 3-0	25-20, 27-25, 25-20			
LBSU (/) L, 3-2 3-15, 10-15, 15-13, 16-14, 12-15 LIBERTY W, 3-0 15-12, 15-11, 15-7 DELAWARE W, 3-1 15-6, 15-7, 9-15, 15-3	, ,			2011					
DELAWARE W, 3-1 15-6, 15-7, 9-15, 15-3	LBSU (7)	L, 3-2	3-15, 10-15, 15-13, 16-14, 12-15		W. 3-0	15-12, 15-11, 15-7			
(,,,									
				(. •)	-,	.,			

(1) at Northwestern | (2) at Purdue | (3) at Western Michigan | (4) at Nebraska | (5) at Illinois | (6) at Minnesota | (7) at Wisconsin | (8) at Texas | (9) at Spokane, Wash. | (10) at Honolulu | (11) at Los Angeles | (12) at Gainesville, Fla. | (13) at Washington | (14) at Sacramento, Calif. | (15) at Omaha, Neb. | (16) at Gainesville, Fla. | (17) at Tampa, Fla. | (18) at Kansas City, Mo. | (19) at Lexington, Ky. | (20) at West Lafayette, Ind. | (21) at Louisville, Ky. | (22) at Seattle, Wash. | (23) at Oklahoma City, Okla. | (24) at Des Moines, Iowa | (25) at Lincoln, Neb. | (26) Palo Alto, Calif. Home matches in CAPS.

1999 NCAA TOURNAMENT NATIONAL CHAMPIONS



HONOLULU, Hawaii Dec. 18, 1999 -- In just one hour and 20 minutes, the top-ranked Penn State women's volleyball team erased memories of five game losses in the previous two title matches by sweeping Stanford for the first NCAA volleyball national championship in school history. Penn State defeated the Cardinal, 15-2, 15-10, 15-7, in front of a sold-out crowd of 10,252 at the Stan Sheriff Center.

It was a perfect ending for the three seniors who started in the previous two title matches. Each member of the trio played one of their best matches of the year, including senior Lauren Cacciamani, who was named the Most Outstanding Player after pounding out a match-high 20 kills with eight blocks.

"We did get an opportunity to watch a lot of film and we knew that we had to come out and jump on them," Cacciamani said. "We were going to try to go out there and dictate instead of having them show us what was going to go on. We were planning on going out strong and with a lot of fight."

Seniors Bonnie Bremner and Carrie Schonveld were also named to the NCAA Championship All-Tournament team. Bremner dished out 37 assists with four kills of her own. She also hit .333 with six digs. Schonveld had nine kills to go with her team-high 10 digs. The outside hitter hit .368 on the night and also aided at the net with three blocks (1 BS, 2 BA).

The Penn State blockers created a wall that the Stanford hitters could not avoid. Fueled by Cacciamani's eight blocks, the Lions held the Cardinal to a season-low -.008 hitting percentage as 1999 Co-Player of the Year Kerri Walsh zeroed out (11-11-33).

Redshirt-freshman Mishka Levy and sophomore Katie Schumacher added five blocks each--both with one solo and four assisted. Each of the six players that rotated to the front row recorded at least one block as Penn State ended the evening with 15 to Stanford's 10.5. Schumacher also added nine kills with three each from Levy and sophomore Amanda Rome.

Penn State trailed only once during the match. Down 3-1 in game two, the Nittany Lions rolled off three-consecutive points to take over the lead and never looked back. It was the first time this season the Cardinal had been swept. Penn State closed out the season with a 36-1 mark with the only loss coming in the season opener to Florida on Aug. 27.

"We didn't peak at the beginning of the season, obviously," Cacciamani said. "We lost our first match so we knew we wouldn't go undefeated. We did a good job playing as a team. We progressed and got better as the season went on.

"I think we set the stage for the win in the first game when we had 10 blocks. We had a great game plan and the players played with passion and enthusiasm right out of the chute. I believe the players are the ones that placed themselves in a position to get into this situation and I thought they handled all the distractions that normally come in a match like this as well as they possible could."

- Russ Rose



Penn State reached the NCAA national finals in two consecutive seasons (1997-98) before defeating Stanford for its first NCAA national title in 1999.



The 1999 seniors led Penn State to its first-ever NCAA Women's Volleyball title (from left) Carrie Schonveld, Leilani Schlottfeldt, Bonnie Bremner, Kalna Miller and Lauren Cacciamani. (Schlottfeldt decided to return for her final year of eligibility in 2000.)

HONORS AND AWARDS

Honda Sports Award Winner

Lauren Cacciamani

NCAA Championship All-Tournament

- Bonnie Bremner
- Lauren Cacciamani (MOP)
- Carrie Schonveld

AVCA All-Americans

- Lauren Cacciamani
- Bonnie Bremner
- Katie Schumacher

AVCA National Player of the Year

• Lauren Cacciamani (Co.)

AVCA DI & Big Ten Coach of the Year

Russ Rose

All-Big Ten

- Lauren Cacciamani
- Bonnie Bremner
- Katie Schumacher

Big Ten Player of the Year

Lauren Cacciamani



"There couldn't be any better way to end a senior year. There couldn't be a better way to come home to State College."

- Lauren Cacciamani on winning the 1999 title

1999 SENIOR CLASS

BONNIE BREMNER • SETTER • LISLE, ILL.

Four-time All-American ... Two-time GTE Academic All-American of the Year for women's volleyball, 1998-99 ... Big Ten Player of the Year in 1997 and 1998 ... NCAA Championship all-tournament team (1998-99) ... Four-time All-Big Ten ... Big Ten Freshman of the Year (1996).

Year	MP-GP	K	Е	TA	Pct.	Α	SA	Digs	BS	BA	ТВ
1996	34-114	173	33	363	.386	1478	23	280	7	83	90
1997	36-120	203	40	436	.374	1474	18	266	5	84	89
1998	36-114	248	46	485	.416	1364	23	220	5	65	70
1999	37-124	156	39	366	.320	1595	23	222	10	75	85
Career	143-472	780	158	1650	.377	5911	87	988	27	307	334

LAUREN CACCIAMANI • MIDDLE HITTER • PARAMUS, N.J.

Three-time All-American ... 1999 AVCA Co-Player of the Year ... Two-time NCAA Championship Most Outstanding Player (1998-99) ... 1999 Honda Sports Award winner for women's volleyball ... 1999 Big Ten Player of the Year ... Two-time GTE Academic All-American ... Four-time All-Big Ten.

Year	MP-GP	K	E	TA	Pct.	Α	SA	Digs	BS	BA	TB
1996	32-106	350	80	723	.373	19	8	124	40	135	175
1997	36-117	372	90	751	.375	22	6	143	40	163	203
1998	36-114	442	86	863	.413	21	12	165	33	160	193
1999	37-124	586	101	1225	.396	22	27	240	48	148	196
Career	141-461	1,750	357	3,562	.391	84	53	672	161	606	767

KALNA MILLER • BACK ROW SPECIALIST • PITTSBURGH, PA.

Gave up final year of eligibility after graduating in May 2000 ... Three-time Academic All-Big Ten selection ... Appeared in every match over final two seasons.

Year	MP-GP	K	E	TA	Pct.	Α	SA	Digs	BS	BA	ТВ
1997	28-53	0	0	0	.000	8	3	41	0	0	0
1998	36-100	1	0	1	1.000	9	10	136	0	0	0
1999	37-116	2	2	7	.000	14	15	200	0	0	0
Career	101-269	3	2	8	.125	31	28	377	0	0	0

CARRIE SCHONVELD • OUTSIDE HITTER • PORTAGE, MICH.

NCAA Championship All-Tournament team in 1997 and 1999 ... Three-time Academic All-Big Ten ... 1998 NCAA Central Regional Most Valuable Player ... Honorable mention All-Big Ten in 1998 and 1999 ... Ranks among PSU's top 10 in career aces, digs and total blocks.

Year	MP-GP	K	E	TA	Pct.	Α	SA	Digs	BS	ВА	тв
1996	30-74	182	64	430	.274	23	8	166	8	53	61
1997	34-108	311	100	797	.265	48	30	286	14	53	67
1998	36-112	298	100	771	.257	68	23	318	20	81	101
1999	37-122	345	98	893	.277	42	43	383	16	70	86
Career	137-416	1136	362	2891	.268	181	104	1153	58	257	315

1999 RESULTS & SCHEDULE

Overall: 36-1, Big Ten: 20-0 BIG TEN CHAMPIONS

Aug. 27-28 - State Farm/NACWAA Classic

Cont 2	4 Dann Ctata	Classia	
Aug. 28	at Nebraska	11-15, 15-12, 15-8, 16-14	W
Aug. 27	Florida 12-15	15-8, 10-15, 15-10, 12-15	L

Sept. 3-4 - Penn State Classic

Akron	15-4, 15-3, 15-1	W
Bradley	15-3, 15-2, 15-1	W
Maryland	15-5, 15-5, 15-4	W
West Virginia	15-4, 15-2, 15-4	W
	Akron Bradley Maryland West Virginia	Bradley 15-3, 15-2, 15-1 Maryland 15-5, 15-5, 15-4

1-		,, -	
Sept. 6	West Virginia	15-4, 15-2, 15-4	W
Sept. 10	-11 - Penn Sta	te Invitational	
Sept. 10	UNC Charlotte	15-3, 15-0, 15-4	W
Sept. 11	Toledo	15-3, 15-2, 15-4	W
Sept. 11	Kansas State	15-5, 15-9, 15-10	W
Sept. 17	Texas	9-15, 15-7, 15-1, 15-13	W
Sept. 18	Texas	15-6, 12-15, 15-10, 15-11	W
Sept. 24	at Michigan St	.* 10-15, 15-3, 15-5, 11-15, 15-8	W
Sept. 25	at Michigan*	15-2, 15-5, 15-3	W
Oct. 1	Illinois*	15-2, 15-5, 15-7	W
Oct. 2	Indiana*	15-6, 15-9, 15-10	W
Oct. 6	Ohio State*	15-5, 15-5, 15-1	W
Oct. 8	at Northwester	rn* 15-8, 15-4, 15-2	W
Oct. 9	USPV Dream T	m (Ex.)6-15, 6-15, 15-11, 7-15	L
Oct. 15	at Purdue*	15-1, 15-5, 15-4	W
Oct. 16	at Wisconsin*	13-15, 15-9, 15-4, 15-4	W
Oct. 22	lowa*	15-3, 15-5, 15-4	W
Oct. 23	Minnesota*	15-10, 15-3, 15-3	W
Oct. 27	at Ohio State*	15-6, 15-12, 15-17, 15-4	W
Oct. 30	Northwestern*	15-7, 15-5, 15-4	W
Nov. 5	at Indiana*	15-6, 15-2, 15-2	W
Nov. 6	at Illinois*	15-6, 15-13, 6-15, 15-8	W

NCAA First/Second Rounds (University Park, Pa.)

Dec. 3	Robert Morris	15	-1, 15-1, 15-2	VV
Dec. 4	Baylor	15-2	2, 15-6, 15-10	W

15-2, 15-11, 15-6 W

15-7, 15-10, 15-3 W

15-2, 15-9, 15-5 W

15-7, 15-6, 15-3 W

15-2, 15-5, 13-15, 15-7 W

16-14, 10-15, 15-5, 15-9 W

NCAA Central Regional (University Park, Pa.)

Dec. 9	Minnesota	15-9, 15-9, 17-15	W
Dec. 10	UCLA	15-11, 15-9, 15-5	W

NCAA National Semifinal (Honolulu, Hawaii)

Dec. 16 Pacific 14-16, 15-5, 15-6, 7-15, 15-12 W

NCAA National Final (Honolulu, Hawaii)

Dec. 18 Stanford 15-2, 15-10, 15-7 W

Nov. 12 Michigan*

Nov. 20 at lowa*

Nov. 27 Purdue*

Nov. 26 Wisconsin*

Nov. 13 Michigan State*

Nov. 19 at Minnesota*

^{*} Big Ten conference match

2007 NCAA TOURNAMENT NATIONAL CHAMPIONS



SACRAMENTO, Calif., Dec. 15, 2007 - Top-ranked Penn State women's volleyball team captured the program's second NCAA Championship, winning a dramatic five-game final, 3-2, against No. 4 Stanford in Arco Arena. The Nittany Lions won the thriller, 30-25, 30-26, 23-20, 19-30, 15-8, posting their 26th consecutive victory since a five-game loss to the Cardinal exactly three months prior.

"It's an amazing feeling," said junior outside hitter Nicole Fawcett. "This year's team was so determined. After the fourth game we were determined to get our focus back."

After taking a 2-0 lead, Penn State saw the top-seeded Stanford rally to tie the match, 2-2. The Cardinal took a 4-3 lead in the fifth set, but the Nittany Lions scored seven consecutive points to take control at 10-4. Junior middle hitter Christa Harmotto and sophomore setter Alisha Glass each had two kills during the critical run.

Kills by Fawcett and freshman middle hitter Arielle Wilson pushed Penn State's lead to 13-7. A block by Wilson and freshman opposite Blair Brown made it 14-8. The Nittany Lions immediately seized the opportunity on their first match point, as sophomore outside hitter Megan Hodge delivered her 26th kill of the match to secure the victory.

Penn State won set one, 30-25. Stanford led 15-13, but PSU scored five consecutive points to take a 18-15 lead. The game was tied at 22-22, but Penn State took the lead for good on a service error by the Cardinal and a kill by Harmotto. A block by Fawcett made it 29-24 and she delivered the game-winning kill for the 30-25 margin.

The Nittany Lions captured set two, 30-26. Penn State took the lead for good on a Fawcett kill to make it 13-12. Another Fawcett kill made it 29-25 and a block by Glass and Harmotto gave the Lions the 30-26 win and a 2-0 lead. Penn State hit .525 in the game, while the Cardinal hit .357.

Stanford won set three, 30-23, snapping a streak of 17 consecutive winning games for the Nittany Lions in the 2007 NCAA Tournament. Penn State took its last lead at 7-6 on a block by freshman middle hitter Arielle Wilson, but the Cardinal took the lead for good at 9-8.

The national championship match was the fifth in program history for the Nittany Lions, as they also advanced in 1993, 1997, 1998 and 1999, capturing the title in 1999. Penn State defeated Stanford (15-2, 15-10, 15-7) on Dec. 18, 1999 in Honolulu, Hawaii, to give the Nittany Lions their first NCAA Championship.

The two teams met earlier in 2007 in New Haven, Conn., with Stanford outlasting Penn State in five games (30-23, 23-30, 27-30, 30-28, 15-9) on Sept. 15. The Nittany Lions had won 25 consecutive matches since the loss entering the title match.

"We're awfully excited. We're thrilled for our fans and everyone who cares about Penn State." - Russ Rose



The 2007 Penn State national championship team featured four AVCA All-Americans, including three first team selections



HONORS AND AWARDS

NCAA Championship All-Tournament

- Nicole Fawcett
- Christa Harmotto
- Alisha Glass
- Megan Hodge (MOP)

AVCA All-Americans

- Christa Harmotto, first team
- Nicole Fawcett, first team
- Megan Hodge, first team
- Alisha Glass, second team

AVCA DI & Big Ten Coach of the Year

Russ Rose

All-Big Ten

- Nicole Fawcett
- Christa Harmotto
- Alisha Glass
- Megan Hodge


Big Ten Player of the Year

OFFICIAL BOX SCORE

Christa Harmotto

Big Ten Freshman of the Year

Arielle Wilson



The 2007 team and the 2008 men's volleyball team were invited to the White House to meet with President George W. Bush on June 24, 2008. Both squads toured the East Wing of the White House before individually meeting with the President.

SET K

13 6

20 5

15 4 34

23 0 43 4

E TA

44

42

PCT.

.159

.357

.324

.535

13 -.158

2007 DIVISION I WOMEN'S VOLLEYBALL NATIONAL CHAMPIONSHIP

#1 PENN STATE vs. #4 STANFORD (Dec. 15, 2007 in Sacramento, Calif.)

##	Penn State	GP	K	Ε	TA	PCT.	AST	SA	SA	RE	DIG	BS	BA	BE	BHE	PTS
1	N. Fawcett	5	19	9	42	.238	0	2	3	0	6	0	2	1	0	
3	C. Harmotto	5	13	3	23	.435	1	0	1	0	2	1	2	0	0	
6	A. Glass	5	7	1	15	.400	65	0	0	0	1	0	2	0	3	
7	A. Wilson	5	12	2	20	.500	0	0	0	0	1	0	5	1	0	
11	M. Hodge	5	26	8	63	.286	3	0	1	1	10	0	1	1	1	
16	K. Price	5	0	0	1	.000	4	0	0	1	15	0	0	0	0	
4	R. Holehouse	e 5	0	1	1	-1.00	2	0	2	5	17	0	0	0	0	
5	A. D'Errico	5	0	0	0	.000	0	0	0	2	12	0	0	0	0	
9	B. Brown	5	7	3	15	.267	0	0	0	0	2	0	3	0	0	
13	K. Callahan	5	0	0	0	.000	0	0	0	0	0	0	0	0	0	
то	TALS	5	84	27	180	.317	75	2	7	9	76	1	15	3	4	
##	Stanford	GР	K	Е	TA	PCT.	AST	SA	SA	RE	DIG	BS	ВА	BE	BHE	PTS
## 1	Stanford C. Barboza	GP 5	K 16	E 3	TA 38	PCT .342	AST	SA	SA 2	RE 1	DIG 12	BS 0	BA	BE	BHE 0	PTS
				_												
1	C. Barboza	5	16	3	38	.342	1	1	2	1	12	0	1	0	0	
1	C. Barboza B. Kehoe	5 5	16 3	3 1	38 5	.342 .400	1 62	1 5	2	1	12 9	0	1	0	0	
1 4 6	C. Barboza B. Kehoe F. Girard	5 5 5	16 3 10	3 1 2	38 5 20	.342 .400 .400	1 62 0	1 5 2	2 2 4	1 0 0	12 9 1	0 1 0	1 6 3	0 1 0	0 1 0	
1 4 6 10	C. Barboza B. Kehoe F. Girard A. Klineman	5 5 5 5 4	16 3 10 18	3 1 2 6	38 5 20 54	.342 .400 .400 .222	1 62 0 0	1 5 2 0	2 2 4 1	1 0 0 0	12 9 1 15	0 1 0 1	1 6 3 1	0 1 0 0c	0 1 0 0	
1 4 6 10 12	C. Barboza B. Kehoe F. Girard A. Klineman E. Waller	5 5 5 5 4	16 3 10 18 6	3 1 2 6 6	38 5 20 54 22	.342 .400 .400 .222 .000	1 62 0 0	1 5 2 0 0	2 2 4 1	1 0 0 0 0	12 9 1 15 3	0 1 0 1 0	1 6 3 1	0 1 0 0c 0	0 1 0 0 0	
1 4 6 10 12 16	C. Barboza B. Kehoe F. Girard A. Klineman E. Waller F. Akinradew	5 5 5 5 4 05	16 3 10 18 6 18	3 1 2 6 6	38 5 20 54 22 40	.342 .400 .400 .222 .000 .425	1 62 0 0 0	1 5 2 0 0	2 2 4 1 1 0	1 0 0 0 0	12 9 1 15 3 3	0 1 0 1 0	1 6 3 1 1 6	0 1 0 0c 0 1	0 1 0 0 0	
1 4 6 10 12 16 5	C. Barboza B. Kehoe F. Girard A. Klineman E. Waller F. Akinradew Alex Fisher	5 5 5 5 4 05 3	16 3 10 18 6 18	3 1 2 6 6 1 0	38 5 20 54 22 40 0	.342 .400 .400 .222 .000 .425	1 62 0 0 0 0	1 5 2 0 0 1 0	2 2 4 1 1 0	1 0 0 0 0 0	12 9 1 15 3 3	0 1 0 1 0 0 0	1 6 3 1 1 6 0	0 1 0 0c 0 1	0 1 0 0 0 0	
1 4 6 10 12 16 5 8	C. Barboza B. Kehoe F. Girard A. Klineman E. Waller F. Akinradew Alex Fisher C. Lichtman	5 5 5 5 4 05 3	16 3 10 18 6 18 0	3 1 2 6 6 1 0	38 5 20 54 22 40 0	.342 .400 .400 .222 .000 .425 .000	1 62 0 0 0 0 0	1 5 2 0 0 1 0	2 2 4 1 1 0 0	1 0 0 0 0 0 0	12 9 1 15 3 3 1	0 1 0 1 0 0 0	1 6 3 1 1 6 0	0 1 0 0c 0 1 0	0 1 0 0 0 0 0	

PSU ATTACK BY SET

SET	K	Ε	TA	PCT.
1	17	7	38	.263
2	23	2	40	.525
3	16	10	43	.140
4	17	3	38	.368
5	11	5	21	.286

SET-BY-SET SCORES

		_	3	4	5
PENN STATE	30	30	23	19	15
STANFORD	25	26	30	30	8

2007 RESULTS & SCHEDULE

Overall: 34-2, Big Ten: 20-0 **BIG TEN CHAMPIONS**

Aug. 24	Texas 30-	23, 32-34, 30-22, 30-24	W
Aug. 25	Texas 19-	30, 30-13, 30-21, 30-24	W
Aug. 31	- Holiday Inn Class	ic (Lincoln, Neb.)	
Aug. 31	Cal Poly 30-24,	30-27, 26-30, 27-30, 15-7	W
Sept. 2 -	Holiday Inn Classi	c (Omaha, Neb.)	
Sept. 2	Nebraska	20-30, 21-30, 27-30	L
Sept. 7-8	3 - Penn State Clas	sic	
Sept. 7	St. John's	30-20, 30-14, 30-17	W
Sept. 8	Colgate	30-10, 30-13, 30-14	W
Sept. 8	VCU	30-15, 30-13, 30-14	W
Sept. 14	-15 - Yale Classic (New Have, Conn.)	
Sept. 14	at Yale	30-14, 30-14, 30-20	W
Sept. 15	Delaware State	30-12, 30-10, 30-17	W
Sept. 15	Stanford 23-30,	30-23, 30-27, 28-30, 9-15	L
Sept. 21	Michigan State*	30-13, 30-17, 30-17	W
Sept. 22	Northwestern*	31-29, 30-23, 30-13	W
Sept. 28	at Indiana*	30-19, 30-22, 30-22	W
Sept. 29	at Purdue*	30-18, 30-20, 38-36	W
Oct. 5	lowa*	30-23, 30-15, 30-24	W
Oct. 6	Minnesota*	30-16, 30-25, 30-26	W
Oct. 10	Ohio State*	30-23, 30-17, 30-16	W
Oct. 12	Michigan*	30-16, 30-28, 30-22	W
Oct. 19	at Illinois* 30-2	8, 30-25, 19-30, 28-30, 15-10	W
Oct. 21	at Wisconsin* 30	-18, 24-30, 24-30, 30-27, 15-13	W
Oct. 26	at Minnesota*	30-21, 30-25, 30-15	W
Oct. 27	at Iowa*	30-15, 30-23, 30-25	W
Nov. 2	Purdue*	30-24, 30-14, 30-28	W
Nov. 3	Indiana*	30-14, 30-16, 30-23	W
Nov. 9	at Northwestern*	30-24, 30-20, 30-27	W
Nov. 10	at Michigan State*	30-27, 30-21, 30-24	W
Nov. 16	Wisconsin* 3	30-28, 30-22, 24-30, 30-25	W
Nov. 17	Illinois*	30-27, 30-22, 30-18	W
Nov. 21	at Ohio State*	30-22, 30-21, 30-21	W
Nov. 24	at Michigan* 3	0-21, 30-22, 30-32, 30-21	W
NCAA Fi	rst/Second Rounds	(University Park, Pa.)	
Nov. 30	Siena	30-19, 30-11, 30-14	W
Dec. 1	Albany	30-15, 30-9, 30-19	W
NCAA E	ast Regional (Unive	ersity Park, Pa.)	
Dec. 7	Michigan	30-15, 30-18, 30-18	W
Dec. 8	BYU	30-23, 30-15, 30-18	W
NCAA N	ational Semifinal (S	Sacramento, Calif.)	
Dec. 13	California	30-28, 30-25, 30-16	W

NCAA National Final (Sacramento, Calif.)

30-25, 30-26, 23-30, 19-30, 15-8 W Dec. 15 Stanford

^{*} Big Ten Conference match

2008 NCAA TOURNAMENT NATIONAL CHAMPIONS



OMAHA, Neb., Dec. 20, 2008 - Top-ranked Penn State capped a record-setting season with its second consecutive NCAA title with a 3-0 win over No. 2 Stanford (25-20, 26-24, 25-23) at the Qwest Center in Omaha, Neb. The Nittany Lions finish the 2008 campaign with a perfect 38-0 record, only the fourth team ever in Division I women's volleyball history to finish the season with an unblemished slate.

Stanford took the 3-0 lead to start the match, but a Christa Harmotto and Blair Brown block along with two Harmotto kills helped pull Penn State within two at 6-4. The Nittany Lions trailed for much of the game, but forced two Stanford timeouts to steal the momentum. PSU went on to win the game, 25-20.

Penn State jumped out to the early lead in game two and held on to take a 2-0 lead in the match. Penn State had a 12-9 advantage midway through the frame, but a Stanford kill and block again trimmed the Lion lead to one at 12-11. The squads traded points before a Cardinal kill and block put Stanford up 14-13. Penn State kills from Blair Brown and Megan Hodge put the Lions ahead 15-14 heading into a time out. Penn State maintained the lead for the remainder of the set, but Stanford didn't let the Lions go unchallenged. A Stanford kill and a Lion attack error tied the score 24-24 before kills from Nicole Fawcett and Hodge gave PSU the set, 26-24.

A Harmotto and Brown block gave the Nittany Lions the 3-1 lead in the third game, but Stanford tied the game at 3-3. The Lions controlled the set until Stanford recorded three kills to pull within two at 23-21 forcing a Penn State time out. Out of the break, the Cardinals recorded another kill trimming the lead to one, 23-22, but Hodge responded with a cross-court kill that clipped the line to make it 24-22. Stanford recorded a kill before a Fawcett kill off the block ended the game, 25-23 giving the Nittany Lions earned their third NCAA title.

Penn State became just the sixth team in history to win back-to-back NCAA Championships, joining Hawaii (1982-83), Pacific (1985-86), UCLA (1990-91), Stanford (1996-97) and USC (2002-03). The Penn State volleyball programs also became only the third school to have its men's and women's teams capture their respective championships in the same calendar year, as the Penn State men captured their championship in May.


Penn State joins UCLA (1984) and Stanford (1997) as the only programs in history to accomplish the feat. Stanford (1996-97) and Penn State (2007-08) are the only two to win both titles in the same academic year. Penn State finished the season with a 114-2 individual game record and pushed its current NCAA-record match winning streak to 64 dating back to a five-game loss to 2008 NCAA runner-up Stanford on Sept. 15, 2007.

"I don't think it was the prettiest match to determine the national championship, but it was a match that was played very hard by both teams. I thought we hung in there defensively and gave ourselves opportunities and chance for Megan to take big swings at the end. I thought it was a group effort in a lot of areas. It certainly wasn't a match that had the same energy from the match a couple of nights ago. That one had the significance to get us here. Tonight's has special significance, especially for the seniors."

- Russ Rose



Penn State capped off the season with a perfect 38-0 record, making the Nittany Lions just the fourth team in DI women's volleyball history to record an unblemished slate.



Penn State recorded a .390 team hitting percentage in 2008 to mark the best NCAA DI hitting percentage all-time during the rally scoring era.

HONORS AND AWARDS

NCAA Championship All-Tournament

- Nicole Fawcett
- Alisha Glass
- Megan Hodge (MOP)

AVCA All-Americans

- Nicole Fawcett, first team
- Christa Harmotto, first team
- Megan Hodge, first team
- Alisha Glass, first team
- Blair Brown, second team
- Arielle Wilson, second team

AVCA DI & Big Ten Coach of the Year

Russ Rose

AVCA DI National Player of the Year

Nicole Fawcett

All-Big Ten

- Christa Harmotto
- Alisha Glass
- Megan Hodge
- Arielle Wilson
- Nicole Fawcett

Big Ten Player of the Year

Nicole Fawcett

Academic All-America of the Year

Christa Harmotto



Penn State captured its sixth consecutive Big Ten Championship in 2008, led by a group of six AVCA All-Americans, including four first-team selections.

STANFORD ATTACK BY SET

SET K E TA PCT. 13 6 42

> 14 7 44 14 8 55

.167

.109

2008 DIVISION I WOMEN'S VOLLEYBALL NATIONAL CHAMPIONSHIP **OFFICIAL BOX SCORE**

#1 PENN STATE vs. #2 STANFORD (Dec. 20, 2008 in Omaha, Neb.)

##	Stanford	GP	K	Е	TA	PCT.	AST	SA	SA	RE	DIG	BS	ВА	BE	BHE	PTS.
1	C. Barboza	3	11	10	44	.023	0	0	1	1	15	0	2	0	0	12.0
2	J. Okogbaa	3	2	1	10	.100	0	0	0	0	0	1	3	0	0	4.5
10	A. Klineman	3	15	6	46	.196	0	0	2	2	7	0	1	0	0	15.5
8	C. Litchman	3	0	0	4	.000	36	0	0	0	6	1	3	0	0	2.5
12	E. Waller	3	5	2	17	.176	0	0	2	0	3	0	3	0	0	6.5
16	F. Akinradew	о 3	8	2	20	.300	2	0	1	0	2	0	6	1	0	11.0
9	G. Alies	3	0	0	0	.000	1	0	0	1	16	0	0	0	0	0.0
11	J. Fishburn	3	0	0	0	.000	0	0	0	1	5	0	0	0	0	0.0
TO	TALS	3	41	21	141	.142	39	0	6	5	54	2	18	1	0	52.0
##	Penn State	GP	K	E	TA	PCT.	AST	SA	SA	RE	DIG	BS	BA	BE	BHE	PTS.
1	N. Fawcett	3	10	9	34	.029	0	1	1	0	11	1	1	0	0	12.5
3	C. Harmotto	3	8	3	16	.132	1	0	0	0	2	0	6	2	0	11.0
6	A. Glass	3	0	0	6	.000	40	1	0	0	9	0	2	0	0	2.0
7	A. Wilson	3	1	4	12	250	0	0	0	0	1	1	3	0	0	3.5
9	B. Brown	3	9	3	18	.333	1	0	0	0	1	0	5	0	0	11.5
11	M. Hodge	3	16	2	44	.318	1	1	0	0	14	0	2	1	0	18.0
4	R. Holehouse	e 3	0	0	0	.000	0	1	2	0	18	0	0	0	0	1.0
8	K. Ream	3	0	0	0	.000	0	1	1	0	0	0	0	0	0	1.0
12	A. D'Errico	3	0	0	0	.000	0	0	0	0	0	0	0	0	0	0.0
то	TALS	3	44	21	130	.177	43	5	4	0	64	2	19	3	0	60.5

PSU ATTACK BY SET

SET	K	E	TΑ	PCT.	
1	14	5	35	.257	
2	17	9	49	.102	
3	16	7	46	.196	

SET-BY-SET SCORES

		ა
20	24	23
25	26	25
		20 24 25 26

2008 RESULTS & SCHEDULE

Overall: 38-0, Big Ten: 20-0 **BIG TEN CHAMPIONS**

Aug. 29-31 - Hawaiian Airlines Classic (Honolulu, Hawaii)				
Aug. 29	at Hawaii	25-21, 25-19, 25-19	W	
Aug. 30	UCLA	25-22, 25-21, 25-13	W	
Aug. 31	Ohio	25-15, 25-19, 25-9	W	
Sept. 5	LIU Brooklyn	25-8, 25-16, 25-9	W	
Sept. 6	George Washingto	n25-18, 25-15, 25-11	W	
Sept. 6	Villanova	25-20, 25-12, 26-16	W	
Sept. 12-13 - Chicago Classic (Chicago, III.)				
Sept. 12	at Illinois-Chicago	25-9, 25-18, 25-20	W	
Sept. 13	Illinois State	25-12, 25-17, 25-22	W	
Sept. 13	Louisville	25-16, 25-19, 25-20	W	
Sept. 19-20 - Penn State Classic				
#Sept. 19	Yale	25-7, 25-13, 25-16	W	
#Sept. 20	New Hampshire	25-10, 25-14, 25-15	W	
#Sept. 20	Saint Louis	25-17, 25-12, 25-15	W	
Sept. 26	Purdue*	25-12, 25-15, 25-21	W	
Sept. 27	Illinois*	25-16, 25-19, 25-12	W	
Oct. 1	at Indiana*	25-17, 25-18, 25-19	W	
Oct. 4	Michigan State*	25-11, 25-19, 25-14	W	
Oct. 10	at Iowa*	25-20, 25-18, 25-20	W	
Oct. 11	at Minnesota*	25-18, 25-15, 25-12	W	
Oct. 17	Michigan*	25-18, 25-15, 25-20	W	
Oct. 18	Ohio State*	25-15, 25-14, 25-12	W	
Oct. 24	at Wisconsin*	25-20, 25-16, 25-21	W	
Oct. 25	at Northwestern*	25-19, 25-17, 25-14	W	
Oct. 31	Minnesota*	25-19, 25-17, 25-17	W	
Nov. 1	lowa*	25-16, 25-13, 25-15	W	
Nov. 5	Indiana*	25-13, 25-14, 25-22	W	
Nov. 7	at Michigan State*	25-20, 25-11, 25-18	W	
Nov. 14	at Illinois*	25-23, 25-17, 25-13	W	
Nov. 15	at Purdue*	25-20, 25-21, 25-15	W	
Nov. 21	Northwestern*	25-15, 25-18, 25-11	W	
Nov. 22	Wisconsin*	25-21, 25-13, 25-17	W	
Nov. 28	at Ohio State*	25-20, 25-12, 30-28	W	
Nov. 29	at Michigan*	25-22, 25-18, 25-13	W	
NCAA First/Second Rounds (University Park, Pa.)				
Dec. 5	LIU Brooklyn	25-14, 25-15, 25-15	W	
Dec. 6	Yale	25-18, 25-11, 25-12	W	
NCAA East Regional (University Park, Pa.)				
Dec. 12	Western Michigan	25-17, 25-12, 25-19	W	
Dec. 13	California	25-21, 25-21, 25-17	W	
NCAA National Semifinal (Omaha, Neb.)				
Dec. 18	Nebraska 25-17, 2	25-18, 15-25, 22-25, 15-11	W	
NCAA National Final (Omaha, Neb.)				
Dec. 20	Stanford	25-20, 26-24, 25-23	W	
* Rig Top o	onforonco match			

^{*} Big Ten conference match

2009 NCAA TOURNAMENT NATIONAL CHAMPIONS



TAMPA, Fla., Dec. 19, 2009 - Top-ranked Penn State made history, becoming the first team to win three consecutive national titles with a 3-2 (22-25, 20-25, 25-23, 25-21, 15-13) come-from-behind victory against No. 2 Texas.

Senior Megan Hodge led the Nittany Lions with 21 kills, while both junior Blair Brown and freshman Darcy Dorton contributed 13 kills each. The Nittany Lions had five with double-digit digs led by junior libero Alyssa D'Errico, who posted a career-high 22.

Penn State and Texas kept it tight for most of the opening frame until the Longhorns pulled ahead, 13-11 after a PSU error and a UT kill. Penn State trailed for the next few plays until Hodge and Balza teamed up for a block and a monster kill to tie it at 14-14. UT worked up to a 17-15 lead stayed ahead courtesy of two kills and an ace. PSU came alive and rallied to tie the set at 22-22. Penn State called a timeout, but Texas closed out the set with two kills for a 25-22 win.

Texas took control in set two, jumping out to an 8-4 lead forcing the Nittany Lions to call an early timeout. Penn State managed to come within two, 10-8, but the Longhorns pulled ahead with a 7-1 run for a 17-9 lead. Penn State battled back with a 6-2 run to come within four, 23-19, but Texas rallied to take set two, 25-20.

PSU came out hot in the third set, building a six-point lead, 11-5, for its largest lead of the match. Texas didn't come closer than two as PSU took the set, 25-23.

Tied at 3-3 early in the fourth set, the Lions went on a 5-0 run to develop a five-point advantage, 8-3. UT answered back with a 9-3 run for a one-point lead, 12-11. The score tied four times before Hodge put down two consecutive kills for a 17-15 lead. A Texas timeout allowed the Longhorns to regroup and tie the set once again. Penn State maintained at least a one-point lead until a Wilson kill, a Texas error and Hodge put down after a long rally sent the match to a fifth and final set.

Texas jumped out to a 3-1 lead in set five before a Dorton kill and a Texas attack error allowed the Nittany Lions to tie it up at 3-3. The two squads traded points until UT's Adams posted a kill and a block for a 7-5 lead against the Lions. Hodge and Wilson notched one kill each to tie the set at 7-7, but Hooker posted one of her own to put UT ahead, 8-7. After a timeout, Balza and Glass registered a joint stuff to make it 8-8.


Trailing by one in the fifth set, 11-10, Dorton and Wilson posted back-to-back kills for a 12-11 edge. Dorton tallied another kill before a UT attack error made it setpoint Penn State. Texas held off the attempt before Hodge closed out her collegiate career with the final kill of the match for the 15-13 triumph.

"It was a very strange match. It's one of those examples where you don't win the statistics war, but we found a way to win at critical times. Certainly Texas had a great season and has a great team. We feel like we played two great teams here in the Final Four that really were great representatives of their conference and the sport of college volleyball."

- Russ Rose



With the national championship win, Penn State's winning streak increased to 102 consecutive matches, which stood for an NCAA DI record for any women's sport.



Penn State's comeback marked the third time in NCAA Tournament history a team has come from down two (and ninth time overall coming from behind) to win the title.

HONORS AND AWARDS

Honda-Broderick Cup

Megan Hodge

NCAA Championship All Tournament

- Arielle Wilson
- Alisha Glass
- Megan Hodge

AVCA All-Americans

- Megan Hodge, first team
- Alisha Glass, first team
- Blair Brown, first team
- Arielle Willson, first team

AVCA DI National Player of the Year

Megan Hodge

Big Ten Coach of the Year

Russ Rose

All-Big Ten

- Blair Brown
- Alisha Glass
- Megan Hodge
- Arielle Wilson

Big Ten Player of the Year

Megan Hodge

Big Ten Freshman of the Year

Darcy Dorton

Texas



Penn State finished the season undefeated at 38-0 for the second consecutive year to become the fifth team in DI history to win the National Championship with an

undefeated season and the first to do it twice.

PCT. AST SA SA RE DIG BS BA BE BHE PTS.

2009 DIVISION I WOMEN'S VOLLEYBALL NATIONAL CHAMPIONSHIP #1 PENN STATE vs. #2 TEXAS (Dec. 19, 2009 in Tampa, Fla.)

J. Faucette R. Adams	5	10			.111	1	0	3	2	2	0	7	1	0	13.5
R. Adams	_	11	7 2	27 17	.529	1	-	0	0	2	0	6	3	0	14.0
I Dorio	5	3	0			0	0 1	2	0	0	1	3	-	_	
J. Doris	5		-	15	.200	-	•	_	•	-	•		0	1	6.5
A. Engle	5	8	2	25	.240	36	2	3	1	14	0	0	1	0	10.0
S. Yogi	-	0	0	0	.000	3	0	•	0	6	0	-	0	0	0.0
D. Hooker	5	34	10	76	.316	0	2	2	1	17	1		0	0	38.0
M. Kocher	5	0	0	0	.000	24	0	1	0	12	0	0	0	0	0.0
C. Arenas	1	0	0	0	.000	0	0	0	0	0	0	0	0	0	0.0
S. McNeal	1	0	0	0	.000	0	0	0	0	0	0	0	0	0	0.0
A. Roberson	า 5	5	4	23	0.43	0	0	0	0	2	0	2	0	2	6.0
H. Kisner	5	0	0	0	.000	2	0	2	0	26	0	0	0	0	0.0
B. Webster	1	0	0	0	.000	0	0	0	0	0	0	0	0	0	0.0
TALS	5	71	25	183	.251	67	5	14	4	81	2	20	5	3	88.0
Penn State	GP	K	Е	TA	PCT.	AST	SA	SA	RE	DIG	BS	BA	BE	BHE	PTS.
F. Balza	5	3	1	8	.250	0	0	0	0	1	0	9	1	0	7.5
											_				
A. Glass	5	2	0	4	.500	53	0	1	0	12	0	4	0	0	4.0
A. Glass A. Wilson	5 5	2 9	0 1	4 23	.500 .348	53 0	0 0	1 1	0	12 0	0 1	4 4	0 0	0 0	4.0 12.0
	-	_	-	•			•	•	•		•	•	-	_	
A. Wilson	5	9	1	23	.348	0	0	1	0	0	1	4	0	0	12.0
A. Wilson B. Brown	5 5	9 13	1	23 35	.348 .257	0	0	1 2	0	0 14	1 0	4	0	0	12.0 14.5
A. Wilson B. Brown M. Hodge	5 5 5	9 13 21	1 4 11	23 35 73	.348 .257 .137	0 0 1	0 0 0	1 2 3	0 0 1	0 14 13	1 0 0	4 3 5	0 0 0	0 1 0	12.0 14.5 23.5
A. Wilson B. Brown M. Hodge C. Quilico	5 5 5 5 5	9 13 21 0	1 4 11 0	23 35 73 0	.348 .257 .137 .000	0 0 1 0	0 0 0 0	1 2 3 0	0 0 1 0	0 14 13 0	1 0 0 0	4 3 5 0	0 0 0 0	0 1 0 0	12.0 14.5 23.5 0.0
A. Wilson B. Brown M. Hodge C. Quilico D. Dorton	5 5 5 5 5	9 13 21 0 5	1 4 11 0 4	23 35 73 0 23	.348 .257 .137 .000 .043	0 0 1 0	0 0 0 0	1 2 3 0	0 0 1 0	0 14 13 0 2	1 0 0 0	4 3 5 0 2	0 0 0 0 0	0 1 0 0 2	12.0 14.5 23.5 0.0 6.0
A. Wilson B. Brown M. Hodge C. Quilico D. Dorton K. Carpentel	5 5 5 5 5	9 13 21 0 5	1 4 11 0 4 0	23 35 73 0 23	.348 .257 .137 .000 .043	0 0 1 0 0	0 0 0 0 0	1 2 3 0 0	0 0 1 0 0	0 14 13 0 2 0	1 0 0 0 0	4 3 5 0 2	0 0 0 0 0	0 1 0 0 2 0	12.0 14.5 23.5 0.0 6.0 0.0
A. Wilson B. Brown M. Hodge C. Quilico D. Dorton K. Carpenter K. Ream	5 5 5 5 5 2 3	9 13 21 0 5 0	1 4 11 0 4 0	23 35 73 0 23 0	.348 .257 .137 .000 .043 .000	0 0 1 0 0 0	0 0 0 0 0 0	1 2 3 0 0 0	0 0 1 0 0 0	0 14 13 0 2 0 3	1 0 0 0 0 0	4 3 5 0 2 0	0 0 0 0 0 0	0 1 0 0 2 0	12.0 14.5 23.5 0.0 6.0 0.0
A. Wilson B. Brown M. Hodge C. Quilico D. Dorton K. Carpenter K. Ream A. D'Errico	5 5 5 5 5 2 3 5	9 13 21 0 5 0 0	1 4 11 0 4 0 0	23 35 73 0 23 0 1	.348 .257 .137 .000 .043 .000 .000	0 0 1 0 0 0 0	0 0 0 0 0 0 0	1 2 3 0 0 0 0	0 0 1 0 0 0 0	0 14 13 0 2 0 3	1 0 0 0 0 0 0	4 3 5 0 2 0 0	0 0 0 0 0 0 0	0 1 0 0 2 0 0	12.0 14.5 23.5 0.0 6.0 0.0 0.0 2.0
	S. Yogi D. Hooker M. Kocher C. Arenas S. McNeal A. Robersor H. Kisner B. Webster TALS Penn State F. Balza	S. Yogi 5 D. Hooker 5 M. Kocher 5 C. Arenas 1 S. McNeal 1 A. Roberson 5 H. Kisner 5 B. Webster 1 TALS 5 Penn State GP	S. Yogi 5 0 D. Hooker 5 34 M. Kocher 5 0 C. Arenas 1 0 S. McNeal 1 0 A. Roberson 5 5 H. Kisner 5 0 B. Webster 1 0 TALS 5 71 Penn State GP K F. Balza 5 3	S. Yogi 5 0 0 D. Hooker 5 34 10 M. Kocher 5 0 0 C. Arenas 1 0 0 S. McNeal 1 0 0 A. Roberson 5 5 4 H. Kisner 5 0 0 B. Webster 1 0 0 TALS 5 71 25 Penn State GP K E	S. Yogi 5 0 0 0 0 D. Hooker 5 34 10 76 M. Kocher 5 0 0 0 0 C. Arenas 1 0 0 0 0 S. McNeal 1 0 0 0 0 A. Roberson 5 5 4 23 H. Kisner 5 0 0 0 D. H. Webster 1 0 0 0 TALS 5 71 25 183 Penn State GP K E TA F. Balza 5 3 1 8	S. Yogi 5 0 0 0 .000 D. Hooker 5 34 10 76 .316 M. Kocher 5 0 0 0 .000 C. Arenas 1 0 0 0 .000 S. McNeal 1 0 0 0 .000 A. Roberson 5 5 4 23 0.43 H. Kisner 5 0 0 0 .000 B. Webster 1 0 0 0 .000 TALS 5 71 25 183 .251 Penn State GP K E TA PCT. F. Balza 5 3 1 8 .250	S. Yogi 5 0 0 0 0 .000 3 D. Hooker 5 34 10 76 .316 0 M. Kocher 5 0 0 0 0 .000 24 C. Arenas 1 0 0 0 .000 0 S. McNeal 1 0 0 0 .000 0 A. Roberson 5 5 4 23 0.43 0 H. Kisner 5 0 0 0 .000 2 B. Webster 1 0 0 0 .000 0 TALS 5 71 25 183 .251 67 Penn State GP K E TA PCT. AST	S. Yogi 5 0 0 0 .000 3 0 D. Hooker 5 34 10 76 .316 0 2 M. Kocher 5 0 0 0 .000 24 0 C. Arenas 1 0 0 0 .000 0 0 S. McNeal 1 0 0 0 .000 0 0 A. Roberson 5 5 4 23 0.43 0 0 H. Kisner 5 0 0 0 .000 2 0 B. Webster 1 0 0 0 .000 0 0 TALS 5 71 25 183 .251 67 5 Penn State GP K E TA PCT. AST SA F. Balza 5 3 1 8 .250 0 0	S. Yogi 5 0 0 0 0 .000 3 0 1 D. Hooker 5 34 10 76 .316 0 2 2 M. Kocher 5 0 0 0 0 .000 24 0 1 C. Arenas 1 0 0 0 .000 0 0 0 S. McNeal 1 0 0 0 .000 0 0 0 A. Roberson 5 5 4 23 0.43 0 0 0 H. Kisner 5 0 0 0 .000 2 0 2 B. Webster 1 0 0 0 .000 0 0 0 TALS 5 71 25 183 .251 67 5 14 Penn State GP K E TA PCT. AST SA SA F. Balza 5 3 1 8 .250 0 0 0	S. Yogi 5 0 0 0 .000 3 0 1 0 D. Hooker 5 34 10 76 .316 0 2 2 1 M. Kocher 5 0 0 0 .000 24 0 1 0 C. Arenas 1 0 0 0 .000 0 0 0 0 S. McNeal 1 0 0 0 .000 0 0 0 0 A. Roberson 5 5 4 23 0.43 0 0 0 0 H. Kisner 5 0 0 0 .000 2 0 2 0 2 B. Webster 1 0 0 0 .000 0 0 0 0 TALS 5 71 25 183 .251 67 5 14 Penn State GP K E TA PCT. AST SA SA RE F. Balza 5 3 1 8 .250 0 0 0 0	S. Yogi 5 0 0 0 .000 3 0 1 0 6 D. Hooker 5 34 10 76 .316 0 2 2 1 17 M. Kocher 5 0 0 0 .000 24 0 1 0 12 C. Arenas 1 0 0 0 .000 0 0 0 0 0 0 S. McNeal 1 0 0 0 .000 0 0 0 0 0 0 A. Roberson 5 5 4 23 0.43 0 0 0 0 0 2 H. Kisner 5 0 0 0 .000 2 0 2 0 2 H. Kisner 5 0 0 0 .000 2 0 2 0 2 B. Webster 1 0 0 0 .000 0 0 0 0 0 TALS 5 71 25 183 .251 67 5 14 4 81 Penn State GP K E TA PCT. AST SA SA RE DIG F. Balza 5 3 1 8 .250 0 0 0 0 1	S. Yogi 5 0 0 0 .000 3 0 1 0 6 0 D. Hooker 5 34 10 76 .316 0 2 2 1 17 1 M. Kocher 5 0 0 0 0 .000 24 0 1 0 12 0 C. Arenas 1 0 0 0 0 .000 0 0 0 0 0 0 0 S. McNeal 1 0 0 0 0 .000 0 0 0 0 0 0 0 A. Roberson 5 5 4 23 0.43 0 0 0 0 0 2 0 H. Kisner 5 0 0 0 0 .000 2 0 2 0 2 0 26 0 B. Webster 1 0 0 0 .000 0 0 0 0 0 0 0 TALS 5 71 25 183 .251 67 5 14 4 81 2 Penn State GP K E TA PCT. AST SA SA RE DIG BS F. Balza 5 3 1 8 .250 0 0 0 0 0 1 0	S. Yogi 5 0 0 0 .000 3 0 1 0 6 0 0 D. Hooker 5 34 10 76 .316 0 2 2 1 1 17 1 2 M. Kocher 5 0 0 0 0 .000 24 0 1 0 12 0 0 C. Arenas 1 0 0 0 .000 0 0 0 0 0 0 0 0 0 S. McNeal 1 0 0 0 .000 0 0 0 0 0 0 0 0 0 A. Roberson 5 5 4 23 0.43 0 0 0 0 2 0 2 H. Kisner 5 0 0 0 .000 2 0 2 0 2 0 26 0 0 B. Webster 1 0 0 0 .000 0 0 0 0 0 0 0 0 TALS 5 71 25 183 .251 67 5 14 4 81 2 20 Penn State GP K E TA PCT. AST SA SA RE DIG BS BA	S. Yogi 5 0 0 0 .000 3 0 1 0 6 0 0 0 D. Hooker 5 34 10 76 .316 0 2 2 1 1 17 1 2 0 M. Kocher 5 0 0 0 .000 24 0 1 0 12 0 0 0 C. Arenas 1 0 0 0 .000 0 0 0 0 12 0 0 0 S. McNeal 1 0 0 0 .000 0 0 0 0 0 0 0 0 0 A. Roberson 5 5 4 23 0.43 0 0 0 0 2 0 2 0 2 H. Kisner 5 0 0 0 .000 2 0 2 0 2 0 26 0 0 B. Webster 1 0 0 0 .000 0 0 0 0 0 0 0 0 0 TALS 5 71 25 183 .251 67 5 14 4 81 2 20 5	S. Yogi 5 0 0 0 .000 3 0 1 0 6 0 0 0 0 0 D. Hooker 5 34 10 76 .316 0 2 2 1 1 17 1 2 0 0 M. Kocher 5 0 0 0 0 .000 24 0 1 0 12 0 0 0 0 0 C. Arenas 1 0 0 0 0 .000 0 0 0 0 0 0 0 0 0 0 0 0

SU ATTACK BY SET

SET	K	E	TA	PCT.	
1	11	5	41	.184	
2	17	4	26	.500	
3	14	5	37	.243	
4	15	5	55	.182	
5	9	4	16	312	

SET-BY-SET SCORES

	1	2	3	4	5
TEXAS	25	25	23	21	13
PENN STATE	22	20	25	25	15

2009 RESULTS & SCHEDULE

Overall: 38-0, Big Ten: 20-0 RIG TEN CHAMPIONS

םום וב	IN CHAMPIONS						
Aug. 28-29 - Active Ankle Challenge (Saint Louis, Mo.)							
Aug. 28	Miami (Ohio)	25-15, 25-12, 25-9	W				
Aug. 29	Alabama	25-13, 25-10, 25-14	W				
Aug. 29	Saint Louis	29-27, 25-18, 25-14	W				
Sept. 4-5	- Nittany Lion Invita	tional					
Sept. 4	Buffalo	25-9, 25-6, 25-7	W				
Sept. 5	Robert Morris	25-8, 25-8, 25-10	W				
0	D'II I	05 00 05 10 05 10					

ı	Sept. 4	Dullaio	25-9, 25-6, 25-7	vv
	Sept. 5	Robert Morris	25-8, 25-8, 25-10	W
	Sept. 5	Pittsburgh	25-20, 25-16, 25-18	W
	Sept. 11-	12 - Duke Invitational	(Durham, N.C.)	
	Sept. 11	Loyola (Md.)	25-9, 25-14, 25-7	W
	Sept. 12	Charleston	25-18, 25-10, 25-13	W
	Sept. 12	at Duke	25-21, 25-17, 25-15	W
	Sept. 18	at Temple	25-13, 25-9, 25-15	W
	Sept. 19	Saint Francis (Pa.)	25-10, 25-18, 25-8	W
	Sept. 19	Temple	25-16, 25-13, 25-12	W
	Sept. 25	at Northwestern*	25-19, 25-12, 25-16	W
	Sept. 26	at Illinois*	25-11, 25-17, 25-17	W
	Oct. 2	lowa* 25-16,	25-10, 24-26, 25-18	W
	Oct. 3	Wisconsin*	25-18 25-20, 25-16	W
	Oct. 7	at Ohio State* 25-17,	23-25, 25-15, 25-13	W
	Oct. 11	at Minnesota*	26-24, 25-21, 25-14	W
	Oct. 16	at Michigan* 24-26,	25-8, 23-25, 25-21, 15-12	W
	Oct. 17	at Michigan State*	25-11, 25-18, 25-12	W
	Oct. 23	Indiana*	25-19, 25-13, 25-17	W
	Oct. 24	Purdue*	25-13, 25-15, 25-12	W
	Oct. 28	Ohio State*	25-21, 25-11, 25-20	W
	Oct. 30	Minnesota*	25-14, 25-16, 25-17	W
	Nov. 6	at Wisconsin*	25-15, 25-13, 25-21	W
	Nov. 7	at lowa*	25-17, 25-22, 25-13	W
	Nov. 13	Illinois*	25-20, 27-25, 25-15	W
	Nov. 14	Northwestern*	25-20, 25-14, 25-20	W
	Nov. 20	at Purdue* 29-31,	25-17, 25-17, 25-20	W
	Nov. 21	at Indiana*	25-22, 25-16, 26-24	W
	Nov. 27	Michigan State*	25-17, 25-20, 25-21	W
	Nov. 28	Michigan*	25-21, 25-13, 25-23	W
	NCAA Fire	st/Second Rounds (Un	iversity Park, Pa.)	
	Dec. 4	Binghamton	25-9, 25-13, 25-14	W
	Dec. 5	Pennsylvania	25-20 25-17, 25-16	W

NCAA R	egional (Gainesville, F	la.)	
Dec. 5	Pennsylvania	25-20 25-17, 25-16	W
	9	,,	

Dec. 11 at Florida 25-12, 25-18, 25-21 W

200	at i ioiiaa	20 .2, 20 .0, 20 2 .	• • •
Dec. 12	California	25-18, 25-17, 25-22	W

NCAA National Semifinal (Tampa, Fla.)

Dec. 17	Hawaii	23-25, 25-18, 25-15, 25-18	W

NCAA National Final (Tampa, Fla.)

Dec. 19	Texas	22-25, 20-25, 25-23, 25-21, 15-13	W

^{*} Big Ten conference match

PCT.

.146 .375

.237

.189

.368

SET K

3 16

11 5 41

10 1 24

14 4 53


10 3

Ε TΑ

7

38

2010 NCAA TOURNAMENT NATIONAL CHAMPIONS



KANSAS CITY, MO. Dec. 18, 2010 - Fourth-seeded Penn State made history once again, sweeping California (25-20, 27-25, 25-20) for the 2010 NCAA national championship. The Nittany Lion are the first DI women's volleyball team to win four consecutive national championships in history.

The NCAA national championship title is also the fifth career for Hall of Fame Head Coach Russ Rose.

Senior Blair Brown led all student-athletes with 18 kills, while freshman Deja McClendon tallied 16 and senior Arielle Wilson posted 12. Sophomore setter Kristin Carpenter dished out 46 assists. Senior Alyssa D'Errico led the team with 13 digs, while Brown contribute 10. Freshman Katie Slay had a match-high seven total blocks.

The Nittany Lions opened the match taking a 3-1 lead, but the Bears fought back and tied it at 4-4. Back-to-back kills by Ariel Scott put PSU back on top, 6-4. Penn State maintained the lead and was leading by five, 12-7, when Cal called its first timeout. The Bears came within one, 12-11, but kills from McClendon, Brown and Wilson and a D'Errico ace moved PSU up by four, 16-12. A 3-0 Cal run had the Bears trailing by one, 16-15, but the Nittany Lions did not look back, closing out set one, 25-20.

The second frame was close from the start with neither team able to develop any momentum to take a strong lead. Tied at 17-17, a block by Brown and Slay put the Lions in the lead, 18-17. Penn State and Cal continued to trade points before a Scott kill edged PSU ahead, but Cal was right there with a kill of its own to make it 21-21.

The score tied twice more before two straight Bear kills put Cal in the lead, 24-23. Following a timeout by the Nittany Lions, Brown and Wilson teamed up for a block to tie the set at 24-24. However, Cal's Carli Lloyd tallied a kill to put Cal at set-point for a second time. Penn State followed with a block by Carpenter and Slay teamed up for a block to keep it tied, 25-25. Brown pounded a kill to secure set two for Penn State, 27-25.

Penn State remained on top for most of the third set until two consecutive Cal points put the Bears within three, 18-15. The teams each registered a point each before PSU used a 4-0 run to pull ahead by seven, 23-16. Cal cut off the Penn State run with a block, but a Wilson kill put Penn State in match-point position. The Bears held Penn State to three match-points before Slay closed out the set and the match with a kill.

"We came out very strong in the first game. The second game, it was going back and forth and we were fortunate enough to win that second game, and I think that's probably where most of the momentum really came from. I thought the staff did a great job in helping devise a game plan, the kids listened well and we played hard and we were in a great position. The kids feel great. It's great for the university and the Big Ten Conference, and we're just as thrilled as we can be at this point in time."

- Russ Rose



Penn State won four consecutive national crowns, the most consecutive national titles ever for a DI volleyball squad. PSU joined just two other programs from DII & DIII as the only schools in collegiate athletics to win four straight volleyball national championships.



Penn State hit .316 in the NCAA national final to set a NCAA Final hitting percentage record for the 25-point rally scoring era.

HONORS AND AWARDS

NCAA Championship All-Tournament

- Kristin Carpenter
- Arielle Wilson
- Blair Brown
- Deja McClendon (MOP)

AVCA All-Americans

- Blair Brown, first team
- Arielle Wilson, first team
- Deja McClendon, second team

AVCA DI National Freshman of the Year

Deja McClendon

Big Ten Coach of the Year

Russ Rose

All-Big Ten

- Arielle Wilson
- Blair Brown
- Deja McClendon

Big Ten Player of the Year

Blair Brown

Big Ten Freshman of the Year

Deja McClendon



Penn State seniors Arielle Wilson, Blair Brown and Alyssa D'Errico join a select group of student-athletes who have won national championships each of their four-year collegiate careers.

2010 DIVISION I WOMEN'S VOLLEYBALL NATIONAL CHAMPIONSHIP **OFFICIAL BOX SCORE**

#4 PENN STATE vs. #8 CALIFORNIA (Dec. 18, 2010 Kansas City, Mo.)

##	California	GP	K	Е	TA	PCT.	AST	SA	SA	RE	DIG	BS	BA	BE	BHE	PIS.
1	C. Lloyd	3	2	1	9	.111	33	0	1	0	11	0	3	0	0	3.5
4	T. Murrey	3	16	8	56	.143	2	1	1	0	5	0	2	1	0	18.0
7	S. Hawari	3	6	0	16	.375	0	0	0	0	0	1	5	0	0	9.5
9	E. Freeman	3	0	0	0	.000	0	0	0	0	3	0	0	0	0	0.0
11	K. Brown	3	2	2	10	.000	0	0	0	0	2	0	5	1	0	4.5
44	M. Schmitt	3	0	0	0	.000	0	0	0	0	6	0	0	0	0	0.0
2	R. Rosteratt	er3	0	0	1	.000	2	2	0	4	16	0	0	0	0	2.0
5	A. Gehan	3	7	2	18	.278	0	0	0	0	1	0	2	1	0	8.0
8	C. Johnson	3	4	2	11	.182	0	0	1	0	1	0	3	0	0	5.5
то	TALS	3	37	15	121	.182	37	3	3	4	45	1	20	3	0	51.0
##	Penn State	GP	K	Ε	TA	PCT.	AST	SA	SA	RE	DIG	BS	ВА	BE	BHE	PTS.
		_	_	_	_				_	_	_	_	_			
5	K. Carpente	r 3	0	0	3	.000	46	0	0	0	8	0	3	1	0	1.5
5 7	K. Carpente A. Wilson	r 3 3	0 12	0 3	3 23	.000 .391	46 0	0	0 1	0	8 1	0	3 1	1 1	0	1.5 12.5
-	•		-	-	-			·		-	_	-		-		
7	A. Wilson	3	12	3	23	.391	0	0	1	0	1	0	1	1	0	12.5
7 9	A. Wilson B. Brown	3 3	12 18	3	23 38	.391 .316	0	0	1	0	1 10	0	1	1	0	12.5 20.0
7 9 14	A. Wilson B. Brown C. Quilico	3 3 3 3	12 18 0	3 6 0	23 38 1	.391 .316 .000	0 1 0	0 0	1 0 0	0 0 0	1 10 8	0 0	1 4 0	1 0 0	0 0 0	12.5 20.0 0.0
7 9 14 16	A. Wilson B. Brown C. Quilico K. Slay	3 3 3 3	12 18 0 1	3 6 0 1	23 38 1 5	.391 .316 .000 .000	0 1 0 1	0 0 0 0	1 0 0	0 0 0 0	1 10 8 2	0 0 0 0	1 4 0 6	1 0 0 0	0 0 0	12.5 20.0 0.0 5.0
7 9 14 16 18	A. Wilson B. Brown C. Quilico K. Slay D. McClendo	3 3 3 3	12 18 0 1 16	3 6 0 1 6	23 38 1 5 40	.391 .316 .000 .000	0 1 0 1 1	0 0 0 0	1 0 0 0 1	0 0 0 0 0	1 10 8 2 4	0 0 0 1	1 4 0 6 0	1 0 0 0	0 0 0 0	12.5 20.0 0.0 5.0 16.0
7 9 14 16 18	A. Wilson B. Brown C. Quilico K. Slay D. McClendo A. Scott	3 3 3 n 3	12 18 0 1 16 7	3 6 0 1 6 3	23 38 1 5 40 17	.391 .316 .000 .000 .250 .235	0 1 0 1 1 0	0 0 0 0 0	1 0 0 0 1	0 0 0 0 0 1	1 10 8 2 4 1	0 0 0 1 0	1 4 0 6 0	1 0 0 0 0	0 0 0 0 0	12.5 20.0 0.0 5.0 16.0 7.0
7 9 14 16 18 1 6	A. Wilson B. Brown C. Quilico K. Slay D. McClendo A. Scott M. Martin	3 3 3 n 3 3	12 18 0 1 16 7	3 6 0 1 6 3	23 38 1 5 40 17 0	.391 .316 .000 .000 .250 .235	0 1 0 1 1 0 0	0 0 0 0 0	1 0 0 0 1 0	0 0 0 0 1 0	1 10 8 2 4 1	0 0 0 1 0 0	1 4 0 6 0 0	1 0 0 0 0 0	0 0 0 0 0 0	12.5 20.0 0.0 5.0 16.0 7.0
7 9 14 16 18 1 6 12	A. Wilson B. Brown C. Quilico K. Slay D. McClendo A. Scott M. Martin A. D'Errico	3 3 3 3 1 3	12 18 0 1 16 7 0	3 6 0 1 6 3 0	23 38 1 5 40 17 0	.391 .316 .000 .000 .250 .235 .000	0 1 0 1 1 0 0 0	0 0 0 0 0 0 0	1 0 0 0 1 0 1	0 0 0 0 1 0 0	1 10 8 2 4 1 0	0 0 0 1 0 0 0	1 4 0 6 0 0 0	1 0 0 0 0 0	0 0 0 0 0 0 0	12.5 20.0 0.0 5.0 16.0 7.0 0.0

PSU ATTACK BY SET

SET	K	Е	TA PCT.	
1	17	6	34 .324	
2	19	5	47 .298	
3	18	8	46 .217	

SET-BY-SET SCORES

_	•
25	20
27	25

CALIFORNIA ATTACK BY SET

SET	K	Е	TA	PCT.
1	11	6	35	.143
2	18	7	44	.250
3	8	2	42	.143

2010 RESULTS & SCHEDULE

Overall: 32-5, Big Ten: 16-4 **BIG TEN CHAMPIONS**

\$Aug. 27 at North Carolina

! Sept. 4 VCU

\$Aug. 28	Villanova	25-19, 25-11, 25-10	W
\$Aug. 28	Campbell	25-15, 25-9, 25-16	W
Sept. 5-6	- Hampton Inn Clas	sic	
! Sept. 3	Seton Hall	25-20, 25-14, 25-20	W
! Sept. 4	Colgate	25-14, 25-15, 25-15	W

25-19, 25-21, 25-16

25-13, 25-12, 25-12

Sept. 10-11 - Nike Big Four Classic (Gainesville, Fla.)

-	_					
#Sept. 10 at I	Florida	20-25,	25-21,	25-14, 2	25-23	W
#Sept. 11 Sta	anford		26-28,	12-25,	18-25	L

Sept. 17-	18 - Rockvale Outl	ets Classic	
Sept. 17	George Washington	25-12, 25-5, 25-13	W
Sept. 18	Princeton	25-8, 25-8, 25-13	W
Sept. 18	St. John's	25-11, 25-15, 25-5	W
Sept. 24	at Illinois* 25-17	, 14-25, 19-25, 25-14, 15-17	L
Sept. 26	at Wisconsin*	25-15, 25-17, 25-21	W
Oct. 1	Michigan State*	25-21, 25-17, 25-17	W
Oct. 2	Michigan*	25-20, 25-22, 25-20	W
Oct. 8	at Purdue* 25-21	, 25-18, 16-25, 18-25, 11-15	L
Oct. 9	at Indiana* 19-2	5, 25-27, 25-18, 24-26	L
Oct. 15	Minnesota* 25-2	2, 25-14, 21-25, 25-16	W
Oct. 16	lowa*	25-16, 25-22, 25-19	W
Oct. 20	at Ohio State*	25-22, 25-21, 25-18	W
Oct. 23	at Northwestern*	25-18, 25-18, 25-17	W
Oct. 29	Indiana*	25-17, 25-18, 25-22	W
Oct. 30	Purdue* 25-1	6, 25-21, 23-25, 25-23	W
Nov. 5	at Michigan*	25-17, 25-22, 25-21	W
Nov. 6	at Michigan St.* 25	5-20, 22-25, 25-16, 25-19	W
Nov. 12	Wisconsin*	25-19, 25-16, 25-12	W
Nov. 13	Illinois*	25-18, 25-16, 25-18	W
Nov. 17	Ohio State*	25-16, 25-14, 25-20	W
Nov. 19	Northwestern*	25-20, 25-19, 25-20	W
Nov. 26	at Iowa*	25-18, 25-13, 25-20	W
Nov. 27	at Minnesota* 25-14	1, 25-21, 24-26, 23-25, 21-23	L
NCAA Fir	st/Second Rounds (University Park, Pa.)	
Dec. 3	Niagara	25-12, 25-19, 25-15	W
Dec. 4	Virginia Tech	25-22 25-22 25-13	W

Dec. 3	Niagara	25-12, 25-19, 25-15	W				
Dec. 4	Virginia Tech	25-22, 25-22, 25-13	W				
NCAA Regional (University Park, Pa.)							
Dec. 10	Oklahoma	25-23, 25-23, 25-15	W				
Dec. 11	Duke	25-19, 25-18, 23-25, 25-17	W				

NCAA National Semifinal (Kansas City, Mo.)

Dec. 16	Texas	25-13, 25-13, 25-22	W			
NCAA National Final (Kansas City, Mo.)						

Dec. 18	California	25-20, 27-25, 25-20	W

^{*} Big Ten conference match

2013 NCAA TOURNAMENT NATIONAL CHAMPIONS



SEATTLE - Dec. 21, 2013 - No. 2 Penn State women's volleyball team (34-2) captured its sixth NCAA women's volleyball national championship in program history, rallying past No. 12 Wisconsin in four sets (25-19, 26-24, 20-25, 25-23) at KeyArena. The NCAA national championship marks the fifth title for the Nittany Lions in the last seven years.

Senior Ariel Scott fueled the offense with a match-high 21 kills, adding five digs. Senior Katie Slay also tallied double-digit kills with 14. Senior Deja McClendon rounded out the double-digit performers with 11 kills. The trio all earned spots in the NCAA All-Tournament team.

Junior Micha Hancock paced all three of her top attackers to double-digit kills, dishing out 48 assists to go along with 16 digs and three aces for a double-double to earn NCAA Tournament Most Outstanding Player honors.

The Nittany Lions maintained a narrow advantage up until the midway point in the first frame, when Wisconsin climbed within one, 16-15, following a Badger kill. Regrouping, PSU put together a 4-0 streak to move ahead by five, 20-15, forcing the Badgers to call timeout. Following the break, Wisconsin fought within four, 22-18, but PSU closed out a 25-19 win in the first set.

The Nittany Lions led by as many as six in the opening portion of the second set before the Badgers rallied to knot the frame, 15-15. Penn State and Wisconsin battled back-and-forth for the remainder of the set, until the Badgers used a late 3-1 spurt to make it 24-23. A service error tied the stanza, 24-all, but Scott answered with two consecutive kills to lock up a 26-24 win in the second set.

Penn State came out of the break firing, using a 5-1 streak for an early lead. Wisconsin quickly erased the advantage, using a 4-0 run to knot the frame, 5-5. The Badgers and Penn State tied up the stanza three more times before the Nittany Lions used a 3-1 strike to crack open an 8-8 tie, moving up by two, 10-8.

With Penn State unable to sustain the momentum in set three, the Badgers took the frame 25-20 to force a fourth set.

Tied at 13-13 in the fourth, a kill from Scott and a block from Slay and Courtney kept the Nittany Lions on top, 15-13. Unable to shake the Badgers, Wisconsin and PSU continued to fight point-for-point until UW broke open an 18-all tie with a 4-1 streak to move ahead by three, 22-19. Hanging on, Penn State answered with a 4-1 run to tie the score, 23-23. A clutch ace from Hancock and a kill from McClendon finished off a 25-23 win for the victory.

"I thought it was a great match and all three times that we played Wisconsin this year was a battle. They play great defense. They play really hard. They're passionate kids, and I want to applaud the University of Wisconsin, their staff, as well as Washington."

- Russ Rose



Penn State and Wisconsin met in the NCAA national finals for the first all-Big Ten national title match in NCAA Tournament history.



Penn State senior Katie Slay finished the NCAA national semifinals and final with a .552 hitting percentage (22 kills, 1 error, 38 total attempts) for an NCAA tournament record during the 25-point rally scoring era.

HONORS AND AWARDS

NCAA Championship All-Tournament

- Katie Slav
- Ariel Scott
- Deja McClendon
- Micha Hancock (MOP)

AVCA All-Americans

- Micha Hancock, first team
- Ariel Scott, first team
- Katie Slay, third team

AVCA DI & Big Ten Coach of the Year

Russ Rose

All-Big Ten

- Ariel Scott
- Katie Slay
- Micha Hancock
- Deia McClendon

Big Ten Setter Player of the Year

Micha Hancock

Academic All-America of the Year

F

Katie Slav



Head coach Russ Rose earned his fifth career AVCA DI National Coach of the Year award in 2013, while also picking up Big Ten Coach of the Year honors in the same year for the fourth time.

TA PCT. AST SA SE RE DIG BS BA BE BHE PTS.

SFT Κ Ε TΑ

2 14 3 33

3 14 10 37

9 4 33

9 3 37 PCT.

.152

.250

.108

.162

2013 DIVISION I WOMEN'S VOLLEYBALL NATIONAL CHAMPIONSHIP OFFICIAL BOX SCORE

#2 PENN STATE vs. #12 WISCONSIN (Dec. 21, 2013 - Seattle, Wash.)

ш	VVISCOLISILI	GI.		_	in		701	U	OL		Dia	ы				- 1 10.
1	L. Carlini	4	2	0	6	.333	39	0	0	0	7	0	4	0	1	4
3	C. Thomas	4	1	5	18	222	3	1	2	0	14	0	5	0	0	4.5
6	T. Morey	4	0	0	0	.00	1	0	0	3	10	0	0	0	0	0
7	D. Morales	4	15	6	51	.176	0	0	2	1	8	0	2	0	0	16
13	H. Nelson	4	7	1	15	.400	0	0	0	0	1	0	9	1	0	11.5
14	D. Thompsor	ո 4	16	5	35	.314	0	0	0	0	2	0	5	0	0	18.5
4	A. Hickey	4	0	0	0	.000	2	0	1	1	26	0	0	0	0	0
11	K. Kvas	4	0	0	0	.000	0	0	0	0	2	0	0	0	0	0
20	E. Chapman	4	5	3	26	.077	0	1	2	0	3	0	3	0	0	7.5
то	TALS	4	46	20	151	.172	45	2	7	6	73	0	28	1	1	62
##	Penn StateGF	ĸ	E	TA	PCT.	AST	SA	SE	RE	DIG	BS	ВА	BE	BHE	PTS	i.
1	A. Scott	4	21	6	51	.294	0	0	0	0	5	0	0	0	0	21
7	N. Grant	4	4	2	10	.200	0	0	2	0	1	0	4	0	0	6
12	M. Hancock	4	5	5	14	.000	48	3	4	0	16	0	2	0	2	9
16	K. Slay		4	14	1	27	.481	2	0	0	0	3	2	1	1	1
16.	5															
17	M. Courtney	4	5	5	22	.000	4	0	0	0	20	2	3	0	0	8.5
18	D. McClendo	n4	11	8	44	.068	1	0	1	0	8	0	0	0	0	11
3	K. Pierce	3	0	0	0	.000	0	0	2	0	0	0	0	0	0	0
4	D. Gonzalez	4	0	0	0	.000	1	3	0	0	20	0	0	0	1	3
9	P. P. Cerame	3	2	0	2	.100	0	0	3	0	0	0	0	0	0	2
33	L. Fuller	4	0	0	0	.000	0	0	0	0	5	0	0	0	0	0
то	TALS	4	62	27	170	.206	56	6	12	2	78	4	10	1	4	77
PS	PSU ATTACK BY SET WISCONSIN ATTACK BY SET															

PSU ATTACK BY SET

I GO AI IAON DI GEI							
SET	K	E	ΤA	PCT.			
1	19	5	40	.350			
2	17	6	43	.256			
3	9	8	35	.029			
4	17	8	52	.173			

SET-BY-SET SCORES

	•	~	3	4	
Wisconsin		19	24	25	23
Penn State		25	26	20	25

2013 RESULTS & SCHEDULE

Overall: 34-2, Big Ten: 19-1 **BIG TEN CHAMPIONS**

Aug. 30-31 Penn State Invitational

Sept. 20

Albany

Aug. 30	Dabrowa (Ex.)	28-26, 25-21, 25-20	W			
Aug. 31	Syracuse	25-16, 25-15, 25-17	W			
Aug. 31	Louisville	25-15, 25-16, 25-13	W			
Sept. 7-8 Nike Big Four (Austin, Texas)						
Sept. 7	at Texas 27-25, 17-	-25, 25-13, 21-25, 10-15	L			
Sept. 8	Florida	25-18, 25-17, 25-20	W			
Sept. 13-1	4 Florida Gulf Coast T	Tournament (Ft. Meyers,	Fla.)			
Sept. 13	Marquette	25-17, 25-12, 25-17	W			
Sept. 14	Central Arkansas	25-20, 25-22, 25-10	W			
Sept. 14	at Florida Gulf Coas	st 25-8, 25-15, 25-17	W			
Sept. 20-21 Penn State Classic						

W Sept. 21 Eastern Kentucky 25-10, 25-8, 25-19 W Sept. 21 Yale 25-16, 25-17, 25-6

25-8, 25-6, 25-4

W

Sept. 27 Michigan St.* 23-25, 24-26, 25-19, 25-19, 9-15 L

Sept. 28 Michigan* 25-16, 20-25, 25-19, 25-17 W Oct. 3 at Indiana* 25-18, 25-19, 25-8 W

Oct. 5 at Purdue* 16-25, 25-21, 25-16, 22-25, 15-8 W Oct. 9 Minnesota* 25-19,23-25,25-21,22-25,15-11 W

Oct. 12 Wisconsin* 25-22, 25-17, 25-21 W Oct. 18 at Illinois* 19-25, 25-22, 24-26, 25-15, 15-12 W

Oct. 20 at Northwestern* 25-17, 25-15, 25-17 W Oct. 23 Ohio State* 25-9. 25-11. 25-16 W Oct. 26 lowa* 25-8, 25-8, 25-11 W

Nov. 1 at Michigan* 16-25, 25-22, 25-20, 25-16 W at Michigan State* 25-14, 25-18, 25-20 W Nov. 2

Nov. 8 Purdue' 25-18, 25-22, 25-21 W Indiana* 25-16, 25-11, 25-11 W Nov. 9

Nov. 15 at Wisconsin* 25-23, 27-25, 25-16 W Nov. 16 at Minnesota* 25-20, 25-17, 25-23 W

Nov. 22 Northwestern*25-17, 25-18, 31-33, 25-20 W Nov. 23 25-20, 25-17, 23-25, 25-16 Illinois* W

Nov. 27 at Ohio State* 25-12, 25-14, 25-8 W Nov. 30 at Nebraska* 22-25, 25-23, 26-24, 26-24 W

NCAA First/Second Rounds (University Park, Pa.)

Dec. 6 LIU Brooklyn 25-21, 25-21, 25-14 W Utah 25-14, 25-15, 25-11 Dec. 7 W

NCAA Regionals (Lexington, Ky.)

Dec. 13 Michigan State 22-25, 25-17, 25-17, 25-23 W Stanford 22-25, 25-22, 28-26, 18-25, 15-11 Dec. 14 W

NCAA National Semifinals (Seattle, Wash.)

Dec. 19 Washington 25-14, 25-13, 25-16 W

NCAA National Final (Seattle, Wash.)

25-19, 26-24, 20-25, 25-23 Wisconsin

^{*} Big Ten conference match

2014 NCAA TOURNAMENT NATIONAL CHAMPIONS



OKLAHOMA CITY, Okla. - Dec. 20, 2014 - Fifth-seeded Penn State swept past BYU in straight sets (25-21, 26-24, 25-14) at Chesapeake Arena to capture its seventh NCAA national championship in program history. Claiming the title in six of the last eight years, the Nittany Lions now have more national championship than any other women's volleyball program in history.

Redshirt junior Aiyana Whitney and junior Megan Courtney led the offense with 11 kills each. Courtney added 14 digs for her second consecutive double-double performance, while also leading the blocking unit with five blocks. Senior Micha Hancock paced the team to a .233 hitting clip, dishing out 36 assists. Both Hancock and Frantti earned NCAA Tournament All-Tournament team honors while Courtney was named the Most Outstanding Player.

Leading by four at the midway point in set one, 15-11, the Nittany Lions came out of the break with a block to widen the margin to five, 16-11. The Cougars chipped away at the lead with a 6-3 run to arrive within two, 19-17. A kill from Grant and a BYU attack error brought PSU back up by four, 21-17. A PSU attack error out of a timeout made it 21-18, but Penn State followed with a 3-1 spurt to arrive at set point, 24-18. BYU held off two attempts before Courtney put down a kill to secure a 25-21 win in the first set.

Leading by one, 3-2, in set two, a trio of kills from the Cougars lifted BYU ahead, 5-3. The Nittany Lions responded with a kill from Whitney and an ace from Grant to knot the stanza, 5-5. Penn State and BYU continued to keep it close, until the Cougars pulled away from a 7-7 tie with a 5-1 stretch to go up by four, 12-8, prompting PSU to call a timeout.

Penn State could not find momentum out of the break as BYU managed to maintain at least a two-point lead throughout the second half of the frame. Down by two, 19-17, PSU rallied with a 3-1 strike to tie the score, 20-20, causing the Cougars to take a timeout. PSU and BYU continued to battle point-for-point, until a kill from Whitney broke open a 23-23 tie to put Penn State at set point, 24-23. The Cougars held off two attempts before Hancock and Washington posted up for a block to lock up set two, 26-24.

Holding on to a slim lead, 4-2, in set three, Penn State used a 3-2 stretch to widen the margin to three, 7-4, causing BYU to call a timeout. The Cougars came out of the break with a kill, but Penn State responded with a 6-3 streak capped off with an ace from Hancock to make it 13-7. Penn State continued to roll, using an 8-2 streak to push the lead to well into double digits, 20-9. BYU looked to halt the momentum with a kill, 20-10, but Penn State cruised to a 25-14 win in the third set with a 5-4 stretch to complete the sweep.

"I thought we had a great game plan. I thought the players worked really hard at executing it, and we feel great about tonight's result."

- Russ Rose



Penn State's seventh NCAA National Championship gave the Nittany Lions more DI women's volleyball titles than any other program, leading Stanford by one (6).



Penn State's straight-set victory against BYU marked the third time in program history PSU has swept its national final opponent. The Nittany Lions have also not lost an NCAA title match since 1998.

HONORS AND AWARDS

NCAA Championship All-Tournament

- Ali Frantti
- Micha Hancock
- Megan Courtney (MOP)

AVCA All-Americans

- Micha Hancock, first team
- Nia Grant, first team
- Ali Frantti, second team
- Aiyana Whitney, second team

AVCA DI National Player of the Year

Micha Hancock

AVCA DI National Freshman of the Year

Ali Frantti

All-Big Ten

- Micha Hancock
- Nia Grant
- Haleigh Washington

Big Ten Freshman of the Year

Haleigh Washington



Senior setter Micha Hancock joined an elite group as she became the fourth Nittany Lion in program history to earn AVCA DI National Player of the Year honors.

> BYU ATTACK BY SET SET K E TA PCT.

> > 8 9 36 -.028

12 7

18 6 45

38 .132

.267

2014 DIVISION I WOMEN'S VOLLEYBALL NATIONAL CHAMPIONSHIP **OFFICIAL BOX SCORE**

#6 PENN STATE vs. BYU (Dec 20, 2014 - Oklahoma City, Okla.)

## BYU	GP	K	E	TA	PCT.	AST	SA	SE	RE	DIG	BS	ВА	BE	вн	E PTS.
3 A. Robins-Har	dy3	0	1	5	200	31	0	2	0	8	0	1	1	1	0.5
9 A. Gray	3	9	3	28	.214	1	0	0	0	0	0	2	0	0	10.0
10 A. Boswell	3	7	4	15	.200	1	0	2	0	2	1	3	0	0	9.5
15 T. Nobles	3	7	2	16	.312	0	0	0	1	12	0	1	1	0	7.5
16 W. Young	3	1	1	13	.000	1	0	0	0	2	0	3	1	0	2.5
19 J. Hamson	3	14	11	42	.071	1	1	2	0	8	0	2	0	0	16.0
2 C. Burnett	1	0	0	0	.000	0	0	0	0	1	0	0	0	0	0.0
14 C. Parker	3	0	0	0	.000	3	0	1	3	10	0	0	0	0	0.0
17 T. Welling	3	0	0	0	.000	0	1	0	0	6	0	0	0	0	1.0
TOTALS	3	38	22	119	.134	38	2	7	4	49	1	12	3	1	47.0
## Penn State	GP	Κ	E	TA	PCT.	AST	SA	SE	RE	DIG	BS	ВА	BE	вн	E PTS.
5 A. Frantti	3	6	3	26	.115	0	0	0	0	6	0	0	0	0	6.0
7 N. Grant	3	9	1	16	.500	0	1	1	0	2	1	3	0	0	12.5
12 M. Hancock	3	1	2	8	125	36	1	2	0	5	0	1	0	1	2.5
14 A. Whitney	3	11	4	30	.233	1	0	0	0	0	0	2	0	0	12.0
15 H. Washingto	on3	3	1	9	.222	0	0	0	0	0	1	3	2	0	5.5
17 M. Courtney	/ 3	11	4	26	.269	0	0	0	1	14	2	3	0	0	14.5
3 K. Pierce	3	0	0	0	.000	0	0	0	0	2	0	0	0	0	0.0
4 D. Gonzalez	3	1	0	1	1.000	4	1	0	1	16	0	0	0	0	2.0
8 L. Pierce	3	0	0	0	.000	0	0	0	0	3	0	0	0	0	0.0
13 T. Krause	1	0	0	0	.000	0	0	0	0	0	0	0	0	0	0.0
33 L. Fuller	3	0	0	0	.000	0	1	0	0	6	0	0	0	0	1.0
TOTALS	3	42	15	116	.233	41	4	3	2	54	4	12	2	1	56.0

PSU ATTACK BY SET

SET	K	E	TA	PCT.	
1	15	5	40	.250	
2	16	4	45	.267	
3	11	6	31	.161	

SET-BY-SET SCORES

	1	2	3
BYU	21	24	14
Penn State	25	25	25

2014 RESULTS & SCHEDULE

Overall: 36-3, Big Ten: 18-2

Aug. 29-30 - Penn State Classic

Cont. E.C. D1C/Doc. 10 Challange (Dala Alta Calif.)				
25-9 W				
5-11 W				
5-17 W				

Sept. 5-6 - B1G/Pac-12 Challenge (Palo Alto, Calif.)

Sept. 12-13 - Villanova Classic (Philadelphia, Pa.)					
Sept. 6	UCLA	25-19, 27-25, 25-17	W		
Sept. 5	at Stanford 25-18, 23-25, 22-25, 25-16, 10-15				

Sept. 12	American	24-26, 25-8, 25-14, 25-16	W
Sept. 12	at Villanova	25-19, 25-12, 25-15	W
Sept. 13	Yale	25-14, 25-15, 25-15	W
Sept. 13	Kansas	25-10, 27-25, 25-23	W

Sept. 19-20 - Penn State Alumni Classic

Sept. 19	Eastern Illinois	25-10, 25-9, 25-17	W
Sept. 19	DePaul	25-8, 25-10, 25-13	W
Sept. 20	UIC	25-18, 25-13, 25-16	W
Sept. 20	East Carolina	25-11, 25-17, 25-10	W
Sept. 24	at Wisconsin*	25-17.25-21,25-22	W
Sept. 27	at Minnesota* 27-29,	25-13, 25-15, 25-22	W
Oct. 3	at Nebraska* 25-12,	22-25, 20-25, 23-25	L
Oct. 4	at lowa*	25-15, 25-14,25-11	W
Oct. 8	Northwestern*	25-20, 25-17, 25-17	W
Oct. 11	Illinois* 24-26,	25-16, 23-25, 22-25	L
Oct. 17	at Purdue* 26-24, 23-	-25, 22-25, 25-23, 15-9	W
Oct. 18	at Indiana*	25-11, 25-19, 25-15	W
Oct. 24	Michigan*	25-18, 25-16, 25-16	W
Oct. 25	Michigan State*	26-24, 25-17, 25-21	W
Oct. 28	Ohio State*	25-15, 25-22, 25-12	W
Oct. 31	at Ohio State*	25-13, 25-16, 25-18	W
Nov. 7	Rutgers*	25-11, 25-12, 25-10	W
Nov. 8	Maryland*	25-11, 25-18, 25-15	W
Nov. 12	lowa*	25-14, 25-12, 25-21	W
Nov. 15	Minnesota*	25-20, 25-12, 25-23	W
Nov. 19	at Michigan*	25-19, 25-23, 27-25	W
Nov. 22	at Maryland*	25-15, 25-18, 25-14	W
Nov. 26	at Northwestern*	25-20, 25-23, 25-23	W
Nov. 29	Nebraska*	25-21, 25-15, 25-16	W
NCAA First	Second Rounds (Unive	rsity Park, Pa.)	
Dec. 5	Siena	25-17, 25-10, 25-5	W

Dec. 5	Siena	25-17, 25-10, 25-5	VV
Dec. 6	Dayton	25-20, 25-18, 25-16	W

NCAA Regionals (Louisville, Ky.)

Dec. 12	UCLA	28-26, 25-16, 25-19	VV
Dec. 13	Wisconsin	22-25, 25-16, 25-22, 25-19	W
NCAA Nati	onal Semifinals	s (Oklahoma City, Okla.)	
Dec. 18	Stanford	25-16, 23-25, 25-22, 25-21	W

Dec. 18

NCAA National Final (Oklahoma City)	
-------------------------------------	--

25-21, 26-24, 25-14 W

Dec. 20

BYU * Big Ten Conference match

SEPT. 15, 2007: PENN STATE LOSES 3-2 TO STANFORD AT THE YALE CLASSIC IN NEW HAVEN, CONN., MARKING THE LAST LOSS

SEPT. 21, 2007

DEC. 15, 2007



In a rematch with Stanford, PSU claims the first two sets in the NCAA National Championship. Stanford rallies to tie it at two sets apiece, but PSU handles the Stanford push with ease and wins the fifth, 15-8, for the 2007 NCAA TITLE following its 11th Big Ten title.

- AUG. 29, 2008

The Nittany Lions defend their title with a 3-0 sweep against Hawaii in the 2008 season-opener.

ener.
UNDEFEATED

NOV. 29, 2008

The top-ranked Nittany Lions seal an undefeated regular season (32-0) with a 3-0 sweep at Michigan. PSU has now posted wins in 96 consecutive matches without losing a set.

The 3-0 win that started the legendary streak was head coach Russ Rose's 900th

career

38-0

victory.

The 2008 and 2009 squads posted unblemished 38-0 records, setting an NCAA mark for the most wins in a season without a loss.

50 STRAIGHT

NOV. 1, 2008

Penn State wins its 50th-straight match with a 3-0 sweep of Iowa.

DEC. 20, 2008

PENN STATE SWEEPS
STANFORD FOR
SECOND-STRAIGHT NATIONAL
CHAMPIONSHIP AND A
PERFECT 38-0 SEASON.

AUG. 28, 2009

PSU opens the 2009 season ranked No. 1 overall and defeats Miami (Ohio), 3-0, in Saint Louis, Mo.

OCT. 2, 2009

For the first time in 46 regular season matches, the Lions lose an individual set in a 3-1 win against lowa.

PSU ties John Wooden's UCLA men's basketball winning streak with their 88th-straight victory.

OCT. 30, 2009

09 MATCHES OF D

inessing the beginning of a historical streak.

The winning streak stands alone in Division I women's volleyball. It ranks second in NCAA history among organized sports, second only to the Miami men's tennis team's 137-match winning streak from 1957- 64. The record-break span of victories lasted more than 35 months, encompa an NCAA record 111 wins in straight sets across 1,085

Almost three years to the day the streak began, it comes to an end after a 3-0 loss to Stanford, the same team which sparked the record-breaking stretch in 2007.

109 - SEPT. 11, 2010

THREE-TIME NATIONAL CHAMPIONS

THE NITTANY LIONS BECOME THE FIRST TEAM EVER TO WIN THREE CONSECUTIVE NCAA TITLES IN A COME-FROM-BEHIND 3-2 VICTORY AGAINST TEXAS.

94

55

During the streak PSU won 55 matches on the road, good for an NCAA record.

PSU also won NCAA record-setting 94 matches at home in Rec Hall featuring two consecutive classes that never lost a match at home.

100 WINS

NOV. 28, 2009

PSU finishes the regular season for the second year in a row with a 32-0 record heading in post season competition.

DEC. 12, 2009

The Nittany Lions reach 100 consecutive wins with a 3-0 sweep of California in NCAA Regional Semifinals.

AUG. 27, 2010

PSU opens 2010 season with a No. 1 ranking and stretches the streak with a 3-0 sweep at UNC.

DEC. 19, 2009

DEC. 17, 2009

The Lions defeat Hawaii to advance to the NCAA title match against Texas.

Rose became one of three coaches in **NCAA** history to hit the 1,000 wins plateau after defeating Hawaii.

And Amobile Annier 2002 Anderson, Lindisty 1995-96 Gless, Alshard 2000-03 Langue (milly 1995-96 Gless, Alshard 2001-14 Ash, Rached 1998-96 Gless, Alshard 2001-14 Ash, Rached 1998-96 Gless, Alshard 2001-14 Gozrum, Patricia Grint, Na Green, Patricia Grint, Na Green, Patricia Grint, Na Green, Patricia Grint, Na Grint,	ALL-TIME LETTERWINNERS						
Amotherion, Lindsay 1995-94 Contractor, Carrier 1995-95 Contractor, Carrier 1995-9	AAA		GGG	LLL	Rome. Amanda 1998-01		
Armstrong, Carra 1995 Gonzalez, Dominique 2016-14 Carpa, Marchael 1984-85 Carpa, Serona 2016-16 Carpa, Serona 1996 Carpa, Serona 1998 Carpa, Serona 1999	Amobi, Jennifer	2002	Gerega, Emily 2000-03	Lamoureux, Saundi 1991-94	Rottinghaus, Heidi 1993-96		
Aronson, Meredrith 1981 1984-87 1984-87 1984-87 1982-85 1982-8				, , ,	Russell, Molly 2019-pres.		
Ash, Rachel 1984-85 Gozum, Patricia 1985 Grant, Niva 2001-16 Gra	<u> </u>			1 ' '			
BBHT Date BBH				1			
Balbh, Davies 1978	Ash, Rachel	1984-85		, ,			
Baley, Gabi 2019- Balegh, Brenda 1977-78 Greiner, Traima 1976 Greiner, Anna 1988-89 Guotas, Robert 2005-06 MMM 2000-06 Barberich, Lori 1981-84 Blossom, Gabby 2018-79e. Bolcar, Jane 1984-87 Schuller, Jennifer 1980-83 Schuller, Jennifer 1980-83 Schuller, Jennifer 1980-83 Schuller, Jennifer 1980-89 Schrift 1980-89 Schuller, Jennifer 1980-89 Schrift 1980-89 Schuller, Jennifer 1980-89 Schrift 1980-8	DDD			1			
Baldogh, Brenda 1977-8 2010-10		1978		1	3 / 3		
Balosen, Gabby 1997-78 1994-89 1995-99				7	, ,		
Banker, Brooke 2006 Counter, Jane 1977 Counter, Jane 1977 Counter, Jane 1977 Counter, Jane 1978 Counter, Jane 197				1	,		
Barberich, Lori 1981-84 2018-pres	• ,	2009-10		7			
Bolacar, Jane 1984 Soner, Andrea 1984 Soner, Susanna 1985-91	Banker, Brooke	2006	Guman, Emily 2002		Schonveld, Carrie 1996-99		
Bolean, Jane 1984 Hall, Linda Harris Hall Harris Hall, Linda Harris Hall, Linda Harris Hall, Linda Hall,			,		· · · · · · · · · · · · · · · · · · ·		
Bonner, Andrea 1998-95 Borner, Shannon 1998-95 Borner, Shannon 1998-200 Borner, Shannon 1998-200 Borner, Shannon 1996-99 Borner, Christ 1996-92 Borner, Christ 1996-92 Borner, Kris 1994-97 Burton, Michael 1996-92 Burdis, Jen 1994-97 Burton, Michael 1996-93 Baranan 1994-97 Burton, Michael 1996-93 Baranan 1996-99 Burton, Michael 1996-94 Burton, Michael 1996-9			Guokas, Robyn 1999-2000, 02	1	· · · · · · · · · · · · · · · · · · ·		
Bontner, Susan 1988-90 Bortner, Shannon 1998-2001 Bremner, Bonnie 1996-99 Bortner, Shannon 1998-2001 Bremner, Bonnie 1996-99 Brennan, Laura 2012-16 Bremner, Bonnie 1996-99 B				1	, -		
Bortnerner, Shannon 1998-2001 Brommer, Bonnie 1996-99 Brennan, Cindy 1976-79 Brennan, Cindy 1976-79 Brennan, Cindy 1976-79 Brommer, Laura 1976-79 Brommer, Laura 1976-79 Brommer, Laura 1976-79 Brommer, Laura 1976-79 Brommer, Bair (Jennifer) 2007-10 Brown, Kirs 2003-66 Bulsi, Jan 1995-99 Brennan, Laura 1996-99 Brennan, L							
Brennan, Clardy 1976-78 Hampton, Jenna 2018-Press, Hancock, Micha Handring, Maggie 2011-14 Hardring, Maggie 2011-14 Hardring, Maggie 2011-14 Hardring, Maggie 2011-15 Hardring, Maggie 2011-16			[* * * * * * * * * * * * * * * * * * *		,		
Brennan, Cindy 1976-78 Hancock, Micha 2011-14 Hardincy, Maggie 2011-15 Hardincy, Maggie			· · · · · · · · · · · · · · · · · · ·		, ,		
Brown, Blart (Jennifer) 2007-10 Hardning, Maggile 2001-13 Hardning, Lennon, Kris 2003-06 Brown, Kris 2003-06 Hard, Kristi 1995-97 Burton, Michelle 1986 Hart, Kristi 1996-97 Hayden, Jessica 1995-97 Hayden, Jessica 1995-97 Hayden, Jessica 1995-98 Heinsler, Nancy 1998-89 Heinsler, Nancy 1998-89 Heinsler, Nancy 1998-89 Heinsler, Nancy 1998-99 Heinsler, Nancy 1999-97 Heinsler, Nancy 1998-97 Heinsler, Nancy 1999-97 Heinsler, Nancy 1998-97 Heinsler, Nancy 1998-98 Heinsler, Nancy 1998-98 Heinsler, Nancy 1998-98 Heinsler, Nancy 1998-99 Heinsler, Heinsler, Nancy 1998-99 Heinsler, Nancy 1998-99 Heinsler, Heins					, ,		
Brown, Kris 1994-96 Burton, Michelle 1986 Burton, Michelle 1988-86 Burton, Michelle 1988-89 Burton, Michelle 1988-99 Burton, Michelle 1988	•			1 **			
Burtina, Jenn 1994-97 Hayden, Jessica 2000-03 Mosler, Jan 1979-82 2012-16 2012-1	Brown, Blair (Jennife	er) 2007-10	Harmotto, Christa 2005-08	Mitchell, Susan 1976	Sherrow, Tina 1986		
Henry, Michelle 1986 Henry, Michelle 1983 Henry, Michelle 1984 1984 1984 1985 1984 1985 1984 1985 1984 1985 1984 1985	Brown, Kris			, ,	, ,		
Hensier, Ellen 1993-86 Hensier, Rancy 1998-97 Hensier, Nancy 1992-83 Hess, Caittyn 2007-07 Hess, Caittyn 2008-07 Hess, Caittyn 2008-09 Hess, Caittyn			•	I f			
Hensler, Nancy 1982-83 Cacciamani, Lauren 1996-99 Hensler, Nancy 1982-83 Cacciamani, Lauren 1996-99 Higley, Nikki 1995-97 Nadeau, Syndie 2001-04 Nalepa, Lisa 1991-04 Cambest, Olga 1987 Caraway, Lara 2012-15 Hogk, Megan 2018-2019 Nayoney, Denise 1984-87 Spince, Firth 1976 Spince, Park 1988-91 Spince, Park 1988-91 Spince, Park 1988-91 Spince, Park 1988-91 Spince, Park 1996-89 Spince, Park 1997-80 Naylor, Ann 2004-07 Nalepa, Lisa 1997-80 Naylor, Ann 2004-07 Nalepa, Lisa 1992-96 Naylor, Ann 2004-07 Nalepa, Lisa 1992-80 Naylor, Ann 2004-07 Nalepa, Lisa 1994-96 Nalepa, Lisa 1994-96 Nalepa, Lisa 1994-87 Naylor, Ann 2004-07 Nalepa, Lisa 1994-96 Nalepa, Lisa 1994-96 Nalepa, Lisa 1994-96 Nalepa, Lisa 1994-97 Nalepa, Lisa 1995-90 Nalepa, Lisa 1993-90 Nalepa, L	Burton, Michelle	1986		, ,	[* * * * * * * * * * * * * * * * * * *		
Caciamani, Lauren 1996-99 Ses, Caitlyn 1995-97 Sandaua, Syndie 2001-04 Spiny, Nisk 1995-97 Sandaua, Syndie 2001-05 Snyder, Chery 1978 1989-901 Southers, Carly May 1995-98 Sandaua, Syndie 2004-07 Southers, Kethryn 1995-98 Suswender, Jodi Novakowic, Jelena 2016-17 Stoke, Laura 1995-98 Stoke, Laura 1995-99 Stoke, Laura 1995-98 Stoke, Laura 1995-99 Stoke, Laura	666			Myszewski, Jennifer 1991, 93	,		
Callahan, Kara 1988-89 Higley, Nikik 1995-97 Cambest, Olga 1987 1987 1989-92 1987 2006-04 1987 2006-05 1988-92 1987 2012-15 2009-12 2012-15 2014-17 2012-15 2014-17		1006-00	, ,	000	J 37		
Cambest, Olga 1987 Hillicerbrand, Julie 1990 Navoney, Denise 1994-87 Spencer, Erika 1994-96 Spencer, Erika 1998-96 Spencer, Erika 1994-96 Spencer, Erika 1995-96 Spencer, Erika 19			, ,				
Caraway, Lara 2012-15 Carpenter, Kristin 2009-12 Carper, Chris 1986-89 Carter, Chris 1986-89 Cather, Kathryn 2017 Cathey, Allyson 2018-19 Cavallaro, Marijo 20			1 3,	, ,	, ,		
Carpenter, Kristin 2012-15 Hodge, Megan 1997-8 Carpenter, Kristin 1986-89 Hoffman, Bayleigh Locomb, Keeton Holkhouse, Roberta 2005-08 Cather, Kathryn 2017 Cathey, Allyson 2018-19, Carlyan, Marijo 1977 Cathey, Allyson 2018-19, Carlyan, Marijo 1977 Carlyan, Marijo 1989 Chidester, Lisa 1989-98 Colar, Laure 2019-pres. Clark, Laure 2019-pres. 1982-62 1982-83, 85 Cochran, Christy 1999-98 Cochran, Christy 1999-91 Countey, Megan 2012-15 Cook, Laura 1999-94 Countey, Megan 2012-15 Cardall, Ellen 1977 Detrico, Alyssa 2007-10 Cardyn, Particia 1977 Detrico, Alyssa 2007-10 Cardyn, Particia 1977 Detrico, Alyssa 2007-10 Cardyn, Robby 2016-17 Cardyn, Particia 1976 Cardyn, Particia 1976 Cardyn, Particia 1976 Cardyn, Particia 1976 Cardyn, Particia 1977 Cardyn, Particia 1978 Cardyn, Parti			· · · · · · · · · · · · · · · · · · ·	1			
Carke, Alayson Carke, Kathryn 1987 Carke, Kathryn 1987 Carke, Kathryn 1988 1982 Carke, Kathryn 1988 1982 Carke, Kathryn 1982 Carke, Kathryn 1982 Carke, Kathryn 1983			, ,	1			
Cather, Kathryn Cather, Ka	Carpenter, Kristin	2009-12	Hoff, Laura 1997-98	Ney, Beth 1976	Stout, Emily 1995-98		
Cathey, Allyson 2018-19, Cathey, Allyson 2018-19, Cavallaro, Marijo 1977 1977 Cavallaro, Marijo 1982 1982-83, 85 Catric, Lauren 2019-pres. 1992-2002 1992-	Carter, Chris			1	Susinskas, Joan 1980-81		
Cavallaro, Marijo 1977 Chiappetta, Dana 1982 1997 199					Susinskas, Mary 1979-80, 82		
Cavallaro, Marijo 1977 Chiappetta, Dana 1989 198			· · · · · · · · · · · · · · · · · · ·				
Chiclester, Lisa 1982-83, 85 Clark, Lauren 2019-pres. Clarke-Williams Zoe 1992 1992-000 1995-96			, ,	1			
Clark, Luren 2019-pres. 1992-92002 1985-86 1981 1985-86 1985 1981 1985-86 1981 1985-86 1985			[* · · · · · · · · · · · · · · · · · ·	Otero, Claudette 1993-96	· · · · · · · · · · · · · · · · · · ·		
Huisenga, Tina 1999-2002 1995-200 1995-2000			, -	DDD	· · · · · · · · · · · · · · · · · · ·		
Panko, Becky 1981 Parker, Jonn							
Cocky, Colleen 1985-86 Connolly, Karen 1979-81 Cock, Laura 1991-94 Cock, Laura 1991-94 Janis, Suzie 2004 Janis, Suzie 2005 Janis, Suzie 1984 Jones, Susan 1984-87 Jones, Susan 1986-87 Jones, Susan 1986-87 Jones, Susan 1985-87 Josio, Maria 1984 Juarbe, Jennisse 1985 Jaribe, Jennisse 1985 Jaribe, Jennisse 1985-96 Krause, Kimberly 1985-86, 88 Kernich, Vida 1985-87 Edwards, Nadia 1997-90 Edwards, Nadia 1997-90 Edwards, Nadia 1997-90 Eshleman, Tabitha 2016-17 Fararte, Kincle 2005-08 Ferguson, Lisa 1984-87 Fidler, Ashley 2003-06 Firth, Julie 1986-88 Fox, Janet 1978-81 Frantti, Ali 2014-17 Frantz, Karen 1997 1990-9				1	, , ,		
Concolly, Karen 1979-81 Ippolito, Dawn 1999-01 Jackson, Judi 1976 Jania, Suzie 2004 Jackson, Judi 1978 Jania, Suzie 2004 Jackson, Judi 1978 Jania, Suzie 2004 Jackson, Judi 1978 Jania, Suzie 2005 Jania, Suzie 2005 Jania, Suzie 2005 Johns, Samantha 1987-90 Johns, Samantha 1988-87 Jose, Susan 1986-87 Jose, Maria 1986-87 Jose, Maria 1988 Jackson, Judi 1987-90 Johns, Samantha 1988-91 Johns, Samantha 1988-91 Johns, Samantha 1988-91 Jackson, Judi 1988-91 Johns, Samantha 1988-91 Johns, Johnshill Johnsh	Cochran, Christy	1995-98	III • JJJ	Parker, Jonni 2018-Pres.	,		
Cook, Laura 1991-94 Jackson, Judi 1976 Coorn, Tracie 1990 Jania, Suzie 2004 Jaworski, Michelle 1987-90 Crandall, Barbara 1977-78 Johns, Samantha 1984-87 Johns, Samantha 1985-88 Johns, Samantha 1985-88 Johns, Samantha 1985-88 Johns, Samatha 1985-88 Johns, Samantha 1985-88 Johns, Samatha 1985-88 Johns, Samantha 1985-88 Johns, Samantha	Cody, Colleen		' ' ' ' ' ' ' ' ' ' ' ' ' ' ' ' ' ' '	, ,			
Coon, Tracie 1990 Jania, Suzie 2004 Jaworski, Michelle 1987-90 Johns, Samantha 1987-90 Johns, Samantha 1988-97 Johns, Johns, Johns, Johns, Johns Johns, Johns Johns, Johns Joh	<u> </u>			, ,			
Courtney, Megan Courtney, Megan Courtney, Megan Crandall, Barbara 1977-78 Johns, Samantha 1984-87 Johns, Samantha 1984-87 Johns, Samantha 1984-87 Johns, Samantha 1986-87 Johns, Samantha 1984-87 Johns, Samantha 1984-87 Johns, Samantha 1984-87 Johns, Samantha 1984-87 Johns, Samantha 1988-88 Johns, Samantha 1988-88 Johns, Samatha 1988-88 Johns, Samantha 1988-88 Johns, Samatha 1988-8	*						
Crandall, Barbara 1977-88 Crandall, Ellen 1978-81 Crandall, Ellen 1978-81 Jones, Susan 1984-87 Josey, Maria 1984-87 Josey, Maria 1984-87 Josey, Maria 1984 Phillips, Izetta 1984-87 Pierce, Kendall 2012-15 Pierce, Lainy 2014-17 Pierce, Karbes, Katie 2008-10 Kammer, Angie 1993-96 Kendrick, Kimberly 1985-86, 88 Kernich, Vida 1985-86, 88 Kernich, Vida 1985-86, Baldwards, Nadia 1997-90 Edwelt, Joann 1997-90 Edwelt, Joann 1997-90 Eshleman, Tabitha 2016-17 Fawcett, Nicole 2005-08 Ferguson, Lisa 1986-87 Fox, Janet 1978-81 Frantti, Ali 2014-17 Frantz, Karen 1976- Frowen, Toby 1990, 93 Frow, Toby 1990, 93 Frow, Toby 1990, 93 Frow, Toby 1990, 93 Frowen, Toby 1990, 93 Frow, Toby 1990, 93 Frow, Toby 1990, 93 Frowen, Toby 1990, 93 Frow, Toby 1990,							
Does	• • •			I i	Vakiinova, 20e 2000		
Dote Patricia 1977				1	\\/\\/\\/		
DDD • EEE • FFF Dietrico, Alyssa 2007-10 KKK Sabbes, Katie 2008-10 Detering, Abby 2016-17 Dietsch, Laura 1985-87 Dorton, Darcy 2009, 11 Eaglen, Barbara Ebuwei, Tomuke 1995-98 Edwards, Nadia 1997-00 Eshleman, Tabitha 2001-04 Farlow, Angie 1990, 93 Farrell, Allison Ferguson, Lisa 1984-87 Fidler, Ashley 2003-06 Firth, Julie 1986-89 Fox, Janet 1978-81 Frantti, Ali 2014-17 Frantz, Karen 1970, available 1990, 93 Forward, Toby 1990, 93 Forward, Toby 1990, 93 Forward, Toby 1990, 93 Forward, Toby 1990, 93 Propertical Prop			· · · · · · · · · · · · · · · · · · ·				
D'Errico, Alyssa 2007-10 KKK Kabbes, Katie 2008-10 KKK Rabbes, Katie 2008-10 Posch, Isa 2016-17 Walters, Kaleena 2002-05 Denney, Erica 2011-12 Lemaner, Angie 1993-96 Posch, Lisa 1977-80 Washington, Haleigh 2014-17 Detering, Abby 2016-17 Kendrick, Kimberly 1985-86, 88 Price, Kate 2004-07 Weeks, Cynthia 1977-80 Dietsch, Laura 1985-87 Kenna, Kimberly 1985-86, 88 Kernich, Vida 1985-86, 88 Price, Kate 2004-07 Weeks, Cynthia 1977-80 Edweri, Tomuke 1995-98 Kernich, Vida 1985-86, 88 Pruner, Cynthia 1976-77 White, Kendall 2016-19 Elwell, Joann 1987-90 Kooltookian, Lynne 1989-92 Kooltookian, Lynne 1980-92 Kooltookian, Lynne QQQ • RRR Wilson, Arielle 2007-10 Wilson, Arielle 2007-10 Wilson, Feresa 1976-8 Woblewski, Teri 1994-97 Wu, Deborah 1979-80 Farguson, Lisa 1988-98 1978-81	j, ·		• • •	I to the second			
Davidson, Salima 1991-94 Cabbes, Katie 2008-10 1991-94 Cammer, Angie 1993-96 1993-96 1993-96 1997-80 1987-80 1985-86, 88 1984-87 1987-90 1987-90 1987-90 1987-91 1987-91 1987-91 1988-87 1988-87 1989-92 1988-89 1988-89 1988-89 1988-89 1988-89 1988-89 1988-89 1988-89 1988-90	DDD • EEE •	FFF	·	Pierce, Lainy 2014-17	Walters, Carolyn 1976		
Denney, Érica Detering, Abby 2011-12 2016-17 Kammer, Angie 1993-96 Kendrick, Kimberly Posch, Lisa 1987-87 1977-80 Price, Kate Weeks, Cynthia 2004-07 Weeks, Cynthia Weiskircher, Bryanna 1977-78 Detering, Abby Dietsch, Laura Dorton, Darcy 2009, 11 Eaglen, Barbara Edwards, Nadia Edwards, Nadia Edwards, Nadia Edwards, Nadia Edwards, Nadia 1997-00 Eshleman, Tabitha Farlow, Angie Farrell, Allison Firth, Julie Firth, Julie Frox, Janet 1978-81 Frantti, Ali 2001-04 Farrott, Ali 2004-07 Kammer, Angie Kendrick, Kimberly 1985-86, 88 Kernich, Vida 1983-85-86 Klinedinst, Arlene 1997-78 Prieto-Cerame, Paulina 1987-97 1977-80 Weiskircher, Bryanna 2015-18 Weeks, Cynthia Weiskircher, Bryanna 2016-19 Pruner, Cynthia 1976-77 Weeks, Cynthia Weiskircher, Bryanna 1976-77 Weiskircher, Bryanna White, Lisa 1976-77 1977-80 Weiskircher, Bryanna 1976-77 Prieto-Cerame, Paulina 1976-77 1980-87 White, Lisa White, Lisa 1976-77 White, Lisa White, Lisa White, Lisa White, Lisa 1976-77 2016-19 Wilson, Arielle 2007-10 Wilson, Teresa Wilson, Arielle 2007-10 Wilson, Teresa Wilson, Arielle 2007-10 Wilson, Paresa Wilson, Paresa Wilson, Paresa Wilson, Paresa Wilson, Paresa Villie, Cathy Wolseks, Cynthia 1976-77 Vhite, Lisa White, Lisa White, Lisa White, Lisa White, Lisa White, Lisa White, Lisa White, Lisa White, Lisa Wilson, Paresa Villie, Cathy Wolseks, Cynthia 1976-77 Vallie Wolsen, Terola Wilson, Paresa Villie, Cathy Wolsens, Teri Wilson, Paresa Villie, Cathy Wolsens, Teri Wilson, Paresa Villie, Cathy Wolsens, Terola Putnicki, Micheala 2015-18 2006-07 Yerace, Elizabeth 1986-89 Yerace, Elizabeth 1987-90 <td></td> <td></td> <td></td> <td>I f</td> <td></td>				I f			
Detering, Abby 2016-17 Dietsch, Laura 1985-87 1985-87 Kenna, Kimberly 1985-86, 88 Dorton, Darcy 2009, 11 Eaglen, Barbara 1976 Edwards, Nadia 1997-00 Edwards, Nadia 1997-00 Eshleman, Tabitha Farlow, Angie 1990, 93 Farrell, Allison 2016-17 Fawcett, Nicole 1984-87 Fidler, Ashley 2003-06 Fromen, Toby 1997, 93 Frantii, Jo Fromen, Toby 1990, 93 Fromen, Toby 1990, 93 Price, Kate 2004-07 Prieto-Cerame, Paulina 2013 White, Lisa 1979-81 White, Kendall 2015-18 White, Kendall 2015-18 White, Kendall 2016-19 Pruner, Cynthia 1976-77 Pruner, Ellie 1980 White, Kendall 2016-19 Prusak, Jeanne 1976-77 Pruner, Ellie 1980 White, Kendall 2016-19 Wilson, Arielle 2007-10 Wilson, Arielle 2008-10 Wilson, Arielle			· · · · · · · · · · · · · · · · · · ·	1			
Dietsch, Laura 1985-87 Dorton, Darcy Kenna, Kimberly 2009, 11 Kernich, Vida 1985-86, 88 1983, 85-86 Kernich, Vida Prieto-Cerame, Paulina 2013 Pruner, Cynthia White, Lisa 1979-81 White, Kendall 2016-19 White, Kendall 2016-17 White, Kendall 2016-17 White, Kendall 2016-17 White, Kendall 2016-17 White, Kendall 2017-15 White, Kendall 2016-17 White, Kendall 2016-17 White, Kendall 2016-17 White, Kendall 2016-17 White, Kendall 2007-10 White, Kendall 2007-10 White, Kendall 2007-10 White, Kendall 2016-17 White, Kendall 2016-17 White, Kendall 2016-17 White, Kendall 2007-10 Wilson, Arielle 2007-10 Wilson, Arielle 2007-10 Wilson, Arielle 2007-10 Wilson, Arielle 2007-10 Wilson, Teresa 1994-97 Wul, Deborah 1994-97 Wul, Deborah 1994-97 Wul, Deborah 1979-80 Wilson, Teresa 2008-10 Wul, Deborah 200	3,			1			
Dorton, Darcy 2009, 11 Eaglen, Barbara 1976 Klinedinst, Arlene 1977 Eaglen, Barbara 1976 Klinedinst, Arlene 1977 Pruner, Ellie 1980 Whitney, Aiyana 2011-15				1			
Eaglen, Barbara 1976 Klinedinst, Arlene 1977 1989-92 Edwards, Nadia 1997-00 Edwards, Nadia 1990, 93 Edwards, Nadia 1998-92 Edwards, Marika 1998-92 Edwards, Nadia 1998-92 Edwards,				· · · · · · · · · · · · · · · · · · ·			
Ebuwei, Tomuke 1995-98 Edwards, Nadia 1997-00 Edwards, Nadia 1997-00 1987-90 Eshleman, Tabitha 2001-04 Krause, Kristin 2016-17 Farntz, Karen 1978-81 Frantz, Karen 1997 Frowen, Toby 1990, 93 Frantil, Jo Fromesh, Tricia 1989-92 1989-92 Fruitili, Jo Fromesh, Johnson, Michelle 1987-90 1990, 93 Frantili, Jo Fromesh, Tricia 1989-92 Fruitili, Micheala 2017-10 Wilson, Arielle 2007-10 Wilson, Arielle 2007-10 Wilson, Teresa 1997-90 1998-92 Wilson, Arielle 2007-10 Wilson, Teresa 1997-90 1998-92 Wu, Deborah 1999-92 Yryy • ZZZ Yanz, Jessica 2006-07 Yryy • ZZZ Yanz, Jessica 2006-07 Yerace, Elizabeth 1987-90 Yerace, Elizabeth 1987-90 Yerace, Kristin 1991, 1993 Frantili, Jo Frantili, Jo Frantili, Jo Frantili, Jo Fr				1 , 1 , 1 , 1			
Edwards, Nadia 1997-00 1987-90 1988-91 1997-90 1988-91 1997-90 1998-90 1988-91 1				1			
Elwell, Joann				1	[* * * * * * * * * * * * * * * * * * *		
Farlow, Angie Farrell, Allison Farrell, Allison Farrell, Allison Farrell, Allison Farrell, Allison Farrell, Allison Fawcett, Nicole Ferguson, Lisa Fidler, Ashley Firth, Julie Frantti, Ali Frantti, Ali Franttz, Karen Fratini, Jo Frowen, Toby Farrell, Allison Farrell, Allison Farrell, Allison Franto, Angie Farrell, Allison Franto, Allison Farrell, Allison Farrell, Allison Farrell, Allison Franto, Allison Farrell, Allison Farrell, Allison Farrell, Allison Franto, Allison Farrell, Allison Franto, Allison Farrell, Allison Franto, Allison Franto, Allison Farrell, Allison Franto, Allison F				,			
Farrell, Allison 2016-17	Eshleman, Tabitha	2001-04			Wu, Deborah 1979-80		
Fawcett, Nicole 2005-08 Kumfer, Kim 1989-92 Racibarskas, Marika Ramirez, Elizabeth Ream, Kelsey 2009-12 Ramirez, Elizabeth 1986-89 Yanz, Jessica 2006-07 Yerace, Elizabeth 1987 Zemaitis, Terri 1994-97 Fidler, Ashley 2003-06 Ream, Kelsey 2007-09 Zemaitis, Terri 1994-97 Firth, Julie 1986-89 Reed, Nia 2015-18 Zientara, Noelle 1987-90 Fox, Janet Frantti, Ali 2014-17 Reimers, Jennifer Reimers, Jennifer Rinder, Pam Rinder, Pam 1976 1997 Frattini, Jo 2000 Robinson, Michelle 1988-91	·			1			
Ferguson, Lisa 1984-87 Ramirez, Elizabeth 1986-89 Yerace, Elizabeth 1987 Fidler, Ashley 2003-06 Ream, Kelsey 2007-09 Zemaitis, Terri 1994-97 Firth, Julie 1986-89 Reed, Nia 2015-18 Zientara, Noelle 1987-90 Fox, Janet 1978-81 Reimers, Jennifer 1991, 1993 1991, 1993 1996 1997 Reimers, Jennifer 1976 Rinder, Pam 1984 1984 Pratini, Jo 2000 Robinson, Michelle 1988-91 Noelle 1987-90				1			
Fidler, Ashley 2003-06 Ream, Kelsey 2007-09 Zemaitis, Terri 1994-97 Firth, Julie 1986-89 Reed, Nia 2015-18 Zientara, Noelle 1987-90 Fox, Janet 1978-81 Reimers, Jennifer 1991, 1993 1994 1996 1996 1997 1996 1996 1997 1984 1984 1984 1984 1988-91 1988-91 1988-91 1988-91 1988-91 1988-91 1988-91 1988-91 1988-91 1990-93 1990-93 1990-93 1990-93 1990-93 1990-93 1988-91 1988-91 1988-91 1990-93 1990-93 1990-93 1990-93 1990-93 1990-93 1988-91 1988-91 1988-91 1988-91 1990-93 199			Kumter, Kim 1989-92	1	· · · · · · · · · · · · · · · · · · ·		
Firth, Julie 1986-89 Reed, Nia 2015-18 Zientara, Noelle 1987-90 Fox, Janet 1978-81 Reimers, Jennifer 1991, 1993 Frantti, Ali 2014-17 Riegel, Shirley A. 1976 Frantz, Karen 1997 Rinder, Pam 1984 Fratini, Jo 2000 Rivera, Wilma 2015-16 Frowen, Toby 1990, 93 Robinson, Michelle 1988-91							
Fox, Janet 1978-81 Reimers, Jennifer 1991, 1993 Frantti, Ali 2014-17 Riegel, Shirley A. 1976 Frantz, Karen 1997 Rinder, Pam 1984 Fratini, Jo 2000 Rivera, Wilma 2015-16 Frowen, Toby 1990, 93 Robinson, Michelle 1988-91					[* * * * * * * * * * * * * * * * * * *		
Frantti, Ali 2014-17 Riegel, Shirley A. 1976 Frantz, Karen 1997 Rinder, Pam 1984 Fratini, Jo 2000 Rivera, Wilma 2015-16 Frowen, Toby 1990, 93 Robinson, Michelle 1988-91					Zientara, Noene 1967-90		
Frantz, Karen 1997 Rinder, Pam 1984 Fratini, Jo 2000 Rivera, Wilma 2015-16 Frowen, Toby 1990, 93 Robinson, Michelle 1988-91				I i			
Fratini, Jo 2000 Rivera, Wilma 2015-16 Frowen, Toby 1990, 93 Robinson, Michelle 1988-91							
Frowen, Toby 1990, 93 Robinson, Michelle 1988-91							
Fuller, Lacey 2011-14 Rojas, Zulma 2001	· •	,		· · · · · · · · · · · · · · · · · · ·			
	Fuller, Lacey	2011-14		Rojas, Zulma 2001			

ALL-TIME NCAA NATIONAL CHAMPIONSHIP TEAMS

		O	
YEAR	CHAMPION	RUNNER-UP	SITE
2019	Stanford	Wisconsin	Pittsburgh, Pa.
2018	Stanford	Nebraska	Minneapolis, Minn.
2017	Nebraska	Florida	Kansas City, Mo.
2016	Stanford	Texas	Columbus, Ohio
2015	Nebraska	Texas	Omaha, Neb.
2014	PENN STATE	BYU	Oklahoma City, Okla.
2013	PENN STATE	Wisconsin	Seattle, Wash.
2012	Texas	Michigan	Louisville, Ky.
2011	UCLA	Illinois	San Antonio, Texas
2010	PENN STATE	California	Kansas City, Mo.
2009	PENN STATE	Texas	Tampa, Fla.
2008	PENN STATE	Stanford	Omaha, Neb.
2007	PENN STATE	Stanford	Sacramento, Calif.
2006	Nebraska	Stanford	Omaha, Neb.
2005	Washington	Nebraska	San Antonio, Texas
2004	Stanford	Minnesota	Long Beach, Calif.
2003	So. Calif.	Florida	Dallas, Texas
2002	So. Calif.	Stanford	New Orleans, La.
2001	Stanford	LBSU	San Diego, Calif.
2000	Nebraska	Wisconsin	Richmond, Va.
1999	PENN STATE	Stanford	Honolulu, Hawaii
1998	LBSU	PENN STATE	Madison, Wis.
1997	Stanford	PENN STATE	Spokane, Wash.
1996	Stanford	Hawaii	Cleveland, Ohio
1995	Nebraska	Texas	Amherst, Mass.
1994	Stanford	UCLA	Austin, Texas
1993	LBSU	PENN STATE	Madison, Wis.

YEAR	CHAMPION	RUNNER-UP	SITE
1992	Stanford	UCLA	Albuquerque, N.M.
1991	UCLA	LBSU	Los Angeles, Calif.
1990	UCLA	Pacific	College Park, Md.
1989	LBSU	Nebraska	Honolulu, Hawaii
1988	Texas	Hawaii	Minneapolis, Minn.
1987	Hawaii	Stanford	Indianapolis, Ind.
1986	Pacific	Nebraska	Stockton, Calif.
1985	Pacific	Stanford	Kalamazoo, Mich.
1984	UCLA	Stanford	Los Angeles, Calif.
1983	Hawaii	UCLA	Lexington, Ky.
1982	Hawaii	So. Calif.	Stockton, Calif.
1981	So. Calif. (NCAA)	UCLA	Los Angeles, Calif.
1981*	Texas (AIAW)	Portland State	Tallahassee, Fla.
1980*	So. Calif.	Pacific :	Santa Barbara, Calif.
1979*	Hawaii	Utah State	Carbondale, III.
1978*	Utah State	UCLA	Tuscaloosa, Ala.
1977*	So. Calif.	Hawaii	Provo, Utah
1976*	So. Calif.	UCLA	Austin, Texas
1975*	UCLA	Hawaii	Princeton, N.J.
1974*	UCLA	Hawaii	Portland, Ore.
1973	LBSU	Tex. Women's U	Iniv. Wooster, Ohio
1972**	LBSU	BYU	Provo, Utah
1972*	UCLA	LBSU	Miami, Fla.
1971*	Sul Ross State	LBSU	Lawrence, Kan.
1970*	Sul Ross State	UCLA	Long Beach, Calif.
* AIAV	V Championship	** AIWA Champ	pionship in Feb.

2019 AVCA DIVISION I ALL-AMERICANS

FIRST TEAM			
Kara Bajema#	Washington	ОН	Sr.
Dani Drews [^]	Utah	ОН	Jr.
Leah Edmond^\$+	Kentucky	ОН	Sr.
Jenna Gray*\$	Stanford	S	Jr.
Morgan Hentz*\$	Stanford	L	Sr.
Sydney Hilley [^]	Wisconsin	S	Jr.
Kaitlyn Hord	Penn State	MB	So.
Hannah Lockin	Baylor	S	Jr.
Regan Pittman [^]	Minnesota	MB	RS-Jr.
Yossiana Pressley	Baylor	ОН	Jr.
Dana Rettke*\$	Wisconsin	MB	Jr.
Shelly Stafford [^]	Baylor	MB	Jr.
Jordan Thompson#	Cincinnati	OH	RS-Sr.
Micaya White^%&	Texas	ОН	Sr.
SECOND TEAM			
SECOND TEAM Kylie Deberg	Missouri	ОН	Jr.
	Missouri Texas	ОН	Jr. So.
Kylie Deberg Logan Eggleston Molly Haggerty+			
Kylie Deberg Logan Eggleston	Texas	ОН	So.
Kylie Deberg Logan Eggleston Molly Haggerty+	Texas Wisconsin	ОН	So. RS-Jr.
Kylie Deberg Logan Eggleston Molly Haggerty+ Hollann Hans	Texas Wisconsin Texas A&M Washington State Utah	OH OH OH	So. RS-Jr. Sr.
Kylie Deberg Logan Eggleston Molly Haggerty+ Hollann Hans Magda Jehlarova	Texas Wisconsin Texas A&M Washington State Utah USC	OH OH OH MB RS OH	So. RS-Jr. Sr. Fr.
Kylie Deberg Logan Eggleston Molly Haggerty+ Hollann Hans Magda Jehlarova Kenzie Koerber Khalia Lanier\$ Madison Lilley^@	Texas Wisconsin Texas A&M Washington State Utah USC Kentucky	OH OH OH MB RS OH S	So. RS-Jr. Sr. Fr. Jr.
Kylie Deberg Logan Eggleston Molly Haggerty+ Hollann Hans Magda Jehlarova Kenzie Koerber Khalia Lanier\$ Madison Lilley^@ Kayla Lund	Texas Wisconsin Texas A&M Washington State Utah USC Kentucky Pittsburgh	OH OH OH MB RS OH S	So. RS-Jr. Sr. Fr. Jr. Sr. Jr. Jr.
Kylie Deberg Logan Eggleston Molly Haggerty+ Hollann Hans Magda Jehlarova Kenzie Koerber Khalia Lanier\$ Madison Lilley^@ Kayla Lund Mac May	Texas Wisconsin Texas A&M Washington State Utah USC Kentucky Pittsburgh UCLA	OH OH OH MB RS OH S OH OH	So. RS-Jr. Sr. Fr. Jr. Sr. Jr. Jr.
Kylie Deberg Logan Eggleston Molly Haggerty+ Hollann Hans Magda Jehlarova Kenzie Koerber Khalia Lanier\$ Madison Lilley^@ Kayla Lund Mac May Berkeley Oblad	Texas Wisconsin Texas A&M Washington State Utah USC Kentucky Pittsburgh UCLA Utah	OH OH OH MB RS OH S OH OH MB	So. RS-Jr. Sr. Fr. Jr. Sr. Jr. Jr. Jr. RS-Sr.
Kylie Deberg Logan Eggleston Molly Haggerty+ Hollann Hans Magda Jehlarova Kenzie Koerber Khalia Lanier\$ Madison Lilley^@ Kayla Lund Mac May Berkeley Oblad Stephanie Samedy*\$	Texas Wisconsin Texas A&M Washington State Utah USC Kentucky Pittsburgh UCLA Utah Minnesota	OH OH OH MB RS OH S OH OH MB RS	So. RS-Jr. Sr. Fr. Jr. Sr. Jr. Jr. Jr. RS-Sr. Jr.
Kylie Deberg Logan Eggleston Molly Haggerty+ Hollann Hans Magda Jehlarova Kenzie Koerber Khalia Lanier\$ Madison Lilley^@ Kayla Lund Mac May Berkeley Oblad	Texas Wisconsin Texas A&M Washington State Utah USC Kentucky Pittsburgh UCLA Utah	OH OH OH MB RS OH S OH OH MB	So. RS-Jr. Sr. Fr. Jr. Sr. Jr. Jr. Jr. RS-Sr.

THIRD TEAM			
Gabby Blossom	Penn State	S	So.
Grace Cleveland	Purdue	RS	So.
Maia Dvoracek	Cal Poly	RS	Jr.
Audriana Fitzmorris^@	Stanford	RS	Sr.
Madeleine Gates@	Stanford	MB	Gr.
Thayer Hall	Florida	ОН	So.
Alexis Hart%	Minnesota	ОН	Sr.
Paige Jones	Michigan	ОН	So.
Ella May Powell	Washington	S	So.
Lindsey Ruddins	UC Santa Barbara	ОН	Sr.
Mikayla Shields	South Carolina	RS	Sr.
Alli Stumler	Kentucky	ОН	So.
Lexi Sun	Nebraska	ОН	Jr.
Brittany Witt	Creighton	L	Sr.

^{*} indicates 2018 AVCA First-Team All-America selection * indicates 2018 AVCA First-Team All-America selection ^ indicates 2018 AVCA Second-Team All-America selection # indicates 2018 AVCA Third-Team All-America selection @ indicates 2017 AVCA First-Team All-America selection @ indicates 2017 AVCA Third-Team All-America selection & indicates 2016 AVCA First-Team All-American selection & indicates 2016 AVCA Forest Team All-American selection ! indicates 2016 AVCA Second-Team All-America selection + indicates a 2016 AVCA Third-Team All-American selection

2019 AVCA Freshman of the Year: Magda Jehlarova, WSU, MB 2019 AVCA Player of the Year: Yossiana Pressley, Baylor, OH

GABBY BLOSSOM

ALL-AMERICAN 2019

To me being an All-American is all about my teammates. I am so lucky that I get to play alongside some of the best players in the country. They all make my job of being a setter a lot easier and I would not have been an All-American if it was not for them.


- Gabby Blossom




ALL-AMERICAN 2019

BLOSSOM'S CAREER STATISTICS

Sets	Kills	Assists	Blocks	Digs
212	56	1418	40	372





KAITLYN HORD

ALL-AMERICAN 2018-19

Being chosen to be an All-American is just a dream come true. It's truly an honor that I'm so thankful for. I couldn't have done it without all the help and support from my parents, all my teammates as well as the coaching staff. And to quote the great Kendall White "We are so excited to show everyone that this year's group is an All-American team, not just All-American individuals."

- Kaitlyn Hord



ALL-AMERICAN 2018-19

HORD'S CAREER STATISTICS

Sets	Kills	Pct.	Digs	Blocks
221	530	.415	34	278

SERENA

GRAY

ALL-AMERICAN 2018-19

I am beyond grateful for this recognition. This has been a great start to my volleyball career however there is much to more for this team and myself to accomplish. I'd like to claim this honor but it's all because of the girls, the direction of the coaching staff, and all of the other people that helped along the way during the summer and throughout the season that got me to this point. Thank you.


- Serena Gray



ALL-AMERICAN 2018-19

GRAY'S CAREER STATISTICS

Sets	Kills	Pct.	Digs	Blocks
213	494	.360	100	211



REED

ALL-AMERICAN 2018

I'm truly honored and humbled with this recognition considering all the legends that have come through this program. I've had to privilege and opportunity to train and compete with some of the best players in the country throughout my career. This sport has taught me life lessons like teamwork, discipline, sacrifice and grit.

To me being an All-American is not just about hitting percentages and digs per set. It's about the people who are pushing you to your fullest potential in the gym each day and it's also about the players who might not see the court a lot but their voices are heard every game. It's about those that never stopped believing. So with that being said I would like to thank my teammates, the coaching staff and the real O.G...Coach Rose who never gave up on me. #BSideStrong


- Nia Reed







REED'S CAREER STATISTICS

Sets	Kills	Pct.	Digs	Blocks
196	432	.231	67	108







WEISKIRCHER

ALL-AMERICAN 2018

"I'm very honored to be among those who came be-fore me and earned the All-America nod. I could not have done it without my family, friends, teammates, and my coaches, and will be forever grateful for the opportunities Penn State provided me."

- Bryanna Weiskircher



ALL-AMERICAN 2018

WEISKIRCHER'S CAREER STATISTICS

Sets	Kills	Assists	Blocks	Digs
423	172	3523	160	825

JONNI **PARKER**

ALL-AMERICAN 2018-19

I am very grateful for the opportunity to say that I am an all-American. I would like to thank my teammates and coaches for helping me reach my goals. Although I am blessed to receive this award, I am very excited to show everyone what we can do in the next two years!

- Jonni Parker



ALL-AMERICAN 2018-19

PARKER'S CAREER STATISTICS

Sets	Kills	Pct.	Digs	Blocks
234	764	.263	398	163

KENDALL

WHITE

ALL-AMERICAN 2017-19

"Being an All-American is a such an honor given all the great players out there. However, I would be no where without Coach Rose and my teammates. They are the reason I even had the opportunity to receive the awards."

- Kendall White



ALL-AMERICAN 2017-19

WHITE'S CAREER STATISTICS

Sets	Digs	Assists	Aces
479	1994	361	77



HEIDI **THELEN**

ALL-AMERICAN 2017

"I mean it's obviously an honor to be named All-American, but being able to represent Penn State in that way is important to us. We have a certain aspect of tradition that we are held accountable for and I was thrilled to be recognized by that. I wouldn't have been able to do it without my team, coaches and support from our fans. I will remember my Penn State family forever."


- Heidi Thelen




ALL-AMERICAN 2017

THELEN'S CAREER STATISTICS

Sets	Kills	Pct.	Digs	Blocks
308	457	.309	72	281





ABBY DETERING

ALL-AMERICAN 2017

"It's an honor to be named an All-American. I am fortunate to have had a team that pushed me to my best everyday. I am happy that the hard work and dedication by my team and myself was seen by others. I am extremely humbled."

- Abby Detering



ALL-AMERICAN 2017

DETERING'S CAREER* STATISTICS

Sets	Kills	Assists	Blocks	Digs
232	254	1793	122	418
*Penn S	tate stats o	nly		

SIMONE

LEE

ALL-AMERICAN 2016-17

'Being an All-American at Penn State has been such an honor. The coaching staff and my teammates have had a major impact on why and how I became an All-American. Being able to represent the university amongst other amazing players is something I'll never forget!"


- Simone Lee




ALL-AMERICAN 2016, 2017

LEE'S CAREER STATISTICS

Sets	Kills	Pct.	Digs	Blocks
394	1274	.278	544	213





HALEIGH WASHINGTON

ALL-AMERICAN 2015-17

"Being an All-American means that I have a new higher standard I need to hold myself to and regardless of the challenges I may face, there's no excuse for me not to achieve that standard every day."

- Haleigh Washington



ALL-AMERICAN 2015-17

WASHINGTON'S CAREER STATISTICS

Pct. **Blocks** Blks/Set Sets Kills 439 580 1171 .458 1.32

MEGAN COURTNEY

ALL-AMERICAN 2015

"I have been blessed to have such great teammates around me and I am honored to be recognized as an All-American. However, I'll take the national championships over an individual award any day!"


- Megan Courtney




ALL-AMERICAN 2015

COURTNEY'S CAREER STATISTICS

Sets	Kills	Pct.	Digs	Blocks
468	1,154	.259	1,141	364





AIYANA

WHITNEY

ALL-AMERICAN 2014-15

"It's an incredible honor to receive such an award. I am so fortunate to play with a team that pushes me everyday to reach heights I've always dreamed of reaching. I am extremely humbled and feel so blessed."


- Aiyana Whitney



ALL-AMERICAN 2014-15

WHITNEY'S CAREER STATISTICS

Sets	Kills	Pct.	Digs	Blocks
338	885	.325	94	261



ALI FRANTTI

ALL-AMERICAN 2014-15, 17

"It's such an honor and a humbling experience to be named an All-American. I can honestly say that the honor is the outcome of the great teammates I am surrounded by each day in the gym. We push ourselves to be the best we can be and I'm blessed to be a part of it."

- Ali Frantti



ALL-AMERICAN 2014-15, 2017

FRANTTI'S CAREER STATISTICS

Sets	Kills	Pct.	Digs	Blocks
477	1283	.257	807	241

NIA **GRANT**

ALL-AMERICAN 2013-14

"I am happy to be recognized as an All-American, but I am looking forward to continuing to work hard and get better each year."


- Nia Grant



ALL-AMERICAN 2013-14

GRANT'S CAREER STATISTICS

Sets	Kills	Pct.	Digs	Blocks
484	854	.381	189	466



MICHA HANCOCK

ALL-AMERICAN 2012-14

"To be an All-American is an honor. I'm happy that my team and my work has shown and paid off. It gives me more motivation to continue to work hard."

- Micha Hancock




ALL-AMERICAN 2012-14

HANCOCK'S CAREER STATISTICS

Sets	Kills	Pct.	Digs	Blocks	Asists
500	509	.348	1.100	295	5.578





SCOTT

ALL-AMERICAN 2011-13

"Being named an All-American means much more than the award itself. It represents how far I have come since I came to Penn State and all that the program has done for me."

- Ariel Scott



ALL-AMERICAN 2011-13

SCOTT'S CAREER STATISTICS

Sets	Kills	Pct.	Digs	Blocks
422	1,413	.277	380	325

KATIE **SLAY**

ALL-AMERICAN 2011-13

"Being an All-American is surreal. I can remember being in high school looking up to the All-Americans on Penn State's team like Christa Harmotto and Arielle Wilson. I think this honor is a testament to the hard work of all the coaches who have helped me, and it reflects on the great play of my teammates. Without all their help I wouldn't be where I am today.

-Katie Slay




ALL-AMERICAN 2011-13

SLAY'S CARFFR STATISTICS

<u> </u>	<u> </u>	• • • • • • • • • • • • • • • • • •		
Sets	Kills	Pct.	Blocks	Blks/Set
423	864	.404	627	1.48





DEJA McCLENDON

ALL-AMERICAN 2010-13

"Being an All-American is a huge honor. As an athlete, there is no better feeling than to be recognized for all the work and time that you put into your sport. Representing PSU Volleyball is one of the highest honors I can think of. When I picture All-Americans I think of Christa Harmotto, Megan Hodge and Blair Brown and it's a step that I have to take if I ever want to become as great a player as these women."

-Deja McClendon



ALL-AMERICAN 2010-13

MCCLENDON'S CAREER STATISTICS

Sets Kills Pct. Blocks Blks/Set 494 1.631 .277 292 0.59

DARCY DORTON

ALL-AMERICAN 2009

"It is a great honor to be chosen as an All-American. It is humbling to be added to the long list of past PSU honorees and I am proud to be able to represent Penn State in that way."


-Darcy Dorton





ALL-AMERICAN 2009

DORTON'S CAREER STATISTICS

Sets Kills Pct. Blks/Set 138 296 .268 0.67







BLAIR **BROWN**

ALL-AMERICAN 2008-10

"It's an honor to be named an All-American. I'm looking forward to continuing to represent Penn State well and maintaining the successful tradition of the program."

- Blair Brown



ALL-AMERICAN 2008-10

BROWN'S CAREER STATISTICS

Kills Pct. **Blocks** Sets 1.295 .350 415 464

ARIELLE WILSON

ALL-AMERICAN 2008-10

"I am extremely blessed and honored to have been recognized as an All-American. Growing up I never would have imagined it. Having the opportunity to play here at Penn State, win three National Championships and play with an amazing group of talented women has made me believe anything is possible. Thanks to my coaches, the athletic administration and the faculty at Penn State who have helped to make me a better player and a wellrounded individual. I am humbled and appreciative to be a part of such a great list."

- Arielle Wilson



ALL-AMERICAN 2008-10

WILSON'S CAREER STATISTICS

Kills Blks/Set Sets Pct. **Blocks** 444 1,114 .468 633 1.43

ALISHA GLASS

ALL-AMERICAN 2007-09

"The list of All-Americans was always something I looked for when I was younger. The players that made the list were my role models, and the teams they played on, the things they achieved were what I aspired to. PSU is one of those great programs with a tradition of outstanding players, distinguished coaches, and an amazing support system. I am honored to make the list, and be a part of a hardworking team that accomplished something great together in 2007."


- Alisha Glass



ALL-AMERICAN 2008-10

GLASS' CAREER STATISTICS

Sets Kills Asst. **Digs** Blocks 465 398 5.800 926 454



MEGAN HODGE

ALL-AMERICAN 2006-09

"It is an honor to be named an All-American and it shows the dedication and hard work of the people around me, including my teammates and coaches. It is great to be categorized with such an elite group of athletes who have come before me at Penn State."

- Megan Hodge



ALL-AMERICAN 2006-09

HODGE'S CAREER STATISTICS

Sets Kills Aces **Blocks** Digs 1,150 471 2.142 107 297





NICOLE **FAWCETT**

ALL-AMERICAN 2005-08

"To be included in the long list of All-Americans is such an honor when I have grown up watching and respecting all of them. I know that without my teammates and coaching staff, an award like this would not be attained. That is what makes Penn State volleyball so great - the hard work and tradition of excellence that this program puts forth as one."


- Nicole Fawcett



ALL-AMERICAN 2005-08

FAWCETT'S CAREER STATISTICS

Blocks Sets Kills Aces Digs 457 1.944 127 681 361



CHRISTA HARMOTTO

ALL-AMERICAN 2005-08

"When I think about all the players here at Penn State that are a part of the All-American list, I am humbled and honored to be among them. Yet I look at this award not so much as an individual award, but more as a reflection of my teammates and coaching staff. My teammates, our coaches, and the thriving Penn State Volleyball tradition made it possible for me to have an incredible experience here at Penn State."

- Christa Harmotto



ALL-AMERICAN 2005-08

HARMOTTO'S CAREER STATISTICS

Sets Kills Pct. **Blocks Points** 439 1,625.5 1,244 .433 682

MELISSA WALBRIDGE

ALL-AMERICAN 2005

"Becoming an All-American has been a dream of mine since I started in volleyball. Now that I have received this honor, I feel strongly that it is as much a reflection of the tremendous support received from my teammates and coaches as it is an individual achievement. The program at Penn State has given me the tools, discipline and confidence to excel both on and off the court."


-Melissa Walbridge



ALL-AMERICAN 2005

WALBRIDGE'S CAREER STATISTICS

Sets Kills Pct. Blocks Blks/Set .412 1.42 339 712 482



KALEENA **WALTERS**

ALL-AMERICAN 2005

"Growing up, I dreamed of playing for Penn State and I am honored to be ending my career as an All-American. The combination of the great players around me, the expertise of the coaching staff and the supportive fans made putting on a Penn State jersey an amazing experience that I am very thankful to have had."


- Kaleena Walters




ALL-AMERICAN 2005

WALTER'S CAREER STATISTICS

Sets Asst. Aces Digs 456 189 46 1,957





SAM **TORTORELLO**

ALL-AMERICAN 2003-05

"Being added to the long list of All-Americans here at Penn State is quite an honor. I couldn't see myself any place else besides State College and this award has added to my overall amazing experience. It is a great reflection of my teammates, coaches and everyone who has supported the Penn State program."

- Sam Tortorello



ALL-AMERICAN 2003-05

TORTORELLO'S CAREER STATISTICS

Sets Kills **Assists** Digs **Blocks** 456 448 6,087 1,207 372



NADEAU

ALL-AMERICAN 2004

"I'm very grateful for having the opportunity to play for such an outstanding program. Thanks to my teammates and all the coaching staff for always pushing me to be the best I could be. Being recognized as an All-American is evidence that Penn State has all the ingredients to help you reach your fullest potential both on and off the court."

- Syndie Nadeau



ALL-AMERICAN 2004

NADEAU'S CAREER STATISTICS

Kills Pct. **Blocks** Sets Digs 298 823 .251 815 107


ERIN

ICEMAN

ALL-AMERICAN 2003

"It was an honor to be recognized as an All-American, but I feel that it was more a reflection of the strength and commitment of our team than of my individual performance. This unexpected award was an incredible way to cap off my Penn State career!"

- Erin Iceman



ALL-AMERICAN 2003

ICEMAN'S CAREER STATISTICS

Sets **Kills** Pct. Digs **Blocks** 182 465 .288 362 132



ALL-AMERICAN 2002-03

"Looking back on my career, both athletically and academically, I think of the entire experience and it's a bigger picture than just athletics. I'm going to miss volleyball, but even more, I'm going to miss the people and the entire Penn State experience of being a part of a tradition and making a difference in the program. Being an All-American is just an extra honor to cap off my entire career."


- Cara Smith





ALL-AMERICAN 2002-03

SMITH'S CAREER STATISTICS

Sets	Kills	Pct.	Digs	Blocks
456	1,330	.367	321	572







MISHKA **LEVY**

ALL-AMERICAN 2000

"Being named as an All-American was an amazing experience. Adding that to the fact that I'm able to say that I was part of a team who won a National Championship is great, and I'm proud to be a part of the long tradition that is Penn State volleyball."


- Mishka Levy



ALL-AMERICAN 2000

LEVY'S CAREER STATISTICS

Sets	Kills	Pct.	Digs	Blocks
417	1,468	.276	536	401



KATIE **SCHUMACHER**

ALL-AMERICAN 1999-2000

"Volleyball becomes a big part of your life at Penn State and that's a wonderful thing. The fans here really show support for us and pack the house whether we are playing the No. 2 ranked team in the country or No. 50."

- Katie Schumacher



ALL-AMERICAN 1999-2000

SCHUMACHER'S CAREER STATISTICS

Sets	Kills	Pct.	Digs	Blocks
361	1,310	.277	772	299

BONNIE BREMNER

ALL-AMERICAN 1996-99

"I came into Penn State thinking the world 'was volleyball' and within the confines of Happy Valley I learned that 'volleyball gave me the world.' Thanks to Coach Rose, the athletic administration and the faculty at Penn State, I am not only a national champion, but a well-rounded individual with great confidence and hope for my future."

- Bonnie Bremner



ALL-AMERICAN 1996-99

BREMNER'S CAREER STATISTICS

Kills **Digs** Sets Pct. Asst. 780 .377 5,911 472 988

LAUREN **CACCIAMANI**

ALL-AMERICAN 1997-99

"If I had the opportunity to do it all over again, I wouldn't change a thing. My experience at Penn State is something I will remember and treasure for the rest of my life, not because of athletic victories or accomplishments, but because of the impact that the experience had on my entire life. I didn't just become a better volleyball player, I became a better person as a result of my relationships with my teammates, the coaching staff, the university administration and the entire Penn State community."


- Lauren Cacciamani





ALL-AMERICAN 1997-99

CACCIAMANI'S CAREER STATISTICS

Sets Kills Pct. **Digs Blocks** 461 1,750 .391 672 767







LINDSAY **ANDERSON**

ALL-AMERICAN 1998

"I wouldn't trade my experiences for anything. It was a positive and fun atmosphere for studentathletes. We worked so hard and I'll always be able to take the intangibles with me. Playing under Coach Rose gave me confidence that I can do anything. He's such a great coach and he makes you succeed."


- Lindsay Anderson



ALL-AMERICAN 1998

ANDERSON'S CAREER STATISTICS

KILLS PCT. DIGS **BLOCKS** SETS 301 669 .262 706 280



CHRISTY COCHRAN

ALL-AMERICAN 1998



ALL-AMERICAN 1998

COCHRAN'S CAREER STATISTICS

SETS **KILLS** PCT. DIGS **BLOCKS** 310 800 .193 719 194

ANGIE

KAMMER

ALL-AMERICAN 1996

"Because I learned so much about the game of volleyball at Penn State, it has helped me make the transition from indoor to beach - which is a totally different game."


- Angie Kammer



ALL-AMERICAN 1996

KAMMER'S CAREER STATISTICS

Sets **Kills** Pct. Digs **Blocks** 1,175 340 898 .262 182



TERRI **ZEMAITIS**

ALL-AMERICAN 1995-97

"Russ Rose is one of the best coaches in the country and I don't ever regret for one moment my decision to go to Penn State. The program prepared me both physically and mentally for what I was able to accomplish in my volleyball career after I left Penn State [Played for the USA Women's Volleyball National Team and for the USPV's Chicago Thunder, named All-USPV in 2002]."

- Terri Zemaitis




ALL-AMERICAN 1995-97

ZEMAITIS' CAREER STATISTICS

Kills **Blocks** Sets Pct. Asst. 458 1.842 .304 1.005 736





LAURA COOK

ALL-AMERICAN 1994

"I felt really comfortable with the players and Coach Rose. I immediately felt at home on my recruiting trip. I like the mountains and the scenery at Penn State. The education and the athletic program just make it a perfect college environment."

- Laura Cook



ALL-AMERICAN 1994

COOK'S CAREER STATISTICS

Sets	Kills	Pct.	Digs	Blocks
369	1,245	.260	1,278	382



SALIMA **DAVIDSON**

ALL-AMERICAN 1992-94

"Talent-wise, I don't think we were the second-best team in the nation. I think our team's cohesion was good and we worked well together. It's a tradition on the volleyball team at Penn State that everyone makes the effort and sacrifice to get along and that really helps." - Salima Davidson



ALL-AMERICAN 1992-94

DAVIDSON'S CAREER STATISTICS

Sets	Kills	Pct.	Asst.	Blocks
442	421	.301	5,455	382

SAUNDI

LAMOUREUX

ALL-AMERICAN 1994

"I think the Penn State crowd is really knowledgeable of volleyball. I think they really enjoyed watching us play. The students and the rest of the crowd really get involved when we would take the court."


- Saundi Lamoureux



ALL-AMERICAN 1994

LAMOUREUX'S CAREER STATISTICS

Sets Kills Pct. Digs **Blocks** 339 681 .291 311 527



LEANNE **KLING**

ALL-AMERICAN 1991-92

"Penn State was the perfect choice for me because it allowed me to develop and mature as a player and person in a relaxed and enjoyable environment. I wouldn't trade my years as a Penn State athlete for anything."


- Leanne Kling




ALL-AMERICAN 1991-92

KLING'S CAREER STATISTICS

Sets	Kills	Pct.	Digs	Blocks
385	1,274	.321	605	471





MICHELLE **JAWORSKI**

ALL-AMERICAN 1989-90

"The greatest statement I could make about my career at Penn State would be that if I had to make the choice again, I would still choose to attend Penn State. The school and program were great for me because it provided me with an atmosphere that allowed me to develop into the best student-athlete I could be."


- Michelle Jaworski



ALL-AMERICAN 1989-90

JAWORSKI'S CAREER STATISTICS

Sets Kills Pct. Digs Asst. 527 652 .274 1,265 6,596



JO ANN ELWELL

ALL-AMERICAN 1989-90

"Penn State prepared me academically, as well as athletically, to move into a career with which I am extremely happy and successful. It challenged me to achieve all the goals which I had set for myself, as well as some I never thought I was capable of attaining. My years at Penn State were and will continue to be some of the finest and most memorable years of my life." - Jo Ann Elwell



ALL-AMERICAN 1989-90

ELWELL'S CAREER STATISTICS

Sets	Kills	Pct.	Digs	Blocks
510	1,572	.385	408	712

NOELLE **ZIENTARA**

ALL-AMERICAN 1988, 1990

"College is supposed to be the best four years of your life. Playing volleyball at Penn State proved to be one of the greatest experiences I've ever had. I'll never forget the memories."


- Noelle Zientara



ALL-AMERICAN 1988, 1990

ZIENTARA'S CAREER STATISTICS

Sets Kills Pct. **Digs Aces** 486 1.438 .325 1,522 155



ELLEN HENSLER

ALL-AMERICAN 1985-86

"Penn State has assisted me in reaching the pinnacle of my professional, academic and athletic capabilities. The University has opened doors of opportunity I would never have thought were possible. The dedication and discipline instilled in me while attending Penn State will continue to persevere throughout my life."


- Ellen Hensler




ALL-AMERICAN 1985-86

HENSLER'S CAREER STATISTICS

Kills Sets Pct. **Digs** Asst. 513 588 .259 1,313 4,784





ELLEN CRANDALL

ALL-AMERICAN 1979-81

"I am very proud to be one of the pioneers who initiated the on-going tradition of success of Penn State volleyball. Penn State is in my heart. I look back very fondly on the academic and athletic experiences I encountered during my undergraduate years."

- Ellen Crandall



ALL-AMERICAN 1979-81 CRANDALL'S CAREER STATISTICS **NOT AVAILABLE**

LORI BARBERICH

ALL-AMERICAN 1982-84

"Looking back on my four years at Penn State, it is truly a wonderful feeling to know that I reached my full potential both academically and athletically. The volleyball program provided an excellent competitive environment and the training that is necessary to attain success. I am very fortunate to have had the opportunity to compete in a top-10 DI volleyball program while receiving a quality education at Penn State. This positive experience laid the foundation for all of my present and future endeavors."


- Lori Barberich



ALL-AMERICAN 1982-84

BARBERICH'S CAREER STATISTICS

Kills Pct. Sets Aces 517 2,282 .386 175



ALL-TIME HONORS, AWARDS AND ACCOLADES

AVCA ALL-AMERICANS		
Ellen Crandell	1979, 80, 81	
Lori Barberich	1982, 83, 84	
Ellen Hensler	1985, 86	
Noelle Zientara	1988, 1990	
JoAnn Elwell	1989, 90	
Michelle Jaworski	1989, 90	
Leanne Kling	1991, 92	
Salima Davidson	1992, 93, 94	
Laura Cook	1994	
Saundi Lamoureux	1994	
Terri Zemaitis	1995, 96, 97	
Bonnie Bremner	1996, 97, 98, 99	
Angie Kammer	1996	
Lauren Cacciamani	1997, 98, 99	
Lindsay Anderson	1998	
Christy Cochran	1998 (HM)	
Katie Schumacher	1999, 2000	
Mishka Levy	2000	
Cara Smith	2002, 03 (1st)	
Erin Iceman	2003 (HM)	
Sam Tortorello	2003 (2nd), 04, 05 (1st)	
Syndie Nadeau	2004 (2nd)	
Melissa Walbridge	2005 (2nd)	
Kaleena Walters	2005 (HM)	
Nicole Fawcett	2005 (2nd), 06, 07, 08 (1st)	
Christa Harmotto	2005 (HM), 06 (2nd),	
	07, 08 (1st)	
Megan Hodge	2006, 07, 08, 09 (1st)	
Alisha Glass	2007 (2nd), 08, 09 (1st)	
Blair Brown	2008 (2nd), 09, 10 (1st)	
Arielle Wilson	2008 (2nd), 09, 10 (1st)	
Darcy Dorton	2009 (HM)	
Deja McClendon	2010 (2nd), 11 (1st),	
	12 (3rd), 13 (2nd)	
Katie Slay	2011, 12 (2nd), 13 (3rd)	
Ariel Scott	2011 (3rd), 12, 13 (1st)	
Micha Hancock	2012, 13, 14 (1st)	
Nia Grant	2013 (HM), 14 (1st)	
Ali Frantti	2014 (2nd), 15, 17 (HM),	
Aiyana Whitney	2014 (2nd), 15 (2nd)	
Haleigh Washington		
Megan Courtney	2015 (2nd)	
Simone Lee	2016, 17 (1st)	
Abby Detering	2017 (HM)	
Heidi Thelen	2017 (HM)	
	' (2nd), 18 (1st), 19 (2nd)	
Jonni Parker	2018 (3rd), 19 (HM)	
Bryanna Weiskirche		
Nia Reed	2018 (HM)	
Serena Gray	2018, 19 (HM)	
Kaitlyn Hord	2018 (HM), 19 (1st)	
Gabby Blossom	2019 (3rd)	
AVCA NATIONAL PL	AYER OF THE YEAR	

AVCA NATIONAL PLATER OF THE TEAR	
Lauren Cacciamani	1999 (Co.)
Nicole Fawcett	2008

Megan Hodge 2009 Micha Hancock 2014

AVCA ALL-REGION	
Lori Barberich	1981
Ellen Crandell	1981
Lisa Leap	1986
JoAnn Elwell	1990
Michelle Jaworski	1990
Salima Davidson	1993, 94
Saundi Lamoureux	1993
Zeynep Ton	1993-94
Laura Cook	1994
Terri Zemaitis	1995, 96, 97
Bonnie Bremner	1996, 97, 98, 99

AVCA ALL-REGION (CO	ONTINUED)
Lauren Cacciamani	1996, 97, 98, 99
Angie Kammer	1996
Christy Cochran	1997, 98
Lindsay Anderson	1998
Emily Stout	1998
Amanda Rome	1999
Katie Schumacher	1999, 2000, 01
Carrie Schonveld	1999
Mishka Levy	2000, 02
Cara Smith	2002, 03
Sam Tortorello	2002, 03, 04, 05
Erin Iceman	2003
Syndie Nadeau	2004
Kaleena Walters	2004, 05
Melissa Walbridge	2005
Nicole Fawcett	2005, 06, 07, 08
Christa Harmotto	2005, 06, 07, 08
Megan Hodge	2006, 07, 08, 09
Alisha Glass	2007, 08, 09
Blair Brown	2008, 09, 10
Arielle Wilson	2008, 09, 10
Deja McClendon	2010, 11, 12, 13
Ariel Scott	2011, 12, 13
Katie Slay	2011, 12, 13
Micha Hancock	2012, 13, 14
Megan Courtney	2012 (HM), 14, 15
Nia Grant	2014
Aiyana Whitney	2014, 15
Ali Frantti	2014, 15, 16, 17
Haleigh Washington	2015, 16, 17
Bryanna Weiskircher	2015,18
Simone Lee	2016, 17
Heidi Thelen	2017
Abby Detering	2017
Nia Reed	2018
Kendall White	2017, 18, 19
Jonni Parker	2018, 19
Kaitlyn Hord	2018, 19
Serena Gray	2018, 19
Gabby Blossom	2019

AVCA REGIONAL FRESHMAN OF THE YEAR

Cassy Salyer	2003
Nicole Fawcett	2005
Megan Hodge	2006
Darcy Dorton	2009
Deja McClendon	2010
Micha Hancock	2011
Megan Courtney	2012
Ali Frantti	2014
Jonni Parker	2018

AVCA NATIONAL FRESHMAN OF THE YEAR

Nicole Fawcett	2005
Megan Hodge	2006
Deja McClendon	2010
Ali Frantti	2014

AVCA NATIONAL COACH OF THE YEAR

1997, 99, 2007, 08, 13 Russ Rose

AVCA HALL OF FAME

Tom Tait	2003
Russ Rose	2007

NCAA CHAMPIONSHIP MOST OUTSTANDING PLAYER

MOST COTSTANDING FEATE	-11
Terri Zemaitis	1997
Lauren Cacciamani	1998 (Co), 99
Megan Hodge	2007, 08
Deja McClendon	2010
Micha Hancock	2013
Megan Courtney	2014




Syndie Nadeau earned Penn State's first AVCA/Sports Imports National Player of the Week award on Nov. 8, 2004.


NCAA CHAMPIONSHIP ALL-TOURNAMENT

Salima Davidson	1993, 94
Jen Reimers	1993
Zeynep Ton	1993
Lauren Cacciamani	1997, 98, 99
Carrie Schonveld	1997, 99
Terri Zemaitis	1997
Bonnie Bremner	1998, 99
Nicole Fawcett	2007, 08
Christa Harmotto	2007
Alisha Glass	2007, 08, 09
Megan Hodge	2007, 08, 09
Arielle Wilson	2009, 10
Blair Brown	2010
Kristin Carpenter	2010
Deja McClendon	2010, 2013
Ariel Scott	2013
Katie Slay	2013
Micha Hancock	2014
Megan Courtney	2014
Ali Frantti	2014
Simone Lee	2017

NCAA TOURNAMENT ALL-REGION		
Ellen Hensler	1986	
Lisa Leap	1986, 87	
Elizabeth Ramirez	1986, 88	
Michelle Jaworski	1987, 88, 90	
JoAnn Elwell	1987, 88, 90	
Leanne Kling	1990, 91, 92	
Noelle Zientara	1990	
Salima Davidson	1991, 92, 93, 94	
Jenny Schuller	1991	
Laura Cook	1992, 94	
Kim Kumfer	1992	
Saundi Lamoureux	1993, 94	
Jen Reimers	1993	
Zeynep Ton	1993, 94, 95	
Terri Zemaitis	1995, 96, 97	
Bonnie Bremner	1996, 97, 98, 99	
Lauren Cacciamani	1996, 97, 98	
Christy Cochran	1998	
Carrie Schonveld	1998 (MVP)	
Amanda Rome	1998,	
Katie Schumacher	2000	
Mishka Levy	2000	
Erin Iceman	2003	
Melissa Walbridge	2004, 05	
Nicole Fawcett	2006, 07, 08	
Megan Hodge	2006, 07, 08, 09 (MVP)	
Arielle Wilson	2007 (MVP), 09, 10	
Alisha Glass	2008, 09	
Christa Harmotto	2008	
Blair Brown	2008, 09, 10 (MVP)	
Kristin Carpenter	2010	



After claiming Penn State's first Big Ten championship, women's volleyball's Leanne Kling earned Big Ten Player of the Year honors.



Bonnie Bremner (pictured) and Lauren Cacciamani became Penn State's first four-time All-Big Ten honorees, earning the award from 1996-99.



Blair Brown, a three-time All-American, earned All-Big Ten honors in 2009 and 2010.

NCAA TOURNEY ALL-REGION (CONT.) 2011, 2012, 2013 (MVP) Deja McClendon Ariel Scott 2012 (MVP), 2013 Katie Slay 2012 2013, 14 (MVP) Micha Hancock Haleigh Washington 2014 Aiyana Whitney 2014 Ali Frantti 2016, 17 Simone Lee 2016, 17 Haleigh Washington 2017 Kendall White 2018 Jonni Parker 2018 Serena Gray 2019 Tori Gorrell 2019

AVCA/SPORTS IMPORTS DI NATIONAL PLAYER OF THE WEEK

Syndie Nadeau	Nov. 8, 2004
Sam Tortorello	Oct. 3, 2005
Alisha Glass	11/11/06; 11/19/07; 11/18/08
Megan Hodge	9/10/07; 9/22/09; 11/3/09
Micha Hancock	11/6/2012; 9/30/2014
Haleigh Washing	iton 9/4/2017

ALL-BIG TEN

FIRST TEAM	
Leanne Kling	1991, 92
Laura Cook	1992, 94
Salima Davidson	1992, 93, 94
Saundi Lamoureux	1993, 94
Jen Reimers	1993
Zeynep Ton	1993, 95
Terri Zemaitis	1995, 96, 97
Bonnie Bremner	1996, 97, 98, 99
Lauren Cacciamani	1996, 97, 98, 99
Angie Kammer	1996
Lindsay Anderson	1998
Christy Cochran	1998
Katie Schumacher	1999, 00, 01
Mishka Levy	2000, 02
Cara Smith	2002, 03
Erin Iceman	2003
Sam Tortorello	2003, 04, 05
Syndie Nadeau	2004
Kaleena Walters	2004, 05
Melissa Walbridge	2005
Nicole Fawcett	2005, 06, 07, 08
Christa Harmotto	2005, 06, 07, 08
Megan Hodge	2006, 07, 08, 09
Alisha Glass	2007, 08, 09
Arielle Wilson	2008, 09, 10
Blair Brown,	2009, 10
Deja McClendon	2010, 11, 12, 13
Ariel Scott	2011, 12, 13
Katie Slay	2011, 12, 13
Micha Hancock	2012, 13, 14
Nia Grant	2014
Haleigh Washington	2014, 15, 16, 17 2015
Megan Courtney Aiyana Whitney	2015
Simone Lee	2016, 17
Kendall White	
Refludii Wilite	2017, 18, 19

SECOND TEAM

Jonni Parker

Kaitlyn Hord

Salima Davidson	199
Jenny Schuller	199
Bryanna Weiskircher	2018
Kaitlyn Hord	2018
Gbby Blossom	2019

HONORABLE MENTION

Kim Kumfer	1991, 92
Saundi Lamoureux	1992
Laura Cook	1993
Zeynep Ton	1994
Angie Kammer	1995
Christy Cochran	1997
Carrie Schonveld	1998, 99
Emily Stout	1998
Amanda Rome	1999, 2000
Mishka Levy	2001
Robyn Guokas	2002
Sam Tortorello	2002
Melissa Walbridge	2006
Roberta Holehouse	2008
Alyssa D'Errico	2010
Ali Frantti	2014, 16
Aiyana Whitney	2014
Heidi Thelen	2017

BIG TEN ALL-FRESHMAN TEAM

Jessica Hayden	2000
Cara Smith	2000
Sam Tortorello	2002
Cassy Salyer	2003
Kate Price	2004
Nicole Fawcett	2005
Christa Harmotto	2005
Alisha Glass	2006
Megan Hodge	2006
Blair Brown	2007
Arielle Wilson	2007
Darcy Dorton	2009
Deja McClendon	2010
Micha Hancock	2011
Megan Courtney	2012
Haleigh Washington	2014
Ali Frantti	2014
Tori Gorrell	2016
Kendall White	2016
Jonni Parker	2018
Kaitlyn Hord	2018

BIG TEN COACH OF THE YEAR

(Voted by coaches & media) Russ Rose

> 1992, 93, 96, 97 (Co), 98, 03 (Co.), 05, 06, 07, 08, 09, 10, 12, 13, 17, 19

BIG TEN PLAYER OF THE YEAR

BIG IEN PLATER OF THE TEAR	
Leanne Kling	1992
Salima Davidson	1993
Terri Zemaitis	1995
Bonnie Bremner	1997, 98
Lauren Cacciaman	1999
Sam Tortorello	2005
Megan Hodge	2006, 09
Christa Harmotto	2007
Nicole Fawcett	2008
Blair Brown	2010
Ariel Scott	2012
Simone Lee	2017

BIG TEN DEFENSIVE PLAYER OF THE YEAR


Kaleena Walters	2005
Katie Slay	2011
Haleigh Washington	2017
Kendall White	2018. 19

BIG TEN SETTER OF THE YEAR

Micha Hancock	2012, 13	,

2018, 19

2019



Lauren Cacciamani was the first Nittany Lion to earn Big Ten Female Athlete of the Year honors in 1999.

BIG TEN FRESHMAN OF THE YEAR

DIG TEN FRESHMAN OF THE	IEAR
Bonnie Bremner	1996
Sam Tortorello	2002
Cassy Salyer	2003
Kate Price	2004
Nicole Fawcett	2005
Megan Hodge	2006
Arielle Wilson	2007
Darcy Dorton	2009
Deja McClendon	2010
Micha Hancock	2011
Megan Courtney	2012
Haleigh Washington	2014
Jonni Parker	2018

BIG TEN DEFENSIVE PLAYER OF THE WEEK

PLATER OF THE	VV EEK
Kaleena Walters	2005: 8/29, 9/5, 10/17,
	10/31
Arielle Wilson	2007: 10/1; 2008: 11/10
Katie Slay	2010: 11/8
	2011: 9/19, 10/31
	2012: 8/27, 10/8, 11/26
	2013: 11/11, 11/18
Alyssa D'Errico	2010: 11/22
Ali Longo	2011: 11/21
Dominique Gonzale	ez 2014: 11/29
Simone Lee	2017: 11/13
Tori Gorrell	2017: 11/27
Kendall White	2017: 10/16, 10/30, 11/6
	2018: 10/1, 11/26
	2019: 10/14, 11/9

BIG TEN FRESHMAN OF THE WEEK

DIO ILIVI INLUINIA	III OI IIIE WEEK
Megan Courtney	2012: 11/26
Ali Frantti	2014: 9/1, 9/8, 10/27
Haleigh Washington	2014: 11/3, 11/10, 11/17
Jonni Parker	2018:9/17, 10/15, 11/19
Serena Gray	2018:10/1
Kaitlyn Hord	2018: 9/10

BIG TEN SETTER OF THE WEEK

Micha Hancock	2012: 9/3, 9/24, 10/1,
	10/22, 11/5, 11/19;
	2013: 10/7, 10/14, 11/4,
	11/25, 12/2; 2014: 9/15,
	9/22, 9/29, 10/27, 11/17
Bryanna Weiskirch	er 2015: 11/2
Abby Detering	2016: 10/10, 11/29
Gabby Blossom	2019: 10/21, 10/28, 11/11

BIG TEN PLAYER OF THE WEEK

BIG TEN PLAYE	R OF THE WEEK
Leanne Kling	1991: 10/7; 1992: 10/19
Laura Cook	1992: 9/21
Salima Davidson	1992: 11/28; 1993: 9/13
Jen Reimers	1993: 10/4, 10/18, 11/1
Laura Cook	1994: 10/17
Terri Zemaitis	1995: 11/13; 1996: 9/16;
Terri Zerriando	1997: 9/8, 11/24
Angie Kammer	1996: 11/11
Bonnie Bremner	1997: 9/2, 11/17
Lauren Cacciamar	
Christy Cashran	11/2, 1999: 9/20, 11/1 1997: 10/27
Christy Cochran	
Lindsay Anderson	1997: 11/31
	1999: 11/22; 2000: 10/18
Mishka Levy	2000: 8/28; 2001: 10/29
Cara Smith	2002: 12/2; 2003: 9/2
Erin Iceman	2003: 10/6
Sam Tortorello	20013: 11/17; 2004: 9/20;
	2005: 10/3
Syndie Nadeau	2004: 11/8, 11/29
Cassy Salyer	2005: 10/31
Nicole Fawcett	2005: 9/26, 11/14, 11/28;
	2006: 9/4; 2007: 10/8;
	2008: 9/1, 9/22, 10/6
Christa Harmotto	2005: 10/10; 2006: 10/2;
	2007: 8/27, 9/24, 10/15
Alisha Glass	2006: 9/11; 2007: 11/19;
7 1113114 01433	2008: 11/18, 2009: 10/12
Megan Hodge	2006: 9/25, 10/23, 11/27;
riegarrioage	2007: 9/10; 2008: 12/1;
	2007: 9/10, 2008: 12/1, 2009: 9/21, 11/2, 11/30
Arielle Wilson	2009: 9/21, 11/2, 11/30
Arielle Wilson	
Diain Duarre	2009: 9/28, 10/5, 10/15
Blair Brown	2009: 11/16; 2010: 11/1,
D : M OI I	11/15, 11/22
Deja McClendon	2011: 11/14
Ariel Scott	2012: 11/5
Micha Hancock	2012: 9/3
Katie Slay	2013: 10/14
Nia Grant	2014: 9/15
Haleigh Washingto	
	9/28, 9/21, 10/26
2017	7: 9/4, 10/2, 10/9, 10/30, 11/27
Aiyana Whitney	2014: 11/17
<u> </u>	0040 40 40 0047 0 40

BIG TEN FEMALE ATHLETE OF THE YEARLauren Cacciamani 1999 Megan Hodge 2009

2016: 10/10 2017: 9/18

2017: 9/11

2019: 9/9

NCAA ELITE 90 AWARD

Simone Lee Ali Frantti

Kaitlyn Hord

Maggie Harding 2012, 13

COSIDA ACADEMIC ALL-AMERICA

COSIDA ACAD	EMIC ALL-AMERICA
Lisa Vernon	1982
Pam Schaffer	1983
Carla LeJeune	1983
Vida Kernich	1986
Saundi Lamoureux	1994
Zeynep Ton	1994, 95
Bonnie Bremner	1998, 99
Lauren Cacciamani	1998, 99
Christa Harmotto	2007 (3rd), 08 (1st)
Megan Hodge	2008 (2nd), 09 (1st)
Katie Slay	2013 (1st)
Haleigh Washington	2015 (2nd), 16 (3rd), 2017 (2nd)

ACADEMIC ALL-AMERICA OF THE YEAR Ronnie Bremner 1998 99

1998, 99
2008
2009
2013



Maggie Harding is the only Penn State women's volleyball recipient of the NCAA Elite 90 Award, having earned it in two consecutive years from 2012-13.

ACADEMIC ALL-DISTRICT

Bonnie Bremner	1996, 97, 98, 99
Lauren Cacciamani	1999
Carrie Schonveld	1999
Amanda Rome	2000
Kaleena Walters	2005
Melissa Walbridge	2005, 06, 07
Christa Harmotto	2007, 08
Megan Hodge	2008, 09
Alyssa D'Errico	2010
Katie Slay	2013
Haleigh Washington	2015, 16, 17

ACADEMIC ALL-BIG TEN

ACADEMIC ALL-BIG T	ACADEMIC ALL-BIG TEN	
Sue Boner	1991	
Laura Cook	1991, 92, 93, 94	
Pam Petro	1991	
Michelle Robinson	1991	
Jenny Schuller	1991	
Erika Spencer	1991, 92	
Laura Stober	1991	
Kristi Hart	1992	
Saundi Lamoureux	1992, 93, 94	
Julie Miller	1992	
Jenny Myszewsk	1992, 93	
Jen Reimers	1992, 93, 94	
Andrea Boner	1993, 94	
Zeynep Ton	1993, 94, 95	
Jen Burdis	1994, 95, 96, 97	
Heidi Rottinghaus	1994, 95, 96	
Lindsay Anderson	1995, 98	
Teri Wroblewski,	1995, 96, 97	
Cara Armstrong	1996	
Christy Cochran	1996, 97, 98	
Bonnie Bremner	1997, 98, 99	
Lauren Cacciamani	1997, 98, 99	
Kalna Miller	1997, 98, 99	
Carrie Schonveld	1997, 98, 99	
Dawn Ippolito	1999, 2000	
Amanda Rome	1999, 2000, 01	
Shannon Bortner	2000, 01	
Robyn Guokas	2000, 01, 02	
Erin Iceman	2000, 01, 02, 03	
Hilary Sexton	2000, 01, 02	
Tabitha Eshleman	2001, 02, 03, 04	
Emily Gerega	2001, 02, 03	
Syndie Nadeau,	2002, 03	
Ashley Pederson	2002, 03, 04	
Jessica Hayden	2002, 03	
Cara Smith	2002, 03	

ACADEMIC ALL-BIG TEN (CONTINUED)

(CONTINUED)	
Kaleena Walters	2003, 04, 05
Kris Brown	2004, 05, 06
Cassy Salyer	2005, 06
Maggie Case	2005
Ann Naylor	2005, 06, 07
Melissa Walbridge	2005, 06, 07
Kara Callahan	2006, 07
Nicole Fawcett	2006
Joanie Guman	2006
Christa Harmotto	2006, 07, 08
Roberta Holehouse	2006, 07
Laura Holloway	2006
Alisha Glass	2007
Megan Hodge	2007, 08, 09
Kelsey Ream	2007, 08, 09
Jessica Yanz	2007
Alyssa D'Errico	2008, 09, 10
Arielle Wilson	2008
Katie Kabbes	2009, 10, 11
Cathy Quilico	2009, 10
Megan Shifflett	2009, 10, 11
Heather Tice	2009
Fatima Balza	2010
Marika Racibarskas	2010, 11, 12
Jessica Ullrich	2010
Maggie Harding	2011, 12, 13
Erica Denney	2011, 12
Maddie Martin	2011, 12, 13
Ali Longo	2011
Katie Slay	2011, 12, 13
Deja McClendon	2012, 13
Ariel Scott	2012, 13
Lacey Fuller	2013, 14
Nia Grant	2012, 13, 14
Megan Courtney	2013, 14, 15
Kendall Pierce	2013, 14, 15
Taylor Krause	2014, 15, 16
Carley Muller	2014, 15, 16
Haleigh Washington	2015, 16, 17
Heidi Thelen	2015, 17
Lara Caraway	2015
Nia Reed	2015, 16, 17, 18
Lainy Pierce	2015, 16, 17
Bryanna Weiskircher	2016, 17, 18
Jelena Novakovic	2016
Tori Gorrell	2016, 19
Allison Farrell	2017
Jennifer Halterman	2017
Kristin Krause	2017, 18, 19
Kendall White	2017
Gabby Blossom	2019
Serena Gray	2019
Kaitlyn Hord	2019
Jonni Parker	2019
Amanda Phegley	2019
Emily Sciorra	2019
-	

AAU SULLIVAN AWARD I	FINALIST
Megan Hodge	2009

riegan nouge	2003
Blair Brown	2010

HONDA-BRODERICK CUP

2009 Megan Hodge

BRODERICK AWARD NOMINEES

Ellen Crandell,	1982
Lori Barberich,	1984

HONDA VOLLEYBALL AWARD NOMINEES

	,
Bonnie Bremner	1997, 98
Terri Zemaitis	1997

Lauren Cacciamani	1998, 99
Sam Tortorello	2004, 05
Christa Harmotto	2007, 08
Megan Hodge	2007, 09
Nicole Fawcett	2008
Alisha Glass	2009
Blair Brown	2010
Simone Lee	2017
Haleigh Washington	2017

HONDA VOLLEYBALL AWARD WINNERS

Lauren Cacciamani	1999
Nicole Fawcett	2008
Megan Hodge	2009
Blair Brown	2010

PENN STATE

FEMALE ATHLETE OF THE YEAR

Terri Zemaitis	1998
Bonnier Bremner	1999
Lauren Cacciamani	2000
Nicole Fawcett	2008
Megan Hodge	2009
Blair Brown	2010
Deja McClendon	2013
Micha Hancock	2014
Haleigh Washinton	2017

VOLLEYBALL MA	AGAZINE ALL-AMERICANS
Katie Schumacher	1999, 00
Mishka Levy	2000
Sam Tortorello	2004 (1st), 05 (1st)
Nicole Fawcett	2005 (2nd), 06-08*(1st)
Melissa Walbridge	2005 (HM)
Megan Hodge	2006 (1st), 07-09* (1st)
Christa Harmotto	2006 (2nd), 07-08 (1st)
Alisha Glass	2007 (2nd), 08-09 (1st)
Arielle Wilson	2008, 10 (2nd), 09 (1st)
Blair Brown	2008 (HM), 09 (2nd), 10 (1st)
Micha Hancock	2012 (1st), 13 (2nd)
Ariel Scott	2011 (2nd), 12, 13 (1st)
Deja McClendon	2011 (1st), 12, 13 (2nd)
Katie Slay	2011 (3rd) 12 (2nd), 13 (1st)
Micha Hancock	2014 (1st)
Nia Grant	2014 (2nd
Haleigh Washington	
Megan Courtney	2015 (2nd), 16 (3rd)
Simone Lee	2016 (2nd), 17 (1st)
	017 (3rd), 18 (1st), 19 (2nd)
Ali Frantti	2017 (HM)
Abby Detering	2017 (HM)
Jonni Parker	2018, 19 (4th)
Kaitlyn Hord	2019 (1st)
Gabby Blossom	2019 (3rd)
Serena Gray	2019 (4th)

*Indicates Co-Player of the Year honors

VOLLEYBALL MAGAZINE ALL-FRESHMAN TEAM

ALL-FRESHMAN I EAM	
Terri Zemaitis	1994
Bonnie Bremner	1996
Lauren Cacciamani	1996
Jonni Parker	2018
Serena Gray	2018
Kaitlyn Hord	2018

VOLLEYBALL MAGAZINE FRESHMAN OF THE YEAR

Dary Dorton	2009
Deja McClendon	2010
Ali Frantti	2014
Jonni Parker	2018



Megan Hodge became Penn State's first athlete to win the Honda-Broderick Cup, regarded as the highest Collegiate Woman Athlete of the Year honor.

UNDER ARMOUR HS ALL-AMERICA

Erica Denney	2009
Maddie Martin	2009
Deja McClendon	2009
Katie Slay	2009
Mikinzie Moydell	2010
Micha Hancock	2010
Aiyana Whitney	2010
Megan Courtney	2011
Taylor Krause	2012
Kelly Robertson	2012
Haleigh Washington	2013
Ali Frantti	2013
Simone Lee	2013
Nia Reed	2013
Heidi Thelen	2013
Bryanna Weiskircher	2013
Kristin Krause	2016
Gabby Blossom	2017
Jonni Parker	2017
Jenna Hampton	2017
Amanda Phegley	2017
Allyson Cathey	2017
Lauren Clark	2018
Annie Cate Fitzpatrick	2019
Macy Van Den Elzen	2019

GATORADE PLAYER OF THE YEAR

GATORADE PLATER	OF THE TEAK
Lauren Cacciamani	New Jersey
Carrie Schonveld	Michigan
Amanda Rome	Minnesota
Shannon Bortner	Pennsylvania
Erin Iceman	Ohio
Cara Smith	Indiana
Ashley Pederson	South Dakota
Amy Morris	Indiana
Laura Holloway	Illinois
Melissa Walbridge	Pennsylvania
Nicole Fawcett	Ohio
Christa Harmotto	Pennsylvania
Alisha Glass	Michigan
Megan Hodge	North Carolina
Blair Brown	Virginia
Jessica Yanz,	Illinois
Alyssa D'Errico	New York
Katie Kabbes	North Carolina
Kristin Carpenter	Virginia
Darcy Dorton	Indiana
Ariel Scott	New Jersey



Christa Harmotto, a four-time AVCA All-American will captain the 2016 USA Women's Volleyball team at the Olympics Games in Rio.

GATORADE PLAYER OF THE YEAR (CONTINUED)

Maddie Martin	Florida
Deja McClendon	Kentucky
Micha Hancock	Oklahoma
Aiyana Whitney	New Jersey
Megan Courtney	Ohio
Kelly Robertson	Pennsylvania
Skylar Dykstra	California
Haleigh Washington	Colorado
Ali Frantti	Illinois
Nia Reed	New Jersey
Simone Lee	Wisconsin
Kendall White	Indiana
Kristin Krause	Pennsylvania
Michela Putnicki	Colorado
Gabby Blossom	Missouri
Jonni Parker	Ohio
Taylor Leath	Pennsylvania
Annie Cate Fitzpatrick	Florida
Macy Van Del Elzen	Pennsylvania

AAU ALL-AMERICA

Noelle Zientara	1987
Tammy Cairl	1988
Jennifer Schuller	1988
Terri Zemaitis	1993
Bonnie Bremner	1994, 95
Robyn Guokas	1999
Laura Holloway	2005
Jessica Yanz	2006
Megan Hodge	2006
Deja McClendon	2009, 10
Dominique Gonzalez	2009
Paulina Prieto Cerame	2011
Jonni Parker	2016

VOLLEYBALL MAGAZINE "FAB 50"

VOLLE I BALL MAGAZINE	LAD 30
Ellen Hensler	1983
Vida Kernich	1983
Lisa Leap	1984
Heidi Pilecki	1985
Michelle Jaworsk	1986
Elizabeth Ramirez	1986
Noelle Zientara	1987
Tammy Cairl	1988
Kim Kumfer	1989
Leanne Kling	1989
Salima Davidson	1990
Saundi Lamoureux	1991
Jenny Myszewski	1991
Angela Kammer	1993
Heidi Rottinghaus	1993

VOLLEYBALL MAGAZINE "FAB 50" (CONTINUED)

Terri Zemaitis

1994

	1994
Nikki Higley	1995
Emily Stout	1995
Bonnie Bremner	1996
Lauren Cacciamani	1996
Carrie Schonveld	1996
Nadia Edwards	1997
Katie Schumacher	1997
Shannon Bortner	1998
Mishka Levy	1998
Amanda Rome	1998
Robyn Guokas	1999
Erin Iceman	1999
Hilary Sexton	1999
Jess Havden	2000
Kim Holm	2000
Amy Morris	
	2001
Sam Tortorello	2001
Cassy Salyer	2002
Kate Price	2003
Melissa Walbridge	2003
Natalie Mullikin	2003
Nicole Fawcett	2004
Christa Harmotto	2004
Laura Holloway	2004
Blair Brown	2005
Alisha Glass	2005
Megan Hodge	2005
Jessica Yanz	2005
Alyssa D'Errico	2006
Arielle Wilson	2006
Katie Kabbes	2007
Darcy Dorton	2008
Marika Racibarskas	2008
Mikinzie Moydell	2009
Mikinzie Moydell Ariel Scott	2009 2009
Mikinzie Moydell Ariel Scott Katie Slay	2009 2009 2009
Mikinzie Moydell Ariel Scott Katie Slay Deja McClendon	2009 2009 2009 2009
Mikinzie Moydell Ariel Scott Katie Slay Deja McClendon Maddie Martin	2009 2009 2009 2009 2009
Mikinzie Moydell Ariel Scott Katie Slay Deja McClendon Maddie Martin Mikinzie Moydell	2009 2009 2009 2009 2009 2010
Mikinzie Moydell Ariel Scott Katie Slay Deja McClendon Maddie Martin Mikinzie Moydell Katie Slay	2009 2009 2009 2009 2009 2010 2010
Mikinzie Moydell Ariel Scott Katie Slay Deja McClendon Maddie Martin Mikinzie Moydell Katie Slay Dominique Gonzalez	2009 2009 2009 2009 2010 2010 2011
Mikinzie Moydell Ariel Scott Katie Slay Deja McClendon Maddie Martin Mikinzie Moydell Katie Slay Dominique Gonzalez Nia Grant	2009 2009 2009 2009 2010 2010 2011 2011
Mikinzie Moydell Ariel Scott Katie Slay Deja McClendon Maddie Martin Mikinzie Moydell Katie Slay Dominique Gonzalez Nia Grant Micha Hancock	2009 2009 2009 2009 2010 2010 2011 2011
Mikinzie Moydell Ariel Scott Katie Slay Deja McClendon Maddie Martin Mikinzie Moydell Katie Slay Dominique Gonzalez Nia Grant	2009 2009 2009 2009 2010 2010 2011 2011
Mikinzie Moydell Ariel Scott Katie Slay Deja McClendon Maddie Martin Mikinzie Moydell Katie Slay Dominique Gonzalez Nia Grant Micha Hancock	2009 2009 2009 2009 2010 2010 2011 2011
Mikinzie Moydell Ariel Scott Katie Slay Deja McClendon Maddie Martin Mikinzie Moydell Katie Slay Dominique Gonzalez Nia Grant Micha Hancock Megan Courtney	2009 2009 2009 2009 2010 2010 2011 2011
Mikinzie Moydell Ariel Scott Katie Slay Deja McClendon Maddie Martin Mikinzie Moydell Katie Slay Dominique Gonzalez Nia Grant Micha Hancock Megan Courtney Paulina Prieto Cerame	2009 2009 2009 2009 2010 2010 2011 2011
Mikinzie Moydell Ariel Scott Katie Slay Deja McClendon Maddie Martin Mikinzie Moydell Katie Slay Dominique Gonzalez Nia Grant Micha Hancock Megan Courtney Paulina Prieto Cerame Skylar Dykstra	2009 2009 2009 2009 2010 2010 2011 2011
Mikinzie Moydell Ariel Scott Katie Slay Deja McClendon Maddie Martin Mikinzie Moydell Katie Slay Dominique Gonzalez Nia Grant Micha Hancock Megan Courtney Paulina Prieto Cerame Skylar Dykstra Ali Frantti Simone Lee	2009 2009 2009 2009 2010 2010 2011 2011
Mikinzie Moydell Ariel Scott Katie Slay Deja McClendon Maddie Martin Mikinzie Moydell Katie Slay Dominique Gonzalez Nia Grant Micha Hancock Megan Courtney Paulina Prieto Cerame Skylar Dykstra Ali Frantti Simone Lee Nia Reed	2009 2009 2009 2009 2010 2010 2011 2011
Mikinzie Moydell Ariel Scott Katie Slay Deja McClendon Maddie Martin Mikinzie Moydell Katie Slay Dominique Gonzalez Nia Grant Micha Hancock Megan Courtney Paulina Prieto Cerame Skylar Dykstra Ali Frantti Simone Lee Nia Reed Heidi Thelen	2009 2009 2009 2009 2010 2010 2011 2011
Mikinzie Moydell Ariel Scott Katie Slay Deja McClendon Maddie Martin Mikinzie Moydell Katie Slay Dominique Gonzalez Nia Grant Micha Hancock Megan Courtney Paulina Prieto Cerame Skylar Dykstra Ali Frantti Simone Lee Nia Reed Heidi Thelen Haleigh Washington	2009 2009 2009 2009 2010 2010 2011 2011
Mikinzie Moydell Ariel Scott Katie Slay Deja McClendon Maddie Martin Mikinzie Moydell Katie Slay Dominique Gonzalez Nia Grant Micha Hancock Megan Courtney Paulina Prieto Cerame Skylar Dykstra Ali Frantti Simone Lee Nia Reed Heidi Thelen Haleigh Washington Bryanna Weiskircher	2009 2009 2009 2009 2010 2010 2011 2011
Mikinzie Moydell Ariel Scott Katie Slay Deja McClendon Maddie Martin Mikinzie Moydell Katie Slay Dominique Gonzalez Nia Grant Micha Hancock Megan Courtney Paulina Prieto Cerame Skylar Dykstra Ali Frantti Simone Lee Nia Reed Heidi Thelen Haleigh Washington Bryanna Weiskircher Kendall White	2009 2009 2009 2009 2010 2010 2011 2011
Mikinzie Moydell Ariel Scott Katie Slay Deja McClendon Maddie Martin Mikinzie Moydell Katie Slay Dominique Gonzalez Nia Grant Micha Hancock Megan Courtney Paulina Prieto Cerame Skylar Dykstra Ali Frantti Simone Lee Nia Reed Heidi Thelen Haleigh Washington Bryanna Weiskircher Kendall White Cami May	2009 2009 2009 2009 2010 2010 2011 2011
Mikinzie Moydell Ariel Scott Katie Slay Deja McClendon Maddie Martin Mikinzie Moydell Katie Slay Dominique Gonzalez Nia Grant Micha Hancock Megan Courtney Paulina Prieto Cerame Skylar Dykstra Ali Frantti Simone Lee Nia Reed Heidi Thelen Haleigh Washington Bryanna Weiskircher Kendall White Cami May Gabby Blossom	2009 2009 2009 2009 2010 2010 2011 2011
Mikinzie Moydell Ariel Scott Katie Slay Deja McClendon Maddie Martin Mikinzie Moydell Katie Slay Dominique Gonzalez Nia Grant Micha Hancock Megan Courtney Paulina Prieto Cerame Skylar Dykstra Ali Frantti Simone Lee Nia Reed Heidi Thelen Haleigh Washington Bryanna Weiskircher Kendall White Cami May Gabby Blossom Allyson Cathey	2009 2009 2009 2009 2010 2010 2011 2011
Mikinzie Moydell Ariel Scott Katie Slay Deja McClendon Maddie Martin Mikinzie Moydell Katie Slay Dominique Gonzalez Nia Grant Micha Hancock Megan Courtney Paulina Prieto Cerame Skylar Dykstra Ali Frantti Simone Lee Nia Reed Heidi Thelen Haleigh Washington Bryanna Weiskircher Kendall White Cami May Gabby Blossom Allyson Cathey Serena Gray	2009 2009 2009 2009 2010 2010 2011 2011
Mikinzie Moydell Ariel Scott Katie Slay Deja McClendon Maddie Martin Mikinzie Moydell Katie Slay Dominique Gonzalez Nia Grant Micha Hancock Megan Courtney Paulina Prieto Cerame Skylar Dykstra Ali Frantti Simone Lee Nia Reed Heidi Thelen Haleigh Washington Bryanna Weiskircher Kendall White Cami May Gabby Blossom Allyson Cathey Serena Gray Jenna Hampton	2009 2009 2009 2009 2010 2010 2011 2011
Mikinzie Moydell Ariel Scott Katie Slay Deja McClendon Maddie Martin Mikinzie Moydell Katie Slay Dominique Gonzalez Nia Grant Micha Hancock Megan Courtney Paulina Prieto Cerame Skylar Dykstra Ali Frantti Simone Lee Nia Reed Heidi Thelen Haleigh Washington Bryanna Weiskircher Kendall White Cami May Gabby Blossom Allyson Cathey Serena Gray Jenna Hampton Kaitlyn Hord	2009 2009 2009 2009 2010 2010 2011 2011
Mikinzie Moydell Ariel Scott Katie Slay Deja McClendon Maddie Martin Mikinzie Moydell Katie Slay Dominique Gonzalez Nia Grant Micha Hancock Megan Courtney Paulina Prieto Cerame Skylar Dykstra Ali Frantti Simone Lee Nia Reed Heidi Thelen Haleigh Washington Bryanna Weiskircher Kendall White Cami May Gabby Blossom Allyson Cathey Serena Gray Jenna Hampton Kaitlyn Hord Jonni Parker	2009 2009 2009 2009 2010 2010 2011 2011
Mikinzie Moydell Ariel Scott Katie Slay Deja McClendon Maddie Martin Mikinzie Moydell Katie Slay Dominique Gonzalez Nia Grant Micha Hancock Megan Courtney Paulina Prieto Cerame Skylar Dykstra Ali Frantti Simone Lee Nia Reed Heidi Thelen Haleigh Washington Bryanna Weiskircher Kendall White Cami May Gabby Blossom Allyson Cathey Serena Gray Jenna Hampton Kaitlyn Hord Jonni Parker Amanda Phegley	2009 2009 2009 2009 2010 2010 2011 2011
Mikinzie Moydell Ariel Scott Katie Slay Deja McClendon Maddie Martin Mikinzie Moydell Katie Slay Dominique Gonzalez Nia Grant Micha Hancock Megan Courtney Paulina Prieto Cerame Skylar Dykstra Ali Frantti Simone Lee Nia Reed Heidi Thelen Haleigh Washington Bryanna Weiskircher Kendall White Cami May Gabby Blossom Allyson Cathey Serena Gray Jenna Hampton Kaitlyn Hord Jonni Parker Amanda Phegley Lauren Clark	2009 2009 2009 2009 2010 2010 2011 2011
Mikinzie Moydell Ariel Scott Katie Slay Deja McClendon Maddie Martin Mikinzie Moydell Katie Slay Dominique Gonzalez Nia Grant Micha Hancock Megan Courtney Paulina Prieto Cerame Skylar Dykstra Ali Frantti Simone Lee Nia Reed Heidi Thelen Haleigh Washington Bryanna Weiskircher Kendall White Cami May Gabby Blossom Allyson Cathey Serena Gray Jenna Hampton Kaitlyn Hord Jonni Parker Amanda Phegley	2009 2009 2009 2009 2010 2010 2011 2011

PENNSYLVANIA VOLLEYBALL **COACHES HALL OF FAME**

Lori Barberich Ellen Crandell Salima Davidson

PENNSYLVANIA VOLLEYBALL **COACHES HALL OF FAME** (CONTINUED)

(CONTINUED)
JoAnn Elwell
Ellen Hensler
Mike Schall
Terri Zemaitis
Bonnie Bremner
Lauren Cacciamani
Leanne Kling
Russ Rose
Kaleena Davidson
Chirsta Harmotto
Nicole Fawcett
Dennis Hohenshelt
Laurie Lokash
Alisha Glass
Megan Hodge
2014 Penn State Women's Volleyball Team

USA OLYMPIC TEAM

Salima Davidson	1996 (alternate)
Megan Hodge	2012, 16 (alternate)
Christa Harmotto	2012, 16
Nicole Fawcett	2012, 16 (alternates)
Alisha Glass	2012 (alternate), 16

USA NATIONAL TEAM

00/11/11/011/11	- I - / XI I
Ellen Crandell	1979-80
Ellen Hensler	1987
JoAnn Elwell	1990 (alternate)
Michelle Jaworksi	1990, 91
Leanne Kling	1993
Salima Davidson	1993-94, 1996-98
Terri Zemaitis	1997-99, 2002
Melissa Walbridge	2005
Sam Tortorello	2006-07
Christa Harmotto	2009-16
Nicole Fawcett	2006, 2009-16
Alisha Glass	2010-16
Megan Hodge	2010-16
Blair Brown	2011-12
Arielle Wilson	2011
Katie Slay	2014 (training)
Deja McClendon	2014 (training)
Micha Hancock	2014-15 (training), 2017
Nia Grant	2014-15 (training)
Haleigh Washington	2014 (training), 2017, 19
Ali Frantti	2014 (training)
Megan Courtney	2015 (training), 2017, 19
Megan Easy	2016
Aiyana Whitney	2017
Simone Lee	2017
Kendall White	2019 (training)
	3,

SWEDISH NATIONAL TEAM

Maria Josjoe	1901-03
DIJEDTO DICAN NATIONAL	TEAM

1001-05

PUERTO RICAN NATIONA	AL TEAM
Elizabeth Ramirez	1984-89
Paulina Prieto	2016
Wilma Rivera	2019

PUERTO RICAN JR. NATIONAL TEAM Wilma Rivera

HAITIAN JR. NATIONAL TEAM	1
Caroline Graham	2012-15

USVBA	ALL-ROOKIE TEAM	

Ellen Crandell	1981
Maria Josjoe	1985



Tom Tait was honored as an All-Time Great Coach in 2007 by USA Volleyball.

USVBA/USA VOLLEYBALL JUNIOR NATIONAL TEAM (CONT.)

Nadia Edwards	1995, 96, 97
Katie Schumacher	1996, 97
Mishka Levy	1997
Jess Hayden	1999
Cara Smith	1999
Kate Price,	2002, 04
Nicole Fawcett	2002, 03, 04
Kristin Carpenter	2007, 08
Katie Slay	2009
Megan Courtney	2011

ATLANTIC 10 PLAYER OF THE YEAR

Lori Barberich	1983, 84
Marcia Leap	1985
Ellen Hensler	1986
Lisa Leap	1987
Noelle Zientara,	1988
JoAnn Elwell	1989
Michelle Jaworski	1990

ATLANTIC 10 ROOKIE OF THE YEAR

Elizabeth Ramirez	1986
JoAnn Elwell	1987
Tammy Cairl	1988
Kim Kumfer	1989

ATLANTIC 10 ALL-ACADEMIC

Pam Schaffer	1982
Carla LeJeune	1982
Lisa Vernon	1982
Lynn Koltookian	1983
Vida Kernich,	1984, 85, 86
Ellen Hensler	1985
Julie Firth	1989
Laura Stober	1989
JoAnn Elwell	1990
Michele Robinson	1990

ATLANTIC 10 ALL-TOURNAMENT TEAM

Lori Barberich	1982, 83, 84
Patty Skadeland	1982
Marcia Leap	1983, 84, 85
Leslie Peters	1983, 84
Ellen Hensler	1984, 85, 86
Lisa Chidester	1985
Lisa Leap	1986, 87
Vida Kernich	1986
Elizabeth Ramirez	1986, 87
Noelle Zientara	1987, 88, 90
JoAnn Elwell	1988, 89
Michelle Jaworski	1988, 89, 90
Jennifer Schuller	1989, 90

ATLANTIC 10 TOURNAMENT MVP

Lori Barberich	1983, 84
Lon barbench	1903, 04
Ellen Hensler	1985, 86
Lisa Leap	1987
Noelle Zientara	1988
Michelle Jaworski	1989
Jennifer Schuller	1990

ALL-ATLANTIC 10

, ,,	
Patty Skadeland	1982
Lori Barberich	1982, 83, 84
Marcia Leap	1984, 85
Ellen Hensler	1984, 85, 86
Vida Kernich	1985, 86
Lisa Leap	1986, 87
Elizabeth Ramire	1986, 87, 88, 89
Michelle Jaworski	1987, 88, 89, 90
Tammy Cairl	1988
JoAnn Elwell	1988, 89, 90
Noelle Zientara	1988, 89,90
Kim Kumfer	1989, 90
Jennifer Schuller	1989
Leanne Kling	1990
9	

PROFESSIONAL VOLLEYBALL

Cassy Salyer, Syndie Nadeau, Ashley Pederson, Falin Schaefer, Christy Cochran, Lindsay Anderson, Nadia Edwards, Elizabeth Ramirez, Salima Davidson, Maria Josjoe, Leanne Kling, Nicole Fawcett, Christa Harmotto, Roberta Holehouse, Megan Hodge, Alisha Glass, Blair Brown, Alyssa D'Errico, Arielle Wilson, Kristen Carpenter, Deja McClendon, Katie Slay, Micha Hancock, Nia Grant, Megan Courtney, Aiyana Whitney, Abby Detering, Ali Frantti, Simone Lee, Haleigh Washington, Nia Reed, Tori Gorrell, Kendall White

UNITED STATES PRO VOLLEYBALL **LEAGUE "DREAM TEAM"**

Lindsay Anderson	1999
Christy Cochran	1999
Bonnie Bremner	1999, 2001

U.S.A. PRO VOLLEYBALL LEAGUE

Bonnie Bremner (2002, Chicago Thunder) Nadia Edwards (2002, St. Louis Quest) Terri Zemaitis (2002, Chicago Thunder) Lindsay Anderson (2002, Minnesota Chill)

MAJOR LEAGUE VOLLEYBALL

Chicago, Dallas, New
-
Dallas, 1987
Minnesota, 1987-88
San Francisco,
Minnesota, 1991

ATHLETES IN ACTION


Chris Lennon	1983, 84
Laurie Dietsch	1986

USA VOLLEYBALL ALL-TIME GREAT COACH

Russ Rose	(Contemporary), 2005
Tom Tait	(Pioneer), 2007

ESPN ESPY NOMINEES

Megan Hodge	2010
Blair Brown	2011
Micha Hancock	2014, 15



Micha Hancock is Penn State's only two-time ESPN ESPY nominee, having been up for Best Female College Athlete in both 2014 and 2015.

PENN STATE ERNEST B. MCCOY **AWARD**

Pam Schaffer	1984
Michelle Robinson	1992
Nia Grant	2014
Haleigh Washington	2017

PENN STATE OSWALD AWARD

Lauren Cacciamani	1992
Terri Zemaitis	1998

PENN STATE EVAN PUGH AWARD

Zeynep Ton 1995

SPECIAL AWARDS

Ellen Hensler, 1987 Pittsburgh Team Sports Award

Lisa Leap, 1988 Yugo East-West All-Star

Kristi Hart, 1993 Student Marshall

Bonnie Bremner, 1999 Commission For Women Award

Christa Harmotto, 2006 Dapper Dan Pittsburgh HS Athlete of the Year; 2007, 2008, 2013 Dapper Dan Female Athlete of the Year Finalist;

2009, Dapper Dan Sportswomen of the Year award;

2014 Philadelphia Sports Writers Associa-

Special Achievement Award

Megan Hodge, 2009 Touchdown Club of Columbus Female Athlete of the Year

Blair Brown, 2011 U.S. Sports Academy Female Athlete of the Month

Micha Hancock. 2013 Touchdown Club of Columbus Female Athlete of the Year


Nia Grant, 2014 Big Ten Medal of Honor Haleigh Washington, 2017 Big Ten Medal of

ALL-TIME INDIVIDUAL SINGLE MATCH RECORDS

PRE-BALLY	31	n);łi	NG ERA (SIDEOUT SCORING 1982-2000)	BLOCK ASSIS	STS		
		-/1::	NO ETIA (SIDESOT SOCIEMO 130E 2000)	Three Sets:	1.	11	Robyn Guokas vs. Ohio State, Nov. 18, 2000
KILLS				1	2.	10	Terri Zematis at Wisconsin, Sept. 28, 1996
hree Sets:	1.	25	Jo Ann Elwell vs. Duke, Nov. 4, 1989				Terri Zemaitis at Purdue, Oct. 13, 1999
	2.	22	Mishka Levy vs. Ohio State, Nov. 18, 2000		3.	9	Leanne Kling vs. Southern Illinois, Oct. 29, 1990
			Mishka Levy at Purdue, Nov. 25, 2000				Saundi Lamourex vs. Notre Dame, Dec. 10, 1993
	3.	20	Lori Barberich vs. Pittsburgh, Sept. 11 1981		4.	8	Lori Barberich vs. Illinois, Oct. 8, 1983
			3,				Marcia Leap vs. Rhode Island, Nov. 23, 198
our Sets:	1	34	Terri Zemaitis vs. George Mason, Oct. 6, 1995				Ellen Hensler vs. Texas, Dec. 1, 198
our octs.			Ellen Crandall vs. Southwest Missouri State, Oct. 1981				Elicit richisier vs. rexus, Dec. i, 190
	۷.	20	Elleri Crandali vs. Southwest Missouri State, Oct. 1 1901	Four Coto	1	1./	Tarri Zamaitis at Illinois Nov 1 100
		70	T : 7 '1' 111' ' 0 1 07 100F	Four Sets:		14	Terri Zemaitis at Illinois, Nov. 1, 199
ive Sets:		38	Terri Zemaitis at Illinois, Sept. 23, 1995			13	Lauren Cacciamani vs. Minnesota, Nov. 30, 1996
	2.	35	Lori Barberich vs. Northwestern, Dec. 1, 1984		3.	11	JoAnn Elwell vs. Tennessee, Oct. 21, 1988
			Vida Kernich vs. Georgia, Nov. 8, 1986				Terri Zematis vs. Iowa, Oct. 7, 1999
			Lisa Leap vs. Nebraska, Dec. 12, 1986				
	3.	33	Lauren Cacciamani vs. Long Beach State, Dec. 19, 1998	Five Sets:	1.	13	Lauren Cacciamani at Illinois, Oct. 2, 1998
			Mishka Levy at Minnesota, Nov. 4, 2000		2.	12	Robyn Guokas, at Michigan, Oct. 7, 2000
					3.	11	Lauren Cacciamani at Nebraska, Dec. 14, 1996
ITTING PER	CEN.	TAG	E				JoAnn Elwell vs. N.C. State, Oct. 15, 1988
ree Sets:		.90					
nee oets.			3 (10-0-12) Lauren Cacciamani vs. Bucknell, Dec. 4, 1998	TOTAL BLOC	KC		
			0 (10-1-12) Lauren Cacciamani vs. West Va., Sept. 12, 1998	Three Sets:		13	Robyn Guokas vs. Ohio State, Nov. 18, 2000
	٥.	./5	0 (10-1-12)Lauren Cacciamani vs. West va., Sept. 12, 1996	Tiffee Sets.	1.	13	Robyll Guokas vs. Offic State, Nov. 16, 2000
							T 17 111 1 111 1 1 1 1 1 1 1 1 1 1 1 1 1
our Sets:		.69		Four Sets:		15	Terri Zemaitis at Illinois, Nov. 1, 199
		.59	•		2.	12	Robyn Guokas vs. Minnesota, Sept. 29, 2000
	3.	.58	Samantha Hayden vs. Iowa, Sept. 29, 2000				
				Five Sets:	1.	15	Robyn Guokas at Michigan, Oct. 7, 2000
ive Sets:	1.	.76	9 Jodi Niswender vs. Illinois, Nov. 24, 1995				
	2.	.63	4 Lori Barberich vs. Northwestern, Dec. 1 1984	30-POINT I	7410	y sc	ORING (2001-07)
ERVICE ACE	S			KILLS			
ree Sets:	1.	6	Jen Reimers vs. Temple, Sept. 27, 1992	Three Sets:	1.	25	Megan Hodge at Northwestern, Oct. 13, 200
00 00:0.		5	Ellen Crandall vs. George Washington, Sept. 12, 1981	11.11.00.001.01		23	Nicole Fawcett vs. Minnesota, Oct. 6, 200
	۷.	J			۷.	23	
			Ellen Hensler vs. Toldeo, Sept. 10, 1985				Megan Hodge vs. Ohio State Sept, 20, 200
			Heidi Pilecki vs. Rutgers, Oct. 10 1987				Megan Hodge at Iowa, Sept. 22, 200
			Kim Kumfer vs. George Washington, Oct. 6, 1989		3.	21	Nicole Fawcett vs. Northwestern, Sept. 22, 200
			Kim Kumfer vs. William & Mary, Oct. 7, 1989				
			Kim Kumfer vs. Michigan, Nov. 9, 1991	Four Sets:	1.	31	Mishka Levy vs. Akron, Aug. 31, 200
			3.,,			27	Mishka Levy at Indiana, Nov. 10, 200
our Sets:	1	5	Terri Zemaitis vs. Stanford, Sept. 6, 1997			25	Megan Hodge vs. Michigan, Oct. 20, 200
our sets.	١.	J	Zeynep Ton vs. Ohio State, Oct. 13, 1993		٥.	23	Megan Hodge at Michigan, Nov. 24, 200
			- · · · · · · · · · · · · · · · · · · ·				Megan Houge at Michigan, Nov. 24, 200
			Jennifer Schuller vs. Hofstra, Oct. 20, 1990;				
			Elizabeth Ramirez vs. Florida State, Sept. 10, 1988	Five Sets:		31	Nicole Fawcett vs. Cal Poly, Aug. 31, 200
						29	Katie Schumacher at Minnesota, Nov. 24, 200
ive Sets:	1.	8	Vida Kernich vs. Northwestern, Nov. 26, 1983		3.	28	Nicole Fawcett vs. Stanford, Sept. 15, 200
	2.	7	Shannon Bortner at Illinois, Nov. 9, 2000				Kate Price at Stanford, Sept. 10, 200-
					4.	27	Megan Hodge at Texas, Sept. 8, 200
IGS							Ashley Pederson at Wisconsin, Oct 24, 200
hree Sets:	1.	25	Heidi Rottinghaus vs. Wisconsin, Sept. 30, 1995;				
			Noelle Zientara vs. Western Mich., Sept. 23, 1989	HITTING PER	CEN.	ΓΔGF	(MINIMUM 20 ATTEMPTS)
	2	20	Lisa Chidester vs. Ohio State, Oct. 15, 1984	Three Sets:			0 (11-0-11) Cara Smith vs. Army, Sept. 14, 200
	۷.	20		Timee Sets.			
	-	10	Ellen Hensler vs. Cincinnati, Nov. 15, 1985		۷.	.889	9
	3.	19	Katie Shumacher at Indiana, Nov. 15, 2000			.889	Christa Harmotto vs. Ohio State, Oct. 28, 200
our Sets:	1.		Laura Cook vs. Minnesota, Sept. 24, 1993	Four Sets:	1.	.667	Cassy Salyer vs. Michigan, Nov. 14, 200
	2.	26	Noelle Zientara vs. Ohio State, Nov. 12, 1990		2.	.619	Cassy Salyer at Iowa, Nov. 29, 200
			Jen Reimers vs. Nebraska, Dec. 10, 1994				•
			Angie Kammer vs. Iowa, Oct. 7, 1995	Five Sets:	1	.591	Robin Guokas vs. Wisconsin, Oct. 26, 200
			Lindsay Anderson at Wisconsin, Oct. 31, 1997			.00.	1105 545.145 75. 77.556.15, 554. 25, 255
			Emasay Anderson at Wisconsin, Oct. 51, 1997	ASSISTS			
vo Coto	1	40	Needle Zientara ve NC Ctata Oat 15 1000		1	E 4	Cam Tartarella at laura Navi C 200
ve Sets:		40	Noelle Zientara vs. NC State, Oct. 15,1988	Three Sets:	1.	54	Sam Tortorello at Iowa, Nov. 6, 200
		30	Salima Davidson vs. Nebraska, Nov. 4, 1993		2.	52	Sam Tortorello vs. Seton Hall, Sept. 16, 200
		27	Amanda Roma at Ohio State, Oct. 20, 2000				Sam Tortorello vs. Maryland, Dec. 4, 200
	4.	26	Salima Davidson vs. Illinois, Sept. 26, 1992		3.	51	Sam Tortorello at Illinois, Oct. 4, 200
			Kim Kumfer vs. Wisconsin, Oct. 26, 1991				Sam Tortorello at Iowa, Oct. 18, 200
			Heidi Rottinghaus vs. Michigan State, Oct. 21, 1999	Four Sets:	1.	68	Sam Tortorello vs. Pittsburgh, Dec. 6, 200
						66	Sam Tortorello at Minnesota, Nov. 28, 200
ого вгоск	s					65	Alisha Glass at Michigan, Nov. 24, 200
		9	Fllen Crandell vs. Goo. Wash. Sont 12, 1001	Five Sets:	1		
hree Sets:	1.	9	Ellen Crandell vs. Geo. Wash., Sept. 12, 1981	Five Sets:		74	Sam Tortorello vs. Ohio State, Oct. 20, 200
_		_				71	Sam Tortorello at Wisconsin, Oct. 24, 200
our Sets:		7	Saundi Lamoureux vs. Ohio State, Sept. 21, 1994		3.	70	Sam Tortorello vs. Wisconsin, Oct. 26, 2003
	2.	6,	Ellen Crandall vs. Pittsburgh, Nov. 4, 1980				
			Izetta Phillips vs. Northwestern, Sept. 5, 1987				
ive Sets.	1		- · · · · · · · · · · · · · · · · · · ·				
140 0003.	١.	J		I			
			Marcia Leap vs. Tennessee, Nov. 30, 1985				
Five Sets:	1.	5	Izetta Phillips vs. Western Michigan, Sept. 26, 1987 JoAnn Elwell vs. LSU, Nov. 28, 1987 Marcia Leap vs. Tennessee, Nov. 30, 1985				

ALL-TIME INDIVIDUAL SINGLE MATCH RECORDS CONTINUED ...

30-POINT I	} 4111	Y SC	DRING CONTINUED	25-POINT R	74 1 # 1	Y S	SCORING (2008-PRESENT)
SERVICE ACI	ES			ASSISTS			
Three Sets:	1. 2.	6 Ro	Sam Tortorello at Fairfield, Sept. 7, 2002 berta Holehouse vs. Tennessee State, Sept. 15, 2006 Sam Tortorello vs. Quinnipiac, Sept. 4, 2004	Three Sets:			Alisha Glass vs. Western Michigan, Dec. 12, 2008 Alisha Glass at Ohio State, Nov. 28, 2008 Alisha Glass at Indiana, Oct. 1, 2008
Faur Cata	3.		Nicole Fawcett vs. Indiana, Nov. 3, 2007 Kate Price at Iowa, Nov. 6, 2004 Kate Price vs. Pacific, Sept. 9, 2005	Four Sets:	1.	47 63 55	Micha Hancock vs. Northwestern, Nov. 22, 2013 Micha Hancock vs. Nebraska, Sept. 19, 2012
Four Sets: Five Sets:	1. 2. 1.	4 K	Sam Tortorello at Northwestern, Nov. 23, 2002 (aleena Walters vs. Michigan State, Oct. 16, 2004 Sam Tortorello at Michigan State, Nov. 1, 2002	Five Cotes		54 70	
rive sets.	2.		Tabitha Eshleman at Stanford, Sept. 10, 2004 Megan Hodge at Minnesota, Oct. 28, 2006	Five Sets:	2.	67 61	Micha Hancock vs. Minnesota, Oct. 9, 2013
DIGS				SERVICE ACE	S		Abby Betering vs. 1 minesota, Get. 9, 2010
Three Sets:	1.	27	Kaleena Walters vs. Purdue, Oct. 30, 2004	Three Sets:	1.	10	Micha Hancock vs. Binghamton, Nov. 30, 2012
Four Sets:	3.	26 23 28	Kaleena Walters at Akron, Sept. 6, 2003 Kaleena Walters vs. Iowa, Oct. 1, 2004 Kaleena Walters at Minnesota, Nov. 28, 2003	Four Sets:	2. 3. 1.	7	Micha Hancock (5x) last - at Maryland, Nov. 22, 2014 Micha Hancock vs. Siena, Dec. 5, 2014 Micha Hancock vs. American, Sept. 12, 2014
roui sets.			Roberta Holehouse vs. Washington, Dec. 9, 2006 Kaleena Walters vs. USC, Aug. 31, 2005	Four Sets.	2. 3.	7	Micha Hancock vs. Americal, 3ept. 12, 2014 Micha Hancock vs. Minnesota, Nov. 2, 2012 Micha Hancock vs. Nebraska, Oct. 29, 2011
Five Sets:	2.	44 27 26	Kaleena Walters vs. Minnesota, Oct. 2, 2004 Kaleena Walters vs. Purdue, Sept. 24, 2005 Kate Price at LSU, Aug. 26, 2006	Five Sets:	1. 2.		Micha Hancock vs. Illinois, Oct. 8, 2011 Micha Hancock vs. USC, Aug. 27, 2011 Micha Hancock at Purdue, Oct. 17, 2014
	0.	20	Kaleena Walters at Hawaii, Sept. 2, 2005 Kaleena Walters at Stanford, Sept. 10, 2004		3.	5	Micha Hancock vs. Texas, Sept. 10, 2011
TOTAL 5: 6 5				DIGS	- 1		Descriptions Consular at W
Three Sets:	1. 2.	13 12	Christa Harmotto vs. Wisconsin, Oct. 7, 2006 Cassy Salyer vs. Rhode Island, Aug. 29, 2003	Three Sets:			Dominique Gonzalez at Wisconsin, Sept. 24, 2014 Dominique Gonzalez vs. Eastern Kentucky, Sept. 21, 2013 Keeton Holcomb at Notre Dame, Sept. 12, 2015
Four Sets: Five Sets:	2.	13 12 14	Christa Harmotto vs. USC, Aug. 31, 2005 Cara Smith vs. North Carolina, Sept. 1, 2001 Alisha Glass at Illinois, Oct. 19, 2007	Four Sets:	1.	29	Keeton Holcomb vs. Mississippi State, Sept. 9, 2015 Kendall White vs. Michigan State, Dec. 9, 2017 Kendall White vs. Purdue, Nov. 9, 2019
		12 12	Christa Harmotto at Illinois, Oct. 19, 2007 Melissa Walbridge at Texas, Sept. 8, 2006	Fire Cata			Dominique Gonzalez at Minnesota, Sept. 27, 2014 Ali Longo vs. Purdue, Nov. 19, 2011
POINTS				Five Sets:	1.	35 32	
Three Sets:		28.0 27.0	Nicole Fawcett vs. Minnesota, Oct. 6, 2007 Megan Hodge vs. Ohio State, Sept. 20, 2006			31	Kendall White vs. Illinois, Nov. 11, 2018
		25.5	Nicole Fawcett vs. Northwestern, Sept. 22, 2007 Megan Hodge at Northwestern, Oct. 13, 2006			29	
Four Sets:		32.0	Mishka Levy vs. Akron, Aug. 31, 2002	TOTAL BLOCE Three Sets:		11	Halaigh Washington vs. St. John's Cont. 10, 2015
Five Cate	3.	30.5 28.0	Nicole Fawcett vs. Washington, Dec. 9, 2006 Nicole Fawcett vs. Wisconsin, Nov. 16, 2007	Inree Sets:		10	
Five Sets:		34.5 31.0	Nicole Fawcett vs. Cal Poly, Aug. 31, 2007 Mishka Levy vs. Wisconsin, Oct. 26, 2002 Ashley Pederson at Wisconsin, Oct. 24, 2003				Katie Slay at Michigan, Nov. 5, 2010 Haleigh Washington vs. Iowa, Nov. 5, 2016 Haleigh Washington vs. Michigan State, Dec. 9, 2017
	3.	30.0	Kate Price at Stanford, Sept. 10, 2004	Four Sets:	2.	12 10	Katie Slay vs. Florida Gulf Coast, Sept. 17, 2011
Three Sets:	1.	24	Megan Hodge vs. Temple, Sept. 19, 2009 Blair Brown vs. Oklahoma, Dec. 10, 2010		3.	9	Fatima Balza vs. Hawaii, Dec. 17, 2009 Katie Slay vs. Michigan, Sept. 28, 2013 Arielle Wilson at Florida, Sept. 10, 2010
		21 20	Megan Hodge at Minnesota, Oct. 11, 2009 Megan Hodge at Florida, Dec. 11, 2009 Doi: McClondon at Northwestern Nov. 12, 2011	Eivo Sata	1	10	Haleigh Washington at Maryland, Nov. 11, 2015 Tori Gorrell at Minnesota, Nov. 25, 2017 Katio Slav at Michigan, Oct. 20, 2012
Four Sets:		25 24	Deja McClendon at Northwestern, Nov. 12, 2011 Ariel Scott vs. Minnesota, Dec. 8, 2012 Megan Hodge at Purdue, Nov. 20, 2009	Five Sets:		12 10	
	3.	23	Blair Brown vs. Purdue, Oct. 30, 2010 Megan Courtney vs. Stanford, Dec. 18, 2014 Ariel Scott vs. Nebraska Sept. 19, 2012				Katie Slay vs. Minnesota, Oct. 9, 2013 Haleigh Washinton vs. Stanford, Sept. 9, 2017
Five Sets:	1.	30	Simone Lee at Texas A&M, Sept. 9, 2017	POINTS			S
	2.	30 27	Simone Lee vs. Minnesota, Oct. 5, 2016 Ariel Scott vs. Illinois, Oct. 8, 2011	Three Sets:	2.	26 26 23	Megan Hodge vs. Temple, Sept. 19, 2009
HITTING PER	CENT	TAGE ((MINIMUM 20 ATTEMPTS)	Four Sets:	1.	27	Ariel Scott vs. Minnesota, Dec. 8, 2012
Three Sets:	2.	.800 .750	Megan Courtney at Indiana, Oct. 3, 2013			26	Megan Hodge at Purdue, Nov. 20, 2009
Four Sets:		.714 .600	Aiyana Whitney vs. Iowa, Nov. 12, 2014 Aiyana Whitney at Maryland, Nov. 5, 2015	Five Sets:		26 31.	
Five Sets:		.700		i ive sets.	1.	J1.	Ariel Scott at Minnesota, Nov. 4, 2011
	2.	.696 .593	Arielle Wilson at Michigan, Oct. 16, 2009 Haleigh Washington at Michigan, Oct. 21, 2015		2.	28	
				I			



MISCELLANEOUS RECORDS

SWEEPS, STREAKS & STRETCHES

CONSECUTIVE REGULAR SEASON WINS

109..... Sept. 21, 2007 - Sept. 10,2010 52.....Aug. 31, 1990 - Sept. 27, 1991 44......Sept. 16, 2005 - Oct. 21, 2006 31.....Aug. 28, 1999 - Nov. 27, 1999

HOME WINNING STREAKS

94.....Sept. 1, 2006 - Oct. 8, 2011 87...... Nov. 25, 1995 - Sept. 29, 2000 42 Sept. 23, 1989 - Sept. 28, 1991 37......Sept. 18, 1987 - Sept. 22, 1989 32..... Sept. 9, 1983 - Sept. 18, 1986 31..... Oct. 11, 1991 - Sept. 4, 1993 26 Sept. 17, 1993 - Oct. 21, 1995

SWEEPS IN A SEASON

42	1981 (32 were by 2-0 score)
40	1990 (NCAA Record)
32	1998, 2008,*2009*
31	2014*
29	1989
28	1985, 2010*
27	1986, 2005,*2006*
26	1988, 1993, 1997, 1999,2007*
25	1992, 2012*
24	1995, 1996
23	1983, 2002,* 2013* 2015*
22	2004*
21	2000

^{*} indicates rally-scoring era

ALL-TIME INDIVIDUAL CAREER CLUBS

Lori Barberich, 1981-84

2.	2,142	Megan Hodge, 2006-09*
<u>1,500 k</u>	(ILLS	
1.	2,282	Lori Barberich, 1981-84
2.	2,142	Megan Hodge, 2006-09*
3.	1,944	Nicole Fawcett, 2005-08*
4.	1,842	Terri Zemaitis, 1994-97
5.	1,750	Lauren Cacciamani, 1996-99
6.	1,631	Deja McClendon, 2010-13*
7.	1,573	JoAnn Elwell, 1987-90
4.000		
	ASSISTS	M: : 1007.00
1.	6,596	Michelle Jaworski, 1987-90
2.	6,087	Sam Tortorello, 2002-05*
3.	5,911	Bonnie Bremner, 1996-99
4.	5,800	Alisha Glass, 2006-09*
5.	5,578	Micha Hancock, 2011-14*
6.	5,455	Salima Davidson, 1991-94
7.	4,774	Ellen Hensler, 1983-86
1,250 D	IGS	
1.	1.994	Kendall White, 2016-19.
2.	1,957	Kaleena Walters, 2002-05*
3.	1,685	Kim Kumfer, 1989-92
4.	1,522	Noelle Zientara, 1987-90
5.	1,474	Dominique Gonzalez, 2011-14*
6.	1,313	Ellen Hensler, 1983-86
7.	1,306	Roberta Holehouse, 2005-08*
8.	1,278	Salima Davidson, 1991-94
9.	1,265	Michelle Jaworski, 1987-90

1 000 1	/II I C	
1,000 I 1.		Lori Barberich, 1981-84
1. 2.	2,282 2.142	Megan Hodge, 2006-09*
2. 3.	1.944	9 9 .
3. 4.	, -	Nicole Fawcett, 2005-08*
4. 5.	1,842	Terri Zemaitis, 1994-97
5. 6.	1,750	Lauren Cacciamani, 1996-99
	1,631	Deja McClendon, 2010-13*
7.	1,573	JoAnn Elwell, 1987-90
8.	1,482	Marcia Leap,1982-85
9.	1,468	Mishka Levy, 1999-02*
10.	1,438	Noelle Zientara,1987-90
11.	1,413	Ariel Scott, 2010-13*
12.	1,394	Elizabeth Ramirez, 1986-89
13.	1,340	Ashley Pederson, 2001-04*
14.	1,330	Cara Smith, 2000-03*
15.	1,310	Katie Schumacher, 1998-01*
16.	1,295	Blair Brown, 2006-10*
17.	1,283	Ali Frantti, 2014-17*
18.	1,274	Leanne Kling, 1989-92
19	1,274	Simone Lee, 2014-17*
20.	1,245	Laura Cook, 1991-94
21.	1,244	Christa Harmotto, 2005-08*
22.	1,234	Vida Kernich, 1983-86
23.	1,171	Haleigh Washington, 2014-17*
24.	1,154	Megan Courtney, 2012-15*
25.	1,136	Carrie Schonveld, 1996-99
26.	1,114	Arielle Wilson, 2007-10*
27.	1,069	Zeynep Ton, 1992-95
28.	1,016	Cassy Salyer, 2003-06*

500 E	BLOCKS	
1.	767	Lauren Cacciamani, 1996-99
2.	736	Terri Zemaitis, 1994-97
3.	712	JoAnn Elwell, 1987-90
4.	682	Christa Harmotto, 2005-08*
5.	633	Arielle Wilson, 2007-10*
6.	627	Katie Slay, 2010-13*
7.	580	Haleigh Washington, 2014-17*
8.	572	Cara Smith, 2000-03*
9.	547	Saundi Lamoureux, 1991-94
150 A		
1.	380	Micha Hancock, 2011-14*
2.	235	Ellen Hensler, 1983-86
3.	183	Vida Kernich, 1983-86
4.	175	Lori Barberich, 1981-84
5.	163	Michelle Jaworski, 1987-90
6.	155	Noelle Zientara, 1987-9
7.	151	Elizabeth Ramirez, 1986-89
1,000	KILLS/500 E	BLOCKS
1.	1,750/767	Lauren Cacciamani, 1996-99
2.	1,842/736	Terri Zemaitis, 1994-97
3.	1,573/712	JoAnn Elwell, 1987-90
4.	1,244/682	Chirsta Harmotto, 2005-08*
5.	1,114/633	Arielle Wilson, 2007-10*
6.	1,171/580	Haleigh Washington, 2014-17*
7.	1,330/572	Cara Smith, 2000-03*
1.000	KILLS/1,000	DIGS
1.	2,142/1,150	Megan Hodge, 2006-09*
2.	1,842/1,005	Terri Zemaitis, 1994-97

Deja McClendon, 2010-13*

Noelle Zientara, 1987-90

Carrie Shonveld, 1996-99

Megan Courtney, 2012-15

Laura Cook, 1994-97

Vida Kernich, 1983-86

1,631/1,176

1,438/1,522

1,245/1,278

1,234/1,167

1,136/1,153

1,154/1141

4.

5.

6.

2,000 KILLS

ALL-TIME TEAM SINGLE MATCH RECORDS

PRE-RALI	Y SCORING ERA (1991-2000)	TOTAL BLO			DIGS	
		Three Sets:		* * * * * * * * * * * * * * * * * * * *	Three Sets:	1. 80 vs. Maryland, Dec. 4, 2004
KILLS	1 07 11 11 15 0000		2. 21.0	vs. Michigan, Oct. 10, 1992 vs. Ohio State, Nov. 18, 2000		vs. Northwestern, Nov. 13, 2004
Three Sets:	1. 63 at Indiana, Nov. 15, 2000		4. 17.0	vs. Purdue, Nov. 27, 1999		2. 75 vs. American, Dec. 3, 2004
	vs. Michigan, Nov. 12 1999		4. 17.0	vs. Furdue, Nov. 27, 1999	Farm Cata	1. 107 at Minnesota, Nov. 28, 2003
Four Sets:	1. 91 vs. Stanford, Sept. 6, 1997	Four Sets:	1. 25.0	at Illinois, Nov. 1, 1997	Four Sets:	 1. 107 at Minnesota, Nov. 28, 2003 2. 92 vs. Michigan, Nov. 14, 2003
rour sets.	2. 88 vs. Nebraska, Aug. 28, 1999	l our octs.	2. 22.5			3. 90 at Minnesota, Nov. 5, 2004
	at Ohio St., Oct. 27, 1999		3. 12.0			5. 90 at Milliesota, Nov. 5, 2002
	3. 84 at lowa, Sept. 30, 2000		4. 19.0		Five Sets:	1. 113 vs. Minnesota, Oct. 2, 2004
	4. 83 vs. Nebraska, Dec. 10, 1994		4. 13.0	at 01 110 3t., Oct. 21, 1393	Tive Sets.	2. 101 vs. North Carolina, Sept. 1, 200
	4. 05 V3. Nebraska, Dec. 10, 1994	Five Sets:	1. 60.0	vs. Michigan St., Nov. 5, 1994		3. 89 at Stanford, Sept. 10, 2004
Five Sets:	1. 97 at Illinois, Sept. 23, 1995		2. 30.0	•		4. 88 at Hawaii, Sept. 2, 2005
	2. 92 at Minnesota, Nov. 4, 2000		30.0			1. 00 ut Hawaii, 3cpt. 2, 2000
	3. 87 at Illinois, Oct. 2, 1998		00.	70. 0 00 20,	TOTAL BLO	CKS
	4. 85 vs. Florida, Aug. 27, 1999	30-POINT	1;7:10 6	SCORING (2001-07)	Three Sets:	1. 21.0 vs. Hofstra, Dec. 12, 2006
						2. 18.5 vs. Michigan State, Sept. 21, 2007
HITTING PE		KILLS				3. 18.0 vs. Yale, Sept. 18, 2004
Three Sets:	1587 vs. WVU, Sept. 12, 1997	Three Sets:	1. 70	vs. Maryland, Dec. 4, 2004		4. 17.5 vs .Wisconsin, Oct. 7, 2006
	2548 vs. SE Louisiana, Sept. 4, 1992		2. 66	vs. American, Dec. 3, 2004		
	3545 vs. James Madison, Sept. 9, 2000		3. 62	vs. Northwestern, Nov. 13, 2004	Four Sets:	1. 21.0 vs. USC Aug. 31, 2005
	4543 vs. Alabama, Sept. 21, 1996			at Akron, Sept. 6, 2003		2. 20.5 vs. Temple, Dec. 7, 2002
		Four Sets:	1. 82	vs. Pittsburgh, Dec. 6, 2003		3. 19.0 vs. Rutgers, Sept. 8, 200
Four Sets:	1366 vs. Texas, Sept. 17, 1999	Four Sets:	1. 82 2. 79	at Minnesota, Nov. 28, 2003		4. 17.0 at lowa, Nov. 29, 2003
	2340 vs. Washington St., Dec. 12, 2000		2. 79 3. 78	at Michigan, Nov. 24, 2007	Five Co.	1 250
F: 6 !	1 000 1 11 0 1 7 0000		4. 77	vs. Akron, Aug. 31, 2002	Five Sets:	1. 25.0 at Illinois, Oct. 19, 2007
Five Sets:	1268 at Michigan, Oct. 7, 2000		٦. / /	vs. Akton, Aug. 51, 2002		2. 21.0 at Texas, Sept. 8, 2006
	2242 vs. Michigan St., Sept. 24, 1999	Five Sets:	1. 85	at Texas, Sept. 8, 2006		3. 20.0 vs. Wisconsin, Oct. 26, 2002 4. 18.5 at LSU, Aug. 26, 2006
ASSISTS				vs. Minnesota, Oct. 2, 2004		4. 16.5 at LSO, Aug. 26, 2006
Three Sets:	1. 61 at Purdue, Nov. 25, 2000		2. 84	vs. Stanford, Dec. 15, 2007	25-POINT	RALLY SCORING (2008-PRES.)
	vs. UCLA, Dec. 10, 1999		3. 83	vs. Stanford, Sept. 15, 2007	KILLS	
	, , , , , , , , , , , , , , , , , , , ,	ASSISTS			Three Sets:	1. 59 at Indiana, Oct. 1, 2008
Four Sets:	1. 83 vs. Nebraska, Aug. 28, 1999	Three Sets:	1. 65	vs. Maryland, Dec. 4, 2004	Tillee Sets.	2. 56 at Minnesota, Oct. 1, 2009
	2. 81 vs. Stanford, Sept. 6, 1997		2. 58	vs. American, Dec. 3, 2004		3. 55 at Florida, Nov. 12, 2009
	3. 77 vs. Minnesota, Nov. 30, 1996		VS.	Northwestern, Nov. 13, 2004		vs. Western Michigan, Dec. 12, 2008
	4. 76 vs. Iowa, Sept. 30, 2000					vs. Charleston, Sept. 12, 2009
		Four Sets:	1. 77	vs. Pittsburgh, Dec. 6, 2003		at Northwestern, Nov. 17, 2019
Five Sets:	1. 94 at Illinois, Sept. 23, 1995		2. 75	at Minnesota, Nov. 28, 2003		at 1101til 1110stoll 11, 1101til 11, 1201s
	2. 87 vs. Colorado, Dec. 9, 1993		3. 73	vs. Akron, Aug. 31, 2002	Four Sets:	1. 72 vs. Northwestern, Nov. 22, 2013
	3. 86 at Minnesota, Nov. 4, 2000		4. 71	at Michigan, Nov. 24, 2007		2. 71 at Michigan State, Nov. 1, 2017
	4. 80 vs. Florida, Aug. 27, 1999					3. 68 vs. Pitt, Dec. 2 2017
		Five Sets:		vs. Ohio State, Oct. 20, 2004		
SERVICE AC			2. 80	at Texas, Sept. 8, 2006	Five Sets:	1. 81 at Minnesota, Nov. 27, 2010
Three Sets:	1. 12 at Michigan, Oct. 17, 1997 2. 10 vs. Bucknell, Sept. 6, 2000		3. 78	vs. Minnesota, Oct. 2, 2004		2. 80 vs. Minnesota, Oct. 10, 2016
	vs. Michigan St., Oct. 17, 1998	HITTING PE	DCENTA	GE		3. 78 vs. Minnesota, Nov. 23, 2018
	vs. Michigan St., Oct. 17, 1998			! (34-1-47) vs. Buffalo, Sept. 4, 2009		
Four Sets:	1. 11 vs. Michigan St., Oct. 7, 1994	Tillee Sets.				
rour octs.	2. 9 vs. Texas, Sept. 17, 1999		2602		ASSISTS	
	3. 6(2x)last vs Colorado St., Dec. 7, 2000		3556	vs. Quinnipiac, Aug. 31, 2002	Three Sets:	1. 57 vs. Indiana, Oct. 1, 2008
	,,,,,,,,,,,,,,,,,,,,,,,,,,,,,,,,,,,,,,,	Four Sets:	_			2. 54 vs. Charleston, Sept. 12, 2009
Five Sets:	1. 15 vs. WVU, Sept. 4, 1993		•			3. 52 at Florida, Dec. 11, 2009
	2. 14 vs Michigan St., Oct 21, 1995	Five Sets:				vs. Western Michigan, Dec. 12, 2008
	3. 10 at Northwestern, Sept. 23, 2000					at Minnesota, Oct. 11, 2009
		SERVICE AC				at Villanova, Sept. 12, 2014
DIGS		Three Sets:		vs. Fairfield, Sept. 7, 2002	Four Sets:	1 70 vs Northwestern Nov 22 2017
Three Sets:	1. 65 vs. Ohio State, Nov. 18, 2000			vs. Quinnipiac, Sept. 4, 2004	Four Sets:	 70 vs. Northwestern, Nov. 22, 2013 at Michigan State, Nov. 1, 2017
	2. 63 vs. Michigan, Nov. 12, 1999			vs. Tennessee State, Sept. 15, 2006		2. 65 vs. Pitt, Dec. 2, 2017
	4 470		VS	. West Virginia, Sept. 2, 2006		3. 63 vs. Nebraska, Sept. 19, 2012
Four Sets:	1. 138 vs. Ohio St., Sept. 21, 1994	Four Sots:	1. 9	vs. Texas, Aug. 24, 2007		4. 62 at Illinois, Oct. 9, 2015
	2. 100 vs. Notre Dame, Sept. 13, 1996	Four Sets:	1. 9 2. 8	vs. Ninnesota, Oct.6, 2006		52
	 3. 99 vs. Nebraska, Aug. 28, 1999 4. 95 vs. Nebraska, Dec. 17, 1998 		۷. ک	vs. Willinesota, Oct.6, 2006 vs. USC, Aug. 31, 2005	Five Sets:	1. 78 at Minnesota, Nov. 27, 2010
	4. 33 vs. Nebidska, Dec. 17, 1998			vs. 555, Aug. 51, 2005		2. 74 vs. Minnesota, Oct. 9 2013
Five Sets:	1. 134 vs. Nebraska, Sept. 4, 1993	Five Sets:	1. 15	at Minnesota, Nov. 24, 2001		3. 72 vs. Minnesota, Oct. 10, 2016
	2. 124 vs. Northwestern, Nov. 23, 1991		2. 9	at Minnesota, Oct. 28, 2006		vs. Minnesota, Nov. 23, 2018
	3. 107 at Minnesota, Nov. 4, 2000			at Wisconsin, Oct. 24, 2003		
	vs. Illinois, Nov. 24, 1995			21 11.0001.0, 000. 21, 2000	HITTING PE	RCENTAGE
	v3. miniois, 140v. 24, 1993				Three Sets:	1702 (34-1-47) vs. Buffalo, Sept. 4, 2009
						2587 vs. Binghamton, Nov. 30, 2012
						3586 vs DePaul, Sept. 19, 2014
					Five Sets:	

ALL-TIME TEAM SINGLE MATCH RECORDS CONTINUED ...

25-POINT RALLY SCORING CONTINUED

Three Sets: 1. 15 vs. DePaul, Sept. 19, 2014 2. 12 vs. Binghamton, Nov. 30, 2012 vs. East Carolina, Sept. 20, 2014 vs. Rutgers, Nov. 2017 3. 11 at Iowa, Oct. 4, 2014

1. 14 vs. American, Sept. 12, 2014 Four Sets: 2. 11 vs. Florida Gulf Coast, Sept. 17, 2011 vs. Minnesota, Nov. 2, 2012 vs. Towson, Dec. 7, 2019

Five Sets: 1. 11 at Purdue, Oct. 18, 2014 2. 10 vs. Texas, Sept. 10, 2011 3 9 at Illinois, Oct. 8, 2011

DIGS		
Three Sets:	1. 66	at Iowa, Nov. 26, 2010
	2. 64	at Minnesota, Oct. 11, 2009
		vs. Stanford, Dec. 20, 2008
	3. 62	at Wisconsin, Nov. 15, 2013
	4. 60	vs. Florida, Dec. 11, 2009
Four Sets:	1. 81	vs. Iowa, Oct. 28, 2011
i our sets.	2. 78	vs. Wisconsin. Dec. 21, 2013
	3. 75	vs. Duke, Dec. 11, 2010
	4. 74	vs. Purdue, Oct. 30, 2010
Five Sets:	1. 102	at Minnesota, Nov. 27, 2010
	2. 99	vs. Stanford, Aug. 31, 2012
		vs. Illinois, Oct. 8, 2011
	4. 95	at Nebraska, Nov. 2, 2018
	5. 90	at Nebraska, Oct. 28, 2012
	6. 84	vs. Stanford, Dec. 14, 2013

TOTAL BLOCKS

Three Sets:	1. 16.5	vs. St. John's, Sept. 18, 2010
	2. 15.5	at Indiana, Nov. 21, 2009
		vs. Villanova, Sept. 6, 2008
Four Sets:	1. 19.5	vs. Oregon, Dec. 13, 2012
	2. 18.0	at Ohio State, Oct. 7, 2009
		at Minnesota, Nov. 25, 2017
	3. 17.0	at Michigan, Nov. 1, 2013
		vs. Duke, Dec. 11, 2010
Five Sets:	1. 21.0	at Michigan, Oct. 20, 2012
	2. 20.	0 Vs. Minnesota, Sept 9, 2017
	3. 18.5	vs. Minnesota, Oct. 9, 2013
		at USC, Aug. 27, 2011
	4. 17. !	at Minnesota, Nov. 4, 2011

ALL-TIME INDIVIDUAL SINGLE SEASON RECORDS

PRE RALLY SCORING ERA (1982-2000) *				
KILLS				
1.	666	Lori Barberich, 1983		
2.	603	Lori Barberich, 1981		
3.	586	Lauren Cacciamani, 1999		
4.	580	Terri Zemaitis, 1995		
5.	567	Mishka Levy, 2000		
KILLS PER SET				
1.	5.00	Terri Zemaitis. 1995		

VILLO P	CK SEI	
1.	5.00	Terri Zemaitis, 1995
2.	4.98	Lori Barberich, 1981
3.	4.78	Terri Zemaitis, 1996
4.	4.73	Lauren Cacciamani, 1999
5.	4.59	Lori Barberich, 1983

HITTING PERCENTAGE

1.	.501	Lori Barberich, 1981
2.	.480	JoAnn Elwell, 1990
3.	.436	Leanne Kling, 1990
4.	.416	Bonnie Bremner, 1998
5.	.413	Lauren Cacciamani, 1998
		Ellen Hensler, 1985

ATTACKS

1.	1,394	Lon barbench, 1963
2.	1,350	Mishka Levy, 2000
3.	1,319	Terri Zemaitis, 1995
4.	1,319	Terri Zemaitis, 1995
5.	1,225	Lauren Cacciamani, 1999

Lori Parharich 1007

BLOCK ASSISTS (SINCE 1987)

1701

I.	1//	ierri Zemaitis, 1996
2.	163	Lauren Cacciamani, 1997
3.	160	Lauren Cacciamani, 1998
4.	152	Emily Stout, 1998
5.	151	Terri Zemaitis, 1995

TOTAL BLOCKS

1.	400	Marcia Leap, 1983
2.	325	Lori Barberich, 1983
3.	315	Ellen Hensler, 1983
4.	207	Terri Zemaitis, 1996
5.	205	Saundi Lamoureux, 1993

BLOCKS PER SET (SINCE 1987)

1.	1.85	Terri Zemaitis, 1996
2.	1.77	Saundi Lamoureux, 1992
3.	1.76	Emily Stout, 1998
4.	1.74	Lauren Cacciamani, 1997
5	1.69	Lauren Cacciamani, 1998

SERVIC	E ACES	
1.	72	Noelle Zientara, 1988
2.	67	Ellen Hensler, 1983
3.	63	Michelle Jaworski, 1988
4.	61	Vida Kernich, 1986
5.	60	Ellen Hensler, 1985

SERVICE ACES PER SET

1.	0.56	Noelle Zientara, 1988
2.	0.51	Ellen Hensler, 1985
3.	0.47	Ellen Hensler, 1983
4.	0.46	Jess Hayden, 2000
		Michelle Jaworski, 1988
		Lisa Chidester, 1985

507 Kim Kumfer, 1991 1. 2. 498 Noelle Zientara, 1988 479 3. Heidi Rottinghaus, 1995 Ellen Hensler, 1986 4. 443

440

DIGS DED SET

DIGS

5.

DIOJ F	LK JL I	
1.	4.20	Heidi Rottinghaus, 1995
2.	4.19	Kim Kumfer, 1991
3.	498	Noelle Zientara, 1988
4.	479	Heidi Rottinghaus, 1995
5.	443	Ellen Hensler, 1986

Angie Kammer, 1996

ASSISTS

1.	1,966	Michelle Jaworski, 1990
2.	1,741	Ellen Hensler, 1986
3.	1,713	Michelle Jaworski, 1988
4.	1,697	Michelle Jaworski, 1989
5.	1,595	Bonnie Bremner, 1999

ASSISTS PER SET

1.	14.04	Michelle Jaworski, 1990
2.	12.96	Bonnie Bremner, 1996
3.	12.93	Samantha Spink, 1995
4.	12.86	Bonnie Bremner, 1999
5.	12.82	Salima Davidson, 1994

30-POINT RALLY SCORING (2001-07)

KILLS		
1.	561	Megan Hodge, 2007
2.	533	Nicole Fawcett, 2007
3.	508	Ashley Pederson, 2003
4.	496	Nicole Fawcett, 2005
5.	495	Cara Smith, 2003
KILLS P	ER SET	

KILLS	PER SET	
1.	4.60	Megan Hodge, 2007
2.	4.51	Nicole Fawcett, 2005
3.	4.44	Nicole Fawcett, 2007
4.	4.27	Nicole Fawcett, 2006
5.	3.94	Ashley Pederson, 2003

HITTING PERCENTAGE

1. .492 Christa Harmotto, 2007 2. .446 Arielle Wilson, 2007 3. .423 Cara Smith, 2002 4. .418 Melissa Walbridge, 2004 5. .413 Melissa Walbridge, 2005			
 3423 Cara Smith, 2002 4418 Melissa Walbridge, 2004 	1.	.492	Christa Harmotto, 2007
4418 Melissa Walbridge, 2004	2.	.446	Arielle Wilson, 2007
g ,	3.	.423	Cara Smith, 2002
5413 Melissa Walbridge, 2005	4.	.418	Melissa Walbridge, 2004
	5.	.413	Melissa Walbridge, 2005

ATTACKS

1.	1,444	Ashley Pederson, 2003
2.	1,278	Megan Hodge, 2007
3.	1,253	Megan Hodge, 2006
4	1,196	Kate Price, 2004
5.	1,141	Ashley Pederson, 2004

BLOCK ASSISTS (SINCE 1987)

I.	167	Christa Harmotto, 2007
2.	155	Melissa Walbridge, 2006
3.	153	Christa Harmotto, 2006
4.	150	Cassy Salyer, 2003
5.	140	Melissa Walbridge, 2005*

BLOCK SOLOS

1.	33	Chirsta Harmotto, 2007
2.	25	Christa Harmotto, 2005
3.	24	Melissa Walbridge, 2006
4.	22	Nicole Fawcett, 2005
		Christa Harmotto, 2006

Cara Smith, 2002

TOTAL BLOCKS

1.	200	Christa Harmotto, 2007
2.	179	Melissa Walbridge, 2006
3.	175	Christa Harmotto, 2006
4.	169	Cassy Salyer, 2003
5.	158	Melissa Walbridge, 2005

ALL-TIME INDIVIDUAL SINGLE SEASON RECORDS CONTINUED ...

BLOCKS	PER SE	T (SINCE 1987)	25-PO	INT BALL	Y SCORING (2008-PRES.)	SERVICE	ACES P	
1.	1.80	Arielle Wilson, 2007	2010			1.	0.99	Micha Hancock, 2014
2.	1.65	Christa Harmotto, 2007	KILLS			2.	0.75	Micha Hancock, 2011
3.	1.58	Christa Harmotto, 2006	1	560	Megan Hodge, 2009	3.	0.65	Micha Hancock, 2012
4.	1.57	Melissa Walbridge, 2006	2.	521	Blair Brown, 2010			Micha Hancock, 2013
5.	1.50	Christa Harmotto, 2005	3.	503	Simone Lee, 2016	5.	0.51	Alyssa D'Errico, 2009
			4.	478	Simone Lee, 2017			,
			5.	470	Megan Hodge, 2008	DIGS		
SERVICE	ACES				0 ,	1.	558	Kendall White, 2018
1.	50	Roberta Holehouse, 2006	KILLS I	PER SET		2.	507	Alyssa D'Errico, 2010
2.	47	Nicole Fawcett, 2007	1.	4.67	Megan Hodge, 2009	3.	500	Kendall White, 2016
3.	39	Megan Hodge, 2006	2.	4.24	Blair Brown, 2010	4.	478 E	Dominique Gonzalez, 2014
4.	37	Sam Tortorello, 2002	3.	4.16	Simone Lee, 2016	5.	474	Kendall White, 2019
5.	35	Megan Hodge, 2007	4.	4.09	Megan Hodge, 2008	DIGS PE	DCET	
			5.	3.89	Simone Lee, 2017	1.	4.73	Mandall White 2010
ERVICE	ACES F	PER SET						Kendall White, 2018
	0.44	Roberta Holehouse, 2006		G PERCE		2.	4.13	Kendall White, 2016
2.	0.39	Nicole Fawcett, 2007	1.	.540	Arielle Wilson, 2009	3.	4.12	Alyssa D'Errico, 2010
3.	0.35	Amy Morris, 2002	2.	.492	Haleigh Washington, 2017	4.	4.05	Kendall White, 2019
		Sam Tortorello, 2002	3.	.486	Christa Harmotto, 2008	5.	3.76	Dominique Gonzalez, 2014
5.	0.34	Megan Hodge, 2006	4.	.458	Arielle Wilson, 2008			Kendall White, 2017
			5.	.453	Tori Gorrell, 2017	ASSISTS		
DIGS					,	1.	1,475	Micha Hancock, 2014
	619	Kaleena Walters, 2004	ATTAC			2.	1,473	Alisha Glass, 2009
2.	554	Kaleena Walters, 2003	1.	1,245		3.		
3.	544	Kaleena Walters, 2005	2.	1,214	Blair Brown, 2010	1	1,450	Alisha Glass, 2008
4.	471	Roberta Holehouse, 2007	3.	1,197	Megan Hodge, 2009	4.	1,425	Micha Hancock, 2013
5.	440	Roberta Holehouse, 2006	4.	1,110	Ariel Scott, 2012	5.	1,403	Micha Hancock, 2012
			5.	1,090	Deja McClendon, 2011	ASSISTS	PER SET	-
IGS PE	R SET		DI OCK	ACCICTO		1.	12.50	Alisha Glass, 2008
	5.68	Kaleena Walters, 2004			(SINCE 1987)	2.	11.90	Alisha Glass, 2009
2.	4.90	Kaleena Walters, 2005	1.	177	Katie Slay, 2013	3.	11.61	Micha Hancock, 2014
3.	4.29	Kaleena Walters, 2003	2.	167	Arielle Wilson, 2009	4.	11.52	Kristin Carpenter, 2010
1.	3.92	Roberta Holehouse, 2007	3.	161	Haleigh Washinton, 2017	5.	11.38	Gabby Blossom, 2019
5.	3.86	Roberta Holehouse, 2006	4.	158	Fatima Balza, 2009	J.	11.50	Gabby Biossoffi, 2019
			5.	146	Katie Slay, 2011			
ASSISTS						POINTS		
1.	1,739	Sam Tortorello, 2003	BLOCK	SOLOS		1.	617.0	Megan Hodge, 2009
2.	1,526	Sam Tortorello, 2004	1.	32	Megan Courtney, 2012	2.	603.0	Blair Brown, 2010
3.	1,484	Sam Tortorello, 2005	2.	30	Katie Slay, 2013	3.	560.5	Simone Lee, 2016
		Alisha Glass, 2007	3.	28	Megan Courtney, 2013	4.	547.5	Simone Lee, 2017
5.	1,484	Sam Tortorello, 2005		28 27		5.	528.5	Ariel Scott, 2012
			4.		Katie Slay, 2011			
ASSISTS	PER SE		5.	24 H	aleigh Washington, 2015, 17	POINTS		
l.	14.00	Sam Tortorello, 2004		BLOCKS		1.	5.14	Megan Hodge, 2009
2.	13.48	Sam Tortorello, 2003	1.	207	Katie Slay, 2013	2.	4.90	Blair Brown, 2010
3.	13.37	Sam Tortorello, 2005	2.	186	Arielle Wilson, 2009	3.	4.63	Simone Lee, 2016
4.	13.02		3.	173	Katie Slay, 2013	4.	4.54	Nicole Fawcett, 2008
5.	12.50		4.	171	Fatima Balza, 2009	5.	4.51	Megan Hodge, 2008
		,	5.	166	Christa Harmotto, 2008	MATCHE	S PLAYE	D
OINTS			J.	100	Christa Harmotto, 2000			
	644.5	Megan Hodge, 2007	BLOCK	S PER SE	T (SINCE 1987)	1.	39	Nia Grant, 2014
2.	636.0		1.	1.63	Katie Slay, 2013			Micha Hancock, 2014
 3.	635.C		2.	1.60	Katie Slay, 2010			Aiyana Whitney, 2014
4.	601.0		3.	1.52	Arielle Wilson, 2009			Lacey Fuller, 2014
- . 5.	564.0		4.	1.50	Haleigh Washington, 2017			Megan Courtney, 2014
٥.	304.0	,	5.	1.47	Christa Harmotto, 2008			Ali Frantti, 2014
		Nicole Fawcett, 2005			Fatima Balza, 2009			Dominique Gonzalez, 2014
		Ashley Pederson, 2003			. dea Baiza, 2000			
POINTS	PER SET	г		CE ACES				
1.	5.57	Megan Hodge, 2006	1	126	Micha Hancock, 2014			
2.	5.30	Nicole Fawcett, 2007	2.	91	Micha Hancock, 2011			
z. 3.	5.28	Megan Hodge, 2007	3.	82	Micha Hancock, 2013			
4.	5.13	Nicole Fawcett, 2005	4.	81	Micha Hancock, 2012			
 . 5.	4.99	Nicole Fawcett, 2006	5.	62	Alyssa D'Errico, 2009			
<i>.</i> .	4.33	inicole i awcett, 2006						
1ATCHE	S PLAY							
1.	36	12, tied						
			I			1		

ALL-TIME TEAN ON RECORDS

PRE	RALLY SCO	RING
KILLS		
1.	2,075	1990
2.	2,038	2000
3.	2,027	1999
4.	2,020	1989
5	1,999	1997
KILLS	PER SET 17.18	1996
1. 2.	16.66	1997
3.	16.32	1995
4.	16.26	1998
5.	16.22	1999
HITTII	NG PERCEI	NTAGE
1.	.367	1990
2.	.346	1998
3.	.329	1999
4.	.316	1997
ATTAC	2KS 4,996	2000
ı. 2.	4,996 4,928	1993
2. 3.	4,861	1983
4.	4,846	1994
5	4,821	1995
DIGS		
1.	2,435	1986
2.	2,363	1994
3.	2,354	1988
4.	2,333	1989
5.	2,330	1993
DIGS	PER SET	
1.	20.20	1994
2.	19.94	1995
3.	19.10	1993
4.	19.01	1991
5.	18.12	1996
ASSIS	1,966	1990
2.	1,856	1999
3.	1,854	2000
4.	1,756	1997
5.	1,750	1989
ASSIS	TS PER SE	т
1.	15.10	1996
2.	14.85	1999
3.	14.84	1995
4.	14.82	1990
SERV	254	1987
1. 2.	234 247	1987
z. 3.	201	2000
3. 4.	180	1990
5.	176	1999
SERVI	CE ACES P	ER SET
1.	2.42	1988
2.	2.23	1984
3.	2.21	1986
4.	1.95	1985

M SII	NGLE 9	SEAS
	BLOCKS E 1987)	
1. 2. 3. 4.	254 247 180 170	1987 1988 1990 1989
5.	159	1992
1987)	657	
2.	652	1996 1997
3. 4.	648 610	1998 1999
5.	607	2000
(SINCE	BLOCKS E 1987)	1000
1. 2.	493 450.5	1988 1996
3.	450	1987
4. 5.	443 437	1997 1999
	(S PER SE E 1987)	Т
1. 2.	3.92 3.75	1996 1998
3.	3.69	1997
4. 5.	3.63 3.57	1987 1988
	NT RALLY	
KILLS		
1.	2,094 2,084	2003
1. 2. 3.	2,084 1,913	2007 2006
1. 2.	2,084	2007
1. 2. 3. 4. 5.	2,084 1,913 1,906 1,830 PER SET	2007 2006 2004 2005
1. 2. 3. 4. 5. KILLS	2,084 1,913 1,906 1,830 PER SET 17.49	2007 2006 2004 2005
1. 2. 3. 4. 5. KILLS 1. 2. 3.	2,084 1,913 1,906 1,830 PER SET 17.49 17.08 16.78	2007 2006 2004 2005 2004 2007 2006
1. 2. 3. 4. 5. KILLS 1. 2.	2,084 1,913 1,906 1,830 PER SET 17.49 17.08	2007 2006 2004 2005 2004 2007
1. 2. 3. 4. 5. KILLS 1. 2. 3. 4. 5. HITTIN	2,084 1,913 1,906 1,830 PER SET 17.49 17.08 16.78 16.49 16.23	2007 2006 2004 2005 2004 2007 2006 2005 2003 NTAGE
1. 2. 3. 4. 5. KILLS 1. 2. 3. 4. 5. HITTIN 1.	2,084 1,913 1,906 1,830 PER SET 17.49 17.08 16.78 16.49 16.23 IG PERCE	2007 2006 2004 2005 2007 2006 2005 2003 NTAGE 2007
1. 2. 3. 4. 5. KILLS 1. 2. 3. 4. 5. HITTIN 1. 2. 3.	2,084 1,913 1,906 1,830 PER SET 17.49 17.08 16.78 16.49 16.23 IG PERCE .350 .323 .307	2007 2006 2004 2005 2007 2006 2005 2003 NTAGE 2007 2006 2005
1. 2. 3. 4. 5. KILLS 1. 2. 3. 4. 5. HITTIN 1. 2.	2,084 1,913 1,906 1,830 PER SET 17.49 17.08 16.78 16.49 16.23 IG PERCE .350 .323	2007 2006 2004 2005 2004 2007 2006 2005 2003 NTAGE 2007 2006
1. 2. 3. 4. 5. KILLS 1. 2. 3. 4. 5. HITTIN 1. 2. 3. 4. 5. ATTAC	2,084 1,913 1,906 1,830 PER SET 17.49 17.08 16.78 16.49 16.23 IG PERCE .350 .323 .307 .290 .282	2007 2006 2004 2005 2004 2007 2006 2005 2003 NTAGE 2007 2006 2005 2002 2004
1. 2. 3. 4. 5. KILLS 1. 2. 3. 4. 5. HITTIN 1. 2. 3. 4. 5.	2,084 1,913 1,906 1,830 PER SET 17.49 17.08 16.78 16.49 16.23 IG PERCE .350 .323 .307 .290 .282	2007 2006 2004 2005 2007 2006 2005 2003 NTAGE 2007 2006 2005 2005 2005 2005
1. 2. 3. 4. 5. KILLS 1. 2. 3. 4. 5. HITTIN 1. 2. 3. 4. 5. ATTAC 1. 2. 3.	2,084 1,913 1,906 1,830 PER SET 17.49 17.08 16.78 16.49 16.23 IG PERCE .350 .323 .307 .290 .282 EKS 5,335 4,773 4,285	2007 2006 2004 2005 2004 2007 2006 2005 2003 NTAGE 2007 2006 2005 2002 2004
1. 2. 3. 4. 5. KILLS 1. 2. 3. 4. 5. HITTIN 1. 2. 3. 4. 5. ATTAC 1. 2. 3.	2,084 1,913 1,906 1,830 PER SET 17.49 17.08 16.78 16.49 16.23 IG PERCE .350 .323 .307 .290 .282 EKS 5,335 4,773	2007 2006 2004 2005 2004 2007 2006 2005 2003 NTAGE 2007 2006 2005 2002 2004
1. 2. 3. 4. 5. KILLS 1. 2. 3. 4. 5. HITTIN 1. 2. 3. 4. 5. ATTAC 1. 2. 3. 4. 5. DIGS	2,084 1,913 1,906 1,830 PER SET 17.49 17.08 16.78 16.49 16.23 IG PERCE .350 .323 .307 .290 .282 IKS 5,335 4,773 4,285 4,161 4,159	2007 2006 2004 2005 2004 2007 2006 2005 2003 NTAGE 2007 2006 2005 2002 2004 2003 2004 2007 2002 2005
1. 2. 3. 4. 5. KILLS 1. 2. 3. 4. 5. HITTIN 1. 2. 3. 4. 5. ATTAC 1. 2. 3. 4. 5. DIGS 1. 2.	2,084 1,913 1,906 1,830 PER SET 17.49 17.08 16.49 16.23 IG PERCE .350 .323 .307 .290 .282 EKS 5,335 4,773 4,285 4,161	2007 2006 2004 2005 2004 2007 2006 2005 2003 NTAGE 2007 2006 2005 2002 2004
1. 2. 3. 4. 5. KILLS 1. 2. 3. 4. 5. HITTIN 1. 2. 3. 4. 5. ATTAC 1. 2. 3. 4. 5. DIGS 1.	2,084 1,913 1,906 1,830 PER SET 17.49 17.08 16.78 16.49 16.23 IG PERCE .350 .323 .307 .290 .282 IKS 5,335 4,773 4,285 4,161 4,159	2007 2006 2004 2005 2004 2007 2006 2005 2003 NTAGE 2007 2006 2005 2002 2004 2007 2002 2004

	10011.	
DIGS P	ER SET	
1.	19.68	2004
2.	16.98	2003
3.	15.82	2005
4. 5.	14.94 14.85	2001 2006
		2000
ASSIST		2007
1. 2.	1,931 1,905	2003 2007
3.	1,770	2007
4.	1,763	2006
5.	1,700	2005
ASSIST	S PER SE	т
1.	16.24	2004
2.	15.61	2007
3.	15.46	2006
4.	15.32	2005
5.	14.97	2003
	E ACES	2000
1. 2.	215 209	2006 2002
3.	194	2002
4.	154	2003
5.	152	2001
SERVIC	E ACES P	ER SET
1	1.89	2006
2.	1.87	2002
3.	1.59	2007
4. 5.	1.41 1.36	2001 2005
		2003
SOLO E	BLOCKS	
1.	106	2005
2.	96	2007
3.	95	2006
4.	90	2003
5.	86 2004	4 & 2002
BLOCK (SINCE	ASSISTS 1987)	
1	739	2007
2.	651	2006
3.	624	2003
4.	582	2005
5.	558	2002
	BLOCKS	
(SINCE	465.5	2007
2.	420.5	2006
3.	402.0	2003
4.	402.0	2003
5.	397.0	2005
	S PER SE	Т
(SINCE	3.82	2007
2.	3.69	2007
3.	3.58	2005
4.	3.26	2002
5.	3.12	2003

	POINTS	5	
-	1.	2650.0	2003
	2.	2548.5	
	3. 4.	2378.0	2005 2004
	4. 5.	2373.0 2356.0	2004
		S PER SET	
-	1.	22.49	2007
	2.	22.36	2006
	3.	21.77	2004
	4.	21.42	2005
	5.	21.04	2002
_	MATCH	IES PLAYE	
	I.	36	2007 2003
	3.	35	2006
	4.	34	2005
	5.	32	2004
	25-POIN	NT RALLY S	CORE
	KILLS		
	1.	1,867	2014
	2. 3.	1,814 1,788	2013 2012
	3. 4.	1,784	2009
	5.	1,764	2010
-	KILLS I	PER SET	
	1.	14.95	2008
	2.	14.70	2014
	3. 4.	14.62 14.34	2009 2010
	5.	14.34	2010
	-		
	HITTIN	G PERCEN	ITAGE
	HITTIN 1.	G PERCEN .390	1TAGE 2008
	1. 2.	.390 .381	2008 2009
	1. 2. 3.	.390 .381 .342	2008 2009 2014
	1. 2. 3. 4.	.390 .381 .342 .339	2008 2009 2014 2017
	1. 2. 3. 4. 5.	.390 .381 .342 .339 .314	2008 2009 2014
	1. 2. 3. 4. 5.	.390 .381 .342 .339 .314	2008 2009 2014 2017 2010
-	1. 2. 3. 4. 5.	.390 .381 .342 .339 .314	2008 2009 2014 2017
-	1. 2. 3. 4. 5. ATTAC	.390 .381 .342 .339 .314 KS	2008 2009 2014 2017 2010
-	1. 2. 3. 4. 5. ATTAC 1. 2. 3. 4.	.390 .381 .342 .339 .314 KS 4,285 4,231 4,222 4,159	2008 2009 2014 2017 2010 2007 2013 2012 2011
-	1. 2. 3. 4. 5. ATTAC 1. 2. 3.	.390 .381 .342 .339 .314 KS 4,285 4,231 4,222	2008 2009 2014 2017 2010 2007 2013 2012
-	1. 2. 3. 4. 5. ATTAC 1. 2. 3. 4. 5.	.390 .381 .342 .339 .314 KS 4,285 4,231 4,222 4,159 4,066	2008 2009 2014 2017 2010 2007 2013 2012 2011 2010
-	1. 2. 3. 4. 5. ATTAC 1. 2. 3. 4. 5. DIGS	.390 .381 .342 .339 .314 KS 4,285 4,231 4,222 4,159 4,066	2008 2009 2014 2017 2010 2007 2013 2012 2011 2010
-	1. 2. 3. 4. 5. ATTAC 1. 2. 3. 4. 5.	.390 .381 .342 .339 .314 KS 4,285 4,231 4,222 4,159 4,066	2008 2009 2014 2017 2010 2007 2013 2012 2011 2010
-	1. 2. 3. 4. 5. ATTAC 1. 2. 3. 4. 5. DIGS 1. 2. 3. 4.	.390 .381 .342 .339 .314 KS 4,285 4,231 4,222 4,159 4,066 1,811 1,809 1,787 1,739	2008 2009 2014 2017 2010 2007 2013 2012 2011 2010 2010 2013
-	1. 2. 3. 4. 5. ATTAC 1. 2. 3. 4. 5. DIGS 1. 2. 3.	.390 .381 .342 .339 .314 KS 4,285 4,231 4,222 4,159 4,066	2008 2009 2014 2017 2010 2007 2013 2012 2010 2010 2013 2012
-	1. 2. 3. 4. 5. ATTAC 1. 2. 3. 4. 5. DIGS 1. 2. 3. 4. 5. DIGS P	.390 .381 .342 .339 .314 KS 4,285 4,231 4,222 4,159 4,066 1,811 1,809 1,787 1,739 1,729 ER SET	2008 2009 2014 2017 2010 2007 2013 2012 2010 2013 2012 2018 2011
-	1. 2. 3. 4. 5. ATTAC 1. 2. 3. 4. 5. DIGS 1. 2. 3. 4. 5. DIGS P 1.	390 .381 .342 .339 .314 KS 4,285 4,231 4,222 4,159 4,066 1,811 1,809 1,787 1,739 1,729 ER SET 14.72	2008 2009 2014 2017 2010 2013 2012 2010 2013 2012 2018 2011
-	1. 2. 3. 4. 5. ATTAC 1. 2. 3. 4. 5. DIGS 1. 2. 3. 4. 5. DIGS P 1. 2.	390 .381 .342 .339 .314 KS 4,285 4,231 4,222 4,159 4,066 1,811 1,809 1,787 1,739 1,729 ER SET 14.72 14.70	2008 2009 2014 2017 2010 2013 2012 2010 2013 2012 2018 2011 2010 2018
-	1. 2. 3. 4. 5. ATTAC 1. 2. 3. 4. 5. DIGS 1. 2. 3. 4. 5. DIGS P 1.	390 .381 .342 .339 .314 KS 4,285 4,231 4,222 4,159 4,066 1,811 1,809 1,787 1,739 1,729 ER SET 14.72	2008 2009 2014 2017 2010 2013 2012 2010 2013 2012 2018 2011
-	1. 2. 3. 4. 5. ATTAC 1. 2. 3. 4. 5. DIGS 1. 2. 3. 4. 5. DIGS P 1. 2. 3.	390 .381 .342 .339 .314 KS 4,285 4,231 4,222 4,159 4,066 1,811 1,809 1,787 1,739 1,729 ER SET 14.72 14.70 14.30	2008 2009 2014 2017 2010 2013 2012 2010 2013 2012 2018 2011 2010 2018 2018 2012
-	1. 2. 3. 4. 5. ATTAC 1. 2. 3. 4. 5. DIGS 1. 2. 3. 4. 5. DIGS P 1. 2. 3. 4. 5. ASSIST	390 .381 .342 .339 .314 KS 4,285 4,231 4,222 4,159 4,066 1,811 1,809 1,787 1,739 1,729 ER SET 14.72 14.70 14.30 14.24 14.17	2008 2009 2014 2017 2010 2013 2010 2010 2013 2012 2011 2010 2018 2012 2013 2011
-	1. 2. 3. 4. 5. ATTAC 1. 2. 3. 4. 5. DIGS 1. 2. 3. 4. 5. DIGS P 1. 2 3. 4. 5. ASSIST 1.	390 .381 .342 .339 .314 KS 4,285 4,231 4,222 4,159 4,066 1,811 1,809 1,787 1,739 1,729 ER SET 14.72 14.70 14.30 14.24 14.17 ES	2008 2009 2014 2017 2010 2013 2012 2011 2010 2018 2012 2018 2012 2013 2011 2010 2018 2012 2013 2011
	1. 2. 3. 4. 5. ATTAC 1. 2. 3. 4. 5. DIGS 1. 2. 3. 4. 5. DIGS P 1. 2. 3. 4. 5. DIGS I 2. 3. 4. 5. DIGS I 2. 3. 4. 5. DIGS I 2. 3. 4. 5.	390 .381 .342 .339 .314 KS 4,285 4,231 4,222 4,159 4,066 1,811 1,809 1,787 1,739 1,729 ER SET 14.72 14.70 14.30 14.24 14.17 ES 1,703 1,669	2008 2009 2014 2017 2010 2007 2013 2012 2010 2013 2012 2018 2011 2010 2018 2012 2013 2011 2010 2018 2012 2013 2011 2010
-	1. 2. 3. 4. 5. ATTAC 1. 2. 3. 4. 5. DIGS 1. 2. 3. 4. 5. DIGS P 1. 2. 3. 4. 5. ASSIST 1. 2. 3. 4. 5.	390 .381 .342 .339 .314 KS 4,285 4,231 4,222 4,159 4,066 1,811 1,809 1,787 1,739 1,729 ER SET 14.72 14.70 14.30 14.24 14.17 TS 1,703 1,669 1,664 1,635	2008 2009 2014 2017 2010 2013 2012 2011 2010 2018 2011 2010 2018 2011 2011
-	1. 2. 3. 4. 5. ATTAC 1. 2. 3. 4. 5. DIGS 1. 2. 3. 4. 5. DIGS P 1. 2. 3. 4. 5. ASSIST 1. 2. 3.	390 .381 .342 .339 .314 KS 4,285 4,231 4,222 4,159 4,066 1,811 1,809 1,787 1,739 1,729 ER SET 14.72 14.70 14.30 14.24 14.17 INSE 1,703 1,669 1,664	2008 2009 2014 2017 2010 2007 2013 2012 2010 2018 2011 2010 2018 2012 2013 2011 2014 2013 2019

ASSIS	TS PER SET	Γ
1.	14.03	2008
2.	13.64 13.41	2009
3. 4.	13.41	2014 2017
	13.20	2017
•		20.0
3ERVI 1.	CE ACES 243	2014
2.	209	2011
3.	196	2012
4.	173	2009
5.	169	2017
SERVI	CE ACES PE	
1.	1.91	2014
2.	1.71	2011
3. 4.	1.57 1.42	2012 2009
4. 5.	1.42	2009
		2017
	BLOCKS E 1987)	
1.	107	2013
2.	103	2012
3. 4.	93 91	2017 2016
4. 5.	91 87	2015
		2013
	K ASSISTS E 1987)	
1.	683	2009
2.	636	2010
3.	597	2008
4. 5.	564 561	2017 2013
		2013
	L BLOCKS E 1987)	
1.	393.5	2009
2.	387.5	2013
3	376.5	2012
4. 5.	375.0 373.5	2017 2008
	KS PER SE1 E 1987)	Γ
1.	3.23	2009
2.	3.22	2008
3. 4.	3.06 3.05 201	2015 3 & 2017
4 . 5.		0 & 2012
POINT	rs	
1.	2,450.5	2014
2.	2,367.5	2013
3.	2,360.5	2012
4.	2,350.5	2009
5.	2,297.0	2017
	S PER SET	2000
1. 2.	19.51 19.30	2008 2014
2. 3.	19.30	2009
3. 4.	18.88	2003
5.	18.67	2017
матс	HES PLAYE	D
1.	39	2014
2.		& 2009
4.	37	2010

36 2012 & 2013

ALL-TIME CAREER RECORDS

	LIMI	CAREER RECOI						
KILLS			SERVIC			TOTAL BL		
1.	2,282	Lori Barberich, 1981-84	1.	380	Micha Hancock, 2011-14	1.	767	Lauren Cacciamani, 1996-99
2.	2,142	Megan Hodge, 2006-09	2.	235	Ellen Hensler, 1983-86	2.	736	Terri Zemaitis, 1994-9
3.	1,944	Nicole Fawcett, 2005-08	3.	183	Vida Kernich, 1983-86	3.	712	JoAnn Elwell, 1987-90
4.	1,842	Terri Zemaitis, 1994-97	4.	175	Lori Barberich, 1981-84	4.	682	Christa Harmotto, 2005-08
5.	1,750	Lauren Cacciamani, 1996-99	5.	163	Michelle Jaworski, 1987-90	5.	633	Arielle Wilson, 2007-10
6.	1,631	Deja McClendon, 2010-13	6.	155	Noelle Zientara, 1987-90	6.	627	Katie Slay, 2010-13
7.	1,573	JoAnn Elwell, 1987-90	7.	151	Elizabeth Ramirez, 1986-89	7.	580	Haleigh Washington, 2014-17
8.	1,482	Marcia Leap, 1982-85	8.	146	Alyssa D'Errico, 2007-10	8.	572	Cara Smith, 2000-03
9.	1,468	Mishka Levy, 1999-02	9.	134	Roberta Holehouse, 2005-08	9.	547	Saundi Lamoureux, 1991-94
10.	1,438	Noelle Zientara, 1987-90	10.	127	Nicole Fawcett, 2005-08	10.	482	Melissa Walbridge, 2004-07
		Noelle Zientara, 1507-50			·			0 /
KILLS PE 1.	4.55	Megan Hodge, 2006-09	SERVICI 1.	E ACES PER 0.76	Micha Hancock, 2011-14	BLOCKS I	1.66	NCE 1987) Lauren Cacciamani, 1996-99
2.	4.41	Lori Barberich, 1981-84	2.	0.46	Ellen Hensler, 1983-86	2.	1.61	Terri Zemaitis, 1994-97
3.	4.25	Nicole Fawcett, 2005-08	3.	0.43	Lisa Chidester, 1983-85		1.01	Saundi Lamoureux, 1991-94
4.		Terri Zemaitis, 1994-87	1			1,	155	
	4.02	·	4.	0.36	Vida Kernich, 1983-86	4.	1.55	Christa Harmotto, 2005-08
5.	3.77	Lauren Cacciamani, 1996-99	5.	0.34	Roberta Holehouse, 2005-08	5.	1.48	Katie Slay, 2010-13
6.	3.63	Katie Schumacher, 1998-01			Lori Barberich, 1981-84	6.	1.43	Arielle Wilson, 2007-10
7.	3.52	Mishka Levy, 1999-02	7.	0.32	Zeynep Ton, 1992-95	7.	1.42	Melissa Walbridge, 2004-07
8.	3.37	Laura Cook, 1991-94			Noelle Zientara, 1987-90	8.	1.40	JoAnn Elwell, 1987-90
9.	3.35	Ariel Scott, 2010-13	9	0.31	Michelle Jaworski, 1987-90	9.	1.36	Robyn Guokas, 2000-02
10.	3.33	Ashley Pederson, 2001-04			Alyssa D'Errico, 2007-10	10.	1.35	Fatima Balza, 2009-10
			2100		3			
<u>hitting</u> 1.	.468	I. 1,000 ATTEMPTS) Arielle Wilson, 2007-10	DIGS 1.	1,994	Kendall White, 2016-29	POINTS 1.	2,457.0	Lori Barberich, 1981-84
2.	.458	Haleigh Washington, 2014-17	2.	1,957	Kaleena Walters, 2002-05	2.	2,415.0	Megan Hodge, 2006-09
3.	.433	Christa Harmotto, 2005-08	3.	1,685	Kim Kumfer, 1989-92	3.	2,357.0	Terri Zemaitis, 1994-97
4.	.412	Melissa Walbridge, 2004-07	4.	1,522	Noelle Zientara, 1987-90	4.	2,281.5	Nicole Fawcett, 2005-08
5.	.405	Katie Slay, 2010-13	5.	1,474	Dominique Gonzalez, 2011-14	5.	2,267.0	Lauren Cacciamani, 1996-99
6.	.391	Lauren Cacciamani, 1996-99	6.	1,313	Ellen Hensler, 1983-86	6.	2,104.5	JoAnn Elwell, 1987-90
7.	.386	Lori Barberich, 1981-84	7.	1,306	Roberta Holehouse, 2005-08	7.	1,872.0	Deja McClendon, 2010-13
8.	.385	JoAnn Elwell, 1987-90	8.	1,278	Salima Davidson, 1991-94	8.	1,758.5	Mishka Levy, 1999-02
								= -
9.	.381	Nia Grant, 2011-14	9.	1,265	Michelle Jaworski, 1987-90	9.	1,733.0	Cara Smith, 2000-03
10,	.377	Bonnie Bremner, 1996-99	10.	1,245	Alyssa D'Errico, 2007-10	10.	1,698.5	Noelle Zientara, 1987-90
ATTACKS	3		DIGS PE	R SET		POINTS P	ER SET	
1.	4,714	Megan Hodge, 2006-09	1.	4.29	Kaleena Walters, 2002-05	1.	5.15	Terri Zemaitis, 1994-97
2.	4,605	Lori Barberich, 1981-84	2.	4.16	Kendall White, 2016-19	2.	5.13	Megan Hodge, 2006-09
3.	4,106	Nicole Fawcett, 2005-08	3.	3.53	Kim Kumfer, 1989-92	3.	4.99	Nicole Fawcett, 2005-08
4.	4,084	Terri Zemaitis, 1994-97	4.	3.46	Angie Kammer, 1993-96	4.	4.92	Lauren Cacciamani, 1996-99
5.	4,081	Deja McClendon, 2010-13	5.	3.27	Roberta Holehouse, 2005-08	5.	4.75	Lori Barberich, 1981-84
		- · · · · · · · · · · · · · · · · · · ·	1			1		
6. -	3,773	Ashley Pederson, 2001-04	6.	3.20	Jen Reimers, 1991-94	6.	4.27	Leann Kling, 1989-92
7.	3,601	Marcia Leap, 1982-85	7.	3.18	Dominique Gonzalez, 2011-14	7.	4.23	Katie Shumacher, 1998-0
8.	3,579	Ariel Scott, 2010-13	8.	3.13	Noelle Zientara, 1987-90	8.	4.22	Mishka Levy, 1999-02
9.	3,562	Lauren Cacciamani, 1996-99	9.	3.00	Zeynep Ton, 1992-95	9.	4.13	JoAnn Elwell, 1987-90
10.	3,431	Noelle Zientara, 1987-90	10.	2.98	Laura Cook, 1991-94	10.	3.88	Laura Cook, 1991-94
ASSISTS			вьоск	ASSISTS (SI	NCE 1987)	SETS PLA	YED	
1.	6,596	Michelle Jaworski, 1987-90	1.	608	Terri Zemaitis, 1994-97	1.	527	Michelle Jaworski, 1987-90
2.	6,087	Sam Tortorello, 2002-05	2.	606	Lauren Cacciamani, 1996-99	2.	517	Lori Barberich, 1981-84
z. 3.	5,911	Bonnie Bremner, 1996-99	3.	581	Christa Harmotto, 2005-08	3.	513	Ellen Hensler, 1983-86
			1					
4. -	5,800	Alisha Glass, 2006-09	4.	572	Arielle Wilson, 2007-10	4.	510	JoAnn Elwell, 1987-90
5.	5,578	Micha Hancock, 2011-14	5.	542	Katie Slay, 2010-13	5.	509	Vida Kernich, 1983-86
6.	5,455	Salima Davidson, 1991-94	6.	495	Haleigh Washington, 2014-17	6.	500	Micha Hancock, 2011-14
7.	4,774	Ellen Hensler, 1983-86	7.	486	Cara Smith, 2000-03	7.	499	Marcia Leap, 1982-85
8.	2,265	Bryanna Weiskircher, 2015-Pres.	8.	469	JoAnn Elwell, 1987-90	8.	494	Deja McClendon, 2010-13
9.	1,666	Jessica Hayden, 2000-03	9.	431	Melissa Walbridge, 2004-07	9.	486	Noelle Zientara, 1987-90
10.	1,516	Samantha Spink, 1995-96	10.	425	Cassy Salyer, 2003-06	10.	484	Nia Grant, 2011-14
Δςςιςτς	PER SET		SOLOP	LOCKS (SIN	CF 1987)			
1.	13.35	Sam Tortorello, 2002-05	1.	236	JoAnn Elwell, 1987-90			
2.	12.52	Bonnie Bremner, 1996-99	2.	179	Saundi Lamoureux, 1991-94			
	12.02	Michelle Jaworski, 1987-90	3.		Lauren Cacciamani, 1996-99			
			1	161				
	40 :-	Alisha Glass, 2006-09	4.	128	Terri Zemaitis, 1994-97			
4.	12.47		5.	117	Leanne Kling, 1989-92			
4.	12.47 12.34	Salima Davidson, 1991-94	1	""	•			
4. 5.			6.	116	Michelle Jaworski, 1987-90			
4. 5. 6.	12.34	Salima Davidson, 1991-94	1		- '			
4. 5. 6. 7.	12.34 11.16 9.33	Salima Davidson, 1991-94 Micha Hancock, 2011-14 Ellen Hensler, 1983-86	6. 7.	116 101	Michelle Jaworski, 1987-90 Christa Harmotto, 2005-08			
4. 5. 6. 7. 8.	12.34 11.16 9.33 7.35	Salima Davidson, 1991-94 Micha Hancock, 2011-14 Ellen Hensler, 1983-86 Bryanna Weiskircher, 2015-pres	6. 7. 8.	116 101 99	Michelle Jaworski, 1987-90 Christa Harmotto, 2005-08 Megan Courtney, 2012-15			
4. 5. 6. 7. 8. 9.	12.34 11.16 9.33	Salima Davidson, 1991-94 Micha Hancock, 2011-14 Ellen Hensler, 1983-86	6. 7.	116 101	Michelle Jaworski, 1987-90 Christa Harmotto, 2005-08			

ALL-TIME PENN STATE RECORD MONTH-BY-MONTH

YR.	AUG.	SEPT.	ост.	NOV.	DEC.
2019	3-0	6-2	7-1	8-2	3-1
2018	4-0	7-3	7-1	6-3	2-1
2017	3-0	10-1	8-0	8-0	4-1
2016	2-1	9-2	6-3	5-3	2-1
2015	3-0	10-0	8-2	5-3	2-1
2014	3-0	11-1	8-2	8-0	6-0
2013	2-0	8-2	8-0	10-0	6-0
2012	4-0	10-1	7-1	9-0	3-1
2011	1-1	8-3	8-1	6-2	2-1
2010	3-0	8-2	8-2	7-1	6-0
2009	3-0	11-0	10-0	8-0	6-0
2008	3-0	11-0	9-0	9-0	6-0
2007	3-0	9-2	8-0	9-0	5-0
2006	3-0	12-0	7-1	7-1	3-1
2005	2-1	10-1	9-0	8-0	2-1
2004	0-0	11-0	8-2	8-0	2-1
2003	4-0	9-1	6-3	9-0	3-1
2002	3-0	9-1	6-2	6-4	1-1
2001	1-0	8-2	7-3	6-2	0-1
2000	1-1	11-3	8-0	7-1	3-1
1999	1-1	11-0	10-0	8-0	6-0
1998	0-0	12-0	10-0	8-0	5-1
1997	3-0	10-0	8-1	9-0	4-1
1996	0-0	13-0	6-2	10-0	2-1
1995	1-1	13-0	8-2	4-4	1-1
1994	0-0	13-1	9-0	6-2	3-1
1993	0-0	10-2	11-0	6-2	4-1
1992	0-0	10-2	10-0	7-1	1-1
1991	3-0	7-1	7-2	8-2	1-1
1990	1-0	14-0	17-0	11-0	1-1
1989	0-0	11-4	15-0	8-2	0-1
1988	0-0	14-1	14-0	8-2	0-1
1987	0-0	6-5	14-1	7-2	0-1
1986	0-0	13-2	12-0	12-2	1-1
1985	0-0	11-2	11-0	9-1	0-2
1984	0-0	8-2	13-0	8-3	1-1
1983	0-0	13-4	10-4	12-1	1-1
1982	0-0	3-2	13-7	10-5	0-1
1981	0-0	12-0	26-3	5-1	1-1
1980	0-0	3-3	22-3	8-2	1-3
1979	0-0	10-3	15-4	7-2	0-0
1978	0-0	5-2	8-7	7-5	0-0
1977	0-0	2-3	16-10	7-5	0-0
1976	0-0	3-0	2-7	1-4	0-0
TOTALS PCT.	60-6 .909	415-66 .863	440-77 .851	335-70 .827	100-36 .736

ALL-TIME RECO	RD VS	. OP	PONENTS IN REC H Nonconference	IALL W
Nonconference	W	L	North Carolina	2
Akron	3	0	UNC-Ashville	2

ALL-TIME RECORL	,	. OI
Nonconference	W	Ĺ
Akron Alabama	3 1	0
Albany	2	0
American	2 3 1	0
Arizona Army	1 4	0
Ball State	1	0
Baylor	2	0
Binghamton	3	0
Bowling Green Bradley	1 1	0
BYU	4	0
BYU-Hawaii	1	0
Brown Bucknell	1 6	0
Buffalo	2	0
California	1	0
UC Santa Barbara	0	1
Central Michigan Cincinnati	3 1 2 3 2 3 5 2	0
Clarion	1	0
Clarion Clemson	2	0
Cleveland State	3	0
Colgate Colorado	2	0
Connecticut	5	0
Dayton	2	0
Delaware	1	0
DePaul Duke	1	0 0 0 0 0 0 2 0 0
Duquesne	5 6	0
East Carolina	1	0
East Stroudsburg	1	2
Eastern Illinois Eastern Kentucky	3 4	0
Edinboro	1	1
Fairfield	2	0
Farleigh Dickinson	3	0
Florida FCGU	1 1	0
George Mason	7	0
George Washington	9	1
Georgetown	10	0
Georgia Southern Georgia Tech	1 2	0
Hofstra	4	Ö
Holy Cross	1	0
Howard	4	0
Illinois-Chicago Indiana (Pa.)	4	0
lona	3 1	Ö
James Madison	3 1	0
Kansas State	1	0
Kent State Kentucky	4	0
Laurentian	1	Ö
Lehigh	5	0
Liberty	3	0
LIU-Brooklyn Louisiana State	7	0
Louisville	3	0
Loyola (Md.)	1	0
Mansfield	1	0
Marshall UMBC	2	0
Massachusetts	5	0
Memphis State	1	0
Miami (Ohio)	2	0
Missouri Morgan State	2	0
Navy	2	ő
New Hampshire	2 1 5 3 7 3 3 1 1 1 2 5 1 2 2 2 2 2 0 0	000000000000000000000000000000000000000
New Mexico	0	1
New Orleans Niagara	1 1	0
	•	٥

Nonconference	W	L
North Carolina	2 2	1
UNC-Ashville UNC-Charlotte		0
NC State	1 2	0
Northern Illinois	2	0
Notre Dame	2	0 0 0
Ohio	1	Ō
Oklahoma	1	0
Oregon	1	1
Pennsylvania	4	0
Pittsburgh Portland	18 1	4
Princeton	2	0
Providence	3	4 0 0 0
Queens	1	000000000000000000000000000000000000000
Quinnipiac	2	0
Rhode Island	9	0
Robert Morris	5	0
St. Bonaventure	7 1	0
Saint Francis St. John's	2	0
Saint Louis	1	0
San Francisco	1	Ö
Seton Hall	2	0
Siena	2	0
Slippery Rock	1	0
USC	1	0
Southern Illinois SW Missouri State	2 1	0
Stanford	2	2
Stony Brook	1	Õ
Syracuse	6	Ō
TCU	1	0
Temple	7	1
Tennessee	2	1
Tennessee State	1	0
Texas Texas A&M	5 1	0
UT-Arlington	2	Ö
Toledo	3	Ö
UCLA	1	1
Utah	1	0
Villanova	11	0
Virginia	3	0
VCU	3 1	0
Virginia Tech Wake Forest	1	0
Washington	i	1 0 0 0 0 0 0
Washington State	1	Ö
West Virginia	15	0
Western Michigan	3	1
Wichita State	1_	0
William & Mary	5 1	0
Wyoming Yale	1 5	0
Youngstown State	2	0
Nonconference	358	18
Big Ten		<u>L</u>
Illinois Indiana	25 28	3 C
lowa	28	C
Maryland	13	C
Michigan	28	1
Michigan State	25	3
Minnesota	26 4	4
Nebraska		

	W	L	Pc
Overall	664	45	.937

OPPONENT	RECORD LAST W	/IN/LO	SS
AKRON	5-0	200 3	
09/02/88 10/02/90	15-4, 15-4, 15-3 15-1, 15-7, 15-9	W	П N
09/03/99	15-4, 15-3, 15-1	W	Н
08/31/02	30-25, 30-26, 29-31, 30-27	W	Н
09/06/03	30-26, 30-21, 30-22	W	Α
ALABAMA	2-0	2009	9/-
09/21/96	15-2, 15-2, 15-5	W	Н
08/29/09	25-13, 25-10, 25-14	W	Ν
UAB	1-0	1988	3/-
10/22/88	15-4, 15-5, 15-3	W	Ν
ALBANY	2-0	201	3/-
12/01/07	30-15, 30-9, 30-19	W	Н
9/20/13	25-8, 25-6, 25-4	W	Н
AMERICAN	8-0	2018	3/-
10/22/77	15-6, 15-8	W	Ν
10/26/79	15-5, 15-8	W	Ν
09/03/94	15-10, 15-6, 15-1	W	Н
09/19/98	15-13, 15-4, 15-9	W	Н
09/06/03 12/03/04	30-19, 30-25, 30-24 30-18, 30-18, 35-33	W	N H
09/12/14	24-26, 25-8, 25-14, 25-16	W	N
9/15/18	25-17. 25-19. 16-25. 25-23	W	A
ARIZONA	2-1 1	991/19	87
09/26/87	5-15, 8-15, 10-15	L	Α
08/31/91	12-15, 15-7, 15-13, 15-11	W	Ν
09/01/91	15-0, 15-8, 15-10	W	Н
ARKANSAS	1-0	2000	0/-
09/01/00	15-3, 15-9, 15-12	W	Ν
ARMY	4-0	200	2/-
09/01/90	15-5, 15-4, 15-2	W	Н
09/14/91	15-5, 15-5, 15-3	W	Н
09/12/92	15-4, 15-1, 15-0	W	Н
09/14/02	30-12, 30-15, 30-17	W	Н
AUBURN	1-0	201	
09/18/15	25-11, 25-16, 25-19	W	Ν
BALL STATE	2-0	1994	
09/24/94	15-7, 6-15, 15-7, 15-7	W	A
12/03/94	15-8, 15-5, 18-16	W	Н
BAYLOR	2-0	1999	_
09/20/96 12/04/99	15-5, 15-5, 15-11 15-2, 15-6, 15-10	W	H
	15-2, 15-6, 15-10		
BINGHAMTON 12/02/05	3-0 30-15, 30-8, 30-10	201 :	2/− H
12/04/09	25-9, 25-13, 25-14	W	Н
11/30/12	25-11, 25-3, 25-9	W	Н
BGSU	1-0	201	
12/01/12	25-15, 25-12, 25-15	W	-/ -
BRADLEY	1-0	1999	
09/04/99	15-3, 15-2, 15-1	W	Н
BRIDGEPORT	1-0	1970	5/-
10/23/76	15-10, 15-3	W	N
BYU	7-4 20	014/20	03
09/20/83	10-15, 10-15, 15-12, 5-15	L	A
09/24/83	12-15, 9-15, 7-15	L	Α
09/29/84	7-15, 13-15, 11-15	L	Α
12/16/93	15-13, 6-15, 16-14, 15-12	W	Ν
08/22/97	15-8, 15-5, 12-15, 15-13	W	Ν
12/13/97	15-0, 15-12, 15-10	W	Н
12/12/98	18-16, 15-2, 15-10	W	Н
09/13/03		L	A
09/04/04	30-26, 27-30, 30-17, 30-11 30-23, 30-15, 30-18	W	Н
12/08/07 12/20/14	25-21, 26-24, 25-14	W	H N
,,,	20 21, 20 27, 20 17	••	. •

OPPONENT	RECORD LAST		
BYU-HAWAII 09/18/92	15-4, 15-2, 15-2	W	92/- H
SUNY BROCKPORT	0-1		<u>1977</u>
11/19/77	6-15, 13-15	L	N
BROWN	2-0	<u>20</u>	03/- N
10/05/84 09/20/03	15-2, 15-0 30-18, 30-15, 30-20	W	H
BUCKNELL 10/09/76	8-0 15-6, 11-15, 7-15, 15-3, 15-0	W	-/00 H
09/22/77	15-5, 15-10, 15-1	W	Н
11/01/77	16-14, 15-6	W	Α
11/01/78	15-2, 15-6	W	Н
10/30/79	15-5, 15-4, 15-0	W	Α
09/15/98	15-0, 15-2, 15-0	W	Н
12/04/98	15-5, 15-1, 15-5	W	Н
09/06/00	15-0, 15-3, 15-12	W	Н
BUFFALO	5-0	20	18/-
09/30/77	15-11, 15-6	W	Ν
09/28/79	15-3, 15-13	W	Ν
09/04/09	25-9, 25-6, 25-7	W	Н
08/28/15	25-18, 25-12, 25-16	W	Н
9/15/18	25-18, 25-14, 25-10	W	Ν
CALIFORNIA	4-0		10/-
12/13/07	30-28, 30-25, 30-16	W	N
12/13/08	25-21, 25-21, 25-17	W	Н
12/12/09 12/18/10	25-18, 25-17, 25-22 25-20, 27-25, 25-20	W	N N
CAL-POLY SLO 09/22/90	2-0 15-2, 15-0, 15-7		07/- N
08/31/07	30-24, 30-27, 26-30, 27-30, 15-7		N
CAL ST. IRVINE	1-0		86/-
09/06/86	15-5, 15-12, 15-5	W	- 80
33, 33, 33	10 0, 10 12, 10 0	•••	
CS NORTHRIDGE	1-0	19	95/-
08/26/95	15-5, 15-9, 15-1	W	Ν
UC SANTA BARBARA	0-1	-/	1986
09/18/86	1-15, 7-15, 13-15	L	Н
CAMPBELL	1-0	20	10/-
08/28/10	25-15, 25-9, 25-16	W	Ν
CARLETON (EX.)	1-0	19	84/-
11/11/84	15-0, 15-2, 15-5	W	Н
CENT. ARKANSAS	1-0	20	13/-
09/14/13	25-20, 25-22, 25-10	W	Ν
CENT. MICHIGAN	4-0	19	94/-
09/11/87	18-16, 15-3, 13-15, 15-13	W	Ν
10/03/87	15-10, 15-10, 15-6	W	Н
11/11/89	15-7, 15-5, 15-12	W	Н
09/02/94	15-6, 15-8, 15-9	W	Н
CINCINNATI	6-0		19/-
12/06/81	15-8, 15-6, 15-2	W	Н
11/15/85	15-3, 15-0, 15-1	W	N
11/07/87	8-15, 15-4, 15-8, 15-6 15-5, 16-14, 15-3	W	N H
09/01/89 09/20/03	30-27, 25-30, 30-27, 30-18		Н
12/13/19	20-25, 25-17, 23-25, 25-12, 15-11		N
CLARION	2-0		79/-
10/11/78	15-9, 15-6, 15-6	W	, , H
11/03/79	15-13, 15-4	W	A
CLEMSON	3-0		16/-
10/23/82	15-8, 15-5	W	N
12/05/98	15-2, 15-11, 15-5	W	Н
09/17/16	25-14, 25-17, 25-12	W	Н

OPPONENT CLEVELAND STATE			
09/30/77	8-15, 13-15, 8-15	L	Ν
09/30/83	15-2, 15-11, 15-2	W	Н
11/10/84	15-5, 15-1, 15-8	W	Н
11/14/87	15-3, 15-2, 15-0	W	Н
CHARLESTON	1-0	200	9/-
		W	N
COLGATE	3-0	2010	/-
CLEVELAND STATE S.15 S.			
		• •	
09/8/1/	25-22, 25-18, 25-21	W	N
COLORADO STATE	3-0	2000	0/
12/12/80	15-7, 15-8	W	Ν
09/27/86	15-13, 8-15, 15-5, 12-15, 15-10	W	Ν
12/07/00	9-15, 15-11, 15-12, 15-7	W	Ν
CONNECTICUT	7-1	1997/1	977_
10/21/77	15-12, 3-15, 10-15	L	Ν
10/01/89	15-4, 15-4, 15-7	W	Ν
11/02/90	15-4, 15-3, 15-0	W	Н
09/18/93	15-3, 15-3, 15-8	W	Н
09/17/94	15-0, 15-4, 15-10	W	Н
09/16/95	15-0, 15-0, 15-9	W	Н
09/06/96	15-2, 15-12, 15-4	W	Н
09/05/97	15-5, 15-2, 15-4	W	Α
	•		
	., . ,		
10/06/79	15-2, 15-6	W	N
DAYTON	2-0	20	15/-
12/06/14	25-20, 25-18, 25-16	W	Н
12/05/15	25-17, 13-25, 25-14, 25-17	W	Н
DELAWARE	4-0	20	17/-
10/20/79	15-3, 15-12	W	Α
10/09/81	15-6, 15-7	W	Ν
12/03/11	25-12, 25-9, 25-18	W	Н
08/26/17	25-15, 25-16, 25-10	W	Ν
DELAWARE STATE	1-0	200	07/-
DEPAUI	2-0	201	4/-
10/17/95	15-9, 15-5, 15-9	W	Н
09/02/06	30-18, 30-18, 30-22	W	Н
09/12/09	25-21, 25-17, 25-15	W	A
12/11/10	25-19, 25-18, 23-25, 25-17	W	Н

OPPONENT	RECORD LA	ST WIN/LC	SS
DUQUESNE	9-1	2012/19	76
11/09/76	14-16, 15-12, 8-15	L	A
11/11/77	12-15, 15-3, 15-3	W	Н
10/18/86	15-0, 15-2, 15-4	W	Н
10/17/87	15-1, 15-2, 10-15, 15-3	W	Α
09/03/88	15-1, 15-1, 15-7	W	Н
10/30/88	15-0, 15-2, 15-2	W	Α
10/22/89	15-0, 15-4, 15-0	W	Н
10/13/90	15-1, 15-5, 15-11	W	Α
08/29/97	5-3, 15-2, 15-0	W	Н
09/15/12	25-16. 25-16. 25-16	W	Н
EAST CAROLINA		201	
10/24/80	15-4, 15-12	W	Ν
10/23/81	15-5, 15-12	W	Ν
09/20/14	25-11, 25-17, 25-10	W	Н
EAST STROUDSBURG	4-5	1980/19	977
10/22/76	7-15, 8-15	L	Ν
11/13/76	5-15, 14-16	L	Н
10/07/77	11-15, 14-16	L	Ν
10/12/77	12-15, 15-3, 10-15	L	Α
10/28/77	7-15, 15-11, 16-14	W	N
11/12/77	6-15, 10-15	L	Н
10/03/78	11-15, 15-6, 15-8	W	A
10/03/78	.,,	W	N
	15-2, 11-15, 15-2, 15-12 15-9, 15-4, 16-14	W	IN H
09/30/80	15-9, 15-4, 16-14	VV	н
EASTERN ILLINOIS	4-0	201	4/-
09/11/86	15-11, 15-9, 15-8	W	Α
09/13/90	15-6, 15-2, 15-9	W	Н
09/15/12	25-14, 25-14, 25-16	W	Н
09/19/14	25-10, 25-9, 25-17	W	Н
EASTERN KENTUCKY	8-1	2018/19	985
09/12/81	15-11, 15-6	W	N
10/21/83	15-7, 15-7, 15-10	W	Α
11/16/85	7-15, 11-15, 15-12, 17-19	L	N
10/22/88	15-3, 15-1, 15-9	W	N
09/16/00	15-6, 15-0, 15-5	W	Н
09/01/06	30-23, 30-16, 30-18	W	н
09/21/13	25-10, 25-8, 25-19	W	Н.
09/21/15			
	25-14, 25-13, 25-14	W	N H
8/24/18	25-17, 25-14, 25-15	VV	н
EASTERN WASH.	1-0	200	4/-
09/11/04	30-22, 30-26, 30-14	W	Ν
EDINBORO	3-4	1982/19	78
10/30/76	6-15, 13-15	L	N
11/13/76	3-15, 8-15	L	Н
11/18/77	15-11, 10-15, 6-15	L	Ν
10/07/78	15-5, 15-3	W	Ν
11/04/78	15-8, 10-15, 15-8, 4-15, 1		Α
09/12/81	15-1, 15-3	W	N
10/30/82	15-1, 15-3, 15-2	W	Н
FAIRFIELD	3-0	200	
09/16/00	15-5, 15-13, 15-7	W	Н
11/30/01	30-21, 30-24, 30-24	W	H
09/08/02	30-19, 30-17, 30-12	W	Α
FAIRLEIGH DICKINSON	4-0	198	2/-
10/09/80	15-1, 15-5	W	Н
09/19/81	15-0, 15-1, 15-8	W	Н
10/23/81	15-4, 15-4	W	Ν
10/30/82	15-1, 15-4, 15-4	W	Н
FLORIDA	8-3	2013/20	
11/08/86	15-12, 12-15, 15-4, 15-12	W	A
09/09/88	16-18, 8-15, 16-14, 15-13		Α
09/21/89	15-12, 15-9, 15-9	W	Н
12/18/97	15-11, 15-12, 15-13	W	Ν
08/27/99	12-15, 15-8, 10-15, 15-10		Ν
09/26/00	15-7, 8-15, 15-5, 16-14	W	Α

OPPONENT	RECORD LAST V	VIN/LO	oss
FLORIDA CONTINUED)		
09/20/02	30-32, 30-20, 30-32, 30-28, 13-15	L	Ν
12/13/03	21-30, 24-30, 16-30	L	Α
12/11/09	25-12, 25-18, 25-21	W	Α
09/10/10	20-25, 25-21, 25-14, 25-23	W	Α
09/08/13	25-18, 25-17, 25-20	W	Ν
FLORIDA INT.	1-0	198	B1/-
10/10/81	15-9, 15-11	W	N
., ., .	,		
FGCU	2-0	201	17/_
			13/-
09/17/11	20-25, 25-11, 25-17, 25-11	W	Н
09/14/13	25-8, 25-15, 25-17	W	Α
FLORIDA STATE	2-1 1	994/1	983
09/17/83	12-15, 7-15, 15-13, 6-15	L	N
09/10/88	13-15, 15-13, 15-8, 15-5	W	Ν
09/10/94	15-4, 15-3, 15-10	W	A
03/10/34	13-4, 13-3, 13-10		
FRANKLIN & MARSHALL	1-0	197	<u> 76/-</u>
09/25/76	5-9, 15-8	W	Α
GEORGE MASON	9-0	200	01/-
10/15/83	15-4, 15-6, 15-6	W	Н
10/19/84	15-5, 15-6, 15-8	W	Н
10/26/85	15-8, 15-5, 15-5	W	Н.
10/05/86		W	А
	15-6, 15-7, 15-6		
09/05/87	15-4, 15-6, 15-6	W	Н
09/03/88	15-3, 15-2, 15-3	W	Н
10/08/89	15-3, 15-9, 15-6	W	Α
10/06/95	11-15, 15-4, 15-8, 15-2	W	Н
09/07/01	26-30, 30-24, 30-23, 30-14	W	Н
GEODGE WASHINGTON	1010	010/1	000
GEORGE WASHINGTON		010/1	
09/22/77	15-13, 15-13, 9-15, 2-15, 12-15		H
09/22/78	3-15, 15-8, 15-9	W	Α
10/05/79	15-5, 15-7	W	Ν
10/10/80	15-3, 15-0	W	Н
10/17/80	15-7, 15-11	W	Ν
11/07/80	10-15, 13-15, 15-5, 15-7, 11-15	L	Ν
11/21/80	15-6, 15-11	W	Н
10/17/81	15-2, 15-8	W	Ν
10/24/81	15-6, 15-2	W	Ν
11/18/83	15-6, 15-8, 15-4	W	Α
10/26/84	15-4, 15-4, 15-4	W	Α
10/04/85	15-4, 15-3, 15-1	W	Н
11/23/85	15-10, 15-4, 15-5	W	Ν
10/04/86	15-9, 16-14, 15-7	W	Α
11/22/86	15-3, 15-4, 15-5	W	Ν
10/02/87	15-2, 15-8, 15-6	W	Н
10/14/88	15-3, 13-15, 15-6, 15-10	W	Н
10/06/89	15-3, 15-0, 15-11	W	Α
10/27/90	15-9, 15-3, 15-5	W	Н
11/17/90	15-2, 15-1, 15-5	W	N
09/20/91	15-3, 15-3, 15-6	W	Н
09/06/08	25-18, 25-15, 25-11	W	Н
09/17/10	25-12, 25-5, 25-13	W	Н
GEORGETOWN	22-5	1991/1	979
10/23/76	13-15, 16-14, 14-16	L	Ν
09/30/78	12-15, 10-15	L	Ν
10/28/78	9-15, 12-15	L	N
09/29/79	17-15	W	N
10/06/79	6-15, 7-15	L	N
10/19/79	9-15, 15-7, 15-7	W	Ν
10/20/79	15-13, 15-1	W	Ν
11/16/79	15-6, 8-15, 15-3	W	Ν
11/17/79	13-15, 15-13, 12-15	L	Ν
09/19/80	8-15, 15-7, 15-4	W	Ν
10/03/80	16-14, 15-5, 9-15, 15-13	W	Н
10/04/80	15-9, 15-13	W	Н
10/04/80	15-4, 3-15, 15-3	W	Н.
10/18/80	15-13, 15-11	W	N
10/21/80	15-1, 15-12, 6-15, 15-12	V	V A

OPPONENT	RECOR	D LAS	Γ WIN/L	<u>oss</u>
GEORGETOWN	CONT	NUED		
10/24/80		15-6, 13-15, 15-8	W	Ν
11/08/80		15-13, 15-3, 15-7	W	Α
11/20/80		11-15, 15-1, 15-7	W	Н
11/21/80		15-8, 10-15, 15-5, 15-6	W	Н
09/18/81		15-2, 15-5, 15-3	W	Н
09/19/81		15-3, 15-2, 15-8	W	Н
10/24/81		15-8, 15-1	W	Ν
10/18/85		15-11, 15-1, 15-4	W	N
11/09/85		15-6, 15-11, 15-11	W	Α
10/13/89		15-1, 15-2, 15-3	W	Н
09/08/90		15-2, 15-1, 15-10	W	Н
09/13/91		15-9, 15-2, 15-8	W	Н
GEORGIA		0-1	-/1	986
11/08/86		15-9, 12-15, 10-15, 15-12, 10		N
.,, 00, 00		10 0, 12 10, 10 10, 10 12, 10	2	
GEORGIA SOU	THERN	1-0	20	16/-
	IIIERIN	25-13, 25-12, 25-7	W	H
08/27/16		25-15, 25-12, 25-7	vv	П
GEORGIA TECH	Н	3-0	199	96/-
09/11/93		15-12, 15-8, 19-17	W	Ν
12/03/95		15-8, 15-5, 15-5	W	Н
12/08/96		15-7, 15-10, 15-13	W	Н
GROVE CITY		1-0		79/-
11/03/79		15-12, 15-12	W	Ν
HAWAII		5-1	2009/2	2015
09/10/93		15-12, 15-13, 15-8	W	A
08/27/05		30-27, 30-26, 30-18	W	N
09/02/05				A
		22-30, 17-30, 30-27, 30-18, 15-		
08/29/08		25-21, 25-19, 25-19	W	Α
12/18/09		23-25, 25-18, 25-15, 25-18		Ν
12/09/15		22-25, 25-27, 16-25	L	Ν
HOFSTRA		9-0	20	19/-
10/09/81		15-4, 15-9	W	N
10/16/83		15-1, 15-5, 15-1	W	Н
09/21/85		15-1, 15-4, 15-7	W	Ν
10/11/86		15-6, 15-4, 15-9	W	Н
10/10/87		15-1, 15-4, 15-4	W	Ν
10/20/90		15-11, 12-15, 15-11, 15-11	W	Α
12/02/06		30-20, 30-12, 30-19	W	Н
09/10/16		25-21, 22-25, 25-12, 25-11	W	Н
08/30/19		25-13, 25-19, 25-18	W	Н
HOLY CROSS		1-0	20	19/-
08/31/19		25-5, 25-12, 25-14	W	<u>,</u> Н
00/31/13		25 5, 25 12, 25 14	**	- ''
HOUSTON		2-2	1987/1	982
12/11/80		10-15, 4-15	L	N
10/02/82		15-8, 17-15, 2-15, 12-15, 14-		Α
09/22/83		17-15, 15-8	W	N
10/17/87		15-6, 12-15, 13-15, 15-8, 15-	7 W	Ν
HOWARD		6-0	20	18/-
09/28/79		15-5, 15-4	W	Ν
12/04/15		25-16, 25-8, 25-17	W	Н
09/17/16		25-16, 25-12, 25-16	W	Н
12/1/17		25-10, 22-25, 25-15, 25-16		Н
9/14/18		27-25, 25-13, 25-21	W	A
11/30/18		25-9, 25-9, 25-8	W	Н
ILLINOIS		47-11	2019/2	2018
10/31/81		15-7, 15-1, 15-7	W	Н
10/09/83		15-5, 15-2, 16-14	W	Ν
12/01/89		5-15, 9-15, 2-15	L	Α
10/04/91		15-4, 15-13, 7-15, 9-15, 16-1		Α
			W	
11/02/91		15-0, 15-3, 15-12		Н
09/26/92		15-6, 10-15, 9-15, 15-4, 16-		H
11/27/92		9-15, 6-15, 12-15	L	Α
10/15/93		15-10, 15-12, 15-9	W	Α
11/13/93		15-4, 15-10, 15-3	W	Н
10/21/94		15-3, 15-6, 15-11	W	Н

OPPONENT	RECORD LAST	WIN/LO	oss	OPPONENT		WIN/LO		OPPONENT		WIN/LO	
ILLINOIS CONTINUE	<u>D</u>			INDIANA	55-1	2019/2		IOWA	53-0	2019	_
11/19/94	15-9, 15-10, 15-1	W	Α	11/06/82	15-9, 15-11, 15-2	W	Ν	10/18/91	15-5, 15-4, 15-10	W	Α
09/23/95	15-10, 13-15, 12-15, 15-11, 15-13	3 W	Α	09/02/89	15-6, 15-10, 15-8	W	Н	11/16/91	15-6, 15-7, 15-5	W	Н
11/24/95	15-17, 13-15, 15-9, 15-3, 11-15	L	Н	09/27/91	15-1, 15-5, 8-15, 15-11	W	Н	10/24/92	15-2, 15-9, 15-12	W	Α
10/26/96	15-11, 15-7, 15-13	W	Н	11/30/91	15-12, 15-2, 15-0	W	Α	11/20/92	15-10, 15-12, 15-2	W	Н
11/22/96	15-7, 11-9, 10-14, 17-8	W	Α	10/02/92	15-6, 15-5, 15-3	W	Α	09/25/93	15-4, 15-1, 15-4	W	Н
10/03/97	15-9, 15-5, 15-2	W	Н	10/31/92	15-7, 15-3, 15-5	W	Н	11/26/93	15-8, 15-8, 15-12	W	Α
11/01/97	13-15, 15-7, 18-16, 15-13	W	Α	10/09/93	15-4, 15-9, 15-5	W	Н	09/30/94	15-8, 15-12, 15-3	W	Α
09/12/98	15-6, 15-6, 15-7	W	Ν	11/05/93	15-6, 15-7, 15-9	W	Α	10/29/94	15-7, 15-11, 15-8	W	Н
10/02/98	15-6, 15-7, 15-17, 8-15, 15-12	W	Α	09/23/94	18-16, 16-14, 9-15, 15-7	W	Α	10/07/95	16-18, 15-12, 15-4, 15-6	W	Н
10/31/98	15-6, 15-9, 15-2	W	Н	11/26/94	15-4, 15-4, 15-11	W	Н	11/03/95	15-9, 15-4, 15-9	W	Α
10/01/99	15-2, 15-5, 15-7	W	Н	09/22/95	15-0, 15-8, 15-10	W	Α	10/25/96	15-4, 15-2, 15-5	W	Н
11/06/99	15-6, 15-13, 6-15, 15-8	W	Α	11/25/95	17-15, 15-6, 15-7	W	Н	11/23/96	11-15, 15-6, 15-9, 15-4	W	Α
10/14/00	15-9, 15-6, 15-1	W	Н	10/05/96	15-2, 15-11, 15-8	W	Н	10/10/97	15-9, 15-7, 15-7	W	Н
11/24/00	15-13, 15-5, 15-7	W	Α	11/01/96	15-6, 15-10, 15-13	W	Α	11/08/97	15-6, 15-6, 15-10	W	Α
09/22/01	30-22, 30-21, 30-21	W	Н	10/22/97	15-3, 15-4, 12-15, 15-6	W	Α	10/09/98	15-4, 15-6, 15-4	W	Н
11/09/01	30-17, 30-25, 30-32, 28-30, 15-17	L	Α	11/26/97	15-9, 15-5, 15-7	W	Н	11/07/98	15-13, 15-2, 15-3	W	Α
10/04/02	34-32, 30-28, 30-24	W	Α	10/23/98	15-9, 15-6, 15-6	W	Α	10/22/99	15-3, 15-5, 15-4	W	Н
11/09/02	30-27, 30-16, 30-22	W	Н	11/28/98	15-5, 15-6, 15-10	W	Н	11/20/99	15-2, 15-9, 15-5	W	Α
10/10/03	30-27,19-30,20-30,26-30	L	Α	10/02/99	15-6, 15-9, 15-10	W	Н	09/30/00	15-7, 15-13, 13-15, 15-8	W	Н
11/01/03	30-22, 30-23, 30-21	W	Н	11/05/99	15-6, 15-2, 15-2	W	Α	11/03/00	15-13, 15-17, 12-15, 15-8, 16-14		Α
10/22/04	30-18, 30-24, 30-32, 30-15	W	Α	10/18/00	15-7, 15-10, 15-9	W	Н	10/13/01	30-15, 30-18, 31-29	W	Н
11/20/04	30-21, 30-28, 30-19	W	Н	11/15/00	15-5, 15-11, 15-12	W	Α	11/23/01	30-21, 30-28, 30-16	W	Α
09/23/05	31-29, 30-19, 30-21	W	Н	09/21/01	30-28, 24-30, 30-19, 30-20	W	Н	10/18/02	30-23, 32-30, 30-25	W	Α
11/12/05	30-12, 30-11, 30-15	W	Α	11/10/01	34-32, 24-30, 30-22, 30-25	W	Α	11/30/02	30-19, 30-14, 30-16	W	Н
10/15/06	34-32, 30-23, 32-30	W	Α	09/27/02	30-22, 30-21, 33-31	W	Н	10/17/03	30-14, 30-23, 30-19	W	Н
11/24/06	30-22, 30-23, 30-13	W	Н	11/16/02	30-25, 30-25, 30-25	W	Α	11/29/03	30-16, 27-30, 30-19, 30-20		Α
10/19/07	30-28, 30-25, 19-30, 28-30, 15-10	W	Α	10/04/03	30-20, 30-17, 30-15	W	Н	10/01/04	30-15, 30-17, 30-18	W	Н
11/17/07	30-27, 30-22, 30-18	W	Н	11/07/03	30-16, 30-15, 30-28	W	Α	11/6/04	30-23, 30-17, 30-19	W	Α
09/27/08	25-16, 25-19, 25-12	W	Н	10/09/04	30-15, 30-24, 30-15	W	Α	10/21/05	30-15, 30-21, 30-23	W	Α
11/14/08	25-23, 25-17, 25-13	W	Α	10/29/04	30-18, 30-21, 30-27	W	Н	11/19/05	30-14, 30-24, 30-16	W	Н
09/26/09	25-11, 25-17, 25-17	W	Α	10/01/05	30-24, 30-10, 30-18	W	Н	09/22/06	30-25, 30-18, 30-26	W	Α
11/13/09	25-20, 27-25, 25-15	W	Н	11/04/05	30-19, 30-16, 30-13	W	Α	11/11/06	30-17, 30-18, 30-20	W	Н
09/24/10	25-17, 14-25, 19-25, 25-14, 15-17	L	Α	09/29/06	30-19, 30-23, 30-22	W	Α	10/05/07	30-23, 30-15, 30-24	W	Н
11/13/10	25-18, 25-16, 25-18	W	Н	11/04/06	30-18, 30-15, 30-17	W	Н	10/27/07	30-15, 30-23, 30-25	W	Α
10/08/11	25-21, 21-25, 25-23, 21-25, 12-15	L	Н	09/28/07	30-19, 30-22, 30-22	W	Α	10/10/08	25-20, 25-18, 25-20	W	Α
11/11/11	21-25, 23-25, 26-28	L	Α	11/03/07	30-14, 30-16, 30-23	W	Н	11/01/08	25-16, 25-13, 25-15	W	Н
10/06/12	23-25, 25-18, 25-21, 24-26, 18-16	W	Α	10/01/08	25-17, 25-18, 25-19	W	Α	10/02/09	25-16, 25-10, 24-26, 25-18	W	Н
11/08/12	25-17, 25-17, 25-14	W	Н	11/05/08	25-13, 25-14, 25-22	W	Н	11/07/09	25-17, 25-22, 25-13	W	Α
10/18/13	19-25, 25-22, 24-26, 25-15, 15-12	W	Α	10/23/09	25-19, 25-13, 25-17	W	Н	10/16/10	25-16, 25-22, 25-19	W	Н
11/23/13	25-20, 25-17, 23-25, 25-16	W	Н	11/21/09	25-22, 25-16, 26-24	W	Α	11/26/10	25-18, 25-13, 25-20	W	Α
10/11/14	24-26, 25-16, 23-25, 22-25	L	Н	10/09/10	19-25, 25-27, 25-18, 24-26		Α	09/24/11	25-23, 25-23, 25-14	W	Α
10/09/15	25-16, 25-18, 24-26, 27-25	W	Α	10/29/10	25-17, 25-18, 25-22	W	Н	10/28/11	25-23, 18-25, 25-16, 25-20	W	Н
11/26/16	25-18, 26-24, 19-25, 25-21	W	Н	10/15/11	25-18, 25-16, 25-21	W	Α	09/22/12	25-20, 25-21, 27-29, 25-14	W	Н
10/29/17	25-19, 25-17, 26-24	W	Н	11/18/11	25-14, 25-23, 25-12	W	Н	10/24/12	25-15, 25-19, 25-15	W	Α
10/28/17	30-28, 25-11, 25-15	W	Α	10/13/12	22-25, 25-19, 25-16, 25-21	W	Н	10/26/13	25-8, 25-8, 25-11	W	Н
11/10/18	25-15, 22-25, 25-27, 25-23, 13-15	L	Α	11/16/12	25-12, 25-18, 25-22	W	Α	10/04/14	25-15, 25-14, 25-11	W	Α
10/23/19	18-25, 24-26, 25-16, 30-28, 15-13	W	Н	10/03/13	25-18, 25-19, 25-8	W	Α	11/12/14	25-14, 25-12, 25-21	W	Н
11/15/19	25-15, 25-22, 25-18	W	Α	11/09/13	25-16, 25-11, 25-11	W	Н	10/03/15	26-24, 25-16, 25-23	W	Н
				10/18/14	25-11, 25-19, 25-15	W	Α	11/11/15	25-16, 25-23, 25-18	W	Α
ILLINOIS-CHICAGO	7-0	201	4/-	10/16/15	25-18, 25-15, 25-14	W	Н	11/05/16	25-11, 25-16, 25-17	W	Н
10/29/82	15-13, 15-9, 15-8	W	Н	10/15/16	25-16, 25-18, 25-18	W	Α	11/3/18	25-18, 25-20, 25-17	W	Α
11/10/88	15-8, 15-9, 15-4	W	Α	10/21/17	25-21, 25-13, 25-15	W	Α	10/05/19	25-19. 25-17, 25-21	W	Н
10/14/89	15-4, 15-6, 15-1	W	Н	11/15/17	25-21, 25-16, 25-16	W	Н	11/01/19	25-12, 25-22, 25-19	W	Α
09/04/98	15-4, 15-1, 15-2	W	Н	10/26/18	25-18, 25-19, 25-18	W	Н				
09/12/08	25-9, 25-18, 25-20	W	Α	11/08/19	25-21, 25-13, 25-18	W	Н	IOWA STATE	2-0	201	19/-
09/09/12	25-17, 25-18, 25-17	W	Ν	11/20/19	25-16, 25-20, 28-26	W	Α	09/08/95	15-5, 15-7, 15-6	W	Ν
09/20/14	25-18, 25-13, 25-16	W	Н					09/06	25-22, 25-16, 25-16	W	Α
				INDIANA (PA.)	4-1	1979/1	<u>976</u>				
ILLINOIS STATE		008/1		11/9/76	8-15, 6-15	L	Ν	JACKSONVILLE	1-0		36/-
10/03/81	9-15, 15-4, 13-15	L	Ν	11/11/77	15-5, 15-8	W	Н	11/07/86	15-2, 15-2, 15-7	W	Ν
09/28/85	10-15, 10-15, 15-4, 13-15	L	Ν	11/8/78	15-5, 15-5, 15-0	W	Н	IAMES MARISON	F.0		
10/16/93	15-7, 15-4, 17-15	W	Α	11/16/78	15-10, 15-4	W	Α	JAMES MADISON	5-0	200	
09/13/08	25-12, 25-17, 25-22	W	Ν	09/25/79	15-4, 15-7, 15-8	W	Н	10/28/77	12-15, 15-4, 15-11	W	N
		_						10/20/79	15-3, 15-8	W	N
IMMACULATA	0-1		976	IONA	1-0		14/-	10/30/82	15-0, 15-3, 15-7	W	Н
10/22/76	3-15, 7-15	L	Ν	8/30/14	25-13, 25-14, 25-11	W	Н	09/09/00	15-1, 15-1, 15-0	W	Н
								12/01/00	15-12, 15-11, 15-7	W	Н
								KANSAS	1-0	20	14/-

25-10, 27-25, 25-23

OPPONENT	RECORD LAST	WIN/LOSS
KANSAS STAT	E 2-0	2003/-
09/11/99	15-5, 15-9, 15-10	W H
12/12/03	12-30, 30-27, 30-21, 31-29	W N
KEAN COLLEG		1978/-
09/24/76	7-15, 15-12	T N
09/29/78	15-2, 15-4	W N
KENT STATE	6-0	1994/-
09/19/81	15-2, 15-12, 15-9	W H
09/18/82	15-5, 15-0, 15-4	W H
10/29/88	15-6, 15-11, 15-4	W N
10/13/90	15-3, 15-0, 15-3	W N
09/11/92	15-6, 15-7, 15-5	W H
09/16/94	15-0, 15-3, 15-3	W H
KENTUCKY	6-1	2012/1983
10/16/82	10-15, 17-15, 15-10, 10-15, 15-	
10/23/83	5-15, 8-15, 14-16	L A
09/15/84	15-10, 16-14, 15-10	W N
	·	
11/10/84	15-13, 6-15, 15-5, 12-15, 15-5	
11/16/85	15-5, 15-3, 15-12	W A
10/18/86	15-11, 15-8, 13-15, 15-9	W H
12/07/12	25-18, 25-21, 25-12	W N
LAMAR	1-0	1982/-
09/30/82	15-11, 15-12, 15-6	W A
		1990/1998
	5-11, 15-9	W N
	5-6, 15-4, 15-12	W N
	3-15, 15-12, 11-15, 14-16	L N
12/19/98 3	-15, 10-15, 15-3, 16-14, 12-15	L N
LIU BROOKLY		2013/-
	0-11, 30-27, 30-8	W H
	0-16, 30-27, 30-15	W H
09/05/08 2	5-8, 25-16. 25-9	W H
	5-14, 25-15, 25-15	W H
	9-27, 25-8, 25-13	W H W H
12/06/13 2	5-21, 25-21, 25-14	VV II
		006/1992
	5-14, 10-15, 8-15, 15-12, 15-7	W N
	7-15, 13-15, 15-6, 15-10	W A
	5-9, 15-1, 14-16, 15-13	W H
	5-9, 13-15, 15-10, 4-15, 14-16	L A
	7-15, 15-9, 15-8	W H
	-15, 15-12, 15-11, 15-10	W A
	0-15, 8-15, 14-16	L A
	5-3, 15-9, 15-4	WN
	5-10, 15-2, 15-9	W H
	5-3, 15-7, 15-6	W A
08/26/06 3	0-32, 24-30, 30-23, 30-23, 15-6	W A
LAURENTIAN	1-0	1980/-
10/08/80	15-2, 15-1, 15-11	W H
LAURIER (EX.) 1-0	1985/-
10/26/85	15-1, 15-3, 15-1	W H
LEHIGH	5-0	2006/-
09/03/89	15-0, 15-0, 15-7	W H
09/02/90	15-1, 15-0, 15-5	W H
09/18/93	15-5, 15-3, 15-3	W H
09/15/95	15-2, 15-4, 15-3	W H
09/16/06	30-13, 30-9, 30-19	W H
LIBERTY	3-0	2011/-
10/28/89	15-2, 15-9, 15-1	W H
11/03/90	15-5, 15-7, 15-4	W H
12/02/11		W H
12/ UZ/ II	25-16, 25-16, 25-16	vv H

OPPONENT LIU BROOKLYN	RECORD LAST		<u>055</u> 16/-
10/08/77	won by default	W	N
12/03/05	30-11, 30-27, 30-8	W	Н
12/01/06	30-16, 30-27, 30-15	W	Н.
09/05/08	25-8, 25-16. 25-9	W	Н
12/05/08	25-14, 25-15, 25-15	W	Н.
09/16/11	29-27, 25-8, 25-13	W	Н.
12/06/13	25-21, 25-21, 25-14	W	Н
12/02/16	25-21, 25-21, 25-14 25-8, 25-16, 25-6	W	Н
12/02/10	25-0, 25-10, 25-0	vv	- ' '
LONG BEACH ST.	2-2	1990/1	998
09/23/83	15-11, 15-9	W	Ν
10/05/90	15-6, 15-4, 15-12	W	Ν
12/18/93	13-15, 15-12, 11-15, 14-16	L	Ν
12/19/98	3-15, 10-15, 15-3, 16-14, 12-15	5 L	Ν
LSU		2019/1	
11/25/82	16-14, 10-15, 8-15, 15-12, 15-7		N
10/08/83	17-15, 13-15, 15-6, 15-10	W	Α
09/14/85	15-9, 15-1, 14-16, 15-13	W	Н
11/28/87	15-9, 13-15, 15-10, 4-15, 14-16		Α
10/14/89	17-15, 15-9, 15-8	W	Н
09/22/90	8-15, 15-12, 15-11, 15-10	W	Α
09/05/92	10-15, 8-15, 14-16	L	Α
09/10/94	15-3, 15-9, 15-4	W	Ν
09/01/95	15-10, 15-2, 15-9	W	Н
09/01/96	15-3, 15-7, 15-6	W	Α
08/26/06	30-32, 24-30, 30-23, 30-23, 15-6	6 W	Α
09/07/19	25-16, 25-11, 25-16	W	Ν
LOUISVILLE	7-1	2013/1	
10/09/82	15-11, 15-11, 15-9	W	Ν
09/16/83	15-6, 15-6, 14-16, 11-15, 11-15		Ν
09/15/84	11-15, 15-13, 15-5, 17-15	W	Α
11/15/86	15-8, 15-0, 15-10	W	Н
12/11/98	15-5, 15-8, 15-2	W	Н
09/13/08	25-16, 25-19, 25-20	W	Ν
08/25/12	25-20, 25-17, 25-18	W	Α
08/31/13	25-15, 25-16, 25-13	W	Н
LOYOLA (MD.)	7.0	200	/
		200	
09/12/81	15-8, 15-8	W	N
09/01/01 09/11/09	30-13, 30-14, 30-16 25-9, 25-14 25-7	W	H N
09/11/09	25-3, 25-14 25-7	vv	14
MAINE	1-0	200)3/-
08/30/03	30-15, 30-14, 30-11	W	Α
MANSFIELD	2-0		78/-
11/01/77	15-12, 17-15	W	Ν
11/01/78	15-8, 15-13	W	Н
MARQUETTE	1-0	20	13/-
09/13/13	25-17, 25-12, 25-17	W	N
MARSHALL	1-0	200)5/-
09/17/05	30-19, 30-25, 30-13	W	Н
MARYLAND	28-5-1	2019/1	979
10/22/76	15-17, 7-15	L	N
09/30/77	3-15, 11-15	L	N
10/21/77	9-15, 15-7, 15-9	W	N
09/29/78	4-15, 15-4	T	N
10/06/78	7-15, 9-15	Ĺ	N
10/27/78	10-15, 8-15	L	Α
11/10/78	15-13, 16-14	W	N
11/17/78	15-13, 16-14	W	N
10/27/79	15-11, 11-15, 11-15	L	Α
10/10/80	15-6, 15-10	W	Н
			·

OPPONENT		WIN/L	oss
MARYLAND CONTINU			
11/08/80	15-5, 15-8, 15-12	W	Ν
10/09/81	15-2, 15-8	W	Ν
10/10/81	15-1, 15-6	W	Ν
10/01/83	15-2, 15-5, 9-15, 15-2	W	Н
10/05/84	15-6, 15-2	W	Ν
10/27/84	15-7, 15-2, 15-7	W	N
10/27/85	15-0, 15-4, 15-8	W	H
10/03/86	15-9, 16-14, 15-7	W	Α
11/14/86 09/24/88	15-3, 15-13, 15-12	W	H H
10/07/89	15-8, 15-9, 15-2		А
., . ,	15-2, 15-5, 16-14	W	Н
09/07/90 09/04/99	15-10, 15-6, 15-3 15-5, 15-5, 15-4	W	Н
12/04/04	34-32, 30-27, 31-29	W	н
11/08/14	25-11, 25-18, 25-15	W	н
11/22/14	25-15, 25-18, 25-14	W	Α
11/05/15	21-25, 25-17, 25-12, 25-22	W	Α
11/21/15	25-20, 25-11, 25-13	W	Н
11/11/16	21-25, 25-22, 25-18, 25-18	W	Α
10/7/17	25-17. 25-11. 25-23	W	Α
11/11/17	25-14, 25-21, 25-16	W	Н
10/5/18	25-16, 25-15, 25-16	W	Н
10/11/19	18-25, 25-20, 25-19, 14-25, 15-6		Н
10/26/19	25-19, 25-20, 25-22	W	Α
UMBC	3-0	20	18/-
10/16/81	15-1, 15-4	W	Ν
09/17/04	30-14, 30-12, 30-12	W	Н
8/25/19	25-11, 25-21, 25-8	W	Н
MASSACHUSETTS	8-0	100	97/-
10/25/86	15-10, 15-4, 15-7		Α
10/23/87	15-4, 15-2, 15-3	W	Н
11/21/87	15-6, 15-2, 15-6	W	N
10/08/88	15-3, 15-4, 15-3	W	Н
09/29/89	15-0, 15-2, 15-2	W	Α
10/26/90	15-8, 15-1, 15-2	W	Н
09/07/96	15-8, 15-9, 15-4	W	Н
09/13/97	15-3, 15-0, 15-9	W	Н
MEMPHIS STATE	2-0	100	96/-
09/24/88	17-15, 15-4, 15-5	W	<u>, о, </u>
09/01/96	15-6, 15-3, 15-1	W	N
MIAMI (OHIO)	5-0	20	11/-
08/31/90	15-9, 15-7, 15-6	W	Н
08/31/91	15-9, 11-15, 15-9, 15-6	W	Ν
09/16/06	30-21, 30-17, 30-12	W	Н
08/28/09	25-15, 25-12, 25-9	W	Ν
09/02/11	25-20, 25-18, 25-21	W	Ν
MICHIGAN	52-5	2019/2	2016
11/07/81	15-8, 15-3	W	N
09/16/88	15-5, 15-4, 16-14	W	Н
10/11/91	15-8, 15-5, 15-3	W	Н
11/09/91	15-4, 15-10, 15-10	W	Α
10/10/92	15-4, 15-10, 15-7	W	Н
11/06/92	15-11, 15-2, 15-10	W	Α
10/23/93	15-8, 15-9, 15-7	W	Α
11/19/93	15-5, 15-4, 17-15	W	Н
10/08/94	15-6, 15-4, 15-7	W	Н
11/04/94	15-11, 15-8, 15-0	W	Α
10/20/95	15-4, 15-5, 15-2	W	Н
11/18/95	12-15, 15-10, 15-13, 5-15, 13-15	L	Α
10/19/96	15-5, 15-1, 15-9	W	Н
11/15/96	15-6, 15-4, 15-11	W	Α
10/17/97	15-5, 15-7, 15-7	W	Α
11/22/97	15-6, 15-8, 15-8	W	Н
10/16/98	15-0, 15-5, 15-4	W	Н
11/21/98	15-7, 15-2, 15-3	W	Α

OPPONENT	RECORD LAST \	VIN/LC	oss	OPPONENT	RECORD LAST V	VIN/L	.oss	OPPONENT	RECORD LAST	Γ WIN/L	.oss
MICHIGAN CONTINU	ED			MICHIGAN STATE CON	ITINUED			MINNESOTA CONTIN	UED		
09/25/99	15-2, 15-5, 15-3	W	Α	11/26/04	30-28, 30-24, 30-21	W	Α	11/27/10	25-14,25-21,24-26,23-25,21-23	L	Α
11/12/99	15-2, 15-11, 15-6	W	н	10/15/05	30-19, 30-17, 30-21	W	н	10/01/11	25-15, 26-24,25-15	W	Н
10/07/00	15-17, 12-15, 15-3, 15-13, 15-10	W	A	11/25/05	30-25, 30-21, 30-15	W	A	11/04/11	27-25,25-17,23-25,23-25,15-12	W	Α
10/27/00	15-6, 15-10, 15-10	W	н	10/21/06	30-18, 30-22, 30-13	W	н	09/29/12	25-23, 25-8, 25-20	W	Α
10/20/01	18-30, 28-30, 27-30	L	A	11/17/06	30-24, 30-26, 30-23	W	A	11/02/12	25-21, 25-19, 23-25 25-21	W	Н
11/16/01	23-30, 30-22, 26-30, 30-25, 15-9		н	09/21/07	30-13, 30-17, 30-17	W	н	12/08/12	25-19, 19-25, 26-24, 25-18	3 W	Ν
10/11/02	30-21, 30-21, 30-24	W	н	11/10/07	30-27, 30-21, 30-24	W	A	10/09/13	25-19,23-25,25-21,22-25,15-11	W	Н
			- 1			W	- 1	11/16/13	25-20, 25-17, 25-23	W	Α
11/02/02	29-31, 30-28, 20-30, 30-15, 10-15		A	10/04/08	25-11, 25-19, 25-14		H	09/27/14	27-29, 25-13, 25-15, 25-22	2 W	Α
09/27/03	31-29, 31-33, 32-30, 26-30, 15-12		Α	11/07/08	25-20, 25-11, 25-18	W	Α	11/15/14	25-20, 25-12, 25-23	W	Н
11/14/03	30-19, 24-30, 30-27, 30-18	W	Н	10/17/09	25-11, 25-18, 25-12	W	A	09/26/15	25-22,25-16,19-25,20-25,11-15	W	Н
10/15/04	30-23, 30-21, 30-14	W	Н	11/27/09	25-17, 25-20, 25-21	W	Н	11/14/15	23-25, 20-25, 21-25	L	Α
11/27/04	30-26, 31-29, 30-23	W	Α	10/01/10	25-21, 25-17, 25-17	W	Н	10/0516	29-27,21-25,23-25,25-14,15-10	W	Н
10/14/05	30-23, 30-15, 30-23	W	Н	11/06/10	25-20, 22-25, 25-16, 25-19	W	Α	10/29/16	17-25, 20-25, 18-25	L	Α
11/26/05	30-21, 30-13, 30-27	W	Α	11/26/11	27-25, 16-25, 25-16, 25-15	W	Α	11/25/17	29-27,25-20,24-26,25-20	W	Α
10/20/06	24-30, 30-27, 30-25, 30-26	S W	Н	11/24/12	25-13, 25-21, 25-15	W	н	9/19/18	22-25, 21-25, 19-25	L	Α
11/18/06	30-27, 34-32, 30-14	W	Α	09/27/13	23-25, 24-26, 25-19, 25-19, 9-15	L	Н	11/23/18	20-25, 25-21, 30-28, 24-26, 15	5-12 W	Н
10/12/07	30-16, 30-28, 30-22	W	Н	11/02/13	25-14, 25-18, 25-20	W	Α	11/30/19	25-19, 20-25, 20-25, 23-2	25 L	Н
11/24/07	30-21, 30-22, 30-32, 30-21	W	Α	12/13/13	22-25, 25-17, 25-17, 25-23	W	N				
12/07/07	30-15, 30-18, 30-18	W	Н	10/25/14	26-24, 25-17, 25-21	W	н	MISSISSIPPI ST.	1-0	20	15/-
10/17/08	25-18, 25-15, 25-20	W	н	10/24/15	25-23, 25-22, 25-17	W	Α	09/12/15	25-16, 25-14, 25-12	W	Ν
11/29/08	25-22, 25-18, 25-13	W	Α	09/30/16	25-22, 25-20, 25-13	W	н				
10/16/09	24-26, 25-8, 23-25, 25-21, 15-12	2 W	Α	10/13/17	25-18, 15-25, 30-28, 25-18	W	н	MISSOURI	5-0	200	06/-
11/28/09	25-21, 25-13, 25-23	W	н	11/1/17	27-25, 25-19, 25-27, 25-21	W	A	09/16/84	15-11, 15-12, 15-5	W	Ν
10/02/10	25-20, 25-22, 25-20	W	н	12/9/17	25-23, 25-17, 28-26	W	н	09/13/86	15-6, 15-5, 15-13	W	Ν
11/05/10	25-17, 25-22, 25-21	W	Α	9/28/18	25/11, 25-16, 26-24	W	Α	09/04/87	15-12, 15-11, 15-3	W	Н
10/22/11	25-22, 25-21, 25-23	W	H	09/25/19	26-24, 25-21, 25-18	W	Ĥ	09/06/97	15-3, 15-7, 15-6	W	N
			- 1	10/20/19			A	09/07/06	30-19, 30-21, 30-21	W	N
10/20/12	25-19, 25-18, 21-25, 22-25, 15-10		Α	10/20/19	26-24, 25-11, 25-19	W	A	09/07/00	30-19, 30-21, 30-21	vv	IN
09/28/13	25-16, 20-25, 25-19, 25-17	W	H					MONTANIA		10	07/
11/01/13	16-25, 25-22, 25-20, 25-16	W	A	MINNESOTA		2018/		MONTANA	1-0		83/-
10/24/14	25-18, 25-16, 25-16	W	Н	09/09/83	15-10, 7-15, 15-3, 15-7	W	H	09/22/83	15-11, 15-7	W	Ν
11/19/14	25-19, 25-23, 27-25	W	Α	09/12/87	15-12, 11-15, 15-11, 15-5	W	N				
10/21/15	25-18, 22-25, 18-25, 25-20, 15-7	7 W	Α	10/19/91	9-15, 9-15, 15-10, 10-15	L	A	MOREHEAD STATE	2-0		12/-
11/18/15	25-14, 22-25, 22-25, 22-25	L	Н	11/15/91	15-11, 11-15, 12-15, 15-6, 15-13	W	Н	10/20/83	15-3, 15-5, 15-5	W	Α
10/01/16	25-20, 25-19, 25-15	W	Н	10/23/92	15-5, 15-4, 15-1	W	Α	08/24/12	25-18, 25-15, 15-14	W	Ν
10/22/16	23-25, 25-17, 27-29, 25-23, 9-15	5 L	Α	11/21/92	15-9, 13-15, 15-7, 15-10	W	Н				
10/14/17	25-17, 25-18, 25-14	W	н	09/24/93	11-15, 15-10, 15-9, 15-13	W	Н	MORGAN STATE	2-0	200	2/-
9/30/18	25-17, 25-21, 25-23	W	Α	11/27/93	15-7, 11-15, 4-15, 9-15	L	A	09/19/98	15-2, 15-7, 15-0	W	Н
11/14/18	25-12, 25-23, 25-15	W	н	10/01/94	15-7, 15-9, 9-15, 15-8	W	Α	09/14/02	30-23, 30-22, 30-13	W	Н
10/18/19	25-23, 25-20, 16-25, 25-22		Α	10/28/94	15-5, 15-12, 15-9	W	Н				
15, 15, 15				09/29/95	15-8, 15-5, 15-5	W	Н	NAVY	7-1	2018/1	1979
MICHIGAN STATE	48-7	2019/20	013	10/28/95	15-11, 15-7, 15-12	W	A	10/27/78	15-11, 15-10	W	N
09/13/85	15-9. 15-12. 15-3	W	Н	09/27/96	15-11, 15-3, 15-12	W	Α	09/21/79	17-15, 15-13	W	Ν
10/12/91	15-8, 15-6, 15-2	W	н	11/30/96	11-15, 15-7, 15-10, 15-13	W	Н	09/22/79	15-13, 13-15, 9-15	1	N
				10/11/97	15-3, 15-3, 11-15, 15-1	W	Н	10/19/79	15-3, 15-7	W	N
11/08/91	17-15, 15-1, 15-17	W	A	11/07/97	15-6, 15-6, 15-13	W	Α	10/26/79	15-11, 15-10	W	N
10/09/92	15-3, 15-4, 15-1	W	Н	09/25/98	15-7, 15-7, 15-8	W	Α				
11/07/92	15-8, 15-7, 15-5	W	Α	11/14/98	15-7, 15-5, 15-10	W	Н	10/24/80	15-5, 15-6	W	N
10/22/93	15-4, 15-9, 15-8	W	A	10/23/99	15-10, 15-3, 15-3	W	Н	09/09/00	15-1, 15-6, 15-5	W	Н
11/20/93	15-1, 15-1, 15-2	W	Н	11/19/99	15-2, 15-5, 13-15, 15-7	W	Α	8/25/18	25-15, 25-21, 25-11	W	Н
10/07/94	10-15, 15-5, 15-10, 15-2	W	Н	12/09/99	15-9, 15-9, 17-15	W	Н				
11/05/94	14-16, 15-5, 16-18, 16-14, 14-16	L	Α	09/29/00	15-13, 12-15, 12-15, 11-15	L	Н	NEBRASKA	11-23	2018/2	
10/21/95	16-14, 6-15, 10-15, 15-13, 14-16	L	Н	11/04/00	15-17, 12-15, 15-11, 15-6, 10-15		Α	10/02/81	15-2, 15-8	W	N
11/17/95	14-16, 8-15, 7-15	L	Α	10/12/01	30-22, 30-19, 30-27	W	Н	12/04/82	13-15, 5-15, 13-15	L	Α.
10/11/96	15-9, 7-15, 7-15, 15-9, 12-15	L	Α	11/24/01	30-20,30-26,27-30,28-30,18-16	W	Α	12/07/85	8-15, 7-15, 12-15	L .	A
11/09/96	19-9, 10-14, 18-10, 17-14	W	н	10/19/02	27-30, 20-30, 19-30	L	A	12/12/86	7-15, 15-4, 16-14, 16-18, 9-1		Α
10/25/97	15-9, 15-6, 15-9	W	н	11/29/02	30-28, 30-25, 30-20	W	Н	09/12/87	12-15, 12-15, 17-15, 7-15	L	Α
11/28/97	15-5, 15-4, 15-5	W	Α	10/18/03	26-30, 18-30, 21-30	L	Н	12/08/90	12-15, 14-16, 15-10, 5-15	L	Α
10/17/98	15-3, 15-7, 15-6	W	н	11/28/03	30-19, 30-26, 27-30, 30-24		A	09/04/93	11-15, 15-9, 4-15, 17-15, 10-1		Н
11/20/98	15-6, 15-7, 15-13	W	Α	10/02/04	36-24,28-30,27-30,30-26,11-15	L	Н	12/10/94	12-15, 15-11, 15-9, 15-8	W	Α
09/24/99	10-15, 15-3, 15-5, 11-15, 15-8	W	A	11/05/04	32-30, 30-28, 22-30, 30-26	S W	Α	08/25/95	4-15, 3-15, 6-15	L	Α
11/13/99	15-7, 15-10, 15-3	W	Ĥ	10/22/05	30-9, 30-17, 30-20	W	Α	12/08/95	7-15, 6-15, 16-14, 2-15	L	A
10/06/00	11-15, 15-6, 15-10, 15-7	W	A	11/18/05	30-14, 30-24, 30-21	W	Н	12/14/96	12-15,15-8,13-15,15-9,18-20	L	A
			- 1	10/06/06	30-24, 25-30, 30-20, 30-26		Н	09/19/97	16-14, 15-12, 16-14	W	N
10/28/00	15-7, 15-5, 15-7	W	H	10/28/06	21-30,30-12,26-30,30-24,15-13	W	Α	12/17/98	15-11, 15-8, 8-15, 15-11	W	N
10/19/01	30-23, 30-24, 30-25	W	A	10/06/07	30-16, 30-25, 30-26	W	Н	08/28/99	11-15, 15-12, 15-8, 16-14	W	A
11/17/01	21-30, 30-32, 30-28, 28-30		Н	10/26/07	30-21, 30-25, 30-15	W	Α	09/11/05	14-30, 27-30, 25-30	L	Α
10/12/02	30-19, 30-24, 30-27	W	Н	10/11/08	25-18, 25-15, 25-12	W	Α	09/02/07	20-30, 21-30, 27-30	L	Α
11/01/02	29-30, 30-20, 30-28, 24-30, 13-15		Α	10/31/08	25-19, 25-17, 25-16	W	Н	12/18/08	25-17,25-18,15-25,22-25,15-11	W	N
09/26/03	30-20, 28-30, 30-28, 26-30, 16-14	W	Α	10/11/09	26-24, 25-21, 25-14	W	Α	09/21/11	18-25,16-25,25-23,25-19,10-15	L	A
11/15/03	30-28, 24-30, 30-21, 28-30, 15-8	W	Н	10/30/09	25-14, 25-16, 25-17	W	Н	10/29/11	25-17, 25-15, 17-25, 25-17	W	Н
10/16/04	30-17, 30-24, 23-30, 30-22	W	н	10/15/10	25-22, 25-14, 21-25, 25-16	W	н	09/19/12	23-25, 28-26, 25-17, 26-2	4 W	Н

OPPONENT	RECORD LAST W	/IN/LOSS
NEBRASKA CONTINU	ED	
10/29/11	25-17, 25-15, 17-25, 25-17	W H
09/19/12	23-25, 28-26, 25-17, 26-24	W H
10/28/12	25-12, 30-32, 25-19, 23-25, 10-15	L A
11/30/13	22-25, 25-23, 26-24, 26-24	
10/03/14	25-12, 22-25, 20-25, 23-25	L A
11/29/14	25-21, 25-15, 25-16	W H
10/02/15	25-12, 26-24, 14-25, 20-25, 11-15	L H
11/28/15	18-25, 18-25, 22-25	L A
11/04/16	25-22, 17-25, 23-25, 25-23, 11-15	L H
11/16/16	17-25, 14-25, 22-25	L A
12/09/16	25-23, 25-23, 24-26, 19-25, 6-15	L A
9/22/17	24-26, 19-25, 20-25	L H
12/14/17	18-25, 25-23, 26-24, 26-28, 11-15	L N
10/13/18	25-22, 11-25, 24-26, 25-23, 15-9	W H
11/2/18	27-25, 19-25, 25-21, , 18-25, 8-15	L A
11/2/19	18-25, 25-18, 21-25, 25-21, 13-15	
11, 2, 13	10 23, 23 10, 21 23, 23 21, 13 13	
NEW HAMPSHIRE	4-0	2011/-
10/15/83	15-6, 15-0, 15-4	W H
09/06/02	30-22, 30-18, 30-20	W N
09/20/08	25-1. 25-14, 25-15	W H
09/03/11	25-14, 25-11, 25-11	W N
NEW MEXICO	1-1 1:	00E/1090
		995/1989
09/22/89	6-15, 10-15, 15-12, 10-15	L H
09/09/95	15-8, 15-5, 15-12	W A
NEW MEXICO STATE	1-0	1985/-
09/28/85	15-8, 15-11, 12-15, 10-15, 15-11	W A
NEW ORLEANS	2-0	1998/-
09/02/96		W A
	15-7, 15-5, 15-5	
09/18/98	15-5, 15-6, 15-3	W H
NEW YORK TECH	2-0	1985/-
09/22/79	15-4, 15-1	W N
	•	
10/12/85	15-4, 15-2, 15-5	W N
NIAGARA	1-0	2010/-
12/03/10	25-12, 25-19, 25-15	W H
NICHOLLS STATE	1-0	2006/-
08/25/06	30-11, 30-15, 30-18	W N
NODELL CAROLINA	7.	010/0016
NORTH CAROLINA		010/2016
10/17/81	15-11, 15-6	W N
11/03/84	15-0, 15-3, 15-4	W N
09/25/86	15-6, 15-6, 15-4	W A
10/03/87	15-8, 15-2, 15-4	W H
11/05/89	15-6, 13-15, 14-16, 15-9, 15-7	W A
09/01/01	30-17, 28-30, 30-25, 28-30, 15-9	
08/27/10	25-19, 25-21, 25-16	W A
08/27/16	25-16, 22-25, 25-21, 23-25, 9-15	L H
UNC-ASHEVILLE	2-0	2001/-
09/13/97	15-1, 15-0, 15-6	W H
09/08/01	30-11, 30-14, 30-8	W H
UNC-CHARLOTTE	1-0	1999/-
09/10/99	15-3, 15-0, 15-4	W H
UNC-GREENSBORO	0-1	-/1977
10/29/77	15-12, 6-15, 10-15	_ -/19//
10/20/11	15 12, 0 15, 10-15	L IN

OPPONENT NORTH CAROLINA ST.	RECORD LAST W	/IN/LC 198	
10/28/78	15-4, 6-15, 15-6	W	Ν
10/18/80	15-9, 15-10	W	Ν
09/27/86	11-15, 15-11, 9-15, 15-11, 15-4	W	А
10/12/87	7-15, 15-5, 15-1, 15-5	W	Н
10/15/88	14-16, 15-9, 15-10, 13-15, 15-11		Н
11/04/89	15-6, 15-5, 15-4	W	Α
NORTHEASTERN		198	8/-
10/01/88	15-6, 15-3, 15-3	W	Ν
NORTHERN ILLINOIS	2-0	199	7/-
12/04/93	15-5, 15-8, 15-8	W	Н
12/06/97	15-8, 15-7, 15-4	W	Н
NORTHWESTERN	54-9 2	018/2	015
11/27/81	15-8, 15-12, 12-15, 15-10	W	А
11/29/81	3-15, 4-15, 8-15	L	Α
10/01/82	15-6, 15-12, 12-15, 10-15, 12-15		Ν
10/16/82	6-15, 15-11, 4-15, 9-15	L	Ν
11/26/83	15-8, 15-12, 8-15, 11-15, 15-9	W	А
12/01/84	7-15, 15-9, 15-4, 9-15, 15-4	W	Α
09/05/87	5-15, 13-15, 16-14, 12-15	L	Н
11/11/88	12-15, 9-15, 16-14, 8-15	L	Ν
10/25/91	15-6, 15-8, 15-0	W	+
11/23/91	7-15, 15-5, 7-15, 15-2, 10-15	L	Δ.
09/25/92	15-2, 15-7, 15-6	W	+
11/28/92	15-2, 15-1, 15-5	W	Δ
10/01/93	15-10, 15-12, 15-4 15-1, 15-6, 15-4	W	<u> </u>
10/30/93 10/15/94	15-6, 15-9, 15-3	W	Δ
11/11/94	15-2, 15-5, 15-10	W	- -
10/14/95	15-7, 15-4, 15-13	W	_
11/10/95	15-7, 15-1, 15-3	W	-
10/12/96	15-8, 15-7, 15-11	W	Δ
11/08/96	15-3, 15-2, 15-0	W	H
11/21/97	15-9, 15-0, 15-3	W	Н
10/24/98	15-11, 15-1, 15-6	W	Δ
11/27/98	15-5, 15-3, 15-6	W	Н
10/08/99	15-8, 15-4, 15-2	W	Δ
10/30/99	15-7, 15-5, 15-4	W	H
09/23/00	15-10, 14-16, 15-4, 12-15, 12-15		Δ.
11/10/00	15-4, 15-4, 15-9	W	-
10/06/01	30-19, 30-24, 30-23	W	Δ
10/26/01 10/25/02	30-25, 30-21, 30-23 30-23, 30-27, 30-21	W	H
11/23/02	30-27, 23-30, 24-30, 26-30		Δ
10/11/03	31-29, 24-30, 30-22, 30-27		Α
10/31/03	30-25, 30-25, 30-19	W	H
09/24/04	30-25, 30-24, 30-24	W	Δ
11/13/04	30-17, 30-25, 30-8	W	H
10/07/05	30-14, 30-21, 30-16	W	Δ
10/29/05	30-24, 30-23, 30-21	W	H
10/13/06	30-26, 30-26, 30-22	W	Α
11/25/06	30-21, 30-27, 30-22	W	H
09/22/07	31-29, 30-23, 30-13	W	H
11/09/07	30-24, 30-20, 30-27	W	Α.
10/25/08	25-19, 25-17, 25-14	W	Δ
11/21/08	25-15, 25-18, 25-11	W	Ι-
09/25/09	25-19, 25-12, 25-16 25-20, 25-14, 25-20	W	<i>A</i> ⊢
11/14/09 10/23/10	25-20 25-14, 25-20 25-18, 25-18, 25-17	W	Α
11/19/10	25-20, 25-19, 25-20	W	- -
10/05/11	25-19, 22-25, 25-18, 13-25, 1	W	· -
11/12/11	25-19, 25-14, 25-17	w	Δ.
10/05/12	25-23, 25-18, 25-23	W	Α
11/10/12	25-16, 25-16, 25-16	W	H
10/20/13	25-17, 25-15, 25-17	W	Δ
11/22/13	25-17, 25-18, 31-33, 25-20	W	H
		W	Н
10/08/14	25-20, 25-17, 25-17	v v	٠,

OPPONENT	RECORD LAST W	/IN/LC)SS
NORTHWESTERN CO			
10/10/15	18-25, 25-23, 24-26, 25-17, 12-15	L W	A H
11/25/15 09/25/16	25-18, 25-14, 26-24 27-25, 25-17, 25-17	W	А
11/25/16	25-23, 25-23, 25-16	W	Н
9/30/17	26-24, 25-14, 25-14	W	Н
11/9/19	25-21, 25-20, 25-19	W	Α
11/17/19	25-6, 25-14, 25-17	W	Н
NOTRE DAME	9-1 2	015/19	988
11/02/84	15-1, 15-7, 15-1	W	Ν
11/26/88	15-6, 12-15, 15-13, 5-15, 15-2	W	Ν
12/03/88	13-15, 10-15, 16-14, 10-15	L	Α
09/28/90	15-8, 15-7, 15-5	W	Α
10/28/90	15-8. 15-9, 15-4	W	Н
12/03/92	15-13, 15-8, 15-9	W	Н
12/10/93	15-12, 15-5, 15-12	W	Ν
12/09/94	15-4, 15-6, 15-2	W	Ν
09/13/96	10-15, 15-6, 16-14, 16-14	W	Ν
09/12/15	25-17, 25-19, 25-16	W	Α
ОНЮ	2-0	201	7/-
08/31/08	25-15, 25-19, 25-9	W	Ν
9/16/17	25-15, 25-15, 25-19	W	Н
OHIO STATE	50-16 2	019/2	018
09/12/81	15-4, 15-9	W	Ν
11/06/81	15-4, 15-9, 15-12	W	Α
11/07/81	15-4, 15-9, 15-12	W	Α
09/25/82	15-8, 15-8, 15-12	W	Ν
11/06/82	4-15, 15-9, 12-15, 15-10, 17-15	W	Α
10/15/84	15-7, 15-6, 15-5	W	Н
09/14/85	15-9, 15-9, 15-5	W	H
11/12/90 09/28/91	13-15, 15-9, 15-9, 15-10 15-12, 15-6, 16-18, 5-15, 16-18	W	A H
11/29/91	13-15, 9-15, 7-15	L	А
12/13/91	15-13, 9-15, 15-11, 5-15, 11-15	L	N
10/14/92	18-16, 15-8, 15-13	W	Α
11/11/92	15-8, 15-8, 15-11	W	Н
10/13/93	15-7, 15-12, 15-2	W	Н
11/10/93	15-12, 15-12, 2-15, 16-18, 15-17	L	Α
09/21/94	16-18, 9-15, 17-15, 13-15	L	Н
11/23/94	9-15, 3-15, 15-4, 9-15	L	Α
10/04/95	8-12, 7-11, 21-18	L	Α
11/01/95	5-15, 14-16, 13-15	L	Н
10/16/96	15-8, 15-10, 10-14, 10-17, 15-17		A
11/13/96	6-15, 15-4, 15-12, 15-5	W	Н
09/26/97 11/15/97	15-1, 15-8, 15-6 15-7, 15-4, 15-13	W	A H
12/12/97	15-4, 15-4, 15-10	W	Н
09/23/98	15-1, 15-3, 15-3	w	Н
11/11/98	15-5, 15-9, 15-9	W	Α
10/06/99	15-5, 15-5, 15-1	W	Н
10/27/99	15-6, 15-12, 15-17, 15-4	W	Α
10/20/00	15-5, 10-15, 16-14, 7-15, 15-9	W	Α
11/18/00	15-12, 15-4, 15-10	W	Н
09/26/01	24-30, 30-28, 30-28, 29-31, 12-15	L	Α
10/31/01	19-30, 23-30, 19-30	L	Н
09/28/02	23-30, 22-30, 30-26, 30-20, 15-9		Н
11/15/02	28-30, 30-32, 25-30	L	Α
10/22/03	30-18, 30-20, 30-25	W	Н
11/19/03 10/20/04	17-30, 30-27, 30-21, 30-25 25-30, 30-22, 26-30, 30-26, 11-15	W L	A H
11/17/04	30-28, 22-30, 30-19, 30-28		А
09/28/05	30-18, 30-24, 30-24	W	A
11/02/05	31-29, 30-9, 30-26	W	Н
09/20/06	30-21, 31-29, 30-16	W	Н
11/08/06	19-30, 26-30, 21-30	L	Α
10/10/07	30-23, 30-17, 30-16	W	Н
11/21/07	30-22, 30-21, 30-21	W	Α
10/18/08	25-15, 25-14, 25-12	W	Н
11/28/08	25-20, 25-12, 30-28	W	A
10/07/09	25-17, 23-25, 25-15, 25-13	W	Α

OUIO CTATE	RECORD LAST V	VIN/L	<u>oss</u>	OPPONENT
OHIO STATE CONTI				PITTSBURG
10/28/09	25-21, 25-11, 25-20	W	Н	10/25/80
10/20/10	25-22, 25-21, 25-18	W	Α	10/31/80
11/17/10	25-16, 25-14, 25-20	W	Н	11/04/80
10/19/11	28-26, 25-18, 25-15	W	Н	09/11/81
11/23/11	23-25, 25-22, 25-23, 25-13	W	Α	09/12/81
10/17/12	25-21, 25-19, 25-22	W	Α	10/31/81
11/21/12	25-18, 25-16, 25-14	W	Н	09/24/82
10/23/13	25-9, 25-11, 25-16	W	Н	10/09/82
11/27/13	25-12, 25-14, 25-8	w	Α	11/03/82
			Н	
10/28/14	25-15, 25-22, 25-12	W		09/17/83
10/31/14	25-13, 25-16, 25-18	W	Α.	11/12/83
10/28/15	25-18, 25-15, 25-17	W	Α	10/21/84
10/30/15	25-15, 25-16, 19-25, 25-14	W	Н	11/03/84
10/19/16	25-21, 25-20, 25-17	W	Н	10/04/85
11/12/16	23-25, 25-15, 25-19, 22-25, 16-18	L	Α	10/18/85
10/6/17	25-13, 23-25, 28-30, 25-9, 15-7	W	Α	09/05/86
9/23/18	25-16, 20-25, 31-33, 23-25	L	Α	10/19/86
10/6/18	25-13, 25-22, 25-22	W	Н	11/01/86
10/12/19	25-12, 25-20, 25-19	W	Н	10/18/87
10/12/13	23 12, 23 20, 23 13	•••	• • •	11/08/87
				, , .
OKLAHOMA	2-0	20	10/-	11/13/87
10/03/81	15-2, 15-3	W	Ν	10/29/88
12/10/10	25-23, 25-23, 25-15	W	Н	11/04/88
ONEONEA	1-0	10	70/	10/21/89
ONEONTA			78/-	11/10/89
10/06/78	15-7, 15 11	W	Ν	10/14/90
				11/09/90
OREGON	3-2	2019/2	2012	08/30/91
09/21/85	15-3, 15-6, 16-14	W	Ν	0/23/91
08/26/11	25-16, 21-25, 20-25, 22-25	L	Н	
12/13/12	25-21, 28-30, 22-25, 19-25	L	Ν	09/03/93
9/8/18	25-23, 25-23, 25-19	W	N	09/05/03
09/14/19	25-21, 29-27, 25-19	W	Н	12/06/03
03/14/13	25-21, 25-27, 25-19	vv	- 11	09/05/09
				09/02/11
OREGON STATE		995/		12/03/16
09/09/95	15-6, 15-4, 15-13	W	Ν	12/2/17
09/08/12	17-25, 25-17, 11-25, 25-17, 12-15	L	Ν	09/20/19
				09/22/19
PACIFIC	3-3 2	005/1	<u>1984</u>	09/22/19
12/12/81	10-15, 15-13, 15-10, 12-15, 13-15	L	Ν	DODT! AND
11/26/83	11-15, 9-15, 9-15	L	Ν	PORTLAND
09/22/84	15-13, 2-15, 15-12, 8-15, 16-14		N	09/14/12
	4-15. 8-15. 12-15			
12/08/84	.,,	L	N	PORTLAND
12/16/99	14-16, 15-5, 15-6, 7-15, 15-12	W	Ν	09/24/83
09/09/05	30-13, 30-15, 30-12	W	Ν	
				PRINCETON
PENNSYLVANIA	8-0	200	09/-	10/07/77
		W	Ν	10/07/77
10/01/77	15-6, 8-15, 15-9			
		W	Н	
10/01/77 11/05/77	13-15, 15-3, 6-15, 15-11, 16-14	W		10/22/77
10/01/77 11/05/77 10/19/79	13-15, 15-3, 6-15, 15-11, 16-14 15-4, 15-4	W W	Ν	10/27/79
10/01/77 11/05/77 10/19/79 10/06/84	13-15, 15-3, 6-15, 15-11, 16-14 15-4, 15-4 15-8, 15-4	W W W	N N	
10/01/77 11/05/77 10/19/79 10/06/84 11/02/85	13-15, 15-3, 6-15, 15-11, 16-14 15-4, 15-4 15-8, 15-4 15-0, 15-1, 15-9	W W W	N N A	10/27/79
10/01/77 11/05/77 10/19/79 10/06/84 11/02/85 12/06/02	13-15, 15-3, 6-15, 15-11, 16-14 15-4, 15-4 15-8, 15-4 15-0, 15-1, 15-9 30-23, 30-10, 30-26	W W W W	N N A H	10/27/79 11/20/80
10/01/77 11/05/77 10/19/79 10/06/84 11/02/85	13-15, 15-3, 6-15, 15-11, 16-14 15-4, 15-4 15-8, 15-4 15-0, 15-1, 15-9	W W W	N N A	10/27/79 11/20/80 10/17/81 10/23/82
10/01/77 11/05/77 10/19/79 10/06/84 11/02/85 12/06/02	13-15, 15-3, 6-15, 15-11, 16-14 15-4, 15-4 15-8, 15-4 15-0, 15-1, 15-9 30-23, 30-10, 30-26	W W W W	N N A H	10/27/79 11/20/80 10/17/81 10/23/82 10/06/84
10/01/77 11/05/77 10/19/79 10/06/84 11/02/85 12/06/02 09/17/05	13-15, 15-3, 6-15, 15-11, 16-14 15-4, 15-4 15-8, 15-4 15-0, 15-1, 15-9 30-23, 30-10, 30-26 30-17, 30-16, 30-17	W W W W W	N N A H	10/27/79 11/20/80 10/17/81 10/23/82 10/06/84 09/18/10
10/01/77 11/05/77 10/19/79 10/06/84 11/02/85 12/06/02 09/17/05	13-15, 15-3, 6-15, 15-11, 16-14 15-4, 15-4 15-8, 15-4 15-0, 15-1, 15-9 30-23, 30-10, 30-26 30-17, 30-16, 30-17	W W W W W	N N A H	10/27/79 11/20/80 10/17/81 10/23/82 10/06/84
10/01/77 11/05/77 10/19/79 10/06/84 11/02/85 12/06/02 09/17/05 12/05/09	13-15, 15-3, 6-15, 15-11, 16-14 15-4, 15-4 15-8, 15-4 15-0, 15-1, 15-9 30-23, 30-10, 30-26 30-17, 30-16, 30-17 25-20, 25-17, 25-16	W W W W W	N N A H H H	10/27/79 11/20/80 10/17/81 10/23/82 10/06/84 09/18/10 12/06/19
10/01/77 11/05/77 10/19/79 10/06/84 11/02/85 12/06/02 09/17/05 12/05/09	13-15, 15-3, 6-15, 15-11, 16-14 15-4, 15-4 15-8, 15-4 15-0, 15-1, 15-9 30-23, 30-10, 30-26 30-17, 30-16, 30-17 25-20, 25-17, 25-16	W W W W W W	N N A H H	10/27/79 11/20/80 10/17/81 10/23/82 10/06/84 09/18/10 12/06/19 PROVIDENCE
10/01/77 11/05/77 10/19/79 10/06/84 11/02/85 12/06/02 09/17/05 12/05/09 PEPPERDINE	13-15, 15-3, 6-15, 15-11, 16-14 15-4, 15-4 15-8, 15-4 15-0, 15-1, 15-9 30-23, 30-10, 30-26 30-17, 30-16, 30-17 25-20, 25-17, 25-16 1-0 30-20, 30-24, 30-23	W W W W W W W W W W W W W W W W W W W	N A H H H	10/27/79 11/20/80 10/17/81 10/23/82 10/06/84 09/18/10 12/06/19 PROVIDENC 10/24/81
10/01/77 11/05/77 10/19/79 10/06/84 11/02/85 12/06/02 09/17/05 12/05/09 PEPPERDINE 09/10/05	13-15, 15-3, 6-15, 15-11, 16-14 15-4, 15-4 15-8, 15-4 15-0, 15-1, 15-9 30-23, 30-10, 30-26 30-17, 30-16, 30-17 25-20, 25-17, 25-16 1-0 30-20, 30-24, 30-23	W W W W W W W W W W W W W W W W W W W	N A H H H N	10/27/79 11/20/80 10/17/81 10/23/82 10/06/84 09/18/10 12/06/19 PROVIDENCE
10/01/77 11/05/77 10/19/79 10/06/84 11/02/85 12/06/02 09/17/05 12/05/09 PEPPERDINE 09/10/05 PITTSBURGH 10/29/77	13-15, 15-3, 6-15, 15-11, 16-14 15-4, 15-4 15-8, 15-4 15-0, 15-1, 15-9 30-23, 30-10, 30-26 30-17, 30-16, 30-17 25-20, 25-17, 25-16 1-0 30-20, 30-24, 30-23 33-18 2	W W W W W W W W W W W W W W W W W W W	N N A H H H N N N N N N N N N N N N N N	10/27/79 11/20/80 10/17/81 10/23/82 10/06/84 09/18/10 12/06/19 PROVIDENC 10/24/81
10/01/77 11/05/77 10/19/79 10/06/84 11/02/85 12/06/02 09/17/05 12/05/09 PEPPERDINE 09/10/05 PITTSBURGH 10/29/77 11/08/77	13-15, 15-3, 6-15, 15-11, 16-14 15-4, 15-4 15-8, 15-4 15-0, 15-1, 15-9 30-23, 30-10, 30-26 30-17, 30-16, 30-17 25-20, 25-17, 25-16 1-0 30-20, 30-24, 30-23 33-18 3-15, 14-16 10-15, 6-15, 10-15	W W W W W W W W W W L L L	N N A H H H H D5/- N N H H	10/27/79 11/20/80 10/17/81 10/23/82 10/06/84 09/18/10 12/06/19 PROVIDENC 10/24/81 10/22/82
10/01/77 11/05/77 10/19/79 10/06/84 11/02/85 12/06/02 09/17/05 112/05/09 PEPPERDINE 09/10/05 PITTSBURGH 10/29/77 11/08/77 10/07/78	13-15, 15-3, 6-15, 15-11, 16-14 15-4, 15-4 15-8, 15-4 15-0, 15-1, 15-9 30-23, 30-10, 30-26 30-17, 30-16, 30-17 25-20, 25-17, 25-16 1-0 30-20, 30-24, 30-23 33-18 2-15, 14-16 10-15, 6-15, 10-15 6-15, 8-15	W W W W W W W W W W W W W W W W W W W	N N A H H H H P N N N N N N N N N N N N N N N	10/27/79 11/20/80 10/17/81 10/23/82 10/06/84 09/18/10 12/06/19 PROVIDENO 10/24/81 10/22/82 11/05/83
10/01/77 11/05/77 10/19/79 10/06/84 11/02/85 12/06/02 09/17/05 12/05/09 PEPPERDINE 09/10/05 PITTSBURGH 10/29/77 11/08/77	13-15, 15-3, 6-15, 15-11, 16-14 15-4, 15-4 15-8, 15-4 15-0, 15-1, 15-9 30-23, 30-10, 30-26 30-17, 30-16, 30-17 25-20, 25-17, 25-16 1-0 30-20, 30-24, 30-23 33-18 3-15, 14-16 10-15, 6-15, 10-15	W W W W W W W W W W L L L	N N A H H H H D5/- N N H H	10/27/79 11/20/80 10/17/81 10/23/82 10/06/84 09/18/10 12/06/19 PROVIDENC 10/24/81 10/22/82 11/05/83 11/15/83
10/01/77 11/05/77 10/19/79 10/06/84 11/02/85 12/06/02 09/17/05 112/05/09 PEPPERDINE 09/10/05 PITTSBURGH 10/29/77 11/08/77 10/07/78	13-15, 15-3, 6-15, 15-11, 16-14 15-4, 15-4 15-8, 15-4 15-0, 15-1, 15-9 30-23, 30-10, 30-26 30-17, 30-16, 30-17 25-20, 25-17, 25-16 1-0 30-20, 30-24, 30-23 33-18 2-15, 14-16 10-15, 6-15, 10-15 6-15, 8-15	W W W W W W L L L	N N A H H H H P N N N N N N N N N N N N N N N	10/27/79 11/20/80 10/17/81 10/23/82 10/06/84 09/18/10 12/06/19 PROVIDENC 10/24/81 10/22/82 11/05/83 11/15/83 12/04/83
10/01/77 11/05/77 10/19/79 10/06/84 11/02/85 12/06/02 09/17/05 12/05/09 PEPPERDINE 09/10/05 PITTSBURGH 10/29/77 11/08/77 10/07/78	13-15, 15-3, 6-15, 15-11, 16-14 15-4, 15-4 15-8, 15-4 15-0, 15-1, 15-9 30-23, 30-10, 30-26 30-17, 30-16, 30-17 25-20, 25-17, 25-16 1-0 30-20, 30-24, 30-23 33-18 2 3-15, 14-16 10-15, 6-15, 10-15 6-15, 8-15 12-15, 5-15	W W W W W W L L L L L	N N A H H H H D D D D D D D D D D D D D D D	10/27/79 11/20/80 10/17/81 10/23/82 10/06/84 09/18/10 12/06/19 PROVIDENC 10/24/81 10/22/82 11/05/83 11/11/83 12/04/83 10/06/84
10/01/77 11/05/77 10/19/79 10/06/84 11/02/85 12/06/02 09/17/05 12/05/09 PEPPERDINE 09/10/05 PITTSBURGH 10/29/77 11/08/77 10/07/78 11/10/78 11/16/78 09/28/79	13-15, 15-3, 6-15, 15-11, 16-14 15-4, 15-4 15-8, 15-4 15-0, 15-1, 15-9 30-23, 30-10, 30-26 30-17, 30-16, 30-17 25-20, 25-17, 25-16 1-0 30-20, 30-24, 30-23 33-18 2-15, 14-16 10-15, 6-15, 10-15 6-15, 8-15 12-15, 5-15 12-15, 7-15 4-15, 7-15	W W W W W W L L L L L L L	N N A H H H H P N N N N N N N N N N N N N N N	10/27/79 11/20/80 10/17/81 10/23/82 10/06/84 09/18/10 12/06/19 PROVIDENC 10/22/82 11/05/83 11/11/83 12/04/83 10/06/84 10/18/85
10/01/77 11/05/77 10/19/79 10/06/84 11/02/85 12/06/02 09/17/05 12/05/09 PEPPERDINE 09/10/05 PITTSBURGH 10/29/77 11/08/77 11/08/77 10/07/78 11/10/78 11/16/78 09/28/79 09/29/79	13-15, 15-3, 6-15, 15-11, 16-14 15-4, 15-4 15-8, 15-4 15-0, 15-1, 15-9 30-23, 30-10, 30-26 30-17, 30-16, 30-17 25-20, 25-17, 25-16 1-0 30-20, 30-24, 30-23 33-18 3-15, 14-16 10-15, 6-15, 10-15 6-15, 8-15 12-15, 5-15 12-15, 7-15 4-15, 7-15 15-12, 2-15, 8-15	W W W W W W D 2019/2	N N A H H H H P P P P P P P P P P P P P P P	10/27/79 11/20/80 10/17/81 10/23/82 10/06/84 09/18/10 12/06/19 PROVIDENC 10/24/81 10/22/82 11/05/83 11/15/83 12/04/83 10/06/84 10/18/85 09/06/86
10/01/77 11/05/77 10/19/79 10/06/84 11/02/85 12/06/02 09/17/05 12/05/09 PEPPERDINE 09/10/05 PITTSBURGH 10/29/77 11/08/77 10/07/78 11/10/78 11/16/78 09/28/79 09/29/79 10/16/79	13-15, 15-3, 6-15, 15-11, 16-14 15-4, 15-4 15-8, 15-4 15-0, 15-1, 15-9 30-23, 30-10, 30-26 30-17, 30-16, 30-17 25-20, 25-17, 25-16 1-0 30-20, 30-24, 30-23 33-18 2-15, 14-16 10-15, 6-15, 10-15 6-15, 8-15 12-15, 5-15 12-15, 7-15 4-15, 7-15 15-12, 2-15, 8-15 15-12, 11-15, 9-15, 14-16	W W W W W W D 2019/2 L L L L L L L L L L L L L L L L L L L	N N A H H H H H P P P P P P P P P P P P P P	10/27/79 11/20/80 10/17/81 10/23/82 10/06/84 09/18/10 12/06/19 PROVIDENC 10/22/82 11/05/83 11/11/83 12/04/83 10/06/84 10/18/85
10/01/77 11/05/77 10/19/79 10/06/84 11/02/85 12/06/02 09/17/05 12/05/09 PEPPERDINE 09/10/05 PITTSBURGH 10/29/77 11/08/77 10/07/78 11/10/78 11/16/78 09/28/79 09/29/79 10/16/79 11/12/79	13-15, 15-3, 6-15, 15-11, 16-14 15-4, 15-4 15-8, 15-4 15-0, 15-1, 15-9 30-23, 30-10, 30-26 30-17, 30-16, 30-17 25-20, 25-17, 25-16 1-0 30-20, 30-24, 30-23 33-18 2-15, 14-16 10-15, 6-15, 10-15 6-15, 8-15 12-15, 5-15 12-15, 7-15 4-15, 7-15 15-12, 2-15, 8-15 15-12, 11-15, 9-15, 14-16 15-6, 15-5, 15-4	W W W W W W W W W W W W W W W W W W W	N N A H H H H H P P P P P P P P P P P P P P	10/27/79 11/20/80 10/17/81 10/23/82 10/06/84 09/18/10 12/06/19 PROVIDENC 10/24/81 10/22/82 11/05/83 11/15/83 12/04/83 10/06/84 10/18/85 09/06/86
10/01/77 11/05/77 10/19/79 10/06/84 11/02/85 12/06/02 09/17/05 12/05/09 PEPPERDINE 09/10/05 PITTSBURGH 10/29/77 11/08/77 10/07/78 11/10/78 11/16/78 09/28/79 09/29/79 10/16/79	13-15, 15-3, 6-15, 15-11, 16-14 15-4, 15-4 15-8, 15-4 15-0, 15-1, 15-9 30-23, 30-10, 30-26 30-17, 30-16, 30-17 25-20, 25-17, 25-16 1-0 30-20, 30-24, 30-23 33-18 2-15, 14-16 10-15, 6-15, 10-15 6-15, 8-15 12-15, 5-15 12-15, 7-15 4-15, 7-15 15-12, 2-15, 8-15 15-12, 11-15, 9-15, 14-16	W W W W W W D 2019/2 L L L L L L L L L L L L L L L L L L L	N N A H H H H H P P P P P P P P P P P P P P	10/27/79 11/20/80 10/17/81 10/23/82 10/06/84 09/18/10 12/06/19 PROVIDENC 10/22/82 11/05/83 11/15/83 12/04/83 10/06/84 10/18/85 09/06/86
10/01/77 11/05/77 10/19/79 10/06/84 11/02/85 12/06/02 09/17/05 12/05/09 PEPPERDINE 09/10/05 PITTSBURGH 10/29/77 11/08/77 10/07/78 11/10/78 11/16/78 09/28/79 09/29/79 10/16/79 11/12/79	13-15, 15-3, 6-15, 15-11, 16-14 15-4, 15-4 15-8, 15-4 15-0, 15-1, 15-9 30-23, 30-10, 30-26 30-17, 30-16, 30-17 25-20, 25-17, 25-16 1-0 30-20, 30-24, 30-23 33-18 2-15, 14-16 10-15, 6-15, 10-15 6-15, 8-15 12-15, 5-15 12-15, 7-15 4-15, 7-15 15-12, 2-15, 8-15 15-12, 11-15, 9-15, 14-16 15-6, 15-5, 15-4	W W W W W W W W W W W W W W W W W W W	N N A H H H H H P P P P P P P P P P P P P P	10/27/79 11/20/80 10/17/81 10/23/82 10/06/84 09/18/10 12/06/19 PROVIDENC 10/22/82 11/05/83 11/15/83 12/04/83 10/06/84 10/18/85 09/06/86
10/01/77 11/05/77 10/19/79 10/06/84 11/02/85 12/06/02 09/17/05 12/05/09 PEPPERDINE 09/10/05 PITTSBURGH 10/29/77 11/08/77 10/07/78 11/10/78 11/16/78 09/28/79 09/29/79 10/16/79 11/12/79 11/17/79	13-15, 15-3, 6-15, 15-11, 16-14 15-4, 15-4 15-8, 15-4 15-0, 15-1, 15-9 30-23, 30-10, 30-26 30-17, 30-16, 30-17 25-20, 25-17, 25-16 1-0 30-20, 30-24, 30-23 33-18 2-15, 14-16 10-15, 6-15, 10-15 6-15, 8-15 12-15, 5-15 12-15, 7-15 4-15, 7-15 15-12, 2-15, 8-15 15-12, 11-15, 9-15, 14-16 15-6, 15-5, 15-4 12-15, 15-4, 15-11	W W W W W W W W W W W W W W W W W W W	N N A H H H H H H H H H H H H H H H H H	10/27/79 11/20/80 10/17/81 10/23/82 10/06/84 09/18/10 12/06/19 PROVIDENC 10/22/82 11/05/83 11/15/83 12/04/83 10/06/84 10/18/85 09/06/86

OPPONENT	RECORD LAST V	VIN/L	oss
PITTSBURGH CONTIN			
10/25/80	15-13, 11-15, 12-15	L	Ν
10/31/80	11-15, 11-15, 16-14, 16-14, 10-15	i L	Α
11/04/80	14-16, 15-12, 9-15, 15-11, 15-9	W	Н
09/11/81	16-14, 15-8, 15-2	W	Α
09/12/81	15-5, 15-6	W	Α
10/31/81	15-6, 13-15, 15-4, 15-13	W	Н
09/24/82	15-11, 12-15, 9-15, 13-15	L	Α
10/09/82	15-10, 14-16, 13-15, 15-9, 9-15	L	Α
11/03/82	15-2, 15-11, 15-11	W	Н
09/17/83	15-10, 15-12, 15-10	W	Α
11/12/83	15-9, 19-21, 15-1, 15-12	W	Н
10/21/84	15-5, 15-11, 15-10	W	Н
11/03/84	13-15, 15-17, 11-15	L	Α
10/04/85	15-4, 15-6, 15-12	W	Н
10/18/85	15-5, 15-12, 9-15, 15-13	W	Α
09/05/86	15-13, 11-15, 15-6, 15-5	W	Ν
10/19/86	15-7, 15-8, 15-6	W	Α
11/01/86	15-4, 6-15, 15-11, 15-12	W	Н
10/18/87	15-5, 11-15, 13-15, 15-17	L	Α
11/08/87	8-15, 15-17, 14-16	L	Ν
11/13/87	15-6, 8-15, 15-10, 15-1	W	Н
10/29/88	15-2, 15-7, 15-6	W	Α
11/04/88	15-10, 10-15, 15-6, 9-15, 15-5		Н
10/21/89	9-15, 15-5, 15-1, 15-5	W	Α
11/10/89	5-15, 15-9, 15-4, 15-7	W	Н
10/14/90	18-16, 15-2, 15-5	W	A
11/09/90	15-1, 15-6, 15-7	W	Н
08/30/91	15-12, 7-15, 7-15, 18-16, 16-14	W	Α
0/23/91	7-15, 15-10, 15-5, 15-13	W	Н
09/03/93	15-12, 15-8, 15-5		H N
09/05/03	30-25, 28-30, 30-22, 30-25 25-30, 33-31, 30-21, 30-21	W	H
12/06/03 09/05/09	25-30, 33-31, 30-21, 30-21 25-20, 25-16, 25-18	W	Н
09/03/09	25-20, 25-16, 25-18 25-13, 25-12, 25-18	W	А
12/03/16	20-25, 25-16, 25-13, 25-18	W	Н
12/03/16	25-20, 23-25, 25-22, 25-19	W	Н
09/20/19	17-25, 21-25, 23-25	L	Н
09/22/19	28-26, 21-25, 25-21, 20-25, 16-14		Α
03/22/13	20 20, 21 23, 23 21, 20 23, 10 14	••	/ \
PORTLAND	1-0	2012	2/-
09/14/12	25-9, 25-13, 25-12	W	- Н
52,14,12			
PORTLAND STATE	1-0	1983	/-
09/24/83	15-8, 15-0, 15-5	W	 N
PRINCETON	8-2	2019/1	1977
10/07/77	15-3, 2-15, 14-16	L	Ν
10/08/77	12-15, 15-3, 15-8	W	Ν
10/22/77	12-15, 15-6, 15-13	L	Ν
10/27/79	15-7, 15-8	W	Ν
11/20/80	15-2, 16-14	W	Н
10/17/81	15-2, 15-4	W	Ν
10/23/82	9-15, 15-9, 15-11	W	Ν
10/06/84	15-8, 15-8	W	Α
09/18/10	25-8, 25-8, 25-13	W	Н
12/06/19	25-21, 25-20, 25-19	W	Н
PROVIDENCE	10-0	198	88/-
10/24/81	15-8, 15-3	W	Ν
10/22/82	15-2, 15-5	W	Ν
11/05/83	15-10, 15-5	W	Ν
11/05/83	15-8, 15-11, 15-9	W	Ν
11/11/83	15-5, 16-14, 15-9	W	Н
12/04/83	15-10, 15-9, 15-9	W	Н
10/06/84	15-11, 15-4	W	Ν
10/18/85	15-9, 15-4, 15-11	W	Ν
09/06/86	15-7, 15-13, 3-15, 15-9	W	Ν
09/18/88	15-6, 15-1, 15-11	W	Н

OPPONENT	RECORD LAST V	VIN/L0 2019/2	
PURDUE 11/07/81	15-8, 15-10	W W	N
10/15/82	8-15, 4-15, 12-15	L	A
11/13/82	10-15, 9-15	L	Н
11/13/82	15-9, 5-15, 12-15, 7-15	L	Н
09/14/84	12-15, 15-8, 12-15, 16-14, 13-15 4-15, 9-15, 15-17		N
12/04/87		L	A
09/17/88	15-11, 4-15, 15-9, 15-7	W	H
09/08/89	16-14, 15-11, 15-5	W	Α
11/29/90	15-8, 16-14, 15-4	W	Н
10/05/91	15-8, 15-4, 4-15, 15-13	W	Α
11/01/91	15-2, 15-7, 15-4	W	Н
10/03/92	15-6, 5-15, 15-13, 15-8	W	Α
10/30/92	15-1, 15-12, 15-4	W	Н
10/08/93	15-4, 15-5, 15-7	W	Н
11/06/93	15-13, 15-6, 15-4	W	Α
10/22/94	15-8, 15-3, 15-6	W	Н
11/18/94	15-3, 15-2, 15-8	W	Α
10/13/95	17-15, 18-16, 15-10	W	Α
11/11/95	15-5, 15-2, 15-6	W	Н
10/04/96	15-7, 15-8, 15-8	W	Н
11/02/96	15-12, 15-5, 15-10	W	Α
09/27/97	15-3, 12-15, 15-7, 15-2	W	Α
11/14/97	15-10, 15-8, 15-6	W	Н
10/03/98	15-8, 15-2, 15-3	W	Α
10/30/98	15-3, 15-7, 15-7	W	Н
10/15/99	15-1, 15-5, 15-4	W	Α
11/27/99	15-7, 15-6, 15-3	W	Н
10/13/00	15-3, 15-6, 15-4	W	Н
11/25/00	16-14, 15-10, 15-7	W	Α
09/29/01	30-26, 30-16, 30-23	W	Н
11/02/01	30-24, 30-20, 30-23	W	Α
10/05/02	30-25, 30-21, 30-20	W	Α
11/08/02	30-15, 30-20, 30-17	W	Н
10/03/03	30-20, 30-20, 30-25	W	Н
11/08/03	30-13, 30-24, 30-23	W	Α
10/08/04	30-28, 30-27, 30-26	W	A
10/30/04	30-22, 30-19, 30-18	W	Н
09/24/05	22-30, 30-21, 27-30, 30-24, 15-11	W	H A
11/11/05	30-28, 30-22, 30-18		
09/30/06	30-12, 31-29, 30-27	W	A
11/03/06	30-13, 30-15, 30-22	W	Н
12/08/06	30-24, 30-18, 30-15	W	N
09/29/07	30-18, 30-20, 38-36	W	Α
11/02/07	30-24, 30-14, 30-28	W	Н
9/26/08	25-12, 25-15, 25-21	W	Н
11/15/08	25-20, 25-21, 25-15	W	Α
10/24/09	25-13, 25-15, 25-12	W	Н
11/20/09	29-31, 25-17, 25-17, 25-20	W	Α
10/08/10	25-21, 25-18, 16-25, 18-25, 11-15	L	Α
10/30/10	25-16, 25-21, 23-25, 25-23	W	Н
10/14/11	32-30, 16-25, 25-19, 25-19	W	Α
11/19/11	22-25, 25-18, 25-15, 25-18	W	Н
10/12/12	25-19, 25-16, 25-16	W	Н
11/17/12	25-16, 22-25, 25-19, 25-21	W	Α
10/05/13	16-25, 25-21, 25-16, 22-25, 15-8	W	Α
11/08/13	25-18, 25-22, 25-21	W	Н
10/17/14	26-24, 23-25, 22-25, 25-23, 15-9	W	Α
10/17/15	25-18, 25-17, 25-17	W	Н
10/14/16	25-18, 25-17, 25-17	W	Α
11/19/16	25-17, 25-21, 25-19	W	Н
10/20/17	25-22, 25-14, 21-25, 25-10	W	Α
10/10/18	26-28, 26-24, 25-22, 25-21	W	Α
10/27/18	25-11, 25-22, 23-25, 22-25, 13-15	L	Н
11/09/19	25-17, 21-25, 25-18, 25-15	W	Н
QUEENS	2-0	1985	<u>/-</u>
10/09/81	15-3, 15-5	W	Ν
09/07/85	15-2, 15-6, 15-0	W	Н
QUINNIPIAC	2-0	200)4/-
08/31/02	30-13, 30-11, 30-6	W	Н
09/04/04	30-11, 30-5, 30-16	W	Н
1			

OPPONENT	RECORD LAST V	VIN/L	oss
ROBERT MORRIS	6-0	200	09/-
11/06/76	15-6, 15-3	W	Α
10/15/77	15-5, 15-5, 15-1	W	Н
12/03/99	15-1, 15-1, 15-2	W	Н
09/19/03	30-22, 30-14, 30-18	W	Н
12/05/03	30-10, 30-18, 30-11	W	Н
09/05/09	25-8, 25-8, 25-10	W	Н
RUTGERS	35-9	2019/	1982
10/08/77	15-6, 5-15, 15-5	W	Ν
10/03/78	8-15, 14-16	L	Ν
10/07/78	11-15, 6-15	L	Ν
11/18/78	13-15, 9-15	L	Ν
10/02/79	15-11, 13-15, 12-15, 8-15	L	Α
10/26/79	16-14, 15-5	W	Ν
11/18/79	15-12, 13-15, 14-16	L	N
09/19/80	16-18, 9-15	L	N
10/04/80	15-12, 15-13	W	Н
11/20/80	5-15, 9-15	L	Н
11/21/80	15-11, 15-10, 14-16, 15-5	W	Н
09/12/81 10/10/81	15-4, 15-8 15-1, 15-8	W	N N
10/30/81	15-10, 15-6, 15-10	W	Н
10/23/82	7-15, 15-9, 15-13	W	N
11/13/82	12-15, 15-5, 15-7	W	Н
11/19/82	10-15, 11-15	L	N
11/19/82	15-8, 15-11, 8-15, 10-15, 12-15	L	N
09/10/83	15-5, 15-3, 15-13	W	Н
11/04/83	15-7, 12-15, 15-6	W	Α
11/20/83	15-10, 15-9, 15-7	W	Ν
11/09/84	15-10, 15-3, 15-8	W	Н
10/12/85	15-0, 15-2, 15-1	W	Α
10/10/86	15-1, 15-4, 15-7	W	Н
10/10/87	15-6, 15-1, 15-6	W	Α
10/01/88	15-2, 15-6, 15-6	W	A
10/27/89	15-4, 15-5, 15-7	W	Н
10/19/90 09/03/94	15-4, 15-0, 15-4 15-2, 15-6, 15-1	W	A H
09/08/00	15-8, 15-3, 15-4	W	Н
09/08/01	30-24, 30-28, 30-32, 30-25		Н
08/30/02	30-14, 30-10, 30-16	W	Н
09/03/04	30-24, 30-25, 30-18	W	Н
09/17/11	25-12, 25-17, 25-14	W	Н
11/07/14	25-11, 25-12, 25-10	W	Н
11/06/15	25-19, 25-17, 25-12	W	Α
09/21/16	25-17, 25-17, 25-5	W	Α
10/08/16	25-13, 25-16, 25-10	W	Н
11/4/17	25-9, 25-9, 25-12	W	Н
11/18/17 10/17/18	25-5, 25-9, 25-9 25-14, 25-18, 26-24	W	A H
10/20/18	25-23, 25-14, 25-17	W	A
09/28/19	25-15, 25-20, 25-14	W	Н
11/24/19	25-14, 25-19, 25-12	W	Α
ST DOMAVENTURE	10.0	10	ne /_
ST. BONAVENTURE 10/31/87	10-0 15-1, 15-3, 15-2	W	96/- N
10/19/88	15-2, 15-1, 15-4	W	A
09/03/89	15-3, 15-4, 15-5	W	Н
10/11/89	15-0, 15-1, 15-4	W	Н
09/02/90	15-8, 15-2, 15-6	W	Н
10/02/90	15-0, 15-7, 15-2	W	Α
09/17/93	15-1, 15-4, 15-3	W	Н
09/17/94	15-1, 15-2, 15-5	W	Н
09/16/95	15-2, 15-1, 15-8	W	Н
09/07/96	15-3, 15-6, 15-3	W	Н
SAINT FRANCIS (PA.)	1-0	20	09/-
09/19/09	25-10, 25-18, 25-8	W	Н

ODDONENT	DECORD LAST M	/INI /I /	200
OPPONENT ST. IOHN'S	RECORD LAST W	201	
ST. JOHN'S 09/07/07	30-20, 30-14, 30-17	W	<u>13/-</u> H
09/18/10	25-11, 25-15, 25-5	W	Н
09/19/15	25-10, 25-18, 25-19	W	N
09/19/15	25-10, 25-16, 25-19	vv	IN
SAINT LOUIS	2-0	200	9/-
09/20/08	25-17, 25-12, 25-17	W	Н
09/29/09	29-27, 25-18, 25-14	W	Α
			,
SALISBURY	3-0-1	197	
09/25/76	2-15, 15-12	T	N
09/25/76	15-12, 18-16	W	N
10/01/77 10/28/77	15-11, 15-7 15-11, 15-7	W	N A
10/26/77	13-11, 13-7	vv	A
SAN DIEGO STATE	2-3	990/1	988
12/12/80	5-15, 11-15	L	N
10/02/82	11-15, 4-15, 6-15	L	Ν
09/29/84	15-9, 15-9, 15-2	W	Ν
11/26/88	14-16, 15-4, 16-14, 15-17, 5-15	L	Ν
11/23/90	15-8, 15-4, 15-11	W	Ν
SAN FRANCISCO		200	
09/01/94	15-7, 15-6, 15-4	W	Н
09/09/04	30-21, 30-20, 30-24	W	N
SAN JOSE STATE	1-2 1	989/1	986
10/22/83	5-15, 8-15, 14-16	L	N
09/12/86	4-15, 5-15, 10-15	L	N
09/09/89	12-15, 15-4, 8-15, 15-7, 15-6		N
SETON HALL	3-0	201	0/-
09/07/02	30-18, 30-18, 30-14	W	Ν
09/16/05	30-20, 30-17, 30-20	W	Н
09/03/10	25-20, 25-14, 25-20	W	Н
SIENA 09/07/07	3-0 30-19, 30-11, 30-14	201 W	<u>16/-</u> ⊢
12/05/14	25-17, 25-10, 25-5	W	Н
09/09/16	25-17, 25-10, 25-3 25-11, 25-10, 25-12	W	N
52, 23, 13	,,		
SLIPPERY ROCK	2-1	977/1	<u>976</u>
10/30/76	7-15, 11-15	L	Α
10/01/77	15-3, 15-4	W	Ν
11/12/77	15-8, 15-6	W	Н
SOUTH CAROLINA	1-0 15-7, 15-8	198 W	31/- N
10/23/81	13-7, 13-6	vv	IN
SOUTH FLORIDA	3-0	201	15/-
11/06/86	15-4, 16-14, 15-8	W	Α
09/08/88	15-7, 15-4, 15-12	W	Α
09/19/15	25-19, 25-6, 25-18	W	Α
S.E. LOUISIANA	1-0	199	
09/04/92	15-0, 15-0, 15-1	W	Ν
usc	2-2 2	011/20	200
12/11/80	5-15, 1-15	<u> </u>	N
12/08/00	11-15, 9-15, 4-15	L	A
08/31/05	30-23, 30-27, 28-30, 30-28		N
08/27/11	21-25, 21-25, 25-20, 25-22, 15-8		Н
	. , , , ,		
SOUTHERN CONN.	2-0	198	0/-
11/17/78	15-7, 15-10	W	Ν
10/18/80	15-5, 15-8	W	Ν
SOUTHERN ILLINOIS	3-1 1	993/1	987
11/05/82	15-11, 15-8, 15-8	W	Ν
09/25/87	10-15, 12-15, 9-15	L	N
10/29/90	15-5, 15-3, 15-11	W	Н
09/02/93	15-4, 15-5, 15-11	W	Н

OPPONENT	RECORD LAST W	/IN/LO	SS
SE MISSOURI ST.	1-0	2003	/-
08/30/03	30-23, 30-17, 30-19	W	Ν
		(
SW MISSOURI ST.		988/19	
10/01/81 09/17/88	15-8, 13-15, 15-17, 8-15 15-2, 15-6, 15-8	L W	A H
09/1//66	13-2, 13-0, 13-0	vv	"
STANFORD		017/20	
12/10/92	13-15, 6-15, 13-15	L	Ν
08/23/97	15-8, 15-13, 15-9	W	Α
09/06/97	14-16, 15-6, 15-12, 15-7	W	N
12/20/97	10-15, 6-15, 15-2, 17-15, 9-15	L	N
12/18/99	15-2, 15-10, 15-7	W	N
09/04/01	30-28, 26-30, 16-30, 23-30		Н
09/10/04	31-29, 23-30, 30-25, 26-30, 15-12		A
08/26/05	24-30, 24-30, 30-28, 30-23, 10-15		N
09/15/07	23-30, 30-23, 30-27, 28-30, 9-15		N
12/15/07	30-25, 30-26, 23-30, 19-30, 15-8	W	N
12/20/08 09/11/10	25-20, 26-24, 25-23 26-28, 12-25, 18-25		N
09/09/11	25-23, 19-25, 25-27, 18-25	L L	N A
08/31/12	25-13, 25-27, 25-23, 23-25, 15-13	W	Н
12/14/13	22-25, 25-22, 28-26, 18-25, 15-11	W	N
09/05/14	25-18, 23-25, 22-25, 25-16, 10-15	L	A
12/18/14	25-16, 23-25, 25-22, 25-21	W	N
09/05/15		W	
09/04/16	25-21, 25-22, 25-18 24-26, 18-25, 22-25	L	H N
09/1/17	26-24,25-17,18-25,25-19	W	N
09/9/17	24-26,25-22,23-25,25-17,15-11		
9/7/18	23-25, 20-25, 20-25	L L	N A
12/8/18	25-18, 23-25, 20-25, 16-25	L	A
09/13/19	29-27, 25-23, 25-23, 25-21	L	Н
12/14/19	22-25, 15-25, 17-25	L	A
12/14/13	22 23, 13 23, 17 23	_	
STONY BROOK	1-0	2015	<u>/-</u>
08/29/15	25-13, 25-13, 25-20	W	Н
SYDACHSE	9-0	2010	/_
11/18/77	15-11, 14-16, 15-13	2018 W	N
10/09/82	15-11, 15-5, 15-5	W	N
11/15/86	15-4, 15-8, 15-2	W	Н
11/14/87	15-8, 15-5, 15-4	W	н
11/05/88	15-2, 15-8, 15-4	W	н
09/12/92	15-6, 15-7, 15-2	W	Н
08/31/13	25-16, 25-15, 25-17	W	Н
09/10/16	25-11, 25-10, 25-12	W	A
12/1/18	25-13, 25-20, 25-16	W	Н
12/1/10	23 13, 23 23, 23 10	••	
TCU	1-0	2014	
8/29/14	25-10, 25-17, 25-17	W	Н
TEMPLE	16-4 20	018/200	02
10/12/77	8-15, 7-15	L	Ν
10/28/78	15-12, 14-16, 10-15	L	Ν
11/18/78	11-15, 10-15	L	Ν
09/29/79	12-15, 15-8, 15-10	W	N
10/23/81	16-14, 15-5	W	N
11/04/83 11/19/83	15-5, 15-5 15-8, 15-7, 15-5	W	N N
10/13/84	15-7, 15-13, 15-8	W	Н
11/01/85	15-1, 15-3, 15-6	W	A
10/31/86	15-10, 14-16, 15-3, 15-1	W	Н
10/30/87	15-11, 15-2, 15-8	W	Α
09/30/88	15-1, 15-4, 15-4	W	Α
11/05/88	15-3, 15-2, 15-3	W	Н
10/28/89	15-4, 15-0, 15-11	W	Н
10/20/90	15-1, 15-6, 15-2	W	A
09/27/92	15-2, 15-3, 15-4 24-30, 26-30, 30-26, 23-30	W	Н
12/07/02 09/18/09	25-13, 25-9, 25-15	W	H A
09/19/09	25-16, 25-13, 25-12	W	Н
08/31/18	25-19, 25-22-25-22	W	Н

OPPONENT	RECORD LAST W	/IN/LOSS	<u>s</u>
TENNESSEE	5-4 19	989/2005	5
09/25/82	15-13, 10-15, 11-15, 12-15	L N	1
10/07/83	15-12, 10-15, 5-15, 15-13, 8-15	L N	1
09/22/84	15-7, 15-3, 10-15, 15-5	W N	1
11/25/84	9-15, 15-6, 8-15, 12-15	L N	1
11/30/85	15-6, 15-3, 15-7	W N	1
11/29/86	15-11, 15-3, 15-9	W F	Н
10/21/88	15-7, 9-15, 15-7, 18-16	W A	4
11/11/89	15-5, 15-10, 16-14	W F	Н
12/09/05	27-30, 30-14, 27-30, 31-33	L F	+
UT MARTIN	1-0	2017/	-
08/25/17	25-13, 25-13, 25-8	W N	1
TENNESSEE STATE	1-0	2006/-	_
09/15/06	30-16, 30-19, 30-12	W F	
TEXAS	11-8 2	012/2013	z
10/01/82	15-13, 15-12, 7-15, 12-15, O-15	L N	
11/25/82	15-8, 2-15, 3-15, 11-15	L	
10/07/83	5-15, 6-15, 7-15	L	
	4-15, 3-15, 5-15	L	
11/24/84	9-15. 12-15. 7-15	L	
12/01/85	9-15, 12-15, 7-15 6-15, 15-6, 6-15, 16-14, 9-15	L	
09/16/89	,,,		
11/24/90 09/20/97	15-11, 15-10, 15-2		
	15-3, 15-7, 7-15, 15-4		
09/17/99	9-15, 15-7, 15-1, 15-13	W F	
09/18/99	15-6, 12-15, 15-10, 15-11	W F	
09/02/00	15-13, 15-3, 15-10	W A	
09/08/06		W A	
08/24/07	30-23, 32-34, 30-22, 30-24		
08/25/07	19-30, 30-13, 30-21, 30-24		
12/19/09	22-25, 20-25, 25-23, 25-21, 15-13	W N	
12/16/10	25-13, 25-13, 25-22	W N	
09/10/11	23-25, 20-25, 25-19, 25-14, 10-15	L N	
09/01/12	25-22, 25-21, 25-22	W F	
09/07/13	27-25, 17-25, 25-13, 21-25, 10-15	L A	4
TEXAS A&M	5-0	2018/-	
10/08/83	15-13, 15-12, 15-13	W N	1
11/27/87	15-5, 15-4, 15-12	W N	1
09/21/90	15-4, 15-8, 15-8	W N	1
09/2/17	24-26, 25-19, 25-23, 24-26, 15-12	W A	4
9/1/18	25-14, 25-15, 25-22	W F	Η
TEXAS-ARLINGTON	3-4 1	990/1989	9
10/02/81	10-15, 15-10, 10-15	L N	1
11/12/82	15-11, 5-15, 15-8, 12-15, 15-10	W F	Н
09/24/83	15-3, 15-11, 15-10	W 1	1
09/10/88	7-15, 9-15, 13-15	L N	1
11/24/89	15-12, 18-16, 10-15, 12-15, 13-15	L A	4
11/25/89	12-15, 15-13, 4-15, 15-12, 13-15	L A	١.
11/10/90	15-6, 15-1, 15-7	W F	Η
TOLEDO	3-0	1999/-	_
09/10/83	15-2, 15-2, 15-4		= -
09/07/85	15-2, 15-4, 15-8	W	
09/11/99	15-3, 15-2, 15-4	W F	
TOWSON	2-0	2019/-	_
10/17/80	15-0, 15-6	W N	
12/07/19	22-25, 25-16, 25-17, 25-20	W F	
TRENTON STATE	0-0-1	-/-	=
09/24/76	7-15, 15-7	T 1	٧
UCLA	6-7	2014/201	1
12/09/83	1-15, 14-16, 11-15	L N	1
09/15/89	15-6, 7-15, 5-15, 12-15	L N	٧
09/09/93	15-11, 12-15, 7-15, 8-15	L N	٧
09/09/94	10-15, 15-12, 15-12, 15-13	W N	١
12/15/94	15-3, 4-15, 9-15, 15-5, 11-15	L N	١
09/11/98	15-3, 15-7, 15-9	W N	٧
12/10/99		W H	Н
	15-11, 15-9, 15-5	VV F	
09/25/00	15-11, 15-9, 15-5 15-8, 12-15, 2-15, 15-13, 12-15	L N	١
09/25/00 12/01/01			
	15-8, 12-15, 2-15, 15-13, 12-15	L N	Н
12/01/01	15-8, 12-15, 2-15, 15-13, 12-15 11-30, 28-30, 18-30	L N	1

OPPONENT	RECORD LAST W	/IN/LO	oss
UCLA CONTINUED			
09/06/14	25-19, 27-25, 25-17	W	Ν
12/12/14	28-26, 25-16, 25-19	W	Ν
UTAH	3-0	201	3/ _
09/21/83	8-15, 15-11, 10-15, 15-8, 15-11	W	Э /-
09/21/83	15-9, 16-14	W	N
12/07/13	25-14, 25-15, 25-11	w	Н
UTAH STATE 09/27/84	1-0 15-7, 15-9, 2-15, 15-13	<u>198</u> W	<u>4/-</u> A
VILLANOVA	15-0	201	
09/06/85	15-3, 15-7, 15-5 15-7, 15-5, 15-11	W	H A
09/07/86 11/16/86	15-4, 15-4, 15-0	W	Н
09/19/87	15-4, 15-4, 15-3	W	Н
09/23/88	15-2, 15-4, 15-5	W	Н
09/02/89	15-2, 15-5, 15-5	W	Н
09/01/90	15-2, 15-5, 15-2	W	Н
09/19/92	15-5, 15-1, 15-2	W	Н
09/12/00	15-11, 15-4, 15-10	W	Α
08/31/01	30-24, 30-25, 30-13	W	Н
09/13/02	30-10, 30-27, 30-20	W	Н
09/06/08	25-20, 25-12, 25-16	W	Н
08/28/10	25-19, 25-11, 25-10	W	N
09/12/14	25-19, 25-12, 25-15	W	Α
09/29/15	25-20, 25-23, 25-21	W	Н
VIRGINIA	4-0	199	
10/22/82	15-10, 15-0	W	N
09/19/86	15-9, 15-6, 15-6	W	Н
09/18/87 09/15/90	15-10, 16-14, 15-9 15-5, 15-3, 15-5	W	H H
03/13/30	15 5, 15 5, 15 5	**	
vcu	4-1 1	977/2	010
10/29/77	12-15, 8-15	L	N
10/06/78	15-8, 16-14	W	Ν
11/01/86	15-4, 15-7, 15-7	W	Н
09/08/07	30-15, 30-13, 30-14	W	Н
09/04/10	25-13, 25-12, 25-12	W	Н
VIRGINIA TECH	10	201	۰,
12/04/10	25-22, 25-22, 25-13	201 W	<u>∪,-</u> H
, , , ,	, , , , , ,		
WAKE FOREST	1-0	197	8/-
10/27/78	15-5, 15-8	W	Ν
WASHINGTON		018/20	
09/05/92 09/02/95	8-15, 11-15, 13-15 15-9, 15-9, 15-9	L W	
12/09/06	27-30, 24-30, 30-28, 26-30		H A
12/19/13	25-14, 25-13, 25-16	W	N
12/7/19	26-24, 25-21, 25-21	W	N
WASH. COLLEGE	1-0	197	8/-
09/23/78	15-7, 15-10	W	Ν
WASHINGTON ST.	2-0	200	
09/14/96	15-6, 15-8, 15-11 15-6, 15-7, 9-15, 15-3	W	N
12/02/00	15-6, 15-7, 9-15, 15-3	VV	Н
WEST CHESTER	2-0	197	9/-
10/07/77	8-15, 15-7, 15-4	W	N
10/05/79	15-0, 15-4	W	Ν
WEST VIRGINIA	29-0		17/-
09/24/76	15-7, 15-12	W	N
09/21/79	15-9, 12-15, 15-10	W	N
10/10/80	15-12, 15-5 15-10, 15-6	W	H N
09/12/81 11/19/83	15-10, 15-6 15-6, 15-6, 15-6	W	N
10/12/84	15-9, 15-5, 15-2	W	Н
11/17/84	15-2, 15-5, 15-5	W	N
10/19/85	15-6, 15-3, 15-6	W	Α
10/17/86	15-9, 15-6, 15-1	W	Н
10/16/87	6-15, 15-10, 12-15, 15-12, 15-3		Α
11/22/87	15-11, 15-5, 15-6	W	Ν

6-15, 15-10, 15-5, 15-5

10/28/88

- ADDONENT	DECORD LAST		000
OPPONENT WEST VIRGINIA CON	RECORD LAST	WIN/L	<u>OSS</u>
11/19/88	15-9, 15-10, 15-5	W	Н
10/20/89	15-1, 15-4, 15-6	W	Н
11/18/89	15-0, 15-3, 15-2	W	N
10/12/90	15-1, 15-4, 15-3	W	Α
11/16/90	15-5, 15-0, 15-13	W	N
09/14/91	15-8, 15-8, 15-6	W	Н
09/19/92	15-3, 15-2, 15-6	W	Н
09/04/93	15-17, 15-12, 13-15, 11-15, 15-3	W	Н
09/02/95	15-1, 15-7, 15-1	W	Н
09/12/97	15-0, 15-2, 15-2	W	Н
09/08/98	15-1, 15-10, 15-4	W	Α
09/06/99	15-4, 15-2, 15-4	W	Н
09/15/00	15-3, 15-8, 15-3	W	Н
09/18/04	30-18, 30-20, 30-18	W	Н
09/02/06	30-11, 30-14, 30-14	W	Н
08/26/16	25-13, 25-13, 25-17	W	Н
09/26/17	25-16, 25-15, 25-5	W	Α
WESTERN KENTUCKY			12/- N
08/25/12	25-10, 25-22, 25-22	vv	IN
WESTERN MICHIGAN	7-3	2008/1	987
09/20/80	15-9, 15-7	W	N
09/20/80	8-15, 15-13, 11-15	L	Ν
11/07/84	15-13, 15-10, 15-12	W	Α
11/28/86	15-10, 14-16, 7-15, 5-15	L	Н
09/26/87	2-15, 15-12, 14-16, 13-15	L	Ν
09/23/89	15-13, 15-11, 15-12	W	Н
09/29/90	15-4, 15-8, 15-9	W	Α
09/21/91	6-15, 15-6, 13-15, 15-4, 15-3	W	Н
09/01/05	30-19, 30-26, 30-22	W	Ν
12/12/08	25-17, 25-12, 25-19	W	Н
WICHITA STATE			19/-
08/31/19	25-14, 25-14, 25-7	W	Н
WILLIAM & MARY	11-1	2014/1	976
10/23/76	15-9, 6-15, 4-15	L	N
10/21/77	17-15, 13-15, 15-10	W	Ν
10/22/77	9-15, 15-11, 15-10	W	Ν
10/29/77	15-6, 15-3	W	Ν
10/17/80	15-5, 15-8	W	Ν
10/16/81	15-2, 15-4	W	Ν
09/20/86	15-6, 15-5, 15-1	W	Н
10/07/89	15-3, 15-3, 15-11	W	Ν
11/10/90	15-1, 15-2, 15-5	W	Н
09/21/96	15-6, 15-6, 15-3	W	Н
09/05/98	15-2, 15-4, 15-7	W	Н
08/30/14	25-13, 25-12, 25-9	W	Н
WISCONSIN	49-10	2017/2	
09/20/86	15-2, 11-15, 15-3, 15-11	W	Н
12/07/90	15-6, 15-6, 15-3	W	N
10/26/91	8-15, 11-15, 15-10, 15-7, 15-11	W	Н
11/22/91	15-12, 15-5, 9-15, 16-14	W	A
10/17/92	15-4, 15-4, 15-5	W	A
11/13/92	15-8, 15-11, 15-6	W	Н
10/02/93	8-15, 15-3, 15-2, 16-14	W	Α
10/29/93	15-9, 15-8, 15-4	W	Н
10/14/94	15-11, 15-13, 15-7	W	Α
11/12/94	15-4, 15-6, 15-5	W	H
09/30/95	15-11, 15-6, 16-14	W	Н
10/27/95	21-8, 21-9, 15-11	W	A
09/28/96	15-13, 17-15, 15-9	W	A
11/29/96	15-9, 15-11, 7-15, 15-8	W	Н
12/13/96	15-11, 15-5, 15-5	W	N
10/04/97	15-11, 15-9, 15-11	W	Н
10/31/97	11-15, 7-15, 15-6, 5-15	L	A
10/10/98	13-15, 15-9, 15-4, 15-3	W	Н
11/06/98	15-5, 15-12, 15-10	W	A
10/16/99	13-15, 15-9, 15-4, 15-4	W	Α
11/26/99	16-14, 10-15, 15-5, 15-9	W	Н
09/22/00	9-15, 9-15, 6-15	L	Α
11/11/00	15-7, 11-15, 5-15, 15-5, 15-12		Н
10/05/01	23-30, 19-30, 31-30	L	A
10/27/01	20-30, 28-30, 30-23, 30-26, 15-9	W	Н

OPPONENT	RECORD LAST W	/IN/LO	oss
WISCONSIN CONTINU			
10/26/02	30-23, 30-32, 30-21, 28-30, 10-15	L	Н
11/22/02	30-27, 30-24, 30-27	W	Α
10/24/03	26-30, 28-30, 30-24, 30-21, 14-16	L	Α
11/22/03	30-24, 30-23, 30-21	W	Н
09/26/04	30-19, 30-26, 30-28	W	Α
11/12/04	23-30, 32-30, 30-25, 30-28	W	Н
10/08/05	30-21, 30-25, 30-22	W	Α
10/28/05	27-30, 30-16, 30-22, 30-21	W	Н
10/07/06	30-24, 30-22, 30-27	W	Н
10/27/06	22-30, 28-30, 25-30	L	Α
10/21/07	30-18, 24-30, 24-30, 30-27, 15-13	W	Α
11/16/07	30-28, 30-22, 24-30, 30-25		Н
10/24/08	25-20, 25-16, 25-21	w	Α
11/22/08	25-21, 25-13, 25-17	w	Н
10/03/09	25-18, 25-20, 25-16	w	Н
11/06/09	25-15, 25-13, 25-21	W	Α
09/26/10	25-15, 25-17, 25-21	W	A
11/12/10	25-19, 25-16, 25-12	W	Н
09/30/11	25-18, 25-20, 25-22	W	Н
11/06/11	24-26, 19-25, 34-32, 25-14, 12-15	L	А
09/28/12	25-19, 25-21, 25-7	W	A
		W	Н
11/04/12	25-20, 25-15, 25-22	W	
10/12/13	25-22, 25-17, 25-21		Н
11/15/13	25-23, 27-25, 25-16	W	A
12/21/13	25-19, 26-24, 20-25, 25-23	W	N
09/24/14	25-17, 25-21, 25-22	W	A
12/13/14	22-25, 25-16, 25-22, 25-19	W	N
09/23/15	25-21, 25-16, 25-20	W	Н
10/28/16	16-25, 18-25, 25-18, 21-25	L	A
10/25/17	25-19, 25-22, 23-25, 25-16	W	Н
11/24/17	18-25, 25-16, 25-20, 25-20	W	Α
11/24/18	20-25, 25-22, 23-25, 25-19, 19-21	L	Н
10/02/19	25-23, 23-25, 13-25, 13-25		A
11/29/19	19-25, 15-25, 25-12, 25-22, 15-11	W	Н
WYOMING	3-0	198	6/-
10/02/81	15-10, 15-8	W	Ν
09/23/83	15-5, 15-8	W	Ν
12/04/86	13-15, 15-2, 15-7, 15-4	W	Н
YALE	10-0	20	17/-
09/22/78	16-14, 15-13	W	Ν
09/23/78	15-3, 15-7, 15-7	W	Ν
09/22/02	30-15, 30-17, 30-13	W	Ν
09/18/04	30-16, 30-14, 30-11	W	Н
09/14/07	30-14, 30-14, 30-20	W	Α
09/19/08	25-7, 25-13, 25-16	W	Н
12/06/08	25-18, 25-11, 25-12	W	Н
09/21/13	25-16, 25-17, 25-6	W	Н
09/13/14	25-14,, 25-15, 25-15	W	Ν
09/15/17	25-9, 25-21, 25-11	W	Н
YOUNGSTOWN STATE		200	
09/05/98	15-5, 15-6, 15-0	W	Н
10/09/01	30-23, 30-17, 30-20	W	Н

19	976	6-1	1-3
		: 1-2 Away: 2-2 Neutral: 3-7-3 :: Tom Tait	
-	24	vs. Kean College ¹ 7-15, 15-12	Т
-		•	
	24	vs. West Virginia ¹	W
_	24	vs. Trenton State ¹	Т
S	25	at Franklin & Marshall ¹ 15-9, 15-8	W
S	25	vs. Salisbury State ¹ 2-15, 15-12	Т
S	25	vs. Salisbury State ¹ 15-12, 18-16	W
0	9	Bucknell15-6, 11-15, 7-15, 15-3, 15-0	W
0	22	vs. East Stroudsburg ² 7-15, 8-15	L
0	22	vs. Immaculata ²	L
0	22	vs. Maryland ² 15-17, 7-15	L
0	23	vs. Georgetown ² 13-15, 16-14, 14-16	L
0	23	vs. Bridgeport ² 15-10, 15-3	W
0	23	vs. William & Mary ² 15-9, 6-15, 4-15	L
0	30	at Slippery Rock7-15, 11-15	L
0	30	vs. Edinboro ³ 6-15, 13-15	L
Ν	6	at Robert Morris15-6, 15-3	W
Ν	9	at Duquesne14-16, 15-12, 8-15	L
Ν	9	vs. IUP ⁴ 8-15, 6-15	L
Ν	13	East Stroudsburg5-15, 14-16	L
Ν	13	Edinboro15, 8-15	L

- 1 Franklin & Marshall Invitational (Lancaster, Pa.)
- 2 Delaware Invitational (Newark, Del.) 3 at Slippery Rock (Slippery Rock, Pa.)
- 4 at Duquesne (Pittsburgh, Pa.)

1977	25-18
Home: 7-3 Away: 2-1 Neutral: 16-14	
Coach: Tom Tait	
Postseason: EAIAW Championship participant	

Postseason: EAIAW Championship participant			
s	22	G. Washington 15-13, 15-13, 9-19, 2-15, 12-15	L
S	22	Bucknell15-5, 15-10, 15-1	W
S	30	vs. Maryland ¹ 3-15, 11-15	Ľ
S	30	vs. Cleveland State ¹ 8-15, 13-15, 8-15	Ĺ
S	30	vs. Buffalo ¹	W
0	1	vs. Salisbury ¹ 15-11, 15-7	W
0	1	vs. Slippery Rock ¹ 15-3, 15-4	W
0	1	vs. Pennsylvania ¹ 15-6, 8-15, 15-9	W
0	7	vs. Princeton ² 15-3, 2-15, 14-16	L
0	7	vs. East Stroudsburg ² 11-15, 14-16	L
0	7	vs. West Chester ²	W
0	8	vs. Brooklyn ² won by default	W
0	8	vs. Rutgers ²	W
0	8	vs. Princeton ² 12-15, 15-,3 15-8	W
0	12	at East Stroudsburg12-15, 15-3, 10-15	L
0	12	vs. Temple ³ 8-15, 7-15	L
0	15	Robert Morris15-5, 15-5, 15-1	W
0		vs. Maryland ⁴	
0	21	vs. William & Mary ⁴	W
-	21		
0	21	vs. Connecticut ⁴ 15-12, 3-15, 10-15	L
	22	vs. American ⁴ 15-6, 15-8	W
	22	vs. Princeton ⁴	L
	22	vs. William & Mary ⁴	W
	28	vs. East Stroudsburg ⁵ 7-15, 15-11, 16-14	W
	28	vs. James Madison ⁵ 12-15, 15-4, 15-11	W
	28	at Salisbury ⁵ 15-11, 15-7	W
	28	vs. Cortland ⁵	L
	29	vs. UNC-Greensboro ⁵ 15-12, 6-15, 10-15	L
	29	vs. Pittsburgh ⁵	L
_	29	vs. VCU ⁵ 12-15, 8-15	L
	29	vs. William & Mary ⁵ 15-6, 15-3	W
Ν	1	at Bucknell16-14, 15-6	W
Ν	1	Mansfield15-12, 17-15	W
Ν	5	Penn	W
Ν	8	Pittsburgh10-15, 6-15, 10-15	L
Ν	11	IUP15-5, 15-8	W
Ν	11	Duquesne12-15, 15-3, 15-3	W
Ν	12	East Stroudsburg6-15, 10-15	L
Ν	12	Slippery Rock15-8, 15-6	W
		V CHAMPIONSHIP	
N	18	vs. Syracuse ⁶	W
N	18	vs. Edinboro ⁶	L
Ν	19	vs. Cortland ⁶	L

- 1 Pittsburgh Invitational (Pittsburgh, Pa.)
- 2 Temple Invitational (Philadelphia, Pa.)
- 3 at East Stroudsburg (East Stroudsburg, Pa.)
- 4 Delaware Invitational (Newark, Del.)

N 19 vs. Brockport6.....

- 5 Salisbury Invitational (Salisbury, Md.)
- 6 at SUNY Oswego (Oswego County, N.Y.)



Russ Rose took over the helm of the Nittany Lion program in 1979 and led his first squad to a 32-9 record.

20-14-1

1978 Home: 4-0 Away: 3-4 Neutral: 13-10-1 Coach: Tom Tait

Postseason: EAIAW Championship participant

Posts	eason: EAIAW Championship participant	
S 22	at George Washington ¹ 3-15, 15-8, 15-9	W
S 22	vs. Yale ¹ 16-14, 15-13	W
S 23	vs. Washington College ¹ 15-7, 15-10	W
S 23	vs. Yale ¹ 15-3, 15-7, 15-7	W
S 29	vs. Maryland ² 4-15, 15-4	Т
S 29	vs. Kean College ² 15-2, 15-4	W
S 30	vs. Georgetown ² 12-15, 10-15	L
S 30	vs. Cortland ² 12-15, 15-4, 10-15	L
0 3	at East Stroudsburg11-15, 15-6, 15-8	W
0 3	vs. Rutgers ³ 8-15, 14-16	L
0 6	vs. Oneonta ⁴ 15-7, 15-11	W
0 6	vs. Maryland ⁴ 7-15, 9-15	L
0 6	vs. VCU ⁴ 15-8, 16-14	W
0 7	vs. Rutgers ⁴ 11-15, 6-15	L
0 7	vs. Edinboro ⁴ 15-5, 15-3	W
0 7	at Pittsburgh ⁴ 6-15, 8-15	L
O 11	Clarion15-9, 15-6, 15-6	W
O 27	vs. Navy ⁵ 15-11, 15-10	W
O 27	at Maryland ⁵ 10-15, 8-15	L
O 27	vs. Wake Forest ⁵ 15-5, 15-8	W
O 28	vs. N.C. State ⁵ 15-4, 6-15, 15-6	W
O 28	vs. Temple ⁵ 15-12, 14-16, 10-15	L
O 28	vs. Georgetown ⁵ 9-15, 12-15	L
N 1	Bucknell15-2, 15-6	W
N 1	Mansfield15-8, 15-13	W
N 4	at Edinboro 15-8, 10-15, 15-8, 4-15, 11-15	L
M 8	IUP15-5, 15-5, 15-0	W
N 10	at Pittsburgh12-15, 5-15	L
N 10	vs. Maryland ⁶ 15-13, 16-14	W
EAIA	W CHAMPIONSHIP	
N 16	at IUP15-10, 15-4	W
N 16	vs. Pittsburgh ⁷ 12-15, 7-15	L
N 17	vs. Southern Connecticut ⁷ 15-7, 15-10	W
N 17	vs. Maryland ⁷ 15-13, 16-14	W
N 18	vs. Rutgers ⁷ 13-15, 9-15	L

1 - George Washington Invitational (Washington, D.C.) 2 - Temple Invitational (Philadelphia, Pa.)

.11-15, 10-15

- 3 at East Stroudsburg (East Stroudsburg, Pa.)
- 4 Pittsburgh Invitational (Pittsburgh, Pa.)
- 5 Maryland Invitational (College Park, Md.) 6 at Pittsburgh (Pittsburgh, Pa.)

...6-15. 13-15

N 18 vs. Temple7...

1979	
Home: 2-1 Away: 6-4 Neutral: 24-4	

32-9

Coach: Russ Rose

Б.		TAIANA/ Chamanianahin mantiainant	
		eason: EAIAW Championship participant	٠.
S	21	vs. Navy¹	٧
S	21	vs. West Virginia ¹ 15-9, 12-15, 15-10	٧
S	21	vs. Colgate ¹	٧
S	22	vs. New York Tech¹15-4, 15-1	٧
S	22	vs. Navy¹15-13, 13-15, 9-15	- 1
S	25	IUP15-4, 15-7, 15-8	٧
S	28	vs. Buffalo ² 15-3, 15-13	٧
S	28	vs. Howard ² 15-5, 15-4	٧
S	28	at Pittsburgh ² 4-15, 7-15	-
S	28	vs. Rhode Island ² 15-4, 15-9	٧
S	29	vs. Temple ² 12-15, 15-8, 15-10	٧
S	29	at Pittsburgh ² 15-12, 2-15, 8-15	- 1
S	29	vs. Georgetown ² 17-15	٧
0	2	vs. East Stroudsburg ³ 15-2, 11-15, 15-2, 15-12	٧
0	2	at Rutgers15-11, 13-15, 12-15, 8-15	-
0	5	vs. West Chester ⁴ 15-0, 15-4	٧
0	5	vs. George Washington ⁴ 15-5, 15-7	٧
0	6	vs. Cortland ⁴ 15-2, 15-6	٧
0	6	vs. Georgetown ⁴ 6-15, 7-15	- 1
0	16	Pittsburgh15-12, 11-15, 9-15, 14-16	
0	19	vs. Pennsylvania ⁵ 15-4, 15-4	٧
0	19	vs. Georgetown ⁵ 9-15, 15-7, 15-7	٧
0	19	vs. Navy ⁵ 15-3, 15-7	٧
0	20	vs. James Madison ⁵ 15-3, 15-8	٧
0	20	at Delaware ⁵ 15-3, 15-12	٧
0	20	vs. Georgetown ⁵ 15-13, 15-1	٧
	26	vs. American ⁶ 15-5, 15-8	٧
0	26	vs. Navy ⁶ 15-11, 15-10	٧
0	26	vs. Rutgers ⁶ 16-14, 15-5	٧
0	27	vs. Princeton ⁶ 15-7, 15-8	٧
0	27	at Maryland ⁶ 15-11, 11-15, 11-15	
0	30	at Bucknell15-5, 15-4, 15-0	٧
Ν	3	Grove City ⁷ 15-12, 15-12	٧
Ν	3	at Clarion15-13, 15-4	٧
Ν	6	at IUP15-11, 15-2, 15-4	٧
Ν	12	at Pittsburgh15-6, 15-5, 15-4	٧
E	۱A۷	V CHAMPIONSHIP	
Ν	16	vs. Georgetown ⁸ 15-6, 8-15, 15-3	٧

N 18 vs. Rutgers8...... ... 15-12, 13-15, 14-16

.....15-4. 16-14

W

L

...12-15, 15-4, 15-11

..13-15. 15-13. 12-15

- 1 George Washington Invitational (Washington, D.C.) 2 - Pittsburgh Invitational (Pittsburgh, Pa.)
- 3 at Rutgers (Piscataway, N.J.) 4 Temple Invitational (Philadelphia, Pa.)
- 5 Delaware Invitational (Newark, Del.)
- 6 Maryland Invitational (College Park, Md.) 7 - at Clarion (Clarion, Pa.)

N 16 vs. Rhode Island8.....

vs. Georgetown8.....

N 17 at Pittsburgh8...

N 17

8 - at Pittsburgh (Pittsburgh, Pa.)

1980 34-11 Home: 18-2 Away: 2-2 Neutral: 14-7 Coach: Russ Rose Postseason: EAIAW champion, AIAW participant. S 20 vs. Western Michigan¹15-9, 15-7 20 at Pittsburgh¹......11-15, 15-11, 10-15 vs. Western Michigan¹8-15, 15-13, 11-15 30 0 3 0 0 0 0 0 4 0 \circ 9 Rhode Island³15-2, 10-15, 15-4 W 0 9 West Virginia³.....15-12, 15-5 0 10 0 10 0 10 vs. George Washington⁴......15-7, 15-11 W 0 17 0 17 0 17 vs. Southern Connecticut⁴......15-5, 15-8 at Georgetown.....15-1, 15-12, 6-15, 15-12 O 24 vs. Navy⁵......15-5, 15-6 vs. East Carolina⁵ 15-4, 15-12 O 24 vs. Georgetown⁵......15-6, 13-15, 15-8 vs. Rhode Island⁵..... 15-13. 15-9 vs. Pittsburgh⁵......15-13, 11-15, 12-15 at Pittsburgh......11-15, 11-15, 16-14, 16-14, 10-15 Pittsburgh......14-16, 15-12, 9-15, 15-11, 15-9 W vs. G. Washington⁶ ..10-15, 13-15, 15-5, 15-7, 11-15 at Georgetown⁶ 15-13, 15-3, 15-7 vs. Maryland⁶ 15-5, 15-8, 15-12 N 8 N 20 Princeton⁷......15-2, 16-14 W Georgetown⁷......11-15, 15-1, 15-7 N 20 Georgetown⁷......15-8, 10-15, 15-5, 15-6 Rutgers⁷......15-11, 15-10, 14-16, 15-5 N 21 N 21 D 11 vs. USC⁸ 5-15, 1-15 D 12 vs. San Diego State⁸......5-15, 11-15

1 - Pittsburgh Invitational (Pittsburgh, Pa.)

2 - Penn State Classic (University Park, Pa.)

3 - Penn State Invitational (University Park, Pa.)

4 - Delaware Invitational (Newark, Del.)

5 - Maryland Invitational (College Park, Md.)

6 - Georgetown Classic (Washington, D.C.)

at Penn State (University Park, Pa.) 8 - at Santa Barbara, Calif.

1981 Home: 8-0 Away: 5-2 Neutral: 31-3

Coach: Russ Rose

Postseason: NCAA Regonal S 11 at Pittsburgh......16-14, 15-8, 15-2 W S 12 vs. Edinboro¹......15-1, 15-3 S 12 vs. Eastern Kentucky¹......15-11, 15-6 S 12 vs. Loyola¹......15-8, 15-8 S 12 vs. West Virginia¹......15-10, 15-6 S 12 vs. Ohio State¹......15-4, 15-9 W at Missouri State......15-8, 13-15, 15-17, 8-15 vs. Nebraska³.......15-2, 15-8 vs. Texas-Arlington³......10-15, 15-10, 10-15 15-2 15-8 W O 9 vs. Hofstra⁴......15-4, 15-9 O 9 vs. Delaware⁴.....15-6, 15-7 vs. Queens⁴......15-3, 15-5 W O 10 vs. Maryland⁴......15-1, 15-6 O 10 vs. Rutgers⁴......15-1, 15-8 O 16 vs. Rhode Island⁵......15-1, 15-6 O 16 vs. UMBC⁵15-1, 15-4 O 16 vs. William & Mary⁵......15-2, 15-4 vs. Princeton⁵......15-2, 15-4 O 17 vs. George Washington⁵......15-2, 15-8 O 17 vs. North Carolina5.....15-11, 15-6 O 23 vs. Fairleigh Dickinson⁶......15-4, 15-4 O 23 vs. South Carolina⁶......15-7, 15-8 O 23 vs. Temple⁶16-14, 15-5 O 23 vs. East Carolina⁶15-5, 15-12 O 24 vs. Providence⁶15-8, 15-3 O 24 vs. George Washington⁶......15-6, 15-2 O 24 vs. Georgetown⁶......15-8, 15-1 O 30 Rutgers⁷.....15-10, 15-6, 15-10 W W O 31 Pittsburgh⁷.......15-6, 13-15, 15-4, 15-13
O 31 Illinois⁷......15-7, 15-1, 15-7 W W W W W 15-8 15-3 N 27 at Northwestern15-8, 15-12, 12-15, 15-10 N 29 at Northwestern3-15, 4-15, 8-15 NCAA SUB-REGIONAL D 6 Cincinnati⁹......15-8, 15-6, 15-2 W

NCAA REGIONAL

1 - Pittsburgh Invitational (Pittsburgh, Pa.) 2 - Penn State Invitational (University Park, Pa.)

3 - Missouri State Autumn Classic (Springfield, Mo.)

4 - Princeton International Tournament (Princeton, N.J.)

5 - Delaware Invitational (Newark, Del.)

6 - Maryland Tournament (College Park, Md.)

8 - Buckeye Invitational (Columbus, Ohio)

9 - at Penn State (University Park, Pa.)

10 - at Northwestern (Evanston, III.)

7 - Penn State Classic (University Paark, Pa.

26-15 1982

Home: 9-2 Away: 4-5 Neutral: 13-8

Coach: Russ Rose

44-5

Postseason: NCAA Sub-Regional

Final Ranking: NR

Hi	ghe	st Ranking: 15	
S	18	Kent State15-5, 15-0, 15-4	W
S	24	at Pittsburgh ¹ 15-11, 12-15, 9-15, 13-15	L
S	25	vs. Ohio State ¹ 15-8, 15-8, 15-12	W
S	25	vs. Tennessee ¹ 15-13, 10-15, 11-15, 12-15	L
S	30	at Lamar15-11, 15-12, 15-6	W
0	1	vs. 12 Northwestern ² 15-6, 15-12, 12-15, 10-15, 12-15	L
0	1	vs. 9 Texas ² 15-13, 15-12, 7-15, 12-15, 0-15	L
0	2	vs. 5 San Diego State ² 11-15, 4-15, 6-15	L
0	2	at Houston ² 15-8, 17-15, 2-15, 12-15, 14-16	L
0	9	vs. Syracuse ³ 15-11, 15-5, 15-5	W
0	9	vs. Louisville ³ 15-11, 15-11, 15-9	W
0	9	at Pittsburgh ³ 15-10, 14-16, 13-15, 15-9, 9-15	L
0	15	at 12 Purdue8-15, 4-15, 12-15	L
0	16	vs. Kentucky ⁴ 10-15, 17-15, 15-10, 10-15, 15-3	W
0	16	vs. 13 Northwestern ⁴ 6-15, 15-11, 4-15, 9-15	L
0	22	vs. Virginia ⁵ 15-10, 15-0	W
0	22	vs. Providence ⁵ 15-2, 15-5	W
0	23	vs. Princeton ⁵ 9-15, 15-9, 15-11	W
0	23	vs. Clemson ⁵ 15-8, 15-5	W
0	23	vs. Rhode Island ⁵ 15-4, 15-4	W
0	23	vs. Rutgers ⁵ 7-15, 15-9, 15-13	W
0	29	Illinois-Chicago Circle ⁶ 15-13, 15-9, 15-8	W
0	30	James Madison ⁶ 15-0, 15-3, 15-7	W
0	30	Fairleigh Dickinson ⁶ 15-1, 15-4, 15-4	W
0	30	Edinboro ⁶ 15-1, 15-3, 15-2	W
Ν	3	Pittsburgh15-2, 15-11, 15-11	W
Ν	5	vs. Southern Illinois ⁷ 15-11, 15-8, 15-8	W
Ν	6	at Ohio State 4-15, 15-9, 12-15, 15-10, 17-15	W
Ν	6	vs. Indiana ⁷ 15-9, 15-11, 15-2	W
Ν	12	Texas-Arlington ⁸ 15-11, 5-15, 15-8, 12-15, 15-10	W
Ν	13	Rhode Island ⁸ 15-8, 19-17	W
Ν	13	10 Purdue ⁸ 10-15, 9-15	L
Ν	13	Rutgers ⁸ 12-15, 15-5, 15-7	W
Ν	13	10 Purdue ⁸ 15-9, 5-15, 12-15, 7-15	L
Ν	19	at Rhode Island ⁹ 15-6, 15-4	W
Ν	19	vs. Rutgers ⁹ 10-15, 11-15	L
Ν	19	at Rhode Island ⁹ 15-10, 15-10	W
Ν	19	vs. Rutgers ⁹ 15-8, 15-11, 8-15, 10-15, 12-15	L
Ν	25	vs. 20 Texas ¹⁰ 15-8, 2-15, 3-15, 11-15	L
Ν	25	vs. LSU ¹⁰ 16-14, 10-15, 8-15, 15-12, 15-7	W
N	CAA	SUB-REGIONAL	

1 - Pitt Preview (Pittsburgh, Pa.)

2 - Houston Invitational (Houston, Texas)

3 - Pittsburgh Invitational (Pittsburgh, Pa.)

4 - at Purdue (West Lafavette, Ind.)

Maryland Tournament (College Park, Md.)

6 - Penn State Classic (University Park, Pa.)

7 - at Ohio State (Columbus, Ohio)

8 - Penn State Invitational (University Park, Pa.)

9 - Rhode Island Association of Intercollgiate Athletics for Women Tournament

D 4 at 15 Nebraska¹¹......13-15, 5-15, 13-15

10 - Northwestern Invitational (Evanston, III.)

11 - at Nebraska (Lincoln, Neb.)



The 1983 squad started the Atlantic 10 conference string of eight consecutive league championships.

1983	i	36-	-10
	: 12-0 Away: 8-3 Neutral: 16	ŝ-7	
	n: Russ Rose eason: Atlantic 10 champio	n NCAA Danianal	
	Ranking: NR	n, NCAA Regional	
	st Ranking: NR		
S 9	Minnesota ¹	15-10, 7-15, 15-3, 15-7	W
5 10	Toledo ¹		W
D 10	Rutgers1		W
3 16	vs. Louisville ² 15-6,	15-6, 14-16, 11-15, 11-15	L
3 17	vs. Florida State ²	12-15, 7-15, 15-13, 6-15	L
5 17	at Pittsburgh ²	15-10, 15-12, 15-10	W
3 20	at 16 BYU10	0-15, 10-15, 15-12, 5-15	L
5 21	at Utah 8-15,	15-11, 10-15, 15-8, 15-11	W
5 22	vs. Houston ³	17-15, 15-8	W
5 22	vs. Utah³	15-9, 16-14	W
3 22	vs. Montana ³	15-11, 15-7	W
3 23	vs. Wyoming ³		W
23	vs. Long Beach State ³	15-11, 15-9	W
3 24	vs. Texas-Arlington ³	15-3, 15-11, 15-10	W
5 24	vs. Portland State ³		W
3 24	at 16 BYU ³		L
30	Cleveland State ⁴	15-2, 15-11, 15-2	W
) 1	Rhode Island4		W
) 1	Maryland4	15-2, 15-5, 9-15, 15-2	W
7	vs. 10 Texas ⁵	5-15, 6-15, 7-15	L
7	vs. 13 Tennessee ⁵ 15-12,	10-15, 5-15, 15-13, 8-15	L
8 C	at LSU51	7-15, 13-15, 15-6, 15-10	W
8 C	vs. Texas A&M ⁵		W
9	vs. Illinois ⁵		W
) 15	New Hampshire		W
) 15	George Mason		W
) 16	Hofstra		W
O 20	at Morehead State		W
21	at Eastern Kentucky		W
22	vs. 12 San Jose State ⁶		L
23	at 6 Kentucky		L
٧ 4	vs. Temple ⁷		W
٧ 4	at Rutgers ⁷		W
۷ 5	vs. Providence ⁷		W
۷ 5	vs. Providence ⁷		W
N 11	Providence		W
N 12	Pittsburgh	15-9, 19-21, 15-1, 15-12	W
	NTIC 10 TOURNAMENT ⁸		
V 18	at George Washington8		W
N 18	vs. Rhode Island ⁸		W
N 19	vs. West Virginia ⁸		W
N 19	vs. Temple ⁸		W
۷ 20	vs. Rutgers ⁸		W
۷ 26	at Northwestern15-8,		W
٧ 26	vs. 2 Pacific ⁹	11-15, 9-15, 9-15	L
	SUB-REGIONAL ¹⁰		
0 4	Providence ¹⁰	15-10, 15-9, 15-9	W
NCAA	REGIONAL ¹¹	1 15 14 10 11 15	
	va Z LICL A11		

1 - Penn State Classic (University Park, Pa.)

2 - Pittsburgh Invitational (Pittsburgh, Pa.)

3 - BYU Invitational (Provo. Utah)

D 9 vs. 3 UCLA¹¹.

4 - Penn State Invitational (University Park, Pa.)

.....1-15, 14-16, 11-15

5 - LSU Classic (Baton Rouge, La.)

6 - at Kentucky (Lexington, Ky.)

7 - Rutgers Tournament (Piscataway, N.J.)

8 - at George Washington (Washington, D.C.)

9 - at Northwestern (Evanston, III.)

10 - at Penn State (University Park, Pa.)

11 - at Purdue (West Lafayette, Ind.)

30-6 (5-0 A-10)

Coach: Russ Rose Postseason: Atlantic 10 champion, NCAA Regional Final Ranking: 14

Home: 8-2 Away: 8-2 Neutral: 14-2

	st Ranking: 12	
S 14	vs. 13 Purdue ¹ 12-15, 15-8, 12-15, 16-14, 13-15	L
S 15	vs. Kentucky ¹	w
S 15	at Louisville	W
S 16	vs. Missouri ¹ 15-11, 15-12, 15-5	w
S 21	at Rhode Island ² 15-10, 15-11, 15-4	w
S 22	vs. 1 Pacific²15-13, 2-15, 15-12, 8-15, 16-14	w
S 22	vs. Tennessee ²	W
S 27	at Utah State15-7, 15-9, 2-15, 15-13	W
S 29	vs. San Diego State ³ 15-9, 15-9, 15-2	W
S 29	at BYU7-15, 13-15, 11-15	L
O 5	vs. Brown ⁴ 15-2, 15-0	W
O 5	vs. Maryland ⁴ 15-6, 15-2	W
0 6	vs. Pennsylvania ⁴ 15-8, 15-4	W
0 6	at Princeton ⁴ 15-8, 15-8	W
0 6	vs. Providence ⁴ 15-11, 15-4	W
O 12	West Virginia*15-9, 15-5, 15-2	W
O 13	Temple*15-7, 15-13, 15-8	W
O 15	Ohio State15-7, 15-6, 15-5	W
O 19	George Mason15-5, 15-6, 15-8	W
O 21	Pittsburgh15-5, 15-11, 15-10	W
O 26	at George Washington*15-4, 15-4, 15-4	W
O 27	vs. Rhode Island*515-12, 15-9, 15-9	W
O 27	vs. Maryland ⁵ 15-7, 15-2, 15-7	W
N 2	vs. Notre Dame ⁶ 15-1, 15-7, 15-1	W
N 3	vs. North Carolina ⁶ 15-0, 15-3, 15-4	W
N 3	at Pittsburgh ⁶ 13-15, 15-17, 11-15	L
N 7	at 18 Western Michigan15-13, 15-10, 15-12	W
N 9	Rutgers*715-10, 15-3, 15-8	W
N 10	Cleveland State ⁷ 15-5, 15-1, 15-8	W
N 10	Kentucky ⁷ 15-13, 6-15, 15-5, 12-15, 15-5	W
N 11	Carleton (Exhibition)15-0, 15-2, 15-5	W
	ITIC 10 TOURNAMENT®	
N 17	vs. West Virginia ⁸ 15-2, 15-5, 15-5	W
N 17	at Rhode Island ⁸ 15-11, 15-4, 15-8	W
N 24	Texas4-15, 3-15, 5-15	L
N 25	Tennessee	L
NCAA	SUB-REGIONAL	

D 1 at Northwestern 7-15, 15-9, 15-4, 9-15, 15-4 $\,$ W

NCAA REGIONAL⁹ D 8 vs. Pacific9... 4-15. 8-15. 12-15 L

* - Atlantic 10 match

1 - Louisville Invitational (Louisville, Ky.)

2 - Durfee Classic (Kingston, R.I.)

3 - at BYU (Provo, Utah)

4 - Princeton Invitational (Princeton, N.J.)

5 - at George Washington (Washington, D.C.)

6 - Pittsburgh Invitational (Pittsburgh, Pa.)

7 - Penn State Classic (University Park, Pa.)

8 - at Rhode Island (Kingston, R.I.)

9 - at Western Michigan (Kalamazoo, Mich.)

Home: 12-0 Away: 7-2 Neutral: 12-3 Coach: Russ Rose

31-5 (5-0 A-10)

Postseason: Atlantic 10 champion, NCAA Sub-Regional

Final Ranking: 20

Hi	ghe	st Ranking: 19	
S	6	Villanova ¹ 15-3, 15-7, 15-5	W
S	7	Toledo ¹ 15-2, 15-4, 15-8	W
S	7	Queens115-2, 15-6, 15-0	W
S	13	Michigan State ² 15-9, 15-12, 15-3	W
S	14	Ohio State ² 15-9, 15-9, 15-5	W
S	14	LSU ² 15-9, 15-1, 14-16, 15-13	W
S	20	at Rhode Island ³ 16-14, 11-15, 1-15, 11-15	L
S	21	vs. Oregon ³ 15-3, 15-6, 16-14	W
S	21	vs. Hofstra ³ 15-1, 15-4, 15-7	W
S	27	vs. West Texas State ⁴ 15-3, 15-3, 15-7	W
S	27	vs. Rice ⁴ 15-11, 15-8, 15-3	W
S	28	vs. Illinois State ⁴ 10-15, 10-15, 15-4, 13-15	L
S	28	at New Mex. State ⁴ 15-8, 15-11, 12-15, 10-15, 15-11	W
0	4	George Washington*15-4, 15-3, 15-1	W
0	4	Pittsburgh15-4, 15-6, 15-12	W
0	12	vs. New York Tech ⁵ 15-4, 15-2, 15-5	W
0	12	at Rutgers* 15-0, 15-2, 15-1	W
0	18	vs. Providence ⁶ 15-9, 15-4, 15-11	W
0	18	at Pittsburgh ⁶ 15-5, 15-12, 9-15, 15-13	W
0	19	vs. Georgetown ⁷ 15-11, 15-1, 15-4	W
0	19	at West Virginia* 15-6, 15-3, 15-6	W
	25	Rhode Island*815-2, 15-2, 15-6	W
	26	George Mason ⁸ 15-8, 15-5, 15-5	W
	26	Laurier (Exhibition) ⁸ 15-1, 15-3, 15-1	W
0	27	Maryland ⁸ 15-0, 15-4, 15-8	W
Ν	1	at Temple*15-1, 15-3, 15-6	W
Ν	2	vs. Duke ⁹ 11-15, 15-10, 3-15, 15-10, 15-10	W
Ν	2	at Pennsylvania15-0, 15-1, 15-9	W
Ν	9	Georgetown15-6, 15-11, 15-11	W
Ν	15	vs. Cincinnati ¹⁰ 15-3, 15-0, 15-1	W
Ν	16	vs. Eastern Kentucky ¹⁰ 7-15, 11-15, 15-12, 17-19	L
Ν		at Kentucky ¹⁰ 15-5, 15-3, 15-12	W
		NTIC 10 TOURNAMENT ¹¹	
	23	vs. George Washington ¹¹ 15-10, 15-4, 15-5	W
	23	vs. Rhode Island ¹¹ 15-12, 15-9, 15-12	W
	30	vs. Tennessee ¹² 15-6, 15-3, 15-7	W
D	1	vs. 9 Texas ¹² 9-15, 12-15, 7-15	L
		SUB-REGIONAL	
D	7	at 4 Nebraska8-15, 7-15, 12-15	L

* - Atlantic 10 match

1 - Penn State Classic (University Park, Pa.)

2 - Penn State Tournament (University Park, Pa.)

3 - McDonald's Classic (Kingston, R.I.)

4 - Peter Piper Pizza Classic (Las Cruces, N.M.)

5 - at Rutgers (Piscataway, N.J.)

6 - Pittsburgh Classic (Pittsburgh, Pa.)

7 - at West Virginia (Morgantown, W.Va.) 8 - Penn State Invitational (University Park, Pa.)

9 - at Temple (Philadelphia, Pa.)

10 - Lady Kat Invite (Lexington, Ky.)

11 - at West Virginia (Morgantown, W.Va.)

12 - Sheraton Classic (Evanston, III.)

1986 38-5 (7-0 A-10)

Home: 16-1 Away: 13-2 Neutral: 9-2

Coach: Russ Rose

Postseason: Atlantic 10 champion, NCAA Regional

Final Ranking: 14

Hi	ghe	st Ranking: 14	
S	5	vs. Pittsburgh ¹ 15-13, 11-15, 15-6, 15-5	W
S	6	vs. UC-Irvine ¹ 15-5, 15-12, 15-5	W
S	6	vs. Providence ¹ 15-7, 15-13, 3-15, 15-9	W
S	7	at Villanova ¹ 15-7, 15-5, 15-11	W
S	11	at Eastern Illinois15-11, 15-9, 15-8	W
S	12	vs. 2 San Jose State ² 4-15, 5-15, 10-15	L
S	13	vs. Missouri ² 15-6, 15-5, 15-13	W
S	18	12 UC-Santa Barbara ³ 1-15, 7-15, 13-15	L
S	19	Virginia ³ 15-9, 15-6, 15-6	W
S	20	William and Mary ³ 15-5, 15-6, 15-1	W
S	20	Wisconsin ³ 15-2, 11-15, 15-3, 15-11	W
S	25	at North Carolina15-6, 15-6, 15-4	W
S	26	at Duke9-15, 15-11, 15-10	W
S	27	at N.C. State11-15, 15-11, 9-15, 15-11, 15-4	W
S	27	vs. Col. State ⁴ 15-13, 8-15, 15-5, 12-15, 15-10	W
0	3	at Maryland15-9, 16-14, 15-7	W
0	4	at George Washington*15-9, 16-14, 15-7	W
0	5	at George Mason15-6, 15-7, 15-6	W
0	10	Rutgers*15-1, 15-4, 15-7	W
0	11	Hofstra15-6, 15-4, 15-9	W
0	17	West Virginia*15-9, 15-6, 15-1	W
0	18	Duquesne* 15-0, 15-2, 15-4	W
0	18	Kentucky 15-11, 15-8, 13-15, 15-9	W
0	19	at Pittsburgh15-7, 15-8, 15-6	W
	25	at Massachusetts*15-10, 15-4, 15-7	W
	26	at Rhode Island*15-4, 15-10, 15-4	W
0	31	Temple*15-10, 14-16, 15-3, 15-1	W
Ν	1	VCU	W
N	1	Pittsburgh15-4, 6-15, 15-11, 15-12	W
Ν	6	at South Florida15-4, 16-14, 15-8	W
N	7	vs. Jacksonville ⁵ 15-2, 15-2, 15-7	W
Ν	8	vs. 19 Georgia ⁵ 15-9, 12-15, 10-15, 15-12, 10-15	L
Ν	8	at Florida15-12, 12-15, 15-4, 15-12	W
Ν	14	Maryland15-3, 15-13, 15-12	W
N	15 15	Syracuse	W
N	16	Louisville	W
		VIIIanova15-4, 15-4, 15-0	vv
	22	vs. George Washington ⁶ 15-3, 15-4, 15-5	W
	22	vs. Rhode Island ⁶ 15-2, 15-9, 15-6	W
	28	at 18 Western Michigan ⁷ 15-10, 14-16, 7-15, 5-15	L
	29	vs. Tennessee ⁷ 15-10, 14-10, 7-13, 15-19	W
		SUB-REGIONAL®	v v
	4	Wyoming ⁸ 13-15, 15-2, 15-7, 15-4	W
-			

*Atlantic 10 match

NCAA REGIONAL

1 - Villanova Classic (Villanova, Pa.)

2 - Illini Classic (Champaign, III.)

3 - Penn State Classic (University Park, Pa.)

4 - at N.C. State (Raleigh, N.C.)

5 - at USF (Tampa, Fla.)

6 - at Rutgers (Piscataway, N.J.)

7 - WMU/Ransler Invitational (Kalamazoo, Mich.)

D 12 at Nebraska.....7-15, 15-4, 16-14, 16-18, 9-15

8 - at Penn State (University Park, Pa.)



The 1988 went a perfect 19-0 at home, including two wins at Rec Hall in the Atlantic 10 Tournament.

27-9 (8-0 A-10)

Home: 14-1 Away: 4-5 Neutral: 9-3 Coach: Russ Rose

Postseason: Atlantic 10 champion, NCAA Sub-Regional Final Ranking: NR

		ANKING: NK	
	_	st Ranking: 19	
S	4	Missouri ¹ 15-12, 15-11, 15-3	W
S	5	George Mason ¹ 15-4, 15-6, 15-6	W
S	5	Northwestern ¹ 5-15, 13-15, 16-14, 12-15	L
S	11	vs. Central Michigan ² 18-16, 15-3, 13-15, 15-13	W
S	12	vs. 20 Minnesota ² 15-12, 11-15, 15-11, 15-5	W
S	12	at 7 Nebraska ² 12-15, 12-15, 17-15, 7-15	L
S	18	Virginia15-10, 16-14, 15-9	W
S	19	Villanova15-4, 15-4, 15-3	W
S	25	vs. Southern Illinois ³ 10-15, 12-15, 9-15	L
S	26	vs. Western Michigan ³ 2-15, 15-12, 14-16, 13-15	L
S	26	at Arizona ³ 5-15, 8-15, 10-15	L
0	2	George Washington*415-2, 15-8, 15-6	W
0	3	Central Michigan ⁴ 15-10, 15-10, 15-6	W
0	3	North Carolina ⁴ 15-8, 15-2, 15-4	W
0	10	at Rutgers* 15-6, 15-1, 15-6	W
0	10	vs. Hofstra ⁵ 15-1, 15-4, 15-4	W
0	12	N.C. State7-15, 15-5, 15-1, 15-5	W
0	16	at West Virginia*6-15, 15-10, 12-15, 15-12, 15-3	W
0	17	at Duquesne*15-1, 15-2, 10-15, 15-3	W
0	17	vs. Houston ⁶ 15-6, 12-15, 13-15, 15-8, 15-7	W
0	18	at Pittsburgh15-5, 11-15, 13-15, 15-17	L
0	20	Duke15-7, 15-4, 15-7	W
0	23	Massachusetts*15-4, 15-2, 15-3	W
0	24	Rhode Island*15-11, 15-9, 15-10	W
0	30	at Temple*15-11, 15-2, 15-8	W
0	31	vs. St. Bonaventure*715-1, 15-3, 15-2	W
Ν	7	vs. Cincinnati ⁸ 8-15, 15-4, 15-8, 15-6	W
Ν	8	vs. Pittsburgh ⁸ 8-15, 15-17, 14-16	L
Ν	13	Pittsburgh ⁹ 15-6, 8-15, 15-10, 15-1	W
Ν	14	Cleveland State ⁹ 15-3, 15-2, 15-0	W
Ν	14	Syracuse ⁹ 15-8, 15-5, 15-4	W
А٦	LAN	ITIC 10 TOURNAMENT ¹⁰	
Ν	21	vs. Massachusetts ¹⁰ 15-6, 15-2, 15-6	W
Ν	22	vs. West Virginia ¹⁰ 15-11, 15-5, 15-6	W
Ν	27	vs. Texas A&M ¹¹ 15-5, 15-4, 15-12	W
Ν	28	at LSU1115-9, 13-15, 15-10, 4-15, 14-16	L
N	CAA	SUB-REGIONAL	
D۷	D4 at Purdue4-15, 9-15, 15-17		

* - Atlantic 10 match

1 - Baden Invitational (University Park, Pa.)

2 - Husker Invitational (Lincoln, Neb.)

3 - Wildcat Classic (Tucson, Ariz.)

4 - Reebok Classic (University Park, Pa.) 5 - at Rutgers (Piscataway, N.J.)

6 - at Pittsburgh (Pittsburgh, Pa.)

7 - at Temple (Philadelphia, Pa.)

8 - Ohio State Classic (Columbus, Ohio)

9 - Penn State Classic (University Park, Pa.)

10 - at Rhode Island (Kingston, R.I)

11 - LSU Open (Baton Rouge, La.)

1988 36-4 (8-0 A-10)

Home: 19-0 Away: 10-1 Neutral: 7-3 Coach: Russ Rose

Postseason: Atlantic 10 champion, NCAA Sub-Regional

Final Ranking: 20

Highe	st Ranking: 19	
S 2	Akron ¹ 15-4, 15-4, 15-3	W
D 3	Duquesne ¹ 15-1, 15-1, 15-7	W
D 3	George Mason ¹ 15-3, 15-2, 15-3	W
S 8	at USF15-7, 15-4, 15-12	W
S 9	at Florida ² 16-18, 8-15, 16-14, 15-13, 15-11	W
S 10	vs. Florida State ² 13-15, 15-13, 15-8, 15-5	W
S 10	vs. 13 Texas-Arlington ² 7-15, 9-15, 13-15	L
S 16	Michigan ³ 15-5, 15-4, 16-14	W
S 17	Southwest Missouri State ³ 15-2, 15-6, 15-8	W
S 17	Purdue ³ 15-11, 4-15, 15-9, 15-7	W
S 18	Providence ³ 15-6, 15-1, 15-11	W
S 23	Villanova ⁴ 15-2, 15-4, 15-5	W
S 24	Maryland ⁴ 15-8, 15-9, 15-2	W
S 24	Memphis State ⁴ 17-15, 15-4, 15-5	W
S 30	at Temple*15-1, 15-4, 15-4	W
0 1	at Rutgers* 15-2, 15-6, 15-6	W
0 1	vs. Northeastern ⁵ 15-6, 15-3, 15-3	W
0 7	Rhode Island*8-15, 15-6, 15-11, 15-6	W
0 8	Massachusetts*15-3, 15-4, 15-3	W
0 14	George Washington*15-3, 13-15, 15-6, 15-10	W
O 15	N.C. State14-16, 15-9, 15-10, 13-15, 15-11	W
0 19	at St. Bonaventure*15-2, 15-1, 15-4	W
0 21	at Tennessee ⁶ 15-7, 9-15, 15-7, 18-16	W
O 22	vs. UAB ⁶ 15-4, 15-5, 15-3	W
0 22	vs. Eastern Kentucky ⁶ 15-3, 15-1, 15-9	W
0 28	at West Virginia* 6-15, 15-10, 15-5, 15-5	W
O 29	vs. Kent State ⁷ 15-6, 15-11, 15-4	W
0 29	at Pittsburgh	W
0 30	at Duquesne*	W
N 4	Pittsburgh ⁸ 15-10, 10-15, 15-6, 9-15, 15-5	W
N 5	Temple ⁸ 15-3, 15-2, 15-3	W
N 5	Syracus ⁸	W
N 10	at Illinois-Chicago Circle	W
N 11	vs. Northwestern ⁹ 12-15, 9-15, 16-14, 8-15	L
N 12	vs. Duke ⁹ 15-7, 15-11, 15-7	W
N 19	NTIC 10 TOURNAMENT ¹⁰ West Virginia ¹⁰ 15-9, 15-10, 15-5	w
N 19	Rhode Island ¹⁰	W
N 26	vs. 15 San Diego St. ¹¹ 14-16, 15-4, 16-14, 15-17, 5-15	VV L
N 26	vs. Notre Dame ¹¹ 15-6, 12-15, 15-13, 5-15, 15-2	W
IN ∠6	vs. Notice Dame"15-6, 12-15, 15-15, 15-2	٧V

* Atlantic 10 match

NCAA SUB-REGIONAL

D 3 at Notre Dame ...

1 - Penn State Preview (University Park, Pa.)

2 - Sonny's Invitational, at Florida (Gaineville, Fla.)

.....13-15, 10-15, 16-14, 10-15

3 - Baden Invitational (University Park, Pa.)

4 - Penn State Classic (University Park, Pa.)

5 - at Rutgers (Piscataway, N.J.)

6 - Tennessee Invitational (Knoxville, Tenn.)

7 - at Pittsburgh (Pittsburgh, Pa.)

8 - Reebok Classic (University Park, Pa.)

9 - Notre Dame Classic (South Bend, Ind.)

10 - at Penn State (University Park, Pa.)

11 - Texas Classic (Austin, Texas)



The 1990 Penn State team went undefeated during the regular season on its way to a 44-1 record.

19	89	34-7 (8-0 A-1	0)
Н	ome	: 19-1 Away: 10-3 Neutral: 5-3	
		: Russ Rose	
		eason: Atlantic 10 champion, NCAA Sub-Regiona	al
Fi	nal F	Ranking: 11	
Hi	ghe	st Ranking: 10	
S	1	Cincinnati ¹ 15-5, 16-14, 15-3	W
S	2	Villanova ¹ 15-2, 15-5, 15-5-	W
S	2	Indiana ¹ 15-6, 15-10, 15-8	W
S	3	St. Bonaventure ¹ 15-3, 15-4, 15-5	W
S	3	Lehigh ¹ 15-0, 15-0, 15-7	W
S	8	at Purdue ² 16-14, 15-11, 15-5	W
S	9	vs. San Jose State ² 12-15, 15-4, 8-15, 15-7, 15-6	W
S	9	vs. Colorado ² 15-10, 13-15, 1-15, 15-8, 3-15	L
S	15	vs. 3 UCLA ³ 15-6, 7-15, 5-15, 12-15	L
S	16	vs. 8 Texas ³ 6-15, 15-6, 6-15, 16-14, 9-15	L
S	21	Florida ⁴ 15-12, 15-9, 15-9	W
S	22	New Mexico ⁴ 6-15, 10-15, 15-12, 10-15	L
S	23	Western Michigan ⁴ 15-13, 15-11, 15-12	W
S	29	at Massachusetts*15-0, 15-2, 15-2	W
S	30	at Rhode Island* 15-11, 7-15, 15-2, 11-15, 15-6	W
0	1	vs. Connecticut ⁵ 15-4, 15-4, 15-7	W
0	6	at George Washington*15-3, 15-0, 15-11	W
0	7	vs. William & Mary ⁶ 15-3, 15-3, 15-11	W
0	7	at Maryland15-2, 15-5, 16-14	W
0	8	at George Mason15-3, 15-9, 15-6	W
0	11	St. Bonaventure*15-0, 15-1, 15-4	W
0	13	Georgetown ⁷ 15-1, 15-2, 15-3	W
0	14	Illinois-Chicago Circle ⁷ 15-4, 15-6, 15-1	W
0	14	15 LSU ⁷ 17-15, 15-9, 15-8	W
0	20	West Virginia*15-1, 15-4, 15-6	W
0	21	at Pittsburgh	W
0	22	Duquesne*15-0, 15-4, 15-0	W
0	27	Rutgers*15-4, 15-5, 15-7	W
0	28	Liberty15-2, 15-9, 15-1	W
0	28	Temple*15-4, 15-0, 15-11	W
N	4	at N.C. State15-6. 15-5. 15-4	W
Ν	4	at Duke15-13, 15-12, 15-12	W
Ν	4	at UNC15-6, 13-15, 14-16, 15-9, 15-7	W
Ν	10	Pittsburgh ⁸ 5-15, 15-9, 15-4, 15-7	W
N	11	Central Michigan ⁸ 15-7, 15-5, 15-12	W
Ν	11	Tennessee ⁸ 15-5, 15-10, 16-14	W
Αī	1AJ	NTIC 10 TOURNAMENT9	
Ν	18	vs. West Virginia ⁹ 15-0, 15-3, 15-2	W
Ν	19	vs. Rhode Island ⁹ 15-8, 15-7, 15-10	W
	24	at 9 UT-Arlington 15-12, 18-16, 10-15, 12-15, 13-15	L
	24	at 9 UT-Arlington12-15, 15-13, 4-15, 15-12, 13-15	L
		SUB-REGIONAL	_
D	1	at 8 Illinois5-15, 9-15, 2-15	L
* ,	Atlar	ntic 10 match	
1 -	Pen	n State Preview (University Park, Pa.)	

- 2 Purdue Premier (West Lafayette, Ind.)
- 3 Sportsmart Classic (Palos Heights, III.)
- 4 Penn State-Baden Invitational (University Park, Pa.)
- 5 at Danbury High School (Danbury, Conn.)
- 6 at Maryland (College Park, Md.)
- 7 Penn State Classic (University Park, Pa.)
- 8 Reebok Classic (University Park, Pa.)
- 9 at George Washington (Washington, D.C.)

1990	44-1 (8-0 A-10)

Home: 22-0 Away: 12-1 Neutral: 10-0

Postseason: Atlantic 10 champion, NCAA Regional Final Ranking: 6

		Ranking: 6	
	_	st Ranking: 6	
٩	31	Miami (Ohio) ¹ 15-9, 15-7, 15-6	W
5	1	Army West Point ¹ 15-5, 15-4, 15-2	W
5	1	Villanova ¹ 15-2, 15-5, 15-2	W
6	2	Lehigh ¹ 15-1, 15-0, 15-5	W
5	2	St. Bonaventure ¹ 15-8, 15-2, 15-6	W
5	7	Maryland ² 15-10, 15-6, 15-3	W
5	8	Georgetown ² 15-2, 15-1, 15-10	W
5	8	Colorado ² 15-7, 15-4, 15-6	W
6	13	Eastern Illinois15-6, 15-2, 15-9	W
6	15	Virginia15-5, 15-3, 15-5	W
5	21	vs. Texas A&M ³ 15-4, 15-8, 15-8	W
6	22	vs. Cal Poly-San Luis Obispo³15-2, 15-0, 15-7	W
5	22	at 17 LSU ³ 8-15, 15-12, 15-11, 15-10	W
5	28	at Notre Dame15-8, 15-7, 15-5	W
6	29	at Western Michigan15-4, 15-8, 15-9	W
C	2	at St. Bonaventure*15-0, 15-7, 15-2	W
)	2	vs. Akron ⁴ 15-1, 15-7, 15-9	W
)	5	vs. 11 Long Beach State ⁵ 15-6, 15-4, 15-12	W
C	6	vs. Colorado ⁵ 15-7, 13-15, 15-10, 15-8	W
C	12	at West Virginia*15-1, 15-4, 15-3	W
)	13	vs. Kent State ⁶ 15-3, 15-0, 15-3	W
C	13	at Duquesne*15-1, 15-5, 15-11	W
C	14	at 17 Pittsburgh18-16, 15-2, 15-5	W
C	16	Duke15-5, 15-9, 15-1	W
)	19	at Rutgers*15-4, 15-0, 15-4	W
C	20	at Hofstra15-11, 12-15, 15-11, 15-11	W
	20	at Temple*15-1, 15-6, 15-2	W
C	26	Massachusetts*15-8, 15-1, 15-2	W
	27	George Washington*15-9, 15-3,15-5	W
	27	Rhode Island*15-2, 15-6, 15-9	W
	28	Notre Dame15-8. 15-9, 15-4	W
C	29	Southern Illinois15-5, 15-3, 15-11	W
1	2	Connecticut15-4, 15-3, 15-0	W
1	3	Liberty15-5, 15-7, 15-4	W
٧	9	18 Pittsburgh ⁷ 15-1, 15-6, 15-7	W
	10	William & Mary ⁷ 15-1, 15-2, 15-5	W
٧	10	Texas-Arlington ⁷ 15-6, 15-1, 15-7	W
	12	at 15 Ohio State13-15, 15-9, 15-9, 15-10	W
١	LAN	NTIC 10 TOURNAMENT®	
	16	vs. West Virginia ⁸ 15-5, 15-0, 15-13	W
	17	15 Casana Washington8 15 2 15 1 15 5	14/

ATLAI	NTIC 10 TOURNAMENT®		
N 16	vs. West Virginia8	15-5, 15-0, 15-13	W
N 17	vs. George Washington8	15-2, 15-1, 15-5	W
N 23	vs. 19 San Diego State ⁹	15-8, 15-4, 15-11	W
N 24	at 7 Texas9	15-11, 15-10, 15-2	W
NCAA	SUB-REGIONAL ¹⁰		
N 29	19 Purdue ¹⁰	15-8, 16-14, 15-4	W
NCAA	REGIONAL ¹¹		
D 7	vs. 14 Wisconsin ¹¹	15-6, 15-6, 15-3	W
D 0	at 2 Nalamaniani 1	2 1E 14 16 1E 10 E 1E	- 1

- * Atlantic 10 match
- 1 Penn State Preview (University Park, Pa.)
- 2 Penn State Invitational (University Park, Pa.)
- 3 Tiger Classic, at LSU (Baton Rouge, La.)
- 4 at St. Bonaventure (St. Bonaventure, N.Y.)
- 5 Sportsmart Classic (Chicago, III.)
- 6 at Duquesne (Pittsburgh, Pa.)
- 7 Penn State Classic (University Park, Pa.)
- 8 at Temple (Philadelphia, Pa.)
- 9 Whataburger Classic, at Texas (Austin, Texas)
- 10 at Penn State (University Park, Pa.)
- 11 at Nebraska (Lincoln, Neb.)

26-6 (15-5 BIG TEN)

Home: 17-1 Away: 7-4 Neutral: 2-1


Coach: Russ Rose Big Ten Finish: 2nd (tie) Postseason: NCAA Regional

Final Ranking: 16 Highest Ranking: 12

ingile	st Kanking. 12	
A 30	at Pittsburgh ¹ 15-12, 7-15, 7-15, 18-16. 16-14	W
A 31	vs. Arizona ¹ 12-15, 15-7, 15-13, 15-11	W
A 31	vs. Miami (Ohio) ¹ 15-9, 11-15, 15-9, 15-6	W
S 1	Arizona 15-0, 15-8, 15-10	W
S 13	Georgetown ² 15-9, 15-2, 15-8	W
S 14	Army West Point ² 15-5, 15-5, 15-3	W
S 14	West Virginia ² 15-8, 15-8, 15-6	W
S 20	George Washington15-3, 15-3, 15-6	W
S 21	Western Michigan 6-15, 15-6, 13-15, 15-4, 15-3	W
S 27	Indiana*15-1, 15-5, 8-15, 15-11	W
S 28	14 Ohio State* 15-12, 15-6, 16-18, 5-15, 16-18	L
0 4	at 15 Illinois*15-4, 15-13, 7-15, 9-15, 16-18	L
O 5	at Purdue*15-8, 15-4, 4-15, 15-13	W
O 11	Michigan*15-8, 15-5, 15-3	W
O 12	Michigan State* 15-8, 15-6, 15-2	W
O 18	at lowa*15-5, 15-4, 15-10	W
O 18	at Minnesota*9-15, 9-15, 15-10, 10-15	L
O 23	Pittsburgh7-15, 15-10, 15-5, 15-13	W
O 25	Northwestern*15-6, 15-8, 15-0	W
O 26	Wisconsin*8-15, 11-15, 15-10, 15-7, 15-11	W
N 1	Purdue*15-2, 15-7, 15-4	W
N 2	18 Illinois*15-0, 15-3, 15-12	W
N 8	at Michigan State*17-15, 15-1, 15-17	W
N 9	at Michigan*15-4, 15-10, 15-10	W
N 15	Minnesota*15-11, 11-15, 12-15, 15-6, 15-13	W
N 16	lowa*15-6, 15-7, 15-5	W
N 22	at Wisconsin*15-12, 15-5, 9-15, 16-14	W
N 23	at Northwestern*7-15, 15-5, 7-15, 15-2, 10-15	L
N 29	at 12 Ohio State*13-15, 9-15, 7-15	L
N 30	at Indiana*15-12, 15-2, 15-0	W
NCAA	SUB-REGIONAL ³	
D 7	Colorado ³ 8-15, 10-15, 15-11, 15-6, 15-11	W
	REGIONAL ⁴	
D 13	vs. 12 Ohio State ⁴ 15-13, 9-15, 15-11, 5-15, 11-15	L

*Big Ten match

- 1 Pittsburgh Classic (Pittsburgh, Pa.)
- 2 Penn State Classic (University Park, Pa.)
- 3 at Penn State (University Park, Pa.)
- 4 at Nebraska (Lincoln, Neb.)



The 1994 Penn State team won 23 of its first 24 games and reached the NCAA semifinals for the second straight year. The Lions were ranked as high as No. 2 during the season.

28-4 (19-1 BIG TEN) Home: 18-0 Away: 9-2 Neutral: 1-2

Coach: Russ Rose Big Ten Finish: 1st (tie) Postseason: NCAA Regional

Final Ranking: 9 Highest Ranking: 9

S	4	vs. Southeastern Louisiana ¹ 15-0, 15-0, 15-1	٧
S	5	vs. Washington ¹ 8-15, 11-15, 13-15	
S	5	at 8 LSU ¹ 10-15, 8-15, 14-16	
S	11	Kent State ² 15-6, 15-7, 15-5	٧
S	12	Army West Point ² 15-4, 15-1, 15-0	٧
S	12	Syracuse ² 15-6, 15-7, 15-2	٧
S	18	BYU-Hawaii ³ 15-4, 15-2, 15-2	٧
S	19	West Virginia ³ 15-3, 15-2, 15-6	٧
S	19	Villanova ³ 15-5, 15-1, 15-2	٧
S	25	Northwestern*15-2, 15-7, 15-6	٧
S	26	5 Illinois*15-6, 10-15, 9-15, 15-4, 16-14	٧
S	27	Temple15-2, 15-3, 15-4	٧
0	2	at Indiana* 15-6, 15-5, 15-3	٧
0	3	at Purdue*15-6, 5-15, 15-13, 15-8	٧
0	9	Michigan State*15-3, 15-4, 15-1	٧
0	10	Michigan*15-4, 15-10, 15-7	٧
0	14	at 14 Ohio State*18-16, 15-8, 15-13	٧
0	17	at Wisconsin*15-4, 15-4, 15-5	٧
0	23	at Minnesota* 15-5, 15-4, 15-1	٧
0	24	at Iowa*15-2, 15-9, 15-12	٧
0	30	Purdue*15-1, 15-12, 15-4	٧
0	31	Indiana*15-7, 15-3, 15-5	٧
Ν	6	at Michigan*15-11, 15-2, 15-10	٧
Ν	7	at Michigan State*15-8, 15-7, 15-5	٧
Ν	11	22 Ohio State*15-8, 15-8, 15-11	٧
Ν	13	Wisconsin*15-8, 15-11, 15-6	٧
Ν	20	lowa*15-10, 15-12, 15-2	٧
Ν	21	Minnesota*15-9, 13-15, 15-7, 15-10	٧
Ν	27	at 6 Illinois*9-15, 6-15, 12-15	
Ν	28	at Northwestern*15-2, 15-1, 15-5	٧
NC	:AA	SUB-REGIONAL⁴	
D	3	20 Notre Dame ⁴ 15-13, 15-8, 15-9	٧
		REGIONAL ⁵	
D	10	vs. 2 Stanford ⁵ 13-15, 6-15, 13-15	

*Big Ten match

- 1 LSU Tiger Classic (Baton Rouge, La.)
- 2 Penn State Invitational (University Park, Pa.)
- 3 Penn State Classic (University Park, Pa.)
- 4 at Penn State (University Park, Pa.)
- 5 at Illinois (Champaign, ill.)

1	a	0	7	

31-5 (18-2 BIG TEN)

Home: 17-1 Away: 10-2 Neutral: 4-2

Coach: Russ Rose Big Ten Finish: 1st

Postseason: NCAA Regional champion, NCAA finalist

Final Ranking: 7

rilidi Kalikilig. /			
	_	st Ranking: 7	
S	2	Southern Illinois ¹ 15-4, 15-5, 15-11	W
S	3	Pittsburgh ¹ 15-12, 15-8, 15-5	W
S	4	West Virginia ¹ 15-17, 15-12, 13-15, 11-15, 15-3	W
S	4	7 Nebraska ¹ 11-15, 15-9, 4-15, 17-15, 10-15	L
S	9	vs. 4 UCLA ² 15-11, 12-15, 7-15, 8-15	L
S	10	at Hawaii ² 15-12, 15-13, 15-8	W
S	11	vs. Georgia Tech²15-12, 15-8, 19-17	W
S	17	St. Bonaventure ³ 15-1, 15-4, 15-3	W
S	18	Lehigh ³ 15-5, 15-3, 15-3	W
S	18	Connecticut ³ 15-3, 15-3, 15-8	W
S	24	Minnesota*11-15, 15-10, 15-9, 15-13	W
S	25	lowa*15-4, 15-1, 15-4	W
0	1	at Northwestern*15-10, 15-12, 15-4	W
0	2	at Wisconsin*8-15, 15-3, 15-2, 16-14	W
0	8	Purdue*15-4, 15-5, 15-7	W
0	9	Indiana*15-4, 15-9, 15-5	W
0	13	14 Ohio State*15-7, 15-12, 15-2	W
0	15	at 21 Illinois* 15-10, 15-12, 15-9	W
0	16	at Illinois State15-7, 15-4, 17-15	W
0	22	at Michigan State*15-4, 15-9, 15-8	W
0	23	at Michigan*15-8, 15-9, 15-7	W
0	29	Wisconsin*15-9, 15-8, 15-4	W
0	30	Northwestern*15-1, 15-6, 15-4	W
Ν	5	at Indiana*15-6, 15-7, 15-9	W
Ν	6	at Purdue*15-13, 15-6, 15-4	W
Ν	10	at 16 Ohio State*15-12, 15-12, 2-15, 16-18, 15-17	L
Ν	13	25 Illinois*15-4, 15-10, 15-3	W
Ν	19	Michigan* 15-5, 15-4, 17-15	W
Ν	20	Michigan State*15-1, 15-1, 15-2	W
Ν	26	at Iowa*15-8, 15-8, 15-12	W
Ν	27	at Minnesota* 15-7, 11-15, 4-15, 9-15	L
N	CAA	SUB-REGIONAL⁴	
D	-	Northern Illinois ⁴ 15-5, 15-8, 15-8	W
N	CAA	REGIONAL ⁵	
D	9	vs. 9 Colorado ⁵ 9-15, 16-14, 16-18, 15-8, 15-7	W
	10	vs. 17 Notre Dame ⁵ 15-12, 15-5, 15-12	W
NCAA NATIONAL SEMIFINAL ⁶			
D	16	vs. 4 BYU ⁶ 15-13, 6-15, 16-14, 15-12	W

*Big Ten match

- 1 Penn State Classic (University Park, Pa.)
- 2 Hawaii Classic (Honolulu, Hi.)

NCAA NATIONAL FINAL⁶

3 - Penn State Invitational (University Park, Pa.)

D 18 vs. 3 Long Beach State⁶.13-15, 15-12, 11-15, 14-16

- 4 at Penn State (University Park, Pa.)
- 5 at Minnesota (Minneapolis, Minn.)
- 6 at Wisconsin (Madison, Wis.)

1994

31-4 (17-3 BIG TEN)

Home: 17-1 Away: 11-2 Neutral: 3-1

Coach: Russ Rose

Big Ten Finish: 2nd

Postseason: NCAA Regional champion, NCAA semifinalist

Final Ranking: 5

Highest Ranking: 2				
	_			
S	1	San Francisco ¹ 15-7, 15-6, 15-4	W	
S	2	Central Michigan ¹ 15-6, 15-8, 15-9	W	
S	3	Rutgers ¹ 15-2, 15-6, 15-1	W	
S	3	American ¹ 15-10, 15-6, 15-1	W	
S	9	vs. 2 UCLA ² 10-15, 15-12, 15-13	W	
S	10	at Florida State ² 15-4, 15-3, 15-10	W	
S	10	vs. LSU ² 15-3, 15-9, 15-4	W	
S	16	Kent State ³ 15-0, 15-3, 15-3	W	
S	17	St. Bonaventure ³ 15-1, 15-2, 15-5	W	
S	17	Connecticut ³ 15-0, 15-4, 15-10	W	
S	21	6 Ohio State*16-18, 9-15, 17-15, 13-15	L	
S	23	at Indiana*18-16, 16-14, 9-15, 15-7	W	
S	24	at Ball State15-7, 6-15, 15-7, 15-7	W	
S	30	at lowa*15-8, 15-12, 15-3	W	
0	1	at Minnesota*15-7, 15-9, 9-15, 15-8	W	
0	7	Michigan State*10-15, 15-5, 15-10, 15-2	W	
0	8	Michigan* 15-6, 15-4, 15-7	W	
0	14	at 23 Wisconsin*15-11, 15-13, 15-7	W	
0	15	at Northwestern*15-6, 15-9, 15-3	W	
0	21	Illinois*15-3, 15-6, 15-11	W	
0	22	Purdue*15-8, 15-3, 15-6	W	
0	28	Minnesota*15-5, 15-12, 15-9	W	
0	29	lowa*15-7, 15-11, 15-8	W	
Ν	4	at Michigan*15-11, 15-8, 15-0	W	
Ν	5	at Michigan St.*14-16, 15-5, 16-18, 16-14, 14-16	L	
Ν	11	Northwestern*15-2, 15-5, 15-10	W	
Ν	12	Wisconsin*15-4, 15-6, 15-5	W	
Ν	18	at Purdue*15-3, 15-2, 15-8	W	
Ν	19	at Illinois*15-9, 15-10, 15-1	W	
Ν	23	at 4 Ohio State*9-15, 3-15, 15-4, 9-15	L	
Ν	26	Indiana*15-4, 15-4, 15-11	W	
N	CAA	SUB-REGIONAL4		
D	3	Ball State ⁴ 15-8, 15-5, 18-16	W	
N	CAA	REGIONAL ⁵		
D	9	vs. 11 Notre Dame ⁵ 15-4, 15-6, 15-2	W	
D	10	at 1 Nebraska ⁵ 12-15, 15-11, 15-9, 15-8	W	


- 1 Penn State Classic (University Park, Pa.)
- 2 Volleyball Monthly Invitational, at FSU (Tallahassee, Fla.)

D 15 vs. 3 UCLA⁶15-3, 4-15, 9-15, 15-5, 11-15 L

- 3 Penn State Invitational (University Park, Pa.)
- 4 at Penn State (University Park, Pa.)
- 5 at Nebraska (Lincoln, Neb.)

NCAA NATIONAL SEMIFINAL⁶

6 - at Texas (Austin, Texas)



The 1997 squad returned to the NCAA national final for the first time since 1993 and captured a share of the Big Ten title. It was the first PSU team to earn a No. 1 national ranking during the season.

1995	27-8 (14-6 BIG TEN)
------	---------------------

Home: 16-3 Away: 8-5 Neutral: 3-0

Coach: Russ Rose Big Ten Finish: 3rd Postseason: NCAA Regional Final Ranking: 8

Highest Ranking: 5

A 25 at Nebraska¹.....4-15, 3-15, 6-15 A 26 vs. Cal-State Northridge¹......15-5, 15-9, 15-1 W LSU²......15-10, 15-2, 15-9 West Virginia²......15-1, 15-7, 15-1 W Washington²......15-9, 15-9, 15-9 vs. Iowa State³......15-5, 15-7, 15-6 S vs. Oregon State³......15-6, 15-4, 15-13 at New Mexico3......15-8, 15-5, 15-12 W S Lehigh⁴......15-2, 15-4, 15-3 S 16 St. Bonaventure⁴......15-2, 15-1, 15-8 W S 16 Connecticut⁴......15-0, 15-0, 15-9 at Indiana* 15-0, 15-8, 15-10 W S 22 at 20 Illinois*......15-10, 13-15, 12-15, 15-11, 15-13 W S 23 S 29 Minnesota*...... 15-8, 15-5, 15-5 W15-11, 15-6, 16-14 W S 30 Wisconsin* 0 4 at 15 Ohio State*.....8-12, 7-11, 21-18 George Mason.....11-15, 15-4, 15-8, 15-2 W 0 0.7 lowa*.....16-18, 15-12, 15-4, 15-6 W O 13 at Purdue*.....17-15, 18-16, 15-10 W 0 14 at Northwestern*.....15-7, 15-4, 15-13 W 0 17 Duke......15-9, 15-5, 15-9 W 0 20 Michigan* 15-4, 15-5, 15-2 W O 21 6 Michigan St.*..... 16-14, 6-15, 10-15, 15-13, 14-16 0 27 at Wisconsin*.....21-8, 21-9, 15-11 W O 28 at Minnesota*15-11, 15-7, 15-12 W Ν 10 Ohio State*5-15, 14-16, 13-15 at Iowa*.....15-9, 15-4, 15-9 W 3 N 10 Northwestern*......15-7, 15-1, 15-3 W

*Big Ten match

NCAA REGIONAL

NCAA SUB-REGIONAL⁵ D 3 21 Georgia Tech⁵.....

- 1 NACWAA Classic, at Nebraska (Lincoln, Neb.)
- 2 Penn State Classic (University Park, Pa.)
- 3 Sunwest Bank Classic, at New Mexico (Albuquerque, N.M.

D 8 at 1 Nebraska7-15, 6-15, 16-14, 2-15 L

at Michigan*.....12-15, 15-10, 15-13, 5-15, 13-15 24 Illinois* 15-17, 13-15, 15-9, 15-3, 11-15

......17-15, 15-6, 15-7 W

...... 15-8, 15-5, 15-5 W

- 4 Penn State Invitational (University Park, Pa.)
- 5 at Penn State (University Park, Pa.)

31-3 (18-2 BIG TEN)

Home: 17-0 Away: 10-3 Neutral: 4-0 Coach: Russ Rose

Big Ten Finish: 1st (tied) Postseason: NCAA Regional Final Ranking: 5 Highest Ranking: 2

Hi	ghe	st Ranking: 2	
S	1	vs. Memphis State ¹ 15-6, 15-3, 15-1	W
S	1	at LSU ¹ 15-3, 15-7, 15-6	W
S	2	at New Orleans15-7, 15-5, 15-5	W
S	6	Connecticut ² 15-2, 15-12, 15-4	W
S	7	St. Bonaventure ² 15-3, 15-6, 15-3	W
S	7	Massachusetts ² 15-8, 15-9, 15-4	W
S	13	vs. 11 Notre Dame ³ 10-15, 15-6, 16-14, 16-14	W
S	14	vs. 6 Washington State ³ 15-6, 15-8, 15-11	W
S	20	Baylor ⁴ 15-5, 15-5, 15-11	W
S	21	William & Mary ⁴ 15-6, 15-6, 15-3	W
S	21	Alabama ⁴ 15-2, 15-2, 15-5	W
S	27	at Minnesota*15-11, 15-3, 15-12	W
S	28	at 11 Wisconsin*15-13, 17-15, 15-9	W
С	4	Purdue*15-7, 15-8, 15-8	W
С	5	Indiana*15-2, 15-11, 15-8	W
С	11	at 7 Michigan State*15-9, 7-15, 7-15, 15-9, 12-15	L
С	12	at Northwestern*15-8, 15-7, 15-11	W
С	16	at 15 Ohio State* 15-8, 15-10, 10-14, 10-17, 15-17	L
С	19	Michigan*15-5, 15-1, 15-9	W
С	25	lowa*15-4, 15-2, 15-5	W
С	26	Illinois*15-11, 15-7, 15-13	W
V	1	at Indiana* 15-6, 15-10, 15-13	W
V	2	at Purdue*15-12, 15-5, 15-10	W
V	8	Northwestern*15-3, 15-2, 15-0	W
V	9	5 Michigan State*19-9, 10-14, 18-10, 17-14	W
V	13	11 Ohio State*6-15, 15-4, 15-12, 15-5	W
V	15	at Michigan*15-6, 15-4, 15-11	W
V	22	at Illinois*15-7, 11-9, 10-14, 17-8	W
V	23	at Iowa*11-15, 15-6, 15-9, 15-4	W
V	29	15 Wisconsin*15-9, 15-11, 7-15, 15-8	W
V	30	Minnesota*11-15, 15-7, 15-10, 15-13	W
N	CAA	SUB-REGIONAL ⁵	
O	8	Georgia Tech ⁵ 15-7, 15-10, 15-13	W
N	CAA	REGIONAL ⁶	
O	13	vs. 17 Wisconsin ⁶ 15-11, 15-5, 15-5	W
O	14	at 4 Nebraska ⁶ 12-15, 15-8, 13-15, 15-9, 18-20	L

- * Big Ten match
- 1 Louisiana State Classic (Baton Rouge, La.)
- 2 Penn State Invitational (University Park, Pa.)
- 3 Mizuno USA Cup (Chicago, III.)
- 4 Penn State Classic (University Park, Pa.)
- 5 at Penn State (University Park, Pa.)
- 6 at Nebraska (Lincoln, Neb.)

34-2 (19-1 BIG TEN)

Home: 17-0 Away: 11-1 Neutral: 6-1 Coach: Russ Rose Big Ten Finish: 1st (tied)

Postseason: NCAA Regional champion, NCAA finalist

Final Ranking: 2				
	st Ranking: 1			
A 22	vs. 8 BYU ¹ 15-8, 15-5, 12-15, 15-13	W		
A 23	at 1 Stanford ¹ 15-8, 15-13, 15-9	W		
A 29	Duquesne15-3, 15-2, 15-0	W		
S 5	at Connecticut ² 15-5, 15-2, 15-4	W		
S 6	vs. Missouri ² 15-3, 15-7, 15-6	W		
S 6	vs. 3 Stanford ² 14-16, 15-6, 15-12, 15-7	W		
S 12	West Virginia ³ 15-0, 15-2, 15-2	W		
S 13	UNC-Asheville ³ 15-1, 15-0, 15-6	W		
S 13	Massachusetts ³ 15-3, 15-0, 15-9	W		
S 19	vs. 5 Nebraska ⁴ 16-14, 15-12, 16-14	W		
S 20	vs. 10 Texas ⁴ 15-3, 15-7, 7-15, 15-4	W		
S 26	at 21 Ohio State*15-1, 15-8, 15-6	W		
S 27	at Purdue*15-3, 12-15, 15-7, 15-2	W		
0 3	Illinois*15-9, 15-5, 15-2	W		
0 4	10 Wisconsin*15-11, 15-9, 15-11	W		
0 6	Team USA (Ex.)15-8, 15-13, 13-15, 15-12	W		
O 10	lowa*15-9, 15-7, 15-7	W		
O 11	Minnesota*15-3, 15-3, 11-15, 15-1	W		
O 17	at Michigan*15-5, 15-7, 15-7	W		
O 19	at Northwestern*15-3, 15-11, 7-15, 13-15, 16-14	W		
O 22	at Indiana*15-3, 15-4, 12-15, 15-6	W		
O 25	25 Michigan State* 15-9, 15-6, 15-9	W		
O 31	at 7 Wisconsin*11-15, 7-15, 15-6, 5-15	L		
N 1	at Illinois*13-15, 15-7, 18-16, 15-13	W		
N 7	at Minnesota*15-6, 15-6, 15-13	W		
N 8	at lowa*15-6, 15-6, 15-10	W		
N 14	Purdue*15-10, 15-8, 15-6	W		
N 15	25 Ohio State*15-7, 15-4, 15-13	W		
N 21	Northwestern*15-9, 15-0, 15-3	W		
N 22	Michigan* 15-6, 15-8, 15-8	W		
N 26	Indiana*15-9, 15-5, 15-7	W		
N 28	at Michigan State*15-5, 15-4, 15-5	W		
	SUB-REGIONAL ⁵			
D 6	Northern Illinois15-8, 15-7, 15-4	W		
	REGIONAL ⁵			
D 12	25 Ohio State ⁵ 15-4, 15-4, 15-10	W		
D 13	6 BYU ⁵ 15-0, 15-12, 15-10	W		
NCAA NATIONAL SEMIFINAL ⁶				
D 18	vs. 8 Florida ⁶ 15-11, 15-12, 15-13	W		


*Big Ten match

NCAA NATIONAL FINAL⁶

1 - State Farm/NACWAA Volleyball Classic (Palo Alto, Calif.)

D 20 vs. 3 Stanford⁶......10-15, 6-15, 15-2, 17-15, 9-15 L

- 2 Ikon-Husky Connecticut Invitational (Storrs, Conn.)
- 3 Penn State Classic (University Park, Pa.)
- 5 at Penn State (University Park, Pa.)



The 1998 team captured Penn State's fifth Big Ten title and reached the NCAA final for the third time in program history. The Lions were ranked as high as No. 1 during the season.

19	98	35-1 (20-0 BIG TE	N)
Home: 21-0 Away: 11-0 Neutral: 3-1 Coach: Russ Rose			
Po Fir	sts nal	en Finish: 1st eason: NCAA Regional champiom, NCAA finalist Ranking: 2 st Ranking: 1	
S	4	Illinois-Chicago ¹ 15-4, 15-1, 15-2	W
S	5	Youngstown State ¹ 15-5, 15-6, 15-0	W
S	5	William & Mary ¹ 15-2, 15-4, 15-7	W

S 4	Illinois-Chicago ¹ 15-4, 15-1, 15-2	٧
S 5	Youngstown State ¹ 15-5, 15-6, 15-0	٧
S 5	William & Mary ¹ 15-2, 15-4, 15-7	٧
S 8	at West Virginia15-1, 15-10, 15-4	٧
S 11	vs. 20 UCLA ² 15-3, 15-7, 15-9	٧
S 12	vs. Illinois ² 15-6, 15-6, 15-7	٧
S 15	Bucknell15-0, 15-2, 15-0	٧
S 18	New Orleans ³ 15-5, 15-6, 15-3	٧
S 19	Morgan State ³ 15-2, 15-7, 15-0	٧
S 19	American ³ 15-13, 15-4, 15-9	٧
S 23	14 Ohio State*15-1, 15-3, 15-3	٧
S 25	at 24 Minnesota*15-7, 15-7, 15-8	٧
0 2	at 20 Illinois*15-6, 15-7, 15-17, 8-15, 15-12	٧
0 3	at Purdue*15-8, 15-2, 15-3	٧
0 9	lowa*15-4, 15-6, 15-4	٧
0 10	6 Wisconsin*13-15, 15-9, 15-4, 15-3	٧
O 16	Michigan*15-0, 15-5, 15-4	٧
O 17	22 Michigan State*15-3, 15-7, 15-6	٧
O 23	at Indiana* 15-9, 15-6, 15-6	٧
0 24	at Northwestern*15-11, 15-1, 15-6	٧
O 30	Purdue*15-3, 15-7, 15-7	٧
O 31	17 Illinois*15-6, 15-9, 15-2	٧
N 6	at 8 Wisconsin*15-5, 15-12, 15-10	٧
N 7	at Iowa*15-13, 15-2, 15-3	٧
N 11	at Ohio State*15-5, 15-9, 15-9	٧
N 14	25 Minnesota*15-7, 15-5, 15-10	٧
N 20	at 14 Michigan State*15-6, 15-7, 15-13	٧
N 21	at Michigan*15-7, 15-2, 15-3	٧
N 27	Northwestern*15-5, 15-3, 15-6	٧
N 28	Indiana*15-5, 15-6, 15-10	٧
NCA	A FIRST/SECOND ROUNDS ⁴	
D 4	Bucknell ⁴ 15-5, 15-1, 15-5	٧
D 5	Clemson ⁴ 15-2, 15-11, 15-5	٧
NCA	REGIONAL ⁴	
D 11	23 Louisville ⁴ 15-5, 15-8, 15-2	٧

D 19 vs. 1 Long Beach St.⁵.. 3-15, 10-15, 15-3, 16-14, 12-15 L

NCAA NATIONAL FINAL⁵

D 12 7 BYU4.....

- *Big Ten match 1 - Penn State Invitational (University Park, Pa.)
- 2 USA Cup, at Mother McAuley High School (Chicago, III.)

D 17 vs. 3 Nebraska⁵15-11, 15-8, 8-15, 15-11 W

.... 18-16, 15-2, 15-10 W

- 3 Penn State Classic (University Park, Pa.)
- 4 at Penn State (University Park, Pa.)
- 5 at Wisconsin (Madison, Wis.)

NCAA NATIONAL SEMIFINAL⁵

4	^	^	\mathbf{a}	
	9	9	9	

36-1 (20-0 BIG TEN) Home: 23-0 Away: 11-0 Neutral: 2-1

Coach: Russ Rose Big Ten Finish: 1st

Postseason: NCAA champion Final Ranking: 1

Highest Ranking: 1 A 27 vs. 8 Florida¹......12-15, 15-8, 10-15, 15-10, 12-15 L A 28 at 3 Nebraska¹......11-15, 15-12, 15-8, 16-14 W S 3 Akron²......15-4, 15-3, 15-1 W S 4 Bradley²......15-3, 15-2, 15-1 W S 4 Maryland²......15-5, 15-5, 15-4 W S 17 8 Texas9-15, 15-7, 15-1, 15-13 W S 18 8 Texas15-6, 12-15, 15-10. 15-11 W S 24 at Michigan State.....10-15, 15-3, 15-5, 11-15, 15-8 W S 25 at 20 Michigan15-2, 15-5, 15-3 W O 1 Illinois......15-2, 15-5, 15-7 W O 2 Indiana15-6, 15-9, 15-10 W O 6 Ohio State......15-5, 15-5, 15-1 W O 8 at Northwestern 15-8, 15-4, 15-2 W O 9 USPV Dream Team (Ex.).... 6-15, 6-15, 15-11, 7-15 O 16 at 24 Wisconsin......13-15, 15-9, 15-4, 15-4 W O 22 Iowa......15-3, 15-5, 15-4 W O 23 23 Minnesota......15-10, 15-3, 15-3 W O 27 at Ohio State15-6, 15-12, 15-17, 15-4 W O 30 Northwestern......15-7, 15-5, 15-4 W N 5 at Indiana.....15-6, 15-2, 15-2 W N 6 at Illinois......15-6, 15-13, 6-15, 15-8 W N 12 Michigan......15-2, 15-11, 15-6 W N 13 Michigan State15-7, 15-10, 15-3 W N 19 at 20 Minnesota......15-2, 15-5, 13-15, 15-7 W N 20 at lowa15-2, 15-9, 15-5 W N 26 Wisconsin......16-14, 10-15, 15-5, 15-9 W N 27 Purdue......15-7, 15-6, 15-3 W NCAA FIRST/SECOND ROUNDS4 D 3 Robert Morris⁴......15-1, 15-1, 15-2 W D 4 20 Baylor⁴......15-2, 15-6, 15-10 W NCAA REGIONAL⁴

*Big Ten match

1 - State Farm/NACWAA Classic (Lincoln, Neb.)

D 9 22 Minnesota⁴......15-9, 15-9, 17-15 W

D 10 8 UCLA4......15-11, 15-9, 15-5 W

D 16 vs. 5 Pacific⁵......14-16, 15-5, 15-6, 7-15, 15-12 W

D 18 vs. 2 Stanford⁵......15-2, 15-10, 15-7 W

- 2 Penn State Classic (University Park, Pa.)
- 3 Penn State Invitational (University Park, Pa.)
- 4 at Penn State (University Park, Pa.)

NCAA NATIONAL SEMIFINAL⁵

NCAA NATIONAL FINAL⁵

5 - at Hawaii (Honolulu, Hi.)

2000

30-6 (16-4 BIG TEN)

Home: 18-1 Away: 10-3 Neutral: 2-2 Coach: Russ Rose Big Ten Finish: 3rd Postseason: NCAA Regional Final Ranking: 6

Highest Ranking: 1	
A 25 vs. 1 UCLA ¹ 15-8. 12-15. 2-15. 15-13. 12-1	- 1
A 26 at 9 Florida ¹	
S 1 vs. Arkansas ² 15-17, 8-13, 15-3, 15-13	
S 2 at 18 Texas ²	
S 8 Rutgers ³	
S 9 Navy ³ 15-1, 15-6, 15-! S 9 James Madison ³	
S 12 at Villanova	
S 15 West Virginia ⁴ 15-13. 15-3. 15-8. 15-3	
S 16 Eastern Kentucky ⁴ 15-6, 15-6, 15-0, 15-	
S 16 Fairfield ⁴	
S 22 at 14 Wisconsin*9-15. 9-15. 9-15. 6-1	
S 23 at Northwestern*15-10, 14-16, 15-4, 12-15, 12-1	
S 29 6 Minnesota*15-13, 12-15, 12-15, 11-1	
S 30 lowa*15-7, 15-13, 13-15, 15-6 O 6 at 19 Michigan St.*11-15, 15-6, 15-10, 15-	
O 6 at 19 Michigan St.*11-15, 15-6, 15-10, 15- O 7 at Michigan*15-17, 12-15, 15-3, 15-13, 15-10	
O 13 Purdue*15-17, 12-15, 15-3, 15-15, 15-16	
O 14 Illinois*	
,,,	
O 27 Michigan*	
N 3 at Iowa*	
N 10 Northwestern*15-17, 12-15, 15-11, 15-6, 10-15	
N 10 Northwestern	
N 24 at Illinois*	
N 25 at Purdue*	7 W
NCAA FIRST/SECOND ROUNDS ⁵	7 W
D 1 James Madison ⁵	
D 2 Washington State ⁵ 15-6, 15-7, 9-15, 15-7	3 W
	7 W
D 7 vs. 6 Colorado State ⁶ 9-15, 15-11, 15-12, 15-	/ W

*Big Ten match

1 - State Farm/NACWAA Classic (Gainesville, Fla.)

D 8 vs. 2 USC⁶......11-15, 9-15, 4-15 L

- 2 Longhorn Classic (Austin, Texas)
- 3 Penn State Invitational (University Park, Pa.)
- 4 Penn State Classic (University Park, Pa.)
- 5 at Penn State (University Park, Pa.)
- 6 at Sports Arena (Los Angeles, Calif.)



The 2003 team earned Penn State's seventh conference crown since joining the league in 1991 and fourth outright title. The Lions went 17-3 in Big Ten play.

2001	22-8 (14-6 BIG TEN)
H	4 Neutrali O O

Home: 16-4 Away: 6-4 Neutral: 0-0

Coach: Russ Rose Big Ten Finish: 3rd

Postseason: NCAA Second Round Final Ranking: 17

Highest Ranking: 3

• • • •	9		
Α	31	Villanova ¹ 30-24, 30-25, 30-13	W
S	1	Loyola (Md.) ¹ 30-13, 30-14, 30-16	W
S	1	North Carolina ¹ 30-17, 28-30, 30-25, 28-30, 15-9	W
S	4	9 Stanford 30-28, 26-30, 16-30, 23-30	L
S	7	George Mason ² 26-30, 30-24, 30-23, 30-14	W
S	8	UNC-Asheville ² 30-11, 30-14, 30-8	W
S	8	Rutgers ² 30-24, 30-28, 30-32, 30-25	W
S	21	Indiana*30-28, 24-30, 30-19, 30-20	W
S	22	Illinois*30-22, 30-21, 30-21	W
S	26	at 15 Ohio State*24-30, 30-28, 30-28, 29-31, 12-15	L
S	29	Purdue*30-26, 30-16, 30-23	W
0	5	at 6 Wisconsin*23-30, 19-30, 31-30	L
0	6	at Northwestern*30-19, 30-24, 30-23	W
0	9	Youngstown State30-23, 30-17, 30-20	W
0	12	20 Minnesota*30-22, 30-19, 30-27	W
0	13	lowa*30-15, 30-18, 31-29	W
0	19	at Michigan State*30-23, 30-24, 30-25	W
0	20	at Michigan*18-30, 28-30, 27-30	L
0	26	Northwestern*30-25, 30-21, 30-23	W
0	27	5 Wisconsin* 20-30, 28-30, 30-23, 30-26, 15-9	W
0	31	10 Ohio State*19-30, 23-30, 19-30	L
Ν	2	at Purdue*30-24, 30-20, 30-23	W
Ν	9	at 24 Illinois*. 30-17, 30-25, 30-32, 28-30, 15-17	L
Ν	10	at Indiana*34-32, 24-30, 30-22, 30-25	W
Ν	16	Michigan* 23-30, 30-22, 26-30, 30-25, 15-9	W
Ν	17	Michigan State*21-30, 30-32, 30-28, 28-30	L
Ν	23	at Iowa*30-21, 30-28, 30-16	W
	24	at Minnesota* . 30-20, 30-26, 27-30, 28-30, 18-16	W
		FIRST/SECOND ROUNDS ³	
Ν	30	Fairfield ³ 30-21, 30-24, 30-24	W
D	1	14 UCLA ³ 11-30, 28-30, 18-30	L

*Big Ten match

- 1 Penn State Invitational (University Park, Pa.)
- 2 Penn State Classic (University Park, Pa.)
- 3 at Penn State (University Park, Pa.)

2002

Home: 16-2 Away: 6-5 Neutral: 3-1

Coach: Russ Rose Big Ten Finish: 2nd (tied)

Postseason: NCAA Second Round Final Ranking: 16

Highest Ranking: 8			
A 30	Rutgers ¹	W	
		• • •	
A 31	Quinnipiac ¹	W	
A 31	Akron ¹ 30-25, 30-26, 29-31, 30-27	W	
S 6	vs. New Hampshire ² 30-22, 30-18, 30-20	W	
S 7	vs. Seton Hall ² 30-18, 30-18, 30-14	W	
S 8	at Fairfield ² 30-19, 30-17, 30-12	W	
S 13	Villanova ³ 30-10, 30-27, 30-20	W	
S 14	Morgan State ³ 30-23, 30-22, 30-13	W	
S 14	Army ³ 30-12, 30-15, 30-17	W	
S 20	vs. 3 Florida ⁴ 30-32, 30-20, 30-32, 30-28, 13-15	L	
S 22	vs. Yale ⁴ 30-15, 30-17, 30-13	W	
S 27	Indiana* 30-22, 30-21, 33-31	W	
S 28	11 Ohio State*23-30, 22-30, 30-26, 30-20, 15-9	W	
0 4	at Illinois*34-32, 30-28, 30-24	W	
0 5	at Purdue*30-25, 30-21, 30-20	W	
O 11	Michigan*30-21, 30-21, 30-24	W	
O 12	18 Michigan State*30-19, 30-24, 30-27	W	
O 18	at lowa*30-23, 32-30, 30-25	W	
O 19	at 9 Minnesota*27-30, 20-30, 19-30	L	
O 25	Northwestern*	W	
O 26	15 Wisconsin*30-23, 30-32, 30-21, 28-30, 10-15	L	
N 1	at 25 Mich. St.*.29-30, 30-20, 30-28, 24-30, 13-15	L	
N 2	at Michigan* 29-31, 30-28, 20-30, 30-15, 10-15	L	
N 8	Purdue*30-15, 30-20, 30-17	W	
N 9	Illinois*	W	
N 15	at Ohio State*28-30, 30-32, 25-30	L	
N 16	at Indiana*30-25, 30-25, 30-25	W	
N 22	at 14 Wisconsin*	W	
N 23	at Northwestern*30-27, 23-30, 24-30, 26-30	L	
N 29	9 Minnesota*	w	
N 30	lowa*30-19, 30-14, 30-16	W	
	FIRST/SECOND ROUNDS	• •	
D 6	Penn ⁵	W	
D 7	Temple ⁵ 24-30, 26-30, 30-26, 23-30	L	
J ,	27 30, 20 30, 30 20, 23 30	_	

*Big Ten match

- 1 Penn State Invitational (University Park, Pa.)
- 2 Fairfield Tournament (Fairfield, Conn.)
- 3 Penn State Classic (University Park, Pa.)
- 4 American Volleyball Classic (Washington, D.C.)
- 5 at Penn State (University Park, Pa.)

2003

25-8 (14-6 BIG TEN)

31-5 (17-3 BIG TEN)

Home: 14-1 Away: 10-4 Neutral: 7-0

Coach: Russ Rose

Postseason: NCAA Regional Final

Final R	anking: 7	
	t Ranking: 7	
A 29	vs. Rhode Island ¹ 30-19, 30-21, 30-21	W
A 29	vs. Colorado ¹ 26-30, 30-22, 30-27, 30-25	W
A 30	vs. SEMO ¹	W
	at Maine ¹ 30-15, 30-14, 30-11	W
S 5	vs. Pittsburgh ² 30-25, 28-30, 30-22, 30-25	W
S 6	vs. American ² 30-19, 30-25, 30-24	W
S 6	at Akron ² 30-26, 30-21, 30-22	W
	vs. Rice ³ 30-27, 30-26, 30-14	W
S 13	at BYU ³ 30-21, 27-30, 23-30, 30-26, 13-15	L
S 19	Robert Morris ⁴ 30-22, 30-14, 30-18	W
S 20	Brown ⁴ 30-18, 30-15, 30-20	W
S 20	Cincinnati ⁴ 30-27, 25-30, 30-27, 30-18	W
S 26	at 14 Mich. St.*. 30-20, 28-30, 30-28, 26-30, 16-14	W
S 27	at Michigan*31-29, 31-33, 32-30, 26-30, 15-12	W
0 3	Purdue*30-20, 30-20, 30-25	W
0 4	Indiana*30-20, 30-17, 30-15	W
O 10	at Illinois*30-27, 19-30, 20-30, 26-30	L
O 11	at Northwestern*31-29, 24-30, 30-22, 30-27	W
O 17	lowa*30-14, 30-23, 30-19	W
	Minnesota*26-30, 18-30, 21-30	L
O 22	Ohio State*	W
	at 23 Wisconsin*26-30, 28-30, 30-24, 30-21, 14-16	L
O 31	Northwestern*30-25, 30-25, 30-19	W
N 1	25 Illinois*30-22, 30-23, 30-21	W
N 7	at Indiana*30-16, 30-15, 30-28	W
	at Purdue*30-13, 30-24, 30-23	W
	Michigan* 30-19, 24-30, 30-27, 30-18	W
	Michigan St.*30-28, 24-30, 30-21, 28-30, 15-8	W
	at Ohio State*17-30, 30-27, 30-21, 30-25	W
	Wisconsin*30-24, 30-23, 30-21	W
N 28	at 19 Minnesota*30-19, 30-26, 27-30, 30-24	W
	at Iowa* 30-16, 27-30, 30-19, 30-20	W
	FIRST/SECOND ROUNDS ⁵	
	Robert Morris ⁵ 30-10, 30-18, 30-11	W
	Pittsburgh ⁵ 25-30, 33-31, 30-21, 30-21	W
NCAA	REGIONAL ⁶	

D 12 vs. 5 Kansas State⁶12-30, 30-27, 30-21, 31-29 W

D 13 at 3 Florida⁶21-30, 24-30, 16-30

- 1 Maine "Sea Sun" Invitational (Orono, Maine) 2 Akron Zips Invitational (Akron, Ohio)
- 3 BYU Mizuno Classic (Provo, Utah)
- 4 Penn State Classic (University Park, Pa.) 5 - at Penn State (University Park, Pa.) 6 - at Florida (Gainesville, Fla.)



The 2005 team recorded Penn State's third unblemished Big Ten record on the way to its ninth conference championship. The Lions finished 31-3 overall

2004	29-3 (18-2 BIG TEN)			
Home: 16-2 Away: 11-0 Neutral: 2-1				

Coach: Russ Rose

Big Ten Finish: 1st Postseason: NCAA Regional Final Ranking: 7

Highest Ranking: 3

S	3	Rutgers ¹ 30-24, 30-25, 30-18	W
S	4	Quinnipiac ¹	W
S	4	BYU ¹ 30-26, 27-30, 30-17, 30-11	W
S	9	vs. San Francisco ² 30-21, 30-20, 30-24	W
S	10	at 12 Stanford ² 31-29, 23-30, 30-25, 26-30, 15-12	W
S	11	vs. Eastern Washington ² 30-22, 30-26, 30-14	W
S	17	LIMBC3 30-14 30-12 30-12	\٨/

S 18 Yale³......30-16, 30-14, 30-11 W 18 West Virginia³......30-18, 30-20, 30-18 S 24 at Northwestern*.....30-25, 30-24, 30-24 W S 26 at Wisconsin*......30-19, 30-26, 30-28 W O 1 lowa*.....30-15, 30-17, 30-18 W 0 1 Minnesota*..36-34, 28-30, 27-30, 30-26, 11-15 at Purdue*......30-28, 30-27, 30-26 W 0 8 0 930-15, 30-24, 30-15 W at Indiana* O 15 Michigan*30-23, 30-21, 30-14 W O 16 Michigan State* 30-17, 30-24, 23-30, 30-22 W O 20 7 Ohio State* ...25-30, 30-22, 26-30, 30-26, 11-15 O 22 at 24 Illinois*.....30-18, 30-24, 30-32, 30-15 W O 29 Indiana*......30-18, 30-21, 30-27 O 30 Purdue*.....30-22, 30-19, 30-18 N 5 at 5 Minnesota*......32-30, 30-28, 22-30, 30-26 $\,$ W N 6 at lowa*...... 30-23, 30-17, 30-19 W N 12 Wisconsin*.....23-30, 32-30, 30-25, 30-28 W N 13 Northwestern*.....30-17, 30-25, 30-8 W N 17 at 7 Ohio State*......30-28, 22-30, 30-19, 30-28 W

N 26 at Michigan State*.....30-28, 30-24, 30-21 W N 27 at Michigan*.... ...30-26, 31-29, 30-23 W

NCAA FIRST/SECOND ROUNDS⁴ D 3 American⁴.......30-18, 30-18, 35-33 W D 4 Maryland⁴...34-32, 30-27, 31-29

N 20 Illinois*.....30-21, 30-28, 30-19 W

NCAA REGIONAL⁵ D 10 vs. 13 UCLA⁵.....24-30, 30-22, 25-30, 28-30

- * Big Ten match
- 1 Penn State Invitational (University Park, Pa.)
- 2 Stanford Invitational (Stanford, Calif.)
- 3 Penn State Classic (University Park, Pa.) 4 - at Penn State (University Park, Pa.)
- 5 at Washington (Seattle, Wash.)

31-3 (20-0 BIG TEN)

Home: 15-1 Away: 11-1 Neutral: 5-1 Coach: Russ Rose

Big Ten Finish: 1st Postseason: NCAA Regional

Final Ranking: 5

High	est Ranking: 2	
A 2	s vs. 3 Stanford ¹ 24-30, 24-30, 30-28,30-23, 10-15	L
A 2	7 vs. 4 Hawaii ¹ 30-27, 30-26, 30-18	W
A 3	1 vs. 7 USC ² 30-23, 30-27, 28-30, 30-28	W
S 1	vs. Western Michigan ² 30-19, 30-26, 30-22	W
S 2	at 4 Hawaii ² 22-30, 17-30, 30-27, 30-18, 15-11	W
S	vs. Pacific ³ 30-13, 30-15, 30-12	W
S 10	vs. Pepperdine ³ 30-20, 30-24, 30-23	W
S 1	at 1 Nebraska ³ 14-30, 27-30, 25-30	L
S 1	S Seton Hall ⁴ 30-20, 30-17, 30-20	W
S 1	7 Penn ⁴ 30-17, 30-16, 30-17	W
S 1	7 Marshall ⁴ 30-19, 30-25, 30-13	W
S 2	3 Illinois*31-29, 30-19, 30-21	W
S 2	4 19 Purdue* 22-30, 30-21, 27-30, 30-24, 15-11	W
S 2	3 at 18 Ohio State*30-18, 30-24, 30-24	W
0 1	Indiana*30-24, 30-10, 30-18	W
0 7	at Northwestern*30-14, 30-21, 30-16	W
0.8	at 8 Wisconsin* 30-21 30-25 30-22	\//

O 14 Michigan* 30-23, 30-15, 30-23 W O 15 Michigan State* 30-19, 30-17, 30-21 W O 21 at lowa*......30-15, 30-21, 30-23 O 22 at 12 Minnesota* 30-9, 30-17, 30-20 O 28 11 Wisconsin*.....27-30, 30-16, 30-22, 30-21 O 29 Northwestern*.....30-24, 30-23, 30-21 W

N 2 19 Ohio State*......31-29, 30-9, 30-26 N 4 at Indiana*30-19. 30-16. 30-13 W N 11 at 14 Purdue*30-28, 30-22, 30-18 W

N 12 at Illinois*...... 30-12, 30-11, 30-15 W N 18 19 Minnesota*.....30-14, 30-24, 30-21 W N 19 Iowa*..... 30-14, 30-24, 30-16 W N 25 at Michigan State*30-25, 30-21, 30-15 W

NCAA FIRST/SECOND ROUNDS⁵ D 2 Binghamton⁵......30-15, 30-8, 30-10 W

D 3 LIU Brooklyn⁵......30-11, 30-27, 30-8 NCAA REGIONAL⁵ D 9 17 Tennessee⁵......27-30, 30-14, 27-30, 31-33

N 26 at Michigan*......30-21, 30-13, 30-27 W

*Big Ten match

- 1 AVCA/NACWAA Showcase (Omaha, Neb.)
- 2 Hawaiian Airlines Classic (Honolulu, Hi.)
- 3 Nebraska Players Challenge (Lincoln, Neb.)
- 4 Penn State Classic (University Park, Pa.)
- 5 at Penn State (University Park, Pa.)

2006

W

W

32-3 (18-2 BIG TEN)

Home: 18-0 Away: 10-3 Neutral: 4-0

Coach: Russ Rose Big Ten Finish: 1st

Postseason: NCAA Regional Final Ranking: 5

High	est Ranking: 2	
A 25	vs. Nicholls State ¹ 30-11, 30-15, 30-18	W
A 26	vs. Rice ¹ 30-6, 30-17, 30-27	W
A 26	at LSU ¹ 30-32, 24-30, 30-23, 30-23, 15-6	W
S 1	Eastern Kentucky ² 30-23, 30-16, 30-18	W
S 2	West Virginia ² 30-11, 30-14, 30-14	W
S 2	Duke ² 30-18, 30-18, 30-22	W
S 7	vs. 15 Missouri ³ 30-19, 30-21, 30-21	W
S 8	at 7 Texas ³ 27-30, 28-30, 30-28, 36-34, 15-13	W
S 15	Tennessee State ⁴ 30-16, 30-19, 30-12	W
S 16	Lehigh ⁴ 30-13, 30-9, 30-19	W
S 16	Miami (Ohio) ⁴ 30-21, 30-17, 30-12	W
S 20	12 Ohio State*30-21, 31-29, 30-16	W
S 22	e at Iowa*30-25, 30-18, 30-26	W
S 29	at Indiana*30-19, 30-23, 30-22	W
S 30		W
0 6	24 Minnesota* 30-24, 25-30, 30-20, 30-26	W
0 7	13 Wisconsin*30-24, 30-22, 30-27	W
O 13	at Northwestern*30-26, 30-26, 30-22	W
O 15	at Illinois*34-32, 30-23, 32-30	W
0 20	Michigan*24-30, 30-27, 30-25, 30-26	W
O 21	Michigan State*30-18, 30-22, 30-13	W
O 27	at 14 Wisconsin*22-30, 28-30, 25-30	L
0 28	3 at 12 Minnesota* 21-30, 30-12, 26-30, 30-24, 15-13	W
N 3	14 Purdue*30-13, 30-15, 30-22	W
N 4	Indiana*30-18, 30-15, 30-17	W
N 8	at 23 Ohio State*19-30, 26-30, 21-30	L
N 11		W
N 17	at Michigan State* 30-24 30-26 30-23	\٨/

N 18 at Michigan*.......30-27, 34-32, 30-14 W

N 24 Illinois*......30-22, 30-23, 30-13 W

N 25 Northwestern*...... 30-21, 30-27, 30-22 W

D 1 LIU Brooklyn⁵......30-16, 30-27, 30-15 W

D 9 at 3 Washington⁶ ...27-30, 24-30, 30-28, 26-30

......30-20, 30-12, 30-19 W

......30-24, 30-18, 30-15 W

*Big Ten match

D 2 Hofstra5...

D 8 vs. 18 Purdue⁶

1 - LSU Classic (Baton Rougle, La.)

NCAA FIRST/SECOND ROUNDS⁵

- 2 Penn State Invitational (University Park, Pa.)
- 3 Texas Classic (Austin, Texas)
- 4 Penn State Classic (University Park, Pa.)
- 6 at Washington (Seattle, Wash.)



The 2009 team finished with a perfect 38-0 record for the second consecutive year and won a third-consecutive NCAA national championship.

200	7 34-2 (20-0 BIG TE	N;
Home	: 19-0 Away: 11-1 Neutral: 4-1	
Coach	n: Russ Rose	
Big Te	en Finish: 1st	
Postse	eason: National Champion	
Final I	Ranking: 1	
Highe	st Ranking: 1	
A 24	4 Texas30-23, 32-34, 30-22, 30-24	W
A 25	4 Texas19-30, 30-13, 30-21, 30-24	V
A 31	vs. 18 Cal Poly130-24, 30-27, 26-30, 27-30, 15-7	W

Highe	est Ranking:	
A 24	4 Texas30-23, 32-34, 30-22, 30-24	W
A 25	4 Texas 19-30, 30-13, 30-21, 30-24	W
A 31	vs. 18 Cal Poly130-24, 30-27, 26-30, 27-30, 15-7	W
S 2	at 1 Nebraska ¹ 20-30, 21-30, 27-30	L
S 7	24 St. John's ² 30-20, 30-14, 30-17	W
S 8	Colgate ² 30-10, 30-13, 30-14	W
S 8	VCU ² 30-15, 30-13, 30-14	W
S 14	at Yale ³ 30-14, 30-14, 30-20	W
S 15	vs. Delaware State ³ 30-12, 30-10, 30-17	W
S 15	vs. 2 Stanford ³ 23-30, 30-23, 30-27, 28-30, 9-15	L
S 21	Michigan State*30-13, 30-17, 30-17	W
S 22	Northwestern*31-29, 30-23, 30-13	W
S 28	at Indiana* 30-19, 30-22, 30-22	W
S 29	at Purdue*30-18, 30-20, 38-36	W
O 5	lowa*30-23, 30-15, 30-24	W
0 6	11 Minnesota*30-16, 30-25, 30-26	W
0 10	Ohio State*	W
O 12	15 Michigan*30-16, 30-28, 30-22	W
O 19	at Illinois* 30-28, 30-25, 19-30, 28-30, 15-10	W
0 21	at 8 Wisconsin*30-18, 24-30, 24-30, 30-27, 15-13	W
O 26	at 22 Minnesota*30-21, 30-25, 30-15	W
O 27	at Iowa*30-15, 30-23, 30-25	W
N 2	Purdue*30-24, 30-14, 30-28	W
N 3	Indiana*30-14, 30-16, 30-23	W
N 9	at Northwestern*30-24, 30-20, 30-27	W
N 10	at Michigan State* 30-27, 30-21, 30-24	W
N 16	9 Wisconsin* 30-28, 30-22, 24-30, 30-25	W
N 17	Illinois*	W
N 21	at Ohio State*30-22, 30-21, 30-21	W
N 24	at Michigan*30-21, 30-22, 30-32, 30-21	W
	A FIRST/SECOND ROUNDS ⁴	
N 30		W
D 1	Albany ⁴ 30-15, 30-9, 30-19	W
	A REGIONAL⁴	
D 7	19 Michigan ⁴ 30-15, 30-18, 30-18	W
D 8	17 BYU ⁴ 30-23, 30-15, 30-18	W
	A NATIONAL SEMIFINAL ⁵	
D 13	vs. 6 California ⁵ 30-28, 30-25, 30-16	W

*Big Ten match

NCAA NATIONAL FINAL⁵

1 - Holiday Inn Classic, at Nebraska (Lincoln, Neb.)

D 15 vs. 4 Stanford⁵...30-25, 30-26, 23-30, 19-30, 15-8 W

- 2 Penn State Classic (University Park, Pa.)
- 3 Yale Classic (New Haven. Conn.)
- 4 at Penn State (University Park, Pa.)
- 5 at ARCO Arena (Sacramento, Calif.)

38-0 (20-0 BIG TEN)

Home: 20-0 Away: 12-0 Neutral: 6-0 Coach: Russ Rose Big Ten Finish: 1st Postseason: National Champion Final Ranking: 1

Hi	ghe:	st Ranking: 1	
Α	29	at 12 Hawaii ¹ 25-21, 25-19, 25-19	W
Α	30	vs. 6 UCLA ¹ 25-22, 25-21, 25-13	W
Α	31	vs. Ohio ¹ 25-15, 25-19, 25-9	W
S	5	LIU Brooklyn ² 25-8, 25-16, 25-9	W
S	6	George Washington ² 25-18, 25-15, 25-11	W
S	6	Villanova ² 25-20, 25-12, 26-16	W
S	12	at UIC ³ 25-9, 25-18, 25-20	W
S	13	vs. Illinois State ³ 25-12, 25-17, 25-22	W
S	13	vs. Louisville ³ 25-16, 25-19, 25-20	W
S	19	Yale ⁴ 25-7, 25-13, 25-16	W
S	20	New Hampshire ⁴ 25-10, 25-14, 25-15	W
S	20	Saint Louis ⁴ 25-17, 25-12, 25-15	W
S	26	19 Purdue*25-12, 25-15, 25-21	W
S	27	20 Illinois*25-16, 25-19, 25-12	W
0	1	at Indiana*25-17, 25-18, 25-19	W
0	4	Michigan State* 25-11, 25-19, 25-14	W
0	10	at lowa*25-20, 25-18, 25-20	W
0	11	at 12 Minnesota*25-18, 25-15, 25-12	W
0	17	22 Michigan*25-18, 25-15, 25-20	W
0	18	Ohio State*25-15, 25-14, 25-12	W
0	24	at 21 Wisconsin*25-20, 25-16, 25-21	W
	25	at Northwestern*25-19, 25-17, 25-14	W
0	31	13 Minnesota*25-19, 25-17, 25-17	W
Ν	1	lowa*25-16, 25-13, 25-15	W
Ν	5	Indiana*25-13, 25-14, 25-22	W
Ν	7	at Michigan State*25-20, 25-11, 25-18	W
Ν	14	at 17 Illinois*25-23, 25-17, 25-13	W
Ν	15	at 18 Purdue*25-20, 25-21, 25-15	W
Ν	21	Northwestern*25-15, 25-18, 25-11	W
Ν	22	Wisconsin*25-21, 25-13, 25-17	W
Ν	28	at Ohio State*25-20, 25-12, 30-28	W
	29	at 20 Michigan* 25-22, 25-18, 25-13	W
N	CAA	FIRST/SECOND ROUNDS ⁵	
D	5	LIU Brooklyn ⁵ 25-14, 25-15, 25-15	W
D	6	Yale ⁵ 25-18, 25-11, 25-12	W
N	CAA	REGIONAL ⁵	

D 13 8 California⁵.. .. 25-21, 25-21, 25-17 NCAA NATIONAL SEMIFINAL⁶ D 18 vs. 4 Nebraska⁶ 25-17, 25-18, 15-25, 22-25, 15-11 W

..25-17, 25-12, 25-19 W

NCAA NATIONAL FINAL⁶

D 12 Western Michigan⁵ ...

D 20 vs. 2 Stanford⁶.. ..25-20, 26-24, 25-23 W

*Big Ten match

- 1 Hawaiian Airlines Classic (Honolulu, Hi.)
- 2 Nittany Lions Invitational (University Park, Pa.)
- 3 Chicago Classic, at UIC (Chicago, III.)
- 4 Penn State Classic (University Park, Pa.)
- 5 at Penn State (University Park, Pa.)
- 6 at Qwest Center Omaha (Omaha, Neb.)

2009

38-0 (20-0 BIG TEN)

Home: 17-0 Away: 14-0 Neutral: 7-0 Coach: Russ Rose Big Ten Finish: 1st Postseason: National Champion

Final Ranking: 1				
	st Ranking: 1			
A 28	vs. Miami (Ohio) ¹ 25-15, 25-12, 25-9	W		
A 29	vs. Alabama ¹ 25-13, 25-10, 25-14	W		
A 29	at 20 Saint Louis ¹ 29-27, 25-18, 25-14	W		
S 4	Buffalo ² 25-9, 25-6, 25-7	W		
S 5	Robert Morris ² 25-9, 25-8, 25-10	W		
S 5	Pittsburgh ² 25-20, 25-16, 25-18	W		
S 11	vs. Loyola (Md.) ³ 25-9, 25-14, 25-7	W		
S 12	vs. Charleston ³	W		
S 12	at Duke ³ 25-21, 25-17, 25-15	W		
S 18	at Temple ⁴ 25-13, 25-9, 25-15	W		
S 19	Saint Francis (Pa.)425-10, 25-18, 25-8	W		
S 19	Temple ⁴ 25-16, 25-13, 25-12	W		
S 25	at Northwestern*25-19, 25-12, 25-16	W		
S 26	at 15 Illinois*25-11, 25-17, 25-17	W		
0 2	lowa*25-16, 25-10, 24-26, 25-18	W		
O 3	Wisconsin*25-18 25-20, 25-16	W		
0 7	at Ohio State*25-17, 23-25, 25-15, 25-13	W		
O 11	at 5 Minnesota*26-24, 25-21, 25-14	W		
O 16	at 11 Michigan* 24-26, 25-8, 23-25, 25-21, 15-12	W		
O 17	at Michigan State*25-11, 25-18, 25-12	W		
O 23	Indiana*25-19, 25-13, 25-17	W		
0 24	Purdue*25-13, 25-15, 25-12	W		
O 28	Ohio State*25-21, 25-11, 25-20	W		
O 30	7 Minnesota*25-14, 25-16, 25-17	W		
N 6	at Wisconsin*25-15, 25-13, 25-21	W		
N 7	at lowa*25-17, 25-22, 25-13	W		
N 13	5 Illinois*25-20, 27-25, 25-15	W		
N 14	Northwestern*25-20, 25-14, 25-20	W		
N 20	at Purdue*29-31, 25-17, 25-17, 25-20	W		
N 21	at Indiana*25-22, 25-16, 26-24	W		
N 27	Michigan State*25-17, 25-20, 25-21	W		
N 28	12 Michigan* 25-21, 25-13, 25-23	W		
NCAA	FIRST/SECOND ROUNDS ⁵			
D 4	Binghamton ⁵ 25-9, 25-13, 25-14	W		
D 5	Penn ⁵	W		
NCAA REGIONAL ⁶				
D 11	at 14 Florida ⁶ 25-12, 25-18, 25-21	W		
D 12	vs. 10 California ⁶ 25-18, 25-17, 25-22	W		
	_			

*Big Ten match

1 - Active Ankle Challenge, at Saint Louis (Saint Louis, Mo.)

 $\ \, \text{D} \ \, 19 \ \, \text{vs. 2 Texas}^7 \,..... \, 22\text{-}25, \, 20\text{-}25, \, 25\text{-}23, \, 25\text{-}21, \, 15\text{-}13 \quad W \\$


....23-25, 25-18, 25-15, 25-18 W

- 2 Nittany Lion Invitational (University Park, Pa.)
- 3 Duke Invitational (Durham, N.C.)
- 4 Penn State Classic (University Park, Pa.)
- 5 at Penn State (University Park, Pa.)

NCAA NATIONAL SEMIFINAL

D 17 vs. 3 Hawaii7 ... NCAA NATIONAL FINAL⁷

- 6 at Florida (Gainesville, Fla.)
- 7 at St. Pete Times Forum (Tampa, Fla.)



The 2010 squad earned a fourth consecutive NCAA national title to become the first DI women's volleyball team to win four in a row.

2010 32-5 (16-4 BIG TEN)					
Home	: 20-0 Away: 8-4 Neutral: 4-1				
Coach	: Russ Rose				
Big Te	n Finish: 1st				
Postse	eason: National Champion				
Final I	Ranking: 1				
-	st Ranking: 1				
A 27	at North Carolina ¹ 25-19, 25-21, 25-16	W			
A 28	vs. Villanova ¹ 25-19, 25-11, 25-10	W			
A 28	vs. Campbell ¹ 25-15, 25-9, 25-16	W			
S 3	Seton Hall ² 25-20, 25-14, 25-20	W			
S 4	Colgate ² 25-14, 25-15, 25-15	W			

_	\ _/	at 1101ti1 Carollila25 15, 25 21, 25 10	٧,
Δ	28	vs. Villanova ¹ 25-19, 25-11, 25-10	W
Δ	28	vs. Campbell ¹ 25-15, 25-9, 25-16	W
S	3	Seton Hall ² 25-20, 25-14, 25-20	W
S	4	Colgate ² 25-15, 25-15	W
S		VCU ² 25-13, 25-12, 25-12	W
S	10	at 4 Florida ³ 20-25, 25-21, 25-14, 25-23	W
S	11	vs. 2 Stanford ³ 26-28, 12-25, 18-25	L
S		George Washington ⁴ 25-12, 25-5, 25-13	W
S		Princeton ⁴ 25-8, 25-8, 25-13	W
S		St. John's ⁴ 25-11, 25-15, 25-5	W
S		at 9 Illinois*25-17, 14-25, 19-25, 25-14, 15-17	L
S	26	at Wisconsin*25-15, 25-17, 25-21	W
C) 1	Michigan State*25-21, 25-17, 25-17	W
C	2	19 Michigan*25-20, 25-22, 25-20	W
C	8 (at Purdue*25-21, 25-18, 16-25, 18-25, 11-15	L
C	9	at Indiana*19-25, 25-27, 25-18, 24-26	L
C	15	19 Minnesota* 25-22, 25-14, 21-25, 25-16	W
C		lowa*25-16, 25-22, 25-19	W
	20	at Ohio State*25-22, 25-21, 25-18	W
C	23	at 22 Northwestern* 25-18, 25-18, 25-17	W
C	29	Indiana*25-17, 25-18, 25-22	W
C	30	Purdue*25-16, 25-21, 23-25, 25-23	W
Ν	1 5	at 15 Michigan*25-17, 25-22, 25-21	W
Ν	1 6	at Michigan State* 25-20, 22-25, 25-16, 25-19	W
Ν		Wisconsin*	W
Ν		9 Illinois*25-18, 25-16, 25-18	W
Ν		Ohio State*25-16, 25-14, 25-20	W
Ν		25 Northwestern*25-20, 25-19, 25-20	W
Ν	1 26	at lowa*25-18, 25-13, 25-20	W
	1 27	at 20 Minnesota*. 25-14, 25-21, 24-26, 23-25, 21-23	L
١	ICAA	FIRST/SECOND ROUNDS ⁵	
С	3	Niagara ⁵ 25-12, 25-19, 25-15	W
С	4	Virginia Tech ⁵ 25-22, 25-22, 25-13	W
١	ICAA	REGIONAL ⁵	
С	10	Oklahoma ⁵ 25-23, 25-23, 25-15	W
	11	Duke ⁵ 25-19, 25-18, 23-25, 25-17	W
١	ICAA	NATIONAL SEMIFINAL ⁶	
	16	vs. 6 Texas ⁶	W
N	ICAA	NATIONAL FINAL ⁶	

*Big Ten match

- 1 Carolina Classic (Chapel Hill, N.C.)
- 2 Hampton Inn Classic (University Park, Pa.)
- 3 Nike Big Four Classic, at Florida (Gainesville, Fla.)
- 4 Rockvale Outlets Penn State Classic (University Park, Pa.)

D 18 vs. 4 California⁶......25-20, 27-25, 25-20 W

- 5 at Penn State (University Park, Pa.)
- 6 at Sprint Center (Kansas City, Mo.)

25-8 (16-4 BIG TEN) 2011

Home: 15-2 Away: 8-4 Neutral: 2-2 Coach: Russ Rose Big Ten Finish: 2nd (tied) Postseason: NCAA Regional Final Ranking: 9

Highe	st Ranking: 1	
A 26	Oregon ¹ 25-16, 21-25, 20-25, 22-25	
A 27	2 USC121-25, 21-25, 25-20, 25-22, 15-8	٧
S 2	at Pittsburgh ² 25-13, 25-12, 25-18	٧
S 2	vs. Miami (Ohio) ² 25-20, 25-18, 25-21	٧
S 3	vs. New Hampshire ² 25-14, 25-11, 25-11	٧
S 9	at 3 Stanford ³ 25-23, 19-25,25-27, 18-25	
S 10	vs. 10 Texas ³ 23-25, 20-25, 25-19, 25-14, 10-15	
S 16	LIU Brooklyn ⁴ 29-27, 25-8, 25-13	٧
S 17	Florida Gulf Coast ⁴ 20-25, 25-11, 25-17, 25-11	٧
S 17	Rutgers ⁴ 25-12, 25-17, 25-14	٧
S 21	at 10 Nebraska*18-25, 16-25, 25-23, 25-19, 10-15	
S 24	at lowa*25-23, 25-23, 25-14	٧
S 30	Wisconsin*25-18, 25-20, 25-22	٧
0 1	10 Minnesota*25-15, 26-24, 25-15	٧
O 5	Northwestern*25-19, 22-25, 25-18, 13-25, 15-11	٧
0 8	1 Illinois*25-21, 21-25, 25-23, 21-25, 12-15	
0 14	at 11 Purdue*32-30, 16-25, 25-19, 25-19	٧
O 15	at Indiana*	٧
0 19	23 Ohio State*28-26, 25-18, 25-15	٧
O 22	21 Michigan* 25-22, 25-21, 25-23	٧
O 28	lowa*25-23, 18-25, 25-16, 25-20	٧
O 29	1 Nebraska*25-17, 25-15, 17-25, 25-17	٧
N 4	at 15 Minnesota* 27-25, 25-17, 23-25, 23-25, 15-12	٧
N 6	at Wisconsin*24-26, 19-25, 34-32, 25-14, 12-15	
N 11	at 7 Illinois*21-25, 23-25, 26-28	
N 12	at Northwestern*25-19, 25-14, 25-17	٧
N 18	Indiana*25-14, 25-23, 25-12	٧
N 19	8 Purdue*22-25, 25-18, 25-15, 25-18	٧
N 23	at Ohio State*23-25, 25-22, 25-23, 25-13	٧
N 26	at Michigan State*27-25, 16-25, 25-16, 25-15	٧
	FIRST/SECOND ROUNDS ⁵	
D 2	Liberty ⁵ 25-16 25-16, 25-16	٧
D 2	Delaware ⁵ 25-12, 25-9, 25-18	٧
	REGIONAL ⁶	
D 9	vs. 4 UCLA ⁶ 20-25, 22-25, 21-25	

*Big Ten match

- 1 AVCA Showcase, at Penn State (University Park, Pa.) 2 - University of Pittsburgh Invitational (Pittsburgh, Pa.)
- 3 Nike Big Four Classic, at Stanford (Stanford, Calif.)
- 4 Hampton Inn Penn State Classic (University Park, Pa.)
- 5 at Penn State (University Park, Pa.)

2012 33-3 (19-1 BIG TEN)

Home: 17-0 Away: 11-1 Neutral: 5-2 Coach: Russ Rose Big Ten Finish: 1st

Postseason: NCAA Regional Champion

Final Ranking: 3 Highest Ranking: 1

A 24 vs. Morehead State¹......25-18, 25-15, 25-14 W A 25 vs. Western Kentucky¹......25-10, 25-22, 25-22 W A 25 at Louisville¹......25-20, 25-17, 25-18 W A 31 9 Stanford² 25-13, 25-27. 25-23, 23-25, 15-13 W S 1 2 Texas²......25-22, 25-21, 25-22 W S 8 vs. DePaul³......25-17, 25-12, 25-17 W S 8 vs. Oregon State³ .. 17-25, 25-17, 11-25, 25-17, 12-15 S 9 at UIC 3 25-17, 25-18, 25-17 W S 14 Portland⁴......25-9, 25-13, 25-12 W S 15 Duquesne⁴......25-16, 25-16, 25-16 W S 19 3 Nebraska*.....23-25, 28-26, 25-17, 26-24 W S 22 lowa*.....25-20, 25-21, 27-29, 25-14 W S 28 at Wisconsin*.....25-19, 25-21, 25-7 W S 29 at 10 Minnesota*.....25-23, 25-8, 25-20 W O 5 at Northwestern*......25-23, 25-18, 25-23 W O 6 at 21 Illinois* 23-25, 25-18, 25-21, 24-26, 18-16 W O 12 17 Purdue*..... 25-19, 25-16, 25-16 W O 13 Indiana*...... 22-25, 25-19, 25-16, 25-21 W O 17 at 20 Ohio State*.....25-21, 25-19, 25-22 W O 20 at Michigan*..... 25-19, 25-18, 21-25, 22-25, 15-10 W O 24 at lowa*......25-15, 25-19, 25-15 W O 28 at 4 Nebraska* 25-12, 30-32, 25-19, 23-25, 10-15 N 2 10 Minnesota*......25-21, 25-19, 23-25, 25-21 W Wisconsin*.....25-20, 25-15, 25-22 W25-17, 25-17, 25-14 W N 8 Illinois*..... N 10 Northwestern*......25-16, 25-16, 25-16 W N 16 at Indiana* 25-12, 25-18, 25-22 W at 21 Purdue*......25-16, 22-25, 25-19, 25-21 W N 21 14 Ohio State*.....25-18, 25-16, 25-14 W N 24 Michigan State* 25-13, 25-21, 25-15 W

NCAA FIRST/SECOND ROUNDS⁵ N 30 Binghamton⁵......25-11, 25-3, 25-9 W

D 1 Bowling Green⁵......25-15, 25-12, 25-15 W NCAA REGIONAL⁶ D 7 vs. Kentucky⁶..... 25-18. 25-21. 25-12 W D 8 vs. 11 Minnesota⁶ 25-19, 19-25, 26-24, 25-18 W

NCAA National Semifinal⁷ D 13 vs. 6 Oregon⁷......25-21, 28-30, 22-25, 19-25 L

*Big Ten match

- 1 Active Ankle Challenge, at Louisville (Louisville, Ky.)
- 2 Nike Big Four Classic, at Penn State (University Park, Pa.)
- 3 Chicago Classic, at UIC (Chicago, III.)
- 4 Penn State Classic (University Park, Pa.)
- 5 at Penn State (University Park, Pa.)
- 6 at Purdue (West Lafayette, Ind.) 7 - at Louisville (Louisville, Ky.)

6 - at Kentucky (Lexington, Ky.)



The 2014 NCAA Champion team marked Penn State's first set of back-to-back national titles since the string of four from 2007-10.

2013 34-2 (19-1 BIG TEN					
Home	: 16-1 Away: 11-1 Neutral: 7-0				
Coach	: Russ Rose				
Big Te	n Finish: 1st				
	eason: NCAA Champion				
	Ranking: 1				
-	st Ranking: 1				
A 30	Dabrowa (Ex.) ¹ 28-26, 25-21, 25-20	W			
A 31	Syracuse ¹ 25-16, 25-15, 25-17	W			
A 31	19 Louisville ¹ 25-15, 25-16, 25-13	W			
S 7	at 6 Texas2 27-25, 17-25, 25-13, 21-25, 10-15	L			
S 8	vs. 8 Florida ² 25-18, 25-17, 25-20	W			
S 13	vs. Marquette ³ 25-17, 25-12, 25-17	W			
S 14	vs. Central Arkansas325-20, 25-22, 25-10	W			
S 14	at Florida Gulf Coast325-8, 25-15, 25-17	W			
S 20	Albany ⁴	W			
S 21	Eastern Kentucky425-10, 25-8, 25-19	W			
S 21	Yale ⁴ 25-16, 25-17, 25-6	W			
c 07	15 14: 1 01 1 1 07 05 04 00 05 10 05 10 0 15				

S 13	vs. Marquette ³ 25-17, 25-12, 25-17	W
S 14	vs. Central Arkansas ³ 25-20, 25-22, 25-10	W
S 14	at Florida Gulf Coast ³ 25-8, 25-15, 25-17	W
S 20	Albany ⁴ 25-8, 25-6, 25-4	W
S 21	Eastern Kentucky ⁴ 25-10, 25-8, 25-19	W
S 21	Yale ⁴ 25-16, 25-17, 25-6	W
S 27	15 Mich. State*23-25, 24-26 ,25-19, 25-19, 9-15	L
S 28	10 Michigan*25-16, 20-25, 25-19, 25-17	W
0 3	at Indiana*25-18, 25-19, 25-8	W
O 5	at 24 Purdue*16-25, 25-21, 25-16, 22-25, 15-8	W
0 9	11 Minnesota* 25-19,23-25,25-21,22-25,15-11	W
O 12	19 Wisconsin*25-22, 25-17, 25-21	W
O 18	at Illinois* 19-25, 25-22, 24-26, 25-15, 15-12	W
0 20	at Northwestern*25-17, 25-15, 25-17	W
O 23	24 Ohio State*25-9, 25-11, 25-16	W
O 26	lowa*25-8, 25-8, 25-11	W
N 1	at 17 Michigan*16-25, 25-22, 25-20, 25-16	W
N 2	at 14 Michigan State* 25-14, 25-18, 25-20	W
N 8	14 Purdue*25-18, 25-22, 25-21	W
N 9	Indiana*25-16, 25-11, 25-11	W
N 15	at 14 Wisconsin*25-23, 27-25, 25-16	W
N 16	at 11 Minnesota* 25-20, 25-17, 25-23	W
N 22	Northwestern*25-17, 25-18, 31-33, 25-20	W
N 23	20 Illinois*25-20, 25-17, 23-25, 25-16	W
N 27	at Ohio State*25-12, 25-14, 25-8	W
N 30	at 10 Nebraska*22-25, 25-23, 26-24, 26-24	W
NCAA	FIRST/SECOND ROUNDS ⁵	
D 6	LIU Brooklyn525-21, 25-21, 25-14	W

LIU Brooklyn5......25-21, 25-21, 25-14 D 7 Utah⁵...

......25-14, 25-15, 25-11 W NCAA REGIONAL⁶ D 13 vs. 20 Mich. State⁶22-25, 25-17, 25-17, 25-23 W

D 14 vs. 3 Stanford⁶.....22-25, 25-22, 28-26, 18-25, 15-11 W

NCAA NATIONAL SEMIFINAL⁷ D 19 vs. 5 Washington⁷....

NCAA NATIONAL FINAL⁷ D 21 vs. 13 Wisconsin⁷25-19, 26-24, 20-25, 25-23 W

...... 25-14, 25-13, 25-16 W

*Big Ten match

- 1 Penn State Invitational (University Park, Pa.)
- 2 Nike Big Four Classic, at Texas (Austin, Texas)
- 3 FGCU Hilton Garden Inn Classic (Fort Myers, Fla.)
- 4 Penn State Classic (University Park, Pa.)
- 5 at Penn State (University Park. Pa.)
- 6 at Kentucky (Lexington, Kv.)
- 7 at KeyArena (Seattle, Wash.)

36-3 (18-2 BIG TEN)

Home: 19-1 Away: 10-2 Neutral: 7-0 Coach: Russ Rose

Big Ten Finish: 2nd

Postseason: NCAA Champion

Final Ranking: 1 Highest Ranking: 1

A 29 TCU'	11 W 9 W 5 L 7 W 66 W 55 W 33 W 47 W 66 W 50 W 22 W
A 30 William & Mary¹	9 W 5 L 7 W 6 W 5 W 5 W 7 W 3 W 6 W 0 W
S at 2 Stanford² . 25-18, 23-25, 22-25, 25-16, 10-1 S 6 vs. UCLA²	5 L 7 W 6 W 5 W 5 W 7 W 3 W 6 W 0 W
S 6 vs. UCLA²	7 W 6 W 5 W 5 W 7 W 33 W 6 W 00 W
S 12 vs. American³	6 W 5 W 5 W 7 W 7 W 6 W 0 W
S 12 at Villanova³ 25-19, 25-12, 25-1 S 13 vs. Yale³ 25-14, 25-15, 25-1 S 13 Kansas³ 25-10, 27-25, 25-2	5 W 5 W 3 W 7 W 3 W 6 W 0 W
S 13 vs. Yale ³	5 W 3 W 7 W 3 W 6 W 0 W
S 13 Kansas ³	3 W 7 W 3 W 6 W 0 W 2 W
	7 W 3 W 6 W 0 W 2 W
S 19 Eastern Illinois ⁴ 25-10, 25-9, 25-1	3 W 6 W 0 W 2 W
	6 W 0 W 2 W
S 19 DePaul ⁴ 25-8, 25-10, 25-1	0 W 2 W
S 20 UIC ⁴ 25-13, 25-1	2 W
S 20 East Carolina ⁴ 25-11, 25-17, 25-1	
S 24 at 5 Wisconsin* 25-17.25-21,25-2	
S 27 at 17 Minnesota*27-29, 25-13, 25-15, 25-2	
O 3 at 8 Nebraska*25-12, 22-25, 20-25, 23-2	
O 4 at lowa*25-15, 25-14,25-	1 W
O 8 24 Northwestern*25-20, 25-17, 25-1	7 W
O 11 15 Illinois*24-26, 25-16, 23-25, 22-2	
O 17 at Purdue*26-24, 23-25, 22-25, 25-23, 15-	9 W
O 18 at Indiana*25-11, 25-19, 25-1	
O 24 Michigan* 25-18, 25-16, 25-1	6 W
O 25 Michigan State*26-24, 25-17, 25-2	
O 28 17 Ohio State*25-15, 25-22, 25-1	
O 31 at 17 Ohio State*25-13, 25-16, 25-1	
N 7 Rutgers*25-11, 25-12, 25-1	
N 8 Maryland*25-11, 25-18, 25-1	
N 12 Iowa*25-14, 25-12, 25-2	
N 15 Minnesota*25-20, 25-12, 25-2	
N 19 at Michigan*25-19, 25-23, 27-2	
N 22 at Maryland*25-15, 25-18, 25-1	
N 26 at Northwestern*25-20, 25-23, 25-2	
N 29 10 Nebraska*25-21, 25-15, 25-1	6 W
FIRST/SECOND ROUNDS ⁵	
D 5 Siena ⁵ 25-17, 25-10, 25-	
D 6 Dayton ⁵ 25-20, 25-18, 25-1	6 W
NCAA REGIONAL ⁶	
D 12 vs. 17 UCLA ⁶ 28-26, 25-16, 25-1	
D 13 vs. 2 Wisconsin ⁶ 22-25, 25-16, 25-22, 25-1	9 W
NCAA NATIONAL SEMIFINAL ⁷	
D 18 vs. 1 Stanford ⁷ 25-16, 23-25, 25-22, 25-2	1 W
NCAA NATIONAL FINAL ⁷	

*Big Ten match

- 1 Penn State Classic (University Park, Pa.)
- 2 Big Ten/Pac 12 Challenge, at Stanford (Palo Alto, Calif.)

D 20 vs. BYU725-21, 26-24, 25-14 W

- 3 Villanova Classic (Villanova, Pa.)
- 4 Penn State Alumni Classic (University Park, Pa.)
- 5 at Penn State (University Park, Pa.)
- 6 at Louisville (Louisville, Ky.)
- 7 at Chesapeake Energy Arena (Oklahoma City, Okla.)

28-6 (15-5 BIG TEN)

Home: 15-3 Away: 9-2 Neutral: 4-1 Coach: Russ Rose Big Ten Finish: 2nd Postseason: NCAA Regional

		Ranking: 9	
	_	st Ranking: 1	١.
	28	Buffalo ¹	W
	29	Stony Brook ¹ 25-13, 25-13, 25-20	W
Α	29	Villanova ¹	W
S	4	21 Colorado ²	V
S	5	2 Stanford ² 25-21, 25-22, 25-18	V
S	11	vs. Eastern Kentucky³ 25-14,25-13,25-14	V
S	12	vs. Mississippi State ³ 25-16,25-14,25-12	V
S	12	at Notre Dame ³ 25-17,25-19,25-16	V
S	18	vs. Auburn ⁴ 25-11, 25-16, 25-19	V
S	19	vs. St. John's ⁴ 25-10, 25-18, 25-19	V
S	19	at South Florida ⁴ 25-19, 25-6, 25-18	V
S	23	16 Wisconsin*25-21, 25-16, 25-20	V
S	26	21 Minnesota*25-22, 25-16, 19-25, 20-25, 15-12	V
0	2	4 Nebraska*25-12, 26-24, 14-25, 20-25, 11-15	l
0	3	lowa*26-24, 25-16, 25-23	V
0	9	at 13 Illinois* 25-16, 25-18, 24-26, 27-25	V
0	10	at Northwestern*18-25, 25-23, 24-26, 25-17, 12-15	I
0	16	Indiana*25-18, 25-15, 25-14	٧
0	17	18 Purdue*25-18, 25-17, 25-17	٧
0	21	at 23 Michigan*25-18, 22-25, 18-25, 25-20, 15-7	٧
0	24	at Michigan State* 25-23, 25-22, 25-17	٧
0	28	at 11 Ohio State*25-18, 25-15, 25-17	٧
0	30	11 Ohio State*25-15, 25-16, 19-25, 25-14	٧
Ν	5	at Maryland*21-25, 25-17, 25-12, 25-22	٧
Ν	6	at Rutgers*25-19, 25-17, 25-12	٧
Ν	11	at lowa*25-16, 25-23, 25-18	W
Ν	14	at 4 Minnesota*23-25, 20-25, 21-25	l
Ν	18	Michigan* 25-14, 22-25, 22-25, 22-25	l
Ν	21	Maryland*25-20, 25-11, 25-13	W
Ν	25	Northwestern*25-18, 25-14, 26-24	W
Ν	28	5 Nebraska*18-25, 18-25, 22-25	ı
N	CAA	FIRST/SECOND ROUNDS ⁵	
D		Howard ⁵ 25-16, 25-8, 25-17	W
D	5	Dayton ⁵ 25-17, 13-25, 25-14, 25-17	V

NCAA REGIONAL⁶ D 9 vs. Hawaii⁶.....

- 1 Penn State Classic (University Park, Pa.)
- 2 Big Ten/Pac 12 Challenge (University Park, Pa.)
- 3 Golden Dome Invitational (South Bend, Ind.)
- 4 South Florida Invitational (Tampa, Fla.)
- 5 at Penn State (University Park, Pa.)
- 6 at Wells Fargo Arena (Des Moines, Iowa)

2016 24-10 (14-6 BIG TEN)	N 18 at Rutgers*25-5, 25-9, 25-9 W 2019	27-6 (17-3 BIG TEN)
Home: 16-2 Away: 6-7 Neutral: 2-1	N 24 at 11 Wisconsin*18-25, 25-16, 25-20, 25-20 W Home: 15	i-3 Away: 10-3 Neutral: 2-0
Coach: Russ Rose	N 25 at 8 Minnesota*29-27, 25-20, 24-26, 25-20 W Coach: R	uss Rose
Big Ten Finish: 4th	NCAA FIRST/SECOND ROUNDS ⁵ Big Ten F	Finish: 2nd (tied)
Postseason: NCAA Regional		on: NCAA Regional Final
Final Ranking: 10		=
Highest Ranking: 9 A 26 West Virginia ¹ 25-13, 25-13, 25-17 W		Ranking: 4 ofstra¹25-13, 25-19, 25-18 W
A 27 Georgia Southern ¹ 25-13, 25-12, 25-7 W		oly Cross ¹ 25-5, 25-12, 25-14 W
A 27 19 North Carolina ¹ 25-16, 22-25, 25-21, 23-25, 9-15 L		richita State ¹ 25-14, 25-14, 25-7 W
S 3 at Colorado ² 25-22, 20-25, 19-25, 25-20, 3-15 L		Iowa State ² 25-22, 25-16, 25-16 W
S 4 vs. 9 Stanford ² 24-26, 18-25, 22-25, L		i. LSU ² 25-16, 25-11, 25-16 W
S 9 vs. Siena ³		Stanford ³ 29-27, 23-25, 23-25, 21-25 L
S 10 vs. Hofstra ³ 25-21, 22-25, 25-12, 25-11 W		Oregon ³ 25-21, 29-27, 25-18 W
S 10 at Syracuse ³ 25-22, 25-17, 25-12 W		Pittsburgh17-25, 21-25, 23-25 L
S 16 Rhode Island ⁴ 25-6, 25-18, 25-13 W	3 - Big Ten/Pac 12 Challenge (Champaign, III.) S 22 at	6 Pittsburgh28-26, 21-25, 25-21, 20-25, 16-14 W
S 17 Howard ⁴ 25-16, 25-12, 25-16 W	4 - Penn State Classic (University Park, Pa.) S 25 Mi	ichigan State*26-24, 25-21, 25-18 W
S 17 Clemson ⁴ 25-14, 25-17, 25-12 W	5 - at Penn State (University Park, Pa.) S 28 Ru	utgers*25-15, 25-20, 25-14 W
S 21 at Rutgers*25-17, 25-17, 25-5 W	6 - at Sprint Center (Kansas City, Mo.) O 2 at	13 Wisconsin 25-23, 23-25, 13-25, 13-25 L
S 25 at Northwestern*27-25, 25-17, 25-17 W		wa*25-19, 25-17, 25-21 W
S 30 18 Michigan State*25-22, 25-20, 25-13 W		aryland*18-25, 25-20, 25-19, 14-25, 15-6 W
O 1 22 Michigan*25-20, 25-19, 25-15 W	Homes 15 3 Assesse 9 6 November 7 0	hio State*25-12, 25-20, 25-19 W
O 5 1 Minnesota*29-27, 21-25, 23-25, 25-14, 15-10 W	Coach Dusc Dose	Michigan*25-23, 25-20, 16-25, 25-22 W
O 8 Rutgers*25-13, 25-16, 25-10 W	Dig Top Finish 5th	Michigan State*
O 14 at 22 Purdue*25-18, 25-17, 25-17 W	Postseason: NCAA Regional Final	Illinois*18-25, 24-26, 25-15, 30-28, 15-13 W
O 15 at Indiana*	Final Ranking: 6	Maryland*25-19, 25-20, 25-22 W
O 19 19 Ohio State*25-21, 25-20, 25-17 W		lowa*
O 22 at 16 Michigan*23-25, 25-17, 27-29, 25-23, 9-15 L	A 24 Lastern Rentacky25 17, 25 14, 25 15 VV	8 Nebraska* 18-25, 25-18, 21-25, 25-21, 13-15 L
O 28 at 4 Wisconsin*16-25, 18-25, 25-18, 21-25 L		diana*
O 29 at 3 Minnesota*17-25, 20-25, 18-25 L	A 25 TNAVY25 15, 25 21, 25 11 W	Purdue*25-17, 21-25, 25-18, 25-15 W
N 4 1 Nebraska*25-22, 17-25, 23-25, 25-23, 11-15 L	A 31 Terriple	25 Illinois*
N 5 lowa*25-11, 25-16, 25-17 W	5 1 1exas Adi 1	Northwestern*
N 11 at Maryland*21-25, 25-22, 25-18, 25-18 W N 12 at Ohio State* 23-25, 25-15, 25-19, 22-25, 16-18 L	5 7 dt 4 Starrord	Indiana*
	3 6 Vs. 16 Oregon23-23, 23-23, 23-19 W	•
N 16 at 1 Nebraska*17-25, 14-25, 22-25 L N 19 Purdue*25-17, 25-21, 25-19 W	5 14 dt 110Wdrd	Wisconsin*19-25, 15-25, 25-12, 25-22, 15-11 W Minnesota*25-19, 20-25, 20-25, 23-25 L
N 25 Northwestern*25-17, 25-23, 25-16 W	3 13 V3. Dalialo23 10, 23 14, 23 10 W	RST/SECOND ROUNDS ⁴
N 26 Illinois*25-18, 26-24, 19-25, 25-21 W	3 13 dt American	rinceton ⁴ 25-21, 25-20, 25-19 W
NCAA FIRST/SECOND ROUNDS ⁵	0 10 007 1 1111100000 11111111111111111	owson ⁴ 22-25, 25-16, 25-17, 25-20 W
D 2 LIU Brooklyn ⁵ 25-8, 25-16, 25-6 W	5 25 dt 0110 State10 25, 25 20, 55 51, 25 25 E	EGIONAL ⁵
D 3 Pittsburgh ⁵ 20-25, 25-16, 25-13, 25-18 W	5 20 dt Fileriigan State25 11, 25 10, 20 24 VV	i. Cincinnati ⁵ 20-25, 25-17, 23-25, 25-12, 15-11 W
NCAA REGIONAL	5 50 dt 17 i liciligari	3 Stanford
D 9 at 2 Nebraska 25-23, 25-23, 24-26, 19-25, 6-15 L	O 6 Ohio State*25-13, 25-22, 25-22 W	.,,
	O 10 at 17 Purdue*26-28, 26-24, 25-22, 25-21 W	
*Big Ten match	O 13 5 Nebraska*25-22, 11-25, 24-26, 25-23, 15-9 W	
1 - Penn State Classic (University Park, Pa.)	O 17 Rutgers*25-14, 25-18, 26-24 W	
2 - Big Ten/Pac 12 Challenge (Boulder, Colo.)	O 20 at Rutgers*25-23, 25-14, 25-17 W	
3 - Syracuse Classic (Syracuse, N.Y.)	O 26 Indiana*25-18, 25-19, 25-18 W	
4 - Penn State Invitational (University Park, Pa.)	O 27 17 Purdue* 25-11, 25-22, 23-25, 22-25, 18-20 L	
5 - at Penn State (University Park, Pa.)	N 2 at 8 Nebraska* 27-25, 19-25, 25-21, 18-25, 8-15 L	
	N 3 at lowa*25-18, 25-20, 25-17 W	
	N 9 at Northwestern*25-21, 25-20, 25-19 W	
2017 33-2 (16-1 BIG TEN)	N 10 at 4 Illinois* 25-15, 22-25, 25-27, 25-23, 13-15 L	
Home: 16-1 Away: 12-0 Neutral: 5-1	N 14 19 Michigan*25-12, 25-23, 25-15 W	
Coach: Russ Rose	N 17 Northwestern*25-6, 25-14, 25-17 W	
Big Ten Finish: 1st (tied)	N 23 3 Minnesota* 20-25, 25-21, 30-28, 24-26, 15-12 W	
Postseason: NCAA Semifinal	N 24 8 Wisconsin*20-25, 25-22, 23-25, 25-19, 19-21 L	
Final Ranking: 3	NCAA FIRST/SECOND ROUNDS⁵	
Highest Ranking: 1 A 25 vs. Tennessee-Martin ¹ 25-13, 25-13, 25-8 W	N 30 Howard ⁵ 25-9, 25-8, 25-8 W	
A 26 vs. Delaware ¹ 25-15, 25-16, 25-10 W	D 1 Syracuse ⁵ 25-13, 25-20, 25-16 W	
A 26 vs. Delaware	NCAA REGIONAL ⁶	
S 1 vs. 1 Stanford ² 26-24, 25-17, 18-25, 25-19 W	D 7 vs. 22 Washington ⁶ 26-24, 25-21, 25-21 W	
S 2 at Texas A&M ² 24-26, 25-19, 25-23, 24-26, 15-12 W	D 8 at 1 Stanford ⁶ 25-18, 23-25, 20-25, 16-25 L	
S 9 vs. Colorado ³	4B) 7	
S 10 vs. 4 Stanford ³ 24-26, 25-22, 23-25, 25-17, 15-11 W	*Big Ten match	
S 15 Yale ⁴ 25-9, 25-21, 25-11 W	1 - Penn State Classic (University Park, Pa.)	
S 16 Wake Forest ⁴ 25-16, 25-11, 25-11 W	2 - Penn State Invitational (University Park, Pa.)	
S 16 Ohio ⁴	3 - Big Ten/Pac 12 Challenge (Stanford, Calif.)	
S 22 14 Nebraska*24-26, 19-25, 20-25 L	4 - American Classic (Washington, D.C.)	
C 27 Januar 25 17 25 10 27 25 25 17 W	5 - at Penn State (University Park, Pa.)	

6 - at Stanford (Stanford, Calif.)

0.7

N 1 Ν

N 8 N 11

S 23 lowa*.....25-13, 25-19, 23-25, 25-17 W

S 29 Illinois*......25-19, 25-17, 26-24 W S 30 Northwestern*.....26-24, 25-14, 25-14 W O 6 at Ohio State*.... 25-13, 23-25, 28-30, 25-9, 15-7 $\,$ W

at Maryland*.....25-17, 25-11, 25-23 W O 13 10 Michigan State*.....25-18, 15-25, 30-28, 25-18 W O 14 Michigan*25-17, 25-18, 25-14 W O 20 at 17 Purdue*.....25-22, 25-14, 21-25, 25-10 W O 21 at Indiana* 25-21, 25-13, 25-15 W O 25 9 Wisconsin*.....25-19, 25-22, 23-25, 25-16 W O 28 at Illinois*......30-28, 25-11, 25-15 W at 9 Michigan State* ... 27-25, 25-19, 25-27, 25-21 W

Rutgers*.....25-9, 25-9, 25-12 W25-10, 25-17, 25-12 W

Maryland*.....25-14, 25-21, 25-16 W N 15 Indiana*.....25-21, 25-16, 25-16 W

ALL-TIME AVCA DI COACHES FINAL POLLS



The 2014 team was the last Penn State squad to finish No. 1 in the final AVCA Poll of the season.

2019

Releases ranked: 16 Releases ranked No. 1: 0 High/Low: No. 4/8

- 1. Stanford
- 2. Wisconsin
- Baylor
- 4. Minnesota
- 5. Nebraska
- 6. Washington

7. PENN STATE

- 8. Texas
- 9. Utah
- 10. Florida
- II. Pittsburgh
- 12. Kentucky
- 13. Purdue
- 14. Louisville
- 15. Hawaii
- is. Hawaii
- 16. Creighton
- 17. BYU
- 18. Texas A&M
- 19. Cincinnati
- 20. Marquette
- 21. San Diego
- 22. W. Kentucky
- 23. Colorado State
- 24. Rice
- 25. UCLA

2018

Releases ranked: 16 Releases ranked No. 1: 0 High/Low: No. 4/9

- 1. Stanford
- 2. Nebraska
- 3. Illinois
- 4. BYU
- 5. Texas

6. PENN STATE

- 7. Minnesota
- 8. Wisconsin
- 9. Oregon
- 10. Kentucky
- 11. Florida
- 12. Michigan13. Creighton
- 14. Pittsburgh
- 15. Marquette
- 16. Washington St.
- 17. Purdue
- 18. Washington
- 19. Tennessee
- 20. San Diego
- 21. USC
- 22. Cal Poly
- 23. Missouri
- 24. Baylor T-25. Arizona
- T-25. UCF

2017

Releases ranked: 16 Releases ranked No. 1: 7 High/Low: No. 1/6

- 1. Nebraska
- 2. Florida
- 3. PENN STATE
- 4. Stanford
- 5. Texas
- 6. Kentucky
- 7. USC
- 8. Michigan State
- 9. BYU
- 10. Minnesota
- 11. Utah
- 12. Wisconsin
- 13. San Diego
- 14. UCLA
- 15. Washington
- 16. Creighton
- 17. Illinois
- 18. Purdue
- 19. Colorado
- 20. Missouri
- 21. Baylor
- 22. Cal Poly
- 23. Wichita State24. Colorado State
- 25. Iowa State

2016

Releases ranked: 16 Releases ranked No. 1: 0 High/Low: No. 1/9

- 1. Stanford
- 2. Texas
- 3. Minnesota
- 4. Nebraska
- 5. Wisconsin
- 6. UCLA
- 7. Washington
- 8. BYU
- 9. Creighton

10. PENN STATE

- 11. North Carolina
- 12. Kansas
- 13. Florida State
- 14. Michigan
- 15. Florida
- 16. Missouri
- 17. Hawai'i
- 18. Ohio State
- 19. Michigan State
- 20. Arizona
- 21. Oregon
- 22. San Diego
- 23. Kentucky
- 24. Washington State
- 25. Utah

2015

Releases ranked: 16 Releases ranked No. 1: 8 High/Low: No. 1/9

- 1. Nebraska
- 2. Texas
- Minnesota
- 4. Kansas
- 5. USC
- 6. Washington
- 7. Hawaii
- 8. Florida

9 PENN STATE

- 10. Wisconsin
- 11. BYU
- 12. UCLA
- 13. Ohio State
- 14. Stanford
- 15. Illinois
- 16. Loy. Marymount
- 17. Purdue
- 18. Texas A&M
- 19. Creighton
- 20. Florida State
- 21. Louisville
- 22. Western Kentucky
- 23. Colorado State24. Michigan
- 25. North Carolina

2014

Releases ranked: 16 Releases ranked No. 1: 3 High/Low: No. 1/7

- 1. PENN STATE
- 2. Stanford
- 3 BYU4. Wisconsin
- 5. Texas
- 6. Florida
- 7. North Carolina
- 8. Nebraska
- 9. Washington10. Florida State
- 11. Illinois
- 12. Colorado State
- 13. Ohio State
- 14. Oregon
- 15. UCLA
- 16. Arizona
- 17. Kentucky18. Utah
- 19. Long Beach State
- 20. Oregon State
- 21. Colorado
- 22. Arizona State
- 23. Hawaii24. UALR25. Duke

ALL-TIME AVCA DI COACHES FINAL POLLS

2013	
Releases	s ranked
Dalassas	المميلمميا

· 16 Releases ranked No. 1: 4 High/Low: No. 1/5

PENN STATE 1.

- 2 Wisconsin
- 3. Texas
- 4 Washington
- 5. Stanford
- 6. USC
- 7. Nebraska
- 8. Purdue
- 9. San Diego
- Minnesota
- Florida State 11.
- Missouri 12.
- BYU 13.
- Michigan State
- Florida
- 16. Illinois
- 17. Kansas
- Hawaii 18.
- 19. American
- 20. Kentucky
- 21. Colorado State
- 22. Duke
- Marguette 23.
- 24. Oregon
- North Carolina

2012 Releases ranked: 15 Releases ranked No. 1: 6 High/Low: No. 1/4

- 1. Texas
- 2. Oregon

3. **PENN STATE**

- 4. Stanford
- 5. Michigan
- 6. USC
- 7. Nebraska
- 8. Minnesota
- 9. Washington
- 10. Florida
- 11. Hawaii
- 12. BYU
- UCLA 13.
- 14. Iowa State
- 15. Purdue
- 16. Michigan State
- 17. Louisville
- 18. Florida State
- 19. Dayton
- 20. Kentucky
- 21. W. Kentucky
- 22. Ohio State
- 23. Wichita State
- 24. Creighton
- 25. Kansas

Releases ranked: 15 Releases ranked No. 1: 1 High/Low: No. 1/12

- **UCLA** 1.
- 2 Illinois
- 3. **USC**
- 4. Texas
- 5. Hawaii
- 6. Pepperdine
- 7. Florida State
- 8. Iowa State

9. **PENN STATE**

- 10. Purdue
- 11. Florida
- 12. Nebraska
- 13. Kentucky
- 14. Stanford
- 15. Minnesota
- 16. California
- 17. Washington
- 18. Northern Iowa
- 19. Tennessee
- 20. Michigan
- 21. San Diego
- 22. Kansas State
- 23. Ohio State
- 24. Oregon
- 25. Colorado State

2010

Releases ranked: 16 Releases ranked No. 1: 4 High/Low: No. 1/9

PENN STATE 1.

- 2. California
- 3. USC
- 4. Texas
- 5. Stanford
- Washington 6.
- 7. Nebraska
- 8. Florida
- 9. Illinois
- 10. Minnesota
- 11. Purdue
- UCLA 12.
- 13. Hawaii 14. Northern Iowa
- 15. Dayton
- 16. Colorado State
- 17. San Diego
- 18. Duke
- Ohio State 19.
- 20. Tulsa
- 21. Oklahoma
- 22. Missouri
- 23. Indiana
- Tennessee
- Iowa State

2009 Releases ranked: 16 Releases ranked No. 1: 16 High/Low: No. 1/1

PENN STATE 1.

- Texas
- 3. Hawaii
- 5 Nebraska
- Stanford
- 8. California
- Illinois
- 11. Florida State
- 12. Kentucky
- Washington 13.
- 15. Florida
- USC 16.
- 17. Colorado State
- Oregon
- 19. LSU
- 21. Texas A&M
- St. Mary's (Calif.)
- 23. Northern Iowa
- 24. Tennessee
- 25. Dayton

2008 Releases ranked: 16 Releases ranked No. 1: 16

High/Low: No. 1/1

- **PENN STATE** 1.
- 2. Stanford 3. Nebraska
- 4. Texas
- 5. Washington
- 6. California
- 7. Hawaii
- 8. **UCLA**
- 9. Oregon
- 10. Florida 11. Illinois
- 12. Iowa State
- 13. USC
- 14. Minnesota
- 15. Purdue 16. Utah
- 17. Michigan
- 18. Wichita State
- 19. San Diego
- 20. Kansas State Saint Louis
- 22. Kentucky 23. LBSU
- 24. Colorado St.
- 25. Santa Clara

2007 Releases ranked: 17

- 1.
- 2. Stanford
- 4. California
- 6. Texas
- 9. Oregon
- 10.
- Cal Poly 11.
- 12. BYU
- 14. Wisconsin
- 16.
- 18. Hawaii 19.
- 20. Michigan State
- Clemson

Releases ranked No. 1: 7

- USC 3.

- 8. Florida

- 13. St. John's
- 15. Middle Tenn.
- 17. Iowa State

- 23. LBSU

- High/Low: No. 1/3
- **PENN STATE**
- 5. Nebraska
- 7. UCLA
- Washington

- Kansas State
- Michigan
- New Mexico State
- 24. Dayton 25. San Diego

2.

2006 Releases ranked: 16 Releases ranked No. 1: 0

- High/Low: No. 2/5
- 1. Nebraska
- Stanford 3. **UCLA**
- 4. Washington 5. **PENN STATE**
- 6. Minnesota
- 7. Texas
- 8. **USC** 9. Hawaii
- 10. Florida 11. Wisconsin
- Oklahoma 12.

California

14. San Diego 15. Utah

13.

18.

22.

- 16. Ohio State
- 17. Cal Poly Purdue
- 19. LSU
- 20. BYU Missouri Duke

New Mexico State

24. Colorado 25. Ohio

2005 Releases ranked: 16

- High/Low: No. 2/5
- Washington 1.
- 2. Nebraska
- 4.
- 5. **PENN STATE**
- 7.
- 9. Hawaii
- 11. Louisville

13.

15.

- 14. Ohio
- 16. Texas
- 18. Pepperdine
- 20. California
- 22. San Diego

25.

Wichita State

2004

- Releases ranked No. 1: 0
- 3. Florida
- Santa Clara
- 6. Tennessee
- Arizona 8. Missouri
- 10. Wisconsin

Stanford

- 12. Notre Dame
- **UCLA**
- 17. Purdue
- 19. USC
- Minnesota
- 23. Ohio State 24. Kansas State Utah

2

- 4. Minnesota
- 6. Iowa State
- 7.
- 9. Michigan

- 14. UCLA
- 18.
- 20. Baylor

Releases ranked: 16

- Releases ranked No. 1: 0 High/Low: No. 3/8
- Stanford 1. 2. Minnesota

4.

6.

8.

9.

11.

13.

14.

16.

21.

- 3. Washington USC
- 5. Nebraska

Hawaii

UCLA

- Ohio State 7. **PENN STATE**
- 10. Tennessee

St. Mary's (Calif.)

- Texas 12. San Diego
- Wisconsin 15. Florida Louisville
- 17. Georgia Tech 18. California
- 19. Colorado St. 20. Texas A&M **UCSB**

22. Arizona

- 23. Kansas State 24. Missouri
- 25. Florida A&M

ALL-TIME AVCA DI COACHES FINAL POLLS

2003	2002	2001	2000	1999	1998
Releases ranked: 17	Releases ranked: 17	Releases ranked: 16	Releases ranked: 16	Releases ranked: 15	Releases ranked: 15
Releases ranked No. 1			Releases ranked No. 1: 0	Releases ranked No. 1: 11	Releases ranked No. 1: 5
High/Low: No. 7/17	High/Low: No. 8/17	High/Low: No. 3/17	High/Low: No. 2/13	High/Low: No. 1/2	High/Low: No. 1/2
1. USC	1. USC	1. Stanford	1. Nebraska	1. PENN STATE	1. LBSU
	2. Stanford	2. LBSU	2. Wisconsin	2. Stanford	2. PENN STATE
	3. Hawaii	3. Nebraska	3. Hawaii	3. Pacific	3. Nebraska
3. Hawaii	4. Florida	4. Arizona	4. USC	4. LBSU	4. Florida
4. Minnesota					
5. UCLA	5. Nebraska	5. USC	5. Arizona	5. Florida	5. Hawaii
Pepperdine	6. Pepperdine	6. Florida	6. PENN STATE	6. UCSB	6. BYU
7. PENN STATE	7. Washington State		7. UCLA	7. UCLA	7. Wisconsin
8. Georgia Tech	8. UCSB	Pepperdine	8. Pacific	8. Hawaii	8. Texas
9. Washington	9. Northern Iowa	9. UCLA	9. UCSB	9. Texas A&M	9. Stanford
10. Stanford	10. Arizona	Colorado State	10. Colorado State	Pepperdine	10. Pacific
11. Kansas State	11. Minnesota	11. Texas A&M	11. Minnesota	11. Nebraska	11. USC
12. California	12. UNC	12. Ohio State	12. Florida	12. Colorado State	12. UCSB
13. Nebraska	13. Ohio State	13. Hawaii	13. BYU	13. BYU	13. Arkansas
14. Colorado St.	14. LBSU	14. Pacific	14. LBSU	14. Arizona	14. Illinois
15. Illinois	15. UCLA	15. Utah	15. Ohio State	15. Northern Iowa	15. Pepperdine
16. Texas A&M	16. PENN STATE	16. Northern Iowa	16. Kansas State	16. Minnesota	16. UCLA
	17 0 : 7 1	17. PENN STATE	17. Santa Clara	17. USC	17. Colorado
17. Loy. Marymou	18. Wisconsin	18. Kansas State	18. Pepperdine	18. Texas	18. Texas A&M
18. Northern Iowa	19. Santa Clara	19. Michigan State	19. Stanford	19. Kansas State	19. San Diego
19. Santa Clara		· ·			-
20. Louisville	20. Missouri	20. Illinois	20. Utah	20. Baylor	20. Arizona
21. Wisconsin	21. Kansas State	21. Utah State	21. Notre Dame	21. UNC	21. Louisville
22. UCSB	22. Michigan State	22. BYU	22. Utah State	22. Clemson	22. Michigan State
23. Utah	23. Miami (Fla.)	23. Colorado	23. Texas A&M	23. Wisconsin	23. Kansas State
24. Notre Dame	24. E. Washington	24. San Jose State	24. Northern Iowa	24. San Diego	24. Ohio State
25. Maryland	25. Temple	25 San Diego	25. Loy. Marymount	25. Arkansas	25. Indiana
1997	1996	1995	1994	1993	1992
Releases ranked: 155	Releases ranked: 16	Releases ranked: 16	Releases ranked: 12	Releases ranked: 13	Releases ranked: 13
Releases ranked: 155 Releases ranked No. 1	Releases ranked: 16 9 Releases ranked No. 1: 0	Releases ranked: 16 Releases ranked No. 1: 0	Releases ranked: 12 Releases ranked No. 1: 0	Releases ranked: 13 Releases ranked No. 1: 0	Releases ranked: 13 Releases ranked No. 1: 0
Releases ranked: 155	Releases ranked: 16	Releases ranked: 16	Releases ranked: 12	Releases ranked: 13	Releases ranked: 13
Releases ranked: 155 Releases ranked No. 1	Releases ranked: 16 9 Releases ranked No. 1: 0	Releases ranked: 16 Releases ranked No. 1: 0	Releases ranked: 12 Releases ranked No. 1: 0	Releases ranked: 13 Releases ranked No. 1: 0	Releases ranked: 13 Releases ranked No. 1: 0
Releases ranked: 155 Releases ranked No. 1 High/Low: No. 1/2	Releases ranked: 16 9 Releases ranked No. 1: (High/Low: No. 2/7	Releases ranked: 16 Releases ranked No. 1: 0 High/Low: No. 5/12	Releases ranked: 12 Releases ranked No. 1: 0 High/Low: No. 2/5	Releases ranked: 13 Releases ranked No. 1: 0 High/Low: No. 7/12	Releases ranked: 13 Releases ranked No. 1: 0 High/Low: No. 9/18
Releases ranked: 155 Releases ranked No. 1 High/Low: No. 1/2 1. Stanford 2. PENN STATE	Releases ranked: 16 9 Releases ranked No. 1: 0 High/Low: No. 2/7 1. Stanford	Releases ranked: 16 Releases ranked No. 1: 0 High/Low: No. 5/12 1. Nebraska	Releases ranked: 12 Releases ranked No. 1: 0 High/Low: No. 2/5	Releases ranked: 13 Releases ranked No. 1: 0 High/Low: No. 7/12	Releases ranked: 13 Releases ranked No. 1: 0 High/Low: No. 9/18
Releases ranked: 155 Releases ranked No. 1 High/Low: No. 1/2 1. Stanford 2. PENN STATE 3. LBSU	Releases ranked: 16 Releases ranked No. 1: 0 High/Low: No. 2/7 1. Stanford 2. Hawaii 3. Nebraska	Releases ranked: 16 Releases ranked No. 1: 0 High/Low: No. 5/12 1. Nebraska 2. Texas 3. Stanford	Releases ranked: 12 Releases ranked No. 1: 0 High/Low: No. 2/5 1. Nebraska 2. Stanford 3. UCLA	Releases ranked: 13 Releases ranked No. 1: 0 High/Low: No. 7/12 1. UCLA 2. Texas 3. LBSU	Releases ranked: 13 Releases ranked No. 1: 0 High/Low: No. 9/18 1. UCLA 2. Stanford 3. LBSU
Releases ranked: 155 Releases ranked No. 1 High/Low: No. 1/2 1. Stanford 2. PENN STATE 3. LBSU 4. Florida	Releases ranked: 16 Releases ranked No. 1: 0 High/Low: No. 2/7 1. Stanford 2. Hawaii 3. Nebraska 4. Florida	Releases ranked: 16 Releases ranked No. 1: 0 High/Low: No. 5/12 1. Nebraska 2. Texas 3. Stanford 4. Michigan State	Releases ranked: 12 Releases ranked No. 1: 0 High/Low: No. 2/5 1. Nebraska 2. Stanford 3. UCLA 4. Ohio State	Releases ranked: 13 Releases ranked No. 1: 0 High/Low: No. 7/12 1. UCLA 2. Texas 3. LBSU 4. BYU	Releases ranked: 13 Releases ranked No. 1: 0 High/Low: No. 9/18 1. UCLA 2. Stanford 3. LBSU 4. Pacific
Releases ranked: 155 Releases ranked No. 1 High/Low: No. 1/2 1. Stanford 2. PENN STATE 3. LBSU 4. Florida 5. Wisconsin	Releases ranked: 16 Releases ranked No. 1: 0 High/Low: No. 2/7 1. Stanford 2. Hawaii 3. Nebraska 4. Florida 5. PENN STATE	Releases ranked: 16 Releases ranked No. 1: 0 High/Low: No. 5/12 1. Nebraska 2. Texas 3. Stanford 4. Michigan State 5. Hawaii	Releases ranked: 12 Releases ranked No. 1: 0 High/Low: No. 2/5 1. Nebraska 2. Stanford 3. UCLA 4. Ohio State 5. PENN STATE	Releases ranked: 13 Releases ranked No. 1: 0 High/Low: No. 7/12 1. UCLA 2. Texas 3. LBSU 4. BYU 5. UCSB	Releases ranked: 13 Releases ranked No. 1: 0 High/Low: No. 9/18 1. UCLA 2. Stanford 3. LBSU 4. Pacific 5. Florida
Releases ranked: 155 Releases ranked No. 1 High/Low: No. 1/2 1. Stanford 2. PENN STATE 3. LBSU 4. Florida 5. Wisconsin 6. UCSB	Releases ranked: 16 Releases ranked No. 1: 0 High/Low: No. 2/7 1. Stanford 2. Hawaii 3. Nebraska 4. Florida 5. PENN STATE 6. Michigan State	Releases ranked: 16 Releases ranked No. 1: 0 High/Low: No. 5/12 1. Nebraska 2. Texas 3. Stanford 4. Michigan State 5. Hawaii 6. Florida	Releases ranked: 12 Releases ranked No. 1: 0 High/Low: No. 2/5 1. Nebraska 2. Stanford 3. UCLA 4. Ohio State 5. PENN STATE 6. Hawaii	Releases ranked: 13 Releases ranked No. 1: 0 High/Low: No. 7/12 1. UCLA 2. Texas 3. LBSU 4. BYU 5. UCSB 6. Stanford	Releases ranked: 13 Releases ranked No. 1: 0 High/Low: No. 9/18 1. UCLA 2. Stanford 3. LBSU 4. Pacific 5. Florida 6. Illinois
Releases ranked: 155 Releases ranked No. 1 High/Low: No. 1/2 1. Stanford 2. PENN STATE 3. LBSU 4. Florida 5. Wisconsin 6. UCSB 7. BYU	Releases ranked: 16 Releases ranked No. 1: 0 High/Low: No. 2/7 1. Stanford 2. Hawaii 3. Nebraska 4. Florida 5. PENN STATE 6. Michigan State 7. Washington State	Releases ranked: 16 Releases ranked No. 1: 0 High/Low: No. 5/12 1. Nebraska 2. Texas 3. Stanford 4. Michigan State 5. Hawaii 6. Florida 7. UCLA	Releases ranked: 12 Releases ranked No. 1: 0 High/Low: No. 2/5 1. Nebraska 2. Stanford 3. UCLA 4. Ohio State 5. PENN STATE 6. Hawaii 7. LBSU	Releases ranked: 13 Releases ranked No. 1: 0 High/Low: No. 7/12 1. UCLA 2. Texas 3. LBSU 4. BYU 5. UCSB 6. Stanford 7. PENN STATE	Releases ranked: 13 Releases ranked No. 1: 0 High/Low: No. 9/18 1. UCLA 2. Stanford 3. LBSU 4. Pacific 5. Florida 6. Illinois 7. Nebraska
Releases ranked: 155 Releases ranked No. 1 High/Low: No. 1/2 1. Stanford 2. PENN STATE 3. LBSU 4. Florida 5. Wisconsin 6. UCSB 7. BYU 8. Nebraska	Releases ranked: 16 Releases ranked No. 1: 0 High/Low: No. 2/7 1. Stanford 2. Hawaii 3. Nebraska 4. Florida 5. PENN STATE 6. Michigan State 7. Washington State 8. BYU	Releases ranked: 16 Releases ranked No. 1: 0 High/Low: No. 5/12 1. Nebraska 2. Texas 3. Stanford 4. Michigan State 5. Hawaii 6. Florida 7. UCLA 8. PENN STATE	Releases ranked: 12 Releases ranked No. 1: 0 High/Low: No. 2/5 1. Nebraska 2. Stanford 3. UCLA 4. Ohio State 5. PENN STATE 6. Hawaii 7. LBSU 8. BYU	Releases ranked: 13 Releases ranked No. 1: 0 High/Low: No. 7/12 1. UCLA 2. Texas 3. LBSU 4. BYU 5. UCSB 6. Stanford 7. PENN STATE 8. Nebraska	Releases ranked: 13 Releases ranked No. 1: 0 High/Low: No. 9/18 1. UCLA 2. Stanford 3. LBSU 4. Pacific 5. Florida 6. Illinois 7. Nebraska 8. BYU
Releases ranked: 155 Releases ranked No. 1 High/Low: No. 1/2 1. Stanford 2. PENN STATE 3. LBSU 4. Florida 5. Wisconsin 6. UCSB 7. BYU 8. Nebraska 9. USC	Releases ranked: 16 Releases ranked No. 1: 0 High/Low: No. 2/7 1. Stanford 2. Hawaii 3. Nebraska 4. Florida 5. PENN STATE 6. Michigan State 7. Washington State 8. BYU 9. Loy. Marymount	Releases ranked: 16 Releases ranked No. 1: 0 High/Low: No. 5/12 1. Nebraska 2. Texas 3. Stanford 4. Michigan State 5. Hawaii 6. Florida 7. UCLA 8. PENN STATE 9. Ohio State	Releases ranked: 12 Releases ranked No. 1: 0 High/Low: No. 2/5 1. Nebraska 2. Stanford 3. UCLA 4. Ohio State 5. PENN STATE 6. Hawaii 7. LBSU 8. BYU 9. UCSB	Releases ranked: 13 Releases ranked No. 1: 0 High/Low: No. 7/12 1. UCLA 2. Texas 3. LBSU 4. BYU 5. UCSB 6. Stanford 7. PENN STATE 8. Nebraska 9. Colorado	Releases ranked: 13 Releases ranked No. 1: 0 High/Low: No. 9/18 1. UCLA 2. Stanford 3. LBSU 4. Pacific 5. Florida 6. Illinois 7. Nebraska 8. BYU 9. PENN STATE
Releases ranked: 155 Releases ranked No. 1 High/Low: No. 1/2 1. Stanford 2. PENN STATE 3. LBSU 4. Florida 5. Wisconsin 6. UCSB 7. BYU 8. Nebraska 9. USC 10. Texas	Releases ranked: 16 Releases ranked No. 1: 0 High/Low: No. 2/7 1. Stanford 2. Hawaii 3. Nebraska 4. Florida 5. PENN STATE 6. Michigan State 7. Washington State 8. BYU 9. Loy. Marymount 10. LBSU	Releases ranked: 16 Releases ranked No. 1: 0 High/Low: No. 5/12 1. Nebraska 2. Texas 3. Stanford 4. Michigan State 5. Hawaii 6. Florida 7. UCLA 8. PENN STATE 9. Ohio State 10. Oral Roberts	Releases ranked: 12 Releases ranked No. 1: 0 High/Low: No. 2/5 1. Nebraska 2. Stanford 3. UCLA 4. Ohio State 5. PENN STATE 6. Hawaii 7. LBSU 8. BYU 9. UCSB 10. USC	Releases ranked: 13 Releases ranked No. 1: 0 High/Low: No. 7/12 1. UCLA 2. Texas 3. LBSU 4. BYU 5. UCSB 6. Stanford 7. PENN STATE 8. Nebraska 9. Colorado 10. Arizona State	Releases ranked: 13 Releases ranked No. 1: 0 High/Low: No. 9/18 1. UCLA 2. Stanford 3. LBSU 4. Pacific 5. Florida 6. Illinois 7. Nebraska 8. BYU 9. PENN STATE 10. Texas
Releases ranked: 155 Releases ranked No. 1 High/Low: No. 1/2 1. Stanford 2. PENN STATE 3. LBSU 4. Florida 5. Wisconsin 6. UCSB 7. BYU 8. Nebraska 9. USC 10. Texas 11. Washington	Releases ranked: 16 Releases ranked No. 1: 0 High/Low: No. 2/7 1. Stanford 2. Hawaii 3. Nebraska 4. Florida 5. PENN STATE 6. Michigan State 7. Washington State 8. BYU 9. Loy. Marymount 10. LBSU 11. Texas	Releases ranked: 16 Releases ranked No. 1: 0 High/Low: No. 5/12 1. Nebraska 2. Texas 3. Stanford 4. Michigan State 5. Hawaii 6. Florida 7. UCLA 8. PENN STATE 9. Ohio State 10. Oral Roberts 11. Arizona State	Releases ranked: 12 Releases ranked No. 1: 0 High/Low: No. 2/5 1. Nebraska 2. Stanford 3. UCLA 4. Ohio State 5. PENN STATE 6. Hawaii 7. LBSU 8. BYU 9. UCSB 10. USC 11. Pacific	Releases ranked: 13 Releases ranked No. 1: 0 High/Low: No. 7/12 1. UCLA 2. Texas 3. LBSU 4. BYU 5. UCSB 6. Stanford 7. PENN STATE 8. Nebraska 9. Colorado 10. Arizona State 11. Pacific	Releases ranked: 13 Releases ranked No. 1: 0 High/Low: No. 9/18 1. UCLA 2. Stanford 3. LBSU 4. Pacific 5. Florida 6. Illinois 7. Nebraska 8. BYU 9. PENN STATE 10. Texas 11. USC
Releases ranked: 155 Releases ranked No. 1 High/Low: No. 1/2 1. Stanford 2. PENN STATE 3. LBSU 4. Florida 5. Wisconsin 6. UCSB 7. BYU 8. Nebraska 9. USC 10. Texas 11. Washington 12. Washington Sta	Releases ranked: 16 Releases ranked No. 1: 0 High/Low: No. 2/7 1. Stanford 2. Hawaii 3. Nebraska 4. Florida 5. PENN STATE 6. Michigan State 7. Washington State 8. BYU 9. Loy. Marymount 10. LBSU 11. Texas 12. Pacific	Releases ranked: 16 Releases ranked: 16 Releases ranked No. 1: 0 High/Low: No. 5/12 1. Nebraska 2. Texas 3. Stanford 4. Michigan State 5. Hawaii 6. Florida 7. UCLA 8. PENN STATE 9. Ohio State 10. Oral Roberts 11. Arizona State 12. USC	Releases ranked: 12 Releases ranked No. 1: 0 High/Low: No. 2/5 1. Nebraska 2. Stanford 3. UCLA 4. Ohio State 5. PENN STATE 6. Hawaii 7. LBSU 8. BYU 9. UCSB 10. USC 11. Pacific 12. Notre Dame	Releases ranked: 13 Releases ranked No. 1: 0 High/Low: No. 7/12 1. UCLA 2. Texas 3. LBSU 4. BYU 5. UCSB 6. Stanford 7. PENN STATE 8. Nebraska 9. Colorado 10. Arizona State 11. Pacific 12. Kentucky	Releases ranked: 13 Releases ranked No. 1: 0 High/Low: No. 9/18 1. UCLA 2. Stanford 3. LBSU 4. Pacific 5. Florida 6. Illinois 7. Nebraska 8. BYU 9. PENN STATE 10. Texas 11. USC 12. LSU
Releases ranked: 155 Releases ranked No. 1 High/Low: No. 1/2 1. Stanford 2. PENN STATE 3. LBSU 4. Florida 5. Wisconsin 6. UCSB 7. BYU 8. Nebraska 9. USC 10. Texas 11. Washington 12. Washington Stat 13. Texas A&M	Releases ranked: 16 Releases ranked No. 1: 0 High/Low: No. 2/7 1. Stanford 2. Hawaii 3. Nebraska 4. Florida 5. PENN STATE 6. Michigan State 7. Washington State 8. BYU 9. Loy. Marymount 10. LBSU 11. Texas 12. Pacific 13. Ohio State	Releases ranked: 16 Releases ranked: 16 Releases ranked No. 1: 0 High/Low: No. 5/12 1. Nebraska 2. Texas 3. Stanford 4. Michigan State 5. Hawaii 6. Florida 7. UCLA 8. PENN STATE 9. Ohio State 10. Oral Roberts 11. Arizona State 12. USC 13. San Diego State	Releases ranked: 12 Releases ranked No. 1: 0 High/Low: No. 2/5 1. Nebraska 2. Stanford 3. UCLA 4. Ohio State 5. PENN STATE 6. Hawaii 7. LBSU 8. BYU 9. UCSB 10. USC 11. Pacific 12. Notre Dame 13. Colorado	Releases ranked: 13 Releases ranked No. 1: 0 High/Low: No. 7/12 1. UCLA 2. Texas 3. LBSU 4. BYU 5. UCSB 6. Stanford 7. PENN STATE 8. Nebraska 9. Colorado 10. Arizona State 11. Pacific 12. Kentucky 13. USC	Releases ranked: 13 Releases ranked No. 1: 0 High/Low: No. 9/18 1. UCLA 2. Stanford 3. LBSU 4. Pacific 5. Florida 6. Illinois 7. Nebraska 8. BYU 9. PENN STATE 10. Texas 11. USC 12. LSU 13. UCSB
Releases ranked: 155 Releases ranked No. 1 High/Low: No. 1/2 1. Stanford 2. PENN STATE 3. LBSU 4. Florida 5. Wisconsin 6. UCSB 7. BYU 8. Nebraska 9. USC 10. Texas 11. Washington 12. Washington Sta	Releases ranked: 16 Releases ranked No. 1: 0 High/Low: No. 2/7 1. Stanford 2. Hawaii 3. Nebraska 4. Florida 5. PENN STATE 6. Michigan State 7. Washington State 8. BYU 9. Loy. Marymount 10. LBSU 11. Texas 12. Pacific 13. Ohio State 14. USC	Releases ranked: 16 Releases ranked: 16 Releases ranked No. 1: 0 High/Low: No. 5/12 1. Nebraska 2. Texas 3. Stanford 4. Michigan State 5. Hawaii 6. Florida 7. UCLA 8. PENN STATE 9. Ohio State 10. Oral Roberts 11. Arizona State 12. USC 13. San Diego State 14. Notre Dame	Releases ranked: 12 Releases ranked No. 1: 0 High/Low: No. 2/5 1. Nebraska 2. Stanford 3. UCLA 4. Ohio State 5. PENN STATE 6. Hawaii 7. LBSU 8. BYU 9. UCSB 10. USC 11. Pacific 12. Notre Dame 13. Colorado 14. Florida	Releases ranked: 13 Releases ranked No. 1: 0 High/Low: No. 7/12 1. UCLA 2. Texas 3. LBSU 4. BYU 5. UCSB 6. Stanford 7. PENN STATE 8. Nebraska 9. Colorado 10. Arizona State 11. Pacific 12. Kentucky 13. USC 14. Florida	Releases ranked: 13 Releases ranked No. 1: 0 High/Low: No. 9/18 1. UCLA 2. Stanford 3. LBSU 4. Pacific 5. Florida 6. Illinois 7. Nebraska 8. BYU 9. PENN STATE 10. Texas 11. USC 12. LSU 13. UCSB 14. Arizona State
Releases ranked: 155 Releases ranked No. 1 High/Low: No. 1/2 1. Stanford 2. PENN STATE 3. LBSU 4. Florida 5. Wisconsin 6. UCSB 7. BYU 8. Nebraska 9. USC 10. Texas 11. Washington 12. Washington Stat 13. Texas A&M	Releases ranked: 16 Releases ranked No. 1: 0 High/Low: No. 2/7 1. Stanford 2. Hawaii 3. Nebraska 4. Florida 5. PENN STATE 6. Michigan State 7. Washington State 8. BYU 9. Loy. Marymount 10. LBSU 11. Texas 12. Pacific 13. Ohio State 14. USC 15. Wisconsin	Releases ranked: 16 Releases ranked: 16 Releases ranked No. 1: 0 High/Low: No. 5/12 1. Nebraska 2. Texas 3. Stanford 4. Michigan State 5. Hawaii 6. Florida 7. UCLA 8. PENN STATE 9. Ohio State 10. Oral Roberts 11. Arizona State 12. USC 13. San Diego State 14. Notre Dame 15. Texas A&M	Releases ranked: 12 Releases ranked No. 1: 0 High/Low: No. 2/5 1. Nebraska 2. Stanford 3. UCLA 4. Ohio State 5. PENN STATE 6. Hawaii 7. LBSU 8. BYU 9. UCSB 10. USC 11. Pacific 12. Notre Dame 13. Colorado 14. Florida 15. Arizona State	Releases ranked: 13 Releases ranked No. 1: 0 High/Low: No. 7/12 1. UCLA 2. Texas 3. LBSU 4. BYU 5. UCSB 6. Stanford 7. PENN STATE 8. Nebraska 9. Colorado 10. Arizona State 11. Pacific 12. Kentucky 13. USC 14. Florida 15. Ohio State	Releases ranked: 13 Releases ranked No. 1: 0 High/Low: No. 9/18 1. UCLA 2. Stanford 3. LBSU 4. Pacific 5. Florida 6. Illinois 7. Nebraska 8. BYU 9. PENN STATE 10. Texas 11. USC 12. LSU 13. UCSB 14. Arizona State 15. Colorado
Releases ranked: 155 Releases ranked No. 1 High/Low: No. 1/2 1. Stanford 2. PENN STATE 3. LBSU 4. Florida 5. Wisconsin 6. UCSB 7. BYU 8. Nebraska 9. USC 10. Texas 11. Washington 12. Washington State 13. Texas A&M 14. Colorado	Releases ranked: 16 Releases ranked No. 1: 0 High/Low: No. 2/7 1. Stanford 2. Hawaii 3. Nebraska 4. Florida 5. PENN STATE 6. Michigan State 7. Washington State 8. BYU 9. Loy. Marymount 10. LBSU 11. Texas 12. Pacific 13. Ohio State 14. USC 15. Wisconsin 16. Louisville	Releases ranked: 16 Releases ranked: 16 Releases ranked No. 1: 0 High/Low: No. 5/12 1. Nebraska 2. Texas 3. Stanford 4. Michigan State 5. Hawaii 6. Florida 7. UCLA 8. PENN STATE 9. Ohio State 10. Oral Roberts 11. Arizona State 12. USC 13. San Diego State 14. Notre Dame 15. Texas A&M 16. Illinois	Releases ranked: 12 Releases ranked No. 1: 0 High/Low: No. 2/5 1. Nebraska 2. Stanford 3. UCLA 4. Ohio State 5. PENN STATE 6. Hawaii 7. LBSU 8. BYU 9. UCSB 10. USC 11. Pacific 12. Notre Dame 13. Colorado 14. Florida	Releases ranked: 13 Releases ranked No. 1: 0 High/Low: No. 7/12 1. UCLA 2. Texas 3. LBSU 4. BYU 5. UCSB 6. Stanford 7. PENN STATE 8. Nebraska 9. Colorado 10. Arizona State 11. Pacific 12. Kentucky 13. USC 14. Florida	Releases ranked: 13 Releases ranked No. 1: 0 High/Low: No. 9/18 1. UCLA 2. Stanford 3. LBSU 4. Pacific 5. Florida 6. Illinois 7. Nebraska 8. BYU 9. PENN STATE 10. Texas 11. USC 12. LSU 13. UCSB 14. Arizona State 15. Colorado 16. Kentucky
Releases ranked: 155 Releases ranked No. 1 High/Low: No. 1/2 1. Stanford 2. PENN STATE 3. LBSU 4. Florida 5. Wisconsin 6. UCSB 7. BYU 8. Nebraska 9. USC 10. Texas 11. Washington 12. Washington State 13. Texas A&M 14. Colorado 15. Ohio State	Releases ranked: 16 Releases ranked No. 1: 0 High/Low: No. 2/7 1. Stanford 2. Hawaii 3. Nebraska 4. Florida 5. PENN STATE 6. Michigan State 7. Washington State 8. BYU 9. Loy. Marymount 10. LBSU 11. Texas 12. Pacific 13. Ohio State 14. USC 15. Wisconsin 16. Louisville	Releases ranked: 16 Releases ranked: 16 Releases ranked No. 1: 0 High/Low: No. 5/12 1. Nebraska 2. Texas 3. Stanford 4. Michigan State 5. Hawaii 6. Florida 7. UCLA 8. PENN STATE 9. Ohio State 10. Oral Roberts 11. Arizona State 12. USC 13. San Diego State 14. Notre Dame 15. Texas A&M	Releases ranked: 12 Releases ranked No. 1: 0 High/Low: No. 2/5 1. Nebraska 2. Stanford 3. UCLA 4. Ohio State 5. PENN STATE 6. Hawaii 7. LBSU 8. BYU 9. UCSB 10. USC 11. Pacific 12. Notre Dame 13. Colorado 14. Florida 15. Arizona State	Releases ranked: 13 Releases ranked No. 1: 0 High/Low: No. 7/12 1. UCLA 2. Texas 3. LBSU 4. BYU 5. UCSB 6. Stanford 7. PENN STATE 8. Nebraska 9. Colorado 10. Arizona State 11. Pacific 12. Kentucky 13. USC 14. Florida 15. Ohio State	Releases ranked: 13 Releases ranked No. 1: 0 High/Low: No. 9/18 1. UCLA 2. Stanford 3. LBSU 4. Pacific 5. Florida 6. Illinois 7. Nebraska 8. BYU 9. PENN STATE 10. Texas 11. USC 12. LSU 13. UCSB 14. Arizona State 15. Colorado
Releases ranked: 155 Releases ranked No. 1 High/Low: No. 1/2 1. Stanford 2. PENN STATE 3. LBSU 4. Florida 5. Wisconsin 6. UCSB 7. BYU 8. Nebraska 9. USC 10. Texas 11. Washington 12. Washington 12. Washington State 13. Texas A&M 14. Colorado 15. Ohio State 16. Pacific	Releases ranked: 16 Releases ranked No. 1: 0 High/Low: No. 2/7 1. Stanford 2. Hawaii 3. Nebraska 4. Florida 5. PENN STATE 6. Michigan State 7. Washington State 8. BYU 9. Loy. Marymount 10. LBSU 11. Texas 12. Pacific 13. Ohio State 14. USC 15. Wisconsin 16. Louisville	Releases ranked: 16 Releases ranked: 16 Releases ranked No. 1: 0 High/Low: No. 5/12 1. Nebraska 2. Texas 3. Stanford 4. Michigan State 5. Hawaii 6. Florida 7. UCLA 8. PENN STATE 9. Ohio State 10. Oral Roberts 11. Arizona State 12. USC 13. San Diego State 14. Notre Dame 15. Texas A&M 16. Illinois	Releases ranked: 12 Releases ranked No. 1: 0 High/Low: No. 2/5 1. Nebraska 2. Stanford 3. UCLA 4. Ohio State 5. PENN STATE 6. Hawaii 7. LBSU 8. BYU 9. UCSB 10. USC 11. Pacific 12. Notre Dame 13. Colorado 14. Florida 15. Arizona State 16. Arizona	Releases ranked: 13 Releases ranked No. 1: 0 High/Low: No. 7/12 1. UCLA 2. Texas 3. LBSU 4. BYU 5. UCSB 6. Stanford 7. PENN STATE 8. Nebraska 9. Colorado 10. Arizona State 11. Pacific 12. Kentucky 13. USC 14. Florida 15. Ohio State 16. Arizona	Releases ranked: 13 Releases ranked No. 1: 0 High/Low: No. 9/18 1. UCLA 2. Stanford 3. LBSU 4. Pacific 5. Florida 6. Illinois 7. Nebraska 8. BYU 9. PENN STATE 10. Texas 11. USC 12. LSU 13. UCSB 14. Arizona State 15. Colorado 16. Kentucky
Releases ranked: 155 Releases ranked No. 1 High/Low: No. 1/2 1. Stanford 2. PENN STATE 3. LBSU 4. Florida 5. Wisconsin 6. UCSB 7. BYU 8. Nebraska 9. USC 10. Texas 11. Washington 12. Washington State 13. Texas A&M 14. Colorado 15. Ohio State 16. Pacific 17. Loy. Marymou	Releases ranked: 16 Releases ranked No. 1: 0 High/Low: No. 2/7 1. Stanford 2. Hawaii 3. Nebraska 4. Florida 5. PENN STATE 6. Michigan State 7. Washington State 8. BYU 9. Loy. Marymount 10. LBSU 11. Texas 12. Pacific 13. Ohio State 14. USC 15. Wisconsin 16. Louisville 17. UCSB 18. Washington	Releases ranked: 16 Releases ranked: 16 Releases ranked No. 1: 0 High/Low: No. 5/12 1. Nebraska 2. Texas 3. Stanford 4. Michigan State 5. Hawaii 6. Florida 7. UCLA 8. PENN STATE 9. Ohio State 10. Oral Roberts 11. Arizona State 12. USC 13. San Diego State 14. Notre Dame 15. Texas A&M 16. Illinois 17. Washington State	Releases ranked: 12 Releases ranked No. 1: 0 High/Low: No. 2/5 1. Nebraska 2. Stanford 3. UCLA 4. Ohio State 5. PENN STATE 6. Hawaii 7. LBSU 8. BYU 9. UCSB 10. USC 11. Pacific 12. Notre Dame 13. Colorado 14. Florida 15. Arizona State 16. Arizona 17. Houston	Releases ranked: 13 Releases ranked No. 1: 0 High/Low: No. 7/12 1. UCLA 2. Texas 3. LBSU 4. BYU 5. UCSB 6. Stanford 7. PENN STATE 8. Nebraska 9. Colorado 10. Arizona State 11. Pacific 12. Kentucky 13. USC 14. Florida 15. Ohio State 16. Arizona 17. Notre Dame	Releases ranked: 13 Releases ranked No. 1: 0 High/Low: No. 9/18 1. UCLA 2. Stanford 3. LBSU 4. Pacific 5. Florida 6. Illinois 7. Nebraska 8. BYU 9. PENN STATE 10. Texas 11. USC 12. LSU 13. UCSB 14. Arizona State 15. Colorado 16. Kentucky 17. Texas Tech
Releases ranked: 155 Releases ranked No. 1 High/Low: No. 1/2 1. Stanford 2. PENN STATE 3. LBSU 4. Florida 5. Wisconsin 6. UCSB 7. BYU 8. Nebraska 9. USC 10. Texas 11. Washington 12. Washington Stat 13. Texas A&M 14. Colorado 15. Ohio State 16. Pacific 17. Loy. Marymou 18. Notre Dame	Releases ranked: 16 Releases ranked No. 1: 0 High/Low: No. 2/7 1. Stanford 2. Hawaii 3. Nebraska 4. Florida 5. PENN STATE 6. Michigan State 7. Washington State 8. BYU 9. Loy. Marymount 10. LBSU 11. Texas 12. Pacific 13. Ohio State 14. USC 15. Wisconsin 16. Louisville 17. UCSB 18. Washington	Releases ranked: 16 Releases ranked: 16 Releases ranked No. 1: 0 High/Low: No. 5/12 1. Nebraska 2. Texas 3. Stanford 4. Michigan State 5. Hawaii 6. Florida 7. UCLA 8. PENN STATE 9. Ohio State 10. Oral Roberts 11. Arizona State 12. USC 13. San Diego State 14. Notre Dame 15. Texas A&M 16. Illinois 17. Washington State 18. UCSB	Releases ranked: 12 Releases ranked No. 1: 0 High/Low: No. 2/5 1. Nebraska 2. Stanford 3. UCLA 4. Ohio State 5. PENN STATE 6. Hawaii 7. LBSU 8. BYU 9. UCSB 10. USC 11. Pacific 12. Notre Dame 13. Colorado 14. Florida 15. Arizona State 16. Arizona 17. Houston 18. Georgia	Releases ranked: 13 Releases ranked No. 1: 0 High/Low: No. 7/12 1. UCLA 2. Texas 3. LBSU 4. BYU 5. UCSB 6. Stanford 7. PENN STATE 8. Nebraska 9. Colorado 10. Arizona State 11. Pacific 12. Kentucky 13. USC 14. Florida 15. Ohio State 16. Arizona 17. Notre Dame 18. Hawaii	Releases ranked: 13 Releases ranked No. 1: 0 High/Low: No. 9/18 1. UCLA 2. Stanford 3. LBSU 4. Pacific 5. Florida 6. Illinois 7. Nebraska 8. BYU 9. PENN STATE 10. Texas 11. USC 12. LSU 13. UCSB 14. Arizona State 15. Colorado 16. Kentucky 17. Texas Tech 18. New Mexico
Releases ranked: 155 Releases ranked No. 1 High/Low: No. 1/2 1. Stanford 2. PENN STATE 3. LBSU 4. Florida 5. Wisconsin 6. UCSB 7. BYU 8. Nebraska 9. USC 10. Texas 11. Washington 12. Washington State 13. Texas A&M 14. Colorado 15. Ohio State 16. Pacific 17. Loy. Marymou 18. Notre Dame 19. Colorado State	Releases ranked: 16 Releases ranked No. 1: 0 High/Low: No. 2/7 1. Stanford 2. Hawaii 3. Nebraska 4. Florida 5. PENN STATE 6. Michigan State 7. Washington State 8. BYU 9. Loy. Marymount 10. LBSU 11. Texas 12. Pacific 13. Ohio State 14. USC 15. Wisconsin 16. Louisville 17. UCSB 18. Washington 19. Texas A&M	Releases ranked: 16 Releases ranked: 16 Releases ranked No. 1: 0 High/Low: No. 5/12 1. Nebraska 2. Texas 3. Stanford 4. Michigan State 5. Hawaii 6. Florida 7. UCLA 8. PENN STATE 9. Ohio State 10. Oral Roberts 11. Arizona State 12. USC 13. San Diego State 14. Notre Dame 15. Texas A&M 16. Illinois 17. Washington State 18. UCSB 19. Pacific	Releases ranked: 12 Releases ranked No. 1: 0 High/Low: No. 2/5 1. Nebraska 2. Stanford 3. UCLA 4. Ohio State 5. PENN STATE 6. Hawaii 7. LBSU 8. BYU 9. UCSB 10. USC 11. Pacific 12. Notre Dame 13. Colorado 14. Florida 15. Arizona State 16. Arizona 17. Houston 18. Georgia 19. Idaho	Releases ranked: 13 Releases ranked No. 1: 0 High/Low: No. 7/12 1. UCLA 2. Texas 3. LBSU 4. BYU 5. UCSB 6. Stanford 7. PENN STATE 8. Nebraska 9. Colorado 10. Arizona State 11. Pacific 12. Kentucky 13. USC 14. Florida 15. Ohio State 16. Arizona 17. Notre Dame 18. Hawaii 19. Georgia	Releases ranked: 13 Releases ranked No. 1: 0 High/Low: No. 9/18 1. UCLA 2. Stanford 3. LBSU 4. Pacific 5. Florida 6. Illinois 7. Nebraska 8. BYU 9. PENN STATE 10. Texas 11. USC 12. LSU 13. UCSB 14. Arizona State 15. Colorado 16. Kentucky 17. Texas Tech 18. New Mexico 19. Georgia
Releases ranked: 155 Releases ranked No. 1 High/Low: No. 1/2 1. Stanford 2. PENN STATE 3. LBSU 4. Florida 5. Wisconsin 6. UCSB 7. BYU 8. Nebraska 9. USC 10. Texas 11. Washington 12. Washington Stat 13. Texas A&M 14. Colorado 15. Ohio State 16. Pacific 17. Loy. Marymou 18. Notre Dame 19. Colorado Stat 20. San Diego 21. Arkansas	Releases ranked: 16 Releases ranked No. 1: 0 High/Low: No. 2/7 1. Stanford 2. Hawaii 3. Nebraska 4. Florida 5. PENN STATE 6. Michigan State 7. Washington State 8. BYU 9. Loy. Marymount 10. LBSU 11. Texas 12. Pacific 13. Ohio State 14. USC 15. Wisconsin 16. Louisville 17. UCSB 18. Washington 19. Texas A&M 20. George Mason	Releases ranked: 16 Releases ranked: 16 Releases ranked No. 1: 0 High/Low: No. 5/12 1. Nebraska 2. Texas 3. Stanford 4. Michigan State 5. Hawaii 6. Florida 7. UCLA 8. PENN STATE 9. Ohio State 10. Oral Roberts 11. Arizona State 12. USC 13. San Diego State 14. Notre Dame 15. Texas A&M 16. Illinois 17. Washington State 18. UCSB 19. Pacific 20. LBSU	Releases ranked: 12 Releases ranked No. 1: 0 High/Low: No. 2/5 1. Nebraska 2. Stanford 3. UCLA 4. Ohio State 5. PENN STATE 6. Hawaii 7. LBSU 8. BYU 9. UCSB 10. USC 11. Pacific 12. Notre Dame 13. Colorado 14. Florida 15. Arizona State 16. Arizona 17. Houston 18. Georgia 19. Idaho 20. New Mexico	Releases ranked: 13 Releases ranked No. 1: 0 High/Low: No. 7/12 1. UCLA 2. Texas 3. LBSU 4. BYU 5. UCSB 6. Stanford 7. PENN STATE 8. Nebraska 9. Colorado 10. Arizona State 11. Pacific 12. Kentucky 13. USC 14. Florida 15. Ohio State 16. Arizona 17. Notre Dame 18. Hawaii 19. Georgia 20. Duke	Releases ranked: 13 Releases ranked No. 1: 0 High/Low: No. 9/18 1. UCLA 2. Stanford 3. LBSU 4. Pacific 5. Florida 6. Illinois 7. Nebraska 8. BYU 9. PENN STATE 10. Texas 11. USC 12. LSU 13. UCSB 14. Arizona State 15. Colorado 16. Kentucky 17. Texas Tech 18. New Mexico 19. Georgia 20. Washington State
Releases ranked: 155 Releases ranked No. 1 High/Low: No. 1/2 1. Stanford 2. PENN STATE 3. LBSU 4. Florida 5. Wisconsin 6. UCSB 7. BYU 8. Nebraska 9. USC 10. Texas 11. Washington 12. Washington Stat 13. Texas A&M 14. Colorado 15. Ohio State 16. Pacific 17. Loy. Marymou 18. Notre Dame 19. Colorado Stat 20. San Diego 21. Arkansas 22. Arizona	Releases ranked: 16 Releases ranked No. 1: 0 High/Low: No. 2/7 1. Stanford 2. Hawaii 3. Nebraska 4. Florida 5. PENN STATE 6. Michigan State 7. Washington State 8. BYU 9. Loy. Marymount 10. LBSU 11. Texas 12. Pacific 13. Ohio State 14. USC 15. Wisconsin 16. Louisville 17. UCSB 18. Washington 19. Texas A&M 20. George Mason 21. Maryland	Releases ranked: 16 Releases ranked: 16 Releases ranked No. 1: 0 High/Low: No. 5/12 1. Nebraska 2. Texas 3. Stanford 4. Michigan State 5. Hawaii 6. Florida 7. UCLA 8. PENN STATE 9. Ohio State 10. Oral Roberts 11. Arizona State 12. USC 13. San Diego State 14. Notre Dame 15. Texas A&M 16. Illinois 17. Washington State 18. UCSB 19. Pacific 20. LBSU 21. Loy. Marymount	Releases ranked: 12 Releases ranked No. 1: 0 High/Low: No. 2/5 1. Nebraska 2. Stanford 3. UCLA 4. Ohio State 5. PENN STATE 6. Hawaii 7. LBSU 8. BYU 9. UCSB 10. USC 11. Pacific 12. Notre Dame 13. Colorado 14. Florida 15. Arizona State 16. Arizona 17. Houston 18. Georgia 19. Idaho 20. New Mexico 21. Duke	Releases ranked: 13 Releases ranked No. 1: 0 High/Low: No. 7/12 1. UCLA 2. Texas 3. LBSU 4. BYU 5. UCSB 6. Stanford 7. PENN STATE 8. Nebraska 9. Colorado 10. Arizona State 11. Pacific 12. Kentucky 13. USC 14. Florida 15. Ohio State 16. Arizona 17. Notre Dame 18. Hawaii 19. Georgia 20. Duke 21. Washington State	Releases ranked: 13 Releases ranked No. 1: 0 High/Low: No. 9/18 1. UCLA 2. Stanford 3. LBSU 4. Pacific 5. Florida 6. Illinois 7. Nebraska 8. BYU 9. PENN STATE 10. Texas 11. USC 12. LSU 13. UCSB 14. Arizona State 15. Colorado 16. Kentucky 17. Texas Tech 18. New Mexico 19. Georgia 20. Washington State 21. Ohio State
Releases ranked: 155 Releases ranked No. 1 High/Low: No. 1/2 1. Stanford 2. PENN STATE 3. LBSU 4. Florida 5. Wisconsin 6. UCSB 7. BYU 8. Nebraska 9. USC 10. Texas 11. Washington 12. Washington Stat 13. Texas A&M 14. Colorado 15. Ohio State 16. Pacific 17. Loy. Marymou 18. Notre Dame 19. Colorado Stat 20. San Diego 21. Arkansas 22. Arizona 23. Maryland	Releases ranked: 16 Releases ranked No. 1: 0 High/Low: No. 2/7 1. Stanford 2. Hawaii 3. Nebraska 4. Florida 5. PENN STATE 6. Michigan State 7. Washington State 8. BYU 9. Loy. Marymount 10. LBSU 11. Texas 12. Pacific 13. Ohio State 14. USC 15. Wisconsin 16. Louisville 17. UCSB 18. Washington 19. Texas A&M 20. George Mason 21. Maryland 22. South Florida	Releases ranked: 16 Releases ranked: 16 Releases ranked No. 1: 0 High/Low: No. 5/12 1. Nebraska 2. Texas 3. Stanford 4. Michigan State 5. Hawaii 6. Florida 7. UCLA 8. PENN STATE 9. Ohio State 10. Oral Roberts 11. Arizona State 12. USC 13. San Diego State 14. Notre Dame 15. Texas A&M 16. Illinois 17. Washington State 18. UCSB 19. Pacific 20. LBSU 21. Loy. Marymount 22. Georgia Tech	Releases ranked: 12 Releases ranked No. 1: 0 High/Low: No. 2/5 1. Nebraska 2. Stanford 3. UCLA 4. Ohio State 5. PENN STATE 6. Hawaii 7. LBSU 8. BYU 9. UCSB 10. USC 11. Pacific 12. Notre Dame 13. Colorado 14. Florida 15. Arizona State 16. Arizona 17. Houston 18. Georgia 19. Idaho 20. New Mexico 21. Duke 22. Washington	Releases ranked: 13 Releases ranked No. 1: 0 High/Low: No. 7/12 1. UCLA 2. Texas 3. LBSU 4. BYU 5. UCSB 6. Stanford 7. PENN STATE 8. Nebraska 9. Colorado 10. Arizona State 11. Pacific 12. Kentucky 13. USC 14. Florida 15. Ohio State 16. Arizona 17. Notre Dame 18. Hawaii 19. Georgia 20. Duke 21. Washington State 22. Santa Clara	Releases ranked: 13 Releases ranked No. 1: 0 High/Low: No. 9/18 1. UCLA 2. Stanford 3. LBSU 4. Pacific 5. Florida 6. Illinois 7. Nebraska 8. BYU 9. PENN STATE 10. Texas 11. USC 12. LSU 13. UCSB 14. Arizona State 15. Colorado 16. Kentucky 17. Texas Tech 18. New Mexico 19. Georgia 20. Washington State 21. Ohio State 22. Notre Dame
Releases ranked: 155 Releases ranked No. 1 High/Low: No. 1/2 1. Stanford 2. PENN STATE 3. LBSU 4. Florida 5. Wisconsin 6. UCSB 7. BYU 8. Nebraska 9. USC 10. Texas 11. Washington 12. Washington Stat 13. Texas A&M 14. Colorado 15. Ohio State 16. Pacific 17. Loy. Marymou 18. Notre Dame 19. Colorado Stat 20. San Diego 21. Arkansas 22. Arizona	Releases ranked: 16 Releases ranked No. 1: 0 High/Low: No. 2/7 1. Stanford 2. Hawaii 3. Nebraska 4. Florida 5. PENN STATE 6. Michigan State 7. Washington State 8. BYU 9. Loy. Marymount 10. LBSU 11. Texas 12. Pacific 13. Ohio State 14. USC 15. Wisconsin 16. Louisville 17. UCSB 18. Washington 19. Texas A&M 20. George Mason 21. Maryland 22. South Florida 23. Arizona	Releases ranked: 16 Releases ranked: 16 Releases ranked No. 1: 0 High/Low: No. 5/12 1. Nebraska 2. Texas 3. Stanford 4. Michigan State 5. Hawaii 6. Florida 7. UCLA 8. PENN STATE 9. Ohio State 10. Oral Roberts 11. Arizona State 12. USC 13. San Diego State 14. Notre Dame 15. Texas A&M 16. Illinois 17. Washington State 18. UCSB 19. Pacific 20. LBSU 21. Loy. Marymount 22. Georgia Tech 23. BYU	Releases ranked: 12 Releases ranked No. 1: 0 High/Low: No. 2/5 1. Nebraska 2. Stanford 3. UCLA 4. Ohio State 5. PENN STATE 6. Hawaii 7. LBSU 8. BYU 9. UCSB 10. USC 11. Pacific 12. Notre Dame 13. Colorado 14. Florida 15. Arizona State 16. Arizona 17. Houston 18. Georgia 19. Idaho 20. New Mexico 21. Duke 22. Washington 23. Montana	Releases ranked: 13 Releases ranked No. 1: 0 High/Low: No. 7/12 1. UCLA 2. Texas 3. LBSU 4. BYU 5. UCSB 6. Stanford 7. PENN STATE 8. Nebraska 9. Colorado 10. Arizona State 11. Pacific 12. Kentucky 13. USC 14. Florida 15. Ohio State 16. Arizona 17. Notre Dame 18. Hawaii 19. Georgia 20. Duke 21. Washington State 22. Santa Clara 23. Illinois	Releases ranked: 13 Releases ranked No. 1: 0 High/Low: No. 9/18 1. UCLA 2. Stanford 3. LBSU 4. Pacific 5. Florida 6. Illinois 7. Nebraska 8. BYU 9. PENN STATE 10. Texas 11. USC 12. LSU 13. UCSB 14. Arizona State 15. Colorado 16. Kentucky 17. Texas Tech 18. New Mexico 19. Georgia 20. Washington State 21. Ohio State 22. Notre Dame 23. Fresno State

ALL-TIME AVCA DI COACHES FINAL POLLS

1985	1984	1983	1982	PENN STATE IN T	HE DUITE
			Cal-Poly SLO		
20. Fresno State	20. Purdue	20. California	20. PENN STATE	20. LBSU	20. Colorado State
19. Washington State	19. San Diego State	19. Cal-Poly SLO	19. New Mexico	19. California	19. Pepperdine
18. Georgia	18. Pittsburgh	18. Wyoming	18. San Jose St.	18. Pepperdine	18. Georgia
17. Texas Tech	17. LSU	17. LSU	17. USC	17. Oregon	17. Western Michigan
16. PENN STATE	16. Texas Tech	16. Oregon	16. Arizona	16. Texas-Arlington	16. LSU
15. Pepperdine	15. Ohio State	15. Ohio State	15. San Diego S.	15. USC	15. Oregon
14. USC	14. New Mexico	14. USC	14. Arizona State	14. Cal-Poly SLO	14. PENN STATE
13. UCSB	13. Wisconsin	13. Arizona	13. Oklahoma	13. UCSB	13. Arizona State
12. Ohio State	12. Brigham Young	12. UCSB	12. BYU	12. Western Michigan	12. Cal-Poly SLO
11. Texas	11. Pepperdine	11. PENN STATE	11. Kentucky	11. San Jose State	11. Stanford
10. Florida	10. San Jose State	10. Washington	10. Pacific	10. Nebraska	10. UCSB
9. BYU	9. LBSU	9. Texas-Arlington	9. Washington	9. Kentucky	9. Illinois
8. New Mexico	8. UCSB	8. Stanford	8. LBSU	8. Illinois	8. Texas
7. Nebraska	7. Texas	7. Illinois	7. TexArlington	7. Texas	7. UCLA
6. UCLA	6. PENN STATE	6. Texas	6. Texas	6. Colorado State	6. Nebraska
5. LSU	5. Pacific	5. Nebraska	5. Nebraska	5. UCLA	5. San Diego State
4. Pacific	4. Hawaii	4. LBSU	4. Illinois	4. BYU	4. San Jose State
3. Hawaii	3. Stanford	3. Pacific	3. Hawaii	3. Stanford	3. Hawaii
2. LBSU	2. Nebraska	2. Hawaii	2. Stanford	2. Hawaii	2. Pacific
1. Stanford	1. UCLA	1. UCLA	1. UCLA	1. Pacific	1. BYU
Releases ranked: 13 Releases ranked No. 1: 0 High/Low: No. 12/18	Releases ranked: 12 Releases ranked No. 1: 0 High/Low: No. 6/13	Releases ranked: 11	Releases ranked: 6/12 Releases ranked No. 1: 0 High/Low: No. 19/NR	Releases ranked: 3/12 Releases ranked No. 1: 0 High/Low: No. 19/NR	Releases ranked: 9/13 Releases ranked No. 1: 0 High/Low: No. 14/NR
1991	1990	1989	1988	1987	1986

							Cal-Poly SLO
1985 Releases ranked: 5/13 Releases ranked No. 1: 0 High/Low: No. 19/NR		1984 Releases ranked: 10/13 Releases ranked No. 1: 0 High/Low: No. 12/NR		1983 Releases ranked: 0/14 Releases ranked No. 1: 0 High/Low: NR		1982 Releases ranked: 2/8 Releases ranked No. 1: 0 High/Low: No. 15/NR	
1.	Stanford	1.	UCLA	1.	Hawaii	1.	Hawaii
2.	Pacific	2.	Stanford	2.	Pacific	2.	San Diego State
3.	Cal-Poly SLO	3.	Pacific	3.	UCLA	3.	USC
4.	USC	4.	Cal-Poly SLO	4.	Stanford	4.	Stanford
5.	UCLA	5.	USC	5.	Kentucky	5.	Pacific
6.	Nebraska	6.	Hawaii	6.	San Diego State	6.	Cal-Poly SLO
7.	San Jose State	7.	Nebraska	7.	Texas	7.	UCLA
8.	Hawaii	8.	San Diego State	8.	Brigham Young	8.	Purdue
9.	Texas	9.	Texas	9.	Western Michigan	9.	Arizona State
10.	Purdue	10.	Colorado State	10.	Arizona	10.	California
11.	Illinois	11.	San Jose State	11.	USC	11.	Arizona
12.	UCSB	12.	Illinois	12.	UCSB	12.	San Jose State
13.	Arizona State	13.	Arizona	13.	Cal-Poly SLO	13.	BYU
14.	BYU	14.	PENN STATE	14.	Tennessee	14.	Tennessee
15.	Colorado State	15.	BYU	15.	Purdue	15.	Nebraska
16.	Western Michigan	16.	Northwestern	16.	Nebraska	16.	Texas
17.	Arizona	17.	Pepperdine	17.	California	17.	UCSB
18.	Texas A&M	18.	Oregon	18.	Arizona State	18.	Northwestern
19.	San Diego State	19.	Western Michigan	19.	Oregon State	19.	Pepperdine
20.	PENN STATE	20.	Purdue	20.	Colorado State	20.	Texas A&M

AVCA DI POLL RECORDS - ALL-TIME PROGRAMS RANKED

#	School Total Times Ranked		#	School Total Times Ranked		
1T.	Nebraska	558	6.	Penn State	508	
1T.	Stanford	558	7.	Texas	500	
3.	UCLA	523	8.	Florida	448	
4.	USC	517	9.	BYU	415	
5.	Hawaii	515	10.	Washington	339	

PENN STATE IN THE POLLS

THE FIRST TIME THE NITTANY LIONS ... 1982 - Preseason 1997 - Sept. 2 Appeared in an AVCA poll: Earned a No. 1 ranking:

NOTABLE STREAKS

CONSECUTIVE RELEASES RANKED IN THE AVCA TOP 25 ... 457 - Penn State has currently been ranked in the AVCA Top 25 in every release dating back to the 1988 final poll.

CONSECUTIVE RELEASES RANKED NO. 1 IN THE AVCA TOP 25 \dots 42 - Penn State's streak atop the AVCA Top 25 spans 10/29/2007 to 9/6/2010, including back-to-back seasons with No. 1 rankings in all 16 releases in 2008-09.

YEAR-BY-YEAR NO. 1 AVCA TOP 25 RANKINGS

2019	0	2005	0	1991	0
2018	0	2004	0	1990	0
2017	7	2003	0	1989	0
2016	0	2002	0	1988	0
2015	8	2001	0	1987	0
2014	3	2000	0	1986	0
2013	4	1999	11	1985	0
2012	6	1998	5	1984	0
2011	1	1997	9	1983	0
2010	4	1996	0	1982	0
2009	16	1995	0	TOTAL:	97
2008	16	1994	0		
2007	7	1993	0		
2006	0	1992	0		

NITTANY LIONS ABROAD ...

Women's volleyball head coach Russ Rose has opened several cultural opportunities for his student-athletes, as the Nittany Lions have embarked on four foreign trips to five different countries in the last 15 years.

In 2000, Penn State took its first trip abroad, as the Nittany Lions officially became the first collegiate athletic team from the United States to be invited to play in Cuba. The Nittany Lions played Cuba's Junior National Team as well as a squad of former National Team players.



The Nittany Lions pose for a photo with Mireya Luis, members of the Cuban Junior National Team and its veteran team.



Head coach Russ Rose and Nittany Lion Mishka Levy enjoying some free time on an off-day.



Former Nittany Lions Falin Schaefer (left) and Erin Iceman take time to sightsee.



Nittany Lion Amanda Rome shares a moment with Gregorio Fuentes, Ernest Hemmingway's famous captain from the book "The Old Man and the Sea."



The Nittany Lions take a break to spend time with Cuban schoolchildren and learn some of their culture.

May 10, 2005:

Dobrodosli ("welcome") to the Penn State Volleyball European tour 2005! Today was our first full day here and we have already done so much! Staying in the scenic city of Izola, we are pretty immersed in Slovenian culture. It's been drizzling a bit but we are staying right on the harbor of the Adriatic coast in the Hotel Marina and it is absolutely gorgeous. The brightly-colored buildings, green mountains and crystal clear sea make everything seem sunny. There is not a whole lot of English spoken here, so we stick out a lil' bit. The people have been pretty nice for the most part though, and we've managed to learn a bit of Slovenian: please = "prosim," thank you = "hvala," how much = "koliko" and "bela kava brez koffeina" = decaff cafe latte... I've already used that one about four times. All the girls are having a great time. We practiced last night after we got in and then played our first match today against a club team from Croatia. They were pretty young so we won all five games easily. We travel to the capital city of LJubljana tomorrow to play another match and see the sites. We will leave early in the morning to tour the city and then play in the afternoon. Tim and Jo from Bring It USA have really planned out a great trip for us. All the girls are really excited and the parents and boosters are having a good time too... with a few exceptions. So far the Naylors lost their luggage and got locked out of their room, the Janias tried to use a \$1USD in an Italian Coke machine and then got their debit card chopped up in Izola, and Mrs. Holm tried to play matchmaker with the manager of a Slovenian pizzeria (which would be alright if the service wasn't so sub-par). So, to sum up... everyone is over their jet lag, we're loving Slovenia, and can't wait to get some more competition under our belts as we continue to travel the world!! Ciao!

- Kim Holm and the Penn State Women's



May 11, 2005:

Ciao! Greetings from Slovenia. We started off this morning with a European breakfast at The Hotel Marina and then headed off to spend the day in Ljubljana, the capital of Slovenia. Upon arrival, we went to the tourist information center and got brochures of the entire city followed by a train ride to the medieval Ljubljana Castle. The castle is a fine feature of the city and nowadays it is a popular tourist spot. After the train ride back into the city square, we split up for a day of site seeing and fun. Our next step was a bus ride to our match. We played five games against a team called Nova Gorica, winning four of the five games. The match was very lively with a few face shots and a lot of cheering. The owner of the gym we played in also owned a restaurant nearby and he invited us to enjoy his five course cuisine. The food and atmosphere was amazing and the team, coaches, parents, and boosters all had a fabulous time. Tomorrow we leave Slovenia and are off to Venice, Italy.

-- Maggie Case





Today we finally woke up to the blue skies of Slovenia, only to say goodbye as we loaded the bus to continue on to Venice, Italy. After the bus ride we laced up our sneakers, stole the nearest "Vaporetto" (a motorboat used as a canal bus in Venice) and raced to the city - it was all Sam's idea! (Okay, so maybe the dramatic entrance is a slight exaggeration, but you know how girls can be.) After we docked near Piazza San Marco, the real adventures began. We had the entire day to absorb the city, and that we did. These are some of the interesting things I learned today:

1.) Imagine literally stepping into a world unlike anything you have ever seen. Imagine walking through massive crowds of people all speaking different languages. Now imagine seeing absolutely breathtaking architecture and scenery all around you. And finally, imagine 14 young American women (plus one Canadian) gracefully dodging hundreds of swooping pigeons while trying to take it all in at once. Thankfully, we all have cat-like reflexes and nobody was seriously injured.

2.) It's true what they say - Italian men really aren't afraid to sweep a woman off her feet! Maggie, Ashley Fidler, Melissa and I ate a delicious meal along the Grand Canal and as we were thanking the waiters and saying goodbye, the chef came from behind the counter, pinched my cheeks and picked me up in the middle of the restaurant! I am 6-5 ... he was probably 5-7 ... you do the math! Today marks the first time any man has dared to accomplish what he did. Sorprendente! (Amazing!)

On a more serious note, today was a perfect example of why we are so thankful to be in Italy doing what we love, and we are thankful to be sharing it with some of the people who helped make it possible. We were all able to see Venice through our own eyes and learned a lot about the culture and history. We split up into different groups and spent the day shopping and exploring all the city has to offer. It was a beautiful day in Venice, but there is still work to be done! We left the sinking city behind and drove to Pordenone, where we will play the local team tomorrow night. Kim and Kaleena have been playing very well, so tomorrow will be a good opportunity for some new faces to step up and contribute! We will keep you posted, but until next time, there is volleyball to be played and more dessert to be eaten! CIAO!

-- Cassy Salyer



May 13, 2005:
Boun Giorno fellow Americanos (Good morning fellow Americans!). We spent day six in Pordenone. After breakfast most of us enjoyed the downtown shopping of the city. This city was most like the cities that we are used to in the United States. There are more cars and traffic here then in the previous places we have been. Small boutiques lined the streets with an occasional department store. In the afternoon we ventured to the Villa Manin, which is a palace of the former Doge. The enormous structure and beautiful architecture were overwhelming. Unique art lined the walls of one of the sections of the castle, while other sections displayed old weaponry and carriages. The chapel was detailed in elegant artwork. We did not have the opportunity to view the actual rooms of the castle because of restoration, but we were told that Napoleon had slept there and that his room was preserved. From the castle we came back to the hotel to enjoy the traditional Italian pregame meal, which was actually breakfast. This included cereal, fruit, yogurt, and various pastries. On the way to the gym our tour guides indulged us with the translations of a local newspaper article that was about the team being in the town. The article was informative and contained a picture of us receiving our Big Ten trophy. The match was held at a nearby town owned gym. We won four out of the five games that we played against Pallavolo Pordenone in front of a very lively crowd. The match was the most the competitive one since we have been here and was fun to play in. After we played, we ate dinner (at 10:30 at night). It is custom to eat pasta as an appetizer, but we did not know this before so most of us ate it as a meal. Little did we know that we were also having meat, fries, salad, and dessert! It was a great ending to a wonderful day! Arrivederci (goodbye)!!

-- Kaleena Walters & Tabitha Eshleman

May 14, 2005:

fellow Americans and Canadians,

Well, our arrival into Pesaro came on our official graduation day, had we been in State College. So, as our final college project, here is our journal entry! On the bus yesterday, driving from Pordenone to Pesaro, we had to present our research on the Marche region to everyone on the bus, complete with our grad-

uation caps!
We are planning on spending three days total in this region, the first two in Pesaro, and the third in Comunanza. The region is pronounced "lay markay," and in English, it translates to "the Marches." The region lies on the eastern seaboard in central Italy, bordered by the Adriatic Sea to the east, and the Appenine mountains to the central part of the country. Pesaro is the capital city of this province, and is a bustling seaside resort town. Fortunately, we're here before most of the tourist season begins, so we've had the town all to ourselves!

we've had the town all to ourselves!

When we arrived to our beach front hotel yesterday, we all When we arrived to our beach front hotel yesterday, we all ate lunch together, before we had a bit of down time last night. A few of us had the opportunity to accompany Coach Rose and Tim Kelly (in charge of our tour, he runs Bring It USA) to a professional women's volleyball match in a small town about 1.5 hours away from here. The gymnasium was full of enthusiastic and loud spectators, and it was a lot of fun! It was a match between the 2nd and 3rd place teams in the A2 division of the Italian professional league, with the winner of this match having the opportunity to move up to the A1 league next year. Wiz Bachman, former UCLA standout, was playing for the team that ended up losing in four games.

Bachman, former UCLA standout, was playing for the team that ended up losing in four games.

Today we had some free time to take in the sites of Pesaro, which is the hometown of famed opera composer, Giaochino Rossini. This evening we had a chance to play our fourth match, against a team from Gabiche, Italy, about 15 minutes from Pesaro. We won the four games we played in the match, and every member of the team had a chance to play. Tomorrow we'll have a chance to go to an Italian Catholic mass if we want, before getting back on the road and heading over to Comunanza. From what we've heard so far, it's a small mountain town, about three blocks long and one block wide. We'll be there only one night, blocks long and one block wide. We'll be there only one night, and the gentleman who runs the hotel/restaurant where we'll be staying is so excited to host all of us! People grive from miles around to eat at his restaurant, so we're looking forward to tasting the food for ourselves!! We have two matches left on this trip, one tomorrow night in Comunanza, and the last in Rome on

Tuesday night. Buonas sera from Italy! -- Ashley Pederson & Syndie Nadeau



May 17, 2005:

After winding through the Italian hillsides, our team arrived in the town of Comunanza. The town was small with a population of around 3,000 people. We stayed where executives generally stayed when they would visit the major factory just outside of the town. It was very nice place to stay as five of the girls got to stay in a



-bedroom apartment that had two bathrooms and a dining room Once we got settled in our rooms the team got on our jerseys and walked to the gym. We played a club team from Amandola. Their team was short a few players so Ashley Fidler volunteered to play with the other team. We won the match in 3 games, while Kris Brown and Kaleena even got a chance to play front row. That night we had what most of the team considered our best meal of the trip. It was a traditional Italian family meal with multiple courses and elaborate what most of the team considered our best meal of the trip. It was a traditional Italian family meal with multiple courses and elaborate dishes. One of the first dishes we ate was intestine and eggs. It was a long meal the lasted late into the night. The next morning we were off to begin our long drive to Rome. We wove through the mountains and hills on roads that you wouldn't think buses could travel.

After nearly a five-hour trip we finally arrived in Rome, the 'eternal city.' We checked into the hotel and were immediately off

to the Metro station just a few blocks away. The Metro is very small and crowded because the designers of the Metro wanted to avoid digging railways under ancient Roman architecture. Our first stop took us to see the Spanish Steps, which was a series of three levels of steps leading up to a church. The lining of the steps was covered in flowers and it was a great place to take a team picture. Our next stop was the Trevi Fountain. This was the first elaborate sculpture work we saw in Rome and we were in awe. It is said that you must throw a coin into the fountain but you must throw the coin with your back facing the fountain. The number of coins you throw also determines your fortune. One coin and you'll return to Rome, two coins and you'll fall in love. With our backs facing the fountain, Maggie, Cassy, Fidler, and I threw in two coins each.

Our last stop of the day was to visit the Pantheon. As we walked

inside we were amazed by the massive pillars holding the structure up. They lead us into a large circular dome with more sculptures and up. They lead us into a large circular dome with more sculptures and a roof with a giant circular hole allowing sunlight to pour inside. The basement of the building is also a resting place for people such as Raffaello a famous painter, Voltaire a philosopher, Murrie and Piere Currie both famous scientists as well as Victor Hugo the first president of unified Italy. After seeing the Pantheon we were all tired and grabbed some dinner, found the Metro and went back to our hotel. Today we got up and again took the Metro to see the Coliseum. I stepped out of the station and all I could see was the building. The structure was built between I2AD and 80AD and most of it

The structure was built between IZAD and 80AD and most of it still remains standing today. When it was first built it was called the Amphitheatre Flavium, and held up to 50,000 people. It was used to hold battles between animals and humans along with chariot races and mock naval battles. The rest of the day we were able to tour around and explore the city of Rome. Other sites we saw included the Forum, the Arch of Constantine, and the Monument of Vittoriale. All of the sites were unique and amazing in their own respect. It was odd to see such monuments scattered amongst current shops and restaurants including McDonalds.

Tonight we played our sixth and final match in a town of Usaro,

which is 30 minutes to an hour away from Rome depending on trafwhich is 30 minutes to an hour away from Rome depending on traffic. We played one of our more competitive matches against a club team called As Fidia Ladispoli. We won all five games although it was a bittersweet victory. It was the last time our three seniors; Tab, Syndie and Ashley would play in their PSU uniforms. The club team had ordered pizza for us and we shared it with them before getting on the bus and heading back to Rome.

Tomorrow is our last full day. We are going to see the Vatican City in the morning and the Pope may be speaking. The trip is almost over and it is going very fast but I'm very excited to get up tomorrow and

and it is going very fast but I'm very excited to get up tomorrow and see the Sistine Chapel.

- Melissa Walbridge



May 10, 2009:

Greetings from Sao Paulo!

Today was the first day we spent in Sao Paulo, and boy was it eventful! We began the day enjoying a nice complimentary breakfast from the hotel and then all jumped into our awesome two-story bus to head into town. We toured the very interesting and historical city of Sao Paulo with our wonderful tour guide Morris (at least I think that is how you spell his name =). He taught us many, many things about the city and a few things stood out to me in the outing. First, Sao Paulo specifically is famous for its graffiti. The artists take much pride their artwork while creating competitions with other artists around the city to see who can create the most difficult piece of work. Second, if women around the city want to get married, they must pray to St. Anthony so that he will help them find a husband. (As soon as I learned this, I held a small prayer session with a few of my teammates).

After several hours of touring the city, we stopped at the Estadio Municipa to buy tick-

ets to the professional soccer game. The Cor-inthians, or the home team, is the professional team that Cristiano Ronaldo plays for, so we were all very excited to have the opportunity to see him play! After buying our tickets, we took a quick trip down to a market place where we shopped for an hour or so and then ate an incredible lunch. The food, as we have all discovered, is incredible and it is so much fun to try all of these new dishes and experience all the new tastes (especially this drink they call Guarana, it is simply delicious!)

After lunch, we drove back to the stadium two hours before the game started to enjoy the pregame festivities. In one corner of the stadium, the away team was banging their drums and screaming their teams' anthem. In the other corner, and scattered all over the stadium, the Corinthian fans, dressed in black and white, were stomping and yelling at the fans dressed in red and green. There were policia stationed all around the fence separating us from the field to prevent any sort of

fights that might erupt during the match if the game was to get close. It was one of the most invigorating and exciting things I've ever experienced. I know that we have some of the most dedicated fans in the country, but the way these fans supported their team was just incredible.

The game began and the screaming continued. The away team scored the first goal, which completely infuriated all of the Corinthian fans. We weren't able to watch the entire game because after sitting in the stands for four hours we all became incredibly hungry and exhausted. We drove to a local pizza parlor which turned out to be quite the adventure. They brought many different types of pizza out for each of us to try, (it would take way too long for me to try and list them all!) but by far the best part of the meal, were the three different dessert pizzas they brought out at the end; one had bananas and this cinnamon spread on it, one had strawberries and dark chocolate and the last one had chocolate and shredded coconut. Absolutely delicious!! Well we finally made it back to the hotel after an incredibly long day and it's time I get to bed! Boa Noite

-- Roberta Holehouse



Today was our first day of playing and I think everyone was anxious to see the different style of play here. We started off the morning with the complimentary breakfast downstairs of the hotel where there were delicious pastries and fruit. We got on our awesome, two story bus and took off to practice. When we arrived at the practice facility, we were in awe of its beauty. There were big beautiful trees everywhere surrounding this huge sports facility. But the first thing we all noticed was the gigantic water slide that we all wanted to go down. When we got in to the gym where we practiced, we all put on our shoes and kneepads and did our normal warm up. While we were waiting for the balls to come, we did some blocking and digging stuff. Then Coach had us circle up while Jess and Tice had a pretty bad wrestling match....no one won. The balls finally arrived and we got to adapt to the balls that they use here.

After practice, we got to tour the facility. The facility used to be owned by a bank that sponsored teams but now is more of a country club. Lunch came after the tour and we went to a place where there was more meat, of course. It was a small buffet style with salad, sausage, fries, chicken and other things. They brought meat around the tables and everyone's drink of choice still seems to be Guarana. Right after lunch we went to our match.

We arrived at the facility and immediately started to warm up. We split the court with the team during hitting lines. The club team had girls from the ages of 17 to 21 and they were pretty athletic. We played four games with them and won all four. After we played, we exchanged t-shirts with them and then took a group picture.

This was another fun day filled with new experiences!

-- Cathy Quilico



May 12, 2009:

The morning started out at the hotel, with the usual complimentary breakfast, in which many of us have become accustomed to crapes (thin French style pancake). You can either add delicious jelly type topping or chocolate, both team favorites. Everyone dressed in the casual Brazilian type attire of shorts and tank tops ready for another adventurous day. The plan for the afternoon was a tour of a different part of the city of Sao Paulo; also known as the shopping district, stop by a well-known park for lunch and a little walking around.

First of all, I must say, people down here drive CRAZY. They don't use turn signals and just weave in and out of lanes, not to mention the motorcycles that just drive up the center of the lane recklessly. It is an incredible sight to see, so forgive me if I forget different things about today, I got distracted watching the cars fly back and forth. So now to the good stuff, we started with a tour of the scenery on the way to this famous shopping street. We drove around beautiful estates of once famous people, hospitals and gorgeous malls. Among the other sites we drove past, was the Sao Paulo futbol club, another soccer stadium of a pro team in Sao Paulo.

After all this driving we stopped at our first destination, the luxurious shopping strip where we recognized many names such as LaCoste, Adidas, Nike, Timberland, and Tommy Hilfiger.

One name we did not recognize but were informed of prior to our adventure was the Havaianas, the most famous rubber flip-flops that originated from Brazil. Many of us bought pairs for family as well as friends and ourselves. Unfortunately as well as fortunately, we were limited to half an hour of wandering along this strip (saving many of us lots of Reais).

The next stop was the beautiful park called Ibirapuera Park. It is four miles by four miles along the exterior borders and is full of green grass, ponds, bridges and restaurants. Unfortunately we were as a whole pretty worn out and didn't get the chance to explore more of the park after our delicious buffet style lunch. Clara (AD, our tour guide's, seven year old niece) has been teaching us Portuguese in

exchange for English and sign language, thanks to Tice and Alisha. So of course, at lunch, we were asking the vocabulary queen about lettuce, ice cream and all other sorts of food on the table. After we finished lunch, (no caffeine) Christa and I enjoyed a small (maybe a half cup) of the ever so popular café and well, we were bouncing off the walls with energy for a bit. After we left the outdoor restaurant we walked to a bridge that oversaw a small pond with tons of fish in it (we were told were served them at the restaurant we ate at). We took pictures of the horizon behind us, which happened to be a cityscape of Sao Paulo. Shortly after visiting the near by bridge we walked to the bus and headed back to our hotel for a little nap before the match ahead of us that night.

We left the hotel at 5 p.m. for our match that began at 7 p.m. We arrived at the match SU-PER early and proceeded to warm up for an hour and half (because it was a real match). As we all warmed up it was very strange to see a Penn State jersey on everyone for another match together. As the match started in a somewhat small gym at Unitalo, the fans packed it in and the noise was overpowering. The first game we came out a bit slow and went back and forth with the other team until we finally pulled out the close 29-27 win. Did I mention we played by international rules so some things were different. For instance I couldn't serve and no back row subs could enter more than once. We came out a bit stronger at the start of the second game and ended up winning 25-18.

After the match we exchanged shirts with some of the Uniltalo players and we then hopped on the bus, took a short bus ride to another buffet

style, meat serving restaurant, in which they bring

the meat to the table and you say nao obrigada or sim obrigada (no thank you or yes thank you). We met a magician who had the best card tricks I have ever seen; in fact I am still stunned. Hope you enjoyed the day vicariously through me. - Nummy (Alyssa D'Errico)

May 13, 2009:

Today we woke up at 7:30 a.m. to play the semi-pro team, it was a mix of 18 to 25 years old women. We went 3-0 (25-23 25-21 25-23) and then decided to play another game and lost 22-25. All and all we went 3-1 and they were a pretty good team. Once we finished playing, we went straight to the mall to shop. It was a shopping center that was over four levels with about 400 stores, many of us ate at McDonald's, Burger King and Pizza Hut, but a few of us ventured away and ate the local food. I personally ate at Burger King; I needed a break. After spending four hours in the mall we then traveled to the

airport where we had to leave our awesome bus driver and amazing tour guide. We got to the airport a little earlier than expected because we were all pooped from shopping that we showed up an hour early to leave the shopping center. We boarded the plane for Rio and it was a quick trip, like State College to Philly. Once we landed we grabbed our bags and were headed to dinner. Once again it was buffet style, but I feel like we have all tried everything at this point so there wasn't much pigging out. After dinner it was back to the hotel and a new twist on things, three people in a room, so it will be interesting trying to get ready in the morning. Tonight we are going out to talk with one on the Brazilian national players, Celine.

- Kelsey Ream







May 14, 2009:

After an amazing first night in Rio de Janeiro, we began our journey of sightseeing around 30 am. The first thing we did was visit to the largest metropolitan forest of them all. This forest is found on Corco Vado, which is a huge mountain. On top of this mountain is a famous statue, which stands 30 meters high, called The Christ Redeemer. The statue was built in 1931 and it overlooks this gorgeous city. In order to get to this enormous statue we had to take a train up to the very top of the mountain. The ride was not long but very relaxing. There were guys on the very first cart who were playing music and dancing. They were doing it for

were guys of the very first cart who were playing finds and darking. They were doing it for money and because it was something they seemed to enjoy doing.

When arrived to the top we got off the train and continued our journey toward The Christ Redeemer. If you decided to walk to the statue you had 250 flights of stairs to get there. But, if you waited in the long line for the elevator it would take you the 10 flights to get to the top. Most of us decided to enjoy the experience and take the stairs. On the way up was the most amazing view I and everyone else had seen since we arrived in Brazil. We were not only at the very top of this huge mountain, but we were overlooking the beautiful scenery of Rio de Janeiro. You better believe that tons of photos were

taken of The Redeemer and of everyone¹s smiling faces. After a breathtaking adventure at the top of this nountain we headed back down by train and loaded the bus. We were headed to lunch at noon and of course it was buffet-style eating. By 1:30 p.m. we were on our way back to the lovely hotel. We got back to the hotel at about 2 p.m. and we all decided to make our way to the beach. We changed out of our clothes and were on our way to get some sun. The beach is directly in front of our hotel so we walked over as a group, set up our chairs and towels and enjoyed the people, sun, and the oretty scenery. We ended up leaving around 4 p.m. and headed back to the hotel to get ready for dinner.

Dinner began at 7 p.m. We all cleaned up very nicely and loaded the bus. We arrived at a pizza place, where they had all types of pizzas - shrimp, meat lovers, veggie,

mushroom and Brazilian sausage. For dessert we had chocolate covered with strawberries, chocolate covered with M&M¹s, banana covered with cinnamon all laid on thin crust. As you can image dinner was very fulfilling!

After dinner, we attended this amazing Brazilian show, by the name of Plata Forma. The show was interesting and entertaining. There was a lot of good Brazilian music and dancing by men and women. It reminded me of Las Vegas because of how colorful all the costumes were and boy did they -- Arielle Wilson sure know how to move!!



May 16, 2009:

It was a sad and rainy morning when we had to leave Rio. So far it was our favorite city, and we weren't sure it could get much better. We made the long bus trip to Saquarema. The bus was filled with sleepers and movie watchers. Jenna, our trainer, was on a mission to watch She's The Man. For those of you that aren't familiar with

this movie, it's a youthful comedy where Amanda Bynes pretends to be her brother at his new school for two weeks while he's away in London. She tries to prove herself as a men's soccer player and falls for her roommate/teammate in the process. Needless to say, Coach was not thrilled about the selection and running as punishment was mentioned several times!

We sat down to a late lunch and then the afternoon was left to our own choice of beach exploring, relaxing in

the courtyard, napping, or getting on the computer to keep in touch with the rest of the world. I sit in my room which is located right next to the pool and entrance to the beach where I can hear waves crashing and Brazilian music playing in the background, and I wonder how I could possibly feel more at ease. Moments like this make you realize how much of an opportunity this whole trip is. A thank you goes out to everyone who's had their hand in making it possible because experiencing this country the way that we have, meeting the people we've met, and sharing it with each other is something that we'll never forget.

Next we traveled to the training center. There weren't a lot of fans, but then again the gym wasn't really made to hold people as much as it was made to be set up for practice and training. From hitting warm ups you could tell that this team was an excitable bunch. They were young, fresh, and excited to finally be playing someone as opposed to training everyday. We squeaked out a win in game one not playing our best. Not playing our best turned to not playing well at all in the next two games. We would get small leads and a missed serve, errors on our part, or a really bad call to their advantage would allow them to catch up, take the lead, and win those games. We came back to win the fourth, not wanting to let them think we didn't come to play. A fifth and final game was played and we got down right off the bat just like in our Nebraska match. We were able to draw on that experience and make plays at the net and in the back-row to keep us in it. We eventually fought back for the win. We headed back to our hotel for a night of dinner, enjoying each other's company, and peaceful sleep. Signing off from Brazil...

- Alisha Glass

May 19, 2009:

I'm going to start this off a little differently today and begin by thanking everyone that made this trip possible. I cannot express the gratitude we feel in being able to experience such a beautiful

and kind culture that enables us to play the sport we love and find great competition (and great people to play against). To be able to spend this time with my teammates, coaches and members of the booster family only enhanced our adventures

further and I could not have asked for a better group of people to join me in this great experience. This trip has been the chance of a lifetime, unforgettable and unbelievable, truly a dream come true for all those involved.

As gorgeous as Buzios was immediately, we only got a small taste of its beauty during our first night here. Today, we walked (everything is extremely convenient and in walking distance) to the pier to take a boat tour around the islands surrounding Buzios. Within minutes of boarding the boat it was a crowd favorite; the view was absolutely breathtaking in every direction. We continued to gasp at the sights of the mountains in the background and bask in the sunlight until we hit the next island. Closer to land than the previous stop, we decided to get a short workout in by swimming to the island. Five minutes later we all washed up on shore (a little worse for the wear), took the island by storm and claimed it as our own with

pictures as proof. A few of the girls also snorkeled and saw "tropical fish" in the shallows. Needless to say, once the boat returned to the pier we were all trying to convince the captain to "accidentally" miss his mark with the rope so we could go on another loop around Buzios.

For dinner, we all found another buffet with an excellent assortment of fresh meats, made to order pastas, salads, fruits and even

pizza. We sufficiently stuffed ourselves until we were ready for another night of shopping downtown for different Brazilian knick knacks to bring back for our loved ones (no spoilers!).

We also found a place that made the largest chocolate crepes I have ever seen and everyone gathered around to try them out. I would highly recommend a chocolate crepe from Buzios if you ever find yourself here.

Now, sitting in the hotel after a long night of wandering from shop to shop, the girls sit around on their computers talking to parents or friends and challenge some of the coaches and boosters to card games. With only two days left in Brazil, everyone is starting to realize that this dream of a vacation is actually coming to an end. The experiences we have had the blessing to be a part of are once in a lifetime, and the opportunity to interact with such an incredible culture and see a beautiful part of the world was unimaginable. We cannot thank vou enouah.

- Blair Brown



May 20, 2009:

Today has been a very relaxing day. All of us girls woke up around 9:15 for breakfast and then left the hotel for the beach. On the way there, we got easily distracted and stopped in several shops along the way. Then, we went to a beach that was about a 15 minute walk from the hotel. It was a small, nice beach with a few restaurants right on the beach. After a couple hours of catching some rays we decided we better leave to make it to lunch on time.

Tonight we ate our last pizza dinner. Pizza has been one of the favorite meals here in Brazil, mainly because of the amazing desert pizzas they make here. It was a great last dinner to have in Brazil.

After dinner we all headed to one of our favorite places that makes delicious crepes (as if we didn't already have enough desert). All of us ordered different ones from banana and chocolate to ice cream and chocolate. This place is very fun because not only is there great dessert, but there is a DJ playing music, and there are ping pong tables and bean bags to sit in around some tables. It seemed as though Penn State had taken over the place because every where you looked, you would see someone from our group. After that, everyone headed back to the hotel to hang out before bed.

This trip has been a dream come true. There have been many times during this trip that I have talked with some of the girls and we discuss how lucky we are to have as much support as we have and been given an opportunity to broaden our horizons by experiencing another culture as beautiful as Brazil's. I will never forget this trip and how much fun I have been able to have with all my best friends.

- Katie Kabbes

May 21, 2009:

The end of the trip has finally come! We all woke slowly on Thursday and had a pretty laid back morning. It was very overcast, so most of us headed into downtown to do some last minute personal shopping, gift buying, and getting rid of any Brazilian money we had left burning holes in our pockets. A few of us treated ourselves to manicures and pedicures, and Katie took the risk of getting her hair cut from someone who didn't speak a word of English (but don't worry, it turned out

We met up for lunch at Boom, the same restaurant we ate lunch at our first afternoon in Buzios. The food (and more importantly the desserts) were just as fantastic as last time. After a quick lunch, we all headed back to the hotel to take a stab at packing all of our new and old belongings up one last time. It was tough, but just about all of us managed to shove our clothes and gifts into our suitcases (with the exception of Heather's rain stick and Jess's hammock). After stuffing everything into the bus, we started our bumpy trip back to Rio.

For dinner, some of us experienced Bob's Burgers for the first time, which is the burger chain created in Brazil by an American in the absence of McDonald's back in the early 1900's. At the gate, we parted with Nestor, our faithful tour Nestor was a great addition to the trip as well, and we all appreciated his help and his insight into the Brazilian There was plenty of time to kick back in the airport terminal while we awaited our flight. Once we boarded the plane, it was time to settle in and sleep our way back to the New York City.

This was such an incredible experience for every one of us. I don't think we can even begin to thank the Boosters and everyone who helped make all of this possible. Nothing can compare to the volleyball experience we got here and all the memorable times we had!

- Megan Shifflett

May 10, 2013: Hello from Slovenia!

Today, we played the Croatian National Team in Maribor, Slovenia and tied 2-2. The first game started off a little rocky, but maybe it was just nerves that got us at first. The second set, we gained a bit of confidence and proceeded to win into the fourth set. Unfortunately, we didn't win the fourth set, which definitely lit a fire under us to play them tomorrow. I feel we have the confidence to play better tomorrow in our next match against them because we know that we're capable.

After the match, we took quick showers and headed to dinner where we had a buffet After the flidter, we took quick showers and hedded to diffier where we had a buriet of meats, salad, fries, and other native Slovenian foods. It was delicious! In order to get to dinner, we had to ride a gondola up and down this huge mountain-although it was a great view, I was pretty horrified, but definitely enjoyed the new experience after looking back at it all. Following dinner, we went on a little adventure to explore what was on top of the mountain. We came in contact with a spa and a creepy old-school church that looked like it hadn't been touched in years.

After all of the food, games, and exploring, we all headed back down the mountain via gondola (I wasn't as scared this time because it was dark) and went to the DraÅ> Hotel to get gelato-that was pure happiness. Now, it's time to head to bed and get ready for all the activities to come tomorrow.

- Nia Grant

Our first morning in Slovenia was a really exciting one! We started off with a team breakfast at 7:30 in the morning, then we had a practice--working on some serving and passing. After practice we all headed back to our apartments and got changed and headed up the mountain for a team challenge on a rope course. We all arrived at the bottom of the ski lift and got on the lift to go up the mountain to the course. The view from the lift and on top of the mountain overlooking Maribor was incredible! You could see all the city and the rest of the Pohorje mountain range from the top. Then the first thing we did was get in our harnesses and ready to go on the ropes! One thing we did was climb to the top of this telephone pole one at a time--it was really high!!

Then we had to stand on top of the pole and turn around and jump and our teammates would catch us (by pulling ropes on our harnesses). It was really scary and cool at the same time. Another thing we did was a giant swing thing (kind of) off the side of the mountain! It was scary, because we swung out over the trees. Which, interesting fact, Slovenia is home to over 400 brown bears...luckily we didn't see any in the forest. We had a nice lunch on the mountain then we got to take the alpine slide down. The alpine slide was like a one-man roller coaster down the side of the mountain. It was so much fun, you could get up to 25MPH!. After that we had a little time to ourselves to catch up on some sleep before the match. This trip has been amazing so far. We have got to see and do so many terrific things here. I want to thank all of you boosters for making this happen. This is a trip I will always remember fondly.

- Lara Caraway



May 9, 2013 Hello to All!

I hope everyone is well back in the states. We're continuing on our great Europe adventure today as we arrived in Maribor. It is beautiful here, but slightly in the middle of nowhere. There is a training center right next to what appears to be a ski resort. There are beautiful mountains all around us and the sunset was breathtaking. When we arrived today we got off the bus, and we went straight into practice. The facilities are new and in great condition. We're happy to be in a beautiful place that has free wifi so we can talk to everyone back in the states. Hi mom and dad!

Earlier today we had a chance to sightsee around Vienna. It is absolutely my favorite place I've ever been. The city is set up in a loop-shape which makes it easy to navigate. Yesterday some of us walked around and saw the cathedrals, parliament, and castles. There were gorgeous parks with statues, fountains, flowers, and lush greens. This morning a group of us went to Schonbrunn Palace. This is where the emperor and his family would go to vacation. We felt very accomplished as we navigated the subway system and found our way there. The palace was gigantic with acres of land which included a zoo. Some of us took a grand tour of the palace which allowed us to tour the entire first floor. The chandeliers alone were works of art. Included in the tour was a hand-held audio-guide so we could get the inside scoop on what happened in each room. My personal favorite was the ballroom where Mozart performed when he was six years old for a large group of people. It was a true brush with fame. Other people took carriage rides around the grounds which had perfectly-manicured trees and bushes. It was truly so magnificent.

Tomorrow we have a full day planned! We are going to do a ropes course, and then an alpine slide down the steep mountain. I can say that's something I've never done before. Then in the afternoon we will play a match versus the Croatian National Team.

I want to make sure all the boosters know how grateful we are for being able to take this trip. It's definitely an once-in-a-lifetime experience to be able to travel with so many of your good friends. We are so lucky to have all of your support. I will cherish this trip forever. I look forward to seeing everyone and sharing more stories once we get back to the states. Ciao!

- Katie Slav





May 8, 2013: On To Vienna!

After a great time in Prague, it was finally time to start making our way to Vienna. A 9 a.m. we packed up the bus and began our four hour bus ride. As for the people who enjoy scenery, this is was beautiful ride down the coast of the Czech border and a fantastic photo opportunity. We saw everything from beautiful fields to architecture that is nothing but a fantasy in the states. And as for everyone else...the ride was the perfect nap time. About three hours into the trip we made a 20 minute pit stop. Turned out we stopped at a gift shop with cool European candy and souvenirs. I bought a Milka Chocolate Bar, a popular brand in Europe. After two more hours we finally made it to our destination, beautiful Vienna, Austria.

After checking into our rooms at the Marriott we had the opportunity to tour the city just about all day. It was great to see the different styles of architecture and the awesomeness of a new European city. Most of us walked out to the Parliament building and the historical castles that line the outskirts of the main ring. We took pictures then continued our journey to a park in the center of town.

After that, a few of the girls and I stopped at a cute little Austrian restaurant for lunch. It consisted of a typical meal with potatoes and some variation of meat. Although the language barrier was tough, it was nice to completely immerse ourselves in the culture. All in all, I consider Vienna a success. A new city always brings great opportunities to experience a new way if life.

Until next time,

- Ariel Scott



May 7, 2013: Checking in from Prague!

What an incredible experience! First of all, I just want to thank all of our boosters for your outstanding generosity in making this trip possible. We know none of us would be experiencing such a one-of-a-lifetime trip without you, and from the entire team we can't thank you enough! While we wish we could spend the trip with all of you, we hope our blogs and pictures will at least give you a taste of our travels. We miss you all!

This morning we started with another nice breakfast at the hotel, complete with about 17 different types of bread and pastries, Nutella, scrambled eggs, cold cuts, and caprese salad (mozzerella, tomatoes, basil, and olive oil)--which was a little bit of a mix-up for most of us. Our whole group then headed to the Charles Bridge, which is a very famous landmark for the Czech Republic, and connects the "Old Town" to the "New Town" of Prague. The view and the bridge itself were absolutely beautiful. Thankfully we were there early enough in the day that it wasn't too crowded, and we could meander about and check out all the statues as we pleased. Once we crossed the bridge, our tour guide took us to see the Old Town Square. There was a really neat Astronomical Clock there, which depicts the "Walk of the Apostles." We were told it is a very popular pickpocketing site, since at every hour all the tourists are focused on the moving figurines instead of their purses and wallets. Thankfully we made it without any incident!

We had a couple hours on our own after our tour of Old Town Square--some of us went shopping in the little shops, and some found other cool sites to see and take model-esque pictures in front of. :) I have to say I think my favorite part of the city was the cobblestone streets and roads everywhere. But we couldn't decide how in the world they could possibly plow for snow!

Later in the afternoon the team took the tram to the gym to warm up for our second match against the Praha Seniors. We traded games the whole match but ended up losing 15-13 in the fifth. It definitely wasn't the way we wanted to start the trip but it showed that we can't take the level of play here any less serious than the Big Ten, and we all need to step it up for our next matches.

After the match we all headed to the same restaurant from the first night for a traditional Czech meal. It started with a beef and potato stew, which was delicious and quite the crowd-pleaser. The main course was a really common Czech dish--goulash with dumplings. After we were all stuffed to the max, the dessert was three mini pancake-type cakes with a blueberry sauce. Carp informed us that blueberry pancakes are her favorite so needless to say she was in Heaven, and we all left with purple tongues.

Overall, another awesome day on an amazing trip. Again, thank you to all the boosters for your incredible support in making this all possible!

- Maggie Harding





May 6, 2013

Known as the "City of a Thousand Spires" Prague has seen it all. Centuries of kings, classical composers, invading Nazis and Soviet tanks and now the Penn State women's volleyball team have all passed over Prague's cobblestones.

So on our stay, we saw the many Baroque churches, the royal palace, flagstone courtyards all in which lay within Prague's castle. In fact, this castle is the largest castle area in the world composing of 18 acres. All of the architecture and artwork is incredible and covered in detail. However nothing was quite like viewing Prague's romantic skyline, and view from on top of the hill (where the Castle sits) to the city below.

Of course, important to talk about is the food. It scarcely matters which place you select expect menus with staples of tender, seasoned pork, mildly sweet cabbage and soft dumplings to soak up the rich sauce. Desert favorites include crepes or dumplings filled with fruit.

As for the fun facts:

Did you know...

That Prague is known for being having some of the biggest beer drinkers? - Czech's drink more beer per capita than other country in the world and each head will sink about 43 gallons a year- dang!

During the Middle Ages turning minerals into gold was a hugely popular fashion among the elite. The mark of ones status was magician- oooo ahhhh!!

Writers and academics have claimed to have felt strange and disturbing tremors coming from under the ground. - Dark alleys and desolate squares have been known to pro-

duce many eerie sounds.... Can you say ghosts??

And the first ever sugar cubes were made in 1841- yumm!

On behalf of the team, we would like to thank you boosters for sending us on the trip of a lifetime. We promise to work harder on the court to represent Penn State well and make you all proud.

- Kendall Pierce

May 5, 2013

Today was our first traveling day. The day started in an uproar as we scrambled around the locker room at 10 a.m. Just about all of us had over-packed and were struggling to get our bags under 50 pounds. Despite the hectic start we were all extremely excited. By 11 a.m., we were settled on the bus accompanied by boosters headed to Philly. The three-hour ride was very chill. We spent the time snacking, napping, jamming to music and talking about our hopes for Europe.

In Philly we headed to the gate boarding for Atlanta. As soon as we checked in we rushed to the food court. We ate giant ice cream cones but could only think about how much better the gelato in Europe was going to taste. We were loaded with no problem and within two hours the girls and I were in the Peach

State. After waiting about an hour, we were boarding our flight to Amsterdam, making our trip officially international.

The plane was huge with three giant compartments and six stewardesses all dressed in bright blue. Each of their accents stuck out as they said hello to us as we boarded. All different types of languages were being spoken on the plane. Even the announcements came on in four different tongues. When we took off it was rainy and the skies were rough so the ride was bumpy. But even Lacey, who is not fond of flying, still made it through.

Eight hours and two airplane meals later the group was getting their passports stamped. I was amazed by the size of the airport, AMS being one of the biggest hubs in all of Europe. There were all kinds of shops, from Gucci to cigar shops. Because of a previous delay we didn't have much time to explore before starting the final leg of our trip.

As the crew got on our final plane to Prague we were all pooped. Flying above the countryside was breathtaking. The view of rolling hills and clusters of small towns was almost like flying over Happy Valley. The small jet got us to the Czech in two hours flat.

Even though the time spent getting to Prague was just the beginning of the trip it was also a time of bonding and memory making.

- Deja McClendon







May 6, 2017:

After a full day of traveling, we arrived at our hotel in Sao Paulo and had a great lunch in the restaurant that included steak, pasta, seafood and so much more.

After lunch, we had time to get situated and prepare for our 5:30 p.m. match. We played Sao Caetano, which is a club team here in Brazil. To open the match, we exchanged gifts and gave Sao Caetano Penn State t-shirts and they gave us a huge box of tasty chocolates. It was a good match and we managed to win all four sets with the scores of 25-10, 25-16, 25-8, and 25-10.

After the game, we took a group picture with players on both teams and thanked them for hosting us. It was awesome seeing our team back in action playing some unfamiliar faces across the net.

For dinner, we went to the amazing Vivano Steakhouse. There was a huge salad and sushi bar and the waiters continuously brought out portions of meat or other foods to choose from. Not bad ending the day with some good ol' meat sweats! The restaurant was delicious and everyone had more than enough to eat.

Throughout the day, both players and coaches have slowly but surely been learning a few words in Portuguese to communicate with the locals.

We can't thank the Booster Club enough for these opportunities and can't wait to see what tomorrow has in store for us!

Thanks, Emily Sciorra #2



May 7, 2017:

Guess who's back, back, again? Carley Muller and Ali Frantti are back to tell you all about our trip!

The day began with another great breakfast in the hotel. We took a short bus tour through part of the enormous city of Sao Paulo and saw some amazing buildings and cathedrals along with different neighborhoods in the city.

Then we went to the Galeria Jose e Paulina Nemirovsky Arte Moderna - a modern art museum. It was cool to see different styles of art and learn about the history and the culture of Brazil. Needless to say, Haleigh Washington and Simone Lee were in their

It was a very cool experience to see the different styles of art and see some of Brazil's famous history. I (Frantti) know that a lot of my teammates were fascinated by the art sculptures, some even standing next to the sculptures mimicking their poses. Almeida Junior, a famous Brazilian artist, had many pieces in the museum and the most famous is called "The Longing" from 1899.

After another buffet lunch (with more tiny, strong coffee), we went to the Museu do Futebol and Memorial de America Latina. It was especially exciting for us seniors because this spring, Taylor Krause, Laura Broerman, and I (Carley) laced up our cleats and decided to play intramural soccer with our newfound free time. We learned pretty quickly that Laura, grass, and running don't mix well together after an injury during one of our games, so I'm actually not too sure how excited she was for the soccer museum...

The museum was inside the EstÃidio do Pacaembu, or the local soccer stadium, which was exciting to see in itself. As we toured the three-floor exhibit, we were able to learn all about the history of soccer as a whole, as well as Brazil's rich history with the beloved sport. When we entered, there were videos that allowed you to feel the energy of a live match in the stadium.

There was also a room that allowed you to feel the devastation that the entire country of Brazil felt when their soccer team lost in the finals of the 1950 World Cup by one goal to Uruguay. My personal favorite part was the room with pictures of things that happened in history from the years Brazil participated in the World Cup.

We capped the night off with watching Ohio State sweep BYU in the men's volleyball NCAA national championship match and cheered on our old director of operations Kevin Burch, (who is now an assistant coach at Ohio State) to his seventh consecutive NCAA national title! Congrats Burch!

Needless to say, I think what we all took away from today was that Brazil takes its soccer among other things, VERY seriously and that's just one of the many things that makes it such an amazing

We want to say "obrigado" or "thank you" to everyone who made this trip a reality and opened our eyes to this beautiful country.

- #5 Ali Frantti and #10 Carley Muller



May 10, 2017

Today in Brazil we got to truly experience the Brazilian culture by going to a fresh food market. My original thought when I heard that we were visiting a Brazilian food market was that it was going to be outside and almost take shape of our modern-day grocery store back in the United States.

Well I was wrong. The food market was held inside a stately building with window murals and it was quite beautiful. The market was filled with food such as fish, nuts, chocolate, meat and fruits. The team was particularly intrigued by just how generous each salesman was, especially at the fruit stations.

The language barrier wasn't easy, but with just a point, the salesman would begin to cut his delicious fruit and let us try them. Most of us came home with what fruits we liked the most, but some others came home with things like nuts or chocolates.

Not only did we enjoy their service but they enjoyed ours as well - literally, they were clapping at the fact that a large group of American girls were strolling through the aisles.

After the market, we headed back to the hotel and enjoyed a delicious lunch. Things such as salmon, soups and an array of fruits were so kindly offered. Although this could be a normal morning routine for a local citizen of Sao Paulo, the Penn State women's volleyball team got a delicious taste of the Brazilian culture today.

Thank you so much to those who made this trip possible!

#18 Allison Farrell

ÂiBoa Noite!

After a FULL-filling day of trying chocolates and tropical fruit, the team packed up and headed to the gym.

Getting lost in the culture of Brazil, we made our way through the decorative small streets in our tour bus.

Upon arrival at the gym, instantaneous smiles spread throughout the team at the noise of excitement through the youthful group in the gym. About 60 middle school and high school aged kids were gathered, and after a quick demo of skills, smaller groups were formed.

A fun-filled hour of volleyball rallying and an attempt at conversation with the Portuguese-speaking students soon unfolded. It was hard not to smile when your group was so excited to play volleyball with you.

Once the hour was up, we quickly put our gear on and began warming up for our match against Sesi Sao Paulo. The lights in the gym were not working so, we were challenged with getting three sets in before the sun went down.

They were a competitive three sets, with Penn State winning the first and last set. The multicolored ball was in our favor in both the daylight of the gym and after sundown!

After shaking hands, almost completely dark in the gym now, we exchanged shirts with the other team in return for their authentic Brazilian jerseys. We took pictures with the girls and all the kids from the clinic who filled the stands to watch the game.

Concluding the night, we shared a meal amongst conversation (and again nearly in the dark). The girls from the opposing team were genuinely kind and it was amazing to share experiences of our journeys through the game of volleyball.

Thank you to all those who have helped the team get to Brazil, whether in funding or support, because tonight was a match I will hold fondly in my memories of this beautiful country and amazing sport.

#7 Abby Detering

May 15, 2017

Hi, this is Simone!

Reporting from day 10 in Rio de Janero!

Today was absolutely incredible. Not only were we able to spend a fair amount of time outside, we also went to two beautiful places, the Christ the Redeemer statue and the Sugarloaf Mountains. My favorite part of the trip was seeing the Sugarloaf Mountains! (No, there was not sugar on these mountains).

These mountains are named "Sugarloaf" because they were discovered during the peak of sugar cane trade in Brazil. We rode in glass cable cars that run along a 4,600-foot route. The views were incredible, however being afraid of heights I was glad to have my teammates there with me! Looking down from the cable cars you could see everything from the airports to beaches and even our hotel!

It was such a great experience taking pictures from the top of the mountains and pointing out even more cool places from below! I know the team had a great time taking the tour of the sugarloaf mountains and it was an experience that will last a lifetime!

friends, coaches and boosters. We want to thank the boosters for all of their support in organizing this trip and helping make this once and a lifetime trip a reality!











ENDOWED POSITION SCHOLARSHIPS

A gift of \$300,000 or more can establish an endowed position scholarship for a designated sport.

Jim and Wendy Balthaser Family Endowed Scholarship for the Libero Position in honor of Alyssa L. D'Errico Russ Rose/Kenton and Audrey Broyles Endowed Women's Volleyball Scholarship for Setters

Micha Hancock Scholarship for Women's Volleyball Setter

Tom Hogan and Sharon Frost B/A Defensive Specialist Women's Volleyball Scholarship

Hollock Family Endowed Scholarship for Women's Volleyball

Bruce R. Miller and Dean D. LaVigne Endowed Women's Volleyball Scholarship for the Middle Hitter Position Russ Rose Middle Hitter Position Endowment

Bernie and Bea Winn Sandson Women's Volleyball Endowment Honoring Russ Rose Sokolov Family Outside Hitter Endowed Scholarship for Women's Volleyball

PROGRAM SUPPORT ENDOWMENTS

A gift of \$25,000 or more can establish a program support endowment.

Anonymous Program Support Endowment
Lori Barberich Rose Women's Volleyball Program Support Endowment
Kenton and Audrey Broyles Women's Volleyball Coach
James and Linda Callihan Endowment For Women's Volleyball

Mark Callihan Family Program Support Fund for Women's Volleyball Keith and Linda Forrest Program Endowment for Women's Volleyball

Honoring Christa Harmotto Dietzen and Kristin Carpenter

PENN 5

Tom and Janet Fox Family Program Support Endowment for Women's Volleyball Bill and Honey Jaffe Program Support Endowment in Honor of Russ Rose Navasky Family Endowed Fund for Women's Volleyball

Penn State Women's Volleyball Coach's Fund

Women's Volleyball Team Program Endowment

NAMED ENDOWED SCHOLARSHIPS

A gift of \$50,000 or more can establish a named endowed scholarship. (3) Anonymous Women's Volleyball Endowed Scholarship Angelo and Grace Bardine Volleyball Scholarship Charles Beckman Family Women's Volleyball Scholarship Edward H. Blackburn Jr., Penn State Women's Volleyball Scholarship Fund Stella Capozzola Memorial Women's Volleyball Scholarship Fink Family: Michael, Maggi, Michael Rod and Alexandra Women's Volleyball Scholarship Holzwarth-Ward Endowed Women's Volleyball Scholarship Bill and Honey Jaffe Women's Volleyball Scholarship in Honor of Russ Rose Thelma and Kent Lamoureux Women's Volleyball Athletic Scholarship Fred A. Musser, III, Women's Volleyball Scholarship Roland W. and M. Trena Oberholtzer Athletic Scholarship Joseph V. Paterno Scholarship in Women's Volleyball Placha Family Endowed Scholarship for Women's Volleyball Russ Rose Family Endowed Scholarship Norene Salvaggio Endowed Scholarship for Women's Volleyball Tony and Norene Salvaggio Endowed Scholarship for Women's Volleyball San Roman Family Endowed Women's Volleyball Scholarship I.B. Sinclair Women's Volleyball Scholarship for Managers Clyde "Pop" Work Women's Volleyball Scholarship Women's Volleyball Managers Scholarship in Honor of Della Durant, Ellen Perry, and Susan DeLaney-Scheetz

Penn State women's volleyball has many supporters, including country music star Tim McGraw.

THE BOOSTER CLUB!

The Penn State women's volleyball booster club was formed to promote women's volleyball at Penn State and in the community and to provide support for the student-athletes and staff. The Club sponsors a preseason picnic, a postseason banquet and hospitality events after home matches. Anyone interested in joining the club may write:

Penn State Nittany Lion Volleyball Booster Club P.O. Box 133 State College, PA 16804-0133



Nittany Lion boosters hosted the team for brunch when Penn State was in California to play Stanford during the 2004 season.



Members of the booster club volunteering at the annual kick off picnic at Sunset Park in State College.



