

WOMEN'S VOLLEYBALL

2018 YEARBOOK



RUSS ROSE



SEVEN-TIME NATIONAL CHAMPION

A WINNING TRADITION



37 CONSECUTIVE NCAA TOURNAMENT APPEARANCES

98-30 all-time NCAA Tournament record

SEVEN-TIME NATIONAL CHAMPIONS



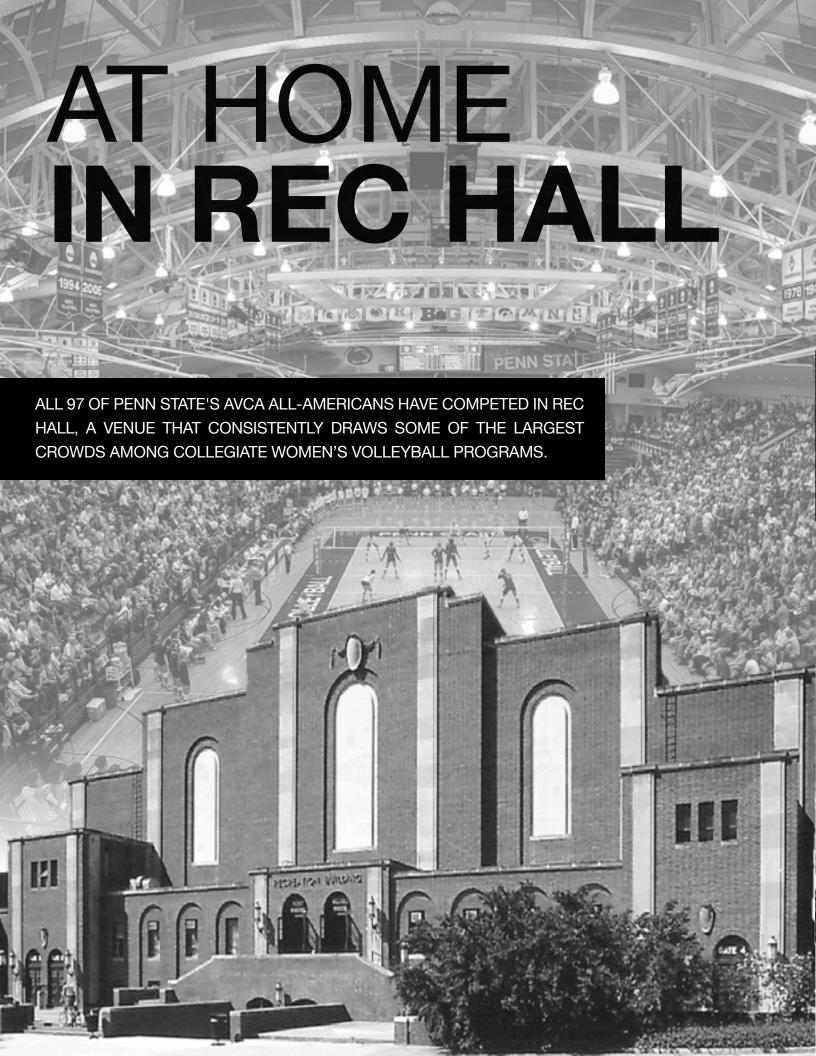

















WORLDWIDE SUCCESS

NICOLE FAWCETT AND MEGAN (HODGE) EASY SERVED AS ALTERNATES.

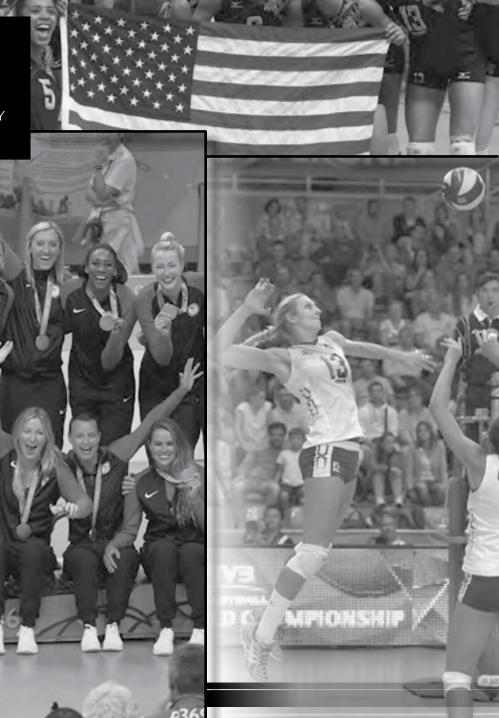


TABLE OF CONTENTS

MEDIA INFORMATION AND INTERVIEWS Interview & Credential Policies, Quick Facts	
2018 SEASON	
Schedule, Notes and Roster Breakdown	
2018 Outlook	
2010 Outilook	10-12
COACHING STAFF	
Head Coach Russ Rose	
Russ Rose Coaching Philosophy	
In the Coaching Ranks After Penn State	
Coaching & Support Staff	22-24
MEET THE 2018 NITTANY LIONS	25-45
Nia Reed, Bryanna Weiskircher	26-29
Tori Gorrell, Emily Sciorra	30-33
Kendall White, Kristin Krause	
Taylor Leath, Bayleigh Hoffman	
Gabby Blossom, Allyson Cathey, Serena Gray, Jenna Hampton	
Brooklynn Hill, Kaitlyn Hord, Jonni Parker, Amanda Phegley	42-43
OPPONENTS	44-57
Opponents and Series Information	
Nonconference Opponents	
Big Ten Opponents	
2017 IN REVIEW	58-79
Big Ten in Review	
Highlights	
Results and Final Stats	
Match-by-Match Highs and Superlatives	
Match Summaries	
PENN STATE VOLLEYBALL HISTORY AND RECORDS	70-175
Winning Traditions and Postseason History	
1999 National Champions	
2007 National Champions	
2008 National Champions	
2009 National Champions	
2010 National Champions	
2013 National Champions	
2014 National Champions	
109 Matches of Dominance	
Letterwinners	98
All-Time National Champion Teams and 2017 AVCA All-Americans	99
Penn State All-Time All-Americans	100-122
Honors and Awards	123-128
Single-Match, Season, Career and Team Records, Rec Hall Record	129-137
All-Time Series Records	
Year-by-Year Results	
All-Time AVCA Final Season Polls	161-163
2000 Tour to Cuba	
2005 Tour of Slovenia and Italy	
2009 Tour to Brazil	
2013 Tour of Europe	171-173
2017 Tour of Brazil	174-175
PENN STATE VOLLEYBALL SUPPORTERS	176-178
Nittany Lion Club	
Booster Club	178

CREDITS

The 2018 Penn State Women's Volleyball Yearbook was compiled, written, and designed by Jocelyn VerVelde; Ben Hughes, Cover Art. Photos by: Mark Selders, Steve Manuel, Craig Houtz, Sean Davie, Jen Armson-Dyer, Susan Bedsworth, Arielle Sargent, USA Volleyball, FIVB. Special thanks to Kevin Fiorenzo, Jeff Warner, Bill Kauffman (USA Volleyball), Kelly Mengel and opponent SIDs.

Printed by: Penn State Multimedia & Print Center

Copies available to the public for \$10 each. U.Ed. No. ICA-19-10

STATEMENT OF

NON-DISCRIMINATION

The Pennsylvania State University is committed to the policy that all persons shall have equal access to programs, facilities, admission, and employment without regard to personal characteristics not related to ability, performance, or qualifications as determined by University policy or by state or federal authorities. It is the policy of the University to maintain an academic and work environment free of discrimination, including harassment.

The Pennsylvania State University prohibits discrimination and harassment against any person because of age, ancestry, color, disability or handicap, national origin, race, religious creed, sex, sexual orientation, or veteran status. Discrimination or harassment against faculty, staff, or students will not be tolerated at The Pennsylvania State University. Send all inquiries regarding the nondiscrimination policy to the Affirmative Action Director, The Pennsylvania State University, 328 Boucke Building, University Park, PA 16802-5901; Tel 814-865-4700/V, 814-863-1150/TTY.

STRATEGIC COMMUNICATIONS

The Penn State Strategic Communications Office is located in 101 of the Bryce Jordan Center. The entrance is located off of Dauer Drive at the guest entrance.

MEDIA RELATIONS

Contact: Jocelyn VerVelde 101-K Bryce Jordan Center University Park, Pa. 16802

Cell Phone: 814-876-2710 Fax: 814-863-3165 E-mail: jocelyn@psu.edu

Rec Hall Press Row Phone: 814-865-2388

NITTANY LIONS ON TV

Several of Penn State's matches are broadcast on television each year, including ESPNU, ESPN2 and ESPN. In addition, the Big Ten Network also televises matches. Be sure and check your local listings or visit www.GoPSUsports.com for a full schedule detailing which games will be featured on television.

CREDENTIALS

Members of the media should contact the Penn State Strategic Communications Office to request season or individual game credentials for Nittany Lion volleyball home matches. Press row at Rec Hall is located on the upper track level of the building on the south side. Individual match requests should be made no later than noon the day prior to the match and should be directed to Jocelyn VerVelde, Assistant Director of Strategic Communication.
Credentials will be available for pick-up at the Rec Hall "Will Call" desk the day of the contest. Parking is located the Nittany Parking Deck adjacent to the Nittany Lion Inn, and is free of charge with a valid credential.

MEDIA OPPORTUNITIES

Please direct all requests for interviews with coaches or players to Jocelyn VerVelde, Assistant Director of Strategic Communication. Members of the Penn State coaching staff are usually available weekday mornings, afternoon practices and following matches.

Members of the team will be available for interviews before and after scheduled practices, but will not be available for interviews on the day of a match, home or away, until the post-match press conference. After home matches, head coach Russ Rose and selected studentathletes will be available for interviews in the media room located inside Rec Hall. Contact Jocelyn VerVelde, Assistant Director of Strategic Communication for individual post-match interviews and away match requests. For opposing student-athletes and coaches, please contact Jocelyn VerVelde, Assistant Director of Strategic Communication, who will alert the visiting SID, if available, or set up interviews if possible. Penn State adheres to the NCAA photography policies. Photographers are permitted on the volleyball court but must remain in the designated area. Photographers are also allowed in the stands as long as fan viewing is not obstructed, and anywhere along the upper track level of Rec Hall.

E-MAIL AND WEB UPDATES

While game notes and updated stats will be distributed to local media via email and the web on a regular basis, members of the media may request that they be added to the Penn State Strategic Communications women's volleyball e-mail group. Subscribers will receive game notes, game stories and other information via e-mail. Please identify yourself and organization in your request as this service is only available to members of the media. service is only available to members of the media.

TELEPHONES AND WIRELESS INTERNET

There will be at least one phone provided on press row for media to make calling card or collect phone calls. Free unrestricted wireless is also available in Rec Hall. Please alert Jocelyn VerVelde, Assistant Director of Strategic Communication if additional arrangements need to be made.

GAME DAY MEDIA SERVICES

The Penn State Strategic Communications staff will provide prematch notes, scorecards, rosters, updated statistics and results for each team in the Rec Hall Media Room (Room 301, adjacent to press row off of the track) prior to each match. Box scores will be distributed at the post-match press conference in Room 112.

JOIN THE CONVERSATION!

Penn State fans can connect with women's volleyball on multiple social media platforms. Join the conversation on Facebook, Twitter or Instagram for an exclusive behind-the-scenes look at what your Penn State Nittany Lions are up to! Be sure and check out exclusive videos, highlights and interviews on YouTube at GoPSUTV.



QUICK FACTS

THE UNIVERSITY	
Location:	University Park, Pa.
Founded:	1855
Enrollment:	46,610
Colors:	Blue & White
Nickname:	Nittany Lions
	Pig Ton

President:Dr. Eric Barron Director of Athletics:Sandy Barbour Sr. Assoc. AD/SWA:..... Charmelle Green Facility (capacity):.....Rec Hall (5,812)

VOLLEYBALL STAFF

Head Coach:	Russ Rose (40th season)
Alma Mater:	George Williams, 1975
Overall Record (Yrs./Pct.):	1,246-198 (39/.863)
School Record:	same
Assistant Coach:	Dennis Hohenshelt
Assistant Coach:	Katie Schumacher-Cawley
Director of Operations:	Virginia Pham
Volunteer Assistant:	Chris Rose
Office Phone:	(814) 863-7474
Office Fax:	(814) 865-1746
Office Address:	235 Rec Hall

SEASON IN REVIEW

2017 Record:	33-2
Home:	16-1
Away:	12-0
Neutral:	5-1
Big Ten record (finish):	19-1 (1st)
Final AVCA Ranking:	No. 3
Postseason:	NCAA Semifinals
First round:	Defeated Howard, 3-1
	Defeated Pitt, 3-1
Regional semifinal:	Defeated Missouri, 3-0
Regional final	Defeated Michigan State, 3-0
NCAA Semifinal	Lost to Nebraska, 3-2

THE HISTORY

INE NIGIONI	
First Year of Volleyball:	1976
All-Time Record (Years):	1,297-238-4 (42)
All-Time Big Ten Record:	473-66
Years/Win Pct.:	27/.878
Big Ten Titles:	17
('92, '	93, '96, '97, '98, '99,'03, '04, '05,
	'06, '07, '08, '09, '10, '12, '13, '17)
NCAA Tournament Appeara	nces:37
NCAA Tournament Record: .	98-30

NCAA National Championships: (1999, 2007, 2008, 2009, 2010, 2013, 2014)







2018 OUTLOOK



SCHEDULE, ROSTER, QUICK FACTS, PREVIEW

AUGUST

			\sim	- 4 -		CL		•	_
D.	- N	N	•	Δ	_		Δ	-	

Fri.	24	vs. Eastern Kentucky	University Park, Pa.	7:30 p.m.
Sat.	25	vs. UMBC	University Park, Pa.	10 a.m.
		vs. Navy	University Park, Pa.	7 p.m.

PENN STATE INVITATIONAL (AUG. 31-SEPT. 1)

	Fri.	31	vs. Temple	University Park, Pa.	7:30 p.m.
--	------	----	------------	----------------------	-----------

SEPTEMBER

PENN STATE INVITATIONAL (AUG. 31-SEPT. 1)

Sat.	1	vs. Iexas A&M	University Park, Pa.	7:30 p.m.

BIG TEN/PAC-12 CHALLENGE

Fri.	7	at Stanford	Stanford, Calif.	11 p.m.
Sat.	8	vs. Oregon	Stanford, Calif.	5 p.m

AMERICAN VOLLEYBALL CLASSIC

Fri.	14	at Howard	Washington, D.C.	7 p.m.
Sat.	15	vs. Buffalo	Washington, D.C.	12:30 p.m.
		at American	Washington, D.C.	7 p.m.
Wed.	19	at Minnesota*	Minneapolis, Minn.	9 p.m.
Sat.	22	at Ohio State*	Columbus, Ohio	TBA
Fri.	28	at Michigan State*	East Lansing, Mich.	7 p.m.
Sun.	30	at Michigan*	Ann Arbor, Mich.	1 p.m.

OCTOBER

Fri.	5	vs. Maryland*	University Park, Pa.	7:30 p.m.
Sat.	6	vs. Ohio State*	University Park, Pa.	7 p.m.
Wed.	10	at Purdue*	West Lafayette, Ind.	7 p.m.
Sat.	13	vs. Nebraska*	University Park, Pa.	7:30 p.m.
Wed.	17	vs. Rutgers*	University Park, Pa.	7 p.m.
Sat.	20	at Rutgers*	Piscataway, N.J.	7 p.m.
Fri.	26	vs. Indiana*	University Park, Pa.	7:30 p.m.
Sat.	27	vs. Purdue*	University Park, Pa.	7 p.m.

NOVEMBER

Fri.	2	at Nebraska*	Lincoln, Neb.	8 p.m.
Sat.	3	at Iowa*	lowa City, Iowa	TBA
Fri.	9	at Northwestern*	Evanston, III.	TBA
Sat.	10	at Illinois*	Champaign, III.	TBA
Wed.	14	vs. Michigan*	University Park, Pa.	7:30 p.m.
Sat.	17	vs. Northwestern*	University Park, Pa.	7 p.m.
Fri.	23	vs. Minnesota*	University Park, Pa.	7 p.m.
Sat.	24	vs. Wisconsin*	University Park, Pa.	7 p.m.
Fri.	30	NCAA First Round	Campus Sites	TBD

DECEMBER

		<u>-</u>		
Sat.	1	NCAA Second Round	Campus Sites	TBD
Fri.	7	NCAA Regional Semis	(TBA)	TBD
Sat.	8	NCAA Regional Finals	(TBA)	TBD
Thurs.	13	NCAA National Semifinals	Minneapolis, Minn. (Target Center)	TBD
Sat.	15	NCAA National Championship	Minneapolis, Minn. (Target Center)	TBD

Home matches in Rec Hall are listed in **BOLD** • *Indicates Big Ten Match

All times are Eastern and subject to change. Visit GoPSUSports.com for the most up to date schedule and TV information.

SCHEDULE NOTES

- Matches against 11 teams that competed in the 2017 NCAA Tournament, including seven teams ranked in the final AVCA Top 25 Coaches Poll, highlight the 2018 schedule. This year's slate also features matchups against 11 opponents that recorded 20 or more wins during the 2017 season.
- In the third weekend of the season, the Nittany Lions will head to Stanford, California, for the Big Ten/Pac-12 Challenge. Penn State will play Stanford and Oregon. Stanford and Penn State have met at least once over the last eight seasons. Penn State hasn't faced Oregon since the 2012 season.
- Penn State's nonconference slate is highlighted by back-to-back home weekend tournaments, with the Nittany Lions hosting Eastern Kentucky, UMBC and Navy opening weekend, and then hosting Temple and Texas A&M the second weekend. On Sept. 1, the Nittany Lions will honor head coach Russ Rose for his 40 seasons at the helm of the blue and white.
- Penn State owns a 621-121-1 (.836) record against its 2018 opponents, including a 473-66 (.878) mark in Big Ten matches since joining the conference in 1991. The Nittany Lions have a 559-106 (.839) mark all-time against current Big Ten opponents.
- Oregon and Nebraska are the only two teams on the schedule to have a winning record over the Nittany Lions. Oregon holds a 2-1 advantage over Penn State, while Nebraska has a 21-10 all-time record versus the Nittany Lions.

ROSTER BREAKDOWN

BY CLASS

Graduate Student (1): Leath RS Seniors (2): Reed, Weiskircher

Seniors (1): Hoffman RS Junior (1): Gorrell Juniors (2): Sciorra, White RS Sophomores (1): Krause

Freshmen (8): Blossom, Cathey, Gray, Hampton, Hill, Hord, Phegley, Parker

BY POSITION

Setters (3): Blossom, Parker, Weiskircher Libero/DS (6): Hampton, Hill, Hoffman,

Krause, Sciorra, White

Middles (4): Gorrell, Gray, Hord, Phegley Outsides (4): Cathey, Leath, Reed, Parker Opposites (2): Parker, Phegley

BY STATE/COUNTRY

California (2): Gray, Hill Canada (1): Gorrell

Florida (2): Hampton, Phegley Indiana (2): White, Cathey Illinois (1): Weiskircher Kentucky (1): Hord

Missouri (1): Blossom New Jersey (1): Reed Ohio (1): Parker

Pennsylvania (3): Hoffman, Krause, Leath

Virginia (1): Sciorra

PRONUNCIATIONS

Cathey	Kathy
Phegley	FEG-lee
Jonni	Johnny
Bryanna	Bree-Yanna
Weiskircher	Weis-KIR-chur
Gorrell	GORE-el
Sciorra	SHORE-uh

RETURNING STARTERS

No.	Pos.	Name	Yr.	SP	K/S	Pct.	A/S	SA/S	D/S	B/S	PTS
3	L	Kendall White	Jr.	123	0.02	.000	0.65	0.19	3.76	0.00	0.48
11	MB	Tori Gorell	RS Jr.	110	1.28	.453	0.05	0.0	0.14	1.02	1.84
21	S	Bryanna Weiskircher	RS Sr.	123	0.19	.263	6.41	0.27	1.90	0.03	0.48

NEWCOMERS

No.	Name	Yr.	Pos.	Ht.	Hometown/High School/Last College
7	Amanda Phegley	Fr.	MB	6-4	Tampa, Fla./Berkeley Prep
8	Brooklynn Hill	Fr.	DS	5-8	Rancho Cucamonga, Calif./Rancho Cucamonga
9	Jonni Parker	Fr.	OH/S	6-1	Casstown, Ohio/Miami East
13	Gabby Blossom	Fr.	S	5-10	Saint Louis, Mo./St. Joseph's Academy
15	Jenna Hampton	Fr.	DS	5-7	Tampa, Fla./Berkeley Prep
16	Serena Gray	Fr.	MB	6-2	Temple City, Calif./Temple City
17	Bayleigh Hoffman	Sr.	DS	5-8	York, Pa./Dover Area/Louisiana Monroe
22	Allyson Cathey	Fr.	ОН	6-1	New Albany, Ind./New Albany
23	Kaitlyn Hord	Fr.	MB	6-4	Lexington, Ky./Henry Clay
43	Taylor Leath	Gr.	ОН	6-3	Port Matilda, Pa./State College Area/North Carolina

2018 NUMERICAL ROSTER

					11
NO.	Name	Yr.	Pos.	Ht.	Hometown/High School/Last College
2	Emily Sciorra	Jr.	DS	5-4	Chantilly, Va./Chantilly
3	Kendall White	Jr.	DS	5-5	Zionsville, Ind./Cathedral
6	Nia Reed	RS Sr.	ОН	6-1	Fort Lee, N.J./Immaculate Heart
7	Amanda Phegley	Fr.	MB	6-4	Tampa, Fla./Berkeley Prep
8	Brooklynn Hill	Fr.	DS	5-8	Rancho Cucamonga, Calif./Rancho Cucamonga
9	Jonni Parker	Fr.	OH/S	6-1	Casstown, Ohio/Miami East
11	Tori Gorrell	RS Jr.	MB	6-2	Oakville, Ontario/Abbey Park
13	Gabby Blossom	Fr.	S	5-10	Saint Louis, Mo./St. Joseph's Academy
14	Kristin Krause	RS So.	DS	5-7	Allentown, Pa./Parkland
15	Jenna Hampton	Fr.	DS	5-7	Tampa, Fla./Berkeley Prep
16	Serena Gray	Fr.	MB	6-2	Temple City, Calif./Temple City
17	Bayleigh Hoffman	Sr.	DS	5-8	York, Pa./Dover Area/Louisiana Monroe
21	Bryanna Weiskircher	RS Sr.	S	6-0	Rockford, III./Boylan Catholic
22	Allyson Cathey	Fr.	ОН	6-1	New Albany, Ind./New Albany
23	Kaitlyn Hord	Fr.	MB	6-4	Lexington, Ky./Henry Clay
43	Taylor Leath	Gr.	ОН	6-3	Port Matilda, Pa./State College Area/North Carolina

2018 ALPHABETICAL ROSTER

No.	Name	Yr.	Pos.	Ht.	Hometown/High School/Last College
13	Gabby Blossom	Fr.	S	5-10	Saint Louis, Mo./St. Joseph's Academy
22	Allyson Cathey	Fr.	ОН	6-1	New Albany, Ind./ New Albany
11	Tori Gorrell	RS Jr.	MB	6-2	Oakville, Ontario/Abbey Park
16	Serena Gray	Fr.	MB	6-2	Temple City, Calif./Temple City
15	Jenna Hampton	Fr.	DS	5-7	Tampa, Fla./Berkeley Prep
8	Brooklynn Hill	Fr.	DS	5-8	Rancho Cucamonga, Calif./Rancho Cucamonga
17	Bayleigh Hoffman	Sr.	DS	5-8	York, Pa./Dover Area/Louisiana Monroe
23	Kaitlyn Hord	Fr.	MB	6-4	Lexington, Ky./Henry Clay
14	Kristin Krause	RS So.	DS	5-7	Allentown, Pa./Parkland
43	Taylor Leath	Gr.	ОН	6-3	Port Matilda, Pa./State College Area/North Carolina
9	Jonni Parker	Fr.	OH/S	6-1	Casstown, Ohio/Miami East
7	Amanda Phegley	Fr.	MB	6-4	Tampa, Fla./Berkeley Prep
6	Nia Reed	RS Sr.	ОН	6-1	Fort Lee, N.J./Immaculate Heart
2	Emily Sciorra	Jr.	DS	5-4	Chantilly, Va./Chantilly
21	Bryanna Weiskircher	RS Sr.	S	6-0	Rockford, III./Boylan Catholic
3	Kendall White	Jr.	DS	5-5	Zionsville, Ind./Cathedral

2018 OUTLOOK

Entering his 40th year at the helm of the storied program, Penn State women's volleyball head coach Russ Rose returns to lead the Nittany Lions for the 2018 season.

Penn State welcomes 10 newcomers to the Big Ten, after losing eight seniors, including five All-American honorees. The Nittany Lions will rely on its returners to educate the 10 newcomers on the competitiveness of the Big Ten.



Eleven of the 19 All-Big Ten Team honorees return to their respective squads for 2018.

"The conference has more than established itself as the premier conference in the country over the last half a dozen years. I'd expect nothing different going into this season," Rose commented. "I think many teams are returning key players and quality players at key positions certainly have some teams feeling way more confident coming into the season. Then some of the teams are looking to replace many players like we are."

"Nebraska, Minnesota, Wisconsin, Illinois all have a solid core of players coming back. Michigan and Purdue also have a number of key players returning. I think the conference itself is, as always, going to be a challenge for everyone on the road and teams are going to have to play especially well at home."

The returners Penn State will depend on include 2017 AVCA second-team All-American Kendall White, Bryanna Weiskircher, Tori Gorrell and Nia Reed, who all saw significant time in 2017. The Nittany Lions also return Keeton Holcomb, Emily Sciorra and Kristin Krause, who all saw time at defensive specialist.

The Nittany Lions will add some experience with the addition of transfers Taylor Leath and Bayleigh Hoffman. Leath joins the Nittany Lions after graduating from the University of North Carolina, where she spent four years and played for three. Hoffman played two seasons at the University of Louisiana Monroe and comes to Penn State for her final season of eligibility as well.

Penn State looks to fill holes with the departure of AVCA All-Americans Simone Lee, Haleigh Washington, Ali Frantti, Abby Detering and Heidi Thelen, as well as the graduation of Lainy Pierce, Clare Powers and Jennifer Halterman. The coaching staff will look for the eight incoming freshmen including Gabby Blossom, Allyson Cathey, Serena Gray, Jenna Hampton, Brooklynn Hill, Kaitlyn Hord, Jonni Parker and Amanda Phegley to step in.

"Being a freshman isn't a death sentence. There are times older players beat out younger players because of their knowledge, their confidence and their ability to handle distraction, but there are also times where younger people, because of their youth and excitement, can overcome experience."

The coaching staff itself has a fresh look as well. Rose welcomed back Dennis Hohenshelt, the Nittany Lions' volunteer assistant in 2017, who also served in an assistant coach role from 2006-11. Another addition at assistant coach is Penn State alum Katie Schumacher-Cawley. Schumacher-Cawley graduated in 2002 and was a member of the program's first-ever national title squad in 1999. The Nittany Lions also welcome Virginia Pham at the Director of Operations position and Chris Rose at the Volunteer coach position.

SETTERS

Penn State returns fifth-year senior Bryanna Weiskircher and adds freshman Gabby Blossom, who joined the Nittany Lions for the spring season, as well as the addition of Jonni Parker.

Weiskircher brings a wealth of experience, playing in 94 matches, with 2,265 assists, which is good for eighth in Penn State career totals. In 2017, she played three rotations at setter in the Nittany Lions' 6-2 offense. In 2015, Weiskircher also gained experience running a 5-1 offense.



Blossom brings in an attitude of success from her prep career. She was the 2018 Andi Collins Award winner and earned the 2017-18 Missouri Gatorade Player of the Year. She led her high school squad to the 2017 Class 4 State Championship.

"Bryanna certainly has the most experience having competed in both a 5-1 and 6-2 offense. I think that there's a good likelihood that she'll continue to fall in those positions. She's certainly our best server and I know she has a good head for the game and knows the expectations of the program since she has been here for four seasons."



"Gabby was here and training in the spring, and she was here through the summertime. She plays hard, and our team enjoys playing with her, for her. I expect her to find opportunities to be on the floor as well."

"Jonni has experience as well at the setter position, as she led her club team to back-to-back championship matches in a 6-2 system."

MIDDLE BLOCKERS

Penn State returns veteran middle blocker Tori Gorrell while adding freshmen Serena Gray, Kaitlyn Hord, and Amanda Phegley.

Gorrell, who enters her fourth season with the program, has played in 68 matches over the last two seasons. She tallied 342 kills and improved her hitting percentage from .360 in her redshirt freshman season to .453 in her redshirt sophomore season. She has also added 233 blocks to her name.

"Tori has developed well over the two seasons that she's played. She continues to make great strides as a player. She's certainly going to be the most comfortable playing at this level heading into preseason."

Gray and Hord both were listed in the top five for incoming freshmen, with Hord coming in at No. 3 and Gray at No. 5. Both have had experience with the USA Youth National Team. Phegley also enjoyed prep success and was 2017 Under Armour second-team All-American.

"Serena has been a real pleasant surprise at how well and how high she plays the game. She's going to be a challenge for opponents to compete with at the net for sure."

"Kaitlyn is our best natural blocker, and at times, a strong attacker. She might be challenged more so out of the gate by the physical nature of college volleyball and the demands of the Big Ten. There are also times where she's physically able to do things that we haven't had blockers do in a long time because she's up so high, and fast, she's athletic and has a relaxed approach to how she plays. She's a very calm individual, yet a competitive player who plays the game hard."

"Amanda has a strong arm and is out best athlete off of one foot. I see her splitting time at both the middle and right side positions as we try to formulate our line-up."

PINS

The Nittany Lions look to replace All-Americans, and 1,000-kill club members Simone Lee and Ali Frantti on the outside, as well as, All-Americans Heidi Thelen and Abby Detering on the right side.

Nia Reed returns for her fifth season after an increased role in 2017. Reed has seen action in 50 matches in her career, with 25 coming in her redshirt junior campaign. She has totaled 96 career kills and 32 career blocks. She put down a career-best 11 kills on .421 hitting percentage against Wisconsin last season.

"Nia has had some flashes where she came in and played some great matches offensively. She certainly has improved year-by-year, and we're hoping that she'll continue to make great contributions in this her senior campaign."


While it may not be Penn State-specific experience, the addition of Taylor Leath on the outside provides the Nittany Lions with a wealth of knowledge as a six-rotation player. Leath spent the last four seasons, including a redshirt campaign, at the University of North Carolina and served as a team captain. She also earned all-conference and All-America honors while she was there. She has 928 career kills, 624 digs and 171 blocks.

Penn State also adds freshman Allyson Cathey, an outside from New Albany, Indiana. She logged 1,978 kills on a .373 hitting percentage, added 296 blocks, 843 digs and 129 service aces in her prep career.

"Taylor's the most experienced player having played for three seasons at North Carolina. North Carolina is a really fine program, and while she was there, they were playing at a high level, and she was a major contributor. Although she didn't play Rig Ten level of play week in an



contributor. Although she didn't play Big Ten level of play week in and week out, North Carolina played good teams and had success against good teams. I think her experience and mature disposition places her ahead of the others."



"Allison Cathey has demonstrated that she competes hard and she's has a good arm. She's a really good blocker for her age."

On the opposite, Penn State will have a new face as both Amanda Phegley and Jonni Parker have been tabbed as potential starting candidates.

"Jonni has great experience as a six-rotation player, who has hit and set. I see her making contributions in a variety of ways, from both the front and back row."

DEFENSIVE SPECIALIST/LIBERO

Penn State returns AVCA second-team All-American Kendall White at libero, while also bringing back Emily Sciorra and Kristin Krause.

New faces will also be added to the slew of back row players as Bayleigh Hoffman, Jenna Hampton and Brooklynn Hill join the squad.

White was the first libero to earn All-America status for Penn State since 2005 when Kaleena Walters earned a place on the honorable mention team. White also earned All-Big Ten honors and was the only conference libero to do so. She led the team with 462 digs, good for 3.76 per set.

Sciorra and Krause each made appearances throughout the season.

Hampton comes in as a highly-touted back row player, and Hoffman brings in a leadership aspect as an upperclassman. Hill will also provide a fresh look to the back row as well.

"Kendall and Jenna are the two people who are likely competing for the libero spot. Whoever


earns it, and then the second will be the first back row sub. They play hard, Kendall's experience is superior to Jenna's, but Jenna has great speed and a great feel for the game and has an aggressive attitude about going for the ball."

"Brooklyn has been a pleasant surprise. She will be able to make great contributions. Emily is a streaky player, has great speed and can make plays because of that speed. Kristin and Bayleigh both have a terrific volleyball IQ and read the game well."

CLOSING THOUGHTS

"There is a changing of the guard sometimes. I don't know how all of these people are going to handle certain things because we've never had a game where they're playing and working together. But we're hoping for that, and that's certainly going to be our goal. Why can't it be young kids playing well together and competing with veteran teams?"

"I like how hard they play and the question will be how do they handle the man challenges offered by the teams in the Big Ten."



NITTANY LION COACHING STAFF



RUSS ROSE, COACHES & SUPPORT STAFF



Career record: 1,246-198

Earns 15th B1G 2017 Coach of the Year award Volleyball Magazine Coach of the Year 2014 Fifth AVCA DI National Coach of the Year award Earns 14th B1G 2013 Coach of the Year award B1G Coach of the Year 2012 2010 NCAA Mideast & B1G Coach of the Year USA Volleyball All-Time Great Coach 2009 B1G & NCAA Mideast Coach of the Year 2008 Earns both B1G & AVCA National Coach of the B1G & NCAA Mideast Year Honors Coach of the Year honors Inducted into the 2007 AVCA Hall of Fame B1G Coach of the Year 2006 2005 Earns first of six consecutive Big Co-B1G Ten Coach of the 2003 Coach Year honors of the Year US Olympic Committee Coach of the Year 2000 1999 National Coach of the Year 1998 B1G Coach of the Year Earns first DI AVCA 1997 HONORS AT A GLANCE National Coach of the Year award 1996 NCAA Mideast & B1G Coach of the Year 1994 NCAA Mideast Coach of the Year 1993 NCAA Mideast & B1G Coach Volleyball Monthly Coach of the Year of the Year 1992 1991 Enters B1G with six Atlantic 10 Coach of the Year Honors VB Monthly Coach of the Year Leads the 1979 team to a 32-9 mark in year one

It's been four decades since Russ Rose arrived on campus in Happy Valley. Entering his 40th season at the helm of the Penn State women's volleyball, his name has become synonymous with the pride and tradition of the storied program. The leader of arguably the nation's most elite women's volleyball program, his record-setting seven NCAA national titles and 17 Big Ten championships speak directly to the confidence and character he's passed along throughout his career.

Few have come close to matching Rose's impressive win total, as he's collected victories at a staggering pace. Having never posted less than 22 wins in a season, his 1,246 career wins rank first all-time among NCAA DI head coaches.

As each year passes, his list of accomplishments continue to swell, but a quick snapshot of his legendary tenure might read something like this: The leader of a women's volleyball powerhouse who has kept his program among the nation's elite for 40 years, amassing a stunning career record of 1,246-198. He has guided his teams to a record-setting seven NCAA titles, including an unprecedented four consecutive championships from 2007-10. Along with 17 Big Ten titles, his program is one of only two women's volleyball schools to compete in all 37 NCAA Division I Women's Volleyball National Championship tournaments. He has produced multiple Olympians, four AVCA National Players of the Year, 14 Big Ten Conference Players of the Year and at least one AVCA All-American in 38-of-39 seasons. His studentathletes excel in the classroom as well, with an outstanding 191 Academic All-Big Ten selections and 12 Academic All-Americans, who have earned 19 selections.

>> HE PREFERS NOT FOCUS ON PERSONAL ACCOLADES

Rose is the first to tell anyone who asks that he prefers to place the focus on the student-athlete, rather than his own personal accolades. As both a coach and an educator, Rose's impact at Penn State runs much deeper than women's volleyball. He teaches a yearly course in coaching ethics that regularly meets capacity each fall. He has also opened up several cultural opportunities for his student-athletes, taking his teams on five foreign trips to five different countries in the last 17 years.

>> AMONG THE ELITE: THE WINNINGEST DI COACH OF ALL TIME

It seemed only fitting that Rose's 1,000th career victory came against Hawaii's Dave Shoji, who was the only other active DI head coach to reach the milestone mark. It was December 18, 2009 when the top-ranked Nittany Lions advanced to the NCAA National Championship match with a 3-1 win against the No. 12 Rainbow Warriors. Victory number 1,001 came just two days later as Rose guided Penn State to its third consecutive National Championship with a thrilling come-from-behind five-set victory against No. 2 Texas.

Another 132 wins later, Rose entered the fourth week of the 2014 season just one win shy of tying Shoji for first place on the list of winningest active Division I head coaches with 1,132 victories. After a 4-0 weekend at home, he moved into first place, ahead of Shoji with 1,136 career wins. The two went back and forth throughout the season, but Penn State's run to its seventh National Championship in 2014 vaulted Rose 11 wins ahead of Shoji, placing him firmly atop the active Division I career standings at the conclusion of the season.

Prior to topping the list of Division I winningest active coaches by victories, his .861 career winning clip ranked first on the percentage chart for several years. Now at the top of both lists, he's one of just two active NCAA Division I coaches to amass more than 1,200 career wins and one of four active coaches across all three divisions to join the 1,000 victories club.

>> HE'S WON SEVEN NATIONAL CHAMPIONSHIPS

After reaching the NCAA title match for two consecutive seasons from 1997-98, Penn State swept past top-ranked Stanford in the 1999 national final to earn the program's first NCAA Championship. It had been seven years since the Nittany Lions reached the field of final four teams when Penn State arrived in Sacramento, California for the 2007 national semifinals. Having already won their fifth consecutive Big Ten title with a perfect 20-0 mark in conference play, Penn State's group of four AVCA All-Americans helped the Nittany Lions to a thrilling five-set victory against Stanford for the program's second NCAA National Championship crown.

Rose's Nittany Lions improved upon 2007's result the very next season, winning their third national title to become the sixth women's volleyball program to win back-to-back championships and the fourth team to win it with an undefeated record. The 2008 team featured an entire starting front row of AVCA All-Americans, including National Player of the Year, Nicole Fawcett, who helped Penn State to a yet another perfect 38-0 record.

The Nittany Lions had won a record-breaking 111 consecutive sets on their way to the title before entering 2009 on a NCAA recordbreaking 64-match winning streak. Penn State had set the scene once again in 2009 with another 20-0 record in conference play, helped out by four returning All-Americans in Megan Hodge, Alisha Glass. Arielle Wilson and Blair Brown.

	YEAR-BY-YEAR												
	OVEF	RALL	BIG T	EN	BIG TEN	NATIONAL FINISH							
YEAR	W	L	W	L	FINISH								
1979	32	9				None							
1980	34	11				13th, AIAW							
1981	44	5				NCAA Mideast Semi							
1982	26	15				NCAA First Round							
1983	36	10				NCAA Mideast Semi							
1984	30	6				NCAA Mideast Semi							
1985	31	5				NCAA First Round							
1986	38	5				NCAA Mideast Reg. Semi							
1987	27	9				NCAA First Round							
1988	36	4				NCAA First Round							
1989	34	7				NCAA First Round							
1990	44	1				NCAA Mideast Final							
1991	26	6	15	5	Second (tie)	NCAA Mideast Semi							
1992	28	4	19	1	First (tie)	NCAA Mideast Semi							
1993	31	5	18	2	First	NCAA Championship Final							
1994	31	4	17	3	Second	NCAA Championship Semi							
1995	27	8	14	6	Third	NCAA Central Reg. Semi							
1996	31	3	18	2	First (tie)	NCAA East Reg. Final							
1997	34	2	19	1	First (tie)	NCAA Championship Final							
1998	35	1	20	0	First	NCAA Championship Final							
1999	36	1	20	0	First	NCAA National Champions							
2000	30	6	16	4	Third	NCAA Pacific Reg. Final							
2001	22	8	14	6	Third	NCAA Second Round							
2002	25	8	14	6	Second (tie)	NCAA Second Round							
2003	31	5	17	3	First	NCAA East Reg. Final							
2004	29	3	18	2	First	NCAA West Reg. Semi							
2005	31	3	20	0	First	NCAA East Reg. Semi							
2006	32	3	18	2	First	NCAA West Reg. Final							
2007	34	2	20	0	First	NCAA National Champions							
2008	38	0	20	0	First	NCAA National Champions							
2009	38	0	20	0	First	NCAA National Champions							
2010	32	5	16	4	First	NCAA National Champions							
2011	25	8	16	4	Second (tie)	NCAA East Reg. Semi							
2012	33	3	19	1	First	NCAA National Semi							
2013	34	2	19	1	First	NCAA National Champions							
2014	36	3	18	2	Second	NCAA National Champions							
2015	28	6	15	5	Fourth	NCAA Regional Semi							
2016	24	10	13	6	Fourth	NCAA Regional Semi							
2017	33	2	19	1	First (tie)	NCAA National Semi							
Total	1,246	198	472	67	17 titles	39 seasons (.863) 7 NCAA titles							

Back-to-back national titles proved not enough for the Nittany Lions, who became the first team in Division I women's volleyball history to win three in a row with a come-from-behind triumph against No. 2 Texas in the 2009 national final. Along the way, Rose guided Penn State to a 38-0 record for the second-straight season, helping the team extend its record-breaking streak to 102-consecutive matches, a feat that has never been accomplished by any other team in NCAA women's volleyball history. He also mentored Hodge to AVCA National Player of the Year honors.

Aside from those who believed Penn State's luck had run out, the Nittany Lions were unfazed and

Rose was inducted into the AVCA Hall of Fame, held in conjunction with the 2007 NCAA National Championship in Sacramento, California.

began a quest for a fourth-straight NCAA National Championship in 2010. In an unfortunate turn of events early in the season, Penn State's record-breaking winning streak came to an end at 109 consecutive matches. Stanford, the last team to defeat PSU in 2007, upended the Nittany Lions September 11, 2010 in the Nike Big Four Classic.

The Nittany Lions regrouped and won their eighth-straight and 14th overall Big Ten title to earn an automatic berth to NCAA Tournament. Proving unstoppable through tournament play, Penn State stormed past Texas in the national semifinal before capturing a 3-0 win against No. 8 California for an unprecedented fourth consecutive crown.

Just two seasons passed before the Nittany Lions were back in the NCAA final match, this time on the heels of their 16th Big Ten title in program history. Penn State was taking on fellow conference opponent Wisconsin in the first-ever all Big Ten title match in 2013. Penn State held off the Badgers in four sets to earn the program's sixth NCAA National Championship. Seniors Deja McClendon, Ariel Scott, Katie Slay and Maddie Martin rounded out their careers with two NCAA National Championships and a total of 10 AVCA All-America honors between the four of them.

With such key departures, many counted the Nittany Lions out of contention for the 2014 NCAA National Championship. Led by AVCA DI National Player of the Year Micha Hancock, the Nittany Lions pushed past top-ranked Stanford in the national semifinal before sweeping BYU to win its seventh NCAA National Championship.

Penn State's seven NCAA national championships stand alone as the most of any women's volleyball program in history. With Rose at the helm of the program for all seven titles, he's the only Division I head coach in NCAA women's volleyball history to collect seven crowns at one school.

>> HE'S A GREAT DANCER

The Nittany Lions are one of only two NCAA Division I women's volleyball programs to compete in all 37 NCAA Championship postseason tournaments since 1981. In tournament play, the Nittany Lions own a 98-30 all-time record, having made 13 appearances in the final four.

Since 2007, Penn State has made more appearances in the NCAA national semifinals than any other program. PSU has participated in nine of the last 11 final fours.



In 2014, Penn State's renowned Berkey Creamery unveiled a new "Hall of Fame" ice cream flavor, Russ "digs" Roseberry in honor of Coach Rose.

Having never lost a first round matchup, the Nittany Lions are regular contenders in the later rounds of the event. Rose has guided his tournament teams to a total of 10 appearances in the NCAA national final. In the 2014, NCAA national final, Penn State captured a straight-set victory against BYU for its sixth NCAA national championship in a span of eight years. PSU has not lost an NCAA title match since 1998. The BYU victory also marked the third time in history Penn State swept its national final opponent.

>> BY THE NUMBERS

Among all the victories, honors, title and awards, perhaps one of the most astounding set of numbers is Penn State's impressive home court record at Rec Hall. Rose has guided his teams to a total of 17 undefeated regular-season slates at home. The Nittany Lions have also put together a combined home court record of 349-17 across all 40 years of women's volleyball at Penn State, including a 278-23 record in home matches against current Big Ten opponents under the direction of Rose. Only one current Big Ten school has been able to top Penn State more than three times at home since joining the conference in 1991.

To date, Rose has guided his teams to no less than 22 wins per year, while also earning 30 or more wins in 27 seasons. Averaging it out, Rose's teams win 32.2 matches per year, while surrendering less than six losses in a single season (5).

Rose's year-end finishes include: 37 consecutive trips to the NCAA Tournament, wins in every single first round matchup, 10 national final appearances, 12 trips to the national semifinals and seven National Championships. In conference action, he guided his teams to eight consecutive Atlantic 10 championships from 1983-90, while also earning 17 Big Ten titles since joining the league in 1991.

>> COACHING HONORS

Across his tenure as head coach, Rose has been honored with a plethora of coaching awards. Most recently, Rose was honored as both the AVCA Division I National Coach of the Year and the Big Ten Coach of the Year in 2013 and awarded the Volleyball Magazine Coach of the Year honor in 2014. Those awards were not the first for Rose, who's earned National Coach of the Year honors five times and Big Ten Coach of the Year laurels on 15 occasions. Rose has also earned both national and conference Coach of the Year awards three times during his career at Penn State.

In 2007. Rose was one of three coaches inducted into the America Volleyball Coaches Association (AVCA) Hall of Fame. In the same year, he was also honored as the AVCA DI National Coach of the Year, the AVCA Mideast Region Coach of the Year and the Big Ten Coach of The Year. In 2008, Rose repeated with the same trio of prestigious honors.

From 2005-10, Rose earned six consecutive Big Ten Coach of the Year awards, while also earning the back-to-back national recognition in 2007 and 2008. In the last 10 years, he's been voted the Big Ten Coach of the Year eight times, receiving two-straight selections from 2012-13. Additionally, Rose has earned AVCA Regional Coach of the Year honors a total of 11 times.

Prior to the Big Ten Conference, Rose earned Atlantic 10 Coach of the Year honors six times, while guiding his teams to eight consecutive championships. In seven seasons of round-robin play, the Nittany Lions never lost a conference match, putting together a string of 49 consecutive wins before heading into the Big Ten Conference in 1991.

>> HE HAS AN ICE CREAM FLAVOR

In 2014, Penn State's renowned Berkey Creamery unveiled a new "Hall of Fame" ice cream flavor named after Rose. The flavor, Russ "digs" Roseberry, joins the creamery's lineup of "Hall of Fame" permanent flavors, which pay tribute to Penn State people and institutions that have had significant impact on the university and wider community.

The ice cream variety is made with black raspberry puree, whole strawberries, red raspberry sauce and Wilbur's chocolate in a strawberry base. The addition of Rose's flavor marked the first time in more than 20 years that the Berkey Creamery has released a "Hall of Fame" flavor, with the last release being "Peachy Paterno" in honor of Joe Paterno.

>> INTERNATIONAL INVOLVEMENT & OTHER NOTABLE AWARDS

Throughout his career, Rose has been called upon to share his expertise with the coaches and players who represent the United States in international competition. Rose served as head coach of the United States men's team, which won the bronze medal at the 1985 Maccabiah Games, and the United States women's silver medal team in the 1981 Maccabiah Games. He won bronze medals as an assistant coach of the women's team in the 1982 National Sports Festival and as the East women's head coach at the 1983 Festival.

In 1989, he was an assistant coach with the United States men's national team for an exhibition series with Canada and the Soviet Union.

In 1990, Rose worked with members of the men's national and developmental teams during training camp in San Diego. In 1993, he assisted in the U.S. men's matches with Canada and the women's team against China. He also assisted the U.S. men as they prepared for the 2000 Olympics in Sydney.

In the summer of 2002, Rose assisted the U.S. men's team on a 13-day tour of Italy where they competed against the world's top teams, including Brazil, Italy, Yugoslavia, Russia and Holland. In 2014, he went with the U.S. men's team to the World League matches against Bulgaria.

He also served as team manager for the U.S. men's team at the Four Nations Tournament in Leipzig, Germany, in May of 2008. Rose was also inducted into the National Jewish Sports Hall of Fame in 2010.

In June 2011, Rose served as the team leader to the U.S. Women's National Team at the Montreux Volley Masters in Montreux, Switzerland. He joined former Nittany Lions, Megan Hodge, Alisha Glass and Nicole Fawcett. The squad went 2-1 in pool play and finished fourth overall.

An instructor in the USVBA coaches certification program, Rose has previously served as a national referee and evaluator and state director for volleyball for the Special Olympics. In 2005, USA Volleyball named Rose one of their All-Time Great Coaches, making him the first Big Ten coach to ever receive the honor.

As active clinician, Rose also coached professional men's volleyball in the Superior League in Puerto Rico in 1976 and has continued to do clinics on the island as well as in the United States and Europe. Rose was also member of the NCAA Division I Volleyball Committee for six years and the NCAA representative to the United States Volleyball Association Rules Committee.

Rose was selected as the recipient of the 2013 Honorary Penn State Alumni award. A prestigious honor, the Honorary Alumni Awards are presented to individuals who are not Penn State graduates, but have made significant contributions to the welfare, reputation and prestige of the institution. The award is only given when the Alumni Association wishes to honor an exceptional person.

>> A ROSE IN HAPPY VALLEY

Rose graduated from George Williams College in 1975, having played volleyball on the school's 1974 National Association for

Intercollegiate **Athletics** National Championship team.

MILESTONE VICTORIES

vs. Navy Sept. 21, 1979

vs. Southern Conn. **50** Oct. 18, 1980

vs. GWU 100 Oct. 24, 1981

200 vs. West Virginia Nov. 17, 1984

300 vs. Duquesne Sept. 3, 1988

vs. Southern Illinois 400 Oct. 29, 1990

vs. Rutgers **500** Sept. 3, 1994

600 vs. Illinois Oct. 3, 1997

700 vs. West Virginia

Sept. 15, 2000

vs. Rutgers 800 Sept. 3, 2004

900 vs. Michigan State Sept. 21, 2007

1,000 vs. Hawaii Dec. 17, 2009

1,100 vs. Michigan Sept. 28, 2013

vs. Michigan State 1,200 Sept. 30, 2016

Following graduation, Rose remained at George Williams for two years as a part time coach, helping the women's team win two state titles, as well as a sixth-place finish in

He also served as an assistant for the men's team that won the national championship in

national competition.

In 1978, he completed his master's degree at Nebraska, while also serving as the defensive coach for the Cornhuskers

While writing his thesis on volleyball statistics, he led the junior varsity team to a two-year varsity mark of 52-

After leaving Nebraska, Rose had plans to continue his postgraduate education at BYU before a last minute change of plans brought him to Happy Valley.

"I was accepted at BYU to get my EdD," Rose said. received a teaching assistantship. I was ready to go. I met with the resident bishop and then I was offered the Penn State job."

It was 1979 when Rose arrived on campus, set to take the reigns of the women's volleyball program from legendary Penn State men's and women's volleyball head coach Tom Tait.



In 2013, Rose was named an Honorary Penn State Alumni. In honor of earning one of Penn State's most prestigious awards, he was presented with an engraved bench outside Rec Hall.

"I had just turned 25," Rose said. "I was happy I had a coaching job, I didn't know what I didn't know. I didn't have an office. I didn't have a telephone, I didn't have anything. I had 16 or 18 classes to teach a year, no assistant coach. I thought I had a good deal."

His first career victory at Penn State came September 21, 1979, when Rose guided the Nittany Lions to a 2-0 (17-15, 15-13) win against Navy in the season opener at the George Washington Invitational.

Rose led the 1979 Penn State women's volleyball team to a 32-9 overall record in his first season at the helm of the program. The result of a successful season? A \$400 raise.

Rose married Lori Barberich, a former three-time All-American at Penn State, in 1986. Together, they have four sons, Jonathan, Michael, Christopher and Nicholas.



The Rose family: Nicholas, Christopher, Lori, Coach Rose, Jonathan and Michael.

Russ Rose has taken Penn State from the regionally competitive level to that of an NCAA power since he took over the Penn State women's volleyball program in 1979. The development has been complete and successful, because of excellent talent and an equally sound method. The following is "the Russ Rose coaching philosophy."

COACH'S ROLE

"I believe the coach has numerous roles that require constant review and attention. First, and foremost, is the recruitment of quality student-athletes. With effective coaching, athletes have always been the key to a team's success."

"Secondly, we as a staff have to relate to the players what we feel is important for their growth and success. All the knowledge in the world will prove to be useless if we can't prepare our team for competition. We've shown this to be one of our strengths. I have great confidence that Katie, having played for me as well as Dennis and Chris understand me and the program. I know they will do whatever it takes to help the players improve and pursue their dreams."

"Third, we have to prepare the team, physically, tactically and mentally. The physical preparation is easy, as the entire Penn State environment encourages the pursuit of excellence as shown by our years of high finishes in the Director's Cup results. The fact that all of our fall sports teams have won Big Ten titles more than reinforces that school of thought. The mental aspect of our players' development is one of the areas that I feel has separated us from our competition. We are committed as a group to reaching the highest levels possible - year in and year out. The team understands the need to be accountable, and I'm not hesitant to get their focus headed in the right direction."

"Certainly our time in the Big Ten has demonstrated to us the importance of making sure that the players are aware of what is going to be expected of them in a conference as strong as the Big Ten. It's been the strongest conference in the country as determined by the RPI and has led the nation in attendance for a number of years."

"Outside the Big Ten, we commit to play a competitive non-conference schedule. We continually strive to meet teams during the regular-season that have advanced in the national championship playoffs. It is a goal of mine for Penn State to always be in the top five in strength of schedule. We reached that goal in 2017 as we finished at No. 2 in the RPI."

"I contend that the best way to see where our team is and where we aspire to be, is to play the nation's best teams. Our administration has allowed us to compete annually for the national championship. Universities enable teams to compete for the national championship. I have been blessed to have an administration that possessed the vision to support our program and I feel we have been able to deliver. It starts at the top with a University President and Athletic Director and staff who guide and assist the program."

"I think our role here is to attract the type of player who wants to be at Penn State, understands what we are about and knows what it will take to fit into our program. I refuse to be in the position where we are going to be saying one thing to get a player interested in Penn State and then change our story once the athlete arrives on campus. I am interested in players who are willing to be up front, committed and passionate in what they see in their own development and what we can do to help them succeed. I want players that want to be at Penn State rather than telling players what they

"In turn, players must be willing to commit to the process and accept the culture of our program. They must work to be the best they can be every day in training, at practice and in matches. When those things happen, the results speak for themselves. It is a collaborative effort. Every team is different and has its own methods and paths to follow with the ultimate goal of being successful."



"Over the years I have been contacted by numerous schools as well as the U.S. National Team and foreign professional teams regarding vacant coaching positions, however I feel that the support I receive from the administration at Penn State is perfect for me, and I have no interest in coaching anywhere but Penn State. The opportunity to work and travel with our men's and women's national teams is perfect and it has allowed me to see the best volleyball played in the world."

TEAM PLAY

"Team play really deals with volleyball being the ultimate team sport. The last few years, we've not only had outstanding talent but we've had a great team spirit. Talent can get you only so far. If players aren't working together and committed to achieve great things, sacrificing and willing to embrace the needs of the team, then the team isn't going to shine. I can't guarantee recruits that we're going to win a conference championship or play for a national championship, albeit our goals should be along those lines. I guarantee them they're going to get better, be treated fairly and will receive an opportunity to play.

"The team that is willing to emphasize the pursuit of excellence at its own personal expense is the team that most often succeeds. Our success over the years, where we have won numerous conference titles and advanced to the national semifinal and championship matches, continues to reinforce these beliefs. The seven national championships are clearly the icing on the cake. A national championship does not validate a coach, a player or their program and its alumni. It highlights the efforts of many and allows the community to celebrate the actions of the team. Our goal is to remain at that level and even if we fall short, we know that we are in the game. The pursuit is the challenge and getting to the final match is the reward."

FUNDAMENTALS

"Fundamentals and the player's development of them are the most important aspect of the game. The game is played by players who have to be able to execute the basic skills of the game. We try to recruit student-athletes who are great volleyball players but the game always comes down to the execution of the core fundamentals."

"I will not sacrifice the time necessary to develop a strong foundation. This is where a team's discipline and confidence is first introduced and developed. Our commitment to each team is for every one of our players to be challenged to become the best they can be every day. I know our players are constantly improving their game here. I can't guarantee victories but I can guarantee a player will improve at Penn State, and that is evidenced by the number of athletes who have received individual awards or chosen to further their careers with the national team or receive the opportunity to play professionally. We have five players training with the national team.

TEAM DEFENSE

"Team defense is always an area we pride ourselves on and has always been one of the staples of our program. The pursuit of the ball in a game can only occur through preparation and repetition. I believe that everyone in the program has to rally around certain principles. At Penn State, we play hard, controlled defense, which means every player pursues every ball or they are taken out. I believe if you train hard, then the game itself begins

to appear easy. If a player starts making decisions on what ball they think they can get and what they think is somebody else's ball, that's when we try to make some adjustments and get someone else involved in the play. Our defensive philosophy is to keep every ball in play - every day of each season in practice as well as games. I believe we have shown this works over the long haul. Defense and winning are an attitude and we attempt to do the latter by emphasizing the former. I feel our defense and grit in multiple title matches was the key to our victories."

STUDENT-ATHLETE

"The term student-athlete is a very valid one here at Penn State and in the Big Ten. We recruit not only quality athletes, but quality students as well. There is no question in my mind that the well-rounded individual will be better prepared to deal with the numerous challenges faced in life. The programs available at Penn State are geared for success. The opportunity to pursue your potential, both academically and athletically, is in place and working well at Penn State. The student support services at Penn State and the job Jim Weaver does with our team is outstanding. It is a reflection of the entire athletic department's commitment to provide the necessary services for the student-athletes to pursue and achieve their dreams."

"I expect a commitment both to academics and athletics. I take great pride in the fact that every young woman who has entered our program and completed her playing eligibility has received or is working toward her degree. Rankings of the 31 athletic programs on campus reveal that the women's volleyball team annually posts one of the highest cumulative grade-point averages. With proper emphasis on the importance of maintaining high academic standards, I know we will achieve continual success. At Penn State, we have had the most members of the Academic All-Big Ten team as a sport and an institution since joining the conference, and we take great pride in always have two or three academic All-Americans each year. That speaks volumes about our student-athletes as well as our academic advising staff."

THE BIG TEN CONFERENCE

"The Big Ten, in my opinion, continues to the strongest conferences in the country in both fan support and performance. It is a conference that is totally committed to the pursuit of excellence. The opportunity to play volleyball in the Big Ten truly enhances our program. The excitement generated by the athletes and fans at matches is great for the sport. It continues to be a great environment in which to compete. The conference has been ranked No. 1 in the volleyball RPI ratings since 1998 and has been a national leader in attendance the past ten years Additionally, no conference has had more teams advance to the final four."

PENN STATE UNIVERSITY

"Penn State as a school has been very fortunate and good for women's volleyball. I don't think there is another school in the country that has the support of everyone from the president of the university and the athletic director, to the residents of State College. Our players really reap the benefits of being at Penn State. I am extremely optimistic on the future of Penn State women's volleyball and there is no place in the country I'd rather be than Penn State. The community has supported us during our development and the university's commitment is to be the best in everything it offers, from academics and research to music and the arts as well as athletics."

RECRUITING

"Recruiting is the life blood of a program and a team. It is our goal to encourage quality student athletes to visit Penn State with their parents to get a realistic view of what is really entailed with what we refer to as the 'Penn State Experience.' The campus, the environment and face of State College truly separates us from many of the other schools in the country as we exemplify the meaning of a 'college town.' The chemistry that exists between the team members is what has kept us competitive and the energy that exists between the university and the town of State College keeps the juices flowing. We want players that want to make a commitment to be the best that they can be. We also want players to be aware of the fact that I am looking for a level of accountability from them as well. I'm not looking for a situation where I'm going to spend 24 hours a day, seven days a week trying to monitor their lifestyles or get involved in preventing them from having a good time. I believe the college experience at this time in their lives is the greatest opportunity to have fun and explore. I think you live hard and play hard and at Penn State, the students have a great opportunity to have fun in multiple areas."

STAFF

"I feel great about our staff. Some people would think that having people who are from their alma mater would be a negative but I see it as a positive. It's a positive thing to have people with experience involved because they know in this program, they are going to be encouraged to have an opinion and their opinions are going to be heard. I respect what my former players have to say and the players can turn to them and get good feedback and not be dependent on having to interact with me all of the time. An additional benefit that is important in our philosophy is that we try and look at the strengths of the players and how best to get them to contribute as well as continue to meet their goals. We think it's a tremendous bonus."

"I am thrilled to have Katie Schumacher-Cawley to return to Penn State as an assistant. She was a terrific student-athlete here for both women's volleyball and women's basketball, and has had an extended career as a head coach at both the University of Illinois-Chicago as well as a season at Penn. Katie brings a great awareness of the history and the demands of being a Penn State women's volleyball student-athlete. She will make great contributions in working with the players with their transition to college as she is a person that the players will naturally gravitate towards. I have great confidence that she will be able to share with the players about being a student-athlete and being a young women, and contributing to our program."

"One of the great things about Dennis Hohenshelt returning as an assistant is that we have worked together before. We know each other's strengths and weaknesses. I have a great confidence in Dennis and his abilities to work with the players. I believe he is a far smarter coach from his five years as a head coach at Virginia, and I think those years and experiences will make him even more valuable to the Penn State volleyball community."

"I am glad to have Chris Rose back with the program. Chris is what I think a volunteer assistant should be, and that is someone who is willing to be in the gym all the time, making the players better, working on their skills, and having great energy and enthusiasm for making people better. I believe that some of our best teams have occurred when our volunteer assistant was an individual that was putting in good time with the players in the gym. Chris' experiences at his previous stops have given him opportunities to grow, and have shown him a variety of ways to do things. It was his choice to come back to Penn State, and I think that makes a huge difference."

"Virginia Pham is someone who will have the ability to make great contributions to our program. Everyone I talked to at her previous stops and with USA Volleyball have raved about her energy and her ability to make their programs better. We actually talked to her earlier in her career, and it wasn't the right fit at the time, and now I am glad to have the chance to have her on our staff."

"We're one of five schools in the country who have had a men's and a women's team that have won a national championship in volleyball and the only school outside of California and Hawaii that can make that claim and I think it's terrific that volleyball is on the map here year round. The interaction between the men's and women's programs here is exceptional. Both schools winning the national title's during the same academic year allow the sport to be recognized nationally and valued here by our many fans and the great student support."

BOOSTER CLUB

"Our Booster Club has been outstanding with everything we've asked them to be involved in. They funded our five foreign trips (Cuba, Italy and Brazil and Europe), pay for our banquet and support us at home and on the road. They also provide a welcoming environment for the players away from home where they can go for dinner and can interact with people who are supportive of the program. The Boosters are incredibly welcoming. I always get comments from parents of recruits about how welcoming everyone is. I think that's a part of Penn State and State College and it's been a big part of our program."

IN THE COACHING RANKS AFTER PENN STATE

Head coach Russ Rose has produced many of the nation's top players in his 39 years at the helm of the Penn State program. However, his players and staff don't end their paths once they graduate or move away. A great number of Nittany Lion alumni have successful professional volleyball careers and are also pursuing coaching careers at high schools, clubs and universities across the country. Listed to the right are the names of former staff members and student-athletes who have entered the coaching ranks after spending time at Penn State.

Former University of Maryland volleyball head coach Steve Aird announced the hiring of Kristin Carpenter as an assistant coach on February 16, 2017. With fellow Nittany Lion and former manager of the women's team, Adam Hughes succeeding Aird, Carpenter continues her career with the Terps. Carpenter was a part of Penn State's National Championship squads in 2009 and 2010, starting off her career as a setter for the Nittany Lions. Carpenter also served as a captain of the Nittany Lions during her senior season in 2012.

University of Texas - San Antonio head women's volleyball coach Laura Neugebauer-Groff has hired two-time National Champion Dominique Gonzalez in March 2017 as an assistant coach. A two-time National Champion at Penn State, Gonzalez works primarily with the Golden Flashes' defensive specialists. Gonzalez wrapped up her career at Penn State ranked fourth on the Nittany Lion career digs list with 1,474 all-time.

In conjunction with Penn State's 50 years of Women in Sport celebration during the 2014 season, the Nittany Lions hosted the first-ever Penn State Alumni Classic. The tournament featured four opponents who were all former Nittany Lions including: former Eastern Illinois head coach Kate Price (2008), former DePaul head coach Nadia Edwards (2001), former University of Illinois-Chicago head coach Katie Shumacher-Cawley (2002)



JULIE TORBET













Steve Aird Lindsay Anderson Erin Appleman Fatima Balza Lori Barberich Shannon Bortner Bonnie Bremner Blair Brown Kris Brown Jen Burdis Kevin Burch Lauren Cacciamani Laura Caraway Kristen Carpenter Chris Carter Maggie Case Christy Cochran Colleen Cody Owen Conroy Tracy Coon Ellen Crandall Kaleena Davidson Ron Davis Alyssa D'Errico **Darcy Dorton** Craig Dyer Tomuke Ebuwei Nadia Edwards JoAnne Ellwell Tabitha Eshleman Julie Firth Carol Ford Alex Fortna

Lacy Fuller Alisha Glass Jay Goddu Dominique Gonzalez Emily Gerega Maggie Harding Cindy Harris Jess Hayden Nikki Higly Kevin Hodge Dennis Hohenshelt Roberta Holehouse Laura Holloway Kirk Hoover Adam Hughes Tina Huisenga Erin Iceman Michelle Jaworski Samantha Johns Katie Kabbes Angie Kammer Vida Kernich Leanne Kling Taylor Krause Kim Kumfer Marcia Leap Stevie Lieber Ali Longo Laurie Lokash Deja McClendon Julie Miller Amy Morris Stevie Mussie

Ashley Peterson Heidi Pilecki Clare Powers Kate Price Salima Rockwell Heidi Rottinghaus Chris Rose Shawn Sangrey Cassy Salyer Mike Schall Ariel Scott Carrie Schonveld Jen Schuller Katie Schumacher Hilary Sexton Megan Shiflett Patty Skadeland Katie Slay Erika Spencer Josh Steinbach Susan Svensen Parker Thompson Heather Tice Jesse Tupac Jessica Üllrich Darren Van Horn Melissa Walbridge John Wasielewski Samantha Weakland Arielle Wilson Teri Wroblewski Teri Zemaitis

John Perry



COACHING RESUME

PENN STATE

2018 - Assistant Coach 2017 - Volunteer Assistant Coach 2006-2011 - Assistant Coach

VIRGINIA

2011-13 - Head Coach (69-88) Eight All-ACC selections 2013 ACC Freshman of the Year 2015 East Coast Freshman of the Year

PENN STATE MEN'S VOLLEYBALL

1996-2006 - Assistant Coach

JUNIATA

1996 - Head Coach (18-8) 1994-95 - Assistant Coach

HUNTINGDON (PA.) HIGH SCHOOL

2001-03 - Assistant Coach

Penn State women's volleyball head coach Russ Rose announced the promotion of Dennis Hohenshelt from volunteer assistant to assistant coach with the Nittany Lions in February 2018. Hohenshelt spent 16 seasons at Penn State with the men's and women's volleyball teams prior to a five-year stint as the women's volleyball coach at Virginia.

Hohenshelt spent the 2017 season as the volunteer assistant coach for the Nittany Lions, and was a key component to Penn State's NCAA Tournament semifinal run.

Prior to his return to Happy Valley, Hohenshelt spent five seasons as the head coach at the University of Virginia, being named head coach in January 2012. Hohenshelt led the Cavaliers to three .500-plus seasons, in both ACC play and on the season.

In his second season at UVa, the Cavaliers doubled their win total from the previous season and finished with an 18-14 record and an 11-9 record in ACC play. The Cavaliers' 18 overall and 11 conference wins were the most since 2007, when the team finished 18-13, 13-9 ACC.

Under his direction, the Cavaliers had eight All-ACC selections, the 2013 ACC Freshman of the Year, 2015 East Coast Region Freshman of the Year and four All-ACC Freshman team honorees. Virginia also had its first AVCA All-American since 2007 when Lauren Fuller was named to the honorable mention team in 2015. Additionally, four Hoos claimed AVCA All-Region accolades during Hohenshelt's tenure.

Before taking the reins at UVa, Hohenshelt was an assistant coach with the Penn State women's team for six seasons after spending 10 campaigns with the Nittany Lion men's team.

With the women's program at Penn State, which won four consecutive NCAA titles from 2007-10, Hohenshelt was involved in match preparation, player development and recruiting. He helped guide Arielle Wilson to set the NCAA Division I record for career hitting percentage at .468 and earn 2007 Big Ten Freshman of the Year and University Park NCAA Regional Championship Most Outstanding Player honors.

Hohenshelt helped the Penn State men's team to the 2006 National Championship match for the first time in 11 years and assisted in recruiting the core of the 2008 team that won the NCAA crown.

During Hohenshelt's tenure, the women's program compiled a 199-18 (.917) record, while the men's team went 237-82 (.743) with Hohenshelt on staff.

A native of Harrisburg, Pennsylvania, Hohenshelt received his bachelor's degree in secondary education and social studies from Juniata College in 1993, where he led the Eagles to consecutive Eastern Intercollegiate Volleyball Association (EIVA) titles in 1992 and 1993 and earned Most Valuable Player honors his senior year.

Hohenshelt began his coaching career as an assistant coach at Huntingdon (Pa.) High School from 1993-95 and was an assistant at Juniata from 1994-95. After being promoted to head coach in 1996, he led the Eagles to an 18-8 record and a second-place finish in the EIVA Division III Tournament.

He resides in State College with his wife, Tara, and three children, Jacob, Reese and Axl. Tara, formerly Rowlyk, was a four-year defender for the women's lacrosse team at Penn State. She helped lead the Lions to the 1995 NCAA National



Semifinals and the quarterfinals in both 1996 and 1997. She is currently an assistant coach for the Penn State women's lacrosse team.



COACHING RESUME

PENN STATE

2018 - Assistant Coach

\mathbf{PENN}

2017 - Head Coach (12-11)

ILLINOIS-CHICAGO

2009-16 - Head Coach (113-135)

2014 Horizon League Player of the Year 2015 Horizon League Player of the Year

2003-19 - Assistant Coach

ILLINOIS

2002 - Volunteer Assistant



Penn State women's volleyball head coach Russ Rose announced the hiring of former University of Pennsylvania head coach Katie Schumacher-Cawley as an assistant coach with the Nittany Lions in February 2018. A two-time All-American and a member of Penn State's 1999 National Championship team, Schumacher-Cawley returns to State College after serving as a head coach for the last nine seasons at Penn and Illinois-Chicago (UIC).

During the 2017 season at Penn, Schumacher-Cawley led the Quakers to a 12-11 record, while going 7-7 in Ivy League play. The seven wins in the Ivy League were the most by a Penn head coach in their first year. She also guided the Quakers to notable conference wins, including defeating Yale for the first time since 2010.

Prior to her tenure at Penn, Schumacher-Cawley spent 14 years coaching at UIC, including eight as the head coach (2009-16). She recorded 113 wins as the Flames' head coach, which is third on the program's all-time list, and oversaw UIC's run to the Horizon League Championship match and a runner-up finish in 2012.

While at UIC, she mentored a two-time Horizon League Player of the Year in Stephanee Yancy (2014 & 2015), along with 11 All-Horizon League selections and three Horizon League All-Newcomer Team recipients.

A 2002 graduate of Penn State, Schumacher-Cawley helped lead the Nittany Lions to the 1999 NCAA Women's Volleyball Championship, the program's first national title, and three Big Ten Conference crowns during her career. She was a two-time American Volleyball Coaches Association (AVCA) All-American, three-time All-Big Ten selection and three-time AVCA All-Region selection. Schumacher ended her career with 1,310 kills, 772 digs and 299 blocks. Schumacher-Cawley also played basketball for the Lady Lion Basketball team in 2001-02.

A Chicago native, Schumacher-Cawley played volleyball and basketball at Mother McAuley High School and led the Mighty Macs to state and national titles in volleyball. She was inducted into both the Girls Catholic Athletic Conference (GCAC) Hall of Fame and the Catholic League Hall of Fame

in 2003. In 2008, a resolution in the Illinois House of Representatives congratulated Schumacher-Cawley for her achievements.

On October 15, 2008, she was inducted into the prestigious Chicagoland Sports Hall of Fame for her contributions to the sport of volleyball as an athlete and a coach. She was part of a class that also included Pro Football Hall of Famers Dick Butkus, Gale Sayers and Marv Levy; Chicago Cubs great Andre Dawson and Chicago Mayor Richard M. Daley.

Schumacher-Cawley earned her Bachelor of Arts in communications from Penn State in May 2002. She is married to Mike Cawley, who was a James Madison University football student-athlete from 1993-95, and they have three daughters, Stella, Nora and Shea.



Cawley Family: Mike, Katie, Shea, Nora and Stella



CHRIS ROSE VOLUNTEER ASSISTANT 1st year | Penn State '14

Chris Rose enters his first season as the volunteer assistant in 2018.

Rose, a native of State College, comes to Penn State after previously serving on the staffs of Marshall University, Arizona State University, East Carolina University and the University at Buffalo.

At Marshall, Rose's responsibilities included game prep and scouting, and coaching the pin hitters and the block.

Rose served as a student manager at Penn State from 2011-14. He was the head student manager during the Nittany Lions back-to-back National Championships in 2013 and 2014.

During his playing days at State College Area High School, Rose was a member of the 2010 Boys Volleyball State Champions squad.

Rose, a 2014 Penn State graduate who earned a degree in Recreation, park and tourism management, is the son of three-time All-American and Penn State Hall of Fame volleyball player Lori Barberich Rose and Penn State head coach Russ Rose.



SCOTT CAMPBELL ATHLETIC TRAINER 8th year | Penn State '09

Scott Campbell enters his fifth season with Penn State women's volleyball. His duties include injury and illness assessment, rehabilitation, therapeutic treatments and various manual therapies, as well as working closely with the team physicians and strength and conditioning staffs.

Campbell arrived at Penn State after serving as a graduate assistant at LSU. Prior to his tenure at LSU, he was a summer intern with the Chicago Bears in 2007 before spending time as a seasonal intern from 2008-10.

Campbell earned his bachelor's degree in athletic training from Penn State University. He later earned a master's degree in sciences and sport pedagogy while working in the athletic department at LSU.

He is a member of the National Athletic Trainers' Association (NATA) and is BOC certified. He currently resides in State College.



VIRGINA PHAM DIRECTOR OF OPERATIONS 1st year | UCLA '15

Virginia Pham enters her first season with Penn State in 2018.

Pham joins the Nittany Lion staff after spending two seasons at the University of Oklahoma as the Sooners' director of volleyball operations. While there she managed the budget and the team travel, while also serving as the technical coordinator working with DataVolley, VolleyMetrics, and serving as the video coordinator.

During her time in Norman, she also started the Oklahoma Elite Volleyball Club and served as the owner and director for the 2017 and 2018 club seasons.

Before her arrival at OU, Pham was the graduate assistant for VCU for the 2015 season, acting as the director of operations, while earning her masters of education in sports leadership.

While earning her bachelor of science in computer science from UCLA, Pham served as a student assistant for UCLA's men's, women's and beach programs from 2012-15.

Outside of the collegiate realm, Pham serves as the technical coordinator for USA Sitting Volleyball.



CAM DAVIDSON Performance Enhancement 10th year | Wyoming '05

Cam Davidson began working as the coordinator of sports performance for Penn State in 2010.

Davidson graduated from the University of Wyoming in 2005 with a bachelor's degree, and then received his master's degree from Marshall University in 2006. Upon graduation, Davidson served as an assistant sports performance coach at Clemson University.

Prior to his work at Penn State, Davidson was the director of sports performance at the College of Charleston from 2007-09.

As the coordinator of sports performance. Davidson works with men's hockey, women's volleyball and track and field. He is originally from Salida, Colorado.

Davidson, is married to former Penn State women's volleyball player and assistant coach Kaleena Davidson. The two reside in State College with their daughters, Ansley and Adalyn.

MEET THE TEAM



2018 NITTANY LIONS

6-1 • Redshirt Senior • Outside Hitter • Communications Fort Lee, N.J. | Immaculate Heart Academy

2017 (Redshirt Junior): Academic All-Big Ten Played in 25 matches, and 52 sets ... Averaged 1.29 kills per set and .40 blocks ... Put down a career-best 11 kills on .421 hitting percentage against Wisconsin (10/25) ... Tallied a career-high five blocks at Texas A&M (9/2) ... Put down seven kills twice on the season; vs. Stanford (9/1), and vs. Ohio (9/16).

2016 (Redshirt Sophomore): Academic All-Big Ten ... Logged action in 14 matches with 20 sets played Posted nine kills, five blocks and a dig in 2016 ... Charted a kill against Georgia Southern (8/27) .. Saw her next game against Siena (9/9), posting a kill ... Recorded a kill and a dig against Clemson (9/17) ... Charted a kill and a block against Rutgers (10/8) ... Logged a kill and a block against LIU Brooklyn (12/2) ... Recorded a season-best four kills and a season-high three blocks against Nebraska (12/9) in the NCAA Tournament round of 16.

2015 (Redshirt Freshman): Played in 11 matches on the year, seeing action in 21 sets ... Totaled 20 kills and six blocks during the year ... Made her collegiate debut against Stony Brook (8/29) ... Had three kills without any errors against Eastern Kentucky (9/11) ... Made her Big Ten collegiate debut at Northwestern (10/10) ... Tallied six kills to go along with a two blocks against Indiana (10/16) ... Tallied three kills and one block against No. 13 Purdue (10/17) ... Posted six kills, while adding three blocks at Michigan State (10/24).

2014 (Freshman): Redshirt season.

HIGH SCHOOL: A four-year starter at Immaculate Heart Academy ... Led her team to four consecutive non-public state championship titles. picking up Bergen Record Player of the Year honors in 2012 and 2013 and Star Ledger Player of the Year honors in 2011, 2012 and 2013 ... Also claimed Big North Conference All-State honors from 2010-13 ... In addition to playing with her club team, "Digs," she also played on the USAV Girls' Youth A2 Team in 2012, serving as an alternate on the national team in 2013 ... Selected as a 2013-14 Under Armour first-team All-American ... Earned New Jersey Volleyball Gatorade Player of the Year honors in 2011, 2012 and 2013.



Nia is an incredibly physical player who needs to have the same confidence in her game that we have in her game, and hopefully, she'll be the player that we can depend on. There's never been a better opportunity for Nia to demonstrate that she's ready to play. She's always been playing behind All-Americans, and with the departure of Simone and Ali, her chance to seize the position and make it her own is now.

Russ Rose

REED'S CAREER STATS																
SEASON	SP-MP	Κ	K/S	Ε	TA	PCT	Α	A/S	SA	SA/S	DIG	D/S	BS	ВА	тв	B/S
2014	REDSH	IRT S	SEASO	Ν												
2015	21-11	20	0.95	11	58	.155	0	0.00	0	0.00	1	0.05	0	6	6	0.29
2016	20-14	9	0.45	5	33	.121	0	0.00	0	0.00	1	0.05	0	5	5	0.25
2017	52-25	67	1.29	27	162	.247	0	0.00	0	0.00	9	0.17	3	18	21	0.40
TOTAL	93-50	96	1.03	43	253	.209	0	0.00	0	0.00	11	0.12	3	29	32	0.34

CAREER HIGHS

Kills: 11, vs. Wisconsin (10/25/17) Attacks: 19, vs. Wisconsin (10/25/17) Hitting Percentage: .421 (11-3-19), vs. Wisconsin (10/25/17) Digs: 2, vs. Deleware (9/26/17) Blocks: 5, at Texas A&M (9/2/17)



NIA REED'S 2017 SEASON STATS													
DATE	OPPONENT	SP	K	E	TA	PCT	A	D	BS	BA	TB	POINTS	
Aug 25, 2017	vs. UT-Martin	2	4	1	11	.273	0	0	0	0	0.0	4.0	
Aug 26, 2017	vs. Delaware	2	3	1	5	.400	0	2	0	0	0.0	3.0	
Sep 01, 2017	vs. Stanford	4	7	3	17	.235	0	1	0	4	4.0	9.0	
Sep 02, 2017	at Texas A&M	5	4	5	13	077	0	1	0	5	5.0	6.5	
Sep 08, 2017	vs. Colorado	3	6	2	14	.286	0	1	0	1	1.0	6.5	
Sep 09, 2017	vs. Stanford	3	3	2	7	.143	0	0	0	0	0.0	3.0	
Sep 15, 2017	YALE	1	1	0	2	.500	0	0	0	2	2.0	2.0	
Sep 16, 2017	WAKE FOREST	2	3	0	3	1.000	0	0	0	1	1.0	3.5	
Sep 16, 2017	OHIO	2	7	2	12	.417	0	0	0	0	0.0	7.0	
Sep 22, 2017	NEBRASKA	3	1	2	11	091	0	1	0	1	1.0	1.5	
Sep 23, 2017	IOWA	*2	1	0	3	.333	0	1	0	1	1.0	1.5	
Sep 29, 2017	ILLINOIS	2	1	0	3	.333	0	0	0	0	0.0	1.0	
Sep 30, 2017	NORTHWESTERN	1	0	2	3	667	0	1	0	0	0.0	0.0	
Oct 07, 2017	at Maryland	1	0	1	1	-1.000	0	0	0	0	0.0	0.0	
Oct 13, 2017	MICHIGAN STATE	3	2	2	11	.000	0	0	0	1	1.0	2.5	
Oct 21, 2017	at Indiana	1	2	0	2	1.000	0	0	0	0	0.0	2.0	
Oct 25, 2017	WISCONSIN	2	11	3	19	.421	0	0	1	0	1.0	12.0	
Nov 01, 2017	at Michigan State	1	1	0	1	1.000	0	0	0	0	0.0	1.0	
Nov 04, 2017	RUTGERS	1	3	0	4	.750	0	0	1	0	1.0	4.0	
Nov 08, 2017	at Iowa		0	0	L	.000	0	1	0	1	1.0	0.5	
Nov 18, 2017	at Rutgers	2	2	0	5	.400	0	0	1.	0	1.0	3.0	
Dec 01, 2017	HOWARD	3	0		2	500	0	0	0	0	0.0	0.0	
Dec 02, 2017	PITT		0	0	0	.000	0	0	0	0	0.0	0.0	
Dec 09, 2017	MICHIGAN STATE	1	3 2	0	6	.500	0	0	0	1	1.0	3.5	
Dec 14, 2017	vs Nebraska	3	2	0	6	.333	0	0	0	0	0.0	2.0	
TOTALS		52	67	27	162	.247	0	9	3	18	21.0	79.0	

BRYANNA WEISKIRCI

6-0 • Redshirt Senior • Setter • Communications Arts & Sciences and Sociology Rockford, III. | Boylan Catholic

2017 (Redshirt Junior): Academic All-Big Ten ... Played all 35 matches and 123 sets ... Dished 789 assists over the season for a team-high 6.41 assists per set ... Was second on the team with 33 aces ... Scooped up 234 digs, which was third on the team ... Dished out multi-ace performances 10 times, including a career-hightying four aces at Wisconsin (11/24) ... Scooped up double-digit digs eight times, including a career-high 18 digs against Nebraska (12/14) in the NCAA Semifinal ... Recorded four-straight double-digit dig performances 9/1 through 9/9 ... All eight of her double-digit dig performances resulted in a double-double with digs and assists ... Recorded 30-plus assists on five occasions, including a season-high 38 dimes against Ohio (9/16) ... Finished the season with 23 kills and four blocks.

2016 (Redshirt Sophomore): Academic All-Big Ten Honoree ... Played in 25 matches, starting five, while playing in 70 total sets ... Logged 231 assists, 71 digs, 15 kills, 14 blocks and 12 service aces during the 2016 season ... Directed the team to a .424 hitting clip in the win against Georgia Southern (8/27), dishing out 26 assists to go along with eight digs and two aces ... Came off the bench and tallied 28 assists against No. 19 North Carolina (8/27) ... Logged 35 assists and nine digs at Colorado (9/3) ... Logged an ace at Rutgers (9/21) ... Served up an ace against No. 22 Michigan (10/1) ... Registered three service aces vs. Rutgers (10/8) ... Recorded one service ace and a dig against both No. 22 Purdue (10/14) and Indiana (10/15) ... Passed out 12 assists to go along with two digs and a kill against No. 3 Minnesota (10/29) ... Tallied 28 assists and four digs vs. No. 1 Nebraska (11/4) ... Notched a season-high six blocks, nine digs and three kills against Iowa (11/5) ... Logged a pair of seasonhigh marks with 41 assists and 16 digs, marking her 11th career double-double vs. Maryland (11/11) ... Started against Nebraska (11/16) with 12 assists and three assists ... Posted 14 assists, five digs and three service aces against Nebraska (12/9).

2015 (Redshirt Freshman): AVCA All-Northeast Region honorable mention ... Big Ten Setter of the Week (11/2) ... Played in all 34 matches, starting 33 ... Directed the team to a .295 hitting efficiency, averaging 10.83 assists per set ... Led the team with 40 aces, averaging 0.35 per set ... Finished third on the team with 2.23 digs per set ... Made her collegiate debut against Buffalo (8/28), dishing out 18 assists to go along with three digs ... Had 30 assists and three digs against Stony Brook (8/29) ... Logged her third match with at least one ace against Villanova (8/29), adding 37 assists \dots Had four digs and three blocks against No. 21 Colorado \dots Paced four of her top attackers to double figure kills in the

win against No. 2 Stanford (9/5) with 41 assists and eight digs ... Paced the team to a .361 hitting percentage in the win against EKU (9/11), dishing out 19 assists to go along with a team-high nine digs ... Had three kills and a five total blocks against Mississippi State (9/12) ... Recorded four kills and 36 assists against Auburn (9/18) ... Posted her first double-double with 32 assists and 15 digs at South Florida (9/19) ... Paced the team to a .376 hitting percentage against No. 16 Wisconsin, dishing out 43 assists ... Logged a career-high 54 assists against No. 21 Minnesota (9/26), adding 12 digs for a double-double ... Dished out 46 assists, posting 11 digs against No. 4 Nebraska (10/2) ... Had 34 assists, 10 digs and a three aces against Iowa (10/3) ... Logged a double-double with 54 assists and 14 digs at No. 13 Illinois (10/9) ... Dished out 43 assists and 17 digs at Northwestern (10/10) marking her sixth double-double of the season ... Posted a careerhigh six blocks against Indiana (10/16) ... Led the team from the service line with a career-high four aces against No. 13 Purdue (10/17), while also pacing the team to a .315 hitting clip ... Logged a double-double with 53 assists and 12 digs at No. 23 Michigan (10/21) ... Dished out 32 assists to go along with nine digs at Michigan State (10/24) .. Paced the team to a .349 hitting percentage, dishing out 35 assists to go along with a teamhigh 10 digs at No. 11 Ohio State (10/28) ... Passed out 42 assists, adding a career-high five kills, six digs and two aces against No. 11 Ohio State (10/30) ... Dished out 41 assists to go along with a team-high 11 digs while matching a career-high mark with four aces at Maryland (11/5) ... Directed the offense to .374 hitting, passing out 33 assists at Rutgers (11/6) ... Tied for first on the team eight digs at No. 4 Minnesota (11/11) ... Logged a double-double with 38 assists and 12 digs, adding two aces vs. Michigan (11/18) ... Paced the team to a Big Ten season-high .408 hitting clip against Northwestern (11/25), dishing out 41 assists to go along with four kills, two aces and two blocks .. Passed out 46 assists to go along with seven digs and four total blocks against Dayton (12/5).

2014 (Freshman): Redshirt season.

HIGH SCHOOL: Three-year captain and threetime team MVP at Boylan Catholic ... Earned all-state honorable mention honors in both her sophomore and junior seasons, achieving NIC 10 All-Conference MVP honors in her sophomore, junior and season seasons ... Helped guide her club team, Club Fusion, to two AAU championships as the squad's setter ... 2013-14 Under Armour first-team All-American ... 2013 Mizuno honorable-mention All-American.



Bryanna is a key player for us, as she's always been. She has excellent skills and high knowledge of the game. She has experience both as a setter in a 5-1. a 6-2 and as a serving specialist. What we need from Bryanna this year is for her to be a mature leader and have the ability to lead the team from whatever position she's asked to play.

Russ Rose

WEISKIRCHER'S CAREER STATS D/S SEASON SP-MP K K/S E DIG BS BA B/S 2014 **REDSHIRT SEASON** 2015 115-34 0.59 68 0.59 24 168 .262 1245 10.83 40 0.35 66 68 2016 14 14 0.20 0.21 0.17 1.01 0 123-35 23 0.19 2017 8 57 .263 789 6.41 33 0.27 234 1.90 3 4 0.03 TOTAL 308-94 106 0.34 38 265 .257 2265 7.35 562 0.28

CAREER HIGHS

Kills: 5, (2x) last vs. Ohio State (10/30/15) Attacks: 9, vs. Michigan (10/21/15) **Hitting Percentage:** .833 (5-0-6), vs. Ohio State (10/30/15)

Assists: 54. (2x) last vs. Minnesota (9/26/15) **Aces:** 4, (4x) last at Wiscosin (11/25/17)



* - started match



BRYANNA WEISKIRCHER'S 2017 SEASON STATS

Aug 25, 2017 Aug 26, 2017 Aug 26, 2017 Sep 01, 2017 Sep 02, 2017 Sep 08, 2017 Sep 09, 2017 Sep 15, 2017 Sep 16, 2017 Sep 16, 2017 Sep 22, 2017 Sep 23, 2017 Sep 23, 2017 Sep 29, 2017 Sep 30, 2017 Oct 06, 2017 Oct 07, 2017 Oct 13, 2017 Oct 14, 2017 Oct 21, 2017 Oct 25, 2017 Oct 28, 2017 Nov 01, 2017 Nov 04, 2017 Nov 08, 2017 Nov 15, 2017 Nov 18, 2017 Nov 18, 2017 Nov 24, 2017 Nov 25, 2017 Dec 01, 2017 Dec 02, 2017 Dec 09, 2017 Dec 09, 2017 Dec 09, 2017 Dec 09, 2017	vs. UT-Martin vs. Delaware at West Virginia vs. Stanford at Texas A&M vs. Colorado vs. Stanford YALE WAKE FOREST OHIO NEBRASKA IOWA ILLINOIS NORTHWESTERN at Ohio State at Maryland MICHIGAN STATE MICHIGAN at Purdue at Indiana WISCONSIN at Illinois at Michigan State RUTGERS at Iowa MARYLAND INDIANA at Rutgers at Wisconsin at Minnesota HOWARD PITT MISSOURI MICHIGAN STATE vs Nebraska	\$P *333**53**343*53*44343433333**444**33*5	K 0 1 1 0 2 0 0 0 0 2 0 1 2 0 0 1 1 0 0 1 0 1	E 1 0 0 0 0 0 0 0 1 1 0 0 0 0 0 0 1 2 0 0 0 0	TA 1 1 1 1 2 0 1 0 3 1 2 3 2 2 1 2 4 3 1 1 1 2 2 1 1 0 3 2 2 5 0 0 1 2 1	-1.000 -1.000	A 27 24 20 22 31 27 29 15 24 38 14 25 14 17 31 8 25 20 18 29 21 34 18 17 15 15 24 30 16 24 30 16 24 30 16 24 30 16 26 30 30 30 30 30 30 30 30 30 30 30 30 30	SA 2 1 0 2 3 1 0 0 0 0 0 0 1 2 0 1 0 0 0 1 0 1 0 0 1 0 1	D 7 5 9 11 11 10 12 4 3 4 5 12 6 6 6 6 4 8 2 3 2 6 6 6 11 5 3 7 3 5 5 5 13 5 6 4 7 18	BS 0 0 0 0 0 0 1 0 0 0 0 0 0 0 0 0 0 0 0	BA 0 0 0 0 0 0 0 0 0 0 0 0 0 0 0 0 0 0 0	0.0 0.0 0.0 0.0 0.0 0.0 0.0 0.0 0.0 0.0	2.0 2.0 1.0 2.0 1.0 0.0 0.0 0.0 4.0 0.5 1.0 3.0 2.0 2.0 1.0 0.0 2.0 1.0 0.0 2.0 3.0 1.0 1.0 1.0 2.0 1.0 1.0 2.0 1.0 1.0 1.0 1.0 2.0 1.0 1.0 1.0 1.0 1.0 1.0 1.0 1.0 1.0 1
TOTALS		123	23	8	57	.263	789	33	234	1	3	4.0	58.5

6-2 • Redshirt Junior • Middle Blocker • Recreation, Park and Tourism Management Oakville, Ontario | Abbey Park

2017 (Redshirt Sophomore): Played in 34 matches and 110 sets ... Earned a Big Ten Defensive Player of the Week honor (11/27) ... Put down a season-high 11 kills against Howard (12/1) with a .714 hitting percentage ... Hit .500plus on 18 occasions, including putting down a 7-0-7 performance against Northwestern (9/30) ... Put together six matches with five or more blocks, including a career-best nine blocks at Minnesota (11/25) ... Finished the season with 15 digs ... Averaged 1.02 blocks per set, a personal best, and ranked eighth in the Big Ten.

2016 (Redshirt Freshman): Big Ten All-Freshman Team ... Academic All-Big Ten ... Started in all 34 matches, playing in every set at middle blocker... Posted 201 kills, 121 blocks, 19 digs and 11 assists in 2016 ... Logged six kills on .667 hitting with three blocks in her collegiate debut against West Virginia (8/26) ... Recorded her first double-figure kill outing, posting 14 kills at Colorado (9/3), while also tallying five blocks, including two solo stuffs ... Led the team with a season-high eight total blocks against No. 9 Stanford (9/4) Notched eight kills on .545 hitting vs. Siena (9/9) ... Matched her season-high record with eight blocks including two solo stuffs against Hofstra (9/10) ... Tallied seven digs and four kills against Syracuse (9/11) ... Posted five kills and two blocks vs. Howard (9/17) ... Charted four kills on .800 hitting with a pair of blocks at Rutgers (9/21) ... Logged eight kills and four blocks at Northwestern (9/25) ... Registered six kills, two blocks and one assist vs. No. 18 Michigan State (9/30) ... Finished second on the team posting nine kills and five blocks against No. 22 Michigan (10/1) ... Posted her second double-figure kill outing with 11 kills vs. Rutgers (10/8) to go along

with three blocks ... Tallied seven kills on .667 hitting and posted two blocks vs. Indiana (10/15) ... Led the blocking unit with six blocks including three solo stuffs against No. 19 Ohio State (10/19) ... Notched nine kills, two digs and two blocks vs. No. 16 Michigan (10/22) ... Charted seven kills against No. 3 Minnesota (10/29) ... Led the defense posting seven blocks to go along with nine kills and two digs vs. No. 1 Nebraska (11/4) .. Posted five kills and three blocks against Iowa (11/5) ... Notched seven kills and two blocks vs. Maryland (11/11) ... Put down four kills and three blocks including one solo stuff against Ohio State (11/12) ... Recorded 11 kills and five blocks against No. 1 Nebraska (11/16) ... Logged six kills and three blocks vs. Northwestern (11/25) ... Charted five kills on eight errorless swings against LIU Brooklyn (12/2) ... Tallied eight kills and five blocks vs. Pitt (12/3) ... Posted three kills and three blocks in the round of 16 match against Nebraska (12/9).

2015 (Freshman): Redshirt season.

High School: Attended Abbey Park High School Helped Abbey Park win the Ontario Federation of School Athletic Association AAA volleyball championship ... Led the team to an undefeated season, as well as the Halton Tier I and Golden Horseshoe Athletic Conference AAA titles ... Played club volleyball with Toronto's Leaside, where she earned Ontario Volleyball Association (OVA) U17 All-Star honors in 2013-14 and Preseason Humber Tournament All-Star honors



Tori has continued to develop from her redshirt year; she plays hard, and competes hard, and those are the calling cards that she brings to the game. I'd like to think that Tori is going to be able to step up a bit more this season, and not only play with confidence but have a leadership responsibility that others can benefit from and depend on to take some of the load off of the younger players.

Russ Rose


GORREL	GORRELL'S CAREER STATS															
SEASON	SP-MP	K	K/S	Ε	TA	PCT	Α	A/S	SA	SA/S	DIG	D/S	BS	ВА	ТВ	B/S
2015	REDSH	IRT S	SEASO	Ν												
2016	121-34	201	1.66	65	378	.360	11	0.09	0	0.00	19	0.16	22	99	121	1.00
2017	123-34	141	1.28	31	243	.453	5	0.05	0	0.00	15	0.14	10	102	112	1.02
TOTAL	231-68	342	2 1.48	96	621	.396	16	0.07	0	0.00	34	0.15	32	201	233	1.01

CAREER HIGHS


Kills: 14. vs. Colorado (9/3/16) Attacks: 30, vs. Colorado (9/3/16) Hitting Percentage: 1.000 (7-0-7)

vs. Northwestern (9/30/17) Assists: 2, 2x last vs. Rhode Island (9/16/16)

Digs: 3, at Michigan State (11/1/17) Blocks: 9, at Minnesota (11/25/17)







TORI GORRELL'S 2017 SEASON STATS

Aug 25, 2017 Aug 26, 2017 Aug 26, 2017 Sep 01, 2017 Sep 08, 2017 Sep 09, 2017 Sep 15, 2017 Sep 16, 2017 Sep 16, 2017 Sep 22, 2017 Sep 23, 2017 Sep 29, 2017 Sep 29, 2017 Oct 06, 2017 Oct 07, 2017 Oct 13, 2017 Oct 20, 2017 Oct 21, 2017 Oct 25, 2017 Oct 28, 2017 Nov 01, 2017 Nov 04, 2017 Nov 04, 2017 Nov 18, 2017 Nov 18, 2017 Nov 18, 2017 Nov 18, 2017 Nov 25, 2017 Dec 01, 2017 Dec 02, 2017 Dec 09, 2017 Dec 09, 2017 Dec 09, 2017 Dec 14, 2017	vs. UT-Martin vs. Delaware at West Virginia vs. Stanford vs. Colorado vs. Stanford YALE WAKE FOREST OHIO NEBRASKA IOWA ILLINOIS NORTHWESTERN at Ohio State at Maryland MICHIGAN STATE MICHIGAN at Purdue at Indiana WISCONSIN at Illinois at Michigan State RUTGERS at Iowa MARYLAND INDIANA at Rutgers at Wisconsin at Minnesota HOWARD PITT MISSOURI MICHIGAN STATE vs Nebraska	SP 21 * 1 * 5 3 2 2 3 * 4 * 3 * 5 3 4 4 4 4 4 4 3 3 5 5 3 4 4 4 4 4 4 3 3 5 5 5 5	K 11701041135476233443537556369116546	E 0 0 1 0 1 1 2 1 0 1 0 2 0 0 0 1 0 1 1 3 0 2 2 3 0 1 2 1 0 1	TA 2 1 11 0 4 4 10 3 2 7 13 9 7 9 4 6 5 5 7 6 6 6 6 9 11 7 8 5 11 14 14 12 8 7 10	PCT .500 1.000 .545 .000 .000 -0.250 .200 .000 .500 .286 .231 .333 1.000 .556 .500 .167 .600 .800 .571 .333 .833 .333 .667 .182 .714 .500 .200 .273 .643 .714 .333 .500 .571 .500	A 1000000010000010000001000000000000000	SA 000000000000000000000000000000000000	D 0 0 0 0 0 1 2 0 0 0 0 0 1 1 1 0 1 2 0 1 0 3 0 0 0 1 0 0 0 0 0 0 0 0 0 0 0 0	BS 000010100000021000000100110001	BA 01 20 27 12 12 31 26 22 33 53 43 12 37 25 83 72 34	0.0 1.0 2.0 3.0 7.0 2.0 3.0 3.0 3.0 3.0 3.0 3.0 3.0 3.0 3.0 3	1.0 1.5 8.0 0.0 3.0 3.5 5.5 2.0 1.5 4.0 6.5 4.0 4.0 4.0 4.5 5.5 6.5 4.5 7.0 4.5 8.0 6.5 10.5 4.0 9.5 14.0 12.5 9.5 7.0 5.5 8.0
TOTALS * - started mate	ch	110	141	31	243	.453	5	0	15	10	102	112.0	202.0


EMILY SCIORR

5-5 • Junior • Defensive Specialist • Kinesiology Chantilly, Va. | Chantilly

2017 (Sophomore): Played in 31 sets over 22 matches as a defensive specialist ... Recorded nine digs and two aces on the season ... Posted a season-high two digs against Yale (9/15) and Wake Forest (9/16).

2016 (Freshman): Played in eight matches, playing in 11 sets as a defensive specialist ... Posted five digs and two service aces in 2016 ... Logged a dig in collegiate debut against Siena (9/9) ... Recorded a dig against Hofstra (9/10) ... Logged a pair of service aces and a career-best three digs against Rhode Island (9/16).

High School: A four-year letterwinner at Chantilly, she helped the Chargers to a Conference 6A championship in 2013 as the team's libero ... Served as team captain in 2015-16, picking up team MVP honors from 2014-16 ... Earned firstteam VHSL 6A All-Conference honors from 2013-16 and first-team all-region and all-state honors following the 2015-16 season ... Earned ALL-MET honorable mention honors in 2015-16, having previously earned Concorde Conference MVP distinction in 2013-14 ... Played club volleyball with Metro Volleyball Club of Washington D.C., helping her team to gold in the Sports Performance National Junior Classic Open



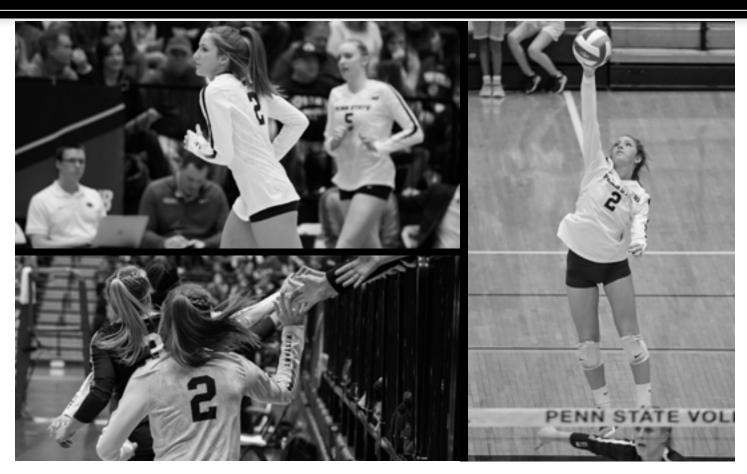
Emily is always in excellent condition and is explosive and quick to the ball. She has flashes at practice where she's our fastest defensive player, and she always plays the game hard. Emily is a terrific teammate, and I'd like to think she'll position herself to make significant contributions this year.

Russ Rose

SCIORRA'S CAREER STATS																
SEASON	SP-MP	K	K/S	Ε	TA	PCT	Α	A/S	SA	SA/S	DIG	D/S	BS	ВА	тв	B/S
2016	11-8	0	0.00	1	2	500	0	0.00	2	0.18	5	0.45	0	0	0	0.00
2017	31-22	0	0.00	0	0	.000	1	0.03	2	0.06	9	0.29	0	0	0	0.00
TOTAL	42-30	0	0.00	1	2	500	1	0.02	4	0.10	14	0.33	0	0	0	0.00

CAREER HIGHS

Assists: 1, vs. Iowa (9/23/17) Aces: 2, vs. Rhode Island (9/16/16) Digs: 3, vs. Rhode Island (9/16/16)



			913								1		
ATE Aug 25, 2017 Aug 26, 2017 Aug 26, 2017 Sep 09, 2017 Sep 16, 2017 Sep 16, 2017 Sep 16, 2017 Sep 30, 2017 Oct 06, 2017 Oct 06, 2017 Oct 21, 2017 Nov 04, 2017 Nov 11, 2017 Nov 15, 2017 Nov 18, 2017 Nov 18, 2017 Nov 24, 2017 Nov 24, 2017 Nov 25, 2017 Dec 01, 2017 Dec 02, 2017 Dec 08, 2017	vs. UT-Martin vs. Delaware at West Virginia vs. Stanford YALE WAKE FOREST OHIO IOWA NORTHWESTERN at Ohio State MICHIGAN at Indiana RUTGERS at Iowa MARYLAND INDIANA at Rutgers at Wisconsin at Minnesota HOWARD PITT MISSOURI	SP 1 1 1 1 1 2 3 1 1 1 1 1 1 1 1 1 1 1 1 1	K0000000000000000000000000000000000000	E 000000000000000000000000000000000000	TA	.000 .000 .000 .000 .000 .000 .000 .00	A	SA	0 1 0 0 2 2 1 1 0 0 0 0 0 0 0 1 0 0 0	BS	BA	0.0 0.0 0.0 0.0 0.0 0.0 0.0 0.0 0.0 0.0	POINTS 0.0 0.0 0.0 0.0 0.0 0.0 0.0 0.0 0.0 0.
TOTALS		31	0	0	00	.000	1	2	9	0	0	0.0	2.0

KENDALL WHI'


5-7 • Junior • Defensive Specialist • Kinesiology Zionsville, Ind. | Cathedral

2017 (Sophomore): Academic All-Big Ten AVCA second-team All-American, the first Penn State libero to earn All-America status since 2005 when Kaleena Walters earned a place on the honorable mention team ... All-Big Ten honoree, only libero honored ... Started all 35 matches at libero ... Led the team with 462 digs, good for 3.76 per set ... Recorded double-digit digs in 25 matches, including surpassing 20-plus four times, with a season-high 29 against No. 11 Michigan State (11/1) ... Dished out a career-best four service aces against Yale (9/15) ... Finished the season with a 96.3-percent success rating in her 537 serve receive attempts ... Helped keep Penn State's opponents to just .167 hitting and 11.69 kills per set average.

2016 (Freshman): Big Ten All-Freshman Team ... Penn State Classic All-Tournament Team ... Filled the libero role, playing in all 34 matches with 121 sets in her rookie campaign ... Posted 500 digs, 81 assists, 13 service aces and three kills during the season ... Led the team with 16 digs against West Virginia (8/26) in her first appearance in the Blue & White Finished first on the team with 17 digs against No. 19 North Carolina (8/27) ... Finished first on the team with 18 digs at Colorado (9/3) .. Posted her first 20-dig performance with 22 digs against No. 9 Stanford (9/4) ... Registered a service ace to go along with nine digs vs. Siena (9/9)...Tallied 12 digs against Syracuse (9/10) ... Posted four assists and added 10 digs against Rhode Island (9/16) ... Logged 15 digs, two assists and one kill vs. Clemson (9/17) ... Scored on an ace and added 13 digs against Rutgers (9/21) ... Logged 10 digs, two aces and two assists at Northwestern (9/25) ... Led the defense posting 11 digs and one kill vs. No. 18 Michigan State (9/30) tallied four assists to go along with six digs

against No. 22 Michigan (10/1) ... Recorded a match-high 21 digs to go along with four assists and one kill vs. No. 1 Minnesota (10/5) ... Tallied 14 digs against Rutgers (10/8) ... Dished out 11 digs and two assists against No. 22 Purdue (10/14) ... Posted a team-high nine digs to go along with three assists vs. Indiana (10/15) ... Notched 23 digs and a career-high seven assists against No. 16 Michigan (10/22) ... Passed out a team-high 16 digs vs. No. 4 Wisconsin (10/28) ... Registered 15 digs and one assist against No. 3 Minnesota (10/29) ... Charted a career-high 32 digs vs. No. 1 Nebraska (11/4) ... Logged a match-high 13 digs and two assists against Iowa (11/5) ... Tallied 19 digs, three assists and an ace vs. Maryland (11/11) Recorded 23 digs and two assists against Ohio State (11/12) ... Charted seven digs and four assists vs. Northwestern (11/25) ... Posted 16 digs, two aces and two assists against Illinois (11/26) ... Notched 18 digs and six assists vs. Pitt (12/3) ... Posted 26 digs, adding four assists and a service ace in the NCAA Tournament round of 16 game against Nebraska (12/9).

HIGH SCHOOL: A four-year letterwinner at Cathedral, White helped the Irish become the first Indiana 4A team to post an undefeated record (36-0) in 2015 on the way to an Indiana Class 4A state title as the team's libero ... Earned Indiana All-State first team honors from 2014-16, as well as second team laurels in 2013 ... Picked up All-City honors from 2013-16 ... Served as team captain at Cathedral in 2015-16, earning team MVP honors in 2016 ... Also selected as the Indy Star Player of the Year and Cathedral's High School Female Athlete of the Year in 2015-16 ... Named Indiana's volleyball Gatorade State Player of the Year in 2015-16 ... Earned 2015 PrepVolleyball.com High School All-America honors ... Selected to the American Family Insurance ALL-USA volleyball team in 2015 ... Played club volleyball with Munciana, earning AAU All-America accolades in



Kendall's strength as a player, as always, is her confidence and her competitive nature. With the new roster there is no definitive answer where she'll have to play defensively, but she is a confident person, and I know she's a good passer. She'll have to provide excellent leadership both on and off the floor, and I would expect her to be able to continue to make significant contributions as a player and a leader.

Russ Rose

WHITE'S CAREER STATS B/S 2016 0 0.00 0.00 2017 123-35 0.01 11 0.65 23 0.19 462 0 80 0.00 TOTAL 44-69 0.02 6 -.095 161 0.66 36 0.15 962

CAREER HIGHS

Kills: 1, 4x last vs. Northwestern (9/30/17) Attacks: 2, 2x last at Ohio State (10/6/17) Hitting Percentage: 1.000 (1-0-1) (2x) last vs. Northwestern (9/30/17) **Assists:** 7, at Michigan (10/22/16)

Aces: 4, vs. Yale (9/15/17) Digs: 32, vs. Nebraska (11/4/16)





KENDAI	L WHITE'S	20)17	7 S	EA	SON 9	STA	TS					
Aug 25, 2017 Aug 26, 2017 Aug 26, 2017 Sep 01, 2017 Sep 02, 2017 Sep 08, 2017 Sep 09, 2017 Sep 15, 2017 Sep 16, 2017 Sep 16, 2017 Sep 16, 2017 Sep 22, 2017 Sep 23, 2017 Sep 23, 2017 Sep 29, 2017 Sep 30, 2017 Oct 06, 2017 Oct 07, 2017 Oct 13, 2017 Oct 14, 2017 Oct 20, 2017 Oct 21, 2017 Oct 25, 2017 Oct 28, 2017 Nov 01, 2017 Nov 04, 2017 Nov 04, 2017 Nov 15, 2017 Nov 18, 2017 Nov 18, 2017 Nov 24, 2017 Nov 24, 2017 Dec 01, 2017 Dec 02, 2017 Dec 02, 2017 Dec 09, 2017	vs UT-Martin vs Delaware at West Virginia vs Stanford at Texas A&M vs Colorado vs Stanford YALE WAKE FOREST OHIO NEBRASKA IOWA ILLINOIS NORTHWESTERN at Ohio State at Maryland MICHIGAN STATE MICHIGAN at Purdue at Indiana WISCONSIN at Illinois at Michigan State RUTGERS at Iowa MARYLAND INDIANA at Rutgers at Wisconsin at Minnesota HOWARD PITT MISSOURI MICHIGAN STATE vs Nebraska	SP 33345353333433534343434333333444443355	K 0 0 0 0 0 0 0 0 0 0 0 0 0 0 0 0 0 0 0	E 0 0 1 0 0 0 0 0 0 0 1 0 0 1 0 0 0 0 0	TA 0 0 1 0 0 0 0 0 0 0 0 0 0 0 0 0 0 0 0	.000 .000 .000 .000 .000 .000 .000 .00	A 22432136201313213122256322022104133	SA 001010141200102000301100010001	14 9 11 20 15 14 22 7 5 12 10 12 9 13 19 6 13 13 19 5 15 8 8 15 13 18 15 7 18 16	BS 000000000000000000000000000000000000	BA 000000000000000000000000000000000000	0.0 0.0 0.0 0.0 0.0 0.0 0.0 0.0 0.0 0.0	0.0 0.0 1.0 0.0 1.0 0.0 1.0 0.0 1.0 2.0 0.0 0.0 1.0 2.0 0.0 0.0 0.0 1.0 0.0 0.0 0.0 0.0 0.0 0
TOTALS		123	1	3	11	182	80	53	462	0	0	0.0	24.0

5-7 • Redshirt Sophomore • Defensive Specialist • Elementary Education Allentown, Pa. | Parkland

> 2017 (Redshirt Freshman): Academic All-Big Ten .. Saw action in eight sets ... recorded one dig.

2016 (Freshman): Redshirt season.

HIGH SCHOOL: A four-year letterwinner at Parkland High, Krause set the Trojans to backto-back East Penn conference, district and Pennsylvania state championships in 2014-15 ... 2015 Under Armour first-team All-American ... Earned 3A first-team All-East Penn Conference, all-district and all-state honors in 2014-15 ... Selected as Pennsylvania's Volleyball Gatorade State Player of the Year in 2015-16 ... Earned 2015 PrepVolleyball.com High School All-America honors as well as 2015 MaxPreps All-America honors ... Also earned three letters in basketball at Parkland ... Played club volleyball with East Coast Power, where she was coached by her father. Mike Krause.



Kristin is an individual with a high volleyball IQ that continues to find ways to contribute to the team. One of her greatest strengths is that she knows what's going on and she can help others. I have confidence in the things she can do well and can help us, and hopefully, she'll have some opportunities to continue to do those things.

Russ Rose

KRAUSE'S CAREER STATS SEASON SP-MP K K/S E B/S 2016 REDSHIRT SEASON 0.00 2017 8-8 0 0.00 0 0.06 0.00 0 0.00 TOTAL 8-8 .000 0.00 2 0.06

CAREER HIGHS

Digs: 1, vs. Northwestern (9/30/17)



DATE	OPPONENT	SP	K	E	TA	PCT	A	SA	D	BS	BA	TB	POINTS
Sep 16, 2017	WAKE FOREST	1	0	0	0	.000	0	0	0	0	0	0.0	0.0
Sep 16, 2017	OHIO	1	0	0	0	.000	0	0	0	0	0	0.0	0.0
Sep 30, 2017	NORTHWESTERN	1	0	0	0	.000	0	0	1	0	0	0.0	0.0
Oct 14, 2017	MICHIGAN	1	0	0	0	.000	0	0	0	0	0	0.0	0.0
Nov 04, 2017	RUTGERS	1	0	0	0	.000	0	0	0	0	0	0.0	0.0
Nov 15, 2017	INDIANA	1	0	0	0	.000	0	0	0	0	0	0.0	0.0
Nov 18, 2017	at Rutgers	1	0	0	0	.000	0	0	0	0	0	0.0	0.0
Dec 01, 2017	HOWARD	1	0	0	0	.000	0	0	0	0	0	0.0	0.0
TOTALS		8	0	0	0	.000	0	0		0	0	0.0	0.0

TAYLOR LEAT

6-3 • Graduate Student • Outside Hitter • Masters of Communciation Port Matilda, Pa. | State College Area | UNC

2017 (Redshirt Junior - UNC): All-ACC second team ... AVCA All-East Coast Region honorable mention ... Started all 28 matches and 106 sets as a six-rotation outside hitter .. Shouldered an immense amount of responsibility as team captain, due especially to injuries to Julia Scoles and Taylor Borup ... Led Carolina with 337 kills (3.17/s), ranking second with 228 digs and 20 aces to go with 57 blocks ... Recorded 17 doubledigit kill matches, nine double-digit dig matches and six double-doubles ... Named ACC Player of the Week on Sept. 11 after hitting .404 with 27 kills and 12 digs against LSU (9/10) and tallying 16 kills vs. LIU Brooklyn (9/8) ... Her 27 kills were the most for a Tar Heel since 2005, setting a new 25-point rally-scoring record ... Hit .442 with 25 kills against NC State (10/18), to cap a six-match double-digit kills streak ... Recorded 10 or more kills in 14-of-16 matches from Sept. 2 to Oct. 18 ... Tallied a season-high 16 digs to go with 15 kills against Georgia Tech (11/9) ... Served up three aces against Wake Forest (10/8), then followed with a career-high five aces against Virginia Tech, which tied for fifth-most in a match during the rally-scoring era.

2016 (Redshirt Sophomore - UNC): Had a breakout sophomore campaign as a six-rotation outside hitter, earning AVCA second-team All-America and ACC Player of the Year ... Named ACC Player of the Week three times and earned National Player of the Week honors from three different outlets ... Led the team with 374 kills, hitting .252 with 299 digs, 70 blocks, 20 assists and 19 service aces ... Named to every alltournament team, including MVP of the TCU Horned Frog Challenge and the lone Tar Heel on the NCAA Minneapolis Regional All-Tournament Team ... Recorded 10 double-doubles, three 20-kill matches and a 20-dig performance All three 20-kill matches came against top-10 teams ... Named ACC and FloVolleyball Player of the Week on Sept. 12 after leading UNC to its highest-ranked victory in school history with 23 kills and 19 digs against No. 2 Wisconsin (9/9) ... One of three Tar Heels with 20 digs against Notre Dame, tallying 23 to go with 15 kills and two aces against the Fighting Irish ... Named ACC, AVCA/ Sports Imports and espnW Player of the Week the week of Nov. 7 after hitting .360 with 26 kills and 13 digs in Carolina's comeback win at No. 10 Florida State (11/6) ... Earned ACC Player of the Week for the third time on Nov. 28 thanks to a 17-kill, 17-dig, 6-block performance against Duke (11/23) that sealed the ACC title ... Influential in Carolina's memorable victory at No. 9 Penn State, registering 18 kills, 16 digs, four blocks and two aces in front of a hometown crowd ... Went out

with a bang, recording 20 kills and 16 digs, hitting .333, in Carolina's four-set loss to No. 8 UCLA (12/9) at NCAA Regionals.

2015 (Redshirt Freshman - UNC): Appeared in all-but-one match (98 sets), making 10 starts ... Primarily a front row outside hitter but did see time in all six rotations ... Totaled 218 kills, 97 digs and 56 blocks ... Registered eight double-digit kill matches, including a streak of six-straight from Oct. 23-Nov. 8 ... Posted her first career doubledouble at Boston College (11/8) with 14 kills and 10 digs ... Registered a personal-best 15 kills in four sets against Notre Dame (11/1) ... Had a career day at Clemson (10/2), connecting for kills on each of her first 10 swings and finishing the three-set match with 14 kills and a .684 clip, with three blocks and three digs ... Had a season-best 13 digs to go with seven kills against UNCW (9/11) ... Named UNC's Rookie of the Year as well as earning the Jean E. Kindy Award for perseverance and inspiration.

2014 (Freshman - UNC): Redshirt season.

High School: Ranked as the No. 90 overall recruit by PrepVolleyball.com ... Under Armour All-America nominee ... Named 2013 Pennsylvania Volleyball Gatorade Player of the Year ... Named to the "Next 35" on PrepVolleyball.com's Top 50 Juniors List ... Did not play junior year due to injury ... was named State College Area High School team captain as a senior and posted 331 kills and 43 aces with a .380 hitting percentage in 72 sets ... Named to the PrepVolleyball.com Soph 79 List ... Helped lead team to the District 6 title and to the Class 3A State Championship tournament ... Named Class 3A All-State as a sophomore ... As a freshman, helped her team to the District 6 runner-up and was named District 6 All-Independent ... Selected to the Revolution 18s AAU All-Star team as a freshman.



We're excited about Taylor's decision to come to Penn State and take her fifth year with us after graduating from North Carolina. She's an experienced player. Her strength will be her maturity. She has a calm presence on the floor, and possesses a good awareness of the game. Taylor is a valued addition to the program, as a player, a leader, and certainly, as a native of the State College community.

Russ Rose

LEATH'S CAREER STATS SEASON SP-MP K K/S DIG TB B/S 2014 **REDSHIRT SEASON** 2015 98-30 218 2.22 0.06 3 0.03 97 56 0.57 88 631 .206 0.99 2016 117-32 374 3.20 1023 252 20 19 0.16 299 2.56 70 0.60 2017 106-28 336 3.17 153 970 .189 12 0.11 20 0.19 228 2.15 51 57 0.54 321-90 928 2.89 183 0.57 357 2624 .218 12

CAREER HIGHS


Kills: 27 vs. LSU (9/10/17)

Attacks: 56 vs. Wisconsin (9/9/16) Assists: 3, (2x) last vs. LSU (9/10/17) **Aces:** 5 vs. Virginia Tech (10/13/17) Digs: 23 at Notre Dame (10/14/16)

Blocks: 6 vs. Duke (11/23/16)

BAYLEIGH HOFFN

5-8 • Senior • Defensive Specialist • Labor and Employment Relations York, Pa. | Dover Area | ULM



2014 (FRESHMAN - ULM): Appeared in all 118 of the team's total sets as a true freshman ... Led the team with 989 assists for an average of 8.38 assists per set, ranking eighth in the Sun Belt and first among all freshmen ... Tallied 37 service aces (0.31 SA/S), fourth-best mark in the conference ... Finished second on the squad with 241 digs (2.04 digs per set) ... Added 42 kills and 25 blocks ... Collected a career-best 15 digs to go with 37 assists in a win over Mississippi State (8/30) ... Posted a career-high 61-assists in a win over Appalachian State (11/16) ... Paced the team with 10 double-doubles ... Recorded 30-plus assists in 17 matches, including 10-straight to end the High School: Four-year letterwinner for the Dover Area High School Eagles ... 2013 all-district selection and nominee for all-county and all-state . Made the Cumberland Valley Conference All-Tournament Team ... Nominated for the Under Armour All-American team and the Pennsylvania Gatorade Player of the Year ... Hoffman ended the year with 37 aces and 314 kills, 270 assists, 252 digs and 78 total blocks as a senior ... In her career, she tallied 1,070 kills, 1,857 assists, 883 digs, 227 service aces and 238 total blocks ... Named the York County Athlete of the Week in 2012 after recording a quadruple-double against York Suburban High School (19 K, 14 A, 13 D, 10





Bayleigh is a utility player, a little undersized, but possesses good ballhandling skills. She's a calm individual with a strong skillset, and she will be able to provide us with some needed ball-handling skills and maturity to compliment the number of young players that we have coming in. **Russ Rose**

HOFFMAN'S CAREER STATS

SEASON	SP-MP	Κ	K/S	Е	TA	PCT	Α	A/S	SA	SA/S	DIG	D/S	BS	ВА	ТВ	B/S
2014	118-33	42	0.36	18	131	.183	989	8.38	37	0.31	241	1.33	2	23	25	0.21
2015	107-32	53	0.50	25	181	.155	908	8.49	36	0.34	215	2.00	3	38	41	0.38
TOTAL	225-65	95	0.42	43	312	.167	1,897	8.43	73	0.32	456	2.04	5	61	66	0.29

CAREER HIGHS

Kills: 8 vs. Lamar (9/12/15)

Attacks: 13 vs. Southern Utah (8/29/15) Assists: 61 vs. Appalachian State (11/16/14) Digs: 15, vs. Mississippi State (8/30)

ABBY BLOSSOM

5-10 • Freshman • Setter Saint Louis, Mo./St. Joseph's Academy



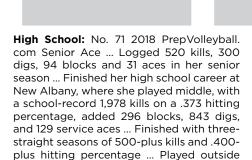
High School: No. 28 2018 PrepVolleyball. com Senior Ace ... 2018 Missouri Gatorade Player of the Year and one of three finalists for the National Gatorade Player of the Year ... 2017 Under Armour first-team All-American ... Winner of the 2018 Andi Collins Award for the nation's top setter ... MaxPreps second-team All-American ... Led St. Joseph's Academy to a 33-3 record and the Class 4 state championship in 2017 ... Recorded 794 assists, 184 digs, 69 kills and 36 blocks while posting a hitting percentage of .366 ... Four-year starter ... Selected twice for first-team All-Metro and all-state honors ... Three-time allconference and all-district ... was the St. Louis Post Dispatch All-Metro Player of the Year in 2017.

Gabby is an Andi Collins Award winner, and was recognized as one of the top prep setters in the country. Nothing that I saw in the spring semester would tell me that that was a bad selection. She's very competitive and she has great control of the ball. No one wants to be in the gym more than her and this is a trait I think is really important for setter and for players that hope to make an impact on a program. All of the teams she's been on have been successful and I think a lot of it is based on her ability to play the game and contribute to the team's success.

Russ Rose

LLYSON CATHEY

6-1 • Freshman • Outside Hitter New Albany, Ind./New Albany





Allyson is certainly more of a traditional outside hitter. She played for both a successful high school and club program and is an aggressive attacker both pins. She has the physical tools to compete in the Big Ten Conference. She's physical and works hard and I look forward to seeing how she blends with what we're doing.

Russ Rose

for her club, KIVA.

SERENA GRAY

6-2 • Freshman • Middle Blocker Temple City, Calif./Temple City

High School: No. 5 2018 PrepVolleyball.com Senior Ace ... Member of the 2016 U.S. Girls' Youth National Training Team ... Placed runner-up with club SG Elite for Girls' Junior National Championship in 15 Open, and finished in third place in 2017 for the 17 Open age group ... In her freshman season, was named the TCHS Varsity Defender of the Year, and was named Rio Hondo

League 2014 Second Team All-League

... Did not play her sophomore season ... TCHS MVP in her junior and senior season

and Rio Hondo League 2016 and 2017 first-



Serena is an exceptional talent at the net.

I believe she could be productive from all three of the positions along the net, with a strong arm and a strong block. She competes hard, and high, and will be able to help us in a number of ways.

Russ Rose

JENNA HAMPTON

5-7 • Freshman • Defensive Specialist

Tampa, Fla./Berkeley Prep

team All-League.



High School: No. 31 2018 PrepVolleyball. com Senior Ace ... 2017 Under Armour All-American second team ... Played outside for Berkeley Prep, registering 224 kills, 44 aces and 344 digs, and going 30-2 on the year on the way to the Class 5 State Championship ... Named the 2017 Hillsborough Player of the Year by the Tampa Bay Times ... Finished her career with 1068 digs (4.2 per set), 910 kills, 60 blocks, and 102 aces ... Libero for Orlando Tampa Volleyball Academy.

Jenna is as good of backrow player coming in as we've had in years. She has a great touch on the ball, plays very hard and covers a large area. I think her defense is her strength and her confidence is high. I would expect her to come in and really challenged for a lot of playing time.

Russ Rose

5-8 • Freshman • Defensive Specialist Rancho Cucamonga, Calif./Rancho Cucamonga

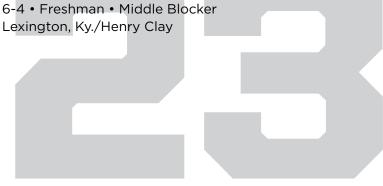
High School: Three-time Defensive Player of the Year ... Four-time Scholar Athlete ... Scooped up 461 digs and dished out 42 aces in her senior season ... Averaged 4.5 digs per set (431 digs) in 2016, while also adding 67 aces and making good on 87 percent of her 488 serve reception attempts as a junior ... Garnered honorable mention all-league and second-team allarea accolades ... In her sophomore season, she managed 2.9 digs per set and handled serve at a 90-percent efficiency.



Brooklynn is an individual who we've had at camp who's worked hard to solidify her game. She played libero for both her club and high school teams, and has a good touch on the ball and plays really hard and possesses a good serve. She'll come in and compete with some of the older players for playing time. Anytime you find people that are aggressive, physically mature, are going to work hard and want to be in your program, they can always find ways to make a program better.

Russ Rose

6-4 • Freshman • Middle Blocker



High School: No. 3 2018 PrepVolleyball.com Senior Ace ... Member of the 2016 U.S. Girls' Youth National Training Team and the USA Girls' U18 World Championship 2017 team ... Did not play in 2017 ... went 37-7 in her junior season, and finished runner-up with Henry Clay High School in the KHSA State Tournament, being just the second-ever public school to make it to title game ... Recorded 269 kills, .421 hitting percentage, and 124 blocks in her junior year ... Finished her high school career with 468 kills, a .397 hitting percentage and 248 blocks.



Kaitlyn is a great natural blocker, who gets up fast and will certainly have a bright future at Penn State and beyond college. I've watched Kaitlyn play quite a bit and I especially like her demeanor. Her blocking is ahead of her hitting right now, but I like the fact that she is always smiling, yet works hard.

Russ Rose

6-1 • Freshman • Outside Hitter/Setter Casstown, Ohio/Miami East





Jonni is a player that comes to us with a great resume of success both in her high school and her club background as both a setter and an all-around player. She's a terrific teammate and competitor with a level head, strong volleyball IQ and a good awareness of the game. She seems to flow through the game really well and has a good sense for making plays and being in the right position at the right time.

Russ Rose

MANDA PHEGLEY

6-4 • Freshman • Middle Blocker Tampa, Fla./Berkeley Prep



High School: No. 56 2018 PrepVolleyball. com Senior Ace ... 2017 Under Armour All-American second team ... attended Berkeley Prep for her junior and senior years ... Averaged 3.3 kills per set on a .474 hitting percentage in her senior season, adding 1.2 blocks per set ... Totaled 457 kills on a .456 hitting percentage, adding 183 total blocks, with a 50-10 record, and the 2017 Florida 5A State Title in her two seasons at Berkeley Prep ... Attended P.K. Yonge Development Research School for her freshman and sophomore years ... Went 60-3 in her two years, winning the 3A Florida State Championship in 2014, and the 4A title in 2015.

Amanda is a strong net player with a good arm and a great work ethic. She has attended camp for a number of years and I like how she's continued to improve, and how she works hard. Every communication that I always have with her, I feel like she's a mature person beyond her years. I think she'll be able to adjust to what the expectations are here and what position she needs to be in to contribute.

Russ Rose

2018 OPPONENTS



SERIES HISTORY, BIG TEN, NONCONFERENCE

SERIES VS. NONCONFERENCE **OPPONENTS**



Penn State Leads Eastern Kentucky



Penn State Leads **UMBC** 2-0



Penn State Leads Navy 6-1



Penn State Leads Temple 15-4



Penn State Leads Texas A&M 4-0



Penn State Leads Stanford 12-9



Oregon Leads Penn State 2-1



Penn State Leads Howard 4-0



Penn State Leads Buffalo 4-0



Penn State Leads American 7-0

NITTANY LIONS BY MONTH

- •Penn State is 54-6 (.900) during the month of August under the direction of head coach Russ Rose, after notching a trio of wins against UT Martin, Delaware, West Virginia in the first week of the 2017 season. The Nittany Lions have not dropped a season-opening match since losing to Oregon in 2011 before rebounding with a hard fought 3-2 win against No. 2 USC the next evening. Penn State's first two seasonopening losses came during the inaugural NACWAA in 1995 against Nebraska and in the 1999 NACWAA when Florida outlasted Penn State, 3-2, in the opening round.
- •With head coach Russ Rose at the helm of the program, Penn State is 391-56 (.875) during the month of September, dating back to 1979. The Lions are 233-22 (.914) during the month of September dating back to the 1995 season and 72-12 (.859) since 2010.
- •PSU is 403-48 (.894) during the month of October during Rose's tenure. Penn State has posted a 140-21 (.870) mark in October since the 2000 season, and a record of 96-11 (.897) dating back to 2006, without losing a match during the month from 2006 to the end of the 2009 season.
- •Penn State is 307-51 (.858) during the month of November since 1979, including a 135-17 (.888) mark since the end of 2000. The Nittany Lions posted a four-year streak from 1996-99 where they did not lose a match in the month. Since 2010, the Nittany Lions have dropped just nine matches over eight seasons, and have gone undefeated in four of those seasons. They have accumulated a 58-9 (.866) record over that time.

QUICK SETS

- •From Oct. 16, 1996 to Nov. 9, 2001, Penn State won 139 consecutive matches when taking a 2-0 lead. Since joining the Big Ten Conference in 1991, Penn State has played in 876 total matches, winning 777. Since 2008, Penn State has earned 210 of its 264 victories in three sets (80%), including 37-of-38 (98%) in 2008 and 32-of-38 (84%) in 2009. In 2015, Penn State won 22 of its 34 total matches by way of a 3-0 sweep.
- •Since the 2001 season, the Nittany Lions have only lost 73 matches. And of those 22 teams that defeated Penn State - BYU, Colorado Florida, Illinois, Indiana, Michigan, Michigan State, Minnesota, Nebraska, North Carolina, Northwestern, Ohio State, Oregon, Oregon State, Purdue, Stanford, Temple, Tennessee, Texas, UCLA, Washington and Wisconsin - only nine of these teams (Nebraska, Stanford, Ohio State, Illinois, Wisconsin, UCLA, Minnesota, Michigan and Michigan State) have been able to beat Penn State three times. Since 2001, Penn State has compiled a 274-62 mark against all 20 teams to have beaten PSU within the stretch.

٧	rs. Michigan	28-4	vs. Michigan St.	27-3
٧	s. Northwestern	28-3	vs. UCLA	3-3
٧	s. Wisconsin	27-6	vs. Minnesota	21-6
٧	rs. Florida	3-2	vs. Temple	0-1
٧	rs. Nebraska	5-13	vs. Tennessee	0-1
٧	s. Illinois	24-6	vs. Indiana	31-1
٧	rs. BYU	3-1	vs. Texas	6-2
٧	rs. Purdue	31-1	vs. Oregon	0-2
٧	rs. Stanford	9-7	vs. Oregon St.	0-1
٧	rs. Washington	1-1	vs. Ohio St.	27-6
٧	s. North Carolina	2-1	vs. Colorado	3-1

 Eight Big Ten volleyball teams qualified for the 2017 NCAA Volleyball Tournament. Big Ten Co-Champion Penn State entered the tournament as the No. 1 overall seed, while Big Ten Co-Champion No. 5 Nebraska and No. 7 Minnesota also earned top-16 seeds. Illinois, Michigan, Michigan State, Purdue and Wisconsin also received at-large bids to the tournament. The eight bids mark the 25th time in as many years that at least six Big Ten volleyball teams have been selected for the NCAA Tournament.

EASTERN KENTUCKY COLONELS

Penn State Classic • University Park, Pa. Fri., Aug. 24, 2018 • 7:30 p.m. • Rec Hall



Head Coach

GENERAL INFORMATION

Location:Richmond, Ky.

Enrollment:16,959 Colors:Maroon and White

Conference: Ohio Valley

Arena:McBrayer Arena

Capacity:6,500

President: Dr. Michael T. Benson

Athletics Director: ... Stephen Lochmueller

Head Coach:Lori Duncan

Alma Mater: Eastern Kentucky ('84)

Record/Yrs.:....283-427/24

Record at EKU/Yrs.:254-327/19

Assistant Coach:.....Johnna Fouch Office Phone:(859) 622-2141

COACHING STAFF

2018 ROSTER & SCHEDULE

DS | 5-4 | Sr.

1 Chloe Rojas Sr.

MEDIA RELATIONS
Volleyball SID:Morgan Romans
Office Phone:(859) 622-6170

Off Cell Phone: (812) 756-1399 E-mail: ... morgan.romans@eku.edu Press Row Phone:N/A Website: EKUSports.com Twitter:@EKUVolleyball Facebook:/EKUVolleyball

TEAM INFORMATION

2017 Record:	13-19
Conference Record:	10-6
Postseason:	N/A
Final Ranking:	NR
Starters R/L:	.3+libero/4
Letterwinners R/L:	.8+libero/6
Newcomers:	7
Last NCAA Appearance:	2004

PENN STATE VS. EASTERN KENTUCK	١
Series record:PSU leads 7-1	
At PSU3-0	
At EKU1-0	
Neutral3-1	
Last meeting9/11/15	
Penn State 3, E. Kentucky 0	
(25-14, 25-13, 25-14)	

	Office Rojus	00	J 1	٥١.
2	Cassie Knutson	S/RS	5-10	Sr.
3	Clairissa Hankinson	MH	6-1	Jr.
3	Sydney Schoen	DS	5-7	Fr.
6	Kennedy Wilson	DS	5-6	Jr.
7	K. Caserma-Kloeble	ОН	5-11	Jr.
8	Mikayla Logan	MB	5-8	Fr.
10	Lindsey Wilkins	ОН	6-0	So.
11	Rachel Woody	S	5-10	Jr.
12	Natalie Burchesky	MB	6-4	R-Jr.
13	Annie Cvelbar	S	5-8	Fr.
17	Kierstin Schade	MH	6-1	Fr.
18	Maria Ferragonio	S	5-9	Jr.
22	Kaylin Johnson	MB	5-9	Jr.
8/2	.4 at Penr	n State	<u> </u>	

8/25	vs. Navy
	vs. UMBC
8/31	at New Mexico
	vs. New Mexico State
9/1	vs. Florida Gulf Coast
9/7	vs. Cal State Fullerton
	vs. Fordham
9/8	at UNLV
9/14	at Cincinnati
	at Xavier
9/15	vs. Indiana
9/21	Tennessee Tech
9/22	Jacksonville State
9/26	at Morehead State
9/29	at Murray State
10/5	at Tennesse State
10/6	at Belmont
10/11	UT-Martin
10/12	Southeast Missouri State
10/19	at Eastern Illinois
10/20	at SIU Edwardsville
10/26	at Jacksonville State

at Tennessee Tech

Morehead State

Tennessee State

Austin Peay

Belmont

10/27

10/31

11/3

11/9

11/10

UMBC RETRIEVERS

Penn State Classic • University Park, Pa. Sat., Aug. 25, 2018 • 10 a.m. • Rec Hall









Cristina Robertson Head Coach

Paola Rojas MB/RS | 6-1 | R-Sr.

So.

GENERAL INFORMATION

Location:Baltimor	e, Md.
Enrollment:	13,662
Colors:Black and	d Gold
Conference: Americ	a East
Arena:UMBC Event (Center
Capacity:	5,000
President:Freeman A. Hrabov	wski III
Athletics Director:Til	m Hall

COACHING STAFF

Head Coach: C	ristina Robertson
Alma Mater:L	IU Brooklyn ('05)
Record/Yrs.:	0-0/1
Record at UMBC/Y	rs.: Same
Assistant Coach:	Tim Favreau
Assistant Coach:	Christian Kiselica
Office Phone:	(410) 455-3241

MEDIA RELATIONS

Volleyball SID:	Zach Seidel
Office Phone: .	(410) 455-5854
Cell Phone:	N/A
E-mail:	zseidel1@umbc.edu
Website:	UMBCRetrievers.com
Twitter:	@UMBCVolleyball
Facebook:	/UMBCVolleyball

TEAM INFORMATION

2017 Record:	14-12
Conference Record:	6-6
Postseason:	N/A
Final Ranking:	NR
Starters R/L:	5/2
Letterwinners R/L:	12/2
Newcomers:	3
Last NCAA Appearance:	1998

PENN STATE VS. UMBC

Series record:	PSU leads 2-0
At PSU	1-0
At UMBC	0-0
Neutral	1-0
Last meeting	9/17/04
Pen	n State 3, UMBC 0
(3	30-14, 30-12, 30-12)

2018 ROSTER & SCHEDULE

1	Colleen Boarman	DS	5-2	So
2	Brooke Hayden	OPP	5-10	Jr.
3	Jamie Wood	OH/RS	6-2	Fr.
4	Paola Rojas	MB	6-1	R-Si
5	Taylor Dunn	S	5-8	R-Sc
7	Gabby Curran	ОН	6-0	Fr.
8	Kristin Watson	DS	5-5	Sr.
9	Franchesca Reed	MB	6-0	Jr.
10	Paige Krenik	ОН	5-11	Fr.
11	Elayna Williams	ОН	5-11	So
15	Carmen Freeman	ОН	5-10	So
16	Becca Elrod	MB	6-3	So
17	Krytsia Negrón	S	5-9	Sr.
20	Taylor Alexander	DS	5-4	Sr.
21	Nikiya Mitchell	MB	5-10	So

8/24	vs. Navy
8/25	at Penn State
	vs. Eastern Kentucky
8/31	at Belmont
	vs. E. Tennessee State
9/1	vs. Tulsa
9/7	Robert Morris
	James Madison
9/8	Loyola (Md.)
9/14	at Towson
9/15	vs. UMES
	vs. La Salle
9/18	at Howard
9/21	Binghamton
9/25	Coppin State
9/30	at Albany
10/5	New Hampshire
10/7	UMass Lowell
10/12	at Hartford
10/14	at Stony Brook
10/19	at Binghamton
10/26	Albany
11/2	at UMass Lowell
11/4	at New Hampshire

Stony Brook

Hartford

11/9

11/11

NAVY MIDS

Penn State Classic • University Park, Pa. Sat., Aug. 25, 2018 • 7 p.m. • Rec Hall





Head Coach





S-5-8-Jr.

TEMPLE OWLS

Penn State Invitational • University Park, Pa. Fri., Aug. 31, 2018 • 7:30 p.m. • Rec Hall







Bakeer Ganesharatnam Head Coach

Irem Asci OH | 5-11 | Gr.

GENERAL INFORMATION

Location:	Annapolis, Md.
Enrollment:	4,400
Colors:	. Navy Blue and Gold
Conference:	Patriot League
Arena:	Brown Fieldhouse
Capacity:	750
Superintendent	Vice Adm. Ted Carter, USN
Athletics Direct	or: Chet Gladchuk

COACHING STAFF

Head Coach:	Paco Labrador
Alma Mater:	Hiram ('95)
Record/Yrs.:	455-71/15
Record at Navy/Yr	s.: 0-0/1
Assistant Coach:	Maddie Fischer
Assistant Coach:	Kristina Fultz
Office Phone:	(410) 8293-8742

MEDIA RELATIONS

Volleyball SID:	Justin Kischefsky
Office Phone:	(410) 293-8772
Cell Phone	N/A
E-mail:	kischefs@usna.edu
Website:	NavySports.com
Twitter:	@NavyVolleyball
Facebook:	/NavyVolleyball

TEAM INFORMATION

2017 Record:	23-8
Conference Record:	12-4
Postseason:	N/A
Final Ranking:	NR
Starters R/L:	.4+libero/2
Letterwinners R/L:	7/5
Newcomers:	0
Last NCAA Appearance:	N/A

PENN STATE V	VS. NAVY
Series record:	PSU leads 6-1
At PSU	1-0
At Navy	0-0
Neutral	5-1
Last meeting	9/9/00
	Penn State 3, Navy 0
	(15-1, 15-6, 15-5)

2018 ROSTER & SCHEDULE

1	Maddi Sgattoni	ОН	5-10	So.
2	Darby Minton	DS/L	5-9	Sr.
3	Patricia Mattingly	S	5-8	Sr.
5	Sydney Shearn	DS/L	5-6	Sr.
6	Paige Miles	S	5-11	Jr.
9	Emily Solis	DS/L	5-10	Jr.
10	Allie Taylor	OPP	6-3	So.
12	Sarena Seelbach	MH	6-	Jr.
14	Katie Patrick	MH	6-2	Sr.
15	Amanda Montag	ОН	5-10	So.
16	Melissa Carter	MH	6-1	Jr.
17	Kelsey Kingsland	ОН	6-	Sr.
19	Olivia Rozmus	ОН	6-1	Jr.
22	Natalie LaPlaca	DS/L	5-3	Jr.

8/24	vs. UMBC
8/25	vs. Eastern Kentucky
	at Penn State
8/31	Alabama
9/1	Dartmouth
	Villanova
9/4	George Mason
9/7	vs. Tulane
	vs. Howard
9/8	at Rutgers
9/14	vs. UMES
	at Denver
9/15	at Air Force
9/21	at Bucknell
9/22	at Lehigh
9/28	Loyola (Md.)
9/30	at American
10/5	Colgate
10 /0	A \ \ \ / = -+ D = ! +

10/6 Army West Point 10/9 Lafayette 10/13 Holy Cross 10/19 Lehigh 10/20 Bucknell 10/26 American 10/28 at Loyola (Md.) 11/2 at Army West Point

11/3

11/8

11/9

at Colgate at Lafayette at Holy Cross

GENERAL INFORMATION

Location:	Philadelphia, Pa.
Enrollment:	40,240
Colors:	Cherry and White
Conference:	American Athletic
Arena:	McGonigle Hall
Capacity:	3,900
President:	.Richard M. Englert
Athletics Director:	Dr. Patrick Kraft

COACHING STAFF

Head Coach:Bake	er Ganesharatnam
Alma Mater: Que	ens College ('05)
Record/Yrs.:	135-77/7
Record at TU/Yrs.:	Same
Asst. Head Coach:	.Akiko Hatakeyama
Assistant Coach:	Ren Cefra
Office Phone:	(215) 204-0476

MEDIA RELATIONS

Volleyball SID:	.Lauren Ferrett
Office Phone:	(215) 204-1608
Cell Phone:	(570) 313-2338
E-mail:lauren.ferre	ett@temple.edu
SID Fax:	(215) 204-7499
Website:	OwlSports.com
Twitter:	@Temple_VB
Facebook:/Te	mpleVolleyball

TEAM INFORMATION

2017 Record:20-10	
Conference Record:15-5	
Postseason:N/A	
Final Ranking:NR	
Starters R/L:2+libero/4	
Letterwinners R/L:9/4	
Newcomers:5	
Last NCAA Appearance: 2002	

PENN STATE VS. TEMPLE

Series record:	PSU leads 15-4	11/3
At PSU	6-1	11/9
At Temple	5-0	11/11
Neutral	4-3	11/16
Last meeting	9/19/09	11/18
F	enn State 3, Temple 0	11/21
	(25-16, 25-13, 25-12)	

2018 ROSTER & SCHEDULE

1	Irem Asci	ОН	5-11	Gr
2	Peyton Boyd	RS	6-3	Fr.
3	Mia Heirakuji	DS/L	5-5	Sr.
4	Iva Deak	MB	6-1	Sr
5	Gem Grimshaw	ОН	6-1	Fr
6	Averi Salvador	DS/L	5-5	Sc
7	Xeryah Salanoa	MB/RS	6-0	Fr
8	Carla Guennewig	MB	6-2	Sr
10	Hannah Vandegrift	S	6-0	Sr
11	Tyler Lindgren	S	5-11	Fr.
12	Katerina Papazoglou	ОН	6-1	Sc
14	Dana Westfield	ОН	6-1	Sc
15	Baleigh Jean-Philippe	MH	6-1	Sc
16	Miray Bolukbasi	ОН	6-1	Fr

16	Miray Bol	ukbasi	ОН	6-1
8/2	24	Rhode	e Island	d
8/2	25	Loyola	a Mary	moun
		Hofsti	ra .	
8/3	31	at Per	n Stat	e
9/1	l	vs. Te	xas A8	M
		vs. Inc	diana	
9/	7	vs. Hig	gh Poir	nt
9/8	3	vs. Ut	ah	
9/9	9	Villand	ova	
9/1	14	Maryla	and	
9/1	15	New H	Hamps	hire
		Prince	eton	
9/2	21	at Ho	uston	
9/2	23	at SM	U	
9/2	28	UCon	n	
10/	′ 5	Cincin	nati	
10/	7	East C	Carolin	a
10/	/ 12	at UC	F	
10/	′ 14	at Sou	ıth Flo	rida
10/	′ 19	Memp	his	
10/	′ 21	Tulane	Э	
10/	′26	at Tul	sa	
10/	′28	at Wid	chita S	tate
11/	1	South	Florid	la
11/	3	UCF		
11/	9	at Tul	ane	
11/	11	at Me	mphis	
11/	16	Wichi	ta Stat	:e
11/	18	Tulsa		

at UConn

TEXAS A&M AGGIES

Penn State Invitational • University Park, Pa. Sat., Sept. 1, 2018 • 7:30 p.m. • Rec Hall





Laura "Bird" Kuhn Head Coach



Hollann Hans OH | 6-1 | Jr.

STANFORD CARDINAL

Big Ten/Pac-12 Challenge • Stanford, Calif. Fri., Sept. 7, 2018 • 11 p.m. • Maples Pavilion









Kathryn Plummer OH | 6-6 | So.

GENERAL INFORMATION

Location:C	College Station, Texas
Enrollment:	66,190
Colors:	.Maroon and White
Conference:	SEC
Arena:	Reed Arena
Capacity:	12,989
President:	Michael K. Young
Athletics Director:	Scott Woodward

COACHING STAFF

Head Coach:Laura "Bird" Kuhn
Alma Mater: Georgia Tech ('04)
Record/Yrs.:0-0/1
Record at TAMU/Yrs.:Same
Assoc. Head Coach Kolby O'Donnell
Assistant Coach: Wendel Camargo
Office Phone:(731) 881-7332

MEDIA RELATIONS

Volleyball SID: Debbie Darrah	i
Office Phone:(979) 862-5449	,
Cell Phone:(979) 777-2600	,
E-mail:ddarrah@athletics.tamu.edu	
Website:12thman.com	ı
Twitter:@AggieVolleyball	
Facebook:/AggieVolleyball	

TEAM INFORMATION

2017 Record:	10-15
Conference Record:	7-11
Postseason:	N/A
Final Ranking:	NR
Starters R/L:	.4/2+libero
Starters R/L: Letterwinners R/L:	•
•	8/6

PENN STATE VS. TEXAS A&M			
Series record:PSU leads 4-0	10/26 10/28		
At PSU0-0	10/31		
At Texas A&M1-0	11/4		
Neutral3-0	11/9		
Last meeting9/2/17	11/11		
Penn State 3, Texas A&M 2	11/18		
(24-26, 25-19, 25-23, 24-26, 15-12)	11/21		

2018 ROSTER & SCHEDULE

1	Samantha Sanders	ОН	6-2	So.
2	Sydney Little	ОН	6-0	Fr.
3	Brookah Palmer	ОН	6-2	Jr.
4	Sydnye Fields	MB/OPP	6-3	Jr.
5	Taylor Voss	L/DS	5-5	Fr.
6	London Austin-Roark	MB	6-4	Fr.
7	Kaitlyn Rogers	S	6-2	Fr.
8	Maddie Douglas	OH/OPP	6-0	Jr.
9	Hollann Hans	ОН	6-1	Jr.
10	Makena Patterson	MB	6-3	So.
11	Amy Houser	L/DS	5-8	Sr.
12	Mallory Talbert	MB	6-3	Fr.
13	Allison Fields	L/DS	5-7	Fr.
15	Berkley Adams	L/DS	5-8	Fr.
18	Camille Conner	S	6-1	So.
21	Haley Slocum	S	5-8	Jr.
22	Morgan Davis	MB	6-4	So.

8/24 vs. Ohio 8/25 vs. Albany

0/23	vs. Albarry	
	at Ohio State	
8/31	vs. Indiana	
9/1	vs. Temple	
9/1	at Penn State	
9/6	Pepperdine	
9/7	Nicholls State	
	Missouri State	
9/14	at Oklahoma	
9/15	Northwestern State	

9/19 Arkansas 9/23 Georgia 9/30 at LSU 10/5 Florida 10/7 at South Carolina 10/12 Auburn

at Georgia

at Oklahoma

10/19	Tennessee
10/21	Kentucky
10/26	Alabama
10/28	at Missouri
10/31	at Auburn
11/4	at Tennessee

10/14

11/23

Ole Miss	
at Mississippi State	
at Alabama	
LSU	

South Carolina

Ole Miss

GENERAL INFORMATION

Location:Stanford, Calif.
Enrollment:15,870
Colors: Cardinal and White
Conference:Pac-12
Arena:Maples Pavilion
Capacity:7,223
President: Marc Tessier-Lavigne
Athletics Director: Bernard Muir

COACHING STAFF

Head Coach:Kevin Hambly
Alma Mater:Illinois ('06)
Record/Yrs.:208-90/9
Record at Stanford/Yrs30-4/2
Assoc. Head Coach: Denise Corlett
Assistant Coach: Erin Lindsey
Office Phone:(650) 724-7654

MEDIA RELATIONS

Volleyball SID:Reg	ina Verlengiere
Office Phone:(6	650) 723-0996
Cell Phone:	N/A
E-mail:rverleng	@stanford.edu
Website:G	oStanford.com
Twitter:@	StanfordWVB
Facebook:	/StanfordWVB

TEAM INFORMATION

2017 Record:30-4	
Conference Record:19-1	
Postseason:NCAA Final Four	
Final Ranking:4	
Starters R/L:5+libero/1	
Letterwinners R/L:14/1	
Newcomers:2	
Last NCAA Appearance:2017	
DENNI STATE VS STANEODD	

PENN STATE VS. STANFORD

Series record:PSU leads 12	2-9	11/8
At PSU	2-1	11/9
At Stanford2	2-3	11/16
Neutral	3-5	11/18
Last meeting9/9,	/17	11/23
Penn State 3, Stanfo	ord 2	11/24

(24-26, 25-22, 23-25, 25-17, 15-11)

2018 ROSTER & SCHEDULE

f.	1	Jenna Gray	S	6-1	Jr.
0	2	Kathryn Plummer	ОН	6-6	Jr.
е	4	Meghan McClure	ОН	6-0	So.
2	5	Blake Sharp	ОН	5-11	So.
n	6	Tami Alade	MH	6-2	Sr.
3	8	Michaela Keefe	ОН	6-2	R-So.
е	9	Morgan Hentz	L	5-9	Jr.
ir	10	Payton Chang	S/DS	5-10	Sr.
	11	Kate Formico	DS	5-9	So.
	12	Audriana Fitzmorris	MH	6-6	Jr.
У	19	Alexis Froistad	MH	6-2	Sr.
5)	20	Caitlin Keefe	DS	5-11	Jr.
9	21	Sidney Wilson	ОН	6-0	So.
2	25	Courtney Bowen	MH	6-4	R-Jr.

8/26	at American
8/27	at Howard
8/31	at BYU
9/1	vs. Wichita State
	vs. West Virginia
9/7	Penn State
9/9	Minnesota
9/11	Texas
9/14	at Texas
9/19	at California
9/23	Arizona
9/26	UCLA
9/28	USC
10/5	at Utah
10/7	at Colorado
10/12	Washington State
10/13	Washington
10/19	at Oregon State
10/21	at Oregon
10/26	at USC
10/28	at UCLA
11/2	Colorado
11/4	Utah
11/8	Oregon
11/9	Oregon State

at Washington State

at Washington

California

at Arizona State

OREGON DUCKS

Big Ten/Pac-12 Challenge • Stanford, Calif. Sat., Sept. 8, 2018 • 5 p.m. • Maples Pavilion







8/24

11/24



Ronika Stone MB | 6-2 | Jr.

HOWARD BISON

American Volleyball Classic

Fri., Sept. 14, 2018 • 7 p.m. • Washington, D.C. • Burr Gymnasium





Head Coach



Shaun Kupferberg Tamia Dockery S | 5-8 | Jr.

GENERAL INF	ORMATION
Location:	Eugene
Entered the second	2

Location:	Eugene, Ore.
Enrollment: .	24,500
Colors:	Green and Yellow
Conference:	Pac-12
Arena:	Matthew Knight Arena
Capacity:	12,541
President:	Michael H. Schill
Athletics Dire	ector:Rob Mullens

COACHING STAFF

Head Coach:	Matt Ulmer
Alma Mater:	Carthage ('07)
Record/Yrs.:	18-12/2
Record at Oregon/Yr	s.:Same
Assistant Coach:	Ron Beick
Assistant Coach	Dave Butler
Office Phone:	(410) 293-8742

MEDIA RELATIONS

Office Phone:(541) 346-5532
Cell Phone:(360) 713-8770
E-mail:nkrueger@uoregon.edu
Website:GoDucks.com
Twitter:@OregonVB
Facebook:/OregonVolleyball

TEAM INFORMATION

2017 Record:18-12
Conference Record:10-10
Postseason:NCAA Second Round
Final Ranking:RV
Starters R/L:4/3+libero
Letterwinners R/L:9/4
Newcomers:6
Last NCAA Appearance:2017

PENN STATE VS. OREGON

Series record: Oregon leads 2-1		
At PSU0-1	11/4	
At Oregon0-0	11/8	
Neutral1-1	11/10	
Last meeting12/13/12	11/14	
Oregon 3, Penn State 2	11/16	
(17-25, 25-17, 11-25, 25-17, 12-15)	11/21	

2018 ROSTER & SCHEDULE

ZOIO KOSIEK & SCIIEDOLE					
1	Sumeet Gill	MB	6-2	Sr.	
3	Brooke Van Sickle	OH/L/DS	5-9	R-So.	
4	Willow Johnson	RS	6-2	Jr.	
5	Brooke Nuneviller	OH/L	5-11	Fr.	
6	Lauren Page	MB/OH	6-0	Sr.	
7	Ronika Stone	MB	6-2	Jr.	
8	Lindsey Vander Weide	ОН	6-3	Sr.	
9	Jolie Rasmussen	ОН	6-2	Jr.	
10	Kyra Hanawahine	DS	5-2	So.	
11	Camryn Tastad	L	5-3	Fr.	
16	August Raskie	S	6-0	Sr.	
17	Taylor Borup	ОН	6-4	Jr.	
21	Kylie Robinson	S	5-10	Fr.	
23	Chandlar Duff	MB	6-2	Fr.	
24	Karson Bacon	MB	6-4	Fr.	

vs. Texas

0, 2 :	VS. TCAGS
8/25	at Nebraska
8/28	Portland State
8/31	Utah Valley
	Long Beach State
9/1	Arkansas-Pine Bluf
9/7	vs. Minnesota
9/8	vs. Penn State
9/13	at Hawaii
9/14	at Hawaii
9/20	Oregon State
9/23	Washington State
9/28	Arizona
9/30	Arizona State
10/5	at UCLA
10/7	at USC
10/12	at Colorado
10/14	at Utah
10/19	California
10/21	Stanford
10/26	at Arizona State
10/28	at Arizona
11/2	USC
11/4	UCLA
11/8	at Stanford
11/10	at California
11/14	Utah
11/16	Colorado
11/21	at Washington

at Oregon State

GENERAL INFORMATION

Location:	Washington, D.C.
Enrollment:	10,300
Colors:B	lue, White and Red
Conference:	MEAC
Arena:	Burr Gymnasium
Capacity:	2,700
President: W	/ayne A.I. Frederick
Athletics Director	r:Kerry Davis

COACHING STAFF

Head Coach: Shaun Kupferberg
Alma Mater: Miami (Ohio) ('00)
Record/Yrs.:135-77/7
Record at Howard/Yrs.:135-77/7
Assistant Coach:Ciara Jones
Assistant Coach:Richard Hall
Assistant Coach. Julian Welsh-White
Office Phone:(202) 806-5048

MEDIA RELATIONS

Volleyball SID	:Brittany Bell Surratt
Office Phon	ie: (202) 806-7999
E-mail:	brittany.bell@howard.edu
Website:	HUBison.com
Twitter:	@HUBisonVB
Facebook:	/HowardVolleyball

TEAM INFORMATION 2017 Record:16-16

Conference Record:9-3	
Postseason: NCAA First Round	
Final Ranking:NR	
Starters R/L:6/3	
Letterwinners R/L:6/3	
Newcomers:4	
Last NCAA Appearance:2017	

PENN STATE VS. HOWARD

Series record:	PSU leads 4-0	10/12
At PSU	3-0	10/21
At Howard	0-0	10/26
Neutral	1-0	10/28
Last meeting	12/1/17	11/2
F	Penn State 3, Howard 1	11/4
(25-	10, 22-25, 25-15, 25-16)	11/9

2018 ROSTER & SCHEDULE MB 5-11 1 Kira Porter

-		–		
2	Abby Morrow	L	5-5	So.
3	Jurnee Tipton	ОН	5-9	So.
4	Tamia Dockery	S	5-8	Sr.
5	Jurnee Farrell	DS	5-10	Jr.
6	Nia Kearny	L	5-3	Fr.
7	Sydney Jackson	MB	6-0	So.
8	Kailyn Williams	ОН	5-8	Fr.
9	Christian Patton	S	5-8	So.
10	Busi Banda	ОН	5-9	Fr.
11	Janae Claxton	S	5-7	Fr.
12	Marcelle Butler	ОН	6-1	R-Fr.
15	Fola Wilson	L	5-3	So.
17	Indira Dandridge	MB	6-2	So.
20	Olubunmi Okunade	MB	5-10	Sr.
21	Lauren Hubbard	DS	5-9	So.
22	Courtney Dalton	ОН	5-11	Sr.

8/24	George Washington
8/25	at George Mason
8/26	Wichita State
8/27	Stanford
8/31	vs. Texas Southern
	at Lamar
9/1	vs. Southern
9/7	at Rutgers
	vs. Navy
9/8	vs. Tulane
9/14	Penn State
9/15	at American
	vs. Buffalo
9/18	UMBC
9/23	North Carolina A&T
9/25	at Loyola (Md.)

9/28

9/30

10/5

10/7

BUFFALO BULLS

American Volleyball Classic

Sat., Sept. 15, 2018 • 1:30 p.m. • Washington, D.C. • Bender Arena







Head Coach

Blair Brown Lipsitz Andrea Mitrovic OH | 6-2 | So.

AMERICAN EAGLES

American Volleyball Classic

Sat., Sept. 15, 2018 • 7 p.m. • Washington, D.C. • Bender Arena







Head Coach

Barry Goldberg Aleksandra Kazala OH | 6-0 | Jr.

GENERAL INFORMATION

Location:	Buffalo, N.Y.
Enrollment:	29,850
Colors:Roy	al Blue and White
Conference:	MAC
Arena:	Alumni Arena
Capacity:	6,783
President:	Satish K. Tripathi
Athletics Director:	Allen Greene

COACHING STAFF

Head Coach: E	Blair Brown Lipsitz
Alma Mater:	Penn State ('11)
Record/Yrs.:	26-60/3
Record at UB/Yrs.	:Same
Assistant Coach:	Scott Smith
Assistant Coach:	Adam McLamb
Office Phone:	(716) 645-3149

MEDIA RELATIONS

Volleyball SID	:Brian Wolff
Office Phone:	(716) 645-6993
Cell Phone:	(716) 359-2750
E-mail:	.bcwolff@buffalo.edu
Website:	UBBulls.com
Twitter:	@UBVolleyball
Facebook:	/UBVBall

TEAM INFORMATION

15-13
8-8
N/A
NR
.5+libero/1
10/4
3
1987

PENN STATE VS. BUFFALO

Series record:PSU leads 4-0
At PSU2-0
At Buffalo 0-0
Neutral2-0
Last meeting8/28/15
Penn State 3, Buffalo 0
(25-18, 25-12, 25-16)

2018 ROSTER & SCHEDULE

1	Lauren Slavoski	ОН	5-11	So.
2	Larra Bickelhaupt	L/DS	5-10	Sr.
6	Rachel Sanks	ОН	5-10	Jr.
7	Hannah Watson	L/DS	5-8	Jr.
8	Kristina Nieves	MB	6-3	Jr.
9	Scout McLerran	S	5-10	Jr.
10	Tia Gleason	S	5-8	So.
11	Raven Jordan	ОН	5-9	Sr.
12	Andrea Mitrovic	ОН	6-2	So.
13	Paige Beck	L/DS	5-5	Fr.
14	Paige Yoder	MB/RS	5-10	Fr.
18	Megan Wernette	MB/RS	6-3	Sr.
19	Polina Prokudina	ОН	6-4	Jr.

8/24	Niagara
	Seton Hall
8/25	North Dakota State
8/31	at Cornell
9/1	vs. St. John's
	vs. Siena
9/7	vs. Northwestern
9/8	at Arkansas
	vs. Butler
9/14	at American
9/15	vs. Penn State
	vs. Howard
9/21	Bowling Green
9/22	Miami (Ohio)
9/28	at Ohio
9/29	at Kent State
10/4	at Akron
10/6	Ball State
10/12	at Western Michigan
10/13	at Northern Illinois
10/19	Eastern Michigan
10/20	Central Michigan
10/26	at Miami (Ohio)
10/27	at Bowling Green
11/2	Kent State
11/3	vs. Ohio
11/8	Akron
11/10	at Toledo

GENERAL INFORMATION

•=::=:::::::::::::::::::::::::::::::::	•
Location:	Washington, D.C.
Enrollment:	13,164
Colors:	Red, White and Blue
Conference:	Patriot League
Arena:	Bender Arena
Capacity:	2.930
President:	Sylvia M. Burwell
Athletics Direc	tor:Dr. Billy Walker

COACHING STAFF

Head Coach:	Barry Goldberg
Alma Mater:	Pittsburgh ('84)
Record/Yrs.:	730-257/30th Year
Record at AU/Yrs	s.:Same
Assistant Coach:.	Sarah Katz
Assistant Coach:.	Chris Gonzalez
Office Phone:	(202) 885-3036

MEDIA RELATIONS

Volleyball SID:	Doug Dull
Office Phone:	(202) 885-3079
Cell Phone:	(240) 417-5764
E-mail:	ddull@american.edu
Website:	AUEagles.com
Twitter:	@AU_Volleyball
Facebook:	/AU.Volleyball

TEAM INFORMATION

2017 Record:26-8
Conference Record:15-1
Postseason: NCAA First Round
Final Ranking:NR
Starters R/L:7/0
Letterwinners R/L:13/0
Newcomers:1
Last NCAA Appearance:2017

PENN STATE VS. AMERICAN

Series record:	. PSU leads 7-0
At PSU	3-0
At American	0-0
Neutral	4-0
Last meeting	9/12/14
Penn St	ate 3. Americar

(24-26, 25-8, 25-14, 25-16)

2018 ROSTER & SCHEDULE

1	Aleksandra Kazala	ОН	6-0	Sr
4	Megan Crush	L	5-10	Sc
5	Shannon Webb	ОН	6-0	Jr.
6	Jasmine Ellison	OPP	6-0	Jr
7	Jeanne Westney	MB	6-3	Jr
9	Meaghan Donahue	ОН	5-8	Sr
10	Aleksandra Sochacka	ОН	6-0	Jr.
11	Kristen Largay	L	5-7	Jr.
12	Kennedy Etheridge	S	6-2	Sr
16	Loren McKenzie	MB	6-4	Sr
17	Helena Elbaek	ОН	6-1	Sc
18	Olivia Wassner	S	6-0	Sc
19	Vela McBride	MB	6-2	Jr
21	Cheyenne Orsi	MB	6-6	Sr
22	Miranda Weber	OPP	7-0	Fr

8/24	vs. George Mason
8/25	at George Washington
8/26	vs. Stanford
8/30	vs. California Baptist
8/31	vs. San Francisco
	at Fresno State
9/1	vs. St. Mary's (Calif.)
9/5	at Delaware State
9/7	at Kansas
	vs. Loyola Marymount
9/8	vs. Auburn
9/14	Buffalo
9/15	Howard
	Penn State
9/21	at Lafayette
9/22	at Bucknell
9/29	Loyola (Md.)
9/30	Navy
10/5	Holy Cross
10/6	Colgate
10/9	at Lehigh
10/12	Army West Point
10/17	at Morgan State
10/20	Lafayette
10/21	Bucknell
10/26	at Navy
10/27	at Loyola (Md.)
11/2	at Colgate
11/3	at Holy Cross
11/6	Lehigh
11/10	at Army West Point

MINNESOTA GOLDEN GOPHERS

Wed., Sept. 19, 2018 • 9 p.m. • Minneapolis, Minn. • Sports Pavilion Fri., Nov. 23, 2018 • 7 p.m. • University Park, Pa. • Rec Hall









S | 5-11 | Sr.

OHIO STATE BUCKEYES

Sat., Sept. 22, 2018 • TBA • Columbus, Ohio • St. John Arena Sat., Oct. 6, 2018 • 7 p.m. • University Park, Pa. • Rec Hall





Geoff Carlston Head Coach

8/24



Lauren Witte MB | 6-2 | So.

So.

GENERAL INFORMATION

Location:	Minneapolis, Minn.
Enrollment:	51,147
Colors:	Maroon and Gold
Conference:	Big Ten
Arena:	Sports Pavilion
Capacity:	5,700
President:	Eric W. Kaler
Athletics Director	:Mark Coyle

COACHING STAFF

Head Coach:Hu	igh McCutcheon
Alma Mater:	BYU ('93)
Record/Yrs.:	134-37/6
Record at UM/Yrs.:	Same
Assistant Coach:	Matt Houk
Assistant Coach	Laura Kasey
Office Phone:	. (612) 624-6533

MEDIA RELATIONS

Volleyball SID: Michelle Traversie
Office Phone:(612) 624-0522
Cell Phone(612) 396-8712
E-mail:traen001@umn.edu
SID Fax(612) 625-0359
Website:GopherSports.com
Twitter:@GopherVBall
Facebook:/GopherVolleyball

TEAM INFORMATION

2017 Record:28-6
Conference Record:15-5
Postseason: NCAA Sweet Sixteen
Final Ranking:10
Starters R/L:5/2
Letterwinners R/L:12/6
Newcomers:6
Last NCAA Appearance:2017
DENIN CTATE VC MININECOTA

PENN STATE VS. MINNESOTA		
Series record:PSU leads 47-10	11/3	
At PSU25-3	11/9	
At Minnesota20-7	11/10	
Neutral2-0	11/16	
Last meeting11/25/17	11/17	
Penn State 3, Minnesota 1	11/23	
(29-27, 25-20, 24-26, 25-20)		

2018 ROSTER & SCHEDULE Jasmyn Martin OH 6-3

1	Jasmyn Martin	ОН	6-3	So.
2	Lauren Barnes	DS/L	5-6	So.
3	Sara Nielsen	S	5-11	So.
4	Claire Sheehan	ОН	6-1	So.
7	CC McGraw	L/DS	5-9	Fr.
8	Alice Zeimann	ОН	6-0	So.
9	Sophie Beckley	DS/L	5-6	Sr.
10	Stephanie Samedy	ОН	6-2	So.
12	Taylor Morgan	MB	6-0	R-Jr.
13	S. Seliger-Swenson	S	5-11	Sr.
15	Lauren Litzau	DS/L	5-8	Jr.
16	Kayla Buford	MB	6-2	Sr.
17	Baylee McMenimen	S	5-9	Fr.
18	Paulina Swider	MB	6-1	Fr.
19	Alexis Hart	ОН	6-0	Jr.
20	Adanna Rollins	ОН	6-0	Fr.
21	Regan Pittman	MB	6-5	R-So.
23	Rebecca Rendahl	MB	6-1	Fr.

Florida State North Carolina

8/25

8/31

9/1 9/13

9/15

10/3

28-6

Georg	jia Southern
Arkar	sas

North Dakota State

Wisconsin-Green Bay
Kansas State
Penn State

at Northwestern

9/19	Penn State
9/22	Maryland
9/26	Wisconsin
9/29	at Indiana

10/6	at Nebraska
10/12	Illinois
10/13	Northwestern

10/19	Iowa
10/20	Nebraska
10/26	at Michigan State
10/27	at Michigan

10/31	at Wisconsin
11/3	Michigan Stat
11/9	Indiana
11/10	Purdue
11/16	at Maryland
11/17	at Ohio State

at Penn State

GENERAL INFORMATION

Location:	Columbus, Ohio
Enrollment:	66,046
Colors:	Scarlet and Gray
Conference:	Big Ten
Arena:	St. John Arena
Capacity:	13,276
President:	Michael V. Drake
Athletics Director	:Eugene Smith

COACHING STAFF

Head Coach:Geoff Carlston
Alma Mater:Minnesota ('93)
Record/Yrs.:401-197/18
Record at OSU/Yrs.:208-133/10
Assoc. Head Coach: Susan Halverson-Maloney
Assistant Coach: Ben Spurlock
Office Phone:(215) 204-0476

MEDIA RELATIONS

Volleyball SID:	Candace Johnson
Office Phone:	(614) 247-0011
Cell Phone:	(301) 814-0432
E-mail:jol	hnson.7607@osu.edu
SID Fax:	(215) 204-7499
Website:Ohi	ioStateBuckeyes.com
Twitter:	@ohiostatewvball
Facebook:/	OhioStateWomensVolleyball

TEAM INFORMATION

2017 Record:15-16	
Conference Record:8-12	
Postseason:N/A	
Final Ranking:NR	
Starters R/L:4/3	
Letterwinners R/L:6/5	
Newcomers:6	
Last NCAA Appearance:2016	
PENN STATE VS. OHIO STATE	
Series record:PSU leads 47-15	
Δt PSU 24-5	

4t USU	21-9
Neutral	3-1
_ast meeting	10/6/17
Penn State	3, Ohio State 2

At PSU24-5	11/7
At OSU21-9	11/10
Neutral3-1	11/16
ast meeting10/6/17	11/17
Penn State 3, Ohio State 2	11/23
(25-13, 23-25, 28-30, 25-9, 15-7)	11/24

2018 ROSTER & SCHEDULE

1 Becca Mauer

-6	2	Camryn Moeller	DS	5-8	Fr.
ay	3	Mia Grunze	ОН	6-3	Fr.
en	4	Madison Smeathers	MB	6-3	Jr.
na	5	Olivia Dailey	S	5-10	Sr.
76	7	Hannah Gruensfelder	DS	5-6	So
кe	9	Audra Appold	ОН	6-1	Sr.
th	11	Jordan Fry	MB	6-4	R-Sc
	12	Lauren Witte	MB	6-2	So
	13	Vanja Bukilić	ОН	6-6	Fr.
n	14	Camry Halm	DS	5-2	Jr.
3)	16	Adria Powell	ОН	6-2	Fr.
18	17	Bia Franklin	ОН	5-11	Jr.

Albany

-/	
8/25	Ohio
	Texas A&M
8/31	vs. Southern Miss
	at Ole Miss
9/1	vs. Samford
9/7	vs. Princeton
9/8	vs. Missouri
	Towson
9/14	vs. Evansville
9/15	vs. Tennessee
	at Dayton
9/19	at Wisconsin
9/22	Penn State
9/26	Indiana
9/29	at Maryland
10/5	at Rutgers
10/6	at Penn State
10/12	Michigan
10/14	Michigan State
10/19	at Indiana
10/20	at Purdue
10/24	Nebraska
10/28	at Northwestern
11/2	Illinois
11/4	Northwestern
11/7	at Michigan State

maiana
at Maryland
at Rutgers
at Penn State
Michigan
Michigan State
at Indiana
at Purdue
Nebraska
at Northwestern
Illinois
Northwestern
at Michigan State
Maryland
Wisconsin
Minnesota
at Nebraska
at Iowa

MICHIGAN STATE SPARTANS

Fri., Sept. 28, 2018 • 7 p.m. • East Lansing, Mich. • Jenison Field House





Cathy George Head Coach



Jamye Cox DS/L | 5-6 | So.

MICHIGAN WOLVERINES

Sun., Sept. 30, 2018 • 1 p.m. • Ann Arbor, Mich. • Cliff Keen Arena Wed., Nov. 14, 2018 • 7:30 p.m. • University Park, Pa. • Rec Hall





Mark Rosen Head Coach



Carly Skjodt OH | 6-1 | Sr.

GENERAL INFORMATION

Location:	.East Lansing, Mich.
Enrollment:	50,543
Colors:	Green and White
Conference:	Big Ten
Arena:Je	nison Field House
Capacity:	5,017
Interim President:.	John Engler
Athletics Director:	Bill Beekman

COACHING STAFF

Head Coach:	Cathy George
Alma Mater:	Illinois ('85)
Record/Yrs.:	621-398/32
Record at MSU/Yrs.:	256-172/13
Assistant Coach	Jesse Ortiz
Assistant Coach:	.Kristen Kelsay
Office Phone:	(517) 353-1756

MEDIA RELATIONS

Volleyball SID:	Jamie Baldwin
Office Phone:	(517) 355-2271
Cell Phone:	(517) 243-3187
E-mail:	jweir@ath.msu.edu
Website:	MSUSpartans.com
Twitter:	@MichStVB
Facebook:	/MichiganStateVB

TEAM INFORMATION

2017 Record:24-9
Conference Record:14-6
Postseason:NCAA Elite Eight
Final Ranking:8
Starters R/L:0+libero/6
Letterwinners R/L:8/6
Newcomers:6
Last NCAA Appearance:2017

PENN STATE VS. MICHIGAN STATE	
Series record:PSU leads 45-7	10/27
At PSU24-3	10/31
At MSU20-4	11/3 11/7
Neutral1-0	11/10
Last meeting12/9/17	11/14
Penn State 3, Michigan State 0	11/17
(25-23, 25-17, 28-26)	11/21
(20 20, 20 17, 20 20)	11/21

2018 ROSTER & SCHEDULE

Talia Edmonds	DS/L	5-4	Fr.
Meredith Norris	ОН	6-3	So.
Jamye Cox	DS/L	5-6	So.
Maggie Midgette	S	5-10	Jr.
Julia Hatcher	MB	6-3	So.
Maddie Haggerty	ОН	6-2	R-Sr.
Lauryn Gibbs	DS	5-4	Fr.
Alyssa Chronowski	ОН	6-2	So.
Elena Shklyar	S	6-1	Fr.
Lauren Swartz	ОН	6-5	R-So.
Bella Legarza	MB	6-2	So.
Naya Gros	MB	6-3	Fr.
Maura Johnson	ОН	6-4	Fr.
Rebecka Poljan	MB	6-2	Fr.
Samantha McLean	DS/L	5-8	Jr.
	Meredith Norris Jamye Cox Maggie Midgette Julia Hatcher Maddie Haggerty Lauryn Gibbs Alyssa Chronowski Elena Shklyar Lauren Swartz Bella Legarza Naya Gros Maura Johnson Rebecka Poljan	Meredith Norris DS/L Jamye Cox DS/L Maggie Midgette S Julia Hatcher MB Maddie Haggerty OH Lauryn Gibbs DS Alyssa Chronowski OH Elena Shklyar S Lauren Swartz OH Bella Legarza MB Naya Gros MB Maura Johnson OH Rebecka Poljan MS/L	Meredith Norris OH 6-3 Jamye Cox DS/L 5-6 Maggie Midgette S 5-10 Julia Hatcher MB 6-3 Maddie Haggerty OH 6-2 Lauryn Gibbs DS 5-4 Alyssa Chronowski OH 6-2 Elena Shklyar S 6-1 Lauren Swartz OH 6-5 Bella Legarza MB 6-2 Naya Gros MB 6-3 Maura Johnson OH 6-4 Rebecka Poljan MB 6-2

6	8/24	at Tennessee
	8/25	vs. Chattanooga
		vs. Belmont
	8/31	vs. UMES
	9/1	vs. UNC Greensboro
		at North Carolina
	9/7	Northwestern
		at Fairfield
ı	9/8	vs. Harvard
		vs. Central Connecticut
	9/14	Albany
	9/15	UAB
		Western Michigan
	9/21	at Iowa
	9/23	at Nebraska
	9/28	Penn State
	9/29	Rutgers
	10/5	Indiana
	10/6	Purdue
	10/12	at Maryland
	10/14	at Ohio State
•	10/19	at Northwestern
	10/20	at Illinois
	10/26	Minnesota
,	10/27	Wisconsin
	10/31	at Purdue
'	11/3	at Minnesota
	11/7	Ohio State
	11/10	Iowa
	11/14	at Rutgers
0	11/17	Michigan
~		

Illinois

11/24

at Michigan

GENERAL INFORMATION

Location:	Ann Arbor, Mich.
Enrollment:	43,625
Colors:	Maize and Blue
Conference:	Big Ten
Arena:	Cliff Keen Arena
Capacity:	1,800
President:	Mark Schlissel
Athletics Director:	Warde Manuel

COACHING STAFF

Head Coach:	Mark Rosen
Alma Mater:	CSUN ('85)
Record/Yrs.:	593-281/25
Record at UM/Yrs.:	384-244/19
Assoc. Head Coach:	Leisa Rosen
Assistant Coach:	Sean Byron
Office Phone:	(734) 647-3035

MEDIA RELATIONS

Volleyball SID	:Katie Gwinn Hewitt
Office Phone:	(734) 647-1726
Cell Phone:	(813) 748-5293
E-mail:	.akgwinn@umich.edu
Website:	MGoBlue.com
Twitter:	@UMichVBALL
Facebook:	/MichiganVolleyball

TEAM INFORMATION

2017 Record:21-12
Conference Record:11-9
Postseason: NCAA First Round
Final Ranking:NR
Starters R/L:4+libero/2
Letterwinners R/L:12/3
Newcomers:7
Last NCAA Appearance:2017

PENN STATE VS. MICHIGAN

Series reco	rd:PSU leads 49-5
At PSU	27-1
At UM	21-4
Neutral	1-0
Last meetii	ng10/14/17
	Penn State 3. Michigan

(25-17, 25-18, 25-14)

2018 ROSTER & SCHEDULE

1	Paige Jones	ОН	6-1	Fr.
2	Lizzie Sadilek	MB	6-3	Fr.
3	Kyleigh Hamacher	L	5-4	Jr.
4	Katerina Rocafort	S	5-8	Jr.
5	Ellie Brooks	OH/OPP	5-11	R-So
6	Jacqueline DiSanto	L	5-5	So
7	Abbey Malinowski	ОН	6-1	Fr.
8	Natalie Smith	L	5-7	So
9	MacKenzi Welsh	S	6-1	Jr.
10	Jenna Lerg	L	5-6	Sr.
11	Grace Persson	ОН	6-2	Fr.
12	Katarina Glavinic	MB/OH	6-3	Jr.
13	Kayla Bair	MB	6-2	Fr
14	Maddy Abbott	S	5-10	Sr.
15	Sydney Wetterstrom	ОН	6-1	Jr.
16	Cori Crocker	MB	6-3	R-J
17	Kiara Shannon	MB	6-2	Sc
18	Carly Skjodt	ОН	6-1	Sr
19	Erin O'Leary	S	5-10	Fr.

8/25	vs. High Point
0 /71	at Auburn
8/31	Cleveland State
9/1	Eastern Michigan
0/4	Harvard
9/4 9/7	Valparaiso Oakland
9//	LSU
9/8	Colorado State
9/0 9/14	Notre Dame
9/14	at Notre Dame
9/10	at Nebraska
9/21	at lowa
9/23 9/28	Rutgers
9/30	Penn State
10/5	Purdue
10/5	Indiana
10/12	at Ohio State
10/12	at Maryland
10/19	at Illinois
10/13	at Northwestern
10/26	Wisconsin
10/27	Minnesota
10/31	at Indiana
11/4	at Wisconsin
11/7	Maryland
11/10	Nebraska
11/14	at Penn State
11/17	at Michigan State
11/21	Northwestern
11/24	Michigan State

MARYLAND TERRAPINS

Fri., Oct. 5, 2018 • 7:30 p.m. • University Park, Pa. • Rec Hall







Adam Hughes Head Coach

Erika Pritchard OH | 6-2 | So.

PURDUE BOILERMAKERS

Wed., Oct. 10, 2018 • TBA • West Lafayette, Ind. • Holloway Gymnasium Sat., Oct. 27, 2018 • 7 p.m. ET • University Park, Pa. • Rec Hall







Head Coach

Dave Shondell Sherridan Atkinson OH | 6-5 | R-Sr.

GENERAL INFORMATION

Location:College Park, Md.	
Enrollment:37,610	
Colors:Red, White, Black, Gold	
Conference:Big Ten	
Arena:XFINITY Center Pavilion	
Capacity:1,500	
President: Wallace D. Loh	
Athletics Director: Kevin Anderson	

COACHING STAFF

Head Coach:	Adam Hughes
Alma Mater:	Penn State ('06)
Record/Yrs.:	0-0/1
Record at UMD/Yrs	.: Same
Assistant Coach:	AJ Bonetti
Assistant Coach	Kristin Carpenter
Office Phone:	(301) 314-7068

MEDIA RELATIONS

Volleyball SID:	Ben Kessler
Office Phone:	(301) 314-7068
Cell Phone:	N/A
E-mail:	.bkessie1@umd.edu
SID Fax	(301) 314-9064
Website:	UMTerps.com
Twitter:	@TerpsVolleyball
Facebook:/M	1aryland Volleyball

TEAM INFORMATION

2017 Record:	18-14
Conference Record:	7-13
Postseason:	N/A
Final Ranking:	RV
Starters R/L:	.3+libero/3
Letterwinners R/L:	10/7
Newcomers:	5
Last NCAA Appearance:	2005

DENN STATE VS MADVI AND

PENIN SIAIL V	3. MAKI LAND
Series record:	PSU leads 23-7-1
At PSU	11-0
At UMD	4-4
Neutral	8-3-1
Last meeting	11/11/17
Penn	State 3, Maryland (
	(25-14, 25-21, 25-16)

2018 ROSTER & SCHEDULE

		~		
1	Nicole Alford	S	6-1	So.
2	Rainelle Jones	MB	6-3	Fr.
3	Emma Schriner	ОН	6-2	Fr.
4	Jada Gardner	MB	6-1	So.
5	Abigail Bentz	S	5-10	Sr.
6	Nell Drummey	DS/L	5-4	Jr.
7	Taylor Smith	S	6-0	Jr.
9	Erika Pritchard	ОН	6-2	So.
10	Hailey Rubino	ОН	5-11	So.
11	Katie Myers	MB	6-2	R-So.
12	Liz Twilley	ОН	6-1	Sr.
15	Allegra Rivas	L	5-10	Fr.
16	Samantha Snyder	S	5-9	Jr.
17	Samantha Burgio	DS/L	5-10	So.
19	Chloe Prejean	S	5-9	So.

	15 Childe Frej	cuii 5 55
r		
8	8/24	vs. Wake Forest
	8/25	at UNC Greensboro
		vs. Air Force
	8/31	at Akron
	9/1	vs. Stony Brook
		vs. Canisius
	9/8	Colgate
		South Carolina
	9/9	Liberty
	9/14	vs. New Hampshire
		at Temple
	9/15	vs. Princeton
	9/19	Rutgers
	9/22	at Minnesota
	9/26	Purdue
	9/29	Ohio State
	10/5	at Penn State
	10/6	at Rutgers
	10/12	Michigan State
	10/14	Michigan
	10/19	at Purdue
	10/20	at Indiana
	10/24	at Illinois
	10/28	lowa
	11/2	Northwestern
	11/4	Illinois
	11/7	at Michigan
	11/10	at Ohio State
	11/16	Minnesota
	11/17	Wisconsin
0	11/23	at Iowa
6)	11/24	at Nebraska
0)		

GENERAL INFORMATION

Location: West Lafayette, Ind.
Enrollment:38,770
Colors:Old Gold & Black
Conference: Big Ten
Arena:Holloway Gymnasium
Capacity:2,288
President: Mitch Daniels
Athletics Director: Morgan J. Burke

COACHING STAFF

COACIIIIO SIAII
Head Coach: Dave Shondell
Alma Mater:Ball State ('81)
Record/Yrs.:305-161/15
Record at Purdue/Yrs.:Same
Assoc. Head Coach:John Shondell
Assistant Coach:Kathy Jewell
Office Phone:(765) 494-4776

MEDIA RELATIONS

Volle	yball SID:	Carl Danoff
Offic	e Phone:(7	765) 494-3919
Cell F	Phone	N/A
E-ma	il:cdanof	f@purdue.edu
SID F	ax(7	'65) 447-5447
Press	Row Phone (7	(65) 494-6779
Web:	site:Purd	lueSports.com
Twitt	er:	@PurdueVB
Face	book:	/PurdueVB

TEAM INFORMATION

2017 Record:	23-10
Conference Record:	12-8
Postseason:NCAA Second R	Round
Final Ranking:	18
Starters R/L:	3/3
Letterwinners R/L:	9/5
Newcomers:	7
Last NCAA Appearance:	.2017

PENN STATE VS. PURDUE
Series record:PSU leads 55-6
At PSU28-2
At Purdue26-3
Neutral1-1
Last meeting10/20/17
Penn State 3, Purdue 1
(25-22, 25-14, 25-21, 25-10)

2018 ROSTER & SCHEDULE

2	Hayley Bush	S	5-10	R-F
3	Brooke Peters	DS	5-9	Sr.
4	Caitlyn Newton	ОН	6-1	So
6	Julianna Reisinger	DS	5-6	So
7	Garrett Joiner	ОН	6-3	Fr.
9	Shavona Cuttino	MB	6-2	R-Ji
10	Marissa Hornung	DS	5-7	Fr.
11	Emma Terwilliger	DS	5-5	Fr.
12	Erin Williams	MB	5-11	Sr.
14	Olivia Zelst	DS	5-9	R-So
15	Joy Chen	S	5-10	Fr.
16	Sherridan Atkinson	ОН	6-5	R-Si
17	Blake Mohler	MB	6-2	R-Ji
18	Jael Johnson	MB	6-2	Fr.
19	Jena Otec	DS	5-10	So
20	Grace Cleveland	MB	6-3	Fr.

8/24	Wofford
	Bowling Green
8/25	Tulsa
9/1	Oakland
9/2	Notre Dame
9/7	Xavier
	Lipscomb
9/8	Louisville
9/14	vs. Southern Miss
	at Alabama
9/15	vs. South Alabama
9/21	Illinois
9/22	Northwestern
9/26	at Maryland
9/29	Wisconsin
10/5	at Michigan
10/6	at Michigan State
10/10	Penn State
10/13	at Iowa
10/19	Maryland
10/20	Ohio State
10/26	at Rutgers
10/27	at Penn State
10/31	Michigan State
11/3	Indiana
11/9	at Wisconsin
11/10	at Minnesota
11/16	Nebraska
11/17	lowa
11/21	at Indiana
11/24	at Indiana

NEBRASKA CORNHUSKERS

Sat., Oct. 13, 2018 • 8 p.m. • University Park, Pa. • Rec Hall Fri., Nov. 2, 2018 • 8 p.m. • Lincoln, Neb. • Devaney Center







8/24



Mikaela Foecke OH | 6-3 | Sr.

Fr. Sr. Fr. So.

Fr. So So.

So.

Fr. So. So.

RUTGERS SCARLET KNIGHTS

Wed., Oct. 17, 2018 • 7 p.m. ET • University Park, Pa. • Rec Hall Sat., Oct. 20, 2018 • 7 p.m. ET • Piscataway, N.J. • College Ave. Gym





CJ Werneke Head Coach

8/24 8/24

8/25

8/31

9/1

9/7 9/8 9/14 9/15 9/19 9/22

9/28

9/29 10/5 10/6 10/10 10/13 10/17 10/20 10/26 10/27

11/2



Karvsa Swackenberg L | 5-8 | Jr.

GENERAL INFORMATION

Location:	Lincoln, Neb.
Enrollment:	25,260
Colors:	Scarlet and Cream
Conference:	Big Ten
Arena:	Devaney Center
Capacity:	7,907
President:	Ronnie Green
Athletics Director:	Shawn Eichorst

COACHING STAFF

Head Coach:	John Cook
Alma Mater:	San Diego ('79)
Record/Yrs.:	692-142/26
Record at UNL/Yrs.:	531-69/19
Assistant Coach:	Kayla Banwarth
Assistant Coach	Jaylen Reyes
Office Phone:	(402) 472-2399

MEDIA RELATIONS

Volleyball SID:Nate Pohlen
Office Phone:(402) 472-7781
Cell Phone:N/A
E-mail:npohlen@huskers.com
Website: Huskers.com
Twitter:@HuskerVBall
Facebook:/HuskerVolleyball

TEAM INFORMATION

Conference Record:19-1
Postseason: National Champions
Final Ranking:1
Starters R/L:2+libero/4
Letterwinners R/L:7/7
Newcomers:7
Last NCAA Appearance:2017

2017 Record:32-4

PENN STATE VS. NEBRASKA

Series record:NU leads 20-10	11/7
At PSU3-3	11/10
At Nebraska3-15	11/16
Neutral4-2	11/17
Last meeting12/14/18	11/23
Nebraska 3, Penn State	2 11/24
(18-25, 25-23, 26-24, 26-28, 11-1	5)

2018 ROSTER & SCHEDULE

	LOID MODILM & SCHEDOLL				
1	Nicklin Hames	S	5-11		
2	Mikaela Foecke	ОН	6-3		
3	Megan Miller	DS/L	5-7		
4	Sami Slaughter	ОН	6-1		
5	Anezka Szabo	ОН	6-3		
7	Capri Davis	ОН	6-1		
9	Chesney McClellan	MB	6-4		
10	Lexi Sun	ОН	6-2		
11	Kenzie Maloney	DS/L	5-8		
12	Jazz Sweet	ОН	6-3		
25	Callie Schwarzenbach	MB	6-4		
26	Lauren Stivrins	MB	6-4		
43	Hayley Densberger	DS/L	5-9		

Florida

8/25	Oregon
8/31	Ohio
	Wake Forest
9/1	Santa Clara
9/6	vs. Creighton
9/9	Iowa State
9/14	Central Michigan
9/14	New Mexico
9/15	Missouri State
9/21	Michigan
9/23	Michigan State
9/28	at Northwestern
9/29	at Illinois
10/3	Iowa
10/6	Minnesota
10/10	Indiana
10/13	at Penn State
10/19	at Wisconsin
10/20	at Minnesota
10/24	at Ohio State
10/27	Illinois
11/2	Penn State
11/3	Rutgers
11/7	at Iowa

at Michigan

at Purdue

at Indiana

Ohio State

Maryland

GENERAL INFORMATION

Location:	New Brunswick, N.J.
Enrollment:	69,198
Colors:	Scarlet Red and Black
Conference:	Big Ten
Arena:	College Ave. Gym
Capacity:	2,500
President:	Robert L. Barchi
Athletics Direc	ctor:Patrick Hobbs

COACHING STAFF

Head Coach:	CJ Werneke
Alma Mater:	Samford ('96)
Record/Yrs.:	187-314/17
Record at RU/Yrs.:.	76-228/11
Assistant Coach:	Phuong Luong
Assistant Coach:	.Anna Khrystenko
Office Phone:	(848) 932-1513

MEDIA RELATIONS

Volleyball SID:	Matt Choquette
Office Phone:	(732) 445-8119
Cell Phone:	N/A
E-mail:mchoque	ette@scarletknights.com
Website:	ScarletKnights.com
Twitter:	@RUVBall
Facebook:	/RutgersVolleyball

TEAM INFORMATION

Conference Record:	0-20
Postseason:	None
Final Ranking:	NR
Starters R/L:5	5+1 libero/1
Letterwinners R/L:	7/7
Newcomers:	5
Last NCAA Appearance:	1982

2017 Record:5-27

PENN STATE VS. RUTGERS

Series record:PSU leads 31-9		
At PSU15-0		
At Rutgers8-1		
Neutral8-8		11/14
Last meeting11/18/17		11/17
Penn State 3, Rutgers 0		11/23
(25-5,	25-9, 25-9)	11/24

2018 ROSTER & SCHEDULE

.J.	1	Beka Kojadinovic	RS	6-0	So.
98	3	Sahbria McLetchie	ОН	5-10	Sr.
ck	5	Stasa Miljevic	MB	6-2	Jr.
en	7	Anastasiia Maksimova	ОН	6-1	Fr.
m	8	Yana Kamshilina	ОН	6-0	So.
00	9	Nastya Kudryashova	MB	6-4	Fr.
:hi	10	Inna Balyko	S	6-0	Fr.
os	11	Merle Weidt	OH/MB/RS	6-1	Fr.
	13	Kamila Cieslik	RS	5-11	So.
	15	Karysa Swackenberg	L	5-8	Jr.
ke	18	Jasmine Stackhouse	MB	6-3	Jr.

vs. Colgate
at California
vs. Chicago State
vs. Coppin State
at Lehigh
at Lafayette
vs. Rider
Howard
Tulane
Navy
vs. St. John's
at UConn
vs. Holy Cross
at Maryland
at Wisconsin
at Michigan
at Michigan State
Ohio State
Maryland
lowa
at Indiana
at Penn State
Penn State
Purdue
Indiana
at Iowa
at Nebraska
at Illinois
at Northwestern
Michigan State

Illinois

Wisconsin

Minnesota

INDIANA HOOSIERS

Fri., Oct. 26, 2018 • 7:30 p.m. ET • University Park, Pa. • Rec Hall





Steve Aird Head Coach



Kendall Beerman OH | 6-2 | R-So.

IOWA HAWKEYES

Sat., Nov. 3, 2018 • TBA • Iowa City, Iowa • Carver-Hawkeye Arena





Bond Shymansky Head Coach



Taylor Louis OH | 6-3 | Sr.

DS 5-4

GENERAL INFORMATION

Location:	. Bloomington, Ind.
Enrollment:	42,731
Colors:C	ream and Crimson
Conference:	Big Ten
Arena:	University Gym
Capacity:	2,000
President:Mi	chael A. McRobbie
Athletics Director:	Fred Glass

COACHING STAFF

Head Coach:	Steve Aird
Alma Mater:	Penn State ('01)
Record/Yrs.:	55-74/4
Record at IU/Yrs.:.	0-0/1
Assistant Coach:	Krista Vansant
Assistant Coach	Daniel Gwitt
Office Phone:	(812) 855-3989

MEDIA RELATIONS

Volleyball SID:	Jeremy Rosenthal
Office Phone:	(812) 856-0948
Cell Phone	(765) 586-6624
E-mail:	jr359@indiana.edu
SID Fax	(812) 855-9401
Website:	IUHoosiers.com
Twitter:	@IUVolleyball
Facebook:	/IUVolleyball

TEAM INFORMATION

2017 Record:	12-20
Conference Record:	1-19
Postseason:	None
Final Ranking:	NR
Starters R/L:	6/0
Letterwinners R/L:	12/4
Newcomers:	3
Last NCAA Appearance:	2010

PENN STATE VS. INDIANA

Series record:	PSU leads 52-1
At PSU	26-0
At Indiana	25-1
Neutral	1-0
Last meeting	11/15/17
Pen	n State 3 Indiana 0

(25-21, 25-16, 25-16)

2018 ROSTER & SCHEDULE

1	Victoria Brisack	S	6-0	So.
2	Hayden Huybers	MB	6-1	So.
3	Ally Badowski	ОН	6-0	So.
4	Bayli Lebo	DS	5-7	Fr.
6	Alexis Parker	ОН	5-11	Fr.
8	Meaghan Koors	DS	5-8	So.
12	Samantha Fogg	DS	5-6	Jr.
14	Elizabeth Asdell	RS	6-3	R-Jr.
16	Deyshia Lofton	MB	6-2	So.
17	Kendall Beerman	ОН	6-2	R-So.
22	Kamryn Malloy	ОН	6-0	Fr.
27	Nora Meehan	DS	5-6	Fr.

8/24	at UNLV
	vs. LIU Brooklyn
8/25	vs. Southern Utah
8/31	vs. Texas A&M
9/1	vs. Temple
9/7	vs. North Dakota Sta
	vs. Northern Iowa
9/8	at Ball State
9/14	at Xavier
	vs Cincinnati

- /	
	vs. Cincinnati
9/15	vs. Eastern Kentucky
9/21	Northwestern
9/23	Illinois
9/26	at Ohio State
9/29	Minnesota
10/5	at Michigan State
10/6	at Michigan
10/10	at Nebraska

Rutgers

Ohio State

at Purdue

at Minnesota

10/21 Maryland 10/26 at Penn State 10/27 at Rutgers 10/31 Michigan

10/13

10/19

11/3

11/9

11/10 at Wisconsin 11/16 Iowa 11/17 Nebraska 11/21 Purdue at Northwestern 11/23

GENERAL INFORMATION

Location:lo	owa City, Iowa
Enrollment:	31,387
Colors:B	lack and Gold
Conference:	Big Ten
Arena:Carver-H	awkeye Arena
Capacity:	8,715
President:	Sally Mason
Athletics Director:	Gary Barta

COACHING STAFF

Head Coach:B	ond Shymansky
Alma Mater:	lowa ('95)
Record/Yrs.:	353-175/16
Record at UI/Yrs.:	63-65/5
Assoc. Head Coach:	Vicki Brown
Assistant Coach:	Bre Payton
Office Phone:	(319) 335-8181

MEDIA RELATIONS

Volleyball SID:Jack Rossi
Office Phone:(319) 335-9411
Cell Phone:N/A
E-mail:jack-rossi@uiowa.edu
SID Fax:(319) 335-9417
Website:HawkeyeSports.com
Twitter:@lowaVolleyball
Facebook:/lowaVolleyball

TEAM INFORMATION

2017 Record:18	3-15
Conference Record:	7-13
Postseason:N	one
Final Ranking:	.NR
Starters R/L:	3/3
Letterwinners R/L:	8/6
Newcomers:	7
Last NCAA Appearance: 19	994

PENN STATE VS. IOWA

c ·	DC111 1 FO O	11/ 2
Series record:	PSU leads 52-0	11/3
At PSU	26-0	11/7
At OSU	26-0	11/10
Neutral	0-0	11/16
Last meeting	11/8/17	11/17
	Penn State 3, Iowa 0	11/23
	(25-10, 25-17, 25-12)	11/24

2018 ROSTER & SCHEDULE

1 Molly Kelly

2	Courtney Buzzerio	S	6-5	Fr.
3	Maddie Hine	DS	5-6	Fr.
4	Halle Johnston	DS	5-10	So.
5	Meghan Buzzerio	OH/RS	6-2	R-Jr.
7	Brie Orr	S	5-10	So.
8	Reghan Coyle	RS	6-0	Sr.
9	Amiya Jones	MB	6-2	Fr.
10	Griere Hughes	ОН	5-11	So.
12	Emily Bushman	DS	5-8	Jr.
13	Sarah Wing	MB	6-1	Fr.
14	Cali Hoye	ОН	6-1	Jr.
15	Maddie Slagle	DS	5-9	Fr.
16	Taylor Louis	ОН	6-3	Sr.
18	Hannah Clayton	MB	6-2	Fr.
	3 4 5 7 8 9 10 12 13 14 15 16	 Maddie Hine Halle Johnston Meghan Buzzerio Brie Orr Reghan Coyle Amiya Jones Griere Hughes Emily Bushman Sarah Wing Cali Hoye Maddie Slagle Taylor Louis 	3 Maddie Hine DS 4 Halle Johnston DS 5 Meghan Buzzerio OH/RS 7 Brie Orr S 8 Reghan Coyle RS 9 Amiya Jones MB 10 Griere Hughes OH 12 Emily Bushman DS 13 Sarah Wing MB 14 Cali Hoye OH 15 Maddie Slagle DS 16 Taylor Louis OH	3 Maddie Hine DS 5-6 4 Halle Johnston DS 5-10 5 Meghan Buzzerio OH/RS 6-2 7 Brie Orr S 5-10 8 Reghan Coyle RS 6-0 9 Amiya Jones MB 6-2 10 Griere Hughes OH 5-11 12 Emily Bushman DS 5-8 13 Sarah Wing MB 6-1 14 Cali Hoye OH 6-1 15 Maddie Slagle DS 5-9 16 Taylor Louis OH 6-3

8/25	vs. SMU
	at Lipscomb
8/26	at Belmont
8/31	at Washington
9/1	vs. Colorado
9/8	vs. South Dakota
	at Drake
9/9	Eastern Illinois
9/14	at Iowa State
9/15	Wyoming
	Syracuse
9/21	Michigan State
9/23	Michigan
9/28	at Illinois
9/30	at Northwestern

State

9/23	Michigan
9/28	at Illinois
9/30	at Northwestern
10/3	at Nebraska
10/6	Wisconsin
10/10	at Rutgers
10/13	Purdue
10/19	at Minnesota
10/21	at Wisconsin
10/24	Northwestern
10/28	at Maryland
11/2	Rutgers
11/3	Penn State
11/7	Nebraska
11/10	at Michigan State
11/16	at Indiana
11/17	at Purdue

Maryland

Ohio State

NORTHWESTERN WILDCATS

Fri., Nov. 9, 2018 • TBA • Evanston, Ill. • Welsh-Ryan Arena Sat., Nov. 17, 2018 • 7 p.m. ET • University Park, Pa. • Rec Hall







8/24



Nia Robinson OH | 6-2 | So.

ILLINOIS FIGHTING ILLINI

Sat., Nov. 10, 2018 • TBA • Champaign, Ill. • George Huff Hall







11/17

11/21

11/24



Jordyn Poulter S | 6-2 | Jr.

GENERAL INFORMATION

Location:	Evanston, III.
Enrollment:	8,400
Colors:	Purple and White
Conference:	Big Ten
Arena:	Welsh-Ryan Arena
Capacity:	8,117
President: I	Morton O. Schapiror
Athletics Directo	r:Jim Phillips

COACHING STAFF

Head Coach:	Shane Davis
Alma Mater:	Loyola ('03)
Record/Yrs.:	24-40/3
Record at NU/Yrs.:	Same
Assoc. Head Coach.	Erin Virtue
Assistant Coach:	Kevin Moore
Office Phone:	.(847) 491-4638

MEDIA RELATIONS

Volleyball SID:Preston Michelson
Office Phone:(847) 467-3274
Cell Phone:N/A
$\hbox{\bf E-mail:preston.michelson@northwestern.edu}\\$
Website:NUSports.com
Twitter:@NUVBall
Facebook:/NUVolleyball

TEAM INFORMATION

2017 Record:	14-18
Conference Record:	4-16
Postseason:	None
Final Ranking:	NR
Starters R/L:	4/3
Letterwinners R/L:	11/4
Newcomers:	6
Last NCAA Appearance:	2010

PENN STATE VS. NORTHWESTERN

	•	10/24
Series record:	PSU leads 52-9	10/28
At PSU	27-1	11/2
At NU	25-5	11/4
Neutral	0-3	11/9
Last meeting	9/30/17	11/10 11/14
Penn	State 3, Northwestern 0	11/14
	(26-24, 25-14, 25-14)	11/21

2018 ROSTER & SCHEDULE

1	Michelle Lee	L	5-7	Fr.
2	Abryanna Cannon	ОН	6-2	Fr.
3	Allie Lindroth	ОН	6-2	Jr.
4	Tatyana Hardwick	MB	6-3	Fr.
5	Emily Ehman	L	5-8	Jr.
6	Ivey Whalen	ОН	6-3	So.
7	Lexi Pitsas	L	5-6	So.
8	Kiara McNulty	S	5-10	Fr.
9	Sarah Johnson	L	5-7	Jr.
10	Amy Wang	L	5-6	So.
11	Britt Bommer	S	6-1	So.
13	Olivia Viscuso	MB	6-0	Jr.
15	Danyelle Williams	OPP	6-1	So.
16	Ella Grbac	OH/OPP	6-3	Fr.
18	Nia Robinson	ОН	6-2	So.
19	Hanna Lesiak	ОН	6-2	Fr.
20	Alana Walker	MH	6-3	So.

	vs. New Hampshire
8/25	at Milwaukee
8/31	vs. Princeton
	at Colgate
9/1	vs. Stephen F. Aust
9/7	vs. Buffalo
9/8	vs. Butler
	at Arkansas
9/14	vs. UIC
9/15	vs. DePaul
	at Loyola-Chicago
9/21	at Indiana
9/22	at Purdue
9/28	Nebraska
9/30	Iowa
10/3	Minnesota
10/6	at Illinois
10/12	at Wisconsin
/	

vs. South Dakota

10/13 at Minnesota 10/19 Michigan State 10/20 Michigan 10/24 at Iowa 10/28 Ohio State 11/2 at Maryland 11/4 at Ohio State

11/23

Penn State Rutgers Illinois at Penn State at Michigan Indiana

GENERAL INFORMATION

Location:Urba	ana-Champaign, III.
Enrollment:	44,087
Colors:	Orange and Blue
Conference:	Big Ten
Arena:	George Huff Hall
Capacity:	4,536
President:	. Timothy L. Killeen
Athletics Director	: Josh Whitman

COACHING STAFF

Head Coach:	Chris Tamas
Alma Mater:	Pacific ('03)
Record/Yrs.:	23-11/2
Record at UI/Yrs.:	Same
Assistant Coach:	Jason Mansfield
Assistant Coach:	Rashinda Reed
Office Phone:	(217) 333-8607

MEDIA RELATIONS

Volleyball SID	:Libby Knight
Office Phone:	(217) 265-8171
Cell Phone:	(217) 714-1218
E-mail:	.eknight2@illinois.edu
SID Fax	(217) 333-5540
Website:	FightingIllini.com
Twitter:	@IlliniVBall
Facebook:	/IlliniVBall

TEAM INFORMATION

2017 Record:	23-11
Conference Record:	12-8
Postseason:NCAA Region	al Semifinals
Final Ranking:	17
Starters R/L:	6/1+libero
Letterwinners R/L:	12/5
Newcomers:	2
Last NCAA Appearance:	2017

PENN STATE VS. ILLINOIS

Series record:	PSU leads 45-10
At PSU	24-3
At Illinois	19-7
Neutral	2-0
Last meeting	10/28/17
Pe	enn State 3. Illinois C

(30-28, 25-11, 25-15)

2018 ROSTER & SCHEDULE

, III.	1	Jordyn Poulter	S	6-2	Sr.
87	4	Kylie Bruder	S	5-11	So
lue	5	Ali Bastianelli	MB	6-3	Sr.
Ten	7	Jacqueline Quade	ОН	6-2	Jr.
Hall	8	Beth Prince	ОН	6-3	R-J
36	10	Emmaline Walters	DS	5-7	So
een	14	Emily Hollowell	OH/OPP	6-3	So
nan	15	Megan Cooney	OH/OPP	6-4	So
	16	Morgan O'Brien	DS	5-8	So
	17	Blayke Hranicka	MB	6-0	Sr.
nas	18	Lexie Smith	DS	5-7	So
03)	21	Caroline Welsh	DS	5-8	Jr.

8/24	vs. UNC Wilmington
	at Colorado State
	vs. Northern Colorado
8/31	vs. Colorado
9/1	at Washington
9/7	vs. Bowling Green
	at Cleveland State
9/8	vs. UC Irvine
9/14	Northern Iowa
9/15	Lipscomb
	Creighton
9/21	at Purdue
9/23	at Indiana
9/28	lowa
9/29	Nebraska
10/3	Wisconsin
10/6	Northwestern
10/12	at Minnesota
10/13	at Wisconsin
10/19	Michigan
10/20	Michigan State
10/24	Maryland
10/27	at Nebraska
11/2	at Ohio State
11/4	at Maryland
11/9	Rutgers
11/10	Penn State
11/14	at Northwestern

at Rutgers

Purdue

at Michigan State

WISCONSIN BADGERS

Fri., Nov. 24, 2018 • 7 p.m. ET • University Park, Pa. • Rec Hall







Kelly Sheffield Head Coach

Dana Rettke MB | 6-8 | So.

GENERAL INFORMATION

COACHING STAFF

Head Coach:	Kelly Sheffield
Alma Mater:	Ball State ('01)
Record/Yrs.:	408-147/17
Record at UW/Yrs.:.	135-35/5
Assistant Coach:	Brittany Dildine
Assistant Coach	Gary White
Office Phone:	.(608) 265-8544

MEDIA RELATIONS

Volleyball SID: Diane Nordstrom
Office Phone: (608) 262-9024
Cell Phone(608) 658-3644
E-mail:dkn@athletics.wisc.edu
SID Fax(608) 262-8184
Website:UWBadgers.com
Twitter:@BadgerVB
Facebook:/WisconsinVolleyball

TEAM INFORMATION

2017 Record:22-10
Conference Record:11-9
Postseason: NCAA Regional Semifinal
Final Ranking:12
Starters R/L:4+libero/2
Letterwinners R/L:13/3
Newcomers:1
Last NCAA Appearance:2017


PENN STATE VS. WISCONSIN

Series record:	PSU leads 48-8
At PSU	25-1
At Wisconsin	19-7
Neutral	4-0
Last meeting	11/24/17
Penn St	ate 3, Wisconsin 1
(18-25, 25	-16, 25-20, 25-20)

2018 ROSTER & SCHEDULE

2	Sydney Hilley	S	6-0	So
5	Riley Bell	L	5-7	So
6	Mallory Dixon	S	5-9	Jr.
8	Sarah Dodd	L	5-4	Jr.
10	Mariah Whalen	ОН	6-1	R-Fr
11	Tionna Williams	MB	6-2	Sr.
12	Nicole Shanahan	MB	6-2	So.
13	Julia Wohlert	MB/RS	6-7	Fr.
14	Madison Duello	ОН	6-3	R-Jr.
16	Dana Rettke	MB	6-8	So.
17	Tiffany Clark	L	5-11	Jr.
18	Danielle Hart	MB	6-4	R-Fr
19	M.E. Dodge	L	5-10	Jr.
21	Grace Loberg	ОН	6-3	So
23	Molly Haggerty	ОН	6-1	R-So.

8/24	vs. North Carolina
8/25	vs. Florida State
9/1	Texas
9/2	High Point
9/7	at Baylor
9/9	at North Texas
9/14	at Marquette
9/15	vs. Illinois State
9/19	Ohio State
9/22	Rutgers
9/26	at Minnesota
9/29	at Purdue
10/3	at Illinois
10/6	at Iowa
10/12	Northwestern
10/13	Illinois
10/19	Nebraska
10/21	lowa
10/26	at Michigan
10/27	at Michigan State
10/31	Minnesota
11/4	Michigan
11/9	Purdue
11/10	Indiana
11/16	at Ohio State
11/17	at Maryland
11/23	at Rutgers
11/24	at Penn State



2017 IN REVIEW



HIGHLIGHTS, STATS, GAME SUMMARIES

BIG TEN VOLLEYBALL IN REVIEW

2017 FINAL STANDINGS

	CONFERENCE		ALL MATCHES		CHES	
TEAMS	W	L	PCT.	W	L	PCT.
Penn State*	19	1	.950	33	2	.943
Nebraska*	19	1	.950	32	4	.889
Minnesota	15	5	.750	28	6	.824
Michigan State	14	6	.700	24	9	.727
Purdue	12	8	.600	23	10	.697
Illinois	12	8	.600	23	11	.676
Wisconsin	11	9	.550	22	10	.688
Michigan	11	9	.550	21	12	.636
Ohio State	8	12	.400	15	16	.484
Maryland	7	13	.350	18	14	.563
lowa	7	13	.350	18	15	.545
Northwestern	4	16	.200	14	18	.438
Indiana	1	19	.050	12	20	.375
Rutgers	0	20	.000	5	27	.156

^{*} Co-Big Ten Champion

ALL-BIG TEN

NAME	CL.	POS.	SCHOOL
Ali Bastianelli	Jr.	MB	Illinois
Jordyn Poulter	Jr.	S	Illinois
Carly Skjodt	Jr.	ОН	Michigan
AUTUMN BAILEY	Sr.	ОН	Michigan State
Alyssa Garvelink	Sr.	MB	Michigan State
Alexis Hart	So.	ОН	Minnesota
STEPHANIE SAMEDY	Fr.	OPP	Minnesota
SAMANTHA SELIGER-SWANSON	Jr.	S	Minnesota
Annika Albrecht	Sr.	ОН	Nebraska
MIKAELA FOECKE	Jr.	ОН	Nebraska
KELLY HUNTER	Sr.	S	Nebraska
Symone Abbott	Sr.	ОН	Northwestern
SIMONE LEE	Sr.	ОН	Penn State
HALEIGH WASHINGTON	Sr.	MB	Penn State
Kendall White	So.	L	Penn State
SHERRIDAN ATKINSON	Jr.	OPP	Purdue
DANIELLE CUTTINO	Sr.	ОН	Purdue
DANA RETTKE	Fr.	MB	Wisconsin
Tionna Williams	Jr.	MB	Wisconsin

ALL-BIG TEN HONORABLE MENTION

ilciai ilicicii	JI.		. c.m state
Heidi Thelen	Sr.	RS	Penn State
Ashley Wenz	Sr.	ОН	Ohio State
Briana Holman	Sr.	MB	Nebraska
Holly Toliver	Sr.	OPP	Michigan State
Rachel Minarick	Sr.	S	Michigan State
Claire Kieffer-Wright	Sr.	MB	Michigan
Hailey Murray	Sr.	MB	Maryland
Annika Olsen	Sr.	L	Iowa
Taylor Louis	Jr.	ОН	Iowa
Jess Janota	Sr.	MB	Iowa

ALL-FRESHMAN TEAM

Megan Cooney	ОН	Illinois
STEPHANIE SAMEDY	OPP	Minnesota
Jazz Sweet	ОН	Nebraska
Lauren Stivrins	MB	Nebraska
Nia Robinson	ОН	Northwestern
Sydney Hilley	S	Wisconsin
DANA RETTKE	MB	Wisconsin

BIG TEN PLAYER OF THE YEAR: Simone Lee, Penn State BIG TEN SETTER OF THE YEAR: Kelly Hunter, Nebraska BIG TEN FRESHMAN OF THE YEAR: Dana Rettke, Wisconsin **DEFENSIVE PLAYER OF THE YEAR:** Haleigh Washington, Penn State COACH OF THE YEAR (MEDIA/COACHES): John Cook, Nebraska

(coaches), Russ Rose, Penn State (media) CAPS indicates unanimous selection

ALL-TIME BIG TEN CHAMPIONS

Penn State has captured 17 Big Ten conference championships since it joined the league in 1991, including 13 outright and three shared.

2017:	Penn State/Nebras	ka	
2016:	Nebraska	2003:	Penn State
2015:	Minnesota	2002:	Minnesota
2014:	Wisconsin	2001:	Wisconsin
2013:	Penn State	2000:	Wisconsin
2012:	Penn State	1999:	Penn State
2011:	Nebraska	1998:	Penn State
2010:	Penn State	1997:	Penn State/Wisconsin
2009:	Penn State	1996:	Penn State/Michigan State
2008:	Penn State	1995:	Wisconsin
2007:	Penn State	1994:	Ohio State
2006:	Penn State	1993:	Penn State
2005:	Penn State	1992:	Penn State/Illinois
2004:	Penn State	1991:	Ohio State

2017 NCAA TOURNAMENT RESULTS

FIRST ROUND

#16 Purdue 3, High Point 1 #12 Michigan St. 3, #25 Missouri St. 0 #11 Wisconsin 3, Marquette 0 #23 Colorado St. 3, Michigan 1

#1 Penn St. 3. Howard 1

Illinois 3, Hawaii 2 #5 Nebraska 3, Stony Brook 0 #8 Minnesota 3, North Dakota 0

SECOND ROUND

Utah 3, #16 Purdue 1 #1 Penn St. 3, Pittsburgh 1

#12 Michigan St. 3, #9 Creighton 1 #11 Wisconsin 3, #14 Iowa St. O #5 Nebraska 3, Washington St. 0 #8 Minnesota 3, UNI 1 Illinois 3, #8 Washington 2

REGIONAL SEMIFINALS

#1 Penn State 3, Missouri O #5 Nebraska 3, Colorado 0 #12 Michigan St. 3, Illinois 1 #10 USC 3, #8 Minnesota 1 #3 Stanford 3, #11 Wisconsin 1

REGIONAL FINAL

#5 Nebraska 3, #4 Kentucky 1 #1 Penn St. 3, #12 Michigan St. 0

NATIONAL SEMIFINALS

Sprint Center - Kansas City, Mo. #5 Nebraska 3, #1 Penn St. 2 #2 Florida 3. #3 Stanford 2

CHAMPIONSHIP MATCH

#5 Nebraska 3, #2 Florida 1

THE BIG TEN AT THE BIG DANCE

Eight Big Ten volleyball teams qualified for the 2017 NCAA Volleyball Tournament. Big Ten Co-Champion Penn State entered the tournament as the No. 1 overall seed, while Big Ten Co-Champion No. 5 Nebraska and No. 7 Minnesota also earned top-16 seeds. Illinois, Michigan, Michigan State, Purdue and Wisconsin received at-large bids to the tournament. The eight bids mark the 25th time in as many years that at least six Big Ten volleyball teams have been selected for the NCAA Tournament.

2017 PLAYER OF THE WEEK AWARDS

Aug. 28

P: Stephanie Samedy, Fr., MINN

P: Dana Rettke, Fr., WIS

D: Ali Bastianelli, Jr., ILL

S: Sydney Hilley, Fr., WIS

F: Stephanie Samedy, MINN

F: Dana Rettke, WIS

P: Haleigh Washington, Sr., PSU

D: Briana Holman, Sr., NEB

S: S. Seliger-Swenson, Jr., MINN

F: Sydney Hilley, WIS

Sept. 11

P: Ali Frantti, Sr., PSU

D: Tionna Williams, Jr., WIS

S: Kelly Hunter, Sr., NEB

F: Hannah Gruensfelder, OSU

F: Dana Rettke, WIS

Sept. 18

P: Carly Skjodt, Jr., MICH

P: Simone Lee, Sr., PSU

D: Brandi Donnelly, Sr., ILL

S: S. Seliger-Swenson, Jr., MINN

F: Gabrielle Orr, IOWA

F: Stephanie Samedy, MINN

Sept. 25

P: Annika Albrecht, Sr., NEB

D: Autumn Bailey, Sr., MSU

D: Molly Lohman, Sr., MINN

S: Kelly Hunter, Sr., NEB

F: Dana Rettke, WIS

Oct. 2

P: Haleigh Washington, Sr., PSU

D: Claire Kieffer-Wright, Sr., MICH

S: Ashley Evans, Sr., PUR

F: Dana Rettke, WIS

P: Haleigh Washington, Sr., PSU

D: Molly Lohman, Sr., MINN

S: S. Seliger-Swenson, Jr., MINN

F: Jasmyn Martin, MINN

Oct. 16

P: Alexis Hart, So., MINN

D: Kendall White, So., PSU

S: S. Seliger-Swenson, Jr., MINN

F: Megan Cooney, ILL

F: Dana Rettke, WIS

Oct. 23

P: Dana Rettke, Fr., WIS

D: Dalianliz Rosado, Sr., MINN

S: Rachel Minarick, Sr., MSU

F: Dana Rettke, WIS

Oct. 30

P: Mikaela Foecke, Sr., NEB

P: Haleigh Washington, Sr., PSU D: Kendall White, So., PSU

S: S. Seliger-Swenson, Jr., MINN

F: Dana Rettke, WIS

Nov. 6

P: Stephanie Samedy, Fr., MINN

D: Brandi Donnelly, Sr., ILL

D: Kendall White, So., PSU

S: Jordyn Poulter, Jr., ILL

F: Stephanie Samedy, Fr., MINN

Nov. 13

P: Sherridan Atkinson, Jr., PUR D: Simone Lee, Sr., PSU

S: Ashley Evans, Sr., PUR

F: Dana Rettke, WIS

Nov. 20 P: Carly Skiodt. Jr., MICH

D: Brandi Donnelly, Sr., ILL

S: Sydney Hilley, Fr., WIS

F: Dana Rettke, WIS

Nov. 27

P: Haleigh Washington, Sr., PSU D: Tori Gorrell, So., PSU

S: Ashley Evans, Sr., PUR

F: Erika Pritchard, MD

BIG TEN WEEKLY AWARDS

Penn State collected a total of 12 Big Ten Weekly honors in 2017, led by a five Big Ten Player of the Week honors from Haleigh Washington. Simone Lee, Ali Frantti, Kendall White, and Tori Gorrell were all honored by the conference throughout the season. The Nittany Lions' 12 weekly accolades brings Penn State's total to 111 since joining the conference in 1991.

HALEIGH WASHINGTON

Haleigh Washington earned five Big Ten Player of the Week honors for different performances throughout the season. Her five led the conference for Player of the Week honors, and brought her career total to 10, which is a programhigh, and second-most in Big Ten history.

Her first honor came on Sept. 5 following a weekend where she finished with with a total of 22 kills on a clip of .435, adding 13 blocks, four digs, and an ace. She was named 'Best Blocker' of the Texas A&M Tournament.

Her second honor came on Oct. 2 after the Nittany Lions swept Illinois and Northwestern. She averaged 3.5 kills per set out of the middle and added 1.5 blocks per set on the weekend. She added a .556 hitting percentage on the weekend.

Just a week later, on Oct. 9, Washington was again honored. Over the weekend, she continued her dominance, averaging 5.2 points per set out of the middle. She led the team in kills (3.88), blocks (1.88), and points (5.2) and finished with a .531 hitting percentage.


> October proved to be Washington's month as she was honored again on Oct. 30. She averaged a team-best 4.64 points per set out of the middle over two matches, with 3.43 kills per set on a .548 hitting percentage, adding 2.14 blocks per set. She also scooped up four digs.

> Her final weekly honor of the season came following the final weekend of regular season play and a clinched share of the Big Ten title. She capped off her final regular season weekend in epic fashion as the senior middle blocker put together back-to-back performances that helped the Nittany Lions snag a share of the Big Ten title. On Friday night, Washington put down 10 kills on a .450 clip on the evening at Wisconsin. She also added five blocks. At Minnesota, Washington was unstoppable. She put down a career-high 21 kills on a .514 hitting percentage. She also added seven blocks. Her 21 kills came in just four sets, whereas her previous high of 20 came in five. She finished the weekend averaging 4.94 points per set.



Simone Lee became just the third player in Penn State history to earn both a Player of the Week honor as well as a Defensive Player of the Week honor in the same season, and to win both in their career, joining Arielle Wilson (2007, 2008) and Katie Slay (2013).

Lee also became the first Penn State outside hitter to earn a defensive player honor as all prior have been defensive specialists, liberos, or middle blockers.



Haleigh Washington capped off an outstanding career with a fantastic senior season. The 2017 Big Ten Defensive Player of the Year, she averaged 3.01 kills per set as a middle blocker on a nation-leading .492 hitting percentage. Her .492 hitting percentage is the second-best percentage in program history and third-best in NCAA season records since a 25-point scoring format.



Simone Lee notched her second consecutive All-America nod, being named to the 2017 AVCA All-America first team.



Haleigh Washington earned her third-straight All-America nod, being named to the 2017 AVCA All-America first-team.



Kendall White was the first libero to earn All-America status with a secon team berth for Penn State since 2005 when Kaleena Walters earned a place on the Honorable Mention team.

WASHINGTON CLEANS UP IN END OF YEAR ATHLETIC HONORS

Haleigh Washington was named the 2017-18 female recipient of the Ernest B. McCoy Award. The McCoy Award is the most prestigious honor presented by Penn State Athletics. The honor has been presented annually since 1971 to one senior female and one senior male student-athlete who have combined successful athletic participation with academic excellence. The award is named for Ernie McCoy, the long-time dean of Penn State's College of Physical Education, who also served as the University's athletic director.

She was also named the 2017-18 Penn State female recipient of the Big Ten Medal of Honor. The Big Ten, the nation's oldest collegiate conference, commemorates the 104th anniversary of a very unique tradition - the Big Ten Medal of Honor. The conference's most exclusive award was the first of its kind in intercollegiate athletics to recognize academic and athletic excellence. The Big Ten Medal of Honor was first awarded in 1915 to one student from the graduating class of each university who had "attained the greatest proficiency in athletics and scholastic work."

Washington was also named the Penn State Female Athlete of the Year, putting her on the ballot for the Big Ten Female Athletes of the Year with honorees from the other 13 conference institutions.

WASHINGTON NAMED SENIOR CLASS AWARD WINNER

Penn State women's volleyball middle blocker Haleigh Washington has been selected as the 2017 Senior CLASS Award® winner in NCAA® Division I women's volleyball. The award, chosen by a nationwide vote of Division I volleyball coaches, national volleyball media and fans, is given annually to the most outstanding senior studentathlete in Division I volleyball. To be eligible for the award, a student-athlete must be classified as an NCAA Division I senior and have notable achievements in four areas of excellence: classroom, community, character and competition.

Washington was also joined by teammate Simone Lee as first-yeam Senior CLASS Award All-Americans in 2017. This marked the first time that Penn State women's volleyball has two student-athletes honored in the same season.

An acronym for Celebrating Loyalty and Achievement for Staving in School®, the Senior CLASS Award focuses on the total student-athlete and encourages students to use their platform in athletics to make a positive impact as leaders in their communities. Washington is the fifth Senior CLASS Award winner from Penn State, making Penn State the school with the second-most winners in award history behind Duke, which as six. Washington joins Ariel Scott, who won in 2013, as the two Penn State women's volleyball student-athletes honored

AVCA ALL-AMERICANS

Six Nittany Lions were selected to the AVCA DI All-America teams in 2017. Haleigh Washington and Simone Lee both landed on the first team, marking Washington's third selection and Lee's second.

Kendall White earned second team honors, becoming the first libero to earn All-America status for Penn State since 2005 when Kaleena Walters earned a place on the honorable mention team.

Ali Frantti, Heidi Thelen and Abby Detering were named to the honorable mention All-American list.

This was Frantti's third career selection, and the first career honors for White, Thelen and Detering.

The selection of six student-athletes ties a program record which was set in the 2008 season.

Penn State has earned at least two selections to one of the three All-America teams in 10 of the last 11 seasons, bolstering the Nittany Lions' total number of All-America honors to 97 since 1979. Hall of Fame head coach Russ Rose has also mentored at least one All-American in 38 of his 98 seasons at Penn State.

BIG TEN POSTSEASON AWARDS

For just the third time in Big Ten women's volleyball history, both the Big Ten Player of the Year and the Defensive Player of the Year honors have went to the same program. In 2017, the Penn State women's volleyball team saw senior Simone Lee take home the Big Ten Player of the Year honor, while fellow senior Haleigh Washington was named the Big Ten Defensive Player of the Year.

Minnesota accomplished that feat in 2003, and Penn State accomplished the feat in 2005 with Sam Tortorello (Player) and Kaleena Walters (Defensive).



2017 NCAA Division I Women's Volleyball Championship

Additionally, Head Coach Russ Rose was named the Big Ten Coach of the Year by the media vote. In his 39th season, Rose led the Nittany Lions to a 33-2 overall record, and a 19-1 record in the Big Ten, which led to the program's 17th Big Ten title. This marks the 15th time that Rose has earned the media vote honor, with the last coming in 2013.

Joining Washington and Lee on the 2017 All-Big Ten team was sophomore Kendall White.

Senior opposite Heidi Thelen found herself on the All-Big Ten honorable mention team for her first career post-season honor. Thelen has improved her hitting percentage to a career-best .370 on the season while putting down 1.70 kills per set on the right side. She also has added 0.95 blocks per set this year.

Senior Lainy Pierce was named the Big Ten Sportsmanship Award honoree.

WASHINGTON A COSIDA ACADEMIC ALL-AMERICAN

The College Sports Information Directors of America (CoSIDA) announced the 2017 Women's Volleyball Academic All-America Teams, and Penn State women's volleyball senior Haleigh Washington found herself on the list of honorees for the third-straight year.

With the honor, Penn State now has received 200 Academic All-American honors. Penn State ranks fourth among all Division I institutions in all-time selections.

Washington was one of four Big Ten women's volleyball student-athletes honored. She joined Purdue's Ashley Evans as the first three-time Academic All-Americans since 2007, and first two three-time Academic All-Americans from the Big Ten.

AVCA TOP 25 2017 COACHES

Penn State opened the season at No. 6, and by October 16 rose to No. 1 in the poll. The Nittany Lions spent seven weeks in the top spot, and finished the season at No. 3 after their 3-2 loss to the eventual National Champions, Nebraska.

2017 NCAA TOURNAMENT IN **REVIEW**

With a 98-30 all-time record in the NCAA tournament, Penn State made its 15th consecutive trip to the NCAA regional semifinal, which ended with a sweep of Big Ten foe Michigan State in Rec Hall, sending Penn State to the NCAA Semifinals. The Nittany Lions' streak of appearances in the round of 16 remains the longest active DI stretch.

Penn State made its 13th NCAA Semifinal appearance in Kansas City, Missouri, in 2017. However, the Nittany Lions were ousted, 25-18, 23-25, 24-26, 28-26, 15-11, by Big Ten foe Nebraska, the eventual NCAA champions.

Penn State improved to 23-5 all-time in true second round matches (beginning in 1998) of the NCAA Tournament after a four-set victory against Pitt. The win against the Panthers also marked PSU's 15th consecutive second-round victory, since 2002, when Temple knocked PSU out of the tourney.

PSU has hosted the first two rounds of the NCAA tournament 31 times since 1981, welcoming three teams to Rec Hall for 28 consecutive years. Penn State improved to 32-5 all-time record in opening matches of the tourney, after topping Howard. The Nittany Lions dropped its' first set to a first round opponent since 1989, having posted sweeps in its last 27 consecutive first-round victories. In the opening round match, Howard grabbed the second set, 25-22.



Penn State's welcomed 6,305 fans Saturday, Nov. 11 for a matchup against Maryland. The Nittany Lions swept past the Maryland for its first sell out of the year, and the largest crowd since welcoming USC to Rec Hall Aug. 27, 2011 for the AVCA Showcase.

ROAD WARRIORS

The Nittany Lions went 12-0 in true road matches in 2017. They won six of those matches in 3-0 sweeps, and won four in 3-1 settings, all of which were against AVCA Top 25 opponents. Only twice did the Nittany Lions go to five on the road, at Texas A&M and at Ohio State.

CONFERENCE WIDE SUCCESSES

Based on average attendance, the Big Ten finished the 2017 season with nine of the nation's top 25 teams, including three of the top five. Nebraska led the nation, averaging 8,202 fans per contest, Wisconsin was third with 5,980, Minnesota is fourth at 4,971, Penn State was sixth with 3,540, while

Michigan State finished at No. 9 with 3,540 patrons per contest. Illinois (2,524) finished No. 13 in the nation, while Purdue (2,383) came in at No. 17. Iowa (1,812) and Michigan (1,650) round out the top 25 at No. 23 and No. 25, respectively.

Three active Big Ten coaches have recorded at least 600 career wins: Penn State's Russ Rose (1,246), Nebraska's John Cook (661) and Michigan State's Cathy George (621). Rose currently ranks first among active Division I coaches in career victories, while Cook and George rank 14th and 17th, respectively. Michigan's Mark Rosen continues to close in on the milestone, amassing 593 career victories so far and checking in at No. 21.

A Big Ten-record 17 Big Ten volleyball students were selected as AVCA (American Volleyball Coaches Association) All-Americans Represented on the first team were Minnesota's Stephanie Samedy, Nebraska's Kelly Hunter, Penn State's Haleigh Washington and Simone Lee, Purdue's Danielle Cuttino and Wisconsin's Dana Rettke.

NCAA RPI TOP 25 2017 FINAL RELEASE

	lor	

Penn State

- Nebraska
- Kentucky
- Stanford
- Texas
- Minnesota
- Washington
- 9 Southern California
- 10 Utah
- UCI A
- Michigan State
- 13 Wisconsin
- Creighton
- 15 **BYU**
- 16 Iowa State
- 17 Baylor
- Colorado
- Wichita State
- 20 Kansas
- San Diego
- 22 Cal Poly
- Oregon
- 24 Illinois
- Purdue

AVCA COACHES TOP 25

201	7 FINAL POLL		
NO.	SCHOOL	PTS	REC.
1	Nebraska (64)	1600	32-4
2 3	Florida	1524	30-2
3	Penn State	1479	33-2
4	Stanford	1413	30-4
5	Texas	1315	27-3
6	Kentucky	1275	29-4
7	USC	1176	25-10
8	Michigan State	1136	24-9
9	BYU	1091	30-3
10	Minnesota	979	28-6
11	Utah	948	24-10
12	Wisconsin	903	22-10
13	San Diego	766	25-5
14	UCLA	739	21-11
15	Washington	639	25-8
16	Creighton	561	26-7
17	Illinois	527	23-11
18	Purdue	492	23-10
19	Colorado	443	24-10
20	Missouri	377	22-12
21	Baylor	321	24-7
22	Cal Poly	264	27-3
23	Wichita State	214	29-4
24	Colorado State	170	29-4
25	Iowa State	147	22-7

Others receiving Votes: Western Kentucky 107; Kansas 73; Oregon 58; Pittsburgh 20; Northern Iowa 19; Missouri State 12; Miami (Fla.) 5

Aug. 9:	#6	Oct. 23	#1
Aug. 29:	#5	Oct. 30	#1
Sept. 4:	#3	Nov. 6	#1
Sept. 11:	#2	Nov. 13	#1
Sept. 18	#2	Nov. 20	#1
Sept. 25	#3	Nov. 27	#1
Oct. 2	#3		
Oct. 9	#2		
Oct. 16	#1		

2017 20-KILL PERFORMANCES

SIMONE LEE **KILLS OPPONENT** DATE 30 at Texas A&M 9/2/17 21 vs. Stanford 9/9/17 22 vs. Iowa 9/23/17 20 at Minnesota 11/25/17

ALI FRANTTI

20	vs. Stanford	9/9/17

HALEIGH WASHINGTON

20	at Ohio State	10/6/17
21	at Minnesota	11/25/17

2017 HONORS & AWARDS

SIMONE LEE

2018 Honda Sport Award Nominee NCAA All-Tournament Team AVCA All-America first team

University Park Region Most Outstanding Player

University Park Region All-Tournament Team

AVCA Northeast Player of the Year

AVCA Northeast All-Region

2017 Big Ten Player of the Year

2017 All-Big Ten (Unanimous)

Big Ten Defensive Player of the Week (Nov. 13)

Big Ten Player of the Week (Sept. 18)

Penn State Classic MVP

Texas A&M Invite MVP

WVU Invite All-Tournament Team

HALEIGH WASHINGTON

2017-18 Big Ten Medal of Honor Recipient 2017 Senior CLASS Award® winner 2018 Honda Sport Award Nominee Earnest B. McCoy Award winner Big Ten Medal of Honor recipient AVCA All-America First Team

CoSIDA Academic All-America Second Team

University Park Region All-Tournament Team

AVCA Northeast All-Region

2017 Big Ten Defensive Player of the Year

2017 All-Big Ten (Unanimous)

FloVolleyball Big Ten Player of the Month (October)

5X Big Ten Player of the Week (Nov. 27, Oct.30, Oct.9, Oct. 2, Sept. 4)

Sports Impact/AVCA National Player of the Week (Sept. 4)

WVU Invite MVP

Texas A&M Invite 'Best Blocker'

Penn State Classic All-Tournament Team

KENDALL WHITE

AVCA All-America Second Team AVCA Northeast All-Region 2017 All-Big Ten

3X Big Ten Defensive Player of the Week (Oct. 16, Oct. 30. Nov. 6)

Penn State Classic All-Tournament Team

ALI FRANTTI

AVCA All-America Honorable Mention University Park Region All-Tournament Team AVCA Northeast All-Region Big Ten Player of the Week (Sept. 11)

ABBY DETERING

AVCA All-America Honorable Mention AVCA Northeast All-Region honorable mention espnW National Player of the Week (Sept. 4) PrepVolleyball.com Player of the Week (Sept. 4) Texas A&M Invite 'Best Setter'

HEIDI THELEN

AVCA All-America Honorable Mention AVCA Northeast All-Region 2017 All-Big Ten Honorable Mention

TORI GORRELL

Big Ten Defensive Player of the Week (Nov. 27)

LAINY PIERCE

Big Ten Sportsmanship Honoree

DOUBLE-DOUBLES

Twelve Nittany Lions have produced 150 double-doubles during the last seven seasons.

2017 DOUBLE DOUBLES

ABBY DETERING (15 CAREER)

- vs. Stanford, 9/1 (11 kills, 23 assists, 10 digs)
- vs. Colorado, 9/8 (10 kills, 21 assists)
- vs. Yale, 9/15 (11 assists, 11 digs)
- vs. lowa, 9/23 (28 assists, 10 digs)
- at Ohio State, 10/6 (28 assists, 12 digs)
- vs. Michigan State, 10/13 (23 assists, 11 digs)
- vs. Pitt, 12/2 (31 assists, 14 digs)
- vs. Missouri, 12/8 (13 assists, 10 digs)

ALI FRANTTI (6 CAREER)

- vs. Stanford, 9/1 (10 kills, 14 digs)
- at Texas A&M, 9/2 (16 kills, 13 digs)

HALEIGH WASHINGTON (1 CAREER)

• vs. Stanford, 9/9 (11 kills, 10 blocks)

BRYANNA WEISKIRCHER (19 CAREER)

- vs. Stanford, 9/1 (22 assists, 11 digs)
- at Texas A&M, 9/2 (31 assists, 11 digs)
- vs. Colorado, 9/8 (27 assists, 10 digs) • vs. Stanford, 9/9 (29 assists, 12 digs)
- vs. lowa, 9/23 (25 assists, 12 digs)
- at Michigan State, 11/1 (34 assists, 11 digs)
- at Minnesota, 11/25 (30 assists, 13 digs)
- vs. Nebraska, 12/14 (25 assists, 18 digs)

SIMONE LEE (15 CAREER)

- vs. Deleware, 9/26 (11 kills, 12 digs)
- vs. Nebraska, 9/22 (15 kills, 13 digs)
- vs. lowa, 9/23 (22 kills, 10 digs)
- at Ohio State, 10/6 (18 kills, 10 digs)
- vs. Michigan State, 10/13 (17 kills, 13 digs)
- at Purdue, 10/20 (13 kills, 12 digs)
- at Iowa, 11/8 (16 kills, 15 digs)
- vs. Maryland, 11/11 (10 kills, 13 digs)
- at Wisconsin, 11/24 (14 kills, 14 digs)
- vs. Michigan State, 12/9 (12 kills, 10 digs)
- vs. Nebraska, 12/14 (18 kills, 15 digs)

THE LAST TIME A NITTANY LION...

Had 30 or more kills	
Had 10 or more blocks	10 - Haleigh Washington vs. Michigan State (12/9/17)
Had eight or more aces	8 - Micha Hancock at Maryland (11/22/14)
Had 30 or more digs	32 - Kendall White vs. Nebraska (11/4/16)
Had 80 or more assists	82 - Samantha Spink vs. Illinois (11/24/95)
Hit .800 or better (min. 12 kills))800 (17-0-20) Simone Lee at Rutgers (11/18/17)

THE LAST TIME PENN STATE...

VS. NONCONFERENCE OPPONENTS ((REGULAR-SEASON MATCHES)
Won a match	vs. Ohio, 9/16/17 (25-15, 25-15, 25-19)
Lost a match	vs. Stanford, 9/4/16 (24-26, 18-25, 22-25)
Won at home	vs. Ohio, 9/16/17 (25-15, 25-15, 25-19)
Lost at homevs. North Carolin	na, 8/27/16 (16-25, 25-22, 21-25, 25-23 15-9)
Won 3-0 at home	vs. Ohio, 9/16/17 (25-15, 25-15, 25-19)
Lost 3-0 at homevs. l	UC-Santa Barbara, 9/18/86 (1-15, 7-15, 13-15)
Won 3-0 on the road	vs. Colorado, 9/8/17 (25-22, 25-18, 25-21)
Lost 3-0 on the road	vs. Stanford, 9/4/16 (24-26, 18-25, 22-25)

VS. BIG TEN UPPUNENTS (R.	EGULAR-SEASUN MATCHESJ
Won a match	.vs. Minnesota, 11/25/17 (25-18, 26-24, 19-25, 25-21)
	vs. Nebraska, 9/22/17 (24-26, 19-25, 20-25)
	vs. Indiana, 11/15/17 (25-21, 25-16, 25-16)
	vs. Nebraska, 9/22/17 (24-26, 19-25, 20-25)
Won 3-0 at home	vs. Indiana, 11/15/17 (25-21, 25-16, 25-16)
Lost 3-0 at home	vs. Nebraska, 9/22/17 (24-26, 19-25, 20-25)
Won 3-0 on the road	at Rutgers, 11/18/17 (25-5, 25-9, 25-9)
Lost 3-0 on the road	at Nebraska, 11/16/16 (17-25, 14-25, 22-25)

XII MATTCHEC

ALL MATCHES	
Won a match	vs. Michigan State, 12/9/17 (25-23, 25-17, 28-26)
	lebraska, 12/14/17 (18-25, 25-23, 26-24, 26-28,1 1-15)
	vs. Michigan State, 12/9/17 (25-23, 25-17, 28-26)
	vs. Nebraska, 9/22/17 (24-26, 19-25, 20-25)
Won 3-0 at home	vs. Michigan State, 12/9/17 (25-23, 25-17, 28-26)
Lost 3-0 at home	vs. Nebraska, 9/22/17 (24-26, 19-25, 20-25)
Won 3-0 on the road	at Rutgers, 11/18/17 (25-5, 25-9, 25-9)
Lost 3-0 on the road	at Nebraska, 11/16/16 (17-25, 14-25, 22-25)

2017 SCHEDULE AND RESULTS

DATE	OPPONENT	W/L	SCORE	SET SCORES	RECORD	B1G	TIME	ATT.
Aug 25	vs. UT-Martin	W	3-0	25-13, 25-13, 25-8	1-0	0-0	1:15	300
Aug 26	vs. Delaware	W	3-0	25-15, 25-16, 25-10	2-0	0-0	1:12	300
Aug 26	at West Virginia	W	3-0	25-16, 25-15, 25-5	3-0	0-0	1:20	1332
Sep 01	vs. #1 Stanford	W	3-1	26-24, 25-17, 18-25, 25-19	4-0	0-0	2:04	800
Sep 02	at Texas A&M	W	3-2	24-26, 25-19, 25-23, 24-26, 15-12	5-0	0-0	2:33	2095
Sep 08	vs. Colorado	W	3-0	25-22, 25-18, 25-21	6-0	0-0	1:30	-
Sep 09	vs. #4 Stanford	W	3-2	24-26, 25-22, 23-25, 25-17, 15-11	7-0	0-0	2:29	2470
Sep 15	YALE	W	3-0	25-9, 25-21, 25-11	8-0	0-0	1:18	3678
Sep 16	WAKE FOREST	W	3-0	25-16, 25-11, 25-11	9-0	0-0	1:11	3268
Sep 16	OHIO	W	3-0	25-15, 25-15, 25-19	10-0	0-0	1:10	3268
Sep 22	#14 NEBRASKA	L	0-3	24-26, 19-25, 20-25	10-1	O-1	1:54	3763
Sep 23	IOWA	W	3-1	25-13, 25-19, 23-25, 25-17	11-1	1-1	1:51	2547
Sep 29	ILLINOIS	W	3-0	25-19, 25-17, 26-24	12-1	2-1	1:29	3547
Sep 30	NORTHWESTERN	W	3-0	26-24, 25-14, 25-14	13-1	3-1	1:21	3270
Oct 06	at Ohio State	W	3-2	25-13, 23-25, 28-30, 25-9, 15-7	14-1	4-1	2:25	3510
Oct 07	at Maryland	W	3-0	25-17, 25-11, 25-23	15-1	5-1	1:29	3545
Oct 13	#10 MICHIGAN STATE	W	3-1	25-18, 15-25, 30-28, 25-18	16-1	6-1	2:04	3205
Oct 14	MICHIGAN	W	3-0	25-17, 25-18, 25-14	17-1	7-1	1:22	4610
Oct 20	at #17 Purdue	W	3-1	25-22, 25-14, 21-25, 25-10	18-1	8-1	2:02	2415
Oct 21	at Indiana	W	3-0	25-21, 25-13, 25-15	19-1	9-1	1:20	831
Oct 25	#9 WISCONSIN	W	3-1	25-19, 25-22, 23-25, 25-16	20-1	10-1	2:09	3123
Oct 28	at Illinois	W	3-0	30-28, 25-11, 25-15	21-1	11-1	1:38	3153
Nov 01	at #9 Michigan State	W	3-1	27-25, 25-19, 25-27, 25-21	22-1	12-1	2:16	3675
Nov 04	RUTGERS	W	3-0	25-9, 25-9, 25-12	23-1	13-1	1:07	3762
Nov 08	at Iowa	W	3-0	25-10, 25-17, 25-12	24-1	14-1	1:35	1538
Nov 11	MARYLAND	W	3-0	25-14, 25-21, 25-16	25-1	15-1	1:18	6305
Nov 15	INDIANA	W	3-0	25-21, 25-16, 25-16	26-1	16-1	1:26	2653
Nov 18	at Rutgers	W	3-0	25-5, 25-9, 25-9	27-1	17-1	1:04	1218
Nov 24	at #11 Wisconsin	W	3-1	18-25, 25-16, 25-20, 25-20	28-1	18-1	2:06	6012
Nov 25	at #8 Minnesota	W	3-1	29-27, 25-20, 24-26, 25-20	29-1	19-1	2:27	5343
Dec 01	HOWARD	W	3-1	25-10, 22-25, 25-15, 25-16	30-1	19-1	1:46	3210
Dec 02	PITT	W	3-1	25-20, 23-25, 25-22, 25-19	31-1	19-1	2:09	3413
Dec 08	MISSOURI	W	3-0	25-17, 25-18, 25-19	32-1	19-1	1:07	-
Dec 09	#12 MICHIGAN STATE	W	3-0	25-23, 25-17, 28-26	33-1	19-1	1:39	3521
Dec 14	vs. #5 Nebraska	L	2-3	18-25, 25-23, 26-24, 26-28, 11-15	33-2	19-1	2:51	18374

2017 ATTENDANCE

	TOTALS	AVG.
All:	91,810 (35 matches)	2,623
Home:	17 matches*	3,385
Neutral:	6 matches	3,707

The Big Ten led all Division I conferences in overall and average attendance:

LEAGUE	MATCHES	TOTAL	AVG.
Big Ten	206	605,196	2,937
Big West	109	174,623	1,602
Big 12	123	189,164	1,537
Pac-12	177	270,938	1,530
SEC	192	259,015	1,349

*Includes four NCAA Tournament matches at Rec Hall.

PACKING REC HALL ONCE AGAIN

Penn State closed out the regular season as one of the nation's leaders in attendance, ranking top 10 in the country with an average of 3,540 fans per match with other Big Ten schools - Nebraska, Wisconsin, Minnesota and Michigan State. Penn State highlighted the year with a sold out crowd of 6,305 against Maryland. (Figures provided by the NCAA at the end of the 2017 regular season.)

	SCHOOL	TOTAL ATTEN.	AVG. ATTEN.	HOME DATES	SCHOOL	TOTAL ATTEN.	AVG. ATTEN.	HOME DATES
1.	Nebraska	139,432	8,202	17	16. Stanford	34,521	2,301	15
2.	Hawaii	121,523	6,396	19	17. BYU	33,792	2,253	15
3.	Wisconsin	95,680	5,980	16	18. Utah	32,267	2,017	16
4.	Minnesota	74,563	4,971	15	19. lowa	30,807	1,812	17
5.	Florida	61,740	3,249	19	20. Illinois	30,287	2,524	12
6.	Penn State	60,176	3,540	17	21. Michigan	26,401	1,650	16
7.	Colorado St.	48,698	2,563	19	22. Oregon	25,870	1,617	16
8.	Texas	46,892	3,607	13	23. UNI	24,376	2,438	10
9.	Kentucky	45,394	2,522	18	24. Arizona	24,356	1,522	16
10.	Wichita St.	44,216	3,401	13	25. Creighton	24,346	1,873	13
11.	Washington	42,933	2,385	18	26. Ohio St.	23,391	1,376	17
12.	Michigan St.	40,834	3,141	13	27. TCU	22,853	1,428	16
13.	North Carolina	40,226	2,873	14	28. Maryland	22,637	1,415	16
14.	lowa St.	38,934	2,596	15	29. Texas A&M	21,811	1,558	14
15.	Purdue	35,749	2,383	15	30. Georgia	21,029	1,237	17

2017 OVERALL STATISTICS

RI	ECORD: 33-2	•	B1G: 19-1					HOl	⁄IЕ: 1	6-1		ΙA	NAY	7: 12	?-O		NE	UTR	AL:	5-1		
				,	Attack			S	et .		Serve)ig .		Е	Blocking				
##	Player	sp	k	k/s	е	ta	pct	а	a/s	sa	se	sa/s	re	dig	dig/s	bs	ba	total	blk/s	be	bhe	points
22	Lee,Simone	123	478	3.89	137	1075	.317	13	0.11	24	35	0.20	38	283	2.30	20	51	71	0.58	6	0	547.5
15	Washington, Haleigh	123	370	3.01	46	659	.492	7	0.06	22	23	0.18	2	82	0.67	24	161	185	1.50	11	3	496.5
5	Frantti,Ali	119	294	2.47	95	808	.246	16	0.13	19	31	0.16	22	215	1.81	22	44	66	0.55	3	0	357.0
19	Thelen,Heidi	118	201	1.70	44	436	.360	3	0.03	0	0	0.00	3	33	0.28	10	104	114	0.97	6	0	263.0
7	Detering, Abby	123	159	1.29	54	349	.301	711	5.78	34	33	0.28	1	224	1.82	2	77	79	0.64	7	5	233.5
11	Gorrell,Tori	110	141	1.28	31	243	.453	5	0.05	0	0	0.00	2	15	0.14	10	102	112	1.02	4	0	202.0
6	Reed,Nia	52	67	1.29	27	162	.247	0	0.00	0	0	0.00	0	9	0.17	3	18	21	0.40	1	0	79.0
21	Weiskircher,Bryanna	123	23	0.19	8	57	.263	789	6.41	33	39	0.27	0	234	1.90	1	3	4	0.03	1	7	58.5
3	White, Kendall	123	1	0.01	3	11	182	80	0.65	23	20	0.19	17	462	3.76	0	0	0	0.00	0	1	24.0
23	Powers, Clare	18	10	0.56	1	16	.562	0	0.00	1	3	0.06	1	6	0.33	1	0	1	0.06	0	0	12.0
17	Putnicki, Michaela	3	6	2.00	2	14	.286	0	0.00	0	1	0.00	0	3	1.00	0	0	0	0.00	0	0	6.0
8	Pierce,Lainy	68	0	0.00	0	1	.000	5	0.07	6	2	0.09	1	26	0.38	0	0	0	0.00	0	0	6.0
10	May, Cami	6	3	0.50	4	12	083	0	0.00	0	0	0.00	0	0	0.00	0	4	4	0.67	0	0	5.0
12	Holcomb, Keeton	49	0	0.00	0	0	.000	2	0.04	4	11	0.08	1	23	0.47	0	0	0	0.00	0	0	4.0
2	Sciorra, Emily	31	0	0.00	0	0	.000	1	0.03	2	7	0.06	0	9	0.29	0	0	0	0.00	0	1	2.0
9	Halterman, Jennifer	9	0	0.00	0	0	.000	0	0.00	1	2	0.11	0	2	0.22	0	0	0	0.00	0	0	1.0
14	Krause,Kristin	8	0	0.00	0	0	.000	0	0.00	0	2	0.00	0	1	0.12	0	0	0	0.00	0	0	0.0
18	Farrell, Allison	3	0	0.00	0	0	.000	0	0.00	0	1	0.00	0	0	0.00	0	0	0	0.00	0	0	0.0
	PENN STATE	123	1753	14.25		3843	.339	1632	13.27	169	210	1.37	91		13.23	93	564	375.0	3.05	39	17	2297.0
	Opponents	123	1445	11.75	750	4066	.171	1364	11.09	91	260	0.74	168	1441	11.72	37	331	202.5	1.65	54	40	1738.5

2017 BIG STATISTICS

B1G: 19-1	HOME: 9-1	AWAY: 10-0

			Attack					S	et .		Serve			D	ig .		В	locking				
##	Player	sp	k	k/s	е	ta	pct	а	a/s	sa	se	sa/s	re	dig	dig/s	bs	ba	total	blk/s	be	bhe	points
22	Lee,Simone	69	271	3.93	78	606	.318	11	0.16	13	25	0.19	21	173	2.51	11	32	43	0.62	3	0	311.0
15	Washington, Haleigh	69	225	3.26	23	398	.508	4	0.06	12	10	0.17	1	48	0.70	14	90	104	1.51	6	1	296.0
5	Frantti,Ali	66	154	2.33	53	453	.223	10	0.15	13	19	0.20	9	115	1.74	15	25	40	0.61	1	0	194.5
19	Thelen,Heidi	66	119	1.80	27	263	.350	2	0.03	0	0	0.00	1	18	0.27	4	59	63	0.95	3	0	152.5
11	Gorrell,Tori	69	93	1.35	20	155	.471	4	0.06	0	0	0.00	1	11	0.16	7	67	74	1.07	2	0	133.5
7	Detering, Abby	69	80	1.16	28	180	.289	425	6.16	22	19	0.32	0	130	1.88	0	39	39	0.57	3	3	121.5
21	Weiskircher, Bryanna	69	16	0.23	4	40	.300	420	6.09	18	15	0.26	0	118	1.71	0	0	0	0.00	0	2	34.0
6	Reed,Nia	20	24	1.20	10	64	.219	0	0.00	0	0	0.00	0	4	0.20	3	4	7	0.35	0	0	29.0
3	White,Kendall	69	1	0.01	2	7	143	44	0.64	11	13	0.16	5	259	3.75	0	0	0	0.00	0	1	12.0
23	Powers,Clare	11	6	0.55	0	8	.750	0	0.00	1	2	0.09	1	2	0.18	0	0	0	0.00	0	0	7.0
10	May, Cami	4	1	0.25	2	5	200	0	0.00	0	0	0.00	0	0	0.00	0	4	4	1.00	0	0	3.0
8	Pierce,Lainy	29	0	0.00	0	0	.000	3	0.10	3	2	0.10	0	8	0.28	0	0	0	0.00	0	0	3.0
12	Holcomb,Keeton	43	0	0.00	0	0	.000	1	0.02	3	9	0.07	0	21	0.49	0	0	0	0.00	0	0	3.0
2	Sciorra, Emily	15	0	0.00	0	0	.000	1	0.07	1	2	0.07	0	2	0.13	0	0	0	0.00	0	1	1.0
9	Halterman, Jennifer	4	0	0.00	0	0	.000	0	0.00	0	0	0.00	0	1	0.25	0	0	0	0.00	0	0	0.0
18	Farrell, Allison	1	0	0.00	0	0	.000	0	0.00	0	0	0.00	0	0	0.00	0	0	0	0.00	0	0	0.0
14	Krause,Kristin	5	0	0.00	0	0	.000	0	0.00	0	<u> </u>	0.00	0	1	0.20	0	0	0	0.00	0	0	0.0
	PENN STATE	69	990	14.35		2179	.341	925	13.41	97	117	1.41	39	911	13.20	54	320	214.0	3.10	18	8	1301.0
	Opponents	69	835	12.10	431	2311	.175	789	11.43	39	140	0.57	96	827	11.99	17	191	112.5	1.63	27	20	986.5

2017 INDIVIDUAL MATCH-BY-MATCH LEADERS

Date	Орр.	Kills	Attacks	Aces	Assists	Digs	Blocks
Aug. 25	vs. UT Martin	Lee - 10	Lee - 16	Detering/Weiskircher-2	Weiskircher - 27	Lee - 8	Thelen - 5
Aug. 26	vs. Deleware	Lee - 11	Lee - 21	Three tied at 1	Weiskircher - 24	Lee - 12	Detering - 4
Aug. 26	at West Virgimia	Lee - 12	Lee - 22	Three tied at 1	Weiskircher - 20	White - 11	Thelen - 5
Sept. 1	vs. #1 Stanford	Lee/Detering - 11	Lee - 39	Frantti/Weiskircher - 2	Detering - 23	White - 20	Washington - 7
Sept. 2	at Texas A&M	Lee - 30	Lee - 57	Weiskircher - 3	Detering - 32	White - 15	Washington - 6
Sept. 8	vs. Colorado	Frantti - 17	Lee - 33	Lee - 2	Weiskircher - 27	White - 14	Gorrell - 3
Sept. 9	vs. #4 Stanford	Lee - 21	Lee - 48	Detering - 2	Weiskircher - 29	White - 22	Washington - 10
Sept. 15	vs. Yale	Lee - 10	Lee - 21	White - 4	Weiskircher - 15	Detering - 11	Washington - 7
Sept. 16	vs. Wake Forest	Lee - 10	Lee - 11	Lee - 5	Weiskircher - 24	White - 5	Washington - 7
Sept. 16	vs. Ohio	Lee - 12	Lee - 22	Washington - 3	Weiskircher - 38	White - 12	Washington - 4
Sept. 22	vs. #14 Nebraska	Lee - 15	Lee - 39	N/A	Detering - 20	Lee - 13	Washington - 4
Sept. 23	vs. Iowa	Lee - 22	Lee - 44	Detering - 4	Detering - 28	White/Weiskircher -1:	2 Washington - 6
Sept. 29	vs. Illinois	Washington - 11	Lee - 22	Washington/Weiskircher-2	Detering - 21	White -9	Thelen - 6
Sept. 30	vs.Northwestern	Lee - 12	Washington - 19	Detering - 2	Detering - 21	White - 13	Washington - 5
Oct. 6	at Ohio State	Washington - 20	Lee - 40	Frantti/White - 2	Weiskircher - 31	White -19 Gorre	ell/Washington - 8
Oct. 7	at Maryland	Washington - 11	Lee - 18	Frantti - 4	Detering - 14	Frantti - 12	Washington - 7
Oct. 13	vs. #10 Michigan St.	Lee - 17	Lee - 42	Lee - 2	Weiskircher - 25	White/Lee - 13	Washington - 4
Oct. 14	vs. Michigan	Lee - 15	Lee - 28	Frantti -2	Detering - 21	White -13	Gorrell - 3
Oct. 20	at #17 Purdue	Frantti - 15	Frantti - 42	Washington/Weiskircher-2	Detering - 34	White - 19	Washington - 6
Oct. 21	at Indiana	Washington - 13	Lee - 20	Three tied at 2	Weiskircher - 18	Detering - 6	Gorrell - 5
Oct. 25	vs. # 9 Wisconsin	Washington - 14	Lee - 32	Detering - 2	Weiskircher - 29	White - 21	Washington - 8
Oct. 28	at Illinois	Lee - 16	Lee - 31	Lee -1	Weiskircher - 21	White - 13	Washington - 7
Nov.1	at #9 Michigan St.	Lee/Washington - 18	Lee - 46	Frantti/Pierce - 1	Weiskircher - 34	White - 29	Five tied at 3
Nov. 4	vs. Rutgers	Washington - 12	Lee/Washington-15	Three Tied at 3	Weiskircher - 18	Three Tied at 5	Washington - 5
Nov. 8	at Iowa	Lee - 16	Lee - 35	Three tied at 2	Detering - 20	Lee/White - 15	Washington - 5
Nov. 11	vs. Maryland	Lee - 10	Lee - 25	Lee - 2	Weiskircher - 15	Lee - 13	Washington - 7
Nov. 15	vs. Indiana	Washington - 10	Frantti - 21	Three tied at 1	Detering - 19	White - 8	Gorrell - 8
Nov. 18	at Rutgers	Lee - 17	Lee - 20	Weiskircher - 2	Detering - 20	White - 15	Washington - 5
Nov. 24	at #11 Wisconsin	Lee - 14	Lee - 37	Weiskircher - 4	Detering - 26	Lee - 14	Thelen/Gorrell - 6
Nov. 25	at #8 Minnesota	Washington - 21	Lee - 44	Weiskircher - 2	Weiskircher - 30	Frantti - 17	Gorrell - 9
Dec.1	vs. Howard	Washington - 13	Frantti - 31	Detering - 2	Detering - 28	White - 18	Washington - 5
Dec. 2	vs. Pittsburgh	Lee - 19	Lee - 53	Weiskircher - 2	Detering - 31	White - 15 Gorr	ell/Washington - 7
Dec. 8	vs. Missouri	Lee - 15	Lee - 26	Weikircher/Detering - 2	Weiskircher - 24	Detering - 10	Gorrell - 3
Dec. 9	vs. #12 Michigan St.	Lee - 12	Lee - 32	Washington/Pierce - 1	Detering - 21	White - 18	Washington - 10
Dec. 14	vs. #5 Nebraska	Lee - 18	Lee - 50	Lee - 2	Weiskircher - 25	Weiskircher - 18	Thelen - 7
TOTALS (I	INCLUDING TIES)	Lee - 24 Washington - 10 Frantti - 2	Lee - 31 Frantti - 3 Washington - 2	Detering - 13 Weiskircher - 11 Lee - 8	Weiskircher - 19 Detering - 16	White - 24 Lee - 6 Weiskircher - 3	Washington - 23 Gorrell - 10 Thelen - 6
		Detering - 1	vvasi iii iglUl I ⁻ Z	Frantti - 5 White - 5 Washington - 4 Pierce - 3 Holcomb - 1 Halterman - 1		Detering - 4 Pierce - 1	Detering - 2 Detering - 1

2017 TEAM MATCH-BY-MATCH STAT COMPARISON *Penn State/Opponent

Opponent	GP	Kills	Errors	TA	Hit Pct.	Assists	SA	SE	RE	Digs	BS	ВА	Total
vs. UT-Martin	3	43 / 15	12 / 18	78 / 79	.397 /038	41 / 14	6/1	5/6	1/6	40 / 22	4/2	10 / 0	9.0 / 2.0
vs. Delaware	3	48 / 18	8 / 15	77 / 82	.519 / .037	43 / 18	3/1	11 / 7	1/3	38 / 19	1/0	10 / 4	6.0 / 2.0
at West Virginia	3	42 / 24	6 / 23	73 / 94	.493 / .011	40 / 24	3/2	3/5	2/3	38 / 22	3/1	12 / 4	9.0 / 3.0
vs. Stanford	4	53 / 60	16 / 26	144 / 159	.257 / .214	51 / 59	4/3	4 / 11	3/4	65 / 68	2/1	20 / 12	12.0 / 7.0
at Texas A&M	5	71 / 68	19 / 21	160 / 157	.325 / .299	69 / 64	6/7	8 / 12	7/6	59 / 63	1/1	16 / 20	9.0 / 11.0
vs. Colorado	3	53 / 36	18 / 10	114 / 98	.307 / .265	49 / 35	4/1	6/6	1/4	48 / 38	1/4	8 / 10	5.0 / 9.0
vs. Stanford	5	64 / 60	26 / 31	146 / 156	.260 / .186	58 / 56	4/3	12 / 11	3/4	59 / 44	5/3	30 / 18	20.0 / 12.0
YALE	3	38 / 29	7 / 19	72 / 89	.431 / .112	33 / 29	7/0	5 / 11	0/7	36 / 24	2/0	22 / 6	13.0 / 3.0
WAKE FOREST	3	38 / 25	8 / 20	60 / 66	.500 / .076	35 / 24	8/1	4/8	1/8	21 / 10	2/0	18 / 6	11.0 / 3.0
OHIO	3	43 / 27	11 / 18	81 / 93	.395 / .097	43 / 26	6/6	3/6	6/6	41 / 24	2/4	10 / 4	7.0 / 6.0
NEBRASKA	3	38 / 59	13 / 16	110 / 124	.227 / .347	37 / 53	0/0	4/7	0/0	43 / 51	0/0	13 / 14	6.5 / 7.0
IOWA	4	61 / 53	12 / 24	134 / 144	.366 / .201	59 / 53	5/1	7/6	1/5	60 / 54	2/1	18 / 10	11.0 / 6.0
ILLINOIS	3	42 / 41	12 / 21	89 / 100	.337 / .200	36 / 39	6/0	5/7	0/6	30 / 32	2/0	10 / 18	7.0 / 9.0
NORTHWESTERN	3	48 / 38	7 / 19	83 / 96	.494 / .198	43 / 37	3/3	4/6	3/3	34 / 25	3/0	12 / 8	9.0 / 4.0
at Ohio State	5	68 / 59	18 / 29	150 / 152	.333 / .197	63 / 53	7/3	4/8	3/7	58 / 54	4/2	26 / 4	17.0 / 4.0
at Maryland	3	34 / 34	9/20	83 / 105	.301 / .133	34 / 31	6/4	4 / 11	4/6	42 / 33	4/2	16 / 4	12.0 / 4.0
MICHIGAN STATE	4	54 / 59	17 / 26	144 / 149	.257 / .221	52 / 55	3/5	8 / 12	5/3	55 / 61	2/3	12 / 10	8.0 / 8.0
MICHIGAN	3	49 / 31	12 / 11	94 / 93	.394 / .215	45 / 30	5/0	5/9	0/5	41 / 28	1/0	10 / 16	6.0 / 8.0
at Purdue	4	61 / 41	17 / 19	131 / 128	.336 / .172	58 / 38	7/3	10 / 8	3/7	53 / 45	1/1	18 / 12	10.0 / 7.0
at Indiana	3	42 / 35	7 / 19	69 / 80	.507 / .200	38 / 32	8/2	4/5	2/8	24 / 19	1/0	12 / 4	7.0 / 2.0
WISCONSIN	4	54 / 55	19 / 24	145 / 150	.241 / .207	47 / 51	2/2	5 / 15	2/2	62 / 67	4/0	20 / 18	14.0 / 9.0
at Illinois	3	52 / 38	7 / 20	94 / 102	.479 / .176	49 / 37	1/1	8/4	1/1	37 / 32	2/0	20 / 11	12.0 / 5.5
at Michigan State	4	71 / 58	16 / 21	161 / 156	.342 / .237	70 / 55	3/3	11 / 4	3/3	73 / 65	4/2	12 / 4	10.0 / 4.0
RUTGERS	3	42 / 16	8 / 13	60 / 54	.567 / .056	34 / 16	12 / 1	3/5	1 / 12	24 / 9	5/1	8/8	9.0 / 5.0
at Iowa	3	46 / 25	11 / 21	100 / 101	.350 / .040	42 / 25	6/0	2/0	0/5	49 / 37	5/3	12 / 4	11.0 / 5.0
MARYLAND	3	31 / 34	11 / 29	78 / 106	.256 / .047	29 / 32	3/2	4 / 11	2/3	38 / 34	4/2	18 / 10	13.0 / 7.0
INDIANA	3	37 / 32	9 / 24	83 / 96	.337 / .083	35 / 30	3/3	9 / 11	3/3	36 / 35	2/0	22 / 2	13.0 / 1.0
at Rutgers	3	40 / 15	4 / 21	67 / 73	.537 /082	39 / 15	6/2	2/2	2/6	35 / 23	2/0	12 / 4	8.0 / 2.0
at Wisconsin	4	53 / 50	18 / 28	132 / 139	.265 / .158	53 / 49	5/2	10 / 5	2/5	53 / 51	2/0	21 / 14	12.5 / 7.0
at Minnesota	4	67 / 62	20 / 26	172 / 163	.273 / .221	62 / 58	6/2	8/4	2/6	64 / 72	4/0	28 / 16	18.0 / 8.0
HOWARD	4	50 / 42	13 / 31	111 / 130	.333 / .085	44 / 41	6/5	4/9	5/6	46 / 44	4/1	14 / 6	11.0 / 4.0
PITT	4	68 / 58	18 / 23	160 / 146	.312 / .240	65 / 54	2/0	9/5	0/2	55 / 61	3/2	28 / 6	17.0 / 5.0
MISSOURI	3	44 / 39	9 / 18	81 / 99	.432 / .212	38 / 31	6/5	1/6	5/6	39 / 26	3/0	6/4	6.0 / 2.0
MICHIGAN STATE	3	46 / 43	12 / 23	123 / 134	.276 / .149	44 / 41	2/7	4/6	7/2	55 / 59	4/0	20 / 16	14.0 / 8.0
vs. Nebraska	5	62 / 66	22 / 23	184 / 173	.217 / .249	54 / 59	5 / 10	14 / 11	10 / 5	76 / 90	2/1	20 / 24	12.0 / 13.0
Total	123	1753/1445	452/750	3843/4066	.339/.171	1632/1364	169/91	210/260	91/168	1627/1441	93/37	564/331	375.0/202.5

2017 PENN STATE SUPERLATIVES

THREE SETS	. INDIVIDUAL	TEAM
Kills:	17 - 2x, last Simone Lee at Rutgers (11/18)	53, vs. Colorado (9/8)
	39 - Simone Lee vs. Nebraska (9/22)	
	1.000 - 3x, Heidi Thelen vs. Rutgers (11/4)	
Assists:	38 - Bryanna Weiskircher vs. Ohio (9/16)	49, 2x last at Illinois (10/28)
Aces:	5 - Simone Lee vs. Wake Forest (9/16)	12, vs. Rutgers (11/4)
Digs:	18 - Kendall White vs. MSU (12/9)	55, vs. Michigan State (12/9)
	3 - Haleigh Washington vs. Michigan State (12/9)	
	7 - 3x last, Haleigh Washington vs. Michigan State (12/9)	
Total Blocks:	10 - Haleigh Washington vs. Michigan State (12/9)	14.0, vs. Michigan State (12/9)
FOUR SETS	. INDIVIDUAL	TEAM
Kills:	22 - Simone Lee vs. Iowa (9/23)	68, vs. Pittsburgh (12/2)
	53 - Simone Lee vs. Pittsburgh (12/2)	
Attack Percentage	714 - Tori Gorrell vs. Howard (12/1)	366, vs. lowa (9/23)
Assists:	34 - Abby Detering at Purdue (10/20)	65, vs. Pittsburgh (12/2)
	4 - Bryanna Weiskircher at Minnesota (11/25)	
Digs:	29 - Kendall White at Michigan State (11/1)	73, at Michigan State (11/1)
Solo Blocks:	2 - 2x last, Simone Lee vs. Pittsburgh (12/2)	4, - 2x last, vs. Howard (12/1)
	8 - Tori Gorrell at Minnesota (11/25)	
Total Blocks:	9 - Tori Gorrell at Minnesota (11/25)	18.0, at Minnesota (11/25)
	. INDIVIDUAL	
	30 - Simone Lee at. Texas A&M (9/2)	
Attacks:	57 - Simone Lee at Texas A&M (9/2)	160, at Texas A&M (9/2)
	1.000 - Bryanna Weiskircher at Ohio State (10/6)	
Assists:	32 - Abby Detering at Texas A&M (9/2)	69, at Texas A&M (9/2)
Aces:	3 - Bryanna Weiskircher at Texas A&M (9/2)	6, at Texas A&M (9/2)
	22 - Kendall White vs. Stanford (9/9)	
	2 - Heidi Thelen vs. Stanford (9/9)	
Block Assists:	10 - Haleigh Washington vs. Stanford (9/9)	30, vs. Stanford (9/9)
Total Blocks:	11 - Haleigh Washington vs. Stanford (9/9)	20.0, vs. Stanford (9/9)
2017 OPPONEN	IT SUPERLATIVES	
	IT SUPERLATIVES	TF A.M.
THREE SETS	. INDIVIDUAL	TEAM
THREE SETS	. INDIVIDUAL	59, Nebraska (9/22)
THREE SETSKills:	. INDIVIDUAL	59, Nebraska (9/22) 134, Michigan State (12/9)
THREE SETS Kills: Attacks: Attack Percentage:	. INDIVIDUAL	
THREE SETS Kills: Attacks: Attack Percentage: Assists:	. INDIVIDUAL	
THREE SETS	. INDIVIDUAL	
THREE SETS Kills: Attacks: Attack Percentage: Assists: Aces: Digs: Solo Blocks: Block Assists: Total Blocks:	. INDIVIDUAL19 - Annika Albrecht, Nebraska (9/22)	
THREE SETS Kills: Attacks: Attack Percentage: Assists: Aces: Digs: Solo Blocks: Block Assists: Total Blocks: FOUR SETS Kills:	. INDIVIDUAL	
THREE SETS Kills: Attacks: Attack Percentage: Assists: Aces: Digs: Solo Blocks: Block Assists: Total Blocks: FOUR SETS Kills: Attacks:	. INDIVIDUAL	
THREE SETS Kills: Attacks: Attack Percentage: Assists: Aces: Digs: Solo Blocks: Block Assists: Total Blocks: FOUR SETS Kills: Attacks: Attack Percentage:	. INDIVIDUAL	
THREE SETS Kills: Attacks: Attack Percentage: Assists: Aces: Digs: Solo Blocks: Block Assists: Total Blocks: FOUR SETS Kills: Attacks: Attack Percentage: Assists:	INDIVIDUAL 19 - Annika Albrecht, Nebraska (9/22) 45 - Autumn Bailey, Michigan State (12/9) 1.000 - Brandi Donnelly, Illinois (9/29) 39 - Kelly Hunter, Nebraska (9/22) 3 - Holly Toliver, Michigan State (12/9) 17- Jayme Cox, Michigan State (12/9) 3 - 2x last, Natalie Burchesky, Ohio (9/16) 9 - Ali Bastianelli, Illinois (9/29) 5 - Natalie Burchesky, Ohio (9/16) .INDIVIDUAL 27 - Kathryn Plummer, Stanford (9/1) 59 - Stephanie Samedy, Minnesota (11/25) 476 - Dana Rettke, Wisconsin (11/24) 54 - Jenna Gray, Stanford (9/1)	
THREE SETS Kills: Attacks: Attack Percentage: Assists: Aces: Digs: Solo Blocks: Block Assists: Total Blocks: FOUR SETS Kills: Attacks: Attack Percentage: Assists: Aces:	INDIVIDUAL 19 - Annika Albrecht, Nebraska (9/22) 45 - Autumn Bailey, Michigan State (12/9) 1.000 - Brandi Donnelly, Illinois (9/29) 39 - Kelly Hunter, Nebraska (9/22) 3 - Holly Toliver, Michigan State (12/9) 17- Jayme Cox, Michigan State (12/9) 3 - 2x last, Natalie Burchesky, Ohio (9/16) 9 - Ali Bastianelli, Illinois (9/29) 5 - Natalie Burchesky, Ohio (9/16) .INDIVIDUAL 27 - Kathryn Plummer, Stanford (9/1) 59 - Stephanie Samedy, Minnesota (11/25) 476 - Dana Rettke, Wisconsin (11/24) 54 - Jenna Gray, Stanford (9/1) 2 - 3x last Donaldson/Young, Howard (12/1)	
THREE SETS Kills: Attacks: Attack Percentage: Assists: Aces: Digs: Solo Blocks: Block Assists: Total Blocks: FOUR SETS Kills: Attacks: Attack Percentage: Assists: Aces: Digs:	INDIVIDUAL 19 - Annika Albrecht, Nebraska (9/22) 45 - Autumn Bailey, Michigan State (12/9) 1.000 - Brandi Donnelly, Illinois (9/29) 39 - Kelly Hunter, Nebraska (9/22) 3 - Holly Toliver, Michigan State (12/9) 17- Jayme Cox, Michigan State (12/9) 3 - 2x last, Natalie Burchesky, Ohio (9/16) 9 - Ali Bastianelli, Illinois (9/29) 5 - Natalie Burchesky, Ohio (9/16) .INDIVIDUAL 27 - Kathryn Plummer, Stanford (9/1) 59 - Stephanie Samedy, Minnesota (11/25) 476 - Dana Rettke, Wisconsin (11/24) 54 - Jenna Gray, Stanford (9/1) 2 - 3x last Donaldson/Young, Howard (12/1) 21 - Morgan Hentz, Stanford (9/1)	
THREE SETS Kills: Attacks: Attack Percentage: Assists: Aces: Digs: Solo Blocks: Block Assists: Total Blocks: Wills: Attacks: Attack Percentage: Assists: Aces: Digs: Solo Blocks: Solo Blocks:	INDIVIDUAL	
THREE SETS Kills: Attacks: Attack Percentage: Assists: Aces: Digs: Solo Blocks: Block Assists: Total Blocks: FOUR SETS Kills: Attacks: Attack Percentage: Assists: Aces: Digs: Solo Blocks: Block Assists: Attack Percentage: Assists: Aces: Digs: Solo Blocks: Block Assists:	INDIVIDUAL 19 - Annika Albrecht, Nebraska (9/22) 45 - Autumn Bailey, Michigan State (12/9) 1000 - Brandi Donnelly, Illinois (9/29) 39 - Kelly Hunter, Nebraska (9/22) 3 - Holly Toliver, Michigan State (12/9) 17- Jayme Cox, Michigan State (12/9) 3 - 2x last, Natalie Burchesky, Ohio (9/16) 9 - Ali Bastianelli, Illinois (9/29) 5 - Natalie Burchesky, Ohio (9/16) .INDIVIDUAL 27 - Kathryn Plummer, Stanford (9/1) 59 - Stephanie Samedy, Minnesota (11/25) 476 - Dana Rettke, Wisconsin (11/24) 54 - Jenna Gray, Stanford (9/1) 2 - 3x last Donaldson/Young, Howard (12/1) 21 - Morgan Hentz, Stanford (9/1) 1 - 4x last, Lund/Van Buskirk, Pittsburgh (12/2) 5 - 4x last Molly Lohman, Minnesota (11/25)	
THREE SETS Kills: Attacks: Attack Percentage: Assists: Aces: Digs: Solo Blocks: Block Assists: Total Blocks: FOUR SETS Kills: Attacks: Attack Percentage: Assists: Aces: Digs: Solo Blocks: Block Assists: Total Blocks:	INDIVIDUAL 19 - Annika Albrecht, Nebraska (9/22) 45 - Autumn Bailey, Michigan State (12/9) 1000 - Brandi Donnelly, Illinois (9/29) 39 - Kelly Hunter, Nebraska (9/22) 3 - Holly Toliver, Michigan State (12/9) 17- Jayme Cox, Michigan State (12/9) 3 - 2x last, Natalie Burchesky, Ohio (9/16) 9 - Ali Bastianelli, Illinois (9/29) 5 - Natalie Burchesky, Ohio (9/16) INDIVIDUAL 27 - Kathryn Plummer, Stanford (9/1) 59 - Stephanie Samedy, Minnesota (11/25) 476 - Dana Rettke, Wisconsin (11/24) 54 - Jenna Gray, Stanford (9/1) 2 - 3x last Donaldson/Young, Howard (12/1) 21 - Morgan Hentz, Stanford (9/1) 1 - 4x last, Lund/Van Buskirk, Pittsburgh (12/2) 5 - 4x last Molly Lohman, Minnesota (11/25) 6 - Tami Alade, Stanford (9/1)	
THREE SETS Kills: Attacks: Attack Percentage: Assists: Aces: Digs: Solo Blocks: Block Assists: Total Blocks: FOUR SETS Kills: Attacks: Attack Percentage: Assists: Aces: Digs: Solo Blocks: Block Assists: Total Blocks: Total Blocks: Attack Percentage: Assists: Aces: Digs: Solo Blocks: Block Assists: Total Blocks:	INDIVIDUAL .19 - Annika Albrecht, Nebraska (9/22) .45 - Autumn Bailey, Michigan State (12/9) .1.000 - Brandi Donnelly, Illinois (9/29) .39 - Kelly Hunter, Nebraska (9/22) .3 - Holly Toliver, Michigan State (12/9) .17- Jayme Cox, Michigan State (12/9) .3 - 2x last, Natalie Burchesky, Ohio (9/16) .9 - Ali Bastianelli, Illinois (9/29) .5 - Natalie Burchesky, Ohio (9/16) .INDIVIDUAL .27 - Kathryn Plummer, Stanford (9/1) .59 - Stephanie Samedy, Minnesota (11/25) .476 - Dana Rettke, Wisconsin (11/24) .54 - Jenna Gray, Stanford (9/1) .2 - 3x last Donaldson/Young, Howard (12/1) .21 - Morgan Hentz, Stanford (9/1) .1 - 4x last, Lund/Van Buskirk, Pittsburgh (12/2) .5 - 4x last Molly Lohman, Minnesota (11/25) .6 - Tami Alade, Stanford (9/1)	
THREE SETS Kills: Attacks: Attack Percentage: Assists: Aces: Digs: Solo Blocks: Block Assists: Total Blocks: FOUR SETS Kills: Attacks: Attack Percentage: Assists: Aces: Digs: Solo Blocks: Block Assists: Total Blocks: FUE SETS Kills:	INDIVIDUAL .19 - Annika Albrecht, Nebraska (9/22) .45 - Autumn Bailey, Michigan State (12/9) .1.000 - Brandi Donnelly, Illinois (9/29) .39 - Kelly Hunter, Nebraska (9/22) .3 - Holly Toliver, Michigan State (12/9) .17- Jayme Cox, Michigan State (12/9) .3 - 2x last, Natalie Burchesky, Ohio (9/16) .9 - Ali Bastianelli, Illinois (9/29) .5 - Natalie Burchesky, Ohio (9/16) .INDIVIDUAL .27 - Kathryn Plummer, Stanford (9/1) .59 - Stephanie Samedy, Minnesota (11/25) .476 - Dana Rettke, Wisconsin (11/24) .54 - Jenna Gray, Stanford (9/1) .2 - 3x last Donaldson/Young, Howard (12/1) .21 - Morgan Hentz, Stanford (9/1) .1 - 4x last, Lund/Van Buskirk, Pittsburgh (12/2) .5 - 4x last Molly Lohman, Minnesota (11/25) .6 - Tami Alade, Stanford (9/1) .INDIVIDUAL .28 - Hollann Hans, Texas A&M (9/2)	
THREE SETS Kills: Attacks: Attack Percentage: Assists: Aces: Digs: Solo Blocks: Block Assists: Total Blocks: FOUR SETS Kills: Attacks: Attack Percentage: Assists: Aces: Digs: Solo Blocks: Block Assists: Total Blocks: FIVE SETS Kills: Attacks: Attack Assists: Aces: Digs: Solo Blocks: Block Assists: Total Blocks: Block Assists: Total Blocks: FIVE SETS Kills: Attacks:	INDIVIDUAL 19 - Annika Albrecht, Nebraska (9/22) 45 - Autumn Bailey, Michigan State (12/9) 1.000 - Brandi Donnelly, Illinois (9/29) 39 - Kelly Hunter, Nebraska (9/22) 3 - Holly Toliver, Michigan State (12/9) 17- Jayme Cox, Michigan State (12/9) 3 - 2x last, Natalie Burchesky, Ohio (9/16) 9 - Ali Bastianelli, Illinois (9/29) 5 - Natalie Burchesky, Ohio (9/16) INDIVIDUAL 27 - Kathryn Plummer, Stanford (9/1) 59 - Stephanie Samedy, Minnesota (11/25) 476 - Dana Rettke, Wisconsin (11/24) 54 - Jenna Gray, Stanford (9/1) 2 - 3x last Donaldson/Young, Howard (12/1) 21 - Morgan Hentz, Stanford (9/1) 1 - 4x last, Lund/Van Buskirk, Pittsburgh (12/2) 5 - 4x last Molly Lohman, Minnesota (11/25) 6 - Tami Alade, Stanford (9/1) INDIVIDUAL 28 - Hollann Hans, Texas A&M (9/2) 58 - Hollann Hans, Texas A&M (9/2)	
THREE SETS Kills: Attacks: Attack Percentage: Assists: Aces: Digs: Solo Blocks: Block Assists: Total Blocks: FOUR SETS Kills: Attacks: Attack Percentage: Assists: Aces: Digs: Solo Blocks: Block Assists: Total Blocks: Attack Percentage: Assists: Aces: Digs: Solo Blocks: Block Assists: Total Blocks: Block Assists: Total Blocks: Block Assists: Total Blocks: Attack Percentage: Attacks: Attacks: Attacks: Attacks: Attacks: Attack Percentage:	INDIVIDUAL 19 - Annika Albrecht, Nebraska (9/22) 45 - Autumn Bailey, Michigan State (12/9) 1.000 - Brandi Donnelly, Illinois (9/29) 39 - Kelly Hunter, Nebraska (9/22) 3 - Holly Toliver, Michigan State (12/9) 17- Jayme Cox, Michigan State (12/9) 3 - 2x last, Natalie Burchesky, Ohio (9/16) 9 - Ali Bastianelli, Illinois (9/29) 5 - Natalie Burchesky, Ohio (9/16) INDIVIDUAL 27 - Kathryn Plummer, Stanford (9/1) 59 - Stephanie Samedy, Minnesota (11/25) 476 - Dana Rettke, Wisconsin (11/24) 54 - Jenna Gray, Stanford (9/1) 2 - 3x last Donaldson/Young, Howard (12/1) 21 - Morgan Hentz, Stanford (9/1) 1 - 4x last, Lund/Van Buskirk, Pittsburgh (12/2) 5 - 4x last Molly Lohman, Minnesota (11/25) 6 - Tami Alade, Stanford (9/1) 101VIDUAL 28 - Hollann Hans, Texas A&M (9/2) 550 - Kaitlyn Blake, Texas A&M (9/2) 5500 - Kaitlyn Blake, Texas A&M (9/2)	
THREE SETS Kills: Attacks: Attack Percentage: Assists: Aces: Digs: Solo Blocks: Block Assists: Total Blocks: FOUR SETS Kills: Attack Percentage: Assists: Aces: Digs: Solo Blocks: FIVE SETS Kills: Attack Percentage: Assists: Aces: Colo Blocks: Block Assists: Total Blocks: Block Assists: Total Blocks: Attack Percentage: Assists: Aces: Aces: Digs: Solo Blocks: Block Assists: Total Blocks: Attack Percentage: Assists: Attacks: Attack Percentage: Assists:	INDIVIDUAL 19 - Annika Albrecht, Nebraska (9/22) 45 - Autumn Bailey, Michigan State (12/9) 1.000 - Brandi Donnelly, Illinois (9/29) 39 - Kelly Hunter, Nebraska (9/22) 3 - Holly Toliver, Michigan State (12/9) 17- Jayme Cox, Michigan State (12/9) 3 - 2x last, Natalie Burchesky, Ohio (9/16) 9 - Ali Bastianelli, Illinois (9/29) 5 - Natalie Burchesky, Ohio (9/16) INDIVIDUAL 27 - Kathryn Plummer, Stanford (9/1) 59 - Stephanie Samedy, Minnesota (11/25) 476 - Dana Rettke, Wisconsin (11/24) 54 - Jenna Gray, Stanford (9/1) 2 - 3x last Donaldson/Young, Howard (12/1) 21 - Morgan Hentz, Stanford (9/1) 1 - 4x last, Lund/Van Buskirk, Pittsburgh (12/2) 5 - 4x last Molly Lohman, Minnesota (11/25) 6 - Tami Alade, Stanford (9/1) 101 INDIVIDUAL 28 - Hollann Hans, Texas A&M (9/2) 550 - Kaitlyn Blake, Texas A&M (9/2) 553 - Jenna Gray, Stanford (9/9)	
THREE SETS Kills: Attacks: Attack Percentage: Assists: Aces: Digs: Solo Blocks: Block Assists: Total Blocks: FOUR SETS Kills: Attack Percentage: Assists: Aces: Digs: Solo Blocks: FIVE SETS Kills: Attack Percentage: Assists: Aces: Digs: Solo Blocks: Block Assists: Total Blocks: Block Assists: Total Blocks: Attack Percentage: Assists: Aces: Attack Percentage: Assists: Attacks: Attacks: Attack Percentage: Assists: Aces:	INDIVIDUAL	
THREE SETS Kills: Attacks: Attack Percentage: Assists: Aces: Digs: Solo Blocks: Block Assists: Total Blocks: FOUR SETS Kills: Attack Percentage: Assists: Aces: Digs: Solo Blocks: Block Assists: Total Blocks: FFUR SETS Kills: Attack Percentage: Assists: Aces: Digs: Solo Blocks: Block Assists: Total Blocks: Block Assists: Total Blocks: Block Assists: Total Blocks: Block Assists: Total Blocks: Block Assists: Attacks: Attack Percentage: Assists: Aces: Digs: Block Assists: Aces: Digs:	. INDIVIDUAL	
THREE SETS Kills: Attacks: Attack Percentage: Assists: Aces: Digs: Solo Blocks: Block Assists: Total Blocks: FOUR SETS Kills: Attacks: Attack Percentage: Assists: Aces: Digs: Solo Blocks: Block Assists: Total Blocks: Attack Percentage: Assists: Aces: Digs: Solo Blocks: Block Assists: Total Blocks: Solo Blocks: Attack Percentage: Assists: Aces: Digs: Solo Blocks:	. INDIVIDUAL	
THREE SETS Kills: Attacks: Attack Percentage: Assists: Aces: Digs: Solo Blocks: Block Assists: Total Blocks: FOUR SETS Kills: Attacks: Attack Percentage: Assists: Aces: Digs: Solo Blocks: Block Assists: Total Blocks: Attack Percentage: Assists: Aces: Digs: Solo Blocks: Block Assists: Total Blocks: Block Assists: Total Blocks: Block Assists: Attacks: Attack Percentage: Assists: Attack Percentage: Assists: Attack Percentage: Assists: Aces: Digs: Solo Blocks: Block Assists:	. INDIVIDUAL	

MATCH

#6 Penn State 3, UT Martin O

August 25, 2017 Morgantown, W.Va. | WVU Coliseum MATCH

#6 Penn State 3, Deleware 0

August 26, 2017 Morgantown, W.Va. | WVU Coliseum

			Attack S K E TA Pct Ast					Sei	rve			В	Block		- 1	
#	UT-Martin	s	K	E	TA	Pct	Ast	SA	SE	RE	Dig	BS	ВА	BE	вн	Pts
2	FAIR, Megan	3	3	5	18	111	0	1	1	1	1	0	0	0	0	
6	HINSHAW, Kenzie	3	0	0	2	.000	7	0	1	1	7	0	0	0	0	-
8	NOFFSINGER, Rachel	3	1	4	15	200	0	0	2	0	0	1	0	0	0	-
10	REIGELSPERGER, Macy	3	5	3	18	.111	0	0	0	2	4	0	0	0	0	-
12	IDEMUDIA, Jemima	3	3	1	8	.250	0	0	0	0	0	1	0	0	0	-
13	WALKER, Justine	3	1	2	7	143	0	0	0	0	0	0	0	0	0	-
3	GYORI, Brooke	3	0	0	0	.000	1	0	0	1	7	0	0	0	0	-
4	CATLETT, Macy	2	0	0	0	.000	0	0	0	0	1	0	0	0	0	-
11	PHILLIPS, Hannah	1	0	0	4	.000	0	0	0	0	0	0	0	0	0	-
14	GRAY, Hayley	3	2	2	6	.000	0	0	0	1	1	0	0	0	0	-
19	LEAN, Kelly	3	0	1	1	-1.000	6	0	2	0	1	0	0	0	2	-
	Totals	3	15	18	79	038	14	1	6	6	22	2	0	0	2	-

Team Attack By Set Set

K E TA Pct 6 7 29 -.034 6 3 22 .136 3 8 28 -.179

Penn State Frantti, Ali Detering,Abby Washington,Haleigh Thelen,Heidi Weiskircher, Bryanna 22 Lee,Simone Sciorra,Emily White,Kendall Reed, Nia Pierce,Lainy Halterman, Jennifer 10 May, Cami 11 Gorrell,Tori

1 2 3 Tear 13 13 8 0-1 25 25 25 1-0 SET SCORES Team Records:

TOTAL TEAM BLOCKS: 2.0

		Att	tack			Sei	ve			E	Block	•		
s	K	E	TA	Pct	Ast	SA	SE	RE	Dig	BS	ВА	BE	ВН	Pts
3	2	1	4	.250	0	1	0	0	0	3	0	0	0	-
3	7	2	12	.417	10	2	0	0	4	0	2	0	0	-
3	6	0	10	.600	0	0	0	0	0	1	1	0	0	-
3	9	1	13	.615	1	0	0	0	2	0	4	0	0	-
3	0	1	1	-1.000	27	2	3	0	7	0	0	0	1	-
3	10	3	16	.438	0	0	1	1	8	0	3	0	0	-
1	0	0	0	.000	0	0	0	0	0	0	0	0	0	-
3	0	0	0	.000	2	0	0	0	14	0	0	0	0	-
2	4	1	11	.273	0	0	0	0	0	0	0	0	0	-
2	0	0	0	.000	0	1	0	0	2	0	0	0	0	-
1	0	0	0	.000	0	0	0	0	0	0	0	0	0	-
1	1	2	4	250	0	0	0	0	0	0	0	0	0	-
2	1	0	2	.500	1	0	0	0	0	0	0	0	0	-
1	1	0	1	1.000	0	0	0	0	1	0	0	0	0	-
1	0	0	0	.000	0	0	1	0	0	0	0	0	0	-
2	2	1	4	.250	0	0	0	0	2	0	0	0	0	-
3	43	12	78	.397	41	6	5	1	40	4	10	0	1	-

Putnicki, Michaela Farrell, Allison

23 Powers,Clare

 Team Attack By Set

 Set
 K
 E
 TA
 Pct

 1
 14
 5
 26
 .346
 Set 13 4 24 .375 16 3 28 .464

TOTAL TEAM BLOCKS: 9.0 Site: Morgantown, W.Va. (WVU Coliseum)

Date: Aug 25, 2017 Attend: 300 Time: 1:15 Referees: Pattie Nelis, Brian Hemelgran, Lauren Hogan

				At	tack			Sei	rve			E	Block	ĸ		
#	Penn State	s	K	E	TA	Pct	Ast	SA	SE	RE	Dig	BS	BA	BE	ВН	Pts
5	Frantti,Ali	2	5	0	6	.833	0	0	1	0	3	0	1	0	0	-
7	Detering, Abby	3	7	2	14	.357	17	1	2	0	4	1	3	0	0	-
15	Washington, Haleigh	3	10	0	12	.833	0	0	1	0	0	0	2	0	0	-
19	Thelen,Heidi	3	7	0	10	.700	0	0	0	0	0	0	3	0	0	-
21	Weiskircher, Bryanna	3	1	0	1	1.000	24	1	2	0	5	0	0	0	1	-
22	Lee,Simone	3	11	4	21	.333	0	0	1	1	12	0	0	0	0	-
2	Sciorra, Emily	1	0	0	0	.000	0	0	1	0	1	0	0	0	0	-
3	White, Kendall	3	0	0	0	.000	2	0	1	0	9	0	0	0	0	-
6	Reed,Nia	2	3	1	5	.400	0	0	0	0	2	0	0	0	0	-
8	Pierce,Lainy	2	0	0	0	.000	0	0	0	0	0	0	0	0	0	-
9	Halterman, Jennifer	1	0	0	0	.000	0	1	1	0	0	0	0	0	0	-
11	Gorrell,Tori	1	1	0	1	1.000	0	0	0	0	0	0	1	0	0	-
17	Putnicki, Michaela	1	3	1	7	.286	0	0	1	0	2	0	0	0	0	-
	Totals	3	48	R	77	519	43	3	11	1	38	1	10	n	- 1	

Team Attack By Set

TOTAL TEAM BLOCKS: 6.0 **1 2 3** 25 25 25 15 16 10 SET SCORES Penn State (3) DELAWARE (0)

		Attack S K E TA Pct Ast			Sei	rve			E	Block	k					
#	DELAWARE	s	K	E	TA	Pct	Ast	SA	SE	RE	Dig	BS	ВА	BE	ВН	Pts
4	Skryd, Abby	3	0	0	1	.000	16	0	2	0	4	0	0	0	2	-
10	Hayes, Julia	3	1	3	9	222	0	0	0	0	0	0	1	0	0	-
15	Robinson, Daria	3	2	2	8	.000	0	0	3	0	1	0	1	0	0	-
16	Judge, Maddie	3	0	0	0	.000	0	0	0	1	1	0	0	0	0	-
19	Bellinger, Maria	3	8	3	31	.161	0	0	1	2	4	0	0	0	0	-
20	Pearlman, Bailey	3	5	2	18	.167	0	0	1	0	2	0	1	1	1	-
5	Rasmussen, Kori	3	0	0	0	.000	1	1	0	0	3	0	0	0	0	-
7	Roberts, Courtnie	3	0	0	0	.000	1	0	0	0	3	0	0	0	0	-
8	Perkins, Corey	2	1	3	10	200	0	0	0	0	0	0	1	0	0	-
12	Luckett, Raven	1	0	0	1	.000	0	0	0	0	0	0	0	0	0	-
13	Tobey, Liz	1	1	2	4	250	0	0	0	0	1	0	0	0	0	-
	Totals	3	18	15	82	.037	18	1	7	3	19	0	4	1	3	-

Team Attack By Set K E TA Pct 4 4 20 .000 8 6 36 .056 6 5 26 .038

TOTAL TEAM BLOCKS: 2.0

Site: Morgantown, W.Va. (WVU Coliseum) Date: Aug 26, 2017 Attend: 300 Time: 1:12 Referees: Brian Hemelgarn, Lori Stahara



#6 Penn State 3, West Virginia O

August 26, 2017 Morgantown, W.Va. | WVU Coliseum

#5 Penn State 3, #1 Stanford 1

September 1, 2017 College Station, Texas | Reed Arena

			Attack S K E TA Pct Ast				Se	rve			E	Bloc	k			
#	Penn State	s	K	E	TA	Pct	Ast	SA	SE	RE	Dig	BS	ВА	BE	ВН	Pts
5	Frantti,Ali	3	4	0	8	.500	0	1	0	0	8	0	1	0	0	-
7	Detering, Abby	3	7	1	14	.429	16	1	0	0	3	1	3	0	0	-
11	Gorrell,Tori	3	7	1	11	.545	0	0	0	0	0	0	2	1	0	-
15	Washington, Haleigh	3	7	1	11	.545	0	0	3	0	3	1	4	0	1	-
19	Thelen, Heidi	3	4	0	5	.800	0	0	0	0	0	0	1	0	0	-
22	Lee,Simone	3	12	2	22	.455	0	0	0	1	3	1	1	0	0	-
2	Sciorra, Emily	1	0	0	0	.000	0	0	0	0	0	0	0	0	0	-
3	White, Kendall	3	0	1	1	-1.000	4	1	0	1	11	0	0	0	0	-
8	Pierce,Lainy	2	0	0	0	.000	0	0	0	0	1	0	0	0	0	-
21	Weiskircher, Bryanna	3	1	0	1	1.000	20	0	0	0	9	0	0	0	0	-
	Totalo	2	42		72	402	40	3	-	1	20	2	12	- 1	- 1	

Team Attack By Set

West Virginia Caffrey, Payton DeMeo, Katie Swanegan, Mia 9 Slinde, Erin 13 Levak, Natania 16 Proctor, Lindsay Montgomery, Morgan Hasting, Alexa Cross, Taylor 11 Anderson, Emma

SET SCORES West Virginia (0)

TOTAL TEAM BLOCKS: 9.0

	Attack				Serve				6	Block				
s	K	Е	TA	Pct	Ast	SA	SE	RE	Dig	BS	ВА	BE	ВН	Pts
3	9	5	24	.167	0	0	2	0	3	0	0	0	0	-
2	0	1	2	500	0	0	1	0	0	0	0	0	0	-
3	7	6	21	.048	0	0	0	0	0	1	2	0	0	-
3	0	1	4	250	11	0	0	0	3	0	0	0	1	-
3	7	2	14	.357	0	0	0	1	2	0	1	0	0	-
3	0	0	0	.000	1	0	0	1	4	0	0	0	0	-
2	0	2	4	500	0	0	0	1	0	0	1	0	0	-
3	0	0	0	.000	0	0	2	0	5	0	0	0	0	-
1	0	0	0	.000	0	0	0	0	0	0	0	0	0	-
3	1	1	3	.000	11	0	0	0	2	0	0	0	1	-
1	0	0	0	.000	0	0	0	0	0	0	0	0	0	-
2	0	0	3	.000	0	0	0	0	0	0	0	1	0	-
3	0	5	19	263	1	0	0	0	0	0	0	0	0	-
3	0	0	0	.000	0	2	0	0	3	0	0	0	0	-

Team Attack By Set

20 Richards, Ava

Cuckovich, Gabrielle 14 Lynch, Briana 17 Evans, Katelyn

Set K E TA Pct 1 12 8 30 .133 9 6 37 .081 3 9 27 -.222 5 3 22 1 4 1

Site: Morgantown, W.Va. (WVU Coliseum) Date: Aug 26, 2017 Attend: 1332 Time: 1:20 Referees: Brian Hemelgarn, Lori Stahara

			Attack				Serve				Block		(- 1		
#	Penn State	s	K	E	TA	Pct	Ast	SA	SE	RE	Dig	BS	ВА	BE	ВН	Pts
5	Frantti,Ali	4	10	4	34	.176	2	2	2	0	14	0	1	0	0	
7	Detering, Abby	4	11	1	22	.455	23	0	1	0	10	0	4	0	0	-
15	Washington, Haleigh	4	10	0	16	.625	1	0	0	0	3	1	6	0	0	-
19	Thelen,Heidi	4	4	2	12	.167	0	0	0	0	0	1	4	1	0	-
21	Weiskircher, Bryanna	4	0	0	3	.000	22	2	1	0	11	0	0	0	1	-
22	Lee,Simone	4	11	6	39	.128	0	0	0	3	3	0	1	0	0	-
3	White,Kendall	4	0	0	0	.000	3	0	0	0	20	0	0	0	0	-
6	Reed,Nia	4	7	3	17	.235	0	0	0	0	1	0	4	0	0	-
8	Pierce,Lainy	4	0	0	1	.000	0	0	0	0	3	0	0	0	0	-
11	Gorrell,Tori	1	0	0	0	.000	0	0	0	0	0	0	0	0	0	-
	Totals	4	53	16	144	.257	51	4	4	3	65	2	20	1	1	-

Team Attack By Set K E TA Pct
15 6 34 .265
16 2 37 .378
12 4 37 .216
10 4 36 .167

TOTAL TEAM BLOCKS: 12.0 SET SCORES Penn State (3) Stanford (1) 26 25 18 25 24 17 25 19

			Attack					Serve				Block				
#	Stanford	s	K	E	TA	Pct	Ast	SA	SE	RE	Dig	BS	BA	BE	ВН	Pts
1	Gray, Jenna	4	4	0	10	.400	54	0	1	0	6	0	2	0	0	-
2	Plummer, Kathryn	4	27	5	50	.440	1	0	3	1	11	0	2	1	0	-
4	McClure, Meghan	4	5	7	30	067	0	1	2	2	8	0	0	1	0	-
6	Alade, Tami	4	3	3	10	.000	1	0	0	0	0	1	5	2	0	-
8	Keefe, Michaela	4	15	6	33	.273	0	0	0	0	1	0	2	0	0	-
12	Fitzmorris, Audriana	4	6	4	25	.080	0	2	0	0	4	0	1	1	0	-
9	Hentz, Morgan	4	0	1	1	-1.000	1	0	2	0	21	0	0	0	0	-
15	Formico, Kate	4	0	0	0	.000	2	0	3	1	16	0	0	0	0	-
20	Keefe, Caitlin	2	0	0	0	.000	0	0	0	0	1	0	0	0	0	-
	Totals	4	60	26	159	.214	59	3	11	4	68	1	12	5	0	-

Team Attack By Set K E TA Pct
16 6 37 .270
13 7 45 .133
19 3 36 .444
12 10 41 .049 TOTAL TEAM BLOCKS: 7.0

Site: College Station, TX (Reed Arena) Date: Sep 01, 2017 Attend: 800 Time: 2:04 Referees: Margie Ray, Denise Penzkofer, Jeff Peters 2017 Aggie Classic

MATCH

#5 Penn State 3, Texas A&M 2

September 2, 2017 College Station, Texas | Reed Arena MATCH

#3 Penn State 3, Colorado 0

September 8, 2017 Champaign, III. | Huff Hall

			Attack			Serve				E	Bloc	k	1				
#	Penn State	s	K	Е	TA	Pct	Ast	SA	SE	RE	Dig	BS	ВА	BE	ВН	Pts	
5	Frantti,Ali	5	16	4	37	.324	3	0	0	0	13	0	0	0	0	-	
7	Detering, Abby	5	3	1	16	.125	32	0	3	0	6	0	3	0	2	-	
15	Washington, Haleigh	5	12	2	24	.417	0	1	2	0	1	1	5	0	0	-	
19	Thelen, Heidi	5	4	3	11	.091	0	0	0	1	3	0	3	0	0	-	
21	Weiskircher, Bryanna	5	2	0	2	1.000	31	3	2	0	11	0	0	0	1	-	
22	Lee,Simone	5	30	4	57	.456	0	1	1	1	6	0	0	0	0	-	
3	White, Kendall	5	0	0	0	.000	2	1	0	2	15	0	0	0	0	-	
6	Reed,Nia	5	4	5	13	077	0	0	0	0	1	0	5	1	0	-	
8	Pierce,Lainy	4	0	0	0	.000	1	0	0	1	3	0	0	0	0	-	
9	Halterman, Jennifer	1	0	0	0	.000	0	0	0	0	0	0	0	0	0	-	
	Team									2							
	Totals	-	71	10	160	225	60	-	0	7	EΟ	- 1	16		2		

TOTAL	TFAM	BLOCKS:	9 (
IOIAL	ILL	DLUCKS.	٥.٠

Set	K	E TA	Pct
1	17	4 33	.394
2	12	5 34	.206
3	15	3 28	.429
4	17	5 40	.300
5	10	2 25	.320

Team Attack By Set

SET SCORES	1	2	3	4	5	Team Records
Penn State (3)	24	25	25	24	15	5-0
Texas A&M (2)	26	19	23	26	12	2-1

			Attack			Serve				Block						
#	Texas A&M	s	K	E	TA	Pct	Ast	SA	SE	RE	Dig	BS	BA	BE	ВН	Pts
1	Sanders, Samantha	5	4	1	14	.214	3	1	4	0	1	0	3	0	0	-
4	McGee, Kiara	5	11	4	28	.250	0	0	0	0	0	0	2	2	0	-
9	Hans, Hollann	5	28	9	58	.328	1	4	2	0	6	0	1	1	0	-
10	Patterson, Makena	3	1	1	7	.000	0	0	0	0	0	0	2	0	0	-
16	Blake, Kaitlyn	5	12	2	20	.500	1	0	0	0	7	0	7	2	0	-
18	Conner, Camille	5	12	3	28	.321	43	0	3	0	12	1	4	2	1	-
5	Nettles, Amy	5	0	0	0	.000	8	1	1	2	11	0	0	0	0	-
11	Houser, Amy	5	0	0	0	.000	7	0	0	1	14	0	0	0	0	-
13	Litwin, Gabby	5	0	0	0	.000	1	1	2	2	12	0	0	0	0	-
22	Davis, Morgan	2	0	1	2	500	0	0	0	0	0	0	1	1	0	-
	Team									1						
	Totals	5	68	21	157	.299	64	7	12	6	63	1	20	8	1	-

TOTAL TEAM BLOCKS: 11.0

Set	K	E TA	Pct
1	14	3 29	.379
2	12	7 38	.132
3	16	5 32	.344
4	18	3 35	.429
5	8	3 23	.217

Team Attack By Set

Site: College Station, TX (Reed Arena)
Date: Sep 02, 2017 Attend: 2095 Time: 2:33
Referees: John Cline, Denise Penzkofer, Chad Whitacre

				Att	ack			Ser	ve				Bloc	k		
#	Colorado	s	K	E	TA	Pct	Ast	SA	SE	RE	Dig	BS	BA	BE	ВН	Pts
1	Shebby, Frankie	3	10	4	25	.240	3	0	2	2	12	1	1	0	0	-
4	Pfefferle, Anna	3	3	0	10	.300	1	0	0	0	1	1	2	0	0	-
7	Smith, Alexa	3	11	3	32	.250	2	1	2	2	9	0	1	0	0	-
10	DeLuzio, Brynna	3	2	0	3	.667	28	0	1	0	5	0	1	0	1	-
14	Abu, Naghede	3	5	2	10	.300	0	0	0	0	0	1	3	1	0	-
22	Hayes, Joslyn	3	5	1	16	.250	0	0	0	0	0	1	1	0	0	-
2	Shadley, Stephanie	2	0	0	0	.000	0	0	0	0	0	0	0	0	0	-
3	Carta-Samuels, Gabby	3	0	0	0	.000	1	0	0	0	4	0	0	0	0	-
6	Joachim, Taylor	3	0	0	0	.000	0	0	0	0	0	0	0	0	0	-
8	Spann, Justine	2	0	0	0	.000	0	0	1	0	1	0	0	0	0	-
9	DeMure, Emily	3	0	0	0	.000	0	0	0	0	0	0	0	0	0	-
12	Whipple, Rachel	3	0	0	1	.000	0	0	0	0	6	0	1	0	0	-
21	Dorrell, Lauren	2	0	0	1	.000	0	0	0	0	0	0	0	0	0	-
	Totals	3	36	10	98	.265	35	1	6	4	38	4	10	1	1	-

Tear	m Atl	tack B	y Set
Set	K	E TA	Pct
1	13	5 34	.235
2	12	3 28	321

TOTAL TEAM BLOCKS: 9.0 1 2 3 Team Records: SET SCORES 22 18 21 6-1 25 25 25 6-0 Penn State (3)

				At	tack			Ser	rve			ı	Block	k		
#	Penn State	s	K	E	TA	Pct	Ast	SA	SE	RE	Dig	BS	BA	BE	ВН	Pts
5	Frantti,Ali	3	17	2	32	.469	0	0	1	0	6	0	1	0	0	-
7	Detering, Abby	3	10	1	13	.692	21	1	2	0	4	0	2	1	0	-
11	Gorrell,Tori	3	1	1	4	.000	0	0	0	0	1	1	2	0	0	-
15	Washington, Haleigh	3	8	3	16	.312	0	0	1	0	3	0	2	1	0	-
21	Weiskircher, Bryanna	3	0	0	0	.000	27	1	2	0	10	0	0	0	0	-
22	Lee,Simone	3	11	8	33	.091	0	2	0	0	8	0	0	0	0	-
3	White, Kendall	3	0	0	0	.000	1	0	0	0	14	0	0	0	0	-
6	Reed,Nia	3	6	2	14	.286	0	0	0	0	1	0	1	0	0	-
8	Pierce,Lainy	3	0	0	0	.000	0	0	0	0	1	0	0	0	0	-
19	Thelen, Heidi	1	0	1	2	500	0	0	0	0	0	0	0	0	0	-
	Team									1						
	Totals	3	53	18	114	.307	49	4	6	1	48	1	8	2	0	

Team Attack By Set														
Set	K	E TA	Pct											
1	14	6 33	.242											
2	19	4 34	.441											
3	20	8 47	.255											

TOTAL TEAM BLOCKS: 5.0

0 0 0

Site: Champaign, Ill. (Huff Hall)
Date: Sep 08, 2017 Attend: Time: 1:30
Referees: Brian Hemelgarn, James Kuziela, Andy Martin



#3 Penn State 3, #4 Stanford 2

September 9, 2017 Champaign, III. | Huff Hall

MATCH

#2 Penn State 3, Yale 0

September 15, 2017 University Park, Pa. | Rec Hall

				At	tack			Sei	rve			E	Bloc	k		
#	Penn State	s	K	E	TA	Pct	Ast	SA	SE	RE	Dig	BS	ВА	BE	вн	Pts
5	Frantti,Ali	5	20	7	42	.310	0	1	3	1	5	1	1	0	0	-
7	Detering, Abby	5	4	3	11	.091	26	2	2	0	5	0	5	1	0	-
15	Washington, Haleigh	5	11	2	22	.409	0	0	2	0	2	1	9	0	0	-
19	Thelen, Heidi	5	5	1	11	.364	0	0	0	0	2	2	5	0	0	-
21	Weiskircher, Bryanna	5	0	0	1	.000	29	0	2	0	12	0	0	0	0	-
22	Lee,Simone	5	21	10	48	.229	0	0	2	1	8	1	3	1	0	-
2	Sciorra, Emily	1	0	0	0	.000	0	0	0	0	0	0	0	0	0	-
3	White, Kendall	5	0	0	0	.000	3	1	1	1	22	0	0	0	0	-
6	Reed,Nia	3	3	2	7	.143	0	0	0	0	0	0	0	0	0	-
8	Pierce, Lainy	4	0	0	0	.000	0	0	0	0	1	0	0	0	0	-
11	Gorrell,Tori	5	0	1	4	250	0	0	0	0	2	0	7	0	0	-
_	Totals	5	64	26	146	260	58	4	12	٦	50	5	30	J	0	

TOTAL TEAM BLOCKS: 20.0

Set	K	E TA	Pct
1	15	8 34	.206
2	13	1 29	.414
3	13	8 30	.167
4	15	5 31	.323
5	8	4 22	.182

Team Attack By Set

SET SCORES	1	2	3	4	5	Team Records
Penn State (3)	24	25	23	25	15	7-0
Stanford (2)	26	22	25	17	11	5-2

			Attack				Se	rve				Block				
#	Stanford	s	K	Е	TA	Pct	Ast	SA	SE	RE	Dig	BS	ВА	BE	ВН	Pts
1	Gray, Jenna	5	2	1	6	.167	53	1	2	0	7	0	3	1	2	-
2	Plummer, Kathryn	5	20	12	54	.148	1	0	4	2	10	0	1	0	0	-
6	Alade, Tami	5	4	1	9	.333	0	0	0	0	1	2	4	0	0	-
8	Keefe, Michaela	5	10	8	30	.067	0	0	0	0	0	0	1	0	0	-
12	Fitzmorris, Audriana	5	13	3	26	.385	0	1	0	0	0	1	5	0	0	-
17	Lutz, Merete	5	10	5	29	.172	0	0	0	0	0	0	4	0	0	-
4	McClure, Meghan	5	1	1	2	.000	0	0	1	1	7	0	0	0	0	-
9	Hentz, Morgan	5	0	0	0	.000	1	0	2	0	14	0	0	0	0	-
15	Formico, Kate	5	0	0	0	.000	1	1	2	1	4	0	0	0	0	-
20	Keefe, Caitlin	2	0	0	0	.000	0	0	0	0	1	0	0	0	0	-
	Totals	5	60	31	156	.186	56	3	11	4	44	3	18	1	2	-

TOTAL TEAM BLOCKS: 12.0

K E TA Pct 12 7 30 .167 19 7 38 .316 15 5 36 .278 9 7 27 .074 5 25 .000

Team Attack By Set

Site: Champaign, Ill. (Huff Hall)
Date: Sep 09, 2017 Attend: 2470 Time: 2:29
Referees: James Kuziela, Brian Hemelgarn, Andy Martin

				Att	ack			Sei	rve			E	Block	k	
#	Yale	S	K	E	TA	Pct	Ast	SA	SE	RE	Dig	BS	BA	BE	
1	Attar, Kathryn	3	4	5	16	062	0	0	3	2	4	0	0	0	
2	Simqu, Izzy	3	4	1	8	.375	0	0	1	0	0	0	2	0	
5	Malias, Gray	2	0	0	0	.000	0	0	0	1	0	0	0	0	
9	Wirth, Kelley	3	13	5	34	.235	0	0	1	0	3	0	2	0	
23	Arnautou, Franny	3	0	0	1	.000	21	0	2	0	5	0	0	0	
31	Daniel, Destiny	3	4	2	8	.250	0	0	0	0	0	0	1	0	
3	Gibbons, Kaitlyn	1	1	2	9	111	0	0	2	0	3	0	0	0	
6	Rasmussen, Megan	2	1	0	2	.500	0	0	0	2	1	0	0	0	
13	Crawford, Kelsey	3	0	0	2	.000	6	0	0	0	1	0	0	0	
16	Boyd, Yurika	2	0	0	0	.000	0	0	0	0	0	0	0	0	
18	Kott, Tristin	3	2	4	9	222	0	0	0	0	0	0	1	0	
21	Swanson, Kate	3	0	0	0	.000	2	0	2	2	7	0	0	0	
	T 1 1														

Team Attack By Set Set K E TA Pct 1 6 7 26 -.038 2 16 3 35 .371 3 7 9 28 -.071

		TC	DTAL	TEAM BLOCKS: 3.0
T SCORES	1	2	3	Team Records:
e (0)	9	21	11	4-3
nn State (3)	25	25	25	8-0

			Attack			Sei	rve			E	Block	k				
#	Penn State	s	K	E	TA	Pct	Ast	SA	SE	RE	Dig	BS	ВА	BE	ВН	Pts
5	Frantti,Ali	3	3	1	9	.222	0	0	1	0	1	0	3	0	0	-
7	Detering, Abby	3	5	2	8	.375	11	1	1	0	11	0	1	0	0	-
15	Washington, Haleigh	3	8	0	11	.727	1	1	0	0	6	1	6	0	0	-
19	Thelen, Heidi	3	7	0	11	.636	0	0	0	0	0	0	5	0	0	-
21	Weiskircher, Bryanna	3	0	0	0	.000	15	0	1	0	4	0	0	0	0	-
22	Lee,Simone	3	10	2	21	.381	0	1	0	0	3	0	4	0	0	-
2	Sciorra, Emily	3	0	0	0	.000	0	0	2	0	2	0	0	0	0	-
3	White, Kendall	3	0	0	0	.000	6	4	0	0	7	0	0	0	0	-
6	Reed,Nia	1	1	0	2	.500	0	0	0	0	0	0	2	0	0	-
8	Pierce,Lainy	2	0	0	0	.000	0	0	0	0	1	0	0	0	0	-
9	Halterman, Jennifer	1	0	0	0	.000	0	0	0	0	1	0	0	0	0	-
11	Gorrell,Tori	3	4	2	10	.200	0	0	0	0	0	1	1	1	0	-
	Totals	3	38	7	72	.431	33	7	5	0	36	2	22	1	0	-

Yale (0)

Team Attack By Set Set K E TA Pct 1 11 2 17 .529 2 15 4 34 .324 3 12 1 21 .524

TOTAL TEAM BLOCKS: 13.0

Site: University Park, Pa. (Rec Hall) Date: Sep 15, 2017 Attend: 3678 Time: 1:18 Referees: Jeff McKinney, Mara Wager



#2 Penn State 3, Wake Forest 0

September 16, 2017 University Park, Pa. | Rec Hall

			Attack				Sei	rve			E	Block	k			
#	Wake Forest	s	K	Е	TA	Pct	Ast	SA	SE	RE	Dig	BS	ВА	BE	ВН	Pts
4	Madeline Holt	3	1	0	1	1.000	21	0	1	0	3	0	0	1	1	-
5	Katie Moore	3	4	6	11	182	0	0	0	0	0	0	2	0	0	-
10	Caroline Kuhn	3	6	6	16	.000	0	0	3	0	0	0	3	1	0	-
12	Kylie Long	3	4	2	14	.143	0	1	0	3	0	0	0	0	0	-
14	Caitlyn Della	3	3	2	8	.125	0	0	1	1	0	0	1	0	0	-
18	Caroline Rassenfoss	3	6	3	12	.250	2	0	2	2	0	0	0	1	0	-
1	Myca Mitchell	1	1	0	3	.333	0	0	0	0	1	0	0	0	0	-
2	Caitlin Clarke	3	0	0	0	.000	0	0	0	0	1	0	0	0	0	-
7	Caroline Wolf	3	0	0	0	.000	0	0	1	2	4	0	0	0	0	-
8	Hailey McFadden	3	0	1	1	-1.000	0	0	0	0	1	0	0	0	0	-
11	Rachel Burau	1	0	0	0	.000	1	0	0	0	0	0	0	0	0	-
	Totals	3	25	20	66	.076	24	1	8	8	10	0	6	3	1	-

Tear	n Ati	tac	k B	y Set
Set	K	Ε	TΑ	Pct
1	10	8	24	083

TOTAL TEAM BLOCKS: 3.0

 1
 2
 3
 Team Records:

 16
 11
 11
 8-3

 25
 25
 25
 9-0
 SET SCORES

				At	tack			Sei	ve			6	Bloc			
#	Penn State	s	K	E	TA	Pct	Ast	SA	SE	RE	Dig	BS	ВА	BE	вн	Pts
5	Frantti,Ali	3	4	3	9	.111	0	0	1	1	1	0	1	0	0	-
7	Detering, Abby	3	2	1	4	.250	8	0	1	0	4	0	1	0	0	-
15	Washington, Haleigh	3	8	0	9	.889	0	2	0	0	0	0	7	2	0	-
19	Thelen, Heidi	3	3	0	6	.500	0	0	0	0	0	0	2	0	0	-
21	Weiskircher, Bryanna	3	2	1	3	.333	24	0	0	0	3	1	2	0	0	-
22	Lee,Simone	3	10	1	11	.818	0	5	0	0	3	0	2	1	0	-
2	Sciorra, Emily	1	0	0	0	.000	0	0	0	0	2	0	0	0	0	-
3	White, Kendall	3	0	0	0	.000	2	1	0	0	5	0	0	0	0	-
6	Reed,Nia	2	3	0	3	1.000	0	0	0	0	0	0	1	0	0	-
8	Pierce,Lainy	1	0	0	0	.000	1	0	0	0	2	0	0	0	0	-
9	Halterman, Jennifer	1	0	0	0	.000	0	0	1	0	0	0	0	0	0	-
10	May, Cami	1	1	0	3	.333	0	0	0	0	0	0	0	0	0	-
11	Gorrell,Tori	2	1	1	3	.000	0	0	0	0	0	0	2	0	0	-
14	Krause,Kristin	1	0	0	0	.000	0	0	0	0	0	0	0	0	0	-
17	Putnicki, Michaela	1	2	1	6	.167	0	0	0	0	0	0	0	0	0	-
18	Farrell, Allison	1	0	0	0	.000	0	0	0	0	0	0	0	0	0	-
23	Powers,Clare	1	2	0	3	.667	0	0	1	0	1	1	0	0	0	-
	Totals	3	38	8	60	500	35	8	4	1	21	2	18	'n	0	-

Team Attack By Set

K E TA Pct 12 3 18 .500 12 2 20 .500 14 3 22 .500

TOTAL TEAM BLOCKS: 11.0

Site: University Park, Pa. (Rec Hall) Date: Sep 16, 2017 Attend: 3268 Time: 1:11 Referees: Mara Wager, Jung Park



#2 Penn State 3, Ohio 0

September 16, 2017 University Park, Pa. | Rec Hall

			Attack			Sei	rve			1	Block	k				
#	OHIO	s	K	E	TA	Pct	Ast	SA	SE	RE	Dig	BS	BA	BE	ВН	Pts
3	STEPHENS, Lizzie	3	12	3	37	.243	0	2	3	0	4	0	0	0	0	
4	JANUSZEWSKI, Sara	3	8	2	14	.429	0	0	0	0	0	1	0	0	0	-
6	GIACOMAZZI, Vera	3	0	0	1	.000	14	0	0	0	5	0	0	0	0	-
8	LAKE, Ali	3	5	4	12	.083	0	0	0	0	1	0	0	0	0	-
12	BURCHESKY, Natalie	3	0	2	2	-1.000	0	0	0	1	0	3	2	0	0	-
15	JIMERSON, Tia	3	2	6	25	160	0	1	0	1	4	0	1	0	0	-
1	OLMAN, Stephanie	3	0	0	0	.000	10	0	0	0	0	0	1	0	1	-
5	VAUGHN, Allyson	3	0	0	0	.000	0	0	0	0	0	0	0	0	0	-
7	HOWE, Meredith	3	0	0	1	.000	0	2	2	3	3	0	0	0	0	-
18	REIHING, Macy	3	0	1	1	-1.000	2	1	1	1	7	0	0	0	0	-
	Totals	3	27	1.8	03	097	26	6	6	6	24	4	4	Λ	1	

Team Attack By Set

SET SCORES OHIO (0) Penn State (3)

TOTAL TEAM BLOCKS: 6.0 **1 2 3 Team Records:** 15 15 19 6-8 25 25 25 10-0

				Att	tack			Sei	rve			E	Block	k		
#	Penn State	s	K	E	TA	Pct	Ast	SA	SE	RE	Dig	BS	ВА	BE	ВН	Pts
5	Frantti,Ali	3	5	2	12	.250	0	0	0	1	10	1	1	0	0	_
7	Detering, Abby	3	3	1	5	.400	5	0	0	0	2	0	1	0	0	-
15	Washington, Haleigh	3	9	2	17	.412	0	3	0	0	3	0	4	0	1	-
19	Thelen,Heidi	3	6	2	10	.400	0	0	0	0	0	0	1	0	0	-
21	Weiskircher, Bryanna	3	0	1	1	-1.000	38	0	1	0	4	0	1	0	0	-
22	Lee,Simone	3	12	1	22	.500	0	0	0	3	9	1	1	0	0	-
2	Sciorra, Emily	2	0	0	0	.000	0	0	1	0	1	0	0	0	0	-
3	White,Kendall	3	0	0	0	.000	0	2	1	2	12	0	0	0	0	-
6	Reed,Nia	2	7	2	12	.417	0	0	0	0	0	0	0	0	0	-
8	Pierce,Lainy	2	0	0	0	.000	0	1	0	0	0	0	0	0	0	-
11	Gorrell,Tori	2	1	0	2	.500	0	0	0	0	0	0	1	0	0	-
14	Krause, Kristin	1	0	0	0	.000	0	0	0	0	0	0	0	0	0	-
	Totals	3	43	11	81	.395	43	6	3	6	41	2	10	0	1	-

Team Attack By Set

K E TA Pct 12 1 18 .611 15 4 27 .407 16 6 36 .278

TOTAL TEAM BLOCKS: 7.0

Site: University Park, Pa. (Rec Hall)
Date: Sep 16, 2017 Attend: 3268 Time: 1:10
Referees: Jung Park, Mara Wager



#2 Penn State O, #14 Nebraska 3

September 22, 2017 University Park, Pa. | Rec Hall

			Attack					Sei	rve				Bloc	k		
#	Nebraska	s	K	Е	TA	Pct	Ast	SA	SE	RE	Dig	BS	ВА	BE	ВН	Pts
2	Foecke,Mikaela	3	8	3	24	.208	3	0	1	0	9	0	0	0	0	-
3	Hunter, Kelly	3	6	1	8	.625	39	0	1	0	9	0	1	0	0	-
7	Townsend, Sydney	3	0	0	0	.000	3	0	1	0	10	0	0	0	0	-
13	Holman,Briana	3	13	1	16	.750	1	0	0	0	1	0	3	0	0	-
17	Albrecht, Annika	3	19	3	40	.400	2	0	1	0	6	0	4	0	0	-
26	Stivrins,Lauren	3	8	2	16	.375	0	0	0	0	1	0	4	2	1	-
5	Szabo,Anezka	1	0	0	0	.000	0	0	0	0	0	0	0	0	0	-
11	Maloney, Kenzie	3	0	0	1	.000	5	0	2	0	12	0	0	0	0	-
12	Sweet, Jazz	3	5	6	19	053	0	0	0	0	2	0	2	1	0	-
43	Densberger, Hayley	3	0	0	0	.000	0	0	1	0	1	0	0	0	0	-
	Totals	3	59	16	124	.347	53	0	7	0	51	0	14	3	1	-

	Set
Set K E TA	Pct

TOTAL TEAM BLOCKS: 7.0

1 2 3 Team Records: 26 25 25 8-3, 1-0 24 19 20 10-1, 0-1 SET SCORES Nebraska (3) Penn State (0)

				At	tack			Sei	ve			8	Bloc	k		
#	Penn State	s	K	E	TA	Pct	Ast	SA	SE	RE	Dig	BS	BA	BE	ВН	Pts
5	Frantti,Ali	3	9	4	26	.192	0	0	1	0	7	0	1	0	0	-
7	Detering, Abby	3	3	1	8	.250	20	0	0	0	4	0	1	0	0	-
15	Washington, Haleigh	3	6	1	15	.333	0	0	0	0	2	0	4	2	0	-
19	Thelen,Heidi	2	0	1	2	500	0	0	0	0	0	0	2	0	0	-
21	Weiskircher, Bryanna	3	1	0	2	.500	14	0	0	0	5	0	0	0	0	-
22	Lee,Simone	3	15	3	39	.308	1	0	1	0	13	0	2	0	0	-
3	White, Kendall	3	0	0	0	.000	1	0	2	0	10	0	0	0	0	-
6	Reed,Nia	3	1	2	11	091	0	0	0	0	1	0	1	0	0	-
11	Gorrell,Tori	3	3	1	7	.286	1	0	0	0	0	0	2	0	0	-
12	Holcomb,Keeton	1	0	0	0	.000	0	0	0	0	1	0	0	0	0	-
	Totals	3	38	13	110	.227	37	0	4	0	43	0	13	2	0	-

 Team Attack By Set

 Set
 K
 E TA
 Pct

 1
 15
 4
 44
 .250
 11 3 30 .267 12 6 36 .167

TOTAL TEAM BLOCKS: 6.5

Site: University Park, Pa. (Rec Hall)
Date: Sep 22, 2017 Attend: 3763 Time: 1:54
Referees: Julie Voeck, Mary Blalock



#2 Penn State 3, Iowa 1

September 23, 2017 University Park, Pa. | Rec Hall

			Attack				Serve				Block					
#	Iowa	s	K	E	TA	Pct	Ast	SA	SE	RE	Dig	BS	ВА	BE	ВН	Pts
1	Molly Kelly	4	0	0	0	.000	4	0	0	3	6	0	0	0	0	
7	Gabrielle Orr	4	2	4	10	200	45	0	2	1	7	0	3	0	2	-
10	Claire Sheehan	4	14	8	44	.136	0	0	1	0	9	0	0	0	0	-
11	Kelsey O'Neill	4	7	2	16	.312	0	0	0	0	0	0	2	0	0	-
16	Taylor Louis	4	17	4	37	.351	0	0	0	0	2	1	0	0	0	-
29	Jess Janota	4	9	5	21	.190	0	0	2	0	4	0	3	0	0	-
2	Ashley Smith	4	0	0	0	.000	0	1	1	0	7	0	0	0	0	-
4	Halle Johnston	1	0	0	0	.000	0	0	0	0	3	0	0	0	0	-
8	Reghan Coyle	4	4	1	16	.188	1	0	0	0	3	0	2	1	0	-
9	Annika Olsen	4	0	0	0	.000	3	0	0	1	13	0	0	0	0	-
	Totals	4	53	24	144	201	53	1	6	5	54	1	10	- 1	2	_

Team Attack By Set t K E TA Pct 11 5 32 .188 12 6 42 .143 19 5 40 .350 11 8 30 .100

SET SCORES

1 2 3 4 Team Records: 13 19 25 17 12-3, 1-1 25 25 23 25 11-1, 1-1

TOTAL TEAM BLOCKS: 6.0

				At	tack			Se	rve			E	Bloc	k		
#	Penn State	s	K	E	TA	Pct	Ast	SA	SE	RE	Dig	BS	BA	BE	ВН	Pts
5	Frantti,Ali	4	10	2	23	.348	2	0	0	0	7	1	1	0	0	-
6	Reed,Nia	2	1	0	3	.333	0	0	0	0	1	0	1	0	0	-
7	Detering, Abby	4	3	0	11	.273	28	4	0	0	10	0	5	0	0	-
11	Gorrell,Tori	4	5	2	13	.231	0	0	0	0	0	0	3	0	0	-
15	Washington, Haleigh	4	12	3	25	.360	0	0	1	0	4	1	5	0	0	-
22	Lee,Simone	4	22	4	44	.409	0	0	3	1	10	0	1	1	0	-
2	Sciorra, Emily	3	0	0	0	.000	1	0	1	0	1	0	0	0	0	-
3	White, Kendall	4	0	1	1	-1.000	3	0	0	0	12	0	0	0	1	-
8	Pierce,Lainy	1	0	0	0	.000	0	0	0	0	0	0	0	0	0	-
12	Holcomb, Keeton	2	0	0	0	.000	0	0	1	0	1	0	0	0	0	-
19	Thelen, Heidi	3	6	0	11	.545	0	0	0	0	2	0	2	0	0	-
21	Weiskircher, Bryanna	4	2	0	3	.667	25	1	1	0	12	0	0	0	0	-
	Totals	4	61	12	134	.366	59	5	7	1	60	2	18	1	1	-

Team Attack By Set

K E TA Pct
11 1 27 .370
18 4 38 .368
16 3 37 .351
16 4 32 .375

TOTAL TEAM BLOCKS: 11.0

Site: University Park, Pa. (Rec Hall)
Date: Sep 23, 2017 Attend: 2547 Time: 1:51
Referees: Mary Blalock, Julie Voeck



#3 Penn State 3, Illinois O

September 29, 2017 University Park, Pa. | Rec Hall



#3 Penn State 3, Northwestern O

September 30, 2017 University Park, Pa. | Rec Hall

				At	tack			Ser	ve			E	Block			
#	Illinois	s	K	Е	TA	Pct	Ast	SA	SE	RE	Dig	BS	ВА	BE	вн	Pts
1	Poulter, Jordyn	3	1	1	4	.000	35	0	0	0	6	0	2	2	0	-
5	Bastianelli, Ali	3	7	1	12	.500	0	0	0	1	2	0	9	0	0	-
7	Quade, Jacqueline	3	9	11	30	067	0	0	4	1	2	0	3	0	0	-
15	Cooney, Megan	3	9	3	18	.333	0	0	0	1	0	0	3	0	0	-
16	O'Brien, Morgan	3	0	0	0	.000	0	0	0	2	2	0	0	0	0	-
17	Hranicka, Blayke	3	4	1	7	.429	0	0	2	0	2	0	0	0	0	-
2	Gereau, Annika	1	0	0	0	.000	0	0	0	0	1	0	0	0	0	-
3	Donnelly, Brandi	3	1	0	1	1.000	3	0	1	0	14	0	0	0	0	-
8	Prince, Beth	3	9	4	25	.200	0	0	0	0	1	0	1	0	0	-
12	Kuyava-Deberg, Kylie	1	1	0	3	.333	0	0	0	0	1	0	0	0	0	-
21	Welsh, Caroline	3	0	0	0	.000	1	0	0	1	1	0	0	0	0	-
	Totals	3	41	21	100	.200	39	0	7	6	32	0	18	2	0	-

Tear	n At	tac	k B	y Set
Set	K	Е	TΑ	Pct
1	13	4	25	.360
2	14	10	38	.105
3	14	7	37	.189

TOTAL TEAM BLOCKS: 9.0

SET SCORES	1	2	3	Team Records:
Illinois (0)	19	17	24	11-3, 2-1
Penn State (3)	25	25	26	12-1, 2-1

					tack			ا م					Bloc	_	1	
								Sei						-		
#	Penn State	S	K	E	TA	Pct	Ast	SA	SE	RE	Dig	BS	BA	BE	ВН	Pts
5	Frantti,Ali	3	5	4	20	.050	0	0	2	0	4	0	0	0	0	-
7	Detering, Abby	3	6	2	8	.500	21	1	2	0	5	0	0	0	0	-
11	Gorrell,Tori	3	4	1	9	.333	0	0	0	0	0	0	1	0	0	-
15	Washington, Haleigh	3	11	0	17	.647	0	2	0	0	1	0	4	0	0	-
19	Thelen, Heidi	3	5	0	8	.625	0	0	0	0	0	2	4	0	0	-
22	Lee,Simone	3	10	5	22	.227	0	0	0	0	4	0	1	0	0	-
3	White, Kendall	3	0	0	0	.000	1	1	0	0	9	0	0	0	0	-
6	Reed,Nia	2	1	0	3	.333	0	0	0	0	0	0	0	0	0	-
8	Pierce,Lainy	1	0	0	0	.000	0	0	0	0	0	0	0	0	0	-
12	Holcomb,Keeton	3	0	0	0	.000	0	0	0	0	1	0	0	0	0	-
21	Weiskircher, Bryanna	3	0	0	2	.000	14	2	1	0	6	0	0	0	0	_
	Totals	3	42	12	89	.337	36	6	5	0	30	2	10	0	0	-

Team Attack By Set													
Set	K	E TA	Pct										
1	15	2 20 .6	50										
2	12	3 31 .2	90										
3	15	7 38 .2	11										

TOTAL TEAM BLOCKS: 7.0

Site: University Park, Pa. (Rec Hall) Date: Sep 29, 2017 Attend: 3547 Time: 1:29 Referees: Pati Rolf, William Thornburgh

				At	tack			Sei	rve			E	Block	k		
#	Northwestern s	1	K	E	TA	Pct	Ast	SA	SE	RE	Dig	BS	ВА	BE	ВН	Pts
1	Taylor Tashima 3	3	3	0	6	.500	31	1	1	0	5	0	0	2	0	
2	Symone Abbott 3	3	12	5	32	.219	2	1	0	1	3	0	1	0	0	-
3	Allie Lindroth 3	3	0	0	0	.000	0	0	0	0	0	0	0	0	0	-
8	Gabrielle Hazen 3	3	6	1	10	.500	0	1	1	0	0	0	3	0	0	-
15	Danyelle Williams 3	3	4	3	12	.083	0	0	0	0	1	0	3	0	0	-
20	Alana Walker 3	3	4	3	14	.071	0	0	0	0	2	0	1	0	0	-
7	Lexi Pitsas 3	3	0	1	2	500	3	0	1	2	6	0	0	0	0	-
9	Sarah Johnson 3	3	0	0	0	.000	1	0	1	0	7	0	0	0	0	-
18	Nia Robinson 3	3	9	6	20	.150	0	0	2	0	1	0	0	2	0	-
	Totals 3	3	38	19	96	.198	37	3	6	3	25	0	8	4	0	-

Tear	n At	tack B	y Set
Set	K	E TA	Pct
1	17	7 41	.244
2	13	6 30	.233
3	8	6 25	080

 1
 2
 3
 Team Records:

 24
 14
 14
 11-5, 1-3

 26
 25
 25
 13-1, 3-1
 SET SCORES Northwestern (0) Penn State (3)

		-		Att	ack			Sei	ve			E	Block	k		
#	Penn State	s	K	E	TA	Pct	Ast	SA	SE	RE	Dig	BS	ВА	BE	ВН	Pts
5	Frantti,Ali	3	8	2	15	.400	1	0	0	2	1	2	2	0	0	_
7	Detering, Abby	3	5	1	9	.444	21	2	1	0	4	0	0	1	0	-
11	Gorrell,Tori	3	7	0	7	1.000	0	0	0	0	1	0	2	0	0	-
15	Washington, Haleigh	3	10	1	19	.474	0	0	1	0	3	1	4	0	0	-
21	Weiskircher, Bryanna	3	2	0	2	1.000	17	0	0	0	6	0	0	0	0	-
22	Lee,Simone	3	12	1	18	.611	1	1	0	0	4	0	1	0	0	-
2	Sciorra, Emily	1	0	0	0	.000	0	0	0	0	0	0	0	0	0	-
3	White,Kendall	3	1	0	1	1.000	3	0	1	1	13	0	0	0	0	-
6	Reed,Nia	1	0	2	3	667	0	0	0	0	1	0	0	0	0	-
8	Pierce,Lainy	1	0	0	0	.000	0	0	0	0	0	0	0	0	0	-
12	Holcomb,Keeton	2	0	0	0	.000	0	0	1	0	0	0	0	0	0	-
14	Krause,Kristin	1	0	0	0	.000	0	0	0	0	1	0	0	0	0	-
19	Thelen, Heidi	3	3	0	9	.333	0	0	0	0	0	0	3	0	0	-
	Totals	3	48	7	83	.494	43	3	4	3	34	3	12	1	0	-

Team Attack By Set Set K E TA Pct 1 17 5 32 .375 2 17 0 28 .607 3 14 2 23 .522

TOTAL TEAM BLOCKS: 9.0

Site: University Park, Pa. (Rec Hall)
Date: Sep 30, 2017 Attend: 3270 Time: 1:21 Referees: William Thornburgh, Pati Rolf



#3 Penn State 3, Ohio State 2

October 6, 2017 Columbus, Ohio | St. John Arena



#3 Penn State 3, Maryland 0

October 7, 2017 College Park, Md. | XFINITY Center

				At	tack			Sei	rve				Block	k		
#	Penn State	S	K	E	TA	Pct	Ast	SA	SE	RE	Dig	BS	ВА	BE	ВН	Pts
5	Frantti,Ali	5	13	3	31	.323	1	2	1	0	7	0	3	0	0	-
7	Detering, Abby	5	6	1	14	.357	28	1	0	0	12	0	3	0	0	-
11	Gorrell,Tori	5	6	1	9	.556	1	0	0	0	1	2	6	0	0	-
15	Washington, Haleigh	5	20	4	32	.500	0	0	1	0	2	1	7	0	0	-
19	Thelen, Heidi	5	4	3	21	.048	0	0	0	0	0	0	5	0	0	-
22	Lee,Simone	5	18	5	40	.325	0	1	1	2	10	1	2	1	0	-
2	Sciorra, Emily	1	0	0	0	.000	0	0	0	0	0	0	0	0	0	-
3	White, Kendall	5	0	1	2	500	2	2	1	1	19	0	0	0	0	-
8	Pierce, Lainy	2	0	0	0	.000	0	0	0	0	1	0	0	0	0	-
12	Holcomb, Keeton	2	0	0	0	.000	0	0	0	0	0	0	0	0	0	-
21	Weiskircher, Bryanna	5	1	0	1	1.000	31	1	0	0	6	0	0	0	0	-
23	Powers,Clare	1	0	0	0	.000	0	0	0	0	0	0	0	0	0	-
	Totals	5	68	18	150	.333	63	7	4	3	58	4	26	- 1	0	-

l ear	n At	tac	K B	y Set	
Set	K	Ε	TΑ	Pct	
1	18	2	32	.500	
2	13	4	35	.257	
3	17	10	44	.159	
4	14	1	24	.542	
5	6	1	15	.333	

TOTAL TEAM BLOCKS: 17.0

1	2	3	4	5	Team Records:
25	23	28	25	15	14-1, 4-1 B1G
13	25	30	9	7	9-7, 2-3 B1G
	25	25 23	25 23 28	25 23 28 25	1 2 3 4 5 25 23 28 25 15 13 25 30 9 7

			Attack				Sei	rve			6	Block	k			
#	Ohio State	S	K	E	TA	Pct	Ast	SA	SE	RE	Dig	BS	ВА	BE	ВН	Pts
5	Schirmer, Luisa	5	18	13	53	.094	1	1	3	1	9	0	0	0	0	-
6	Hughes, Taylor	5	6	3	13	.231	50	1	3	0	7	0	1	0	1	-
10	Swan, Ayanna	5	8	6	26	.077	0	0	0	0	1	0	1	0	0	-
12	Witte, Lauren	5	8	3	20	.250	0	0	0	0	0	1	1	0	0	-
13	Wenz, Ashley	5	9	3	20	.300	0	0	0	0	4	1	1	0	0	-
17	Franklin, Bia	5	10	1	20	.450	1	0	1	4	9	0	0	0	0	-
1	Mauer, Becca	3	0	0	0	.000	0	0	0	0	2	0	0	0	1	-
7	Gruensfelder, Hannah	5	0	0	0	.000	1	0	0	1	19	0	0	0	0	-
14	Halm, Camry	4	0	0	0	.000	0	0	0	1	0	0	0	0	0	-
15	Goree, Kalisha	5	0	0	0	.000	0	1	1	0	3	0	0	0	0	-
	Totals	5	59	29	152	.197	53	3	8	7	54	2	4	0	2	-

Tear	n Ati	tac	k By	/ Set
Set	K	Ε	TA	Pct
1	10	6	30	133

10 6 30 .133 18 6 35 .343 17 4 41 .317 8 7 28 .036 6 6 18 .000

TOTAL TEAM BLOCKS: 4.0

Site: Columbus, Ohio (St. John Arena)
Date: Oct 06, 2017 Attend: 3510 Time: 2:25
Referees: Paul Albright, Charles Fleet, Michael Chandler

				Att	ack			Sei	rve			E	Block	k		
#	Penn State	s	K	E	TA	Pct	Ast	SA	SE	RE	Dig	BS	ВА	BE	ВН	Pts
5	Frantti,Ali	3	4	4	24	.000	0	4	1	1	12	0	2	1	0	-
7	Detering, Abby	3	3	1	8	.250	14	0	0	0	8	0	0	0	0	-
11	Gorrell, Tori	3	2	0	4	.500	0	0	0	0	1	1	2	0	0	-
15	Washington, Haleigh	3	11	1	17	.588	0	2	0	0	3	1	6	0	0	-
19	Thelen,Heidi	3	3	0	9	.333	0	0	0	0	1	0	4	0	0	-
22	Lee,Simone	3	10	2	18	.444	1	0	1	2	6	2	2	0	0	-
3	White,Kendall	3	0	0	0	.000	1	0	2	1	6	0	0	0	0	-
6	Reed,Nia	1	0	1	1	-1.000	0	0	0	0	0	0	0	0	0	-
8	Pierce,Lainy	1	0	0	0	.000	0	0	0	0	0	0	0	0	0	-
12	Holcomb, Keeton	2	0	0	0	.000	0	0	0	0	1	0	0	0	0	-
21	Weiskircher, Bryanna	3	1	0	2	.500	18	0	0	0	4	0	0	0	0	-
	Totals	3	34	9	83	.301	34	6	4	4	42	4	16	1	0	-

Team Attack By Set t K E TA Pct 12 2 29 .345 9 1 16 .500 13 6 38 .184

SET SCORES	1	2	3	Team Records:
Penn State (3)	25	25	25	15-1, 5-1 B1G
Maryland (0)	17	11	23	13-5, 2-4 B1G

		Attack			Se	rve			ı	Bloc	k					
#	Maryland	s	K	E	TA	Pct	Ast	SA	SE	RE	Dig	BS	BA	BE	ВН	Pts
2	Hailey Murray	3	5	2	11	.273	1	0	0	0	0	0	2	0	0	-
4	Jada Gardner	3	2	1	5	.200	0	0	0	0	0	0	0	0	0	-
9	Erika Pritchard	3	9	2	28	.250	0	1	2	1	0	0	0	0	1	-
14	Gia Milana	3	9	7	29	.069	0	2	5	3	3	0	1	0	0	-
15	Samantha Drechsel	3	6	6	20	.000	0	0	3	0	2	2	1	0	0	-
16	Samantha Snyder	3	0	0	0	.000	13	0	1	0	8	0	0	0	0	-
3	Sam Higginbothem	3	0	0	0	.000	0	0	0	0	0	0	0	0	0	-
5	Abigail Bentz	3	0	0	0	.000	12	0	0	0	3	0	0	0	1	-
7	Taylor Smith	1	0	0	0	.000	0	0	0	0	0	0	0	0	1	-
8	Kelsey Wicinski	3	0	0	1	.000	5	1	0	2	13	0	0	0	0	-
13	Angel Gaskin	3	3	2	11	.091	0	0	0	0	2	0	0	0	0	-
17	Samantha Burgio	3	0	0	0	.000	0	0	0	0	2	0	0	0	0	-
	Totals	3	34	20	105	.133	31	4	11	6	33	2	4	0	3	-

Team Attack By Set

 Set
 K
 E TA
 Pct

 1
 13
 7
 39
 .154

 2
 7
 6
 22
 .045

 3
 14
 7
 44
 .159

TOTAL TEAM BLOCKS: 4.0

TOTAL TEAM BLOCKS: 12.0

Site: College Park, Md. (XFINITY Center)
Date: Oct 07, 2017 Attend: 3545 Time: 1:29
Referees: Stacey Weitzel, Nathan Mahaven, Steve Burinsk



#2 Penn State 3, #10 Michigan State 1

October 13, 2017 University Park, Pa. | Rec Hall

		Attack			Sei	rve			E	Bloc	k					
#	Michigan State	s	K	E	TA	Pct	Ast	SA	SE	RE	Dig	BS	BA	BE	ВН	Pts
2	Bailey, Autumn	4	17	6	46	.239	0	0	3	1	10	0	1	0	0	-
5	Tompkins, Megan	4	7	1	14	.429	0	0	3	0	1	1	1	1	0	-
12	Minarick, Rachel	4	2	1	11	.091	49	1	0	0	15	0	1	0	0	-
13	Kranda, Brooke	4	12	7	30	.167	0	1	4	0	3	0	0	0	0	-
17	Garvelink, Alyssa	4	10	3	21	.333	0	0	0	0	1	1	4	1	0	-
18	Toliver, Holly	4	11	7	26	.154	3	3	1	2	10	1	3	0	0	-
4	Cox, Jamye	4	0	1	1	-1.000	3	0	1	0	10	0	0	0	0	-
10	Monson, Abby	2	0	0	0	.000	0	0	0	0	2	0	0	0	0	-
22	McLean, Samantha	4	0	0	0	.000	0	0	0	0	9	0	0	0	0	-
	Totals	4	59	26	149	.221	55	5	12	3	61	3	10	2	0	-

Tear	Team Attack By Set													
Set	K	Е	TΑ	Pct										
1	12	8	40	.100										
2	17	3	31	.452										

 TOTAL TEAM BLOCKS: 8.0

 SET SCORES
 1
 2
 3
 4
 Team Records

 Michigan State (1)
 18
 25
 28
 18
 12-4, 5-2

 Penn State (3)
 25
 16-1, 6-1
 6-1, 6-1

				At	tack			Sei	rve			6	Block	•		
#	Penn State	s	K	Е	TA	Pct	Ast	SA	SE	RE	Dig	BS	ВА	BE	ВН	Pts
5	Frantti,Ali	4	8	1	27	.259	0	1	0	2	6	2	0	0	0	-
7	Detering, Abby	4	1	1	4	.000	23	0	1	0	11	0	2	1	0	-
11	Gorrell, Tori	4	3	2	6	.167	0	0	0	1	0	0	2	0	0	-
15	Washington, Haleigh	4	14	1	30	.433	0	0	1	0	2	0	4	1	0	-
21	Weiskircher, Bryanna	4	0	1	4	250	25	0	1	0	8	0	0	0	0	-
22	Lee,Simone	4	17	7	42	.238	1	2	4	1	13	0	1	0	0	-
3	White,Kendall	4	0	0	0	.000	3	0	1	1	13	0	0	0	0	-
6	Reed,Nia	3	2	2	11	.000	0	0	0	0	0	0	1	0	0	-
8	Pierce,Lainy	1	0	0	0	.000	0	0	0	0	1	0	0	0	0	-
12	Holcomb, Keeton	3	0	0	0	.000	0	0	0	0	0	0	0	0	0	-
19	Thelen, Heidi	4	9	2	20	.350	0	0	0	0	1	0	2	0	0	-
	Totals	4	54	17	144	.257	52	3	8	5	55	2	12	2	0	-

 Team Attack By Set

 Set
 K
 E TA
 Pct

 1
 15
 2
 31
 .419

 2
 8
 6
 29
 .069

 3
 17
 6
 50
 .220

 4
 14
 3
 34
 .324

Site: University Park, Pa. (Rec Hall) Date: Oct 13, 2017 Attend: 3205 Time: 2:04 Referees: William Carson, Mike Hamilton

TOTAL TEAM BLOCKS: 8.0

матсн **18**

#2 Penn State 3, Michigan 0

October 14, 2017 University Park, Pa. | Rec Hall

		Attack				Sei	rve			E	Block	k				
#	Michigan	s	K	E	TA	Pct	Ast	SA	SE	RE	Dig	BS	ВА	BE	ВН	Pts
1	Kieffer-Wright,C	3	4	4	17	.000	1	0	1	0	1	0	5	0	0	
9	Welsh,MacKenzi	3	3	0	4	.750	25	0	3	0	3	0	3	0	1	-
11	Lambert,Adeja	3	5	1	18	.222	1	0	2	2	4	0	2	0	0	-
16	Crocker,Cori	3	6	1	14	.357	0	0	0	0	1	0	3	0	0	-
17	Shannon, Kiara	3	0	0	0	.000	0	0	0	0	0	0	1	1	0	-
18	Skjodt,Carly	3	12	3	36	.250	1	0	1	0	3	0	0	0	0	-
3	Hamacher, Kyleigh	2	0	0	0	.000	0	0	0	0	3	0	0	0	0	-
6	DiSanto, Jacqueline	3	0	0	0	.000	0	0	0	1	3	0	0	0	0	-
8	Smith, Natalie	2	0	0	0	.000	1	0	2	2	1	0	0	0	0	-
10	Lerg,Jenna	3	0	0	0	.000	1	0	0	0	9	0	0	0	0	-
13	Mahlke,Katherine	3	1	2	4	250	0	0	0	0	0	0	2	0	0	-
	Totals	3	31	11	93	.215	30	0	9	5	28	0	16	1	1	-

Tear	n Atl	ack B	y Set
Set	K	E TA	Pct
1	10	3 31	.226
2	14	3 35	.314
3	7	5 27	.074

 SET SCORES
 1
 2
 3
 Team Records:

 Michigan (0)
 17
 18
 14
 13-7, 3-5

 Penn State (3)
 25
 25
 25
 17-1, 7-1

				Att	tack			Sei	rve			E	Block	k		
#	Penn State	s	K	E	TA	Pct	Ast	SA	SE	RE	Dig	BS	ВА	BE	ВН	Pts
5	Frantti,Ali	3	9	4	19	.263	0	2	0	0	11	1	0	0	0	_
7	Detering, Abby	3	2	0	4	.500	21	0	1	0	6	0	0	0	0	-
11	Gorrell,Tori	3	3	0	5	.600	0	0	0	0	1	0	3	0	0	-
15	Washington, Haleigh	3	12	0	21	.571	0	1	0	0	2	0	2	1	0	-
19	Thelen, Heidi	3	7	1	12	.500	0	0	0	0	1	0	1	0	0	-
22	Lee,Simone	3	15	4	28	.393	3	0	1	0	5	0	2	0	0	-
2	Sciorra, Emily	1	0	0	0	.000	0	0	0	0	0	0	0	0	0	-
3	White,Kendall	3	0	0	0	.000	1	1	1	0	13	0	0	0	0	-
8	Pierce,Lainy	1	0	0	0	.000	0	0	0	0	0	0	0	0	0	-
10	May, Cami	1	0	1	2	500	0	0	0	0	0	0	2	0	0	-
12	Holcomb, Keeton	1	0	0	0	.000	0	0	0	0	0	0	0	0	0	-
14	Krause,Kristin	1	0	0	0	.000	0	0	0	0	0	0	0	0	0	-
21	Weiskircher, Bryanna	3	1	2	3	333	20	1	2	0	2	0	0	0	1	-
	Totals	3	49	12	94	.394	45	5	5	0	41	1	10	1	1	-

Tear	n Atl	ack By S	et
Set	K	E TA F	<u>ct</u>
1	16	5 30 .3	67
2	18	2 31 .5	16
3	15	5 33 .3	03

TOTAL TEAM BLOCKS: 6.0

TOTAL TEAM BLOCKS: 8.0

Site: University Park, Pa. (Rec Hall)
Date: Oct 14, 2017 Attend: 4610 Time: 1:22
Referees: Mike Hamilton, William Carson



#1 Penn State 3, Purdue 1

October 20, 2017 West Lafayette, Ind. | Holloway Gymnasium

				At	tack			Sei	rve				Bloc	k		
#	Penn State	s	K	E	TA	Pct	Ast	SA	SE	RE	Dig	BS	BA	BE	ВН	Pts
5	Frantti,Ali	4	15	5	42	.238	0	1	1	2	2	0	1	0	0	-
7	Detering, Abby	4	4	2	8	.250	34	1	2	0	4	0	3	0	0	-
11	Gorrell,Tori	4	4	0	5	.800	0	0	0	0	2	0	3	0	0	-
15	Washington, Haleigh	4	10	1	20	.450	1	2	1	0	4	0	6	0	0	-
19	Thelen, Heidi	4	14	1	24	.542	0	0	0	0	4	1	4	0	0	-
22	Lee,Simone	4	13	8	31	.161	1	1	2	1	12	0	1	0	0	-
3	White, Kendall	4	0	0	0	.000	2	0	2	0	19	0	0	0	0	-
8	Pierce,Lainy	1	0	0	0	.000	0	0	0	0	0	0	0	0	0	-
12	Holcomb, Keeton	3	0	0	0	.000	0	0	1	0	3	0	0	0	0	-
21	Weiskircher, Bryanna	4	1	0	1	1.000	20	2	1	0	3	0	0	0	0	-
23	Powers,Clare	2	0	0	0	.000	0	0	0	0	0	0	0	0	0	-
	Totals	4	61	17	131	.336	58	7	10	3	53	1	18	0	0	

 Team Attack By Set

 Set
 K
 E TA
 Pct

 1
 16
 3
 30
 .433

 2
 15
 4
 27
 .407

 3
 14
 7
 41
 .171

 4
 16
 3
 33
 .394

 TOTAL TEAM BLOCKS: 10.0

 SET SCORES
 1
 2
 3
 4
 Team Records:

 Penn State (3)
 25
 21
 25
 18-1, 8-1 B1G

 Purdue (1)
 22
 14
 25
 10
 15-5, 5-4 B1G

				At	tack			Se	rve			E	Bloc	k		
#	Purdue 9	5	K	E	TA	Pct	Ast	SA	SE	RE	Dig	BS	BA	BE	ВН	Pts
4	Newton, Caitlyn 4	1	3	1	22	.091	0	0	0	1	0	0	0	1	0	_
5	Evans, Ashley	1	2	0	4	.500	35	0	1	0	14	0	3	0	0	-
10	Stahl, Azariah	1	5	5	21	.000	1	1	2	0	6	1	1	0	0	-
16	Atkinson, Sherridan	1	11	4	26	.269	0	0	2	0	4	0	2	1	0	-
17	Mohler, Blake	1	5	3	22	.091	0	0	0	0	1	0	2	1	0	-
20	Cuttino, Danielle	1	15	6	33	.273	0	0	0	0	1	0	3	1	0	-
3	Peters, Brooke	1	0	0	0	.000	1	1	1	1	8	0	0	0	0	-
6	Reisinger, Julianna 4	1	0	0	0	.000	1	0	0	0	3	0	0	0	0	-
9	Cuttino, Shavona	L	0	0	0	.000	0	0	0	0	0	0	1	0	0	-
11	Damler, Carissa 4	1	0	0	0	.000	0	0	1	1	2	0	0	0	0	-
19	Otec, Jena	1	0	0	0	.000	0	1	1	3	6	0	0	0	0	-
	Team									1						
	Totals	1	41	19	128	.172	38	3	8	7	45	1	12	4	0	-

 Team Attack By Set

 Set
 K
 E TA
 Pct

 1
 14
 5 32
 .281

 2
 8
 5 32
 .094

 3
 14
 4 39
 .256

 4
 5
 5 25
 .000

Site: West Lafayette, Ind. (Holloway Gymnasium)
Date: Oct 20, 2017 Attend: 2415 Time: 2:02
Referees: James Kuziela, Nathan Mahaven, Kyprian Haras

TOTAL TEAM BLOCKS: 7.0



#1 Penn State 3, Indiana 0

October 21, 2017 Bloomington, Ind. | University Gym

				Att	ack			Sei	rve			E	Block	k		
#	Penn State	s	K	E	TA	Pct	Ast	SA	SE	RE	Dig	BS	ВА	BE	ВН	Pts
5	Frantti,Ali	3	4	1	9	.333	0	0	1	0	1	1	1	0	0	
7	Detering, Abby	3	4	0	6	.667	17	2	1	0	6	0	3	0	0	-
11	Gorrell,Tori	3	4	0	7	.571	0	0	0	0	0	0	5	0	0	-
15	Washington, Haleigh	3	13	1	15	.800	0	1	0	0	5	0	1	0	0	-
21	Weiskircher, Bryanna	3	0	0	1	.000	18	1	1	0	2	0	0	0	0	-
22	Lee,Simone	3	8	5	20	.150	0	0	1	2	3	0	1	0	0	-
2	Sciorra, Emily	1	0	0	0	.000	0	0	0	0	0	0	0	0	1	-
3	White,Kendall	3	0	0	1	.000	2	2	0	0	5	0	0	0	0	-
6	Reed,Nia	1	2	0	2	1.000	0	0	0	0	0	0	0	0	0	-
8	Pierce,Lainy	1	0	0	0	.000	0	0	0	0	0	0	0	0	0	-
9	Halterman, Jennifer	1	0	0	0	.000	0	0	0	0	0	0	0	0	0	-
12	Holcomb,Keeton	3	0	0	0	.000	0	2	0	0	1	0	0	0	0	-
19	Thelen,Heidi	3	7	0	8	.875	1	0	0	0	1	0	1	0	0	-
	Totals	3	42	7	69	.507	38	8	4	2	24	1	12	0	1	-

 Team Attack By Set

 Set
 K
 E TA
 Pct

 1
 18
 3 28
 .536

 2
 11
 2 19
 .474

 3
 13
 2 22
 .500

		-		ΔH	tack			Sei	rve				Block	,	- 1	
#	Indiana	s	к	E	TA	Pct	Ast			RE	Dig			-	вн	Pts
1	Brisack, Victoria	3	1	0	4	.250	30	2	0	0	5	0	0	0	1	
2	Huybers, Hayden	3	6	3	11	.273	0	0	0	0	1	0	2	0	0	-
14	Asdell, Elizabeth	3	6	4	13	.154	0	0	0	0	0	0	2	0	0	-
16	Lofton, Deyshia	3	6	2	11	.364	0	0	0	0	0	0	0	0	0	-
17	Beerman, Kendall	3	7	2	15	.333	0	0	0	3	5	0	0	0	0	-
22	Malloy, Kamryn	3	7	6	22	.045	0	0	0	1	2	0	0	0	0	-
4	Lebo, Bayli	3	0	0	0	.000	1	0	0	0	0	0	0	0	0	-
7	Leish, Jessica	1	1	1	2	.000	0	0	1	0	0	0	0	0	0	-
8	Koors, Meaghan	2	1	1	2	.000	0	0	1	2	0	0	0	0	0	-
12	Fogg, Samantha	3	0	0	0	.000	1	0	0	1	2	0	0	0	0	-
27	Meehan, Nora	3	0	0	0	.000	0	0	3	0	4	0	0	0	0	-
	Team									1						
	Totals	3	35	19	80	.200	32	2	5	8	19	0	4	0	1	

 Team Attack By Set

 Set
 K
 E TA
 Pct

 1
 15
 5 31
 .323

 2
 9
 7 24
 .083

 3
 11
 7 25
 .160

Site: Bloomington, Ind. (University Gym)
Date: Oct 21, 2017 Attend: 831 Time: 1:20
Referees: Dan Houser, Gary Hajek



#1 Penn State 3, #9 Wisconsin 1

October 25, 2017 University Park, Pa. | Rec Hall

				At	tack			Sei	rve			E	Block		- 1	
#	Wisconsin	s	K	E	TA	Pct	Ast	SA	SE	RE	Dig	BS	ВА	BE	вн	Pts
2	Hilley, Sydney	4	3	0	9	.333	48	0	3	0	9	0	5	1	2	-
3	Gillis, Lauryn	4	7	6	29	.034	0	0	1	1	7	0	0	0	0	-
4	Bates, Kelli	4	6	4	21	.095	2	0	3	0	15	0	3	0	0	-
11	Williams, Tionna	4	10	4	20	.300	0	0	0	0	0	0	5	0	0	-
16	Rettke, Dana	4	17	3	37	.378	0	1	5	0	2	0	4	1	0	-
19	Dodge, ME	4	0	0	0	.000	0	0	0	0	7	0	0	0	0	-
5	Bell, Riley	3	0	0	0	.000	0	0	1	0	0	0	0	0	0	-
7	MacDonald, Amber	2	0	0	0	.000	0	0	0	0	1	0	0	0	0	-
8	Dodd, Sarah	2	0	0	0	.000	0	0	1	0	1	0	0	0	0	-
14	Duello, Madison	4	8	4	17	.235	1	1	1	0	4	0	0	0	0	-
17	Clark, Tiffany	4	0	0	0	.000	0	0	0	1	20	0	0	0	0	-
21	Loberg, Grace	4	4	3	17	.059	0	0	0	0	1	0	1	1	0	-
	Totals	4	55	24	150	.207	51	2	15	2	67	0	18	3	2	-

Team Attack By Set	TOTAL TEAM BLOCKS: 9.0

Set	K	E TA	Pct						
1	11	10 45	.022	SET SCORES	1	2	3	4	Team Records:
2	12	4 38	.211	Wisconsin (1)	19	22	25	16	14-6, 5-6
3	19	5 39	.359	Penn State (3)	25	25	23	25	20-1, 10-1
4	13	5 28	286						

				At	tack			Sei	rve			E	Bloc	k		
#	Penn State	s	K	E	TA	Pct	Ast	SA	SE	RE	Dig	BS	BA	BE	ВН	Pts
5	Frantti,Ali	3	6	4	26	.077	1	0	1	0	3	0	3	0	0	-
7	Detering, Abby	4	4	7	15	200	15	2	1	0	7	0	1	0	0	-
11	Gorrell,Tori	4	3	1	6	.333	0	0	0	0	1	0	3	1	0	-
15	Washington, Haleigh	4	14	1	29	.448	0	0	0	0	4	1	7	0	0 0 0 0 0 0	-
21	Weiskircher, Bryanna	4	1	0	1	1.000	29	0	1	0	6	0	0	0	0	-
22	Lee,Simone	4	8	2	32	.188	0	0	1	1	18	1	2	0	0	-
3	White, Kendall	4	0	0	0	.000	2	0	0	1	21	0	0	0	0	-
6	Reed,Nia	2	11	3	19	.421	0	0	0	0	0	1	0	0	0	-
8	Pierce,Lainy	1	0	0	0	.000	0	0	0	0	0	0	0	0	0	-
12	Holcomb,Keeton	3	0	0	0	.000	0	0	1	0	2	0	0	0	0	-
19	Thelen, Heidi	4	7	1	17	.353	0	0	0	0	0	1	4	0	0	-
	Totals	4	54	19	145	.241	47	2	5	2	62	4	20	1	0	-

Team Attack By Set Set K E TA Pct TOTAL TEAM BLOCKS: 14.0

L	11	6 40	.125	Site: University Park, Pa (Rec Hall)
2	15	7 39	.205	Date: Oct 25, 2017 Attend: 3123
3	12	4 38	.211	Referees: Jung Park, Mike Paull
4	16	2 28	.500	-

MATCH

#1 Penn State 3, Illinois 0

October 28, 2017 University Park, Pa. | Rec Hall

			Attack			Sei	rve			E	Block	k				
#	Penn State	s	K	E	TA	Pct	Ast	SA	SE	RE	Dig	BS	ВА	BE	ВН	Pts
5	Frantti,Ali	3	5	1	16	.250	1	0	1	0	2	1	3	0	0	
7	Detering, Abby	3	5	1	8	.500	20	0	1	0	9	0	2	0	0	-
11	Gorrell, Tori	3	5	0	6	.833	1	0	0	0	0	0	4	0	0	-
15	Washington, Haleigh	3	10	0	13	.769	0	0	2	0	0	1	6	0	0	-
21	Weiskircher, Bryanna	3	1	0	2	.500	21	0	1	0	6	0	0	0	0	-
22	Lee,Simone	3	16	3	31	.419	1	1	2	1	6	0	3	0	0	-
3	White, Kendall	3	0	0	0	.000	5	0	0	0	13	0	0	0	0	-
12	Holcomb, Keeton	2	0	0	0	.000	0	0	1	0	1	0	0	0	0	-
19	Thelen, Heidi	3	10	2	18	.444	0	0	0	0	0	0	2	2	0	-
23	Powers,Clare	1	0	0	0	.000	0	0	0	0	0	0	0	0	0	-
	Totals	3	52	7	94	.479	49	1	8	1	37	2	20	2	0	

Team Attack By Set

Set	K	E TA	Pct					
1	20	5 46	.326	SET SCORES	1	2	3	Team Records:
2	13	0 20	.650	Penn State (3)	30	25	25	21-1, 11-1 B1G
3	19	2 28	.607	Illinois (0)	28	11	15	16-7, 7-5 B1G

				At	tack			Sei	ve			E	Block	k		
#	Illinois	S	K	E	TA	Pct	Ast	SA	SE	RE	Dig	BS	BA	BE	ВН	Pts
1	Poulter, Jordyn	3	2	1	6	.167	34	0	0	0	2	0	1	0	1	-
2	Gereau, Annika	3	0	0	0	.000	1	0	1	0	6	0	0	0	0	-
5	Bastianelli, Ali	3	0	5	9	556	0	0	0	0	0	0	2	0	0	-
7	Quade, Jacqueline	3	16	3	32	.406	1	0	2	0	6	0	1	1	0	-
9	Omazic, Tyanna	3	4	1	6	.500	0	0	1	0	1	0	3	0	0	-
15	Cooney, Megan	3	7	2	20	.250	0	0	0	0	1	0	2	1	0	-
8	Prince, Beth	3	9	6	27	.111	0	0	0	0	0	0	2	1	0	-
10	Walters, Emmaline	1	0	0	0	.000	0	0	0	0	0	0	0	0	0	-
16	O'Brien, Morgan	3	0	0	0	.000	0	0	0	1	10	0	0	0	0	-
17	Hranicka, Blayke	1	0	2	2	-1.000	0	0	0	0	0	0	0	0	0	-
21	Welsh, Caroline	3	0	0	0	.000	1	1	0	0	6	0	0	0	0	-
	Totals	3	38	20	102	.176	37	1	4	1	32	0	11	3	1	-

Tear	n Atl	tack E	By Set
Set	K	E TA	Pct
1	18	5 46	.283
2	9	9 28	.000
3	11	6 28	170

TOTAL TEAM BLOCKS: 5.5

TOTAL TEAM BLOCKS: 12.0

Site: Champaign, Ill. (Huff Hall)
Date: Oct 28, 2017 Attend: 3153 Time: 1:38
Referees: Mike Hamilton, Julie Voeck, Tony Richert



#1 Penn State 3, #9 Michigan State 1

November 1, 2017 East Lansing, Mich. | Jenison Field House

				At	tack			Sei	rve			E	Bloc	k		
#	Penn State	s	K	E	TA	Pct	Ast	SA	SE	RE	Dig	BS	BA	BE	ВН	Pts
5	Frantti, Ali	4	13	5	35	.229	2	1	2	0	7	1	0	0	0	-
7	Detering, Abby	4	9	1	17	.471	27	0	1	0	7	0	3	0	0	-
11	Gorrell,Tori	4	3	1	6	.333	0	0	0	0	3	0	3	1	0	-
15	Washington, Haleigh	4	18	2	36	.444	1	1	1	1	2	0	3	1	1	-
19	Thelen,Heidi	4	7	0	18	.389	0	0	0	0	2	0	3	0	0	-
22	Lee,Simone	4	18	7	46	.239	0	0	2	2	5	3	0	0	0	-
3	White, Kendall	4	0	0	0	.000	6	0	1	0	29	0	0	0	0	-
6	Reed,Nia	1	1	0	1	1.000	0	0	0	0	0	0	0	0	0	-
8	Pierce,Lainy	4	0	0	0	.000	0	1	1	0	5	0	0	0	0	-
12	Holcomb,Keeton	4	0	0	0	.000	0	0	1	0	2	0	0	0	0	-
21	Weiskircher, Bryanna	4	2	0	2	1.000	34	0	2	0	11	0	0	0	1	-
	Totals	4	71	16	161	.342	70	3	11	3	73	4	12	2	2	-

Team Attack By Set TOTAL TEAM BLOCKS: 10.0

Set	K	E TA	Pct						
1	17	6 45	.244	SET SCORES	1	2	3	4	Team Records:
2	18	2 30	.533	Penn State (3)	27	25	25	25	22-1, 12-1 B1G
3	19	6 47	.277	Michigan State (1)	25	19	27	21	16-6, 9-4 B1G
4	17	2 39	.385						

			At	tack			Sei	ve				Block	k		
Michigan State	s	K	E	TA	Pct	Ast	SA	SE	RE	Dig	BS	ВА	BE	ВН	Pts
Bailey, Autumn	4	16	5	49	.224	3	0	2	0	14	0	1	1	0	-
Tompkins, Megan	4	4	3	13	.077	0	1	1	0	4	1	1	0	0	-
Minarick, Rachel	4	2	1	6	.167	46	2	0	0	17	1	0	0	0	-
Kranda, Brooke	4	13	4	33	.273	0	0	0	0	1	0	0	0	0	-
Garvelink, Alyssa	4	9	2	17	.412	0	0	0	0	0	0	1	0	0	-
Toliver, Holly	4	14	6	38	.211	2	0	0	1	11	0	1	1	0	-
Cox, Jamye	4	0	0	0	.000	4	0	0	1	10	0	0	0	0	-
Monson, Abby	1	0	0	0	.000	0	0	0	0	0	0	0	0	0	-
McLean, Samantha	4	0	0	0	.000	0	0	1	1	8	0	0	0	0	-
Totals	4	58	21	156	.237	55	- 3	4	3	65	2	4	2	0	-
	Bailey, Autumn Tompkins, Megan Minarick, Rachel Kranda, Brooke Garvelink, Alyssa Toliver, Holly Cox, Jamye Monson, Abby McLean, Samantha	Bailey, Autumn 4 Tompkins, Megan 4 Minarick, Rachel 4 Kranda, Brooke 4 Garvelink, Alyssa 4 Toliver, Holly 4 Cox, Jamye 4 Monson, Abby 1 McLean, Samantha 4	Bailey, Autumn 4 16 Tompkins, Megan 4 4 Minarick, Rachel 4 2 Kranda, Brooke 4 13 Garvelink, Alyssa 4 9 Toliver, Holly 4 14 Cox, Jamye 4 0 Monson, Abby 1 0 McLean, Samantha 4 0	Michigan State s k E Bailey, Autumn 4 16 5 Tompkins, Megan 4 4 3 Minarick, Rachel 4 2 1 Kranda, Brooke 4 13 4 Garvelink, Alyssa 4 9 2 Toliver, Holly 4 14 6 Cox, Jamye 4 0 0 Monson, Abby 1 0 0 McLean, Samantha 4 0 0	Bailey, Autumn 4 16 5 49 Tompkins, Megan 4 4 3 13 Minarick, Rachel 4 2 1 6 Kranda, Brooke 4 13 4 33 Garvelink, Alyssa 4 9 2 17 Toliver, Holly 4 14 6 38 Cox, Jamye 4 0 0 0 Monson, Abby 1 0 0 0 McLean, Samantha 4 0 0 0	Michigan State S K E TA Pct Bailey, Autumn 4 16 5 49 .224 Tompkins, Megan 4 4 3 13 .077 Minarick, Rachel 4 2 1 6 .167 Kranda, Brooke 4 13 4 33 .273 Garvelink, Alyssa 4 9 2 17 .412 Toliver, Holly 4 14 6 38 .211 Cox, Jamye 4 0 0 0 .000 Monson, Abby 1 0 0 0 0 McLean, Samantha 4 0 0 0 0	Michigan State s k E TA Pct Ast Bailey, Autumn 4 16 5 49 .224 3 Tompkins, Megan 4 4 3 13 .077 0 Minarick, Rachel 4 2 1 6 .167 46 Kranda, Brooke 4 13 4 33 .273 0 Garvelink, Alyssa 4 9 2 17 .412 0 Toliver, Holly 4 14 6 38 .211 2 Cox, Jamye 4 0 0 0 .000 0 McLean, Samantha 4 0 0 0 .000 0	Michigan State s k E TA Pct Ast SA Bailey, Autumn 4 16 5 49 .224 3 0 Tompkins, Megan 4 4 3 13 .077 0 1 Minarick, Rachel 4 2 1 6 .167 46 2 Kranda, Brooke 4 13 4 33 .273 0 0 Garvelink, Alyssa 4 9 2 17 .412 0 0 Toliver, Holly 4 14 6 38 .211 2 0 Cox, Jamye 4 0 0 0 0 0 0 0 McLean, Samantha 4 0 0 0 0 0 0 0	Michigan State s k E TA Pct Ast S A SE Bailey, Autumn 4 16 5 49 .224 3 0 2 Tompkins, Megan 4 4 3 13 .077 0 1 1 Minarick, Rachel 4 2 1 6 .167 46 2 0 Kranda, Brooke 4 13 4 33 .273 0	Michigan State S K E TA Pct Ast SA SE RE Bailey, Autumn 4 16 5 49 .224 3 0 2 0 1 1 0 1 1 0 1 1 0 0 1 1 0 0 1 1 0	Michigan State s k e TA Pct Ast SA SE RE Dig Bailey, Autumn 4 16 5 49 .224 3 0 2 0 1 1 0 4 Minarick, Rachel 4 2 1 6 .167 46 2 0	Michigan State S K E TA Pct Ast SA SE RE Dig BS Bailey, Autumn 4 16 5 49 .224 3 0 2 0 14 0 14 1 4 1 1 0 1 1 0 4 4 1 3 3 .077 0 1 1 0 4 1 2 1 1	Michigan State S K E TA Pct Ast SA SE RE Dig BS BA Bailey, Autumn 4 16 5 49 .224 3 0 2 0 14 0 1 1 0 4 1 1 1 0 4 0 1 1 0 4 0 1 1 0 4 0 1 1 0 4 0 1 1 0 4 0 1 1 0 4 0 1 1 0 4 1 1 1 0 4 1 1 1 0 4 1 1 1 0	Michigan State S K E TA Pct Ast SA SE RE Dig BS BA BE Bailey, Autumn 4 16 5 49 .224 3 0 2 0 14 0 1 1 0 4 1 1 0 4 1 1 0 4 1 1 0 4 1 1 0 4 1 1 0 4 1 1 0 4 1 1 0 4 1 1 0 4 1 1 0 4 1 1 0 0 0 0 1 1 0<	Michigan State S K E TA Pct Ast SA SE RE Dig BS BA BE BH Bailey, Autumn 4 16 5 49 .224 3 0 2 0 14 0 1 1 0 Tompkins, Megan 4 4 3 13 .077 0 1 1 0 4 1 1 0 0 17 1 0 0 0 0 17 1 0 0 0 0 0 17 1 0 0 0 0 0 1 1 0 <td< td=""></td<>

Team Attack By Set

1	16	5 39	.282
2	12	5 27	.259
3	17	5 46	.261
4	13	6 44	.159

TOTAL TEAM BLOCKS: 4.0

Site: East Lansing, Mich. (Jension Field House) Date: Nov 01, 2017 Attend: 3675 Time: 2:16 Referees: James Kuziela, Davonie McLarty



#1 Penn State 3, Rutgers 0

November 4, 2017 University Park, Pa. | Rec Hall

				At	tack			Sei	rve				Bloc	k		
#	Rutgers	s	K	E	TA	Pct	Ast	SA	SE	RE	Dig	BS	BA	BE	ВН	Pts
3	McLetchie, Sahbria	3	3	5	14	143	0	0	0	2	1	1	1	0	0	-
4	Kamshilina, Yana	3	0	2	5	400	0	0	1	4	1	0	1	0	0	-
6	Miljevic, Stasa	3	4	0	6	.667	0	0	0	0	0	0	2	0	0	-
10	Sharkey, Megan	3	0	0	0	.000	13	1	2	0	0	0	0	1	0	-
17	Cieslik, Kamila	3	3	2	10	.100	0	0	0	3	2	0	1	0	0	-
18	Stackhouse, Jasmine	3	6	2	13	.308	0	0	0	0	1	0	2	0	0	-
1	Kojadinovic, Beka	3	0	2	6	333	0	0	1	2	2	0	1	0	0	-
12	Holze, Talia	2	0	0	0	.000	3	0	1	0	0	0	0	0	2	-
15	Swackenberg, Karysa	3	0	0	0	.000	0	0	0	1	2	0	0	0	0	-
16	Hill, Phallynn	1	0	0	0	.000	0	0	0	0	0	0	0	0	0	-
	Totals	3	16	13	54	056	16	1	- 5	12	a	1	R	- 1	2	

Team Attack By Set TOTAL TEAM BLOCKS: 5.0 K E TA Pct 7 5 18 .111 5 3 16 .125 4 5 20 -.050 1 2 3 Team Records: 9 9 12 5-21, 0-14 25 25 25 23-1, 13-1 SET SCORES

			Attack			Sei	rve			E	Block	k	- 1			
#	Penn State	s	K	E	TA	Pct	Ast	SA	SE	RE	Dig	BS	ВА	BE	ВН	Pts
5	Frantti,Ali	1	1	1	2	.000	0	0	0	0	1	0	0	0	0	
7	Detering, Abby	3	5	1	6	.667	11	3	0	0	5	0	2	0	2	-
11	Gorrell,Tori	3	7	1	9	.667	0	0	0	0	0	1	1	0	0	-
15	Washington, Haleigh	3	12	1	15	.733	0	1	0	0	3	2	3	0	0	-
19	Thelen,Heidi	3	3	0	3	1.000	1	0	0	0	1	0	2	0	0	-
22	Lee,Simone	3	6	4	15	.133	0	3	0	0	3	1	0	1	0	-
2	Sciorra, Emily	1	0	0	0	.000	0	0	0	0	0	0	0	0	0	-
3	White,Kendall	3	0	0	0	.000	3	3	1	0	5	0	0	0	0	-
6	Reed,Nia	1	3	0	4	.750	0	0	0	0	0	1	0	0	0	-
8	Pierce,Lainy	2	0	0	0	.000	1	0	0	0	0	0	0	0	0	-
9	Halterman, Jennifer	1	0	0	0	.000	0	0	0	0	0	0	0	0	0	-
10	May, Cami	1	1	0	1	1.000	0	0	0	0	0	0	0	0	0	-
12	Holcomb,Keeton	1	0	0	0	.000	0	0	1	0	0	0	0	0	0	-
14	Krause,Kristin	1	0	0	0	.000	0	0	1	0	0	0	0	0	0	-
21	Weiskircher, Bryanna	3	0	0	1	.000	18	1	0	0	5	0	0	0	0	-
23	Powers,Clare	1	4	0	4	1.000	0	1	0	1	1	0	0	0	0	-
	Totals	3	42	8	60	.567	34	12	3	1	24	5	8	1	2	

Team Attack By Set

1	16	2	19	.737
2	11	2	18	.500
3	15	4	23	.478

TOTAL TEAM BLOCKS: 9.0

Site: University Park, Pa. (Rec Hall)
Date: Nov 04, 2017 Attend: 3762 Time: 1:07 Referees: Kurt Fulmer, Jeff McKinney



#1 Penn State 3, Iowa 0

November 8, 2017 Iowa City, Iowa | Carver-Hawkeye Arena



#1 Penn State 3, Maryland 0

November 11, 2017 University Park, Pa. | Rec Hall

			Attack			Se	rve			6	Block					
#	Penn State	s	K	E	TA	Pct	Ast	SA	SE	RE	Dig	BS	BA	BE	ВН	Pts
5	Frantti,Ali	3	8	2	18	.333	1	0	1	0	4	2	1	0	0	
7	Detering, Abby	3	5	2	10	.300	20	2	1	0	4	0	2	1	0	-
11	Gorrell,Tori	3	5	3	11	.182	0	0	0	0	0	0	2	0	0	-
15	Washington, Haleigh	3	4	1	10	.300	0	0	0	0	1	2	3	0	0	-
19	Thelen, Heidi	3	7	2	14	.357	0	0	0	0	1	0	1	0	0	-
22	Lee,Simone	3	16	1	35	.429	1	2	0	0	15	1	2	0	0	-
2	Sciorra, Emily	1	0	0	0	.000	0	0	0	0	0	0	0	0	0	-
3	White, Kendall	3	0	0	0	.000	2	0	0	0	15	0	0	0	0	-
6	Reed,Nia	1	0	0	1	.000	0	0	0	0	1	0	1	0	0	-
8	Pierce,Lainy	2	0	0	0	.000	1	2	0	0	1	0	0	0	0	-
12	Holcomb, Keeton	2	0	0	0	.000	0	0	0	0	4	0	0	0	0	-
21	Weiskircher, Bryanna	3	1	0	1	1.000	17	0	0	0	3	0	0	0	0	-
	Totals	3	46	11	100	.350	42	6	2	0	49	5	12	1	0	-

eam Attack By Set	TOTAL TEAM BLOCKS: 11.0
L K E TA D.L	

 1
 2
 3
 Team Records:

 25
 25
 24-1, 14-1 B1G

 10
 17
 12
 16-12, 5-10 B1G
 SET SCORES

				At	tack		Serve ct Ast SA SE RE			6	Block	•				
#	Iowa	s	K	E	TA	Pct	Ast	SA	SE	RE	Dig	BS	ВА	BE	ВН	Pts
7	Gabrielle Orr	3	1	2	5	200	22	0	0	0	5	0	0	0	0	_
8	Reghan Coyle	2	0	0	2	.000	0	0	0	0	0	0	0	0	0	-
10	Claire Sheehan	3	4	5	25	040	1	0	0	2	6	2	0	0	0	-
11	Kelsey O'Neill	3	3	4	15	067	0	0	0	0	0	0	1	0	0	-
16	Taylor Louis	3	8	4	27	.148	0	0	0	2	5	0	1	0	0	-
29	Jess Janota	3	4	3	14	.071	0	0	0	0	1	1	1	0	0	-
1	Molly Kelly	3	0	0	0	.000	0	0	0	0	4	0	0	0	0	-
2	Ashley Smith	2	0	0	0	.000	0	0	0	0	1	0	0	0	0	-
4	Halle Johnston	1	0	0	0	.000	0	0	0	0	0	0	0	0	0	-
6	Kasey Reuter	1	0	1	3	333	0	0	0	0	0	0	0	0	0	-
9	Annika Olsen	3	0	0	0	.000	2	0	0	0	12	0	0	0	0	-
12	Emily Bushman	1	0	0	0	.000	0	0	0	0	1	0	0	0	0	-
14	Cali Hoye	1	0	0	1	.000	0	0	0	0	2	0	0	0	0	-
19	Taylin Alm	2	5	2	9	.333	0	0	0	0	0	0	1	0	0	-
	Team									1						
	Totals	3	25	21	101	.040	25	0	0	5	37	3	4	0	0	-

TOTAL TEAM BLOCKS: 5.0

Site: Iowa City, Iowa (Carver-Hawkeye Arena) Date: Nov 08, 2017 Attend: 1538 Time: 1:35 Referees: James Kuziela, William Stanley, James Santee

				At	tack			Sei	rve				Block	k		
#	Maryland	S	K	E	TA	Pct	Ast	SA	SE	RE	Dig	BS	BA	BE	ВН	Pts
2	Hailey Murray	3	1	1	4	.000	1	0	2	0	0	0	3	0	0	-
4	Jada Gardner	3	3	1	8	.250	0	0	0	0	0	1	2	0	0	-
9	Erika Pritchard	3	10	9	35	.029	0	0	0	1	9	0	2	0	0	-
14	Gia Milana	3	14	4	30	.333	0	0	4	0	9	0	2	1	0	-
15	Samantha Drechsel	3	5	7	16	125	1	1	4	0	1	1	0	0	0	-
16	Samantha Snyder	3	0	1	1	-1.000	17	1	0	0	5	0	0	0	0	-
3	Sam Higginbothem	3	0	0	0	.000	0	0	0	1	2	0	0	0	0	-
5	Abigail Bentz	3	0	1	1	-1.000	12	0	0	0	3	0	0	0	1	-
13	Angel Gaskin	3	1	4	10	300	0	0	0	0	0	0	1	0	0	-
17	Samantha Burgio	3	0	1	1	-1.000	1	0	1	1	5	0	0	0	0	-
	Totals	3	34	29	106	.047	32	2	11	3	34	2	10	1	1	-

Team Attack By Set

 Set
 K
 E
 TA
 Pct

 1
 10
 8
 30
 .067

 2
 14
 12
 43
 .047

 3
 10
 9
 33
 .030
 1 2 3 Team Records: 14 21 16 16-12, 5-11 25 25 25 25 25-1, 15-1 SET SCORES Maryland (0) Penn State (3)

			At	tack			Ser	rve				Block	k		
Penn State	S	K	E	TA	Pct	Ast	SA	SE	RE	Dig	BS	ВА	BE	ВН	Pts
Frantti,Ali	3	5	3	20	.100	0	0	1	1	6	2	3	0	0	-
Detering, Abby	3	3	1	5	.400	11	0	0	0	3	0	3	0	0	-
Gorrell,Tori	3	5	0	7	.714	0	0	0	0	0	0	3	0	0	-
Washington, Haleigh	3	4	2	8	.250	1	0	0	0	0	1	6	0	0	-
Thelen,Heidi	3	4	3	12	.083	0	0	0	0	1	0	2	0	0	-
Lee,Simone	3	10	2	25	.320	0	2	1	1	13	1	1	0	0	-
Sciorra, Emily	1	0	0	0	.000	0	0	0	0	0	0	0	0	0	-
White, Kendall	3	0	0	1	.000	2	1	1	0	8	0	0	0	0	-
Pierce,Lainy	2	0	0	0	.000	0	0	0	0	0	0	0	0	0	-
Holcomb, Keeton	2	0	0	0	.000	0	0	0	0	0	0	0	0	0	-
Weiskircher, Bryanna	3	0	0	0	.000	15	0	1	0	7	0	0	0	0	-
Totals	3	31	11	78	.256	29	3	4	2	38	4	18	0	0	-
	Frantti,Ali Detering,Abby Gorrell,Tori Washington,Haleigh Thelen,Heidi Lee,Simone Sciorra,Emily White,Kendall Pierce,Lainy Holcomb,Keeton Weiskircher,Bryanna	Frantti, Ali	Frantti,Ali	Penn State s K E Frantti, Ali 3 5 3 3 3 3 1 3 5 0 0 3 3 1 0 0 0 0 0 0 4 2 0 0 0 1 0 0 0 1 0	Frantti,Ali 3 5 3 20 Detering,Abby 3 3 1 5 Gorrell,Tori 3 5 0 7 Washington,Haleigh 3 4 2 8 Thelen,Heidi 3 4 3 12 Lee,Simone 3 10 2 25 Sciorra,Emily 1 0 0 0 White,Kendall 3 0 0 1 Pierce,Lainy 2 0 0 0 Holcomb,Keeton 2 0 0	Penn State s K E TA Pct Frantti, Ali 3 5 3 20 100 Detering, Abby 3 1 5 400 Gorrell, Tori 3 5 0 7 7.14 Washington, Haleigh 3 4 2 8 250 Thelen, Heidi 3 10 2 25 320 Sciorra, Emily 1 0 0 000 White, Kendall 3 0 1 000 Pierce, Lainy 2 0 0 000 Holcomb, Keeton 2 0 0 000 Weiskircher, Bryanna 3 0 0 000	Penn State S K E TA Pct Ast Frantti, Ali 3 5 3 20 .100 0 Detering, Abby 3 3 1 5 .400 11 Gorrell, Tori 3 5 0 7 .714 0 11 Washington, Haleigh 3 4 2 8 .250 1 Thelen, Heidi 3 4 3 12 .083 0 0 Lee, Simone 3 10 2 25 .320 0 Sciorra, Emily 1 0 0 .000 0 0 White, Kendall 3 0 0 .000 0 0 Pierce, Lainy 2 0 0 .000 0 0 Holcomb, Keeton 2 0 0 .000 0 0 Weiskircher, Eryanna 3 0 0 .000 0 <	Penn State							

1	Гean	1 Att	ac	k B	y Set
9	Set	K	Ε	TΑ	Pct
	1	9	1	17	.471
	2	12	6	36	.167
	3	10	4	25	.240

TOTAL TEAM BLOCKS: 13.0

TOTAL TEAM BLOCKS: 7.0

Site: University Park, Pa. (Rec Hall) Date: Nov 11, 2017 Attend: 6305 Time: 1:18 Referees: Kurt Fulmer, Charles Ezigbo



Team Attack By Set

K E TA Pct 7 10 41 -.073

11 4 31 .226 7 7 29 .000

#1 Penn State 3, Indiana 0

November 15, 2017 University Park, Pa. | Rec Hall

				Att	ack			Sei	rve			6	Bloc	k		
#	Indiana	s	K	Е	TA	Pct	Ast	SA	SE	RE	Dig	BS	ВА	BE	ВН	Pts
1	Brisack, Victoria	3	1	0	4	.250	23	0	0	0	10	0	0	0	0	-
2	Huybers, Hayden	3	1	2	6	167	0	0	0	0	0	0	1	0	0	-
12	Fogg, Samantha	3	0	0	0	.000	2	0	0	1	4	0	0	0	0	-
16	Lofton, Deyshia	3	7	4	12	.250	0	1	3	0	0	0	0	0	0	-
17	Beerman, Kendall	3	10	5	21	.238	0	1	3	0	7	0	0	0	0	-
22	Malloy, Kamryn	3	3	6	16	188	0	1	4	0	3	0	0	0	0	-
4	Lebo, Bayli	3	0	0	0	.000	2	0	0	0	6	0	0	0	0	-
7	Leish, Jessica	2	1	5	19	211	1	0	0	0	0	0	0	0	0	-
8	Koors, Meaghan	3	0	0	0	.000	1	0	0	2	5	0	0	0	0	-
9	Ostach, Kristen	1	0	0	0	.000	0	0	0	0	0	0	0	0	0	-
14	Asdell, Elizabeth	3	9	2	18	.389	1	0	0	0	0	0	1	0	0	-
27	Meehan, Nora	1	0	0	0	.000	0	0	1	0	0	0	0	0	0	-
	Totals	3	32	24	96	.083	30	3	11	3	35	0	2	0	0	

Team Attack By Set

Set	K	E TA	Pct					
1	14	7 37	.189	SET SCORES	1	2	3	Team Records:
2	10	13 41	073	Indiana (0)	21	16	16	12-17, 1-16
3	8	4 18	.222	Penn State (3)	25	25	25	26-1, 16-1

				At	tack			Sei	ve			E	Block	(
#	Penn State	S	K	E	TA	Pct	Ast	SA	SE	RE	Dig	BS	BA	BE	ВН	Pts
5	Frantti,Ali	3	9	2	21	.333	0	0	2	1	5	0	1	0	0	-
7	Detering, Abby	3	1	2	5	200	19	1	2	0	6	0	1	0	0	-
11	Gorrell,Tori	3	6	2	8	.500	0	0	0	0	1	1	7	0	0	-
15	Washington, Haleigh	3	10	0	15	.667	0	0	0	0	2	1	4	0	0	-
19	Thelen, Heidi	3	4	2	11	.182	0	0	0	1	0	0	6	0	0	-
22	Lee,Simone	3	6	0	19	.316	0	0	2	1	7	0	1	0	0	-
2	Sciorra, Emily	1	0	0	0	.000	0	0	0	0	1	0	0	0	0	-
3	White,Kendall	3	0	0	0	.000	0	1	0	0	8	0	0	0	0	-
8	Pierce,Lainy	1	0	0	0	.000	0	0	0	0	0	0	0	0	0	-
9	Halterman, Jennifer	1	0	0	0	.000	0	0	0	0	0	0	0	0	0	-
10	May, Cami	1	0	1	1	-1.000	0	0	0	0	0	0	2	0	0	-
12	Holcomb,Keeton	1	0	0	0	.000	1	0	0	0	2	0	0	0	0	-
14	Krause,Kristin	1	0	0	0	.000	0	0	0	0	0	0	0	0	0	-
21	Weiskircher, Bryanna	3	1	0	3	.333	15	1	2	0	3	0	0	0	0	-
23	Powers,Clare	2	0	0	0	.000	0	0	1	0	1	0	0	0	0	-
	Totals	3	37	9	83	.337	35	3	9	3	36	2	22	0	0	-

Team Attack By Set

Set	K	E T/	A Pct
1	15	3 3	5 .333
2	8	4 28	3 .143
_		2 1/	

TOTAL TEAM BLOCKS: 13.0

TOTAL TEAM BLOCKS: 1.0

Site: University Park, Pa. (Rec Hall) Date: Nov 15, 2017 Attend: 2653 Time: 1:26 Referees: Jeff McKinney, Chuck Fleet



#1 Penn State 3, Rutgers 0

November 18, 2017 New Brunswick, N.J. | College Ave. Gym

				Att	ack			Sei	rve			E	Block	k		
#	Penn State	s	K	E	TA	Pct	Ast	SA	SE	RE	Dig	BS	ВА	BE	ВН	Pts
5	Frantti,Ali	3	5	0	13	.385	0	1	1	0	4	0	0	0	0	
7	Detering, Abby	3	4	1	6	.500	20	2	0	0	4	0	2	0	0	-
11	Gorrell,Tori	3	3	2	5	.200	1	0	0	0	0	0	2	0	0	-
15	Washington, Haleigh	3	3	0	4	.750	0	0	0	0	1	1	4	0	0	-
21	Weiskircher, Bryanna	3	0	0	2	.000	15	2	0	0	5	0	0	0	0	-
22	Lee,Simone	3	17	1	20	.800	1	0	0	2	4	0	3	0	0	-
2	Sciorra, Emily	1	0	0	0	.000	0	1	1	0	0	0	0	0	0	-
3	White, Kendall	3	0	0	0	.000	2	0	0	0	15	0	0	0	0	-
6	Reed,Nia	2	2	0	5	.400	0	0	0	0	0	1	0	0	0	-
8	Pierce,Lainy	2	0	0	0	.000	0	0	0	0	0	0	0	0	0	-
9	Halterman, Jennifer	1	0	0	0	.000	0	0	0	0	1	0	0	0	0	-
10	May, Cami	1	0	0	1	.000	0	0	0	0	0	0	0	0	0	-
12	Holcomb, Keeton	1	0	0	0	.000	0	0	0	0	1	0	0	0	0	-
14	Krause,Kristin	1	0	0	0	.000	0	0	0	0	0	0	0	0	0	-
18	Farrell, Allison	1	0	0	0	.000	0	0	0	0	0	0	0	0	0	-
19	Thelen, Heidi	2	4	0	7	.571	0	0	0	0	0	0	1	0	0	-
23	Powers,Clare	1	2	0	4	.500	0	0	0	0	0	0	0	0	0	-
	Totals	3	40	4	67	.537	39	6	2	2	35	2	12	0	0	-

Team Attack By Set Set 1

K	E IA	Pct					
12	1 17	.647	SET SCORES	1	2	3	Team Records:
16	1 25	.600	Penn State (3)	25	25	25	27-1, 17-1 Big Ten
12	2 25	.400	Rutgers (0)	5	9	9	5-25, 0-18 Big Ten

				At	tack		Serve ct Ast SA SE RE				E	Block	k			
#	Rutgers	s	K	E	TA	Pct	Ast	SA	SE	RE	Dig	BS	ВА	BE	ВН	Pts
3	McLetchie, Sahbria	3	7	7	30	.000	2	0	1	1	7	0	1	0	0	
4	Kamshilina, Yana	3	3	4	13	077	0	2	0	1	2	0	1	0	0	-
6	Miljevic, Stasa	3	2	1	6	.167	0	0	0	0	4	0	1	0	0	-
12	Holze, Talia	3	2	0	4	.500	11	0	0	0	2	0	0	0	2	-
17	Cieslik, Kamila	3	0	5	11	455	0	0	0	0	0	0	1	0	0	-
18	Stackhouse, Jasmine	1	0	0	1	.000	0	0	0	0	0	0	0	0	0	-
1	Kojadinovic, Beka	3	1	4	8	375	0	0	1	1	0	0	0	0	1	-
15	Swackenberg, Karysa	3	0	0	0	.000	2	0	0	3	7	0	0	0	0	-
16	Hill, Phallynn	2	0	0	0	.000	0	0	0	0	1	0	0	0	0	-
	Totals	2	15	21	72	- 092	15	2	7	6	22	0	- 1	0	2	

Team Attack By Set

Set	K	E TA	Pct
1	3	8 20	250
2	5	7 25	080
3	7	6 28	.036

TOTAL TEAM BLOCKS: 2.0

TOTAL TEAM BLOCKS: 8.0

Site: New Brunswick, N.J. (College Ave. Gym)
Date: Nov 18, 2017 Attend: 1218 Time: 1:04
Referees: Tim Harlow, William Carson, Ergys Myselimi



#1 Penn State 3, #11 Wisconsin 1

November 24, 2017 Madison, Wis. | UW Field House

		I	Attack			Serve						Block	,			
#	Penn State	s	K	Е	TA	Pct	Ast	SA	SE	RE	Dig	BS	ВА	BE	ВН	Pts
5	Frantti, Ali	4	11	2	31	.290	0	0	1	0	8	0	1	0	0	-
7	Detering, Abby	4	3	2	12	.083	26	0	3	0	9	0	3	0	0	-
11	Gorrell,Tori	4	6	3	11	.273	0	0	0	0	0	1	5	0	0	-
15	Washington, Haleigh	4	10	1	20	.450	0	1	1	0	2	0	5	1	0	-
21	Weiskircher, Bryanna	4	0	0	2	.000	24	4	1	0	5	0	0	0	0	-
22	Lee,Simone	4	14	6	37	.216	0	0	2	2	14	1	1	0	0	-
2	Sciorra, Emily	1	0	0	0	.000	0	0	0	0	0	0	0	0	0	-
3	White, Kendall	4	0	0	0	.000	2	0	0	0	13	0	0	0	0	-
8	Pierce,Lainy	3	0	0	0	.000	1	0	1	0	0	0	0	0	0	-
12	Holcomb,Keeton	2	0	0	0	.000	0	0	1	0	0	0	0	0	0	-
19	Thelen, Heidi	4	9	4	19	.263	0	0	0	0	2	0	6	0	0	-
23	Powers,Clare	1	0	0	0	.000	0	0	0	0	0	0	0	0	0	-
	Totals	4	53	18	132	.265	53	5	10	2	53	2	21	1	0	-

Team Attack By Set														
Set	K	E TA Pct												
1	9	8 31 .032												
2	16	3 29 .448												
3	13	3 35 .286												
4	15	4 37 .297												

	TOTAL TEAM BLOCKS: 12.5												
SET SCORES Penn State (3) Wisconsin (1)	18	25	25	25	Team Records: 28-1, 18-1 19-9, 10-9								

				At	tack			Sei	rve			1	Block			
#	Wisconsin	s	K	E	TA	Pct	Ast	SA	SE	RE	Dig	BS	BA	BE	ВН	Pts
2	Hilley, Sydney	4	2	2	6	.000	47	0	1	0	5	0	2	0	1	-
3	Gillis, Lauryn	4	3	7	21	190	0	0	0	0	11	0	2	0	0	-
4	Bates, Kelli	4	11	4	29	.241	0	1	0	2	12	0	1	0	0	-
11	Williams, Tionna	4	6	4	17	.118	0	0	0	0	0	0	3	0	0	-
16	Rettke, Dana	4	13	3	21	.476	0	1	0	0	0	0	4	0	0	-
19	Dodge, ME	4	0	0	0	.000	0	0	0	2	5	0	0	0	0	-
5	Bell, Riley	3	0	0	0	.000	0	0	0	0	1	0	0	0	0	-
7	MacDonald, Amber	2	0	0	0	.000	0	0	1	0	1	0	0	0	0	-
14	Duello, Madison	4	7	5	25	.080	1	0	1	0	4	0	2	0	0	-
17	Clark, Tiffany	4	0	0	0	.000	1	0	2	1	10	0	0	0	0	-
21	Loberg, Grace	2	8	3	20	.250	0	0	0	0	2	0	0	0	0	-
	Totals	4	50	28	139	.158	49	2	5	5	51	0	14	0	1	-

Tear	Team Attack By Set														
Set	K	E TA	Pct												
1	14	7 36	.194												
2	9	7 28	.071												
3	12	7 34	.147												
4	15	7 41	.195												

· Madicon	Mic	(LIW Field House)	

TOTAL TEAM BLOCKS: 7.0

Site: Madison, Wis. (UW Field House)
Date: Nov 24, 2017 Attend: 6012 Time: 2:06
Referees: Ross Erickson, Mara Wager, Krystian Krzyzak



#1 Penn State 3, #8 Minnesota 1

November 25, 2017 Minneapolis, Minn. | Maturi Pavilion

			Attack			Serve			Block		k					
#	Penn State	s	K	E	TA	Pct	Ast	SA	SE	RE	Dig	BS	ВА	BE	ВН	Pts
5	Frantti,Ali	4	6	3	35	.086	1	1	2	0	17	2	2	0	0	
7	Detering, Abby	4	4	1	16	.188	29	1	2	0	6	0	3	0	1	-
11	Gorrell,Tori	4	9	0	14	.643	0	0	0	0	0	1	8	0	0	-
15	Washington, Haleigh	4	21	2	37	.514	1	1	1	0	5	1	6	0	0	-
19	Thelen,Heidi	4	6	5	20	.050	0	0	0	0	1	0	4	1	0	-
22	Lee,Simone	4	20	8	44	.273	0	0	1	2	8	0	5	0	0	-
2	Sciorra, Emily	2	0	0	0	.000	0	0	0	0	0	0	0	0	0	-
3	White,Kendall	4	0	0	1	.000	1	0	0	0	13	0	0	0	0	-
8	Pierce,Lainy	2	0	0	0	.000	0	0	0	0	0	0	0	0	0	-
12	Holcomb,Keeton	3	0	0	0	.000	0	1	1	0	1	0	0	0	0	-
21	Weiskircher, Bryanna	4	1	1	5	.000	30	2	0	0	13	0	0	0	0	-
23	Powers,Clare	2	0	0	0	.000	0	0	1	0	0	0	0	0	0	-
	Totals	4	67	20	172	.273	62	6	8	2	64	4	28	1	1	-

	m Attack By Set K E TA Pct		TOTAL TEAM BLOCKS: 18.0
1	16 10 53 .113	SET SCORES	1 2 3 4 Team Records:
2	18 4 37 .378	Penn State (3)	29 25 24 25 29-1, 19-1 Big Ten
3	14 3 38 .289	Minnesota (1)	27 20 26 20 26-5, 15-5 Big Ten
4	19 3 44 364		, ,

				At	tack			Sei	ve				Bloc	k		
#	Minnesota	s	K	E	TA	Pct	Ast	SA	SE	RE	Dig	BS	BA	BE	ВН	Pts
2	Barnes, Lauren	4	0	0	0	.000	0	0	0	0	7	0	0	0	0	
10	Samedy, Stephanie	4	22	8	59	.237	0	0	1	0	13	0	2	0	0	-
11	Seliger-Swenson, S	4	0	1	3	333	53	2	1	0	10	0	2	0	0	-
13	Lohman, Molly	4	6	3	16	.188	0	0	1	0	1	0	5	0	0	-
19	Hart, Alexis	4	19	7	36	.333	0	0	0	0	6	0	2	0	0	-
21	Pittman, Regan	4	10	3	24	.292	0	0	0	0	3	0	3	0	0	-
1	Martin, Jasmyn	3	1	3	11	182	0	0	0	1	0	0	1	0	0	-
5	Goehner, Alyssa	4	0	0	0	.000	1	0	0	1	14	0	0	0	0	-
9	Beckley, Sophie	1	0	0	0	.000	0	0	0	0	2	0	0	0	0	-
12	Morgan, Taylor	2	0	0	0	.000	0	0	0	0	0	0	1	0	0	-
14	McLean, Brittany	2	4	1	14	.214	0	0	0	0	4	0	0	0	0	-
17	Rosado, Dalianliz	4	0	0	0	.000	4	0	1	4	12	0	0	0	0	-
	Totals	4	62	26	163	.221	58	2	4	6	72	0	16	0	0	

Team Attack By Set														
Set	K	Е	TA	Pct										
1	16	11	51	.098										
2	12	4	32	.250										
3	20	7	40	.325										
4	1/1	4	40	250										

TOTAL TEAM BLOCKS: 8.0

Site: Minneapolis, MN (Maturi Pavilion)
Date: Nov 25, 2017 Attend: 5343 Time: 2:27
Referees: Paul Albright, Todd Karolczak, Jeff Krause



#1 Penn State 3, Howard 1

December 1, 2017 University Park, Pa. | Rec Hall NCAA First Round

				At	tack			Sei	rve			6	Block			
#	Howard	s	K	Е	TA	Pct	Ast	SA	SE	RE	Dig	BS	ВА	BE	ВН	Pts
1	PORTER, Kira	4	9	7	25	.080	0	0	1	0	1	0	1	0	0	-
4	DOCKERY,Tamia	4	0	1	5	200	39	1	0	0	8	0	0	0	1	-
10	DONALDSON, Khaila	4	7	12	29	172	0	2	2	0	8	0	0	0	0	-
13	YOUNG, Jessica	4	11	6	33	.152	0	2	1	0	2	0	1	0	0	-
15	WILSON, Fola	4	0	0	1	.000	0	0	2	1	5	0	0	0	0	-
20	OKUNADE,Olubunmi	4	8	3	15	.333	0	0	0	0	3	0	2	0	0	-
2	MORROW, Abby	4	0	0	0	.000	0	0	0	3	6	0	0	0	0	-
3	TIPTON, Jurnee	4	7	2	21	.238	0	0	0	0	0	0	2	0	0	-
8	CARDOZA,Carlise	4	0	0	0	.000	2	0	3	2	10	0	0	0	0	-
17	DANDRIDGE, Indira	1	0	0	0	.000	0	0	0	0	0	0	0	0	0	-
22	DALTON,Courtney	1	0	0	1	.000	0	0	0	0	1	1	0	0	0	-
	Totals	4	42	31	130	085	41	5	q	6	44	1	6	0	1	-

Team Attack By Set										
Set	K	Е	TΑ	Pct						
1	8	8	34	.000						
2	16	5	31	.355						
3	8	8	31	.000						
4	10	10	3/1	000						

TOTAL TEAM BLOCKS: 4.0

1 2 3 4 Team Records: 10 25 15 16 16-16 SET SCORES Howard (1) 10 25 15 16 16-16 25 22 25 25 30-1 Penn State (3)

			Attack				Serve				Block					
#	Penn State	s	K	E	TA	Pct	Ast	SA	SE	RE	Dig	BS	ВА	BE	ВН	Pts
5	Frantti,Ali	4	12	3	31	.290	0	0	0	1	6	1	2	0	0	-
7	Detering, Abby	4	3	2	7	.143	28	2	0	1	4	0	2	0	0	-
11	Gorrell, Tori	4	11	1	14	.714	0	0	0	0	0	0	3	0	0	-
15	Washington, Haleigh	4	13	3	20	.500	0	1	1	0	2	1	4	1	0	-
19	Thelen,Heidi	4	6	1	19	.263	0	0	0	0	0	1	3	0	0	-
22	Lee,Simone	4	5	2	18	.167	0	0	1	1	10	1	0	1	0	-
2	Sciorra, Emily	4	0	0	0	.000	0	1	0	0	1	0	0	0	0	-
3	White,Kendall	4	0	0	0	.000	0	1	0	1	18	0	0	0	0	-
6	Reed,Nia	3	0	1	2	500	0	0	0	0	0	0	0	0	0	-
8	Pierce,Lainy	2	0	0	0	.000	0	0	0	0	0	0	0	0	0	-
12	Holcomb, Keeton	1	0	0	0	.000	0	0	0	1	0	0	0	0	0	-
14	Krause,Kristin	1	0	0	0	.000	0	0	1	0	0	0	0	0	0	-
21	Weiskircher, Bryanna	4	0	0	0	.000	16	1	1	0	5	0	0	0	0	
	Totals	4	50	13	111	.333	44	6	4	5	46	4	14	2	0	-

Tea	m Ati	tack E	By Set
Set	K	E TA	Pct
- 1	4.4	2 22	400

11 2 22 .409 14 5 34 .265 14 3 28 .393 11 3 27 .296

TOTAL TEAM BLOCKS: 11.0

Site: University Park, Pa. (Rec Hall) Date: Dec 01, 2017 Attend: 3210 Referees: Carla Bunner, Chuck Fleet NCAA First Round Time: 1:46



#1 Penn State 3, Pittsburgh 1

December 2, 2017 University Park, Pa. | Rec Hall NCAA Second Round

		- 1		At	tack			Ser	rve			E	Block			
#	Pitt	s	K	E	TA	Pct	Ast	SA	SE	RE	Dig	BS	ВА	BE	ВН	Pts
3	Kamalani Akeo	4	0	0	1	.000	46	0	1	0	11	0	0	0	0	-
5	Chinaza Ndee	4	4	0	11	.364	1	0	0	1	0	0	0	1	0	-
7	Layne Van Buskirk	4	11	2	26	.346	0	0	0	0	0	1	2	0	0	-
13	Stephanie Williams	4	12	3	34	.265	1	0	1	0	10	0	1	1	0	-
17	Nika Markovic	4	16	10	40	.150	1	0	1	0	12	0	1	1	0	-
23	Kayla Lund	4	13	7	30	.200	2	0	0	0	11	1	0	1	0	-
4	Emily Horner	4	0	0	0	.000	0	0	2	0	0	0	0	0	0	-
10	Mariah Bell	2	0	0	0	.000	0	0	0	0	1	0	0	0	0	-
16	Angela Seman	4	0	0	0	.000	3	0	0	1	16	0	0	0	0	-
21	Alex Rosignol	4	2	1	4	.250	0	0	0	0	0	0	2	0	0	-
	Totals	4	58	23	146	.240	54	0	5	2	61	2	6	4	0	

Tea	Team Attack By Set											
Set	K	E TA	Pct									
1	14	3 34	.324									
2	16	5 36	.306									
3	17	6 41	.268									
4	11	9 35	.057									

TOTAL TEAM BLOCKS: 5.0 SET SCORES 2 3 4 Team Records: 20 25 22 19 26-7 25 23 25 25 31-1 Pitt (1) Penn State (3)

				At	tack			Se	rve			E	Bloc	k		
#	Penn State	s	K	E	TA	Pct	Ast	SA	SE	RE	Dig	BS	BA	BE	ВН	Pts
5	Frantti,Ali	4	14	3	37	.297	0	0	1	0	8	1	4	1	0	-
7	Detering, Abby	4	6	4	11	.182	31	0	1	0	14	0	5	0	0	-
11	Gorrell,Tori	4	6	2	12	.333	0	0	0	0	1	0	7	0	0	-
15	Washington, Haleigh	4	16	2	29	.483	0	0	0	0	3	0	7	1	0	-
21	Weiskircher, Bryanna	4	0	0	0	.000	28	2	4	0	6	0	0	0	0	-
22	Lee,Simone	4	19	6	53	.245	2	0	0	0	4	2	2	0	0	-
2	Sciorra, Emily	1	0	0	0	.000	0	0	1	0	0	0	0	0	0	-
3	White,Kendall	4	0	0	0	.000	4	0	2	0	15	0	0	0	0	-
6	Reed,Nia	1	0	0	0	.000	0	0	0	0	0	0	0	0	0	-
8	Pierce, Lainy	4	0	0	0	.000	0	0	0	0	2	0	0	0	0	-
19	Thelen, Heidi	4	7	1	18	.333	0	0	0	0	2	0	3	0	0	-
23	Powers,Clare	1	0	0	0	.000	0	0	0	0	0	0	0	0	0	-
	Totals	4	68	1.8	160	312	65	7	a	0	55	3	28	2	0	

Team Attack By Set										
Set	K	E TA Pct								
1	21	4 41 .415								
2	16	4 40 .300								
3	17	4 38 .342								
4	14	6 41 .195								

Pct	
415	Site: University Park, Pa. (Rec Hall)
300	Date: Dec 02, 2017 Attend: 3413 Time: 2:09
342	Referees: Jung Park, Jeff McKinney
195	Penn State advances to the Regional Semifinal.

TOTAL TEAM BLOCKS: 17.0



#1 Penn State 3, Missouri O

December 8, 2017

	ersit CAA	-											3
ttack			Ser	rve				Bloc	k				
TA	Pct	Ast	SA	SE	RE	Dig	BS	BA	BE	вн	Pts	#	Michigan Stat
4	.250	20	1	1	0	4	0	0	1	0	-	2	Bailey, Autumn
12	- 083	0	0	0	n	1	n	1	0	ñ	-	5	Tompkins, Mega

MATCH

12 Minarick, Rachel

7 Midgette, Maggie 10 Monson, Abby

 Team Attack By Set

 Set
 K
 E TA
 Pct

 1
 13
 6
 43
 .163

11 10 39 .026

19 7 52 .231

15 Swartz, Lauren Totals

Kranda, Brooke

Garvelink, Alvssa Toliver, Holly Norris, Meredith Cox, Jamye

18 3 45 0 12 5 2

0

1 8 7 18

1 1 0 0

SET SCORES Michigan State (0) Penn State (3)

#1 Penn State 3, #12 Michigan State 0

December 9, 2017 University Park, Pa. | Rec Hall NCAA Regional Final

25 25 28

.417 .125 -.278 .000

.133 .000 1.000

-1.000 .000

.000

TOTAL TEAM BLOCKS: 8.0

TOTAL TEAM BLOCKS: 14.0

33-1

				Att	ack			Sei	rve			E	Block	•		
#	Missouri	s	K	E	TA	Pct	Ast	SA	SE	RE	Dig	BS	BA	BE	ВН	Pts
4	Courtney Eckenrode	3	2	1	4	.250	20	1	1	0	4	0	0	1	0	_
8	Alyssa Munlyn	3	1	2	12	083	0	0	0	0	1	0	1	0	0	-
10	Kira Larson	3	8	3	18	.278	3	1	2	2	2	0	1	0	0	-
13	Dariana Hollingswort	2	2	2	8	.000	0	2	0	2	2	0	0	0	0	-
14	Sydney Deeken	3	6	3	12	.250	0	0	1	0	0	0	1	0	0	-
15	Kayla Caffey	3	7	2	16	.312	0	1	0	0	2	0	1	0	0	-
1	Melanie Crow	3	12	5	28	.250	1	0	1	1	1	0	0	0	0	-
2	Leketor Member-Meneh	1	1	0	1	1.000	0	0	0	0	0	0	0	0	0	-
3	Riley Sents	3	0	0	0	.000	1	0	1	1	10	0	0	0	0	-
5	Ali Kreklow	2	0	0	0	.000	6	0	0	0	0	0	0	0	1	-
11	Andie Hanus	3	0	0	0	.000	0	0	0	0	4	0	0	0	0	_
	Totals	3	39	18	99	.212	31	5	6	6	26	0	4	1	1	-

Team Attack By Set										
Set	K	Ε	TA	Pct						
1	13	5	30	.267						
2	13	8	35	.143						
3	13	5	34	.235						

TOTAL TEAM BLOCKS: 2.0

SET SCORES	1	2	3	Team Records
Missouri (0)	17	18	19	22-12
Penn State (3)	25	25	25	32-1

		- 1	Attack		Serve			Block			- 1					
#	Penn State	S	K	E	TA	Pct	Ast	SA	SE	RE	Dig	BS	ВА	BE	ВН	Pts
5	Frantti,Ali	3	11	1	22	.455	0	1	0	0	5	0	0	0	0	-
7	Detering, Abby	3	2	1	5	.200	13	2	1	0	10	0	2	1	0	-
11	Gorrell,Tori	3	5	1	8	.500	0	0	0	0	0	1	2	0	0	-
15	Washington, Haleigh	3	9	2	14	.500	0	1	0	0	3	0	1	0	0	-
21	Weiskircher, Bryanna	3	0	1	1	-1.000	24	2	0	0	4	0	0	1	0	-
22	Lee,Simone	3	15	2	26	.500	0	0	0	2	8	1	0	0	0	-
2	Sciorra, Emily	1	0	0	0	.000	0	0	0	0	0	0	0	0	0	-
3	White, Kendall	3	0	0	0	.000	1	0	0	2	7	0	0	0	0	-
8	Pierce,Lainy	2	0	0	0	.000	0	0	0	0	2	0	0	0	0	-
12	Holcomb,Keeton	1	0	0	0	.000	0	0	0	0	0	0	0	0	0	-
19	Thelen, Heidi	3	2	1	5	.200	0	0	0	1	0	1	1	0	0	-
	Totals	3	44	9	81	.432	38	6	1	5	39	3	6	2	0	-

Tear	n Ati	tac	k B	y Set
Set	K	Ε	TΑ	Pct
1	14	1	23	.565
2	15	3	27	.444
3	15	5	31	.323

TOTAL TEAM BLOCKS: 6.0

Site: University Park, Pa. (Rec Hall)
Date: Dec 08, 2017 Attend: Time: 1:07
Referees: Mary Faragher, Brian Hemelgarn
University Park Regional Semifinal
Penn State advances to the University Park Regional Final to play the winner of Michigan State vs. Illinois tomorrow night at 8:00 p.m.



#1 Penn State 2, #5 Nebraska 3

December 14, 2017 Kansas City, Mo. | Sprint Center NCAA Semifinal

		Attack		Sei	rve			1	SIOCI	۲						
#	Nebraska	s	K	Е	TA	Pct	Ast	SA	SE	RE	Dig	BS	ВА	BE	ВН	Pts
2	Foecke, Mikaela	5	19	4	54	.278	2	1	1	1	19	0	3	0	0	-
3	Hunter, Kelly	5	2	1	12	.083	47	1	2	0	23	0	6	0	1	-
7	Townsend, Sydney	5	0	0	0	.000	1	0	3	2	13	0	0	0	1	-
13	Holman,Briana	5	13	3	25	.400	0	0	0	0	1	0	4	0	1	-
17	Albrecht, Annika	5	13	9	39	.103	3	2	0	2	13	0	1	0	0	-
26	Stivrins,Lauren	5	7	2	18	.278	0	0	0	0	0	1	8	2	0	-
10	Atherton, Hunter	3	0	0	0	.000	0	2	4	0	0	0	0	0	0	-
11	Maloney, Kenzie	5	0	1	1	-1.000	6	4	0	0	21	0	0	0	0	-
12	Sweet, Jazz	5	12	3	24	.375	0	0	0	0	0	0	2	0	1	-
43	Densberger, Hayley	2	0	0	0	.000	0	0	1	0	0	0	0	0	0	-
	Totals	5	66	23	173	.249	59	10	11	5	90	1	24	2	4	-

Tear	n Ati	tack B	y Set
Set	K	E TA	Pct
1	14	3 27	.407
2	11	4 37	.189
3	14	8 49	.122
4	21	8 49	.265
5	6	0 11	545

TOTAL TEAM BLOCKS: 13.0

SET SCORES	1	2	3	4	5	Team Records
Nebraska (3)	25	23	24	28	15	31-4
Penn State (2)	18	25	26	26	11	33-2

			Attack		Serve			6	Block	۲.						
#	Penn State	s	K	E	TA	Pct	Ast	SA	SE	RE	Dig	BS	BA	BE	ВН	Pts
5	Frantti,Ali	5	9	7	41	.049	0	0	1	5	10	0	2	0	0	-
7	Detering, Abby	5	5	1	14	.286	24	0	0	0	7	0	2	0	0	-
11	Gorrell,Tori	5	6	1	10	.500	0	0	0	1	0	0	4	0	0	-
15	Washington, Haleigh	5	13	4	33	.273	1	0	3	0	3	0	6	0	0	-
21	Weiskircher, Bryanna	5	0	0	1	.000	25	1	4	0	18	0	0	0	1	-
22	Lee,Simone	5	18	5	50	.260	0	2	3	3	15	1	0	0	0	-
3	White, Kendall	5	0	0	3	.000	3	1	1	1	16	0	0	0	0	-
6	Reed,Nia	3	2	0	6	.333	0	0	0	0	0	0	0	0	0	-
8	Pierce,Lainy	2	0	0	0	.000	0	0	0	0	0	0	0	0	0	-
12	Holcomb,Keeton	4	0	0	0	.000	1	1	2	0	2	0	0	0	0	-
19	Thelen, Heidi	5	9	4	26	.192	0	0	0	0	4	1	6	1	0	-
23	Powers,Clare	2	0	0	0	.000	0	0	0	0	1	0	0	0	0	-
	Totals	5	62	22	184	.217	54	5	14	10	76	2	20	1	1	-

Tear	n Ati	tac	k By	/ Set
Set	K	Ε	TA	Pct

Jet		LIM	ru
1	11	5 33	.182
2	17	6 42	.262
3	13	3 53	.189
4	14	3 41	.268
5	7	5 15	.133

TOTAL TEAM BLOCKS: 12.0


Site: Kansas City, MO (Sprint Center) Date: Dec 14, 2017 Attend: 18374 Time: 2:51 Referees: Devonie McLarty, Brian Hemelgarn, Ruchelle Du NCAA Volleyball Championship Semifinal

				At	tack			Sei	rve			E	Block	k		
#	Penn State	S	K	E	TA	Pct	Ast	SA	SE	RE	Dig	BS	ВА	BE	ВН	Pts
5	Frantti,Ali	3	8	4	31	.129	1	0	1	4	10	0	1	1	0	_
7	Detering, Abby	3	4	3	13	.077	21	0	0	0	6	0	2	1	0	-
11	Gorrell,Tori	3	4	0	7	.571	0	0	0	0	0	0	3	0	0	-
15	Washington, Haleigh	3	5	2	17	.176	0	1	0	1	2	3	7	0	0	-
19	Thelen, Heidi	3	9	0	14	.643	0	0	0	0	2	0	4	1	0	-
22	Lee,Simone	3	12	3	32	.281	0	0	1	0	10	1	2	0	0	-
3	White, Kendall	3	0	0	0	.000	3	0	1	2	18	0	0	0	0	-
6	Reed,Nia	1	3	0	6	.500	0	0	0	0	0	0	1	0	0	-
8	Pierce,Lainy	3	0	0	0	.000	0	1	0	0	0	0	0	0	0	-
21	Weiskircher, Bryanna	3	1	0	2	.500	19	0	1	0	7	0	0	0	0	-
23	Powers,Clare	1	0	0	1	.000	0	0	0	0	0	0	0	0	0	-
	Totals	3	46	12	123	.276	44	2	4	7	55	4	20	3	0	-

Team Attack By Set K E TA Pct 17 6 40 .275 13 3 42 .238 16 3 41 .317

Site: University Park, Pa. (Rec Hall)
Date: Dec 09, 2017 Attend: 3521 Time: 1:39
Referees: Mary Fargher, Brian Hemelgran
University Park Regional Final
Penn State advances to the National Semifinals and will play Nebraska on Thursday, December 14.

HISTORY AND RECORDS



NATIONAL CHAMPIONSHIPS, ALL-AMERICANS, RECORDS & RESULTS

INSIDE THE NUMBERS...

.843

All-Time Winning Percentage

1.297

Program Wins in 42 years

8

Atlantic 10 Conference Championships (1983-90)

17

Big Ten Conference Championships (1992, '93, '96, '97, '98, '99, 2003, '04, '05, '06, '07, '08, '09, '10, '12, '13, '17)

14

Big Ten Players of the Year

Big Ten Defensive Players of the Year

15

Big Ten Freshmen of the Year

62-3

Penn State's All-Time Record at Home in NCAA Tournament Matches, Including a 188-19 Mark in Individual Sets.

13

National Semifinal Appearances (1993, '94, '97, '98, '99, '07, '08, '09, '10, '12, '13, '14, '17)

10

NCAA National Final Appearances (1993, '97, '98, '99, 2007, '08, '09, '10, '13, '14)

NCAA National Championships (1999, 2007, '08, '09, '10, '13, '14)

44

Student-Athletes Earning 97 All-America Honors

NCAA Championship Most Outstanding Players

AVCA National Freshmen of the Year

AVCA DI National Players of the Year

YEAR-BY-YEAR ALL-TIME RESULTS

YEAR	HEAD COAC	H REC.	PCT.	CONFERENCE/NATIONAL FINISH
1976	Tom Tait	6-11-3	.375	N/A
1977	Tom Tait	25-18	.581	EAIAW Participant
1978	Tom Tait	20-14-1	.586	EAIAW Participant
1979	Russ Rose	32-9	.780	EAIAW Participant
1980	Russ Rose	34-11	.756	EAIAW & AIAW Participant
1981	Russ Rose	44-5	.898	NCAA regional semifinalist
1982	Russ Rose	26-15	.634	NCAA participant
1983	Russ Rose	36-10	.783	Atlantic 10 Champions/NCAA regional semifinalist
1984	Russ Rose	30-6	.833	Atlantic 10 Champions/NCAA regional semifinalist
1985	Russ Rose	31-5	.861	Atlantic 10 Champions/NCAA regional semifinalist
1986	Russ Rose	38-5	.884	Atlantic 10 Champions/NCAA regional semifinalist
1987	Russ Rose	27-9	.750	Atlantic 10 Champions/NCAA regional participant
1988	Russ Rose	36-4	.900	Atlantic 10 Champions/NCAA regional participant
1989	Russ Rose	34-7	.829	Atlantic 10 Champions/NCAA regional participant
1990	Russ Rose	44-1	.978	Atlantic 10 Champions/NCAA regional semifinalist
1991	Russ Rose	26-6	.813	NCAA regional semifinalist
1992	Russ Rose	28-4	.875	Big Ten Co-Champions/NCAA regional semifinalist
1993	Russ Rose	31-5	.861	Big Ten Champions/NCAA national runner-up
1994	Russ Rose	31-4	.886	NCAA national semifinalist
1995	Russ Rose	27-8	.771	NCAA regional semifinalist
1996	Russ Rose	31-3	.912	Big Ten Co-Champions/NCAA regional finalist
1997	Russ Rose	34-2	.944	Big Ten Co-Champions/NCAA national runner-up
1998	Russ Rose	35-1	.972	Big Ten Champions/NCAA national runner-up
1999	Russ Rose	36-1	.973	Big Ten Champions/NCAA national champions
2000	Russ Rose	30-6	.833	NCAA regional finalist
2001	Russ Rose	22-8	.733	NCAA second round
2002	Russ Rose	25-8	.758	NCAA second round
2003	Russ Rose	31-5	.861	Big Ten Champions/NCAA regional finalist
2004	Russ Rose	29-3	.906	Big Ten Champions/NCAA regional semifinalist
2005	Russ Rose	31-3	.912	Big Ten Champions/NCAA regional semifinalist
2006	Russ Rose	32-3	.914	Big Ten Champions/NCAA regional finalist
2007	Russ Rose	34-2	.944	Big Ten Champions/NCAA national champions
2008	Russ Rose	38-0	1.000	Big Ten Champions/NCAA national champions
2009	Russ Rose	38-0	1.000	Big Ten Champions/NCAA national champions
2010	Russ Rose	32-5	.865	Big Ten Champions/NCAA national champions
2011	Russ Rose	25-8	.848	NCAA regional semifinalist
2012	Russ Rose	33-3	.917	Big Ten Champions/NCAA national semifinalist
2013	Russ Rose	34-2	.944	Big Ten Champions/NCAA national champions
2014	Russ Rose	36-3	.923	NCAA National Champions
2015	Russ Rose	28-6	824	NCAA regional semifinals
2016	Russ Rose	24-10	.706	NCAA regional semifinals
2017	Russ Rose	33-2	.943	Big Ten Champions/NCAA national semifinalist
42 Yea	ırs	1297-238-4	.843	25 conference titles, 7 National Championships

ALL-TIME NCAA TOURNAMENT RESULTS (98-30)

ALL-III	VIE I	NCAA TOURNAN	MENI KE	:3U	_13 (90-30)		
1981			1999			2012	
Cincinnati	W, 3-0	15-8, 15-6, 15-2	ROB. MORRIS	W, 3-0	15-1, 15-1, 15-2	BINGHAMTON	W, 3-0 25-11, 25-3, 25-9
Pacific (1)	L, 3-2	10-15, 15-13, 15-10, 12-15, 13-15	BAYLOR	,	15-2, 15-6, 15-10	BOWLING GREEN	W, 3-0 25-15, 25-12, 25-15
1982			MINNESOTA		15-9, 15-9, 17-15	Kentucky (20)	W, 3-0 25-18, 25-21, 25-12
at Nebraska	L. 3-0	13-15, 5-15, 13-15	UCLA		15-11, 15-9, 15-5	Minnesota (20)	W, 3-1 25-19, 19-25, 26-24, 25-18
	_, 0 0	10 10, 0 10, 10 10	Pacific (10)		14-16, 15-5, 15-6, 7-15, 15-12	Oregon (21)	L, 3-1 25-21, 28-30, 22-25, 19-25
1983		45 40 45 0 45 0	Stanford (10)	W, 3-0	15-2, 15-10, 15-7	2013	
		15-10, 15-9, 15-9	2000			LIU BROOKLYN V	N, 3-0 25-21, 25-21, 25-14
UCLA (2)	L, 3-0	1-15, 14-16, 11-15	J. MADISON	W, 3-0	15-12, 15-11, 15-7		N, 3-0 25-14, 25-15, 25-11
1984			WASH. STATE	W, 3-1	15-6, 15-7, 9-15, 15-3	Michigan St. (19) V	N, 3-1 22-25, 25-17, 25-17, 25-23
at N'western	W, 3-2	7-15, 15-9, 15-4, 9-15, 15-4	Colorado St. (11)W, 3-1	9-15, 15-11, 15-12, 15-7	Stanford (19) V	N, 3-2 22-25, 25-22, 28-26, 18-25,
Pacific (3)	L, 3-0	4-15, 8-15, 12-15	at USC	L, 3-0	11-15, 9-15, 4-15	15-11	
1985			2001				N, 3-0 25-14, 25-13, 25-16
at Nebraska	L. 3-0	8-15, 7-15, 12-15	FAIRFIELD	W 3-0	30-21, 30-24, 30-24	Wisconsin (21)	N, 3-1 25-19, 26-24, 20-25, 25-23
	,	,,	UCLA		11-30, 28-30, 18-30	2014	
1986	W 0 1	10 15 15 0 15 7 15 4		,		SIENA	W, 3-0 25-17, 25-10, 25-5
WYOMING at Nebraska		13-15, 15-2, 15-7, 15-4 7-15, 15-4, 16-14, 16-18, 9-15	2002	W 2 0	20 02 20 10 20 06	DAYTON	W, 3-0 25-20, 25-18, 25-16
at Nebraska	L, J-2	7-13, 13-4, 10-14, 10-16, 9-13	PENN TEMPLE		30-23, 30-10, 30-26 24-30, 26-30, 30-26, 23-30	UCLA (21)	W, 3-0 28-26, 25-16, 25-19
1987				L, 3-1	24-30, 20-30, 30-20, 23-30	Wisconsin (21)	W, 3-1 22-25, 25-16, 25-22, 25-19
at Purdue	L, 3-0	4-15, 9-15, 15-17	2003			Stanford (23)	W, 3-1 25-16, 23-25, 25-22, 25-21
1988					30-10, 30-18, 30-11	BYU (23)	W, 3-0 25-21, 26-24, 25-14
at Notre Dame	L, 3-1	13-15, 10-15, 16-14, 10-15	PITTSBURGH		25-30, 33-31, 30-21, 30-21	2015	
1989					12-30, 30-27, 30-21, 31-29	HOWARD	W, 3-0 25-16, 25-8, 25-17
at Illinois	1 2 0	5 15 0 15 0 15	Florida (12)	L, 3-0	21-30, 24-30, 16-30	DAYTON	W, 3-1 25-17, 13-25, 25-14, 25-17
at illinois	L, 3-0	5-15, 9-15, 2-15	2004			Hawaii (24)	L, 3-0 22-25, 25-27, 16-25
1990			AMERICAN	W, 3-0	30-18, 30-18, 35-33		
PURDUE		15-8, 16-14, 15-4	MARYLAND	W, 3-0	34-32, 30-27, 31-29	2016	
Wisconsin (4)		15-6, 15-6, 15-3	UCLA (13)	L, 3-1	24-30, 30-22, 25-30, 28-30	LIU BROOKLYN	W, 3-0 25-8, 25-16, 25-8
at Nebraska	L, 3-1	12-15, 14-16, 15-10, 5-15	2005			PITT	W, 3-1 20-25, 25-16, 25-13, 25-18
1991			BINGHAMTON	W, 3-0	30-15, 30-8, 30-10	at Nebraska (25)	L, 3-2 25-23, 25-23, 24-26, 19-25, 6-15
COLORADO	W, 3-2	8-15, 10-15, 15-11, 15-6, 15-11	LIU BROOKLYN		30-11, 30-27, 30-8	0047	
Ohio State (4)	L, 3-2	15-13, 9-15, 15-11, 5-15, 11-15	TENNESSEE	L, 3-1	27-30, 30-14, 27-30, 31-33	2017	W 0 1 05 10 00 05 05 15 05 10
1992			2006			HOWARD PITT	W, 3-1 25-10, 22-25, 25-15, 25-16
NOTRE DAME	W. 3-0	15-13, 15-8, 15-9		W 3-0	30-16, 30-27, 30-15	MISSOURI	W, 3-1 25-20, 23-25, 25-22, 25-19 W, 3-0 25-17, 25-18, 25-19
Stanford (5)		13-15, 6-15, 13-15	HOFSTRA		30-20, 30-12, 30-19	MICHIGAN ST.	W, 3-0 25-17, 25-16, 25-19 W, 3-0 25-23, 25-17, 28-26
* *	,	,,	Purdue (13)		30-24, 30-18, 30-15	Nebraska (18)	L, 3-2 18-25, 25-23, 26-24, 26-28, 11-15
1993	W/ 2 O	15 5 15 0 15 0	, ,		27-30, 24-30, 30-28, 26-30	1102143114 (10)	2, 6 2 .6 26,26 26,26 2 .,26 26,
N. ILLINOIS Colorado (6)		15-5, 15-8, 15-8 9-15, 16-14, 16-18, 15-8, 15-7	. ,	,			
, ,		15-12, 15-5, 15-12	2007 SIENA	W/ 3 O	30-19, 30-11, 30-14		
BYU (7)		15-13, 6-15, 16-14, 15-12	ALBANY		30-15, 30-9, 30-19		
LBSU (7)		13-15, 15-12, 11-15, 14-16	MICHIGAN		30-15, 30-18, 30-18		
	, -	, , ,	BYU		30-23, 30-15, 30-18		
1994 BALL STATE	W/ 2 O	15 0 15 5 10 16	California (14)		30-28, 30-25, 30-16		
		15-8, 15-5, 18-16 15-4, 15-6, 15-2	Stanford (14)		30-25, 30-26, 23-30, 19-30, 15-8		
at Nebraska	,	12-15, 15-11, 15-9, 15-8	2008				
UCLA (8)		15-3, 4-15, 9-15, 15-5, 11-15		W/ 3-0	25-14, 25-15, 25-15		
	_, 0 _		YALE		25-18, 25-11, 25-12		
1995	144 0 0	15.0.15.5.15.5			25-17, 25-12, 25-19		
GA TECH		15-8, 15-5, 15-5	CALIFORNIA		25-21, 25-21 25-17		
at Nebraska	L, 3-1	7-15, 6-15, 16-14, 2-15	Nebraska (15)		25-17, 25-18, 15-25, 22-25, 15-11		
1996			Stanford (15)	W, 3-0	25-20, 26-24, 25-23		
GA TECH		15-7, 15-10, 15-13	2009				
Wisconsin (4)		15-11, 15-5, 15-5	BINGHAMTON	W 3-0	25-9, 25-13, 25-14		
at Nebraska	L, 3-2	12-15, 15-8, 13-15, 15-9, 18-20	PENN		25-20, 25-17, 25-16		
1997			Florida (16)		25-12, 25-18, 25-21		
N. ILLINOIS	W, 3-0	15-8, 15-7, 15-4	California (16)		25-18, 25-17, 25-22		
OHIO STATE	W, 3-0	15-4, 15-4, 15-10	Hawai'i (17)	W, 3-1	23-25, 25-18, 25-15, 25-18		
BYU		15-0, 15-12, 15-10	Texas (17)	W, 3-2	22-25, 20-25, 25-23, 25-21, 15-13		
Florida (9)	,	15-11, 15-12, 15-13					
Stanford (9)		10-15, 6-15, 15-2, 17-15, 9-15	2010				
• •	<u>-</u> , ∪-∠	.5 .5, 5 .5, 15 2, 11-15, 5-15	NIAGARA		25-12, 25-19, 25-15		
1998	141 0 5	45.5.45.4.45.5	VA. TECH	,	25-22, 25-22, 25-13		
BUCKNELL		15-5, 15-1, 15-5	OKLAHOMA		25-23, 25-23, 25-15		
CLEMSON		15-2, 15-11, 15-5 15-5-15-8-15-2	DUKE		25-19, 25-18, 23-25, 25-17 25-13, 25-13, 25-22		
LOUISVILLE BYU		15-5, 15-8, 15-2 18-16, 15-2, 15-10	Texas (18) California (18)		25-13, 25-13, 25-22 25-20, 27-25, 25-20		
Nebraska (7)		15-11, 15-8, 8-15, 15-11		77, 0-0	20 20, 21 20, 20-20		
		3-15, 10-15, 15-13, 16-14, 12-15	2011	:			
LBSU (7)	L. 13-/			M 2 0			
LBSU (7)	L, 3-2	0 10, 10 10, 10 10, 10 11, 12 10	LIBERTY		15-12, 15-11, 15-7		
LBSU (7)	L, 3-2	0 10, 10 10, 10 10, 10 11, 12 10	DELAWARE UCLA (19)	W, 3-1	15-12, 15-11, 15-7 15-6, 15-7, 9-15, 15-3 9-15, 15-11, 15-12, 15-7		

(1) at Northwestern | (2) at Purdue | (3) at Western Michigan | (4) at Nebraska | (5) at Illinois | (6) at Minnesota | (7) at Wisconsin | (8) at Texas | (9) at Spokane, Wash. | (10) at Honolulu | (11) at Los Angeles | (12) at Gainesville, Fla. | (13) at Washington | (14) at Sacramento, Calif. | (15) at Omaha, Neb. | (16) at Gainesville, Fla. | (17) at Tampa, Fla. | (18) at Kansas City, Mo. | (19) at Lexington, Ky. | (20) at West Lafayette, Ind. | (21) at Louisville, Ky. | (22) at Seattle, Wash. | (23) at Oklahoma City, Okla. | (24) at Des Moines, Iowa | (25) at Lincoln, Nebraska.

[·] Home matches in CAPS.

1999 NCAA TOURNAMENT NATIONAL CHAMPIONS



HONOLULU, Hawaii Dec. 18, 1999 -- In just one hour and 20 minutes, the top-ranked Penn State women's volleyball team erased memories of five game losses in the previous two title matches by sweeping Stanford for the first NCAA volleyball national championship in school history. Penn State defeated the Cardinal, 15-2, 15-10, 15-7, in front of a sold-out crowd of 10,252 at the Stan Sheriff Center.

It was a perfect ending for the three seniors who started in the previous two title matches. Each member of the trio played one of their best matches of the year, including senior Lauren Cacciamani, who was named the Most Outstanding Player after pounding out a match-high 20 kills with eight blocks.

"We did get an opportunity to watch a lot of film and we knew that we had to come out and jump on them," Cacciamani said. "We were going to try to go out there and dictate instead of having them show us what was going to go on. We were planning on going out strong and with a lot of fight."

Seniors Bonnie Bremner and Carrie Schonveld were also named to the NCAA Championship All-Tournament team. Bremner dished out 37 assists with four kills of her own. She also hit .333 with six digs. Schonveld had nine kills to go with her team-high 10 digs. The outside hitter hit .368 on the night and also aided at the net with three blocks (1 BS, 2 BA).

The Penn State blockers created a wall that the Stanford hitters could not avoid. Fueled by Cacciamani's eight blocks, the Lions held the Cardinal to a season-low -.008 hitting percentage as 1999 Co-Player of the Year Kerri Walsh zeroed out (11-11-33).

Redshirt-freshman Mishka Levy and sophomore Katie Schumacher added five blocks each--both with one solo and four assisted. Each of the six players that rotated to the front row recorded at least one block as Penn State ended the evening with 15 to Stanford's 10.5. Schumacher also added nine kills with three each from Levy and sophomore Amanda Rome.

Penn State trailed only once during the match. Down 3-1 in game two, the Nittany Lions rolled off three-consecutive points to take over the lead and never looked back. It was the first time this season the Cardinal had been swept. Penn State closed out the season with a 36-1 mark with the only loss coming in the season opener to Florida on Aug. 27.

"We didn't peak at the beginning of the season, obviously," Cacciamani said. "We lost our first match so we knew we wouldn't go undefeated. We did a good job playing as a team. We progressed and got better as the season went on.

"I think we set the stage for the win in the first game when we had 10 blocks. We had a great game plan and the players played with passion and enthusiasm right out of the chute. I believe the players are the ones that placed themselves in a position to get into this situation and I thought they handled all the distractions that normally come in a match like this as well as they possible could." - Russ Rose



Penn State reached the NCAA national finals in two consecutive seasons (1997-98) before defeating Stanford for its first NCAA national title in 1999.



The 1999 seniors led Penn State to its first-ever NCAA Women's Volleyball title (from left) Carrie Schonveld, Leilani Schlottfeldt, Bonnie Bremner, Kalna Miller and Lauren Cacciamani. (Schlottfeldt decided to return for her final year of eligibility in 2000.)

HONORS AND AWARDS

Honda Sports Award Winner

Lauren Cacciamani

NCAA Championship All-Tournament

- Bonnie Bremner
- Lauren Cacciamani (MOP)
- Carrie Schonveld

AVCA All-Americans

- Lauren Cacciamani
- Bonnie Bremner
- Katie Schumacher

AVCA National Player of the Year

Lauren Cacciamani (Co.)

AVCA DI & Big Ten Coach of the Year

Russ Rose

All-Big Ten

- Lauren Cacciamani
- Bonnie Bremner
- Katie Schumacher

Big Ten Player of the Year

Lauren Cacciamani



"There couldn't be any better way to end a senior year. There couldn't be a better way to come home to State College."

- Lauren Cacciamani on winning the 1999 title

1999 SENIOR CLASS

BONNIE BREMNER • SETTER • LISLE, ILL.

Four-time All-American ... Two-time GTE Academic All-American of the Year for women's volleyball, 1998-99 ... Big Ten Player of the Year in 1997 and 1998 ... NCAA Championship all-tournament team (1998-99) ... Four-time All-Big Ten ... Big Ten Freshman of the Year (1996).

Year	MP-GP	K	E	TA	Pct.	Α	SA	Digs	BS	BA	TB
1996	34-114	173	33	363	.386	1478	23	280	7	83	90
1997	36-120	203	40	436	.374	1474	18	266	5	84	89
1998	36-114	248	46	485	.416	1364	23	220	5	65	70
1999	37-124	156	39	366	.320	1595	23	222	10	75	85
Career	143-472	780	158	1650	.377	5911	87	988	27	307	334

LAUREN CACCIAMANI • MIDDLE HITTER • PARAMUS, N.J.

Three-time All-American ... 1999 AVCA Co-Player of the Year ... Two-time NCAA Championship Most Outstanding Player (1998-99) ... 1999 Honda Sports Award winner for women's volleyball ... 1999 Big Ten Player of the Year ... Two-time GTE Academic All-American ... Four-time All-Big Ten.

Year	MP-GP	K	E	TA	Pct.	Α	SA	Digs	BS	BA	TB
1996	32-106	350	80	723	.373	19	8	124	40	135	175
1997	36-117	372	90	751	.375	22	6	143	40	163	203
1998	36-114	442	86	863	.413	21	12	165	33	160	193
1999	37-124	586	101	1225	.396	22	27	240	48	148	196
Career	141-461	1,750	357	3,562	.391	84	53	672	161	606	767

KALNA MILLER • BACK ROW SPECIALIST • PITTSBURGH, PA.

Gave up final year of eligibility after graduating in May 2000 ... Three-time Academic All-Big Ten selection ... Appeared in every match over final two seasons.

Year	MP-GP	K	E	TA	Pct.	Α	SA	Digs	BS	BA	TB
1997	28-53	0	0	0	.000	8	3	41	0	0	0
1998	36-100	1	0	1	1.000	9	10	136	0	0	0
1999	37-116	2	2	7	.000	14	15	200	0	0	0
Career	r 101-269	3	2	8	.125	31	28	377	0	0	0

CARRIE SCHONVELD • OUTSIDE HITTER • PORTAGE, MICH.

NCAA Championship All-Tournament team in 1997 and 1999 ... Three-time Academic All-Big Ten ... 1998 NCAA Central Regional Most Valuable Player ... Honorable mention All-Big Ten in 1998 and 1999 ... Ranks among PSU's top 10 in career aces, digs and total blocks.

Year	MP-GP	K	E	TA	Pct.	Α	SA	Digs	BS	ВА	тв
1996	30-74	182	64	430	.274	23	8	166	8	53	61
1997	34-108	311	100	797	.265	48	30	286	14	53	67
1998	36-112	298	100	771	.257	68	23	318	20	81	101
1999	37-122	345	98	893	.277	42	43	383	16	70	86
Career	137-416	1136	362	2891	.268	181	104	1153	58	257	315

1999 RESULTS & SCHEDULE

Overall: 36-1, Big Ten: 20-0 BIG TEN CHAMPIONS

Aug. 27-28 - State Farm/NACWAA Classic

Aug. 28 at Nebraska 11-15, 15-12, 15-8, 16-14 W	3, 16-14 W
Sept. 3-4 - Penn State Classic	

Sept. 3	Akron	15-4, 15-3, 15-1	W
Sept. 4	Bradley	15-3, 15-2, 15-1	W
Sept. 4	Maryland	15-5, 15-5, 15-4	W
Sept. 6	West Virginia	15-4, 15-2, 15-4	W

Sept. 10-11 - Penn State Invitational									
Sept. 10	UNC Charlotte	15-3, 15-0, 15-4	W						
Sept. 11	Toledo	15-3, 15-2, 15-4	W						
Sept. 11	Kansas State	15-5, 15-9, 15-10	W						
Sept. 17	Texas	9-15, 15-7, 15-1, 15-13	W						
Sept. 18	Texas 1	5-6, 12-15, 15-10, 15-11	W						
Sept. 24	at Michigan St.*	10-15, 15-3, 15-5, 11-15, 15-8	W						
Sept. 25	at Michigan*	15-2, 15-5, 15-3	W						
Oct. 1	Illinois*	15-2, 15-5, 15-7	W						
Oct. 2	Indiana*	15-6, 15-9, 15-10	W						
Oct. 6	Ohio State*	15-5, 15-5, 15-1	W						
Oct. 8	at Northwestern	* 15-8, 15-4, 15-2	W						
Oct. 9	USPV Dream Tm	(Ex.)6-15, 6-15, 15-11, 7-15	L						

Oct. 15 at Purdue* 15-1, 15-5, 15-4 W Oct. 16 at Wisconsin* 13-15, 15-9, 15-4, 15-4 W Oct. 22 lowa* 15-3, 15-5, 15-4 W Oct. 23 Minnesota* 15-10, 15-3, 15-3 W

Oct. 27 at Ohio State* 15-6, 15-12, 15-17, 15-4 W

Oct. 30 Northwestern* 15-7, 15-5, 15-4 W

Nov. 5 at Indiana* 15-6, 15-2, 15-2 W

Nov. 6 at Illinois* 15-6, 15-13, 6-15, 15-8 W Nov. 12 Michigan* 15-2, 15-11, 15-6 W

Nov. 13 Michigan State* 15-7, 15-10, 15-3 W Nov. 19 at Minnesota* 15-2, 15-5, 13-15, 15-7 W

Nov. 20 at Iowa* 15-2, 15-9, 15-5 W

Nov. 26 Wisconsin* 16-14, 10-15, 15-5, 15-9 W Nov. 27 Purdue* 15-7, 15-6, 15-3 W

NCAA First/Second Rounds (University Park, Pa.)

Dec. 3 Robert Morris 15-1, 15-1, 15-2 W Dec. 4 Baylor 15-2, 15-6, 15-10 W

NCAA Central Regional (University Park, Pa.)

Dec. 9 Minnesota 15-9, 15-9, 17-15 W Dec. 10 UCLA 15-11, 15-9, 15-5 W

NCAA National Semifinal (Honolulu, Hawaii)

Dec. 16 Pacific 14-16, 15-5, 15-6, 7-15, 15-12 W

NCAA National Final (Honolulu, Hawaii)

Dec. 18 Stanford 15-2, 15-10, 15-7 W

^{*} Big Ten conference match

2007 NCAA TOURNAMENT NATIONAL CHAMPIONS



SACRAMENTO, Calif., Dec. 15, 2007 - Top-ranked Penn State women's volleyball team captured the program's second NCAA Championship, winning a dramatic five-game final, 3-2, against No. 4 Stanford in Arco Arena. The Nittany Lions won the thriller, 30-25, 30-26, 23-20, 19-30, 15-8, posting their 26th consecutive victory since a five-game loss to the Cardinal exactly three months prior.

"It's an amazing feeling," said junior outside hitter Nicole Fawcett. "This year's team was so determined. After the fourth game we were determined to get our focus back."

After taking a 2-0 lead, Penn State saw the top-seeded Stanford rally to tie the match, 2-2. The Cardinal took a 4-3 lead in the fifth set, but the Nittany Lions scored seven consecutive points to take control at 10-4. Junior middle hitter Christa Harmotto and sophomore setter Alisha Glass each had two kills during the critical run.

Kills by Fawcett and freshman middle hitter Arielle Wilson pushed Penn State's lead to 13-7. A block by Wilson and freshman opposite Blair Brown made it 14-8. The Nittany Lions immediately seized the opportunity on their first match point, as sophomore outside hitter Megan Hodge delivered her 26th kill of the match to secure the victory.

Penn State won set one, 30-25. Stanford led 15-13, but PSU scored five consecutive points to take a 18-15 lead. The game was tied at 22-22, but Penn State took the lead for good on a service error by the Cardinal and a kill by Harmotto. A block by Fawcett made it 29-24 and she delivered the game-winning kill for the 30-25 margin.

The Nittany Lions captured set two, 30-26. Penn State took the lead for good on a Fawcett kill to make it 13-12. Another Fawcett kill made it 29-25 and a block by Glass and Harmotto gave the Lions the 30-26 win and a 2-0 lead. Penn State hit .525 in the game, while the Cardinal hit .357.

Stanford won set three, 30-23, snapping a streak of 17 consecutive winning games for the Nittany Lions in the 2007 NCAA Tournament. Penn State took its last lead at 7-6 on a block by freshman middle hitter Arielle Wilson, but the Cardinal took the lead for good at 9-8.

The national championship match was the fifth in program history for the Nittany Lions, as they also advanced in 1993, 1997, 1998 and 1999, capturing the title in 1999. Penn State defeated Stanford (15-2, 15-10, 15-7) on Dec. 18, 1999 in Honolulu, Hawaii, to give the Nittany Lions their first NCAA Championship.

The two teams met earlier in 2007 in New Haven, Conn., with Stanford outlasting Penn State in five games (30-23, 23-30, 27-30, 30-28, 15-9) on Sept. 15. The Nittany Lions had won 25 consecutive matches since the loss entering the title match.

"We're awfully excited. We're thrilled for our fans and everyone who cares about Penn State." - Russ Rose



The 2007 Penn State national championship team featured four AVCA All-Americans, including three first team selections



HONORS AND AWARDS

NCAA Championship All-Tournament

- Nicole Fawcett
- Christa Harmotto
- Alisha Glass
- Megan Hodge (MOP)

AVCA All-Americans

- Christa Harmotto, first team
- Nicole Fawcett, first team
- Megan Hodge, first team
- Alisha Glass, second team

AVCA DI & Big Ten Coach of the Year

Russ Rose

All-Big Ten


- Nicole Fawcett
- Christa Harmotto
- Alisha Glass
- Megan Hodge

Big Ten Player of the Year

• Christa Harmotto

Big Ten Freshman of the Year

• Arielle Wilson



The 2007 team and the 2008 men's volleyball team were invited to the White House to meet with President George W. Bush on June 24, 2008. Both squads toured the East Wing of the White House before individually meeting with the President.

2007 DIVISION I WOMEN'S VOLLEYBALL NATIONAL CHAMPIONSHIP OFFICIAL BOX SCORE

#1 PENN STATE vs. #4 STANFORD (Dec. 15, 2007 in Sacramento, Calif.)

##	Penn State	GP	K	E	TA	PCT.	AST	SA	SA	RE	DIG	BS	BA	BE	BHE	PTS
1	N. Fawcett	5	19	9	42	.238	0	2	3	0	6	0	2	1	0	
3	C. Harmotto	5	13	3	23	.435	1	0	1	0	2	1	2	0	0	
6	A. Glass	5	7	1	15	.400	65	0	0	0	1	0	2	0	3	
7	A. Wilson	5	12	2	20	.500	0	0	0	0	1	0	5	1	0	
11	M. Hodge	5	26	8	63	.286	3	0	1	1	10	0	1	1	1	
16	K. Price	5	0	0	1	.000	4	0	0	1	15	0	0	0	0	
4	R. Holehouse	e 5	0	1	1	-1.00	2	0	2	5	17	0	0	0	0	
5	A. D'Errico	5	0	0	0	.000	0	0	0	2	12	0	0	0	0	
9	B. Brown	5	7	3	15	.267	0	0	0	0	2	0	3	0	0	
13	K. Callahan	5	0	0	0	.000	0	0	0	0	0	0	0	0	0	
то	TALS	5	84	27	180	.317	75	2	7	9	76	1	15	3	4	
шш	Ctonfoud	C D	v	_	TA	СТ	АСТ	CA	CA	DE		DC	DΑ	DE	DLE	пте
##	Stanford	ŒР	K	E	TA	PCT	AST	SA	SA	RE	DIG	BS	ВА	BE	BHE	PTS
1	C. Barboza	5	16	3	38	.342	1	1	2	1	12	0	1	0	0	PTS
1	C. Barboza B. Kehoe	5 5	16 3	3 1	38 5	.342	1 62	1 5	2	1	12 9	0	1	0	0	PTS
1 4 6	C. Barboza B. Kehoe F. Girard	5 5 5	16 3 10	3 1 2	38 5 20	.342 .400 .400	1 62 0	1 5 2	2 2 4	1 0 0	12 9 1	0 1 0	1 6 3	0 1 0	0 1 0	PTS
1 4 6 10	C. Barboza B. Kehoe F. Girard A. Klineman	5 5 5 5	16 3 10 18	3 1 2 6	38 5 20 54	.342 .400 .400 .222	1 62 0 0	1 5 2 0	2 2 4 1	1 0 0 0	12 9 1 15	0 1 0 1	1 6 3 1	0 1 0 0c	0 1 0 0	PTS
1 4 6 10 12	C. Barboza B. Kehoe F. Girard A. Klineman E. Waller	5 5 5 5 4	16 3 10 18 6	3 1 2 6 6	38 5 20 54 22	.342 .400 .400 .222 .000	1 62 0 0	1 5 2 0	2 2 4 1	1 0 0 0 0	12 9 1 15 3	0 1 0 1 0	1 6 3 1	0 1 0 0c 0	0 1 0 0 0	PTS
1 4 6 10 12 16	C. Barboza B. Kehoe F. Girard A. Klineman E. Waller F. Akinradew	5 5 5 5 4	16 3 10 18 6 18	3 1 2 6 6	38 5 20 54 22 40	.342 .400 .400 .222 .000 .425	1 62 0 0 0	1 5 2 0 0	2 2 4 1 1 0	1 0 0 0 0	12 9 1 15 3 3	0 1 0 1 0 0	1 6 3 1 1 6	0 1 0 0c 0 1	0 1 0 0 0	PTS
1 4 6 10 12	C. Barboza B. Kehoe F. Girard A. Klineman E. Waller F. Akinradew Alex Fisher	5 5 5 5 4 05 3	16 3 10 18 6	3 1 2 6 6 1 0	38 5 20 54 22	.342 .400 .400 .222 .000 .425	1 62 0 0	1 5 2 0	2 2 4 1	1 0 0 0 0 0	12 9 1 15 3 3	0 1 0 1 0	1 6 3 1 1 6 0	0 1 0 0c 0 1	0 1 0 0 0 0	PTS
1 4 6 10 12 16 5 8	C. Barboza B. Kehoe F. Girard A. Klineman E. Waller F. Akinradew Alex Fisher C. Lichtman	5 5 5 5 4 05 3	16 3 10 18 6 18 0	3 1 2 6 6 1 0	38 5 20 54 22 40 0	.342 .400 .400 .222 .000 .425 .000	1 62 0 0 0 0 0	1 5 2 0 0 1 0	2 2 4 1 1 0	1 0 0 0 0 0 0	12 9 1 15 3 3 1	0 1 0 1 0 0 0	1 6 3 1 1 6 0	0 1 0 0c 0 1 0	0 1 0 0 0 0 0	PTS
1 4 6 10 12 16 5	C. Barboza B. Kehoe F. Girard A. Klineman E. Waller F. Akinradew Alex Fisher	5 5 5 5 4 05 3	16 3 10 18 6 18	3 1 2 6 6 1 0	38 5 20 54 22 40 0	.342 .400 .400 .222 .000 .425	1 62 0 0 0 0	1 5 2 0 0 1	2 2 4 1 1 0 0	1 0 0 0 0 0	12 9 1 15 3 3	0 1 0 1 0 0 0	1 6 3 1 1 6 0	0 1 0 0c 0 1	0 1 0 0 0 0	PTS
1 4 6 10 12 16 5 8	C. Barboza B. Kehoe F. Girard A. Klineman E. Waller F. Akinradew Alex Fisher C. Lichtman	5 5 5 5 4 05 3	16 3 10 18 6 18 0	3 1 2 6 6 1 0	38 5 20 54 22 40 0	.342 .400 .400 .222 .000 .425 .000	1 62 0 0 0 0 0	1 5 2 0 0 1 0	2 2 4 1 1 0 0	1 0 0 0 0 0 0	12 9 1 15 3 3 1	0 1 0 1 0 0 0	1 6 3 1 1 6 0	0 1 0 0c 0 1 0	0 1 0 0 0 0 0	PTS

PSU ATTACK BY SET

SET	K	Ε	TA	PCT.
1	17	7	38	.263
2	23	2	40	.525
3	16	10	43	.140
4	17	3	38	.368
5	11	5	21	286

SET-BY-SET SCORES

	ı	2	3	4	Э
PENN STATE	30	30	23	19	15
STANFORD	25	26	30	30	8

2007 RESULTS & SCHEDULE Overall: 34-2, Big Ten: 20-0

30-23, 32-34, 30-22, 30-24 W

19-30, 30-13, 30-21, 30-24 W

Overall: 34-2, Big Ten: 20-0 BIG TEN CHAMPIONS

Aug. 24 Texas

Aug. 25 Texas

Aug. 31	- Holiday Inn Classi	c (Lincoln, Neb.)	
Aug. 31	Cal Poly 30-24, 3	30-27, 26-30, 27-30, 15-7	W
Sept. 2 -	· Holiday Inn Classic	(Omaha, Neb.)	
Sept. 2	Nebraska	20-30, 21-30, 27-30	L
Sept. 7-	8 - Penn State Class	sic	
Sept. 7	St. John's	30-20, 30-14, 30-17	W
Sept. 8	Colgate	30-10, 30-13, 30-14	W
Sept. 8	VCU	30-15, 30-13, 30-14	W
Sept. 14	-15 - Yale Classic (N	lew Have, Conn.)	
Sept. 14	at Yale	30-14, 30-14, 30-20	W
Sept. 15	Delaware State	30-12, 30-10, 30-17	W
Sept. 15	Stanford 23-30, 3	30-23, 30-27, 28-30, 9-15	L
Sept. 21	Michigan State*	30-13, 30-17, 30-17	W
Sept. 22	Northwestern*	31-29, 30-23, 30-13	W
Sept. 28	at Indiana*	30-19, 30-22, 30-22	W
Sept. 29	at Purdue*	30-18, 30-20, 38-36	W
Oct. 5	lowa*	30-23, 30-15, 30-24	W
Oct. 6	Minnesota*	30-16, 30-25, 30-26	W
Oct. 10	Ohio State*	30-23, 30-17, 30-16	W
Oct. 12	Michigan*	30-16, 30-28, 30-22	W
Oct. 19	at Illinois* 30-28	, 30-25, 19-30, 28-30, 15-10	W
Oct. 21	at Wisconsin* 30-	18, 24-30, 24-30, 30-27, 15-13	W
Oct. 26	at Minnesota*	30-21, 30-25, 30-15	W
Oct. 27	at Iowa*	30-15, 30-23, 30-25	W
Nov. 2	Purdue*	30-24, 30-14, 30-28	W
Nov. 3	Indiana*	30-14, 30-16, 30-23	W
Nov. 9	at Northwestern*	30-24, 30-20, 30-27	W
Nov. 10	at Michigan State*	30-27, 30-21, 30-24	W
Nov. 16	Wisconsin* 30	0-28, 30-22, 24-30, 30-25	W
Nov. 17	Illinois*	30-27, 30-22, 30-18	W
Nov. 21	at Ohio State*	30-22, 30-21, 30-21	W

NCAA East Regional (University Park, Pa.)

NCAA First/Second Rounds (University Park, Pa.)

Dec. 7	Michigan	30-15, 30-18, 30-18	W
Dec. 8	BYU	30-23, 30-15, 30-18	W

30-21, 30-22, 30-32, 30-21 W

30-19, 30-11, 30-14 W

30-15, 30-9, 30-19 W

NCAA National Semifinal (Sacramento, Calif.)

Dec. 13 California	30-28, 30-25, 30-16	W
--------------------	---------------------	---

NCAA National Final (Sacramento, Calif.)

Dec. 15 Stanford 30-25, 30-26, 23-30, 19-30, 15-8 W

Nov. 24 at Michigan*

Nov. 30 Siena

Dec. 1 Albany

STANFORD ATTACK BY SET

43

PCT.

.159

.357

.324

.535

-.158

E TA

5 42

4 13

SET K

13 6 44

15 4 34

1

23 0

^{*} Big Ten Conference match

2008 NCAA TOURNAMENT NATIONAL CHAMPIONS



OMAHA, Neb., Dec. 20, 2008 - Top-ranked Penn State capped a record-setting season with its second consecutive NCAA title with a 3-0 win over No. 2 Stanford (25-20, 26-24, 25-23) at the Qwest Center in Omaha, Neb. The Nittany Lions finish the 2008 campaign with a perfect 38-0 record, only the fourth team ever in Division I women's volleyball history to finish the season with an unblemished slate.

Stanford took the 3-0 lead to start the match, but a Christa Harmotto and Blair Brown block along with two Harmotto kills helped pull Penn State within two at 6-4. The Nittany Lions trailed for much of the game, but forced two Stanford timeouts to steal the momentum. PSU went on to win the game, 25-20.

Penn State jumped out to the early lead in game two and held on to take a 2-0 lead in the match. Penn State had a 12-9 advantage midway through the frame, but a Stanford kill and block again trimmed the Lion lead to one at 12-11. The squads traded points before a Cardinal kill and block put Stanford up 14-13. Penn State kills from Blair Brown and Megan Hodge put the Lions ahead 15-14 heading into a time out. Penn State maintained the lead for the remainder of the set, but Stanford didn't let the Lions go unchallenged. A Stanford kill and a Lion attack error tied the score 24-24 before kills from Nicole Fawcett and Hodge gave PSU the set, 26-24.

A Harmotto and Brown block gave the Nittany Lions the 3-1 lead in the third game, but Stanford tied the game at 3-3. The Lions controlled the set until Stanford recorded three kills to pull within two at 23-21 forcing a Penn State time out. Out of the break, the Cardinals recorded another kill trimming the lead to one, 23-22, but Hodge responded with a cross-court kill that clipped the line to make it 24-22. Stanford recorded a kill before a Fawcett kill off the block ended the game, 25-23 giving the Nittany Lions earned their third NCAA title.

Penn State became just the sixth team in history to win back-to-back NCAA Championships, joining Hawaii (1982-83), Pacific (1985-86), UCLA (1990-91), Stanford (1996-97) and USC (2002-03). The Penn State volleyball programs also became only the third school to have its men's and women's teams capture their respective championships in the same calendar year, as the Penn State men captured their championship in May.

Penn State joins UCLA (1984) and Stanford (1997) as the only programs in history to accomplish the feat. Stanford (1996-97) and Penn State (2007-08) are the only two to win both titles in the same academic year. Penn State finished the season with a 114-2 individual game record and pushed its current NCAA-record match winning streak to 64 dating back to a five-game loss to 2008 NCAA runner-up Stanford on Sept. 15, 2007.

"I don't think it was the prettiest match to determine the national championship, but it was a match that was played very hard by both teams. I thought we hung in there defensively and gave ourselves opportunities and chance for Megan to take big swings at the end. I thought it was a group effort in a lot of areas. It certainly wasn't a match that had the same energy from the match a couple of nights ago. That one had the significance to get us here. Tonight's has special significance, especially for the seniors."

- Russ Rose



Penn State capped off the season with a perfect 38-0 record, making the Nittany Lions just the fourth team in DI women's volleyball history to record an unblemished slate.



Penn State recorded a .390 team hitting percentage in 2008 to mark the best NCAA DI hitting percentage all-time during the rally scoring era.

HONORS AND AWARDS

NCAA Championship All-Tournament

- Nicole Fawcett
- Alisha Glass
- Megan Hodge (MOP)

AVCA All-Americans

- Nicole Fawcett, first team
- Christa Harmotto, first team
- Megan Hodge, first team
- Alisha Glass, first team
- Blair Brown, second team
- Arielle Wilson, second team

AVCA DI & Big Ten Coach of the Year

Russ Rose

AVCA DI National Player of the Year

Nicole Fawcett

All-Big Ten

- Christa Harmotto
- Alisha Glass
- Megan Hodge
- Arielle Wilson
- Nicole Fawcett

Big Ten Player of the Year

Nicole Fawcett

Academic All-America of the Year

Christa Harmotto



Penn State captured its sixth consecutive Big Ten Championship in 2008, led by a group of six AVCA All-Americans, including four first-team selections.

STANFORD ATTACK BY SET SET K E TA PCT. 13 6 42

> 14 7 44 14 8 55

.167

.109

2008 DIVISION I WOMEN'S VOLLEYBALL NATIONAL CHAMPIONSHIP **OFFICIAL BOX SCORE**

#1 PENN STATE vs. #2 STANFORD (Dec. 20, 2008 in Omaha, Neb.)

##	Stanford	GΡ	K	E	IA	PCI.	ASI	SA	SA	KE	DIG	BS	BA	BE	BHE	PIS.
1	C. Barboza	3	11	10	44	.023	0	0	1	1	15	0	2	0	0	12.0
2	J. Okogbaa	3	2	1	10	.100	0	0	0	0	0	1	3	0	0	4.5
10	A. Klineman	3	15	6	46	.196	0	0	2	2	7	0	1	0	0	15.5
8	C. Litchman	3	0	0	4	.000	36	0	0	0	6	1	3	0	0	2.5
12	E. Waller	3	5	2	17	.176	0	0	2	0	3	0	3	0	0	6.5
16	F. Akinradewo	3	8	2	20	.300	2	0	1	0	2	0	6	1	0	11.0
9	G. Alies	3	0	0	0	.000	1	0	0	1	16	0	0	0	0	0.0
11	J. Fishburn	3	0	0	0	.000	0	0	0	1	5	0	0	0	0	0.0
TO	TALS	3	41	21	141	.142	39	0	6	5	54	2	18	1	0	52.0
##	Penn State	GP	K	E	TA	PCT.	AST	SA	SA	RE	DIG	BS	BA	BE	BHE	PTS.
1	N. Fawcett	3	10	9	34	.029	0	1	1	0	11	1	1	0	0	12.5
1 3	N. Fawcett C. Harmotto	-	10 8	9 3	34 16	.029 .132	0 1	1 0	1 0	0 0	11 2	1 0	1 6	0 2	0 0	12.5 11.0
•		-		-			-	•	-	-		•	•	-	-	
3	C. Harmotto	3	8	3	16	.132	1	0	0	0	2	0	6	2	0	11.0
3	C. Harmotto A. Glass	3	8	3	16 6	.132 .000	1 40	0	0	0	2	0	6	2	0	11.0
3 6 7	C. Harmotto A. Glass A. Wilson	3 3 3	8 0 1	3 0 4	16 6 12	.132 .000 250	1 40 0	0 1 0	0 0	0 0	2 9 1	0 0 1	6 2 3	2 0 0	0 0 0	11.0 2.0 3.5
3 6 7 9	C. Harmotto A. Glass A. Wilson B. Brown	3 3 3 3 3	8 0 1 9	3 0 4 3	16 6 12 18	.132 .000 250 .333	1 40 0 1	0 1 0 0	0 0 0	0 0 0	2 9 1 1	0 0 1 0	6 2 3 5	2 0 0 0	0 0 0	11.0 2.0 3.5 11.5
3 6 7 9	C. Harmotto A. Glass A. Wilson B. Brown M. Hodge	3 3 3 3 3	8 0 1 9	3 0 4 3 2	16 6 12 18 44	.132 .000 250 .333 .318	1 40 0 1	0 1 0 0	0 0 0 0	0 0 0 0	2 9 1 1	0 0 1 0	6 2 3 5	2 0 0 0	0 0 0 0 0	11.0 2.0 3.5 11.5 18.0
3 6 7 9 11 4	C. Harmotto A. Glass A. Wilson B. Brown M. Hodge R. Holehouse	3 3 3 3 3 3 3	8 0 1 9 16 0	3 0 4 3 2	16 6 12 18 44 0	.132 .000 250 .333 .318	1 40 0 1 1	0 1 0 0 1 1	0 0 0 0 0	0 0 0 0 0	2 9 1 1 14 18	0 0 1 0 0	6 2 3 5 2	2 0 0 0 1	0 0 0 0 0	11.0 2.0 3.5 11.5 18.0 1.0

PSU ATTACK BY SET

SET	K	Ε	TA PCT.	
1	14	5	35 .257	
2	17	9	49 .102	
3	16	7	46 .196	

SET-BY-SET SCORES

	1	2	3
STANFORD	20	24	23
PENN STATE	25	26	25

2008 RESULTS & SCHEDULE

Overall: 38-0, Big Ten: 20-0 **BIG TEN CHAMPIONS**

Aug. 29-31	- Hawaiian Airlines C	lassic (Honolulu, Hawai	ii)
Aug. 29	at Hawaii	25-21, 25-19, 25-19	W
Aug. 30	UCLA	25-22, 25-21, 25-13	W
Aug. 31	Ohio	25-15, 25-19, 25-9	W
Sept. 5	LIU Brooklyn	25-8, 25-16, 25-9	W
Sept. 6	George Washingto	n25-18, 25-15, 25-11	W
Sept. 6	Villanova	25-20, 25-12, 26-16	W
Sept. 12-1	3 - Chicago Classic	(Chicago, III.)	
Sept. 12	at Illinois-Chicago	25-9, 25-18, 25-20	W
Sept. 13	Illinois State	25-12, 25-17, 25-22	W
Sept. 13	Louisville	25-16, 25-19, 25-20	W
Sept. 19-2	0 - Penn State Clas	sic	
#Sept. 19	Yale	25-7, 25-13, 25-16	W
#Sept. 20	New Hampshire	25-10, 25-14, 25-15	W
#Sept. 20	Saint Louis	25-17, 25-12, 25-15	W
Sept. 26	Purdue*	25-12, 25-15, 25-21	W
Sept. 27	Illinois*	25-16, 25-19, 25-12	W
Oct. 1	at Indiana*	25-17, 25-18, 25-19	W
Oct. 4	Michigan State*	25-11, 25-19, 25-14	W
Oct. 10	at lowa*	25-20, 25-18, 25-20	W
Oct. 11	at Minnesota*	25-18, 25-15, 25-12	W
Oct. 17	Michigan*	25-18, 25-15, 25-20	W
Oct. 18	Ohio State*	25-15, 25-14, 25-12	W
Oct. 24	at Wisconsin*	25-20, 25-16, 25-21	W
Oct. 25	at Northwestern*	25-19, 25-17, 25-14	W
Oct. 31	Minnesota*	25-19, 25-17, 25-17	W
Nov. 1	lowa*	25-16, 25-13, 25-15	W
Nov. 5	Indiana*	25-13, 25-14, 25-22	W
Nov. 7	at Michigan State*	25-20, 25-11, 25-18	W
Nov. 14	at Illinois*	25-23, 25-17, 25-13	W
Nov. 15	at Purdue*	25-20, 25-21, 25-15	W
Nov. 21	Northwestern*	25-15, 25-18, 25-11	W
Nov. 22	Wisconsin*	25-21, 25-13, 25-17	W
Nov. 28	at Ohio State*	25-20, 25-12, 30-28	W
Nov. 29	at Michigan*	25-22, 25-18, 25-13	W
NCAA Firs	t/Second Rounds (Ur	niversity Park, Pa.)	
Dec. 5	LIU Brooklyn	25-14, 25-15, 25-15	W
Dec. 6	Yale	25-18, 25-11, 25-12	W
NCAA Eas	t Regional (Univers	ity Park, Pa.)	
Dec. 12	Western Michigan	25-17, 25-12, 25-19	W
Dec. 13	California	25-21, 25-21, 25-17	W
NCAA Nat	ional Semifinal (Om	aha, Neb.)	
Dec. 18	Nebraska 25-17, 2	25-18, 15-25, 22-25, 15-11	W
NCAA Nat	ional Final (Omaha,	Neb.)	
Dec. 20	Stanford	25-20, 26-24, 25-23	W
+ D' - T			

^{*} Big Ten conference match

2009 NCAA TOURNAMENT NATIONAL CHAMPIONS



TAMPA, Fla., Dec. 19, 2009 - Top-ranked Penn State made history, becoming the first team to win three consecutive national titles with a 3-2 (22-25, 20-25, 25-23, 25-21, 15-13) come-from-behind victory against No. 2 Texas.

Senior Megan Hodge led the Nittany Lions with 21 kills, while both junior Blair Brown and freshman Darcy Dorton contributed 13 kills each. The Nittany Lions had five with double-digit digs led by junior libero Alyssa D'Errico, who posted a career-high 22.

Penn State and Texas kept it tight for most of the opening frame until the Longhorns pulled ahead, 13-11 after a PSU error and a UT kill. Penn State trailed for the next few plays until Hodge and Balza teamed up for a block and a monster kill to tie it at 14-14. UT worked up to a 17-15 lead stayed ahead courtesy of two kills and an ace. PSU came alive and rallied to tie the set at 22-22. Penn State called a timeout, but Texas closed out the set with two kills for a 25-22 win.

Texas took control in set two, jumping out to an 8-4 lead forcing the Nittany Lions to call an early timeout. Penn State managed to come within two, 10-8, but the Longhorns pulled ahead with a 7-1 run for a 17-9 lead. Penn State battled back with a 6-2 run to come within four, 23-19, but Texas rallied to take set two, 25-20.

PSU came out hot in the third set, building a six-point lead, 11-5, for its largest lead of the match. Texas didn't come closer than two as PSU took the set, 25-23.

Tied at 3-3 early in the fourth set, the Lions went on a 5-0 run to develop a fivepoint advantage, 8-3. UT answered back with a 9-3 run for a one-point lead, 12-11. The score tied four times before Hodge put down two consecutive kills for a 17-15 lead. A Texas timeout allowed the Longhorns to regroup and tie the set once again. Penn State maintained at least a one-point lead until a Wilson kill, a Texas error and Hodge put down after a long rally sent the match to a fifth and final set.

Texas jumped out to a 3-1 lead in set five before a Dorton kill and a Texas attack error allowed the Nittany Lions to tie it up at 3-3. The two squads traded points until UT's Adams posted a kill and a block for a 7-5 lead against the Lions. Hodge and Wilson notched one kill each to tie the set at 7-7, but Hooker posted one of her own to put UT ahead, 8-7. After a timeout, Balza and Glass registered a joint stuff to make it 8-8.

Trailing by one in the fifth set, 11-10, Dorton and Wilson posted back-to-back kills for a 12-11 edge. Dorton tallied another kill before a UT attack error made it setpoint Penn State. Texas held off the attempt before Hodge closed out her collegiate career with the final kill of the match for the 15-13 triumph.

"It was a very strange match. It's one of those examples where you don't win the statistics war, but we found a way to win at critical times. Certainly Texas had a great season and has a great team. We feel like we played two great teams here in the Final Four that really were great representatives of their conference and the sport of college volleyball."

- Russ Rose



With the national championship win, Penn State's winning streak increased to 102 consecutive matches, which stood for an NCAA DI record for any women's sport.



Penn State's comeback marked the third time in NCAA Tournament history a team has come from down two (and ninth time overall coming from behind) to win the

HONORS AND AWARDS

Honda-Broderick Cup

Megan Hodge

NCAA Championship All Tournament

- Arielle Wilson
- Alisha Glass
- Megan Hodge

AVCA All-Americans

- Megan Hodge, first team
- Alisha Glass, first team
- Blair Brown, first team
- Arielle Willson, first team

AVCA DI National Player of the Year

Megan Hodge

Big Ten Coach of the Year

Russ Rose

All-Big Ten

- Blair Brown
- Alisha Glass
- Megan Hodge
- Arielle Wilson

Big Ten Player of the Year

Megan Hodge

Big Ten Freshman of the Year

Darcy Dorton



Penn State finished the season undefeated at 38-0 for the second consecutive year to become the fifth team in DI history to win the National Championship with an undefeated season and the first to do it twice.

SET K E TA

11 5

10 1

16 7

14 4

10 3

3

PCT.

.146

.375

.237

.189

41

24

38

53

2009 DIVISION I WOMEN'S VOLLEYBALL NATIONAL CHAMPIONSHIP

	iexas	GP	ĸ	E	IA	PCI.	ASI	SA	SA	KE	DIG	BS	BA	RE	RHE	PIS.
1	J. Faucette	5	10	7	27	.111	1	0	3	2	2	0	7	1	0	13.5
5	R. Adams	5	11	2	17	.529	1	0	0	0	2	0	6	3	0	14.0
8	J. Doris	5	3	0	15	.200	0	1	2	0	0	1	3	0	1	6.5
10	A. Engle	5	8	2	25	.240	36	2	3	1	14	0	0	1	0	10.0
15	S. Yogi	5	0	0	0	.000	3	0	1	0	6	0	0	0	0	0.0
21	D. Hooker	5	34	10	76	.316	0	2	2	1	17	1	2	0	0	38.0
4	M. Kocher	5	0	0	0	.000	24	0	1	0	12	0	0	0	0	0.0
13	C. Arenas	1	0	0	0	.000	0	0	0	0	0	0	0	0	0	0.0
14	S. McNeal	1	0	0	0	.000	0	0	0	0	0	0	0	0	0	0.0
18	A. Robersor	า 5	5	4	23	0.43	0	0	0	0	2	0	2	0	2	6.0
19	H. Kisner	5	0	0	0	.000	2	0	2	0	26	0	0	0	0	0.0
23	B. Webster	1	0	0	0	.000	0	0	0	0	0	0	0	0	0	0.0
TO	TALS	5	71	25	183	.251	67	5	14	4	81	2	20	5	3	88.0
##	Penn State	GP	K	Е	TA	PCT.	AST	SA	SA	RE	DIG	BS	BA	BE	BHE	PTS.
3	F. Balza	5	3	1	8	.250	0	0	0	0	1	0	9	1	0	7.5
•	i. Daiza	J	0		0	00	0	U	•			•	9		U	
6	A. Glass	5	2	Ö	4	.500	53	0	1	0	12	0	4	0	0	4.0
-		-	-	•	-		-	•	-	0	•	-	-	-	-	
6	A. Glass	5	2	0	4	.500	53	0	1	•	12	0	4	0	0	4.0
6 7	A. Glass A. Wilson	5 5	2 9	0 1	4 23	.500 .348	53 0	0	1	0	12 0	0	4	0	0	4.0 12.0
6 7 9	A. Glass A. Wilson B. Brown	5 5 5	2 9 13	0 1 4	4 23 35	.500 .348 .257	53 0 0	0 0 0	1 1 2	0	12 0 14	0 1 0	4 4 3	0 0	0 0 1	4.0 12.0 14.5
6 7 9 11	A. Glass A. Wilson B. Brown M. Hodge	5 5 5 5	2 9 13 21	0 1 4 11	4 23 35 73	.500 .348 .257 .137	53 0 0 1	0 0 0 0	1 1 2 3	0 0 1	12 0 14 13	0 1 0 0	4 4 3 5	0 0 0	0 0 1 0	4.0 12.0 14.5 23.5
6 7 9 11 14	A. Glass A. Wilson B. Brown M. Hodge C. Quilico	5 5 5 5 5 5	2 9 13 21 0	0 1 4 11 0	4 23 35 73 0	.500 .348 .257 .137 .000	53 0 0 1	0 0 0 0	1 1 2 3 0	0 0 1 0	12 0 14 13 0	0 1 0 0	4 4 3 5 0	0 0 0 0	0 0 1 0 0	4.0 12.0 14.5 23.5 0.0
6 7 9 11 14 1	A. Glass A. Wilson B. Brown M. Hodge C. Quilico D. Dorton	5 5 5 5 5 5	2 9 13 21 0 5	0 1 4 11 0 4	4 23 35 73 0 23	.500 .348 .257 .137 .000	53 0 0 1 0 0	0 0 0 0 0	1 1 2 3 0	0 0 1 0	12 0 14 13 0 2	0 1 0 0 0	4 4 3 5 0 2	0 0 0 0 0	0 0 1 0 0 2	4.0 12.0 14.5 23.5 0.0 6.0
6 7 9 11 14 1 5	A. Glass A. Wilson B. Brown M. Hodge C. Quilico D. Dorton K. Carpente	5 5 5 5 5 5 7	2 9 13 21 0 5	0 1 4 11 0 4 0	4 23 35 73 0 23 0	.500 .348 .257 .137 .000 .043	53 0 0 1 0 0 0	0 0 0 0 0	1 1 2 3 0 0	0 0 1 0 0	12 0 14 13 0 2	0 1 0 0 0 0	4 4 3 5 0 2 0	0 0 0 0 0	0 0 1 0 0 2	4.0 12.0 14.5 23.5 0.0 6.0 0.0
6 7 9 11 14 1 5 8	A. Glass A. Wilson B. Brown M. Hodge C. Quilico D. Dorton K. Carpente K. Ream	5 5 5 5 5 7 2	2 9 13 21 0 5 0	0 1 4 11 0 4 0	4 23 35 73 0 23 0	.500 .348 .257 .137 .000 .043 .000	53 0 0 1 0 0 0	0 0 0 0 0 0	1 1 2 3 0 0 0	0 0 1 0 0 0	12 0 14 13 0 2 0 3	0 1 0 0 0 0 0	4 4 3 5 0 2 0	0 0 0 0 0 0	0 0 1 0 0 2 0	4.0 12.0 14.5 23.5 0.0 6.0 0.0
6 7 9 11 14 1 5 8 12 13	A. Glass A. Wilson B. Brown M. Hodge C. Quilico D. Dorton K. Carpente K. Ream A. D'Errico	5 5 5 5 5 5 7 2 3	2 9 13 21 0 5 0 0	0 1 4 11 0 4 0 0	4 23 35 73 0 23 0 1	.500 .348 .257 .137 .000 .043 .000 .000	53 0 0 1 0 0 0 0	0 0 0 0 0 0 0	1 1 2 3 0 0 0 0	0 0 1 0 0 0 0	12 0 14 13 0 2 0 3	0 1 0 0 0 0 0	4 4 3 5 0 2 0 0	0 0 0 0 0 0 0	0 0 1 0 0 2 0 0	4.0 12.0 14.5 23.5 0.0 6.0 0.0 0.0 2.0

#1 PENN STATE vs. #2 TEXAS (Dec. 19, 2009 in Tampa, Fla.)

PSU ATTACK BY SET

SET	K	Е	TA	PCT.	
1	11	5	41	.184	
2	17	4	26	.500	
3	14	5	37	.243	
4	15	5	55	.182	
5	۵	1	16	312	

SET-BY-SET SCORES

	1	2	3	4	5
TEXAS	25	25	23	21	13
PENN STATE	22	20	25	25	15


2009 RESULTS & SCHEDULE

Overall: 38-0, Big Ten: 20-0 **BIG TEN CHAMPIONS**

Aug. 28-2	29 - Active Ankle Challenge (Saint Louis, M	lo.)
Aug. 28	Miami (Ohio) 25-15, 25-12, 25-9	W
Aug. 29	Alabama 25-13, 25-10, 25-14	W
Aug. 29	Saint Louis 29-27, 25-18, 25-14	W
Sept. 4-5	i - Nittany Lion Invitational	
Sept. 4	Buffalo 25-9, 25-6, 25-7	W
Sept. 5	Robert Morris 25-8, 25-8, 25-10	W
Sept. 5	Pittsburgh 25-20, 25-16, 25-18	W
Sept. 11-	12 - Duke Invitational (Durham, N.C.)	
Sept. 11	Loyola (Md.) 25-9, 25-14, 25-7	W
Sept. 12	Charleston 25-18, 25-10, 25-13	W
Sept. 12	at Duke 25-21, 25-17, 25-15	W
Sept. 18	at Temple 25-13, 25-9, 25-15	W
Sept. 19	Saint Francis (Pa.) 25-10, 25-18, 25-8	W
Sept. 19		w
·	at Northwestern* 25-19, 25-12, 25-16	w
Sept. 26	, ,	W
Oct. 2	lowa* 25-16, 25-10, 24-26, 25-18	W
Oct. 3	Wisconsin* 25-18 25-20, 25-16	w
Oct. 7	at Ohio State* 25-17, 23-25, 25-15, 25-13	w
Oct. 11	at Minnesota* 26-24, 25-21, 25-14	w
Oct. 11	at Michigan* 24-26, 25-8, 23-25, 25-21, 15-12	W
Oct. 17		W
Oct. 23	Indiana* 25-19, 25-13, 25-17	W
Oct. 24	Purdue* 25-13, 25-15, 25-12	W
Oct. 28	, ,	W
	, , , , , ,	W
Oct. 30	Minnesota* 25-14, 25-16, 25-17	W
Nov. 6	at Wisconsin* 25-15, 25-13, 25-21	W
Nov. 7	at lowa* 25-17, 25-22, 25-13	
Nov. 13	Illinois* 25-20, 27-25, 25-15	W
Nov. 14	Northwestern* 25-20, 25-14, 25-20	W
Nov. 20	at Purdue* 29-31, 25-17, 25-17, 25-20	W
Nov. 21	at Indiana* 25-22, 25-16, 26-24	W
Nov. 27	Michigan State* 25-17, 25-20, 25-21	W
Nov. 28	Michigan* 25-21, 25-13, 25-23	W
	st/Second Rounds (University Park, Pa.)	
Dec. 4	Binghamton 25-9, 25-13, 25-14	W
Dec. 5	Pennsylvania 25-20 25-17, 25-16	W
	egional (Gainesville, Fla.)	
Dec. 11	at Florida 25-12, 25-18, 25-21	W
Dec. 12	California 25-18, 25-17, 25-22	W
	ational Semifinal (Tampa, Fla.)	
Dec. 17	Hawaii 23-25, 25-18, 25-15, 25-18	W
NCAA Na	ational Final (Tampa, Fla.)	
Dec. 19	Texas 22-25, 20-25, 25-23, 25-21, 15-13	W
* Rig Ten	conference match	

^{*} Big Ten conference match

2010 NCAA TOURNAMENT NATIONAL CHAMPIONS



KANSAS CITY, MO. Dec. 18, 2010 - Fourth-seeded Penn State made history once again, sweeping California (25-20, 27-25, 25-20) for the 2010 NCAA national championship. The Nittany Lion are the first DI women's volleyball team to win four consecutive national championships in history.

The NCAA national championship title is also the fifth career for Hall of Fame Head Coach Russ Rose.

Senior Blair Brown led all student-athletes with 18 kills, while freshman Deja McClendon tallied 16 and senior Arielle Wilson posted 12. Sophomore setter Kristin Carpenter dished out 46 assists. Senior Alyssa D'Errico led the team with 13 digs, while Brown contribute 10. Freshman Katie Slay had a match-high seven total

The Nittany Lions opened the match taking a 3-1 lead, but the Bears fought back and tied it at 4-4. Back-to-back kills by Ariel Scott put PSU back on top, 6-4. Penn State maintained the lead and was leading by five, 12-7, when Cal called its first timeout. The Bears came within one, 12-11, but kills from McClendon, Brown and Wilson and a D'Errico ace moved PSU up by four, 16-12. A 3-0 Cal run had the Bears trailing by one, 16-15, but the Nittany Lions did not look back, closing out set one, 25-20.

The second frame was close from the start with neither team able to develop any momentum to take a strong lead. Tied at 17-17, a block by Brown and Slay put the Lions in the lead, 18-17. Penn State and Cal continued to trade points before a Scott kill edged PSU ahead, but Cal was right there with a kill of its own to make it 21-21.

The score tied twice more before two straight Bear kills put Cal in the lead, 24-23. Following a timeout by the Nittany Lions, Brown and Wilson teamed up for a block to tie the set at 24-24. However, Cal's Carli Lloyd tallied a kill to put Cal at set-point for a second time. Penn State followed with a block by Carpenter and Slay teamed up for a block to keep it tied, 25-25. Brown pounded a kill to secure set two for Penn State, 27-25.

Penn State remained on top for most of the third set until two consecutive Cal points put the Bears within three, 18-15. The teams each registered a point each before PSU used a 4-0 run to pull ahead by seven, 23-16. Cal cut off the Penn State run with a block, but a Wilson kill put Penn State in match-point position. The Bears held Penn State to three match-points before Slay closed out the set and the match with a kill.

"We came out very strong in the first game. The second game, it was going back and forth and we were fortunate enough to win that second game, and I think that's probably where most of the momentum really came from. I thought the staff did a great job in helping devise a game plan, the kids listened well and we played hard and we were in a great position. The kids feel great. It's great for the university and the Big Ten Conference, and we're just as thrilled as we can be at this point in time."

- Russ Rose



Penn State won four consecutive national crowns, the most consecutive national titles ever for a DI volleyball squad. PSU joined just two other programs from DII & DIII as the only schools in collegiate athletics to win four straight volleyball national championships.



Penn State hit .316 in the NCAA national final to set a NCAA Final hitting percentage record for the 25-point rally scoring era.

HONORS AND AWARDS

NCAA Championship All-Tournament

- Kristin Carpenter
- Arielle Wilson
- Blair Brown
- Deja McClendon (MOP)

AVCA All-Americans

- Blair Brown, first team
- Arielle Wilson, first team
- Deja McClendon, second team

AVCA DI National Freshman of the Year

Deja McClendon

Big Ten Coach of the Year

Russ Rose

All-Big Ten

- Arielle Wilson
- Blair Brown
- Deja McClendon

Big Ten Player of the Year

Blair Brown

Big Ten Freshman of the Year

Deja McClendon



Penn State seniors Arielle Wilson, Blair Brown and Alyssa D'Errico join a select group of student-athletes who have won national championships each of their four-year collegiate careers.

TA PCT. AST SA SA RE DIG BS BA BE BHE PTS.

2010 DIVISION I WOMEN'S VOLLEYBALL NATIONAL CHAMPIONSHIP **OFFICIAL BOX SCORE**

#4 PENN STATE vs. #8 CALIFORNIA (Dec. 18, 2010 Kansas City, Mo.)

ĦĦ	California	GF	r	_	IA	FCI.	ASI	ЭН	JH.	nL	DIG	В	DH	DL	DITL	FIJ.
1	C. Lloyd	3	2	1	9	.111	33	0	1	0	11	0	3	0	0	3.5
4	T. Murrey	3	16	8	56	.143	2	1	1	0	5	0	2	1	0	18.0
7	S. Hawari	3	6	0	16	.375	0	0	0	0	0	1	5	0	0	9.5
9	E. Freeman	3	0	0	0	.000	0	0	0	0	3	0	0	0	0	0.0
11	K. Brown	3	2	2	10	.000	0	0	0	0	2	0	5	1	0	4.5
44	M. Schmitt	3	0	0	0	.000	0	0	0	0	6	0	0	0	0	0.0
2	R. Rosteratte	er3	0	0	1	.000	2	2	0	4	16	0	0	0	0	2.0
5	A. Gehan	3	7	2	18	.278	0	0	0	0	1	0	2	1	0	8.0
8	C. Johnson	3	4	2	11	.182	0	0	1	0	1	0	3	0	0	5.5
TO	TALS	3	37	15	121	.182	37	3	3	4	45	1	20	3	0	51.0
##	Penn State	GP	K	Ε	TA	PCT.	AST	SA	SA	RE	DIG	BS	ВА	BE	BHE	PTS.
5	K. Carpenter	3	0	0	3	.000	46	0	0	0	8	0	3	1	0	1.5
7	A. Wilson	3	12	3	23	.391	0	0	1	0	1	0	1	1	0	12.5
•																
9	B. Brown	3	18	6	38	.316	1	0	0	0	10	0	4	0	0	20.0
•	B. Brown C. Quilico	3 3	18 0	6 0	38 1	.316 .000	1 0	0 0	0 0	0 0	10 8	0 0	4 0	0 0	0 0	20.0
9		-		-			-	-	-	-		-	-			
9 14	C. Quilico	3	0	0	1	.000	0	0	0	0	8	0	0	0	0	0.0
9 14 16	C. Quilico K. Slay	3	0	0	1 5	.000	0	0	0	0	8	0	0	0	0	0.0 5.0
9 14 16 18	C. Quilico K. Slay D. McClendor	3 3 13	0 1 16	0 1 6	1 5 40	.000 .000 .250	0 1 1	0 0	0 0 1	0 0 1	8 2 4	0 1 0	0 6 0	0 0	0 0	0.0 5.0 16.0
9 14 16 18 1	C. Quilico K. Slay D. McClendor A. Scott	3 3 1 3	0 1 16 7	0 1 6 3	1 5 40 17	.000 .000 .250 .235	0 1 1 0	0 0 0	0 0 1 0	0 0 1 0	8 2 4 1	0 1 0 0	0 6 0	0 0 0 0	0 0 0	0.0 5.0 16.0 7.0
9 14 16 18 1 6	C. Quilico K. Slay D. McClendor A. Scott M. Martin	3 3 13 3	0 1 16 7 0	0 1 6 3	1 5 40 17 0	.000 .000 .250 .235 .000	0 1 1 0 0	0 0 0 0	0 0 1 0	0 0 1 0	8 2 4 1	0 1 0 0 0	0 6 0 0	0 0 0 0	0 0 0 0 0	0.0 5.0 16.0 7.0 0.0
9 14 16 18 1 6 12 13	C. Quilico K. Slay D. McClendor A. Scott M. Martin A. D'Errico	3 3 3 3 1 3	0 1 16 7 0	0 1 6 3 0	1 5 40 17 0	.000 .000 .250 .235 .000	0 1 1 0 0	0 0 0 0 0	0 0 1 0 1	0 0 1 0 0	8 2 4 1 0	0 1 0 0 0	0 6 0 0 0	0 0 0 0 0	0 0 0 0 0	0.0 5.0 16.0 7.0 0.0 1.0
9 14 16 18 1 6 12 13 23	C. Quilico K. Slay D. McClendor A. Scott M. Martin A. D'Errico M. Shifflett	3 3 3 3 1 3	0 1 16 7 0 0	0 1 6 3 0 0	1 5 40 17 0 0	.000 .000 .250 .235 .000 .000	0 1 1 0 0 1	0 0 0 0 0 0	0 0 1 0 1 1 1	0 0 1 0 0 1	8 2 4 1 0 13 0	0 1 0 0 0 0	0 6 0 0 0	0 0 0 0 0	0 0 0 0 0 0	0.0 5.0 16.0 7.0 0.0 1.0

PSU ATTACK BY SET

SET	K	Е	TA PCT.	
1	17	6	34 .324	
2	19	5	47 .298	
3	18	8	46 .217	

SET-BY-SET SCORES

	1	2	3
CALIFORNIA	20	25	20
PENN STATE	25	27	25

CALIFORNIA ATTACK BY SET

SET	K	Е	TA	PCT.
1	11	6	35	.143
2	18	7	44	.250
3	8	2	42	.143

2010 RESULTS & SCHEDULE

Overall: 32-5, Big Ten: 16-4 **BIG TEN CHAMPIONS**

Aug. 27-28 - Carolina Classic (Chapel Hill, N.C.)							
\$Aug. 27	at North Carolina	25-19, 25-21, 25-16					

\$Aug. 28	Villanova	25-19, 25-11, 25-10	W					
\$Aug. 28	Campbell	25-15, 25-9, 25-16	W					
Sept. 5-6 - Hampton Inn Classic								
! Sept. 3	Seton Hall	25-20, 25-14, 25-20	W					
! Sept. 4	Colgate	25-14, 25-15, 25-15	W					
! Sept. 4	VCU	25-13. 25-12. 25-12	W					

Sept. 10-11 - Nike Big Four Classic (Gainesville, Fla.)

#Sept. 10 at Florida	20-25, 25-21, 25-14, 25-23	W
#Sept. 11 Stanford	26-28, 12-25, 18-25	L

Sept. 17-18 - Rockvale Outlets Classic								
	Sept. 17	George Washin	gton	25-12, 25-5, 25-13	W			
	Sept. 18	Princeton		25-8, 25-8, 25-13	W			
	Sept. 18	St. John's		25-11, 25-15, 25-5	W			
	Sept. 24	at Illinois*	25-17, 1	4-25, 19-25, 25-14, 15-17	L			
	Sept. 26	at Wisconsin*		25-15, 25-17, 25-21	W			
	Oct. 1	Michigan State	e*	25-21, 25-17, 25-17	W			
	Oct. 2	Michigan*		25-20, 25-22, 25-20	W			
	Oct. 8	at Purdue*	25-21, 2	5-18, 16-25, 18-25, 11-15	L			
	Oct. 9	at Indiana*	19-25,	25-27, 25-18, 24-26	L			
	Oct. 15	Minnesota*	25-22,	25-14, 21-25, 25-16	W			
	Oct. 16	lowa*		25-16, 25-22, 25-19	W			
	Oct. 20	at Ohio State*		25-22, 25-21, 25-18	W			
	Oct. 23	at Northwester	n*	25-18, 25-18, 25-17	W			
	Oct. 29	Indiana*		25-17, 25-18, 25-22	W			
	Oct. 30	Purdue*	25-16,	25-21, 23-25, 25-23	W			
	Nov. 5	at Michigan*		25-17, 25-22, 25-21	W			
	Nov. 6	at Michigan St	.* 25-2	0, 22-25, 25-16, 25-19	W			
	Nov. 12	Wisconsin*		25-19, 25-16, 25-12	W			
	Nov. 13	Illinois*		25-18, 25-16, 25-18	W			
	Nov. 17	Ohio State*		25-16, 25-14, 25-20	W			
	Nov. 19	Northwestern*		25-20, 25-19, 25-20	W			
	Nov. 26	at Iowa*		25-18, 25-13, 25-20	W			
	Nov. 27	at Minnesota*	25-14, 2	5-21, 24-26, 23-25, 21-23	L			
	NCAA Fir	st/Second Rour	nds (Ur	niversity Park, Pa.)				
	Dec. 3	Niagara		25-12, 25-19, 25-15	W			

Dec. 3	Niagara	25-12, 25-19, 25-15	W					
Dec. 4	Virginia Tech	25-22, 25-22, 25-13	W					
NCAA Regional (University Park, Pa.)								
Dec. 10	Oklahoma	25-23, 25-23, 25-15	W					
Dec. 11	Duke	25-19, 25-18, 23-25, 25-17	W					

NCAA National Semifinal (Kansas City, Mo.)

Dec. 16	Texas	25-13, 25-13, 25-22	W
		 O': 14 \	

NCAA National Final (Kansas City, Mo.)

Dec. 18 California 25-20, 27-25, 25-20 W

^{*} Big Ten conference match

2013 NCAA TOURNAMENT NATIONAL CHAMPIONS



SEATTLE - Dec. 21, 2013 - No. 2 Penn State women's volleyball team (34-2) captured its sixth NCAA women's volleyball national championship in program history, rallying past No. 12 Wisconsin in four sets (25-19, 26-24, 20-25, 25-23) at Key Arena. The NCAA national championship marks the fifth title for the Nittany Lions in the last seven years.

Senior Ariel Scott fueled the offense with a match-high 21 kills, adding five digs. Senior Katie Slay also tallied double-digit kills with 14. Senior Deja McClendon rounded out the double-digit performers with 11 kills. The trio all earned spots in the NCAA All-Tournament team.

Junior Micha Hancock paced all three of her top attackers to double-digit kills, dishing out 48 assists to go along with 16 digs and three aces for a doubledouble to earn NCAA Tournament Most Outstanding Player honors.

The Nittany Lions maintained a narrow advantage up until the midway point in the first frame, when Wisconsin climbed within one, 16-15, following a Badger kill. Regrouping, PSU put together a 4-0 streak to move ahead by five, 20-15, forcing the Badgers to call timeout. Following the break, Wisconsin fought within four, 22-18, but PSU closed out a 25-19 win in the first set.

The Nittany Lions led by as many as six in the opening portion of the second set before the Badgers rallied to knot the frame, 15-15. Penn State and Wisconsin battled back-and-forth for the remainder of the set, until the Badgers used a late 3-1 spurt to make it 24-23. A service error tied the stanza, 24-all, but Scott answered with two consecutive kills to lock up a 26-24 win in the second set.

Penn State came out of the break firing, using a 5-1 streak for an early lead. Wisconsin quickly erased the advantage, using a 4-0 run to knot the frame, 5-5. The Badgers and Penn State tied up the stanza three more times before the Nittany Lions used a 3-1 strike to crack open an 8-8 tie, moving up by two, 10-8.

With Penn State unable to sustain the momentum in set three, the Badgers took the frame 25-20 to force a fourth set.

Tied at 13-13 in the fourth, a kill from Scott and a block from Slay and Courtney kept the Nittany Lions on top, 15-13. Unable to shake the Badgers, Wisconsin and PSU continued to fight point-for-point until UW broke open an 18-all tie with a 4-1 streak to move ahead by three, 22-19. Hanging on, Penn State answered with a 4-1 run to tie the score, 23-23. A clutch ace from Hancock and a kill from McClendon finished off a 25-23 win for the victory.

"I thought it was a great match and all three times that we played Wisconsin this year was a battle. They play great defense. They play really hard. They're passionate kids, and I want to applaud the University of Wisconsin, their staff, as well as Washington."

- Russ Rose



Penn State and Wisconsin met in the NCAA national finals for the first all-Big Ten national title match in NCAA Tournament history



Penn State senior Katie Slay finished the NCAA national semifinals and final with a .552 hitting percentage (22 kills, 1 error, 38 total attempts) for an NCAA tournament record during the 25-point rally scoring era

HONORS AND AWARDS

NCAA Championship All-Tournament

- Katie Slav
- Ariel Scott
- Deja McClendon
- Micha Hancock (MOP)

AVCA All-Americans

- Micha Hancock, first team
- Ariel Scott, first team
- Katie Slay, third team

AVCA DI & Big Ten Coach of the Year

Russ Rose

All-Big Ten

- Ariel Scott
- Katie Slay
- Micha Hancock
- Deia McClendon

Big Ten Setter Player of the Year

Micha Hancock

Academic All-America of the Year

F

ТΔ

Katie Slav



Head coach Russ Rose earned his fifth career AVCA DI National Coach of the Year award in 2013, while also picking up Big Ten Coach of the Year honors in the same year for the fourth time.

SFT Κ Ε TΑ

2 14 3 33

3 14 10 37

9 4 33

9 3 37 PCT.

.152

.250

.108

.162

RE DIG BS BA BE BHE PTS.

2013 DIVISION I WOMEN'S VOLLEYBALL NATIONAL CHAMPIONSHIP OFFICIAL BOX SCORE

PCT. AST SA SE

#2 PENN STATE vs. #12 WISCONSIN (Dec. 21, 2013 - Seattle, Wash.)

ш	VVISCOLISILI	GI.		_	in		701	U	OL		Dia	ы				- 1 10.
1	L. Carlini	4	2	0	6	.333	39	0	0	0	7	0	4	0	1	4
3	C. Thomas	4	1	5	18	222	3	1	2	0	14	0	5	0	0	4.5
6	T. Morey	4	0	0	0	.00	1	0	0	3	10	0	0	0	0	0
7	D. Morales	4	15	6	51	.176	0	0	2	1	8	0	2	0	0	16
13	H. Nelson	4	7	1	15	.400	0	0	0	0	1	0	9	1	0	11.5
14	D. Thompsor	ո 4	16	5	35	.314	0	0	0	0	2	0	5	0	0	18.5
4	A. Hickey	4	0	0	0	.000	2	0	1	1	26	0	0	0	0	0
11	K. Kvas	4	0	0	0	.000	0	0	0	0	2	0	0	0	0	0
20	E. Chapman	4	5	3	26	.077	0	1	2	0	3	0	3	0	0	7.5
то	TALS	4	46	20	151	.172	45	2	7	6	73	0	28	1	1	62
##	Penn StateGF	ĸ	E	TA	PCT.	AST	SA	SE	RE	DIG	BS	ВА	BE	BHE	PTS	i.
1	A. Scott	4	21	6	51	.294	0	0	0	0	5	0	0	0	0	21
7	N. Grant	4	4	2	10	.200	0	0	2	0	1	0	4	0	0	6
12	M. Hancock	4	5	5	14	.000	48	3	4	0	16	0	2	0	2	9
16	K. Slay		4	14	1	27	.481	2	0	0	0	3	2	1	1	1
16.	5															
17	M. Courtney	4	5	5	22	.000	4	0	0	0	20	2	3	0	0	8.5
18	D. McClendo	n4	11	8	44	.068	1	0	1	0	8	0	0	0	0	11
3	K. Pierce	3	0	0	0	.000	0	0	2	0	0	0	0	0	0	0
4	D. Gonzalez	4	0	0	0	.000	1	3	0	0	20	0	0	0	1	3
9	P. P. Cerame	3	2	0	2	.100	0	0	3	0	0	0	0	0	0	2
33	L. Fuller	4	0	0	0	.000	0	0	0	0	5	0	0	0	0	0
то	TALS	4	62	27	170	.206	56	6	12	2	78	4	10	1	4	77
PS	PSU ATTACK BY SET WISCONSIN ATTACK BY SET															

PSU ATTACK BY SET

. 00 /	1 00 AI IAON DI OLI										
SET	K	E	TA	PCT.							
1	19	5	40	.350							
2	17	6	43	.256							
3	9	8	35	.029							
4	17	8	52	.173							

SET-BY-SET SCORES

	•	~	3	4	
Wisconsin		19	24	25	23
Penn State		25	26	20	25

2013 RESULTS & SCHEDULE

Overall: 34-2, Big Ten: 19-1 **BIG TEN CHAMPIONS**

Aug. 30-31 Penn State Invitational

Sept. 20

Albany

Aug. 30	Dabrowa (Ex.)	28-26, 25-21, 25-20	W					
Aug. 31	Syracuse	25-16, 25-15, 25-17	W					
Aug. 31	Louisville	25-15, 25-16, 25-13	W					
Sept. 7-8 Nike Big Four (Austin, Texas)								
Sept. 7	at Texas 27-25, 17-	-25, 25-13, 21-25, 10-15	L					
Sept. 8	Florida	25-18, 25-17, 25-20	W					
Sept. 13-1	4 Florida Gulf Coast 1	Tournament (Ft. Meyers,	Fla.)					
Sept. 13	Marquette	25-17, 25-12, 25-17	W					
Sept. 14	Central Arkansas	25-20, 25-22, 25-10	W					
Sept. 14	at Florida Gulf Coas	st 25-8, 25-15, 25-17	W					
Sept. 20-21 Penn State Classic								

25-8, 25-6, 25-4

W

25-10, 25-8, 25-19 W Sept. 21 Eastern Kentucky W Sept. 21 Yale 25-16, 25-17, 25-6

Sept. 27 Michigan St.* 23-25, 24-26, 25-19, 25-19, 9-15 L Sept. 28 Michigan* 25-16, 20-25, 25-19, 25-17 W

Oct. 3 at Indiana* 25-18, 25-19, 25-8 W Oct. 5 at Purdue* 16-25, 25-21, 25-16, 22-25, 15-8 W

Oct. 9 Minnesota* 25-19,23-25,25-21,22-25,15-11 W Oct. 12 Wisconsin* 25-22, 25-17, 25-21 W

Oct. 18 at Illinois* 19-25, 25-22, 24-26, 25-15, 15-12 W Oct. 20 at Northwestern* 25-17, 25-15, 25-17 W

Oct. 23 Ohio State* 25-9. 25-11. 25-16 W Oct. 26 lowa* 25-8, 25-8, 25-11 W

Nov. 1 at Michigan* 16-25, 25-22, 25-20, 25-16 W at Michigan State* 25-14, 25-18, 25-20 W Nov. 2

Nov. 8 Purdue' 25-18, 25-22, 25-21 W Indiana* 25-16, 25-11, 25-11 W Nov. 9

Nov. 15 at Wisconsin* 25-23, 27-25, 25-16 W Nov. 16 at Minnesota* 25-20, 25-17, 25-23 W

Nov. 22 Northwestern*25-17, 25-18, 31-33, 25-20 W Nov. 23 25-20, 25-17, 23-25, 25-16 Illinois* W

Nov. 27 at Ohio State* 25-12, 25-14, 25-8 W Nov. 30 at Nebraska* 22-25, 25-23, 26-24, 26-24 W

NCAA First/Second Rounds (University Park, Pa.)

Dec. 6 LIU Brooklyn 25-21, 25-21, 25-14 W Utah 25-14, 25-15, 25-11 Dec. 7 W

NCAA Regionals (Lexington, Ky.)

Dec. 13 Michigan State 22-25, 25-17, 25-17, 25-23 W Stanford 22-25, 25-22, 28-26, 18-25, 15-11 W

NCAA National Semifinals (Seattle, Wash.)

Dec. 19 Washington 25-14, 25-13, 25-16 W

NCAA National Final (Seattle, Wash.)

25-19, 26-24, 20-25, 25-23 Wisconsin

^{*} Big Ten conference match

2014 NCAA TOURNAMENT NATIONAL CHAMPIONS



OKLAHOMA CITY, Okla. - Dec. 20, 2014 - Fifth-seeded Penn State swept past BYU in straight sets (25-21, 26-24, 25-14) at Chesapeake Arena to capture its seventh NCAA national championship in program history. Claiming the title in six of the last eight years, the Nittany Lions now have more national championship than any other women's volleyball program in history.

Redshirt junior Aiyana Whitney and junior Megan Courtney led the offense with 11 kills each. Courtney added 14 digs for her second consecutive double-double performance, while also leading the blocking unit with five blocks. Senior Micha Hancock paced the team to a .233 hitting clip, dishing out 36 assists. Both Hancock and Frantti earned NCAA Tournament All-Tournament team honors while Courtney was named the Most Outstanding Player.

Leading by four at the midway point in set one, 15-11, the Nittany Lions came out of the break with a block to widen the margin to five, 16-11. The Cougars chipped away at the lead with a 6-3 run to arrive within two, 19-17. A kill from Grant and a BYU attack error brought PSU back up by four, 21-17. A PSU attack error out of a timeout made it 21-18, but Penn State followed with a 3-1 spurt to arrive at set point, 24-18. BYU held off two attempts before Courtney put down a kill to secure a 25-21 win in the first set.

Leading by one, 3-2, in set two, a trio of kills from the Cougars lifted BYU ahead, 5-3. The Nittany Lions responded with a kill from Whitney and an ace from Grant to knot the stanza, 5-5. Penn State and BYU continued to keep it close, until the Cougars pulled away from a 7-7 tie with a 5-1 stretch to go up by four, 12-8, prompting PSU to call a timeout.

Penn State could not find momentum out of the break as BYU managed to maintain at least a two-point lead throughout the second half of the frame. Down by two, 19-17, PSU rallied with a 3-1 strike to tie the score, 20-20, causing the Cougars to take a timeout. PSU and BYU continued to battle point-for-point, until a kill from Whitney broke open a 23-23 tie to put Penn State at set point, 24-23. The Cougars held off two attempts before Hancock and Washington posted up for a block to lock up set two, 26-24.

Holding on to a slim lead, 4-2, in set three, Penn State used a 3-2 stretch to widen the margin to three, 7-4, causing BYU to call a timeout. The Cougars came out of the break with a kill, but Penn State responded with a 6-3 streak capped off with an ace from Hancock to make it 13-7. Penn State continued to roll, using an 8-2 streak to push the lead to well into double digits, 20-9. BYU looked to halt the momentum with a kill, 20-10, but Penn State cruised to a 25-14 win in the third set with a 5-4 stretch to complete the sweep.

"I thought we had a great game plan. I thought the players worked really hard at executing it, and we feel great about tonight's result."

- Russ Rose



Penn State's seventh NCAA National Championship gave the Nittany Lions more DI women's volleyball titles than any other program, leading Stanford by one (6).



Penn State's straight-set victory against BYU marked the third time in program history PSU has swept its national final opponent. The Nittany Lions have also not lost an NCAA title match since 1998.

HONORS AND AWARDS

NCAA Championship All-Tournament

- Ali Frantti
- Micha Hancock
- Megan Courtney (MOP)

AVCA All-Americans

- Micha Hancock, first team
- Nia Grant, first team
- Ali Frantti, second team
- Aiyana Whitney, second team

AVCA DI National Player of the Year

Micha Hancock

AVCA DI National Freshman of the Year

Ali Frantti

All-Big Ten

- Micha Hancock
- Nia Grant
- Haleigh Washington

Big Ten Freshman of the Year

Haleigh Washington



Senior setter Micha Hancock joined an elite group as she became the fourth Nittany Lion in program history to earn AVCA DI National Player of the Year honors.

2014 DIVISION I WOMEN'S VOLLEYBALL NATIONAL CHAMPIONSHIP **OFFICIAL BOX SCORE**

#6 PENN STATE vs. BYU (Dec 20, 2014 - Oklahoma City, Okla.)

## BYU	GP	K	E	TA	PCT.	AST	SA	SE	RE	DIG	BS	ВА	BE	вн	E PTS.
3 A. Robins-	Hardy3	0	1	5	200	31	0	2	0	8	0	1	1	1	0.5
9 A. Gray	3	9	3	28	.214	1	0	0	0	0	0	2	0	0	10.0
10 A. Bosw	ell 3	7	4	15	.200	1	0	2	0	2	1	3	0	0	9.5
15 T. Nobles	3	7	2	16	.312	0	0	0	1	12	0	1	1	0	7.5
16 W. Young	3	1	1	13	.000	1	0	0	0	2	0	3	1	0	2.5
19 J. Hamso	n 3	14	11	42	.071	1	1	2	0	8	0	2	0	0	16.0
2 C. Burnet	tt 1	0	0	0	.000	0	0	0	0	1	0	0	0	0	0.0
14 C. Parker	3	0	0	0	.000	3	0	1	3	10	0	0	0	0	0.0
17 T. Welling	3	0	0	0	.000	0	1	0	0	6	0	0	0	0	1.0
TOTALS	3	38	22	119	.134	38	2	7	4	49	1	12	3	1	47.0
## Penn Sta	te GP	K	Ε	TA	PCT.	AST	SA	SE	RE	DIG	BS	ВА	BE	вн	E PTS.
5 A. Frantti	3	6	3	26	.115	0	0	0	0	6	0	0	0	0	6.0
7 N. Grant	3	9	1	16	.500	0	1	1	0	2	1	3	0	0	12.5
12 M. Hanco	ock 3	1	2	8	125	36	1	2	0	5	0	1	0	1	2.5
14 A. Whitne	y 3	11	4	30	.233	1	0	0	0	0	0	2	0	0	12.0
15 H. Washir	ngton3	3	1	9	.222	0	0	0	0	0	1	3	2	0	5.5
17 M. Courti	ney 3	11	4	26	.269	0	0	0	1	14	2	3	0	0	14.5
3 K. Pierce	3	0	0	0	.000	0	0	0	0	2	0	0	0	0	0.0
4 D. Gonza	lez 3	1	0	1	1.000	4	1	0	1	16	0	0	0	0	2.0
8 L. Pierce	3	0	0	0	.000	0	0	0	0	3	0	0	0	0	0.0
13 T. Krause	1	0	0	0	.000	0	0	0	0	0	0	0	0	0	0.0
33 L. Fuller	3	0	0	0	.000	0	1	0	0	6	0	0	0	0	1.0
TOTALS	3	42	15	116	.233	41	4	3	2	54	4	12	2	1	56.0

PSU ATTACK BY SET

SET	K	Е	TA	PCT.	
1	15	5	40	.250	
2	16	4	45	.267	
3	11	6	31	.161	

SET-BY-SET SCORES

	7	2	3
BYU	21	24	14
Penn State	25	25	25

BYU ATTACK BY SET

				_
SET	K	Е	TA	PCT.
1	12	7	38	.132
2	18	6	45	.267
3	8	9	36	028

2014 RESULTS & SCHEDULE

Overall: 36-3, Big Ten: 18-2

Aug. 29-30 - Penn State Classic

Aug. 29	TCU	25-10, 25-17, 25-17	W
Aug. 30	Iona	25-13, 25-14, 25-11	W
Aug. 30	William & Mary	25-13, 25-12 25-9	W

Sept. 5-6 - B1G/Pac-12 Challenge (Palo Alto, Calif.)

Sept. 5	at Stanford 25-18, 2	3-25, 22-25, 25-16, 10-15	L
Sept. 6	UCLA	25-19, 27-25, 25-17	W

Sept. 12-13 - Villanova Classic (Philadelphia, Pa.)

-			
Sept. 12	American	24-26, 25-8, 25-14, 25-16	W
Sept. 12	at Villanova	25-19, 25-12, 25-15	W
Sept. 13	Yale	25-14, 25-15, 25-15	W
Sept. 13	Kansas	25-10, 27-25, 25-23	W

Sept. 19-20 - Penn State Alumni Classic

Sept. 19	Eastern Illinois	25-10, 25-9, 25-17	W
Sept. 19	DePaul	25-8, 25-10, 25-13	W
Sept. 20	UIC	25-18, 25-13, 25-16	W
Sept. 20	East Carolina	25-11, 25-17, 25-10	W
Sept. 24	at Wisconsin*	25-17.25-21,25-22	W
Sept. 27	at Minnesota* 27-29,	25-13, 25-15, 25-22	W
Oct. 3	at Nebraska* 25-12,	22-25, 20-25, 23-25	L
Oct. 4	at lowa*	25-15, 25-14,25-11	W
Oct. 8	Northwestern*	25-20, 25-17, 25-17	W
Oct. 11	Illinois* 24-26,	25-16, 23-25, 22-25	L
Oct. 17	at Purdue* 26-24, 23-	-25, 22-25, 25-23, 15-9	W
Oct. 18	at Indiana*	25-11, 25-19, 25-15	W
Oct. 24	Michigan*	25-18, 25-16, 25-16	W
Oct. 25	Michigan State*	26-24, 25-17, 25-21	W
Oct. 28	Ohio State*	25-15, 25-22, 25-12	W
Oct. 31	at Ohio State*	25-13, 25-16, 25-18	W
Nov. 7	Rutgers*	25-11, 25-12, 25-10	W
Nov. 8	Maryland*	25-11, 25-18, 25-15	W
Nov. 12	lowa*	25-14, 25-12, 25-21	W
Nov. 15	Minnesota*	25-20, 25-12, 25-23	W
Nov. 19	at Michigan*	25-19, 25-23, 27-25	W
Nov. 22	at Maryland*	25-15, 25-18, 25-14	W
Nov. 26	at Northwestern*	25-20, 25-23, 25-23	W
Nov. 29	Nebraska*	25-21, 25-15, 25-16	W
NCAA First/	Second Rounds (Unive	rsity Park, Pa.)	

NCAA Pagianals (Lauisvilla Kv.)				
Dec. 6	Dayton	25-20, 25-18, 25-16	W	
Dec. 5	Siena	25-17, 25-10, 25-5	W	

Dec. 12	UCLA	28-26, 25-16, 25-19	W
Dec. 13	Wisconsin	22-25, 25-16, 25-22, 25-19	W
NCAA Nati	onal Semifinals	(Oklahoma City, Okla.)	

Stanford 25-16, 23-25, 25-22, 25-21 W

NCAA National Final (Oklahoma City)

25-21, 26-24, 25-14 W

Dec. 20

BYU * Big Ten Conference match

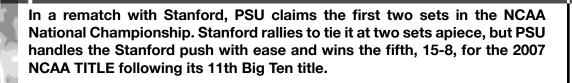
SEPT. 15, 2007: PENN STATE LOSES 3-2 TO STANFORD AT THE YALE CLASSIC IN NEW HAVEN, CONN., MARKING THE LAST LOSS FOR THE NITTANY LIONS FOR ALMOST THREE YEARS.

SEPT. 21, 2007

DEC. 15, 2007

The Nittany Lions sweep Michigan State

and so begins ... AN UNPRECEDENTED JOURNEY



AUG. 29, 2008

The Nittany Lions defend their title with a 3-0 sweep against Hawaii in the 2008 season-opener.

UNDEFEATED

NOV. 29, 2008

The top-ranked Nittany Lions seal an undefeated regular season (32-0) with a 3-0 sweep at Michigan. PSU has now posted wins in 96 consecutive matches without losing a set.

38-0

the

streak

victory.

The 2008 and 2009 squads posted unblemished 38-0 records, setting an NCAA mark for the most wins in a season without a loss.

The

3-0

was head coach Russ Rose's 900th

that started

legendary

career

50 STRAIGHT

NOV. 1, 2008

Penn State wins its 50th-straight match with a 3-0 sweep of lowa.

DEC. 20, 2008

PENN STATE SWEEPS
STANFORD FOR
SECOND-STRAIGHT NATIONAL
CHAMPIONSHIP AND A
PERFECT 38-0 SEASON.

AUG. 28, 2009

PSU opens the 2009 season ranked No. 1 overall and defeats Miami (Ohio), 3-0, in Saint Louis, Mo.

OCT. 2, 2009

For the first time in 46 regular season matches, the Lions lose an individual set in a 3-1 win against lowa.

PSU ties John Wooden's UCLA men's basketball winning streak with their 88th-straight victory.

OCT. 30, 2009

No one sitting in Rec Hall on Sept. 21, 2007, watching the Nittany Lions defeating Michigan State, would have thought they were witnessing the beginning of a historical streak.

The winning streak stands alone in Division I women's volleyball. It ranks second in NCAA history among organized sports, second only to the Miami men's tennis team's 137-match winning streak from 1957- 64. The record-breaking span of victories lasted more than 35 months, encompassing an NCAA record 111 wins in straight sets across 1,085 days.

Almost three years to the day the streak began, it comes to an end after a 3-0 loss to Stanford, the same team which sparked the record-breaking stretch in 2007.

109 - SEPT. 11, 2010

THREE-TIME NATIONAL CHAMPIONS

THE NITTANY LIONS BECOME THE FIRST TEAM EVER TO WIN THREE CONSECUTIVE NCAA TITLES IN A COME-FROM-BEHIND 3-2 VICTORY AGAINST TEXAS.

94

During the streak PSU won 55 matches on the road, good for an NCAA

record.

PSU also won an NCAA record-setting 94 matches at home in Rec Hall featuring two consecutive classes that never lost a match at home.

100 WINS

AUG. 27, 2010

109 MATCHES OF D

PSU opens the 2010 season with a No. 1 ranking and stretches the streak with a 3-0 sweep at UNC.

DEC. 19, 2009

DEC. 17, 2009

The Lions defeat Hawaii to advance to the NCAA title match against Texas.

1,000

NOV. 28, 2009

PSU finishes the regular season for the second year in a row with a 32-0 record heading in post season competition.

DEC. 12, 2009

The Nittany Lions reach 100 consecutive wins with a 3-0 sweep of California in NCAA Regional Semifinals. Rose became one of three coaches in NCAA history to hit the 1,000 wins plateau after defeating Hawaii.

ALL-TIME LETTERWINNERS

WPP-11ME P	ELIER			
AAA Amobi, Jennifer	2002	GGG Gerega, Emily 2000-03	LLL Lamoureux, Saundi 1991-94	SSS Salerno, Elaine 1976
Anderson, Lindsay	1995-98	Glass, Alisha 2006-09	Lamoureux, Saundi 1991-94 Lange, Emily 1985-86	Salyer, Cassy 2003-06
Armstrong, Cara	1995	Gonzalez, Dominique 2011-14	Leap, Lisa 1984-87	Sava, Mary Rose 1984-87
Aronson, Meredith	1981	Gorrell, Tori 2016-Pres.	Leap, Marcia 1982-85	Schaefer, Falin 1999
Ash, Rachel	1984-85	Gozum, Patricia 1985	Lee, Simone 2014-17	Schaeffer, Pam 1980-83
BBB		Grant, Nia 2011-14	LeJeune, Carla 1981-82	Schlottfeldt, Leilani 1997-00
Bahr, Davies	1978	Gregg, Debbie 1976	Lennon, Christine 1982-83	Schonveld, Carrie 1996-99
Balogh, Brenda	1977-78	Greiner, Tama 1976	Levy, Mishka 1999-2002	Schuller, Jennifer 1988-91
Balza, Fatima	2009-10	Griffith, Karen 1988-89	Lokash, Laurie 1980-82	Schumacher, Katie 1998-01
Banker, Brooke	2006	Gruber, Jane 1977	Longo, Ali 2010-11	Sciorra, Emily 2016-Pres.
Barberich, Lori	1981-84	Guman, Emily 2002 Guman. Joanie 2005-06	MMM Martin, Maddie 2010-13	Scott, Ariel 2010-13 Seemiller, Carrie 2003
Bolcar, Jane	1984	Guman, Joanie 2005-06 Guokas, Robyn 1999-2000, 02	May, Cami 2017	Seemiller, Carrie 2003 Seitz, Cheryl 1978
Boner, Andrea	1992-95		McClendon, Deja 2010-13	Sexton, Hilary 1999-02
Boner, Susan	1988-91	HHH	McDonough, Judy 1983, 85-86	Shafer, Diane 1976
Bortner, Shannon	1998-2001	Hall, Linda 1976	McLaughlin, Nancy 1976-79	Shaughnessy, Ann 1992
Bremner, Bonnie	1996-99 1976-78	Halterman, Jennifer 2017 Hancock, Micha 2011-14	Miller, Julie 1988, 1992	Sherrow, Tina 1986
Brennan, Cindy Broerman, Laura	2012-16	Hancock, Micha 2011-14 Harding, Maggie 2011-13	Miller, Kalna 1996-99	Shifflett, Megan 2008-11
Brown, Blair (Jennife		Harmotto, Christa 2005-08	Miller, Michelle 1982	Sitar, Anne 1985
Brown, Kris	2003-06	Hart, Kristi 1991-92	Mitchell, Susan 1976	Skadeland, Patricia 1981-84
Burdis, Jen	1994-97	Hayden, Jessica 2000-03	Morris, Amy 2002	Sky-Stiskin, Rachel 1992
Burton, Michelle	1986	Henry, Michelle 1983	Mosier, Jan 1979-82 Muller, Carley 2012-16	Slay, Katie
CCC		Hensler, Ellen 1983-86	Myszewski, Jennifer 1991, 93	Snyder, Cheryl 1978
Cacciamani, Lauren	1996-99	Hensler, Nancy 1982-83	inyszewski, Jenniner 1991, 93	Spencer, Erika 1989-92
Cairl, Tammy	1988-89	Hess, Caitlyn 2007	NNN • 000	Spink, Samantha 1994-96
Callahan, Kara	2004-07	Higley, Nikki 1995-97	Nadeau, Syndie 2001-04	Stober, Laura 1988-91
Cambest, Olga	1987	Hilderbrand, Julie 1990	Nalepa, Lisa 1991 Navoney, Denise 1984-87	Stout, Emily 1995-98
Caraway, Lara	2012-15	Hodge, Megan	Navoney, Denise 1984-87 Naylor, Ann 2004-07	Susinskas, Joan 1980-81
Carpenter, Kristin	2009-12	Holcomb, Keeton 2015-17	Ney, Beth 1976	Susinskas, Mary 1979-80, 82
Carter, Chris	1986-89	Holehouse, Roberta 2005-08	Niswender, Jodi 1993-96	TTT
Case, Maggie	2004-05	Holloway, Laura 2005-06	Novakovic, Jelena 2016	Thelen, Heidi 2014-17
Cather, Kathryn	2017	Holm, Kim 2003-05	Osterrieder, Michele 2007	Thomas, Amanda 1995-96
Cavallaro, Marijo Chiappetta, Dana	1977 1989	Hoyt, Kathy 1976	Otero, Claudette 1993-96	Tice, Heather 2009
	1982-83, 85	Huisenga, Tina 1999-2002	PPP	Ton, Zeynep 1992-95
Clarke-Williams, Zoe		III • JJJ	Pace, Kirsten 1985	Tortorello, Sam 2002-05
Cochran, Christy	1995-98	Iceman, Erin 2000-03	Panko, Becky 1981	UUU • VVV
Cody, Colleen	1985-86	Ippolito, Dawn 1999-01	Patterson, Tracy 1990	Ullrich, Jessica 2009-10
Connolly, Karen	1979-81	Jackson, Judi 1976	Pederson, Ashley 2001-04	Unger, Steph 2005
Cook, Laura	1991-94	Jania, Suzie 2004	Peters, Leslie 1980-83	Urbanowicz, Cheryl 1977
Coon, Tracie	1990	Jaworski, Michelle 1987-90	Petro, Pam 1988, 91	Vaklinova, Zoe 2000
Courtney, Megan Crandall, Barbara	2012-15 1977-78	Johns, Samantha 1984-87 Jones, Susan 1986-87	Phillips, Brooke 2003 Phillips, Izetta 1984-87	WWW
Crandall, Ellen	1978-81	Josjo, Maria 1984	Pierce, Kendall 2012-15	Walbridge, Melissa 2004-07
Czarny, Patricia	1977	Juarbe, Jennisse 1988	Pierce, Lainy 2014-17	Walters, Carolyn 1976
-			Pilecki, Heidi 1985-88	Walters, Kaleena 2002-05
DDD • EEE •	2007-10	KKK Kabbes, Katie 2008-10	Powers, Clare 2016-17	Washington, Haleigh 2014-17
D'Errico, Alyssa Davidson, Salima	1991-94	Kabbes, Katie 2008-10 Kammer, Angie 1993-96	Posch, Lisa 1977-80	Weeks, Cynthia 1977-78 Weiskircher, Bryanna 2015-Pres.
Denney, Erica	2011-12	Kendrick, Kimberly 1987	Price, Kate 2004-07	White, Lisa 1979-81
Detering, Abby	2016-17	Kenna, Kimberly 1985-86, 88	Prieto-Cerame, Paulina 2013	White, Kendall 2016-Pres.
Dietsch, Laura	1985-87	Kernich, Vida 1983, 85-86	Pruner, Cynthia 1976-77	Whitney, Aiyana 2011-15
Dorton, Darcy	2009, 11	Klinedinst, Arlene 1977	Pruner, Ellie 1980 Prusak, Jeanne 1976-77	Wilson, Arielle 2007-10
Eaglen, Barbara	1976	Kling, Leanne 1989-92	Putnicki, Micheala 2017	Wilson, Teresa 1976-78
Ebuwei, Tomuke	1995-98	Kocjancic, Tricia 1989	,	Wroblewski, Teri 1994-97
Edwards, Nadia	1997-00	Kooltookian, Lynne 1983	QQQ • RRR	Wu, Deborah 1979-80
Elwell, Joann	1987-90	Kovalchich, Jeanette 1990	Quick, Solena 1998-2000	YYY • ZZZ
Eshleman, Tabitha Farlow, Angie	2001-04 1990, 93	Krause, Kristin 2016-Pres. Krause, Taylor 2012-16	Quilico, Cathy 2008-10 Racibarskas, Marika 2009-12	Yanz, Jessica 2006-07
Farrell, Allison	2016-17	Kumfer, Kim 1989-92	Ramirez, Elizabeth 1986-89	Yerace, Elizabeth 1987
Fawcett, Nicole	2005-08	1309-32	Ream, Kelsey 2007-09	Zemaitis, Terri 1994-97
Ferguson, Lisa	1984-87		Reed, Nia 2015-Pres.	Zientara, Noelle 1987-90
Fidler, Ashley	2003-06		Reimers, Jennifer 1991, 1993	
Firth, Julie	1986-89		Riegel, Shirley A. 1976	
Fox, Janet	1978-81		Rinder, Pam 1984	
Frantti, Ali	2014-17		Rivera, Wilma 2015-16	
Frantz, Karen	1997		Robinson, Michelle 1988-91	
Fratini, Jo	2000		Rojas, Zulma 2001	
Frowen, Toby	1990, 93 2011-14	I	Rome, Amanda 1998-01 Rottinghaus, Heidi 1993-96	1
Fuller, Lacey	2011-14		Rottinghaus, Heidi 1993-96	

ALL-TIME NCAA NATIONAL CHAMPIONSHIP TEAMS

YEAR	CHAMPION	RUNNER-UP	SITE	YEAR	CHAMPION	RUNNER-UP	SITE
2017	Nebraska	Florida	Kansas City, Mo.	1991	UCLA	LBSU	Los Angeles, Calif.
2016	Stanford	Texas	Columbus, Ohio	1990	UCLA	Pacific	College Park, Md.
2015	Nebraska	Texas	Omaha, Neb.	1989	LBSU	Nebraska	Honolulu, Hawaii
2014	PENN STATE	BYU	Oklahoma City, Okla.	1988	Texas	Hawaii	Minneapolis, Minn.
2013	PENN STATE	Wisconsin	Seattle, Wash.	1987	Hawaii	Stanford	Indianapolis, Ind.
2012	Texas	Michigan	Louisville, Ky.	1986	Pacific	Nebraska	Stockton, Calif.
2011	UCLA	Illinois	San Antonio, Texas	1985	Pacific	Stanford	Kalamazoo, Mich.
2010	PENN STATE	California	Kansas City, Mo.	1984	UCLA	Stanford	Los Angeles, Calif.
2009	PENN STATE	Texas	Tampa, Fla.	1983	Hawaii	UCLA	Lexington, Ky.
2008	PENN STATE	Stanford	Omaha, Neb.	1982	Hawaii	So. Calif.	Stockton, Calif.
2007	PENN STATE	Stanford	Sacramento, Calif.	1981	So. Calif. (NCAA)	UCLA	Los Angeles, Calif.
2006	Nebraska	Stanford	Omaha, Neb.	1981*	Texas (AIAW)	Portland State	Tallahassee, Fla.
2005	Washington	Nebraska	San Antonio, Texas	1980*	So. Calif.	Pacific	Santa Barbara, Calif.
2004	Stanford	Minnesota	Long Beach, Calif.	1979*	Hawaii	Utah State	Carbondale, III.
2003	So. Calif.	Florida	Dallas, Texas	1978*	Utah State	UCLA	Tuscaloosa, Ala.
2002	So. Calif.	Stanford	New Orleans, La.	1977*	So. Calif.	Hawaii	Provo, Utah
2001	Stanford	LBSU	San Diego, Calif.	1976*	So. Calif.	UCLA	Austin, Texas
2000	Nebraska	Wisconsin	Richmond, Va.	1975*	UCLA	Hawaii	Princeton, N.J.
1999	PENN STATE	Stanford	Honolulu, Hawaii	1974*	UCLA	Hawaii	Portland, Ore.
1998	LBSU	PENN STATE	Madison, Wis.	1973	LBSU	Tex. Women's U	Jniv. Wooster, Ohio
1997	Stanford	PENN STATE	Spokane, Wash.	1972**	LBSU	BYU	Provo, Utah
1996	Stanford	Hawaii	Cleveland, Ohio	1972*	UCLA	LBSU	Miami, Fla.
1995	Nebraska	Texas	Amherst, Mass.	1971*	Sul Ross State	LBSU	Lawrence, Kan.
1994	Stanford	UCLA	Austin, Texas	1970*	Sul Ross State	UCLA	Long Beach, Calif.
1993	LBSU	PENN STATE	Madison, Wis.	* AIA\	W Championship	** AIWA Cham	oionship in Feb.
1992	Stanford	UCLA	Albuquerque, N.M.				

2017 AVCA DIVISION I ALL-AMERICANS

FIRST TEAM			
Rhamat Alhassan#\$!	Florida	MB	Sr.
Adora Anae^	Utah	ОН	Sr.
Danielle Cuttino	Purdue	MB/O	H Sr.
Leah Edmond#	Kentucky	ОН	So.
Jenna Gray	Stanford	S	So.
Morgan Hentz	Stanford	L	So.
Kelly Hunter [^]	Nebraska	S	Sr.
Khalia Lanier	Southern California	ОН	So.
Simone Lee*	Penn State	ОН	Sr.
Chiaka Ogbogu\$&/	Texas	MB	RS-Sr.
Kathryn Plummer*	Stanford	ОН	So.
DanaRettke	Wisconsin	MB	Fr.
Stephanie Samedy	Minnesota	RS	Fr.
Haleigh Washington*\$	Penn State	MB	Sr.

SECOND TEAM			
Annika Albrecht	Nebraska	ОН	Sr.
Autumn Bailey	Michigan State	OH	RS-Sr.
Audriana Fitzmorris	Stanford	MB	So.
Mikaela Foecke	Nebraska	OH	Jr.
Alyssa Garvelink [^]	Michigan State	MB	Sr.
Madeleine Gates	UCLA	MB	So.
Shainah Joseph	Florida	RS	RS-Sr.
Madison Lilley	Kentucky	S	Fr.
Merete Lutz#@!	Stanford	RS	RS-Sr.
Emily Maglio	Hawai'i	MB	Sr.
S. Seliger-Swenson*@	Minnesota	S	Jr.
Alexa Smith	Colorado	OH	Jr.
Carli Snyder	Florida	ОН	Sr.
Kendall White	Penn State	L	So.

THIRD TEAM

Brittany Abercrombie	Southern California	RS	Sr.
Sherridan Atkinson	Purdue	RS	RS-Jr.
Ali Bastianelli	Illinois	MB	Jr.
Alyssa Cavanaugh	Western Kentucky	ОН	Sr.
Carly DeHoog	Washington	RS	Sr.
Kristen Gengenbacher	San Diego	S	Sr.
Alexis Hart	Minnesota	ОН	So.
Lily Johnson	Missouri State	ОН	Sr.
Veronica Jones-Perry	BYU	ОН	Jr.
Rachael Kramer	Florida	MB	So.
Kelsie Payne*\$	Kansas	RS	Sr.
Jordyn Poulter	Illinois	S	r.
Carly Skjodt	Michigan	ОН	Jr.
Micaya White*	Texas	ОН	RS-So.

^{*} indicates 2016 AVCA first-ream All-America selection ^ indicates 2016 AVCA second-team All-America selection # indicates 2016 AVCA third-team All-America selection \$ indicates 2015 AVCA first-team All-America selection @ indicates 2015 AVCA Second-team All-America selection % indicates 2015 AVCA third-team All-America selection & indicates 2014 AVCA first-team All-American selection ! indicates 2014 AVCA second-team All-America selection + indicates a 2014 AVCA third-team All-American selection / indicates a 2013 AVCA second-team All-America selection

2017 AVCA Freshman of the Year: Dana Rettke, Wisconsin, MB 2017 AVCA Player of the Year: Kathryn Plummer, Stanford, OH





KENDALL WHITE

ALL-AMERICAN 2017

"Being an All-American is a such an honor given all the great players out there. However, I would be no where without Coach Rose and my teammates. They are the reason I even have the opportunity to receive this award. As grateful as I am, we are so excited to show everyone that this years group is an All-American team, not just All-American individuals this 2018 season."

- Kendall White



ALL-AMERICAN 2017

WHITE'S CAREER STATISTICS

Sets	Digs	Assists	Aces
244	962	161	36



THELEN

ALL-AMERICAN 2017

"I mean it's obviously an honor to be named All-American, but being able to represent Penn State in that way is important to us. We have a certain aspect of tradition that we are held accountable for and I was thrilled to be recognized by that. I wouldn't have been able to do it without my team, coaches and support from our fans. I will remember my Penn State family forever."

- Heidi Thelen



ALL-AMERICAN 2017

THELEN'S CAREER STATISTICS

Kills Pct. Blocks Sets Digs 308 457 .309 72 281



DETERING

ALL-AMERICAN 2017

"It's an honor to be named an All-American. I am fortunate to have had a team that pushed me to my best everyday. I am happy that the hard work and dedication by my team and myself was seen by others. I am extremely humbled. '

- Abby Detering






DETERING'S CAREER* STATISTICS

Sets	Kills	Assists	Blocks	Digs
232	254	1793	122	418
*Dann C	tata atata a.	als.		

Penn State stats only



SIMONE LEE

ALL-AMERICAN 2016-17

Being an All-American at Penn State has been such an honor. The coaching staff and my teammates have had a major impact on why and how I became an All-American. Being able to represent the university amongst other amazing players is something I'll never forget!"

- Simone Lee



ALL-AMERICAN 2016, 2017

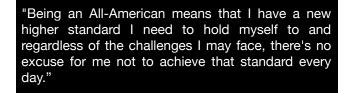
LEE'S CAREER STATISTICS

Sets	Kills	Pct.	Digs	Blocks
394	1274	.278	544	213




HALEIGH WASHINGTON

ALL-AMERICAN 2015-17




- Haleigh Washington



ALL-AMERICAN 2015-17

WASHINGTON'S CAREER STATISTICS

Sets	Kills	Pct.	Blocks	Blks/Set
439	1171	.458	580	1.32



MEGAN COURTNEY

ALL-AMERICAN 2015

"I have been blessed to have such great teammates around me and I am honored to be recognized as an All-American. However, I'll take the national championships over an individual award any day!"

- Megan Courtney




ALL-AMERICAN 2015

COURTNEY'S CAREER STATISTICS

Sets	Kills	Pct.	Digs	Blocks
468	1,154	.259	1,141	364





WHITNEY

ALL-AMERICAN 2014-15

"It's an incredible honor to receive such an award. I am so fortunate to play with a team that pushes me everyday to reach heights I've always dreamed of reaching. I am extremely humbled and feel so blessed."


- Aiyana Whitney



ALL-AMERICAN 2014-15

WHITNEY'S CAREER STATISTICS

Sets	Kills	Pct.	Digs	Blocks
338	885	.325	94	261



FRANTTI

ALL-AMERICAN 2014-15, 17

"It's such an honor and a humbling experience to be named an All-American. I can honestly say that the honor is the outcome of the great teammates I am surrounded by each day in the gym. We push ourselves to be the best we can be and I'm blessed to be a part of it."

- Ali Frantti



ALL-AMERICAN 2014-15, 2017

FRANTTI'S CAREER STATISTICS

Sets Kills Pct. Digs **Blocks** .257 807 477 1283 241

NIA **GRANT**

ALL-AMERICAN 2013-14

"I am happy to be recognized as an All-American, but I am looking forward to continuing to work hard and get better each year."


- Nia Grant



ALL-AMERICAN 2013-14

GRANT'S CAREER STATISTICS

Sets	Kills	Pct.	Digs	Blocks
484	854	.381	189	466



MICHA HANCOCK

ALL-AMERICAN 2012-14

"To be an All-American is an honor. I'm happy that my team and my work has shown and paid off. It gives me more motivation to continue to work hard."


- Micha Hancock



ALL-AMERICAN 2012-14

HANCOCK'S CAREER STATISTICS

Blocks Asists Sets Kills Pct. Digs 500 509 .348 1,100 295 5.578



2012 Big Ten Player of the Year 2012-13 AVCA First Team All-American • 2011 AVCA Third Team All-American

ARIEL SCOTT

ALL-AMERICAN 2011-13

"Being named an All-American means much more than the award itself. It represents how far I have come since I came to Penn State and all that the program has done for me."

- Ariel Scott



ALL-AMERICAN 2011-13

SCOTT'S CAREER STATISTICS

Sets	Kills	Pct.	Digs	Blocks
422	1,413	.277	380	325

KATIE **SLAY**

ALL-AMERICAN 2011-13

"Being an All-American is surreal. I can remember being in high school looking up to the All-Americans on Penn State's team like Christa Harmotto and Arielle Wilson. I think this honor is a testament to the hard work of all the coaches who have helped me, and it reflects on the great play of my teammates. Without all their help I wouldn't be where I am today.

-Katie Slay



ALL-AMERICAN 2011-13

SLAY'S CAREER STATISTICS

Sets **Kills** Pct. **Blocks** Blks/Set 423 864 .404 627 1.48



244 CHILL PRACTICAL PROPERTY.

DEJA McCLENDON

ALL-AMERICAN 2010-13

"Being an All-American is a huge honor. As an athlete, there is no better feeling than to be recognized for all the work and time that you put into your sport. Representing PSU Volleyball is one of the highest honors I can think of. When I picture All-Americans I think of Christa Harmotto, Megan Hodge and Blair Brown and it's a step that I have to take if I ever want to become as great a player as these women."

-Deja McClendon



ALL-AMERICAN 2010-13

MCCLENDON'S CAREER STATISTICS

Sets Kills Pct. **Blocks** Blks/Set 494 1,631 .277 292 0.59

DARCY DORTON

ALL-AMERICAN 2009

"It is a great honor to be chosen as an All-American. It is humbling to be added to the long list of past PSU honorees and I am proud to be able to represent Penn State in that way."

-Darcy Dorton




ALL-AMERICAN 2009

DORTON'S CAREER STATISTICS

Kills Pct. Blks/Set Sets 138 296 .268 0.67





BLAIR **BROWN**

ALL-AMERICAN 2008-10

"It's an honor to be named an All-American. I'm looking forward to continuing to represent Penn State well and maintaining the successful tradition of the program."

- Blair Brown



ALL-AMERICAN 2008-10

BROWN'S CAREER STATISTICS

Sets	Kills	Pct.	Blocks
464	1,295	.350	415



ARIELLE WILSON

ALL-AMERICAN 2008-10

"I am extremely blessed and honored to have been recognized as an All-American. Growing up I never would have imagined it. Having the opportunity to play here at Penn State, win three National Championships and play with an amazing group of talented women has made me believe anything is possible. Thanks to my coaches, the athletic administration and the faculty at Penn State who have helped to make me a better player and a well-rounded individual. I am humbled and appreciative to be a part of such a great list."

- Arielle Wilson



ALL-AMERICAN 2008-10

WILSON'S CAREER STATISTICS

Sets Kills Pct. **Blocks** Blks/Set 444 1,114 .468 633 1.43

ALISHA **GLASS**

ALL-AMERICAN 2007-09

"The list of All-Americans was always something I looked for when I was younger. The players that made the list were my role models, and the teams they played on, the things they achieved were what I aspired to. PSU is one of those great programs with a tradition of outstanding players, distinguished coaches, and an amazing support system. I am honored to make the list, and be a part of a hardworking team that accomplished something great together in 2007."

- Alisha Glass



ALL-AMERICAN 2008-10

GLASS' CAREER STATISTICS

Sets	Kills	Asst.	Digs	Blocks
465	398	5,800	926	454



MEGAN HODGE

ALL-AMERICAN 2006-09

"It is an honor to be named an All-American and it shows the dedication and hard work of the people around me, including my teammates and coaches. It is great to be categorized with such an elite group of athletes who have come before me at Penn State."

- Megan Hodge




ALL-AMERICAN 2006-09

HODGE'S CAREER STATISTICS

Sets Kills Aces **Digs Blocks** 471 2,142 107 1,150 297





NICOLE FAWCETT

ALL-AMERICAN 2005-08

"To be included in the long list of All-Americans is such an honor when I have grown up watching and respecting all of them. I know that without my teammates and coaching staff, an award like this would not be attained. That is what makes Penn State well substitute the beard work and tradition State volleyball so great - the hard work and tradition of excellence that this program puts forth as one."


- Nicole Fawcett



ALL-AMERICAN 2005-08

FAWCETT'S CAREER STATISTICS

Sets	Kills	Aces	Digs	Blocks
457	1,944	127	681	361



CHRISTA **HARMOTTO**

ALL-AMERICAN 2005-08

"When I think about all the players here at Penn State that are a part of the All-American list, I am humbled and honored to be among them. Yet I look at this award not so much as an individual award, but more as a reflection of my teammates and coaching staff. My teammates, our coaches, and the thriving Penn State Volleyball tradition made it possible for me to have an incredible experience here at Penn State."

- Christa Harmotto



ALL-AMERICAN 2005-08

HARMOTTO'S CAREER STATISTICS

Kills Blocks **Points Sets** Pct. 439 1,244 .433 682 1,625.5

MELISSA WALBRIDGE

ALL-AMERICAN 2005

"Becoming an All-American has been a dream of mine since I started in volleyball. Now that I have received this honor, I feel strongly that it is as much a reflection of the tremendous support received from my teammates and coaches as it is an individual achievement. The program at Penn State has given me the tools, discipline and confidence to excel both on and off the court."

-Melissa Walbridge



ALL-AMERICAN 2005

WALBRIDGE'S CAREER STATISTICS

Blks/Set Sets **Kills** Pct. **Blocks** 339 712 412 482 1.42



KALEENA WALTERS

ALL-AMERICAN 2005

"Growing up, I dreamed of playing for Penn State and I am honored to be ending my career as an All-American. The combination of the great players around me, the expertise of the coaching staff and the supportive fans made putting on a Penn State jersey an amazing experience that I am very thankful to have had."


- Kaleena Walters




ALL-AMERICAN 2005

WALTER'S CAREER STATISTICS

Sets Asst. Aces Digs 456 189 46 1,957





SAM **TORTORELLO**

ALL-AMERICAN 2003-05

"Being added to the long list of All-Americans here at Penn State is quite an honor. I couldn't see myself any place else besides State College and this award has added to my overall amazing experience. It is a great reflection of my teammates, coaches and everyone who has supported the Penn State program."

- Sam Tortorello



ALL-AMERICAN 2003-05

TORTORELLO'S CAREER STATISTICS

Sets	Kills	Assists	Digs	Blocks
456	448	6,087	1,207	372



SYNDIE **NADEAU**

ALL-AMERICAN 2004

"I'm very grateful for having the opportunity to play for such an outstanding program. Thanks to my teammates and all the coaching staff for always pushing me to be the best I could be. Being recognized as an All-American is evidence that Penn State has all the ingredients to help you reach your fullest potential both on and off the court."

- Syndie Nadeau



ALL-AMERICAN 2004

NADEAU'S CAREER STATISTICS

Kills Blocks Sets Pct. **Digs** 298 823 .251 815 107

ERIN ICEMAN

ALL-AMERICAN 2003

"It was an honor to be recognized as an All-American, but I feel that it was more a reflection of the strength and commitment of our team than of my individual performance. This unexpected award was incredible way to cap off my Penn State career!"


- Erin Iceman



ALL-AMERICAN 2003

ICEMAN'S CAREER STATISTICS

Sets	Kills	Pct.	Digs	Blocks
182	465	.288	362	132



CARA **SMITH**

ALL-AMERICAN 2002-03

"Looking back on my career, both athletically and academically, I think of the entire experience and it's a bigger picture than just athletics. I'm going to miss volleyball, but even more, I'm going to miss the people and the entire Penn State experience of being a part of a tradition and making a difference in the program. Being an All-American is just an extra honor to cap off my entire career."


- Cara Smith




ALL-AMERICAN 2002-03

SMITH'S CAREER STATISTICS

Sets	Kills	Pct.	Digs	Blocks
456	1,330	.367	321	572





MISHKA LEVY

ALL-AMERICAN 2000

'Being named as an All-American was an amazing experience. Adding that to the fact that I'm able to say that I was part of a team who won a National Championship is great, and I'm proud to be a part of the long tradition that is Penn State volleyball."


- Mishka Levy



ALL-AMERICAN 2000

LEVY'S CAREER STATISTICS

Sets	Kills	Pct.	Digs	Blocks
417	1,468	.276	536	401



KATIE

SCHUMACHER

ALL-AMERICAN 1999-2000

"Volleyball becomes a big part of your life at Penn State and that's a wonderful thing. The fans here really show support for us and pack the house whether we are playing the No. 2 ranked team in the country or No. 50."

- Katie Schumacher



ALL-AMERICAN 1999-2000

SCHUMACHER'S CAREER STATISTICS

Sets Kills Pct. Digs **Blocks** 299 1,310 .277 772

BONNIE BREMNER

ALL-AMERICAN 1996-99

"I came into Penn State thinking the world 'was volleyball' and within the confines of Happy Valley I learned that 'volleyball gave me the world.' Thanks to Coach Rose, the athletic administration and the faculty at Penn State, I am not only a national champion, but a well-rounded individual with great confidence and hope for my future."


- Bonnie Bremner



ALL-AMERICAN 1996-99

BREMNER'S CAREER STATISTICS

Digs Kills Pct. Asst. Sets 472 780 .377 5,911 988



LAUREN **CACCIAMANI**

ALL-AMERICAN 1997-99

"If I had the opportunity to do it all over again, I wouldn't change a thing. My experience at Penn State is something I will remember and treasure for the rest of my life, not because of athletic victories or accomplishments, but because of the impact that the experience had on my entire life. I didn't just become a better volleyball player, I became a better person as a result of my relationships with my teammates, the coaching staff, the university administration and the entire Penn State community."


- Lauren Cacciamani




ALL-AMERICAN 1997-99

CACCIAMANI'S CAREER STATISTICS

Sets Kills Pct. Digs **Blocks** 461 1,750 .391 672 767





LINDSAY ANDERSON

ALL-AMERICAN 1998

"I wouldn't trade my experiences for anything. It was a positive and fun atmosphere for studentathletes. We worked so hard and I'll always be able to take the intangibles with me. Playing under Coach Rose gave me confidence that I can do anything. He's such a great coach and he makes you succeed."


- Lindsay Anderson



ALL-AMERICAN 1998

ANDERSON'S CAREER STATISTICS

, and Endone of an Elementarion				
SETS	KILLS	PCT.	DIGS	BLOCKS
301	669	.262	706	280



CHRISTY COCHRAN

ALL-AMERICAN 1998



ALL-AMERICAN 1998

COCHRAN'S CAREER STATISTICS

BLOCKS SETS **KILLS** PCT. DIGS 310 800 .193 719 194

ANGIE KAMMER

ALL-AMERICAN 1996

"Because I learned so much about the game of volleyball at Penn State, it has helped me make the transition from indoor to beach - which is a totally different game."


- Angie Kammer



ALL-AMERICAN 1996

KAMMER'S CAREER STATISTICS

Kills Pct. **Blocks** Sets **Digs** 340 898 .262 1,175 182



TERRI **ZEMAITIS**

ALL-AMERICAN 1995-97

"Russ Rose is one of the best coaches in the country and I don't ever regret for one moment my decision to go to Penn State. The program prepared me both physically and mentally for what I was able to accomplish in my volleyball career after I left Penn State [Played for the USA Women's Volleyball National Team and for the USPV's Chicago Thunder, named All-USPV in 2002]."

- Terri Zemaitis




ALL-AMERICAN 1995-97

ZEMAITIS' CAREER STATISTICS

Sets Kills Pct. Asst. **Blocks** 458 1,842 .304 1,005 736





LAURA COOK

ALL-AMERICAN 1994

"I felt really comfortable with the players and Coach Rose. I immediately felt at home on my recruiting trip. I like the mountains and the scenery at Penn State. The education and the athletic program just make it a perfect college environment."

- Laura Cook



ALL-AMERICAN 1994

COOK'S CAREER STATISTICS


Sets	Kills	Pct.	Digs	Blocks
369	1,245	.260	1,278	382



SALIMA DAVIDSON

ALL-AMERICA<u>N 1992-94</u>

"Talent-wise, I don't think we were the second-best team in the nation. I think our team's cohesion was good and we worked well together. It's a tradition on the volleyball team at Penn State that everyone makes the effort and sacrifice to get along and that really helps." - Salima Davidson



ALL-AMERICAN 1992-94

DAVIDSON'S CAREER STATISTICS

Sets Kills Pct. Asst. **Blocks** 442 421 .301 5,455 382

SAUNDI LAMOUREUX

ALL-AMERICAN 1994

"I think the Penn State crowd is really knowledgeable of volleyball. I think they really enjoyed watching us play. The students and the rest of the crowd really get involved when we would take the court."


- Saundi Lamoureux



ALL-AMERICAN 1994

LAMOUREUX'S CAREER STATISTICS

Sets	Kills	Pct.	Digs	Blocks
339	681	.291	311	527



LEANNE KLING

ALL-AMERICAN 1991-92

"Penn State was the perfect choice for me because it allowed me to develop and mature as a player and person in a relaxed and enjoyable environment. I wouldn't trade my years as a Penn State athlete for anything."


- Leanne Kling




ALL-AMERICAN 1991-92

KLING'S CAREER STATISTICS

Sets Kills Pct. **Digs Blocks** 385 1.274 605 471 .321





MICHELLE JAWORSKI

ALL-AMERICAN 1989-90

"The greatest statement I could make about my career at Penn State would be that if I had to make the choice again, I would still choose to attend Penn State. The school and program were great for me because it provided me with an atmosphere that allowed me to develop into the best student-athlete I could be."


- Michelle Jaworski



ALL-AMERICAN 1989-90

JAWORSKI'S CAREER STATISTICS

Sets Kills Pct. Digs Asst. 527 652 .274 1,265 6,596



JO ANN **ELWELL**

ALL-AMERICAN 1989-90

"Penn State prepared me academically, as well as athletically, to move into a career with which I am extremely happy and successful. It challenged me to achieve all the goals which I had set for myself, as well as some I never thought I was capable of attaining. My years at Penn State were and will continue to be some of the finest and most memorable years of my life." - Jo Ann Elwell



ALL-AMERICAN 1989-90

ELWELL'S CAREER STATISTICS

Kills Digs Blocks Sets Pct. 510 1,572 .385 408 712

NOELLE **ZIENTARA**

ALL-AMERICAN 1988, 1990

"College is supposed to be the best four years of your life. Playing volleyball at Penn State proved to be one of the greatest experiences I've ever had. I'll never forget the memories."


- Noelle Zientara



ALL-AMERICAN 1988, 1990

ZIENTARA'S CAREER STATISTICS

Sets Kills Pct. **Digs** Aces 486 1,438 .325 1,522 155



ELLEN HENSLER

ALL-AMERICAN 1985-86

"Penn State has assisted me in reaching the pinnacle of my professional, academic and athletic capabilities. The University has opened doors of opportunity I would never have thought were possible. The dedication and discipline instilled in me while attending Penn State will continue to persevere throughout my life."


- Ellen Hensler



ALL-AMERICAN 1985-86

HENSLER'S CAREER STATISTICS

Pct. Sets Kills Digs Asst. 513 588 .259 1,313 4.784




ELLEN CRANDALL

ALL-AMERICAN 1979-81

"I am very proud to be one of the pioneers who initiated the on-going tradition of success of Penn State volleyball. Penn State is in my heart. I look back very fondly on the academic and athletic experiences I encountered during my undergraduate years."

- Ellen Crandall



ALL-AMERICAN 1979-81 CRANDALL'S CAREER STATISTICS

NOT AVAILABLE

LORI BARBERICH

ALL-AMERICAN 1982-84

Looking back on my four years at Penn State, it is truly a wonderful feeling to know that I reached my full potential both academically and athletically. The volleyball program provided an excellent competitive environment and the training that is necessary to attain success. I am very fortunate to have had the opportunity to compete in a top-10 DI volleyball program while receiving a quality education at Penn State. This positive experience laid the foundation for all of my present and future endeavors."


- Lori Barberich



ALL-AMERICAN 1982-84

BARBERICH'S CAREER STATISTICS

Sets	Kills	Pct.	Aces
517	2,282	.386	175



ALL-TIME HONORS, AWARDS AND ACCOLADES

AVCA ALL-AMERICA	ANS
Ellen Crandell	1979, 80, 81
Lori Barberich	1982, 83, 84
Ellen Hensler	1985, 86
Noelle Zientara	1988, 1990
JoAnn Elwell	1989, 90
Michelle Jaworski	1989, 90
Leanne Kling	1991, 92
Salima Davidson	1992, 93, 94
Laura Cook	1994
Saundi Lamoureux	1994
Terri Zemaitis	1995, 96, 97
Bonnie Bremner	1996, 97, 98, 99
Angie Kammer	1996
Lauren Cacciamani	1997, 98, 99
Lindsay Anderson Christy Cochran	1998 1998 (HM)
Katie Schumacher	1999, 2000
Mishka Levy	2000
Cara Smith	2002, 03 (1st)
Erin Iceman	2003 (HM)
Sam Tortorello	2003 (2nd), 04, 05 (1st)
Syndie Nadeau	2004 (2nd)
Melissa Walbridge	2005 (2nd)
Kaleena Walters	2005 (HM)
Nicole Fawcett	2005 (2nd), 06, 07, 08 (1st)
Christa Harmotto	2005 (HM), 06 (2nd),
	07, 08 (1st)
Megan Hodge	2006, 07, 08, 09 (1st)
Alisha Glass	2007 (2nd), 08, 09 (1st)
Blair Brown	2008 (2nd), 09, 10 (1st)
Arielle Wilson	2008 (2nd), 09, 10 (1st)
Darcy Dorton	2009 (HM)
Deja McClendon	2010 (2nd), 11 (1st),
IZ-1'- Cl-	12 (3rd), 13 (2nd)
Katie Slay	2011, '12 (2nd), 2013 (3rd) 2011 (3rd), 2012, 13 (1st)
Ariel Scott Micha Hancock	2011 (3rd), 2012, 13 (1st) 2012, 13, 14 (1st)
Nia Grant	2012, 13, 14 (1st) 2013 (HM), 14 (1st)
Ali Frantti	2014 (2nd), 2015 (HM),
All I Tarrett	2014 (211d), 2013 (1111), 2017 (HM)
Aiyana Whitney	2014 (2nd), 2015 (2nd)
Haleigh Washington	
5	2017 (1st)
Megan Courtney	2015 (2nd)
Simone Lee	2016 (1st), 2017 (1st)
Kendall White	2017 (2nd)
Abby Detering	2017 (HM)
Heidi Thelen	2017 (HM)
AVCA NATIONAL DI A	VED OF THE VEAD
AVCA NATIONAL PLA	1999 (Co.)
Lauren Cacciamani	, ,
Nicole Fawcette	2008
Megan Hodge	2009
Micha Hancock	2014
AVCA ALL-REGION	
Lori Barberich	1981
Ellen Crandell	1981
Lisa Leap	1986
JoAnn Elwell	1990
Michelle Jaworski	1990
Salima Davidson	1993, 94
Saundi Lamoureux	1993

Zeynep Ton

Laura Cook

Terri Zemaitis

Bonnie Bremner

Christy Cochran Lindsay Anderson

Lauren Cacciamani Angie Kammer

AVCA ALL-REGION (CONTINUED)		
Emily Stout	1998	
Amanda Rome	1999	
Katie Schumacher	1999, 2000, 01	
Carrie Schonveld	1999	
Mishka Levy	2000, 02	
Cara Smith	2002, 03	
Sam Tortorello	2002, 03, 04, 05	
Erin Iceman	2003	
Syndie Nadeau	2004	
Kaleena Walters	2004, 05	
Melissa Walbridge	2005	
Nicole Fawcett	2005, 06, 07, 08	
Christa Harmotto	2005, 06, 07, 08	
Megan Hodge	2006, 07, 08, 09	
Alisha Glass	2007, 08, 09	
Blair Brown	2008, 09, 10	
Arielle Wilson	2008, 09, 10	
Deja McClendon	2010, 11, 12, 13	
Ariel Scott	2011, 12, 13	
Katie Slay	2011, 12, 13	
Micha Hancock	2012, 13, 14	
Megan Courtney	2012 (HM), 14, 15	
Nia Grant	2014	
Aiyana Whitney	2014, 15	
Ali Frantti	2014, 15, 16, 17	
Haleigh Washington	2015, 16, 17	
Bryanna Weiskircher	2015	
Simone Lee	2016, 17	
Kendal White	2017	
Heidi Thelen	2017	
Abby Detering	2017	
AVCA REGIONAL FRESH	MAN OF THE YEAR	

AVCA REGIONAL FRESHMAN OF	THE YEAR
Cassy Salyer	2003
Nicole Fawcett	2005
Megan Hodge	2006
Darcy Dorton	2009
Deja McClendon	2010
Micha Hancock	2011
Megan Courtney	2012
Ali Frantti	2014

AVCA NATIONAL FRESHMAN OF THE YEAR	
Nicole Fawcett	2005
Megan Hodge	2006
Deja McClendon	2010
Ali Frantti	2014

AVCA NATIONAL COA	ACH OF THE YEAR
Russ Rose	1997, 99, 2007, 08, 13

AVCA HALL OF FAME	
Tom Tait	2003
Russ Rose	2007
NCAA CHAMPIONSHIP	
MOST CHITSTANDING DI AVED	

Terri Zemaitis	1997
Lauren Cacciamani	1998 (Co), 99
Megan Hodge	2007, 08
Deja McClendon	2010
Micha Hancock	2013
Megan Courtney	2014

NCAA CHAMPIONSHIP ALL-TOURNAMENT		
Salima Davidson	1993, 94	
Jen Reimers	1993	
Zeynep Ton	1993	
Lauren Cacciamani	1997, 98, 99	
Carrie Schonveld	1997, 99	
Terri Zemaitis	1997	
Bonnie Bremner	1998, 99	

1993-94 1994

1996 1997, 98

1998

1995, 96, 97

1996, 97, 98, 99

1996, 97, 98, 99




Syndie Nadeau earned Penn State's first AVCA/Sports Imports National Player of the Week award on Nov. 8, 2004.


NCAA CHAMPIONSHIP ALL-TOURNAMENT TEAM (CONTINUED)

ALL-TOOKNAPILINT	TEAM (CONTINUED)
Nicole Fawcett	2007, 08
Christa Harmotto	2007
Alisha Glass	2007, 08, 09
Megan Hodge	2007, 08, 09
Arielle Wilson	2009, 10
Blair Brown	2010
Kristin Carpenter	2010
Deja McClendon	2010, 2013
Ariel Scott	2013
Katie Slay	2013
Micha Hancock	2014
Megan Courtney	2014
Ali Frantti	2014
Simone Lee	2017

NCAA TOURNAMEN	IT ALL-REGION
Ellen Hensler	1986
Lisa Leap	1986, 87
Elizabeth Ramirez	1986, 88
Michelle Jaworski	1987, 88, 90
JoAnn Elwell	1987, 88, 90
Leanne Kling	1990, 91, 92
Noelle Zientara	1990
Salima Davidson	1991, 92, 93, 94
Jenny Schuller	1991
Laura Cook	1992, 94
Kim Kumfer	1992
Saundi Lamoureux	1993, 94
Jen Reimers	1993
Zeynep Ton	1993, 94, 95
Terri Zemaitis	1995, 96, 97
Bonnie Bremner	1996, 97, 98, 99
Lauren Cacciamani	1996, 97, 98
Christy Cochran	1998
Carrie Schonveld	1998 (MVP)
Amanda Rome	1998.
Katie Schumacher	2000
Mishka Levv	2000
Erin Iceman	2003
Melissa Walbridge	2004, 05
Nicole Fawcett	2006, 07, 08
Megan Hodge	2006, 07, 08, 09 (MVP)
Arielle Wilson	2007 (MVP), 09, 10
Alisha Glass	2008, 09
Christa Harmotto	2008
Blair Brown	2008, 09, 10 (MVP)
Kristin Carpenter	2010
Deja McClendon	2011, 2012, 2013 (MVP)
Ariel Scott	2012 (MVP), 2013
Katie Slay	2012
Micha Hancock	2013, 14 (MVP)
Haleigh Washington	2014
Aiyana Whitney	2014
Ali Frantti	2016, 17
Simone Lee	2016, 17
Haleigh Washington	2017



After claiming Penn State's first Big Ten championship, women's volleyball's Leanne Kling earned Big Ten Player of the Year honors.



Bonnie Bremner (pictured) and Lauren Cacciamani became Penn State's first four-time All-Big Ten honorees, earning the award from 1996-99.



Blair Brown, a three-time All-American, earned All-Big Ten honors in 2009 and 2010.

AVCA/SPORTS IMPORTS DI NATIONAL PLAYER OF THE WEEK

Syndie Nadeau Nov. 8, 2004 Sam Tortorello Oct. 3, 2005 Alisha Glass 11/11/06; 11/19/07; 11/18/08 9/10/07; 9/22/09; 11/3/09 Megan Hodge 11/6/2012; 9/30/2014 Micha Hancock Haleigh Washington

ALL-BIG TEN

ALL-DIG I EI	
Leanne Kling	1991, 92
Laura Cook	1992, 94
Salima Davidson	1992, 93, 94
Saundi Lamoureux	1993, 94
Jen Reimers	1993
Zeynep Ton	1993, 95
Terri Zemaitis	1995, 96, 97
Bonnie Bremner	1996, 97, 98, 99
Lauren Cacciamani	1996, 97, 98, 99
Angie Kammer	1996
Lindsay Anderson	1998
Christy Cochran	1998
Katie Schumacher	1999, 00, 01
Mishka Levy	2000, 02
Cara Smith	2002, 03
Erin Iceman	2003
Sam Tortorello	2003, 04, 05
Syndie Nadeau	2004
Kaleena Walters	2004, 05
Melissa Walbridge	2005
Nicole Fawcett	2005, 06, 07, 08
Christa Harmotto	2005, 06, 07, 08
Megan Hodge	2006, 07, 08, 09
Alisha Glass	2007, 08, 09
Arielle Wilson	2008, 09, 10
Blair Brown,	2009, 10
Deja McClendon	2010, 11, 12, 13
Ariel Scott	2011, 12, 13
Katie Slay	2011, 12, 13
Micha Hancock	2012, 13, 14
Nia Grant	2014
Haleigh Washington	2014, 15, 16, 17
Megan Courtney	2015
Aiyana Whitney	2015
Simone Lee	2016, 17
Kendall White	2017
SECOND TEAM	

SECOND TEAM

Salima Davidson	199
Jenny Schuller	199

HONORABLE MENTION

Kim Kumfer	1001 02
	1991, 92
Saundi Lamoureux	1992
Laura Cook	1993
Zeynep Ton	1994
Angie Kammer	1995
Christy Cochran	1997
Carrie Schonveld	1998, 99
Emily Stout	1998
Amanda Rome	1999, 2000
Mishka Levy	2001
Robyn Guokas	2002
Sam Tortorello	2002
Melissa Walbridge	2006
Roberta Holehouse	2008
Alyssa D'Errico	2010
Ali Frantti	2014, 16
Aiyana Whitney	2014
Heidi Thelen	2017

|BIG TEN ALL-FRESHMAN TEAM

Jessica Hayden	2000
Cara Smith	2000
Sam Tortorello	2002
Cassy Salyer	2003
Kate Price	2004
Nicole Fawcett	2005
Christa Harmotto	2005
Alisha Glass	2006
Megan Hodge	2006
Blair Brown	2007
Arielle Wilson	2007
Darcy Dorton	2009
Deja McClendon	2010
Micha Hancock	2011
Megan Courtney	2012
Haleigh Washington	2014
Ali Frantti	2014
Tori Gorrell	2016
Kendall White	2016

BIG TEN COACH OF THE YEAR

(Voted by coaches & media) Russ Rose

1992, 93, 96, 97 (Co), 98, 03 (Co.)05, 06, 07, 08, 09, 10, 12, 13, 17

BIG TEN PLAYER OF THE YEAR

Leanne Kling	1992
Salima Davidson	1993
Terri Zemaitis	1995
Bonnie Bremner	1997, 98
Lauren Cacciaman	1999
Sam Tortorello	2005
Megan Hodge	2006, 09
Christa Harmotto	2007
Nicole Fawcett	2008
Blair Brown	2010
Ariel Scott	2012
Simone Lee	2017

BIG TEN DEFENSIVE PLAYER OF THE YEAR

DIO ILIA DEI LIASIAE PERIEK OI	
Kaleena Walters	2005
Katie Slay	2011
Haleigh Washington	2017

BIG TEN SETTER OF THE YEAR

2012, 13 Micha Hancock

BIG TEN FRESHMAN OF THE YEAR		
Bonnie Bremner	1996	
Sam Tortorello	2002	
Cassy Salyer	2003	
Kate Price	2004	
Nicole Fawcett	2005	
Megan Hodge	2006	
Arielle Wilson	2007	
Darcy Dorton	2009	
Deja McClendon	2010	
Micha Hancock	2011	
Megan Courtney	2012	
Haleigh Washington	2014	

BIG TEN DEFENSIVE

PLAYER OF THE WEEK		
Kaleena Walters	2005: 8/29, 9/5, 10/17,	
	10/31	
Arielle Wilson	2007: 10/1; 2008: 11/10	
Katie Slay	2010: 11/8	
Alyssa D'Errico	2010: 11/22	
Katie Slay	2011: 9/19, 10/31; 2012:	
	8/27,10/8, 11/26;	
	2013: 11/11,11/18	



Lauren Cacciamani was the first Nittany Lion to earn Big Ten Female Athlete of the Year honors in 1999.

BIG TEN DEFENSIVE PLAYER OF THE WEEK (CONTINUED)

		,
Ali Longo		2011: 11/21
Dominique Gonzale	Z	2014: 11/29
Kendall White	2017: 10/16,	10/30, 11/6
Simone Lee		2017: 11/13
Tori Gorrell		2017: 11/27

BIG TEN FRESHMAN OF THE WEEK

Megan Courtney 2012: 11/26 2014: 9/1, 9/8, 10/27 Ali Frantti Haleigh Washington 2014: 11/3, 11/10, 11/17

BIG TEN SETTER OF THE WEEK

MICHA HANCOCK	2012: 9/3, 9/24, 10/1,
	10/22, 11/5, 11/19;
	2013: 10/7, 10/14, 11/4,
	11/25, 12/2; 2014: 9/15,
	9/22, 9/29, 10/27, 11/17
Bryanna Weiskirch	er 2015: 11/2
Abby Detering	2016: 10/10, 11/29

BIG TEN PLAYE	R OF THE WEEK
Leanne Kling	1991: 10/7; 1992: 10/19
Laura Cook	1992: 9/21
Salima Davidson	1992: 11/28; 1993: 9/13
Jen Reimers	1993: 10/4, 10/18, 11/1
Laura Cook	1994: 10/17
Terri Zemaitis	1995: 11/13; 1996: 9/16;
	1997: 9/8, 11/24
Angie Kammer	1996: 11/11
Bonnie Bremner	1997: 9/2, 11/17
Lauren Cacciamar	ni 1997: 9/15; 1998: 10/5,
	11/2, 1999: 9/20, 11/1
Christy Cochran	1997: 10/27
Lindsay Anderson	1997: 11/31
Katie Schumacher	1999: 11/22; 2000: 10/18
Mishka Levy	2000: 8/28; 2001: 10/29
Cara Smith	2002: 12/2; 2003: 9/2
Erin Iceman	2003: 10/6
Sam Tortorello	20013: 11/17; 2004: 9/20;
	2005: 10/3
Syndie Nadeau	2004: 11/8, 11/29
Cassy Salyer	2005: 10/31
Nicole Fawcett	2005: 9/26, 11/14, 11/28;

2006: 9/4; 2007: 10/8; 2008: 9/1, 9/22, 10/6

BIG TEN PLAYER OF THE WEEK (CONTINUED)

Christa Harmotto	2005: 10/10; 2006: 10/2;
	2007: 8/27, 9/24, 10/15
Alisha Glass	2006: 9/11; 2007: 11/19;
	2008: 11/18, 2009: 10/12
Megan Hodge	2006: 9/25, 10/23, 11/27;
	2007: 9/10; 2008: 12/1;
	2009: 9/21, 11/2, 11/30
Arielle Wilson	2007: 11/2; 2008: 10/13;
	2009: 9/28, 10/5, 10/15
Blair Brown	2009: 11/16; 2010: 11/1,
	11/15, 11/22
Deja McClendon	2011: 11/14
Ariel Scott	2012: 11/5
Micha Hancock	2012: 9/3
Katie Slay	2013: 10/14
Nia Grant	2014: 9/15
Haleigh Washingt	on 2014: 11/3; 2015: 9/7,
	9/28, 9/21, 10/26
201	7: 9/4, 10/2, 10/9, 10/30, 11/27
Aiyana Whitney	2014: 11/17

2016: 10/10 2017: 9/18 Simone Lee Ali Frantti 2017: 9/11

BIG TEN FEMALE ATHLETE OF	THE YEAR
Lauren Cacciamani	1999
Megan Hodge	2009

NCAA ELITE 90 AWARD

2012. 13 Maggie Harding

COSIDA ACADEMIC ALL-AMERICA

COSIDA ACADEI	IIC ALL-AITERICA
Lisa Vernon	1982
Pam Schaffer	1983
Carla LeJeune	1983
Vida Kernich	1986
Saundi Lamoureux	1994
Zeynep Ton	1994, 95
Bonnie Bremner	1998, 99
Lauren Cacciamani	1998, 99
Christa Harmotto	2007 (3rd), 08 (1st)
Megan Hodge	2008 (2nd), 09 (1st)
Katie Slay	2013 (1st)
Haleigh Washington 2015	(2nd), 16 (3rd), 2017 (2nd)

ACADEMIC ALL-AMERICA OF THE YEAR


Bonnie Bremner	1998, 99
Christa Harmotto	2008
Megan Hodge	2009
Katie Slay	2013

ACADEMIC ALL-DISTRICT

Bonnie Bremner	1996, 97, 98, 99
Lauren Cacciamani	1999
Carrie Schonveld	1999
Amanda Rome	2000
Kaleena Walters	2005
Melissa Walbridge	2005, 06, 07
Christa Harmotto	2007, 08
Megan Hodge	2008, 09
Alyssa D'Errico	2010
Katie Slay	2013
Haleigh Washington	2015, 16, 17

ACADEMIC ALL-BIG TEN

Sue Boner	1991
Laura Cook	1991, 92, 93, 94
Pam Petro	1991
Michelle Robinson	1991
Jenny Schuller	1991
Erika Spencer	1991, 92
Laura Stober	1991



Maggie Harding is the only Penn State women's volleyball recipient of the NCAA Elite 90 Award, having earned it in two consecutive years from

ACADEMIC ALL-BIG TEN (CONTINUED)

1992
1992, 93, 94
1992
1992, 93
1992, 93, 94
1993, 94
1993, 94, 95
1994, 95, 96, 97
1994, 95, 96
1995, 98
1995, 96, 97
1996
1996, 97, 98
1997, 98, 99
1997, 98, 99
1997, 98, 99
1997, 98, 99
1999, 2000
1999, 2000, 01
2000, 01
2000, 01, 02
2000, 01, 02, 03
2000, 01, 02, 03
2001, 02, 03, 04
2001, 02, 03
2002, 03
2002, 03, 04
2002, 03
2002, 03
2003, 04, 05
2004, 05, 06
2005, 06
2005
2005, 06, 07
2005, 06, 07
2006, 07
2006
2006
2006, 07, 08
2006, 07
2006
2007
2007, 08, 09
2007, 08, 09
2007
2008, 09, 10
2008



Katie Slay was named the CoSIDA Academic All-American of the Year in 2013, making her the fourth Nittany Lion to earn the award.

ACADEMIC ALL-BIG TEN

(CONTINUED)	
Katie Kabbes	2009, 10, 11
Cathy Quilico	2009, 10
Megan Shifflett	2009, 10, 11
Heather Tice	2009
Fatima Balza	2010
Marika Racibarskas	2010, 11, 12
Jessica Ullrich	2010
Maggie Harding	2011, 12, 13
Erica Denney	2011, 12
Maddie Martin	2011, 12, 13
Ali Longo	2011
Katie Slay	2011, 12, 13
Deja McClendon	2012, 13
Ariel Scott	2012, 13
Lacey Fuller	2013, 14
Nia Grant	2012, 13, 14
Megan Courtney	2013, 14, 15
Kendall Pierce	2013, 14, 15
Taylor Krause	2014, 15, 16
Carley Muller	2014, 15, 16
Haleigh Washington	2015, 16, 17
Heidi Thelen	2015, 17
Lara Caraway	2015
Nia Reed	2015, 16, 17
Lainy Pierce	2015, 16, 17
Bryanna Weiskircher	2016, 17
Jelena Novakovic	2016
Tori Gorrell	2016
Allison Farrell	2017
Jennifer Halterman	2017
Kristin Krause	2017
Kendall White	2017

AAU SULLIVAN AWARD FINALIST

Megan Hodge	2009
Blair Brown	2010

HONDA-BRODERICK CUP

Megan Hodge 2009

BRODERICK AWARD NOMINEES

Ellen Crandell, 1982 Lori Barberich,

HONDA VOLLEYBALL AWARD NOMINEES

Bonnie Bremner 1997, 98 Terri Zemaitis 1997

HONDA VOLLEYBALL AWARD NOMINEES (CONTINUED)

Lauren Cacciamani	1998, 99
Sam Tortorello	2004, 05
Christa Harmotto	2007, 08
Megan Hodge	2007, 09
Nicole Fawcett	2008
Alisha Glass	2009
Blair Brown	2010
Simone Lee	2017
Haleigh Washington	2017

HONDA VOLLEYBALL AWARD WINNERS

Lauren Cacciamani	1999
Nicole Fawcett	2008
Megan Hodge	2009
Blair Brown	2010

PENN STATE FEMALE ATHLETE OF THE YEAR

Terri Zemaitis	1998
Bonnier Bremner	1999
Lauren Cacciamani	2000
Nicole Fawcett	2008
Megan Hodge	2009
Blair Brown	2010
Deja McClendon	2013
Micha Hancock	2014
Haleigh Washinton	2017

VOLLEYBALL MAGAZINE ALL-AMERICANS

VOLLE I DALL I'IA	MOAZIINE ALL-AMERICAIN
Katie Schumacher	1999, 00
Mishka Levy	2000
Sam Tortorello	2004 (1st), 05 (1st)
Nicole Fawcett	2005 (2nd), 06-08*(1st)
Melissa Walbridge	2005 (HM)
Megan Hodge	2006 (1st), 07-09* (1st)
Christa Harmotto	2006 (2nd), 07-08 (1st)
Alisha Glass	2007 (2nd), 08-09 (1st)
Arielle Wilson	2008, 10 (2nd), 09 (1st)
Blair Brown	2008 (HM), 09 (2nd), 10 (1st)
Micha Hancock	2012 (1st), 13 (2nd)
Ariel Scott	2011 (2nd), 12-13 (1st)
Deja McClendon	2011 (1st), 12-13 (2nd)
Katie Slay	2011 (3rd) 12 (2nd), 13 (1st)
Micha Hancock	2014 (1st)
Nia Grant	2014 (2nd
Haleigh Washington	2015 (1st), 2017 (1st)
Megan Courtney	2015 (2nd), 2016 (3rd)
Simone Lee	2016 (2nd), 2017 (1st)
Kendall White	2017 (3rd)
Ali Frantti	2017 (HM)
Abby Detering	2017 (HM)

*Indicates Co-Player of the Year honors

VOLLEYBALL MAGAZINE ALL-FRESHMAN TEAM

Terri Zemaitis	1994
Bonnie Bremner	1996
Lauren Cacciamani	1996

VOLLEYBALL MAGAZINE FRESHMAN OF THE YEAR

Dary Dorton	2009
Deja McClendon	2010
Ali Frantti	2014

UNDER ARMOUR HS ALL-AMERICA

Erica Denney	2009
Maddie Martin	2009
Deja McClendon	2009



Megan Hodge became Penn State's first athlete to win the Honda-Broderick Cup, regarded as the highest Collegiate Woman Athlete of the Year honor.

UNDER ARMOUR HS ALL-AMERICA (CONTINUED)

(CONTINUED)	
Katie Slay	2009
Mikinzie Moydell	2010
Micha Hancock	2010
Aiyana Whitney	2010
Megan Courtney	2011
Taylor Krause	2012
Kelly Robertson	2012
Haleigh Washington	2013
Ali Frantti	2013
Simone Lee	2013
Nia Reed	2013
Heidi Thelen	2013
Bryanna Weiskircher	2013
Kristin Krause	2016
Gabby Blossom	2017
Jonni Parker	2017
Jenna Hampton	2017
Amanda Phegley	2017
Allyson Cathey	2017

OF THE YEAR
New Jersey
Michigan
Minnesota
Pennsylvania
Ohio
Indiana
South Dakota
Indiana
Illinois
Pennsylvania
Ohio
Pennsylvania
Michigan
North Carolina
Virginia
Illinois
New York
North Carolina
Virginia
Indiana
New Jersey
Florida
Kentucky
Oklahoma
New Jersey



Christa Harmotto, a four-time AVCA All-American will captain the 2016 USA Women's Volleyball team at the Olympics Games in Rio.

GATORADE PLAYER OF THE YEAR (CONTINUED)

Megan Courtney	Ohio
Kelly Robertson	Pennsylvania
Skylar Dykstra	California
Haleigh Washington	Colorado
Ali Frantti	Illinois
Nia Reed	New Jersey
Simone Lee	Wisconsin
Kendall White	Indiana
Kristin Krause	Pennsylvania
Michela Putnicki	Colorado
Gabby Blossom	Missouri
Jonni Parker	Ohio
Taylor Leath	Pennsylvania

AAU ALL-AMERICA

AND MEE MILEMON	
Noelle Zientara	1987
Tammy Cairl	1988
Jennifer Schuller	1988
Terri Zemaitis	1993
Bonnie Bremner	1994, 95
Robyn Guokas	1999
Laura Holloway	2005
Jessica Yanz	2006
Megan Hodge	2006
Deja McClendon	2009, 10
Dominique Gonzalez	2009
Paulina Prieto Cerame	2011
Jonni Parker	2016

VOLLEYBALL MAGAZINE "FAB 50"

· · · · · · · · · · · · · · · · · · ·	
Ellen Hensler	1983
Vida Kernich	1983
Lisa Leap	1984
Heidi Pilecki	1985
Michelle Jaworsk	1986
Elizabeth Ramirez	1986
Noelle Zientara	1987
Tammy Cairl	1988
Kim Kumfer	1989
Leanne Kling	1989
Salima Davidson	1990
Saundi Lamoureux	1991
Jenny Myszewski	1991
Angela Kammer	1993
Heidi Rottinghaus	1993
Terri Zemaitis	1994
Nikki Higley	1995
Emily Stout	1995
Bonnie Bremner	1996
Lauren Cacciamani	1996
Carrie Schonveld	1996
Nadia Edwards	1997

VOLLEYBALL MAGAZINE "FAB 50" (CONTINUED)

(CONTINUED)	
Katie Schumacher	1997
Shannon Bortner	1998
Mishka Levy	1998
Amanda Rome	1998
Robyn Guokas	1999
Erin Iceman	1999
Hilary Sexton	1999
Jess Hayden	2000
Kim Holm	2000
Amy Morris	2001
Sam Tortorello	2001
Cassy Salyer	2002
Kate Price	2003
Melissa Walbridge	2003
Natalie Mullikin	2003
Nicole Fawcett	2004
Christa Harmotto	2004
Laura Holloway	2004
Blair Brown	2005
Alisha Glass	2005
Megan Hodge	2005
Jessica Yanz	2005
Alyssa D'Errico	2006
Arielle Wilson	2006
Katie Kabbes	2007
Darcy Dorton	2008
Marika Racibarskas	2008
Mikinzie Moydell	2009
Ariel Scott	2009
Katie Slay	2009
Deja McClendon	2009
Maddie Martin	2009
Mikinzie Moydell	2010
Katie Slay	2010
Dominique Gonzalez	2011
Nia Grant	2011
Micha Hancock	2011
Megan Courtney	2012
3	
Paulina Prieto Cerame	2012
Skylar Dykstra	2013
Ali Frantti	2014
Simone Lee	2014
Nia Reed	2014
Heidi Thelen	2014
Haleigh Washington	2014
Bryanna Weiskircher	2014
Kendall White	2015
Cami May	2016
Gabby Blossom	2017
Allyson Cathey	2017
Serena Gray	2017
Jenna Hampton	2017
Kaitlyn Hord	2017
Jonni Parker	2017
Amanda Phegley	2017
Amanua Friegiey	2017

PENNSYLVANIA VOLLEYBALL

COACHES HALL OF FAME
Lori Barberich
Ellen Crandell
Salima Davidson
JoAnn Elwell
Ellen Hensler
Mike Schall
Terri Zemaitis
Bonnie Bremner
Lauren Cacciamani
Leanne Kling
Russ Rose
Kaleena Davidson
Chirsta Harmotto

PENNSYLVANIA VOLLEYBALL COACHES HALL OF FAME (CONTINUED)

Nicole Fawcett Dennis Hohenshelt Laurie Lokash Alisha Glass Megan Hodge 2014 Penn State Women's Volleyball Team

USA OLYMPIC TEAM

Salima Davidson	1996 (alternate)
Megan Hodge	2012, 16 (alternate)
Christa Harmotto	2012, 16
Nicole Fawcett	2012, 16 (alternates)
Alisha Glass	2012 (alternate), 16

USA NATIONAL TEAM

OSA NAME	- I - /\!I
Ellen Crandell	1979-80
Ellen Hensler	1987
JoAnn Elwell	1990 (alternate)
Michelle Jaworksi	1990, 91
Leanne Kling	1993
Salima Davidson	1993-94, 1996-98
Terri Zemaitis	1997-99, 2002
Melissa Walbridge	2005
Sam Tortorello	2006-07
Christa Harmotto	2009-16
Nicole Fawcett	2006, 2009-16
Alisha Glass	2010-16
Megan Hodge	2010-16
Blair Brown	2011-12
Arielle Wilson	2011
Katie Slay	2014 (training)
Deja McClendon	2014 (training)
Micha Hancock	2014-15 (training), 2017
Nia Grant	2014-15 (training)
Haleigh Washington	2014 (training), 2017
Ali Frantti	2014 (training)
Megan Courtney	2015 (training), 2017
Megan Easy	2016
Aiyana Whitney	2017
Simone Lee	2017

SWEDISH NATIONAL TEAM

1981-85 Maria Josjoe

PUERTO RICAN NATIONAL TEAM

Elizabeth Ramirez 1984-89

PUERTO RICAN JR. NATIONAL TEAM Wilma Rivera 2011-14

HAITIAN JR. NATIONAL TEAM Caroline Graham

2012-15 **USVBA ALL-ROOKIE TEAM**

Ellen Crandell	1981
Maria Josjoe	1985

USVBA/USA VOLLEYBALL JUNIOR NATIONAL TEAM

Noelle Zientara	1987
Heidi Rottinghaus	1993
Emily Stout	1994
Bonnie Bremner	1994
Lauren Cacciamani	1995
Nadia Edwards	1995, 96, 97
Katie Schumacher	1996, 97
Mishka Levy	1997
Jess Hayden	1999
Cara Smith	1999
Kate Price,	2002, 04
Nicole Fawcett	2002, 03, 04
Christa Harmotto	2003, 04
Megan Hodge	2006
Darcy Dorton	2008



Tom Tait was honored as an All-Time Great Coach in 2007 by USA Volleyball.

USVBA/USA VOLLEYBALL JUNIOR NATIONAL TEAM (CONTINUED)

Nadia Edwards	1995, 96, 97
Katie Schumacher	1996, 97
Mishka Levy	1997
Jess Hayden	1999
Cara Smith	1999
Kate Price,	2002, 04
Nicole Fawcett	2002, 03, 04

ATLANTIC 10 PLAYER OF THE YEAR

ALLANTIO IOI LAILII OI	111E 1E/\(\)
Lori Barberich	1983, 84
Marcia Leap	1985
Ellen Hensler	1986
Lisa Leap	
1987	
Noelle Zientara,	1988
JoAnn Elwell	1989
Michelle Jaworski	1990

ATLANTIC 10 ROOKIE OF THE YEAR

Elizabeth Ramirez	1986
JoAnn Elwell	1987
Tammy Cairl	1988
Kim Kumfer	1989

ATLANTIC 10 ALL-ACADEMIC

,		
Pam Schaffer	1982	
Carla LeJeune	1982	
Lisa Vernon	1982	
Lynn Koltookian	1983	
Vida Kernich,	1984, 85, 86	
Ellen Hensler	1985	
Julie Firth		
1989		
Laura Stober	1989	
JoAnn Elwell	1990	
Michele Robinson	1990	

ATLANTIC 10 ALL-TOURNAMENT TEAM

ALLANIIO IO ALL-IOOIIIA	141-141 1
Lori Barberich	1982, 83, 84
Patty Skadeland	1982
Marcia Leap	1983, 84, 85
Leslie Peters	1983, 84
Ellen Hensler	1984, 85, 86
Lisa Chidester	1985
Lisa Leap	1986, 87
Vida Kernich	1986
Elizabeth Ramirez	1986, 87
Noelle Zientara	1987, 88, 90
JoAnn Elwell	1988, 89
Michelle Jaworski	1988, 89, 90
Jennifer Schuller	1989, 90

ATLANTIC 10 TOURNAMENT MVP

Lori Barberich	1983, 84
Ellen Hensler	1985, 86
Lisa Leap	
1987	
Noelle Zientara	1988
Michelle Jaworski	1989
Jennifer Schuller	1990

ALL-ATLANTIC 10

Patty Skadeland	1982
Lori Barberich	1982, 83, 84
Marcia Leap	1984, 85
Ellen Hensler	1984, 85, 86
Vida Kernich	1985, 86
Lisa Leap	
1986, 87	
Elizabeth Ramire	1986, 87, 88, 89
Michelle Jaworski	1987, 88, 89, 90
Tammy Cairl	1988
JoAnn Elwell	1988, 89, 90
Noelle Zientara	1988, 89,90
Kim Kumfer	1989, 90
Jennifer Schuller	1989
Leanne Kling	1990

PROFESSIONAL VOLLEYBALL

Cassy Salyer, Syndie Nadeau, Ashley Pederson, Falin Schaefer, Christy Cochran, Lindsay Anderson, Nadia Edwards, Elizabeth Ramirez, Salima Davidson, Maria Josjoe, Leanne Kling, Nicole Fawcett, Christa Harmotto, Roberta Holehouse, Megan Hodge, Alisha Glass, Blair Brown, Alyssa D'Errico, Arielle Wilson, Kristen Carpenter, Deja McClendon, Katie Slay, Micha Hancock, Nia Grant, Megan Courtney, Aiyana Whitney, Abby Detering, Ali Frantti, Simone Lee, Haleigh Washington

UNITED STATES PRO VOLLEYBALL LEAGUE "DREAM TEAM"

Lindsay Anderson	1999
Christy Cochran	1999
Bonnie Bremner	1999, 2001

U.S.A. PRO VOLLEYBALL LEAGUE

Bonnie Bremner	(2002, Chicago Thunder)
Nadia Edwards	(2002, St. Louis Quest)
Terri Zemaitis	(2002, Chicago Thunder)
Lindsay Anderson	(2002, Minnesota Chill)

MAJOR LEAGUE VOLLEYBALL

(Started in 198	37)
Ellen Crandell	Chicago, Dallas, New York, 1987-88
Lori Barberich	Dallas, 1987
Jan Mosier	Minnesota, 1987-88
Ellen Hensler	San Francisco, Minnesota, 1987-88
Michelle Jawon	ski Minnesota, 1991

ATHLETES IN ACTION

Chris Lennon	1983, 84
Laurie Dietsch	1986

USA VOLLEYBALL ALL-TIME GREAT COACH

Russ Rose	(Contemporary), 2005
Tom Tait	(Pioneer), 2007

ESPN ESPY NOMINEES

Megan Hodge	2010
Blair Brown	2011
Micha Hancock	2014, 15



Micha Hancock is Penn State's only two-time ESPN ESPY nominee, having been up for Best Female College Athlete in both 2014 and 2015.

PENN STATE ERNEST B. MCCOY AWARD

Pam Schaffer	1984
Michelle Robinson	1992
Nia Grant	
2014	
Haleigh Washington	2017

PENN STATE OSWALD AWARD

Lauren Cacciamani	1992
Terri Zemaitis	1998

PENN STATE EVAN PUGH AWARD

Zeynep Ton 1995

SPECIAL AWARDS

Ellen Hensler, 1987 Pittsburgh Team Sports Award

Lisa Leap, 1988 Yugo East-West All-Star Classic

Kristi Hart, 1993 Student Marshall

Bonnie Bremner, 1999 Commission For Women

Christa Harmotto, 2006 Dapper Dan Pittsburgh HS Athlete of the Year; 2007, 2008, 2013 Dapper Dan Female Athlete of the Year Finalist; 2009, Dapper Dan Sportswomen of the Year award:

2014 Philadelphia Sports Writers Association Special Achievement Award

Megan Hodge, 2009 Touchdown Club of Columbus Female Athlete of the Year

Blair Brown, 2011 U.S. Sports Academy Female Athlete of the Month

Micha Hancock, 2013 Touchdown Club of Columbus Female Athlete of the Year


Nia Grant, 2014 Big Ten Medal of Honor Haleigh Washington, 2017 Big Ten Medal of Honor

ALL-TIME INDIVIDUAL SINGLE MATCH RECORDS

PRERALIN	7 SC)RIN	G ERA (SIDEOUT SCORING 1982-2000)	BLOCK ASSIS		1-	D 0 0 0 0 0 0 0 0 0
				Three Sets:	1.		Robyn Guokas vs. Ohio State, Nov. 18, 2000
hree Sets:	- 1	25	La Aran Elizable a Dula Nav. 4 1000	-	۷.	10	Terri Zematis at Wisconsin, Sept. 28, 199
nree Sets:			Jo Ann Elwell vs. Duke, Nov. 4, 1989		7	0	Terri Zemaitis at Purdue, Oct. 13, 199
	2.	22	Mishka Levy vs. Ohio State, Nov. 18, 2000		3.	9	Leanne Kling vs. Southern Illinois, Oct. 29, 1990
			Mishka Levy at Purdue, Nov. 25, 2000				Saundi Lamourex vs. Notre Dame, Dec. 10, 199
	3.	20	Lori Barberich vs. Pittsburgh, Sept. 11 1981		4.	8	Lori Barberich vs. Illinois, Oct. 8, 198
							Marcia Leap vs. Rhode Island, Nov. 23, 198
our Sets:	1.	34	Terri Zemaitis vs. George Mason, Oct. 6, 1995				Ellen Hensler vs. Texas, Dec. 1, 198
	2.	28	Ellen Crandall vs. Southwest Missouri State, Oct. 1 1981				
				Four Sets:	1.	14	Terri Zemaitis at Illinois, Nov. 1, 199
ive Sets:	1.	38	Terri Zemaitis at Illinois, Sept. 23, 1995		2.	13	Lauren Cacciamani vs. Minnesota, Nov. 30, 199
	2.	35	Lori Barberich vs. Northwestern, Dec. 1, 1984		3.	11	JoAnn Elwell vs. Tennessee, Oct. 21, 198
			Vida Kernich vs. Georgia, Nov. 8, 1986				Terri Zematis vs. Iowa, Oct. 7, 199
			Lisa Leap vs. Nebraska, Dec. 12, 1986				Torri Zorriadio Vorretta, Godi 7, 100
	7	77 I	auren Cacciamani vs. Long Beach State, Dec. 19, 1998	Five Sets:	1	13	Lauren Cacciamani at Illinois, Oct. 2, 199
	٥.	JJ L	Mishka Levy at Minnesota, Nov. 4, 2000	1 IVC SCIS.		12	Robyn Guokas, at Michigan, Oct. 7, 2000
			Mishka Levy at Milliesota, Nov. 4, 2000		3.		
ITTING DED	CEN.				٥.	Ш	Lauren Cacciamani at Nebraska, Dec. 14, 199
ITTING PER				-			JoAnn Elwell vs. N.C. State, Oct. 15, 198
ree Sets:		.909					
			(10-0-12) Lauren Cacciamani vs. Bucknell, Dec. 4, 1998	TOTAL BLOC			
	3.	.750	(10-1-12)Lauren Cacciamani vs. West Va., Sept. 12, 1998	Three Sets:	1.	13	Robyn Guokas vs. Ohio State, Nov. 18, 2000
our Sets:	1.	.692	Kim Kumfer vs. Pittsburgh, Oct. 21, 1989	Four Sets:	1.	15	Terri Zemaitis at Illinois, Nov. 1, 199
	2.	.593			2.	12	Robyn Guokas vs. Minnesota, Sept. 29, 2000
		.583					,,,,,,
	٥.	.000	Samantha Hayach vs. lowa, sept. 23, 2000	Five Sets:	1	15	Robyn Guokas at Michigan, Oct. 7, 2000
ive Sets:	1	.769	Jodi Niswender vs. Illinois. Nov. 24, 1995	Tive Sets.	١.	15	Robyti Guokas at Flictilgari, Oct. 7, 2000
ve Sets.		.634	· · · · · · · · · · · · · · · · · · ·	OO DODAW		W CC	CODING (COOL OF)
	۷.	.032	Lon Barberich vs. Northwestern, Dec. 1 1964	30-PUINT I	741 H I	Y 5L	ORING (2001-07)
				1/11.1.6			
ERVICE ACI				KILLS			
hree Sets:		6	Jen Reimers vs. Temple, Sept. 27, 1992	Three Sets:		25	Megan Hodge at Northwestern, Oct. 13, 200
	2.	5	Ellen Crandall vs. George Washington, Sept. 12, 1981		2.	23	Nicole Fawcett vs. Minnesota, Oct. 6, 200
			Ellen Hensler vs. Toldeo, Sept. 10, 1985				Megan Hodge vs. Ohio State Sept, 20, 200
			Heidi Pilecki vs. Rutgers, Oct. 10 1987				Megan Hodge at Iowa, Sept. 22, 200
			Kim Kumfer vs. George Washington, Oct. 6, 1989		.3	21	Nicole Fawcett vs. Northwestern, Sept. 22, 200
			Kim Kumfer vs. William & Mary, Oct. 7, 1989		٠.		1 1 1 2 1 1 1 1 1 1 1 1 1 1 1 1 1 1 1 1
					1	71	Mi-bl- 1 Al A 71 200
			Kim Kumfer vs. Michigan, Nov. 9, 1991	Four Sets:		31	Mishka Levy vs. Akron, Aug. 31, 200
						27	Mishka Levy at Indiana, Nov. 10, 200
our Sets:	1.	5	Terri Zemaitis vs. Stanford, Sept. 6, 1997		3.	25	Megan Hodge vs. Michigan, Oct. 20, 200
			Zeynep Ton vs. Ohio State, Oct. 13, 1993				Megan Hodge at Michigan, Nov. 24, 200
			Jennifer Schuller vs. Hofstra, Oct. 20, 1990;				
		[Elizabeth Ramirez vs. Florida State, Sept. 10, 1988	Five Sets:	1.	31	Nicole Fawcett vs. Cal Poly, Aug. 31, 200
					2.	29	Katie Schumacher at Minnesota, Nov. 24, 200
ive Sets:	1	8	Vida Kernich vs. Northwestern, Nov. 26, 1983			28	Nicole Fawcett vs. Stanford, Sept. 15, 200
		7	Shannon Bortner at Illinois. Nov. 9. 2000		٠.		Kate Price at Stanford, Sept. 10, 200-
	۷.	,	Sharmon Borther at lillions, 1404. 5, 2000		1	27	Megan Hodge at Texas, Sept. 8, 200
100					4.	21	
IGS	- 1	٥٢	Haidi Dattianharra Wissansia Cost 70 1005	-			Ashley Pederson at Wisconsin, Oct 24, 200
nree Sets:	1.	25	Heidi Rottinghaus vs. Wisconsin, Sept. 30, 1995;	LUTTING DED			(MINIMUM OO ATTEMPTS)
	_		Noelle Zientara vs. Western Mich., Sept. 23, 1989				(MINIMUM 20 ATTEMPTS)
	2.	20	Lisa Chidester vs. Ohio State, Oct. 15, 1984	Three Sets:			00 (11-0-11) Cara Smith vs. Army, Sept. 14, 200
			Ellen Hensler vs. Cincinnati, Nov. 15, 1985		2.	.889	Nicole Fawcett vs. Long Island, Dec. 3, 200
	3.	19	Katie Shumacher at Indiana, Nov. 15, 2000			.889	Christa Harmotto vs. Ohio State, Oct. 28, 200
our Sets:	1.	28	Laura Cook vs. Minnesota, Sept. 24, 1993	Four Sets:	1.	.667	Cassy Salyer vs. Michigan, Nov. 14, 200
-		26	Noelle Zientara vs. Ohio State, Nov. 12, 1990			.619	
			Jen Reimers vs. Nebraska, Dec. 10, 1994			.0.0	5455) 54.je. 4t 15114, 11511 25, 255
				Eivo Soto:	1	501	Pohin Guokas vs. Wissonsin, Oct. 26, 200
			Angie Kammer vs. Iowa, Oct. 7, 1995	Five Sets:	1.	.591	Robin Guokas vs. Wisconsin, Oct. 26, 200
			Lindsay Anderson at Wisconsin, Oct. 31, 1997				
			N 0 = 0	ASSISTS			
ve Sets:		40	Noelle Zientara vs. NC State, Oct. 15,1988	Three Sets:		54	Sam Tortorello at Iowa, Nov. 6, 200
	2.	30	Salima Davidson vs. Nebraska, Nov. 4, 1993		2.	52	Sam Tortorello vs. Seton Hall, Sept. 16, 200
	3.	27	Amanda Roma at Ohio State, Oct. 20, 2000				Sam Tortorello vs. Maryland, Dec. 4, 200-
	4.	26	Salima Davidson vs. Illinois, Sept. 26, 1992		3.	51	Sam Tortorello at Illinois, Oct. 4, 200
			Kim Kumfer vs. Wisconsin, Oct. 26, 1991				Sam Tortorello at Iowa, Oct. 18, 200
			Heidi Rottinghaus vs. Michigan State, Oct. 21, 1999	Four Sets:	1	68	Sam Tortorello vs. Pittsburgh, Dec. 6, 200
			Fieral Nottinghads vs. Filetingari State, Oct. 21, 1999	1 001 3613.	١.		- '
OLO B! 00:						66	Sam Tortorello at Minnesota, Nov. 28, 200
OLO BLOCK			EII 0 I II 0	-	_	65	Alisha Glass at Michigan, Nov. 24, 200
hree Sets:	1.	9	Ellen Crandell vs. Geo. Wash., Sept. 12, 1981	Five Sets:		74	Sam Tortorello vs. Ohio State, Oct. 20, 200
					2.	71	Sam Tortorello at Wisconsin, Oct. 24, 200
our Sets:	1.	7	Saundi Lamoureux vs. Ohio State, Sept. 21, 1994		3.	70	Sam Tortorello vs. Wisconsin, Oct. 26, 200
		6,	Ellen Crandall vs. Pittsburgh, Nov. 4, 1980				· · · · · · · · · · · · · · · · · · ·
		-,	Izetta Phillips vs. Northwestern, Sept. 5, 1987				
		1-					
in Cat	4		zetta Phillips vs. Western Michigan, Sept. 26, 1987				
ive Sets:	1.		JoAnn Elwell vs. LSU, Nov. 28, 1987 Marcia Leap vs. Tennessee, Nov. 30, 1985				

ALL-TIME INDIVIDUAL SINGLE MATCH RECORDS CONTINUED ...

30-POINT RALLY SCORING CONTINUED				25-POINT RALLY SCORING (2008-PRESENT)				
SERVICE ACE	S			ASSISTS				
Three Sets:			Sam Tortorello at Fairfield, Sept. 7, 2002 perta Holehouse vs. Tennessee State, Sept. 15, 2006 Sam Tortorello vs. Quinnipiac, Sept. 4, 2004	Three Sets:			Alisha Glass vs. Western Michigan, Dec. 12, 2008 Alisha Glass at Ohio State, Nov. 28, 2008 Alisha Glass at Indiana, Oct. 1, 2008	
	3.		Nicole Fawcett vs. Indiana, Nov. 3, 2007 Kate Price at Iowa, Nov. 6, 2004 Kate Price vs. Pacific, Sept. 9, 2005	Four Sets:	1.	47 63 55	Micha Hancock vs. Northwestern, Nov. 22, 2013 Micha Hancock vs. Nebraska, Sept. 19, 2012	
Four Sets:	1. 2.	4 K	Sam Tortorello at Northwestern, Nov. 23, 2002 aleena Walters vs. Michigan State, Oct. 16, 2004			54		
Five Sets:	1. 2.		Sam Tortorello at Michigan State, Nov. 1, 2002 Tabitha Eshleman at Stanford, Sept. 10, 2004 Megan Hodge at Minnesota, Oct. 28, 2006	Five Sets:		70 67 61	Kristin Carpenter at Minnesota, Nov. 27, 2010 Micha Hancock vs. Minnesota, Oct. 9, 2013 Micha Hancock at Nebraska, Oct. 28, 2012 Abby Detering vs. Minnesota, Oct. 5, 2016	
DIGS				SERVICE ACE	S		3	
Three Sets:		27 26	Kaleena Walters vs. Purdue, Oct. 30, 2004 Kaleena Walters at Akron, Sept. 6, 2003	Three Sets:		10 8	Micha Hancock vs. Binghamton, Nov. 30, 2012 Micha Hancock (5x) last - at Maryland, Nov. 22, 2014	
Four Sets:	1.	23 28 27 R	Kaleena Walters vs. Iowa, Oct. 1, 2004 Kaleena Walters at Minnesota, Nov. 28, 2003 oberta Holehouse vs. Washington, Dec. 9, 2006 Kaleena Walters vs. USC, Aug. 31, 2005	Four Sets:	3. 1. 2. 3.	8 7	Micha Hancock vs. Siena, Dec. 5, 2014 Micha Hancock vs. American, Sept. 12, 2014 Micha Hancock vs. Minnesota, Nov. 2, 2012 Micha Hancock vs. Nebraska, Oct. 29, 2011	
Five Sets:	2.	44 27 26	Kaleena Walters vs. Minnesota, Oct. 2, 2004 Kaleena Walters vs. Purdue, Sept. 24, 2005 Kate Price at LSU, Aug. 26, 2006 Kaleena Walters at Hawaii, Sept. 2, 2005 Kaleena Walters at Stanford, Sept. 10, 2004	Five Sets:	1. 2. 3.	7 6	Micha Hancock vs. Illinois, Oct. 8, 2011 Micha Hancock vs. USC, Aug. 27, 2011 Micha Hancock at Purdue, Oct. 17, 2014 Micha Hancock vs. Texas, Sept. 10, 2011	
			Naiceria Waiters at Starifora, Sept. 10, 2004	DIGS				
TOTAL BLOC	KS			Three Sets:	1.	21	Dominique Gonzalez at Wisconsin, Sept. 24, 2014	
Three Sets:	2.	13 12	Christa Harmotto vs. Wisconsin, Oct. 7, 2006 Cassy Salyer vs. Rhode Island, Aug. 29, 2003		2.	20	Dominique Gonzalez vs. Eastern Kentucky, Sept. 21, 2013 Keeton Holcomb at Notre Dame, Sept. 12, 2015	
Four Sets: Five Sets:	2.	13 12 14	Christa Harmotto vs. USC, Aug. 31, 2005 Cara Smith vs. North Carolina, Sept. 1, 2001 Alisha Glass at Illinois, Oct. 19, 2007	Four Sets:		29 26	Keeton Holcomb vs. Mississippi State, Sept. 9, 2015 Kendall White vs. Michigan State, Dec. 9, 2017 Dominique Gonzalez at Minnesota, Sept. 27, 2014	
	2.	12 12	Christa Harmotto at Illinois, Oct. 19, 2007 Melissa Walbridge at Texas, Sept. 8, 2006				Ali Longo vs. Purdue, Nov. 19, 2011 Dominique Gonzalez vs. Northwestern, Nov. 22, 2013 Dominique Gonzalez vs. Wisconsin, Dec. 13, 2014	
POINTS				Five Sets:	1.	35		
Three Sets:	2.	28.0 27.0 25.5	Nicole Fawcett vs. Minnesota, Oct. 6, 2007 Megan Hodge vs. Ohio State, Sept. 20, 2006 Nicole Fawcett vs. Northwestern, Sept. 22, 2007			32 29		
			Megan Hodge at Northwestern, Oct. 13, 2006	TOTAL BLOCK	KS			
Four Sets:	2. 3.	32.0 30.5 28.0	Mishka Levy vs. Akron, Aug. 31, 2002 Nicole Fawcett vs. Washington, Dec. 9, 2006 Nicole Fawcett vs. Wisconsin, Nov. 16, 2007	Three Sets:	1. 2.	11 10	Haleigh Washington vs. St. John's, Sept. 19, 2015 Nia Grant at Michigan, Nov. 19, 2014 Katie Slay at Michigan, Nov. 5, 2010	
Five Sets:	2.	34.5 31.0 30.0	Nicole Fawcett vs. Cal Poly, Aug. 31, 2007 Mishka Levy vs. Wisconsin, Oct. 26, 2002 Ashley Pederson at Wisconsin, Oct. 24, 2003 Kate Price at Stanford, Sept. 10, 2004	Four Sets:	2.	12 10	Haleigh Washington vs. Iowa, Nov. 5, 2016 Haleigh Washington vs. Michigan State, Dec. 9, 2017 Fatima Balza at Ohio State, Oct. 7, 2009 Katie Slay vs. Florida Gulf Coast, Sept. 17, 2011	
KILLS					Э.	9	Fatima Balza vs. Hawaii, Dec. 17, 2009 Katie Slay vs. Michigan, Sept. 28, 2013	
Three Sets:	2.	24 21 20	Megan Hodge vs. Temple, Sept. 19, 2009 Blair Brown vs. Oklahoma, Dec. 10, 2010 Megan Hodge at Minnesota, Oct. 11, 2009 Megan Hodge at Florida, Dec. 11, 2009	Five Sets:	1	12	Arielle Wilson at Florida, Sept. 10, 2010 Haleigh Washington at Maryland, Nov. 11, 2015 Tori Gorrell at Minnesota, Nov. 25, 2017 Katie Slay at Michigan, Oct. 20, 2012	
Four Sets:	1.	25 24	Deja McClendon at Northwestern, Nov. 12, 2011 Ariel Scott vs. Minnesota, Dec. 8, 2012 Megan Hodge at Purdue, Nov. 20, 2009	Tive Sets.		10	Katie Kabbes vs. USC, Aug. 27, 2011 Katie Slay vs. Stanford, Dec. 14, 2013 Katie Slay vs. Minnesota, Oct. 9, 2013	
		23	Blair Brown vs. Purdue, Oct. 30, 2010 Megan Courtney vs. Stanford, Dec. 18, 2014 Ariel Scott vs. Nebraska Sept. 19, 2012	POINTS			Haleigh Washinton vs. Stanford, Sept. 9, 2017	
Five Sets:	1.	30	Simone Lee at Texas A&M, Sept. 9, 2017	Three Sets:	1.	26	.5 Blair Brown vs. Oklahoma, Dec. 10, 2010	
		30 27	Simone Lee vs. Minnesota, Oct. 5, 2016 Ariel Scott vs. Illinois, Oct. 8, 2011		2. 3.	26 23	.0 Megan Hodge vs. Temple, Sept. 19, 2009 .0 Nicole Fawcett vs. Illinois State, Sept. 13, 2008	
LITTING DED	CENIT		MINIMUM 20 ATTEMPTS)	Four Sets:		27.		
Three Sets:	1.	.800 .750	MINIMUM 20 ATTEMPTS) Simone Lee at Rutgers, Nov. 18, 2017 Megan Courtney at Indiana, Oct. 3, 2013			26 26	Megan Hodge at Purdue, Nov. 20, 2009	
Four Sets:	3. 1.	.714 .600	Aiyana Whitney vs. Iowa, Nov. 12, 2014 Aiyana Whitney at Maryland, Nov. 5, 2015	Five Sets:	1.	31.	O Simone Lee at Texas A&M, Sept. 2, 2017 Ariel Scott at Minnesota, Nov. 4, 2011	
Five Sets:	1. 2. 3.	.700 .696 .593	Haleigh Washington vs. Minnesota, Oct 5, 2016 Arielle Wilson at Michigan, Oct. 16, 2009 Haleigh Washington at Michigan, Oct. 21, 2015		۷.	28	.5 Deja McClendon vs. USC, Aug. 27, 2011 Ariel Scott vs. Minnesota, Oct. 8, 2011	



MISCELLANEOUS RECORDS

SWEEPS, STREAKS & STRETCHES

CONSECUTIVE REGULAR SEASON WINS

109..... Sept. 21, 2007 - Sept. 10,2010 52.....Aug. 31, 1990 - Sept. 27, 1991 44......Sept. 16, 2005 - Oct. 21, 2006 31.....Aug. 28, 1999 - Nov. 27, 1999

HOME WINNING STREAKS

94.....Sept. 1, 2006 - Oct. 8, 2011 87...... Nov. 25, 1995 - Sept. 29, 2000 42Sept. 23, 1989 - Sept. 28, 1991 37......Sept. 18, 1987 - Sept. 22, 1989 32..... Sept. 9, 1983 - Sept. 18, 1986 31..... Oct. 11, 1991 - Sept. 4, 1993 26 Sept. 17, 1993 - Oct. 21, 1995

SWEEPS IN A SEASON

42	1981 (32 were by 2-0 score)
40	1990 (NCAA Record)
32	1998, 2008,*2009*
31	2014*
29	1989
28	1985, 2010*
27	1986, 2005,*2006*
26	1988, 1993, 1997, 1999,2007*
25	1992, 2012*
24	1995, 1996
23	1983, 2002,* 2013* 2015*
22	2004*
21	2000

^{*} indicates rally-scoring era

ALL-TIME INDIVIDUAL CAREER CLUBS

1.	2,282	Lori Barberich, 1981-84
2.	2,142	Megan Hodge, 2006-09*
<u>1,500 k</u>	(ILLS	
1.	2,282	Lori Barberich, 1981-84
2.	2,142	Megan Hodge, 2006-09*
3.	1,944	Nicole Fawcett, 2005-08*
4.	1,842	Terri Zemaitis, 1994-97
5.	1,750	Lauren Cacciamani, 1996-99
6.	1,631	Deja McClendon, 2010-13*
7.	1,573	JoAnn Elwell, 1987-90
4,000	ASSISTS	
1.	6,596	Michelle Jaworski, 1987-90
2.	6,087	Sam Tortorello, 2002-05*
3.	5,911	Bonnie Bremner, 1996-99
4.	5,800	Alisha Glass, 2006-09*
5.	5,578	Micha Hancock, 2011-14*
6.	5,455	Salima Davidson, 1991-94
7.	4,774	Ellen Hensler, 1983-86
1,250 D		
1.	1,957	Kaleena Walters, 2002-05*
2.	1,685	Kim Kumfer, 1989-92
3.	1,522	Noelle Zientara, 1987-90
4.	1,474	Dominique Gonzalez, 2011-14*
5.	1,313	Ellen Hensler, 1983-86
6.	1,306	Roberta Holehouse, 2005-08*
7.	1,278	Salima Davidson, 1991-94
8.	1,265	Michelle Jaworski, 1987-90

<u>1,000 K</u>				
1.	2,282	Lori Barberich, 1981-84		
2.	2,142	Megan Hodge, 2006-09*		
3.	1,944	Nicole Fawcett, 2005-08*		
4.	1,842	Terri Zemaitis, 1994-97		
5.	1,750	Lauren Cacciamani, 1996-99		
6.	1,631	Deja McClendon, 2010-13*		
7.	1,573	JoAnn Elwell, 1987-90		
8.	1,482	Marcia Leap,1982-85		
9.	1,468	Mishka Levy, 1999-02*		
10.	1,438	Noelle Zientara,1987-90		
11.	1,413	Ariel Scott, 2010-13*		
12.	1,394	Elizabeth Ramirez, 1986-89		
13.	1,340	Ashley Pederson, 2001-04*		
14.	1,330	Cara Smith, 2000-03*		
15.	1,310	Katie Schumacher, 1998-01*		
16.	1,295	Blair Brown, 2006-10*		
17.	1,283	Ali Frantti, 2014-17*		
18.	1,274	Leanne Kling, 1989-92		
19	1,274	Simone Lee, 2014-17*		
20.	1,245	Laura Cook, 1991-94		
21.	1,244	Christa Harmotto, 2005-08*		
22.	1,234	Vida Kernich, 1983-86		
23.	1,171	Haleigh Washington, 2014-17*		
24.	1,154	Megan Courtney, 2012-15*		
25.	1,136	Carrie Schonveld, 1996-99		
26.	1,114	Arielle Wilson, 2007-10*		
27.	1,069	Zeynep Ton, 1992-95		
28.	1,016	Cassy Salyer, 2003-06*		

500 E	BLOCKS	
1.	767	Lauren Cacciamani, 1996-99
2.	736	Terri Zemaitis, 1994-97
3.	712	JoAnn Elwell, 1987-90
4.	682	Christa Harmotto, 2005-08*
5.	633	Arielle Wilson, 2007-10*
6.	627	Katie Slay, 2010-13*
7.	580	Haleigh Washington, 2014-17*
8.	572	Cara Smith, 2000-03*
9.	547	Saundi Lamoureux, 1991-94
150 A	CES	
1.	380	Micha Hancock, 2011-14*
2.	235	Ellen Hensler, 1983-86
3.	183	Vida Kernich, 1983-86
4.	175	Lori Barberich, 1981-84
5.	163	Michelle Jaworski, 1987-90
6.	155	Noelle Zientara, 1987-9
7.	151	Elizabeth Ramirez, 1986-89

1,000 KILLS/500 BLOCKS

1.	1,750/767	Lauren Cacciamani, 1996-99
2.	1,842/736	Terri Zemaitis, 1994-97
3.	1,573/712	JoAnn Elwell, 1987-90
4.	1,244/682	Chirsta Harmotto, 2005-08*
5.	1,114/633	Arielle Wilson, 2007-10*
6.	1,171/580	Haleigh Washington, 2014-17*
7.	1,330/572	Cara Smith, 2000-03*

1.000 KILLS/1.000 DIGS

.,00	O KILLO/ 1,000 L	100
1.	2,142/1,150	Megan Hodge, 2006-09*
2.	1,842/1,005	Terri Zemaitis, 1994-97
3.	1,631/1,176	Deja McClendon, 2010-13*
4.	1,438/1,522	Noelle Zientara, 1987-90
5.	1,245/1,278	Laura Cook, 1994-97
6.	1,234/1,167	Vida Kernich, 1983-86
7.	1,136/1,153	Carrie Shonveld, 1996-99
8.	1,154/1141	Megan Courtney, 2012-15

^{*} indicates rally-scoring era (either 30 or 25-point)

ALL-TIME TEAM SINGLE MATCH RECORDS

PRE-RALI	LY SCORING ERA (1991-2000)	TOTAL BLO Three Sets:		DIGS	
VII I C		Inree Sets:	1. 30.0 at Purdue, Oct. 13, 1995 2. 21.0 vs. Michigan, Oct. 10, 1992	Three Sets:	1. 80 vs. Maryland, Dec. 4, 2004
KILLS Three Sets:	1. 63 at Indiana, Nov. 15, 2000		3. 18.0 vs. Ohio State, Nov. 18, 2000		vs. Northwestern, Nov. 13, 2004 2. 75 vs. American, Dec. 3, 2004
Tiffee Sets.	vs. Michigan, Nov. 12 1999		4. 17.0 vs. Purdue, Nov. 27, 1999		2. 73 Vs. American, Dec. 3, 2004
	vs. Piletilgan, 140v. 12 1555		, , , , , , , , , , , , , , , , , , , ,	Four Sets:	1. 107 at Minnesota, Nov. 28, 2003
Four Sets:	1. 91 vs. Stanford, Sept. 6, 1997	Four Sets:	1. 25.0 at Illinois, Nov. 1, 1997		2. 92 vs. Michigan, Nov. 14, 2003
	2. 88 vs. Nebraska, Aug. 28, 1999		2. 22.5 vs. Minnesota, Nov. 30, 1996		3. 90 at Minnesota, Nov. 5, 2004
	at Ohio St., Oct. 27, 1999		3. 12.0 vs. Iowa, Sept. 30, 2000		
	3. 84 at Iowa, Sept. 30, 2000		4. 19.0 at Ohio St., Oct. 27, 1999	Five Sets:	1. 113 vs. Minnesota, Oct. 2, 2004
	4. 83 vs. Nebraska, Dec. 10, 1994				2. 101 vs. North Carolina, Sept. 1, 2001
		Five Sets:	1. 60.0 vs. Michigan St., Nov. 5, 1994		3. 89 at Stanford, Sept. 10, 2004
Five Sets:	1. 97 at Illinois, Sept. 23, 1995		2. 30.0 vs. Illinois, Nov. 24, 1995		4. 88 at Hawaii, Sept. 2, 2005
	 92 at Minnesota, Nov. 4, 2000 87 at Illinois, Oct. 2, 1998 		30.0 vs. Ohio st., Sept. 28, 1991	TOTAL BLO	CKS
	 3. 87 at Illinois, Oct. 2, 1998 4. 85 vs. Florida, Aug. 27, 1999 	30-POINT	RALLY SCORING (2001-07)	Three Sets:	1. 21.0 vs. Hofstra, Dec. 12, 2006
	4. 65 Vs. Florida, Aug. 27, 1999	GO FORT			2. 18.5 vs. Michigan State, Sept. 21, 2007
HITTING PE	RCENTAGE	KILLS			3. 18.0 vs. Yale, Sept. 18, 2004
Three Sets:	1587 vs. WVU, Sept. 12, 1997	Three Sets:	1. 70 vs. Maryland, Dec. 4, 2004		4. 17.5 vs .Wisconsin, Oct. 7, 2006
	2548 vs. SE Louisiana, Sept. 4, 1992		2. 66 vs. American, Dec. 3, 2004		
	3545 vs. James Madison, Sept. 9, 2000		3. 62 vs. Northwestern, Nov. 13, 2004	Four Sets:	1. 21.0 vs. USC Aug. 31, 2005
	4543 vs. Alabama, Sept. 21, 1996		at Akron, Sept. 6, 2003		2. 20.5 vs. Temple, Dec. 7, 2002
-	1 700 T C 1 17 1000	Four Sets:	1. 82 vs. Pittsburgh, Dec. 6, 2003		3. 19.0 vs. Rutgers, Sept. 8, 2001
Four Sets:	1366 vs. Texas, Sept. 17, 1999	1 our sets.	2. 79 at Minnesota, Nov. 28, 2003		4. 17.0 at Iowa, Nov. 29, 2003
	2340 vs. Washington St., Dec. 12, 2000		3. 78 at Michigan, Nov. 24, 2007	Five Sets:	1. 25.0 at Illinois, Oct. 19, 2007
Five Sets:	1268 at Michigan, Oct. 7, 2000		4. 77 vs. Akron, Aug. 31, 2002	Tive Sets.	2. 21.0 at Texas, Sept. 8, 2006
1100 0013.	2242 vs. Michigan St., Sept. 24, 1999				3. 20.0 vs. Wisconsin, Oct. 26, 2002
	22-2 vs. i noi ngai i st., sept. 2-, 1999	Five Sets:	1. 85 at Texas, Sept. 8, 2006		4. 18.5 at LSU, Aug. 26, 2006
ASSISTS			vs. Minnesota, Oct. 2, 2004	o=	
Three Sets:	1. 61 at Purdue, Nov. 25, 2000		2. 84 vs. Stanford, Dec. 15, 2007	59-PUINT	RALLY SCORING (2008-PRES.)
	vs. UCLA, Dec. 10, 1999	4001070	3. 83 vs. Stanford, Sept. 15, 2007	KILLS	
E C-+	1 07 Naharaha A 20 1000	ASSISTS Three Sets:	1. 65 vs. Maryland, Dec. 4, 2004	Three Sets:	1. 59 at Indiana, Oct. 1, 2008
Four Sets:	 83 vs. Nebraska, Aug. 28, 1999 81 vs. Stanford, Sept. 6, 1997 	Three Sets:	1. 65 vs. Maryland, Dec. 4, 2004 2. 58 vs. American, Dec. 3, 2004		2. 56 at Minnesota, Oct. 11, 2009
	3. 77 vs. Minnesota, Nov. 30, 1996		vs. Northwestern, Nov. 13, 2004		3. 55 at Florida, Nov. 12, 2009
	4. 76 vs. lowa, Sept. 30, 2000		vs. 1401 tillwesterli, 1404. 15, 2004		vs. Western Michigan, Dec. 12, 2008
	,	Four Sets:	1. 77 vs. Pittsburgh, Dec. 6, 2003		vs. Charleston, Sept. 12, 2009
Five Sets:	1. 94 at Illinois, Sept. 23, 1995		2. 75 at Minnesota, Nov. 28, 2003	Four Sets:	1. 72 vs. Northwestern, Nov. 22, 2013
	2. 87 vs. Colorado, Dec. 9, 1993		3. 73 vs. Akron, Aug. 31, 2002		2. 71 at Michigan State, Nov. 1, 2017
	3. 86 at Minnesota, Nov. 4, 2000		4. 71 at Michigan, Nov. 24, 2007		3. 68 vs. Pitt, Dec. 2 2017
	4. 80 vs. Florida, Aug. 27, 1999				
SEDVICE AC	~E¢	Five Sets:	1. 81 vs. Ohio State, Oct. 20, 2004	Five Sets:	1. 81 at Minnesota, Nov. 27, 2010
Three Sets:	1. 12 at Michigan, Oct. 17, 1997		2. 80 at Texas, Sept. 8, 2006		2. 80 vs. Minnesota, Oct. 10, 2016
Tillee Sets.	2. 10 vs. Bucknell, Sept. 6, 2000		3. 78 vs. Minnesota, Oct. 2, 2004		3. 77 vs. Stanford, Dec. 14, 2013
	vs. Michigan St., Oct. 17, 1998	HITTING PE	RCENTAGE		at Wisconsin, Nov. 6, 2011
	5	Three Sets:	1702 (34-1-47) vs. Buffalo, Sept. 4, 2009	ACCICTO	
Four Sets:	1. 11 vs. Michigan St., Oct. 7, 1994		2602 vs. Albany, Dec. 1, 2007	ASSISTS Three Sets:	1. 57 vs. Indiana, Oct. 1, 2008
	2. 9 vs. Texas, Sept. 17, 1999		3556 vs. Quinnipiac, Aug. 31, 2002	Tillee Sets.	2. 54 vs. Charleston, Sept. 12, 2009
	3. 6(2x)last vs Colorado St., Dec. 7, 2000		· · · · ·		3. 52 at Florida, Dec. 11, 2009
	4 45	Four Sets:	•		vs. Western Michigan, Dec. 12, 2008
Five Sets:	1. 15 vs. WVU, Sept. 4, 1993	Five Sets:			at Minnesota, Oct. 11, 2009
	 2. 14 vs Michigan St., Oct 21, 1995 3. 10 at Northwestern, Sept. 23, 2000 	Tive Sets.			at Villanova, Sept. 12, 2014
	3. 10 at Northwestern, Sept. 23, 2000	SERVICE AC	CES		
DIGS		Three Sets:	1. 5 vs. Fairfield, Sept. 7, 2002	Four Sets:	1. 70 vs. Northwestern, Nov. 22, 2013
Three Sets:	1. 65 vs. Ohio State, Nov. 18, 2000		2. 14 vs. Quinnipiac, Sept. 4, 2004		at Michigan State, Nov. 1, 2017
	2. 63 vs. Michigan, Nov. 12, 1999		vs. Tennessee State, Sept. 15, 2006		2. 65 vs. Pitt, Dec. 2, 2017
	1 170 01: 61 6 1 01 1004		vs. West Virginia, Sept. 2, 2006		 3. 63 vs. Nebraska, Sept. 19, 2012 4. 62 at Illinois, Oct. 9, 2015
Four Sets:	1. 138 vs. Ohio St., Sept. 21, 1994	Four Sets:	1. 9 vs. Texas, Aug. 24, 2007		52 - 41 11111013, Oct. 3, 2013
	 100 vs. Notre Dame, Sept. 13, 1996 99 vs. Nebraska, Aug. 28, 1999 	. 531 5613.	2. 8 vs. Minnesota, Oct.6, 2006	Five Sets:	1. 78 at Minnesota, Nov. 27, 2010
	4. 95 vs. Nebraska, Dec. 17, 1998		vs. USC, Aug. 31, 2005		2. 74 vs. Minnesota, Oct. 9 2013
	13				3. 72 vs. Minnesota, Oct. 10, 2016
Five Sets:	1. 134 vs. Nebraska, Sept. 4, 1993	Five Sets:	1. 15 at Minnesota, Nov. 24, 2001		
	2. 124 vs. Northwestern, Nov. 23, 1991		2. 9 at Minnesota, Oct. 28, 2006	HITTING PE	
	3. 107 at Minnesota, Nov. 4, 2000		at Wisconsin, Oct. 24, 2003	Three Sets:	1702 (34-1-47) vs. Buffalo, Sept. 4, 2009
	vs. Illinois, Nov. 24, 1995				2587 vs. Binghamton, Nov. 30, 2012
					3586 vs DePaul, Sept. 19, 2014
		I			
				Five Sets:	1362 (43-9-94) at Michigan, Oct. 16, 2009

ALL-TIME TEAM SINGLE MATCH RECORDS CONTINUED ...

SERVICE ACES					
Three Sets:	1. 15	vs. DePaul, Sept. 19, 2014			
Tillee Sets.		vs. Binghamton, Nov. 30, 2012			
	VS	s. East Carolina, Sept. 20, 2014			
		vs. Rutgers, Nov. 2017			
	3. 11	at Iowa, Oct. 4, 2014			
Four Sets:	1. 14	vs. American, Sept. 12, 2014			
	2. 11	vs. Florida Gulf Coast, Sept. 17, 2011			
		vs. Minnesota, Nov. 2, 2012			
	3. 10	at Ohio State, Nov. 23, 2011			
		at Purdue, Oct. 14, 2011			
Five Sets:	1. 11	at Purdue, Oct. 18, 2014			
	2. 10	vs. Texas, Sept. 10, 2011			
	3. 9	at Illinois. Oct. 8, 2011			
	J. J	at minols, Oct. 6, 2011			

25-POINT RALLY SCORING CONTINUED

DIGS		
Three Sets:	1. 66	at Iowa, Nov. 26, 2010
	2. 64	at Minnesota, Oct. 11, 2009
		vs. Stanford, Dec. 20, 2008
	3. 62	at Wisconsin, Nov. 15, 2013
	4. 60	vs. Florida, Dec. 11, 2009
Four Sets:	1. 81	vs. Iowa, Oct. 28, 2011
	2. 78	vs. Wisconsin, Dec. 21, 2013
	3. 75	vs. Duke, Dec. 11, 2010
	4. 74	vs. Purdue, Oct. 30, 2010
Five Sets:	1. 102	at Minnesota, Nov. 27, 2010
	2. 99	vs. Stanford, Aug. 31, 2012
		vs. Illinois, Oct. 8, 2011
	3. 90	at Nebraska, Oct. 28, 2012
	4. 84	vs. Stanford, Dec. 14, 2013

TOTAL BLO	CKS
Three Sets:	1. 16.5 vs. St. John's, Sept. 18, 2010
	2. 15.5 at Indiana, Nov. 21, 2009
	vs. Villanova, Sept. 6, 2008
Four Sets:	1. 19.5 vs. Oregon, Dec. 13, 2012
	2. 18.0 at Ohio State, Oct. 7, 2009
	at Minnesota, Nov. 25, 2017
	3. 17.0 at Michigan, Nov. 1, 2013
	vs. Duke, Dec. 11, 2010
Five Sets:	1. 21.0 at Michigan, Oct. 20, 2012
	2. 20.0 Vs. Minnesota, Sept 9, 2017
	3. 18.5 vs. Minnesota, Oct. 9, 2013
	at USC, Aug. 27, 2011
	4. 17. 5 at Minnesota, Nov. 4, 2011

ALL-TIME INDIVIDUAL SINGLE SEASON RECORDS

PRE RAI	LY SCOI	RING ERA (1982-2000) *
KILLS		
1.	666	Lori Barberich, 1983
2.	603	Lori Barberich, 1981
3.	586	Lauren Cacciamani, 1999
4.	580	Terri Zemaitis, 1995
5.	567	Mishka Levy, 2000
KILLS PE	R SET	
1.	5.00	Terri Zemaitis, 1995
2.	4.98	Lori Barberich, 1981
3.	4.78	Terri Zemaitis, 1996
4.	4.73	Lauren Cacciamani, 1999
5.	4.59	Lori Barberich, 1983
HITTING	PERCEN	ITAGE
1.	.501	Lori Barberich, 1981
2.	.480	JoAnn Elwell, 1990
3.	.436	Leanne Kling, 1990
4.	.416	Bonnie Bremner, 1998
5.	.413	Lauren Cacciamani, 1998
		Ellen Hensler, 1985
ATTACKS	;	
1.	1,394	Lori Barberich, 1983
2.	1,350	Mishka Levy, 2000
3.	1,319	Terri Zemaitis, 1995
4.	1,319	Terri Zemaitis, 1995
5.	1,225	Lauren Cacciamani, 1999
BLOCK A	SSISTS	(SINCE 1987)
1.	177	Terri Zemaitis, 1996
2.	163	Lauren Cacciamani, 1997
3.	160	Lauren Cacciamani, 1998
4.	152	Emily Stout, 1998
5.	151	Terri Zemaitis, 1995
TOTAL BI	LOCKS	
1.	400	Marcia Leap, 1983
2.	325	Lori Barberich, 1983
3.	315	Ellen Hensler, 1983
4.	207	Terri Zemaitis, 1996
5.	205	Saundi Lamoureux, 1993
BLOCKS	PER SET	(SINCE 1987)
1.	1.85	Terri Zemaitis, 1996
2.	1.77	Saundi Lamoureux, 1992
3.	1.76	Emily Stout, 1998
4.	1.74	Lauren Cacciamani, 1997
5	1.69	Lauren Cacciamani, 1998

SERVICE		
1.	72	Noelle Zientara, 1988
2.	67	Ellen Hensler, 1983
3.	63	Michelle Jaworski, 1988
4.	61	Vida Kernich, 1986
5.	60	Ellen Hensler, 1985
SERVICE	ACES PE	
1.	0.56	Noelle Zientara, 1988
2.	0.51	Ellen Hensler, 1985
3.	0.47	Ellen Hensler, 1983
4.	0.46	Jess Hayden, 2000
		Michelle Jaworski, 1988
		Lisa Chidester, 1985
DIGS		
1.	507	Kim Kumfer, 1991
2.	498	Noelle Zientara, 1988
3.	479	Heidi Rottinghaus, 1995
4.	443	Ellen Hensler, 1986
5.	440	Angie Kammer, 1996
DIGS PE		
1.	4.20	Heidi Rottinghaus, 1995
2.	4.19	Kim Kumfer, 1991
3.	498	Noelle Zientara, 1988
4.	479	Heidi Rottinghaus, 1995
5.	443	Ellen Hensler, 1986
ASSISTS		
1.	1,966	Michelle Jaworski, 1990
2.	1,741	Ellen Hensler, 1986
3.	1,713	Michelle Jaworski, 1988
4.	1,697	Michelle Jaworski, 1989
5.	1,595	Bonnie Bremner, 1999
	PER SET	
1.	14.04	Michelle Jaworski, 1990
2.	12.96	Bonnie Bremner, 1996
3.	12.93	Samantha Spink, 1995
4.	12.86	Bonnie Bremner, 1999
5.	12.82	Salima Davidson, 1994

Signature Scorning Scorning			
1. 561 Megan Hodge, 2007 2. 533 Nicole Fawcett, 2007 3. 508 Ashley Pederson, 2003 4. 496 Nicole Fawcett, 2005 5. 495 Cara Smith, 2003 KILLS PER SET 1. 4.60 Megan Hodge, 2007 2. 4.51 Nicole Fawcett, 2005 3. 4.44 Nicole Fawcett, 2006 4. 4.27 Nicole Fawcett, 2006 5. 3.94 Ashley Pederson, 2003 HITTING PERCENTAGE 1. .427 Nicole Fawcett, 2006 5. 3.94 Ashley Pederson, 2003 HITTING PERCENTAGE 1. .429 Christa Harmotto, 2007 2. .446 Arielle Wilson, 2007 3. .423 Cara Smith, 2002 4. .418 Melissa Walbridge, 2005 ATTACKS 1. Ashley Pederson, 2003 5. .1,278 Megan Hodge, 2006 6. .1,196 Kate Pric	30-POINT	'RALLY	Y SCORING (2001-07)
1. 561 Megan Hodge, 2007 2. 533 Nicole Fawcett, 2007 3. 508 Ashley Pederson, 2003 4. 496 Nicole Fawcett, 2005 5. 495 Cara Smith, 2003 KILLS PER SET 1. 4.60 Megan Hodge, 2007 2. 4.51 Nicole Fawcett, 2005 3. 4.44 Nicole Fawcett, 2006 4. 4.27 Nicole Fawcett, 2006 5. 3.94 Ashley Pederson, 2003 HITTING PERCENTAGE 1. .427 Nicole Fawcett, 2006 5. 3.94 Ashley Pederson, 2003 HITTING PERCENTAGE 1. .429 Christa Harmotto, 2007 2. .446 Arielle Wilson, 2007 3. .423 Cara Smith, 2002 4. .418 Melissa Walbridge, 2005 ATTACKS 1. Ashley Pederson, 2003 5. .1,278 Megan Hodge, 2006 6. .1,196 Kate Pric	KILLS		
2. 533 Nicole Fawcett, 2007 3. 508 Ashley Pederson, 2003 4. 496 Nicole Fawcett, 2005 5. 495 Cara Smith, 2003 KILLS PER SET 1. 4.60 Megan Hodge, 2007 2. 4.51 Nicole Fawcett, 2005 3. 4.44 Nicole Fawcett, 2006 5. 3.94 Ashley Pederson, 2003 HITTING PERCENTAGE 1. 492 Christa Harmotto, 2007 2. 4.48 Melissa Walbridge, 2004 5. 413 Melissa Walbridge, 2005 ATTACKS 1. 1,444 Ashley Pederson, 2003 ATTACKS 1. 1,444 Ashley Pederson, 2003 4. 1,196 Kate Price, 2004 5. 1,141 Ashley Pederson, 2004 BLOCK ASSISTS (SINCE 1987) 1. 167 Christa Harmotto, 2007 2. 155 Melissa Walbridge, 2006 4. 150 Cassy Salyer, 2003 5. 140 Melissa Walbridge, 2005 BLOCK SOLOS 1. 33 Chirsta Harmotto, 2007 4. 150 Cassy Salyer, 2003 5. 140 Melissa Walbridge, 2006 4. 150 Cassy Salyer, 2003 5. 140 Melissa Walbridge, 2006 Christa Harmotto, 2007 Christa Harmotto, 2007 Christa Harmotto, 2007 Christa Harmotto, 2006 Cara Smith, 2002 TOTAL BLOCKS 1. 200 Christa Harmotto, 2006 Cara Smith, 2002 TOTAL BLOCKS 1. 200 Christa Harmotto, 2006 Cara Smith, 2002 TOTAL BLOCKS 1. 200 Christa Harmotto, 2006 Cara Smith, 2002 4. 179 Melissa Walbridge, 2006 Christa Harmotto, 2006 Cara Smith, 2002 Christa Harmotto, 2006 Cara Smith, 2002 Christa Harmotto, 2006 Cara Smith, 2002		561	Megan Hodge, 2007
4. 496 Nicole Fawcett, 2005 5. 495 Cara Smith, 2003 KILLS PER SET 1. 4.60 Megan Hodge, 2007 2. 4.51 Nicole Fawcett, 2005 3. 4.44 Nicole Fawcett, 2006 5. 3.94 Ashley Pederson, 2003 HITTING PERCENTAGE 1492 Christa Harmotto, 2007 2446 Arielle Wilson, 2007 3423 Cara Smith, 2002 4418 Melissa Walbridge, 2004 5413 Melissa Walbridge, 2005 ATTACKS 1. 1,444 Ashley Pederson, 2003 2. 1,278 Megan Hodge, 2007 3. 1,253 Megan Hodge, 2006 4 1,196 Kate Price, 2004 5. 1,141 Ashley Pederson, 2004 BLOCK ASSISTS (SINCE 1987) 1. 167 Christa Harmotto, 2007 4. 150 Cassy Salyer, 2003 5. 140 Melissa Walbridge, 2006 4 SISS Christa Harmotto, 2006 4 SISS Christa Harmotto, 2006 5 AND Cassy Salyer, 2003 5 AND Cassy Salyer, 2005 BLOCK SOLOS 1. 33 Chirsta Harmotto, 2007 2. 25 Christa Harmotto, 2006 4. 22 Nicole Fawcett, 2005 Christa Harmotto, 2006 Cara Smith, 2002 TOTAL BLOCKS 1. 200 Christa Harmotto, 2007 2. 179 Melissa Walbridge, 2006 Cara Smith, 2002 TOTAL BLOCKS 1. 200 Christa Harmotto, 2007 3. 175 Christa Harmotto, 2006 Cara Smith, 2002	2.	533	
KILLS PER SET 1. 4.60 Megan Hodge, 2007 2. 4.51 Nicole Fawcett, 2005 3. 4.44 Nicole Fawcett, 2006 5. 3.94 Ashley Pederson, 2003 HITTING PERCENTAGE 1. .492 Christa Harmotto, 2007 2. .446 Arielle Wilson, 2007 3. .423 Cara Smith, 2002 4. .418 Melissa Walbridge, 2004 5. .413 Melissa Walbridge, 2005 ATTACKS 1. 1,444 Ashley Pederson, 2003 2. 1,278 Megan Hodge, 2007 3. 1,253 Megan Hodge, 2006 4. 1,196 Kate Price, 2004 5. 1,141 Ashley Pederson, 2004 BLOCK ASSISTS (SINCE 1987) 1. 167 Christa Harmotto, 2007 2. 155 Melissa Walbridge, 2006 3. 153 Christa Harmotto, 2007 4. 150 Cassy Salyer, 2003	3.	508	Ashley Pederson, 2003
RILLS PER SET	4.	496	Nicole Fawcett, 2005
1. 4.60 Megan Hodge, 2007 2. 4.51 Nicole Fawcett, 2005 3. 4.44 Nicole Fawcett, 2006 4. 4.27 Nicole Fawcett, 2006 5. 3.94 Ashley Pederson, 2003 HITTING PERCENTAGE 1. .492 Christa Harmotto, 2007 2. .446 Arielle Wilson, 2007 3. .423 Cara Smith, 2002 4. .418 Melissa Walbridge, 2004 5. .413 Melissa Walbridge, 2005 ATTACKS 1. 1,444 Ashley Pederson, 2003 2. 1,278 Megan Hodge, 2006 3. 1,253 Megan Hodge, 2006 4. 1,196 Kate Price, 2004 5. 1,141 Ashley Pederson, 2004 BLOCK ASSISTS (SINCE 1987) 1. 167 Christa Harmotto, 2007 2. 155 Melissa Walbridge, 2006 3. 153 Christa Harmotto, 2006 4. 150 Cassy Salyer, 2003 5. 140 Melissa Walbridge,			Cara Smith, 2003
2. 4.51 Nicole Fawcett, 2005 3. 4.44 Nicole Fawcett, 2007 4. 4.27 Nicole Fawcett, 2006 5. 3.94 Ashley Pederson, 2003 HITTING PERCENTAGE 1492 Christa Harmotto, 2007 2446 Arielle Wilson, 2007 3423 Cara Smith, 2002 4418 Melissa Walbridge, 2004 5413 Melissa Walbridge, 2005 ATTACKS 1. 1,444 Ashley Pederson, 2003 2. 1,278 Megan Hodge, 2007 3. 1,253 Megan Hodge, 2006 4 1,196 Kate Price, 2004 5. 1,141 Ashley Pederson, 2004 BLOCK ASSISTS (SINCE 1987) 1. 167 Christa Harmotto, 2007 2. 155 Melissa Walbridge, 2006 3. 153 Christa Harmotto, 2006 4. 150 Cassy Salyer, 2003 5. 140 Melissa Walbridge, 2005* BLOCK SOLOS 1. 33 Chirsta Harmotto, 2007 2. 25 Christa Harmotto, 2007 2. 25 Christa Harmotto, 2007 3. 24 Melissa Walbridge, 2006 4. 22 Nicole Fawcett, 2005 Christa Harmotto, 2006 Cara Smith, 2002 TOTAL BLOCKS 1. 200 Christa Harmotto, 2007 2. 179 Melissa Walbridge, 2006 TOTAL BLOCKS 1. 200 Christa Harmotto, 2007 3. 175 Christa Harmotto, 2006 Cara Smith, 2002 4. 179 Melissa Walbridge, 2006 3. 175 Christa Harmotto, 2006 Cara Smith, 2002 4. 179 Melissa Walbridge, 2006 5. 175 Christa Harmotto, 2006 Cara Smith, 2002	KILLS PER	SET	
3. 4.44 Nicole Fawcett, 2007 4. 4.27 Nicole Fawcett, 2006 5. 3.94 Ashley Pederson, 2003 HITTING PERCENTAGE 1. .492 Christa Harmotto, 2007 2. .446 Arielle Wilson, 2007 3. .423 Cara Smith, 2002 4. .418 Melissa Walbridge, 2004 5. .413 Melissa Walbridge, 2005 ATTACKS 1. 1,444 Ashley Pederson, 2003 2. 1,278 Megan Hodge, 2007 3. 1,253 Megan Hodge, 2006 4. 1,196 Kate Price, 2004 5. 1,141 Ashley Pederson, 2004 BLOCK ASSISTS (SINCE 1987) 1. 167 Christa Harmotto, 2007 2. 155 Melissa Walbridge, 2006 3. 153 Christa Harmotto, 2006 4. 150 Cassy Salyer, 2003 5. 140 Melissa Walbridge, 2006* BLOCK SOLOS 1. 33 Chirista Harmotto, 2006			0 ,
4. 4.27 Nicole Fawcett, 2006 5. 3.94 Ashley Pederson, 2003 HITTING PERCENTAGE 1492 Christa Harmotto, 2007 2446 Arielle Wilson, 2007 3423 Cara Smith, 2002 4418 Melissa Walbridge, 2004 5413 Melissa Walbridge, 2005 ATTACKS 1. 1,444 Ashley Pederson, 2003 2. 1,278 Megan Hodge, 2007 3. 1,253 Megan Hodge, 2006 4 1,196 Kate Price, 2004 5. 1,141 Ashley Pederson, 2004 BLOCK ASSISTS (SINCE 1987) 1. 167 Christa Harmotto, 2007 2. 155 Melissa Walbridge, 2006 3. 153 Christa Harmotto, 2007 4. 150 Cassy Salyer, 2003 5. 140 Melissa Walbridge, 2005 BLOCK SOLOS 1. 33 Chirsta Harmotto, 2007 2. 25 Christa Harmotto, 2007 2. 25 Christa Harmotto, 2007 4. 22 Nicole Fawcett, 2005 Christa Harmotto, 2006 Cara Smith, 2002 TOTAL BLOCKS 1. 200 Christa Harmotto, 2007 2. 179 Melissa Walbridge, 2006 3. 175 Christa Harmotto, 2006 Cara Smith, 2002 4. 169 Cassy Salyer, 2003			· · · · · · · · · · · · · · · · · · ·
FITTING PERCENTAGE 1. .492 Christa Harmotto, 2007 2. .446 Arielle Wilson, 2007 3. .423 Cara Smith, 2002 4. .418 Melissa Walbridge, 2004 5. .413 Melissa Walbridge, 2005 ATTACKS 1. 1,444 Ashley Pederson, 2003 2. 1,278 Megan Hodge, 2006 3. 1,253 Megan Hodge, 2006 4. 1,196 Kate Price, 2004 5. 1,141 Ashley Pederson, 2004 BLOCK ASSISTS (SINCE 1987) 1. 167 Christa Harmotto, 2007 2. 155 Melissa Walbridge, 2006 3. 153 Christa Harmotto, 2006 4. 150 Cassy Salyer, 2003 5. 140 Melissa Walbridge, 2005* BLOCK SOLOS 1. 33 Chirsta Harmotto, 2007 2. 25 Christa Harmotto, 2006 Christa Harmotto, 2006 Cara Smith, 2002 <			
HITTING PERCENTAGE 1.			
1. .492 Christa Harmotto, 2007 2. .446 Arielle Wilson, 2007 3. .423 Cara Smith, 2002 4. .418 Melissa Walbridge, 2004 5. .413 Melissa Walbridge, 2005 ATTACKS 1. 1,444 Ashley Pederson, 2003 2. 1,278 Megan Hodge, 2007 3. 1,253 Megan Hodge, 2006 4 1,196 Kate Price, 2004 5. 1,141 Ashley Pederson, 2004 BLOCK ASSISTS (SINCE 1987) 1. 167 Christa Harmotto, 2007 2. 155 Melissa Walbridge, 2006 3. 153 Christa Harmotto, 2006 4. 150 Cassy Salyer, 2003 5. 140 Melissa Walbridge, 2005* BLOCK SOLOS 1. 33 Chirsta Harmotto, 2007 2. 25 Christa Harmotto, 2006 3. 24 Melissa Walbridge, 2006 4. 22 Nicol	5.	3.94	Ashley Pederson, 2003
2446 Arielle Wilson, 2007 3423 Cara Smith, 2002 4418 Melissa Walbridge, 2004 5413 Melissa Walbridge, 2005 ATTACKS 1. 1,444 Ashley Pederson, 2003 2. 1,278 Megan Hodge, 2006 4. 1,196 Kate Price, 2004 5. 1,141 Ashley Pederson, 2004 BLOCK ASSISTS (SINCE 1987) 1. 167 Christa Harmotto, 2007 2. 155 Melissa Walbridge, 2006 3. 153 Christa Harmotto, 2006 4. 150 Cassy Salyer, 2003 5. 140 Melissa Walbridge, 2005* BLOCK SOLOS 1. 33 Chirsta Harmotto, 2007 2. 25 Christa Harmotto, 2007 3. 24 Melissa Walbridge, 2006 4. 22 Nicole Fawcett, 2005 Christa Harmotto, 2006 Cara Smith, 2002 TOTAL BLOCKS 1. 200 Christa Harmotto, 2007 2. 179 Melissa Walbridge, 2006 3. 175 Christa Harmotto, 2007 4. 169 Cassy Salyer, 2003	HITTING F	PERCEN	NTAGE
3. .423 Cara Smith, 2002 4. .418 Melissa Walbridge, 2004 5. .413 Melissa Walbridge, 2005 ATTACKS 1. 1,444 Ashley Pederson, 2003 2. 1,278 Megan Hodge, 2006 3. 1,253 Megan Hodge, 2006 4. 1,196 Kate Price, 2004 5. 1,141 Ashley Pederson, 2004 BLOCK ASSISTS (SINCE 1987) 1. 167 Christa Harmotto, 2007 2. 155 Melissa Walbridge, 2006 3. 153 Christa Harmotto, 2006 4. 150 Cassy Salyer, 2003 5. 140 Melissa Walbridge, 2005* BLOCK SOLOS 1. 33 Chirista Harmotto, 2007 2. 25 Christa Harmotto, 2006 4. 22 Nicole Fawcett, 2005 Christa Harmotto, 2006 Cara Smith, 2002 TOTAL BLOCKS 1. 200 Christa Harmotto, 2006 2. 179 Melissa Walbridge, 2006 3.<	1.	.492	Christa Harmotto, 2007
4418 Melissa Walbridge, 2004 5413 Melissa Walbridge, 2005 ATTACKS 1. 1,444 Ashley Pederson, 2003 2. 1,278 Megan Hodge, 2007 3. 1,253 Megan Hodge, 2006 4 1,196 Kate Price, 2004 5. 1,141 Ashley Pederson, 2004 BLOCK ASSISTS (SINCE 1987) 1. 167 Christa Harmotto, 2007 2. 155 Melissa Walbridge, 2006 3. 153 Christa Harmotto, 2006 4. 150 Cassy Salyer, 2003 5. 140 Melissa Walbridge, 2005* BLOCK SOLOS 1. 33 Chirsta Harmotto, 2007 2. 25 Christa Harmotto, 2007 2. 25 Christa Harmotto, 2005 3. 24 Melissa Walbridge, 2006 4. 22 Nicole Fawcett, 2005 Christa Harmotto, 2006 Cara Smith, 2002 TOTAL BLOCKS 1. 200 Christa Harmotto, 2007 2. 179 Melissa Walbridge, 2006 3. 175 Christa Harmotto, 2006 4. 169 Cassy Salyer, 2003	2.	.446	Arielle Wilson, 2007
ATTACKS 1. 1,444 Ashley Pederson, 2003 2. 1,278 Megan Hodge, 2006 3. 1,253 Megan Hodge, 2004 4. 1,196 Kate Price, 2004 5. 1,141 Ashley Pederson, 2004 BLOCK ASSISTS (SINCE 1987) 1. 167 Christa Harmotto, 2007 2. 155 Melissa Walbridge, 2006 3. 153 Christa Harmotto, 2003 4. 150 Cassy Salyer, 2003 5. 140 Melissa Walbridge, 2005* BLOCK SOLOS 1. 33 Chirsta Harmotto, 2007 2. 25 Christa Harmotto, 2005 3. 24 Melissa Walbridge, 2006 4. 22 Nicole Fawcett, 2005 Christa Harmotto, 2006 Cara Smith, 2002 TOTAL BLOCKS 1. 200 Christa Harmotto, 2006 3. 175 Christa Harmotto, 2006 4. 169 Cassy Salyer, 2003	3.	.423	Cara Smith, 2002
ATTACKS 1. 1,444 Ashley Pederson, 2003 2. 1,278 Megan Hodge, 2007 3. 1,253 Megan Hodge, 2004 4 1,196 Kate Price, 2004 5. 1,141 Ashley Pederson, 2004 BLOCK ASSISTS (SINCE 1987) 1. 167 Christa Harmotto, 2007 2. 155 Melissa Walbridge, 2006 3. 153 Christa Harmotto, 2006 4. 150 Cassy Salyer, 2003 5. 140 Melissa Walbridge, 2005* BLOCK SOLOS 1. 33 Chirsta Harmotto, 2007 2. 25 Christa Harmotto, 2007 2. 25 Christa Harmotto, 2005 3. 24 Melissa Walbridge, 2006 4. 22 Nicole Fawcett, 2005 Christa Harmotto, 2006 Cara Smith, 2002 TOTAL BLOCKS 1. 200 Christa Harmotto, 2007 2. 179 Melissa Walbridge, 2006 3. 175 Christa Harmotto, 2006 4. 169 Cassy Salyer, 2003	4.	.418	Melissa Walbridge, 2004
1. 1,444 Ashley Pederson, 2003 2. 1,278 Megan Hodge, 2006 3. 1,253 Megan Hodge, 2006 4 1,196 Kate Price, 2004 5. 1,141 Ashley Pederson, 2004 BLOCK ASSISTS (SINCE 1987) 1. 167 Christa Harmotto, 2007 2. 155 Melissa Walbridge, 2006 3. 153 Christa Harmotto, 2003 4. 150 Cassy Salyer, 2003 5. 140 Melissa Walbridge, 2005* BLOCK SOLOS 1. 33 Chirsta Harmotto, 2007 2. 25 Christa Harmotto, 2005 3. 24 Melissa Walbridge, 2006 4. 22 Nicole Fawcett, 2005 Christa Harmotto, 2006 Cara Smith, 2002 TOTAL BLOCKS 1. 200 Christa Harmotto, 2006 2. 179 Melissa Walbridge, 2006 3. 175 Christa Harmotto, 2006 4. 169 Cassy S	5.	.413	Melissa Walbridge, 2005
1. 1,444 Ashley Pederson, 2003 2. 1,278 Megan Hodge, 2006 3. 1,253 Megan Hodge, 2006 4 1,196 Kate Price, 2004 5. 1,141 Ashley Pederson, 2004 BLOCK ASSISTS (SINCE 1987) 1. 167 Christa Harmotto, 2007 2. 155 Melissa Walbridge, 2006 3. 153 Christa Harmotto, 2003 4. 150 Cassy Salyer, 2003 5. 140 Melissa Walbridge, 2005* BLOCK SOLOS 1. 33 Chirsta Harmotto, 2007 2. 25 Christa Harmotto, 2005 3. 24 Melissa Walbridge, 2006 4. 22 Nicole Fawcett, 2005 Christa Harmotto, 2006 Cara Smith, 2002 TOTAL BLOCKS 1. 200 Christa Harmotto, 2006 2. 179 Melissa Walbridge, 2006 3. 175 Christa Harmotto, 2006 4. 169 Cassy S	ATTACKS		
2. 1,278 Megan Hodge, 2007 3. 1,253 Megan Hodge, 2006 4 1,196 Kate Price, 2004 5. 1,141 Ashley Pederson, 2004 BLOCK ASSISTS (SINCE 1987) 1. 167 Christa Harmotto, 2007 2. 155 Melissa Walbridge, 2006 3. 153 Christa Harmotto, 2003 4. 150 Cassy Salyer, 2003 5. 140 Melissa Walbridge, 2005* BLOCK SOLOS 1. 33 Chirsta Harmotto, 2007 2. 25 Christa Harmotto, 2005 3. 24 Melissa Walbridge, 2006 4. 22 Nicole Fawcett, 2005 Christa Harmotto, 2006 Cara Smith, 2002 TOTAL BLOCKS 1. 200 Christa Harmotto, 2007 2. 179 Melissa Walbridge, 2006 3. 175 Christa Harmotto, 2006 4. 169 Cassy Salyer, 2003		1.444	Ashley Pederson, 2003
3. 1,253 Megan Hodge, 2006 4 1,196 Kate Price, 2004 5. 1,141 Ashley Pederson, 2004 BLOCK ASSISTS (SINCE 1987) 1. 167 Christa Harmotto, 2007 2. 155 Melissa Walbridge, 2006 3. 153 Christa Harmotto, 2003 4. 150 Cassy Salyer, 2003 5. 140 Melissa Walbridge, 2005* BLOCK SOLOS 1. 33 Chirsta Harmotto, 2007 2. 25 Christa Harmotto, 2005 3. 24 Melissa Walbridge, 2006 4. 22 Nicole Fawcett, 2005 Christa Harmotto, 2006 Cara Smith, 2002 TOTAL BLOCKS 1. 200 Christa Harmotto, 2007 2. 179 Melissa Walbridge, 2006 3. 175 Christa Harmotto, 2006 4. 169 Cassy Salyer, 2003	2.		
4 1,196 Kate Price, 2004 5. 1,141 Ashley Pederson, 2004 BLOCK ASSISTS (SINCE 1987) 1. 167 Christa Harmotto, 2007 2. 155 Melissa Walbridge, 2006 3. 153 Christa Harmotto, 2003 4. 150 Cassy Salyer, 2003 5. 140 Melissa Walbridge, 2005* BLOCK SOLOS 1. 33 Chirsta Harmotto, 2007 2. 25 Christa Harmotto, 2007 3. 24 Melissa Walbridge, 2006 4. 22 Nicole Fawcett, 2005 Christa Harmotto, 2006 Cara Smith, 2002 TOTAL BLOCKS 1. 200 Christa Harmotto, 2007 2. 179 Melissa Walbridge, 2006 3. 175 Christa Harmotto, 2006 4. 169 Cassy Salyer, 2003		,	
BLOCK ASSISTS (SINCE 1987) 1. 167 Christa Harmotto, 2007 2. 155 Melissa Walbridge, 2006 3. 153 Christa Harmotto, 2003 4. 150 Cassy Salyer, 2003 5. 140 Melissa Walbridge, 2005* BLOCK SOLOS 1. 33 Chirsta Harmotto, 2007 2. 25 Christa Harmotto, 2005 3. 24 Melissa Walbridge, 2006 4. 22 Nicole Fawcett, 2005 Christa Harmotto, 2006 Cara Smith, 2002 TOTAL BLOCKS 1. 200 Christa Harmotto, 2007 2. 179 Melissa Walbridge, 2006 3. 175 Christa Harmotto, 2006 4. 169 Cassy Salyer, 2003	4	,	
1. 167 Christa Harmotto, 2007 2. 155 Melissa Walbridge, 2006 3. 153 Christa Harmotto, 2006 4. 150 Cassy Salyer, 2003 5. 140 Melissa Walbridge, 2005* BLOCK SOLOS 1. 33 Chirsta Harmotto, 2007 2. 25 Christa Harmotto, 2006 3. 24 Melissa Walbridge, 2006 4. 22 Nicole Fawcett, 2005 Christa Harmotto, 2006 Cara Smith, 2002 TOTAL BLOCKS 1. 200 Christa Harmotto, 2007 2. 179 Melissa Walbridge, 2006 3. 175 Christa Harmotto, 2006 4. 169 Cassy Salyer, 2003			
1. 167 Christa Harmotto, 2007 2. 155 Melissa Walbridge, 2006 3. 153 Christa Harmotto, 2006 4. 150 Cassy Salyer, 2003 5. 140 Melissa Walbridge, 2005* BLOCK SOLOS 1. 33 Chirsta Harmotto, 2007 2. 25 Christa Harmotto, 2006 3. 24 Melissa Walbridge, 2006 4. 22 Nicole Fawcett, 2005 Christa Harmotto, 2006 Cara Smith, 2002 TOTAL BLOCKS 1. 200 Christa Harmotto, 2007 2. 179 Melissa Walbridge, 2006 3. 175 Christa Harmotto, 2006 4. 169 Cassy Salyer, 2003	BLOCK AS	272122	(SINCE 1987)
2. 155 Melissa Walbridge, 2006 3. 153 Christa Harmotto, 2006 4. 150 Cassy Salyer, 2003 5. 140 Melissa Walbridge, 2005* BLOCK SOLOS 1. 33 Chirsta Harmotto, 2007 2. 25 Christa Harmotto, 2006 3. 24 Melissa Walbridge, 2006 4. 22 Nicole Fawcett, 2005 Christa Harmotto, 2006 Cara Smith, 2002 TOTAL BLOCKS 1. 200 Christa Harmotto, 2007 2. 179 Melissa Walbridge, 2006 3. 175 Christa Harmotto, 2006 4. 169 Cassy Salyer, 2003			
3. 153 Christa Harmotto, 2006 4. 150 Cassy Salyer, 2003 5. 140 Melissa Walbridge, 2005* BLOCK SOLOS 1. 33 Chirsta Harmotto, 2007 2. 25 Christa Harmotto, 2006 3. 24 Melissa Walbridge, 2006 4. 22 Nicole Fawcett, 2005 Christa Harmotto, 2006 Cara Smith, 2002 TOTAL BLOCKS 1. 200 Christa Harmotto, 2007 2. 179 Melissa Walbridge, 2006 3. 175 Christa Harmotto, 2006 4. 169 Cassy Salyer, 2003	**		
 4. 150 Cassy Salyer, 2003 5. 140 Melissa Walbridge, 2005* BLOCK SOLOS 1. 33 Chirsta Harmotto, 2007 2. 25 Christa Harmotto, 2006 3. 24 Melissa Walbridge, 2006 4. 22 Nicole Fawcett, 2005 Christa Harmotto, 2006 Cara Smith, 2002 TOTAL BLOCKS 1. 200 Christa Harmotto, 2007 2. 179 Melissa Walbridge, 2006 3. 175 Christa Harmotto, 2006 4. 169 Cassy Salyer, 2003 			Christa Harmotto, 2006
5. 140 Melissa Walbridge, 2005* BLOCK SOLOS 1. 33 Chirsta Harmotto, 2007 2. 25 Christa Harmotto, 2006 4. 22 Nicole Fawcett, 2005 Christa Harmotto, 2006 Cara Smith, 2002 TOTAL BLOCKS 1. 200 Christa Harmotto, 2007 2. 179 Melissa Walbridge, 2006 3. 175 Christa Harmotto, 2006 4. 169 Cassy Salyer, 2003	4.		
Section			
1. 33 Chirsta Harmotto, 2007 2. 25 Christa Harmotto, 2005 3. 24 Melissa Walbridge, 2006 4. 22 Nicole Fawcett, 2005 Christa Harmotto, 2006 Cara Smith, 2002 TOTAL BLOCKS 1. 200 Christa Harmotto, 2007 2. 179 Melissa Walbridge, 2006 3. 175 Christa Harmotto, 2006 4. 169 Cassy Salyer, 2003	BI OCK SO	n os	
 2. 25 Christa Harmotto, 2005 3. 24 Melissa Walbridge, 2006 4. 22 Nicole Fawcett, 2005 Christa Harmotto, 2006 Cara Smith, 2002 TOTAL BLOCKS 1. 200 Christa Harmotto, 2007 2. 179 Melissa Walbridge, 2006 3. 175 Christa Harmotto, 2006 4. 169 Cassy Salyer, 2003 			Chirsta Harmotto 2007
 24 Melissa Walbridge, 2006 4. 22 Nicole Fawcett, 2005		~~	
4. 22 Nicole Fawcett, 2005 Christa Harmotto, 2006 Cara Smith, 2002 TOTAL BLOCKS 1. 200 Christa Harmotto, 2007 2. 179 Melissa Walbridge, 2006 3. 175 Christa Harmotto, 2006 4. 169 Cassy Salyer, 2003			
Christa Harmotto, 2006 Cara Smith, 2002 TOTAL BLOCKS 1. 200 Christa Harmotto, 2007 2. 179 Melissa Walbridge, 2006 3. 175 Christa Harmotto, 2006 4. 169 Cassy Salyer, 2003			
TOTAL BLOCKS 1. 200 Christa Harmotto, 2007 2. 179 Melissa Walbridge, 2006 3. 175 Christa Harmotto, 2006 4. 169 Cassy Salyer, 2003	••		
TOTAL BLOCKS 1. 200 Christa Harmotto, 2007 2. 179 Melissa Walbridge, 2006 3. 175 Christa Harmotto, 2006 4. 169 Cassy Salyer, 2003			Cara Smith. 2002
1. 200 Christa Harmotto, 2007 2. 179 Melissa Walbridge, 2006 3. 175 Christa Harmotto, 2006 4. 169 Cassy Salyer, 2003	TOTAL SI	OCKC	23
 179 Melissa Walbridge, 2006 175 Christa Harmotto, 2006 169 Cassy Salyer, 2003 			Christa Harmotto 2007
 3. 175 Christa Harmotto, 2006 4. 169 Cassy Salyer, 2003 			
4. 169 Cassy Salyer, 2003			<u> </u>
J. 130 Melissa Walbridge, 2005			
	J.	150	melissa vvaibiliuge, 2005
	3.	175	Christa Harmotto, 2006
	5.	158	Melissa Walbridge, 2005

ALL-TIME INDIVIDUAL SINGLE SEASON RECORDS CONTINUED ...

DI 0.01/0	DED 65	F (CINICE 1007)				CEDVIC	- 40-0	SED CET
		Γ (SINCE 1987)	25-PO	INT RALLY	SCORING (2008-PRES.)		E ACES F	
1.	1.80	Arielle Wilson, 2007	VII I C			1.	0.99	Micha Hancock, 2014
2.	1.65	Christa Harmotto, 2007	KILLS	500	Maria Harley 2000	2.	0.75	Micha Hancock, 2011
3.	1.58	Christa Harmotto, 2006	1	560	Megan Hodge, 2009	3.	0.65	Micha Hancock, 2012
4.	1.57	Melissa Walbridge, 2006	2.	521	Blair Brown, 2010	_		Micha Hancock, 2013
5.	1.50	Christa Harmotto, 2005	3.	503	Simone Lee, 2016	5.	0.51	Alyssa D'Errico, 2009
			4.	478	Simone Lee, 2017	DIGS		
			5.	470	Megan Hodge, 2008	1.	507	Alyssa D'Errico, 2010
SERVICE		D	KILLEI	DED SET		2.	500	Kendall White, 2016
1.	50	Roberta Holehouse, 2006		PER SET	Marian Hadria 2000	3.		Dominique Gonzalez, 2014
2.	47	Nicole Fawcett, 2007	1.	4.67	Megan Hodge, 2009	4.	462	Haleigh Washinton, 2017
3.	39	Megan Hodge, 2006	2.	4.24	Blair Brown, 2010	5.		Dominique Gonzalez, 2012
4.	37	Sam Tortorello, 2002	3.	4.16	Simone Lee, 2016			2011milque 20112aic2, 2012
5.	35	Megan Hodge, 2007	4.	4.09	Megan Hodge, 2008	DIGS PE		
SERVICE	ACES P	ER SET	5.	3.89	Simone Lee, 2017	1.	4.13	Kendall White, 2016
1.		Roberta Holehouse, 2006		G PERCEN		2.	4.12	Alyssa D'Errico, 2010
2.	0.39	Nicole Fawcett, 2007	1.	.540	Arielle Wilson, 2009	3.	3.76	Dominique Gonzalez, 2014
3.	0.35	Amy Morris, 2002	2.		Haleigh Washington, 2017			Kendall Whtie, 2017
5.	0.55	Sam Tortorello, 2002	3.	.486	Christa Harmotto, 2008	4.	3.66	Dominique Gonzalez, 2012
5.	0.34	Megan Hodge, 2006	4.	.458	Arielle Wilson, 2008	5.	3.55	Alyssa D'Errico, 2009
5.	0.54	riegan rioage, 2000	5.	.453	Tori Gorrell, 2017	ASSISTS	-	
DIGS			ATTAC	KS				Micha Hannack 2014
1.	619	Kaleena Walters, 2004	1.	1,245	Simone Lee, 2016	1.	1,475	Micha Hancock, 2014
2.	554	Kaleena Walters, 2003	2.	1,214	Blair Brown, 2010	2.	1,452	Alisha Glass, 2009
3.	544	Kaleena Walters, 2005	3.	1,197	Megan Hodge, 2009	3.	1,450	
4.	471	Roberta Holehouse, 2007	4.	1,110	Ariel Scott, 2012	4.	1,425	Micha Hancock, 2013
5.	440	Roberta Holehouse, 2006	5.	1,090	Deja McClendon, 2011	5.	1,403	Micha Hancock, 2012
						ASSISTS	S PER SE	т
DIGS PE	R SET			ASSISTS	(SINCE 1987)	1.	12.50	Alisha Glass, 2008
1.	5.68	Kaleena Walters, 2004	1.	177	Katie Slay, 2013	2.	11.90	Alisha Glass, 2009
2.	4.90	Kaleena Walters, 2005	2.	167	Arielle Wilson, 2009	3.	11.61	Micha Hancock, 2014
3.	4.29	Kaleena Walters, 2003	3.	161	Haleigh Washinton, 2017	4.	11.52	Kristin Carpenter, 2010
4.	3.92	Roberta Holehouse, 2007	4.	158	Fatima Balza, 2009	5.	11.22	Micha Hancock, 2012
5.	3.86	Roberta Holehouse, 2006	5.	146	Katie Slay, 2011	0.		Micha Hancock, 2013
ASSISTS								
ASSISTS								
		Cara Tarrianalla 2007	BLOCK	50105		POINTS		
1.	1,739	Sam Tortorello, 2003		SOLOS	Magan Courtney 2012	1.	617.0	Megan Hodge, 2009
1. 2.	1,739 1,526	Sam Tortorello, 2004	1.	32	Megan Courtney, 2012	1. 2.	617.0 603.0	Blair Brown, 2010
1.	1,739	Sam Tortorello, 2004 Sam Tortorello, 2005	1. 2.	32 30	Katie Slay, 2013	1. 2. 3.	617.0 603.0 560.5	Blair Brown, 2010 Simone Lee, 2016
1. 2. 3.	1,739 1,526 1,484	Sam Tortorello, 2004 Sam Tortorello, 2005 Alisha Glass, 2007	1. 2. 3.	32 30 28	Katie Slay, 2013 Megan Courtney, 2013	1. 2. 3. 4.	617.0 603.0 560.5 547.5	Blair Brown, 2010 Simone Lee, 2016 Simone Lee, 2017
1. 2.	1,739 1,526	Sam Tortorello, 2004 Sam Tortorello, 2005	1. 2. 3. 4.	32 30 28 27	Katie Slay, 2013 Megan Courtney, 2013 Katie Slay, 2011	1. 2. 3.	617.0 603.0 560.5	Blair Brown, 2010 Simone Lee, 2016 Simone Lee, 2017
1. 2. 3. 5.	1,739 1,526 1,484 1,484	Sam Tortorello, 2004 Sam Tortorello, 2005 Alisha Glass, 2007 Sam Tortorello, 2005	1. 2. 3.	32 30 28 27	Katie Slay, 2013 Megan Courtney, 2013	1. 2. 3. 4. 5.	617.0 603.0 560.5 547.5 528.5	Blair Brown, 2010 Simone Lee, 2016 Simone Lee, 2017 Ariel Scott, 2012
1. 2. 3. 5. ASSISTS	1,739 1,526 1,484 1,484	Sam Tortorello, 2004 Sam Tortorello, 2005 Alisha Glass, 2007 Sam Tortorello, 2005	1. 2. 3. 4. 5.	32 30 28 27	Katie Slay, 2013 Megan Courtney, 2013 Katie Slay, 2011 leigh Washington, 2015, 17	1. 2. 3. 4. 5.	617.0 603.0 560.5 547.5 528.5 PER SET	Blair Brown, 2010 Simone Lee, 2016 Simone Lee, 2017 Ariel Scott, 2012
1. 2. 3. 5. ASSISTS	1,739 1,526 1,484 1,484 5 PER SE 14.00	Sam Tortorello, 2004 Sam Tortorello, 2005 Alisha Glass, 2007 Sam Tortorello, 2005	1. 2. 3. 4. 5.	32 30 28 27 24 Ha	Katie Slay, 2013 Megan Courtney, 2013 Katie Slay, 2011	1. 2. 3. 4. 5. POINTS	617.0 603.0 560.5 547.5 528.5 PER SET 5.14	Blair Brown, 2010 Simone Lee, 2016 Simone Lee, 2017 Ariel Scott, 2012
1. 2. 3. 5. ASSISTS 1. 2.	1,739 1,526 1,484 1,484 5 PER SE 14.00 13.48	Sam Tortorello, 2004 Sam Tortorello, 2005 Alisha Glass, 2007 Sam Tortorello, 2005 Sam Tortorello, 2004 Sam Tortorello, 2003	1. 2. 3. 4. 5. TOTAL 1. 2.	32 30 28 27 24 Ha BLOCKS	Katie Slay, 2013 Megan Courtney, 2013 Katie Slay, 2011 leigh Washington, 2015, 17	1. 2. 3. 4. 5. POINTS 1. 2.	617.0 603.0 560.5 547.5 528.5 PER SET 5.14 4.90	Blair Brown, 2010 Simone Lee, 2016 Simone Lee, 2017 Ariel Scott, 2012 Megan Hodge, 2009 Blair Brown, 2010
1. 2. 3. 5. ASSISTS 1. 2. 3.	1,739 1,526 1,484 1,484 5 PER SE 14.00 13.48 13.37	Sam Tortorello, 2004 Sam Tortorello, 2005 Alisha Glass, 2007 Sam Tortorello, 2005 Sam Tortorello, 2004 Sam Tortorello, 2003 Sam Tortorello, 2005	1. 2. 3. 4. 5. TOTAL	32 30 28 27 24 Ha BLOCKS 207	Katie Slay, 2013 Megan Courtney, 2013 Katie Slay, 2011 leigh Washington, 2015, 17 Katie Slay, 2013 Arielle Wilson, 2009 Katie Slay, 2013	1. 2. 3. 4. 5. POINTS 1. 2. 3.	617.0 603.0 560.5 547.5 528.5 PER SET 5.14 4.90 4.63	Blair Brown, 2010 Simone Lee, 2016 Simone Lee, 2017 Ariel Scott, 2012 Megan Hodge, 2009 Blair Brown, 2010 Simone Lee, 2016
1. 2. 3. 5. ASSISTS 1. 2. 3. 4.	1,739 1,526 1,484 1,484 1,484 5 PER SE 14.00 13.48 13.37 13.02	Sam Tortorello, 2004 Sam Tortorello, 2005 Alisha Glass, 2007 Sam Tortorello, 2005 Sam Tortorello, 2004 Sam Tortorello, 2003 Sam Tortorello, 2005 Alisha Glass, 2007	1. 2. 3. 4. 5. TOTAL 1. 2.	32 30 28 27 24 Ha BLOCKS 207 186	Katie Slay, 2013 Megan Courtney, 2013 Katie Slay, 2011 leigh Washington, 2015, 17 Katie Slay, 2013 Arielle Wilson, 2009	1. 2. 3. 4. 5. POINTS 1. 2. 3. 4.	617.0 603.0 560.5 547.5 528.5 PER SET 5.14 4.90 4.63 4.54	Blair Brown, 2010 Simone Lee, 2016 Simone Lee, 2017 Ariel Scott, 2012 Megan Hodge, 2009 Blair Brown, 2010 Simone Lee, 2016 Nicole Fawcett, 2008
1. 2. 3. 5. ASSISTS 1. 2. 3.	1,739 1,526 1,484 1,484 5 PER SE 14.00 13.48 13.37	Sam Tortorello, 2004 Sam Tortorello, 2005 Alisha Glass, 2007 Sam Tortorello, 2005 Sam Tortorello, 2004 Sam Tortorello, 2003 Sam Tortorello, 2005	1. 2. 3. 4. 5. TOTAL 1. 2. 3.	32 30 28 27 24 Ha BLOCKS 207 186 173	Katie Slay, 2013 Megan Courtney, 2013 Katie Slay, 2011 leigh Washington, 2015, 17 Katie Slay, 2013 Arielle Wilson, 2009 Katie Slay, 2013	1. 2. 3. 4. 5. POINTS 1. 2. 3. 4. 5.	617.0 603.0 560.5 547.5 528.5 PER SET 5.14 4.90 4.63 4.54 4.51	Blair Brown, 2010 Simone Lee, 2016 Simone Lee, 2017 Ariel Scott, 2012 Megan Hodge, 2009 Blair Brown, 2010 Simone Lee, 2016 Nicole Fawcett, 2008 Megan Hodge, 2008
1. 2. 3. 5. ASSISTS 1. 2. 3. 4. 5.	1,739 1,526 1,484 1,484 1,484 5 PER SE 14.00 13.48 13.37 13.02	Sam Tortorello, 2004 Sam Tortorello, 2005 Alisha Glass, 2007 Sam Tortorello, 2005 Sam Tortorello, 2004 Sam Tortorello, 2003 Sam Tortorello, 2005 Alisha Glass, 2007	1. 2. 3. 4. 5. TOTAL 1. 2. 3. 4. 5.	32 30 28 27 24 Ha BLOCKS 207 186 173 171 166	Katie Slay, 2013 Megan Courtney, 2013 Katie Slay, 2011 leigh Washington, 2015, 17 Katie Slay, 2013 Arielle Wilson, 2009 Katie Slay, 2013 Fatima Balza, 2009 Christa Harmotto, 2008	1. 2. 3. 4. 5. POINTS 1. 2. 3. 4. 5. MATCHI	617.0 603.0 560.5 547.5 528.5 PER SET 5.14 4.90 4.63 4.54 4.51	Blair Brown, 2010 Simone Lee, 2016 Simone Lee, 2017 Ariel Scott, 2012 Megan Hodge, 2009 Blair Brown, 2010 Simone Lee, 2016 Nicole Fawcett, 2008 Megan Hodge, 2008
1. 2. 3. 5. ASSISTS 1. 2. 3. 4. 5. POINTS	1,739 1,526 1,484 1,484 1,484 5 PER SE 14.00 13.48 13.37 13.02 12.50	Sam Tortorello, 2004 Sam Tortorello, 2005 Alisha Glass, 2007 Sam Tortorello, 2005 T Sam Tortorello, 2004 Sam Tortorello, 2003 Sam Tortorello, 2005 Alisha Glass, 2007 Sam Tortorello, 2002	1. 2. 3. 4. 5. TOTAL 1. 2. 3. 4. 5. BLOCK	32 30 28 27 24 Ha BLOCKS 207 186 173 171 166	Katie Slay, 2013 Megan Courtney, 2013 Katie Slay, 2011 leigh Washington, 2015, 17 Katie Slay, 2013 Arielle Wilson, 2009 Katie Slay, 2013 Fatima Balza, 2009 Christa Harmotto, 2008	1. 2. 3. 4. 5. POINTS 1. 2. 3. 4. 5.	617.0 603.0 560.5 547.5 528.5 PER SET 5.14 4.90 4.63 4.54 4.51	Blair Brown, 2010 Simone Lee, 2016 Simone Lee, 2017 Ariel Scott, 2012 Megan Hodge, 2009 Blair Brown, 2010 Simone Lee, 2016 Nicole Fawcett, 2008 Megan Hodge, 2008 ED Nia Grant, 2014
1. 2. 3. 5. ASSISTS 1. 2. 3. 4. 5. POINTS 1.	1,739 1,526 1,484 1,484 1,484 5 PER SE 14.00 13.48 13.37 13.02 12.50	Sam Tortorello, 2004 Sam Tortorello, 2005 Alisha Glass, 2007 Sam Tortorello, 2005 T Sam Tortorello, 2004 Sam Tortorello, 2003 Sam Tortorello, 2005 Alisha Glass, 2007 Sam Tortorello, 2002 Megan Hodge, 2007	1. 2. 3. 4. 5. TOTAL 1. 2. 3. 4. 5. BLOCK 1.	32 30 28 27 24 Ha BLOCKS 207 186 173 171 166 (S PER SET)	Katie Slay, 2013 Megan Courtney, 2013 Katie Slay, 2011 leigh Washington, 2015, 17 Katie Slay, 2013 Arielle Wilson, 2009 Katie Slay, 2013 Fatima Balza, 2009 Christa Harmotto, 2008 (SINCE 1987) Katie Slay, 2013	1. 2. 3. 4. 5. POINTS 1. 2. 3. 4. 5. MATCHI	617.0 603.0 560.5 547.5 528.5 PER SET 5.14 4.90 4.63 4.54 4.51	Blair Brown, 2010 Simone Lee, 2016 Simone Lee, 2017 Ariel Scott, 2012 Megan Hodge, 2009 Blair Brown, 2010 Simone Lee, 2016 Nicole Fawcett, 2008 Megan Hodge, 2008 ED Nia Grant, 2014 Micha Hancock, 2014
1. 2. 3. 5. ASSISTS 1. 2. 3. 4. 5. POINTS 1. 2.	1,739 1,526 1,484 1,484 1,484 5 PER SE 14.00 13.48 13.37 13.02 12.50 644.5 636.0	Sam Tortorello, 2004 Sam Tortorello, 2005 Alisha Glass, 2007 Sam Tortorello, 2005 T Sam Tortorello, 2004 Sam Tortorello, 2003 Sam Tortorello, 2005 Alisha Glass, 2007 Sam Tortorello, 2002 Megan Hodge, 2007 Nicole Fawcett, 2007	1. 2. 3. 4. 5. TOTAL 1. 2. 3. 4. 5. BLOCK 1. 2.	32 30 28 27 24 Ha BLOCKS 207 186 173 171 166 (S PER SET 1.63 1.60	Katie Slay, 2013 Megan Courtney, 2013 Katie Slay, 2011 leigh Washington, 2015, 17 Katie Slay, 2013 Arielle Wilson, 2009 Katie Slay, 2013 Fatima Balza, 2009 Christa Harmotto, 2008 (SINCE 1987) Katie Slay, 2013 Katie Slay, 2010	1. 2. 3. 4. 5. POINTS 1. 2. 3. 4. 5. MATCHI	617.0 603.0 560.5 547.5 528.5 PER SET 5.14 4.90 4.63 4.54 4.51	Blair Brown, 2010 Simone Lee, 2016 Simone Lee, 2017 Ariel Scott, 2012 Megan Hodge, 2009 Blair Brown, 2010 Simone Lee, 2016 Nicole Fawcett, 2008 Megan Hodge, 2008 ED Nia Grant, 2014 Micha Hancock, 2014 Aiyana Whitney, 2014
1. 2. 3. 5. ASSISTS 1. 2. 3. 4. 5. POINTS 1. 2. 3.	1,739 1,526 1,484 1,484 1,484 5 PER SE 14.00 13.48 13.37 13.02 12.50 644.5 636.0 635.0	Sam Tortorello, 2004 Sam Tortorello, 2005 Alisha Glass, 2007 Sam Tortorello, 2005 Sam Tortorello, 2004 Sam Tortorello, 2003 Sam Tortorello, 2005 Alisha Glass, 2007 Sam Tortorello, 2002 Megan Hodge, 2007 Nicole Fawcett, 2007 Megan Hodge, 2006	1. 2. 3. 4. 5. TOTAL 1. 2. 3. 4. 5. BLOCK 1. 2. 3.	32 30 28 27 24 Ha BLOCKS 207 186 173 171 166 (S PER SET 1.63 1.60 1.52	Katie Slay, 2013 Megan Courtney, 2013 Katie Slay, 2011 leigh Washington, 2015, 17 Katie Slay, 2013 Arielle Wilson, 2009 Katie Slay, 2013 Fatima Balza, 2009 Christa Harmotto, 2008 (SINCE 1987) Katie Slay, 2013 Katie Slay, 2010 Arielle Wilson, 2009	1. 2. 3. 4. 5. POINTS 1. 2. 3. 4. 5. MATCHI	617.0 603.0 560.5 547.5 528.5 PER SET 5.14 4.90 4.63 4.54 4.51	Blair Brown, 2010 Simone Lee, 2016 Simone Lee, 2017 Ariel Scott, 2012 Megan Hodge, 2009 Blair Brown, 2010 Simone Lee, 2016 Nicole Fawcett, 2008 Megan Hodge, 2008 ED Nia Grant, 2014 Micha Hancock, 2014
1. 2. 3. 5. ASSISTS 1. 2. 3. 4. 5. POINTS 1. 2. 3. 4.	1,739 1,526 1,484 1,484 1,484 14.00 13.48 13.37 13.02 12.50 644.5 636.0 635.0 601.0	Sam Tortorello, 2004 Sam Tortorello, 2005 Alisha Glass, 2007 Sam Tortorello, 2005 Sam Tortorello, 2004 Sam Tortorello, 2003 Sam Tortorello, 2005 Alisha Glass, 2007 Sam Tortorello, 2002 Megan Hodge, 2007 Nicole Fawcett, 2007 Megan Hodge, 2006 Car Smith, 2003	1. 2. 3. 4. 5. TOTAL 1. 2. 3. 4. 5. BLOCK 1. 2. 3. 4. 4. 4. 4. 4.	32 30 28 27 24 Ha BLOCKS 207 186 173 171 166 (S PER SET 1.63 1.60 1.52 1.50	Katie Slay, 2013 Megan Courtney, 2013 Katie Slay, 2011 leigh Washington, 2015, 17 Katie Slay, 2013 Arielle Wilson, 2009 Katie Slay, 2013 Fatima Balza, 2009 Christa Harmotto, 2008 (SINCE 1987) Katie Slay, 2013 Katie Slay, 2010 Arielle Wilson, 2009 Haleigh Washington, 2017	1. 2. 3. 4. 5. POINTS 1. 2. 3. 4. 5. MATCHI	617.0 603.0 560.5 547.5 528.5 PER SET 5.14 4.90 4.63 4.54 4.51	Blair Brown, 2010 Simone Lee, 2016 Simone Lee, 2017 Ariel Scott, 2012 Megan Hodge, 2009 Blair Brown, 2010 Simone Lee, 2016 Nicole Fawcett, 2008 Megan Hodge, 2008 ED Nia Grant, 2014 Aiyana Whitney, 2014 Lacey Fuller, 2014 Megan Courtney, 2014
1. 2. 3. 5. ASSISTS 1. 2. 3. 4. 5. POINTS 1. 2. 3.	1,739 1,526 1,484 1,484 1,484 5 PER SE 14.00 13.48 13.37 13.02 12.50 644.5 636.0 635.0	Sam Tortorello, 2004 Sam Tortorello, 2005 Alisha Glass, 2007 Sam Tortorello, 2005 Sam Tortorello, 2004 Sam Tortorello, 2003 Sam Tortorello, 2005 Alisha Glass, 2007 Sam Tortorello, 2002 Megan Hodge, 2007 Nicole Fawcett, 2007 Megan Hodge, 2006 Car Smith, 2003 Nicole Fawcett, 2006	1. 2. 3. 4. 5. TOTAL 1. 2. 3. 4. 5. BLOCK 1. 2. 3.	32 30 28 27 24 Ha BLOCKS 207 186 173 171 166 (S PER SET 1.63 1.60 1.52	Katie Slay, 2013 Megan Courtney, 2013 Katie Slay, 2011 leigh Washington, 2015, 17 Katie Slay, 2013 Arielle Wilson, 2009 Katie Slay, 2013 Fatima Balza, 2009 Christa Harmotto, 2008 (SINCE 1987) Katie Slay, 2010 Arielle Wilson, 2009 Haleigh Washington, 2017 Christa Harmotto, 2008	1. 2. 3. 4. 5. POINTS 1. 2. 3. 4. 5. MATCHI	617.0 603.0 560.5 547.5 528.5 PER SET 5.14 4.90 4.63 4.54 4.51 ES PLAYE	Blair Brown, 2010 Simone Lee, 2016 Simone Lee, 2017 Ariel Scott, 2012 Megan Hodge, 2009 Blair Brown, 2010 Simone Lee, 2016 Nicole Fawcett, 2008 Megan Hodge, 2008 ED Nia Grant, 2014 Micha Hancock, 2014 Aiyana Whitney, 2014 Lacey Fuller, 2014 Megan Courtney, 2014 Ali Frantti, 2014
1. 2. 3. 5. ASSISTS 1. 2. 3. 4. 5. POINTS 1. 2. 3. 4.	1,739 1,526 1,484 1,484 1,484 14.00 13.48 13.37 13.02 12.50 644.5 636.0 635.0 601.0	Sam Tortorello, 2004 Sam Tortorello, 2005 Alisha Glass, 2007 Sam Tortorello, 2005 Sam Tortorello, 2004 Sam Tortorello, 2004 Sam Tortorello, 2005 Alisha Glass, 2007 Sam Tortorello, 2002 Megan Hodge, 2007 Nicole Fawcett, 2007 Megan Hodge, 2006 Car Smith, 2003 Nicole Fawcett, 2006 Nicole Fawcett, 2005	1. 2. 3. 4. 5. TOTAL 1. 2. 3. 4. 5. BLOCK 1. 2. 3. 4. 4. 4. 4. 4.	32 30 28 27 24 Ha BLOCKS 207 186 173 171 166 (S PER SET 1.63 1.60 1.52 1.50	Katie Slay, 2013 Megan Courtney, 2013 Katie Slay, 2011 leigh Washington, 2015, 17 Katie Slay, 2013 Arielle Wilson, 2009 Katie Slay, 2013 Fatima Balza, 2009 Christa Harmotto, 2008 (SINCE 1987) Katie Slay, 2013 Katie Slay, 2010 Arielle Wilson, 2009 Haleigh Washington, 2017	1. 2. 3. 4. 5. POINTS 1. 2. 3. 4. 5. MATCHI	617.0 603.0 560.5 547.5 528.5 PER SET 5.14 4.90 4.63 4.54 4.51 ES PLAYE	Blair Brown, 2010 Simone Lee, 2016 Simone Lee, 2017 Ariel Scott, 2012 Megan Hodge, 2009 Blair Brown, 2010 Simone Lee, 2016 Nicole Fawcett, 2008 Megan Hodge, 2008 ED Nia Grant, 2014 Aiyana Whitney, 2014 Lacey Fuller, 2014 Megan Courtney, 2014
1. 2. 3. 5. ASSISTS 1. 2. 3. 4. 5. POINTS 1. 2. 3. 4.	1,739 1,526 1,484 1,484 1,484 14.00 13.48 13.37 13.02 12.50 644.5 636.0 635.0 601.0	Sam Tortorello, 2004 Sam Tortorello, 2005 Alisha Glass, 2007 Sam Tortorello, 2005 Sam Tortorello, 2004 Sam Tortorello, 2003 Sam Tortorello, 2005 Alisha Glass, 2007 Sam Tortorello, 2002 Megan Hodge, 2007 Nicole Fawcett, 2007 Megan Hodge, 2006 Car Smith, 2003 Nicole Fawcett, 2006	1. 2. 3. 4. 5. TOTAL 1. 2. 3. 4. 5. BLOCK 1. 2. 3. 4. 5.	32 30 28 27 24 Ha BLOCKS 207 186 173 171 166 (S PER SET 1.63 1.60 1.52 1.50	Katie Slay, 2013 Megan Courtney, 2013 Katie Slay, 2011 leigh Washington, 2015, 17 Katie Slay, 2013 Arielle Wilson, 2009 Katie Slay, 2013 Fatima Balza, 2009 Christa Harmotto, 2008 (SINCE 1987) Katie Slay, 2010 Arielle Wilson, 2009 Haleigh Washington, 2017 Christa Harmotto, 2008	1. 2. 3. 4. 5. POINTS 1. 2. 3. 4. 5. MATCHI	617.0 603.0 560.5 547.5 528.5 PER SET 5.14 4.90 4.63 4.54 4.51 ES PLAYE	Blair Brown, 2010 Simone Lee, 2016 Simone Lee, 2017 Ariel Scott, 2012 Megan Hodge, 2009 Blair Brown, 2010 Simone Lee, 2016 Nicole Fawcett, 2008 Megan Hodge, 2008 ED Nia Grant, 2014 Aiyana Whitney, 2014 Lacey Fuller, 2014 Megan Courtney, 2014 Ali Frantti, 2014
1. 2. 3. 5. ASSISTS 1. 2. 3. 4. 5. POINTS 1. 2. 3. 4.	1,739 1,526 1,484 1,484 1,484 14.00 13.48 13.37 13.02 12.50 644.5 636.0 635.0 601.0 564.0	Sam Tortorello, 2004 Sam Tortorello, 2005 Alisha Glass, 2007 Sam Tortorello, 2005 T Sam Tortorello, 2004 Sam Tortorello, 2004 Sam Tortorello, 2003 Sam Tortorello, 2005 Alisha Glass, 2007 Sam Tortorello, 2002 Megan Hodge, 2007 Nicole Fawcett, 2007 Megan Hodge, 2006 Car Smith, 2003 Nicole Fawcett, 2006 Nicole Fawcett, 2006 Ashley Pederson, 2003	1. 2. 3. 4. 5. TOTAL 1. 2. 3. 4. 5. BLOCK 1. 2. 3. 4. 5.	32 30 28 27 24 Ha BLOCKS 207 186 173 171 166 (S PER SET 1.63 1.60 1.52 1.50 1.47	Katie Slay, 2013 Megan Courtney, 2013 Katie Slay, 2011 leigh Washington, 2015, 17 Katie Slay, 2013 Arielle Wilson, 2009 Katie Slay, 2013 Fatima Balza, 2009 Christa Harmotto, 2008 (SINCE 1987) Katie Slay, 2010 Arielle Wilson, 2009 Haleigh Washington, 2017 Christa Harmotto, 2008	1. 2. 3. 4. 5. POINTS 1. 2. 3. 4. 5. MATCHI	617.0 603.0 560.5 547.5 528.5 PER SET 5.14 4.90 4.63 4.54 4.51 ES PLAYE	Blair Brown, 2010 Simone Lee, 2016 Simone Lee, 2017 Ariel Scott, 2012 Megan Hodge, 2009 Blair Brown, 2010 Simone Lee, 2016 Nicole Fawcett, 2008 Megan Hodge, 2008 ED Nia Grant, 2014 Aiyana Whitney, 2014 Lacey Fuller, 2014 Megan Courtney, 2014 Ali Frantti, 2014
1. 2. 3. 5. ASSISTS 1. 2. 3. 4. 5. POINTS 1. 2. 3. 4. 5.	1,739 1,526 1,484 1,484 1,484 14.00 13.48 13.37 13.02 12.50 644.5 636.0 635.0 601.0 564.0	Sam Tortorello, 2004 Sam Tortorello, 2005 Alisha Glass, 2007 Sam Tortorello, 2005 T Sam Tortorello, 2004 Sam Tortorello, 2004 Sam Tortorello, 2003 Sam Tortorello, 2005 Alisha Glass, 2007 Sam Tortorello, 2002 Megan Hodge, 2007 Nicole Fawcett, 2007 Megan Hodge, 2006 Car Smith, 2003 Nicole Fawcett, 2006 Nicole Fawcett, 2006 Ashley Pederson, 2003	1. 2. 3. 4. 5. TOTAL 1. 2. 3. 4. 5. BLOCK 1. 2. 3. 4. 5.	32 30 28 27 24 Ha BLOCKS 207 186 173 171 166 (S PER SET 1.63 1.60 1.52 1.50 1.47	Katie Slay, 2013 Megan Courtney, 2013 Katie Slay, 2011 leigh Washington, 2015, 17 Katie Slay, 2013 Arielle Wilson, 2009 Katie Slay, 2013 Fatima Balza, 2009 Christa Harmotto, 2008 (SINCE 1987) Katie Slay, 2013 Katie Slay, 2013 Katie Slay, 2010 Arielle Wilson, 2009 Haleigh Washington, 2017 Christa Harmotto, 2008 Fatima Balza, 2009	1. 2. 3. 4. 5. POINTS 1. 2. 3. 4. 5. MATCHI	617.0 603.0 560.5 547.5 528.5 PER SET 5.14 4.90 4.63 4.54 4.51 ES PLAYE	Blair Brown, 2010 Simone Lee, 2016 Simone Lee, 2017 Ariel Scott, 2012 Megan Hodge, 2009 Blair Brown, 2010 Simone Lee, 2016 Nicole Fawcett, 2008 Megan Hodge, 2008 ED Nia Grant, 2014 Aiyana Whitney, 2014 Lacey Fuller, 2014 Megan Courtney, 2014 Ali Frantti, 2014
1. 2. 3. 5. ASSISTS 1. 2. 3. 4. 5. POINTS 1. 2. 3. 4. 5.	1,739 1,526 1,484 1,484 1,484 14.00 13.48 13.37 13.02 12.50 644.5 636.0 635.0 601.0 564.0	Sam Tortorello, 2004 Sam Tortorello, 2005 Alisha Glass, 2007 Sam Tortorello, 2005 T Sam Tortorello, 2004 Sam Tortorello, 2004 Sam Tortorello, 2005 Alisha Glass, 2007 Sam Tortorello, 2002 Megan Hodge, 2007 Nicole Fawcett, 2007 Megan Hodge, 2006 Car Smith, 2003 Nicole Fawcett, 2006 Nicole Fawcett, 2005 Ashley Pederson, 2003	1. 2. 3. 4. 5. TOTAL 1. 2. 3. 4. 5. BLOCK 1. 2. 3. 4. 5.	32 30 28 27 24 Ha BLOCKS 207 186 173 171 166 (S PER SET 1.63 1.60 1.52 1.50 1.47	Katie Slay, 2013 Megan Courtney, 2013 Katie Slay, 2011 leigh Washington, 2015, 17 Katie Slay, 2013 Arielle Wilson, 2009 Katie Slay, 2013 Fatima Balza, 2009 Christa Harmotto, 2008 (SINCE 1987) Katie Slay, 2013 Katie Slay, 2013 Katie Slay, 2010 Arielle Wilson, 2009 Haleigh Washington, 2017 Christa Harmotto, 2008 Fatima Balza, 2009 Micha Hancock, 2014	1. 2. 3. 4. 5. POINTS 1. 2. 3. 4. 5. MATCHI	617.0 603.0 560.5 547.5 528.5 PER SET 5.14 4.90 4.63 4.54 4.51 ES PLAYE	Blair Brown, 2010 Simone Lee, 2016 Simone Lee, 2017 Ariel Scott, 2012 Megan Hodge, 2009 Blair Brown, 2010 Simone Lee, 2016 Nicole Fawcett, 2008 Megan Hodge, 2008 ED Nia Grant, 2014 Aiyana Whitney, 2014 Lacey Fuller, 2014 Megan Courtney, 2014 Ali Frantti, 2014
1. 2. 3. 5. ASSISTS 1. 2. 3. 4. 5. POINTS 1. 2. 3. 4. 5. POINTS 1. 2. 3. 4. 5.	1,739 1,526 1,484 1,484 1,484 13.48 13.37 13.02 12.50 644.5 636.0 635.0 601.0 564.0	Sam Tortorello, 2004 Sam Tortorello, 2005 Alisha Glass, 2007 Sam Tortorello, 2005 T Sam Tortorello, 2004 Sam Tortorello, 2004 Sam Tortorello, 2005 Alisha Glass, 2007 Sam Tortorello, 2002 Megan Hodge, 2007 Nicole Fawcett, 2007 Megan Hodge, 2006 Car Smith, 2003 Nicole Fawcett, 2006 Nicole Fawcett, 2005 Ashley Pederson, 2003	1. 2. 3. 4. 5. TOTAL 1. 2. 3. 4. 5. BLOCK 1. 2. 3. 4. 5. SERVIC 1 2. 3.	32 30 28 27 24 Ha BLOCKS 207 186 173 171 166 S. PER SET 1.63 1.60 1.52 1.50 1.47	Katie Slay, 2013 Megan Courtney, 2013 Katie Slay, 2011 leigh Washington, 2015, 17 Katie Slay, 2013 Arielle Wilson, 2009 Katie Slay, 2013 Fatima Balza, 2009 Christa Harmotto, 2008 (SINCE 1987) Katie Slay, 2013 Katie Slay, 2013 Katie Slay, 2010 Arielle Wilson, 2009 Haleigh Washington, 2017 Christa Harmotto, 2008 Fatima Balza, 2009 Micha Hancock, 2014 Micha Hancock, 2011	1. 2. 3. 4. 5. POINTS 1. 2. 3. 4. 5. MATCHI	617.0 603.0 560.5 547.5 528.5 PER SET 5.14 4.90 4.63 4.54 4.51 ES PLAYE	Blair Brown, 2010 Simone Lee, 2016 Simone Lee, 2017 Ariel Scott, 2012 Megan Hodge, 2009 Blair Brown, 2010 Simone Lee, 2016 Nicole Fawcett, 2008 Megan Hodge, 2008 ED Nia Grant, 2014 Micha Hancock, 2014 Aiyana Whitney, 2014 Lacey Fuller, 2014 Megan Courtney, 2014 Ali Frantti, 2014
1. 2. 3. 5. ASSISTS 1. 2. 3. 4. 5. POINTS 1. 2. 3. 4. 5. POINTS 1. 2. 3. 4. 5.	1,739 1,526 1,484 1,484 1,484 13.48 13.37 13.02 12.50 644.5 636.0 635.0 601.0 564.0 PER SET 5.57 5.30	Sam Tortorello, 2004 Sam Tortorello, 2005 Alisha Glass, 2007 Sam Tortorello, 2005 T Sam Tortorello, 2004 Sam Tortorello, 2004 Sam Tortorello, 2003 Sam Tortorello, 2005 Alisha Glass, 2007 Sam Tortorello, 2002 Megan Hodge, 2007 Nicole Fawcett, 2007 Megan Hodge, 2006 Car Smith, 2003 Nicole Fawcett, 2005 Ashley Pederson, 2003 Megan Hodge, 2006 Nicole Fawcett, 2007	1. 2. 3. 4. 5. TOTAL 1. 2. 3. 4. 5. BLOCK 1. 2. 3. 4. 5.	32 30 28 27 24 Ha BLOCKS 207 186 173 171 166 S. PER SET 1.63 1.60 1.52 1.50 1.47 CE ACES 91 82	Katie Slay, 2013 Megan Courtney, 2013 Katie Slay, 2011 leigh Washington, 2015, 17 Katie Slay, 2013 Arielle Wilson, 2009 Katie Slay, 2013 Fatima Balza, 2009 Christa Harmotto, 2008 (SINCE 1987) Katie Slay, 2013 Katie Slay, 2013 Katie Slay, 2010 Arielle Wilson, 2009 Haleigh Washington, 2017 Christa Harmotto, 2008 Fatima Balza, 2009 Micha Hancock, 2014 Micha Hancock, 2013	1. 2. 3. 4. 5. POINTS 1. 2. 3. 4. 5. MATCHI	617.0 603.0 560.5 547.5 528.5 PER SET 5.14 4.90 4.63 4.54 4.51 ES PLAYE	Blair Brown, 2010 Simone Lee, 2016 Simone Lee, 2017 Ariel Scott, 2012 Megan Hodge, 2009 Blair Brown, 2010 Simone Lee, 2016 Nicole Fawcett, 2008 Megan Hodge, 2008 ED Nia Grant, 2014 Aiyana Whitney, 2014 Lacey Fuller, 2014 Megan Courtney, 2014 Ali Frantti, 2014
1. 2. 3. 5. ASSISTS 1. 2. 3. 4. 5. POINTS 1. 2. 3. 4. 5. POINTS 1. 2. 3. 4. 5.	1,739 1,526 1,484 1,484 1,484 13.48 13.37 13.02 12.50 644.5 636.0 635.0 601.0 564.0 PER SET 5.57 5.30 5.28	Sam Tortorello, 2004 Sam Tortorello, 2005 Alisha Glass, 2007 Sam Tortorello, 2005 T Sam Tortorello, 2004 Sam Tortorello, 2004 Sam Tortorello, 2003 Sam Tortorello, 2005 Alisha Glass, 2007 Sam Tortorello, 2002 Megan Hodge, 2007 Nicole Fawcett, 2007 Megan Hodge, 2006 Car Smith, 2003 Nicole Fawcett, 2005 Ashley Pederson, 2003 Megan Hodge, 2006 Nicole Fawcett, 2007 Megan Hodge, 2006 Nicole Fawcett, 2007 Megan Hodge, 2007 Megan Hodge, 2007	1. 2. 3. 4. 5. TOTAL 1. 2. 3. 4. 5. BLOCK 1. 2. 3. 4. 5. SERVIC 1 2. 3. 4. 5.	32 30 28 27 24 Ha BLOCKS 207 186 173 171 166 S.S PER SET 1.63 1.60 1.52 1.50 1.47 CE ACES 91 82 81	Katie Slay, 2013 Megan Courtney, 2013 Katie Slay, 2011 leigh Washington, 2015, 17 Katie Slay, 2013 Arielle Wilson, 2009 Katie Slay, 2013 Fatima Balza, 2009 Christa Harmotto, 2008 (SINCE 1987) Katie Slay, 2013 Katie Slay, 2013 Katie Slay, 2010 Arielle Wilson, 2009 Haleigh Washington, 2017 Christa Harmotto, 2008 Fatima Balza, 2009 Micha Hancock, 2011 Micha Hancock, 2011 Micha Hancock, 2013 Micha Hancock, 2012	1. 2. 3. 4. 5. POINTS 1. 2. 3. 4. 5. MATCHI	617.0 603.0 560.5 547.5 528.5 PER SET 5.14 4.90 4.63 4.54 4.51 ES PLAYE	Blair Brown, 2010 Simone Lee, 2016 Simone Lee, 2017 Ariel Scott, 2012 Megan Hodge, 2009 Blair Brown, 2010 Simone Lee, 2016 Nicole Fawcett, 2008 Megan Hodge, 2008 ED Nia Grant, 2014 Micha Hancock, 2014 Aiyana Whitney, 2014 Lacey Fuller, 2014 Megan Courtney, 2014 Ali Frantti, 2014
1. 2. 3. 5. ASSISTS 1. 2. 3. 4. 5. POINTS 1. 2. 3. 4. 5	1,739 1,526 1,484 1,484 1,484 14.00 13.48 13.37 13.02 12.50 644.5 636.0 635.0 601.0 564.0 PER SET 5.57 5.30 5.28 5.13 4.99	Sam Tortorello, 2004 Sam Tortorello, 2005 Alisha Glass, 2007 Sam Tortorello, 2005 T Sam Tortorello, 2004 Sam Tortorello, 2004 Sam Tortorello, 2003 Sam Tortorello, 2005 Alisha Glass, 2007 Sam Tortorello, 2002 Megan Hodge, 2007 Nicole Fawcett, 2007 Megan Hodge, 2006 Car Smith, 2003 Nicole Fawcett, 2005 Ashley Pederson, 2003 Megan Hodge, 2006 Nicole Fawcett, 2007 Megan Hodge, 2007 Nicole Fawcett, 2007 Megan Hodge, 2007 Nicole Fawcett, 2007 Nicole Fawcett, 2005 Nicole Fawcett, 2005 Nicole Fawcett, 2006	1. 2. 3. 4. 5. TOTAL 1. 2. 3. 4. 5. BLOCK 1. 2. 3. 4. 5. SERVIC 1 2. 3. 4. 5.	32 30 28 27 24 Ha BLOCKS 207 186 173 171 166 S.S PER SET 1.63 1.60 1.52 1.50 1.47 CE ACES 91 82 81	Katie Slay, 2013 Megan Courtney, 2013 Katie Slay, 2011 leigh Washington, 2015, 17 Katie Slay, 2013 Arielle Wilson, 2009 Katie Slay, 2013 Fatima Balza, 2009 Christa Harmotto, 2008 (SINCE 1987) Katie Slay, 2013 Katie Slay, 2013 Katie Slay, 2010 Arielle Wilson, 2009 Haleigh Washington, 2017 Christa Harmotto, 2008 Fatima Balza, 2009 Micha Hancock, 2011 Micha Hancock, 2011 Micha Hancock, 2013 Micha Hancock, 2012	1. 2. 3. 4. 5. POINTS 1. 2. 3. 4. 5. MATCHI	617.0 603.0 560.5 547.5 528.5 PER SET 5.14 4.90 4.63 4.54 4.51 ES PLAYE	Blair Brown, 2010 Simone Lee, 2016 Simone Lee, 2017 Ariel Scott, 2012 Megan Hodge, 2009 Blair Brown, 2010 Simone Lee, 2016 Nicole Fawcett, 2008 Megan Hodge, 2008 ED Nia Grant, 2014 Micha Hancock, 2014 Aiyana Whitney, 2014 Lacey Fuller, 2014 Megan Courtney, 2014 Ali Frantti, 2014
1. 2. 3. 5. ASSISTS 1. 2. 3. 4. 5. POINTS 1. 2. 3. 4. 5. POINTS 1. 2. 3. 4. 5. MATCHE	1,739 1,526 1,484 1,484 1,484 13.48 13.37 13.02 12.50 644.5 636.0 635.0 601.0 564.0 PER SET 5.57 5.30 5.28 5.13 4.99 ES PLAYE	Sam Tortorello, 2004 Sam Tortorello, 2005 Alisha Glass, 2007 Sam Tortorello, 2005 T Sam Tortorello, 2004 Sam Tortorello, 2004 Sam Tortorello, 2003 Sam Tortorello, 2005 Alisha Glass, 2007 Sam Tortorello, 2002 Megan Hodge, 2007 Nicole Fawcett, 2007 Megan Hodge, 2006 Car Smith, 2003 Nicole Fawcett, 2005 Ashley Pederson, 2003 Megan Hodge, 2006 Nicole Fawcett, 2007 Megan Hodge, 2007 Nicole Fawcett, 2007 Megan Hodge, 2007 Nicole Fawcett, 2005 Nicole Fawcett, 2005 Nicole Fawcett, 2006	1. 2. 3. 4. 5. TOTAL 1. 2. 3. 4. 5. BLOCK 1. 2. 3. 4. 5. SERVIC 1 2. 3. 4. 5.	32 30 28 27 24 Ha BLOCKS 207 186 173 171 166 S.S PER SET 1.63 1.60 1.52 1.50 1.47 CE ACES 91 82 81	Katie Slay, 2013 Megan Courtney, 2013 Katie Slay, 2011 leigh Washington, 2015, 17 Katie Slay, 2013 Arielle Wilson, 2009 Katie Slay, 2013 Fatima Balza, 2009 Christa Harmotto, 2008 (SINCE 1987) Katie Slay, 2013 Katie Slay, 2013 Katie Slay, 2010 Arielle Wilson, 2009 Haleigh Washington, 2017 Christa Harmotto, 2008 Fatima Balza, 2009 Micha Hancock, 2011 Micha Hancock, 2011 Micha Hancock, 2013 Micha Hancock, 2012	1. 2. 3. 4. 5. POINTS 1. 2. 3. 4. 5. MATCHI	617.0 603.0 560.5 547.5 528.5 PER SET 5.14 4.90 4.63 4.54 4.51 ES PLAYE	Blair Brown, 2010 Simone Lee, 2016 Simone Lee, 2017 Ariel Scott, 2012 Megan Hodge, 2009 Blair Brown, 2010 Simone Lee, 2016 Nicole Fawcett, 2008 Megan Hodge, 2008 ED Nia Grant, 2014 Micha Hancock, 2014 Aiyana Whitney, 2014 Lacey Fuller, 2014 Megan Courtney, 2014 Ali Frantti, 2014
1. 2. 3. 5. ASSISTS 1. 2. 3. 4. 5. POINTS 1. 2. 3. 4. 5	1,739 1,526 1,484 1,484 1,484 14.00 13.48 13.37 13.02 12.50 644.5 636.0 635.0 601.0 564.0 PER SET 5.57 5.30 5.28 5.13 4.99	Sam Tortorello, 2004 Sam Tortorello, 2005 Alisha Glass, 2007 Sam Tortorello, 2005 T Sam Tortorello, 2004 Sam Tortorello, 2004 Sam Tortorello, 2003 Sam Tortorello, 2005 Alisha Glass, 2007 Sam Tortorello, 2002 Megan Hodge, 2007 Nicole Fawcett, 2007 Megan Hodge, 2006 Car Smith, 2003 Nicole Fawcett, 2005 Ashley Pederson, 2003 Megan Hodge, 2006 Nicole Fawcett, 2007 Megan Hodge, 2007 Nicole Fawcett, 2007 Megan Hodge, 2007 Nicole Fawcett, 2007 Nicole Fawcett, 2005 Nicole Fawcett, 2005 Nicole Fawcett, 2006	1. 2. 3. 4. 5. TOTAL 1. 2. 3. 4. 5. BLOCK 1. 2. 3. 4. 5. SERVIC 1 2. 3. 4. 5.	32 30 28 27 24 Ha BLOCKS 207 186 173 171 166 S.S PER SET 1.63 1.60 1.52 1.50 1.47 CE ACES 91 82 81	Katie Slay, 2013 Megan Courtney, 2013 Katie Slay, 2011 leigh Washington, 2015, 17 Katie Slay, 2013 Arielle Wilson, 2009 Katie Slay, 2013 Fatima Balza, 2009 Christa Harmotto, 2008 (SINCE 1987) Katie Slay, 2013 Katie Slay, 2013 Katie Slay, 2010 Arielle Wilson, 2009 Haleigh Washington, 2017 Christa Harmotto, 2008 Fatima Balza, 2009 Micha Hancock, 2011 Micha Hancock, 2011 Micha Hancock, 2013 Micha Hancock, 2012	1. 2. 3. 4. 5. POINTS 1. 2. 3. 4. 5. MATCHI	617.0 603.0 560.5 547.5 528.5 PER SET 5.14 4.90 4.63 4.54 4.51 ES PLAYE	Blair Brown, 2010 Simone Lee, 2016 Simone Lee, 2017 Ariel Scott, 2012 Megan Hodge, 2009 Blair Brown, 2010 Simone Lee, 2016 Nicole Fawcett, 2008 Megan Hodge, 2008 ED Nia Grant, 2014 Micha Hancock, 2014 Aiyana Whitney, 2014 Lacey Fuller, 2014 Megan Courtney, 2014 Ali Frantti, 2014

ALL-TIME TEAN ON RECORDS

PRE	RALLY SCO	RING
KILLS	}	
1.	2,075	1990
2.	2,038	2000
3.	2,027	1999
4.	2,020	1989
5	1,999	1997
KILLS		1006
1. 2.	17.18 16.66	1996 1997
z. 3.	16.32	1997
3. 4.	16.26	1998
т . 5.	16.22	1999
нітті	NG PERCE	NTAGE
1.	.367	1990
2.	.346	1998
3.	.329	1999
4.	.316	1997
	СКЅ	
1.	4,996	2000
2.	4,928	1993
3.	4,861	1983
4. 5	4,846 4,821	1994 1995
	4,021	1995
DIGS 1.	2,435	1986
1. 2.	2,433	1994
z. 3.	2,353	1988
3. 4.		
	2,333	1989
5.	2,330	1993
DIGS 1.	20.20	1994
2.	19.94	1995
3.	19.10	1993
4.	19.01	1991
5.	18.12	1996
ASSIS	STS	
1.	1,966	1990
2.	1,856	1999
3.	1,854	2000
4.	1,756	1997
5.	1,750	1989
	TS PER SE	
1. 2.	15.10 14.85	1996 1999
2. 3.	14.85	1999
3. 4.	14.82	1995
		1550
<u>SERV</u> 1.	254	1987
2.	247	1988
3.	201	2000
4.	180	1990
5.	176	1999
SERV	ICE ACES P	ER SET
1.	2.42	1988
2.	2.23	1984
3.	2.21	1986
4.	1.95	1985

VI SI	NGLE	SEASC
	BLOCKS	
1. 2. 3.	254 247 180	1987 1988 1990
4. 5.	170 159	1989 1992
1987)	K ASSISTS	(SINCE
1.	657	1996
2. 3.	652 648	1997 1998
4. 5.	610 607	1999 2000
(SINC	L BLOCKS E 1987)	1000
1. 2.	493 450.5	1988 1996
3.	450	1987
4. 5.	443 437	1997 1999
(SINC	KS PER SE E 1987)	
1. 2.	3.92 3.75	1996 1998
3.	3.69	1997
4. 5.	3.63 3.57	1987 1988
30-PC	DINT RALLY	SCORE
KILLS		2003
1. 2.	2,094 2,084	2003 2007
1. 2. 3.	2,094 2,084 1,913	2007 2006
1. 2.	2,094 2,084	2007
1. 2. 3. 4. 5.	2,094 2,084 1,913 1,906 1,830 5 PER SET	2007 2006 2004 2005
1. 2. 3. 4. 5.	2,094 2,084 1,913 1,906 1,830 5 PER SET 17.49	2007 2006 2004
1. 2. 3. 4. 5. KILLS 1. 2.	2,094 2,084 1,913 1,906 1,830 5 PER SET 17.49 17.08 16.78	2007 2006 2004 2005 2004 2007 2006
1. 2. 3. 4. 5. KILLS 1. 2.	2,094 2,084 1,913 1,906 1,830 5 PER SET 17.49 17.08	2007 2006 2004 2005 2004 2007
1. 2. 3. 4. 5. KILLS 1. 2. 3. 4. 5.	2,094 2,084 1,913 1,906 1,830 S PER SET 17.49 17.08 16.78 16.49 16.23 NG PERCE	2007 2006 2004 2005 2004 2007 2006 2005 2003 NTAGE
1. 2. 3. 4. 5. KILLS 1. 2. 3. 4. 5. HITTI 1.	2,094 2,084 1,913 1,906 1,830 S PER SET 17.49 17.08 16.78 16.49 16.23 NG PERCE	2007 2006 2004 2005 2004 2007 2006 2005 2003 NTAGE 2007
1. 2. 3. 4. 5. KILLS 1. 2. 3. 4. 5.	2,094 2,084 1,913 1,906 1,830 S PER SET 17.49 17.08 16.78 16.49 16.23 NG PERCE	2007 2006 2004 2005 2004 2007 2006 2005 2003 NTAGE
1. 2. 3. 4. 5. KILLS 1. 2. 3. 4. 5. HITTI 1. 2.	2,094 2,084 1,913 1,906 1,830 S PER SET 17.49 17.08 16.78 16.49 16.23 NG PERCE .350 .323	2007 2006 2004 2005 2004 2007 2006 2005 2003 NTAGE 2007 2006
1. 2. 3. 4. 5. KILLS 1. 2. 3. 4. 5. HITTI 1. 2. 3. 4. 5. ATTA	2,094 2,084 1,913 1,906 1,830 5 PER SET 17.49 17.08 16.49 16.23 NG PERCE .350 .323 .307 .290 .282 CKS	2007 2006 2004 2005 2007 2006 2005 2003 NTAGE 2007 2006 2005 2005 2002 2004
1. 2. 3. 4. 5. KILLS 1. 2. 3. 4. 5. HITTI 1. 2. 3. 4. 5. ATTA 1.	2,094 2,084 1,913 1,906 1,830 5 PER SET 17.49 17.08 16.78 16.49 16.23 NG PERCE .350 .323 .307 .290 .282 CKS 5,335	2007 2006 2004 2005 2007 2006 2005 2003 NTAGE 2007 2006 2005 2002 2004
1. 2. 3. 4. 5. KILLS 1. 2. 3. 4. 5. HITTI 1. 2. 3. 4. 5. ATTA 1. 2. 3. 4. 5.	2,094 2,084 1,913 1,906 1,830 5 PER SET 17.49 17.08 16.78 16.49 16.23 NG PERCE .350 .323 .307 .290 .282 CKS 5,335 4,773 4,285	2007 2006 2004 2005 2007 2006 2005 2003 NTAGE 2007 2006 2005 2005 2002 2004
1. 2. 3. 4. 5. KILLS 1. 2. 3. 4. 5. HITTI 1. 2. 3. 4. 5. ATTA 1. 2.	2,094 2,084 1,913 1,906 1,830 5 PER SET 17.49 17.08 16.78 16.49 16.23 NG PERCE .350 .323 .307 .290 .282 CKS 5,335 4,773	2007 2006 2004 2005 2007 2006 2005 2003 NTAGE 2007 2006 2005 2002 2004
1. 2. 3. 4. 5. KILLS 1. 2. 3. 4. 5. HITTI 1. 2. 3. 4. 5. ATTA 1. 2. 3. 4. 5. DIGS	2,094 2,084 1,913 1,906 1,830 5 PER SET 17.49 17.08 16.49 16.23 NG PERCE .350 .323 .307 .290 .282 CKS 5,335 4,773 4,285 4,161 4,159	2007 2006 2004 2005 2004 2007 2006 2005 2003 NTAGE 2007 2006 2005 2002 2004 2003 2004 2007 2002 2005
1. 2. 3. 4. 5. KILLS 1. 2. 3. 4. 5. HITTI 1. 2. 3. 4. 5. ATTA 1. 2. 3. 4. 5. DIGS 1.	2,094 2,084 1,913 1,906 1,830 5 PER SET 17.49 17.08 16.78 16.49 16.23 NG PERCE .350 .323 .307 .290 .282 CKS 5,335 4,773 4,285 4,161 4,159	2007 2006 2004 2005 2004 2007 2006 2005 2003 NTAGE 2007 2006 2005 2002 2004 2004 2007 2002 2005 2002 2005
1. 2. 3. 4. 5. KILLS 1. 2. 3. 4. 5. HITTI 1. 2. 3. 4. 5. ATTA 1. 2. 3. 4. 5. DIGS 1. 2. 3.	2,094 2,084 1,913 1,906 1,830 5 PER SET 17.49 17.08 16.49 16.23 NG PERCE .350 .323 .307 .290 .282 CKS 5,335 4,773 4,285 4,161 4,159 2,191 2,145 1,756	2007 2006 2004 2005 2004 2007 2006 2005 2003 NTAGE 2007 2006 2005 2002 2004 2007 2002 2004 2005 2002 2004
1. 2. 3. 4. 5. KILLS 1. 2. 3. 4. 5. HITTI 1. 2. 3. 4. 5. ATTA 1. 2. 3. 4. 5. DIGS 1. 2.	2,094 2,084 1,913 1,906 1,830 5 PER SET 17.49 17.08 16.78 16.49 16.23 NG PERCE .350 .323 .307 .290 .282 CKS 5,335 4,773 4,285 4,161 4,159 2,191 2,145	2007 2006 2004 2005 2004 2007 2006 2005 2003 NTAGE 2007 2006 2005 2002 2004 2007 2004 2007 2002 2005 2002 2004

1. 2. 3. 4. 5.	19.68 16.98 15.82 14.94 14.85	2004 2003 2005 2001 2006
ASSIS	TS	
1. 2. 3. 4. 5.	1,931 1,905 1,770 1,763 1,700	2003 2007 2004 2006 2005
	TS PER SE	
1. 2. 3. 4. 5.	16.24 15.61 15.46 15.32 14.97	2004 2007 2006 2005 2003
	CE ACES	2006
1. 2. 3. 4. 5.	215 209 194 154 152	2006 2002 2007 2003 2001
_	CE ACES P	
1 2. 3. 4. 5.	1.89 1.87 1.59 1.41 1.36	2006 2002 2007 2001 2005
	BLOCKS	
(SINC 1. 2. 3. 4. 5.	E 1987) 106 96 95 90 86 2004	2005 2007 2006 2003 4&2002
	K ASSISTS	
(SINC) 1 2. 3. 4. 5.	739 651 624 582 558	2007 2006 2003 2005 2002
	L BLOCKS	
1. 2. 3. 4. 5.	465.5 420.5 402.0 402.0 397.0	2007 2006 2003 2003 2005
	KS PER SE	т
1. 2. 3. 4. 5.	3.82 3.69 3.58 3.26 3.12	2007 2006 2005 2002 2003

	POINT	rs	
-	1.	2650.0	2003
	2.	2548.5	2006
	3. 4.	2378.0 2373.0	2005 2004
	5.	2375.0	
		S PER SET	
-	1.	22.49	2007
	2.	22.36	2006
	3.	21.77	2004
	4. 5.	21.42 21.04	2005
			2002
_	1.	HES PLAYE	2007
		00	2003
	3.	35	2006
	4.	34	2005
	5.	32	2004
_	25-PO	INT RALLY S	CORE
	KILLS		
	1. 2.	1,867 1,814	2014 2013
	3.	1,788	2013
	4.	1,784	2009
	5.	1,764	2010
-	KILLS	PER SET	
	1.	14.95	2008
	2. 3.	14.70 14.62	2014 2009
	3. 4.	14.34	2010
	5.	14.30	2012
	HITTI	NG PERCEN	NTAGE
	1.	.390	2008
	1. 2.	.390 .381	2008 2009
	1. 2. 3.	.390 .381 .342	2008 2009 2014
	1. 2.	.390 .381	2008 2009
	1. 2. 3. 4. 5.	.390 .381 .342 .339 .314	2008 2009 2014 2017
-	1. 2. 3. 4. 5. ATTAC	.390 .381 .342 .339 .314	2008 2009 2014 2017
-	1. 2. 3. 4. 5. ATTAC 1. 2.	.390 .381 .342 .339 .314 CKS 4,285 4,231	2008 2009 2014 2017 2010 2007 2013
_	1. 2. 3. 4. 5. ATTAC 1. 2. 3.	.390 .381 .342 .339 .314 CKS 4,285 4,231 4,222	2008 2009 2014 2017 2010 2007 2013 2012
-	1. 2. 3. 4. 5. ATTAC 1. 2. 3. 4.	.390 .381 .342 .339 .314 CKS 4,285 4,231 4,222 4,159	2008 2009 2014 2017 2010 2007 2013 2012 2011
_	1. 2. 3. 4. 5. ATTAC 1. 2. 3. 4. 5.	.390 .381 .342 .339 .314 CKS 4,285 4,231 4,222	2008 2009 2014 2017 2010 2007 2013 2012
_	1. 2. 3. 4. 5. ATTAC 1. 2. 3. 4.	.390 .381 .342 .339 .314 CKS 4,285 4,231 4,222 4,159	2008 2009 2014 2017 2010 2007 2013 2012 2011
-	1. 2. 3. 4. 5. ATTAC 1. 2. 3. 4. 5.	.390 .381 .342 .339 .314 CKS 4,285 4,231 4,222 4,159 4,066	2008 2009 2014 2017 2010 2007 2013 2012 2011 2010
-	1. 2. 3. 4. 5. ATTAC 1. 2. 3. 4. 5. DIGS 1. 2. 3.	.390 .381 .342 .339 .314 CKS 4,285 4,231 4,222 4,159 4,066	2008 2009 2014 2017 2010 2007 2013 2012 2011 2010 2013 2012
_	1. 2. 3. 4. 5. ATTAC 1. 2. 3. 4. 5. DIGS 1. 2. 3.	.390 .381 .342 .339 .314 CKS 4,285 4,231 4,222 4,159 4,066 1,811 1,809 1,787 1,729	2008 2009 2014 2017 2010 2007 2013 2012 2010 2010 2013 2012 2011
-	1. 2. 3. 4. 5. ATTAC 1. 2. 3. 4. 5. DIGS 1. 2. 3. 4. 5.	.390 .381 .342 .339 .314 CKS 4,285 4,231 4,222 4,159 4,066 1,811 1,809 1,787 1,729 1,627	2008 2009 2014 2017 2010 2007 2013 2012 2011 2010 2013 2012
-	1. 2. 3. 4. 5. ATTAC 1. 2. 3. 4. 5. DIGS 1. 2. 3. 4. 5. DIGS 5. DIGS 1. 5. DIGS 1. 5.	.390 .381 .342 .339 .314 CKS 4,285 4,231 4,222 4,159 4,066 1,811 1,809 1,787 1,729 1,627 PER SET	2008 2009 2014 2017 2010 2007 2013 2012 2010 2013 2012 2011 2017
_	1. 2. 3. 4. 5. ATTAC 1. 2. 3. 4. 5. DIGS 1. 2. 3. 4. 5.	.390 .381 .342 .339 .314 EKS 4,285 4,231 4,222 4,159 4,066 1,811 1,809 1,787 1,729 1,627 PER SET 14.72	2008 2009 2014 2017 2010 2007 2013 2012 2010 2010 2013 2012 2011
_	1. 2. 3. 4. 5. ATTAC 1. 2. 3. 4. 5. DIGS 1. 2. 3. 4. 5. DIGS 1. 2. 3. 4. 5. 2. 3. 4. 5. 2. 3. 4. 5. DIGS 1. 2. 3. 4. 5. DIGS 1. 2. 3. 4. 5. 6. 6. 6. 6. 6. 6. 6. 6. 6. 6. 6. 6. 6.	.390 .381 .342 .339 .314 CKS 4,285 4,231 4,222 4,159 4,066 1,811 1,809 1,787 1,729 1,627 PER SET	2008 2009 2014 2017 2010 2007 2013 2012 2010 2013 2012 2011 2017
_	1. 2. 3. 4. 5. ATTAC 1. 2. 3. 4. 5. DIGS 1. 2. 3. 4. 5. DIGS 1. 2. 3. 4. 5. 4. 5. 4. 4. 5. 4. 4. 4. 4. 4. 4. 4. 4. 4. 4. 4. 4. 4.	.390 .381 .342 .339 .314 CKS 4,285 4,231 4,222 4,159 4,066 1,811 1,809 1,787 1,729 1,627 PER SET 14.72 14.30 14.24 14.17	2008 2009 2014 2017 2010 2007 2013 2012 2010 2013 2012 2011 2017 2010 2012 2013 2012 2013 2012 2013 2012
-	1. 2. 3. 4. 5. ATTAC 1. 2. 3. 4. 5. DIGS 1. 2. 3. 4. 5. DIGS 1. 2. 3. 4. 5. 2. 3. 4. 5. 2. 3. 4. 5. DIGS 1. 2. 3. 4. 5. DIGS 1. 2. 3. 4. 5. 6. 6. 6. 6. 6. 6. 6. 6. 6. 6. 6. 6. 6.	.390 .381 .342 .339 .314 CKS 4,285 4,231 4,222 4,159 4,066 1,811 1,809 1,787 1,729 1,627 PER SET 14.72 14.30 14.24	2008 2009 2014 2017 2010 2007 2013 2012 2010 2013 2012 2011 2017 2010 2012 2012 2013
-	1. 2. 3. 4. 5. ATTAC 1. 2. 3. 4. 5. DIGS 1. 2. 3. 4. 5. DIGS 1. 2. 3. 4. 5. ASSIS	.390 .381 .342 .339 .314 CKS 4,285 4,231 4,222 4,159 4,066 1,811 1,809 1,787 1,729 1,627 PER SET 14.72 14.30 14.24 14.17 13.82 TS	2008 2009 2014 2017 2010 2013 2012 2011 2010 2013 2012 2011 2017 2010 2012 2013 2011 2015
_	1. 2. 3. 4. 5. ATTAC 1. 2. 3. 4. 5. DIGS 1. 2. 3. 4. 5. DIGS 1. 2. 3. 4. 5. 5.	.390 .381 .342 .339 .314 CKS 4,285 4,231 4,222 4,159 4,066 1,811 1,809 1,787 1,729 1,627 PER SET 14.72 14.30 14.24 14.17 13.82 TS	2008 2009 2014 2017 2010 2007 2013 2012 2010 2013 2012 2011 2017 2010 2012 2013 2012 2013 2012 2013 2012
-	1. 2. 3. 4. 5. ATTAC 1. 2. 3. 4. 5. DIGS 2. 3. 4. 5. ASSIS 1. 2. 3. 4. 5.	.390 .381 .342 .339 .314 CKS 4,285 4,231 4,222 4,159 4,066 1,811 1,809 1,787 1,729 1,627 PER SET 14.72 14.30 14.24 14.17 13.82 TS 1,703 1,669 1,664	2008 2009 2014 2017 2010 2007 2013 2012 2011 2010 2012 2011 2017 2010 2012 2013 2011 2015 2014 2013 2019 2019 2019 2019 2019 2019 2019 2019
_	1. 2. 3. 4. 5. DIGS 1. 2. 3. 4. 5. DIGS 1. 2. 3. 4. 5. DIGS 1. 2. 3. 4. 5. 2. 3. 4. 5. 4. 6. 6. 6. 6. 6. 6. 6. 6. 6. 6. 6. 6. 6.	.390 .381 .342 .339 .314 CKS 4,285 4,231 4,222 4,159 4,066 1,811 1,809 1,787 1,729 1,627 PER SET 14.72 14.30 14.24 14.17 13.82 TS 1,703 1,669 1,664 1,635	2008 2009 2014 2017 2010 2007 2013 2012 2011 2010 2012 2011 2017 2012 2013 2012 2013 2012 2013 2013 2015 2014 2015
-	1. 2. 3. 4. 5. ATTAC 1. 2. 3. 4. 5. DIGS 2. 3. 4. 5. ASSIS 1. 2. 3. 4. 5.	.390 .381 .342 .339 .314 CKS 4,285 4,231 4,222 4,159 4,066 1,811 1,809 1,787 1,729 1,627 PER SET 14.72 14.30 14.24 14.17 13.82 TS 1,703 1,669 1,664	2008 2009 2014 2017 2010 2007 2013 2012 2011 2010 2012 2011 2017 2010 2012 2013 2011 2015 2014 2013 2019 2019 2019 2019 2019 2019 2019 2019

	TS PER SET	
1.	14.03	2008
2.	13.64	2009
3.	13.41	2014
4.	13.27	2017
5.	13.20	2010
SEDV	ICE ACES	
3ERV 1.	243	2014
1. 2.	209	2014
2. 3.	196	2011
3. 4.	173	2009
4. 5.	169	2009
5.	109	2017
SERV	ICE ACES PE	R SET
1.	1.91	2014
2.	1.71	2011
3.	1.57	2012
4.	1.42	2009
5.	1.37	2017
SOLO	BLOCKS	
	E 1987)	
1.	107	2013
2.	103	2012
3.	93	2017
4.	91	2016
5.	87	2015
BI OC	K ASSISTS	
	E 1987)	
1.	683	2009
2.	636	2010
3.	597	2008
4.	564	2017
5.	561	2013
		2010
	L BLOCKS E 1987)	
1.	393.5	2009
2.	387.5	2013
3	376.5	2012
4.	375.O	2017
5.	373.5	2008
	KS PER SET	Ī
(SINC	3.23	2009
2.	3.22	2003
3.	3.06	2015
4.	3.05 201	
5.		0 & 2012
POIN		2014
1.	2,450.5	2014
2.	2,367.5	2013
3.	2,360.5	2012
4.	2,350.5	2009
5.	2,297.0	2017
POIN'	TS PER SET	
1.	19.51	2008
2.	19.30	2014
3.	19.27	2009
4.	18.88	2012
	18.67	2017
5.	10.07	
5.		n .
5. MATC	HES PLAYE	
5. MATC 1.	SHES PLAYE	2014
5. MATC 1. 2.	39 38 2008	2014 & 2009
5. MATC 1.	39 38 2008 37	2014

ALL-TIME CAREER RECORDS

	E CAREER RECUI				TOTAL DIA	ocke	
KILLS 1. 2,282	Lori Barberich, 1981-84	SERVICE ACE	: 5 380	Micha Hancock, 2011-14	1.	767	Lauren Cacciamani, 1996-99
2,262 2. 2,142	·		235	Ellen Hensler. 1983-86	2.	736	Terri Zemaitis, 1994-97
3. 1,944			233 183	Vida Kernich, 1983-86	3.	730 712	JoAnn Elwell, 1987-90
•				Lori Barberich. 1981-84		682	Christa Harmotto, 2005-08
•			75		4.	633	·
•	Lauren Cacciamani, 1996-99		63	Michelle Jaworski, 1987-90	5.		Arielle Wilson, 2007-10
6. 1,631	Deja McClendon, 2010-13		55	Noelle Zientara, 1987-90	6.	627	Katie Slay, 2010-13
7. 1,573			51	Elizabeth Ramirez, 1986-89	7.	580	Haleigh Washington, 2014-17
8. 1,482	•		46	Alyssa D'Errico, 2007-10	8.	572	Cara Smith, 2000-03
9. 1,468	= ·		34	Roberta Holehouse, 2005-08	9.	547	Saundi Lamoureux, 1991-94
10. 1,438	Noelle Zientara, 1987-90	10. 1	27	Nicole Fawcett, 2005-08	10.	482	Melissa Walbridge, 2004-07
KILLS PER SET		SERVICE ACE	S PER	SET	BLOCKS P	ER SET (SI	NCE 1987)
1. 4.55	Megan Hodge, 2006-09	1	76	Micha Hancock, 2011-14	1.	1.66	Lauren Cacciamani, 1996-99
2. 4.41	Lori Barberich, 1981-84	2	46	Ellen Hensler, 1983-86	2.	1.61	Terri Zemaitis, 1994-97
3. 4.25	Nicole Fawcett, 2005-08	3	43	Lisa Chidester, 1983-85			Saundi Lamoureux, 1991-94
4. 4.02	Terri Zemaitis, 1994-87	4	36	Vida Kernich, 1983-86	4.	1.55	Christa Harmotto, 2005-08
5. 3.77	Lauren Cacciamani, 1996-99	5	34	Roberta Holehouse, 2005-08	5.	1.48	Katie Slay, 2010-13
6. 3.63	Katie Schumacher, 1998-01			Lori Barberich, 1981-84	6.	1.43	Arielle Wilson, 2007-10
7. 3.52	Mishka Levy, 1999-02	7	32	Zeynep Ton, 1992-95	7.	1.42	Melissa Walbridge, 2004-07
8. 3.37	Laura Cook, 1991-94			Noelle Zientara, 1987-90	8.	1.40	JoAnn Elwell, 1987-90
9. 3.35	Ariel Scott, 2010-13	9 .	31	Michelle Jaworski, 1987-90	9.	1.36	Robyn Guokas, 2000-02
10. 3.33	Ashley Pederson, 2001-04		٠.	Alyssa D'Errico, 2007-10	10.	1.35	Fatima Balza, 2009-10
	-			,, see 2 2ee, 2007 .e			. aa Baila, 2000 10
	IN. 1,000 ATTEMPTS)	DIGS			POINTS		
1468	Arielle Wilson, 2007-10		,957	Kaleena Walters, 2002-05	1.	2,457.0	Lori Barberich, 1981-84
2458	Haleigh Washington, 2014-17		,685	Kim Kumfer, 1989-92	2.	2,415.0	Megan Hodge, 2006-09
3433	Christa Harmotto, 2005-08		,522	Noelle Zientara, 1987-90	3.	2,357.0	Terri Zemaitis, 1994-97
4412	Melissa Walbridge, 2004-07		,474	Dominique Gonzalez, 2011-14	4.	2,281.5	Nicole Fawcett, 2005-08
5405	Katie Slay, 2010-13		,313	Ellen Hensler, 1983-86	5.	2,267.0	Lauren Cacciamani, 1996-99
6391	Lauren Cacciamani, 1996-99		,306	Roberta Holehouse, 2005-08	6.	2,104.5	JoAnn Elwell, 1987-90
7386	Lori Barberich, 1981-84	7. 1	,278	Salima Davidson, 1991-94	7.	1,872.0	Deja McClendon, 2010-13
8385	JoAnn Elwell, 1987-90	8. 1	,265	Michelle Jaworski, 1987-90	8.	1,758.5	Mishka Levy, 1999-02
9381	Nia Grant, 2011-14	9. 1	,245	Alyssa D'Errico, 2007-10	9.	1,733.0	Cara Smith, 2000-03
10, .377	Bonnie Bremner, 1996-99	10. 1	,207	Sam Tortorello, 2002-05	10.	1,698.5	Noelle Zientara, 1987-90
ATTACKS		DIGS PER SET	т		POINTS PE	ER SET	
1. 4,714	Megan Hodge, 2006-09		4.29	Kaleena Walters, 2002-05	1.	5.15	Terri Zemaitis, 1994-97
2. 4,605			3.53	Kim Kumfer, 1989-92	2.	5.13	Megan Hodge, 2006-09
3. 4,106			3.46	Angie Kammer, 1993-96	3.	4.99	Nicole Fawcett, 2005-08
4. 4,084			3.27	Roberta Holehouse, 2005-08	4.	4.92	Lauren Cacciamani, 1996-99
5. 4,081			3.20	Jen Reimers, 1991-94	5.	4.75	Lori Barberich, 1981-84
6. 3,773			3.18	Dominique Gonzalez, 2011-14	6.	4.27	Leann Kling, 1989-92
7. 3,601	· ·		3.13	Noelle Zientara, 1987-90	7.	4.23	Katie Shumacher, 1998-01
	• •						
•			3.00	Zeynep Ton, 1992-95	8.	4.22	Mishka Levy, 1999-02
9. 3,562			2.98	Laura Cook, 1991-94	9.	4.13	JoAnn Elwell, 1987-90
10. 3,431	Noelle Zientara, 1987-90	10. 2	2.89	Salima Davidson, 1991-94	10.	3.88	Laura Cook, 1991-94
ASSISTS		BLOCK ASSIS	STS (SI	NCE 1987)	SETS PLAY	/ED	
1. 6,596	6 Michelle Jaworski, 1987-90	1. 6	808	Terri Zemaitis, 1994-97	1.	527	Michelle Jaworski, 1987-90
2. 6,087	7 Sam Tortorello, 2002-05	2. 6	606	Lauren Cacciamani, 1996-99	2.	517	Lori Barberich, 1981-84
3. 5,911	Bonnie Bremner, 1996-99	3. 5	581	Christa Harmotto, 2005-08	3.	513	Ellen Hensler, 1983-86
4. 5,800	Alisha Glass, 2006-09		572	Arielle Wilson, 2007-10	4.	510	JoAnn Elwell, 1987-90
5. 5,578		5. 5	542	Katie Slay, 2010-13	5.	509	Vida Kernich, 1983-86
6. 5,455			495	Haleigh Washington, 2014-17	6.	500	Micha Hancock, 2011-14
7. 4,774			486	Cara Smith, 2000-03	7.	499	Marcia Leap, 1982-85
8. 2,265			469	JoAnn Elwell, 1987-90	8.	494	Deja McClendon, 2010-13
9. 1,666			431	Melissa Walbridge, 2004-07	9.	486	Noelle Zientara, 1987-90
10. 1,516	Samantha Spink, 1995-96		425	Cassy Salyer, 2003-06	10.	484	Nia Grant, 2011-14
		2010 01001					
ASSISTS PER SET		SOLO BLOCK					
1. 13.35			236	JoAnn Elwell, 1987-90			
2. 12.52			79	Saundi Lamoureux, 1991-94			
				= '			
6. 11.16	Micha Hancock, 2011-14		16	Michelle Jaworski, 1987-90			
7. 9.33	Ellen Hensler, 1983-86		01	Christa Harmotto, 2005-08			
8. 7.35	Bryanna Weiskircher, 2015-pres		99	Megan Courtney, 2012-15			
9. 5.85	Jessica Hayden, 2000-03		36	Cara Smith, 2000-03			
10. 3.99	Kristin Carpenter, 2009-12	10. 8	35	K.Slay, 10-13, H. Washington, 14-17			
4. 12.47 5. 12.34 6. 11.16 7. 9.33 8. 7.35 9. 5.85	Michelle Jaworski, 1987-90 Alisha Glass, 2006-09 Salima Davidson, 1991-94 Micha Hancock, 2011-14 Ellen Hensler, 1983-86 Bryanna Weiskircher, 2015-pres Jessica Hayden, 2000-03	3. 1 4. 1 5. 1 6. 1 7. 1 8. 9.	161 128 117 116 101 199 136	Lauren Cacciamani, 1996-99 Terri Zemaitis, 1994-97 Leanne Kling, 1989-92 Michelle Jaworski, 1987-90 Christa Harmotto, 2005-08 Megan Courtney, 2012-15 Cara Smith, 2000-03			

ALL-TIME PENN STATE RECORD MONTH-BY-MONTH

ALL-TIME RECORD VS. OPPONENTS IN REC HALL

YR.	AUG.	SEPT.	ост.	NOV.	DEC.
2017	3-0	10-1	8-0	8-0	4-1
2016	2-1	9-2	6-3	5-3	2-1
2015	3-0	10-0	8-2	5-3	2-1
2014	3-0	11-1	16-2	8-0	6-0
2013	3-0	8-2	9-0	10-0	6-0
2012	4-0	10-1	7-1	9-0	3-1
2011	1-1	8-3	8-1	6-2	2-1
2010	3-0	7-2	8-2	7-1	6-0
2009	3-0	11-0	10-0	8-0	6-0
2008	3-0	11-0	9-0	9-0	6-0
2007	3-0	9-2	8-0	9-0	5-0
2006	3-0	12-0	7-0	7-1	3-1
2005	2-1	10-1	9-0	8-0	2-1
2004	0-0	11-0	8-2	8-0	2-1
2003	4-0	9-1	6-3	9-0	3-1
2002	3-0	9-1	6-2	6-4	1-1
2001	1-0	8-2	7-3	6-2	O-1
2000	1-1	11-3	8-0	7-1	3-1
1999	1-1	11-0	10-1	8-0	6-0
1998	0-0	12-0	10-0	8-0	5-1
1997	3-0	10-0	9-0	9-0	4-1
1996	0-0	13-0	6-2	10-0	2-1
1995	1-1	13-0	8-1	4-4	1-1
1994	0-0	13-1	9-0	6-2	3-1
1993	0-0	10-2	11-0	6-2	4-1
1992	0-0	10-2	10-0	7-1	1-1
1991	3-0	7-1	7-2	8-2	1-1
1990	1-0	14-0	17-0	11-0	1-1
1989	0-0	11-4	15-0	8-2	O-1
1988	0-0	14-1	14-0	8-2	O-1
1987	0-0	6-5	14-1	7-2	O-1
1986	0-0	13-2	12-0	12-2	1-1
1985	0-0	11-2	12-0	9-1	0-2
1984	0-0	8-2	13-0	9-3	1-1
1983	0-0	13-4	10-4	12-1	1-1
1982	0-0	3-2	13-7	10-5	O-1
1981	0-0	12-0	26-3	5-1	1-1
1980	0-0	3-3	22-3	8-2	1-3
1979	0-0	10-3	15-4	7-2	0-0
1978	0-0	5-2	8-7	7-5	0-0
1977	0-0	2-3	16-10	7-5	0-0
1976	0-0	3-0	2-7	1-4	0-0
TOTALS PCT.	54-6 .900	401-61 .868	437-73 .857	322-65 .832	95-34 .736

Nonconference	w	L
Akron	3	0
Alabama	1	0
Albany American	2	0
Arizona	1	Ö
Army	4	Ω
Ball State	1	0 0 0
Baylor Binghamton	2	0
Bowling Green	1	0
Bradley	1	Ω
BYU BYU-Hawaii	4 1	0
Brown	1	0
Bucknell	6	0
Buffalo	2	0
California UC Santa Barbara	1 0	0
Central Michigan	3	o
Cincinnati	3	0
Clarion	1	0
Clemson Cleveland State	2	0
Colgate	2	0
Colorado	3 3 1 2 3 2 3 5 2	0
Connecticut	5	0 0
Dayton	2 1	0
Delaware DePaul	1	Ω
Duke	5	Ō
Duquesne		0
East Carolina East Stroudsburg	1 1	0 0 0 2 0 0
Eastern Illinois		Ó
Eastern Kentucky	3	Ō
Edinboro	1	1
Fairfield Farleigh Dickinson	3 1 2 3 1	0
Florida	1	0
FCGU	1	0
George Mason	7 9	0
George Washington Georgetown	10	0
Georgia Southern	1	Ō
Georgia Tech	2 3 3 4	0 0 0 0
Hofstra Howard	3 7	0
Illinois-Chicago	4	Ö
Indiana (Pa.)		0
lona	1	0
James Madison Kansas State	5 1	0
Kent State	3 1 3 1 4	Ö
Kentucky	2	0
Laurentian	1 5 3 6 3 3	0
Lehigh Liberty	5	0
LIU-Brooklyn	6	Ö
Louisiana State	3	0
Louisville	3	0
Loyola (Md.) Mansfield	1	0
Marshall	1	Ō
UMBC	1	0
Massachusetts Memphis State	5 1 2 2 2	000000000000000000000000000000000000000
Miami (Ohio)	2	Ö
Missouri	2	0
Morgan State	2 1	0
Navy New Hampshire	2	0
New Mexico	0	1
New Orleans	1	0
Niagara	1	U

Nonconferen	ce	w	' L
North Carolin		2	1
JNC-Ashville	L_	2	0
JNC-Charlot [:] NC State	te	1	0
Northern Illin	ois	2	0
Notre Dame Ohio		2	0
Onio Oklahoma		1 1	0
Oklahoma Oregon		0	1 0
Pennsylvania		4	0
Pittsburgh Portland		17 1	3 0
Princeton		2	Ö
Providence		3 1	0
Queens Quinnipiac		2	0
Rhode Island		2 9 5 7	0
Robert Morri: St. Bonaventi		5	0
Saint Francis	are	1	0
St. John's		2	0
Saint Louis	_	1 1	0
San Francisco Seton Hall)	2	0
Siena		2	0 0 0 0 0 0 0 0 0 0 0 0 0 0 0 0
Slippery Rocl JSC	<	1 1	0
Southern Illin	ois	2	0
SW Missouri		1	0
Stanford		2	1 0
Syracuse TCU		2 5 1	0
Temple		6	1
Tennessee Tennessee St	at a	2 1	1 0
ermessee st Texas	ate	5	0
JT-Arlington		5 2 3	0
Toledo JCLA		3 1	0 1
Jtah		1	0
/illanova		11	0
/irginia /CU		3 3	0
/irginia Tech		1	0 0 0
Wake Forest		1	0
Washington Washington S	Stato	1 1	0
West Virginia		15	Ö
Western Mich	nigan	3 5	1
William & Ma Wyoming	ry	5 1	0
/ale		5	Ö
oungstown			0
Nonconferen	ce	344	16
Big Ten		W	
llinois ndiana		24 26	
owa		27	7 0
1aryland 1ichigan		11 27	
nichigan Aichigan Sta	te	24	1 3
1innesota	-	25	5 3
Nebraska Northwesterr	,	3 27	4 7 1
Northwesterr Dhio State	ı	24	1 1 5
Purdue		27	7 2
Rutgers		18 25	
Visconsin Big Ten		28 5	
-	w	203 L	Pct.
Overall 63		39	.942

OPPONENT	RECORD LAST W	/IN/LC	SS
AKRON	5-0	200	3/-
09/02/88	15-4, 15-4, 15-3		
10/02/90 09/03/99	15-1, 15-7, 15-9 15-4, 15-3, 15-1	W	N H
08/31/02	30-25, 30-26, 29-31, 30-27	W	Н
09/06/03	30-26, 30-21, 30-22	W	Α
ALABAMA	2-0	200	
09/21/96	15-2, 15-2, 15-5	W	∌/ = H
08/29/09	25-13, 25-10, 25-14	W	N
UAB	1-0	198	8/-
10/22/88	15-4, 15-5, 15-3	W	N
ALBANY	2-0	201	3/-
12/01/07	30-15, 30-9, 30-19	W	Н
9/20/13	25-8, 25-6, 25-4	W	Н
AMERICAN	7-0	201	4/-
10/22/77	15-6, 15-8	W	N
10/26/79	15-5, 15-8	W	Ν
09/03/94	15-10, 15-6, 15-1	W	Н
09/19/98	15-13, 15-4, 15-9	W	Н
09/06/03	30-19, 30-25, 30-24	W	Ν
12/03/04	30-18, 30-18, 35-33	W	Н
09/12/14	24-26, 25-8, 25-14, 25-16	W	Ν
ARIZONA	2-1 1	991/19	987
09/26/87	5-15, 8-15, 10-15	L	Α
08/31/91	12-15, 15-7, 15-13, 15-11	W	Ν
09/01/91	15-0, 15-8, 15-10	W	Н
ARKANSAS	1-0	200	0/-
09/01/00	15-3, 15-9, 15-12	W	Ν
ARMY	4-0	200	2/-
09/01/90	15-5, 15-4, 15-2	W	Н
09/14/91	15-5, 15-5, 15-3	W	Н
09/12/92	15-4, 15-1, 15-0	W	Н
09/14/02	30-12, 30-15, 30-17	W	Н
AUBURN	1-0	201	5/-
09/18/15	25-11, 25-16, 25-19	W	Ν
BALL STATE	2-0	199	4/-
09/24/94	15-7, 6-15, 15-7, 15-7	W	Α
12/03/94	15-8, 15-5, 18-16	W	Н
BAYLOR	2-0	199	9/-
09/20/96	15-5, 15-5, 15-11	W	Н
12/04/99	15-2, 15-6, 15-10	W	Н
BINGHAMTON	3-0	201	2/-
12/02/05	30-15, 30-8, 30-10	W	Н
12/04/09	25-9, 25-13, 25-14	W	Н
11/30/12	25-11, 25-3, 25-9	W	Н
BGSU	1-0	201	
12/01/12	25-15, 25-12, 25-15	W	Н
BRADLEY	1-0	199	
09/04/99	15-3, 15-2, 15-1	W	Н
BRIDGEPORT	1-0	197	
10/23/76	15-10, 15-3	W	Ν
BYU		014/20	03
09/20/83	10-15, 10-15, 15-12, 5-15	L	Α
09/24/83	12-15, 9-15, 7-15	L	A
09/29/84	7-15, 13-15, 11-15	L	Α
12/16/93	15-13, 6-15, 16-14, 15-12	W	N
08/22/97	15-8, 15-5, 12-15, 15-13	W	N
12/13/97	15-0, 15-12, 15-10	W	Н
12/12/98 09/13/03	18-16, 15-2, 15-10 31-21, 27-30, 23-30, 30-26, 13-15		H A
09/04/04	30-26, 27-30, 30-17, 30-11	W	Н
12/08/07	30-23, 30-15, 30-18	W	Н
12/20/14	25-21, 26-24, 25-14	W	N

OPPONENT	RECORD LAST	AST WIN/LOSS 1992/-		
BYU-HAWAII 09/18/92	15-4, 15-2, 15-2	W	32/- H	
"	0-1		<u>1977</u>	
11/19/77	6-15, 13-15	L	Ν	
BROWN	2-0		03/-	
10/05/84	15-2, 15-0	W	Ν	
09/20/03	30-18, 30-15, 30-20	W	Н	
BUCKNELL	8-0	20	00/-	
10/09/76	15-6, 11-15, 7-15, 15-3, 15-0	W	Н	
09/22/77	15-5, 15-10, 15-1	W	Н	
11/01/77	16-14, 15-6	W	Α	
11/01/78	15-2, 15-6	W	Н	
10/30/79	15-5, 15-4, 15-0	W	Α	
09/15/98	15-0, 15-2, 15-0	W	Н	
12/04/98	15-5, 15-1, 15-5	W	Н	
09/06/00	15-0, 15-3, 15-12	W	Н	
BUFFALO	4-0	20	15/-	
09/30/77	15-11, 15-6	W	Ν	
09/28/79	15-3, 15-13	W	Ν	
09/04/09	25-9, 25-6, 25-7	W	Н	
08/28/15	25-18, 25-12, 25-16	W	Н	
CALIFORNIA	4-0	20	10/-	
12/13/07	30-28, 30-25, 30-16	W	Ν	
12/13/08	25-21, 25-21, 25-17	W	Н	
12/12/09	25-18, 25-17, 25-22	W	Ν	
12/18/10	25-20, 27-25, 25-20	W	Ν	
CAL-POLY SLO	2-0	20	07/-	
09/22/90	15-2, 15-0, 15-7	w	N	
08/31/07	30-24, 30-27, 26-30, 27-30, 15-7		N	
CAL ST. IRVINE	1-0	W	86/- N	
09/06/86	15-5, 15-12, 15-5	vv	IN	
CS NORTHRIDGE	1-0	19	95/-	
08/26/95	15-5, 15-9, 15-1	W	N	
UC SANTA BARBARA	0-1	-/	1986	
09/18/86	1-15, 7-15, 13-15		H	
CAMPBELL				
	1-0	W	10/- N	
08/28/10	25-15, 25-9, 25-16			
CARLETON (EX.)	1-0		84/-	
11/11/84	15-0, 15-2, 15-5	W	Н	
CENT. ARKANSAS	1-0	20	13/-	
09/14/13	25-20, 25-22, 25-10	W	Ν	
CENT. MICHIGAN	4-0	19	94/-	
09/11/87	18-16, 15-3, 13-15, 15-13	W	Ν	
10/03/87	15-10, 15-10, 15-6	W	Н	
11/11/89	15-7, 15-5, 15-12	W	Н	
09/02/94	15-6, 15-8, 15-9	W	Н	
CINCINNATI	5-0	20	03/-	
12/06/81	15-8, 15-6, 15-2	W	Н	
11/15/85	15-3, 15-0, 15-1	W	Ν	
11/07/87	8-15, 15-4, 15-8, 15-6	W	Ν	
09/01/89	15-5, 16-14, 15-3	W	Н	
09/20/03	30-27, 25-30, 30-27, 30-18	W	Н	
CLARION	2-0	19	79/-	
10/11/78	15-9, 15-6, 15-6	W	H	
11/03/79	15-13, 15-4	w	Α	
	3-0			
CLEMSON 10/23/82	15-8, 15-5	W	16/- N	
12/05/98	15-8, 15-5 15-2, 15-11, 15-5	W	H	
09/17/16	25-14, 25-17, 25-12	W	Н	
03/1//10	20 17, 20 17, 20-12	v v	11	

OPPONENT CLEVELAND STATE	•		
09/30/77	3-1 1 8-15, 13-15, 8-15	L	N
09/30/83	15-2, 15-11, 15-2	W	Н
11/10/84	15-5, 15-1, 15-8	W	Н
11/14/87	15-3, 15-2, 15-0	W	Н
CHARLESTON	1-0 5-10, 25-13	200 W	9/- N
COLGATE	3-0	2010	
09/21/79	15-7, 15-4	W	N
09/08/07	30-10, 30-13, 30-14	W	Н
09/04/10	25-14, 25-15, 25-15	W	Н
COLORADO		2017/2	<u>016</u>
09/09/89	15-10, 13-15, 1-15, 15-8, 3-15	L	N
09/08/90	15-7, 15-4, 15-6	W	Н
10/06/90	15-7, 13-15, 15-10, 15-8	W	Ν
12/07/91	8-15, 10-15, 15-11, 15-6, 15-11	W	Н
12/09/93	9-15, 16-14, 16-18, 15-8, 15-7		Ν
08/29/03	26-30, 30-22, 30-27, 30-25	W	N
09/04/15	25-19,25-21,25-18	W	Н
09/03/16	25-22, 20-25, 19-25, 25-20, 3-15		Α
09/8/17	25-22, 25-18, 25-21	W	Ν
COLORADO STATE	3-0	2000	<u> </u>
12/12/80	15-7, 15-8	W	Ν
09/27/86	15-13, 8-15, 15-5, 12-15, 15-10	W	Ν
12/07/00	9-15, 15-11, 15-12, 15-7	W	Ν
CONNECTICUT	7-1 1	997/19	977_
10/21/77	15-12, 3-15, 10-15	L	Ν
10/01/89	15-4, 15-4, 15-7	W	Ν
11/02/90	15-4, 15-3, 15-0	W	Н
09/18/93	15-3, 15-3, 15-8	W	Н
09/17/94	15-0, 15-4, 15-10	W	Н
09/16/95	15-0, 15-0, 15-9	W	Н
09/06/96	15-2, 15-12, 15-4	W	Н
09/05/97	15-5, 15-2, 15-4	W	Α
SUNY CORTLAND	1-3 1:	979/19	978
10/28/77	15-17, 3-15	L	Ν
11/19/77	15-9, 6-15, 11-15	L	Ν
09/30/78	12-15, 15-4, 10-15	L	Ν
10/06/79	15-2, 15-6	W	Ν
DAYTON	2-0	201	5/-
12/06/14	25-20, 25-18, 25-16	W	Н
12/05/15	25-17, 13-25, 25-14, 25-17	W	Н
DELAWARE	4-0	201	7/-
10/20/79	15-3, 15-12	W	A
10/09/81	15-6, 15-7	W	Ν
12/03/11	25-12, 25-9, 25-18	W	Н
08/26/17	25-15, 25-16, 25-10	W	Ν
DELAWARE STATE	1-0	200	7/-
09/15/07	30-12, 30-10, 30-17	w	N
DEPAUL	2-0		4/-
09/08/12	25-17, 25-12, 25-17	W	•/- N
09/19/14	25-8, 25-10, 25-13	W	Н
DUKE	10-0	201	
11/02/85 09/26/86	11-15, 15-10, 3-15, 15-10, 15-10 9-15, 15-11, 15-11, 15-10	W	N A
10/20/87	15-7, 15-4, 15-7	W	Н
11/12/88	15-7, 15-11, 15-7	W	N
11/04/89	15-13, 15-12, 15-12	W	A
10/16/90	15-15, 15-12, 15-12 15-5, 15-9, 15-1	W	Н
10/17/95	15-9, 15-5, 15-9	W	Н
09/02/06	30-18, 30-18, 30-22	W	Н
09/02/09	25-21, 25-17, 25-15	W	A
12/11/10	25-19, 25-18, 23-25, 25-17	W	Н
	.,,,		•

OPPONENT	RECORD LAST V	WIN/LO 2012/1	
DUQUESNE 11/09/76	14-16, 15-12, 8-15	<u>2012/1</u> L	9/ <u>6</u>
11/11/77	12-15, 15-3, 15-3	W	Н
10/18/86	15-0, 15-2, 15-4	W	н
10/17/87	15-1, 15-2, 10-15, 15-3	W	Α
09/03/88	15-1, 15-1, 15-7	W	Н
10/30/88	15-0, 15-2, 15-2	W	Α
10/22/89	15-0, 15-4, 15-0	W	Н
10/13/90	15-1, 15-5, 15-11	W	Α
08/29/97	5-3, 15-2, 15-0	W	Н
09/15/12	25-16, 25-16, 25-16	W	Н
EAST CAROLINA	3-0	201	4/
10/24/80	15-4, 15-12	W	N
10/23/81	15-5, 15-12	W	Ν
09/20/14	25-11, 25-17, 25-10	W	Н
EAST STROUDSBURG	4-5	1980/1	977
10/22/76	7-15, 8-15	L	N
11/13/76	5-15, 14-16	L	Н
10/07/77	11-15, 14-16	L	Ν
10/12/77	12-15, 15-3, 10-15	L	Α
10/28/77	7-15, 15-11, 16-14	W	Ν
11/12/77	6-15, 10-15	L	Н
10/03/78	11-15, 15-6, 15-8	W	Α
10/02/79	15-2, 11-15, 15-2, 15-12	W	Ν
09/30/80	15-9, 15-4, 16-14	W	Н
EASTERN ILLINOIS	4-0	201	4/-
09/11/86	15-11, 15-9, 15-8	W	Α
09/13/90	15-6, 15-2, 15-9	W	Н
09/15/12	25-14, 25-14, 25-16	W	Н
09/19/14	25-10, 25-9, 25-17	W	Н
EASTERN KENTUCKY	7-1	2015/1	985_
09/12/81	15-11, 15-6	W	Ν
10/21/83	15-7, 15-7, 15-10	W	Α
11/16/85	7-15, 11-15, 15-12, 17-19	L	Ν
10/22/88	15-3, 15-1, 15-9	W	Ν
09/16/00	15-6, 15-0, 15-5	W	Н
09/01/06	30-23, 30-16, 30-18	W	Н
09/21/13	25-10, 25-8, 25-19	W	Н
09/11/15	25-14, 25-13, 25-14	W	Ν
EASTERN WASH.	1-0	200	4/-
09/11/04	30-22, 30-26, 30-14	W	Ν
EDINBORO	3-4	1982/1	978
10/30/76	6-15, 13-15	L	N
11/13/76	3-15, 8-15	L	Н
11/18/77	15-11, 10-15, 6-15	L	Ν
10/07/78	15-5, 15-3	W	Ν
11/04/78	15-8, 10-15, 15-8, 4-15, 11-15	L	Α
09/12/81	15-1, 15-3	W	Ν
10/30/82	15-1, 15-3, 15-2	W	Н
FAIRFIELD	3-0	200	2/-
09/16/00	15-5, 15-13, 15-7	W	Н
11/30/01	30-21, 30-24, 30-24	W	Н
09/08/02	30-19, 30-17, 30-12	W	Α
FAIRLEIGH DICKINSON	4-0	198	32/-
10/09/80	15-1, 15-5	W	Н
09/19/81	15-0, 15-1, 15-8	W	Н
10/23/81	15-4, 15-4	W	Ν
10/30/82	15-1, 15-4, 15-4	W	Н
FLORIDA	8-3	2013/20	003
11/08/86	15-12, 12-15, 15-4, 15-12	W	Α
09/09/88	16-18, 8-15, 16-14, 15-13, 15-1		Α
09/21/89	15-12, 15-9, 15-9	W	Н
12/18/97	15-11, 15-12, 15-13	W	Ν
08/27/99	12-15, 15-8, 10-15, 15-10, 12-1	15 L	Ν
09/26/00	15-7, 8-15, 15-5, 16-14	W	Α

OPPONENT	RECORD LAST V	VIN/LO	oss
FLORIDA CONTINUED			
09/20/02	30-32,30-20,30-32,30-28,13-15	L	N
12/13/03	21-30, 24-30, 16-30	L	Α
12/11/09	25-12, 25-18, 25-21	W	Α
09/10/10	20-25, 25-21, 25-14, 25-23	W	Α
09/08/13	25-18, 25-17, 25-20	W	N
FLORIDA INT.	1-0		31/-
10/10/81	15-9, 15-11	W	Ν
FGCU	2-0	201	<u> 13/-</u>
09/17/11	20-25, 25-11, 25-17, 25-11	W	Н
09/14/13	25-8, 25-15, 25-17	W	Α
FLORIDA STATE	2-1 1	994/1	983
09/17/83	12-15, 7-15, 15-13, 6-15	L	N
09/10/88	13-15, 15-13, 15-8, 15-5	W	N
09/10/94	15-4, 15-3, 15-10	W	A
09/10/94	13-4, 13-3, 13-10	vv	Α.
FRANKLIN & MARSHALL	1-0		6/-
09/25/76	5-9, 15-8	W	Α
GEORGE MASON	9-0	200	01/-
10/15/83	15-4, 15-6, 15-6	W	Н
10/19/84	15-5, 15-6, 15-8	W	Н
10/26/85	15-8, 15-5, 15-5	W	Н
10/05/86	15-6, 15-7, 15-6	W	Α
09/05/87	15-4, 15-6, 15-6	W	Н
09/03/88	15-3, 15-2, 15-3	W	Н
10/08/89	15-3, 15-9, 15-6	W	Α
10/06/95	11-15, 15-4, 15-8, 15-2	W	Н
09/07/01	26-30, 30-24, 30-23, 30-14		н
GEORGE WASHINGTON		010/19	980_
09/22/77	15-13, 15-13, 9-15, 2-15, 12-15	L	Н
09/22/78	3-15, 15-8, 15-9	W	Α
10/05/79	15-5, 15-7	W	Ν
10/10/80	15-3, 15-0	W	Н
10/17/80	15-7, 15-11	W	Ν
11/07/80	10-15, 13-15, 15-5, 15-7, 11-15	L	Ν
11/21/80	15-6, 15-11	W	Н
10/17/81	15-2, 15-8	W	Ν
10/24/81	15-6, 15-2	W	Ν
11/18/83	15-6, 15-8, 15-4	W	Α
10/26/84	15-4, 15-4, 15-4	W	Α
10/04/85	15-4, 15-3, 15-1	W	Н
11/23/85	15-10, 15-4, 15-5	W	N
10/04/86	15-9, 16-14, 15-7	W	Α
11/22/86	15-3, 15-4, 15-5	W	N
10/02/87	15-2, 15-8, 15-6	W	Н
10/14/88	15-3, 13-15, 15-6, 15-10	W	Н
10/06/89	15-3, 15-0, 15-11	W	A
10/27/90	15-9, 15-3, 15-5	W	Н
11/17/90	15-2, 15-1, 15-5	W	N
09/20/91	15-3, 15-3, 15-6	W	Н
09/06/08	25-18, 25-15, 25-11	W	Н
09/17/10	25-12, 25-5, 25-13	W	Н
GEORGETOWN	22-5	1991/1	979
10/23/76	13-15, 16-14, 14-16	L	Ν
09/30/78	12-15, 10-15	L	Ν
10/28/78	9-15, 12-15	L	Ν
09/29/79	17-15	W	Ν
10/06/79	6-15, 7-15	L	N
10/19/79	9-15, 15-7, 15-7	W	N
10/20/79	15-13, 15-1	W	N
		W	
11/16/79	15-6, 8-15, 15-3		N
11/17/79	13-15, 15-13, 12-15	L	N
09/19/80	8-15, 15-7, 15-4	W	N
10/03/80	16-14, 15-5, 9-15, 15-13	W	Н
10/04/80	15-9, 15-13	W	Н
10/04/80	15-4, 3-15, 15-3	W	Н
10/18/80	15-13, 15-11	W	Ν
10/21/80	15-1, 15-12, 6-15, 15-12	٧	V A

OPPONENT RECOR		/IN/LC) <u>55</u>
GEORGETOWN CONT			
10/24/80	15-6, 13-15, 15-8	W	Ν
11/08/80	15-13, 15-3, 15-7	W	Α
11/20/80	11-15, 15-1, 15-7	W	Н
11/21/80	15-8, 10-15, 15-5, 15-6	W	Н
09/18/81	15-2, 15-5, 15-3	W	Н
09/19/81	15-3, 15-2, 15-8	W	Н
10/24/81	15-8, 15-1	W	Ν
10/18/85	15-11, 15-1, 15-4	W	Ν
11/09/85	15-6, 15-11, 15-11	W	Α
10/13/89	15-1, 15-2, 15-3	w	Н
		W	
09/08/90	15-2, 15-1, 15-10		Н
09/13/91	15-9, 15-2, 15-8	W	Н
GEORGIA	0-1	-/19	86
11/08/86	15-9, 12-15, 10-15, 15-12, 10-15	L	Ν
GEORGIA SOUTHERN	1-0	201	6/-
08/27/16	25-13, 25-12, 25-7	W	Н
GEORGIA TECH	3-0	1996	s/_
09/11/93	15-12, 15-8, 19-17	W	N
12/03/95	15-8, 15-5, 15-5	W	Н
12/08/96	15-7, 15-10, 15-13	W	Н
GROVE CITY	1-0	197	
11/03/79	15-12, 15-12	W	Ν
HAWAII	5-1 20	09/20	015
09/10/93	15-12, 15-13, 15-8	W	Α
08/27/05	30-27, 30-26, 30-18	W	Ν
09/02/05	22-30, 17-30, 30-27, 30-18, 1	5-11	W
A	, , , , , , , , , , , , , , , , , , , ,		
08/29/08	25-21, 25-19, 25-19	W	Α
12/18/09	23-25, 25-18, 25-15, 25-18		N
12/09/15	22-25, 25-27, 16-25	L	Ν
HOFSTRA	8-0	2016	5/-
10/09/81	15-4, 15-9	W	Ν
10/16/83	15-1, 15-5, 15-1	W	Н
09/21/85	15-1, 15-4, 15-7	W	Ν
10/11/86	15-6, 15-4, 15-9	W	Н
10/10/87	15-1, 15-4, 15-4	W	Ν
10/20/90	15-11, 12-15, 15-11, 15-11	W	Α
12/02/06	30-20, 30-12, 30-19	W	Н
09/10/16	25-21, 22-25, 25-12, 25-11	w	Н
HOUSTON	2-2 1	987/19	82
12/11/80	10-15, 4-15	L	Ν
10/02/82	15-8, 17-15, 2-15, 12-15, 14-16	L	Α
09/22/83	17-15, 15-8	W	Ν
10/17/87	15-6, 12-15, 13-15, 15-8, 15-7	W	Ν
HOWARD	4.0	201	7/_
HOWARD	15 5 15 4	201	
09/28/79	15-5, 15-4	W	N
		W	Н
12/04/15	25-16, 25-8, 25-17		Н
09/17/16	25-16, 25-12, 25-16	W	
			Н
09/17/16	25-16, 25-12, 25-16 25-10, 22-25, 25-15, 25-16	W	
09/17/16 12/1/17	25-16, 25-12, 25-16 25-10, 22-25, 25-15, 25-16	W W	
09/17/16 12/1/17 ILLINOIS 10/31/81	25-16, 25-12, 25-16 25-10, 22-25, 25-15, 25-16 45-10 2 15-7, 15-1, 15-7	W W 017/20 W)14 H
09/17/16 12/1/17 ILLINOIS 10/31/81 10/09/83	25-16, 25-12, 25-16 25-10, 22-25, 25-15, 25-16 45-10 2 15-7, 15-1, 15-7 15-5, 15-2, 16-14	W W 017/20 W W)14 Н N
09/17/16 12/1/17 ILLINOIS 10/31/81 10/09/83 12/01/89	25-16, 25-12, 25-16 25-10, 22-25, 25-15, 25-16 45-10 2 15-7, 15-1, 15-7 15-5, 15-2, 16-14 5-15, 9-15, 2-15	W W 017/20 W W L)14 Н N A
09/17/16 12/1/17 ILLINOIS 10/31/81 10/09/83 12/01/89 10/04/91	25-16, 25-12, 25-16 25-10, 22-25, 25-15, 25-16 45-10 2 15-7, 15-1, 15-7 15-5, 15-2, 16-14 5-15, 9-15, 2-15 15-4, 15-13, 7-15, 9-15, 16-18	W W 017/20 W W L L	H N A A
09/17/16 12/1/17 ILLINOIS 10/31/81 10/09/83 12/01/89 10/04/91 11/02/91	25-16, 25-12, 25-16 25-10, 22-25, 25-15, 25-16 45-10 2 15-7, 15-1, 15-7 15-5, 15-2, 16-14 5-15, 9-15, 2-15 15-4, 15-13, 7-15, 9-15, 16-18 15-0, 15-3, 15-12	W W 017/20 W W L L	H N A A
09/17/16 12/1/17 ILLINOIS 10/31/81 10/09/83 12/01/89 10/04/91 11/02/91 09/26/92	25-16, 25-12, 25-16 25-10, 22-25, 25-15, 25-16 45-10 2 15-7, 15-1, 15-7 15-5, 15-2, 16-14 5-15, 9-15, 2-15 15-4, 15-13, 7-15, 9-15, 16-18 15-0, 15-3, 15-12 15-6, 10-15, 9-15, 15-4, 16-14	W W 017/20 W W L L W	H N A A H H
09/17/16 12/1/17 ILLINOIS 10/31/81 10/09/83 12/01/89 10/04/91 11/02/91 09/26/92 11/27/92	25-16, 25-12, 25-16 25-10, 22-25, 25-15, 25-16 45-10 2 15-7, 15-1, 15-7 15-5, 15-2, 16-14 5-15, 9-15, 2-15 15-4, 15-13, 7-15, 9-15, 16-18 15-0, 15-3, 15-12 15-6, 10-15, 9-15, 15-4, 16-14 9-15, 6-15, 12-15	W W 017/20 W W L L W W	H N A A H H
09/17/16 12/1/17 ILLINOIS 10/31/81 10/09/83 12/01/89 10/04/91 11/02/91 09/26/92	25-16, 25-12, 25-16 25-10, 22-25, 25-15, 25-16 45-10 2 15-7, 15-1, 15-7 15-5, 15-2, 16-14 5-15, 9-15, 2-15 15-4, 15-13, 7-15, 9-15, 16-18 15-0, 15-3, 15-12 15-6, 10-15, 9-15, 15-4, 16-14	W W D17/200 W W L L W W L W W L W W L W W L W W M W M	H N A A H H A
09/17/16 12/1/17 ILLINOIS 10/31/81 10/09/83 12/01/89 10/04/91 11/02/91 09/26/92 11/27/92	25-16, 25-12, 25-16 25-10, 22-25, 25-15, 25-16 45-10 2 15-7, 15-1, 15-7 15-5, 15-2, 16-14 5-15, 9-15, 2-15 15-4, 15-13, 7-15, 9-15, 16-18 15-0, 15-3, 15-12 15-6, 10-15, 9-15, 15-4, 16-14 9-15, 6-15, 12-15	W W 017/20 W W L L W W	H N A A H H
09/17/16 12/1/17 ILLINOIS 10/31/81 10/09/83 12/01/89 10/04/91 11/02/91 09/26/92 11/27/92 10/15/93	25-16, 25-12, 25-16 25-10, 22-25, 25-15, 25-16 45-10 2 15-7, 15-1, 15-7 15-5, 15-2, 16-14 5-15, 9-15, 2-15 15-4, 15-13, 7-15, 9-15, 16-18 15-0, 15-3, 15-12 15-6, 10-15, 9-15, 15-4, 16-14 9-15, 6-15, 12-15 15-10, 15-12, 15-9	W W D17/200 W W L L W W L W W L W W L W W L W W M W M	H N A A H H A
09/17/16 12/1/17 ILLINOIS 10/31/81 10/09/83 12/01/89 10/04/91 11/02/91 09/26/92 11/27/92 10/15/93 11/13/93	25-16, 25-12, 25-16 25-10, 22-25, 25-15, 25-16 45-10 2 15-7, 15-1, 15-7 15-5, 15-2, 16-14 5-15, 9-15, 2-15 15-4, 15-13, 7-15, 9-15, 16-18 15-0, 15-3, 15-12 15-6, 10-15, 9-15, 15-4, 16-14 9-15, 6-15, 12-15 15-10, 15-12, 15-9 15-4, 15-10, 15-3	W W D17/200 W W L L W W L W W W W W W W W W W W W	H N A A H H A A H
09/17/16 12/1/17 ILLINOIS 10/31/81 10/09/83 12/01/89 10/04/91 11/02/91 09/26/92 11/27/92 10/15/93 11/13/93 10/21/94	25-16, 25-12, 25-16 25-10, 22-25, 25-15, 25-16 45-10 2 15-7, 15-1, 15-7 15-5, 15-2, 16-14 5-15, 9-15, 2-15 15-4, 15-13, 7-15, 9-15, 16-18 15-0, 15-3, 15-12 15-6, 10-15, 9-15, 15-4, 16-14 9-15, 6-15, 12-15 15-10, 15-12, 15-9 15-4, 15-10, 15-3 15-3, 15-6, 15-11	W W O17/20 W W L L W W W W W W W W W W W W W W W	H N A A H A A H H H
09/17/16 12/1/17 ILLINOIS 10/31/81 10/09/83 12/01/89 10/04/91 11/02/91 09/26/92 11/27/92 10/15/93 11/13/93 10/21/94 11/19/94 09/23/95	25-16, 25-12, 25-16 25-10, 22-25, 25-15, 25-16 45-10 2 15-7, 15-1, 15-7 15-5, 15-2, 16-14 5-15, 9-15, 2-15 15-4, 15-13, 7-15, 9-15, 16-18 15-0, 15-3, 15-12 15-6, 10-15, 9-15, 15-4, 16-14 9-15, 6-15, 12-15 15-10, 15-12, 15-9 15-4, 15-10, 15-3 15-3, 15-6, 15-11 15-9, 15-10, 15-1 15-10, 13-15, 12-15, 15-11, 15-13	W W W W L L W W W W W W W W W W W W W W	H N A A H H A A A A
09/17/16 12/1/17 ILLINOIS 10/31/81 10/09/83 12/01/89 10/04/91 11/02/91 09/26/92 11/27/92 10/15/93 11/13/93 10/21/94 11/19/94 09/23/95 11/24/95	25-16, 25-12, 25-16 25-10, 22-25, 25-15, 25-16 45-10 2 15-7 , 15-1, 15-7 15-5, 15-2, 16-14 5-15, 9-15, 2-15 15-4, 15-13, 7-15, 9-15, 16-18 15-0, 15-3, 15-12 15-6, 10-15, 9-15, 15-4, 16-14 9-15, 6-15, 12-15 15-10, 15-12, 15-9 15-4, 15-10, 15-3 15-3, 15-6, 15-11 15-9, 15-10, 15-1 15-10, 13-15, 12-15, 15-11, 15-13 15-17, 13-15, 15-9, 15-3, 11-15	W W W W L L W W W W W W W L L L W W W W	H N A A H H A A H H A A H
09/17/16 12/1/17 ILLINOIS 10/31/81 10/09/83 12/01/89 10/04/91 11/02/91 09/26/92 11/27/92 10/15/93 11/13/93 10/21/94 11/19/94 09/23/95	25-16, 25-12, 25-16 25-10, 22-25, 25-15, 25-16 45-10 2 15-7, 15-1, 15-7 15-5, 15-2, 16-14 5-15, 9-15, 2-15 15-4, 15-13, 7-15, 9-15, 16-18 15-0, 15-3, 15-12 15-6, 10-15, 9-15, 15-4, 16-14 9-15, 6-15, 12-15 15-10, 15-12, 15-9 15-4, 15-10, 15-3 15-3, 15-6, 15-11 15-9, 15-10, 15-1 15-10, 13-15, 12-15, 15-11, 15-13	W W W W L L W W W W W W W W W W W W W W	H N A A H H A A A A

LAST WIN/LOSS

OPPONENT RECORD

OPPONENT ILLINOIS CONTINUED		WIN/LO	<u>ss</u>	OPPONENT INDIANA CONTINUED		ST WIN	/LOS	<u>s</u>	OPPONENT	RECORD LA	AST WI	N/LC	oss
10/03/97	 15-9. 15-5. 15-2	W	н	09/22/95	15-0, 15-8, 15-10	W		Δ	11/07/98	15 17 15 0 15 7	,	.,	
11/01/97	13-15, 15-7, 18-16, 15-13	W	A	11/25/95	17-15, 15-6, 15-7	W		~		15-13, 15-2, 15-3		N	A
09/12/98	15-6, 15-6, 15-7	W	N	10/05/96	15-2, 15-11, 15-8	W		п Н	10/22/99	15-3, 15-5, 15-4		N	Н
10/02/98	15-6, 15-7, 15-17, 8-15, 15-12	W	A	11/01/96	15-6, 15-10, 15-13	W		' A	11/20/99	15-2, 15-9, 15-5		N	Α
10/31/98	15-6, 15-9, 15-2	W	Н	10/22/97	15-3, 15-4, 12-15, 15-6	W		Α	09/30/00	15-7, 15-13, 13-15, 15-8		N	Н
10/01/99	15-2, 15-5, 15-7	W	Н	11/26/97	15-9, 15-5, 15-7	W		н	11/03/00	15-13, 15-17, 12-15, 15-8,			Α
		W	А	10/23/98				Α	10/13/01	30-15, 30-18, 31-29		N	H
11/06/99	15-6, 15-13, 6-15, 15-8				15-9, 15-6, 15-6	W			11/23/01	30-21, 30-28, 30-16		N	Α
10/14/00	15-9, 15-6, 15-1	W	Н	11/28/98	15-5, 15-6, 15-10	W		H	10/18/02	30-23, 32-30, 30-25		N	Α
11/24/00	15-13, 15-5, 15-7	W	Α	10/02/99	15-6, 15-9, 15-10	W		н	11/30/02	30-19, 30-14, 30-16		N	Н
09/22/01	30-22, 30-21, 30-21	W	Н	11/05/99	15-6, 15-2, 15-2	W		A	10/17/03	30-14, 30-23, 30-19		N	Н
11/09/01	30-17, 30-25, 30-32, 28-30, 15-17	L	Α .	10/18/00	15-7, 15-10, 15-9	W		H	11/29/03	30-16, 27-30, 30-19, 30		N	Α
10/04/02	34-32, 30-28, 30-24	W	Α	11/15/00	15-5, 15-11, 15-12	W		A	10/01/04	30-15, 30-17, 30-18		N	Н
11/09/02	30-27, 30-16, 30-22	W	Н	09/21/01	30-28, 24-30, 30-19, 30-20			н	11/6/04	30-23, 30-17, 30-19		N	Α
10/10/03	30-27,19-30,20-30,26-30	L	Α	11/10/01	34-32, 24-30, 30-22, 30-25			A	10/21/05	30-15, 30-21, 30-23		N	Α
11/01/03	30-22, 30-23, 30-21	W	Н	09/27/02	30-22, 30-21, 33-31	W		н	11/19/05	30-14, 30-24, 30-16		N	Н
10/22/04	30-18, 30-24, 30-32, 30-15	W	Α	11/16/02	30-25, 30-25, 30-25	W		A	09/22/06	30-25, 30-18, 30-26		N	Α
11/20/04	30-21, 30-28, 30-19	W	Η	10/04/03	30-20, 30-17, 30-15	W		Н	11/11/06	30-17, 30-18, 30-20		N	Н
09/23/05	31-29, 30-19, 30-21	W	Н	11/07/03 10/09/04	30-16, 30-15, 30-28	W		^	10/05/07	30-23, 30-15, 30-24		N	Н
11/12/05	30-12, 30-11, 30-15	W	Α .	., , .	30-15, 30-24, 30-15	W		A	10/27/07	30-15, 30-23, 30-25		N	Α
10/15/06	34-32, 30-23, 32-30	W	A	10/29/04	30-18, 30-21, 30-27	W		H	10/10/08	25-20, 25-18, 25-20		N	Α
11/24/06	30-22, 30-23, 30-13	W	H	10/01/05	30-24, 30-10, 30-18	W		H	11/01/08	25-16, 25-13, 25-15		N	Н
10/19/07	30-28, 30-25, 19-30, 28-30, 15-10		Α	11/04/05	30-19, 30-16, 30-13	W		Α	10/02/09	25-16, 25-10, 24-26, 25	5-18 \	N	Н
11/17/07	30-27, 30-22, 30-18	W	Н	09/29/06	30-19, 30-23, 30-22	W		Α	11/07/09	25-17, 25-22, 25-13	١	N	Α
09/27/08	25-16, 25-19, 25-12	W	Н	11/04/06	30-18, 30-15, 30-17	W		Н	10/16/10	25-16, 25-22, 25-19	١	N	Н
11/14/08	25-23, 25-17, 25-13	W	Α	09/28/07	30-19, 30-22, 30-22	W		Α	11/26/10	25-18, 25-13, 25-20	١	N	Α
09/26/09	25-11, 25-17, 25-17	W	Α	11/03/07	30-14, 30-16, 30-23	W	- 1	Н	09/24/11	25-23, 25-23, 25-14	١	N	Α
11/13/09	25-20, 27-25, 25-15	W	Н	10/01/08	25-17, 25-18, 25-19	W		A	10/28/11	25-23, 18-25, 25-16, 25	5-20 \	N	Н
09/24/10	25-17, 14-25, 19-25, 25-14, 15-17	L	Α	11/05/08	25-13, 25-14, 25-22	W	- 1	н	09/22/12	25-20, 25-21, 27-29, 2	5-14 \	N	Н
11/13/10	25-18, 25-16, 25-18	W	Н	10/23/09	25-19, 25-13, 25-17	W	- 1	н	10/24/12	25-15, 25-19, 25-15	١	Ν	Α
10/08/11	25-21, 21-25, 25-23, 21-25, 12-15	L	Н	11/21/09	25-22, 25-16, 26-24	W		A	10/26/13	25-8, 25-8, 25-11	١	Ν	Н
11/11/11	21-25, 23-25, 26-28	L	Α	10/09/10	19-25, 25-27, 25-18, 24-	-26 L	,	A	10/04/14	25-15, 25-14, 25-11	١	Ν	Α
10/06/12	23-25, 25-18, 25-21, 24-26, 18-16	W	Α	10/29/10	25-17, 25-18, 25-22	W	- 1	н	11/12/14	25-14, 25-12, 25-21	١	Ν	Н
11/08/12	25-17, 25-17, 25-14	W	Н	10/15/11	25-18, 25-16, 25-21	W		A	10/03/15	26-24, 25-16, 25-23	١	Ν	Н
10/18/13	19-25, 25-22, 24-26, 25-15, 15-12	W	Α	11/18/11	25-14, 25-23, 25-12	W	- 1	н	11/11/15	25-16, 25-23, 25-18	١	Ν	Α
11/23/13	25-20, 25-17, 23-25, 25-16	W	Н	10/13/12	22-25, 25-19, 25-16, 25	-21 W	1	н	11/05/16	25-11, 25-16, 25-17	١	Ν	Н
10/11/14	24-26, 25-16, 23-25, 22-25	L	Н	11/16/12	25-12, 25-18, 25-22	W		A					
10/09/15	25-16, 25-18, 24-26, 27-25	W	Α	10/03/13	25-18, 25-19, 25-8	W		A	IOWA STATE	1-0		199	5/-
11/26/16	25-18, 26-24, 19-25, 25-21	W	Н	11/09/13	25-16, 25-11, 25-11	W	1	н	09/08/95	15-5, 15-7, 15-6	١	Ν	Ν
10/29/17	25-19, 25-17, 26-24	W	Н	10/18/14	25-11, 25-19, 25-15	W		A					
10/28/17	30-28, 25-11, 25-15	W	Α	10/16/15	25-18, 25-15, 25-14	W	1	н	JACKSONVILLE	1-0		198	6/-
				10/15/16	25-16, 25-18, 25-18	W		A	11/07/86	15-2, 15-2, 15-7	\	Ν	Ν
ILLINOIS-CHICAGO	7-0	2014	1/-	10/21/17	25-21, 25-13, 25-15	W		A					
10/29/82	15-13, 15-9, 15-8	W	Н	11/15/17	25-21, 25-16, 25-16	W	1	н	JAMES MADISON	5-0		200	
11/10/88	15-8, 15-9, 15-4	W	Α						10/28/77	12-15, 15-4, 15-11		N	Ν
10/14/89	15-4, 15-6, 15-1	W	Н	INDIANA (PA.)	4-1	1979	9/197	<u>6</u>	10/20/79	15-3, 15-8		N	N
09/04/98	15-4, 15-1, 15-2	W	Н	11/9/76	8-15, 6-15	L	- 1	N	10/30/82	15-0, 15-3, 15-7	\	Ν	Н
09/12/08	25-9, 25-18, 25-20	W	Α	11/11/77	15-5, 15-8	W	- 1	н	09/09/00	15-1, 15-1, 15-0	\	Ν	Н
09/09/12	25-17, 25-18, 25-17	W	Ν	11/8/78	15-5, 15-5, 15-0	W	1	н	12/01/00	15-12, 15-11, 15-7	١	N	Н
09/20/14	25-18, 25-13, 25-16	W	Н	11/16/78	15-10, 15-4	W		A					
				09/25/79	15-4, 15-7, 15-8	W	1	н	KANSAS	1-0			14/-
ILLINOIS STATE		2008/19	<u>85</u>						09/13/14	25-10, 27-25, 25-23	\	Ν	N
10/03/81	9-15, 15-4, 13-15	L	N	IONA	1-0		2014/		MANICAC CTATE	2.0		200	· 7 /
09/28/85	10-15, 10-15, 15-4, 13-15	L	N	8/30/14	25-13, 25-14, 25-11	W	1	Н	KANSAS STATE	2-0		200	
10/16/93	15-7, 15-4, 17-15	W	Α						09/11/99	15-5, 15-9, 15-10		N	Н
09/13/08	25-12, 25-17, 25-22	W	N	IOWA	50-0		16/-	.	12/12/03	12-30, 30-27, 30-21, 31	I-29 \	N	Ν
				10/18/91	15-5, 15-4, 15-10	W		Α	KEAN COLLEGE	1-0-1		197	70 /_
IMMACULATA	0-1	-/19		11/16/91	15-6, 15-7, 15-5	W		H	09/24/76	7-15, 15-12	7		
10/22/76	3-15, 7-15	L	N	10/24/92	15-2, 15-9, 15-12	W		A				N	N
				11/20/92	15-10, 15-12, 15-2	W		Н	09/29/78	15-2, 15-4	'	/V	Ν
INDIANA		2017/20		09/25/93	15-4, 15-1, 15-4	W		Н	KENT STATE	6-0		199	4/_
11/06/82	15-9, 15-11, 15-2	W	N	11/26/93	15-8, 15-8, 15-12	W		Α	09/19/81	15-2, 15-12, 15-9	,	<u>199</u> ∥	/4/- H
09/02/89	15-6, 15-10, 15-8	W	H	09/30/94	15-8, 15-12, 15-3	W		A					
09/27/91	15-1, 15-5, 8-15, 15-11	W	Н	10/29/94	15-7, 15-11, 15-8	W		н	09/18/82	15-5, 15-0, 15-4 15-6, 15-11, 15-4		N N	H
11/30/91	15-12, 15-2, 15-0	W	Α .	10/07/95	16-18, 15-12, 15-4, 15-6	W		н	10/29/88	15-6, 15-11, 15-4 15-7, 15-0, 15-7		N N	N
10/02/92	15-6, 15-5, 15-3	W	Α	11/03/95	15-9, 15-4, 15-9	W		A	10/13/90	15-3, 15-0, 15-3		N N	N
10/31/92	15-7, 15-3, 15-5	W	Н	10/25/96	15-4, 15-2, 15-5	W	1	н	09/11/92	15-6, 15-7, 15-5		N	Н
10/09/93	15-4, 15-9, 15-5	W	Н	11/23/96	11-15, 15-6, 15-9, 15-4	W		A	09/16/94	15-0, 15-3, 15-3	\	Ν	Н
11/05/93	15-6, 15-7, 15-9	W	Α	10/10/97	15-9, 15-7, 15-7	W	1	н					
09/23/94	18-16, 16-14, 9-15, 15-7	W	Α	11/08/97	15-6, 15-6, 15-10	W		Α '					
11/26/94	15-4, 15-4, 15-11	W	Н	10/09/98	15-4, 15-6, 15-4	W		Н					
							_				_	_	

OPPONENT	RECORD LAST V	VIN/LO	oss	
LAURENTIAN	1-0	1980/-		
10/08/80	15-2, 15-1, 15-11	W	Н	
LAURIER (EX.)			5/-	
10/26/85	15-1, 15-3, 15-1	W	Н	
			- /	
LEHIGH	5-0	200		
09/03/89	15-0, 15-0, 15-7	W	Н	
09/02/90	15-1, 15-0, 15-5	W	H	
09/18/93	15-5, 15-3, 15-3	W	Н	
09/15/95	15-2, 15-4, 15-3	W	Н	
09/16/06	30-13, 30-9, 30-19	W	Н	
LIBERTY	3-0	20	11/-	
10/28/89	15-2, 15-9, 15-1	W	Н	
11/03/90	15-5, 15-7, 15-4	W	Н	
12/02/11	25-16, 25-16, 25-16	W	Н	
LIU BROOKLYN	8-0	201	6/-	
10/08/77	won by default	W	Ν	
12/03/05	30-11, 30-27, 30-8	W	Н	
12/01/06	30-16, 30-27, 30-15	W	Н	
09/05/08	25-8, 25-16. 25-9	W	Н	
12/05/08	25-14, 25-15, 25-15	W	Н	
09/16/11	29-27, 25-8, 25-13	W	Н	
12/06/13	25-21, 25-21, 25-14	W	Н	
12/02/16	25-8, 25-16, 25-6	W	Н	
LONG BEACH ST.		1990/1		
09/23/83	15-11, 15-9	W	N	
10/05/90	15-6, 15-4, 15-12	W	N	
12/18/93	13-15, 15-12, 11-15, 14-16	L	N	
12/19/98	3-15, 10-15, 15-3, 16-14, 12-15	L	Ν	
LSU	9-2 2	006/1	992	
11/25/82	16-14, 10-15, 8-15, 15-12, 15-7		N	
10/08/83	17-15, 13-15, 15-6, 15-10	W	Α	
09/14/85	15-9, 15-1, 14-16, 15-13	W	Н	
11/28/87	15-9, 13-15, 15-10, 4-15, 14-16	L	Α	
10/14/89	17-15, 15-9, 15-8	W	Н	
09/22/90	8-15, 15-12, 15-11, 15-10	W	Α	
09/05/92	10-15, 8-15, 14-16	L	Α	
09/10/94	15-3, 15-9, 15-4	W	Ν	
09/01/95	15-10, 15-2, 15-9	W	Н	
09/01/96	15-3, 15-7, 15-6	W	Α	
08/26/06	30-32, 24-30, 30-23, 30-23, 15-6	W	Α	
LOUISVILLE	7-1	2013/1	<u>983</u>	
10/09/82	15-11, 15-11, 15-9	W	Ν	
09/16/83	15-6, 15-6, 14-16, 11-15, 11-15	L	Ν	
09/15/84	11-15, 15-13, 15-5, 17-15	W	Α	
11/15/86	15-8, 15-0, 15-10	W	Н	
12/11/98	15-5, 15-8, 15-2	W	Н	
09/13/08	25-16, 25-19, 25-20	W	Ν	
08/25/12	25-20, 25-17, 25-18	W	Α	
08/31/13	25-15, 25-16, 25-13	W	Н	
LOYOLA (MD.)	3-0	200		
09/12/81	15-8, 15-8	W	N 	
09/01/01	30-13, 30-14, 30-16	W	Н	
/ /		W	Ν	
09/11/09	25-9, 25-14 25-7	••		
			3/-	
09/11/09 MAINE 08/30/03	25-9, 25-14 25-7 1-0 30-15, 30-14, 30-11	200 W	03/- A	
MAINE	1-0	200		
MAINE	1-0	200		
MAINE 08/30/03 MANSFIELD 11/01/77	1-0 30-15, 30-14, 30-11 2-0 15-12, 17-15	200 W 197 W	A 78/- N	
MAINE 08/30/03 MANSFIELD	1-0 30-15, 30-14, 30-11 2-0	200 W	A 78/-	

OPPONENT	RECORD LAST	WIN/L	oss		
MARQUETTE	1-0	2013/-			
09/13/13	25-17, 25-12, 25-17	W	Ν		
MARSHALL	1-0	200)5/ <u>-</u>		
09/17/05	30-19, 30-25, 30-13	W	<i>)</i> ⊢		
03/11/03	30 13, 30 23, 30 13	•••			
MARYLAND	25-5-1	2017/1	<u>979</u>		
10/22/76	15-17, 7-15	L	Ν		
09/30/77	3-15, 11-15	L	Ν		
10/21/77	9-15, 15-7, 15-9	W	Ν		
09/29/78	4-15, 15-4	T	Ν		
10/06/78	7-15, 9-15	L	N		
10/27/78	10-15, 8-15	L	Α		
11/10/78	15-13, 16-14	W	N		
11/17/78	15-13, 16-14	W	N A		
10/27/79 10/10/80	15-11, 11-15, 11-15 15-6, 15-10	L W	Н		
11/08/80	15-5, 15-8, 15-12	W	N		
10/09/81	15-2, 15-8	W	N		
10/10/81	15-1, 15-6	W	N		
10/01/83	15-2, 15-5, 9-15, 15-2	W	Н		
10/05/84	15-6, 15-2	W	Ν		
10/27/84	15-7, 15-2, 15-7	W	Ν		
10/27/85	15-0, 15-4, 15-8	W	Н		
10/03/86	15-9, 16-14, 15-7	W	Α		
11/14/86	15-3, 15-13, 15-12	W	Н		
09/24/88	15-8, 15-9, 15-2	W	Н		
10/07/89	15-2, 15-5, 16-14	W	Α		
09/07/90	15-10, 15-6, 15-3	W	Н		
09/04/99	15-5, 15-5, 15-4	W	Н		
12/04/04	34-32, 30-27, 31-29	W	Н		
11/08/14	25-11, 25-18, 25-15	W	Н		
11/22/14	25-15, 25-18, 25-14	W	Α		
11/05/15	21-25, 25-17, 25-12, 25-22		Α		
11/21/15	25-20, 25-11, 25-13	W	Η.		
11/11/16	21-25, 25-22, 25-18, 25-18		A		
10/7/17 11/11/17	25-17, 25-11, 25-23 25-14, 25-21, 25-16	W	A H		
11/11/17	25 14, 25 21, 25 10	**	"		
UMBC	2-0	200)4/-		
10/16/81	15-1, 15-4	W	Ν		
09/17/04	30-14, 30-12, 30-12	W	Н		
MASSACHUSETTS	8-0	19	97/-		
10/25/86	15-10, 15-4, 15-7	W	Α		
10/23/87	15-4, 15-2, 15-3	W	Н		
11/21/87	15-6, 15-2, 15-6	W	Ν		
10/08/88	15-3, 15-4, 15-3	W	Н		
09/29/89	15-0, 15-2, 15-2	W	Α		
10/26/90	15-8, 15-1, 15-2	W	Н		
09/07/96	15-8, 15-9, 15-4	W	Н		
09/13/97	15-3, 15-0, 15-9	W	Н		
MEMBLIS STATE	2-0	100	96/-		
MEMPHIS STATE 09/24/88	17-15, 15-4, 15-5	W	<u>- ∖00</u> ⊢		
09/01/96	15-6, 15-3, 15-1	W	N		
MIAMI (OHIO)	5-0		11/-		
08/31/90	15-9, 15-7, 15-6	W	Н		
08/31/91	15-9, 11-15, 15-9, 15-6	W	N		
09/16/06	30-21, 30-17, 30-12	W	Н		
08/28/09 09/02/11	25-15, 25-12, 25-9 25-20, 25-18, 25-21	W	N		
MICHIGAN 11/07/81	49-5 15-8, 15-3	2017/2 W	<u>2016</u> N		
09/16/88	15-5, 15-4, 16-14	W	Н		
10/11/91	15-8, 15-5, 15-3	W	н		
11/09/91	15-4, 15-10, 15-10	W	Α		

ı	OPPONENT RECORD LAST WII						
	MICHIGAN CONTINUE	<u>D</u>					
	10/10/92	15-4, 15-10, 15-7	W	Н			
	11/06/92	15-11, 15-2, 15-10	W	Α			
	10/23/93	15-8, 15-9, 15-7	W	Α			
	11/19/93	15-5, 15-4, 17-15	W	Н			
	10/08/94	15-6, 15-4, 15-7	W	Н			
	11/04/94	15-11, 15-8, 15-0	W	Α			
	10/20/95	15-4, 15-5, 15-2	W	Н			
	11/18/95	12-15, 15-10, 15-13, 5-15, 13-15	L	Α			
	10/19/96	15-5, 15-1, 15-9	W	Н			
	11/15/96	15-6, 15-4, 15-11	W	A			
	10/17/97	15-5, 15-7, 15-7	W	Α			
	11/22/97	15-6, 15-8, 15-8	W	Н			
	10/16/98	15-0, 15-5, 15-4	W	H			
	11/21/98	15-7, 15-2, 15-3 15-2, 15-5, 15-3	W	A			
	09/25/99 11/12/99	15-2, 15-5, 15-5 15-2, 15-11, 15-6	W	A H			
	10/07/00	15-17, 12-15, 15-3, 15-13, 15-10	W	А			
	10/27/00	15-6, 15-10, 15-10	W				
	10/20/01	18-30, 28-30, 27-30	L	H A			
	11/16/01	23-30, 30-22, 26-30, 30-25, 15-9		Н			
	10/11/02	30-21, 30-21, 30-24	W	Н			
	11/02/02	29-31, 30-28, 20-30, 30-15, 10-15		A			
	09/27/03	31-29, 31-33, 32-30, 26-30, 15-12		A			
	11/14/03	30-19, 24-30, 30-27, 30-18		Н			
	10/15/04	30-23, 30-21, 30-14	W	Н			
	11/27/04	30-26, 31-29, 30-23	W	Α			
	10/14/05	30-23, 30-15, 30-23	W	Н			
	11/26/05	30-21, 30-13, 30-27	W	Α			
	10/20/06	24-30, 30-27, 30-25, 30-26		Н			
	11/18/06	30-27, 34-32, 30-14	W	A			
	10/12/07	30-16, 30-28, 30-22	W	Н			
	11/24/07	30-21, 30-22, 30-32, 30-21	W	Α			
	12/07/07	30-15, 30-18, 30-18	W	Н			
	10/17/08	25-18, 25-15, 25-20	W	Н			
	11/29/08	25-22, 25-18, 25-13	W	Α			
	10/16/09	24-26, 25-8, 23-25, 25-21, 15-12	W	Α			
	11/28/09	25-21, 25-13, 25-23	W	Н			
	10/02/10	25-20, 25-22, 25-20	W	Н			
	11/05/10	25-17, 25-22, 25-21	W	Α			
	10/22/11	25-22, 25-21, 25-23	W	Н			
	10/20/12	25-19, 25-18, 21-25, 22-25, 15-10	W	Α			
	09/28/13	25-16, 20-25, 25-19, 25-17	W	Н			
	11/01/13	16-25, 25-22, 25-20, 25-16	W	Α			
	10/24/14	25-18, 25-16, 25-16	W	Н			
	11/19/14	25-19, 25-23, 27-25	W	Α			
	10/21/15	25-18, 22-25, 18-25, 25-20, 15-7	W	Α			
	11/18/15	25-14, 22-25, 22-25, 22-25	L	Н			
	10/01/16	25-20, 25-19, 25-15	W	Н			
	10/22/16	23-25, 25-17, 27-29, 25-23, 9-15	L	Α			
	10/14/17	25-17, 25-18, 25-14	W	Н			
	MICHIGAN STATE		2017/2				
	09/13/85	15-9, 15-12, 15-3	W	Н			
	10/12/91	15-8, 15-6, 15-2	W	Н			
	11/08/91	17-15, 15-1, 15-17	W	Α			
	10/09/92	15-3, 15-4, 15-1	W	Н			
	11/07/92	15-8, 15-7, 15-5	W	A			
	10/22/93	15-4, 15-9, 15-8	W	A			
	11/20/93	15-1, 15-1, 15-2	W	Н			
	10/07/94	10-15, 15-5, 15-10, 15-2 14-16, 15-5, 16-19, 16-14, 14-16	W	H			
	11/05/94	14-16, 15-5, 16-18, 16-14, 14-16	L	A			
	10/21/95	16-14, 6-15, 10-15, 15-13, 14-16 14-16 8-15 7-15	L	H			
	11/17/95	14-16, 8-15, 7-15 15-9, 7-15, 7-15, 15-9, 12-15	L	A A			
	10/11/96 11/09/96	15-9, 7-15, 7-15, 15-9, 12-15 19-9, 10-14, 18-10, 17-14	L W	Н			
	10/25/97	15-9, 15-6, 15-9	W	Н			
	11/28/97	15-5, 15-4, 15-5	W	А			
	.,, 20, 3,	5, 10 7, 10 5	**	^			
•							

	OPPONENT	RECORD LAST \	WIN/LO	oss	OPPONENT	RECORD LAST V	WIN/I	LOSS	OPPONENT	RECORD LAST \	VIN/L	oss
March Marc							, .					
1968 1969 19			W	н	11/05/04	32-30, 30-28, 22-30, 30-26	6 W	A	08/25/95	4-15, 3-15, 6-15	L	Α
100m3 10			W	A	10/22/05	30-9, 30-17, 30-20	W	А	12/08/95	7-15, 6-15, 16-14, 2-15	L	Α
				- 1	11/18/05	30-14, 30-24, 30-21	W	н	12/14/96	12-15,15-8,13-15,15-9,18-20	L	Α
100月000 15 月 15 月 15 月 15 月 17 17 17 17 17 18 18 月 18 月 18 月 18 月 18 月 18 月 18				- 1	10/06/06	30-24, 25-30, 30-20, 30-2	6 W	н	09/19/97	16-14, 15-12, 16-14	W	Ν
1979年 19	10/06/00	11-15, 15-6, 15-10, 15-7	W	Α	10/28/06	21-30, 30-12, 26-30, 30-24, 15-13	3 W	А	12/17/98	15-11, 15-8, 8-15, 15-11	W	Ν
1	10/28/00	15-7, 15-5, 15-7	W	н	10/06/07	30-16, 30-25, 30-26	W	н	08/28/99	11-15, 15-12, 15-8, 16-14	W	Α
	10/19/01	30-23, 30-24, 30-25	W	Α	10/26/07	30-21, 30-25, 30-15	W	А	09/11/05	14-30, 27-30, 25-30	L	Α
100円の	11/17/01	21-30, 30-32, 30-28, 28-30	L	н	10/11/08	25-18, 25-15, 25-12	W	А	09/02/07	20-30, 21-30, 27-30	L	Α
2000日の日本の日本の日本の日本の日本の日本の日本の日本の日本の日本の日本の日本の日本	10/12/02	30-19, 30-24, 30-27	W	н	10/31/08	25-19, 25-17, 25-16	W	н	12/18/08	25-17,25-18,15-25,22-25,15-11	W	Ν
100円の19	11/01/02	29-30, 30-20, 30-28, 24-30, 13-15	L	Α	10/11/09	26-24, 25-21, 25-14	W	А	09/21/11	18-25,16-25,25-23,25-19,10-15	L	Α
100m	09/26/03	30-20, 28-30, 30-28, 26-30, 16-14	W	Α	10/30/09	25-14, 25-16, 25-17	W	н	10/29/11	25-17, 25-15, 17-25, 25-17	W	Н
10mp		30-28, 24-30, 30-21, 28-30, 15-8	W	н	10/15/10	25-22, 25-14, 21-25, 25-16	W	н	09/19/12	23-25, 28-26, 25-17, 26-24	W	Н
100-001	10/16/04	30-17, 30-24, 23-30, 30-22	W	н	11/27/10	25-14,25-21,24-26,23-25,21-23	L	А	10/28/12	25-12,30-32,25-19,23-25,10-15	L	Α
1002/1006 30-02, \$20-02, \$20-05 W A 1002/1006 25-22, \$25-10, \$25-20 W A 1002/1006 25-22, \$25-10, \$25-20 W A 1002/1006 25-22, \$25-10, \$25-20 W A 1002/1006 25-22, \$25-20, \$25-20 W A 1002/1006 25-22, \$25-22, \$25-22 W A 1002/1006 25-22, \$	11/26/04	30-28, 30-24, 30-21	W	Α	10/01/11	25-15, 26-24,25-15	W	н	11/30/13	22-25, 25-23, 26-24, 26-24	W	Α
1000000 100000000000000000000000000	10/15/05	30-19, 30-17, 30-21	W	н	11/04/11	27-25, 25-17, 23-25, 23-25, 15-12	W	Α	10/03/14	25-12, 22-25, 20-25, 23-25	L	Α
1000 1000	11/25/05	30-25, 30-21, 30-15	W	Α	09/29/12	25-23, 25-8, 25-20	W	Α	11/29/14	25-21, 25-15, 25-16	W	Н
	10/21/06	30-18, 30-22, 30-13	W	н	11/02/12	25-21, 25-19, 23-25 25-21	W	н	10/02/15	25-12,26-24,14-25,20-25,11-15	L	Н
1000/07 3007, 3007, 300240 W A 1007/36 25-00.25-01.25-028 W A 1007/08 M2-00.25-01.25-08 W A 1007/09 M2-00.25-02.25-12 M2-00.25-02.25-02.25-12 M2-00.25-02.25-02.25-12 M2-00.25-02.25-02.25-12 M2-00.25-02.25-0	11/17/06	30-24, 30-26, 30-23	W	Α	12/08/12	25-19, 19-25, 26-24, 25-18	W	N	11/28/15	18-25, 18-25, 22-25	L	Α
1000/1008 25-11.25-10.25-10.25 W H 1000/1006 25-20.25-11.25-10.25 W H 1000/1006 25-20.25-11.25-10.25 W H 1000/1006 25-20.25-12.25-10.25 W H 1000/1006 25-20.25-12.25-10.25 W H 1000/1006 25-20.25-20.25-12.25 W H 1000/1006 25-20.25-20.25-20.25-12.25 W H 1000/1006 25-20.25-20.25-20.25-10.25 W H 1000/1006 25-20.25-20.25-20.25 W H 1000/1006 25-20.25-20.25-20.25 W H 1000/1006	09/21/07	30-13, 30-17, 30-17	W	н	10/09/13	25-19,23-25,25-21,22-25,15-11	W	н	11/04/16	25-22,17-25,23-25,25-23,11-15	L	Н
10/71/09	11/10/07	30-27, 30-21, 30-24	W	Α	11/16/13	25-20, 25-17, 25-23	W	Α	11/16/16	17-25, 14-25, 22-25	L	Α
	10/04/08	25-11, 25-19, 25-14	W	н	09/27/14	27-29, 25-13, 25-15, 25-22	W	Α	12/09/16	25-23,25-23,24-26,19-25,6-15	L	Α
	11/07/08	25-20, 25-11, 25-18	W	Α	11/15/14	25-20, 25-12, 25-23	W	н	9/22/17	24-26, 19-25, 20-25	L	Н
	10/17/09	25-11, 25-18, 25-12	W	Α	09/26/15	25-22,25-16,19-25,20-25,11-15	W	н	12/14/17	18-25,25-23,26-24,26-28,11-15	L	Ν
1706/10	11/27/09	25-17, 25-20, 25-21	W	н	11/14/15	23-25, 20-25, 21-25	L	Α				
	10/01/10	25-21, 25-17, 25-17	W	н	10/0516	29-27,21-25,23-25,25-14,15-10	W	н	NEW HAMPSHIRE	4-0	20	11/-
17/24/17	11/06/10	25-20, 22-25, 25-16, 25-19	W	Α	10/29/16	17-25, 20-25, 18-25	L	Α	10/15/83	15-6, 15-0, 15-4	W	Н
COMPATIBLE COM	11/26/11	27-25, 16-25, 25-16, 25-15	W	Α	11/25/17	29-27,25-20,24-26,25-20	W	Α	09/06/02	30-22, 30-18, 30-20	W	Ν
10/24/15 25-14, 25-10, 25-20	11/24/12	25-13, 25-21, 25-15	W	н					09/20/08	25-1. 25-14, 25-15	W	Н
127 127 129	09/27/13	23-25, 24-26, 25-19, 25-19, 9-15	L	н	MISSISSIPPI ST.	1-0	20	015/-	09/03/11	25-14, 25-11, 25-11	W	Ν
	11/02/13	25-14, 25-18, 25-20	W	Α	09/12/15	25-16, 25-14, 25-12	W	N				
10/24/15 25-23, 25-22, 25-17 W A O9/16/84 15-11, 15-12, 15-15 W N O9/09/95 15-8, 15-15, 15-12 W A O9/09/96 15-18, 15-13 W N O9/09/97 15-18, 15-13 W N O9/09/98 15-18, 15-18, 15-18 W N O9/09/98 15-18, 15-18 W N O9/09/99 15-18, 15-18 W N O9/09/	12/13/13	22-25, 25-17, 25-17, 25-23	W	N					NEW MEXICO	1-1	1995/1	989
09/30/6	10/25/14	26-24, 25-17, 25-21	W	н	MISSOURI	5-0	20	06/-	09/22/89	6-15, 10-15, 15-12, 10-15	L	Н
10/13/17 25-18, 15-25, 30-28, 25-18 W H 09/04/97 15-12, 15-11, 15-3 W H 09/05/97 15-12, 15-11, 15-3 W H 09/05/95 15-12, 15-12, 15-12 W N 09/05/96 15-12, 15-13, 15-13 W N 09/05/96 15-12, 15-13 W N N N N N N N N N	10/24/15	25-23, 25-22, 25-17	W	Α	09/16/84	15-11, 15-12, 15-5	W	N	09/09/95	15-8, 15-5, 15-12	W	Α
17/17	09/30/16	25-22, 25-20, 25-13	W	н	09/13/86	15-6, 15-5, 15-13	W	N				
12/9/17	10/13/17	25-18, 15-25, 30-28, 25-18	W	н	09/04/87	15-12, 15-11, 15-3	W	н	NEW MEXICO STATE	1-0	198	35/-
MINNESOTA	11/1/17	27-25, 25-19, 25-27, 25-21	W	Α	09/06/97	15-3, 15-7, 15-6	W	N	09/28/85	15-8, 15-11, 12-15, 10-15, 15-11	W	Α
MONTANA 1-0 1983/- 09/02/96 15-7, 15-5, 15-5 W A 09/12/83 15-11, 15-7 W N 09/12/83 15-11, 15-15, 15-6, 15-3 W N 10/12/85 15-6, 15-6, 15-3 W N N 09/12/83 15-11, 15-15, 15-15 W N N 09/12/85 15-11, 15-15, 15-15 W N N 10/12/85 15-14, 15-2 W N N N N N N N N N	12/9/17	25-23, 25-17, 28-26	W	н	09/07/06	30-19, 30-21, 30-21	W	N				
09/09/83									NEW ORLEANS	2-0	199) 8/-
10/19/91	MINNESOTA	47-10	2017/2	016	MONTANA	1-0	19	983/-	09/02/96	15-7, 15-5, 15-5	W	Α
10/19/91	09/09/83	15-10, 7-15, 15-3, 15-7	W	н	09/22/83	15-11, 15-7	W	N	09/18/98	15-5, 15-6, 15-3	W	Н
10/23/92 15-5, 15-15, 15-6, 15-13 W H 10/20/83 15-3, 15-5, 15-5 W 10/22/85 15-4, 15-1 W N N N N N N N N N	09/12/87	15-12, 11-15, 15-11, 15-5	W	N								
10/23/92 15-5, 15-4, 15-1	10/19/91	9-15, 9-15, 15-10, 10-15	L	Α	MOREHEAD STATE	2-0	20	012/-	NEW YORK TECH	2-0	198	35/-
11/21/92 15-9, 13-15, 15-7, 15-10 W	11/15/91	15-11, 11-15, 12-15, 15-6, 15-13	W	н	10/20/83	15-3, 15-5, 15-5		w	09/22/79	15-4, 15-1	W	Ν
10/92/93 11-15, 15-10, 15-9, 15-13 W H N N H N N H N N H N N	10/23/92	15-5, 15-4, 15-1	W	Α	Α				10/12/85	15-4, 15-2, 15-5	W	Ν
15-7, 11-15, 4-15, 9-15	11/21/92	15-9, 13-15, 15-7, 15-10	W	н	08/24/12	25-18, 25-15, 15-14		w				
10/01/94 15-7, 15-9, 9+15, 15-8 W A MORGAN STATE 2-0 2002/-	09/24/93	11-15, 15-10, 15-9, 15-13	W	н	N				NIAGARA	1-0	201	10/-
10/28/94 15-5, 15-12, 15-9 W H 09/19/98 15-2, 15-7, 15-0 W H 08/25/06 30-11, 30-15, 30-18 W N 10/28/95 15-8, 15-5, 15-5 W H 09/14/02 30-23, 30-23, 30-23, 30-13 W H 08/25/06 30-11, 30-15, 30-18 W N 10/28/95 15-11, 15-7, 15-10 W A NAVY 6-1 2000/1979 NORTH CAROLINA 7-1 2010/2016 11/30/96 11-15, 15-7, 15-10, 15-13 W H 10/27/78 15-11, 15-0 W N 10/17/81 15-11, 15-6 W N 10/17/97 15-3, 15-3, 11-15, 15-1 W H 09/21/79 17-15, 15-13 W N 10/17/97 15-3, 15-3, 11-15, 15-1 W A 09/22/79 17-15, 15-13 W N 10/17/97 15-6, 15-6, 15-13 W A 09/22/79 15-13, 13-15, 9-15 L N 09/25/86 15-6, 15-4 W N 11/03/84 15-0, 15-3, 15-4 W N 11/04/98 15-7, 15-5, 15-10 W H 10/26/79 15-11, 15-10 W N 10/03/87 15-8, 15-2, 15-4 W H 11/14/98 15-7, 15-5, 15-10 W H 10/26/79 15-11, 15-10 W N 10/03/87 15-8, 15-2, 15-4 W H 11/19/99 15-2, 15-5, 15-15, 15-17 W A 09/09/00 15-13, 12-15, 12-15, 11-15 W H 10/24/80 15-5, 15-6 W N 09/09/00 15-13, 12-15, 12-15, 11-15 W H 10/24/80 15-3, 15-5 W H 08/27/10 25-19, 25-21, 25-16 W A 12/09/99 15-13, 12-15, 12-15, 11-15 L A 10/02/81 15-2, 15-8 W N 08/27/10 25-19, 25-21, 25-16 W A 12/09/90 15-13, 12-15, 12-15, 11-15 L A 10/02/81 15-2, 15-8 W N 09/03/97 15-1, 15-0, 15-6 W H 10/19/02 27-30, 20-30, 19-30 L A 12/02/85 8-15, 7-15, 12-15 L A 09/04/93 11-15, 15-15, 15-15 W A 12/00/94 15-2, 28-30, 27-30, 30-24 W A 09/04/93 11-15, 15-15, 15-15 W A 12/00/94 12-15, 15-11, 15-10 L H 12/00/94 12-15, 15-11, 15-10, 15-15 W A 12/00/94 12-	11/27/93	15-7, 11-15, 4-15, 9-15	L	Α					12/03/10	25-12, 25-19, 25-15	W	Н
O9/29/95 15-8, 15-5, 15-5 W H O9/14/O2 30-23, 30-22, 30-13 W H O8/25/O6 30-11, 30-15, 30-18 W N	10/01/94	15-7, 15-9, 9-15, 15-8	W	Α	MORGAN STATE	2-0	20	002/-				
10/28/95	10/28/94	15-5, 15-12, 15-9	W	н	09/19/98	15-2, 15-7, 15-0	W	н	NICHOLLS STATE	1-0	200)6/-
09/27/96 15-11, 15-3, 15-12 W A 10/17/97 15-3, 15-10, 15-13 W H 10/27/78 15-11, 15-10 W H 10/27/78 15-11, 15-10 W N 10/17/97 15-3, 15-3, 11-15, 15-1 W H 09/21/79 17-15, 15-13 W N 11/07/97 15-6, 15-6, 15-13 W A 09/22/79 15-13, 13-15, 9-15 L N 09/25/86 15-6, 15-3, 15-4 W N 10/03/87 15-8, 15-2, 15-4 W H 10/26/79 15-11, 15-10 W N 11/05/89 15-6, 13-15, 14-16, 15-9, 15-7 W N 10/03/99 15-0, 15-3, 15-3 W H 10/24/80 15-5, 15-6 W N 09/01/01 3072283030252830159 W H 10/09/90 15-13, 12-15, 13-15, 15-1 W H 10/02/81 11-20/08/85 8-15, 7-15, 13-15 L A 10/19/02 27-30, 20-30, 19-30 L A 11/28/03 30-19, 30-26, 27-30, 30-26, 11-5 L H 10/02/04 36-24, 28-30, 27-30, 30-26, 11-5 L H 12/10/94 11-15, 15-11, 15-16, 15-16, 15-15 L H 12/10/94 11-15, 15-11, 15-16, 15-16, 15-15 L H 12/10/94 11-15, 15-17, 15-16 L H 12/10/94 11-15, 15-17, 15-16 L H 10/02/04 11-15, 15-11, 15-16 L H 10/19/02 11-15, 15-11, 15-16 L H 10/02/04 11-15, 1	09/29/95	15-8, 15-5, 15-5	W	н	09/14/02	30-23, 30-22, 30-13	W	Н	08/25/06	30-11, 30-15, 30-18	W	Ν
11/30/96	10/28/95	15-11, 15-7, 15-12	W	Α								
10/11/97 15-3, 15-3, 11-15, 15-1 W H 09/21/79 17-15, 15-13 W N 11/03/84 15-0, 15-3, 15-4 W A 09/25/98 15-6, 15-6, 15-6, 15-13 W A 09/22/79 15-13, 13-15, 9-15 L N 09/25/86 15-6, 15-6, 15-6, 15-4 W A 09/25/98 15-7, 15-7, 15-8 W A 10/19/79 15-3, 15-7 W N 10/03/87 15-8, 15-2, 15-4 W H 11/14/98 15-7, 15-5, 15-10 W H 10/26/79 15-11, 15-10 W N 11/05/89 15-6, 13-15, 15-15, 15-17 W A 10/23/99 15-10, 15-3, 15-3 W H 10/24/80 15-5, 15-6 W N 09/01/01 307(2930,332522930)15-9 W H 11/19/99 15-2, 15-5, 13-15, 15-7 W A 09/09/90 15-9, 15-9, 17-15 W H 12/09/99 15-9, 15-9, 17-15 W H 12/09/99 15-15, 12-15, 11-15 L H 12/04/82 13-15, 5-15, 13-15 L A 09/13/97 15-1, 15-0, 15-6 W H 10/12/01 30-22, 30-19, 30-27 W H 12/04/82 13-15, 5-15, 13-15 L A 10/02/81 30-22, 30-19, 30-27 W H 12/04/82 13-15, 5-15, 13-15 L A 11/29/02 30-28, 30-25, 30-20 W H 21/20/85 8-15, 7-15, 12-15 L A 11/29/02 30-28, 30-25, 30-20 W H 21/20/89 11-35, 13-15, 13-15 L A 11/29/02 30-28, 30-25, 30-20 W H 12/08/90 12-15, 14-16, 15-10, 5-15 L A 11/29/02 30-28, 30-25, 30-20 W H 20/02/493 11-15, 15-15, 15-11, 15-10 L H 12/09/90 12-15, 13-15, 15-15, 13-15 L A 11/20/90 30-26, 27-30, 30-26, 27-30, 30-26, 27-30, 30-26, 11-15 L H 12/09/49 12-15, 15-11, 15-9, 15-8 W A 12/10/94	09/27/96	15-11, 15-3, 15-12	W	Α	NAVY	6-1 2	2000/	/197 <u>9</u>	NORTH CAROLINA	7-1	2010/2	2016
11/07/97 15-6, 15-6, 15-13 W A 09/22/79 15-13, 13-15, 9-15 L N 09/25/86 15-6, 15-6, 15-6, 15-4 W A 10/19/79 15-3, 15-7, 15-8 W A 10/19/79 15-3, 15-7 W N 10/03/87 15-8, 15-2, 15-4 W H 11/14/98 15-7, 15-5, 15-10 W H 10/26/79 15-11, 15-10 W N 11/05/89 15-6, 13-15, 14-16, 15-9, 15-7 W A 10/23/99 15-10, 15-3, 15-3 W H 10/24/80 15-5, 15-6 W N 09/01/01 304728-30,30-25,28-30,15-9 W H 10/29/90 15-9, 15-9, 15-15 W H 09/29/00 15-13, 12-15, 13-15 L H 10/02/81 15-2, 15-8 W N 10/02/81 15-2, 15-8 W N 10/03/87 15-8, 15-0, 15-6 W H 10/04/80 15-15, 15-15, 13-15 L A 10/02/81 15-2, 15-8 W N 10/04/80 15-13, 12-15, 15-11, 15-6, 10-15 L A 10/02/81 15-2, 15-8 W N 10/03/97 15-1, 15-0, 15-6 W H 10/19/02 27-30, 20-30, 19-30 L A 12/12/86 7-15, 15-15, 12-15 L A 10/19/02 30-28, 30-25, 30-20 W H 09/12/87 12-15, 12-15, 17-15, 15-15 L A 10/02/93 13-9, 30-26, 27-30, 30-24 W A 09/04/93 11-15, 15-9, 4-15, 17-15, 10-15 L H 10/02/04 36-24, 28-30, 27-30, 30-26, 11-5 L H 12/10/94 12-15, 15-11, 15-9, 15-8 W A 10/02-15-10/19/20 13-62, 27-30, 30-26, 17-30, 20-30, 30-26, 27-30, 30-26, 11-5 L H 12/10/94 12-15, 15-11, 15-9, 15-8 W A 10/02-15-10/19/92 13-62, 27-30, 30-26, 11-5 L H 12/10/94 12-15, 15-11, 15-9, 15-8 W A 10/02-15-10/19/92 13-15, 15-15, 15-15 L H 12/10/94 12-15, 15-11, 15-9, 15-8 W A 10/02-15-10/19/92 13-15-1	11/30/96	11-15, 15-7, 15-10, 15-13	W	н	10/27/78	15-11, 15-10	W	N	10/17/81	15-11, 15-6	W	Ν
09/25/98	10/11/97	15-3, 15-3, 11-15, 15-1	W	н	09/21/79	17-15, 15-13	W	N	11/03/84	15-0, 15-3, 15-4	W	Ν
11/14/98	11/07/97	15-6, 15-6, 15-13	W	Α	09/22/79	15-13, 13-15, 9-15	L	N	09/25/86	15-6, 15-6, 15-4	W	Α
10/23/99	09/25/98	15-7, 15-7, 15-8	W	Α	10/19/79	15-3, 15-7	W	N	10/03/87	15-8, 15-2, 15-4	W	Н
10/23/99 15-10, 15-3, 15-3 W H 10/24/80 15-5, 15-6 W N 09/01/01 3047283030252830359 W H 11/19/99 15-2, 15-5, 13-15, 15-7 W A 09/09/00 15-1, 15-6, 15-5 W H 08/27/10 25-19, 25-21, 25-16 W A 12/09/99 15-9, 17-15 W H 09/29/00 15-13, 12-15, 12-15, 11-15 L H 10/02/81 15-2, 15-8 W N 09/13/97 15-1, 15-0, 15-6 W H 10/19/02 27-30, 20-30, 19-30 L A 12/10/85 8-15, 7-15, 12-15 L A 10/19/02 27-30, 20-30, 19-30 L A 12/12/86 7-15, 12-15, 12-15, 12-15 L A 11/29/02 30-28, 30-25, 30-20 W H 09/12/87 12-15,	11/14/98	15-7, 15-5, 15-10	W	н	10/26/79	15-11, 15-10	W	N	11/05/89	15-6, 13-15, 14-16, 15-9, 15-7	W	Α
11/19/99 15-2, 15-5, 13-15, 15-7 W A 09/09/00 15-1, 15-6, 15-5 W H 08/27/10 25-19, 25-21, 25-16 W A 12/09/99 15-9, 17-15 W H 09/29/00 15-13, 12-15, 12-15, 11-15 L H NEBRASKA 10-21 2014/2017 11/04/00 15-17, 12-15, 15-11, 15-6, 10-15 L A 10/02/81 15-2, 15-8 W N N 11/24/01 30-22, 30-19, 30-27 W H 12/04/82 13-15, 5-15, 13-15 L A 09/13/97 15-1, 15-0, 15-6 W H 11/24/01 30-20, 30-26, 27-30, 28-30, 18-16 W A 12/10/85 8-15, 7-15, 12-15 L A 09/08/01 30-11, 30-14, 30-8 W H 10/19/02 27-30, 20-30, 19-30 L A 12/12/86 7-15, 15-4, 16-14, 16-18, 9-15 L A 11/29/02 30-28, 30-25, 30-20 W H 09/12/87 12-15, 12-15, 12-15, 12-15, 12-15 L A 10/08/90 12-15, 14-16, 15-10, 5-15 L A 10/09/99 15-3, 15-0, 15-4 W H 11/28/03 30-19, 30-26, 27-30, 30-24 W A 09/04/93 11-15, 15-9, 4-15, 17-15, 10-15 L H 10/09/04 36-24, 28-30, 27-30, 30-26, 11-15 L H 12/10/94 12-15, 15-11, 15-9, 15-8 W A 10/15-9, 15-15 L A 10/15-9, 15-15, 15-			W	н	10/24/80	15-5, 15-6	W	N	09/01/01	30-17,28-30,30-25,28-30,15-9	W	Н
09/29/00 15-13, 12-15, 11-15 L H 10/02/81 15-2, 15-8 W N 10/02/81 15-2, 15-8 W N 10/12/01 30-22, 30-19, 30-27 W H 12/04/82 13-15, 5-15, 13-15 L A 09/13/97 15-1, 15-0, 15-6 W H 11/24/01 30-20, 30-26, 27-30, 28-30, 18-16 W A 12/07/85 8-15, 7-15, 12-15 L A 09/08/01 30-11, 30-14, 30-8 W H 10/19/02 27-30, 20-30, 19-30 L A 12/12/86 7-15, 15-4, 16-14, 16-18, 9-15 L A 11/29/02 30-28, 30-25, 30-20 W H 09/12/87 12-15, 12-15, 12-15 L A 10/12/80 30-19, 30-26, 27-30, 30-24 W A 09/04/93 11-15, 15-9, 4-15, 17-15, 10-15 L H 12/10/94 12-15, 15-11, 15-9, 15-8 W A 10/02/04 36-24, 28-30, 27-30, 30-26, 11-15 L H 12/10/94 12-15, 15-11, 15-9, 15-8 W A 10/02/87 09/10/99 15-3, 15-0, 15-4 10-14, 16-14, 16-14, 16-15, 10, 5-15 L H 12/10/94 12-15, 11-15, 10-15 L H 12/10/94 12-15, 11-15, 10-15 L H 12/10/94 12-15, 15-11, 15-9, 15-8 W A 10/02-16, 27-30, 30-26, 11-15 L H 12/10/94 12-15, 15-11, 15-9, 15-8 W A 10/02-16, 27-30, 30-26, 11-15 L H 12/10/94 12-15, 15-11, 15-9, 15-8 W A 10/02-16, 27-30, 30-26, 27-30, 30-26, 11-15 L H 12/10/94 12-15, 15-11, 15-9, 15-8 W A 10/02-17	11/19/99	15-2, 15-5, 13-15, 15-7	W	Α	09/09/00	15-1, 15-6, 15-5	W	н	08/27/10	25-19, 25-21, 25-16	W	Α
11/04/00	12/09/99	15-9, 15-9, 17-15	W	н					08/27/16	25-16,22-25,25-21,23-25,9-15	L	Н
11/04/00 15-17, 12-15, 15-11, 15-6, 10-15 L A 10/02/81 15-2, 15-8 W N N UNC-ASHEVILLE 2-0 2001/- 10/12/01 30-22, 30-19, 30-27 W H 12/04/82 13-15, 5-15, 13-15 L A 09/13/97 15-1, 15-0, 15-6 W H 11/24/01 30-20, 30-26, 27-30, 28-30, 18-16 W A 12/07/85 8-15, 7-15, 12-15 L A 09/08/01 30-11, 30-14, 30-8 W H 10/19/02 27-30, 20-30, 19-30 L A 12/12/86 7-15, 15-4, 16-14, 16-18, 9-15 L A 11/29/02 30-28, 30-25, 30-20 W H 09/12/87 12-15, 12-15, 17-15, 7-15 L A 10/18/03 26-30, 18-30, 21-30 L H 12/08/90 12-15, 14-16, 15-10, 5-15 L A 11/28/03 30-19, 30-26, 27-30, 30-24 W A 09/04/93 11-15, 15-9, 4-15, 17-15, 10-15 L H 12/10/94 12-15, 15-11, 15-9, 15-8 W A UNC-GREENSBORO 0-1 -/1977				- 1	NEBRASKA	10-21	2014/	/2017				
10/12/01 30-22, 30-19, 30-27 W H 12/04/82 13-15, 5-15, 13-15 L A 09/13/97 15-1, 15-0, 15-6 W H 11/24/01 30-20,30-26,27-30, 28-30,18-16 W A 12/07/85 8-15, 7-15, 12-15 L A 09/08/01 30-11, 30-14, 30-8 W H 10/19/02 27-30, 20-30, 19-30 L A 12/12/86 7-15, 15-4, 16-14, 16-18, 9-15 L A 11/29/02 30-28, 30-25, 30-20 W H 09/12/87 12-15, 12-15, 17-15, 7-15 L A 09/10/99 15-3, 15-0, 15-4 W H 12/08/90 12-15, 14-16, 15-10, 5-15 L A 09/10/99 15-3, 15-0, 15-4 W H 11/28/03 30-19, 30-26, 27-30, 30-24 W A 09/04/93 11-15, 15-9, 4-15, 17-15, 10-15 L H 12/10/94 12-15, 15-11, 15-9, 15-8 W A 09/10/99 15-3, 15-0, 15-4 W 1-1/1977				- 1	10/02/81	15-2, 15-8	W	N	UNC-ASHEVILLE	2-0	200	01/-
11/24/01 30-20,30-26,27-30,28-30,18-16 W A 12/07/85 8-15, 7-15, 12-15 L A 09/08/01 30-11, 30-14, 30-8 W H 10/19/02 27-30, 20-30, 19-30 L A 12/12/86 7-15, 15-4, 16-14, 16-18, 9-15 L A 11/29/02 30-28, 30-25, 30-20 W H 09/12/87 12-15, 12-15, 17-15, 7-15 L A 09/10/99 15-3, 15-0, 15-4 W H 10/08/03 26-30, 18-30, 21-30 L H 12/08/90 12-15, 14-16, 15-10, 5-15 L A 09/10/99 15-3, 15-0, 15-4 W H 11/28/03 30-19, 30-26, 27-30, 30-24 W A 09/04/93 11-15, 15-9, 4-15, 17-15, 10-15 L H 10/02/04 36-24, 28-30, 27-30, 30-26, 11-15 L H 12/10/94 12-15, 15-11, 15-9, 15-8 W A 09/08/01 30-11, 30-14, 30-8 W H 10/08/01 30-14, 30-14, 30-14, 30-14, 30-14, 30-14				- 1	12/04/82	13-15, 5-15, 13-15	L	Α	09/13/97	15-1, 15-0, 15-6	W	Н
10/19/02 27-30, 20-30, 19-30 L A 12/12/86 7-15, 15-4, 16-14, 16-18, 9-15 L A 11/29/02 30-28, 30-25, 30-20 W H 09/12/87 12-15, 12-15, 17-15, 7-15 L A 09/10/99 15-3, 15-0, 15-4 W H 12/08/90 12-15, 14-16, 15-10, 5-15 L A 11/28/03 30-19, 30-26, 27-30, 30-24 W A 09/04/93 11-15, 15-9, 4-15, 17-15, 10-15 L H 12/10/94 12-15, 15-11, 15-9, 15-8 W A 11/28/03 16-24, 28-30, 27-30, 30-26, 11-15 L H 12/10/94 12-15, 15-11, 15-9, 15-8 W A 190-CHARLOTTE 1-0 1999/-09/10/99 15-3, 15-0, 15-4 W H 10/02/04 36-24, 28-30, 27-30, 30-26, 11-15 L H 12/10/94 12-15, 15-11, 15-9, 15-8 W A 190-CHARLOTTE 1-0 1999/-09/10/99 15-3, 15-0, 15-4 W H 10/02/04 36-24, 28-30, 27-30, 30-26, 11-15 L H 12/10/94 12-15, 15-11, 15-9, 15-8 W A					12/07/85	8-15, 7-15, 12-15	L	Α	09/08/01	30-11, 30-14, 30-8	W	Н
11/29/02 30-28, 30-25, 30-20 W H 09/12/87 12-15, 12-15, 17-15, 7-15 L A 10/18/03 26-30, 18-30, 21-30 L H 12/08/90 12-15, 14-16, 15-10, 5-15 L A 09/10/99 15-3, 15-0, 15-4 W H 11/28/03 30-19, 30-26, 27-30, 30-24 W A 09/04/93 11-15, 15-9, 4-15, 17-15, 10-15 L H 12/10/94 12-15, 15-11, 15-9, 15-8 W A 00/10/99 15-3, 15-0, 15-4 W 1-19/10/94 12-15, 15-11, 15-9, 15-8 W A 00/10/99 15-3, 15-0, 15-4 W 1-19/10/94 12-15, 15-11, 15-9, 15-8 W A 00/10/99 15-3, 15-0, 15-4 W 1-19/10/94 12-15, 15-11, 15-9, 15-8 W A 00/10/99 15-3, 15-0, 15-4 W 1-19/10/94 12-15, 15-11, 15-9, 15-8 W A 00/10/99 15-3, 15-0, 15-4 W 1-19/10/94 12-15, 15-11, 15-9, 15-8 W A 00/10/99 15-3, 15-0, 15-4 W 1-19/10/94 12-15, 15-11, 15-9, 15-8 W A 00/10/99 15-3, 15-0, 15-4 W 1-19/10/94 12-15, 15-11, 15-9, 15-8 W A 00/10/99 15-3, 15-0, 15-4 W 1-19/10/94 12-15, 15-11, 15-9, 15-8 W A 00/10/99 15-3, 15-0, 15-4 W 1-19/10/94 12-15, 15-11, 15-9, 15-8 W A 00/10/99 15-3, 15-0, 15-4 W 1-19/10/94 12-15, 15-11, 15-9, 15-8 W A 00/10/99 15-3, 15-0, 15-4 W 1-19/10/94 12-15, 15-11, 15-9, 15-8 W A 00/10/99 15-3, 15-0, 15-4 W 1-19/10/94 12-15, 15-11, 15-9, 15-8 W A 00/10/99 15-3, 15-0, 15-4 W 1-19/10/94 12-15, 15-11, 15-9, 15-8 W A 00/10/99 15-3, 15-0, 15-4 W 1-19/10/94 12-15, 15-11, 15-9, 15-8 W A 00/10/99 15-3, 15-0, 15-4 W 1-19/10/94 12-15, 15-11, 15-9, 15-15 W 1-19/10/94 12-15, 15-11, 15-9, 15-15 W 1-19/10/94 12-15, 15-11, 15-9, 15-8 W 1-19/10/94 12-15, 15-11, 15-9, 15-15 W 1-19/10/94 12-15, 15-15, 15-15 W 1-19/10/94 12-15, 15-15, 15-15, 15-15 W 1-19/10/94 12-15, 15-15, 15-15 W 1				- 1	12/12/86	7-15, 15-4, 16-14, 16-18, 9-15	L	Α				
10/18/03 26-30, 18-30, 21-30 L H 12/08/90 12-15, 14-16, 15-10, 5-15 L A 09/10/99 15-3, 15-0, 15-4 W H 11/28/03 30-19, 30-26, 27-30, 30-24 W A 09/04/93 11-15, 15-9, 4-15, 17-15, 10-15 L H 10/02/04 36-24, 28-30, 27-30, 30-26, 11-15 L H 12/10/94 12-15, 15-11, 15-9, 15-8 W A UNC-GREENSBORO 0-1 -/1977				- 1	09/12/87	12-15, 12-15, 17-15, 7-15	L	Α	UNC-CHARLOTTE	1-0	199) 9/-
11/28/03 30-19, 30-26, 27-30, 30-24 W A 09/04/93 11-15, 15-9, 4-15, 17-15, 10-15 L H 10/02/04 36-24, 28-30, 27-30, 30-26, 11-15 L H 12/10/94 12-15, 15-11, 15-9, 15-8 W A UNC-GREENSBORO 0-1 -/1977				- 1	12/08/90	12-15, 14-16, 15-10, 5-15	L	Α	09/10/99	15-3, 15-0, 15-4	W	Н
10/02/04 36-24,28-30,27-30,30-26,11-15 L H 12/10/94 12-15, 15-11, 15-9, 15-8 W A UNC-GREENSBORO 0-1 -/1977					09/04/93	11-15, 15-9, 4-15, 17-15, 10-15	L	н				
10/29/77 15-12, 6-15, 10-15 L N	10/02/04	36-24, 28-30, 27-30, 30-26, 11-1	5 L	н	12/10/94	12-15, 15-11, 15-9, 15-8	W	Α				
				l				l	10/29/77	15-12, 6-15, 10-15	L	N

OPPONENT		T WIN/LOSS	OPPONENT		LAST WIN/LOSS	OPPONENT		T WIN/L	
NORTHWESTERN C			OHIO STATE CON			OREGON	1-2	1985/2	
10/14/95	15-7, 15-4, 15-13	W A	10/15/84	15-7, 15-6, 15-5	W H	09/21/85	15-3, 15-6, 16-14	W	N
11/10/95	15-7, 15-1, 15-3	W H	09/14/85	15-9, 15-9, 15-5	W H	08/26/11	25-16, 21-25, 20-25, 22-2		Н
10/12/96	15-8, 15-7, 15-11	W A	11/12/90	13-15, 15-9, 15-9, 15-10	A W C	12/13/12	25-21, 28-30, 22-25, 19-2	25 L	Ν
11/08/96	15-3, 15-2, 15-0	W H	09/28/91	15-12, 15-6, 16-18, 5-15	5, 16-18 L H	OREGON STATE	1-1	1995/2	2012
11/21/97	15-9, 15-0, 15-3	W H	11/29/91	13-15, 9-15, 7-15	L A	09/09/95	15-6, 15-4, 15-13	W	Ν
10/24/98	15-11, 15-1, 15-6	W A	12/13/91	15-13, 9-15, 15-11, 5-15	, 11-15 L N	09/08/12	17-25, 25-17, 11-25, 25-17, 12-15	L	Ν
11/27/98	15-5, 15-3, 15-6	W H	10/14/92	18-16, 15-8, 15-13	W A	PACIFIC	3-3	2005/1	1094
10/08/99	15-8, 15-4, 15-2	W A	11/11/92	15-8, 15-8, 15-11	W H	12/12/81	10-15, 15-13, 15-10, 12-15, 13-15	L	N
10/30/99	15-7, 15-5, 15-4	W H	10/13/93	15-7, 15-12, 15-2	W H	11/26/83	11-15, 9-15, 9-15	L	N
09/23/00	15-10, 14-16, 15-4, 12-15, 12	2-15 L A	11/10/93	15-12, 15-12, 2-15, 16-1	8, 15-17 L A				
11/10/00	15-4, 15-4, 15-9	W H	09/21/94	16-18, 9-15, 17-15, 13-1		09/22/84	15-13, 2-15, 15-12, 8-15, 16-		N
10/06/01	30-19, 30-24, 30-23	W A	11/23/94	9-15, 3-15, 15-4, 9-15	L A	12/08/84	4-15, 8-15, 12-15	L	N
10/26/01	30-25, 30-21, 30-23	W H	10/04/95	8-12, 7-11, 21-18	L A	12/16/99	14-16, 15-5, 15-6, 7-15, 15-		Ν
10/25/02	30-23, 30-27, 30-21	W H	11/01/95	5-15, 14-16, 13-15	L H	09/09/05	30-13, 30-15, 30-12	W	Ν
11/23/02	30-23, 30-27, 30-21		10/16/96			PENNSYLVANIA	8-0	201	09/-
			1 ' '	15-8, 15-10, 10-14, 10-	-				
10/11/03	31-29, 24-30, 30-22, 30-		11/13/96	6-15, 15-4, 15-12, 15-5		10/01/77	15-6, 8-15, 15-9	W	N
10/31/03	30-25, 30-25, 30-19	W H	09/26/97	15-1, 15-8, 15-6	W A	11/05/77	13-15, 15-3, 6-15, 15-11, 16-14	W	Н
09/24/04	30-25, 30-24, 30-24	W A	11/15/97	15-7, 15-4, 15-13	W H	10/19/79	15-4, 15-4	W	Ν
11/13/04	30-17, 30-25, 30-8	W H	12/12/97	15-4, 15-4, 15-10	W H	10/06/84	15-8, 15-4	W	Ν
10/07/05	30-14, 30-21, 30-16	W A	09/23/98	15-1, 15-3, 15-3	W H	11/02/85	15-0, 15-1, 15-9	W	Α
10/29/05	30-24, 30-23, 30-21	W H	11/11/98	15-5, 15-9, 15-9	W A	12/06/02	30-23, 30-10, 30-26	W	Н
10/13/06	30-26, 30-26, 30-22	W A	10/06/99	15-5, 15-5, 15-1	W H	09/17/05	30-17, 30-16, 30-17	W	Н
11/25/06	30-21, 30-27, 30-22	W H	10/27/99	15-6, 15-12, 15-17, 15-4	4 W A	12/05/09	25-20, 25-17, 25-16	W	Н
09/22/07	31-29, 30-23, 30-13	W H	10/20/00	15-5, 10-15, 16-14, 7-1	5, 15-9 W A	PEPPERDINE	1-0	200	05/-
11/09/07	30-24, 30-20, 30-27	W A	11/18/00	15-12, 15-4, 15-10	W H	09/10/05	30-20, 30-24, 30-23	w	N
10/25/08	25-19, 25-17, 25-14	W A	09/26/01	24-30, 30-28, 30-28, 29-	-31,12-15 L A	03/10/03	30 20, 30 24, 30 23	••	.,
11/21/08	25-15, 25-18, 25-11	W H	10/31/01	19-30, 23-30, 19-30	L H	PITTSBURGH	32-17	2017/1	1987
09/25/09	25-19, 25-12, 25-16	W A	09/28/02	23-30, 22-30, 30-26, 30-		10/29/77	3-15, 14-16	L	N
11/14/09	25-20 25-14, 25-20	W H	11/15/02	28-30, 30-32, 25-30		11/08/77	10-15, 6-15, 10-15	L	Н
10/23/10	25-18, 25-18, 25-17	W A	10/22/03	30-18, 30-20, 30-25		10/07/78			A
11/19/10	25-20, 25-19, 25-20	W H	11/19/03	17-30, 30-27, 30-21,			6-15, 8-15	L	
	25-20, 25-19, 25-20					11/10/78	12-15, 5-15	L	A
10/05/11	05 10 05 14 05 17	W H	10/20/04	25-30, 30-22, 26-30, 30-		11/16/78	12-15, 7-15	L	N
11/12/11	25-19, 25-14, 25-17	W A	11/17/04	30-28, 22-30, 30-19,		09/28/79	4-15, 7-15	L	Α
10/05/12	25-23, 25-18, 25-23	W A	09/28/05	30-18, 30-24, 30-24		09/29/79	15-12, 2-15, 8-15	L	Α
11/10/12	25-16, 25-16, 25-16	W H	11/02/05	31-29, 30-9, 30-26	W H	10/16/79	15-12, 11-15, 9-15, 14-16	L	Н
10/20/13	25-17, 25-15, 25-17	W A	09/20/06	30-21, 31-29, 30-16	W H	11/12/79	15-6, 15-5, 15-4	W	Α
11/22/13	25-17, 25-18, 31-33, 25-20		11/08/06	19-30, 26-30, 21-30	L A	11/17/79	12-15, 15-4, 15-11	W	Α
10/08/14	25-20, 25-17, 25-17	W H	10/10/07	30-23, 30-17, 30-16	W H	09/20/80	11-15, 15-11, 10-15	L	Α
11/26/14	25-20, 25-23, 25-23	W A	11/21/07	30-22, 30-21, 30-21	W A	10/04/80	6-15, 10-15	L	Н
10/10/15	18-25, 25-23, 24-26, 25-17, 12	2-15 L A	10/18/08	25-15, 25-14, 25-12	W H	10/04/80	15-8, 8-15, 15-7	W	Н
11/25/15	25-18, 25-14, 26-24	W H	11/28/08	25-20, 25-12, 30-28	W A	10/25/80	15-13, 11-15, 12-15	L	Ν
09/25/16	27-25, 25-17, 25-17	W A	10/07/09	25-17, 23-25, 25-15, 2	25-13 W A	10/31/80	11-15, 11-15, 16-14, 16-14, 10)-15 L	Α
11/25/16	25-23, 25-23, 25-16	W H	10/28/09	25-21, 25-11, 25-20	W H	11/04/80	14-16, 15-12, 9-15, 15-11, 15	5-9 W	Н
9/30/17	26-24, 25-14, 25-14	W H	10/20/10	25-22, 25-21, 25-18	W A	09/11/81	16-14, 15-8, 15-2	W	Α
NOTRE DAME	9-1	2015/1988	11/17/10	25-16, 25-14, 25-20	W H	09/12/81	15-5, 15-6	W	Α
11/02/84	15-1, 15-7, 15-1		10/19/11	28-26, 25-18, 25-15	W H	10/31/81	15-6, 13-15, 15-4, 15-13	W	Н
			11/23/11	23-25, 25-22, 25-23,		09/24/82	15-11, 12-15, 9-15, 13-15	L	A
11/26/88	15-6, 12-15, 15-13, 5-15, 15-		10/17/12	25-21, 25-19, 25-22	W A	10/09/82	15-10, 14-16, 13-15, 15-9, 9		A
12/03/88	13-15, 10-15, 16-14, 10-15	L A	11/21/12	25-18, 25-16, 25-14	w H				
09/28/90	15-8, 15-7, 15-5	W A	10/23/13	25-9, 25-11, 25-16	W H	11/03/82	15-2, 15-11, 15-11 15-10, 15-12, 15-10	W	Н
10/28/90	15-8. 15-9, 15-4	W H	11/27/13	25-9, 25-11, 25-16 25-12, 25-14, 25-8		09/17/83	15-10, 15-12, 15-10	W	A
12/03/92	15-13, 15-8, 15-9	W H			W A	11/12/83	15-9, 19-21, 15-1, 15-12	W	Н
12/10/93	15-12, 15-5, 15-12	W N	10/28/14	25-15, 25-22, 25-12	W H	10/21/84	15-5, 15-11, 15-10	W	H
12/09/94	15-4, 15-6, 15-2	W N	10/31/14	25-13, 25-16, 25-18	W A	11/03/84	13-15, 15-17, 11-15	L	Α
09/13/96	10-15, 15-6, 16-14, 16-14	W N	10/28/15	25-18, 25-15, 25-17	W A	10/04/85	15-4, 15-6, 15-12	W	Н
09/12/15	25-17, 25-19, 25-16	W A	10/30/15	25-15, 25-16, 19-25, 2		10/18/85	15-5, 15-12, 9-15, 15-13	W	Α
ОНЮ	2-0	2017/-	10/19/16	25-21, 25-20, 25-17	W H	09/05/86	15-13, 11-15, 15-6, 15-5	W	Ν
08/31/08	25-15, 25-19, 25-9	W N	11/12/16	23-25, 25-15, 25-19, 22-25		10/19/86	15-7, 15-8, 15-6	W	Α
9/16/17	25-15, 25-15, 25-19	W H	10/6/17	25-13, 23-25, 28-30, 25-9),15-7 W A	11/01/86	15-4, 6-15, 15-11, 15-12	W	Н
* * *	,,		OKLAHOMA	2-0	2010/-	10/18/87	15-5, 11-15, 13-15, 15-17	L	Α
OHIO STATE	48-15	2017/2016	10/03/81	15-2, 15-3	W N	11/08/87	8-15, 15-17, 14-16	L	Ν
09/12/81	15-4, 15-9	W N	12/10/10	25-23, 25-23, 25-15	W H	11/13/87	15-6, 8-15, 15-10, 15-1	W	Н
11/06/81	15-4, 15-9, 15-12	W A	ONEONTA	1-0	1978/-	10/29/88	15-2, 15-7, 15-6	W	Α
11/07/81	15-4, 15-9, 15-12 15-4, 15-9, 15-12	W A				11/04/88	15-10, 10-15, 15-6, 9-15, 15	5-5 W	Н
09/25/82	15-8, 15-8, 15-12		10/06/78	15-7, 15 11	W N	10/21/89	9-15, 15-5, 15-1, 15-5	W	Α
						11/10/89	5-15, 15-9, 15-4, 15-7	W	Н
11/06/82	4-15, 15-9, 12-15, 15-10, 17-15	W A				10/14/90	18-16, 15-2, 15-5	W	A
						11/09/90	15-1, 15-6, 15-7	W	Н
						08/30/91	15-12, 7-15, 7-15, 18-16, 16-		А
			I			30/30/31	13 12, 7 13, 7-13, 10-10, 10	.~T VV	~

OPPONENT	RECORD LAST	WIN/LO	ss <u> </u>	OPPONENT		WIN/LO	oss	OPPONENT	RECORD LAST V	VIN/L	<u>oss</u>
PITTSBURGH CONTIN	<u>UED</u>			PURDUE CONTINUED				RUTGERS CONTINUED			
0/23/91	7-15, 15-10, 15-5, 15-13	W	Н	11/11/05	30-28, 30-22, 30-18	W	Α	10/07/78	11-15, 6-15	L	Ν
09/03/93	15-12, 15-8, 15-5	W	Н	09/30/06	30-12, 31-29, 30-27	W	Α	11/18/78	13-15, 9-15	L	Ν
09/05/03	30-25, 28-30, 30-22, 30-2	5 W	Ν	11/03/06	30-13, 30-15, 30-22	W	Н	10/02/79	15-11, 13-15, 12-15, 8-15	L	Α
12/06/03	25-30, 33-31, 30-21, 30-21		Н	12/08/06	30-24, 30-18, 30-15	W	N	10/26/79	16-14, 15-5	W	Ν
09/05/09	25-20, 25-16, 25-18	W	н	09/29/07	30-18, 30-20, 38-36	W	Α	11/18/79	15-12, 13-15, 14-16	L	Ν
				11/02/07	30-24, 30-14, 30-28	W	Н	09/19/80	16-18, 9-15	L	Ν
09/02/11	25-13, 25-12, 25-18	W	Α	9/26/08	25-12, 25-15, 25-21	W	Н	10/04/80	15-12, 15-13	W	Н
12/03/16	20-25, 25-16, 25-13, 25-18	W	Н	11/15/08	25-20, 25-21, 25-15	W	Α	11/20/80	5-15, 9-15	L	Н
12/2/17	25-20, 23-25, 25-22, 25-19	W	Н	10/24/09	25-13, 25-15, 25-12	W	Н	11/21/80	15-11, 15-10, 14-16, 15-5	W	Н
				11/20/09	29-31, 25-17, 25-17, 25-20	W	Α	09/12/81	15-4, 15-8	W	Ν
PORTLAND	1-0	2012/	=	10/08/10	25-21, 25-18, 16-25, 18-25, 11-15	L	Α	10/10/81	15-1, 15-8	W	Ν
09/14/12	25-9, 25-13, 25-12	W	Н	10/30/10	25-16, 25-21, 23-25, 25-23	W	Н	10/30/81	15-10, 15-6, 15-10	W	Н
				10/14/11	32-30, 16-25, 25-19, 25-19	W	Α	10/23/82	7-15, 15-9, 15-13	W	Ν
PORTLAND STATE	1-0	1983/	=	11/19/11	22-25, 25-18, 25-15, 25-18	W	Н	11/13/82	12-15, 15-5, 15-7	W	Н
09/24/83	15-8, 15-0, 15-5	W	Ν	10/12/12	25-19, 25-16, 25-16	W	н	11/19/82	10-15, 11-15	L	Ν
				11/17/12	25-16, 22-25, 25-19, 25-21	W	Α	11/19/82	15-8, 15-11, 8-15, 10-15, 12-15	L	Ν
PRINCETON		2010/19		10/05/13	16-25, 25-21, 25-16, 22-25, 15-8		Α	09/10/83	15-5, 15-3, 15-13	W	Н
10/07/77	15-3, 2-15, 14-16	L	Ν	11/08/13	25-18, 25-22, 25-21	W	Н	11/04/83	15-7, 12-15, 15-6	W	Α
10/08/77	12-15, 15-3, 15-8	W	Ν	10/17/14	26-24, 23-25, 22-25, 25-23, 15-9		Α	11/20/83	15-10, 15-9, 15-7	W	N
10/22/77	12-15, 15-6, 15-13	L	Ν	10/17/15	25-18, 25-17, 25-17	W	Н	11/09/84	15-10, 15-3, 15-8	W	Н
10/27/79	15-7, 15-8	W	Ν	10/14/16	25-18, 25-17, 25-17	W	A	10/12/85	15-0, 15-2, 15-1	W	A
11/20/80	15-2, 16-14	W	Н	11/19/16	25-17, 25-21, 25-19	W	H	10/10/86	15-1, 15-4, 15-7	W	Н
10/17/81	15-2, 15-4	W	Ν				A	10/10/86			
10/23/82	9-15, 15-9, 15-11	W	Ν	10/20/17	25-22, 25-14, 21-25, 25-10	W	А		15-6, 15-1, 15-6	W	A
10/06/84	15-8, 15-8	W	Α				,	10/01/88	15-2, 15-6, 15-6	W	A
09/18/10	25-8, 25-8, 25-13	W	Н	QUEENS	2-0		35/-	10/27/89	15-4, 15-5, 15-7	W	H
				10/09/81	15-3, 15-5	W	N	10/19/90	15-4, 15-0, 15-4	W	Α
PROVIDENCE	10-0	1988	3/-	09/07/85	15-2, 15-6, 15-0	W	Н	09/03/94	15-2, 15-6, 15-1	W	Н
10/24/81	15-8, 15-3	W	N					09/08/00	15-8, 15-3, 15-4	W	Н
10/22/82	15-2, 15-5	W	N	QUINNIPIAC	2-0	200	<u> </u>	09/08/01	30-24, 30-28, 30-32, 30-25	W د	Н
11/05/83	15-10, 15-5	W	N	08/31/02	30-13, 30-11, 30-6	W	Н	08/30/02	30-14, 30-10, 30-16	W	Н
11/05/83	15-8, 15-11, 15-9	W	N	09/04/04	30-11, 30-5, 30-16	W	Н	09/03/04	30-24, 30-25, 30-18	W	Н
11/11/83	15-5, 16-14, 15-9	W	Н					09/17/11	25-12, 25-17, 25-14	W	Н
12/04/83	15-10, 15-9, 15-9	W	Н	RHODE ISLAND	26-1	2016/1	985	11/07/14	25-11, 25-12, 25-10	W	Н
				09/28/79	15-4, 15-9	W	N	11/06/15	25-19, 25-17, 25-12	W	Α
10/06/84	15-11, 15-4	W	N	11/16/79	15-4, 16-14	W	N	09/21/16	25-17, 25-17, 25-5	W	Α
10/18/85	15-9, 15-4, 15-11	W	N	10/09/80	15-2, 10-15, 15-4	W	Н	10/08/16	25-13, 25-16, 25-10	W	Н
09/06/86	15-7, 15-13, 3-15, 15-9	W	N	10/25/80	15-13, 15-9	W	N	11/4/17	25-9, 25-9, 25-12	W	Н
09/18/88	15-6, 15-1, 15-11	W	Н	10/16/81	15-1, 15-6	W	N	11/18/17	25-5, 25-9, 25-9	W	Α
				10/23/82	15-4, 15-4	W	N	1,7 10,7 17	20 0, 20 0, 20 0	•••	, ,
PURDUE		2017/20		11/13/82	15-8, 19-17	W	Н	ST. BONAVENTURE	10-0	19	96/-
11/07/81	15-8, 15-10	W	Ν	11/19/82	15-6, 15-4	W	A	10/31/87	15-1, 15-3, 15-2	W	N
10/15/82	8-15, 4-15, 12-15	L	Α	11/19/82	15-10, 15-10	W	A	10/19/88	15-1, 15-3, 15-2 15-2, 15-1, 15-4	W	A
11/13/82	10-15, 9-15	L	Н	10/01/83	15-5, 15-1, 15-3	W	Н	09/03/89	15-3, 15-4, 15-5	W	Н
11/13/82	15-9, 5-15, 12-15, 7-15	L	Н								
09/14/84	12-15, 15-8, 12-15, 16-14, 13-1	5 L	Ν	11/18/83	15-11, 15-6, 15-6	W	N	10/11/89	15-0, 15-1, 15-4	W	H
12/04/87	4-15, 9-15, 15-17	L	Α	09/21/84	15-10, 15-11, 15-4	W	A	09/02/90	15-8, 15-2, 15-6	W	Н
09/17/88	15-11, 4-15, 15-9, 15-7	W	Н	10/27/84	15-12, 15-9, 15-9	W	N	10/02/90	15-0, 15-7, 15-2	W	A
09/08/89	16-14, 15-11, 15-5	W	Α	11/17/84	15-11, 15-4, 15-8	W	Α	09/17/93	15-1, 15-4, 15-3	W	Н
11/29/90	15-8, 16-14, 15-4	W	Н	09/20/85	16-14, 11-15, 1-15, 11-15	L	Α	09/17/94	15-1, 15-2, 15-5	W	Н
10/05/91	15-8, 15-4, 4-15, 15-13	W	Α	10/25/85	15-2, 15-2, 15-6	W	Н	09/16/95	15-2, 15-1, 15-8	W	Н
11/01/91	15-2, 15-7, 15-4	W	Н	11/23/85	15-12, 15-9, 15-12	W	N	09/07/96	15-3, 15-6, 15-3	W	Н
10/03/92	15-6, 5-15, 15-13, 15-8	W	Α	10/26/86	15-4, 15-10, 15-4	W	Α				
10/30/92	15-1, 15-12, 15-4	W	Н	11/22/86	15-2, 15-9, 15-6	W	N	SAINT FRANCIS (PA.)	1-0	200	09/-
10/08/93	15-4, 15-5, 15-7	W	Н	10/24/87	15-11, 15-9, 15-10	W	Н	09/19/09	25-10, 25-18, 25-8	W	Н
11/06/93	15-13, 15-6, 15-4	W	Α	10/07/88	8-15, 15-6, 15-11, 15-6	W	Н				
10/22/94	15-8, 15-3, 15-6	W	Н	11/20/88	15-8, 15-11, 15-8	W	Н	ST. JOHN'S	3-0	20	015/-
				09/30/89	15-11, 7-15, 15-2, 11-15, 15-6	W	Α	09/07/07	30-20, 30-14, 30-17	W	Н
11/18/94	15-3, 15-2, 15-8	W	A	11/19/89	15-8, 15-7, 15-10	W	N	09/18/10	25-11, 25-15, 25-5	W	Н
10/13/95	17-15, 18-16, 15-10	W	Α	10/27/90	15-2, 15-6, 15-9	W	н	09/19/15	25-10, 25-18, 25-19	W	Ν
11/11/95	15-5, 15-2, 15-6	W	Н	08/29/03	30-19, 30-21, 30-21	W	N		,,		
10/04/96	15-7, 15-8, 15-8	W	Н	09/16/16	25-6, 25-18, 25-13	W	Н	SAINT LOUIS	2-0	20	09/-
11/02/96	15-12, 15-5, 15-10	W	Α	00,10,10	20 0, 20 10, 20 10	••		09/20/08	25-17, 25-12, 25-17	W	H
09/27/97	15-3, 12-15, 15-7, 15-2	W	Α	RICE	3-0	200	6/-	09/29/09	29-27, 25-18, 25-14	W	A
11/14/97	15-10, 15-8, 15-6	W	Н	09/27/85	15-11, 15-8, 15-3	W	N	03/23/03	25 27, 25 10, 25 14	**	^
10/03/98	15-8, 15-2, 15-3	W	Α	09/12/03				CALICPUDY	7.01	10	977/-
10/30/98	15-3, 15-7, 15-7	W	Н		30-27, 30-26, 30-14	W	N	SALISBURY	3-0-1		
10/15/99	15-1, 15-5, 15-4	W	Α	08/26/06	30-6, 30-17, 30-27	W	N	09/25/76	2-15, 15-12	T	N
11/27/99	15-7, 15-6, 15-3	W	Н	DODEET ***			,	09/25/76	15-12, 18-16	W	N
10/13/00	15-3, 15-6, 15-4	W	Н	ROBERT MORRIS	6-0	200		10/01/77	15-11, 15-7	W	N
11/25/00	16-14, 15-10, 15-7	W	Α	11/06/76	15-6, 15-3	W	Α	10/28/77	15-11, 15-7	W	Α
09/29/01	30-26, 30-16, 30-23	W	Н	10/15/77	15-5, 15-5, 15-1	W	Н				
11/02/01	30-24, 30-20, 30-23	W	Α	12/03/99	15-1, 15-1, 15-2	W	Н	SAN DIEGO STATE		990/	
10/05/02	30-25, 30-21, 30-20	W	A	09/19/03	30-22, 30-14, 30-18	W	Н	12/12/80	5-15, 11-15	L	Ν
11/08/02	30-15, 30-20, 30-17	W	Н	12/05/03	30-10, 30-18, 30-11	W	Н	10/02/82	11-15, 4-15, 6-15	L	Ν
10/03/03	30-20, 30-20, 30-25	W	Н	09/05/09	25-8, 25-8, 25-10	W	Н	09/29/84	15-9, 15-9, 15-2	W	Ν
11/08/03	30-13, 30-24, 30-23	W	А					11/26/88	14-16, 15-4, 16-14, 15-17, 5-15	L	Ν
10/08/03	30-28, 30-27, 30-26	W		RUTGERS	31-9	2017/1	982	11/23/90	15-8, 15-4, 15-11	W	Ν
			A	10/08/77	15-6, 5-15, 15-5	W	N				
10/30/04	30-22, 30-19, 30-18	W	Н	10/03/78	8-15, 14-16	L	N				
09/24/05	22-30, 30-21, 27-30, 30-24, 15-11	W	Н				- 1				

OPPONENT	RECORD LAST V	VIN/L	oss
SAN FRANCISCO	2-0	200	
09/01/94	15-7, 15-6, 15-4	W	Н
09/09/04	30-21, 30-20, 30-24	W	Ν
SAN JOSE STATE	1-2 1	989/1	986
10/22/83	5-15, 8-15, 14-16	L	Ν
09/12/86	4-15, 5-15, 10-15	L	Ν
09/09/89	12-15, 15-4, 8-15, 15-7, 15-6	W	Ν
SETON HALL	3-0		0/-
09/07/02	30-18, 30-18, 30-14	W	Ν
09/16/05	30-20, 30-17, 30-20	W	Н
09/03/10	25-20, 25-14, 25-20	W	Н
SIENA	3-0	201	16/-
09/07/07	30-19, 30-11, 30-14	W	Н
12/05/14	25-17, 25-10, 25-5	W	Н
09/09/16	25-11, 25-10, 25-12	W	N
SLIPPERY ROCK		<u>1977/1</u>	
10/30/76 10/01/77	7-15, 11-15 15-3, 15-4	L W	A N
	•	W	Н
11/12/77	15-8, 15-6	•	
SOUTH CAROLINA 10/23/81	1-0 15-7, 15-8	198 W	B1/- N
SOUTH FLORIDA	3-0		15/ <u>-</u>
11/06/86	15-4, 16-14, 15-8	W	1 5/- A
09/08/88	15-7, 15-4, 15-12	W	Α
09/19/15	25-19, 25-6, 25-18	W	Α
S.E. LOUISIANA	1-0	199	2/-
09/04/92	15-0, 15-0, 15-1	W	Ν
USC	2-2 2	011/20	000
12/11/80	5-15, 1-15	L	Ν
12/08/00	11-15, 9-15, 4-15	L	Α
08/31/05	30-23, 30-27, 28-30, 30-28		Ν
08/27/11	21-25, 21-25, 25-20, 25-22,	15-8	W
Н			
SOUTHERN CONN.	2-0		80/-
11/17/78 10/18/80	15-7, 15-10 15-5, 15-8	W	N N
SOUTHERN ILLINOIS 11/05/82	3-1 15-11, 15-8, 15-8	1993/1 W	987 N
09/25/87	10-15, 12-15, 9-15	L	N
10/29/90	15-5, 15-3, 15-11	W	Н
09/02/93	15-4, 15-5, 15-11	W	Н
SE MISSOURI ST.	1-0	200)3/-
08/30/03	30-23, 30-17, 30-19	W	N
SW MISSOURI ST.	1-1	1988/1	1981
10/01/81	15-8, 13-15, 15-17, 8-15	L	Α
09/17/88	15-2, 15-6, 15-8	W	Н
STANFORD	12-9	2017/2	016
12/10/92	13-15, 6-15, 13-15	L	Ν
08/23/97	15-8, 15-13, 15-9	W	Α
09/06/97	14-16, 15-6, 15-12, 15-7	W	Ν
12/20/97	10-15, 6-15, 15-2, 17-15, 9-15	L	N
12/18/99	15-2, 15-10, 15-7	W	N
09/04/01 09/10/04	30-28, 26-30, 16-30, 23-30 31-29, 23-30, 30-25, 26-30, 15-12		H A
08/26/05	24-30, 24-30, 30-28, 30-23, 10-1		N
09/15/07	23-30, 30-23, 30-27, 28-30, 9-15		N
12/15/07	30-25, 30-26, 23-30, 19-30, 15-8		Ν
12/20/08	25-20, 26-24, 25-23	W	Ν
09/11/10	26-28, 12-25, 18-25	L	Ν
09/09/11	25-23, 19-25, 25-27, 18-25	L	Α
08/31/12	25-13, 25-27, 25-23, 23-25, 15-13	W	Н
12/14/13	22-25, 25-22, 28-26, 18-25, 15-11	W	N
09/05/14	25-18, 23-25, 22-25, 25-16, 10-15	L M	A
12/18/14 09/05/15	25-16, 23-25, 25-22, 25-21 25-21, 25-22, 25-18	W	N H
09/04/16	24-26, 18-25, 22-25	L	N
09/1/17	26-24,25-17,18-25,25-19	W	N
09/9/17	24-26,25-22,23-25,25-17,15-11		N
STONY BROOK	1-0		<u>15/-</u>
08/29/15	25-13, 25-13, 25-20	W	Н

OPPONENT RECORD LAST WINLOSS SYRACUSE 8-0 2016/- 11/18/77 15-11, 14-16, 15-13 W N 10/09/82 15-11, 15-5, 15-5 W N 11/14/87 15-8, 15-2 W H 11/14/87 15-8, 15-5, 15-4 W H 109/12/92 15-6, 15-7, 15-2 W H 09/12/92 15-6, 15-7, 15-2 W H 09/12/92 15-6, 25-15, 25-17 W H 09/12/92 15-6, 25-17, 25-17 W H 16/12/77 8-15, 7-15 L N 16/28/78 15-12, 14-16, 10-15 L N 10/12/77 8-15, 7-15 L N 10/22/79 12-15, 15-8, 15-10 W N 10/22/878 11-15, 10-15 L N 10/22/879 12-15, 15-8, 15-10 W N 10/24/83 15-5, 15-5 W N 10/33/86 15-7, 15-13, 15-2 W A	OPPONENT	RECORD LAST W	/INI /I C	255
11/18/77				
11/15/86				
11/14/87	10/09/82	15-11, 15-5, 15-5	W	Ν
11/05/88	11/15/86	15-4, 15-8, 15-2	W	Н
199/12/92 15-6, 15-7, 15-2 W		15-8, 15-5, 15-4		Н
September Sep	, ,			
Degree Part				
TCU 1-0 2014/ FEMPLE 15-4 2009/2002 10/12/77 8-15, 7-15 L N 10/28/78 15-12, 14-16, 10-15 L N 11/18/78 11-15, 10-15 L N 10/23/81 16-14, 15-5 W N 10/13/84 15-5, 15-15 W N 10/13/84 15-7, 15-13, 15-8 W H 179/83 15-8, 15-7, 15-13, 15-8 W H 179/83 15-8, 15-7, 15-13, 15-8 W H 179/83 15-8, 15-7, 15-13, 15-8 W H 170/185 15-1, 15-3, 15-6 W A 10/31/86 15-10, 14-16, 15-3, 15-1 W H 10/30/87 15-11, 15-2, 15-3 W H 10/30/88 15-13, 15-16, 15-1 W H 10/20/90 15-1, 15-6, 15-2 W A 10/28/89 15-4, 15-0, 15-11 W H 10/20/90 15-1, 15-6, 15-2 W A 10/20/90 25-13, 25-15 W H 10/20/90 15-1, 15-6, 15-2 W A 09/18/09 25-16, 25-13, 25-12 W H 10/20/90 15-1, 15-6, 15-1 W H 10/20/90 15-1, 15-6, 15-2 W A 09/18/09 25-16, 25-13, 25-12 W H 10/20/90 15-1, 15-6, 15-2 W A 09/18/09 25-16, 25-13, 25-12 W H 10/20/90 25-16, 25-13, 25-12 W H 10/20/90 25-16, 25-13, 25-12 W H 17/20/90 25-16, 55-15, 15-15, 15-18, 15-18 10/07/83 15-12, 10-15, 15-15, 15-13, 8-15 L N 10/07/83 15-12, 10-15, 11-15, 12-15 L N 10/07/83 15-12, 10-15, 15-15, 15-13, 8-15 L N 10/25/84 9-15, 15-6, 8-15, 12-15 L N 11/25/84 9-15, 15-6, 8-15, 12-15 L N 11/29/86 15-11, 15-3, 15-9 W H 10/20/90 27-30, 30-14, 27-30, 31-33 L H 11/11/89 15-5, 15-10, 16-14 W H 12/09/05 27-30, 30-14, 27-30, 31-33 L H 11/11/89 15-5, 15-10, 16-14 W H 12/09/05 27-30, 30-14, 27-30, 31-33 L H 10/07/83 15-15, 15-15, 15-15, 15-10, 15-1 L N 11/25/82 15-18, 25-15 L N 11/25/82 15-18, 25-15 L N 11/25/82 15-18, 25-15 L N 11/25/82 15-18, 15-17, 15-1 W N 11/24/94 4-15, 3-15, 5-15 L N 11/24/94 4-15, 3-15, 15-10, 15-11 W H 10/07/83 5-15, 6-15, 7-15 L N 11/24/90 15-13, 15-12, 7-15, 15-1 L N 11/24/90 15-13, 15-13, 15-12 W N 11/24/90 15-13, 15-13, 15-12 W N 11/24/90 15-13, 15-13, 15-10 W N 11/24/90 15-13, 15-13, 15-10 W N 10/07/83 5-15, 6-15, 15-10, 15-11 W N 10/07/83 5-15				
TEMPLE 15-4 2009/2002	03/10/10	23 11, 23 10, 23 12	•••	, ,
TEMPLE				
10/12/77				
10/28/78				
11-15, 10-15		•		
10/23/81			L	Ν
11/04/83 11/9/83 115-8, 15-7, 15-15 11/19/83 115-8, 15-7, 15-15 10/13/84 15-7, 15-13, 15-6 W N 11/01/85 15-1, 15-3, 15-6 W A 10/31/86 15-10, 14-16, 15-3, 15-1 W H 10/30/87 15-11, 15-2, 15-8 W A 10/30/87 15-11, 15-2, 15-8 W A 11/05/88 15-1, 15-4, 15-4 W A 11/05/88 15-3, 15-2, 15-3 W H 10/28/89 15-4, 15-0, 15-11 W H 10/20/90 15-1, 15-6, 15-2 W A 09/27/92 15-2, 15-3, 15-4 W H 12/07/02 24-30, 26-30, 30-26, 23-30 L H 12/07/02 24-30, 26-30, 30-26, 23-30 L H 12/07/02 24-30, 26-30, 30-26, 23-30 L H 12/07/02 25-13, 25-9, 25-15 W A 09/18/09 25-13, 25-9, 25-15 W A 09/18/09 25-13, 25-9, 25-15 W H 12/07/02 15-1, 15-6, 15-5 W N 10/07/83 15-12, 10-15, 15-15, 15-13, 8-15 L N 09/22/84 15-7, 15-3, 10-15, 15-5 W N 11/25/84 9-15, 15-6, 8-15, 15-13, 8-15 L N 11/25/84 9-15, 15-6, 8-15, 15-13, 8-15 L N 11/29/86 15-11, 15-3, 15-9 W H 11/29/86 15-11, 15-3, 15-9 W H 12/09/05 27-30, 30-14, 27-30, 31-33 L H 11/1/89 15-5, 15-10, 16-14 W H 12/09/05 27-30, 30-14, 27-30, 31-33 L H 11 MARTIN 1-0 2017/- 08/25/17 25-13, 25-13, 25-18 L N N 11/25/82 15-8, 2-15, 3-15, 11-15 L N 11/24/84 4-15, 3-15, 15-15 L N 11/24/84 4-15, 3-15, 15-15 L N 11/24/84 4-15, 3-15, 15-15 L N 11/24/90 15-11, 15-10, 15-1 L N 11/24/90 15-11, 15-10, 15-2 W A 09/10/19 9-15, 15-7, 15-1, 15-1 L N 11/24/90 15-11, 15-10, 15-2 W A 09/20/07 15-3, 15-7, 15-1, 15-1 L N 11/24/90 15-11, 15-10, 15-2 W A 09/20/07 15-3, 15-7, 15-1, 15-1 L N 10/01/83 15-12, 15-15, 15-10 W A 09/16/99 9-15, 15-7, 25-15, 15-13 W A 09/16/99 9-15, 15-7, 25-15, 15-13 W A 09/16/90 22-25, 20-25, 25-25, 25-25, 25-25 W A 11/24/90 15-11, 15-10, 15-1 W A 11/24/90 15-11, 15-10,	09/29/79	12-15, 15-8, 15-10	W	Ν
11/19/83 15-8, 15-7, 15-15 W N 10/13/84 15-7, 15-13, 15-8 W H 11/01/85 15-1, 15-3, 15-6 W A 10/30/87 15-11, 15-2, 15-8 W A 10/30/87 15-11, 15-2, 15-8 W A 10/30/87 15-11, 15-2, 15-8 W A 11/05/88 15-13, 15-2, 15-3 W H 10/20/90 15-1, 15-6, 15-2 W A 11/05/88 15-3, 15-2, 15-3 W H 10/20/90 15-1, 15-6, 15-2 W A 12/07/02 24-30, 26-30, 30-26, 23-30 L H 12/07/03 25-16, 25-13, 25-12 W H 12/07/83 15-12, 10-15, 11-15, 12-15 L N 10/25/84 15-7, 15-3, 10-15, 15-5 W N 11/25/84 9-15, 15-6, 8-15, 15-13, 8-15 L N 10/27/88 15-7, 15-3, 10-15, 15-5 W N 11/130/85 15-6, 15-3, 15-7 W N 11/130/85 15-6, 15-3, 15-7 W N 11/14/89 15-5, 15-10, 16-14 W H 12/09/05 27-30, 30-14, 27-30, 31-33 L H 11/14/89 15-5, 15-10, 16-14 W H 12/09/05 27-30, 30-14, 27-30, 31-33 L N 11/25/82 15-8, 2-15, 3-15, 11-15 L N N 11/25/82 15-8, 2-15, 3-15, 11-15 L N N 11/25/82 15-8, 2-15, 3-15, 11-15 L N N 11/24/84 4-15, 3-15, 5-15 L N N N 11/24/84 4-15, 3-15, 5-15 L N N N N N N N N N		•		Ν
10/13/84 15-7, 15-13, 15-8 W H 11/01/85 15-10, 14-16, 15-3, 15-1 W H 10/30/87 15-11, 15-2, 15-8 W A 10/31/86 15-10, 14-16, 15-3, 15-1 W H 10/30/87 15-11, 15-2, 15-8 W A 11/05/88 15-1, 15-4, 15-4 W A 11/05/88 15-3, 15-2, 15-3 W H 10/20/90 15-1, 15-6, 15-2 W A 10/20/90 15-1, 15-6, 15-2 W A 10/20/702 24-30, 26-30, 30-26, 23-30 L H 10/20/702 24-30, 26-30, 30-26, 23-30 L H 10/9/18/09 25-13, 25-9, 25-15 W A 10/9/18/09 25-13, 25-9, 25-15 W A 10/9/19/09 25-16, 25-13, 25-12 W H TENNESSE 5-4 1989/2005 10/9/783 15-12, 10-15, 11-15, 12-15 L N 10/07/83 15-12, 10-15, 5-15, 15-13, 8-15 L N 10/07/83 15-12, 10-15, 15-5 W N 11/25/84 9-15, 15-6, 8-15, 12-15 L N 11/25/84 9-15, 15-6, 8-15, 12-15 L N 11/29/86 15-11, 15-3, 15-9 W H 11/29/86 15-11, 15-3, 15-9 W H 12/09/05 27-30, 30-14, 27-30, 31-33 L H 11/189 15-5, 15-10, 16-14 W H 12/09/05 27-30, 30-14, 27-30, 31-33 L H 11/189 15-5, 15-10, 16-14 W H 12/09/05 27-30, 30-14, 27-30, 31-33 L N 11/189 15-13, 15-12, 7-15, 12-15, 0-15 L N 11/25/82 15-13, 15-12, 7-15, 12-15, 0-15 L N 11/24/84 4-15, 3-15, 5-15 L N 11/24/90 15-13, 15-15, 15-1 L N 11/24/90 15-13, 15-15, 15-1 U N 11/24/90 15-11, 15-10, 15-2 W A 11/24/90 15-11, 15-10, 15-1 W H 09/02/097 15-3, 15-7, 7-15, 15-4 W N 09/17/99 9-15, 15-7, 15-10, 15-11 W H 09/02/097 15-3, 15-7, 7-15, 12-13 W N 09/18/99 15-6, 12-15, 15-10, 15-11 W H 09/02/00 15-13, 15-12, 25-22 W N 09/17/99 22-25, 20-25, 25-39, 25-14, 10-15 L N 11/2482 15-13, 15-10, 10-15 L N 11/27/87 15-5, 15-4, 15-10 W N 11/282 15-13, 15-10, 10-15 L N 11/12/82 15-13, 15-10, 10-15 L N 11/12/82 15-13, 15-10, 10-15 L N 11/12/82 15-13, 15-10, 10-		· ·		
11/01/85				
10/31/86				
10/30/87				
11/05/88 15-3, 15-2, 15-3 W H 10/28/89 15-4, 15-0, 15-11 W H 10/20/90 15-1, 15-6, 15-2 W A 20/27/92 15-2, 15-3, 15-4 W H 12/07/02 24-30, 26-30, 30-26, 23-30 H 12/07/02 24-30, 26-30, 30-26, 23-30 H 12/07/02 25-16, 25-13, 25-9, 25-15 W A 20/18/09 25-16, 25-13, 25-12 W H 15-10, 15-15 W A 20/19/09 25-16, 25-13, 25-12 W H 15-10, 15-15 L N 10/07/83 15-12, 10-15, 11-15, 12-15 L N 10/07/83 15-12, 10-15, 15-15, 15-13, 8-15 L N 10/22/84 15-7, 15-3, 10-15, 15-5 W N 11/25/84 9-15, 15-6, 8-15, 12-15 L N 11/29/86 15-11, 15-3, 15-9 W H 10/21/88 15-7, 9-15, 15-7, 18-16 W A 11/10/89 15-5, 15-10, 16-14 W H 12/09/05 27-30, 30-14, 27-30, 31-33 L H 12/09/05 27-30, 30-14, 27-30, 31-33 L H 12/09/05 27-30, 30-14, 27-30, 31-33 L H 12/09/05 27-30, 30-14, 27-30, 31-35 L N 11/25/82 15-13, 15-12, 7-15, 12-15, 0-15 L N 11/25/82 15-13, 15-12, 7-15, 12-15, 0-15 L N 11/24/84 4-15, 3-15, 5-15 L N 11/24/90 15-16, 12-15, 7-15 L N 11/24/90 15-11, 15-16, 15-2 W A 11/24/90 15-11, 15-10, 15-2 W A 11/24/90 15-13, 15-3, 15-10 W A 12/19/99 9-15, 15-7, 15-10, 15-11 W H 19/09/20/07 15-3, 15-7, 7-15, 15-4 W N 12/19/99 9-15, 15-7, 15-10, 15-11 W H 19/09/20/07 15-3, 15-7, 7-15, 15-4 W N 12/19/99 22-25, 20-25, 25-39, 25-41, 10-15 L N 12/19/99 22-25, 20-25, 25-39, 25-44, 10-15 L N 12/19/99 23-15, 15-10, 15-11 W H 12/19/99 22-25, 20-25, 25-39, 25-44, 10-15 L N 12/19/99 15-6, 12-15, 15-10, 15-11 W H 12/19/99 22-25, 20-25, 25-23, 25-24 W N 12/19/99 23-15, 15-13, 15-10 UN 12/19/99 15-6, 12-15, 15-10, 15-11 W N 12			W	Α
10/28/89	09/30/88	15-1, 15-4, 15-4	W	Α
10/20/90	11/05/88	15-3, 15-2, 15-3	W	Н
15-2, 15-3, 15-4				
12/07/02				
09/18/09 25-13, 25-9, 25-15 W A 09/19/09 25-16, 25-13, 25-12 W H TENNESSEE 5-4 1989/2005 09/25/82 15-13, 10-15, 11-15, 12-15 L N 10/07/83 15-12, 10-15, 51-15, 15-13, 8-15 L N 09/22/84 15-7, 15-3, 10-15, 15-15 W N 11/25/84 9-15, 15-6, 8-15, 12-15 L N 11/29/86 15-11, 15-3, 15-9 W H 10/21/88 15-7, 9-15, 15-7, 18-16 W A 11/11/89 15-5, 15-10, 16-14 W H 12/09/05 27-30, 30-14, 27-30, 31-33 L H UT MARTIN 1-0 2017/- 08/25/17 25-13, 25-13, 25-8 W N TENNESSEE STATE 1-0 2006/- 2005/- 09/15/06 30-16, 30-19, 30-12 W H TEXAS 11-8 2012/2013 10/01/82 15-13, 15-12, 7-15, 12-15, 0-15 L N 11/25/82				
D9/19/09 25-16, 25-13, 25-12 W H TENNESSEE 5-4 1989/2005 09/25/82 15-13, 10-15, 11-15, 12-15 L N 10/07/83 15-12, 10-15, 5-15, 15-13, 8-15 L N 09/22/84 15-7, 15-3, 10-15, 15-5 W N 11/25/84 9-15, 15-6, 8-15, 12-15 L N 11/29/86 15-11, 15-3, 15-7 W N 11/29/86 15-7, 9-15, 15-7, 18-16 W A 10/21/88 15-7, 9-15, 15-7, 18-16 W A 11/11/89 15-5, 15-10, 16-14 W H 12/09/05 27-30, 30-14, 27-30, 31-33 L H UT MARTIN 1-0 2005/- 08/25/17 25-13, 25-13, 25-8 W N TENNESSEE STATE 1-0 2006/- 09/15/06 30-16, 30-19, 30-12 W H TEXAS 11-8 2012/2/013 10/01/82 15-13, 15-12, 7-15, 12-15, 0-15 L N 11/25/82 15-8, 2-15,				
TENNESSEE 5-4 1989/2005 09/25/82 15-13, 10-15, 11-15, 12-15 L N 10/07/83 15-12, 10-15, 5-15, 15-13, 8-15 L N 09/22/84 15-7, 15-3, 10-15, 15-5 W N 11/25/84 9-15, 15-6, 8-15, 12-15 L N 11/30/85 15-6, 15-3, 15-7 W N 11/29/86 15-11, 15-3, 15-9 W H 10/21/88 15-7, 9-15, 15-7, 18-16 W A 11/11/89 15-5, 15-10, 16-14 W H 12/09/05 27-30, 30-14, 27-30, 31-33 L H UT MARTIN 1-0 2017/- 08/25/17 25-13, 25-13, 25-8 W N TENNESSEE STATE 1-0 2006/- 09/15/06 30-16, 30-19, 30-12 W H TEXAS 11-8 2012/2013 10/01/82 15-13, 15-12, 7-15, 12-15, 0-15 L N 11/25/82 15-8, 2-15, 3-15, 11-15 L N 10/07/83 5-15, 6-15, 7-15				
15-13, 10-15, 11-15, 12-15				
10/07/83				
11/25/84				
11/30/85 15-6, 15-3, 15-7 W N 11/29/86 15-11, 15-3, 15-9 W H 10/21/88 15-7, 9-15, 15-7, 18-16 W A 11/11/89 15-5, 15-10, 16-14 W H 12/09/05 27-30, 30-14, 27-30, 31-33 L H UT MARTIN 1-0 2017/-08/25/17 25-13, 25-13, 25-8 W N N TENNESSEE STATE 1-0 2006/-09/15/06 30-16, 30-19, 30-12 W H TEXAS 11-8 2012/2013 10/01/82 15-13, 15-12, 7-15, 12-15, 0-15 L N 11/25/82 15-8, 2-15, 3-15, 11-15 L N 11/24/84 4-15, 3-15, 5-15 L N 11/24/84 4-15, 3-15, 5-15 L N 11/24/90 15-11, 15-10, 15-2 W A 09/20/97 15-3, 15-7, 7-15, 15-14 W N 09/17/99 9-15, 15-7, 15-15, 15-13 W H 09/02/00 15-13, 15-3, 15-10 W A 09/28/06 27-30, 28-30, 30-28, 36-34, 15-13 W A 08/24/07 30-23, 32-34, 30-22, 30-24 W H 09/08/06 27-30, 28-30, 30-28, 36-34, 15-13 W N 09/19/09 22-25, 20-25, 25-23, 25-21, 15-13 W N 09/19/09 22-25, 20-25, 25-23, 25-21, 15-13 W N 09/10/11 23-25, 20-25, 25-23, 25-21, 15-13 W N 12/16/10 25-13, 25-13, 25-22 W N 09/01/12 25-22, 25-25, 25-23, 25-21, 15-13 W N 12/16/10 25-13, 25-13, 25-22 W H 09/07/13 27-25, 17-25, 25-13, 21-25, 10-15 L A TEXAS A&M 4-0 20-15, 15-10, 10-15 L N 11/27/87 15-5, 15-4, 15-12 W N N 12/16/10 15-4, 15-8, 15-8 W N N 12/16/10 15-4, 15-8, 15-8, 12-15, 15-10 W H 11/2/82 15-11, 5-15, 15-10, 10-15 L N N 12/16/20 15-4, 15-8, 15-8, 12-15, 15-10 W H 11/2/82 15-11, 5-15, 15-18, 12-15, 15-10 W H 11/2/82 15-11, 5-15, 15-15, 15-10 W H 11/2/82 15-11, 5-15, 15-15, 15-10 W H 11/2/82 15-11, 5-15, 15-10, 10-15	09/22/84	15-7, 15-3, 10-15, 15-5	W	Ν
11/29/86 15-11, 15-3, 15-9 W	11/25/84	9-15, 15-6, 8-15, 12-15	L	Ν
10/21/88 15-7, 9-15, 15-7, 18-16 W A 11/11/89 15-5, 15-10, 16-14 W H 12/09/05 27-30, 30-14, 27-30, 31-33 L H H 12/09/05 27-30, 30-14, 27-30, 31-33 L H H 12/09/05 27-30, 30-14, 27-30, 31-33 L H H H 12/09/05 27-30, 30-14, 27-30, 31-33 L H H H 12/09/05 27-30, 30-14, 27-30, 31-33 L H H H 12/05/06 25-13, 25-13, 25-8 W N H TEXAS 1-0 2006/- 09/15/06 30-16, 30-19, 30-12 W H TEXAS 11-8 2012/2013 10/01/82 15-13, 15-12, 7-15, 12-15, 0-15 L N 11/25/82 15-8, 2-15, 3-15, 11-15 L N 11/25/82 15-8, 2-15, 3-15, 11-15 L N 11/24/84 4-15, 3-15, 5-15 L N 11/24/84 4-15, 3-15, 5-15 L N 11/24/90 15-11, 15-10, 15-2 W A 11/24/90 15-13, 15-3, 15-7, 7-15, 15-4 W N 11/24/90 15-13, 15-3, 15-10 W H 11/24/90 15-13, 15-3, 15-10, 15-11 W H 11/24/90 15-13, 15-3, 15-10 W A 11/24/90 15-13, 15-3, 15-10, 15-11 W H 11/24/90 15-13, 15-3, 15-10 W A 11/24/90 15-13, 15-3, 15-10 W A 11/24/90 15-13, 15-3, 15-10, 15-11 W H 11/24/90 15-13, 15-3, 15-10, 15-11 W H 11/24/90 15-13, 15-3, 15-10, 15-11 W H 11/24/90 15-13, 15-3, 15-10 W A 11/24/90 15-13, 15-3, 15-10, 15-11 W H 11/24/90 15-13, 15-13, 15-12, 15-13 W N 11/24/90 15-14, 15-13, 15-12 W N N 11/24/90 15-14, 15-13, 15-10 W H				
15-5, 15-10, 16-14				
12/09/05 27-30, 30-14, 27-30, 31-33 L H UT MARTIN 1-0 2017/- 08/25/17 25-13, 25-13, 25-8 W N N				
D8/25/17 25-13, 25-13, 25-8 W N TENNESSEE STATE 1-0 2006/- 09/15/06 30-16, 30-19, 30-12 W H TEXAS 11-8 2012/2013 10/01/82 15-13, 15-12, 7-15, 12-15, 0-15 L N 11/25/82 15-8, 2-15, 3-15, 11-15 L N 10/07/83 5-15, 6-15, 7-15 L N 11/24/84 4-15, 3-15, 5-15 L N 09/16/89 6-15, 15-6, 6-15, 16-14, 9-15 L N 09/16/89 6-15, 15-0, 15-2 W A 09/20/97 15-3, 15-7, 7-15, 15-4 W N 09/17/99 9-15, 15-7, 15-1, 15-13 W H 09/08/06 27-30, 28-30, 30-28, 36-34, 15-13 W A 08/24/07 30-23, 32-34, 30-22, 30-24 W H 08/25/07 19-30, 30-13, 30-21, 30-24 W H 12/16/10 25-13, 25-13, 25-22 W N 09/10/11 23-25, 20-25, 25-19, 25-14, 10-15 L N		· · ·		
TENNESSEE STATE	UT MARTIN	1-0	20	17/-
O9/15/06 30-16, 30-19, 30-12 W H TEXAS 11-8 2012/2013 10/01/82 15-13, 15-12, 7-15, 12-15, 0-15 L N 11/25/82 15-8, 2-15, 3-15, 11-15 L N 10/07/83 5-15, 6-15, 7-15 L N 11/24/84 4-15, 3-15, 5-15 L N 12/01/85 9-15, 12-15, 7-15 L N 09/16/89 6-15, 15-6, 15, 16-14, 9-15 L N 09/20/97 15-3, 15-7, 7-15, 15-4 W N 09/17/99 9-15, 15-7, 15-1, 15-13 W H 09/18/99 15-6, 12-15, 15-10, 15-11 W H 09/08/06 27-30, 28-30, 30-28, 36-34, 15-13 W A 08/24/07 30-23, 32-34, 30-22, 30-24 W H 12/19/09 22-25, 20-25, 25-23, 25-21, 15-13 W N 12/16/10 25-13, 25-13, 25-22 W N 09/10/11 23-25, 20-25, 25-25, 25-21, 25-14, 10-15 L A TEXAS A8M 4-0 <t< td=""><td>08/25/17</td><td>25-13, 25-13, 25-8</td><td>W</td><td>Ν</td></t<>	08/25/17	25-13, 25-13, 25-8	W	Ν
TEXAS 11-8 2012/2013 10/01/82 15-13, 15-12, 7-15, 12-15, 0-15 L N 11/25/82 15-8, 2-15, 3-15, 11-15 L N 10/07/83 5-15, 6-15, 7-15 L N 11/24/84 4-15, 3-15, 5-15 L N 12/01/85 9-15, 12-15, 7-15 L N 09/16/89 6-15, 15-6, 6-15, 16-14, 9-15 L N 09/20/97 15-3, 15-7, 7-15, 15-4 W N 09/17/99 9-15, 15-7, 15-1, 15-13 W H 09/18/99 15-6, 12-15, 15-10, 15-11 W H 09/08/06 27-30, 28-30, 30-28, 36-34, 15-13 W A 08/24/07 30-23, 32-34, 30-22, 30-24 W H 12/19/09 22-25, 20-25, 25-23, 25-21, 15-13 W N 09/10/11 23-25, 20-25, 25-25, 25-23, 25-14, 10-15 L N 09/10/11 23-25, 20-25, 25-13, 25-22 W H 09/07/13 27-25, 17-25, 17-25, 25-13, 21-25, 10-15 L A TEXAS	TENNESSEE STATE	1-0	200	6/-
10/01/82 15-13, 15-12, 7-15, 12-15, 0-15	09/15/06	30-16, 30-19, 30-12	W	Н
10/01/82 15-13, 15-12, 7-15, 12-15, 0-15	TEXAS	11-8 2	012/2	013
10/07/83				
11/24/84	11/25/82	15-8, 2-15, 3-15, 11-15	L	Ν
12/01/85 9-15, 12-15, 7-15 L N O9/16/89 6-15, 15-6, 6-15, 16-14, 9-15 L N O9/16/89 15-11, 15-10, 15-2 W A O9/20/97 15-3, 15-7, 7-15, 15-4 W N O9/17/99 9-15, 15-7, 15-1, 15-13 W H O9/02/00 15-13, 15-3, 15-10, 15-11 W H O9/02/00 15-13, 15-3, 15-10 W A O9/08/06 27-30, 28-30, 30-28, 36-34, 15-13 W A O8/24/07 30-23, 32-34, 30-22, 30-24 W H O8/25/07 19-30, 30-13, 30-21, 30-24 W H O9/09/09/09 22-25, 20-25, 25-23, 25-21, 15-13 W N O9/10/11 23-25, 20-25, 25-23, 25-21, 15-13 W N O9/01/12 25-22, 25-21, 25-22 W H O9/07/13 27-25, 17-25, 25-13, 21-25, 10-15 L A O9/08/83 15-13, 15-12, 15-13 W N N O9/21/90 15-4, 15-8, 15-8 W N O9/21/90 15-4, 15-8, 15-8 W N O9/21/17 24-26, 25-19, 25-23, 24-26, 15-12 W A O9/21/17 24-26, 25-19, 25-23, 24-26, 15-12 W A O9/21/17 24-26, 25-19, 25-23, 24-26, 15-12 W N O9/21/17 24-26, 25-19, 25-23, 24-26, 15-12 W N O9/21/17 24-26, 25-19, 25-23, 24-26, 15-12 W N O9/21/17 C9/281 10-15, 15-10, 10-15 L N N O9/21/19 O9/21/15 O9/15-15, 15-10, 10-15 L N O9/21/10 O9/21/15 O9/21/15 O9/15-15, 15-10, 10-15 L N O9/21/15 O9/21/15 O9/21/15 O9/15-15, 15-10, 10-15 D9/15-15 O9/15-15, 15-10, 10-15 O9/15-15, 15-10, 15-15, 15-1	10/07/83	5-15, 6-15, 7-15	L	Ν
09/16/89 6-15, 15-6, 6-15, 16-14, 9-15 L N 11/24/90 15-11, 15-10, 15-2 W A 09/20/97 15-3, 15-7, 7-15, 15-4 W N 09/17/99 9-15, 15-7, 15-1, 15-13 W H 09/02/00 15-13, 15-3, 15-10, 15-11 W H 09/02/00 15-13, 15-3, 15-10 W A 09/08/06 27-30, 28-30, 30-28, 36-34, 15-13 W H 08/24/07 30-23, 32-34, 30-22, 30-24 W H 08/25/07 19-30, 30-13, 30-21, 30-24 W H 12/19/09 22-25, 20-25, 25-23, 25-21, 15-13 W N 12/16/10 25-13, 25-13, 25-22 W N 09/10/11 23-25, 20-25, 25-19, 25-14, 10-15 L N 09/01/12 25-22, 25-21, 25-22 W H 09/07/13 27-25, 17-25, 25-13, 21-25, 10-15 L A TEXAS A8M 4-0 2017/- 10/08/83 15-13, 15-12, 15-13 W N 11/27/87 15-5, 15-4, 15-12 W N 09/21/90 15-4, 15-8, 15-8 W N 09/21/17 24-26, 25-19, 25-23, 24-26, 15-12 W A TEXAS-ARLINGTON 3-4 1990/1989 10/02/81 10-15, 15-10, 10-15 L N 11/12/82 15-11, 5-15, 15-8, 12-15, 15-10 W H				
11/24/90 15-11, 15-10, 15-2 W A 09/20/97 15-3, 15-7, 7-15, 15-4 W N 09/17/99 9-15, 15-7, 15-1, 15-13 W H 09/18/99 15-6, 12-15, 15-10, 15-11 W H 09/08/06 27-30, 28-30, 30-28, 36-34, 15-13 W H 08/24/07 30-23, 32-34, 30-22, 30-24 W H 08/25/07 19-30, 30-13, 30-21, 30-24 W H 12/19/09 22-25, 20-25, 25-23, 25-21, 15-13 W N 12/16/10 25-13, 25-13, 25-22 W N 09/10/11 23-25, 20-25, 25-19, 25-14, 10-15 L N 09/01/12 25-22, 25-21, 25-22 W H 09/07/13 27-25, 17-25, 25-13, 21-25, 10-15 L A TEXAS A8M 4-0 2017/- 10/08/83 15-13, 15-12, 15-13 W N 11/27/87 15-5, 15-4, 15-12 W N 09/21/90 15-4, 15-8, 15-8 W N 09/21/7 24-26, 25-19, 25-23, 24-26, 15-12 W A TEXAS-ARLINGTON 3-4 1990/1989 10/02/81 10-15, 15-10, 10-15 L N 11/12/82 15-11, 5-15, 15-8, 12-15, 15-10 W H				
09/20/97 15-3, 15-7, 7-15, 15-4 W N 09/17/99 9-15, 15-7, 15-1, 15-13 W H 09/18/99 15-6, 12-15, 15-10, 15-11 W H 09/02/00 15-13, 15-3, 15-10 W A 09/08/06 27-30, 28-30, 30-28, 36-34, 15-13 W A 08/24/07 30-23, 32-34, 30-22, 30-24 W H 12/19/09 22-25, 20-25, 25-23, 25-21, 15-13 W N 12/19/10 25-13, 25-13, 25-22 W N 09/10/11 23-25, 20-25, 25-19, 25-14, 10-15 L N 09/01/12 25-22, 25-21, 25-22 W H 09/07/13 27-25, 17-25, 25-13, 21-25, 10-15 L A TEXAS A&M 4-0 2017/- 10/08/83 15-13, 15-12, 15-13 W N 11/27/87 15-5, 15-4, 15-12 W N 09/21/90 15-4, 15-8, 15-8 W N 09/2/17 24-26, 25-19, 25-23, 24-26, 15-12 W A TEXAS-ARLINGTON 3-4				
09/17/99 9-15, 15-7, 15-1, 15-13 W H 09/18/99 15-6, 12-15, 15-10, 15-11 W H 09/02/00 15-13, 15-3, 15-10 W A 09/08/06 27-30, 28-30, 30-28, 36-34, 15-13 W A 08/24/07 30-23, 32-34, 30-22, 30-24 W H 08/25/07 19-30, 30-13, 30-21, 30-24 W H 12/19/09 22-25, 20-25, 25-23, 25-21, 15-13 W N 12/16/10 25-13, 25-13, 25-22 W N 09/10/11 23-25, 20-25, 25-19, 25-14, 10-15 L N 09/01/12 25-22, 25-21, 25-22 W H 09/07/13 27-25, 17-25, 25-13, 21-25, 10-15 L A TEXAS A&M 4-0 2017/- 10/08/83 15-13, 15-12, 15-13 W N 11/27/87 15-5, 15-4, 15-12 W N 09/21/90 15-4, 15-8, 15-8 W N 09/2/17 24-26, 25-19, 25-23, 24-26, 15-12 W A TEXAS-ARLINGTON 3-4				
09/02/00 15-13, 15-3, 15-10 W A 09/08/06 27-30, 28-30, 30-28, 36-34, 15-13 W A 08/24/07 30-23, 32-34, 30-22, 30-24 W H 08/25/07 19-30, 30-13, 30-21, 30-24 W H 12/19/09 22-25, 20-25, 25-23, 25-21, 15-13 W N 12/16/10 25-13, 25-13, 25-22 W N 09/10/11 23-25, 20-25, 25-19, 25-14, 10-15 L N 09/07/13 27-25, 17-25, 25-13, 21-25, 10-15 L A TEXAS A&M 4-0 2017/- 10/08/83 15-13, 15-12, 15-13 W N 11/27/87 15-5, 15-4, 15-12 W N 09/21/90 15-4, 15-8, 15-8 W N 09/21/7 24-26, 25-19, 25-23, 24-26, 15-12 W A TEXAS-ARLINGTON 3-4 1990/1989 10/02/81 10-15, 15-10, 10-15 L N 11/12/82 15-11, 5-15, 15-8, 12-15, 15-10 W H			W	Н
09/08/06 27-30,28-30,30-28,36-34,15-13 W A 08/24/07 30-23, 32-34, 30-22, 30-24 W H 08/25/07 19-30, 30-13, 30-21, 30-24 W H 12/19/09 22-25, 20-25, 25-23, 25-21, 15-13 W N 12/16/10 25-13, 25-13, 25-22 W N 09/10/11 23-25, 20-25, 25-19, 25-14, 10-15 L N 09/07/13 27-25, 17-25, 25-13, 21-25, 10-15 L A TEXAS A8M 4-0 2017/- 10/08/83 15-13, 15-12, 15-13 W N 11/27/87 15-5, 15-4, 15-12 W N 09/21/90 15-4, 15-8, 15-8 W N 09/2/17 24-26,25-19,25-23,24-26,15-12 W A TEXAS-ARLINGTON 3-4 19-90/1989 10/02/81 10-15, 15-10, 10-15 L N 11/12/82 15-11, 5-15, 15-8, 12-15, 15-10 W H	09/18/99	15-6, 12-15, 15-10, 15-11	W	Н
08/24/07 30-23, 32-34, 30-22, 30-24 W H 08/25/07 19-30, 30-13, 30-21, 30-24 W H 12/19/09 22-25, 20-25, 25-23, 25-21, 15-13 W N 12/16/10 25-13, 25-13, 25-22 W N 09/10/11 23-25, 20-25, 25-19, 25-14, 10-15 L N 09/01/12 25-22, 25-21, 25-22 W H 09/07/13 27-25, 17-25, 25-13, 21-25, 10-15 L A TEXAS A8M 4-0 2017/- 10/08/83 15-13, 15-12, 15-13 W N 11/27/87 15-5, 15-4, 15-12 W N 09/21/90 15-4, 15-8, 15-8 W N 09/2/17 24-26, 25-19, 25-23, 24-26, 15-12 W A TEXAS-ARLINGTON 3-4 1990/1989 10/02/81 10-15, 15-10, 10-15 L N 11/12/82 15-11, 5-15, 15-8, 12-15, 15-10 W H	09/02/00	15-13, 15-3, 15-10		
08/25/07 19-30, 30-13, 30-21, 30-24 W H 12/19/09 22-25, 20-25, 25-23, 25-21, 15-13 W N 12/16/10 25-13, 25-13, 25-22 W N 09/10/11 23-25, 20-25, 25-19, 25-14, 10-15 L N 09/01/12 25-22, 25-21, 25-22 W H 09/07/13 27-25, 17-25, 25-13, 21-25, 10-15 L A TEXAS A&M 4-0 2017/- 10/08/83 15-13, 15-12, 15-13 W N 11/27/87 15-5, 15-4, 15-12 W N 09/21/90 15-4, 15-8, 15-8 W N 09/2/17 24-26, 25-19, 25-23, 24-26, 15-12 W A TEXAS-ARLINGTON 3-4 1990/1989 10/02/81 10-15, 15-10, 10-15 L N 11/12/82 15-11, 5-15, 15-8, 12-15, 15-10 W H				
12/19/09 22-25, 20-25, 25-23, 25-21, 15-13 W N 12/16/10 25-13, 25-13, 25-22 W N 09/10/11 23-25, 20-25, 25-19, 25-14, 10-15 L N 09/01/12 25-22, 25-21, 25-22 W H 09/07/13 27-25, 17-25, 25-13, 21-25, 10-15 L A TEXAS A&M 4-U 2017/- 10/08/83 15-13, 15-12, 15-13 W N 11/27/87 15-5, 15-4, 15-12 W N 09/21/90 15-4, 15-8, 15-8 W N 09/2/17 24-26, 25-19, 25-23, 24-26, 15-12 W A TEXAS-ARLINGTON 3-4 1990/1989 10/02/81 10-15, 15-10, 10-15 L N 11/12/82 15-11, 5-15, 15-8, 12-15, 15-10 W H				
12/16/10 25-13, 25-13, 25-22 W N 09/10/11 23-25, 20-25, 25-19, 25-14, 10-15 L N 09/01/12 25-22, 25-21, 25-22 W H 09/07/13 27-25, 17-25, 25-13, 21-25, 10-15 L A TEXAS A8M 4-U 2017/- 10/08/83 15-13, 15-12, 15-13 W N 11/27/87 15-5, 15-4, 15-12 W N 09/21/90 15-4, 15-8, 15-8 W N 09/2/17 24-26, 25-19, 25-23, 24-26, 15-12 W A TEXAS-ARLINGTON 3-4 1990/1989 10/02/81 10-15, 15-10, 10-15 L N 11/12/82 15-11, 5-15, 15-8, 12-15, 15-10 W H				
09/10/11 23-25, 20-25, 25-19, 25-14, 10-15 L N 09/01/12 25-22, 25-21, 25-22 W H 09/07/13 27-25, 17-25, 25-13, 21-25, 10-15 L A TEXAS A&M 4-0 2017/- 10/08/83 15-13, 15-12, 15-13 W N 11/27/87 15-5, 15-4, 15-12 W N 09/21/90 15-4, 15-8, 15-8 W N 09/2/17 24-26, 25-19, 25-23, 24-26, 15-12 W A TEXAS-ARLINGTON 3-4 19-90/19-89 10/02/81 10-15, 15-10, 10-15 L N 11/12/82 15-11, 5-15, 15-8, 12-15, 15-10 W H				
D9/07/13 27-25, 17-25, 25-13, 21-25, 10-15 L A TEXAS A&M 4-0 2017/- 10/08/83 15-13, 15-12, 15-13 W N 11/27/87 15-5, 15-4, 15-12 W N 09/21/90 15-4, 15-8, 15-8 W N 09/2/17 24-26, 25-19, 25-23, 24-26, 15-12 W A TEXAS-ARLINGTON 3-4 1990/1989 10/02/81 10-15, 15-10, 10-15 L N 11/12/82 15-11, 5-15, 15-8, 12-15, 15-10 W H				
TEXAS A&M 4-0 2017-7 10/08/83 15-13, 15-12, 15-13 W N 11/27/87 15-5, 15-4, 15-12 W N 09/21/90 15-4, 15-8, 15-8 W N 09/2/17 24-26, 25-19, 25-23, 24-26, 15-1 W A TEXAS-ARLINGTON 3-4 19-0-15, 15-10, 10-15 L N 10/02/81 10-15, 15-10, 10-15 L N 11/12/82 15-11, 5-15, 15-8, 12-15, 15-10 W H	09/01/12	25-22, 25-21, 25-22	W	Н
10/08/83 15-13, 15-12, 15-13 W N 11/27/87 15-5, 15-4, 15-12 W N 09/21/90 15-4, 15-8, 15-8 W N 09/2/17 24-26, 25-19, 25-23, 24-26, 15-12 W A TEXAS-ARLINGTON 3-4 1990/1989 10/02/81 10-15, 15-10, 10-15 L N 11/12/82 15-11, 5-15, 15-8, 12-15, 15-10 W H	09/07/13	27-25, 17-25, 25-13, 21-25, 10-15	L	Α
11/27/87 15-5, 15-4, 15-12 W N 09/21/90 15-4, 15-8, 15-8 W N 09/2/17 24-26,25-19,25-23,24-26,15-12 W A TEXAS-ARLINGTON 3-4 1990/1989 10/02/81 10-15, 15-10, 10-15 L N 11/12/82 15-11, 5-15, 15-8, 12-15, 15-10 W H				
09/21/90 15-4, 15-8, 15-8 W N 09/2/17 24-26, 25-19, 25-23, 24-26, 15-12 W A TEXAS-ARLINGTON 3-4 1990/1989 10/02/81 10-15, 15-10, 10-15 L N 11/12/82 15-11, 5-15, 15-8, 12-15, 15-10 W H				
09/2/17 24-26,25-19,25-23,24-26,15-12 W A TEXAS-ARLINGTON 3-4 1990/1989 10/02/81 10-15, 15-10, 10-15 L N 11/12/82 15-11, 5-15, 15-8, 12-15, 15-10 W H				
TEXAS-ARLINGTON 3-4 1990/1989 10/02/81 10-15, 15-10, 10-15 L N 11/12/82 15-11, 5-15, 15-8, 12-15, 15-10 W H				
10/02/81 10-15, 15-10, 10-15 L N 11/12/82 15-11, 5-15, 15-8, 12-15, 15-10 W H				
11/12/82 15-11, 5-15, 15-8, 12-15, 15-10 W H				

OPPONENT R	ECORD LAST V	VIN/L	oss
UT ARLINGTON CON			
09/10/88	7-15, 9-15, 13-15	L	Ν
11/24/89	15-12, 18-16, 10-15, 12-15, 13-15	L	Α
11/25/89	12-15, 15-13, 4-15, 15-12, 13-15	L	Α
11/10/90	15-6, 15-1, 15-7	W	Н
TOLEDO	3-0	199	9/-
09/10/83	15-2, 15-2, 15-4	W	H
09/07/85	15-2, 15-4, 15-8	W	Н
09/11/99	15-3, 15-2, 15-4	W	Н
TOWSON 10/17/80	1-0 15-0. 15-6	198 W	-/00
TRENTON STATE		vv	<u>-/-</u>
09/24/76	7-15, 15-7	Т	N
UCLA	6-7	2014/2	2011
12/09/83	1-15, 14-16, 11-15	L	N
09/15/89	15-6, 7-15, 5-15, 12-15	L	Ν
09/09/93	15-11, 12-15, 7-15, 8-15	L	Ν
09/09/94	10-15, 15-12, 15-12, 15-13	W	Ν
12/15/94	15-3, 4-15, 9-15, 15-5, 11-15	L	Ν
09/11/98	15-3, 15-7, 15-9	W	Ν
12/10/99	15-11, 15-9, 15-5	W	Н
09/25/00	15-8, 12-15, 2-15, 15-13, 12-15	L	Ν
12/01/01	11-30, 28-30, 18-30	L	Н
08/30/08	25-22, 25-21, 25-13	W	Ν
12/09/11	20-25, 22-25, 21-25	L	N
09/06/14	25-19, 27-25, 25-17	W	Ν
12/12/14	28-26, 25-16, 25-19	W	Ν
UTAH	3-0	201	13/-
09/21/83	8-15, 15-11, 10-15, 15-8, 15-11	W	Α
09/22/83	15-9, 16-14	W	Ν
12/07/13	25-14, 25-15, 25-11	W	Н
UTAH STATE	1-0	198	84/-
09/27/84	15-7, 15-9, 2-15, 15-13	W	Α
VILLANOVA	15-0	20	15/-
09/06/85	15-3, 15-7, 15-5	W	Н
09/07/86	15-7, 15-5, 15-11	W	Α
11/16/86	15-4, 15-4, 15-0	W	Н
09/19/87	15-4, 15-4, 15-3	W	Н
09/23/88	15-2, 15-4, 15-5	W	Н
09/02/89	15-2, 15-5, 15-5	W	Н
09/01/90	15-2, 15-5, 15-2	W	Н
09/19/92	15-5, 15-1, 15-2	W	Н
09/12/00	15-11, 15-4, 15-10	W	Α
08/31/01	30-24, 30-25, 30-13	W	Н
09/13/02	30-10, 30-27, 30-20	W	Н
09/06/08	25-20, 25-12, 25-16	W	Н
08/28/10	25-19, 25-11, 25-10	W	N
09/12/14	25-19, 25-12, 25-15	W	A
09/29/15	25-20, 25-23, 25-21	W	Н
VIRGINIA	4-0		0/-
10/22/82	15-10, 15-0	W	N
09/19/86	15-9, 15-6, 15-6	W	Н
09/18/87	15-10, 16-14, 15-9	W	H H
09/15/90	15-5, 15-3, 15-5	vv	п
vcu	4-1	1977/2	010
10/29/77	12-15, 8-15	L	Ν
10/06/78	15-8, 16-14	W	Ν
11/01/86	15-4, 15-7, 15-7	W	Н
09/08/07	30-15, 30-13, 30-14	W	Н
09/04/10	25-13, 25-12, 25-12	W	Н
VIRGINIA TECH	1-0	201	10/-
12/04/10	25-22, 25-22, 25-13	W	H
WAKE FOREST	1-0	197	78/-
10/27/78	15-5, 15-8	W	Ν
WASHINGTON	2-2 2	013/20	006
09/05/92	8-15, 11-15, 13-15	L	N
09/02/95	15-9, 15-9, 15-9	W	Н
12/09/06	27-30, 24-30, 30-28, 26-30	L	Α
12/19/13	25-14, 25-13, 25-16	W	Ν

OPPONENT	RECORD LAST	WIN/L	oss
WASH. COLLEGE	1-0	197	78/-
09/23/78	15-7, 15-10	W	Ν
WASHINGTON ST.		200	
09/14/96	15-6, 15-8, 15-11	W	Ν
12/02/00	15-6, 15-7, 9-15, 15-3	W	Н
WEST CHESTER	2-0	197	79/-
10/07/77	8-15, 15-7, 15-4	W	N
10/05/79	15-0, 15-4	W	Ν
WEST VIRGINIA	29-0	20	17/-
09/24/76	15-7, 15-12	W	Ν
09/21/79	15-9, 12-15, 15-10	W	Ν
10/10/80	15-12, 15-5	W	Н
09/12/81	15-10, 15-6	W	Ν
11/19/83	15-6, 15-6, 15-6	W	Ν
10/12/84	15-9, 15-5, 15-2	W	Н
11/17/84	15-2, 15-5, 15-5	W	Ν
10/19/85	15-6, 15-3, 15-6	W	Α
10/17/86	15-9, 15-6, 15-1	W	Н
10/16/87	6-15, 15-10, 12-15, 15-12, 15-3	W	Α
11/22/87	15-11, 15-5, 15-6	W	Ν
10/28/88	6-15, 15-10, 15-5, 15-5	W	Α
11/19/88	15-9, 15-10, 15-5	W	Н
10/20/89	15-1, 15-4, 15-6	W	Н
11/18/89	15-0, 15-3, 15-2	W	Ν
10/12/90	15-1, 15-4, 15-3	W	Α
11/16/90	15-5, 15-0, 15-13	W	Ν
09/14/91	15-8, 15-8, 15-6	W	Н
09/19/92	15-3, 15-2, 15-6	W	Н
09/04/93	15-17, 15-12, 13-15, 11-15, 15-3	W	Н
09/02/95	15-1, 15-7, 15-1	W	Н
09/12/97	15-0, 15-2, 15-2	W	Н
09/08/98	15-1, 15-10, 15-4	W	Α
09/06/99	15-4, 15-2, 15-4	W	Н
09/15/00	15-3, 15-8, 15-3	W	Н
09/18/04	30-18, 30-20, 30-18	W	Н
09/02/06	30-11, 30-14, 30-14	W	Н
08/26/16	25-13, 25-13, 25-17	W	Н
09/26/17	25-16, 25-15, 25-5	W	Α
WESTERN KENTUCKY	1-0	20	12/-
08/25/12	25-10, 25-22, 25-22	W	Ν
WESTERN MICHIGAN	7-3	2008/1	987

WESTERN MICHIGAN	7-3	2008/19	<u> 187</u>
09/20/80	15-9, 15-7	W	Ν
09/20/80	8-15, 15-13, 11-15	L	Ν
11/07/84	15-13, 15-10, 15-12	W	Α
11/28/86	15-10, 14-16, 7-15, 5-15	L	Н
09/26/87	2-15, 15-12, 14-16, 13-15	L	Ν
09/23/89	15-13, 15-11, 15-12	W	Н
09/29/90	15-4, 15-8, 15-9	W	Α
09/21/91	6-15, 15-6, 13-15, 15-4, 15-3	W	Н
09/01/05	30-19, 30-26, 30-22	W	Ν
12/12/08	25-17, 25-12, 25-19	W	Н

	OPPONENT	RECORD LAST V	VIN/LO	oss
1	WILLIAM & MARY		014/19	
	10/23/76	15-9, 6-15, 4-15	L	N
	10/21/77	17-15, 13-15, 15-10	W	Ν
	10/22/77	9-15, 15-11, 15-10	W	Ν
	10/29/77	15-6, 15-3	W	Ν
	10/17/80	15-5, 15-8	W	Ν
	10/16/81	15-2, 15-4	W	N
	09/20/86	15-6, 15-5, 15-1	W	Н
	10/07/89	15-3, 15-3, 15-11	W	N
	11/10/90	15-1, 15-2, 15-5	W	Н
	09/21/96	15-6, 15-6, 15-3	w	Н
	09/05/98	15-2, 15-4, 15-7	W	Н
	08/30/14	25-13, 25-12, 25-9	W	Н
	08/30/14	25-15, 25-12, 25-9	VV	"
	WISCONSIN	48-8	2017/2	016
	09/20/86	15-2, 11-15, 15-3, 15-11	W	Н
	12/07/90	15-6, 15-6, 15-3	W	Ν
	10/26/91	8-15, 11-15, 15-10, 15-7, 15-11	W	Н
	11/22/91	15-12, 15-5, 9-15, 16-14	W	Α
	10/17/92	15-4, 15-4, 15-5	W	Α
	11/13/92	15-8, 15-11, 15-6	W	Н
	10/02/93	8-15, 15-3, 15-2, 16-14	W	Α
	10/29/93	15-9, 15-8, 15-4	W	Н
	10/14/94	15-11, 15-13, 15-7	W	Α
	11/12/94	15-4, 15-6, 15-5	W	Н
	09/30/95	15-11, 15-6, 16-14	w	Н
	10/27/95	21-8, 21-9, 15-11	W	A
	09/28/96	15-13, 17-15, 15-9	W	A
	11/29/96	15-9, 15-11, 7-15, 15-8	W W	Н
	12/13/96	15-11, 15-5, 15-5		N
	10/04/97	15-11, 15-9, 15-11	W	Н
	10/31/97	11-15, 7-15, 15-6, 5-15	L	A
	10/10/98	13-15, 15-9, 15-4, 15-3	W	Н
	11/06/98	15-5, 15-12, 15-10	W	Α
	10/16/99	13-15, 15-9, 15-4, 15-4	W	Α
	11/26/99	16-14, 10-15, 15-5, 15-9	W	Н
	09/22/00	9-15, 9-15, 6-15	L	Α
	11/11/00	15-7, 11-15, 5-15, 15-5, 15-12	W	Н
	10/05/01	23-30, 19-30, 31-30	L	Α
	10/27/01	20-30, 28-30, 30-23, 30-26, 15-9	W	Н
	10/26/02	30-23, 30-32, 30-21, 28-30, 10-15	L	Н
	11/22/02	30-27, 30-24, 30-27	W	Α
	10/24/03	26-30, 28-30, 30-24, 30-21, 14-16	L	Α
	11/22/03	30-24, 30-23, 30-21	W	Н
	09/26/04	30-19, 30-26, 30-28	W	Α
	11/12/04	23-30, 32-30, 30-25, 30-28	W	Н
	10/08/05	30-21, 30-25, 30-22	W	Α
	10/28/05	27-30, 30-16, 30-22, 30-21		Н
	10/07/06	30-24, 30-22, 30-27	W	Н
	10/27/06	22-30, 28-30, 25-30	L	Α
	10/21/07	30-18, 24-30, 24-30, 30-27, 15-13	W	A
	11/16/07	30-28, 30-22, 24-30, 30-25		Н
		25-20, 25-16, 25-21	W	А
	10/24/08		W	
	11/22/08	25-21, 25-13, 25-17		Н
	10/03/09	25-18, 25-20, 25-16	W	Н
	11/06/09	25-15, 25-13, 25-21	W	A
	09/26/10	25-15, 25-17, 25-21	W	Α
	11/12/10	25-19, 25-16, 25-12	W	Н
	09/30/11	25-18, 25-20, 25-22	W	Н
	11/06/11	24-26, 19-25, 34-32, 25-14, 12-15	L	Α
	09/28/12	25-19, 25-21, 25-7	W	Α
1	11/04/12	25-20, 25-15, 25-22	W	Н
	10/12/13	25-22, 25-17, 25-21	W	Н
	11/15/13	25-23, 27-25, 25-16	W	Α
	12/21/13	25-19, 26-24, 20-25, 25-23	W	Ν
	09/24/14	25-17, 25-21, 25-22	W	Α
	12/13/14	22-25, 25-16, 25-22, 25-19	W	Ν
	09/23/15	25-21, 25-16, 25-20	W	Н
	10/28/16	16-25, 18-25, 25-18, 21-25	L	Α
	10/25/17	25-19, 25-22, 23-25, 25-16	W	Н
	11/24/17	18-25, 25-16, 25-20, 25-20	W	Α
		,		•

OPPONENT	RECORD	LAST WIN/LOSS
WYOMING	3-0	1986/-
10/02/81	15-10, 15-8	W N
09/23/83	15-5, 15-8	W N
12/04/86	13-15, 15-2, 15-7, 15-4	W H
YALE	10-0	2017/-
09/22/78	16-14, 15-13	W N
09/23/78	15-3, 15-7, 15-7	W N
09/22/02	30-15, 30-17, 30-13	W N
09/18/04	30-16, 30-14, 30-11	W H
09/14/07	30-14, 30-14, 30-20	W A
09/19/08	25-7, 25-13, 25-16	W H
12/06/08	25-18, 25-11, 25-12	W H
09/21/13	25-16, 25-17, 25-6	W H
09/13/14	25-14,, 25-15, 25-15	W N
09/15/17	25-9, 25-21, 25-11	W H
V		/
YOUNGSTOWN ST.	2-0	2001/-
09/05/98	15-5, 15-6, 15-0	W H
10/09/01	30-23, 30-17, 30-20	W H

1976 - (Coach: Tom Tait)

Sept. 24-25 - Franklin Marshall Invitation	nal (!)
--	---------

! Sept. 24	Kean College	7-15, 15-12	Т	
! Sept. 24	West Virginia	15-7, 15-12	W	
! Sept. 24	Trenton State	7-15, 15-7	Т	
! Sept. 25	at Franklin & Marsh	all 15-9, 15-8	W	
! Sept. 25	Salisbury State	2-15, 15-12	Т	
! Sept. 25	Salisbury State	15-12, 18-16	W	
Oct. 9	Bucknell 15-	6, 11-15, 7-15, 15-3, 15-0	W	
Oct. 22-23 - Delaware Invitational (#)				
#Oct. 22	East Stroudsburg	7-15, 8-15	L	
#Oct. 22	Immaculata	3-15, 7-15	L	
#Oct. 22	Maryland	15-17, 7-15	L	
#Oct. 23	Georgetown	13-15, 16-14, 14-16	L	
#Oct. 23	Bridgeport	15-10, 15-3	W	
#Oct. 23	William & Mary	15-9, 6-15, 4-15	L	
Oct. 30	at Slippery Rock	7-15, 11-15	L	
\$Oct. 30	Edinboro	6-15, 13-15	L	
Nov. 6	at Robert Morris	15-6, 15-3	W	
Nov. 9	at Duquesne	14-16, 15-12, 8-15	L	
* Nov. 9	Indiana (Pa.)	8-15, 6-15	L	

1977 - (Coach: Tom Tait)

Nov. 13 East Stroudsburg

Nov. 13 Edinboro

Record:	25-18 -	EAIAW	Championship	participant
---------	---------	--------------	--------------	-------------

\$ - at Slippery Rock, Pa. * - at Duquesne (Pittsburgh, Pa.)

Sept. 22	GWU	15-13, 15-13, 9-19, 2-15, 12-15	L
Sept. 22	Bucknell	15-5, 15-10, 15-1	W

5-15, 14-16 L

3-15. 8-15 L

Sept. 30 - Oct. 1 - Pittsburgh Invitational (!)				
! Sept. 30	Maryland	3-15, 11-15	L	
! Sept. 30	Cleveland State	8-15, 13-15, 8-15	L	
! Sept. 30	Buffalo	15-11, 15-6	W	
! Oct. 1	Salisbury	15-11, 15-7	W	
! Oct. 1	Slippery Rock	15-3, 15-4	W	
! Oct. 1	Pennsylvania	15-6, 8-15, 15-9	W	
Oct. 7-8 - Temple Invitational (#)				
#Oct. 7	Princeton	15-3, 2-15, 14-16	L	

Oct. 7-8 -	rempie invitational (#)		
#Oct. 7	Princeton	15-3, 2-15, 14-16	L
#Oct. 7	East Stroudsburg	11-15, 14-16	L
#Oct. 7	West Chester	8-15, 15-7, 15-4	W
#Oct. 8	Brooklyn	won by default	W
#Oct. 8	Rutgers	15-6, 5-15, 15-5	W
#Oct. 8	Princeton	12-15, 15-,3 15-8	W
Oct. 12	at East Stroudsburg	12-15, 15-3, 10-15	L
\$Oct. 12	Temple	8-15, 7-15	L
Oct. 15	Robert Morris	15-5, 15-5, 15-1	W

Oct. 21-22 - Delaware Invitational (*) *Oct. 21 Maryland

*Oct. 21	Maryland	9-15, 15-7, 15-9	W
*Oct. 21	William & Mary	17-15, 13-15, 15-10	W
*Oct. 21	Connecticut	15-12, 3-15, 10-15	L
*Oct. 22	American	15-6, 15-8	W
*Oct. 22	Princeton	15-12, 6-15, 13-15	L
*Oct. 22	William & Mary	9-15, 15-11, 15-10	W

?Oct. 28 East Stroudsburg 7-15, 15-11, 16-14 W

Oct. 28-29 - Salisbury Invitational (?)

. 0 01. 20	Edot Ott Oddobat 9	, 10, 10 11, 10 11	• • •
?Oct. 28	James Madison	12-15, 15-4, 15-11	W
?Oct. 28	at Salisbury	15-11, 15-7	W
?Oct. 28	Cortland	15-17, 3-15	L
?Oct. 29	UNC-Greensboro	15-12, 6-15, 10-15	L
?Oct. 29	Pittsburgh	3-15, 14-16	L
?Oct. 29	VCU	12-15, 8-15	L
?Oct. 29	William & Mary	15-6, 15-3	W
Nov. 1	at Bucknell	16-14, 15-6	W
@Nov 1	Mansfield	15-12 17-15	W

W
L
W
W

Nov. 12 East Stroudsburg 6-15, 10-15 L Slippery Rock 15-8. 15-6 W Nov 12

Continued ...



Russ Rose took over the helm of the Nittany Lion program in 1979 and led his first squad to a 32-9 record.

Nov. 18-19 - EAIAW Championship (%)			
%Nov. 18	Syracuse	15-11, 14-16, 15-13	W
%Nov. 18	Edinboro	15-11, 10-15, 6-15	L
%Nov. 19	Cortland	15-9, 6-15, 11-15	L
%Nov. 19	Brockport	6-15, 13-15	L
\$ - at East	Stroudsburg, Pa.	@ - at Bucknell (Lewisburg,	Pa.)
% - at SUNY Oswego (Oswego, N.Y.)			

1978 - (Coach: Tom Tait)

Record: 20-14-1 - EAIAW Championship participant

Sept. 22-23 - George Washington Invitational (!)

	! Sept. 22	at GWU	3-15, 15-8, 15-9	W
	! Sept. 22	Yale	16-14, 15-13	W
	! Sept. 23	Washington College	15-7, 15-10	W
	! Sept. 23	Yale	15-3, 15-7, 15-7	W
Sept. 29-30 - Temple Invitational (#)				
	#Sept. 29	Maryland	4-15, 15-4	Т

	,		
#Sept. 29	Kean College	15-2, 15-4	W
#Sept. 30	Georgetown	12-15, 10-15	L
#Sept. 30	Cortland	12-15, 15-4, 10-15	L
Oct. 3	at East Stroudsburg	11-15, 15-6, 15-8	W

8-15, 14-16

15-7, 15-11 W

15-11, 15-10 W

10-15, 8-15 L

15-5, 15-8 W

Oct. 6-7 - Pittsburgh Invitational (\$) \$Oct. 6 Oneonta

@Oct. 3 Rutgers

*Oct. 27 Navy

*Oct. 27 at Marvland

*Oct. 27 Wake Forest

\$Oct. 6	Maryland	7-15, 9-15	L
\$Oct. 6	VCU	15-8, 16-14	W
\$Oct. 7	Rutgers	11-15, 6-15	L
\$Oct. 7	Edinboro	15-5, 15-3	W
\$Oct. 7	at Pittsburgh	6-15, 8-15	L
Oct 11	Clarion	15-9 15-6 15-6	\//

Oct. 27-28 - Maryland Invitational (*)

*Oct. 28	N.C. State	15-4, 6-15, 15-6	W
*Oct. 28	Temple	15-12, 14-16, 10-15	L
*Oct. 28	Georgetown	9-15, 12-15	L
Nov. 1	Bucknell	15-2, 15-6	W
Nov. 1	Mansfield	15-8, 15-13	W
Nov. 4	at Edinboro	15-8, 10-15, 15-8, 4-15, 11-15	L
Nov. 8	Indiana (Pa.)	15-5, 15-5, 15-0	W
Nov. 10	at Pittsburgh	12-15, 5-15	L
%Nov. 10	Maryland	15-13, 16-14	W

Nov. 16-17 - EAIAW Championship (&)

&Nov. 16	at Indiana (Pa.)	15-10, 15-4	W
&Nov. 16	Pittsburgh	12-15, 7-15	L
&Nov. 17	Southern Connecticut	15-7, 15-10	W
&Nov. 17	Maryland	15-13, 16-14	W
&Nov. 18	Rutgers	13-15, 9-15	L
&Nov. 18	Temple	11-15, 10-15	L

@ - at East Stroudsburg, Pa. % - at Pittsburgh, Pa.

& - at Indiana (Pa.)

1979 - (Coach: Russ Rose)

! Sept. 21 Navy

Record: 32-9 - EAIAW Championship participant

Sept. 21-22 - George Washington Invitational (!)

! Sept. 21	West Virginia	15-9, 12-15, 15-10	W
! Sept. 21	Colgate	15-7, 15-4	W
! Sept. 22	New York Tech	15-4, 15-1	W
! Sept. 22	Navy	15-13, 13-15, 9-15	L
Sept. 25	Indiana (Pa.)	15-4, 15-7, 15-8	W

17-15, 15-13 W

17-15 W

Sept. 28-29 - Pittsburgh Invitational (@)

@Sept. 28	Buffalo	15-3, 15-13	W
@Sept. 28	Howard	15-5, 15-4	W
@Sept. 28	at Pittsburgh	4-15, 7-15	L
@Sept. 28	Rhode Island	15-4, 15-9	W
@Sept. 29	Temple	12-15, 15-8, 15-10	W
@Sept 29	at Pittshurgh	15-12 2-15 8-15	- 1

#Oct. 2 East Stroudsburg 15-2, 11-15, 15-2, 15-12 W

Oct. 2 at Rutgers 15-11, 13-15, 12-15, 8-15 L Oct. 5-6 - Temple Invitational (\$)

@Sept. 29 Georgetown

\$Oct. 5	West Chester	15-0, 15-4	W
\$Oct. 5	George Washington	n 15-5, 15-7	W
\$Oct. 6	Cortland	15-2, 15-6	W
\$Oct. 6	Georgetown	6-15, 7-15	L
Oct. 16	Pittsburgh	15-12, 11-15, 9-15, 14-16	L

Oct. 19-20 - Delaware Invitational (%)

%Oct. 19	Pennsylvania	15-4, 15-4	VV
%Oct. 19	Georgetown	9-15, 15-7, 15-7	W
%Oct. 19	Navy	15-3, 15-7	W
%Oct. 20	James Madison	15-3, 15-8	W
%Oct. 20	at Delaware	15-3, 15-12	W
%Oct. 20	Georgetown	15-13, 15-1	W

Oct. 26-27 - Maryland Invitational (*)

OCL. 26	American	15-5, 15-8	vv
*Oct. 26	Navy	15-11, 15-10	W
*Oct. 26	Rutgers	16-14, 15-5	W
*Oct. 27	Princeton	15-7, 15-8	W
*Oct. 27	at Maryland	15-11, 11-15, 11-15	L
Oct. 30	at Bucknell	15-5, 15-4, 15-0	W
&Nov. 3	Grove City	15-12, 15-12	W
Nov. 3	at Clarion	15-13, 15-4	W
Nov. 6	at Indiana (Pa.)	15-11, 15-2, 15-4	W

Nov. 12 at Pittsburgh 15-6, 15-5, 15-4 W Nov. 16-18 - EAIAW Championship (?)

l	?Nov. 16	Georgetown	15-6, 8-15, 15-3	W
	?Nov. 16	Rhode Island	15-4, 16-14	W
	?Nov. 17	at Pittsburgh	12-15, 15-4, 15-11	W
	?Nov, 17	Georgetown	13-15, 15-13, 12-15	L
l	?Nov. 18	Rutgers	15-12, 13-15, 14-16	L

- at Rutgers (Piscataway, N.J.)

& - at Clarion (Clarion, Pa.)

? - at Pittsburgh, Pa.

1980 - (Coach: Russ Rose)	1981 - (Coach: Russ Rose)		1982 - (Coach: Russ Rose)			
Record: 34-11 - AIAW Championship participant	Record: 44-5 - NCAA Regional		Record: 26-15 - NCAA Sub-Regional			
Sept. 19-20 - Pittsburgh Invitational (!)	Sept. 11 at Pittsburgh 16-14, 15-8, 15-2 W	,	Sept. 18 Kent State 15-5, 15-0, 15-4 W			
! Sept. 19 Georgetown 8-15, 15-7, 15-4 V	V	Sept. 12 - Pittsburgh Invitational (!)		Sept. 24-25 - Pittsburgh Invitational (!)		
! Sept. 19 Rutgers 16-18, 9-15	L	! Sept. 12 Edinboro 15-1, 15-3 W		! Sept. 24 at Pittsburgh 15-11, 12-15, 9-15, 13-15 L		
! Sept. 20 Western Michigan 15-9, 15-7 V		! Sept. 12 Eastern Kentucky 15-11, 15-6 W		! Sept. 25 Ohio State 15-8, 15-8, 15-12 W		
	L	! Sept. 12 Loyola 15-8, 15-8 W		! Sept. 25 Tennessee 15-13, 10-15, 11-15, 12-15 L		
	L	! Sept. 12 West Virginia 15-10, 15-6 W		Sept. 30 at Lamar 15-11, 15-12, 15-6 W		
Sept. 30 East Stroudsburg 15-9, 15-4, 16-14 V		! Sept. 12 Ohio State 15-4, 15-9 W		Oct. 1-2 - Houston Invitational (@)		
Oct. 3 Georgetown 16-14, 15-5, 9-15, 15-13 V		! Sept. 12 Rutgers 15-4, 15-8 W		@Oct. 1 Northwestern 15-6, 15-12, 12-15, 10-15, 12-15 L		
Oct. 4 Rutgers 15-12, 15-13 V	V	! Sept. 12 at Pittsburgh 15-5, 15-6 W	' ·	@Oct. 1 Texas 15-13, 15-12, 7-15, 12-15, 0-15 L		
	L	Sept. 18 Georgetown 15-2, 15-5, 15-3 W		@Oct. 2 San Diego State 11-15, 4-15, 6-15 L		
Oct. 4 Georgetown 15-9, 15-13 V		Sept. 19 Fairleigh Dickinson 15-0, 15-1, 15-8 W		@Oct. 2 at Houston 15-8, 17-15, 2-15, 12-15, 14-16 L		
Oct. 4 Georgetown 15-4, 3-15, 15-3 V		Sept. 19 Kent State 15-2, 15-12, 15-9 W		#Oct. 9 Syracuse 15-11, 15-5, 15-5 W		
Oct. 4 Pittsburgh 15-8, 8-15, 15-7 V	V	Sept. 19 Georgetown 15-3, 15-2, 15-8 W		#Oct. 9 Louisville 15-11, 15-11, 15-9 W		
Oct. 8 Laurentian 15-2, 15-1, 15-11 V		Oct. 1 at Southwest Missouri 15-8, 13-15, 15-17, 8-15 L		Oct. 9 at Pittsburgh 15-10, 14-16, 13-15, 15-9, 9-15 L		
Oct. 9 Fairleigh Dickinson 15-1, 15-5 V		Continued		Oct. 15 at Purdue 8-15, 4-15, 12-15 L		
Oct. 9 Rhode Island 15-2, 10-15, 15-4 V		Oct. 2-3 - Southwest Missouri Autumn Classic (@)		\$Oct. 16 Kentucky 10-15, 17-15, 15-10, 10-15, 15-3 W		
Oct. 10 West Virginia 15-12, 15-5 V		@Oct. 2 Nebraska 15-2, 15-8 W		\$Oct. 16 Northwestern 6-15, 15-11, 4-15, 9-15 L		
Oct. 10 Maryland 15-6, 15-10 V		@Oct. 2 Texas-Arlington 10-15, 15-10, 10-15 L	- '	Oct. 22-23 - Maryland Invitational (%)		
Oct. 10 George Washington 15-3, 15-0 V	V	@Oct. 2 Wyoming 15-10, 15-8 W		%Oct. 22 Virginia 15-10, 15-0 W		
Oct. 17-18 - Delaware Invitational (@)		@Oct. 3 Illinois State 9-15, 15-4, 13-15 L		%Oct. 22 Providence 15-2, 15-5 W		
@Oct. 17 George Washington 15-7, 15-11 V		@Oct. 3 Oklahoma 15-2, 15-3 W		%Oct. 23 Princeton 9-15, 15-9, 15-11 W		
@Oct. 17 Towson State 15-0, 15-6 V	V	Oct. 9-10 - Princeton Invitational (#)		%Oct. 23 Clemson 15-8, 15-5 W		
@Oct. 17 William & Mary 15-5, 15-8 V		#Oct. 9 Hofstra 15-4, 15-9 W		%Oct. 23 Rhode Island 15-4, 15-4 W		
@Oct. 18 Southern Connecticut 15-5, 15-8 V		#Oct. 9 Delaware 15-6, 15-7 W		%Oct. 23 Rutgers 7-15, 15-9, 15-13 W		
@Oct. 18 Georgetown 15-13, 15-11 V		#Oct. 9 Queens 15-3, 15-5 W		Oct. 29 Illinois-Chicago Circle 15-13, 15-9, 15-8 W		
@Oct. 18 N.C. State 15-9, 15-10 V		#Oct. 9 Maryland 15-2, 15-8 W		Oct. 30 James Madison 15-0, 15-3, 15-7 W		
Oct. 21 at Georgetown 15-1, 15-12, 6-15, 15-12 V	V	#Oct. 10 Florida International 15-9, 15-11 W		Oct. 30 Fairleigh Dickinson 15-1, 15-4, 15-4 W		
Oct. 24-25 - Maryland Invitational (#)		#Oct. 10 Maryland 15-1, 15-6 W		Oct. 30 Edinboro 15-1, 15-3, 15-2 W		
#Oct. 24 Navy 15-5, 15-6 V		#Oct. 10 Rutgers 15-1, 15-8 W		Nov. 3 Pittsburgh 15-2, 15-11, 15-11 W		
#Oct. 24 East Carolina 15-4, 15-12 V		Oct. 16-17 - Delaware Invitational (\$)		*Nov. 5 Southern Illinois 15-11, 15-8, 15-8 W		
#Oct. 24 Georgetown 15-6, 13-15, 15-8 V		\$Oct. 16 Rhode Island 15-1, 15-6 W		Nov. 6 at Ohio State 4-15, 15-9, 12-15, 15-10, 17-15 W		
#Oct. 25 Rhode Island 15-13, 15-9 V		\$Oct. 16 Maryland-Baltimore Co. 15-1, 15-4 W		*Nov. 6 Indiana 15-9, 15-11, 15-2 W		
•	L	\$Oct 16 William & Mary 15-2, 15-4 W		Nov. 12 Texas-Arlington 15-11, 5-15, 15-8, 12-15, 15-10 W		
	L	\$Oct. 17 Princeton 15-2, 15-4 W		Nov. 13 Rhode Island 15-8, 19-17 W		
Nov. 4 Pittsburgh 14-16, 15-12, 9-15, 15-11, 15-9 V	V	\$Oct. 17 George Washington 15-2, 15-8 W		Nov. 13 Purdue 10-15, 9-15 L		
Nov. 7-8 - Georgetown Classic (\$)		\$Oct. 17 North Carolina 15-11, 15-6 W		Nov. 13 Rutgers 12-15, 15-5, 15-7 W		
	L	Oct. 23-24 - Maryland Invitational (%)		Nov. 13 Purdue 15-9, 5-15, 12-15, 7-15 L		
\$Nov. 8 at Georgetown 15-13, 15-3, 15-7 V		%Oct. 23 Fairleigh Dickinson 15-4, 15-4 W		Nov. 19 at Rhode Island 15-6, 15-4 W		
\$Nov. 8 Maryland 15-5, 15-8, 15-12 V	V	%Oct. 23 South Carolina 15-7, 15-8 W		&Nov. 19 Rutgers 10-15, 11-15 L		
Nov. 20-21 - EAIAW Championship (%)		%Oct. 23 Temple 16-14, 15-5 W		Nov. 19 at Rhode Island 15-10, 15-10 W		
%Nov. 20 Princeton 15-2, 16-14 V		%Oct. 23 East Carolina 15-5, 15-12 W		&Nov. 19 Rutgers 15-8, 15-11, 8-15, 10-15, 12-15 L		
%Nov. 20 Georgetown 11-15, 15-1, 15-7 V		%Oct. 24 Providence 15-8, 15-3 W		Nov. 25 - Northwestern Invitational (?)		
	L	%Oct. 24 George Washington 15-6, 15-2 W		?Nov. 25 Texas 15-8, 2-15, 3-15, 11-15 L		
%Nov. 21 George Washington 15-6, 15-11 V		%Oct. 24 Georgetown 15-8, 15-1 W		?Nov. 25 LSU 16-14, 10-15, 8-15, 15-12, 15-7 W		
%Nov. 21 Georgetown 15-8, 10-15, 15-5, 15-6 V		Oct. 30-31 - Penn State Classic (!)		NCAA Sub-Regional (Lincoln, Neb.)		
%Nov. 21 Rutgers 15-11, 15-10, 14-16, 15-5 V	V	! Oct. 30 Rutgers 15-10, 15-6, 15-10 W		Dec. 4 at Nebraska 13-15, 5-15, 13-15 L		
Dec. 11-12 - AIAW Championship (*)		! Oct. 31 Pittsburgh 15-6, 13-15, 15-4, 15-13 W		# - in Pittsburgh, Pa. \$ - at Purdue (West Lafayette, Ind.)		
*Dec. 11 USC 5-15, 1-15		! Oct. 31 Illinois 15-7, 15-1, 15-7 W	′	* at Ohio State (Columbus, Ohio)		
	L	Nov. 6 at Ohio State 15-4, 15-9, 15-12 W	′ ·	& - at Rhode Island (Kingston, R.I.)		
Dec. 12 Colorado State 15-7, 15-8 V		Nov. 7 - Ohio State Invitational ()				
*Dec. 12 San Diego State 5-15, 11-15	L	*Nov. 7 at Ohio State 15-4, 15-9, 15-12 W				
% - at Penn State (University Park, Pa.)		*Nov. 7 Purdue 15-8, 15-10 W	′			
* - at Santa Barbara, Calif.		*Nov. 7 Michigan 15-8, 15-3 W				
		Nov. 27 at Northwestern 15-8, 15-12, 12-15, 15-10 W	′			
		Nov. 29 at Northwestern 3-15, 4-15, 8-15 L	-			
		NCAA Sub-Regional (University Park, Pa.)				
		Dec. 6 Cincinnati 15-8, 15-6, 15-2 W	'			
		NCAA Dogional (Evanston III.)	ı			

NCAA Regional (Evanston, III.)

Dec. 12 Pacific 10-15, 15-13, 15-10, 12-15, 13-15 L



The 1983 squad started the Atlantic 10 conference string of eight consecutive league championships.

1007	- (Coach	· Duice	Dasa
1985	- Woach	. Klicc	ROSE

1983 -	(Coach: F	Russ Rose)	
Record: 36	6-10 - Atlantic 10	Champion - NCAA Regional	
Sept. 9	Minnesota	15-10, 7-15, 15-3, 15-7	W
Sept. 10	Toledo	15-2, 15-2, 15-4	W
Sept. 10	Rutgers	15-5, 15-3, 15-13	W
Sept. 16-17	' - Pittsburgh In	vitational (!)	
! Sept. 16	Louisville	15-6, 15-6, 14-16, 11-15, 11-15	L
! Sept. 17	Florida State	12-15, 7-15, 15-13, 6-15	L
! Sept. 17	at Pittsburgh	15-10, 15-12, 15-10	W
Sept. 20	at BYU	10-15, 10-15, 15-12, 5-15	L
Sept. 21	at Utah	8-15, 15-11, 10-15, 15-8, 15-11	W
Sept. 22-2	4 - BYU Invitati	onal (@)	
@Sept. 22	Houston	17-15, 15-8	W
@Sept. 22	Utah	15-9, 16-14	W
@Sept. 22	Montana	15-11, 15-7	W
@Sept. 23	Wyoming	15-5, 15-8	W
@Sept. 23	Long Beach Sta	ate 15-11, 15-9	W
@Sept. 24	Texas-Arlington	15-3, 15-11, 15-10	W
@Sept. 24	Portland State	15-8, 15-0, 15-5	W
@Sept. 24	at BYU	12-15, 9-15, 7-15	L
Sept. 30	Cleveland State	15-2, 15-11, 15-2	W
Oct. 1	Rhode Island	15-5, 15-1, 15-3	W
Oct. 1	Maryland	15-2, 15-5, 9-15, 15-2	W
Oct. 7-9 - I	LSU Classic (#)		
#Oct. 7	Texas	5-15, 6-15, 7-15	L
#Oct. 7	Tennessee	15-12, 10-15, 5-15, 15-13, 8-15	L
#Oct. 8	at LSU	17-15, 13-15, 15-6, 15-10	W
#Oct. 8	Texas A&M	15-13, 15-12, 15-13	W
#Oct. 9	Illinois	15-5, 15-2, 16-14	W
Oct. 15	New Hampshire	e 15-6, 15-0, 15-4	W
Oct. 15	George Mason	15-4, 15-6, 15-6	W
Oct. 16	Hofstra	15-1, 15-5, 15-1	W
	at Morehead St		W
Oct. 21	at Eastern Kent	tucky 15-7, 15-7, 15-10	W
\$Oct. 22	San Jose State	5-15, 8-15, 14-16	L
	at Kentucky	5-15, 8-15, 14-16	L
	Rutgers Tourna	ment (%)	
%Nov. 4	Temple	15-5, 15-5	W
	at Rutgers	15-7, 12-15, 15-6	W
	Providence	15-10, 15-5	W
	Providence	15-8, 15-11, 15-9	W
	Providence	15-5, 16-14, 15-9	W
	Pittsburgh	15-9, 19-21, 15-1, 15-12	W
		ney (Washington D.C.)	
Nov. 18	at GWU	15-6, 15-8, 15-4	W

Nov. 18

Nov. 19

Continued ...

Rhode Island

West Virginia

15-11, 15-6, 15-6 W

15-6, 15-6, 15-6 W

Nov. 19	Temple	15-8, 15-7, 15-5	W		
Nov. 20	Rutgers	15-10, 15-9, 15-7	W		
Nov. 26	at Northwestern	15-8, 15-12, 8-15, 11-15, 15-9	W		
&Nov. 26	Pacific	11-15, 9-15, 9-15	L		
NCAA Sub-Regional (University Park, Pa.)					
Dec. 4	Providence	15-10, 15-9, 15-9	W		
NCAA Mideast Regional (West Lafayette, Ind.)					
Dec. 9	UCLA	1-15, 14-16, 11-15	L		
\$ - in Lex	ington, Ky. & - in	Evanston, III.			

1984 - (Coach: Russ Rose)

Record: 30-6 (Atlantic 10: 8-0) - Atlantic 10 Champion

NCAA Regional					
! Sept. 14	Purdue 1	2-15, 15-8, 12-15, 16-14, 13-15	L		
! Sept. 15	Kentucky	15-10, 16-14, 15-10	W		
Sept. 15	at Louisville	11-15, 15-13, 15-5, 17-15	W		
! Sept. 16	Missouri	15-11, 15-12, 15-5	W		
Sept. 21	at Rhode Island	15-10, 15-11, 15-4	W		
#Sept. 22	Pacific 1	15-13, 2-15, 15-12, 8-15, 16-14	W		
#Sept. 22	Tennessee	15-7, 15-3, 10-15, 15-5	W		
Sept. 27	at Utah State	15-7, 15-9, 2-15, 15-13	W		
@Sept. 29	San Diego State	15-9, 15-9, 15-2	W		
Sept. 29	at BYU	7-15, 13-15, 11-15	L		
\$Oct. 5	Brown	15-2, 15-0	W		
\$Oct. 5	Maryland	15-6, 15-2	W		
\$Oct. 6	Pennsylvania	15-8, 15-4	W		
Oct. 6	at Princeton	15-8, 15-8	W		
\$Oct. 6	Providence	15-11, 15-4	W		
Oct. 12	West Virginia	15-9, 15-5, 15-2	W		
Oct. 13	Temple	15-7, 15-13, 15-8	W		
Oct. 15	Ohio State	15-7, 15-6, 15-5	W		
Oct. 19	George Mason	15-5, 15-6, 15-8	W		
Oct. 21	Pittsburgh	15-5, 15-11, 15-10	W		
Oct. 26	at George Washin	ngton 15-4, 15-4, 15-4	W		
*Oct. 27	Rhode Island	15-12, 15-9, 15-9	W		
*Oct. 27	Maryland	15-7, 15-2, 15-7	W		
%Nov. 2	Notre Dame	15-1, 15-7, 15-1	W		
%Nov. 3	North Carolina	15-0, 15-3, 15-4	W		
Nov. 3	at Pittsburgh	13-15, 15-17, 11-15	L		
Nov. 7	at Western Michig	gan 15-13, 15-10, 15-12	W		
Nov. 9	Rutgers	15-10, 15-3, 15-8	W		
Nov. 10	Cleveland State	15-5, 15-1, 15-8	W		
Nov. 10	Kentucky	15-13, 6-15, 15-5, 12-15, 15-5	W		
Nov. 11	Carleton (Exhibit	ion) 15-0, 15-2, 15-5	W		
Nov. 17 - A	tlantic 10 Tournan	nent (Kingston, R.I.)			
Nov. 17	West Virginia	15-2, 15-5, 15-5	W		

Nov. 17 at Rhode Island

Continued ...

ı	&Nov. 24	Texas	4-15, 3-15, 5-15	L	
	&Nov. 25	Tennessee	9-15, 15-6, 8-15, 12-15	L	
NCAA Sub-Regional (Evanston, III.)					
	Dec. 1	at Northwestern	7-15, 15-9, 15-4, 9-15, 15-4	W	
NCAA Regional (Kalamazoo, Mich.)					
	Dec. 8	Pacific	4-15, 8-15, 12-15	L	

! - at Louisville, Ky.

- at Rhode Island (Kingston, R.I.)

@ - at BYU (Provo, Utah)

\$ - at Princeton, N.J.

* - at GWU (Washington D.C.) -

% - at Pittsburgh, Pa.

& - at Evanston, III.

1985 - (Coach: Russ Rose)

Record: 31-5 (Atlantic 10: 5-0) - Atlantic 10 Champion NCAA Sub-Regional

Sept. 6	Villanova	15-3, 15-7, 15-5	W
Sept. 7	Toledo	15-2, 15-4, 15-8	W
Sept. 7	Queens	15-2, 15-6, 15-0	W
Sept. 13	Michigan State	15-9, 15-12, 15-3	W
Sept. 14	Ohio State	15-9, 15-9, 15-5	W
Sept. 14	LSU	15-9, 15-1, 14-16, 15-13	W
Sept. 20	at Rhode Island	16-14, 11-15, 1-15, 11-15	L
! Sept. 21	Oregon	15-3, 15-6, 16-14	W
! Sept. 21	Hofstra	15-1, 15-4, 15-7	W
#Sept. 27	West Texas State	15-3, 15-3, 15-7	W
#Sept. 27	Rice	15-11, 15-8, 15-3	W
#Sept. 28	Illinois State 1	0-15, 10-15, 15-4, 13-15	L
Sept. 28	at New Mexico St. 15	-8, 15-11, 12-15, 10-15, 15-11	W
Oct. 4	George Washington	15-4, 15-3, 15-1	W
Oct. 4	Pittsburgh	15-4, 15-6, 15-12	W
\$Oct. 12	New York Tech	15-4, 15-2, 15-5	W
Oct. 12	at Rutgers	15-0, 15-2, 15-1	W
?Oct. 18	Providence	15-9, 15-4, 15-11	W
Oct,. 18	at Pittsburgh	15-5, 15-12, 9-15, 15-13	W
?Oct. 19	Georgetown	15-11, 15-1, 15-4	W
Oct. 19	at West Virginia	15-6, 15-3, 15-6	W
Oct. 25	Rhode Island	15-2, 15-2, 15-6	W
Oct. 26	George Mason	15-8, 15-5, 15-5	W
Oct. 26	Laurier (Exhibition)	15-1, 15-3, 15-1	W
Oct. 27	Maryland	15-0, 15-4, 15-8	W
Nov. 1	at Temple	15-1, 15-3, 15-6	W
%Nov. 2	Duke 11-15, 1	5-10, 3-15, 15-10, 15-10	W
Nov. 2	at Pennsylvania	15-0, 15-1, 15-9	W
Nov. 9	Georgetown	15-6, 15-11, 15-11	W
@Nov. 15	Cincinnati	15-3, 15-0, 15-1	W
@Nov. 16	Eastern Kentucky	7-15, 11-15, 15-12, 17-19	L
Nov. 16	at Kentucky	15-5, 15-3, 15-12	W
Nov. 23 - A	Atlantic 10 Tourname	nt (+)	
+Nov. 23	George Washington	15-10, 15-4, 15-5	W
+Nov. 23	Rhode Island	15-12, 15-9, 15-12	W

+Nov. 23	George Washington	15-10, 15-4, 15-5	W
+Nov. 23	Rhode Island	15-12, 15-9, 15-12	W
&Nov. 30	Tennessee	15-6, 15-3, 15-7	W
&Dec. 1	Texas	9-15, 12-15, 7-15	L

NCAA Sub-Regional (Nebraska - Lincoln, Neb.) Dec. 7 Nebraska 8-15, 7-15, 12-15 L

- at New Mexico State (Las Cruces, N.M.)

! - at Rhode Island (Kingston, R.I.) \$ - at Rutgers (Piscataway, N.J.)

? - at Pittsburgh, Pa.

% - at Temple (Philadelphia, Pa.)

@ - at Kentucky (Lexington, Ky.)

+ - at West Virginia (Morgantown, W Va.)

& - Evanston, III.

15-11, 15-4, 15-8 W

1087 - (Coach: Russ Rose)

	Coach: Russ Rose		
	38-5 (Atlantic 10: 7-0)	- Atlantic 10 Champi	on
NCAA R	egional		
! Sept. 5	Pittsburgh 15	5-13, 11-15, 15-6, 15-5	W
	UC-Irvine	15-5, 15-12, 15-5	W
! Sept. 6	Providence	15-7, 15-13, 3-15, 15-9	W
Sept. 7	at Villanova	15-7, 15-5, 15-11	W
Sept. 11	at Eastern Illinois	15-11, 15-9, 15-8	W
#Sept. 12	San Jose State	4-15, 5-15, 10-15	L
#Sept. 13	Missouri	15-6, 15-5, 15-13	W
Sept. 18	UC-Santa Barbara	1-15, 7-15, 13-15	L
Sept. 19	Virginia	15-9, 15-6, 15-6	W
Sept. 20	William and Mary	15-5, 15-6, 15-1	W
Sept. 20	Wisconsin 1	5-2, 11-15, 15-3, 15-11	W
Sept. 25	at North Carolina	15-6, 15-6, 15-4	W
Sept. 26	at Duke 9-1	15, 15-11, 15-11, 15-10	W
Sept. 27	at N.C. State 11-15, 1	5-11, 9-15, 15-11, 15-4	W
\$Sept. 27	Colorado State 15-13, 8-	-15, 15-5, 12-15, 15-10	W
Oct. 3	at Maryland	15-9, 16-14, 15-7	W
Oct. 4	at George Washington	15-9, 16-14, 15-7	W
Oct. 5	at George Mason	15-6, 15-7, 15-6	W
Oct. 10	Rutgers	15-1, 15-4, 15-7	W
Oct. 11	Hofstra	15-6, 15-4, 15-9	W
Oct. 17	West Virginia	15-9, 15-6, 15-1	W
Oct. 18	Duquesne	15-0, 15-2, 15-4	W
Oct. 18	Kentucky 15	5-11, 15-8, 13-15, 15-9	W
Oct. 19	at Pittsburgh	15-7, 15-8, 15-6	W
Oct. 25	at Massachusetts	15-10, 15-4, 15-7	W
Oct. 26	at Rhode Island	15-4, 15-10, 15-4	W
Oct. 31	Temple 15	5-10, 14-16, 15-3, 15-1	W
Nov. 1	VCU	15-4, 15-7, 15-7	W
Nov. 1	Pittsburgh 15	5-4, 6-15, 15-11, 15-12	W
Nov. 6	at South Florida	15-4, 16-14, 15-8	W
%Nov. 7	Jacksonville	15-2, 15-2, 15-7	W
%Nov. 8	Georgia 15-9, 12-1	5, 10-15, 15-12, 10-15	L
Nov. 8	at Florida 15-	-12, 12-15, 15-4, 15-12	W
Nov. 14	Maryland	15-3, 15-13, 15-12	W
Nov. 15	Syracuse	15-4, 15-8, 15-2	W
Nov. 15	Louisville	15-8, 15-0, 15-10	W
Nov. 16	Villanova	15-4, 15-4, 15-0	W
Nov. 22 -	Atlantic 10 Tourney (Pise	cataway, N.J.)	
Nov. 22	George Washington	15-3, 15-4, 15-5	W
Nov. 22	Rhode Island	15-2, 15-9, 15-6	W
Nov. 28	Western Michigan 15	5-10, 14-16, 7-15, 5-15	L
Nov. 29	Tennessee	15-11, 15-3, 15-9	W
NCAA Sul	b-Regional (University P	ark, Pa.)	
Dec. 4		13-15, 15-2, 15-7, 15-4	W
	gional (Lincoln, Neb.)		
Dec. 12	at Nebraska 7-15, 19	5-4, 16-14, 16-18, 9-15	L
! - at Villa	nova (Philadelphia, Pa.) #	t - at Illinois (Champaign	, III.)

1987 - (Coach: Russ Rose)				
Record: 2	27-9 (Atlantic 10:	8-0) - Atlantic 10 Champi	on	
NCAA Su	b-Regional			
Sent 4-5 -	Baden Invitational	M		
! Sept. 4	Missouri	15-12, 15-11, 15-3	W	
! Sept. 5	George Mason	15-4, 15-6, 15-6	w	
! Sept. 5	Northwestern	5-15, 13-15, 16-14, 12-15	L	
	2 - Husker Invitatio		-	
#Sept. 11		18-16, 15-3, 13-15, 15-13	W	
#Sept. 12	Minnesota	15-12, 11-15, 15-11, 15-5	w	
#Sept. 12		12-15, 12-15, 17-15, 7-15	L	
Sept. 18	Virginia	15-10, 16-14, 15-9	W	
Sept. 19	-	15-4, 15-4, 15-3	w	
-	6 - Wildcat Classic		••	
\$Sept. 25	Southern Illinois	10-15, 12-15, 9-15	L	
\$Sept. 26		2-15, 15-12, 14-16, 13-15	L	
\$Sept. 26	at Arizona	5-15, 8-15, 10-15	L	
	Reebok Classic (*)	3-13, 0-13, 10-13	_	
*Oct. 2	GWU	15-2, 15-8, 15-6	W	
*Oct. 3	Central Michigan		W	
*Oct. 3	North Carolina	15-8, 15-2, 15-4	W	
Oct. 10	at Rutgers	15-6, 15-2, 15-4 15-6, 15-1, 15-6	W	
&Oct. 10	Hofstra	15-1, 15-4, 15-4	W	
Oct. 12	N.C. State	7-15, 15-5, 15-1, 15-5	W	
Oct. 16		5, 15-10, 12-15, 15-12, 15-3	W	
Oct. 17	at Duquesne	15-1, 15-2, 10-15, 15-3	W	
%Oct. 17		6, 12-15, 13-15, 15-8, 15-7	W	
Oct. 18	at Pittsburgh	15-5, 11-15, 13-15, 15-17	L	
Oct. 20	Duke	15-7, 15-4, 15-7	W	
Oct. 23	Massachusetts	15-4, 15-2, 15-3	W	
Oct. 24	Rhode Island	15-11, 15-9, 15-10	W	
Oct. 30	at Temple	15-11, 15-2, 15-8	W	
@Oct. 31	St. Bonaventure	15-1, 15-3, 15-2	W	
	Ohio State Classic			
=Nov. 7	Cincinnati	8-15, 15-4, 15-8, 15-6	W	
=Nov. 8	Pittsburgh	8-15, 15-17, 14-16	L	
	- Penn State Class			
+Nov. 13	Pittsburgh	15-6, 8-15, 15-10, 15-1	W	
+Nov. 14	Cleveland State	15-3, 15-2, 15-0	W	
+Nov. 14	Syracuse	15-8, 15-5, 15-4	W	
	- A10 Tournament			
Nov. 21	Massachusetts	15-6, 15-2, 15-6	W	
Nov. 22	West Virginia	15-11, 15-5, 15-6	W	
	- LSU Open (?)			
?Nov. 27	Texas A&M	15-5, 15-4, 15-12	W	
?Nov. 28), 13-15, 15-10, 4-15, 14-16	L	
NCAA Sub	-Regional (West La			
Dec. 4	at Purdue	4-15, 9-15, 15-17	L	
! - at Penn	State (University Pa	rk, Pa.)		
# - at Nebra	aska (Lincoln, Neb.)			
\$ - at Arizo	na (Tuscon, Ariz.)			
* - at Penn	State (University Pa	ark, Pa.)		
& - at Rutge	ers (Piscataway, N.J	l.)		
% - at Pitts	burgh, Pa.			
@ - at Temple (Philadelphia, Pa.)				
• • • •				

```
Record: 26-4 (Atlantic 10: 8-0) - Atlantic 10 Champion
NCAA Sub-Regional
Sept. 2-3 - Penn State Preview (!)
                                  15-4, 15-4, 15-3 W
! Sept. 2 Akron
          Duguesne
! Sept. 3
                                 15-1, 15-1, 15-7 W
! Sept. 3
          George Mason
                                  15-3, 15-2, 15-3 W
Sept. 8
          at South Florida
                                  15-7, 15-4, 15-12 W
Sept. 9-10 - Florida Invitational (#)
#Sept. 9 at Florida 16-18, 8-15, 16-14, 15-13, 15-11 W
#Sept. 10 Florida State 13-15, 15-13, 15-8, 15-5 W
#Sept. 10 Texas-Arlington
                                 7-15, 9-15, 13-15 L
Sept. 16-18 - Baden Invitational ($)
$Sept. 16 Michigan
                                 15-5, 15-4, 16-14 W
$Sept. 17 Southwest Missouri State 15-2, 15-6, 15-8 W
$Sept. 17 Purdue 15-11, 4-15, 15-9, 15-7 W
$Sept. 18 Providence
                                 15-6, 15-1, 15-11 W
Sept. 23-24 - Penn State Classic (+)
                                  15-2, 15-4, 15-5 W
+Sept. 23 Villanova
+Sept. 24 Maryland
                                 15-8, 15-9, 15-2 W
                               17-15, 15-4, 15-5 W
+Sept. 24 Memphis State
Sept. 30
          at Temple
                                  15-1, 15-4, 15-4 W
Oct. 1
           at Rutgers
                                  15-2, 15-6, 15-6 W
@Oct 1 Northeastern
                                  15-6 15-3 15-3 W
          Rhode Island 8-15, 15-6, 15-11, 15-6 W
Oct. 7
Oct 8
          Massachusetts
                                  15-3, 15-4, 15-3 W
Oct. 14
          George Washington 15-3, 13-15, 15-6, 15-10 W
Oct. 15
          N.C. State 14-16, 15-9, 15-10, 13-15, 15-11 W
                               15-2, 15-1, 15-4 W
Oct. 19
          at Saint Bonaventure
Oct. 21-22 - Tennessee Invitational (*)
*Oct. 21 at Tennessee 15-7, 9-15, 15-7, 18-16 W
*Oct. 22
                                  15-4, 15-5, 15-3 W
*Oct. 22
          Eastern Kentucky
                                  15-3, 15-1, 15-9 W
          at West Virginia 6-15, 15-10, 15-5, 15-5 W
Oct. 28
&Oct. 29 Kent State
                               15-6, 15-11, 15-4 W
          at Pittsburgh
Oct 29
                                  15-2, 15-7, 15-6 W
Oct. 30
          at Duquesne
                                  15-0, 15-2, 15-2 W
Nov. 4-5 - Reebok Classic (=)
=Nov. 4 Pittsburgh 15-10, 10-15, 15-6, 9-15, 15-5 W
                                  15-3, 15-2, 15-3 W
=Nov. 5
                                  15-2 15-8 15-4 W
=Nov 5
          Svracuse
          at Illinois-Chicago Circle 15-8, 15-9, 15-4 W
Nov. 10
Nov. 11-12 - Notre Dame Classic (/)
/Nov. 11 Northwestern 12-15, 9-15, 16-14, 8-15 L
                                 15-7, 15-11, 15-7 W
Nov. 19-20 - A10 Tournament (University Park, Pa.)
Nov. 19
          West Virginia
                                 15-9, 15-10, 15-5 W
Nov. 20
          Rhode Island
                                 15-8, 15-11, 15-8 W
Nov. 26 - Texas Classic (%)
%Nov. 26 San Diego St. 14-16, 15-4, 16-14, 15-17, 5-15 L
%Nov. 26 Notre Dame 15-6, 12-15, 15-13, 5-15, 15-2 W
NCAA Sub-Regional (South Bend, Ind.)
          at Notre Dame 13-15, 10-15, 16-14, 10-15 L
$ - at Penn State (University Park, Pa.)
+ - at Penn State (University Park, Pa.)
@ - at Rutgers (Piscataway, N.J.)
& - at Pittsburgh, Pa.
= - at Penn State (University Park, Pa.)
```

1988 - (Coach: Russ Rose)

\$ - at N.C. State (Raleigh, N.C.)

% - at South Florida (Tampa, Fla.)



The 1992 Penn State team captured its first Big Ten title with a 19-1 conference record.

)

Record: 34-7 (Atlantic 10: 8-0) - Atlantic 10 Champion

NCAA Sub-Regional

Sept. 1-3 - Penn State Preview (!)

Sent 8-9 - Durdue Classic (#)			
! Sept. 3	Lehigh	15-0, 15-0, 15-7	W
! Sept. 3	Saint Bonaventure	15-3, 15-4, 15-5	W
! Sept. 2	Indiana	15-6, 15-10, 15-8	W
! Sept. 2	Villanova	15-2, 15-5, 15-5-	W
! Sept. 1	Cincinnati	15-5, 16-14, 15-3	W

#Sept. 8	at Purdue	16-14, 15-11, 15-5	W
#Sept. 9	San Jose State	12-15, 15-4, 8-15, 15-7, 15-6	W
#Sept. 9	Colorado	15-10, 13-15, 1-15, 15-8, 3-15	L

Sent 15-16 - Sportsmart Classic (\$)

\$Sept. 15	UCLA	15-6, 7-15, 5-15, 12-15	L
\$Sept. 16	Texas	6-15, 15-6, 6-15, 16-14, 9-15	L

Sept. 15-16 - Sportsmart Classic (\$)				
\$Sept. 15	UCLA	15-6, 7-15, 5-15, 12-15	L	
\$Sept. 16	Texas	6-15, 15-6, 6-15, 16-14, 9-15	L	
Sept. 21-2	3 - Penn State-B	aden Invitational (*)		
*Sept. 21	Florida	15-12, 15-9, 15-9	W	
*Sept. 22	New Mexico	6-15, 10-15, 15-12, 10-15	L	
*Sept. 23	Western Michiga	an 15-13, 15-11, 15-12	W	
Sept. 29	at Massachusett	s 15-0, 15-2, 15-2	W	
Sept. 30	at Rhode Island	15-11, 7-15, 15-2, 11-15, 15-6	W	
%Oct. 1	Connecticut	15-4, 15-4, 15-7	W	
Oct. 6	at George Wash	ington 15-3, 15-0, 15-11	W	
@Oct. 7	William & Mary	15-3, 15-3, 15-11	W	
Oct. 7	at Maryland	15-2, 15-5, 16-14	W	
Oct. 8	at George Maso	n 15-3, 15-9, 15-6	W	
Oct. 11	Saint Bonaventu	ure 15-0, 15-1, 15-4	W	
Oct. 13-14	- Penn State Cla	ssic (?)		
?Oct. 13	Georgetown	15-1, 15-2, 15-3	W	
?Oct. 14	Illinois-Chicago	Circle 15-4, 15-6, 15-1	W	
?Oct. 14	LSU	17-15, 15-9, 15-8	W	
Oct. 20	West Virginia	15-1, 15-4, 15-6	W	

OCL. 13-14	- Penn State Classic (:)	
?Oct. 13	Georgetown	15-1, 15-2, 15-3	W
?Oct. 14	Illinois-Chicago Circle	15-4, 15-6, 15-1	W
?Oct. 14	LSU	17-15, 15-9, 15-8	W
Oct. 20	West Virginia	15-1, 15-4, 15-6	W
Oct. 21	at Pittsburgh	9-15, 15-5, 15-1, 15-5	W
Oct. 22	Duquesne	15-0, 15-4, 15-0	W
Oct. 27	Rutgers	15-4, 15-5, 15-7	W
Oct. 28	Liberty	15-2, 15-9, 15-1	W
Oct. 28	Temple	15-4, 15-0, 15-11	W
Nov. 4	at N.C. State	15-6, 15-5, 15-4	W

at UNC Nov. 10-11 - Reebok Classic (=)

at Duke

Nov. 4

Nov. 5

Nov. 19-19 - A10 Tournament (Washington D.C.)			
=Nov. 11	Tennessee	15-5, 15-10, 16-14	W
=Nov. 11	Central Michigan	15-7, 15-5, 15-12	W
=Nov. 10	Pittsburgh	5-15, 15-9, 15-4, 15-7	W

15-13, 15-12, 15-12 W

15-6, 13-15, 14-16, 15-9, 15-7 W

Nov. 18 West Virginia 15-0, 15-3, 15-2 W Nov. 19 Rhode Island 15-8, 15-7, 15-10 W Continued ...

Nov. 24	at UT-Arlington	15-12, 18-16, 10-15, 12-15, 13-15	1
Nov. 25	at UT-Arlington	12-15, 15-13, 4-15, 15-12, 13-15	-

NCAA Sub-Regional (Champaign, III.)

Dec. 1 at Illinois 5-15, 9-15, 2-15 L

% - at Danbury, (Conn.) H.S.

@ - at College Park, Md.

\$ - at Palos Heights, III.

* - at Penn State (University Park, Pa.)

= - at Penn State (University Park, Pa.)

1990 - (Coach: Russ Rose)

Record: 44-1 (Atlantic 10: 8-0) - Atlantic 10 Champion

NCAA Regional

Aug. 31- Sept. 2 - Penn State Preview (!) 15-9, 15-7, 15-6 W ! Aug. 31 Miami (Ohio)

! Sept. 1	Army	15-5, 15-4, 15-2	W
! Sept. 1	Villanova	15-2, 15-5, 15-2	W
! Sept. 2	Lehigh	15-1, 15-0, 15-5	W
! Sept. 2	Saint Bonaventure	15-8, 15-2, 15-6	W
Sept. 7 - F	Penn State Invitational (#)	
#Sept. 7	Maryland	15-10, 15-6, 15-3	W
#Sept. 8	Georgetown	15-2, 15-1, 15-10	W
#Sept. 8	Colorado	15-7, 15-4, 15-6	W
Sept. 13	Eastern Illinois	15-6, 15-2, 15-9	W
Sept. 15	Virginia	15-5, 15-3, 15-5	W
Sept. 21-2	2 - Tiger Classic (\$)		
\$Sept. 21	Texas A&M	15-4, 15-8, 15-8	W
\$Sept. 22	Cal Poly-San Luis Obisp	00 15-2, 15-0, 15-7	W
\$Sept. 22	at LSU 8-1	5, 15-12, 15-11, 15-10	W
Sept. 28	at Notre Dame	15-8, 15-7, 15-5	W
Sept. 29	at Western Michigan	15-4, 15-8, 15-9	W
Oct. 2	at St. Bonaventure	15-0, 15-7, 15-2	W
%Oct. 2	Akron	15-1, 15-7, 15-9	W
Oct. 5-6 -	Sportsmart Classic (?)		
?Oct. 5	Long Beach State	15-6, 15-4, 15-12	W

?Oct. 6 Colorado

Oct. 12	at West Virginia	15-1, 15-4, 15-3	W		
&Oct. 13	Kent State	15-3, 15-0, 15-3	W		
Oct. 13	at Duquesne	15-1, 15-5, 15-11	W		
Oct. 14	at Pittsburgh	18-16, 15-2, 15-5	W		
Oct. 16	Duke	15-5, 15-9, 15-1	W		
Oct. 19	at Rutgers	15-4, 15-0, 15-4	W		
Oct. 20	at Hofstra	15-11, 12-15, 15-11, 15-11	W		
Oct. 20	at Temple	15-1, 15-6, 15-2	W		
Oct. 26	Massachusetts	15-8, 15-1, 15-2	W		
Oct. 27	George Washington	15-9, 15-3,15-5	W		
Oct. 27	Rhode Island	15-2, 15-6, 15-9	W		
Oct. 28	Notre Dame	15-8. 15-9, 15-4	W		
Continued					

15-7, 13-15, 15-10, 15-8 W

	Southern Illinois	15-5, 15-3, 15-11	W
	Connecticut	15-4, 15-3, 15-0	W
Nov. 3	Liberty	15-5, 15-7, 15-4	W

Nov. 9-10 - Penn State Classic (/)

/Nov. 9	Pittsburgh	15-1, 15-6, 15-7	W
/Nov. 10	William & Mary	15-1, 15-2, 15-5	W
/Nov. 10	Texas-Arlington	15-6, 15-1, 15-7	W
Nov 12	at Ohio State	13-15 15-0 15-0 15-10	۱۸/

Nov. 16-17 - A10 Tournament (Philadelphia, Pa.)

Nov. 16 West Virginia 15-5, 15-0, 15-13 W Nov. 17 George Washington 15-2, 15-1, 15-5 W

Nov. 23-24 - at Whataburger Classic (*)

*Nov. 23 San Diego State 15-8, 15-4, 15-11 W *Nov. 24 at Texas 15-11, 15-10, 15-2 W

NCAA Sub-Regional (University Park, Pa.)

Nov. 29 Purdue 15-8, 16-14, 15-4 W

NCAA Regional (Lincoln, Neb.)

Dec. 7 Wisconsin 15-6, 15-6, 15-3 W Dec. 8 at Nebraska 12-15, 14-16, 15-10, 5-15 L

\$ - at LSU (Baton Rouge, La.)

% - at Olean, N.Y.

* - at Texas (Austin, Texas)

? - at Palos Heights III

& - at Duquesne (Pittsburgh, Pa.)

1991 - (Coach: Russ Rose)

Record: 26-6 (Big Ten: 15-5)

NCAA Regional

Aug. 30- 31 - Pittsburgh Classic (!)

! Aug, 30	at Pitt	15-12, 7-15, 7-15, 18-16. 16-14	W
! Aug. 31	Arizona	12-15, 15-7, 15-13, 15-11	W
! Aug 31	Miami (Ohio)	15-9, 11-15, 15-9, 15-6	W
Sept. 1	Arizona	15-0, 15-8, 15-10	W
Sept. 13-1	14 - Penn State (Classic (#)	
#Sept. 13	Georgetown	15-9, 15-2, 15-8	W
#Sept. 14	Army	15-5, 15-5, 15-3	W
#Sant 1/	West Virginia	15-8 15-8 15-6	۱۸/

#3ept. 14	west viigiilia	13-0, 13-0, 13-0	vv
Sept. 20	George Washin	gton 15-3, 15-3, 15-6	W
Sept. 21	W. Michigan	6-15, 15-6, 13-15, 15-4, 15-3	W
Sept. 27	Indiana*	15-1, 15-5, 8-15, 15-11	W
Sept. 28	Ohio State*	15-12, 15-6, 16-18, 5-15, 16-18	L
Oct. 4	at Illinois*	15-4, 15-13, 7-15, 9-15, 16-18	L
Oct. 5	at Purdue*	15-8, 15-4, 4-15, 15-13	W
Oct. 11	Michigan*	15-8, 15-5, 15-3	W
Oct. 12	Michigan State*	15-8, 15-6, 15-2	W
Oct. 18	at Iowa*	15-5, 15-4, 15-10	W
Oct. 19	at Minnesota*	9-15, 9-15, 15-10, 10-15	L
Oct. 23	Pittsburgh	7-15, 15-10, 15-5, 15-13	W
Oct. 25	Northwestern*	15-6, 15-8, 15-0	W
Oct. 26	Wisconsin*	8-15, 11-15, 15-10, 15-7, 15-11	W
Nov. 1	Purdue*	15-2, 15-7, 15-4	W
Nov 2	Illinois*	15_0 15_7 15_12	۱۸/

15-0, 15-3, 15-12 W Nov. 2 Illinois* Nov. 2 IIIInois Nov. 8 at Michigan State* 17-15, 15-1, 15-17 W 15-4, 15-10, 15-10 W

Nov. 15 Minnesota* 15-11, 11-15, 12-15, 15-6, 15-13 W 15-6. 15-7. 15-5 W Nov. 16 lowa* Nov. 22 at Wisconsin* 15-12, 15-5, 9-15, 16-14 W Nov. 23 at Northwestern* 7-15, 15-5, 7-15, 15-2, 10-15 L

Nov. 29 at Ohio State* 13-15, 9-15, 7-15 Nov. 30 at Indiana* 15-12, 15-2, 15-0 W

L

8-15, 10-15, 15-11, 15-6, 15-11 W

NCAA Sub-Regional (University Park, Pa.)

NCAA Regional (Lincoln, Neb.) Dec. 13 Ohio State 15-13, 9-15, 15-11, 5-15, 11-15 L



The 1994 Penn State team won 23 of its first 24 games and reached the NCAA semifinals for the second straight year.

1992 - (Coach: Russ Rose)

Record: 28-4 (Big Ten: 19-1) - Big Ten Co-Champion NCAA Regional

Sept. 4-5 - LSU	Tiger	Classic (!)
-----------------	-------	-------------

! Sept. 4	Southeastern Louisiana	15-0, 15-0, 15-1	W
! Sept. 5	Washington	8-15, 11-15, 13-15	L
! Sept. 5	at LSU	10-15, 8-15, 14-16	L
Sept.11-12 - Penn State Invitational (#)			

	Dann Chaha Classic (#)		
#Sept. 12	Syracuse	15-6, 15-7, 15-2	W
#Sept. 12	Army	15-4, 15-1, 15-0	W
#Sept. 11	Kent State	15-6, 15-7, 15-5	W

#Sept. II	Kent State	15-6, 15-7, 15-5	٧V
#Sept. 12	Army	15-4, 15-1, 15-0	W
#Sept. 12	Syracuse	15-6, 15-7, 15-2	W
Sept. 4-5 - Penn State Classic (\$)			
\$Sept. 18	BYU-Hawaii	15-4, 15-2, 15-2	W
\$Sept. 19	West Virginia	15-3, 15-2, 15-6	W
\$Sept. 19	Villanova	15-5, 15-1, 15-2	W
Sept. 25	Northwestern*	15-2, 15-7, 15-6	W
Sept. 26	Illinois* 15-6	5, 10-15, 9-15, 15-4, 16-14	W
Sept. 27	Temple	15-2, 15-3, 15-4	W
Oct. 2	at Indiana*	15-6, 15-5, 15-3	W
Oct. 3	at Purdue*	15-6, 5-15, 15-13, 15-8	W
Oct. 9	Michigan State*	15-3, 15-4, 15-1	W
Oct. 10	Michigan*	15-4, 15-10, 15-7	W
Oct. 14	at Ohio State*	18-16, 15-8, 15-13	W
Oct. 17	at Wisconsin*	15-4, 15-4, 15-5	W
Oct. 23	at Minnesota*	15-5, 15-4, 15-1	W
Oct. 24	at Iowa*	15-2, 15-9, 15-12	W
Oct. 30	Purdue*	15-1, 15-12, 15-4	W
Oct. 31	Indiana*	15-7, 15-3, 15-5	W
Nov. 6	at Michigan*	15-11, 15-2, 15-10	W
Nov. 7	at Michigan State*	15-8, 15-7, 15-5	W
Nov. 11	Ohio State*	15-8, 15-8, 15-11	W
Nov. 13	Wisconsin*	15-8, 15-11, 15-6	W
Nov. 20	lowa*	15-10, 15-12, 15-2	W
Nov. 21	Minnesota*	15-9, 13-15, 15-7, 15-10	W
Nov. 27	at Illinois*	9-15, 6-15, 12-15	L
Nov. 28	at Northwestern*	15-2, 15-1, 15-5	W

NCAA Sub-Regional (University Park, Pa.) 15-13 15-8 15-9 W

Dec. 5 Notre Danie 15-15, 15-6, 15-9 V
Dec. 3 Notre Dame 15-13, 15-8, 15-9 V

13-15, 6-15, 13-15 L Dec. 10 Stanford

*Big Ten Conference match

1993 - NCAA Finalist (Coach: Russ Rose) Record: 31-5 (Big Ten: 18-2) - Big Ten Champion NCAA Mideast Regional Champion

Sept. 2-4 - Penn State Classic (!)

! Sept. 2	Southern Illino	ois 15-4, 15-5, 15-11	W	
! Sept. 3	Pittsburgh	15-12, 15-8, 15-5	W	
! Sept. 4	W. Virginia	15-17, 15-12, 13-15, 11-15, 15-3	W	
! Sept. 4	Nebraska	11-15, 15-9, 4-15, 17-15, 10-15	L	
Sept. 9-11 - Hawaii Classic (#)				
#Sept. 9	UCLA	15-11, 12-15, 7-15, 8-15	L	
#Sept. 10	at Hawaii	15-12, 15-13, 15-8	W	
#Sept. 11	Georgia Tech	15-12, 15-8, 19-17	W	
Sept. 17-18 - Penn State Invitational (\$)				

#Sept. 11	Georgia Tech	15-12, 15-8, 19-1/	W		
Sept. 17-1	Sept. 17-18 - Penn State Invitational (\$)				
\$Sept. 17	Saint Bonaventure	15-1, 15-4, 15-3	W		
\$Sept. 18	Lehigh	15-5, 15-3, 15-3	W		
\$Sept. 18	Connecticut	15-3, 15-3, 15-8	W		
Sept. 24	Minnesota*	11-15, 15-10, 15-9, 15-13	W		
Sept. 25	lowa*	15-4, 15-1, 15-4	W		
Oct. 1	at Northwestern*	15-10, 15-12, 15-4	W		
Oct. 2	at Wisconsin*	8-15, 15-3, 15-2, 16-14	W		
Oct. 8	Purdue*	15-4, 15-5, 15-7	W		
Oct. 9	Indiana*	15-4, 15-9, 15-5	W		
Oct. 13	Ohio State*	15-7, 15-12, 15-2	W		
Oct. 15	at Illinois*	15-10, 15-12, 15-9	W		
Oct. 16	at Illinois State	15-7, 15-4, 17-15	W		
Oct. 22	at Michigan State*	15-4, 15-9, 15-8	W		
Oct. 23	at Michigan*	15-8, 15-9, 15-7	W		
Oct. 29	Wisconsin*	15-9, 15-8, 15-4	W		
Oct. 30	Northwestern*	15-1, 15-6, 15-4	W		
Nov. 5	at Indiana*	15-6, 15-7, 15-9	W		
Nov. 6	at Purdue*	15-13, 15-6, 15-4	W		
Nov. 10	at Ohio State* 15-12	2, 15-12, 2-15, 16-18, 15-17	L		
Nov. 13	Illinois*	15-4, 15-10, 15-3	W		
Nov. 19	Michigan*	15-5, 15-4, 17-15	W		
Nov. 20	Michigan State*	15-1, 15-1, 15-2	W		
Nov. 26	at Iowa*	15-8, 15-8, 15-12	W		
Nov. 27	at Minnesota*	15-7, 11-15, 4-15, 9-15	L		

NCAA Sub-Regional (University Park, Pa.)

Dec. 4 Northern Illinois 15-5, 15-8, 15-8 W NCAA Mideast Regional (Minneapolis, Minn.)

Dec. 9 Colorado 9-15, 16-14, 16-18, 15-8, 15-7 W
Dec. 10 Notre Dame 15-12, 15-5, 15-12 W

NCAA National Semifinal (Madison, Wis.)

Dec. 16 BYU 15-13, 6-15, 16-14, 15-12 W

NCAA National Final (Madison, Wis.)

Dec. 18 Long Beach State 13-15, 15-12, 11-15, 14-16 L

*Big Ten Conference match

1994 - NCAA Semifinalist (Coach: Russ Rose) Record: 31-4 (Big Ten: 17-3)

Sept. 1-3 - Penn State Classic (!)

NCAA Mideast Regional Champion

! Sept. 1	San Francisco	15-7, 15-6, 15-4	W
! Sept. 2	Central Michigan	15-6, 15-8, 15-9	W
! Sept. 3	Rutgers	15-2, 15-6, 15-1	W
! Sept. 3	American	15-10, 15-6, 15-1	W

Sept. 9-10 - Volleyball Monthly Invitational (#)

#Sept. 9 UCLA	10-15, 15-12, 15-12, 15-13	W
#Sept. 10 at Florida State	15-4, 15-3, 15-10	W
#Sept. 10 LSU	15-3, 15-9, 15-4	W

Sept. 16-17 - Penn State Invitational (\$)

\$Sept. 16	Kent State	15-0, 15-3, 15-3	W
\$Sept. 17	Saint Bonaventure	15-1, 15-2, 15-5	W
\$Sept. 17	Connecticut	15-0, 15-4, 15-10	W
Sept. 21	Ohio State*	16-18, 9-15, 17-15, 13-15	L
Sept. 23	at Indiana*	18-16, 16-14, 9-15, 15-7	W
Sept. 24	at Ball State	15-7, 6-15, 15-7, 15-7	W
Sept. 30	at Iowa*	15-8, 15-12, 15-3	W
Oct. 1	at Minnesota*	15-7, 15-9, 9-15, 15-8	W
Oct. 7	Michigan State*	10-15, 15-5, 15-10, 15-2	W
Oct. 8	Michigan*	15-6, 15-4, 15-7	W
Oct. 14	at Wisconsin*	15-11, 15-13, 15-7	W
Oct. 15	at Northwestern*	15-6, 15-9, 15-3	W
Oct. 21	Illinois*	15-3, 15-6, 15-11	W
Oct. 22	Purdue*	15-8, 15-3, 15-6	W
Oct. 28	Minnesota*	15-5, 15-12, 15-9	W
Oct. 29	lowa*	15-7, 15-11, 15-8	W
Nov. 4	at Michigan*	15-11, 15-8, 15-0	W
Nov. 5	at Michigan St.* 14-16	5, 15-5, 16-18, 16-14, 14-16	L
Nov. 11	Northwestern*	15-2, 15-5, 15-10	W
Nov. 12	Wisconsin*	15-4, 15-6, 15-5	W
Nov. 18	at Purdue*	15-3, 15-2, 15-8	W
Nov. 19	at Illinois*	15-9, 15-10, 15-1	W
Nov. 23	at Ohio State*	9-15, 3-15, 15-4, 9-15	L
Nov. 26	Indiana*	15-4, 15-4, 15-11	W

NCAA Sub-Regional (University Park, Pa.)

Dec. 3 Ball State 15-8. 15-5. 18-16 W


NCAA Mideast Regional (Lincoln, Neb.)

Dec. 9 Notre Dame 15-4, 15-6, 15-2 W Dec. 10 at Nebraska 12-15, 15-11, 15-9, 15-8 W

NCAA National Semifinal (Austin, Texas)

Dec. 15 UCLA 15-3, 4-15, 9-15, 15-5, 11-15 L

- at Florida State (Tallahassee, Fla.)



The 1997 squad returned to the NCAA national final for the first time since 1993, while also capturing a share of the Big Ten title

1995 - (Coach: Russ Rose) Record: 27-8 (Big Ten: 14-6) NCAA Regional

Aug. 25-26 - NACWAA Classic (!)

! Aug. 25	at Nebraska	4-15, 3-15, 6-15	L
! Aug. 26	Cal-State Northridge	15-5, 15-9, 15-1	W
Sept. 1-2	- Penn State Classic (#)		
#Sept. 1	LSU	15-10, 15-2, 15-9	W
#Sept. 2	West Virginia	15-1, 15-7, 15-1	W
#Sept. 2	Washington	15-9, 15-9, 15-9	W
Sept. 8-9	- Sunwest Bank Classic (\$)	
\$Sept. 8	Iowa State	15-5, 15-7, 15-6	W

15-6, 15-4, 15-13

15-11, 15-6, 16-14

17-15, 15-6, 15-7 W

W

\$Sept. 9 Oregon State \$Sept. 9 at New Mexico 15-8, 15-5, 15-12 W

Sept. 30 Wisconsin*

Sept. 15-16 - Penn State Invitational (*)				
*Sept. 15	Lehigh		15-2, 15-4, 15-3	W
*Sept. 16	Saint Bonaver	nture	15-2, 15-1, 15-8	W
*Sept. 16	Connecticut		15-0, 15-0, 15-9	W
Sept. 22	at Indiana*		15-0, 15-8, 15-10	W
Sept. 23	at Illinois*	15-10, 13-15,	, 12-15, 15-11, 15-13	W
Sept. 29	Minnesota*		15-8, 15-5, 15-5	W

Oct. 4 at Ohio State* 8-12, 7-11, 21-18 11-15 15-4 15-8 15-2 W Oct 6 George Mason Oct. 7 lowa* 16-18, 15-12, 15-4, 15-6 W Oct. 13 at Purdue* 17-15, 18-16, 15-10 W 15-7. 15-4. 15-13 W Oct. 14 at Northwestern* Oct. 17 15-9. 15-5. 15-9

Oct. 20 Michigan* 15-4, 15-5, 15-2 W Oct. 21 Michigan St.* 16-14, 6-15, 10-15, 15-13, 14-16 Oct. 27 at Wisconsin* 21-8, 21-9, 15-11 W

Oct. 28 at Minnesota* 15-11, 15-7, 15-12 W Ohio State* 5-15, 14-16, 13-15 Nov 3 at Iowa* 15-9. 15-4. 15-9 W Nov. 10 Northwestern* 15-7, 15-1, 15-3 W Nov. 11 Purdue* 15-5. 15-2. 15-6 W

at Michigan St.* Nov. 17 14-16, 8-15, 7-15 at Michigan* 12-15, 15-10, 15-13, 5-15, 13-15 Nov. 18 Nov 24 Illinois* 15-17, 13-15, 15-9, 15-3, 11-15 L

NCAA Sub-Regional (University Park, Pa.)

Dec. 3 Georgia Tech 15-8, 15-5, 15-5 W NCAA Mideast Regional (Lincoln, Neb.)

Dec. 8 at Nebraska 7-15, 6-15, 16-14, 2-15 L

! - at Nebraska (Lincoln, Neb.)

Nov. 25 Indiana*

\$ - at New Mexico (Albuquerque, N.M.)

*Big Ten Conference match

1996 - (Coach: Russ Rose)

Record: 31-3 (Big Ten: 18-2) - Big Ten Co-Champion NCAA Regional

Sept. 1 - Louisiana State Classic (!)

! Sept. 1	Memphis State	15-6, 15-3, 15-1	W
! Sept. 1	at LSU	15-3, 15-7, 15-6	W
Sept. 2	at New Orleans	15-7, 15-5, 15-5	W
Sept. 6-7	- Penn State Invitat	ional (#)	
#Sept. 6	Connecticut	15-2, 15-12, 15-4	W
#Sept. 7	Saint Bonaventure	15-3, 15-6, 15-3	W
#Sept. 7	Massachusetts	15-8, 15-9, 15-4	W
Sept. 13-1	4 - Mizuno USA Cup	(Chicago, III.) (\$)	
\$Sept. 13	Notre Dame	10-15, 15-6, 16-14, 16-14	W

15-6, 15-8, 15-11

15-9. 15-11. 7-15. 15-8 W

11-15, 15-7, 15-10, 15-13 W

\$Sept. 14 Washington State

		3	,, .	
Sept. 20-21 - Penn State Classic (*)				
	*Sept. 20	Baylor	15-5, 15-5, 15-11	W
	*Sept. 21	William & Mary	15-6, 15-6, 15-3	W
	*Sept. 21	Alabama	15-2, 15-2, 15-5	W
	Sept. 27	at Minnesota*	15-11, 15-3, 15-12	W
	Sept. 28	at Wisconsin*	15-13, 17-15, 15-9	W
	Oct. 4	Purdue*	15-7, 15-8, 15-8	W
	Oct. 5	Indiana*	15-2, 15-11, 15-8	W
	Oct. 11	at Michigan State*1	5-9, 7-15, 7-15, 15-9, 12-15	L
	Oct. 12	at Northwestern*	15-8, 15-7, 15-11	W
	Oct. 16	at Ohio State* 15-8,	15-10, 10-14, 10-17, 15-17	L
	Oct. 19	Michigan*	15-5, 15-1, 15-9	W
	Oct. 25	lowa*	15-4, 15-2, 15-5	W
	Oct. 26	Illinois*	15-11, 15-7, 15-13	W
	Nov. 1	at Indiana*	15-6, 15-10, 15-13	W
	Nov. 2	at Purdue*	15-12, 15-5, 15-10	W
	Nov. 8	Northwestern*	15-3, 15-2, 15-0	W
	Nov. 9	Michigan State*	19-9, 10-14, 18-10, 17-14	W
	Nov. 13	Ohio State*	6-15, 15-4, 15-12, 15-5	W
	Nov. 15	at Michigan*	15-6, 15-4, 15-11	W
	Nov. 22	at Illinois*	15-7, 11-9, 10-14, 17-8	W
	Nov. 23	at Iowa*	11-15, 15-6, 15-9, 15-4	W

NCAA Sub-Regional (University Park, Pa.)

Dec. 8 Georgia Tech 15-7 15-10 15-13 W NCAA East Regional (Lincoln, Neb.)

Dec. 13 Wisconsin 15-11, 15-5, 15-5 W Dec. 14 at Nebraska 12-15, 15-8, 13-15, 15-9, 18-20

*Big Ten Conference match

Nov. 29 Wisconsin*

Nov. 30 Minnesota*

1997 - NCAA Finalist (Coach: Russ Rose) Record: 34-2 (Big Ten: 19-1) - Big Ten Co-Champion NCAA East Region Champion

Aug. 22-23 - State Farm/NACWAA Volleyball Classic (!)

Sept. 5-6 - Ikon-Husky Connecticut Invitational (#)			
Aug. 29	Duquesne	15-3, 15-2, 15-0	W
! Aug. 23	at Stanford	15-8, 15-13, 15-9	W
! Aug. 22	BYU	15-8, 15-5, 12-15, 15-13	W

#Sept. 5 at Connecticut 15-5, 15-2, 15-4 W

#Sept. 6 Missouri 15-3, 15-7, 15-6 W 14-16, 15-6, 15-12, 15-7 W #Sept 6 Stanford

Sept. 12-13 - Penn State Classic (\$)

@Sept. 19 Nebraska

\$Sept. 12 West Virginia 15-0, 15-2, 15-2 W \$Sept 13 UNC-Asheville 15-1 15-0 15-6 W \$Sept. 13 Massachusetts 15-3, 15-0, 15-9 W

16-14, 15-12, 16-14 W

Sept. 19-20 - Big Ten/Big 12 Challenge (@)

@Sept. 20 Texas		O Texas	15-3, 15-7, 7-15, 15-4	W
	Sept. 26	at Ohio State*	15-1, 15-8, 15-6	W
	Sept. 27	at Purdue*	15-3, 12-15, 15-7, 15-2	W
	Oct. 3	Illinois*	15-9, 15-5, 15-2	W
	Oct. 4	Wisconsin*	15-11, 15-9, 15-11	W
	Oct. 6	Team USA (Ex.)	15-8, 15-13, 13-15, 15-12	W
	Oct. 10	lowa*	15-9, 15-7, 15-7	W
	0		15 7 15 7 11 15 15 1	

Oct. 11 15-3, 15-3, 11-15, 15-1 W Oct. 17 at Michigan* 15-5, 15-7, 15-7 W Oct. 19 at Northwestern* 15-3, 15-11, 7-15, 13-15, 16-14 W Oct. 22 at Indiana* 15-3, 15-4, 12-15, 15-6 W

Michigan State* 15-9 15-6 15-9 W Oct 25 Oct. 31 at Wisconsin* 11-15, 7-15, 15-6, 5-15 L Nov. 1 at Illinois* 13-15 15-7 18-16 15-13 W at Minnesota* 15-6. 15-6. 15-13 W Nov. 7

15-6, 15-6, 15-10 W Nov. 8 at lowa* Purdue* 15-10, 15-8, 15-6 W Nov. 14 Nov. 15 Ohio State* 15-7, 15-4, 15-13 W

Nov. 21 Northwestern* 15-9, 15-0, 15-3 W Nov. 22 Michigan* 15-6, 15-8, 15-8 W Nov. 26 Indiana* 15-9, 15-5, 15-7 W

Nov. 28 at Michigan State* 15-5, 15-4, 15-5 W NCAA Sub-Regional (University Park, Pa.) Dec. 6 Northern Illinois 15-8, 15-7, 15-4 W

NCAA East Regional (University Park, Pa.) Dec. 12 Ohio State 15-4, 15-4, 15-10 W Dec 13 BYU 15-0 15-12 15-10 W

NCAA National Semifinal (Spokane, Wash.)


Dec. 18 Florida 15-11, 15-12, 15-13 W

NCAA National Final (Spokane, Wash.)

Dec. 20 Stanford 10-15, 6-15, 15-2, 17-15, 9-15 L

! - at Stanford (Palo Alto, Calif.)

@ - at Wisconsin (Madison, Wis.)



The 1998 team captured Penn State's fifth Big Ten title and reached the NCAA final for the third time in program history.

15-4, 15-1, 15-2 W

1998 - NCAA Finalist (Coach: Russ Rose) Record: 35-1 (Big Ten: 20-0) - Big Ten Champion NCAA Central Region Champion

Sept. 4-5 - Penn State Invitational (!)

! Sept. 4 Illinois-Chicago

: 3ept. 4	IIIIIIois-Cilicago	13-4, 13-1, 13-2	vv
! Sept. 5	Youngstown State	e 15-5, 15-6, 15-0	W
! Sept. 5	William & Mary	15-2, 15-4, 15-7	W
Sept. 8	at West Virginia	15-1, 15-10, 15-4	W
Sept. 11-12	2 - USA Cup (#)		
#Sept. 11	UCLA	15-3, 15-7, 15-9	W
#Sept. 12	Illinois	15-6, 15-6, 15-7	W
Sept. 15	Bucknell	15-0, 15-2, 15-0	W
Sept. 18-1	9 - Penn State Cla	ssic (\$)	
\$Sept. 18	New Orleans	15-5, 15-6, 15-3	W
\$Sept. 19	Morgan State	15-2, 15-7, 15-0	W
\$Sept. 19	American	15-13, 15-4, 15-9	W
Sept. 23	Ohio State*	15-1, 15-3, 15-3	W
Sept. 25	at Minnesota*	15-7, 15-7, 15-8	W
Oct. 2	at Illinois*	15-6, 15-7, 15-17, 8-15, 15-12	W
Oct. 3	at Purdue*	15-8, 15-2, 15-3	W
Oct. 9	lowa*	15-4, 15-6, 15-4	W
Oct. 10	Wisconsin*	13-15, 15-9, 15-4, 15-3	W
Oct. 16	Michigan*	15-0, 15-5, 15-4	W
Oct. 17	Michigan State*	15-3, 15-7, 15-6	W
Oct. 23	at Indiana*	15-9, 15-6, 15-6	W
Oct. 24	at Northwestern*	15-11, 15-1, 15-6	W
Oct. 30	Purdue*	15-3, 15-7, 15-7	W
Oct. 31	Illinois*	15-6, 15-9, 15-2	W
Nov. 6	at Wisconsin*	15-5, 15-12, 15-10	W
Nov. 7	at Iowa*	15-13, 15-2, 15-3	W
Nov. 11	at Ohio State*	15-5, 15-9, 15-9	W
Nov. 14	Minnesota*	15-7, 15-5, 15-10	W
Nov. 20	at Michigan State	* 15-6, 15-7, 15-13	W
Nov. 21	at Michigan*	15-7, 15-2, 15-3	W
Nov. 27	Northwestern*	15-5, 15-3, 15-6	W
Nov. 28	Indiana*	15-5, 15-6, 15-10	W
NCAA Fir	st/Second Round:	(University Park, Pa.)	
Dec. 4	Bucknell	15-5, 15-1, 15-5	W

NCAA Central Regional (University Park, Pa.)			
Dec. 5	Clemson	15-2, 15-11, 15-5	W
Dec. 4	Duckrieli	13-3, 13-1, 13-3	٧V

Dec. 11 Louisville 15-5, 15-8, 15-2 W Dec. 12 BYU 18-16, 15-2, 15-10 W

NCAA National Semifinal (Madison, Wis.)

Dec. 17 Nebraska 15-11, 15-8, 8-15, 15-11 W

NCAA National Final (Madison, Wis.)

Dec. 19 Long Beach St. 3-15, 10-15, 15-3, 16-14, 12-15 L

- at Mother McAuley high school (Chicago, III.)

*Big Ten Conference match

1999 - NCAA Champion (Coach: Russ Rose) Record: 36-1 (Big Ten: 20-0) - Big Ten Champion NCAA Central Region Champion

Aug. 27-28 - State Farm/NACWAA Classic (!)

! Aug. 27	Florida	12-15,	15-8, 10-15, 15-10, 12-15	L	
! Aug. 28	at Nebraska		11-15, 15-12, 15-8, 16-14	W	
Sept. 3-4	- Penn State (Classic	(#)		
#Sept. 3	Akron		15-4, 15-3, 15-1	W	
#Sept. 4	Bradley		15-3, 15-2, 15-1	W	
#Sept. 4	Maryland		15-5, 15-5, 15-4	W	
Sept. 6	West Virginia		15-4, 15-2, 15-4	W	
Sept. 10-	11 - Penn State	Invita	tional (\$)		
\$Sept. 10	UNC Charlotte	е	15-3, 15-0, 15-4	W	
\$Sept. 11	Toledo		15-3, 15-2, 15-4	W	
\$Sept. 11	Kansas State		15-5, 15-9, 15-10	W	
Sept. 17	Texas		9-15, 15-7, 15-1, 15-13	W	
Sept. 18	Texas		15-6, 12-15, 15-10, 15-11	W	
Sept. 24	at Michigan St	tate10	-15, 15-3, 15-5, 11-15, 15-8	W	
Sept. 25	at Michigan		15-2, 15-5, 15-3	W	
Oct. 1	Illinois		15-2, 15-5, 15-7	W	
Oct. 2	Indiana		15-6, 15-9, 15-10	W	
Oct. 6	Ohio State		15-5, 15-5, 15-1	W	
Oct. 8	at Northwest	ern	15-8, 15-4, 15-2	W	
Oct. 9	USPV Dream	Team ((Ex.)6-15, 6-15, 15-11, 7-15	L	
Oct. 15	at Purdue		15-1, 15-5, 15-4	W	
Oct. 16	at Wisconsin		13-15, 15-9, 15-4, 15-4	W	
Oct. 22	lowa		15-3, 15-5, 15-4	W	
Oct. 23	Minnesota		15-10, 15-3, 15-3	W	
Oct. 27	at Ohio State		15-6, 15-12, 15-17, 15-4	W	
Oct. 30	Northwestern		15-7, 15-5, 15-4	W	
Nov. 5	at Indiana		15-6, 15-2, 15-2	W	
Nov. 6	at Illinois		15-6, 15-13, 6-15, 15-8	W	
Nov. 12	Michigan		15-2, 15-11, 15-6	W	
Nov. 13	Michigan Stat	е	15-7, 15-10, 15-3	W	
Nov. 19	at Minnesota		15-2, 15-5, 13-15, 15-7	W	
Nov. 20	at Iowa		15-2, 15-9, 15-5	W	
Nov. 26	Wisconsin		16-14, 10-15, 15-5, 15-9	W	
Nov. 27	Purdue		15-7, 15-6, 15-3	W	
NCAA Fi	rst/Second Ro	unds (University Park, Pa.)		
Dec. 3	Robert Morris		15-1, 15-1, 15-2	W	
Dec. 4	Baylor		15-2, 15-6, 15-10	W	
NCAA Central Regional (University Park, Pa.)					

Dec. 9 Minnesota 15-9, 15-9, 17-15 W

Dec. 16 Pacific 14-16, 15-5, 15-6, 7-15, 15-12 W

NCAA National Semifinal (Honolulu, Hawaii)

NCAA National Final (Honolulu, Hawaii)

15-11, 15-9, 15-5 W

15-2, 15-10, 15-7 W

- at Nebraska (Lincoln, Neb.)

*Big Ten Conference match

Dec 10 UCLA

Dec. 18 Stanford

2000 - (Coach: Russ Rose) Record: 30-6 (Big Ten: 16-4) NCAA Regional

Aug. 25-26 - State Farm/NACWAA Classic (!)

! Aug. 26	at Florida	15-7, 8-15, 15-5, 16-14	W	
Sept. 1-2 - Longhorn Classic (#)				
#Sept. 1	Arkansas	15-3, 15-9, 15-12	W	
#Sept. 2	at Texas	15-13, 15-3, 15-10	W	
Sept. 6	Bucknell	15-0, 15-3, 15-12	W	
Sept. 8-9	- Penn State Invitation	nal (\$)		
C	Durkmana	15 0 15 7 15 4	14/	

! Aug. 25 UCLA 15-8, 12-15, 2-15, 15-13, 12-15 L

\$Sept. 8 Rutgers 15-8, 15-3, 15-4 W \$Sept. 9 Navy 15-1, 15-6, 15-5 W \$Sept. 9 James Madison 15-1, 15-1, 15-0 W Sept. 12 at Villanova 15-11, 15-4, 15-10 W

Sept. 15-1	6 - Penn State (Classic (&)	
&Sept. 15	West Virginia	15-3, 15-8, 15-3	W
&Sept. 16	Eastern Kentuc	ky 15-6, 15-0, 15-5	W
&Sept. 16	Fairfield	15-5, 15-13, 15-7	W
Sept. 22	at Wisconsin*	9-15, 9-15, 6-15	L
Sept. 23	at Northwestern	n*15-10, 14-16, 15-4, 12-15, 12-15	L
Sept. 29	Minnesota*	15-13, 12-15, 12-15, 11-15	L
Sept. 30	lowa*	15-7, 15-13, 13-15, 15-8	W
Oct. 6	at Michigan St.*	11-15, 15-6, 15-10, 15-7	W
Oct. 7	at Michigan*	15-17, 12-15, 15-3, 15-13, 15-10	W
Oct. 13	Purdue*	15-3, 15-6, 15-4	W
Oct. 14	Illinois*	15-9, 15-6, 15-1	W
Oct.18	Indiana*	15-7, 15-10, 15-9	W
Oct. 20	at Ohio State*	15-5, 10-15, 16-14, 7-15, 15-9	W
Oct.27	Michigan*	15-6, 15-10, 15-10	W
Oct. 28	Michigan State*	15-7, 15-5, 15-7	W
Nov. 3	at Iowa*	15-13, 15-17, 12-15, 15-8, 16-14	W
Nov. 4	at Minnesota*	15-17, 12-15, 15-11, 15-6, 10-15	L
Nov. 10	Northwestern*	15-4, 15-4, 15-9	W
Nov. 11	Wisconsin*	15-7, 11-15, 5-15, 15-5, 15-12	W
Nov. 15	at Indiana*	15-5, 15-11, 15-12	W
Nov. 18	Ohio State*	15-12, 15-4, 15-10	W
Nov. 24	at Illinois*	15-13, 15-5, 15-7	W
Nov. 25	at Purdue*	16-14, 15-10, 15-7	W
NCAA Fir	st/Second Rour	nds (University Park, Pa.)	
Dec. 1	James Madison	15-12, 15-11, 15-7	W

NCAA Pacific Regional (Los Angeles, Calif.)

Dec. 7 Colorado State 9-15, 15-11, 15-12, 15-7 W Dec. 8 USC 11-15, 9-15, 4-15 L

15-6, 15-7, 9-15, 15-3 W

! - at Florida (Gainesville, Fla.) # - at Texas (Austin, Texas) *Big Ten Conference match

Dec. 2 Washington State



The 2003 team earned Penn State's seventh conference crown since joining the league in 1991 and fourth outright title.

2001 - (Coach: Russ Rose) Record: 22-8 (Big Ten: 14-6) NCAA Second Round

Aug. 31-Sept. 1 - Penn State Invitational (\$)

		,,,,	
\$Aug. 31	Villanova	30-24, 30-25, 30-13	W
\$Sept. 1	Loyola (Md.)	30-13, 30-14, 30-16	W
\$Sept. 1	UNC 30-1	7, 28-30, 30-25, 28-30, 15-9	W
Sept. 4	Stanford	30-28, 26-30, 16-30, 23-30	L
Sept. 7-8	- Penn State Cla	assic (@)	
@Sept. 7	George Mason	26-30, 30-24, 30-23, 30-14	W
@Sept. 8	UNC-Asheville	30-11, 30-14, 30-8	W
@Sept. 8	Rutgers	30-24, 30-28, 30-32, 30-25	W
Sept. 21	Indiana*	30-28, 24-30, 30-19, 30-20	W
Sept. 22	Illinois*	30-22, 30-21, 30-21	W
Sept. 26	at Ohio State*2	4-30, 30-28, 30-28, 29-31, 12-15	L
Sept. 29	Purdue*	30-26, 30-16, 30-23	W
Oct. 5	at Wisconsin*	23-30, 19-30, 31-30	L
Oct. 6	at Northwester	n* 30-19, 30-24, 30-23	W
Oct. 9	Youngstown St	ate 30-23, 30-17, 30-20	W
Oct. 12	Minnesota*	30-22, 30-19, 30-27	W
Oct. 13	lowa*	30-15, 30-18, 31-29	W
Oct. 19	at Michigan Sta	ate* 30-23, 30-24, 30-25	W
Oct. 20	at Michigan*	18-30, 28-30, 27-30	L
Oct. 26	Northwestern*	30-25, 30-21, 30-23	W
Oct. 27	Wisconsin* 20	0-30, 28-30, 30-23, 30-26, 15-9	W
Oct. 31	Ohio State*	19-30, 23-30, 19-30	L
Nov. 2	at Purdue*	30-24, 30-20, 30-23	W
Nov. 9	at Illinois* 30-1	7, 30-25, 30-32, 28-30, 15-17	L
Nov. 10	at Indiana*	34-32, 24-30, 30-22, 30-25	W
Nov. 16	Michigan* 23-3	0, 30-22, 26-30, 30-25, 15-9	W
Nov. 17	Michigan State	*21-30, 30-32, 30-28, 28-30	L
Nov. 23	at Iowa*	30-21, 30-28, 30-16	W

NCAA First/Second Rounds (University Park, Pa.)

Nov. 30	Fairfield	30-21, 30-24, 30-24	٧
Dec. 1	UCLA	11-30, 28-30, 18-30	

Nov. 24 at Minnesota*30-20, 30-26, 27-30, 28-30, 18-16 W

2002 - (Coach: Russ Rose) Record: 25-8 (Big Ten: 14-6) NCAA Second Round

Aug. 30-31 - Penn State Invitational (\$)

Aug. 30	or - reilli State III	Vitational (4)	
\$Aug. 30	Rutgers	30-14, 30-10, 30-16	W
\$Aug. 31	Quinnipiac	30-13, 30-11, 30-6	W
\$Aug. 31	Akron	30-25, 30-26, 29-31, 30-27	W
Sept. 6-7	- Fairfield Tourn	ament (#)	
#Sept. 6	New Hampshire	30-22, 30-18, 30-20	W
#Sept. 7	Seton Hall	30-18, 30-18, 30-14	W
#Sept. 8	at Fairfield	30-19, 30-17, 30-12	W
Sept. 13-1	4 - Penn State C	lassic (%)	
%Sept. 13	Villanova	30-10, 30-27, 30-20	W
%Sept. 14	Morgan State	30-23, 30-22, 30-13	W
%Sept. 14	Army	30-12, 30-15, 30-17	W
Sept. 20-	22 - American Vo	olleyball Classic (!)	
! Sept. 20	vs. Florida30-32	, 30-20, 30-32, 30-28, 13-15	L
! Sept. 22	vs. Yale	30-15, 30-17, 30-13	W
Sept. 27	Indiana*	30-22, 30-21, 33-31	W
Sept. 28	Ohio State*23-3	0, 22-30, 30-26, 30-20, 15-9	W
Oct. 4	at Illinois*	34-32, 30-28, 30-24	W
Oct. 5	at Purdue*	30-25, 30-21, 30-20	W
Oct. 11	Michigan*	30-21, 30-21, 30-24	W
Oct. 12	Michigan State*	30-19, 30-24, 30-27	W
Oct. 18	at Iowa*	30-23, 32-30, 30-25	W
Oct. 19	at Minnesota*	27-30, 20-30, 19-30	L
Oct. 25	Northwestern*	30-23, 30-27, 30-21	W
Oct. 26	Wisconsin* 30-2	3, 30-32, 30-21, 28-30, 10-15	L
Nov. 1	at Mich. St.*29-3	0, 30-20, 30-28, 24-30, 13-15	L
Nov. 2	at Michigan*29-3	31, 30-28, 20-30, 30-15, 10-15	L
Nov. 8	Purdue*	30-15, 30-20, 30-17	W
Nov. 9	Illinois*	30-27, 30-16, 30-22	W
Nov. 15	at Ohio State*	28-30, 30-32, 25-30	L
Nov. 16	at Indiana*	30-25, 30-25, 30-25	W
Nov. 22	at Wisconsin*	30-27, 30-24, 30-27	W
Nov. 23	at Northwestern	*30-27, 23-30, 24-30, 26-30	L
Nov. 29	Minnesota*	30-28, 30-25, 30-20	W

NCAA First/Second Rounds (University Park, Pa.)

Dec. 6	Penn	30-23, 30-10, 30-26	W	
Dec. 7	Temple	24-30, 26-30, 30-26, 23-30	L	
I - at American (Washington, D.C.)				

30-19, 30-14, 30-16 W

Nov. 30 lowa*

2003 - (Coach: Russ Rose)

Record: 31-5 (Big Ten: 17-3) - Big Ten Champion NCAA Regional Final

Aug. 29-30 - Maine "Sea Sun" Invitational (\$)

Rhode Island		30-19, 30-21, 30-21	W
Colorado	26-30,	30-22, 30-27, 30-25	W
Southeast Miss	ouri St.	30-23, 30-17, 30-19	W
at Maine		30-15, 30-14, 30-11	W
	Rhode Island Colorado Southeast Miss at Maine	Colorado 26-30, Southeast Missouri St.	Colorado 26-30, 30-22, 30-27, 30-25 Southeast Missouri St. 30-23, 30-17, 30-19

Sept. 5-6 - Akron Zips Invitational (!)

! Sept. 5	Pittsburgh	30-25, 28-30, 30-22, 30-25	W
! Sept. 6	American	30-19, 30-25, 30-24	W
! Sept. 6	at Akron	30-26, 30-21, 30-22	W

Sept. 12-13 - BYU Mizuno Classic (#)

#Sept. 12 Rice 30-27, 30-26, 30-14 W #Sept. 13 at BYU 30-21, 27-30, 23-30, 30-26, 13-15 L

Sept. 19-20 - Penn State Classic (@)

@Sept. 19	Robert Morris	30-22, 30-14, 30-18	W
@Sept. 20	Brown	30-18, 30-15, 30-20	W
@Sept. 20	Cincinnati	30-27, 25-30, 30-27, 30-18	W
Sept. 26	at Mich. St.* 30-	20, 28-30, 30-28, 26-30, 16-14	W
Sept. 27	at Michigan* 3	1-29, 31-33, 32-30, 26-30, 15-12	W
Oct. 3	Purdue*	30-20, 30-20, 30-25	W
Oct. 4	Indiana*	30-20, 30-17, 30-15	W
Oct. 10	at Illinois*	30-27, 19-30, 20-30, 26-30	L
Oct. 11	at Northwester	n* 31-29, 24-30, 30-22, 30-27	W
Oct. 17	lowa*	30-14, 30-23, 30-19	W
Oct. 18	Minnesota*	26-30, 18-30, 21-30	L
Oct. 22	Ohio State*	30-18, 30-20, 30-25	W
Oct. 24	at Wisconsin*26	5-30, 28-30, 30-24, 30-21, 14-16	L
Oct. 31	Northwestern*	30-25, 30-25, 30-19	W
Nov. 1	Illinois*	30-22, 30-23, 30-21	W
Nov. 7	at Indiana*	30-16, 30-15, 30-28	W
Nov. 8	at Purdue*	30-13, 30-24, 30-23	W
Nov. 14	Michigan*	30-19, 24-30, 30-27, 30-18	W
Nov. 15	Michigan St.* 30	0-28, 24-30, 30-21, 28-30, 15-8	W
Nov. 19	at Ohio State*	17-30, 30-27, 30-21, 30-25	W
Nov. 22	Wisconsin*	30-24, 30-23, 30-21	W
Nov. 28	at Minnesota*	30-19, 30-26, 27-30, 30-24	W
Nov. 29	at lowa*	30-16, 27-30, 30-19, 30-20	W
NCAA Fire	t/Casand Davis	de (Università Deuls De)	

NCAA First/Second Rounds (University Park, Pa.)

Dec. 5 Robert Morris 30-10, 30-18, 30-11 W Dec. 6 Pittsburgh 25-30, 33-31, 30-21, 30-21 W

NCAA East Regional (Gainesville, Fla.)

Dec. 12 Kansas State 12-30, 30-27, 30-21, 31-29 W Dec. 13 at Florida 21-30, 24-30, 16-30 L

^{*}Big Ten Conference match

^{! -} at American (Washington, D.C.)

^{*}Big Ten Conference match



The 2005 team recorded Penn State's third unblemished Big Ten record on the way to its ninth conference championship.

2004 - (Coach: Russ Rose)

Record: 29-3 (Big Ten: 18-2) - Big Ten Champion NCAA Regional

Sept. 3-4 - Penn State Invitational (\$)

\$Sept. 3	Rutgers	30-24, 30-25, 30-18	W
\$Sept. 4	Quinnipiac	30-11, 30-5, 30-16	W
\$Sept.4	BYU	30-26, 27-30, 30-17, 30-11	W
Sept. 9-11 - Stanford Invitational (!)			

! Sept. 9 San Francisco 30-21, 30-20, 30-24 W ! Sept. 10 at Stanford 31-29, 23-30, 30-25, 26-30, 15-12 W

. oopt. 10	at otaliioi a 0, 20, 20	00,00 20,20 00,10 12	• • •
! Sept. 11	Eastern Washington	30-22, 30-26, 30-14	W
Sept. 17-1	8 - Penn State Classic	(#)	
#Sept. 17	UMBC	30-14, 30-12, 30-12	W
#Sept. 18	Yale	30-16, 30-14, 30-11	W
#Sept. 18	West Virginia	30-18, 30-20, 30-18	W
Sept. 24	at Northwestern*	30-25, 30-24, 30-24	W
Sept. 26	at Wisconsin*	30-19, 30-26, 30-28	W
Oct. 1	lowa*	30-15, 30-17, 30-18	W
Oct. 2	Minnesota* 36-34, 28	-30, 27-30, 30-26, 11-15	L
Oct. 8	at Purdue*	30-28, 30-27, 30-26	W
Oct. 9	at Indiana*	30-15, 30-24, 30-15	W
Oct. 15	Michigan*	30-23, 30-21, 30-14	W
Oct. 16	Michigan State* 30-17,	30-24, 23-30, 30-22	W
Oct. 20	Ohio State* 25-30, 30)-22, 26-30, 30-26, 11-15	L
Oct. 22	at Illinois* 30-18	, 30-24, 30-32, 30-15	W
Oct. 29	Indiana*	30-18, 30-21, 30-27	W
Oct. 30	Purdue*	30-22, 30-19, 30-18	W
Nov. 5	at Minnesota* 32-30,	30-28, 22-30, 30-26	W
Nov. 6	at Iowa*	30-23, 30-17, 30-19	W
Nov. 12	Wisconsin* 23-30,	32-30, 30-25, 30-28	W
Nov. 13	Northwestern*	30-17, 30-25, 30-8	W
Nov. 17	at Ohio State* 30-28	, 22-30, 30-19, 30-28	W
Nov. 20	Illinois*	30-21, 30-28, 30-19	W
Nov. 26	at Michigan State*	30-28, 30-24, 30-21	W
Nov. 27	at Michigan*	30-26, 31-29, 30-23	W
NCAA First/Second Rounds (University Park, Pa.)			

Dec. 3	American	30-18, 30-18, 35-33	V
Dec. 4	Maryland	34-32, 30-27, 31-29	W

NCAA West Regional (Seattle, Wash.)

Dec. 10 UCLA 24-30, 30-22, 25-30, 28-30 L

*Big Ten Conference match

2005 - (Coach: Russ Rose)

Record: 31-3 (Big Ten: 20-0) - Big Ten Champion NCAA Regional

Aug. 26-27 - AVCA/NACWAA Showcase (\$)

\$Aug. 26	Stanford	24-30, 24-30, 30-28,30-23, 10-15	L
\$Aug. 27	Hawaii	30-27, 30-26, 30-18	W
Aug. 31-S	ept. 2 - Hav	waiian Airlines Classic (#)	
#Aug. 31	USC	30-23, 30-27, 28-30, 30-28	W
#Sept. 1	Western M	ichigan 30-19, 30-26, 30-22	W
#Sept. 2	at Hawaii	22-30, 17-30, 30-27, 30-18, 15-11	W
Sept. 9-11	- Nebraska	Players Challenge (!)	
! Sept. 9	Pacific	30-13, 30-15, 30-12	W
! Sept. 10	Pepperdine	9 30-20, 30-24, 30-23	W
! Sept. 11	at Nebrask	a 14-30, 27-30, 25-30	L
Sept. 16-1	7 - Penn St	ate Classic (&)	

		,,	
! Sept. 10	Pepperdine	30-20, 30-24, 30-23	W
! Sept. 11 at Nebraska		14-30, 27-30, 25-30	L
Sept. 16-1	7 - Penn State Classic	: (&)	
&Sept. 16	Seton Hall	30-20, 30-17, 30-20	W
&Sept. 17	Penn	30-17, 30-16, 30-17	W
&Sept. 17	Marshall	30-19, 30-25, 30-13	W
Sept. 23	Illinois*	31-29, 30-19, 30-21	W
Sept. 24	Purdue* 22-30, 30-	21, 27-30, 30-24, 15-11	W
Sept. 28	at Ohio State*	30-18, 30-24, 30-24	W
Oct. 1	Indiana*	30-24, 30-10, 30-18	W
Oct. 7	at Northwestern*	30-14, 30-21, 30-16	W
Oct. 8	at Wisconsin*	30-21, 30-25, 30-22	W
Oct. 14	Michigan*	30-23, 30-15, 30-23	W
Oct. 15	Michigan State*	30-19, 30-17, 30-21	W
Oct. 21	at Iowa*	30-15, 30-21, 30-23	W
Oct. 22	at Minnesota*	30-9, 30-17, 30-20	W
Oct. 28	Wisconsin* 27-30	0, 30-16, 30-22, 30-21	W
Oct. 29	Northwestern*	30-24, 30-23, 30-21	W
Nov. 2	Ohio State*	31-29, 30-9, 30-26	W
Nov. 4	at Indiana*	30-19, 30-16, 30-13	W
Nov. 11	at Purdue*	30-28, 30-22, 30-18	W
Nov. 12	at Illinois*	30-12, 30-11, 30-15	W
Nov. 18	Minnesota*	30-14, 30-24, 30-21	W
Nov. 19	lowa*	30-14, 30-24, 30-16	W
Nov. 25	at Michigan State*	30-25, 30-21, 30-15	W
Nov. 26	at Michigan*	30-21, 30-13, 30-27	W

NCAA First/Second Rounds (University Park, Pa.)

Dec. 2	Binghamton	30-15, 30-8, 30-10	W
Dec. 3	LIU Brooklyn	30-11, 30-27, 30-8	W

NCAA East Regional (University Park, Pa.)

Dec. 9 Tennessee 27-30, 30-14, 27-30, 31-33 L

\$ - in Omaha Neb

! - at Nebraska (Lincoln, Neb.)

*Big Ten Conference match

2006 - (Coach: Russ Rose)

Record: 32-3 (Big Ten: 18-2) - Big Ten Champion NCAA Regional

Aug. 25-26 - LSU Classic (\$)		
\$Aug. 25 Nicholls State	30-11, 30-15, 30-18	W
\$Aug. 26 Rice	30-6, 30-17, 30-27	W
\$Aug. 26 at LSU 30-32, 24-3	30, 30-23, 30-23, 15-6	W
Sept. 1-2 - Penn State Invitation	nal (#)	
#Sept. 1 Eastern Kentucky	30-23, 30-16, 30-18	W
#Sept. 2 West Virginia	30-11, 30-14, 30-14	W
#Sept. 2 Duke	30-18, 30-18, 30-22	W
Sept. 7-8 - Texas Classic (!)		
! Sept. 7 Missouri	30-19, 30-21, 30-21	W
! Sept. 8 at Texas 27-30, 28-3	0, 30-28, 36-34, 15-13	W
Sept. 15-16 - Penn State Classic	:	
%Sept. 15 Tennessee State	30-16, 30-19, 30-12	W
%Sept. 16 Lehigh	30-13, 30-9, 30-19	W
%Sept. 16 Miami (Ohio)	30-21, 30-17, 30-12	W
Sept. 20 Ohio State*	30-21, 31-29, 30-16	W
Sept. 22 at Iowa*	30-25, 30-18, 30-26	W
Sept. 29 at Indiana*	30-19, 30-23, 30-22	W
Sept. 30 at Purdue*	30-12, 31-29, 30-27	W
Oct. 6 Minnesota* 30-24	, 25-30, 30-20, 30-26	W
Oct. 7 Wisconsin*	30-24, 30-22, 30-27	W
Oct. 13 at Northwestern*	30-26, 30-26, 30-22	W
Oct. 15 at Illinois*	34-32, 30-23, 32-30	W
Oct. 20 Michigan* 24-30), 30-27, 30-25, 30-26	W
Oct. 21 Michigan State*	30-18, 30-22, 30-13	W
Oct. 27 at Wisconsin*	22-30, 28-30, 25-30	L
Oct. 28 at Minnesota* 21-30, 3	0-12, 26-30, 30-24, 15-13	W
Nov. 3 Purdue*	30-13, 30-15, 30-22	W
Nov. 4 Indiana*	30-18, 30-15, 30-17	W
Nov. 8 at Ohio State*	19-30, 26-30, 21-30	L
Nov. 11 Iowa*	30-17, 30-18, 30-20	W
Nov. 17 at Michigan State*	30-24, 30-26, 30-23	W
Nov. 18 at Michigan*	30-27, 34-32, 30-14	W
Nov. 24 Illinois*	30-22, 30-23, 30-13	W
Nov. 25 Northwestern*	30-21, 30-27, 30-22	W
NCAA First/Second Rounds (U	niversity Park, Pa.)	
Dec. 1 LIU Brooklyn	30-16, 30-27, 30-15	W
Dec. 2 Hofstra	30-20, 30-12, 30-19	W
NCAA West Regional (Seattle,	Wash.)	
Dec. 8 Purdue	30-24, 30-18, 30-15	W
Dec. 9 at Washington 27-30), 24-30, 30-28, 26-30	L

\$- at LSU (Baton Rouge, La.)

! - at Texas (Austin, Texas)



The 2009 team finished with a perfect 38-0 record for the second consecutive year and a third straight NCAA national championship.

2007 - NCAA Champion (Coach: Russ Rose) Record: 34-2 (Big Ten: 20-0) - Big Ten Champion NCAA East Region Champion

Aug. 24	Texas	30-23, 32-34, 30-22, 30-24	W
Aug. 25	Texas	19-30, 30-13, 30-21, 30-24	W
Aug. 31 -	Holiday Inn C	Classic (Lincoln, Neb.) (\$)	
\$Aug. 31	Cal Poly	30-24, 30-27, 26-30, 27-30, 15-7	W
Sept. 2 - I	Holiday Inn C	lassic (Omaha, Neb.) (\$)	
\$Sept. 2	Nebraska	20-30, 21-30, 27-30	L
Sept. 7-8	- Penn State	Classic (%)	
%Sept. 7	St. John's	30-20, 30-14, 30-17	W
%Sept. 8	Colgate	30-10, 30-13, 30-14	W
%Sept. 8	VCU	30-15, 30-13, 30-14	W
Sept. 14-1	5 - Yale Class	sic (#)	
#Sept. 14	at Yale	30-14, 30-14, 30-20	W
#Sept. 15	Delaware Sta	ate 30-12, 30-10, 30-17	W
#Sept. 15	Stanford	23-30, 30-23, 30-27, 28-30, 9-15	L
Sept. 21	Michigan Sta	ate* 30-13, 30-17, 30-17	W
Sept. 22	Northwester	n* 31-29, 30-23, 30-13	W
Sept. 28	at Indiana*	30-19, 30-22, 30-22	W
Sept. 29	at Purdue*	30-18, 30-20, 38-36	W
Oct. 5	lowa*	30-23, 30-15, 30-24	W
Oct. 6	Minnesota*	30-16, 30-25, 30-26	W
Oct. 10	Ohio State*	30-23, 30-17, 30-16	W
Oct. 12	Michigan*	30-16, 30-28, 30-22	W
Oct. 19	at Illinois*	30-28, 30-25, 19-30, 28-30, 15-10	W
Oct. 21	at Wisconsin	*30-18, 24-30, 24-30, 30-27, 15-13	W

NCAA First/Second Rounds (University Park, Pa.) Nov. 30 Siena 30-19, 30-11, 30-14 W Dec. 1 Albany 30-15, 30-9, 30-19 W

Oct. 26 at Minnesota* 30-21, 30-25, 30-15 W

Nov. 9 at Northwestern* 30-24, 30-20, 30-27 W Nov. 10 at Michigan State* 30-27, 30-21, 30-24 W Nov. 16 Wisconsin* 30-28, 30-22, 24-30, 30-25 W Nov. 17 Illinois* 30-27, 30-22, 30-18 W Nov. 21 at Ohio State* 30-22, 30-21, 30-21 W Nov. 24 at Michigan* 30-21, 30-22, 30-32, 30-21 W

30-15, 30-23, 30-25 W

30-23, 30-15, 30-18 W

30-24, 30-14, 30-28 W 30-14, 30-16, 30-23 W

NCAA East Regional (University Park, Pa.) Dec. 7 Michigan 30-15, 30-18, 30-18 W

NCAA National Semifinal (Sacramento, Calif.) Dec. 13 California 30-28, 30-25, 30-16 W

NCAA National Final (Sacramento, Calif.)

Dec. 15 Stanford 30-25, 30-26, 23-30, 19-30, 15-8 W

- at Yale (New Haven, Conn.)

*Big Ten Conference match

Dec. 8 BYU

Oct. 27 at Iowa*

Purdue*

Indiana*

Nov. 2

Nov. 3

2008 - NCAA Champion (Coach: Russ Rose) Record: 38-0 (Big Ten: 20-0) - Big Ten Champion NCAA East Region Champion

Aug. 29-31 - Hawaiian Airlines Classic (\$) \$Aug. 29 at Hawaii 25-21, 25-19, 25-19 W

\$Aug. 30	UCLA	25-22, 25-21, 25-13	W
\$Aug. 31	Ohio	25-15, 25-19, 25-9	W
Sept. 5	LIU Brooklyn	25-8, 25-16, 25-9	W
Sept. 6	George Washington	25-18, 25-15, 25-11	W
Sept. 6	Villanova	25-20, 25-12, 26-16	W
Sept. 12-13	3 - Chicago Classic (%)		
%Sept. 12	at Illinois-Chicago	25-9, 25-18, 25-20	W
%Sept. 13	Illinois State	25-12, 25-17, 25-22	W
%Sept. 13	Louisville	25-16, 25-19, 25-20	W

		,,	
%Sept. 13	Louisville	25-16, 25-19, 25-20	W
Sept. 19-2	0 - Penn State Classic	(#)	
#Sept. 19	Yale	25-7, 25-13, 25-16	W
#Sept. 20	New Hampshire	25-10, 25-14, 25-15	W
#Sept. 20	Saint Louis	25-17, 25-12, 25-15	W
Sept. 26	Purdue*	25-12, 25-15, 25-21	W
Sept. 27	Illinois*	25-16, 25-19, 25-12	W
Oct. 1	at Indiana*	25-17, 25-18, 25-19	W
Oct. 4	Michigan State*	25-11, 25-19, 25-14	W
Oct. 10	at Iowa*	25-20, 25-18, 25-20	W
Oct. 11	at Minnesota*	25-18, 25-15, 25-12	W
Oct. 17	Michigan*	25-18, 25-15, 25-20	W
Oct. 18	Ohio State*	25-15, 25-14, 25-12	W
Oct. 24	at Wisconsin*	25-20, 25-16, 25-21	W
Oct. 25	at Northwestern*	25-19, 25-17, 25-14	W
Oct. 31	Minnesota*	25-19, 25-17, 25-17	W
Nov. 1	lowa*	25-16, 25-13, 25-15	W
Nov. 5	Indiana*	25-13, 25-14, 25-22	W
Nov. 7	at Michigan State*	25-20, 25-11, 25-18	W
Nov. 14	at Illinois*	25-23, 25-17, 25-13	W
Nov. 15	at Purdue*	25-20, 25-21, 25-15	W
Nov. 21	Northwestern*	25-15, 25-18, 25-11	W
Nov. 22	Wisconsin*	25-21, 25-13, 25-17	W
Nov. 28	at Ohio State*	25-20, 25-12, 30-28	W
Nov. 29	at Michigan*	25-22, 25-18, 25-13	W
NCAA Firs	st/Second Rounds (Un	iversity Park, Pa.)	
Dec. 5	LIU Brooklyn	25-14, 25-15, 25-15	W
	Sept. 19-2 #Sept. 19 #Sept. 20 #Sept. 26 Sept. 27 Oct. 1 Oct. 4 Oct. 10 Oct. 11 Oct. 17 Oct. 18 Oct. 24 Oct. 25 Oct. 31 Nov. 1 Nov. 5 Nov. 7 Nov. 14 Nov. 15 Nov. 21 Nov. 22 Nov. 28 Nov. 29 NCAA First	#Sept. 19 Yale #Sept. 20 New Hampshire #Sept. 26 Purdue* Sept. 27 Illinois* Oct. 1 at Indiana* Oct. 4 Michigan State* Oct. 11 at Minnesota* Oct. 18 Ohio State* Oct. 24 at Wisconsin* Oct. 25 at Northwestern* Nov. 1 lowa* Nov. 5 Indiana* Nov. 7 at Michigan State* Nov. 14 at Illinois* Nov. 14 at Illinois* Nov. 15 at Purdue* Nov. 22 Wisconsin* Nov. 28 at Ohio State* Nov. 29 at Michigan State*	Sept. 19-20 - Penn State Classic (#) #Sept. 19 Yale 25-7, 25-13, 25-16 #Sept. 20 New Hampshire 25-10, 25-14, 25-15 #Sept. 26 Purdue* 25-12, 25-15, 25-21 Sept. 27 Illinois* 25-16, 25-19, 25-19 Oct. 1 at Indiana* 25-17, 25-18, 25-19 Oct. 4 Michigan State* 25-11, 25-19, 25-14 Oct. 10 at Iowa* 25-18, 25-15, 25-12 Oct. 11 at Minnesota* 25-18, 25-15, 25-12 Oct. 17 Michigan* 25-18, 25-15, 25-12 Oct. 18 Ohio State* 25-18, 25-15, 25-12 Oct. 24 at Wisconsin* 25-20, 25-16, 25-21 Oct. 25 at Northwestern* 25-19, 25-17, 25-17 Nov. 1 lowa* 25-19, 25-17, 25-17 Nov. 5 Indiana* 25-13, 25-14, 25-22 Nov. 1 at Michigan State* 25-13, 25-14, 25-22 Nov. 1 lowa* 25-13, 25-17, 25-13 Nov. 5 Indiana* 25-13, 25-14, 25-22 Nov. 1 at Michigan State* 25-20, 25-12, 25-11

Dec. 6 25-18, 25-11, 25-12 W

NCAA East Regional (University Park, Pa.)

Dec. 12 Western Michigan 25-17, 25-12, 25-19 W 25-21, 25-21, 25-17 W Dec. 13 California

NCAA National Semifinal (Omaha, Neb.) Dec. 18 Nebraska 25-17, 25-18, 15-25, 22-25, 15-11 W

NCAA National Final (Omaha, Neb.) Dec. 20 Stanford 25-20, 26-24, 25-23 W

\$ - at Hawaii (Honolulu, Hawaii) % - at UIC (Chicago, III.)

*Big Ten Conference match

2009 - NCAA Champion (Coach: Russ Rose) Record: 38-0 (Big Ten: 20-0) - Big Ten Champion NCAA Gainesville, Fla. Region Champion

Aug 28-29 - Active Ankle Challenge (\$)

Aug. 28-2	9 - Active Ankle	Challenge (\$)	
\$Aug. 28	Miami (Ohio)	25-15, 25-12, 25-9	W
\$Aug. 29	Alabama	25-13, 25-10, 25-14	W
\$Aug. 29	Saint Louis	29-27, 25-18, 25-14	W
Sept. 4-5	- Nittany Lion Inv	ritational (%)	
%Sept. 4	Buffalo	25-9, 25-6, 25-7	W
%Sept. 5	Robert Morris	25-8, 25-8, 25-10	W
%Sept. 5	Pittsburgh	25-20, 25-16, 25-18	W
Sept. 11-12	2 - Duke Invitation	nal (#)	
#Sept. 11	Loyola (Md.)	25-9, 25-14, 25-7	W
#Sept. 12	Charleston	25-18, 25-10, 25-13	W
#Sept. 12	at Duke	25-21, 25-17, 25-15	W
Sept. 18	at Temple	25-13, 25-9, 25-15	W
Sept. 19	Saint Francis (Pa	a.) 25-10, 25-18, 25-8	W
Sept. 19	Temple	25-16, 25-13, 25-12	W
Sept. 25	at Northwestern	* 25-19, 25-12, 25-16	W
Sept. 26	at Illinois*	25-11, 25-17, 25-17	W
Oct. 2	lowa*	25-16, 25-10, 24-26, 25-18	W
Oct. 3	Wisconsin*	25-18 25-20, 25-16	W
Oct. 7	at Ohio State*	25-17, 23-25, 25-15, 25-13	W
Oct. 11	at Minnesota*	26-24, 25-21, 25-14	W
Oct. 16	at Michigan* 24	-26, 25-8, 23-25, 25-21, 15-12	W
Oct. 17	at Michigan State	e* 25-11, 25-18, 25-12	W
Oct. 23	Indiana*	25-19, 25-13, 25-17	W
Oct. 24	Purdue*	25-13, 25-15, 25-12	W
Oct. 28	Ohio State*	25-21, 25-11, 25-20	W
Oct. 30	Minnesota*	25-14, 25-16, 25-17	W
Nov. 6	at Wisconsin*	25-15, 25-13, 25-21	W
Nov. 7	at Iowa*	25-17, 25-22, 25-13	W
Nov. 13	Illinois*	25-20, 27-25, 25-15	W
Nov. 14	Northwestern*	25-20, 25-14, 25-20	W
Nov. 20	at Purdue*	29-31, 25-17, 25-17, 25-20	W
Nov. 21	at Indiana*	25-22, 25-16, 26-24	W
Nov. 27	Michigan State*	25-17, 25-20, 25-21	W
Nov. 28	Michigan*	25-21, 25-13, 25-23	W
	-	s (University Park, Pa.)	
Dec. 4	Binghamton	25-9, 25-13, 25-14	W
Dec. 5	Pennsylvania	25-20 25-17, 25-16	W
	gional (Gainesvill	•	
Dec. 11	at Florida	25-12, 25-18, 25-21	W
Dec. 12	California	25-18, 25-17, 25-22	W
	tional Semifinal (• • •	
Dec. 17	Hawaii	23-25, 25-18, 25-15, 25-18	W
	tional Final (Tamı		
Dec. 19	Texas 22-	25, 20-25, 25-23, 25-21, 15-13	W
\$ - at Sair	nt Louis (Saint Lou	iis, Mo.)	

- at Duke (Durham, N.C.)



The 2010 squad earned a fourth consecutive NCAA national title to become the first DI women's volleyball team to win four in a row.

2010 - NCAA Champion (Coach: Russ Rose) Record: 32-5 (Big Ten: 16-4) - Big Ten Champion NCAA University Park, Pa. Region Champion

Aug. 27-28 - Carolina Classic	(\$)	
-------------------------------	------	--

! Sept. 4 VCU

\$Aug. 27 at North Carolina 25-19, 25-21, 25-16 W \$Aug. 28 Villanova 25-19, 25-11, 25-10 W 25-15, 25-9, 25-16 W \$Aug. 28 Campbell Sept. 5-6 - Hampton Inn Classic (!) ! Sept. 3 Seton Hall 25-20, 25-14, 25-20 W ! Sept. 4 Colgate 25-14, 25-15, 25-15 W

Sept. 10-11 - Nike Big Four Classic (Gainesville, Fla.) (#)

25-13, 25-12, 25-12 W

#Sept. 10 at Florida 20-25, 25-21, 25-14, 25-23 W #Sept. 11 Stanford 26-28, 12-25, 18-25 L Sept. 17-18 - Rockvale Outlets Classic (@) @Sept. 17 George Washington 25-12, 25-5, 25-13 W @Sept. 18 Princeton 25-8, 25-8, 25-13 W @Sept. 18 St. John's 25-11, 25-15, 25-5 W Sept. 24 at Illinois* 25-17, 14-25, 19-25, 25-14, 15-17 L Sept. 26 at Wisconsin* 25-15, 25-17, 25-21 W 25-21, 25-17, 25-17 W Oct. 1 Michigan State* 25-20, 25-22, 25-20 W Oct. 2 Michigan* at Purdue* 25-21, 25-18, 16-25, 18-25, 11-15 L Oct. 8 Oct. 9 at Indiana* 19-25, 25-27, 25-18, 24-26 L Minnesota* 25-22, 25-14, 21-25, 25-16 W Oct. 15 25-16, 25-22, 25-19 W Oct. 16 at Ohio State* 25-22, 25-21, 25-18 W Oct. 20 Oct. 23 at Northwestern* 25-18, 25-18, 25-17 W 25-17, 25-18, 25-22 W Oct. 29 Indiana* Purdue* 25-16, 25-21, 23-25, 25-23 W at Michigan* 25-17, 25-22, 25-21 W Purdue* Oct. 30 Nov. 5 at Michigan State* 25-20, 22-25, 25-16, 25-19 W Nov. 6 Nov. 12 Wisconsin* 25-19, 25-16, 25-12 W 25-18, 25-16, 25-18 W Nov. 13 Illinois* Ohio State* 25-16, 25-14, 25-20 W Nov. 17 Northwestern* 25-20, 25-19, 25-20 W Nov. 19 25-18, 25-13, 25-20 W Nov. 26 at Iowa* Nov. 27 at Minnesota*25-14, 25-21, 24-26, 23-25, 21-23 L

NCAA First/Second Rounds (University Park, Pa.)

25-12, 25-19, 25-15 W Dec. 3 Niagara Virginia Tech 25-22, 25-22, 25-13 W NCAA Regional (University Park, Pa.) 25-23, 25-23, 25-15 W Dec. 11 Duke 25-19, 25-18, 23-25, 25-17 W NCAA National Semifinal (Kansas City, Mo.)

Dec. 16 Texas 25-13, 25-13, 25-22 W

NCAA National Final (Kansas City, Mo.)

25-20, 27-25, 25-20 W Dec. 18 California

\$ - at North Carolina (Chapel Hill, N.C.) ! - at Penn State (University Park, Pa.) @ - at Penn State (University Park, Pa.)

*Big Ten Conference match

2011 - (Coach: Russ Rose) Record: 25-8 (Big Ten: 16-4)

Aug. 26-27 - AVCA Showcase (\$)

NCAA Regional

\$Aug. 26 Oregon 25-16, 21-25, 20-25, 22-25 \$Aug. 27 USC 21-25, 21-25, 25-20, 25-22, 15-8 W Sept. 2-3 - Pittsburgh Tournament (!) ! Sept. 2 at Pittsburgh 25-13, 25-12, 25-18 W
 ! Sept. 2
 Miami (Ohio)
 25-20, 25-18, 25-21
 W

 ! Sept. 3
 New Hampshire
 25-14, 25-11, 25-11
 W
 Sept. 9-10 - Nike Big Four Classic (Stanford, Calif.) (#) #Sept. 9 at Stanford 25-23, 19-25,25-27, 18-25 #Sept. 10 Texas 23-25, 20-25, 25-19, 25-14, 10-15

Sept. 16-17 - Hampton Inn Classic (@) @Sept. 16 LIU Brooklyn 29-27, 25-8, 25-13 W @Sept. 17 Fla. Gulf Coast 20-25, 25-11, 25-17, 25-11 W @Sept. 17 Rutgers 25-12, 25-17, 25-14 W Sept. 21 at Nebraska* 18-25, 16-25, 25-23, 25-19, 10-15 Sept. 24 at lowa* 25-23, 25-23, 25-14 W Sept. 30 Wisconsin* 25-18, 25-20, 25-22 W 25-15, 26-24, 25-15 Oct. 1 Minnesota* W Oct. 5 Northwestern* 25-19, 22-25, 25-18, 13-25, 15-11 W Oct. 8 Illinois* 25-21, 21-25, 25-23, 21-25, 12-15 Oct. 14 at Purdue* 32-30, 16-25, 25-19, 25-19 W Oct. 15 at Indiana* 25-18, 25-16, 25-21 W Oct. 19 Ohio State* 28-26, 25-18, 25-15 W Oct. 22 Michigan* 25-22, 25-21, 25-23 W 25-23, 18-25, 25-16, 25-20 W Oct. 28 lowa* 25-17, 25-15, 17-25, 25-17 W Oct. 29 Nebraska* at Minnesota*27-25, 25-17, 23-25, 23-25, 15-12 W Nov. 4 at Wisconsin*24-26, 19-25, 34-32, 25-14, 12-15 Nov. 6 L Nov. 11 at Illinois* 21-25, 23-25, 26-28 L Nov. 12 at Northwestern* 25-19, 25-14, 25-17 W Indiana* Nov. 18 25-14, 25-23, 25-12 W Nov. 19 Purdue* 22-25, 25-18, 25-15, 25-18 W Nov. 23 at Ohio State* 23-25, 25-22, 25-23, 25-13 W Nov. 26 at Michigan State*27-25, 16-25, 25-16, 25-15 W

NCAA First/Second Rounds (University Park, Pa.)

Dec. 2 Liberty 25-16 25-16, 25-16 W Dec. 3 Delaware 25-12, 25-9, 25-18

NCAA Regional (Lexington, Ky.)

20-25, 22-25, 21-25 Dec. 9 UCLA

\$ - at Penn State (University Park, Pa.)

@ - at Penn State (University Park, Pa.)


*Big Ten Conference match

2012 - NCAA Semifinalist (Coach: Russ Rose) Record: 33-3 (Big Ten: 19-1) - Big Ten Champion NCAA West Lafayette, Ind. Region Champion

Aug. 24-25 - Active Ankle Challenge (!)

Aug. 24-2	25 - Active Ankle Challenge (!)	
! Aug. 24	Morehead St. 25-18, 25-15, 25-14	W
! Aug. 25	Western Kentucky 25-10, 25-22, 25-22	W
! Aug. 25	at Louisville 25-20, 25-17, 25-18	W
Aug. 31-Se	ept. 1 - Nike Big Four (University Park, Pa.) (@)	
@Aug. 31	Stanford 25-13, 25-27. 25-23, 23-25, 15-13	W
@Sept. 1	Texas 25-22, 25-21, 25-22	W
Sept. 8-9	- Chicago Classic (#)	
#Sept. 8	DePaul 25-17, 25-12, 25-17	W
#Sept. 8	Oregon State 17-25, 25-17, 11-25, 25-17, 12-15	L
#Sept. 9	Illinois-Chicago 25-17, 25-18, 25-17	W
Sept. 14-1	15 - Penn State Classic (\$)	
\$Sept. 14	Portland 25-9, 25-13, 25-12	W
\$Sept. 15	Duquesne 25-16, 25-16, 25-16	W
\$Sept. 15	Eastern Illinois 25-14, 25-14, 25-16	W
Sept. 19	Nebraska* 23-25, 28-26, 25-17, 26-24	W
Sept. 22	lowa* 25-20, 25-21, 27-29, 25-14	W
Sept. 28	at Wisconsin* 25-19, 25-21, 25-7	W
Sept. 29	at Minnesota* 25-23, 25-8, 25-20	W
Oct. 5	at Northwestern* 25-23, 25-18, 25-23	W
Oct. 6	at Illinois* 23-25, 25-18, 25-21, 24-26, 18-16	W
Oct. 12	Purdue* 25-19, 25-16, 25-16	W
Oct. 13	Indiana* 22-25, 25-19, 25-16, 25-21	W
Oct. 17	at Ohio State* 25-21, 25-19, 25-22	W
Oct. 20	at Michigan* 25-19, 25-18, 21-25, 22-25, 15-10	W
Oct. 24	at Iowa* 25-15, 25-19, 25-15	W
Oct. 28	at Nebraska* 25-12, 30-32, 25-19, 23-25, 10-15	L
Nov. 2	Minnesota* 25-21, 25-19, 23-25, 25-21	W
Nov. 4	Wisconsin* 25-20, 25-15, 25-22	W
Nov. 8	Illinois* 25-17, 25-17, 25-14	W
Nov. 10	Northwestern* 25-16, 25-16, 25-16	W
Nov. 16	at Indiana* 25-12, 25-18, 25-22	W
Nov. 17	at Purdue* 25-16, 22-25, 25-19, 25-21	W
Nov. 21	Ohio State* 25-18, 25-16, 25-14	W
Nov. 24	Michigan State* 25-13, 25-21, 25-15	W
NCAA Fir	st/Second Rounds (University Park, Pa.)	
Nov. 30	Binghamton 25-11, 25-3, 25-9	W
Dec. 1	Bowling Green 25-15, 25-12, 25-15	W
NCAA Re	gional (West Lafayette, Ind.)	
Dec. 7	Kentucky 25-18, 25-21, 25-12	W
Dec. 8	Minnesota 25-19, 19-25, 26-24, 25-18	W
NCAA Na	tional Semifinal (Louisville, Ky.)	
Dec. 13	Oregon 25-21, 28-30, 22-25, 19-25	L
! - at Loui	sville (Louisville, Ky.)	
	ther McAuley (Evergreen Park, III.)	
	ın State (University Park, Pa.)	

\$ - at Penn State (University Park, Pa.)



The 2014 NCAA Champion team marked Penn State's first set of back-to-back national titles since the string of four from 2007-10.

2013 - NCAA Champion (Coach: Russ Rose) Record: 34-2 (Big Ten: 19-1) - Big Ten Champion NCAA Lexington, Ky. Regional Champion

! Aug. 30 Dabrowa (Ex.) 28-26, 25-21, 25-20

Aug.	30-31	Penn	State	Invitational	(!)

! Aug. 31 Syracuse	25-16, 25-15, 25-17	W
! Aug. 31 Louisville	25-15, 25-16, 25-13	W
Sept. 7-8 Nike Big Fo	our (Austin, Texas) (@)	
@Sept. 7 at Texas	27-25, 17-25, 25-13, 21-25, 10-15	L
@Sept. 8 Florida	25-18, 25-17, 25-20	W
Sept. 13-14 Florida G	ulf Coast Tournament (#)	
#Sept. 13 Marquette	25-17, 25-12, 25-17	W
#Sept. 14 Central Ark	cansas 25-20, 25-22, 25-10	W
#Sept. 14 at Florida (Gulf Coast 25-8, 25-15, 25-17	W
Sept. 20-21 Penn Sta	te Classic (\$)	
\$Sept. 20 Albany	25-8, 25-6, 25-4	W
\$Sept. 21 Eastern Kei	ntucky 25-10, 25-8, 25-19	W

#Sept. 14	at Florida Gulf Coast	25-8, 25-15, 25-17	W			
Sept. 20-	21 Penn State Classic (5)				
\$Sept. 20 Albany 25-8, 25-6, 25-4 W						
\$Sept. 21	Eastern Kentucky	25-10, 25-8, 25-19	W			
\$Sept. 21	Yale	25-16, 25-17, 25-6	W			
Sept. 27	Michigan State* 23-25, 2	24-26 ,25-19, 25-19, 9-15	L			
Sept. 28	Michigan* 25-16	, 20-25, 25-19, 25-17	W			
Oct. 3	at Indiana*	25-18, 25-19, 25-8	W			
Oct. 5	at Purdue* 16-25, 25-2	21, 25-16, 22-25, 15-8	W			
Oct. 9	Minnesota* 25-19,23	-25,25-21,22-25,15-11	W			
Oct. 12	Wisconsin*	25-22, 25-17, 25-21	W			
Oct. 18	at Illinois* 19-25, 25-22	2, 24-26, 25-15, 15-12	W			
Oct. 20	at Northwestern*	25-17, 25-15, 25-17	W			
Oct. 23	Ohio State*	25-9, 25-11, 25-16	W			
Oct. 26	lowa*	25-8, 25-8, 25-11	W			
Nov. 1	at Michigan* 16-25,	25-22, 25-20, 25-16	W			
Nov. 2	at Michigan State*	25-14, 25-18, 25-20	W			
Nov. 8	Purdue*	25-18, 25-22, 25-21	W			
Nov. 9	Indiana*	25-16, 25-11, 25-11	W			
Nov. 15	at Wisconsin*	25-23, 27-25, 25-16	W			
Nov. 16	at Minnesota*	25-20, 25-17, 25-23	W			
Nov. 22	Northwestern* 25-17	25-18, 31-33, 25-20	W			
Nov. 23	Illinois* 25-20	, 25-17, 23-25, 25-16	W			
Nov. 27	at Ohio State*	25-12, 25-14, 25-8	W			
Nov. 30	at Nebraska* 22-25,	25-23, 26-24, 26-24	W			
NCAA First/Second Rounds (University Park, Pa.)						

Dec. 6 LIU Brooklyn 25-21, 25-21, 25-14 Dec 7 Utah 25-14, 25-15, 25-11 W

NCAA Regionals (Lexington, Ky.)

Dec. 13 Michigan State 22-25, 25-17, 25-17, 25-23 W Dec. 14 Stanford 22-25, 25-22, 28-26, 18-25, 15-11 W

25-14, 25-13, 25-16 W

NCAA National Semifinals (Seattle, Wash.)

NCAA National Final (Seattle, Wash.)

Dec. 21 Wisconsin 25-19, 26-24, 20-25, 25-23 W # - at Florida Gulf Coast (Fort Myers, Fla.)

*Big Ten Conference match

Dec. 19 Washington

2014 - NCAA Champion (Coach: Russ Rose) Record: 36-3 (Big Ten: 18-2)

25-10, 25-17, 25-17 W

25-13, 25-14, 25-11 W

NCAA Louisville, Ky. Regional Champion

Aug. 29-30 - Penn State Classic (#)

#Aug. 29 TCU

#Aug. 30 Iona

		20 10, 20 11, 20 11	• •
#Aug. 30	William & Ma	ary 25-13, 25-12 25-9	W
Sept. 5-6 -	B1G/Pac-12 C	hallenge (Palo Alto, Calif.) (!)	
! Sept. 5	at Stanford	25-18, 23-25, 22-25, 25-16, 10-15	L
! Sept. 6	UCLA	25-19, 27-25, 25-17	W
Sept. 12-13	3 - Villanova	Classic (@)	
@Sept. 12	American	24-26, 25-8, 25-14, 25-16	W
@Sept. 12	at Villanova	25-19, 25-12, 25-15	W
@Sept. 13	Yale	25-14, 25-15, 25-15	W
@Sept. 13	Kansas	25-10, 27-25, 25-23	W
Sept. 19-2	O - Penn Stat	e Alumni Classic (\$)	
\$Sept. 19	Eastern Illino	ois 25-10, 25-9, 25-17	W
\$Sept. 19	DePaul	25-8, 25-10, 25-13	W

\$Sept. 20	UIC	25-18, 25-13, 25-16	W
\$Sept. 20	East Carolina	25-11, 25-17, 25-10	W
Sept. 24	at Wisconsin*	25-17.25-21,25-22	W
Sept. 27	at Minnesota*	27-29, 25-13, 25-15, 25-22	W
Oct. 3	at Nebraska*	25-12, 22-25, 20-25, 23-25	L
Oct. 4	at Iowa*	25-15, 25-14,25-11	W
Oct. 8	Northwestern*	25-20, 25-17, 25-17	W
Oct. 11	Illinois*	24-26, 25-16, 23-25, 22-25	L
Oct. 17	at Purdue* 2	6-24, 23-25, 22-25, 25-23, 15-9	W

Oct. 18 at Indiana* 25-11, 25-19, 25-15 W Oct. 24 Michigan* 25-18, 25-16, 25-16 W Oct. 25 Michigan State* 26-24, 25-17, 25-21 W Oct. 28 Ohio State* 25-15, 25-22, 25-12 W Oct. 31 at Ohio State* 25-13, 25-16, 25-18 W 25-11, 25-12, 25-10 W Nov. 7 Rutgers*

Maryland* 25-11, 25-18, 25-15 W Nov. 8 Nov. 12 lowa* 25-14, 25-12, 25-21 W Nov. 15 Minnesota* 25-20, 25-12, 25-23 W

Nov. 19 at Michigan* 25-19, 25-23, 27-25 W Nov. 22 at Maryland* 25-15, 25-18, 25-14 W Nov. 26 at Northwestern* 25-20, 25-23, 25-23 W

25-21, 25-15, 25-16 W

NCAA First/Second Rounds (University Park, Pa.)

25-17, 25-10, 25-5 W Dec. 5 Siena Dec. 6 Dayton 25-20, 25-18, 25-16 W

NCAA Regionals (Louisville, Ky.)

Nebraska*

Nov. 29

Dec. 12 UCLA 28-26, 25-16, 25-19 W Dec. 13 Wisconsin 22-25, 25-16, 25-22, 25-19 W NCAA National Semifinals (Oklahoma City, Okla.)

Dec. 18 Stanford 25-16, 23-25, 25-22, 25-21 W NCAA National Final (Oklahoma City)

Dec. 20 BYU 25-21, 26-24, 25-14 W

*Big Ten Conference match

2015 - (Coach: Russ Rose) Record: 28-6 (Big Ten: 15-5) NCAA Regional

Aug. 28-29 - Penn State Classic (#)

#Aug. 28	Buffalo	25-18,25-12,25-16	W
#Aug. 29	Stony Brook	25-13,25-13,25-20	W
#Aug. 29	Villanova	25-20,25-23,25-21	W

Sept. 4-5 - B1G/Pac-12 Challenge (University Park, Pa.) (!)

! Sept. 4 Colorado 25-19.25-21.25-18 W ! Sept. 5 Stanford 25-21.25-22.25-18 W

Sept. 11-12 - Golden Dome Invitational (@)

@Sept. 11 Eastern Kentucky 25-14,25-13,25-14 W @Sept. 12 Mississippi State 25-16,25-14,25-12 W 25-17,25-19,25-16 W @Sept. 12 at Notre Dame

Sept. 18-19	9 - South Florida I	nvitational (%)	
%Sept. 18	Auburn	25-11, 25-16, 25-19	W
%Sept. 19	Saint John's	25-10, 25-18, 25-19	W
%Sept. 19	at South Florida	25-19, 25-6, 25-18	W
Sept. 23	Wisconsin*	25-21, 25-16, 25-20	W
Sept. 26	Minnesota* 25-2	22,25-16,19-25,20-25,15-12	W
Oct. 2	Nebraska* 25-12,	26-24, 14-25, 20-25, 11-15	L
Oct. 3	lowa*	26-24, 25-16, 25-23	W
Oct. 9	at Illinois*	25-16, 25-18, 24-26, 27-25	W
Oct. 10	at Northwestern*	18-25,25-23,24-26,25-17,12-15	L
Oct. 16	Indiana*	25-18, 25-15, 25-14	W
Oct. 17	Purdue*	25-18, 25-17, 25-17	W
Oct. 21	at Michigan* 25	-18, 22-25, 18-25, 25-20, 15-7	W
Oct. 24	at Michigan State	* 25-23, 25-22, 25-17	W
Oct. 28	at Ohio State*	25-18, 25-15, 25-17	W
Oct. 30	Ohio State*	25-15, 25-16, 19-25, 25-14	W
Nov. 5	at Maryland*	21-25, 25-17, 25-12, 25-22	W
Nov. 6	at Rutgers*	25-19, 25-17, 25-12	W

Northwestern* 25-18, 25-14, 26-24 W Nov. 25 18-25, 18-25, 22-25 L Nov. 28 Nebraska*

NCAA First/Second Rounds (University Park, Pa.) Dec. 4 Howard 25-16, 25-8, 25-17 W Dec. 5 Davton 25-17, 13-25, 25-14, 25-17 W

25-16, 25-23, 25-18 W

23-25, 20-25, 21-25 L

25-20, 25-11, 25-13 W

25-14, 22-25, 22-25, 22-25 L

NCAA Regional (Des Moines, Iowa)

Dec. 9 Hawaii 22-25, 25-27, 16-25 L

@ - at Notre Dame (South Bend, Ind.)

% - at South Florida (Tampa Fla.)

*Big Ten Conference match

at Iowa*

at Minnesota*

Michigan*

Maryland*

Nov. 11

Nov. 14

Nov. 18

Nov. 21

2016 (0	Coach: Russ R	(420	
,		14-6) - NCAA Regional	
		, G	
	27 Penn State Cla		
	West Virginia	25-13, 25-13, 25-17	W
-	Georgia Souther		W
-		5-16, 22-25, 25-21, 23-25, 9-1	
•		Challenge (Boulder, Colo.)	
		2, 20-25, 19-25, 25-20, 3-15	L
# Sept. 4	vs. Stanford	24-26, 18-25, 22-25,	L
Sept. 9-10	O Syracuse Classi	c (Syracuse, N.Y.) (&)	
& Sept. 9	vs. Siena	25-11, 25-10, 25-12	W
& Sept. 10	vs. Hofstra	25-21, 22-25, 25-12, 25-11	W
& Sept. 10	at Syracuse	25-22, 25-17, 25-12	W
Sept. 16-1	17 Penn State Invi	itational (%)	
% Sept. 16	6 Rhode Island	25-6, 25-18, 25-13	W
% Sept. 17	7 Howard	25-16, 25-12, 25-16	W
% Sept. 17	7 Clemson	25-14, 25-17, 25-12	W
* Sept. 21	l at Rutgers	25-17, 25-17, 25-5	W
* Sept. 2!	5	at Northwestern	
27-25, 25	-17, 25-17	W	
* Sept. 30	0	Michigan State	
25-22, 25	-20, 25-13	W	
* Oct. 1	Michigan	25-20, 25-19, 25-15	W
* Oct. 5	Minnesota 29-27	7, 21-25, 23-25, 25-14, 15-10	W
* Oct. 8	Rutgers	25-13, 25-16, 25-10	W
* Oct. 14	at Purdue	25-18, 25-17, 25-17	W
* Oct. 15	at Indiana	25-16, 25-18, 25-18	W
* Oct. 19	Ohio State	25-21, 25-20, 25-17	W
* Oct. 22	at Michigan 23-2	5, 25-17, 27-29, 25-23, 9-15	L
	at Wisconsin	16-25, 18-25, 25-18, 21-25	L
	at Minnesota	17-25, 20-25, 18-25	L
		2, 17-25, 23-25, 25-23, 11-15	L
* Nov. 5		25-11, 25-16, 25-17	W
	at Maryland		W
		25, 25-15, 25-19, 22-25, 16-18	
	at Nebraska	17-25, 14-25, 22-25	L
* Nov. 19		25-17, 25-21, 25-19	W
	Northwestern	25-23, 25-23, 25-16	W
* Nov. 26		25-18, 26-24, 19-25, 25-21	W
		ds (University Park, Pa.)	
	LIU Brooklyn	25-8, 25-16, 25-6	W
Dec. 3	Pittsburgh	20-25, 25-16, 25-13, 25-18	W

! - at Penn State (University Park, Pa.)

Dec. 9 Nebraska 25-23, 25-23, 24-26, 19-25, 6-15 L

- Colorado (Boulder, Co.)

NCAA Regional (Lincoln, Neb.)

& - Syracuse (Syracuse, N.Y.)

% - at Penn State (University Park, Pa.)

*Big Ten Conference match

2017 (Coach: Russ Rose)

Record: 33-2 (Big Ten: 16-1) - Big Ten Champion NCAA Semifinal

Aug. 25-26 West Virginia Tournament (Morgantown, W, Va.) (!)

Aug. 25 vs. Tennessee-Martin! 25-13, 25-13, 25-8 W Aug. 26 vs. Delaware! 25-15, 25-16, 25-10 W Aug. 26 at West Virginia! 25-16, 25-15, 25-5 W

Sept. 1-2 Texas A&M Tournament (College Station, Texas) (#)

Sept. 1 vs. Stanford* 26-24, 25-17, 18-25, 25-19 W Sept. 2 at Texas A&M#24-26, 25-19, 25-23, 24-26, 15-12 W

Sept. 9-10 Big Ten/Pac-12 Challenge (Champaign, Ill.) (&)

Sept. 9 vs. Colorado[&] 25-22, 25-18, 25-21 W Sept. 10 vs. Stanford[®] 24-26, 25-22, 23-25, 25-17, 15-11 W

Sept 15-16 Penn State Classic (@)

Sept.15	Yale [®]	25-9, 25-21, 25-11	W
Sept.16	Wake Forest®	25-16, 25-11, 25-11	W
Sept.16	Ohio	25-15, 25-15, 25-19	W
Sept. 22	Nebraska*	24-26, 19-25, 20-25	L
Sept. 23	lowa*	25-13, 25-19, 23-25, 25-17	W
Sept. 29	Illinois*	25-19, 25-17, 26-24	W
Sept. 30	Northwestern*	26-24, 25-14, 25-14	W
Oct. 6	at Ohio State*	25-13, 23-25, 28-30, 25-9, 15-7	W
Oct. 7	at Maryland*	25-17, 25-11, 25-23	W
Oct. 13	Michigan State*	25-18, 15-25, 30-28, 25-18	W
Oct. 14	Michigan*	25-17, 25-18, 25-14	W
Oct. 20	at Purdue*	25-22, 25-14, 21-25, 25-10	W
Oct. 21	at Indiana*	25-21, 25-13, 25-15	W
Oct. 25	Wisconsin*	25-19, 25-22, 23-25, 25-16	W
Oct. 28	at Illinois*	30-28, 25-11, 25-15	W
Nov. 1	at Michigan Sta	te*27-25, 25-19, 25-27, 25-21	W
Nov. 4	Rutgers*	25-9, 25-9, 25-12	W
Nov. 8	at Iowa*	25-10, 25-17, 25-12	W
Nov. 11	Maryland*	25-14, 25-21, 25-16	W
Nov. 15	Indiana*	25-21, 25-16, 25-16	W
Nov. 18	at Rutgers*	25-5, 25-9, 25-9	W
Nov. 24	at Wisconsin*	18-25, 25-16, 25-20, 25-20	W

Nov. 25 at Minnesota* 29-27, 25-20, 24-26, 25-20 W NCAA First/Second Rounds (University Park, Pa.)

Dec. 1 Howard 25-10,22-25,25-15,25-16 W
Dec. 2 Pittsburgh 25-20, 23-25, 25-22, 25-19 W

NCAA Regional (University Park, Pa.)

25-17, 25-18, 25-19 W Dec. 8 Missouri Dec. 9 Michigan State 25-23, 25-17, 28-26 W

NCAA National Semifinal (Kansas City, Mo.)

Dec. 14 Nebraska 18-25, 25-23, 26-24, 26-28, 11-15 L

! - at West Virginia (Morgantown, W. Va.)

#- at Texas A&M (College Station, Texas)

& - at Illinois (Champaign, Ill.)

@ - at Penn State (University Park, Pa.)

ALL-TIME AVCA DI COACHES FINAL POLLS

	ALL-TIME AVCA DI COACRES FIRAL FOLLS												
Rele	17 eases ranked: 16 ases ranked No. 1: 7 n/Low: No. 1/6	Rele	16 eases ranked: 16 eases ranked No. 1: 0 n/Low: No. 1/9	Rele	15 eases ranked: 16 eases ranked No. 1: 8 n/Low: No. 1/9	Rele	14 eases ranked: 16 eases ranked No. 1: 3 n/Low: No. 1/7	Rele	13 eases ranked: 16 eases ranked No. 1: 4 n/Low: No. 1/5	Rele	12 eases ranked: 15 eases ranked No. 1: 6 n/Low: No. 1/4	Rele	11 eases ranked: 15 eases ranked No. 1: 1 h/Low: No. 1/12
1.	Nebraska	1.	Stanford	1.	Nebraska	1.	PENN STATE	1.	PENN STATE	1.	Texas	1.	UCLA
2.	Florida	2.	Texas	2.	Texas	2.	Stanford	2.	Wisconsin	2.	Oregon	2.	Illinois
3.	PENN STATE	3.	Minnesota	3.	Minnesota	3	BYU	3.	Texas	3.	PENN STATE	3.	USC
4.	Stanford	4.	Nebraska	4.	Kansas	4.	Wisconsin	4.	Washington	4.	Stanford	4.	Texas
5.	Texas	5.	Wisconsin	5.	USC	5.	Texas	5.	Stanford	5.	Michigan	5.	Hawaii
6.	Kentucky	6.	UCLA	6.	Washington	6.	Florida	6.	USC	6.	USC	6.	Pepperdine
7.	USC	7.	Washington	7.	Hawaii	7.	North Carolina	7.	Nebraska	7.	Nebraska	7.	Florida State
8.	Michigan State	8.	BYU	8.	Florida	8.	Nebraska	8.	Purdue	8.	Minnesota	8.	Iowa State
9.	BYU	9.	Creighton	9	PENN STATE	9.	Washington	9.	San Diego	9.	Washington	9.	PENN STATE
10.	Minnesota	10.	PENN STATE	10.	Wisconsin	10.	Florida State	10.	Minnesota	10.	Florida	10.	Purdue
11.	Utah	11.	North Carolina	11.	BYU	11.	Illinois	11.	Florida State	11.	Hawaii	11.	Florida
12.	Wisconsin	12.	Kansas	12.	UCLA	12.	Colorado State	12.	Missouri	12.	BYU	12.	Nebraska
13.	San Diego	13.	Florida State	13.	Ohio State	13.	Ohio State	13.	BYU	13.	UCLA	13.	Kentucky
14.	UCLA	14.	Michigan	14.	Stanford	14.	Oregon	14.	Michigan State	14.	Iowa State	14.	Stanford
15.	Washington	15.	Florida	15.	Illinois	15.	UCLA	15.	Florida	15.	Purdue	15.	Minnesota
16.	Creighton	16.	Missouri	16.	Loy. Marymount	16.	Arizona	16.	Illinois	16.	Michigan State	16.	California
17.	Illinois	17.	Hawai'i	17.	Purdue	17.	Kentucky	17.	Kansas	17.	Louisville	17.	Washington
18.	Purdue	18.	Ohio State	18.	Texas A&M	18.	Utah	18.	Hawaii	18.	Florida State	18.	Northern Iowa
19.	Colorado	19.	Michigan State	19.	Creighton	19.	Long Beach State	19.	American	19.	Dayton	19.	Tennessee
20.	Missouri	20.	Arizona	20.	Florida State	20.	Oregon State	20.	Kentucky	20.	Kentucky	20.	Michigan
21.	Baylor	21.	Oregon	21.	Louisville	21.	Colorado	21.	Colorado State	21.	W. Kentucky	21.	San Diego
22.	Cal Poly	22.	San Diego	22.	Western Kentucky	22.	Arizona State	22.	Duke	22.	Ohio State	22.	Kansas State
23.	Wichita State		Kentucky	23.		23.	Hawaii		Marquette		Wichita State	23.	Ohio State
24.			Washington State	24.	Michigan		UALR	24.	Oregon		Creighton	24.	Oregon
25.	Iowa State	25.	Utah	25.	North Carolina	25.	Duke	25.	North Carolina	25.	Kansas	25.	Colorado State
Rele	10 Pases ranked: 16 ases ranked No. 1: 4 n/Low: No. 1/9	Rele	09 eases ranked: 16 lases ranked No. 1: 16 n/Low: No. 1/1	Rele	08 eases ranked: 16 ases ranked No. 1: 16 n/Low: No. 1/1	Rele	O7 pases ranked: 17 pases ranked No. 1: 7 n/Low: No. 1/3	Rele	06 eases ranked: 16 eases ranked No. 1: 0 n/Low: No. 2/5	Rele Rele	05 eases ranked: 16 eases ranked No. 1: 0 h/Low: No. 2/5	Rele	04 eases ranked: 16 ases ranked No. 1: 0 n/Low: No. 3/8
Rele Rele Higl	tases ranked: 16 ases ranked No. 1: 4 n/Low: No. 1/9	Rele Rele Higl	eases ranked: 16 eases ranked No. 1: 16 n/Low: No. 1/1	Rele Rele Higl	eases ranked: 16 ases ranked No. 1: 16 n/Low: No. 1/1	Rele Rele Higl	eases ranked: 17 eases ranked No. 1: 7 n/Low: No. 1/3	Rele Rele High	eases ranked: 16 eases ranked No. 1: 0 n/Low: No. 2/5	Rele Rele Hig	eases ranked: 16 eases ranked No. 1: 0 h/Low: No. 2/5	Rele Rele	eases ranked: 16 ases ranked No. 1: 0
Rele Rele Higl	hases ranked: 16 hases ranked No. 1: 4 n/Low: No. 1/9	Rele Rele High	pases ranked: 16 pases ranked No. 1: 16 n/Low: No. 1/1	Rele Rele High	eases ranked: 16 ases ranked No. 1: 16	Rele Rele Higl	eases ranked: 17 eases ranked No. 1: 7	Rele Rele High	eases ranked: 16 eases ranked No. 1: 0	Rele Rele High	eases ranked: 16 eases ranked No. 1: 0 h/Low: No. 2/5 Washington	Rele Rele High	ases ranked: 16 ases ranked No. 1: 0 n/Low: No. 3/8
Rele Rele Higl	tases ranked: 16 ases ranked No. 1: 4 n/Low: No. 1/9	Rele Rele Higl	eases ranked: 16 eases ranked No. 1: 16 n/Low: No. 1/1	Rele Rele Higl	pases ranked: 16 ases ranked No. 1: 16 n/Low: No. 1/1	Rele Rele Higl	pases ranked: 17 pases ranked No. 1: 7 n/Low: No. 1/3	Rele Rele High	eases ranked: 16 eases ranked No. 1: 0 n/Low: No. 2/5 Nebraska	Rele Rele Hig	eases ranked: 16 eases ranked No. 1: 0 h/Low: No. 2/5	Rele Rele High	ases ranked: 16 ases ranked No. 1: 0 n/Low: No. 3/8 Stanford
Rele Rele High	pases ranked: 16 ases ranked No. 1: 4 n/Low: No. 1/9 PENN STATE California	Rele Rele High	pases ranked: 16 hases ranked No. 1: 16 h/Low: No. 1/1 PENN STATE Texas	Rele Rele High 1. 2.	penn state Stanford	Rele Rele High	pases ranked: 17 pases ranked No. 1: 7 n/Low: No. 1/3 PENN STATE Stanford	Rele Rele High 1.	Nebraska Stanford	Rele Rele High	eases ranked: 16 eases ranked No. 1: 0 h/Low: No. 2/5 Washington Nebraska	Rele Rele High 1.	ases ranked: 16 ases ranked No. 1: 0 n/Low: No. 3/8 Stanford Minnesota
Rele Rele High 1. 2. 3.	pases ranked: 16 ases ranked No. 1: 4 n/Low: No. 1/9 PENN STATE California USC Texas	Rele Rele High 1. 2. 3.	PENN STATE Texas Hawaii Minnesota	Rele Rele High 1. 2. 3. 4.	penn state Stanford Nebraska Texas	Release High	pases ranked: 17 pases ranked No. 1: 7 n/Low: No. 1/3 PENN STATE Stanford USC California	Rele Rele High 1. 2. 3.	Nebraska Stanford UCLA Washington	Rele Rele High 1. 2. 3.	eases ranked: 16 eases ranked No. 1: 0 h/Low: No. 2/5 Washington Nebraska Florida Santa Clara	Rele Rele High 1. 2. 3.	ases ranked: 16 ases ranked No. 1: 0 n/Low: No. 3/8 Stanford Minnesota Washington
Release Releas	pases ranked: 16 ases ranked No. 1: 4 n/Low: No. 1/9 PENN STATE California USC	Rele Rele High 1. 2. 3. 4,	pases ranked: 16 lases ranked No. 1: 16 n/Low: No. 1/1 PENN STATE Texas Hawaii	Rele Rele High 1. 2. 3.	penn state Stanford Nebraska	Release High High Page 1. 2. 3. 4.	pases ranked: 17 pases ranked No. 1: 7 n/Low: No. 1/3 PENN STATE Stanford USC	Rele Rele High 1. 2. 3.	Nebraska Stanford UCLA	Rele Rele High 1. 2. 3. 4.	eases ranked: 16 eases ranked No. 1: 0 h/Low: No. 2/5 Washington Nebraska Florida	Rele Rele High 1. 2. 3. 4.	ases ranked: 16 ases ranked No. 1: 0 n/Low: No. 3/8 Stanford Minnesota Washington USC
Release Releas	PENN STATE California USC Texas Stanford	Relea High 1. 2. 3. 4, 5.	PENN STATE Texas Hawaii Minnesota Nebraska	Rele Rele High 1. 2. 3. 4. 5.	PENN STATE Stanford Nebraska Texas Washington	Release High High Page 1. 2. 3. 4. 5.	PENN STATE Stanford USC California Nebraska	Relea Relea High 1. 2. 3. 4. 5.	Nebraska Stanford UCLA Washington PENN STATE	Rele Rele High 1. 2. 3. 4. 5.	wases ranked: 16 wases ranked No. 1: 0 h/Low: No. 2/5 Washington Nebraska Florida Santa Clara PENN STATE	Rele Rele High 1. 2. 3. 4. 5.	ases ranked: 16 ases ranked No. 1: 0 n/Low: No. 3/8 Stanford Minnesota Washington USC Nebraska
Release High High High High High High High High	PENN STATE California USC Texas Stanford Washington	Releated High	PENN STATE Texas Hawaii Minnesota Nebraska Iowa State	Rele Rele High 1. 2. 3. 4. 5. 6.	PENN STATE Stanford Nebraska Texas Washington California	Relea Relea High 1. 2. 3. 4. 5. 6.	PENN STATE Stanford USC California Nebraska Texas	Relea Relea High 1. 2. 3. 4. 5. 6.	Nebraska Stanford UCLA Washington PENN STATE Minases ranked: 16 No. 1: 0 N/Low: No. 2/5 Nebraska Stanford UCLA Washington PENN STATE Minnesota	Release High	wases ranked: 16 wases ranked No. 1: 0 h/Low: No. 2/5 Washington Nebraska Florida Santa Clara PENN STATE Tennessee	Rele Rele High 1. 2. 3. 4. 5. 6.	ases ranked: 16 ases ranked No. 1: 0 n/Low: No. 3/8 Stanford Minnesota Washington USC Nebraska Ohio State
1. 2. 3. 4. 5. 6.	PENN STATE California USC Texas Stanford Washington Nebraska	Release High Page 1. 2. 3. 4, 5. 6. 7.	PENN STATE Texas Hawaii Minnesota Nebraska Iowa State Stanford	Release High Page 1. 2. 3. 4. 5. 6. 7.	PENN STATE Stanford Nebraska Texas Washington California Hawaii	Release High High Page 1. 2. 3. 4. 5. 6. 7.	PENN STATE Stanford USC California Nebraska Texas UCLA	Relea Relea High 1. 2. 3. 4. 5. 6. 7.	Nebraska Stanford UCLA Washington PENN STATE Minnesota Texas	1. 2. 3. 4. 5. 6. 7.	wases ranked: 16 wases ranked No. 1: 0 h/Low: No. 2/5 Washington Nebraska Florida Santa Clara PENN STATE Tennessee Arizona	Rele Rele High 1. 2. 3. 4. 5. 6. 7.	sases ranked: 16 ases ranked No. 1: 0 n/Low: No. 3/8 Stanford Minnesota Washington USC Nebraska Ohio State PENN STATE
1. 2. 3. 4. 5. 6. 7. 8.	PENN STATE California USC Texas Stanford Washington Nebraska Florida	Relea High Page 14. 2. 3. 4, 5. 6. 7. 8.	PENN STATE Texas Hawaii Minnesota Nebraska Iowa State Stanford California	Rele Rele High 1. 2. 3. 4. 5. 6. 7. 8.	PENN STATE Stanford Nebraska Texas Washington California Hawaii UCLA	Release High High Parameters 1.	PENN STATE Stanford USC California Nebraska Texas UCLA Florida	Relea Relea High 1. 2. 3. 4. 5. 6. 7. 8.	Nebraska Stanford UCLA Washington PENN STATE Minnesota Texas USC	1. 2. 3. 4. 5. 6. 7. 8.	Washington Nebraska Florida Santa Clara PENN STATE Tennessee Arizona Missouri	Rele Rele High 1. 2. 3. 4. 5. 6. 7. 8.	sases ranked: 16 ases ranked No. 1: 0 n/Low: No. 3/8 Stanford Minnesota Washington USC Nebraska Ohio State PENN STATE Hawaii
1. 2. 3. 4. 5. 6. 7. 8. 9.	PENN STATE California USC Texas Stanford Washington Nebraska Florida Illinois	Release High High Parameters 1. 2. 3. 4, 5. 6. 7. 8. 9.	PENN STATE Texas Hawaii Minnesota Nebraska Iowa State Stanford California Michigan	Relea Relea High Page 14. 2. 3. 4. 5. 6. 7. 8. 9.	PENN STATE Stanford Nebraska Texas Washington California Hawaii UCLA Oregon	Release High High Paragraph Paragrap	PENN STATE Stanford USC California Nebraska Texas UCLA Florida Oregon	Relea Relea High 1. 2. 3. 4. 5. 6. 7. 8. 9.	Nebraska Stanford UCLA Washington PENN STATE Minnesota Texas USC Hawaii	Release High 1. 2. 3. 4. 5. 6. 7. 8. 9.	wases ranked: 16 eases ranked No. 1: 0 h/Low: No. 2/5 Washington Nebraska Florida Santa Clara PENN STATE Tennessee Arizona Missouri Hawaii	Rele Rele High 1. 2. 3. 4. 5. 6. 7. 8. 9.	sases ranked: 16 ases ranked No. 1: 0 n/Low: No. 3/8 Stanford Minnesota Washington USC Nebraska Ohio State PENN STATE Hawaii UCLA
Release High High Part 1.	PENN STATE California USC Texas Stanford Washington Nebraska Florida Illinois Minnesota	Relea Relea High Part 1. 2. 3. 4, 5. 6. 7. 8. 9. 10.	PENN STATE Texas Hawaii Minnesota Nebraska Iowa State Stanford California Michigan Illinois	Relea High Table 1. 2. 3. 4. 5. 6. 7. 8. 9. 10.	PENN STATE Stanford Nebraska Texas Washington California Hawaii UCLA Oregon Florida	Release High High Parameters 1. 2. 3. 4. 5. 6. 7. 8. 9. 10.	PENN STATE Stanford USC California Nebraska Texas UCLA Florida Oregon Washington 1: 7	Relea Relea High 1. 2. 3. 4. 5. 6. 7. 8. 9. 10.	Nebraska Stanford UCLA Washington PENN STATE Minnesota Texas USC Hawaii Florida	1. 2. 3. 4. 5. 6. 7. 8. 9. 10.	wases ranked: 16 wases ranked No. 1: 0 h/Low: No. 2/5 Washington Nebraska Florida Santa Clara PENN STATE Tennessee Arizona Missouri Hawaii Wisconsin	Rele Rele High 1. 2. 3. 4. 5. 6. 7. 8. 9. 10.	sases ranked: 16 ases ranked No. 1: 0 n/Low: No. 3/8 Stanford Minnesota Washington USC Nebraska Ohio State PENN STATE Hawaii UCLA Tennessee
Release Releas	PENN STATE California USC Texas Stanford Washington Nebraska Florida Illinois Minnesota Purdue	Release High High High High High High High High	PENN STATE Texas Hawaii Minnesota Nebraska Iowa State Stanford California Michigan Illinois Florida State Kentucky	Relea High Table 1. 2. 3. 4. 5. 6. 7. 8. 9. 10. 11.	PENN STATE Stanford Nebraska Texas Washington California Hawaii UCLA Oregon Florida Illinois	1. 2. 3. 4. 5. 6. 7. 8. 9. 10. 11.	PENN STATE Stanford USC California Nebraska Texas UCLA Florida Oregon Washington Cal Poly	Relea High 1. 2. 3. 4. 5. 6. 7. 8. 9. 10. 11.	Nebraska Stanford UCLA Washington PENN STATE Minnesota Texas USC Hawaii Florida Wisconsin	Release High 1. 2. 3. 4. 5. 6. 7. 8. 9. 10. 11.	wases ranked: 16 wases ranked No. 1: 0 h/Low: No. 2/5 Washington Nebraska Florida Santa Clara PENN STATE Tennessee Arizona Missouri Hawaii Wisconsin Louisville	Rele Rele High 1. 2. 3. 4. 5. 6. 7. 8. 9. 10.	sases ranked: 16 ases ranked No. 1: 0 n/Low: No. 3/8 Stanford Minnesota Washington USC Nebraska Ohio State PENN STATE Hawaii UCLA Tennessee Texas
Release Releas	PENN STATE California USC Texas Stanford Washington Nebraska Florida Illinois Minnesota Purdue UCLA	Releated High High Page 14	PENN STATE Texas Hawaii Minnesota Nebraska Iowa State Stanford California Michigan Illinois Florida State Kentucky	Relea High High Page 14	PENN STATE Stanford Nebraska Texas Washington California Hawaii UCLA Oregon Florida Illinois Iowa State	1. 2. 3. 4. 5. 6. 7. 8. 9. 10. 11. 12.	PENN STATE Stanford USC California Nebraska Texas UCLA Florida Oregon Washington Cal Poly BYU	Release High 1. 2. 3. 4. 5. 6. 7. 8. 9. 10. 11. 12.	Nebraska Stanford UCLA Washington PENN STATE Minnesota Texas USC Hawaii Florida Wisconsin Oklahoma California	Release High 1. 2. 3. 4. 5. 6. 7. 8. 9. 10. 11. 12.	wases ranked: 16 wases ranked No. 1: 0 h/Low: No. 2/5 Washington Nebraska Florida Santa Clara PENN STATE Tennessee Arizona Missouri Hawaii Wisconsin Louisville Notre Dame	Rele Rele High 1. 2. 3. 4. 5. 6. 7. 8. 9. 10. 11. 12.	ases ranked: 16 ases ranked No. 1: 0 n/Low: No. 3/8 Stanford Minnesota Washington USC Nebraska Ohio State PENN STATE Hawaii UCLA Tennessee Texas San Diego
Release High High Part 1. 2. 3. 4. 5. 6. 7. 8. 9. 10. 11. 12. 13.	PENN STATE California USC Texas Stanford Washington Nebraska Florida Illinois Minnesota Purdue UCLA Hawaii	Release High Page 14. 2. 3. 4, 5. 6. 7. 8. 9. 10. 11. 12. 13. 14.	PENN STATE Texas Hawaii Minnesota Nebraska Iowa State Stanford California Michigan Illinois Florida State Kentucky Washington	Relea High 1. 2. 3. 4. 5. 6. 7. 8. 9. 10. 11. 12. 13.	PENN STATE Stanford Nebraska Texas Washington California Hawaii UCLA Oregon Florida Illinois Iowa State USC	Release High High Land Land Land Land Land Land Land Land	PENN STATE Stanford USC California Nebraska Texas UCLA Florida Oregon Washington Cal Poly BYU St. John's	Release High 1. 2. 3. 4. 5. 6. 7. 8. 9. 10. 11. 12. 13.	Nebraska Stanford UCLA Washington PENN STATE Minnesota Texas USC Hawaii Florida Wisconsin Oklahoma California	Release High 1. 2. 3. 4. 5. 6. 7. 8. 9. 10. 11. 12. 13.	wases ranked: 16 wases ranked No. 1: 0 h/Low: No. 2/5 Washington Nebraska Florida Santa Clara PENN STATE Tennessee Arizona Missouri Hawaii Wisconsin Louisville Notre Dame Stanford	Rele Rele High 1. 2. 3. 4. 5. 6. 7. 8. 9. 10. 11. 12. 13.	ases ranked: 16 ases ranked No. 1: 0 n/Low: No. 3/8 Stanford Minnesota Washington USC Nebraska Ohio State PENN STATE Hawaii UCLA Tennessee Texas San Diego St. Mary's (Calif.)
Release Releas	PENN STATE California USC Texas Stanford Washington Nebraska Florida Illinois Minnesota Purdue UCLA Hawaii Northern lowa	Release High Page 14. 2. 3. 4, 5. 6. 7. 8. 9. 10. 11. 12. 13. 14. 15.	PENN STATE Texas Hawaii Minnesota Nebraska Iowa State Stanford California Michigan Illinois Florida State Kentucky Washington UCLA Florida	Relea High Page 14. 2. 3. 4. 5. 6. 7. 8. 9. 10. 11. 12. 13. 14.	PENN STATE Stanford Nebraska Texas Washington California Hawaii UCLA Oregon Florida Illinois Iowa State USC Minnesota	Releated High High Part 1. 2. 3. 4. 5. 6. 7. 8. 9. 10. 11. 12. 13. 14.	PENN STATE Stanford USC California Nebraska Texas UCLA Florida Oregon Washington Cal Poly BYU St. John's Wisconsin	Release High 1. 2. 3. 4. 5. 6. 7. 8. 9. 10. 11. 12. 13. 14.	Nebraska Stanford UCLA Washington PENN STATE Minnesota Texas USC Hawaii Florida Wisconsin Oklahoma California San Diego	Release High 1. 2. 3. 4. 5. 6. 7. 8. 9. 10. 11. 12. 13. 14.	Washington Nebraska Florida Santa Clara PENN STATE Tennessee Arizona Missouri Hawaii Wisconsin Louisville Notre Dame Stanford Ohio	Rele Rele High 1. 2. 3. 4. 5. 6. 7. 8. 9. 10. 11. 12. 13. 14.	ases ranked: 16 ases ranked No. 1: 0 n/Low: No. 3/8 Stanford Minnesota Washington USC Nebraska Ohio State PENN STATE Hawaii UCLA Tennessee Texas San Diego St. Mary's (Calif.) Wisconsin
Release Releas	PENN STATE California USC Texas Stanford Washington Nebraska Florida Illinois Minnesota Purdue UCLA Hawaii Northern Iowa Dayton	Release High Page 14. 2. 3. 4, 5. 6. 7. 8. 9. 10. 11. 12. 13. 14. 15.	PENN STATE Texas Hawaii Minnesota Nebraska Iowa State Stanford California Michigan Illinois Florida State Kentucky Washington UCLA Florida USC	Releated High High Part 1. 2. 3. 4. 5. 6. 7. 8. 9. 10. 11. 12. 13. 14. 15. 16.	PENN STATE Stanford Nebraska Texas Washington California Hawaii UCLA Oregon Florida Illinois Iowa State USC Minnesota Purdue	Release High Parameters Release High Parameters Release High Parameters Release High Parameters Release Release High Parameters Release High Parameter	PENN STATE Stanford USC California Nebraska Texas UCLA Florida Oregon Washington Cal Poly BYU St. John's Wisconsin Middle Tenn.	Release High 1. 2. 3. 4. 5. 6. 7. 8. 9. 10. 11. 12. 13. 14. 15.	Nebraska Stanford UCLA Washington PENN STATE Minnesota Texas USC Hawaii Florida Wisconsin Oklahoma California San Diego Utah	Release High High Table 1. 2. 3. 4. 5. 6. 7. 8. 9. 10. 11. 12. 13. 14. 15.	Washington Nebraska Florida Santa Clara PENN STATE Tennessee Arizona Missouri Hawaii Wisconsin Louisville Notre Dame Stanford Ohio UCLA	Rele Rele High 1. 2. 3. 4. 5. 6. 7. 8. 9. 10. 11. 12. 13. 14. 15.	sases ranked: 16 ases ranked No. 1: 0 n/Low: No. 3/8 Stanford Minnesota Washington USC Nebraska Ohio State PENN STATE Hawaii UCLA Tennessee Texas San Diego St. Mary's (Calif.) Wisconsin Florida Louisville Georgia Tech
Release Releas	PENN STATE California USC Texas Stanford Washington Nebraska Florida Illinois Minnesota Purdue UCLA Hawaii Northern lowa Dayton Colorado State	Rele High Park Park Park Park Park Park Park Park	PENN STATE Texas Hawaii Minnesota Nebraska Iowa State Stanford California Michigan Illinois Florida State Kentucky Washington UCLA Florida USC	Releated High High Part 1. 2. 3. 4. 5. 6. 7. 8. 9. 10. 11. 12. 13. 14. 15. 16.	PENN STATE Stanford Nebraska Texas Washington California Hawaii UCLA Oregon Florida Illinois Iowa State USC Minnesota Purdue Utah	Release High Parameter No. 1. 2. 3. 4. 5. 6. 7. 8. 9. 10. 11. 12. 13. 14. 15. 16.	PENN STATE Stanford USC California Nebraska Texas UCLA Florida Oregon Washington Cal Poly BYU St. John's Wisconsin Middle Tenn. Kansas State	Releated High High 1. 2. 3. 4. 5. 6. 7. 8. 9. 10. 11. 12. 13. 14. 15. 16.	Nebraska Stanford UCLA Washington PENN STATE Minnesota Texas USC Hawaii Florida Wisconsin Oklahoma California San Diego Utah Ohio State	Release High High 1. 2. 3. 4. 5. 6. 7. 8. 9. 10. 11. 12. 13. 14. 15. 16.	Washington Nebraska Florida Santa Clara PENN STATE Tennessee Arizona Missouri Hawaii Wisconsin Louisville Notre Dame Stanford Ohio UCLA Texas	Rele Rele High 1. 2. 3. 4. 5. 6. 7. 8. 9. 10. 11. 12. 13. 14. 15. 16.	ases ranked: 16 ases ranked No. 1: 0 n/Low: No. 3/8 Stanford Minnesota Washington USC Nebraska Ohio State PENN STATE Hawaii UCLA Tennessee Texas San Diego St. Mary's (Calif.) Wisconsin Florida Louisville Georgia Tech California
Release Releas	PENN STATE California USC Texas Stanford Washington Nebraska Florida Illinois Minnesota Purdue UCLA Hawaii Northern lowa Dayton Colorado State San Diego	Rele High 1. 2. 3. 4, 5. 6. 7. 8. 9. 10. 11. 12. 13. 14. 15. 16. 17. 18.	PENN STATE Texas Hawaii Minnesota Nebraska Iowa State Stanford California Michigan Illinois Florida State Kentucky Washington UCLA Florida USC Colorado State	Releated High High Part 1.	PENN STATE Stanford Nebraska Texas Washington California Hawaii UCLA Oregon Florida Illinois Iowa State USC Minnesota Purdue Utah Michigan	1. 2. 3. 4. 5. 6. 7. 8. 9. 10. 11. 12. 13. 14. 15. 16. 17.	PENN STATE Stanford USC California Nebraska Texas UCLA Florida Oregon Washington Cal Poly BYU St. John's Wisconsin Middle Tenn. Kansas State lowa State	Release High Section 1. 2. 3. 4. 5. 6. 7. 8. 9. 10. 11. 12. 13. 14. 15. 16. 17. 18.	Nebraska Stanford UCLA Washington PENN STATE Minnesota Texas USC Hawaii Florida Wisconsin Oklahoma California San Diego Utah Ohio State Cal Poly	Release High High 1. 2. 3. 4. 5. 6. 7. 8. 9. 10. 11. 12. 13. 14. 15. 16. 17.	Washington Nebraska Florida Santa Clara PENN STATE Tennessee Arizona Missouri Hawaii Wisconsin Louisville Notre Dame Stanford Ohio UCLA Texas Purdue	Rele Rele High 1. 2. 3. 4. 5. 6. 7. 8. 9. 10. 11. 12. 13. 14. 15. 16. 17.	sases ranked: 16 ases ranked No. 1: 0 n/Low: No. 3/8 Stanford Minnesota Washington USC Nebraska Ohio State PENN STATE Hawaii UCLA Tennessee Texas San Diego St. Mary's (Calif.) Wisconsin Florida Louisville Georgia Tech
Release Releas	PENN STATE California USC Texas Stanford Washington Nebraska Florida Illinois Minnesota Purdue UCLA Hawaii Northern lowa Dayton Colorado State San Diego Duke	Rele High Park Park Park Park Park Park Park Park	PENN STATE Texas Hawaii Minnesota Nebraska Iowa State Stanford California Michigan Illinois Florida State Kentucky Washington UCLA Florida USC Colorado State Oregon	Releated High Part 1.	PENN STATE Stanford Nebraska Texas Washington California Hawaii UCLA Oregon Florida Illinois Iowa State USC Minnesota Purdue Utah Michigan Wichita State	Release High Parameter High Paramete	PENN STATE Stanford USC California Nebraska Texas UCLA Florida Oregon Washington Cal Poly BYU St. John's Wisconsin Middle Tenn. Kansas State lowa State Hawaii	Releated High High 1. 2. 3. 4. 5. 6. 7. 8. 9. 10. 11. 12. 13. 14. 15. 16. 17. 18. 19.	Nebraska Stanford UCLA Washington PENN STATE Minnesota Texas USC Hawaii Florida Wisconsin Oklahoma California San Diego Utah Ohio State Cal Poly Purdue	Release High High 1. 2. 3. 4. 5. 6. 7. 8. 9. 10. 11. 12. 13. 14. 15. 16. 17. 18. 19.	Washington Nebraska Florida Santa Clara PENN STATE Tennessee Arizona Missouri Hawaii Wisconsin Louisville Notre Dame Stanford Ohio UCLA Texas Purdue Pepperdine	Rele Rele High 1. 2. 3. 4. 5. 6. 7. 8. 9. 10. 11. 12. 13. 14. 15. 16. 17. 18.	sases ranked: 16 ases ranked No. 1: 0 n/Low: No. 3/8 Stanford Minnesota Washington USC Nebraska Ohio State PENN STATE Hawaii UCLA Tennessee Texas San Diego St. Mary's (Calif.) Wisconsin Florida Louisville Georgia Tech California Colorado St. Texas A&M
Release Releas	PENN STATE California USC Texas Stanford Washington Nebraska Florida Illinois Minnesota Purdue UCLA Hawaii Northern Iowa Dayton Colorado State San Diego Duke Ohio State	Rele High Park Park Park Park Park Park Park Park	PENN STATE Texas Hawaii Minnesota Nebraska Iowa State Stanford California Michigan Illinois Florida State Kentucky Washington UCLA Florida USC Colorado State Oregon LSU	Releated High Part 1.	PENN STATE Stanford Nebraska Texas Washington California Hawaii UCLA Oregon Florida Illinois Iowa State USC Minnesota Purdue Utah Michigan Wichita State San Diego	Release High Parameter High Paramete	PENN STATE Stanford USC California Nebraska Texas UCLA Florida Oregon Washington Cal Poly BYU St. John's Wisconsin Middle Tenn. Kansas State lowa State Hawaii Michigan Michigan State	Releated High High 1. 2. 3. 4. 5. 6. 7. 8. 9. 10. 11. 12. 13. 14. 15. 16. 17. 18. 19. 20.	Nebraska Stanford UCLA Washington PENN STATE Minnesota Texas USC Hawaii Florida Wisconsin Oklahoma California San Diego Utah Ohio State Cal Poly Purdue LSU BYU	Release High High 1. 2. 3. 4. 5. 6. 7. 8. 9. 10. 11. 12. 13. 14. 15. 16. 17. 18. 19.	Washington Nebraska Florida Santa Clara PENN STATE Tennessee Arizona Missouri Hawaii Wisconsin Louisville Notre Dame Stanford Ohio UCLA Texas Purdue Pepperdine USC	Rele Rele High 1. 2. 3. 4. 5. 6. 7. 8. 9. 10. 11. 12. 13. 14. 15. 16. 17. 18. 19. 20. 21.	sases ranked: 16 ases ranked No. 1: 0 n/Low: No. 3/8 Stanford Minnesota Washington USC Nebraska Ohio State PENN STATE Hawaii UCLA Tennessee Texas San Diego St. Mary's (Calif.) Wisconsin Florida Louisville Georgia Tech California Colorado St. Texas A&M UCSB
Release Releas	PENN STATE California USC Texas Stanford Washington Nebraska Florida Illinois Minnesota Purdue UCLA Hawaii Northern Iowa Dayton Colorado State San Diego Duke Ohio State Tulsa	Rele High Park Park Park Park Park Park Park Park	PENN STATE Texas Hawaii Minnesota Nebraska Iowa State Stanford California Michigan Illinois Florida State Kentucky Washington UCLA Florida USC Colorado State Oregon LSU Baylor	Releated High Part 1.	PENN STATE Stanford Nebraska Texas Washington California Hawaii UCLA Oregon Florida Illinois Iowa State USC Minnesota Purdue Utah Michigan Wichita State San Diego Kansas State	Releated High Part 1.	PENN STATE Stanford USC California Nebraska Texas UCLA Florida Oregon Washington Cal Poly BYU St. John's Wisconsin Middle Tenn. Kansas State lowa State Hawaii Michigan Michigan State New Mexico State	Releated High High 1. 2. 3. 4. 5. 6. 7. 8. 9. 10. 11. 12. 13. 14. 15. 16. 17. 18. 19. 20. 21.	Nebraska Stanford UCLA Washington PENN STATE Minnesota Texas USC Hawaii Florida Wisconsin Oklahoma California San Diego Utah Ohio State Cal Poly Purdue LSU BYU	Release High 1. 2. 3. 4. 5. 6. 7. 8. 9. 10. 11. 12. 13. 14. 15. 16. 17. 18. 19. 20. 21.	Washington Nebraska Florida Santa Clara PENN STATE Tennessee Arizona Missouri Hawaii Wisconsin Louisville Notre Dame Stanford Ohio UCLA Texas Purdue Pepperdine USC California	Rele Rele High 1. 2. 3. 4. 5. 6. 7. 8. 9. 10. 11. 12. 13. 14. 15. 16. 17. 18. 19. 20. 21.	sases ranked: 16 ases ranked No. 1: 0 n/Low: No. 3/8 Stanford Minnesota Washington USC Nebraska Ohio State PENN STATE Hawaii UCLA Tennessee Texas San Diego St. Mary's (Calif.) Wisconsin Florida Louisville Georgia Tech California Colorado St. Texas A&M
Release Releas	PENN STATE California USC Texas Stanford Washington Nebraska Florida Illinois Minnesota Purdue UCLA Hawaii Northern Iowa Dayton Colorado State San Diego Duke Ohio State Tulsa Oklahoma	Rele High 1. 2. 3. 4, 5. 6. 7. 8. 9. 10. 11. 12. 13. 14. 15. 16. 17. 18. 19. 20. 21. 22.	PENN STATE Texas Hawaii Minnesota Nebraska Iowa State Stanford California Michigan Illinois Florida State Kentucky Washington UCLA Florida USC Colorado State Oregon LSU Baylor Texas A&M	Releated High Part 1.	PENN STATE Stanford Nebraska Texas Washington California Hawaii UCLA Oregon Florida Illinois Iowa State USC Minnesota Purdue Utah Michigan Wichita State San Diego Kansas State Saint Louis	Releated High Parameters 1.	PENN STATE Stanford USC California Nebraska Texas UCLA Florida Oregon Washington Cal Poly BYU St. John's Wisconsin Middle Tenn. Kansas State lowa State Hawaii Michigan Michigan State New Mexico State Clemson LBSU	Relea High 1. 2. 3. 4. 5. 6. 7. 8. 9. 10. 11. 12. 13. 14. 15. 16. 17. 18. 19. 20. 21. 22.	Nebraska Stanford UCLA Washington PENN STATE Minnesota Texas USC Hawaii Florida Wisconsin Oklahoma California San Diego Utah Ohio State Cal Poly Purdue LSU BYU Missouri	Release High 1. 2. 3. 4. 5. 6. 7. 8. 9. 10. 11. 12. 13. 14. 15. 16. 17. 18. 19. 20. 21. 22.	Washington Nebraska Florida Santa Clara PENN STATE Tennessee Arizona Missouri Hawaii Wisconsin Louisville Notre Dame Stanford Ohio UCLA Texas Purdue Pepperdine USC California Minnesota	Rele Rele High 1. 2. 3. 4. 5. 6. 7. 8. 9. 10. 11. 12. 13. 14. 15. 16. 17. 18. 19. 20. 21. 22. 23.	Stanford Minnesota Washington USC Nebraska Ohio State PENN STATE Hawaii UCLA Tennessee Texas San Diego St. Mary's (Calif.) Wisconsin Florida Louisville Georgia Tech California Colorado St. Texas A&M UCSB Arizona Kansas State
Release Releas	PENN STATE California USC Texas Stanford Washington Nebraska Florida Illinois Minnesota Purdue UCLA Hawaii Northern Iowa Dayton Colorado State San Diego Duke Ohio State Tulsa Oklahoma Missouri Indiana	Rele High 1. 2. 3. 4, 5. 6. 7. 8. 9. 10. 11. 12. 13. 14. 15. 16. 17. 18. 19. 20. 21. 22. 23. 24.	PENN STATE Texas Hawaii Minnesota Nebraska Iowa State Stanford California Michigan Illinois Florida State Kentucky Washington UCLA Florida USC Colorado State Oregon LSU Baylor Texas A&M St. Mary's (Calif.) Northern Iowa Tennessee	Releated High Part 1.	PENN STATE Stanford Nebraska Texas Washington California Hawaii UCLA Oregon Florida Illinois Iowa State USC Minnesota Purdue Utah Michigan Wichita State San Diego Kansas State Saint Louis Kentucky	Releated High Parameters 1.	PENN STATE Stanford USC California Nebraska Texas UCLA Florida Oregon Washington Cal Poly BYU St. John's Wisconsin Middle Tenn. Kansas State Iowa State Hawaii Michigan Michigan State New Mexico State Clemson	Relea High 1. 2. 3. 4. 5. 6. 7. 8. 9. 10. 11. 12. 13. 14. 15. 16. 17. 18. 19. 20. 21. 22. 23. 24.	Nebraska Stanford UCLA Washington PENN STATE Minnesota Texas USC Hawaii Florida Wisconsin Oklahoma California San Diego Utah Ohio State Cal Poly Purdue LSU BYU Missouri Duke New Mexico State Colorado	Release High 1. 2. 3. 4. 5. 6. 7. 8. 9. 10. 11. 12. 13. 14. 15. 16. 17. 18. 19. 20. 21. 22. 23. 24.	Washington Nebraska Florida Santa Clara PENN STATE Tennessee Arizona Missouri Hawaii Wisconsin Louisville Notre Dame Stanford Ohio UCLA Texas Purdue Pepperdine USC California Minnesota San Diego Ohio State Kansas State	Rele Rele High 1. 2. 3. 4. 5. 6. 7. 8. 9. 10. 11. 12. 13. 14. 15. 16. 17. 18. 19. 20. 21. 22. 23. 24.	Asses ranked: 16 asses ranked No. 1: 0 n/Low: No. 3/8 Stanford Minnesota Washington USC Nebraska Ohio State PENN STATE Hawaii UCLA Tennessee Texas San Diego St. Mary's (Calif.) Wisconsin Florida Louisville Georgia Tech California Colorado St. Texas A&M UCSB Arizona Kansas State Missouri
Release High High Part 1.	PENN STATE California USC Texas Stanford Washington Nebraska Florida Illinois Minnesota Purdue UCLA Hawaii Northern Iowa Dayton Colorado State San Diego Duke Ohio State Tulsa Oklahoma Missouri Indiana	Rele High 1. 2. 3. 4, 5. 6. 7. 8. 9. 10. 11. 12. 13. 14. 15. 16. 17. 18. 19. 20. 21. 22. 23. 24.	PENN STATE Texas Hawaii Minnesota Nebraska Iowa State Stanford California Michigan Illinois Florida State Kentucky Washington UCLA Florida USC Colorado State Oregon LSU Baylor Texas A&M St. Mary's (Calif.) Northern Iowa	Releated High Part 1.	PENN STATE Stanford Nebraska Texas Washington California Hawaii UCLA Oregon Florida Illinois Iowa State USC Minnesota Purdue Utah Michigan Wichita State San Diego Kansas State Saint Louis Kentucky LBSU	Release High Page 14	PENN STATE Stanford USC California Nebraska Texas UCLA Florida Oregon Washington Cal Poly BYU St. John's Wisconsin Middle Tenn. Kansas State lowa State Hawaii Michigan Michigan State New Mexico State Clemson LBSU	Relea High 1. 2. 3. 4. 5. 6. 7. 8. 9. 10. 11. 12. 13. 14. 15. 16. 17. 18. 19. 20. 21. 22. 23. 24.	Nebraska Stanford UCLA Washington PENN STATE Minnesota Texas USC Hawaii Florida Wisconsin Oklahoma California San Diego Utah Ohio State Cal Poly Purdue LSU BYU Missouri Duke New Mexico State	Release High 1. 2. 3. 4. 5. 6. 7. 8. 9. 10. 11. 12. 13. 14. 15. 16. 17. 18. 19. 20. 21. 22. 23. 24.	Washington Nebraska Florida Santa Clara PENN STATE Tennessee Arizona Missouri Hawaii Wisconsin Louisville Notre Dame Stanford Ohio UCLA Texas Purdue Pepperdine USC California Minnesota San Diego Ohio State	Rele Rele High 1. 2. 3. 4. 5. 6. 7. 8. 9. 10. 11. 12. 13. 14. 15. 16. 17. 18. 19. 20. 21. 22. 23. 24.	Stanford Minnesota Washington USC Nebraska Ohio State PENN STATE Hawaii UCLA Tennessee Texas San Diego St. Mary's (Calif.) Wisconsin Florida Louisville Georgia Tech California Colorado St. Texas A&M UCSB Arizona Kansas State

1998

1.

2.

4.

5.

6. BYU

7.

8.

9.

1992

1. UCLA

2.

3.

4.

5.

6.

7.

8.

24. Loy. Marymount

25. Florida State

Releases ranked: 13 Releases ranked No. 1: 0 High/Low: No. 9/18

Stanford

LBSU

Pacific

Florida

Illinois

BYU

24. Houston

25. Cal St.-Northridge

10. Texas USC 11. 12. LSU 13. UCSB 14. Arizona State 15. Colorado 16. Kentucky 17. Texas Tech 18. New Mexico 19. Georgia 20. Washington State 21. Ohio State 22. Notre Dame 23. Fresno State

Nebraska

PENN STATE

Releases ranked: 15 Releases ranked No. 1: 5 High/Low: No. 1/2

LBSU

Florida

Hawaii

Texas

Wisconsin

Stanford 10. Pacific 11. USC 12. UCSB 13. Arkansas 14. Illinois 15. Pepperdine 16. UCLA 17. Colorado 18. Texas A&M 19. San Diego 20. Arizona 21. Louisville 22. Michigan State 23. Kansas State 24. Ohio State 25. Indiana

PENN STATE Nebraska

ALL-TIME AVCA DI COACHES FINAL POLLS

Rele Rele	leases ranked: 17 leases ranked No. 1: 0		2002 Releases ranked: 17 Releases ranked: 17 Releases ranked No. 1: 0 gh/Low: No. 7/17 High/Low: No. 8/17		Rele	O1 eases ranked: 16 eases ranked No. 1: 0 h/Low: No. 3/17	Rele Rele	OO eases ranked: 16 eases ranked No. 1: 0 h/Low: No. 2/13	Rele	99 eases ranked: 15 eases ranked No. 1: 1' h/Low: No. 1/2
1.	USC	1.	USC	1.	Stanford	1.	Nebraska	1.	PENN STATE	
2.	Florida	2.	Stanford	2.	LBSU	2.	Wisconsin	2.	Stanford	
3.	Hawaii	3.	Hawaii	3.	Nebraska	3.	Hawaii	3.	Pacific	
4.	Minnesota	4.	Florida	4.	Arizona	4.	USC	4.	LBSU	
 5.	UCLA	5.	Nebraska	5.	USC	5.	Arizona	5.	Florida	
6.	Pepperdine	6.	Pepperdine	6.	Florida	6.	PENN STATE	6.	UCSB	
o. 7.	PENN STATE	7.	Washington State	7.	Wisconsin	7.	UCLA	7.	UCLA	
8.	Georgia Tech	8.	UCSB	8.	Pepperdine	8.	Pacific	8.	Hawaii	
9.	Washington	9.	Northern Iowa	9.	UCLA	9.	UCSB	9.	Texas A&M	
). 10.	Stanford	10.	Arizona	10.	Colorado State	10.	Colorado State	10.		
11.	Kansas State	11.	Minnesota	11.	Texas A&M	11.	Minnesota	11.	Nebraska	
11. 12.	California	12.	UNC	12.	Ohio State	12.	Florida	12.	Colorado State	
12. 13.	Nebraska	13.	Ohio State	13.	Hawaii	13.	BYU	13.	BYU	
13. 14.	Colorado St.	14.	LBSU		Pacific		LBSU		Arizona	
14. 15.	Illinois	15.	UCLA	15.	Utah	15.	Ohio State	15.	Northern Iowa	
15. 16.	Texas A&M		PENN STATE		Northern Iowa	16.	Kansas State	16.	Minnesota	
10. 17.	Loy. Marymount	17.	Georgia Tech	17.		17.	Santa Clara	17.	USC	
17. 18.	Northern Iowa	18.	Wisconsin	18.		18.		18.	Texas	
10. 19.	Santa Clara	19.	Santa Clara	19.	Michigan State	19.	Stanford	19.	Kansas State	
	Louisville		Missouri		Illinois		Utah		Baylor	
20. 21.	Wisconsin	21.		21.		21.		21.	-	
	UCSB		Michigan State		BYU		Utah State		Clemson	
	Utah		Miami (Fla.)		Colorado		Texas A&M		Wisconsin	
	Notre Dame		E. Washington		San Jose State		Northern Iowa		San Diego	
	Maryland		Temple	25	San Diego		Loy. Marymount		Arkansas	
Rele	eases ranked: 155 eases ranked No. 1: 9 h/Low: No. 1/2	Rele	eases ranked: 16 eases ranked No. 1: 0 h/Low: No. 2/7	Rele	eases ranked: 16 eases ranked No. 1: 0 h/Low: No. 5/12	Rele	94 eases ranked: 12 eases ranked No. 1: 0 h/Low: No. 2/5	Rele	95 eases ranked: 13 eases ranked No. 1: 0 h/Low: No. 7/12	
								_		
1.	Stanford	1.	Stanford	1.	Nebraska	1.	Nebraska	1.	UCLA	
2.	PENN STATE	2.	Hawaii	2.	Texas	2.	Stanford	2.	Texas	
3.	LBSU	3.	Nebraska	3.	Stanford	3.	UCLA	3.	LBSU	
4.	Florida	4.	Florida	4.	Michigan State	4.	Ohio State	4.	BYU	
5.	Wisconsin	5.	PENN STATE	5.	Hawaii	5.	PENN STATE	5.	UCSB	
6.	UCSB	6.	Michigan State	6.	Florida	6.	Hawaii	6. -	Stanford	
7.	BYU	7.	Washington State	7.	UCLA	7.	LBSU	7.	PENN STATE	
8.	Nebraska	8.	BYU	8.	PENN STATE	8.	BYU	8.	Nebraska	
9.	USC	9.	Loy. Marymount	9.	Ohio State	9.	UCSB	9.	Colorado	
10.	Texas		LBSU		Oral Roberts		USC		Arizona State	
11.	Washington	11.	Texas	11.	Arizona State	11.	Pacific	11.	Pacific	
12.	Washington State	12.	Pacific		USC	12.	Notre Dame	12.	Kentucky	
13.	Texas A&M	13.	Ohio State	13.	San Diego State	13.		13.	USC	
14.		14.		14.			Florida		Florida	
15.	Ohio State	15.	Wisconsin	15.	Texas A&M		Arizona State	15.	Ohio State	
16.	Pacific	16.	Louisville	16.	Illinois		Arizona	16.	Arizona	
17. 10	Loy. Marymount	17. 10	UCSB Washington	17. 18.	Washington State UCSB	17. 10		17. 10	Notre Dame Hawaii	
18.	Notre Dame	18.	Washington Texas A&M		Pacific		Georgia Idaho	18.	Georgia	
19.	Colorado State		George Mason		LBSU		New Mexico		Georgia Duke	
	San Diego		Maryland		Loy. Marymount		Duke		Washington State	
	Arkansas		South Florida		Georgia Tech		Washington		Santa Clara	
	Arizona Maryland		Arizona		BYU		Montana		Illinois	
つフ	INIAL VIALICI	۷٠.	ALIZOHU	۷٠.	510	۷٦.	i ioritaria		Loy. Marymount	

24. Northern Iowa

25. Texas Tech

24. Texas

25. Washington State

24. Pepperdine

25. Hawaii

24. Kansas State

25. Notre Dame

ALL-TIME AVCA DI COACHES FINAL POLLS

1991 Releases ranked: 13 Releases ranked No. 1: 0 High/Low: No. 12/18 1990 Releases ranked: 12 Releases ranked No. 1: 0 High/Low: No. 6/13		1989 Releases ranked: 11 Releases ranked No. 1: 0 High/Low: No. 10/17	1988 Releases ranked: 6/12 Releases ranked No. 1: 0 High/Low: No. 19/NR	1987 Releases ranked: 3/12 Releases ranked No. 1: 0 High/Low: No. 19/NR	1986 Releases ranked: 9/13 Releases ranked No. 1: 0 High/Low: No. 14/NR	
High/Low: No. 12/18 1. Stanford 2. LBSU 3. Hawaii 4. Pacific 5. LSU 6. UCLA 7. Nebraska 8. New Mexico 9. BYU 10. Florida 11. Texas 12. Ohio State 13. UCSB 14. USC 15. Pepperdine 16. PENN STATE 17. Texas Tech 18. Georgia 19. Washington State	1. UCLA 2. Nebraska 3. Stanford 4. Hawaii 5. Pacific 6. PENN STATE 7. Texas 8. UCSB 9. LBSU 10. San Jose State 11. Pepperdine 12. Brigham Young 13. Wisconsin 14. New Mexico 15. Ohio State 16. Texas Tech 17. LSU 18. Pittsburgh 19. San Diego State	High/Low: No. 10/17 1. UCLA 2. Hawaii 3. Pacific 4. LBSU 5. Nebraska 6. Texas 7. Illinois 8. Stanford 9. Texas-Arlington 10. Washington 11. PENN STATE 12. UCSB 13. Arizona 14. USC 15. Ohio State 16. Oregon 17. LSU 18. Wyoming 19. Cal-Poly SLO	High/Low: No. 19/NR 1. UCLA 2. Stanford 3. Hawaii 4. Illinois 5. Nebraska 6. Texas 7. TexArlington 8. LBSU 9. Washington 10. Pacific 11. Kentucky 12. BYU 13. Oklahoma 14. Arizona State 15. San Diego S. 16. Arizona 17. USC 18. San Jose St. 19. New Mexico	High/Low: No. 19/NR 1. Pacific 2. Hawaii 3. Stanford 4. BYU 5. UCLA 6. Colorado State 7. Texas 8. Illinois 9. Kentucky 10. Nebraska 11. San Jose State 12. Western Michigan 13. UCSB 14. Cal-Poly SLO 15. USC 16. Texas-Arlington 17. Oregon 18. Pepperdine 19. California	High/Low: No. 14/NR 1. BYU 2. Pacific 3. Hawaii 4. San Jose State 5. San Diego State 6. Nebraska 7. UCLA 8. Texas 9. Illinois 10. UCSB 11. Stanford 12. Cal-Poly SLO 13. Arizona State 14. PENN STATE 15. Oregon 16. LSU 17. Western Michigan 18. Georgia 19. Pepperdine	
20. Fresno State	19. San Diego State 20. Purdue	19. Cal-Poly SLO 20. California	20. PENN STATE Cal-Poly SLO	19. California 20. LBSU	19. Pepperdine20. Colorado State	
1985 Releases ranked: 5/13	1984 Releases ranked: 10/13	1983 Releases ranked: 0/14	1982 Releases ranked: 2/8	PENN STATE IN T	HE POLLS	

1.	Stanford
2.	Pacific
3.	Cal-Poly SLO
4.	USC
5.	UCLA
6.	Nebraska
7.	San Jose State
8.	Hawaii
9.	Texas
10.	Purdue
11.	Illinois
12.	UCSB
13.	Arizona State

Releases ranked No. 1: 0

High/Low: No. 19/NR

/.	Sall Jose State
8.	Hawaii
9.	Texas
10.	Purdue
11.	Illinois
12.	UCSB
13.	Arizona State
14.	BYU
15.	Colorado State
16.	Western Michigan
17.	Arizona
18.	Texas A&M
19.	San Diego State

20. PENN STATE

Releases ranked: 10/13 Releases ranked No. 1: 0 High/Low: No. 12/NR

UCLA Stanford

- Pacific 3. 4. Cal-Poly SLO 5. USC
- 6. Hawaii 7. Nebraska San Diego State
- Texas 10. Colorado State
- 11. San Jose State 12. Illinois
- 13. Arizona
- 14. PENN STATE 15. BYU
- 16. Northwestern 17. Pepperdine Oregon
- 19. Western Michigan 20. Purdue

Releases ranked: 0/14 Releases ranked No. 1: 0 High/Low: NR

- Hawaii 2. Pacific
- 3. UCLA
- 4. Stanford
- 5. Kentucky 6. San Diego State
- 7. Texas
- 8. **Brigham Young** Western Michigan 9.
- 10. Arizona 11. USC
- 12. UCSB
- 13. Cal-Poly SLO 14. Tennessee
- 15. Purdue 16. Nebraska 17. California
- 18. Arizona State 19. Oregon State

20. Colorado State

Releases ranked: 2/8 Releases ranked No. 1: 0 High/Low: No. 15/NR

- Hawaii
- San Diego State
- 3. USC
- 4. Stanford
- 5. Pacific
- 6. Cal-Poly SLO
- 7. UCLA
- 8. Purdue
- Arizona State 9.
- 10. California
- 11. Arizona
- 12. San Jose State
- 13. BYU
- 14. Tennessee
- 15. Nebraska
- 16. Texas
- 17. UCSB
- 18. Northwestern 19. Pepperdine
- 20. Texas A&M

THE FIRST TIME THE NITTANY LIONS ... 1982 - Preseason 1997 - Sept. 2 Appeared in an AVCA poll: Earned a No. 1 ranking:

NOTABLE STREAKS

CONSECUTIVE BELEASES BANKED IN THE AVCA TOP 25 ... 426 - Penn State has currently been ranked in the AVCA Top 25 in every release dating back to the 1988 final poll.

CONSECUTIVE RELEASES RANKED NO. 1 IN THE AVCA TOP 25 ... 42 - Penn State's streak atop the AVCA Top 25 spans 10/29/2007 to 9/6/2010, including back-to-back seasons with No. 1 rankings in all 16 releases in 2008-09.

YEAR-BY-YEAR NO. 1 AVCA TOP 25 **RANKINGS**

2017	7	2003	0	1989	0
2016	0	2002	0	1988	0
2015	8	2001	0	1987	0
2014	3	2000	0	1986	0
2013	4	1999	11	1985	0
2012	6	1998	5	1984	0
2011	1	1997	9	1983	0
2010	4	1996	0	1982	0
2009	16	1995	0	TOTAL:	97
2008	16	1994	0		
2007	7	1993	0		
2006	0	1992	0		
2005	0	1991	0		
2004	0	1990	0		

AVCA DI POLL RECORDS - ALL-TIME PROGRAMS RANKED

#	School Total Tir	nes Ranked	#	School Total Times Ranked	
1T.	Nebraska	526	6.	Penn State	476
1T.	Stanford	526	7.	Texas	468
3.	UCLA	505	8.	Florida	416
4.	Hawai'i	500	9.	BYU	383
5.	USC	496	10.	Arizona	314

NITTANY LIONS ABROAD ...

Women's volleyball head coach Russ Rose has opened several cultural opportunities for his student-athletes, as the Nittany Lions have embarked on four foreign trips to five different countries in the last 15 years.

In 2000, Penn State took its first trip abroad, as the Nittany Lions officially became the first collegiate athletic team from the United States to be invited to play in Cuba. The Nittany Lions played Cuba's Junior National Team as well as a squad of former National Team players.



The Nittany Lions pose for a photo with Mireya Luis, members of the Cuban Junior National Team and its veteran team.



Head coach Russ Rose and Nittany Lion Mishka Levy enjoying some free time on an off-day.



Former Nittany Lions Falin Schaefer (left) and Erin Iceman take time to sightsee.



Nittany Lion Amanda Rome shares a moment with Gregorio Fuentes, Ernest Hemmingway's famous captain from the book "The Old Man and the Sea."



The Nittany Lions take a break to spend time with Cuban schoolchildren and learn some of their culture.

May 10, 2005:

Dobrodosli ("welcome") to the Penn State Volleyball European tour 2005! Today was our first full day here and we have already done so much! Staying in the scenic city of Izola, we are pretty immersed in Slovenian culture. It's been drizzling a bit but we are staying right on the harbor of the Adriatic coast in the Hotel Marina and it is absolutely gorgeous. The brightly-colored buildings, green mountains and crystal clear sea make everything seem sunny. There is not a whole lot of English spoken here, so we stick out a lil' bit. The people have been pretty nice for the most part though, and we've managed to learn a bit of Slovenian: please = "prosim," thank you = "hvala," how much = "koliko" and "bela kava brez koffeina" = decaff cafe latte... I've already used that one about four times. All the girls are having a great time. We practiced last night after we got in and then played our first match today against a club team from Croatia. They were pretty young so we won all five games easily. We travel to the capital city of LJubljana tomorrow to play another match and see the sites. We will leave early in the morning to tour the city and then play in the afternoon. Tim and Jo from Bring It USA have really planned out a great trip for us. All the girls are really excited and the parents and boosters are having a good time too... with a few exceptions. So far the Naylors lost their luggage and got locked out of their room, the Janias tried to use a \$1USD in an Italian Coke machine and then got their debit card chopped up in Izola, and Mrs. Holm tried to play matchmaker with the manager of a Slovenian pizzeria (which would be alright if the service wasn't so sub-par). So, to sum up... everyone is over their jet lag, we're loving Slovenia, and can't wait to get some more competition under our belts as we continue to travel the world!! Ciao!

- Kim Holm and the Penn State Women's



May 11, 2005:

Ciao! Greetings from Slovenia. We started off this morning with a European breakfast at The Hotel Marina and then headed off to spend the day in Ljubljana, the capital of Slovenia. Upon arrival, we went to the tourist information center and got brochures of the entire city followed by a train ride to the medieval Ljubljana Castle. The castle is a fine feature of the city and nowadays it is a popular tourist spot. After the train ride back into the city square, we split up for a day of site seeing and fun. Our next step was a bus ride to our match. We played five games against a team called Nova Gorica, winning four of the five games. The match was very lively with a few face shots and a lot of cheering. The owner of the gym we played in also owned a restaurant nearby and he invited us to eniov his five course cuisine. The food and atmosphere was amazing and the team, coaches, parents, and boosters all had a fabulous time. Tomorrow we leave Slovenia and are off to Venice, Italy.

-- Maggie Case





Today we finally woke up to the blue skies of Slovenia, only to say goodbye as we loaded the bus to continue on to Venice, Italy. After the bus ride we laced up our sneakers, stole the nearest "Vaporetto" (a motorboat used as a canal bus in Venice) and raced to the city - it was all Sam's idea! (Okay, so maybe the dramatic entrance is a slight exaggeration, but you know how girls can be.) After we docked near Piazza San Marco, the real adventures began. We had the entire day to absorb the city, and that we did. These are some of the interesting things I learned today:

1.) Imagine literally stepping into a world unlike anything you have ever seen. Imagine walking through massive crowds of people all speaking different languages. Now imagine seeing absolutely breathtaking architecture and scenery all around you. And finally, imagine 14 young American women (plus one Canadian) gracefully dodging hundreds of swooping pigeons while trying to take it all in at once. Thankfully, we all have cat-like reflexes and nobody was seriously injured.

2.) It's true what they say - Italian men really aren't afraid to sweep a woman off her feet! Maggie, Ashley Fidler, Melissa and I ate a delicious meal along the Grand Canal and as we were thanking the waiters and saying goodbye, the chef came from behind the counter, pinched my cheeks and picked me up in the middle of the restaurant! I am 6-5 ... he was probably 5-7 ... you do the math! Today marks the first time any man has dared to accomplish what he did. Sorprendente! (Amazing!)

On a more serious note, today was a perfect example of why we are so thankful to be in Italy doing what we love, and we are thankful to be sharing it with some of the people who helped make it possible. We were all able to see Venice through our own eyes and learned a lot about the culture and history. We split up into different groups and spent the day shopping and exploring all the city has to offer. It was a beautiful day in Venice, but there is still work to be done! We left the sinking city behind and drove to Pordenone, where we will play the local team tomorrow night. Kim and Kaleena have been playing very well, so tomorrow will be a good opportunity for some new faces to step up and contribute! We will keep you posted, but until next time, there is volleyball to be played and more dessert to be eaten! CIAO!

-- Cassy Salyer



May 13, 2005:
Boun Giorno fellow Americanos (Good morning fellow Americans!). We spent day six in Pordenone. After breakfast most of us enjoyed the downtown shopping of the city. This city was most like the cities that we are used to in the United States. There are more cars and traffic here then in the previous places we have been. Small boutiques lined the streets with an occasional department store. In the afternoon we ventured to the Villa Manin, which is a palace of the former Doge. The enormous structure and beautiful architecture were overwhelming. Unique art lined the walls of one of the sections of the castle, while other sections displayed old weaponry and carriages. The chapel was detailed in elegant artwork. We did not have the opportunity to view the actual rooms of the castle because of restoration, but we were told that Napoleon had slept there and that his room was preserved. From the castle we came back to the hotel to enjoy the traditional Italian pregame meal, which was actually breakfast. This included cereal, fruit, yogurt, and various pastries. On the way to the gym our tour guides indulged us with the translations of a local newspaper article that was about the team being in the town. The article was informative and contained a picture of us receiving our Big Ten trophy. The match was held at a nearby town owned gym. We won four out of the five games that we played against Pallavolo Pordenone in front of a very lively crowd. The match was the most the competitive one since we have been here and was fun to play in. After we played, we ate dinner (at 10:30 at night). It is custom to eat pasta as an appetizer, but we did not know this before so most of us ate it as a meal. Little did we know that we were also having meat, fries, salad, and dessert! It was a great ending to a wonderful day! Arrivederci (goodbye)!!

-- Kaleena Walters & Tabitha Eshleman

May 14, 2005:

fellow Americans and Canadians,

Well, our arrival into Pesaro came on our official graduation day, had we been in State College. So, as our final college project, here is our journal entry! On the bus yesterday, driving from Pordenone to Pesaro, we had to present our research on the Marche region to everyone on the bus, complete with our grad-

uation caps!
We are planning on spending three days total in this region, the first two in Pesaro, and the third in Comunanza. The region is pronounced "lay markay," and in English, it translates to "the Marches." The region lies on the eastern seaboard in central Italy, bordered by the Adriatic Sea to the east, and the Appenine mountains to the central part of the country. Pesaro is the capital city of this province, and is a bustling seaside resort town. Fortunately, we're here before most of the tourist season begins, so we've had the town all to ourselves! we've had the town all to ourselves!

When we arrived to our beach front hotel yesterday, we all

When we arrived to our beach front hotel yesterday, we all ate lunch together, before we had a bit of down time last night. A few of us had the opportunity to accompany Coach Rose and Tim Kelly (in charge of our tour, he runs Bring It USA) to a professional women's volleyball match in a small town about 1.5 hours away from here. The gymnasium was full of enthusiastic and loud spectators, and it was a lot of fun! It was a match between the 2nd and 3rd place teams in the A2 division of the Italian professional league, with the winner of this match having the opportunity to move up to the A1 league next year. Wiz Bachman, former UCLA standout, was playing for the team that ended up losing in four games.

Bāchman, former UCLA standout, was playing for the team that ended up losing in four games.

Today we had some free time to take in the sites of Pesaro, which is the hometown of famed opera composer, Giaochino Rossini. This evening we had a chance to play our fourth match, against a team from Gabiche, Italy, about 15 minutes from Pesaro. We won the four games we played in the match, and every member of the team had a chance to play. Tomorrow we'll have a chance to go to an Italian Catholic mass if we want, before getting back on the road and heading over to Comunanza. From what we've heard so far, it's a small mountain town, about three blocks long and one block wide. We'll be there only one night, blocks long and one block wide. We'll be there only one night, and the gentleman who runs the hotel/restaurant where we'll be staying is so excited to host all of us! People grive from miles around to eat at his restaurant, so we're looking forward to tasting the food for ourselves!! We have two matches left on this trip, one tomorrow night in Comunanza, and the last in Rome on Tuesday night. Buonas sera from Italy! -- Ashley Pederson & Syndie Nadeau



May 17, 2005:

After winding through the Italian hillsides, our team arrived in the town of Comunanza. The town was small with a population of around 3,000 people. We stayed where executives generally stayed when they would visit the major factory just outside of the town. It was very nice place to stay as five of the girls got to stay in a



-bedroom apartment that had two bathrooms and a dining room Once we got settled in our rooms the team got on our jerseys and walked to the gym. We played a club team from Amandola. Their team was short a few players so Ashley Fidler volunteered to play with the other team. We won the match in 3 games, while Kris Brown and Kaleena even got a chance to play front row. That night we had what most of the team considered our best meal of the trip. It was traditional Italian family most with multiple courses and clabarate what most of the team considered our best meal of the trip. It was a traditional Italian family meal with multiple courses and elaborate dishes. One of the first dishes we ate was intestine and eggs. It was a long meal the lasted late into the night. The next morning we were off to begin our long drive to Rome. We wove through the mountains and hills on roads that you wouldn't think buses could travel.

After nearly a five-hour trip we finally arrived in Rome, the 'eternal city.' We checked into the hotel and were immediately off

to the Metro station just a few blocks away. The Metro is very small and crowded because the designers of the Metro wanted to avoid digging railways under ancient Roman architecture. Our first stop took us to see the Spanish Steps, which was a series of three levels of steps leading up to a church. The lining of the steps was covered in flowers and it was a great place to take a team picture. Our next stop was the Trevi Fountain. This was the first elaborate sculpture work we saw in Rome and we were in awe. It is said that you must throw a coin into the fountain but you must throw the coin with your back facing the fountain. The number of coins you throw also determines your fortune. One coin and you'll return to Rome, two coins and you'll fall in love. With our backs facing the fountain, Maggie, Cassy, Fidler, and I threw in two coins each.

Our last stop of the day was to visit the Pantheon. As we walked

inside we were amazed by the massive pillars holding the structure up. They lead us into a large circular dome with more sculptures and up. They lead us into a large circular dome with more sculptures and a roof with a giant circular hole allowing sunlight to pour inside. The basement of the building is also a resting place for people such as Raffaello a famous painter, Voltaire a philosopher, Murrie and Piere Currie both famous scientists as well as Victor Hugo the first president of unified Italy. After seeing the Pantheon we were all tired and grabbed some dinner, found the Metro and went back to our hotel. Today we got up and again took the Metro to see the Coliseum. I stepped out of the station and all I could see was the building. The structure was built between I2AD and 80AD and most of it

The structure was built between IZAD and 80AD and most of it still remains standing today. When it was first built it was called the Amphitheatre Flavium, and held up to 50,000 people. It was used to hold battles between animals and humans along with chariot races and mock naval battles. The rest of the day we were able to tour around and explore the city of Rome. Other sites we saw included the Forum, the Arch of Constantine, and the Monument of Vittoriale. All of the sites were unique and amazing in their own respect. It was odd to see such monuments scattered amongst current shops and restaurants including McDonalds.

Tonight we played our sixth and final match in a town of Usaro,

which is 30 minutes to an hour away from Rome depending on trafwhich is 30 minutes to an hour away from Rome depending on traffic. We played one of our more competitive matches against a club team called As Fidia Ladispoli. We won all five games although it was a bittersweet victory. It was the last time our three seniors; Tab, Syndie and Ashley would play in their PSU uniforms. The club team had ordered pizza for us and we shared it with them before getting on the bus and heading back to Rome.

Tomorrow is our last full day. We are going to see the Vatican City in the morning and the Pope may be speaking. The trip is almost over and it is going very fast but I'm very excited to get up tomorrow and

and it is going very fast but I'm very excited to get up tomorrow and see the Sistine Chapel.

- Melissa Walbridge



May 10, 2009:

Greetings from Sao Paulo!

Today was the first day we spent in Sao Paulo, and boy was it eventful! We began the day enjoying a nice complimentary breakfast from the hotel and then all jumped into our awesome two-story bus to head into town. We toured the very interesting and historical city of Sao Paulo with our wonderful tour guide Morris (at least I think that is how you spell his name =). He taught us many, many things about the city and a few things stood out to me in the outing. First, Sao Paulo specifically is famous for its graffiti. The artists take much pride their artwork while creating competitions with other artists around the city to see who can create the most difficult piece of work. Second, if women around the city want to get married, they must pray to St. Anthony so that he will help them find a husband. (As soon as I learned this, I held a small prayer session with a few of my teammates).

After several hours of touring the city, we stopped at the Estadio Municipa to buy tick-

ets to the professional soccer game. The Cor-inthians, or the home team, is the professional team that Cristiano Ronaldo plays for, so we were all very excited to have the opportunity to see him play! After buying our tickets, we took a quick trip down to a market place where we shopped for an hour or so and then ate an incredible lunch. The food, as we have all discovered, is incredible and it is so much fun to try all of these new dishes and experience all the new tastes (especially this drink they call Guarana, it is simply delicious!)

After lunch, we drove back to the stadium two hours before the game started to enjoy the pregame festivities. In one corner of the stadium, the away team was banging their drums and screaming their teams' anthem. In the other corner, and scattered all over the stadium, the Corinthian fans, dressed in black and white, were stomping and yelling at the fans dressed in red and green. There were policia stationed all around the fence separating us from the field to prevent any sort of

fights that might erupt during the match if the game was to get close. It was one of the most invigorating and exciting things I've ever experienced. I know that we have some of the most dedicated fans in the country, but the way these fans supported their team was just incredible.

The game began and the screaming continued. The away team scored the first goal, which completely infuriated all of the Corinthian fans. We weren't able to watch the entire game because after sitting in the stands for four hours we all became incredibly hungry and exhausted. We drove to a local pizza parlor which turned out to be quite the adventure. They brought many different types of pizza out for each of us to try, (it would take way too long for me to try and list them all!) but by far the best part of the meal, were the three different dessert pizzas they brought out at the end; one had bananas and this cinnamon spread on it, one had strawberries and dark chocolate and the last one had chocolate and shredded coconut. Absolutely delicious!! Well we finally made it back to the hotel after an incredibly long day and it's time I get to bed! Boa Noite

-- Roberta Holehouse



Today was our first day of playing and I think everyone was anxious to see the different style of play here. We started off the morning with the complimentary breakfast downstairs of the hotel where there were delicious pastries and fruit. We got on our awesome, two story bus and took off to practice. When we arrived at the practice facility, we were in awe of its beauty. There were big beautiful trees everywhere surrounding this huge sports facility. But the first thing we all noticed was the gigantic water slide that we all wanted to go down. When we got in to the gym where we practiced, we all put on our shoes and kneepads and did our normal warm up. While we were waiting for the balls to come, we did some blocking and digging stuff. Then Coach had us circle up while Jess and Tice had a pretty bad wrestling match....no one won. The balls finally arrived and we got to adapt to the balls that they use here.

After practice, we got to tour the facility. The facility used to be owned by a bank that sponsored teams but now is more of a country club. Lunch came after the tour and we went to a place where there was more meat, of course. It was a small buffet style with salad, sausage, fries, chicken and other things. They brought meat around the tables and everyone's drink of choice still seems to be Guarana. Right after lunch we went to our match.

We arrived at the facility and immediately started to warm up. We split the court with the team during hitting lines. The club team had girls from the ages of 17 to 21 and they were pretty athletic. We played four games with them and won all four. After we played, we exchanged t-shirts with them and then took a group picture.

This was another fun day filled with new experiences!

-- Cathy Quilico



May 12, 2009:

The morning started out at the hotel, with the usual complimentary breakfast, in which many of us have become accustomed to crapes (thin French style pancake). You can either add delicious jelly type topping or chocolate, both team favorites. Everyone dressed in the casual Brazilian type attire of shorts and tank tops ready for another adventurous day. The plan for the afternoon was a tour of a different part of the city of Sao Paulo; also known as the shopping district, stop by a well-known park for lunch and a little walking around.

First of all, I must say, people down here drive CRAZY. They don't use turn signals and just weave in and out of lanes, not to mention the motorcycles that just drive up the center of the lane recklessly. It is an incredible sight to see, so forgive me if I forget different things about today, I got distracted watching the cars fly back and forth. So now to the good stuff, we started with a tour of the scenery on the way to this famous shopping street. We drove around beautiful estates of once famous people, hospitals and gorgeous malls. Among the other sites we drove past, was the Sao Paulo futbol club, another soccer stadium of a pro team in Sao Paulo.

After all this driving we stopped at our first destination, the luxurious shopping strip where we recognized many names such as LaCoste, Adidas, Nike, Timberland, and Tommy Hilfiger.

One name we did not recognize but were informed of prior to our adventure was the Havaianas, the most famous rubber flip-flops that originated from Brazil. Many of us bought pairs for family as well as friends and ourselves. Unfortunately as well as fortunately, we were limited to half an hour of wandering along this strip (saving many of us lots of Reais).

The next stop was the beautiful park called Ibirapuera Park. It is four miles by four miles along the exterior borders and is full of green grass, ponds, bridges and restaurants. Unfortunately we were as a whole pretty worn out and didn't get the chance to explore more of the park after our delicious buffet style lunch. Clara (AD, our tour guide's, seven year old niece) has been teaching us Portuguese in

exchange for English and sign language, thanks to Tice and Alisha. So of course, at lunch, we were asking the vocabulary queen about lettuce, ice cream and all other sorts of food on the table. After we finished lunch, (no caffeine) Christa and I enjoyed a small (maybe a half cup) of the ever so popular café and well, we were bouncing off the walls with energy for a bit. After we left the outdoor restaurant we walked to a bridge that oversaw a small pond with tons of fish in it (we were told were served them at the restaurant we ate at). We took pictures of the horizon behind us, which happened to be a cityscape of Sao Paulo. Shortly after visiting the near by bridge we walked to the bus and headed back to our hotel for a little nap before the match ahead of us that night.

We left the hotel at 5 p.m. for our match that began at 7 p.m. We arrived at the match SU-PER early and proceeded to warm up for an hour and half (because it was a real match). As we all warmed up it was very strange to see a Penn State jersey on everyone for another match together. As the match started in a somewhat small gym at Unitalo, the fans packed it in and the noise was overpowering. The first game we came out a bit slow and went back and forth with the other team until we finally pulled out the close 29-27 win. Did I mention we played by international rules so some things were different. For instance I couldn't serve and no back row subs could enter more than once. We came out a bit stronger at the start of the second game and ended up winning 25-18.

After the match we exchanged shirts with some of the UniItalo players and we then hopped on the bus, took a short bus ride to another buffet

style, meat serving restaurant, in which they bring

the meat to the table and you say nao obrigada or sim obrigada (no thank you or yes thank you). We met a magician who had the best card tricks I have ever seen; in fact I am still stunned. Hope you enjoyed the day vicariously through me. - Nummy (Alyssa D'Errico)

May 13, 2009:

Today we woke up at 7:30 a.m. to play the semi-pro team, it was a mix of 18 to 25 years old women. We went 3-0 (25-23 25-21 25-23) and then decided to play another game and lost 22-25. All and all we went 3-1 and they were a pretty good team. Once we finished playing, we went straight to the mall to shop. It was a shopping center that was over four levels with about 400 stores, many of us ate at McDonald's, Burger King and Pizza Hut, but a few of us ventured away and ate the local food. I personally ate at Burger King; I needed a break. After spending four hours in the mall we then traveled to the

airport where we had to leave our awesome bus driver and amazing tour guide. We got to the airport a little earlier than expected because we were all pooped from shopping that we showed up an hour early to leave the shopping center. We boarded the plane for Rio and it was a quick trip, like State College to Philly. Once we landed we grabbed our bags and were headed to dinner. Once again it was buffet style, but I feel like we have all tried everything at this point so there wasn't much pigging out. After dinner it was back to the hotel and a new twist on things, three people in a room, so it will be interesting trying to get ready in the morning. Tonight we are going out to talk with one on the Brazilian national players, Celine.

- Kelsey Ream







May 14, 2009:

After an amazing first night in Rio de Janeiro, we began our journey of sightseeing around :30 am. The first thing we did was visit to the largest metropolitan forest of them all. This forest is found on Corco Vado, which is a huge mountain. On top of this mountain is a famous statue, which stands 30 meters high, called The Christ Redeemer. The statue was built in 1931 and it overlooks this gorgeous city. In order to get to this enormous statue we had to take a train up to the very top of the mountain. The ride was not long but very relaxing. There were guys on the very first cart who were playing music and dancing. They were doing it for

were guys on the very first cart who were playing music and dancing. They were doing it for money and because it was something they seemed to enjoy doing.

When arrived to the top we got off the train and continued our journey toward The Christ Redeemer. If you decided to walk to the statue you had 250 flights of stairs to get there. But, if you waited in the long line for the elevator it would take you the 10 flights to get to the top. Most of us decided to enjoy the experience and take the stairs. On the way up was the most amazing view I and everyone else had seen since we arrived in Brazil. We were not only at the very top of this huge mountain, but we were overlooking the beautiful scenery of Rio de Janeiro. You better believe that tons of photos were

taken of The Redeemer and of everyone¹s smiling faces. After a breathtaking adventure at the top of this nountain we headed back down by train and loaded the bus. We were headed to lunch at noon and of course it was buffet-style eating. By 1:30 p.m. we were on our way back to the lovely hotel. We got back to the hotel at about 2 p.m. and we all decided to make our way to the beach. We changed out of our clothes and were on our way to get some sun. The beach is directly in front of our hotel so we walked over as a group, set up our chairs and towels and enjoyed the people, sun, and the pretty scenery. We ended up leaving around 4 p.m. and headed back to the hotel to get ready for dinner.

Dinner began at 7 p.m. We all cleaned up very nicely and loaded the bus. We arrived at a pizza place, where they had all types of pizzas - shrimp, meat lovers, veggie, mushroom and Brazilian sausage. For dessert we had chocolate covered with strawberries, chocolate covered with M&M¹s, banana covered with cin-

namon all laid on thin crust. As you can image dinner was very fulfilling! After dinner, we attended this amazing Brazilian show, by the name of Plata Forma. The show was interesting and entertaining. There was a lot of good Brazilian music and dancing by men and women. It reminded me of Las Vegas because of how colorful all the costumes were and boy did they -- Arielle Wilson sure know how to move!!



May 16, 2009:

It was a sad and rainy morning when we had to leave Rio. So far it was our favorite city, and we weren't sure it could get much better. We made the long bus trip to Saquarema. The bus was filled with sleepers and movie watchers. Jenna, our trainer, was on a mission to watch She's The Man. For those of you that aren't familiar with

this movie, it's a youthful comedy where Amanda Bynes pretends to be her brother at his new school for two weeks while he's away in London. She tries to prove herself as a men's soccer player and falls for her roommate/teammate in the process. Needless to say, Coach was not thrilled about the selection and running as punishment was mentioned several times!

We sat down to a late lunch and then the afternoon was left to our own choice of beach exploring, relaxing in

the courtyard, napping, or getting on the computer to keep in touch with the rest of the world. I sit in my room which is located right next to the pool and entrance to the beach where I can hear waves crashing and Brazilian music playing in the background, and I wonder how I could possibly feel more at ease. Moments like this make you realize how much of an opportunity this whole trip is. A thank you goes out to everyone who's had their hand in making it possible because experiencing this country the way that we have, meeting the people we've met, and sharing it with each other is something that we'll never forget.

Next we traveled to the training center. There weren't a lot of fans, but then again the gym wasn't really made to hold people as much as it was made to be set up for practice and training. From hitting warm ups you could tell that this team was an excitable bunch. They were young, fresh, and excited to finally be playing someone as opposed to training everyday. We squeaked out a win in game one not playing our best. Not playing our best turned to not playing well at all in the next two games. We would get small leads and a missed serve, errors on our part, or a really bad call to their advantage would allow them to catch up, take the lead, and win those games. We came back to win the fourth, not wanting to let them think we didn't come to play. A fifth and final game was played and we got down right off the bat just like in our Nebraska match. We were able to draw on that experience and make plays at the net and in the back-row to keep us in it. We eventually fought back for the win. We headed back to our hotel for a night of dinner, enjoying each other's company, and peaceful sleep. Signing off from Brazil...

- Alisha Glass

May 19, 2009:

I'm going to start this off a little differently today and begin by thanking everyone that made this trip possible. I cannot express the gratitude we feel in being able to experience such a beautiful and kind culture that enables us to play the sport we love and find great competition (and

great people to play against). To be able to spend this time with my teammates, coaches and members of the booster family only enhanced our adventures

further and I could not have asked for a better group of people to join me in this great experience. This trip has been the chance of a lifetime, unforgettable and unbelievable, truly a dream come true for all those involved.

As gorgeous as Buzios was immediately, we only got a small taste of its beauty during our first night here. Today, we walked (everything is extremely convenient and in walking distance) to the pier to take a boat tour around the islands surrounding Buzios. Within minutes of boarding the boat it was a crowd favorite; the view was absolutely breathtaking in every direction. We continued to gasp at the sights of the mountains in the background and bask in the sunlight until we hit the next island. Closer to land than the previous stop, we decided to get a short workout in by swimming to the island. Five minutes later we all washed up on shore (a little worse for the wear), took the island by storm and claimed it as our own with

pictures as proof. A few of the girls also snorkeled and saw "tropical fish" in the shallows. Needless to say, once the boat returned to the pier we were all trying to convince the captain to "accidentally" miss his mark with the rope so we could go on another loop around Buzios.

For dinner, we all found another buffet with an excellent assortment of fresh meats, made to order pastas, salads, fruits and even

pizza. We sufficiently stuffed ourselves until we were ready for another night of shopping downtown for different Brazilian knick knacks to bring back for our loved ones (no spoilers!).

We also found a place that made the largest chocolate crepes I have ever seen and everyone gathered around to try them out. I would highly recommend a chocolate crepe from Buzios if you ever find vourself here.

Now, sitting in the hotel after a long night of wandering from shop to shop, the girls sit around on their computers talking to parents or friends and challenge some of the coaches and boosters to card games. With only two days left in Brazil, everyone is starting to realize that this dream of a vacation is actually coming to an end. The experiences we have had the blessing to be a part of are once in a lifetime, and the opportunity to interact with such an incredible culture and see a beautiful part of the world was unimaginable. We cannot thank vou enouah.

- Blair Brown



May 20, 2009:

Today has been a very relaxing day. All of us girls woke up around 9:15 for breakfast and then left the hotel for the beach. On the way there, we got easily distracted and stopped in several shops along the way. Then, we went to a beach that was about a 15 minute walk from the hotel. It was a small, nice beach with a few restaurants right on the beach. After a couple hours of catching some rays we decided we better leave to make it to lunch on time.

Tonight we ate our last pizza dinner. Pizza has been one of the favorite meals here in Brazil, mainly because of the amazing desert pizzas they make here. It was a great last dinner to have in Brazil.

After dinner we all headed to one of our favorite places that makes delicious crepes (as if we didn't already have enough desert). All of us ordered different ones from banana and chocolate to ice cream and chocolate. This place is very fun because not only is there great dessert, but there is a DJ playing music, and there are ping pong tables and bean bags to sit in around some tables. It seemed as though Penn State had taken over the place because every where you looked, you would see someone from our group. After that, everyone headed back to the hotel to hang out before bed.

This trip has been a dream come true. There have been many times during this trip that I have talked with some of the girls and we discuss how lucky we are to have as much support as we have and been given an opportunity to broaden our horizons by experiencing another culture as beautiful as Brazil's. I will never forget this trip and how much fun I have been able to have with all my best friends.

- Katie Kabbes

May 21, 2009:

The end of the trip has finally come! We all woke slowly on Thursday and had a pretty laid back morning. It was very overcast, so most of us headed into downtown to do some last minute personal shopping, gift buying, and getting rid of any Brazilian money we had left burning holes in our pockets. A few of us treated ourselves to manicures and pedicures, and Katie took the risk of getting her hair cut from someone who didn't speak a word of English (but don't worry, it turned out

We met up for lunch at Boom, the same restaurant we ate lunch at our first afternoon in Buzios. The food (and more importantly the desserts) were just as fantastic as last time. After a quick lunch, we all headed back to the hotel to take a stab at packing all of our new and old belongings up one last time. It was tough, but just about all of us managed to shove our clothes and gifts into our suitcases (with the exception of Heather's rain stick and Jess's hammock). After stuffing everything into the bus, we started our bumpy trip back to Rio.

For dinner, some of us experienced Bob's Burgers for the first time, which is the burger chain created in Brazil by an American in the absence of McDonald's back in the early 1900's. At the gate, we parted with Nestor, our faithful tour Nestor was a great addition to the trip as well, and we all appreciated his help and his insight into the Brazilian There was plenty of time to kick back in the airport terminal while we awaited our flight. Once we boarded the plane, it was time to settle in and sleep our way back to the New York City.

This was such an incredible experience for every one of us. I don't think we can even begin to thank the Boosters and everyone who helped make all of this possible. Nothing can compare to the volleyball experience we got here and all the memorable times we had!

- Megan Shifflett

May 10, 2013: Hello from Slovenia!

Today, we played the Croatian National Team in Maribor, Slovenia and tied 2-2. The first game started off a little rocky, but maybe it was just nerves that got us at first. The second set, we gained a bit of confidence and proceeded to win into the fourth set. Unfortunately, we didn't win the fourth set, which definitely lit a fire under us to play them tomorrow. I feel we have the confidence to play better tomorrow in our next match against them because we know that we're capable.

After the match, we took quick showers and headed to dinner where we had a buffet After the match, we took quick showers and headed to diffier where we had a buffet of meats, salad, fries, and other native Slovenian foods. It was delicious! In order to get to dinner, we had to ride a gondola up and down this huge mountain-although it was a great view, I was pretty horrified, but definitely enjoyed the new experience after looking back at it all. Following dinner, we went on a little adventure to explore what was on top of the mountain. We carried to the second church that leaded like it mountain. We came in contact with a spa and a creepy old-school church that looked like it hadn't been touched in years.

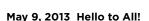
After all of the food, games, and exploring, we all headed back down the mountain via gondola (I wasn't as scared this time because it was dark) and went to the DraÅ. Hotel to get gelato-that was pure happiness. Now, it's time to head to bed and get ready for all the activities to come tomorrow.

- Nia Grant

Our first morning in Slovenia was a really exciting one! We started off with a team breakfast at 7:30 in the morning, then we had a practice--working on some serving and passing. After practice we all headed back to our apartments and got changed and headed up the mountain for a team challenge on a rope course. We all arrived at the bottom of the ski lift and got on the lift to go up the mountain to the course. The view from the lift and on top of the mountain overlooking Maribor was incredible! You could see all the city and the rest of the Pohorje mountain range from the top. Then the first thing we did was get in our harnesses and ready to go on the ropes! One thing we did was climb to the top of this telephone pole one at a time--it was really high!!

Then we had to stand on top of the pole and turn around and jump and our teammates would catch us (by pulling ropes on our harnesses). It was really scary and cool at the same time. Another thing we did was a giant swing thing (kind of) off the side of the mountain! It was scary, because we swung out over the trees. Which, interesting fact, Slovenia is home to over 400 brown bears...luckily we didn't see any in the forest. We had a nice lunch on the mountain then we got to take the alpine slide down. The alpine slide was like a one-man roller coaster down the side of the mountain. It was so much fun, you could get up to 25MPH!. After that we had a little time to ourselves to catch up on some sleep before the match. This trip has been amazing so far. We have got to see and do so many terrific things here. I want to thank all of you boosters for making this happen. This is a trip I will always remember fondly.

- Lara Caraway



I hope everyone is well back in the states. We're continuing on our great Europe adventure today as we arrived in Maribor. It is beautiful here, but slightly in the middle of nowhere. There is a training center right next to what appears to be a ski resort. There are beautiful mountains all around us and the sunset was breathtaking. When we arrived today we got off the bus, and we went straight into practice. The facilities are new and in great condition. We're happy to be in a beautiful place that has free wifi so we can talk to everyone back in the states. Hi mom and dad!

Earlier today we had a chance to sightsee around Vienna. It is absolutely my favorite place I've ever been. The city is set up in a loop-shape which makes it easy to navigate. Yesterday some of us walked around and saw the cathedrals, parliament, and castles. There were gorgeous parks with statues, fountains, flowers, and lush greens. This morning a group of us went to Schonbrunn Palace. This is where the emperor and his family would go to vacation. We felt very accomplished as we navigated the subway system and found our way there. The palace was gigantic with acres of land which included a zoo. Some of us took a grand tour of the palace which allowed us to tour the entire first floor. The chandeliers alone were works of art. Included in the tour was a hand-held audio-guide so we could get the inside scoop on what happened in each room. My personal favorite was the ballroom where Mozart performed when he was six years old for a large group of people. It was a true brush with fame. Other people took carriage rides around the grounds which had perfectly-manicured trees and bushes. It was truly so magnificent.

Tomorrow we have a full day planned! We are going to do a ropes course, and then an alpine slide down the steep mountain. I can say that's something I've never done before. Then in the afternoon we will play a match versus the Croatian National Team.

I want to make sure all the boosters know how grateful we are for being able to take this trip. It's definitely an once-in-a-lifetime experience to be able to travel with so many of your good friends. We are so lucky to have all of your support. I will cherish this trip forever. I look forward to seeing everyone and sharing more stories once we get back to the states. Ciao!

- Katie Slav









May 8, 2013: On To Vienna!

After a great time in Prague, it was finally time to start making our way to Vienna. A 9 a.m. we packed up the bus and began our four hour bus ride. As for the people who enjoy scenery, this is was beautiful ride down the coast of the Czech border and a fantastic photo opportunity. We saw everything from beautiful fields to architecture that is nothing but a fantasy in the states. And as for everyone else...the ride was the perfect nap time. About three hours into the trip we made a 20 minute pit stop. Turned out we stopped at a gift shop with cool European candy and souvenirs. I bought a Milka Chocolate Bar, a popular brand in Europe. After two more hours we finally made it to our destination, beautiful Vienna, Austria.

After checking into our rooms at the Marriott we had the opportunity to tour the city just about all day. It was great to see the different styles of architecture and the awesomeness of a new European city. Most of us walked out to the Parliament building and the historical castles that line the outskirts of the main ring. We took pictures then continued our journey to a park in the center of town.

After that, a few of the girls and I stopped at a cute little Austrian restaurant for lunch. It consisted of a typical meal with potatoes and some variation of meat. Although the language barrier was tough, it was nice to completely immerse ourselves in the culture. All in all, I consider Vienna a success. A new city always brings great opportunities to experience a new way if life.

Until next time,





May 7, 2013: Checking in from Prague!

What an incredible experience! First of all, I just want to thank all of our boosters for your outstanding generosity in making this trip possible. We know none of us would be experiencing such a one-of-a-lifetime trip without you, and from the entire team we can't thank you enough! While we wish we could spend the trip with all of you, we hope our blogs and pictures will at least give you a taste of our travels. We miss you all!

This morning we started with another nice breakfast at the hotel, complete with about 17 different types of bread and pastries, Nutella, scrambled eggs, cold cuts, and caprese salad (mozzerella, tomatoes, basil, and olive oil)--which was a little bit of a mix-up for most of us. Our whole group then headed to the Charles Bridge, which is a very famous landmark for the Czech Republic, and connects the "Old Town" to the "New Town" of Prague. The view and the bridge itself were absolutely beautiful. Thankfully we were there early enough n the day that it wasn't too crowded, and we could meander about and check out all the statues as we pleased. Once we crossed the bridge, our tour guide took us to see the Old Town Square. There was a really neat Astronomical Clock there, which depicts the "Walk of the Åpostles." We were told it is a very popular pickpocketing site, since at every hour all the tourists are focused on the moving figurines instead of their purses and wallets. Thankfully we made it without any incident!

We had a couple hours on our own after our tour of Old Town Square--some of us went shopping in the little shops, and some found other cool sites to see and take model-esque pictures in front of. :) I have to say I think my favorite part of the city was the cobblestone streets and roads everywhere. But we couldn't decide how in the world they could possibly plow for snow!

Later in the afternoon the team took the tram to the gym to warm up for our second match against the Praha Seniors. We traded games the whole match but ended up losing 15-13 in the fifth. It definitely wasn't the way we wanted to start the trip but it showed that we can't take the level of play here any less serious than the Big Ten, and we all need to step it up for our next matches.

After the match we all headed to the same restaurant from the first night for a traditional Czech meal. It started with a beef and potato stew, which was delicious and quite the crowd-pleaser. The main course was a really common Czech dish--goulash with dumplings. After we were all stuffed to the max, the dessert was three mini pancake-type cakes with a blueberry sauce. Carp informed us that blueberry pancakes are her favorite so needless to say she was in Heaven, and we all left with purple tongues.

Overall, another awesome day on an amazing trip. Again, thank you to all the boosters for your incredible support in making this all possible!

- Maggie Harding

May 6, 2013

Known as the "City of a Thousand Spires" Prague has seen it all. Centuries of kings, classical composers, invading Nazis and Soviet tanks and now the Penn State women's volleyball team have all passed over Prague's cobblestones.

So on our stay, we saw the many Baroque churches, the royal palace, flagstone courtyards all in which lay within Prague's castle. In fact, this castle is the largest castle area in the world composing of 18 acres. All of the architecture and artwork is incredible and covered in detail. However nothing was quite like viewing Prague's romantic skyline, and view from on top of the hill (where the Castle sits) to the city below.

Of course, important to talk about is the food. It scarcely matters which place you select expect menus with staples of tender, seasoned pork, mildly sweet cabbage and soft dumplings to soak up the rich sauce. Desert favorites include crepes or dumplings filled with fruit.

As for the fun facts:

Did you know...

That Prague is known for being having some of the biggest beer drinkers? - Czech's drink more beer per capita than other country in the world and each head will sink about 43 gallons a year- dang!

During the Middle Ages turning minerals into gold was a hugely popular fashion among the elite. The mark of ones status was magician- oooo ahhhh!!

Writers and academics have claimed to have felt strange and disturbing tremors coming from under the ground. - Dark alleys and desolate squares have been known to pro-

duce many eerie sounds.... Can you say ghosts??

And the first ever sugar cubes were made in 1841- yumm!

On behalf of the team, we would like to thank you boosters for sending us on the trip of a lifetime. We promise to work harder on the court to represent Penn State well and make you all proud.

- Kendall Pierce

May 5, 2013

Today was our first traveling day. The day started in an uproar as we scrambled around the locker room at 10 a.m. Just about all of us had over-packed and were struggling to get our bags under 50 pounds. Despite the hectic start we were all extremely excited. By 11 a.m., we were settled on the bus accompanied by boosters headed to Philly. The three-hour ride was very chill. We spent the time snacking, napping, jamming to music and talking about our hopes for Europe.

In Philly we headed to the gate boarding for Atlanta. As soon as we checked in we rushed to the food court. We ate giant ice cream cones but could only think about how much better the gelato in Europe was going to taste. We were loaded with no problem and within two hours the girls and I were in the Peach State. After waiting about an hour, we were boarding our flight to Amsterdam, making our

trip officially international.

The plane was huge with three giant compartments and six stewardesses all dressed in bright blue. Each of their accents stuck out as they said hello to us as we boarded. All different types of languages were being spoken on the plane. Even the announcements came on in four different tongues. When we took off it was rainy and the skies were rough so the ride was bumpy. But even Lacey, who is not fond of flying, still made it through.

Eight hours and two airplane meals later the group was getting their passports stamped. was amazed by the size of the airport, AMS being one of the biggest hubs in all of Europe. There were all kinds of shops, from Gucci to cigar shops. Because of a previous delay we didn't have much time to explore before starting the final leg of our trip.

As the crew got on our final plane to Prague we were all pooped. Flying above the countryside was breathtaking. The view of rolling hills and clusters of small towns was almost like flying over Happy Valley. The small jet got us to the Czech in two hours flat.

Even though the time spent getting to Prague was just the beginning of the trip it was also a time of bonding and memory making.

- Deja McClendon







May 6, 2017:

After a full day of traveling, we arrived at our hotel in Sao Paulo and had a great lunch in the restaurant that included steak, pasta, seafood and so much more.

After lunch, we had time to get situated and prepare for our 5:30 p.m. match. We played Sao Caetano, which is a club team here in Brazil. To open the match, we exchanged gifts and gave Sao Caetano Penn State t-shirts and they gave us a huge box of tasty chocolates. It was a good match and we managed to win all four sets with the scores of 25-10, 25-16, 25-8, and 25-10.

After the game, we took a group picture with players on both teams and thanked them for hosting us. It was awesome seeing our team back in action playing some unfamiliar faces across the net.

For dinner, we went to the amazing Vivano Steakhouse. There was a huge salad and sushi bar and the waiters continuously brought out portions of meat or other foods to choose from. Not bad ending the day with some good ol' meat sweats! The restaurant was delicious and everyone had more than enough to eat.

Throughout the day, both players and coaches have slowly but surely been learning a few words in Portuguese to communicate with the locals.

We can't thank the Booster Club enough for these opportunities and can't wait to see what tomorrow has in store for us!

Thanks, Emily Sciorra #2



May 7, 2017:

Guess who's back, back, again? Carley Muller and Ali Frantti are back to tell you all about our trip!

The day began with another great breakfast in the hotel. We took a short bus tour through part of the enormous city of Sao Paulo and saw some amazing buildings and cathedrals along with different neighborhoods in the city.

Then we went to the Galeria Jose e Paulina Nemirovsky Arte Moderna - a modern art museum. It was cool to see different styles of art and learn about the history and the culture of Brazil. Needless to say, Haleigh Washington and Simone Lee were in their

It was a very cool experience to see the different styles of art and see some of Brazil's famous history. I (Frantti) know that a lot of my teammates were fascinated by the art sculptures, some even standing next to the sculptures mimicking their poses. Almeida Junior, a famous Brazilian artist, had many pieces in the museum and the most famous is called "The Longing" from 1899.

After another buffet lunch (with more tiny, strong coffee), we went to the Museu do Futebol and Memorial de America Latina. It was especially exciting for us seniors because this spring, Taylor Krause, Laura Broerman, and I (Carley) laced up our cleats and decided to play intramural soccer with our newfound free time. We learned pretty quickly that Laura, grass, and running don't mix well together after an injury during one of our games, so I'm actually not too sure how excited she was for the soccer museum...

The museum was inside the EstÃidio do Pacaembu, or the local soccer stadium, which was exciting to see in itself. As we toured the three-floor exhibit, we were able to learn all about the history of soccer as a whole, as well as Brazil's rich history with the beloved sport. When we entered, there were videos that allowed you to feel the energy of a live match in the stadium.

There was also a room that allowed you to feel the devastation that the entire country of Brazil felt when their soccer team lost in the finals of the 1950 World Cup by one goal to Uruguay. My personal favorite part was the room with pictures of things that happened in history from the years Brazil participated in the World Cup.

We capped the night off with watching Ohio State sweep BYU in the men's volleyball NCAA national championship match and cheered on our old director of operations Kevin Burch, (who is now an assistant coach at Ohio State) to his seventh consecutive NCAA national title! Congrats Burch!

Needless to say, I think what we all took away from today was that Brazil takes its soccer among other things, VERY seriously and that's just one of the many things that makes it such an amazing

We want to say "obrigado" or "thank you" to everyone who made this trip a reality and opened our eyes to this beautiful country.

- #5 Ali Frantti and #10 Carley Muller



May 10, 2017

Today in Brazil we got to truly experience the Brazilian culture by going to a fresh food market. My original thought when I heard that we were visiting a Brazilian food market was that it was going to be outside and almost take shape of our modern-day grocery store back in the United States.

Well I was wrong. The food market was held inside a stately building with window murals and it was quite beautiful. The market was filled with food such as fish, nuts, chocolate, meat and fruits. The team was particularly intrigued by just how generous each salesman was, especially at the fruit stations.

The language barrier wasn't easy, but with just a point, the salesman would begin to cut his delicious fruit and let us try them. Most of us came home with what fruits we liked the most, but some others came home with things like nuts or chocolates.

Not only did we enjoy their service but they enjoyed ours as well - literally, they were clapping at the fact that a large group of American girls were strolling through the aisles.

After the market, we headed back to the hotel and enjoyed a delicious lunch. Things such as salmon, soups and an array of fruits were so kindly offered. Although this could be a normal morning routine for a local citizen of Sao Paulo, the Penn State women's volleyball team got a delicious taste of the Brazilian culture today.

Thank you so much to those who made this trip possible!

#18 Allison Farrell

ÂiBoa Noite!

After a FULL-filling day of trying chocolates and tropical fruit, the team packed up and headed to the

Getting lost in the culture of Brazil, we made our way through the decorative small streets in our tour bus.

Upon arrival at the gym, instantaneous smiles spread throughout the team at the noise of excitement through the youthful group in the gym. About 60 middle school and high school aged kids were gathered, and after a quick demo of skills, smaller groups were formed.

A fun-filled hour of volleyball rallying and an attempt at conversation with the Portuguese-speaking students soon unfolded. It was hard not to smile when your group was so excited to play volleyball with you.

Once the hour was up, we quickly put our gear on and began warming up for our match against Sesi Sao Paulo. The lights in the gym were not working so, we were challenged with getting three sets in before the sun went down.

They were a competitive three sets, with Penn State winning the first and last set. The multicolored ball was in our favor in both the daylight of the gym and after sundown!

After shaking hands, almost completely dark in the gym now, we exchanged shirts with the other team in return for their authentic Brazilian jerseys. We took pictures with the girls and all the kids from the clinic who filled the stands to watch the game.

Concluding the night, we shared a meal amongst conversation (and again nearly in the dark). The girls from the opposing team were genuinely kind and it was amazing to share experiences of our journeys through the game of volleyball.

Thank you to all those who have helped the team get to Brazil, whether in funding or support, because tonight was a match I will hold fondly in my memories of this beautiful country and amazing sport.

#7 Abby Detering

May 15, 2017

Hi, this is Simone!

Reporting from day 10 in Rio de Janero!

Today was absolutely incredible. Not only were we able to spend a fair amount of time outside, we also went to two beautiful places, the Christ the Redeemer statue and the Sugarloaf Mountains. My favorite part of the trip was seeing the Sugarloaf Mountains! (No, there was not sugar on these mountains).

These mountains are named "Sugarloaf" because they were discovered during the peak of sugar cane trade in Brazil. We rode in glass cable cars that run along a 4,600-foot route. The views were incredible, however being afraid of heights I was glad to have my teammates there with me! Looking down from the cable cars you could see everything from the airports to beaches and even our hotel!

It was such a great experience taking pictures from the top of the mountains and pointing out even more cool places from below! I know the team had a great time taking the tour of the sugarloaf mountains and it was an experience that will last a lifetime!

We are all so fortunate to have been able to take this trip and experience it with such great friends, coaches and boosters. We want to thank the boosters for all of their support in organizing this trip and helping make this once and a lifetime trip a reality!

Signing off from Brazil,









ENDOWED POSITION SCHOLARSHIPS

A gift of \$300,000 or more can establish an endowed position scholarship for a designated sport. Kenton and Audrey Broyles Women's Volleyball Coach

Jim and Wendy Balthaser Family Endowed Scholarship for the Libero Position in honor of Alyssa L. D'Errico Russ Rose/Kenton and Audrey Broyles Endowed Women's Volleyball Scholarship for Setters

Micha Hancock Scholarship for Women's Volleyball Setter

Hollock Family Endowed Scholarship for Women's Volleyball

Bruce R. Miller and Dean D. LaVigne Endowed Women's Volleyball Scholarship for the Middle Hitter Position Russ Rose Middle Hitter Position Endowment

Bernie and Bea Winn Sandson Women's Volleyball Endowment Honoring Russ Rose Sokolov Family Outside Hitter Endowed Scholarship for Women's Volleyball Bernie and Bea Winn Sandson Women's Volleyball Endowment Honoring Russ Rose

PROGRAM SUPPORT ENDOWMENTS

A gift of \$25,000 or more can establish a program support endowment. Anonymous Program Support Endowment

Lori Barberich Rose Women's Volleyball Program Support Endowment

Kenton and Audrey Broyles Women's Volleyball Coach

James and Linda Callihan Endowment For Women's Volleyball

Mark Callihan Family Program Support Fund for Women's Volleyball

Keith and Linda Forrest Program Endowment for Women's Volleyball

Honoring Christa Harmotto Dietzen and Kristin Carpenter

Tom and Janet Fox Family Program Support Endowment for Women's Volleyball Bill and Honey Jaffe Program Support Endowment in Honor of Russ Rose Navasky Family Endowed Fund for Women's Volleyball

Penn State Women's Volleyball Coach's Fund

Women's Volleyball Team Program Endowment



Penn State women's volleyball has many supporters, including country music star Tim McGraw.

THE BOOSTER CLUB!

The Penn State women's volleyball booster club was formed to promote women's volleyball at Penn State and in the community and to provide support for the student-athletes and staff. The Club sponsors a preseason picnic, a postseason banquet and hospitality events after home matches. Anyone interested in joining the club may write:

Penn State Nittany Lion Volleyball Booster Club P.O. Box 133 State College, PA 16804-0133



Nittany Lion boosters hosted the team for brunch when Penn State was in California to play Stanford during the 2004 season.



Members of the booster club volunteering at the annual kick off picnic at Sunset Park in State College.







WOMEN'S VOLLEYBALL

2018 ROSTER















S KENDALL WHITE
JR. DS. 9-9
ZEONSVELLE, IND.

MIA REED PS SR CH 61 FORT LISE, NJ

7 AMANDA PHEGLEY FR. MB. 6-4 TAMPA, FLA.

BROOKLYNN HILL
FR. DS. 5-0
RANGHE CICAMONEA CALE

JONNI PARKER
FR. ON'S, 64
CASSTOWN, CHID



TORI GORRELL
RS JR. MH. 6-2
OAKVILLE, ONTARIO



GABBY BLOSSOM
FR. 9, 5-10
SAINT LOUIS, MID.



14 RS SQ. DS, 5-7 ALLENTOWN, PA.



JENNA HAMPTON FR. DS. 5-7 TAMPA, FLA.



SERENA GRAY
FR. MR. 6-2
TEMPLE CITY, CALIF.



7 SR DS. 5-8 YORK, PA



BRYANNA WEISKIRCHER
RS SR. S, 8-0
ROCKPORD, ILL.



PR ON OF NEW ALBANY, IND.



PR. MB, 6-4 LEXINGTON, KY.



GR. OR. 6-3 PORT MATILDA, PA



HEAD COACH



DENNIS HOHENSHELT ASSISTANT COACH





VIRGINIA PHAM DIRECTOR OF OPERATIONS







SCOTT CAMPBELL ATBLETIC TRAINER



PENN STATE INVITATIONAL

AUG. 24 EASTERN KENTUCKY

AUG. 25 UMBC

AUG. 25 NAVY

PENN STATE CLASSIC

AUG. 31 TEMPLE

SEPT. 1 TEXAS A&M

BIG TEN/PAC 12 CHALLENGE

SEPT. 7

@STANFORD

SEPT. 8 VS. OREGON

AMERICAN VOLLEYBALL CLASSIC

SEPT. 14 @

@ HOWARD

SEPT. 15

VS. BUFFALO

SEPT. 15

@ AMERICAN

SEPT. 19 @ MINNESOTA*

SEPT. 22 @ OHIO STATE*

SEPT. 28 @ MICHIGAN STATE*

SEPT. 30 @ MICHIGAN*

OCT. 5 MARYLAND

OCT. 6 OHIO STATE*

OCT. 10 @ PURDUE*

OCT. 13 NEBRASKA*

OCT. 17 RUTGERS*

OCT. 20 @ RUTGERS*

OCT. 26 INDIANA*

OCT. 27 PURDUE*

NOV. 2 @ NEBRASKA*

NOV. 3 @ IOWA*

NOV. 9 @ NORTHWESTERN*

NOV. 10 @ ILLINOIS*

NOV. 14 MICHIGAN*

NOV. 17 NORTHWESTERN*

NOV. 23 MINNESOTA*

NOV. 24 WISCONSIN*

