MEN'S BASKETBALL



COMMITTED TO FAMILY

UNIVERSITY OF MINNESOTA ATHLETIC COMMUNICATIONS | 250 BIERMAN FIELD ATHLETIC BUILDING, 516 15™ AVE SE, MINNEAPOLIS, MN 55455 | GOPHERSPORTS.COM



MINNESOTA (11-11, 3-8 BIG TEN)

AT

PENN STATE (13-9, 3-8 BIG TEN)

BROADCAST INFORMATION

 $\ensuremath{\mathbf{TV:}}$ BTN (Jason Horowitz (play-by-play) and Austin Johnson (analyst)

Tip Time: 6:01 p.m.

Radio: KTLK (1130 AM/103.5 FM) or iHeart App (Mike Grimm, Al Nolen)

2024-25 SCHEDULE

DATE	OPPONENT	TIME	LOCATION	TV	RESULT
Nov. 6	Oral Roberts	7 p.m.	WILLIAMS ARENA	B1G+	W, 80-57
Nov. 9	Omaha	2:30 p.m.	WILLIAMS ARENA	Peacock	W, 68-64
Nov. 13	North Texas	7 p.m.	WILLIAMS ARENA	B1G+	L, 54-51
Nov. 16	Yale	3 p.m.	WILLIAMS ARENA	BTN	W, 59-56
Nov. 19	Cleveland State	6 p.m.	WILLIAMS ARENA	BTN	W, 58-47
Nov. 25	Central Michigan	7 p.m.	WILLIAMS ARENA	B1G+	W, 68-65
Nov. 28	Wichita State #	11 a.m.	Orlando, Fla.	ESPN2 L,	66-68 (OT)
Nov. 29	Wake Forest #	1 p.m.	Orlando, Fla.	ESPN2	L, 51-57
Dec. 1	Bethune-Cookman	2 p.m.	WILLIAMS ARENA	B1G+	W, 79-62
Dec. 4	Michigan State *	7:30 p.m.	WILLIAMS ARENA	BTN	L, 72-90
Dec. 9	at Indiana *	5:30 p.m.	Bloomington, Ind.	BTN	L, 67-82
Dec. 21	Fairleigh Dickinson	1 p.m.	WILLIAMS ARENA	BTN	W, 74-60
Dec. 29	Morgan State	1 p.m.	WILLIAMS ARENA	Peacock	W, 90-68
Jan. 2	No. 21 Purdue *	7 p.m.	WILLIAMS ARENA	FS1	L, 61-81
Jan. 6	Ohio State *	8 p.m.	WILLIAMS ARENA	FS1 L,	88-89 20T
Jan. 10	at Wisconsin *	6 p.m.	Madison, Wis.	Peacock	L, 59-80
Jan. 13	at Maryland *	5:30 p.m.	College Park, Md.	BTN	L, 71-77
Jan. 16	No. 20 Michigan *	6 p.m.	WILLIAMS ARENA	FS1 V	V, 84-81 OT
Jan. 21	at lowa *	8 p.m.	Iowa City, Iowa	BTN	W, 72-67
Jan. 25	No. 15 Oregon *	3 p.m.	WILLIAMS ARENA	BTN	W, 77-69
Jan. 28	at No. 7 Michigan State *	7 p.m.	East Lansing, Mich.	Peacock	L, 51-73
Feb. 1	Washington *	11 a.m.	WILLIAMS ARENA	BTN	L, 68-71
Feb. 4	at Penn State *	6 p.m.	College Park, Pa.	BTN	
Feb. 8	Illinois *	5 p.m.	WILLIAMS ARENA	BTN	
Feb. 15	at USC *	3 p.m.	Los Angeles, Calif.	BTN	
Feb. 18	at UCLA *	9:30 p.m.	Los Angeles, Calif.	FS1	
Feb. 22	Penn State *	1 p.m.	WILLIAMS ARENA	BTN	
Feb. 25	Northwestern *	6 p.m.	WILLIAMS ARENA	Peacock	
March 1	at Nebraska *	1 p.m.	Lincoln, Neb.	BTN	
March 5	Wisconsin *	7:30 p.m.	WILLIAMS ARENA	BTN	
March 9	at Rutgers *	12 p.m.	Piscataway, N.J.	BTN	

Times listed as Central * conference game # ESPN Events Invitational home games in **bold**

MINNESOTA ATHLETIC COMMUNICATIONS MICHELLE TRAVERSIE, ASSISTANT ATHLETICS DIRECTOR

traen001@umn.edu 612.624.0522 [o] Bierman Athletic Center, Room 250 Minneapolis, MN 55455

SERIES INFORMATION*

48th Meeting (32-15 all time) Last Meeting: March 2, 2024 (MN W, 75-70) * - excludes vacated games

STARTING FIVE

- The University of Minnesota men's basketball program hits the road Tuesday when it travels to Penn State at 6 p.m. CT. The Golden Gophers are set to face the Nittany Lions for the first time this season and the 48th meeting. Minnesota won both contests between the two teams last year, including the previous meeting in March of 2024. The Gophers face PSU twice this season; the second comes later in February.
- The Gophers won the last meeting between the two teams in a dramatic come-from-behind win on March 2, 2024. The Gophers trailed 41-18 with 5:04 remaining in the first half but pulled within 12 at the half and outscored PSU 45-28 in the second half for the comeback. Cam Christie scored a game-high 19 points, followed by Elijah Hawkins with 18. Parker Fox made his first Gopher career start and finished with 11 points, six rebounds and four blocked shots.
- The Gophers are looking to return to the win column after a 71-68 loss to Washington Saturday. Dawson Garcia scored 28 points, including 23 of the Gophers' final 27 points. The Gophers, who trailed by 10 points at halftime, rallied to take a one-point lead with 8:13 left and the score was tied with 2:44 remaining, but the Huskies held on for the win. Femi Odukale added 10 points, five assists, four rebounds, three steals, and two blocks for the Gophers.
- Dawson Garcia's 28 points vs Washington extended his scoring streak. He has now had 20 or more points in seven straight games. It is the longest streak by a

Minnesota player since Kris Humphries had an eight-game streak in 2003-04. Garcia and Humphries's streaks are the two longest streaks by any Golden Gopher this century.

Femi Odukale made his 100th-career start in Saturday's loss vs. Washington. Odukale has started in 20 games for the Gophers. The most starts in a single season dates back to 2022-23, when he started in 31 games.



Head Coach: Ben Johnson (Minnesota, 2005) Career Record: 52-65 (4 years) Record at Minnesota: Same

2024-25 STATISTICAL LEADERS

Points: Dawson Garcia (20.1 ppg) Rebounds: Dawson Garcia (7.1 rbg) 3-PTs: Mike Mitchell Jr. (36) Assists: Lu'Cye Patterson (79) Steals: Femi Odukale (31) Blocks: Parker Fox (27)



Head Coach: Mike Rhoades (Lebanon Valley - 1995) Career Record: 402-215 (21 years) Record at PSU: 29-26

2024-25 STATISTICAL LEADERS

Points: Ace Baldwin Jr. (14.1 ppg) Rebounds: Konan Niederhauser (6.2 rpg) Assists: Ace Baldwin Jr. (164) Steals: Ace Baldwin Jr. (42) Blocks: Konan Niederhauser (46)

MINNESOTA TEAM INFORMATION (2024-25 STATS)

			PPG	RPG	Α	MPG	FG%	NOTE
STA	RTERS	*						
F	3	Dawson Garcia	20.1	7.1	46	34.5	.512	2nd in B1G Scoring
G	2	Mike Mitchell Jr.	10.8	2.4	44	31.8	.366	20 points vs. Michigan
G	11	Femi Odukale	6.4	4.6	77	28.7	.424	18 points at Iowa
F	23	Parker Fox	6.7	2.8	27	20.8	.604	Double Double vs. Oregon
G	25	Lu'Cye Patterson	10.5	3.6	79	32.6	.356	Second in assist/turnover ratio
OFF	THE B	ENCH						
F	00	Frank Mitchell	4.1	3.8	18	14.4	.625	8 points, 6 rebounds at Iowa
F	1	Isaac Asuma	5.8	2.8	45	24.7	.442	18 pts vs. Ohio State
F	4	Kaydn Betts	1.3	0.5	-	5.5	.421	Saw action in 8 games as a RS Fr.
F	5	Trey Edmonds	2.9	2.6	4	9.3	.523	Played at UTSA in 23-24
G	6	Caleb Williams	2.8	0.3	0	3.6	.667	Missed games due to mono
G	7	Max Sheridan	-	-	-	1.0	-	Went from team manager to walkon
F	12	Erick Reader	-	-	-	1.0	-	Saw action in two games in 23-24
G	24	Brennan Rigsby	4.5	1.9	12	16.4	.324	15 pts, 6 reb vs. Yale
G	28	Tyler Cochran	-	-	-	-	-	Foot surgery in Oct.
F	54	Lincoln Meister	-	-	-	1.0	-	Played at MN-Duluth in 23-24
* sto	arters b	ased on previous game	9					

GARCIA B1G PLAYER OF THE WEEK

 Dawson Garcia was named Big Ten's Player of the Week, Jan. 27. It marked the second time Garcia acclaimed the award and first in the 2024-25 campaign. Garcia averaged 25.5 points to lead the Gophers to a pair of wins at lowa and home against No. 15 Oregon. Against the Hawkeyes, Garcia posted a team-best 20 points as the Gophers garnered their first win in Iowa City since 2015. He followed that performance with 31 points against No. 15 Oregon as the Gophers won back-to-back home games against ranked opponents.

GARCIA IN THE RECORDBOOKS

- · Dawson Garcia has scored 1,386 points as a Golden Gopher and 1,881 as a collegiate athlete. That number ranks 13th in school history (excluding vacated games). His 28 points vs. Washington surpassed him over Kevin Lynch, who played for the Gophers from 1987-91 and scored 1,355 points.
- · Garcia has also established 500 Minnesota rebounds, now sitting at 537. With his numbers, he becomes the 22nd Gopher (excluding vacated games) to reach 1,000 points and 500 rebounds in the maroon and gold.

WHAT A STREAK

 Dawson Garcia holds a league-best 15 20-point game performances on the season. Garcia has had 19 double-digit point games and two 30-point games. He's averaging 20.1 points this year, which ranks second in the Big Ten. His seven-straight 20-point games beat out Amir Coffey's five-game production between Feb. 28 and March 15, 2019. Of those 15 20-point games, nine came against Big Ten opponents.

DOUBLE DOUBLES FOR GARCIA

• In the win over Michigan, Dawson Garcia added his fifth double double of the season. The Savage, Minn., native also had a doubledouble against Central Michigan (22 points, 11 rebounds), Michigan State (18 points, 11 rebounds), FDU (18 points, 10 rebounds), Wisconsin (22 points, 10 rebounds) and now Michigan (27 points, 12 rebounds). His five double-doubles is the most in a single season, which bettered his four in 2023-24 and three in 2022-23. In all, Garcia has 16 collegiate double-double games. He had three at Marquette (2020-21) and one at North Carolina. His five double-doubles this year are the fastest already in 18 games.

WHERE THEY RANK

- · Minnesota ranks second in the Big Ten blocks averaging 5.1 and that ranks 23rd nationally. They also rank fifth in assist/ turnover ratio (1.50).
- Dawson Garcia is second in the Big Ten in scoring, averaging 20.1 points per game and also ranks 12th in rebounds per game (7.1). His 443 overall points is most in the Big Ten and in Big Ten games, Garcia has a leaguebest 21.4. Garcia's 15 20-point games is first in the league with Rutger's Dylan Harper and Northwestern's Brooks Garnhizer with
- · Lu'Cye Patterson ranks 13th nationally and third in the Big Ten in assist/turnover ratio (3.04). Patterson has 26 turnovers with 79 assists this season.

SCOUTING PENN STATE

- · Penn State played on Jan. 30 and fell to Ohio State, 83-64 to drop to 13-9 overall and 3-8 in the Big Ten. The Nittany Lions accomplished league wins over Purdue, Northwestern and Rutgers. Overall, PSU is 10-3 at home this year.
- · PSU has five averaging double digits, led by fifth-year senior Ace Baldwin Jr., who averages 14.1 points, 164 assists and 42 steals. Nick Kern averages 12.9 points, while Yanic Konan Niederhauser averages 12.7. Zach Hicks and Puff Johnson average 12.7 and 11.8, respectively. Baldwin Jr., Kern Hicks and Johnson are all returners for PSU. Johnson has not played since Jan. 15 due to injury.
- As a team, PSU averages 82.3 points and allow 72.6. The Nittany Lions are shooting 48.7 from the field, including 34.6 from beyond the arc. They average 34.6 rebounds and have 191 steals and 262 turnovers.

ON THE DOCKET

- · Minnesota returns home Feb. 8 when it hosts Illinois at 5 p.m. The game televised on Big Ten Network.
- Mike Grimm and Al Nolen will provide the radio call on KTLK 1130 AM/103.5 FM as well as on the iHeart Media app.

EXCELLENCE IN THE CLASSROOM

• The University of Minnesota men's basketball program announced Tuesday another outstanding academic fall semester of a team grade point average over a 3.0 That marks seven-straight semesters of a team 3.0 grade point average or higher, all of which have come under head coach Ben Johnson's tutelage, going 7-for-7. Beginning

	Tale of the Tape	
MN	Category	PSU
68.8	Points Per Game	82.3
69.0	Opponent Points Per Game	72.6
44.7	Field Goal Percentage	48.7
43.4	Opponent Field Goal Percentage	44.5
32.5	3-Pt. Field Goal Percentage	34.6
34.2	Opponent 3-Pt. Field Goal Percentage	33.8
64.0	Free Throw Percentage	74.7
33.8	Rebounds Per Game	34.6
351	Assists	368
234	Turnovers	262
129	Steals	191

QUICK FACTS

UNIVERSITY INFORMATION

School colors: Maroon and Gold

Name of School: University of Minnesota City/Zip: Minneapolis, MN 55455 Founded: 1851 Enrollment: 52,376 Nickname: Golden Gophers

Arena (cap.): Williams Arena (14,625) / Opened 1928

Conference: Big Ten

ō

ISTOI

Ā

I O

President: Dr. Rebecca Cunningham Athletics Director: Mark Coyle Faculty Representative:

Dr. Frances Homans, Dr. Donald Dengal

TEAM INFORMATION

Head Coach: Ben Johnson Alma Mater/Year: Minnesota, '05 Minnesota/Career record: 41-54

Assistant Coaches: Marcus Jenkins (Air Force, '04)

Jason Kemp (Wisconsin-La Crosse, '04), Dave Thorson (Hamline

University, '89), Josh Adel (Florida, 2012)

Assistant Athletics Director, Basketball Operations:

Ryan Livingston (Eastern, '04)

Assistant Coach/Player Development: Spencer Cody (Xavier, 2022) Athletic Performance: Jimmy Stitz (Minnesota State, Mankato, 2011)

Athletic Trainer: Ryan Dotson (Purdue, '09)

2023-24 Record: 19-15 Home: 16-4 Away: 3-9 Neutral: 0-2 Conference Record/Finish: 9-11/9th Starters Returning/Lost: 2/3 Letterwinners Returning/Lost: 5/9

MINNESOTA HISTORICAL INFORMATION

First Year of Program: 1895-96 (130th Year) Big Ten Championships: 8 (1906, 1907, 1911, 1917, 1919, 1937, 1972, 1982)

NCAA Tournament Appearances: 11 (Last, 2019) NIT Appearances: 14 (1996/1998 vacated, Last 2024) NBA Draft Selections: 55 (Last Cam Christie, 2024)

All-Big Ten Honors: 125 (Last Dawson Garcia, 2/3 Team; Elijah

Hawkins, HM)

All-America Honors: 36 (Last Daniel Oturu, 2020 - HM AP, 3rd Team TSN. CBS)

in spring of 2022, men's basketball has obtained 21 degrees, including 12 at the master's level under coach Johnson's watch.

VETERAN CREW

• Minnesota has 10 seniors on its team this year, which is tied for the most in the Big Ten along with Southern California. The Gophers hold an average team age of 22.3. The breakdown of the season is 10 seniors, one junior, three sophomores and two freshmen.

CALIFORNIA LOVE

• Mike Mitchell Jr. returns to the Gophers for his senior year. As a junior and transfer from Pepperdine last season, Mitchell ranked third on the team in scoring when he averaged 10.2 ppg. The San Jose, Calif., native led the 2023-24 team in three-pointers (71) and three-point shooting (.399).

P FOX DONNING MAROON AND GOLD

• Parker Fox came to the University of Minnesota after three years at Northern State in 2021-22. However, back-to-back season-ending knee injuries sidelined him for both the 2021-22 and 2022-23 seasons. In 2023-24, Fox became Minnesota's sixth man and played in all 34 games, just one of two to accomplish that feat. He averaged 5.1 points and 2.9 rebounds and has 27 blocks and 18 steals in 14 minutes played. Fox has scored double-digit points in seven games this year and earned a start against Penn State (3/2/24).

FRESHMAN PHENOM

• The Gophers signed their second-straight top 100 recruit this year. As one of the top athletes out of Minnesota, Isaac Asuma is a three-sport athlete and was ranked a four-star recruit in both Rivals and 247 and topped as the 98th recruit in the nation and ninth-top point guard. Cam Christie, who was a top 100 a year ago, was drafted by the LA Clippers in the second round of the 2024 NBA draft. A state champion with and Mr. Basketball finalist, Asuma accumulated 3,318 career points (ranks 10th in Minnesota history), 1,259 rebounds, 951 assists and 431 steals with Cherry.

HOMEGROWN TALENT

 Lu'Cye Patterson returns home to join the Golden Gopher men's basketball program. A transfer from Charlotte, the Minneapolis native was Second Team All-American Athletic Conference selection and Second Team All-District last year with Charlotte. He led the 49ers in scoring when he averaged 14.6 points, which ranked second in the AAC. Patterson started in all 31 games for Charlotte and scored double figures in 24.

BROOKLYN'S FEMI ODUKALE

• Femi Odukale has played in over 110 collegiate games and 80 starts in his previous stints. Last year, Odukale ranked second in Aggie scoring when he averaged 10.7 points in 26 games played. He shot 43 percent from the field and averaged a team-best 6.4 rebounds per game en route to All-CUSA Third team honors. With Minnesota roots, Odukale played youth basketball in St. Cloud, Minn., until he moved back to New York in sixth grade.

O CANADA!

• Frank Mitchell joins the Gophers after a stint at Canisius College. A Toronto, Ont. native, Mitchell switched from hockey to basketball at age 18. After sitting out a year for NCAA rules in 2022-23, Mitchell was named an All-Metro Atlantic Athletic Conference (MAAC) Second Team selection, Mitchell was the only MAAC player to average a double double in points (12.1) and rebounds (11.6) in 2023-24. His 11.6 rebounds ranked fourth nationally, his offensive rebounds ranked sixth (4.1), and defensive rebounds ranked 14th (7.55). Mitchell had 15 double doubles last season.

COCHRAN SIDELINED WITH INJURY

• Redshirt senior Tyler Cochran had surgery on his left foot and will be sidelined for the Gophers through the first portion of the season. The Bolingbrook, Ill., native underwent a successful surgery in early October and will be out of the lineup for the indefinite future.

			BIG TE	N STA	INDINGS (AS	OF 2.2.25)			
SCHOOL	CONF.	PCT.	OVERALL	PCT.	HOME	AWAY	NTRL	L10	STREAK
Michigan State	9-1	.900	18-3	.857	11-0	4-1	3-2	9-1	L1
Purdue	9-2	.818	17-5	.773	11-1	4-2	2-2	9-1	W2
Michigan	8-2	.800	16-5	.762	10-0	4-2	2-3	8-2	W2
Maryland	7-4	.636	17-5	.773	13-1	2-4	2-0	7-3	W4
Wisconsin	7-4	.636	17-5	.773	11-1	3-4	3-0	8-2	W1
UCLA	7-4	.636	16-6	.727	11-1	3-3	2-2	6-4	W5
Illinois	7-5	.583	15-7	.682	10-3	3-3	2-1	6-4	W1
USC	5-5	.500	13-8	.619	10-5	3-1	0-2	6-4	W1
Oregon	5-6	.455	16-6	.727	8-4	4-2	4-0	5-5	L3
Indiana	5-6	.455	14-8	.636	11-2	2-4	1-2	5-5	L3
Ohio State	5-6	.455	13-9	.591	8-4	3-4	2-1	5-5	L1
lowa	4-6	.400	13-8	.619	11-2	0-5	2-1	5-5	L1
Nebraska	4-7	.364	14-8	.636	9-2	3-5	2-1	4-6	W2
Rutgers	4-7	.364	11-11	.500	8-4	2-4	1-3	4-6	L1
Penn State	3-8	.273	13-9	.591	10-3	1-5	2-1	3-7	L3
Northwestern	3-8	.273	12-10	.545	10-3	0-6	2-1	3-7	L3
Minnesota	3-8	.273	11-11	.500	10-5	1-4	0-2	4-6	L2
Washington	2-8	.200	11-10	.524	8-5	1-5	2-0	3-7	W1

MEDIA CREDENTIALS

ES

POLICI

EDIA INFORMATION &

Requests for working media credentials for Minnesota home games must be made on-line at gophersports.com/media. Credentials for the season will be distributed either as single-game or full season and can be applied online at gophersports.com/media. Please contact the Athletic Communications office for more information regarding the on-line credentialing system. Credentials can be picked up two hours before game time at the Williams Arena media will call gate off University Ave Entrance.

PHOTO AND FILM CREDENTIALS

Limited space will be available courtside for selected team personnel, while eight additional media shooting locations have reserved spots in front of section 112 (band section). Photo work room is located off the Williams Arena concourse.

MEDIA PASS GATE

Media members may pick up credentials at the pass gate table located off University Ave Entrance. Media pass gate entrance is located in Maturi Pavilion and opens two hours prior to the scheduled start time.

MEDIA ROOMS

Williams Arena media room is located off the elevator and on the second level. Postgame press conferences as well as water/soda will be made available in this room.

POST-GAME INTERVIEWS

Head coach Ben Johnson and players post-game access will be held in the Williams Arena Media Room. Visiting teams will have the option to do in-person interviews in the Pavilion media room (P122) or utilize outside locker room access. Please contact the visiting communications contact for this information.

WEEKLY PRACTICE ACCESS/INTERVIEW AVAILABILITY

Coach Johnson and select Golden Gopher players will be made available for interviews the day before home games prior to practice. Requests for individual players should be submitted to Michelle Traversie no less than 24 hours before scheduled availability, but are not guaranteed for availability.

GOPHERS VS. PENN STATE

(ALL-TIME) Overall: 32-15

Home: 17-4 • Away: 11-10 • Neutral: 4-1

1975 1993 1993 1994 1994 1995 1995	12/26 2/3 3/6 1/15 2/16 1/4 3/11	H H A A H H	W W L W W	86-70 95-67 67-41 67-78 94-66 69-67 60-69
1996 1997	3/2 2/5	H	W	62-60 85-70
1998	1/10	A	L	68-75
1998	2/18	H	W	82-77
1998	3/26	N	W	79-72
1999	1/9 2/17 1/26	H	W	75-60
1999		A	W	69-63
2000		A	L	72-80
2001 2002	2/14 1/30	H	L W W	62-82 94-70
2002	2/23	A	W	68-64
2002	3/7	N		84-60
2003	1/29	A		76-75
2003	2/22	H	W	77-62
2004	1/17	A	L	72-75
2004	3/6	H	W	78-62
2005 2005 2006	1/8 3/2 2/8	H A A	W W	83-62 73-69 77-66
2007	1/27	H	W	65-60
2008	1/12	A	W	76-73
2008	2/24	H	W	75-68
2009	1/11	H	W	79-59
2009	2/14	A	L	63-68
2009	12/29	H	W	75-70
2010 2010 2011 2011 2012 2013	2/6 3/11 2/17 3/6 1/15 3/2	A N A H A	W W L W W	66-64 76-55 63-66 63-66 80-66 73-44
2014	1/8	A	W	68-65

²⁰¹⁴ 3/9 W 81-63 2014 3/13 W 63-56 2015 1/28 Α 58-63 L 76-79 2015 3/8 Н 1 77-86 2016 1/5 Α L 2017 1/14 50-52 2017 2/25 W 81-71 2018 1/15 Α W 95-84 (OT) Н 2019 1/19 W 65-64 2019 N W 77-72 (OT) 3/14 2020 1/15 Н W 75-69 2020 2/8 77-83 L 2021 3/3 Α 1 65-84 2/12 76-70 2022 Н W 2022 2/17 Α 46-67 2022 3/9 51-60 2023 2/18 Н 69-76 W 83-74 2024 1/27 Α 75-70 2024 3/2 W

GOPHERS VS. PSU FACTS

LAST GOPHER WIN

MARCH 2 2024 (MINNESOTA 75, PENN STATE 70) LAST PENN STATE WIN

FEB 18, 2023 (PENN STATE 76, MINNESOTA 69)

COACHES

Z O

FORMATI

ū

面

Ben Johnson vs. Penn State 3-3 Mike Rhoades vs. Minnesota 0-2

STREAKS

CURRENT STREAK Minnesota, W-2 WINS OVERALL 8 (March 6, 2004-Jan. 11, 2009) LOSSES OVERALL 4 (Jan. 28, 2015-Jan. 14, 2017) HOME WINS 8 (twice - last: Jan. 30, 2002-Dec. 29, 2009)

HOME LOSSES 1 (three times - last: March 8, 2015) AWAY WINS 3 (March 2, 2005-Jan. 12, 2008) AWAY LOSSES 4 (Jan. 15, 1994-Jan. 10, 1998)* *Includes vacated games

MISC.

MOST GOPHERS' POINTS - WIN 95 (twice - last: Minnesota 95, Penn State 84 - Jan. 15, 2018)

FEWEST GOPHERS' POINTS - WIN 62 (Minnesota 62, Penn State 60 - March 2, 1996)*

MOST GOPHERS' POINTS - LOSS 77 (2X, most recent) (Penn State 83, Minnesota 77 - Feb. 8, 2020)

FEWEST GOPHERS' POINTS - LOSS 46 (Penn State 67, Minnesota 46 - Feb. 17, 2022)

MOST PENN STATE POINTS - WIN 86 (Penn State 86, Minnesota 77 - Jan. 5, 2016)

FEWEST PENN STATE POINTS - WIN 52 (Penn State 52, Minnesota 50 - Jan. 14, 2017)

MOST PENN STATE POINTS - LOSS 84 (Minnesota 95, Penn State 84 - Jan. 15, 2018)

FEWEST PENN STATE POINTS - LOSS 41 (Minnesota 67, Penn State 41 - March 6, 1993)

LARGEST GOPHER WIN MARGIN 29 (Minnesota 73, Penn State 44 - March 2, 2013)

LARGEST PENN STATE WIN MARGIN 20 (Penn State 82, Minnesota 62 - Feb. 14, 2001)

OVERTIME GAMES

Minnesota leads, 2-0

^{*}Bolded games later vacated

2024-25 NUMERICAL ROSTER

NO.	NAME	POS	HT	WT	YR.	HOMETOWN (HIGH SCHOOL/LAST SCHOOL)
00	Frank Mitchell	F	6-8	260	Jr.	Toronto, Ont. (Oakville Prep/Canisius)
1	Isaac Asuma	G	6-3	196	Fr.	Cherry, Minn. (Cherry)
2	Mike Mitchell Jr.	G	6-2	185	Sr.	San Jose, Calif. (Archbishop Mitty/Pepperdine)
3	Dawson Garcia	F	6-11	234	Sr.	Savage, Minn. (Prior Lake/North Carolina)
4	Kadyn Betts	F	6-8	225	R-So.	Pueblo, Colo. (Pueblo Central)
5	Trey Edmonds	F	6-10	250	Sr.	Aurora, Colo. (George Washington/UTSA)
6	Caleb Williams	G	6-2	200	Sr.	Wild Rose, Wis. (Wild Rose/Macalester)
7	Max Sheridan	G	6-0	175	So.	Los Angeles, Calif. (St. Monica Prep)
10	Grayson Grove	F	6-9	220	Fr.	Alexandria, Minn. (Alexandria)
11	Femi Odukale	G	6-6	215	Sr.	Brooklyn, N.Y. (Springfield Commonwealth/NMSU)
12	Erick Reader	F	6-8	215	So.	Bloomington, Minn. (New Life Academy)
23	Parker Fox	F	6-8	220	R-Sr.	Mahtomedi, Minn. (Mahtomedi/Northern State)
24	Brennan Rigsby	G	6-3	185	Sr.	De Beque, Colo. (Wasatch Academy/Oregon)
25	Lu'Cye Patterson	G	6-2	202	Sr.	Minneapolis, Minn. (Minnesota Prep/Charlotte)
28	Tyler Cochran	G	6-3	225	Sr.	Bolingbrook, III. (Bolingbrook/Toledo)
54	Lincoln Meister	F	6-9	240	Sr.	Rochester, Minn. (John Marshall/Minnesota Duluth)

Head Coach: Ben Johnson (Minnesota, 2005, Fourth Year)

Assistant Coaches: Marcus Jenkins (Air Force, 04), Jason Kemp (Wisconsin-La Crosse, 04), Dave Thorson (Hamline, 1989),

Josh Adel (Florida, 2012), Spencer Cody (Xavier, 2022)

Assistant AD, Basketball Operations: Ryan Livingston (Eastern, 2004)

Video Coordinator: Collin Southworth (Xavier, 2019) Quality Control: Kelsey Steinhagen (Wisconsin-Stout, 2007) Graduate Manager: Jackson Purcell (Minnesota, 2024)

Athletic Performance Coach: Jimmy Stitz (Minnesota State University, Mankato, 2011)

Athletic Trainer: Ryan Dotson (Purdue, 2009)

2024-25 ALPHABETICAL ROSTER (PRONUNCIATION)

1	Isaac Asuma	(awesome-uh)	
<u>.</u>			
4	Kadyn Betts	(KAY-den)	
28	Tyler Cochran		
5	Trey Edmonds		
23	Parker Fox		
3	Dawson Garcia		
10	Grayson Grove		
54	Lincoln Meister		
00	Frank Mitchell		
2	Mike Mitchell Jr.		
11	Femi Odukale	(FEM-ee OH-dah-kal-ee)	
11 25	Femi Odukale Lu'Cye Patterson	(FEM-ee OH-dah-kal-ee) (luh-KYE)	
25	Lu'Cye Patterson		
25 12	Lu'Cye Patterson Erick Reader		
25 12 24	Lu'Cye Patterson Erick Reader Brennan Rigsby		

STARTERS RETURNING (2)

Dawson Garcia, Sr., F Mike Mitchell, Sr., G

LETTERWINNERS RETURNING (5)

Kadyn Betts, R-So., F Dawson Garcia, Sr., F Parker Fox, Rs-Sr., F Mike Mitchell, Sr., G Erick Reader, So., F

ROSTER BY CLASS Seniors (10)

Tyler Cochran (RS) Trey Edmonds Parker Fox (RS) Dawson Garcia Lincoln Meister Mike Mitchell Jr. Femi Odukale Lu'Cye Patterson Brennan Rigsby Caleb Williams

Juniors (1) Frank Mitchell

Sophomores (3) Kadyn Betts (RS) Erick Reader Max Sheridan

Freshmen (2) Isaac Asuma

Grayson Grove

ROSTER BY STATE/PROVINCE CALIFORNIA (2)

Max Sheridan Mike Mitchell Jr.

COLORADO (3)

Kadyn Betts Trey Edmonds **Brennan Rigsby**

ILLINOIS (1)

Tyler Cochran

MINNESOTA (7)

Isaac Asuma Parker Fox Dawson Garcia Lincoln Meister Lu'Cye Patterson Erick Reader Grayson Grove

NEW YORK (1) Femi Odukale

WISCONSIN (1) Caleb Williams

ONTARIO (CANADA) (1)

Frank Mitchell

MINNESOTA BASKETBALL

2025-26 GOPHERS


(Recruiting class ranks 26th nationally by Rivals.com and 41st by 247Sports)

PARKER JEFFERSON F • 6-10 • 230 • WAXAHACHIE, TEXAS

Jefferson, a 6-foot, 10-inch forward, played three years at Waxahachie High School (Texas) before transferring to Inglewood High School (Calif.) his senior season. Jefferson also played AAU basketball with Team Griffin and Real Run. Jefferson scored over 1,000 career points during his three-year tenure with Waxahachie by his junior year. As a junior, Jefferson averaged 16.7 points and 9.5 rebounds. He was named the 11-6A Most Valuable Player for his efforts and led the team to a district championship. In that junior year, Jefferson was also named The Holiday Classic's All-Tournament selection, averaging 22.8 points. Jefferson averaged 12.8 points and 5.7 rebounds as a sophomore and 15 points and 9 rebounds per game as a freshman. Jefferson is listed as a four-star recruit from ESPN and a three-star recruit from 247Sports and Rivals. He will join the rest of his family as Division I athletes. His parents, Mike and Carrie, played football and basketball at Arkansas. His brother, Michael, played basketball at Iona, while his sister, Kaylee, played at Sam Houston State.

JOHNSON ON JEFFERSON:

"We're really excited to add Parker Jefferson to our program," head coach Ben Johnson said. "From the minute we saw Parker play, we knew he would be a perfect fit, especially from the big position. He's got a great basketball IQ, is a great passer, and a guy you can play through to stretch out the defense. Those three qualities are ideal for how we want to play. The more we got to know him, we love his personality, his competitive spirit and his toughness. Parker is going to have a great impact on our program in the near future."




JACOB ROSS G · 6-6 · 180 · BRISTOW, VA.

Ross, a 6-foot, 6-inch guard, is playing his senior season at SoCal Academy after competing at Long Island Lutheran (N.Y.) as a junior. Along with his high school play, Ross has also played AAU basketball with Team Melo and Team Loaded Virginia. In 2023-24, Ross played in all 12 Nike EYBL conference games and shot a team-best 61 percent from the field. He also competed in five games with Team Loaded at the 2024 17U Shoe Circuit where he helped his team go 5-0 during that span. Last year, Ross was a part of LuHi's New York Class A State championship team. As a sophomore helped LuHl win its ninth conference championship. During his prep tenure, Ross was also the Saint James team most valuable player and a two-time Chipotle Nationals participant. Ross is listed as a four-star recruit from Rivals and three-star recruit from 247Sports. Ross comes from an athletic family with both parents being student-athletes at Rutgers and his brother, Jayden, is currently a sophomore on Connecticut's men's basketball team.

JOHNSON ON ROSS:

"We're really excited to add Jacob Ross to our program," Johnson said. "Jacob has great athleticism, size, length and versatility. Jacob has the ability to be one of the better defenders in our league. I love how he naturally competes and has always found ways to win. He brings a certain level of toughness out of high school and plays extremely hard. He fits in perfectly with our culture."



KAI SHINHOLSTER G · 6-5 · 170 · PHILADELPHIA, PA

Shinholster, a 6-foot, 5-inch guard, plays at William Penn Charter School and K-Low Elite on the Adidas. Shinholster, a senior captain for William Penn Charter, is a three-time Inter-AC champion. Over the course of his high school career, Shinholster was a two-time Inter-Academic All-League selection his sophomore and junior seasons. Despite having an injury his junior year, Shinholster averaged 11.2 points to help his team to its first Inter-AC league title in 20 years. Shinholster was also named the most valuable player as Penn Charter were Tampa Bay tournament champions in 2022. With K-Low Elite this summer, he averaged nine points, 4.7 rebounds, 1.5 assists and 1.2 steals last season. Shinholster is listed as a three-star recruit by 247Sports and Rivals. Kai is the second in his family to play collegiate basketball as his dad, Rick, played at Jefferson University in Philadelphia.

JOHNSON ON SHINHOLSTER:

"Kai has an elite skill level and can play both on and off the ball," head coach Ben Johnson said. "He has the ability to create offense for himself as well as others. Kai has a unique knack for scoring at all three levels. He's got a great first step, great speed and offensively is in a position to develop and grow as a player. He's won at every level he's played at and can bring that winning mentality here. We're thrilled to have him as a part of our program."



MINNESOTA WHEN...

INIIININE OO IN ANDEIN"		
	24-25	23-24
Home	10-5	16-5
Away	1-4	3-9
Neutral	0-2	0-2
Nonconference (inc. post-season)	8-3	9-4
Big Ten Conference	3-8	9-11
Leading at half	6-3	10-4
Trailing at half	4-8	7-10
Tied at half	1-0	2-0
Leading with 5:00 left	10-2	15-3
Trailing with 5:00 left	1-9	4-12
Tied with 5:00 left	-	-
Overtime	1-2	1-0
Shooting 50% or better from field	4-1	9-2
Shooting less than 50% from field	7-10	10-13
Opp. shoot 50% or better from field	0-3	1-6
Opp. shoot less than 50% from field	11-7	17-9
Make more 3s than opponent	5-3	11-6
Opponent makes more 3s	6-9	6-6
3s are equal	-	1-2
More FT attempts than opponent	9-4	12-6
Opponent had more FT attempts	2-7	5-7
FT attempts are equal	2-1	2-2
· ·	6-4	2-2 12-6
Out-rebound opponent		
Out-rebounded by opponent	4-7	6-8
Rebounds are equal	1-0	1-1
Fewer turnovers than opponent	6-4	10-2
More turnovers than opponent	5-6	8-12
Turnovers are equal	0-1	1-1
Bench outscores opponent's bench	6-4	14-10
Opponent's bench outscores MN bench	5-7	5-5
Bench points are equal	1-0	-
Score 70 points or more	7-3	16-5
Score fewer than 70 points	4-8	3-10
Hold opponent to less than 70 points	10-3	13-1
Opponent scores 70 points or more	1-8	6-14
Score 80 points or more	3-1	9-2
Games decided by 1-5 points	5-8	5-3
Games decided by 6-10 points	1-2	4-6
Games decided by 11-15 points	2-1	2-3
Games decided by more than 15 points	3-4	8-3
November	5-3	5-2
December	3-2	5-1
January	3-5	3-4
February	0-1	4-4
March	-	2-4
On FOX	-	-
On CBS, CBSSN, TruTV, TNT, TBS	-	0-1
On Peacock or NBC	2-2	5-0
On Big Ten Network	6-4	10-11
On FS1	1-2	0-2
On ESPN Networks	0-2	1-1
Other/Internet	2-1	3-0
vs. ranked opponents	2-2	0-3
vs. unranked opponents	8-9	19-12
Day Games	5-3	5-3
Night Games	6-8	14-12
Weekday Games	5-9	10-8
Weekend Games	6-2	9-7
Wearing Gold Uniforms	8-2	3-1
Wearing White Uniforms	1-2	9-5
Wearing Maroon Uniforms	1-4	2-8
Wearing Retro Gold Uniforms	1-1	4-1
Wearing Black Uniforms	0-2	1-1
Treating Black Officialis	J 2	

2024-25 STARTING LINEUPS

Games	G	G	F/G	F	F/C	Record
1-2	Patterson	M Mitchell Jr	Rigsby	Fox	Garcia	2-0
3-10	Patterson	Odukale	Rigsby	Garcia	F Mitchell	4-4
11	Patterson	M Mitchell Jr	Odukale	Garcia	F Mitchell	0-1
12-22	Patterson	M Mitchell Jr	Odukale	Garcia	Fox	5-6

MISCELLANEOUS STATISTICS

DUNK -D- METER Parker Fox Dawson Garcia Kadyn Betts Trey Edmonds Brennan Rigsby Femi Odukale Frank Mitchell	SEASON IMN CAREERI 24 (49) 5 (10) - (1) 4 (4) 4 (4) 9 (9) 5 (5)
DOUBLE DOUBLES Dawson Garcia Parker Fox	SEASON (MN CAREER) 5 (12) 1 (1)
30+ SCORING GAMES Dawson Garcia	SEASON (MN CAREER) 2 (4)
20+ SCORING GAMES Dawson Garcia Mike Mitchell Jr. Lu'Cye Patterson Parker Fox	SEASON (MN CAREER) 15 (30) 2 (3) 2 (2) 1 (1)
DOUBLE-FIGURE SCORING Dawson Garcia Lu'Cye Patterson Mike Mitchell Jr. Parker Fox Brennan Rigsby Isaac Asuma Femi Odukale Frank Mitchell Trey Edmonds	SEASON IMN CAREERI 19 (69) 12 (12) 6 (24) 6 (13) 3 (3) 4 (4) 5 (5) 1 (1) 1 (1)
DOUBLE-FIGURE REBOUNDS	Season (MN Career)

Dawson Garcia Femi Odukale

Isaac Asuma

Parker Fox	1 (1)
STARTS Dawson Garcia Mike Mitchell Jr. Parker Fox Lu'Cye Patterson Brennan Rigsby Femi Odukale Frank Mitchell	\$\text{SEASON IMN CAREER}\$ 22 (79) 14 (38) 13 (14) 22 (22) 10 (10) 19 (19) 9 (9)
GAMES MISSED (INJURY/ILLNESS/OTHER)	SEASON (MN CAREER)

Dawson Garcia	- (8)
Erick Reader	- (1)
Frank Mitchell	3 (3)
Caleb Williams	8 (8)
Tyler Cochran	22 (22)
Mike Mitchell Jr.	7 (7)
FOULED OUT	SEASON (MN CAREER)
Dawson Garcia	2 (5)
Parker Fox	- (1)
Femi Odukale	1 (1

Largest Victory	23	Oral Roberts (11/6)
Largest Defeat	22	at Michigan State (1/28)
Largest Halftime Lead	18	Morgan State (12/29)
Largest Halftime Deficit	20	at Michigan State (1/28)
Most Points In First Half	55	Morgan State (12/29)
Most Points In Second Half	54	FDU (12/21)
Most Points in Overtime	24	vs. Ohio State (1/6) 20T
Most Points Allowed In First Half	44	at Indiana (12/9)
Most Points Allowed In Second Half	53	vs. Purdue (1/2)
Best Field Goal Pct. In A Half	72 % (2nd Half: 18-of-25)	FDU (12/21)
Best Field Goal Pct. In A Game	57.7 %	Oral Roberts (11/6)
Best Field Goal Pct. In a Big Ten Game	52.6 %	vs. Oregon (1/25)
Largest Lead	28	Oral Roberts (11/6) & Bethune Cookman (12/1)
Largest Lead On Road	17	at Iowa (1/21)
Largest Lead - Neutral Site	6	vs. Wake Forest (11/29)
Largest Deficit	30	at Wisconsin (1/10)
Largest Deficit At Home	22	vs. Purdue (1/2)
Largest Deficit On Road	30	at Wisconsin (1/10)
Largest Deficit Neutral Site	7	vs. Wake Forest (11/29)

1 (1)

1 (1)

THE LAST TIME...

> TEAM RECORDS

RANKED IN A.P. TOP 25 Jan. 25, 2021 (No. 21) **RANKED IN USA TODAY TOP 25** Jan. 25, 2021 (No. 20) Feb. 27, 2013 (Minnesota 77, No. 1 Indiana 73) DEFEATED AN A.P. NO. 1 TEAM DEFEATED AN A.P. TOP 5 TEAM Dec. 25, 2020 (Minnesota 102, No. 4 Iowa 95 OT) DEFEATED AN A.P. TOP 10 TEAM Jan. 16, 2021 (No. 23 Minnesota 75, No. 7 Michigan 57)

DEFEATED AN A.P. TOP 25 TEAM Jan. 25, 2025 (Minnesota 77, No. 15 Oregon 69) DEFEATED TWO A.P. TOP 5 TEAMS 2020-21 Season (Beat No. 4 Iowa and No. 7

DEFEATED A HIGHER RANKED TEAM ON THE ROAD (when ranked)

Feb. 12, 1994 (#23 Minnesota 109, #21 Wisconsin 78 in Madison, Wis.)

DEFEATED A RANKED TEAM ON THE ROAD (when unranked)

(Minnesota 59, No. 22 Wisconsin 52 in Madison, Wis.) Jan. 3, 2019

DEFEATED A HIGHER RANKED TEAM AT NEUTRAL SITE (when ranked)

Nov. 26, 2009 (#16 Minnesota 82, #10 Butler 73 in Anaheim, Calif.)

DEFEATED A RANKED TEAM AT NEUTRAL SITE (when unranked)

Mar. 15, 2019 (Minnesota 75, #13 Purdue 73 - BTT) SCORED 100 POINTS IN A GAME Dec. 12, 2023 (Minnesota 101, IUPUI 65) SCORED 50 PTS IN A HALF Dec. 29, 2024 (55 in first half vs. Morgan St) Feb. 28, 2024 (Illinois 105, Minnesota 97)

ALLOWED 100 POINTS IN A GAME HELD OPPONENT TO LESS THAN 50 POINTS - WIN

(Minnesota 55, Cleveland State) Nov. 19, 2024

HELD OPPONENT TO LESS THAN 50 POINTS - LOSS

Jan. 26, 2013 (Wisconsin 45, Minnesota 44)

HELD OPPONENT TO LESS THAN 40 POINTS Nov. 9, 2012 (Minnesota 72, American 36) HELD OPPONENT UNDER 20 POINTS IN A HALF Nov. 19, 2024 (Cleveland St - 18

in 2nd)

HELD OPPONENT UNDER 15 POINTS IN A HALF Jan. 3, 2019 (Wisconsin - 14 in 1st) **DEFEATED A TEAM BY 30 POINTS** Dec. 12, 2023 (Minnesota 101, IUPUI 65) **DEFEATED A TEAM BY 20 POINTS** Nov. 6, 2024 (Minnesota 80, ORU)

SHOT 70 PERCENT FROM THE FIELD Feb. 11, 1984 (.714, vs. Indiana - 30 of 42)

Feb. 28, 2024 (.600 vs. Illinois - 36 of 60) SHOT 60 PERCENT FROM THE FIELD SHOT OVER 55 PERCENT FROM THE FIELD Nov. 6, 2024 (.57.7 vs. ORU - 30 of 52)

MADE 10 THREE-POINTERS IN A GAME Jan. 6, 2025 (Minn vs. Ohio St. 12-of-29) **ERASED A 15-POINT DEFICIT TO WIN GAME** Jan. 27, 2024 (16 at Penn State) **ERASED A 20-POINT DEFICIT TO WIN GAME** March 2, 2024 (23 vs. Penn State)

HAD 50 REBOUNDS IN A GAME Nov. 21, 2023 (50 vs Ark-Pine Bluff) HAD 30 ASSISTS IN A GAME Dec. 12, 2023 (Minnesota 101, IUPUI 65)

HAD 20 ASSISTS IN A GAME Nov. 6, 2024 (25 off 30 FG vs. ORU) HAD 15 STEALS IN A GAME Feb. 7, 2015 (17 vs. Purdue) March 19, 2024 vs. Butler (10) HAD 10 STEALS IN A GAME

BLOCKED 10 SHOTS IN A GAME Jan. 3, 2018 (10 vs. Illinois) **COMMITTED 5 OR FEWER TURNOVERS** Dec. 29, 2024 (5 vs Morgan St)

FORCED 30 TURNOVERS Dec. 28, 2007 (30 vs. Nicholls State) **FORCED 25 TURNOVERS** Dec. 8, 2014 (25 vs. North Dakota) **FORCED 20 TURNOVERS** Nov. 19, 2021 (20 vs. Purdue Ft. Wayne 49)

HAD SIX PLAYERS SCORE IN DOUBLE FIGURES Nov. 22, 2016 vs. Arkansas

(Amir Coffey-19, Nate Mason-13, Eric Curry-12, Akeem Springs-11, Jordan Murphy-10, Reggie Lynch-10)

HAD FIVE PLAYERS SCORE IN DOUBLE FIGURES March 19, 2024 vs. Butler

(Garcia-25, Payne-11, , Hawkins-11 Christie-10, Fox-10)

TWO PLAYERS WITH DOUBLE-DOUBLES IN THE SAME GAME Nov. 22, 2021 vs. Green Bay

(Eric Curry - 11 points, 10 rebounds; Payton Willis - 14 points, 10 assists)

THREE PLAYERS WITH DOUBLE-DOUBLES IN THE SAME GAME

Dec. 11, 2018 vs. North Florida (Jordan Murphy - 20 points, 18 rebounds;

Isaiah Washington - 14 points, 13 assists; Daniel Oturu - 13 points, 11 rebounds)

THREE PLAYERS WITH 20+ POINTS IN THE SAME GAME

Jan. 16, 2025 - Dawson Garcia - 27, Lu'Cye Patterson - 22, Mike Mitchell Jr. - 20

WON A GAME WITH THE LAST SHOT IN THE GAME Jan. 16, 2025

(Dawson Garcia three-pointer vs Michigan on a buzzer beater)

WON A GAME WITH MINNESOTA'S LAST SHOT Jan. 16, 2025

(Dawson Garcia three-pointer vs Michigan on a buzzer beater)

MINNESOTA'S LAST BUZZER BEATER WIN Jan. 16, 2025

(Dawson Garcia three-pointer vs Michigan as time expired)

> OVERTIME

Jan. 16, 2025 (Minnesota 84, No. 20 Michigan 81 OT) PLAYED AN OVERTIME GAME PLAYED A DOUBLE OVERTIME GAME Jan. 6, 2025 (Ohio St 89, Minnesota 88 20T) Feb. 5, 2014 (Purdue 77, Minnesota 74 30T) PLAYED A TRIPLE OVERTIME GAME WON AN OVERTIME GAME Jan. 16, 2025 (Minnesota 84, No. 20 Michigan 81 OT) LOST AN OVERTIME GAME Jan. 6, 2025 (Ohio St 89, Minnesota 88 20T)

> MINNESOTA INDIVIDUAL RECORDS

TRIPLE-DOUBLE Mychal Thompson (34 pts, 12 reb, 12 blocks vs. Ohio State), 1/26/1976 DOUBLE-DOUBLE (PTS-RBS) Parker Fox (13 pts., 11 rbs., vs Oregon), 1/25/2025 DOUBLE-DOUBLE (PTS-AST) Elijah Hawkins (11 pts., 15 ast., at Butler), 3/19/2024 40 OR MORE POINTS IN A GAME Marcus Carr (41 at Nebraska), 2/27/2021 35 POINTS IN A GAME Dawson Garcia (36 pts., 11 rbs., vs Ohio State), 12/3/2023 30 POINTS IN A GAME Dawson Garcia (31 pts vs Oregon), 1/25/2025 25 POINTS IN A GAME Dawson Garcia (31 pts vs Oregon), 1/25/2025 25 POINTS IN A HALF Dawson Garcia (28 pts vs Ohio State), 12/3/2023 20 POINTS IN A HAI F Mike Mitchell Jr (22 pts vs Morgan State), 12/29/2024 20 REBOUNDS IN A GAME Daniel Oturu (20 vs. FIU), 12/28/2019 15 REBOUNDS IN A GAME Dawson Garcia (15 vs Nebraska), 1/7/2023 15 ASSISTS IN A GAME Elijah Hawkins (15, at Butler), 3/19/24 10 ASSISTS IN A GAME Mike Mitchell Jr. (10, vs Oregon), 1/25/25 FIVE THREE-POINTERS IN A GAME Mike Mitchell Jr. (6 vs. Morgan St), 12/29/2024 15 FREE THROWS MADE IN A GAME Trevor Mbakwe (16 vs. Fairfield), 11/17/2011 10 FREE THROWS MADE IN A GAME Dawson Garcia (10 vs Yale), 11/16/2024 10 FREE THROWS MADE IN CONSECUTIVE GAMES Dawson Garcia (10 vs. Yale, 11/16/24, North Texas 11/13/24) FIVE STEALS IN A GAME Elijah Hawkins (6 vs. Maryland), 1/7/2024 FIVE BLOCKS IN A GAME Liam Robbins (6 at Purdue), 1/30/2021 10 BLOCKS IN A GAME Reggie Lynch (11 vs. Penn State), 2/25/2017 30 POINTS AND 10 ASSISTS IN A GAME Nate Mason (31 pts., 11 ast., at Purdue), 1/1/2017 30 POINTS AND 10 REBOUNDS IN A GAME Dawson Garcia (36 pts., 11 rbs., vs Ohio State), 20 POINTS AND 10 ASSISTS IN A GAME Payton Willis (24 pts., 10 ast., vs. Purdue), 2/2/2022 20 POINTS AND 20 REBOUNDS IN A GAME Daniel Oturu (21 pts., 20 rbs., vs. FIU), 12/28/2019 20 POINTS AND 10 REBOUNDS IN A GAME D Garcia (27 pts., 12 rbs., vs Michigan), 1/16/2025 15 POINTS, 15 REBOUNDS IN A GAME Dawson Garcia (19 pts, 15 rbs vs Nebraska, 1/7/23) **CONSECUTIVE 30-POINT GAMES** Marcus Carr (32 vs. SLU; 30 vs. Iowa), 12/20-12/25/2020 THREE STRAIGHT 10-ASSIST GAMES Elijah Hawkins (11 vs Nebraska: 11 vs FGCU; 17 vs IUPUI), 12/6-2/12/2023 CONSECUTIVE 20-POINT GAMES D Garcia - 31 vs. Oregon, 21 at Mich St - 1/13-1/28/25) THREE STRAIGHT 20-POINT GAMES D Garcia (at Iowa, 31 vs. Oregon, 21 at Mich St -1/13-1/28/25)

FOUR STRAIGHT 20-POINT GAMES D Garcia (vs. Michigan, 22 at Iowa, 31 vs. Oregon, 21

at Mich St - 1/13-1/28/25) **FIVE STRAIGHT 20-POINT GAMES** Dawson Garcia (22 at WI - 22 at Maryland, 27 vs.

Michigan, 22 at Iowa, 31 vs. Oregon - 1/13-1/25/25) SIX STRAIGHT 20-POINT GAMES Dawson Garcia (22 at WI - 22 at Maryland, 27 vs.

Michigan, 22 at Iowa, 31 vs. Oregon, 21 at Mich St - 1/13-1/28/25)

SEVEN STRAIGHT 20-POINT GAMES Dawson Garcia (22 at WI - 22 at Maryland, 27 vs. Michigan, 22 at Iowa, 31 vs. Oregon, 21 at Mich St, 28 vs Wash - 1/13-2/1/25)

> OPPONENT INDIVIDUAL RECORDS

TRIPLE-DOUBLE Ayo Dosunmu (19 pts., 10 rbs., 10 assists), Illinois, 2/20/2021 DOUBLE-DOUBLE Great Osobor (vs Washington: 16 pts, 10 reb), 2/1/2025 40 OR MORE POINTS IN A GAME Collin Sexton, Alabama (40), 11/25/2017 30 POINTS IN A GAME Jalen Pickett (Penn State: 32 pts), 2/18/2023 25 POINTS IN A GAME Derik Queen (at Maryland: 27 pts), 1/13/2025 20 REBOUNDS IN A GAME Trayce Jackson-Davis (Indiana: 21 reb), 1/25/2023 15 REBOUNDS IN A GAME Trayce Jackson-Davis (Indiana: 21 reb), 1/25/2023 Bryant McIntosh, Northwestern (16), 1/10/2018 15 ASSISTS IN A GAME 10 ASSISTS IN A GAME Braden Smith, Purdue (10), 1/2/2025 FIVE THREE-POINTERS IN A GAME Braden Smith, Purdue (10), 1/2/2025 10 FREE THROWS MADE IN A GAME Tony Perkins, Iowa (11), 2/11/2024 FIVE STEALS IN A GAME Trey Galloway, Indiana (5), 3/6/2024 FIVE BLOCKS IN A GAME Trayce Jackson-Davis (Indiana: 21 reb), 1/25/2023 20 POINTS/10 REBOUNDS IN GAME Danny Wolf (vs. Michigan: 23 pts, 10 reb), 1/16/2025

^{* -} school record

MINNESOTA BASKETBALL

Minnesota Game-By-Game

					Three-Poin	torc	Free-Th	rowc	Dobe	und a	nd Ave	*200							
Opponent	Data	Score	FG-FGA	рст	3FG-3FGA		FT-FTA	PCT	OFF		TOT	AVG	PF	Α	то	BLK	STL	PTS	AVG
Oral Roberts	11/6	W, 80-57	30-52	.577	11-18	.611	9-17	.529	5	27	32	32.0	13	25	9	5	8	80	80.0
Omaha	11/9	W, 68-64	25-55	.455	3-17	.176	15-26	.577	13	21	34	33.0	19	14	12	7	7	68	74.0
North Texas	11/13	L, 51-54	15-48	.313	6-23	.261	15-20	.682	13	26	39	35.0	17	9	13	4	1	51	66.3
		•					16-26	.615	17	20 17			15	12		3	7		
Yale	11/16	W, 59-56	20-55	.364	3-17	.176					34	34.8			3		•	59	64.5
Cleveland St	11/19	W, 58-47	20-52	.385	3-15	.200	15-19	.789	9	28	37	35.2	9	13	14	6	6	58	63.2
Central Michigar			24-54	.444	10-27	.370	10-17	.588	6	28	34	35.0	16	17	10	6	3	68	64.0
vs. Wichita St.	11/28	L, 66-68 (OT)	27-65	.415	3-23	.130	9-17	.529	13	25	38	35.4	15	18	12	8	7	66	64.3
vs. Wake Forest	11/29	L, 51-57	21-51	.412	3-18	.167	6-15	.400	8	19	27	34.4	16	8	11	2	8	51	62.6
vs. Beth-Cookman	12/1	W, 79-62	29-61	.475	11-23	.478	10-12	.833	12	27	39	34.9	13	25	10	4	7	79	64.4
vs. Michigan St.	12/4	L, 72-90	26-59	.441	9-28	.321	11-17	.647	10	17	27	34.1	21	15	7	4	5	72	65.2
at Indiana	12/9	L, 67-82	26-55	.473	2-11	.182	13-15	.867	6	16	22	33.0	24	12	12	6	10	67	65.4
vs. FDU	12/21	W, 74-60	27-55	.491	5-20	.250	15-18	.833	9	33	42	33.8	12	19	11	7	5	74	66.1
vs. Morgan St	12/29	W, 90-64	31-60	.517	13-29	.448	15-24	.625	9	26	35	33.8	13	20	5	9	5	90	67.9
vs. Purdue	1/2	L, 61-81	25-52	.481	4-17	.235	7-16	.438	9	22	31	33.6	15	17	8	5	1	61	67.4
vs. Ohio St	1/6	L, 88-89 201	Г32-70	.457	12-29	.414	12-27	.444	16	27	43	34.3	28	18	12	5	5	88	68.8
at Wisconsin	1/10	L, 59-80	22-57	.386	7-19	.368	8-13	.615	13	23	36	34.4	19	9	15	3	5	59	68.2
at Maryland	1/13	L, 71-77	22-53	.415	8-17	.471	19-23	.826	8	27	35	34.4	19	10	16	3	4	71	68.4
vs. #20 Michigan	1/16	W, 84-81 OT	Г33-73	.452	9-29	.310	9-13	.692	15	24	39	34.7	19	21	6	6	9	84	69.2
at Iowa	1/21	W, 72-67	24-58.	414	7-24	.292	17-24	.708	12	26	38	34.8	13	15	11	3	4	72	69.4
vs. #15 Oregon	1/25	W, 77-69	30-57	.526	6-16	.375	11-18	.611	10	25	35	34.9	22	22	10	4	7	77	69.8
at #7 Mich St	1/28	L, 51-73	21-51	.412	6-17	.353	3-5	.600	5	17	22	34.2	19	15	12	5	6	51	68.9
vs. Washington	2/1	L, 68-71	23-44	.523	6-16	.375	16-24	.667	5	20	25	33.8	18	17	15	7	9	68	68.8

Individual Points-Rebounds-Assists

Opponent (Date)	00 FM	1 IA	2 MM	3 DG	4 KB	5 TE	6 CW	7 MS	11 FO	12 ER	23 PF	24 BR	25 LP	54 LM
Oral Roberts (11/6)	DNP	6-1-2	7-3-9	30-8-2	5-1-0	6-3-1	DNP	DNP	0-3-6	DNP	13-2-1	3-5-1	10-4-3	DNP
Omaha (11/9)	DNP	3-2-1	6-1-3	24-7-0	0-1-0	12-2-0	DNP	DNP	4-2-3	DNP	5-5-1	6-0-0	8-6-6	DNP
North Texas (11/13)	0-5-0	3-3-1	DNP	24-8-1	DNP	6-7-0	DNP	DNP	2-5-3	DNP	1-0-0	6-3-2	9-2-2	DNP
Yale (11/16)	4-7-0	2-1-1	DNP	24-6-2	0-0-0	0-2-0	DNP	DNP	5-4-2	DNP	2-1-0	15-6-1	7-2-6	DNP
Cleveland St (11/19)	0-2-0	10-3-2	DNP	13-7-4	0-0-0	0-1-0	DNP	DNP	2-12-3	DNP	18-2-2	13-4-2	2-3-0	DNP
Central Mich (11/25)	8-6-3	6-6-6	DNP	22-11-2	5-0-0	0-0-0	DNP	DNP	2-2-2	DNP	6-2-0	0-3-1	19-4-3	DNP
vs. Wichita St. (11/28)	10-4-0	5-10-2	DNP	4-6-1	DNP	0-0-0	DNP	DNP	13-5-8	DNP	12-6-0	8-1-1	14-4-6	DNP
vs. Wake Forest (11/29)	2-2-0	11-1-1	DNP	8-5-1	0-0-0	6-4-1	DNP	DNP	7-4-1	DNP	3-6-0	2-2-0	12-1-4	DNP
vs. Beth-Cookman (12/1)	2-3-1	6-6-6	DNP	23-5-4	4-1-0	9-6-0	3-0-0	0-0-0	7-7-5	0-0-0	4-1-2	14-4-2	7-1-5	0-0-0
vs. Michigan St (12/4)	6-3-1	5-2-3	17-0-2	18-11-2	DNP	2-2-0	DNP	DNP	6-2-1	DNP	6-1-1	0-1-1	12-2-4	DNP
at Indiana (12/9)	5-2-1	0-0-1	10-2-2	22-4-1	2-0-0	0-1-0	DNP	DNP	6-4-4	DNP	6-2-1	6-3-0	10-4-2	DNP
vs. FDU (12/21)	DNP	5-5-4	18-6-5	18-10-5	DNP	4-8-0	0-0-0	DNP	10-3-0	DNP	6-1-1	3-1-0	10-2-4	DNP
vs. Morgan St (12/29)	10-4-3	2-1-3	22-5-1	18-8-1	4-2-0	5-4-0	3-1-0	DNP	2-1-4	DNP	11-3-1	7-1-1	6-3-6	DNP
vs. #21 Purdue (1/2)	3-1-0	7-4-2	4-2-2	20-5-2	0-1-0	3-4-1	DNP	DNP	6-4-4	DNP	4-1-3	DNP	14-8-3	DNP
vs. Ohio St (1/6)	0-3-2	18-4-3	18-3-4	5-6-2	1-2-0	0-3-0	DNP	DNP	5-4-2	DNP	21-5-1	0-0-0	20-6-4	DNP
at Wisconsin (1/10)	6-3-0	0-3-2	5-1-0	22-10-0	0-0-0	0-1-0	5-0-0	DNP	8-7-4	DNP	0-2-0	7-1-0	6-4-3	DNP
at Maryland (1/13)	2-2-0	15-2-0	6-3-0	21-7-3	0-0-0	DNP	DNP	DNP	6-8-0	DNP	6-4-4	0-0-0	15-5-3	DNP
vs. #20 Michigan (1/16)	2-6-1	4-0-1	20-2-4	27-12-4	0-0-0	2-0-0	DNP	DNP	7-5-7	DNP	0-3-1	DNP	22-6-3	DNP
at Iowa (1/21)	8-6-2	3-0-2	8-5-0	20-6-2	3-0-0	2-1-0	DNP	DNP	18-8-4	DNP	6-2-1	0-1-0	4-6-4	DNP
vs. #15 Oregon (1/25)	2-3-2	1-2-0	8-2-10	31-6-2	0-0-0	1-2-1	DNP	DNP	10-5-4	DNP	13-11-3	0-0-0	11-2-0	DNP
at #7 Mich St (1/28)	2-4-1	8-3-1	8-1-0	21-5-1	0-0-0	0-1-0	DNP	DNP	4-3-5	DNP	0-1-3	0-2-0	8-0-4	DNP
vs. Washington (2/1)	6-7-1	8-2-1	5-0-2	28-4-4	0-1-0	2-2-0	DNP	DNP	10-4-5	DNP	4-1-0	0-0-0	5-4-4	DNP



HEAD COACH I FOURTH YEAR HEAD COACH I GOLDEN GOPHER ALUM

JOHNSON AT A GLANCE

Hometown Minneapolis High SchoolDeLaSalle (Minneapolis) Minnesota, 2005 College (B.S. Sociology)

COLLEGIATE COACHING

2021-Head Coach, Minnesota 2018-21 Assistant Coach, Xavier 2013-18 Assistant Coach, Minnesota 2012-13 Assistant Coach, Nebraska 2008-12 Assistant Coach, UNI 2006-08

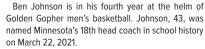
Assistant Coach, Texas-Pan American

2005-06 Graduate Assistant, University of Dayton

COACHING ACCOLADES

- Named the Minnesota head coach on March 22, 2021 after a three-year stint at Xavier
- Signed back-to-back top 100 recruits in Cam Christie and Isaac Asuma
- Held one of the nation's best turnaround win seasons from 2022-23 (9-22) to 2023-24 (19-15), ranking first in the Big Ten and among best nationally
- Produced Minnesota's first winning season in the past five years in 2023-24
- Advanced to the NIT in 2023 for the program's first time since 2014
- First collegiate head coaching win came against Kansas City (Nov. 9, 2021) and first Big Ten win at Michigan (Dec. 11, 2021)
- Helped Xavier to consecutive top-30 recruiting classes in 2019 and 2020 as well as a 51-37 record in that span.
- Was at Minnesota from 2013-18 where he recruited local standouts Amir Coffey and Daniel Oturu as well as Gopher great Jordan Murphy.
- Recruiting coordinator during his one year at Nebraska
- Spent 2008-12 at Northern Iowa where the Panthers went 93-77 and won at least 20 games all four years there.

- Started his collegiate playing career at Northwestern for two seasons before finishing his career at Minnesota
- Established 533 points in 59 games as a Golden Gopher and scored 1,202 in his four-year college career between the two institutions and averaged a .423 field percentage
- Two-year captain for the Gophers during his career
- Held a career-high 32 points and 40 minutes played against Furman on Nov.
- Was a standout at DeLaSalle High School where he scored 2,200 points for the Islanders and was inducted into the DeLaSalle HS Hall of Fame in 2016
- In his senior year of high school, was named a Street & Smith All-American
- Played under Dave Thorson at DeLaSalle that won two state champsionships and a first-team all-state honors twice in basketball and footballpionships and a first-team all-state honors twice in basketball and football
- Also played at Howard Pulley in AAU



In Johnson's third year, the Gophers held a 19-15 overall record, Minnesota's first winning season the past five years. The Golden Gophers finished as the No. 9 seed in the Big Ten Tournament, a five-seed improvement from the 2022-23 season. Minnesota improved from 2-17 in Big Ten play and 9-22 in 2022-23, to 9-11 in league action and 19-15 overall in 2023-24. That win improvement marked the best in the Big Ten and one of the best nationally among Power 6 teams. Dawson Garcia was named a Second (media) and Third Team (coaches) All-Big Ten player. Minnesota averaged 75.0 points in 2023-24, marking it the best scoring production since the 2017-18 season and highest under head coach Ben Johnson. in 2023-24, Minnesota also scored the program's fifth most points in a season, 2.550, and the most since the 2016-17 campaign. The Gophers capped off the 2023-24 campaign when they advanced to the National Invitation Tournament (NIT) for the first time since 2014.

Minnesota went 9-22 in Johnson's second year, playing an unprecedented four freshman in his second head coaching campaign. Johnson also added his first Big Ten Tournament win when the Gophers defeated Nebraska, 78-75.

In his first season as the Gopher men's basketball coach, Johnson had the task of assembling a team from scratch when he added 10 newcomers to the group. The Golden Gophers went 13-17 in 2021-22 and went 9-1 in nonconference play. Under Coach Johnson's tutelage, Minnesota won five road games, the first road wins since the 2019-20 campaign. He also recorded six Power 5 wins, including two Quad 1 wins. Johnson notched his first Big Ten Conference win on the road when the team defeated Michigan, 75-65. It marked Minnesota's first win at Michigan since the 2010-11 season. The Gophers also won the inaugural Asheville Championship and earned a thrilling win over Pitt in the Big Ten/ACC Challenge. Two players garnered All-Big Ten honorable mention in 2021-22.

Johnson, who graduated from Minnesota in 2005 with a bachelor's degree in sociology, returned to his alma mater after spending three seasons at Xavier as an assistant coach. Johnson previously served as an assistant coach at Minnesota from 2013-18 and was a two-time captain during his playing career for the

Johnson helped lead Xavier to consecutive top-30 recruiting classes in 2019 and 2020 and the Mus-

keteers posted a collective record of 51-37 in three seasons with him on the bench. In his previous stint at Minnesota, Johnson helped recruit local standouts and current NBA athletes in Daniel Oturu and Amir Coffey to the Gophers. Johnson was instrumental in recruiting and developing Jordan Murphy, who finished his career atop the Gopher record books in rebounds (1,307), free throws made (460), free throws attempted (698) and second in scoring (1,802 points).

Prior to returning to Minnesota in 2013, he spent one season as an assistant coach under Tim Miles at the University of Nebraska. While with the Huskers, Johnson assisted in all-day-to-day basketball-related duties while also serving as recruiting coordinator.

Johnson spent 2008-12 as an assistant coach at Northern Iowa. The Panthers went a combined 93-77 in that time frame, winning at least 20 games in all four years. Northern Iowa reached postseason play in all four years and advanced to the NCAA Sweet 16 in 2009-10. That year, UNI won a school-record 30 games and upset top-seeded Kansas in the second round. During his tenure at UNI, the Panthers boasted three first-team All-MVC selections, including 2010 Missouri Valley Conference MVP Adam Koch in 2010.

Prior to his stay at Northern Iowa, Johnson served as an assistant coach for two seasons at the University of Texas-Pan American. Johnson's coaching career began at the University of Dayton, where he served as a graduate assistant during the 2005-06 season.

Johnson started his collegiate playing career at Northwestern and played two seasons before returning to the Twin Cities to finish his career. He finished with 533 points in 59 games in Maroon and Gold and scored a total of 1,202 career points between the two Big Ten Conference institutions.

The Minneapolis native enjoyed a standout prep career, leading DeLaSalle High School to a pair of state championships. He was a two-time first-team all-state selection in both football and basketball, and as a senior, was named a Street & Smith All-American, as well as an honorable mention Nike All-American.

He was listed as the 60th-best basketball player in the country by Bob Gibbons in his senior season, totaling more than 2,200 points during his high school career. Johnson also was listed on Tom Lemming's High School Football All-American list as a top-20 national recruit and was a two-time all-state performer on the gridiron.



FRANK MITCHELL

FORWARD | JR | 6-8 | 260 TORONTO, ONT.

CANISIUS | OAKVILLE PREP

2024-25 SEASON | JUNIOR SEASON:

Saw action in the first two exhibition games before being sidelined in the opener with a shoulder injury • made his Minnesota debut in the North Texas game (11/13) • had seven rebounds in the Yale win (11/16) and scored his first Minnesota points • contributed eight points and six rebounds in the Central Michigan win (11/25) • scored 10 points and four rebounds vs. Wichita State (11/28) • added 10 points and four rebounds in Morgan State win (12/29) • collected six offensive rebounds, a steal and an assist in the Michigan win (1/16) • had eight points, six rebounds and hit two crucial free throws in the win at lowa (1/21) • added a team-best seven rebounds and six points off the bench vs. Washington (2/1).

PRIOR TO MINNESOTA

Earned All-MAAC Second Team honors after finishing the season as the only player in the MAAC to average a double-double when he attended Canisuis • Finished the 2023-24 season ranked fourth in the nation with his 11.6 rebounds per game • Averaged 12.1 points, 11.6 rebounds and 1.5 assists per game • Led the MAAC and ranked 21st in the country with 15 double-double performances • Scored in double-figures 23 times and had a career-high 21 points in a home win over Manhattan Jan. 26 • Shot 56.1 percent (161-for-287) from the field, which led the MAAC and ranked 42nd in the nation • Had 15-or more points in eight different games • Ended the season ranked 13th in the MAAC with his 12.1 points per game • One of three players in the country in 2023-24 to have 20-or more rebounds in multiple games • Grabbed a career-high 22 rebounds in an overtime win at Manhattan March 9 • His 11.6 rebounds per game average ranks fifth-best for a single-season in Golden Griffin program history, and it is the best rebounding average for a Canisius player since 1973-74 • Led the MAAC in both offensive rebounds per game (4.1) and defensive rebounds per game (7.6) • Ranked ninth in the nation with those 361 total rebounds • Averaged 29.2 minutes per game. Played 35-or more minutes six times.

Played the 2021-22 basketball season at Humber College in Toronto and helped lead the Hawks to the 2022 CCAA National Championships and the 2022 OCAA Provincial Championship • Earned five major CCAA and OCAA Provincial awards after his freshman year, as he was named to the 2022 CCAA and OCAA Championship All-Tournament Teams, while also being named the OCAA Rookie of the Year, Defensive Player of the Year and an OCAA First-Team All-Star • Was honored as the 2021-22 Humber College Rookie of the Year • Averaged 14.5 points and 18.0 rebounds per game • Had 13 double-double efforts and grabbed a school-record 31 rebounds against Redeemer • Was good for a program-record 14.5 rebounds per contest during OCAA post-season play • In June 2022, he was selected to attend Canada Basketball's U23 GLOBL JAM training camp.

PERSONAI

Majoring in communications • parents are Trevor and Maryse Mitchell • played hockey much of his childhood and switched solely to basketball at age 18.

CAREER HIGHS

Points 21 vs Manhattan 01/26/24

Rebounds 22 at Manhattan 03/09/24

Assists 4 at St. Bonaventure 11/11/23, at High Point 12/22/23

Steals 4 vs Mount St. Mary's 03/12/24

Blocks 4 at Manhattan 03/09/24

FG Made 10 vs Manhattan 01/26/24

FG Attempts 17 at Quinnipiac 02/04/24

3FG Made 2 at High Point 12/22/23

3FG Attempts 2 at High Point 12/22/23, vs Marist 01/28/24

FT Made 6 vs D'Youville 11/20/23, vs Robert Morris 12/06/23

FT Attempts 12 at Rider 01/07/24

2024-25 GAME-BY-GAME

Opponent (Date)	Start	Min	Fg-Fa	3g-3a	Ft-Fta	O-D/T	PF	Α	TO	Blk	Stl	Pts
ORU (11/6)	DNP-	Injury										
Omaha (11/9)	DNP-	Injury										
North Texas (11/13)	Υ	14	0-0	0-0	0-0	1-4/5	1	0	2	0	0	0
Yale (11/16)	Υ	22	2-4	0-0	0-0	6-1/7	4	0	1	0	1	4
Cleveland St (11/19)	Υ	10	0-1	0-0	0-0	0-2/2	1	0	3	1	0	0
Central Michigan (11/25)	Υ	24	4-6	0-0	0-2	3-3/6	3	3	2	2	0	8
Wichita St (11/28)	Υ	17	5-5	0-0	0-0	2-2 /4	3	0	1	0	0	10
Wake Forest (11/29)	Υ	6	1-3	0-0	0-0	2-0/2	3	0	0	0	0	2
Beth-Cookman (12/1)	Υ	13	1-4	0-0	0-0	0-3/3	1	1	1	0	0	2
Michigan St. (12/4)	Υ	19	3-4	0-0	0-3	2-1/3	2	1	2	1	0	6
at Indiana (12/9)	Υ	14	2-4	0-0	1-2	2-0/2	2	1	0	0	0	5
vs. FDU (12/21)	DNP-	Injury										
vs. Morgan St (12/29)	N	11	4-4	0-0	2-2	2-2/4	2	3	0	1	1	10
vs. Purdue (1/2)	N	10	1-3	0-0	1-2	1-0/1	3	0	1	0	0	3
vs. Ohio St (1/6)	N	6	0-0	0-0	0-0	1-2/3	2	2	1	1	0	0
at Wisconsin (1/10)	N	12	3-5	0-0	0-0	3-0/3	3	0	0	1	0	6
at Maryland (1/13)	N	12	1-1	0-0	0-0	2-0/2	2	0	0	0	0	2
vs. Michigan (1/16)	N	18	1-3	0-0	0-0	6-0/6	1	1	0	0	1	2
at Iowa (1/21)	N	18	3-4	0-0	2-2	4-2/6	3	2	0	1	0	8
vs. Oregon (1/25)	N	14	1-2	0-0	0-0	1-2/3	1	2	0	0	0	2
at Michigan St (1/28)	N	12	1-1	0-0	0-0	3-1/4	2	1	1	0	0	2
vs. Washington (2/1)	Υ	23	2-2	0-0	2-3	3-4/7	4	1	1	2	2	6

							3-POINT			REBOUI	NDS								
Season	Gp	Gs	Min	Avg	Fg-Fga	Pct	Fg-Fga Pct.	Ft-Fta	Pct.	O-D/Tot	Avg	Pf/Dq	Asst	TO	Blk	ST	Pts	Avg	
2023-24	31	31	904	29.2	161-287	.561	3-9 .333	49-114	.430	127-234/361	11.6	87-1	46	62	29	21	374	12.1	(at Canisius)
2024-25	19	9	273	14.4	35-56	.625	0-0 .000	8-16	.500	44-29/73	3.8	43-0	18	16	10	5	78	4.1	(at Minnesota)
Career	50	40	1177	23.5	196-343	.571	3-9 .333	57-130	.438	171-263/434	8.7	130-1	64	78	39	26	452	9.0	



I ISAAC ASUMA

(Pronounced AWESOME-ah)

GUARD | FR | 6-3 | 196 CHERRY, MINN. CHERRY HIGH SCHOOL

2024-25 SEASON | FRESHMAN SEASON:

Made his collegiate debut in the Oral Roberts win (11/6) when he scored six points, had two assists and a steal • scored 10 points and played 30 minutes in the Cleveland State win (11/19) • played 32 minutes off the bench and scored six points, had six assists, committed Just one turnover in the Central Michigan win (11/25) • had 10 rebounds and five points vs. Wichita State (11/28) • had 11 points, went 4-of-6 from the field and had three steals vs. Wake Forest (11/29) • contributed 31 minutes off the bench in his Big Ten debut vs. Michigan State (12/4) and had five points, three assists and two rebounds • added five points, five rebounds and four assists in the FDU win (12/21) • established a career-high 18 points in the loss to Ohio State (1/6) and played 40 minutes • scored 15 points at Maryland (1/13) • had eight points, three rebounds and an assist at Michigan State (1/28).

PREP

Played for Cherry High School under Jordan Christianson and in the AAU circuit with D1 Minnesota under former Gopher Jonathon Williams • a four-star recruit in both Rivals.com and 247 and is listed as one of the top players in the state of Minnesota • finished as the 98th overall recruit in the class of 2024 and the ninth-top point guard according to 247Sports • led Cherry to three-straight state championship berths, including a state title his senior year and back-to-back Class A semifinals as a junior and sophomore • accumulated 3,318 career points (ranks 10th in Minnesota history), 1,259 rebounds, 951 assists and 431 steals with Cherry High School • was also a part of 110 section wins and three section titles • Mr. Basketball Top Five finalist • two-time Duluth News Tribune All-Area Player of the Year in 2024 and 2023 • as a senior, led Cherry in points (18.2) and rebounds (7.8) • averaged 21 points, 8.8 rebounds, 6.5 assists and 2.6 steals his junior year • multiple all-state selection • guided Cherry to its first Class A tournament appearance in 25 years and a school record 27 wins in 2022 • as a sophomore, led Cherry when he averaged 27 points, 9.5 rebounds, seven steals and three assists per game • three-time state high school all-tournament selection • first individual from Cherry to receive a Division I basketball scholarship offer • a 4.0 student, is also a three-sport athlete in football, basketball and baseball • with D1 Minnesota, Asuma saved his best season as his last in 2023, including a 21-point performance at the Adidas Championship, which garnered him a top-16 performer there.

PERSONAL

Graduated from Cherry High School in 2024 \bullet parents are Jolene and Nick \bullet has a younger brother, Noah \bullet undeclared major.

2 DOINT

CAREER HIGHS

Points 18 vs Ohio St. 01/06/25

FG Attempts 12 at Maryland 01/13/25

Rebounds 10 vs Wichita St. 11/28/24

3FG Made 3 vs Ohio St. 01/06/25

Assists 6 vs Central Mich. 11/25/24, vs Bethune-Cookman 12/01/24

3FG Attempts 6 vs Central Mich. 11/25/24

Steals 3 vs Wake Forest 11/29/24

FT Made 4 vs Washington 02/01/25

Blocks 16 times

FT Attempts 5 vs Washington

02/01/25

FG Made 7 vs Ohio St. 01/06/25

2024-25 GAME-BY-GAME (MN SEASON)

Opponent (Date)	Start	Min	Fg-Fa	3g-3a	Ft-Fta	O-D/T	PF	Α	TO	Blk	Stl	Pts
ORU (11/6)	N	23	2-2	2-2	0-0	0-1/1	1	2	0	0	1	6
Omaha (11/9)	N	26	1-2	1-1	0-3	0-2/2	2	1	2	1	0	3
North Texas (11/13)	N	29	1-6	1-5	0-0	0-3/3	2	1	3	1	0	3
Yale (11/16)	N	20	1-4	0-3	0-0	0-1/1	1	1	0	0	0	2
Cleveland St (11/19)	N	30	4-8	0-3	2-2	0-3/3	1	2	0	1	0	10
Central Michigan (11/25)	N (32	2-8	2-6	0-0	1-5/6	4	6	1	0	0	6
Wichita St (11/28)	N	33	1-5	1-2	2-3	5-5/10	1	2	2	0	0	5
Wake Forest (11/29)	N	30	4-6	2-3	1-2	0-1/1	3	1	3	1	3	11
Beth-Cookman (12/1)	N	19	2-2	2-2	0-0	1-5/6	0	6	2	0	1	6
Michigan St. (12/4)	N	31	2-4	1-3	0-0	0-2/2	2	3	0	1	1	5
at Indiana (12/9)	N	11	0-1	0-0	0-0	0-0/0	2	1	1	0	1	0
vs. FDU (12/21)	N	23	1-4	0-3	3-4	0-5/5	2	4	0	0	1	5
vs. Morgan St (12/29)	N	25	1-4	0-0	0-0	0-1/1	1	3	0	0	0	2
vs. Purdue (1/2)	N	24	3-5	1-2	0-0	1-3/4	0	2	0	0	1	7
vs. Ohio St (1/6)	N	40	7-11	3-4	1-2	1-3/4	4	3	1	0	1	18
at Wisconsin (1/10)	N	14	0-2	0-0	0-0	1-2/3	4	2	3	0	0	0
at Maryland (1/13)	N	32	6-12	2-5	1-2	0-2/2	1	0	5	0	0	15
vs. Michigan (1/16)	N	25	2-7	0-4	0-0	0-0/0	3	1	2	0	1	4
at Iowa (1/21)	N	20	1-2	1-1	0-0	0-0/0	0	2	0	0	1	3
vs. Oregon (1/25)	N	22	0-0	0-0	1-2	0-2/2	3	0	2	1	1	1
at Michigan St (1/28)	N	21	3-6	2-4	0-0	0-3/3	3	1	0	0	2	8
vs. Washington (2/1)	N	15	2-3	0-0	4-5	0-2/2	0	1	1	0	1	8

CAREER STATISTICS

							3-POINT				KEROOND2								
Season	Gp	Gs	Min	Avg	Fg-Fga	Pct	Fg-Fga	Pct.	Ft-Fta	Pct.	O-D/Tot	Avg	Pf/D	Asst	TO	Blk	ST	Pts	Avg
2024-25	22	0	543	24.7	46-104	.442	21-53	.396	15-25	.600	10-51/61	2.8	40-0	45	28	6	16	128	5.8
Career	22	0	543	24.7	46-104	.442	21-53	.396	15-25	.600	10-51/61	2.8	40-0	45	28	6	16	128	5.8

DEBOUNDS



MIKE MITCHELL JR.

GUARD | SR | 6-2 | 185
SAN JOSE, CALIF.
PEPPERDINE | ARCHBISHOP MITTY HS

2024-25 SEASON | SENIOR SEASON:

Opened his senior campaign with a nine-assist, seven point game in the Oral Roberts win (11/6) • reached his 1,000 career point in the season opener • saw his first action in a month when he produced five threes and 17 points vs. Michigan State (12/4) • had 10 points at Indiana (12/9) • had 18 points and five assists in the FDU win (12/21) • added a Minnesota best 22 points in the win over Morgan State (12/29) and hit six three-pointers • produced 20 points, including four threes in the Michigan win (1/16) • added a Minnesota-best 10 assists in the Oregon win (1/25).

2023-24 SEASON | JUNIOR SEASON:

Ranked third on the team in scoring when he averaged 10.2 ppg • led the team in three-pointers (71) and three-point shootin (.399) • averaged 29.7 minutes, 2.7 rebounds and had 89 assists and 51 steals • played 31 minutes in the season opener vs. Bethune-Cookman (11/6) and scored six points and had four assists • scored 11 points in the win over UTSA (11/10) • had nine points and five rebounds vs USC Upstate (11/18) • produced 14 points, five assists and two rebounds in New Orleans win (11/30) • added 12 points and five steals in the Nebraska win (12/6) • had 14 points, five assists and a steal in the win over FGCU (12/9) • scored 14 points and four assists in the win over IUPUI (12/12) • tallied a Minnesota-best 20 points in the Ball State win (12/21) • scored a game-best 18 points in the Maine win (12.29) • produced a game-best 18 points and three steals in the Michigan win (1/4) • had 14 points, five assists at Michigan State (1/18) • had 11 points and four assists in the win at Penn State (1/27) • scored 10 points, had five rebounds three assists and three steals in the Northwestern win (2/3) • scored 17 points and five treys at lowa (2/11) • scored 14 points and hit four threes at Purdue (2.15) • had 12 points, five rebounds in the Penn State win (3/2).

PRIOR TO MINNESOTA

Played two years at Pepperdine (2021-23) and started in all 63 games with the Waves and shot 40 percent from the field and 42 from three his two seasons • established 645 points, including 353 his sophomore campaign • as a freshman, was named WCC All-Freshman Team in 2022 and a past WCC Freshman of the Week honoree • started in all 31 games for the Waves in 2022-23 and averaged 11.4 points in 33.6 minutes played • shot 43.3 percent from the field his sophomore year, including a 44.0 percent mark from three • also shot 76.2 at the charity stripe and averaged 4.1 rebounds per game • produced 154 assists and averaged 5 per game, which ranked second in the West Coast Conference • also averaged 2.35 threes per game, which ranked seventh among league players • scored double-figure points in 18 games his sophomore year, including 23 against Alabama State • set double-digit assists twice • averaged 9.1 points, 4.9 assists and 3.9 rebounds in 33.2 minutes as starting point guard freshman • the only Wave to start all 32 games • in 2021-22, ranked second in the WCC in assists (4.9), and was seventh in minutes and 12th in three-pointers (1.8) • set a Pepperdine freshman record for minutes played (1,063) and finished second in assists (156) • scored in double-figures 16 times, including a season-high 10 rebounds and eight assists vs. San Diego at the WCC Tournament (3/3) • named the WCC Freshman of the Week on 12/20.

PREP

Played four years of varsity basketball at Archbishop Mitty High School and AAU with West Coast Elite, Oakland Soldiers and Team Arsenal • was a four-star prospect and the 10th-rated senior in the state by 247 Sports • named the San Francisco Chronicle's Player of the Year and the Bay Area News Group's co-Player of the Year as a senior • averaged 14.7 points, 6.4 assists and 5.1 rebounds as Archbishop Mitty repeated as Central Coast Section Open Division champions • averaged 13.3 points, 6.2 rebounds, 4.4 assists and 1.8 steals as a junior • two-time MVP of the West Coast Athletic League.

PERSONAI

Communications major • born in San Jose, Calif. • son of Mike Mitchell and Shannon Bright • father was a standout running back for the Stanford football team from 1993-97, where he ranks eighth in school history in rushing yards (2,550) and 100-yard career games (9) and seventh in career attempts (559) • has three siblings: Macie, Jordyn and Kyler • graduated from Archbishop Mitty High School in 2021.

CAREER HIGHS

Points 23 vs Alabama St. 11/13/22

FG Made 8 7 times FG Attempts 19 at BYU 02/26/22, vs Michigan 01/16/25

Rebounds 10 vs San Diego 03/03/22 Assists 11 vs Cal State LA 12/19/22, vs

3FG Made 7 vs Alabama St. 11/13/22

BYU 02/09/23

3FG Attempts 12 vs Michigan 01/16/25

Steals 5 vs Penn St. 03/02/24, vs Nebraska 12/06/23

FT Made 6 vs FDU 12/21/24

Blocks 115 times

FT Attempts 7 vs FDU 12/21/24

2024-25 GAME-BY-GAME (MN SEASON)

ZUZT ZJ UMITIL DI	OAIN	L (171	IN DEMO	OI1								
Opponent (Date)	Start	Min	Fg-Fa	3g-3a	Ft-Fta	O-D/T	PF	Α	TO	Blk	Stl	Pts
ORU (11/6)	Υ	32	2-7	1-4	2-2	1-2/3	2	9	1	1	1	7
Omaha (11/9)	Υ	23	2-8	2-5	0-0	0-1/1	0	3	2	1	2	6
North Texas (11/13)	DNP-	Injury	,									
Yale (11/16)	DNP-	Injury	'									
Cleveland St (11/19)	DNP-	Injury	,									
Central Michigan (11/25												
Wichita St (11/28)	DNP-											
Wake Forest (11/29)	DNP-											
Beth-Cookman (12/1)	DNP-	Injury	,									
Michigan St. (12/4)	N	23	6-12	5-9	0-0	0-0/0	2	2	1	0	1	17
at Indiana (12/9)	Υ	34	3-7	2-3	2-2	0-2/2	4	2	2	0	2	10
vs. FDU (12/21)	Υ	31	5-13	2-8	6-7	0-6/6	2	5	2	0	0	18
vs. Morgan St (12/29)	Υ	24	8-10	6-8	0-0	1-4/5	0	1	0	0	0	22
vs. Purdue (1/2)	Υ	37	2-10	0-6	0-0	0-2/2	2	2	1	0	0	4
vs. Ohio St (1/6)	Υ	46	6-16	4-11	2-6	1-2/3	4	4	2	0	1	18
at Wisconsin (1/10)	Υ	30	2-7	1-4	0-0	0-1/1	1	0	0	0	1	5
at Maryland (1/13)	Υ	23	2-4	2-4	0-0	0-3/3	3	0	2	0	0	6
vs. Michigan (1/16)	Υ	44	8-19	4-12	0-0	1-1/2	0	4	0	1	2	20
at Iowa (1/21)	Υ	32	3-14	2-10	0-0	1-4/5	3	0	1	0	2	8
vs. Oregon (1/25)	Υ	34	2-9	2-7	2-2	0-2/2	4	10	1	0	2	8
at Michigan St (1/28)	Υ	30	3-10	2-6	0-0	0-1/1	2	0	1	0	1	8
vs. Washington (2/1)	Υ	34	2-7	1-5	0-0	0-0/0	0	2	1	0	0	5

2023-24 GAME-BY-GAME (MN SEASON)

2023-24 GAME-BY-	GAM	E (M	N SEAS	UN)								
Opponent (Date)	Start	Min	Fg-Fa	3g-3a	Ft-Fta	O-D/T	PF	Α	TO	Blk	Stl	Pts
Beth-Cookman (11/6)	N	31	2-5	2-5	0-0	1-4/5	2	4	3	0	0	6
UTSA (11.10)	N	21	4-8	3-6	0-0	1-1/2	3	2	1	1	1	11
Missouri (11.16)	N	23	3-9	2-7	0-0	1-2/3	2	1	2	0	0	8
USC Upstate (11.18)	N	26	3-8	3-7	0-0	1-4/5	0	0	1	0	1	9
UAPB (11.21)	N	22	2-8	2-7	2-2	0-1/1	1	4	4	0	2	8
San Francisco (11.26)	N	32	3-7	1-3	2-2	0-6/6	2	4	4	0	0	9
New Orleans (11.30)	N	27	6-10	1-5	1-2	1-1/2	1	5	2	0	0	14
at Ohio State (12.3)	N	24	2-5	0-0	0-0	0-0/0	3	1	1	1	2	4
Nebraska (12.6)	N	23	5-14	2-8	0-0	0-0/0	1	0	2	0	5	12
FGCU (12.9)	N	27	6-13	2-6	0-0	1-3/4	0	5	0	0	1	14
IUPUI (12.12)	Υ	23	5-9	3-5	1-1	0-2/2	1	4	2	0	2	14
Ball State (12.21)	Υ	36	8-11	4-5	0-0	0-4/4	3	5	1	1	3	20
Maine (12.29)	Υ	30	6-10	5-8	1-2	0-2/2	2	1	1	1	1	18
at Michigan (1.4)	Υ	31	6-12	4-9	2-2	0-1/1	4	3	1	0	3	18
Maryland (1.7)	Υ	26	1-6	0-2	0-0	0-3/3	2	1	0	0	0	2
at Indiana (1.12)	Υ	20	0-6	0-2	0-0	0-1/1	3	1	2	0	2	0
Iowa (1.15)	Υ	26	3-8	1-6	0-0	1-1/2	4	5	3	0	1	7
at Michigan St (1.18)	Υ	40	5-12	3-9	1-3	0-4/4	4	5	3	0	0	14
Wisconsin (1.23)	Υ	33	2-10	2-6	1-2	2-1/3	1	3	1	0	0	7
at Penn State (1.27)	Υ	38	4-7	0-1	3-4	0-3/3	3	4	3	0	0	11
Northwestern (2/3)	Υ	44	3-7	2-4	2-2	1-4/5	1	3	3	0	3	10
Michigan State (2.6)	Υ	20	2-5	1-3	0-0	0-0/0	1	1	1	0	1	5
at Iowa (2/11)	Υ	33	5-11	5-8	2-2	0-2/2	1	4	2	0	2	17
at Purdue (2.15)	Υ	37	4-13	4-8	2-2	0-3/3	1	2	0	0	1	14
Rutgers (2.18)	Υ	33	3-6	1-3	5-5	0-3/3	3	3	1	0	1	12
Ohio State (2.22)	Υ	31	3-8	2-6	0-0	1-1/2	3	5	2	0	1	8
at Nebraska (2.25)	Υ	28	2-10	2-6	0-0	0-3/3	1	1	0	0	3	6
at Illinois (2.28)	Υ	31	6-8	4-4	1-1	1-0/1	4	0	2	0	1	17
Penn State (3.2)	Υ	37	4-10	1-6 .	2-3	0-5/5	1	1	4	0	5	11
Indiana (3.6)	Υ	39	5-13	2-9	1-1	0-3/3	2	6	2	0	3	13
at Northwestern (3.9)	Υ	23	2-4	1-2	0-0	0-3/3	2	1	1	0	1	5
vs. Michigan St (3.14)	Υ	26	2-5	1-2	0-0	1-1/2	2	1	1	0	1	5
at Butler (3.19)	Υ	30	2-6	2-3	0-0	1-3/4	2	1	1	0	2	6
at Indiana State (3.24)	Υ	38	5-11	3-7	0-0	0-2/2	2	2	3	0	2	13
							_					

				_		3-POI	NT			REBOUN	NDS	at India	ana Stat	e (3.24)	Y 38	5-11	3-7 (0-0 0-2/	2 2 2 3 0 2	13
Season	Gp	Gs	Min Avg	Fg-Fga	Pct	Fg-Fga	Pct.	Ft-Fta	Pct.	O-D/Tot	Avg	Pf/Dq	Asst	TO	Blk	ST	Pts	Avg		
2021-22	32	32	1063 33.2	110-290	.379	56-140	.400	16-23	.696	32-94/126	3.9	59-0	156	94	6	32	292	9.1	(Pepperdine)	
2022-23	31	31	1041 33.6	132-305	.433	73-166	.440	16-21	.762	25-103/128	4.1	64-1	154	90	2	34	353	11.4	(Pepperdine)	
2023-24	34	24	1009 29.7	124-295	.420	71-178	.399	29-36	.806	14-77/91	2.7	68-0	89	60	4	51	348	10.2	(Minnesota)	
2024-25	15	14	477 31.8	56-153	.366	36-101	.356	14-19	.737	5-31/36	2.4	29-0	44	17	3	15	162	10.8	(Minnesota)	
MN Totals	49	38	1486 30.3	180-448	.402	107-279	.384	43-55	.782	19-108/127	2.6	97-0	133	77	7	66	510	10.4		
CAREER	112	101	3590 32.1	422-1043	.405	236-585	.403	75-99	.758	76-305/381	3.4	220-1	443	261	15	132	1155	10.3		



DAWSON GARCIA

FORWARD | SR 234 SAVAGE, MINN. NORTH CAROLINA | MARQUETTE | PRIOR LAKE HS

CAREER HIGHLIGHTS

Has earned Second, Third and honorable All-Big Ten honors as a Golden Gopher • two-time Preseason All-Big Ten • Academic All-Big Ten honoree • Minnesota's leading scorer and rebounder the past two years • has established over 1,800 career points and 1,300 as a Gopher, the first to do so since Daniel Oturu in 2020.

2024-25 | SENIOR SEASON:

Preaseason All-Big Ten honoree • Naismith Top 50 Trophy Watch List honoree • Preseason Finalist for Basketball Hall of Fame's Kareem Abdul-Jabbar Center of the Year Award • Blue Ribbon Preaseason All-Big Ten • dropped 30 points in the season opener vs. Oral Roberts (11/6) with a career-best four three-pointers and had a team-best eight rebounds • had 24 points and seven rebounds against Omaha (11/9) • scored 24 points, went 10-for-10 at the free throw line and snagged a game-best eight rebounds against North Texas (11/13) •established his 1,000 Minnesota point in the game vs. UNT • fourth-straight 20-point game when he scored a game-best 24 points and seven rebounds vs. Yale (11/16) • added first double double of the season in a 22 point, 11 rebound game vs. Central Michigan (11/25) • posted 23 points in the Bethune-Cookeman game • added a double double when he scored 18 points vs. Michigan State • scored a game-best 22 points at Indiana (12/9) • produced 18 points and 10 rebounds in the FDU win (12/21) for his third double double of the season added another 18 points and eight rebounds in Morgan State win (12/29) • added 20 points vs. Purdue (1/2) • produced a 22-point, 10-rebound game at Wisconsin (1/10) • scored 21 points and seven rebounds at Maryland (1/13) • buzzer beater shot to defeat No. 20 Michigan in overtime • added a game-best 27 points and 12 rebounds in the win over the Wolverines • posted another 20 points and six rebounds in the win at lowa (1/22) • added his second 30-point game of the year when he had a season-high 31 vs. Oregon, added three blocks and two assists • Big Ten Player of the Week after the lowa/Oregon performances • had a game-best 21 points at Michigan State (1/28) • added a game-best 28 points vs. Washington (2/1).

2023-24 SEASON | JUNIOR SEASON:

All-Big Ten Second Team (media) and Third Team coaches) • NABC All-District Second Team • Academic All-Big Ten • averaged a team-best 17.6 points and 6.7 rebounds • also had 32 blocks, 24 steals and 74 assists • had 28 double-digit games, 12 20-point games and three 30-point performances • Preaseason All-Big Ten • Preseason and Top 10 Finalists for Basketball Hall of Fame's Kareem Abdul-Jabbar Center of the Year Award • opened the season with a 23 point, 14 rebound, six assist game against Bethune-Cookman (11/6) • added second-straight 20-point game with game-high 22 vs. UTSA (11/10) • Big Ten Player of the Week after opening week of the season • four double-doubles • scored 16 points, nine rebounds and three assists vs. Missouri (11/16) • scored a team-best 14 points and six rebounds in win over USC Upstate (11/18) • added 19 points, nine rebounds vs. UAPB (11/21) • added his 1,000th collegiate point in the game at San Francisco (11/26) • produced 15 points and four rebounds in New Orleans win (11/30) • scored a career-best 36 points, the most by a Big Ten player this season, and added 11 rebounds at Ohio State (12.3) • started the Nebraska game (12/6), but left after seven minutes due to injury • returned to the Gopher lineup vs. Maine and scored 12 points (12/29) • had a double-double with 13 points, 12 rebounds during the Michigan win (1/4) • scored 14 points and nine rebounds at Indiana (1/12) • produced 30 points vs. Iowa (1/14) • had a game-high 22 points at Michigan State (1/18) • produced a game-high 20 points in the win at Penn State (1.27) • scored 20 points against Northwestern, including 9-of-11 from free-throw (2/3) • had 18 points at lowa before leaving the game early due to injury • tied a game-best 24 points at Purdue (2/15) • scored 22 points in Ohio State win (2/22) • had 29 points at Illinois (Ž/28) • scored 30 points and nine rebounds at Northwestern (3/9) • added a team-high 19 points in vs. Washington (2/1) Y 30 9-12 2-3 8-12 1-3/4 Big Ten Touranment vs. Michigan State (3/14) • had 25 points at Butler (3/19).

2022-23 SEASON • SOPHOMORE SEASON:

Team Captain • All-Big Ten Honorable Mention • Minnesota's leading scorer and rebounder when he averaged 15.3 points and 6.7 rebounds per game • ranked 10th in league scoring • started in all 25 games he competed in, missing five due to an injury • shot 45.7 percent from the field and 34.5 from three • totaled a team-high 398 points and 173 rebounds • made his Minnesota debut vs. Western Michigan (11/7) and scored 23 points and seven rebounds • had 19 points vs. DePaul (11/14) • had a team-best 17 points in the Central Michigan win (11/17) scored game-winner with 6.8 second vs California Baptist (11/21) • had 18 points vs Chicago State (2/22) • scored 14 points and nine rebounds at Wisconsin (1/3) • had 19 points and career high rebounds (15) against Nebraska (1/7) • produced a game high and tied a career-best 28 points in the win at Ohio State (1/12) • had

CAREER HIGHS

Double-Doubles: 16

03/09/24

Points 36 at Ohio St. 12/03/23

FG Attempts 25 at Ohio St. 12/03/23

Rehounds 15 vs Nebraska 01/07/23

3FG Made 4 vs Oral Roberts 11/06/24 vs Morgan St. 12/29/24

Assists 6 vs Nebraska 03/08/23, vs Bethune-Cookman 11/06/23

3FG Attempts 8 vs Michigan St. 12/04/24

Steals 3 vs Wisconsin 01/23/24 vs Maryland 01/07/24, at Ohio St. 12/03/23

FT Made 14 vs Bethune-Cookman 11/06/23

Blocks 3 4 times FG Made 13 at Northwestern

FT Attempts 16 vs Bethune-Cookman 11/06/23

2024-25 GAME-BY-GAME

ZUZT ZJ UMITIL DI												
Opponent (Date)	Start	Min	Fg-Fa	3g-3a	Ft-Fta	O-D/T	PF	Α	TO	Blk	Stl	Pts
ORU (11/6)	Υ	23	11-14	4-5	4-4	0-8/8	2	2	0	0	1	30
Omaha (11/9)	Υ	30	9-16	0-3	6-9	3-4/7	4	0	2	0	1	24
North Texas (11/13)	Υ	34	6-9	2-2	10-10	2-6/8	2	1	0	1	0	24
Yale (11/16)	Υ	37	6-17	2-4	10-12	2-4/6	1	2	0	0	2	24
Cleveland St (11/19)	Υ	36	4-10	0-1	5-5	2-5/7	1	4	1	1	1	13
Central Michigan (11/25) Y	36	6-9	3-5	7-11	0-11/11	2	2	3	2	2	22
Wichita St (11/28)	Υ	38	1-7	0-3	2-3	1-5/6	5	1	1	2	0	4
Wake Forest (11/29)	Υ	39	3-12	0-3	2-4	2-3/5	2	1	3	0	1	8
Beth-Cookman (12/1)	Υ	28	8-15	2-5	5-5	2-3/5	0	4	4	2	1	23
Michigan St. (12/4)	Υ	39	5-14	1-8	7-7	4-7/11	3	2	2	0	1	18
at Indiana (12/9)	Υ	38	9-15	0-3	4-4	0-4/4	4	1	1	2	1	22
vs. FDU (12/21)	Υ	40	6-11	0-2	6-6	2-8/10	2	5	1	1	0	18
vs. Morgan St (12/29)	Υ	24	5-7	4-5	4-6	0-8/8	1	1	0	3	1	18
vs. Purdue (1/2)	Υ	39	8-15	2-6	2-7	1-4/5	1	2	0	1	0	20
vs. Ohio St (1/6)	Υ	29	2-9	1-4	0-3	2-4/6	5	2	4	1	1	5
at Wisconsin (1/10)	Υ	37	8-17	1-3	5-8	1-9/10	1	0	1	0	0	22
at Maryland (1/13)	Υ	33	6-13	2-3	7-9	1-6/7	4	3	5	1	2	21
vs. Michigan (1/16)	Υ	43	10-23	2-7	5-6	1-11/12	4	4	0	2	3	27
at Iowa (1/21)	Υ	35	7-15	2-6	4-6	2-4/6	1	2	3	0	0	20
vs. Oregon (1/25)	Υ	39	13-19	3-5	2-2	0-6/6	1	2	0	3	0	31
at Michigan St (1/28)	Υ	34	9-16	1-3	2-3	1-4/5	3	1	1	1	0	21
vs. Washington (2/1)	Υ	30	9-12	2-3	8-12	1-3/4	2	4	3	1	0	28

							3-POI	NT			REBOUN	NDS								
Season	Gp	Gs	Min	Avg	Fg-Fga	Pct	Fg-Fga	Pct.	Ft-Fta	Pct.	O-D/Tot	Avg	Pf/Dq	Asst	TO	Blk	ST	Pts	Avg	
2021-22	27	27	804	29.8	121-252	.480	26-73	.356	83-106	.783	58-121-179	6.6	60-2	21	43	13	7	351	13.0	(at Marquette)
2021-22	16	12	329	20.5	47-116	.405	12-32	.375	38-48	.792	33-55-88	5.5	34-1	11	21	5	7	144	9.0	(at North Carolina)
2022-23	26	26	827	31.8	149-326	.457	30-87	.345	70-98	.714	37-136/173	6.7	73-2	56	47	17	18	398	15.3	(at Minnesota)
2023-24	31	31	993	32.0	187-385	.486	29-91	.319	142-177	.802	52-155/207	6.7	70-2	51	61	32	24	545	17.6	(at Minnesota)
2024-25	22	22	759	34.5	151-295	.512	34-89	.382	107-142	.754	30-127/157	7.1	51-2	46	35	24	18	443	20.1	(at Minnesota)
MN Totals	79	79	2579	32.6	487-1006	.484	93-267	.348	319-417	.765	119-418/537	6.8	194-6	153	143	73	60	1386	17.5	
Career	122	118	3712	30.4	655-1374	.477	131-372	.352	440-571	.771	210-594/804	6.6	288-9	185	207	91	74	1881	15.4	

17 points vs Illinois (1/16) • returned to the Gopher lineup vs. Penn State (2/18) after missing five games due to a bone bruise and led the Gophers with 23 points • had 18 points and eight boards at Illinois (2/20) • scored 15 points and team-best eight rebounds at Maryland (2/23) • had a double double 11 points, 14 rebounds at Nebraska (2/25) • tallied 19 points, seven boards in the win over Rutgers (3/2) • added a team-best 18 points, 13 rebounds in the Blg Ten Tournament win over Nebraska (3/8).

PRIOR TO MINNESOTA

Enters his Minnesota career playing in over 43 collegiate games • saw action in 16 games with the Tar Heels including 12 starts • averaged 9.0 points and 5.5 rebounds • shot 40.5 percent from the field and 37.5 percent from three • played at Marquette in 2020-21 • started in all 27 games his rookie season for the Golden Eagles and averaged a team-best 13 points and 6.6 rebounds • scored double-digit points in 17 games and led the Big East freshmen in scoring and rebounding, which ranked 13th and 11th overall • named Big East Freshman of the Week three times that year and later named to the BIG EAST All-Freshman Team • grabbed 10 or more rebounds five times • Shot 48.0 percent from the floor and 78.3 percent from the free throw line • Also made 26 three-pointers and shot 35.6 percent from beyond the arc • Earned Big East Freshman of the Week honors three times • Scored 19 points in his collegiate debut against Arkansas-Pine Bluff.

PREP

Scored 2,092 points in four seasons at Prior Lake High School • a 2020 McDonald's All-America • averaged 31.9 points and 9.7 rebounds, was a finalist for Minnesota's Mr. Basketball Award and earned first-team all-state, all-conference and all-metro honors as a senior • averaged 27.5 points and 11.0 rebounds as a junior, leading Prior Lake to the Class 4A, Section 2 championship game • Lakers won a program-best 25 games and appeared in their first-ever sectional final as a Class 4A program • won a gold medal playing for Team USA and won Most Valuable Player honors in the 2019 U-18 3x3 World Cup in Mongolia • also was the MVP of the 2019 U-18 3x3 U.S. Championship.

PERSONAL

Parents are Stacey and David Garcia • has one sister, Madi • earned a communication studies degree from Minnesota in the summer of 2024.

2023-24 GAME-BY-GAME

2023 24 OAME DI		_										
Opponent (Date)			Fg-Fa		Ft-Fta		PF		TO	Blk	Stl	Pts
Beth-Cookman (11/6)	Υ	35	4-10	1-3	14-16	4-10/14	0	6	4	1	0	23
UTSA (11.10)	Υ	34	7-14	1-4	7-7	1-5/6	1	3	0	2	1	22
Missouri (11.16)	Υ	37	4-12	1-2	7-8	5-4/9	1	3	1	1	1	16
USC Upstate (11.18)	Υ	30	6-12	1-4	1-1	1-5/6	0	2	1	2	0	14
UAPB (11.21)	Υ	30	8-13	0-2	3-4	1-8/9	1	2	3	1	1	19
San Francisco (11.26)	Υ	37	7-15	2-5	3-5	3-3/6	2	1	2	0	1	19
New Orleans (11.30)	Υ	18	7-11	1-2	0-0	2-2/4	1	1	0	3	0	15
Ohio State (12.3)	Υ	38	12-25	0-3	12-14	3-8/11	2	1	2	0	2	36
at Nebraska (12.6)	Υ	7	0-0	0-0	0-0	0-2/2	0	0	0	0	0	0
FGCU (12.9)	DNP-											
IUPUI (12.12)	DNP-											
Ball State (12.21)	DNP-											
Maine (12.29)	Υ	29	4-10	0-2	4-6	0-6/6	2	2	2	0	0	12
at Michigan (1.4)	Υ	36	5-17	1-4	2-2	4-8/12	2	3	3	0	1	13
Maryland (1.7)	Υ	31	2-9	0-2	7-8	2-4/6	3	2	2	2	3	11
at Indiana (1.12)	Υ	25	4-7	0-2	6-7	4-5/9	3	1	3	0	1	14
Iowa (1.15)	Υ	35	9-17	0-4	12-15	1-3/4	3	2	2	0	1	30
at Michigan St (1.18)	Υ	38	6-17	1-3	9-12	4-5/9	4	1	4	0	0	22
Wisconsin (1.23)	Υ	35	4-10	2-3	0-1	0-3/3	1	1	0	2	3	10
at Penn State (1.27)	Υ	34	8-14	1-2	5-6	2-2/4	2	3	3	0	0	22
Northwestern (2/3)	Υ	42	5-14	1-4	9-11	0-2/2	4	1	2	2	1	20
Michigan State (2.6)	Υ	33	4-10	2-4	0-0	0-2/2	3	2	2	1	1	10
at Iowa (2/11)	Υ	24	7-8	1-1	3-4	0-7/7	0	3	1	2	1	18
at Purdue (2.15)	Υ	32	7-12	3-5	7-8	1-2/3	5	2	2	1	1	24
Rutgers (2.18)	Υ	38	4-10	1-2	5-7	1-7/8	2	2	5	1	1	14
Ohio State (2.22)	Υ	33	8-15	1-3	5-6	4-5/9	2	0	1	2	0	22
at Nebraska (2.25)	Υ	28	2-6	1-3	5-6	1-7/8	5	0	3	1	0	10
at Illinois (2.28)	Υ	38	12-23	2-4	3-5	1-1/2	3	1	0	1	0	29
Penn State (3.2)	Υ	24	2-6	0-3	4-4	0-5/5	3	2	1	1	1	8
Indiana (3.6)	Υ	38	5-10	1-3	1-2	4-8/12	2	2	3	1	1	12
at Northwestern (3.9)	Υ	36	13-19	1-2	3-3	1-8/9	1	1	2	3	0	30
vs. Michigan St (3.14)	Υ	37	8-15	2-6	1-5	1-3/4	4	1	1	0	0	19
at Butler (3.19)	Υ	33	11-19	1-4	2-2	0-4/4	4	0	2	0	1	25
at Indiana St (3.24)	Υ	28	2-5	0-0	2-2	1-11/12	4	0	4	2	0	6

2022-23 GAME-BY-GAME

ZUZZ ZO OAMIL DI O	MITTE											
Opponent (Date)		Min	Fg-Fa	3g-3a	Ft-Fta	O-D/T	PF	Α	TO	Blk	Stl	Pts
Western Mich (11/7)	Υ	31	8-16	3-5	4-7	1-6/7	1	1	2	0	1	23
St. Francis BK (11/11)	Υ	17	4-9	0-2	3-5	3-5/8	3	2	1	0	0	11
DePaul (11/14)	Υ	38	5-14	2-6	7-9	2-4/6	4	2	3	1	1	19
Central Mich. (11/17)	Υ	33	6-13	1-3	4-5	1-6/7	2	2	2	1	0	17
Cal Baptist (11/21)	Υ	25	5-10	0-2	0-0	1-3/4	3	0	1	0	0	10
UNLV (11/23)	Υ	33	6-11	1-3	2-5	3-5/8	2	1	5	0	2	15
at Virginia Tech (11/28) Y	28	2-9	1-3	0-0	1-1/2	2	1	0	1	2	5
at #5 Purdue (12/4)	Υ	24	3-8	0-3	0-0	0-1/1	5	1	0	0	0	6
vs. Michigan (12/8)	Υ	26	6-13	1-4	0-0	1-4/5	2	1	1	0	0	13
vs. #23 Miss St (12/11)	Υ	36	7-13	3-5	3-3	2-4/6	3	2	2	1	0	20
vs. Pine Bluff (12/14)	Υ	33	4-8	0-2	6-9	1-6/7	2	5	2	2	1	14
vs. Chicago St (12/22)	Υ	30	8-15	0-3	2-2	1-5/6	2	2	1	2	1	18
at #14 Wisconsin (1/3)	Υ	33	5-13	0-3	4-5	3-6/9	2	0	3	0	0	14
vs. Nebraska (1/7)	Υ	36	6-15	2-3	5-6	2-13/15	5	3	0	1	0	19
at Ohio State (1/12)	Υ	38	9-15	2-4	8-11	2-7/9	3	2	0	0	1	28
vs. Illinois (1/16)	Υ	37	6-14	1-3	4-6	3-3/6	2	4	1	0	1	17
vs. #3 Purdue (1/19)	Υ	27	3-13	0-2	1-1	2-4/6	2	1	2	2	0	7
at Michigan (1/23)	Υ	26	5-10	3-6	0-0	0-2/2	4	3	7	0	0	13
vs. Indiana (1/25)	DNP	- Inju	ry									
at Northwestern (1/28												
at Rutgers (2/1)	DNP	- Inju	ry									
vs Maryland (2/4)	DNP-	Injur	У									
vs Iowa (2/12)	DNP	- Inju	ry									
vs. Penn State (2/18)	Υ	32	9-14	2-4	3-5	1-6/7	3	0	5	0	1	23
at Illinois (2/20)	Υ	30	8-16	1-3	1-2	1-7/8	3	2	0	0	2	18
at Maryland (2/22)	Υ	34	6-13	1-1	2-3	1-7/8	4	3	1	0	0	15
at Nebraska (2/25)	Υ	33	5-15	0-2	1-1	1-13/14	2	2	3	3	1	11
vs. Rutgers (3/2)	Υ	37	6-15	1-3	6-9	2-5/7	3	4	1	1	1	19
vs. Wisconsin (3/5)	Υ	40	8-14	3-6	0-0	0-0/0	2	2	1	1	2	19
vs. Nebraska BTT (3/8)Y	40	7-13	2-5	2-2	1-12/13	3	6	2	1	1	18
vs. Maryland BTT (3/9) Y	32	2-7	0-1	2-2	1-1/2	4	4	1	0	0	6



KADYN BETTS

FORWARD | R-SO | 6-8 | 225 PUEBLO, COLO.
PUEBLO CENTRAL HS

2024-25 | RS-SOPHOMORE SEASON:

Played 12 minutes and scored five points in the Oral Roberts win (11/6) • had five points in the Central Michigan win (11/25) • played 13 minutes and had four points in the Bethune-Cookman win (12/1) • played 16 minutes and scored four points and two rebounds in Morgan State win (12/29).

2023-24 SEASON | RS-FRESHMAN SEASON:

Played in eight games this season and scored 10 points and had two rebounds • averaged seven minutes per game • made his Gopher debut in the win over Bethune-Cookman (11/6) when he played five minutes • added his first collegiate points in the win over UAPB (11/21) • saw action in the New Orleans win (11/30) where he collected his first career assist • played four minutes in the win over FGCU (12/9) • played 18 minutes and scored seven points and had two assists vs. IUPUI (12/12) • saw action in the win at Penn State (1/27).

2022-23 SEASON

Redshirted the 2022-23 season.

PREP

Played prep basketball for Pueblo Central and the P.L.U.T.O. Prospects • listed as PrepHoops' 87th recruit in the Class of 2023, but reclassified to the 2022 class • as a junior at Pueblo Central, averaged 22.7 points, 12.3 record, 3.6 blocks, 2.0 assists and 1.7 steals per game • team captain • led Pueblo Central to a 23-4 record and a state 4A Final Four appearance • an all-state first team 4A selection last year • led the state with 22 double doubles (points/rebounds) and ranked first in Colorado 4A in blocks (2.46), and second in scoring (22.7 ppg) and rebounding (12.3) • three-year starter • established over 1,000 career points during his junior year • played the summer with P.L.U.T.O. Prospects in summer 2022 • named to the Battle at the Lakes 17U All-Tournament team • scored 31 points and had seven threes at the Freedom Classic in Denver • scored 43 points in a single game at the PrepHoops event in Atlanta this summer.

PERSONAL

Sports management major • graduated early from Pueblo Central in 2022 after his junior year of high school and enrolled early into Minnesota • straight A student • junior class president his final year at Pueblo Central • parents are Kevin and Brook • is the third person in his family to play collegiate basketball • father, Kevin, played at San Diego State • brother, Kobi, played at Air Force and Colorado School of Mines.

CAREER HIGHS

Points 7 vs IU Indy 12/12/23

FG Attempts 5 vs IU Indy 12/12/23

Rebounds 2 vs Morgan St. 12/29/24

3FG Made 14 times

Assists 2 vs IU Indy 12/12/23

3FG Attempts 3 vs Ark.-Pine Bluff

11/21/23

Steals 1 vs Morgan St. 12/29/24

FT Made 2 vs Bethune-Cookman

Blocks 1 vs Bethune-Cookman

12/01/24

12/01/24

12/01/24

FT Attempts 3 vs Bethune-Cookman

FG Made 3 vs IU Indy 12/12/23

2024-25 GAME-BY-GAME

2024-25 GAME-B1-	GAIVII											
Opponent (Date)	Start	Min	Fg-Fa	3g-3a	Ft-Fta	O-D/T	PF	Α	TO	Blk	Stl	Pts
ORU (11/6)	N	12	2-4	1-2	0-1	0-1/1	1	0	0	0	0	5
Omaha (11/9)	N	3	0-0	0-0	0-0	1-0/1	0	0	0	0	0	0
North Texas (11/13)	DNP											
Yale (11/16)	N	3	0-0	0-0	0-0	0-0/0	1	0	0	0	0	0
Cleveland St (11/19)	N	3	0-0	0-0	0-0	0-0/0	0	0	1	0	0	0
Central Michigan (11/25)	N	6	2-3	1-2	0-0	0-0/0	0	0	0	0	0	5
Wichita St (11/28)	DNP											
Wake Forest (11/29)	N	3	0-0	0-0	0-0	0-0/0	0	0	1	0	0	0
Beth-Cookman (12/1)	N	13	1-4	0-1	2-3	0-1/1	1	0	0	1	0	4
Michigan St. (12/4)	DNP											
at Indiana (12/9)	N	2	1-1	0-0	0-0	0-0/0	0	0	0	0	0	2
vs. FDU (12/21)	DNP											
vs. Morgan St (12/29)	N	16	1-2	1-2	1-2	1-1/2	1	0	0	0	1	4
vs. Purdue (1/2)	N	1	0-0	0-0	0-0	1-0/1	0	0	0	1	0	0
vs. Ohio St (1/6)	N	16	0-1	0-1	1-2	0-2/2	2	0	0	0	0	1
at Wisconsin (1/10)	N	3	0-1	0-1	0-0	0-0/0	0	0	1	0	0	0
at Maryland (1/13)	N	2	0-0	0-0	0-0	0-0/0	0	0	0	0	0	0
vs. Michigan (1/16)	N	2	0-0	0-0	0-0	0-0/0	1	0	0	0	0	0
at Iowa (1/21)	N	4	1-1	1-1	0-0	0-0/0	0	0	0	0	0	3
vs. Oregon (1/25)	N	1	0-0	0-0	0-0	0-0/0	0	0	0	0	0	0
at Michigan St (1/28)	N	3	0-1	0-1	0-0	0-0/0	2	0	0	0	0	0
vs. Washington (2/1)	N	5	0-1	0-1	0-0	0-1/1	0	0	0	0	0	0

2023-24 GAME-BY-GAME

Opponent (Date)			Fg-Fa		Ft-Fta		PF	Α		Blk		Pts
Beth-Cookman (11/6)	N	5	0-2	0-2	0-0	0-0/0	0	0	0	0	0	0
UTSA (11.10)	N	4	0-1	0-0	0-0	0-0/0	0	0	0	0	0	0
Missouri (11.16)	DNP											
USC Upstate (11.18)	DNP											
UAPB (11.21)	N	7	1-4	0-3	1-1	1-0/1	1	0	1	0	0	3
San Francisco (11.26)	DNP											
New Orleans (11.30)	N	7	0-0	0-0	0-0	0-0/0	1	1	0	0	0	0
Ohio State (12.3)	DNP											
Nebraska (12.6)	DNP											
FGCU (12.9)	N	4	0-1	0-0	0-0	0-0/0	0	0	1	0	0	0
IUPUI (12.12)	N	18	3-5	1-2	0-0	0-0/0	3	2	0	0	0	7
Ball State (12.21)	N	11	0-2	0-1	0-0	1-0/1	2	0	0	0	0	0
Maine (12.29)	DNP											
Michigan (1.4)	DNP											
Maryland (1.7)	DNP											
at Indiana (1.12)	DNP											
Iowa (1.15)	DNP											
at Michigan St (1.18)	DNP											
Wisconsin (1.23)	DNP											
at Penn State (1.27)	N	2	0-0	0-0	0-0	0-0/0	0	0	0	0	0	0
Northwestern (2/3)	DNP											
Michigan State (2.6)	DNP											
at Purdue (2.15)	DNP											
Rutgers (2.18)	DNP											
Ohio State (2.22)	DNP											
at Nebraska (2.25)	DNP											
at Illinois (2.28)	DNP											
Penn State (3.2)	DNP											
Indiana (3.6)	DNP											
at Northwestern (3/9)	DNP											
vs. Michigan St (3.14)	DNP											
at Butler (3.19)	DNP											
at Indiana St (3.24)	DNP											
T(T 1 . T0												

							3-POINT			I	REBOUNDS		at maia	110 51 (5.2	,	DIVI			
Season	Gp	Gs	Min	Avg	Fg-Fga	Pct	Fg-Fga	Pct.	Ft-Fta	Pct.	O-D/Tot	Avg	Pf/D	Asst	то	Blk	ST	Pts	Avg
2023-24	8	0	56	7.0	4-15	.267	1-8	.125	1-1	1.000	2-0/2	0.3	8-0	3	2	0	0	10	1.3
2024-25	18	0	98	5.5	8-19	.421	4-12	.333	4-8	.500	3-6/9	0.5	9-0	0	3	2	1	24	1.3
Career	26	0	154	5.9	12-34	.353	5-20	.250	5-9	.556	5-6/11	0.4	17-0	3	5	2	1	34	1.3



TREY EDMONDS

FORWARD | SR 6 - 10 AURORA, COLO UTSA | UTAH TECH | GEORGE WASHINGTON HS

2024-25 | SENIOR SEASON:

Played 22 points and had six points and three rebounds in the Oral Roberts win (11/6) • had 12 points in Omaha win (11/9) • had six points and seven rebounds vs. North Texas (11/13) • produced nine points and six rebounds vs. Bethune-Cookman (12/1) • nabbed eight rebounds and four points vs. FDU (12/21).

PRIOR TO MINNESOTA

2023-24 (UTSA): Started in all 32 games for the Roadrunners in all 32 games and averaged seven points and 5.8 rebounds • shot 55.9 percent from the field and averaged 22.2 minutes per game • had 12 blocks, 13 steals and 11 assists.

2022-23 (Utah Tech): Appeared in 33 games with one start for the Trailblazers in 2022-23, averaging 2.9 points and 2.3 rebounds in 9.2 minutes per game – shot 47.2 percent • put up season-highs of 11 points at Arizona and six (6) rebounds against both Grand Canyon and Lindenwood.

2021-22 (Utah Tech): Played in 20 games as a rookie in 2021-22 coming, averaging 7.1 minutes and shooting 2024-25 GAME-BY-GAME 45.9 percent from the floor • earned Most Improved award after his freshman season.

Graduated from Denver's George Washington High School in 2021, where he was a four-year letterwinner under coach Reggie Hammons, and off the court was an Honor Roll student and Speech and Debate Champion • averaged 10.5 points, 7.9 rebounds and 1.8 blocks as a senior captain, leading his team to a CHSAA Class 5A State Runner-Up finish.

PERSONAL

Full name is Freddie Lee Edmonds III • son of Fred Edmonds III and Jaz Howard • has one sister, Alexis • majoring in Psychology • his father, Fred Edmonds was a mainstay at Colorado, leading the Buffs in rebounding and was second in scoring, playing alongside Chauncey Billups to produce one of CU's best seasons during his senior year – going on to play professionally overseas.

CAREER HIGHS

Points 15 vs Western III. 11/06/23

FG Attempts 12 vs UAB 01/02/24

Rebounds 12 at Lamar University 11/14/23

FT Made 7 vs Tulane 01/24/24

Assists 4 at Lamar University 11/14/23

FT Attempts 8 at Arizona 11/17/22, vs Tulane 01/24/24

Steals 3 at Seattle U 02/08/23

Blocks 2 8 times

FG Made 5 5 times

Opponent (Date)	Start	Min	Fg-Fa	3g-3a	Ft-Fta	O-D/T	PF	Α	TO	Blk	Stl	Pts
ORU (11/6)	N	22	3-5	0-0	0-4	2-1/3	1	1	0	1	0	6
Omaha (11/9)	N	18	4-6	0-0	4-6	0-2/2	3	0	0	0	0	12
North Texas (11/13)	N	18	2-4	0-0	2-4	3-4/7	2	0	2	0	0	6
Yale (11/16)	N	3	0-0	0-0	0-3	1-1/2	0	0	0	0	0	0
Cleveland St (11/19)	N	4	0-0	0-0	0-0	0-1/1	0	0	1	0	0	0
Central Michigan (11/25	5) N	4	0-0	0-0	0-0	0-0/0	0	0	1	0	0	0
Wichita St (11/28)	N	1	0-0	0-0	0-0	0-0/0	0	0	0	0	0	0
Wake Forest (11/29)	N	12	2-2	0-0	2-5	1-3/4	1	1	0	0	1	6
Beth-Cookman (12/1)	N	14	4-6	0-0	1-2	2 -4/6	3	0	0	0	0	9
Michigan St. (12/4)	N	8	1-3	0-0	0-0	1-1/2	1	0	0	0	0	2
at Indiana (12/9)	N	10	0-2	0-0	0-0	0-1/1	3	0	1	0	0	0
vs. FDU (12/21)	N	16	2-3	0-0	0-0	2-6/8	0	0	0	0	0	4
vs. Morgan St (12/29)	N	11	2-5	0-0	1-5	3-1/4	0	0	1	0	0	5
vs. Purdue (1/2)	N	9	1-1	0-0	1-2	1-3/4	1	1	0	0	0	3
vs. Ohio St (1/6)	N	7	0-0	0-0	0-0	0-3/3	4	0	2	1	0	0
at Wisconsin (1/10)	N	7	0-2	0-0	0-0	0-1/1	1	0	1	1	1	0
at Maryland (1/13)	DNP											
vs. Michigan (1/16)	N	3	1-1	0-0	0-0	0-0/0	1	0	0	1	0	2
at Iowa (1/21)	N	5	1-2	0-0	0-0	1-0/1	1	0	0	0	0	2
vs. Oregon (1/25)	N	4	0-0	0-0	1-2	0-2/2	0	1	0	0	0	1
at Michigan St (1/28)	N	11	0-2	0-0	0-0	0-1/1	1	0	0	1	0	0
vs. Washington (2/1)	N	9	1-1	0-0	0-0	0-2/2	1	0	1	0	0	2

							3-POIN	(T			REBOU	NDS								
Season	Gp	Gs	Min	Avg	Fg-Fga	Pct	Fg-Fga	Pct.	Ft-Fta	Pct.	O-D/Tot	Avg	Pf/Dq	Asst	TO	Blk	ST	Pts	Avg	
2021-22	20	0	139	7.0	17-37	.459	0-0 .	.000	2-16	.125	21-26/47	2.4	22-0	3	12	10	4	36	1.8	(Utah Tech)
2022-23	33	1	302	9.1	34-72	.472	0-0 .	.000	28-56	.500	28-49/77	2.3	56-1	6	27	11	6	96	2.9	(Utah Tech)
2023-24	32	32	710	22.2	85-152	.559	0-0 .	.000	55-121	.455	70-114/184	5.8	69-2	11	40	12	13	225	7.0	(UTSA)
2024-25	21	0	196	9.3	24-45	.533	0-0 .	.000	12-33	.364	17-37/54	2.6	24-0	4	10	5	2	60	2.9	(Minnesota)
Career	106	33	1347	12.7	160-306	.523	0-0 .	000	97-226	.429	136-226/362	3.4	171-3	24	89	38	25	417	3.9	



CALEB WILLIAMS

GUARD | SR | 6-2 | 200 WILD ROSE, WIS. MACALESTER | WILD ROSE HS

2024-25 | SENIOR SEASON:

Saw action for the first time in 2024-25 in the Bethune-Cookman game (12/1) after missing the first eight games due to mono • scored his first points as a Gopher in the BCU game • saw action in the FDU win (12/21) • played six minutes and scored a three-pointer in the win over Morgan State (12/29) • had five points at Wisconsin (1/10).

PRIOR TO MINNESOTA:

Played three years at Macalester College (DIII) and was the Scots' leading scorer for three straight years and a Minnesota Intercollegiate Athletic Conference (MIAC) top-three scorer each season • a two-time Academic All-American majoring in physics and mathematics • Academic All-District • in his Macalester career, scored 1,566 points, which ranks third all-time by a Scot • finished his Macalester career as a three-time All-Region and All-MIAC athlete • averaged 20 points and 35.7 minutes in his junior campaign, averaging 44 percent from the field and 34.2 from three-point range • was also an 83.7 percent shooter from the charity stripe • averaged 34.6 career minutes, a 43 percent career field goal shooter and 36.7 from three • scored a career-high 51 points in his junior year against Concordia (Moorhead) but turned heads when he scored 41 points in an exhibition game against his future team at Williams Arena November of 2023 • led the team in points his sophomore season with 558 points and 48 steals, while producing second-most 143 rebounds • named MIAC Offensive Player of the Week Nov 14, 2022 • as a freshman started in 28 games and led the team in minutes played (33.3), points (487), steals (36) and second-most rebounds (137).

PREP

Competed with Wild Rose High School • earned Academic All-State honors in 2020 • basketball all-conference selection in 2017, 18, 19, 20 • named Conference Player of the Year in 2020 • all-State Selection in 2020 • Associated Press All-State in 2020 • standout track athlete and was all-conference in the triple jump (2017, 18, 19), all-conference high jump (2017, 18, 19) and all-conference long jump (2019) • state finalist triple jump in 2018 • all-state long jump in 2019 • state champion in the triple jump in 2019.

PERSONAL

Graduated from Wild Rose High School in 2021 • son of Bruce Williams • earned a bachelor's degree in physics and mathematics at Macalester • working on a master's degree in financial mathematics.

CAREER	HIGHS
Points 51 at Concordia-M'head 01/24/24	FG Made 20 at Concordia-M'head 01/24/24
Rebounds 11 vs Saint Mary's (MN) 11/20/21	FG Attempts 31 vs Wartburg 11/11/22
Assists 7 at WisStout 11/15/23	3FG Made 8 at Concordia-M'head 02/01/23
Steals 6 vs Martin Luther 11/08/22	3FG Attempts 14 vs Carleton 02/11/23 FT Made 10 at WisStout 11/15/23
Blocks 2 at Saint John's (MN) 02/27/22	FT Attempts 12 at Saint John's (MN) 02/15/23

2024-25 GAME-BY-GAME

LUL I LU UAINE DI	07	_										
Opponent (Date)	Start	Min	Fg-Fa	3g-3a	Ft-Fta	O-D/T	PF	A	TO	Blk	Stl	Pts
ORU (11/6)	DNP-	Illne	SS									
Omaha (11/9)	DNP-	-IIIne:	SS									
North Texas (11/13)	DNP-	-IIIne:	SS									
Yale (11/16)	DNP-	-IIIne:	SS									
Cleveland St (11/19)	DNP-	-IIIne:	SS									
Central Michigan (11/25	5) DNP-	-IIIne:	SS									
Wichita St (11/28)	DNP-	Illne	SS									
Wake Forest (11/29)	DNP-	Illne	SS									
Beth-Cookman (12/1)	N	1	1-1	1-1	0-0	0-0/0	0	0	0	0	0	3
Michigan St. (12/4)	DNP											
at Indiana (12/9)	DNP											
vs. FDU (12/21)	N	3	0-0	0-0	0-0	0-0/0	0	0	0	0	0	0
vs. Morgan St (12/29)	N	6	1-2	1-2	0-0	0-1/1	1	0	0	0	0	3
vs. Purdue (1/2)	DNP											
vs. Ohio St (1/6)	DNP											
at Wisconsin (1/10)	N	4	2-3	1-2	0-0	0-0/0	0	0	0	0	0	5
at Maryland (1/13)	DNP											
vs. Michigan (1/16)	DNP											
at Iowa (1/21)	DNP											
vs. Oregon (1/25)	DNP											
at Michigan St (1/28)	DNP											
vs. Washington (2/1)	DNP											

							3-POI	NT			REBOUN	NDS								
Season	Gp	Gs	Min	Avg	Fg-Fga	Pct	Fg-Fga	Pct.	Ft-Fta	Pct.	O-D/Tot	Avg	Pf/Dq	Asst	TO	Blk	ST	Pts	Avg	
2020-21	1	1	30	29.9	7-13	.538	2-6	.333	5-6	.833	2-7/9	9.0	1-0	0	2	0	3	21	21.0	(Macalester)
2021-22	28	28	929	33.2	178-413	.431	61-161	.379	70-82	.854	15-122/137	4.9	33-0	45	40	5	36	487	17.4	(Macalester)
2022-23	26	26	912	35.1	198-474	.418	74-198	.374	88-118	.746	11-132/143	5.5	35-0	61	62	3	48	558	21.5	(Macalester)
2023-24	25	25	889	35.6	176-399	.441	40-117	.342	108-129	.837	13-86/99	4.0	35-0	69	58	2	30	500	20.0	(Macalester)
2024-25	4	0	14	3.6	4-6	.667	3-5	.600	0-0	.000	0-1/1	0.3	1-0	0	0	0	0	11	2.8	(Minnesota)
Career	84	80	2774	33.0	563-1305	.431	180-487	.370	271-335	.809	41-348/389	4.6	105-0	175	162	10	117	1577	18.8	



MAX SHERIDAN

GUARD | SO | 6-0 | 175 LOS ANGELES, CALIF. ST MONICA PREP

2024-25 | SOPHOMORE SEASON:

Saw action in the Bethune-Cookman game (12/1).

PREP

Played high school basketball at St Monica Prep and a three-year varsity starter • Santa Fe First Team All-League in back-to-back seasons (junior and senior seasons) • senior season helped lead the team to its first league championship in over a decade • finished high school career as St. Monica Prep's all-time leading three-point scorer • averaged 11.1 ppg his senior season and shot 43.8 percent from the field, including a 40.8 percent three-point clip • selected to participate in the Sunkist Encore All-Star Game and the three-point contest following his senior year • named St Monica Prep's Student Athlete of the Year at his high school graduation, which placed him in the school's athletic hall of fame.

PERSONAL:

Graduated from St Monica in 2023 with a 4.1 grade point average • son of Tim Sheridan and Dana Sheridan • has one sister, Emma • interested in sports management as a major • came to the University of Minnesota in the fall of 2023 and was a student manager for the Gophers his freshman year.

CAREER HIGHS

2024-25 GAME-BY-GAME

Opponent (Date)	Start	Min	Fg-Fa	3g-3a	Ft-Fta	O-D/T	PF	Α	TO	Blk	Stl	Pts
ORU (11/6)	DNP											
Omaha (11/9)	DNP											
North Texas (11/13)	DNP											
Yale (11/16)	DNP											
Cleveland St (11/19)	DNP											
Central Michigan (11/25)	DNP											
Wichita St (11/28)	DNP											
Wake Forest (11/29)	DNP											
Beth-Cookman (12/1)	N	1	0-0	0-0	0-0	0-0/0	0	0	0	0	0	0
Michigan St. (12/4)	DNP											
at Indiana (12/9)	DNP											
vs. FDU (12/21)	DNP											
vs. Morgan St (12/29)	DNP											
vs. Purdue (1/2)	DNP											
vs. Ohio St (1/6)	DNP											
at Wisconsin (1/10)	DNP											
at Maryland (1/13)	DNP											
vs. Michigan (1/16)	DNP											
at Iowa (1/21)	DNP											
vs. Oregon (1/25)	DNP											
at Michigan St (1/28)	DNP											
vs. Washington (2/1)	DNP											

CAREER STATISTICS

							3-POI	NT			REBOUI	NDS							
Season	Gp	Gs	Min	Avg	Fg-Fga	Pct	Fg-Fga	Pct.	Ft-Fta	Pct.	O-D/Tot	Avg	Pf/Dq	Asst	TO	Blk	ST	Pts	Avg
2024-25	1	0	1	1.0	0-0	.000	0-0	.000	0-0	.000	0-0/0	0.0	0-0	0	0	0	0	0	0.0
Career	1	0	1	1.0	0-0	.000	0-0	.000	0-0	.000	0-0/0	0.0	0-0	0	0	0	0	0	0.0



10

GRAYSON GROVE

FORWARD | FR | 6-9 | 220 ALEXANDRIA, MINN. ALEXANDRIA HS

2024-25 SEASON

Plans to redshirt his true freshman year.

PREP

Played for Alexandria High School under Forrest Witt and D1 Minnesota under former Gopher Jonathon Williams • led his Alexandria Cardinals to the back-to-back state tournaments • two-time Class AAA State Tournament Team selection • two-time team captain • with Alexandria, made the state tournament three times, including back-to-back fourth places • despite battling injuries his senior year, averaged 16.4 points, 7.3 rebounds, 1.9 assists, 1.6 steals and 1.1 blocks and shot 61.5 percent from the field • averaged 20 points, 8.2 rebounds, 2.7 assists, 2.4 steals and 1.7 blocks per game as a junior • also shot 57.8 from the field, including 38.7 from three-point range • voted Alexandria's team MVP • multiple All-Central Lakes conference selection • as a sophomore, Grove averaged 12.5 points, 6.8 rebounds, 1.8 steals and 1.0 blocks per game as the Cardinals finished with a 23-6 record and a section title appearance • was also named one of the team's defensive players of the year • standout soccer player who earned all-conference honors • three-sport athlete in high school and also played baseball • had ankle surgery in the summer of 2023, forcing him to miss most of the AAU season.

PERSONAL

Graduated from Alexandria High School in 2024 • parents are Pete and Angie Grove • undeclared major.



FEMI ODUKALE

(Pronounced FEM-ee OH-dah-kal-ee)

GUARD | SR | 6-6 | 215
BROOKLYN, N.Y.
NEW MEXICO ST | SETON HALL | PITT |
SPRINGFIELD COMMONWEALTH HS

CAREER NOTES: All-CUSA Third Team honoree • career high points is 28 set in 2021 with Pitt and career-high 12 rebounds in 2024 with New Mexico.

2024-25 | SENIOR SEASON:

Played 20 minutes vs. Oral Roberts (11/6) after missing the two exhbitions to injury and had six assists and four steals • reached his 1,000 collegiate point in the Yale win (11/16)• tied a career-high 12 rebounds in the win over Cleveland State (11/19) • reached his 500th career rebound in the win over Central Michigan (11/25) • had 13 points, five rebounds and eight assists vs. Wichita State (11/28) • contributed seven points, seven rebounds and four steals in Bethune-Cookman win (12/1) • had four blocks, four assists at Indiana (12/9) • scored 10 points, two blocks and three rebounds in FDU win (12/21) • had eight points, seven rebounds, four assists and a steal at Wisconsin (1/10) • recorded seven assists, seven points and five rebounds in the Michigan win (1/16) • scored 18 points and a team-high seven rebounds in the win at lowa (1/21) • had 10 points, five rebounds and four assists vs. Oregon (1/25).

2023-24: (NEW MEXICO STATE): All-CUSA Third Team honore • Ranked second on the team in scoring (10.7 ppg) and first in rebounds per game (6.4) • Played in 26 games, including 16 starts • Against conference opponents, ranked third in the league in rebounding (7.0), third in assist/turnover ratio (2.0), fifth in blocks (1.4) and sixth in assists (3.3) • Established career-highs in rebounds (12, vs. FIU), blocks (4 vs. Middle Tennessee and Western Kentucky), free throws (10 at New Mexico) and free throw attempts (15 vs. Northern Colorado).

2022-23 (SETON HALL): Made 32 starts in 33 appearances for the Pirates • averaged 7.3 points, 4.4 rebounds, 2.3 assists and 1.6 steals per game • ranked eighth in the Big East in total steals with 52 and recorded multiple steals in 15 games • shot 44 percent from the field in his lone year with the Pirates while also pulling down a career-best 142 total rebounds to help Seton Hall to its 18th appearance in the NIT • tallied his first career double-double (14 points, 10 rebounds) while playing all 40 minutes against Villanova on Feb. 28 • named Big East Honor Roll on March 5 after a week in which he averaged 16.5 points, 9.0 rebounds, 5.5 assists and 3.0 steals while shooting 65% from the field • the honor roll selection was bolstered by a performance against Providence in which he posted a career-high 19 points.

2021-22/2020-21 (PITT): Averaged 9.1 points, 3.1 rebounds and 2.9 rebounds over 53 career games (33 starts) at Pitt • shot 41.2 percent (157-of-381) from the field, including 33.0 percent (38-of-115) from three-point range • went 128-of-219 (.584) from the foul line • scored in double figures 22 times, including five games with 20 or more points scored • had four or more assists in a game 14 times • two-time All-ACC Academic Team selection.

PREP SCHOOL/HIGH SCHOOL: Played one season at Springfield Commonwealth Academy (Mass.) where he averaged 17.5 points, 8.2 rebounds, 8.8 assists, 1.2 blocks and 2.7 steals per game ⋅ helped lead the Tornadoes to a 30-7 record, including a 12-0 mark in league play, a Power 5 Conference title and a spot in the quarterfinals of the Nationals Prep Championship ⋅ starred at South Shore High School in Brooklyn, N.Y., and helped his team to two PSAL championships ⋅ as a senior, he led the Vikings to a 28-6 record, including a 17-2 mark in league play and a state playoff appearance ⋅ was rated as the top player out of Massachusetts by the New England Recruiting Report ⋅ Rivals ranked him as the No. 145 overall player and No. 32 shooting guard in the class of 2020 ⋅ ranked as the No. 170 overall player, the No. 31 shooting guard and the No. 1 prospect out of Massachusetts by 247Sports.

PERSONAL: Son of Shirley Stinvil • has one brother, Eric and one sister, Kyara • has Minnesota roots as he went to elementary school in St. Cloud, Minn., and played youth travel basketball there • earned a bachelor's degree at New Mexico State in individualized study and obtaining a master's degree in sports management.

CAREER HIGHS

Points 28 vs Miami (FL) 03/09/21, vs Jacksonville 12/21/21

Rebounds 12, twice last vs. Cleveland St 11/19/24

Assists 9 at North Carolina 02/16/22

Steals 6 vs Virginia Tech 02/05/22

Blocks 4 3x, last at Indiana (12/9)

FG Made 11 vs Miami (FL) 03/09/21 FG Attempts 16 vs Miami (FL) 03/09/21

3FG Made 5 vs Jacksonville 12/21/21, vs Virginia Tech 02/05/22

3FG Attempts 7 vs Jacksonville 12/21/21, at Clemson 01/22/22, vs Virginia Tech 02/05/22

FT Made 10 at New Mexico 12/02/23

FT Attempts 15 vs Northern Colo. 11/18/23

2024-25 GAME-BY-GAME

Opponent (Date)	Start	Min	Fg-Fa	3g-3a	Ft-Fta	O-D/T	PF	Α	TO	Blk	Stl	Pts
ORU (11/6)	N	20	0-3	0-1	0-2	0-3/3	3	6	3	0	4	0
Omaha (11/9)	N	19	2-5	0-1	0-0	2-0/2	3	3	1	1	2	4
North Texas (11/13)	Υ	31	1-6	0-3	0-0	2-3/5	4	3	2	1	0	2
Yale (11/16)	Υ	28	2-9	0-1	1-2	3-1/4	3	2	0	2	2	5
Cleveland St (11/19)	Υ	34	1-7	0-2	0-1	1-11/12	1	3	6	3	3	2
Central Michigan (11/25)) Y	25	1-5	0-2	0-0	0-2/2	1	2	1	1	1	2
Wichita St (11/28)	Υ	41	5-9	0-3	3-4	1-4/5	3	8	3	1	4	13
Wake Forest (11/29)	Υ	37	3-7	1-3	0-0	2-2/4	2	1	1	0	2	7
Beth-Cookman (12/1)	Υ	29	3-6	1-1	0-0	2-5/7	2	5	2	0	4	7
Michigan St. (12/4)	Υ	18	3-3	0-0	0-0	1-1/2	4	1	0	1	1	6
at Indiana (12/9)	Υ	32	3-6	0-0	0-1	3-1/4	4	4	4	4	0	6
vs. FDU (12/21)	Υ	22	5-6	0-0	0-0	1-2/3	1	0	4	2	1	10
vs. Morgan St (12/29)	Υ	17	1-3	0-1	0-0	0-1/1	3	4	2	1	1	2
vs. Purdue (1/2)	Υ	27	3-5	0-1	0-2	2-2/4	4	4	1	1	0	6
vs. Ohio St (1/6)	Υ	16	1-2	1-1	2-4	1-3/4	2	2	1	0	0	5
at Wisconsin (1/10)	Υ	28	3-8	2-3	0-1	3-4/7	3	4	4	1	0	8
at Maryland (1/13)	Υ	31	3-9	0-0	0-0	3-5/8	5	0	0	0	1	6
vs. Michigan (1/16)	Υ	39	3-5	0-1	1-2	2-3/5	3	7	0	0	0	7
at Iowa (1/21)	Υ	35	5-8	1-1	7-11	1-7/8	3	4	3	1	0	18
vs. Oregon (1/25)	Υ	32	5-14	0-3	0-0	1-4/5	3	4	2	0	1	10
at Michigan St (1/28)	Υ	36	2-4	0-0	0-0	0-3/3	1	5	5	2	1	4
vs. Washington (2/1)	Υ	36	4-9	2-3	0-0	0-4/4	4	5	2	2	3	10

							3-POI	NT			REBOUN	IDS								
Season	Gp	Gs	Min	Avg	Fg-Fga	Pct	Fg-Fga	Pct.	Ft-Fta	Pct.	O-D/Tot	Avg	Pf/Dq	Asst	TO	Blk	ST	Pts	Avg	
2020-21	22	5	449	20.4	51-110	.464	8-24	.333	36-73	.493	10-46/56	2.5	33-0	49	34	5	19	146	6.6	(Pitt)
2021-22	31	28	1008	32.5	106-271	.391	30-91	.330	92-146	.630	26-81/107	3.5	86-4	104	86	14	30	334	10.8	(Pitt)
2022-23	32	31	883	27.6	84-193	.435	13-45	.289	51-99	.515	28-114/142	4.4	90-2	74	57	13	52	232	7.3	(Seton Hall)
2023-24	26	16	746	28.7	98-227	.432	13-42	.310	68-137	.496	48-119/167	6.4	77-4	77	56	25	29	277	10.7	(NMSU)
2024-25	22	20	632	28.7	59-139	.424	8-31	.258	14-30	.467	31-71/102	4.6	62-1	77	47	24	31	140	6.4	(Minnesota)
Career	133	100	3717	27.9	398-940	.423	72-233	.309	261-485	.538	143-431/574	4.3	348-11	381	280	81	161	1129	8.5	



ERICK READER

FORWARD | SO BLOOMINGTON, MINN. NEW LIFE ACADEMY HS

2024-25 | SOPHOMORE SEASON:

Saw action in the Bethune-Cookman game (12/1).

2023-24 | FRESHMAN SEASON

Played in two games his freshman season and scored four points and five rebounds • saw action in the New Orleans win (11/30) and collected his first career rebound • collected his first career points and rebounds in the win over IUPUI (12/12).

PREP

Played with New Life Academy under Robbie Whitney • as a senior, helped New Life Academy to back-toback state championship appearances and a 4A Championship his senior and junior seasons • 2023 MBCA All Star • averaged 14.7 ppg, 12.6 rbg in 32 games in 2022-23 • as junior in 2021-22, averaged 13.5 points and shot 54.5 from the field • also averaged 8.8 rebounds, 1.4 assists, 1 block and 1 steal per game • guided New Life Academy to Skyline conference champions \bullet two-time First-Team All-Skyline Conference honoree \bullet holds school record for rebounds in a game (24) and broke the school record with 403 rebounds in a season • played for Grassroots Sizzle and head coach Larry Suggs and Brian Sandifer • also an ACSI Distinguished Christian High School Student Award for leadership received a Scholar Athlete award for a GPA of 3.5 or

PERSONAL

Parents are Tanya and Nathan Reader • graduated from New Life Academy in 2023 • undeclared major.

CAREER HIGHS

Points 4 vs IUPUI 12/12/23

Rebounds 4 vs IUPUI 12/12/23

FG Made 2 vs IUPUI 12/12/23

FG Attempts 3 vs IUPUI 12/12/23

2024-25 GAME-BY-GAME

Opponent (Date)	Start	Min	Fg-Fa	3g-3a	Ft-Fta	O-D/T	PF	Α	TO	Blk	Stl	Pts
ORU (11/6)	DNP											
Omaha (11/9)	DNP											
North Texas (11/13)	DNP											
Yale (11/16)	DNP											
Cleveland St (11/19)	DNP											
Central Michigan (11/25) DNP											
Wichita St (11/28)	DNP											
Wake Forest (11/29)	DNP											
Beth-Cookman (12/1)	N	1	0-0	0-0	0-0	0-0/0	0	0	0	0	0	0
Michigan St. (12/4)	DNP											
at Indiana (12/9)	DNP											
vs. FDU (12/21)	DNP											
vs. Morgan St (12/29)	DNP											
vs. Purdue (1/2)	DNP											
vs. Ohio St (1/6)	DNP											
at Wisconsin (1/10)	DNP											
at Maryland (1/13)	DNP											
vs. Michigan (1/16)	DNP											
at Iowa (1/21)	DNP											
vs. Oregon (1/25)	DNP											
at Michigan St (1/28)	DNP											
vs. Washington (2/1)	DNP											

2023-24 GAME-BY Opponent (Date)			Fq-Fa	3a-3a	Ft-Fta	O-D/T	DE	A	TΩ	Blk	StI	Dtc
Beth-Cookman (11.6)	DNP	IVIIII	1 y-1 u	3g-3a	i t-i tu	0-0/1	- ' '		10	DIK	Ju	1 13
UTSA (11.10)	DNP											
Missouri (11.16)	DNP											
USC Upstate (11.18)	DNP											
UAPB (11.21)	DNP											
San Francisco (11.26)	DNP											
New Orleans (11.30)	Υ	1	0-1	0-0	0-0	1-0/1	0	0	0	0	0	0
Ohio State (12.3)	DNP											
Nebraska (12.6)	DNP											
FGCU (12.9)	DNP											
IUPUI (12.12)	N	6	2-3	0-0	0-0	2-2/4	2	0	1	0	0	4
Ball State (12.21)	DNP											
Maine (12.29)	DNP											
Michigan (1.4)	DNP											
Maryland (1.7)	DNP											
at Indiana (1.12)	DNP											
lowa (1.15)	DNP											
at Michigan St (1.18)	DNP											
Wisconsin (1.23)	DNP											
at Penn State (1.27)	DNP											
Northwestern (2/3)	DNP											
Michigan State (2.6)	DNP											
at Iowa (2/11)	DNP											
at Purdue (2.15)	DNP											
Rutgers (2.18)	DNP											
Ohio State (2.22)	DNP											
at Nebraska (2.25)	DNP											
at Illinois (2.28)	DNP											
Penn State (3.2)	DNP											
Indiana (3.6)	DNP											
at Northwestern (3/9)	DNP											
vs. Michigan St (3.14)	DNP											
at Butler (3.19)	DNP											
at Indiana St (3.24)	DNP											

							3-POINT			I	REBOUNDS								
Season	Gp	Gs	Min	Avg	Fg-Fga	Pct	Fg-Fga	Pct.	Ft-Fta	Pct.	O-D/Tot	Avg	Pf/D	Asst	TO	Blk	ST	Pts	Avg
2023-24	2	0	8	3.9	2-4	.500	0-0	.000	0-0	.000	3-2/5	2.5	2-0	0	1	0	0	4	2.0
2024-25	1	0	1	1.0	0-0	.000	0-0	.000	0-0	.000	0-0/0	0.0	0-0	0	0	0	0	0	0.0
Career	3	0	9	2.9	2-4	.500	0-0	.000	0-0	.000	3-2/5	1.7	2-0	0	1	0	0	4	1.3



PARKER FOX

6-8 FORWARD | R-SR | 220

MAHTOMEDI, MINN. | NORTHERN STATE | MAHTOMEDI HS

2024-25 | RS-SENIOR SEASON

Started in the season opener vs. Oral Roberts (11/6) and scored 13 points • scored a Minnesota-best 18 points in the Cleveland State win (11/19) • had 12 points and six rebounds vs. Wichita State (11/28) • had six points and four steals at Indiana (12/9) • started vs. FDU (12/21) and had six points • scored 11 points in the Morgan State win (12/29) • posted a Minnesota-best 21 points and 40 minutes vs. Ohio State (1/6) • earned a double double vs. Oregon (1/25) when he had 13 points and 11 rebounds..

2023-24 | RS-JUNIOR SEASON

Academic All-Big Ten • Minnesota's Big Ten Sportsmanship Award honoree • Academic All-District selection • only one of two Gophers to play in every game this season after missing two-straight years to knee injuries • averaged 14 minutes had 172 points as a sparkplug off the bench • made his official Gopher debut in the win over Bethune-Cookman (11.6) when he played 15 minutes and scored seven points • had five points, three assists, one block and two rebounds vs. USC Upstate (11/18) • scored six points and had five rebounds in New Orleans win (11/30) • played 10 minutes and had two points a block and assist in the Nebraska win (12/6) • played a Minnesota-best 23 minutes and scored six points and collected seven rebounds in the FGCU win (12/9) • scored a Minnesota best 16 points in the IUPUI win (12/12) • also reached his 1,500 collegiate point in the IUPUI win • added 11 points off the bench and four blocks in the win at Penn State (1.27) • played 19 minutes, scored eight points, had four rebounds, an assist and steal vs. Michigan State (2/6) • had 10 points at lowa (2/11) • scored nine points and four rebounds in Ohio State win (2/23) • had eight points and nine rebounds at Nebraska (2/25) • made his first Minnesota start in the Penn State win (3/2) where he had 11 points, six rebounds and four blocks • scored 10 points, had two steals and two blocks at Butler (3/19).

2021-22, 2022-23 SEASONS

Suffered back-to-back knee injuries, which sidelined him both seasons.

PRIOR TO MINNESOTA

Played three seasons at Northern State in Aberdeen, S.D. and ended his career as the NSIC North Division Defensive Player of the Year, Player of the Year, and a first team all-conference honoree • he was named to the NABC and D2CCA All-America teams • in 2020-21, shot 64.4% from the field and averaged 22.3 points, 9.9 rebounds, 3.5 blocks and 1.7 steals per game • played three years for the Wolves and started 54 of the 86 games he saw action in • ended his Northern State career averaging 16.9 points and 7.7 rebounds in 26.2 minutes of action.

HIGH SCHOOL

Standout at Mahtomedi High School • two-year starter and team captain for the Zephyrs • Mahtomedi school record holder in points per game (22), points in a season (538), and points in one game (39) · Also a high jumper for the Zephyrs where he has reached the state tournament and set the conference record.

PERSONAL

Son of Neal and Heather Fox • brother, Brody, plays at Citadel after transferring from Wisconsin-Stout • has an undergrad degree in sports management • obtained a master's degree in sports management.

CAREER HIGHS

Points: 39 vs. MSU Moorhead

(2/9/21)*

FG Attempts: 25 vs. Winona St (1/4/20)*

FG Made: 16 vs. MSU Moorhead $(2/9/21)^3$

FT Attempts: 17 vs. Winona St $(1/4/20)^{\circ}$

FT Made: 10 vs. Minot St (2/12/21)*

3-Point FG Attempts: 5 vs. Bemidji State (1/11/20)*

3-Point FG Made: 4 vs. Bemidji State (1/11/20)*

Rebounds: 21 - at St. Cloud State (1/23/21)*

Assists: 7 Minn-Crookston (1/16/21)

Steals: 6 - at Augustana (1/17/20)*

Blocks:10, vs. Wayne State (1/18/20)

2024-25 GAME-BY-GAME

Opponent (Date)	Start	IVIII	rg-ra	3g-3a	rt-rta	U-D/ I	ΡF	А	10	RIK	Sti	Pts
ORU (11/6)	Υ	18	6-6	0-0	1-2	1-1/2	2	1	0	1	0	13
Omaha (11/9)	Υ	26	2-3	0-0	1-2	1-4/5	3	1	2	2	0	5
North Texas (11/13)	N	14	0-0	0-0	1-4	0-0/0	3	0	1	0	0	1
Yale (11/16)	N	18	1-1	0-0	0-0	0-1/1	1	0	0	0	1	2
Cleveland St (11/19)	N	30	7-11	1-2	3-5	2-0/2	1	2	1	0	1	18
Central Michigan (11/25)	N	16	3-5	0-0	0-0	1-1/2	0	0	1	1	0	6
Wichita St (11/28)	N	28	5-9	0-0	2-7	3-3/6	1	0	1	4	2	12
Wake Forest (11/29)	N	23	1-2	0-0	1-4	1-5/6	3	0	1	1	0	3
Beth-Cookman (12/1)	N	23	1-2	0-0	2-2	0-1/1	1	2	0	1	0	4
Michigan St. (12/4)	N	14	3-5	0-0	0-3	0-1/1	3	1	0	0	0	6
at Indiana (12/9)	N	18	2-4	0-1	2-2	0-2/2	2	1	1	0	4	6
vs. FDU (12/21)	Υ	24	3-6	0-0	0-1	0-1/1	2	1	2	4	2	6
vs. Morgan St (12/29)	Υ	18	4-5	0-0	3-4	1-2/3	1	1	0	3	1	11
vs. Purdue (1/2)	Υ	21	2-2	0-0	0-0	0-1/1	2	3	2	2	0	4
vs. Ohio St (1/6)	Υ	40	8-12	0-1	5-7	4-1/5	2	1	0	2	1	21
at Wisconsin (1/10)	Υ	21	0-0	0-0	0-0	1-1/2	4	0	1	0	3	0
at Maryland (1/13)	Υ	29	2-7	0-0	2-2	1-3/4	2	4	2	2	1	6
vs. Michigan (1/16)	Υ	14	0-2	0-0	0-0	1-2/3	2	1	2	2	0	0
at Iowa (1/21)	Υ	15	1-2	0-0	4-5	2-0/2	1	1	2	1	0	6
vs. Oregon (1/25)	Υ	21	5-7	0-0	3-6	6-5/11	5	3	1	0	2	13
at Michigan St (1/28)	Υ	20	0-2	0-0	0-0	0-1/1	1	3	1	0	0	0
vs. Washington (2/1)	Υ	7	2-3	0-0	0-0	1-0/1	2	0	1	1	0	4
2022 24 CAME BY	CANA	_										

2023-24 GAME-BY-GAME

Opponent (Date)	Start		Fg-Fa	3g-3a	Ft-Fta	O-D/T	PF	Α	TO	Blk	Stl	Pts
Beth-Cookman (11/6)	N	15	3-3	0-0	1-3	0-1/1	1	1	0	0	1	7
UTSA (11.10)	N	12	1-1	0-0	4-5	1-4/5	4	0	1	1	0	6
Missouri (11.16)	N	3	0-0	0-0	0-0	0-0/0	0	0	0	0	0	0
USC Upstate (11.18)	N	12	2-2	0-0	1-2	0-2/2	0	3	0	1	0	5
UAPB (11.21)	N	13	0-1	0-0	0-0	2-4/6	3	0	2	1	1	0
San Francisco (11.26)	N	4	0-1	0-0	0-0	0-0/0	0	0	0	0	0	0
New Orleans (11.30)	N	15	3-3	0-0	0-1	1-4/5	3	1	0	1	1	6
at Ohio State (12.3)	N	5	0-0	0-0	0-0	0-0/0	1	1	1	0	0	0
Nebraska (12.6)	N	10	0-1	0-0	2-2	0-0/0	0	1	2	1	0	2
FGCU (12.9)	N	23	3-6	0-3	0-0	0-7/7	1	3	1	1	1	6
IUPUI (12.12)	N	21	8-8	0-0	0-0	2-3/5	1	2	0	0	1	16
Ball State (12.21)	N	17	2-4	0-0	0-5	2-3/5	1	2	0	2	1	4
Maine (12.29)	N	11	0-1	0-0	0-0	0-2/2	2	1	2	0	1	0
at Michigan (1.4)	N	4	0-0	0-0	0-0	0-1/1	1	1	0	0	0	0
Maryland (1.7)	N	6	1-2	0-0	2-2	1-0/1	3	1	0	1	0	4
at Indiana (1.12)	N	8	0-1	0-0	0-0	0-1/1	1	0	0	0	1	0
lowa (1.15)	N	9	0-1	0-0	2-4	1-1/2	1	1	0	0	0	2
at Michigan St (1.18)	N	15	1-1	0-0	0-1	1-3/4	2	1	1	0	0	2
Wisconsin (1.23)	N	12	2-2	0-0	0-2	0-3/3	2	0	0	3	0	4
at Penn State (1.27)	N	19	4-5	0-0	3-4	1-2/3	1	0	0	4	0	11
Northwestern (2/3)	N	5	1-1	0-0	0-0	0-0/0	2	0	0	0	0	2
Michigan State (2.6)	N	19	3-4	0-1	2-3	2-2/4	3	1	0	1	1	8
at Iowa (2/11)	N	22	5-11	0-0	0-0	4-1/5	5	2	1	1	0	10
at Purdue (2.15)	N	11	2-2	0-0	1-2	3-1/4	3	0	0	0	0	5
Rutgers (2.18)	N	9	0-2	0-0	0-0	1-1/2	3	1	0	1	1	0
Ohio State (2.22)	N	18	3-4	0-0	3-4	1-3/4	2	1	0	0	1	9
at Nebraska (2.25)	N	18	4-7	0-0	0-3	3-6/9	0	0	1	1	0	8
at Illinois (2.28)	N	9	0-0	0-0	0-0	0-1/1	2	0	0	0	0	0
Penn State (3.2)	Υ	27	5-6	0-0	1-2	2-4/6	3	0	1	4	1	11
Indiana (3.6)	N	21	5-5	0-0	4-6	1-4/5	1	0	2	1	2	14
at Northwestern (3/9)	N	21	2-5	0-0	0-0	1-1/2	2	0	0	0	0	4
vs. Michigan St (3.14)	N	23	4-5	0-1	3-6	0-0/0	4	1	0	0	1	11
at Butler (3.19)	N	23	5-6	0-0	0-0	0-2/2	1	0	1	2	2	10
at Indiana St (3.24)	N	18	2-3	0-0	1-6	0-0/0	1	0	1	0	1	5

							3-POI	NT			REBOU	NDS	at India	anà St (3	3.24)	N 1	3 2-3	0-0	1-6 0-0/	0 1 0	1 () 1	5
Season	Gp	Gs	Min	Avg	Fg-Fga	Pct	Fg-Fga	Pct.	Ft-Fta	Pct.	O-D/Tot	Avg	Pf/Dq	Asst	TO	Blk	ST	Pts	Avg				
2018-19*	33	1	598	18.1	132-230	.574	1-9	.111	80-136	.588	58-118-176	5.3	89	21	40	47	12	345	10.5	(at Nor	thern S	tate)	
2019-20*	32	32	984	30.8	257-425	.605	18-50	.360	106-195	.544	71-212-283	8.8	98	49	71	75	33	638	19.9	(at Nor	thern S	tate)	
2020-21*	21	21	671	32.0	190-295	.644	5-20	.250	84-167	.503	55-152-207	9.9	71-5	49	62	74	37	469	22.3	(at Nor	thern S	tate)	
2023-24	34	1	476	14.0	71-104	.683	0-5	.000	30-63	.476	30-67/97	2.9	60-1	25	17	27	18	172	5.1	(at Min	nesota)	
2024-25	22	13	457	20.8	58-96	.604	1-4	.250	30-56	.536	26-36/62	2.8	44-1	26	22	27	18	147	6.7	(at Min	nesota)	
MN Totals	56	14	933	16.7	129-200	.645	1-9	.111	60-119	.504	56 -103-159	2.8	104-2	51	39	54	36	319	5.7				
Career	142	68	3186	22.4	708-1150	.616	25-88	.284	330-617	.535 2	240-585/825	5.8	362-11	170	212	250	118	1771	12.5				



BRENNAN RIGSBY

GUARD | SR | 6-3 | 185 DE BEQUE, COLO.

OREGON | NW FLA ST COLLEGE | WASATCH ACADEMY

2024-25 | SENIOR SEASON

Started in the game vs. Oral Roberts and had three points, five rebounds, an assist, steal and block (11/6) • scored a Minnesota-best 15 points and six rebounds in the win over Yale (11/16) • added 13 points and four rebounds in the Cleveland State win (11/19) •scored 14 points, had four rebounds and two assists in the Bethune-Cookman win (12/1).

PRIOR TO MINNESOTA

2023-24 (OREGON): Averaged 6.1 points (.409 FG%, .353 3P%), 2.7 rebounds and 1.1 assists in 36 games played, including 21 starts • netted a season-high 19 points in the win against Michigan on Dec. 2 • had a team-high 18 points in the road win against Washington State on Jan. 6 • produced six double-digit outings, resulting in six Oregon wins • grabbed a season-high seven rebounds in a road win over Oregon State • helped Oregon defeat No. 6 Arizona in the Pac-12 tournament with three steals, had at least one steal in 19 games.

2022-23 (OREGON): Played in 21 games, making eight starts, averaging 4.2 points (.400 FG%) and 2.3 rebounds in 17.8 minutes per game • missed early season and late season games due to injury • scored a season-best 19 points (7-9 FG) against UC Riverside, had 14 points and six rebounds the next game vs. Portland • went 4-1 as a starter in the nonconference season • 10.2 points, 3.8 rebounds, 1.8 assists, 1.0 steals as a starter.

2021-22 (NORTHWEST FLORIDA STATE COLLEGE): played his freshman collegiate season at Northwest Florida State College and led the team to the NJCAA national championship in 2022, scoring a game-high 24 points on nine-of-14 attempts, including hitting four-of-seven three pointers in the championship game • on the season, averaged 11.6 points (.461 FG%, .370 3P%) 3.6 rebounds and 1.2 assists in 33 games.

PERSONAL

A 2022 graduate of Wasatch Academy • psychology major • parents are Brennan Sr., and Melissa Rigsby • played high school basketball at both De Beque High School and Wasatch Academy in Utah.

CAREER HIGHS

Points 19 vs UC Riverside 12/14/22, vs Michigan 12/02/23

Rebounds 7 vs Utah Valley 12/20/22, at Oregon St. 02/17/24

Assists 4 at Utah 01/21/24

Steals 3 vs Arizona 03/15/24

Blocks 2 vs Utah Valley 12/20/22

FG Made 8 vs Michigan 12/02/23

FG Attempts 12 vs Michigan 12/02/23 3FG Made 4 vs Portland 12/17/22, at Washington St. 01/06/24

3FG Attempts 8 vs Santa Clara 11/24/23

FT Made 4 vs Kent St. 12/21/23, vs Oregon St. 02/28/24, vs Yale 11/16/24

FT Attempts 7 vs Yale 11/16/24

2024-25 GAME-BY-GAME

Opponent (Date)	Start	Min	Fg-Fa	3g-3a	Ft-Fta	O-D/T	PF	Α	TO	Blk	Stl	Pts
ORU (11/6)	Υ	27	1-5	1-2	0-0	1-4/5	0	1	3	1	1	3
Omaha (11/9)	Υ	21	2-7	0-4	2-2	0-0/0	3	0	0	0	1	6
North Texas (11/13)	Υ	25	2-9	2-6	0-0	0-3/3	1	2	2	0	0	6
Yale (11/16)	Υ	34	5-10	1-4	4-7	0-6/6	2	1	0	1	0	15
Cleveland St (11/19)	Υ	37	4-10	2-6	3-4	2-2/4	2	2	1	0	1	13
Central Michigan (11/25)	Υ	18	0-3	0-3	0-0	0-3/3	3	1	0	0	0	0
Wichita St (11/28)	Υ	24	4-10	0-5	0-0	0-1/1	0	1	2	0	0	8
Wake Forest (11/29)	Υ	15	1-5	0-4	0-0	0-2/2	0	0	0	0	1	2
Beth-Cookman (12/1)	Υ	27	5-12	4-8	0-0	2-2/4	1	2	0	0	0	14
Michigan St. (12/4)	Υ	22	0-5	0-3	0-0	0-1/1	0	1	1	1	1	0
at Indiana (12/9)	N	12	3-7	0-2	0-0	1-2/3	0	0	2	0	0	6
vs. FDU (12/21)	N	7	1-2	1-2	0-0	1-0/1	1	0	0	0	0	3
vs. Morgan St (12/29)	N	15	3-7	1-5	0-0	0-1/1	1	1	0	1	0	7
vs. Purdue (1/2)	DNP											
vs. Ohio St (1/6)	N	3	0-1	0-0	0-0	0-0/0	0	0	0	0	0	0
at Wisconsin (1/10)	N	11	2-3	1-2	2-2	0-1/1	1	0	1	0	0	7
at Maryland (1/13)	N	1	0-0	0-0	0-0	0-0/0	2	0	0	0	0	0
vs. Michigan (1/16)	DNP											
at Iowa (1/21)	N	6	0-1	0-1	0-0	0-1/1	0	0	0	0	0	0
vs. Oregon (1/25)	N	4	0-0	0-0	0-0	0-0/0	1	0	0	0	0	0
at Michigan St (1/28)	N	14	0-3	0-0	0-0	0-2/2	2	0	0	1	1	0
vs. Washington (2/1)	N	6	0-2	0-2	0-0	0-0/0	1	0	0	0	0	0

						:	3-POINT			R	EBOUNDS									
Season	Gp	Gs	Min	Avg	Fg-Fga	Pct	Fg-Fga	Pct.	Ft-Fta	Pct.	O-D/Tot	Avg	Pf/D	Asst	TO	Blk	ST	Pts	Avg	
2022-23	`21	`8	373	17.8	34-85	.400	13-47	.277	7-9	.778	13-36/49	2.3	25-0	17	13	5	14	88	4.2	(Oregon)
2023-24	36	13	809	22.5	81-198	.409	36-102	.353	20-29	.690	21-76/97	2.7	50-0	40	26	5	24	218	6.1	(Oregon)
2024-25	20	10	329	16.4	33-102	.324	13-59	.220	11-15	.733	7-31/38	1.9	21-0	12	12	5	6	90	4.5	(Minnesota)
Career	77	31	1511	19.6	148-385	.384	62-208	.298	38-53	.717	41-143/184	2.4	96-0	69	51	15	44	396	5.1	



LU'CYE PATTERSON

(Pronounced Juh-KAI)

GUARD | SR 6 - 2 Т 202 MINNEAPOLIS, MINN. CHAROLETTE | MISSOURI ST | MINNESOTA PREP

CAREER NOTES: Two-time all conference selection • has scored 1,128 points entering his Minnesota career • has played in over 130 career games and 90 starts • career high points came in 2024 (27) with Charlotte • averages a career 26 minutes played.

2024-25 | SENIOR SEASON

Played 22 minutes and scored 10 points in his Minnesota debut vs. Oral Roberts (11/6) •had a Minnesota-best 19 points in Central Michigan win (11/25) • added a team-best 14 points vs. Wichita State (11/28) • had 12 points and four assists against Wake Forest (11/29) • named ESPN Events Invite All-Tourney Team • scored 12 points vs. Michigan State (12/4) • had 10 points and two assists at Indiana (12/9) • had 10 points and four assists in the FDU win (12/21) • scored a Minnesota-best 20 points vs. Ohio State (1/6) • went 9-of-10 from the line and scored 15 points at Maryland (1/13) • had 11 points vs. Oregon (1/25).

2023-24 (CHARLOTTE): Second-Team All-American Athletic Conference and Second-Team All-District selection • led Charlotte in scoring with 14.6 points per game and being the only 49er to start all 31 games • finished 14th in the AAC in points per game and shot 43.6 percent from the field, 35 percent from deep, and 75.7 percent from the free throw line • averaged 3.4 rebounds, 2.5 assists, and 1.0 steals while leading the team in scoring in 15 different games and in assists in 11 games • scored in double figures in a team-high 24 games • also recorded eight 20-point games, including six against AAC foes • regular season finale against East Carolina, scored a career-high and team season-high 27 points • notched career-highs in assists (8), steals (5), and three-pointers (4) • three-time AAC Weekly Honor Roll member (Jan. 8, Jan. 22, and Feb. 19).

2022-23 (CHARLOTTE): Appeared in all 36 games, starting 25 • named an All-C-USA honorable • averaged 10.2 points, 3.3 rebounds, and 2.8 assists while leading the conference in assist/turnover ratio with a mark of 2.0 (90 assists to 45 turnovers) • helped Niners to a CBI Title • ended the season scoring double-figures in nine of the last 10 games, including the final six contests.

2021-22 (MISSOURI STATE): Played in all 34 games and started the last 26 games of season, averaging 7.4 points, 2.7 rebounds and 2.2 assists per game • ranked third in Missouri Valley in assist-to-turnover ratio (2.0) • in MVC games, posted a 2.3 assist-to-turnover ratio, which also ranked 3rd among all league.

2020-21 (MISSOURI STATE): Played in 23-of-24 games as a true freshman, averaging 2.5 points, 2.3 rebounds and 1.2 assists per outing • Earned MSU Athletic Director's Honor Roll honors for fall 2020 semester.

HIGH SCHOOL: Finished his career at Minnesota Prep Academy with 2,900 career points, over 800 assists, and 700 rebounds over four years, becoming one of the top high school prospects in the state • as a senior and team captain in 2019-20, averaged 21.2 points, 7.2 assists, and 6.7 rebounds per game, while leading MPA to a 25-7 record prior to the outbreak of COVID-19 stateside • first two years of high school, attended Brooklyn Center High and helped lead the school to its first state appearance in 33 games • averaged 24.2 points, 6.7 rebounds, and 6.5 assists per game as a sophomore • earned all-conference honors his freshman season with 18.2 points, 5.3 rebounds, 6.3 assists, and 2.1 steals per contest.

PERSONAL: Graduated from Minnesota Prep Academy in 2020 • son of Lucas Patterson and Jerrina Goines • has five siblings, brothers Jalyn, Melvin, and Meleik, and sisters London and Kira • dad, Lucas, is the head coach of Minnesota Prep Academy • earned a bachelor's degree from Charolette in communications and obtaining a master's degree in sports management.

CAREER HIGHS

Points 27 at East Carolina 03/09/24

Rebounds 10 at Southern III. 02/02/22

Assists 8 vs Stetson 12/05/23

Steals 5 vs Bradley 02/23/22, vs Utah Valley 11/15/23

Blocks 2 vs Temple 03/15/24

FG Attempts 19 vs North Texas 01/20/24

3FG Made 4 three times, last vs Central Michigan 11/25/24

3FG Attempts 9 vs Central Michigan

11/25/24

FT Attempts 13 at East Carolina 03/09/24

FG Made 9 vs Wichita St. 02/18/24

2024-25 GAME-BY-GAME

Opponent (Date)	Start	Min	Fg-Fa	3g-3a	Ft-Fta	O-D/T	PF	Α	TO	Blk	Stl	Pts
ORU (11/6)	Υ	22	3-6	2-2	2-2	0-4/4	1	3	1	1	0	10
Omaha (11/9)	Υ	35	3-8	0-3	2-4	0-6/6	1	6	2	2	1	8
North Texas (11/13)	Υ	35	3-14	1-7	2-4	0-2/2	2	2	0	1	1	9
Yale (11/16)	Υ	36	3-10	0-5	1-2	0-2/2	2	6	1	0	1	7
Cleveland St (11/19)	Υ	16	0-5	0-1	2-2	0-3/3	2	0	0	0	0	2
Central Michigan (11/25)	Υ	40	6-15	4-9	3-4	1-3/4	3	3	1	0	0	19
Wichita St (11/28)	Υ	44	6-20	2-10	0-0	1-3/4	2	6	1	1	1	14
Wake Forest (11/29)	Υ	35	6-14	0-5	0-0	0-1/1	2	4	2	0	0	12
Beth-Cookman (12/1)	Υ	32	3-9	1-5	0-0	0-1/1	4	5	0	0	1	7
Michigan St. (12/4)	Υ	26	3-9	2-5	4-4	0-2/2	4	4	1	0	0	12
at Indiana (12/9)	Υ	29	3-8	0-2	4-4	0-4/4	3	2	0	0	2	10
vs. FDU (12/21)	Υ	34	4-10	2-5	0-0	0-2/2	2	4	1	0	1	10
vs. Morgan St (12/29)	Υ	32	1-11	0-6	4-5	0-3/3	2	6	1	0	0	6
vs. Purdue (1/2)	Υ	32	5-11	1-2	3-3	2-6/8	2	3	2	0	0	14
vs. Ohio St (1/6)	Υ	48	8-18	3-7	1-3	0-6/6	3	4	1	0	1	20
at Wisconsin (1/10)	Υ	32	2-9	1-4	1-2	1-3/4	1	3	3	0	0	6
at Maryland (1/13)	Υ	39	2-7	2-5	9-10	0-5/5	0	3	1	0	0	15
vs. Michigan (1/16)	Υ	37	8-13	3-5	3-5	0-6/6	4	3	1	0	2	22
at Iowa (1/21)	Υ	31	2-9	0-4	0-0	0-6/6	1	4	1	0	1	4
vs. Oregon (1/25)	Υ	30	4-6	1-1	2-4	0-2/2	4	0	2	0	1	11
at Michigan St (1/28)	Υ	19	3-6	1-3	1-2	0-0/0	2	4	0	0	1	8
vs. Washington (2/1)	Υ	35	1-4	1-2	2-4	0-4/4	4	4	4	1	3	5

							3-POI	NT			REBOUN	NDS								
Season	Gp	Gs	Min	Avg	Fg-Fga	Pct	Fg-Fga	Pct.	Ft-Fta	Pct.	O-D/Tot	Avg	Pf/Dq	Asst	TO	Blk	ST	Pts	Avg	
2020-21	23	0	332	14.5	18-67	.269	4-32	.125	18-31	.581	11-41/52	2.3	37-1	27	18	0	6	58	2.5	(Missouri St)
2021-22	34	26	896	26.3	97-203	.478	6-39	.154	52-75	.693	19-73/92	2.7	76-1	75	37	8	20	252	7.4	(Missouri St)
2022-23	36	25	1019	28.3	122-254	.480	27-69	.391	95-123	.772	14-106/120	3.3	73-0	99	52	5	27	366	10.2	(Charlotte)
2023-24	31	31	992	32.0	154-353	.436	41-117	.350	103-136	.757	22-84/106	3.4	79-3	77	39	7	32	452	14.6	(Charlotte)
2024-25	22	22	718	32.6	79-222	.356	27-98	.276	46-64	.719	5-74/79	3.6	51-0	79	26	6	17	231	10.5	(Minnesota)
Career	146	104	3957	7 27.1	470-1099	.428	105-355	.296	314-429	.732	71-378/449	3.1	316-5	357	172	26	102	1359	9.3	



TYLER COCHRAN

GUARD | R-SR | 6-3 | 225
BOLINGBROOK, ILL.
TOLEDO | BALL ST |NORTHERN ILL |
BOLINGBROOK HS

2023-24 (AT TOLEDO): Named to Second-Team All-MAC squad and MAC Co-Defensive Player of Year • Led MAC with 1.9 spg and grabbed a team-high 6.4 rpg • Ranked third on team with 14.4 ppg • Finished season with 16-game streak of grabbing at least one steal and registered two or more steals in 18 contests • Averaged 15.6 ppg and 6.7 rpg with 52.3 FG% in MAC play • Scored 1,000th point of his collegiate career with 21-point, six-rebound outing at Kent State (Jan. 9) • Named one of five USBWA Oscar Robertson National Player of the Week after tallying career-high 33 points, eight rebounds, five assists and four steals and shooting 13-of-16 from field vs. Marshall (Dec. 13).

2022-23 (AT TOLEDO): Received medical red-shirt after seeing action in only nine games due to toe injury • Averaged 9.2 ppg, 4.1 rpg and 1.6 spg • Shot 52.5% from field and 42.9% (6-of-14) from three-point range • Scored season-high 20 points on 7-of-10 shooting vs. Western Michigan (Jan. 6).

2021-22 (AT BALL STATE): Started 29 of 31 games played • Led Mid-American Conference with 2.0 spg and ranked second on team with 11.6 ppg and 5.6 rpg • Shot 45.0 percent from field and 37.1 percent (26-of-70) from three-point range • Scored in double digits on 18 occasions, including career-high 28-point, nine-rebound outing vs. Buffalo (Jan. 14) • Registered two double-doubles • Grabbed career-high seven steals at Bowling Green (Feb. 19).

2020-21 (AT NORTHERN ILLINOIS): Appeared in 12 contests, making 11 starts • Led team with 15.5 ppg and 7.3 rpg while dishing out 2.0 apg and grabbing 1.7 spg in 32.2 mpg • Shot 45.3 percent from field • Scored in double figures in all but one game • Posted three double-doubles • Erupted for season-high 26 points on 11-of-20 shooting vs. Buffalo (Feb. 23).

2019-20 (AT NORTHERN ILLINOIS): Played in all 31 games, averaging 18.4 mpg • Averaged 5.5 ppg and 4.2 rpg •Recorded 21 steals, 20 assists and eight blocks • Shot 46.9 percent from field • Scored in double figures seven times • Recorded lone double-double with 12 points and season-best 10 rebounds vs. Ohio (Jan. 28).

PREP: Played at Bolingbrook HS • Averaged 14.0 ppg and 9.5 rpg as a senior • Missed time at beginning of senior season due to injury • Named a Champaign News-Gazette All-State honorable-mention selection • Averaged 15.0 ppg and 8.0 rpg as junior • Earned Illinois Basketball Coaches Association Class 3A/4A All-State Fourth Team honors.

PERSONAL: Son of Montrell and Chavonda Hill-Cochran • Has one brother Myles • Father played football at Eastern Michigan • holds a bachelor's degree in university studies from Toledo.

CAREER HIGHS

Points 27 at East Carolina 03/09/24

FG Attempts 19 vs North Texas 01/20/24

Rebounds 10 at Southern III.

3FG Made 4 vs North Texas 01/20/24,

02/02/22

at Tulsa 02/24/24

Steals 5 vs Bradley 02/23/22, vs Utah Valley 11/15/23 3FG Attempts 8 vs Davidson 11/29/23 FT Made 11 at East Carolina 03/09/24

Blocks 2 vs Temple 03/15/24

Assists 8 vs Stetson 12/05/23

FT Attempts 13 at East Carolina 03/09/24

FG Made 9 vs Wichita St. 02/18/24

2024-25 GAME-BY-GAME

2024-25 GAME-B1-									
Opponent (Date)	Start Min Fg-Fa	3g-3a	Ft-Fta	O-D/T	PF A	TO	Blk	Stl	Pts
ORU (11/6)	DNP-Injury								
Omaha (11/9)	DNP-Injury								
North Texas (11/13)	DNP-Injury								
Yale (11/16)	DNP-Injury								
Cleveland St (11/19)	DNP-Injury								
Central Michigan (11/25)	DNP-Injury								
Wichita St (11/28)	DNP-Injury								
Wake Forest (11/29)	DNP-Injury								
Beth-Cookman (12/1)	DNP-Injury								
Michigan St. (12/4)	DNP-injury								
at Indiana (12/9)	DNP-Injury								
vs. FDU (12/21)	DNP-Injury								
vs. Morgan St (12/29)	DNP-Injury								
vs. Purdue (1/2)	DNP-Injury								
vs. Ohio St (1/6)	DNP-Injury								
at Wisconsin (1/10)	DNP-Injury								
at Maryland (1/13)	DNP-Injury								
vs. Michigan (1/16)	DNP-Injury								
at Iowa (1/21)	DNP-Injury								
vs. Oregon (1/25)	DNP-Injury								
at Michigan St (1/28)	DNP-Injury								
vs. Washington (2/1)	DNP-Injury								

							3-POII	NT			REBOUN	IDS								
Season	Gp	Gs	Min	Avg	Fg-Fga	Pct	Fg-Fga	Pct.	Ft-Fta	Pct.	O-D/Tot	Avg	Pf/Dq	Asst	TO	Blk	ST	Pts	Avg	
2019-20	31	1	571	18.4	68-145	.469	8-29	.276	26-44	.591	49-80/129	4.2	65-0	20	38	8	21	170	5.5	(Northern III.)
2020-21	12	11	388	32.3	77-170	.453	4-18	.222	28-45	.622	38-50/88	7.3	28-0	24	20	3	20	186	15.5	(Northern III.)
2021-22	31	29	840	27.1	131-291	.450	26-70	.371	73-100	.730	50-124/174	5.6	81-1	69	79	3	62	361	11.6	(Ball State)
2022-23	9	1	202	22.5	32-61	.525	6-14	.429	13-21	.619	12-25/37	4.1	26-0	8	15	2	14	83	9.2	(Toledo)
2023-24	32	26	949	29.7	183-370	.495	28-81	.346	66-94	.702	53-152/205	6.4	83-1	68	70	7	62	460	14.4	(Toledo)
Career	115	68	2949	25.6	491-1037	.473	72-212	.340 2	206-304	.678	202-431/633	5.5	283-2	189	222	23	179	1260	11.0	



LINCOLN MEISTER

FORWARD | SR 6 - 9 240 ROCHESTER, MINN. MINNESOTA-DULUTH | JOHN MARSHALL HS

2024-25 | SENIOR SEASON:

Saw action for the first time in 2024-25 in the Bethune-Cookman game (12/1).

PRIOR TO MINNESOTA:

Spent four years at Minnesota Duluth • saw action in over 100 games for the Bulldogs and shot 59.2 percent from the field, 62.7 from free throw line and averaged. 3.1 rebounds • played in 33 games his final year with UMD and had a career-best 167 points • appeared in all 36 games for the Bulldogs throughout the 2022-23 season • shot 56-97 (.577) from the field and 39-62 (.629) from the line for 151 points through 427 minutes of play • also led the team in blocked shots with 37 and field goal percentage in 2022-23 • appeared in 30 games in 2021-22 and started in two games • shot 63% from the field on the season • missed a majority of the 2020-21 season due to injury • made appearances in final two games of the year and averaged 2.5 rebounds.

Played at John Marshall High School • was ranked as the No. 31 ranked Minnesota 2020 class prospect per Prep Hoops Minnesota • made a huge jump in production from his junior to senior year, going from 11.9 points to 22.1 and 6.8 rebounds to 9.1 rebounds per game \bullet earned Big 9 All-Conference awards in both his junior and senior season • excelled in the class room, being awarded the John Marshall excellence in Science and Mathematics award.

PERSONAL

Son of Kurt and Angie Meister • received a bachelor's degree from Minnesota Duluth in mechanical engineering and working on a master's degree in the same field • internship with Xcel Energy •sister, Lilly, plays at Indiana • has another sister, Alayna • parents, Kurt and Angie, both played college basketball at South Dakota State.

CAREER HIGHS

Points 18 vs Northland 11/16/21 11/25/23

Rebounds 10 vs Augustana (SD) 3FG Made 1 at Minn.-Crookston 03/02/24 02/19/22

Assists 4 at MSU Moorhead 02/03/23

3FG Attempts 1 at Minn.-Crookston 02/19/22

Steals 3 vs Bemidji St. 01/27/24

FT Made 7 3 times, last at MSU

Blocks 5 vs Central Okla. 03/11/23

Moorhead 01/19/24

FG Made 8 vs Northland 11/16/21

FT Attempts 9 at MSU Moorhead

01/19/24

FG Attempts 9 at Michigan Tech

2024-25 GAME-BY-GAME

2024-23 GAIVIE-DI	GAIN	_										
Opponent (Date)	Start	Min	Fg-Fa	3g-3a	Ft-Fta	O-D/T	PF	Α	TO	Blk	Stl	Pts
ORU (11/6)	DNP											
Omaha (11/9)	DNP											
North Texas (11/13)	DNP											
Yale (11/16)	DNP											
Cleveland St (11/19)	DNP											
Central Michigan (11/2!	5) DNP											
Wichita St (11/28)	DNP											
Wake Forest (11/29)	DNP											
Beth-Cookman (12/1)	N	1	0-0	0-0	0-0	0-0/0	0	0	0	0	0	0
Michigan St. (12/4)	DNP											
at Indiana (12/9)	DNP											
vs. FDU (12/21)	DNP											
vs. Morgan St (12/29)	DNP											
vs. Purdue (1/2)	DNP											
vs. Ohio St (1/6)	DNP											
at Wisconsin (1/10)	DNP											
at Maryland (1/13)	DNP											
vs. Michigan (1/16)	DNP											
at Iowa (1/21)	DNP											
vs. Oregon (1/25)	DNP											
at Michigan St (1/28)	DNP											
vs. Washington (2/1)	DNP											

							3-POINT			REBOUN	NDS								
Season	Gp	Gs	Min	Avg	Fg-Fga	Pct	Fg-Fga Pct.	Ft-Fta	Pct.	O-D/Tot	Avg	Pf/Dq	Asst	TO	Blk	ST	Pts	Avg	
2020-21	2	0	12	5.9	1-3	.333	0-0 .000	0-0	.000	4-1/5	2.5	0-0	1	0	0	0	2	1.0	(Minnesota Duluth)
2021-22	30	2	260	8.7	34-54	.630	1-1 1.000	22-31	.710	20-46/66	2.2	37-1	9	15	19	5	91	3.0	(Minnesota Duluth)
2022-23	36	0	427	11.9	56-97	.577	0-0 .000	39-62	.629	35-69/104	2.9	51-0	25	29	37	7	151	4.2	(Minnesota Duluth)
2023-24	33	0	515	15.6	67-113	.593	0-0 .000	33-57	.579	55-88/143	4.3	51-1	19	19	32	12	167	5.1	(Minnesota Duluth)
2024-25	1	0	1	1.0	0-0	.000	0-0 .000	0-0	.000	0-0/0	0.0	0-0	0	0	0	0	0	0.0	(Minnesota)
Career	102	2	1215	11.9	158-267	.592	1-1 1.000	94-150	.627	114-204/318	3.1	139-2	54	63	88	24	411	4.0	

Official Basketball Box Score - Final Oral Roberts at Minnesota 11/06/24 Williams Arena, Mnneapolis 2024-25 Men's Basketball

Game Time: 7:00 PM Game Duration: 1:46 Attendance: 6,975

NC44

Officials: Brian Dorsey, Jason Phillips, Doug Sirmons

Oral	Roberts - 57		Re	cord: (0-1														_		
				FG	3P	FT	Re	bοι	ınds	Fo	uls	TD	40	то	СТ	Blo	cks	+/-	Shootin	ng By Pe	eriod
NO.	Name		Min	M-A	M-A	M-A	OR	DR	TOT	PF	FD	יין	AS	10	31	BS	BA	-/-	1st FG%	9-32	28.1%
13	Carlos Rosario	F	25:41	4-8	1-4	3-4	1	1	2	1	4	12	1	4	2	1	0	-30	3PT%	2-12	16.7%
64	Sam Alajiki	F	27:37	3-10	1-4	0-0	2	6	8	1	2	7	1	2	0	1	2	-22	FT%	4-5	80%
22	Josh Jones	С	32:02	3-8	0-2	1-1	2	5	7	2	1	7	0	4	1	1	0	-13	2 nd FG%	11-26	42.3%
10	Issac McBride	G	34:38	4-11	2-3	5-5	1	2	3	0	4	15	1	1	2	0	1	-20	3PT%	5-11	45.5%
12	Jalen Miller	G	23:22	1-4	0-0	0-0	1	0	1	1	0	2	1	0	1	0	1	-2	FT%	6-6	100%
5	Darius Robinson Jr.		22:09	2-10	2-8	0-0	0	1	1	2	0	6	3	0	1	0	0	-14	GMFG%	20-58	34.5%
11	Mathok Majok		06:09	0-0	0-0	0-0	1	3	4	1	0	0	0	0	0	0	0	-7	3PT%	7-23	30.4%
0	JoJo Moore		11:32	0-3	0-1	0-0	0	1	1	2	0	0	2	1	0	0	1	-4	FT%	10-11	90.9%
7	Pablo Navarro		12:23	1-2	0-0	1-1	1	2	3	3	1	3	0	1	0	1	0	-1	Dead B	all Rebo	unds: 0, (
25	Luke Grav		01:49	0-0	0-0	0-0	0	0	0	1	0	0	0	0	0	0	0	-3			
4	Jackson Skipper		02:38	2-2	1-1	0-0	0	0	0	0	0	5	0	0	0	0	0	1			
Tea	n						3	0	3			0		2							
Tota	ıls			20-58	7-23	10-11	12	21	33	14	12	57	9	15	7	4	5	-23			
													Τe	chn	ical	Fou	ls: N	ONE			

Minn	esota - 80		R	ecord: 1	I-0																
				FG	3P	FT	Re	bou	ınds TOT	Fo	uls	Τ.	40	Τ.	СТ	Blo	cks	+/-	Shootin	ig By Pe	eriod
NO.	Name		Min	M-A	M-A	M-A	OR	DR	TOT	PF	FD	1	AS	10	31	BS	BA	-/-	1st FG%	15-27	55.6%
3	Dawson Garcia	F	22:45	11-14	4-5	4-4	0	8	8	2	3	30	2	0	1	0	0	26	3PT%	5-9	55.6%
23	Parker Fox	F	18:11	6-6	0-0	1-2	1	1	2	2	1	13	1	0	0	1	0	7	FT%	3-4	75%
2	Mike Mitchell Jr.	G	31:42	2-7	1-4	2-2	1	2	3	2	1	7	9	1	1	1	1	19	2 nd FG%	15-25	60.0%
24	Brennan Rigsby	G	27:29	1-5	1-2	0-0	1	4	5	0	0	3	1	3	1	1	0	0	3PT%	6-9	66.7%
25	Lu'cye Patterson	G	22:23	3-6	2-2	2-2	0	4	4	1	4	10	3	1	0	1	1	9	FT%	6-13	46.2%
1	Isaac Asuma		22:45	2-2	2-2	0-0	0	1	1	1	0	6	2	0	1	0	0	19	GMFG%	30-52	57.7%
5	Trey Edmonds		22:29	3-5	0-0	0-4	2	1	3	1	2	6	1	0	0	1	0	13	3PT%	11-18	61.1%
11	Femi Odukale		19:49	0-3	0-1	0-2	0	3	3	3	2	0	6	3	4	0	1	20	FT%	9-17	52.9%
4	Kadyn Betts		12:27	2-4	1-2	0-1	0	1	1	1	1	5	0	0	0	0	1	2	Dead B	all Reboi	unds: 4, 0
Tea	n						0	2	2			0		1				\Box			
Tota	ıls			30-52	11-18	9-17	5	27	32	13	14	80	25	9	8	5	4	23			
											Te	chr	ical	Fou	ls: F	ox 2	nd 1	5:42			

1	1st F	G%	15-27	55.6%
;	3	PT%	5-9	55.6%
ı	F	Т%	3-4	75%
1	2 nd F	G%	15-25	60.0%
Ì	3	PT%	6-9	66.7%
1	F	T%	6-13	46.2%
ı	GMF	G%	30-52	57.7%
	3	PT%	11-18	61.1%
1	F	Т%	9-17	52.9%
٩		ead B	all Reb	ounds: 4, 0
ı				

	ORU	UMN	Points from
Biggest lead	0 (1 st 20:00)	28 (2 nd 5:36)	Turnovers
Best Scoring Run	8 (1 st 5:28)	10 (1 st 15:03)	Paint
Lead Changes		0	Second Chance
Times Tied		1	Fast Breaks
Time with Lead	00:00	37:19	Bench

ints from	ORU	UMN	Ιſ	Period	by Pe	riod S	coring
rnovers	9	20	П		1st	2nd	TOT
int	26	36	Ιİ				
cond Chance	5	2	П	ORU	24	33	57
st Breaks	5	11	П	UMN	38	42	80
nch	14	17	Н	OIVIN	38	42	80

GAME 2

Official Basketball Box Score - Final Omaha at Minnesota 11/09/24 Wiliams Arena, Mnneapolis 2024-25 Men's Basketball

40.0% 44.4% 75% 42.3% 18.2% 63.6% 41.2% 30.0% 69.6%

Shooting Dy Pc

1st FG% 10-25
3PT% 4-9
FT% 9-12
2nd FG% 11-26
3PT% 2-11
FT% 7-11
GM FG% 21-51
3PT% 6-20
FT% 16-23
Dead Ball Rebo

<i>I</i> ma	ha - 64		К	ecord: 2	2-1													
				FG	3P	FT	Re	bou	ınds	Fo	uls	тп	40	то	от	Blo	cks	+/-
NO.	Name		Min	M-A	M-A	M-A	OR	DR	TOT	PF	FD	' '	AS	10	31	BS	BA	7
10	Marquel Sutton	F	33:42	6-16	1-4	0-1	2	7	9	3	1	13	1	2	2	0	2	-12
22	Kamryn Thomas	F	37:06	5-10	2-5	2-3	2	3	5	2	3	14	3	0	1	0	1	-5
24	Isaac Ondekane	С	26:09	2-4	0-0	7-10	2	4	6	3	6	11	0	3	0	0	1	-1
7	Lance Waddles	G	10:42	1-3	1-2	0-0	0	0	0	4	0	3	2	1	1	0	1	-3
32	Tony Osburn	G	20:16	1-5	0-3	2-2	2	1	3	1	2	4	2	0	2	0	0	1
1	JJ White		24:38	3-8	0-2	4-6	0	4	4	1	4	10	1	4	0	0	2	6
23	Joshua Streit		14:10	0-0	0-0	0-0	1	2	3	4	1	0	0	1	0	1	0	-5
5	Ja'Sean Glover		27:53	3-4	2-3	1-1	0	3	3	1	1	9	3	2	0	0	0	5
3	Grant Stubblefield		05:24	0-1	0-1	0-0	0	1	1	1	1	0	0	3	0	0	0	-6
Tear	m						3	0	3			0		0				
Tota	als			21-51	6-20	16-23	12	25	37	20	19	64	12	16	6	1	7	-4
										Te	chn	ical	Fou	ls: V	Vade	lles	1 st	15:1

-4 5:15			
.,	Shootin	ng By Po	eriod
+/-	1st FG%	12-31	38.7%
-2	3PT%	2-12	16.7%
5	FT%	4-10	40%
-2	2nd FG%	13-24	54.2%
-4	3PT%	1-5	20.0%
2	FT%	11-16	68.8%
7	GMFG%	25-55	45.5%
4	3PT%	3-17	17.6%
8	FT%		57.7%

Minn	esota - 60		R	ecord:	2-0										·uuc	JIGS		0.10
				FG	3P				nds			ТР	AS	то	ST		cks	+/-
	Name		Min	M-A	M-A				TOT	PF						BS	BA	
3	Dawson Garci	a F	29:49	9-16	0-3	6-9	3	4	7	4	7	24	0	2	1	0	0	-2
23	Parker Fox	F	25:55	2-3	0-0	1-2	1	4	5	3	3	5	1	2	0	2	0	5
2	Mike Mitchell J	r. G	22:50	2-8	2-5	0-0	0	1	1	0	0	6	3	2	2	1	0	-2
24	Brennan Rigsl	by G	21:00	2-7	0-4	2-2	0	0	0	3	1	6	0	0	1	0	0	-4
25	Lu'cye Patters	on G	35:09	3-8	0-3	2-4	0	6	6	1	3	8	6	2	1	2	0	2
1	Isaac Asuma		25:29	1-2	1-1	0-3	0	2	2	2	2	3	1	2	0	1	0	7
5	Trey Edmonds	3	17:42	4-6	0-0	4-6	0	2	2	3	3	12	0	0	0	0	1	4
11	Femi Odukale		19:20	2-5	0-1	0-0	2	0	2	3	0	4	3	1	2	1	0	8
4	Kadyn Betts		02:46	0-0	0-0	0-0	1	0	1	0	0	0	0	0	0	0	0	2
Tear	n						6	2	8			0		1				
Tota	ıls			25-55	3-17	7 15-26	13	21	34	19	19	68	14	12	7	7	1	4
					_								Te	chn	ical	Foul	s: N	ONE
		UNO	_	JMN] [i	Points f	ron	1	UN	10	JMI	N [Peri	od b	ov Pe	erioc	d Sc	oring
Bigg	jest lead	6 (2 nd 18:36	6 (1	st 8:28	l E	Turnov	ers		1	9	19	7 I			1st	_	_	тот
Best	Scoring Run	8 (1 st 3:11)	7 (1	st 14:59		Paint			2	0	38	11					\top	
Lead	d Changes		7		1	Second	Ch	anc	9 5	5	14	1 I	UN	Ю	33	31	1	64
Time	es Tied		6] [Fast Br	eak	s	1	0	11] [UN	INI	30	38	,	68
Time	with Lead	18:55	1	17:15	ΠŪ	Bench			1	9 T	19	7 I	UN	IIV	30	36	٠ I	08

its from	UNO	UMN	Perio	d by Po	eriod S	Scoring
novers	19	19		1st	2nd	тот
t	20	38				
ond Chance	5	14	UNC	33	31	64
Breaks	10	11				-00
ch	19	19	UMN	30	38	68

GAME 3



Official Basketball Box Score - Final North Texas at Minnesota 11/13/24 Williams Arena, Mnneapolis 2024-25 Men's Basketball

GAME 4

ial Basketball Box Score - I Yale at Minnesota

orth	Texas - 54		Re	cord: 3	-0																
				FG	3P	FT	Re	bou	nds	Fo	uls	TD	40	τ0	ет	Blo	cks	+/-	Shootin	ng By Pe	eriod
NO.	Name		Min	M-A	M-A	M-A	OR	DR	TOT	PF	FD	יין	AS	10	31	BS	BA	+/-	1st FG%	7-26	26.9%
8	Grant Newell	F	13:56	1-4	0-1	0-2	2	3	5	2	1	2	0	0	1	0	0	-5	3PT%	2-10	20.0%
14	Moulaye Sissoko	F	27:57	3-4	0-0	0-0	2	4	6	1	0	6	0	0	1	1	0	11	FT%	7-9	77.8%
3	Jasper Floyd	G	33:27	2-7	1-2	2-3	1	2	3	3	2	7	5	2	0	0	1	9	2 nd FG%	13-27	48.1%
5	Rondel Walker	G	30:57	5-8	2-5	2-2	1	3	4	2	3	14	1	0	3	0	0	4	3PT%	3-7	42.9%
10	Atin Wright	G	24:07	1-6	1-3	2-2	1	2	3	3	2	5	1	2	1	0	0	2	FT%	2-7	28.6%
1	Latrell Jossell		12:01	1-3	1-3	2-3	0	0	0	4	2	5	2	0	0	0	0	-3	GM FG%	20-53	37.7%
2	Johnathan Massie		29:27	3-13	0-3	0-1	1	5	6	0	3	6	0	0	0	1	2	1	3PT%	5-17	29.4%
6	Brenen Lorient		22:22	4-7	0-0	1-3	1	3	4	4	3	9	0	1	1	0	1	-6	FT%	9-16	56.3%
23	Matthew Stone		05:46	0-1	0-0	0-0	0	1	1	1	0	0	0	0	0	0	0	2	Dead B	all Rebo	unds: 1,
Tear	n						4	1	5			0		3							
Tota	ıls			20-53	5-17	9-16	13	24	37	20	16	54	9	8	7	2	4	3			
											Tar	hni	and E	oule		riont	o nd	7.57			

											Tec	hnic	al F	ouls	: Lo	rient	2 na	7:57			
Minn	esota - 51		R	ecord: 2	2-1																
				FG	3P	FT	Re	bou	ınds	Fo	uls	-n	1	то	СТ	Blo	cks	+/-	Shootin	g By Po	eriod
NO.	Name		Min	M-A	M-A	M-A	OR	DR	TOT	PF	FD	12	AS	10	31	BS	BA	+/-	1st FG%	3-21	14.3%
00	Frank Mitchell	F	13:47	0-0	0-0	0-0	1	4	5	1	0	0	0	2	0	0	0	1	3PT%	1-11	9.1%
3	Dawson Garcia	F	33:56	6-9	2-2	10-10	2	6	8	2	6	24	1	0	0	1	0	4	FT%	7-11	63.6%
11	Femi Odukale	G	30:57	1-6	0-3	0-0	2	3	5	4	1	2	3	2	0	1	0	-7	2 nd FG%	12-27	44.4%
24	Brennan Rigsby	G	24:38	2-9	2-6	0-0	0	3	3	1	0	6	2	2	0	0	0	2	3PT%	5-12	41.7%
25	Lu'cye Patterson	G	35:05	3-14	1-7	2-4	0	2	2	2	3	9	2	0	1	1	0	-2	FT%	8-11	72.7%
23	Parker Fox		14:25	0-0	0-0	1-4	0	0	0	3	3	1	0	1	0	0	0	-3	GMFG%	15-48	31.3%
1	Isaac Asuma		29:20	1-6	1-5	0-0	0	3	3	2	2	3	1	3	0	1	1	-2	3PT%	6-23	26.1%
5	Trey Edmonds		17:52	2-4	0-0	2-4	3	4	7	2	4	6	0	2	0	0	1	-8	FT%	15-22	68.2%
Tea	m						5	1	6			0		1					Dead B	all Rebo	unds: 3, 0
Tot	als			15-48	6-23	15-22	13	26	39	17	19	51	9	13	1	4	2	-3			

	UNT	UMN
Biggest lead	11 (1 st 5:48)	1 (2 nd 7:27)
Best Scoring Run	10 (1 st 5:48)	9 (2 nd 18:37
Lead Changes		2
Times Tied		1
Time with Lead	37:40	00:40

		lechi	nical Foul	s: Ga	rcia 2	~8:11
Points from	UNT	UMN	Period	by Pe	eriod S	Scoring
Turnovers	18	4			2nd	тот
Paint	28	16		1991	(200)	1930
Second Chance	14	12	UNT	23	31	54
Fast Breaks	9	0				
Bench	20	10	UMN	14	37	51

١	NC44
١	
1	Yale - 56

ш																		0	ficials	Paul Szelc, Jas	on Philips,	Michael Ir
ı	Yale -	- 56		Re	cord: 2-	3																
ı					FG	3P	FT	Re	bou	nds	Fo	uls	ΤP	40	то	ет	Blo	cks	+/-	Shoot	ing By Pe	eriod
ı	NO.	Name		Min	M-A	M-A	M-A	OR	DR	TOT	PF	FD	15	AS	10	31	BS	BA	+/-	1st FG%	11-20	55.0%
ı	42	Nick Townsend	F	23:53	1-3	0-0	2-4	1	4	5	4	5	4	6	2	0	0	1	1	3PT%	4-6	66.7%
ı	10	Samson Aletan	С	31:30	3-4	0-0	0-1	2	3	5	2	1	6	1	2	0	4	0	-6	FT%	3-4	75%
ı	2	Bez Mbeng	G	20:44	1-6	0-2	0-0	0	1	1	5	3	2	3	3	1	0	1	-9	2 nd FG%	9-25	36.0%
ı	4	John Poulakidas	G	36:36	6-15	4-7	5-5	1	5	6	1	4	21	0	0	0	0	1	4	3PT%	3-8	37.5%
ı	24	Yassine Gharram	G	32:24	1-2	1-2	0-0	0	6	6	2	1	3	4	4	0	0	0	-12	FT%	6-8	75%
ı	8	Isaac Celiscar		18:04	4-8	1-1	2-2	3	4	7	1	1	11	0	1	0	0	0	2	GM FG%	20-45	44.4%
ı	14	Casey Simmons		17:49	4-5	1-2	0-0	1	1	2	3	0	9	1	0	0	0	0	7	3PT%	7-14	50.0%
ı	9	Riley Fox		07:29	0-1	0-0	0-0	0	0	0	1	0	0	0	0	0	0	0	-4	FT%	9-12	75.0%
ı	33	Jack Molloy		06:14	0-1	0-0	0-0	0	0	0	2	0	0	0	0	0	0	0	-4	Dead	Ball Rebo	ounds: 1,
ı	3	Jordan Brathwaite		04:58	0-0	0-0	0-0	0	0	0	0	0	0	0	0	0	0	0	5			
ı	11	Trevor Mullin		00:19	0-0	0-0	0-0	0	0	0	1	0	0	0	0	0	0	0	1			
ı	Tear	n				•	•	2	3	5			0		2							
	_								-		-	-		-								

	THE THOUGHT		00.10	0.0	0.0	00		•			~		-	•	•	-						
ı	Team						2	3	5			0		2					Ī			
ı	Totals			20-45	7-14	9-12	10	27	37	22	15	56	15	14	1	4	3	-3	Ī			
ı													Te	echr	ical	Fou	ls::N	ONE				
ı	Minnesota - 59		Re	cord: 3-	1																	
ı				FG	3P	FT	Re	ebou	ınds	Fo	uls	тв	AS	то	ет	Blo	cks	. /	ſΠ	Shooti	ng By Pe	eriod
ı	NO. Name		Min	M-A	M-A	M-A	OR	DR	тот	PF	FD	IP	AS	10	31	BS	BA	+/-	15	FG%	8-27	29.6
ı	00 Frank Mitchell	F	22:09	2-4	0-0	0-0	6	1	7	4	0	4	0	1	1	0	0	4	l I	3PT%	1-10	10.0
ı	3 Dawson Garcia	F	37:20	6-17	2-4	10-12	2	4	6	1	7	24	2	0	2	0	3	9	Ш	FT%	2-6	33.3
ı	11 Femi Odukale	G	27:35	2-9	0-1	1-2	3	1	4	3	2	5	2	0	2	2	0	16	2 ^r	nd FG%	12-28	42.9
ı	24 Brennan Rigsby	G	33:50	5-10	1-4	4-7	0	6	6	2	4	15	1	0	0	1	1	2		3PT%	2-7	28.6

NO.	Name	Min	M-A	M-A	M-A	OR	DR	тот	PF	FD					BS	BA		1 St FG%	8-27	29.6%
00	Frank Mitchell F	22:09	2-4	0-0	0-0	6	1	7	4	0	4	0	1	1	0	0	4	3PT%	1-10	10.0%
3	Dawson Garcia F	37:20	6-17	2-4	10-12	2	4	6	1	7	24	2	0	2	0	3	9	FT%	2-6	33.3%
11	Femi Odukale G	27:35	2-9	0-1	1-2	3	1	4	3	2	5	2	0	2	2	0	16	2 nd FG%	12-28	42.9%
24	Brennan Rigsby G	33:50	5-10	1-4	4-7	0	6	6	2	4	15	1	0	0	1	1	2	3PT%	2-7	28.6%
25	Lu'cye Patterson G	35:35	3-10	0-5	1-2	0	2	2	2	4	7	6	1	1	0	0	6	FT%	14-20	70%
1	Isaac Asuma	20:02	1-4	0-3	0-0	0	1	1	1	0	2	1	0	0	0	0	-11	GM FG%	20-55	36.4%
23	Parker Fox	17:55	1-1	0-0	0-0	0	1	1	1	1	2	0	0	1	0	0	-5	3PT%	3-17	17.6%
4	Kadyn Betts	02:58	0-0	0-0	0-0	0	0	0	1	1	0	0	0	0	0	0	-4	FT%	16-26	61.5%
5	Trey Edmonds	02:36	0-0	0-0	0-3	1	1	2	0	3	0	0	0	0	0	0	-2	Dead	Ball Rebo	unds: 1, 0
Tear	n					5	0	5			0		1							
Tota	ls		20-55	3-17	16-26	17	17	34	15	22	59	12	3	7	3	4	3			

								Tech	nnical	Fouls::	NONE
	YALE	UMN	Points	from	YALE	HMN	Period	hu Da	-:		ı
Biggest lead	14 (1st 3:06)	e (and a.aa)			_	-	Period	by Pe	riou 5	coring	
Diggoot load	14 (1 3.00)	0 (2 0.02)	Turno	vers	2	15		1st	2nd	TOT	
Best Scoring Run	11(1 st 11:02)	9(2 nd 16:29)	Paint		22	28		1			
Lead Changes		7	Secon	d Chan	ice 9	17	YALE	29	27	56	
Times Tied		5	Fast B	Breaks	3	4	UMN	19	40	59	
Time with Lead	26:12	10:35	Bench	1	20	4	OWIN	19	40	59	



Official Basketball Box Score - Final Cleveland St. at Minnesota 11/19/24 Williams Arena, Mnneapolis 2024-25 Men's Basketball

Cleve	eland St 47		Re	cord: 3	-3													
NO.	Name		Min	FG M-A	3P M-A	FT M-A			inds TOT		uls FD	ITP	AS	то	ST	Blo BS	cks BA	+/-
12	Dylan Arnett	F	29:08	1-4	0-0	2-2	2	4	6	1	2	4	0	2	0	1	1	-17
0	Tevin Smith	G	36:46	5-13	0-4	0-0	0	6	6	3	1	10	2	3	0	2	1	-11
1	Tahj Staveskie	G	32:47	3-11	1-4	0-0	1	4	5	1	2	7	2	2	1	0	1	-16
6	Ebrima Dibba	G	18:05	1-2	0-0	0-0	1	2	3	3	1	2	3	1	1	0	0	2
20	Cole Franklin	G	27:10	4-6	1-3	0-0	1	2	3	4	0	9	1	4	1	0	0	0
4	Je'Shawn Stevenson		13:04	2-9	2-5	2-2	0	0	0	2	1	8	0	1	2	0	1	-4
22	Chase Robinson		25:53	0-3	0-1	0-0	0	3	3	1	1	0	3	1	1	0	1	-16
7	Isaac Abidde		06:15	0-1	0-1	0-0	0	0	0	1	0	0	0	0	0	0	0	1
32	KJ Debrick		10:52	3-5	1-2	0-0	0	2	2	1	1	7	0	1	3	1	1	6
Tear	n						2	2	4			0		0				
Tota	als			19-54	5-20	4-4	7	25	32	17	9	47	11	15	9	4	6	-11

Shootin	ng By P	eriod
1st FG%	12-27	44.4%
3PT%	3-7	42.9%
FT%	2-2	100%
2nd FG%	7-27	25.9%
3PT%	2-13	15.4%
FT%	2-2	100%
GMFG%	19-54	35.2%
3PT%	5-20	25.0%
FT%	4-4	100.0%

1st FG%	12-27	44.4%
3PT%	3-7	42.9%
FT%	2-2	100%
2nd FG%	7-27	25.9%
3PT%	2-13	15.4%
FT%	2-2	100%
GMFG%	19-54	35.2%
3PT%	5-20	25.0%
FT%	4-4	100.0%

I Ota	als		19-54	5-20	4-4	/ 4	· C	32	17	9	4/	11	15	9	4	р	-11			
												Te	chn	ical	Foul	s: N	ONE			
Minn	esota - 58		Record:	4-1																
			FG	3P	FT	Re	bοι	ınds	Fo	ouls	ть	۸6	то	ет	Blo	cks	+/-	Shootin	ng By Pe	eriod
NO.	Name	Mir	M-A	M-A	M-A	OR	DR	TOT	PF	FD	' '	~	10	31	BS	BA	-,-	1st FG%	9-23	39.1%
00	Frank Mitchell	F 09:4	8 0-1	0-0	0-0	0	2	2	1	0	0	0	3	0	1	0	-6	3PT%	3-6	50.0%
3	Dawson Garcia	F 36:1	1 4-10	0-1	5-5	2	5	7	1	4	13	4	1	1	1	1	9	FT%	10-11	90.9%
11	Femi Odukale	G 33:4	7 1-7	0-2	0-1	1	11	12	1	3	2	3	6	3	3	1	13	2 nd FG%	11-29	37.9%
24	Brennan Rigsby	G 36:5	3 4-10	2-6	3-4	2	2	4	2	2	13	2	1	1	0	0	15	3PT%	0-9	0.0%
25	Lu'cve Patterson	G 16:0	7 0-5	0-1	2-2	0	3	3	2	2	2	0	0	0	0	0	-2	FT%	5-8	62.5%
23	Parker Fox	30:1	2 7-11	1-2	3-5	2	0	2	1	4	18	2	1	1	0	1	17	GMFG%	20-52	38.5%
1	Isaac Asuma	30:0	6 4-8	0-3	2-2	0	3	3	1	2	10	2	0	0	1	1	11	3PT%	3-15	20.0%
5	Trey Edmonds	03:4	9 0-0	0-0	0-0	0	1	1	0	0	0	0	1	0	0	0	2	FT%	15-19	78.9%
4	Kadyn Betts	03:0	7 0-0	0-0	0-0	0	0	0	0	0	0	0	1	0	0	0	-4	Dead B	all Reboi	unds: 2, 0
Tea	n			•	•	2	1	3			0		0							
Tota	als		20-52	3-15	15-19	9	28	37	9	17	58	13	14	6	6	4	11			

5	15-19	9	28	37	9	17	58	13	14	6	6	4	11
								Te	chi	nical	Fouls	: N	ONE
'n	ints fro	om		CSU	Į	JMN	F	eric	od b	у Ре	eriod S	Sco	ring
u	rnove	rs		9	Ι	14	1 F		Т	1st			от
a	int			22	Τ	34	1 t		. 1				
Зe	cond (Cha	nce	6	Τ	11] [CSI	ן י	29	18	4	47
a	st Brea	aks		10	Ι	2] [UMI		31	27	١,	58
Зе	nch			15	Т	28	1	UNII	٧	31	21	;	00



Official Basketball Box Score - Final **Central Mich. at Minnesota** 11/25/24 Wiliams Arena, Mnneapolis 2024-25 Men's Basketball

Game Time: 7:00 FW Game Duration: 2:01 Attendance: 7,349

Officials: DJ Carstensen, Rob Kueneman, Galen Durant

enti	ral Mich 65		R	ecord: 3	3-3													
				FG	3P	FT	Re	bou	nds	Fo	uls	ТР	40	то	ет	Blo	cks	+/-
NO.	Name		Min	M-A	M-A	M-A	OR	DR	TOT	PF	FD	IP	AS	10	31	BS	BA	Τ/-
13	Bryan Ndjonga	F	25:59	4-6	0-2	0-0	1	1	2	5	1	8	0	1	0	1	0	-10
21	Ugnius Jarusevicius	F	28:25	5-8	3-3	4-7	1	3	4	4	6	17	0	1	0	0	1	4
0	Jakobi Heady	G	35:52	6-16	1-5	0-0	2	11	13	1	1	13	2	1	2	0	0	-10
2	Cayden Vasko	G	26:43	0-3	0-2	0-0	1	4	5	0	0	0	5	1	0	0	1	-6
30	Anthony Pritchard	G	37:17	3-10	0-2	1-2	0	3	3	1	5	7	3	3	2	0	1	-11
4	Kyler VanderJagt		19:25	4-10	0-4	1-1	0	2	2	1	1	9	0	0	2	0	2	6
5	Quentin Heady		04:22	1-1	0-0	0-0	1	1	2	0	1	2	0	0	0	0	0	-1
7	Damarion Bonds		21:32	2-7	2-5	0-0	2	0	2	3	1	6	2	1	0	1	1	10
22	Drew Barbee		00:10	1-1	1-1	0-0	0	0	0	1	0	3	0	0	0	0	0	3
Tear	m						2	1	3			0		0				
Tota	als			26-62	7-24	6-10	10	26	36	16	16	65	12	8	6	2	6	-3

Shootii	ng By Pe	eriod
1st FG%	14-32	43.8%
3PT%	4-15	26.7%
FT%	2-2	100%
2 nd FG%	12-30	40.0%
3PT%	3-9	33.3%
FT%	4-8	50%
	26-62	41.9%
3PT%	7-24	29.2%
FT%	6-10	60.0%
Dead B	all Rebo	unds: 2, (

echnical Fouls: Jarusevicius	9	0.	4:4
Common i Calor Caraconicia			

Mirin	esula - 68	R	tecord.	5-1													
			FG	3P	FT	Re	bou	ınds	Fo	uls	TD	40	то	ст	Blo	cks	+/-
NO.	Name	Min	M-A	M-A	M-A	OR	DR	TOT	PF	FD	11	43	10	31	BS	BA	Τ/-
00	Frank Mitchell F	23:56	4-6	0-0	0-2	3	3	6	3	3	8	3	2	0	2	1	18
3	Dawson Garcia F	35:57	6-9	3-5	7-11	0	11	11	2	7	22	2	3	2	2	0	13
11	Femi Odukale G	24:41	1-5	0-2	0-0	0	2	2	1	0	2	2	1	1	1	0	5
24	Brennan Rigsby G	18:00	0-3	0-3	0-0	0	3	3	3	0	0	1	0	0	0	0	3
25	Lu'cye Patterson G	40:00	6-15	4-9	3-4	1	3	4	3	3	19	3	1	0	0	0	3
1	Isaac Asuma	32:03	2-8	2-6	0-0	1	5	6	4	0	6	6	1	0	0	1	4
4	Kadyn Betts	05:50	2-3	1-2	0-0	0	0	0	0	0	5	0	0	0	0	0	-7
23	Parker Fox	15:30	3-5	0-0	0-0	1	1	2	0	2	6	0	1	0	1	0	-14
5	Trey Edmonds	04:03	0-0	0-0	0-0	0	0	0	0	0	0	0	1	0	0	0	-10
Tea	m					0	0	0			0		0				
Tota	als		24-54	10-27	10-17	6	28	34	16	15	68	17	10	3	6	2	3

13-15 FG% 13-28 46.4% 37F% 6-15 40.0% FT% 2-6 33.3% 2nd FG% 11-26 42.3% 37F% 4-12 33.3% FT% 8-11 72.7% GM FG% 24-54 44.4% 37F% 10-27 37.0% FT% 10-17 58.8%	П	Shootir	ng By P	eriod
FT% 2-6 33.3% 2nd FG% 11-26 42.3% 3PT% 4-12 33.3% FT% 8-11 72.7% GMFG% 24-54 44.4% 3PT% 10-27 37.0%	1	1st FG%	13-28	46.4%
2nd FG% 11-26 42.3% 3PT% 4-12 33.3% FT% 8-11 72.7% GM FG% 24-54 44.4% 3PT% 10-27 37.0%	1	3PT%	6-15	40.0%
3PT% 4-12 33.3% FT% 8-11 72.7% GM FG% 24-54 44.4% 3PT% 10-27 37.0%	ı	FT%	2-6	33.3%
FT% 8-11 72.7% GMFG% 24-54 44.4% 3PT% 10-27 37.0%	L	2nd FG%	11-26	42.3%
GM FG% 24-54 44.4% 3PT% 10-27 37.0%	ı	3PT%	4-12	
3PT% 10-27 37.0%	Т	FT%	8-11	72.7%
	ı	GMFG%	24-54	44.4%
FT% 10-17 58.8%	Т	3PT%	10-27	
	ı.	FT%	10-17	58.8%
Dead Ball Rebounds: 5, 0		Dead B	all Rebo	unds: 5, 0

Technical Fouls: NON	Technical	Fouls:	NON
----------------------	------------------	--------	-----

	CMU	UMN
Biggest lead	4 (1 st 17:47)	10 (1 st 12:46)
Best Scoring Run	9 (1 st 7:19)	14 (1 st 12:46)
Lead Changes		13
Times Tied		8
Time with Lead	12:57	19:15

Points from	CMU	UMN	Period by Period Scorin						
Turnovers	9	9		1st	2nd	TOT			
Paint	34	26			1-17	100			
Second Chance	10	7	CMU	34	31	65			
Fast Breaks	7	6	UMN	0.4	0.4	-00			
Bench	20	17	UMIN	34	34	68			

8

GAME 7



Wichita St. - 68

Biggest lead

Lead Changes Times Tied Time with Lead

Minnesota at Wichita St.

11/28/24 State Farm Field House, Lake Buena Vista, Fla.

2024-25 Men's Basketball

Game Time: 12:01 PM Game Duration: 2:11

Officials: Keith Kimble, DJ Carstensen, Tony Chia

	MCZZ
za	

Official Basketball Box Score - Final Minnesota at Wake Forest 11/29/24 State Farm Field House, Kissimme 2024-25 Men's Basketball

GAME

Officials: DJ Carstensen, Bill Covington, Tony Chiazza

CSU UMN

5 (1 st 2:51) 11 (2 nd 0:50)

Best Scoring Run 8 (1 st 6:12) 8 (2 nd 0:50)

Minne	esota - 66		Rec	ord: 5-2	2																
				FG	3P	FT	Re	bou	nds	Fo	uls	ТР		то	СТ	Blo	cks	+/-	Shooti	ng By Pe	riod
NO.	Name		Min	M-A	M-A	M-A	OR	DR	тот	PF	FD	IP	AS	10	31	BS	BA	+/-	1st FG%	11-24	45.8%
00	Frank Mitchell	F	16:56	5-5	0-0	0-0	2	2	4	3	0	10	0	1	0	0	0	-2	3PT%	1-8	12.5%
3	Dawson Garcia	F	38:26	1-7	0-3	2-3	1	5	6	5	6	4	1	1	0	2	0	-2	FT%	1-3	33.3%
11	Femi Odukale	G	40:40	5-9	0-3	3-4	1	4	5	3	2	13	8	3	4	1	1	-2	2 nd FG%	12-31	38.7%
24	Brennan Rigsby	G	23:34	4-10	0-5	0-0	0	1	1	0	0	8	1	2	0	0	0	-8	3PT%	2-13	15.4%
25	Lu'cye Patterson	G	44:12	6-20	2-10	0-0	1	3	4	2	3	14	6	1	1	1	0	-2	FT%	7-10	70%
1	Isaac Asuma		32:31	1-5	1-2	2-3	5	5	10	1	2	5	2	2	0	0	3	6	:OT FG%	4-10	40.0%
23	Parker Fox		27:50	5-9	0-0	2-7	3	3	6	1	4	12	0	1	2	4	1	0	3PT%	0-2	0.0%
5	Trey Edmonds		00:51	0-0	0-0	0-0	0	0	0	0	0	0	0	0	0	0	0	0	FT%	1-4	25%
Tean	n						0	2	2			0		1					GM FG%	27-65	41.5%
Tota	ls			27-65	3-23	9-17	13	25	38	15	17	66	18	12	7	8	5	-2	3PT%	3-23	13.0%
										_			-		:1	F	NI	ONE	FT%	9-17	52.9%

%
%
%
%
%
%
%
%
%
%
%
3, 3

	\
zza	NCAA.

Team

Totals

NO. Name

00 Frank Mitchell
3 Dawson Garcia
11 Femi Odukale
24 Brennan Rigsby
25 Lu'cye Patterson
23 Parker Fox

Isaac Asuma Kadyn Betts Trey Edmonds

FG 3P M-A M-A 1-3 0-0 3-12 0-3 3-7 1-3 1-5 0-4 6-14 0-5 1-2 0-0 4-6 2-3 0-0 0-0 2-2 0-0 F 05:45 F 39:12 G 36:56 G 15:12 G 34:47 23:12 30:01 03:04 11:51

-/-		Shooti	ng By Pe	eriod
	1 ^{S1}	FG%	12-27	44.4%
2		3PT%	2-9	22.2%
-5		FT%	3-9	33.3%
4	2 ⁿ	FG%	9-24	37.5%
1		3PT%	1-9	11.1%
6		FT%	3-6	50%
5	GN	1FG%	21-51	41.2%
7		3PT%	3-18	16.7%
2	П	FT%	6-15	40.0%
0		Dead	Ball Rebo	ounds: 2, 1
	i i			

0

			FG	3P	FT	Re	bou	ınds	Fo	uls	ТР	AS	то.	СТ	Blo	cks	+/-
NO.	Name	Min	M-A	M-A	M-A	OR	DR	TOT	PF	FD	15	АЗ	10	31	BS	BA	+/-
6	Corey Washington F	29:18	5-11	0-1	3-4	4	3	7	5	4	13	0	2	1	0	2	-2
15	Quincy Ballard C	30:06	2-3	0-0	3-4	0	7	7	0	4	7	0	1	1	3	0	4
11	Justin Hill G	33:52	3-10	2-5	3-4	0	5	5	4	4	11	2	3	0	0	0	2
20	Harlond Beverly G	34:42	7-13	1-2	1-2	1	3	4	2	1	16	2	2	1	0	1	10
55	Bijan Cortes G	29:58	3-5	0-1	0-0	0	2	2	0	0	6	3	0	1	0	0	-1
1	Xavier Bell	34:05	5-12	1-2	0-0	1	1	2	2	1	11	0	2	1	0	4	5
17	Matej Bosnjak	16:59	2-2	0-0	0-0	0	1	1	1	1	4	0	1	0	1	0	-1
12	Joy Ighovodja	05:42	0-1	0-0	0-0	0	2	2	2	0	0	0	1	0	0	1	1
0	AJ McGinnis	10:18	0-3	0-3	0-0	0	1	1	1	0	0	0	0	0	1	0	-8
Tear	n					1	2	3			0		0				
Tota	ls		27-60	4-14	10-14	7	27	34	17	15	68	7	12	5	5	8	2
												Te	echn	ical	Foul	s::N	ONE

Shooti	ng By Pe	riod
1 st FG%	11-30	36.7%
3PT%	2-9	22.2%
FT%	1-2	50%
2 nd FG%	13-26	50.0%
3PT%	2-5	40.0%
FT%	4-6	66.7%
:OT FG%	3-4	75.0%
3PT%	0-0	0.0%
FT%	5-6	83.3%
GM FG%	27-60	45.0%
3PT%	4-14	28.6%
FT%	10-14	71.4%

F1%	10	1-14	71.49
Dead	Ball	Rebou	nds: 2

								Tech	nical	Fouls:
	MIN	WSU	Points from	MIN	wsu	Perio	d by	Dori	ad Ca	orina
Biggest lead	5 (2 nd 2:34)	5 (1st OT3:09)	Turnovers	18	8	reno			OT1	
Best Scoring Run	7(1st 4:06)	8(1 ^{st OT} 3:09)	Paint	38	44				-	
Lead Changes		10	Second Chance	7	2	MIN	24	33	9	66
Times Tied		10	Fast Breaks	16	2	wsu	OF	32	-1-1	68
Time with Lead	12:36	26:19	Bench	17	15	WSU	25	32	11	00

Wake	Forest - 57	Re	cord: 7-	2																
			FG	3P	FT	Re	bou	nds	Fo	uls	TP	40	то	CT.	Blo	cks	+/-	Shoot	ing By Pe	riod
NO.	Name	Min	M-A	M-A	M-A	OR	DR	TOT	PF	FD	IP	AS	10	31	BS	ВА	+/-	1 st FG%	10-29	34.5%
25	Tre'Von Spillers	39:11	7-13	0-0	4-4	6	10	16	1	4	18	0	1	2	1	0	8	3PT%	1-10	10.0%
4	Efton Reid (36:36	4-5	0-0	2-2	2	6	8	3	4	10	1	0	1	2	0	7	FT%	6-6	100%
1	Davin Cosby Jr. C	06:45	1-2	0-1	0-0	0	0	0	0	0	2	0	2	0	0	0	-2	2 nd FG%	11-24	45.8%
6	Cameron Hildreth C	32:41	4-8	0-1	5-6	0	4	4	2	6	13	2	4	1	0	1	3	3PT%	0-5	0.0%
23	Hunter Sallis C	30:52	1-11	0-5	2-2	1	4	5	4	1	4	1	1	1	0	0	6	FT%	8-10	80%
7	Parker Friedrichsen	15:16	2-5	1-4	1-2	1	0	1	3	1	6	1	0	0	0	0	2	GM FG%	21-53	39.6%
8	Ty-Laur Johnson	23:34	1-5	0-2	0-0	1	1	2	0	0	2	4	4	3	0	1	6	3PT%	1-15	6.7%
2	Juke Harris	11:41	1-3	0-2	0-0	0	2	2	0	0	2	0	0	0	0	0	1	FT%	14-16	87.5%
55	Churchill Abass	03:24	0-1	0-0	0-0	0	0	0	2	0	0	0	1	0	0	0	-1	Dead	Ball Rebo	unds: 1, 0

8	3P	T% 1-10	10.0%
7	FT	% 6-6	100%
-2	2 nd FG	% 11-2	4 45.8%
3	3P	T% 0-5	0.0%
6	FT	% 8-10	80%
2	GM FG	% 21-5	3 39.6%
6	3P	T% 1-15	6.7%
1	FT	% 14-1	87.5%
-1		ead Ball Re	ebounds: 1, 0

21-53 1-15 14-16 13 29 42 15 16 57 9 13 8 3 2 6

	MIN	WFU							
Biggest lead	a (18t ta 18)	m rend m m u	Points from	MIN	WFU	Period	by Pe	eriod S	coring
	6 (1 st 10:40)	. ,	Turnovers	14	12		1st	2nd	TOT
Best Scoring Run	6(1 st 15:15)	4(1 st 19:05)	Paint	30	38		-00	-00	
Lead Changes	(3	Second Chance	7	6	MIN	29	22	51
Times Tied	- (3	Fast Breaks	7	9	WFU	07	30	57
Time with Lead	15:02	21:03	Bench 2		10	WFU	21	30	5/

NC44

Official Basketball Box Score - Final Bethune-Cookman at Minnesota 12/01/24 Williams Arena, Mnneapolis 2024-25 Men's Basketball

Game Time: 2:00 PN Game Duration: 1:46 Attendance: 7,314

NC44

Official Basketball Box Score - Final **Michigan St. at Minnesota** 12/04/24 Williams Arena, Mnneapolis 2024-25 Men's Basketball

Game Time: 7:30 FM Game Duration: 1:51 Attendance: 8,424

Officials: Jeffrey Anderson, Michael Reed, Verne Harris

Beth	ıne-Cookman - 62		R	ecord: 2	2-6													
				FG	3P	FT	Re	bou	ındə	Fo	ulə	тр	ΛS	то	ет	Blo	cka	+/-
NO.	Name		Min	M-A	M-A	M-A	OR	DR	TOT	PF	FD	-	~	10	31	BS	BA	1,-
12	Jesus Carralero Martin	F	25:20	0-2	0-0	0-0	0	1	1	3	0	0	0	1	2	3	0	-15
15	Reggie Ward Jr.	F	32:20	4-11	1-4	2-4	1	9	10	2	3	11	0	4	1	0	1	-9
23	Daniel Rouzan	F	27:31	3-6	0-0	0-0	0	4	4	1	1	6	0	0	0	0	1	-17
1	Trey Thomas	G	31:23	7-12	3-5	1-2	0	1	1	1	2	18	2	1	0	1	0	-18
2	Brayon Freeman	G	35:46	8-14	5-7	0-1	1	1	2	3	5	21	5	3	0	0	1	-18
3	Seneca Willoughby		15:08	1-2	1-2	1-2	1	2	3	1	1	4	4	0	1	1	0	-1
33	David Onanina		06:45	0-0	0-0	0-0	0	2	2	0	0	0	0	0	0	0	0	-8
10	Kalil Camara		11:44	0-3	0-2	0-0	0	0	0	2	0	0	1	0	1	0	1	-5
21	Jarrell Love		08:20	0-1	0-0	0-0	0	0	0	0	1	0	0	0	0	0	0	-2
32	Jerome Beya		05:44	1-1	0-0	0-0	0	0	0	0	0	2	0	0	0	0	0	8
Tea	n				0	1	1			0		2						
Tota	als			24-52	10-20	4-9	3	21	24	13	13	62	12	11	5	5	4	-17
													Te	chn	ical	Fou	ls: N	ONE

Shooting Dy Period									
1st FG%	11-26	42.3%							
3PT%	3-7	42.9%							
FT%	1-3	33.3%							
2 nd FG%	13-26	50.0%							
3PT%	7-13	53.8%							
FT%	3-6	50%							
GM FG%	24-52	46.2%							
3PT%	10-20	50.0%							
FT%	4-9	44.4%							

Officials: Earl Walton, Rob Riley, Amy Bonner

Mich	igan St 90		R	ecord:	7-2 (1-0)												
				FG	3P	FT	Re	bοι	ınds TOT	Fo	uls	TD	40	Τ0	от	Blo	cks	+/
NO.	Name		Min	M-A	M-A	M-A	OR	DR	TOT	PF	FD	"	A3	10	31	BS	BA	"
0	Jaxon Kohler	F	26:17	3-4	1-1	4-4	3	8	11	0	3	11	2	0	1	1	0	23
10	Szymon Zapala	C	15:26	3-5	0-0	3-4	3	2	5	4	3	9	1	1	0	0	0	18
1	Jeremy Fears Jr.	G	20:27	2-3	1-1	5-5	0	2	2	3	4	10	5	1	0	0	0	19
3	Jaden Akins	G	21:40	3-7	2-5	1-2	0	2	2	0	1	9	2	2	0	0	1	15
5	Tre Holloman	G	24:31	2-7	2-5	2-2	0	2	2	0	1	8	8	1	1	0	0	13
8	Frankie Fidler		15:31	2-5	1-2	2-3	0	1	1	0	2	7	3	1	1	0	1	5
11	Jase Richardson		19:40	2-5	0-2	0-0	0	1	1	3	1	4	4	0	1	0	0	2
15	Carson Cooper		14:14	1-3	0-0	0-0	2	2	4	3	1	2	0	1	0	1	1	-2
34	Xavier Booker		18:28	4-5	3-4	0-0	0	2	2	2	0	11	0	1	0	2	0	-8
55	Coen Carr		16:08	5-8	0-0	2-4	1	2	3	1	4	12	0	1	1	1	1	9
2	Kur Teng		05:19	0-1	0-1	2-2	0	1	1	0	1	2	0	0	0	0	0	-2
7	Gehrig Normand		02:19	2-2	1-1	0-0	0	0	0	0	0	5	0	0	0	0	0	-2
Tea	m			0			3	2	5			0		0				
Tota	als			29-55	11-22	21-26	12	27	39	16	21	90	25	9	5	5	4	18
							_						Te	chni	ical	Foul	s: N	ON
Minn	esota - 72		R	ecord:	6-4 (0-1)												

	3P1%	4-12	33.3%
	FT%	10-12	83.3%
2 nd	FG%	15-27	55.6%
	3PT%	7-10	70.0%
	FT%	11-14	78.6%
GM	FG%	29-55	52.7%
	3PT%	11-22	50.0%
	FT%	21-26	80.8%

Minn	esota - 79		R	ecord:	6-3													
				FG	3P	FT	Re	bοι	ınds	Fo	uls	ть	۸6	то	ет	Blo	cks	+/-
NO.	Name		Min	M-A	M-A	M-A	OR	DR	TOT	PF	FD	11	~	10	31	BS	BA	1,-
00	Frank Mitchell	F	12:49	1-4	0-0	0-0	0	3	3	1	0	2	1	1	0	0	0	-9
3	Dawson Garcia	F	27:49	8-15	2-5	5-5	2	3	5	0	4	23	4	4	1	2	1	13
11	Femi Odukale	G	29:10	3-6	1-1	0-0	2	5	7	2	0	7	5	2	4	0	1	8
24	Brennan Rigsby	G	26:49	5-12	4-8	0-0	2	2	4	1	0	14	2	0	0	0	1	7
25	Lu'cye Patterson	G	32:04	3-9	1-5	0-0	0	1	1	4	1	7	5	0	1	0	1	12
1	Isaac Asuma		18:37	2-2	2-2	0-0	1	5	6	0	3	6	6	2	1	0	0	14
23	Parker Fox		22:28	1-2	0-0	2-2	0	1	1	1	2	4	2	0	0	1	0	17
4	Kadyn Betts		12:41	1-4	0-1	2-3	0	1	1	1	2	4	0	0	0	1	1	13
5	Trey Edmonds		13:37	4-6	0-0	1-2	2	4	6	3	1	9	0	0	0	0	0	18
6	Caleb Williams		01:00	1-1	1-1	0-0	0	0	0	0	0	3	0	0	0	0	0	-2
7	Max Sheridan		01:00	0-0	0-0	0-0	0	0	0	0	0	0	0	0	0	0	0	-2
12	Erick Reader		01:00	0-0	0-0	0-0	0	0	0	0	0	0	0	0	0	0	0	-2
54	Lincoln Meister		01:00	0-0	0-0	0-0	0	0	0	0	0	0	0	0	0	0	0	-2
Tea	m						3	2	5			0		1				
Tota	als			29-61	11-23	10-12	12	27	39	13	13	79	25	10	7	4	5	17
													Te	chni	cal	Foul	s: NO	ONE

П	Shooting By Period								
115	t FG%	16-35	45.7%						
11	3PT%	4-12	33.3%						
ш	FT%	2-3	66.7%						
	dFG%	13-26	50.0%						
Ш	3PT%	7-11	63.6%						
Ш	FT%	8-9	88.9%						
	MFG%	29-61	47.5%						
Ш	3PT%	11-23	47.8%						
П	FT%	10-12	83.3%						
	Dead B	all Rebo	unds: 1,						
1									

													16	chn	ıcaı	Fou	Is: N	ONE
Minn	esota - 72		R	ecord:			_			-		_						_
				FG	3P	0.00			ınds	1		ТР	AS	то	ST		cks	+/-
NO.	Name		Min	M-A	M-A	M-A	OR	DR	TOT	PF	FD				٠.	BS	BA	
00	Frank Mitchell	F	19:14	3-4	0-0	0-3	2	1	3	2	2	6	1	2	0	1	0	-8
3	Dawson Garci	a F	38:37	5-14	1-8	7-7	4	7	11	3	6	18	2	2	1	0	2	-14
11	Femi Odukale	G	17:54	3-3	0-0	0-0	1	1	2	4	0	6	1	0	1	1	0	-4
24	Brennan Rigst	y G	21:47	0-5	0-3	0-0	0	1	1	0	1	0	1	1	1	1	0	-12
25	Lu'cye Patters	on G	26:15	3-9	2-5	4-4	0	2	2	4	3	12	4	1	0	0	1	-22
1	Isaac Asuma		31:20	2-4	1-3	0-0	0	2	2	2	0	5	3	0	1	1	0	-10
23	Parker Fox		13:52	3-5	0-0	0-3	0	1	1	3	3	6	1	0	0	0	1	0
2	Mike Mitchell J	r.	22:44	6-12	5-9	0-0	0	0	0	2	1	17	2	1	1	0	0	-6
5	Trey Edmonds		08:17	1-3	0-0	0-0	1	1	2	1	0	2	0	0	0	0	1	-14
Tear	m						2	1	3			0		0				\neg
Tota	als			26-59	9-28	11-17	10	17	27	21	16	72	15	7	5	4	5	-18
													Te	chn	ical	Fou	ls: N	ONE
		MSU		UMN		Points	£		-	ISU		411						
Biac	est lead	21 (2 nd 1:11	2/4	st 12.2	4)				N		-		Pe	riod	by	Peri	od S	corir
-	,		_		_	Turno	vers	5	_	7	-	4			1s	it 2	2nd	TO
	t Scoring Run	17 (1 st 7:17) 10 (1	1 St 13:3	34)	Paint				36	2	8		ISU	43		48	90
	d Changes		2		_	Secon			ce	12	1	4	IV	iou	42	· '	40	90
Time	es Tied		3			Fast B	rea	ks		27	1	2		MN	30		42	72
Time	heal dtiw	26.46	1	11.02	_1	Rench			$-\Gamma$	12	2	n]	ı	IVIN	1 30	٠ ١ ٠	42	12

1st FG%	10-26	38.5%
3PT%	4-15	26.7%
FT%	6-7	85.7%
2nd FG%	16-33	48.5%
3PT%	5-13	38.5%
FT%	5-10	50%
GMFG%	26-59	44.1%
3PT%	9-28	32.1%
FT%	11-17	64.7%

	BCU	UMN
Biggest lead	1 (1 st 13·47)	28 (2 nd 4·38)
Best Scoring Run	11 (2 nd 17:40)	11 (2 nd 9:48)
Lead Changes	2	
Times Tied	1	
Time with Lead	00:30	37:44

Points from	BCU	UMN
Turnovers	15	18
Paint	16	28
Second Chance	1	11
Fast Breaks	17	18
Bench	6	26

Common Cala. NONE										
Period by Period Scoring										
	1st	2nd	TOT							
BCU	26	36	62							
UMN	38	41	79							

	MSU	UMN
Biggest lead	21 (2 nd 1:11)	3 (1 st 13:34)
Best Scoring Run	17 (1 st 7:17)	10 (1 st 13:34)
Lead Changes	- 1	2
Times Tied	- 8	3
Time with Lead	36:46	01:02

from	MSU	UMN	Period by Period Scoring								
vers	7	14		1st	2nd	тот					
	36	28									
d Chance	12	14	MSU	42	48	90					
reaks	27	2	UMN	30	42	72					
1	43	30	UMIN	30	42	/2					

GAME 11

Official Basketball Box Score - Fina Minnesota at Indiana

NC44

Totals

Official Basketball Box Score - Final **FDU at Minnesota** 12/21/24 Wiliams Arena, Mnneapolis 2024-25 Men's Basketball

GAME 12

Game Time: 1:00 PM Game Duration: 2:00 Attendance: 8,949

12/09/24 Simon Skjodt Assembly Hall, Bloomington 2024-25 Men's Basketball

Minne	esota - 67	Re	cord: 6-	5 (0-2)													
			FG	3P	FT	Re	bou	ınds	Fo	uls	TP	40	то	ет	Blo	cks	+/-
NO.	Name	Min	M-A	M-A	M-A	OR	DR	TOT	PF	FD	II-	AS	10	31	BS	BA	+/-
00	Frank Mitchell F	14:25	2-4	0-0	1-2	2	0	2	2	1	5	1	0	0	0	1	-10
3	Dawson Garcia F	37:59	9-15	0-3	4-4	0	4	4	4	2	22	1	1	1	2	0	-10
2	Mike Mitchell Jr.	34:03	3-7	2-3	2-2	0	2	2	4	1	10	2	2	2	0	0	-15
11	Femi Odukale G	32:19	3-6	0-0	0-1	3	1	4	4	3	6	4	4	0	4	0	-14
25	Lu'cye Patterson G	28:44	3-8	0-2	4-4	0	4	4	3	5	10	2	0	2	0	0	-12
23	Parker Fox	17:58	2-4	0-1	2-2	0	2	2	2	1	6	1	1	4	0	0	-8
24	Brennan Rigsby	11:50	3-7	0-2	0-0	1	2	3	0	0	6	0	2	0	0	1	0
1	Isaac Asuma	10:53	0-1	0-0	0-0	0	0	0	2	1	0	1	1	1	0	0	-3
5	Trey Edmonds	09:38	0-2	0-0	0-0	0	1	1	3	0	0	0	1	0	0	1	-2
4	Kadyn Betts	02:11	1-1	0-0	0-0	0	0	0	0	0	2	0	0	0	0	0	-1
Tear	n					0	0	0			0		0				
Tota	ls		26-55	2-11	13-15	6	16	22	24	14	67	12	12	10	6	3	-15

	Snooti	ng by Pe	rioa								
1 st	FG%	14-27	51.9%								
	3PT%	2-5	40.0%								
	FT%	1-2	50%								
2 nd	FG%	12-28	42.9%								
	3PT%	0-6	0.0%								
	FT%	12-13	92.3%								
GM	FG%	26-55	47.3%								
	3PT%	2-11	18.2%								
	FT%	13-15	86.7%								
Dead Ball Rebounds: 1, 0											

	•				
12	12	10	6	3	-15
Te	echn	ical	Fou	ls::N	ONE

FDU -	- 60		Re	cord: 4	-10													
				FG	3P	FT	Re	bou	nds	Fo	uls	ΤP	40	то	ст	Blo	cks	+/-
NO.	Name		Min	M-A	M-A	M-A	OR	DR	TOT	PF	FD	11	AS	10	31	BS	BA	+/-
7	Bismark Nsiah	F	28:50	3-9	1-3	0-0	2	2	4	2	0	7	2	2	1	1	2	-2
13	Jo'el Emanuel	F	38:46	5-15	3-7	1-2	2	9	11	4	2	14	4	0	1	0	0	-16
2	Terrence Brown	G	37:53	4-22	0-4	2-2	1	3	4	3	5	10	6	2	2	0	4	-16
8	Ahmed Barba-Bey	G	27:57	5-9	3-6	2-2	1	2	3	2	2	15	1	2	1	0	1	-10
20	Dylan Jones	G	19:13	2-5	1-4	0-1	0	0	0	2	1	5	0	0	0	0	0	1
24	Brayden Reynolds		15:17	0-0	0-0	0-0	0	0	0	0	1	0	1	0	1	0	0	-7
1	Jameel Morris		18:38	3-5	0-2	1-1	0	2	2	3	1	7	1	0	0	0	0	-10
21	Cameron Tweedy		09:39	0-1	0-0	0-0	1	2	3	0	0	0	1	1	0	1	0	-7
5	Chidube Ekwommadu		03:47	1-1	0-0	0-0	0	0	0	2	0	2	0	0	0	0	0	-3
Tear	n						3	1	4			0		1				
Tota	ıls			23-67	8-26	6-8	10	21	31	18	12	60	16	8	6	2	7	-14

ш	Shooti	ng By P	eriod
Ш	1st FG%	10-34	29.4%
T	3PT%	1-11	9.1%
	FT%	0-1	0%
	2 nd FG%	13-33	39.4%
	3PT%	7-15	46.7%
L	FT%	6-7	85.7%
L	GMFG%	23-67	34.3%
	3PT%	8-26	30.8%
Т	FT%	6-8	75.0%
1	Dood F	all Dobo	undo: 2 C

ndiana - 82	Re	cord: 8-	2 (1-0
		FG	3P

				FG	3P	FT	Re	bou	nds	Fo	uls	ΤP	46	то	СТ	Blo	cks	+/-
NO.	Name		Min	M-A	M-A	M-A	OR	DR	TOT	PF	FD	I P	AS	10	οl	BS	BA	+/-
5	Malik Reneau	F	32:10	7-10	0-2	2-4	2	5	7	1	3	16	4	1	1	1	1	4
21	Mackenzie Mgbako	F	29:24	5-12	1-3	2-2	2	1	3	0	1	13	1	2	0	1	2	-1
11	Oumar Ballo	С	31:02	5-5	0-0	8-11	2	5	7	2	7	18	2	1	1	1	0	12
1	Myles Rice	G	21:17	1-4	0-0	0-1	2	3	5	3	3	2	4	1	1	0	2	3
32	Trey Galloway	G	25:55	0-1	0-1	1-4	0	1	1	2	4	1	3	4	1	0	0	14
9	Kanaan Carlyle		21:38	5-8	3-6	1-1	0	3	3	4	3	14	5	2	1	0	0	15
10	Luke Goode		18:51	1-3	0-1	0-0	0	0	0	0	0	2	1	1	1	0	0	13
8	Bryson Tucker		19:43	6-10	0-1	4-6	2	4	6	2	3	16	1	1	0	0	1	15
Tear	m						2	1	3			0		1		•		
Tota	ils			30-53	4-14	18-29	12	23	35	14	24	82	21	14	6	3	6	15
													Te	chn	ical	Foul	s::N	ONE

	Shooting By Period											
1 st	FG%	17-27	63.0%									
	3PT%	2-7	28.6%									
	FT%	8-11	72.7%									
2 nd	FG%	13-26	50.0%									
	3PT%	2-7	28.6%									
	FT%	10-18	55.6%									
GM	FG%	30-53	56.6%									
	3PT%	4-14	28.6%									
	FT%	18-29	62.1%									

Minn	esota - 74		R	cord:	7-5													
				FG	3P	FT	Re	bοι	ınds	Fo	uls	тр	۸6	то	ет	Blo	cks	+/-
NO.	Name		Min	M-A	M-A	M-A	OR	DR	TOT	PF	FD	11	~	10	31	BS	BA	
3	Dawson Garcia	H	40:00	6-11	0-2	6-6	2	8	10	2	5	18	5	1	0	1	0	14
23	Parker Fox	F	23:57	3-6	0-0	0-1	0	1	1	2	1	6	1	2	2	4	1	7
2	Mike Mitchell Jr.	G	30:53	5-13	2-8	6-7	0	6	6	2	4	18	5	2	0	0	0	15
11	Femi Odukale	G	21:48	5-6	0-0	0-0	1	2	3	1	1	10	0	4	1	2	0	5
25	Lu'cye Patterson	G	34:04	4-10	2-5	0-0	0	2	2	2	2	10	4	1	1	0	0	5
1	Isaac Asuma		22:57	1-4	0-3	3-4	0	5	5	2	3	5	4	0	1	0	0	15
5	Trey Edmonds		16:03	2-3	0-0	0-0	2	6	8	0	2	4	0	0	0	0	1	7
6	Caleb Williams		03:22	0-0	0-0	0-0	0	0	0	0	0	0	0	0	0	0	0	5
24	Brennan Rigsby		06:56	1-2	1-2	0-0	1	0	1	1	0	3	0	0	0	0	0	-3
Tear	n						3	3	6			0		1				
Tota	als			27-55	5-20	15-18	9	33	42	12	18	74	19	11	5	7	2	14

Shootir	ng By P	eriod										
1st FG% 9-30 30.0%												
3PT%	2-12	16.7%										
FT%	0-1	0%										
2nd FG%	18-25	72.0%										
3PT%	3-8	37.5%										
FT%	15-17	88.2%										
GMFG%	27-55	49.1%										
3PT%	5-20	25.0%										
FT% 15-18 83.3%												
Dead Ball Rebounds: 1, 0												

	MIN	IND
Biggest lead	5 (1st 16:11)	21 (2 nd 9:46)
Best Scoring Run	8(2 nd 7:27)	10(1 st 4:41)
Lead Changes		7
Times Tied		8
Time with Lead	02:45	32:16

Points from	MIN	IND	Period by Period Scoring									
Turnovers	17	15			1st	2nd	TOT					
Paint	40	42										
Second Chance	6	14		MIN	31	36	67					
ast Breaks	13	18		IND	44	38	00					
Bench	14	32		IND	44	38	82					

FDU UMN

		Civil
Biggest lead	4 (1 st 15:55)	16 (2 nd 0:24)
Best Scoring Run	7 (1 st 15:55)	12 (2 nd 10:00)
Lead Changes		14
Times Tied		2
Time with Lead	10:59	25:12

Points from	FDU	UMN
Turnovers	5	5
Paint	28	34
Second Chance	10	6
Fast Breaks	0	10
Rench	0	12

	FDU	UMN	Period	by Pe	riod S	coring
	5	5		1st	2nd	TOT
	28	34	FDU	21	39	
æ	10	6	FDU	21	39	60
	0	10	UMN	20	54	74
	9	12	UMN	20	54	/4



Official Basketball Box Score - Final Morgan St. at Minnesota 12/29/24 Williams Arena, Mnneapolis 2024-25 Men's Basketball

Game Time: 1:00 FM Game Duration: 1:48 Attendance: 8,107

Officials: Amy Bonner, Scott Brown, Galen Durant

Morg	an St 68		Re	cord: 6	5-10													
				FG	3P	FT			ınds			тр	ΔS	то	ST		cks	+/-
NO.	Name		Min	M-A	M-A	M-A	OR	DR	TOT	PF	FD		_		٠.	BS	BA	.,-
9	Jaden Martin	F	34:19	2-6	0-0	1-2	1	5	6	2	1	5	5	3	0	0	1	-13
12	Daniel Akitoby	F	24:55	3-8	0-0	4-4	4	7	11	3	5	10	1	0	1	1	2	-14
0	Kameron Hobbs	G	32:32	9-17	2-6	5-5	1	5	6	0	3	25	4	2	0	0	0	-8
3	Rob Lawson	G	29:27	4-11	1-2	2-2	1	1	2	2	1	11	3	0	1	0	2	-17
10	Will Thomas	G	28:32	5-15	1-3	2-4	2	0	2	1	2	13	2	1	1	0	4	-29
7	Marland Harris		08:36	0-0	0-0	0-0	0	1	1	2	0	0	0	0	0	2	0	-15
13	Trent Edwards		15:04	0-0	0-0	0-0	0	1	1	2	0	0	0	0	0	0	0	2
2	Demajion Topps		16:48	1-1	0-0	2-2	0	0	0	2	1	4	1	0	0	0	0	-19
4	Kiran Oliver		01:26	0-1	0-0	0-0	0	0	0	1	0	0	1	0	0	0	0	-4
5	Matar Wade		06:29	0-1	0-0	0-0	1	1	2	0	0	0	0	0	0	1	0	7
22	Pierce Shirk		01:52	0-0	0-0	0-0	0	0	0	0	0	0	0	0	0	0	0	0
Tea	n						2	2	4			0		0				
Tota	als			24-60	4-11	16-19	12	23	35	16	13	68	17	6	3	4	9	-22
										7	Гес	hnic	al F	ouls	: Co	ach	1 st	14:1

- ;	Shootin	ıg By P	eriod
1 st	FG%	13-31	41.9%
	3PT%	4-8	50.0%
	FT%	7-10	70%
2 nd	FG%	11-29	37.9%
	3PT%	0-3	0.0%
	FT%	9-9	100%
GM	FG%	24-60	40.0%
	3PT%	4-11	36.4%
	FT%	16-19	84.2%
	Dead B	all Rebo	unds: 1, 0

/linnesota = 90	Record: 8-5

			FG	3P	FT	Re	bοι	ınds	Fo	uls	ть	۸6	то	ет	Blo	cks	+/-
NO.	Name	Min	M-A	M-A	M-A	OR	DR	TOT	PF	FD	II.	~	10	31	BS	BA	+/-
3	Dawson Garcia F	23:36	5-7	4-5	4-6	0	8	8	1	2	18	1	0	1	3	1	13
23	Parker Fox F	17:35	4-5	0-0	3-4	1	2	3	1	3	11	1	0	1	3	0	3
2	Mike Mitchell Jr. G	24:01	8-10	6-8	0-0	1	4	5	٥	0	22	1	٥	٥	0	0	19
11	Femi Odukale G	17:10	1-3	0-1	0-0	0	1	1	3	1	2	4	2	1	1	0	7
25	Lu'cye Patterson G	32:21	1-11	0-6	4-5	0	3	3	2	4	6	6	1	0	0	0	13
1	Isaac Asuma	24:45	1-4	0-0	0-0	0	1	1	1	0	2	3	0	0	0	1	17
5	Trey Edmonds	11:08	2-5	0-0	1-5	3	1	4	0	3	5	0	1	0	0	2	13
4	Kadyn Betts	16:24	1-2	1-2	1-2	1	1	2	1	1	4	0	0	1	0	0	9
24	Brennan Rigsby	15:19	3-7	1-5	0-0	0	1	1	1	0	7	1	0	0	1	0	11
00	Frank Mitchell	11:17	4-4	0-0	2-2	2	2	4	2	1	10	3	0	1	1	0	6
6	Caleb Williams	06:24	1-2	1-2	0-0	0	1	1	1	0	3	0	0	0	0	0	-1
Tea	m					1	1	2			0		1				
Tota	als		31-60	13-29	15-24	9	26	35	13	15	90	20	5	5	9	4	22
												_					~

Shootii	ng By Pe	eriod
1st FG%	19-32	59.4%
3PT%	8-17	47.1%
FT%	9-13	69.2%
2nd FG%	12-28	42.9%
3PT%	5-12	41.7%
FT%	6-11	54.5%
GM FG%	31-60	51.7%
3PT%	13-29	44.8%
FT%	15-24	62.5%
Dead E	all Rebo	unds: 6, 0

	MOR	UMN
Biggest lead	2 (1 st 17:07)	27 (2 nd 10:35)
Best Scoring Run	6 (2 nd 8:22)	9 (1 st 9:23)
Lead Changes		7
Times Tied		1
Time with Lead	01:43	36:54

Points from	MOR	UMN
Turnovers	4	4
Paint	24	30
Second Chance	4	13
Fast Breaks	8	17
Bench	4	31

Period	by Pe	riod S	coring
	1st	2nd	TOT
MOR	37	31	68
UMN	55	35	90



Official Basketball Box Score - Final **Purdue at Minnesota** 01/02/25 Williams Arena, Mnneapolis 2024-25 Men's Basketball

Officials: Brian Dorsey, Doug Simons, Bart Lenox

urd	ue - 81		R	ecord:	10-4 (2-	1)												
				FG	3P	FT	Re	bou	ınds	Fo	uls	T.	40	то	СТ	Blo	cks	+/-
NO.	Name		Min	M-A	M-A	M-A	OR	DR	TOT	PF	FD	IP	AS	10	31	BS	BA	+/-
1	Caleb Furst	F	30:17	3-5	0-0	5-6	3	3	6	3	3	11	1	0	0	1	0	9
4	Trey Kaufman-Renn	F	27:22	8-14	0-0	1-2	3	1	4	4	5	17	1	1	0	0	2	26
0	C.J. Cox	G	20:49	0-2	0-0	0-0	0	5	5	0	0	0	0	0	0	0	0	12
2	Fletcher Loyer	G	36:03	8-10	4-6	4-4	0	0	0	1	2	24	3	0	0	0	0	16
3	Braden Smith	G	39:24	7-17	5-11	1-2	0	6	6	1	2	20	10	0	1	0	2	21
5	Myles Colvin		15:40	1-4	0-3	0-0	2	1	3	2	1	2	1	0	1	0	0	3
34	Raleigh Burgess		06:58	0-1	0-1	1-2	0	0	0	2	1	1	1	0	0	0	0	-9
23	Camden Heide		15:23	1-4	1-3	0-0	1	5	6	2	0	3	3	0	1	0	1	14
24	Gicarri Harris		08:04	1-1	1-1	0-0	0	0	0	0	1	3	1	1	0	0	0	8
Tear	n						1	3	4			0		1				
Tota	ils			29-58	11-25	12-16	10	24	34	15	15	81	21	3	3	1	5	20

1st FG%	12-27	44.4%
3PT%	2-8	25.0%
FT%	2-4	50%
2nd FG%	17-31	54.8%
3PT%	9-17	52.9%
FT%	10-12	83.3%
GMFG%	29-58	50.0%
3PT%	11-25	44.0%
FT%	12-16	75.0%

	29-58	11-25	12-16	10 24 3	15 15	81	21	3	3	1	5 2	20
							Te	chni	cal	Fouls	: NOI	NE
ota - 61	Record:	8-6 (0-3	9									
	EG	20	ET	Dohound	Fouls					Place	ke.	_

				FG	3P	FT	Re	bou	ınds	Fo	uls			то	-	Blo	cks	.,
NO.	Name		Min	M-A	M-A	M-A	OR	DR	TOT	PF	FD	IP	AS	10	31	BS	BA	+/-
3	Dawson Garcia	F	38:45	8-15	2-6	2-7	1	4	5	1	7	20	2	0	0	1	0	-19
23	Parker Fox	F	20:41	2-2	0-0	0-0	0	1	1	2	1	4	3	2	0	2	0	-6
2	Mike Mitchell Jr.	G	37:28	2-10	0-6	0-0	0	2	2	2	1	4	2	1	0	0	0	-16
11	Femi Odukale	G	27:21	3-5	0-1	0-2	2	2	4	4	2	6	4	1	0	1	0	-19
25	Lu'cye Patterson	G	31:41	5-11	1-2	3-3	2	6	8	2	2	14	3	2	0	0	1	-13
5	Trey Edmonds		09:12	1-1	0-0	1-2	1	3	4	1	1	3	1	0	0	0	0	-6
1	Isaac Asuma		23:30	3-5	1-2	0-0	1	3	4	0	0	7	2	0	1	0	0	-1:
4	Kadyn Betts		01:15	0-0	0-0	0-0	1	0	1	0	0	0	0	0	0	1	0	-1
00	Frank Mitchell		10:07	1-3	0-0	1-2	1	0	1	3	1	3	0	1	0	0	0	-8
Tear	m						0	1	1			0		1				
Tota	als			25-52	4-17	7-16	9	22	31	15	15	61	17	8	1	5	1	-2
													Te	echn	ical	Fou	ls: N	ON

Shootin	ng By P	eriod
1st FG%	12-25	48.0%
3PT%	1-6	16.7%
FT%	2-3	66.7%
2nd FG%	13-27	48.1%
3PT%	3-11	27.3%
FT%	5-13	38.5%
GMFG%	25-52	48.1%
3PT%	4-17	23.5%
FT%	7-16	43.8%
Dead B	all Rebo	unds: 3, 0

				1	ec	hni	cal	Fo	ul
PUR	UMN	Dainta frans	DUDLIMA	_			_	_	_

	PUR	UMN
Biggest lead	22 (2 nd 0:17)	4 (1 st 18:19)
Best Scoring Run	9 (2 nd 0:17)	5 (2 nd 5:46)
Lead Changes		5
Times Tied	4	1
Time with Lead	32:21	04:22

from	PUR	UMN	Period	by Pe	riod S	coring
ers	16	3		1st	2nd	TOT
	28	34			0202	rigitu
Chance	14	12	PUR	28	53	81
eaks	2	4	UMN			
	9	13	UMN	27	34	61

GAME 15



al Basketball Box Score - End of 2nd OT **Ohio St. at Minnesota** 01/06/25 Wiliams Arena, Mnneapolis 2024-25 Men's Basketball

NC44

Wisconsin - 80

Attendance: 7,011	
Officials: Paul Szelc. D.J. Carstensen. Bill Bk	

hio	St 89																			
			FG	3P	FT	Re	ροι	ınds	Fo	uls	Ŧ	2	то	CT	Blo	cks	+/-	Shooti	ng By Pe	eriod
NO.	Name	Min	M-A	M-A	M-A	OR	DR	TOT	PF	FD	115	AS	10	31	BS	BA	+/-	1st FG%	10-30	33.3%
8	Micah Parrish F	39:45	4-9	1-5	2-2	0	7	7	3	2	11	3	4	1	1	0	4	3PT%	3-15	20.0%
13	Sean Stewart F	20:28	3-4	0-0	0-0	0	4	4	5	0	6	1	1	0	2	0	10	FT%	4-4	100%
21	Devin Royal F	41:20	5-14	0-3	9-11	3	4	7	2	6	19	2	2	1	1	4	6	2 nd FG%	13-23	56.5%
0	John Mobley Jr. G	25:16	3-9	1-5	5-6	0	3	3	3	3	12	4	0	0	0	0	8	3PT%	2-4	50.0%
2	Bruce Thornton G	47:04	4-10	2-5	8-9	1	0	1	1	10	18	3	3	1	0	0	5	FT%	9-12	75%
6	Ques Glover	31:43	4-9	1-2	4-4	1	2	3	4	4	13	2	3	0	0	0	-10	OT FG%	4-10	40.0%
4	Aaron Bradshaw	21:09	3-5	0-1	1-1	1	2	3	3	1	7	0	0	0	0	0	-5	3PT%		33.3%
12	Evan Mahaffey	13:25	0-2	0-0	0-0	1	2	3	2	0	0	1	0	1	0	1	-13	FT%	16-17	94.1%
20	Colin White	07:04	1-1	1-1	0-0	0	1	1	1	1	3	1	1	0	0	0	1	GM FG%	27-63	42.9%
25	Austin Parks	02:47	0-0	0-0	0-0	0	0	0	1	0	0	0	0	0	0	0	-1	3PT% FT%	6-22 29-33	27.3% 87.9%
Геаг	n					5	5	10			0		0							
Fota			27-63	6-22	29-33	12	30	42	25	27	89	17	14	4	4	5	1	Dead E	Jan Reboi	unds: 1, 0
			00		00		-0									_	ONF			
												16	CHILI	ICai	rou	15. 14	OINE			

GAME 16

Official Basketball Box Score - Final Minnesota at Wisconsin 01/10/25 Kohl Center, Madison 2024-25 Men's Basketball

Shooting By Period

Record: 8-8 (0-5)

			FG	3P	FT	Re	bou	ınds	Fo	uls	TP	ΔS	TP AS	то	ст	Blo	cks	+/-
NO.	Name	Min	M-A	M-A	M-A	OR	DR	TOT	PF	FD		~3	.0	٠.	BS	ВА	7/-	
3	Dawson Garcia F	37:01	8-17	1-3	5-8	1	9	10	1	8	22	0	1	0	0	1	-22	
23	Parker Fox F	21:19	0-0	0-0	0-0	1	1	2	4	0	0	0	1	3	0	0	5	
2	Mike Mitchell Jr. G	30:05	2-7	1-4	0-0	0	1	1	1	0	5	0	0	1	0	0	-21	
11	Femi Odukale G	28:21	3-8	2-3	0-1	3	4	7	3	3	8	4	4	0	1	0	-17	
25	Lu'cye Patterson G	32:12	2-9	1-4	1-2	1	3	4	1	1	6	3	3	0	0	0	-22	
1	Isaac Asuma	14:20	0-2	0-0	0-0	1	2	3	4	0	0	2	3	0	0	0	-8	
5	Trey Edmonds	07:11	0-2	0-0	0-0	0	1	1	1	0	0	0	1	1	1	0	-13	
24	Brennan Rigsby	11:32	2-3	1-2	2-2	0	1	1	1	1	7	0	1	0	0	0	-4	
4	Kadyn Betts	02:59	0-1	0-1	0-0	0	0	0	0	0	0	0	1	0	0	1	1	
00	Frank Mitchell	11:30	3-5	0-0	0-0	3	0	3	3	0	6	0	0	0	1	0	-13	
6	Caleb Williams	03:30	2-3	1-2	0-0	0	0	0	0	0	5	0	0	0	0	0	9	
Tear	n					3	1	4			0		0					
Tota	ls		22-57	7-19	8-13	13	23	36	19	13	59	9	15	5	3	2	-21	

Shooting By Period

18 FG% 12-33 36.4%

3PT% 4-11 36.4%

FF% 1-2 50%

2nd FG% 10-24 41.7%

3PT% 3-8 37.5%

FF% 7-11 63.6%

GM FG% 22-57 38.6%

3PT% 8-13 61.5%

Dead Rel Rebounds: 10

Dead Rel Rebounds: 10

nical Fouls::NONE

******	esota = 00																
			FG	3P	FT	Re	bou	nds	Fo	uls	TD	ΛC	то	ет	Blo	cks	+/-
NO.	Name	Min	M-A	M-A	M-A	OR	DR	TOT	PF	FD	11	~		31	BS	BA	,-
3	Dawson Garcia F	28:31	2-9	1-4	0-3	2	4	6	5	4	5	2	4	1	1	2	-3
23	Parker Fox F	40:17	8-12	0-1	5-7	4	1	5	2	5	21	1	0	1	2	1	-2
2	Mike Mitchell Jr.	45:55	6-16	4-11	2-6	1	2	3	4	4	18	4	2	1	0	0	-5
11	Femi Odukale G	16:03	1-2	1-1	2-4	1	3	4	2	2	5	2	1	0	0	0	0
25	Lu'cye Patterson G	47:39	8-18	3-7	1-3	0	6	6	3	7	20	4	1	1	0	0	1
1	Isaac Asuma	40:05	7-11	3-4	1-2	1	3	4	4	1	18	3	1	1	0	1	8
5	Trey Edmonds	06:40	0-0	0-0	0-0	0	3	3	4	0	0	0	2	0	1	0	3
00	Frank Mitchell	05:31	0-0	0-0	0-0	1	2	3	2	1	0	2	1	0	1	0	2
24	Brennan Rigsby	03:07	0-1	0-0	0-0	0	0	0	0	0	0	0	0	0	0	0	0
4	Kadyn Betts	16:13	0-1	0-1	1-2	0	2	2	2	1	1	0	0	0	0	0	-9
Tea	m					6	1	7			0		0				
Tot	ale		32-70	12-20	12-27	16	27	43	28	25	99	18	12	5	5	1	-1

12-31	38.7%
	30.1 /0
3-12	25.0%
1-2	50%
12-24	50.0%
6-10	60.0%
6-14	42.9%
8-15	53.3%
3-7	42.9%
5-11	45.5%
32-70	45.7%
12-29	41.4%
12-27	44.4%
	1-2 12-24 6-10 6-14 8-15 3-7 5-11 32-70 12-29

Technical Fouls: Edmonds 2 nd 15:31

	OSU	UMN
Biggest lead	8 (2 nd OT 3:08)	7 (2 nd 5:59)
Best Scoring Run	11 (2 nd OT 3:08)	7 (2 nd 9:31)
Lead Changes	24	
Times Tied	10	
Time with Lead	20:23	24:04

Points from	OSU	UMN
Turnovers	19	14
Paint	36	34
Second Chance	11	18
Fast Breaks	7	7
Bench	23	19

			eriod		
	1st	2nd	OT1	OT2	TOT
osu	27	37	9	16	89
UMN	28	36	9	15	88

							Te	chni
Re	cord: 13	3-3 (3-2)						
	FG	3P	FT	Rebounds OR DR TOT	Fouls	ΤD	40	Τ0
Min	M-A	M-A	M-A	OR DR TOT	PF FD	IP	AS	10

			FG	3P	FT	Re	bou	ınds	Fo	uls	тв	40	то	ст	Blo	cks	+/-
NO	. Name	Min	M-A	M-A	M-A	OR	DR	TOT	PF	FD	119	MO	1.0	31	BS	BA	+/-
22	Steven Crowl F	26:10	6-7	2-2	4-4	1	4	5	0	4	18	3	2	0	1	0	35
31	Nolan Winter F	20:54	2-4	1-2	3-4	4	2	6	3	3	8	1	1	0	0	0	-7
4	Kamari McGee G	33:24	5-10	3-4	2-2	1	4	5	1	1	15	2	1	3	0	0	18
9	John Tonje G	24:34	4-10	1-6	7-8	0	6	6	1	6	16	3	1	0	0	0	9
25	John Blackwell G	29:53	3-10	1-5	2-2	1	3	4	1	3	9	2	1	2	0	0	18
7	Carter Gilmore	07:22	0-1	0-1	0-0	0	0	0	2	0	0	1	0	0	0	0	-5
13	Xavier Amos	22:20	1-6	1-4	1-2	1	2	3	2	1	4	1	1	2	1	1	25
33	Jack Janicki	15:44	2-4	0-0	0-0	1	1	2	2	0	4	1	0	2	0	1	22
35	Markus Ilver	10:24	2-3	2-3	0-0	0	2	2	1	0	6	0	0	0	0	0	5
5	Daniel Freitag	04:24	0-2	0-1	0-2	0	1	1	0	1	0	0	0	0	0	1	-6
2	Jack Robison	01:37	0-0	0-0	0-0	0	0	0	0	0	0	0	0	0	0	0	-3
15	Isaac Gard	01:37	0-0	0-0	0-0	0	0	0	0	0	0	0	0	0	0	0	-3
21	Chris Hodges	01:37	0-0	0-0	0-0	0	0	0	0	0	0	0	0	0	0	0	-3
Tea	m					2	1	3			0		1				
Tota	als		25-57	11-28	19-24	11	26	37	13	19	80	14	8	9	2	3	21
_			•	•								_					

	Shooti	ng By Pe	riod
1 st	FG%	10-31	32.3%
	3PT%	3-13	23.1%
	FT%	7-7	100%
2 ^{nc}	FG%	15-26	57.7%
	3PT%	8-15	53.3%
	FT%	12-17	70.6%
GN	IFG%	25-57	43.9%
	3PT%	11-28	39.3%
	FT%	19-24	79.2%
	Dead	Ball Rebo	unds: 3, 0

25-57 11-28 19-24 11 26 37 13 19 80 14 8 9 2 3 21

	MN	UW									
			Points from	MN	uw	Period by Period Scoring					
	10 (1st 14:35)	30 (2 nd 3:50)	Turnovers	13	19		1st 2nd		TOT		
Best Scoring Run	8(1 st 17:02)	10(1st 9:46)	Paint	24	22						
Lead Changes	Ę	5	Second Chance	10	18	MN	29	30	59		
Times Tied	6	6	Fast Breaks	6	6	uw	30	50	80		
Time with Lead	11:50	24:48	Bench	18	14	JVV	30	50	- 60		

FT Rebounds Fouls TP AS TO ST Blocks +/-



NO. Name

3 Dawson Garcia
23 Parker Fox
2 Mike Mitchell Jr.
11 Femi Odukale

25 Lu'cye Patterson 1 Isaac Asuma 00 Frank Mitchell 4 Kadyn Betts 24 Brennan Rigsby

Biggest lead Best Scoring Run

Lead Changes Times Tied

Time with Lead

Minnesota at Maryland 01/13/25 XFINITY Center, College Par 2024-25 Men's Basketball

Officials: Larry Scirotto, Earl Walton, Kevin B

	•		
+/-	Shooti	ng By Pe	eriod
+/-	1st FG%	12-24	50.0%
1	3PT%	5-9	55.6%
-14	FT%	6-6	100%
-2	2 nd FG%	10-29	34.5%
-1	3PT%	3-8	37.5%
-11	FT%	13-17	76.5%
-3	GM FG%	22-53	41.5%
2	3PT%	8-17	47.1%
0	FT%	19-23	82.6%
-2	Dead	Ball Rebo	unds: 3, 0

,	AS	10	SI	BS	ВА	+/-		ŀ
1	3	5	2	1	2	1		l
;	4	2	1	2	1	-14	ı	l
;	0	2	0	0	0	-2	ı	:
;	0	0	1	0	1	-1		l
5	3	1	0	0	0	-11	ı	ı
5	0	5	0	0	1	-3		þ
1	0	0	0	0	0	2	ı	l
)	0	0	0	0	0	0		l
)	0	0	0	0	0	-2	ľ	
_		1						
1	10	16	4	3	5	-6	l	
	Te	echn	ical	Fou	ls::N	ONE		

Maryl	and - 77		Re	cord: 13	-4 (3-3)															
				FG	3P	FT	Re	bou	nds	Fo	uls	TP	40	то	CT.	Blo	cks	+/-	Shoot	ing By Pe	eriod
NO.	Name		Min	M-A	M-A	M-A	OR	DR	тот	PF	FD	IP	AS	10	31	BS	BA	+/-	1st FG%	12-30	40.0%
9	Selton Miguel	F	26:48	2-7	2-4	0-2	0	1	1	4	2	6	2	0	1	0	1	6	3PT%	3-12	25.0%
10	Julian Reese	F	27:47	2-7	0-0	0-0	2	6	8	3	1	4	0	2	1	2	2	8	FT%	5-7	71.4%
25	Derik Queen	С	36:12	10-15	0-1	7-8	2	5	7	2	5	27	2	3	1	1	0	9	2 nd FG%	14-25	56.0%
0	Ja'Kobi Gillespie	G	34:48	6-12	2-5	1-2	1	4	5	2	2	15	7	2	1	0	0	4	3PT%	3-7	42.9%
1	Rodney Rice	G	35:50	5-10	2-7	9-10	1	1	2	2	7	21	2	1	0	0	0	1	FT%	14-17	82.4%
5	DeShawn Harris-Smith		09:15	0-0	0-0	2-2	0	1	1	2	2	2	0	1	1	0	0	-1	GM FG%	26-55	47.3%
22	Jordan Geronimo		01:22	0-0	0-0	0-0	0	0	0	0	0	0	0	0	1	0	0	-5	3PT%	6-19	31.6%
6	Tafara Gapare		14:39	1-3	0-1	0-0	0	1	1	3	0	2	1	0	0	2	0	0	FT%	19-24	79.2%
8	Jayhlon Young		13:19	0-1	0-1	0-0	0	2	2	0	0	0	0	1	0	0	0	8	Dead	Ball Rebo	unds: 1, 0
Tear	n			-		-	0	3	3			0		0							
Tota	ils			26-55	6-19	19-24	6	24	30	18	19	77	14	10	6	5	3	6			

| Min | M-A
F 32:40 F 29:00 G 22:40 G 30:44 G 38:38 32:17 11:53 01:48

Technical Fouls::NONE

	MINN	UMD							
			Points from	MINN	UMD	Period b	w Da	riod S	coring
	,	11 (2 nd 4:19)	Turnovers	12	15	i cilou L		2nd	TOT
ı	11(1 st 11:27)	7(1 st 15:26)	Paint	26	32				
		7	Second Chance	8	9	MINN	35	36	71
	2	2	Fast Breaks	4	17	UMD	32	45	77
	22:09	16:08	Bench	17	4	UND	32	45	11



Official Basketball Box Score - Final **Michigan at Minnesota** 01/16/25 Williams Arena, Mnneapolis 2024-25 Men's Basketball

Officials: D.J. Carstensen, Kelly Pfeifer, Ste

Mich	igan - 81		R	ecord:	13-4 (5-	1)												
	-7			FG	3P	FT	Re	bοι	ınds	Fo	uls	ть	46	то	ет	Blo	cks	+/-
NO.	Name		Min	M-A	M-A	M-A	OR	DR	TOT	PF	FD	' '	~	10	31	BS	BA	+/-
1	Danny Wolf	F	33:23	8-10	3-3	4-5	2	8	10	2	5	23	7	6	0	0	1	0
50	Vladislav Goldin	С	31:05	5-15	1-2	7-10	2	6	8	0	7	18	2	0	0	1	1	-15
3	Tre Donaldson	G	42:38	6-11	2-4	0-0	0	2	2	3	1	14	5	2	1	0	0	-2
4	Nimari Burnett	G	31:32	2-5	1-2	1-2	0	3	3	3	1	6	1	0	0	0	2	-11
11	Roddy Gayle Jr.	G	29:16	0-6	0-3	2-3	3	3	6	5	3	2	2	3	1	1	1	5
42	Will Tschetter		23:26	6-9	3-4	0-0	2	0	2	2	1	15	1	0	0	0	1	9
15	Rubin Jones		22:52	1-5	1-3	0-0	1	5	6	1	0	3	3	2	0	0	0	-1
24	Sam Walters		05:23	0-0	0-0	0-0	0	1	1	0	1	0	0	0	0	0	0	0
10	Justin Pippen		05:24	0-1	0-1	0-0	0	1	1	0	0	0	0	0	0	0	0	0
Tea	m						5	0	5			0		0				
Tota	als			28-62	11-22	14-20	15	29	44	16	19	81	21	13	2	2	6	-3
													Te	chn	ical	Foul	ls: N	ONE
			_															

Shootin	ng Dy Po	eriod
1st FG%	14-33	42.4%
3PT%	7-13	53.8%
FT%	5-5	100%
2nd FG%	11-24	45.8%
3PT%	4-9	44.4%
FT%	5-9	55.6%
OT FG%	3-5	60.0%
3PT%	0-0	0.0%
FT%	4-6	66.7%
GMFG%	28-62	45.2%
3PT%	11-22	50.0%
FT%	14-20	70.0%

MIINN	esota - 84	R	ecora:	9-9 (1-0	<u>" </u>															
			FG	3P	FT	Re	bou	ınds	Fo	uls	Τ.	40	то	ет	Blo	cks	+/-	Shootin	ig By Pe	eriod
NO.	Name	Min	M-A	M-A	M-A	OR	DR	TOT	PF	FD	' '	143	10	31	BS	BA	-/-	1st FG%	14-35	40.0%
3	Dawson Garcia F	43:19	10-23	2-7	5-6	1	11	12	4	6	27	4	0	3	2	1	4	3PT%	2-14	14.3%
23	Parker Fox F	14:23	0-2	0-0	0-0	1	2	3	2	1	0	1	2	0	2	0	-4	FT%	1-2	50%
2	Mike Mitchell Jr. G	43:56	8-19	4-12	0-0	1	1	2	0	0	20	4	0	2	1	1	6	2 nd FG%	14-29	48.3%
11	Femi Odukale G	38:45	3-5	0-1	1-2	2	3	5	3	2	7	7	0	0	0	0	7	3PT%	5-12	41.7%
25	Lu'cve Patterson G	36:47	8-13	3-5	3-5	0	6	6	4	5	22	3	1	2	0	0	11	FT%	7-9	77.8%
1	Isaac Asuma	25:08	2-7	0-4	0-0	0	0	0	3	2	4	1	2	1	0	0	-11	OT FG%	5-9	55.6%
5	Trev Edmonds	03:29	1-1	0-0	0-0	0	0	0	1	0	2	0	0	0	1	0	-1	3PT%	2-3	66.7%
00	Frank Mitchell	17:31	1-3	0-0	0-0	6	0	6	1	0	2	1	0	1	0	0	4	FT%	1-2	50%
4	Kadyn Betts	01:41	0-0	0-0	0-0	0	0	0	1	0	0	0	0	0	0	0	-1	GMFG% 3PT%	33-73 9-29	45.2% 31.0%
Tea	m					4	1	5			0		1					FT%	9-13	69.2%
Tota	als		33-73	9-29	9-13	15	24	39	19	16	84	21	6	9	6	2	3	Dead B	all Rebo	unds: 0, 0
												Te	echn	ical	Fou	ls: N	ONE			

- 1	SHOOLI	IG Dy F	ellou
-	1st FG%	14-35	40.0%
1	3PT%	2-14	14.3%
	FT%	1-2	50%
1	2nd FG%	14-29	48.3%
1	3PT%	5-12	41.7%
1	FT%	7-9	77.8%
1	OT FG%	5-9	55.6%
1	3PT%	2-3	66.7%
ı	FT%	1-2	50%
Т	GMFG%	33-73	45.2%
4	3PT%	9-29	31.0%
4	FT%	9-13	69.2%
┚	Dead E	all Rebo	unds: 0, 0

MICH	UMN
11 (1 st 1:23)	3 (1 st 18:10)
10 (1 st 1:23)	10 (2 nd 10:17)
	9
	8
32:15	08:04
	11 (1 st 1:23) 10 (1 st 1:23)

Points from	MICH	UMN	Period	l by	Peri	od Sc	oring
Turnovers	11	13		1st	2nd	OT1	TOT
Paint	30	36					
Second Chance	11	15	MICH	40	31	10	81
Fast Breaks	5	6	UMN	~	40	13	84
Bench	18	8	UNIN	31	40	13	84

GAME 1 9

Official Basketball Box Score - Final **Minnesota at Iowa**01/21/25 Carver-Hawkeye Arena, Iowa City, Iowa 2024-25 Men's Basketball

FG% 13-28 46.4

3PT% FT% 0-7 2-2 0.0%

FT% 2-2
pnd FG% 15-33
3PT% 3-14
FT% 6-10
3M FG% 28-61
3PT% 3-21
FT% 8-12

45.5% 21.4% 60%

	550ta - 12	ne	coru. It	P9 (2-0	,													
			FG	3P	FT	Re	bou	ınds	Fo	uls	TP	۸.	то	ет	Blo	cks	+/-	Shoo
NO.	Name	Min	M-A	M-A	M-A	OR	DR	TOT	PF	FD	15	AS	10	31	BS	BA	+/-	1st FG%
3	Dawson Garcia F	35:04	7-15	2-6	4-6	2	4	6	1	4	20	2	3	0	0	0	11	3PT%
23	Parker Fox F	14:39	1-2	0-0	4-5	2	0	2	1	3	6	1	2	0	1	1	-4	FT%
2	Mike Mitchell Jr. G	32:24	3-14	2-10	0-0	1	4	5	3	0	8	0	1	2	0	3	1	2 nd FG%
11	Femi Odukale G	34:51	5-8	1-1	7-11	1	7	8	3	6	18	4	3	0	1	0	0	3PT%
25	Lu'cye Patterson G	31:13	2-9	0-4	0-0	0	6	6	1	4	4	4	1	1	0	0	-2	FT%
24	Brennan Rigsby	05:40	0-1	0-1	0-0	0	1	1	0	0	0	0	0	0	0	0	7	GM FG%
5	Trey Edmonds	04:59	1-2	0-0	0-0	1	0	1	1	0	2	0	0	0	0	0	7	3PT%
1	Isaac Asuma	19:34	1-2	1-1	0-0	0	0	0	0	0	3	2	0	1	0	0	-2	FT%
00	Frank Mitchell	17:41	3-4	0-0	2-2	4	2	6	3	1	8	2	0	0	1	0	10	Dea
4	Kadyn Betts	03:55	1-1	1-1	0-0	0	0	0	0	0	3	0	0	0	0	0	-3	
Tear	n	•				1	2	3			0		1		•			
Tota	ils		24-58	7-24	17-24	12	26	38	13	18	72	15	11	4	3	4	5	

1 st	FG%	12-31	38.7%
	зрт%	4-14	28.6%
	FT%	4-4	100%
2 nd	FG%	12-27	44.4%
	зрт%	3-10	30.0%
	FT%	13-20	65%
GM	FG%	24-58	41.4%
	зрт%	7-24	29.2%
	FT%	17-24	70.8%
	Dead	Ball Rebo	unds: 5, 0

lowa -	- 67		Re	cord: 12	-7 (3-5)												
				FG	3P	FT	Re	bou	ınds	Fo	uls	TP	•	то	ОТ.	Blo	cks	,
NO.	Name		Min	M-A	M-A	M-A	OR	DR	TOT	PF	FD	IP	AS	10	51	BS	ВА	+/-
20	Payton Sandfort	F	36:57	7-19	1-8	6-6	2	8	10	3	3	21	0	1	0	2	2	-13
32	Owen Freeman	F	31:53	10-14	0-1	1-3	3	5	8	4	5	21	2	3	1	0	1	-9
2	Brock Harding	G	20:53	4-5	1-2	0-0	0	3	3	1	0	9	9	2	1	0	0	6
3	Drew Thelwell	G	19:39	1-7	0-4	0-0	0	0	0	0	1	2	3	1	1	0	0	-16
4	Josh Dix	G	37:50	1-5	0-1	1-2	0	2	2	4	1	3	2	0	1	0	0	-4
24	Pryce Sandfort		18:10	0-2	0-1	0-0	1	1	2	4	1	0	3	0	0	1	0	-5
7	Seydou Traore		26:37	5-8	1-3	0-1	1	5	6	1	2	11	0	0	1	1	0	11
13	Ladji Dembele		04:26	0-1	0-1	0-0	0	0	0	0	0	0	0	0	0	0	0	3
44	Riley Mulvey		03:35	0-0	0-0	0-0	0	0	0	1	0	0	0	0	0	0	0	2
Tear	n			•			2	0	2			0		0				
Tota	ıls			28-61	3-21	8-12	9	24	33	18	13	67	19	7	5	4	3	-5
													Т	echi	nical	Fou	ls::N	ONE

	MINN	IOWA							
Dinnerthead			Points from	MINN	IOWA	Period b	y Pe	riod S	corir
	17 (2 nd 6:15)			4	14		1st	2nd	TO
Best Scoring Run	8(2 nd 18:36)	9(2 nd 1:20)	Paint	30	48	MINN	-00		72
Lead Changes	1		Second Chance	15	7	MINN	32	40	/2
Times Tied	3	3	Fast Breaks	3	20	IOWA	28	39	67
Time with Lead	36:25	00:25	Bench	16	11	IOWA	20	39	0/

GAME 2 0

NC44

Official Basketball BoxScore - End of 2nd Period **Oregon at Minnesota** 01/25/25 Williams Arena, Mmeapolis 2024-25 Men's Basketball

				FG	3P	FT	Re	bou	ınds	Fo	uls	TD	40	то	ет	Blo	cks	+/-
NO.	Name		Min	M-A	M-A	M-A	OR	DR	TOT	PF	FD	IP	Α5	10	31	BS	BA	T/-
2	Jadrian Tracey	F	26:48	3-7	1-5	2-2	0	3	3	1	1	9	0	2	1	1	0	-9
21	Brandon Angel	F	32:17	5-10	3-7	5-7	0	5	5	2	4	18	1	1	0	1	1	-12
32	Nate Bittle	С	24:02	0-3	0-0	0-2	0	4	4	4	4	0	1	0	0	3	1	-17
3	Jackson Shelstad	G	29:35	5-7	2-3	3-3	0	0	0	2	5	15	1	2	1	0	0	-20
5	TJ Bamba	G	28:41	5-8	0-2	5-5	0	3	3	5	6	15	4	3	2	0	0	4
9	Keeshawn Barthelemy		30:25	2-6	2-5	0-0	1	3	4	0	0	6	2	1	0	0	0	3
0	Ra'Heim Moss		06:00	0-0	0-0	0-0	0	0	0	2	0	0	1	0	0	0	0	1
10	Kwame Evans Jr.		09:05	0-3	0-1	2-2	0	0	0	1	2	2	1	0	0	0	1	-2
7	Supreme Cook		13:08	2-4	0-0	0-0	0	3	3	2	0	4	1	2	0	0	1	12
Tear	n						3	1	4			0		1				
Tota	ıls			22-48	8-23	17-21	4	22	26	19	22	69	12	12	4	5	4	-8

1st	FG%	14-26	53.8%
	3PT%	6-11	54.5%
	FT%	4-6	66.7%
2 nd	FG%	8-22	36.4%
	3PT%	2-12	16.7%
	FT%	13-15	86.7%
GM	FG%	22-48	45.8%
	3PT%	8-23	34.8%
	FT%	17-21	81.0%

				FG	3P	FT	Re	bou	nds	Fo	uls	TD	40	то	ет	Blo	cks	+/-	Shootin	g By Pe	eriod
NO.	Name		Min	M-A	M-A	M-A	OR	DR	TOT	PF	FD	IP	AS	10	31	BS	BA	T/-	1st FG%	17-30	56.79
3	Dawson Garcia	F	39:10	13-19	3-5	2-2	0	6	6	1	4	31	2	0	0	3	2	7	3PT%	5-10	50.09
23	Parker Fox	F	21:04	5-7	0-0	3-6	6	5	11	5	6	13	3	1	2	0	0	17	FT%	5-8	62.59
2	Mike Mitchell Jr.	G	34:03	2-9	2-7	2-2	0	2	2	4	1	8	10	1	2	0	0	7	2 nd FG%	13-27	48.19
11	Femi Odukale	G	31:41	5-14	0-3	0-0	1	4	5	3	2	10	4	2	1	0	2	9	3PT%	1-6	16.7
25	Lu'cve Patterson	G	29:46	4-6	1-1	2-4	0	2	2	4	3	11	0	2	1	0	0	-3	FT%	6-10	60
1	Isaac Asuma		21:39	0-0	0-0	1-2	0	2	2	3	1	1	0	2	1	1	0	16	GM FG%	30-57	52.6
5	Trey Edmonds		03:55	0-0	0-0	1-2	0	2	2	0	2	1	1	0	0	0	0	2	3PT%	6-16	37.5
24	Brennan Rigsby		04:21	0-0	0-0	0-0	0	0	0	1	0	0	0	0	0	0	0	-1	FT%	11-18	61.1
4	Kadyn Betts		00:50	0-0	0-0	0-0	0	0	0	0	0	0	0	0	0	0	0	1	Dead B	all Rebo	unds: 2
00	Frank Mitchell		13:31	1-2	0-0	0-0	1	2	3	1	0	2	2	0	0	0	1	-15			
Tear	n						2	0	2			0		2							
Tota	ıls			30-57	6-16	11-18	10	25	35	22	19	77	22	10	7	4	5	8			

٠	FT%	5-8	62.5%
1	2nd FG%	13-27	48.1%
ı	3PT%	1-6	16.7%
1	FT%	6-10	60%
1	GM FG%	30-57	52.6%
٦	3PT%	6-16	37.5%
١	FT%	11-18	61.1%
١	Dead B	all Rebo	unds: 2, 0

	ORE	UMN
Biggest lead	2 (2 nd 17:45)	18 (1 st 12:41)
Best Scoring Run	10 (2 nd 17:45)	8 (1 st 17:15)
Lead Changes	2	2
Times Tied	3	3
Time with Lead	00:22	37:58

Points from	ORE	UMN	Period b
Turnovers	10	14	
Paint	26	32	
Second Chance	0	11	ORE
Fast Breaks	17	6	UMN
Bench	12	4	UMN

N	Period	by Pe	eriod S	coring
		1st	2nd	TOT
	ORE	38	31	69
	UMN	44	33	77



Official Basketball Box Score - Final Minnesota at Michigan St. 01/28/25 Breslin Events Center, East Lansin 2024-25 Men's Basketball

41.9%

40.0% 66.7% 48.0% 20.0% 78.6% 44.6% 32.0% 75.0%

NC44

Official Basketball Box Score - Final **Washington at Minnesota** 02/01/25 Williams Arena, Mnneapolis 2024-25 Men's Basketball

Minne	esota - 51		Red	cord: 11	-10 (3-7	7)													
				FG	3P	FT	Re	bou	nds	Fo	uls	TP	40	то	СТ	Blo	cks	+/-	l
NO.	Name		Min	M-A	M-A	M-A	OR	DR	TOT	PF	FD	IP	AS	10	31	BS	BA	+/-	l
3	Dawson Garcia	F	33:52	9-16	1-3	2-3	1	4	5	3	5	21	1	1	0	1	1	-16	l
23	Parker Fox	F	19:44	0-2	0-0	0-0	0	1	1	1	2	0	3	1	0	0	0	-16	ı
2	Mike Mitchell Jr.	G	30:23	3-10	2-6	0-0	0	1	1	2	1	8	0	1	1	0	0	-19	l
11	Femi Odukale	G	35:57	2-4	0-0	0-0	0	3	3	1	2	4	5	5	1	2	0	-20	l
25	Lu'cye Patterson	G	18:34	3-6	1-3	1-2	0	0	0	2	1	8	4	0	1	0	1	-10	l
1	Isaac Asuma		20:50	3-6	2-4	0-0	0	3	3	3	0	8	1	0	2	0	1	-17	l
5	Trey Edmonds		11:24	0-2	0-0	0-0	0	1	1	1	0	0	0	0	0	1	1	-5	l
24	Brennan Rigsby		14:16	0-3	0-0	0-0	0	2	2	2	1	0	0	0	1	1	2	0	l
00	Frank Mitchell		12:00	1-1	0-0	0-0	3	1	4	2	1	2	1	1	0	0	0	-5	l
4	Kadyn Betts		03:00	0-1	0-1	0-0	0	0	0	2	0	0	0	0	0	0	0	-2	l
Tean	n				•	•	1	1	2			0		3					l
Tota	ls			21-51	6-17	3-5	5	17	22	19	13	51	15	12	6	5	6	-22	l
				•	•	•	•						1	echi	nical	Fou	ls::N	IONE	

	Shootii	ng By Pe	riod
1 st	FG%	7-22	31.8%
	зрт%	2-6	33.3%
	FT%	0-1	0%
2 ^{nc}	FG%	14-29	48.3%
	3PT%	4-11	36.4%
	FT%	3-4	75%
GN	IFG%	21-51	41.2%
	3PT%	6-17	35.3%
	FT%	3-5	60.0%

\$\text{shooting By Peri}\$

1st FG% 13-31

\$\text{3PT% 6-15}\$

\$\text{4-6}\$

2nd FG% 12-25

\$\text{3PT% 2-10}\$

\$\text{FT% 11-14}\$

\$\text{GM FG% 25-56}\$

\$\text{3PT% 8-25}\$

\$\text{FT% 15-20}\$

Decad Ball Behous

Wash	nington - 71		R	ecord:	11-10 (2-8)												
				FG	3P	FT	Re	μοι	ırıds	Fυ	uls	тп	40	то	ет	Blu	icks	Ī
NO.	Name		Min	M-A	M-A	M-A	OR	DR	TOT	PF	FD	'	۳۵	10	31	BS	BA	ľ
1	Great Osobor	F	28:35	5-14	0-2	6-9	4	6	10	4	6	16	2	2	3	1	2	Γ
32	Wilhelm Breidenbach	F	26:24	1-5	0-2	0-0	4	1	5	3	2	2	1	1	1	0	1	١.
0	Mekhi Mason	G	35:47	3-6	2-3	2-2	1	2	3	3	1	10	1	1	1	1	0	ı
6	Tyree Ihenacho	G	13:23	0-2	0-0	0-0	1	0	1	1	0	0	3	2	1	0	2	١.
8	Tyler Harris	G	34:48	9-12	4-4	1-1	1	3	4	3	1	23	0	0	1	1	1	Г
9	Zoom Diallo		29:45	4-11	0-0	3-3	1	3	4	1	3	11	5	3	0	0	0	ŀ
11	Franck Kepnang		15:19	0-1	0-0	2-2	1	3	4	4	2	2	0	2	0	1	0	Г
4	DJ Davis		15:59	1-4	1-4	4-4	0	0	0	1	2	7	0	2	1	0	1	١.
Tear	n						0	2	2		_	0		1				_
Tota	als			23-55	7-15	18-21	13	20	33	20	17	71	12	14	8	4	7	Γ
													Te	chn	ical	Foul	s: N	O

3	Hivotii	ıy By Pı	riod
1st	FG%	14-29	48.3%
1	3PT%	6-10	60.0%
	FT%	6-7	85.7%
2 nd	FG%	9-26	34.6%
	3PT%	1-5	20.0%
1	FT%	12-14	85.7%
GM	FG%	23-55	41.8%
	3PT%	7-15	46.7%
	FT%	18-21	85.7%

Minn	esota - 68		R	ecord:	11-11 (3-8)										
				FG	3P	FT			ınds			ТР	AS	то	ST	1
NO.	Name		Min	M-A	M-A	M-A	OR	DR	TOT	PF	FD				٠.	Ľ
3	Dawson Garcia	F	29:30	9-12	2-3	8-12	1	3	4	2	7	28	4	3	0	Γ
23	Parker Fox	F	07:02	2-3	0-0	0-0	1	0	1	2	1	4	0	1	0	
2	Mike Mitchell Jr.	G	33:43	2-7	1-5	0-0	0	0	0	0	0	5	2	1	0	
11	Femi Odukale	G	35:55	4-9	2-3	0-0	0	4	4	4	3	10	5	2	3	
25	Lu'cye Patterson	G	34:41	1-4	1-2	2-4	0	4	4	4	3	5	4	4	3	Г
5	Trey Edmonds		09:17	1-1	0-0	0-0	0	2	2	1	0	2	0	1	0	
1	Isaac Asuma		14:52	2-3	0-0	4-5	0	2	2	0	3	8	1	1	1	
00	Frank Mitchell		23:24	2-2	0-0	2-3	3	4	7	4	3	6	1	1	2	
24	Brennan Rigsby		06:17	0-2	0-2	0-0	0	0	0	1	0	0	0	0	0	
4	Kadyn Betts		05:19	0-1	0-1	0-0	0	1	1	0	0	0	0	0	0	1
Tear	n						0	0	0			0		1		_
Tota	als			23-44	6-16	16-24	5	20	25	18	20	68	17	15	9	Г
										Т	ech	nica	l Fo	uls:	Mitc	he

Bl	ocks	+/-	Shootin	ng By Pe	eriod
BS	BA	+/-	1st FG%	11-24	45.8%
1	1	3	3PT%	3-9	33.3%
1	1	8	FT%	5-6	83.3%
0	1	-1	2nd FG%	12-20	60.0%
2	1	5	3PT%	3-7	42.9%
1	0	0	FT%	11-18	61.1%
0	0	-9	GM FG%	23-44	52.3%
0	0	-14	3PT%	6-16	37.5%
2	0	-2	FT%	16-24	66.7%
0	0	-2	Dead B	all Rebo	unds:4,
0	0	-3			

Technical	Fouls:	Mitchell	2	IIU	12:36	

	WASH	UMN
Biggest lead	10 (1 st 0:52)	6 (1 st 17:56)
Best Scoring Run	9 (1 st 6:03)	8 (2 nd 8:13)
Lead Changes		9
Times Tied		4
Time with Lead	31:32	06:51

Points from	WASH	UMN	Period by Period Scorin							
Turnovers	8	18		1st	2nd	тот				
Paint	26	30								
Second Chance	9	6	WASH	40	31	71				
Fast Breaks	4	8								
Bench	20	16	UMN	30	38	68				

				2.0	. 0 .,	0 0	_	., .	į.		.0	٠.			٠	•	,	
	01 70				18-2 (9-0								Te	echn	ical	Foul	s::N	ONE
MICHI	gan St 73		не	FG	3P	FT	D.	ebou		Е-	ouls					Blo	-1	
NO	Name		Min	M-A	M-A	M-A	OR				FD	TP	AS	то	ST	BIO BS	RA	+/-
0	Jaxon Kohler		18:02	3-6	2-4	0-0	1	6	7	3	0	8	1	1	0	2	1	10
10	Szymon Zapa			2-3	0-0	2-2	4	0	4	3	4	6	0	1	0	0	1	18
1	Jeremy Fears		24:19	1-4	0-2	3-4	0	0	0	2	2	5	6	1	1	0	0	8
3	Jaden Akins		19:28	4-9	2-5	0-0	0	3	3	0	1	10	2	3	1	0	1	20
5	Tre Holloman		26:11	4-10	4-7	0-0	0	2	2	1	0	12	3	1	1	0	1	19
11	Jase Richards	son	24:47	2-6	0-2	2-2	0	2	2	1	2	6	8	0	1	1	1	15
15	Carson Coope	er	21:16	3-4	0-0	3-6	5	6	11	0	7	9	0	0	0	3	0	2
34	Xavier Booker	r	18:53	3-7	0-2	4-5	1	2	3	1	2	10	0	1	0	0	0	11
55	Coen Carr		15:41	3-6	0-2	1-1	0	2	2	0	1	7	0	0	3	0	0	5
8	Frankie Fidler		08:46	0-0	0-0	0-0	1	1	2	1	0	0	0	1	0	0	0	-2
2	Kur Teng		02:43	0-1	0-1	0-0	1	3	4	0	0	0	0	0	0	0	0	2
7	Gehrig Norma	and	02:43	0-0	0-0	0-0	0	0	0	1	0	0	0	0	0	0	0	2
Tean	n						0	0	0			0		0				
Tota	ls			25-56	8-25	15-20	13	27	40	13	19	73	20	9	7	6	5	22
													Te	chn	ical	Foul	s::N	ONE
		MIN	MSL							_								
Dian	est lead	0 (1 st 20:00)		. 50)	Points						Per	iod	by P	erioc	d Sc	oring	3	
		- ()	, .	/	Turno	vers		13	12	_	1st 2nd TOT				1			
	Scoring Run	7(2 nd 17:03)	13(1 st 0		Paint			20	30		MIN 16 35 51				1			
	l Changes	C				d Char	ice	4	13		10 35 51							
	es Tied	C		_	Fast B			3	17	_	MSU 36 37 73							
Time	with Lead	00:00	38:5	4	Bench			10	32		IVI	30	5	31		73		

				ie	cunica	ii rouis	٠
Points from	MIN	MSU	Period	by Pe	eriod S	coring	
Turnovers	13	12		1st	2nd	TOT	
Paint	20	30					
Second Chance	4	13	MIN	16	35	51	
ast Breaks	3	17	MSU	36	37	73	
Bench	10	32	MSU	36	3/	/3	

GAME 23

GAME 24



FRANK MITCHELL
F | 6-8 | Jr.
Toronto, Ont.



ISAAC ASUMA
G | 6-3 | Fr.
Cherry, Minn.



MIKE MITCHELL JR.

G | 6-2 | Sr.

San Jose, Calif.



DAWSON GARCIA

F | 6-11 | Sr.

Savage, Minn.



KADYN BETTS
F | 6-8 | R-So.
Pueblo, Colo.



TREY EDMONDS
F | 6-10 | Sr.
Aurora, Colo.



CALEB WILLIAMS
G | 6-2 | Sr.
Wild Rose, Wis.



MAX SHERIDAN
G | 6-0 | So.
Los Angeles, Calif.



GRAYSON GROVE



11 FEMI ODUKALE G | 6-6 | Sr. Brooklyn, N.Y.



ERICK READER
F | 6-8 | So.
Bloomington, Minn.



PARKER FOX
F | 6-8 | R-Sr.
Mahtomedi, Minn.



24
BRENNAN RIGSBY
G | 6-3 | Sr.
De Beque, Colo.



25Lu'Cye Patterson
G | 6-2 | Sr.
Minneapolis, Minn.



28
TYLER COCHRAN
G | 6-2 | R-Sr.
Bolingbrook, III.



54
LINCOLN MEISTER
F | 6-9 | Sr.
Rochester, Minn.



BEN JOHNSON Head Coach, 4th Year



2024-25 Minnesota Men's Basketball Combined Team Statistics All games

Page 1/1 **as of Feb 01, 2025**

Game Records

Record	Overall	Home	Away	Neutral
ALL GAMES	11-11	10-5	1-4	0-2
CONFERENCE	3-8	2-4	1-4	0-0
NON-CONFERENCE	8-3	8-1	0-0	0-2

Score by Periods

Team	1st	2nd	ОТ	тот
Minnesota	665	803	46	1514
Opponents	693	779	46	1518

Team Box Score

NI -	Diaman				Total		3-Poi	nt	F-Thre	w		Rebo	unds									
NO.	Player	GP-GS	MIN	AVG	FG-FGA	FG%	3FG-3FGA	3FG%	FT-FTA	FT%	OFF	DEF	TOT	AVG	PF	DQ	Α	то	BLK	STL	PTS	AVG
3	GARCIA, Dawson	22-22	759:29	34.5	151-295	.512	34-89	.382	107-142	.754	30	127	157	7.1	51	2	46	35	24	18	443	20.1
2	MITCHELL JR., Mike	15-14	476:50	31.8	56-153	.366	36-101	.356	14-19	.737	5	31	36	2.4	29	0	44	17	3	15	162	10.8
25	PATTERSON, Lu'cye	22-22	717:57	32.6	79-222	.356	27-98	.276	46-64	.719	5	74	79	3.6	51	0	79	26	6	17	231	10.5
23	FOX, Parker	22-13	457:09	20.8	58-96	.604	1-4	.250	30-56	.536	26	36	62	2.8	44	1	26	22	27	18	147	6.7
11	ODUKALE, Femi	22-20	631:44	28.7	59-139	.424	8-31	.258	14-30	.467	31	71	102	4.6	62	1	77	47	24	31	140	6.4
1	ASUMA, Isaac	22-0	543:03	24.7	46-104	.442	21-53	.396	15-25	.600	10	51	61	2.8	40	0	45	28	6	16	128	5.8
24	RIGSBY, Brennan	20-10	328:50	16.4	33-102	.324	13-59	.220	11-15	.733	7	31	38	1.9	21	0	12	12	5	6	90	4.5
00	MITCHELL, Frank	19-9	273:14	14.4	35-56	.625	0-0	.000	8-16	.500	44	29	73	3.8	43	0	18	16	10	5	78	4.1
5	EDMONDS, Trey	21-0	196:03	9.3	24-45	.533	0-0	.000	12-33	.364	17	37	54	2.6	24	0	4	10	5	2	60	2.9
6	WILLIAMS, Caleb	4-0	14:16	3.6	4-6	.667	3-5	.600	0-0	.000	0	1	1	0.3	1	0	0	0	0	0	11	2.8
4	BETTS, Kadyn	18-0	98:27	5.5	8-19	.421	4-12	.333	4-8	.500	3	6	9	0.5	9	0	0	3	2	1	24	1.3
54	MEISTER, Lincoln	1-0	00:60	1.0	0-0	.000	0-0	.000	0-0	.000	0	0	0	0.0	0	0	0	0	0	0	0	0.0
12	READER, Erick	1-0	00:60	1.0	0-0	.000	0-0	.000	0-0	.000	0	0	0	0.0	0	0	0	0	0	0	0	0.0
7	SHERIDAN, Max	1-0	00:60	1.0	0-0	.000	0-0	.000	0-0	.000	0	0	0	0.0	0	0	0	0	0	0	0	0.0
Tea	ım										45	27	72					18				
Tot	tal	22	4500		553-1237	.447	147-452	.325	261-408	.640	223	521	744	33.8	375	4	351	234	112	129	1514	68.8
Op	ponents	22	4500		537-1237	.434	150-439	.342	294-388	.758	225	545	770	35.0	374	6	325	239	77	122	1518	69.0

Team Statistics

	MINN	OPI
Scoring	1514	1518
Points per game	68.8	69.0
Scoring margin	-0.2	-
Field goals-att	553-1237	537-1237
Field goal pct	.447	.434
3 point fg-att	147-452	150-439
3-point FG pct	.325	.342
3-pt FG made per game	6.7	6.8
Free throws-att	261-408	294-388
Free throw pct	.640	.758
F-Throws made per game	11.9	13.4
Rebounds	744	770
Rebounds per game	33.8	35.0
Rebounding margin	-1.2	
Assists	351	325
Assists per game	16.0	14.8
Turnovers	234	239
Turnovers per game	10.6	10.9
Turnover margin	+0.2	
Assist/turnover ratio	1.5	1.4
Steals	129	122
Steals per game	5.9	5.5
Blocks	112	77
Blocks per game	5.1	3.5
Winning streak	0	
Home win streak	0	
Attendance	124642	64533
Home games-Avg/Game	15-8309	5-12907
Neutral site-Avg/Game	-	2-3533

Team Results

Date	Opponent		Score	Att.
11/06/2024	Oral Roberts	W	80-57	6975
11/09/2024	Omaha	W	68-64	8019
11/13/2024	North Texas	L	51-54	7743
11/16/2024	Yale	w	59-56	8205
11/19/2024	Cleveland St.	w	58-47	7051
11/25/2024	Central Mich.	W	68-65	7349
11/28/2024	vs Wichita St.	Lot	66-68	3191
11/29/2024	vs Wake Forest	L	51-57	3875
12/01/2024	Bethune-Cookman	w	79-62	7314
12/04/2024	Michigan St.	L	72-90	8424
12/09/2024	at Indiana	L	67-82	17222
12/21/2024	FDU	w	74-60	8949
12/29/2024	Morgan St.	w	90-68	8107
01/02/2025	Purdue	L	61-81	9754
01/06/2025	Ohio St.	Lot2	88-89	7611
01/10/2025	at Wisconsin	L	59-80	14239
01/13/2025	at Maryland	L	71-77	10271
01/16/2025	Michigan	Wot	84-81	8877
01/21/2025	at Iowa	W	72-67	8004
01/25/2025	Oregon	W	77-69	11062
01/28/2025	at Michigan St.	L	51-73	14797
02/01/2025	Washington	L	68-71	9202





2024-25 Minnesota Men's Basketball Combined Team Statistics In Conference games

Page 1/1 **as of Feb 01, 2025**

Game Records

came necoras				
Record	Overall	Home	Away	Neutral
ALL GAMES	3-8	2-4	1-4	0-0
CONFERENCE	3-8	2-4	1-4	0-0
NON-CONFERENCE	0-0	0-0	0-0	0-0

Score by Periods

Team	1st	2nd	ОТ	тот
Minnesota	333	400	37	770
Opponents	385	440	35	860

Team Box Score

					Tota	1	3-Poir	nt	F-Thr	ow		Rebo	unde									
No.	Player	GP-GS	MIN	AVG			3FG-3FGA			FT%	OFF			AVG	PF	DQ	Α	то	BLK	STL	PTS	AVG
3	GARCIA, Dawson	11-11	394:28	35.9	86-168	.512	17-51	.333	46-67	.687	14	62	76	6.9	29	1	23	20	12	8	235	21.4
25	PATTERSON, Lu'cye	11-11	356:10	32.4	41-100	.410	15-40	.375	30-41	.732	3	44	47	4.3	28	0	34	16	1	11	127	11.5
2	MITCHELL JR., Mike	11-10	367:24	33.4	39-115	.339	25-76	.329	6-10	.600	3	18	21	1.9	25	0	26	12	1	12	109	9.9
11	ODUKALE, Femi	11-11	329:51	30.0	35-73	.479	6-13	.462	10-21	.476	17	37	54	4.9	36	1	40	22	12	7	86	7.8
1	ASUMA, Isaac	11-0	254:27	23.1	26-53	.491	10-23	.435	7-11	.636	3	19	22	2.0	22	0	16	15	2	10	69	6.3
23	FOX, Parker	11-9	219:59	20.0	25-46	.543	0-2	.000	16-25	.640	16	17	33	3.0	26	1	18	13	10	11	66	6.0
6	WILLIAMS, Caleb	1-0	03:30	3.5	2-3	.667	1-2	.500	0-0	.000	0	0	0	0.0	0	0	0	0	0	0	5	5.0
00	MITCHELL, Frank	11-2	156:48	14.3	18-29	.621	0-0	.000	6-12	.500	28	12	40	3.6	25	0	11	6	6	3	42	3.8
24	RIGSBY, Brennan	9-1	79:11	8.8	5-22	.227	1-10	.100	2-2	1.000	1	7	8	0.9	7	0	1	4	2	2	13	1.4
5	EDMONDS, Trey	10-0	74:02	7.4	5-14	.357	0-0	.000	2-4	.500	3	14	17	1.7	14	0	2	5	4	1	12	1.2
4	BETTS, Kadyn	10-0	39:10	3.9	2-6	.333	1-5	.200	1-2	.500	1	3	4	0.4	5	0	0	1	1	0	6	0.6
Tea	m										20	11	31					10				
Tot	al	11	2275		284-629	.452	76-222	.342	126-195	.646	109	244	353	32.1	217	3	171	124	51	65	770	70.0
Op	ponents	11	2275		292-622	.469	86-235	.366	190-246	.772	116	276	392	35.6	187	3	196	113	41	59	860	78.2

Team Statistics

	MINN	OPF
Scoring	770	860
Points per game	70.0	78.2
Scoring margin	-8.2	-
Field goals-att	284-629	292-622
Field goal pct	.452	.469
3 point fg-att	76-222	86-235
3-point FG pct	.342	.366
3-pt FG made per game	6.9	7.8
Free throws-att	126-195	190-246
Free throw pct	.646	.772
F-Throws made per game	11.5	17.3
Rebounds	353	392
Rebounds per game	32.1	35.6
Rebounding margin	-3.5	-
Assists	171	196
Assists per game	15.5	17.8
Turnovers	124	113
Turnovers per game	11.3	10.3
Turnover margin	-1.0	-
Assist/turnover ratio	1.4	1.7
Steals	65	59
Steals per game	5.9	5.4
Blocks	51	41
Blocks per game	4.6	3.7
Winning streak	0	-
Home win streak	0	
Attendance	54930	64533
Home games-Avg/Game	6-9155	5-12907
Neutral site-Avg/Game	-	0-0

Team Results

realli Results				
Date	Opponent		Score	Att.
12/04/2024	Michigan St.	L	72-90	8424
12/09/2024	at Indiana	L	67-82	17222
01/02/2025	Purdue	L	61-81	9754
01/06/2025	Ohio St.	Lot2	88-89	7611
01/10/2025	at Wisconsin	L	59-80	14239
01/13/2025	at Maryland	L	71-77	10271
01/16/2025	Michigan	Wot	84-81	8877
01/21/2025	at Iowa	W	72-67	8004
01/25/2025	Oregon	W	77-69	11062
01/28/2025	at Michigan St.	L	51-73	14797
02/01/2025	Washington	L	68-71	9202

