	\bigcirc	2024	4-25 P	ENN S	ST/	T	E			
4	M Co		S BA	SKE						
				× ElG					HIGH	
GAI	ME 31 PENN ST	TATE AT ;	#12 WISCON	ISIN I MA	RCH 8	B. 20)25 	MADI	SON	WIS.
	2024-25 SCHEDUL			GAM		FORMAT	_		<u> </u>	
		<u>د</u>		PENN S	STATE N					
0CT0 25	VS. Lafayette (Exhibition)	W. 79-64		_	15-15 5-1	4 Big Ten				
	-	W, 10 0 1			AT					
NOVE	BINGHAMTON	W, 108-66		#12/12	WISCOM	ISIN R	ANGERS			
8	UMBC	W, 103-54		#12/12	23-7 13-0	6 Big Ten	ADULIIU			
12 15	ST. FRANCIS (PA.) vs. Virginia Tech +	W, 92-62 W, 86-64	PENN STATE NITTANY					2/12 WISC	ONSIN BA	DGERS
20	PURDUE FORT WAYNE %	W, 102-89	-		(0	llood (
25	vs. Fordham %	W, 85-66		enn State Record:	31-32	пеац с	JUACH	Wisconsir	n Record: 8	209-114
26	vs. Clemson %	L, 67-75	NET Ranking	Career Record: 40		NET Ra	anking	Car	eer Recor	
	MBER		KenPom Ranking		64	KenPo	m Ranking			10
1 5	BUFFALO #8 PURDUE*	W, 87-64 W, 81-70	Current Streak				t Streak			VV1
10	at Rutgers*	L, 76-80			GAME COV					
14	COPPIN STATE	W, 99-51	TV RANIN Peni	Peacock - Paul Bi n State Sports Net	urmeister twork - Ste	lpxpJ&J eve Ione	less Settle s (nxn) & F	es (analyst) Nick Jerardi	(analvst)	
21 29	at Drexel ^ PENN	W, 75-64 W, 86-66		ATIONAL RADIO					(analyse)	
		vv, 00 00	OPENING TIPS							
JANU				s up the 2024-25 r	egular sea	ason with	n a road tri	ip to #12 W	isconsin 9	Gaturday
2	NORTHWESTERN* INDIANA* &	W, 84-80 L, 71-77	afternoon.		ublo diait	nainta k		Poldwin Irk	- 1/1 7	
2 5 8	INDIANA* & at #13 Illinois*	L, 71-77 L, 52-91	• Five Nittany Lions	are averaging do	uble-digit	points, le	ed by Ace I	Baldwin Jr.'s	s 14.2 ppg	
2 5 8 12	INDIANA* & at #13 Illinois* #15 OREGON*	L, 71-77 L, 52-91 L, 81-82	• Five Nittany Lions	#12 WISCONSIN		-	-			
2 5 8	INDIANA* & at #13 Illinois*	L, 71-77 L, 52-91	• Five Nittany Lions	#12 WISCONSIN would earn their f	irst-ever v	victory in	iside the K	ohl Center	and win ii	n Madisor
2 5 8 12 15 20 24	INDIANA* & at #13 Illinois* #15 OREGON* at #12 Michigan State* RUTGERS* at Iowa*	L, 71-77 L, 52-91 L, 81-82 L, 85-90 W, 80-72 L, 75-76	 Five Nittany Lions IF PENN STATE BEATS The Nittany Lions for the first time i Wisconsin Field H 	#12 WISCONSIN would earn their f in over 30 years. P ouse on Jan. 26, 19	irst-ever v enn State 995 (78-67	victory in 's last rc 7).	iside the K bad win at	ohl Center Wisconsin	and win ii came insi	n Madiso de the
2 5 8 12 15 20 24 27	INDIANA* & at #13 Illinois* #15 OREGON* at #12 Michigan State* RUTGERS* at Iowa* at Michigan*	L, 71-77 L, 52-91 L, 81-82 L, 85-90 W, 80-72 L, 75-76 L, 72-76	 Five Nittany Lions IF PENN STATE BEATS The Nittany Lions for the first time i Wisconsin Field H Penn State would 	#12 WISCONSIN would earn their f in over 30 years. P ouse on Jan. 26, 19 earn its fourth wi	First-ever v Penn State 995 (78-67 n over a to	victory in 's last ro 7). op-15 ran	iside the K bad win at	ohl Center Wisconsin	and win ii came insi	n Madiso de the
2 5 8 12 15 20 24 27 30	INDIANA* & at #13 Illinois* #15 OREGON* at #12 Michigan State* RUTGERS* at Iowa* at Michigan* OHIO STATE* !	L, 71-77 L, 52-91 L, 81-82 L, 85-90 W, 80-72 L, 75-76	 Five Nittany Lions IF PENN STATE BEATS The Nittany Lions for the first time i Wisconsin Field H Penn State would 	#12 WISCONSIN would earn their f in over 30 years. P ouse on Jan. 26, 19 earn its fourth wi anked road win sin	First-ever v Penn State 995 (78-67 n over a to ce Feb. 1, 2	victory in 's last rc 7). pp-15 ran 2009.	uside the K bad win at nked oppor	ohl Center Wisconsin	and win ii came insi	n Madiso de the
2 5 8 12 15 20 24 27 30 FEBR	INDIANA* & at #13 Illinois* #15 OREGON* at #12 Michigan State* RUTGERS* at Iowa* at Michigan* OHIO STATE* !	L, 71-77 L, 52-91 L, 81-82 L, 85-90 W, 80-72 L, 75-76 L, 72-76 L, 64-83	 Five Nittany Lions IF PENN STATE BEATS The Nittany Lions for the first time i Wisconsin Field H Penn State would and its highest-ra 	#12 WISCONSIN would earn their f in over 30 years. P ouse on Jan. 26, 19 earn its fourth wi inked road win sin LAST	first-ever v Penn State 995 (78-67 n over a to ce Feb. 1, 2 GAME STA	victory in 's last ro 7). 2009. RTING L	iside the K bad win at ked oppor	ohl Center Wisconsin nent in the	and win ii came insi	n Madiso de the
2 5 8 12 15 20 24 27 30	INDIANA* & at #13 Illinois* #15 OREGON* at #12 Michigan State* RUTGERS* at Iowa* at Michigan* OHIO STATE* !	L, 71-77 L, 52-91 L, 81-82 L, 85-90 W, 80-72 L, 75-76 L, 72-76 L, 64-83	 Five Nittany Lions IF PENN STATE BEATS The Nittany Lions for the first time i Wisconsin Field H Penn State would and its highest-ra #1 ACE BALDI 	#12 WISCONSIN would earn their f in over 30 years. P ouse on Jan. 26, 19 earn its fourth wi nked road win sin LAST WIN JR.	First-ever v Penn State 995 (78-67 n over a to ce Feb. 1, 2 GAME STA PPG	victory in 's last rc 7). pp-15 ran 2009. RTING L RPG	iside the K bad win at liked oppor	iohl Center Wisconsin nent in the MPG	and win ii came insi	n Madiso de the
2 5 8 12 15 20 24 27 30 FEBR 4 8 11	INDIANA* & at #13 Illinois* #15 OREGON* at #12 Michigan State* RUTGERS* at Iowa* at Michigan* OHIO STATE* ! UARY	L, 71-77 L, 52-91 L, 81-82 L, 85-90 W, 80-72 L, 75-76 L, 72-76 L, 64-83 L, 64-83 L, 61-69 L, 54-78 L, 92-67	 Five Nittany Lions IF PENN STATE BEATS The Nittany Lions for the first time i Wisconsin Field H Penn State would and its highest-ra 	#12 WISCONSIN would earn their f in over 30 years. P ouse on Jan. 26, 19 earn its fourth wi nked road win sin LAST WIN JR.	first-ever v Penn State 995 (78-67 n over a to ce Feb. 1, 2 GAME STA	victory in 's last ro 7). 2009. RTING L	iside the K bad win at ked oppor	ohl Center Wisconsin nent in the	and win ii came insi	n Madiso de the
2 5 8 12 20 24 27 30 FEBR 4 8 11 15	INDIANA* & at #13 Illinois* #15 OREGON* at #12 Michigan State* RUTGERS* at Iowa* at Michigan* OHIO STATE* ! UARY MINNESOTA* at UCLA* at USC* WASHINGTON*	L, 71-77 L, 52-91 L, 81-82 L, 85-90 W, 80-72 L, 75-76 L, 72-76 L, 64-83 L, 64-83 L, 61-69 L, 54-78 L, 92-67 L, 73-75	 Five Nittany Lions IF PENN STATE BEATS The Nittany Lions for the first time i Wisconsin Field H Penn State would and its highest-ra #1 ACE BALDI 	#12 WISCONSIN would earn their f in over 30 years. P ouse on Jan. 26, 19 earn its fourth wi anked road win sin LAST WIN JR. 190	First-ever v Penn State 995 (78-67 n over a to ce Feb. 1, 2 GAME STA PPG	victory in 's last rc 7). pp-15 ran 2009. RTING L RPG	iside the K bad win at liked oppor	iohl Center Wisconsin nent in the MPG	and win ii came insi	n Madiso de the
2 5 8 12 15 20 24 27 30 FEBR 4 8 11	INDIANA* & at #13 Illinois* #15 OREGON* at #12 Michigan State* RUTGERS* at Iowa* at Michigan* OHIO STATE* ! UARY	L, 71-77 L, 52-91 L, 81-82 L, 85-90 W, 80-72 L, 75-76 L, 72-76 L, 64-83 L, 64-83 L, 61-69 L, 54-78 L, 92-67	 Five Nittany Lions IF PENN STATE BEATS The Nittany Lions for the first time i Wisconsin Field H Penn State would and its highest-ra #1 ACE BALDY Gr. G 6-1 	#12 WISCONSIN would earn their f in over 30 years. P ouse on Jan. 26, 19 earn its fourth wi anked road win sin LAST NIN JR. 190	First-ever v Penn State 995 (78-67 n over a to ce Feb. 1, 2 GAME STA PPG 14.2	victory in 's last ro 7). op-15 ran 2009. RTING L RPG 2.8	iside the K bad win at oked oppor INEUP APG 7.0	iohl Center Wisconsin nent in the MPG 33.9	and win ii came insi	n Madiso de the
2 5 8 12 20 24 27 30 FEBR 4 8 11 15 19	INDIANA* & at #13 Illinois* #15 OREGON* at #12 Michigan State* RUTGERS* at Iowa* at Michigan* OHIO STATE* ! UARY MINNESOTA* at UCLA* at USC* WASHINGTON* NEBRASKA*	L, 71-77 L, 52-91 L, 81-82 L, 85-90 W, 80-72 L, 75-76 L, 72-76 L, 64-83 L, 64-83 L, 64-83 L, 54-78 L, 92-67 L, 73-75 W, 89-72	 Five Nittany Lions The Nittany Lions for the first time i Wisconsin Field H Penn State would and its highest-ra #1 ACE BALDV Gr. G 6-1 #2 D'MARCO I Sr. G 6-5 	#12 WISCONSIN would earn their f in over 30 years. P ouse on Jan. 26, 19 earn its fourth wi inked road win sin LAST NIN JR. 190 DUNN 5 205	First-ever v Penn State 995 (78-67 n over a to ce Feb. 1, 2 GAME STA PPG 14.2 PPG 7.9	victory ini 's last rc 7). 2009. RTING L RPG 2.8 RPG 2.5	iside the K bad win at aked oppor INEUP APG 7.0 APG 0.9	iohl Center Wisconsin hent in the MPG 33.9 MPG 21.0	and win ii came insi	n Madisor de the
2 5 8 12 20 24 27 30 FEBR 4 8 11 15 19 22	INDIANA* & at #13 Illinois* #15 OREGON* at #12 Michigan State* RUTGERS* at Iowa* at Michigan* OHIO STATE* ! UARY MINNESOTA* at UCLA* at USC* WASHINGTON* NEBRASKA* at Minnesota* at Indiana*	L, 71-77 L, 52-91 L, 81-82 L, 85-90 W, 80-72 L, 75-76 L, 72-76 L, 64-83 L, 64-83 L, 64-83 L, 54-78 L, 54-78 L, 92-67 L, 73-75 W, 89-72 W, 69-60	 Five Nittany Lions IF PENN STATE BEATS The Nittany Lions for the first time i Wisconsin Field H. Penn State would and its highest-ra #1 ACE BALDY Gr. G 6-1 #2 D'MARCO I Sr. G 6-5 #44 FREDDIE D 	#12 WISCONSIN would earn their f in over 30 years. P ouse on Jan. 26, 19 earn its fourth wi anked road win sin LAST NIN JR. 190 DUNN 5 205 DILIONE V	First-ever v Penn State 995 (78-67 n over a to ce Feb. 1, 2 GAME STA PPG 14.2 PPG 7.9 PPG	rictory in 's last rc 7). pp-15 ran 2009. RTING L RPG 2.8 RPG 2.5 RPG	iside the K bad win at oked oppor NEUP APG 7.0 APG	ohl Center Wisconsin hent in the MPG 33.9 MPG 21.0 MPG	and win ii came insi	n Madisor de the
2 5 8 12 15 20 24 27 30 FEBR 4 8 11 15 19 22 26 MARC 1	INDIANA* & at #13 Illinois* #15 OREGON* at #12 Michigan State* RUTGERS* at Iowa* at Michigan* OHIO STATE*! UARY	L, 71-77 L, 52-91 L, 81-82 L, 85-90 W, 80-72 L, 75-76 L, 72-76 L, 64-83 L, 64-83 L, 54-78 L, 92-67 L, 73-75 W, 89-72 W, 69-60 L, 78-83	 Five Nittany Lions The Nittany Lions for the first time i Wisconsin Field H Penn State would and its highest-ra #1 ACE BALDV Gr. G 6-1 #2 D'MARCO I Sr. G 6-5 \$5r. G 6-6 	#12 WISCONSIN would earn their f in over 30 years. P ouse on Jan. 26, 18 earn its fourth wi inked road win sin LAST WIN JR. 190 DUNN 5 205 DILIONE V 5 205	First-ever v Penn State 995 (78-67 n over a to ce Feb. 1, 2 GAME STA PPG 14.2 PPG 7.9 PPG 9.4	victory ini 's last ro 7). 2009. RTING L RPG 2.8 RPG 2.5 RPG 2.9	Aside the K bad win at aked oppor APG 7.0 APG 0.9 APG 1.6	iohl Center Wisconsin hent in the MPG 33.9 MPG 21.0 MPG 24.4	and win ii came insi	n Madisor de the
2 5 8 12 15 20 24 27 30 FEBR 4 8 11 15 19 22 26 MARC	INDIANA* & at #13 Illinois* #15 OREGON* at #12 Michigan State* RUTGERS* at Iowa* at Michigan* OHIO STATE*! UARY MINNESOTA* at UCLA* at USC* WASHINGTON* NEBRASKA* at Minnesota* at Indiana*	L, 71-77 L, 52-91 L, 81-82 L, 85-90 W, 80-72 L, 75-76 L, 72-76 L, 64-83 L, 64-83 L, 64-83 L, 54-78 L, 92-67 L, 73-75 W, 89-72 W, 69-60 L, 78-83	 Five Nittany Lions The Nittany Lions for the first time i Wisconsin Field H Penn State would and its highest-ra #1 ACE BALDV Gr. G 6-1 #2 D'MARCO I Sr. G 6-5 \$7. G 6-5 \$7. G 6-6 \$7. G 6-6 \$7. G 6-6 \$7. G 6-6 	#12 WISCONSIN would earn their fi in over 30 years. P ouse on Jan. 26, 19 earn its fourth wi inked road win sin: LAST NIN JR. 190 DUNN 5 205 DILIONE V 5 205 DNAN NIEDERHAUSER	First-ever v Penn State 995 (78-67) n over a to ce Feb. 1, 2 GAME STA PPG 14.2 PPG 7.9 PPG 9.4 PPG	rictory in 's last ro 7). pp-15 ran 2009. RTING L RPG 2.8 RPG 2.5 RPG 2.9 RPG 2.9	iside the K bad win at aked oppor INEUP APG 7.0 APG 0.9 APG 1.6 APG	iohl Center Wisconsin hent in the MPG 33.9 MPG 21.0 MPG 24.4 MPG	and win ii came insi	n Madisor de the
2 5 8 12 15 20 24 27 30 FEBR 4 8 11 15 19 22 26 MARC 1	INDIANA* & at #13 Illinois* #15 OREGON* at #12 Michigan State* RUTGERS* at Iowa* at Michigan* OHIO STATE*! UARY	L, 71-77 L, 52-91 L, 81-82 L, 85-90 W, 80-72 L, 75-76 L, 72-76 L, 64-83 L, 64-83 L, 54-78 L, 92-67 L, 73-75 W, 89-72 W, 69-60 L, 78-83	 Five Nittany Lions The Nittany Lions for the first time i Wisconsin Field H Penn State would and its highest-ra #1 ACE BALDV Gr. G 6-1 #2 D'MARCO I Sr. G 6-5 \$5r. G 6-6 	#12 WISCONSIN would earn their fi in over 30 years. P ouse on Jan. 26, 19 earn its fourth wi inked road win sin: LAST NIN JR. 190 DUNN 5 205 DILIONE V 5 205 DNAN NIEDERHAUSER	First-ever v Penn State 995 (78-67 n over a to ce Feb. 1, 2 GAME STA PPG 14.2 PPG 7.9 PPG 9.4	victory ini 's last ro 7). 2009. RTING L RPG 2.8 RPG 2.5 RPG 2.9	Aside the K bad win at aked oppor APG 7.0 APG 0.9 APG 1.6	iohl Center Wisconsin hent in the MPG 33.9 MPG 21.0 MPG 24.4	and win ii came insi	n Madisor de the
2 5 8 12 15 20 24 27 30 FEBR 4 8 11 15 19 22 26 MARC 1	INDIANA* & at #13 Illinois* #15 OREGON* at #12 Michigan State* RUTGERS* at Iowa* at Michigan* OHIO STATE*! UARY	L, 71-77 L, 52-91 L, 81-82 L, 85-90 W, 80-72 L, 75-76 L, 72-76 L, 64-83 L, 64-83 L, 54-78 L, 92-67 L, 73-75 W, 89-72 W, 69-60 L, 78-83	 Five Nittany Lions The Nittany Lions for the first time i Wisconsin Field H Penn State would and its highest-ra #1 ACE BALDV Gr. G 6-1 #2 D'MARCO I Sr. G 6-5 \$7. G 6-5 \$7. G 6-6 \$7. G 6-6 \$7. G 6-6 \$7. G 6-6 	#12 WISCONSIN would earn their f in over 30 years. P ouse on Jan. 26, 19 earn its fourth wi inked road win sin LAST NIN JR. 190 DUNN 5 205 DILIONE V 5 205 DNAN NIEDERHAUSER 250	First-ever v Penn State 995 (78-67) n over a to ce Feb. 1, 2 GAME STA PPG 14.2 PPG 7.9 PPG 9.4 PPG	rictory in 's last ro 7). pp-15 ran 2009. RTING L RPG 2.8 RPG 2.5 RPG 2.9 RPG 2.9	iside the K bad win at aked oppor INEUP APG 7.0 APG 0.9 APG 1.6 APG	iohl Center Wisconsin hent in the MPG 33.9 MPG 21.0 MPG 24.4 MPG	and win ii came insi	n Madisor de the
2 5 8 12 15 20 24 27 30 FEBR 4 8 11 15 19 22 26 MARC 1	INDIANA* & at #13 Illinois* #15 OREGON* at #12 Michigan State* RUTGERS* at Iowa* at Michigan* OHIO STATE* ! UARY MINNESOTA* at UCLA* at UCLA* at USC* WASHINGTON* NEBRASKA* at Minnesota* at Indiana* H #16 MARYLAND* at #12 Wisconsin*	L, 71-77 L, 52-91 L, 81-82 L, 85-90 W, 80-72 L, 75-76 L, 72-76 L, 64-83 L, 64-83 L, 64-69 L, 73-75 W, 89-72 W, 69-60 L, 78-83 L, 64-68 1:00 PM	 Five Nittany Lions The Nittany Lions for the first time i Wisconsin Field H Penn State would and its highest-ra #1 ACE BALDV Gr. G 6-1 #2 D'MARCO I Sr. G 6-5 Sr. G 6-6 Sr. G 6-6 Jr. F 7-0 	#12 WISCONSIN would earn their f in over 30 years. P ouse on Jan. 26, 19 earn its fourth wi anked road win sine LAST UNIN JR. 190 DUNN 5 205 DILIONE V 5 205 DNAN NIEDERHAUSER 250 CKS	First-ever v Penn State 995 (78-67 n over a to ce Feb. 1, 2 GAME STA PPG 14.2 PPG 7.9 PPG 9.4 PPG 12.8	victory ini 's last rc 7). 2009. RTING L RPG 2.8 RPG 2.5 RPG 2.9 RPG 6.2	iside the K bad win at oked oppor APG 7.0 APG 0.9 APG 1.6 APG 0.7	iohl Center Wisconsin hent in the MPG 33.9 MPG 21.0 MPG 24.4 MPG 24.8	and win ii came insi	n Madisor de the
2 5 8 12 15 20 24 27 30 FEBR 4 8 11 15 19 22 26 MARC 1	INDIANA* & at #13 Illinois* #15 OREGON* at #12 Michigan State* RUTGERS* at Iowa* at Michigan* OHIO STATE*! UARY MINNESOTA* at UCLA* at UCLA* at USC* WASHINGTON* NEBRASKA* at Minnesota* at Indiana* X # #16 MARYLAND* at #12 Wisconsin*	L, 71-77 L, 52-91 L, 81-82 L, 85-90 W, 80-72 L, 75-76 L, 72-76 L, 64-83 L, 64-83 L, 92-67 L, 73-75 W, 89-72 W, 69-60 L, 78-83 L, 78-83 L, 64-68 1:00 PM	 Five Nittany Lions IF PENN STATE BEATS The Nittany Lions for the first time i Wisconsin Field H Penn State would and its highest-ra #1 ACE BALDY Gr. G 6-1 #2 D'MARCO I Sr. G 6-5 \$3. G 6-6 \$3. G 6-6 \$3. G 6-6 \$4. FREDDIE D Sr. G 6-6 \$4. F 7-0 \$4. F 7-0 \$4. F 7-0 	#12 WISCONSIN would earn their f in over 30 years. P ouse on Jan. 26, 18 learn its fourth wi inked road win sin LAST NIN JR. 190 DUNN 5 205 DILIONE V 5 205 DILIONE V 5 205 DILIONE V 5 205	First-ever v Penn State 1995 (78-67) n over a to ce Feb. 1, 2 GAME STA PPG 14.2 PPG 7.9 PPG 9.4 PPG 12.8 PPG 11.5	victory ini 's last ro 7). 2009. RTING L RPG 2.8 RPG 2.5 RPG 2.9 RPG 6.2 RPG 4.8	Aside the K bad win at aked oppor APG 7.0 APG 0.9 APG 1.6 APG 0.7 APG 2.1	iohl Center Wisconsin hent in the 33.9 MPG 21.0 MPG 24.4 MPG 24.8 MPG	and win ii came insi	n Madisor de the
2 5 8 12 15 20 24 27 30 FEBR 4 8 11 15 19 22 26 MARC 1	INDIANA* & at #13 Illinois* #15 OREGON* at #12 Michigan State* RUTGERS* at Iowa* at Michigan* OHIO STATE* ! UARY MINNESOTA* at UCLA* at USC* WASHINGTON* NEBRASKA* at Minnesota* at Indiana* H #16 MARYLAND* at #12 Wisconsin* * - Hall of Fame Series (Baltimor % - Sunshine Slam (Daytona Bead ^ - Wells Fargo Center (Philadelphia,	L, 71-77 L, 52-91 L, 81-82 L, 85-90 W, 80-72 L, 75-76 L, 72-76 L, 64-83 L, 64-69 L, 54-78 L, 92-67 L, 73-75 W, 89-72 W, 69-60 L, 78-83 L, 64-68 1:00 PM	 Five Nittany Lions IF PENN STATE BEATS The Nittany Lions for the first time i Wisconsin Field H Penn State would and its highest-ra #1 ACE BALDY Gr. G G-1 #2 D'MARCO I Sr. G G-5 \$7. G G-5 \$7. G G-6 \$7. G G-6<	#12 WISCONSIN would earn their f in over 30 years. P ouse on Jan. 26, 19 earn its fourth wi anked road win sind LAST UNN 190 DUN	First-ever v Penn State 995 (78-65 n over a to ce Feb. 1, 2 GAME STA PPG 14.2 PPG 14.2 PPG 9.4 PPG 12.8 PPG 11.5 TANY LION	victory in 's last rc 7). 2009. RTING L RPG 2.5 RPG 2.9 RPG 6.2 RPG 4.8 RPG 4.8	iside the K bad win at iked oppor APG 7.0 APG 0.9 APG 1.6 APG 0.7 APG 2.1	iohl Center Wisconsin hent in the 33.9 MPG 21.0 MPG 24.4 MPG 24.8 MPG 31.8	and win ii came insi Mike Rho	n Madisor de the ades era
2 5 8 12 15 20 24 27 30 FEBR 4 8 11 15 19 22 26 MARC 1	INDIANA* & at #13 Illinois* #15 OREGON* at #12 Michigan State* RUTGERS* at Iowa* at Michigan* OHIO STATE*! UARY	L, 71-77 L, 52-91 L, 81-82 L, 85-90 W, 80-72 L, 75-76 L, 72-76 L, 64-83 L, 64-69 L, 54-78 L, 92-67 L, 73-75 W, 89-72 W, 69-60 L, 78-83 L, 64-68 1:00 PM	 Five Nittany Lions IF PENN STATE BEATS The Nittany Lions for the first time i Wisconsin Field H Penn State would and its highest-ra #1 ACE BALDY Gr. G 6-1 #2 D'MARCO I Sr. G 6-5 \$3. G 6-6 \$3. G 6-6 \$3. G 6-6 \$4. FREDDIE D Sr. G 6-6 \$4. F 7-0 \$4. F 7-0 \$4. F 7-0 	#12 WISCONSIN would earn their f in over 30 years. P ouse on Jan. 26, 19 earn its fourth wi inked road win sind LAST UNIN JR. 190 DUNN 6 205 DILIONE V 6 205 DILIONE V 6 205 DILIONE V 8 205 DILIONE S 2 205 CKS 8 205	First-ever v Penn State 1995 (78-67) n over a to ce Feb. 1, 2 GAME STA PPG 14.2 PPG 7.9 PPG 9.4 PPG 12.8 PPG 11.5	victory ini 's last ro 7). 2009. RTING L RPG 2.8 RPG 2.5 RPG 2.9 RPG 6.2 RPG 4.8	Aside the K bad win at aked oppor APG 7.0 APG 0.9 APG 1.6 APG 0.7 APG 2.1	iohl Center Wisconsin hent in the 33.9 MPG 21.0 MPG 24.4 MPG 24.8 MPG	and win ii came insi	n Madisor de the ades era
2 5 8 12 15 20 24 27 30 FEBR 4 8 11 15 19 22 26 MARC 1	INDIANA* & at #13 Illinois* #15 OREGON* at #12 Michigan State* RUTGERS* at Iowa* at Michigan* OHIO STATE*! UARY MINNESOTA* at UCLA* at UCLA* at USC* WASHINGTON* NEBRASKA* at Minnesota* at Indiana* #16 MARYLAND* at #12 Wisconsin* * - Hall of Fame Series (Baltimor % - Sunshine Slam (Daytona Bead ^ - Wells Fargo Center (Philadelphia, ! - Rec Hall (University Park, F * Big Ten Opponent HOME GAMES IN CAPS	L, 71-77 L, 52-91 L, 81-82 L, 85-90 W, 80-72 L, 75-76 L, 72-76 L, 64-83 L, 64-83 L, 64-69 L, 73-75 W, 89-72 W, 69-60 L, 78-83 L, 64-68 1:00 PM	 Five Nittany Lions The Nittany Lions for the first time i Wisconsin Field H Penn State would and its highest-ra #11 ACE BALDV Gr. G G-1 \$\$ r. G G-1 \$\$ r. G G-5 \$\$ r. G G-6 \$\$ r. G G-	#12 WISCONSIN would earn their f in over 30 years. P ouse on Jan. 26, 19 earn its fourth wi inked road win sinu LAST UNIN JR. 190 DUNN 6 205 DILIONE V 6 205 DILIONE V 6 205 DILIONE V 8 205	First-ever v Penn State 995 (78-65) n over a to ce Feb. 1, 2 GAME STA PPG 14.2 PPG 12.8 PPG 12.8 PPG 11.5 TANY LION Ht./Wt.	rictory in 's last rc 7). 2009. RTING L RPG 2.5 RPG 2.9 RPG 6.2 RPG 4.8 RPG 4.8 RESER Elig. Fr.	Initial States of the K and win at a states of the key	iohl Center Wisconsin hent in the 33.9 MPG 21.0 MPG 24.4 MPG 24.8 MPG 31.8	and win ii came insi Mike Rho	n Madisor de the ades era
2 5 8 12 15 20 24 27 30 FEBR 4 8 11 15 19 22 26 MARC 1	INDIANA* & at #13 Illinois* #15 OREGON* at #12 Michigan State* RUTGERS* at Iowa* at Michigan* OHIO STATE*! UARY	L, 71-77 L, 52-91 L, 81-82 L, 85-90 W, 80-72 L, 75-76 L, 72-76 L, 64-83 L, 64-83 L, 64-69 L, 73-75 W, 89-72 W, 69-60 L, 78-83 L, 64-68 1:00 PM	 Five Nittany Lions The Nittany Lions for the first time i Wisconsin Field H Penn State would and its highest-ra #1 ACE BALDV Gr. G G-1 #2 D'MARCO I Sr. G G-5 #4 FREDDIE D Sr. G G-6 \$7. G G-6 \$8. G G-6 \$8. G G-6 \$9. G G-6 \$9. G G G G G G G G G 	#12 WISCONSIN would earn their f in over 30 years. P ouse on Jan. 26, 18 earn its fourth wi inked road win sin LAST VIN JR. 190 DUNN 6 205 DILIONE V 6 205 DILIONE V 6 205 DILIONE V 8 205 DILIONE V 8 205 DILIONE V 8 205 DILIONE V 8 205 DILIONE V 8 205	First-ever v Penn State 995 (78-65) n over a to ce Feb. 1, 2 GAME STA PPG 14.2 PPG 14.2 PPG 9.4 PPG 12.8 PPG 11.5 TANY LION Ht./Wt. 6-3/185 6-6/205 6-5/195	rictory in 's last rc 7). 2009. RTING L RPG 2.8 RPG 2.5 RPG 6.2 RPG 6.2 RPG 4.8 RPG 4.8 RESER Elig. Fr. Sr. <u>R-So.</u>	APG APG 7.0 APG 7.0 APG 0.9 APG 1.6 APG 0.7 APG 2.1 VES PPG 2.2 11.5 9.4	iohl Center Wisconsin hent in the 33.9 MPG 21.0 MPG 24.4 MPG 24.8 MPG 31.8 MPG 31.8	and win ii came insi Mike Rho Mike Rho 0.8 2.3 1.6	n Madisor de the ades era MPG 8.3 25.8 24.4
2 5 8 12 15 20 24 27 30 FEBR 4 8 11 15 19 22 26 MARC 1	INDIANA* & at #13 Illinois* #15 OREGON* at #12 Michigan State* RUTGERS* at Iowa* at Michigan* OHIO STATE*! UARY MINNESOTA* at UCLA* at UCLA* at USC* WASHINGTON* NEBRASKA* at Minnesota* at Indiana* #16 MARYLAND* at #12 Wisconsin* * - Hall of Fame Series (Baltimor % - Sunshine Slam (Daytona Bead ^ - Wells Fargo Center (Philadelphia, ! - Rec Hall (University Park, F * Big Ten Opponent HOME GAMES IN CAPS	L, 71-77 L, 52-91 L, 81-82 L, 85-90 W, 80-72 L, 75-76 L, 72-76 L, 64-83 L, 64-83 L, 64-69 L, 73-75 W, 89-72 W, 69-60 L, 78-83 L, 64-68 1:00 PM	 Five Nittany Lions The Nittany Lions for the first time i Wisconsin Field H Penn State would and its highest-ra #1 ACE BALDV Gr. G G-1 #2 D'MARCO I Sr. G G-5 #4 FREDDIE D Sr. G G-6 \$7. G G-6 \$8. G G-6 \$9. G G-6 \$9. G G G G G G G G G 	#12 WISCONSIN would earn their f in over 30 years. P ouse on Jan. 26, 19 earn its fourth wi inked road win sin LAST WIN JR. 190 DUNN 6 205 DILIONE V 6 205 DILIONE V 6 205 DILIONE V 8 205	First-ever v Penn State 995 (78-65 n over a to ce Feb. 1, 2 GAME STA PPG 14.2 PPG 14.2 PPG 9.4 PPG 12.8 PPG 11.5 TANY LION Ht./Wt. 6-3/185 6-6/205 6-5/195 6-8/210	rictory in 's last rc 7). 2009. RTING L RPG 2.8 RPG 2.5 RPG 2.9 RPG 6.2 RPG 4.8 RPG 4.8 RPG 4.8 RESER Elig. Fr. Sr. <u>R-So.</u> Sr.+	APG APG 7.0 APG 7.0 APG 0.9 APG 1.6 APG 0.7 APG 2.1 VES PPG 2.2 11.5 9.4 10.2	iohl Center Wisconsin hent in the 33.9 MPG 21.0 MPG 24.4 MPG 24.8 MPG 31.8 MPG 0.7 5.0 2.9 4.4	and win ii came insi Mike Rho Mike Rho 0.8 2.3 1.6 0.6	MPG 8.3 25.8 24.4 23.2
2 5 8 12 15 20 24 27 30 FEBR 4 8 11 15 19 22 26 MARC 1	INDIANA* & at #13 Illinois* #15 OREGON* at #12 Michigan State* RUTGERS* at Iowa* at Michigan* OHIO STATE*! UARY MINNESOTA* at UCLA* at UCLA* at USC* WASHINGTON* NEBRASKA* at Minnesota* at Indiana* #16 MARYLAND* at #12 Wisconsin* * - Hall of Fame Series (Baltimor % - Sunshine Slam (Daytona Bead ^ - Wells Fargo Center (Philadelphia, ! - Rec Hall (University Park, F * Big Ten Opponent HOME GAMES IN CAPS	L, 71-77 L, 52-91 L, 81-82 L, 85-90 W, 80-72 L, 75-76 L, 72-76 L, 64-83 L, 64-83 L, 92-67 L, 73-75 W, 89-72 W, 69-60 L, 78-83 L, 64-68 1:00 PM	 Five Nittany Lions The Nittany Lions for the first time i Wisconsin Field H Penn State would and its highest-ra #1 ACE BALDV Gr. G G-1 #2 D'MARCO I Sr. G G-5 #4 FREDDIE D Sr. G G-6 \$5. G G-6 \$5. G G-6 \$5. G G-8 \$7. F 7-0 \$7. F 7-0 \$7. F 6-8 Name Jahvin Carte Nick Kern Jr. 4 Freddie Dilio Puff Johnson 7 Dominick St 	#12 WISCONSIN would earn their f in over 30 years. P ouse on Jan. 26, 19 earn its fourth wi nked road win sin LAST WIN JR. 190 DUNN 6 205 DILIONE V 6 205 DILIONE V 7 205	First-ever v Penn State 395 (78-63) n over a to ce Feb. 1, a GAME STA PPG 14.2 PPG 7.9 PPG 9.4 PPG 12.8 PPG 12.8 PPG 11.5 TANY LION Ht./Wt. 6-3/185 6-6/205 6-5/195 6-8/210 6-5/195	rictory in 's last rc 7). 2009. RTING L RPG 2.8 RPG 2.5 RPG 2.5 RPG 6.2 RPG 6.2 RPG 4.8 RPG 4.8 RESER Elig. Fr. Sr. <u>R-So.</u> Sr.+ Fr.	APG APG 7.0 APG 7.0 APG 0.9 APG 1.6 APG 0.7 APG 2.1 VES PPG 2.2 11.5 9.4 10.2 2.8	iohl Center Wisconsin hent in the 33.9 MPG 21.0 MPG 24.4 MPG 24.8 MPG 24.8 MPG 31.8 MPG 0.7 5.0 2.9 4.4 1.1	and win ii came insi Mike Rho Mike Rho 0.8 2.3 1.6 0.6 0.4	MPG 8.3 25.8 24.4 23.2 8.2
2 5 8 12 15 20 24 27 30 FEBR 4 8 11 15 19 22 26 MARC 1 8	INDIANA* & at #13 Illinois* #15 OREGON* at #12 Michigan State* RUTGERS* at Iowa* at Michigan* OHIO STATE*! UARY MINNESOTA* at UCLA* at USC* WASHINGTON* NEBRASKA* at Minnesota* at Indiana* #16 MARYLAND* at #12 Wisconsin* * - Hall of Fame Series (Baltimorr % - Sunshine Slam (Daytona Bead ^- Wells Fargo Center (Philadelphia, ! - Rec Hall (University Park, F * Big Ten Opponent HOME GAMES IN CAPS All times Eastern Standard T STRATEGIC COMMUNICATI Primary ContactChe	L, 71-77 L, 52-91 L, 81-82 L, 85-90 W, 80-72 L, 75-76 L, 72-76 L, 64-83 L, 64-68 L, 92-67 L, 73-75 W, 89-72 W, 69-60 L, 78-83 L, 64-68 1:00 PM	 Five Nittany Lions The Nittany Lions for the first time i Wisconsin Field H Penn State would and its highest-ra #1 ACE BALDV Gr. G G-1 #2 D'MARCO I Sr. G G-5 #4 FREDDIE D Sr. G G-6 \$7. G G-6 \$8. G G-6 \$9. G G-6 \$9. G G G G G G G G G 	#12 WISCONSIN would earn their f in over 30 years. P ouse on Jan. 26, 19 earn its fourth wi nked road win sin LAST WIN JR. 190 DUNN 6 205 DILIONE V 6 205 DILIONE V 7 205	First-ever v Penn State 995 (78-65 n over a to ce Feb. 1, 2 GAME STA PPG 14.2 PPG 14.2 PPG 9.4 PPG 12.8 PPG 11.5 TANY LION Ht./Wt. 6-3/185 6-6/205 6-5/195 6-8/210	rictory in 's last rc 7). pp-15 ran 2009. RTING L RPG 2.8 RPG 2.5 RPG 2.9 RPG 6.2 RPG 4.8 RPG 4.8 RESER Elig. Fr. Sr.+ Fr. Fr. Fr.	APG APG 7.0 APG 7.0 APG 0.9 APG 1.6 APG 0.7 APG 2.1 VES PPG 2.2 11.5 9.4 10.2	iohl Center Wisconsin hent in the 33.9 MPG 21.0 MPG 24.4 MPG 24.8 MPG 31.8 MPG 0.7 5.0 2.9 4.4	and win ii came insi Mike Rho Mike Rho 0.8 2.3 1.6 0.6	MPG 8.3 25.8 24.4 23.2
2 5 8 12 15 20 24 27 30 FEBR 4 8 11 15 19 22 26 MARC 1 8	INDIANA* & at #13 Illinois* #15 OREGON* at #12 Michigan State* RUTGERS* at Iowa* at Michigan* OHIO STATE*! UARY MINNESOTA* at UCLA* at USC* WASHINGTON* NEBRASKA* at Minnesota* at Indiana* #16 MARYLAND* at #12 Wisconsin* * - Hall of Fame Series (Baltimor % - Sunshine Slam (Daytona Bead ^ - Wells Fargo Center (Philadelphia, ! - Rec Hall (University Park, F * Big Ten Opponent HOME GAMES IN CAPS All times Eastern Standard T STRATEGIC COMMUNICATI	L, 71-77 L, 52-91 L, 81-82 L, 85-90 W, 80-72 L, 75-76 L, 72-76 L, 64-83 L, 64-83 L, 64-68 L, 73-75 W, 89-72 W, 69-60 L, 78-83 L, 64-68 L:00 PM	 Five Nittany Lions The Nittany Lions for the first time i Wisconsin Field H Penn State would and its highest-ra #1 ACE BALDV Gr. G 6-1 #2 D'MARCO I Sr. G 6-5 #4 FREDDIE D Sr. G 6-6 Sr. G 6-6 Sr. G 6-6 Sr. G 6-6 Sr. F 7-0 #24 ZACH HII Sr. F 6-8 Name 0 Jahvin Carte 3 Nick Kern Jr. 4 Freddie Dilio 5 Puff Johnsor 7 Dominick St 8 Miles Goodn 	#12 WISCONSIN would earn their f in over 30 years. P ouse on Jan. 26, 19 earn its fourth wi nked road win sin LAST WIN JR. 190 DUNN 6 205 DILIONE V 6 205 DILIONE V 7 205 DILIONE V 205 DILIONE	First-ever v Penn State 395 (78-67) n over a to ce Feb. 1, 2 GAME STA PPG 14.2 PPG 7.9 PPG 9.4 PPG 12.8 PPG 11.5 TANY LION Ht./Wt. 6-3/185 6-6/205 6-5/195 6-8/210 6-5/195 6-11/225	rictory in 's last rc 7). 2009. RTING L RPG 2.8 RPG 2.5 RPG 2.9 RPG 2.9 RPG 4.8 RPG 4.8 RESER Fr. Sr. <u>R-So.</u> <u>Fr.</u> Fr. <u>Fr.</u> <u>So.</u>	APG APG 7.0 APG 7.0 APG 0.9 APG 1.6 APG 0.7 APG 2.1 VES PPG 2.2 11.5 9.4 10.2 2.8 1.2	iohl Center Wisconsin hent in the MPG 33.9 MPG 21.0 MPG 24.4 MPG 24.8 MPG 31.8 MPG 31.8 MPG 31.8	and win ii came insi Mike Rho Mike Rho 0.8 2.3 1.6 0.6 0.4 0.2	MPG 8.3 25.8 24.4 23.2 8.2 6.1

PAGE 2 | GAME 31 | PENN STATE AT #12 WISCONSIN PENN STATE OUICK FACTS

UNIVERSITY INFORMATION

Location	University Park, Pa.
Founded	
Enrollment	
Nickname	Nittany Lions
School Colors	Blue and White
Conference	Big Ten
President	Dr. Neeli Bendapudi
VP For Intercollegiate Athletics	Dr. Patrick Kraft
Deputy AD (MBB Administrator)	Adam Miller
Facility (Capacity)Bryce	e Jordan Center (15,261)
All-Time Record at BJC	301-167 (28th season)

MEN'S BASKETBALL STAFF

Head CoachMike Rhoades (Lebanon Valley College '95) Penn State Record: 31-32 (2nd season)
Career Record: 404-221 (21st season)
Assoc. Head Coach Jamal Brunt (Randolph-Macon '03)
Assistant CoachBrent Scott (Rice '03)
Assistant CoachJimmy Martelli (Dickinson '05)
Assistant to Head Coach Joe Crispin (Penn State '01)
Chief of StaffTiana Myers Rich (George Wash. '12)
Dir. of Operations Pat Dorney (Lebanon Valley Coll. '93)
Dir. of Basketball InitiativesPat Flannery (Bucknell '80)
Dir. of Player DevClay Conner (Shippinsburg '18)
Dir. of RecruitingBrandon Rozzell (VCU '11)
Video CoordJake Szczecina (Misericordia '18)
Grad. Assistant Cedric Blossom (Morgan State '16)
Grad. AssistantLavonte Davis (Indiana Tech '17)
Grad. Assistant David Duda (East Stroudsburg '23)
Grad. Assistant Justin Pisapia (West Virginia '23)
Strength & ConditioningGreg Goldin (Canisius '11)
Athletic TrainerJustin Pomar (Iowa State '14)

PROGRAM HISTORY

First Year of Men's Basketball	
No. of Seasons	128 (129th in 2024-25)
All-Time Record	1,576-1,274
All-Time Big Ten Record	
NCAA Tournament App./Last	10/2023
NCAA Tournament Record	
NIT App./Last	11/2018 - champs
NIT Record	
CBI App./Last	
CBI Record	

TEAM INFORMATION

2023-24 Record	
	Home - 13-4
	Away - 2-8
	Neutral - 1-5
Big Ten Record (finish)	9-11 (t-9)
	Home - 7-3
	Away - 2-8
Letterwinners Returning/Lost	5/10
Starters Returning/Lost	
Big Ten Tournament	Second Round
Postseason	n/a

#WEARE

Men's Basketball Twitter	@PennStateMBB
Men's Basketball Instagram	pennstateMBB
Men's Basketball Facebook	Penn State Basketball
Penn State Athletics Twitter	@GoPSUSports
Penn State Athletics Website	gopsusports.com
Hashtads	

CONTACT

Ticket Office Phone	1-800-NITTANY
Bryce Jordan Center Press Row	814-863-3294
Strategic Communications Office	

HIGH OCTANE

Penn State is averaging 78.9 points per game, which currently tracks to best the program record for single-season scoring average of 78.7 ppg that was set by the 1954-55 team.

The Nittany Lions have scored 80-plus points in 15 games this season.

BALANCED ATTACK

Five different Penn State players are averaging double-digit points: Ace Baldwin Jr. (14.2 ppg), Yanic Konan Niederhauser (12.8 ppg), Nick Kern Jr. (11.5 ppg), Zach Hicks (11.5 ppg) and Puff Johnson (10.2 ppg).

Nine players have scored in double figures, Graduate student Ace Baldwin Jr. earned with six different players recording 20-plus the following midseason recognition: point games, in the Nittany Lions' balanced offensive attack. Seven different players have led Penn State in scoring in a game the Year Award this season.

NATIONAL NUMBERS

Penn State players currently rank in the top 25 in the country in a number of statistical Naismith National Defensive Player of the categories (rankings listed thru games on March 6):

Individual Stat	Value	Rank
FT% - Baldwin Jr.	93.8%	3
Assists/game - Baldwin Jr.	7.0	6
Steals/game - Baldwin Jr.	2.34	12
Blocks/gm - Niederhauser	2.21	19

TURNING DEFENSE INTO OFFENSE

Penn State leads the Big Ten in steals per game (8.2) and ranks second in turnovers forced per game (14.23).

CLOSE LOSSES

Penn State has been within four points in the final two minutes of 10 of its 15 losses this season.

The Nittany Lions own nine conference losses by six points or fewer this season, the most amongst major conference teams.

INJURY BUG

Penn State has been plagued with injuries since the turn of the calendar year, as the Nittany Lions have played each of the last 15 games without at least one of their double-digit scorers.

GETTING TO THE LINE

The Nittany Lions are 9-0 this season when making 20+ free throws in a game. Penn State is 6-0 this season when attempting at least 30 foul shots in a contest.

ONE OF ONE

Graduate student Ace Baldwin Jr. is the ONLY active Division I player and one of just five Division I players since the 1947-48 season (77 years) with 1,700+ career points (1,708), 800+ career assists (822) and 300+ career steals (339).

Baldwin Jr. is Division I's active career leader in steals (339) and his 822 career assists are third amongst active Division I plavers.

He currently is 16th all-time in career steals in the NCAA record book.

PUT 'EM ON WATCH

Top 10 Finalist for Bob Cousy Point Guard of

Oscar Robertson Trophy (National POY) Midseason Watch List

Year Watch List - only Big Ten player on 15-person watch list

GOT AN ACE UP OUR SLEEVE

Ace Baldwin Jr. currently ranks third in the country with his 93.8% free throw percentage and sixth in assists per game (7.0).

He's notched five points-assists doubledoubles and has tallied double-digit assists in more games (6) than he did all of last season (4), including a single-game school record 16 helpers on Dec. 14 vs. Coppin State.

RECORD WATCH

Highest-Scoring Offense in PSU History Record: 78.7 ppg, 1955 Penn State current mark: 78.9 ppg

NCAA All-Time Career Steals Leaders Top 15: 341

Ace Baldwin Jr. current mark: 339

Penn State Single-Season Assists Record: 243. Jalen Pickett - 2023 Ace Baldwin Jr. current mark: 204

BIG FELLA BURSTING ONTO THE SCENE

Yanic Konan Niederhauser, Penn State's mobile and versatile sevenfoot forward, is averaging 12.8 points per game, a team-best 6.2 rebounds per game and 2.21 blocks per game. The Switzerland native transferred to Penn State ahead of the 2024-25 season following two years at Northern Illinois.

Konan Niederhauser	PSU (2024-25)	NIU (2022-24)
Points per game	12.8 ppg	5.1 ppg
Field goal percentage	61.0%	51.4%
Rebounds per game	6.2 rpg	3.2 rpg

NOWHERE NEAR DUNN

D'Marco Dunn has turned it up a notch over the last 13 games, including putting together two career-best scoring efforts with 18 points against both Michigan State and Minnesota:

Dunn	First 17 Games	Last 13 Games
PPG	5.2	11.3
FG%	38.1%	49.5%
3FG%	32.4%	42.9%
Mins/game	16.7	26.6

ZACH ATTACK

Senior Zach Hicks leads Penn State in 3-point shooting percentage (40.6%) and his 2.37 triples per game ranks fifth in the conference.

Hicks is Penn State's second-leading scorer in Big Ten play and is averaging 11.6 points, 4.9 rebounds and 1.9 assists per game in conference play.

FUTURE LOOKS BRIGHT

Head Coach Mike Rhoades has inked the highest-ranked recruiting class in program history and the 21st-ranked class in the country as three highly-touted prospects signed to join the Nittany Lions during the November early signing period.

Penn State's three-member class ranks 21st in the nation per 247 Sports. The three-member class is comprised of Mason Blackwood (Rochester, N.Y.), Justin Houser (Camp Hill, Pa.) and Kayden Mingo (Farmingdale, N.Y.). Mingo, a consensus top-50 prospect, is the highest-ranked recruit in program history.

REWRITING HISTORY

The Nittany Lions have accomplished the following Penn State milestones this season:

- Finished non-conference play at 10-1, marking just the sixth time since Penn State joined the Big Ten in 1992-93 that the Nittany Lions have finished regular-season non-conference action with one or fewer losses.
- Big Ten-opening win over #8 Purdue was Penn State's first win over a team ranked in the top 10 of the AP Poll since Dec. 2019.
- Shot 60.7% from the field in win over Nebraska on Feb. 19, the first time shooting 60 FG% against a Big Ten opponent since Jan. 2007.
- Started the season 6-0 for the first time in 25 years (since the 1999-2000 season). Started the season 8-1 for the first time in 10 years (since the 2014-15 season).
- Scored 100+ points in back-to-back games for the first time in program history (108 vs. Binghamton, 103 vs. UMBC).
- Scored 80+ points in six-consecutive games for the first time in program history.
- Scored 100+ in three games in the same season for just the second time in program history.

GAME 31 | PENN STATE AT #12 WISCONSIN | PAGE 3

THE OPPOSITION

SCOUTING #12 WISCONSIN

- The 12th-ranked Badgers have put together a stellar season, sitting at 23-7 overall and 13-6 in Big Ten play.
- Wisconsin has won seven of its last nine games and is coming off a 74-67 road win at Minnesota in their most recent game Wednesday night.
- The Badgers are 14-2 inside the Kohl Center this season.
- John Tonje leads Wisconsin with 19.1 points per game, while John Blackwell follows with 15.5 points per contest.

AGAINST THE BADGERS

- Penn State and Wisconsin meet for the first time since Jan. 16, 2024 Saturday afternoon in the 2024-25 regular-season finale.
- The Nittany Lions haven't played on the road at Wisconsin since Jan. 17, 2023. Penn State has never won inside the Kohl Center and will be looking for its first road win in Madison since Jan. 26, 1995.
- Penn State won the most recent meeting with the Badgers on Jan. 17, 2023 as the Nittany Lions picked up their first top-15 win of the Mike Rhoades era with an 87-83 victory over #11/8 Wisconsin inside the Bryce Jordan Center.

BY THE NUMBERS

STATISTIC	PENN STATE	WISCONSIN
<u>Scoring Offense</u>	78.9	81.0
<u>Scoring Defense</u>	73.2	70.4
<u>Scoring Margin</u>	+5.7	+10.5
<u>Field Goal Pct.</u>	47.6	46.4
<u>Field Goal Pct. Defense</u>	45.5	41.8
Free Throw Pct.	75.8	83.4
<u>3FG Made Per Game</u>	7.0	<u>9.8</u>
<u>3FG Pct.</u>	33.5	35.1
<u>3FG Pct. Defense</u>	35.4	32.9
Rebounding	33.6	36.4
Rebounding Allowed	33.4	33.3
Rebounding Margin	+0.3	+3.1
Assists	15.8	14.8
<u>Steals</u>	8.2	5.3
Turnovers	12.4	9.9

INSIDE THE SERIES

Overall:	Wisconsin leads, 44-12
Last Meeting:	Jan. 16, 2024 - Penn State 87-83
Current Streak:	Penn State, 1
Against Wisconsin at	Home: 9-19
Against Wisconsin on	the Road: 2-23
Neutral Locations vs.	Wisconsin: 1-2
<u>Last Five Meetings:</u>	

Jan. 16, 2024 (Home)	Penn State 87-83
Feb. 8, 2023 (Home)	Wisconsin 79-74 (OT)
Jan. 17, 2023 (Away)	Wisconsin 63-60
Feb. 5, 2022 (Away)	Wisconsin 51-49
March 11, 2021 (Neutral - BTT)	Wisconsin 75-74

PAGE 4 | GAME 31 | PENN STATE AT #12 WISCONSIN

NATIONAL POLLS

AP TOP 25

	<u>AP I</u>	<u>UP 23</u>		
Rank	Team	Record	Pts.	Prev.
1.	Auburn (61)	27-2	1525	1
2.	Duke	26-3	1458	2
<u>3.</u>	Houston	25-4	1396	4
4.	Tennessee	24-5	1326	5
<u>5.</u>	Florida	25-4	1247	3
<u>6.</u>	St. John's	26-4	1179	7
7.	Alabama	23-6	1176	6
<u>8.</u>	Michigan State	24-5	1165	8
<u>9.</u>	Texas Tech	22-7	947	10
<u>10.</u>	Iowa State	22-7	918	9
<u>11.</u>	Clemson	24-5	905	13
<u>12.</u>	Wisconsin	22-7	815	11
13.	Maryland	22-7	628	16
<u>14.</u>	Louisville	23-6	606	19
<u>15.</u>	Missouri	21-8	603	14
<u>16.</u>	Memphis	24-5	560	18
17.	Michigan	22-7	494	15
<u>18.</u>	Purdue	20-9	454	20
<u>19.</u>	Kentucky	19-10	417	17
<u>20.</u>	Marquette	22-7	409	21
<u>21.</u>	Saint Mary's	27-4	399	23
22.	Texas A&M	20-9	364	12
<u>23.</u>	BYU	21-8	287	25
<u>24.</u>	Arizona	19-10	162	22
<u>25.</u>	Mississippi State	20-9	87	24

Others receiving votes: VCU 85, Vanderbilt 78, Oregon 37, Drake 18, UC San Diego 17, Illinois 16, Ole Miss 13, Gonzaga 8, UCLA 8, Kansas 5, High Point 4, UConn 4, New Mexico 2, Creighton 2, Akron 1

COACHES POLL

Rank	Team	Record	Pts.	Prev.
1.	Auburn (30)	27-2	774	1
2.	Duke (1)	26-3	737	2
З.	Houston	25-4	707	4
4.	Tennessee	24-5	671	5
5.	Florida	25-4	653	3
6.	St. John's	26-4	612	7
7.	Michigan State	24-5	587	8
<u>8.</u>	Alabama	23-6	566	6
9.	Texas Tech	22-7	504	10
10.	Iowa State	22-7	484	9
11.	Clemson	24-5	442	14
12.	Wisconsin	22-7	391	12
13.	Louisville	23-6	365	17
14.	Maryland	22-7	341	15
15.	Michigan	22-7	288	13
16.	Memphis	24-5	272	18
17.	Saint Mary's	27-4	262	20
18.	Purdue	20-9	257	19
19.	Missouri	21-8	236	16
20.	Marquette	22-7	204	22
21.	Texas A&M	20-9	169	11
22.	BYU	21-8	127	RV
23.	Arizona	19-10	91	21
24.	Kentucky	19-10	88	23
25.	VCU	24-5	54	RV
	receiving votes: N	Vississippi S	State 38. N	lew Mexic

Others receiving votes: Mississippi State 38, New Mexico 24, Creighton 24, UC San Diego 21, Gonzaga 17, Vanderbilt 17, **Oregon 14**, Drake 10, UConn 10, **UCLA 9**, **Illinois 6**, Ole Miss 2, Boise State 1

Bold denotes 2024-25 opponent

		ST	ARTING LIN	EUPS		
OPP.	G	G	G	G/F	F	Rec
Binghamton	Baldwin Jr.	Dilione V	Hicks	Johnson	Niederhauser	1-0
UMBC	Baldwin Jr.	Dilione V	Hicks	Johnson	Niederhauser	2-0
St. Francis (Pa.)	Baldwin Jr.	Dilione V	Hicks	Johnson	Niederhauser	3-0
vs. Virginia Tech	Baldwin Jr.	Dilione V	Hicks	Johnson	Niederhauser	4-0
Purdue Fort Wayne	Baldwin Jr.	Dilione V	Hicks	Johnson	Niederhauser	4-0 5-0 6-1 7-1 8-1 8-2 9-2
vs. Fordham	Baldwin Jr.	Dilione V	Hicks	Johnson	Niederhauser	6-0
vs. Clemson	Baldwin Jr.	Dilione V	Hicks	Johnson	Niederhauser	6-1
Buttalo	Baldwin Jr.	Dilione V	Hicks	Johnson	Niederhauser	7-1
#8 Purdue	Baldwin Jr.	Dilione V	Hicks	Johnson	Niederhauser	8-1
at Rutgers	Baldwin Jr.	Dilione V	Hicks	Johnson	Niederhauser	8-2
Coppin State	Baldwin Jr.	Dilione V	Hicks	Johnson	Niederhauser	9-2
at Drexel	Baldwin Jr.	Dilione V	Hicks	Johnson	Niederhauser	10-2
Penn	Baldwin Jr.	Dilione V	Hicks	Johnson	Niederhauser	11-2
Northwestern	Baldwin Jr.	Dilione V	Hicks	Johnson	Niederhauser	12-2
Indiana	Baldwin Jr.	Dilione V	Hicks	Johnson	Niederhauser	12-3
at #13 Illinois	Baldwin Jr.	Dilione V	Hicks	Kern Jr.	Niederhauser	0-1
#15 Oregon at #12 Michigan St.	Dilione V	Kern Jr.	Hicks	Johnson	Niederhauser	0-1
at #12 Michigan St.	Baldwin Jr.	Dilione V	Hicks	Johnson	Niederhauser	12-4
Rutgers at Iowa	Baldwin Jr.	Dilione V	Hicks	Kern Jr.	Niederhauser	1-1
at Iowa	Baldwin Jr.	Dilione V	Hicks	Kern Jr.	Niederhauser	1-2
at Michigan	Baldwin Jr.	Dilione V	Hicks	Kern Jr.	Niederhauser	1-3
Uhio State	Baldwin Jr.	Dilione V	Hicks	Kern Jr.	Niederhauser	1-4
Minnesota	Baldwin Jr.	Dilione V	Hicks	Kern Jr.	Nzeh	0-1
at UCLA	Baldwin Jr.	Dunn	Hicks	Kern Jr.	Nzeh	0-1
at USC	Baldwin Jr.	Dunn	Hicks	Kern Jr.	Niederhauser	0-1
Washington	Baldwin Jr.	Dunn	Hicks	Kern Jr.	Niederhauser	0-2
Nebraska	Baldwin Jr.	Dilione V	Dunn Dunn	Hicks	Niederhauser	1-0
at Minnesota	Baldwin Jr.	Dilione V	Dunn	Hicks	Niederhauser	12-2 12-3 0-1 12-4 1-1 1-2 1-3 1-3 1-4 0-1 0-1 0-1 0-1 0-1 0-1 0-2 1-0 2-0 2-1
at Indiana	Baldwin Jr.	Dilione V	Dunn	Hicks	Niederhauser	2-1
#16 Maryland	Baldwin Jr.	Dilione V	Dunn	Hicks	Niederhauser	2-2

MIGNELL ANENLIG STATISTICS

MISPELLANEOOS STATISTIPS	
Games Led Penn State in Scoring*	
Baldwin Jr	11
Konan Niederhauser	
Kern Jr.	
Hicks	
Dilione V	2
Dunn	1
Johnson	1
Games Led Penn State in Rebounds*	
Konan Niederhauser	12
Kern Jr	
Hicks	
Dilione V	
Johnson	
Dunn	1
Games Led Penn State in Assists*	
Baldwin Jr.	
Hicks	
Kern Jr	3
Games Double-Figure Scoring	
Baldwin Jr.	23
Kern Jr	21
Konan Niederhauser	
Dilione V	
Hicks	
Dunn	
Johnson	
Stewart	
Carter	1
Games With 20 or more Points	_
Baldwin Jr.	
Hicks	
Konan Niederhauser Kern Jr.	
Dilione V	
Johnson	
JUINSUI	1
Games With 10 or more Rebounds	
Konan Niederhauser	
Kern Jr.	
Johnson	1
Games With 5 or more Assists	
Baldwin Jr.	
Hicks	
Kern Jr	1
Double-Doubles	_
Baldwin Jr.	
Konan Niederhauser	
Kern Jr.	2
Johnson	

*includes tied for team lead

PENN STATE WHEN...

Played at home (BJC) Played at home (alternate site) Played on the road Played at a neutral location

vs. Top 10 teams vs. Top 25 teams

Games decided by 3 points or less Games decided by 4-10 points Games decided by 11-19 points Games decided by 20 points or more

Led at the half
Trailed at the half
Was tied at the half
Went to overtime
Went to double overtime

Scored 90 or more points Scored 80-89 points Scored 70-79 points Scored 60-69 points Scored 50-59 points Scored fewer than 50 points

Allowed 90 or more points
Allowed 80-89
Allowed 70-79
Allowed 60-69
Allowed 50-59
Allowed fewer than 50 points

Shot 50% or more
Shot 40-49%
Shot 30-39%
Shot under 30%

Allowed 50% or more Allowed 40-49% Allowed 30-39% Allowed under 30%

Opponent wins the tip

Shot better from the field	
Shot same/worse from the field	
Shot better from the FT line	

Shot same/worse from the FT line Outrebounded opponents Was outrebounded Tied opponent in rebounding

Committed fewer turnovers
Committed more turnovers
Turnovers are even
Committed 15 or more turnovers
Committed 14 or less turnovers
Records 7 or more steals
Records 6 or less steals
PSU wins the tip

NITTANY LIONS...

6-6

9-9

6-1

5-1 2-7

2-5

0-1

2-2

3-1 1-4

2-3

2-1

2-1 3-3

8-7

4-7

3-1

1-1

2-N

1-0

5-14

1-0

1-0 1-0

1-N

1-0

1-0

11-4 By Time

11-4	By Time
0-2 2-8	Day Game (before 5 p.m. local) Night Game
2-1	-
1-0	By Month November
1-4	December
0-3	January February
3-8	March
5-1 7-3	Py Nov
1-0	By Day Sunday
14-4	Monday
1-9 0-2	Tuesday Wednesday
0-0	Thursday
0-0	Friday Saturday
5-0	-
8-2 1-6	By Uniform Color
1-5	Wearing white Wearing blue
0-2	Wearing gray
0-0	Vs. The Conferences
0-3	ACC
2-4 3-6	America East Atlantic 10
8-2	Big Ten
2-0 0-0	
00	Horizon League Ivy League
8-3	MAC
6-9 0-3	MEAC NEC
0-0	
4-5	
7-9	
3-1 1-0	
10 5	
12-5 2-10	
10-7 5-8	
11-4 3-10	
1-1	
12-8	
3-4	
0-3	
3-5 12-8	
10.0	
13-8 2-7	
10.11	
12-11 3-4	

GAME 31 | PENN STATE AT #12 WISCONSIN | PAGE 5

BIG TEN STANDINGS Through games on March 6

	Big Ten		Overall	
	W-L	Pct.	W-L	Pct.
Michigan St.	16-3	.842	25-5	.833
Michigan	14-5	.737	22-8	.733
Maryland	13-6	.684	23-7	.767
Wisconsin	13-6	.684	23-7	.767
Purdue	13-6	.684	21-9	.700
UCLA	12-7	.632	21-9	.700
Illinois	11-8	.579	19-11	.633
Oregon	11-8	.579	22-8	.733
Indiana	9-10	.474	18-12	.600
Ohio State	9-10	.474	17-13	.567
Rutgers	7-12	.368	14-16	.467
Northwestern	7-12	.368	16-14	.533
Minnesota	7-12	.368	15-15	.500
USC	7-12	.368	15-15	.500
Nebraska	7-12	.368	17-13	.567
Iowa	6-13	.316	15-15	.500
Penn State	5-14	.263	15-15	.500
Washington	4-15	.211	13-17	.433



This Week Around the B1G

Saturday, March 8
Penn State at Wisconsin1 PM
Northwestern at Maryland
Ohio State at Indiana
USC at UCLA
Sunday, March 9
Michigan at Michigan StateNoon
Iowa at Nebraska
Minnesota at Rutgers 1 PM
Oregon at Washington
0 0

BIG Media Services

Big Ten Weekly Release/Statistics The Big Ten Conference men's basketball release, with standings and statistics, is available at www. bigten.org. Big Ten Player of the Week The Big Ten Conference announces Players of the Week every Monday during the regular season.

Big Ten Tournament

The 2025 Big Ten Men's Basketball Tournament is scheduled for March 12-16 at Gainbridge Fieldhouse in Indianapolis. For media credential information, contact the Big Ten Conference office at (847) 696-1010 ext. 146.

PAGE 6 | GAME 31 | PENN STATE AT #12 WISCONSIN

THE LAST TIME...

TEAM WON / LOSS

PLAYED TOP 25 TEAM	3/1/25 vs. No. 16 Maryland (64-68)
BEAT TOP 25 TEAM	12/5/24 vs. No. 8 Purdue (81-70)
BEAT TOP 25 TEAM ROAD	12/10/22 at No. 17 Illinois (74-59)
BEAT TOP 10 TEAM	12/5/24 vs. No. 8 Purdue (81-70)
BEAT TOP 5 TEAM	12/10/19 vs. No. 4 Maryland (76-69)
BEAT A BIG TEN TEAM BY 20+	1/29/23 vs. Michigan (83-61)
WON IN OVERTIME	3/10/23 vs. Northwestern (67-65 (ot))
LOST IN OVERTIME	12/16/23 vs. Georgia Tech (L, 82-81 (ot))
PLAYED DOUBLE OVERTIME	11/29/22 at Clemson (L, 101-94 (2ot))
PLAYED TRIPLE OVERTIME	2/1/17 at Indiana (L, 110-102 (3ot))
NEVER TRAILED	2/19/25 vs. Nebraska (89-72)
CAME FROM 20+ DOWN TO WIN	3/15/95 (NIT) vs Miami (62-56) (-20)
CAME FROM 15+ DOWN TO WIN	12/9/23 vs. Ohio State (55-37, 15:31 2H) (-18)
CAME FROM 10-14 DOWN TO WIN	11/20/24 vs. Purdue Fort Wayne (36-47) (-11)
WON BIG TEN ROAD	2/22/25 at Minnesota (69-60)
WON BIG TEN NEUTRAL	3/13/24 vs. Michigan (66-57)
WON TOP 25 BIG TEN ROAD	12/10/22 at No. 17 Illinois (74-59)
WON NON-CONFERENCE ROAD	12/21/24 at Drexel (75-64)
WON NON-CONFERENCE NEUTRAL	11/25/24 vs. Fordham (85-66)
LOST BIG TEN AT BJC	3/1/25 vs. No. 16 Maryland (64-68)
LOST NON-CONFERENCE AT BJC	12/2/23 vs. Bucknell (67-76)
LOST NON-CONFERENCE AT REC HALL	. 12/14/13 vs. Princeton (71-69 (ot))

TEAM SCORING

SCORED 100+	11/20/24 vs. Purdue Fort Wayne (102)
CONSECUTIVE GAMES SCORING 100+	
2: 11/4/24 vs. E	Binghamton (108) & 11/8/24 vs. UMBC (103)
ALLOWED 100+	11/29/22 at Clemson, (101 (2ot))
BOTH TEAMS SCORED 100+	2/1/17 at Indiana (L, 110-102 (3ot))
SCORED 90+	12/14/24 vs. Coppin State (99)
ALLOWED 90+	2/11/25 at USC (92)
SCORED 80+	2/19/25 vs. Nebraska (89)
CONSECUTIVE GAMES SCORING 80+	
	vs.UMBC (103), 1/12/24 vs. St. Francis (92),
	urdue FW (102) & 11/25/24 vs. Fordham (85)
	vs.UMBC (103), 1/12/24 vs. St. Francis (92),
	urdue FW (102) & 11/25/24 vs. Fordham (85)
SCORED UNDER 50	2/17/24 at Nebraska (49)
SCORED UNDER 40	2/21/15 at Northwestern (39)
SCORED 60+ IN A HALF	11/20/24 vs. Purdue Fort Wayne (61, 2nd)
SCORED 50+ IN FIRST HALF	2/19/25 vs. Nebraska (50)
SCORED 50+ IN SECOND HALF	12/29/24 vs. Penn (52)
SCORED 45+ IN FIRST HALF	2/19/25 vs. Nebraska (50)
BENCH Scored 50+	11/8/24 vs. UMBC (51)
OPP SCORED 45 OR LESS	11/6/23 vs. Delaware State (45)
CONSECUTIVE OPP BELOW 45	2009 at Temple (45) & UMBC (42)
OPP SCORED 40 OR LESS	3/6/14 at Northwestern (32)
CONSECUTIVE OPP BELOW 40	2007 vs. Princeton (38) & Denver (39)
OPP SCORED 10 OR LESS IN HALF	12/15/07 Denver (10)
OPP SCORED 15 OR LESS IN HALF	2/7/15 Nebraska (13)

INDIVIDUAL SCORING

PLAYER 40+ POINTS	Jalen Pickett (41) vs. Illinois, 2/14/23
PLAYER 35+ POINTS	Jalen Pickett (41) vs. Illinois, 2/14/23
PLAYER 30-34 POINTS	Jalen Pickett (32) at Minnesota, 2/18/23
3 PLAYERS 20+ POINTS	Wynter, Lundy & Pickett at Clemson, 11/29/22 (2ot)
2 PLAYERS 20+ POINTS	Kanye Clary (27) & Ace Baldwin Jr. (20) vs. No. 11 Wisconsin, 1/16/24
6+ PLAYERS 10+ POINTS	2/26/25 at Indiana (6)
5+ PLAYERS 10+ POINTS	2/26/25 at Indiana (6)
2+ PLAYERS DOUBLE-DOUBLES	12/29/24 vs.Penn
Ace Baldwin Jr. (23 pts/10 assists) & Yanic Konan Niederhauser (19 pts/15 rebounds)

TEAM SHOOTING PERCENTAGES

SHOT 60%+ FG	2/19/25 vs. Nebraska (60.7%)
SHOT 60%+ FG IN BIG TEN	2/19/25 vs. Nebraska (60.7%)
SHOT 50%+ FG IN BIG TEN	2/26/25 at Indiana (52.9%)
SHOT 70% IN HALF	12/1/24 vs. Buffalo (19-27, 70.4%)
SHOT 60% IN HALF	2/26/25 at Indiana (16-25,64.0%)
SHOT UNDER 30%	3/14/24 vs. Indiana (16-58, 27.6%)
SHOT 70%+ FROM 3PT	PSU record - 1/25/18 at 13/13 Ohio State, (11-14, 78.6%)
SHOT 60%+ FROM 3PT	11/28/10 vs. Furman (12-19, 63.2%)
SHOT 50%+ FROM 3PT	2/14/24 vs. Michigan State (12-23, 52.2%)
SHOT 95%+ FROM FT	2/14/24 vs. Michigan State (12-12, 100%)
SHOT 90%+ FROM FT	2/22/25 at Minnesota (23-25, 92.0%)
SHOT 85% FROM FT	2/22/25 at Minnesota (23-25, 92.0%)
SHOT 40% OR LESS FT	2/5/23 at Nebraska (1-4, 25.0%)
SHOT 0.0% FT	1/3/12 at Wisconsin (0-1, 0.0%)
OPP SHOT 60%+ FG	2/11/25 at USC (67.3%)
OPP SHOT BELOW 30% FG	11/8/24 vs. UMBC (19-65, 29.2%)
OPP SHOT 0.0% 3FG	12/17/17 at George Mason (0-14)

TEAM REBOUNDING

50+ REBOUNDS	11/8/24 vs.UMBC (50)
45+ REBOUNDS	12/14/24 vs. Coppin State (45)
20+ OFFENSIVE REBS	1/17/21 at Purdue (23)
20 OR LESS REBOUNDS	11/23/23 vs. No. 12 Texas A&M (20)
OPP 20 OR LESS REBOUNDS	2/11/17 at Illinois (20)

TEAM STEALS, ASSISTS, TURNOVERS & BLOCKS

15+ STEALS	11/15/24 vs. Virginia Tech (16)
10+ STEALS	2/26/25 at Indiana (10)
30+ ASSISTS	12/14/24 vs. Coppin State (31)
20+ ASSISTS	2/19/25 vs. Nebraska (21)
CONSEC. GAMES/ 20+ ASSISTS:	
11/10/22 vs. Loyo	bla Maryland (21), 11/7/22 vs. Winthrop (24)
5 OR FEWER TURNOVERS	11/4/24 vs. Binghamton (5)
CONSEC. GAMES/ 5 OR FEWER TURNO	VERS:
12/18/22	vs. Canisius (3), 12/22/22 vs. Quinnipiac (3)
20 + TURNOVERS	11/6/23 vs. Delaware State (21)
OPP 25+ TURNOVERS	11/17/23 Morehead State (29)
10+ BLOCKS	2/11/24 at Northwestern (10)
10 PLAYERS 10+ MINUTES	12/14/24 vs. Coppin State (10)
NITTANY LION TRIPLE DOUBLE	11/14/22 by Jalen Pickett vs. Butler
	(15 points, 10 rebounds, 11 assists)

MISCELLANEOUS INDIVIDUAL STATS

PLAYER 20+ REBOUNDS	John Harrar (20) vs. Northwestern, 2/25/22
PLAYER 15+ REBOUNDS	Yanic Konan Niederhauser (15) vs. Penn, 12/29/24
PLAYER 10+ ASSISTS	Ace Baldwin Jr. (10) vs. Penn, 12/29/24
PLAYER 5+ STEALS	Ace Baldwin Jr. (6) at Indiana, 2/26/25
PLAYER 5+ BLOCKS	Yanic Konan Niederhauser (5) at MInnesota, 2/22/25
PLAYER 5+ BLOCKS, Consec.	Games Mike Watkins (5) vs. Albany, 11/11/16;
	Duquesne, 11/13/16
PLAYER 6+ THREES	Zach Hicks (6) at Rutgers, 12/10/24

MISCELLANEOUS TEAM INFORMATION PENN STATE RANKED ASSOCIATED PRESS 3/2/2020, No. 20 PENN STATE RANKED ASSOCIATED PRESS TOP 10 2/17/2020, No. 9

GAME 31 | PENN STATE AT #12 WISCONSIN | PAGE 7

NUMERICAL ROSTER

#	NAME	POS	CL	HT	WT	HOMETOWN	HIGH SCHOOL / LAST SCHOOL
0	Jahvin Carter	G	Fr.	6-3	185	Alcoa, Tenn.	Alcoa
_1	Ace Baldwin Jr.	G	Gr.	6-1	190	Baltimore, Md.	St. Frances Academy/VCU
2	D'Marco Dunn	G	Sr.	6-5	205	Tucson, Ariz.	Westover (N.C.)/North Carolina
3	Nick Kern Jr.	G	Sr.	6-6	205	St. Louis, Mo.	Vashon/VCU
4	Freddie Dilione V	G	R-So.	6-5	195	Fayetteville, N.C.	Word of God Christian/Tennessee
5	Puff Johnson	G/F	Sr.+	6-8	210	Moon Township, Pa.	Hillcrest Prep (Az.)/North Carolina
_7	Dominick Stewart	G	Fr.	6-5	195	Ocean Springs, Miss.	Southern California Academy
8	Miles Goodman	F	Fr.	6-11	225	Seattle, Wash.	Southern California Academy
10	Joe Sedora	F	Fr.	6-5	215	York, Pa.	Red Lion Area
11	Eli Rice	G	So.	6-8	220	Gallatin, Tenn.	IMG Academy/Nebraska
14	Yanic Konan Niederhaus	er F	Jr.	7-0	250	Fraschels, Switzerland	Ursping/Northern Illinois
15	Kachi Nzeh	F	So.	6-8	225	Upper Darby, Pa.	George School/Xavier
24	Zach Hicks	F	Sr.	6-8	205	Camden, N.J.	Camden Catholic/Temple
52	Hudson Ward	F	Fr.	6-7	210	Leduc, Alberta, Canada	Western Canada Prep Academy

	ALPHABETICAL ROSTER								
#	NAME	POS	CL	HT	WT	HOMETOWN	HIGH SCHOOL / LAST SCHOOL		
1	Ace Baldwin Jr.	G	Gr.	6-1	190	Baltimore, Md.	St. Frances Academy/VCU		
0	Jahvin Carter	G	Fr.	6-3	185	Alcoa, Tenn.	Alcoa		
4	Freddie Dilione V	G	R-So.	6-5	195	Fayetteville, N.C.	Word of God Christian/Tennessee		
2	D'Marco Dunn	G	Sr.	6-5	205	Tucson, Ariz.	Westover (N.C.)/North Carolina		
8	Miles Goodman	F	Fr.	6-11	225	Seattle, Wash.	Southern California Academy		
24	Zach Hicks	F	Sr.	6-8	205	Camden, N.J.	Camden Catholic/Temple		
5	Puff Johnson	G/F	Sr.+	6-8	210	Moon Township, Pa.	Hillcrest Prep (Az.)/North Carolina		
3	Nick Kern Jr.	G	Sr.	6-6	205	St. Louis, Mo.	Vashon/VCU		
14	Yanic Konan Niederhaus	ser F	Jr.	7-0	250	Fraschels, Switzerland	Ursping/Northern Illinois		
15	Kachi Nzeh	F	So.	6-8	225	Upper Darby, Pa.	George School/Xavier		
11	Eli Rice	G	So.	6-8	220	Gallatin, Tenn.	IMG Academy/Nebraska		
10	Joe Sedora	F	Fr.	6-5	215	York, Pa.	Red Lion Area		
7	Dominick Stewart	G	Fr.	6-5	195	Ocean Springs, Miss.	Southern California Academy		
52 Hudson Ward F Fr. 6-7 210 Leduc, Alberta, Canada Western Canada Prep Academy			Western Canada Prep Academy						

COACHING STAFF

Peter and Ann Tombros Endowed Head Coach: Mike Rhoades (Lebanon Valley College '95)
Associate Head Coach: Jamal Brunt (Randolph-Macon '03)
Assistant Coach: Brent Scott (Rice '03)
Assistant Coach: Jimmy Martelli (Dickinson '05)
Assistant to the Head Coach: Joe Crispin (Penn State '01)
Chief of Staff: Tiana Myers Rich (George Washington '12)
Director of Operations: Patrick Dorney (Lebanon Valley College '93)
Director of Basketball Initiatives: Pat Flannery (Bucknell '80)
Director of Player Development: Clay Conner (Shippensburg '18)
Director of Recruiting: Brandon Rozzell (VCU '11)
Video Coordinator: Jake Szczecina (Misericordia '18)
Graduate Assistant: Cedric Blossom (Morgan State '16)
Graduate Assistant: Lavonte Davis (Indiana Tech '17)
Graduate Assistant: David Duda (East Stroudsburg '23)
Graduate Assistant: Justin Pisapia (West Virginia '23)
Strength & Conditioning Coach: Greg Goldin (Canisius '11)
Athletic Trainer: Justin Pomar (Iowa State '14)

PRONUNCIATIONS

#4 Freddie Dilione V: dill-ee-ON #14 Yanic Konan Niederhauser: YAN-ick KOH-nan NEED-er-HOUSER #15 Kachi Nzeh: KAH-chee NN-zeh

BY ELIGIBILITY

GRADUATE/SENIOR+ (2)

	Ace Baldwin Jr. Puff Johnson	G G/F
SENIOR	(3)	
	D'Marco Dunn	G
3	Nick Kern Jr.	G
24	Zach Hicks	F
JUNIOR	(1)	
14	Y. Konan Niederhaus	ser F
REDSHI	rt sophomore (1)	
4	Freddie Dilione V	G
	Nore (2)	
	Eli Rice	
15	Kachi Nzeh	F
FRESHN	1AN (5)	
0	Jahvin Carter	G
	Dominick Stewart	
	Miles Goodman	
	Joe Sedora	
52	Hudson Ward	F
BY ST	ATE/COUNTRY	
ARIZON	A (1)	
2	D'Marco Dunn	G
CANADA	l (1)	
52	Hudson Ward	F
MARYL	AND (1)	
1	Ace Baldwin Jr.	G
MISSIS	SIPPI (1)	
	Dominick Stewart	G
MISSOU	IRI (1)	
3	Nick Kern Jr.	G
NEW JE	ERSEY (1)	
	Zach Hicks	F
NORTH	CAROLINA (1)	
	Freddie Dilione V	G
	/LVANIA (3)	
	Puff Johnson	G/F
	Joe Sedora	
	Kachi Nzeh	
SWITZE	RLAND (1)	
14	Y. Konan Niederhaus	er F
TENNES	SSEE (2)	
	Jahvin Carter	G
	Eli Rice	
WASHIN	IGTON (1)	
8	Miles Goodman	F

PAGE 8 | GAME 31 | PENN STATE AT #12 WISCONSIN

peter and ann tombros endowed head coach MIKE RHOADES

Peter and Ann Tombros Endowed Men's Basketball Head Coach Mike Rhoades enters his second season as the leader of the Nittany Lions in 2024-25. Penn State Vice President for Intercollegiate Athletics Dr. Patrick Kraft announced the hiring of Rhoades as the 15th head coach in program history on March 29, 2023. In 20 seasons as a collegiate head coach, Rhoades, a Mahanoy City, Pennsylvania native, has produced a 389-206 record, a winning percentage of .654, seven NCAA Tournament appearances and nine national postseason appearances.

Rhoades laid a strong foundation during his first season at Penn State in 2023-24. Rhoades led the Nittany Lions to a 16-17 overall record and 9-11 mark in conference play, marking the second-most Big Ten wins by a firstyear head coach in program history. The Nittany Lions defeated a pair of top-15 ranked teams in #12 Illinois and #11 Wisconsin, with the win over the 11th-ranked Badgers marking the highest-ranked win under a first-year head coach in program history.

Rhoades engineered the highest-scoring offense under a first-year head coach at Penn State since 1954-55 as the Nittany Lions averaged 75.1 points per game in his debut season. Penn State's 75.2 points per game in regular-season Big Ten play was the second-highest in Penn State's 32 seasons in the Big Ten, behind only the 2000-01 Nittany Lions team's 75.4 points per Big Ten game. Defensively, Penn State led the Big Ten in steals per game (8.3), turnover margin (+3.6) and threepoint percentage defense (30.3%) in 2023-24. Rhoades developed and mentored the 2024 Big Ten Defensive Player of the Year in Ace Baldwin Jr. and four All-Big Ten selections in Baldwin Jr., Qudus Wahab, Nick Kern Jr. and Zach Hicks.

Rhoades came to Penn State following a six-year stint as the head coach at VCU in which he guided the Rams to three NCAA Tournament appearances, a 129-60 overall record and 72-32 Atlantic 10 Conference record. He is the fourth-winningest coach in VCU history. Rhoades developed a pair of Atlantic 10 Players of the Year and 13 all-conference selections throughout his six years in Richmond. On the recruiting trail, Rhoades signed the Atlantic 10's top-ranked recruiting class in three of his last four years at VCU. In his time as an assistant and head coach at VCU, he was responsible for signing eight of the top nine all-time Ram recruits per 247Sports.

The Rams won both the Atlantic 10 regular-season and tournament championships during the 2022-23 season, making their third NCAA Tournament appearance under Rhoades and finishing 27-8 overall. The Rams' 27 wins were the most under Rhoades and the most for VCU since the 2012-13 season. Rhoades mentored VCU junior point guard Ace Baldwin Jr. to Atlantic 10 Player of the Year and Defensive Player of the Year honors in the 2022-23 season.

In just his second season in 2018-19, Rhoades led the Rams back to the NCAA Tournament, as well as their first Atlantic 10 Conference outright regularseason championship. VCU's 25 total wins, including 16 conference victories, tied program regular-season marks. For his efforts, he was named Atlantic 10 Coach of the Year and was a finalist for the Jim Phelan National Coach of the Year award. Rhoades led the Rams back to the NCAA Tournament in 2020-21 following a 19-7 campaign in which the Black and Gold reached the A-10 Championship Game.

Under Rhoades tutelage, VCU saw players selected in back-to-back NBA Drafts, when Nah'Shon "Bones" Hyland was selected 26th overall by the Denver Nuggets in 2021, and Vince Williams Jr. was picked 47th overall by the Memphis Grizzlies in 2022. Justin Tillman also spent time with the Atlanta Hawks active roster during the 2021-22 season. Additionally, former VCU players Larry Sanders, Troy Daniels, Briante Weber and Treveon Graham, who each played for Rhoades during his days as an assistant coach at VCU from 2009-14, all spent time in the NBA. Mo Alie-Cox played basketball for Rhoades at VCU and has gone on to be a tight end for the NFL's Indianapolis Colts.

Prior to his six years in the head chair at VCU, Rhoades engineered a stunning turnaround at Rice as head coach of the Owls from 2014-17. Rhoades led Rice to its first 20-win campaign since 2003-04 and the program's first postseason appearance since 2011-12. Rice's 23-12 mark in 2016-17 was an 11-win improvement over the 2015-16 season and the 23 wins were the second-most in Owls' history. The Owls were a combined 12-49 in the two seasons prior to his arrival.

Rhoades spent 2009-14 as an assistant coach and associate head coach at VCU prior to taking the head coaching job at Rice. VCU reached the NCAA Tournament four times and appeared in the postseason all five years of that stretch. The Rams were 137-46 during that period and won the 2012 CAA Championship. He was integral in recruiting and developing the players that would lead the Rams to a historic Final Four appearance in 2010-11. In 2012, after VCU toppled Wichita State in the First Round of the NCAA Tournameent, Rhoades was named one of the top 10 assistant coaches under 40 in the country by ESPN.com.

Prior to his VCU tenure, Rhoades enjoyed a wildly successful run at Division III Randolph-Macon in Ashland, Virginia. In 10 seasons as head coach of the Yellow Jackets, Rhoades compiled a 197-76 record (.722 win percentage) and led RMC to four NCAA Tournament appearances, including trips to the Sweet 16 in 2002 and 2003. Rhoades' teams won six Old Dominion Athletic Conference (ODAC) championships and earned national No. 1 rankings in two seasons. He was named ODAC Coach of the Year in three-straight seasons from 2001-O3, coached three ODAC Players of the Year, five ODAC Freshmen of the Year, as well as 17 All-ODAC selections. He began his coaching career at age 23 as an assistant at Randolph-Macon in 1996 under long-time head coach Hal Nunnally.

Rhoades played collegiately under coaches Pat Flannery and Brad McAlester at Lebanon Valley College in his home state of Pennsylvania. Rhoades guided the Flying Dutchmen to the 1994 NCAA Division III National Championship with a 66-59 overtime win over NYU. He was named the tournament's Co-Outstanding Player. The guard was the USA Today Division III National Player of the Year in 1995, two-time NABC All-American, threetime NABC All-Region and three-time Middle Atlantic Conference Player of the Year. He was the school's alltime scoring leader (2,050) until 1999, but still holds Lebanon Valley records in free-throw percentage (.845), assists (668) and steals (212). His No. 5 jersey is one of five basketball jerseys retired by LVC.



RECORD Penn State: 31-32 (second season) Career: 404-221 (21st season)

> SEASON Second

ALMA MATER

Lebanon Valley College '95 (B.A.) VCU '02 (M.S.)

HOMETOWN

Mahanoy City, Pa.

FAMILY

Wife: Jodie Children: Logan, Porter and Chase

COACHING EXPERIENCE

2023-PRESENT Penn State Head Coach 31-32

2017-23

VCU Head Coach 129-61; .679

2014-17

Rice Head Coach 47-52; .475

2009-14

VCU Associate Head Coach - 2011-14 Assistant Coach - 2009-11

1999-2009

Randolph-Macon College Head Coach 197-76; .722

1996-1999

Randolph-Macon College Assistant Coach

PLAYING EXPERIENCE

1991-95

Lebanon Valley College 1995 Division III National Player of the Year 1994 National Championship team Two-time NABC All-American

GAME 31 | PENN STATE AT #12 WISCONSIN | PAGE 9

JAHVIN CARTER Fr. • Guard • 6-3 • 185 lbs.

Alcoa, Tenn. • Alcoa **Major: Pre-Business**

CAREER STATS


				Field G	ioals	3-Poir	nt	F-Thr	ows		Rebo	unds	5						Sco	ring
SEASON T	EAM	GP-GS	MIN/AVG	FG-FGA	FG%	3FG-3FGA	3FG%	FT-FTA	FT%	OFF	DEF	тот	AVG	PF-FO	A	то	BLK	STL	PTS	AVG
2024-25	PSU	25-0	208/8.3	20-60	.333	11-33	.333	3-11	.273	3	14	17	0.7	18-0	19	7	0	4	54	2.2
TOTAL	L	25-0	208/8.3	20-60	.333	11-33	.333	3-11	.273	3	14	17	0.7	18-0	19	7	0	4	54	2.2

2024-25 GAME-BY-GAME STATS

				Tota	al	3-Pointers		Free throws		Rebounds										
Opponent	Date	GS	MIN	FG-FGA	РСТ	3FG-3FGA	PCT	FT-FTA	PCT	OFF	DEF	тот	AVG	PF	Α	TO E	BLK S	STL I	PTS	AVG
Binghamton	11/04/2024		16:32	2-9	.222	0-5	.000	0-1	.000	0	2	2	2.0	1	3	0	0	0	4	4.0
UMBC	11/08/2024		14:00	4-5	.800	3-3	1.000	1-2	.500	1	1	2	2.0	2	3	1	0	1	12	8.0
Saint Francis	11/12/2024		10:02	2-4	.500	0-1	.000	0-0	.000	0	0	0	1.3	0	2	0	0	1	4	6.7
vs Virginia Tech	11/15/2024		06:28	0-1	.000	0-1	.000	0-0	.000	0	0	0	1.0	0	0	0	0	1	0	5.0
Purdue Fort Wayne	11/20/2024		03:12	0-1	.000	0-1	.000	0-0	.000	0	0	0	0.8	0	1	0	0	0	0	4.0
vs Fordham	11/25/2024		13:59	0-2	.000	0-1	.000	0-2	.000	0	1	1	0.8	2	2	1	0	0	0	3.3
vs Clemson	11/26/2024		03:35	0-1	.000	0-1	.000	0-0	.000	0	0	0	0.7	0	0	0	0	0	0	2.9
Buffalo	12/01/2024		05:40	1-2	.500	1-2	.500	0-0	.000	1	0	1	0.8	1	1	1	0	0	3	2.9
Purdue	12/05/2024		11:20	1-2	.500	0-0	.000	0-0	.000	0	0	0	0.7	0	0	0	0	0	2	2.8
Coppin St.	12/14/2024		10:46	3-5	.600	3-3	1.000	0-1	.000	0	1	1	0.7	1	2	1	0	0	9	3.4
at Drexel	12/21/2024		04:27	0-1	.000	0-0	.000	0-0	.000	0	0	0	0.6	0	0	0	0	0	0	3.1
Penn	12/29/2024		03:02	1-2	.500	1-1	1.000	0-0	.000	0	2	2	0.8	1	0	1	0	0	3	3.1
Northwestern	01/02/2025		00:41	0-0	.000	0-0	.000	0-0	.000	0	0	0	0.7	0	0	0	0	0	0	2.8
Indiana	01/05/2025		08:58	1-3	.333	0-1	.000	1-1	1.000	0	1	1	0.7	0	0	0	0	0	3	2.9
at Illinois	01/08/2025		23:27	3-9	.333	1-2	.500	0-0	.000	0	1	1	0.7	3	0	1	0	0	7	3.1
Oregon	01/12/2025		04:19	0-1	.000	0-0	.000	0-0	.000	0	0	0	0.7	0	0	0	0	0	0	2.9
Rutgers	01/20/2025		02:27	0-0	.000	0-0	.000	0-0	.000	0	0	0	0.6	1	0	0	0	0	0	2.8
Ohio St.	01/30/2025		01:28	0-1	.000	0-1	.000	0-0	.000	0	0	0	0.6	0	0	0	0	0	0	2.6
Minnesota	02/04/2025		07:09	0-1	.000	0-0	.000	0-0	.000	0	0	0	0.6	0	0	0	0	1	0	2.5
at UCLA	02/08/2025		13:41	0-3	.000	0-3	.000	0-0	.000	0	2	2	0.7	1	1	1	0	0	0	2.4
at Southern California	02/11/2025		08:05	1-2	.500	1-2	.500	1-2	.500	1	0	1	0.7	2	0	0	0	0	4	2.4
Nebraska	02/19/2025		07:13	0-0	.000	0-0	.000	0-0	.000	0	1	1	0.7	1	1	0	0	0	0	2.3
at Minnesota	02/22/2025		14:13	1-2	.500	1-2	.500	0-0	.000	0	2	2	0.7	1	1	0	0	0	3	2.3
at Indiana	02/26/2025		07:04	0-2	.000	0-2	.000	0-2	.000	0	0	0	0.7	0	1	0	0	0	0	2.3
Maryland	03/01/2025		06:20	0-1	.000	0-1	.000	0-0	.000	0	0	0	0.7	1	1	0	0	0	0	2.2
Totals		0	208:08	20-60	.333	11-33	.333	3-11	.273	3	14	17	0.7	18	19	7	0	4	54	2.2

2024-25 NOTES

- Finished with seven points and a rebound in career-high 23 minutes at #13 Illinois (1/8).
- Had nine points behind 3-for-3 showing from beyond the arc in win over Coppin State (12/14).
- Was a perfect 3-for-3 from 3-point range and 4-for-5 from the field for 12 points, three assists,
- two rebounds and a steal in win over UMBC (11/8).
- Had four points, three assists and two rebounds in collegiate debut vs. Binghamton (11/4).
- Three-star guard who ranked as the No. 4 player in the state of Tennessee per 247 Sports. 3,000-point scorer that led Alcoa High School to two state championships, including its first state championship in 56 years in 2023. Was named tournament MVP of state championship in both 2024 and 2023 and scored the game-winning layup with two seconds to play in 2023 championship game. Named Tennessee MaxPreps Player of the Year and 5Star Preps Player of the Year in 2024 in addition to being named a McDonald's All-American Game nominee and Tennessee Gatorade Player of the Year nominee. Alcoa High School's all-time leading scorer and also holds school record for points scored in a single game with 62 points. Finished high school career with career marks of 3,116 points, 602 rebounds and 551 assists. Was a threetime all-state selection, three-time Daily Times Player of the Year honoree, four-time all-district selection and four-time team MVP. Played AAU on the Under Armour circuit for BMaze Elite.



SEASON/CAREER HIGHS Points 12 vs. UMBC (11/8/24) Season 7 at Illinois (1/8/25) Big Ten 12 vs. UMBC (11/8/24) Career Rebounds Season 2, 5 times (last: 2/22/25) 2, 2 times (2/22/25) Bia Ten Career 2, 5 times (last: 2/22/25) Assists Season 3, 2 times (last: 11/8/24) 1, 5 times (last: 3/1/25) Big Ten 3, 2 times (last: 11/8/24) <u>Career</u> Steals 1. 4 times (last:2/4/25) Season Big Ten 1 vs. Minnesota (2/4/25) 1, 4 times (last:2/4/25) Career Blocks Season Big Ten Career FG Made <u>Season</u> 4 vs. UMBC (11/8/24) Big Ten 3 at Illinois (1/8/25) 4 vs. UMBC (11/8/24) Career FG Attempted 9, 2 times (last: 1/8/25) Season

Big Ten 3, 2 times (last: 2/8/25) Career 9, 2 times (last: 1/8/25)

3FG Made

Season 3, 2 times (last: 12/14/24) Big Ten 1, 2 times (last: 2/22/25) Career 3, 2 times (last: 12/14/24)

3FG Attempted

Season 5 vs. Binghamton (11/4/24) 3 at UCLA (2/8/25) Big Ten Career 5 vs. Binghamton (11/4/24)

FT Made

Season	<u>1, 3 times (last: 2/11/25)</u>
Big Ten	1, 2 times (last: 2/11/25)
Career	<u> 1, 3 times (last: 2/11/25)</u>

FT Attempted

Season	2, 4 times (last: 2/26/25)
	2, 2 times (last: 2/26/25)
Career	2, 4 times (last: 2/26/25)

Minutes

23 at Illin1is (1/8/25) Season Big Ten 23 at Illinois (1/8/25) 23 at Illinois (1/8/25) Career

1 ACE BALDWIN JR. Gr. • Guard • 6-1 • 190 lbs.

Baltimore, Md. • St. Frances Academy/VCU Graduate Certificate: Business Architecture

2024-25 AWARDS

- Oscar Robertson Trophy Midseason Watch List
- Naismith National Defensive Player of the Year Watch List
- Bob Cousy Point Guard of the Year Award Top 10 Finalist
- Sunshine Slam All-Tournament Team
- Naismith Trophy Men's College Player of the Year Preseason Watch List
 Preseason All-Big Ten

CAREER STATS

				Field Go	bals	3-Poi	3-Point		F-Throws		Rebounds								Sco	ring
SEASON	TEAM	GP-GS	MIN/AVG	FG-FGA	FG%	3FG-3FGA	3FG%	FT-FTA	FT%	OFF	DEF	тот	AVG	PF-FO	Α	то	BLK	STL	PTS	AVG
2020-21	VCU	26-26	777/29.9	61-164	.372	13-50	.260	40-52	.769	23	61	84	3.2	53-0	114	63	1	55	175	6.7
2021-22	VCU	24-24	803/33.4	95-228	.417	31-75	.413	52-70	.743	15	70	85	3.5	59-2	132	78	5	61	273	11.4
2022-23	VCU	30-30	1046/34.9	125-297	.421	38-111	.342	93-117	.795	18	69	87	2.9	66-1	173	80	4	67	381	12.7
2023-24	PSU	33-31	1185/35.9	146-375	.389	48-146	.329	128-155	.826	19	69	88	2.7	64-0	199	87	11	88	468	14.2
2024-25	PSU	29-29	983/33.9	110-290	.379	41-129	.318	150-160	.938	13	68	81	2.8	66-0	204	102	1	68	411	14.2
TOTAL FOR PSU		62-60	2168/35.0	256-665	.385	89-275	.324	278-315	.883	32	137	169	2.7	130-0	403	189	12	156	879	14.2
тоти	AL	142-140	4794/33.8	537-1354	.397	171-511	.335	463-554	.836	88	337	425	3.0	308-3	822	410	22	339	1708	12.0

2024-25 GAME-BY-GAME STATS

-				Total		3-Pointers		Free throws		Rebounds										
Opponent	Date	GS	MIN	FG-FGA	РСТ	3FG-3FGA	РСТ	FT-FTA	РСТ	OFF	DEF	тот	AVG	PF	Α	то	BLK	STL	PTS	AVG
Binghamton	11/04/2024	*	23:28	5-8	.625	4-5	.800	1-1	1.000	0	0	0	0.0	2	4	2	0	3	15	15.0
UMBC	11/08/2024	*	28:05	2-9	.222	0-3	.000	3-4	.750	0	4	4	2.0	1	8	4	0	2	7	11.0
Saint Francis	11/12/2024	*	34:02	5-14	.357	2-7	.286	4-4	1.000	0	2	2	2.0	3	6	6	0	3	16	12.7
vs Virginia Tech	11/15/2024	*	33:32	5-11	.455	0-3	.000	9-10	.900	0	2	2	2.0	3	10	3	0	3	19	14.3
Purdue Fort Wayne	11/20/2024	*	37:22	7-9	.778	4-5	.800	7-8	.875	4	3	7	3.0	3	11	5	0	2	25	16.4
vs Fordham	11/25/2024	*	28:46	2-8	.250	0-2	.000	8-8	1.000	0	4	4	3.2	4	7	4	0	1	12	15.7
vs Clemson	11/26/2024	*	38:28	6-14	.429	2-6	.333	6-7	.857	0	3	3	3.1	4	11	5	0	2	20	16.3
Buffalo	12/01/2024	*	34:20	2-7	.286	1-3	.333	0-0	.000	0	3	3	3.1	2	10	2	0	3	5	14.9
Purdue	12/05/2024	*	28:40	2-5	.400	1-3	.333	12-12	1.000	1	1	2	3.0	4	6	5	0	0	17	15.1
at Rutgers	12/10/2024	*	38:06	3-14	.214	1-4	.250	1-1	1.000	0	1	1	2.8	4	7	3	0	4	8	14.4
Coppin St.	12/14/2024	*	30:16	4-7	.571	1-4	.250	2-2	1.000	0	5	5	3.0	1	16	4	0	2	11	14.1
at Drexel	12/21/2024	*	28:18	5-12	.417	1-4	.250	4-4	1.000	1	1	2	2.9	3	6	2	0	1	15	14.2
Penn	12/29/2024	*	36:58	5-13	.385	1-4	.250	12-12	1.000	0	4	4	3.0	0	10	2	0	1	23	14.8
Northwestern	01/02/2025	*	40:00	1-7	.143	0-4	.000	15-16	.938	1	0	1	2.9	1	7	6	0	5	17	15.0
Indiana	01/05/2025	*	30:37	5-15	.333	0-6	.000	2-2	1.000	1	2	3	2.9	3	7	3	0	0	12	14.8
at Illinois	01/08/2025	*	15:18	0-6	.000	0-0	.000	0-0	.000	0	2	2	2.8	0	2	3	0	0	0	13.9
at Michigan St.	01/15/2025	*	40:00	4-8	.500	1-4	.250	11-12	.917	0	3	3	2.8	1	9	6	0	0	20	14.2
Rutgers	01/20/2025	*	40:00	6-16	.375	3-7	.429	7-9	.778	0	2	2	2.8	2	8	3	0	5	22	14.7
at Iowa	01/24/2025	*	40:00	2-8	.250	1-4	.250	2-2	1.000	1	1	2	2.7	3	7	3	0	2	7	14.3
at Michigan	01/27/2025	*	40:00	5-12	.417	3-8	.375	2-2	1.000	1	2	3	2.8	1	6	5	1	3	15	14.3
Ohio St.	01/30/2025	*	38:32	2-8	.250	2-5	.400	4-4	1.000	0	1	1	2.7	2	6	3	0	0	10	14.1
Minnesota	02/04/2025	*	36:11	5-13	.385	1-3	.333	0-0	.000	1	1	2	2.6	0	5	3	0	1	11	14.0
at UCLA	02/08/2025	*	26:47	3-8	.375	1-3	.333	2-2	1.000	0	3	3	2.7	3	0	3	0	1	9	13.7
at Southern California	02/11/2025	*	35:00	3-8	.375	1-4	.250	8-9	.889	1	2	3	2.7	3	4	1	0	3	15	13.8
Washington	02/15/2025	*	40:00	6-13	.462	4-8	.500	4-4	1.000	1	1	2	2.6	4	8	4	0	6	20	14.0
Nebraska	02/19/2025	*	33:30	4-9	.444	0-3	.000	2-2	1.000	0	2	2	2.6	2	8	4	0	6	10	13.9
at Minnesota	02/22/2025	*	35:38	1-5	.200	0-3	.000	8-8	1.000	0	3	3	2.6	0	7	2	0	2	10	13.7
at Indiana	02/26/2025	*	36:31	6-12	.500	4-8	.500	6-7	.857	0	5	5	2.7	4	5	3	0	6	22	14.0
Maryland	03/01/2025	*	34:54	4-11	.364	2-6	.333	8-8	1.000	0	5	5	2.8	3	3	3	0	1	18	14.2
Totals		29	983:18	110-290	.379	41-129	.318	150-160	.938	13	68	81	2.8	66	204	102	1	68	411	14.2

2024-25 NOTES

- Is the only active Division I player and one of just five DI players since the 1947-48 season (77 years) to own 1,600+ career points (1,708), 800+ career assists (822) and 300+ career steals (339).
- Had 22 points, five rebounds, five assists and six steals at Indiana (2/26).
- Finished with 20 points, eight assists and season-high six steals vs. Washington (2/15).
- Had second-straight and fifth-overall 20-plus point game of season with 22 points, eight assists and five steals in win over Rutgers (1/20).
- Registered fourth 20-plus point game of season with 20 points, nine assists and three rebounds at Michigan State (1/15).
- Made career-high 15 free throws en route to 17 points, seven assists and five steals in win over Northwestern (1/20.
- Passed marks of 1,500 career points and 300 career steals against the Wildcats.
 Tallied fifth double-double of the season and sixth double-digit assist game of the year with team-best 23 points and 10
- railed first bouble-double of the season and sixth double-digit assist game of the year with assists in win over Penn (12/29). Was a perfect 12-for-12 from the free throw line.
- Set Penn State single-game assists record with 16 dimes against Coppin State (12/14), to go along with 11 points, five rebounds and two steals.
- Had game-high 17 points behind a perfect 12-for-12 showing from the free throw line, six assists and two rebounds in win over #8 Purdue.
- Named to Sunshine Slam All-Tournament Team after averaging 16.0 points, 9.0 assists and 3.5 rebounds per game in twogame tournament, including a 20-point, 11-assist double-double vs. Clemson in championship game (11/26).
- Scored 25 points, including a personal 10-0 run that helped Penn State rally back from a double-digit deficit to defeat Purdue Fort Wayne (11/20), while adding season-high 11 assists and seven rebounds for second-straight double-double.
 Tallied first double-double of the season with 19 points, 10 assists, three steals and two rebounds in win over Virginia Tech (11/15).

SEASON/CAREER HIGHS

Points

 Season
 25 vs. PFW (11/20/24)

 Big Ten
 25 vs. Michigan (1/7/24)

 Career
 37 at Saint Louis (2/3/23)

Rebounds

Season	7 vs. PFW (11/20/24)
Big Ten	6 at Minnesota (3/2/24)
Career	9 vs. GMU (1/25/23)

Assists

<u>Season</u>	11, 2 times (last: 11/26/24)
Big Ten	<u> 13 at Purdue (1/13/24)</u>
Career	13 at Purdue (1/13/24)

Steals

 Season
 6. 3 times (last: 2/26/25)

 Big Ten
 8 vs. NWestern (1/10/24)

 Career
 8 vs. NWestern (1/10/24)

Blocks

 Season
 1 at Michigan (1/27/25)

 Big Ten
 3 vs. Indiana (3/14/24)

 Career
 3 vs. Indiana (3/14/24)

FG Made

 Season
 7 vs. PFW (11/20/24)

 Big Ten
 8, 2 times (last: 2/3/24)

 Career
 12 at Saint Louis (2/3/23)

FG Attempted

 Season
 16 vs. Rutgers (1/20/25)

 Big Ten
 16 vs. Rutgers (1/20/25)

 Career
 21 vs. Dayton (2/7/23)

3FG Made

 Season
 4, 4 times (2/26/25)

 Big Ten
 4, 3 times (2/26/25)

 Career
 5 vs. La Salle (12/31/22)

3FG Attempted

<u>Season</u>	8, 3 times (last: 2/26/25)
<u>Big Ten</u>	8, 3 times (last: 2/26/25)
Career	8, 6 times (last: 2/26/25)

FT Made

Season	15 vs. NWestern (1/2/25)
Big Ten	15 vs. NWestern (1/2/25)
Career	<u>15 vs. NWestern (1/2/25)</u>

FT Attempted

Season	16 vs. NWestern (1/2/25)
<u>Big Ten</u>	16 vs. NWestern (1/2/25)
Career	<u> 16 vs. NWestern (1/2/25)</u>

Minutes

 Season
 40, 6 times (last: 2/15/25)

 Big Ten 40, 14 times (last: 2/15/25)

 Career
 43 vs. GA Tech (12/16/23)

GAME 31 | PENN STATE AT #12 WISCONSIN | PAGE 11

2 D'MARCO DUNN

Sr. • Guard • 6-5 • 205 lbs. Tucson, Ariz. • Westover (N.C.)/North Carolina Major: Psychology

CAREER STATS

					Field G	oals	3-Point		F-Throws											Sco	ring
5	EASON	TEAM	GP-GS	MIN/AVG	FG-FGA	FG%	3FG-3FGA	3FG%	FT-FTA	FT%	OFF	DEF	тот	AVG	PF-FO	Α	то	BLK	STL	PTS	AVG
	2021-22	UNC	23-0	94/4.1	9-31	.290	3-15	.200	1-3	.333	1	6	7	0.3	8-0	7	6	0	1	22	1.0
1	2022-23	UNC	27-0	276/10.2	28-66	.424	12-37	.324	6-10	.600	7	13	20	0.7	31-0	6	6	6	7	74	2.7
	2023-24	PSU	33-12	601/18.2	75-190	.395	30-82	.366	45-61	.738	14	47	61	1.8	54-1	21	26	5	19	225	6.8
	2024-25	PSU	30-7	630/21.0	81-183	.443	33-86	.384	41-46	.891	11	63	74	2.5	66-2	27	41	3	22	236	7.9
Т	OTAL FO	R PSU	63-19	1231/19.5	156-373	.418	63-168	.375	86-107	.804	25	110	135	2.1	120-3	48	67	8	41	461	7.3
	TOTA	۱L	113-19	1601/14.2	193-470	.411	78-220	.355	93-120	.775	33	129	162	1.4	159-3	61	79	14	49	557	4.9

2024-25 GAME-BY-GAME STATS

				Total		3-Point	ers	Free throws		Rebounds										
Opponent	Date	GS	MIN	FG-FGA	PCT	3FG-3FGA	PCT	FT-FTA	РСТ	OFF	DEF	тот	AVG	PF	A	то	BLK	STL	PTS	AVG
Binghamton	11/04/2024		16:11	4-9	.444	2-5	.400	2-2	1.000	0	2	2	2.0	3	0	0	0	3	12	12.0
UMBC	11/08/2024		18:32	5-7	.714	2-3	.667	4-4	1.000	0	3	3	2.5	3	1	0	0	1	16	14.0
Saint Francis	11/12/2024		14:26	4-6	.667	1-2	.500	1-1	1.000	1	2	3	2.7	3	0	1	0	0	10	12.7
vs Virginia Tech	11/15/2024		12:31	1-4	.250	0-2	.000	2-2	1.000	1	3	4	3.0	1	1	2	0	0	4	10.5
Purdue Fort Wayne	11/20/2024		18:32	1-5	.200	1-3	.333	0-0	.000	0	1	1	2.6	1	2	3	0	1	3	9.0
vs Fordham	11/25/2024		16:00	0-4	.000	0-1	.000	0-0	.000	0	0	0	2.2	3	0	1	0	0	0	7.5
vs Clemson	11/26/2024		08:31	0-1	.000	0-1	.000	0-0	.000	0	0	0	1.9	0	1	2	0	1	0	6.4
Buffalo	12/01/2024		18:37	3-5	.600	1-2	.500	0-0	.000	0	3	3	2.0	3	1	1	0	3	7	6.5
Purdue	12/05/2024		19:02	1-3	.333	1-2	.500	3-4	.750	1	1	2	2.0	2	1	2	0	3	6	6.4
at Rutgers	12/10/2024		17:56	3-8	.375	1-2	.500	0-0	.000	0	1	1	1.9	1	1	1	0	0	7	6.5
Coppin St.	12/14/2024		21:24	4-8	.500	2-6	.333	0-0	.000	0	0	0	1.7	3	0	1	1	0	10	6.8
at Drexel	12/21/2024		11:35	0-4	.000	0-2	.000	0-0	.000	0	0	0	1.6	1	0	0	0	0	0	6.3
Penn	12/29/2024		11:45	0-3	.000	0-1	.000	0-0	.000	0	0	0	1.5	2	0	0	0	0	0	5.8
Northwestern	01/02/2025		24:45	3-6	.500	1-2	.500	1-1	1.000	1	3	4	1.6	1	0	1	1	0	8	5.9
Indiana	01/05/2025		15:51	0-5	.000	0-3	.000	0-0	.000	0	1	1	1.6	1	0	1	0	1	0	5.5
at Illinois	01/08/2025		18:08	1-3	.333	0-0	.000	0-0	.000	0	3	3	1.7	2	1	2	0	1	2	5.3
Oregon	01/12/2025		20:32	2-3	.667	0-0	.000	0-0	.000	0	3	3	1.8	1	1	1	0	2	4	5.2
at Michigan St.	01/15/2025		35:27	7-13	.538	4-7	.571	0-0	.000	1	4	5	1.9	4	2	2	0	1	18	5.9
Rutgers	01/20/2025		24:44	1-7	.143	0-3	.000	2-2	1.000	0	1	1	1.9	2	2	1	0	0	4	5.8
at Iowa	01/24/2025		18:23	3-5	.600	1-2	.500	0-0	.000	0	2	2	1.9	1	0	0	0	1	7	5.9
at Michigan	01/27/2025		28:03	4-5	.800	3-4	.750	2-2	1.000	0	2	2	1.9	2	1	3	0	0	13	6.2
Ohio St.	01/30/2025		25:32	2-8	.250	1-5	.200	3-4	.750	0	3	3	2.0	1	2	1	0	0	8	6.3
Minnesota	02/04/2025		31:31	6-11	.545	2-4	.500	4-4	1.000	2	4	6	2.1	3	3	2	0	1	18	6.8
at UCLA	02/08/2025	*	27:33	1-5	.200	1-2	.500	4-4	1.000	2	2	4	2.2	1	1	3	1	0	7	6.8
at Southern California	02/11/2025	*	25:12	3-8	.375	1-5	.200	3-4	.750	0	5	5	2.3	3	2	2	0	1	10	7.0
Washington	02/15/2025	*	28:02	4-10	.400	2-5	.400	2-2	1.000	1	3	4	2.4	4	1	1	0	0	12	7.2
Nebraska	02/19/2025	*	25:23	7-9	.778	3-5	.600	0-0	.000	0	1	1	2.3	2	1	4	0	1	17	7.5
at Minnesota	02/22/2025	*	24:27	3-4	.750	1-1	1.000	2-2	1.000	0	3	3	2.4	5	0	2	0	0	9	7.6
at Indiana	02/26/2025	*	15:12	3-3	1.000	0-0	.000	4-4	1.000	0	0	0	2.3	5	1	0	0	0	10	7.7
Maryland	03/01/2025	*	36:15	5-11	.455	2-6	.333	2-4	.500	1	7	8	2.5	2	1	1	0	1	14	7.9
Totals		7	630:02	81-183	.443	33-86	.384	41-46	.891	11	63	74	2.5	66	27	41	3	22	236	7.9

2024-25 NOTES

- Had 14 points and a career-best eight rebounds against #16 Maryland (3/1).
- Was 7-for-9 from the field for 17 points in win over Nebraska (2/19).
- Scored career high-tying 18 points and added a season-high six rebounds, three assists and a steal against Minnesota (2/4).
- Had 13 points behind 4-for-5 effort from the floor and 3-for-4 performance from 3-point range in road game at Michigan (1/27).
- Scored career-best 18 points and had season-high five rebounds in strong showing at #12 Michigan State (1/15).
- Tallied eight points, four rebounds and a block in a season-high 24 minutes in win over Northwestern (1/2).
- Had 10 points and a block in win over Coppin State (12/14).
- Tallied six points, three steals and two rebounds in win over #8 Purdue (12/5).
- Was 5-for-7 from the field for 16 points, three rebounds, an assist and a steal in win over UMBC (11/8). .
- Had 12 points, three steals and two rebounds in season-opening win vs. Binghamton (11/4).
- Coming off a junior season in which he saw action in 33 games while making 12 starts. Tallied 10 doubledigit scoring games and averaged 6.8 points and 1.8 rebounds per game while shooting 39.5 percent from the field, 36.6 percent from 3-point range and 73.8 percent from the free throw line during 2023-24 season.



SEASON/CAREER HIGHS

Points

Season 18, 2 times (last: 2/4/25) Big Ten 18, 2 times (last: 2/4/25) Career 18, 2 times (last: 2/4/25)

Rebounds

Season	8 vs. Maryland (3/1/25)
<u>Big Ten</u>	8 vs. Maryland (3/1/25)
Career	8 vs. Maryland (3/1/25)

Assists

<u>Season</u>	<u>3 vs. Minnesota (2/4/25)</u>
<u>Big Ten</u>	4 at Indiana (2/3/24)
Career	4 at Indiana (2/3/24)

Steals

<u>Season</u>	<u>3, 3 times (last: 12/5/24)</u>
Big Ten	<u>3, 3 times (last: 12/5/24)</u>
Career	<u>3, 5 times (last: 12/5/24)</u>

Blocks

Season	1, 3 times (last: 2/8/25)
Big Ten	2 at NWestern (2/11/24)
Career	2 at NWestern (2/11/24)

FG Made

Season 7, 2 times (last: 2/19/25) 7, 3 times (last: 2/19/25) Big Ten Career 7, 3 times (last: 2/19/25)

FG Attempted

13 at MSU (1/15/25) Season 13 at MSU (1/15/25) <u>Big Ten</u> <u>Career</u> 13 at MSU (1/15/25)

3FG Made

S

<u>Season</u>	<u>4 at MSU (1/15/25)</u>
<u>Big Ten</u>	4 at MSU (1/15/25)
<u>Career</u>	4 at MSU (1/15/25)

3FG Attempted

Season	7 at MSU (1/15/25)
<u>Big Ten</u>	7 at MSU (1/15/25)
Career	7, 2 times (last: 1/15/25)

FT Made

4, 4 times (last: 2/26/25)
5 vs. Indiana (2/24/24)
7 vs. Rider (12/29/23)

FT Attempted

Geason	4, 8 times (last: 3/1/25)
Big Ten	5, 2 times (last: 2/24/24)
Career	8 vs. Rider (12/29/23)

Minutes

Season	36 vs. Maryland (3/1/25)
<u>Big Ten</u>	36 vs. Maryland (3/1/25)
Career	36 vs. Maryland (3/1/25)

3 NICK KERN JR. Sr. • Guard • 6-6 • 205 lbs. St. Louis, Mo. • Vashon/VCU Major: Rehabilitation Human Services

CAREER STATS

				Field G	oals	3-Poi	nt	F-Thro	ws		Rebo	unds						Scoring		
SEASON	TEAM	GP-GS	MIN/AVG	FG-FGA	FG%	3FG-3FGA	3FG%	FT-FTA	FT%	OFF	DEF	тот	AVG	PF-FO	Α	то	BLK	STL	PTS	AVG
2021-22	VCU	31-0	314/10.1	24-62	.387	0-7	.000	13-16	.813	13	29	42	1.4	30-0	9	17	3	12	61	2.0
2022-23	VCU	35-19	617/17.6	80-129	.620	2-8	.250	23-38	.605	26	68	94	2.7	64-0	29	32	9	24	185	5.3
2023-24	PSU	32-23	796/24.9	105-192	.547	6-19	.316	61-91	.670	34	91	125	3.9	87-3	48	66	15	31	277	8.7
2024-25	PSU	30-10	773/25.8	131-227	.577	4-17	.235	80-118	.678	34	117	151	5.0	64-1	70	53	12	35	346	11.5
TOTAL FO	OR PSU	62-33	1569/25.3	236-419	.563	10-36	.278	141-209	.675	68	208	276	4.5	151-4	118	119	27	66	623	10.0
тот	AL	128-52	2500/19.5	340-610	.557	12-51	.235	177-263	.673	107	305	412	3.2	245-4	156	168	39	102	869	6.8

2024-25 GAME-BY-GAME STATS

				Total		3-Pointers		Free throws		Rebounds										
Opponent	Date	GS	MIN	FG-FGA	РСТ	3FG-3FGA	РСТ	FT-FTA	PCT	OFF	DEF	тот	AVG	PF	Α	то	BLK	STL	PTS	AVG
Binghamton	11/04/2024		22:27	0-1	.000	0-0	.000	8-8	1.000	3	2	5	5.0	0	4	0	2	4	8	8.0
UMBC	11/08/2024		19:00	4-4	1.000	0-0	.000	2-2	1.000	0	0	0	2.5	0	0	1	1	1	10	9.0
Saint Francis	11/12/2024		21:18	2-4	.500	0-1	.000	0-0	.000	0	1	1	2.0	1	4	2	1	3	4	7.3
vs Virginia Tech	11/15/2024		26:53	6-7	.857	0-0	.000	4-6	.667	0	1	1	1.8	2	2	3	1	1	16	9.5
Purdue Fort Wayne	11/20/2024		24:04	5-6	.833	1-1	1.000	2-2	1.000	1	5	6	2.6	3	4	1	1	2	13	10.2
vs Fordham	11/25/2024		27:25	9-12	.750	0-1	.000	2-5	.400	4	9	13	4.3	2	1	0	0	2	20	11.8
vs Clemson	11/26/2024		29:28	4-8	.500	0-0	.000	3-3	1.000	2	4	6	4.6	3	2	1	0	1	11	11.7
Buffalo	12/01/2024		16:54	5-10	.500	0-1	.000	2-2	1.000	1	3	4	4.5	1	3	3	0	0	12	11.8
Purdue	12/05/2024		28:04	4-6	.667	0-0	.000	4-5	.800	1	7	8	4.9	1	3	1	0	3	12	11.8
at Rutgers	12/10/2024		22:17	5-8	.625	0-0	.000	0-0	.000	0	7	7	5.1	4	1	1	1	0	10	11.6
Coppin St.	12/14/2024		17:18	4-4	1.000	0-0	.000	4-6	.667	1	5	6	5.2	0	2	1	0	1	12	11.6
at Drexel	12/21/2024		24:21	6-10	.600	0-0	.000	1-1	1.000	1	2	3	5.0	4	2	2	0	0	13	11.8
Penn	12/29/2024		27:54	6-11	.545	0-0	.000	1-2	.500	0	3	3	4.8	1	2	0	0	0	13	11.8
Northwestern	01/02/2025		23:05	3-4	.750	0-0	.000	3-4	.750	0	4	4	4.8	4	2	2	0	1	9	11.6
Indiana	01/05/2025		30:49	8-13	.615	1-1	1.000	4-6	.667	0	3	3	4.7	2	1	2	0	2	21	12.3
at Illinois	01/08/2025	*	25:37	5-11	.455	0-2	.000	3-6	.500	0	5	5	4.7	3	2	2	0	2	13	12.3
Oregon	01/12/2025	*	35:24	8-20	.400	0-0	.000	3-4	.750	4	4	8	4.9	3	4	2	0	0	19	12.7
at Michigan St.	01/15/2025		20:45	3-5	.600	0-0	.000	2-7	.286	3	4	7	5.0	3	3	1	0	1	8	12.4
Rutgers	01/20/2025	*	27:27	4-4	1.000	1-1	1.000	7-8	.875	2	4	6	5.1	3	0	4	0	0	16	12.6
at Iowa	01/24/2025	*	33:37	7-13	.538	0-1	.000	4-7	.571	0	7	7	5.2	3	2	3	0	0	18	12.9
at Michigan	01/27/2025	*	35:37	6-12	.500	0-0	.000	4-6	.667	1	9	10	5.4	0	2	2	0	2	16	13.0
Ohio St.	01/30/2025	*	32:50	4-4	1.000	0-0	.000	2-7	.286	0	1	1	5.2	4	4	1	0	1	10	12.9
Minnesota	02/04/2025	*	31:51	3-9	.333	1-3	.333	3-4	.750	4	3	7	5.3	5	1	4	0	4	10	12.8
at UCLA	02/08/2025	*	26:04	3-6	.500	0-1	.000	3-4	.750	0	5	5	5.3	2	3	4	1	0	9	12.6
at Southern California	02/11/2025	*	31:30	3-4	.750	0-0	.000	1-3	.333	1	2	3	5.2	0	3	2	1	0	7	12.4
Washington	02/15/2025	*	23:18	3-9	.333	0-2	.000	0-2	.000	2	3	5	5.2	4	2	1	0	0	6	12.2
Nebraska	02/19/2025		27:48	3-5	.600	0-1	.000	4-4	1.000	1	5	6	5.2	0	7	0	0	1	10	12.1
at Minnesota	02/22/2025		21:02	1-4	.250	0-1	.000	4-4	1.000	0	4	4	5.1	2	3	3	0	1	6	11.9
at Indiana	02/26/2025		28:54	5-8	.625	0-0	.000	0-0	.000	0	2	2	5.0	3	0	1	2	1	10	11.8
Maryland	03/01/2025		10:22	2-5	.400	0-0	.000	0-0	.000	2	3	5	5.0	1	1	3	1	1	4	11.5
Totals		10	773:22	131-227	.577	4-17	.235	80-118	.678	34	117	151	5.0	64	70	53	12	35	346	11.5

2024-25 NOTES

- Registered 10 points, six rebounds and a career-best seven assists vs. Nebraska (2/19).
- Had second career double-double with 16 points and 10 rebounds at Michigan (1/27).
- Had team-leading 18 points and seven rebounds in road game at Iowa (1/24).
- Finished with 16 points and six rebounds in win over Rutgers (1/20).
- Tallied 19 points, game-high eight rebounds and four assists against #15 Oregon (1/12).
- Had season-high 21 points, three rebounds, two teals and an assist against Indiana (1/5).
- Finished with 13 points and three rebounds in win over Penn (12/29).
- Tallied ninth-straight double-digit scoring game with 13 points, three rebounds and two assists in road win at Drexel (12/21).
- Had eighth-straight double-digit scoring game with 12 points, six rebounds and two assists against Coppin State (12/14).
- Tallied 12 points, a game-high eight rebounds and three steals in win over #8 Purdue (12/5).
- Notched first career double-double with game-high 20 points and career-best 13 rebounds in Sunshine Slam win over Fordham (11/25).
- Had 13 points, six rebounds, four assists, two steals and a block in win over Purdue Fort Wayne.
 Windmill dunk in second half landed on Sportscenter's Top 10 plays.
- Shot 6-for-7 from the field for 16 points, two assists, a rebound and a steal in win over Virginia Tech (11/15).
- Was a perfect 4-for-4 from the floor for 10 points in win over UMBC (11/8).



SEASON/CAREER HIGHS

Points

 Season
 21 vs. Indiana (1/5/25)

 Big Ten
 22 vs. Illinois (2/21/24)

 Career
 22 vs. Illinois (2/21/24)

Rebounds

 Season
 13 vs. Fordham (11/25/24)

 Big Ten
 10 at Michigan (1/27/25)

 Career
 13 vs. Fordham (11/25/24)

Assists

7 vs. Nebraska (2/19/25)
7 vs. Nebraska (2/19/25)
7 vs. Nebraska (2/19/25)

Steals

 Season
 4, 2 times (last: 2/4/25)

 Big Ten
 4, 2 times (last: 2/4/25)

 Career
 4, 3 times (last: 2/4/25)

Blocks

 Season
 2, 2 times (last: 2/26/25)

 Big Ten
 2, 2 times (last: 2/26/25)

 Career
 3 vs. Del. St. (11/6/23)

FG Made

 Season
 9 vs. Fordham (11/25/24)

 Big Ten
 10 vs. Illinois (2/21/24)

 Career
 10 vs. Illinois (2/21/24)

FG Attempted

 Season
 20 vs. Oregon (1/12/25)

 Big Ten
 20 vs. Oregon (1/12/25)

 Career
 20 vs. Oregon (1/12/25)

3FG Made

 Season
 1, 4 times (last: 2/4/25)

 Big Ten
 2, 2 times (last: 3/14/24)

 Career
 2, 2 times (last: 3/14/24)

3FG Attempted

 Season
 3 vs. Minnesota (2/4/25)

 Big Ten
 3 vs. Minnesota (2/4/25)

 Career
 3 vs. Minnesota (2/4/25)

FT Made

 Season 8 vs. Binghamton (11/4/24)

 Big Ten
 7, 3 times (last: 1/20/25)

 Career
 8 vs. Binghamton (11/4/24)

FT Attempted

 Season
 8, 2 times (last: 1/20/25)

 Big Ten
 9, 2 times (last: 2/24/24)

 Career
 9, 2 times (last: 2/24/24)

Minutes

 Season
 35 at Michigan (1/27/25)

 Big Ten
 35 at Michigan (1/27/25)

 Career
 35 at Michigan (1/27/25)

GAME 31 | PENN STATE AT #12 WISCONSIN | PAGE 13

4 FREDDIE DILIONE V

R-So. • Guard • 6-5 • 195 lbs.

Fayetteville, N.C. • Word of God Christian Academy/Tennessee Major: Telecommunications

CAREER STATS


					Field G	oals	3-Poir	3-Point		F-Throws		Rebounds										
SEAS	ON	TEAM	GP-GS	MIN/AVG	FG-FGA	FG%	3FG-3FGA	3FG%	FT-FTA	FT%	OFF	DEF	тот	AVG	PF-FO	Α	то	BLK	STL	PTS	AVG	
2023-	-24	UT	18-0	93/5.2	12-23	.522	2-7	.286	4-5	.800	1	9	10	0.6	9-0	14	14	1	6	30	1.7	
2024-	-25	PSU	30-27	733/24.4	109-260	.419	27-95	.284	37-53	.698	24	62	86	2.9	44-1	49	46	8	27	282	9.4	
TOTA	L FO	R PSU	30-27	733/24.4	109-260	.419	27-95	.284	37-53	.698	24	62	86	2.9	44-1	49	46	8	27	282	9.4	
٦	ГОТА	L	48-27	826/17.2	121-283	.428	29-102	.284	41-58	.707	25	71	96	2.0	53-1	63	60	9	33	312	6.5	

2024-25 GAME-BY-GAME STATS

				Tota	I	3-Point	ers	Free t	hrows	1	Rebo	unds	5							
Opponent	Date	GS	MIN	FG-FGA	РСТ	3FG-3FGA	РСТ	FT-FTA	РСТ	OFF	DEF	тот	AVG	PF	Α	то	BLK	STL	PTS	AVG
Binghamton	11/04/2024	*	22:31	3-7	.429	0-3	.000	4-6	.667	0	3	3	3.0	1	1	1	0	2	10	10.0
UMBC	11/08/2024	*	19:22	2-5	.400	0-1	.000	2-3	.667	1	4	5	4.0	1	1	1	0	0	6	8.0
Saint Francis	11/12/2024	*	12:26	2-7	.286	0-2	.000	0-1	.000	2	1	3	3.7	1	2	0	0	2	4	6.7
vs Virginia Tech	11/15/2024	*	26:33	3-7	.429	2-4	.500	3-4	.750	2	3	5	4.0	1	2	0	0	4	11	7.8
Purdue Fort Wayne	11/20/2024	*	19:51	3-8	.375	0-4	.000	5-5	1.000	0	0	0	3.2	3	0	1	0	0	11	8.4
vs Fordham	11/25/2024	*	22:27	3-6	.500	0-1	.000	0-2	.000	2	2	4	3.3	1	1	4	0	0	6	8.0
vs Clemson	11/26/2024	*	27:53	4-11	.364	1-4	.250	0-0	.000	2	4	6	3.7	3	0	4	2	1	9	8.1
Buffalo	12/01/2024	*	20:30	6-13	.462	4-9	.444	0-0	.000	0	0	0	3.3	2	4	0	0	0	16	9.1
Purdue	12/05/2024	*	25:41	6-11	.545	2-3	.667	0-0	.000	2	1	3	3.2	2	3	2	0	2	14	9.7
at Rutgers	12/10/2024	*	32:20	6-12	.500	1-3	.333	1-1	1.000	0	1	1	3.0	2	3	0	0	1	14	10.1
Coppin St.	12/14/2024	*	18:36	4-8	.500	1-4	.250	0-0	.000	0	3	3	3.0	0	7	0	1	2	9	10.0
at Drexel	12/21/2024	*	20:38	4-11	.364	0-1	.000	0-0	.000	2	0	2	2.9	2	2	2	0	0	8	9.8
Penn	12/29/2024	*	18:23	5-7	.714	1-2	.500	0-1	.000	1	4	5	3.1	1	0	3	0	2	11	9.9
Northwestern	01/02/2025	*	26:18	5-9	.556	0-2	.000	0-0	.000	0	2	2	3.0	3	2	3	1	2	10	9.9
Indiana	01/05/2025	*	24:21	5-8	.625	1-4	.250	0-3	.000	1	1	2	2.9	4	0	1	2	0	11	10.0
at Illinois	01/08/2025	*	24:55	3-13	.231	0-2	.000	0-0	.000	1	0	1	2.8	0	1	1	0	1	6	9.8
Oregon	01/12/2025	*	23:56	6-12	.500	4-6	.667	5-6	.833	1	1	2	2.8	1	1	2	1	1	21	10.4
at Michigan St.	01/15/2025	*	20:25	2-7	.286	0-4	.000	1-1	1.000	0	2	2	2.7	1	1	3	1	1	5	10.1
Rutgers	01/20/2025	*	30:03	4-7	.571	4-4	1.000	0-0	.000	0	2	2	2.7	1	4	0	0	2	12	10.2
at Iowa	01/24/2025	*	31:12	4-10	.400	0-5	.000	2-3	.667	2	5	7	2.9	1	2	1	0	2	10	10.2
at Michigan	01/27/2025	*	28:41	2-7	.286	2-3	.667	2-2	1.000	0	3	3	2.9	0	2	1	0	0	8	10.1
Ohio St.	01/30/2025	*	17:45	0-1	.000	0-1	.000	0-0	.000	0	1	1	2.8	0	1	1	0	0	0	9.6
Minnesota	02/04/2025	*	24:06	2-9	.222	0-1	.000	2-2	1.000	0	2	2	2.8	2	0	0	0	0	6	9.5
at UCLA	02/08/2025		18:00	1-8	.125	0-3	.000	0-0	.000	1	0	1	2.7	0	1	4	0	0	2	9.2
at Southern California	02/11/2025		17:57	0-3	.000	0-1	.000	3-5	.600	1	1	2	2.7	1	0	1	0	0	3	8.9
Washington	02/15/2025		28:33	6-11	.545	1-5	.200	2-2	1.000	0	4	4	2.7	1	1	2	0	0	15	9.2
Nebraska	02/19/2025	*	31:10	5-9	.556	0-4	.000	2-2	1.000	1	0	1	2.7	3	2	1	0	0	12	9.3
at Minnesota	02/22/2025	*	30:46	3-11	.273	1-3	.333	3-4	.750	1	5	6	2.8	5	2	2	0	0	10	9.3
at Indiana	02/26/2025	*	34:36	4-8	.500	2-4	.500	0-0	.000	0	2	2	2.8	1	2	2	0	2	10	9.3
Maryland	03/01/2025	*	33:04	6-14	.429	0-2	.000	0-0	.000	1	5	6	2.9	0	1	3	0	0	12	9.4
Totals		27	733:00	109-260	.419	27-95	.284	37-53	.698	24	62	86	2.9	44	49	46	8	27	282	9.4

2024-25 NOTES

- Had fourth-straight double-digit scoring game with 10 points, two rebounds, two assists and two steals at Indiana (2/26).
- Registered 10 points, six rebounds and two assists in road win at Minnesota (2/22).
- Tallied 12 points, two assists and a rebound in win over Nebraska (2/19).
- Had 15 points and four rebounds vs. Washington (2/15).
- Finished with 10 points and a career-high seven rebounds in road game at Iowa (1/24).
- Was a perfect 4-for-4 from 3-point range for 12 points and four assists in win over Rutgers (1/20).
- Scored career-best 21 points on 6-of-12 shooting and four 3-pointers against #15 Oregon (1/12).
- Tallied third-straight double-digit scoring game with 11 points, two rebounds and two blocks against Indiana (1/5).
- Had 10 points, two rebounds, two assists and two steals in win over Northwestern (1/2).
- · Finished with 11 points, five rebounds and two steals in win over Penn (12/29).
- Dished career-best seven assists to go along with nine points, three rebounds, two steals and a block vs. Coppin State (12/14).
- Tallied third-straight double-digit game with 14 points, three assists and a steal at Rutgers (12/10).
- Had 14 points, three rebounds, three assists and two steals in win over #8 Purdue (12/5).
- Scored 16 points behind four made 3-pointers and dished career-high four assists in win over Buffalo (12/1).
- Had second-straight double-digit scoring effort with 11 points against Purdue Fort Wayne (11/20).
- Finished with 11 points, five rebounds, two assists and a career-high four steals in win over Virginia Tech (11/15).
- Scored 10 points and added three rebounds, two steals and an assist in Penn State debut vs. Binghamton (11/4).
 Enters first season at Penn State after a redshirt freshman and redshirt season at Tennessee. Saw action in 18 games in 2023-24 on a Tennessee team that advanced to the Elite Eight, including playing in three of the Vols' four NCAA Tournament games.



SEASON/CAREER HIGHS

Points

 Season
 21 vs. Oregon (1/12/25)

 Big Ten
 21 vs. Oregon (1/12/25)

 Career
 21 vs. Oregon (1/12/25)

Rebounds

Season	7 at Iowa (1/24/25)
Big Ten	7 at Iowa (1/24/25)
Career	7 at Iowa (1/24/25)

Assists

 Season
 7 vs. Coppin St. (12/14/24)

 Big Ten
 4 vs. Rutgers (1/20/25)

 Career
 7 vs. Coppin St. (12/14/24)

Steals

 Season
 4 vs. Va Tech (11/15/24)

 Big Ten
 2, 5 times (last: 2/26/25)

 Career
 4 vs. Va Tech (11/15/24)

Blocks

<u>2 times (last: 1/5/25)</u>
times (last: 1/15/25)
2 times (last: 1/5/25)

FG Made

 Season
 6, 6 times (last: 3/1/25)

 Big Ten
 6, 5 times (last: 3/1/25)

 Career
 6, 6 times (last: 3/1/25)

FG Attempted

	·
Season	14 vs. Maryland (3/1/25)
Big Ten	14 vs. Maryland (3/1/25)
_ Career	14 vs. Maryland (3/1/25) 14 vs. Maryland (3/1/25) 14 vs. Maryland (3/1/25)

3FG Made

Season	4, 3 times (last: 1/20/25)
Big Ten	4, 2 times (last: 1/20/25)
Career	4, 3 times (last: 1/20/25)

3FG Attempted

<u>Season</u>	<u>9 vs. Buffalo (12/1/24)</u>
<u>Big Ten</u>	<u>6 vs. Oregon (1/12/25)</u>
Career	9 vs. Buffalo (12/1/24)

FT Made

 Season
 5, 2 times (last: 1/12/25)

 Big Ten
 5 vs. Oregon (1/12/25)

 Career
 5, 2 times (last: 1/12/25)

FT Attempted

Season 6	<u> 3, 2 times (last: 1/12/25)</u>
Big Ten	<u>6 vs. Oregon (1/12/25)</u>
Career 6	3, 2 times (last: 1/12/25)

Minutes

Season	<u>34 at Indiana (2/26/25)</u>
Big Ten	<u>34 at Indiana (2/26/25)</u>
Career	34 at Indiana (2/26/25)

[•] Tallied fifth-straight double-digit scoring game with 12 points, six rebounds and an assist against #16 Maryland (3/1).

PUFF JOHNSON Sr.+ • Guard/Forward • 6-8 • 210 lbs.

Moon Township, Pa. • Hillcrest Prep (Ariz.)/North Carolina **Major: African American Studies**

CAREER STATS

				Field G	oals	3-Poi	3-Point		ws		Rebo	unds			Scoring					
SEASON	TEAM	GP-GS	MIN/AVG	FG-FGA	FG%	3FG-3FGA	3FG%	FT-FTA	FT%	OFF	DEF	тот	AVG	PF-FO	A	то	BLK	STL	PTS	AVG
2020-21	UNC	14-0	59/4.2	6-14	.429	1-9	.111	2-2	1.000	1	6	7	0.5	5-0	1	2	1	1	15	1.1
2021-22	UNC	24-0	251/10.4	28-61	.459	6-26	.231	13-18	.722	18	29	47	2.0	26-0	11	3	4	7	75	3.1
2022-23	UNC	27-2	432/16.0	36-93	.387	13-46	.283	25-38	.658	29	43	72	2.7	55-0	10	9	1	16	110	4.1
2023-24	PSU	29-12	571/19.7	68-161	.422	25-75	.333	51-65	.785	28	62	90	3.1	65-1	5	4	5	20	212	7.3
2024-25	PSU	17-17	395/23.2	63-116	.543	13-43	.302	34-42	.810	28	46	74	4.4	36-0	11	10	5	23	173	10.2
TOTAL FOR PSU 46-29		966/21.0	131-277	.473	38-118	.322	85-107	.794	56	108	164	3.6	101-1	16	14	10	43	385	8.4	
тоти	AL	111-31	1708/15.4	201-445	.452	58-199	.291	125-165	.758	104	186	290	2.6	187-1	38	28	16	67	585	5.3

2024-25 GAME-BY-GAME STATS

				Total		3-Pointe	ers	Free t	nrows		Rebo	unds	5							
Opponent	Date	GS	MIN	FG-FGA	РСТ	3FG-3FGA	РСТ	FT-FTA	РСТ	OFF	DEF	тот	AVG	PF	Α	то	BLK	STL	PTS	AVG
Binghamton	11/04/2024	*	23:09	2-5	.400	1-2	.500	0-0	.000	1	3	4	4.0	1	1	1	2	0	5	5.0
UMBC	11/08/2024	*	22:51	3-7	.429	1-3	.333	2-2	1.000	4	4	8	6.0	2	2	0	0	2	9	7.0
Saint Francis	11/12/2024	*	26:22	7-8	.875	3-4	.750	3-5	.600	1	2	3	5.0	2	0	2	0	4	20	11.3
vs Virginia Tech	11/15/2024	*	17:02	4-8	.500	1-2	.500	0-0	.000	1	1	2	4.3	4	0	0	1	2	9	10.8
Purdue Fort Wayne	11/20/2024	*	26:18	4-8	.500	0-2	.000	3-4	.750	1	3	4	4.2	1	3	0	1	0	11	10.8
vs Fordham	11/25/2024	*	21:10	5-8	.625	2-3	.667	3-4	.750	0	1	1	3.7	2	0	0	0	1	15	11.5
vs Clemson	11/26/2024	*	14:13	2-6	.333	0-2	.000	0-0	.000	1	1	2	3.4	4	0	0	0	0	4	10.4
Buffalo	12/01/2024	*	22:23	4-5	.800	0-1	.000	1-2	.500	2	6	8	4.0	1	0	1	0	1	9	10.3
Purdue	12/05/2024	*	26:18	4-9	.444	1-5	.200	4-4	1.000	1	4	5	4.1	3	0	1	0	4	13	10.6
at Rutgers	12/10/2024	*	25:45	3-7	.429	0-4	.000	3-4	.750	0	4	4	4.1	2	0	1	0	1	9	10.4
Coppin St.	12/14/2024	*	17:35	5-7	.714	0-1	.000	2-2	1.000	3	5	8	4.5	1	0	0	0	1	12	10.5
at Drexel	12/21/2024	*	34:52	4-9	.444	1-3	.333	2-2	1.000	6	4	10	4.9	0	0	1	0	1	11	10.6
Penn	12/29/2024	*	29:28	4-8	.500	1-4	.250	2-3	.667	3	0	3	4.8	1	3	0	0	1	11	10.6
Northwestern	01/02/2025	*	20:49	2-3	.667	0-1	.000	7-8	.875	2	1	3	4.6	4	0	1	0	1	11	10.6
Indiana	01/05/2025	*	23:45	3-5	.600	0-1	.000	0-0	.000	0	3	3	4.5	4	0	0	1	1	6	10.3
Oregon	01/12/2025	*	36:29	6-10	.600	1-3	.333	2-2	1.000	2	3	5	4.6	3	2	2	0	3	15	10.6
at Michigan St.	01/15/2025	*	06:28	1-3	.333	1-2	.500	0-0	.000	0	1	1	4.4	1	0	0	0	0	3	10.2
Totals		17	394:58	63-116	.543	13-43	.302	34-42	.810	28	46	74	4.4	36	11	10	5	23	173	10.2

2024-25 NOTES

- Finished with 15 points, five rebounds, two assists and three steals against #15 Oregon (1/12).
- Had fourth-straight double-figure scoring effort with 11 points and three rebounds in win over Northwestern (1/2).
- Notched third-straight double-digit scoring game with 11 points in win over Penn (12/29).
- Had first career double-double with 11 points and a career-high 10 rebounds in road win at Drexel (12/21).
- Tallied 12 points on 5-of-7 shooting, eight rebounds and one steal in win over Coppin St. (12/14).
- Finished with 13 points, five rebounds and four steals in win over #8 Purdue (12/5).
- Tallied 15 points behind 5-of-8 shooting in Sunshine Slam opening win over Fordham (11/25).
- Had 11 points, four rebounds and three assists in win over Purdue Fort Wayne (11/20).
- Scored career-high 20 points behind a 7-for-8 showing from the field and 3-for-4 effort from beyond the arc while adding career high-tying four steals and three rebounds in win over St. Francis (11/12).
- Had nine points, career high-tying eight rebounds, two assists and two steals in win over UMBC (11/8).
- Tallied five points, four rebounds and two blocks in season-opening win vs. Binghamton (11/4/24).
- Returns for fifth season of eligibility in 2024-25. Coming off a senior season in which he averaged a career-best 7.3 points and 3.1 rebounds per game. Averaged 13.8 points and 4.5 rebounds per game while shooting 47.1 percent from the field over the last four games of the season. Tallied seven double-digit scoring games in 29 appearances and 12 starts.



SEASON/CAREER HIGHS

Points

20 vs. SEU (11/12/24) Season Big Ten 19 at Minnesota (3/2/24) 20 vs. SFU (11/12/24) Career

Rebounds

Season	10 at Drexel (12/21/24)
Big Ten	8 vs. Indiana (3/14/24)
Career	10 at Drexel (12/21/24)

Assists

Season 3, 2 times (last: 12/29/24) Big Ten 2 vs. Oregon (1/12/25) Career 3, 2 times (last: 12/29/24)

Steals

Season 4, 2 times (last: 12/5/24) Big Ten 4 vs. Purdue (12/5/24) Career 4, 3 times (last: 12/5/24)

Blocks

Season 2 vs. Binghamton (11/4/24) Big Ten 1, 4 times (last: 1/5/25) Career 2 vs. Binghamton (11/4/24)

FG Made

Season 7 vs. SFU (11/12/24) 7 at Minnesota (3/2/24) Big Ten Career 7, 2 times (last: 11/12/24)

FG Attempted

Season 10 vs. Oregon (1/12/25) Big Ten 11 vs. Indiana (3/14/24) Career 12, 2 times (last: 12/16/23)

3FG Made

3 vs. SFU (11/12/24) Season Big Ten 4 at Minnesota (3/2/24) Career 4 at Minnesota (3/2/24)

3FG Attempted

Season	5 vs. Purdue (12/5/24)
Big Ten	6 vs. Indiana (3/14/24)
Career	12 vs. GA Tech (12/16/23)

FT Made

Season	7 vs. NWestern (1/2/25)
Big Ten	7, 2 times (last: 1/2/25)
Career	7, 2 times (last: 1/2/25)

FT Attempted

Season	8 vs. NWestern (1/2/25)
Big Ten	8 vs. NWestern (1/2/25)
Career	8 vs. NWestern (1/2/25)

Minutes

Season	36 vs. Oregon (1/12/25)
<u>Big Ten</u>	36 vs. Oregon (1/12/25)
<u>Career</u>	48 vs. Alabama (11/27/22)

GAME 31 | PENN STATE AT #12 WISCONSIN | PAGE 15

DOMINICK STEWART Fr. • Guard • 6-5 • 195 lbs.

Ocean Springs, Miss, • Southern California Academy Maior: Pre-Business

CAREER STATS

				Field G	ioals	3-Poir	F-Thr		Rebo	unds	5							ring		
SEASON	TEAM	GP-GS	MIN/AVG	FG-FGA	FG%	3FG-3FGA	3FG%	FT-FTA	FT%	OFF	DEF	тот	AVG	PF-FO	Α	то	BLK	STL	PTS	AVG
2024-25	PSU	23-0	189/8.2	24-65	.369	10-36	.278	6-11	.545	9	17	26	1.1	17-0	10	15	2	12	64	2.8
TOTA	AL	23-0	189/8.2	24-65	.369	10-36	.278	6-11	.545	9	17	26	1.1	17-0	10	15	2	12	64	2.8

2024-25 GAME-BY-GAME STATS

				Tota	al	3-Point	ers	Free t	hrows	1	Rebo	unds	5							
Opponent	Date	GS	MIN	FG-FGA	РСТ	3FG-3FGA	РСТ	FT-FTA	РСТ	OFF	DEF	тот	AVG	PF	A	то і	BLK	STL	PTS	AVG
Binghamton	11/04/2024		09:23	4-5	.800	2-2	1.000	0-0	.000	2	1	3	3.0	3	0	0	0	0	10	10.0
UMBC	11/08/2024		11:38	3-6	.500	1-2	.500	0-2	.000	0	3	3	3.0	1	3	2	0	3	7	8.5
Saint Francis	11/12/2024		13:42	3-4	.750	1-1	1.000	1-2	.500	3	3	6	4.0	0	1	3	0	2	8	8.3
vs Virginia Tech	11/15/2024		02:34	0-1	.000	0-1	.000	0-0	.000	0	0	0	3.0	0	0	0	0	1	0	6.3
Purdue Fort Wayne	11/20/2024		01:51	0-1	.000	0-0	.000	0-0	.000	0	1	1	2.6	0	0	1	0	0	0	5.0
vs Fordham	11/25/2024		04:27	0-0	.000	0-0	.000	1-2	.500	0	1	1	2.3	0	0	0	0	0	1	4.3
vs Clemson	11/26/2024		01:33	0-0	.000	0-0	.000	0-0	.000	0	0	0	2.0	1	0	1	0	0	0	3.7
Buffalo	12/01/2024		09:53	0-0	.000	0-0	.000	0-0	.000	0	0	0	1.8	0	0	0	0	0	0	3.3
Purdue	12/05/2024		04:26	0-1	.000	0-0	.000	0-0	.000	0	1	1	1.7	1	0	1	0	0	0	2.9
Coppin St.	12/14/2024		19:39	4-9	.444	2-7	.286	0-0	.000	1	1	2	1.7	0	2	1	1	1	10	3.6
Penn	12/29/2024		07:41	0-2	.000	0-2	.000	0-0	.000	0	1	1	1.6	1	2	2	0	2	0	3.3
at Illinois	01/08/2025		17:06	1-4	.250	0-1	.000	3-3	1.000	0	1	1	1.6	2	0	1	0	0	5	3.4
Oregon	01/12/2025		04:58	0-3	.000	0-2	.000	0-0	.000	1	0	1	1.5	1	0	1	0	0	0	3.2
at Iowa	01/24/2025		03:11	0-1	.000	0-1	.000	0-0	.000	0	0	0	1.4	0	0	0	1	0	0	2.9
Ohio St.	01/30/2025		06:57	0-0	.000	0-0	.000	0-0	.000	0	1	1	1.4	3	0	0	0	0	0	2.7
Minnesota	02/04/2025		13:05	1-5	.200	1-4	.250	0-0	.000	0	2	2	1.4	3	1	0	0	1	3	2.8
at UCLA	02/08/2025		18:23	3-8	.375	1-4	.250	0-0	.000	1	0	1	1.4	0	0	1	0	0	7	3.0
at Southern California	02/11/2025		18:31	5-9	.556	2-5	.400	1-2	.500	0	0	0	1.3	0	0	0	0	1	13	3.6
Washington	02/15/2025		04:22	0-2	.000	0-2	.000	0-0	.000	0	0	0	1.3	1	1	0	0	0	0	3.4
Nebraska	02/19/2025		03:02	0-1	.000	0-1	.000	0-0	.000	0	0	0	1.2	0	0	0	0	0	0	3.2
at Minnesota	02/22/2025		03:34	0-1	.000	0-1	.000	0-0	.000	0	0	0	1.1	0	0	1	0	0	0	3.0
at Indiana	02/26/2025		02:48	0-0	.000	0-0	.000	0-0	.000	0	1	1	1.1	0	0	0	0	0	0	2.9
Maryland	03/01/2025		05:49	0-2	.000	0-0	.000	0-0	.000	1	0	1	1.1	0	0	0	0	1	0	2.8
Totals		0	188:33	24-65	.369	10-36	.278	6-11	.545	9	17	26	1.1	17	10	15	2	12	64	2.8

2024-25 NOTES

- Had career-best 13 points on 5-of-9 shooting at USC (2/11).
- Scored seven points at UCLA (2/8).
- Had three points, two rebounds, an assist and a steal against Minnesota (2/4).
- Finished with five points and a rebound at #13 Illinois (1/8).
- Had second double-digit scoring game of collegiate career with 10 points, two rebounds, a block and a steal vs. Coppin State (12/14).
- Was 3-for-4 from the floor for eight points, six rebounds and two steals vs. St. Francis (11/12).
- Had seven points, three rebounds, three assists and three steals in 11 minutes in win over UMBC (11/8).
- Scored 10 points on 4-of-5 shooting and added three rebounds in collegiate debut vs. Binghamton (11/4).
- Touted as a three-star guard out of highly-ranked Southern California Academy. Ranked as the No. 33 combo guard in the 2024 class and No. 23 player in the state of California per 247 Sports. Finished high school career with 3,336 points, 1,152 rebounds, 768 assists and 192 steals. Was named team co-MVP during senior season. Had the highest 3-point shooting percentage in Overtime Elite during 2024 season, in addition to ranking top 10 in scoring during the 2024 slate. Named MVP of ESPN Top 100 Showcase, Kevin Durant Elite Skills Showcase and Capitol Hoops MLK "The Dream" Classic. Earned All-Breakout team honors at Peach Jam in 2023. Averaged 13 points per game in prep league during junior season. Played for Team Durant EYBL on the Nike AAU circuit.



SEASON/CAREER HIGHS

ts	
son	13 at USC

ig len	<u>13 at USC (2/11/25)</u>
areer	13 at USC (2/11/25)

(2/11/25)

Rebounds

Poin

Seas В <u>C</u>

Season	6 vs. SFU (11/12/24)
Big Ten	2 vs. Minnesota (2/4/25)
Career	6 vs. SFU (11/12/24)

Assists

<u>Season</u>	<u>3 vs. UMBC (11/8/24)</u>
<u>Big Ten</u>	1, 2 times (last: 2/15/25)
Career	3 vs. UMBC (11/8/24)

Steals

Season	<u>3 vs. UMBC (11/8/24)</u>
Big Ten	1, 3 times (last: 3/1/25)
Career	3 vs. UMBC (11/8/24)

Blocks

Season	1, 2 times (last: 1/24/25)
Big Ten	l at Iowa (1/24/25)
Career	1, 2 times (last: 1/24/25)

FG Made

Season	5 at USC (2/11/25)
Big Ten	5 at USC (2/11/25)
Career	5 at USC (2/11/25)

FG Attempted

Season 9, 2 times (last: 2/11/25) Big Ten 9 at USC (2/11/25) 9, 2 times (last: 2/11/25) Career

3FG Made

Season	<u>2, 3 times (last: 2/11/25)</u>
Big Ten	2 at USC (2/11/25)
Career	2, 3 times (last: 2/11/25)

3FG Attempted

Season 7 vs. Coppin St. (12/14/24) Big Ten 5, 2 times (last: 2/11/25) Career 7 vs. Coppin St. (12/14/24)

FT Made

Season	<u> 3 at Illinois (1/8/25)</u>
Big Ten	3 at Illinois (1/8/25)
Career	<u>3 at Illinois (1/8/25)</u>

FT Attempted

<u>Season</u>	<u> 3 at Illinois (1/8/25)</u>
<u>Big Ten</u>	3 at Illinois (1/8/25)
Career	3 at Illinois (1/8/25)

Minutes

Season 19 vs. Coppin St. (12/14/24) Big Ten 18 at USC (2/11/25) Career 19 vs. Coppin St. (12/14/24)

MILES GOODMAN Fr. • Forward • 6-11 • 225 lbs. Seattle, Wash. • Southern California Academy

Major: Recreation, Parks & Tourism Management

CAREER STATS

				Field G	ioals	3-Poi	F-Thr		Rebo	unds		Scoring								
SEASON	TEAM	GP-GS	MIN/AVG	FG-FGA	FG%	3FG-3FGA	3FG%	FT-FTA	FT%	OFF	DEF	тот /	AVG	PF-FO	A	то	BLK	STL	PTS	AVG
2024-25	PSU	13-0	80/6.1	7-12	.583	0-0	.000	1-8	.125	6	12	18	1.4	10-0	2	5	1	1	15	1.2
TOTA	AL	13-0	80/6.1	7-12	.583	0-0	.000	1-8	.125	6	12	18	1.4	10-0	2	5	1	1	15	1.2

2024-25 GAME-BY-GAME STATS

				Tot	al	3-Pointe	ers	Free th	rows		Rebo	unds	5							
Opponent	Date	GS	MIN	FG-FGA	PCT	3FG-3FGA	РСТ	FT-FTA	РСТ	OFF	DEF	тот	AVG	PF	Α	то	BLK	STL	PTS	AVG
Northwestern	01/02/2025		09:23	0-0	.000	0-0	.000	0-2	.000	0	1	1	1.0	0	0	1	0	0	0	0.0
Indiana	01/05/2025		09:41	2-2	1.000	0-0	.000	0-0	.000	1	0	1	1.0	0	1	0	0	0	4	2.0
at Illinois	01/08/2025		09:47	1-3	.333	0-0	.000	0-1	.000	1	2	3	1.7	2	0	1	0	0	2	2.0
Oregon	01/12/2025		01:59	0-1	.000	0-0	.000	0-0	.000	1	0	1	1.5	2	0	0	0	1	0	1.5
at Michigan St.	01/15/2025		02:16	0-0	.000	0-0	.000	0-0	.000	0	1	1	1.4	1	0	0	0	0	0	1.2
at Iowa	01/24/2025		10:60	1-1	1.000	0-0	.000	1-3	.333	1	2	3	1.7	1	0	1	1	0	3	1.5
at Michigan	01/27/2025		03:03	0-0	.000	0-0	.000	0-0	.000	0	0	0	1.4	0	0	0	0	0	0	1.3
Ohio St.	01/30/2025		01:28	0-1	.000	0-0	.000	0-2	.000	1	0	1	1.4	0	0	0	0	0	0	1.1
Minnesota	02/04/2025		05:21	1-2	.500	0-0	.000	0-0	.000	1	1	2	1.4	0	0	0	0	0	2	1.2
at UCLA	02/08/2025		16:56	2-2	1.000	0-0	.000	0-0	.000	0	3	3	1.6	1	1	0	0	0	4	1.5
at Southern California	02/11/2025		06:31	0-0	.000	0-0	.000	0-0	.000	0	2	2	1.6	3	0	1	0	0	0	1.4
Nebraska	02/19/2025		00:42	0-0	.000	0-0	.000	0-0	.000	0	0	0	1.5	0	0	0	0	0	0	1.3
at Indiana	02/26/2025		01:29	0-0	.000	0-0	.000	0-0	.000	0	0	0	1.4	0	0	1	0	0	0	1.2
Totals		0	79:36	7-12	.583	0-0	.000	1-8	.125	6	12	18	1.4	10	2	5	1	1	15	1.2

2024-25 NOTES

- Tied career bests with four points and three rebounds in career-high 16 minutes of action at UCLA (2/8).
- Had three points, three rebounds and a block in 11 minutes at Iowa (1/24).
- Finished with two points and three rebounds in road game at #13 Illinois (1/8).
- Scored first points of collegiate career against Indiana (1/5), finishing with four points, a rebound and an assist in nine minutes of action.
- Returned from injury to make collegiate debut in win over Northwestern (1/2), grabbing a rebound in nine minutes of action.
- Four-star forward that was a top-100 recruit nationally and second-highest ranked recruit in program history behind Tony Carr per 247 Sports. Ranked as the No. 76 recruit nationally per Rivals and the No. 84 recruit in the country per 247 Sports. Ranked as the No. 14 center in the class and No. 12 player in the state of California per 247 Sports. Played for highly-ranked Southern California Academy. 2023 Pangos All-American Camp participant. Averaged 12 points, 10 rebounds, 3 assists, 3 blocks and 2 steals per game throughout first three years of his high school and AAU careers. Named team MVP of his 16u and 17u Nike EYBL teams.



SEASON/CAREER HIGHS

Points

Season	4, 2 times (last: 2/8/25)
Big Ten	4, 2 times (last: 2/8/25)
Career	4, 2 times (last: 2/8/25)

Rebounds

Season	3, 3 times (last: 2/8/25)
Big Ten	<u>3, 3 times (last: 2/8/25)</u>
Career	<u>3, 3 times (last: 2/8/25)</u>

Assists

Season	<u> 1, 2 times (last: 2/8/25)</u>
Big Ten	1, 2 times (last: 2/8/25)
Career	1, 2 times (last: 2/8/25)

Steals

S

<u>Season</u>	<u>l vs. Oregon (1/12/25)</u>
Big Ten	1 vs. Oregon (1/12/25)
Career	1 vs. Oregon (1/12/25)

Blocks

Season	l at Iowa (1/24/25)
Big Ten	1 at Iowa (1/24/25)
Career	<u>l at Iowa (1/24/25)</u>

FG Made

Season 2, 2 times (last: 2/8/25) Big Ten 2, 2 times (last: 2/8/25) Career 2, 2 times (last: 2/8/25)

FG Attempted

3 at Illinois (1/8/25) Season Big Ten 3 at Illinois (1/8/25) 3 at Illinois (1/8/25) Career

3FG Made

Season	
Big Ten	
Career	
3FG Attempted	
Season	

Big Ten	
Career	

FT Made

Bi

Geason	1 at Iowa (1/24/25)
Big Ten	1 at Iowa (1/24/25)
Career	1 at Iowa (1/24/25)

FT Attempted

Big Ten 3 at Iowa (1/24/2	5)
Career 3 at Iowa (1/24/2	<u>5)</u>

Minutes

Season	16 at UCLA (2/8/25)
Big Ten	16 at UCLA (2/8/25)
Career	<u> 16 at UCLA (2/8/25)</u>

GAME 31 | PENN STATE AT #12 WISCONSIN | PAGE 17

10 JOE SEDORA

Fr. • Forward • 6-5 • 215 lbs. York, Pa. • Red Lion Area Senior High School Major: Pre-Business

CAREER STATS

					ioals	3-Poir	nt	F-Th	rows	F	(ebo	unds	5						Scorin	ıg
SEASON TE	EAM	GP-GS	MIN/AVG	FG-FGA	FG%	3FG-3FGA	3FG%	FT-FTA	FT%	OFF	DEF	тот	AVG	PF-FO	A	то і	BLK	STL	PTS A	/G
2024-25 F	SU	7-0	13/1.8	1-3	.333	0-1	.000	2-2	1.000	3	3	6	0.9	1-0	0	0	0	0	4 C	.6
TOTAL		7-0	13/1.8	1-3	.333	0-1	.000	2-2	1.000	3	3	6	0.9	1-0	0	0	0	0	4 0	.6

2024-25 GAME-BY-GAME STATS

				Total		3-Point	ers	Free t	hrows		Rebo	unds	;							
Opponent	Date	GS	MIN	FG-FGA	PCT	3FG-3FGA	РСТ	FT-FTA	PCT	OFF	DEF	тот	AVG	PF	A	то	BLK	STL	PTS	AVG
Binghamton	11/04/2024		02:15	0-1	.000	0-1	.000	0-0	.000	0	0	0	0.0	1	0	0	0	0	0	0.0
UMBC	11/08/2024		02:50	1-1	1.000	0-0	.000	0-0	.000	1	1	2	1.0	0	0	0	0	0	2	1.0
vs Virginia Tech	11/15/2024		00:39	0-0	.000	0-0	.000	0-0	.000	0	0	0	0.7	0	0	0	0	0	0	0.7
Buffalo	12/01/2024		00:30	0-0	.000	0-0	.000	0-0	.000	0	1	1	0.8	0	0	0	0	0	0	0.5
Coppin St.	12/14/2024		02:54	0-0	.000	0-0	.000	0-0	.000	0	1	1	0.8	0	0	0	0	0	0	0.4
Penn	12/29/2024		01:54	0-0	.000	0-0	.000	2-2	1.000	0	0	0	0.7	0	0	0	0	0	2	0.7
at Illinois	01/08/2025		01:40	0-1	.000	0-0	.000	0-0	.000	2	0	2	0.9	0	0	0	0	0	0	0.6
Totals		0	12:42	1-3	.333	0-1	.000	2-2	1.000	3	3	6	0.9	1	0	0	0	0	4	0.6

2024-25 NOTES

- Pulled down two rebounds in road game at #13 Illinois (1/8).
- Scored two points from the free throw line in win over Penn (12/29).
- Pulled down a rebound vs. Buffalo (12/1).
- Scored first career points and added two rebounds in win over UMBC (11/8).
- Made collegiate debut in season-opening win over Binghamton (11/4).
- Comes to Penn State as a freshman walk-on following high school career as a two-time team captain at Red Lion Area Senior High School. Was a two-time All-Division honoree that tallied 1,013 points, 456 rebounds, 241 assists, 79 steals and 48 blocks in 69 career high school games. Lettered in basketball, volleyball and golf in high school and was a distinguished honor roll student.



SEASON/CAREER HIGHS Points Season 2, 2 times (last: 12/29/24) Big Ten Career 2, 2 times (last: 12/29/24) Rebounds Season 2, 2 times (last: 1/8/25) 2 at Illinois (1/8/25) Big Ten 2, 2 times (last: 1/8/25) Career Assists <u>Season</u> Big Ten Career Steals Season <u>Big Ten</u> Career Blocks <u>Season</u> <u>Big Ten</u> Career FG Made <u>Season</u> 1 vs. UMBC (11/8/24) Big Ten 1 vs. UMBC (11/8/24) <u>Career</u> FG Attempted Season 1, 2 times (last: 1/8/25) Big Ten 1 at Illinois (1/8/25) 1, 2 times (last: 1/8/25) Career 3FG Made Season Big Ten Career 3FG Attempted Season 1 vs. Binghamton (11/4/24) Big Ten Career 1 vs. Binghamton (11/4/24) FT Made Season 2 vs. Penn (12/29/24) Big Ten <u>Career</u> 2 vs. Penn (12/29/24) FT Attempted Season 2 vs. Penn (12/29/24) Big Ten Career 2 vs. Penn (12/29/24) Minutes Season 2 vs. Coppin St. (12/14/24) Big Ten 1 at Illinois (1/8/25) Career 2 vs. Coppin St. (12/14/24)

11 eli rice So. • Guard • 6-8 • 220 lbs. Gallatin, Tenn. • IMG Academy/Nebraska Major: Labor and Human Resources

CAREER STATS

				Field G	ioals	3-Poi	nt	F-Thr	ows		Rebo	und	s			Scoring				
SEASON	TEAM	GP-GS	MIN/AVG	FG-FGA	FG%	3FG-3FGA	3FG%	FT-FTA	FT%	OFF	DEF	тот	AVG	PF-FO	A	то	BLK	STL	PTS	AVG
2023-24	Nebr	17-0	171/10.0	19-46	.413	10-27	.370	23-32	.719	4	23	27	1.6	14-0	6	4	4	3	71	4.2
2024-25	PSU	1-0	7/7.0	0-2	.000	0-2	.000	0-0	.000	0	2	2	2.0	0-0	0	0	0	0	0	0.0
TOTAL FO	R PSU	1-0	7/7.0	0-2	.000	0-2	.000	0-0	.000	0	2	2	2.0	0-0	0	0	0	0	0	0.0
тоти	AL	18-0	178/9.9	19-48	.396	10-29	.345	23-32	.719	4	25	29	1.6	14-0	6	4	4	3	71	3.9

2024-25 GAME-BY-GAME STATS

				Tota	al	3-Pointers		Free throws		Rebounds										
Opponent	Date	GS	MIN	FG-FGA	РСТ	3FG-3FGA	РСТ	FT-FTA	РСТ	OFF	DEF	тот	AVG	PF	A	тο	BLK	STL	PTS /	AVG
Saint Francis	11/12/2024		07:02	0-2	.000	0-2	.000	0-0	.000	0	2	2	2.0	0	0	0	0	0	0	0.0
Totals		0	07:02	0-2	.000	0-2	.000	0-0	.000	0	2	2	2.0	0	0	0	0	0	0	0.0

2024-25 NOTES

- Out for remainder of 2024-25 season with injury.
- Made Penn State debut against St. Francis (11/12), pulling in two rebounds in seven minutes of action.
- Comes to Penn State after spending true freshman season at Nebraska. Appeared in 17 games during 2023-24 season with the Huskers before missing final 13 games of the season with an injury. Averaged 4.2 points and 1.6 rebounds per game while shooting 41.3 percent from the field, 37.0 percent from 3-point range and 71.9 percent from the free throw line.



SEASON/CAREER HIGHS Points Season Big Ten 11 at Iowa (1/12/24) Career 16 vs. Fla. A&M (11/9/23) Rebounds <u>Season</u> 2 vs. SFU (11/12/24) Big Ten 4, 2 times (last: 1/27/24) Career 5 vs. Lindenwood (11/6/23) Assists <u>Season</u> Big Ten 1, 3 times (last: 1/20/24) Career 1, 6 times (last: 1/20/24) Steals Season Big Ten 1 vs. Wisconsin (1/6/24) Career 2 vs. SC State (12/29/23) Blocks Season Big Ten 2 vs. NWestern (1/20/24) Career 2 vs. NWestern (1/20/24) FG Made <u>Season</u> 4 at Iowa (1/12/24) Big Ten Career 4, 2 times (last: 1/12/24) FG Attempted Season 2 vs. SFU (11/12/24) <u>Big Ten</u> 7 at Iowa (1/12/24) 9 vs. Fla. A&M (11/9/23) Career 3FG Made Season Big Ten 1, 3 times (last: 1/12/24) 3 vs. Fla. A&M (11/9/23) Career **3FG** Attempted Season 2 vs. SFU (11/12/24) Big Ten 3 at Iowa (1/12/24) Career 6 vs. Fla. A&M (11/9/23) FT Made Season Big Ten 4 vs. NWestern (1/20/24) Career 5 vs. Fla. A&M (11/9/23) FT Attempted Season Big Ten 4 vs. NWestern (1/20/24) Career 8 vs. Fla. A&M (11/9/23)

linutes	
---------	--

Λ

Season	7 vs. SFU (11/12/24)
<u>Big Ten</u>	18 at Iowa (1/12/24)
Career	24 vs SC State (12/29/23)

14 Yanic Konan Niederhauser

Jr. • Forward • 7-0 • 250 lbs. Fraschels, Switzerland • Ursping/Northern Illinois **Major: Labor and Human Resources**

CAREER STATS

				Field G	oals	3-Poir	nt	F-Thro	ws		Rebo	unds				Sco	ring			
SEASON	TEAM	GP-GS	MIN/AVG	FG-FGA	FG%	3FG-3FGA	3FG%	FT-FTA	FT%	OFF	DEF	тот	AVG	PF-FO	Α	то	BLK	STL	PTS	AVG
2022-23	NIU	20-2	152/7.6	18-42	.429	3-16	.188	4-5	.800	7	23	30	1.5	43-1	3	16	10	3	43	2.2
2023-24	NIU	27-26	530/19.6	72-133	.541	7-24	.292	47-77	.610	43	77	120	4.4	69-2	9	39	57	5	198	7.3
2024-25	PSU	28-28	695/24.8	136-223	.610	1-11	.091	86-128	.672	57	116	173	6.2	70-3	19	45	62	19	359	12.8
TOTAL FO	OR PSU	28-28	695/24.8	136-223	.610	1-11	.091	86-128	.672	57	116	173	6.2	70-3	19	45	62	19	359	12.8
тот	AL	75-56	1377/18.4	226-398	.568	11-51	.216	137-210	.652	107	216	323	4.3	182-6	31	100	129	27	600	8.0


2024-25 GAME-BY-GAME STATS

				Tota	I	3-Pointers		Free throws		Rebounds										
Opponent	Date	GS	MIN	FG-FGA	РСТ	3FG-3FGA	PCT	FT-FTA	РСТ	OFF	DEF	тот	AVG	PF	Α	то	BLK	STL	PTS	AVG
Binghamton	11/04/2024	*	22:20	4-7	.571	0-1	.000	8-12	.667	2	5	7	7.0	0	0	0	2	1	16	16.0
UMBC	11/08/2024	*	24:00	8-12	.667	0-1	.000	2-4	.500	2	7	9	8.0	0	0	0	2	2	18	17.0
Saint Francis	11/12/2024	*	20:19	3-4	.750	0-0	.000	5-5	1.000	0	7	7	7.7	3	2	1	1	0	11	15.0
vs Virginia Tech	11/15/2024	*	11:32	0-1	.000	0-0	.000	0-2	.000	1	2	3	6.5	5	1	3	0	0	0	11.3
Purdue Fort Wayne	11/20/2024	*	24:53	6-9	.667	0-0	.000	4-8	.500	8	2	10	7.2	2	2	2	5	1	16	12.2
vs Fordham	11/25/2024	*	14:43	4-6	.667	0-0	.000	4-7	.571	3	4	7	7.2	2	0	0	1	0	12	12.2
vs Clemson	11/26/2024	*	31:56	6-7	.857	0-0	.000	2-5	.400	1	5	6	7.0	1	1	3	3	0	14	12.4
Buffalo	12/01/2024	*	25:42	12-16	.750	1-2	.500	2-3	.667	0	3	3	6.5	2	1	1	1	0	27	14.3
Purdue	12/05/2024	*	19:36	2-3	.667	0-0	.000	2-3	.667	1	1	2	6.0	3	0	3	1	1	6	13.3
at Rutgers	12/10/2024	*	16:30	2-4	.500	0-0	.000	0-0	.000	2	3	5	5.9	3	0	0	1	0	4	12.4
Coppin St.	12/14/2024	*	17:46	6-9	.667	0-1	.000	2-3	.667	1	5	6	5.9	2	0	3	2	0	14	12.5
at Drexel	12/21/2024	*	29:09	7-13	.538	0-0	.000	4-5	.800	3	3	6	5.9	1	0	0	3	2	18	13.0
Penn	12/29/2024	*	28:27	7-12	.583	0-0	.000	5-6	.833	6	9	15	6.6	3	0	0	2	1	19	13.5
Northwestern	01/02/2025	*	28:14	3-7	.429	0-0	.000	3-5	.600	3	6	9	6.8	1	1	2	3	0	9	13.1
Indiana	01/05/2025	*	30:19	3-5	.600	0-0	.000	1-3	.333	4	4	8	6.9	1	1	2	2	2	7	12.7
at Illinois	01/08/2025	*	27:09	3-10	.300	0-3	.000	0-0	.000	0	6	6	6.8	3	0	0	7	2	6	12.3
Oregon	01/12/2025	*	27:30	4-7	.571	0-1	.000	0-0	.000	0	3	3	6.6	1	1	0	2	0	8	12.1
at Michigan St.	01/15/2025	*	22:07	5-8	.625	0-0	.000	3-3	1.000	2	2	4	6.4	5	3	1	3	0	13	12.1
Rutgers	01/20/2025	*	32:44	7-8	.875	0-0	.000	4-6	.667	1	5	6	6.4	3	0	2	1	2	18	12.4
at Iowa	01/24/2025	*	14:21	4-5	.800	0-0	.000	5-5	1.000	1	3	4	6.3	4	1	0	1	2	13	12.5
at Michigan	01/27/2025	*	19:09	3-5	.600	0-0	.000	3-4	.750	1	4	5	6.2	4	1	3	2	1	9	12.3
Ohio St.	01/30/2025	*	33:01	8-14	.571	0-1	.000	5-9	.556	1	4	5	6.2	2	0	2	1	0	21	12.7
at Southern California	02/11/2025	*	11:51	1-2	.500	0-0	.000	1-2	.500	2	0	2	6.0	5	0	4	1	2	3	12.3
Washington	02/15/2025	*	33:41	4-8	.500	0-0	.000	2-4	.500	4	7	11	6.2	1	1	3	3	0	10	12.2
Nebraska	02/19/2025	*	27:18	7-10	.700	0-0	.000	5-6	.833	2	2	4	6.1	4	0	2	2	0	19	12.4
at Minnesota	02/22/2025	*	31:04	9-14	.643	0-0	.000	6-7	.857	3	4	7	6.2	2	1	2	5	0	24	12.9
at Indiana	02/26/2025	*	35:59	5-10	.500	0-1	.000	6-7	.857	2	5	7	6.2	3	1	1	2	0	16	13.0
Maryland	03/01/2025	*	33:10	3-7	.429	0-0	.000	2-4	.500	1	5	6	6.2	4	1	5	3	0	8	12.8
Totals		28	694:30	136-223	.610	1-11	.091	86-128	.672	57	116	173	6.2	70	19	45	62	19	359	12.8

2024-25 NOTES

- Had 16 points and seven rebounds at Indiana (2/26).
- Went off for Big Ten career-best 24 points, seven rebounds and five blocks to lead Penn State to road win at Minnesota (2/22).
- Was 7-for-10 from the field and 5-for-6 from the free throw line for 19 points, four rebounds and two blocks vs. Nebraska (2/19).
- Notched first double-double of Big Ten play and third double-double of the season with 10 points, 11 rebounds and three blocks vs. Washington (2/15).
- Scored Big Ten career-best 21 points on 8-of-14 shooting while adding five rebounds and a block against Ohio State (1/30).
- Registered third-straight double-digit scoring game with 13 points, four rebounds, two steals and a block at Iowa (1/24).
- Scored 18 points on 7-of-8 shooting and added six rebounds, two steals and block in win over Rutgers (1/20).
- Had 13 points, four rebounds, three assists and three blocks in road game at Michigan State (1/15).
- Finished with nine points and nine rebounds in win over Northwestern (1/2).
- Had a monster double-double with 19 points and career-high 15 rebounds in win over Penn (12/29).
- Scored game-high 18 points and added six rebounds, three blocks and two steals in road win at Drexel (12/21).
- Scored career high-tying 27 points on 12-of-16 shooting in win over Buffalo (12/1).
- Had 14 points, six rebounds and three blocks in Sunshine Slam game vs. Clemson (11/26).
- Tallied 12 points and seven rebounds in just 14 minutes of Sunshine Slam win over Fordham (11/25).
- Had first double-double in a Penn State uniform with 16 points, 10 rebounds and career high-tying five blocks in win over Purdue Fort Wayne (11/20).
- Was 8-for-12 from the field for 18 points, nine rebounds, two blocks and two steals in victory over UMBC (11/8).
- Tallied 16 points, seven rebounds, two blocks and a steal in season-opening win over Binghamton (11/4).

GAME 31 | PENN STATE AT #12 WISCONSIN | PAGE 19



SEASON/CAREER HIGHS

Points

Season 27 vs. Buffalo (12/1/24) Big Ten 24 at Minnesota (2/22/25) Career 27, 2 times (last: 12/1/24)

Rehnunds

Season 15 vs. Penn (12/29/24) Big Ten 11 vs, Washington (2/15/25) Career 15 vs. Penn (12/29/24)

Assists

<u>Season</u>	<u>3 at MSU (1/15/25)</u>
<u>Big Ten</u>	3 at MSU (1/15/25)
Career	<u>3, 2 times (last: 1/15/25)</u>

Steals

Season 2, 6 times (last: 2/11/25) Big Ten 2, 4 times (last: 2/11/25) 2, 7 times (last: 2/11/25) Career

Blocks

<u>Season</u>	7 at Illinois (1/8/25)
<u>Big Ten</u>	7 at Illinois (1/8/25)
Career	7 at Illinois (1/8/25)

FG Made

Season 12 vs. Buffalo (12/1/24) Big Ten 9 at Minnesota (2/22/25) Career 12 vs. Buffalo (12/1/24)

FG Attempted

Season 16 vs. Buffalo (12/1/24) Big Ten 14, 2 times (last: 2/22/25) 16 vs. Buffalo (12/1/24) Career

3FG Made

<u>Season</u>	<u>l vs. Buffalo (12/1/24)</u>
Big Ten	
Career	1, 4 times (last: 12/1/24)

3FG Attempted

<u>3 at Illinois (1/8/25)</u>
<u> 3 at Illinois (1/8/25)</u>
<u>3 at Illinois (1/8/25)</u>

FT Made

Season 8 vs. Binghamton (11/4/24) Big Ten 6, 2 times (last: 2/26/25) Career 8, 2 times (last: 11/4/24)

FT Attempted

Season 12 vs. Binghamton (11/4/24) Big Ten 9 vs. Ohio State (1/30/25) 14 vs. CMU (3/5/24) Career

Minutes

Season	35 at Indiana (2/26/25)
<u>Big Ten</u>	<u>35 at Indiana (2/26/25)</u>
Career	36 at Buffalo (3/8/24)

15 KACHI NZEH So. • Forward • 6-8 • 225 lbs.

Upper Darby, Pa. • George School/Xavier Major: Telecommunications

CAREER STATS

				Field G	ioals	3-Poir	nt	F-Thr	ows		Rebo	ounds	5					Scoring		
SEASON	TEAM	GP-GS	MIN/AVG	FG-FGA	FG%	3FG-3FGA	3FG%	FT-FTA	FT%	OFF	DEF	тот	AVG	PF-FO	A	то	BLK	STL	PTS	AVG
2023-24	XU	19-4	187/9.8	18-30	.600	0-0	.000	11-20	.550	18	29	47	2.5	13-0	8	11	7	6	47	2.5
2024-25	PSU	28-2	320/11.4	33-54	.611	0-0	.000	10-18	.556	24	38	62	2.2	48-0	1	9	9	3	76	2.7
TOTAL FO	R PSU	28-2	320/11.4	33-54	.611	0-0	.000	10-18	.556	24	38	62	2.2	48-0	1	9	9	3	76	2.7
TOTA	AL	47-6	507/10.8	51-84	.607	0-0	.000	21-38	.553	42	67	109	2.3	61-0	9	20	16	9	123	2.6

2024-25 GAME-BY-GAME STATS

				Tot	al	3-Point	ers	Free th	nrows	R	lebo	und	5							
Opponent	Date	GS	MIN	FG-FGA	РСТ	3FG-3FGA	РСТ	FT-FTA	РСТ	OFF I	DEF	тот	AVG	PF	A	то	BLK	STL	PTS	AVG
Binghamton	11/04/2024		11:10	2-3	.667	0-0	.000	2-2	1.000	2	1	3	3.0	4	0	1	0	0	6	6.0
UMBC	11/08/2024		12:34	1-2	.500	0-0	.000	2-3	.667	0	6	6	4.5	1	0	0	2	0	4	5.0
Saint Francis	11/12/2024		10:17	3-8	.375	0-0	.000	0-0	.000	4	1	5	4.7	2	0	0	0	0	6	5.3
vs Virginia Tech	11/15/2024		26:55	3-5	.600	0-0	.000	2-2	1.000	0	1	1	3.8	4	0	0	0	1	8	6.0
Purdue Fort Wayne	11/20/2024		12:16	3-3	1.000	0-0	.000	0-1	.000	0	2	2	3.4	2	0	0	0	0	6	6.0
vs Fordham	11/25/2024		19:22	1-2	.500	0-0	.000	1-1	1.000	1	2	3	3.3	1	1	1	0	0	3	5.5
vs Clemson	11/26/2024		07:12	1-2	.500	0-0	.000	0-0	.000	0	0	0	2.9	2	0	0	0	0	2	5.0
Buffalo	12/01/2024		13:48	1-2	.500	0-0	.000	1-2	.500	2	2	4	3.0	0	0	0	1	0	3	4.8
Purdue	12/05/2024		06:17	0-1	.000	0-0	.000	0-0	.000	0	0	0	2.7	2	0	0	0	0	0	4.2
at Rutgers	12/10/2024		12:47	2-3	.667	0-0	.000	0-1	.000	1	3	4	2.8	3	0	0	1	1	4	4.2
Coppin St.	12/14/2024		17:36	2-2	1.000	0-0	.000	2-2	1.000	1	2	3	2.8	1	0	1	2	0	6	4.4
at Drexel	12/21/2024		10:51	1-2	.500	0-0	.000	0-0	.000	2	3	5	3.0	0	0	0	1	0	2	4.2
Penn	12/29/2024		09:39	0-0	.000	0-0	.000	0-0	.000	0	2	2	2.9	1	0	0	0	0	0	3.8
at Illinois	01/08/2025		03:04	0-0	.000	0-0	.000	0-0	.000	0	0	0	2.7	0	0	0	0	1	0	3.6
Oregon	01/12/2025		10:29	0-0	.000	0-0	.000	0-0	.000	1	1	2	2.7	1	0	0	0	0	0	3.3
at Michigan St.	01/15/2025		15:53	2-2	1.000	0-0	.000	0-0	.000	0	3	3	2.7	3	0	0	0	0	4	3.4
Rutgers	01/20/2025		06:55	0-0	.000	0-0	.000	0-0	.000	0	1	1	2.6	1	0	1	0	0	0	3.2
at Iowa	01/24/2025		11:53	4-5	.800	0-0	.000	0-0	.000	1	2	3	2.6	3	0	0	0	0	8	3.4
at Michigan	01/27/2025		12:39	2-3	.667	0-0	.000	0-0	.000	2	1	3	2.6	3	0	2	0	0	4	3.5
Ohio St.	01/30/2025		06:59	1-1	1.000	0-0	.000	0-1	.000	0	1	1	2.6	1	0	1	0	0	2	3.4
Minnesota	02/04/2025	*	16:50	0-2	.000	0-0	.000	0-2	.000	3	0	3	2.6	3	0	0	1	0	0	3.2
at UCLA	02/08/2025	*	19:52	1-2	.500	0-0	.000	0-0	.000	2	2	4	2.6	3	0	0	1	0	2	3.2
at Southern California	02/11/2025		11:52	1-1	1.000	0-0	.000	0-1	.000	0	1	1	2.6	2	0	1	0	0	2	3.1
Washington	02/15/2025		06:19	0-1	.000	0-0	.000	0-0	.000	1	0	1	2.5	0	0	0	0	0	0	3.0
Nebraska	02/19/2025		09:58	1-1	1.000	0-0	.000	0-0	.000	1	1	2	2.5	0	0	0	0	0	2	3.0
at Minnesota	02/22/2025		07:37	1-1	1.000	0-0	.000	0-0	.000	0	0	0	2.4	0	0	0	0	0	2	2.9
at Indiana	02/26/2025		02:32	0-0	.000	0-0	.000	0-0	.000	0	0	0	2.3	2	0	1	0	0	0	2.8
Maryland	03/01/2025		06:50	0-0	.000	0-0	.000	0-0	.000	0	0	0	2.2	3	0	0	0	0	0	2.7
Totals		2	320:26	33-54	.611	0-0	.000	10-18	.556	24	38	62	2.2	48	1	9	9	3	76	2.7

2024-25 NOTES

- Got first start in the Blue & White against Minnesota (2/4), finishing with three rebounds and a block in 16 minutes of action.
- Was 4-for-5 from the field for Big Ten career-best eight points and three rebounds at Iowa (1/24).
- Had eight points, one rebound and one steal in win over Virginia Tech (11/15).
- Had six points and five rebounds in 10 minutes vs. St. Francis (11/12).
- Grabbed career high-tying six rebounds and added four points and two blocks in 12 minutes of action in win over UMBC (11/8).
- Made Penn State debut in season-opening win over Binghamton (11/4), finishing with six points and three rebounds in 11 minutes of action.
- Comes to Penn State after spending true freshman season at Xavier. Appeared in 19 games while making four starts during 2023-24 season and averaged 2.5 points and 2.5 rebounds per game while shooting 60 percent from the field in an average of 9.8 minutes per contest.



SEASON/CAREER HIGHS

Points

 Season
 8, 2 times (last: 1/24/25)

 Big Ten
 8 at Iowa (1/24/25)

 Career
 13 at Georgetown (3/2/24)

Rebounds

Season	6 vs. UMBC (11/8/24)
Big Ten	4, 2 times (last: 2/8/25)
Career	<u>6, 3 times (last: 11/8/24)</u>

Assists

<u>Season</u>	<u>l vs. Fordham (11/25/24)</u>
<u>Big Ten</u>	
Career	2. 3 times (last: 3/6/24)

Steals

<u>Season</u>	1, 3 times (last: 1/8/25)
Big Ten	1, 2 times (1/8/25)
<u>Career</u>	2 at Georgetown (3/2/24)

Blocks

Season	2, 2 times (last: 12/14/24)
Big Ten	1, 3 times (last: 2/8/25)
Career	2, 5 times (last: 12/14/24)

FG Made

 Season
 4 at Iowa (1/24/25)

 Big Ten
 4 at Iowa (1/24/25)

 Career
 5 at Georgetown (3/2/24)

FG Attempted

 Season
 8 vs. SFU (11/12/24)

 Big Ten
 5 at Iowa (1/24/25)

 Career
 8 vs. SFU (11/12/24)

3FG Made

Season	
Big Ten	
Career	
3FG Attempted	
Season	
Rig Ten	

Career	-
FT Made	

Season 2, 3 times (last: 12/14/24) Big Ten Career 3 at Georgetown (3/2/24)

FT Attempted

 Season
 3 vs. UMBC (11/8/24)

 Big Ten
 2 vs. Minnesota (2/4/25)

 Career
 6 at Seton Hall (2/14/24)

Minutes

 Season
 26 vs. Va Tech (11/15/24)

 Big Ten
 19 at UCLA (2/8/25)

 Career
 28 at Georgetown (3/2/24)

GAME 31 | PENN STATE AT #12 WISCONSIN | PAGE 21

24 ZACH HICKS

Sr. • Forward • 6-8 • 205 lbs. Camden, N.J. • Camden Catholic/Temple Major: Telecommunications

CAREER STATS

				Field Go	oals	3-Poir	nt	F-Thro	ws		Rebo	unds							Scor	ing
SEASON	TEAM	GP-GS	MIN/AVG	FG-FGA	FG%	3FG-3FGA	3FG%	FT-FTA	FT%	OFF	DEF	тот	AVG	PF-FO	Α	то	BLK	STL	PTS	AVG
2021-22	Temple	28-0	599/21.4	77-207	.372	61-163	.374	16-26	.615	14	101	115	4.1	30-0	17	14	10	19	231	8.3
2022-23	Temple	32-32	1033/32.3	102-293	.348	80-225	.356	22-32	.688	22	142	164	5.1	54-0	51	45	20	22	306	9.6
2023-24	PSU	33-33	886/26.9	92-261	.352	67-196	.342	26-32	.813	25	105	130	3.9	63-0	33	28	9	21	277	8.4
2024-25	PSU	30-30	953/31.8	112-240	.467	71-175	.406	51-64	.797	25	120	145	4.8	55-0	62	26	15	31	346	11.5
TOTAL F	OR PSU	63-63	1839/29.2	204-501	.407	138-371	.372	77-96	.802	50	225	275	4.4	118-0	95	54	24	52	623	9.9
тот	TAL	123-95	3471/28.2	383-1001	.383	279-759	.368	115-154	.747	86	468	554	4.5	202-0	163	113	54	93	1160	9.4

2024-25 GAME-BY-GAME STATS

				Tota	1	3-Point	ers	Free t	hrows		Rebo	unds								
Opponent	Date	GS	MIN	FG-FGA	PCT	3FG-3FGA	РСТ	FT-FTA	РСТ	OFF	DEF	тот	AVG	PF	Α	то	BLK	STL	PTS	AVG
Binghamton	11/04/2024	*	27:04	9-12	.750	4-6	.667	0-0	.000	3	4	7	7.0	1	4	0	1	3	22	22.0
UMBC	11/08/2024	*	23:16	4-9	.444	3-7	.429	1-3	.333	1	4	5	6.0	2	3	1	3	0	12	17.0
Saint Francis	11/12/2024	*	30:04	3-8	.375	2-7	.286	1-2	.500	0	5	5	5.7	2	2	0	1	2	9	14.3
vs Virginia Tech	11/15/2024	*	34:42	6-10	.600	5-9	.556	2-4	.500	0	5	5	5.5	2	0	1	1	3	19	15.5
Purdue Fort Wayne	11/20/2024	*	31:41	5-11	.455	5-9	.556	2-2	1.000	1	2	3	5.0	3	2	0	1	2	17	15.8
vs Fordham	11/25/2024	*	31:41	6-9	.667	3-5	.600	1-1	1.000	1	2	3	4.7	2	1	0	0	1	16	15.8
vs Clemson	11/26/2024	*	37:11	3-6	.500	1-4	.250	0-0	.000	0	5	5	4.7	1	3	0	0	0	7	14.6
Buffalo	12/01/2024	*	30:07	1-2	.500	1-1	1.000	2-4	.500	1	3	4	4.6	2	3	2	0	0	5	13.4
Purdue	12/05/2024	*	30:36	3-6	.500	2-5	.400	3-4	.750	0	3	3	4.4	2	1	1	1	1	11	13.1
at Rutgers	12/10/2024	*	34:19	6-12	.500	6-10	.600	2-2	1.000	0	6	6	4.6	3	3	0	0	2	20	13.8
Coppin St.	12/14/2024	*	21:03	2-8	.250	2-8	.250	0-0	.000	1	4	5	4.6	2	1	1	0	0	6	13.1
at Drexel	12/21/2024	*	35:49	2-6	.333	1-4	.250	3-3	1.000	1	5	6	4.8	4	6	1	0	4	8	12.7
Penn	12/29/2024	*	21:47	2-8	.250	0-4	.000	0-0	.000	2	1	3	4.6	1	0	0	0	0	4	12.0
Northwestern	01/02/2025	*	26:44	5-8	.625	3-6	.500	7-9	.778	1	2	3	4.5	3	1	0	0	0	20	12.6
Indiana	01/05/2025	*	25:39	2-7	.286	1-5	.200	2-2	1.000	0	4	4	4.5	3	3	0	0	0	7	12.2
at Illinois	01/08/2025	*	33:49	3-5	.600	1-2	.500	4-4	1.000	1	6	7	4.6	0	0	2	0	2	11	12.1
Oregon	01/12/2025	*	34:24	5-11	.455	2-7	.286	2-2	1.000	2	5	7	4.8	2	4	1	0	2	14	12.2
at Michigan St.	01/15/2025	*	36:39	4-7	.571	4-7	.571	2-2	1.000	0	4	4	4.7	3	2	1	0	1	14	12.3
Rutgers	01/20/2025	*	35:40	2-7	.286	2-6	.333	2-2	1.000	0	2	2	4.6	1	3	1	0	0	8	12.1
at Iowa	01/24/2025	*	36:23	3-9	.333	3-9	.333	0-0	.000	1	4	5	4.6	0	2	2	0	0	9	12.0
at Michigan	01/27/2025	*	32:48	3-7	.429	1-4	.250	0-0	.000	0	3	3	4.5	4	1	2	0	0	7	11.7
Ohio St.	01/30/2025	*	34:02	4-8	.500	3-6	.500	2-2	1.000	0	5	5	4.5	3	1	0	1	0	13	11.8
Minnesota	02/04/2025	*	33:56	2-6	.333	1-5	.200	6-8	.750	1	3	4	4.5	1	1	1	1	0	11	11.7
at UCLA	02/08/2025	*	30:12	5-8	.625	2-5	.400	2-2	1.000	1	7	8	4.7	1	0	1	1	0	14	11.8
at Southern California	02/11/2025	*	33:31	4-12	.333	2-9	.222	0-0	.000	2	1	3	4.6	1	1	2	0	0	10	11.8
Washington	02/15/2025	*	35:45	2-8	.250	2-6	.333	4-4	1.000	0	4	4	4.6	0	0	0	0	2	10	11.7
Nebraska	02/19/2025	*	33:56	7-12	.583	5-9	.556	0-0	.000	2	4	6	4.6	1	2	1	0	3	19	12.0
at Minnesota	02/22/2025	*	31:39	2-4	.500	1-3	.333	0-0	.000	1	7	8	4.8	1	4	1	2	2	5	11.7
at Indiana	02/26/2025	*	34:56	4-8	.500	1-3	.333	1-2	.500	1	2	3	4.7	2	4	3	0	1	10	11.7
Maryland	03/01/2025	*	33:16	3-6	.500	2-4	.500	0-0	.000	1	8	9	4.8	2	4	1	2	0	8	11.5
Totals		30	952:39	112-240	.467	71-175	.406	51-64	.797	25	120	145	4.8	55	62	26	15	31	346	11.5

2024-25 NOTES

- Made five 3-pointers en route to 19 points and six rebounds in win over Nebraska (2/19).
- Led team with 14 points and eight rebounds at UCLA (2/8).
- Registered third-straight double-digit scoring game with 14 points, four rebounds and two assists at #12 Michigan State (1/15).
- Had 14 points, seven rebounds and four assists against #15 Oregon (1/12).
- Scored 1,000th career point with game-opening triple in 11-point, seven-rebound performance at #13 Illinois (1/8).
- Tallied a team-best 20 points behind a career-high seven made free throws in win over Northwestern (1/2).
 Drained six 3-pointers to finish with 20 points, six rebounds, three assists and two steals at Rutgers (12/10).
- Finished with 11 points, three rebounds and block and steal in win over #8 Purdue (12/5).
- Had 16 points on 6-of-9 shooting in Sunshine Slam opener vs. Fordham (11/25).
- Drilled five 3-pointers in second-straight game for 17 points, three rebounds and two assists vs. Purdue Fort Wayne (11/20).
- Had game high-tying 19 points behind five made triples and added five rebounds and three steals in win over Virginia Tech (11/15).
- Finished with 12 points, five rebounds and a career-best three blocks in win over UMBC (11/8).
- Scored 22 points on 9-of-12 shooting and added seven rebounds in season-opening win over Binghamton (11/4).
- Coming off a junior season in which he was named honorable mention All-Big Ten. Led Penn State with 67
 made 3-pointers and ranked second on the team in rebounds (130) and free throw percentage (81.3%).



SEASON/CAREER HIGHS

Points

 Season 22 vs. Binghamton (11/4/24)

 Big Ten
 20, 3 times (last: 1/2/25)

 Career
 35 vs. Del. St. (12/22/21)

Rebounds

Season	9 vs. Maryland (3/1/25)
Big Ten	9 vs. Maryland (3/1/25)
Career	11 at SMU (2/8/23)

Assists

Season	<u>6 at Drexel (12/21/24)</u>
Big Ten	4, 4 times (last: 3/1/25)
Career	6 at Drexel (12/21/24)

Steals

 Season
 4 at Drexel (12/21/24)

 Big Ten
 3 vs. Nebraska (2/19/25)

 Career
 4.3 times (last: 12/21/24)

Blocks

Season	3 vs. UMBC (11/8/24)
Big Ten	2, 3 times (last: 3/1/25)
Career	3 vs. UMBC (11/8/24)

FG Made

 Season 9 vs. Binghamton (11/4/24)

 Big Ten
 7.2 times (last: 2/19/25)

 Career
 12 vs. Del. St. (12/22/21)

FG Attempted

 Season
 12.4 times (last: 2/19/25)

 Big Ten
 14.3 times (last: 2/19/25)

 Career
 18 vs. Del. St. (12/22/21)

3FG Made

 Season
 5, 3 times (last: 2/19/25)

 Big Ten
 6, 2 times (last: 12/10/24)

 Career
 10 vs. Del. St. (12/22/21)

3FG Attempted

 Season
 10 at Rutgers (12/10/24)

 Big Ten
 11 vs. Michigan (3/13/24)

 Career
 16 vs. Del. St. (12/22/21)

FT Made

 Season
 7 vs. NWestern (1/2/25)

 Big Ten
 7 vs. NWestern (1/2/25)

 Career
 7 vs. NWestern (1/2/25)

FT Attempted

 Season
 9 vs. NWestern (1/2/25)

 Big Ten
 9 vs. NWestern (1/2/25)

 Career
 9 vs. NWestern (1/2/25)

Minutes

 Season
 37 vs. Clemson (11/26/24)

 Big Ten
 36 at MSU (1/15/25)

 Career
 43 at Cincinnati (2/22/23)

52 HUDSON WARD Fr. • Forward • 6-7 • 210 lbs.

Leduc, Alberta, Canada • Western Canada Prep Academy Major: Kinesiology - Movement Science

CAREER STATS

				Field G	ioals	3-Poi	nt	F-Thr	ows		Rebo	und	5						Scoring
SEASON	TEAM	GP-GS	MIN/AVG	FG-FGA	FG%	3FG-3FGA	3FG%	FT-FTA	FT%	OFF	DEF	тот	AVG	PF-FO	A	то	BLK	STL	PTS AV
2024-25	PSU	8-0	22/2.7	0-2	.000	0-1	.000	0-0	.000	2	3	5	0.6	1-0	1	1	1	0	0 0.0
тот	AL	8-0	22/2.7	0-2	.000	0-1	.000	0-0	.000	2	3	5	0.6	1-0	1	1	1	0	0 0.0

2024-25 GAME-BY-GAME STATS

				Tota	al	3-Point	ers	Free th	rows		Rebo	und	5							
Opponent	Date	GS	MIN	FG-FGA	РСТ	3FG-3FGA	РСТ	FT-FTA	РСТ	OFF	DEF	тот	AVG	PF	A	то	BLK	STL F	ъ	AVG
Binghamton	11/04/2024		03:30	0-2	.000	0-1	.000	0-0	.000	1	1	2	2.0	0	0	0	0	0	0	0.0
UMBC	11/08/2024		03:52	0-0	.000	0-0	.000	0-0	.000	0	0	0	1.0	0	0	1	0	0	0	0.0
vs Virginia Tech	11/15/2024		00:39	0-0	.000	0-0	.000	0-0	.000	0	0	0	0.7	0	0	0	0	0	0	0.0
Buffalo	12/01/2024		01:36	0-0	.000	0-0	.000	0-0	.000	0	0	0	0.5	0	0	0	0	0	0	0.0
Coppin St.	12/14/2024		05:07	0-0	.000	0-0	.000	0-0	.000	1	2	3	1.0	0	1	0	1	0	0	0.0
Penn	12/29/2024		03:02	0-0	.000	0-0	.000	0-0	.000	0	0	0	0.8	0	0	0	0	0	0	0.0
Ohio St.	01/30/2025		01:26	0-0	.000	0-0	.000	0-0	.000	0	0	0	0.7	1	0	0	0	0	0	0.0
at UCLA	02/08/2025		02:32	0-0	.000	0-0	.000	0-0	.000	0	0	0	0.6	0	0	0	0	0	0	0.0
Totals		0	21:44	0-2	.000	0-1	.000	0-0	.000	2	3	5	0.6	1	1	1	1	0	0	0.0

2024-25 NOTES

- Pulled down career-high three rebounds and dished an assist in win over Coppin State (12/14).
- Made collegiate debut and tallied two rebounds in win over Binghamton (11/4).
- Three-star forward who ranked as a top-200 player in his class per 247Sports. Averaged 26.2 points, 9.6 rebounds, 5.2 assists, 2.0 steals and 1.1 blocks per game through two seasons at Western Canada Prep Academy as a two-time team MVP and two-time team captain under head coach Sunny Sooch. Led Western Canada Prep to a 56-24 record in his two combined seasons. Earned Biosteel All-Canadian All-Star honors in both junior and senior seasons. Recorded three 50-plus point triple-doubles in prep career. Played for Uplay Canada in 2023 EYBL Peach Jam. Played on U17 Team Canada in FIBA Basketball World Cup. Was an honor roll student.



SEASON/CAREER HIGHS Points Season Big Ten <u>Career</u> Rebounds Season 3 vs. Coppin St. (12/14/24) Big Ten Career 3 vs. Coppin St. (12/14/24) Assists Season 1 vs. Coppin St. (12/14/24) Big Ten Career 1 vs. Coppin St. (12/14/24) Steals <u>Season</u> <u>Big Ten</u> <u>Career</u> Blocks Season 1 vs. Coppin St. (12/14/24) Big Ten Career 1 vs. Coppin St. (12/14/24) FG Made Season <u>Big Ten</u> Career FG Attempted Season 2 vs. Binghamton (11/4/24) <u>Big Ten</u> Career 2 vs. Binghamton (11/4/24) 3FG Made Season Big Ten <u>Career</u> **3FG** Attempted Season 1 vs. Binghamton (11/4/24) <u>Big Ten</u> Career 1 vs. Binghamton (11/4/24) FT Made <u>Season</u> Big Ten Career FT Attempted Season <u>Big Ten</u> <u>Career</u> Minutes Season 5 vs. Coppin St. (12/14/24) Big Ten Career 5 vs. Coppin St. (12/14/24)

GAME 1: Penn State 108, Binghamton 66 Nov. 4, 2024 - Bryce Jordan Center - University Park, Pa.

Bingh	namton - 66		Re	cord: 0																	
				FG	3P	FT		bou		Fo		ΤР	AS	то	ST		cks	+/-		ng By Pe	eriod
NO.	Name		Min	M-A	M-A	M-A	OR	DR		PF	FD	•••	~		-	BS	BA		1 st FG%	9-28	32.1%
0	Tymu Chenery	F	27:36	5-9	2-4	1-3	1	4	5	2	4	13	1	6	2	0	2	-30	3PT%	3-9	33.3%
21	Ben Callahan-Gold	F	27:32	2-9	2-8	0-0	0	1	1	3	1	6	0	1	0	0	0	-38	FT%	2-5	40%
22	Gavin Walsh	F	09:31	0-4	0-0	0-0	0	2	2	5	1	0	2	2	0	0	2	-5	2 nd FG%	15-28	53.6%
1	Jayden Lemond	G	23:41	1-4	0-0	0-0	1	2	3	0	2	2	4	4	0	0	2	-19	3PT%	4-10	40.0%
3	Evan Ashe	G	28:37	7-12	2-4	0-0	1	2	3	2	1	16	1	1	0	1	0	-24	FT%	9-10	90%
5	Nehemiah Benson		23:09	2-6	0-1	1-2	1	2	3	4	2	5	1	3	0	0	1	-19	GM FG%	24-56	42.9%
10	Chris Walker		23:59	4-6	0-0	4-4	2	2	4	4	3	12	2	1	0	0	0	-33	3PT%	7-19	36.8%
23	Wes Peterson		17:07	3-4	1-2	0-0	0	2	2	2	0	7	1	1	0	0	0	-24	FT%	11-15	73.3%
24	Jackson Benigni		10:49	0-0	0-0	4-4	1	1	2	3	2	4	2	0	0	0	0	-11	Dead	Ball Rebo	ounds: 0, 0
35	Max Sims		03:30	0-0	0-0	1-2	0	1	1	0	1	1	0	2	0	0	0	-4			
13	Dominic Capriotti		02:58	0-1	0-0	0-0	0	0	0	1	0	0	0	0	0	0	0	-2			
2	Robby Phillips		01:31	0-1	0-0	0-0	1	0	1	0	0	0	0	0	0	0	0	-1			
Tean	n						3	2	5			0		0							
Tota	ls			24-56	7-19	11-15	11	21	32	26	17	66	14	21	2	1	7	-42			
													Te	chn	ical	Fou	Is::N	ONE			
onn	St 108		Re	cord: 1	.0													0.12			
				FG	3P	FT	Re	bou	nds	Fo	uls		1	1		Ble	ocks		Shooti	ng By Pe	eriod
NO.	Name		Min	M-A	M-A	M-A		DR			FD	ΤР	AS	то	ST	BS		+/-	1st FG%	14-30	46.7%
14	Yanic Konan Niederhaus	er	22:20	4.7	0-1	0.40	~	~	7		~	40		0	1	2		27	3PT%	5-12	41.7%
14		F	22:20	4-7	0-1	8-12	2	5	/	0	6	16	0	0	1	2	0	27	FT%	21-25	84%
24	Zach Hicks	F	27:04	9-12	4-6	0-0	3	4	7	1	0	22	4	0	3	1	0	30	2nd FG%	21-39	53.8%
1	Ace Baldwin Jr.	G	23:28	5-8	4-5	1-1	0	0	0	2	1	15	4	2	3	0	0	22	3PT%	8-19	42.1%
4	Freddie Dilione V	G	22:31	3-7	0-3	4-6	0	3	3	1	5	10	1	1	2	0	0	33	FT%	4-7	57.1%
5	Puff Johnson	G	23:09	2-5	1-2	0-0	1	3	4	1	2	5	1	1	0	2	0	21	GM FG%	35-69	50.7%
15	Kachi Nzeh		11:10	2-3	0-0	2-2	2	1	3	4	1	6	0	1	0	0	0	9	3PT%	13-31	41.9%
2	D'Marco Dunn		16:11	4-9	2-5	2-2	0	2	2	3	2	12	0	0	3	0	1	11	ET%	25-32	78.1%
3	Nick Kern		22:27	0-1	0-0	8-8	з	2	5	0	7	8	4	0	4	2	0	23	Dood	Ball Rebo	
0	Jahvin Carter		16:32	2-9	0-5	0-1	0	2	2	1	2	4	3	0	0	0	0	20	Deau	Dall Hebu	Julius. 4, 0
7	Dominick Stewart		09:23	4-5	2-2	0-0	2	1	3	3	0	10	0	0	0	0	0	9			
52	Hudson Ward		03:30	0-2	0-1	0-0	1	1	2	0	0	0	0	0	0	0	0	4			
10	Joe Sedora		02:15	0-1	0-1	0-0	0	0	0	1	0	0	0	0	0	0	0	1			
Tean	n						2	1	3			0		0							
Tota	ls			35-69	13-31	25-32	16	25	41	17	26	108	17	5	16	7	1	42			
													Te	chn	ical	Fou	ls::N	ONE			
	BING	T	PSL	J							_										
Biaa	est lead 0 (1st 20:0	2	M (ond)	2.55)	Points			BIN	-	SU	Pe	eriod									
	Scoring Run 7(2 nd 14:0		11(1 st 8	,	Turno Paint	vers		7	_	31 12			15	st 2	nd	то	Т				
	Changes	0	11(1~0	.40)		nd Char	00	32		+2 30	E	BING	2	3 .	43	66	6				
	as Tied	2			Fast F	Rreaks		8	2	25											
Time	es Tied	2	37:3		Fast E Bench	Breaks		8 29	_	25 10		PSU	5	4	54	10	8				

GAME 2: Penn State 103, UMBC 54 Nov. 8, 2024 - Bryce Jordan Center - University Park, Pa.

UMBC - 54		Re	cord: 1																	
			FG	3P	FT	Re	bou	nds	Fo		ΤР	AS	то	sт	Blo	ocks	+/-		ng By Pe	riod
NO. Name		Min	M-A	M-A	M-A	OR	DR	тот	PF	FD		~5	10	51	BS	BA	+/-	1 st FG%	10-35	28.6
2 Josh Odunow			1-6	0-0	0-0	1	2	3	5	0	2	2	2	0	0	1	-22	3PT%	5-16	31.3
6 Louie Jordan	F	28:53	2-5	1-3	0-0	0	4	4	3	1	5	1	1	0	0	0	-29	FT%	3-6	50
 Ace Valentine 			3-10		1-2	0	5	5	0	1	8	2	4	1	0	2	-21	2 nd FG%	9-30	30.0
23 Bryce Johnso			4-10	2-5	3-4	0	0	0	3	4	13	2	1	3	0	2	-40	3PT%	3-8	37.5
24 Marcus Bank	s G	30:11	4-14	2-5	1-2	0	7	7	4	3	11	6	5	3	0	0	-38	FT%	5-8	62.5
4 Marlon Short		20:10	1-4	0-0	2-4	2	1	3	1	2	4	0	0	0	0	0	-28	GM FG%	19-65	29.2
5 Daylon Dicke	rson	10:52	1-2	0-0	1-2	0	1	1	4	2	3	0	0	2	1	1	-13	3PT%	8-24	33.3
10 Devan Sapp		13:19	2-7	2-5	0-0	3	1	4	1	0	6	0	0	0	0	1	-12	FT%	8-14	57.1
7 Tim Eze		04:21	0-0	0-0	0-0	0	2	2	1	0	0	0	2	0	0	0	-9	Dead	Ball Rebo	unds: 3
20 JC Harris		06:37	0-1	0-0	0-0	0	1	1	1	0	0	0	0	0	0	0	-12			
22 Torin Bosch		06:41	0-4	0-1	0-0	1	0	1	2	0	0	0	0	1	0	1	-13			
15 Ashton Reese		03:52	1-1	0-0	0-0	0	0	0	0	0	2	0	1	0	0	0	-5			
14 Alpha Chibarr	ibe	03:11	0-1	0-0	0-0	0	0	0	0	0	0	0	1	0	0	0	-3			
Team						2	2	4			0		0							
Totals			19-65	5 8-24	8-14	9	26	35	25	13	54	13	17	10	1	8	-49			
												T	echr	nical	Fou	IIS::N	ONE			
Penn St 103		Be	cord: 2	-0																
			FG	3P	FT	B	eboi	unds	Fc	ouls		1	1	1	BI	ocks		Shooti	ng By Pe	riod
NO. Name		Min	M-A	M-A	M-A	OF	DR	тот	PF	FD	TP	AS	TC	ST	BS	BA	+/-	1 st FG%	16-31	51.6
14 Yanic Konan I	Niederhauser	04.00					-	0		~	1.0	0				0	40	3PT%	1-8	12.5
14	F		8-12	0-1	2-4	2	7	9	0	3	18	0	0	2	2	0	13	FT%	10-14	71.4
24 Zach Hicks	F		4-9	3-7	1-3	1	4	5	2	2	12		1	0	3	0	22	2nd FG%	21-36	58.3
 Ace Baldwin J 			2-9	0-3	3-4	0		4	1	7	7	8	4	2	0	1	41	3PT%	9-15	60.0
4 Freddie Dilion		19:22	2-5	0-1	2-3	1	4	5	1	3	6	1	1	0	0	0	19	FT%	9-15	60
5 Puff Johnson	G	22:51	3-7	1-3	2-2	4	4	8	2	3	9	2	0	2	0	0	25	GM EG%	37-67	55.2
2 D'Marco Duni	ı	18:32	5-7	2-3	4-4	0	3	3	3	2	16	1	0	1	0	0	33	3PT%	10-23	43.5
3 Nick Kern		19:00	4-4	0-0	2-2	0	0	0	0	1	10	0	1	1	1	0	28	FT%	19-29	65.5
15 Kachi Nzeh		12:34	1-2	0-0	2-3	0	6	6	1	2	4	0	0	0	2	0	27		Ball Rebo	
7 Dominick Ster	wart	11:38	3-6	1-2	0-2	0	3	3	1	1	7	3	2	3	0	0	21	Doud	Dunneou	unus. 4
0 Jahvin Carter		14:00	4-5	3-3	1-2	1	1	2	2	1	12	3	1	1	0	0	11			
52 Hudson Ward		03:52	0-0	0-0	0-0	0	0	0	0	0	0	0	1	0	0	0	3			
10 Joe Sedora		02:50	1-1	0-0	0-0	1	1	2	0	0	2	0	0	0	0	0	2			
Team						0	3	3			0		0							
Totals			37-67	10-23	19-29	10	40	50	13	25	103	3 21	11	12	8	1	49			
												Т	echr	nical	Fou	IIs::N	ONE			
	UMBC	DC'																		
		PSI		Points	s from		UN	IBC	PSI	J	Peri	od b	v Pe	riod	Sco	orina				
Biggest lead	0 (1 st 20:00)	51 (2 nd	1:08)	Turno	vers		1	8	22				1st			гот				
Best Scoring Run	8(1 st 8:35)	13(2 nd 1	0:11)	Paint			2	20	52	11					-	-				
Lead Changes	()	ĺ.	Secor	nd Cha	ince		3	23	11	UM	вс	28	26	5	54				
Times Tied					Breaks			8	23	-11			-	1	+					
Time with Lead	00:00	37:4	8	Bench				15	51	-11	PS	SU	43	60		103				

GAME 3: Penn State 92, St. Francis (Pa.) 62

Nov. 12, 2024 - Bryce Jordan Center - University Park, Pa.

				FG	3P	FT	Re	bou	nds	For	uls			_		Blo	cks		S	hootin	ng By Pe	eriod
NO.	Name		Min	M-A	M-A	M-A	OR	DR	тот	PF		TP	AS	то	ST	BS	BA	+/-	1 st F		13-30	43.39
5	Daemar Kelly	F	27:35	4-9	1-5	1-1	1	2	3	3	2	10	0	6	1	0	1	-30	. 3	PT%	6-15	40.09
31	Valentino Pinedo	F	33:34	5-8	0-0	1-4	4	8	12	2	7	11	2	2	2	2	0	-21	F	т%	6-9	66.7%
2	Ace Talbert	G	27:02	3-11	2-10	0-4	0	1	1	3	2	8	2	1	2	0	0	-12	2 nd F	G%	9-29	31.09
11	Riley Parker	G	19:49	1-3	1-2	0-0	0	2	2	4	0	3	2	2	0	2	1	-16	3	PT%	3-16	18.89
14	Bobby Rosenberger	G	32:50	4-11	1-3	5-6	4	1	5	2	4	14	2	4	0	0	1	-30	F	т%	3-8	37.5%
7	Jeremy Clayville		34:58	3-12	3-9	0-0	1	7	8	2	0	9	2	2	3	0	0	-21	GM F	G%	22-59	37.39
4	Juan Cranford, Jr.		11:40	2-3	1-1	0-0	0	0	0	2	0	5	0	2	2	0	0	-10	3	PT%	9-31	29.09
0	Chris Moncrief		03:52	0-1	0-0	0-0	0	0	0	0	0	0	0	0	0	0	0	0	F	Т%	9-17	52.99
32	Aidan Harris		04:12	0-0	0-0	0-0	0	0	0	2	0	0	0	2	0	0	0	-8	-	Dead E	Ball Rebo	ounds: 6.
3	Miles Webb		02:14	0-0	0-0	2-2	0	0	0	0	1	2	0	0	0	0	0	-1				
15	Victor Payne		02:14	0-1	0-1	0-0	0	0	0	0	0	0	0	0	0	0	0	-1				
Tear	n						1	2	3			0		3		•						
Tota	ls			22-59	9-31	9-17	11	23	34	20	16	62	10	24	10	4	3	-30				
enn	St 92		ne	cord: 3-																		
				FG	3P	FT	R	ebo	unds	Fo	ouls	то		TO	ст	Blo	ocks		S	hootin	ng By Pe	eriod
NO.	Name		Min	FG M-A	3P M-A	FT M-A			unds тот		FD	TΡ	AS	то	ST	Blo	BA BA	+/-	S 1 st F		17-33	
NO. 14	Name Yanic Konan Niederha	auser F	Min 20:19					DR				TP	AS 2	TO	ST 0			31	1 st F 3i			51.5% 37.5%
				M-A	M-A 0-0 2-7	M-A	OF	DR	тот	PF	FD		-			BS	BA	31 21	1 st F 3i F	G% PT% T%	17-33 6-16 5-9	51.59 37.59 55.69
14	Yanic Konan Niederha Zach Hicks Ace Baldwin Jr.	F	20:19	M-A 3-4	M-A 0-0 2-7 2-7	м-а 5-5	оғ 0	DR 7	тот 7	PF 3	FD 3	11	2	1	0	вs 1	ВА 0	31	1 st F 3i F 2 nd F	G% PT% T% G%	17-33 6-16 5-9 17-36	51.59 37.59 55.69 47.29
14 24	Yanic Konan Niederha Zach Hicks Ace Baldwin Jr. Freddie Dilione V	F G G	20:19 30:04 34:02 12:26	M-A 3-4 3-8 5-14 2-7	M-A 0-0 2-7 2-7 0-2	M-A 5-5 1-2 4-4 0-1	0F 0 0 2	7 7 5 2 1	тот 7 5 2 3	PF 3 2 3 1	FD 3 2 5 1	11 9 16 4	2 2 6 2	1 0 6 0	0 2 3 2	BS 1 1	ва 0 1 1	31 21 34 15	1 st F 3 F 2 nd F 3	G% PT% T%	17-33 6-16 5-9	51.59 37.59 55.69 47.29 27.39
14 24 1	Yanic Konan Niederha Zach Hicks Ace Baldwin Jr. Freddie Dilione V Puff Johnson	F G	20:19 30:04 34:02 12:26 26:22	M-A 3-4 3-8 5-14 2-7 7-8	M-A 0-0 2-7 2-7 0-2 3-4	M-A 5-5 1-2 4-4	0F 0 0 2 1	7 5 2 1 2	тот 7 5 2 3 3	PF 3 2 3 1 2	FD 3 2 5 1 4	11 9 16	2 2 6 2 0	1 0 6 0 2	0 2 3 2 4	BS 1 1 0	BA 0 1 1 0	31 21 34	1 st F 3 F 2 nd F 3	G% PT% T% G% PT% T%	17-33 6-16 5-9 17-36 3-11	51.59 37.59 55.69 47.29 27.39 90.99
14 24 1 4	Yanic Konan Niederha Zach Hicks Ace Baldwin Jr. Freddie Dilione V Puff Johnson D'Marco Dunn	F G G	20:19 30:04 34:02 12:26	M-A 3-4 3-8 5-14 2-7	M-A 0-0 2-7 2-7 0-2	M-A 5-5 1-2 4-4 0-1	0F 0 0 2	7 7 5 2 1	тот 7 5 2 3	PF 3 2 3 1	FD 3 2 5 1	11 9 16 4	2 2 6 2	1 0 6 0 2 1	0 2 3 2 4 0	BS 1 1 0 0	BA 0 1 1 0 0	31 21 34 15	1 st F 3 2 nd F 3 5 GM F	G% PT% T% G% PT% T% G%	17-33 6-16 5-9 17-36 3-11 10-11 34-69	51.59 37.59 55.69 47.29 27.39 90.99 49.39
14 24 1 4 5	Yanic Konan Niederha Zach Hicks Ace Baldwin Jr. Freddie Dilione V Puff Johnson D'Marco Dunn Nick Kern	F G G	20:19 30:04 34:02 12:26 26:22	M-A 3-4 3-8 5-14 2-7 7-8 4-6 2-4	M-A 0-0 2-7 2-7 0-2 3-4	M-A 5-5 1-2 4-4 0-1 3-5	0F 0 0 2 1	7 5 2 1 2	тот 7 5 2 3 3 3 3 1	PF 3 3 1 2 3 1 2 3 1	FD 3 2 5 1 4 2 1	11 9 16 4 20 10 4	2 2 6 2 0	1 0 6 0 2 1 2	0 2 3 2 4	BS 1 1 0 0 0 0	BA 0 1 1 0 0 0	31 21 34 15 20	1 st F 31 2 nd F 31 F GM F 31	G% PT% T% G% PT% T%	17-33 6-16 5-9 17-36 3-11 10-11	51.59 37.59 55.69 47.29 27.39 90.99 49.39 33.39
14 24 1 4 5 2	Yanic Konan Niederha Zach Hicks Ace Baldwin Jr. Freddie Dilione V Puff Johnson D'Marco Dunn Nick Kern Kachi Nzeh	F G G	20:19 30:04 34:02 12:26 26:22 14:26 21:18 10:17	M-A 3-4 3-8 5-14 2-7 7-8 4-6	M-A 0-0 2-7 2-7 0-2 3-4 1-2	M-A 5-5 1-2 4-4 0-1 3-5 1-1	0F 0 0 2 1 1 0 4	7 5 2 1 2 2 1 1 2	тот 7 5 2 3 3 3 3 1 5	PF 3 2 3 1 2 3	FD 3 2 5 1 4 2	11 9 16 4 20 10 4 6	2 2 6 2 0 0	1 0 6 0 2 1 2 1 2 0	0 2 3 2 4 0 3 0	BS 1 0 0 0 0	BA 0 1 1 0 0	31 21 34 15 20 13 5 1	1 st F 31 2 nd F 31 F GM F 31 5	G% PT% T% G% PT% T% G% PT% T%	17-33 6-16 5-9 17-36 3-11 10-11 34-69 9-27 15-20	51.59 37.59 55.69 47.29 27.39 90.99 49.39 33.39 75.09
14 24 1 4 5 2 3	Yanic Konan Niederha Zach Hicks Ace Baldwin Jr. Freddie Dilione V Puff Johnson D'Marco Dunn Nick Kern Kachi Nzeh Dominick Stewart	F G G	20:19 30:04 34:02 12:26 26:22 14:26 21:18 10:17 13:42	M-A 3-4 3-8 5-14 2-7 7-8 4-6 2-4	M-A 0-0 2-7 2-7 0-2 3-4 1-2 0-1	M-A 5-5 1-2 4-4 0-1 3-5 1-1 0-0	0 0 0 2 1 1 0 4 3	7 5 2 1 2 2 1	TOT 7 5 2 3 3 3 1 5 6	PF 3 3 1 2 3 1 2 3 1	FD 3 2 5 1 4 2 1 0 1	11 9 16 4 20 10 4	2 2 6 2 0 4 0 4 0	1 0 6 0 2 1 2	0 2 3 2 4 0 3	BS 1 0 0 0 0 1	BA 0 1 1 0 0 0	31 21 34 15 20 13 5 1 9	1 st F 31 2 nd F 31 F GM F 31 5	G% PT% T% G% PT% T% G% PT% T%	17-33 6-16 5-9 17-36 3-11 10-11 34-69 9-27	51.5% 37.5% 55.6% 47.2% 90.9% 49.3% 33.3% 75.0%
14 24 1 4 5 2 3	Yanic Konan Niederha Zach Hicks Ace Baldwin Jr. Freddie Dilione V Puff Johnson D'Marco Dunn Nick Kern Kachi Nzeh Dominick Stewart Jahvin Carter	F G G	20:19 30:04 34:02 12:26 26:22 14:26 21:18 10:17 13:42 10:02	M-A 3-4 3-8 5-14 2-7 7-8 4-6 2-4 3-8 3-4 2-4	M-A 0-0 2-7 2-7 0-2 3-4 1-2 0-1 0-0 1-1 0-1	M-A 5-5 1-2 4-4 0-1 3-5 1-1 0-0 0-0	0F 0 0 2 1 1 0 4	7 5 2 1 2 2 1 1 3 0	тот 7 5 2 3 3 3 3 1 5 6 0	PF 3 2 3 1 2 3 1 2 3 1 2 2	FD 3 2 5 1 4 2 1 0 1 0 1 0	11 9 16 4 20 10 4 6	2 6 2 0 4 0 1 2	1 0 6 0 2 1 2 0 3 0 3	0 2 3 2 4 0 3 0 2 1	BS 1 0 0 0 0 1 1 0	BA 0 1 1 0 0 0 1 1 1 0	31 21 34 15 20 13 5 1 9 -2	1 st F 31 2 nd F 31 F GM F 31 5	G% PT% T% G% PT% T% G% PT% T%	17-33 6-16 5-9 17-36 3-11 10-11 34-69 9-27 15-20	51.5% 37.5% 55.6% 47.2% 90.9% 49.3% 33.3% 75.0%
14 24 1 4 5 2 3 15 7	Yanic Konan Niederha Zach Hicks Ace Baldwin Jr. Freddie Dilione V Puff Johnson D'Marco Dunn Nick Kern Kachi Nzeh Dominick Stewart	F G G	20:19 30:04 34:02 12:26 26:22 14:26 21:18 10:17 13:42	M-A 3-4 3-8 5-14 2-7 7-8 4-6 2-4 3-8 3-4	M-A 0-0 2-7 2-7 0-2 3-4 1-2 0-1 0-0 1-1	M-A 5-5 1-2 4-4 0-1 3-5 1-1 0-0 0-0 1-2	0 0 0 2 1 1 0 4 3	7 5 2 1 2 2 1 1 3 0 2	тот 7 5 2 3 3 3 1 5 6 0 2	PF 3 2 3 1 2 3 1 2 3 1 2 0	FD 3 2 5 1 4 2 1 0 1	11 9 16 4 20 10 4 6 8 4 0	2 2 6 2 0 4 0 4 0	1 0 6 0 2 1 2 1 2 0 3 0 0 0	0 2 3 2 4 0 3 0 2	BS 1 0 0 0 0 1 1 0 0 0	BA 0 1 1 0 0 0 1 1 1	31 21 34 15 20 13 5 1 9	1 st F 31 2 nd F 31 F GM F 31 5	G% PT% T% G% PT% T% G% PT% T%	17-33 6-16 5-9 17-36 3-11 10-11 34-69 9-27 15-20	51.5% 37.5% 55.6% 47.2% 90.9% 49.3% 33.3% 75.0%
14 24 1 4 5 2 3 15 7 0	Yanic Konan Niederha Zach Hicks Ace Baldwin Jr. Freddie Dilione V Puff Johnson D'Marco Dunn Nick Kern Kachi Nzeh Dominick Stewart Jahvin Carter Eli Rice	F G G	20:19 30:04 34:02 12:26 26:22 14:26 21:18 10:17 13:42 10:02	M-A 3-4 3-8 5-14 2-7 7-8 4-6 2-4 3-8 3-4 2-4 0-2	M-A 0-0 2-7 2-7 0-2 3-4 1-2 0-1 0-0 1-1 0-1 0-1 0-2	M-A 5-5 1-2 4-4 0-1 3-5 1-1 0-0 0-0 1-2 0-0 0-0 0-0	0F 0 0 2 1 1 1 0 4 3 0 0 0 1	7 5 2 1 2 2 1 1 3 0 2 2	тот 7 5 2 3 3 3 1 5 6 0 2 3	PF 3 2 3 1 2 3 1 2 3 1 2 0 0 0 0	FD 3 2 5 1 4 2 1 0 1 0 0 0	111 9 16 4 20 10 4 6 8 4 0 0	2 6 2 0 0 4 0 1 2 0	1 0 6 0 2 1 2 1 2 0 3 0 0 0 0	0 2 3 2 4 0 3 0 2 1 0	BS 1 0 0 0 1 0 0 0 0 0 0 0 0	BA 0 1 1 0 0 0 1 1 1 0 0 0	31 21 34 15 20 13 5 1 9 -2 3	1 st F 31 2 nd F 31 F GM F 31 5	G% PT% T% G% PT% T% G% PT% T%	17-33 6-16 5-9 17-36 3-11 10-11 34-69 9-27 15-20	51.5% 37.5% 55.6% 47.2% 90.9% 49.3% 33.3% 75.0%
14 24 1 4 5 2 3 15 7 0 11	Yanic Konan Niederha Zach Hicks Ace Baldwin Jr. Freddie Dilione V Puff Johnson D'Marco Dunn Nick Kern Kachi Nzeh Dominick Stewart Jahvin Carter Eli Rice n	F G G	20:19 30:04 34:02 12:26 26:22 14:26 21:18 10:17 13:42 10:02	M-A 3-4 3-8 5-14 2-7 7-8 4-6 2-4 3-8 3-4 2-4	M-A 0-0 2-7 2-7 0-2 3-4 1-2 0-1 0-0 1-1 0-1 0-1 0-2	M-A 5-5 1-2 4-4 0-1 3-5 1-1 0-0 0-0 1-2 0-0	0F 0 0 2 1 1 1 0 4 3 0 0 0 1	7 5 2 1 2 2 1 1 3 0 2 2	тот 7 5 2 3 3 3 1 5 6 0 2 3	PF 3 3 1 2 3 1 2 3 1 2 0 0 0	FD 3 2 5 1 4 2 1 0 1 0 0 0	11 9 16 4 20 10 4 6 8 4 0	2 6 2 0 4 0 1 2	1 0 6 0 2 1 2 1 2 0 3 0 0 0	0 2 3 2 4 0 3 0 2 1	BS 1 0 0 0 0 1 0 0 0 0 0 0 0 0	BA 0 1 1 0 0 0 1 1 1 0	31 21 34 15 20 13 5 1 9 -2	1 st F 31 2 nd F 31 F GM F 31 5	G% PT% T% G% PT% T% G% PT% T%	17-33 6-16 5-9 17-36 3-11 10-11 34-69 9-27 15-20	51.5% 37.5% 55.6% 47.2% 90.9% 49.3% 33.3% 75.0%
14 24 1 4 5 2 3 15 7 0 11 Tear	Yanic Konan Niederha Zach Hicks Ace Baldwin Jr. Freddie Dilione V Puff Johnson D'Marco Dunn Nick Kern Kachi Nzeh Dominick Stewart Jahvin Carter Eli Rice n	F G G	20:19 30:04 34:02 12:26 26:22 14:26 21:18 10:17 13:42 10:02	M-A 3-4 3-8 5-14 2-7 7-8 4-6 2-4 3-8 3-4 2-4 0-2	M-A 0-0 2-7 2-7 0-2 3-4 1-2 0-1 0-0 1-1 0-1 0-1 0-2	M-A 5-5 1-2 4-4 0-1 3-5 1-1 0-0 0-0 1-2 0-0 0-0 0-0	0F 0 0 2 1 1 1 0 4 3 0 0 0 1	7 5 2 1 2 2 1 1 3 0 2 2	тот 7 5 2 3 3 3 1 5 6 0 2 3	PF 3 2 3 1 2 3 1 2 3 1 2 0 0 0 0 0 17	FD 3 2 5 1 4 2 1 0 1 0 0 0 1 9	11 9 16 4 20 10 4 6 8 4 0 0 92	2 2 6 2 0 0 4 0 1 2 0 1 1 2 0	1 0 6 0 2 1 2 0 3 0 0 0 0 15	0 2 3 2 4 0 3 0 2 1 0 17	BS 1 0 0 0 1 0 0 0 0 0 0 0 0	BA 0 1 1 0 0 0 1 1 1 0 0 0 2 4	31 21 34 15 20 13 5 1 9 -2 3 30	1 st F 31 2 nd F 31 F GM F 31 5	G% PT% T% G% PT% T% G% PT% T%	17-33 6-16 5-9 17-36 3-11 10-11 34-69 9-27 15-20	51.5% 37.5% 55.6% 47.2% 90.9% 49.3% 33.3% 75.0%
14 24 1 4 5 2 3 15 7 0 11 Tear	Yanic Konan Niederha Zach Hicks Ace Baldwin Jr. Freddie Dilione V Puff Johnson D'Marco Dunn Nick Kern Kachi Nzeh Dominick Stewart Jahvin Carter Eli Rice n	F G G G	20:19 30:04 34:02 12:26 26:22 14:26 21:18 10:17 13:42 10:02	M-A 3-4 3-8 5-14 2-7 7-8 4-6 2-4 3-8 3-4 2-4 0-2 34-69	M-A 0-0 2-7 2-7 0-2 3-4 1-2 0-1 0-0 1-1 0-1 0-1 0-2	M-A 5-5 1-2 4-4 0-1 3-5 1-1 0-0 0-0 1-2 0-0 0-0 15-20	0F 0 0 2 1 1 0 4 3 0 0 0 1 1 2	7 5 2 1 2 2 1 1 3 0 2 2	тот 7 5 2 3 3 3 3 1 5 6 0 2 3 40	PF 3 3 1 2 3 1 2 3 1 2 0 0 0 1 7 Te	FD 3 2 5 1 4 2 1 0 1 0 0 19 echr	11 9 16 4 20 10 4 6 8 4 0 92	2 2 6 2 0 4 0 1 2 0 1 2 0 1 19 Fou	1 0 2 1 2 0 3 0 0 0 15 Is:B:	0 2 3 2 4 0 3 0 2 1 0 17 17	BS 1 1 0 0 0 1 0 0 0 0 0 0 0 0 0 0 0 0	BA 0 1 1 0 0 0 1 1 1 0 0 0 4 2 nd	31 21 34 15 20 13 5 1 9 -2 3 30	1 st F 31 2 nd F 31 F GM F 31 5	G% PT% T% G% PT% T% G% PT% T%	17-33 6-16 5-9 17-36 3-11 10-11 34-69 9-27 15-20	51.5° 37.5° 55.6° 47.2° 90.9° 49.3° 33.3° 75.0°

	510	130	Points from	SELL	PSU	D			
Biggest lead	4 (4810-47)	on condination	r onta nom	510		Period	DY P	erioa S	coring
			Turnovers	11	25		1st	2nd	TOT
Best Scoring Run	5(1 st 8:55)	15(2 nd 8:01)	Paint	26	46	0511			-
Lead Changes		2	Second Chance	7	7	SFU	38	24	62
Times Tied		0	Fast Breaks	11	21	PSU	45	47	92
Time with Lead	00:20	39:27	Bench	16	32	F30	40	4/	92

GAME 4: Penn State 86, Virginia Tech 64

Nov. 15, 2024 - Hall of Fame Series Baltimore - CFG Bank Arena - Baltimore, Md.

Virgi	nia Tech - 64		R	ecord: 3																	
				FG	3P	FT		bou		Fo		ΤР	AS	то	sт		cks	+/-		ng By Pe	
	Name		Min	M-A	M-A	M-A		DR		PF					~ ·	BS	BA		1 st FG%	8-21	38.1
1	Tobi Lawal			2-6	0-1	4-6	5	4	9	3	5	8	0	4	1	0	1	-15	3PT%	3-11 10-13	27.3 76.9
	Mylyjael Potea		23:27	4-8	0-0	7-9	0	2	2	1	6	15	2	4	0	0	0	-15	FT%	12-24	50.0
2	Jaden Schutt	G	31:56	3-7	2-6	0-0	0	4	4	4	3	8	2	2	1	0	0	-16	2 nd FG% 3PT%	12-24 2-7	28.6
3	Jaydon Young	-	25:05	1-6	0-4	0-0	0	2	2	3	0	2	1	3	0	0	2	-24	3P1% FT%	2-7 9-13	28.0
7	Brandon Rech		26:56	2-6	1-4	1-2	0	1	1	2	1	6	5	2	0	0	0	-16	GMFG%	20-45	44.4
5	Patrick Wessle		08:43	1-1	0-0	3-4	0	3	3	1	2	5	0	1	0	2	0	1	3PT%	5-18	27.8
11	Ben Hammon	d	16:30	2-4	0-0	0-1	0	0	0	4	1	4	1	4	1	0	0	-8	FT%	19-26	73.
	Ben Burnham		11:45	2-3	2-2	2-2	1	2	3	5	1	8	2	1	0	0	0	-4		all Rebou	-
10	Tyler Johnson		25:28	1-2	0-1	2-2	2	4	6	3	2	4	0	3	0	0	0	-9	Deau B		inus.
4	Rodney Brown		03:35	1-1	0-0	0-0	0	1	1	1	0	2	0	0	0	0	0	-4			
21	Ryan Jones Jr		02:44	1-1	0-0	0-0	0	0	0	1	0	2	0	0	0	0	0	0			
22	Connor Server	n	02:26	0-0	0-0	0-0	0	0	0	0	0	0	0	0	0	0	0	0			
Tear	n						1	2	3			0		0							
Tota	als			20-45	5-18	19-26	9	25	34	28	21	64	13	24	3	2	3	-22			
							-				_			Fourt	-	-	st	4:27			
	St 86		в	ecord: 4	••						rec		Call	roui	s : 0	oaci		4.27			
01111	0100			FG	3P	FT	Re	hou	nds	Fo	ule					BI	ocks	1	Shootir	ng By Pe	boind
NO	Name		Min	M-A	M-A	M-A		DR			FD	ΤР	AS	то	ST	BS	BA	+/-	1 st FG%	12-26	46.2
	Yanic Konan N	liodorbouroor																	3PT%	4-12	33.3
14	Tarlie Ronali I	F	11:32	0-1	0-0	0-2	1	2	3	5	2	0	1	3	0	0	0	4	FT%	9-15	60
24	Zach Hicks	F	34:42	6-10	5-9	2-4	0	5	5	2	4	19	0	1	3	1	0	21	2nd FG%	16-29	55.2
1	Ace Baldwin Ji	r. G	33:32	5-11	0-3	9-10	0	2	2	3	6	19	10	3	3	0	1	29	3PT%	4-10	40.0
4	Freddie Dilione	eV G	26:33	3-7	2-4	3-4	2	3	5	1	5	11	2	0	4	0	1	25	FT%	13-15	86.1
5	Puff Johnson	G	17:02	4-8	1-2	0-0	1	1	2	4	0	9	0	0	2	1	0	18	GMFG%	28-55	50.9
15	Kachi Nzeh		26:55	3-5	0-0	2-2	0	1	1	4	5	8	0	0	1	0	0	18	3PT%	8-22	36.4
2	D'Marco Dunn		12:31	1-4	0-2	2-2	1	3	4	1	1	4	1	2	0	0	0	-3	FT%	22-30	73.3
3	Nick Kern		26:53	6-7	0-0	4-6	0	1	1	2	5	16	2	3	1	1	0	11	Dead B	all Rebou	unds:
0	Jahvin Carter		06:28	0-1	0-1	0-0	0	0	0	0	0	0	0	0	1	0	0	-7			
7	Dominick Stev	vart	02:34	0-1	0-1	0-0	0	0	0	0	0	0	0	0	1	0	0	-3			
	Joe Sedora	i circ	00:39	0-0	0-0	0-0	0	0	0	0	0	0	0	0	0	0	0	-2			
	Hudson Ward		00:39	0-0	0-0	0-0	0	0	0	0	0	0	0	0	0	0	0	-1			
Tear			00.00	00	00	00	2	1	3	Ŭ	0	0	Ŭ	0	Ŭ	Ŭ					
Tota				28-55	8-22	22-30	7	19	26	22	28	86	16	12	16	3	2	22			
				20 00	0 22	22 00	·	10	-	-						-		0:08			
					_					rec	nni	call	-oui	5: Ba	aidw	in Jr	. 1 **	0:08			
		VT		PSU	[Points	fror	n	١	π	PS	U	Per	iod	by P	Perio	d So	corin	a		
Bigg	jest lead	0 (1 st 20:00) 24 (2	nd 1:04	4)	Turnov	ers			7	28			-	1st		nd	TOT	•		
Bes	t Scoring Run	9 (1 st 7:08)	10 (1	st 14:3		Paint				24	38			-	-						
Lead	d Changes		0		_	Second				10	5		v	1	29	3	5	64			
	es Tied		0		11	Fast Br	eak	s		4	13										
	e with Lead		<u> </u>						_			_	PS		37		9	86			

GAME 5: Penn State 102, Purdue Fort Wayne 89

Nov. 20, 2024 - Bryce Jordan Center - University Park, Pa.

			FG	3P	FT	Re	bou	inds	Fo	uls	-	••	1	1	Blo	cks			Shooti	ng By Pe	riod
NO.	Name	Min	M-A	M-A	M-A	-		тот	PF		ΤР	AS	то	ST	BS	BA	+/-	1 st	FG%	17-38	44.79
11	Maximus Nelson F	16:03	2-4	2-4	0-0	0	1	1	2	0	6	0	1	0	0	0	-13		3PT%	6-13	46.29
32	Eric Mulder F	26:39	6-8	0-0	0-0	8	3	11	4	1	12	1	0	2	1	1	-16		FT%	7-10	70%
0	Rasheed Bello G	22:14	3-9	1-2	0-1	0	2	2	3	2	7	2	1	0	0	1	-22	2 ^{nc}	FG%	14-32	43.89
1	Jalen Jackson G	38:07	10-21	1-4	10-12	1	1	2	1	6	31	2	1	1	0	3	-6	-	ЗРТ%	6-15	40.09
3	Quinton Morton-Robertson	31:58	2-6	2-5	2-2	0	1	1	з	3	8	8	4	1	0	0	-13	~	FT%	8-9 31-70	88.9 ⁴
7	Chandler Cuthrell	14:34	0-7	0-2	0-0	2	1	3	2	0	0	0	0	0	0	2	-4	GN	3PT%	31-70	44.3
10	Corey Hadnot II	27:03	6-10	5-8	3-4	0	0	0	1	4	20	3	1	5	0	1	-4		5P1%	15-19	78.99
2	Trey Lewis	08:17	1-3	1-2	0-0	0	2	2	2	0	3	0	0	0	0	0	2	L			
4	Chris Morgan	04:58	0-1	0-1	0-0	0	1	1	1	1	0	0	0	0	0	0	3		Dead	Ball Rebo	unds: 4
13	Deangelo Elisee	10:07	1-1	0-0	0-0	3	2	5	4	1	2	0	1	0	3	0	8				
_		-				2	1	3			0		1								
Tear																					
Tota			31-70	_			15	31	23		89	16 Te	10 echn	9 ical	4 Foul		-13 ONE	_			
Tota enn	als 1 St 102	Re	cord: 5	0 3P	FT	Rel	bou	nds	Fou	uls	89 TP	Te	chn	ical	Foul	s::N	ONE			ng By Pe	
Tota enn	als St 102 Name		cord: 5	0		Rel		nds		uls		Te		ical	Foul	s::N		1 st	FG%	11-29	37.9
Penn NO. 14	als St 102 Name Yanic Konan Niederhauser F	Re Min 24:53	FG M-A 6-9	-0 ЗР м-А	FT M-A 4-8	Rel or 8	bou DR 2	nds TOT 10	Foi PF	uls FD 4	TP 16	Te AS 2	TO 2	ST	Foul Blo BS	s::N cks BA 1	ONE +/- 7	1 st			37.99 18.29
rota enn NO. 14 24	als St 102 Name Yanic Konan Niederhauser Zach Hicks F	Re Min 24:53 31:41	FG M-A 6-9 5-11	0 3P M-A 0-0 5-9	FT M-A 4-8 2-2	Rel or 8	bou DR 2 2	nds ToT 10 3	Foi PF 2 3	uls FD 4	TP 16 17	AS 2 2	2 0	ST	Foul Blo BS 5	s::N cks BA 1	+/- 7 4	Ĺ	FG% 3PT%	11-29 2-11	37.9 18.2 73.9
NO. 14 24 1	als St 102 Name Yanic Konan Niederhauser F Zach Hicks F Ace Baldwin Jr. C	Re Min 24:53 31:41 37:22	FG M-A 6-9 5-11 7-9	0 3P M-A 0-0 5-9 4-5	FT M-A 4-8 2-2 7-8	Rel or 8 1 4	bou DR 2 2 3	nds тот 10 3 7	Fot PF 2 3 3	uls FD 4 1 7	TP 16 17 25	Te AS 2 11	2 0 5	ST 1 2 2	Foul BIC BS 5 1 0	s::N cks BA 1 1 0	+/- 7 4 14	Ĺ	FG% 3PT% FT%	11-29 2-11 17-23	37.9 18.2 73.9 71.9
NO. 14 24 1 4	st 102 Name Yanic Konan Niederhauser Zach Hicks Ace Baldwin Jr. C Freddle Dilione V C	Re Min 24:53 31:41 37:22 19:51	FG M-A 6-9 5-11 7-9 3-8	0 3P M-A 0-0 5-9 4-5 0-4	FT M-A 4-8 2-2 7-8 5-5	Rel on 8 1 4 0	DR 2 2 3 0	nds тот 10 3 7 0	Fot PF 2 3 3 3	uls FD 4 1 7 3	TP 16 17 25 11	Te AS 2 11 0	2 0 5 1	ST 1 2 0	Foul BIC BS 5 1 0 0	s::N cks BA 1 1 0 0	+/- 7 4 14 12	Ĺ	FG% 3PT% FT% FG%	11-29 2-11 17-23 23-32	37.9 18.2 73.9 71.9 64.3
NO. 14 24 1 4 5	IS - 102 . Name Yanic Konan Niederhauser Zach Hicks F Ace Baldwin Jr. C Freddie Dilione V C Freddie Dilione V C	Re Min 24:53 31:41 37:22 19:51 26:18	FG M-A 6-9 5-11 7-9 3-8 4-8	0 3P M-A 0-0 5-9 4-5 0-4 0-2	FT M-A 4-8 2-2 7-8 5-5 3-4	Rel 0R 8 1 4 0 1	DR 2 2 3 0 3	nds ToT 10 3 7 0 4	Foi PF 2 3 3 3 1	uls FD 4 1 7 3 4	TP 16 17 25 11 11	Te AS 2 11 0 3	2 0 5 1 0	ST 1 2 0 0	Foul BIC BS 5 1 0 0 1	s::N cks BA 1 1 0 0 0	+/- 7 4 14 12 14	2 ^{nc}	FG% 3PT% FT% FG% 3PT%	11-29 2-11 17-23 23-32 9-14	37.9 18.2 73.9 71.9 64.3 85.7
Penn NO. 14 1 4 5 15	IS - 102 Name Yanic Konan Niederhauser Zach Hicks F Ace Baldwin Jr. C Freddie Dilione V Puff Johnson C Puff Johnson C Kachi Nzeh	Re Min 24:53 31:41 37:22 19:51 26:18 12:16	FG M-A 6-9 5-11 7-9 3-8 4-8 3-3	0 3P M-A 0-0 5-9 4-5 0-4 0-2 0-0	FT M-A 4-8 2-2 7-8 5-5 3-4 0-1	Rel on 8 1 4 0 1 0	DR 2 2 3 0 3 2	nds ToT 10 3 7 0 4 2	Fot PF 2 3 3 3 1 2	uls FD 4 1 7 3 4 1	TP 16 17 25 11 11 6	Te AS 2 11 0 3 0	2 0 5 1 0 0	1 2 0 0 0	Foul BIC BS 5 1 0 0 1 0	s::N bcks BA 1 1 0 0 0 0	+/- 7 4 14 12 14 1	2 ^{nc}	FG% 3PT% FT% FG% 3PT% FT%	11-29 2-11 17-23 23-32 9-14 6-7	37.9 18.2 73.9 71.9 64.3 85.7 55.7
Penn NO. 14 24 1 4 5 15 2	Is St 102 Name Yanic Konan Niederhauser Zach Hicks F Ace Baldwin Jr. C Freddie Dilione V Freddie Dilione V C Fudf Johnson C Kach Ikzeh DMarco Dunn	Re Min 24:53 31:41 37:22 19:51 26:18 12:16 18:32	FG M-A 6-9 5-11 7-9 3-8 4-8 3-3 1-5	0 3P M-A 0-0 5-9 4-5 0-4 0-2 0-0 1-3	FT M-A 4-8 2-2 7-8 5-5 3-4 0-1 0-0	Rel or 8 1 4 0 1 0 0	bou DR 2 3 0 3 2 1	nds ToT 10 3 7 0 4 2 1	Foi PF 2 3 3 3 1 2 1	uls FD 4 1 7 3 4 1 1	TP 16 17 25 11 11 6 3	Te AS 2 11 0 3 0 2	TO 2 0 5 1 0 3	ST 1 2 0 0 1	Foul BIC BS 5 1 0 0 1 0 0	s::N BA 1 1 0 0 0 0 1	+/- 7 4 14 12 14 1 10	2 ^{nc}	FG% 3PT% FT% FG% 3PT% FT% FG%	11-29 2-11 17-23 23-32 9-14 6-7 34-61	37.9 ⁴ 18.2 ⁴ 73.9 ⁴ 64.3 ⁴ 85.7 ⁴ 55.7 ⁴ 44.0 ⁴
Penn NO. 14 24 1 4 5 15 2 3	ISL - 102 Name Yanic Konan Niederhauser F Zach Hicks F Fredde Dilone V Puff Johnson C Puff Johnson C D'Marco Dunn D'Marco Dunn Nick Kem	Re Min 24:53 31:41 37:22 19:51 26:18 12:16 18:32 24:04	FG M-A 6-9 5-11 7-9 3-8 4-8 3-3 1-5 5-6	0 3P M-A 0-0 5-9 4-5 0-4 0-2 0-0 1-3 1-1	FT M-A 4-8 2-2 7-8 5-5 3-4 0-1 0-0 2-2	Rel or 8 1 4 0 1 0 0 1 0 0	DR 2 2 3 0 3 2 1 5	nds ToT 10 3 7 0 4 2 1 6	For PF 2 3 3 3 1 2 1 3	uls FD 4 1 7 3 4 1 1 1 2	TP 16 17 25 11 11 6 3 13	Te AS 2 11 0 3 0 2 4	TO 2 0 5 1 0 0 3 1	ST 1 2 2 0 0 0 1 2	Foul BS 5 1 0 1 0 1 0 1 0 1 0 1	CKS BA 1 1 0 0 0 0 1 1	+/- 7 4 14 12 14 1 10 8	2 ^{nc}	FG% 3PT% FT% FG% 3PT% FG% 3PT% FT%	11-29 2-11 17-23 23-32 9-14 6-7 34-61 11-25	37.99 18.29 73.99 64.39 64.39 85.79 55.79 44.09 76.79
NO. 14 24 1 4 5 15 2 3 0	IS	Re Min 24:53 31:41 37:22 19:51 26:18 12:16 18:32 24:04 03:12	FG M-A 6-9 5-11 7-9 3-8 4-8 3-3 1-5 5-6 0-1	0 3P M-A 0-0 5-9 4-5 0-4 0-2 0-0 1-3 1-1 0-1	FT M-A 4-8 2-2 7-8 5-5 3-4 0-1 0-0 2-2 0-0	Rel OR 8 1 4 0 1 0 0 1 0 1 0	DR 2 2 3 0 3 2 1 5 0	nds TOT 10 3 7 0 4 2 1 6 0	PF 2 3 3 1 2 1 3 0	uls FD 4 1 7 3 4 1 1 1 2 0	TP 16 17 25 11 11 6 3 13 0	Te AS 2 11 0 3 0 2 4 1	TO 2 0 5 1 0 0 3 1 0	ST 1 2 0 0 0 1 2 0	Foul Blc BS 5 1 0 0 1 0 0 1 0 0 1 0 0	s::N bcks BA 1 1 0 0 0 0 0 1 1 0	+/- 7 4 14 12 14 1 10 8 -2	2 ^{nc}	FG% 3PT% FT% FG% 3PT% FG% 3PT% FT%	11-29 2-11 17-23 23-32 9-14 6-7 34-61 11-25 23-30	37.99 18.29 73.99 64.39 64.39 85.79 55.79 44.09 76.79
Penn NO. 14 24 1 4 5 15 2 3 0 7	IS 102 St 102 Yanic Konan Niederhauser F Zach Hicks F Ace Baldwin Jr. C Freddie Dilione V C Kachi Nizah D'Marco Dunn Nick Kem Jahvin Garter Daminick Stewart	Re Min 24:53 31:41 37:22 19:51 26:18 12:16 18:32 24:04	FG M-A 6-9 5-11 7-9 3-8 4-8 3-3 1-5 5-6	0 3P M-A 0-0 5-9 4-5 0-4 0-2 0-0 1-3 1-1	FT M-A 4-8 2-2 7-8 5-5 3-4 0-1 0-0 2-2	Rel or 8 1 4 0 1 0 0 1 0 0 1 0 0	DR 2 2 3 0 3 2 1 5 0 1	nds TOT 10 3 7 0 4 2 1 6 0 1	For PF 2 3 3 3 1 2 1 3	uls FD 4 1 7 3 4 1 1 1 2	TP 16 17 25 11 11 6 3 13 0 0 0	Te AS 2 11 0 3 0 2 4	TO 2 0 5 1 0 3 1 0 1	ST 1 2 2 0 0 0 1 2	Foul BS 5 1 0 1 0 1 0 1 0 1 0 1	CKS BA 1 1 0 0 0 0 1 1	+/- 7 4 14 12 14 1 10 8	2 ^{nc}	FG% 3PT% FT% FG% 3PT% FG% 3PT% FT%	11-29 2-11 17-23 23-32 9-14 6-7 34-61 11-25 23-30	37.99 18.29 73.99 64.39 64.39 85.79 55.79 44.09 76.79
Venn NO. 14 24 1 4 5 15 2 3 0	IS 102 St 102 Yanic Konan Niederhauser Zach Hicks F Ace Badwin Jr. C Fredde Dillone V C Puff Johnson C Puff Johnson C DMarco Dunn DMarco Dunn DMarco Dunn Nick Kern Jahvin Carter Dominick Stewart m	Re Min 24:53 31:41 37:22 19:51 26:18 12:16 18:32 24:04 03:12	FG M-A 6-9 5-11 7-9 3-8 4-8 3-3 1-5 5-6 0-1	0 3P M-A 0-0 5-9 4-5 0-4 0-2 0-0 1-3 1-1 0-1 0-0	FT M-A 4-8 2-2 7-8 5-5 3-4 0-1 0-0 2-2 0-0	Rel or 8 1 4 0 1 0 0 1 0 0 1 0 2	DR 2 2 3 0 3 2 1 5 0	nds TOT 10 3 7 0 4 2 1 6 0	PF 2 3 3 1 2 1 3 0	uls FD 4 1 7 3 4 1 1 2 0 0	TP 16 17 25 11 11 6 3 13 0	Te AS 2 11 0 3 0 2 4 1	TO 2 0 5 1 0 0 3 1 0	ST 1 2 0 0 0 1 2 0	Foul Blc BS 5 1 0 0 1 0 0 1 0 0 1 0 0	s::N bcks BA 1 1 0 0 0 0 0 1 1 0	+/- 7 4 14 12 14 1 10 8 -2	2 ^{nc}	FG% 3PT% FT% FG% 3PT% FG% 3PT% FT%	11-29 2-11 17-23 23-32 9-14 6-7 34-61 11-25 23-30	37.99 18.29 73.99 64.39 85.79 55.79 44.09 76.79

	PEW	P50	Points from	DEW	PSU				
Biggest lead	44 (48t 4 070	17 (2 nd 6:57)				Period	by Pe	eriod S	icoring
		()	Turnovers	17	22		1st	2nd	TOT
Best Scoring Run	6(1st 15:25)	15(2 nd 18:08)	Paint	34	46	DEW	47	40	
Lead Changes		10	Second Chance	19	21	PFW	47	42	89
Times Tied		9	Fast Breaks	13	14	PSU	41	61	102
Time with Lead	09:58	25:49	Bench	25	22	F30	41	51	102

GAME 6: Penn State 85, Fordham 66

Nov. 25, 2024 - Sunshine Slam - Ócean Center - Daytona Beach, Fla.

renn	St 85		HE	cord: 6	-					-			_	_				_	-			
	Name		Min	FG M-A	3P M-A	FT M-A			nds TOT	Fo PF		ΤР	AS	то	ST	Blo	CKS BA	+/-	S 1st F		ng By Pe	
	Yanic Konan N						-	DR	-	-	-		_			85			P .	·G% IPT%	15-28 1-7	53.6 ⁴ 14.3 ⁴
14	ranic Konan i	viedernauser	F 14:43	4-6	0-0	4-7	3	4	7	2	6	12	0	0	0	1	0	9		арт‰ =T%	1-7	78.6
24	Zach Hicks	1	F 31:41	6-9	3-5	1-1	1	2	3	2	1	16	1	0	1	0	0	9	and F		15-29	51.7
1	Ace Baldwin J	lr. C	G 28:46	2-8	0-2	8-8	0	4	4	4	5	12	7	4	1	0	0	25	÷ ·	PT%	4-7	57.1
4	Freddie Dilione	eV C	3 22:27	3-6	0-1	0-2	2	2	4	1	1	6	1	4	0	0	0	5	-	T%	9-18	50
5	Puff Johnson	C	G 21:10	5-8	2-3	3-4	0	1	1	2	2	15	0	0	1	0	0	7	GM F		30-57	52.6
15	Kachi Nzeh		19:22	1-2	0-0	1-1	1	2	3	1	1	3	1	1	0	0	0	15		PT%	5-14	35.7
3	Nick Kern		27:25	9-12	0-1	2-5	4	9	13	2	5	20	1	0	2	0	0	9		T%	20-32	62.5
2	D'Marco Dunr	ı	16:00	0-4	0-1	0-0	0	0	0	3	1	0	0	1	0	0	1	14	<u> </u>		Ball Rebo	
7	Dominick Stev	wart	04:27	0-0	0-0	1-2	0	1	1	0	1	1	0	0	0	0	0	2		Dead	ball nebu	unus. 4
0	Jahvin Carter		13:59	0-2	0-1	0-2	0	1	1	2	1	0	2	1	0	0	0	0				
Tear	n						1	0	1			0		1								
Tota	ls			30-57	5-14	20-32	12	26	38	19	24	85	13	12	5	1	1	19				
													Te	echn	ical	Foul	s::N	ONE				
ordh	nam - 66		Re	cord: 3	-4																	
			1	FG	3P	FT	Re	bou	nds	Fou	ıls			то		Blo	cks		s	Shootii	ng By Pe	riod
NO.	Name		Min	M-A	M-A	M-A	OR	DR	тот	PF	FD	TP	AS	то	ST	BS	BA	+/-	1 st F	G%	12-24	50.04
2	Romad Dean		F 28:39	5-10	2-5	1-2	1	8	9	2	1	13	1	2	0	0	0	-19	3	PT%	2-8	25.04
30	Abdou Tsimbi	la I	F 09:49	0-0	0-0	0-0	0	0	0	5	0	0	0	3	0	0	0	-6	F	т%	8-13	61.5
0	Japhet Medor	0	G 24:40	3-6	1-2	1-2	0	1	1	3	3	8	з	2	1	0	0	-15	2 nd F	G%	14-30	46.7
1	Will Richardso	on C	3 23:22	0-2	0-2	0-0	0	2	2	3	0	0	3	2	0	0	0	-25	3	PT%	2-10	20.0
15	Jackie Johnso	on III C	G 24:03	5-11	0-4	5-6	0	0	0	0	6	15	2	2	3	0	1	-17	F	т%	2-7	28.6
24	Matt Zona		05:08	1-1	0-0	0-0	0	0	0	2	0	2	1	0	0	0	0	-4	GM F	G%	26-54	48.1
5	Josh Rivera		26:55	7-12	0-2	1-5	1	3	4	1	4	15	0	2	1	0	0	-14	3	PT%	4-18	22.2
3	Jahmere Tripp	D	24:38	5-9	1-1	2-2	1	1	2	3	3	13	3	1	4	0	0	2	F	т%	10-20	50.0
4	Jaden Smith		14:40	0-1	0-1	0-2	1	3	4	4	1	0	0	0	0	1	0	-4		Dead	Ball Rebo	unds: 5
13	Zach Riley		11:37	0-1	0-0	0-1	3	2	5	0	1	0	2	0	0	0	0	6				
8	Ryan Pettis		06:29	0-1	0-1	0-0	0	0	0	1	0	0	1	0	0	0	0	1				
Tear	n						0	3	3			0		0								
Tota	ls			26-54	4-18	10-20	7	23	30	24	19	66	16	14	9	1	1	-19				
													Te	echn	ical	Foul	s::N(ONE				
		PSU	FOF	1D						_	-											
Bigg	est lead	23 (2 nd 5:21)	0 (1 st 2	0.00)		s from		PSI 15			Ρ	erio										
	Scoring Run	9(1 st 12:57)	7(2 nd	/	Turno Paint	overs		15 44	_	4	L		1	lst	2nd	TC	т					
		- (-)	· ·	(00.						8		PSL	J .	42	43	8	5					
	I Changes es Tied))			nd Cha Breaks	nce	21		8 5	F	_	_	_		1	_					
1 II THE	IS HEU	l	,		raste	biedKS		2		5		FOR	D	34	32	6	3					

24 30

FORD 34 32

66

GAME 7: Clemson 75, Penn State 67

Nov. 26, 2024 - Sunshine Slam - Ocean Center - Daytona Beach, Fla.

Jem	son - 75		R	ecord: (-			_	_	_			_			-			
				FG	3P	FT			Inds			ΤР	AS	то	ST		cks	+/-		ng By Po	
NO.	Name		Min	M-A	M-A	M-A		DR			FD					BS	BA		1 st FG%	15-26	57.7
0	Viktor Lakhin		22:38	2-7	0-1	2-2	2	4	6	3	3	6	0	5	2	1	1	2	3PT%	4-9	44.4
4	lan Schieffelin	F	37:12	7-15	0-1	4-4	5	8	13	2	5	18	8	2	4	2	3	13	FT%	4-5	80
7	Chauncey Wig		23:52	6-10	2-4	0-1	0	0	0	1	2	14	2	2	1	0	0	10	2 nd FG%	10-31	32.3
1	Chase Hunter		37:41	4-12	3-6	6-7	1	4	5	2	5	17	4	2	0	0	0	8	3PT%	5-10	50.0
11	Jaeden Zacker	ry G	33:46	2-4	2-2	2-2	0	0	0	3	2	8	1	1	0	0	1	11	FT%	12-15	8
2	Dillon Hunter		22:39	0-3	0-2	2-4	1	4	5	3	2	2	0	1	0	0	0	2	GMFG% 3PT%	25-57 9-19	43.9
10	Del Jones		16:38	4-6	2-3	0-0	0	1	1	0	0	10	2	0	0	0	0	-2	SP1%	9-19 16-20	80.0
14	Christian Reev	ves	05:35	0-0	0-0	0-0	0	1	1	1	0	0	0	0	0	0	0	-4			
Tear	n						2	1	3			0		0					Dead B	all Rebo	unas:
Tota	als			25-57	9-19	16-20	11	23	34	15	19	75	17	13	7	3	5	8			
													Те	chn	ical I	Foul	s: N	ONE			
Penn	St 67		R	ecord: (5-1																
				FG	3P	FT	Re	bou	Inds	Fo	uls	ΤР		то	0 T	Blo	cks		Shootir	ng By Po	eriod
NO.	Name		Min	M-A	M-A	M-A	OR	DR	тот	PF	FD	IP	AS	10	51	BS	BA	+/-	1 st FG%	15-29	51.3
	Yanic Konan N	liederhauser	31:56	6-7	0-0	2-5	1	5	6	1	4		1	3	0	3	0	-7	3PT%	1-10	10.0
14		F		• •	0-0	2-5	1		-		4	14		3	0	3	U	-7	FT%	5-7	71.4
24	Zach Hicks	F	37:11	3-6	1-4	0-0	0	5	5	1	0	7	3	0	0	0	0	-4	2 nd FG%	11-27	40.7
1	Ace Baldwin J		38:28	6-14	2-6	6-7	0	3	3	4	5	20	11	5	2	0	0	-8	3PT%	3-8	37.5
4	Freddie Dilione		27:53	4-11	1-4	0-0	2	4	6	3	1	9	0	4	1	2	1	-1	FT%	6-8	7
5	Puff Johnson	G	14:13	2-6	0-2	0-0	1	1	2	4	2	4	0	0	0	0	1	-3	GMFG%	26-56	46.4
15	Kachi Nzeh		07:12	1-2	0-0	0-0	0	0	0	2	0	2	0	0	0	0	0	-3	3PT%	4-18	22.3
2	D'Marco Dunn	1	08:31	0-1	0-1	0-0	0	0	0	0	0	0	1	2	1	0	0	-2	FT%	11-15	73.3
3	Nick Kern		29:28	4-8	0-0	3-3	2	4	6	3	3	11	2	1	1	0	1	-7	Dead B	all Rebo	unds:
0	Jahvin Carter		03:35	0-1	0-1	0-0	0	0	0	0	0	0	0	0	0	0	0	-4			
7	Dominick Stev	vart	01:33	0-0	0-0	0-0	0	0	0	1	0	0	0	1	0	0	0	-1			
Tear	m						4	2	6			0		1							
Tota	als			26-56	4-18	11-15	10	24	34	19	15	67	18	17	5	5	3	-8			
													Те	chni	ical I	Foul	s: N	ONE			
		CLEM	P	SU	1 =														_		
Biar	est lead	8 (2 nd 0:00)	7 /1 5	st 4-171	-	oints fi			CLI			J	Per	iod	-		<u> </u>	orin			
			`			urnove	ers		10	-	9				1s	t 2	nd	TOT	·		
	t Scoring Run	9 (1 st 2:56)		^a 10:30		aint			3		38		С	EM	38	2 .	37	75			
	d Changes		7		-	econd			-		5			141	30	· `	,,	13			
	es Tied		7		F	ast Bre	aks		18		2		Р	su	36	<u>،</u> آ	31	67			
Time	e with Lead	27:28	08	3:27	B	ench			1:	2	13	1		30	1 30	1		07	1		

GAME 8: Penn State 87, Buffalo 64

Time with Lead 39:48 00:00

Dec. 1, 2024 - Bryce Jordan Center - University Park, Pa.

Bench

					FG	3P	FT	Re	ebou	inds	Fo	ıls					Blo	cks		Shoot	ing By P	eriod
NO.	Name			Min	M-A	M-A	M-A			тот	PF		ΤР	AS	то	ST	BS	BA	+/-	1 st FG%	11-24	45.8
33	Tim Oboh		C	14:53	0-2	0-1	0-0	0	3	3	1	0	0	1	2	0	0	0	-9	3PT%	2-13	15.4
1	Noah Batchel	or (3	33:15	2-5	1-3	2-3	0	3	3	1	1	7	2	3	1	0	0	-25	FT%	4-5	80
2	Ryan Sabol	(3	36:15	5-14	5-12	4-4	0	3	3	0	1	19	3	2	1	0	1	-26	2 nd FG%	11-29	37.9
4	Anguan Boldir	n Jr. (З	17:43	2-5	0-2	0-0	2	1	3	0	1	4	2	0	0	0	0	-10		5-14	35.7
5	Tyson Dunn	(3	29:53	3-8	0-2	0-0	0	1	1	3	3	6	2	3	2	0	0	-18	FT%	9-11	81.8
8	Ben Michaels		1	23:38	3-8	1-5	2-2	1	2	3	3	1	9	1	0	1	0	0	-17	GM FG%	22-53	41.5
11	Bryson Wilson	n		17:07	0-1	0-0	2-2	0	2	2	4	2	2	1	1	0	1	1	-13	3PT%	7-27	25.9
14	Frederiks Mei	narts	(08:07	1-2	0-1	0-0	1	3	4	1	0	2	0	1	0	2	0	-5	FT%	13-16	81.3
22	Kavon Bradfo	rd	1	03:12	0-0	0-0	2-2	0	0	0	0	2	2	0	1	0	0	0	1	Dead	d Ball Rebi	ounds: 3
7	Brayden Jack	son		11:23	5-7	0-1	1-2	1	1	2	2	1	11	0	0	0	0	0	0			
15	Sam Akot		(01:42	0-0	0-0	0-0	0	0	0	1	0	0	0	0	1	0	0	3			
0	Omar Migues	-Hibeljić	(01:36	1-1	0-0	0-1	0	0	0	0	1	2	0	0	0	0	0	3			
9	Lloyd McVeig	h	(01:16	0-0	0-0	0-0	0	0	0	0	0	0	0	0	0	0	0	1			
Tear	n							1	2	3			0		2							
Tota	als				22-53	7-27	13-16	6	21	27	16	13	64	12	15	6	3	2	-23			
												Те	chn	ical F	Foul	s:Ja	cksc	n 2 ⁿ	^d 2:58			
Penn	St 87			Rec	ord: 7-	1																
					FG	3P	FT	Re	bou	nds	Fou	ıls	тр	AS	-	ST	Blo	cks		Shoot	ing By P	eriod
NO.	Name			Min	M-A	M-A	M-A	OR	DR	тот	PF	FD	IP	AS	то	SI	BS	ва	+/-	1 st FG%	16-35	45.7
14	Yanic Konan I	Niederhause	r .	25:42	12-16	1.0										-				3PT%	3-12	25.0
			EI.	20:42	12-10	1-2	2-3	0	3	3	2	3	27	1	1	0	1	0	21			
24	Zach Hicks		-	25:42 30:07	1-2	1-2	2-3	0	3	3	2	3	27 5	1	1	0	1	0	21	FT%	3-4	75
24	Zach Hicks Ace Baldwin		F	30:07				1		-	2	~	5	3	2	0		-	27	FT% 2 nd FG%	3-4 19-27	75 70.4
		Jr. I	F		1-2	1-1	2-4		3	4		1				-	0	0		FT% 2 nd FG% 3PT%	3-4 19-27 6-9	75 70.4 66.7
1 4	Ace Baldwin	Jr. ieV	F G G	30:07 34:20 20:30	1-2 2-7 6-13	1-1 1-3	2-4 0-0 0-0	1 0 0	3 3 0	4 3	2 2	1	5 5	3 10 4	2 2 0	0 3 0	0	0	27 24 13	FT% 2 nd FG% 3PT% FT%	3-4 19-27 6-9 5-9	75 70.4 66.7 55.6
1	Ace Baldwin C Freddie Dilion	Jr. ieV	F G G	30:07 34:20 20:30 22:23	1-2 2-7 6-13 4-5	1-1 1-3 4-9	2-4 0-0 0-0 1-2	1 0 0 2	3 3 0 6	4 3 0	2 2 2 1	1 3 0	5 5 16 9	3 10 4 0	2 2 0	0 3 0 1	0 0 0 0	0 1 0 0	27 24 13 11	FT% 2 nd FG% 3PT% FT% GM FG%	3-4 19-27 6-9 5-9 35-62	75 70.4 66.7 55.6 56.5
1 4 5 15	Ace Baldwin C Freddie Dilion Puff Johnson	Jr. ie V	F G G	30:07 34:20 20:30 22:23 13:48	1-2 2-7 6-13	1-1 1-3 4-9 0-1	2-4 0-0 0-0 1-2 1-2	1 0 0 2 2	3 3 0 6 2	4 3 0 8	2 2 2 1	1 3 0 2 2	5 5 16	3 10 4 0	2 2 0 1	0 3 0 1	0 0 0 0	0 1 0	27 24 13 11 2	FT% 2 nd FG% 3PT% FT% GM FG% 3PT%	3-4 19-27 6-9 5-9 35-62 9-21	75 70.4 66.7 55.6 56.5 42.9
1 4 5 15 2	Ace Baldwin Freddie Dilion Puff Johnson Kachi Nzeh D'Marco Dun	Jr. ie V	F G G	30:07 34:20 20:30 22:23 13:48 18:37	1-2 2-7 6-13 4-5 1-2 3-5	1-1 1-3 4-9 0-1 0-0 1-2	2-4 0-0 1-2 1-2 0-0	1 0 2 2 0	3 3 0 6 2 3	4 3 0 8 4 3	2 2 1 0 3	1 3 0 2 2 2	5 5 16 9 3 7	3 10 4 0 0	2 2 0 1 0	0 3 0 1 0 3	0 0 0 0 1	0 1 0 0 0	27 24 13 11 2 12	FT% 2 nd FG% 3PT% FT% GM FG% 3PT% FT%	3-4 19-27 6-9 5-9 35-62 9-21 8-13	75 70.4 66.7 55.6 56.5 42.9 61.5
1 4 5 15 2 3	Ace Baldwin Freddie Dilion Puff Johnson Kachi Nzeh D'Marco Dun Nick Kern	Jr. eV n	F G G	30:07 34:20 20:30 22:23 13:48 18:37 16:54	1-2 2-7 6-13 4-5 1-2 3-5 5-10	1-1 1-3 4-9 0-1 0-0 1-2 0-1	2-4 0-0 1-2 1-2 0-0 2-2	1 0 2 2 0 1	3 3 0 6 2 3 3	4 3 0 8 4 3 4	2 2 1 0 3	1 3 0 2 2 2 2 2	5 16 9 3 7 12	3 10 4 0 1 3	2 2 0 1 0 1 3	0 3 0 1 0 3 0	0 0 0 1 0	0 1 0 0 0 1 1	27 24 13 11 2 12 13	FT% 2 nd FG% 3PT% FT% GM FG% 3PT% FT%	3-4 19-27 6-9 5-9 35-62 9-21	75 70.4 66.7 55.6 56.5 42.9 61.5
1 4 5 15 2 3 7	Ace Baldwin C Freddie Dilion Puff Johnson Kachi Nzeh D'Marco Duni Nick Kern Dominick Ste	Jr. eV n	GG	30:07 34:20 20:30 22:23 13:48 18:37 16:54 09:53	1-2 2-7 6-13 4-5 1-2 3-5 5-10 0-0	1-1 1-3 4-9 0-1 0-0 1-2 0-1 0-0	2-4 0-0 1-2 1-2 0-0 2-2 0-0	1 0 2 2 0 1 0	3 3 0 6 2 3 3 0	4 3 0 8 4 3 4 0	2 2 1 0 3 1 0	1 3 0 2 2 2 2 2 0	5 5 16 9 3 7 12 0	3 10 4 0 1 3 0	2 2 0 1 0 1 3 0	0 3 0 1 0 3 0 0 0	0 0 0 1 0 0 0 0 0	0 1 0 0 1 1 1 0	27 24 13 11 2 12 13 -4	FT% 2 nd FG% 3PT% FT% GM FG% 3PT% FT%	3-4 19-27 6-9 5-9 35-62 9-21 8-13	75 70.4 66.7 55.6 56.5 42.9 61.5
1 4 5 15 2 3 7 0	Ace Baldwin Freddie Dilion Puff Johnson Kachi Nzeh D'Marco Duni Nick Kern Dominick Ste Jahvin Carter	Jr. le V n wart	G	30:07 34:20 20:30 22:23 13:48 18:37 16:54 09:53 05:40	1-2 2-7 6-13 4-5 1-2 3-5 5-10 0-0 1-2	1-1 1-3 4-9 0-1 0-0 1-2 0-1 0-0 1-2	2-4 0-0 1-2 1-2 0-0 2-2 0-0 0-0 0-0	1 0 2 2 0 1 0 1 0	3 3 0 6 2 3 3 0 0	4 3 0 8 4 3 4 0 1	2 2 1 0 3 1 0 1	1 3 0 2 2 2 2 2 0 0	5 5 16 9 3 7 12 0 3	3 10 4 0 1 3 0 1	2 2 0 1 0 1 3 0 1	0 3 0 1 0 3 0 0 0 0	0 0 0 1 0 0 0 0 0 0	0 1 0 0 1 1 1 0 0	27 24 13 11 2 12 13 -4 -1	FT% 2 nd FG% 3PT% FT% GM FG% 3PT% FT%	3-4 19-27 6-9 5-9 35-62 9-21 8-13	75 70.4 66.7 55.6 56.5 42.9 61.5
1 4 5 15 2 3 7 0 52	Ace Baldwin Freddie Dilion Puff Johnson Kachi Nzeh D'Marco Duni Nick Kern Dominick Ste Jahvin Carter Hudson Ward	Jr. le V n wart	GG	30:07 34:20 20:30 22:23 13:48 18:37 16:54 09:53 05:40 01:36	1-2 2-7 6-13 4-5 1-2 3-5 5-10 0-0 1-2 0-0	1-1 1-3 4-9 0-1 0-0 1-2 0-1 0-0 1-2 0-0	2-4 0-0 1-2 1-2 0-0 2-2 0-0 0-0 0-0 0-0	1 0 2 2 0 1 0 1 0	3 3 0 6 2 3 3 0 0 0 0	4 3 0 8 4 3 4 0 1 0	2 2 1 0 3 1 0 1 0	1 3 0 2 2 2 2 0 0 0	5 5 16 9 3 7 12 0 3 0 3 0	3 10 4 0 1 3 0 1 0	2 2 0 1 0 1 3 0 1 0	0 3 0 1 0 3 0 0 0 0 0 0	0 0 0 1 0 0 0 0 0 0	0 1 0 0 1 1 1 0 0 0 0	27 24 13 11 2 12 13 -4 -1 -3	FT% 2 nd FG% 3PT% FT% GM FG% 3PT% FT%	3-4 19-27 6-9 5-9 35-62 9-21 8-13	75 70.4 66.7 55.6 56.5 42.9 61.5
1 4 5 15 2 3 7 0	Ace Baldwin , Freddie Dilion Puff Johnson Kachi Nzeh D'Marco Dum Nick Kern Dominick Ste Jahvin Carter Hudson Ward Joe Sedora	Jr. le V n wart	GG	30:07 34:20 20:30 22:23 13:48 18:37 16:54 09:53 05:40	1-2 2-7 6-13 4-5 1-2 3-5 5-10 0-0 1-2	1-1 1-3 4-9 0-1 0-0 1-2 0-1 0-0 1-2	2-4 0-0 1-2 1-2 0-0 2-2 0-0 0-0 0-0	1 0 2 2 0 1 0 1 0	3 3 0 6 2 3 3 0 0	4 3 0 8 4 3 4 0 1	2 2 1 0 3 1 0 1	1 3 0 2 2 2 2 2 0 0	5 5 16 9 3 7 12 0 3	3 10 4 0 1 3 0 1	2 2 0 1 0 1 3 0 1	0 3 0 1 0 3 0 0 0 0	0 0 0 1 0 0 0 0 0 0	0 1 0 0 1 1 1 0 0	27 24 13 11 2 12 13 -4 -1	FT% 2 nd FG% 3PT% FT% GM FG% 3PT% FT%	3-4 19-27 6-9 5-9 35-62 9-21 8-13	75 ⁴ 70.4 ⁴ 66.7 ⁴ 55.6 ⁴ 56.5 ⁴ 42.9 ⁴ 61.5 ⁴
1 4 5 15 2 3 7 0 52 10	Ace Baldwin , Freddie Dilion Puff Johnson Kachi Nzeh D'Marco Duni Nick Kern Dominick Ste Jahvin Carter Hudson Ward Joe Sedora n	Jr. le V n wart	GG	30:07 34:20 20:30 22:23 13:48 18:37 16:54 09:53 05:40 01:36	1-2 2-7 6-13 4-5 1-2 3-5 5-10 0-0 1-2 0-0	1-1 1-3 4-9 0-1 0-0 1-2 0-1 0-0 1-2 0-0	2-4 0-0 1-2 1-2 0-0 2-2 0-0 0-0 0-0 0-0	1 0 2 2 0 1 0 1 0 1 0 0	3 3 0 6 2 3 3 0 0 0 0 1	4 3 0 8 4 3 4 0 1 0 1 0	2 2 1 0 3 1 0 1 0	1 3 0 2 2 2 2 2 0 0 0 0 0	5 5 16 9 3 7 12 0 3 0 0	3 10 4 0 1 3 0 1 0	2 2 0 1 0 1 3 0 1 0 0 1 0 0	0 3 0 1 0 3 0 0 0 0 0 0	0 0 0 1 0 0 0 0 0 0	0 1 0 0 1 1 1 0 0 0 0	27 24 13 11 2 12 13 -4 -1 -3	FT% 2 nd FG% 3PT% FT% GM FG% 3PT% FT%	3-4 19-27 6-9 5-9 35-62 9-21 8-13	75 ⁴ 70.4 ⁴ 66.7 ⁴ 55.6 ⁴ 56.5 ⁴ 42.9 ⁴ 61.5 ⁴
1 4 5 15 2 3 7 0 52 10 Tear	Ace Baldwin , Freddie Dilion Puff Johnson Kachi Nzeh D'Marco Duni Nick Kern Dominick Ste Jahvin Carter Hudson Ward Joe Sedora n	Jr. le V n wart	GG	30:07 34:20 20:30 22:23 13:48 18:37 16:54 09:53 05:40 01:36	1-2 2-7 6-13 4-5 1-2 3-5 5-10 0-0 1-2 0-0 0-0 0-0	1-1 1-3 4-9 0-1 0-0 1-2 0-1 0-0 1-2 0-0 0-0 0-0	2-4 0-0 1-2 1-2 0-0 2-2 0-0 0-0 0-0 0-0 0-0	1 0 2 2 0 1 0 1 0 0 2 2 0 1 0 2 2 0 1 2 0 2 2 0 1 0 2 2 0 1 2 0 2 2 0 1 2 0 2 2 0 2 0	3 3 0 6 2 3 3 0 0 0 0 1 1 25	4 3 8 4 3 4 0 1 0 1 3	2 2 1 0 3 1 0 1 0 0 0 1 1 0 1 1 4	1 3 0 2 2 2 2 2 2 0 0 0 0 0 0	5 5 16 9 3 7 12 0 3 0 0 0 0 87	3 10 4 0 1 3 0 1 0 1 0 23	2 2 0 1 0 1 3 0 1 3 0 1 0 0 0 0 11	0 3 0 1 0 3 0 0 0 0 0 0 0 0 7	0 0 0 1 0 0 0 0 0 0 0 0 0 2	0 1 0 0 1 1 1 0 0 0 0 0 0 3	27 24 13 11 2 12 13 -4 -1 -3 0 23	FT% 2 nd FG% 3PT% FT% GM FG% 3PT% FT%	3-4 19-27 6-9 5-9 35-62 9-21 8-13	75 70.4 66.7 55.6 56.5 42.9 61.5
1 4 5 15 2 3 7 0 52 10 Tear	Ace Baldwin , Freddie Dilion Puff Johnson Kachi Nzeh D'Marco Duni Nick Kern Dominick Ste Jahvin Carter Hudson Ward Joe Sedora n	Jr. le V n wart	GG	30:07 34:20 20:30 22:23 13:48 18:37 16:54 09:53 05:40 01:36 00:30	1-2 2-7 6-13 4-5 1-2 3-5 5-10 0-0 1-2 0-0 0-0 35-62	1-1 1-3 4-9 0-1 0-0 1-2 0-1 0-0 1-2 0-0 0-0 9-21	2-4 0-0 1-2 1-2 1-2 0-0 2-2 0-0 0-0 0-0 0-0 8-13	1 0 2 2 0 1 0 1 0 0 2 2 0 1 0 2 2 0 1 2 0 2 2 0 1 0 2 2 0 1 2 0 2 2 0 1 2 0 2 2 0 2 0	3 3 0 6 2 3 3 0 0 0 0 1 1 25	4 3 0 8 4 3 4 0 1 0 1 3 3 4 Techn	2 2 1 0 3 1 0 1 0 0 1 1 0 0 1 1 4 14	1 3 0 2 2 2 2 2 2 2 2 0 0 0 0 0 0 15	5 5 16 9 3 7 12 0 3 0 0 0 87 87	3 10 4 0 1 3 0 1 0 0 23 Kona	2 2 0 1 0 1 3 0 1 0 0 0 1 1 0 0 0 1 1 1 0 0 0	0 3 0 1 0 3 0 0 0 0 0 0 0 7 eder	0 0 0 1 0 0 0 0 0 0 0 0 2 haus	0 1 0 0 1 1 0 0 0 0 0 0 0 0 0 0 0	27 24 13 11 2 12 13 -4 -1 -3 0 23	FT% 2 nd FG% 3PT% FT% GM FG% 3PT% FT%	3-4 19-27 6-9 5-9 35-62 9-21 8-13	75 70.4 66.7 55.6 56.5 42.9 61.5
1 4 5 15 2 3 7 0 52 10 Tear Tota	Ace Baldwin Freddie Dilion Puff Johnson Kachi Nzeh D'Marco Duni Nick Kern Dominick Ste Jahvin Carter Hudson Ward Joe Sedora m	Jr. Providence of the second s	GG	30:07 34:20 20:30 22:23 13:48 18:37 16:54 09:53 05:40 01:36 00:30	1-2 2-7 6-13 4-5 1-2 3-5 5-10 0-0 1-2 0-0 0-0 35-62	1-1 1-3 4-9 0-1 0-0 1-2 0-1 0-0 1-2 0-0 1-2 0-0 0-0 9-21	2-4 0-0 1-2 1-2 0-0 2-2 0-0 0-0 0-0 0-0 8-13	1 0 2 2 0 1 0 1 0 0 2 2 0 1 0 2 2 0 1 2 0 2 2 0 1 0 2 2 0 1 2 0 2 2 0 1 2 0 2 2 0 2 0	3 3 0 6 2 3 3 0 0 0 0 1 1 25	4 3 0 8 4 3 4 0 1 0 1 3 34 Techn 3 PS	2 2 1 0 3 1 0 1 0 0 1 0 0 1 1 4 14 nical	1 3 0 2 2 2 2 2 2 2 2 0 0 0 0 0 0 15	5 5 16 9 3 7 12 0 3 0 0 0 87 87	3 10 4 0 1 3 0 1 0 0 23 Kona	2 2 0 1 0 1 3 0 1 3 0 1 1 0 0 0 11 1 1 0 0 0 11 0 0 0 11 0 0 0 11 0 0 1 0 1 0 0 1 0 1 0 0 1 0 0 1 0 0 1 0 0 1 0 0 0 1 0 0 0 0 1 0 0 0 0 0 1 0	0 3 0 1 0 3 0 0 0 0 0 0 0 7 eder	0 0 0 1 0 0 0 0 0 0 0 0 0 0 0 0 0 0 0	0 1 0 0 1 1 0 0 0 0 0 0 0 0 0 0 0 0 0 0	27 24 13 11 2 12 13 -4 -1 -3 0 23	FT% 2 nd FG% 3PT% FT% GM FG% 3PT% FT%	3-4 19-27 6-9 5-9 35-62 9-21 8-13	75 70.4 66.7 55.6 56.5 42.9 61.5
1 4 5 15 2 3 7 0 52 10 Tear Tota	Ace Baldwin J Freddie Dilion Puff Johnson Kachi Nzeh D'Marco Duni Nick Kern Dominick Ste Jahvin Carter Hudson Ward Joe Sedora m Is	Jr	F F G G G G	30:07 34:20 20:30 22:23 13:48 18:37 16:54 09:53 05:40 01:36 00:30 PSU	1-2 2-7 6-13 4-5 5-10 0-0 1-2 0-0 0-0 35-62	1-1 1-3 4-9 0-1 0-0 1-2 0-1 0-0 1-2 0-0 1-2 0-0 0-0 1-2 0-0 0-0 9-21 Points Turno	2-4 0-0 1-2 1-2 0-0 2-2 0-0 0-0 0-0 0-0 8-13	1 0 2 2 0 1 0 1 0 0 2 2 0 1 0 2 2 0 1 2 0 2 2 0 1 0 2 2 0 1 2 0 2 2 0 1 2 0 2 2 0 2 0	3 3 0 6 2 3 0 0 0 1 1 25 UE	4 3 0 8 4 3 4 0 1 0 1 3 34 Techn 3 PS 2 2 2	2 2 1 0 3 1 0 1 0 0 1 0 0 1 1 0 0 1 1 0 0 1 1 0 0 0 1 1 3 1 1 0 3 1 1 0 3 1 1 0 3 1 1 0 3 1 1 0 3 1 1 0 3 1 1 0 3 1 1 0 3 1 1 0 1 0	1 3 0 2 2 2 2 2 2 2 2 0 0 0 0 0 0 15	5 5 16 9 3 7 12 0 3 0 0 0 87 87	3 10 4 0 1 3 0 1 0 0 23 Kona	2 2 0 1 0 1 3 0 1 0 0 0 1 1 0 0 0 1 1 1 0 0 0	0 3 0 1 0 3 0 0 0 0 0 0 0 7 eder	0 0 0 1 0 0 0 0 0 0 0 0 2 haus	0 1 0 0 1 1 0 0 0 0 0 0 0 0 0 0 0 0 0 0	27 24 13 11 2 12 13 -4 -1 -3 0 23	FT% 2 nd FG% 3PT% FT% GM FG% 3PT% FT%	3-4 19-27 6-9 5-9 35-62 9-21 8-13	75 70.4 66.7 55.6 56.5 42.9 61.5
1 4 5 15 2 3 7 0 52 10 Tear Tota Bigg	Ace Baldwin & Freddie Dillon Puff Johnson Kachi Nzeh D'Marco Dumi Nick Kern Dominick Ste Jahvin Carter Hudson Ward Joe Sedora m Is gest lead t Scoring Run	Jr	F G G 26 12	30:07 34:20 20:30 22:23 13:48 18:37 16:54 09:53 05:40 01:36 00:30	1-2 2-7 6-13 4-5 5-10 0-0 1-2 0-0 0-0 35-62 35-62	1-1 1-3 4-9 0-1 0-0 1-2 0-0 1-2 0-0 1-2 0-0 1-2 0-0 0-0 1-2 0-0 0-0 1-2 0-0 0-0 1-2 0-0 0-1 1-2 0-0 0-0 1-2 0-0 0-0 1-2 0-0 0-0 1-2 0-0 0-0 0-0 0-0 0-0 0-0 0-0 0	2-4 0-0 1-2 1-2 0-0 2-2 0-0 0-0 0-0 0-0 0-0 8-13 8-13	1 0 2 2 0 1 0 1 0 1 0 2 9	3 3 0 6 2 3 0 0 0 1 1 25	4 3 0 8 4 3 4 0 1 0 1 3 34 Technologian 8 PS 2 2 0 5	2 2 1 0 3 1 0 1 0 1 0 0 1 1 0 0 1 1 4 0 0 1 1 4 0 0 0 1 4 3 3 2 2	1 3 0 2 2 2 2 2 2 0 0 0 0 0 0 15 Fo	5 5 16 9 3 7 12 0 3 0 0 0 87 87	3 10 4 0 1 3 0 1 0 0 23 Kona	2 2 0 1 0 1 3 0 1 3 0 1 1 0 0 0 11 1 0 0 0 11	0 3 0 1 0 3 0 0 0 0 0 0 0 0 7 eder od S	0 0 0 1 0 0 0 0 0 0 0 0 0 0 0 0 0 0 0	0 1 0 0 1 1 0 0 0 0 0 0 0 0 0 0 0 0 0 0	27 24 13 11 2 12 13 -4 -1 -3 0 23	FT% 2 nd FG% 3PT% FT% GM FG% 3PT% FT%	3-4 19-27 6-9 5-9 35-62 9-21 8-13	75 70.4 66.7 55.6 56.5 42.9 61.5
1 4 5 15 2 3 7 0 52 10 Tear Tota Bigg Best	Ace Baldwin J Freddie Dilion Puff Johnson Kachi Nzeh D'Marco Duni Nick Kern Dominick Ste Jahvin Carter Hudson Ward Joe Sedora m Is	Jr	F F G G G G	30:07 34:20 20:30 22:23 13:48 18:37 16:54 09:53 05:40 01:36 00:30 PSU	1-2 2-7 6-13 4-5 1-2 3-5 5-10 0-0 1-2 0-0 0-0 35-62 (1) (1) (1) (1) (1) (1) (1) (1) (1) (1)	1-1 1-3 4-9 0-1 0-0 1-2 0-0 1-2 0-0 1-2 0-0 1-2 0-0 0-0 1-2 0-0 0-0 1-2 0-0 1-2 0-0 1-2 0-1 0-0 1-2 0-1 0-0 1-2 0-1 0-0 1-2 0-1 0-0 1-2 0-1 0-0 1-2 0-1 0-0 1-2 0-1 0-0 1-2 0-0 0-0 1-2 0-0 1-2 0-0 0-0 1-2 0-0 0-0 0-0 1-2 0-0 0-0 0-0 0-0 1-2 0-0 0-0 0-0 0-0 0-0 0-0 0-0 0	2-4 0-0 1-2 1-2 0-0 2-2 0-0 0-0 0-0 0-0 8-13	1 0 2 2 0 1 0 1 0 1 0 2 9	3 3 0 6 2 3 0 0 0 1 1 25 UE	4 3 0 8 4 3 4 0 1 0 1 3 34 Techn 3 PS 2 2 2	2 2 1 0 3 1 0 1 0 0 1 0 0 1 1 0 0 0 1 1 4 0 0 0 1 4 50 1 3 3 2 2 6 5	1 3 2 2 2 2 2 2 2 2 0 0 0 0 0 0 0 0 15 Fo	5 5 16 9 3 7 12 0 3 0 0 0 87 87 uls:	3 10 4 0 1 3 0 1 0 0 1 2 3 Kona by P	2 2 0 1 0 1 3 0 1 3 0 1 0 0 1 1 0 0 0 1 1 0 0 0 1 1 0 0 0 1 1 0 0 0 1 2 0 0 1 0 0 1 0 0 1 0 0 1 0 0 1 0 0 0 1 0 0 0 0 1 0	0 3 0 1 0 3 0 0 0 0 0 0 0 0 0 0 0 0 0	0 0 0 1 0 0 0 0 0 0 0 0 0 0 0 0 0 0 0 0	0 1 0 0 1 1 0 0 0 0 0 0 0 0 0 0 0 0 0 0	27 24 13 11 2 12 13 -4 -1 -3 0 23	FT% 2 nd FG% 3PT% FT% GM FG% 3PT% FT%	3-4 19-27 6-9 5-9 35-62 9-21 8-13	75 70.4 66.7 55.6 56.5 42.9 61.5

GAME 9: Penn State 81, #8/7 Purdue 70 Dec. 5, 2024 - Bryce Jordan Center - University Park, Pa.

urdu	Je - 70		Re	cord: 7-				_		-		-	_	_	-	_		-	_			
				FG	3P	FT			inds	For		ΤР	AS	то	sт	Blo		+/-			ng By Pe	
	Name		Min	M-A	M-A	M-A		DR	TOT		FD		-	-	-	BS	BA			FG%	8-20	40.04
4	Trey Kaufman			5-8	1-1	4-7	1	1	2	3	4	15	2	7	1	0	0	-17		3PT%	2-9	22.2
23	Camden Heid			0-2	0-1	0-0	0	3	3	0	0	0	0	1	3	0	0	-1		FT%	6-9	66.7
2	Fletcher Loye			3-10	1-4	8-8	0	4	4	0	4	15	2	5	1	0	2	-21		FG%	16-27	59.3
3	Braden Smith			3-5	0-1	0-0	1	2	3	3	6	6	5	3	1	0	0	-16		3PT%	6-12	50.04
5	Myles Colvin	G		2-3	2-3	0-0	0	1	1	3	0	6	1	2	1	0	0	4		FT%	8-10	80
24	Gicarri Harris		18:08	2-5	1-3	0-0	1	1	2	1	0	5	2	1	0	0	0	-18		FG%	24-47	51.1
1	Caleb Furst		07:35	1-1	0-0	0-0	0	0	0	3	1	2	0	1	0	0	0	-15		3PT%	8-21	38.1
0	C.J. Cox		19:22	5-8	2-5	0-2	0	0	0	4	2	12	2	1	1	0	0	4	L	FT%	14-19	73.7
34	Raleigh Burge	ISS	12:32	2-4	0-2	0-0	1	1	2	1	1	4	0	0	1	0	0	-2		Dead	Ball Rebo	ounds: 2
44	Will Berg		10:05	0-0	0-0	0-0	0	4	4	3	0	0	0	0	0	0	0	14				
11	Brian Waddell		07:10	1-1	1-1	2-2	0	1	1	0	1	5	3	1	0	0	0	13				
Tear							3								-	-	-					
Гota	ls			24-47	8-21	14-19	7	20	27	22		70	17	24	9	0	2	-11				
											Т	echr	nical	Fou	ls:C	oach	2 nd	15:48				
enn	St 81		Re	cord: 8-			-			-		_			_				_			
-	Name		Min	FG M-A	3P M-A	FT M-A			INds TOT	Foi PF		ΤР	AS	то	ST	Blo BS	BA	+/-		Shootir FG%	13-20	eriod 65.0
NU.	Yanic Konan I		MIN	M-A	M-A	M-A	UH	DH	101	PT	FU	_				85	BA		1.	PG% 3PT%	3-6	50.0
14	ranic Konan i	F	19:36	2-3	0-0	2-3	1	1	2	3	3	6	0	3	1	1	0	4		SP1% FT%	3-6	50.0 84.6
24	Zach Hicks	F	30:36	3-6	2-5	3-4	0	3	3	2	3	11	1	1	1	1	0	3		FG%	10-27	37.0
1	Ace Baldwin J	Jr. G	28:40	2-5	1-3	12-12	1	1	2	4	7	17	6	5	0	0	0	26	~	PG% 3PT%	4-12	37.0
4	Freddie Dilion	eV G	25:41	6-11	2-3	0-0	2	1	3	2	0	14	3	2	2	0	0	3		SP1% FT%	4-12	33.3
5	Puff Johnson	G	26:18	4-9	1-5	4-4	1	4	5	3	2	13	0	1	4	0	0	18		FG%	23-47	48.9
15	Kachi Nzeh		06:17	0-1	0-0	0-0	0	0	0	2	0	0	0	0	0	0	0	-13		FG% 3PT%	23-47 7-18	48.9
2	D'Marco Dunr	n	19:02	1-3	1-2	3-4	1	1	2	2	2	6	1	2	3	0	0	18		FT%	28-32	87.5
3	Nick Kern		28:04	4-6	0-0	4-5	1	7	8	1	4	12	з	1	3	0	0	13	L		Ball Reb	
7	Dominick Ster	wart	04:26	0-1	0-0	0-0	0	1	1	1	0	0	0	1	0	0	0	-2		D990	Dail Nebi	Junds: U
0	Jahvin Carter		11:20	1-2	0-0	0-0	0	0	0	0	0	2	0	0	0	0	0	-15				
Tear	n						1	0	1			0		0								
Tota	ls			23-47	7-18	28-32	8	19	27	20	21	81	14	16	14	2	0	11				
								_		Те	chr	nical	Foul	ls:Ba	aldw	in Jr.	2 nd	11:03				
		PUR	PS	U			_	1.01			1 +											
	est lead	5 (1 st 17:49)	27 (2 nd	11:06)		ts fron	1			SU 32	P	erio				TO						
Bigg				~/					-	26	1 H		1s	-	2nd		-					
	Scoring Run	9(2 nd 4:25)	11(1 st	9:48)	Pain	ι																
Best		9(2 nd 4:25)	(9:48)		nd Ch	ance	-	-	10	11'	PUR	24	÷ ·	46	70)					
Best .ead	Scoring Run		(9:48)	Seco			e 1	3	10 14	ł	PUR	-	-	46 41	81						

GAME	11:	Penn	State	99	Coppin	State	51
UANL		FGIIII	JLALG	JJ,	υυμμιι	JLALG	JI

Dec. 14, 2024 - Bryce Jordan Center - University Park, Pa.

,opp.	n St 51			ord: 0-1		-	-			-			_		_			_			
				FG	3P	FT	Re	bou	nds	Fo	uls	ΤР	A C	то	ст	Blo	cks	+/-	Shooti	ng By Pe	riod
NO.	Name		Min	M-A	M-A	M-A	OR	DR	тот	PF	FD		AS	10	31	BS	BA	+/-	1 st FG%	9-32	28.19
4	Khali Horton	F	12:19	1-3	0-2	0-0	0	0	0	1	0	2	1	1	0	0	0	-21	3PT%	1-7	14.3%
12	Peter Oduro	F	23:02	7-9	1-1	0-0	0	2	2	4	0	15	0	0	1	0	1	-24	FT%	2-3	66.7%
2	Toby Nnadozie	G	26:24	4-11	1-3	1-2	0	2	2	3	2	10	1	3	2	0	1	-38	2 nd FG%	13-30	43.3%
3	Cam'Ron Brown	G	25:41	1-6	0-0	0-0	1	3	4	4	2	2	4	4	0	1	0	-24	3PT%	2-7	28.69
10	Camaren Sparrow	G	22:26	3-9	0-2	1-2	2	2	4	1	1	7	3	5	2	0	3	-30	FT%	2-3	66.7%
6	Julius Ellerbe III		31:39	0-5	0-2	2-2	0	8	8	0	2	2	5	4	0	0	0	-34	GM FG%	22-62	35.5%
13	Jonathan Dunn		21:47	5-11	0-0	0-0	0	3	3	2	2	10	1	0	1	0	3	-25	3PT%	3-14	21.4%
20	Darius Leonard		14:17	1-2	1-1	0-0	2	0	2	2	0	3	0	0	1	0	0	-13	FT%	4-6	66.7%
0	Zahree Harrison		22:25	0-6	0-3	0-0	0	0	0	1	2	0	0	1	0	0	0	-31	Dead	Ball Rebo	unds: 1,
Tean	n						1	2	3			0		0							
Tota	ls			22-62	3-14	4-6	6	22	28	18	11	51	15	18	7	1	8	-48			

Technical Fouls::NONE

												16	CIIII	Cal	Foui	5	ONE			
Penn	St 99	Re	cord: 9-	2																
			FG	3P	FT	Re	bou	nds	Fo	uls	то	AS	то	ст	Blo	cks	+/-	Shooti	ng By Pe	eriod
NO.	Name	Min	M-A	M-A	M-A	OR	DR	тот	PF	FD	IP	AS	10	51	BS	BA	+/-	1 st FG%	21-36	58.3%
14	Yanic Konan Niederhauser F	17:46	6-9	0-1	2-3	1	5	6	2	5	14	0	3	0	2	0	20	3PT% FT%	4-16 6-7	25.0% 85.7%
24	Zach Hicks F	21:03	2-8	2-8	0-0	1	4	5	2	1	6	1	1	0	0	0	26	2 nd FG%	17-31	54.89
1	Ace Baldwin Jr. G	30:16	4-7	1-4	2-2	0	5	5	1	2	11	16	4	2	0	0	37	2 3PT%	7-18	38.9%
4	Freddie Dilione V G	18:36	4-8	1-4	0-0	0	3	3	0	0	9	7	0	2	1	0	19	5P1%	6-9	66.7%
5	Puff Johnson G	17:35	5-7	0-1	2-2	3	5	8	1	2	12	0	0	1	0	0	17	GM FG%	38-67	56.7%
15	Kachi Nzeh	17:36	2-2	0-0	2-2	1	2	3	1	2	6	0	1	0	2	0	23	GM FG% 3PT%	38-67	32.4%
2	D'Marco Dunn	21:24	4-8	2-6	0-0	0	0	0	3	1	10	0	1	0	1	0	29	5P1%	12-16	75.0%
3	Nick Kern	17:18	4-4	0-0	4-6	1	5	6	0	4	12	2	1	1	0	0	24			
7	Dominick Stewart	19:39	4-9	2-7	0-0	1	1	2	0	0	10	2	1	1	1	0	22	Dead	Ball Rebo	ounds: 1,
0	Jahvin Carter	10:46	3-5	3-3	0-1	0	1	1	1	1	9	2	1	0	0	1	11			
52	Hudson Ward	05:07	0-0	0-0	0-0	1	2	3	0	0	0	1	0	0	1	0	7			
10	Joe Sedora	02:54	0-0	0-0	0-0	0	1	1	0	0	0	0	0	0	0	0	5			
Tea	n					1	1	2			0		0							
Tota	ls		38-67	11-34	12-16	10	35	45	11	18	99	31	13	7	8	1	48			

31 13 7 8 1 48 Technical Fouls::NONE

	CSU	PSU							
			Points from	CSU	PSU	Period	by D	ariad S	coring
Biggest lead	0 (1 st 20:00)	48 (2 nd 0:51)	Turnovers	11	27	renou	1st	2nd	TOT
Best Scoring Run	5(1st 4:00)	20(1st 11:26)	Paint	28	52				
Lead Changes		0	Second Chance	6	9	CSU	21	30	51
Times Tied		0	Fast Breaks	10	21	PSU	52	47	99
Time with Lead	00:00	39:31	Bench	15	47	P50	52	47	99

GAME 31 | PENN STATE AT #12 WISCONSIN | PAGE 25

GAME 10: Rutgers 80, Penn State 76 Dec. 10, 2024 - Jersey Mike's Arena - Piscataway, N.J.

				FG	3P	FT	Rel	bour	nds	Fou	ıls	ΤР	AS	то	ST	Blo	cks	+/-	Shooti	ng By Pe	eriod
NO.	. Name		Min	M-A	M-A	M-A	OR	DR	тот	PF	FD	IP	AS	10	51	BS	ва	+/-	1 st FG%	14-38	36.8
14	Yanic Konan N	liederhauser_	16:30	2-4	0-0	0-0	2	3	5	3	2	4	0	0	0	1	2	3	3PT%	4-9	44.49
	7	F			0.40								-	-	•				FT%	1-2	509
24	Zach Hicks	F		6-12			0	6	6			20	3	0	2	0	0	1	2nd FG%	16-30	53.39
1	Ace Baldwin Ji Freddie Dilione			3-14	1-4	1-1	0	1	1		5	8	7	3	4	0	2	-3	3PT%	5-14	35.79
4				6-12	1-3	1-1	0	1	1	_	1	14	3	0	1	0	2	-4	FT%	6-7	85.7
5	Puff Johnson	G		3-7	0-4	3-4	0	4	4	-	2	9	0	1	1	0	0	4	GM FG%	30-68	44.19
2	D'Marco Dunn		17:56	3-8	1-2	0-0	0	1	1	1	1	7	1	1	0	0	0	-6	3PT%	9-23	39.19
3	Nick Kern		22:17	5-8	0-0	0-0	0	7	7	4	1	10	1	1	0	1	1	0	FT%	7-9	77.8
15	Kachi Nzeh		12:47	2-3	0-0	0-1	1	3	4	3	1	4	0	0	1	1	0	-15	Dead	Ball Rebo	ounds: 0
Tear							3	0	3			0		0							
Tota	als			30-68	9-23	7-9	6	26	32	22	14	76	15	6	9	3	7	-4			
	ers - 80		Re	cord: 6-4		FT			unds		ouls		T	1	1		s::N	ONE	Shooti	ng By Pe	eriod
Rutge			Re Min	cord: 6-4	l (1-1)		R	ebo		Fo		ТР	T	echr TO	1				Shooti 1 st FG%	ng By Pe	
Rutge	ers - 80	bole C	Min	FG	(1-1) 3P	FT	R	ebo	unds	Fo	ouls	TP	T	1	1	Blo	ocks	ONE			48.5
Rutge	ers - 80 . Name		Min 15:22	FG M-A	(1-1) 3P M-A	FT M-A	R	ebo R DR	unds	FC	ouls FD		AS	то	ST	Blo	CKS BA	+/-	1 st FG%	16-33	48.59 44.49
Rutge	ers - 80 . Name Emmanuel Ogl		Min 15:22 19:01	FG M-A 1-1	(1-1) ЗР м-а 0-0	FT M-A 0-0	R oi 0	ebo R DR 3 0	unds TOT 3 0	FC PF	ouls FD	2	AS	TO	ST 0	Blc BS 3	BA 0	+/-	1 st FG% 3PT%	16-33 8-18	48.59 44.49 809
NO.	ers - 80 Name Emmanuel Ogi Jamichael Dav	ris G	Min 15:22 19:01 34:02	FG M-A 1-1 2-4	3P M-A 0-0 0-0	FT M-A 0-0 0-0	R 01 0	ebo R DR 3 0	unds 1 TOT 3 0 1 12	FC PF 2 4	FD 0 0	2	AS 0 0	TO	ST 0	Blc BS 3 0	BA 0	+/- -3 -3	1 st FG% 3PT% FT%	16-33 8-18 8-10	48.5 44.4 80 48.1 0.0
NO. 21 1 2	ers - 80 Name Emmanuel Ogl Jamichael Dav Dylan Harper	ris G G G	Min 15:22 19:01 34:02 31:33	FG M-A 1-1 2-4 8-14	(1-1) 3P M-A 0-0 0-0 3-6	FT M-A 0-0 0-0 5-9	R 01 0 2	ebo 3 0 10	unds 1 TOT 3 0 1 12	Fc PF 2 4 0	Puls FD 0 0 7	2 4 24	AS 0 0 5	TO 2 2 2	ST 0 1	Blc BS 3 0 2	BA 0 1 0	+/- -3 -3 2	1 st FG% 3PT% FT% 2 nd FG%	16-33 8-18 8-10 13-27	48.5 44.4 80 48.1 0.0
NO. 21 1 2 4	ers - 80 Name Emmanuel Og Jamichael Dav Dylan Harper Ace Bailey	ris G G ams G	Min 15:22 19:01 34:02 31:33	FG M-A 1-1 2-4 8-14 6-14	3P M-A 0-0 0-0 3-6 0-4	FT M-A 0-0 0-0 5-9 3-5	R 01 0 0 2 4	ebo a DR 3 0 10 11 2	unds 1 ToT 3 0 1 12 15	Fc PF 2 4 0 2	0001s FD 0 7 4	2 4 24 15	AS 0 0 5 0	2 2 2 3	ST 0 1 1	Blc BS 3 0 2 2	0 BA 0 1 0 0	+/- -3 -3 2 6	1 st FG% 3PT% FT% 2 nd FG% 3PT%	16-33 8-18 8-10 13-27 0-4	48.5 44.4 80 48.1 0.0 40
NO. 21 1 2 4 25	Arris - 80 Emmanuel Ogi Jamichael Dav Dylan Harper Ace Bailey Jeremiah Willia Jordan Derkac PJ Hayes	ris G G ams G k	Min 15:22 19:01 34:02 31:33 28:41	FG M-A 1-1 2-4 8-14 6-14 3-9	3P M-A 0-0 0-0 3-6 0-4 1-2	FT M-A 0-0 5-9 3-5 1-3	R 0 0 2 4 1 0	ebo 3 0 10 11 2	unds 1 тот 3 0 1 12 15 3	Fc PF 2 4 0 2 2	0 FD 0 0 7 4 3	2 4 24 15 8	AS 0 0 5 0 4	TO 2 2 2 3 2	0 0 1 1 0	Blc BS 3 0 2 2 0	0 BA 0 1 0 0 1	+/- -3 -3 2 6 3	1 st FG% 3PT% FT% 2 nd FG% 3PT% FT%	16-33 8-18 8-10 13-27 0-4 6-15	48.59 44.49 809 48.19
NO. 21 1 2 4 25 0	ers - 80 Mame Emmanuel Og Jamichael Dav Dylan Harper Ace Bailey Jeremiah Willia Jordan Derkac	ris G G ams G k	Min 15:22 19:01 34:02 31:33 28:41 24:14 14:42 22:27	FG M-A 1-1 2-4 8-14 6-14 3-9 2-4	3P M-A 0-0 0-0 3-6 0-4 1-2 0-1	FT M-A 0-0 0-0 5-9 3-5 1-3 5-8	R 0 0 2 4 1 0	ebo 3 0 10 11 2 2	unds 1 ToT 3 0 12 15 3 2	FC PF 2 4 0 2 2 4	0001s FD 0 7 4 3 6	2 4 24 15 8 9	AS 0 0 5 0 4 3	TO 2 2 2 3 2 3 2 3	ST 0 1 1 0 0	Blc BS 3 0 2 2 0 0	0 BA 0 1 0 0 1 0 1 0	+/- -3 -3 2 6 3 1	1 st FG% 3PT% FT% 2 nd FG% 3PT% FT% GM FG%	16-33 8-18 8-10 13-27 0-4 6-15 29-60	48.5 44.4 80 48.1 0.0 40 40 48.3 36.4
NO. 21 1 2 4 25 0 23	Arris - 80 Emmanuel Ogi Jamichael Dav Dylan Harper Ace Bailey Jeremiah Willia Jordan Derkac PJ Hayes	ris G G ams G k	Min 15:22 19:01 34:02 31:33 28:41 24:14 14:42	FG M-A 1-1 2-4 8-14 6-14 3-9 2-4 2-4 2-6	3P M-A 0-0 0-0 3-6 0-4 1-2 0-1 2-5	FT M-A 0-0 5-9 3-5 1-3 5-8 0-0	R 01 0 2 4 1 0 2	ebo 3 0 10 11 2 2 1	unds 1 ToT 3 0 12 15 3 2 3	Fc PF 2 4 0 2 2 4 0 2 4 0 2 4 0	5001s FD 0 7 4 3 6 0	2 4 24 15 8 9 6	AS 0 0 5 0 4 3 1	TO 2 2 2 3 2 3 0	ST 0 1 1 0 0 0 0	Blc BS 3 0 2 2 0 0 0 0	0 BA 0 1 0 0 1 0 1 0 1	+/- -3 -3 2 6 3 1 8	1 st FG% 3PT% FT% 2 nd FG% 3PT% FT% 3PT% FT%	16-33 8-18 8-10 13-27 0-4 6-15 29-60 8-22	48.59 44.49 48.19 48.19 409 48.39 36.49 56.09
NO. 21 1 2 4 25 0 23 24	Name Emmanuel Og Jamichael Dav Dylan Harper Ace Bailey Jeremiah Willia Jordan Derkac PJ Hayes Lathan Somm Tyson Acuff	ris G G ams G k	Min 15:22 19:01 34:02 31:33 28:41 24:14 14:42 22:27	Cord: 6-4 FG M-A 1-1 2-4 8-14 6-14 3-9 2-4 2-6 3-4	3P M-A 0-0 0-0 3-6 0-4 1-2 0-1 2-5 0-0	FT M-A 0-0 5-9 3-5 1-3 5-8 0-0 0-0	R 0 0 2 4 1 0 2 2	ebo 3 0 10 11 2 2 1	unds 1 ToT 3 0 12 15 3 2 3 4	FC PF 2 4 0 2 2 4 0 2 4 0 0	Duls FD 0 7 4 3 6 0 2	2 4 24 15 8 9 6 6	AS 0 0 5 0 4 3 1 4	TO 2 2 2 3 2 3 0 0	ST 0 1 1 0 0 0 0 0	Bic BS 3 0 2 2 0 0 0 0 0 0	0 0 1 0 1 0 1 0 1 0 1 0 1 0 1 0 1 0 1 0 1 0 1 0 1 0 1 0 1 0 0 1 0 0 1 0 0 1 0 0 0 1 0 0 0 0 0 0 0 0 0 0 0 0 0	+/- -3 -3 2 6 3 1 8 7	1 st FG% 3PT% FT% 2 nd FG% 3PT% FT% 3PT% FT%	16-33 8-18 8-10 13-27 0-4 6-15 29-60 8-22 14-25	48.59 44.49 48.19 48.19 409 48.39 36.49 56.09
NO. 21 1 2 4 25 0 23 24 5	ers - 80 Name Emmanuel Og Jamichael Dav Dylan Harper Ace Bailey Jordan Derkac PJ Hayes Lathan Somme Tyson Acuff m	ris G G ams G k	Min 15:22 19:01 34:02 31:33 28:41 24:14 14:42 22:27	Cord: 6-4 FG M-A 1-1 2-4 8-14 6-14 3-9 2-4 2-6 3-4	3P M-A 0-0 0-0 3-6 0-4 1-2 0-1 2-5 0-0 2-4	FT M-A 0-0 5-9 3-5 1-3 5-8 0-0 0-0	R 00 2 4 1 0 2 2 2 0 0	ebo a DR 3 0 100 111 2 2 1 2 0	unds 1 Tot 3 0 12 15 3 2 3 4 0 4 0	FC PF 2 4 0 2 2 4 0 2 4 0 0	Duls FD 0 7 4 3 6 0 2 0	2 4 24 15 8 9 6 6 6 6	AS 0 0 5 0 4 3 1 4	TO 2 2 2 3 2 3 0 0 0	ST 0 1 1 0 0 0 0 0	Bic BS 3 0 2 2 0 0 0 0 0 0	0 0 1 0 1 0 1 0 1 0 1 0 1 0 1 0 1 0 1 0 1 0 1 0 1 0 1 0 1 0 0 1 0 0 1 0 0 1 0 0 0 1 0 0 0 0 0 0 0 0 0 0 0 0 0	+/- -3 -3 2 6 3 1 8 7	1 st FG% 3PT% FT% 2 nd FG% 3PT% FT% 3PT% FT%	16-33 8-18 8-10 13-27 0-4 6-15 29-60 8-22 14-25	48.59 44.49 48.19 48.19 409 48.39 36.49 56.09
NO. 21 1 25 0 23 24 5 Tear	ers - 80 Name Emmanuel Og Jamichael Dav Dylan Harper Ace Bailey Jordan Derkac PJ Hayes Lathan Somme Tyson Acuff m	ris G G ams G k	Min 15:22 19:01 34:02 31:33 28:41 24:14 14:42 22:27	FG M-A 1-1 2-4 8-14 6-14 3-9 2-4 2-6 3-4 2-4	3P M-A 0-0 0-0 3-6 0-4 1-2 0-1 2-5 0-0 2-4	FT M-A 0-0 5-9 3-5 1-3 5-8 0-0 0-0 0-0	R 00 2 4 1 0 2 2 2 0 0	ebo a DR 3 0 10 11 2 2 1 2 2 1 2 0 3	unds 1 Tot 3 0 12 15 3 2 3 4 0 4 0	Fc PF 2 4 0 2 2 4 0 0 0 0	Duls FD 0 7 4 3 6 0 2 0	2 4 24 15 8 9 6 6 6 0	AS 0 0 5 0 4 3 1 4 0 17	TO 2 2 2 2 3 2 3 0 0 0 0 0 14	ST 0 1 1 0 0 0 0 0 0 0 2	Bic BS 3 0 2 2 0 0 0 0 0 0 0 7	0 BA 0 1 0 0 1 0 1 0 0 1 0 0 1 0 0 1 0 0 1 0 0 1 0 0 1 0 0 1 0 0 1 0 0 0 1 0 0 0 1 0 0 0 1 0 0 0 0 0 0 0 0 0 0 0 0 0	+/- -3 -3 2 6 3 1 8 7 -1 4	1 st FG% 3PT% FT% 2 nd FG% 3PT% FT% 3PT% FT%	16-33 8-18 8-10 13-27 0-4 6-15 29-60 8-22 14-25	48.59 44.49 48.19 48.19 409 48.39 36.49 56.09
NO. 21 1 25 0 23 24 5 Tear	ers - 80 Name Emmanuel Og Jamichael Dav Dylan Harper Ace Bailey Jordan Derkac PJ Hayes Lathan Somme Tyson Acuff m	ris G G ams G k	Min 15:22 19:01 34:02 31:33 28:41 24:14 14:42 22:27	FG M-A 1-1 2-4 8-14 6-14 3-9 2-4 2-6 3-4 2-4 29-60	3P M-A 0-0 0-0 3-6 0-4 1-2 0-1 2-5 0-0 2-4	FT M-A 0-0 0-0 5-9 3-5 1-3 5-8 0-0 0-0 0-0 14-2	R 01 0 2 4 4 1 0 2 2 0 0 1 1 5 12	ebo a DR 3 0 10 11 2 2 1 2 0 3 2 34	unds 1 ToT 3 0 12 15 3 2 3 4 0 4 4 46	Fc PF 2 4 0 2 2 4 0 0 0 0	00000000000000000000000000000000000000	2 4 24 15 8 9 6 6 6 6 6 0 80	AS 0 0 5 0 4 3 1 4 0 17 T	TO 2 2 2 2 3 2 3 0 0 0 0 0 14	ST 0 1 1 0 0 0 0 0 0 0 0 0	Blc BS 3 0 2 2 0 0 0 0 0 0 0 0 7 Foul	0 BA 0 1 0 0 1 0 1 0 1 0 0 1 0 3 S::N(+/- -3 -3 2 6 3 1 8 7 -1 4	1 st FG% 3PT% FT% 2 nd FG% 3PT% FT% 3PT% FT%	16-33 8-18 8-10 13-27 0-4 6-15 29-60 8-22 14-25	48.5 44.4 80 48.1 0.0 40 48.3 36.4 56.0

Biggest lead		tra condition tra	Points from		RUI	Period	by Pe	eriod S	coring
biggest leau	5 (15, 17:55)	17 (2"** 19:47)	Turnovers	12	7		1st	2nd	TOT
Best Scoring Run	8(2 nd 13:16)	11(1 st 14:00)	Paint	34	42				
Lead Changes		1	Second Chance	8	22	PSU	33	43	76
Times Tied		2	Fast Breaks	10	10	RUT	48	32	80
Time with Lead	02:51	34:11	Bench	21	27	nui	+0	32	00

GAME 12: Penn State 75, Drexel 64

Dec. 21, 2024 - Wells Fargo Center - Philadelphia, Pa.

renn	St 75		Re	cord: 10	-2																
				FG	3P	FT	1.1		unds		ouls	TP	AS	то	ST		ocks	+/-		ng By Pe	
NO.	Name		Min	M-A	M-A	M-A	. C	RDF	R TO	T PI	FFE		~5	10	51	BS	BA	- /-	1 st FG%	15-37	40.5
14	Yanic Konan N	liederhauser	29:09	7-13	0-0	4-5		3 3	6	1	3	18	0	0	2	3	2	3	3PT%	0-6	0.0
24	Zach Hicks	F	35:49	2-6	1-4	3-3		1 5	6	4	2	8	6	1	4	0	1	10	FT%	7-7	100
1	Ace Baldwin J		28:18	5-12	1-4	4-4		1 1	2	3		15	6	2	1	0	0	11	2 nd FG%	14-31	45.2
	Freddie Dilione			4-11	0-1	0-0		20	2	2	-	8	2	2	0	0	1	4	3PT%	3-8	37.5
	Puff Johnson	G		4-9	1-3	2-2		6 4	10			11	0	1	1	0	0	1	FT%	7-8	87.5
-	D'Marco Dunn		11:35	0-4	0-2	0-0		0 0	0	1	0	0	0	0	0	0	0	3	GM FG%	29-68	42.6
3	Nick Kern		24:21	6-10	0-0	1-1		12	3	4	2	13	2	2	0	0	0	15	3PT% FT%	3-14 14-15	21.4 93.3
15	Kachi Nzeh		10:51	1-2	0-0	0-0	:	2 3	5	0	0	2	0	0	0	1	1	9			
0	Jahvin Carter		04:27	0-1	0-0	0-0		0 0	0	0	0	0	0	0	0	0	1	-1	Dead	Ball Rebo	ounds:
Tean	n			-				3 3	6		-	0		0							
Tota	ls			29-68	3-14	14-1	5 1	9 21	40	1	5 14	1 75	16	8	8	4	6	11			
	-						-	-		-			Te	echn	ical	Fou	Is::N	ONE			
Drexe			De	cord: 8-										sciiii	icai	i ou	13				
Diexe	1 - 04		ne	FG	3P	FT	Br	bou	ndo	Fo	ulo				- 1	Blo	oko		Shooti	ng By Pe	ariad
NO	Name		Min	M-A	M-A	M-A			TOT	PF		TP	AS	то	ST	BS	BA	+/-	1st FG%	13-29	44.8
1	Victor Panov	F		1-4	0-3	2-2	1	1	2	2	1	4	1	1	1	0	0	4	3PT%	2-13	15.4
15	Cole Hargrove			3-3	0-0	0-0	0	3	3	2	0	6	2	1	0	2	0	-12	FT%	1-2	50
5	Kobe MaGee	G		3-8	2-6	0-1	0	1	1	1	3	8	3	1	2	0	1	-14	2nd FG%	13-27	48.1
11	Jason Drake	G		4-8	0-1	0-0	1	3	4	1	2	8	2	2	1	0	0	2	2 3PT%	3-10	30.0
23	Yame Butler	G	36:47	8-15	0-5	0-0	3	4	7	1	2	16	3	1	2	0	0	-1	FT%	6-7	85.7
0	Horace Simmo	ons	04:03	0-2	0-0	0-0	0	0	0	1	0	0	0	0	0	0	1	-8	GM FG%	26-56	46.4
4	Shane Blakene	θγ	20:47	0-3	0-2	0-0	0	3	3	0	1	0	3	0	0	0	1	-14	3PT%	5-23	21.7
2	Josh Reed		03:59	0-0	0-0	0-0	0	0	0	1	0	0	0	0	0	0	0	-9	FT%	7-9	77.8
33	Ralph Akuta		11:47	2-2	0-0	0-0	0	1	1	1	1	4	0	0	0	3	0	0	Dead	Ball Rebo	unds:
3	Kevon Vander	horst	16:54	4-6	2-3	4-4	2	0	2	1	4	14	2	3	0	0	1	0			
22	Villiam Garcia	Adsten	14:14	1-5	1-3	1-2	2	3	5	3	1	4	0	2	0	1	0	-4			
6	Clem Edomwo	onyin	01:24	0-0	0-0	0-0	0	0	0	0	0	0	0	0	0	0	0	1			
	n						1	2	3			0		2							
Tean				26-56	5-23	7-9	10	21	31	14	15	64	16	13	6	6	4	-11			
Tean Tota	ls												Te	echn	ical	Fou	ls::N	ONE			
	ls																				
	ls ſ	PSU	Dre	vel																	
Tota	-	PSU	Dre		Point					Dre	ĸel	Per	iod b	y Pe	riod	Sco	oring				
Tota Bigg	est lead	13 (2 nd 15:08)	7 (1 st	4:37)	Turn	over			12	8		Per	iod b	y Pe 1st	1		oring TOT				
Tota Bigg Best	est lead Scoring Run	13 (2 nd 15:08) 9(1 st 1:24)	7 (1 st 5(2 nd	4:37)	Turn Paint	over	8		12 46	8 26	5			1st	2n	d 1	тот				
Tota Bigg Best Lead	est lead	13 (2 nd 15:08)	7 (1 st 5(2 nd	4:37)	Turn	over: nd C	s har	ice	12	8	5		iod b SU	í –		d 1					

PAGE 26 | GAME 31 | PENN STATE AT #12 WISCONSIN

GAME 13: Penn State 86, Penn 66 Dec. 29, 2024 - Bryce Jordan Center - University Park, Pa.

	- 66	<u> </u>	FG	3P	FT	D,	hou	inds	Fo	ulo		-	-	-	Pla	cks	-	Г	Shootin	ng By Pe	riod
NO	Name	Min	M-A	M-A	M-A		DR		PF		ΤР	AS	то	ST	BS	BA	+/-		st FG%	10-30	33.39
	Bradyn Foster F		4-5	0-1	0-0	1	2	3	2	1	8	1	2	2	1	0	-5	Ľ	3PT%	5-18	27.8
	Nick Spinoso C	29:39	5-12	1-1	2-2	2	6	8	3	3	13	4	9	2	1	2	-9		FT%	6-6	1009
0	AJ Levine G	30:47	1-6	1-6	2-2	0	3	3	4	2	5	3	2	2	1	0	-19	2	nd FG%	12-27	44 4
7	Michael Zanoni G	34:00	8-13	7-12	4-4	1	5	6	3	3	27	0	0	1	0	0	-14	Ē	3PT%	6-15	40.09
11	Sam Brown G	21:37	1-2	0-1	0-0	1	1	2	5	0	2	3	0	0	0	0	-5		FT%	5-6	83.3
40	George Smith	18:44	1-6	0-4	1-1	0	1	1	1	1	3	3	0	0	0	0	-14	G	M FG%	22-57	38.69
25	Augustus Gerhart	08:27	0-1	0-0	0-0	1	1	2	3	0	0	0	0	0	1	0	-16		3PT%	11-33	33.39
2	Dylan Williams	15:23	0-3	0-1	0-0	0	0	0	1	1	0	3	1	0	0	0	-8		FT%	11-12	91.79
35	Niklas Polonowski	23:41	2-9	2-7	2-3	0	2	2	1	1	8	õ	1	0	0	0	-15	-		Ball Rebo	_
33	Michelangelo Oberti	01:54	0-0	0-0	0-0	0	1	1	1	0	0	0	0	0	0	0	5				
Теа	m					1	0	1			0		2								
Tota	als		22-57	11-33	11-12	7	22	29	24	12	66	17	17	7	4	2	-20				
			• ·			1	-														
											I ecr	nnica	ai Fo	ouis:	Zano	ni 1º	^t 7:28				
Penn	St 86	R	cord: 1															-			
			FG	3P	FT	-	bou		For		ΤР	AS	то	ST		ocks	+/-			ng By Pe	
NO	. Name	Min	M-A	M-A	M-A	OR	DR	TOT	PF	FD			-	-	BS	BA		15	st FG%	12-32	37.5%
14	Yanic Konan Niederhauser F	28:27	7-12	0-0	5-6	6	9	15	з	4	19	0	0	1	2	1	18		3PT% FT%	0-9 10-12	0.09 83.39
24	Zach Hicks F	21:47	2-8	0-4	0-0	2	1	3	1	2	4	0	0	0	0	1	2		nd FG%	18-34	52.99
1	Ace Baldwin Jr. G	36:58	5-13	1-4	12-12	0	4	4	0	5	23	10	2	1	0	1	25	2	3PT%	4-9	44.49
4	Freddie Dilione V G	18:23	5-7	1-2	0-1	1	4	5	1	1	11	0	3	2	0	0	15		5P1%	4-9	44.47
5	Puff Johnson G	29:28	4-8	1-4	2-3	3	0	3	1	6	11	3	0	1	0	0	19		M FG%	30-66	45.5%
15	Kachi Nzeh	09:39	0-0	0-0	0-0	0	2	2	1		0	0	0	0	0	0	7	G	3PT%	4-18	45.57
10				0-0	0-0	U	~	~		1	0	U									
2	D'Marco Dunn	11:45	0-3	0-0	0-0	0	0	0	2	1	0	0	0	0	0	0	-3				
	D'Marco Dunn Nick Kern	11:45 27:54	0-3 6-11				_	_			-				0	0	-3 31	L	FT%	22-26	84.6%
2				0-1	0-0	0	0	0	2	0	0	0	0	0				L	FT%		84.6%
2	Nick Kern	27:54	6-11	0-1 0-0	0-0 1-2	0	0	0	2 1 1	03	0 13	0 2	0	0	0	1	31 1 -5	L	FT%	22-26	84.6%
2 3 7	Nick Kern Dominick Stewart	27:54 07:41	6-11 0-2	0-1 0-0 0-2	0-0 1-2 0-0	0 0 0	0 3 1	0 3 1	2 1 1	0 3 0	0 13 0	0 2 2	0 0 2	0 0 2	0	1 0	31 1	L	FT%	22-26	84.6%
2 3 7 0	Nick Kern Dominick Stewart Jahvin Carter	27:54 07:41 03:02	6-11 0-2 1-2	0-1 0-0 0-2 1-1	0-0 1-2 0-0 0-0	0 0 0	0 3 1 2	0 3 1 2	2 1 1	0 3 0	0 13 0 3	0 2 2 0	0 0 2 1	0 0 2 0	0 0 0	1 0 0	31 1 -5	L	FT%	22-26	84.6%
2 3 7 0 52	Nick Kern Dominick Stewart Jahvin Carter Hudson Ward Joe Sedora	27:54 07:41 03:02 03:02	6-11 0-2 1-2 0-0	0-1 0-0 0-2 1-1 0-0	0-0 1-2 0-0 0-0 0-0	0 0 0 0	0 3 1 2 0	0 3 1 2 0	2 1 1 1 0	0 3 0 0	0 13 0 3 0	0 2 2 0 0	0 0 2 1 0	0 0 2 0 0	0 0 0 0	1 0 0	31 1 -5 -5	L	FT%	22-26	84.6%
2 3 7 0 52 10	Nick Kern Dominick Stewart Jahvin Carter Hudson Ward Joe Sedora m	27:54 07:41 03:02 03:02	6-11 0-2 1-2 0-0	0-1 0-0 0-2 1-1 0-0 0-0	0-0 1-2 0-0 0-0 0-0	0 0 0 0 0	0 3 1 2 0 0	0 3 1 2 0 0	2 1 1 1 0	0 3 0 0 0 1	0 13 0 3 0 2	0 2 2 0 0	0 0 2 1 0 0	0 0 2 0 0	0 0 0 0	1 0 0	31 1 -5 -5	L	FT%	22-26	84.6%
2 3 7 0 52 10 Tea	Nick Kern Dominick Stewart Jahvin Carter Hudson Ward Joe Sedora m	27:54 07:41 03:02 03:02	6-11 0-2 1-2 0-0 0-0	0-1 0-0 0-2 1-1 0-0 0-0	0-0 1-2 0-0 0-0 0-0 2-2	0 0 0 0 0 0 2	0 3 1 2 0 0 0	0 3 1 2 0 0 3	2 1 1 1 0 0	0 3 0 0 0 1	0 13 0 3 0 2 0	0 2 2 0 0 0 0	0 0 2 1 0 0 0 8	0 2 0 0 0 0 7	0 0 0 0 0	1 0 0 0 0	31 1 -5 -5 -5		FT%	22-26	84.6%
2 3 7 0 52 10 Tea	Nick Kern Dominick Stewart Jahvin Carter Hudson Ward Joe Sedora m	27:54 07:41 03:02 03:02	6-11 0-2 1-2 0-0 0-0 30-66	0-1 0-0 0-2 1-1 0-0 0-0 4-18	0-0 1-2 0-0 0-0 0-0 2-2 22-26	0 0 0 0 0 2 14	0 3 1 2 0 0 1 27	0 3 1 2 0 0 3 41	2 1 1 0 0	0 3 0 0 0 1 23	0 13 0 3 0 2 0 86	0 2 2 0 0 0 0 17 Te	0 2 1 0 0 8 echn	0 2 0 0 0 0 7	0 0 0 0 0 7 Fou	1 0 0 0 4 s::N	31 1 -5 -5 -5 20	L	FT%	22-26	84.6%
2 3 7 0 52 10 Tea	Nick Kern Dominick Stewart Jahvin Carter Hudson Ward Joe Sedora m als PENN	27:54 07:41 03:02 03:02 01:54	6-11 0-2 1-2 0-0 0-0 30-66	0-1 0-0 0-2 1-1 0-0 0-0 4-18	0-0 1-2 0-0 0-0 0-0 2-2 22-26	0 0 0 0 0 2 14	0 3 1 2 0 0 1 27	0 3 1 2 0 0 3 41	2 1 1 0 0 12	0 3 0 0 0 1 23	0 13 0 3 0 2 0 86	0 2 0 0 17 Te	0 2 1 0 0 8 echn	0 2 0 0 0 7 ical	0 0 0 0 2 Foul	1 0 0 0 4 Is::N	31 1 -5 -5 -5 20	L	FT%	22-26	84.6%
2 3 7 0 52 10 Tea Bigg	Nick Kern Dominick Stewart Jahvin Carter Hudson Ward Joe Sedora m als PENN gest lead 3 (1 st 7:33) 2	27:54 07:41 03:02 03:02 01:54 PSL 6 (2 nd	6-11 0-2 1-2 0-0 0-0 30-66	0-1 0-0 0-2 1-1 0-0 0-0 4-18	0-0 1-2 0-0 0-0 0-0 2-2 22-26	0 0 0 0 0 2 14	0 3 1 2 0 0 1 27	0 3 1 2 0 0 3 41	2 1 1 1 0 0 12	0 3 0 0 0 1 23	0 13 0 3 0 2 0 86	0 2 2 0 0 0 0 17 Te	0 2 1 0 0 8 echn	0 2 0 0 0 0 7	0 0 0 0 0 7 Fou	1 0 0 0 4 Is::N	31 1 -5 -5 -5 20	L	FT%	22-26	84.69
2 3 7 0 52 10 Tea Tota Bigg	Nick Kern Dominick Stewart Jahvin Carter Hudson Ward Joe Sedora m als PENN	27:54 07:41 03:02 03:02 01:54 PSL 6 (2 nd	6-11 0-2 1-2 0-0 0-0 30-66	0-1 0-0 0-2 1-1 0-0 0-0 4-18 Points Turnov Paint	0-0 1-2 0-0 0-0 0-0 2-2 22-26	000000000000000000000000000000000000000	0 3 1 2 0 0 1 27 PEN 6	0 3 1 2 0 0 3 41 N PS 1 5	2 1 1 1 0 0 12	0 3 0 0 0 1 23	0 13 0 3 0 2 0 86	0 2 2 0 0 0 17 Te by I	0 0 2 1 0 0 0 8 echn Perio	0 2 0 0 0 7 ical	0 0 0 0 2 Foul	1 0 0 0 4 (s::N	31 1 -5 -5 -5 20	L	FT%	22-26	84.69
2 3 7 0 52 10 Tear Tota Bigg Bes	Nick Kern Dominick Stewart Jahvin Cater Hudson Ward Joe Sedora m ats PENN jest lead 3 (1 ^{et} 7:33) 2 t Scoring Run 6(1 ^{et} 14:32)	27:54 07:41 03:02 03:02 01:54 PSL 6 (2 nd	6-11 0-2 1-2 0-0 0-0 30-66 2:24) 5:29)	0-1 0-0 0-2 1-1 0-0 0-0 4-18 Points Turnov Paint	0-0 1-2 0-0 0-0 0-0 2-2 22-26 from vers	000000000000000000000000000000000000000	0 3 1 2 0 0 1 27 27 PEN 6 20	0 3 1 2 0 0 3 41 N PS 1 5	2 1 1 1 0 0 12 12 50 9 2 4	0 3 0 0 1 23	0 13 0 3 0 2 0 86	0 2 2 0 0 0 17 Te by I	0 0 2 1 0 0 0 8 8 8 9 9 9 1 1 1 1 1 1 1 1 1 1 1 1 1	0 0 2 0 0 0 7 ical od S	0 0 0 0 0 Foul TO	1 0 0 0 4 s::N	31 1 -5 -5 -5 20	L	FT%	22-26	84.6

GAME 15: Indiana 77, Penn State 71 Jan. 5, 2024 - The Palestra - Philadelphia, Pa.

				FG	3P	FT	Re	bou	nds	Fo	uls	тр	AS	то	ST	Blo	cks	+/-	Shoo	ting By P	eriod
NO.	Name		Min	M-A	M-A	M-A	OR	DR	тот	PF	FD	IP	AS	10	SI	BS	BA	+/-	1 st FG%	11-28	39.3
21	Mackenzie Mgbako	F	31:10	7-13	4-8	2-2	0	4	4	3	1	20	2	5	0	0	0	14	3PT%	2-11	18.2
11	Oumar Ballo	С	32:24	9-15	0-0	7-11	4	9	13	4	9	25	3	1	0	2	3	15	FT%	5-7	71.4
1	Myles Rice	G	30:59	2-9	1-2	4-4	0	3	3	3	5	9	4	2	2	0	2	13	2nd FG%	15-30	50.0
10	Luke Goode	G	24:57	4-7	3-5	1-1	5	2	7	3	1	12	0	0	2	0	0	17	3PT%	7-12	58.3
32	Trey Galloway	G	34:16	3-6	1-4	1-2	2	1	3	4	0	8	6	2	1	0	0	3	FT%	11-15	73.3
12	Langdon Hatton		07:36	0-0	0-0	0-0	0	2	2	0	0	0	0	1	0	0	0	-9	GM FG%	26-58	44.8
3	Anthony Leal		16:59	0-1	0-1	1-2	0	0	0	0	2	1	0	1	1	0	0	-10	3PT%	9-23	39.1
8	Bryson Tucker		13:21	1-4	0-2	0-0	0	3	3	1	0	2	2	0	0	0	0	-5	FT%	16-22	72.7
9	Kanaan Carlyle		08:18	0-3	0-1	0-0	0	0	0	1	0	0	0	1	0	0	0	-8	Dea	d Ball Reb	ounds:
Tear	n						2	2	4			0		1							
													17	14	~	0	-	-	1		
Tota Penn	ls St 71		Re	26-58	2-3 (2-2)	13	26	39		18	77			6 lical		5 Is::N	6 One			
enn	St 71			cord: 12 FG	-3 (2-2 3P) FT	Re	bou	nds	Fo	uls	тр	Te	echn	-	Fou	ls::N cks	ONE	Shoo	ting By P	
enn	St 71 Name		Re Min	cord: 12	2-3 (2-2)	Re		nds		uls		Te	echn	ical	Fou	Is::N	-		ting By P 13-29	44.8
enn	St 71	auser F		cord: 12 FG	-3 (2-2 3P) FT	Re	bou	nds	Fo	uls		Te	echn	ical	Fou	ls::N cks	ONE	Shoo	13-29	44.8 0.0
enn	St 71 Name	auser F	Min	FG M-A	-3 (2-2 3P M-A) FT M-A	Re	bou	nds тот	Fo	uls FD	тр	Te	TO	ical ST	Fou Blo BS	CKS BA	ONE +/-	Shoo 1 st FG% 3PT%	13-29 0-8	44.8 0.0 100
Penn NO. 14	St 71 Name Yanic Konan Niederha	F	Min 30:19	FG M-A 3-5	-3 (2-2 ЗР м-а 0-0) FT M-A	Re or 4	bour DR 4	nds TOT 8	Fo PF	uls FD 4	TP	Te AS 1	TO 2	ST	Foul Blo BS 2	cks BA	ONE +/- -1	Shoo 1 st FG% 3PT% FT% 2 nd FG%	13-29 0-8 3-3 16-34	44.8 0.0 100 47.1
Penn NO. 14 24	St 71 Name Yanic Konan Niederha Zach Hicks	F F G	Min 30:19 25:39	cord: 12 FG M-A 3-5 2-7	-3 (2-2 3P M-A 0-0 1-5) FT M-A 1-3 2-2	Re or 4	bour DR 4 4	nds ToT 8 4	Fo PF 1 3	uls FD 4	TP 7 7	AS 1 3	TO 2 0	ST 2 0	Foul Blo BS 2 0	cks BA	+/- -1 -14 -3 -5	Shoo 1 st FG% 3PT% FT%	13-29 0-8 3-3 16-34	44.8 0.0 100 47.1 23.1
Penn NO. 14 24 1	St 71 <u>Name</u> Yanic Konan Niederha Zach Hicks Ace Baldwin Jr. Freddie Dilione V Puff Johnson	F F G	Min 30:19 25:39 30:37 24:21 23:45	cord: 12 FG M-A 3-5 2-7 5-15 5-8 3-5	-3 (2-2 3P M-A 0-0 1-5 0-6 1-4 0-1	FT M-A 1-3 2-2 2-2 0-3 0-0	Re or 4 0	bour DR 4 4 2 1 3	nds ToT 8 4 3 2 3	Fo PF 1 3 3	uls FD 4 1 2	TP 7 12	Te AS 1 3 7	TO 2 0 3	ST 2 0 0 1	Foul BIO BS 2 0 0	cks BA 1 0 1	+/- -1 -14 -3 -5 -7	Shoo 1 st FG% 3PT% FT% 2 nd FG% 3PT% FT%	13-29 0-8 3-3 16-34 3-13 7-14	44.8 0.0 100 47.1 23.1 50
NO. 14 24 1 4	St 71 Name Yanic Konan Niederha Zach Hicks Ace Baldwin Jr. Freddle Dilione V Puff Johnson Miles Goodman	F G G	Min 30:19 25:39 30:37 24:21 23:45 09:41	cord: 12 FG M-A 3-5 2-7 5-15 5-8 3-5 2-2	-3 (2-2 3P M-A 0-0 1-5 0-6 1-4 0-1 0-0) FT M-A 1-3 2-2 2-2 0-3	Re or 4 0 1	bour DR 4 4 2	nds тот 8 4 3 2	Fo PF 1 3 4	uls FD 4 1 2 2	TP 7 12 11	Te AS 1 3 7 0	TO 2 0 3 1	ical ST 2 0 0 0	Foul BIO BS 2 0 0 2 1 0	cks BA 1 0 1 0	+/- -1 -14 -3 -5 -7 -5	Shoo 1 st FG% 3PT% FT% 2 nd FG% 3PT% FT% GM FG%	13-29 0-8 3-3 16-34 3-13 7-14 29-63	44.8 0.0 100 47.1 23.1 50 46.0
NO. 14 24 1 4 5	St 71 Name Yanic Konan Niederha Zach Hicks Ace Baldwin Jr. Freddle Dilone V Puff Johnson Miles Goodman D'Marco Dunn	F G G	Min 30:19 25:39 30:37 24:21 23:45 09:41 15:51	Cord: 12 FG M-A 3-5 2-7 5-15 5-8 3-5 2-2 0-5	-3 (2-2 3P M-A 0-0 1-5 0-6 1-4 0-1	FT M-A 1-3 2-2 2-2 0-3 0-0 0-0 0-0 0-0	Re or 4 0 1 1 0	bour DR 4 2 1 3 0 1	nds TOT 8 4 3 2 3 1 1	Fo PF 1 3 4 4 0 1	uls FD 4 1 2 3 0 0	TP 7 12 11 6 4 0	Te AS 1 3 7 0 0	TO 2 0 3 1 0 0 1	ical ST 2 0 0 1 0 1 0	Foul Blo BS 2 0 0 2 1 0 0 0 2 1 0 0 0 1 0 0 0 0 0 0 0 0 0 0 0 0 0	cks BA 1 0 1 0 0	+/- -1 -14 -3 -5 -7 -5 2	Shoo 1 st FG% 3PT% FT% 2 nd FG% 3PT% FT%	13-29 0-8 3-3 16-34 3-13 7-14 29-63	44.8 0.0 100 47.1 23.1 50 46.0 14.3
NO. 14 24 1 4 5 8	St 71 Name Yanic Konan Niederha Zach Hicks Ace Baldwin Jr. Freddie Dilione V Puff Johnson Miles Goodman D'Marco Dunn Nick Kern	F G G	Min 30:19 25:39 30:37 24:21 23:45 09:41 15:51 30:49	Cord: 12 FG M-A 3-5 2-7 5-15 5-8 3-5 2-2 0-5 8-13	2-3 (2-2 3P M-A 0-0 1-5 0-6 1-4 0-1 0-0 0-3 1-1	FT M-A 1-3 2-2 2-2 2-2 0-3 0-0 0-0 0-0 0-0 4-6	Re or 4 0 1 1 0 1	bour DR 4 4 2 1 3 0	nds ToT 8 4 3 2 3 1	Fo PF 1 3 4 4 0	uls FD 4 1 2 3 0 0 5	TP 7 12 11 6 4 0 21	AS 1 3 7 0 0 1	TO 2 0 3 1 0 0	ical ST 2 0 0 0 1 0 1 2	Foul BIO BS 2 0 0 2 1 0	Cks BA 1 0 1 0 0 0	+/- -1 -14 -3 -5 -7 -5 2 7	Shoo 1 st FG% 3PT% FT% 2nd FG% 3PT% FT% GM FG% 3PT% FT%	13-29 0-8 3-3 16-34 3-13 7-14 29-63 3-21 10-17	44.8 0.0 100 47.1 23.1 50 46.0 14.3 58.8
NO. 14 24 1 4 5 8	St 71 Name Yanic Konan Niederha Zach Hicks Ace Baldwin Jr. Freddle Dilone V Puff Johnson Miles Goodman D'Marco Dunn	F G G	Min 30:19 25:39 30:37 24:21 23:45 09:41 15:51	Cord: 12 FG M-A 3-5 2-7 5-15 5-8 3-5 2-2 0-5	-3 (2-2 3P M-A 0-0 1-5 0-6 1-4 0-1 0-0 0-3	FT M-A 1-3 2-2 2-2 0-3 0-0 0-0 0-0 0-0	Re or 4 0 1 1 0 1 0	bout DR 4 4 2 1 3 0 1 3 1 3	nds TOT 8 4 3 2 3 1 1 3 1 3 1	Fo PF 1 3 4 4 0 1	uls FD 4 1 2 3 0 0	TP 7 12 11 6 4 0 21 3	AS 1 3 7 0 1 0 1 0	TO 2 0 3 1 0 0 1	ical ST 2 0 0 0 1 0 1 0	Foul Blo BS 2 0 0 2 1 0 0 0 2 1 0 0 0 1 0 0 0 0 0 0 0 0 0 0 0 0 0	Cks BA 1 0 1 0 0 0 0 0	+/- -1 -14 -3 -5 -7 -5 2	Shoo 1 st FG% 3PT% FT% 2nd FG% 3PT% FT% GM FG% 3PT% FT%	13-29 0-8 3-3 16-34 3-13 7-14 29-63 3-21	44.8 0.0 100 47.1 23.1 50 46.0 14.3 58.8
Penn NO. 14 24 1 4 5 8 2 3	St 71 Name Yanic Konan Niederha Zach Hicks Ace Baldwin Jr. Freddie Dilione V Puff Johnson Willes Goodman D'Marco Dunn Nikk Kern Jahvin Carter	F G G	Min 30:19 25:39 30:37 24:21 23:45 09:41 15:51 30:49	Cord: 12 FG M-A 3-5 2-7 5-15 5-8 3-5 2-2 0-5 8-13	2-3 (2-2 3P M-A 0-0 1-5 0-6 1-4 0-1 0-0 0-3 1-1	FT M-A 1-3 2-2 2-2 2-2 0-3 0-0 0-0 0-0 0-0 4-6	Re or 4 0 1 1 0 1 0 0 0	bour DR 4 4 2 1 3 0 1 3	nds ToT 8 4 3 2 3 1 1 3	Fo PF 1 3 3 4 4 0 1 2	uls FD 4 1 2 3 0 0 5	TP 7 12 11 6 4 0 21	Te AS 1 3 7 0 0 1 0 1 0	TO 2 0 3 1 0 0 1 2	ical ST 2 0 0 0 1 0 1 2	Foul Blo BS 2 0 0 2 1 0 0 0 0 0 0 0	Cks BA 1 0 1 0 0 0 0 0 0 0	+/- -1 -14 -3 -5 -7 -5 2 7	Shoo 1 st FG% 3PT% FT% 2nd FG% 3PT% FT% GM FG% 3PT% FT%	13-29 0-8 3-3 16-34 3-13 7-14 29-63 3-21 10-17	44.8 0.0 100 47.1 23.1 50 46.0 14.3 58.8

	Indian	PSU							
			Points from	Indian	PSU	Period b	v Per	riod S	corina
	16 (2 nd 10:20)	/	Turnovers	13	23		1st	2nd	TOT
Best Scoring Run	12(2 nd 17:11)	7(2 nd 5:50)	Paint	28	52	Indian	29	48	77
Lead Changes	3		Second Chance	17	10	Indian	29	48	//
Times Tied	6		Fast Breaks	8	14	PSU	29	42	71
Time with Lead	25:06	08:27	Bench	3	28	F30	29	42	/1

GAME 14: Penn State 84, Northwestern 80 Jan. 2, 2025 - Bryce Jordan Center - University Park, Pa.

				FG	3P	FT	Re	bou	nds	Fo	uls	_				Blo	cks		Shooti	ina By Pe	eriod
NO	. Name		Min	M-A	M-A	M-A	OR	DR	тот	PF	FD	ΤР	AS	то	ST	BS	BA	+/-	1 st FG%	12-28	42.99
2	Nick Martinelli	F	38:41	5-13	0-3	8-10	2	3	5	2	6	18	2	3	1	0	3	-5	3PT%	4-15	26.79
34	Matthew Nicholson	С	25:33	2-4	0-0	2-3	3	4	7	3	2	6	1	1	1	2	0	1	FT%	6-7	85.79
1	Jalen Leach	G	24:18	2-5	0-2	4-4	2	0	2	4	1	8	з	5	3	0	1	-6	2nd FG%	16-33	48.59
3	Ty Berry	G	14:13	1-6	1-6	0-0	0	1	1	4	0	3	1	0	0	0	0	-8	3PT%	2-7	28.69
13	Brooks Barnhizer	G	36:05	8-16	1-2	3-3	5	6	11	4	4	20	8	4	3	1	1	-6	FT%	12-14	85.79
20	Justin Mullins		18:06	3-5	0-1	1-1	0	0	0	4	1	7	1	0	0	0	0	12	GM FG%	28-61	45.99
24	K.J. Windham		20:32	3-5	2-4	0-0	1	0	1	2	2	8	2	1	0	1	0	-5	3PT%	6-22	27.39
33	Luke Hunger		13:23	1-2	0-0	0-0	0	1	1	3	0	2	1	1	0	0	0	-8	FT%	18-21	85.7%
44	Angelo Ciaravino		09:08	3-5	2-4	0-0	0	1	1	4	0	8	0	0	1	0	0	5	Dead	Ball Rebo	ounds: 1,
Tea	m						3	1	4			0		1							
Tota	als			28-61	6-22	18-21	16	17	33	30	16	80	19	16	9	4	5	-4			
													т.	-							
													16	cnni	cai	⊦oui	s::N	ONE			
enn	1 St 84		Red	ord: 12	-2 (2-1)							Te	cnni	cai	Foui	s::N	ONE			
enn	n St 84		Rec	ord: 12	-2 (2-1 3P) FT	Re	bou	nds	Fo	uls	-					s::N	_	Shooti	ing By Pe	eriod
	. Name		Rec		<u>`</u>				nds TOT	Fo		ТР		то			-	DNE +/-	Shooti 1 st FG%	ing By Pe 11-21	
		user F		FG	ЗP	FT						ТР 9				Blo	cks	_	1 st FG% 3PT%	11-21 2-6	52.49 33.39
	. Name Yanic Konan Niederha	user F	Min	FG M-A	3P M-A	FT M-A	OR	DR	тот	PF	FD		AS	то	ST	Blo BS	CKS BA	+/-	1 st FG% 3PT% FT%	11-21 2-6 13-17	52.49 33.39 76.59
NO 14	. Name Yanic Konan Niederha	F	Min 28:14	FG M-A 3-7	3P M-A 0-0	FT M-A 3-5	OR 3	DR 6	тот 9	PF 1	FD 3	9	AS	TO	ST 0	Blo BS 3	Cks BA	+/- 5	1 st FG% 3PT% FT% 2 nd FG%	11-21 2-6 13-17 11-23	52.49 33.39 76.59 47.89
NO 14	. Name Yanic Konan Niederha Zach Hicks	F	Min 28:14 26:44	FG M-A 3-7 5-8	ЗР м-а 0-0 3-6	FT M-A 3-5 7-9	0R 3 1	DR 6 2	тот 9 3	РF 1 3	FD 3 5	9 20	AS 1	TO 2 0	ST 0	Blo BS 3 0	cks BA 0	+/- 5 3	1 st FG% 3PT% FT% 2 nd FG% 3PT%	11-21 2-6 13-17 11-23 2-9	52.49 33.39 76.59 47.89 22.29
NO 14 24 1	. Name Yanic Konan Niederha Zach Hicks Ace Baldwin Jr.	F F G	Min 28:14 26:44 40:00	FG M-A 3-7 5-8 1-7	3P M-A 0-0 3-6 0-4	FT M-A 3-5 7-9 15-16	OR 3 1 1	DR 6 2 0	тот 9 3 1	PF 1 3 1	FD 3 5 8	9 20 17	AS 1 1 7	TO 2 0 6	ST 0 5	Blo BS 3 0 0	cks BA 0 1	+/- 5 3 4	1 st FG% 3PT% FT% 2 nd FG% 3PT% FT%	11-21 2-6 13-17 11-23 2-9 23-28	52.49 33.39 76.59 47.89 22.29 82.19
NO 14 24 1 4	. Name Yanic Konan Niederha Zach Hicks Ace Baldwin Jr. Freddie Dilione V	F G G	Min 28:14 26:44 40:00 26:18	FG M-A 3-7 5-8 1-7 5-9	3P M-A 0-0 3-6 0-4 0-2	FT M-A 3-5 7-9 15-16 0-0	OR 3 1 1 0	DR 6 2 0 2	тот 9 3 1 2	PF 1 3 1 3	FD 3 5 8 2	9 20 17 10	AS 1 1 7 2	TO 2 0 6 3	ST 0 5 2	Blo BS 3 0 1	cks BA 0 1 1 0	+/- 5 3 4 -1	1 st FG% 3PT% FT% 2 nd FG% 3PT% FT% GM FG%	11-21 2-6 13-17 11-23 2-9 23-28 22-44	52.49 33.39 76.59 47.89 22.29 82.19 50.09
NO 14 24 1 4 5	. Name Yanic Konan Niederha Zach Hicks Ace Baldwin Jr. Freddie Dilione V Puff Johnson	F G G	Min 28:14 26:44 40:00 26:18 20:49	FG M-A 3-7 5-8 1-7 5-9 2-3	3P M-A 0-0 3-6 0-4 0-2 0-1	FT M-A 3-5 7-9 15-16 0-0 7-8	OR 3 1 1 0 2	DR 6 2 0 2 1	тот 9 3 1 2 3	PF 1 3 1 3 4	FD 3 5 8 2	9 20 17 10 11	AS 1 1 7 2 0	TO 2 0 6 3 1	ST 0 5 2 1	Blo BS 3 0 0 1 0	cks BA 0 1 1 0 0	+/- 5 3 4 -1 -5	1 st FG% 3PT% FT% 2 nd FG% 3PT% FT% GM FG% 3PT%	11-21 2-6 13-17 11-23 2-9 23-28 22-44 4-15	52.49 33.39 76.59 47.89 22.29 82.19 50.09 26.79
NO 14 24 1 4 5	Name Yanic Konan Niederha Zach Hicks Ace Baldwin Jr. Freddie Dilione V Puff Johnson D'Marco Dunn	F G G	Min 28:14 26:44 40:00 26:18 20:49 24:45	FG M-A 3-7 5-8 1-7 5-9 2-3 3-6	3P M-A 0-0 3-6 0-4 0-2 0-1 1-2	FT M-A 3-5 7-9 15-16 0-0 7-8 1-1	OR 3 1 1 0 2 1	DR 6 2 0 2 1 3	TOT 9 3 1 2 3 4	PF 1 3 1 3 4 1	FD 3 5 8 2 6 1	9 20 17 10 11 8	AS 1 1 7 2 0 0	TO 2 0 6 3 1 1	ST 0 5 2 1 0	Blo BS 3 0 0 1 0 1 0	cks BA 0 1 1 0 0 1	+/- 5 3 4 -1 -5 12	1 st FG% SPT% FT% 2 nd FG% 3PT% FT% GM FG% 3PT% FT%	11-21 2-6 13-17 11-23 2-9 23-28 22-44 4-15 36-45	52.49 33.39 76.59 47.89 22.29 82.19 50.09 26.79 80.09
NO 14 24 1 4 5 2 3	Name Yanic Konan Niederha Zach Hicks Ace Baldwin Jr. Freddie Dilione V Puff Johnson D'Marco Dunn Nick Kern	F G G	Min 28:14 26:44 40:00 26:18 20:49 24:45 23:05	FG M-A 3-7 5-8 1-7 5-9 2-3 3-6 3-4	3P M-A 0-0 3-6 0-4 0-2 0-1 1-2 0-0	FT M-A 3-5 7-9 15-16 0-0 7-8 1-1 3-4	OR 3 1 1 2 1 0 0	DR 6 2 0 2 1 3 4	TOT 9 3 1 2 3 4 4 4	PF 1 3 1 3 4 1 4	FD 3 5 8 2 6 1 4	9 20 17 10 11 8 9	AS 1 7 2 0 0 2	TO 2 0 6 3 1 1 2	ST 0 5 2 1 0 1	Blo BS 3 0 0 1 0 1 0	Cks BA 0 1 1 0 0 1 1 1	+/- 5 3 4 -1 -5 12 -2	1 st FG% SPT% FT% 2 nd FG% 3PT% FT% GM FG% 3PT% FT%	11-21 2-6 13-17 11-23 2-9 23-28 22-44 4-15	52.49 33.39 76.59 47.89 22.29 82.19 50.09 26.79 80.09
NO 14 24 1 4 5 2 3 8	Name Yanic Konan Niederha Zach Hicks Ace Baldwin Jr. Freddie Dilione V Puff Johnson D'Marco Dunn Nick Kern Miles Goodman Jahvin Carter	F G G	Min 28:14 26:44 40:00 26:18 20:49 24:45 23:05 09:23	FG M-A 3-7 5-8 1-7 5-9 2-3 3-6 3-4 0-0	3P M-A 0-0 3-6 0-4 0-2 0-1 1-2 0-0 0-0 0-0	FT M-A 3-5 7-9 15-16 0-0 7-8 1-1 3-4 0-2	0R 3 1 1 0 2 1 0 0 0	DR 6 2 0 2 1 3 4 1	TOT 9 3 1 2 3 4 4 4 1	PF 1 3 1 3 4 1 4 0	FD 3 5 8 2 6 1 4 1	9 20 17 10 11 8 9 0	AS 1 1 7 2 0 0 2 0	TO 2 0 6 3 1 1 2 1	ST 0 5 2 1 0 1 0	Blo BS 3 0 0 1 0 1 0 1 0 0	Cks BA 0 1 1 0 0 1 1 1 0	+/- 5 3 4 -1 -5 12 -2 6	1 st FG% SPT% FT% 2 nd FG% 3PT% FT% GM FG% 3PT% FT%	11-21 2-6 13-17 11-23 2-9 23-28 22-44 4-15 36-45	52.49 33.39 76.59 47.89 22.29 82.19 50.09 26.79 80.09
NO 14 24 1 4 5 2 3 8 0	Name Yanic Konan Niederha Zach Hicks Ace Baldwin Jr. Freddie Dilione V Puff Johnson D'Marco Dunn Nick Kern Miles Goodman Jahvin Carter m	F G G	Min 28:14 26:44 40:00 26:18 20:49 24:45 23:05 09:23	FG M-A 3-7 5-8 1-7 5-9 2-3 3-6 3-4 0-0 0-0 0-0	3P M-A 0-0 3-6 0-4 0-2 0-1 1-2 0-0 1-2 0-0 0-0 0-0	FT M-A 3-5 7-9 15-16 0-0 7-8 1-1 3-4 0-2	OR 3 1 1 0 2 1 0 0 0 0	DR 6 2 0 2 1 3 4 1 0	TOT 9 3 1 2 3 4 4 4 1 0	PF 1 3 1 3 4 1 4 0 0	FD 3 5 8 2 6 1 4 1	9 20 17 10 11 8 9 0 0	AS 1 1 7 2 0 0 2 0	TO 2 0 6 3 1 1 2 1 0	ST 0 5 2 1 0 1 0	Blo BS 3 0 0 1 0 1 0 1 0 0	Cks BA 0 1 1 0 0 1 1 1 0	+/- 5 3 4 -1 -5 12 -2 6	1 st FG% SPT% FT% 2 nd FG% 3PT% FT% GM FG% 3PT% FT%	11-21 2-6 13-17 11-23 2-9 23-28 22-44 4-15 36-45	52.4% 33.3% 76.5% 47.8% 22.2% 82.1% 50.0% 26.7% 80.0%
NO 14 24 1 4 5 2 3 8 0 Tea	Name Yanic Konan Niederha Zach Hicks Ace Baldwin Jr. Freddie Dilione V Puff Johnson D'Marco Dunn Nick Kern Miles Goodman Jahvin Carter m	F G G	Min 28:14 26:44 40:00 26:18 20:49 24:45 23:05 09:23	FG M-A 3-7 5-8 1-7 5-9 2-3 3-6 3-4 0-0 0-0 0-0	3P M-A 0-0 3-6 0-4 0-2 0-1 1-2 0-0 1-2 0-0 0-0 0-0	FT M-A 3-5 7-9 15-16 0-0 7-8 1-1 3-4 0-2 0-0	OR 3 1 1 0 2 1 0 0 0 0 1	DR 6 2 0 2 1 3 4 1 0 0 0	TOT 9 3 1 2 3 4 4 4 1 0 1	PF 1 3 1 3 4 1 4 0 0	FD 3 5 8 2 6 1 4 1 0 30	9 20 17 10 11 8 9 0 0 0 0 84	AS 1 1 7 2 0 0 2 0 0 0 13	TO 2 0 6 3 1 1 2 1 0 1 1 7	ST 0 0 5 2 1 0 1 0 0 0 9	Blo BS 3 0 0 1 0 1 0 0 0 0 5	cks BA 0 1 1 0 0 1 1 1 0 0 1 1 1 0 0 2 4	+/- 5 3 4 -1 -5 12 -2 6 -2 4	1 st FG% SPT% FT% 2 nd FG% 3PT% FT% GM FG% 3PT% FT%	11-21 2-6 13-17 11-23 2-9 23-28 22-44 4-15 36-45	52.49 33.39 76.59 47.89 22.29 82.19 50.09 26.79 80.09
NO 14 24 1 4 5 2 3 8 0 Tea	Name Yanic Konan Niederha Zach Hicks Ace Baldwin Jr. Freddie Dilione V Puff Johnson D'Marco Dunn Nick Kern Miles Goodman Jahvin Carter m	F G G	Min 28:14 26:44 40:00 26:18 20:49 24:45 23:05 09:23	FG M-A 3-7 5-8 1-7 5-9 2-3 3-6 3-4 0-0 0-0 0-0	3P M-A 0-0 3-6 0-4 0-2 0-1 1-2 0-0 1-2 0-0 0-0 0-0	FT M-A 3-5 7-9 15-16 0-0 7-8 1-1 3-4 0-2 0-0	OR 3 1 1 0 2 1 0 0 0 0 1	DR 6 2 0 2 1 3 4 1 0 0 0	TOT 9 3 1 2 3 4 4 4 1 0 1	PF 1 3 1 3 4 1 4 0 0	FD 3 5 8 2 6 1 4 1 0 30	9 20 17 10 11 8 9 0 0 0 0 84	AS 1 1 7 2 0 0 2 0 0 0 13	TO 2 0 6 3 1 1 2 1 0 1	ST 0 0 5 2 1 0 1 0 0 0 9	Blo BS 3 0 0 1 0 1 0 0 0 0 5	cks BA 0 1 1 0 0 1 1 1 0 0 1 1 1 0 0 2 4	+/- 5 3 4 -1 -5 12 -2 6 -2 4	1 st FG% SPT% FT% 2 nd FG% 3PT% FT% GM FG% 3PT% FT%	11-21 2-6 13-17 11-23 2-9 23-28 22-44 4-15 36-45	52.4 33.3 76.5 47.8 22.2 82.1 50.0 26.7 80.0

	NU	F30	Points from	NU	PSU				1
Biggest lead	a cost a ano	et				Period	by Pe	eriod S	coring
55		8 (1 st 16:54)	Turnovers	19	18		1st	2nd	TOT
Best Scoring Run	8(1st 10:04)	9(1 st 4:29)	Paint	38	36		~ 4		
Lead Changes	1	14	Second Chance	7	15	NU	34	46	80
Times Tied	1	11	Fast Breaks	10	16	PSU	37	47	84
Time with Lead	09:57	25:12	Bench	25	17	P50	3/	47	64

GAME 16: #13 Illinois 91, Penn State 52

Jan. 8, 2024 - State Farm Arena - Champaign, Ill.

				FG	3P	FT	Bel	oou	nds	Fo	uls					Blo	cks		Shooti	ng By P	oriod
NO.	Name		Min	M-A	M-A	M-A		DR		PF		TP	AS	то	ST	BS	BA	+/-	1 st FG%	8-33	24.2
14	Yanic Konan N	Viederhauser	27:09	3-10	0-3	0-0	0	6	6	3	3	6	0	0	2	7	2	-23	3PT%	1-6	16.7
04	Zach Hicks	F		3-5	1-2	4-4	1	6	7	0	2	11	0	2	2	0	0	-33	FT%	4-4	100
24	Ace Baldwin J			0-6	0-0	0-0	0	2	2	0	2	0	2	2	2	0	0	-33	2 nd FG%	12-32	37.5
3	Nick Kern	i. C		5-11		3-6	0	5	5	3	3	13	2	2	2	0	1	-21	3PT%	1-6	16.7
	Freddie Dilion		24:55			0-0	1	0	1	0	0	6	1	1	1	0	2	-17	FT%	6-10	60
2	D'Marco Dunr		18:08	1-3	0-0	0-0	0	3	3	2	1	2	1	2	1	0	0	-24	GM FG%	20-65	30.8
_	Kachi Nzeh		03:04	0-0	0-0	0-0		0	0	0	0	0	0	0	1	0	0	-8	3PT%	2-12	16.7
7		wart	17:06	1-4	0-1	3-3	-	1	1	2	3	5	0	1	0	0	0	-20	FT%	10-14	71.4
8			09:47	1-3	0-0	0-1	1	2	3	2	1	2	0	1	0	0	0	-8	Dead	Ball Reb	ounds:
0	Jahvin Carter		23:27	3-9	1-2	0-0		1	1	3	0	7	0	1	0	0	1	-17			
	Joe Sedora		01:40	0-1	0-0	0-0	2	0	2	0	0	0	0	0	0	0	0	-5			
Tear			01.10		00	00	1	0	1	Ŭ		0	Ŭ	1	Ŭ	Ů	<u> </u>	Ŭ			
Tota				20-6	5 2-12	10-14		26	32	15	14	52	6	14	9	7	6	-39			
	-						-	-	-		-		Te	chn	ical	Foul	s::N	ONE			
Ilinoi	s - 91		Re	cord:	12-3 (4-1))															
				FG	3P	FT	Re	ebou	unds	Fo	ouls	тр	AS	то	ст	Blo	ocks	+/-	Shooti	ng By P	eriod
	Name		Min	M-A	M-A	M-A	OR	DR	TOT	PF	FD	11-	AG	10	31	BS	BA	+/*	1 st FG%	16-38	42.1
3	Ben Humricho			8-15	5-9	0-0	2	7	9	4	1	21	0	1	1	1	1	18	3PT%	6-21	28.6
7	Will Riley	F			1-5	2-2	1	5	6	2	3	7	6	1	1	1	2	27	FT%	7-7	100
	Tomislav Ivisi			2-6	0-2	0-0	2	5	7	2	0	4	3	0	1	2	0	12	2 nd FG%	18-39	46.2
				2-8	1-3	0-0	2	3	5	2		5	6	5	3	0	1	31	3PT%	4-10	40.0
	Tre White	G		7-12		5-5	3	4	7	0		20	2	2	1	0	з	28	FT%	6-9	66.7
_	Dra Gibbs-Lav	vhorn	20:17	2-9	1-7	4-4	1	1	2	0	_	9	1	1	0	1	0	23	GM FG%	34-77	44.2
	Jake Davis		12:17	1-3	1-2	0-0	1	2	3	0	-	з	0	1	0	0	0	10	3PT%	10-31	32.3
	Morez Johnso	n Jr.	19:43		0-0	2-5	4	7	11	4		20		3	0	1	0	33	FT%	13-16	81.3
			03:15	1-2	0-1	0-0	0	1	1	0		2	0	0	0	0	0	5	Dead	Ball Reb	ounds:
	AJ Redd		02:26	0-0	0-0	0-0	1	1	2	0		0	1	0	0	0	0	3			
	Keaton Kutche	er	01:40	0-0	0-0	0-0	0	0	0	0	0	0	0	0	0	0	0	5			
Tear							2	2	4			0		0	_	1		1			
Tota	ls			34-77	7 10-31	13-16	19	38	57	14	15	91	19	14	7	6	7	39			
													Te	chn	ıcal	Foul	s::N	ONE			
		PSU	ILL		Points	from		PSL	JIL	L	Per	riod	by P	erio	d Se	corin	a				
- 55		6 (1 st 14:29)		/	Turno	vers		10	1		F		1st	21		TOT					
	-	8(2 nd 9:56)	15(1 st 10	0:56)	Paint			36	4	_	D	SU	21	3	1	52					
	I Changes	1				d Char	ice	2	18	-	-	50	21	3		52					
_	es Tied	00.45			Fast B			11	1		IL	L	45	4	6	91					
TIME	with Lead	06:15	32:4	υ	Bench			16	34	4	1			1							

GAME 17: #15 Oregon 82, Penn State 81

Jan. 12, 2025 - Bryce Jordan Center - University Park, Pa.

on - 82		Re	cord: 15	i-2 (4-2)															
			FG	3P	FT	Re	ebou	Inds	Fo	uls	тр	46	то	сτ	Blo	cks	+ /=		ng By Pe	eriod
Name		Min	M-A	M-A	M-A	OR	DR	тот	PF	FD		~5	10	51	BS	BA	+ /-	1 st FG%	15-29	51.7
Jadrian Tracey	F	27:17	4-8	1-3	4-5	1	0	1	1	3	13	2	1	2	0	0	1	3PT%	5-11	45.5
Brandon Angel	F	18:06	1-3	0-1	1-2	0	2	2	2	1	3	0	0	0	0	0	-7	FT%	6-10	604
Nate Bittle	С	27:44	5-11	1-4	0-0	2	2	4	3	0	11	3	3	0	0	0	2	2 nd FG%	16-28	57.1
Jackson Shelstad	G		7-10	3-5	0-0	0	2	2	0	1	17	8	0	0	0	0	0	3PT%	3-11	27.3
TJ Bamba	G	24:03	3-9	0-3	4-4	0	5	5	2	3	10	2	3	2	0	3	-3	FT%	6-9	66.7
Keeshawn Barthelemy		31:46	6-11	3-6	0-0	1	5	6	2	2	15	6	1	3	0	0	5	GM FG%	31-57	54.4
Kwame Evans Jr.		21:52	4-4	0-0	2-2	0	3	3	1	1	10	0	2	0	0	0	8	3PT%	8-22	36.4
Supreme Cook		12:16	1-1	0-0	1-6	2	3	5	0	4	3	1	0	1	0	0	-1	FT%	12-19	63.2
n						0	1	1			0		1					Dead	Ball Rebo	ounds: 4
ls			31-57	8-22	12-19	6	23	29	11	15	82	22	11	8	0	3	1			
												Te	echn	ical	Foul	s::N	ONE			
St 81		Re	cord: 12	2-5 (2-4)															
			FG	3P	FT	Re	bou	nds	Fo	uls	TD	40	то	ст	Blo	cks		Shooti	ng By Pe	eriod
Name		Min	M-A	M-A	M-A	OR	DR	тот	PF	FD		AS	10	31	BS	BA	+/-	1 st FG%	13-36	36.19
Yanic Konan Niederhaus	er F	27:30	4-7	0-1	0-0	0	3	з	1	1	8	1	0	0	2	0	-8	3PT%	3-10	30.0 ⁴ 83.3
Zach Hicks	F	34:24	5-11	2-7	2-2	2	5	7	2	1	14	4	1	2	0	0	4			56.3
Nick Kern	G	35:24	8-20	0-0	3-4	4	4	8	3	3	19	4	2	0	0	0	3			44.4
Freddie Dilione V	G	23:56	6-12	4-6	5-6	1	1	2	1	3	21	1	2	1	1	0	-1			87.5
Puff Johnson	G	36:29	6-10	1-3	2-2	2	3	5	3	2	15	2	2	3	0	0	7			45.6
Kachi Nzeh		10:29	0-0	0-0	0-0	1	1	2	1	0	0	0	0	0	0	0	6			45.6
D'Marco Dunn		20:32	2-3	0-0	0-0	0	3	3	1	1	4	1	1	2	0	0	-3			85.7
Dominick Stewart		04:58	0-3	0-2	0-0	1	0	1	1	0	0	0	1	0	0	0	-11			
Jahvin Carter		04:19	0-1	0-0	0-0	0	0	0	0	0	0	0	0	0	0	0	-3	Deau	Dail Hebu	Julius. a
Miles Goodman		01:59	0-1	0-0	0-0	1	0	1	2	0	0	0	0	1	0	0	1			
n						1	3	4			0		1							
												40	4.0	0	~					
ls			31-68	7-19	12-14	13	23	36	15	11	81	13	10	9	3	0	-1			
ls			31-68	7-19	12-14	13	23	36	15	11	81				3 Foul	-				
	Name Jadrian Tracey Brandon Angel Jadrian Tracey Brandon Angel Nate Bitte Jackson Shelstad T. J Bamba Keeshawn Barthelemy Kwame Evaok subseme Cook n Supreme Cook n Supreme Cook Supreme Co	Name Jadrian Tracey F Brandon Angel F Brandon Angel F Nate Bittle C Jackson Shelstad G Jackson Shelstad G T Jackson Shelstad G G Keeshawn Barthelemy Kwame Evans Jr. Supreme Cook n St 81 St 81 Name Yanic Konan Niederhauser F Zach Hicks F Nick Kern G G Freddie Dilione V G Freddie Dilione V G Freddie Dilione V G Kachi Nzeh D'Marco Dunn D'Marco Dunn D'Marco Dunn Dominick Stewart Jahvin Carter Miles Goodman	Name Min Jadrian Tracey F 27.14 Brandon Angel F 18:06 Nate Bittle C 27.44 Jackson Shelstad G 36:56 TJ Barnba C 24:03 Keeshawn Barthelemy 31:46 14:52 Kwame Evans Jr. 21:52 Supreme Cook 12:16 n St81 Fe Name Min Yanic Konan Niederhauser 72:30 27:30 27:30 Zach Hicks F 32:42 14:52 Varic Konan Niederhauser 6 35:24 Freddio Dilione V 2:35:29 Jarkin Cobunn 2:32:29 D'Marco Dunn 2:32:39 2:32:39 2:32:39 Jadvin Catter 0:41:39 2:34:39 1:59 3:34:40 3:34	Name Min FG Jadrian Tracey F 27:17 4.8 Brandon Angel F 18:06 1.3 Brandon Angel F 18:06 1.3 Nate Bittle C 27:44 5-11 Jackson Shelstad G 36:56 7-10 TJ Bamba G 24:03 3.9 Kesshawn Barthelemy 31:46 6-11 1.2:16 1.1 Kwame Evans Jr. 21:25 4.4 Supreme Cook 12:16 1.1 Is St91 Record: 12 16 1.1 1.6 Name Min MA Yaric Konan Niederhauser F 27:30 4.7 Yaric Konan Niederhauser F 27:30 4.7 Zach Hicks F 34:24 5-11 Nick Kern G 32:25 8:20 F-10 4.7 2:32 4.7 Jadvin Ckonan G 3:25 6:10 10:22 0.20 2:32 30 10:25	Name IF 6 th A back 3P back Jadrian Tracey F 27:17 4.8 1.3 Brandon Angel F 12:01 4.8 1.3 Brandon Angel C 27:44 5.11 1.4 Nate Bittle C 27:44 5.11 1.4 Jackson Shelstad G 36:56 7:10 3.5 Kesshawn Barthelemy 31:46 6:11 3.6 Kwame Evans Jr. 21:25 4.4 0.0 Styreme Cook 12:16 1.1 0.0 Name Min Kesshawn 8.7 Marco 12:16 1.1 0.0 Name Min Kesshawn 8.02 Name Min Kesshawn 8.20 Yaric Konan Niederhauer 7.27.30 4.7 0.1 Zach Hicks F 34:24 5.11 2.7 Puff Johnson G 32:56 6:12 4.6 PuffJohnson G 2:23 <	Name FG 3P FT Jadrian Tracey F 27:17 4.8 1.3 4.5 Brandon Angel F 18:06 1.3 0.1 1.2 Brandon Angel F 18:06 1.3 0.1 1.2 Jaka Britio C 27:44 5.11 1.4 0.0 Jackson Shelstad G 36:56 7.10 3.5 0.0 Jakawan Barthelemy 31:46 6.11 3.6 0.0 2.2 Kayame Evans Jr. 21:52 2.4 0.0 2.2 Supreme Cook 12:16 1.1 0.0 1.6 Name Mar Res 7.30 4.7 0.1 0.0 2.2 St.=81 Record: 12-52 2.4 9.00 3.4 Mark Mark <t< td=""><td>Name IF Rev 3P FT Rev Name Jadrian Tracey F 27.17 4.8 1.3 4.5 1 Brandon Angel F 18.06 1.3 0.1 1.2 0.1 Nate Bittle C 27.44 5.11 1.4 0.0 1 2.6 0.0 1.2 0.1 1.4 0.0 2 Jackson Shelstad 3.95.65 7.10 3.5 0.0 0.0 1.4 0.0 1.2 0.0 1.5 1.4 0.0 2.2 1.2 0.0 1.4 0.0 1.5 1.4 0.0 2.2 0 1.4 0.0 1.5 1.4 0.0 1.5 2.2 0 1.5 1.5 1.4 0.0 1.6 2.2 0 1.6 2.2 1.1 1.4 0.0 1.6 2.2 1.1 1.4 1.4 1.4 1.4 1.4 1.4 1.6 1.4 1.6 1.6 1.5 1.6</td><td>Name Min FG 3P FT Rebot Jadrian Tracey F 27.17 4.8 1.3 4.5 1 0 0 Jadrian Tracey F 27.17 4.8 1.3 4.5 1 0 Brandon Angel F 18.06 1.3 0.1 1.2 0 2 Nate Bittle C 27.44 5.11 1.4 0.0 2 2 Jackson Shelstad G 36.56 7.0 3.5 0.0 0 2 Kwame Evans Barthelemy 31.46 6.11 3.4 0.5 2.2 0.3 Nume Marti 1.2:16 1.1 0.0 1.5 5 4.4 0.5 2.3 3.9 0.1 1.5 5 4.4 0.5 2.3 3.9 0.1 1.5 5 4.4 0.1 1.6 2.3 3.9 0.7 1.5 5 4.5 1.1 0.1 0.5 2.3</td><td>Name Min FG 3P FT Reb∪ndS Jadrian Tracey F 27:17 4.8 1.3 4.5 1 0 1 Jadrian Tracey F 27:17 4.8 1.3 4.5 1 0 1 1 Brandon Angel F 18:06 1.3 0.1 1.2 0 2 2 4 Nate Bittle C 27:44 5-11 1.4 0.0 2 2 4 Jackson Shelstad G 36:03 39 0.3 4.4 0 5 5 Kesshawn Barthelemy 31:46 6-11 3.6 0.2 2 3 3 Supreme Cook 12:16 1.1 0.0 1.6 2.3 2.9 Supreme Cook 12:16 1.1 0.0 1.6 2 3 3 Name Mar Mar Mar Mar Mar Mar No No No No No</td><td>FG P FT Rebounds FT Jadrian Tracey F 27:17 4.8 1.4 0.7 0.7 1.7 Jadrian Tracey F 27:17 4.8 1.3 0.1 1.2 0 2 2 2 1.3 0.1 1.2 0 2 2 2 4.3 3.4 0.1 1.2 0 2 2 2 2 3 3.3 1.3 0.3 3.4 0.3 0.3 3.4 0.5 5 2 Keshawn Barthelemy 31:46 6:11 3.6 0.0 1 5 6 2 2 3 3 3 1 1 1 1 6 1.0 0.1 5 5 2 Kesmawn Barthelemy 31:46 6:11 3.6 0.0 1 5 2 2 3 3 1 1 1 1 1 1 1 1 1 1 1 1</td><td>Name Interpretation FG 3P FT Rebounds Fourier Jadrian Tracey F 27.17 4.8 1.3 4.5 1 0 1 1 3 Jadrian Tracey F 27.17 4.8 1.3 4.5 1 0 1 1 3 Brandon Angel F 1806 1.3 0.1 1.2 0 2 2 2 1 1 4 0 0 2 2 1 1 0 1 1 3 0 0 2 2 0 1 1 3 0 0 2 2 0 1 1 3 0 0 2 2 0 1 1 4 0 0 2 2 0 1 1 1 1 1 1 1 1 1 1 1 1 1 1 1 1 1 1<td>$\begin{tabular}{ c c c c c c c c c c c c c c c c c c c$</td><td>Name Min FG 3P FT Rebounds Fouls TP AS Jadrian Tracey F 27:17 4:8 1:3 4:5 1 0 1 1 3 13 2 Brandon Angel F 18:06 1:3 0:1 1:2 0 2 2 1 3 0:1 1 3 13 2 Mate Bittle C 27:44 5:11 1:4 0:0 2 2 4 3 0:1 13 3 2 3 0 1 4:0 0:2 2 1 1:1 3 13 2 3 0:0 2 4:3 0:1 1:1 0 1:6 2 2:0 1:1 1:0 0 3:0 1:1 1:0 0 2:2 1:1 1:0 0 1:0 0 0 3:1<1:1</td> 1:0 0 1:0 0 0 0 0:0 0:0 <</td><td>Name Name Fr Rebounds Four A Max <t< td=""><td>Name Max H-A B-A B-A</td></t<><td>Name Indiana FG Biblo unds Four Max Rebounds Four</td><td>$\begin{tabular}{ c c c c c c c c c c c c c c c c c c c$</td><td>$\begin{tabular}{ c c c c c c c c c c c c c c c c c c c$</td><td>Name Indicator FG 3P FT Rebounds Fourther TP AS TO ST Blocks A A Or TP FS TO ST Blocks A A Or TP FS TO ST Blocks A TO ST Blocks A TP ST ST ST Store Store<td>Name Max Ast Max FT or Max Rebounds of Max Four Four Max Four Four Four Max Four Four Four Max Four Four Four Four Four Four Four Four</td></td></td></t<>	Name IF Rev 3P FT Rev Name Jadrian Tracey F 27.17 4.8 1.3 4.5 1 Brandon Angel F 18.06 1.3 0.1 1.2 0.1 Nate Bittle C 27.44 5.11 1.4 0.0 1 2.6 0.0 1.2 0.1 1.4 0.0 2 Jackson Shelstad 3.95.65 7.10 3.5 0.0 0.0 1.4 0.0 1.2 0.0 1.5 1.4 0.0 2.2 1.2 0.0 1.4 0.0 1.5 1.4 0.0 2.2 0 1.4 0.0 1.5 1.4 0.0 1.5 2.2 0 1.5 1.5 1.4 0.0 1.6 2.2 0 1.6 2.2 1.1 1.4 0.0 1.6 2.2 1.1 1.4 1.4 1.4 1.4 1.4 1.4 1.6 1.4 1.6 1.6 1.5 1.6	Name Min FG 3P FT Rebot Jadrian Tracey F 27.17 4.8 1.3 4.5 1 0 0 Jadrian Tracey F 27.17 4.8 1.3 4.5 1 0 Brandon Angel F 18.06 1.3 0.1 1.2 0 2 Nate Bittle C 27.44 5.11 1.4 0.0 2 2 Jackson Shelstad G 36.56 7.0 3.5 0.0 0 2 Kwame Evans Barthelemy 31.46 6.11 3.4 0.5 2.2 0.3 Nume Marti 1.2:16 1.1 0.0 1.5 5 4.4 0.5 2.3 3.9 0.1 1.5 5 4.4 0.5 2.3 3.9 0.1 1.5 5 4.4 0.1 1.6 2.3 3.9 0.7 1.5 5 4.5 1.1 0.1 0.5 2.3	Name Min FG 3P FT Reb∪ndS Jadrian Tracey F 27:17 4.8 1.3 4.5 1 0 1 Jadrian Tracey F 27:17 4.8 1.3 4.5 1 0 1 1 Brandon Angel F 18:06 1.3 0.1 1.2 0 2 2 4 Nate Bittle C 27:44 5-11 1.4 0.0 2 2 4 Jackson Shelstad G 36:03 39 0.3 4.4 0 5 5 Kesshawn Barthelemy 31:46 6-11 3.6 0.2 2 3 3 Supreme Cook 12:16 1.1 0.0 1.6 2.3 2.9 Supreme Cook 12:16 1.1 0.0 1.6 2 3 3 Name Mar Mar Mar Mar Mar Mar No No No No No	FG P FT Rebounds FT Jadrian Tracey F 27:17 4.8 1.4 0.7 0.7 1.7 Jadrian Tracey F 27:17 4.8 1.3 0.1 1.2 0 2 2 2 1.3 0.1 1.2 0 2 2 2 4.3 3.4 0.1 1.2 0 2 2 2 2 3 3.3 1.3 0.3 3.4 0.3 0.3 3.4 0.5 5 2 Keshawn Barthelemy 31:46 6:11 3.6 0.0 1 5 6 2 2 3 3 3 1 1 1 1 6 1.0 0.1 5 5 2 Kesmawn Barthelemy 31:46 6:11 3.6 0.0 1 5 2 2 3 3 1 1 1 1 1 1 1 1 1 1 1 1	Name Interpretation FG 3P FT Rebounds Fourier Jadrian Tracey F 27.17 4.8 1.3 4.5 1 0 1 1 3 Jadrian Tracey F 27.17 4.8 1.3 4.5 1 0 1 1 3 Brandon Angel F 1806 1.3 0.1 1.2 0 2 2 2 1 1 4 0 0 2 2 1 1 0 1 1 3 0 0 2 2 0 1 1 3 0 0 2 2 0 1 1 3 0 0 2 2 0 1 1 4 0 0 2 2 0 1 1 1 1 1 1 1 1 1 1 1 1 1 1 1 1 1 1 <td>$\begin{tabular}{ c c c c c c c c c c c c c c c c c c c$</td> <td>Name Min FG 3P FT Rebounds Fouls TP AS Jadrian Tracey F 27:17 4:8 1:3 4:5 1 0 1 1 3 13 2 Brandon Angel F 18:06 1:3 0:1 1:2 0 2 2 1 3 0:1 1 3 13 2 Mate Bittle C 27:44 5:11 1:4 0:0 2 2 4 3 0:1 13 3 2 3 0 1 4:0 0:2 2 1 1:1 3 13 2 3 0:0 2 4:3 0:1 1:1 0 1:6 2 2:0 1:1 1:0 0 3:0 1:1 1:0 0 2:2 1:1 1:0 0 1:0 0 0 3:1<1:1</td> 1:0 0 1:0 0 0 0 0:0 0:0 <	$\begin{tabular}{ c c c c c c c c c c c c c c c c c c c$	Name Min FG 3P FT Rebounds Fouls TP AS Jadrian Tracey F 27:17 4:8 1:3 4:5 1 0 1 1 3 13 2 Brandon Angel F 18:06 1:3 0:1 1:2 0 2 2 1 3 0:1 1 3 13 2 Mate Bittle C 27:44 5:11 1:4 0:0 2 2 4 3 0:1 13 3 2 3 0 1 4:0 0:2 2 1 1:1 3 13 2 3 0:0 2 4:3 0:1 1:1 0 1:6 2 2:0 1:1 1:0 0 3:0 1:1 1:0 0 2:2 1:1 1:0 0 1:0 0 0 3:1<1:1	Name Name Fr Rebounds Four A Max Max <t< td=""><td>Name Max H-A B-A B-A</td></t<> <td>Name Indiana FG Biblo unds Four Max Rebounds Four</td> <td>$\begin{tabular}{ c c c c c c c c c c c c c c c c c c c$</td> <td>$\begin{tabular}{ c c c c c c c c c c c c c c c c c c c$</td> <td>Name Indicator FG 3P FT Rebounds Fourther TP AS TO ST Blocks A A Or TP FS TO ST Blocks A A Or TP FS TO ST Blocks A TO ST Blocks A TP ST ST ST Store Store<td>Name Max Ast Max FT or Max Rebounds of Max Four Four Max Four Four Four Max Four Four Four Max Four Four Four Four Four Four Four Four</td></td>	Name Max H-A B-A B-A	Name Indiana FG Biblo unds Four Max Rebounds Four	$\begin{tabular}{ c c c c c c c c c c c c c c c c c c c$	$\begin{tabular}{ c c c c c c c c c c c c c c c c c c c$	Name Indicator FG 3P FT Rebounds Fourther TP AS TO ST Blocks A A Or TP FS TO ST Blocks A A Or TP FS TO ST Blocks A TO ST Blocks A TP ST ST ST Store Store <td>Name Max Ast Max FT or Max Rebounds of Max Four Four Max Four Four Four Max Four Four Four Max Four Four Four Four Four Four Four Four</td>	Name Max Ast Max FT or Max Rebounds of Max Four Four Max Four Four Four Max Four Four Four Max Four Four Four Four Four Four Four Four

	ORE	PSU	Points from	ORE	PSU	Period	by Pr	eriod S	coring
Biggest lead	14 (1 st 8:11)	9 (2 nd 6:34)	Turnovers	15	15		1st	2nd	TOT
Best Scoring Run	9(1 st 15:59)	9(2 nd 13:10)	Paint	32	44	0.05			
Lead Changes		7	Second Chance	7	12	ORE	41	41	82
Times Tied	:	3	Fast Breaks	16	9	PSU	34	47	81
Time with Lead	23:41	14:33	Bench	28	4	F30	34	4/	01

GAME 31 | PENN STATE AT #12 WISCONSIN | PAGE 27

GAME 18: #12 Michigan State 90, Penn State 85

Jan. 15, 2025 - Breslin Center - East Lansing, Mich.

Record: 12-6 (2-5)

Penn St. - 85

			FG	3P	FT	Re	bou	unds	Fo	uls	тр	••		~	Blo	cks			Shooti	ng By Pe	eriod
NO.	Name	Min	M-A	M-A	M-A	OR	DR	тот	PF	FD	IP	AS	то	SI	BS	ва	+/-	1 ^{s1}	FG%	13-30	43.3%
14	Yanic Konan Niederhauser	22:07	5-8	0-0	3-3	2	2	4	5	2	13	3	1	0	3	2	7		3PT%	4-15	26.79
24	Zach Hicks F		4-7	4-7	2-2	0	4	4	3	2	14	2	1	1	0	0	3		FT%	6-9	66.7%
1	Ace Baldwin Jr.		4-8	1-4	11-12	-	3	3	1	8	20	2	6	0	0	0	-5	2 ⁿ	^d FG%	15-23	65.29
4	Freddie Dilione V G		2-7	0-4	1-1	0	2	2	1	2	5	1	3	1	1	1	-1		3PT%	6-9	66.7%
5	Puff Johnson G		1-3	1-2	0-0	0	1	1	1	0	3	0	0	0	0	0	-10		FT%	13-16	81.3
3	Nick Kern	20:45	3-5	0-0	2-7	3	4	7	3	4	8	3	1	1	0	1	-5	GI	IFG%	28-53	52.8%
2	D'Marco Dunn	35:27	7-13	4-7	0-0	1	4	5	4	1	18	2	2	1	0	1	0		3PT%	10-24	41.79
8	Miles Goodman	02:16	0-0	0-0	0-0	0	1	1	1	0	0	0	0	0	0	0	-6		FT%	19-25	76.05
15	Kachi Nzeh	15:53	2-2	0-0	0-0	0	3	3	3	1	4	0	0	0	0	0	-8		Dead	Ball Rebo	ounds: 2
Tear		15.55	2-2	0.0	0.0	2	0	2		<u> </u>	0	•	0	0	0	0	-0				
						_		_			•						-5				
Tota	ils igan St 90	Re	28-53		19-25	8	24	32		20	85	20 Te	14 echn	4 ical	4 Fou	5 Is::N	-5 ONE				
Tota	-	Re			19-25 FT			32 Inds		20 uls		Te	echn	ical	Fou	-	ONE		Shooti	ng By Pe	eriod
Tota Aichi	-	Re	cord: 1	5-2 (6-0)		Re	bou		Fo		85 TP	Te		ical	Fou	ls::N		1 ^{\$1}	Shooti FG%	ng By Pe 16-36	
Tota Aichi	igan St 90	Min	cord: 15	5-2 (6-0) 3P	FT	Re	bou	inds	Fo	uls		Te	echn	ical	Fou	ls::N	ONE	1 ^{si}			44.49
Tota Aichi NO.	gan St 90 Name Jaxon Kohler F Szymon Zapala C	Min 17:43	FG M-A	5-2 (6-0) 3P M-A	FT M-A	Re	bou DR	nds TOT	Fo	uls FD	ТР	Te	TO	ical ST	Fou Blo BS	IS::N ocks BA	ONE +/-	1 ⁵¹	FG%	16-36	44.49 23.19
NO.	gan St 90 Name Jaxon Kohler f Szymon Zapala (Jeremy Fears Jr. (Min 17:43 12:42	Cord: 15 FG M-A 3-9	5-2 (6-0) 3P M-A 1-3	FT M-A 0-0	Re or	bou DR 3	nds TOT 6	Fo PF 2	uls FD 2	TP	AS	TO 0	ical ST	Fou Blo BS	Is::N DCks BA 2	ONE +/- 2	Ĺ	FG% 3PT%	16-36 3-13	44.49 23.19 91.79
NO.	gan St 90 Name Jaxon Kohler f Szymon Zapala () Jeremy Fears Jr. () Jaden Akins ()	Min 17:43 12:42 22:14	FG M-A 3-9 0-1	5-2 (6-0) 3P M-A 1-3 0-0	FT M-A 0-0 4-4	Re or 3	bou DR 3 0	nds TOT 6 1	Fo PF 2 2	uls FD 2 2	TP 7 4	AS 1	TO 1	ical ST	Fou Blo BS 1 0	Is::N BA 2 1	+/- 2 2	Ĺ	FG% 3PT% FT%	16-36 3-13 11-12	44.49 23.19 91.79 50.09
NO. 0 10 1 3 5	gan St 90 Name Jaxon Kohler I Szymon Zapala C Jarem y Fears Jr. C Jaden Akins C Tre Holloman CC	Min 17:43 12:42 22:14 28:03 26:41	FG M-A 3-9 0-1 1-4 6-13 3-9	5-2 (6-0) 3P M-A 1-3 0-0 0-0 3-8 1-5	FT M-A 0-0 4-4 6-8 1-1 3-4	Re or 3 1 0 1 0	bou DR 3 0 2 5 0	nds TOT 6 1 2 6 0	Fo PF 2 4 1 4	uls FD 2 2	TP 7 4 8 16 10	Te AS 1 1 7 3 6	TO 0 1 2 1 0	ical ST 1 1 1 1 1	Fou BS 1 0 0 1	DCks BA 2 1 0 0 0	+/- 2 2 8 -1 -4	Ĺ	FG% 3PT% FT% FG%	16-36 3-13 11-12 16-32	44.49 23.19 91.79 50.09 30.09
NO. 10 1 3 5 11	gan St 90 Name Jaxon Kohler f Szymon Zapala C Jaremy Fears Jr. C Jaden Akins C Tre Holoman C Jase Richardson	Min 17:43 12:42 22:14 28:03 26:41 24:33	FG M-A 3-9 0-1 1-4 6-13 3-9 3-6	5-2 (6-0) 3P M-A 1-3 0-0 0-0 3-8 1-5 0-2	FT M-A 0-0 4-4 6-8 1-1 3-4 1-1	Re or 3 1 0 1 0 1 0	bou DR 3 0 2 5 0 1	nds TOT 6 1 2 6 0 2	Fo PF 2 2 4 1 4 4	Uls FD 2 4 1 4 1	TP 7 4 8 16 10 7	AS 1 1 7 3 6 1	TO 0 1 2 1 0 2	ical ST 1 1 0 1 1 0	Fou BS 1 0 1 1 0	DCks BA 2 1 0 0 0 0	+/- 2 2 8 -1	2 ⁿ	FG% 3PT% FT% FG% 3PT%	16-36 3-13 11-12 16-32 3-10	44.49 23.19 91.79 50.09 30.09 759
NO. 10 10 1 3 5 11 15	gan St 90 Name Jaxon Kohier F Szymon Zapala C Joremy Fears Jr. C Jaden Akins C Tre Holloman C Jase Richardson C Carson Cooper	Min 17:43 12:42 22:14 28:03 26:41 24:33 20:29	FG M-A 3-9 0-1 1-4 6-13 3-9 3-6 2-3	5-2 (6-0) 3Р м-А 1-3 0-0 0-0 3-8 1-5 0-2 0-0	FT M-A 0-0 4-4 6-8 1-1 3-4 1-1 0-0	Re or 3 1 0 1 0 1 2	bou DR 3 0 2 5 0 1 3	Inds TOT 6 1 2 6 0 2 5	Fo PF 2 4 1 4 4 1	uls FD 2 4 1 4 1 2	TP 7 4 8 16 10 7 4	AS 1 1 7 3 6 1 1	TO 0 1 2 1 0 2 0	ical ST 1 1 0 1 1 0 0	Fou BIC BS 1 0 1 1 0 1 1 0	DCks BA 2 1 0 0 0 0 1	+/- 2 2 8 -1 -4 8 1	2 ⁿ	FG% 3PT% FT% FG% 3PT% FT%	16-36 3-13 11-12 16-32 3-10 9-12 32-68 6-23	44.49 23.19 91.79 50.09 30.09 759 47.19 26.19
NO. 10 10 1 3 5 11 15 34	gan St 90 Name Jaxon Kohler I Szymon Zapala C Jaremy Fears Jr. CC Jaden Akins C Tre Holloman C Jase Richardson Carson Cooper Xavier Booker	Min 17:43 12:42 22:14 28:03 26:41 24:33 20:29 09:10	Cord: 15 FG M-A 3-9 0-1 1-4 6-13 3-9 3-6 2-3 3-4	5-2 (6-0) 3P M-A 1-3 0-0 0-0 3-8 1-5 0-2 0-0 0-1	FT M-A 0-0 4-4 6-8 1-1 3-4 1-1 0-0 1-1	Re or 3 1 0 1 0 1 2 0	bou DR 3 0 2 5 0 1 3 3 3	inds TOT 6 1 2 6 0 2 5 3	F0 PF 2 2 4 1 4 4 1 2	UIS FD 2 4 1 4 1 2 1 2	TP 7 4 8 16 10 7 4 7	Te AS 1 1 7 3 6 1 1 1 0	TO 0 1 2 1 0 2 0 1	ical ST 1 1 1 1 0 0 0 0	Bid BS 1 0 1 1 0 1 1 1 0	BA 2 1 0 0 0 1 0 0 1 0	+/- 2 2 8 -1 -4 8 1 -1	2 ⁿ	FG% 3PT% FT% FG% 3PT% FT%	16-36 3-13 11-12 16-32 3-10 9-12 32-68	44.49 23.19 91.79 50.09 30.09 759 47.19 26.19
NO. 0 10 1 3 5 11 15 34 55	gan St 90 Name Jaxon Kohler I Szymon Zapala C Jarenny Foars Jr. C Jaden Akins C Tre Holoman G Jase Richardson Carson Cooper Xavier Booker Coen Carr	Min 17:43 12:42 22:14 28:03 26:41 24:33 20:29 09:10 18:28	Cord: 15 FG M-A 3-9 0-1 1-4 6-13 3-9 3-6 2-3 3-4 3-4 3-6	5-2 (6-0) 3P M-A 1-3 0-0 0-0 3-8 1-5 0-2 0-0 0-1 0-0 0-1 0-0	FT M-A 0-0 4-4 6-8 1-1 3-4 1-1 0-0 1-1 3-3	Re or 3 1 0 1 0 1 2 0 0	bou DR 3 0 2 5 0 1 3 3 0	nds ToT 6 1 2 6 0 2 5 3 0	Fo PF 2 2 4 1 4 4 1 2 1 2	uls FD 2 4 1 4 1 2 1 3	TP 7 4 8 16 10 7 4 7 9	Te AS 1 1 7 3 6 1 1 0 2	TO 0 1 2 1 0 2 0 1 1	ical ST 1 1 1 1 0 0 0 0 0	Bid BS 1 0 1 1 1 0 1 1 0 1 1 0	BA 2 1 0 0 0 0 0 1 0 0 0 0 0 0 0 0 0 0 0 0 0	+/- 2 2 8 -1 -4 8 1 -1 2	2 ⁿ	FG% 3PT% FT% 4 FG% 3PT% FT% 4 FG% 3PT% FT%	16-36 3-13 11-12 16-32 3-10 9-12 32-68 6-23	44.49 23.19 91.79 50.09 30.09 759 47.19 26.19 83.39
NO. 10 10 11 15 34 55 8	gan SL - 90 Name Jaxon Kohler I Szymon Zapała (Jacen Akins C Carson Cooper Zavier Booker Coen Carr Frankie Fidler	Min 17:43 12:42 22:14 28:03 26:41 24:33 20:29 09:10	Cord: 15 FG M-A 3-9 0-1 1-4 6-13 3-9 3-6 2-3 3-4	5-2 (6-0) 3P M-A 1-3 0-0 0-0 3-8 1-5 0-2 0-0 0-1	FT M-A 0-0 4-4 6-8 1-1 3-4 1-1 0-0 1-1	Re or 3 1 0 1 0 1 2 0 0 4	bou DR 3 0 2 5 0 1 3 3 3	nds ToT 6 1 2 6 0 2 5 3 0 7	F0 PF 2 2 4 1 4 4 1 2	UIS FD 2 4 1 4 1 2 1 2	TP 7 4 8 16 10 7 4 7 9 18	Te AS 1 1 7 3 6 1 1 1 0	TO 0 1 2 1 0 2 0 1 1 1 1	ical ST 1 1 1 0 1 1 0 0 0	Bid BS 1 0 1 1 0 1 1 1 0	BA 2 1 0 0 0 1 0 0 1 0	+/- 2 2 8 -1 -4 8 1 -1	2 ⁿ	FG% 3PT% FT% 4 FG% 3PT% FT% 4 FG% 3PT% FT%	16-36 3-13 11-12 16-32 3-10 9-12 32-68 6-23 20-24	44.49 23.19 91.79 50.09 30.09 759 47.19 26.19 83.39
NO. 0 10 1 3 5 11 15 34 55	gan St 90 Name Jaxon Kohler f Szymon Zapala C Jarom Y Fars Jr C Jarom Nins C Tre Holoman D Jase Richardson Carson Cooper Xavier Booker Coan Car Franke Fidler n	Min 17:43 12:42 22:14 28:03 26:41 24:33 20:29 09:10 18:28	FG M-A 3-9 0-1 1-4 6-13 3-9 3-6 2-3 3-4 3-6 8-13	5-2 (6-0) 3P M-A 1-3 0-0 0-0 3-8 1-5 0-2 0-0 0-1 0-0 0-1 0-0	FT M-A 0-0 4-4 6-8 1-1 3-4 1-1 0-0 1-1 3-3 1-2	Re or 3 1 0 1 0 1 2 0 0	bou DR 3 0 2 5 0 1 3 3 0 3 1	nds ToT 6 1 2 6 0 2 5 3 0	Fo PF 2 2 4 1 4 4 1 2 1 0	FD 2 2 4 1 4 1 2 1 3 2	TP 7 4 8 16 10 7 4 7 9	Te AS 1 1 7 3 6 1 1 0 2	TO 0 1 2 1 0 2 0 1 1	ical ST 1 1 1 1 0 0 0 0 0	Bid BS 1 0 1 1 1 0 1 1 1 0	BA 2 1 0 0 0 0 0 1 0 0 0 0 0 0 0 0 0 0 0 0 0	+/- 2 2 8 -1 -4 8 1 -1 2	2 ⁿ	FG% 3PT% FT% 4 FG% 3PT% FT% 4 FG% 3PT% FT%	16-36 3-13 11-12 16-32 3-10 9-12 32-68 6-23 20-24	44.49 23.19 91.79 50.09 30.09 759 47.19 26.19 83.39

chnical	Fouls:Fears	Jr.	1 st 9:24
---------	-------------	-----	----------------------

	PSU	MSU	-						
			Points from	PSU	MSU	Period	hy Pr	priod S	Coring
Biggest lead	0 (1st 20:00)	12 (1st 2:16)	Turnovers	13	27		1st	2nd	TOT
Best Scoring Run	8(2 nd 17:13)	7(1 st 3:35)	Paint	34	48				
Lead Changes	()	Second Chance	6	23	PSU	36	49	85
Times Tied	(D	Fast Breaks	14	20	MSU	46	44	90
Time with Lead	00:00	38:57	Bench	30	45	W30	40	44	50

GAME 19: Penn State 80, Rutgers 72

Jan. 20, 2025 - Bryce Jordan Center - University Park, Pa.

IBECUTE: U-9 (2-8) FG 3P FT Min Max Max Max F 19:40 3-5 1-2 0.0 C 21:48 2-4 0.4 0.8 6 G 30:20 13-15 1-5 0.0 6 51:57 0.2 0.0 1:55 3.6 0.1 0.0 1:55 0.6 1:57 0.2 0.2 0.2 1:0:1 1:2 1:9:47 1:4 1.4 0.1 1:52 2.2 1:1:12 0.2 1:1:12 0.2 0.1 0.2 Rutgers - 72 NO. Name 9 Dylan Grant 24 Lathan Sommerville 2 Dylan Harper 4 Ace Bailey 5 Tyson Acuff 25 Jaremial Williams 21 Emmanuel Ogbole 99 Zach Martini 0 Jordan Derkack 1 Jamichael Davis Team Shooting By Per iod Rebounds Fouls TP AS TO ST ST Blocks BS BA 0 1 0 0 2 0 0 1 1 0 0 0 1 0 0 0 1 0 0 0 1 1 1 1 0 0 0 1 1 0 0 0 1 0 0 0 1 0 0 0 +/- Shooting By Pl 1st FG% 14:25 3PT% 5-11 FT% 2:4 2nd FG% 13:29 3PT% 2:10 FT% 9:10 GM FG% 27:54 3PT% 7:21 FT% 11:14 Doed DUI DUI DUI DUI OR DR TOT PF FD PF PG PF PG PG O</t 56.0% OR DR TOT 1 2 3 1 5 6 1 3 4 2 5 7 0 1 1 1 0 1 2 5 7 0 2 2 1 0 1 2 5 7 0 2 2 1 0 1 1 0 1 56.0% 45.5% 50% 44.8% 20.0% 90% 50.0% 33.3% 78.6% -9 0 -12 12 2 -11 -4 -5 11:12 0-2 0-1 0-0 1 0 1 1 0 0 -9 27-54 7-21 11-14 10 24 34 24 14 72 13 17 7 2 1 -8 Totals

Technical Fouls:Bailey 2nd4:47Bailey 2 ^d0:21

								cinit		· · u	0.00	,			Juno	,_	0.21			
Penn	St 80	Re	cord: 13			_			_		_									
			FG	3P	FT	Re	bou	inds	Fo	uls	тр	AS	ITO	ст	Blo	ocks	+/-	Shootii	ng By Pe	riod
NO.	Name	Min	M-A	M-A	M-A	OR	DR	тот	PF	FD	1.6	AG	101	51	BS	BA	+/-	1 st FG%	13-28	46.4%
14	Yanic Konan Niederhauser F	32:44	7-8	0-0	4-6	1	5	6	3	5	18	0	2	2	1	0	2	3PT% FT%	7-12 4-5	58.3% 80%
24	Zach Hicks F	35:40	2-7	2-6	2-2	0	2	2	1	2	8	3	1	0	0	1	6	2 nd FG%	11-21	52.4%
1	Ace Baldwin Jr. G	40:00	6-16	3-7	7-9	0	2	2	2	4	22	8	3	5	0	1	8	2 PG% 3PT%	3-9	33.3%
3	Nick Kern G	27:27	4-4	1-1	7-8	2	4	6	3	8	16	0	4	0	0	0	3	5P1%	3-9 18-22	81.8%
4	Freddie Dilione V G	30:03	4-7	4-4	0-0	0	2	2	1	0	12	4	0	2	0	0	2	GM FG%	24-49	49.0%
2	D'Marco Dunn	24:44	1-7	0-3	2-2	0	1	1	2	2	4	2	1	0	0	0	17	GM FG% 3PT%	24-49	49.0%
0	Jahvin Carter	02:27	0-0	0-0	0-0	0	0	0	1	0	0	0	0	0	0	0	0	5P1%	22-27	47.6%
15	Kachi Nzeh	06:55	0-0	0-0	0-0	0	1	1	1	1	0	0	1	0	0	0	2		Ball Rebo	
Tear	n					1	1	2			0		1					Dead	Jall heou	unds: 2,
Tota	ls		24-49	10-21	22-27	4	18	22	14	22	80	17	13	9	1	2	8			
										_	·	Te	chn	ical	Fou	Is::N	ONE			

	BUTG	PSU							
			Points from	RUTG	PSU	Period b		P hoir	coring
Biggest lead	7 (1st 17:09)	10 (2 nd 4:18)	Turnovers	17	17	r enou b		2nd	TOT
Best Scoring Run				36	28				
Lead Changes	1	13	Second Chance		8	RUTG	35	37	72
Times Tied		4	Fast Breaks	10	19	PSU	37	43	80
Time with Lead	19:34	18:06	Bench	16	4	F30	37	43	80

GAME 20: Iowa 76, Penn State 75

Jan. 24, 2025 - Carver-Hawkeye Arena - Iowa City, Iowa

				FG	3P	FT	Re	bou	nds	Fo	uls	ΤР				Blo	cks			Shooti	ng By Pe	riod
NO.	Name	N	Min	M-A	M-A	M-A	OR	DR	тот	PF	FD	TP	AS	то	ST	BS	ва	+/-	1 st	FG%	14-27	51.9%
14	Yanic Konan Niederhauser	: 14	4:21	4-5	0-0	5-5	1	3	4	4	3	13	1	0	2	1	1	5		3PT% FT%	3-10 7-8	30.0% 87.5%
24	Zach Hicks F	36	6:23	3-9	3-9	0-0	1	4	5	0	0	9	2	2	0	0	0	0	one	FG%	14-30	46.7
1	Ace Baldwin Jr. 0	à 40	0:00	2-8	1-4	2-2	1	1	2	3	1	7	7	3	2	0	0	-1	2	3PT%	2-12	16.79
3	Nick Kern C	33	3:37	7-13	0-1	4-7	0	7	7	3	5	18	2	3	0	0	2	-2		FT%	7-12	58.39
4	Freddie Dilione V 0	31	1:12	4-10	0-5	2-3	2	5	7	1	3	10	2	1	2	0	1	3	GM	IFG%	28-57	49.1
15	Kachi Nzeh	11	1:53	4-5	0-0	0-0	1	2	3	3	0	8	0	0	0	0	1	-6	Gin	3PT%	5-22	22.7
2	D'Marco Dunn	18	8:23	3-5	1-2	0-0	0	2	2	1	0	7	0	0	1	0	0	-3		FT%	14-20	70.0
7	Dominick Stewart	03	3:11	0-1	0-1	0-0	0	0	0	0	0	0	0	0	0	1	0	-1	L		Ball Rebo	
8	Miles Goodman	10	0:60	1-1	0-0	1-3	1	2	3	1	2	3	0	1	0	1	0	0		Dead	ball nebu	unus: u
Tea	n						1	0	1			0		0								
								0				0		0								
				28-57	5-22	14-20	8	26	34	16	14	75	14	10	7	3	5	-1				
				28-57	5-22	14-20			<u> </u>	16	14			10			5 s::N0					
Tota	ls			28-57 cord: 13					<u> </u>	16	14			10								
Tota	ls						8		34	16 Fo		75	Te	10 chn	ical	Foul		ONE		Shootii	ng By Pe	riod
Tota	ls	N		cord: 13	-7 (4-5)		8 Re	26	34 nds		uls		Te	10 chn	ical	Foul	s::N(-/+	1 st	Shootin FG%	1g By Pe 15-30	riod
Tota owa	- 76		Rec	FG	-7 (4-5) 3P	FT	8 Re	26 bou	34 nds	Fo	uls	75	Te	10 chn	ical	Foul	s::N	ONE	1 st			
Tota owa NO	IS - 76 Name	29	Rec Min	FG M-A	-7 (4-5) 3P M-A	FT M-A	8 Re OR	26 bou	34 nds тот	Fo	uls FD	75 TP	Te	10 chn TO	ical ST	Blo BS	S::N(cks BA	-/+	1 st	FG%	15-30	50.0
NO 20	Is -76 Name Payton Sandfort Wen Freeman Brock Harding C	29	Rec Min 9:04	cord: 13 FG M-A 4-10	-7 (4-5) 3P M-A 2-5	FT M-A 0-0	8 Re OR	26 bou DR 7	34 nds TOT 7	Fo PF	uls FD	75 TP 10	Te AS 2	10 chn TO	ical ST 0	Blo BS 1	S::NO	+/- -5	Ĺ	FG% 3PT%	15-30 5-11	50.0' 45.5' 100'
NO 32	- 76 Name Payton Sandfort I Owen Freeman I	29 33 6 27	Rec Min 9:04 3:22	FG M-A 4-10 5-9	-7 (4-5) 3P M-A 2-5 0-0	FT M-A 0-0 6-8	8 OR 0	26 bou DR 7	34 nds TOT 7	Fo PF 4 3	uls FD 1 7	75 75 10 16	AS	10 echn TO 0 0	ical ST 0 0	Foul Blo BS 1 2	s::No ocks BA 0 2	+/- -5 10	Ĺ	FG% 3PT% FT%	15-30 5-11 8-8	50.0 45.5 100 50.0
NO 32 20	Is -76 Name Payton Sandfort Wen Freeman Brock Harding C	29 33 6 27 6 33	Rec Min 9:04 3:22 7:01	FG M-A 4-10 5-9 3-6	-7 (4-5) 3P M-A 2-5 0-0 2-4	FT M-A 0-0 6-8 0-1	8 0 1 0	26 bou DR 7 8 1	34 nds TOT 7 9 1	Fo PF 4 3	uls FD 1 7 2	75 75 10 16 8	AS 2 2 3	10 chn TO 0 4	ical ST 0 2	Blo BS 1 2 0	s::N0 cks BA 0 2 0	+/- -5 10 -1	Ĺ	FG% 3PT% FT% FG%	15-30 5-11 8-8 13-26	50.0 ⁴ 45.5 ⁴ 100 ⁴ 50.0 ⁴
NO 20 32 2 3	Is - 76 Payton Sandfort I Owen Freeman I Brock Harding C Drew Thelwell C Josh Dix C Ladji Dembele	29 33 6 27 6 33 6 33 6 37	Rec Min 9:04 3:22 7:01 3:02	FG M-A 4-10 5-9 3-6 6-10	-7 (4-5) 3P M-A 2-5 0-0 2-4 3-5	FT M-A 0-0 6-8 0-1 1-2	8 0 0 1 0 1	26 DR 7 8 1 4	34 nds ToT 7 9 1 5	Fo PF 4 3 3 0	uls FD 1 7 2	75 75 10 16 8 16	AS 2 2 3 4	10 chn TO 0 4	, ical ST 0 2 2	Blo BS 1 2 0	s::N0 cks BA 0 2 0 0 0	+/- -5 10 -1 -2	2 nd	FG% 3PT% FT% FG% 3PT%	15-30 5-11 8-8 13-26 6-12	50.0 45.5 100 50.0 50.0 14.3
NO: 20 32 2 3 4	Is -76 Name Payton Sandfort I Owen Freeman I Brock Harding C Drew Thelwell C Josh Dix C C	29 33 4 27 4 33 4 33 5 37 01	Rec Min 9:04 3:22 7:01 3:02 7:28	FG M-A 4-10 5-9 3-6 6-10 4-10	-7 (4-5) 3P M-A 2-5 0-0 2-4 3-5 1-5	FT M-A 0-0 6-8 0-1 1-2 2-2	8 0R 0 1 0 1 0	26 DR 7 8 1 4 2	34 nds TOT 7 9 1 5 2	Fo PF 4 3 3 0 0	uls FD 1 2 2 1	75 75 10 16 8 16 11	AS 2 2 3 4 8	10 chn TO 0 4	ical ST 0 2 2 1	Blo BS 1 2 0 1	s::N0 cks BA 0 2 0 0 0 0	+/- -5 10 -1 -2 -2	2 nd	FG% 3PT% FT% FG% 3PT% FT%	15-30 5-11 8-8 13-26 6-12 1-7	50.0' 45.5' 100' 50.0' 14.3' 50.0'
NO 20 32 2 3 4 13	Is - 76 Payton Sandfort I Owen Freeman I Brock Harding C Drew Thelwell C Josh Dix C Ladji Dembele	29 33 4 27 4 33 4 37 01 19	Rec Min 9:04 3:22 7:01 3:02 7:28 1:39	FG M-A 4-10 5-9 3-6 6-10 4-10 0-1	-7 (4-5) 3P M-A 2-5 0-0 2-4 3-5 1-5 0-0	FT M-A 0-0 6-8 0-1 1-2 2-2 2-2 0-0	8 Re 0R 0 1 0 1 0 0 0	26 bou DR 7 8 1 4 2 0	34 nds TOT 7 9 1 5 2 0	Fo PF 4 3 3 0 0 0	UIS FD 1 7 2 2 1 0	75 75 10 16 8 16 11 0	AS 2 2 3 4 8 0	10 chn 0 4 2 1 1	ical ST 0 2 2 1 0	Blo BS 1 2 0 0 1 0	s::N0 cks BA 0 2 0 0 0 0	+/- -5 10 -1 -2 -2 -5	2 nd	FG% 3PT% FT% FG% 3PT% FT%	15-30 5-11 8-8 13-26 6-12 1-7 28-56	50.0' 45.5'

04:59 0-1 0-0 0-0 2 1 3 1 0 0 0 0 0 0 -4 1 2 3 1
 1
 2
 3
 0
 1

 28-56
 11-23
 9-15
 6
 27
 33
 14
 16
 76
 20
 10
 5
 5
 3
 1

	PSU	IOWA	Points from	PSU	IOWA	Period b	v Pe	riod S	coring
Biggest lead	2 (1 st 17:22)	10 (1 st 5:02)	Turnovers	7	10		1st	2nd	TOT
Best Scoring Run	7(2nd 0:53)	6(1st 16:05)	Paint	42	30				
Lead Changes	1	5	Second Chance	12	1	PSU	38	37	75
Times Tied		7	Fast Breaks	5	11	IOWA	43	33	76
Time with Lead	02:11	33:58	Bench	18	15	IOWA	43	33	/6

Team

Totals

GAME 21: Michigan 76, Penn State 72

Jan. 27, 2025 - Crisler Center - Ann Arbor, Mich.

Penn	St 72	Re	cord: 1															_			
			FG	3P	FT	R	ebou	unds	Fo	uls	тр	AS	то	ST	Blo	cks	+/-			ng By Pe	riod
NO.	Name	Min	M-A	M-A	M-A	OR	DR	TOT	PF	FD		~5	10	51	BS	BA	- /-	1 ^s	FG%	12-25	48.0%
14	Yanic Konan Niederhauser F	19:09	3-5	0-0	3-4	1	4	5	4	4	9	1	3	1	2	0	2		3PT% FT%	3-7 8-10	42.9% 80%
24	Zach Hicks F	32:48	3-7	1-4	0-0	0	3	3	4	0	7	1	2	0	0	0	-11	on	d FG%	13-26	50.0%
1	Ace Baldwin Jr. G	40:00	5-12	3-8	2-2	1	2	3	1	5	15	6	5	3	1	0	-4	2	3PT%	6-12	50.0%
3	Nick Kern G	35:37	6-12	0-0	4-6	1	9	10	0	3	16	2	2	2	0	1	-7		FT%	5-6	83.3%
4	Freddie Dilione V G	28:41	2-7	2-3	2-2	0	3	3	0	2	8	2	1	0	0	1	-4	G	IFG%	25-51	49.0%
2	D'Marco Dunn	28:03	4-5	3-4	2-2	0	2	2	2	1	13	1	3	0	0	0	9	G	3PT%	9-19	47.4%
15	Kachi Nzeh	12:39	2-3	0-0	0-0	2	1	3	3	2	4	0	2	0	0	0	-8		FT%	13-16	81.3%
8	Miles Goodman	03:03	0-0	0-0	0-0	0	0	0	0	0	0	0	0	0	0	0	3	-		Ball Rebo	
Tear	n					2	3	5			0		0						Deud	Dunnicoo	
Tota	ls		25-51	9-19	13-16	7	27	34	14	17	72	13	18	6	3	2	-4				
												Te	echn	nical	Fou	ls::N	IONE				
Technical Fouls::NONE Michigan - 76 Record: 15-5 (7-2)																					
			FG	3P	FT	Re	bou	nds	Fou	ıls	тр				Blo	cks			Shootin	ng By Pe	riod
NO.	Name	Min	M-A	M-A	M-A	OR	DR	тот	PF	FD	IP	AS	10	SI	BS	BA	+/-	15	FG%	14-29	48.3%
1	Danny Wolf F	26:37	4-11	2-2	1-5	2	7	9	3	5	11	1	2	0	2	1	8		3PT%	6-15	40.0%
50	Vladislav Goldin C	16:31	2-4	0-0	0-0	1	2	3	0	1	4	1	2	1	0	0	-6		FT%	1-3	33.3%
3	Tre Donaldson G	34:28	8-13	3-7	2-2	1	2	3	1	3	21	7	0	4	0	0	8	2 ⁿ	d FG%	16-33	48.5%
4	Nimari Burnett G	31:19	4-10	2-8	0-0	1	2	3	3	0	10	4	1	0	0	0	8		3PT%	6-13	46.2%
11	Roddy Gayle Jr. G		4-11	0-2	1-2	0	3	3	3	2	9	з	1	2	0	2	-1		FT%	3-6	50%
42	Will Tschetter	18:30	3-4	1-1	0-0	2	1	3	4	2	7	1	0	0	0	0	12	GI	IFG%	30-62	48.4%
15	Rubin Jones	23:16	2-5	2-5	0-0	0	0	0	1	0	6	0	2	0	0	0	-11		3PT%	12-28	42.9%
10	Justin Pippen	03:22	1-1	1-1	0-0	0	0	0	0	1	3	1	0	0	0	0	-1		FT%	4-9	44.4%
24	Sam Walters	11:06	2-3	1-2	0-0	0	1	1	1	0	5	0	0	0	0	0	-1		Dead	Ball Rebo	unds: 3, 3
2	L.J. Cason	03:04	0-0	0-0	0-0	0	0	0	1	0	0	0	1	0	0	0	4				
Tear	n					0	1	1			0		0								
Tota	ls		30-62	12-28	4-9	7	19	26	17	14	76	18	9	7	2	3	4				
												T	echr	nical	Fou	ls::N	IONE				
	PsnnSt	Micl	1	-													_				
	1 onnot			Points	from		IPs	nnSt	Mic	hl	Dori	od h	V Do	riod	Sco	ring					

	PSNnSt	MICh							
D :			Points from	PsnnSt	Mich	Period by	Per	iod Se	coring
Biggest lead	5 (2 ^{rid} 2:08)	8 (2 nd 13:46)	Turnovers	16	19		1st	2nd	TOT
Best Scoring Run	6(1st 12:23)	10(2 nd 15:40)	Paint	32	30				
Lead Changes		6	Second Chance	12	9	PsnnSt	35	37	72
Times Tied		10	Fast Breaks	10	7	Mich	35	41	76
Time with Lead	05:03	28:06	Bench	17	21	WICH	35	41	10

GAME 22: Ohio State 83, Penn State 64 Jan. 30, 2025 - Rec Hall - University Park, Pa.

JULIO	St 83		Re	cord: 1			-			-											
	Name		Min	FG M-A	3P M-A	FT M-A		bou DR	nds	Fo PF	FD	ΤР	AS	то	sт	Blo	BA	+/-	Shooti 1 st FG%	ng By Pe 16-36	eriod 44.4
8	Micah Parrish	E F	30:48	4-10	M-A	4-5	1	1	2	3	3	12	0	1	1	1	0	19	1 ³⁴ FG% 3PT%	5-14	44.4
13	Sean Stewart	F	12:42	3-4	0-4	4-5	2	3	2	5	2	7	0	2	0	2	0	19	3P1%	5-14 6-6	35.7
21	Devin Roval	F	29:49	5-9	0-0	5-7	2	7	9	3	2	15	1	2	1	2	1	13			
21	John Mobley			6-14	3-8	5-7 4-5	2	4	5	2	3	19	8	1	0	0	0	22	2 nd FG%	13-26	50.0
2	Bruce Thornto			6-13	3-0 5-7	4-5	0	4	5	2	0	17	2	1	3	0	0	18	3PT%	3-8	37.5
4	Aaron Bradsh		13:11	3-4	0-0	0-0	0	2	2	2	0	6	2	0	0	1	0	9	FT%	11-17	64.7
4	Ques Glover	aw	14:24	1-3	0-0	0-0	1	2	2	2	1	2	2	2	1	0	1	-3	GM FG%	29-62	46.8
12			14:24	0-1	0-1	1-2	1	3	4	2	1	2	2	2	0	0	0	-3	3PT%	8-22 17-23	36.4
	Evan Mahaffe		11:12		0-0	2-2		3	4	4	1	1 4	0				0	-	FT%		73.9
17	Ivan Njegovar			1-4	÷ .		2		-	· ·	· ·		~	0	0	1		7	Dead	Ball Rebo	unds: 6
10	Colby Bauma	nn	01:00	0-0	0-0	0-0	0	1	1	0	0	0	0	0	0	0	0	0			
14	Braylen Nash		01:00	0-0	0-0	0-0	0	0	0	0	0	0	0	0	0	0	0	0			
24	Kalen Etzler		01:00	0-0	0-0	0-0	0	0	0	0	0	0	0	0	0	0	0	0			
Tear							3	2	5			0		3							
Tota	ls			29-62	8-22	17-23	13	28	41	26	16	83	13	10	6	5	2	19			
													Те	chni	ical	Foul	s::N	ONE			
Penn	St 64		Re	cord: 13	3-9 (3-8)															
				FG	3P	FT	Re	bou	nds	Fou	uls	ΤР	AS	то	ST	Blo	cks	+/-	Shooti	ng By Pe	riod
NO.	Name		Min	M-A	M-A	M-A	OR	DR	TOT	PF	FD		70		51	BS	BA	T /-	1 st FG%	12-25	48.0
14	Yanic Konan I	Niederhauser_	33:01	8-14	0-1	5-9	1	4	5	2	8	21	0	2	0	1	2	-16	3PT%	4-12	33.3
	Zach Hicks	F						5	-										FT%	5-9	55.6
24		F	34:02	4-8	3-6	2-2	0		5	3	2	13	1	0	0	1	1	-15	2 nd FG%	9-21	42.9
1	Ace Baldwin J		38:32	2-8	2-5	4-4	0	1	1	2	5	10	6	3	0	0	1	-18	3PT%	2-7	28.6
3	Nick Kern	G		4-4	0-0	2-7	0	1	1	4	6	10	4	1	1	0	0	-22	FT%	11-20	55
4	Freddie Dilion	•••		0-1	0-1	0-0	0	1	1	0	0	0	1	1	0	0	0	-3	GM FG%	21-46	45.7
2	D'Marco Duni	1	25:32	2-8	1-5	3-4	0	3	3	1	2	8	2	1	0	0	1	-11	3PT%	6-19	31.6
15	Kachi Nzeh		06:59	1-1	0-0	0-1	0	1	1	1	2	2	0	1	0	0	0	-3	FT%	16-29	55.2
7	Dominick Ster	wart	06:57	0-0	0-0	0-0	0	1	1	3	0	0	0	0	0	0	0	-4	Dead	Ball Rebo	unds: (
0	Jahvin Carter		01:28	0-1	0-1	0-0	0	0	0	0	0	0	0	0	0	0	0	-1			
8	Miles Goodma	an	01:28	0-1	0-0	0-2	1	0	1	0	1	0	0	0	0	0	0	-1			
52	Hudson Ward		01:26	0-0	0-0	0-0	0	0	0	1	0	0	0	0	0	0	0	-1			
Tear							2	2	4			0		0							
Tota	ls			21-46	6-19	16-29	4	19	23	17	26	64	14	9	1	2	5	-19			
												Те	chni	cal F	oul	s:Ke	rn 1 ^s	¹ 2:17			
		OSU	PSI	U	Doint	s from		OS			1-						-				
Bigg	est lead	20 (2 nd 5:32)	2 (1 st 19		Turne			10			Pe	riod	by P 1st	erio 2r		TO					
Best	Scoring Run	5(1 st 16:14)	8(2 nd 1		Paint			36		-	⊢						4				
	Changes	1			Secor	nd Cha	nce	18	4	ł.	0	SU	43	4	0	83					
Lead																					
	s Tied	2			Fast E	Breaks		8	3		P	su	33	3		64					

GAME 23: Minnesota 69, Penn State 61

Record: 13-10 (3-9)

Penn St. - 61

Feb. 4, 2025 - Bryce Jordan Center - University Park, Pa.

GAME 24: UCLA 78, Penn State 54

enn St. - 54

Feb. 8, 2025 - Pauley Pavillion - Los Angeles, Calif.

				FG	3P	FT	Re	bou	inds	Fo	uls					Blo	cks		Shootii	ng By Pe	riod
NO.	Name		Min	M-A	M-A	M-A	OR	DR	тот	PF	FD	TP	AS	то	SI	BS	ва	+/-	1 st FG%	10-26	38.5
3	Dawson Garcia	F	37:55	7-15	0-2	5-7	5	9	14	1	6	19	1	2	0	0	0	7	3PT%	1-7	14.3
23	Parker Fox	F	14:00	2-3	0-0	2-2	1	0	1	2	1	6	0	1	0	2	1	4	FT%	0-0	C
2	Mike Mitchell Jr.	G	29:11	3-7	3-6	0-0	0	0	0	4	1	9	3	2	2	0	0	-1	2 nd FG%	16-23	69.6
11	Femi Odukale	G	15:54	1-2	0-0	0-0	2	2	4	5	0	2	2	1	2	1	0	2	3PT%	4-7	57.
25	Lu'cye Patterson	G	37:55	6-10	0-1	2-2	0	7	7	1	3	14	3	1	2	0	0	14	FT%	12-15	8
1	Isaac Asuma		35:02	2-7	0-3	1-2	1	3	4	0	5	5	2	0	3	1	1	6	GM FG%	26-49	53.
5	Trey Edmonds		01:48	0-0	0-0	0-0	0	0	0	1	0	0	0	2	0	0	0	2	3PT%	5-14	35.
00	Frank Mitchell		05:29	0-0	0-0	0-0	0	0	0	2	0	0	0	1	0	0	0	-5	FT%	12-15	80.
24	Brennan Rigsby		22:13	5-5	2-2	2-2	0	3	3	3	1	14	1	1	0	0	0	13	Dead	Ball Rebo	unds:
6	Caleb Williams		00:33	0-0	0-0	0-0	0	0	0	0	0	0	0	0	0	0	0	-2			
Tean	n						0	2	2			0		2							
Tota	ls			26-49	5-14	12-15	9	26	35	19	17	69	12	13	9	4	2	8			

Technical Fouls:Odukale 2nd 12:33

			FG	3P	FT	Re	bou	inds	Fo	uls	ΤР	AS	то	ст	Blo	cks	+/-		Shooti	ng By Pe	riod
NO.	Name	Min	M-A	M-A	M-A	OR	DR	тот	PF	FD	11	42	10	31	BS	ва	+/-	1 st	FG%	10-25	40.0%
15	Kachi Nzeh F	16:50	0-2	0-0	0-2	3	0	3	3	2	0	0	0	0	1	1	-4		3PT%	3-9	33.3%
24	Zach Hicks F	33:56	2-6	1-5	6-8	1	3	4	1	3	11	1	1	0	1	0	-9		FT%	2-2	100%
1	Ace Baldwin Jr. G	36:11	5-13	1-3	0-0	1	1	2	0	3	11	5	3	1	0	1	-9	2 nd	FG%	10-33	30.3%
3	Nick Kern G	31:51	3-9	1-3	3-4	4	3	7	5	3	10	1	4	4	0	1	-6		3PT%	3-11	27.3%
4	Freddie Dilione V G	24:06	2-9	0-1	2-2	0	2	2	2	3	6	0	0	0	0	0	2		FT%	13-18	72.2%
2	D'Marco Dunn	31:31	6-11	2-4	4-4	2	4	6	3	2	18	3	2	1	0	0	-8	GM	FG%	20-58	34.5%
8	Miles Goodman	05:21	1-2	0-0	0-0	1	1	2	0	1	2	0	0	0	0	1	-1		3PT%	6-20	30.0%
7	Dominick Stewart	13:05	1-5	1-4	0-0	0	2	2	3	1	3	1	0	1	0	0	0		FT%	15-20	75.0%
0	Jahvin Carter	07:09	0-1	0-0	0-0	0	0	0	0	0	0	0	0	1	0	0	-5		Dead	Ball Rebo	unds: 3, 0
Tean	n					2	0	2			0		1								
Tota	ls		20-58	6-20	15-20	14	16	30	17	18	61	11	11	8	2	4	-8				
	Technical Fouls::NONE																				

	MINN	PSU							
			Points from	MINN	PSU	Period b	v Pe	riod S	coring
	11 (2 nd 2:41)	- ()	Turnovers	10	8		1st	2nd	TOT
Best Scoring Run	8(2 nd 7:03)	7(1st 12:06)	Paint	40	28	MINN	21	48	69
Lead Changes	2	2	Second Chance	10	11	MINN	21	48	69
Times Tied	1		Fast Breaks	9	2	PSU	25	36	61
Time with Lead	14:54	23:15	Bench	19	23	-50	20	30	01

Penn	St 54		Re	cord: 13	3-11 (3-	10)																
				FG	3P	FT	Re	ebou	nds	Fo	uls	Ŧ	AS	-		Blo	cks			Shooti	ng By Pe	eriod
NO.	Name		Min	M-A	M-A	M-A	OR	DR	тот	PF	FD	IP	AS	10	SI	BS	ва	+/-	1 st	FG%	11-25	44.0%
15	Kachi Nzeh	F	19:52	1-2	0-0	0-0	2	2	4	3	1	2	0	0	0	1	1	-15		3PT%	3-10	30.0%
24	Zach Hicks	F	30:12	5-8	2-5	2-2	1	7	8	1	2	14	0	1	0	1	0	-13		FT%	6-6	100%
1	Ace Baldwin Jr.	G	26:47	3-8	1-3	2-2	0	3	3	3	2	9	0	3	1	0	1	-12	2nd	FG%	8-25	32.0%
2	D'Marco Dunn	G	27:33	1-5	1-2	4-4	2	2	4	1	2	7	1	3	0	1	1	-9		3PT%	2-11	18.2%
3	Nick Kern	G	26:04	3-6	0-1	3-4	0	5	5	2	4	9	3	4	0	1	1	-10		FT%	5-6	83.3%
8	Miles Goodman		16:56	2-2	0-0	0-0	0	3	3	1	1	4	1	0	0	0	0	-9	GM	FG%	19-50	38.0%
4	Freddie Dilione V		18:00	1-8	0-3	0-0	1	0	1	0	0	2	1	4	0	0	0	-16		3PT%	5-21	23.8%
7	Dominick Stewart		18:23	3-8	1-4	0-0	1	0	1	0	0	7	0	1	0	0	0	-23		FT%	11-12	91.7%
0	Jahvin Carter		13:41	0-3	0-3	0-0	0	2	2	1	0	0	1	1	0	0	0	-8		Dead	Ball Rebo	ounds: 1, 0
52	Hudson Ward		02:32	0-0	0-0	0-0	0	0	0	0	0	0	0	0	0	0	0	-5				
Tear	n						1	1	2			0		1								
Tota	lls			19-50	5-21	11-12	8	25	33	12	12	54	7	18	1	4	4	-24				
													T	echr	ical	Fou	ls::N	ONE				
UCLA	- 78		Re	cord: 18	3-6 (9-4)																
				FG	3P	FT	R	ebou	Inds	Fo	uls	TD	AS	то	ст	Blo	ocks			Shooti	ng By Pe	eriod
NO.	Name		Min	M-A	M-A	M-A	OF	DR	тот	PF	FD		AS	10	51	BS	BA	+/-	1st	FG%	17-29	58.6%

NO.	Name		Min	M-A	M-A	M-A	OR	DR	тот	PF	FD	IP	AS	10	51	BS	BA	+/-	1 st FG%	17-29	58.6%
3	Eric Dailey Jr.	F	15:35	2-6	0-1	3-4	1	1	2	4	2	7	2	1	3	0	1	-2	3PT%	2-9	22.2%
34	Tyler Bilodeau	F	20:07	5-11	0-1	1-2	0	2	2	1	2	11	1	1	1	1	0	9	FT%	8-10	80%
0	Kobe Johnson	G	36:03	7-12	0-3	1-1	4	9	13	3	1	15	6	0	4	1	0	25	2 nd FG%	14-37	37.8%
2	Dylan Andrews	G	26:38	2-7	1-4	0-0	1	2	3	0	0	5	3	0	0	0	0	9	3PT%	3-10	30.0%
55	Skyy Clark	G	24:33	6-7	2-3	0-0	1	2	3	2	0	14	3	0	0	0	0	15	FT%	3-5	60%
12	Sebastian Mack		22:54	4-9	1-3	5-6	0	2	2	1	4	14	1	1	2	0	2	23	GM FG%	31-66	47.0%
15	Aday Mara		09:37	2-5	0-0	1-2	2	1	3	0	2	5	2	0	0	1	0	0	3PT%	5-19	26.3%
10	Lazar Stefanovic		24:49	0-4	0-3	0-0	1	0	1	1	1	0	3	0	1	0	1	21	FT%	11-15	73.3%
24	William Kyle III		10:16	2-3	0-0	0-0	1	1	2	0	0	4	0	0	1	1	0	15	Dead	Ball Rebo	unds: 2, 0
1	Trent Perry		09:28	1-2	1-1	0-0	0	2	2	0	0	3	0	1	1	0	0	5			
Tear	n						1	1	2			0		0							
Tota	lls			31-66	5-19	11-15	12	23	35	12	12	78	21	4	13	4	4	24			
													Te	chn	ical I	Foul	s::N	ONE			

DEN								
		Points from	PEN	UCL	Period	by Pe	eriod S	corina
3 (1 st 13:46)	25 (2 nd 8:26)	Turnovers	0	24			2nd	TOT
8(2 nd 18:18)	11(1 st 8:17)	Paint	24	46				-
	4	Second Chance	9	11	PEN	31	23	54
	1	Fast Breaks	7	13	1101		04	78
03:55	35:02	Bench	13	26	UCL	44	34	78
	8(2 nd 18:18)	3 (1 st 13:46) 25 (2 nd 8:26) 8(2 nd 18:18) 11(1 st 8:17) 4 1	Points from 3 (1st 13:46) 25 (2nd 8:26) Turnovers 8(2nd 18:18) 11(1st 13:46) 4 5 1 Fast Breaks	Solution Points from PEN 3 (1 ^{s1} 13:46) 25 (2 nd 8:26) Turnovers 0 8(2 nd 18:18) 11(1 ^{s1} 8:17) Paint 24 4 Second Chance 9 1 Fast Breaks 7	Points from PEN UCL 3 (1 st 13:46) 25 (2 nd 8:26) Turnovers 0 24 8(2 nd 18:18) 11(1 st 8:17) Paint 24 46 4 Second Chance 9 11 Fast Breaks 7 13	3 (1 st 13:46) 25 (2 rd 8:26) Period Period 8(2 rd 18:18) 11(1 st 8:17) Paint 24 46 4 Second Chance 9 11 Period 1 Fast Breaks 7 13 IICI	3 (1 st 13.46) 25 (2 ^{sd} 3.26) Points from PEN UCL Norwers Period by P Period by P 1 1 8(2 nd 18:16) 11(1 st 8:17) Paint 2.4 4.6 1 1 1 Pen 1 1 Pen 1 1 1 Fast Breaks 7 1<	3 (1 ⁸¹ 13.46) 25 (2 nd 8.26) Points from PEN UCL Period by Period 2 8(2 nd 18.16) 11(1 ⁸¹ 8.17) 1000000000000000000000000000000000000

GAME 25: USC 92, Penn State 67

Feb. 11, 2025 - Galen Center - Los Angeles, Calif.

Penn	State - 67	Re	cord: 13	3-12 (3-1	11)													_			
			FG	3P	FT	Rel	bour	nds	Fou	uls	TP	AS	то	ST	Blo	cks	+/-	T	Shooti	ng By Pe	eriod
NO.	Name	Min	M-A	M-A	M-A	OR	DR	тот	PF	FD	IP	AS	10	51	BS	BA	+/-	1 st	FG%	9-25	36.0%
14	Yanic Konan Niederhauser	11:51	1-2	0-0	1-2	2	0	2	5	1	3	0	4	2	1	0	0		3PT%	3-14	21.4%
24	Zach Hicks F	33:31	4-12	2-9	0-0	2	1	3	1	1	10	1	2	0	0	0	-20		FT%	10-14	71.4%
1	Ace Baldwin Jr. G	35:00	3-8	1-4	8-9	1	2	3	3	8	15	4	1	3	0	õ	-18	2 nd	FG%	12-24	50.0%
2	D'Marco Dunn G	25:12	3-8	1-5	3-4	0	5	5	3	2	10	2	2	1	0	1	5		3PT% FT%	4-12 8-14	33.3%
3	Nick Kern G		3-4	0-0	1-3	1	2	3	0	4	7	3	2	0	1	0	-22		/-		57.1%
15	Kachi Nzeh	11:52	1-1	0-0	0-1	0	1	1	2	2	2	0	1	0	0	0	-14	GM	FG% 3PT%	21-49 7-26	42.9% 26.9%
7	Dominick Stewart	18:31	5-9	2-5	1-2	0	0	0	0	1	13	0	0	1	0	2	-18		SP1% FT%	7-26	26.9% 64.3%
0	Jahvin Carter	08:05	1-2	1-2	1-2	1	0	1	2	1	4	0	0	0	0	0	-7	L			ounds: 6. 0
4	Freddie Dilione V	17:57	0-3	0-1	3-5	1	1	2	1	2	3	0	1	0	0	0	-24		Dead	Ball Rebo	ounas: 6, 0
8	Miles Goodman	06:31	0-0	0-0	0-0	0	2	2	3	0	0	0	1	0	0	0	-7				
Tear	n					0	0	0			0		1								
Tota	ls		21-49	7-26	18-28	8	14	22	20	22	67	10	15	7	2	3	-25				
												Te	chn	ical	Foul	s::N	ONE				
usc -	- 92	Re	cord: 14	1-10 (6-7	0																
			FG	3P	FT	R	ebou	Inds	Fo	ouls					Blo	ocks		T	Shooti	ng By Pe	eriod
NO.	Name	Min	M-A	M-A	M-A	OR	DR	тот	PF	FD	TP	AS	то	ST	BS	BA	+/-	1 st	FG%	14-25	56.0%
0	Saint Thomas F	27:31	4-7	1-1	0-0	0	4	4	5	0	9	4	1	1	0	1	17		3PT%	5-7	71.4%
33	Josh Cohen F	20:57	5-8	0-0	2-2	1	4	5	1	8	12	1	0	0	0	0	17		FT%	7-9	77.8%
1	Desmond Claude G	35:41	5-6	1-2	5-7	0	3	3	0	6	16	8	8	1	0	0	20	2 nd	FG%	19-24	79.2%
6	Wesley Yates III G	35:58	5-8	2-2	1-2	1	4	5	1	3	13	4	1	2	0	1	24	_	3PT%	7-9	77.8%
7	Chibuzo Agbo G	25:11	7-9	7-9	0-0	1	1	2	4	0	21	0	2	1	0	0	25		FT%	7-8	87.5%
9	Jalen Shelley	14:32	3-4	1-1	2-2	0	2	2	1	1	9	0	1	1	0	0	3	GM	FG%	33-49	67.3%
	Rashaun Agee	11:05	3-5	0-1	2-2	0	4	4	4	1	8	2	1	0	1	0	6		3PT%	12-16	75.0%
32	Clark Slajchert	07:53	0-0	0-0	2-2	0	0	0	2	1	2	1	0	1	0	0	4		FT%	14-17	82.4%
3	Matt Knowling	16:17	1-1	0-0	0-0	0	1	1	4	0	2	з	1	0	1	0	14		Dead	Ball Rebo	ounds: 1, 1
2	Isaiah Elohim	04:55	0-1	0-0	0-0	0	0	0	0	0	0	0	0	0	1	0	-5				
Tear	n					1	0	1			0		0								
Tota	ls		33-49	12-16	14-17	4	23	27	22	20	92	23	15	7	3	2	25				
												Te	chn	ical	Foul	s::N	ONE				
	PSU	USC	; I				BO 11		~							_					
Bigg	est lead 2 (1 st 18:10) 2	6 (2 nd 2		Points Turnov	-	-	15	US 19	-	Pe	riod	by P 1st	erio 2n		TOT						
Best	Scoring Run 9(1st 4:10)	11(1 st 9		Paint			26	40		-			1	-	-	4					
Lead	i Changes 2			Secon	d Char	nce	11	6		P	SU	31	3	b	67						
	es Tied 2			Fast B			10	8		u	sc	40	5	2	92						
Time	with Lead 00:34	38:3		Bench			22	21													

GAME 31 | PENN STATE AT #12 WISCONSIN | PAGE 29

GAME 26: Washington 75, Penn State 73

Feb. 15, 2025 - Bryce Jordan Center - University Park, Pa.

	-			FG	3P	FT	D .	h	inds	Fo						DI	cks		Cheet	ng By Pe	and and
	Name		Min	FG M-A	3P M-A	FI M-A			TOT	PF		ΤР	AS	то	ST	BIC	BA	+/-	1 st FG%	13-29	44.89
1	Great Osobor	F	33:55	2-7	0-0	2-4	5	8	13	2	5	6	10	4	2	0	1	0	3PT%	4-10	44.0
32	Wilhelm Breidenbach	F	10:23	1-2	1-2	0-0	0	0	0	2	0	3	1	4	0	0	0	3	5P1%	4-10	40.0
32	Mekhi Mason	G	27:54	6-14	6-11	2-2	0	0	1	4	1	20	0	1	1	0	1	3	2nd FG%		
0		G		2-8	1-3	1-2		2	2		1	6		1						12-28	42.9
8	Tyler Harris Zoom Diallo	-	34:06				0	_	2	3			1		0	1	0	1	3PT%	7-13	53.8
9		G	21:52	4-9	0-1	4-5	1	5		1	4	12	1	4	0	0	0	-1	FT%	10-13	76.9
6	Tyree Ihenacho		19:48	0-0	0-0	0-0	0	4	4	1	0	0	5	2	1	0	0	-1	GM FG%	25-57	43.9
11	Franck Kepnang		26:55	6-10	0-0	2-3	1	4	5	2	2	14	0	0	4	5	1	2	3PT%	11-23	47.8
4	DJ Davis		25:07	4-7	3-6	3-3	0	4	4	2	2	14	2	1	1	0	0	-6	FT%	14-19	73.7
Tea	n						2	1	3			0		0					Dead	Ball Rebo	ounds: 3
Tota	als			25-57	11-23	14-19	9	29	38	17	15	75	20	13	9	6	3	2			
													Те	chni	ical	Foul	s::N	ONE			
Penn	St 73		Re	cord: 13	-13 (3-	2)															
Penn	St 73		Re	FG	-13 (3- 3P	2) FT	Re	bou	ıds	Fo	ıls		••			Blo	cks		Shooti	ng By Pe	eriod
	St 73		Re Min					DR		Fo		ΤР	AS	то	ѕт	Blo BS	CKS BA	+/-	Shooti 1 st FG%	ng By Pe 11-28	
NO.		Jser	Min	FG M-A	3P M-A	FT M-A	OR	DR	тот	PF	FD		AS	-	-	BS	BA				39.3
NO. 14	. Name Yanic Konan Niederhau	F	Min 33:41	FG M-A 4-8	3P M-A 0-0	FT M-A 2-4	OR 4	DR 7	тот 11	PF 1	FD 4	10	1	3	0	BS 3	ВА 2	-2	1 st FG%	11-28	39.3 50.0
NO.	Name Yanic Konan Niederhau Zach Hicks	F	Min 33:41 35:45	FG M-A 4-8 2-8	3P M-A 0-0 2-6	FT M-A 2-4 4-4	0R 4 0	DR	тот 11 4	рғ 1 0	FD 4 2	10 10	1	3 0	0	вs 3 0	ва 2 0	-2 1	1 st FG% 3PT%	11-28 6-12	39.3 50.0 71.4
NO. 14 24 1	Name Yanic Konan Niederhau Zach Hicks Ace Baldwin Jr.	F F G	Min 33:41 35:45 40:00	FG M-A 4-8 2-8 6-13	3P M-A 0-0 2-6 4-8	FT M-A 2-4 4-4 4-4	0R 4 0 1	DR 7 4 1	тот 11 4 2	рғ 1 0 4	FD 4 2 6	10 10 20	1 0 8	3 0 4	0 2 6	вs 3 0	BA 2 0 0	-2 1 -2	1 st FG% 3PT% FT%	11-28 6-12 10-14	39.3 50.0 71.4 41.2
NO. 14	Name Yanic Konan Niederhau Zach Hicks Ace Baldwin Jr. D'Marco Dunn	F F G G	Min 33:41 35:45 40:00 28:02	FG M-A 4-8 2-8 6-13 4-10	3P M-A 0-0 2-6 4-8 2-5	FT M-A 2-4 4-4 4-4 2-2	OR 4 0 1	DR 7 4 1 3	тот 11 4 2 4	PF 1 0 4 4	FD 4 2	10 10 20 12	1 0 8 1	3 0 4 1	0 2 6 0	BS 3 0 0	BA 2 0 0 1	-2 1 -2 -6	1 st FG% 3PT% FT% 2 nd FG%	11-28 6-12 10-14 14-34	39.3 50.0 71.4 41.2 18.8
NO. 14 24 1	Name Yanic Konan Niederhau Zach Hicks Ace Baldwin Jr. D'Marco Dunn Nick Kern	F F G	Min 33:41 35:45 40:00 28:02 23:18	FG M-A 4-8 2-8 6-13 4-10 3-9	3P M-A 0-0 2-6 4-8 2-5 0-2	FT M-A 2-4 4-4 4-4 2-2 0-2	OR 4 0 1 1 2	DR 7 4 1 3 3	тот 11 4 2	рғ 1 0 4	FD 4 2 6 2 1	10 10 20 12 6	1 0 8	3 0 4 1	0 2 6	вs 3 0	BA 2 0 0	-2 1 -2 -6 1	1 st FG% 3PT% FT% 2 nd FG% 3PT%	11-28 6-12 10-14 14-34 3-16	39.3 50.0 71.4 41.2 18.8 100
NO. 14 24 1	Name Yanic Konan Niederhau Zach Hicks Ace Baldwin Jr. D'Marco Dunn	F F G G	Min 33:41 35:45 40:00 28:02	FG M-A 4-8 2-8 6-13 4-10	3P M-A 0-0 2-6 4-8 2-5	FT M-A 2-4 4-4 4-4 2-2	OR 4 0 1	DR 7 4 1 3	тот 11 4 2 4	PF 1 0 4 4	FD 4 2 6 2 1	10 10 20 12	1 0 8 1	3 0 4 1	0 2 6 0	BS 3 0 0	BA 2 0 0 1	-2 1 -2 -6	1 st FG% 3PT% FT% 2 nd FG% 3PT% FT%	11-28 6-12 10-14 14-34 3-16 4-4	39.3 50.0 71.4 41.2 18.8 100 40.3
NO. 14 24 1	Name Yanic Konan Niederhau Zach Hicks Ace Baldwin Jr. D'Marco Dunn Nick Kern	F F G G	Min 33:41 35:45 40:00 28:02 23:18	FG M-A 4-8 2-8 6-13 4-10 3-9	3P M-A 0-0 2-6 4-8 2-5 0-2	FT M-A 2-4 4-4 4-4 2-2 0-2	OR 4 0 1 1 2	DR 7 4 1 3 3	тот 11 4 2 4 5	PF 1 0 4 4 4	FD 4 2 6 2 1	10 10 20 12 6	1 0 8 1 2	3 0 4 1	0 2 6 0	BS 3 0 0 0 0	BA 2 0 0 1 2	-2 1 -2 -6 1	1 st FG% 3PT% FT% 2 nd FG% 3PT% FT% GM FG%	11-28 6-12 10-14 14-34 3-16 4-4 25-62	39.3 50.0 71.4 41.2 18.8 100 40.3 32.1
NO 14 24 1 2 3 4	Name Yanic Konan Niederhau Zach Hicks Ace Baldwin Jr. D'Marco Dunn Nick Kern Freddie Dilione V	F F G G	Min 33:41 35:45 40:00 28:02 23:18 28:33	FG M-A 4-8 2-8 6-13 4-10 3-9 6-11	3P M-A 0-0 2-6 4-8 2-5 0-2 1-5	FT M-A 2-4 4-4 4-4 2-2 0-2 2-2	OR 4 0 1 1 2 0	DR 7 4 1 3 3 4	тот 11 4 2 4 5	PF 1 0 4 4 4 1	FD 4 2 6 2 1 2	10 10 20 12 6 15	1 0 8 1 2 1	3 0 4 1 1 2	0 2 6 0 0	BS 3 0 0 0 0 0	BA 2 0 0 1 2	-2 1 -2 -6 1 -5	1 st FG% 3PT% FT% 2 nd FG% 3PT% FT% GM FG% 3PT% FT%	11-28 6-12 10-14 14-34 3-16 4-4 25-62 9-28 14-18	39.3 50.0 71.4 41.2 18.8 100 40.3 32.1 77.8
NO 14 24 1 2 3 4	Name Yanic Konan Niederhau Zach Hicks Ace Baldwin Jr. D'Marco Dunn Nick Kern Freddie Dilione V Kachi Nzeh Dominick Stewart	F F G G	Min 33:41 35:45 40:00 28:02 23:18 28:33 06:19	FG M-A 4-8 6-13 4-10 3-9 6-11 0-1	3P M-A 0-0 2-6 4-8 2-5 0-2 1-5 0-0	FT M-A 2-4 4-4 2-2 0-2 2-2 0-0	OR 4 0 1 1 2 0 1	DR 7 4 1 3 3 4 0	тот 11 4 2 4 5 4 1	PF 1 0 4 4 4 1 0	FD 4 2 6 2 1 2 0	10 10 20 12 6 15 0	1 0 8 1 2 1 0	3 0 4 1 1 2 0	0 2 6 0 0 0 0	BS 3 0 0 0 0 0 0	BA 2 0 1 2 0 1 2 0 1	-2 1 -2 -6 1 -5 0	1 st FG% 3PT% FT% 2 nd FG% 3PT% FT% GM FG% 3PT% FT%	11-28 6-12 10-14 14-34 3-16 4-4 25-62 9-28	39.3 50.0 71.4 41.2 18.8 100 40.3 32.1 77.8
NO 14 24 1 2 3 4 15 7	Name Yanic Konan Niederhau Zach Hicks Ace Baldwin Jr. D'Marco Dunn Nick Kern Freddie Dilione V Kachi Nzeh Dominick Stewart n	F F G G	Min 33:41 35:45 40:00 28:02 23:18 28:33 06:19	FG M-A 4-8 6-13 4-10 3-9 6-11 0-1	3P M-A 0-0 2-6 4-8 2-5 0-2 1-5 0-0 0-2	FT M-A 2-4 4-4 4-4 2-2 0-2 2-2 0-0 0-0 0-0	OR 4 0 1 1 2 0 1 0 1 0	DR 7 4 1 3 3 4 0 0	тот 11 4 2 4 5 4 1 0 4	PF 1 0 4 4 4 1 0	FD 4 2 6 2 1 2 0 0	10 10 20 12 6 15 0 0	1 0 8 1 2 1 0	3 0 4 1 1 2 0 0	0 2 6 0 0 0 0	BS 3 0 0 0 0 0 0	BA 2 0 1 2 0 1 2 0 1	-2 1 -2 -6 1 -5 0	1 st FG% 3PT% FT% 2 nd FG% 3PT% FT% GM FG% 3PT% FT%	11-28 6-12 10-14 14-34 3-16 4-4 25-62 9-28 14-18	39.3 50.0 71.4 41.2 18.8 100 40.3 32.1 77.8
NO. 14 24 1 2 3 4 15 7 Tea	Name Yanic Konan Niederhau Zach Hicks Ace Baldwin Jr. D'Marco Dunn Nick Kern Freddie Dilione V Kachi Nzeh Dominick Stewart n	F F G G	Min 33:41 35:45 40:00 28:02 23:18 28:33 06:19	FG M-A 4-8 6-13 4-10 3-9 6-11 0-1 0-2	3P M-A 0-0 2-6 4-8 2-5 0-2 1-5 0-0 0-2	FT M-A 2-4 4-4 4-4 2-2 0-2 2-2 0-0 0-0 0-0	OR 4 0 1 1 2 0 1 0 1 0	DR 7 4 1 3 3 4 0 0 3	тот 11 4 2 4 5 4 1 0 4	PF 1 0 4 4 1 0 1 1 1 1 1 1 1 1 1 1 1 1 1 1	FD 4 2 6 2 1 2 0 0	10 10 20 12 6 15 0 0 0	1 0 8 1 2 1 0 1 1 14	3 0 4 1 1 2 0 0 0 0 11	0 2 6 0 0 0 0 0 8	BS 3 0 0 0 0 0 0 0 0 3	BA 2 0 1 2 0 1 2 0 1 0 1 0	-2 1 -2 -6 1 -5 0 3 -2	1 st FG% 3PT% FT% 2 nd FG% 3PT% FT% GM FG% 3PT% FT%	11-28 6-12 10-14 14-34 3-16 4-4 25-62 9-28 14-18	39.3 50.0 71.4 41.2 18.8 100 40.3 32.1 77.8
NO. 14 24 1 2 3 4 15 7 Tea	Name Yanic Konan Niederhau Zach Hicks Ace Baldwin Jr. D'Marco Dunn Nick Kern Freddie Dilione V Kachi Nzeh Dominick Stewart n	F G G	Min 33:41 35:45 40:00 28:02 23:18 28:33 06:19	FG M-A 4-8 6-13 4-10 3-9 6-11 0-1 0-2	3P M-A 0-0 2-6 4-8 2-5 0-2 1-5 0-0 0-2	FT M-A 2-4 4-4 4-4 2-2 0-2 2-2 0-0 0-0 0-0	OR 4 0 1 1 2 0 1 0 1 0	DR 7 4 1 3 3 4 0 0 3	тот 11 4 2 4 5 4 1 0 4	PF 1 0 4 4 1 0 1 1 1 1 1 1 1 1 1 1 1 1 1 1	FD 4 2 6 2 1 2 0 0	10 10 20 12 6 15 0 0 0	1 0 8 1 2 1 0 1 1 14	3 0 4 1 1 2 0 0 0 0 11	0 2 6 0 0 0 0 0 8	BS 3 0 0 0 0 0 0 0 0 3	BA 2 0 0 1 2 0 1 0 1 0	-2 1 -2 -6 1 -5 0 3 -2	1 st FG% 3PT% FT% 2 nd FG% 3PT% FT% GM FG% 3PT% FT%	11-28 6-12 10-14 14-34 3-16 4-4 25-62 9-28 14-18	39.3 50.0 71.4 41.2 18.8 100 40.3 32.1 77.8

((2 nd 7:06)								coring
	(,	- (/	Turnovers	12	12		1st	2nd	TOT
Best Scoring Run 9(*	(1 st 3:26)	6(2 nd 9:55)	Paint	26	30				76
Lead Changes	1	7	Second Chance	7	11	WASH	34	41	75
Times Tied	4	ł	Fast Breaks	3	20	PSU	38	35	73
Time with Lead	08:30	28:26	Bench	28	15	F30	30	35	13

GAME 27: Penn State 89. Nebraska 72

Feb. 19, 2025 - Bryce Jordan Center - University Park, Pa.

Nebra	aska - 72	, R	ecord: 17	-10 (7-	9)															
			FG	3P	FT	Re	bou	inds	Fo	uls	TO	40	то	ст	Blo	cks	+/-	Shooti	ng By Pe	eriod
NO.	Name	Min	M-A	M-A	M-A	OR	DR	тот	PF	FD	IP	AS	10	51	BS	BA	+/-	1 st FG%	9-25	36.0%
4	Juwan Gary	29:5	3 1-7	0-1	4-4	1	0	1	1	6	6	3	1	3	0	2	-19	3PT%	4-13	30.8%
23	Andrew Morgan	16:4	8-8	0-0	2-3	0	3	3	3	3	18	1	2	0	0	0	4	FT%	5-5	100%
3	Brice Williams 0	32:5	6-11	2-5	3-3	1	1	2	3	1	17	5	2	1	0	0	-10	2 nd FG%	19-29	65.5%
24	Rollie Worster 0	24:34	3-6	0-3	0-0	1	2	3	2	0	6	2	3	0	0	0	-23	3PT%	3-8	37.5%
32	Sam Hoiberg 0	G 13:0	0-1	0-1	0-0	0	0	0	1	1	0	1	4	1	0	0	-10	FT%	4-6	66.7%
34	Braxton Meah	18:1	1-1	0-0	0-0	0	2	2	1	0	2	0	1	0	1	0	-16	GM FG%	28-54	51.9%
0	Connor Essegian	26:5	8-15	4-9	0-0	0	3	3	0	0	20	2	0	0	0	0	-7	3PT%	7-21	33.3%
2	Ahron Ulis	21:3	0-2	0-0	0-1	0	0	0	2	2	0	4	0	1	0	0	-1	FT%	9-11	81.8%
12	Gavin Griffiths	15:3	3 1-3	1-2	0-0	0	5	5	0	0	3	3	2	0	2	0	-3	Dead	Ball Rebo	ounds: 2, 0
31	Cale Jacobsen	00:1	0-0	0-0	0-0	0	0	0	0	0	0	0	0	0	0	0	0			
Tear	n					3	0	3			0		1							
Tota	ls		28-54	7-21	9-11	6	16	22	13	13	72	21	16	6	3	2	-17			

Technical Fouls::NONE

													scnn	icai	roui	SIN	UNE			
Penn	St 89	Re	cord: 14	1-13 (4-	12)															
			FG	3P	FT	Re	bou	inds	Fo	uls	тп	AS	то	ст	Blo	ocks	+/-	Shooti	ng By Pe	eriod
NO.	Name	Min	M-A	M-A	M-A	OR	DR	тот	PF	FD	IP	AS	10	51	BS	ва	+/-	1 st FG%	18-27	66.7%
14	Yanic Konan Niederhauser F	27:18	7-10	0-0	5-6	2	2	4	4	4	19	0	2	0	2	0	9	3PT% FT%	3-9 11-12	33.3% 91.7%
24	Zach Hicks F	33:56	7-12	5-9	0-0	2	4	6	1	0	19	2	1	3	0	1	14	2nd FG%	16-29	55.2%
1	Ace Baldwin Jr. G	33:30	4-9	0-3	2-2	0	2	2	2	5	10	8	4	6	0	1	17	2 1 G //s 3PT%	5-14	35.7%
2	D'Marco Dunn G	25:23	7-9	3-5	0-0	0	1	1	2	0	17	1	4	1	0	0	15	5P1%	2-2	100%
4	Freddie Dilione V G	31:10	5-9	0-4	2-2	1	0	1	3	1	12	2	1	0	0	0	15	GM FG%	34-56	60.7%
3	Nick Kern	27:48	3-5	0-1	4-4	1	5	6	0	2	10	7	0	1	0	1	8	3PT%	8-23	34.8%
0	Jahvin Carter	07:13	0-0	0-0	0-0	0	1	1	1	0	0	1	0	0	0	0	0	5P1%	13-14	92.9%
15	Kachi Nzeh	09:58	1-1	0-0	0-0	1	1	2	0	1	2	0	0	0	0	0	5		Ball Rebo	
7	Dominick Stewart	03:02	0-1	0-1	0-0	0	0	0	0	0	0	0	0	0	0	0	2	Dead	Ball Rebo	unas: 0,
8	Miles Goodman	00:42	0-0	0-0	0-0	0	0	0	0	0	0	0	0	0	0	0	0			
Tear	n					0	4	4			0		0							
Tota	ls		34-56	8-23	13-14	7	20	27	13	13	89	21	12	11	2	3	17			
												Te	echn	ical	Foul	s::N	ONE			

	NEB	PSU							
			Points from	NEB	PSU	Period	by Pr	eriod S	Scoring
	. ()	26 (2 nd 12:05)	Turnovers	6	16		1st	2nd	TOT
Best Scoring Run	7(2 nd 17:16)	12(1st 14:50)	Paint	36	52	NEB	27	45	70
Lead Changes		0	Second Chance	6	11	NEB	27	45	72
Times Tied		1	Fast Breaks	2	17	PSU	50	39	89
Time with Lead	00:00	38:37	Bench	25	12	F30	30	39	09

GAME 28: Penn State 69, Minnesota 60

Feb. 22, 2025 - Williams Arena - Minneapolis, Minn.

	St 69		110	cord: 15 FG	3P	FT	Be	boi	inds	Fo	uls	-	-		-	Blo	ocks	- 1	Sho	otina	By Pe	riod
NO.	Name		Min	M-A	M-A	M-A	OR	DR	тот	PF	FD	ΤР	AS	то	ST	BS	BA	+/-	1 st FG?		0-26	38.5
14	Yanic Konan Niederhau	user F	31:04	9-14	0-0	6-7	3	4	7	2	7	24	1	2	0	5	0	8	3PT FT%		1-8 7-7	12.5
24	Zach Hicks	F	31:39	2-4	1-3	0-0	1	7	8	1	0	5	4	1	2	2	0	10	2nd FGS		1-20	55.0
1	Ace Baldwin Jr.	G	35:38	1-5	0-3	8-8	0	3	3	0	5	10	7	2	2	0	0	7	2 ¹⁰ PG 3		3-6	50.0
2	D'Marco Dunn	G	24:27	3-4	1-1	2-2	0	3	3	5	2	9	0	2	0	0	0	-7	5P1 FT%	~	3-0 6-18	88.9
4	Freddie Dilione V	G	30:47	3-11	1-3	3-4	1	5	6	5	3	10	2	2	0	0	2	1	GM FG9		6-18 1-46	45.7
3	Nick Kern		21:02	1-4	0-1	4-4	0	4	4	2	2	6	3	3	1	0	0	8	GIM PGS		1-40	28.6
15	Kachi Nzeh		07:37	1-1	0-0	0-0	0	0	0	0	0	2	0	0	0	0	0	2	3PT FT%		I-14 3-25	28.6° 92.0°
7	Dominick Stewart		03:34	0-1	0-1	0-0	0	0	0	0	0	0	0	1	0	0	0	-5		_	• ••	
0	Jahvin Carter		14:13	1-2	1-2	0-0	0	2	2	1	1	3	1	0	0	0	0	21	De	ad Bai	II Hebo	unds: 0
_							2	1	3			0		1								
Tear	n																					
				21-46	4-14	23-25	7	29	36	16	20	69	18	14	5	7	2	9				
Tota			Re	cord: 14	-13 (6-	-10)	7		36			69			÷		ls::N					
Tota	esota - 60						7			16 For			Te	echn	ical	7 Fou Blo	ls::N	ONE	Sho	oting	By Pe	
Tota	ls		Re Min	cord: 14	-13 (6-	-10)	7 Re	bou	36		uls	69 TP	Te		ical		ls::N		Sho 1 st FG%	-	By Pe -30	riod 26.7
Tota	esota - 60	F		cord: 14	-13 (6- 3P	10) FT	7 Re	bou	36 nds	Fo	uls		Te	echn	ical	Blo	ls::N	ONE		6 8		
Tota linn	nis esota - 60 Name	F	Min	FG M-A	-13 (6- 3P M-A	-10) FT M-A	7 Re OR	bou	36 nds TOT	For	uls	ТР	Te	echn TO	ical ST	Blo	cks BA	ONE +/-	1 st FG%	58 %4	3-30	26.79
Tota linne NO.	esota - 60 Name Dawson Garcia		Min 38:13	Cord: 14 FG M-A 3-16	-13 (6- 3P M-A 1-8	10) FT M-A 4-4	7 Re OR	bou DR 9	36 nds TOT	For PF	uls FD	TP	Te AS 4	TO 3	ical ST 0	Blo	cks BA 3	ONE +/- -4	1 st FG% 3PT	68 %4	3-30 -13	26.7 30.8
Tota linne NO.	esota - 60 Name Dawson Garcia Parker Fox	F	Min 38:13 17:29	FG M-A 3-16 1-2	-13 (6- 3P M-A 1-8 0-0	10) FT M-A 4-4 0-2	7 7 0R 1 0	bou DR 9	36 nds TOT 10 1	For PF	uls FD 3 1	TP	AS	TO 3 1	ical ST 0 1	Blo BS 0	cks BA 3 0	+/- -4 -4	1 st FG% 3PT FT%	6 8 % 4 6 1	I-30 I-13 6-6	26.7 30.8 100 41.4
NO. 3 23 2	esota - 60 Name Dawson Garcia Parker Fox Mike Mitchell Jr.	F	Min 38:13 17:29 40:00	Cord: 14 FG M-A 3-16 1-2 4-13	-13 (6- 3P M-A 1-8 0-0 2-9	10) FT M-A 4-4 0-2 0-0	7 7 0 1 0 0	bou DR 9 1	36 nds TOT 10 1 0	For PF 1 3 1	uls FD 3 1 0	TP 11 2 10	AS 4 1	TO 3 1 0	ical ST 0 1 2	Blo BS 0 1 0	cks BA 3 0 0	+/- -4 -9	1 st FG? 3PT FT% 2 nd FG?	5 8 % 4 6 1: % 1	1-30 1-13 6-6 2-29	26.7 30.8 100 41.4 10.0
NO. 3 23 2 11	ssota - 60 Name Dawson Garcia Parker Fox Mike Mitchell Jr. Ferni Odukale	F G G	Min 38:13 17:29 40:00 21:30	FG M-A 3-16 1-2 4-13 4-4	-13 (6- 3P M-A 1-8 0-0 2-9 1-1	FT M-A 4-4 0-2 0-0 6-7	7 Re 0R 1 0 0 0	bou DR 9 1 0 2	36 nds TOT 10 1 0 2	For PF 1 3 1 5	uls FD 3 1 0 5	TP 11 2 10 15	AS 4 1 4	TO 3 1 0 0	ical ST 0 1 2 1	Blo BS 0 1 0 0	cks BA 3 0 0	+/- -4 -9 12	1 st FG? 3PT FT% 2 nd FG? 3PT	5 8 % 4 6 1 % 1 % 1	3-30 1-13 6-6 2-29 1-10	26.7 30.8 100
NO. 3 23 2 11	Is esota - 60 Name Dawson Garcia Parker Fox Mike Mitchell Jr. Femi Odukale Lučyce Patterson	F G G	Min 38:13 17:29 40:00 21:30 39:27	Cord: 14 FG M-A 3-16 1-2 4-13 4-4 3-13	-13 (6- 3P M-A 1-8 0-0 2-9 1-1 1-4	10) FT M-A 4-4 0-2 0-0 6-7 3-5	7 Re OR 1 0 0 0 3	bou DR 9 1 0 2 4	36 nds TOT 10 1 0 2 7	For PF 1 3 1 5 5	uls FD 3 1 0 5	TP 11 2 10 15 10	AS 4 1 1 4 3	TO 3 1 0 2	ST 0 1 2 1 1	Blo BS 0 1 0 0 0	cks BA 3 0 0 0	+/- -4 -4 -9 12 -4	1 st FG9 3PT FT% 2 nd FG9 3PT FT%	6 8 % 4 6 1 % 1 5 9 6 2	1-30 1-13 6-6 2-29 1-10 3-14	26.7 30.8 100 41.4 10.0 64.3
NO. 3 23 2 11 25 1	Is Sector - 60 Name Dawson Garcia Parker Fox Mike Mitchell Jr. Femi Odukale Lu'cye Patterson Isaac Asuma	F G G	Min 38:13 17:29 40:00 21:30 39:27 27:28	Cord: 14 FG M-A 3-16 1-2 4-13 4-4 3-13 4-6	-13 (6- 3P M-A 1-8 0-0 2-9 1-1 1-4 0-1	10) FT M-A 4-4 0-2 0-0 6-7 3-5 2-2	7 Re OR 1 0 0 3 3	bou DR 9 1 0 2 4 2	36 nds TOT 10 1 0 2 7 5	For PF 1 3 1 5 5 3	uls FD 3 1 0 5 6 1	TP 11 2 10 15 10 10	AS 4 1 1 4 3 2	TO 3 1 0 2 1	ST 0 1 2 1 3	Blo BS 0 1 0 0 0 1	cks BA 3 0 0 0 0 1	+/- -4 -4 -9 12 -4 -14	1 st FG9 3PT FT% 2 nd FG9 3PT FT% GM FG9	5 8 % 4 5 1 6 1 % 1 5 9 6 2 % 5	3-30 1-13 6-6 2-29 1-10 3-14 0-59	26.7 30.8 100 41.4 10.0 64.3 33.9
NO. 3 23 2 11 25 1 00	Is esota - 60 Name Dawson Garcia Parker Fox Mike Mitchell Jr. Femi Odukale Lućye Patterson Isaac Asuma Frank Mitchell Bernan Rigsby	F G G	Min 38:13 17:29 40:00 21:30 39:27 27:28 13:33	Cord: 14 FG M-A 3-16 1-2 4-13 4-4 3-13 4-6 1-5	-13 (6- 3P M-A 1-8 0-0 2-9 1-1 1-4 0-1 0-0	10) FT M-A 4-4 0-2 0-0 6-7 3-5 2-2 0-0	7 7 0 0 0 0 3 3 2	bou DR 9 1 0 2 4 2 2	36 nds TOT 10 1 0 2 7 5 4	For PF 1 3 1 5 5 3 2	uls FD 3 1 0 5 6 1 0	TP 11 2 10 15 10 10 2	AS 4 1 1 4 3 2 0	TO 3 1 0 2 1 0	ST 0 1 2 1 3 0	Blo BS 0 1 0 0 0 1 0 1 0	Cks BA 3 0 0 0 0 1 3	+/- -4 -4 -9 12 -4 -14 -12	1 st FG9 3PT FT% 2 nd FG9 3PT FT% GM FG9 3PT FT%	5 8 % 4 5 1 6 1 7% 1 5 9 6 2 % 5 5 1	3-30 1-13 6-6 2-29 1-10 3-14 0-59 5-23 5-20	26.7 ⁴ 30.8 ⁴ 100 ⁴ 41.4 ⁴ 10.0 ⁴ 64.3 ⁴ 33.9 ⁴ 21.7 ⁴

	PSU	UMN							
L			Points from	PSU	UMN	Period	by Pe	eriod S	corina
	14 (2 nd 7:44)	. ()	Turnovers	8	19		1st	2nd	TOT
Best Scoring Run	13(2 nd 11:51)	8(2 nd 1:44)	Paint	32	24	PSU	28		69
Lead Changes	3		Second Chance	6	6	PSU	28	41	69
Times Tied	6		Fast Breaks	10	8	UMN	26	34	60
Time with Lead	17:55	16:02	Bench	11	12	OMIN	20	5	00

GAME 29: Indiana 83, Penn State 78

Feb. 26, 2025 - Assembly Hall - Bloomington, Ind.

Penn	St 78	Re	cord: 15		13)													_			
			FG	3P	FT	Re	bou	inds	Fo	uls	ΤР		то	ст	Blo	cks	+/-		Shooti	ng By Pe	ariod
NO.	Name	Min	M-A	M-A	M-A	OR	DR	тот	PF	FD		AS	10	31	BS	BA	+/*	1 ^s	t FG%	16-25	64.09
14	Yanic Konan Niederhauser F	35:59	5-10	0-1	6-7	2	5	7	3	7	16	1	1	0	2	0	3		3PT% FT%	4-8 3-7	50.09 42.99
24	Zach Hicks F	34:56	4-8	1-3	1-2	1	2	3	2	1	10	4	3	1	0	0	-10	oП	d FG%	11-26	42.3
1	Ace Baldwin Jr. G	36:31	6-12	4-8	6-7	0	5	5	4	4	22	5	3	6	0	0	-4	2	3PT%	3-10	30.04
2	D'Marco Dunn G	15:12	3-3	0-0	4-4	0	0	0	5	2	10	1	0	0	0	0	6		FT%	14-15	93.39
4	Freddie Dilione V G	34:36	4-8	2-4	0-0	0	2	2	1	0	10	2	2	2	0	0	-2	G	M EG%	27-51	52.99
3	Nick Kern	28:54	5-8	0-0	0-0	0	2	2	3	0	10	0	1	1	2	0	-11	G	3PT%	7-18	38.9
15	Kachi Nzeh	02:32	0-0	0-0	0-0	0	0	0	2	0	0	0	1	0	0	0	-4		FT%	17-22	77.3
0	Jahvin Carter	07:04	0-2	0-2	0-2	0	0	0	0	1	0	1	0	0	0	0	-1	L_	Dood	Ball Rebo	
7	Dominick Stewart	02:48	0-0	0-0	0-0	0	1	1	0	0	0	0	0	0	0	0	2		Deau	ball neor	unus. 2
8	Miles Goodman	01:29	0-0	0-0	0-0	0	0	0	0	0	0	0	1	0	0	0	-4				
Tear	n					1	2	3			0		0								
Tota	ls		27-51	7-18	17-22	4	19	23	20	15	78	14	12	10	4	0	-5				
												Te	echn	ical	Fou	ls::N	ONE				
ndia	na - 83	Re	cord: 17	7-11 (8-	9)																
			FG	3P	FT	R	lebo	unds	F	ouls	то		то	ст	Ble	ocks	+/-		Shooti	ng By Pe	ariod
NO.	Name	Min	M-A	M-A	M-A	0	R DF	тот я	PF	FD	IP	AS	10	51	BS	BA	+/-	15	t FG%	15-25	60.04
21	Mackenzie Mgbako F	27:38	6-11	1-3	0-4	C	2	2	1	3	13	2	0	0	0	0	-2	1	3PT%	4-7	57.19
4.4	Ourse Della	05.00	0.14	0.0	4.0	10		10	0	0	00		0	0	0	0	0			~ ~	07.5

Tota	als			29-51	10-15	15-25	8	22	30	15	20	83	24	14	7	0	4	5			
Tea	m						2	1	3			0		0					Dead	Ball Rebo	unds: 5, 1
9	Kanaan Carlyle		10:12	2-3	1-2	0-0	1	1	2	0	0	5	0	0	1	0	0	-9	FT%	15-25	60.0%
12	Langdon Hatton		03:58	0-0	0-0	0-0	0	0	0	2	0	0	0	0	0	0	0	-3	3PT%	10-15	66.7%
1	Myles Rice		23:19	4-6	2-2	3-6	2	0	2	1	4	13	2	4	2	0	0	8	GM FG%	29-51	56.9%
32	Trey Galloway	G	34:17	6-11	4-5	0-0	0	3	3	3	0	16	9	6	2	0	1	16	FT%	12-17	70.6%
10	Luke Goode	G	34:47	2-4	2-3	4-4	0	2	2	2	2	10	3	1	0	0	0	4	3PT%	6-8	75.0%
3	Anthony Leal	G	30:19	1-2	0-0	4-5	1	3	4	3	5	6	3	1	0	0	1	5	2 nd FG%	14-26	53.8%
11	Oumar Ballo	С	35:30	8-14	0-0	4-6	2	10	12	3	6	20	5	2	2	0	2	6	FT%	3-8	37.5%

Technical Fouls::NONE

	PSU	IND	Points from	PSU	IND				
Biggest lead	6 (1 st 18:36)	7 (2nd 2-33)				Period	- - -		
	- (1 /	Turnovers	10	18		1st	2nd	TOT
Best Scoring Run	10(1* 9:10)	8(210 4:51)	Paint	32	36	PSU	39	39	78
Lead Changes	7	7	Second Chance	4	8	F30	39	39	/0
Times Tied	1	0	Fast Breaks	15	10	IND	37	46	83
Time with Lead	24:48	10:02	Bench	10	18	UND	37	40	~~

GAME 30: #16 Maryland 68, Penn State 64

March 1, 2025 - Bryce Jordan Center - University Park, Pa.

				FG	3P	FT	Re	bou	nds	Fo	uls	_			ST	Blo	cks		Shooti	ng By Pe	riod
NO.	Name		Min	M-A	M-A	M-A	OR	DR	тот	PF	FD	TP	AS	10	ST	BS	BA	+/-	1 st FG%	12-35	34.3
9	Selton Miguel	F	36:47	7-14	3-7	0-0	1	2	3	0	0	17	2	1	0	2	0	5	3PT%	4-12	33.3
10	Julian Reese	F	36:09	2-10	0-0	0-1	3	12	15	4	2	4	0	0	6	3	3	3	FT%	2-2	100
25	Derik Queen	С	30:60	8-16	0-0	7-8	1	5	6	4	8	23	1	2	4	2	2	13	2 nd FG%	13-30	43.3
0	Ja'Kobi Gillespie	G	33:26	6-8	3-5	4-4	0	2	2	2	3	19	7	2	2	0	0	-1	3PT%	3-9	33.3
1	Rodney Rice	G	34:25	2-13	1-8	0-0	1	1	2	1	1	5	5	2	1	0	0	11	FT%	9-11	81.8
8	Jayhlon Young		08:01	0-1	0-1	0-0	1	2	3	2	0	0	3	0	0	0	0	4	GM FG%	25-65	38.5
22	Jordan Geronimo		06:57	0-1	0-0	0-0	0	2	2	0	0	0	0	0	0	0	1	-2	3PT%	7-21	33.3
5	DeShawn Harris-Smith		07:50	0-0	0-0	0-0	1	0	1	2	1	0	0	1	0	0	0	-5	FT%	11-13	84.6
6	Tafara Gapare		01:54	0-1	0-0	0-0	0	0	0	0	0	0	0	0	0	0	0	-3	Dead	Ball Rebo	unds: (
7	Malachi Palmer		03:31	0-1	0-0	0-0	0	0	0	1	0	0	0	0	0	0	0	-5			
Tear	n						1	0	1			0		0							
				25-65	7-21	11-13		26	35	16	15 T	68	18 nical	8	13 I ls: C	7 Juee	6 n 2 nd	4 3:19			
Tota			Rec	cord: 15	-15 (5-	14)	9	26			I	68 ech	nical	8 Fou	ils:C	luee	n 2 nd		Shooti	ng By Pr	viod
Tota Penn	lls St 64			cord: 15	-15 (5- 3P	14) FT	9 Re	26 bou	nds	Fo	T uls	68		8 Fou)uee Blo	n 2 nd			ng By Pe	
Tota Penn	ıls St 64 Name	ar	Min	FG M-A	-15 (5- 3P M-A	14) FT M-A	9 Re OR	26 bou	nds TOT	Fo	T uls FD	68 TP	nical	8 Fou	IIS:C	Blo BS	n 2 nd cks BA	3:19 +/-	1 st FG%	15-33	45.5
Tota Penn	lls St 64	er F		cord: 15	-15 (5- 3P	14) FT	9 Re	26	nds	Fo	T uls	68 ech	nical	8 Fou	ils:C)uee Blo	n 2 nd	3:19	1 st FG% 3PT%	15-33 4-11	45.5 36.4
Tota Penn	ıls St 64 Name		Min	FG M-A	-15 (5- 3P M-A	14) FT M-A	9 Re OR	26 bou	nds TOT	Fo	T uls FD	68 TP	nical	8 Fou	IIS:C	Blo BS	n 2 nd cks BA	3:19 +/-	1 st FG% 3PT% FT%	15-33 4-11 2-2	45.5 36.4 100
Penn NO.	als St 64 Name Yanic Konan Niederhaus	F	Min 33:10	FG M-A 3-7	-15 (5- 3P M-A 0-0	14) FT M-A 2-4	9 R e OR 1	26 bou DR 5	nds TOT 6	Fo PF 4	T uls FD	68 ech TP 8	AS	8 Fou TO	IIS:C	Blo BS 3	n 2 nd cks BA 1	3:19 +/- -2	1 st FG% 3PT% FT% 2 nd FG%	15-33 4-11 2-2 8-24	45.5 36.4 100 33.3
Penn NO.	ils St 64 Name Yanic Konan Niederhaus Zach Hicks	F G	Min 33:10 33:16 34:54	FG M-A 3-7 3-6	-15 (5- 3P M-A 0-0 2-4	14) FT M-A 2-4 0-0	9 8 0 7 1	26 bou DR 5 8	nds TOT 6 9	Fo PF 4	T FD 4	68 TP 8 8	AS 1 4	8 Fou TO 5	IIS:C	Blo BS 3 2	n 2 nd cks BA 1 0	3:19 +/- -2 -7	1 st FG% 3PT% FT% 2 nd FG% 3PT%	15-33 4-11 2-2 8-24 2-8	45.5 36.4 100 33.3 25.0
Penn NO. 14 24 1	IIS St 64 Name Yanic Konan Niederhaus Zach Hicks Ace Baldwin Jr.	F G	Min 33:10 33:16 34:54 36:15	FG M-A 3-7 3-6 4-11	-15 (5- 3P M-A 0-0 2-4 2-6	14) FT M-A 2-4 0-0 8-8	9 8 0 1 1 0	26 bou DR 5 8 5	nds тот 6 9 5	Fo PF 4 2 3	1 4 6	68 TP 8 18	AS 1 4 3	8 Fou 5 1 3	ST 0 1	Blo BS 3 2 0	n 2 nd cks BA 1 0 0	3:19 +/- -2 -7 -4	1 st FG% 3PT% FT% 2 nd FG% 3PT% FT%	15-33 4-11 2-2 8-24 2-8 10-14	45.5 36.4 100 33.3 25.0 71.4
Penn NO. 14 24 1 2	Is SL - 64 Name Yanic Konan Niederhaus Zach Hicks Ace Baldwin Jr. D'Marco Dunn	F G G	Min 33:10 33:16 34:54 36:15	FG M-A 3-7 3-6 4-11 5-11	-15 (5- 3P M-A 0-0 2-4 2-6 2-6	14) FT M-A 2-4 0-0 8-8 2-4	9 8 0 1 1 0 1	26 bou DR 5 8 5 7	nds TOT 6 9 5 8	Fo PF 4 2 3 2	UIS FD 4 1 6 3	68 TP 8 8 18 14	nical AS 1 4 3 1	8 Fou 5 1 3 1	0 1 1	Blo BS 3 2 0 0	n 2 nd cks BA 1 0 0 2	3:19 +/- -2 -7 -4 -7	1 st FG% 3PT% FT% 2 nd FG% 3PT% FT% GM FG%	15-33 4-11 2-2 8-24 2-8 10-14 23-57	45.5 36.4 100 33.3 25.0 71.4 40.4
Penn NO. 14 24 1 2 4	Is St - 64 Yanic Konan Niederhaus Zach Hicks Ace Baldwin Jr. D'Marco Dunn Freddie Dilione V	F G G	Min 33:10 33:16 34:54 36:15 33:04	Cord: 15 FG M-A 3-7 3-6 4-11 5-11 6-14	-15 (5- 3P M-A 0-0 2-4 2-6 2-6 0-2	14) FT M-A 2-4 0-0 8-8 2-4 0-0	9 Re OR 1 1 1 1	26 bou DR 5 8 5 7 5	nds тот 6 9 5 8 6	Fo PF 4 2 3 2 0	T FD 4 1 6 3 0	68 TP 8 18 14 12	AS 1 4 3 1 1 1	8 Fou 5 1 3 1 3	0 0 1 0	Blo BS 3 2 0 0 0	n 2 nd cks BA 1 0 2 3	3:19 +/- -2 -7 -4 -7	1 st FG% 3PT% FT% 2 nd FG% 3PT% FT% GM FG% 3PT%	15-33 4-11 2-2 8-24 2-8 10-14 23-57 6-19	45.5 36.4 100 33.3 25.0 71.4 40.4 31.6
Penn NO. 14 24 1 2 4	Is St 64 Yanic Konan Niederhaus Zach Hicks Ace Baldwin Jr. D'Marco Dunn Freddie Dilione V Nick Kem	F G G	Min 33:10 33:16 34:54 36:15 33:04 10:22	FG M-A 3-7 3-6 4-11 5-11 6-14 2-5	-15 (5- 3P M-A 0-0 2-4 2-6 2-6 0-2 0-0	14) FT M-A 2-4 0-0 8-8 2-4 0-0 0-0 0-0	9 Re OR 1 1 1 1 2	26 26 26 26 26 26 26 27 5 3	nds ToT 6 9 5 8 6 5 5	Fo PF 4 2 3 2 0 1	T FD 4 1 6 3 0 1	68 ech 7P 8 8 8 8 18 14 12 4	AS 1 4 3 1 1 1 1 1	8 Fou 5 1 3 1 3 3 3	0 1 1 1 1 1	Blo BS 3 2 0 0 0 1	cks BA 1 0 2 3 1	3:19 +/- -2 -7 -4 -7 -6 1	1 st FG% 3PT% FT% 2 nd FG% 3PT% FT% 3PT% FT%	15-33 4-11 2-2 8-24 2-8 10-14 23-57 6-19 12-16	45.5 36.4 100 33.3 25.0 71.4 40.4 31.6 75.0
Penn NO. 14 24 1 2 4 3 7	IS St - 64 Name Yanic Konan Niederhaus Zach Hicks Ace Baldwin Jr. D'Marco Dunn Freddie Dilione V Nick Kern Dominick Stewart	F G G	Min 33:10 33:16 34:54 36:15 33:04 10:22 05:49	FG M-A 3-7 3-6 4-11 5-11 6-14 2-5 0-2	-15 (5- 3P M-A 0-0 2-4 2-6 2-6 0-2 0-0 0-0 0-0	14) FT M-A 2-4 0-0 8-8 2-4 0-0 0-0 0-0 0-0	9 Re 0R 1 1 1 2 1	26 26 26 26 26 27 5 3 5 3 0	nds TOT 6 9 5 8 6 5 1	Fo PF 4 2 3 2 0 1 0	T FD 4 1 6 3 0 1 0	68 Fech 8 8 18 14 12 4 0	AS 1 4 3 1 1 1 0	8 Fou 5 1 3 1 3 3 0	ST 0 1 1 0 1 1 1	Blo BS 3 2 0 0 0 1 0	n 2 nd cks BA 1 0 2 3 1 0	3:19 +/- -2 -7 -4 -7 -6 1 7	1 st FG% 3PT% FT% 2 nd FG% 3PT% FT% 3PT% FT%	15-33 4-11 2-2 8-24 2-8 10-14 23-57 6-19	45. 36. 10 33. 25. 71. 40. 31. 75.

 1
 0
 1
 0
 0
 0

 23-57
 6-19
 12-16
 8
 3
 41
 16
 15
 64
 12
 16
 4
 6
 7
 -4

 Technical Foults://colspan=1/2

									induooi
	UMD	PSU	Points from		PSU				
Biggest lead	7 (1 st 12:13)	8 (1 st 1:17)		21	8	Period	Dy Pe 1st	2nd	TOT
Best Scoring Run	7(2 nd 19:09)	7(1 st 10:34)		34	26	-			
Lead Changes	2		Second Chance	9	7	UMD	30	38	68
Times Tied	4		Fast Breaks	19	15	PSU	36	28	64
Time with Lead	25:26	12:09	Bench	0	4	-50	30	20	04

Totals



2024-25 Penn St. Men's Basketball Season Schedule/Results & Leaders All games

Page 1/2 as of Mar 04, 2025

Game Records

Record	Overall	Home	Away	Neutral
ALL GAMES	15-15	11-6	2-8	2-1
CONFERENCE	5-14	4-6	1-8	0-0
NON-CONFERENCE	10-1	7-0	1-0	2-1

Team Results

Date	Opponent		Score	Δ tt	High	Points	High Rebounds
11/04/2024	Binghamton	W	108-66		-	HICKS, Zach	(7) HICKS, Zach
11/04/2024	Dirigitatiteon	~~	100-00	/00/	(22)		(7) KONAN NIEDERHAUSER, Yanic
11/08/2024	UMBC	W	103-54	7353	(18)	KONAN NIEDERHAUSER, Yanic	(9) KONAN NIEDERHAUSER, Yanic
11/12/2024	Saint Francis	W	92-62	6626	· ·	JOHNSON, Puff	(7) KONAN NIEDERHAUSER, Yanic
11/12/2024	vs Virginia Tech		92-02 86-64	4868		BALDWIN JR., Ace	(5) HICKS, Zach
11/13/2024	vs virginia rech	vv	00-04	4000		HICKS, Zach	(5) DILIONE V, Freddie
11/20/2024	Purdue Fort Wayne	14/	102-89	6547		BALDWIN JR., Ace	(10) KONAN NIEDERHAUSER, Yanic
11/20/2024	vs Fordham		85-66			KERN, Nick	(13) KERN, Nick
11/25/2024	vs Clemson		67-75			BALDWIN JR., Ace	(6) KERN, Nick
11/20/2024	vs ciemson	L	07-75	1540	(20)	BALDWIN JR., ACE	
							(6) KONAN NIEDERHAUSER, Yanic
12/01/2024	Duffele	14/	07.04	7014	(27)		(6) DILIONE V, Freddie
12/01/2024	Buffalo	W		7214		KONAN NIEDERHAUSER, Yanic	(8) JOHNSON, Puff
12/05/2024	Purdue	W	81-70	8802	1 · · ·	BALDWIN JR., Ace	(8) KERN, Nick
12/10/2024	at Rutgers	L	76-80	8000		HICKS, Zach	(7) KERN, Nick
12/14/2024	Coppin St.	W	99-51	6557		KONAN NIEDERHAUSER, Yanic	(8) JOHNSON, Puff
12/21/2024	at Drexel	W	75-64				
12/29/2024	Penn	W	86-66	7862	· ·	BALDWIN JR., Ace	(15) KONAN NIEDERHAUSER, Yanic
01/02/2025	Northwestern	W		5579		HICKS, Zach	(9) KONAN NIEDERHAUSER, Yanic
01/05/2025	Indiana	L	71-77	6126		KERN, Nick	(8) KONAN NIEDERHAUSER, Yanic
01/08/2025	at Illinois	L	52-91	13883		KERN, Nick	(7) HICKS, Zach
01/12/2025	Oregon	L	81-82	8972		DILIONE V, Freddie	(8) KERN, Nick
01/15/2025	at Michigan St.	L	85-90	14797		BALDWIN JR., Ace	(7) KERN, Nick
01/20/2025	Rutgers	W	80-72	7351	(22)	BALDWIN JR., Ace	(6) KERN, Nick
							(6) KONAN NIEDERHAUSER, Yanic
01/24/2025	at Iowa	L	75-76	8619	(18)	KERN, Nick	(7) KERN, Nick
							(7) DILIONE V, Freddie
01/27/2025	at Michigan	L	72-76			KERN, Nick	(10) KERN, Nick
01/30/2025	Ohio St.	L	64-83	6198	(21)	KONAN NIEDERHAUSER, Yanic	(5) HICKS, Zach
							(5) KONAN NIEDERHAUSER, Yanic
02/04/2025	Minnesota	L	61-69	6750	(18)	DUNN, D'Marco	(7) KERN, Nick
02/08/2025	at UCLA	L	54-78	9156	(14)	HICKS, Zach	(8) HICKS, Zach
02/11/2025	at Southern California	L	67-92	4638	(15)	BALDWIN JR., Ace	(5) DUNN, D'Marco
02/15/2025	Washington	L	73-75	9933	(20)	BALDWIN JR., Ace	(11) KONAN NIEDERHAUSER, Yanic
02/19/2025	Nebraska	W	89-72	7115	(19)	HICKS, Zach	(6) KERN, Nick
					(19)	KONAN NIEDERHAUSER, Yanic	(6) HICKS, Zach
02/22/2025	at Minnesota	W	69-60	11292	(24)	KONAN NIEDERHAUSER, Yanic	(8) HICKS, Zach
02/26/2025	at Indiana	L	78-83	17222		BALDWIN JR., Ace	(7) KONAN NIEDERHAUSER, Yanic
03/01/2025	Maryland	L	64-68			BALDWIN JR., Ace	(9) HICKS, Zach

Attendance Summary

	Games	Attend	Avg/Game
Home	17	126970	7469
Away	10	102626	10263



2024-25 Penn St. Men's Basketball Team Game-by-Game All games

Page 1/1 as of Mar 04, 2025

				Total		3-Pointe	ers	Free th	ows		Reb	ounds								
Opponent	Date	Score		FG-FGA	РСТ	3FG-3FGA	РСТ	FT-FTA	РСТ	OFF	DEF	тот	AVG	PF	Α	то	BLK	STL	PTS	AVG
Binghamton	11/04/2024	108-66	W	35-69	.507	13-31	.419	25-32	.781	16	25	41	41.0	17	17	5	7	16	108	108.0
UMBC	11/08/2024	103-54	W	37-67	.552	10-23	.435	19-29	.655	10	40	50	45.5	13	21	11	8	12	103	105.5
Saint Francis	11/12/2024	92-62	W	34-69	.493	9-27	.333	15-20	.750	12	28	40	43.7	17	19	15	3	17	92	101.0
vs Virginia Tech	11/15/2024	86-64	W	28-55	.509	8-22	.364	22-30	.733	7	19	26	39.3	22	16	12	3	16	86	97.3
Purdue Fort Wayne	11/20/2024	102-89	W	34-61	.557	11-25	.440	23-30	.767	17	22	39	39.2	18	25	13	8	8	102	98.2
vs Fordham	11/25/2024	85-66	W	30-57	.526	5-14	.357	20-32	.625	12	26	38	39.0	19	13	12	1	5	85	96.0
vs Clemson	11/26/2024	67-75	L	26-56	.464	4-18	.222	11-15	.733	10	24	34	38.3	19	18	17	5	5	67	91.9
Buffalo	12/01/2024	87-64	W	35-62	.565	9-21	.429	8-13	.615	9	25	34	37.8	14	23	11	2	7	87	91.3
Purdue	12/05/2024	81-70	W	23-47	.489	7-18	.389	28-32	.875	8	19	27	36.6	20	14	16	2	14	81	90.1
at Rutgers	12/10/2024	76-80	L	30-68	.441	9-23	.391	7-9	.778	6	26	32	36.1	22	15	6	3	9	76	88.7
Coppin St.	12/14/2024	99-51	W	38-67	.567	11-34	.324	12-16	.750	10	35	45	36.9	11	31	13	8	7	99	89.6
at Drexel	12/21/2024	75-64	W	29-68	.426	3-14	.214	14-15	.933	19	21	40	37.2	15	16	8	4	8	75	88.4
Penn	12/29/2024	86-66	W	30-66	.455	4-18	.222	22-26	.846	14	27	41	37.5	12	17	8	2	7	86	88.2
Northwestern	01/02/2025	84-80	W	22-44	.500	4-15	.267	36-45	.800	9	19	28	36.8	17	13	17	5	9	84	87.9
Indiana	01/05/2025	71-77	L	29-63	.460	3-21	.143	10-17	.588	11	22	33	36.5	18	13	10	5	6	71	86.8
at Illinois	01/08/2025	52-91	L	20-65	.308	2-12	.167	10-14	.714	6	26	32	36.3	15	6	14	7	9	52	84.6
Oregon	01/12/2025	81-82	L	31-68	.456	7-19	.368	12-14	.857	13	23	36	36.2	15	13	10	3	9	81	84.4
at Michigan St.	01/15/2025	85-90	L	28-53	.528	10-24	.417	19-25	.760	8	24	32	36.0	22	20	14	4	4	85	84.4
Rutgers	01/20/2025	80-72	W	24-49	.490	10-21	.476	22-27	.815	4	18	22	35.3	14	17	13	1	9	80	84.2
at Iowa	01/24/2025	75-76	L	28-57	.491	5-22	.227	14-20	.700	8	26	34	35.2	16	14	10	3	7	75	83.8
at Michigan	01/27/2025	72-76	L	25-51	.490	9-19	.474	13-16	.813	7	27	34	35.1	14	13	18	3	6	72	83.2
Ohio St.	01/30/2025	64-83	L	21-46	.457	6-19	.316	16-29	.552	4	19	23	34.6	17	14	9	2	1	64	82.3
Minnesota	02/04/2025	61-69	L	20-58	.345	6-20	.300	15-20	.750	14	16	30	34.4	17	11	11	2	8	61	81.4
at UCLA	02/08/2025	54-78	L	19-50	.380	5-21	.238	11-12	.917	9	25	34	34.4	12	7	18	4	1	54	80.3
at Southern California	02/11/2025	67-92	L	21-49	.429	7-26	.269	18-28	.643	8	14	22	33.9	20	10	15	2	7	67	79.7
Washington	02/15/2025	73-75	L	25-62	.403	9-28	.321	14-18	.778	10	25	35	33.9	15	14	11	3	8	73	79.5
Nebraska	02/19/2025	89-72	W	34-56	.607	8-23	.348	13-14	.929	7	20	27	33.7	13	21	12	2	11	89	79.8
at Minnesota	02/22/2025	69-60	W	21-46	.457	4-14	.286	23-25	.920	7	29	36	33.8	16	18	14	7	5	69	79.4
at Indiana	02/26/2025	78-83	L	27-51	.529	7-18	.389	17-22	.773	4	19	23	33.4	20	14	12	4	10	78	79.4
Maryland	03/01/2025	64-68	L	23-57	.404	6-19	.316	12-16	.750	8	33	41	33.6	16	12	16	6	4	64	78.9
Total		2366		827-1737	.476	211-629	.335	501-661	.758	287	722	1009	33.6	496	475	371	119	245	2366	78.9
Opponents		2195		794-1746	.455	235-664	.354	372-516	.721	298	703	1001	33.4	578	512	427	98	223	2195	73.2

Penn St. Averages

Games Played	Points/ game	FG Pct	3FG Pct	FT Pct	Rebounds/ game	Assists/ game	Turnovers/ game	Assist/Turnover ratio	Steals/ game	Blocks/ game
30	78.9	47.6	33.5	75.8	33.6	15.8	12.4	1.3	8.2	4.0



2024-25 Penn St. Men's Basketball Team High/Low Analysis All games

Page 1/4 as of Mar 04, 2025

Penn St Game Highs			
POINTS	108		Binghamton (11/04/2024)
	103		UMBC (11/08/2024)
	102		Purdue Fort Wayne (11/20/2024)
	99		Coppin St. (12/14/2024)
	92		Saint Francis (11/12/2024)
FIELD GOALS MADE	38		Coppin St. (12/14/2024)
	37		UMBC (11/08/2024)
FIELD GOAL ATTEMPTS	69		Saint Francis (11/12/2024)
	69		Binghamton (11/04/2024)
FIELD GOAL PERCENTAGE	.607	(34-56)	Nebraska (02/19/2025)
	.567	(38-67)	Coppin St. (12/14/2024)
3 PT FG MADE	13		Binghamton (11/04/2024)
	11		Coppin St. (12/14/2024)
	11		Purdue Fort Wayne (11/20/2024)
3 PT FG ATTEMPTS	34		Coppin St. (12/14/2024)
	31		Binghamton (11/04/2024)
3 PT FG PERCENTAGE	.476	(10-21)	Rutgers (01/20/2025)
	.474	(9-19)	at Michigan (01/27/2025)
FREE THROWS MADE	36		Northwestern (01/02/2025)
	28		Purdue (12/05/2024)
FREE THROW ATTEMPTS	45		Northwestern (01/02/2025)
	32		Purdue (12/05/2024)
	32		vs Fordham (N) (11/25/2024)
	32		Binghamton (11/04/2024)
FREE THROW PERCENTAGE	.933	(14-15)	at Drexel (12/21/2024)
	.929	(13-14)	Nebraska (02/19/2025)
REBOUNDS	50		UMBC (11/08/2024)
	45		Coppin St. (12/14/2024)
ASSISTS	31		Coppin St. (12/14/2024)
	25		Purdue Fort Wayne (11/20/2024)
STEALS	17		Saint Francis (11/12/2024)
	16		vs Virginia Tech (N) (11/15/2024)
	16		Binghamton (11/04/2024)
BLOCKED SHOTS	8		Coppin St. (12/14/2024)
	8		Purdue Fort Wayne (11/20/2024)
	8		UMBC (11/08/2024)
TURNOVERS	18		at UCLA (02/08/2025)
	18		at Michigan (01/27/2025)
FOULS	22		at Michigan St. (01/15/2025)
	22		at Rutgers (12/10/2024)
	22		vs Virginia Tech (N) (11/15/2024)



2024-25 Penn St. Men's Basketball Team High/Low Analysis All games

Page 2/4 as of Mar 04, 2025

Opponent - Game Highs			
POINTS	92		at Southern California (02/11/2025)
	91		at Illinois (01/08/2025)
	90		at Michigan St. (01/15/2025)
	89		Purdue Fort Wayne (11/20/2024)
	83		at Indiana (02/26/2025)
	83		Ohio St. (01/30/2025)
FIELD GOALS MADE	34		at Illinois (01/08/2025)
	33		at Southern California (02/11/2025)
FIELD GOAL ATTEMPTS	77		at Illinois (01/08/2025)
	70		Purdue Fort Wayne (11/20/2024)
FIELD GOAL PERCENTAGE	.673	(33-49)	at Southern California (02/11/2025)
	.569	(29-51)	at Indiana (02/26/2025)
3 PT FG MADE	12		at Southern California (02/11/2025)
	12		at Michigan (01/27/2025)
	12		Purdue Fort Wayne (11/20/2024)
3 PT FG ATTEMPTS	33		Penn (12/29/2024)
	31		at Illinois (01/08/2025)
	31		Saint Francis (11/12/2024)
3 PT FG PERCENTAGE	.750	(12-16)	at Southern California (02/11/2025)
	.667	(10-15)	at Indiana (02/26/2025)
FREE THROWS MADE	20		at Michigan St. (01/15/2025)
	19		vs Virginia Tech (N) (11/15/2024)
FREE THROW ATTEMPTS	26		vs Virginia Tech (N) (11/15/2024)
	25		at Indiana (02/26/2025)
	25		at Rutgers (12/10/2024)
FREE THROW PERCENTAGE	.917	(11-12)	Penn (12/29/2024)
	.857	(18-21)	Northwestern (01/02/2025)
REBOUNDS	57		at Illinois (01/08/2025)
	46		at Rutgers (12/10/2024)
ASSISTS	24		at Indiana (02/26/2025)
	24		at Michigan St. (01/15/2025)
STEALS	13		Maryland (03/01/2025)
	13		at UCLA (02/08/2025)
BLOCKED SHOTS	8		Maryland (03/01/2025)
	7		at Rutgers (12/10/2024)
TURNOVERS	24		Purdue (12/05/2024)
	24		vs Virginia Tech (N) (11/15/2024)
	24		Saint Francis (11/12/2024)
FOULS	30		Northwestern (01/02/2025)
	28		vs Virginia Tech (N) (11/15/2024)



2024-25 Penn St. Men's Basketball Player Highs Analysis All games

Page 1/4 as of Mar 04, 2025

Penn St Individual Game Highs	······································		
POINTS	27		Yanic Konan Niederhauser vs Buffalo (12/01/2024)
	25		Ace Baldwin Jr. vs Purdue Fort Wayne (11/20/2024)
	24		Yanic Konan Niederhauser at Minnesota (02/22/2025)
	23		Ace Baldwin Jr. vs Penn (12/29/2024)
	22		Ace Baldwin Jr. at Indiana (02/26/2025)
	22		Ace Baldwin Jr. vs Rutgers (01/20/2025)
	22		Zach Hicks vs Binghamton (11/04/2024)
FIELD GOALS MADE	12		Yanic Konan Niederhauser vs Buffalo (12/01/2024)
	9		Yanic Konan Niederhauser at Minnesota (02/22/2025)
	9		Nick Kern vs Fordham (N) (11/25/2024)
	9		Zach Hicks vs Binghamton (11/04/2024)
FIELD GOAL ATTEMPTS	20		Nick Kern vs Oregon (01/12/2025)
	16		Ace Baldwin Jr. vs Rutgers (01/20/2025)
	16		Yanic Konan Niederhauser vs Buffalo (12/01/2024)
FIELD GOAL PERCENTAGE (min 5 made)	.875	(7-8)	Yanic Konan Niederhauser vs Rutgers (01/20/2025)
	.875	(7-8)	Puff Johnson vs Saint Francis (11/12/2024)
3 PT FG MADE	6		Zach Hicks at Rutgers (12/10/2024)
	5		Zach Hicks vs Nebraska (02/19/2025)
	5		Zach Hicks vs Purdue Fort Wayne (11/20/2024)
	5		Zach Hicks vs Virginia Tech (N) (11/15/2024)
3 PT FG ATTEMPTS	10		Zach Hicks at Rutgers (12/10/2024)
	9		Zach Hicks vs Nebraska (02/19/2025)
	9		Zach Hicks at Southern California (02/11/2025)
	9		Zach Hicks at Iowa (01/24/2025)
	9		Freddie Dilione V vs Buffalo (12/01/2024)
	9		Zach Hicks vs Purdue Fort Wayne (11/20/2024)
	9		Zach Hicks vs Virginia Tech (N) (11/15/2024)
3 PT FG PERCENTAGE (min 2 made)	1.000	(4-4)	Freddie Dilione V vs Rutgers (01/20/2025)
	1.000	(3-3)	Jahvin Carter vs Coppin St. (12/14/2024)
	1.000	(3-3)	Jahvin Carter vs UMBC (11/08/2024)
	1.000	(2-2)	Dominick Stewart vs Binghamton (11/04/2024)
FREE THROWS MADE	15		Ace Baldwin Jr. vs Northwestern (01/02/2025)
	12		Ace Baldwin Jr. vs Penn (12/29/2024)
	12		Ace Baldwin Jr. vs Purdue (12/05/2024)
FREE THROW ATTEMPTS	16		Ace Baldwin Jr. vs Northwestern (01/02/2025)
	12		Ace Baldwin Jr. at Michigan St. (01/15/2025)
	12		Ace Baldwin Jr. vs Penn (12/29/2024)
	12		Ace Baldwin Jr. vs Purdue (12/05/2024)
	12		Yanic Konan Niederhauser vs Binghamton (11/04/2024)



2024-25 Penn St. Men's Basketball Player Highs Analysis All games

Opponent - Individual Game Highs			
POINTS	31		Jalen Jackson vs Purdue Fort Wayne (11/20/2024)
	30		Ace Bailey vs Rutgers (01/20/2025)
	27		Michael Zanoni vs Penn (12/29/2024)
	25		Oumar Ballo vs Indiana (01/05/2025)
	24		Dylan Harper at Rutgers (12/10/2024)
FIELD GOALS MADE	13		Ace Bailey vs Rutgers (01/20/2025)
	10		Jalen Jackson vs Purdue Fort Wayne (11/20/2024)
FIELD GOAL ATTEMPTS	21		Jalen Jackson vs Purdue Fort Wayne (11/20/2024)
	16		Derik Queen vs Maryland (03/01/2025)
	16		Dawson Garcia at Minnesota (02/22/2025)
	16		Brooks Barnhizer vs Northwestern (01/02/2025)
FIELD GOAL PERCENTAGE (min 5 made)	1.000	(8-8)	Andrew Morgan vs Nebraska (02/19/2025)
	1.000	(5-5)	Brennan Rigsby vs Minnesota (02/04/2025)
3 PT FG MADE	7		Chibuzo Agbo at Southern California (02/11/2025)
	7		Michael Zanoni vs Penn (12/29/2024)
3 PT FG ATTEMPTS	12		Michael Zanoni vs Penn (12/29/2024)
	12		Ryan Sabol vs Buffalo (12/01/2024)
3 PT FG PERCENTAGE (min 2 made)	1.000	(2-2)	Myles Rice at Indiana (02/26/2025)
	1.000	(2-2)	Wesley Yates III at Southern California (02/11/2025)
	1.000	(2-2)	Brennan Rigsby vs Minnesota (02/04/2025)
	1.000	(2-2)	Danny Wolf at Michigan (01/27/2025)
	1.000	(2-2)	Jaeden Zackery vs Clemson (N) (11/26/2024)
	1.000	(2-2)	Ben Burnham vs Virginia Tech (N) (11/15/2024)
FREE THROWS MADE	10		Jalen Jackson vs Purdue Fort Wayne (11/20/2024)
	8		Lathan Sommerville vs Rutgers (01/20/2025)
	8		Nick Martinelli vs Northwestern (01/02/2025)
	8		Fletcher Loyer vs Purdue (12/05/2024)
FREE THROW ATTEMPTS	12		Jalen Jackson vs Purdue Fort Wayne (11/20/2024)
	11		Oumar Ballo vs Indiana (01/05/2025)
FREE THROW PERCENTAGE (min 3 made)	1.000	(8-8)	Lathan Sommerville vs Rutgers (01/20/2025)
	1.000	(8-8)	Fletcher Loyer vs Purdue (12/05/2024)
	1.000	(5-5)	Tre White at Illinois (01/08/2025)
	1.000	(4-4)	Ja'Kobi Gillespie vs Maryland (03/01/2025)
	1.000	(4-4)	Luke Goode at Indiana (02/26/2025)
	1.000	(4-4)	Dawson Garcia at Minnesota (02/22/2025)
	1.000	(4-4)	Juwan Gary vs Nebraska (02/19/2025)
	1.000	(4-4)	Szymon Zapala at Michigan St. (01/15/2025)
	1.000	(4-4)	TJ Bamba vs Oregon (01/12/2025)
	1.000	(4-4)	Dra Gibbs-Lawhorn at Illinois (01/08/2025)
	1.000	(4-4)	Myles Rice vs Indiana (01/05/2025)
	1.000	(4-4)	Jalen Leach vs Northwestern (01/02/2025)
	1.000	(4-4)	Michael Zanoni vs Penn (12/29/2024)
	1.000	(4-4)	Kevon Vanderhorst at Drexel (12/21/2024)
	1.000	(4-4)	Ryan Sabol vs Buffalo (12/01/2024)
	1.000	(4-4)	Ian Schieffelin vs Clemson (N) (11/26/2024)
	1.000	(4-4)	Chris Walker vs Binghamton (11/04/2024)
	1.000	(4-4)	Jackson Benigni vs Binghamton (11/04/2024)
	1.000	(3-3)	Brice Williams vs Nebraska (02/19/2025)
	1.000	(3-3)	DJ Davis vs Washington (02/15/2025)
	15		Julian Reese vs Maryland (03/01/2025)
REBOUNDS			Ace Bailey at Rutgers (12/10/2024)
REBOUNDS	15		, lee balley at hatgele (12, 10, 202),
	15 10		Great Osobor vs Washington (02/15/2025)
REBOUNDS			
	10		Great Osobor vs Washington (02/15/2025)



2024-25 Penn St. Men's Basketball Points-rebounds-assists All games

Page 1/2 as of Mar 04, 2025

				0	1	2	3	4	5	7	8	10	11	14
Opponent	Date	Score		CARTER,JAH	BALDWIN JR	DUNN,D'MAR	KERN,NICK	DILIONE V,	JOHNSON,PU	STEWART,DO	GOODMAN,MI	SEDORA,JOE	RICE,ELI	KONAN NIED
Binghamton	11/04/2024	108-66	W	4-2-3	15-0-4	12-2-0	8-5-4	10-3-1	5-4-1	10-3-0	DNP	0-0-0	DNP	16-7-0
UMBC	11/08/2024	103-54	W	12-2-3	7-4-8	16-3-1	10-0-0	6-5-1	9-8-2	7-3-3	DNP	2-2-0	DNP	18-9-0
Saint Francis	11/12/2024	92-62	W	4-0-2	16-2-6	10-3-0	4-1-4	4-3-2	20-3-0	8-6-1	DNP	DNP	0-2-0	11-7-2
vs Virginia Tech	11/15/2024	86-64	W	0-0-0	19-2-10	4-4-1	16-1-2	11-5-2	9-2-0	0-0-0	DNP	0-0-0	DNP	0-3-1
Purdue Fort Wayne	11/20/2024	102-89	W	0-0-1	25-7-11	3-1-2	13-6-4	11-0-0	11-4-3	0-1-0	DNP	DNP	DNP	16-10-2
vs Fordham	11/25/2024	85-66	W	0-1-2	12-4-7	0-0-0	20-13-1	6-4-1	15-1-0	1-1-0	DNP	DNP	DNP	12-7-0
vs Clemson	11/26/2024	67-75	L	0-0-0	20-3-11	0-0-1	11-6-2	9-6-0	4-2-0	0-0-0	DNP	DNP	DNP	14-6-1
Buffalo	12/01/2024	87-64	W	3-1-1	5-3-10	7-3-1	12-4-3	16-0-4	9-8-0	0-0-0	DNP	0-1-0	DNP	27-3-1
Purdue	12/05/2024	81-70	W	2-0-0	17-2-6	6-2-1	12-8-3	14-3-3	13-5-0	0-1-0	DNP	DNP	DNP	6-2-0
at Rutgers	12/10/2024	76-80	L	DNP	8-1-7	7-1-1	10-7-1	14-1-3	9-4-0	DNP	DNP	DNP	DNP	4-5-0
Coppin St.	12/14/2024	99-51	W	9-1-2	11-5-16	10-0-0	12-6-2	9-3-7	12-8-0	10-2-2	DNP	0-1-0	DNP	14-6-0
at Drexel	12/21/2024	75-64	W	0-0-0	15-2-6	0-0-0	13-3-2	8-2-2	11-10-0	DNP	DNP	DNP	DNP	18-6-0
Penn	12/29/2024	86-66	W	3-2-0	23-4-10	0-0-0	13-3-2	11-5-0	11-3-3	0-1-2	DNP	2-0-0	DNP	19-15-0
Northwestern	01/02/2025	84-80	W	0-0-0	17-1-7	8-4-0	9-4-2	10-2-2	11-3-0	DNP	0-1-0	DNP	DNP	9-9-1
Indiana	01/05/2025	71-77	L	3-1-0	12-3-7	0-1-0	21-3-1	11-2-0	6-3-0	DNP	4-1-1	DNP	DNP	7-8-1
at Illinois	01/08/2025	52-91	L	7-1-0	0-2-2	2-3-1	13-5-2	6-1-1	DNP	5-1-0	2-3-0	0-2-0	DNP	6-6-0
Oregon	01/12/2025	81-82	L	0-0-0	DNP	4-3-1	19-8-4	21-2-1	15-5-2	0-1-0	0-1-0	DNP	DNP	8-3-1
at Michigan St.	01/15/2025	85-90	L	DNP	20-3-9	18-5-2	8-7-3	5-2-1	3-1-0	DNP	0-1-0	DNP	DNP	13-4-3
Rutgers	01/20/2025	80-72	W	0-0-0	22-2-8	4-1-2	16-6-0	12-2-4	DNP	DNP	DNP	DNP	DNP	18-6-0
at Iowa	01/24/2025	75-76	L	DNP	7-2-7	7-2-0	18-7-2	10-7-2	DNP	0-0-0	3-3-0	DNP	DNP	13-4-1
at Michigan	01/27/2025	72-76	L	DNP	15-3-6	13-2-1	16-10-2	8-3-2	DNP	DNP	0-0-0	DNP	DNP	9-5-1
Ohio St.	01/30/2025	64-83	L	0-0-0	10-1-6	8-3-2	10-1-4	0-1-1	DNP	0-1-0	0-1-0	DNP	DNP	21-5-0
Minnesota	02/04/2025	61-69	L	0-0-0	11-2-5	18-6-3	10-7-1	6-2-0	DNP	3-2-1	2-2-0	DNP	DNP	DNP
at UCLA	02/08/2025	54-78	L	0-2-1	9-3-0	7-4-1	9-5-3	2-1-1	DNP	7-1-0	4-3-1	DNP	DNP	DNP
at Southern California	02/11/2025	67-92	L	4-1-0	15-3-4	10-5-2	7-3-3	3-2-0	DNP	13-0-0	0-2-0	DNP	DNP	3-2-0
Washington	02/15/2025	73-75	L	DNP	20-2-8	12-4-1	6-5-2	15-4-1	DNP	0-0-1	DNP	DNP	DNP	10-11-1
Nebraska	02/19/2025	89-72	W	0-1-1	10-2-8	17-1-1	10-6-7	12-1-2	DNP	0-0-0	0-0-0	DNP	DNP	19-4-0
at Minnesota	02/22/2025	69-60	W	3-2-1	10-3-7	9-3-0	6-4-3	10-6-2	DNP	0-0-0	DNP	DNP	DNP	24-7-1
at Indiana	02/26/2025	78-83	L	0-0-1	22-5-5	10-0-1	10-2-0	10-2-2	DNP	0-1-0	0-0-0	DNP	DNP	16-7-1
Maryland	03/01/2025	64-68	L	0-0-1	18-5-3	14-8-1	4-5-1	12-6-1	DNP	0-1-0	DNP	DNP	DNP	8-6-1

Opponent	Date	Score		15 NZEH.KACHI	24 HICKS.ZACH	52 WARD,HUDSO
Binghamton	11/04/2024	108-66	W	6-3-0	22-7-4	0-2-0
UMBC	11/08/2024	103-54	W	4-6-0	12-5-3	0-0-0
Saint Francis	11/12/2024	92-62	W	6-5-0	9-5-2	DNP
vs Virginia Tech	11/15/2024	86-64	W	8-1-0	19-5-0	0-0-0
Purdue Fort Wayne	11/20/2024	102-89	W	6-2-0	17-3-2	DNP
vs Fordham	11/25/2024	85-66	W	3-3-1	16-3-1	DNP
vs Clemson	11/26/2024	67-75	L	2-0-0	7-5-3	DNP
Buffalo	12/01/2024	87-64	W	3-4-0	5-4-3	0-0-0
Purdue	12/05/2024	81-70	W	0-0-0	11-3-1	DNP
at Rutgers	12/10/2024	76-80	L	4-4-0	20-6-3	DNP
Coppin St.	12/14/2024	99-51	W	6-3-0	6-5-1	0-3-1
at Drexel	12/21/2024	75-64	W	2-5-0	8-6-6	DNP
Penn	12/29/2024	86-66	W	0-2-0	4-3-0	0-0-0
Northwestern	01/02/2025	84-80	W	DNP	20-3-1	DNP
Indiana	01/05/2025	71-77	L	DNP	7-4-3	DNP
at Illinois	01/08/2025	52-91	L	0-0-0	11-7-0	DNP
Oregon	01/12/2025	81-82	L	0-2-0	14-7-4	DNP
at Michigan St.	01/15/2025	85-90	L	4-3-0	14-4-2	DNP
Rutgers	01/20/2025	80-72	W	0-1-0	8-2-3	DNP
at Iowa	01/24/2025	75-76	L	8-3-0	9-5-2	DNP
at Michigan	01/27/2025	72-76	L	4-3-0	7-3-1	DNP
Ohio St.	01/30/2025	64-83	L	2-1-0	13-5-1	0-0-0
Minnesota	02/04/2025	61-69	L	0-3-0	11-4-1	DNP
at UCLA	02/08/2025	54-78	L	2-4-0	14-8-0	0-0-0
at Southern California	02/11/2025	67-92	L	2-1-0	10-3-1	DNP
Washington	02/15/2025	73-75	L	0-1-0	10-4-0	DNP
Nebraska	02/19/2025	89-72	W	2-2-0	19-6-2	DNP
at Minnesota	02/22/2025	69-60	W	2-0-0	5-8-4	DNP
at Indiana	02/26/2025	78-83	L	0-0-0	10-3-4	DNP
Maryland	03/01/2025	64-68	L	0-0-0	8-9-4	DNP



2024-25 Penn St. Men's Basketball Combined Team Statistics In Conference games

Page 1/1 as of Mar 01, 2025

Game Records					Score by Periods				
Record	Overall	Home	Away	Neutral	Team	1st	2nd	ОТ	тот
ALL GAMES	5-14	4-6	1-8	0-0	Penn St.	651	725	-	1376
CONFERENCE	5-14	4-6	1-8	0-0	Penn St.		-	0	
NON-CONFERENCE	0-0	0-0	0-0	0-0	Opponents	682	792	0	1474

Теа	m Box Score																					
No	Player				Tota		3-Poir	nt	F-Thro	w		Rebo	ounds	6								
NO.	Flayer	GP-GS	MIN	AVG	FG-FGA	FG%	3FG-3FGA	3FG%	FT-FTA	FT%	OFF	DEF	тот	AVG	PF	DQ	Α	то	BLK	STL	PTS	AVG
1	BALDWIN JR., Ace	18-18	629:44	35.0	62-178	.348	25-83	.301	94-100	.940	8	37	45	2.5	40	0	105	63	1	45	243	13.5
24	HICKS, Zach	19-19	628:14	33.1	69-151	.457	44-111	.396	39-45	.867	14	80	94	4.9	33	0	37	20	8	16	221	11.6
14	KONAN NIEDERHAUSER, Yanic	17-17	443:43	26.1	73-127	.575	0-6	.000	48-68	.706	30	64	94	5.5	49	2	12	32	40	12	194	11.4
3	KERN, Nick	19-10	516:20	27.2	80-150	.533	3-13	.231	51-81	.630	21	82	103	5.4	47	1	44	39	6	20	214	11.3
4	DILIONE V, Freddie	19-16	503:50	26.5	70-170	.412	18-60	.300	23-31	.742	12	38	50	2.6	28	1	29	30	5	14	181	9.5
5	JOHNSON, Puff	6-6	139:34	23.3	19-37	.514	3-16	.188	16-18	.889	5	16	21	3.5	17	0	2	5	1	10	57	9.5
2	DUNN, D'Marco	19-7	461:58	24.3	59-127	.465	24-58	.414	32-37	.865	9	49	58	3.1	43	2	21	30	2	13	174	9.2
7	STEWART, Dominick	13-0	106:12	8.2	10-37	.270	4-21	.190	4-5	.800	3	6	9	0.7	11	0	2	5	1	3	28	2.2
15	NZEH, Kachi	17-2	168:46	9.9	15-23	.652	0-0	.000	0-5	.000	12	16	28	1.6	30	0	0	6	3	2	30	1.8
0	CARTER, Jahvin	14-0	116:25	8.3	7-27	.259	3-14	.214	2-5	.400	1	7	8	0.6	10	0	5	2	0	1	19	1.4
8	GOODMAN, Miles	13-0	79:36	6.1	7-12	.583	0-0	.000	1-8	.125	6	12	18	1.4	10	0	2	5	1	1	15	1.2
10	SEDORA, Joe	1-0	01:40	1.7	0-1	.000	0-0	.000	0-0	.000	2	0	2	2.0	0	0	0	0	0	0	0	0.0
52	WARD, Hudson	2-0	03:58	2.0	0-0	.000	0-0	.000	0-0	.000	0	0	0	0.0	1	0	0	0	0	0	0	0.0
Теа	m										28	23	51					9				
Tot	al	19	3800		471-1040	.453	124-382	.325	310-403	.769	151	430	581	30.6	319	6	259	246	68	137	1376	72.4
Op	ponents	19	3800		535-1112	.481	155-410	.378	249-342	.728	195	461	656	34.5	345	8	353	241	67	147	1474	77.6

Team Statistics

	PSU	OPP
Scoring	1376	1474
Points per game	72.4	77.6
Scoring margin	-5.2	-
Field goals-att	471-1040	535-1112
Field goal pct	.453	.481
3 point fg-att	124-382	155-410
3-point FG pct	.325	.378
3-pt FG made per game	6.5	8.2
Free throws-att	310-403	249-342
Free throw pct	.769	.728
F-Throws made per game	16.3	13.1
Rebounds	581	656
Rebounds per game	30.6	34.5
Rebounding margin	-3.9	-
Assists	259	353
Assists per game	13.6	18.6
Turnovers	246	241
Turnovers per game	12.9	12.7
Turnover margin	-0.3	-
Assist/turnover ratio	1.1	1.5
Steals	137	147
Steals per game	7.2	7.7
Blocks	68	67
Blocks per game	3.6	3.5
Winning streak	0	-
Home win streak	0	-
Attendance	77124	100314
Home games-Avg/Game	10-7712	9-11146
Neutral site-Avg/Game	-	0-0

Date	Opponent		Score	Att.
12/05/2024	Purdue	W	81-70	8802
12/10/2024	at Rutgers	L	76-80	8000
01/02/2025	Northwestern	W	84-80	5579
01/05/2025	Indiana	L	71-77	6126
01/08/2025	at Illinois	L	52-91	13883
01/12/2025	Oregon	L	81-82	8972
01/15/2025	at Michigan St.	L	85-90	14797
01/20/2025	Rutgers	W	80-72	7351
01/24/2025	at Iowa	L	75-76	8619
01/27/2025	at Michigan	L	72-76	12707
01/30/2025	Ohio St.	L	64-83	6198
02/04/2025	Minnesota	L	61-69	6750
02/08/2025	at UCLA	L	54-78	9156
02/11/2025	at Southern California	L	67-92	4638
02/15/2025	Washington	L	73-75	9933
02/19/2025	Nebraska	W	89-72	7115
02/22/2025	at Minnesota	W	69-60	11292
02/26/2025	at Indiana	L	78-83	17222
03/01/2025	Maryland	L	64-68	10298



2024-25 Penn St. Men's Basketball Combined Team Statistics All games

Page 1/1 as of Mar 01, 2025

as	U	Mai	υ1,	2025

Game Records					Score by Periods				
Record	Overall	Home	Away	Neutral	Team	1st	2nd	от	тот
ALL GAMES	15-15	11-6	2-8	2-1	Down Ch	1110	1256	0	2366
CONFERENCE	5-14	4-6	1-8	0-0	renn st.			-	
NON-CONFERENCE	10-1	7-0	1-0	2-1	Opponents	1028	1167	0	2195

	m Box Score				Tota		3-Poir	nt	F-Thr	0₩		Reh	ounds									
No.	Player	GP-GS	MIN	AVG	FG-FGA		3FG-3FGA		FT-FTA		OFF		TOT	AVG	PF	DQ	Α	то	BLK	STL	PTS	AVG
1	BALDWIN IR., Ace	29-29	983:18	-	110-290	.379	41-129	.318	150-160	.938	13	68	81	2.8	66	-	204	102	1	68	411	14.2
14	KONAN NIEDERHAUSER, Yanic	28-28	694:30	24.8	136-223	.610	1-11	.091	86-128	.672	57	116	173	6.2	70	3	19	45	62	19	359	
3	KERN, Nick	30-10	773:22	25.8	131-227	.577	4-17	.235	80-118	.678	34	117	151	5.0	64	1	70	53	12	35	346	11.5
24	HICKS, Zach	30-30	952:39	31.8	112-240	.467	71-175	.406	51-64	.797	25	120	145	4.8	55	0	62	26	15	31	346	11.5
5	JOHNSON, Puff	17-17	394:58	23.2	63-116	.543	13-43	.302	34-42	.810	28	46	74	4.4	36	0	11	10	5	23	173	10.2
4	DILIONE V, Freddie	30-27	733:00	24.4	109-260	.419	27-95	.284	37-53	.698	24	62	86	2.9	44	1	49	46	8	27	282	9.4
2	DUNN, D'Marco	30-7	630:02	21.0	81-183	.443	33-86	.384	41-46	.891	11	63	74	2.5	66	2	27	41	3	22	236	7.9
7	STEWART, Dominick	23-0	188:33	8.2	24-65	.369	10-36	.278	6-11	.545	9	17	26	1.1	17	0	10	15	2	12	64	2.8
15	NZEH, Kachi	28-2	320:26	11.4	33-54	.611	0-0	.000	10-18	.556	24	38	62	2.2	48	0	1	9	9	3	76	2.7
0	CARTER, Jahvin	25-0	208:08	8.3	20-60	.333	11-33	.333	3-11	.273	3	14	17	0.7	18	0	19	7	0	4	54	2.2
8	GOODMAN, Miles	13-0	79:36	6.1	7-12	.583	0-0	.000	1-8	.125	6	12	18	1.4	10	0	2	5	1	1	15	1.2
10	SEDORA, Joe	7-0	12:42	1.8	1-3	.333	0-1	.000	2-2	1.000	3	3	6	0.9	1	0	0	0	0	0	4	0.6
11	RICE, Eli	1-0	07:02	7.0	0-2	.000	0-2	.000	0-0	.000	0	2	2	2.0	0	0	0	0	0	0	0	0.0
52	WARD, Hudson	8-0	21:44	2.7	0-2	.000	0-1	.000	0-0	.000	2	3	5	0.6	1	0	1	1	1	0	0	0.0
Tea	am										48	41	89					11				
To	tal	30	6000		827-1737	.476	211-629	.335	501-661	.758	287	722	1009	33.6	496	7	475	371	119	245	2366	78.9
Op	ponents	30	6000		794-1746	.455	235-664	.354	372-516	.721	298	703	1001	33.4	578	13	512	427	97	223	2195	73.2

Team Statistics			Team Results								
	PSU	OPP	Date	Opponent		Score	Att.				
Scoring	2366	2195	11/04/2024	Binghamton	W	108-66	7687				
Points per game	78.9	73.2	11/08/2024	UMBC	W	103-54	7353				
Scoring margin	+5.7	-	11/12/2024	Saint Francis	w	92-62	6626				
Field goals-att	827-1737	794-1746	11/15/2024	vs Virginia Tech	W	86-64	4868				
Field goal pct	.476	.455	11/20/2024	Purdue Fort Wayne	w	102-89	6547				
3 point fg-att	211-629	235-664	11/25/2024	vs Fordham	w	85-66	1690				
3-point FG pct	.335	.354	11/26/2024	vs Clemson	L	67-75	1548				
3-pt FG made per game	7.0	7.8	12/01/2024	Buffalo	w	87-64	7214				
Free throws-att	501-661	372-516	12/05/2024	Purdue	w	81-70	8802				
Free throw pct	.758	.721	12/10/2024	at Rutgers	L	76-80	8000				
F-Throws made per game	16.7	12.4	12/14/2024	Coppin St.	w	99-51	6557				
Rebounds	1009	1001	12/21/2024	at Drexel	w	75-64	2312				
Rebounds per game	33.6	33.4	12/29/2024	Penn	w	86-66	7862				
Rebounding margin	+0.3	-	01/02/2025	Northwestern	w	84-80	5579				
Assists	475	512	01/05/2025	Indiana	L	71-77	6126				
Assists per game	15.8	17.1	01/08/2025	at Illinois	L	52-91	13883				
Turnovers	371	427	01/12/2025	Oregon	L	81-82	8972				
Turnovers per game	12.4	14.2	01/15/2025	at Michigan St.	L	85-90	14797				
Turnover margin	+1.9	14.2	01/20/2025	Rutgers	w	80-72	7351				
Assist/turnover ratio	1.3	1.2	01/24/2025	at Iowa	L	75-76	8619				
Steals	245	223	01/27/2025	at Michigan	L	72-76	12707				
Steals per game	8.2	7.4	01/30/2025	Ohio St.	L	64-83	6198				
Blocks	119	97	02/04/2025	Minnesota	L	61-69	6750				
			02/08/2025	at UCLA	L	54-78	9156				
Blocks per game	4.0	3.2	02/11/2025	at Southern California	L	67-92	4638				
Winning streak	0	-	02/15/2025	Washington	L	73-75	9933				
Home win streak	0	-	02/19/2025	Nebraska	w	89-72	7115				
Attendance	126970	102626	02/22/2025	at Minnesota	W	69-60	11292				
Home games-Avg/Game	17-7469	10-10263	02/26/2025	at Indiana	L	78-83	17222				
Neutral site-Avg/Game	-	3-2702	03/01/2025	Maryland	L	64-68	10298				

PAGE 40 | GAME 31 | PENN STATE AT #12 WISCONSIN

2024-25 PENN STATE NITTANY LIONS



JAHVIN CARTER FR. | G | 6-3 | 185 ALCOA, TENN.

PUFF JOHNSON

SR.+ | G/F | 6-8 | 210

MOON TOWNSHIP, PA.

NORTH CAROLINA

5



GR. | G | 6-1 | 190 BALTIMORE, MD. VCU



DOMINICK STEWART FR. | G | 6-5 | 195 OCEAN SPRINGS, MISS.

JAMAL BRUNT

ASSOC. HEAD COACH

PATRICK DORNEY

DIR. OF OPERATIONS



D'MARCO DUNN SR. | G | 6-5 | 205 TUCSON, ARIZ. NORTH CAROLINA



MILES GOODMAN FR. | F | 6-11 | 225 SEATTLE, WASH.



NICK KERN JR. SR. | G | 6-6 | 205 ST. LOUIS, MO. VCU



JOE SEDORA FR. | F | 6-5 | 215 YORK, PA.



FREDDIE DILIONE V R-SO. | G | 6-5 | 195 FAYETTEVILLE, N.C. TENNESSEE



ELI RICE SO. | G | 6-8 | 220 GALLATIN, TENN. NEBRASKA



YANIC KONAN NIEDERHAUSER JR. | F | 7-0 | 250 FRASCHELS, SWITZERLAND NORTHERN ILLINOIS



KACHI NZEH SO. | F | 6-8 | 225 UPPER DARBY, PA. XAVIER



ZACH HICKS SR. | F | 6-8 | 205 CAMDEN, N.J. TEMPLE



HUDSON WARD FR. | F | 6-7 | 210 LEDUC, ALBERTA, CANADA



MIKE RHOADES HEAD COACH



TIANA MYERS RICH CHIEF OF STAFF



BRENT SCOTT ASST. COACH

MEN'S BASKETBALL STAFF



CLAY CONNER DIR. OF PLAYER DEV.



JIMMY MARTELLI ASST. COACH



BRANDON ROZZELL DIR. OF RECRUITING



JOE CRISPIN ASST. TO HEAD COACH



JAKE SZCZECINA VIDEO COORD.