

2021 UTSA ROADRUNNERS FOOTBALL GAME NOTES

UTSA ATHLETICS COMMUNICATIONS • ONE UTSA CIRCLE • SAN ANTONIO, TEXAS 78249 Kyle Stephens • kyle.stephens@utsa.edu • (210) 887-3636 Brent Ingram • brent.ingram@utsa.edu • (210) 845-8651

« WE ARE UTSA »

When referencing the University of Texas at San Antonio Athletics, PLEASE USE THE ACRONYM UTSA AND THE NICKNAME ROADRUNNERS. Please refrain from using UT-San Antonio, Texas-San Antonio, UT-SA, 'Runners or any other variation.



« SCHEDULE & RESULTS »

Over	rall 10-0 · Home 5-0 · Road 5-0 ·	C-USA 6-0
Date	Opponent	
9.4	at Illinois (Big Ten Network)	W, 37-30
9.11	Lamar (ESPN3)	W, 54-0
9.18	Middle Tennessee* (ESPN+)	W, 27-13
9.25	at Memphis (ESPNU)	W, 31-28
10.2	UNLV (ESPN+)	W, 24-17
10.9	at WKU* (Stadium)	W, 52-46
10.16	Rice * (ESPN+)	W, 45-0
10.23	at Louisiana Tech* (Stadium)	W, 45-16
11.6	at UTEP* (ESPN2)	W, 44-23
11.13	Southern Miss* (ESPN+)	W., 27-17
11.20	UAB* (ESPN+)	2:30 p.m.
11.27	at North Texas* (ESPN+)	1 p.m.
all time	a Control + * Conference USA game + (TV) denote	television network

all times Central · * Conference USA game · (TV) denotes television network

« CONFERENCE USA STANDINGS »

(AS OF NOV. 13)

West Division	C-USA	Overall
UTSA	6-0	10-0
UAB		7-3
North Texas		4-6
UTEP		6-4
Louisiana Tech	2-4	3-7
Rice	2-4	3-7
Southern Miss		1-9

East Division	C-USA	Overall
WKU	5-1	6-4
Marshall		6-4
Charlotte	3-3	5-5
Florida Atlantic	3-3	5-5
Middle Tennessee	3-3	5-5
Old Dominion	3-3	4-6
FIU	0 (1-9

« C-USA SCHEDULE »

On page 4



15/18/22 UTSA ROADRUNNERS (10-0, 6-0) VS.

UAB BLAZERS (7-3, 5-1)

Saturday, Nov. 20 | 2:30 p.m.

Alamodome | San Antonio, Texas

Televi	sion	ESPN+
	Doug Anderson (play-by-play),	LaDarrin McLane (analyst)
Radio	1	icket 760 AM/Sirius 103/XM 203
	Pregame show starts o	at 12:30 p.m. CT
	Andy Everett (play-by-play), Jay Rile	y (analyst), Pat Evans (reporter)
Live S	ats	goUTSA.com
Series	History	UAB leads, 4-1
Last N	eeting	UAB 21, UTSA 13 (10/3/20)

« **OPENING DRIVE** »

- + UTSA is nationally ranked for the fifth straight week, appearing at No. 15 in the AP Top 25 and No. 18 in the USA TODAY Sports AFCA Coaches Poll.
- + The Roadrunners are 10-0 for the first time in school history, also a school record for wins in a season.
- + UTSA is riding a program-record 10-game winning streak, tied with Cincinnati for the second-longest active streak in the FBS.
- + The Roadrunners have won eight straight home games a school record and are 10-1 at the Alamodome under head coach Jeff Traylor.
- + UTSA has won nine consecutive conference games, the best stretch in program history.
- + UTSA is one of three undefeated FBS teams along with Cincinnati and Georgia.
- + Jeff Traylor is 17-5 at the helm of the Roadrunners, the best 22-game start for a UTSA coach.
- + UTSA has won 13 of its last 14 contests dating back to last season.
- + Saturday will mark the sixth meeting between UTSA and UAB.

SETTING THE SCENE

Riding a program-record 10-game winning streak, No. 15 UTSA (10-0, 6-0) will host UAB (7-3, 5-1) in a Conference USA West Division showdown on Saturday, Nov. 20. Kickoff for the sixth meeting between the two teams is set for 2:30 p.m. at the Alamodome and the game will air on EŠPN+ and Ticket 760 AM. With two weeks left on the C-USA schedule, the Roadrunners and Blazers are the only two West Division teams still alive for the title. UTSA will honor more than 20 seniors prior to kickoff.







« UTSA FOOTBALL QUICK FACTS »

General Information

Name Nickname	The University of Texas at San Antonio Roadrunners
	ge (PMS 1665), Navy Blue (289) and White
Founded	1969
Enrollment	34,734
President	Dr. Taylor Eighmy (Tufts '80)
	Dr. Lisa Campos (Colorado State)
	(210) 458-8149
Ticket Office Phone	(210) 458-8872
Affiliation	NCAA Division I Football Bowl Subdivision
Conference	Conference USA (West Division)
Stadium (Capacity)	Alamodome (36,582)
Playing Surface	FusionH XP2 Synthetic Turf
Press Box Phone	(210) 704-6200

Coaching Staff

Head Coach	Jeff Traylor (Stephen F. Austin '90) 17-5 (2)
Career Record (Years)	17-5 (2)
Assistant Coaches	Barry Lunney Jr. (Associate
Head Coach/Offensive Coordinat	or/Quarterbacks), Jess Loepp (co-
Defensive Coordinator/Safeties), Ro	d Wright (co-Defensive Coordinator/
	al Teams Coordinator), Nick Graham
(Cornerbacks), Julian Griffin (Runnin	ng Backs), Matt Mattox (Run Game
	Stein (Passing Game Coordinator/
Wide Receivers), Brad Sherrod (Linb	
Analysts (Offense)	
Analysts (Defense) Za	ach Brown, Drew Rhodes, Zak Sauve
Analyst (Special Teams)	
Graduate Assistants	
Cutter Leftwich (Offense), Hunter Rittimann (Offense)
Head Strength & Conditioning Coac	hRyan Filo
Director of Operations	Kevin Brown
Director of Player Personnel	Joe Price
Chief of Staff	Matt Turner
Player Development Coordinator	Damon Williams
Head of Equipment Operations	Tyler Renard
Video Coordinator	Alex Nicasio
Video Production Assistant	Joshua Guerra
Head Football Trainer	Nik Turner
Senior Administrative Assistant	James Gellido
Football Office Phone	

Team Information

2020 Record	7-5 (.583)
2020 C-USA Record/Finish	5-2 (.714)/2nd, West
Letterwinners Returning/Lost	70/10
Starters Returning (O/D/ST)	24 (10/11/3)
Starters Lost (O/D/ST)	1(1/0/0)
Offensive Formation	Multiple
Defensive Formation	

Program History

First Year	2011
All-Time Record	62-66 (.484)
All-Time Home Record	36-28 (.563)
All-Time Away Record	26-37 (.413)
All-Time Neutral Record	
All-Time Conference Record	39-36 (.520)
	WAC: 3-3 (.500), 2012
	C-USA: 36-33 (.522), 2013-present

Athletics Communications

Associate AD (primary cont	
Email	kyle.stephens@utsa.edu
Phone	(210) 887-3636
Associate Director (secondo	ary contact) Brent Ingram
Email	brent.ingram@utsa.edu
Phone	(210) 845-8651
Address On	e UTSA Circle, San Antonio, TX 78249
Website	goUTSA.com

TUNING IN

Saturday's game will air on ESPN+ and is available on WatchESPN.com and the ESPN app. Doug Anderson (play-by-play) and LaDarrin McLane (analyst) have the call. The contest will air live on Ticket 760 AM in the San Antonio area, on Sirius channel 103, XM channel 203 and SiriusXM app channel 966. Andy Everett (play-by-play), Jay Riley (analyst) and Pat Evans (reporter) will call the action. The pregame show will begin at 12:30 p.m. and there will be a 45-minute postgame show. The radio broadcast also can be heard online at Ticket760.com and via the iHeartRadio and The Varsity Network apps.

C-USA WEST TITLE ON LINE

With two regular season conference games left on each team's schedule, UTSA and UAB will meet on Saturday with the Conference USA West Division title on the line. The Roadrunners own a 6-0 league record, while the Blazers are 5-1 with their lone loss a 30-24 home setback to Rice on Oct. 23. Looking at the rest of the division, North Texas and UTEP are tied for third place at 3-3 and mathematically eliminated from the race for the West crown. Louisiana Tech and Rice share fifth at 2-4 and Southern Miss is seventh at 0-6. UAB has won each of the last three C-USA West Division titles and also captured C-USA Championships in 2018 and 2020.

UTSA OFF TO RECORD STARTS

The Roadrunners have stormed out to the best overall (10-0) and conference (6-0) starts in program history and currently are riding a school-record 10-game winning streak, tied with Cincinnati for the second-longest active streak in the FBS behind No. 1 Georgia (14). UTSA pushed the program standard for wins to 10 and tied the school record for most conference wins (6) with the 27-17 victory over Southern Miss on Saturday. The Roadrunners join Cincinnati and Georgia as the only undefeated FBS teams, and they have been victorious in a program-best nine consecutive league contests. The Roadrunners have won 13 of their last 14 contests dating back to last season with the only loss a 31-24 setback to No. 16 Louisiana in the First Responder Bowl on Dec. 26, 2020, in Dallas. The previous best overall start to a season before the first loss came when the 2012 team started 5-0, while the best start to a conference schedule was 2-0 in 2018.

ROADRUNNERS RANKED FOR FIFTH STRAIGHT WEEK

UTSA is nationally ranked for the fifth consecutive week, appearing at No. 15 in the Associated Press Top 25 and No. 18 in the USA TODAY Sports AFCA Coaches Poll this week. The Roadrunners received 591 votes stay at No. 15 — their highest ranking ever — in this week's AP Top 25. UTSA first cracked the AP Top 25 at No. 24 four weeks ago before moving up one position after the 45-16 win at Louisiana Tech and then to 16th on Oct. 31. This also marks the eighth consecutive week and ninth time overall UTSA has received votes in the poll. On Sept. 20, 2020, UTSA collected two votes in the AP Top 25 Poll, a first for the program. The Roadrunners received 528 votes this week for 18th, down two spots from last week, in the USA TODAY Sports AFCA Coaches Poll. UTSA made its first appearance in the top 25 in program annals at No. 25 on Oct. 17 and this marks the 10th straight week the Roadrunners also stayed at No. 15 for the second straight week in the Football Writers Association of America/National Football Foundation Super 16 Poll.

UTSA MOVES UP ONE SPOT IN CFP RANKINGS

After making their College Football Playoff Rankings debut at No. 23 on Nov. 9, the Roadrunners moved up one spot to No. 22 in this week's rankings. UTSA is the third highest-ranked team from a Group of Five conference behind No. 5 Cincinnati and No. 19 San Diego State.

REMEMBER NOVEMBER

UTSA won all three games in the month of November last season in the debut campaign for head coach Jeff Traylor and is off to a 2-0 start this year following Saturday's 27-17 home triumph over Southern Miss. The Roadrunners rolled past UTEP 52-21, outlasted Southern Miss 23-20 on the road and scored a 49-17 triumph over North Texas a year ago this month. UTSA is 21-19 all-time in games played in the 11th month of the calendar year.

HOME SWEET DOME

UTSA has won a school-record eight straight home games dating back to last season's 27-26 comeback win over Louisiana Tech on Oct. 24. In fact, the Roadrunners reeled off three straight victories at the Alamodome last year to close out Jeff Traylor's debut campaign and they have come out on top in the first five home contests this fall. UTSA is 36-28 all-time in home games, including 10-1 under Traylor.

UTSA OUTLASTS SOUTHERN MISS

UTSA forced three turnovers — two fumble recoveries and an interception — in the final seven minutes to help the Roadrunners outlast Southern Miss 27-17 last Saturday in front of a season-high 30,105 at the Alamodome. Trevor Harmanson registered a team-high nine tackles and forced a fumble on Golden Eagles quarterback Antavio Willis that was recovered by Jahmal Sam at the Southern Miss 33-yard line to help

set up Hunter Duplessis for a 24-yard field goal with 4:39 left that gave UTSA the lead for good at 20-17. On Southern Miss' next possession deep in its own territory, Corey Mayfield Jr. stripped the ball loose from Willis and Charles Wiley scooped it up and returned it to the 9-yard line. On the next play, Sincere McCormick, who rushed for 90 yards on the day, pounded his way into the end zone to help provide the final 10-point margin. Antonio Parks then picked off a Willis pass attempt on the next drive and raced 44 yards down the sideline to the USM 10 with a little more than two minutes left to play to help seal it. Joshua Cephus registered his first 100-yard receiving game with eight catches for 106 yards, including a 40-yard catch-and-run score, while Frank Harris passed for 227 yards and rushed for 54.

SCOUTING UAB

The Blazers have won four of their last five games and enter Saturday's contest at 7-3 overall and 5-1 in Conference USA. UAB is averaging 28.0 points and 381.0 yards of offense per game while allowing 21.5 points and 320.2 yards per outing. DeWayne McBride leads the ground attack with 945 yards and 10 touchdowns on 145 rushes, while Gerrit Prince is the top receiver with 26 catches for 571 yards and 1s seven TDs. Dylan Hopkins has completed 106 of 170 passes for 1,723 yards and 11 scores. Antonio Moultrie paces the defense with 48 tackles, while Alex Wright has a team-best four sacks and 10 quarterback hurries. Head coach Bill Clark is 47-25 in his sixth season at the helm.

SERIES HISTORY

Saturday will mark the sixth meeting between UTSA and UAB. The Blazers have won the last four matchups and own a 4-1 advantage in the all-time series. The Roadrunners' lone win in the series was a 52-31 home victory on Oct. 26, 2013, but UAB totes a 2-1 edge in games played at the Alamodome.

UTSA/UAB Series History

Date	Location	Score
10/26/13	San Antonio	W, 52-31
11/11/17	San Antonio	L, 19-24
11/3/18	Birmingham	L, 3-52
10/12/19	San Antonio	L, 14-33
10/3/20	Birmingham	L, 13-21

WHO'S COUNTING?

Now in their 11th season of play, the Roadrunners will play the 129th game in program history on Saturday when they face UAB at the Alamodome. UTSA is 62-66 all time and 36-28 in home games.

CELEBRATING 10TH ANNIVERSARY

This fall, UTSA is celebrating the 10th anniversary of its inaugural 2011 season. The Roadrunners started their football program from scratch and, following a practice year in 2010, played their first season as an FCS Independent in 2011 before joining the Western Athletic Conference for the 2012 campaign. UTSA moved into its current league home — Conference USA — in 2013 and became a full-fledged FBS member starting with the 2014 season. The Roadrunners set NCAA modern startup program records in 2011 by drawing 56,743 fans to their inaugural game against Northeastern State and by averaging 35,521 fans for their six home contests that season. UTSA made its first postseason appearance at the 2016 New Mexico Bowl in its sixth season of play and registered its first win against a team from a Power 5 conference the following season with a 17-10 victory over Baylor. UTSA now has posted at least six wins in six of the 11 seasons in program history and it has reached the seven-win plateau four times, including in both years of the Jeff Traylor era. This year's squad has surpassed the 2012 team by winning a program-record 10 games, while the Roadrunners finished with seven victories in 2013 and 2020.

TRAYLOR BUILDING ON FIRST-YEAR SUCCESS

Second-year UTSA head coach Jeff Traylor, a member of the Paul "Bear" Bryant Awards Coach of the Year watch list, made history in several ways in his first season at the helm in 2020, and his second campaign is off to a resounding start. The Roadrunners opened the season with the program's second triumph over a team from a Power Five conference in the 37-30 road win over Illinois and then posted a 54-0 rout of Lamar, the program's first shutout and largest margin of victory. He became the first coach in program history to post back-to-back 3-0 starts after the 27-13 victory over Middle Tennessee on Sept. 18. One week later, Traylor guided the Roadrunners to the largest comeback win in school history, as UTSA overcame a 21-0 deficit for a 31-28 road triumph over Memphis. UTSA matched the best start in program history by running their record to 5-0 following the 24-17 win against UNLV and then improved to 6-0 for the first time in school annals following the 52-46 road win over WKU. The Roadrunners logged their second shutout of the season with the 45-0 rout of Rice before winning for the first time in Ruston with a 45-16 triumph over Louisiana Tech. UTSA broke the school record for wins in a season following the 44-23 road win over UTEP before improving to 10-0 overall and 6-0 in Conference USA play — both program best starts — with the 27-17 home victory against Southern Miss. Last fall, Traylor became the first head coach in program annals to win his first three games and to notch seven victories in his debut season. He boasts more than 30 years of coaching experience, including a highly successful

« RADIO BROADCAST INFO »

All UTSA football games will be carried live in the San Antonio area on Ticket 760 AM, online at *Ticket760.com* and via the free iHeartRadio app and The Varsity Network.

Andy Everett, the play-by-play voice of the Roadrunners, will be joined for football broadcasts by analyst Jay Riley along with sideline reporter Pat Evans. There will be twohour pregame and 45-minute postgame shows for each broadcast.

Everett also will host "The Jeff Traylor Radio Show", from 7-8 p.m. each Wednesday (subject to change) live from the Sand Box (7280 UTSA Blvd). The show will air live on Ticket 760 AM, online at *Ticket760.com* and via the free iHeartRadio app and The Varsity Network.



UTSA BY THE NUMBERS Record .10-0 Conference USA6-0 vs. West .. .4-0 vs. East .2-0 Non-Conference...... .4-0 Home .4-0 Road 5-0 .2-0 Dav .8-0 Night. UTSA scores on first possession .. .5-0 Opponent scores on first possession..... 1-0 UTSA scores first .. 8-0 Opponent scores first2-0 UTSA leads after 1 st guarter..... .6-0 Opponent leads after 1st quarter...... 2-0 Teams are tied after 1st quarter..... .2-0 UTSA leads at halftime .8-0 Opponent leads at halftime 1 - 0Teams are tied at halftime..... 1-0 UTSA leads after 3rd auarter8-0 Opponent leads after 3rd quarter..... 1-0 1-0 Teams are tied after 3rd quarter..... .0-0 Game goes to overtime ... 0-0 Scores less than 20 pts.... Scores 20+ points.... 10-0 Scores 30+ points. .7-0 Allows less than 20 pts..... .6-0 Allows 20+ points... .3-0 Allows 30+ points ... 2-0 UTSA has more total yards .. .8-0 Opponent has more total yards 2-0 UTSA has more rushing yards9-0 Opponent has more rushing yards..... 1-0 UTSA has more passing yards...... 6-0 Opponent has more passing yards...... Rushes for fewer than 100 yards 4-0 .0-0. Rushes for more than 100 yards 10-0 Rushes for 200+ yards5-0 Passes for 200+ yards. .7-0 Passes for 300+ yards. .2-0 UTSA has 100-yard rusher... 7-0 Opponent has 100-yard rusher..... .1-0 UTSA has 100-yard receiver 7-0 Opponent has 100-yard receiver...... .6-0

THIS WEEK IN C-USA

Friday, Nov. 19	
Southern Miss at LA Tech* (CBSSN)	7 p.m.
<u>Saturday, Nov. 20</u>	
Florida Atlantic at WKU* (Stadium)	11 a.m.
UAB at UTSA* (ESPN+)	2:30 p.m.
Marshall at Charlotte* (Stadium)	2:30 p.m.
Old Dominion at Middle Tennessee* (ESPN+)	2:30 p.m.
Rice at UTEP* (ESPN+)	3 p.m.
North Texas at FIU* (ESPN3)	6 p.m.
* Conference USA game	
All times Central	



RECORDS BY UNIFORM COMBO

Blue Helmets (41-44)	Record
Blue Jerseys/Blue Pants	
Blue Jerseys/Orange Pants	
Blue Jerseys/White Pants	
Orange Jerseys/Blue Pants	
Orange Jerseys/Orange Pants	2-3
Orange Jerseys/White Pants	
White Jerseys/Blue Pants	4-9
White Jerseys/Orange Pants	
White Jerseys/White Pants	
Gray Jerseys/Blue Pants	
Gray Jerseys/Gray Pants	
White Helmets (20-22)	Record
Blue Jerseys/Blue Pants	2-1
	2-1 1-0
Blue Jerseys/Blue Pants Blue Jerseys/Orange Pants	2-1 1-0 5-5
Blue Jerseys/Blue Pants Blue Jerseys/Orange Pants Blue Jerseys/White Pants	2-1 1-0 5-5 1-1
Blue Jerseys/Blue Pants Blue Jerseys/Orange Pants Blue Jerseys/White Pants Orange Jerseys/Orange Pants	2-1 1-0 5-5 1-1 1-3
Blue Jerseys/Blue Pants Blue Jerseys/Orange Pants Blue Jerseys/White Pants Orange Jerseys/Orange Pants Orange Jerseys/White Pants White Jerseys/Blue Pants	2-1 1-0 5-5 1-1 1-3 2-2
Blue Jerseys/Blue Pants Blue Jerseys/Orange Pants Orange Jerseys/Orange Pants Orange Jerseys/Orange Pants White Jerseys/Blue Pants White Jerseys/Orange Pants	2-1 1-0 5-5 1-1 1-3 2-2 1-4
Blue Jerseys/Blue Pants Blue Jerseys/Orange Pants Blue Jerseys/White Pants Orange Jerseys/Orange Pants Orange Jerseys/White Pants White Jerseys/Blue Pants	2-1 1-0 5-5 1-1 1-3 2-2 1-4 7-5
Blue Jerseys/Blue Pants Blue Jerseys/Orange Pants Blue Jerseys/White Pants Orange Jerseys/Orange Pants Orange Jerseys/White Pants White Jerseys/Blue Pants White Jerseys/Orange Pants White Jerseys/Orange Pants White Jerseys/Orange Pants White Jerseys/Orange Pants	2-1 1-0 5-5 1-1 1-3 2-2 1-4 7-5
Blue Jerseys/Blue Pants Blue Jerseys/Orange Pants Blue Jerseys/White Pants Orange Jerseys/Orange Pants Orange Jerseys/White Pants White Jerseys/Blue Pants White Jerseys/Orange Pants White Jerseys/Orange Pants White Jerseys/Orange Pants White Jerseys/Orange Pants	2-1 1-0 5-5 1-1 1-3 2-2 1-4 7-5 0-1

15-year career as head coach at Gilmer High School, where he led his hometown Buckeyes to three state championships and two state runner-up finishes and posted a 175-26 (.871) record. Named the third head coach in UTSA history on Dec. 9, 2019, Traylor previously was the associate head coach and running backs coach at Arkansas (2018-19) and SMU (2017) after two seasons at Texas serving as associate head coach for the offense and receivers coach in 2016 and special teams coordinator and tight ends coach in 2015. On Oct. 31, Traylor agreed to a contract extension that will keep him in San Antonio through 2031.

HARRIS, MCCORMICK LAND ON SEMIFINALIST LISTS

UTSA quarterback Frank Harris has been named one of 20 semifinalists for the Davey O'Brien National Quarterback Award. The senior from Schertz Clemens High School and running back Sincere McCormick also are two of 16 semifinalists for the Earl Campbell Tyler Rose Award. It marks the second straight season McCormick, a Converse Judson High School product, has made the award's semifinalist list, as he was one of five finalists in 2020.

HIGH-SCORING ROADRUNNERS

UTSA has emerged as one of the highest-scoring teams in the nation this season, ranking second in Conference USA and 12th in the FBS at 38.6 points per game. The Roadrunners have topped the 30-point barrier in seven games and have surpassed 50 points twice this fall, including in the 52-46 shootout win at WKU on Oct. 9. UTSA scored 40-plus points in a four-game stretch — a program record — before tallying 27 in the Southern Miss win and is averaging 42.6 points over the last five contests. With 386 points scored through 10 games, the Roadrunners have broken the program's single-season record of 379 points scored in 13 contests in 2016, and they have their sights set on taking down the points-per-game standard of 31.2 established in 12 games in 2012.

SCORING IN UNCONVENTIONAL WAYS

While UTSA might be averaging 38.6 points per game, not all of the scoring has come from the offense. The Roadrunners have found ways to reach the end zone in the other two phases of the game, as well. UTSA ranks third in the FBS behind Nevada and Ohio State with five defensive touchdowns — three interception returns and a pair of fumble returns — to go along with one special teams TD this year. The Roadrunners are one of 10 FBS teams to have scored in all three phases in a single game this season, doing so in the 54-0 shutout of Lamar on Sept. 11. Additionally, UTSA has broken the school record with three interception return touchdowns this season, all of which occurred in back-to-back games in October.

UTSA's Non-Offensive Touchdowns

Touchdown	Play	Opponent
Sheldon Jones	76-yard punt return	Lamar (9/11)
Charles Wiley	44-yard fumble return	Lamar (9/11)
Lorenzo Dantzler	3-yard fumble return	Middle Tennessee (9/18)
Trevor Harmanson	40-yard interception return	Rice (10/16)
Corey Mayfield Jr.	49-yard interception return	Rice (10/16)
Dadrian Taylor	51-yard interception return	Louisiana Tech (10/23)

LIMITING PENALTIES

UTSA ranks as one of the least-penalized teams in the nation through eight games this season. The Roadrunners have committed only 43 penalties for 446 yards, league-best figures that stand 9th and 31st nationally, respectively. UTSA's averages of 4.3 penalties and 44.6 penalty yards per game also lead Conference USA and rank 31st among FBS teams. The program record for fewest penalties committed in a season is 63 set in 10 games in 2011.

OFFENSE DOING DAMAGE VIA AIR AND GROUND

Under the direction of second-year offensive coordinator Barry Lunney Jr., the Roadrunners have featured an offensive attack that can do damage on the ground and through the air. UTSA opened the 2021 season by piling up 497 yards of offense with 280 passing and 217 rushing in the 37-30 road win over Illinois. In the 54-0 rout of Lamar, a trio of quarterbacks combined to attempt 32 passes, completing 26 for 321 yards, while the Roadrunners rushed 29 times for 106 yards. In the 27-13 victory over Middle Tennessee, UTSA piled up 277 passing yards on 26-of-45 passing while running 44 times for 175 yards before posting 205 rushing and 194 passing in the 31-28 comeback win at Memphis. The Roadrunners threw for 278 yards and ran for 104 in the 24-17 victory over UNLV and

TRACKING UTSA'S OPPONENTS

Opponent	Result	Opp. Record	Opp. Last Game	Opp. Next Game
at Illinois	W, 37-30	4-6	W, 14-6 at Minnesota	at Iowa (Nov. 20)
<u>vs. Lamar</u>	W. 54-0	2-8	L, 7-38 vs. Jacksonville State	vs. Stephen F. Austin (Nov. 20)
vs. Middle Tennessee	W, 27-13	5-5	W, 50-10 vs. FIU	vs. Old Dominion (Nov. 20)
at Memphis	W, 31-28	5-5	L, 29-30 (OT) vs. East Carolina	at Houston (Nov. 19)
vs. UNLV	W, 24-17	2-8	W, 27-13 vs. Hawai'i	vs. San Diego State (Nov. 19)
at WKU	W, 52-46	6-4	W, 42-21 at Rice	vs. Florida Atlantic (Nov. 20)
vs. Rice	W, 45-0	3-7	L, 21-42 vs. WKU	at UTEP (Nov. 20)
at Louisiana Tech	W, 45-16	3-7	W, 42-32 vs. Charlotte	vs. Southern Miss (Nov. 19)
at UTEP	W, 44-23	6-4	L, 20-17 at North Texas	vs. Rice (Nov. 20)
vs. Southern Miss	W, 27-17	1-9	L, 17-27 at UTSA	at Louisiana Tech (Nov. 19)
vs. UAB	_	7-3	W, 21-14 at Marshall	at UTSA (Nov. 20)
North Texas	_	4-6	W, 20-17 vs. UTEP	at FIU (Nov. 20)

then logged their top offensive yardage total of the season with 564, including a season-high 372 passing yards, in the 52-46 win at WKU. UTSA rushed for 261 as part of a 403-yard output in the 45-0 shutout of Rice on Oct. 16. The Roadrunners have unleashed a balanced attack in road wins over Louisiana Tech and UTEP, running for 213 yards and throwing for 193 against the Bulldogs and then tallying a season-high 276 rushing yards and 286 passing yards for a total of 562 versus the Miners. On the season, UTSA is averaging 257.0 passing yards and 189.2 rushing yards (2nd/C-USA) per outing to rank third in the league and 26th nationally in total offense (446.2 ypg).

SINCERE SUCCESS

After enjoying one of the most heralded seasons in program history in 2020, UTSA running back Sincere McCormick is continuing that success in his third year. The Converse Judson High School product started 2021 off on the right foot by piling up 117 yards on 31 carries in the 37-30 road win over Illinois on Sept. 4. He followed that outing with a two-touchdown performance in the 54-0 rout of Lamar, moving him atop the program's career rushing TD chart. He posted 105 yards on 23 carries in the 27-13 triumph over Middle Tennessee before breaking his own school record with 41 carries for 184 yards and three TDs in the 31-28 comeback win at Memphis, earning him Earl Campbell Tyler Rose Award National Player of the Week accolades. He rushed for 89 yards and a TD in the win over UNLV before rushing for 120 on 23 carries in the 52-46 win at WKU. McCormick gashed Rice for 117 yards on 13 totes, including a career-long 81-yard sprint, before posting 113 yards and three scores on 23 rushes in the 45-16 win at Louisiana Tech. McCormick went for 169 yards on 21 carries, including a 75-yard TD dash on the second play from scrimmage, in the 44-23 road win over UTEP for his school record-tying seventh 100-yard game of the season and UTSA-best 17th of his career. He has topped the 1,000-yard barrier for the second straight season, as his 90-yard, one-TD output versus Southern Miss moved him to 1,150 yards (8th/FBS) and 11 scores on 230 rushes this fall. A preseason All-American by five national publications (Athlon Sports, Phil Steele, Sporting News, USA TODAY and Walter Camp), he has been pegged as the C-USA Preseason Offensive Player of the Year and the Best Running Back in the state of Texas by Dave Campbell's Texas Football. He also appears on preseason watch lists for the Doak Walker, Earl Campbell Tyler Rose, Maxwell and Walter Camp Player of the Year Awards. The honors are nothing new for McCormick, as he earned a long list of accolades in 2020 including being named a second-team All-American by both the Football Writers Association of America and Phil Steele. He was one of five finalists for the Earl Campbell Tyler Rose Award and a semifinalist for the Doak Walker Award after rushing for 1,467 yards and 11 touchdowns on 249 carries, all UTSA records. McCormick was tabbed Dave Čampbell's Texas Football Texas College Player of the Year and an All-Texas College First Team selection, as well as the Conference USA Offensive Player of the Year and a first-team allconference performer. He led the league and ranked second nationally behind Iowa State's Breece Hall in rushing yards while posting a conference-best seven 100-yard rushing games.

REWRITING THE RECORD BOOK

With just 33 games as a Roadrunner to his name, Sincere McCormick has rewritten the program's record book. UTSA's career rushing leader with 3,600 yards, he currently ranks second among active FBS players in rushes (19.88) and rushing yards (109.1) per game (107.8) and fourth in rushing yards. He owns the best averages for rushing yards per attempt (5.5) and game (109.1) in program annals. His 17 career 100-yard rushing games and 122.3 all-purpose yards per outing also stand at the top of the program's career chart. McCormick eclipsed David Glasco's UTSA standard of 20 career rushing TDs with two scores in the 54-0 rout of Lamar on Sept. 11, and he now has 30. He raced past Jarveon Williams' career rushing attempts mark of 474 earlier this season and now has 656 carries. He also is the program's all-time leader in points scored by a non-kicker with 186. Last fall, he smashed the school's single-season standards with 1,467 rushing yards, 11 rushing TDs and 249 carries. The 2020 Conference USA Offensive Player of the Year also set single-season marks with seven 100-yard rushing games — which he has tied this fall — and 133.4 rushing yards per contest, and he shattered his own all-purpose mark with 1,598 yards.

Sincere McCormick's UTSA Records Game

251 rushing yards (vs. North Texas, 11/28/20) **3** rushing TDs (3x, last at Louisiana Tech, 10/23/21) **42** rushes (vs. Memphis, 9/25/21)

<u>Season</u>

1,467 rushing yards (2020)
11 rushing touchdowns (2020, 2021)
249 rushes (2020)
133.4 rushing yards/game (2020)
7 100-yard rushing games (2020, 2021)
1,598 all-purpose yards (2020)
145.3 all-purpose yards/game (2020)

Career

3,600 rushing yards 30 rushing touchdowns 31 total touchdowns 186 points (non-kicker) 656 rushes 5.5 yards/rush 109.1 rushing yards/game 17 100-yard rushing games 4,037 all-purpose yards 122.3 all-purpose yards/game

STATS LEADERS

STATS LEADERS			
PASS			
PLAYER COMP -	ATT - INT - YDS - TD		
Frank Harris 189	- 283 - 5 - 2,306 - 20		
Josh Adkins	15 - 23 - 0 - 164 - 2		
Eddie Lee Marburger	2 - 4 - 0 - 69 - 0		
, i i i i i i i i i i i i i i i i i i i			
RUSH			
PLAYER	ATT - YDS - TD		
Sincere McCormick	230 - 1,150 - 11		
Frank Harris	70 - 400 - 4		
Brenden Brady	38 - 140 - 2		
B.J. Daniels	32 - 159 - 1		
Jaylon Lott	7 - 19 - 0		
Kevorian Barnes	6 - 16 - 0		
Josh Adkins	4 - 6 - 0		
Kaedric Cobbs	3 - 18 - 0		
Joshua Cephus	2 - 11 - 0		
Justin Rodriguez	2 - 4 - 0		
RECEIV	VING		
PLAYER	REC - YDS - TD		
Joshua Cephus	59 - 682 - 6		
Zakhari Franklin	58 - 750 - 8		
De'Corian Clark	33 - 485 - 5		
Sincere McCormick	13 - 112 - 0		
Oscar Cardenas	10 - 147 - 1		
Tykee Ogle-Kellogg	10 - 117 - 1		
Tre'Von Bradley	5 - 29 - 0		
Cade Stoever	3 - 89 - 0		
Leroy Watson	3 - 45 - 1		
Gavin Sharp	3 - 39 - 0		
Frank Harris	2 - 26 - 1		
Dan Dishman	2 - 20 - 0		
Brenden Brady	2 - 18 - 0		
	1.66		
PLAYER	TOT - TFL - SACK		
Rashad Wisdom	63 - 4.0 - 0.0		
Trevor Harmanson	45 - 2.5 - 1.0		
Jamal Ligon	39 - 0.5 - 0.5		
Dadrian Taylor	35 - 4.5 - 2.5		
Antonio Parks	30 - 1.0 - 0.0		
Charles Wiley	29 - 8.0 - 2.5		
Clarence Hicks	27 - 11.0 - 6.0		
Denzel Feaster	26 - 1.5 - 0.0		
Corey Mayfield Jr.	24 - 2.0 - 1.0		
Jaylon Haynes	24 - 3.5 - 1.0		
Tariq Woolen	23 - 2.5 - 0.0		
Ken Robinson	21 - 2.5 - 0.0		
Kelechi Nwachuku	20 - 0.0 - 0.0		
Asyrus Simon	19 - 2.0 - 0.5		
Brandon Matterson	18 - 1.0 - 0.5		
Clifford Chattman	18 - 0.5 - 0.5		
Jahmal Sam	18 - 1.0 - 1.0		
Dru Prox	17 - 2.0 - 1.5		
Trumane Bell II	16 - 6.5 - 5.0		

C-USA RDA HALL OF FAME CELEBRATION

Russell D. Anderson is the standalone inductee of the Conference USA 2021 Hall of Fame Class. Anderson passed away suddenly in April at the age of 50. He had recently been honored by his C-USA colleagues for 25 years of service with the league. He is part of the foundation of Conference USA. His contributions were remarkable, and his passion and dedication were evident in everything he did for the league. We are proud to commemorate his lasting legacy to our conference.



100-YARD RUSHERS

Player	2021	Career
Sincere McCormick	7	17
Frank Harris	0	3
Brenden Brady	0	1
Lowell Narcisse	0	1
100-YARD RECEIVERS		

Player	2021	Career
Zakhari Franklin	4	9
De'Corian Clark	2	2
Joshua Cephus	1	1
Sheldon Jones	0	1

INTERCEPTIONS

Player	2021	Career	
Rashad Wisdom	0	5	
Corey Mayfield Jr.	2	4	
Trevor Harmanson	1	2	
Clarence Hicks	1	2	
Antonio Parks	1	2	
Dadrian Taylor	1	2	
Tariq Woolen	1	2	
Jahmal Sam	1	1	
Jarrett Preston	1	1	
Donyai Taylor	0	1	

SACKS LEADERS

Player	2021	Career
DeQuarius Henry	1.5	11.5
Lorenzo Dantzler	1.0	10.0
Trumane Bell II	5.0	9.5
Clarence Hicks	6.0	8.0
Jaylon Haynes	1.0	8.0
Charles Wiley	2.5	4.5
Jamal Ligon	0.5	4.5
Brandon Matterson	0.5	2.5
Dadrian Taylor	2.5	2.5
Christian Clayton	0.0	2.0
Trevor Harmanson	1.0	2.0
Corey Mayfield Jr.	1.0	2.0
Rashad Wisdom	0.0	2.0
Dru Prox	1.5	1.5
Tariq Woolen	0.0	1.5

DOUBLE-FIGURE TACKLERS			
Player	2021	Career	
Rashad Wisdom	2	7	
Jamal Ligon	0	1	
Kelechi Nwachuku	0	1	
Ken Robinson	0	1	
Trevor Harmanson	0	1	

CAREER GAMES PLAYED

Most Games Played at UTSA (min. 40):

B.J. Daniels (55); Dominic Pastucci (52); DeQuarius Henry (49); Jaylon Haynes (47); Lorenzo Dantzler (46); Hunter Duplessis (44); Sheldon Jones (44); Tyler Mahnke (44); Corey Mayfield Jr. (43); Dadrian Taylor (42); Spencer Burford (41); Tariq Woolen (40)

Most Games Played (min. 40):

Antonio Parks (57), B.J. Daniels (55), Charles Wiley (55); Dominic Pastucci (52), DeQuarius Henry (49); Jaylon Haynes (47); Lorenzo Dantzler (46); Hunter Duplessis (44); Sheldon Jones (44); Tyler Mahnke (44); Corey Mayfield Jr. (43); Dadrian Taylor (42); Spencer Burford (41); Denzel Feaster (40); Tariq Woolen (40)

QB ROOM LOADED WITH EXPERIENCE

UTSA is in rare company when it comes to the experience found in the quarterback room. The Roadrunners were one of only 15 teams with three or more QBs who had an FBS start entering the season. Frank Harris has started 24 games under center during his UTSA career and owns an 18-6 record, while Josh Adkins made 20 starts at New Mexico State before transferring to UTSA prior to a 2020 campaign that saw him make one start for the Roadrunners. Lowell Narcisse has earned the starting nod in eight contests over the last three seasons as a Roadrunner.

OVERCOMING ADVERSITY

Frank Harris has overcome a series of challenging setbacks due to injury over the past half-decade to emerge as one of the top dual-threat quarterbacks in the nation. A member of watch lists for the Davey O'Brien National Quarterback and Manning Awards, the lefthander has battled back from two knee injuries, including one that knocked him out for the entire 2018 season, and a shoulder injury that ended his 2019 campaign after four games to appear in 25 contests with 24 starts (18-6 record). He opened this season by throwing for 280 yards and a touchdown on 20-of-32 passing, and he also ran for 33 yards and a TD to help UTSA score a 37-30 road victory over Illinois. He followed that by completing 13 of 15 passes for 118 yards in the 54-0 rout of Lamar. Harris passed for 264 yards and a pair of scores and added 56 rushing yards in the 27-13 victory over Middle Tennessee before hitting on 18-of-28 passes for 186 yards and a TD in the comeback win at Memphis. He completed 80% (24-30) of his passes for 278 yards and two TDs in the 24-17 win over UNLV. Harris turned in arguably his top performance as a Roadrunner in the 52-46 win at WKU, completing 28 of 38 passes for a career-best 349 yards and school-record six touchdowns to earn Manning Award QB of the Week and C-USA Offensive Player of the Week honors. He rushed for 51 yards, giving him the single-game total offense program mark of 400, and he also caught a 23-yard TD pass and forced a fumble on his only interception of the night against the Hilltoppers. After throwing for 318 yards and four TDs and rushing for 106 yards combined in wins over Rice and Louisiana Tech, the Schertz Clemens High School product accounted for 362 yards and four scores in the 44-23 road triumph over UTEP, completing 22 of 34 passes for 286 yards and 2 TDs and rushing for 76 yards and 2 scores. He threw for 227 and rushed for 54 in the win over Southern Miss and now has completed 189 of 283 passes for 2,306 yards and 20 touchdowns this fall, and 414 of 624 passes for 4,422 yards and 35 touchdowns as a Roadrunner. He currently owns UTSA career records for completion percentage (.663) and passing efficiency (140.2), while he ranks third in passing yards and TDs.

TARGETING THIS TRIO

Joshua Cephus, De'Corian Clark and Zakhari Franklin have teamed up to give UTSA a formidable receiving trio this season, combining for 1,917 yards and 19 touchdowns on 150 receptions through the first 10 games. Despite missing the UNLV game, Franklin paces the squad with a school-record 750 receiving yards and eight TDs on 58 receptions. Cephus owns a program-record 59 catches for 682 yards and six TDs following his first career 100-yard game with 106 and a score on eight receptions versus Southern Miss. Clark — whose nickname "J.T." is short for his middle name, John Thomas — exploded onto the scene in the month of October with 19 of his 33 receptions, 304 of his 485 yards and four of his five scores. Franklin, a Cedar Hill High School product, has become the program's all-time receiving yardage (1,935), receptions (145) and receiving TDs (18) leader, doing so in just 28 career contests. Cephus, a Houston native, now ranks fourth on the program's career list with 1,382 yards and 125 catches. All three receivers were part of UTSA's 2019 signing class and have seen action in each of the past three seasons.

MAKING THE MARK

UTSA wide receiver Zakhari Franklin is making his mark as one of Conference USA's top pass-catchers. The third-year wide receiver has registered four 100-yard performances this season and nine for his career, both school records. He opened the 2021 campaign by catching 10 passes for 155 yards and a touchdown in the 37-30 road victory over Illinois and then surpassed the century mark again with 114 yards and a score on eight catches in the 27-13 win versus Middle Tennessee. The Cedar Hill native topped 100 yards and scored a pair of touchdowns in back-to-back outings, going for 118 yards on five catches in the 45-16 road triumph over Louisiana Tech before catching 10 balls for 114 yards in the 44-23 win at UTEP. After catching three passes for 64 yards in the win over Southern Miss, Franklin leads the Roadrunners with a school-record 750 receiving yards on 58 catches, one shy of Joshua Cephus' second in C-USA and 16th nationally. UTSA's career record-holder for every major receiving category also stands second in the league and 19th in the FBS in receptions per game (6.4).

PROTECTING THE QB

UTSA's experienced offensive line has emerged as one of the best in the nation when it comes to protecting the quarterback. Through 10 games, the group has yielded only eight sacks, a conferencebest average of 0.8 per game that ranks fourth in the FBS. The Roadrunners have surrendered just two sacks in the last six contests while attempting 176 passes over that stretch.

EXPERIENCE UP FRONT

UTSA boasts one of the most experienced offensive lines in the country. Entering this season, nine different Roadrunners owned at least two starts, the second-best total in the country behind Minnesota's 10. Leading the way is the senior trio of Spencer Burford, Kevin Davis and Ahofitu Maka with a combined 109 starts during their UTSA careers. Burford, a San Antonio Wagner graduate and member of the Outland Trophy watch list, has made 39 starts at both guard and tackle. Maka, a Hawaiian who appears on the watch list for the Polynesian College Football Player of the Year, has drawn 33 starts with all but one at center. Those two Roadrunners earned second-team All-Conference USA accolades last fall after helping UTSA set school records for rushing yards (2,585), rushing yards per game (215.4), yards per rush (5.21) and rushing touchdowns (24). Davis a native of Angleton, Texas, has earned 37 career starts, including 14 at center.

UTSA's Offensive Line Starts			
Spencer Burford	39		
Kevin Davis	37		
Ahofitu Maka	33		
Makai Hart	16		
Terrell Haynes	16		
Dominic Pastucci	11		
Jalyn Galmore	8		
Brandon Rolfe	7		
Demetris Allen	3		
Total	171		

TAKING CARE OF THE FOOTBALL

The Roadrunners rank among the best in the nation when it comes to taking care of the football. UTSA has committed only nine turnovers through the first 10 contests to lead Conference USA and rank 18th in the FBS in fewest turnovers lost. UTSA has lost four fumbles and thrown five interceptions.

DEFENSIVE PROWESS

Under the direction of co-defensive coordinators Jess Loepp and Rod Wright, UTSA's defense has emerged as one of the best in the nation in several categories. The Roadrunners lead the league by allowing just 89.9 rushing yards per contest to rank sixth in the nation, and they stand second in Conference USA in total defense (323.1 ypg), good for 20th in the FBS. The Roadrunners also have dialed up the pressure throughout the year with 62 tackles for loss and 26 sacks - one shy of the program record set in 2016 – to rank in the top 35 nationally in both categories. In the home opener on Sept. 11, the Roadrunners posted the first shutout in school history in a 54-0 rout of Lamar. UTSA allowed just 122 yards of offense — then a school record — and held the Cardinals to 89 rushing yards and only 33 passing yards. For an encore, the Roadrunners limited Middle Tennessee to 199 yards, including just eight on the ground, which is tied for the third-fewest rushing yards allowed in a game in program annals and the 15th-best performance in the FBS this fall. The Roadrunners surrendered 78 rushing yards in the comeback win at Memphis and yielded only 35 in the 24-17 victory over UNLV, capping a four-game stretch that saw them allow just 210 rushing yards combined. UTSA held Rice to 102 total yards to better the program standard for fewest yards allowed in a game, and they limited the Owls to only 36 yards through the air. In fact, the Roadrunners are the only FBS team to hold two opponents — Rice and Lamar — to fewer than 40 passing yards in a game this season. UTSA yielded only 62 rushing yards to Louisiana Tech, the sixth opponent to gain fewer than 100 yards on the ground this fall. In the win over Southern Miss, UTSA surrendered only 189 total yards — the fourth opponent this season held below 200 - and gave up only 52 passing yards, the third time holding a foe to fewer than 60 yards through the air in 2021.

CREATING TURNOVERS

The Roadrunners have displayed a knack for creating turnovers during the Jeff Traylor era. Through the first 10 games this season, UTSA has tallied 19 takeaways, the 14th-best total among FBS teams. The Roadrunners boast a near-even split with 10 fumbles recovered and nine interceptions in 2021. Corey Mayfield Jr. paces the unit with two interceptions while Trevor Harmanson, Clarence Hicks, Antonio Parks, Jarrett Preston, Jahmal Sam, Dadrian Taylor and Tariq Woolen have one pick apiece. Lorenzo Dantzler is tied for second among FBS players with three fumble recoveries this fall, while Kelechi Nwachuku and Charles Wiley have two apiece. Caleb Cantrell, Lamonte McDougle and Jahmal Sam all have one recovery each. Last season, UTSA forced 19 turnovers to lead C-USA and rank 19th in the country. Eleven of those takeaways came via an interception, good for first in the league and 23rd nationally, while the Roadrunners' eight recoveries ended up 25th among FBS teams.

EXPERIENCE ON THE EDGE

UTSA boasts a ton of experience throughout its 2021 roster, especially at both outside linebacker positions. The defense made the switch to a 3-4 base alignment prior to the 2020 campaign and the dividends paid off, as the Roadrunners led the conference in sacks (25), tackles for loss (85), interceptions (11), takeaways (19) and turnover margin (+7) a season ago. Most of that production is back this fall. On one edge, a pair of super seniors lead the way at the "Will" spot in Charles Wiley and DeQuarius Henry. Wiley, a native of Stockbridge, Georgia, who transferred from Mississippi last year, earned honorable mention All-Conference USA accolades after posting 43 tackles, a team-high 10 tackles for loss, a pair of sacks and four quarterback hurries. Henry, a Houston native, owns 21 tackles for loss and 11.5 sacks in 49 career contests. On the other side at the "Sam" position, super senior Clarence Hicks and the Taylor brothers – senior Dadrian and sophomore Donyai – now boast a combined 33 stops behind the line of scrimmage and four interceptions during their careers.

A DISRUPTIVE FORCE

Outside linebacker Clarence Hicks has developed into a disruptive force on the edge for UTSA this season. The super senior has registered 27 tackles, including a team-best 11 tackles for loss and six sacks, and his 0.60 sacks-per-game average ranks third in the conference. He also owns four quarterback hurries, two pass breakups, one interception and a forced fumble through 10 games. A notive of Pensacola, Fla., he opened the campaign with three stops, including a TFL, in the 37-30 road victory over Illinois. He notched four tackles, including a sack for a 5-yard loss in the win against Middle Tennessee before turning in arguably his top game as a Roadrunner in the comeback win at Memphis. Hicks led UTSA with six tackles, including three behind the line of scrimmage and a pair of sacks. His strip sack in the fourth quarter led to a 12-yard fumble return by Lorenzo Dantzler that set up the game-tying score, and he was named Conference USA co-Defensive Player of the Week for his performance against the Tigers. Hicks was part of a key sack in the 24-17 win over UNLV, combining with DeQuarius Henry to drop the Rebels quarterback on fourth down in the final minute to seal the win. He made yet another key play in the final minute of a game, picking off WKU's Bailey Zappe

ASSOCIATED PRESS TOP 25 POLL

Wee	k 12 (Nov. 14)	
Rk.	Team	Record
1.	Georgia	10-0
2.	Alabama	9-1
2. 3.	Cincinnati	10-0
4.	Oregon	9-1
5.	Ohio State	9-1
4. 5. 6. 7.	Notre Dame	9-1
7.	Michigan State	9-1
8.	Michigan	9-1
9.	Oklahoma State	9-1
10.	Ole Miss	8-2
11.	Baylor	8-2
12.	Oklahoma	9-1
13.	Wake Forest	9-1
14.	BYU	8-2
15.	UTSA	10-0
16.	Texas A&M	7-3
17.	Houston	9-1
18.	lowa	8-2
19.	Wisconsin	7-3
20.	Pittsburgh	8-2
21.	Arkansas	7-3
22.	Louisiana	9-1
23.	San Diego State	9-1
24.	Utah	7-3
25.	NC State	7-3
Others Receiving Votes: Mississippi State 52, Auburn 43, Appalachian State 32, Penn State		
31, Co	astal Carolina 28, Utah State 12, Kansas State 12, SMU 9, Kentucky 9, Pure	due 4.

USA TODAY SPORTS AFCA COACHES POLL

Week 12 (Nov. 14)			
Rk.		Record	
1.	Georgia	10-0	
2.	Alabama	9-1	
3.	Cincinnati	10-0	
4.	Ohio State	9-1	
5.	Oregon	9-1	
6.	Notre Dame	9-1	
7.	Michigan	9-1	
8.	Michigan State	9-1	
9.	Oklahoma State	9-1	
10.	Ole Miss	8-2	
11.	Oklahoma	9-1	
12.	Wake Forest	9-1	
13.	Baylor	8-2	
14.	lowa	8-2	
15.	BYU	8-2	
16.	Texas A&M	7-3	
17.	Houston	9-1	
18.	UTSA	10-0	
19.	Pittsburgh	8-2	
20.	Wisconsin	7-3	
21.	Louisiana	9-1	
22.	Arkansas	7-3	
23.	San Diego State	9-1	
24.	NC State	7-3	
25.	Utah	7-2	
Others Receiving Votes: Kentucky 113; SMU 45; Coastal Carolina 34; Appalachian State 31;			

Mississippi State 26; Penn State 20; Auburn 18; Utah State 9; Purdue 7; Louisville 5; Kansas State 4; Fresno State 4; Clemson 4; Arizona State 2.

COLLEGE FOOTBALL PLAYOFF RANKINGS

Week 2 (Nov. 9)		
Rk.	Team	Record
1.	Georgia	9-0
2.	Alabama	8-1
3.	Oregon	8-1
4.	Ohio State	8-1
5.	Cincinnati	9-0
6.	Michigan	8-1
7.	Michigan State	8-1
8.	Oklahoma	9-0
9.	Notre Dame	8-1
10.	Oklahoma State	8-1
11.	Texas A&M	7-2
12.	Wake Forest	8-1
13.	Baylor	7-2
14.	BYU	8-2
15.	Ole Miss	7-2
16.	NC State	7-2
17.	Auburn	6-3
18.	Wisconsin	6-3
19.	Purdue	7-2
20.	lowa	7-2
21.	Pittsburgh	7-2
22.	San Diego State	8-1
23.	UTSA	9-0
24.	Utah	6-3
25.	Arkansas	6-3

inside the UTSA 5-yard line to secure a 52-46 victory. Hicks recorded 2.5 sacks and a pair of pressures in the 45-16 win at Louisiana Tech. For his UTSA career, he has tallied 98 tackles, 25.5 TFL to rank third in program history, eight sacks, five pass breakups, three forced fumbles and a pair of INTs.

A WILY VETERAN

UTSA outside linebacker Charles Wiley has emerged as one of the leaders on the defensive side of the ball. The super senior has registered 29 tackles, including eight tackles for loss and 2.5 sacks, as well as four quarterback hurries and two fumble recoveries. He had three stops and returned a fumble 44 yards for a touchdown in UTSA's 54-0 rout of Lamar before registering five tackles, including 1.5 sacks for a total of 12 yards, and a pair of pressures in the 27-13 victory against Middle Tennessee. He posted three tackles, including a half-tackle for loss, in the 24-17 win over UNLV and then tallied five stops and a PBU versus WKU and a sack for a 22-yard loss in the 45-0 shutout of Rice. He recovered his second fumble of the fall in the 27-17 win over Southern Miss and now ranks 12th among FBS players in that category. A native of Stockbridge Ga., who transferred from Ole Miss in 2020, Wiley has piled up 129 tackles, including 30 behind the line of scrimmage, during his collegiate career with 72 stops, 18 TFL and 4.5 sacks coming in his two seasons at UTSA.

WISDOM IN THE SECONDARY

UTSA safety Rashad Wisdom has emerged as one of the unquestioned team leaders during his two-plus years on campus. One of seven current Roadrunners who starred at Converse Judson High School, he has played in 33 games and drawn 31 starts at safety during his career. He landed on preseason watch lists for the Chuck Bednarik and Jim Thorpe Awards after a sensational sophomore season that saw him earn first-team all-conference and Dave Campbell's Texas Football All-Texas College honors. Wisdom led the Roadrunners and ranked second in C-USA with 95 tackles and he picked off a league-high four passes, which tied the program's singleseason record. He also recorded a team-best 60 solo stops, 2.5 tackles for loss, a pair of forced fumbles and a pass breakup in 2020 and he returned an interception 81 yards for a touchdown for his second career pick-six, which is tied atop the program's all-time list, in the 51-48 double-overtime victory against Texas State last September. He started off his third year as a Roadrunner by making three tackles, forcing a fumble and breaking up a pass in UTSA's 37-30 season-opening victory over Illinois. He paced the defense with six stops in the 27-13 victory over Middle Tennessee and then tallied five tackles, including one behind the line, and a PBU in the 31-28 comeback win over Memphis. Wisdom led the Roadrunners with eight stops in the 24-17 victory against UNLV before logging a career high-tying 13 tackles, including matching the UTSA record with 11 solo stops, in the road win over WKU. He led the team in tackles with six in the 45-0 shutout of Rice and turned in double digit tackles for the second time this season and seventh time in his career with 10 in the 44-23 road triumph over UTEP. He paces the defense with 63 total tackles and 47 solo stops to go along with four PBUs, one hurry and a forced fumble this season. Wisdom's family has captured the hearts of the UTSA football program and the San Antonio community over the past two years by sharing the story of Rashad's younger brother, Bryce, who was diagnosed with cancer in 2019 and passed away at the age of 17 in July 2020.

RIQ THE FREAK

Tariq Woolen's development into one of UTSA's starting cornerbacks is unique. The Fort Worth native, whose nickname is Rig, started his college career as a wide receiver, catching 24 passes for 263 yards and a touchdown over his first two seasons. Late in his redshirt sophomore campaign, Woolen made the switch to the defensive side of the ball and posted a pair of tackles as a cornerback in the season finale against Louisiana Tech. Prior to the 2020 campaign, Woolen decided to make the position change permanent. That decision paid off as he emerged as one of the team's top defensive backs with 35 tackles, 2.5 tackles for loss, five pass breakups and an interception last fall. Earlier this year, he made Bruce Feldman's annual Freaks List, landing at the No. 6 spot out of 101 college football players after turning in eye-opening numbers during summer strength and conditioning testing. He leaped 11 feet, five inches in the broad jump and clocked a time of 4.34 seconds in the 40-yard dash, in which he hit 23.33 miles per hour. Woolen started off his senior season with a bang, recording a career-high nine tackles and a pass breakup in the 37-30 road triumph over Illinois. He added his second PBU of the year in the 54-0 shutout of Lamar before posting a TFL and a PBU in the 27-13 victory over Middle Tennessee and two more stops in the 31-28 comeback win at Memphis. Woolen picked off his second career pass and tallied three tackles in the 24-17 win over UNLV and then registered three tackles in the win at WKU. He is tied for second on the team with four passes defended and his three PBUs this season give him eight for his career.

VETERAN CORNER PROVIDES STEADY PRESENCE

With the most games played (43) and starts (31) among UTSA's cornerbacks, Corey Mayfield Jr. is one of the leaders in the secondary. A product of North Forney High School, Mayfield has appeared in all 10 games and made nine starts this season. He has posted 24 tackles, including 21 solo stops, two tackles for loss, one sack, a team-high two interceptions and a pair of pass breakups. He picked off his first pass of his fourth campaign to go along with two tackles in the 27-13 win over Middle Tennessee. He made three stops in the comeback win at Memphis and logged a season-best five tackles in the 52-46 road triumph over WKU. Mayfield logged his second interception of the season and fourth of his career when he stepped in front of a pass and returned it 49 yards to the end zone in the 45-0 shutout of Rice. He played a key role in another takeaway in the Southern Miss win, as his strip-sack in the fourth quarter led to Charles Wiley's 8-yard fumble return that set up the final score. The son of former Oklahoma and NFL defensive lineman Corey Mayfield is just outside the UTSA top five in career interceptions and his 17 career passes defended stand one shy of fifth place in program annals.

TACKLING MACHINE

UTSA inside linebacker Trevor Harmanson has emerged as one of the team's top tacklers during his time as a Roadrunner. The Dickinson High School product transferred to UTSA in 2019 following one season at Blinn College, and he made an immediate impact with 48 tackles, including 8.5 behind the line of scrimmage in his debut campaign. He enjoyed a breakout season in 2020, earning honorable mention All-Conference USA accolades after ranking second on the team with 73 tackles, including nine TFL, to go along with seven quarterback hurries, three pass breakups, an interception, one forced fumble and a fumble recovery. Harmanson, a preseason allleague pick by Athlon Sports and Phil Steele, opened his 2021 campaign by tying for the team high with nine tackles, which included a team-best seven solo stops, in the 37-30 road win over Illinois. He made a pair of tackles, including being part of a fourth-down stop, in the 27-13 victory over Middle Tennessee before posting four tackles in the 31-28 comeback win at Memphis. Harmanson logged nine stops during a two-game stretch in wins over UNLV and WKU, before recording a sack and returning an interception 40 yards for a touchdown in the 45-0 shutout of Rice. He matched his season with nine stops and forced a fumble that led to the go-ahead score in the 27-17 win over Southern Miss. Harmanson ranks second on the team with 45 tackles and 27 solo stops, and he has recorded 166 total tackles, 20 TFL, eight QB hurries, two interceptions, two forced fumbles and a pair of fumble recoveries in 34 games as a Roadrunner.

D-LINE FACTORY

In its short history, UTSA has made a name for itself by producing defensive linemen who have moved on to the professional ranks. Headlining that list is 2018 NFL first round draft pick Marcus Davenport, the 2017 Conference USA Defensive Player of the Year and a current member of the New Orleans Saints. Several current Roadrunners have their eyes on joining the likes of Davenport, current Detroit Lions defensive linemen Kevin Strong Jr., Eric Banks, Ashaad Mabry, Jason Neill and Brian Price. Leading the way is super senior Jaylon Haynes, a two-time honorable mention all-conference performer with 25 tackles for loss — fourth on UTSA's career chart — and eight sacks in 47 career games. The Roadrunners' experienced line also includes super senior Lorenzo Dantzler, who earned honorable mention all-league recognition a year ago and boasts 21.5 TFL and 10 sacks in 46 games as a Roadrunner. Brandon Matterson, a fourth-year player from San Antonio Brandeis High School, also made C-USA's honorable mention list in 2020 and he has logged 71 tackles and nine TFL in 39 career contests.

DEPENDABLE DUPLESSIS

UTSA place-kicker Hunter Duplessis has developed into a dependable option with his right leg during his career. A member of the Lou Groza Award preseason watch list and a Burlsworth Trophy nominee for the second straight year, he has made 18 of 23 field goals and a school-record 47 extra points in 2021. The former walk-on started his super senior season by making all three field-goal attempts and going 4 for 4 on extra points in the 37-30 road win over Illinois, earning Conference USA Special Teams Player of the Week honors. He turned in his second straight three-field-goal game after connecting from 46 yards twice and again from 41 in the 54-0 shutout of Lamar. Duplessis, who landed on the semifinalist list for the William V. Campbell Trophy for the second straight year, went 2 for 4 on field goals and 3 for 3 on PATs in the win over Middle Tennessee and then made all four PATs and drilled the game-winning 42-yarder as time expired in the 31-28 win over Memphis, earning him his second C-USA weekly award. He was good on his only try from 35 yards to go along with tying the UTSA record with seven PATs in the 52-46 win at WKU and he drilled all three field goal tries in the road win over UTEP, including a career-long 51-yarder that is tied for the second-longest kick in program history. He made two more field goals

and three PATs in the Southern Miss win and now has 44 for his career — five shy of Sean lanno's UTSA record — and a school-record 112 extra points for 244 points, 12 short of lanno's mark. He currently leads C-USA with 18 field goals and ranks sixth in the FBS with 1.8 field goals per game. The San Antonio Cole High School product was a Phil Steele honorable mention All-American, Lou Groza semifinalist and first-team all-conference selection in 2020 after he made 17 of 20 field goals and 40 of 41 PATs. Also an excellent student, he was the 2020-21 C-USA Football Scholar Athlete of the Year, a C-USA All-Academic Team selection, a Campbell Trophy semifinalist and a first-team CoSIDA Academic All-District honoree. Duplessis earned his bachelor's degree as a double major in cyber security and information systems, graduating with a 3.78 GPA in August 2020, and he currently carries a 4.0 GPA in technology management as part of an MBA program.

PUNTER FROM DOWN UNDER

In its short history, UTSA has developed consistent success in the punting game with the likes of Kristian Stern and Yannis Routsas, a 2017 Ray Guy Award semifinalist. Lucas Dean has emerged as the next in that strong punting lineage. A product of Prokick Australia and the first Roadrunner from Down Under, Dean has used an Australian Rules Football background to help provide UTSA with a weapon in the kicking game since his arrival on campus in 2019. As a true freshman, he averaged 40.8 yards on 65 punts and booted 12 of 50-plus yards. Dean provided quite the encore in 2020, shattering UTSA's single-season punting average record with a 46.0 mark to lead Conference USA and rank sixth nationally. A semifinalist for the Ray Guy Award, he was named C-USA Special Teams Player of the Year and a second-team All-American by the Sporting News. Dean registered 27 punts that pinned opponents inside the 20-yard line, including 15 inside the 10 and seven inside the 5, and he recorded 21 punts of 50-plus yards, including a career-best 67-yarder against Florida Atlantic, during his sophomore season. Dean opened his third season by averaging 44.2 yards on five punts with one inside the 20 and a long of 55 in the 37-30 road victory over Illinois. He averaged 50.8 yards on five punts with three inside the 20 and a long of 63 in the 31-28 win at Memphis and 45.6 yards on five punts with three inside the 20 against Rice. In his last outing, he averaged 47.0 yards on three punts with two inside the 10-yard line, including a 51-yarder that pinned Southern Miss at the 2. Dean, who is on the Ray Guy Award watch list and has been tabbed a preseason second-team All-American by the Sporting News, currently averages 44.4 yards per punt with 14 of his 33 kicks inside the 20.

JONES EMERGES AS PUNT RETURN THREAT

Sheldon Jones has emerged as one of the top punt returners in the nation this season. The New Orleans native currently ranks second in Conference USA and seventh in the FBS with an average punt return of 13.1 yards. Jones, whose nickname is Sticks, has returned 20 punts for 262 yards in 2021. He returned a punt 76 yards for a touchdown in the 54-0 rout of Lamar on Sept. 11 and he had five returns for 68 yards, including 33- and 22-yarders in the second half of the 27-13 victory over Middle Tennessee. He logged a 38yard return against WKU that prevented UTSA from starting a second-half possession from inside its own 10-yard line and had six returns for 39 yards with a long of 14 in the win over Rice. Jones is just the second Roadrunner to return a punt for a score, joining Kenny Harrison (2012 vs. Texas State). He owns UTSA career records for punt returns (63) and has amassed 381 punt return yards as a Roadrunner, while his current average of 6.0 yards per return ranks fourth on the school's career chart.

UTSA COLLECTS C-USA WEEKLY AWARDS

Five Roadrunners have earned a combined six Conference USA weekly awards this season. Frank Harris was named C-USA Offensive Player of the Week on Oct. 11 for his record-setting performance in the 52-46 win at WKU. He completed 28 of 38 passes for 349 yards and a school-record six touchdowns while also rushing for 51 yards for a program-best 400 yards of total offense and catching a 23-yard TD pass. On Sept. 27, Hunter Duplessis picked up his second C-USA Special Teams Player of the Week honor of the year after drilling the game-winning 42-yard field goal as time expired while Clarence Hicks grabbed a share of the defensive award after registering six tackles, three tackles for loss, a pair of sacks and a forced fumble in the 31-28 comeback win over Memphis. Trumane Bell II was named C-USA Defensive Player of the Week on Sept. 20 after posting four tackles, 2.5 tackles for loss, two sacks, a pair of quarterback hurries and a forced fumble to help the Roadrunners hold Middle Tennessee to 199 yards of offense, including only eight on the ground. Sheldon Jones was honored as C-USA Special Teams Player of the Week on Sept. 13 after returning a punt 76 yards for a touchdown in the 54-0 victory over Lamar, while Duplessis received special teams recognition the previous week after going 3 for 3 on field goals and 4 of 4 on extra points in the season-opening victory over Illinois.

UTSA NCAA/C-USA RANKING SUMMARY

(as of games played on Nov. 13)

Category	NCAA Rank	C-USA Rank	Value
3rd Down Conversion Pct	20	1	.459
3rd Down Conversion Pct Defense	27	4	.345
4th Down Conversion Pct	31	2	.643
4th Down Conversion Pct Defense	25	2	.400
Blocked Kicks		-	
Blocked Kicks Allowed	40	2	1
Blocked Punts	-	-	
Blocked Punts Allowed	1	1	0
Completion Pct	23	2	.661
Defensive TDs	3	1	5
Fewest Penalties	9	1	43
Fewest Penalties/Gm	8	1	4.3
Fewest Penalty Yards	31	1	446
Fewest Penalty Yards/Gm	31	1	44.6
	20	2	44.0
First Downs Defense	20		236
First Downs Offense		3	
Fumbles Lost	23	3	4
Fumbles Recovered	6	2	10
Kickoff Return Defense	98	11	22.87
Kickoff Returns	22	1	25.17
Net Punting	33	2	41.15
Passes Had Intercepted	22	2	5
Passes Intercepted	49	5	9
Passing Offense	41	5	257.0
Passing Yards Allowed	70	6	233.2
Passing Yards/Completion	62	8	12.3
Punt Return Defense	52	3	6.6
Punt Returns	17	2	13.19
Red Zone Defense	7	3	.680
Red Zone Offense	45	2	.878
Rushing Defense	6	1	89.9
Rushing Offense	41	2	189.2
Sacks Allowed	4	1	0.8
Scoring Defense	16	1	19.0
Scoring Offense	12	2	38.6
Tackles for Loss Allowed	38	4	4.5
Team Passing Efficiency	21	2	155.31
Team Passing Efficiency Defense	77	7	136.43
Team Sacks	33	2	2.6
Team Tackles for Loss	31	4	6.2
Time of Possession	44	6	30:29
Total Defense	20	2	323.1
Total Offense	20	3	446.2
Turnover Marain	205	1	<u>440.2</u> +10
	<u> </u>	3	
Turnovers Gained	8	<u> </u>	<u>19</u> 9
Turnovers Lost	8	I	9
Player Category	NCAA Rank	C-USA Rank	Value

		NCAA	C-USA	
Player	Category	Rank	Rank	Value
Sincere McCormick	All Purpose	24	3	126.2
Frank Harris	Completion Pct	26	2	.667
Hunter Duplessis	Field Goals/Gm	6	1	1.8
Lorenzo Dantzler	Fumbles Recovered	2	1	3
Kelechi Nwachuku	Fumbles Recovered	12	3	
Charles Wiley	Fumbles Recovered	12	3	2
Frank Harris	Passing TDs	23	3	20
Frank Harris	Points Responsible For	22	3	150
Frank Harris	Points Responsible For/Gm	24	3	15.0
Sheldon Jones	Punt Return TDs	4	1	1
Sheldon Jones	Punt Return Avg	7	2	13.1
Zakhari Franklin	Receiving TDs	16	2	8
Zakhari Franklin	Receiving Yards/Gm	30	6	83.3
Zakhari Franklin	Receptions/Gm	19	2	6.4
Sincere McCormick	Rushing TDs	23	2	11
Sincere McCormick	Rushing Yards	8	1	1,150
Sincere McCormick	Rushing Yards/Gm	8	1	115.0
Hunter Duplessis	Scoring	9	2	10.1
Frank Harris	Total Offense	30	4	270.6
Hunter Duplessis	Total Points	7	2	101
* only top-30 NCAA r	ankings listed			

UTSA's C-USA Player of the Week Honorees

Offense	
10/11	Frank Harris
Defense	
9/20	Trumane Bell II
	Clarence Hicks
Special	<u>Teams</u>
9/6	Hunter Duplessis
9/13	Sheldon Jones
9/27	Hunter Duplessis

HISTORIC WIN TO OPEN 2021

UTSA's 37-30 road win over Illinois in the season opener marked the program's second victory against a team from a Power Five conference and the first against a Big Ten Conference school. The Roadrunners' first win versus a Power Five program was a 17-10 triumph over Baylor on Sept. 9, 2017, in Waco. UTSA also improved to 9-2 overall in season openers with that victory.

RECORDS FALL IN HOME OPENER

Several program records fell in the 54-0 victory over Lamar in the home opener on Sept. 11. It marked the first shutout in school history, as the previous standard for fewest points allowed was three done three times, the last against Rice in 2018. UTSA also registered the largest margin of victory, nipping the previous mark of 53 set in the 56-3 win over Northwestern Oklahoma State in 2012. The Roadrunners limited Lamar to just 122 yards of offense, eclipsing the previous program record for fewest yards allowed of 149 established against Southern in 2017 but since broken by surrendering only 102 yards to Rice on Oct. 16. UTSA's point total in that win over the Cardinals marked the third most scored in a game.

OVERCOMING DEFICITS

UTSA's rally from a 21-point deficit in the 31-28 victory over Memphis on Sept. 25 marked the largest comeback win in school history. In 2011, the Roadrunners overcame a 14-0 deficit in a 17-14 overtime win over Georgia State, which stood as the program record until the come-from-behind victory against the Tigers. UTSA has rallied for a win from a 13-point deficit three times, most recently in a 27-26 triumph over Louisiana Tech last October at the Alamodome. Additionally, the Roadrunners trailed Louisiana by a 24-7 count in the third quarter of the 2020 First Responder Bowl before rallying to tie the score at 24-24 in an eventual 31-24 setback last December.

Largest Deficits Overcome In Win

Deficit	Final	Opponent	Date
21 (0-21)	31-28	at Memphis	9/25/21
14 (0-14)	17-14 (OT)	vs. Georgia State	10/29/11
13 (6-19)	27-26	vs. Louisiana Tech	10/24/20
13 (10-23)	24-23	at Old Dominion	11/9/19
13 (0-13)	21-13	at New Mexico	8/31/13
10 (0-10)	34-24	vs. Rice	11/21/15
10 (0-10)	16-13	vs. FIU	10/11/14

DOWN TO THE WIRE

UTSA is no stranger to close contests dating back to last season, as 14 of its last 22 have been one-score ballgames in the fourth quarter. In the season opener, UTSA held off Illinois 37-30 in a game that saw the Illini have a chance to tie things up with two throws into the end zone in the final seconds. The Roadrunners rallied from a 21-0 first-quarter deficit for a 31-28 victory over Memphis, as Hunter Duplessis' 42-yard field goal as time expired sealed the win. UTSA held off UNLV 24-17 on Oct. 2 before securing a 52-46 win at WKU a week later with an interception by Clarence Hicks in the final minute. The Roadrunners broke a 17-17 fourth-guarter deadlock against Southern Miss with two late scores in a 10-point victory in their last outing. In 2020, UTSA's matchups against Texas State, Stephen F. Austin, Middle Tennessee, UAB, No. 15 BYU, Army, Louisiana Tech, Southern Miss and No. 16 Louisiana all were one-score games in the final stanza. The Roadrunners posted a 5-4 record in those contests and are 5-0 this season for a combined mark of 10-4.

UTSA PAIR GARNERS PRESEASON ALL-AMERICA ACCOLADES

Sincere McCormick and Lucas Dean both earned spots on preseason All-America squads. McCormick was named a preseason second-team All-America running back by Athlon Sports, Phil Steele, Sporting News, USA TODAY and Walter Camp, while Dean is a preseason second-team choice at punter by Sporting News.

NINE ROADRUNNERS LAND ON WATCH LISTS

An unprecedented nine Roadrunners landed on preseason watch lists for national awards. Leading the way is All-America running back Sincere McCormick, who appeared on four different watch lists, while Hunter Duplessis, Frank Harris and Rashad Wisdom each made a pair of lists.

Watch List	Dimen
Watch List	Player
Chuck Bednarik Award	Rashad Wisdom
Biletnikoff Award	Zakhari Franklin
Davey O'Brien National Quarterback Awa	rd Frank Harris
Doak Walker Award	Sincere McCormick
Earl Campbell Tyler Rose Award	Sincere McCormick
Jim Thorpe Award	Rashad Wisdom
John Mackey Award	Leroy Watson
Lou Groza Áward	Hunter Duplessis
Manning Award	Frank Harris
Maxwell Award	Sincere McCormick
Outland Trophy	Spencer Burford
Polynesian Player of the Year Award	Ahofitu Maka
Ray Guy Award	Lucas Dean
Walter Camp Player of the Year Award	Sincere McCormick
Wuerffel Trophy	Hunter Duplessis

UTSA PICKED SECOND IN C-USA WEST

UTSA has been picked to finish second in Conference USA's West Division in a vote by media members who cover the league. The Roadrunners received nine first-place votes and have been projected second behind defending conference champion UAB, which collected 15 first-place votes Louisiana Tech is predicted to finish third in the West Division, followed by Southern Miss, Rice, North Texas and UTEP.

UTSA DUO COLLECTS C-USA PRESEASON HONORS

UTSA punter Lucas Dean was named Conference USA Preseason Specia Teams Player of the Year and running back Sincere McCormick was chosen as Č-USA Preseason Offensive Player of the Year in a vote by the league's head coaches. Both

d n s. n n	2. UTSA (9) 3. Louisiana Tech 4. Southern Miss 5. Rice 6. North Texas 7. UTEP
	EAST DIVISION 1. Marshall (17) 2. Florida Atlantic (6) 3. WKU (1) 4. Charlotte 5. Middle Tennessee 6. FIU 7. Old Dominion
'n	(first place votes in parentheses)

C-USA PRESEASON POLL

WEST DIVISION

1. UAB (15)

players won their respective conference superlative awards following their sophomore seasons in 2020, marking the first time UTSA picked up two such honors in the same year, while McCormick also was named C-USA Freshman of the Year in 2019.

BURFORD, WOOLEN PEGGED FOR PAIR OF PRE-DRAFT LISTS

UTSA offensive lineman Spencer Burford and cornerback Tariq Woolen have been named to the 2021-22 NFL Players Association Collegiate Bowl Big Board, as well as the Reese's Senior Bowl Watch List. Additionally, both players have received invites to the East-West Shrine Bowl, which will be played in February in Las Vegas. Burford, a San Antonio Wagner High School product, earned second-team all-conference honors last season after appearing in 11 games and drawing 10 starts at right or left tackle. He allowed just three hits on the quarterback and four sacks in 388 passblocking snaps in 2020, according to Pro Football Focus. Woolen, a Fort Worth native, appeared in 11 contests and made seven starts at cornerback last fall in his first full season on the defensive side of the ball. He registered 35 tackles, including 20 solo stops, 2.5 tackles for loss and 1.5 sacks, and also posted four pass breakups, two quarterback hurries and one interception.

TV BIRDS

Saturday's game against UAB will air on ESPN+, marking 107 straight televised/streamed appearances for the Roadrunners. All 12 of UTSA's regular season games have been selected for broadcast, which will extend that streak to at least 108. The last UTSA game that was not broadcast was the 2012 season finale against Texas State.

BROTHERLY DUOS

UTSA has two sets of brothers on the 2021 roster in offensive lineman Kevin Davis and wide receiver Isaiah Davis, along with outside linebackers Dadrian and Donyai Taylor.

DOZEN ROADRUNNERS BACK FOR SUPER SENIOR SEASON A dozen UTSA football seniors elected to return to the Roadrunners for an extra year of eligibility in 2021, taking advantage of an NCAA blanket waiver for all 2020 fall sports student-athletes due to the COVID-19 pandemic. The 12 Roadrunners who are back for their super senior season are:

Myles Benning, TE B.J. Daniels, RB Lorenzo Dantzler, DL Hunter Duplessis, PK Jalyn Galmore, OL Jaylon Haynes, DL DeQuarius Henry, OLB Clarence Hicks, OLB Antonio Parks, S Dominic Pastucci, OL Leroy Watson, TÉ Charles Wiley, OLB

A FOCUS ON RECRUITING TEXAS

UTSA's 115-man roster features 90 players — 78% — who hail from the state of Texas. The next-closest state is Louisiana with seven, while there are five players from Mississippi. California and Florida are considered home for three players apiece and two are from Georgia. UTSA has one player each from Iowa, Hawai'i, Tennessee and Virginia, while Lucas Dean is the first Roadrunner from Australia.

KEEPING THEM HOME

UTSA head coach Jeff Traylor and his staff have placed an emphasis on recruiting the city of San Antonio and surrounding area. The current roster includes 29 players from Greater San Antonio with a team-high seven hailing from perennial power Converse Judson High School.

Player (High School)

Josh Adkins (Smithson Valley) Rudy Aleman Jr. (Warren) Brenden Brady (Steele) Spencer Burford (Wagner) Oscar Cardenas (Brandeis) JayVeon Cardwell (Steele) Cade Collenback (O'Connor) Hunter Duplessis (Cole) Frank Harris (Clemens) Caden Holt (New Braunfels Canyon) Jaden Jones (East Central) Ethan Laing (Boerne Champion) Caleb Lewis (Steele) De'Anthony Lewis (Judson) Frankie Martinez (East Central) Brandon Matterson (Brandeis) Sincere McCormick (Judson) Trey Moore (Smithson Valley) Xavier Player (Steele) Jalen Rainey (Brandeis) Jaren Randle (Johnson) Robert Rigsby (Judson) Justin Rodriguez (Johnson) Daniel Santallana (East Central) Kamron Scott (Judson) Xavier Spencer (Judson) Dre Spriggs (Harlan) Julon Williams (Judson) Rashad Wisdom (Judson)

UTSA'S 210 TRIANGLE OF TOUGHNESS

UTSA head coach Jeff Traylor has installed many new ideas, including his Culture Pillars: Integrity, Passion, Mental & Physical Toughness, Selfless and Perfect Effort. As part of that new culture, the players voted after fall camp on who would earn single-digit jersey numbers, a reward for representing mental and physical toughness on and off the field. The numbers 2, 1 and 0 San Antonio's area code – were chosen for the players voted to represent the 210 Brand, the UTSA Triangle of Toughness. Below are the single-digit jersey numbers as voted by their teammates:

- 0 Frank Harris, Rashad Wisdom
- 1 Jaylon Haynes, Leroy Watson 2 Joshua Cephus, Charles Wiley

- a Sincere McCormick, Tariq Woolen
 4 Zakhari Franklin, Antonio Parks
 5 Brenden Brady, Hunter Duplessis
- 6 Lorenzo Dantzler
- 7 Dadrian Taylor
- 8 Josh Adkins, Jamal Ligon
- 9 Clarence Hicks

Trevor Harmanson also was voted into the single-digit group but elected to stay in No 15, while offensive linemen Spencer Burford, Makai Hart and Ahofitu Maka also received the necessary votes but cannot change to a single-digit number due to their position.

LEADERSHIP COUNCIL ELECTED

Prior to the season, UTSA elected a Leadership Council made up of representatives from each position group.

Quarterbacks — Josh Adkins, Frank Harris Running Backs - Brenden Brady, Sincere McCormick Wide Receivers – Joshua Cephus Tight Ends — Leroy Watson Offensive Line — Spencer Burford, Ahofitu Maka Defensive Line — Lorenzo Dantzler, Jaylon Haynes Inside Linebackers — Jamal Ligon Outside Linebackers (S) — Dadrian Taylor Outside Linebackers (W) — Charles Wiley Safeties — Rashad Wisdom Cornerbacks — Ken Robinson Special Teams — Myles Benning, Kelechi Nwachuku Specialists – Hunter Duplessis

UP NEXT

UTSA will travel to Denton to face North Texas on Saturday, Nov. 27. Kickoff is set for 1 p.m. and the game will air on ESPN+ and Ticket 760 AM.



Jeff Traylor Head Coach



Barry Lunney Jr. Offensive Coordinator/ Quarterbacks



Jess Loepp **Co-Defensive Coordinator/Safeties**



Rod Wright Co-Defensive Coordinator/ **Defensive Line**



Will Stein Passing Game Coordinator/ Wide Receivers



Tommy Perry

Special Teams

Coordinator

Julian Griffin Running Backs



Matt Mattox

Run Game Coordinator/

Offensive Line

Nick Graham Cornerbacks



Kurt Traylor Tight Ends

« IN THE BOOTH »



Brad Sherrod Linebackers



« ON THE SIDELINE »

« UTSA COACHING STAFF SPEED CHART »

« UTSA FOOTBALL MEDIA POLICY »

The UTSA Athletics Communications Office assists members of the media with their coverage of all 17 Roadrunners sports by coordinating interviews and providing feature ideas, notes, statistics and any other information needed to cover the athletics department. Media members may check the UTSA Athletic's official website – goUTSA.com – for the latest information on all Roadrunners sports.

INTERVIEW POLICY

All interviews with UTSA student-athletes and coaches must be arranged at least 24 hours in advance by contacting the Athletics Communications Office. Telephone interviews are available to the media on a "call-back" basis ONLY and at a time that is convenient for the interviewee. Contact information (i.e., cell phone numbers) for student-athletes and coaches WILL NOT be provided to the media.

MEDIA AVAILABILITY

During the season, UTSA head coach Jeff Traylor will be available during a Monday media roundtable session. Coach Traylor and student-athletes will be available post-practice on Tuesdays and Wednesdays. All interview requests for the week should be made by 3 p.m. on Mondays.

PRACTICE POLICIES

UTSA football practices take place at the RACE practice fields on the Main Campus. Practices are closed during the season. Questions pertaining to practice schedules and specific media information regarding coverage for all other sports may be directed to Kyle Stephens and/or Brent Ingram.

POSTGAME PROCEDURES

Following a brief cooling-off period, UTSA head coach Jeff Traylor and requested student-athletes will be made available for interviews via Zoom or in a socially distanced setting.

CREDENTIALS

Media members may request credentials to cover UTSA's six home football games by visiting goUTSA.com/fbcredentials.

CONFERENCE USA

Conference USA provides digital media guides, notes, league statistics and standings, logos and video content online at *conferenceusa.com*. The football media relations contact is Jordan Stepp and he can be reached at (805) 551-8648 or jstepp@c-usa.org.

« WHO TO CONTACT »

Associate AD/Athletics Communications Kyle Stephens cell: (210) 887-3636 email: kyle.stephens@utsa.edu

Associate Athletics Communications Director Brent Ingram cell: (210) 845-8651 email: brent.ingram@utsa.edu

« ON THE INTERNET »

goUTSA.com

The official website of UTSA Athletics is the home for all the football information you need. Schedules, results, rosters, bios, stats, releases, game notes and the 2019 media guide and supplement can be found here.

ConferenceUSA.com

The official website of Conference USA contains updated standings, results, schedules, stats, releases, notes and much more.

uabsports.com

The official website of UTSA's opponent this week.

« FOLLOW UTSA ON SOCIAL MEDIA »

UTSA Athletics

- f)/UTSAAthletics
- @UTSAAthletics
- @@UTSAAthletics

UTSA Football

- f)/UTSAFTBL
- **@UTSAFTBL**
- @CoachTraylor
- @@UTSAFTBL

collegepressbox

collegepressbox is the official media website for Division I football. Access and download game notes, quotes, statistics, media guides, headshots, logos and more for all FBS schools, conferences, postseason games, awards and the College Football Playoff. For access, please register for an account at collegepressbox.com/register.

« UTSA ROADRUNNERS FOOTBALL WEEKLY SCHEDULE (SUBJECT TO CHANGE) »

MONDAY, NOV. 15	TUESDAY, NOV. 16	WEDNESDAY, NOV. 17	THURSDAY, NOV. 18	FRIDAY, NOV. 19	SATURDAY, NOV. 20	SUNDAY, NOV. 21
Off Day	Practice (closed)	Practice (closed)	Practice (closed)	Practice (closed)	Game Day vs. UAB	Practice (closed)
9:30 a.m. Media Roundtable with Jeff Traylor via Zoom	10:15 a.m. Coach Traylor & player interviews after practice	10:15 a.m. Coach Traylor & player interviews after practice Jeff Traylor Radio Show 8-9 p.m. Ticket 760 AM Sand Box (7280 UTSA Blvd)		« No Media Availability »	2:30 p.m. ESPN+ Postgame Interviews Locker room closed. Coach Traylor & players available after 10-minute cooling off period	« No Media Availability »



JEFF TRAYLOR

Head Coach Second Season (Stephen F. Austin, '90) @CoachTraylor

Introduced as UTSA head coach on Dec. 9, 2019, Jeff Traylor has had an immediate and positive impact on the program in a short period of time.

The third head coach in school history, Traylor guided the Roadrunners to a 7-5 overall record, a runner-up finish in Conference USA's West Division with a 5-2 mark and an appearance in the 2020 SERVPRO First Responder Bowl in his first season at the helm. The seven wins are the most by a first-year UTSA head coach, while the Roadrunners notched the best overall and conference win totals since the 2013 team went 7-5 and 6-2. UTSA received votes in a national poll, collecting two votes for the Associated Press Top 25 following the 3-0 start, for the first time in program history during Traylor's debut campaign.

The 2020 season also saw the Roadrunners recognized with an unprecedented number of individual awards on both the conference and national levels.

Lucas Dean, Hunter Duplessis and Sincere McCormick received All-America accolades, while McCormick also was a finalist for the Earl Campbell Tyler Rose Award. Additionally, Duplessis (Campbell Trophy, Lou Groza Award) and McCormick (Doak Walker Award) were national award semifinalists, while Frank Harris made the Davey O'Brien QB Class of 2020. Dean was tabbed C-USA Special Teams Player of the Year and McCormick was named C-USA Offensive Player of the Year, while a total of 23 Roadrunners were recognized by the league's head coaches, including 19 as all-conference and four on the all-freshman team. The Roadrunners collected a program-record 11 C-USA Player of the Week certificates — seven more than any previous year — and a trio of national player of the week accolades in McCormick (Earl Campbell Tyler Rose National Player of the Week), Dean (Ray Guy Award Punter of the Week) and Rashad Wisdom (Jim Thorpe Award Player of the Week).

Traylor has 30 years of coaching experience including a highly successful 15-year career as head coach at Gilmer High School, where he led teams to three state championships and two state runner-up finishes and won more than 87% of his games, a winning percentage that ranks 10th all-time in Texas high school history.

Prior to coming to the Alamo City, the Gilmer native served as associate head coach and running backs coach for two seasons at Arkansas, where he helped sign the school's first top-20 recruiting class. Prior to that, he served in the same role at SMU for the 2017 season. He began his collegiate coaching career as the special teams coordinator and tight ends coach at Texas in 2015 before becoming the Longhorns' associate head coach for offense and wide receivers coach the following year.

Traylor's impact on the offense was felt immediately in his first season at Arkansas, as his running backs corps racked up 1,721 yards and 11 touchdowns in 2018. The unit was led by Rakeem Boyd, who rushed for more than 100 yards in three different SEC games, including a seasonbest 113 against Vanderbilt. The Houston Stratford High School product took over the starting tailback role in the fifth game of the season came and his most impressive stretch of the season came during a four-game stretch against Alabama, Ole Miss, Tulsa and Vanderbilt, as he topped the century mark three times and totaled 423 yards. His 102 yards against Alabama made him the first Arkansas running back to eclipse 100 yards against the Crimson Tide since Darren McFadden in 2007.

In Traylor's second season coaching the Arkansas running backs, Boyd rushed for 1,133 yards and eight touchdowns on 184 carries (6.2 avg.) to spearhead a ground game that accumulated 1,766 yards. Boyd topped 100 yards in five contests, including a season-best 185 and two scores on just eight attempts against Western Kentucky. He also rushed for 100-plus against Portland State (114), Colorado State (122), Kentucky (134) and Mississippi (114).

Prior to his time at Arkansas, Traylor spent the 2017 season as associate head coach and running backs coach at SMU under Chad Morris. He also served as the Mustangs' interim coach before joining Morris' staff at Arkansas.

During his one year at SMU, Traylor's running backs piled up 2,223 yards on the ground. Three players rushed for 500-plus yards, with Xavier Jones leading the group at 1,075. The Mustangs topped the 200-yard mark on the ground six times, including a season-best 311 in a win against Arkansas State. SMU ranked in the top 20 nationally in several offensive categories, including 12th in scoring offense and 15th in total offense.

Prior to his time in Dallas, Traylor spent two seasons at Texas. He was the tight ends coach and special teams coordinator in 2015 and then the associate head for offense and wide receivers coach in 2016, when the Longhorns boasted the nation's No. 16-ranked offense that averaged 491.3 yards per game. During his time as the lead recruiter, he helped the Longhorns sign the No. 7-ranked recruiting class in the country in back-to-back years and was named Scout.com's Big 12 Recruiter of the Year. He recruited punter Michael Dickson, who went on to earn multiple All-America honors, win Big 12 Conference Special Teams Player of the Year in 2016 and 2017 as well as the 2017 Ray Guy Award, and currently punts for the Seattle Seahawks.

Traylor built his hometown program into a prep powerhouse during his 15-year tenure leading the Buckeyes.

A four-time Texas High School Coach of the Year, he posted a 175-26 record (.871 winning percentage) and led Gilmer to five state championship game appearances, three state titles (2004, '09, '14) and 12 district crowns. The Buckeyes turned in a pair of perfect 16-0 seasons, won 10-or-more games 11 times and registered seven 13-win seasons and three 15-win campaigns during his career.

In 2014, his undefeated Class 4A Division II state championship team boasted one of the most prolific offenses in Texas prep history. Gilmer scored 950 points, the second-most in state history, averaging 59.4 points and 536.1 yards over the 16-game season. The Buckeyes topped 60 points nine times, including two 80-point performances. Gilmer also averaged 536.1 total yards per game (8,577 yards) behind a balanced 293.9 passing yards and 242.1 rushing yards per contest. The defense was equally dominant, allowing only 276 points (17.3) with five single-digit efforts and two shutouts, while recording 23 interceptions and forcing 17 fumbles. Gilmer closed out the season with a win over West Orange-Stark and had eight different players earn 4A All-State honors from either the Associated Press or Texas Sports Writers Association.

Gilmer's two other state titles under Traylor both came in Class 3A in 2004 (Division II) and 2009 (Division I), before the change in class structure in Texas high school football moved the school into 4A. After 15 years on its sidelines, Gilmer renamed Buckeye Stadium to Jeff Traylor Stadium to honor his successful career.

Inducted into the East Texas Coaches Association Hall of Honor in 2019, Traylor has received numerous coaching honors, including being named Coach of the Decade (2000s) by the Tyler Morning Telegraph. He is a 12-time District Coach of the Year, four-time East Texas Coach of the Year and a four-time Ted Jeffries Award winner. He has received the Carl Padilla Coach of the Year, KYKX Coach of the Year and Old Coach Network Coach of the Year awards twice each.

Traylor began his coaching career as an assistant coach at Big Sandy High School in 1990-93 before a seven-year stint (1994-2000) at Jacksonville High School where he served as passing coordinator, defensive backs coach, receivers coach and special teams coordinator. There, he helped coach future NFL quarterbacks Josh McCown and Luke McCown and former Texas A&M standout signal-caller Randy McCown.

A 1986 graduate of Gilmer High School, Traylor earned both undergraduate (1990) and graduate (2002) degrees in education from Stephen F. Austin while playing football as a walk-on.

He and his wife, Cari, have three children: Jordan, Jacob and Jaci.

«2021 UTSA ROSTER»

ΑL							KICAL
#							
8	#	Name	Pos.	Ht.	Wt.	YrExp.	Hometown (High School/Previous School[s])
71							Schertz, Texas (Clemens HS) Converse, Texas (Judson HS)
73	1		DL	6-2	300		Wharton, Texas (Wharton HS)
64	1	Leroy Watson	TE	6-5	275	Sr2L	Snellville, Ga. (Shiloh HS/Hutchinson [Kan.] CC)
31	2	Joshua Cephus	WR	6-3	190	Jr2L	Houston, Texas (Dekaney HS)
97	2	Charles Wiley	OLB	6-3	255	Sr1L	Stockbridge, Ga. (Stockbridge HS/Mississippi)
49							Converse, Texas (Judson HS)
37							Fort Worth, Texas (Arlington Heights HS) Cedar Hill, Texas (Cedar Hill HS)
	4	Antonio Parks	S	5-8	190	Sr2L	Reserve, La. (East St. John HS/Arizona)
	5	Brenden Brady	RB	5-11	215	Sr3L	Cibolo, Texas (Steele HS)
	5	Hunter Duplessis	PK/P	5-9	190	Sr3L	San Antonio, Texas (Cole HS)
	6						Starkville, Miss. (Starkville HS/East Mississippi CC)
		,					Shiner, Texas (Shiner HS) Bulverde, Texas (Smithson Valley HS/New Mexico State)
							Tyler, Texas (Lee HS)
	9	Clarence Hicks	OLB	6-2	225	Sr2L	Pensacola, Fla. (Pine Forest HS/Hutchinson [Kan.] CC)
	<u>10</u>	Clifford Chattman	S	6-5	190	SrTR	New Orleans, La. (McDonogh 35 HS/Texas A&M)
84	<u>10</u>	Lowell Narcisse	QB	6-2	255	Sr2L	Vacherie, La. (St. James HS/LSU/Mississippi Gulf Coast CC)
16	11				210		McAllen, Texas (Memorial HS)
2							Alcoa, Tenn. (Alcoa HS) McAllen, Texas (Sharyland Pioneer HS)
10		0	OLB	6-1	205	So1L	Shiner, Texas (Shiner HS)
88	13	Sheldon Jones	WR	5-9	160	Sr3L	New Orleans, La. (Warren Easton HS)
95	<u>13</u>	Jahmal Sam	S	5-9	185	So1L	New Orleans, La. (Warren Easton HS)
83	<u>14</u>	Isaiah Davis	WR	6-1	195	So1L	El Paso, Texas (Pebble Hills HS)
17		,					New Orleans, La. (Landry-Walker HS)
							Dickinson, Texas (Dickinson HS/Blinn CC) Wimberley, Texas (Wimberley HS)
							Cibolo, Texas (Steele HS/Oklahoma State)
	16	Allen Horace II	TE	6-4	250	So1L	Crockett, Texas (Crockett HS)
	<u>16</u>	Dru Prox	ILB	6-2	225	SrTR	Kaufman, Texas (Kaufman HS/Kansas)
	<u>17</u>	Kaedric Cobbs	RB	5-10	210	So1L	Denton, Texas (Guyer HS)
		,					Humble, Texas (Atascocita HS)
							Grenada, Miss. (Grenada HS/Mississippi Gulf Coast CC) Stafford, Texas (Stafford HS)
							Austin, Texas (Stony Point HS/Mt. San Antonio [Calif.] College)
35	19	Julon Williams	WR	5-9	190	Jr1L	Converse, Texas (Judson HS/Houston)
80	20	Denzel Feaster	ILB	6-3	225	SrTR	Austin, Texas (Manor HS/Kansas)
5	20						Del Valle, Texas (Del Valle HS/Missouri)
29		Ron Robinson					Grand Prairie, Texas (South Grand Prairie HS)
20	1						San Antonio, Texas (Johnson HS) Rosenberg, Texas (Lamar Consolidated HS/Mary Hardin-Baylor)
4							Converse, Texas (Judson HS)
70	24	Jalen Rainey	СВ	6-4	200	FrHS	San Antonio, Texas (Brandeis HS)
32	24	Dre Spriggs	WR	6-3	170	FrHS	San Antonio, Texas (Harlan HS)
	25	Avery Morris	ILB	6-2	225	So1L	Humble, Texas (Atascocita HS)
	1						Forney, Texas (North Forney HS)
	1						Missouri City, Texas (Ridge Point HS) Houston, Texas (Cypress Ridge HS)
							Carrollton, Texas (Hebron HS)
	29	Kyle Eaves	WR	5-9	145	FrSQ	Austin, Texas (Lake Travis HS)
	<u>29</u>	Xavier Player	СВ	6-0	175	FrTR	Cibolo, Texas (Steele HS/Oklahoma State/Blinn JC)
	<u>30</u>	De'Anthony Lewis	RB	6-1	195	FrHS	Converse, Texas (Judson HS)
15	<u>31</u>		RB			FrHS	San Augustine, Texas (San Augustine HS)
0	1						El Paso, Texas (Del Valle HS/Arkansas) New Braunfels, Texas (Canyon HS)
77	1						Melbourne, Fla. (Palm Bay HS)
37	33	Lamonte McDougle	DL	6-0	290	JrTR	Pompano Beach, Fla. (Deerfield Beach HS/Washington State)
1	34	Colby McBerty	P/PK	6-5	180	FrSQ	College Station, Texas (A&M Consolidated HS)
58	<u>34</u>	JaCorey Hyder	TE	6-3	245	FrHS	Woodville, Texas (Woodville HS)
	35	Lucas Dean	<u>Р</u>	6-2	205	Jr2L	Dunsborough, Australia (St Mary MacKillop College)
45 9	1	,	<u>S</u> CB	<u>6-2</u> 5-10	<u>210</u> 175	FrSQ So1L	Killeen, Texas (Harker Heights HS) Dallas, Texas (Wilson HS)
	<u>36</u>	Sean Berry Myles Benning	TE	<u> </u>	250	<u>So11</u> Sr2L	Dallas, Texas (Wilson HS) The Colony, Texas (The Colony HS/Navy)
20							
32 16	<u>37</u> <u>37</u>	Nate Hawkins	ILB	6-0	220	FrSQ	Katy, Texas (Seven Lakes HS)
	8 71 73 64 31 97 49 37 36 81 5 90 63 74 53 84 16 2 10 88 95 83 17 52 28 33 6 14 61 35 80 5 20 4 70 32 79 72 86 14 35 0 77 37 1 58 45	# 0 8 # 0 0 73 1 64 1 31 2 97 2 49 3 37 4 36 4 81 5 5 6 90 7 63 8 74 9 53 10 84 10 16 11 2 11 10 12 10 12 10 12 10 12 10 12 11 15 52 15 45 16 28 16 33 17 6 17 14 18 61 17 14 18 61 19 35 19 80 20 5 20 21	# Name 8 Ø Frank Harris 0 Rashad Wisdom 73 1 Jaylon Haynes 64 1 Leroy Watson 31 2 Joshua Cephus 97 2 Charles Wiley 97 3 Sincere McCornick 49 3 Tariq Woolen 37 4 Zakhari franklin 36 4 Antonio Parks 81 5 Brenden Brady 51 6 Lorenzo Dantzler 90 7 Dadrian Taylor 63 8 Josh Adkins 74 9 Clarence Hicks 53 10 Clifford Chattman 84 10 Lowell Narcisse 16 11 Kelechi Nwachuku 2 11 Tykee Ogle-Kellogg 10 12 Donyai Taylor 88 13 Sheldon Jones 95 13 Jahmal Sam 14	# Name Pos. 0 Frank Harris GB 0 Rashad Wisdom S 73 1 Jaylon Haynes DL 64 1 Leroy Watson TE 31 2 Joshua Cephus WR 97 3 Sincere McCornick RB 31 2 Joshua Cephus WR 97 3 Sincere McCornick RB 33 Tariq Woolen CB Sincere McCornick RB 4 Zakhari Franklin WR Sincere McCornick RB 5 Brenden Brady RB Sincere McCornick Sincere McCornick RB 6 Lorenzo Dantzler DL DL O C 6 Lorenzel Hicks OLB Sincere McCornick Sincere GB 16 Lowell Narcisse GB D Lowell Narcisse GB 7 D Clarence Hicks OLB Sincere Hicks OLB 7 D	# Name Pos. Ht. 0 Frank Harris QB 6-0 73 0 Rashad Wisdom S 5-9 1 Jaylon Haynes DL 6-2 64 1 Lercy Watson TE 6-5 31 2 Joshua Cephus WR 6-3 97 3 Sincere McComick RB 5-9 49 3 Tariq Woolen CB 6-4 37 4 Zakhari Franklin WR 6-1 36 4 Antonio Parks S 5-9 5 6 Lorenzo Dantzler DL 6-1 103 B Josh Adkins QB 6-2 53 10 Clifford Chothman S 6-5 84 10 Lowell Narcisse QB 6-1 10 12 Danyai Taylor OIB 6-1 11 Tykee Ogle-Kellog WR 6-1 11	# Name Pos. Ht. Wh. 8 0 Frank Harris QB 6-0 200 73 1 Daylon Haynes DL 6-2 300 64 1 Leroy Watson TE 6-2 300 64 1 Leroy Watson TE 6-5 275 31 2 Charles Wiley OUB 6-3 255 47 3 Sincere McCornick RB 5-9 205 35 Taria Woolen CB 6-4 205 36 4 Antonio Parks S 5-8 190 5 6 Lorenzo Dantzler DL 6-1 260 90 Z Dadrian Taylor OLB 5-11 715 63 B Josh Adkins QB 6-2 2205 31 10 Lowall Ikon:size QB 6-2 2255 36 10 Lowall Ikon:size QB 6-2<	# Name Pos. Ht. Wh. Yr-Exp. 71 0 Frank Harris GB 6-0 200 Sr21. 73 1 Jaylon Haynes DL 6-2 300 Sr41. 641 1 leroy Watson TE 6-5 275 Sr21. 73 1 Jashua Caphus WR 6-3 1900 Jr21. 97 2 Charles Wiley OLB 6-3 2055 Sr11. 3 Sincare McCornick RB 5-19 0.5 Sr21. 4 Zakhan Frankin WR 6-1 1855 Jr21. 5 Benden Brady RB 5-11 215 Sr31. 63 B Josh Adkins GB 6-2 200 Sr31. 64 Antonic Gales. GB 6-2 205 Sr21. 63 Lowal Illor GB 6-2 205 Sr21. 74 B. Josh Adkins

«2021 UTSA ROSTER»

ALPHABETICAL			NUMERICAL									
Name	#											
Aalik Jones	18	#	Name	Pos.	Ht.	Wt.	YrExp.	Hometown (High School/Previous School[s])				
iden Jones	50	<u>40</u>	Jimmori Robinson	OLB	6-6	235	SoTR	Alexandria, Va. (Hayfield Secondary HS/Monroe [N.Y.] College				
neldon Jones	13	<u>41</u>	De'Marco Guidry	ILB	6-0	220	Sr2L	La Marque, Texas (La Marque HS)				
		<u>44</u>	Ronald Triplette	DL	6-2	260	FrTR	Houston, Texas (Shadow Creek HS/Kansas State)				
nan Laing	91	<u>45</u>	Ke'Chawn Compton	TE	6-2	240	JrSQ	Beaumont, Texas (Central HS)				
ke Lapeze	76	<u>45</u>	DeQuarius Henry	OLB	6-3	240	Sr4L	Houston, Texas (Sharpstown HS)				
aleb Lewis	54	<u>49</u>	Trumane Bell II	DL	6-2	255	Jr2L	Dallas, Texas (Lake Highlands HS)				
'Anthony Lewis	30	<u>50</u>	Jaden Jones	DL	6-2	300	FrSQ	San Antonio, Texas (East Central HS)				
nnedy Lewis	85	<u>52</u>	Cade Collenback	LS	6-2	240	Jr1L	San Antonio, Texas (O'Connor HS/Tyler JC)				
nal Ligon	8	<u>53</u>	Caleb Cantrell	LS	5-11	215	Sr2L	Hurst, Texas (Birdville HS/Wyoming)				
lon Lott	28	<u>54</u>	Caleb Lewis	OLB	6-3	225	FrHS	Cibolo, Texas (Steele HS)				
er Mahnke	38	<u>55</u>	Ahofitu Maka	OL	6-3	335	Sr2L	Honolulu, Hawaiʻi (Punahou HS/Independence [Kan.] CC)				
		<u>56</u>	Trey Moore	OLB	6-2	250	FrHS	Spring Branch, Texas (Smithson Valley HS)				
ofitu Maka	55	<u>56</u>	Alex Wyant	OL	6-5	310	JrTR	Santa Ana, Calif. (Foothill HS/Orange Coast College/UConn)				
lie Lee Marburger	12	<u>58</u>	Terrell Haynes	OL	6-3	340	Jr2L	Arlington, Texas (Seguin HS)				
nkie Martinez	68	<u>61</u>	Kevin Davis	OL	6-3	335	Sr3L	Angleton, Texas (Angleton HS)				
ndon Matterson	99	<u>62</u>	Robert Rigsby	OL	6-4	330	FrHS	Converse, Texas (Judson HS)				
rey Mayfield Jr.	26	<u>63</u>	Jordan Brown	OL	6-3	325	FrSQ	Manvel, Texas (Manvel HS)				
lby McBerty	34	<u>64</u>	Ernesto Almaraz	OL	6-2	295	Jr1L	Los Angeles, Calif. (Salesian HS/East Los Angeles College)				
cere McCormick	3	<u>65</u>	Kamron Scott	OL	6-4	340	FrHS	Converse, Texas (Judson HS)				
		<u>66</u>	Dominic Pastucci	OL	6-5	315	Sr4L	Pflugerville, Texas (Hendrickson HS)				
nonte McDougle	33	<u>68</u>	Frankie Martinez	OL	6-3	295	FrHS	San Antonio, Texas (East Central HS)				
/ Moore	56	<u>69</u>	Monte Williams	OL	6-2	310	So1L	Mesquite, Texas (Horn HS)				
ry Morris	25	<u>70</u>	Jalyn Galmore	OL	6-5	295	Sr2L	Batesville, Miss. (South Panola HS/Itawamba [Miss.] CC)				
vell Narcisse	10	<u>71</u>	Rudy Aleman Jr.	OL	6-1	315	JrSQ	San Antonio, Texas (Warren HS)				
echi Nwachuku	11	<u>72</u>	River Gordon	OL	6-4	305	FrHS	Mansfield, Texas (Mansfield HS)				
ee Ogle-Kellogg	11	<u>73</u>	Demetris Allen	OL	6-3	285	So1L	Hattiesburg, Miss. (Hattiesburg HS)				
• ••		<u>74</u>	Spencer Burford	OL	6-5	295	Sr3L	San Antonio, Texas (Wagner HS)				
erett Ornstein	92	<u>75</u>	Brandon Rolfe	OL	6-3	310	Sr1L	Dallas, Texas (Commerce HS/Ellsworth [Iowa] CC)				
tonio Parks	4	<u>76</u>	Luke Lapeze	OL	6-5	305	FrHS	Humble, Texas (Summer Creek HS)				
minic Pastucci	66	77	Makai Hart	OL	6-4	300	Sr1L	Clinton, Iowa (Clinton HS/Trinity Valley [Texas] CC)				
m Peters	18	<u>78</u>	Daniel Santallana	OL	6-3	295	FrSQ	San Antonio, Texas (East Central HS)				
ier Player	29	<u>79</u>	Ronnie Garza	OL	6-6	295	FrHS	Edinburg, Texas (Vela HS)				
rett Preston	27	<u>80</u>	Dan Dishman	TE	6-5	235	FrSQ	<u>Seabrook, Texas (Clear Falls HS)</u>				
Prox	16	<u>81</u>	Tre'Von Bradley	WR	6-1	185	JrTR	Cleburne, Texas (Cleburne HS/Houston)				
		<u>82</u>	Jaren Randle	WR	6-2	185	FrSQ	San Antonio, Texas (Johnson HS)				
en Rainey	24	<u>83</u>	Gregory Clayton Jr.	WR	5-10	180	Sr1L	Convent, La. (Lutcher HS/Trinity Valley [Texas] CC)				
en Randle	82	<u>84</u>	Oscar Cardenas	TE	6-4	275	So1L	San Antonio, Texas (Brandeis HS)				
ch Rangel	19	85	Kennedy Lewis	WR	6-3	190	FrTR	Melissa, Texas (Melissa HS/Texas)				
pert Rigsby	62	<u>86</u>	Peter Gray	TE	6-4	250	Jr1L	Tupelo, Miss. (Tupelo HS)				
mori Robinson	40	<u>87</u>	Gavin Sharp	TE	6-5	235	Sr3L	Leander, Texas (Rouse HS)				
Robinson	21	88	De'Corian Clark	WR	6-2	210	Jr2L	Fort Worth, Texas (Wyatt HS)				
in Rodriguez	21	<u>90</u>	Brandon Brown	DL	6-2	305	FrTR	Katy, Texas (Morton Ranch HS/Tulane)				
0		<u>91</u>	Ethan Laing	Р	5-11	190	FrHS	Boerne, Texas (Champion HS)				
indon Rolfe	75	<u>92</u>	Everett Ornstein	PK	6-0	175	So1L	Houston, Texas (Langham Creek HS)				
mal Sam	13	<u>95</u>	Christian Clayton	DL	6-2	275	So1L	Fort Worth, Texas (South Hills HS)				
niel Santallana	78	97	Walker Baty	DL	6-3	290	So1L	Liberty Hill, Texas (Liberty Hill HS)				
mron Scott	65	<u>99</u>	Brandon Matterson	DL	6-2	290	Sr3L	San Antonio, Texas (Brandeis HS)				
avin Sharp	87											
an Shockency	22											
чит эпоскепсу	~~~											

Robert Rigsby	62	8
Jimmori Robinson	40	8
Ken Robinson	21	8
Justin Rodriguez	21	9
Brandon Rolfe	75	
Jahmal Sam	13	01 01 01
Daniel Santallana	78	9
Kamron Scott	65	9
Gavin Sharp	87	
Ryan Shockency	22	
Asyrus Simon	17	
Xavier Spencer	23	
Dre Spriggs	24	
Cade Stoever	15	
Dadrian Taylor	7	
Donyai Taylor	12	
Ronald Triplette	44	
Kyle Wakefield	39	
Leroy Watson	1	
Charles Wiley	2	
Cameron Wilkins	20	
Julon Williams	19	
Monte Williams	69	
Rashad Wisdom	0	
Tariq Woolen	3	
Alex Wyant	56	

PRONOUNCIATION GUIDE

Rudy Aleman Jr. ALL-eh-mahn Ernesto Almaraz all-mah-RAHS key-VORE-ee-ahn Kevorian Barnes Walker Baty BÁE-tee Tre'Von Bradley TRAY-vahn BUR-ferd Spencer Burford CAN-trell Caleb Cantrell Oscar Cardenas CAR-den-ahs Joshua Cephus SEE-fuss Kaedric Cobbs KAY-drick Ke'Chawn Compton KEY-shawn Je'Vaun Dabon jah-VAHN day-BAHN Hunter Duplessis due-PLESS-iss Zakhari Franklin zah-CAR-ee Dywan Griffin dah-WAHN Makai Hart mah-KYE deh-QUARE-ee-us **DeQuarius** Henry Jamal **Ligon** LIGG-in

Tyler Mahnke Áhofitu Maka Lamonte McDougle Lowell Narcisse Kelechi Nwachuku Everett Ornstein Dominic Pastucci Xavier Player Jimmori Robinson Brandon Rolfe Daniel Santallana Jahmal Sam Asyrus Simon Xavier Spencer Cade Stoever Dadrian Taylor Donyai Taylor Julon Williams Tariq Woolen

MAHN-key ah-ho-FEE-too MAH-kah lah-MONT mc-DOO-gull low-ELL NAR-cease keh-LETCH-ee wah-CHOO-koo **ORN-steen** pass-TOO-chee EX-ave-yer jih-MORE-ee (rhymes with golf) san-tah-YAHN-ah jah-MALL ah-CY-russ EX-ave-yer STOW-ver DAY-dree-uhn DON-yay jue-LAHN tah-REEK

Coaching Staff Barry Lunney Jr. Jess Loepp Brad Sherrod Will Stein Ryan Filo

Beaumont

Boerne

Bulverde

La Marque

Pflugerville

Cibolo

Schertz

Vacherie

Hometowns

BO-mont BURN-ee bull-VUR-dee CIB-oh-lo lah-MARK FLEW-ger-vill SHIRTS VACH-uh-ree

LUNN-ee

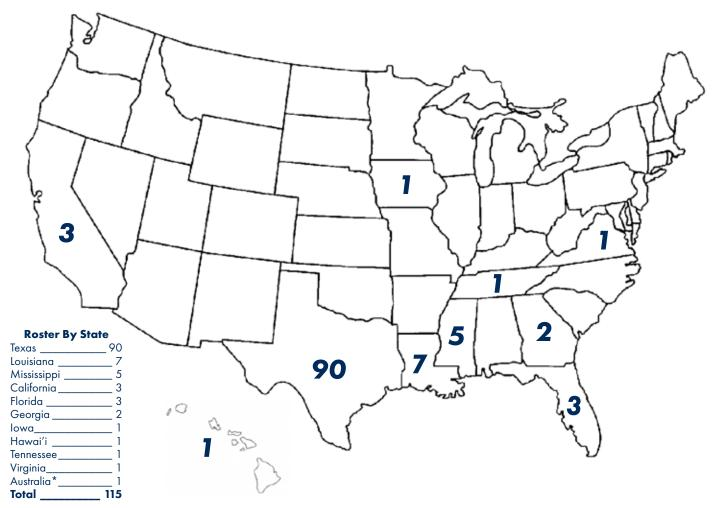
shah-ROD

LEPP

STINE

FIE-low

«2021 UTSA ROSTER BREAKDOWN»



Super Seniors (12)

Myles Benning B.J. Daniels Lorenzo Dantzler Hunter Duplessis Jalyn Galmore Jaylon Haynes DeQuarius Henry Clarence Hicks Antonio Parks Dominic Pastucci Leroy Watson Charles Wiley

Seniors (24) Josh Adkins Brenden Brady

Brenden Brady Spencer Burford Caleb Cantrell Clifford Chattman Gregory Clayton Jr. Kevin Davis Denzel Feaster De' Marco Guidry Trevor Harmanson Frank Harris Makai Hart Sheldon Jones Tyler Mahnke Ahofitu Maka Brandon Matterson Corey Mayfield Jr. Lowell Narcisse Dru Prox Brandon Rolfe Gavin Sharp Dadrian Taylor Cameron Wilkins Tariq Woolen

Juniors (26)

Rudy Aleman Jr. Ernesto Almaraz Trumane Bell II Tre'Von Bradley JayVeon Cardwell Joshua Cephus De'Corian Clark Cade Collenback Ke'Chawn Compton Lucas Dean Zakhari Franklin Peter Gray Dywan Griffin **Terrell Haynes** Sincere McCormick Lamonte McDougle Kelechi Nwachuku Tykee Ogle-Kellogg Jarrett Preston Zach Rangel **Ryan Shockency**

Cade Stoever Kyle Wakefield Julon Williams Rashad Wisdom Alex Wyant

Sophomores (23)

Demetris Allen Walker Baty Sean Berry Oscar Cardenas Christian Clayton Kaedric Cobbs Je'Vaun Dabon Isaiah Davis Karch Gardiner Allen Horace II Malik Jones Jamal Ligon Jaylon Lott Colby McBerty Avery Morris **Everett Ornstein** Jimmori Robinson Ken Robinson Jahmal Sam Asyrus Simon **Xavier Spencer** Donyai Taylor Monte Williams

Freshmen (30)

Kevorian Barnes Brandon Brown Jordan Brown Dan Dishman **Kyle Eaves** Ronnie Garza **River** Gordon **Ronald Gurley** Nate Hawkins Caden Holt JaCorey Hyder Jaden Jones Ethan Laing Luke Lapeze Caleb Lewis De'Anthony Lewis Kennedy Lewis Eddie Lee Marburger Frankie Martinez Trey Moore **Cam Peters** Xavier Player Jalen Rainey Jaren Randle Robert Rigsby Justin Rodriguez Daniel Santallana Kamron Scott Dre Spriggs **Ronald Triplette**

« 2021 UTSA STARTERS BREAKDOWN » STARTERS RETURNING (24)

OFFENSE (10)

Pos.	#	Name (2020 games/starts)	Height	Weight	Year-Exp.	Hometown (High School/Previous School)
QB	0	Frank Harris (11/10)	6-0	200	Sr2L	Schertz, Texas (Clemens HS)
RB	3	Sincere McCormick (11/11)	5-9	200	Jr2L	Converse, Texas (Judson HS)
WR	12	Joshua Cephus (12/12)	6-3	185	Jr2L	Spring, Texas (Dekaney HS)
WR	18	Zakhari Franklin (10/9)	6-1	185	Jr2L	Cedar Hill, Texas (Cedar Hill HS)
TE	4	Leroy Watson (12/11)	6-5	260	Sr2L	Snellville, Ga. (Shiloh HS/Hutchinson [Kan.] CC)
OL	74	Spencer Burford (11/10)	6-4	300	Sr3L	San Antonio, Texas (Wagner HS)
OL	61	Kevin Davis (10/10)	6-3	315	Sr3L	Angleton, Texas (Angleton HS)
OL	77	Makai Hart (9/8)	6-4	295	Sr1L	Clinton, Iowa (Clinton HS/Trinity Valley [Texas] CC)
OL	58	Terrell Haynes (11/6)	6-3	305	Jr2L	Arlington, Texas (Seguin HS)
C	55	Ahofitu Maka (11/11)	6-3	320	Sr2L	Honolulu, Hawai'i (Punahou HS/Independence [Kan.] CC)

DEFENSE (11)

Pos.	#	Name (2020 games/starts)	Height	Weight	Year-Exp.	Hometown (High School/Previous School)
DL	98	Lorenzo Dantzler (12/9)	6-2	245	Sr3L	Starkville, Miss. (Starkville HS/East Mississippi CC)
DL	1	Jaylon Haynes (9/8)	6-2	290	Sr4L	Wharton, Texas (Wharton HS)
DL	99	Brandon Matterson (10/10)	6-2	300	Sr3L	San Antonio, Texas (Brandeis HS)
LB	15	Trevor Harmanson (12/8)	6-3	230	Sr2L	Dickinson, Texas (Dickinson HS/Blinn CC)
LB	9	Clarence Hicks (12/8)	6-2	225	Sr2L	Pensacola, Fla. (Pine Forest HS/Hutchinson [Kan.] CC)
LB	88	Jamal Ligon (11/9)	6-3	245	So1L	Tyler, Texas (Lee HS)
LB	96	Charles Wiley (12/11)	6-2	245	Sr1L	Stockbridge, Ga. (Stockbridge HS/Mississippi)
S	4	Antonio Parks (12/10)	5-9	190	Sr2L	Reserve, La. (East St. John HS/Arizona)
S	0	Rashad Wisdom (12/10)	5-10	205	Jr2L	Converse, Texas (Judson HS)
СВ	26	Corey Mayfield Jr. (12/12)	5-11	195	Sr3L	Forney, Texas (North Forney HS)
CB	20	Tariq Woolen (11/7)	6-5	210	Sr3L	Fort Worth, Texas (Arlington Heights HS)

SPECIAL TEAMS (3)

Pos.	#	Name (2020 games)	Height	Weight	Year-Exp.	Hometown (High School/Previous School)
PK	48	Hunter Duplessis (12)	5-8	200	Sr3L	San Antonio, Texas (Cole HS)
P	35	Lucas Dean (12)	6-2	195	Jr2L	Dunsborough, Australia (St Mary MacKillop College)
DS	53	Caleb Cantrell (11)	5-11	205	Sr2L	Hurst, Texas (Birdville HS/Wyoming)

STARTERS LOST (1)

OFFENSE (1)

Pos.	#	Name (2020 games/starts)	Height	Weight	Hometown (High School/Previous School)
WR	6	Brennon Dingle (12/7)	5-10	180	Baltimore, Md. (Perry Hall HS/UMass)

DEFENSE (0)

SPECIAL TEAMS (0)

« 2021 UTSA DEPTH CHART »

(as of Nov. 15)

OFFENSE \\ MULTIPLE			DEFENSE // 3-4				
LEFT	TACKLE	NOTES	DEFE	NSIVE END	NOTES		
74 70	Spencer Burford, 6-5, 295, Sr3L [41/39] Jalyn Galmore, 6-5, 295, *Sr2L [17/8]	Outland Trophy watch list starts at LT vs. Memphis, USM	6 49 or 17	Lorenzo Dantzler, 6-1, 260, *Sr2L [46/28] Trumane Bell II, 6-2, 255, Jr2L [34/0] Asyrus Simon, 6-4, 265, So1L [12/0]	2nd/FBS w/ 3 FR in '21 6.5 TFL, 5 SACK this year 4 TOT, 2 TFL, 0.5 SACK vs. LA Tech		
LEFT	GUARD	NOTES			NOTEC		
58 73 or 75	Terrell Haynes, 6-3, 340, Jr2L [33/16] Demetris Allen, 6-3, 285, So1L [13/3] Brandon Rolfe, 6-3, 310, Sr1L [18/7]	16 straight starts on OL Earned start at LT vs. Middle Tenn. 5 starts at LG this season	1 90 33	EGUARD Jaylon Haynes, 6-2, 300, *Sr4L [47/30] Brandon Brown, 6-2, 305, FrTR [10/4] Lamonte McDougle, 6-0, 290, JrTR [9/0]	NOTES 25 TFL, 8 SACK in UTSA career 3 UA, TFL vs. UTEP 3 TOT vs. LA Tech		
CENI	TER	NOTES	DEFE		NOTEC		
55 64	Ahofitu Maka, 6-3, 335, Sr2L [33/33] Ernesto Almaraz, 6-4, 280, SoTR [7/0]	2nd-team all-conf in '20 2nd-team all-league in JUCO	99 or 95	NSIVE END Brandon Matterson, 6-2, 290, Sr3L [39/15] Christian Clayton, 6-2, 275, So1L [25/0]	NOTES 3 TOT, 0.5 SACK vs. WKU 2 TOT vs. USM		
RIGH	IT GUARD	NOTES	or 44	Ronald Triplette, 6-2, 260, FrTR [2/0]	110 TOT, 30 TFL, 6 SACK in HS		
61 66	Kevin Davis, 6-3, 335, Sr3L [37/37] Dominic Pastucci, 6-5, 315, *Sr4L [52/11]	has started every game of his career earned starts on OL in 3 of last 4 years		SIDE LINEBACKER (WILL) Charles Wiley, 6-3, 255, *SrTR [22/21]	NOTES 8 TFL, 2.5 SACK, 2 FR this year		
	IT TACKLE	NOTES	45 or 40	DeQuarius Henry, 6-3, 240, *Sr2L [49/1] Jimmori Robinson, 6-6, 235, SoTR [3/0]	21 TFL, 11.5 SACK, 2 TK IIIS year 21 TFL, 11.5 SACK in UTSA career 2 TOT this season		
7 8	Makai Hart, 6-4, 300, Sr1L [17/16] Frankie Martinez, 6-3, 295, FrHS [7/0]	2nd-team all-conf in '20 3-sport athlete at East Central HS		DE LINEBACKER	NOTES		
	RTERBACK Frank Harris, 6-0, 200, Sr21 [25/24]	NOTES 18-6 record as starting QB at UTSA	15 38 or 16	Trevor Harmanson, 6-3, 225, Sr2L [34/29] Tyler Mahnke, 6-3, 235, Sr3L [44/3] Dru Prox, 6-2, 225, SrTR [9/1]	9 TOT (4 UA), FF vs. USM 6 TOT, 1.5 TFL, QBH this season 2 TOT, 0.5 TFL in start vs. Rice		
) } 0	Josh Adkins, 6-2, 220, Sr1L [10/1] Lowell Narcisse, 6-2, 255, Sr2L [15/8]	11-13, 134, 2 TD vs. Lamar 17-20, 229 yds, 2 TD vs. BYU in '20		Dru Prox, 6-2, 223, 5r1k [9/1] DE LINEBACKER	NOTES		
	ЗАСК	NOTES	8	Jamal Ligon, 6-2, 220, So1L [19/16]	9 TOT (3 UA) vs. USM		
	Sincere McCormick, 5-9, 205, Jr2L [33/32] Brenden Brady, 5-11, 215, Sr3L [35/3]	3,600 rush yds, 30 TD in UTSA career 67 rush yds, 2 TD vs. Illinois	20 or 25	Denzel Feaster, 6-2, 225, SrTR [10/2] Avery Morris, 6-2, 225, So1L [14/0]	26 TOT (14 UA), 1.5 TFL in '21 13 TOT, TFL this year		
r 33	B.J. Daniels, 6-2, 205, Sr3L [55/1]	7 att, 54 yds, TD vs. Rice	OUTS	SIDE LINEBACKER (SAM)	NOTES		
VID	E RECEIVER (X)	NOTES	9 or 7	Clarence Hicks, 6-2, 225, *Sr2L [34/17] Dadrian Taylor, 5-11, 175, Sr2L [42/8]	11 TFL, 6 SACK, INT this season 5 TOT, 51 -yd INT TD vs. LA Tech		
38 31	De'Corian Clark, 6-2, 210, Jr2L [31/7] Tre'Von Bradley, 6-1, 185, JrTR [9/1]	7 rec, 160 yds, 3 TD vs. WKU 7-yd rush, 7-yd catch vs. Rice	12	Donyai Taylor, 6-1, 205, So1L [22/0]	10 TOT, QBH this season		
	E RECEIVER (F)	NOTES	SAFE		NOTES		
5	Joshua Cephus, 6-3, 190, Jr2L [34/27] Cade Stoever, 5-10, 190, Jr1L [7/0]	125 rec, 1,382 yds, 12 TD for career 2 rec, 84 yds, long of 60 vs. Lamar	4 11	Antonio Parks, 5-8, 190, Sr2L [33/20] Kelechi Nwachuku, 6-0, 210, Jr2L [37/8]	2 TOT, 44-yd INT ret vs. USM 2 TOT, FR vs. LA Tech		
			SAFE	тү	NOTES		
VID 1 3	E RECEIVER (Z) Zakhari Franklin, 6-1, 185, Jr2L [28/22] Sheldon Jones, 5-9, 160, Sr3L [44/18]	NOTES UTSA-record 750 rec yds in '21 52 rec, 467 yds for career	0 13	Rashad Wisdom, 5-9, 205, So1L [34/32] Jahmal Sam, 5-9, 185, SoHS [16/2]	57 TOT, 43 UA last 8 gms 18 TOT, SACK, INT, FR last 6 gms		
or 11	Tykee Ogle-Kellogg, 6-5, 200, Jr2L [28/6]	10 rec, 117 yds, TD this year	CORI	NERBACK	NOTES		
	T END (Y)	NOTES	3 or 21	Tariq Woolen, 6-4, 205, Sr3L [40/20, 15-CB] Ken Robinson, 5-11, 175, So1L [23/8]	23 TOT, 2.5 TFL, INT, 3 PBU in '21 21 TOT, team-high 7 PBU in '21		
34	Leroy Watson, 6-5, 275, *Sr2L [34/31] Oscar Cardenas, 6-4, 275, So1L [26/4]	24-yd TD catch vs. USM 10 rec, 147 yds, TD this year	COR	NERBACK	NOTES		
or 87 30	Gavin Sharp, 6-5, 235, Sr3L [39/14] Dan Dishman, 6-5, 235, FrSQ [6/0]	2 rec, 29 yds vs. UTEP 2 rec, 20 yds vs. Memphis	26 23 29	Corey Mayfield Jr., 5-11, 190, Sr3L [43/31] Xavier Spencer, 6-1, 185, So1L [20/0] Xavier Player, 6-0, 175, FrTR [6/0]	2 TFL, SACK, FF vs. USM 5 TOT (4 UA) this season Super Team pick in HS		

[#/#] denotes number of UTSA career games played/starts • or - players are listed in alphabetical order by last name • * - denotes super senior

SPECIAL TEAMS PLACE-KICKER NOTES **PUNT RETURN** NOTES 5 Hunter Duplessis, 5-9, 190, *Sr.-3L [44] 18 FG, UTSA-record 47 PAT in '20 13 Sheldon Jones, 5-9, 160, Sr.-3L [44] 13.1 punt return avg (7th/FBS) 92 Everett Ornstein, 6-0, 175, So.-1L [8] 1st career FG (23 yds) vs. Lamar Joshua Cephus, 6-3, 190, Jr.-2L [34] 59 rec, 682 yds, 6 TD in '21 2 HOLDER NOTES KICKOFF NOTES 141 career KO, 52 TB 35 Lucas Dean, 6-2, 205, Jr.-2L [34] '20 C-USA Special Teams POY Hunter Duplessis, 5-9, 190, *Sr.-3L [44] 5 or 92 Everett Ornstein, 6-0, 175, So.-1L [8] 30 KO, 14 TB in career Joshua Cephus, 6-3, 190, Jr.-2L [34] UTSA-record 59 rec in '21 2 LONG SNAPPER NOTES **KICK RETURN** NOTES Caleb Cantrell, 5-11, 215, Sr.-2L [31] 53 104 clean snaps this season Dadrian Taylor, 5-11, 175, Sr.-3L [42] 2 40+ yd returns this year 7 Cade Collenback, 6-2, 240, Jr.-1L [5] PAT/FG snapper in last 5 games in '20 B.J. Daniels, 6-1, 210, *Sr.-4L [55] 52 33 25.7 KOR avg, long of 44 in '19 PUNTER NOTES 47.0 avg. , 2 120 vs. USM 1 st-team all-conf PK in '20 35 Lucas Dean, 6-2, 205, Jr.-2L [34] 5 Hunter Duplessis, 5-9, 190, *Sr.-3L [44]

« 2021 UTSA STATISTICS »

SCHEDULE/RESULTS

Date	Opponent	Result	Score	Record	Time	Attend
Sept. 4	at Illinois	W	37-30	1-0	3:32	33,906
Sept. 11 _	LAMAR	W	54-0	2-0	2:55	16,229
Sept. 18 _	MIDDLE TENNESSEE *	W	27-13	3-0, 1-0	3:21	16,202
Sept. 25 _	at Memphis	W	31-28	4-0	3:23	29,264
Oct. 2		W	24-17	5-0	3:12	20,154
Oct. 9	at WKU *	W	52-46	6-0, 2-0	3:39	15,243
Oct. 16	RICE *	W	45-0	7-0, 3-0	2:54	27,515
Oct. 23	at Louiaiana Tech *	W	45-16	8-0, 4-0	3:13	18,314
Nov. 6	at UTEP *	W	44-23	9-0, 5-0	3:21	31,658
Nov. 13 _	SOUTHERN MISS *	W	27-17	10-0, 6-0	3:39	30,105

*Conference USA game

TEAM STATISTICS	UTSA	OPP
	386	190
POINTS PER GAME	38.6	19.0
POINTS OFF TURNOVERS	/9	24
FIRST DOWNS	236	1/6
RUSHING	99	61
PASSING	116	97
PENALTY	21	18
RUSHING YARDAGE	1,892	899
YARDS GAINED RUSHING	2,057	1,257
YARDS LOST RUSHING	165	358
RUSHING ATTEMPTS	410	334
AVERAGE PER RUSH	4.6	2.7
AVERAGE PER GAME		
TDS RUSHING	18	4
PASSING YARDAGE	2,570	2,332
COMP-ATT-INT	208-314-5	172-300-9
AVERAGE PER PASS		
AVERAGE PER CATCH	12.4	13.6
AVERAGE PER GAME	257.0	233.2
TDS PASSING		
TOTAL OFFENSE	4,462	3,231
TOTAL PLAYS	724	634
AVERAGE PER PLAY	6.2	5.1
AVERAGE PER GAME	446.2	323.1
KICK RETURNS: #-YARDS	6-151	31-709
PUNT RETURNS: #-YARDS	21-277	10-66
INT RETURNS: #-YARDS	9-190	5-118
KICK RETURN AVERAGE	25.2	22.9
PUNT RETURN AVERAGE	13.2	6.6
INT RETURN AVERAGE	21.1	23.6
INT RETURN AVERAGE	10-4	19-11
PENALTIES-YARDS	43-446	76-588
AVERAGE PER GAME	44.6	, 0 000
PUNTS-YARDS	33-1464	55-2 437
AVERAGE PER PUNT		00 2,407
NET PUNT AVERAGE	41 2	
KICKOFFS-YARDS	75-4 669	42-2 577
AVERAGE PER KICK		
	02:0	01.4
NET KICK AVERAGE	30.20	00.7
3RD-DOWN CONVERSIONS	50.27	27.31 /8/130
3RD-DOWN PCT	077 140	40/137
4TH-DOWN CONVERSIONS	40%	3J %
4TH-DOWN CONVERSIONS	9/ 14	0/ 13
SACKS BY-YARDS		
MISC YARDS		0
FIELD GOALS-ATTEMPTS	19-24	9-14
	1-0	0-1
RED-ZONE SCORES	(43-49) 88%	(17-25) 68%
RED-ZONE TOUCHDOWNS	(29-49) 59%	(11-25) 44%
PAT-ATTEMPTS		
ATTENDANCE	110,205	128,385
GAMES/AVG PER GAME NEUTRAL SITE GAMES	5/22,041	5/25,677

RECORD BREAKDOWN

Overall	10-0
Conference USA	6-0
Non-conference	4-0
Home	5-0
Away	5-0
Neutral	0-0
Day	2-0
Night	8-0
Indoor	5-0
Outdoor	5-0
Artificial surface	10-0
Natural grass	0-0
Win coin toss	4-0
Lose coin toss	
Televised	10-0
Score first	8-0
Opponent scores first	2-0
Leading after 1st quarter	6-0
Trailing after 1st quarter	
Tied after 1 st quarter	
Leading at half	8-0
Trailing at half	
Tied at half	
Leading after 3rd quarter	8-0
Trailing after 3rd quarter	
Tied after 3rd quarter	

SCORE BY QUARTERS

	<u>1 st</u>	<u>2nd</u>	<u>3rd</u>	<u>4th</u>	<u>Total</u>
UTSA	88	120	83	95	386
Opp.	54	44	37	55	190

« 2021 UTSA INDIVIDUAL STATISTICS »

RUSHING

NOSTINO									
Player	G	Att	Gain	_Loss	_Net_	_Avg_	_TD	_Long _	Avg/G
Sincere McCormick	10 _	_ 230 _	1187	37	_ 1150_	_ 5.0 _	_ 11	81	_ 115.0
Frank Harris	10 _	70	444	44	_ 400	_ 5.7 _	_ 4 _	34	_ 40.0
B.J. Daniels	10 _	32	177	18	_ 159 _	_ 5.0 _	_ 1_	28	_ 15.9
Brenden Brady	5	38	148	8	_ 140 _	_ 3.7 _	_ 2 _	33	_ 28.0
Jaylon Lott	4	7	20	1	19	_ 2.7 _	_ 0 _	7	4.8
Kaedric Cobbs	3	3	18	0	18	_ 6.0 _	_ 0 _	8	6.0
Kevorian Barnes	1_	6	19	3	16	_ 2.7 _	_ 0 _	11	_ 16.0
Joshua Cephus	10 _	2	11	0	11	_ 5.5 _	_ 0 _	6	1.1
De'Corian Clark	10 _	1_	7	0	7	_ 7.0 _	_ 0 _	7	0.7
Tre'Von Bradley	9	1_	7	0	7	_ 7.0 _	_ 0 _	7	0.8
Josh Adkins	5	4	14	8	6	_ 1.5 _	_ 0 _	_ 11 _	1.2
Justin Rodriguez	_ 2 _	2	4	0	4	_ 2.0 _	_ 0 _	3	2.0
Leroy Watson	10 _	1	1	0	1	1.0 _	_ 0 _	_ 1	0.1
TEAM	9	13	0	46	-46	3.5	_ 0 _	0	-5.1
Total	10 _	410 _	_ 2057_	165	_1892 _	_ 4.6 _	_18	81	_ 189.2
Opponents	10 _	334 _	_ 1257_	358	_ 899_	2.7	_ 4 _	32	_ 89.9

PASSING

Player	G_	Effic	Cmp-Att-Int	Pct	_ Yds _	_TD_	Lng	Avg/G
Frank Harris	10	_ 155.02	_ 189-283-5 _	_ 66.8 _	_2306_	_ 20 _	_ 75 _	_ 230.6
Josh Adkins	5_	_ 153.81	15-23-0	_ 65.2 _	_ 164 _	_ 2_	_ 32 _	32.8
Eddie Lee Marburger _	_ 1_	_ 194.90	2-4-0	_ 50.0 _	69	_ 0	60 _	69.0
Brenden Brady	5	83.60	1-2-0	_ 50.0 _	8	_ 0_	_ 8	1.6
TEAM	9	0.00	0-1-0	0.0	0	_ 0_	_ 0	0.0
Joshua Cephus	10	623.20	1-1-0	_100.0_	23	_ 1_	_23_	2.3
Total	10	_ 155.98	_ 208-314-5 _	_ 66.2 _	_2570_	_23_	_ 75 _	_ 257.0
Opponents	10 _	_ 136.43	_ 172-300-9 _	_ 57.3 _	_ 2332 _	_ 18 _	_63_	_ 233.2

RECEIVING

Player	G	No.	Yds	Avg	TD	Long	Avg/G
Joshua Cephus	10	59	682	11.6	6	47	68.2
Zakhari Franklin	9	58	750	12.9	8	75	83.3
De'Corian Clark	10	33	485	14.7	5	48	48.5
Sincere McCormick	10	13	112	8.6	0 _	19	11.2
Oscar Cardenas	10	10	147	14.7	1_	25	14.7
Tykee Ogle-Kellogg	8	10	117	11.7	1_	34	14.6
Tre'Von Bradley	9	5	29	5.8	0 _	8	3.2
Cade Stoever	6	3	89	29.7	0 _	60	14.8
Leroy Watson	10	3	45	15.0	1_	24	4.5
Gavin Sharp	6	3	39	13.0	0 _	18	6.5
Frank Harris	10	2	26	13.0	1_	23	2.6
Dan Dishman	6	2	20	10.0	0 _	13	3.3
Brenden Brady	5	2	18	9.0	0 _	13	3.6
Justin Rodriguez	2	1	9	9.0	0 _	9	4.5
Sheldon Jones	9	1	7	7.0	0 _	7	0.8
Julon Williams	2	1	0	0.0	0 _	0	0.0
Kaedric Cobbs	3	1	-2	-2.0	0	0	-0.7
B.J. Daniels	10	11	-4	-4.0	0	0	-0.4
Total	10	208	2569	12.4	_ 23 _	75	256.9
Opponents	10	172	2332	13.6	_ 18 _	63	233.2

FIELD GOALS

Player	FGM-FGA_	Pct	1-19_	_20-29_	30-39	40-49	50-99	_ Lg _	Blk
Hunter Duplessis_	18-23	_ 78.3 _	_ 0-0 _	5-5	7-9	5-7	1-2	_ 51 _	_ 1
Everett Ornstein	1-1	_100.0_	_ 0-0 _	1-1	0-0	0-0_	0-0_	_ 23 _	_ 0

FG SEQUENCE	UTSA	OPPONENTS
Illinois	(32, 28, 27)	(52, 53, 32)
Lamar	(46),(46),(41),(23)	
Middle Tennessee	52,(30),31,(38)	
Memphis	(42)	52
UNLV		(34)
WKU	(35)	(34),55,(27)
Rice	(30)	
Louisiana Tech	(38)	(35),46
UTEP	(51),(41),(33)	38,(50)
Southern Miss		43,(36)

Numbers in (parentheses) indicate field goal was made.

TOTAL OFFENSE

Player	G	Plays	Rush _	_Pass	_ Total_ A	vg/G
Frank Harris	10	353	400	2306	_ 2706 2	270.6
Sincere McCormick	10	230	1150 _	0	1150	115.0
Josh Adkins	5	27	6	_ 164 _	_ 170	34.0
B.J. Daniels	10	32	159	0	159	15.9
Brenden Brady	5	40	140	8	148	29.6
Eddie Lee Marburger	1	4	0	_ 69 _	69	69.0
Joshua Cephus	10	3	11	23	34	3.4
Jaylon Lott	4	7	19	0	19	4.8
Kaedric Cobbs	3	3	18	0	18	6.0
Kevorian Barnes	1	6	16	0	16	16.0
Tre'Von Bradley	9	1	7	0	7	0.8
De'Corian Clark	10	1	7	0	7	0.7
Justin Rodriguez	2	2	4	0	4	2.0
Leroy Watson	10	1	1	0	1	0.1
TEAM	9	14		0	46	-5.1
Total	10	724	1892 _	2570	_ 4462 _ 4	46.2
Opponents	10	634	899	_ 2332 .	_ 3231 3	323.1

PUNT RETURNS

Player	No	Yds	Avg	TD	Long
Sheldon Jones	20	262	13.1	1	76
Cade Stoever	11	15	15.0	0	15
Total	21	277	13.2	1	76
Opponents	10	66	6.6	0	23

INTERCEPTIONS

Player	No	Yds	Avg	TD	Long
Corey Mayfield Jr.		49	24.5	1	49
Jarrett Preston	1	0	0.0	0	0
Clarence Hicks	1	0	0.0	0	0
Antonio Parks	1	44	44.0	0	44
Dadrian Taylor	1	51	51.0	1	51
Trevor Harmanson	1	40	40.0	1	40
Jahmal Sam	1	6	6.0	0	6
Tariq Woolen	11	00	0.0	0	0
Total	9	190	21.1	3	51
Opponents		118	23.6	1	56

KICK RETURNS

Player	No	Yds	Avg	TD	Long
Dadrian Taylor	6	151	25.2	0	43
Total	6	151	25.2	0	43
Opponents	31	709	22.9	0	63

FUMBLE RETURNS

Player	No	Yds	Avg	TD	Long
Lorenzo Dantzler	2	15	7.5	11	12
Charles Wiley	2	52	26.0	11	44
Total	4	67	16.8	2	44
Opponents	0	0	0.0	1	0

SCOPING

SCORING		J	P/					
Player							_ DXP _	Saf Pts
Hunter Duplessis	0	_ 18-23 _	_47-47 _	0-0	0	_ 0-0	0	0 101
Sincere McCormick	11	0-0	0-0	0-0	0	_ 0-0	0	0 66
Zakhari Franklin	8 _	0-0	0-0	0-0	0	_ 0-0	0	0 48
Joshua Cephus	6	0-0	0-0	0-0	0	_ 0-0	0	0 36
De'Corian Clark	5 _	0-0	0-0	0-0	0	_ 0-0	0	0 30
Frank Harris	5 _	0-0	0-0	0-0	0	_ 0-0	0	0 30
Brenden Brady	2	0-0	0-0	0-0	0	_ 0-0	0	0 12
Leroy Watson	1 _	0-0	0-0	0-0	0	_ 0-0	0	0 6
B.J. Daniels	1 _	0-0	0-0	0-0	0	_ 0-0	0	0 6
Dadrian Taylor	1 _	0-0	0-0	0-0	0	_ 0-0	0	0 6
Tykee Ogle-Kellogg	1 _	0-0	0-0	0-0	0	_ 0-0	0	0 6
Oscar Cardenas	1 _	0-0	0-0	0-0	0	_ 0-0	0	0 6
Trevor Harmanson	1 _	0-0	0-0	0-0	0	_ 0-0	0	0 6
Sheldon Jones	1 _	0-0	0-0	0-0	0	_ 0-0	0	0 6
Corey Mayfield Jr.								
Charles Wiley	1 _	0-0	0-0	0-0	0	_ 0-0	0	0 6
Lorenzo Dantzler	1 _	0-0	0-0	0-0	0	_ 0-0	0	0 6
Everett Ornstein	0	1-1	0-0	0-0	00	0-0	0	03
Total	47 _	_ 19-24 _	_47-47 _	0-0	0	_ 0-0	0	0 386
Opponents	24	9-14	_ 19-20 _	0-1	0	_ 0-3	0	0 190

« 2021 UTSA INDIVIDUAL STATISTICS »

ALL-PURPOSE

Player	G	Rush	Rec	PR	KOR	IR	Tot	Ava/G
Sincere McCormick								
Zakhari Franklin						0	750	83.3
Joshua Cephus	10	11	682	0	0	0	693	69.3
De'Corian Clark			485		0		492	49.2
Frank Harris	10	400	26	0	0	0	426	42.6
Sheldon Jones	9	0	7	262			269	29.9
Dadrian Taylor	10	0	0	0	151	51	202	20.2
Brenden Brady			18	0	0	0	158	31.6
B.J. Daniels	10	159	-4	0	0	0	155	15.5
Oscar Cardenas	10	0	147	0	0	0	147	14.7
Tykee Ogle-Kellogg	8	0	117	0	0	0	117	14.6
Cade Stoever	_6	0	89	15	0	0	104	17.3
Corey Mayfield Jr.	10	0	0	0	0	_ 49 _	49	4.9
Leroy Watson	10	1	45	0	0	0	46	4.6
Antonio Parks	10	0	0	0	0	_ 44 _	44	4.4
Trevor Harmanson	10				0	_ 40 _	40	4.0
Gavin Sharp	_6 _	0	39	0	0	_ 0 _	39	6.5
Tre'Von Bradley	_9	7	29	0	0	0	36	4.0
Dan Dishman	_6	0	20	0	0	0	20	3.3
Jaylon Lott	_4	19	0	0	0	0	19	4.8
Kevorian Barnes	_1_	16	0	0	0	0	16	16.0
Kaedric Cobbs	_3 _	18	2	0	0	0	16	5.3
Justin Rodriguez	_2 _	4	9	0	0	0	13	6.5
Jahmal Sam	_6	0	0	0	0	6	6	1.0
Josh Adkins	_5 _	6	0	0	0	0	6	1.2
TEAM	9	-46	0	0	0	0	-46	-5.1
Total	10	1892	_ 2569 _	_ 277_	151	_ 190 _	_ 5079 _	_ 507.9
Opponents	10	899	2332	66	_ 709 _	_ 118 _	_ 4124 _	412.4

PUNTING

Player	No	Yds	Avg	Long	TB	FC	_120 _	50+	Blk
Lucas Dean	33	1464	44.4	63	2	9	14	6	0
Total	33	1464	44.4	_ 63 _	_ 2	_ 9 _	14	6	_ 0
Opponents	55	2437	44.3	_ 67 _	_ 1	15	16	12	_ 0

KICKOFFS

Player	No.	Yds	_Avg_	TB	_ OB	Retn_	Net	Yd Line
Hunter Duplessis	_ 65_	4032	_ 62.0 _	_ 29 _	2			
Everett Ornstein	10	637	63.7	5	2			
Total	_ 75_	4669	_ 62.3 _	34	4 _	_ 709 _	_41.5	23
Opponents	_ 42_	2577	_ 61.4 _	_ 32 _	0	_ 151 _	38.7	26

« 2021 UTSA DEFENSIVE STATISTICS »

				Tackle	5		Sacks	Pass Def	ense		Fumbles		Blkd
## _	_ Player	GP-GS	Solo	_Ast _	_Total _	TFL-Yds	No-Yds	Int-Yds _	BU	Qbh	_ Rcv-Yds	_ FF	KickSa
o	_ Rashad Wisdom	10-10	47 _	16	63	4.0-7	·	·	4	1	·	1	·
15	_ Trevor Harmanson	10-9	27	18	45	2.5-13	1.0-9	1-40	·	1	·	1	·
8	_Jamal Ligon	8-7	15	24	39	0.5-3	0.5-3		1	1	·		·
7	_ Dadrian Taylor	10-2	24	11	35	4.5-16	2.5-13	1-51	·		·		·
4	_Antonio Parks	10-10	21	9	30	1.0-1		1-44	4		·		·
2	_ Charles Wiley	10-10	15	14	29	8.0-46	2.5-34	·	_1_	4	2-52		·
9	_ Clarence Hicks	10-9	18	9	27	11.0-58	6.0-43	1-0	2	4	·	1	·
20 _	_ Denzel Feaster	10-2	14	12	26	1.5-4			·		·		·
26 _	_ Corey Mayfield Jr	10-9	21	3	24	2.0-15	1.0-10	2-49	2		·	1	·
1	_Jaylon Haynes	10-10	12	12	24	3.5-14	1.0-10		·	3	·		·
3	_ Tariq Woolen	8-8	15	8	23	2.5-6	·	1-0	3	1	·		·
21	_ Ken Robinson	10-3	12	9	21	2.5-5	·		7		·		
11	_ Kelechi Nwachuku	10-0	13	7	20		·	··	·		2-0	_1 _	·
1S _	_Asyrus Simon	10-0	4 _	15	19	2.0-7	0.5-3	·	·		·		
99 _	_ Brandon Matterson	10-5	6 _	12	18	1.0-5	0.5-4	·	·	2	·		·
10 _	_ Clifford Chattman	4-0	14	4	18	0.5-4	0.5-4		2		·	1	·
13	_Jahmal Sam	6-1	11	7	18	1.0-9	1.0-9	1-6	1		1-0		·
16 _	Dru Prox	9-1	6 _	_ 11 _	17	2.0-14	1.5-13		1	1	·	_1 _	·
49 _	_ Trumane Bell II	10-0	9 _	7	16	6.5-55	5.0-44		·	3	·	_1 _	·
45 _	_ DeQuarius Henry	10-0	8	5	13	4.5-21	1.5-12	·	·	2	·		·
25 _	_ Avery Morris	9-0	3	10	13	1.0-2	·		·	1	·	1	·
90 _	_ Brandon Brown	10-4	8	4	12	1.0-1	·		3		·		
95 _	_ Christian Clayton	10-0	1 _	10	11				·	2	·		·
12	_ Donyai Taylor	10-0	3	7	10		·		·	1	·		·
33 _	_Lamonte McDougle	9-0	3	6	9	0.5-1	·	·	·		1-0		·
6	_Lorenzo Dantzler	10-10	4	3	7	1.0-1	1.0-1	·	·	6	3-15	·	·
22 _	_ Ryan Shockency	10-0	6	1_	7		·		·		·		·
38 _	_ Tyler Mahnke	10-0	2	4	6	1.5-3	·	·	·	1	·		
23 _	_Xavier Spencer	10-0	4	1_	5	·	·	·	·		·	·	·
27 _	_Jarrett Preston	6-0	3	·	3	1.0-4	·	1-0	·		·		·
36 _	_ Sean Berry	8-0	2 _	1_	3		·		·		·		·
40 _	_Jimmori Robinson	4-0	·	2	2				_ 1 _	·	·	·	·
33 _	_ B.J. Daniels	10-0	1 _	1_	2		·	·	·		·	·	·
53 _	_ Caleb Cantrell	10-0	1 _	1_	2	·	·	·	·		1-0		·
18	_ Malik Jones	10-0	·	2	2	·	·		·		·		·
29 _	_ Xavier Player	5-0		1	_ 1				·	·	·		·
32 _	_ Caden Holt	1-0		1_	1		·	·	·		·		·
30 _	_ De'Anthony Lewis	2-0	1 _	·	1		·		·	·	·		·
97 _	_ Walker Baty	3-0	·	1	1			·	·	·	·		·
84 _	_ Oscar Cardenas	10-3	1 _	·	1			·	·	·	·		·
0	_ Frank Harris	10-10	1 _	·	1				·	·	·	1	·
5	_ Hunter Duplessis	10-0	·	1_	1			·	·	·	·		·
3	_ Sincere McCormick	10-10	1 _	·	1	·	·		·		·		·
14	_ Dywan Griffin	3-0		·	·			·	_1_	·	·		·
4	Zakhari Franklin	9-9	<u> </u>						<u> </u>		1-0		
	_ Total	10-0	357_	270 _	627	67-315	26-212	9-190	33	34	11-67	_ 10	·
	_ Opponents	10-0	395	350 _	745	47.0-126	8-39	5-118	28	40	4-0	5	1

« 2021 GAME-BY-GAME COMPARISONS »

OFFENSE

		RUSHI	NG			RECEIV	ING		PA	SSING			KI	CK RE	URN	5	Ρ	UNT RE	TURN	IS	Total
Date Opponent	No.	Yds _	_TD_	_Lg	_ No.	_Yds _	_TD _	_Lg_	Cmp-Att-Int	Yds	_TD	_Lg _	_ No _	_Yds	_TD	Lg_	No_	_Yds_	_TD_	Lg_	Off
Sept. 4 at Illinois	50	217	_ 3_	_33	20	280 _	_ 1_	_43_	20-32-0	280	_ 1_	_43 _	0	0	_ 0_	_0_	0 _	_ 16 _	_ 0_	_ 16_	497
Sept. 11 _ LAMAR	29	106 _	_ 2	18	24 _	295 _	_ 2	_ 60 _	24-29-0	295	_ 2_	60 _	0	0	_ 0_	_0_	2 _	_ 80 _	_ 1_	_ 76_	401
Sept. 18 _ MIDDLE TENNESSEE	44	175 _	_ 0	_23	26 _	277 _	_ 2	_ 33 _	26-45-2	277	_ 2_	33 _	1_	_ 24_	_ 0_	_ 24_	5 _	_ 68 _	_ 0_	33	452
Sept. 25 _ at Memphis	62	205_	_ 3	_22	19 _	194	_ 1	_ 47 _	19-30-0	194	_ 1_	_47 _	0	0	_ 0_	_0_	1 _	7_	_ 0	7 _	399
Oct. 2 UNLV	41	104	_ 1	_ 12	24 _	278 _	_ 2	_ 32 _	24-30-0	278	_ 2_	32 _	2	_ 62_	_ 0_	43_	1 _	2	_ 0	2 _	382
Oct. 9 at WKU	37	192 _	_ 0	_ 16	29 _	372 _	_ 7	_ 44 _	29-39-1	372	_ 7_	_44 _	0	0	_ 0_	_0_	2 _	_ 37 _	_ 0_	38_	564
Oct. 16 RICE	38	261	_ 2	_ 81	14 _	142	_ 2	_ 30 _	14-24-0	142	_ 2_	_30 _	0	0	_ 0_	_0_	7 _	_ 54 _	_ 0	15	403
Oct. 23 at Louisiana Tech	41	213	_ 3	_47	12 _	193 _	_ 2	_ 75 _	12-19-0	193	_ 2_	75 _	2	_ 24_	_ 0_	_ 23_	1 _	13	_ 0_	13	406
Nov. 6 at UTEP	42_	276 _	_ 3_	_75	21	285 _	_ 2	_48_	21-33-0	286	_ 2_	_48 _	0	0	_ 0_	_0_	0 _	0	_ 0_	0_	562
Nov. 13 _ SOUTHERN MISS	26	143	1	34	17	227	_ 2	_40	17-30-2	227	_ 2_	_40 _	0	0	0	_0_	0	0	_ 0_	0	370
Totals	_410	1,892	_18	_ 81	_208	2,569	23_	_75	_ 208-314-5_	_2,570	_23	_75_	6 _	_ 151	0 _	43_	21_	277	_ 1_	76	_ 4,462
Opponent	334	_ 899_	_ 4 _	_ 32	_172	2,332	18_	_63	_ 172-300-9	_2,332	_18	_ 63 _	_ 31_	_709	0 _	_ 63 _	10_	66	_ 0_	23	_ 3,231

Games: 10

Avg/rush: 4.6 Avg/catch: 12.4 Pass effic: 155.98 KR avg: 25.2 PR avg: 13.2 All purpose avg/game: 507.9 Total offense avg/gm: 446.2

DEFENSE

		TACKLE	S		SACKS	FUMI	BLES			Pass	Blkd	2	KPTS			OFF
Date Opponent	Solo _	Ast _	Total _		No-Yds_	_ FF_ FI	R-Yds	_ Int-Yds _	QBH _	Brk	_ Kick_	Made-Att	Run _	Rcv_	_Saf _1	T/O_Pts
Sept. 4 at Illinois	37	34	71	0.0-12 _	0.0-0	1	0-0	0-0	2	5	0	4-4	_0	_ 0	0	_ 4
Sept. 11LAMAR	26	40	66	5.0-28	0.0-0	1	2-0	0-0	2	3	0	6-6	_0	_ 0	0	48
Sept. 18 MIDDLE TENNESSEE_	26	24	50	9.0-56	5.0-49	1	1-3	1-0	_ 10	1_	0	3-3	_0	_ 0	0	27
Sept. 25 at Memphis	34	20	54	7.0-26	2.0-15	2	2-12	0-0	1	3	0	4-4	_0	_ 0	0	_31
Oct. 2UNLV	43	20	63	9.0-43	6.0-33	1	1-0	2-6	7	0	0	3-3	_0 _	_ 0	0	24
Oct. 9 at WKU	51	22	73	1.0-7	1.0-7	1	1-0	1-0	3	9	0	7-7	_0	_ 0	0	52
Oct. 16RICE	34	28	62	10.0-57	3.0-37	_0	0-0	2-89	3	3	0	6-6	_0	_ 0	0	45
Oct. 23 at Louisiana Tech	38	36	74	_ 10.0-54	6.0-44	1	1-0	2-51	3	2	0	6-6	_0	_ 0	0	45
Nov. 6 at UTEP	33	18	51	5.0-12	1.0-7	_0	0-0	0-0	3	6	0	5-5	_0	_ 0	0	44
Nov. 13 SOUTHERN MISS	37	28	65	6.0-33	2.0-20	2	2-8	1-44	0	1	0	3-3	0	_0	0	27
Totals	357 _	270 _	627	_ 67.0-315	26.0-212_	_ 10 _ 1	11-67	9-190	34	33	0	47-47	_0	_0_	0	386
Opponent	395 _	350 _	745	_ 47.0-126	8.0-39	5	4-0	5-118	40	28	1	20-19	0	_0	0	190

SPECIAL TEAMS

				PUN	ITING					FIELD	GOAL	s		E E	CICKOFF	5	
Date Opponent	No _	_ Yds	_ Avg _	Long_	_ Blkd_	_ TB	_ FC_	_ 50+_	_ 120	Att-Made	_Long	_Blkd	No	Yds	Avg	TB	_ОВ
Sept. 4at Illinois	5	_ 221	44.2	55	0	_0_	2	1	_ 1	3-3	0	0	8	498	62.2	3	3
Sept. 11LAMAR	0	0	0.0	0	0	_0_	0	0	0	4-4	46	0	11	699	63.5	4	0
Sept. 18MIDDLE TENNESSEE	4	_ 166 _	41.5	48	0	_0_	2	0	_ 1	4-2	38	_1	6	371	61.8	4	1
Sept. 25at Memphis	5	_ 254 _	50.8	63	0	_0_	2	3	3	1-1	42	0	5	324	64.8	3	0
Oct. 2UNLV	3	121	40.3	42	0	_0_	2	0	_ 1	3-1	25	_ 0	5	292	58.4	3	0
Oct. 9at WKU	3	118	39.3	45	0	_0_	0	0	_ 1	1-1	35	0	9	556	61.8	3	0
Oct.16RICE	5	_ 228 _	45.6	51	0	_1_	0	1	3	1-1	30	0	8	491	61.4	3	0
Oct. 23at Louisiana Tech	5	215	43.0	48	0	_1_	0	0	_ 2	1-1	38	_ 0	8	510	63.8	3	0
Nov. 6at UTEP	0	0	0.0	0	0	_0_	0	0	0	3-3	51	0	9	590	65.6	7_	0
Nov. 13 SOUTHERN MISS	3	141	47.0	51	0	0	1	1	2	3-2	24	0	6	338	56.3	1	0
Totals	33	_1,464 _	44.4	63	0	2	9	6	14	24-19	51 _	1	75	_ 4,669 _	62.3	34 _	_ 4
Opponent	55	_2,437 _	_ 44.3	67	0	1	15	12	16	14-9	53	0	42	_ 2,577 _	61.4	32 _	_ 0

RED ZONE

			Times	Times	Total		Rush	Pass	FGs		Faile	d to sco	re inside l	RZ	
Date Opponent		Score	_ In RZ _	Scored_	_ Pts			TDs	Made	FGA	Downs_	_ Int _	Fumb _	_ Half_	Game
Sept. 4at Illinois	_W	_ 37-30 _	6	6	30	3	2	1	3	0	0	0	0	0	0
Sept. 11LAMAR	_W	_ 48-0	5	5	_ 27	3	2	1	2	0	0	0	0	0	0
Sept. 18MIDDLE TENNESSEE	_W	27-13	3	2	_ 10	1	0	1	1	0	0	1	0	0	0
Sept. 25 at Memphis	_W	31-28 _	4	4	28	4	3	1	0	0	0	0	0	0	0
Oct. 02UNLV	_W	_ 24-17 _	4	3	17	2	1	1	1	1	0	0	0	0	0
Oct. 9 at WKU	_W	52-46	5	5	31	4	0	4	1	0	0	0	0	0	0
Oct. 16Rice	_W	_ 45-0	5	5	31	4	2	2	1	0	0	0	0	0	0
Oct 23 at Louisiana Tech	_W	45-16	4	4	_ 24	3	2	1	1	0	0	0	0	0	0
Nov 06 at UTEP	_W	44-23	7	6	_ 34	4	2	2	2	0	0	0	0	1_	0
Nov. 13 Southern Miss		27-17	5	3	13	11	1	0	22	0	1	0	0	1	0
Totals - 43 of 49 (87.8%)			49	43	245	29	15	14	14	2	1	1	0	2	0

«OPPONENTS GAME-BY-GAME STATISTICS»

OFFENSE

		RUSHI	NG			RECEIV	ING		PA	SSING			K		TURN	5	P	UNT RE	TURN	S	Total
Date Opponent	No.	Yds _	_TD _	_Lg	_ No	_Yds _	_TD _	Lg _	Cmp-Att-Int	Yds	_TD	_Lg _	_ No _	_Yds	_TD	Lg_	No_	_ Yds _	_TD _	_ Lg_	_ Off
Sept. 4 at Illinois	35	146 _	_ 0	_ 18 _	22 _	_266 _	_ 3_	31	22-43-0	266	3	31	1_	18	0	18_	0 _	12	_ 0	_ 14	412
Sept. 11 _ LAMAR	36	89	_ 0	_ 11 _	8	_ 33	_ 0	14 _	8-16-0	33	_ 0_	14 _	5	_ 98_	_ 0_	_ 23_	0 _	0	_ 0	0	_ 122
Sept. 18 _ MIDDLE TENNESSEE	25_	8	_ 0	_ 12 _	14 _	_ 191 _	_ 2_	46 _	14-30-1	191	_ 2_	46 _	0	0	_ 0_	_0_	1 _	5	_ 0	5	_ 199
Sept. 25 _ at Memphis	32	78 _	_ 2	_ 12 .	15 _	_329 _	_ 1	60	15-25-0	329	_ 1_	60 _	2	_ 52_	0	_ 27_	1 _	_ 23 _	_ 0	_ 23_	_ 398
Oct. 2 UNLV	29	35	_ 0	_ 14 .	25 _	_ 314 _	_ 2_	63_	26-38-2	316	_ 2_	63 _	1_	_ 22_	_ 0_	_ 22	1 _	6	_ 0	6	_ 351
Oct. 9 at WKU	29	147 _	_ 1	_ 12 _	38 _	_523 _	_ 5_	55 _	38-60-1	523	_ 5_	55 _	6	_ 144 _	_ 0_	40_	1 _	1_	_ 0	1_	_ 670
Oct. 16 RICE	36	66	_ 0	_ 13 _	8	_ 36	_ 0	_ 9_	8-16-2	36	_ 0_	_ 9	4	_ 91_	_ 0_	_ 26	1 _	4	_ 0	0	_ 102
Oct. 23 at Louisiana Tech	33	62	_ 0	_ 19 _	26 _	_339 _	_ 2_	47 _	26-38-2	339	_ 2_	47 _	5	_ 106 _	_ 0_	_ 27	3 _	_ 23 _	_ 0	_ 16_	_ 401
Nov. 6 at UTEP	32	127 _	_ 0	_32	13 _	_247 _	_ 3_	42 _	13-30-0	247	_ 3_	42 _	2	_ 40_	_ 0_	21_	0 _	0	_ 0	0	374
Nov. 13 _ SOUTHERN MISS	47	137	1	_29	4	52	0	32	4-7-1	52	0	32	5	138	0	63_	0	0	0	0	189
Opponent totals	_334	_ 899_	_ 4 _	_ 32	_172	2,332	18_	63	_ 172-300-9_	_2,332	_18	_ 63 _	_ 31_	_709	0 _	63_	10_	_ 66 _	_ 0_	23 _	3,231
UTSA	_410	1,892	_18	_ 81 _	_208	2,569	23_	75	_ 208-314-5_	_2,570	_23	_75 _	6 _	_ 151	0 _	43_	21 _	277	_ 1_	76 _	4,462

Games: 10 Avg/rush: 2.7 Avg/catch: 13.6 Pass effic: 136.43 KR avg: 22.9 PR avg: 6.6 All purpose avg/game

All purpose avg/game: 412.4 Total offense avg/gm: 323.1

DEFENSE

	TACKLE	S		SACKS	FU	MBLES			P	Pass	Blkd)	(PTS		OFF
Solo _	Ast _	Total		_No-Yds_	_ FF_	FR-Yds_	_ Int-Yds _	QBH	_ Brk _	_ Kick	_ Made-Att	_ Run	_ Rcv _	Saf _	T/O_Pt
44	44	88	6.0-19	1.0-6	0	0-0	0-0	3	4	0	3-3	_ 0_	_ 0	0	3
31	32	63	4.0-12	1.0-4	_1_	0-0	0-0	3	0	0	0-0	_ 0_	_ 0	0	0
46	50	96	6.0-20	2.0-5	1_	_ 1-56	2-0	_ 10 _	3	1	1-1	_ 0_	_ 0	0	13
48	56	104	10.0-27 _	_ 2.0-16 _	0 _	1-0	0-0	5	2	0	4-4	_ 0_	_ 0	0	28
49	26	75	2.0-4	0.0-0	0 _	0-0	0-0	1_	3	0	2-2	_ 0_	_ 0	0	17
45	22	67	1.0-2	0.0-0	1_	1-0	1-5	3	5	0	4-4	_ 0_	_ 0	0	_ 46
44	24	68	5.0-10	1.0-4	2 _	0-0	0-0	5	2	0	0-0	_ 0_	_ 0	0	0
25	38	63	3.0-10	0.0-0	0 _	0-0	0-0	5	2	0	1-1	_ 0_	_ 0	0	_ 16
36	34	70	5.0-13	0.0-0	0 _	0-0	0-0	0	5	0	3-2	_ 0_	_ 0	0	23
24	24	48	5.0-9	1.0-4	0	0-0	2-57	5	2	0	2-2	0	0	0	17
395	_ 350 _	745	47.0-126 _	8.0-39	5_	4-0	5-118	_ 40 _	28	1_	20-19	0 _	_ 0	0	_ 190
357	270 _	627	67.0-315	_ 26.0-212_	_ 10	_ 11-67	9-190	34	33	0	47-47	0	_ 0	0	386
	44 46 48 49 45 44 25 36 24 395	Solo Ast 44 44 31 32 46 50 48 56 49 26 45 22 44 24 25 38 36 34 24 24 395 350	44 44 88 31 32 63 46 50 96 48 56 104 49 26 75 45 22 67 44 24 68 25 38 63 36 34 70 24 24 48	Solo Ast Total TFL-Yds 44 44 88 6.0-19 31 32 63 4.0-12 46 50 96 6.0-20 48 56 104 10.0-27 49 26 75 2.0-4 45 22 67 1.0-2 44 24 68 50-10 25 38 63 3.0-10 36 34 70 5.0-13 24 24 48 5.0-9 395 350 745 470-126	Solo Ast Total TFL-Yds No-Yds 44 44 88 6.0-19 1.0-6 31 32 63 4.0-12 1.0-4 46 50 96 6.0-20 2.0-5 48 56 104 10.0-27 2.0-16 49 26 75 2.0-4 0.0-0 45 22 67 1.0-2 0.0-0 44 24 68 5.0-10 1.0-4 25 38 63 3.0-10 0.0-0 36 34 70 5.0-13 0.0-0 24 24 48 5.0-9 1.0-4 395 350 745 47.0-126 8.0-39	Solo Ast Total TFL-Yds No-Yds FF 44 44 88 6.0-19 1.0-6 0 31 32 63 4.0-12 1.0-4 1 46 50 96 6.0-20 2.0-5 1 48 56 104 10.0-27 2.0-16 0 49 26 75 2.0-4 0.0-0 1 44 24 68 5.0-10 1.0-4 2 25 38 63 3.0-10 0.0-0 0 36 34 70 5.0-13 0.0-0 0 24 24 48 5.0-9 1.0-4 0	Solo Ast Total TFL-Yds No-Yds FF FR-Yds 44 44 88 6.0-19 1.0-6 0 0-0 31 32 63 4.0-12 1.0-4 1 0-0 46 50 96 6.0-20 2.0-5 1 1-56 48 56 104 10.0-27 2.0-16 0 1-0 49 26 75 2.0-4 0.0-0 0 0-0 45 22 67 1.0-2 0.0-0 1 1-0 44 24 68 5.0-10 1.0-4 2 0-0 25 38 63 3.0-10 0.0-0 0 0-0 36 34 70 5.0-13 0.0-0 0 0-0 24 24 48 5.0-9 1.0-4 0 0-0 36 34 70 5.0-13 0.0-0 0 0-0 395 350	Solo Ast Total TFL-Yds No-Yds FF FR-Yds Int-Yds 44 44 88 6.0-19 1.0-6 0 0-0 0-0 31 32 63 4.0-12 1.0-4 1 0-0 0-0 46 50 96 6.0-20 2.0-5 1 1-56 2-0 48 56 104 10.0-27 2.0-16 0 1-0 0-0 49 26 75 2.0-4 0.0-0 0 0-0 0-0 45 22 67 1.0-2 0.0-0 1 1-0 1-5 44 24 68 5.0-10 1.0-4 2 0-0 0-0 25 38 63 3.0-10 0.0-0 0 0-0 0-0 36 34 70 5.0-13 0.0-0 0 0-0 0 24 24 48 5.0-9 1.0-4 0 0-0	Solo Ast Total TFL-Yds No-Yds FF FR-Yds Int-Yds QBH 44 44 88 6.0-19 1.0-6 0 0-0 3 31 32 63 4.0-12 1.0-4 1 0-0 0-0 3 46 50 96 6.0-20 2.0-5 1 1-56 2-0 10 48 56 104 10.0-27 2.0-16 0 1-0 0-0 5 49 26 75 2.0-4 0.0-0 0 0-0 1 1 45 22 67 1.0-2 0.0-0 1 1-0 1-5 3 44 24 68 5.0-10 1.0-4 2 0-0 0 5 25 38 63 3.0-10 0.0-0 0 0 0 0 0 0 0 0 0 0 0 0 0 0 0	Solo Ast Total TFL-Yds No-Yds FF FR-Yds Int-Yds QBH Brk 44 44 88 6.0-19 1.0-6 0 0-0 0-0 3 4 31 32 63 4.0-12 1.0-4 1 0-0 0-0 3 0 46 50 96 6.0-20 2.0-5 1 1-56 2-0 10 3 48 56 104 10.0-27 2.0-16 0 1-0 0-0 5 2 49 26 75 2.0-4 0.0-0 0 0-0 1 3 45 22 67 1.0-2 0.0-0 1 1-5 3 5 44 24 68 5.0-10 1.0-4 2 0-0 5 2 25 38 63 3.0-10 0.0-0 0 0 0 5 2 26 34 70	Solo Ast Total TFL-Yds No-Yds FF FR-Yds Int-Yds QBH Brk Kick 44 44 88 6.0-19 1.0-6 0 0-0 0-0 3 4 0 31 32 63 4.0-12 1.0-4 1 0-0 0-0 3 0 0 46 50 96 6.0-20 2.0-5 1 1-56 2-0 10 3 1 48 56 104 10.0-27 2.0-16 0 1-0 0-0 5 2 0 49 26 75 2.0-4 0.0-0 0 0-0 1 3 0 45 22 67 1.0-2 0.0-0 1 1-0 1-5 3 5 0 44 24 68 5.0-10 1.0-4 2 0-0 0 5 2 0 25 38 63 3.0-10 </td <td>Solo Ast Total TFL-Yds No-Yds FF FR-Yds Int-Yds QBH Brk Kick Made-Att 44 44 88 6.0-19 1.0-6 0 0-0 3 4 0 3-3 31 32 63 4.0-12 1.0-4 1 0-0 0-0 3 0 0 0-0 46 50 96 6.0-20 2.0-5 1 1-56 2-0 10 3 1 1-1 48 56 104 10.0-27 2.0-16 0 1-0 0-0 5 2 0 4-4 49 26 75 2.0-4 0.0-0 0 0 0 0 2-2 45 22 67 1.0-2 0.0-0 1 1-5 3 5 0 4-4 44 24 68 5.0-10 1.0-4 2 0-0 0-0 5 2 0 0-0 25 38 63 3.0-10 0.0-0 0 0-0 <td< td=""><td>Solo Ast Total TFL-Yds No-Yds FF FR-Yds Int-Yds QBH Brk Kick Made-Att Run. 44 44 88 6.0-19 1.0-6 0 0-0 3 4 0 3-3 0 31 32 63 4.0-12 1.0-4 1 0-0 0-0 3 0 0 0-0 0 46 50 96 6.0-20 2.0-5 1 1-56 2-0 10 3 1 1-1 0 48 56 104 10.0-27 2.0-16 0 1-0 0-0 5 2 0 4-4 0 49 26 75 2.0-4 0.0-0 0 0-0 1 3 0 2-2 0 44 24 68 5.0-10 1.0-4 2 0-0 0 0 0 0 0 0 0 0 0 0</td><td>Solo Ast Total TFL-Yds No-Yds FF FR-Yds Int-Yds QBH Brk Kick Made-Att Run Rev 44 44 88 6.0-19 1.0-6 0 0-0 3 4 0 3-3 0 0 31 32 63 4.0-12 1.0-4 1 0-0 0-0 3 0 0 0-0 0 0 46 50 96 6.0-20 2.0-5 1 1-56 2-0 10 3 1 1-1 0 0 48 56 104 10.0-27 2.0-16 0 1-0 0-0 5 2 0 4-4 0 0 49 26 75 2.0-4 0.0-0 0 0-0 1 3 0 2-2 0 0 44 24 68 5.0-10 1.0-4 2 0-0 0 0 0 0 0 0 0 0 0 0 0 0 0 0</td><td>Solo Ast Total TFL-Yds No-Yds FF FR-Yds Int-Yds QBH Brk Kick Made-Att Run Rcv Saf 44 44 88 6.0-19 1.0-6 0 0-0 3 4 0 3-3 0 0 0 31 32 63 4.0-12 1.0-4 1 0-0 0-0 3 0 0 0-0 0</td></td<></td>	Solo Ast Total TFL-Yds No-Yds FF FR-Yds Int-Yds QBH Brk Kick Made-Att 44 44 88 6.0-19 1.0-6 0 0-0 3 4 0 3-3 31 32 63 4.0-12 1.0-4 1 0-0 0-0 3 0 0 0-0 46 50 96 6.0-20 2.0-5 1 1-56 2-0 10 3 1 1-1 48 56 104 10.0-27 2.0-16 0 1-0 0-0 5 2 0 4-4 49 26 75 2.0-4 0.0-0 0 0 0 0 2-2 45 22 67 1.0-2 0.0-0 1 1-5 3 5 0 4-4 44 24 68 5.0-10 1.0-4 2 0-0 0-0 5 2 0 0-0 25 38 63 3.0-10 0.0-0 0 0-0 <td< td=""><td>Solo Ast Total TFL-Yds No-Yds FF FR-Yds Int-Yds QBH Brk Kick Made-Att Run. 44 44 88 6.0-19 1.0-6 0 0-0 3 4 0 3-3 0 31 32 63 4.0-12 1.0-4 1 0-0 0-0 3 0 0 0-0 0 46 50 96 6.0-20 2.0-5 1 1-56 2-0 10 3 1 1-1 0 48 56 104 10.0-27 2.0-16 0 1-0 0-0 5 2 0 4-4 0 49 26 75 2.0-4 0.0-0 0 0-0 1 3 0 2-2 0 44 24 68 5.0-10 1.0-4 2 0-0 0 0 0 0 0 0 0 0 0 0</td><td>Solo Ast Total TFL-Yds No-Yds FF FR-Yds Int-Yds QBH Brk Kick Made-Att Run Rev 44 44 88 6.0-19 1.0-6 0 0-0 3 4 0 3-3 0 0 31 32 63 4.0-12 1.0-4 1 0-0 0-0 3 0 0 0-0 0 0 46 50 96 6.0-20 2.0-5 1 1-56 2-0 10 3 1 1-1 0 0 48 56 104 10.0-27 2.0-16 0 1-0 0-0 5 2 0 4-4 0 0 49 26 75 2.0-4 0.0-0 0 0-0 1 3 0 2-2 0 0 44 24 68 5.0-10 1.0-4 2 0-0 0 0 0 0 0 0 0 0 0 0 0 0 0 0</td><td>Solo Ast Total TFL-Yds No-Yds FF FR-Yds Int-Yds QBH Brk Kick Made-Att Run Rcv Saf 44 44 88 6.0-19 1.0-6 0 0-0 3 4 0 3-3 0 0 0 31 32 63 4.0-12 1.0-4 1 0-0 0-0 3 0 0 0-0 0</td></td<>	Solo Ast Total TFL-Yds No-Yds FF FR-Yds Int-Yds QBH Brk Kick Made-Att Run. 44 44 88 6.0-19 1.0-6 0 0-0 3 4 0 3-3 0 31 32 63 4.0-12 1.0-4 1 0-0 0-0 3 0 0 0-0 0 46 50 96 6.0-20 2.0-5 1 1-56 2-0 10 3 1 1-1 0 48 56 104 10.0-27 2.0-16 0 1-0 0-0 5 2 0 4-4 0 49 26 75 2.0-4 0.0-0 0 0-0 1 3 0 2-2 0 44 24 68 5.0-10 1.0-4 2 0-0 0 0 0 0 0 0 0 0 0 0	Solo Ast Total TFL-Yds No-Yds FF FR-Yds Int-Yds QBH Brk Kick Made-Att Run Rev 44 44 88 6.0-19 1.0-6 0 0-0 3 4 0 3-3 0 0 31 32 63 4.0-12 1.0-4 1 0-0 0-0 3 0 0 0-0 0 0 46 50 96 6.0-20 2.0-5 1 1-56 2-0 10 3 1 1-1 0 0 48 56 104 10.0-27 2.0-16 0 1-0 0-0 5 2 0 4-4 0 0 49 26 75 2.0-4 0.0-0 0 0-0 1 3 0 2-2 0 0 44 24 68 5.0-10 1.0-4 2 0-0 0 0 0 0 0 0 0 0 0 0 0 0 0 0	Solo Ast Total TFL-Yds No-Yds FF FR-Yds Int-Yds QBH Brk Kick Made-Att Run Rcv Saf 44 44 88 6.0-19 1.0-6 0 0-0 3 4 0 3-3 0 0 0 31 32 63 4.0-12 1.0-4 1 0-0 0-0 3 0 0 0-0 0

SPECIAL TEAMS

				PUN	NTING					FIELD	GOAL	5		E E		5	
Date Opponent	No _	Yds	_ Avg _	Long_	_ Blkd_	_ TB_	FC	50+_	_ 120	Att-Made	_Long	_Blkd	No	Yds	Avg	ТВ	OB
Sept. 4at Illinois	5 _	245	49.0	56	0	_0_	2	2	4	3-3	0	_ 0	7	455	65.0	7_	_0
Sept. 11LAMAR	8	299	37.4	46	0	_0_	2	0	1	0-0	0	_ 0	1	64	64.0	0	_0
Sept. 18MIDDLE TENNESSEE	10	441	44.1	64	0	0	2	4	5	0-0	0	_ 0	3	146	48.7	1_	_0
Sept. 25at Memphis	6	240	40.0	51	0	0	2	1_	2	1-0	0	_ 0	5	325	65.0	5_	_0
Oct. 2UNLV	2 _	89	44.5	45	0	0	1	0	1	1-1	34	_ 0	4	205	51.2	0_	_0
Oct. 9at WKU	2 _	122	61.0	67	0	0	0	2	0	3-2	34	_ 0	9	585	65.0	9_	_0
Oct. 16RICE	10	478	47.8	66	0	0	0	2	1	0-0	0	_ 0	1	65	65.0	1_	_0
Oct. 23at Louisiana Tech	5 _	238	47.6	62	0	_1_	2	1_	2	2-1	35	_ 0	4	247	61.8	2	_0
Nov. 6at UTEP	3 _	110	36.7	47	0	0	1	0	0	2-1	50 _	_ 0	4	225	56.2	3	_0
Nov. 13 SOUTHERN MISS	4	175	43.8	46	0	00	3	0	0	2-1	36	0	4	260	65.0	4	0
Opponent totals	55 _	2,437 _	_ 44.3 _	67	0	_1_	15	12	16	14-9	53 _	0	42	2,577	_ 61.4 _	32 _	_ 0
UTSA	33 _	1464	_ 44.4_	63	0	2_	9	6	14	24-19	51	1	75	4,669 _	62.3	34 _	_ 4

RED ZONE

			Times	Times	Total		Rush	Pass	FGs		Faile	d to sco	ore inside F	RΖ	
Date Opponent		Score	_ In RZ _	Scored_	_ Pts	_ TDs_	TDs	TDs	Made	FGA	Downs_	_ Int _	Fumb _	_ Half_	Game
Sept. 4at Illinois	w	37-30 _	4	3	17	2	0	2	1	0	1	0	0	0	0
Sept. 11LAMAR	W	_ 48-0	0	0	0	0	0	0	0	0	0	0	0	0	0
Sep 18MIDDLE TENNESSEE	w	27-13 _	2	1	7	1	0	1	0	0	0	1	0	0	0
Sept. 25at Memphis	W	31-28 _	2	2	14	2	2	0	0	0	0	0	0	0	0
Oct. 02UNLV	W	24-17 _	3	2	10	1	0	1	1	0	1	0	0	0	0
Oct. 9at WKU	w	52-46 _	6	5	_ 26	3	1	2	2	0	0	1	0	0	0
Oct 16Rice	W	_ 45-0	0	0	0	0	0	0	0	0	0	0	0	0	0
Oct 23at Louisiana Tech	w	45-16 _	2	1	3	0	0	0	1	0	0	1	0	0	0
Nov. 6at UTEP	w	44-23 _	3	1	7	1	0	1	0	1	1	0	0	0	0
Nov 13 Southern Miss	W	27-17	3	2	10	11	1	0	11	11	0	00	0	0	0
Totals - 17 of 25 (68.0%)			25	17	94	11	4	7	6	2	3	3	0	0	0

« 2021 UTSA MISCELLANEOUS STATISTICS »

				Sto	arters Summ	nary					
Offense	QB	ТВ	WR	WR	TE/WR	TE	LT	LG	с	RG	RT
at Illinois	Harris	McCormick	Franklin	Cephus	Cardenas	Watson	Burford	Haynes	Maka	Davis	Hart
<u>vs. Lamar</u>	Harris	McCormick	Franklin	Cephus	Clark	Watson	Burford	Haynes	Maka	Davis	Galmore
<u>vs. Middle Tennessee</u>	Harris	McCormick	Franklin	Cephus	Cardenas	Watson	Allen	Haynes	Maka	Davis	Hart
at Memphis	Harris	McCormick	Franklin	Cephus	Clark	Watson	Galmore	Haynes	Maka	Davis	Hart
<u>vs. UNLV</u>	Harris	McCormick	Bradley	Cephus	Clark	Watson	Burford	Rolfe	Maka	Haynes	Hart
at WKU	Harris	McCormick	Franklin	Cephus	Clark	Watson	Burford	Rolfe	Maka	Haynes	Hart
vs. Rice	Harris	McCormick	Franklin	Cephus	Clark	Watson	Burford	Rolfe	Maka	Haynes	Hart
<u>at Louisina Tech</u>	Harris	McCormick	Franklin	Cephus	Clark	Watson	Burford	Rolfe	Maka	Haynes	Hart
at UTEP	Harris	McCormick	Franklin	Cephus	Clark	Watson	Burford	Rolfe	Maka	Haynes	Hart
Southern Miss	Harris	McCormick	Franklin	Cephus	Cardenas	Watson	Galmore	Haynes	Maka	Davis	Burford
Defense	DL	NG	DL/LB	LB	LB	LB	LB/S	S	S	СВ	СВ
<u>at Illinois</u>	Dantzler	Haynes	Matterson	Wiley	Harmanson	Ligon	Hicks	Parks	Wisdom	Woolen	Mayfield Jr.
<u>vs. Lamar</u>	Dantzler	Haynes	Matterson	Wiley	Harmanson	Ligon	Da. Taylor	Parks	Wisdom	Woolen	Robinson
vs. Middle Tennessee	Dantzler	Haynes	Matterson	Wiley	Harmanson	Ligon	Hicks	Parks	Wisdom	Woolen	Mayfield Jr.
at Memphis	Dantzler	Haynes	Matterson	Wiley	Harmanson	Ligon	Hicks	Parks	Wisdom	Woolen	Mayfield Jr.
vs. UNLV	Dantzler	Haynes	Matterson	Wiley	Harmanson	Ligon	Hicks	Parks	Wisdom	Woolen	Mayfield Jr.
<u>at WKU</u>	Dantzler	Haynes	Wiley	Harmanson	Da. Taylor	Hicks	Sam	Parks	Wisdom	Woolen	Mayfield Jr.
vs. Rice	Dantzler	Haynes	Brown	Wiley	Prox	Feaster	Hicks	Parks	Wisdom	Woolen	Mayfield Jr.
<u>at Lousiana Tech</u>	Dantzler	Haynes	Brown	Wiley	Harmanson	Feaster	Hicks	Parks	Wisdom	Woolen	Mayfield Jr.
at UTEP	Dantzler	Haynes	Brown	Wiley	Harmanson	Ligon	Hicks	Parks	Wisdom	Robinson	Mayfield Jr.
Southern Miss	Dantzler	Haynes	Brown	Wiley	Harmanson	Ligon	Hicks	Parks	Wisdom	Robinson	Mayfield Jr.

Team Game Captains

at Illinois — Jaylon Haynes, Charles Wiley, Rashad Wisdom

vs. Lamar — Joshua Cephus, Frank Harris, Leroy Watson, Rashad Wisdom

vs. Middle Tennessee — Brenden Brady, Sincere McCormick, Antonio Parks, Rashad Wisdom

at Memphis - Hunter Duplessis, Antonio Parks, Rashad Wisdom

vs. UNLV — Josh Adkins, Makai Hart, Ahofitu Maka, Rashad Wisdom

at WKU — Lorenzo Dantzler, Clarence Hicks, Dadrian Taylor, Rashad Wisdom

vs. Rice — Spencer Burford, Myles Benning, Ken Robinson, Rashad Wisdom

at Louisiana Tech — Trevor Harmanson, Kelechi Nwachuku, Rashad Wisdom, Tariq Woolen

at UTEP - Clarence Hicks, Dadrian Taylor, Charles Wiley, Rashad Wisdom

Southern Miss — Joshua Cephus, Frank Harris, Leroy Watson, Rashad Wisdom

TRIANGLE OF TOUGHNESS PLAYERS OF THE WEEK

Offen

- Week 1: Brenden Brady, Spencer Burford, Kevin Davis, Zakhari Franklin, Frank Harris, Terrell Havnes, Sincere McCormick Week 2: Josh Adkins, Demetris Allen, Spencer Burford, Ahofitu Maka, Leroy Watson
- Week 3: Oscar Cardenas, Joshua Cephus, Kevin Davis, Makai Hart Week 4: Demetris Allen, Joshua Cephus, Zakhari Franklin, Sincere McCormick, Brandon Rolfe, Leroy Watson
- Week 5: Joshua Cephus, De'Corian Clark, Frank Harris, Makai Hart, Sincere McCormick
- Week 6: Spencer Burford, De'Corian Clark, Frank Harris, Makai Hart, Terrell Haynes, Ahofitu Maka, Sincere McCormick, Brandon Rolfe, Leroy Watson
- Week 7: Oscar Cardenas, Joshua Cephus, B.J. Daniels, Frank Harris, Makai Hart, Ahofitu Maka, Leroy Watsor

Week 8: Zakhari Franklin, Frank Harris, Makai Hart, Sincere McCormick Week 9: Oscar Cardenas, Joshua Cephus, De Corian Clark, Zakhari Franklin, Frank Harris, Makai Hart, Ahofitu Maka, Sincere McCormick, Brandon Rolfe, Leroy Watson

Week 10: Joshua Cephus, Jalyn Galmore, Leroy Watson

Defense

Week 1: Jaylon Haynes, Charles Wiley, Tariq Woolen

Week 2: Clifford Chattman, Denzel Feaster, DeQuarius Henry, Jamal Ligon, Brandon Matterson, Lamonte McDougle, Asyrus Simon Week 3: Trumane Bell II, Brandon Brown, Lorenzo Dantzler, Denzel Feaster, Trevor Harmanson, Clarence Hicks, Jamal Ligon, Corey Mayfield Jr., Charles Wiley, Rashad Wisdom

Week 4: Christian Clayton, Lorenzo Dantzler, DeQuarius Henry, Clarence Hicks, Corey Mayfield Jr., Kelechi Nwachuku, Asyrus Simon, Dadrian Taylo

Week 5: Trumane Bell II, Brandon Brown, Lorenzo Dantzler, Jaylon Haynes, DeQuarius Henry, Dru Prox, Ken Robinson, Dadrian Taylor.

Week 6: Clarence Hicks, Brandon Matterson, Ken Robinson, Charles Wiley

Week 7: Brandon Brown, Trevor Harmanson, Clarence Hicks, Corey Mayfield Jr., Avery Morris, Ken Robinson, Rashad Wisdom Week 8: Trumane Bell II, Clarence Hicks, Asyrus Simon, Dadrian Taylor

Week 9: Brandon Brown, Lamonte McDougle

Week 10: Brandon Brown, Trevor Harmanson, Jaylon Haynes, Jamal Ligon, Brandon Matterson, Corey Mayfield Jr., Jahma Sam, Charles Wiley

Special Teams

Week 1: Caleb Cantrell, Kelechi Nwachuku Week 2: Hunter Duplessis, Sheldon Jones, Dadrian Taylor Week 3: B.J. Daniels, Kelechi Nwachuku, Dadrian Taylor Week 4: Oscar Cardenas, Lucas Dean, Hunter Duplessis, Dominic Pastucci Week 5: Dadrian Taylor Week 6: Hunter Duplessis, Donyai Taylor Week 7: Tyler Mahnke, Donyai Taylor Week 8: Xavier Spence Week 9: Hunter Duplessis Week 10: Lucas Dean

SCOUT TEAM PLAYERS OF THE WEEK

Week 1: JaCorey Hyder (Offense); Caden Holt (Defense); Justin Rodriguez (Special Teams)

- Week 2: Robert Rigsby (Offense); Caleb Lewis (Defense); Nate Hawkins (Special Teams) Week 2: Kamron Scott (Offense); Je'Vaun Dabon, Ronald Gurley (Defense); Jaren Randle (Special Teams
- Week 4: Zach Rangel (Offense); Jaden Jones (Defense); Dre Spriggs (Special Teams)
- Week 5: Kevorian Barnes (Offense); Jalen Rainey (Defense); Justin Rodriguez (Special Teams) Week 6: Dre Spriggs (Offense); Dywan Griffin (Defense); Kyle Eaves (Special Teams)
- Week 7: Jaren Randle (Offense); Malik Jones (Defense); Dre Spriggs (Special Teams)

Week 8: Kennedy Lewis (Offense); Nate Hawkins (Defense); Caden Holt (Special Teams) Week 9: Kaedric Cobbs (Offense); Ke'Chawn Compton (Defense); Je'Vaun Dabon (Special Teams)

« 2021 SUPERLATIVES »

OPPONENT INDIVIDUAL

Rushes	20	Brandon Thomas, Memphis (Sept. 25)
		Frank Gore Jr., Southern Miss (Nov. 13)
Yards Rushing	123	Frank Gore Jr., Southern Miss (Nov. 13)
TD Rushes	1	Rodrigues Clark, Memphis (Sept. 25)
		Brandon Thomas, Memphis (Sept. 25)
		Adam Cofield, WKU (Oct. 9)
		Frank Gore Jr., Southern Miss (Nov. 13)
Long Rush	32	Awatt,Ronald, at UTEP (Nov. 6)
Pass attempts	60	Bailey Zappe, WKU (Oct. 9)
Pass completions	38	Bailey Zappe, WKU (Oct. 9)
Yards Passing	523	Bailey Zappe, WKU (Oct. 9)
		Bailey Zappe, WKU (Oct. 9)
Long Pass	63	Cameron Friel, UNLV (Oct. 2)
Receptions	16	Jerreth Sterns, WKU (Oct. 9)
Yards Receiving	195	Jerreth Sterns, WKU (Oct. 9)
		Daniel Barker, Illinois (Sept. 4)
		Jerreth Sterns, WKU (Oct. 9)
		Smith,Tyrin, at UTEP (Nov. 6)
Long Reception	63	Steve Jenkins, UNLV (Oct. 2)
		James McCourt, Illinois (Sept. 4)
		James McCourt, Illinois (Sept. 4)
Punts	10	Kyle Ulbrich, Middle Tennessee (Sept. 18)
		Charlie Mendes, Rice (Oct. 16)
Punting Avg		John Heggerty, WKU (Oct. 9)
Long Punt	67	John Heggerty, WKU (Oct. 9)
Punts inside 20	5	Kyle Ulbrich, Middle Tennessee (Sept. 18)
Long Punt Return	23	Calvin Austin III, Memphis (Sept. 25)
		Camron Harrell, vs Southern Miss (Nov. 13)
Tackles	18	Russell JJ Memphis (Sept. 25)
Sacks	1.0	7 times
		Xavier Cullens, Memphis (Sept. 25)
Interceptions	2	Quincy Riley, Middle Tennessee (Sept. 18)

OPPONENT TEAM

Rushes	47	Southern Miss (Nov. 13)
		Illinois (Sept. 4)
		WKU (Oct. 9)
TD Rushes	2	Memphis (Sept. 25)
Pass attempts	60	WKU (Oct. 9)
		WKU (Oct. 9)
Yards Passing	523	WKU (Oct. 9)
Yards Per Pass	13.2	Memphis (Sept. 25)
TD Passes	5	WKU (Oct. 9)
Total Plays		WKU (Oct. 9)
Total Offense	670	WKU (Oct. 9)
Yards Per Play	7.5	WKU (Oct. 9)
		WKU (Oct. 9)
		Middle Tennessee (Sept. 18)
,		Memphis (Sept. 25)
First Downs	35	WKU (Oct. 9)
		Southern Miss (Nov. 13)
		Southern Miss (Nov. 13)
Turnovers	3	UNLV (Oct. 2)
		Louisiana Tech (Oct. 23)
		Southern Miss (Nov. 13)
Interceptions By	2	Middle Tennessee (Sept. 18)
. ,		Southern Miss (Nov. 13)
Punts		Middle Tennessee (Sept. 18)
		Rice (Oct. 16)
Punting Avg	61.0	WKU (Oct. 9)
Long Punt	67	WKU (Oct. 9)
		Middle Tennessee (Sept. 18)
		Memphis (Sept. 25)

Rushes	42	Sincere McCormick at Memphis (Sept. 25
Yards Rushing	184	Sincere McCormick at Memphis (Sept. 25
TD Rushes		Sincere McCormick at Memphis (Sept. 25
		Sincere McCormick at Louisiana Tech (Oct. 23
Long Rush	33	Brenden Brady at Illinois (Sept. 4
	39	Frank Harris vs. Middle Tennessee (Sept. 18
		Frank Harris at WKU (Oct. 9
		Frank Harris at WKU (Oct. 9
TD Passes	6	Frank Harris at WKU (Oct. 9
		Frank Harris at Louisiana Tech (Oct. 23
Receptions	10	Zakhari Franklin at Illinois (Sept. 4
		Zakhari Franklin at UTEP (Nov. 6
Yards Receiving	155	Zakhari Franklin at Illinois (Sept. 4
TD Receptions	1	Zakhari Franklin at Illinois (Sept. 4
		Zakhari Franklin vs Lamar (Sept. 11
		Zakhari Franklin vs. Middle Tennessee (Sept. 18
		Joshua Cephus vs. Middle Tennessee (Sept. 18
		De'Corian Clark vs Lamar (Sept. 11
		Joshua Cephus vs. UNLV (Oct. 2
		De'Corian Clark vs. UNLV (Oct. 2
		Zakhari Franklin at Memphis (Sept. 25
		Zakhari Franklin at Louisiana Tech (Oct. 23
Field Goals	3	Hunter Duplessis at Illinois (Sept. 4
		Hunter Duplessis vs Lamar (Sept. 11
Long Field Goal	51	Hunter Duplessis at UTEP (Nov. 6
Punts	5	Lucas Dean at Illinois (Sep 4
		Lucas Dean at Memphis (Sep 25
		Lucas Dean vs Rice (Oct. 16
		Lucas Dean at Louisiana Tech (Oct. 23
Punting Avg		Lucas Dean at Illinois (Sept. 4
		Lucas Dean at Memphis (Sept. 25
		Lucas Dean at Memphis (Sept. 25
Long Punt	63	Lucas Dean at Memphis (Sept. 25
Punts inside 20	3	Lucas Dean at Memphis (Sept. 25
		Lucas Dean vs Rice (Oct. 16
		Sheldon Jones vs Lamar (Sept. 11
Long Kickoff Return	41	Dadrian Taylor vs. Lamar (Sept. 11
lackles	13	Rashad Wisdom at WKU (Oct. 9
		Clarence Hicks at Louisiana Tech (Oct. 23
		Clarence Hicks at Memphis (Sept. 25
Interceptions	1	Corey Mayfield Jr. vs. Middle Tennessee (Sept. 18
		Jahmal Sam vs. UNLV (Oct. 2
		Tariq Woolen vs. UNLV (Oct. 2
		Clarence Hicks at WKU (Oct. 9
		Trevor Harmanson vs Rice (Oct. 16
		Corey Mayfield Jr. vs Rice (Oct. 16
		Dadrian Taylor at Louisiana Tech (Oct. 23
		Jarrett Preston at Louisiana Tech (Oct. 23
		Antonio Parks vs Southern Miss (Nov. 13

TEAM

INDIVIDUAL

Rushes	62	at Memphis (Sept. 25)
		at UTEP (Nov. 6)
Yards Per Rush	6.9	vs Rice (Oct. 16)
		at Illinois (Sept. 4)
		at Memphis (Sept. 25)
		at Louisiana Tech (Oct. 23)
		at UTEP (Nov 6.)
Pass attempts	45	vs. Middle Tennessee (Sept. 18)
Pass completions	29	at WKU (Oct. 9)
Yards Passing	372	at WKU (Oct. 9)
Yards Per Pass	10.2	at Louisiana Tech (Oct. 23)
TD Passes	7	at WKU (Oct. 9)
Total Plays		at WKU (Oct. 9) at Memphis (Sept. 25)
Total Offense	564	at WKU (Oct. 9)
Yards Per Play	7.4	at WKU (Oct. 9)
Points	54	vs Lamar (Sept. 11)
Sacks By	6	vs UNLV (Oct. 2)
		at Louisiana Tech (Oct. 23)
First Downs	32	at WKU (Oct. 9)
Penalties	9	at UTEP (Nov 6.)
Penalty Yards	85	at UTEP (Nov 6.)
		vs. Middle Tennessee (Sept. 18)
Interceptions By	2	vs UNLV (Oct. 2)
. ,		vs Rice (Oct. 16)
		at Louisiana Tech (Oct. 23)
Punts	5	at Illinois (Sept. 4)
		at Memphis (Sept. 25)
		vs Rice (Oct. 16)
		at Louisiana Tech (Oct. 23)
Punting Avg	50.8	at Memphis (Sept. 25)
Long Punt	63	at Memphis (Sept. 25)
Punts inside 20	3	at Memphis (Sept. 25)
		vs Lamar (Sept. 11)

«2021 UTSA LONG PLAYS»

LONG PLAY CHART

Play

Yards	Play Type	Player	Opponent
81	Rush	Sincere McCormick	Rice
76*	PR		Lamar
75 * 75 *		Zakhari Franklin from Frank Harris	
66*		Sincere McCormick Sincere McCormick	UTEP LA Tech
60	Pass	Cade Stoever from Eddie Lee Marburger _	Lamar
51*	INT	Dadrian Taylor	LA Tech
49*	INT	Corey Mayfield Jr	Rice
48 47		De'Corian Clark from Frank Harris Joshua Cephus from Frank Harris	
44*	FR		Lamar
44	Pass	De'Corian Clark from Frank Harris	WKU
44	INT	Antonio Parks	Southern Miss
43		De'Corian Clark from Frank Harris	
		Dadrian Taylor De'Corian Clark from Frank Harris	UNLV
43*	Pass	De'Corian Clark from Frank Harris	WKU
41	KR	Dadrian Taylor	Lamar
40	Pass	Joshua Cephus	WKU
40*	INT	Trevor Harmanson	Rice
40* 38	Pass pp	Joshua Cephus from Frank Harris Sheldon Jones	Southern Miss
37	Pass	Joshua Cephus from Frank Harris	WRO
34	Pass	Tykee Ogle-Kellogg from Frank Harris	LA Tech
34	Pass	Zakhari Franklin from Frank Harris	Southern Miss
		Frank Harris	
		Sheldon Jones Brenden Brady	
33* 	Kusn Pass	Brenden Brady Zakhari Franklin from Frank Harris	Middle Tennessee
33*	Rush	Brenden Brady	Illinois
32*	Pass	Zakhari Franklin from Josh Adkins	Lamar
32	Pass	Joshua Cephus from Frank Harris	
32* 32		Zakhari Franklin from Josh Adkins	
32	Pass Pass	Zakhari Franklin from Frank Harris Zakhari Franklin from Frank Harris	
31 *		De'Corian Clark from Frank Harris	
30*	Pass	De'Corian Clark from Frank Harris	WKU
30	Pass	Joshua Cephus from Frank Harris	Rice
29 29	Pass	Joshua Cephus from Frank Harris	Southern Miss
	Pass Rush	Zakhari Franklin from Frank Harris B.J. Daniels	Southern Miss
27	Pass	Joshua Cephus trom Frank Harris	Lamar
		De'Corian Clark from Frank Harris	
25		Zakhari Franklin from Frank Harris	
		Oscar Cardenas from Frank Harris Frank Harris	Rice UTEP
23	KUSII KR	Dadrian Taylor	Middle Tennessee
24	Pass	Cade Stoever from Josh Adkins	Lamar
24	Pass	Oscar Cardenas from Frank Harris	UNIV
			Middle Tennessee
			Lamar UTEP
24 24*	Pass	Oscar Cardenas from Frank Harris Leroy Watson from Frank Harris	Southern Miss
23	Rush	Frank Harris	Middle Tennessee
23*	Pass	Frank Harris from Joshua Cephus	
23	Pass	Zakhari Franklin from Frank Harris	LA Tech
		Zakhari Franklin from Frank Harris	
22	Kush pp	Sincere McCormick Sheldon Jones	Memphis
21	Rush	B.J. Daniels	Rice
21	Rush	Frank Harris	LA Tech
21	Pass	Joshua Cephus from Frank Harris	UTEP
			Memphis
		Zakhari Franklin from Frank Harris Zakhari Franklin from Frank Harris	
		Zakhari Franklin from Frank Harris Tykee Ogle-Kellogg from Frank Harris	
		Zakhari Franklin from Frank Harris	
20	Pass	Tykee Ogle-Kellogg from Frank Harris	Lamar
20	Pass	Joshua Cephus from Frank Harris	Middle Tennessee
		Zakhari Franklin from Frank Harris	
		Frank Harris Frank Harris	Rice UTEP
			UILF

* touchdown scored on play

LONG PLAYS BY THE NUMBERS

Long Plays By Yards	No.	TD
100+	0	0
90-99	0	0
80-89	1	0
70-79	3	3
60-69	2	1
50-59	1	1
40-49	13	5
30-39	15	5
20-29	27	2
Long Plays By Type	No.	TD
Rushing	12	3
Passing	40	9
Punt returns	4	1
Kick returns	3	0
Interceptions	4	3
Fumble returns	1	1
TOTAL	64	17

LONG PLAYS BY PLAYER

Player	No.	TD	R	Р	KR	PR	IR	FR
Zakhari Franklin	12	3	0	12	0	0	0	0
Joshua Cephus	10	1	0	10	0	0	0	0
De'Corian Clark	7	3	0	7	0	0	0	0
Sheldon Jones	4	1	0	0	0	4	0	0
Dadrian Taylor	4	1	0	0	3	0	1	0
Cade Stoever	2	0	0	2	0	0	0	0
Frank Harris	7	0	6	1	0	0	0	0
Oscar Cardenas	4	0	0	4	0	0	0	0
Sincere McCormick	3	2	3	0	0	0	0	0
B.J. Daniels	2	0	2	0	0	0	0	0
Tykee Ogle-Kellogg	2	0	0	2	0	0	0	0
Trevor Harmanson	1	0	0	0	0	0	1	0
Corey Mayfield Jr.	1	0	0	0	0	0	1	0
Charles Wiley	1	1	0	0	0	0	0	1
Brenden Brady	1	1	1	0	0	0	0	0
Antonio Parks	1	0	0	0	0	0	1	0
Leroy Watson	1	1	0	1	0	0	0	0
TOTAL	64	17	12	40	3	4	4	1

LONGEST PLAYS

<u>Rushing</u>

81 Sincere McCormick vs. Rice (10/16/21)

Rushing Touchdown

75 Sincere McCormick at UTEP (11/6/21)

- Passing75Zakhari Franklin at LA Tech (10/23/21)

Passing Touchdown

75 Zakhari Franklin at LA Tech (10/23/21)

Punt Return

76 Sheldon Jones vs. Lamar (9/11/21)

Kick Return

43 Dadrian Taylor vs. UNLV (10/2/21)

Interception Return51Dadrian Taylor at LA Tech (10/23/21)

Fumble Return

44 Charles Wiley vs. Lamar (9/11/21)

Punt

63 Lucas Dean vs. Memphis (9/25/21)

Field Goal

46 Hunter Duplessis, twice vs. Lamar (9/11/21)



SATURDAY, SEPT. 4 UTSA 37, Illinois 30 Champaign, Ill. (Memorial Stadium)

CHAMPAIGN, III. — Frank Harris passed for 280 yards and Zakhari Franklin had a career-best 155 receiving yards to help lead UTSA to a 37-30 victory over Illinois on Saturday night at Memorial Stadium.

The Roadrunners led throughout in logging the program's second victory against a team from a Power Five conference, improving to 9-2 all-time in season openers in the process. UTSA's other triumph over a P5 program was a 17-10 decision over Baylor in the 2017 lid-lifter.

Harris and Franklin led an offense that piled up 497 yards in the Roadrunners' first meeting with a Big Ten Conference school, as Sincere McCormick registered his fourth straight 100-yard game on the ground with 117 yards on 31 carries. Brenden Brady added 67 yards and a pair of scores on 11 totes. Harris completed 20 of 32 passes and tossed one touchdown pass to Franklin, who had a game-high 10 receptions. Joshua Cephus pitched in with six catches for 73 yards.

Defensively, Trevor Harmanson and Tariq Woolen posted nine tackles apiece, while Jamal Ligon and Dadrian Taylor each made six stops.

Atter	Attendance: 33,906		1	2	3	4	Final		
UTSA	(1-0)		7	13	3	14	37		
Illinoi	nois (1-1)		0	14	3	13	30		
sco		UMMAR	Y						
1 st	1:32	UTSA	Frank Harris 9 yo			kick)			
			13 plays, 94 yard						7-0
2nd	11:31	UTSA	Brenden Brady 7			sis kick)			
			9 plays, 61 yards						14-0
	9:21	ILL	Deuce Spann 31			1cCort kick)			
			5 plays, 65 yard						14-7
	6:24	UTSA	Hunter Duplessis						
			9 plays, 60 yard						17-7
	2:46	ILL	Daniel Barker 14			AcCort kick)			
	o (7		8 plays, 75 yard						17-14
	0:47	UTSA	Hunter Duplessis						00.14
3rd	9:22	ILL	5 plays, 15 yards						20-14
Sra	9:22	ILL	James McCort 52 4 plays, -2 yards						20-17
	3:19	UTSA	4 piays, -2 yaras Hunter Duplessis						20-17
	5.17	UIJA	10 plays, 75 yar						23-17
4th	14:15	ILL	McCourt,James 3						23-17
4111	14.15	ILL.	8 plays, 30 yard						23-20
	12:37	UTSA	Zakhari Franklin 1			Duplessis k	ick)		20 20
	12.07	010/1	5 plays, 75 yard			D opiosis i	licity		30-20
	9:56	ILL	Daniel Barker 15			AcCort kick)			
			6 plays, 75 yards			,			30-27
	4:57	UTSA	Brenden Brady 3			ssis kick)			
			10 plays, 75 yar						37-27
	1:55	ILL	James McCort 3						
			14 plays, 60 yan						37-30
						UTSA		Illinois	
		FIRST D	owns			26		24	
		RUSHES	S-YARDS (NET)			50-217	7	35-146	
		PASSIN	G YDS (NET)			280		266	
		PASSES	ATT-COMP-INT			32-20-	0	43-22-0	
		TOTAL O	OFFENSE PLAYS-Y	ARDS		82-497	7	78-412	
			ERETURNS-YARD			0-0		0-0	
			ETURNS-YARDS			0-16		0-12	
		KICKOF	F RETURNS-YARD	S		0-0		1-18	

INTERCEPTION RETURNS-YARDS 0-0 0-0 PUNTS (NUMBER-AVG)...... 5-44.2 5-49.0 FUMBLES-LOST...... PENALTIES-YARDS.. 3-1 7-61 1-1 3-43 POSSESSION TIME..... THIRD-DOWN CONVERSIONS.... 30:42 9 OF 17 29:18 8 OF 18 FOURTH-DOWN CONVERSIONS...... 0 OF 0 1 OF 2 RED-ZONE SCORES-CHANCES 6-6 3-4 SACKS BY: NUMBER-YARDS..... 0-0 1-0

RUSHING: UTSA-Sincere McCormick 31-117; Brenden Brady 11-67; Frank Harris 8-33. Illinois-Reggie Love III 11-39; Artur Sitkowski 6-33; Mike Epstein 9-32; Jakari Norwood 4-26; Josh McCray 5-16.

PASSING: UTSA-Frank Harris 20-32-0-280. Illinois-Artur Sitkowski 22-42-0-266; TEAM 0-1-0-0.

RECEIVING: UTSA-Zakhari Franklin 10-155; Joshua Cephus 6-73; Bradley,Tre'Von 2-10; De'Corian Clark 1-43; Sincere McCormick 1-minus 1. Illinois-Isaiah Williams 8-101; Daniel Barker 5-74; Donny Navarro 3-24; Case Washington 2-20; Deuce Spann 1-31; Reggie Love III 1-7; Luke Ford 1-5; Mike Epstein 1-4.



Saturday, Sept. 11 UTSA 54, Lamar O San Antonio (Alamodome)

SAN ANTONIO — Sheldon Jones returned a punt for a touchdown, Charles Wiley had a score on a fumble return and UTSA posted the first shutout and largest margin of victory in program history in a 54-0 rout of Lamar on Saturday night at the Alamodome.

The Roadrunners racked up 427 yards of offense and held the Cardinals (1-1) to 122 yards — the fewest yards allowed in school

history — in racing out to their second straight 2-0 start to a season. UTSA's 54-point margin of victory bettered the previous standard of 53 set in the 56-3 triumph over Northwestern Oklahoma State in 2012.

Jones registered the second punt return TD in school annals when he fielded the ball off one bounce and dashed 76 yards to paydirt to put UTSA on top just three minutes into the game. The New Orleans native now joins Kenny Harrison, who had a 79-yard punt return in the 2012 win over Texas State, as the only two Roadrunners to return a punt for a score.

Meanwhile, Wiley scooped up a loose ball in the second quarter and rambled 44 yards to the end zone to help push the home team's lead to 27-0. The Stockbridge, Ga., native now owns the third longest fumble return in school history and the second longest that resulted in a score.

Attendance: 16,229	1	2	3	4	Final
Lamar (1-1)	0	0	0	0	0
UTSA (2-0)	13	21	10	10	54
SCORING SUMMARY					

l st	12:04	UTSA	Sheldon Jones 76 yd punt return (Hunter Duplessis kick)	0-7
	8:18	UTSA	Hunter Duplessis 46 yd field goal	
			5 plays, 29 yards TOP: 1:12	0-10
	3:11	UTSA	Hunter Duplessis 46 yd field goal	
			7 plays, 22 yards, TOP: 1:54	0-13
2nd	14:04	UTSA	Sincere McCormick 18 yd run (Hunter Duplessis kick)	
			6 plays, 74 yards, TOP: 2:09	0-20
	9:14	UTSA	Charles Wiley 44 yd fumble return (Hunter Duplessis kick)	0-27
	0:55	UTSA	Sincere McCormick 6 yd run (Hunter Duplessis kick)	
			11-65 5:08	0-34
3rd	13:42	UTSA	Zakhari Franklin 32 yd pass from Josh Adkins (Hunter Duplessis kick)	
			1 play, 32 yards, TOP: 0:00	0-41
	7:29	UTSA	Hunter Duplessis 41 yd field goal	
			8 plays, 36 yards, TOP: 4:32	0-44
4th	14:06	UTSA	De'Corian Clark 16 yd pass from Josh Adkins (Hunter Duplessis kick)	
			10 plays, 59 yards, TOP: 5:32	0-51
	4:58	UTSA		
			9 plays, 79 yards, TOP: 4:45	0-54

	Lamar	UTSA
FIRST DOWNS	10	20
RUSHES-YARDS (NET)	36-89	29-106
PASSING YDS (NET)	33	321
PASSES ATT-COMP-INT	16-8-0	32-26-0
TOTAL OFFENSE PLAYS-YARDS	52-122	61-427
FUMBLE RETURNS-YARDS	0-0	1-44
PUNT RETURNS-YARDS	0-0	2-80
KICKOFF RETURNS-YARDS	5-98	1-41
INTERCEPTION RETURNS-YARDS	0-0	0-0
PUNTS (NUMBER-AVG)	8-37.4	0-0.0
FUMBLES-LOST	3-2	1-0
PENALTIES-YARDS	6-45	2-15
POSSESSION TIME	30:27	29:33
THIRD-DOWN CONVERSIONS	3 OF 13	10 OF 15
FOURTH-DOWN CONVERSIONS	0 OF 1	1 OF 1
RED-ZONE SCORES-CHANCES	0-0	5-5
SACKS BY: NUMBER-YARDS	1-4	0-0

RUSHING: Lamar University-James Jones 13-50; Jalen Dummett 8-17; Chaz Ward 6-15; ,Dawud Shorts 2-5; Hunter Batten 1-5; Kirkland Banks 1-5; Jaylon Jackson 2-3; Michael Chandler 1-minus 1; TEAM 2-minus 10. UTSA-Sincere McCormick 7-46; Kaedric Cobbs 3-19; BJ. Daniels 5-16; Jaylon Lott 4-12; Brenden Brady 3-12; Joshua Cephus 1-6; Justin Rodriguez 2-4; Frank Harris 1-3; Josh Adkins 1-minus 4; TEAM 2-minus 8.

PASSING: Lamar University-Jalen Dummett 6-11-0-33; Michael Chandler 0-2-0-0. UTSA-Frank Harris 13-15-0-118; Josh Adkins 11-13-0-134; Eddie Lee Marburger 2-4-0-69.

RECEIVING: Lamar University-Jeremy Davis 2-19; Marcell Johnson 2-minus 3; Dawud Shorts 1-14; Jaylon Jackson 1-3. UTSA-Joshua Cephus 6-51; Zakhari Franklin 4-77; De 'Corian Clark 4-38; Cade Stoever 2-84; Tykee Ogle-Kellogg 2-24; Oscar Cardenas 1-19; Leray Watson 1 - 13; Justin Rodriguez 1-9; Sheldon Jones 1-7; Brenden Brady 1-5; Julon Williams 1-0; Kaedric Cobbs 1-minus 2; B.J. Daniels 1-minus 4.



54-0 shutout of Lamar.

SATURDAY, SEPT. 18 UTSA 27, Middle Tennessee 13 San Antonio (Alamodome)

SAN ANTONIO — UTSA held Middle Tennessee to fewer than 200 yards of offense and off the scoreboard until the final three and a half minutes in a 27-13 victory in the Conference USA opener for both teams on Saturday at the Alamodome.

The Roadrunners limited the Blue Raiders (1-2) to only eight rushing yards in registering their second straight and fourth overall 3-0 start to a season. UTSA posted nine tackles for loss, including five sacks, and now has allowed just 321 total yards in the last two games combined followed last week's

Rashad Wisdom paced the defense with six tackles, while Charles Wiley tallied five stops, including 1.5 sacks, and a pair of quarterback hurries. Trumane Bell II led all players with two sacks and 2.5 tackles for loss in a four-tackle perforamance, and Lorenzo Dantzler had three QB pressures and his second career fumble return for a touchdown.

Offensively, Frank Harris completed 24 of 39 passes for 264 yards and two TDs. Zakhari Franklin hauled in eight passes for 114 yards — his second 100-yard receiving game of the year and seventh of his career — and a touchdown, while Joshua Cephus also caught eight balls for 84 yards and a score. Sincere McCormick topped the 100-yard mark on the ground for the second time this season and 12th of his career with 105 yards on 23 rushes, as he became the program's all-time leader in rushing attempts with 487.

Attendance: 16,202	1	2	3	4	Fina
Middle Tennessee (1-2, 0-1)	0	0	0	13	13
UTSA (3-0, 1-0)	7	3	7	10	27

SCORING SUMMARY

1 st	3:01	UTSA	Zakhari Franklin 33 yd pass from Frank Harris (Hunter Duplessis kick)	
			7 plays, 86 yards, TOP: 2:48	7-0
2nd	2:22	UTSA	Hunter Duplessis 30 yd field goal	
			16 plays, 72 yards, TOP: 6:30	10-0
3rd	10:08	UTSA	Joshua Cephus 12 yd pass from Frank Harris (Hunter Duplessis kick)	
			15 plays, 76 yards, TOP: 4:45	
4th	12:56	UTSA	Lorenzo Dantzler 3 yd fumble return (Hunter Duplessis kick)	24-0
	8:01	UTSA	Hunter Duplessis 38 yd field goal	
			7 plays, 21 yards, TOP: 3:21	27-0
	3:28	MT	Jimmy Marshall 23 yd pass from Chase Cunningham (2 pt failed)	
			4 plays, 54 yards, TOP: 1:50	27-6
	00:57	MT	Jarrin Pierece 16 yd pass from Chase Cunningham (Zeke Rankin kick)	27-13
			4 plays, 69 yards, TOP: 1:23	

	MT	UTSA
FIRST DOWNS	11	23
RUSHES-YARDS (NET)	25-8	44-175
PASSING YDS (NET)	191	277
PASSES ATT-COMP-INT	30-14-1	45-26-2
TOTAL OFFENSE PLAYS-YARDS	199	452
UMBLE RETURNS-YARDS	0-0	1-3
PUNT RETURNS-YARDS	1-5	5-68
KICKOFF RETURNS-YARDS	0-0	1-24
NTERCEPTION RETURNS-YARDS	2-56	1-0
PUNTS (NUMBER-AVG)	10-441	4-166
UMBLES-LOST	1-1	1-1
PENALTIES-YARDS	5-47	7-60
OSSESSION TIME	23:03	36:59
HIRD-DOWN CONVERSIONS	2 OF 14	10 OF 20
OURTH-DOWN CONVERSIONS	0 OF 1	1 OF 1
RED-ZONE SCORES-CHANCES	1 OF 2	2 OF 4
SACKS BY: NUMBER-YARDS	2-5	5-46

RUSHING: MT-Amir Rasul 8-23; Martell Pettaway 6-23; Frank Peasant 2-1; Mike Diliello 1-0; Micaleus Elder 1-minus 2; Chase Cunningham 4-minus 12; Bailey Hockman 3-minus 25. UTSA-Sincere McCormick 23-105; Frank Harris 10-56; Brenden Brady 8-18; B.J. Daniels 2-minus 2. Team-1-minus 2.

PASSING: MT-Chase Cunningham 9-18-0-150; Bailey Hockman 5-12-1-41. **UTSA-**Frank Harris 24-39-2-264; Josh Adkins 2-5-0-13; Brenden Brady 0-1-0-0.

RECEIVING: MT-Izaiah Gathings 3-65; Jimmy Marshall 2-51; Yusel Ali 2-25; JaMichael Thompson 2-20; Jarrin Pierce 2-15; Di England-Chisolm 2-10; Martell Pettuara 1-5. UTSA-Zakhari Franklins 8-114; Joshua Cephus 8-84; De'Corian Clark 5-46; Oscar Cardenas 2-15; Sincere McCormick 2-6; Tre'Von Bradley 1-6.

SATURDAY, SEPT. 25 UTSA 31, MEMPHIS 28 MEMPHIS (LIBERTY BOWL)

MEMPHIS — Sincere McCormick piled up 217 all-purpose yards, Clarence Hicks posted a pair of sacks and Hunter Duplessis kicked a 42-yard field goal as time expired to help UTSA rally from a 21-point deficit for a 31-28 victory over Memphis on Saturday, snapping the Tigers' 17-game winning streak at Liberty Bowl Memorial Stadium.

The Roadrunners, who improved to 4-0 for the first time since 2012, found themselves down 21-0 a little more than nine minutes into their first meeting with the Tigers (3-1). UTSA stormed back to tie the score at 28-all with 10 and a half minutes left to play before completing the rally with Duplessis' game winner, sending Memphis to its first home non-conference loss in 23 games.

McCormick broke his own school record by rushing 41 times for 184 yards and three touchdowns, and the Converse Judson High School product added 33 receiving yards on three catches to lead the offense. It marked his third 100-yard rushing performance of the season and program-best 13th of his career.

Frank Harris completed 18 of 28 passes for 186 yards and a score. Zakhari Franklin had a teamhigh seven receptions for 51 yards and a TD and Joshua Cephus caught six passes for 82 yards.

UTSA finished the first quarter with zero total yards, but outgained the Tigers 399-230 over the final 45 minutes in the school-record comeback. The Roadrunners also finished the game with a 35:42-24:18 advantage in time of possession.

Meanwhile, Hicks tallied a team-high six tackles, including three tackles for loss and his pair of sacks. The super senior's strip sack of Memphis quarterback Seth Henigan with a little more than 10 minutes left resulted in a Lorenzo Dantzler fumble recovery and 12-yard return to the Tigers 7-yard line. Four plays later on fourth-down-and-goal from the 1, McCormick found the end zone for the third time to help the Roadrunners knot the score.

UTSA's defense forced a punt and with 2:46 remaining the Roadrunners began their gamewinning drive. McCormick carried seven times on the possession, including a 22-yard dash to the Memphis 24 for a first down. From there, UTSA used McCormick to run the clock down to two seconds for Duplessis' game winner from 42 yards.

Attendance: 29,264	1	2	3	4	Final
UTSA (4-0)	0	7	7	17	31
Memphis (3-1)	21	0	7	0	28

SCORING SUMMARY

SCO	KING SI	JMMAK	T				
1 st	12:20	LAT	Smoke Harris 47 yd pass fromAustin k 6 plays, 82 yards, TOP: 2:35	Cendall (Jacob Barnes kick	τ)	0-7	
	11:44	UTSA	Zakhari Franklin 75 yd pass from Fran	k Harris (Hunter Duplessis	kick)		
			2 plays, 75 yards, TOP: 0:36			7-7	
	03:37	LAT	Jacob Barnes35 yd field goal				
			7 plays, 68 yards, TOP: 2:12			7-10	
2nd	14:22	UTSA	Sincere McCormick 2 yd run (Hunter	Duplessis kick)			
			7 plays, 68 yards, TOP: 2:12			14-10	
	03:12	UTSA	Zakhari Franklin 10 yd pass from Fran	k Harris (Hunter Duplessis	kick),		
			10 plays, 72 yards, TOP: 4:28			21-10 28-10	
3rd	12:36	UTSA	Dadrian Taylor 51 yd interception return (Hunter Duplessis kick)				
4th	13:46	UTSA	Sincere McCormick 47 yd run (Hunter Duplessis kick), ,				
			4 plays, 87 yards, TOP: 1:36				
	12:38	UTSA	Sincere McCormick 1 yd run (Hunter	Duplessis kick)			
			2 plays, 22 yards, TOP: 1:01			42-10	
	09:31	LAT	Samuel Emilus 21 yd pass fromAustin	Kendall (Griffin Hebert pa	iss failed)		
			7 plays, 75 yards, TOP: 3:07			42-16	
	01:06	UTSA	Hunter Duplessis 38 yd field goal				
			7 plays, 36 yards, TOP: 4:12			45-16	
				UTSA	LA Tech		
		FIRST D	OWNS	21	22		
		RUSHE	S-YARDS (NET)	41-213	33-62		

	21	22	
RUSHES-YARDS (NET)	41-213	33-62	
PASSING YDS (NET)	193	339	
PASSES ATT-COMP-INT	19-12-0	38-26-2	
TOTAL OFFENSE PLAYS-YARDS	60-406	71-401	
FUMBLE RETURNS-YARDS	0-0	0-0	
PUNT RETURNS-YARDS	1-13	3-23	
KICKOFF RETURNS-YARDS	2-24	5-106	
INTERCEPTION RETURNS-YARDS	2-51	0-0	
PUNTS (NUMBER-AVG)	5-43.0	5-47.6	
FUMBLES-LOST	0-0	2-1	
PENALTIES-YARDS	5-67	8-78	
POSSESSION TIME	27:18	32:42	
THIRD-DOWN CONVERSIONS	3 OF 10	6 OF 15	
FOURTH-DOWN CONVERSIONS	0 OF 0	0 OF 1	
RED-ZONE SCORES-CHANCES	4-4	1-2	
SACKS BY: NUMBER-YARDS	6-44	0-0	

RUSHING: UTSA-Sincere McCormick 23-113; Frank Harris 8-59; BJ. Daniels 8-39; Josh Adkins 1-3; TEAM 1-minus 1. Louisiana Tech-Marcus Williams Jr. 13-66; Keyon Brooks 3-22; Aaron Allen 2-2; Greg Garner 5-1; Austin Kendall 10-minus 29.

PASSING: UTSA-Frank Harris 12-19-0-193. Louisiana Tech-Austin Kendall 23-34-1-279; Aaron Allen 3-4-1-60.

RECEIVING: UTSA-Zakhari Franklin 5-118; De'Corian Clark 2-12; Joshua Cephus 2-11; Tykee Ogle-Kellogg 1-34; Gavin Sharp 1-10; Leray Watson 1-8. Louisiana Tech-Smoke Harris 7-108; Bub Means 4-73; Isaiah Graham 4-26; Marcus Williams Jr. 3-36; Griffin Hebert 2-24; Keyon Brooks 2-19; Samuel Emilus 1-21; Tre Harris 1-14; Kyle Maxwell 1-14: Praise Okorie 1-4.

INTERCEPTIONS: UTSA-Dadrian Taylor 1-51; Jarrett Preston 1-0. Louisiana Tech-None.

FUMBLES: UTSA-None. Louisiana Tech-TEAM 1-0; Means, Bub 1-1.



SATURDAY, OCT. 2 UTSA 24, UNLV 17 SAN ANTONIO (ALAMODOME)

SAN ANTONIO – Frank Harris passed for 278 yards and two touchdowns and Dadrian Taylor registered a pair of sacks, as UTSA held off UNIV 24-17 to equal the best start in program history on Saturday at the Alamodome.

The Roadrunners built a 24-10 second-half lead but had to hold off the Rebels (0-5) in the final minute, using a sack from DeQuarius Henry and Clarence Hicks on fourth down to seal the win and match the 2012 team's 5-0 stort as the best in school history. UTSA's eighth win in the last nine games also improved second-year head coach Jeff Traylor to 12-5.

Harris completed 24 of 30 passes in logging his third 200-yard passing game of the year. Joshua Cephus was his favorite target, catching eight passes for 84 yards and a TD, while De'Corian Clark recorded his first 100-yard receiving game with 109 yards and a score on seven receptions. Sincere McCormick added 89 rushing yards and a touchdown on 29 carries.

Meanwhile, Taylor's two sacks led a six-sack night for the UTSA defense, which posted nine total tackles behind the line of scrimmage. The Shiner native had seven total stops, five solo.

Rashad Wisdom led all Roadrunners with eight tackles, while Antonio Parks and Jamal Ligon turned in six tackles apiece to help the defense hold UNLV to 35 rushing yards, the fourth straight game holding an opponent to fewer than 100 yards on the ground.

Attendance: 20,154	1	2	3	4	Final
UNLV (0-5)	7	3	0	7	17
UTSA (5-0)	7	10	7	0	24

SCORING SUMMARY

1 st	04:48	UTSA	Joshua Cephus 9 yd pass from Frank Harris (Hunter Duplessis kick)	
			14 plays, 92 yards, TOP: 5:13	0-7
	04:31	UNLV	Steve Jenkins 63 yd pass from Cameron Friel (Dani Gutierrez kick)	
			1 play, 63 yards, TOP: 0:17	7-7
2nd	09:00	UNLV	Dani Gutierrez 34 yd field goal	
			14 plays, 76 yards, TOP: 8:06	10-7
	06:32	UTSA	Hunter Duplessis 25 yd field goal	
			7 plays, 68 yards, TOP: 2:28	10-10
	00:21	UTSA	Sincere McCormick 1 yd run (Hunter Duplessis kick)	
			12 plays, 49 yards, TOP: 4:01	10-17
3rd	02:55	UTSA	De'Corian Clark 31 yd pass from Frank Harris (Hunter Duplessis kick)	
			4 plays, 53 yards, TOP:1:23	10-24
4th	06:46	UNLV	Zyell Griffin 9 yd pass from Justin Rogers (Dani Gutierrez kick)	
			15 plays, 80 yards, TOP: 6:43	17-24

	UNLV	UTSA
FIRST DOWNS	20	23
RUSHES-YARDS (NET)	29-35	41-104
PASSING YDS (NET)	316	278
PASSES ATT-COMP-INT	38-26-2	30-24-0
TOTAL OFFENSE PLAYS-YARDS	67-351	71-382
FUMBLE RETURNS-YARDS	0-0	0-0
PUNT RETURNS-YARDS	1-6	1-2
KICKOFF RETURNS-YARDS	1-22	2-62
INTERCEPTION RETURNS-YARDS	0-0	2-6
PUNTS (NUMBER-AVG)	2-44.5	3-40.3
FUMBLES-LOST	1-1	1-0
PENALTIES-YARDS	7-36	3-25
POSSESSION TIME	30:41	29:19
THIRD-DOWN CONVERSIONS	5 OF 13	6 OF 15
FOURTH-DOWN CONVERSIONS	1 OF 3	1 OF 2
RED-ZONE SCORES-CHANCES	2-3	3-4
SACKS BY: NUMBER-YARDS	0-0	6-33

RUSHING: UNLV-Charlie Williams 15-48; had Magyar 4-12; Courtney Reese 1-2; Williams, Kyle 1-1; Cameron Friel 8-minus 28. UTSA-Sincere McCormick 29-89; Frank Harris 7-22; Brenden Brady 3-7; TEAM 2-minus 14.

PASSING: UNLV-Cameron Friel 25-37-2-307; Justin Rogers 1-1-0-9. UTSA-Frank Harris 24-30-0-278.

RECEIVING: UNLV-Giovanni Fauolo 6-40; Steve Jenkins 5-114; Kilinahe Mendiola-Jensen 5-62; Kyle Williams 5-42; Zyell Griffin 3-46; Charlie Williams 1-4; Courtney Reese 0-6. UTSA-Joshua Cephus 8-84; De'Corian Clark 7-109; Tykee Ogle-Kellogg 3-19; Oscar Cardenas 2-25; Sincere McCormick 1-19; Brenden Brady 1-13; Tre Yon Bradley 1-6; Frank Harris 1-3.

INTERCEPTIONS: UNLV-None. UTSA-Jahmal Sam 1-6; Tariq Woolen 1-0.

FUMBLES: UNLV-Cameron Friel 1-1. UTSA-TEAM 1-0.

SATURDAY, OCT. 9 UTSA 52, WKU 46 BOWLING GREEN, KY. (SMITH STADIUM)

BOWLING GREEN, Ky. — Frank Harris threw for a school-record six touchdowns and Clarence Hicks intercepted a pass at the 3-yard line in the final minute, as UTSA held on for a 52-46 win over WKU in Conference USA action on Saturday night at Houchens-Smith Stadium.

Harris completed 28 of 38 passes for 347 yards on the night and also caught one TD pass, giving him seven total scores on the night, to help lead the Roadrunners to the first 6-0 start in school history and to a 2-0 league record. The Schertz Clemens High School product also rushed for 51 yards, giving him a school-record 400 yards of total offense. He found De'Corian Clark seven times for a career-best 160 yards and program-record three touchdown receptions.

UTSA built a 52-43 lead late in the contest but the Hilltoppers (1-4) cut the deficit to six after Brayden Narveson drilled a 27-yard field goal with 4:22 left to play.

WKU then got the ball back with 3:21 left and drove deep inside UTSA territory in the final minute. On third down and goal from the 15, Hicks dropped back into coverage and dove in front of Bailey Zappe's 60th pass attempt of the night, securing the game-sealing interception and make the Roadrunners bowl eligible for the second straight season.

Sincere McCormick logged his fourth 100-yard rushing game of the season and school-record 14th of his career with 120 yards on 23 carries, while Joshua Cephus had eight catches for 83 yards and a TD and Zakhari Franklin hauled in eight passes for 50 yards to help UTSA pile up 564 yards of offense.

Attendance: 15,243	1	2	3	4	Final
UTSA (6-0, 2-0)	14	14	14	10	52
WKU (1-4, 0-1)	10	14	13	9	46

sco	RING SU	IMMAR	Y	
1 st	14:13	UTSA	De'Corian Clark 30 yd pass from Frank Harris (Hunter Duplessis kick)	
			3 plays, 75 yards, TOP: 0:47	7-0
	10:11	WKU	Brayden Narveson 34 yd field goal	
			8 plays, 54 yards, TOP: 3:56	7-3
	05:03	UTSA	14 plays, 75 yards, TOP: 5:08	14-3
	00:49	WKU	Jerreth Sterns 3 yd pass from Bailey Zappe (Brayden Narveson kick) 12 plays, 58 yards, TOP: 4:04	14-10
2nd	11:22	WKU		
			8 plays, 74 yards, TOP: 3:26	14-17
	08:25	UTSA	8 plays, 75 yards, TOP: 2:57	21-17
	04:47	WKU	9 plays, 82 yards, TOP: 3:32	21-24
	00:40	UTSA	3 plays, 32 yards, TOP: 0:32	28-24
3rd	12:46	WKU	Malachi Corley 24 yd pass from Bailey Zappe (Brayden Narveson kick) 3 plays, 24 yards, TOP: 0:52	28-31
	10:38	UTSA	De'Corian Clark 18 yd pass from Frank Harris (Hunter Duplessis kick) 6 plays, 75 yards, TOP: 2:08	35-31
	06:06	UTSA	Joshua Cephus 3 yd pass from Frank Harris (Hunter Duplessis kick) 7 plays, 57 yards, TOP: 3:55	42-31
	00:50	WKU	Mitchell Tinsley 40 yd pass from Bailey Zappe (Bailey Zappe rush failed) 3 plays, 95 yards, TOP: 0:33	42-37
4th	10:01	UTSA	Hunter Duplessis 35 yd field goal 10 play, 57 yards, TOP: 5:49	45-37
	08:04	WKU	Jerreth Sterns 20 yd pass from Bailey Zappe (Bailey Zappe pass failed) 7 plays, 75 yards, TOP: 1:57	45-43
	06:39	UTSA	De'Corian Clark 43 yd pass from Frank Harris (Hunter Duplessis kick) 4 plays, 75 yards, TOP: 1:25	52-43
	04:22	WKU		
			10 plays, 66 yards, TOP: 2:17	52-46

	UTSA	<u>WKU</u>
FIRST DOWNS	32	35
RUSHES-YARDS (NET)	37-192	29-147
PASSING YDS (NET)	372	523
PASSES ATT-COMP-INT	39-29-1	60-38-1
TOTAL OFFENSE PLAYS-YARDS	76-564	89-670
FUMBLE RETURNS-YARDS	0-0	0-0
PUNT RETURNS-YARDS	2-37	1-1
KICKOFF RETURNS-YARDS	0-0	6-144
INTERCEPTION RETURNS-YARDS	1-0	1-5
PUNTS (NUMBER-AVG)	3-39.3	2-61.0
FUMBLES-LOST	2-1	1-1
PENALTIES-YARDS	3-25	8-77
POSSESSION TIME	29:56	30:04
THIRD-DOWN CONVERSIONS	4 OF 11	9 OF 16
FOURTH-DOWN CONVERSIONS	3 OF 3	0 OF 1
RED-ZONE SCORES-CHANCES	5-5	5-6
SACKS BY: NUMBER-YARDS	1-7	0-0

RUSHING: UTSA-Sincere McCormick 23-120; Frank Harris 9-51; B.J. Daniels 2-18; Joshua Cephus 1-5; TEAM 2-minus 2. WKU-Adam Cofield 9-65; Noah Whittington 8-49; Kyle Robichaux 6-31; Bailey Zappe 6-2.

PASSING: UTSA-Frank Harris 28-38-1-349; Joshua Cephus 1-1-0-23. WKU-Bailey Zappe 38-60-1-523.

RECEIVING: UTSA-Joshua Cephus 8-83; Zakhari Franklin 8-50; De'Corian Clark 7-160; Sincere McCornick 2-22; Oscar Cardenas 2-19; Frank Harris 1-23; Tykee Ogle-Kellogg 1-15. WKU-Jerreth Sterns 16-195; Mitchell Tinsley. 5-102; Daewood Davis 5-75; Dalvin Smith 2-43; Malachi Corley 2-33; Josh Sterns 2-28; Joey Beljan 2-17; Adam Cofield 1-12; Ben Ratzlaff 1-9; C.J. Jones 1-5; Noah Whittington 1-4.

INTERCEPTIONS: UTSA-Clarence Hicks 1-0. WKU-A.J. Brathwaite 1-5.

FUMBLES: UTSA-Sheldon Jones 1-1; Frank Harris 1-0. WKU-A.J. Brathwaite 1-1.



SATURDAY, OCT. 16 UTSA 45, RICE O SAN ANTONIO (ALAMODOME)

SAN ANTONIO - Trevor Harmanson and Corey Mayfield Jr. each had an interception return for a touchdown and Joshua Cephus caught a pair of TD passes to lead UTSA to a 45-0 shutout of Rice in Conference USA action on Saturday night in front of 27,515 fans at the Alamodome.

The Roadrunners held the Owls to 102 yards of offense - a school

record for fewest yards allowed — to improve to 7-0 overall and 3-0 in league play for the first time in school history with their second shutout of the season and largest margin of victory in a conference game. UTSA now is riding the longest winning streak in gram annals and has won 10 of its last 11 contests dating back to last season.

The two interception returns for scores marked the third time UTSA has posted two defensive touchdowns in a game and the first since the 25-6 win at UTEP in 2015. It was Mayfield's second INT of the season and fourth of his career, while Harmanson picked off a pass for the second time as a Roadrunner to go along with a sack for a 9-yard loss.

Offensively, UTSA piled up 403 yards of offense, including a season-high 261 on the ground. Sincere McCormick led the way by posting his fifth 100-yard game of the season and school-record 15th of his career with 117 yards on 13 carries (9.0 ypc), while B.J. Daniels added 54 yards on seven rushes.

Frank Harris completed 12 of 19 passes for 125 yards and two touchdowns and also ran for 47 yards on five totes. His favorite target was Cephus, who had four catches for 63 yards and the two scores.

Attendance: 27,515	1	2	3	4	Final
Rice (2-4, 1-1)	0	0	0	0	0
UTSA (7-0, 3-0)	17	14	14	0	45

I	SCO	RING SU	JMMAR	Y	
	1 st	10:58	UTSA	Frank Harris 7 yd run (Hunter Duplessis kick)	
				9 plays, 75 yards, TOP: 4:02	0-7
		04:28	UTSA	Hunter Duplessis 30 yd field goal	
				12 plays, 55 yards, TOP: 4:44	0-10
		00:40	UTSA	B.J. Daniels 11 yd run (Hunter Duplessis kick)	
				3 plays, 94 yards, TOP: 1:23	0-17
	2nd	13:21	UTSA	Trevor Harmanson 40 yd interception return (Hunter Duplessis kick)	0-24
		00:26	UTSA	Joshua Cephus 2 yd pass from Frank Harris (Hunter Duplessis kick)	
				7 plays, 75 yards, TOP: 1:26	0-31
	3rd	13:06	UTSA	Corey Mayfield Jr. 49 yd interception return (Hunter Duplessis kick)	0-38
		04:08	UTSA	Joshua Cephus 12 yd pass from Frank Harris (Hunter Duplessis kick)	
				7 plays, 60 yards, TOP: 4:06	0-45

	Rice	UTSA
FIRST DOWNS	8	22
RUSHES-YARDS (NET)	36-66	38-261
PASSING YDS (NET)	36	142
PASSES ATT-COMP-INT	16-8-2	24-14-0
TOTAL OFFENSE PLAYS-YARDS	52-102	62-403
FUMBLE RETURNS-YARDS	0-0	0-0
PUNT RETURNS-YARDS	14	7-54
KICKOFF RETURNS-YARDS	4-91	0-0
INTERCEPTION RETURNS-YARDS	0-0	2-89
PUNTS (NUMBER-AVG)	10-47.8	5-45.6
FUMBLES-LOST	0-0	2-0
PENALTIES-YARDS	4-28	3-35
POSSESSION TIME	31:11	28:49
THIRD-DOWN CONVERSIONS	3 OF 14	4 OF 11
FOURTH-DOWN CONVERSIONS	0 OF 1	0 OF 1
RED-ZONE SCORES-CHANCES	0-0	5-5
SACKS BY: NUMBER-YARDS	1-4	3-37

RUSHING: Rice-Ari Broussard 10-61; Jordan Myers 7-20; Khalan Griffin 9-20; Cameron Montgomery 2-minus 6; Cedric Patterson III 1-minus 7; Luke McCaffrey 5-minus 7; Jake Constantine 2-minus 15. UTSA-Sincere McCormick 13-117; B.J. Daniels 7-54; Frank Harris 5-47; Kevorian Barnes 6-16; Tre'Von Bradley 1-7; Josh Adkins 2-7; De'Corian Clark 1-7; Jaylon Lott 3-6.

PASSING: Rice-Luke McCaffrey 5-10-1-15; Jake Constantine 3-6-1-21. UTSA-Frank Harris 12-19-0-125;

RECEIVING: Rice-Cedric Patterson III 4-19; Jake Bailey 2-13; Jack Bradley 1-6; Jordan Myers 1-minus 2. UTSA-Joshua Cephus 4-63; De'Corian Clark 3-23; Zakhari Franklin 3-7; Tykee Ogle-Kellogg 2-17; Oscar Cardenas 1-25; Tre'Von Bradley 1-7.

INTERCEPTIONS: Rice-None. UTSA-Corey Mayfield Jr. 1-49; Trevor Harmanson 1-40

FUMBLES: Rice-None. UTSA-Joshua Cephus 1-0; Jaylon Lott 1-0.

SATURDAY, OCT. 23 UTSA 45, LOUISIANA TECH 16 RUSTON, LA. (JOE AILLET STADIUM)

RUSTON, La. — Sincere McCormick rushed for 113 yards and three touchdowns, Zakhari Frankin had 118 receiving yords and a pair of scores and Clarence Hicks posted two and a half sacks to lead No. 24 UTSA to a 45-16 victory over Louisiana Tech in Conference USA action on Saturday night at Joe Aillet Stadium

The Roadrunners erased an early deficit to register their first-ever win against the Bulldogs (2-5, 1-2) in Ruston, running their school-record winning streak to eight games to start the season. UTSA also improved to 4-0 in league play for the first time in program history, staying atop the C-USA West Division.

McCormick's third straight and sixth 100-yard game of the season and school-record 16th of his career helped pace a balanced offensive attack that piled up 406 total yards, 213 on the ground and 193 through the air. For the second time this season and third time in his career, the Converse Judson High School product reached the end zone three times to match the school record.

Franklin's third 100-yard output of the fall and UTSA-record eighth of his career led the aerial attack, and he did his damage on just five catches. The Cedar Hill native also became the school's all-time receptions leader, as the career receiving yardage record-holder now has 132.

Meanwhile, Hicks led a pressure defense that equaled season highs for sacks with six and tackles for loss with 10. The six sacks actually tied the school record for a game done twice previously, including against UNLV earlier this month. The Pensacola, Fla., native totaled four tackles with 2.5 sacks and a pair of quarterback hurries.

.....

Atte	ndance:	18,314			2	3	4	Final	
UTSA	(8-0, 4-	0)		7	14	7	17	45	
Louis	iana Tech	(2-5, 1-3	2)	10	0	0	6	16	
sco	RING SU	JMMAR	Y						
1 st	13:24	MEM	Ward	Duckswort	n 0 yd fumb	le recovery	(Joe Doyle	e kick)	0-7
	09:23	MEM	Rodrig	jues Clark 🤉	7 yd run (Jo	e Doyle kic	k)		
					, TOP: 3:20				0-14
	06:22	MEM					enigan (Joe	e Doyle kick)	
			5 play	rs, 81 yards	, TOP: 1:32				0-21
2nd	09:54	UTSA			ick 12 yd ru		uplessis kic	k)	
					ls, TOP: 4:5				7-21
3rd	05:25	UTSA			ick 8 yd run		plessis kick	.)	
					ls, TOP: 3:1				14-21
	02:44	MEM			1 yd run (Jo		ck)		
					s, TOP: 2:3				14-28
4th	13:35	UTSA					arris (Hunte	er Duplessis kick)	
					, TOP: 4:09				21-28
	10:30	UTSA			ck 1 yd run		plessis kick	.)	
					, TOP: 1:32				28-28
	00:00	UTSA			42 yd field				
			9 play	s, 47 yards	, TOP: 2:46	b			31-28

	UTSA	Memphis
FIRST DOWNS	25	16
RUSHES-YARDS (NET)	62-205	32-78
PASSING YDS (NET)	194	329
PASSES ATT-COMP-INT	30-19-0	25-15-0
TOTAL OFFENSE PLAYS-YARDS	92-399	57-398
FUMBLE RETURNS-YARDS	1-12	1-0
PUNT RETURNS-YARDS	1-7	1-23
KICKOFF RETURNS-YARDS	0-0	2-52
INTERCEPTION RETURNS-YARDS	0-0	0-0
PUNTS (NUMBER-AVG)	5-50.8	6-40.0
FUMBLES-LOST	2-1	3-2
PENALTIES-YARDS	4-46	8-73
POSSESSION TIME	35:42	24:18
THIRD-DOWN CONVERSIONS	9 OF 20	4 OF 12
FOURTH-DOWN CONVERSIONS	2 OF 4	1 OF 1
RED-ZONE SCORES-CHANCES	4-4	2-2
SACKS BY: NUMBER-YARDS	2-15	2-16

RUSHING: UTSA-Sincere McCormick 41-184: Brenden Brady 13-36: Frank Harris 7-minus 1: TEAM 1-minus 14. Memphis-Brandon Thomas 20-73; Rodrigues Clark 2-11; Gabriel Rogers 1-4; Marquavi Weaver 1-0; TEAM 1-minus 9; Seth Henigan 7-minus 10.

PASSING: UTSA-Frank Harris 18-28-0-186; Brenden Brady 1-1-0-8; TEAM 0-1-0-0. Memphis-Seth Heniaan 15-25-0-329.

RECEIVING: UTSA-Zakhari Franklin 7-51; Joshua Cephus 6-82; Sincere McCormick 3-33; Dan Dishman 2-20; Tykee Ogle-Kellogg 1-8. Memphis-Sean Dykes 6-167; Calvin Austin III 6-142; Brandon Thomas 3-20.

FUMBLES: UTSA-TEAM 2-1. Memphis-Seth Henigan 1-1; Brandon Thomas 1-1; TEAM 1-0.

UTEP

SATURDAY, NOV. 6 **UTSA 44, UTEP 23** EL PASO (SUN BOWL)

EL PASO — Sincere McCormick rushed for 169 yards and Zakhari Franklin racked up 114 receiving yards and two touchdown catches to help lead No. 16 UTSA to a 44-23 victory over UTEP in Conference USA action on Saturday night in front of 31,658 fans at the Sun Bowl.

The Roadrunners extended their school-record winning streak to nine games in running their overall record to 9-0 — their most victories in a season — and league mark to 5-0. UTSA also improved to 5-0 all-time against the Miners (6-3, 3-2) in El Paso with their 12th win in the last 13 games.

McCormick logged his seventh 100-yard performance of the season, tying his own school standard, and UTSA-record 17th of his career on 21 carries, surpassing the 1,000-yard barrier for the second straight season in the process (1,060). The Converse Judson High School product also had a touchdown on the ground and caught a pair of passes for 20 yards.

Franklin did his damage through the air, catching 10 passes en route to his fourth 100-yard output of the season, matching his own UTSA record and extending his career mark to nine.

Frank Harris directed the offense to its fourth straight game of scoring 40 or more points. The Schertz Clemens High School graduate completed 22 of 34 passes for 286 yards and two touchdowns and he also ran for 76 yards and a pair of scores, helping UTSA tally 562 yards of offense, including a season-best 276 rushing.

Rashad Wisdom paced the defense with 10 tackles, including eight solo stops, to go with a pass breakup. Antonio Parks posted a pair of PBUs and three tackles, while Trumane Bell II, Brandon Brown, Jaylon Haynes, Denzel Feaster and Charles Wiley recorded a tackle for loss apiece.

Atte	ndance:	31,658	1	2	3	4	Final	
UTSA	(9-0, 5-	0)	16	14	7	7	44	
UTEP	6-3, 3-2	2)	6	3	7	7	23	
sco	RING SU	JMMAR	Y					
1 st	14:43	UTSA	Sincere McCorm	ick 75 yd ru	n (Hunter D	uplessis kia	k)	
			2 plays, 75 yard	s, TOP: 0:17				
	12:13	UTSA	Hunter Duplessis					
			7 plays, 36 yard					
	07:29	UTSA	Hunter Duplessis					
			7 plays, 33 yard					
	05:21	UTEP				son (Gavin	Baechle kick failed)
	00.00	LITCA	5 plays, 75 yard					
	00:00	UTSA	Hunter Duplessis					
2nd	05:03	UTSA	13 plays, 59 yan Frank Harris 1 ya			L:=L1		
2110	05.05	UISA	11 plays, 81 yard			RICKJ		
	00:27	UTSA	Zakhari Franklin			arris (Hunte	r Duplessis kick)	
	00.2/	OTOA	9 plays, 80 yard				i Dopiessis kiekį	
	00:00	UTEP	Gavin Baechle 5					
			4 plays, 43 yard					
3rd	04:13	UTSA	Zakhari Franklin	7 yd pass fr	om Frank H	arris (Hunte	er Duplessis kick)	
			13 plays, 96 yar	ds, TOP: 4:2	2			
	00:28	UTEP	Tyrin Smith 42 ye	l pass from C	Gavin Hardi	son (Gavin	Baechle kick)	
			8 plays, 79 yard					
4th	10:45	UTSA	Frank Harris 3 yo			kick)		
			8 plays, 75 yard					
	06:42	UTEP	Justin Garrett 7 y			lison (Gavi	n Baechle kick)	
			11 plays, 75 yard	ds, IOP: 4:0	3			

FIRST DOWNS	28	20
RUSHES-YARDS (NET)	42-276	32-127
PASSING YDS (NET)	286	247
PASSES ATT-COMP-INT	34-22-0	30-13-0
TOTAL OFFENSE PLAYS-YARDS	76-562	62-374
FUMBLE RETURNS-YARDS	0-0	0-0
PUNT RETURNS-YARDS	0-0	0-0
KICKOFF RETURNS-YARDS	0-0	2-40
INTERCEPTION RETURNS-YARDS	0-0	0-0
PUNTS (NUMBER-AVG)	0-0.0	3-36.7
FUMBLES-LOST		1-0
PENALTIES-YARDS	9-85	7-55
POSSESSION TIME	33:41	26:19
THIRD-DOWN CONVERSIONS	7 OF 14	7 OF 14
FOURTH-DOWN CONVERSIONS	1 OF 1	2 OF 3
RED-ZONE SCORES-CHANCES	6-7	1-3
SACKS BY: NUMBER-YARDS	1-7	0-0

UTSA

RUSHING: UTSA-Sincere McCormick 21-169; Frank Harris 9-76; B.J. Daniels 8-34; Leroy Watson 1-1; TEAM 3-minus 4. UTEP-Ronald 1Awatt 6-83; Deion Hankins 8-21; Jacob Cowing 1-10; Gavin Hardison 6-8; James Tupou 1-5

PASSING: UTSA-Frank Harris 22-34-0-286, UTEP-Gavin Hardison 13-30-0-247

RECEIVING: UTSA-Zakhari Franklin 10-114; Joshua Cephus 3-45; De'Corian Clark 2-48; Gavin Sharp 2-29; Sincere McCormick 2-20; Oscar Cardenas 1-24; Cade Stoever 1-5. **UTEP-**Jacob Cowing 5-112; Tyrin Smith 3-91; Justin Garrett 3-26; Ronald Awatt 1-11; FReynaldo Flores 1-7.

FUMBLES: UTSA-None, UTEP-TEAM 1-0

.



SATURDAY, NOV. 13 UTSA 27, SOUTHERN MISS 17 SAN ANTONIO (ALAMODOME)

SAN ANTONIO - UTSA forced three turnovers in the fourth quarter to help the Roadrunners outlast Southern Miss 27-17 in Conference USA action on Saturday in front of a season-high 30,105 fans at the Alamodome.

UTSA used the key takeaways to help break a 17-17 tie after three quarters and run its record to 10-0 overall and 6-0 in the league. The Roadrunners came up with a pair of fumble recoveries and

an interception in the final six minutes and 39 seconds to help seal their program-record eighth straight home win and push their school-record winning streak to double figures.

Trevor Harmanson forced a fumble on Golden Eagles quarterback Antavio Willis that was recovered by Jahmal Sam at the Southern Miss 33-yard line to help set up Hunter Duplessis for a 24-yard field goal with 4:39 left that gave UTSA the lead for good at 20-17.

On Southern Miss' next possession deep in its own territory, Corey Mayfield Jr. stripped the ball loose from Willis and Charles Wiley scooped it up and returned it to the 9-yard line. On the next play, Sincere McCormick pounded his way into the end zone to help provide the final 10-point margin

Antonio Parks then picked off a Willis pass attempt on the next drive and raced 44 yards down the sideline to the USM 10 with a little more than two minutes left to play to help seal UTSA's 13th win in the last 14 contests

McCormick rushed for 90 yards and the touchdown on 19 carries, while Joshua Cephus registered his first 100-yard receiving game with eight catches for 106 yards, including a 40-yard catch-and-run score just before halftime that helped knot the score at 10-10.

Frank Harris completed 17 of 30 passes for 227 yards and two TDs and the Schertz Clemens High School product added 54 yards on the ground to help the offense post 370 yards for the day.

Meanwhile, the defense limited the Golden Eagles to 189 yards, the fourth time holding an opponent to fewer than 200 yards this season. UTSA also yielded just 53 passing yards, the third time allowing 60 or less yards through the air this season.

Jamal Ligon led the way with nine tackles, Harmanson made eight stops and Rashad Wisdom posted six tackles for the Roadrunners. Jaylon Haynes had four tackles, including 1.5 behind the line of scrimmage and a sack while Mayfield Jr. logged a pair of stops for loss and a sack as part of three total tackles.

Attendance: 30,105	1	2	3	4	Final
Southern Miss (1-0, 0-6)	0	10	7	0	17
UTSA (10-0, 6-0)	0	10	7	10	27

SCOR	ING SU	MMAR	r	
2nd	13:00	UTSA	Hunter Duplessis 23 yd field goal	
			6 plays, 40 yards, TOP: 1:39	0-3
	10:32	USM	Frank Gore 9 yd run (Brig Bourgeois kick)	
			4 plays, 18 yards, TOP: 2:28	7-3
	02:19	USM	Brig Bourgeois 36 yd field goal	
			11 plays, 49 yards, TOP: 6:16	10-3
	01:21	UTSA	Joshua Cephus 40 yd pass from Frank Harris (Hunter Duplessis kick)	
			4 plays, 75 yards, TOP: 0:58	10-10
3rd	14:13	USM	Natrone Brooks 34 yd interception return (Brig Bourgeois kick)	17-10
	00:00	UTSA	Leroy Watson 24 yd pass from Frank Harris (Hunter Duplessis kick)	
			8 plays, 58 yards, TOP: 3:00	17-17
4th	04:39	UTSA	Hunter Duplessis 24 yd field goal	
			6 plays, 28 yards, TOP: 2:00	17-20
	04:19	UTSA	Sincere McCormick 9 yd run (Hunter Duplessis kick)	
			1 play, 9 yards, TOP: 0:06	17-27

	USM	UTSA
FIRST DOWNS	10	16
RUSHES-YARDS (NET)	47-137	26-143
PASSING YDS (NET)	52	227
PASSES ATT-COMP-INT	7-4-1	30-17-2
TOTAL OFFENSE PLAYS-YARDS	54-189	56-370
FUMBLE RETURNS-YARDS	0-0	1-8
PUNT RETURNS-YARDS	0-0	0-0
KICKOFF RETURNS-YARDS	5-138	0-0
INTERCEPTION RETURNS-YARDS	2-57	1-44
PUNTS (NUMBER-AVG)	4-43.8	3-47.0
FUMBLES-LOST	4-2	0-0
PENALTIES-YARDS	16-88	4-45
POSSESSION TIME	37:14	22:46
THIRD-DOWN CONVERSIONS	1 OF 11	5 OF 13
FOURTH-DOWN CONVERSIONS	1 OF 2	0 OF 1
RED-ZONE SCORES-CHANCES	2-3	3-5
SACKS BY: NUMBER-YARDS	1-4	2-20

RUSHING: Southern Miss-Frank Gore 20-123; Antavio Willis 19-46; Dajon Richard 3-12; Team 5-minus 44. UTSA-Sincere McCormick 19-90; Frank Harris 6-54; TEAM 1-minus 1.

PASSING: Southern Miss-Antavio Willis 2-4-1-19; Frank Gore 2-3-0-33. UTSA-Frank Harris 17-30-2-227.

RECEIVING: Southern Miss-Jason Brownlee 3-51; Brad Dennis 1-1. UTSA-Joshua Cephus 8-106; Zakhari Franklin 3-64; Sincere McCormick 2-7; De'Corian Clark 2-6; Leroy Watson 1-24; Oscar Cardenas 1-20.

INTERCEPTIONS: Southern Miss-Natrone Brooks 1-34; Eric Scott 1-23. UTSA-Antonio Parks 1-44.

FUMBLES: Southern Miss-Antavio Willis 2-2: Team 2-0. UTSA-None





JOSH

ADKINS

QUARTERBACK

6-2 • 220 • Senior - 1L Bulverde, Texas

CAREER STATISTICS (2018-19 @ NMST)

Year	G-GS	Rush	Yds	TD	Comp.	Att.	Int.	Pct.	Yds.	TD	Long
2018	10-8	86	117	0	222	393	9	56.5	2,563	13	60
2019	12-12	106	41	4	275	437	15	62.9	2,588	14	53
2020	5-1	2	9	0	18	33	0	54.5	270	1	48
2021	5-0	4	6	0	15	23	0	65.2	164	2	32
Totals	32-21	198	73	4	530	886	24	59.8	5,585	30	60

2021 GAME·	BY-GAM	E						
Opponent	Comp AttInt.	Yds.	TD	Long	Rush	Yds.	TD	Long
at Illnois		DNP						
vs. Lamar	11-13-0	134	2	32	1	-4	0	0
vs. Middle Tenn.	2-5-0	13	0	7	0	0	0	0
at Memphis		DNP						
vs. UNLV		DNP						
at WKU		DNP						
vs. Rice	2-5-0	17	0	10	2	7	0	11
at LA Tech	0-0-0	0	0	0	1	3	0	3
at UTEP	0-0-0	0	0	0	0	0	0	0
Southern Miss		DNP						
Totals	15-23-0	164	2	32	4	6	0	11

2020 GAME-BY-GAME

Opponent	Comp AttInt.	Yds.	TD	Long	Rush	Yds.	TD	Long
at Texas State		DNP						
vs. SFA		DNP						
vs. Middle Tennesse	16-28-0	233	1	48	1	1	0	1
at UAB	0-1-0	0	0	0	0	0	0	0
at #15 BYU		DNP						
vs. Army		DNP						
vs. LA Tech		DNP						
at FAU		DNP						
vs. UTEP	0-2-0	0	0	0	1	8	0	8
at Southern Miss		DNP						
vs. North Texas	2-2-0	37	0	33	0	0	0	0
vs. #16 Louisiana		DNP						
Totals	18-33-0	270	1	48	2	9	0	8

2019 GAME-	BY-GAN	IE (@	NM	ST)				
Opponent	Comp AttInt.	Yds.	TD	Long	Rush	Yds.	TD	Long
at #23 Washington St.	28-42-2	221	0	22	6	-8	1	10
at #2 Alabama	19-30-1	145	1	44	6	-12	0	6
vs. San Diego St.	26-41-2	299	1	35	13	-26	0	7
at New Mexico	30-47-1	335	3	53	15	32	3	7
vs. Fresno State	26-46-3	210	1	21	6	9	0	10
vs. Liberty	20-30-2	265	0	41	13	24	0	12
at Central Michigan	24-40-1	263	3	36	8	14	0	8
at Georgia Southern	13-23-2	59	0	10	6	-11	0	3
at Ole Miss	25-35-0	127	0	14	14	9	0	9
vs. UIW	28-38-0	316	2	42	7	2	0	7
vs. UTEP	18-30-0	175	0	33	4	7	0	5
at Liberty	18-35-1	173	3	35	8	1	0	21
Totals	275-437-15	2,588	14	53	106	41	4	21

2018 GAME-BY-GAME (@ NMST)

Opponent	Comp AttInt.	Yds.	TD	Long	Rush	Yds.	TD	Long
vs. Wyoming		DNP						
at Minnesota		DNP						
at Utah State	2-3-0	10	0	9	1	1	0	1
vs. New Mexico	12-21-2	168	1	58	9	20	0	6
at UTEP	9-18-0	156	1	53	12	16	0	9
vs. Liberty	34-51-0	402	4	41	6	21	0	21
at Louisiana-Lafayette	25-44-1	284	1	51	6	-17	0	8
vs. Georgia Southern	25-38-1	295	0	26	9	5	0	21
at Texas State	29-59-2	275	0	35	13	40	0	17
vs. Alcorn State	32-44-0	396	4	60	5	11	0	12
at BYU	25-61-2	264	1	25	14	5	0	8
at Liberty	29-54-1	313	1	24	11	15	0	14
Totals	222-393-9	2,563	13	60	86	117	0	21





BARNES

RUNNING BACK

5-10 • 195 • Freshman - HS San Augustine, Texas

CAREER STATISTICS Year G-GS Att. Yds. Avg. TD LG Rec. Yds. Avg. TD LG 2021 1-0 6 16 2.7 0 11 0

2021 G	AME-	BY-G	AME					
Opponent	Att.	Yds.	TD	Long	Rec.	Yds.	TD	Long
at Illinois				DNP				
vs. Lamar				DNP				
vs. MT				DNP				
at Memphis				DNP				
vs. UNLV				DNP				
at WKU				DNP				
vs. Rice	6	16	0	11	0	0	0	0
at LA Tech				DNP				
at UTEP				DNP				
Southern Miss				DNP				
Totals	6	16	0	11	0	0	0	0



BATY DEFENSIVE LINE

97

WALKER

6-3 • 290 • Sophomore - 1L Liberty Hill, Texas

CAREER STATISTICS										
Year	Pos.	G-GS	Tackles	Sacks-Yds.	TFL-Yds.	FF	FR	PBU	QBH	
2020	DL	7-0	1	0-0	0-0	0	0	0	0	
2021	DL	3-0	1	0-0	0-0	0	0	0	0	
Totals		10-0	2	0-0	0-0	0	0	0	0	

2021 GAME-BY-GAME

Opponent	Tackles	Sacks	TFL-Y	FC	PBU	Int.	QBH				
at Illinois	1	0-0	0-0	0	0	0	0				
vs. Lamar	0	0-0	0-0	0	0	0	0				
vs. Middle Tenn.	0	0-0	0-0	0	0	0	0				
at Memphis		DNP									
vs. UNLV		DNP									
at WKU		DNP									
vs. Rice		DNP									
at LA Tech		DNP									
at UTEP		DNP									
Southern Miss		DNP									
Totals	1	0-0	0-0	0	0	0	0				

2020 GAME [.]	-BY-GAN	E					
Opponent	Tackles	Sacks	TFL-Y	FC	PBU	Int.	QBH
at Texas State		DNP					
vs. SFA	0	0-0	0-0	0	0	0	0
vs. MT		DNP					
at UAB	0	0-0	0-0	0	0	0	0
at #15 BYU		DNP					
vs. Army		DNP					
vs. LA Tech	0	0-0	0-0	0	0	0	0
at FAU	1	0-0	0-0	0	0	0	0
vs. UTEP	0	0-0	0-0	0	0	0	0
at Southern Miss	0	0-0	0-0	0	0	0	0
vs. North Texas	0	0-0	0-0	0	0	0	0
vs. #16 Louisiana		DNP					
Totals	1	0-0	0-0	0	0	0	0



TRUMANE

DEFENSIVE LINE

BELL II

6-2 • 255 • Junior - 2L Dallas, Texas

CAREER STATISTICS											
Year	Pos.	G-GS	Tackles	Sacks-Yds.	TFL-Yds.	FF	FR	PBU	QBH		
2019	DT	12-0	2	0-0	1.0-4	0	0	0	2		
2020	DL	12-0	15	4.5-26	6.5-34	0	0	0	1		
2021	DL	10-0	16	5.0-44	6.5-55	1	0	0	3		
Totals		33-0	32	9.5-70	14.0-93	1	0	0	6		

2021 GAME-BY-GAME

Opponent	Tackles	Sacks	TFL-Y	FC	PBU	Int.	QBH
at Illinois	1	0-0	0-0	0	0	0	0
vs. Lamar	2	0-0	1.0-9	0	0	0	0
vs. Middle Tenn.	4	2.0-25	2.5-27	1	0	0	2
at Memphis	0	0-0	0-0	0	0	0	0
vs. UNLV	1	1.0-3	1.0-3	0	0	0	1
at WKU	1	0.5-4	0.5-4	0	0	0	0
vs. Rice	1	0-0	0-0	0	0	0	0
at LA Tech	4	0.5-3	0.5-3	0	0	0	0
at UTEP	1	1.0-7	1.0-7	0	0	0	0
S. Miss	1	0-0	0-0	0	0	0	0
Totals	16	5.0-44	6.5-55	1	0	0	3

2020 GAME-BY-GAME

Opponent	Tackles	Sacks	TFL-Y	FC	PBU	Int.	QBH
at Texas State	2	1.0-7	1.0-7	0	0	0	0
vs. SFA	0	0-0	0-0	0	0	0	0
vs. MT	3	0.5-4	1.5-9	0	0	0	0
at UAB	0	0-0	0-0	0	0	0	1
at #15 BYU	1	0-0	0-0	0	0	0	0
vs. Army	1	0-0	0-0	0	0	0	0
vs. LA Tech	1	0-0	0.5-2	0	0	0	0
at FAU	3	1.0-2	1.5-3	0	0	0	0
vs. UTEP	1	1.0-12	1.0-12	0	0	0	0
at Southern Miss	1	1.0-1	1.0-1	0	0	0	0
vs. North Texas	1	0-0	0-0	0	0	0	0
vs. #16 Louisiana	0	0-0	0-0	0	0	0	0
Totals	15	4.5-26	6.5-34	0	0	0	1

2019 GAME-BY-GAME

Opponent	Tackles	Sacks	TFL-Y	FC	PBU	Int.	QBH
vs. UIW	1	0-0	1.0-4	0	0	0	2
at Baylor	0	0-0	0-0	0	0	0	0
vs. Army	0	0-0	0-0	0	0	0	0
at UNT	1	0-0	0-0	0	0	0	0
at UTEP	0	0-0	0-0	0	0	0	0
vs. UAB	0	0-0	0-0	0	0	0	0
vs. Rice	0	0-0	0-0	0	0	0	0
vs. Texas A&M	0	0-0	0-0	0	0	0	0
at ODU	0	0-0	0-0	0	0	0	0
vs. USM	0	0-0	0-0	0	0	0	0
vs. FAU	0	0-0	0-0	0	0	0	0
at LA Tech	0	0-0	0-0	0	0	0	0
Totals	2	0-0	1.0-4	0	0	0	2





BRADLEY

WIDE RECEIVER

6-1 • 185 • Junior - TR Cleburne, Texas

CA	REER	STA	TIST	ICS I	20 [.]	18-2	20 A	T HO	USTO	DN)	
Year	G-GS	Att.	Yds.	Avg.	TD	LG	Rec.	Yds.	Avg.	TD	LG
2018	12-0	0	0	0	0	0	3	59	19.7	0	26
2019	12-7	0	0	0	0	0	16	326	20.4	1	67
2020	6-4	0	0	0	0	0	18	228	12.7	0	39
2021	9-0	1	7	7.0	0	7	5	29	5.8	0	8
Totals	39-11	1	7	7.0	0	7	42	642	15.3	1	67

2021 G	AME-	BY-G	AME					
Opponent	Att.	Yds.	TD	Long	Rec.	Yds.	TD	Long
at Illinois	0	0	0	0	2	10	0	8
vs. Lamar	0	0	0	0	0	0	0	0
vs. MT	0	0	0	0	1	6	0	6
at Memphis	0	0	0	0	0	0	0	0
vs. UNLV	0	0	0	0	1	6	0	6
at WKU	0	0	0	0	0	0	0	0
vs. Rice	1	7	0	7	1	7	0	7
at LA Tech	0	0	0	0	0	0	0	0
at UTEP	0	0	0	0	0	0	0	0
S. Miss				DNP				
Totals	1	7	0	7	5	29	0	8





brenden BRADY

RUNNING BACK

5-11 • 215 • Senior - 3L Cibolo, Texas

CA	REER	STA	TIST	ICS							
Year	G-GS	Att.	Yds.	Avg.	TD	LG	Rec.	Yds.	Avg.	TD	LG
2018	12-1	49	221	4.5	1	27	8	44	5.5	0	15
2019	12-0	67	284	4.2	2	24	14	115	8.2	0	23
2020	6-1	50	239	4.8	1	36	7	48	6.9	0	18
2021	5-0	38	140	3.7	2	33	2	18	9.0	0	13
Totals	35-2	204	884	4.3	6	36	31	225	7.3	0	23

2021 GAME-BY-GAME Opponent Att. Yds. TD Long Rec. Yds. TD Long at Illinois vs. Lamar vs. MT at Memphis vs. UNLV at WKU DNP vs. Rice DNP at LA Tech DNP at UTEP DNP S. Miss DNP Totals 38 140 2 18 0 13

2020 GAME-BY-GAME Opponent Att. Yds. TD Long Rec. Yds. TD Long at Texas St. vs. SFA DNP vs. MT at UAB DNP at #15 BYU DNP DNP vs. Army vs. LA Tech DNP at FAU vs. UTEP at S. Miss vs. UNT vs. #16 LA DNP 50 239 Totals 0 18

2019 GAME-BY-GAME Yds. TD Long Att. Yds. TD Opponent Long Rec. vs. UIW at Baylor vs. Army at UNT at UTEP vs. UAB vs. Rice at TAMU at ODU vs. USM vs. FAU at LA Tech -1 Totals 67 284 115 0 23

2018 G	AME-	BY-G	AME					
Opponent	Att.	Yds.	TD	Long	Rec.	Yds.	TD	Long
at Ariz. St.	2	6	0	3	1	7	0	7
vs. Baylor	0	0	0	0	0	0	0	0
at Kansas St.	1	2	0	2	0	0	0	0
vs. TXST	0	0	0	0	0	0	0	0
vs. UTEP	0	0	0	0	0	0	0	0
at Rice	0	0	0	0	0	0	0	0
vs. LA Tech	0	0	0	0	0	0	0	0
at USM	8	36	0	17	1	11	0	11
at UAB	8	42	0	21	1	1	0	1
vs. FIU	9	42	0	17	3	2	0	4
at Marshall	10	4	0	4	1	15	0	15
vs. UNT	11	89	1	27	1	8	0	8
Totals	49	221	1	27	8	44	0	15







6-2 • 305 • Freshman - TR Katy, Texas

CAREER STATISTICS (2020 AT TULANE)

Year	Pos.	G-GS	Tackles	Sacks-Yds.	TFL-Yds.	FF	FR	PBU	QBH
2020	DL	1-0	1	0-0	0-0	0	0	0	0
2021	DL	10-4	12	0-0	1.0-1	0	0	3	0
Totals		11-4	13	0-0	1.0-1	0	0	3	0

2021 GAME-BY-GAME

Opponent	Tackles	Sacks	TFL-Y	FC	PBU	Int.	QBH
at Illinois	0	0-0	0-0	0	0	0	0
vs. Lamar	0	0-0	0-0	0	0	0	0
vs. Middle Tenn.	1	0-0	0-0	0	0	0	0
at Memphis	0	0-0	0-0	0	0	0	0
vs. UNLV	2	0-0	0-0	0	0	0	0
at WKU	0	0-0	0-0	0	3	0	0
vs. Rice	2	0-0	0-0	0	0	0	0
at LA Tech	2	0-0	0-0	0	0	0	0
at UTEP	3	0-0	1.0-1	0	0	0	0
Southern Miss	2	0-0	0-0	0	0	0	0
Totals	12	0-0	1.0-1	0	3	0	0



oscar **CARDENAS**

84

TIGHT END

6-4 • 275 • Sophomore - 1L San Antonio, Texas

CA	CAREER STATISTICS												
Year	G-GS	Att.	Yds.	Avg.	TD	LG	Rec.	Yds.	Avg.	TD	LG		
2020	12-1	0	0	0	0	0	3	46	15.3	0	21		
2021	10-3	0	0	0	0	0	10	147	14.7	1	25		
Totals	22-4	0	0	0	0	0	13	193	14.8	1	25		

2021 GAME-BY-GAME

Opponent	Att.	Yds.	TD	Long	Rec.	Yds.	TD	Long
at Illinois	0	0	0	0	0	0	0	0
vs. Lamar	0	0	0	0	1	19	0	19
vs. MT	0	0	0	0	2	15	0	8
at Memphis	0	0	0	0	0	0	0	0
vs. UNLV	0	0	0	0	2	25	0	24
at WKU	0	0	0	0	2	19	1	11
vs. Rice	0	0	0	0	1	25	0	25
at LA Tech	0	0	0	0	0	0	0	0
at UTEP	0	0	0	0	1	24	0	24
S. Miss	0	0	0	0	1	20	0	20
Totals	0	0	0	0	10	147	1	25

2020 G	AME	·BY-G	AME					
Opponent	Att.	Yds.	TD	Long	Rec.	Yds.	TD	Long
at Texas St.	0	0	0	0	0	0	0	0
vs. SFA	0	0	0	0	0	0	0	0
vs. MT	0	0	0	0	0	0	0	0
at UAB	0	0	0	0	0	0	0	0
at #15 BYU	0	0	0	0	0	0	0	0
vs. Army	0	0	0	0	0	0	0	0
vs. LA Tech	0	0	0	0	0	0	0	0
at FAU	0	0	0	0	0	0	0	0
vs. UTEP	0	0	0	0	1	18	0	18
at S. Miss	0	0	0	0	0	0	0	0
vs. UNT	0	0	0	0	1	7	0	7
vs. #16 LA	0	0	0	0	1	21	0	21
Totals	0	0	0	0	3	46	0	21



2
JOSHUA
CEPHUS
WIDE RECEIVER

6-3 • 190 • Junior - 2L Houston, Texas

CAREER STATISTICS

Year	G-GS	Att.	Yds.	Avg.	TD	LG	Rec.	Yds.	Avg.	TD	LG
2019	12-7	0	0	0	0	0	8	153	19.1	1	75
2020	12-12	2	-13	0	0	0	58	547	9.4	5	35
2021	10-10	2	11	5.5	0	6	59	682	11.6	6	47
Totals	34-29	4	-2	0	0	6	125	1,382	11.1	12	75

2021 G	AME-	BY-G	AME					
Opponent	Att.	Yds.	TD	Long	Rec.	Yds.	TD	Long
at Illinois	0	0	0	0	6	73	0	37
vs. Lamar	1	6	0	6	6	51	0	27
vs. MT	0	0	0	0	8	84	1	20
at Memphis	0	0	0	0	6	82	0	47
vs. UNLV	0	0	0	0	8	84	1	32
at WKU	1	5	0	5	8	83	1	40
vs. Rice	0	0	0	0	4	63	2	30
at LA Tech	0	0	0	0	2	11	0	6
at UTEP	0	0	0	0	3	45	0	21
S. Miss	0	0	0	0	8	106	1	40
Totals	2	11	0	6	59	682	6	47

2020 G	AME	-BY-G	AME					
Opponent	Att.	Yds.	TD	Long	Rec.	Yds.	TD	Long
at Texas St.	1	-2	0	0	6	44	1	25
vs. SFA	0	0	0	0	8	89	1	35
vs. MT	0	0	0	0	5	30	1	14
at UAB	0	0	0	0	3	42	0	23
at #15 BYU	0	0	0	0	4	58	0	32
vs. Army	0	0	0	0	5	46	0	11
vs. LA Tech	0	0	0	0	4	14	0	7
at FAU	1	-11	0	0	5	63	0	18
vs. UTEP	0	0	0	0	5	58	0	19
at S. Miss	0	0	0	0	5	44	0	18
vs. UNT	0	0	0	0	5	33	1	8
vs.#16 LA	0	0	0	0	3	26	1	11
Totals	2	-13	0	0	58	547	5	35

Opponent	Att.	Yds.	TD	Long	Rec.	Yds.	TD	Long
vs. UIW	0	0	0	0	0	0	0	0
at Baylor	0	0	0	0	2	23	0	17
vs. Army	0	0	0	0	2	16	0	11
at UNT	0	0	0	0	0	0	0	0
at UTEP	0	0	0	0	0	0	0	0
vs. UAB	0	0	0	0	0	0	0	0
vs. Rice	0	0	0	0	0	0	0	0
at TAMU	0	0	0	0	0	0	0	0
at ODU	0	0	0	0	1	19	0	19
vs. USM	0	0	0	0	3	95	1	75
vs. FAU	0	0	0	0	0	0	0	0
at LA Tech	0	0	0	0	0	0	0	0
Totals	0	0	0	0	8	153	0	75





SAFETY

6-5 • 190 • Senior - TR New Orleans, La.

CA	CAREER STATISTICS (2016-20 AT TEXAS A&M)										
Year	Pos.	G-GS	Tackles	Sacks-Yds.	TFL-Yds.	FF	FR	PBU	QBH		
2016	S	12-0	7	0-0	0-0	0	1	1	0		
2019	S	13-3	28	0-0	0-0	0	0	4	0		
2021	S	4-0	18	0.5-4	0.5-4	1	0	2	0		
Totals		29-3	53	0.5-4	0.5-4	1	1	7	0		

2021 GAME [.]	2021 GAME-BY-GAME											
Opponent	Tackles	Sacks	TFL-Y	FC	PBU	Int.	QBH					
at Illinois	5	0-0	0-0	0	2	0	0					
vs. Lamar	6	0-0	0-0	1	0	0	0					
vs. Middle Tenn.	4	0.5-4	0.5-4	0	0	0	0					
at Memphis	3	0-0	0-0	0	0	0	0					
vs. UNLV		DNP										
at WKU		DNP										
vs. Rice		DNP										
at LA Tech		DNP										
at UTEP		DNP										
S. Miss		DNP										
Totals	18	0.5-4	0.5-4	1	2	0	0					



88 De'corian **Clark**

WIDE RECEIVER

6-2 • 210 • Junior - 2L Fort Worth, Texas

CA	REER	STA	TIST	ICS							
Year	G-GS	Att.	Yds.	Avg.	TD	LG	Rec.	Yds.	Avg.	TD	LG
2019	8-0	0	0	0	0	0	1	5	5.0	0	5
2020	11-0	1	12	12.0	0	12	8	58	7.2	1	15
2021	10-8	1	7	7.0	0	7	33	485	14.7	5	48
Totals	29-7	2	19	9.5	0	12	42	548	13.0	6	48

2021 GAME-BY-GAME

Opponent	Att.	Yds.	TD	Long	Rec.	Yds.	TD	Long
at Illinois	0	0	0	0	1	43	0	43
vs. Lamar	0	0	0	0	4	38	1	16
vs. MT	0	0	0	0	5	46	0	16
at Memphis	0	0	0	0	0	0	0	0
vs. UNLV	0	0	0	0	7	109	1	31
at WKU	0	0	0	0	7	150	3	44
vs. Rice	1	7	0	7	3	23	0	11
at LA Tech	0	0	0	0	2	12	0	6
at UTEP	0	0	0	0	2	48	0	48
S. Miss	0	0	0	0	2	6	0	7
Totals	1	7	0	7	33	485	5	48

2020 GAME-BY-GAME

20200								
Opponent	Att.	Yds.	TD	Long	Rec.	Yds.	TD	Long
at Texas St.	0	0	0	0	6	41	0	13
vs. SFA	0	0	0	0	1	2	0	2
vs. MT	0	0	0	0	0	0	0	0
at UAB	0	0	0	0	0	0	0	0
at #15 BYU	0	0	0	0	0	0	0	0
vs. Army	0	0	0	0	0	0	0	0
vs. LA Tech	0	0	0	0	0	0	0	0
at FAU	0	0	0	0	0	0	0	0
vs. UTEP	1	12	0	12	0	0	0	0
at S. Miss	0	0	0	0	0	0	0	0
vs. UNT	0	0	0	0	1	15	1	15
vs. #16 LA		DNP						
Totals	1	12	0	12	8	48	1	15

2019 GAME-BY-GAME										
Opponent	Att.	Yds.	TD	Long	Rec.	Yds.	TD	Long		
vs. UIW		DNP								
at Baylor	0	0	0	0	0	0	0	0		
vs. Army	0	0	0	0	0	0	0	0		
at UNT	0	0	0	0	0	0	0	0		
at UTEP		DNP								
vs. UAB		DNP								
vs. Rice	0	0	0	0	0	0	0	0		
at TAMU	0	0	0	0	0	0	0	0		
at ODU	0	0	0	0	0	0	0	0		
vs. USM	0	0	0	0	0	0	0	0		
vs. FAU		DNP								
at LA Tech	0	0	0	0	1	5	0	5		
Totals	0	0	0	0	1	5	0	5		



95
CHRISTIAN
CLAYTON
DEFENSIVE LINE

6-2 • 275 • Sophomore - 1L Fort Worth, Texas

CA	REE	R STA	TISTIC	S					
Year	Pos.	G-GS	Tackles	Sacks-Yds.	TFL-Yds.	FF	FR	PBU	QBH
2019	DT	3-0	0	0-0	0-0	0	0	0	0
2020	DL	12-0	21	2.0-11	7.5-25	1	2	0	0
2021	DL	10-0	11	0-0	0-0	0	0	0	2
Totals		25-0	32	2.0-11	7.5-25	1	2	0	2

2021 GAME-	BY-GAM	E					
Opponent	Tackles	Sacks	TFL-Y	FC	PBU	Int.	QBH
at Illinois	2	0-0	0-0	0	0	0	0
vs. Lamar	0	0-0	0-0	0	0	0	0
vs. Middle Tenn.	0	0-0	0-0	0	0	0	0
at Memphis	3	0-0	0-0	0	0	0	0
vs. UNLV	1	0-0	0-0	0	0	0	0
at WKU	0	0-0	0-0	0	0	0	1
vs. Rice	2	0-0	0-0	0	0	0	1
at LA Tech	1	0-0	0-0	0	0	0	0
at UTEP	0	0-0	0-0	0	0	0	0
S. Miss	2	0-0	0-0	0	0	0	0
Totals	11	0-0	0-0	0	0	0	2

2020 GAME-BY-GAME Opponent Tackles Sacks TFL-Y FC PBU Int. QBH at Texas State 1 0-0 0 0 0 0 0-0 vs. SFA 2 0-0 1.0-1 1 0 0 0 vs. MT 1 0-0 1.0-3 0 0 0 0 at UAB 4 0-0 2.0-6 0 0 0 0 at #15 BYU 0 0-0 0-0 0 0 0 0 vs. Army 2 0 1.0-3 2.0-6 0 0 0 vs. LA Tech 2 0-0 0 0 0 0 0-0 at FAU 0-0 0.5-1 0 0 0 0 3 vs. UTEP 1 0-0 0-0 0 0 0 0 at Southern Miss 0 0 0-0 0-0 0 0 0 vs. North Texas 4 1.0-8 1.0-8 0 0 0 0 vs. #16 Louisiana 1 0-0 0-0 0 0 0 0 Totals 21 2.0-11 7.5-25 1 0 0 0

2019 GAME-BY-GAME											
Opponent	Tackles	Sacks	TFL-Y	FC	PBU	Int.	QBH				
vs. UIW		DNP									
at Baylor		DNP									
vs. Army		DNP									
at UNT		DNP									
at UTEP		DNP									
vs. UAB		DNP									
vs. Rice	0	0-0	0-0	0	0	0	0				
at Texas A&M	0	0-0	0-0	0	0	0	0				
at ODU	0	0-0	0-0	0	0	0	0				
vs. USM		DNP									
vs. FAU		DNP									
at LA Tech		DNP									
Totals	0	0-0	0-0	0	0	0	0				





5-10 • 210 • Sophomore - 1L Denton, Texas

CAREER STATISTICS											
Year	G-GS	Att.	Yds.	Avg.	TD	LG	Rec.	Yds.	Avg.	TD	LG
2020	11-0	11	56	5.1	1	24	0	0	0	0	0
2021	3-0	3	19	6.3	0	9	1	-2	0	0	0
Totals	14-0	14	75	5.8	1	24	1	-2	0	0	0

2021 G	AME-	BY-G	AME					
Opponent	Att.	Yds.	TD	Long	Rec.	Yds.	TD	Long
at Illinois	0	0	0	0	0	0	0	0
vs. Lamar	3	19	0	9	1	-2	0	0
vs. MT	0	0	0	0	0	0	0	0
at Memphis			DNP					
vs. UNLV			DNP					
at WKU			DNP					
vs. Rice			DNP					
at LA Tech			DNP					
at UTEP			DNP					
S. Miss			DNP					
Totals	3	19	0	9	1	-2	0	0

2020 G	2020 GAME-BY-GAME										
Opponent	Att.	Yds.	TD	Long	Rec.	Yds.	TD	Long			
at Texas St.	0	0	0	0	0	0	0	0			
vs. SFA	0	0	0	0	0	0	0	0			
vs. MT	0	0	0	0	0	0	0	0			
at UAB		DNP									
at #15 BYU	0	0	0	0	0	0	0	0			
vs. Army	0	0	0	0	0	0	0	0			
vs. LA Tech	0	0	0	0	0	0	0	0			
at FAU	1	2	0	2	0	0	0	0			
vs. UTEP	4	34	1	24	0	0	0	0			
at S. Miss	1	4	0	4	0	0	0	0			
vs. UNT	2	6	0	5	0	0	0	0			
vs. #16 LA	3	10	0	4	0	0	0	0			
Totals	11	56	1	24	0	0	0	0			



JE'VAUN DABON

SAFETY

6-1 • 180 • Sophomore - 1L Houston, Texas

CA	REE	R STA	TISTIC	S					
Year	Pos.	G-GS	Tackles	Sacks-Yds.	TFL-Yds.	FF	FR	PBU	QBH
2020	S	6-0	1	0-0	0-0	0	0	0	0
2021	S	0-0	0	0-0	0-0	0	0	0	0
Totalc		6.0	1	0.0	0.0	•	0	^	•

2021 GAME-BY-GAME

Opponent	Tackles	Sacks	TFL-Y	FC	PBU	Int.	QBH
at Illinois		DNP					
vs. Lamar		DNP					
vs. MT		DNP					
at Memphis		DNP					
vs. UNLV		DNP					
at WKU		DNP					
vs. Rice		DNP					
at LA Tech		DNP					
at UTEP		DNP					
S. Miss		DNP					
Totals	0	0-0	0-0	0	0	0	0

2020 GAME-BY-GAME

Opponent	Tackles	Sacks	TFL-Y	FC	PBU	Int.	QBH
at Texas State		DNP					
vs. SFA		DNP					
vs. MT	0	0-0	0-0	0	0	0	0
at UAB	0	0-0	0-0	0	0	0	0
at #15 BYU	0	0-0	0-0	0	0	0	0
vs. Army		DNP					
vs. LA Tech		DNP					
at FAU		DNP					
vs. UTEP	0	0-0	0-0	0	0	0	0
at Southern Miss	0	0-0	0-0	0	0	0	0
vs. North Texas	1	0-0	0-0	0	0	0	0
vs. #16 Louisiana		DNP					
Totals	1	0-0	0-0	0	0	0	0





DANIELS

RUNNING BACK

6-1 • 210 • Senior - 4L <u>Melbourne</u>, Fla.

CA	REER	ST/	TIST	ICS							
Year	G-GS	Att.	Yds.	Avg.	TD	LG	Rec.	Yds.	Avg.	TD	LG
2017	9-0	13	55	4.2	0	9	1	1	1.0	0	1
2018	12-1	87	322	3.7	3	36	4	27	6.8	0	9
2019	12-0	11	60	5.5	0	18	0	0	0	0	0
2020	12-0	23	129	5.6	2	52	1	0	0	0	0
2021	10-0	32	159	5.0	1	28	1	-4	0	0	0
Totals	55-1	166	725	4.4	6	52	7	24	3.4	0	9

2021 GAME-BY-GAME

Opponent	Att.	Yds.	TD	Long	Rec.	Yds.	TD	Long
at Illinois	0	0	0	0	0	0	0	0
vs. Lamar	5	16	0	6	1	-4	0	0
vs. MT	2	-2	0	4	0	0	0	0
at Memphis	0	0	0	0	0	0	0	0
vs. UNLV	0	0	0	0	0	0	0	0
at WKU	2	18	0	13	0	0	0	0
vs. Rice	7	54	1	21	0	0	0	0
at LA Tech	8	39	0	28	0	0	0	0
at UTEP	8	34	0	14	0	0	0	0
S. Miss	0	0	0	0	0	0	0	0
Totals	32	159	1	28	1	-4	0	0

2020 GAME-BY-GAME

Opponent	Att.	Yds.	TD	Long	Rec.	Yds.	TD	Long
at Texas St.	0	0	0	0	0	0	0	0
vs. SFA	1	1	0	1	0	0	0	0
vs. MT	1	3	0	3	0	0	0	0
at UAB	2	3	0	3	0	0	0	0
at #15 BYU	4	7	0	3	1	0	0	0
vs. Army	0	0	0	0	0	0	0	0
vs. LA Tech	3	9	0	4	0	0	0	0
at FAU	1	6	0	6	0	0	0	0
vs. UTEP	8	81	1	52	0	0	0	0
at S. Miss	0	0	0	0	0	0	0	0
vs. UNT	3	19	1	9	0	0	0	0
vs. #16 LA	0	0	0	0	0	0	0	0
Totals	23	129	2	52	1	0	0	0

2019 GAME-BY-GAME Opponent Att. Yds. TD Long Rec. Yds. TD Long vs. UIW at Baylor vs. Army at UNT 0 0 at UTEP 15 0 vs. UAB vs. Rice at TAMU at ODU 0 0 vs. USM vs. FAU at LA Tech Totals 60 0 0 0

2018 GAME-BY-GAME

Opponent	Att.	Yds.	TD	Long	Rec.	Yds.	TD	Long
vs. Ariz. St.	9	24	1	5	0	0	0	0
vs. Baylor	16	90	1	36	1	9	0	9
at Kansas St.	16	47	0	8	1	6	0	6
vs. TXST	12	38	0	10	0	0	0	0
vs. UTEP	3	9	0	5	0	0	0	0
at Rice	13	61	1	18	0	0	0	0
vs. LA Tech	7	18	0	6	0	0	0	0
at USM	2	7	0	4	1	8	0	8
at UAB	3	2	0	3	0	0	0	0
vs. FIU	2	16	0	11	1	4	0	4
at Marshall	4	10	0	5	0	0	0	0
vs. UNT	0	0	0	0	0	0	0	0
Totals	71	442	5	75	8	82	1	31

2017 01								
Opponent	Att.	Yds.	TD	Long	Rec.	Yds.	TD	Long
vs. Southern	11	48	0	9	1	1	0	1
at TXST	2	7	0	5	0	0	0	0
at UNT	0	0	0	0	0	0	0	0
vs. Rice	0	0	0	0	0	0	0	0
at UTEP	0	0	0	0	0	0	0	0
at FIU	0	0	0	0	0	0	0	0
vs. UAB	0	0	0	0	0	0	0	0
vs. Marshall	0	0	0	0	0	0	0	0
at LA Tech	0	0	0	0	0	0	0	0
Totals	13	55	0	9	1	1	0	1





lorenzo DANTZLER



DEFENSIVE LINE

6-1 • 260 • Senior - 3L Starkville, Miss.

CAREER STATISTICS

Year	Pos.	G-GS	Tackles	Sacks-Yds.	TFL-Yds.	FF	FR	PBU	QBH
2018	DE	12-9	27	3.5-19	8.5-29	2	1	0	2
2019	DE	12-0	22	4.5-34	6.5-37	0	0	1	5
2020	DL	12-9	31	1.0-2	5.5-36	1	0	1	7
2021	DL	10-10	7	1.0-1	1.0-1	0	3	0	6
Totals		46-28	87	10.0-56	21.5-103	3	4	2	20

2021 GAME-	BY-GAM	E					
Opponent	Tackles	Sacks	TFL-Y	FC	PBU	Int.	QBH
at Illinois	0	0-0	0-0	0	0	0	1
vs. Lamar	0	0-0	0-0	0	0	0	0
vs. Middle Tenn.	0	0-0	0-0	0	0	0	3
at Memphis	1	0-0	0-0	0	0	0	1
vs. UNLV	1	1.0-1	1.0-1	0	0	0	1
at WKU	0	0-0	0-0	0	0	0	0
vs. Rice	0	0-0	0-0	0	0	0	0
at LA Tech	2	0-0	0-0	0	0	0	0
at UTEP	2	0-0	0-0	0	0	0	0
S. Miss	1	0-0	0-0	0	0	0	0
Totals	7	1.0-1	1.0-1	0	0	0	6

2020 GAME-BY-GAME

Opponent	Tackles	Sacks	TFL-Y	FC	PBU	Int.	QBH
at Texas State	0	0-0	0-0	0	0	0	0
vs. SFA	1	0-0	0-0	0	0	0	0
vs. MT	5	0-0	0.5-1	0	0	0	2
at UAB	4	0-0	2.0-11	0	0	0	2
at #15 BYU	0	0-0	0-0	0	0	0	0
vs. Army	2	0-0	0-0	0	0	0	0
vs. LA Tech	4	0-0	0-0	0	0	0	2
at FAU	2	0-0	0.5-2	0	0	0	0
vs. UTEP	4	1.0-2	1.5-3	1	0	0	0
at Southern Miss	3	0-0	1.0-19	0	0	0	0
vs. North Texas	4	0-0	0-0	0	0	0	0
vs. #16 Louisiana	2	0-0	0-0	0	1	0	1
Totals	31	1.0-2	5.5-36	1	1	0	7

ZO19 GAME	ZUI9 GAME-DI-GAME								
Opponent	Tackles	Sacks	TFL-Y	FC	PBU	Int.	QBH		
vs. UIW	4	2.0-14	2.0-14	0	0	0	0		
at Baylor	0	0-0	1.0-2	0	0	0	1		
vs. Army	1	0-0	0-0	0	0	0	0		
at UNT	3	0-0	1.0-1	0	0	0	1		
at UTEP	1	0-0	0-0	0	0	0	0		
vs. UAB	1	0-0	0-0	0	0	0	1		
vs. Rice	0	0-0	0-0	0	0	0	0		
at Texas A&M	2	0-0	0-0	0	0	0	0		
at ODU	2	0-0	0-0	0	0	0	1		
vs. USM	1	0.5-6	0.5-6	0	0	0	0		
vs. FAU	1	0.5-6	0.5-6	0	0	0	0		
at LA Tech	4	1.0-5	1.0-5	0	1	0	1		
Totals	22	6.5-37	4.5-34	0	0	0	5		

2018 GAME-BY-GAME

Opponent	Tackles	Sacks	TFL-Y	FC	PBU	Int.	QBH
at Arizona State	1	0-0	0-0	0	0	0	0
vs. Baylor	3	1.0-4	2.0-7	1	0	0	0
at Kansas State	0	0-0	0-0	0	0	0	0
vs. Texas State	1	0-0	0-0	0	0	0	1
vs. UTEP	3	0-0	2.0-2	0	0	0	0
at Rice	2	1.0-5	1.0-5	1	0	0	0
vs. LA Tech	3	1.0-7	1.5-9	0	0	0	1
at Southern Miss	0	0-0	0-0	0	0	0	0
at UAB	1	0-0	0-0	0	0	0	0
vs. FIU	4	0-0	0.5-1	0	0	0	0
at Marshall	6	0.5-3	1.0-4	0	0	0	0
vs. North Texas	3	0-0	0.5-1	0	0	0	0
Totals	27	3.5-19	8.5-29	2	0	0	2



6-2 • 205 • Junior - 2L Dunsborough, Australia

35

lucas DEAN

PUNTER

CA	CAREER STATISTICS										
Year	G	P	Yds	Long	Avg	120	50+				
2019	12	65	2,651	56	40.8	16	12				
2020	12	57	2,621	67	46.0	27	19				
2021	10	33	1,464	63	44.4	14	6				
Totals	33	155	6,736	67	43.5	55	37				

2021 GAME	-BY-GAME			
Opponent	Punts	Avg.	Long	Inside 20
at Illinois	5	44.2	55	1
vs. Lamar	0	0.0	0	0
vs. MT	4	41.5	48	1
at Memphis	5	50.8	63	3
vs. UNLV	3	40.3	42	1
at WKU	3	39.3	45	1
vs. Rice	5	45.6	51	3
at LA Tech	5	43.0	48	2
at UTEP	0	0.0	0	0
S. Miss	3	47.0	51	2
Totals	33	44.4	63	14

2020 GAME-BY-GAME									
Opponent	Punts	Avg.	Long	Inside 20					
at Texas State	8	47.8	57	3					
vs. SFA	4	42.0	57	3					
vs. MT	6	49.2	57	3					
at UAB	6	45.0	55	5					
at #15 BYU	5	45.2	59	2					
vs. Army	4	43.0	50	1					
vs. LA Tech	4	46.5	53	1					
at FAU	8	47.9	67	2					
vs. UTEP	1	39.0	39	0					
at Southern Miss	6	47.7	55	5					
vs. North Texas	3	46.7	52	2					
vs. #16 Louisiana	2	37.0	38	0					
Totals	57	46.0	67	27					



DAN DISHMAN

TIGHT END

6-5 • 235 • Freshman - SQ Seabrook, Texas

CAREER STATISTICS											
Year	G-GS	Att.	Yds.	Avg.	TD	LG	Rec.	Yds.	Avg.	TD	LG
2021	6-0	0	0	0	0	0	2	20	10.0	0	13
Totals	6-0	0	0	0	0	0	2	20	10.0	0	13

2021 G	AME-	BY-G	AME					
Opponent	Att.	Yds.	TD	Long	Rec.	Yds.	TD	Long
at Illinois	0	0	0	0	0	0	0	0
vs. Lamar	0	0	0	0	0	0	0	0
vs. MT	0	0	0	0	0	0	0	0
at Memphis	0	0	0	0	2	20	0	13
vs. UNLV	0	0	0	0	0	0	0	0
at WKU	0	0	0	0	0	0	0	0
vs. Rice			DNP					
at LA Tech			DNP					
at UTEP			DNP					
S. Miss			DNP					
Totals	0	0	0	0	2	20	0	13







DUPLESSIS

5-9 • 190 • Senior - 3L San Antonio, Texas

CAREER STATISTICS

Year	G	FGM	FGA	Long	%	PAT	Points				
2017	1	0	0	0	0	0	0				
2018	9	0	0	0	0	0	0				
2019	12	9	11	43	81.8	25-25	52				
2020	12	17	20	50	85.0	40-41	91				
2021	10	18	23	51	78.3	47-47	101				
Totals	44	44	54	51	81.5	112-113	244				

2021 GAME-BY-GAME

Opponent	FG	FGA	Long	PAT
at Illinois	3	3	32	4-4
vs. Lamar	3	3	46	6-6
vs. Middle Tenn.	2	4	38	3-3
at Memphis	1	1	42	4-4
vs. UNLV	1	3	25	3-3
at WKU	1	1	35	7-7
vs. Rice	1	1	30	6-6
at LA Tech	1	1	38	6-6
at UTEP	3	3	51	5-5
S. Miss	2	3	24	3-3
Totals	18	23	51	47-47

2020 GAME-BY-GAME

ZUZU QAML-DI-QAML								
FG	FGA	Long	PAT					
3	3	42	6-6					
1	1	28	3-3					
3	3	35	4-4					
2	2	48	1-1					
2	2	39	2-2					
1	1	50	1-2					
2	3	37	3-3					
1	1	49	0-0					
1	1	49	7-7					
0	0	-	3-3					
0	1	-	7-7					
1	2	20	3-3					
17	20	50	40-41					
	FG 3 1 3 2 2 1 2 1 1 0 0 0 1	FG FGA 3 3 1 1 3 3 2 2 2 2 1 1 2 2 1 1 2 3 1 1 2 3 1 1 0 0 0 1 1 2	FG FGA Long 3 3 42 1 1 28 3 3 35 2 2 48 2 2 39 1 1 50 2 3 37 1 1 49 1 1 49 1 1 49 0 0 - 0 1 - 1 2 20					

2019 GAME-BY-GAME									
Opponent	FG	FGA	Long	PAT					
UIW	0	0	0	5-5					
at Baylor	0	0	0	2-2					
Army	0	1	0	1-1					
at UNT	1	2	25	0-0					
at UTEP	2	2	43	2-2					
vs. UAB	0	0	0	2-2					
vs. Rice	1	1	34	2-2					
at Texas A&M	0	0	0	2-2					
at ODU	1	1	22	3-3					
vs. USM	1	1	25	2-2					
vs. FAU	1	1	41	1-1					
at LA Tech	2	2	28	3-3					
Totals	9	11	43	25-25					





INSIDE LINEBACKER

6-3 • 225 • Senior - TR Austin, Texas

CA	CAREER STATISTICS (2015-20 AT KANSAS)												
Year	Pos.	G-GS	Tackles	Sacks-Yds.	TFL-Yds.	FF	FR	PBU	QBH				
2015	LB	6-0	0	0-0	0-0	0	0	0	0				
2016	LB	7-0	8	0-0	0-0	1	1	0	0				
2018	LB	12-1	8	0-0	1.0-5	0	1	0	0				
2020	LB	5-5	20	0-0	1.5-1	1	0	0	0				
2021	LB	10-2	26	0-0	0.5-2	0	0	0	0				
Totals		40-8	62	0-0	3.0-8	2	2	0	0				

2021 GAME-BY-GAME											
Opponent	Tackles	Sacks	TFL-Y	FC	PBU	Int.	QBH				
at Illinois	4	0-0	0-0	0	0	0	0				
vs. Lamar	3	0-0	0-0	0	0	0	0				
vs. Middle Tenn.	2	0-0	0-0	0	0	0	0				
at Memphis	2	0-0	0-0	0	0	0	0				
vs. UNLV	4	0-0	0.5-2	0	0	0	0				
at WKU	0	0-0	0-0	0	0	0	0				
vs. Rice	2	0-0	0-0	0	0	0	0				
at LA Tech	4	0-0	0-0	0	0	0	0				
at UTEP	4	0-0	1.0-2	0	0	0	0				
S. Miss	1	0-0	0-0	0	0	0	0				
Totals	26	0-0	0.5-2	0	0	0	0				



ZAKHARI FRANKLIN WIDE RECEIVER

6-1 • 185 • Junior - 2L Cedar Hill, Texas

CAREER STATISTICS											
Year	G-GS	Att.	Yds.	Avg.	TD	LG	Rec.	Yds.	Avg.	TD	LG
2019	9-4	0	0	0	0	0	38	491	12.9	3	65
2020	10-9	1	8	8.0	0	8	49	694	14.2	7	52
2021	9-9	0	0	0	0	0	58	750	12.9	8	75
Totals	28-22	1	8	8.0	0	8	145	1,935	13.3	18	75

2021 G	2021 GAME-BY-GAME												
Opponent	Att.	Yds.	TD	Long	Rec.	Yds.	TD	Long					
at Illinois	0	0	0	0	10	155	1	25					
vs. Lamar	0	0	0	0	4	77	1	32					
vs. MT	0	0	0	0	8	114	1	33					
at Memphis	0	0	0	0	7	51	1	12					
vs. UNLV			DNP										
at WKU	0	0	0	0	8	50	0	19					
vs. Rice	0	0	0	0	3	7	0	3					
at LA Tech	0	0	0	0	5	118	2	75					
at UTEP	0	0	0	0	1	114	2	32					
S. Miss	0	0	0	0	3	64	0	34					
Totals	0	0	0	0	58	750	8	75					

Opponent	Att.	Yds.	TD	Long	Rec.	Yds.	TD	Long
at Texas St.		DNP						
vs. SFA		DNP						
vs. MT	0	0	0	0	6	119	1	48
at UAB	0	0	0	0	2	10	0	11
at #15 BYU	1	8	0	8	7	79	1	32
vs. Army	0	0	0	0	12	138	2	24
vs. LA Tech	0	0	0	0	2	24	0	21
at FAU	0	0	0	0	3	20	0	13
vs. UTEP	0	0	0	0	6	118	1	45
at S. Miss	0	0	0	0	3	22	1	9
vs. UNT	0	0	0	0	3	49	0	23
vs. #16 LA	0	0	0	0	5	115	1	52
Totals	1	8	0	8	49	694	7	52

2019 GAME-BY-GAME											
Opponent	Att.	Yds.	TD	Long	Rec.	Yds.	TD	Long			
vs. UIW	0	0	0	0	1	7	0	7			
at Baylor	0	0	0	0	1	6	0	6			
vs. Army		DNP									
at UNT	0	0	0	0	3	17	0	8			
at UTEP		DNP									
vs. UAB		DNP									
vs. Rice	0	0	0	0	4	26	2	10			
at TAMU	0	0	0	0	4	46	0	20			
at ODU	0	0	0	0	6	134	0	65			
vs. USM	0	0	0	0	7	97	0	35			
vs. FAU	0	0	0	0	7	98	1	40			
at LA Tech	0	0	0	0	5	60	0	24			
Totals	0	0	0	0	38	491	3	65			



86

PETER

GRAY

TIGHT END

6-4 • 250 • Junior - 1L Tupelo, Miss.

CA	CAREER STATISTICS												
Year	Pos.	G-GS	Tackles	Sacks-Yds.	TFL-Yds.	FF	FR	PBU	QBH				
2018	DL	3-0	3	0-0	0-0	0	0	0	0				
2019	DL	0-0	0	0-0	0-0	0	0	0	0				
2020	DL	9-1	3	0-0	0.5-2	0	0	0	0				
Totals		12-1	6	0-0	0.5-2	0	0	0	0				

2021 GAME-BY-GAME

Opponent	Att.	Yds.	TD	Long	Rec.	Yds.	TD	Long
at Illinois			DNP					
vs. Lamar			DNP					
vs. MT			DNP					
at Memphis			DNP					
vs. UNLV			DNP					
at WKU			DNP					
vs. Rice			DNP					
at LA Tech			DNP					
at UTEP			DNP					
S. Miss			DNP					
Totals	0	0	0	0	0	0	0	0

2020 GAME-BY-GAME

ZUZU UAME	-DI-UAN	16					
Opponent	Tackles	Sacks	TFL-Y	FC	PBU	Int.	QBH
at Texas State	1	0-0	0.5-2	0	0	0	0
vs. SFA	0	0-0	0-0	0	0	0	0
vs. MT	1	0-0	0-0	0	0	0	0
at UAB	0	0-0	0-0	0	0	0	0
at #15 BYU		DNP					
vs. Army		DNP					
vs. LA Tech		DNP					
at FAU	0	0-0	0-0	0	0	0	0
vs. UTEP	0	0-0	0-0	0	0	0	0
at Southern Miss	0	0-0	0-0	0	0	0	0
vs. North Texas	1	0-0	0-0	0	0	0	0
vs. #16 Louisiana	0	0-0	0-0	0	0	0	0
Totals	3	0-0	0.5-2	0	0	0	0





GRIFFIN



5-11 • 180 • Junior - 2L New Orleans, La.

CAREER STATISTICS											
Year	G-GS	Att.	Yds.	Avg.	TD	LG	Rec.	Yds.	Avg.	TD	LG
2019	11-1	2	9	4.5	0	7	7	26	3.7	0	10
2020	1-0	0	0	0	0	0	0	0	0	0	0
2021	2-0	0	0	0	0	0	0	0	0	0	0
Totals	15-1	2	9	4.5	0	7	7	26	3.7	0	10

2021 GAME-BY-GAME

Opponent	Tackles	Sacks	TFL-Y	FC	PBU	Int.	QBH
at Illinois		DNP					
vs. Lamar	0	0-0	0-0	0	1	0	0
vs. Middle Tenn.		DNP					
at Memphis		DNP					
vs. UNLV		DNP					
at WKU	0	0-0	0-0	0	0	0	0
vs. Rice		DNP					
at LA Tech		DNP					
at UTEP		DNP					
S. Miss		DNP					
Totals	0	0-0	0-0	0	1	0	0

2020 GAME-BY-GAME

Opponent	Tackles	Sacks	TFL-Y	FC	PBU	Int.	QBH
at Texas State		DNP					
vs. SFA		DNP					
vs. MT		DNP					
at UAB		DNP					
at #15 BYU		DNP					
vs. Army		DNP					
vs. LA Tech		DNP					
at FAU		DNP					
vs. UTEP	0	0-0	0-0	0	0	0	0
at Southern Miss		DNP					
vs. North Texas		DNP					
vs. #16 Louisiana		DNP					
Totals	0	0-0	0-0	0	0	0	0

2019 GAME-BY-GAME

Opponent	Att.	Yds.	TD	Long	Rec.	Yds.	TD	Long
vs. UIW	0	0	0	0	0	0	0	0
at Baylor	0	0	0	0	1	3	0	3
vs. Army		DNP						
at UNT	0	0	0	0	1	6	0	6
at UTEP	0	0	0	0	1	2	0	2
vs. UAB	1	7	0	7	0	0	0	0
vs. Rice	0	0	0	0	1	1	0	1
at TAMU	0	0	0	0	1	10	0	10
at ODU	0	0	0	0	0	0	0	0
vs. USM	0	0	0	0	1	4	0	4
vs. FAU	1	2	0	2	1	0	0	0
at LA Tech	0	0	0	0	0	0	0	0
Totals	2	9	0	7	7	26	0	10



de'marco **GUIDRY**

Д1

INSIDE LINEBACKER

6-0 • 220 • Senior - 3L La Marque, Texas

CA	REE	I STA	TISTIC	S					
Year	Pos.	G-GS	Tackles	Sacks-Yds.	TFL-Yds.	FF	FR	PBU	QBH
2018	LB	8-0	8	0-0	1.0-4	0	0	0	0
2019	LB	3-0	6	0-0	0-0	0	1	0	1
2020	LB	10-0	27	1.0-7	2.0-9	1	0	0	0
2021	LB	0-0	0	0	0	0	0	0	0
Totals		21-0	41	1.0-7	3.0-13	1	1	0	1

2021 GAME-	BY-GAM	E					
Opponent	Tackles	Sacks	TFL-Y	FC	PBU	Int.	QBH
at Illinois		DNP					
vs. Lamar		DNP					
vs. Middle Tenn.		DNP					
at Memphis		DNP					
vs. UNLV		DNP					
at WKU		DNP					
vs. Rice		DNP					
at LA Tech		DNP					
at UTEP		DNP					
S. Miss		DNP					
Totals	0	0-0	0-0	0	0	0	0

Opponent	Tackles	Sacks	TFL-Y	FC	PBU	Int.	QBH
at Texas State	4	0-0	0.5-0	0	0	0	0
vs. SFA	0	0-0	0-0	0	0	0	0
vs. MT	2	1.0-7	1.0-7	0	0	0	0
at UAB	1	0-0	0-0	0	0	0	0
at #15 BYU	2	0-0	0-0	0	0	0	0
vs. Army	2	0-0	0-0	0	0	0	0
vs. LA Tech	3	0-0	0-0	0	0	0	0
at FAU	5	0-0	0.5-2	0	0	0	0
vs. UTEP		DNP					
at Southern Miss		DNP					
vs. North Texas	3	0-0	0-0	0	0	0	0
#16 Louisiana	5	0-0	0-0	1	0	0	0
Totals	27	1.0-7	2.0-9	1	0	0	0

2019 GAME-	BY-GAM	IE					
Opponent	Tackles	Sacks	TFL-Y	FC	PBU	Int.	QBH
vs. UIW	2	0-0	0-0	0	0	0	0
at Baylor		DNP					
vs. Army	1	0-0	0-0	0	0	0	0
at UNT	3	0-0	0-0	0	0	0	1
at UTEP		DNP					
vs. UAB		DNP					
vs. Rice		DNP					
at Texas A&M		DNP					
at ODU		DNP					
vs. USM		DNP					
vs. FAU		DNP					
at LA Tech		DNP					
Totals	6	0-0	0-0	0	0	0	1

2018 GAME-BY-GAME

Opponent	Tackles	Sacks	TFL-Y	FC	PBU	Int.	QBH
vs. UTEP	2	0-0	0-0	0	0	0	0
at Rice	1	0-0	0-0	0	0	0	0
vs. LA Tech	3	0-0	0-0	0	0	0	0
at Southern Miss	0	0-0	0-0	0	0	0	0
at UAB	2	0-0	1.0-4	0	0	0	0
vs. FIU	0	0-0	0-0	0	0	0	0
at Marshall	0	0-0	0-0	0	0	0	0
vs. North Texas	0	0-0	0-0	0	0	0	0
Totals	8	0-0	1.0-4	0	0	0	0



TREVOR HARMANSON

INSIDE LINEBACKER

6-3 • 225 • Senior - 2L Dickinson, Texas

CA	REE	R STA	TISTIC	S					
Year	Pos.	G-GS	Tackles	Sacks-Yds.	TFL-Yds.	FF	FR	PBU	QBH
2019	LB	12-8	48	0-0	8.5-19	0	1	1	0
2020	LB	12-12	73	1.0-4	9.0-31	1	1	3	7
2021	LB	10-9	45	1.0-9	2.5-13	1	0	0	1
Totals		34-29	166	2.0-13	20.0-63	2	2	4	8

2021 GAME-BY-GAME

ZUZIUAML	-DI-UAM						
Opponent	Tackles	Sacks	TFL-Y	FC	PBU	Int.	QBH
at Illinois	9	0-0	0-0	0	0	0	0
vs. Lamar	3	0-0	0-0	0	0	0	0
vs. MT	2	0-0	0-0	0	0	0	0
at Memphis	4	0-0	0-0	0	0	0	0
vs. UNLV	4	0-0	1.0-2	0	0	0	0
at WKU	5	0-0	0-0	0	0	0	0
vs. Rice	2	1.0-9	1.0-9	0	0	1	0
at LA Tech	5	0-0	0.5-2	0	0	0	0
at UTEP	2	0-0	0-0	0	0	0	1
S. Miss	9	0-0	0-0	1	0	0	0
Totals	45	1.0-9	2.5-13	1	0	1	1

2020 GAME-BY-GAME Tackles Sacks TFL-Y FC PBU Int. QBH Opponent 5 0-0 0.5-0 0 0 at Texas State 0 0 7 vs. SFA 0.5-2 1.5-3 0 0 2 0 vs. MT 8 0-0 1.5-13 0 0 0 1 at UAB 0-0 1.0-3 0 0 4 1 0 at #15 BYU 5 0-0 1.0-1 0 0 0 0 vs. Army 5 0-0 0-0 0 0 0 0 vs. LA Tech 8 0.5-2 0.5-2 0 0 0 1 at FAU 7 0-0 2.0-4 0 0 0 1 vs. UTEP 2 0-0 0-0 0 0 0 0 at Southern Miss 8 0-0 0-0 0 1 0 0 vs. North Texas 9 1 1 2 0-0 0-0 0 vs. #16 Louisiana 5 0-0 0-0 0 1 0 0

73 1.0-4 9.0-31 1 3

17

2019 GAME	-BY-GAM	E					
Opponent	Tackles	Sacks	TFL-Y	FC	PBU	Int.	QBH
vs. UIW	2	0-0	0-0	0	0	0	0
at Baylor	1	0-0	1.0-1	0	0	0	0
vs. Army	0	0-0	0-0	0	0	0	0
at UNT	1	0-0	0-0	0	0	0	0
at UTEP	7	0-0	3.0-6	0	0	0	0
vs. UAB	8	0-0	1.0-6	0	0	0	0
vs. Rice	4	0-0	0-0	0	0	0	0
at Texas A&M	1	0-0	0-0	0	0	0	0
at ODU	3	0-0	1.0-3	0	0	0	0
vs. USM	10	0-0	0-0	0	1	0	0
vs. FAU	7	0-0	1.0-1	0	0	0	0
at LA Tech	4	0-0	1.5-2	0	0	0	0
Totals	48	0-0	8.5-19	0	1	0	0



Totals

FRANK HARRIS

QUARTERBACK

6-0 • 200 • Senior - 2L Schertz, Texas

CA	REER	STA	ris1	IC	5						
Year	G-GS	Rush	Yds	TD	Comp.	Att.	Int.	Pct.	Yds.	TD	Long
2019	4-4	39	126	0	66	91	2	72.5	486	3	37
2020	11-10	95	528	9	159	250	6	63.6	1,630	12	54
2021	10-10	70	400	4	189	283	5	66.8	2,306	20	75
Totals	25-24	204	1,054	13	414	624	11	66.3	4,422	35	75

2021 GAME-BY-GAME

2021 04.012	DI UNI							
Opponent	Comp AttInt.	Yds.	TD	Long	Rush	Yds.	TD	Long
at Illinois	20-32-0	280	1	43	8	33	1	17
vs. Lamar	13-15-0	118	0	31	1	3	0	3
vs. Middle Tenn.	24-39-2	264	2	33	10	56	0	23
at Memphis	18-28-0	186	1	47	7	-1	0	9
vs. UNLV	24-30-0	278	2	32	7	22	0	7
at WKU	28-38-1	349	6	44	9	51	0	14
vs. Rice	12-19-0	125	2	30	5	47	1	20
at LA Tech	12-19-0	193	2	75	8	59	0	21
at UTEP	21-33-0	286	2	48	9	76	2	25
S. Miss	17-30-2	227	2	40	6	54	0	34
Totals	189-283-5	2,306	20	75	70	400	4	34

Opponent	Comp AttInt.	Yds.	TD	Long	Rush	Yds.	TD	Long
at Texas State	23-31-0	169	1	44	11	51	3	23
vs. SFA	23-36-1	269	1	35	17	104	2	23
vs. MT	7-13-0	70	1	25	4	7	0	20
at UAB		DNP						
at #15 BYU	7-13-1	58	0	21	2	4	0	3
vs. Army	3-8-0	31	1	20	3	21	0	8
vs. LA Tech	18-33-2	189	0	54	10	5	0	10
at FAU	12-26-0	109	0	18	14	66	0	50
vs. UTEP	22-26-0	312	3	45	5	43	2	35
at Southern Miss	12-19-1	71	1	18	5	23	0	9
vs. North Texas	19-24-0	144	2	23	6	113	1	71
vs. #16 Louisiana	13-21-1	208	2	54	18	91	1	15
Totals	159-250-6	1,630	12	54	95	528	9	71

2019 GAME-BY-GAME											
Opponent	Comp AttInt.	Yds.	TD	Long	Rush	Yds.	TD	Long			
vs. UIW	28-36-1	206	3	36	15	123	0	24			
at Baylor	15-24-0	93	0	17	9	3	0	8			
vs. Army	23-31-1	187	0	37	14	1	0	7			
at UNT	0-0-0	0	0	0	1	-1	0	-1			
at UTEP		DNP									
vs. UAB		DNP									
vs. Rice		DNP									
at TAMU		DNP			•						
at ODU		DNP									
vs. USM		DNP									
vs. FAU		DNP									
at LA Tech		DNP									
Totals	66-91-2	486	3	37	39	126	0	24			



JAYLON HAYNES

2019 GAME-BY-GAME

DEFENSIVE LINEMAN

6-2 • 300 • Senior - 4L Wharton, Texas

CA	REE	R STA	TISTIC	S					
Year	Pos.	G-GS	Tackles	Sacks-Yds.	TFL-Yds.	FF	FR	PBU	QBH
2017	DT	4-0	4	0-0	1.0-7	0	0	0	0
2018	DT	12-1	18	1.0-7	2.0-9	1	0	0	0
2019	DT	12-10	40	2.0-9	12.5-35	1	1	2	6
2020	DL	9-8	20	4.0-12	6.0-15	0	0	0	3
2021	DL	10-10	24	1.0-10	3.5-14	0	0	0	3
Totals		47-29	106	8.0-38	25.0-74	2	1	2	12

2021 GAME-BY-GAME

Opponent	Tackles	Sacks	TFL-Y	FC	PBU	Int.	QBH
at Illinois	4	0-0	1.0-2	0	0	0	0
vs. Lamar	1	0-0	0-0	0	0	0	0
vs. Middle Tenn.	1	0-0	0-0	0	0	0	2
at Memphis	1	0-0	0-0	0	0	0	0
vs. UNLV	5	0-0	0-0	0	0	0	1
at WKU	0	0-0	0-0	0	0	0	0
vs. Rice	2	0-0	0-0	0	0	0	0
at LA Tech	4	0-0	0-0	0	0	0	0
at UTEP	3	0-0	1.0-1	0	0	0	0
S. Miss	3	1.0-10	1.5-11	0	0	0	0
Totals	24	0-0	2.0-3	0	0	0	3

2020 GAME-BY-GAME									
Opponent	Tackles	Sacks	TFL-Y	FC	PBU	Int.	QBH		
at Texas State	4	1.0-2	2.0-4	0	0	0	0		
vs. SFA	6	2.0-4	3.0-5	0	0	0	0		
vs. MT	0	0-0	0-0	0	0	0	1		
at UAB		DNP							
at #15 BYU		DNP							
vs. Army	3	0-0	0-0	0	0	0	0		
vs. LA Tech	1	0-0	0-0	0	0	0	1		
at FAU		DNP							
vs. UTEP	1	0-0	0-0	0	0	0	0		

1

3

0-0

0-0 0 0

1.0-6 1.0-6 0 0 0

1 0-0 0-0 0 0

20 4.0-12 6.0-15 0 0

0

1

0

0

0 3

2013 44/112							
Opponent	Tackles	Sacks	TFL-Y	FC	PBU	Int.	QBH
vs. UIW	3	1.0-7	1.0-7	0	0	0	2
at Baylor	0	0-0	0-0	0	0	0	0
vs. Army	7	0-0	0-0	0	0	0	0
at UNT	2	0-0	1.0-1	0	0	0	0
at UTEP	2	0-0	0-0	0	0	0	1
vs. UAB	2	0-0	0.5-2	0	0	0	0
vs. Rice	5	0-0	3.0-5	0	1	0	0
at Texas A&M	5	0-0	0.5-1	0	0	0	0
at ODU	4	1.0-2	2.5-4	0	0	0	0
vs. USM	3	0-0	3.0-9	1	0	0	0
vs. FAU	4	0-0	1.0-6	0	1	0	3
at LA Tech	3	0-0	00	0	0	0	0
Totals	40	3.0-16	12.5-35	1	2	0	6

2018 GAME-BY-GAME

Opponent	Tackles	Sacks	TFL-Y	FC	PBU	Int.	QBH
at Arizona State	3	0-0	0-0	0	0	0	0
vs. Baylor	2	1.0-7	1.0-7	0	0	0	0
at Kansas State	2	0-0	1.0-2	1	0	0	0
vs. Texas State	0	0-0	0-0	0	0	0	0
vs. UTEP	3	0-0	0-0	0	0	0	0
at Rice	2	0-0	0-0	0	0	0	0
vs. LA Tech	0	0-0	0-0	0	0	0	0
at Southern Miss	1	0-0	0-0	0	0	0	0
at UAB	3	0-0	0-0	0	0	0	0
vs. FIU	0	0-0	0-0	0	0	0	0
at Marshall	2	0-0	0-0	0	0	0	0
vs. North Texas	0	0-0	0-0	0	0	0	0
Totals	18	1.0-7	2.0-9	1	0	0	0

2017 GAME-BY-GAME										
Opponent	Tackles	Sacks	TFL-Y	FC	PBU	Int.	QBH			
vs. Houston		DNP								
at Baylor		DNP								
vs. Southern	1	0-0	1.0-1	0	0	0	0			
at Texas State	1	0-0	0-0	0	0	0	0			
vs. Southern Miss		DNP								
at North Texas		DNP								
vs. Rice		DNP								
at UTEP	1	0-0	0-0	0	0	0	0			
at FIU		DNP								
vs. UAB		DNP								
vs. Marshall	1	0-0	0-0	0	0	0	0			
at LA Tech		DNP								
Totals	4	0-0	1.0-1	0	0	0	0			



45 Dequarius HENRY

OUTSIDE LINEBACKER

6-3 • 240 • Senior - 4L Houston, Texas

CA	REEF	R STA	TISTIC	S					
Year	Pos.	G-GS	Tackles	Sacks-Yds.	TFL-Yds.	FF	FR	PBU	QBH
2017	DE	3-0	2	0-0	0.5-1	0	0	0	0
2018	DE	12-0	24	4.0-28	5.0-30	2	1	0	2
2019	DE	12-0	29	5.0-34	9.0-50	1	0	0	3
2020	LB	12-1	22	1.0-6	2.0-7	1	0	0	1
2021	LB	10-0	13	1.5-12	4.5-21	0	0	0	2
Totals		49-1	90	11.5-80	21.0-109	4	1	0	8

2021 GAME [.]	BY-GAM	E					
Opponent	Tackles	Sacks	TFL-Y	FC	PBU	Int.	QBH
at Illinois	0	0-0	0-0	0	0	0	1
vs. Lamar	2	0-0	0-0	0	0	0	0
vs. Middle Tenn.	0	0-0	0-0	0	0	0	0
at Memphis	3	0-0	1.0-4	0	0	0	0
vs. UNLV	3	0.5-4	1.5-8	0	0	0	0
at WKU	0	0-0	0-0	0	0	0	0
vs. Rice	2	0-0	1.0-1	0	0	0	1
at LA Tech	1	1.0-8	1.0-8	0	0	0	0
at UTEP	0	0-0	0-0	0	0	0	0
S. Miss	2	0-0	0-0	0	0	0	0
Totals	13	1.5-12	4.5-21	0	0	0	2

2020 GAME-BY-GAME												
Opponent	Tackles	Sacks	TFL-Y	FC	PBU	Int.	QBH					
at Texas State	4	0-0	0-0	0	0	0	1					
vs. SFA	2	0-0	1.0-1	0	0	0	0					
vs. MT	3	0-0	0-0	0	0	0	0					
at UAB	3	0-0	0-0	0	0	0	0					
at #15 BYU	1	0-0	0-0	0	0	0	0					
vs. Army	1	0-0	0-0	0	0	0	0					
vs. LA Tech	0	0-0	0-0	0	0	0	0					
at FAU	1	0-0	0-0	0	0	0	0					
vs. UTEP	1	1.0-6	1.0-6	1	0	0	0					
at Southern Miss	0	0-0	0-0	0	0	0	0					
vs. North Texas	4	0-0	0-0	0	0	0	0					
vs. #16 Louisiana	2	0-0	0-0	0	0	0	0					
Totals	22	1.0-6	2.0-7	1	0	0	1					

at Southern Miss

vs. North Texas

vs. #16 Louisiana

Totals

2019 GAME-I	2019 GAME-BY-GAME											
Opponent	Tackles	Sacks	TFL-Y	FC	PBU	Int.	QBH					
vs. UIW	2	1.0-1	1.0-1	0	0	0	0					
at Baylor	1	0-0	0-0	0	0	0	0					
vs. Army	2	0-0	0-0	0	0	0	0					
at UNT	0	0-0	0-0	0	0	0	0					
at UTEP	3	1.0-8	2.0-13	0	0	0	0					
vs. UAB	4	0-0	0-0	0	0	0	0					
vs. Rice	6	1.5-17	3.5-24	1	0	0	0					
at Texas A&M	3	0-0	0-0	0	0	0	1					
at ODU	1	0-0	0-0	0	0	0	0					
vs. USM	2	0.5-5	0.5-5	0	0	0	0					
vs. FAU	1	0-0	0-0	0	0	0	2					
at LA Tech	4	1.0-3	2.0-7	0	0	0	0					
Totals	29	5.0-34	9.0-50	1	0	0	3					

2018 GAME-BY-GAME

Opponent	Tackles	Sacks	TFL-Y	FC	PBU	Int.	QBH
at Arizona State	0	0-0	0-0	0	0	0	0
vs. Baylor	1	0-0	0-0	0	0	0	0
at Kansas State	2	0-0	0-0	0	0	0	0
vs. Texas State	1	1.0-8	1.0-8	0	0	0	0
vs. UTEP	6	1.0-3	2.0-5	1	0	0	0
at Rice	3	0-0	0-0	0	0	0	0
vs. LA Tech	3	1.0-8	1.0-8	1	0	0	0
at Southern Miss	2	0-0	0-0	0	0	0	0
at UAB	1	0-0	0-0	0	0	0	0
vs. FIU	3	1.0-9	1.0-9	0	0	0	1
at Marshall	1	0-0	0-0	0	0	0	1
vs. North Texas	1	0-0	0-0	0	0	0	0
Totals	24	4.0-28	5.0-30	2	0	0	2

2017 GAME-BY-GAME

Opponent	Tackles	Sacks	TFL-Y	FC	PBU	Int.	QBH
vs. Houston		DNP					
at Baylor	1	0-0	0-0	0	0	0	0
vs. Southern	0	0-0	0-0	0	0	0	0
at Texas State	1	0-0	0.5-1	0	0	0	0
vs. Southern Miss		DNP					
at North Texas		DNP					
vs. Rice		DNP					
at UTEP							
at FIU		DNP					
vs. UAB		DNP					
vs. Marshall							
at LA Tech		DNP					
Totals	4	0-0	1.0-1	0	0	0	0



9

clarence **HICKS**

.....

OUTSIDE LINEBACKER

6-2 • 225 • Senior - 2L Pensacola, Fla.

CA	CAREER STATISTICS										
Year	Pos.	G-GS	Tackles	Sacks-Yds.	TFL-Yds.	FF	FR	PBU	QBH		
2019	DE	12-0	25	2.0-3	10.0-18	1	0	1	3		
2020	LB	12-8	46	0.0-0	4.5-11	1	0	2	7		
2021	LB	10-9	27	6.0-43	11.0-58	1	0	2	4		
Totals		34-17	98	8.0-46	25.5-87	3	0	5	14		

Opponent	Tackles	Sacks	TFL-Y	FC	PBU	Int.	QBH
at Illinois	3	0-0	1.0-1	0	0	0	0
vs. Lamar	0	0-0	0-0	0	0	0	0
vs. Middle Tenn.	4	1.0-5	1.0-5	0	0	0	0
at Memphis	6	2.0-15	3.0-19	1	0	0	0
vs. UNLV	1	0.5-5	0.5-5	0	0	0	1
at WKU	2	0-0	0-0	0	0	1	1
vs. Rice	2	0-0	2.0-6	0	2	0	0
at LA Tech	4	2.5-18	2.5-18	0	0	0	2
at UTEP	2	0-0	0-0	0	0	0	0
S. Miss	3	0-0	1.0-4	0	0	0	0
Totals	27	6.0-43	11.0-58	1	2	1	4

2020 GAME-BY-GAME

Opponent	Tackles	Sacks	TFL-Y	FC	PBU	Int.	QBH
at Texas State	4	0-0	1.5-4	0	1	0	0
vs. SFA	5	0-0	0.5-0	1	0	0	0
vs. MT	6	0-0	0-0	0	0	0	1
at UAB	2	0-0	0-0	0	0	0	0
at #15 BYU	2	0-0	0-0	0	0	0	0
vs. Army	4	0-0	0-0	0	0	0	0
vs. LA Tech	4	0-0	0.5-2	0	0	0	1
at FAU	5	0-0	0.5-2	0	0	0	0
vs. UTEP	1	0-0	0-0	0	0	0	2
at Southern Miss	3	0-0	1.0-1	0	1	0	2
vs. North Texas	4	0-0	0-0	0	0	1	1
vs. #16 Louisiana	6	0-0	1.0-2	0	0	0	0
Totals	46	0-0	4.5-11	1	2	1	7

2019 GAME-BY-GAME Opponent Tackles Sacks TFL-Y FC PBU Int. QBH vs. UIW 1 0-0 0 0 0 1 0-0 at Baylor 0 0-0 0-0 0 0 0 0 0 vs. Army 0 0-0 0-0 0 0 0 at UNT 2 0-0 1.0-2 0 0 0 0 at UTEP 1 0-0 1.0-2 0 0 0 0 vs. UAB 1 0 0-0 0-0 0 0 0 vs. Rice 0 0-0 0-0 0 0 0 0 at Texas A&M 0-0 1.0-1 0 0 0 0 3 at ODU 5 1.0-0 1.0-2 0 0 0 0 vs. USM 1 1 3 0-0 3.0-4 0 0

4

6

25

0-0

1.0-3

2.0-4 0

1.0-3 0

2.0-3 10.0-18 1 1



vs. FAU

Totals

at LA Tech



0 0 0

0 0 0

0 3

OUTSIDE LINEBACKER

6-2 • 190 • Sophomore - TR Grenada, Miss.

CA	CAREER STATISTICS											
Year	Pos.	G-GS	Tackles	Sacks-Yds.	TFL-Yds.	FF	FR	PBU	QBH			
2021	LB	10-0	2	0-0	0-0	0	0	0	0			
Totals		10-0	2	0-0	0-0	0	0	0	0			

2021 GAME-	BY-GAM	E					
Opponent	Tackles	Sacks	TFL-Y	FC	PBU	Int.	QBH
at Illinois	0	0-0	0-0	0	0	0	0
vs. Lamar	2	0-0	0-0	0	0	0	0
vs. Middle Tenn.	0	0-0	0-0	0	0	0	0
at Memphis	0	0-0	0-0	0	0	0	0
vs. UNLV	0	0-0	0-0	0	0	0	0
at WKU	0	0-0	0-0	0	0	0	0
vs. Rice	0	0-0	0-0	0	0	0	0
at LA Tech	0	0-0	0-0	0	0	0	0
at UTEP	0	0-0	0-0	0	0	0	0
S. Miss	0	0-0	0-0	0	0	0	0
Totals	2	0-0	0-0	0	0	0	0





SHELDON

JONES

WIDE RECEIVER

5-9 • 160 • Senior - 3L New Orleans, La.

CAREER STATISTICS

Year	G-GS	Att.	Yds.	Avg.	TD	LG	Rec.	Yds.	Avg.	TD	LG
2018	10-2	1	3	3.0	0	3	10	74	7.4	0	18
2019	12-10	1	-4	-4.0	0	-4	31	259	8.4	0	36
2020	12-6	0	0	0.0	0	0	11	134	12.2	0	27
2021	10-0	0	0	0.0	0	0	1	7	7.0	0	7
Totals	44-18	2	-1	-0.5	0	3	53	474	8.9	0	36

2021 G	AME-	BY-G	AME					
Opponent	Att.	Yds.	TD	Long	Rec.	Yds.	TD	Long
at Illinois	0	0	0	0	0	0	0	0
vs. Lamar	0	0	0	0	1	7	0	7
vs. MT	0	0	0	0	0	0	0	0
at Memphis	0	0	0	0	0	0	0	0
vs. UNLV	0	0	0	0	0	0	0	0
at WKU	0	0	0	0	0	0	0	0
vs. Rice	0	0	0	0	0	0	0	0
at LA Tech	0	0	0	0	0	0	0	0
at UTEP	0	0	0	0	0	0	0	0
S. Miss	0	0	0	0	0	0	0	0
Totals	0	0	0	0	1	7	0	7

2020 GAME-BY-GAME

Opponent	Att.	Yds.	TD	Long	Rec.	Yds.	TD	Long
at Texas St.	0	0	0	0	2	14	0	9
vs. SFA	0	0	0	0	4	54	0	27
vs. MT	0	0	0	0	1	16	0	16
at UAB	0	0	0	0	1	16	0	16
at #15 BYU	0	0	0	0	1	21	0	21
vs. Army	0	0	0	0	0	0	0	0
vs. LA Tech	0	0	0	0	1	10	0	10
at FAU	0	0	0	0	0	0	0	0
vs. UTEP	0	0	0	0	0	0	0	0
at S. Miss	0	0	0	0	0	0	0	0
vs. UNT	0	0	0	0	1	3	0	3
vs. #16 LA	0	0	0	0	0	0	0	0
Totals	0	0	0	0	11	134	0	27

2019 G	AME-	BY-G	AME					
	Att.	Yds.	TD	Long	Rec.	Yds.	TD	Long
vs. UIW	0	0	0	0	2	8	0	5
at Baylor	0	0	0	0	2	10	0	5
vs. Army	0	0	0	0	3	13	0	14
at UNT	0	0	0	0	6	41	0	12
at UTEP	0	0	0	0	0	0	0	0
vs. UAB	0	0	0	0	0	0	0	0
vs. Rice	0	0	0	0	2	15	0	13
at TAMU	0	0	0	0	0	0	0	0
at ODU	0	0	0	0	3	8	0	4
vs. USM	0	0	0	0	2	31	0	18
vs. FAU	0	0	0	0	2	13	0	10
at LA Tech	0	0	0	0	8	115	0	36
Totals	0	0	0	0	31	259	0	36

2018 GAME-BY-GAME

	Att.	Yds.	TD	Long	Rec.	Yds.	TD	Long
at Ariz. St.	0	0	0	0	1	8	0	8
at Kansas St.	0	0	0	0	0	0	0	0
vs. TXST	1	3	0	3	0	0	0	0
vs. UTEP	0	0	0	0	1	8	0	8
at Rice	0	0	0	0	0	0	0	0
vs. LA Tech	0	0	0	0	2	10	0	6
at UAB	0	0	0	0	0	0	0	0
vs. FIU	0	0	0	0	0	0	0	0
at Marshall	0	0	0	0	3	18	0	11
vs. UNT	0	0	0	0	3	30	0	18
Totals	1	3	0	3	10	74	0	18





LEWIS

WIDE RECEIVER

6-3 • 190 • Freshman - TR Melissa, Texas

CAREER STATISTICS (2020 AT TEXAS)											
Year	G-GS	Att.	Yds.	Avg.	TD	LG	Rec.	Yds.	Avg.	TD	LG
2020	2-0	0	0	0	0	0	1	37	37.0	0	37
2021	1-0	0	0	0	0	0	0	0	0	0	0
Totals	3-0	0	0	0	0	0	1	37	37.0	0	37

2021 G	AME-	BY-G	AME					
Opponent	Att.	Yds.	TD	Long	Rec.	Yds.	TD	Long
at Illinois			DNP					
vs. Lamar	0	0	0	0	0	0	0	0
vs. MT			DNP					
at Memphis			DNP					
vs. UNLV			DNP					
at WKU			DNP					
vs. Rice			DNP					
at LA Tech			DNP					
at UTEP			DNP					
S. Miss			DNP					
Totals	0	0	0	0	0	0	0	0



JAMAL LIGON

INSIDE LINEBACKER

6-2 • 220 • Sophomore - 1L Tyler, Texas

CA	REEF	R STA	TISTIC	S					
Year	Pos.	G-GS	Tackles	Sacks-Yds.	TFL-Yds.	FF	FR	PBU	QBH
2020	LB	11-9	72	4.0-26	7.5-42	2	2	1	4
2021	LB	8-7	39	0.5-3	0.5-3	0	0	1	1
Totals		19-17	111	4.5-29	8.0-45	2	2	2	5

2021 GAME-	BY-GAM	E					
Opponent	Tackles	Sacks	TFL-Y	FC	PBU	Int.	QBH
at Illinois	6	0-0	0-0	0	0	0	0
vs. Lamar	5	0-0	0-0	0	0	0	0
vs. Middle Tenn.	4	0-0	0-0	0	0	0	0
at Memphis	1	0-0	0-0	0	1	0	0
vs. UNLV	6	0-0	0-0	0	0	0	1
at WKU			DNP				
vs. Rice			DNP				
at LA Tech	6	0.5-3	0.5-3	0	0	0	0
at UTEP	3	0-0	0-0	0	0	0	0
S. Miss	9	0-0	0-0	0	0	0	0
Totals	39	0.5-3	0.5-3	0	1	0	1

2020 GAME-BY-GAME

Opponent	Tackles	Sacks	TFL-Y	FC	PBU	Int.	QBH
at Texas State	4	1.0-2	1.0-2	0	0	0	0
vs. SFA	2	0-0	1.0-13	0	0	0	0
vs. MT	19	1.5-10	1.5-10	0	0	0	2
at UAB	5	0-0	0-0	1	0	0	0
at #15 BYU	3	0-0	0-0	0	0	0	0
vs. Army	9	0-0	0-0	0	0	0	0
vs. LA Tech	7	0.5-2	1.5-4	0	1	0	0
at FAU	3	0-0	0.5-0	0	0	0	0
vs. UTEP	7	0-0	0.5-1	0	0	0	1
at Southern Miss	9	1.0-12	1.0-12	1	0	0	0
vs. North Texas	4	0-0	0-0	0	1	0	0
vs. #16 Louisana		DNP					
Totals	72	4.0-26	7.5-42	2	2	0	3

44



28

RUNNING BACK

LOTT

6-0 • 215 • Sophomore - 1L Carroliton, Texas

CA	CAREER STATISTICS (2020 AT TEXAS)											
Year	G-GS	Att.	Yds.	Avg.	TD	LG	Rec.	Yds.	Avg.	TD	LG	
2020	10-0	0	0	0	0	0	0	0	0	0	0	
2021	4-0	7	19	2.7	0	7	0	0	0	0	0	
Totals	14-0	7	19	2.7	0	7	0	0	0	0	0	

2021 GAME-BY-GAME

Opponent	Att.	Yds.	TD	Long	Rec.	Yds.	TD	Long
at Illinois			DNP					
vs. Lamar	4	13	0	5	0	0	0	0
vs. MT			DNP					
at Memphis	0	0	0	0	0	0	0	0
vs. UNLV	0	0	0	0	0	0	0	0
at WKU			DNP					
vs. Rice	3	6	0	7	0	0	0	0
at LA Tech			DNP					
at UTEP			DNP					
S. Miss			DNP					
Totals	7	19	0	7	0	0	0	0

2020 G	AME	-BY-G	AME					
Opponent	Att.	Yds.	TD	Long	Rec.	Yds.	TD	Long
at Texas St.			DNP					
vs. SFA	0	0	0	0	0	0	0	0
vs. MT	0	0	0	0	0	0	0	0
at UAB	0	0	0	0	0	0	0	0
at #15 BYU	0	0	0	0	0	0	0	0
vs. Army	0	0	0	0	0	0	0	0
vs. LA Tech	0	0	0	0	0	0	0	0
at FAU	0	0	0	0	0	0	0	0
vs. UTEP			DNP					
at S. Miss	0	0	0	0	0	0	0	0
vs. UNT	0	0	0	0	0	0	0	0
vs. #16 LA	0	0	0	0	0	0	0	0
Totals	23	129	2	52	1	0	0	0





TYLER MAHNKE

INSIDE LINEBACKER

6-3 • 235 • Senior - 3L San Jose, Calif.

CA	REE	r sta	TISTIC	S					
Year	Pos.	G-GS	Tackles	Sacks-Yds.	TFL-Yds.	FF	FR	PBU	QBH
2018	LB	12-0	6	0-0	0-0	0	0	0	0
2019	LB	12-0	5	0-0	0-0	0	0	0	0
2020	LB	10-3	34	0-0	2.0-3	1	0	2	0
2021	LB	10-0	6	0-0	1.5-3	0	0	0	1
Totals		44-3	51	0-0	3.5-6	1	0	2	1

2021 GAME	-BY-GAM	E					
Opponent	Tackles	Sacks	TFL-Y	FC	PBU	Int.	QBH
at Illinois	1	0-0	0-0	0	0	0	0
vs. Lamar	1	0-0	0.5-0	0	0	0	0
vs. Middle Tenn.	0	0-0	0-0	0	0	0	1
at Memphis	0	0-0	0-0	0	0	0	0
vs. UNLV	0	0-0	0-0	0	0	0	0
at WKU	0	0-0	0-0	0	0	0	0
vs. Rice	2	0-0	1.0-3	0	0	0	0
at LA Tech	2	0-0	0-0	0	0	0	0
at UTEP	0	0-0	0-0	0	0	0	0
S. Miss	0	0-0	0-0	0	0	0	0
Totals	6	0-0	1.5-3	0	0	0	1

2020 GAME-BY-GAME

LOLO GAINE							
Opponent	Tackles	Sacks	TFL-Y	FC	PBU	Int.	QBH
at Texas State	7	0-0	0.5-1	0	0	0	0
vs. SFA		DNP					
vs. MT		DNP					
at UAB	1	0-0	0-0	0	0	0	0
at #15 BYU	1	0-0	0-0	0	1	0	0
vs. Army	3	0-0	0-0	0	0	0	0
vs. LA Tech	1	0-0	0-0	1	0	0	0
at FAU	4	0-0	0.5-1	0	1	0	0
vs. UTEP	2	0-0	0-0	0	0	0	0
at Southern Miss	2	0-0	0-0	0	0	0	0
vs. North Texas	5	0-0	1.0-1	0	0	0	0
vs. #16 Louisiana	8	0-0	0-0	0	0	0	0
Totals	34	0-0	2.0-3	1	2	0	0

2019 GAME-BY-GAME

Opponent	Tackles	Sacks	TFL-Y	FC	PBU	Int.	QBH
vs. UIW	1	0-0	0-0	0	0	0	0
at Baylor	3	0-0	0-0	0	0	0	0
vs. Army	0	0-0	0-0	0	0	0	0
at UNT	0	0-0	0-0	0	0	0	0
at UTEP	0	0-0	0-0	0	0	0	0
vs. UAB	0	0-0	0-0	0	0	0	0
vs. Rice	0	0-0	0-0	0	0	0	0
at Texas A&M	0	0-0	0-0	0	0	0	0
at ODU	0	0-0	0-0	0	0	0	0
vs. USM	0	0-0	0-0	0	0	0	0
vs. FAU	0	0-0	0-0	0	0	0	0
at LA Tech	1	0-0	0-0	0	0	0	0
Totals	5	0-0	0-0	0	0	0	0

2018 GAME-BY-GAME

Opponent	Tackles	Sacks	TFL-Y	FC	PBU	Int.	QBH
at Arizona State	0	0-0	0-0	0	0	0	0
vs. Baylor	0	0-0	0-0	0	0	0	0
at Kansas State	1	0-0	0-0	0	0	0	0
vs. Texas State	0	0-0	0-0	0	0	0	0
vs. UTEP	2	0-0	0-0	0	0	0	0
at Rice	1	0-0	0-0	0	0	0	0
vs. LA Tech	0	0-0	0-0	0	0	0	0
at Southern Miss	0	0-0	0-0	0	0	0	0
at UAB	0	0-0	0-0	0	0	0	0
vs. FIU	2	0-0	0-0	0	0	0	0
at Marshall	0	0-0	0-0	0	0	0	0
vs. North Texas	0	0-0	0-0	0	0	0	0
Totals	6	0-0	0-0	0	0	0	0





DEFENSIVE LINE

6-2 • 290 • Senior - 3L San Antonio, Texas

CA	REEF	R STA	TISTIC	S					
Year	Pos.	G-GS	Tackles	Sacks-Yds.	TFL-Yds.	FF	FR	PBU	QBH
2018	DT	10-0	10	0-0	1.5-5	0	0	0	0
2019	DT	9-0	13	0-0	2.0-6	1	1	0	0
2020	DL	10-10	30	2.0-19	4.5-23	0	0	0	4
2021	DL	10-8	18	0.5-4	1.0-5	0	0	0	2
Totals		39-17	71	2.5-23	9.0-39	1	1	0	6

2021 GAME-	BY-GAM	E					
Opponent	Tackles	Sacks	TFL-Y	FC	PBU	Int.	QBH
at Illinois	2	0-0	0-0	0	0	0	0
vs. Lamar	3	0-0	0-0	0	0	0	0
vs. Middle Tenn.	4	0-0	0.5-1	0	0	0	0
at Memphis	3	0-0	0-0	0	0	0	0
vs. UNLV	0	0-0	0-0	0	0	0	0
at WKU	3	0.5-4	0.5-4	0	0	0	0
vs. Rice	0	0-0	0-0	0	0	0	0
at LA Tech	0	0-0	0-0	0	0	0	1
at UTEP	1	0-0	0-0	0	0	0	1
S. Miss	2	0-0	0-0	0	0	0	0
Totals	18	0.5-4	1.0-5	0	0	0	2

2020 GAME-BY-GAME

Opponent	Tackles	Sacks	TFL-Y	FC	PBU	Int.	QBH
at Texas State	1	0-0	0-0	0	0	0	0
vs. SFA	4	0-0	0.5-1	0	0	0	1
vs. MT	0	0-0	0-0	0	0	0	0
at UAB	3	0-0	0-0	0	0	0	0
at #15 BYU	4	0-0	1.0-2	0	0	0	0
vs. Army	4	0-0	0-0	0	0	0	0
vs. LA Tech	3	1.0-13	1.0-13	0	0	0	1
at FAU	5	1.0-6	2.0-7	0	0	0	1
vs. UTEP		DNP					
at Southern Miss		DNP					
vs. North Texas	2	0-0	0-0	0	0	0	1
vs. #16 Louisiana	4	0-0	0-0	0	0	0	0
Totals	30	2.0-19	4.5-23	0	0	0	4

2019 GAME-BY-GAME

Opponent	Tackles	Sacks	TFL-Y	FC	PBU	Int.	QBH
vs. UIW	0	0-0	0-0	0	0	0	0
at Baylor	1	0-0	0-0	0	0	0	0
vs. Army	2	0-0	1-4	1	0	0	0
at UNT	3	0-0	0-0	0	0	0	0
at UTEP		DNP					
vs. UAB	2	0-0	1.0-2	0	0	0	0
vs. Rice		DNP					
at Texas A&M		DNP					
at ODU	2	0-0	0-0	0	0	0	0
vs. USM	2	0-0	0-0	0	0	0	0
vs. FAU	0	0-0	0-0	0	0	0	0
at LA Tech	1	0-0	0-0	0	0	0	0
Totals	12	0-0	2.0-6	1	0	0	0





MARBURGER

QUARTERBACK

6-1 • 205 • Freshman - HS McAllen, Texas

CA	REER	STA	ris1	IC:	5						
Year	G-GS	Rush	Yds	TD	Comp.	Att.	Int.	Pct.	Yds.	TD	Long
2021	1-0	0	0	0	2	4	0	50.0	69	0	60
Totals	1-0	0	0	0	2	4	0	50.0	69	0	60

2021 GAM	E-BY-GAM	E						
Opponent	Comp AttInt.	Yds.	TD	Long	Rush	Yds.	TD	Long
at Illnois		DNP						
vs. Lamar	2-4-0	69	0	60	0	0	0	0
vs. Middle Tenn.		DNP						
at Memphis		DNP						
vs. UNLV		DNP						
at WKU		DNP						
vs. Rice		DNP						
at LA Tech		DNP						
at UTEP		DNP						
S. Miss		DNP						
Totals	2-4-0	69	0	60	0	0	0	0



COREY MAYFIELD JR.

CORNERBACK

5-11 • 190 • Senior - 3L Forney, Texas

CA	CAREER STATISTICS											
Year	Pos.	G-GS	Tackles	Sacks-Yds.	TFL-Yds.	FF	FR	PBU	QBH			
2018	СВ	10-2	10	0-0	0-0	0	0	0	0			
2019	CB	11-8	19	0-0	1.0-2	0	0	4	0			
2020	CB	12-12	37	1.0-9	3.0-11	1	0	6	1			
2021	CB	10-9	24	1.0-10	2.0-15	1	0	2	0			
Totals		43-30	90	2.0-19	6.0-28	2	0	12	1			

2021 GAME	-BY-GAM	E					
Opponent	Tackles	Sacks	TFL-Y	FC	PBU	Int.	QBH
at Illinois	2	0-0	0-0	0	0	0	0
vs. Lamar	1	0-0	0-0	0	0	0	0
vs. Middle Tenn.	2	0-0	0-0	0	0	1	0
at Memphis	3	0-0	0-0	0	0	0	0
vs. UNLV	1	0-0	0-0	0	0	0	0
at WKU	5	0-0	0-0	0	0	0	0
vs. Rice	2	0-0	0-0	0	2	1	0
at LA Tech	3	0-0	0-0	0	0	0	0
at UTEP	2	0-0	0-0	0	0	0	0
S. Miss	6	1.0-10	2.0-15	1	0	0	0
Totals	21	0-0	0-0	0	2	2	0

2020 GAME-	BY-GAN	E					
Opponent	Tackles	Sacks	TFL-Y	FC	PBU	Int.	QBH
at Texas State	4	0-0	1.0-1	0	0	1	0
vs. SFA	2	0-0	0-0	0	0	0	0
vs. MT	5	0-0	0-0	0	1	0	0
at UAB	2	0-0	0	0	0	1	0
at #15 BYU	6	0-0	0-0	1	1	0	0
vs. Army	2	1.0-9	1.0-9	0	1	0	0
vs. LA Tech	4	0-0	0-0	0	2	0	1
at FAU	4	0-0	1.0-1	0	1	0	0
vs. UTEP	3	0-0	0-0	0	0	0	0
at Southern Miss	2	0-0	0-0	0	0	0	0
vs. North Texas	1	0-0	0-0	0	0	0	0
vs. #16 Louisiana	2	0-0	0-0	0	0	0	0
Totals	37	0-0	3.0-11	1	5	2	1

2019 GAME-BY-GAME

Opponent	Tackles	Sacks	TFL-Y	FC	PBU	Int.	QBH
vs. UIW	1	0-0	0-0	0	0	0	0
at Baylor	4	0-0	1.0-2	0	2	0	0
vs. Army	0	0-0	0-0	0	0	0	0
at UNT	2	0-0	0-0	0	0	0	0
at UTEP	3	0-0	0-0	0	1	0	0
vs. UAB	4	0-0	0-0	0	1	0	0
vs. Rice	0	0-0	0-0	0	0	0	0
at Texas A&M	2	0-0	0-0	0	0	0	0
at ODU	2	0-0	0-0	0	0	0	0
vs. USM	0	0-0	0-0	0	0	0	0
vs. FAU	1	0-0	0-0	0	0	0	0
at LA Tech		DNP					
Totals	19	0-0	1.0-2	0	4	0	0

2018 GAME-BY-GAME

Opponent	Tackles	Sacks	TFL-Y	FC	PBU	Int.	QBH
at Kansas State	0	0-0	0-0	0	0	0	0
vs. Texas State	2	0-0	0-0	0	0	0	0
vs. UTEP	0	0-0	0-0	0	0	0	0
at Rice	0	0-0	0-0	0	0	0	0
vs. LA Tech	1	0-0	0-0	0	0	0	0
at Southern Miss	0	0-0	0-0	0	1	0	0
at UAB	1	0-0	0-0	0	0	0	0
vs. FIU	2	0-0	0-0	0	0	0	0
at Marshall	3	0-0	0-0	0	0	0	0
vs. North Texas	1	0-0	0-0	0	0	0	0
Totals	10	0-0	00	0	1	0	0



3

SINCERE

McCORMICK



Opponent	Att.	Yds.	TD	Long	Rec.	Yds.	TD	Long
vs. UIW	12	74	0	47	5	18	0	8
at Baylor	12	87	2	54	0	0	0	0
vs. Army	5	28	1	11	3	26	0	10
at UNT	16	62	0	20	1	1	0	1
at UTEP	22	189	1	51	1	7	0	7
vs. UAB	16	34	1	12	1	15	0	15
vs. Rice	14	94	1	32	2	39	0	33
at TAMU	12	43	0	18	2	43	0	44
at ODU	23	137	2	46	3	11	0	6
vs. USM	16	44	0	13	1	14	0	14
vs. FAU	12	76	0	28	1	8	0	8
at LA Tech	17	119	0	51	4	12	1	6
Totals	177	983	8	54	24	194	1	44



AVERY MORRIS

25

INSIDE LINEBACKER

6-2 • 225 • Sophomore - 1L Humble, Texas

CA	REEF	R STA	TISTIC	S					
Year	Pos.	G-GS	Tackles	Sacks-Yds.	TFL-Yds.	FF	FR	PBU	QBH
2020	LB	5-0	1	0-0	0-0	0	0	0	0
2021	LB	9-0	13	0-0	1.0-2	1	0	0	1
Totals		14-0	14	0-0	1.0-2	1	0	0	1

2021 GAME-	BY-GAM	E					
Opponent	Tackles	Sacks	TFL-Y	FC	PBU	Int.	QBH
at Illinois	0	0-0	0-0	0	0	0	0
vs. Lamar	5	0-0	0-0	0	0	0	1
vs. Middle Tenn.	2	0-0	1.0-2	0	0	0	0
at Memphis	0	0-0	0-0	0	0	0	0
vs. UNLV	0	0-0	0-0	0	0	0	0
at WKU	2	0-0	0-0	0	0	0	0
vs. Rice	3	0-0	0-0	0	0	0	0
at LA Tech	1	0-0	0-0	1	0	0	0
at UTEP	0	0-0	0-0	0	0	0	0
S. Miss			DNP				
Totals	13	0-0	1.0-2	1	0	0	1

2020 GAME-	BY-GAN	E					
Opponent	Tackles	Sacks	TFL-Y	FC	PBU	Int.	QBH
at Texas State		DNP					
vs. SFA	1	0-0	0-0	0	0	0	0
vs. MT	0	0-0	0-0	0	0	0	0
at UAB		DNP					
at #15 BYU		DNP					
vs. Army		DNP					
vs. LA Tech		DNP					
at FAU		DNP					
vs. UTEP	0	0-0	0-0	0	0	0	0
at Southern Miss	0	0-0	0-0	0	0	0	0
vs. North Texas	0	0-0	0-0	0	0	0	0
#16 Louisiana		DNP					
Totals	1	0-0	0-0	0	0	0	0





6-0 • 290 • Junior - TR Pompano Beach, Fla.

CAREER STATISTICS (2017 AT WVU, 2019 AT WSU)

Year	Pos.	G-GS	Tackles	Sacks-Yds.	TFL-Yds.	FF	FR	PBU	QBH
2017	DL	13-9	23	2.0-15	4.0-18	1	1	0	0
2019	DL	13-1	14	0-0	2.5-4	0	1	0	0
2021	DL	890	9	0-0	0.5-1	0	0	0	0
Totals		36-10	46	2.0-15	7.0-23	1	2	0	0

2021 GAME-	BY-GAM	E					
Opponent	Tackles	Sacks	TFL-Y	FC	PBU	Int.	QBH
at Illinois	0	0-0	0-0	0	0	0	0
vs. Lamar	1	0-0	0.5-1	0	0	0	0
vs. Middle Tenn.	0	0-0	0-0	0	0	0	0
at Memphis	0	0-0	0-0	0	0	0	0
vs. UNLV	1	0-0	0-0	0	0	0	0
at WKU			DNP				
vs. Rice	1	0-0	0-0	0	0	0	0
at LA Tech	3	0-0	0-0	0	0	0	0
at UTEP	1	0-0	0-0	0	0	0	0
S. Miss	1	0-0	0-0	0	0	0	0
Totals	9	0-0	0.5-1	0	0	0	0

RUNNING BACK

5-9 • 205 • Junior - 2L Converse, Texas

CAREER STATISTICS

Year	G-GS	Att.	Yds.	Avg.	TD	LG	Rec.	Yds.	Avg.	TD	LG
2019	12-11	177	983	5.6	8	54	24	194	8.1	1	44
2020	11-11	249	1,467	5.9	11	69	20	131	6.6	0	30
2021	10-10	230	1,150	5.0	11	81	13	112	8.6	0	19
Totals	33-32	656	3,600	5.5	30	81	57	437	7.7	1	44

2021 GAME-BY-GAME

Opponent	Att.	Yds.	TD	Long	Rec.	Yds.	TD	Long
at Illinois	31	117	0	13	1	-1	0	0
vs. Lamar	7	46	2	18	0	0	0	0
vs. MT	23	105	0	13	2	12	0	9
at Memphis	42	184	3	22	3	33	0	12
vs. UNLV	29	89	1	12	1	19	0	19
at WKU	23	120	0	16	2	22	0	13
vs. Rice	13	117	0	81	0	0	0	0
at LA Tech	23	113	3	47	0	0	0	0
at UTEP	21	169	1	75	2	20	0	13
S. Miss	19	90	1	17	2	7	0	7
Totals	230	1,150	11	81	13	112	0	19

Opponent	Att.	Yds.	TD	Long	Rec.	Yds.	TD	Long
at Texas St.	29	197	1	58	2	8	0	6
vs. SFA	19	98	0	37	4	47	0	30
vs. MT	19	82	2	16	2	25	0	24
at UAB	22	150	1	27	0	0	0	0
at #15 BYU	11	42	0	23	2	0	0	23
vs. Army	18	133	0	26	1	0	0	0
vs. LA Tech	37	165	3	45	2	12	0	11
at FAU	16	54	0	8	2	17	0	9
vs. UTEP			DNP					
at S. Miss	32	173	2	69	2	10	0	7
vs. UNT	23	251	2	65	1	3	0	3
vs. Louisiana	23	122	0	29	0	0	0	0
Totals	249	1,467	11	69	18	122	0	30





LOWELL NARCISSE



QUARTERBAC	Κ
------------	---

6-2 • 255 • Senior - 2L Vacherie, La.

CAREER STATISTICS

Year	G-GS	Rush	Yds	TD	Comp.	Att.	Int.	Pct.	Yds.	TD	Long
2019	11-7	118	492	4	107	201	5	53.2	1,226	8	65
2020	4-1	32	126	0	35	56	0	62.5	417	3	34
2021	0-0	0	0	0	0	0	0	0.0	0	0	0
Totals	16-8	150	618	4	142	257	5	55.3	1,643	11	65

2021 GAME-BY-GAME

Opponent	Comp AttInt.	Yds.	TD	Long	Rush	Yds.	TD	Long
at Illinois		DNP						
vs. Lamar		DNP						
vs. Middle Tenn.		DNP						
at Memphis		DNP						
vs. UNLV		DNP						
at WKU		DNP						
vs. Rice		DNP						
at LA Tech		DNP						
at UTEP		DNP						
S. Miss		DNP						
Totals	0-0-0	0	0	0	0	0	0	0

2020 GAME-BY-GAME

Opponent	Comp AttInt.	Yds.	TD	Long	Rush	Yds.	TD	Long
at Texas State	DNP							
vs. SFA	0-0-0	0	0	0	6	24	0	7
vs. MT	DNP							
at UAB	2-5-0	33	0	23	7	42	0	25
at #15 BYU	17-20-0	229	2	34	9	13	0	14
vs. Army	16-31-0	155	1	24	10	47	0	20
vs. LA Tech	DNP							
at FAU	DNP							
vs. UTEP	DNP							
at S. Miss	DNP				•			
vs. UNT	DNP							
vs. #16 LA	DNP							
Totals	35-56-0	417	3	34	32	126	0	25

ZUI9 GAM	E-BY-GAM							
Opponent	Comp AttInt.	Yds.	TD	Long	Rush	Yds.	TD	Long
vs. UIW	0-0-0	0	0	0	2	8	0	4
at Baylor	2-6-0	9	0	6	3	12	0	5
vs. Army	0-1-0	0	0	0	2	7	1	5
at UNT	16-36-2	124	0	25	15	98	0	42
at UTEP	6-14-0	46	1	18	19	115	1	21
vs. UAB	8-19-0	94	0	35	17	89	1	25
vs. Rice	19-29-1	212	2	33	7	32	0	14
at Texas A&M	7-14-0	90	0	44	15	54	1	13
at ODU	18-23-0	240	1	65	12	29	0	8
vs. USM	21-40-1	325	2	75	18	31	0	13
vs. FAU	10-19-1	86	2	26	7	20	0	13
at LA Tech		DNP						

Totals 107-201-5 1,226 8 75 118 492 4 42



KELECHI NWACHUKU

SAFETY

6-0 • 210 • Junior - 2L McAllen, Texas

CAREER STATISTICS

Year	Pos.	G-GS	Tackles	Sacks-Yds.	TFL-Yds.	FF	FR	PBU	QBH
2018	S	3-0	0	0-0	0-0	0	0	0	0
2019	S	12-6	36	0-0	1.0-4	0	0	3	0
2020	S	12-2	56	0-0	0-0	0	0	3	0
2021	S	10-0	20	0-0	0-0	1	2	0	0
Totals		38-8	112	0-0	1.0-4	1	2	6	0

2021 GAME-B	Y-GAM	E					
Opponent	Tackles	Sacks	TFL-Y	FC	PBU	Int.	QBH
at Illinois	1	0-0	0-0	0	0	0	0
vs. Lamar	2	0-0	0-0	0	0	0	0
vs. Middle Tenn.	2	0-0	0-0	0	0	0	0
at Memphis	4	0-0	0-0	1	0	0	0
vs. UNLV	0	0-0	0-0	0	0	0	0
at WKU	2	0-0	0-0	0	0	0	0
vs. Rice	5	0-0	0-0	0	0	0	0
at LA Tech	2	0-0	0-0	0	0	0	0
at UTEP	0	0-0	0-0	0	0	0	0
S. Miss	2	0-0	0-0	0	0	0	0
Totals	20	0-0	0-0	1	0	0	0

2020 GAME-BY-GAME											
Opponent	Tackles	Sacks	TFL-Y	FC	PBU	Int.	QBH				
at Texas State	2	0-0	0-0	0	0	0	0				
vs. SFA	4	0-0	0-0	0	0	0	0				
vs. MT	4	0-0	0-0	0	2	0	0				
at UAB	2	0-0	0-0	0	0	0	0				
at #15 BYU	7	0-0	0-0	0	0	0	0				
vs. Army	16	0-0	0-0	0	0	0	0				
vs. LA Tech	6	0-0	0-0	0	0	0	0				
at FAU	5	0-0	0-0	0	0	0	0				
vs. UTEP	0	0-0	0-0	0	0	0	0				
at Southern Miss	3	0-0	0-0	0	0	0	0				
vs. North Texas	6	0-0	0-0	0	1	0	0				
vs. #16 Louisiana	0	0-0	0-0	0	0	0	0				
Totals	56	0-0	0-0	0	3	0	0				

2019 GAME-	BY-GAM	E					
Opponent	Tackles	Sacks	TFL-Y	FC	PBU	Int.	QBH
vs. UIW	1	0-0	0-0	0	0	0	0
at Baylor	2	0-0	0-0	0	0	0	0
vs. Army	1	0-0	0-0	0	0	0	0
at UNT	0	0-0	0-0	0	1	0	0
at UTEP	1	0-0	0-0	0	0	0	0
vs. UAB	2	0-0	0-0	0	2	0	0
vs. Rice	3	0-0	0-0	0	0	0	0
at Texas A&M	6	0-0	0-0	0	0	0	0
at ODU	3	0-0	0-0	0	0	0	0
vs. USM	2	0-0	0-0	0	0	0	0
vs. FAU	6	0-0	1.0-4	0	0	0	0
at LA Tech	9	0-0	0-0	0	0	0	0
Totals	36	0-0	1.0-4	0	3	0	0





6-5 • 200 • Junior - 2L Alcoa, Tenn.

CA	REER	STA	TIST	ICS							
Year	G-GS	Att.	Yds.	Avg.	TD	LG	Rec.	Yds.	Avg.	TD	LG
2018	11-6	0	0	0	0	0	14	179	12.8	3	36
2019	3-0	0	0	0	0	0	6	57	9.5	1	36
2020	6-0	0	0	0	0	0	11	169	15.4	1	54
2021	8-0	0	0	0	0	0	10	117	11.7	1	34
Totals	28-6	0	0	0	0	0	41	522	12.7	6	54

2021 GAME-BY-GAME	21 GAME-BY-GA	ME	
-------------------	---------------	----	--

Opponent	Att.	Yds.	TD	Long	Rec.	Yds.	TD	Long
at Illinois	0	0	0	0	0	0	0	0
vs. Lamar	0	0	0	0	2	24	0	20
vs. MT	0	0	0	0	0	0	0	0
at Memphis	0	0	0	0	1	8	0	8
vs. UNLV	0	0	0	0	3	19	0	7
at WKU	0	0	0	0	1	15	1	15
vs. Rice	0	0	0	0	2	17	0	10
at LA Tech	0	0	0	0	1	34	0	34
at UTEP			DNP					
S. Miss			DNP					
Totals	0	0	0	0	10	117	1	34

2020 GAME-BY-GAME

Opponent	Att.	Yds.	TD	Long	Rec.	Yds.	TD	Long
at Texas St.		DNP						
vs. SFA		DNP						
vs. MT		DNP						
at UAB		DNP						
at #15 BYU		DNP						
vs. Army	0	0	0	0	0	0	0	0
vs. LA Tech	0	0	0	0	4	96	0	54
at FAU	0	0	0	0	3	23	0	11
vs. UTEP	0	0	0	0	2	32	1	17
at S. Miss	0	0	0	0	0	0	0	0
vs. UNT	0	0	0	0	2	18	0	10
vs. #16 LA		DNP						
Totals	0	0	0	0	11	169	1	54

2019 GAME-BY-GAME

	Att.	Yds.	TD	Long	Rec.	Yds.	TD	Long
vs. UIW	0	0	0	0	1	36	1	36
at Baylor	0	0	0	0	4	15	0	5
vs. Army	0	0	0	0	1	6	0	6
at UNT		DNP						
at UTEP		DNP						
vs. UAB		DNP						
vs. Rice		DNP						
at TAMU		DNP						
at ODU		DNP						
vs. USM		DNP						
vs. FAU		DNP						
at LA Tech		DNP						
Totals	0	0	0	0	6	56	1	36

2018 GAME-BY-GAME

Opponent	Att.	Yds.	TD	Long	Rec.	Yds.	TD	Long
at Ariz. St.	0	0	0	0	2	18	0	9
vs. Baylor	0	0	0	0	2	18	0	11
at Kansas St.	0	0	0	0	3	38	0	24
vs. TXST	0	0	0	0	1	7	1	7
vs. UTEP	0	0	0	0	2	41	1	26
at Rice	0	0	0	0	0	0	0	0
vs. LA Tech	0	0	0	0	0	0	0	0
at USM	0	0	0	0	1	11	0	11
at UAB	0	0	0	0	0	0	0	0
vs. FIU	0	0	0	0	1	36	1	36
at Marshall	0	0	0	0	2	10	0	5
Totals	0	0	0	0	14	179	3	36





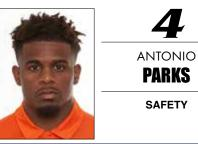
ORNSTEIN

PLACE-KICKER

6-0 • 175 • Sophomore - 1L Houston, Texas

CA	CAREER STATISTICS												
Year	G	ко	YDS	AVG	тв	OB							
2020	5	20	1,190	59.5	9	0							
2021	3	10	637	63.7	5	2							
Totals	8	30	1,827	60.9	14	2							

2021 GAME-E	BY-GAME			
Opponent	FG	FGA	Long	PAT
at Illinois	0	0	0	0-0
vs. Lamar	1	1	23	0-0
vs. Middle Tenn.		DNP		
at Memphis	0	0	0	0
vs. UNLV		DNP		
at WKU		DNP		
vs. Rice		DNP		
at LA Tech		DNP		
at UTEP		DNP		
S. Miss		DNP		
Totals	1	1	23	0-0



5-8 • 190 • Senior - 2L Reserve, La.

CAREER STATISTICS (2017-18 AT ARIZONA)

Year	Pos.	G-GS	Tackles	Sacks-Yds.	TFL-Yds.	FF	FR	PBU	QBH
2017	S	13-0	7	0-0	0-0	0	0	1	0
2018	S	11-0	2	0-0	0-0	0	0	0	0
2019	S	11-0	10	0-0	0-0	1	0	0	0
2020	S	12-10	50	0-0	4.0-9	1	1	2	2
2021	S	10-10	30	0-0	1.0-1	0	0	4	0
Totals		58-20	99	0-0	1.0-1	2	1	7	2

2

2021 GAME-BY-GAME

ZUZI GAME-BY-GAME											
Opponent	Tackles	Sacks	TFL-Y	FC	PBU	Int.	QBH				
at Illinois	5	0-0	0-0	0	0	0	0				
vs. Lamar	0	0-0	0-0	0	0	0	0				
vs. Middle Tenn.	2	0-0	1.0-1	0	0	0	0				
at Memphis	1	0-0	0-0	0	1	0	0				
vs. UNLV	6	0-0	0-0	0	0	0	0				
at WKU	7	0-0	0-0	0	0	0	0				
vs. Rice	1	0-0	0-0	0	0	0	0				
at LA Tech	3	0-0	0-0	0	1	0	0				
at UTEP	3	0-0	0-0	0	2	0	0				
S. Miss	2	0-0	0-0	0	0	1	0				
Totals	30	0-0	1.0-1	0	4	1	0				

2020 GAME-BY-GAME

Tackles	Sacks	TFL-Y	FC	PBU	Int.	QBH					
3	0-0	0-0	0	0	0	0					
3	0-0	0-0	0	0	0	0					
5	0-0	1.0-2	0	0	0	0					
5	0-0	1.0-2	0	0	0	1					
7	0-0	1.0-2	0	0	0	0					
2	0-0	1.0-3	0	1	0	0					
6	0-0	0-0	1	0	1	0					
2	0-0	0-0	0	0	0	0					
2	0-0	0-0	0	0	0	0					
3	0-0	0-0	0	0	0	0					
4	0-0	0-0	0	1	0	0					
8	0-0	0-0	0	0	0	1					
50	0-0	4.0-9	1	2	1	2					
	Tackles 3 3 5 7 2 6 2 3 4 8	Tackles Sacks 3 0-0 3 0-0 5 0-0 5 0-0 7 0-0 7 0-0 7 0-0 7 0-0 2 0-0 6 0-0 2 0-0 2 0-0 3 0-0 4 0-0 8 0-0	Tackles Sacks FFL-Y 3 0-0 0-0 3 0-0 10-2 5 0-0 1.0-2 5 0-0 1.0-2 7 0-0 1.0-2 7 0-0 1.0-2 7 0-0 1.0-2 7 0-0 1.0-2 7 0-0 1.0-2 7 0-0 1.0-2 6 0-0 0.0 2 0-0 0.0 2 0-0 0.0 2 0-0 0.0 3 0-0 0.0 4 0-0 0.0 8 0.0 0.0	Tackles Sacks FFL-Y FC 3 0-0 0.0 0 3 0-0 0.0 0 3 0-0 0.0 0 3 0-0 1.0-2 0 5 0-0 1.0-2 0 5 0-0 1.0-2 0 7 0-0 1.0-2 0 6 0-0 1.0-3 0 6 0-0 1.0-3 1 12 0-0 1.0-3 1 12 0-0 0-0 1 12 0-0 0-0 1 12 0-0 0-0 0 13 0-0 0-0 0 14 0-0 0-0 0 18 0-0 0-0 0	Tackles Sacks FL-Y FC PBU 3 0.0 0.0 0 0 3 0.0 0.0 0 0 3 0.0 0.0 0.0 0 3 0.0 0.0 0.0 0 0 5 0.0 1.02 0 0 0 5 0.0 1.02 0 0 0 6 0.0 1.02 0 0 0 7 0.0 1.02 0 0 0 6 0.0 1.03 0 0 0 6 0.0 0.0 0 0 0 7 0.0 0.0 0 0 0 6 0.0 0.0 0 0 0 7 0.0 0.0 0 0 0 6 0.0 0.0 0 0 0	Tackles Sacks TFL-Y FC PBU Int. 3 0-0 0-0 0 0 0 3 0-0 0-0 0 0 0 0 3 0-0 0-0 0 0 0 0 0 3 0-0 1.0-2 0 0 0 0 0 5 0-0 1.0-2 0 0 0 0 0 5 0-0 1.0-2 0 0 0 0 0 6 0-0 1.0-2 0 0 0 0 0 6 0-0 1.0-2 0 0 0 0 0 6 0-0 0-0 0 0 0 0 0 7 0-0 0-0 0 0 0 0 0 6 0-0 0-0 0 0 0 0 0 0					

Opponent	Tackles	Sacks	TFL-Y	FC	PBU	Int.	QBH				
vs. UIW	DNP										
at Baylor	0	0-0	0-0	0	0	0	0				
vs. Army	0	0-0	0-0	0	0	0	0				
at UNT	0	0-0	0-0	0	0	0	0				
at UTEP	0	0-0	0-0	0	0	0	0				
vs. UAB	2	0-0	0-0	1	0	0	0				
vs. Rice	2	0-0	0-0	0	0	0	0				
at Texas A&M	0	0-0	0-0	0	0	0	0				
at ODU	0	0-0	0-0	0	0	0	0				
vs. USM	0	0-0	0-0	0	0	0	0				
vs. FAU	0	0-0	0-0	0	0	0	0				
at LA Tech	1	0-0	0-0	0	0	0	0				
Totals	10	0-0	0-0	1	0	0	0				







JARRETT

PRESTON

2019 GAME-BY-GAN

SAFETY

6-0 • 190 • Junior - 2L Missouri City, Texas

CAREER STATISTICS

Year	Pos.	G-GS	Tackles	Sacks-Yds.	TFL-Yds.	FF	FR	PBU	QBH
2018	LB	4-0	0	0-0	0-0	0	0	0	0
2019	LB	12-0	7	0-0	0-0	0	0	0	0
2020	S	8-0	3	0-0	0-0	0	0	0	0
2021	S	6-0	3	0-0	1.0-4	0	0	0	0
Totals		30-0	13	0-0	1.0-4	0	0	0	0

2021 GAME-BY-GAME

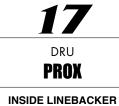
Opponent	Tackles	Sacks	TFL-Y	FC	PBU	Int.	QBH
at Illinois	0	0-0	0-0	0	0	0	0
vs. Lamar	2	0-0	1.0-4	0	0	0	0
vs. Middle Tenn.	0	0-0	0-0	0	0	0	0
at Memphis			DNP				
vs. UNLV			DNP				
at WKU	0	0-0	0-0	0	0	0	0
vs. Rice	1	0-0	0-0	0	0	0	0
at LA Tech	0	0-0	0-0	0	0	1	0
at UTEP			DNP				
S. Miss			DNP				
Totals	3	0-0	1.0-4	0	0	1	0

2020 GAME-BY-GAME

Opponent	Tackles	Sacks	TFL-Y	FC	PBU	Int.	QBH
at Texas State	2	0-0	0-0	0	0	0	0
vs. SFA	0	0-0	0-0	0	0	0	0
vs. MT	0	0-0	0-0	0	0	0	0
at UAB	0	0-0	0-0	0	0	0	0
at #15 BYU	0	0-0	0-0	0	0	0	0
vs. Army	0	0-0	0-0	0	0	0	0
vs. LA Tech	1	0-0	0-0	0	0	0	0
at FAU		DNP					
vs. UTEP		DNP					
at Southern Miss		DNP					
vs. North Texas		DNP					
vs. #16 Louisiana	0	0-0	0-0	0	0	0	0
Totals	3	0-0	0-0	0	0	0	0

2019 GAME-BY-GAME											
Opponent	Tackles	Sacks	TFL-Y	FC	PBU	Int.	QBH				
vs. UIW	0	0-0	0-0	0	0	0	0				
at Baylor	1	0-0	0-0	0	0	0	0				
vs. Army	0	0-0	0-0	0	0	0	0				
at UNT	1	0-0	0-0	0	0	0	0				
at UTEP	1	0-0	0-0	0	0	0	0				
vs. UAB	0	0-0	0-0	0	0	0	0				
vs. Rice	0	0-0	0-0	0	0	0	0				
at Texas A&M	1	0-0	0-0	0	0	0	0				
at ODU	0	0-0	0-0	0	0	0	0				
vs. USM	0	0-0	0-0	0	0	0	0				
vs. FAU	1	0-0	0-0	0	0	0	0				
at LA Tech	0	0-0	0-0	0	0	0	0				
Totals	7	0-0	0-0	0	0	0	0				





6-2 • 225 • Senior - TR Kaufman, Texas

CAREER STATISTICS (2017-20 AT KANSAS)

Year	Pos.	G-GS	Tackles	Sacks-Yds.	TFL-Yds.	FF	FR	PBU	QBH
2017	LB	7-0	12	0-0	0.5-1	0	0	0	0
2018	LB	12-0	4	0-0	0-0	0	0	0	0
2019	LB	4-4	39	2.0-22	2.5-22	1	0	1	0
2020	LB	3-3	23	0-0	3.5-17	0	0	0	0
2021	LB	9-1	17	1.5-13	2.0-14	1	0	0	1
Totals		35-8	94	3.5-35	8.5-54	2	0	1	1

2021 GAME-BY-GAME

Opponent	Tackles	Sacks	TFL-Y	FC	PBU	Int.	QBH
at Illinois	3	0-0	0.5-1	0	0	0	0
vs. Lamar	1	0-0	0-0	0	0	0	0
vs. Middle Tenn.		DNP					
at Memphis	3	0-0	0-0	0	0	0	0
vs. UNLV	1	1.0-10	1.0-10	1	0	0	0
at WKU	1	0-0	0-0	0	0	0	0
vs. Rice	2	0.5-3	0.5-3	0	0	0	1
at LA Tech	1	0-0	0-0	0	0	0	0
at UTEP	4	0-0	0-0	0	0	0	0
S. Miss	1	0-0	0-0	0	0	0	0
Totals	17	1.5-13	2.0-14	1	0	0	1



JIMMORI ROBINSON

OUTSIDE LINEBACKER

6-6 • 235 • Sophomore - TR Alexandria, Va.

CA	CAREER STATISTICS												
Year	Pos.	G-GS	Tackles	Sacks-Yds.	TFL-Yds.	FF	FR	PBU	QBH				
2021	LB	3-0	2	0-0	0-0	0	0	0	0				
Totals		3-0	2	0-0	0-0	0	0	0	0				

2021 GAME·	BY-GAM	E					
Opponent	Tackles	Sacks	TFL-Y	FC	PBU	Int.	QBH
at Illinois		DNP					
vs. Lamar	1	0-0	0-0	0	0	0	0
vs. Middle Tenn.	0	0-0	0-0	0	0	0	0
at Memphis		DNP					
vs. UNLV		DNP					
at WKU		DNP					
vs. Rice	1	0-0	0-0	0	0	0	0
at LA Tech		DNP					
at UTEP		DNP					
S. Miss		DNP					
Totals	2	0-0	0-0	0	0	0	0



ROBINSON CORNERBACK

5-11 • 175 • Sophomore - 1L Grand Prairie, Texas

CA	CAREER STATISTICS												
Year	Pos.	G-GS	Tackles	Sacks-Yds.	TFL-Yds.	FF	FR	PBU	QBH				
2019	CB	4-0	1	0-0	0-0	0	0	0	0				
2020	CB	9-5	28	0-0	1.0-2	1	0	3	0				
2021	CB	10-3	21	0-0	2.5-5	0	0	7	0				
Totals		23-9	50	0-0	3.5-7	1	0	10	0				

2021 GAME-	BY-GAM	E					
Opponent	Tackles	Sacks	TFL-Y	FC	PBU	Int.	QBH
at Illinois	0	0-0	0-0	0	1	0	0
vs. Lamar	3	0-0	1.0-1	0	0	0	0
vs. Middle Tenn.	0	0-0	0-0	0	0	0	0
at Memphis	0	0-0	0-0	0	0	0	0
vs. UNLV	1	0-0	0-0	0	0	0	0
at WKU	5	0-0	0-0	0	3	0	0
vs. Rice	5	0-0	1.5-4	0	0	0	0
at LA Tech	4	0-0	0-0	0	0	0	0
at UTEP	1	0-0	0-0	0	2	0	0
S. Miss	2	0-0	0-0	0	1	0	0
Totals	21	0-0	2.5-5	0	7	0	0

2020 GAME-	BY-GAN	E					
Opponent	Tackles	Sacks	TFL-Y	FC	PBU	Int.	QBH
at Texas State		DNP					
vs. SFA		DNP					
vs. MT		DNP					
at UAB	0	0-0	0-0	0	0	0	0
at #15 BYU	3	0-0	0-0	0	0	0	0
vs. Army	10	0-0	0-0	1	0	0	0
vs. LA Tech	2	0-0	1.0-2	0	0	0	0
at FAU	2	0-0	0-0	0	0	0	0
vs. UTEP	5	0-0	0-0	0	1	0	0
at Southern Miss	4	0-0	0-0	0	0	0	0
vs. North Texas	1	0-0	0-0	0	1	0	0
vs. #16 Louisiana	1	0-0	0-0	0	1	0	0
Totals	28	0-0	1.0-2	1	3	0	0

2019 GAME-I	BY-GAM	E					
Opponent	Tackles	Sacks	TFL-Y	FC	PBU	Int.	QBH
vs. UIW	0	0-0	0-0	0	0	0	0
at Baylor	1	0-0	0-0	0	0	0	0
vs. Army		DNP					
at UNT	0	0-0	0-0	0	0	0	0
at UTEP		DNP					
vs. UAB		DNP					
vs. Rice		DNP					
at Texas A&M		DNP					
at ODU		DNP					
vs. USM		DNP					
vs. FAU		DNP					
at LA Tech	0	0-0	0-0	0	0	0	0
Totals	1	0-0	0-0	0	0	0	0



13 JAMAL SAM SAFETY

5-9 • 185 • Sophomore - 1L New Orleans, La.

CA	CAREER STATISTICS													
Year	Pos.	G-GS	Tackles	Sacks-Yds.	TFL-Yds.	FF	FR	PBU	QBH					
2019	S	12-2	24	0-0	0.5-1	2	0	0	0					
2020	S	0-0	0	0-0	0-0	0	0	0	0					
2021	S	6-0	18	1.0-9	1.0-9	0	0	1	0					
Totals		18-2	42	1.0-9	1.5-10	2	0	1	0					

2021 GAME-BY-GAME Opponent Tackles Sacks TFL-Y FC PBU Int. QBH at Illinois DNP vs. Lamar DNP vs. Middle Tenn. DNP at Memphis DNP vs. UNLV 2 0-0 0-0 0 0 1 0 at WKU 5 0-0 0-0 0 1 0 0 vs. Rice 3 0-0 0-0 0 0 0 0 at LA Tech 1.0-9 3 1.0-9 0 0 0 0 at UTEP 2 0-0 0-0 0 0 0 0

0-0 0-0

3

18

Opponent	Tackles	Sacks	TFL-Y	FC	PBU	Int.	QBH
vs. UIW	0	0-0	0-0	0	0	0	0
at Baylor	5	0-0	0-0	1	0	0	0
vs. Army	1	0-0	0-0	0	0	0	0
at UNT	1	0-0	0-0	0	0	0	0
at UTEP	1	0-0	0-0	0	0	0	0
vs. UAB	0	0-0	0-0	0	0	0	0
vs. Rice	2	0-0	0-0	0	0	0	0
at Texas A&M	1	0-0	0-0	0	0	0	0
at ODU	0	0-0	0-0	0	0	0	0
vs. USM	5	0-0	0-0	1	0	0	0
vs. FAU	5	0-0	0.5-1	0	0	0	0
at LA Tech	3	0-0	0-0	0	0	0	0
Totals	24	0-0	0.5-1	2	0	0	0



S. Miss

Totals



0 0

1.0-9 1.0-9 0 1

0 0

1

0

TIGHT END

6-5 • 235 • Senior - 3L Leander, Texas

CA	CAREER STATISTICS													
Year	G-GS	Att.	Yds.	Avg.	TD	LG	Rec.	Yds.	Avg.	TD	LG			
2018	12-8	0	0	0	0	0	16	114	7.1	0	36			
2019	11-4	0	0	0	0	0	11	74	6.7	1	15			
2020	9-2	0	0	0	0	0	6	67	11.2	0	21			
2021	7-0	0	0	0	0	0	3	39	13.0	0	18			
Totals	39-14	0	0	0	0	0	38	294	8.2	1	36			

2021 G	AME-	BY-G	AME					
Opponent	Att.	Yds.	TD	Long	Rec.	Yds.	TD	Long
at Illinois			DNP					
vs. Lamar	0	0	0	0	0	0	0	0
vs. MT			DNP					
at Memphis	0	0	0	0	0	0	0	0
vs. UNLV	0	0	0	0	0	0	0	0
at WKU			DNP					
vs. Rice	0	0	0	0	0	0	0	0
at LA Tech	0	0	0	0	1	10	0	10
at UTEP	0	0	0	0	2	29	0	18
S. Miss	0	0	0	0	0	0	0	0
Totals	0	0	0	0	3	10	0	10

2020 G	AME	-BY-G	AME					
Opponent	Att.	Yds.	TD	Long	Rec.	Yds.	TD	Long
at Texas St.	0	0	0	0	1	2	0	2
vs. SFA	0	0	0	0	1	8	0	8
vs. MT	0	0	0	0	1	17	0	17
at UAB	0	0	0	0	0	0	0	0
at #15 BYU	0	0	0	0	1	21	0	21
vs. Army		DNP						
vs. LA Tech	0	0	0	0	2	19	0	10
at FAU	0	0	0	0	0	0	0	0
vs. UTEP		DNP						
at S. Miss		DNP						
vs. UNT	0	0	0	0	0	0	0	0
vs. #16 LA	0	0	0	0	0	0	0	0
Totals	0	0	0	0	6	67	0	21

2019 GAME-BY-GAME

	Att.	Yds.	TD	Long	Rec.	Yds.	TD	Long
vs. UIW	0	0	0	0	3	18	1	10
at Baylor	0	0	0	0	0	0	0	0
vs. Army	0	0	0	0	3	23	0	12
at UNT	0	0	0	0	0	0	0	0
at UTEP	0	0	0	0	0	0	0	0
vs. UAB	0	0	0	0	0	0	0	0
vs. Rice	0	0	0	0	1	9	0	9
at TAMU	0	0	0	0	2	20	0	15
at ODU		DNP						
vs. USM	0	0	0	0	1	0	0	0
vs. FAU	0	0	0	0	0	0	0	0
at LA Tech	0	0	0	0	1	4	0	4
Totals	0	0	0	0	11	74	1	15

2018 G	AME-	BY-G	AME					
Opponent	Att.	Yds.	TD	Long	Rec.	Yds.	TD	Long
at Ariz. St.	0	0	0	0	1	4	0	4
vs. Baylor	0	0	0	0	1	5	0	5
at Kansas St.	0	0	0	0	0	0	0	0
vs. TXST	0	0	0	0	5	26	0	10
vs. UTEP	0	0	0	0	1	4	0	4
at Rice	0	0	0	0	1	0	0	0
vs. LA Tech	0	0	0	0	1	0	0	0
at USM	0	0	0	0	1	9	0	9
at UAB	0	0	0	0	2	42	0	36
vs. FIU	0	0	0	0	2	26	0	18
at Marshall	0	0	0	0	1	-2	0	0
vs. UNT	0	0	0	0	0	0	0	0
Totals	0	0	0	0	16	114	0	36



22 RYAN

SHOCKENCY

SAFETY

6-0 • 185 • Junior - 1L Rosenberg, Texas

CA	REEF	R STA	TISTIC	S					
Year	Pos.	G-GS	Tackles	Sacks-Yds.	TFL-Yds.	FF	FR	PBU	QBH
2020	S	9-0	3	0-0	0-0	0	0	0	0
2021	S	10-0	7	0-0	0-0	0	0	0	0
Totals		19-0	16	0-0	0-0	0	0	0	0

2021 GAME-BY-GAME

Opponent	Tackles	Sacks	TFL-Y	FC	PBU	Int.	QBH
at Illinois	0	0-0	0-0	0	0	0	0
vs. Lamar	3	0-0	0-0	0	0	0	0
vs. Middle Tenn.	0	0-0	0-0	0	0	0	0
at Memphis	1	0-0	0-0	0	0	0	0
vs. UNLV	0	0-0	0-0	0	0	0	0
at WKU	0	0-0	0-0	0	0	0	0
vs. Rice	2	0-0	0-0	0	0	0	0
at LA Tech	0	0-0	0-0	0	0	0	0
at UTEP	0	0-0	0-0	0	0	0	0
S. Miss	1	0-0	0-0	0	0	0	0
Totals	7	0-0	0-0	0	0	0	0

2020 GAME-BY-GAME

Opponent	Tackles	Sacks	TFL-Y	FC	PBU	Int.	QBH
at Texas State		DNP					
vs. SFA		DNP					
vs. MT	0	0-0	0-0	0	0	0	0
at UAB	0	0-0	0-0	0	0	0	0
at #15 BYU	1	0-0	0-0	0	0	0	0
vs. Army	0	0-0	0-0	0	0	0	0
vs. LA Tech	0	0-0	0-0	0	0	0	0
at FAU		DNP					
vs. UTEP	0	0-0	0-0	0	0	0	0
at Southern Miss	1	0-0	0-0	0	0	0	0
vs. North Texas	0	0-0	0-0	0	0	0	0
vs. #16 Louisiana	1	0-0	0-0	0	0	0	0
Totals	3	0-0	0-0	0	0	0	0





SIMON DEFENSIVE LINE

6-4 • 265 • Sophomore - 1L Humble, Texas

CA	REEF	R STA	TISTIC	S					
Year	Pos.	G-GS	Tackles	Sacks-Yds.	TFL-Yds.	FF	FR	PBU	QBH
2020	DL	2-0	3	0-0	0-0	0	0	0	0
2021	DL	10-0	19	0.5-3	2.0-7	0	0	0	0
Totals		12-0	22	0.5-3	2.0-7	0	0	0	0

2021 GAME-E	BY-GAM	E					
Opponent	Tackles	Sacks	TFL-Y	FC	PBU	Int.	QBH
at Illinois	1	0-0	0-0	0	0	0	0
vs. Lamar	4	0-0	0-0	0	0	0	0
vs. Middle Tenn.	1	0-0	0-0	0	0	0	0
at Memphis	3	0-0	0-0	0	0	0	0
vs. UNLV	0	0-0	0-0	0	0	0	0
at WKU	2	0-0	0-0	0	0	0	0
vs. Rice	1	0-0	0-0	0	0	0	0
at LA Tech	4	0.5-3	2.0-7	0	0	0	0
at UTEP	0	0-0	0-0	0	0	0	0
S. Miss	3	0-0	0-0	0	0	0	0
Totals	19	0.5-3	2.0-7	0	0	0	0

2020 GAME-BY-GAME

Opponent	Tackles	Sacks	TFL-Y	FC	PBU	Int.	QBH
at Texas State		DNP					
vs. SFA		DNP					
vs. MT		DNP					
at UAB		DNP					
at #15 BYU	2	0-0	0-0	0	0	0	0
vs. Army	1	0-0	0-0	0	0	0	0
vs. LA Tech		DNP					
at FAU		DNP					
vs. UTEP		DNP					
at Southern Miss		DNP					
vs. North Texas		DNP					
vs. #16 Louisiana		DNP					
Totals	3	0-0	0-0	0	0	0	0



23 XAVIER SPENCER

CORNERBACK

6-1 • 185 • Sophomore - 1L Converse, Texas

CA	REEF	r sta	TISTIC	S					
Year	Pos.	G-GS	Tackles	Sacks-Yds.	TFL-Yds.	FF	FR	PBU	QBH
2020	CB	10-0	7	0-0	0-0	0	0	0	0
2021	CB	10-0	5	0-0	0-0	0	0	0	0
Totals		20-0	10	0-0	0-0	0	0	0	0

2021 GAME-E	BY-GAM	E					
Opponent	Tackles	Sacks	TFL-Y	FC	PBU	Int.	QBH
at Illinois	0	0-0	0-0	0	0	0	0
vs. Lamar	0	0-0	0-0	0	0	0	0
vs. Middle Tenn.	0	0-0	0-0	0	0	0	0
at Memphis	0	0-0	0-0	0	0	0	0
vs. UNLV	0	0-0	0-0	0	0	0	0
at WKU	0	0-0	0-0	0	0	0	0
vs. Rice	0	0-0	0-0	0	0	0	0
at LA Tech	2	0-0	0-0	0	0	0	0
at UTEP	3	0-0	0-0	0	0	0	0
S. Miss	0	0-0	0-0	0	0	0	0
Totals	5	0-0	0-0	0	0	0	0

2020 GAME-BY-GAME Tackles Sacks TFL-Y FC PBU Int. QBH Opponent at Texas State 1 0-0 0-0 0 0 0 0 vs. SFA 1 0-0 0-0 0 0 0 0 vs. MT 2 0-0 0-0 0 0 0 0 at UAB 1 0-0 0 0 0-0 0 0 at #15 BYU 0 0-0 0-0 0 0 0 0 vs. Army 0 0-0 0-0 0 0 0 0 vs. LA Tech 2 0-0 0-0 0 0 0 0 at FAU DNP vs. UTEP DNP at Southern Miss 0 0-0 0-0 0 0 0 0 vs. North Texas 0 0-0 0-0 0 0 0 0 vs. #16 Louisiana 0 0-0 0-0 0 0 0 0 0-0 0 0 0 Totals 7 0 0-0





CADE

STOEVER



5-10 • 190 • Junior - 1L Wimberley, Texas

UA	KE	EK	51	/AT	181	ics	

Year	G-GS	Att.	Yds.	Avg.	TD	LG	Rec.	Yds.	Avg.	TD	LG
2020	1-0	0	0	0.0	0	0	0	0	0.0	0	0
2021	5-0	0	0	0.0	0	0	3	89	29.7	0	60
Totals	6-0	0	0	0.0	0	0	3	89	29.7	0	60

2021 GAME-BY-GAME

Opponent	Att.	Yds.	TD	Long	Rec.	Yds.	TD	Long
at Illinois			DNP					
vs. Lamar	0	0	0	0	2	84	0	60
vs. MT	0	0	0	0	0	0	0	0
at Memphis			DNP					
vs. UNLV	0	0	0	0	0	0	0	0
at WKU			DNP					
vs. Rice	0	0	0	0	0	0	0	0
at LA Tech	0	0	0	0	0	0	0	0
at UTEP	0	0	0	0	1	5	0	5
S. Miss	0	0	0	0	0	0	0	0
Totals	0	0	0	0	3	89	0	60



dadrian **Taylor**

7

OUTSIDE LINEBACKER

5-11 • 175 • Senior - 3L Shiner, Texas

CA	REEF	R STA	TISTIC	S					
Year	Pos.	G-GS	Tackles	Sacks-Yds.	TFL-Yds.	FF	FR	PBU	QBH
2018	S	12-0	12	0-0	0-0	0	0	2	0
2019	S	10-2	9	0-0	0-0	0	0	0	0
2020	OLB	10-4	17	0-0	3.0-3	0	1	2	1
2021	OLB	10-2	35	2.5-13	4.5-16	0	0	0	0
Totals		42-8	73	2.5-13	7.5-19	0	1	4	1

2021 GAME-B	Y-GAM	E					
Opponent	Tackles	Sacks	TFL-Y	FC	PBU	Int.	QBH
at Illinois	6	0-0	0-0	0	0	0	0
vs. Lamar	2	0-0	0-0	0	0	0	0
vs. Middle Tenn.	0	0-0	0-0	0	0	0	0
at Memphis	2	0-0	1.0-1	0	0	0	0
vs. UNLV	7	2.0-10	2.0-10	0	0	0	0
at WKU	8	0-0	0-0	0	0	0	0
vs. Rice	3	0.5-3	0.5-3	0	0	0	0
at LA Tech	5	0-0	0-0	0	0	1	0
at UTEP	0	0-0	0-0	0	0	0	0
S. Miss	2	0-0	1.0-2	0	0	0	0
Totals	35	2.5-13	4.5-16	0	0	1	0

2020 GAME-BY-GAME

Opponent	Tackles	Sacks	TFL-Y	FC	PBU	Int.	QBH				
at Texas State	1	0-0	0-0	0	0	0	0				
vs. SFA	1	0-0	0-0	0	0	0	0				
vs. MT		DNP									
at UAB	3	0-0	1.0-1	0	1	0	0				
at #15 BYU	1	0-0	0-0	0	0	0	1				
vs. Army	0	0-0	0-0	0	0	0	0				
vs. LA Tech	4	0-0	0-0	0	1	0	0				
at FAU	2	0-0	0-0	0	0	0	0				
vs. UTEP	2	0-0	0-0	0	0	0	0				
at Southern Miss	3	0-0	2.0-2	0	0	0	0				
vs. North Texas		DNP									
vs. #16 Louisiana	0	0-0	0-0	0	0	0	0				
Totals	17	0-0	3.0-3	0	2	0	1				

2019 GAME-BY-GAME

Opponent	Tackles	Sacks	TFL-Y	FC	PBU	Int.	QBH
vs. UIW	4	0-0	0-0	0	0	0	0
at Baylor	0	1.0-2	0-0	0	0	0	0
vs. Army		DNP					
at UNT	0	0-0	0-0	0	0	0	0
at UTEP	1	0-0	0-0	0	0	0	0
vs. UAB	0	0-0	0-0	0	0	0	0
vs. Rice	0	0-0	0-0	0	0	0	0
at Texas A&M	2	0-0	0-0	0	0	1	0
at ODU	0	0-0	0-0	0	0	0	0
vs. USM	2	0-0	0-0	0	0	0	0
vs. FAU	0	0-0	0-0	0	0	0	0
at LA Tech		DNP					
Totals	9	0-0	0-0	0	0	1	0

2018 GAME-BY-GAME

Opponent	Tackles	Sacks	TFL-Y	FC	PBU	Int.	QBH
at Arizona State	0	0-0	0-0	0	0	0	0
vs. Baylor	0	0-0	0-0	0	0	0	0
at Kansas State	0	0-0	0-0	0	0	0	0
vs. Texas State	0	0-0	0-0	0	0	0	0
vs. UTEP	1	0-0	0-0	0	0	0	0
at Rice	0	0-0	0-0	0	0	0	0
vs. LA Tech	1	0-0	0-0	0	0	0	0
at Southern Miss	2	0-0	0-0	0	1	0	0
at UAB	2	0-0	0-0	0	0	0	0
vs. FIU	3	0-0	0-0	0	1	0	0
at Marshall	1	0-0	0-0	0	1	0	0
vs. North Texas	2	0-0	0-0	0	0	0	0
Totals	12	0-0	00	0	2	0	0



TAYLOR OUTSIDE LINEBACKER

DONYAI

12

6-1 • 205 • Sophomore - 1L Shiner, Texas

CAREER STATISTICS										
Year	Pos.	G-GS	Tackles	Sacks-Yds.	TFL-Yds.	FF	FR	PBU	QBH	
2020	S	12-0	10	0-0	0-0	0	0	0	0	
2021	OLB	10-0	10	0-0	0-0	0	0	0	0	
Totals		22-0	20	0-0	0-0	0	0	0	0	

2021 GAME-BY-GAME

	-						
Opponent	Tackles	Sacks	TFL-Y	FC	PBU	Int.	QBH
at Illinois	0	0-0	0-0	0	0	0	0
vs. Lamar	2	0-0	0-0	0	0	0	0
vs. Middle Tenn.	1	0-0	0-0	0	0	0	0
at Memphis	1	0-0	0-0	0	0	0	0
vs. UNLV	0	0-0	0-0	0	0	0	0
at WKU	2	0-0	0-0	0	0	0	0
vs. Rice	3	0-0	0-0	0	0	0	0
at LA Tech	1	0-0	0-0	0	0	0	0
at UTEP	0	0-0	0-0	0	0	0	0
S. Miss	0	0-0	0-0	0	0	0	0
Totals	10	0-0	0-0	0	0	0	0

2020 GAME-BY-GAME

Opponent	Tackles	Sacks	TFL-Y	FC	PBU	Int.	QBH
at Texas State	1	0-0	0-0	0	0	0	0
vs. SFA	0	0-0	0-0	0	0	0	0
vs. MT	1	0-0	0-0	0	0	1	0
at UAB	0	0-0	0-0	0	0	0	0
at #15 BYU	0	0-0	0-0	0	0	0	0
vs. Army	1	0-0	0-0	0	0	0	0
vs. LA Tech	1	0-0	0-0	0	0	0	0
at FAU	0	0-0	0-0	0	0	0	0
vs. UTEP	2	0-0	0-0	0	0	0	0
at Southern Miss	1	0-0	0-0	0	0	0	0
vs. North Texas	2	0-0	0-0	0	0	0	0
vs. #16 Louisiana	1	0-0	0-0	0	0	0	0
Totals	10	0-0	0-0	0	0	1	0



LEROY

WATSON

TIGHT END

6-5 • 275 • Senior - 2L Snellville, Ga.

CAREER STATISTICS

Year	G-GS	Att.	Yds.	Avg.	TD	LG	Rec.	Yds.	Avg.	TD	LG
2019	12-10	0	0	0	0	0	4	56	14.0	1	37
2020	12-11	0	0	0	0	0	14	176	12.6	0	26
2021	10-10	1	1	1.0	0	1	3	45	15.0	1	24
Totals	34-31	1	1	1.0-	0	1	21	277	13.2	2	37


2021 GAME-BY-GAME

Opponent	Att.	Yds.	TD	Long	Rec.	Yds.	TD	Long
at Illinois	0	0	0	0	0	0	0	0
vs. Lamar	0	0	0	0	1	13	0	13
vs. MT	0	0	0	0	0	0	0	0
at Memphis	0	0	0	0	0	0	0	0
vs. UNLV	0	0	0	0	0	0	0	0
at WKU	0	0	0	0	0	0	0	0
vs. Rice	0	0	0	0	0	0	0	0
at LA Tech	0	0	0	0	1	8	0	8
at UTEP	1	1	0	1	0	0	0	0
S. Miss	0	0	0	0	1	24	1	24
Totals	1	1	0	1	3	45	1	24

2020 GAME-BY-GAME

Opponent	Att.	Yds.	TD	Long	Rec.	Yds.	TD	Long
at Texas St.	0	0	0	0	0	0	0	0
vs. SFA	0	0	0	0	1	19	0	19
vs. MT	0	0	0	0	2	23	0	15
at UAB	0	0	0	0	1	-1	0	0
at #15 BYU	0	0	0	0	3	49	0	24
vs. Army	0	0	0	0	0	0	0	0
vs. LA Tech	0	0	0	0	0	0	0	0
at FAU		DNP						
vs. UTEP	0	0	0	0	4	46	0	26
at S. Miss	0	0	0	0	0	0	0	0
vs. UNT	0	0	0	0	1	3	0	3
vs. #16 LA	0	0	0	0	2	37	0	23
Totals	0	0	0	0	14	176	0	26

2019 G	AME-	BY-G	AME					
Opponent	Att.	Yds.	TD	Long	Rec.	Yds.	TD	Long
vs. UIW	0	0	0	0	1	12	0	12
at Baylor	0	0	0	0	0	0	0	0
vs. Army	0	0	0	0	1	37	0	37
at UNT	0	0	0	0	0	0	0	0
at UTEP	0	0	0	0	0	0	0	0
vs. UAB	0	0	0	0	0	0	0	0
vs. Rice	0	0	0	0	0	0	0	0
at TAMU	0	0	0	0	0	0	0	0
at ODU	0	0	0	0	0	0	0	0
vs. USM	0	0	0	0	1	5	0	5
vs. FAU	0	0	0	0	1	2	1	2
at LA Tech	0	0	0	0	0	0	0	0
Totals	0	0	0	0	4	56	1	37



5-9 • 190 • Junior - 1L Converse, Texas

CAREER STATISTICS (2018 AT HOUSTON)

Year	G-GS	Att.	Yds.	Avg.	TD	LG	Rec.	Yds.	Avg.	TD	LG
2018	2-0	0	0	0	0	0	3	61	20.3	0	48
2020	9-0	0	0	0	0	0	5	22	4.4	0	11
2021	2-0	0	0	0	0	0	0	0	0	0	0
Totals	13-0	0	0	0	0	0	5	22	4.4	0	11

2021 G	AME-	BY-G	AME					
Opponent	Att.	Yds.	TD	Long	Rec.	Yds.	TD	Long
at Illinois			DNP					
vs. Lamar	0	0	0	0	0	0	0	0
vs. MT			DNP					
at Memphis			DNP					
vs. UNLV			DNP					
at WKU			DNP					
vs. Rice	0	0	0	0	0	0	0	0
at LA Tech			DNP					
at UTEP			DNP					
S. Miss			DNP					
Totals	0	0	0	0	0	0	0	0

2020 GAME-BY-GAME									
Opponent	Att.	Yds.	TD	Long	Rec.	Yds.	TD	Long	
at Texas St.	0	0	0	0	0	0	0	0	
vs. SFA	0	0	0	0	0	0	0	0	
vs. MT	0	0	0	0	1	1	0	1	
at UAB		DNP							
at #15 BYU	0	0	0	0	1	-1	0	0	
vs. Army		DNP							
vs. LA Tech	0	0	0	0	1	10	0	10	
at FAU	0	0	0	0	0	0	0	0	
vs. UTEP	0	0	0	0	1	11	0	11	
at S. Miss		DNP							
vs. UNT	0	0	0	0	1	1	0	1	
vs. #16 LA	0	0	0	0	0	0	0	0	
Totals	0	0	0	0	5	22	0	11	



CHARLES WILEY OUTSIDE LINEBACKER

6-3 • 255 • Senior - 1L Strockbridge, Ga.

CA	CAREER STATISTICS (2017-19 AT OLE MISS)								
Year	Pos.	G-GS	Tackles	Sacks-Yds.	TFL-Yds.	FF	FR	PBU	QBH
2017	LB	9-0	6	0-0	1.0-2	0	0	0	0
2018	LB	12-3	24	2.5-10	6.0-19	0	0	0	0
2019	LB	12-0	27	3.0-21	5.0-25	0	0	0	0
2020	LB	12-11	43	2.0-19	10.0-46	0	1	1	4
2021	LB	10-10	29	2.5-34	8.0-46	0	1	1	4
Totals		55-24	130	10.0-84	30137	0	2	2	8

2021 GAME-	BY-GAM	E					
Opponent	Tackles	Sacks	TFL-Y	FC	PBU	Int.	QBH
at Illinois	2	0-0	1.5-4	0	0	0	0
vs. Lamar	3	0-0	0-0	0	0	0	0
vs. Middle Tenn.	5	1.5-12	1.5-12	0	0	0	2
at Memphis	1	0-0	1.0-1	0	0	0	0
vs. UNLV	3	0-0	0.5-2	0	0	0	1
at WKU	5	0-0	0-0	0	1	0	0
vs. Rice	2	1.0-22	1.0-22	0	0	0	0
at LA Tech	3	0-0	1.0-3	0	0	0	0
at UTEP	3	0-0	1.0-1	0	0	0	1
S. Miss	2	0-0	0.5-1	0	0	0	0
Totals	30	2.5-34	8.0-46	0	1	0	4

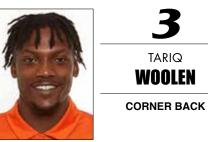
54

2020 GAME-BY-GAME								
Opponent	Tackles	Sacks	TFL-Y	FC	PBU	Int.	QBH	
at Texas State	3	1.0-9	2.5-11	0	0	0	1	
vs. SFA	1	0-0	1.0-3	0	0	0	0	
vs. MT	5	0-0	0-0	0	0	0	1	
at UAB	0	0-0	0-0	0	0	0	0	
at #15 BYU	6	0-0	1.0-5	0	0	0	1	
vs. Army	6	0-0	0-0	0	0	0	0	
vs. LA Tech	3	0-0	0-0	0	0	0	0	
at FAU	8	0-0	3.5-16	0	0	0	0	
vs. UTEP	1	0-0	0-0	0	0	0	0	
at Southern Miss	1	0-0	0-0	0	1	0	0	
vs. North Texas	5	1.0-10	1.0-10	0	0	0	1	
vs. #16 Louisiana	4	0-0	1.0-1	0	0	0	0	
Totals	43	2.0-19	10.0-46	0	1	0	4	

2020 GAME	-BY-GAN	IE					
Opponent	Tackles	Sacks	TFL-Y	FC	PBU	Int.	QBH
at Texas State	10	0-0	1.5-3	0	0	1	0
vs. SFA	9	0-0	0-0	0	0	0	0
vs. MT	9	0-0	0-0	0	0	0	0
at UAB	5	0-0	0-0	0	0	1	0
at #15 BYU	3	0-0	0-0	0	0	0	0
vs. Army	4	0-0	0-0	0	0	0	0
vs. LA Tech	10	0-0	0-0	0	1	0	0
at FAU	13	0-0	1.0-2	0	0	0	0
vs. UTEP	9	0-0	0-0	2	0	0	0
at Southern Miss	7	0-0	0-0	0	0	1	0
vs. North Texas	3	0-0	0-0	0	0	1	0
vs. #16 Louisiana	13	0-0	0-0	0	0	0	0
Totals	95	0-0	2.5-5	2	1	4	0

2019 GAME-BY-GAME

Opponent	Tackles	Sacks	TFL-Y	FC	PBU	Int.	QBH
vs. UIW	2	0-0	1.0-4	0	0	0	0
at Baylor	3	1.0-2	1.0-2	0	0	0	1
vs. Army	6	1.0-6	1.0-6	0	0	0	0
at UNT	4	0-0	1.0-16	0	0	0	0
at UTEP	4	0-0	0-0	0	1	0	0
vs. UAB	4	0-0	0-0	0	0	0	0
vs. Rice	3	0-0	0.5-4	0	0	1	0
at Texas A&M	1	0-0	0-0	0	0	0	0
at ODU	2	0-0	0-0	0	0	0	0
vs. USM	2	0-0	0-0	0	0	0	0
vs. FAU	10	0-0	1.0-1	1	0	0	0
at LA Tech	3	0-0	0-0	0	0	0	0
Totals	44	2.0-8	5.5-33	1	1	1	1



6-4 • 205 • Senior - 3L Fort Worth, Texas

CA	CAREER OFFENSIVE STATISTICS										
Year	G-GS	Att.	Yds.	Avg.	TD	LG	Rec.	Yds.	Avg.	TD	LG
2018	12-3	0	0	0	0	0	15	158	10.5	1	33
2019	9-3	0	0	0	0	0	9	105	11.7	0	25
2020	11-7	0	0	0	0	0	0	0	0	0	0
2021	8-8	0	0	0	0	0	0	0	0	0	0
Totals	40-21	0	0	0	0	0	24	263	11.0	1	33

CAREER DEFENSIVE STATISTICS (ear Pos. G-GS Tackles Sacks-Yds. TEL-Yds. FF FR PBU OBH

rear	POS.	G-G5	lackies	Sacks-rds.	TFL-Yas.	FF	FK	PBU	QBH	
2018	WR	12-3	0	0-0	0-0	0	0	0	0	
2019	WR/CB	9-3	2	0-0	0-0	0	0	0	0	
2020	СВ	11-7	35	1.5-11	2.5-12	0	0	4	2	
2021	СВ	8-8	23	0-0	2.5-6	0	0	3	0	
Totals		40-21	60	1.5-11	5.0-18	0	0	7	2	

2021 GAME-I	BY-GAM	E					
Opponent	Tackles	Sacks	TFL-Y	FC	PBU	Int.	QBH
at Illinois	9	0-0	1.0-1	0	1	0	0
vs. Lamar	0	0-0	0-0	0	1	0	0
vs. Middle Tenn.	1	0-0	1.0-1	0	1	0	0
at Memphis	2	0-0	0-0	0	0	0	0
vs. UNLV	3	0-0	0-0	0	0	1	1
at WKU	3	0-0	0-0	0	0	0	0
vs. Rice	3	0-0	0.5-4	0	0	0	0
at LA Tech	2	0-0	0-0	0	0	0	0
at UTEP			DNP				
S. Miss			DNP				
Totals	22	0-0	2.5-6	0	3	1	0

2020 GAME-BY-GAME

Tackles	Sacks	TFL-Y	FC	PBU	Int.	QBH
5	1.0-10	1.0-10	0	0	0	1
5	0.5-1	0.5-1	0	4	0	0
5	0-0	0-0	0	0	1	0
0	0-0	0-0	0	0	0	0
4	0-0	0-0	0	0	0	0
	DNP					
1	0-0	0-0	0	0	0	0
1	0-0	0-0	0	0	0	0
0	0-0	0-0	0	0	0	0
3	0-0	1.0-1	0	0	0	0
5	0-0	0-0	0	0	0	1
6	0-0	0-0	0	0	0	0
35	1.5-11	2.5-12	0	4	1	2
	5 5 5 0 4 1 1 0 3 5 6	5 1.0-10 5 0.5-1 5 0-0 0 0-0 4 0-0 DNP 1 1 0-0 1 0-0 3 0-0 5 0-0 6 0-0	5 1.0-10 1.0-10 5 0.5-1 0.5-1 5 0-0 0-0 0 0-0 0-0 4 0-0 0-0 1 0-0 0-0 1 0-0 0-0 1 0-0 0-0 3 0-0 1.0-1 5 0-0 0-0 3 0-0 1.0-1 5 0-0 0-0	5 1.0-10 1.0-10 0 5 0.5-1 0.5-1 0 5 0.0 0-0 0 0 0-0 0.0 0 4 0-0 0-0 0 DNP	5 0.5-1 0.5-1 0 4 5 0-0 0-0 0 0 0 0-0 0-0 0 0 4 0-0 0-0 0 0 DNP	5 1.0-10 1.0-10 0 0 0 5 0.5-1 0.5-1 0 4 0 5 0.50 0.70 0 0 1 0 0-0 0.70 0 0 0 4 0-0 0-0 0 0 0 4 0-0 0-0 0 0 0 1 0-0 0-0 0 0 0 1 0-0 0-0 0 0 0 1 0-0 0-0 0 0 0 1 0-0 0-0 0 0 0 3 0-0 1.0-1 0 0 0 3 0-0 1.0-1 0 0 0 5 0-0 0-0 0 0 0

2019 GAME-BY-GAME

	Att.	Yds.	TD	Long	Rec.	Yds.	TD	Long
vs. UIW	0	0	0	0	1	10	0	10
at Baylor	0	0	0	0	1	7	0	7
vs. Army	0	0	0	0	0	0	0	0
at UNT	0	0	0	0	1	25	0	25
at UTEP	0	0	0	0	2	16	0	8
vs. UAB	0	0	0	0	2	14	0	9
vs. Rice	0	0	0	0	2	33	0	19
at TAMU		DNP						
at ODU		DNP						
vs. USM		DNP						
vs. FAU	0	0	0	0	0	0	0	0
at LA Tech	0	0	0	0	0	0	0	0
Totals	0	0	0	0	9	105	0	25

2019 GAME-E	BY-GAM	E					
Opponent	Tackles	Sacks	TFL-Y	FC	PBU	Int.	QBH
vs. UIW	0	0-0	0-0	0	0	0	0
at Baylor	0	0-0	0-0	0	0	0	0
vs. Army	0	0-0	0-0	0	0	0	0
at UNT	0	0-0	0-0	0	0	0	0
at UTEP	0	0-0	0-0	0	0	0	0
vs. UAB	0	0-0	0-0	0	0	0	0
vs. Rice	0	0-0	0-0	0	0	0	0
at Texas A&M		DNP					
at ODU		DNP					
vs. USM		DNP					
vs. FAU	0	0-0	0-0	0	0	0	0
at LA Tech	2	0-0	0-0	0	0	0	0
Totals	2	0-0	0-0	0	0	0	0



RASHAD WISDOM

SAFETY

5-9 • 205 • Junior - 2L Converse, Texas

CA	REE	R STA	TISTIC	S					
Year	Pos.	G-GS	Tackles	Sacks-Yds.	TFL-Yds.	FF	FR	PBU	QBH
2019	S	12-12	44	2.0-8	5.5-33	1	1	1	1
2020	S	12-10	95	0-0	2.5-5	2	0	1	0
2021	S	10-10	63	0-0	4.0-7	1	0	4	1
Totals		34-32	202	2.0-8	12.0-45	4	1	6	2

ZUZI UAME-	DI-UAM						
Opponent	Tackles	Sacks	TFL-Y	FC	PBU	Int.	QBH
at Illinois	3	0-0	1.0-3	1	1	0	0
vs. Lamar	3	0-0	0-0	0	0	0	0
vs. Middle Tenn.	6	0-0	0-0	0	0	0	0
at Memphis	5	0-0	1.0-1	0	1	0	0
vs. UNLV	8	0-0	0-0	0	0	0	0
at WKU	13	0-0	0-0	0	0	0	1
vs. Rice	6	0-0	1.0-2	0	0	0	0
at LA Tech	2	0-0	1.0-1	0	1	0	0
at UTEP	10	0-0	0-0	0	1	0	0
S. Miss	6	0-0	0-0	0	0	0	0
Totals	63	0-0	4.0-7	1	4	0	1

« CAREER RECORD WATCH »

DII			
	SHING		
Rush			
1	Sincere McCormick	656	2019-pres.
2	Jarveon Williams Jalen Rhodes	4/4	2013-16
J		421	2013-16
Rush	ing Yards		
1	Sincere McCormick	3,600	2019-pres.
2	Jarveon Williams	2,393	2013-16
3	Jalen Rhodes	1,996	2015-18
Rushi	ing Yards Per Attempt (min.	150 attempts)	
1.	Sincere McCormick	5.48	2019-pres.
2	Jarveon Williams Jalen Rhodes	5.05	2013-16
3	_ Jalen Rhodes	4.74	2015-18
Rushi	ing Yards Per Game (min. 1	0 games)	
1	Sincere McCormick	109.1	2019-pres.
2	Jarveon Williams Frank Harris	55.7	2013-16
3	Frank Harris	43.6	2019-20
Rushi	ing Touchdowns		
1.	Sincere McCormick	30	2019-pres.
2	David Glasco II	20	2011-14
3	David Glasco II Jarveon Williams Jalen Rhodes	19	2013-16
4	Jalen Rhodes	18	2015-18
PAS	SING		
Passi	ng Attempts		
I	Eric Soza Dalton Sturm	966	2011-13
2	Dalton Sturm	811	2014-17
3	Frank Harris	624	2019-pres.
4	Lowell Narcisse	25/	2019-20
Passi	ng Completions		
1	Eric Soza Dalton Sturm	574	2011-13
2	_ Dalton Sturm	482	2014-17
3	Frank Harris	414	2019-pres.
4	Lowell Narcisse	142	2019-20
Passi	ng Yards		
1	_ Eric Soza _ Dalton Sturm	6,952	2011-13
2	Dalton Sturm	5,768	2014-17
3	Frank Harris Lowell Narcisse	4,422	2019-pres.
4	Lowell Narcisse	1,643	2019-pres.
	ng Yards Per Game		
Passi			
Passi 1	_ Eric Soza	217.2	2011-13
1 2.	_ Eric Soza _ Frank Harris	217.2 176.9 _	2011-13 2019-pres.
1 2 3.	Eric Soza Frank Harris Dalton Sturm	164.8	2014-1/
1 2 3 4.	Dalton Sturm Blake Bogenschutz	164.8 147.4	2014-1/
1 2 3 4.	_ Dalton Sturm _ Blake Bogenschutz	164.8	2014-1/
1 2 3 4 5	_ Dalton Sturm _ Blake Bogenschutz _ Ryan Polite _ Diction Percentage (min. 10)	164.8 147.4 120.8	2014-17 2014-15 2012
1 2 3 4 5	_ Dalton Sturm _ Blake Bogenschutz _ Ryan Polite _ Diction Percentage (min. 10)	164.8 147.4 120.8	2014-17 2014-15 2012
1 2 3 4 5 5 Com t 1 2.	Lation Sturm Blake Bogenschutz Ryan Polite Jetion Percentage (min. 100 Frank Harris Tucker Carter	164.8 147.4 120.8 0 attempts) 66.3 59.5	2014-1/ 2014-15 2012 2019-pres. 2012-14
1 2 3 4 5 5 Com t 1 2.	Lation Sturm Blake Bogenschutz Ryan Polite Jetion Percentage (min. 100 Frank Harris Tucker Carter	164.8 147.4 120.8 0 attempts) 66.3 59.5	2014-1/ 2014-15 2012 2019-pres. 2012-14
1 2 3 4 5 5 Com t 1 2.	Lation Sturm Blake Bogenschutz Ryan Polite Jetion Percentage (min. 100 Frank Harris Tucker Carter	164.8 147.4 120.8 0 attempts) 66.3 59.5	2014-1/ 2014-15 2012 2019-pres. 2012-14
1 2 3 4 5 5 5 5 5 5 2.	_ Dalton Sturm _ Blake Bogenschutz _ Ryan Polite _ Diction Percentage (min. 10)	164.8 147.4 120.8 0 attempts) 66.3 59.5	2014-1/ 2014-15 2012 2019-pres. 2012-14
1 2 3 4 5 2 3 5 Passi	Latton Sturm	164.8 147.4 20 attempts) 66.3 59.4 59.4 58.5 mpts)	2014-1/ 2014-15 2019-pres. 2012-14 2012-14 2011-13 2014-17 2014-15
1 2 3 4 5 Comp 1 2 3 5 Passi 1	Latton Sturm Blake Bogenschutz Ryan Polite Frank Harris Tucker Carter Eric Soza Dalton Sturm Blake Bogenschutz ng Efficiency (min. 100 atter Frank Harris	164.8 147.4 120.8 0 attempts) 66.3 59.5 59.4 59.4 59.4 59.5 58.5 mpts) 140.2	2014-1/ 2014-15 2012-14 2012-14 2011-13 2014-17 2014-15
1 2 3 4 5 Comp 1 2 3 5 Passi 1	Latton Sturm Blake Bogenschutz Ryan Polite Frank Harris Tucker Carter Eric Soza Dalton Sturm Blake Bogenschutz ng Efficiency (min. 100 atter Frank Harris	164.8 147.4 120.8 0 attempts) 66.3 59.5 59.4 59.4 59.4 59.5 58.5 mpts) 140.2	2014-1/ 2014-15 2012-14 2012-14 2011-13 2014-17 2014-15
1 2 3 4 5 Comp 1 2 3 5 Passi 1	Latton Sturm Blake Bogenschutz Ryan Polite Frank Harris Tucker Carter Eric Soza Dalton Sturm Blake Bogenschutz ng Efficiency (min. 100 atter Frank Harris	164.8 147.4 120.8 0 attempts) 66.3 59.5 59.4 59.4 59.4 59.5 58.5 mpts) 140.2	2014-1/ 2014-15 2012-14 2012-14 2011-13 2014-17 2014-15
1 2 3 4 5 Comp 1 2 3 5 Passi 1	Latton Sturm Blake Bogenschutz Ryan Polite Frank Harris Tucker Carter Eric Soza Dalton Sturm Blake Bogenschutz ng Efficiency (min. 100 atter Frank Harris	164.8 147.4 120.8 0 attempts) 66.3 59.5 59.4 59.4 59.4 59.5 58.5 mpts) 140.2	2014-1/ 2014-15 2012-14 2012-14 2011-13 2014-17 2014-15
1 2 3 4 5 Comp 1 2 3 5 Passi 1	Latton Sturm	164.8 147.4 120.8 0 attempts) 66.3 59.5 59.4 59.4 59.4 59.5 58.5 mpts) 140.2	2014-1/ 2014-15 2012-14 2012-14 2011-13 2014-17 2014-15
1 2 3 5 Comp 5 Passi 1 2 3 Passi 4 5 Passi Passi Passi Passi Passi Passi	Laiton Sturm	164.8 147.4 120.8 0 attempts) 66.3 59.4 59.4 59.5 134.7 134.7 130.8 115.5	2014-1/ 2014-17 2014-17 2012-14 2011-13 2014-17 2014-15 2014-17 2011-13 2014-17 2011-13 2014-15
1 2 3 5 Comp 5 Passi 1 2 3 Passi 4 5 Passi Passi Passi Passi Passi Passi	Laiton Sturm	164.8 147.4 120.8 0 attempts) 66.3 59.5 59.4 59.5 59.4 58.5 134.7 130.8 192.2 115.5	2014-1/ 2014-17 2014-17 2012-14 2011-13 2014-17 2014-15 2014-17 2011-13 2014-17 2011-13 2014-15
1 2 3 5 Comp 5 2 7.	Laiton Sturm	164.8 147.4 120.8 2 ottempts) 66.3 59.5 59.4 58.5 134.7 130.8 115.5 115.5	2014-17 2014-15 2012-14 2012-14 2012-14 2012-14 2012-14 2014-17 2014-17 2014-17 2011-13 2014-17 2014-17 2014-17 2014-17 2011-13
1 2 5 Comp 1 2 3 Passi 3 Passi 5 Passi 1 2 2 2 2 2 3 2	Laiton Sturm	164.8 147.4 120.8 2 ottempts) 66.3 59.5 59.4 58.5 134.7 130.8 115.5 115.5	2014-17 2014-15 2012-14 2012-14 2012-14 2012-14 2012-14 2014-17 2014-17 2014-17 2011-13 2014-17 2014-17 2014-17 2014-17 2011-13
1 2 4 5 Comp 1 2 3 5 Passi 1 2 3 Passi 1 2 3 4 9 3 4 3 4 3 4 5 9 5 9 3 4 9 5 9 5 9 1 2 3 9 5 9 1 2 3 9 1 2 3 9 4 9	Dalton Sturm	164.8 147.4 120.8 2 ottempts) 66.3 59.5 59.4 58.5 134.7 130.8 115.5 115.5	2014-17 2014-15 2012-14 2012-14 2012-14 2012-14 2012-14 2014-17 2014-17 2014-17 2011-13 2014-17 2014-17 2014-17 2014-17 2011-13
1 2 3 4 5 Passi 1 3 Passi 1 3 4 3 4 3 4 5 9 9 1 9 9 1 9	Laiton Sturm	164.8 147.4 120.8 2 ottempts) 66.3 59.5 59.4 58.5 134.7 130.8 115.5 115.5	2014-17 2014-15 2012-14 2012-14 2012-14 2012-14 2012-14 2014-17 2014-17 2014-17 2011-13 2014-17 2014-17 2014-17 2014-17 2011-13
1 2 3 5 Comp 1 2 3 Passi 1 Passi 1 2 3 Passi 1 2 3 Passi 1 Passi A RECC	Dalton Sturm	164.8 147.4 120.8 2 ottempts] 66.3 59.5 59.4 58.5 134.7 130.8 115.5 49 45	2014-1/ 2014-15 2014-15 2012-14 2012-14 2011-13 2014-17 2014-17 2014-17 2014-17 2014-17 2014-17 2014-17 2014-17 2014-17 2014-17 2014-17 2014-17 2014-17 2014-17 2014-17 2014-17 2014-17 2014-17 2014-15 2014-15 2014-15 2014-15 2014-15 2014-15 2014-15 2012-14 2012-14 2012-14 2012-14 2012-14 2012-14 2012-14 2012-14 2012-14 2012-14 2012-14 2012-14 2012-14 2012-14 2012-14 2012-14 2012-14 2012-14 2012-14 2014-15 2014-15 2014-15 2014-15 2014-15 2014-17 201
1 2 3 5 2 5 Passi 1 5 Passi 1 5 Passi 3 4 8 8 9 9 8 9.	Datton Sturm Blake Bogenschutz Ryan Polite State Bogenschutz Frank Harris Datton Sturm Blake Bogenschutz Datton Sturm Blake Bogenschutz Ing Efficiency (min. 100 atter Frank Harris Datton Sturm Eric Soza Lowell Narcisse Blake Bogenschutz Ing Touchdown Datton Sturm Eric Soza Lowell Narcisse Frank Harris Datton Sturm Elster Bogenschutz	164.8120.8120.8120.859.559.450.511111111111111451145	2014-17 2014-15 2012-14 2012-14 2011-13 2014-17 2014-17 2014-17 2014-17 2014-17 2014-17 2014-17 2014-17 2014-17 2014-17 2019-pres. 2019-pres. 2019-pres.
1 2 3 5 2 5 Passi 1 5 Passi 1 5 Passi 3 4 8 8 9 9 8 9.	Datton Sturm Blake Bogenschutz Ryan Polite State Bogenschutz Frank Harris Datton Sturm Blake Bogenschutz Datton Sturm Blake Bogenschutz Ing Efficiency (min. 100 atter Frank Harris Datton Sturm Eric Soza Lowell Narcisse Blake Bogenschutz Ing Touchdown Datton Sturm Eric Soza Lowell Narcisse Frank Harris Datton Sturm Elster Bogenschutz	164.8120.8120.8120.859.559.450.511111111111111451145	2014-17 2014-15 2012-14 2012-14 2011-13 2014-17 2014-17 2014-17 2014-17 2014-17 2014-17 2014-17 2014-17 2014-17 2014-17 2019-pres. 2019-pres. 2019-pres.
1 2 3 5 Completion of the second	Dalton Sturm	164.8 147.4 120.8 2 offempts) 66.3 59.5 59.4 58.5 mpts) 134.7 130.8 119.2 115.5 49 46 35 11 130.8 119.2 133.8 119.2 115.5	2014-17 2012-14 2012-14 2012-14 2011-13 2014-17 2014-17 2014-17 2014-17 2011-13 2019-pres. 2019-pres. 2019-pres. 2019-pres. 2011-14 2011-14
1 2 3 5 7	Datton Sturm Blake Bogenschutz Ryan Polite State Bogenschutz Frank Harris Datton Sturm Blake Bogenschutz Datton Sturm Blake Bogenschutz Ing Efficiency (min. 100 atter Frank Harris Datton Sturm Eric Soza Lowell Narcisse Blake Bogenschutz Ing Touchdown Datton Sturm Eric Soza Lowell Narcisse Frank Harris Datton Sturm Elster Bogenschutz	164.8 147.4 120.8 2 ottempts] 66.3 59.5 59.4 58.5 mpts] 134.7 130.8 115.5 49 46 35 11 12.5 11 12.5 11 12.5 11 12.7 127 125	2014-1/ 2014-1/ 2014-1/ 2012-14 2012-14 2012-14 2012-14 2014-17 2014-17 2014-17 2014-17 2014-17 2014-17 2014-17 2014-17 2014-17 2014-17 2019-pres. 2019-pres. 2019-pres. 2019-pres. 2019-pres. 2019-pres. 2019-pres. 2019-pres.

Receiving Yards		
1 Zakhari Franklin	1,935	2019-pres.
2 Kerry Thomas Jr	1,630	2014-17
3 Kam Jones	1,478	2011-14
4 Joshua Cephus	1,382	2019-pres.
5 Josh Stewart	1,200	2016-17

Yards Per Reception (min. 40 receptions)

5 Zakhari Franklin	13.34	2019-pres.
4 Evans Okotcha	13.72	2011-13
3 Josh Stewart	16.00	2016-17
2 Cole Hubble	16.34	2011-14
1 Kenny Bias	18.25	2011-15

Receiving Yards Per Game

3

1 Zakhari Franklin	69.1	2019-pres.
2 Josh Stewart	50.0	2016-17
3 Joshua Cephus	40.6	2019-pres.
4 Kerry Thomas Jr	35.4	2014-17
5 Greg Campbell Jr	34.3	2015-18

Receiving Touchdowns

1	Zakhari Franklin	18	2019-pres.
2	Kerry Thomas Jr.	17	2014-17
3	Joshua Cephus	12	2019-pres.
4	David Morgan II	8	2011-15
	Josh Stewart	8	2016-17
	De'Corian Clark	6	2019-pres.
-	Tykee Ogle-Kellogg	66	

MISCELLANEOUS

Total Offense Yards

1	Eric Soza	_ 7,970 _	2011-13
2	Dalton Sturm	_ 6,995 _	2014-17
3.	Frank Harris	5,476	2019-pres.
J		_ J,4/U_	2017-pies.
	Sincere McCormick	_ 3,600_	2019-pres.

Total Offense Yards Per Game (min. 10 games)

5.	Sincere McCormick	109.1	2019-pres.
4	Lowell Narcisse	150.7	2019-pres.
3	Dalton Sturm	199.9	2014-17
2	Frank Harris	219.0	2019-pres.
1	Eric Soza	249.1	2011-13

All-Purpose Yards

1	Sincere McCormick	4,037	2019-pres.
2	Jarveon Williams	3,463	2013-16
3	Kam Jones	3,144	2011-14
4	_ Jalen Rhodes	2,469	2015-18

All-Purpose Yards Per Game

1 Sincere McCormick	122.3	2019-pres.
2 Jarveon Williams	80.5	2013-16
3 Kam Jones	69.9	2011-14

Games Played 1

		001/
1 B.J. Daniels		
2 Dominic Pastucci	51	2017-pres.
3 DeQuarius Henry	49	2017-pres.
4 Eric Banks	48 _	2016-19
5 Carl Austin III	47 _	2015-19
Jarrod Carter-McLin	47 _	2016-19
Reed Darragh	47 _	2013-17
C.J. Levine	47 _	2015-18
Andrew Martel	47 _	2016-19
Yannis Routsas	47 _	2015-18
Jaylon Haynes	47 _	2016-pres.
Lorenzo Dantzler	46 _	2018-pres.

SCORING

Points

1	Sincere McCormick	186	2019-pres.
2.	David Glasco II	134	2011-14
2	Jarveon Williams	120	2013-16
	Jalen Rhodes	120	2015-18
5	Evans Okotcha	114	2011-13

Points by a Kicker

1 Sean lanno	256	2011-14
2 Hunter Duplessis	244	2017-pres.
3 Jared Sackett	140	2017-18
4 Victor Falcon	86	2015-17

Touchdowns		
1 Sincere McCormick	31	2019-pres.
David Glasco II	22	2011-14
3 Jarveon Williams	20	2013-16
Jalen Rhodes	20	2015-18
5 Evans Okotcha	19	2011-13
Touchdowns Responsible For		
1 Eric Soza	62	2011-13
2 Dalton Sturm	56	2014-17

3	Frank Harris	49	2019-pres.
4	Sincere McCormick	29	2019-pres.

Extra Points

1 Hunter Duplessis	112	2017-20
2 Sean lanno	109	2011-14
3 Victor Falcon	47	2015-17
4 Jared Sackett	41	2017-18

Field Goals		
1 Sean lanno	49	2011-14
2 Hunter Duplessis	44	2017-pres.
3 Jared Sackett	33	2017-18
4 Victor Falcon	13	2015-17

SPECIAL TEAMS

<u>Kickoffs</u>		
1 Daniel Portillo	179	2014-17
2 Sean lanno	157	2011-14
3 Hunter Duplessis	141	2017-pres.
4 Matthew Cluck	51	2019

<u>Touchbacks</u>

1 Daniel Portillo	62	2014-17
2 Hunter Duplessis	52	2017-pres.
3 Sean lanno	49	2011-14
4 Josh Ward	29	2011-14
5 Matthew Cluck	20	2019

Punts

1 Yannis Routsas	254	2015-18
2 Kristian Stern	172	2011-14
3 Lucas Dean	155	2019-pres.
4 Josh Ward	61	2011-14
5 Daniel Portillo	4	2014-17

Punting Average (min 40 attempts)

I	Lucas Dean	43.45	2019-pres.
2	Yannis Routsas	41.48	2015-18
3	Kristian Stern	40.77	2011-14

Punt	Returns		
1	_ Sheldon Jones	63	2018-pres.
2.	Kenny Harrison	43	2011-14
3.	JaBryce Taylor	21	2015-16

DEFENSE

Tackles For Loss		
1 Marcus Davenport	38.0	2014-17
2 Kevin Strong Jr	26.5	2015-18
3 Clarence Hicks	25.5	2019-pres.
4. Jaylon Haynes	24.5	2017-pres.
5 Jason Neill	23.5	2011-15
6 Josiah Tauaefa	22.5	2016-18
Lorenzo Dantzler	21.5	2018-pres.
DeQuarius Henry	21.0	2016-pre.
Trevor Harmanson	20.0	2018-pres.

Sacks		
1 Marcus Davenport	22.0	2014-17
2 Jason Neill	14.0	2011-15
3 Josiah Tauaefa	11.5	2016-18
DeQuarius Henry	11.5	2017-pres.
5 Cody Rogers	90	2011-14
	/.0	
Lorenzo Dantzler		2018-pres.
Lorenzo Dantzler Quarterback Hurries	10.0	2018-pres.
Lorenzo Dantzler Quarterback Hurries Marcus Davenport	10.0	2018-pres.
Lorenzo Dantzler Quarterback Hurries	10.0	2018-pres.

3. Jason Neill 4. Cody Rogers 5. Josiah Tauaefa _2011-14 **s.** 8 _14 ____ ______ 2016-18 7

« SEASON RECORD WATCH »

RUSHING		
Rushes		
Sincere McCormick Sincere McCormick Jarveon Williams Sincere McCormick Sincere McCormick	249	2020
3. Jarveon Williams	230 207	2021
4. Sincere McCormick	177	2019
5 Jarveon Williams	173	2015
Rushing Yards		
1 Sincere McCormick	1,467	2020
3. Jarveon Williams	1.042	2015
Sincere McCormick 2. Sincere McCormick 3. Jarveon Williams 4. Sincere McCormick 5. Jarveon Williams	983	2019
5 Jarveon Williams	900	2016
Rushing Yards Per Game	100 (
1 Sincere McCormick 2 Sincere McCormick	133.4 115 0	2020
3. Jarveon Williams	94./	2015
4 Sincere McCormick 5 Jarveon Williams	81.9	2019
	09.2	2010
Rushing Touchdowns	11	2020
Rushing louchdowns 1. Sincere McCormick Sincere McCormick		2020 2021
3 Jalen Rhodes	9	2016
3. Jalen Rhodes Frank Harris 5. Jarveon Williams	9	2020
Evan Okotcha	88	2013
Evan Okotcha Jarveon Williams Sincere McCormick	88	2016
Sincere McCormick	8	2019
PASSING		
Passing Attempts	077	0010
1 Eric Soza	3/7	2013
3 Dalton Sturm	299	2016
Passing Attempts 1 Eric Soza	297	2017
D Frank Harris	283	2021
Passing Completions		
I. Fric Soza 2. Frank Harris 3. Dalton Sturm 4. Eric Soza 5. Dalton Sturm	236 180	2013
3 Dalton Sturm	185	2017
4 Eric Soza	172	2011
5 Dalton Sturm	169	2016
Passing Yards	0.710	0010
Passing Yards 1 Eric Soza 2 Frank Harris	2,719	2013
1 Eric Soza 2 Frank Harris 3 Dalton Sturm	2,185	2017
1 Eric Soza 2 Frank Harris 3 Dalton Sturm	2,185	2017
Eric Soza Frank Harris Jaton Sturm Dalton Sturm Dalton Sturm Eric Soza	2,185 2,170 2,148	2017
Eric Soza Frank Harris Dalton Sturm J. Dalton Sturm S. Eric Soza Completion Percentate (min. 100 c	2,185 2,170 2,148	2017 2016 2011
Eric Soza Frank Harris Dalton Sturm J. Dalton Sturm S. Eric Soza Completion Percentate (min. 100 c	2,185 2,170 2,148	2017 2016 2011
1. Ēric Sozo 2. Frank Harris 3. Dalton Sturm 4. Dalton Sturm 5. Eric Sozo Completion Percentate (min. 100 c 1. Frank Harris 2. Frank Harris	2,185 2,170 2,148 2,148 2,148 2,148 2,148 2,165 2,165 2,165 2,165 2,165 2,170	2017 2016 2011 2021 2020
1. Ēric Soza 2. Frank Harris 3. Dalton Sturm 4. Dalton Sturm 5. Eric Soza Completion Percentate (min. 100 c 1. Frank Harris 2. Frank Harris 3. Eric Soza 4. Dalton Sturm	2,183 2,170 2,148 	2017 2016 2011 2020 2013 2017
1. Ēric Sozo 2. Frank Harris 3. Dalton Sturm 4. Dalton Sturm 5. Eric Soza Completion Percentate (min. 100 c 1. Frank Harris 2. Frank Harris 3. Eric Soza 4. Dalton Sturm 5. Eric Soza 4. Dalton Sturm 5. Blake Bogenshutz	2,163 2,148 66.8 63.6 62.6 59.1	2017 2016 2011 2020 2013 2017
1. Éric Soza 2. Frank Harris 3. Dalton Sturm 4. Dalton Sturm 5. Eric Soza Completion Percentate (min. 100 of 1. Frank Harris 2. Frank Harris 3. Eric Soza 4. Dalton Sturm 5. Blake Bogenshutz	2,170 2,170 2,148 66.8 63.6 62.6 59.1	2016 2016 2011 2020 2020 2013 2017 2015
1. Éric Soza 2. Frank Harris 3. Dalton Sturm 4. Dalton Sturm 5. Eric Soza Completion Percentate (min. 100 of 1. Frank Harris 2. Frank Harris 3. Eric Soza 4. Dalton Sturm 5. Blake Bogenshutz	2,170 2,170 2,148 66.8 63.6 62.6 59.1	2016 2016 2011 2020 2020 2013 2017 2015
1. Éric Soza 2. Frank Harris 3. Dalton Sturm 4. Dalton Sturm 5. Eric Soza Completion Percentate (min. 100 of 1. Frank Harris 2. Frank Harris 3. Eric Soza 4. Dalton Sturm 5. Blake Bogenshutz	2,170 2,170 2,148 66.8 63.6 62.6 59.1	2016 2016 2011 2020 2020 2013 2017 2015
1. Éric Soza 2. Frank Harris 3. Dalton Sturm 4. Dalton Sturm 5. Eric Soza Completion Percentate (min. 100 of 1. Frank Harris 2. Frank Harris 3. Eric Soza 4. Dalton Sturm 5. Blake Bogenshutz	2,170 2,170 2,148 66.8 63.6 62.6 59.1	2016 2016 2011 2020 2020 2013 2017 2015
1. Ēric Sozo 2. Frank Harris 3. Dalton Sturm 4. Dalton Sturm 5. Eric Sozo Completion Percentate (min. 100 of 1. Frank Harris 2. Frank Harris 3. Eric Soza 4. Dalton Sturm 5. Blake Bogenshutz Passing Efficiency (min. 100 attem 1. Frank Harris 2. Eric Sozo 3. Dalton Sturm 4. Dalton Sturm 5. Balton Sturm 6. Frank Harris 7. Fric Sozo 8. Dalton Sturm 4. Dalton Sturm 5. Frank Harris	2,170 2,170 2,148 66.8 63.6 62.6 59.1	2016 2016 2011 2020 2020 2013 2017 2015
1. Ēric Sozo 2. Frank Harris 3. Dalton Sturm 4. Dalton Sturm 5. Eric Soza Completion Percentate (min. 100 ct 1. Frank Harris 2. Frank Harris 3. Eric Soza 4. Dalton Sturm 5. Blake Bogenshutz Passing Efficiency (min. 100 attem) 1. Frank Harris 2. Eric Soza 3. Dalton Sturm 4. Dalton Sturm 5. Blake Bogenshutz	2,170 2,170 2,148 	2017 2016 2011 2020 2023 2017 2017 2017 2015 2012 2017 2016 2012 2017 2016 2020
1. Ēric Sozo 2. Frank Harris 3. Dalton Sturm 4. Dalton Sturm 5. Eric Soza Completion Percentate (min. 100 ct 1. Frank Harris 2. Frank Harris 3. Eric Soza 4. Dalton Sturm 5. Blake Bogenshutz Passing Efficiency (min. 100 attem) 1. Frank Harris 2. Eric Soza 3. Dalton Sturm 4. Dalton Sturm 5. Blake Bogenshutz	2,170 2,170 2,148 	2017 2016 2011 2020 2023 2017 2017 2017 2015 2012 2017 2016 2012 2017 2016 2020
1. Ēric Sozo 2. Frank Harris 3. Dalton Sturm 4. Dalton Sturm 5. Eric Soza Completion Percentate (min. 100 ct 1. Frank Harris 2. Frank Harris 3. Eric Soza 4. Dalton Sturm 5. Blake Bogenshutz Passing Efficiency (min. 100 attem) 1. Frank Harris 2. Eric Soza 3. Dalton Sturm 4. Dalton Sturm 5. Blake Bogenshutz	2,170 2,170 2,148 	2017 2016 2011 2020 2023 2017 2017 2017 2015 2012 2017 2016 2012 2017 2016 2020
1. Ēric Sozo 2. Frank Harris 3. Dalton Sturm 4. Dalton Sturm 5. Eric Soza Completion Percentate (min. 100 ct 1. Frank Harris 2. Frank Harris 3. Eric Soza 4. Dalton Sturm 5. Blake Bogenshutz Passing Efficiency (min. 100 attem) 1. Frank Harris 2. Eric Soza 3. Dalton Sturm 4. Dalton Sturm 5. Blake Bogenshutz	2,170 2,170 2,148 	2017 2016 2011 2020 2023 2017 2017 2017 2015 2012 2017 2016 2012 2017 2016 2020
1. Fic Soza 2. Frank Harris 3. Dalton Sturm 4. Dalton Sturm 5. Eric Soza Completion Percentate (min. 100 ct) 1. Frank Harris 2. Frank Harris 3. Eric Soza 4. Dalton Sturm 5. Blake Bogenshutz Passing Efficiency (min. 100 attem) 1. Frank Harris 2. Eric Soza 3. Dalton Sturm 4. Dalton Sturm 5. Frank Harris 2. Eric Soza 3. Dalton Sturm 5. Frank Harris 4. Dalton Sturm 5. Frank Harris 4. Dalton Sturm 5. Eric Soza 2. Dalton Sturm 5. Eric Soza 2. Dalton Sturm 5. Eric Soza	2,170 2,170 2,148 	2017 2016 2011 2020 2023 2017 2017 2017 2015 2012 2017 2016 2012 2017 2016 2020
1. Ēric Soza 2. Frank Harris 3. Dalton Sturm 4. Dalton Sturm 5. Eric Soza Completion Percentate (min. 100 of 1. Frank Harris 2. 2. Frank Harris 3. Eric Soza 4. Dalton Sturm 5. Blake Bogenshutz 9. Blake Bogenshutz 2. Frank Harris 2. Frank Harris 2. Fric Soza 3. Dalton Sturm 2. Eric Soza 3. Dalton Sturm 4. Dalton Sturm 5. Frank Harris 9 Dalton Sturm 5. Frank Harris 1. Eric Soza 2. Dalton Sturm 5. Eric Soza 2. Dalton Sturm 4. Dalton Sturm 5. Eric Soza 8. Eric Soza 9. Balton Sturm 9. Eric Soza 9. </td <td>2,170 2,170 2,148 </td> <td>2016 2011 2012 2020 2013 2017 2017 2017 2015 2012 2017 2016 2012 2017 2016 2020</td>	2,170 2,170 2,148 	2016 2011 2012 2020 2013 2017 2017 2017 2015 2012 2017 2016 2012 2017 2016 2020
1. Frank Harris 2. Frank Harris 3. Dalton Sturm 4. Dalton Sturm 5. Eric Soza Completion Percentate (min. 100 of 1. Frank Harris Trank Harris 3. Eric Soza 4. Dalton Sturm 5. Blake Bogenshutz 9assing Efficiency (min. 100 attem 1. Frank Harris 2. Eric Soza 3. Dalton Sturm 5. Blake Bogenshutz Passing Efficiency (min. 100 attem 1. Frank Harris 2. Eric Soza 3. Dalton Sturm 5. Frank Harris 4. Dalton Sturm 5. Eric Soza Dalton Sturm S. 5. Eric Soza 8. Dalton Sturm 5. Eric Soza 8. Dalton Sturm 5. Eric Soza 8. Eric Soza 9. Dalton Sturm 5. Eric Soza	2,170 2,170 2,148 	2017 2018 2019 2020 2013 2017 2015 2017 2017 2016 2020 2016 2020 2016 2021 2017 2017 2017 2017 2017 2011
1. Frank Harris 2. Frank Harris 3. Dalton Sturm 4. Dalton Sturm 5. Eric Soza Completion Percentate (min. 100 of 1. Frank Harris Trank Harris 3. Eric Soza 4. Dalton Sturm 5. Blake Bogenshutz 9assing Efficiency (min. 100 attem 1. Frank Harris 2. Eric Soza 3. Dalton Sturm 5. Blake Bogenshutz Passing Efficiency (min. 100 attem 1. Frank Harris 2. Eric Soza 3. Dalton Sturm 5. Frank Harris 4. Dalton Sturm 5. Eric Soza Dalton Sturm S. 5. Eric Soza 8. Dalton Sturm 5. Eric Soza 8. Dalton Sturm 5. Eric Soza 8. Eric Soza 9. Dalton Sturm 5. Eric Soza	2,170 2,170 2,148 	2017 2018 2019 2020 2013 2017 2015 2017 2017 2016 2020 2016 2020 2016 2021 2017 2017 2017 2017 2017 2011
1. Frank Harris 2. Frank Harris 3. Dalton Sturm 4. Dalton Sturm 5. Eric Soza Completion Percentate (min. 100 of 1. Frank Harris Trank Harris 3. Eric Soza 4. Dalton Sturm 5. Blake Bogenshutz 9assing Efficiency (min. 100 attem 1. Frank Harris 2. Eric Soza 3. Dalton Sturm 5. Blake Bogenshutz Passing Efficiency (min. 100 attem 1. Frank Harris 2. Eric Soza 3. Dalton Sturm 5. Frank Harris 4. Dalton Sturm 5. Eric Soza Dalton Sturm S. 5. Eric Soza 8. Dalton Sturm 5. Eric Soza 8. Dalton Sturm 5. Eric Soza 8. Eric Soza 9. Dalton Sturm 5. Eric Soza	2,170 2,170 2,148 	2017 2018 2019 2020 2013 2017 2015 2017 2017 2016 2020 2016 2020 2016 2021 2017 2017 2017 2017 2017 2011
1. Frank Harris 2. Frank Harris 3. Dalton Sturm 4. Dalton Sturm 5. Eric Soza Completion Percentate (min. 100 of 1. Frank Harris Trank Harris 3. Eric Soza 4. Dalton Sturm 5. Blake Bogenshutz 9assing Efficiency (min. 100 attem 1. Frank Harris 2. Eric Soza 3. Dalton Sturm 5. Blake Bogenshutz Passing Efficiency (min. 100 attem 1. Frank Harris 2. Eric Soza 3. Dalton Sturm 5. Frank Harris 4. Dalton Sturm 5. Eric Soza Dalton Sturm S. 5. Eric Soza 8. Dalton Sturm 5. Eric Soza 8. Dalton Sturm 5. Eric Soza 8. Eric Soza 9. Dalton Sturm 5. Eric Soza	2,170 2,170 2,148 	2017 2018 2019 2020 2013 2017 2015 2017 2017 2016 2020 2016 2020 2016 2021 2017 2017 2017 2017 2017 2011
1. Frank Harris 2. Frank Harris 3. Dalton Sturm 4. Dalton Sturm 5. Eric Soza Completion Percentate (min. 100 of 1. Frank Harris Trank Harris 3. Eric Soza 4. Dalton Sturm 5. Blake Bogenshutz 9assing Efficiency (min. 100 attem 1. Frank Harris 2. Eric Soza 3. Dalton Sturm 5. Blake Bogenshutz Passing Efficiency (min. 100 attem 1. Frank Harris 2. Eric Soza 3. Dalton Sturm 5. Frank Harris 4. Dalton Sturm 5. Eric Soza Dalton Sturm S. 5. Eric Soza 8. Dalton Sturm 5. Eric Soza 8. Dalton Sturm 5. Eric Soza 8. Eric Soza 9. Dalton Sturm 5. Eric Soza	2,170 2,170 2,148 	2017 2018 2019 2020 2013 2017 2015 2017 2017 2016 2020 2016 2020 2016 2021 2017 2017 2017 2017 2017 2011
1. Firs Sozo 2. Frank Harris 3. Dalton Sturm 4. Dalton Sturm 5. Eric Sozo Completion Percentate (min. 100 of 1. Frank Harris Sozo 2. Frank Harris 3. Eric Sozo 4. Dalton Sturm 5. Blake Bogenshutz Passing Efficiency (min. 100 attem 1. Frank Harris 2. Eric Sozo 3. Dalton Sturm 5. Frank Harris 2. Eric Sozo 3. Dalton Sturm 5. Frank Harris 4. Dalton Sturm 5. Frank Harris 4. Dalton Sturm 5. Eric Sozo 1. Eric Sozo 2. Eric Sozo 2. Eric Sozo 3. Dalton Sturm 5. Eric Sozo 8. Dalton Sturm 9. Eric Sozo 9. Eric Sozo 9.	2,170 2,170 2,148 66.8 63.6 62.3 59.1 155.0 142.2 137.4 135.5 129.4 20 20 20 20 20 20 15 15 15 15 15 15 15 15 15 15 15 15 20 20 20 20 20 20 20 20 20 20 20 20 20	2017 2018 2019 2019 2013 2017 2015 2017 2016 2020 2017 2016 2020 2017 2016 2020 2017 2016 2020 2017 2017 2018 2020 2018 2020 2021 2018 2020
1. Firs Sozo 2. Frank Harris 3. Dalton Sturm 4. Dalton Sturm 5. Eric Sozo Completion Percentate (min. 100 of 1. Frank Harris Sozo 2. Frank Harris 3. Eric Sozo 4. Dalton Sturm 5. Blake Bogenshutz Passing Efficiency (min. 100 attem 1. Frank Harris 2. Eric Sozo 3. Dalton Sturm 5. Frank Harris 2. Eric Sozo 3. Dalton Sturm 5. Frank Harris 4. Dalton Sturm 5. Frank Harris 4. Dalton Sturm 5. Eric Sozo 1. Eric Sozo 2. Eric Sozo 2. Eric Sozo 3. Dalton Sturm 5. Eric Sozo 8. Dalton Sturm 9. Eric Sozo 9. Eric Sozo 9.	2,170 2,170 2,148 66.8 63.6 62.3 59.1 155.0 142.2 137.4 135.5 129.4 20 20 20 20 20 20 15 15 15 15 15 15 15 15 15 15 15 15 20 20 20 20 20 20 20 20 20 20 20 20 20	2017 2018 2019 2019 2013 2017 2015 2017 2016 2020 2017 2016 2020 2017 2016 2020 2017 2016 2020 2017 2017 2018 2020 2018 2020 2021 2018 2020
1. Firs Sozo 2. Frank Harris 3. Dalton Sturm 4. Dalton Sturm 5. Eric Sozo Completion Percentate (min. 100 of 1. Frank Harris Sozo 2. Frank Harris 3. Eric Sozo 4. Dalton Sturm 5. Blake Bogenshutz Passing Efficiency (min. 100 attem 1. Frank Harris 2. Eric Sozo 3. Dalton Sturm 5. Frank Harris 2. Eric Sozo 3. Dalton Sturm 5. Frank Harris 4. Dalton Sturm 5. Frank Harris 4. Dalton Sturm 5. Eric Sozo 1. Eric Sozo 2. Eric Sozo 2. Eric Sozo 3. Dalton Sturm 5. Eric Sozo 8. Dalton Sturm 9. Eric Sozo 9. Eric Sozo 9.	2,170 2,170 2,148 66.8 63.6 62.3 59.1 155.0 142.2 137.4 135.5 129.4 20 20 20 20 20 20 15 15 15 15 15 15 15 15 15 15 15 15 20 20 20 20 20 20 20 20 20 20 20 20 20	2017 2018 2019 2019 2013 2017 2015 2017 2016 2020 2017 2016 2020 2017 2016 2020 2017 2016 2020 2017 2017 2018 2020 2018 2020 2021 2018 2020
1. Firs Sozo 2. Frank Harris 3. Dalton Sturm 4. Dalton Sturm 5. Eric Sozo Completion Percentate (min. 100 of 1. Frank Harris Sozo 2. Frank Harris 3. Eric Sozo 4. Dalton Sturm 5. Blake Bogenshutz Passing Efficiency (min. 100 attem 1. Frank Harris 2. Eric Sozo 3. Dalton Sturm 5. Frank Harris 2. Eric Sozo 3. Dalton Sturm 5. Frank Harris 4. Dalton Sturm 5. Frank Harris 4. Dalton Sturm 5. Eric Sozo 1. Eric Sozo 2. Eric Sozo 2. Eric Sozo 3. Dalton Sturm 5. Eric Sozo 8. Dalton Sturm 9. Eric Sozo 9. Eric Sozo 9.	2,170 2,170 2,148 66.8 63.6 62.3 59.1 155.0 142.2 137.4 135.5 129.4 20 20 20 20 20 15 15 15 15 15 15 15 15 15 15 15 15 15	2017 2018 2019 2019 2013 2017 2015 2017 2016 2020 2017 2016 2020 2017 2016 2020 2017 2016 2020 2017 2017 2018 2020 2018 2020 2021 2018 2020
1. Firs Sozo 2. Frank Harris 3. Dalton Sturm 4. Dalton Sturm 5. Eric Sozo Completion Percentate (min. 100 of 1. Frank Harris Sozo 2. Frank Harris 3. Eric Sozo 4. Dalton Sturm 5. Blake Bogenshutz Passing Efficiency (min. 100 attem 1. Frank Harris 2. Eric Sozo 3. Dalton Sturm 5. Frank Harris 2. Eric Sozo 3. Dalton Sturm 5. Frank Harris 4. Dalton Sturm 5. Frank Harris 4. Dalton Sturm 5. Eric Sozo 1. Eric Sozo 2. Eric Sozo 2. Eric Sozo 3. Dalton Sturm 5. Eric Sozo 8. Dalton Sturm 9. Eric Sozo 9. Eric Sozo 9.	2,170 2,170 2,148 66.8 63.6 62.3 59.1 155.0 142.2 137.4 135.5 129.4 20 20 20 20 20 15 15 15 15 15 15 15 15 15 15 15 15 15	2017 2018 2019 2019 2013 2017 2015 2017 2016 2020 2017 2016 2020 2017 2016 2020 2017 2016 2020 2017 2017 2018 2020 2018 2020 2021 2018 2020
1. Firs Sozo 2. Frank Harris 3. Dalton Sturm 4. Dalton Sturm 5. Eric Sozo Completion Percentate (min. 100 of 1. Frank Harris Sozo 2. Frank Harris 3. Eric Sozo 4. Dalton Sturm 5. Blake Bogenshutz Passing Efficiency (min. 100 attem 1. Frank Harris 2. Eric Sozo 3. Dalton Sturm 5. Frank Harris 2. Eric Sozo 3. Dalton Sturm 5. Frank Harris 4. Dalton Sturm 5. Frank Harris 4. Dalton Sturm 5. Eric Sozo 1. Eric Sozo 2. Eric Sozo 2. Eric Sozo 3. Dalton Sturm 5. Eric Sozo 8. Dalton Sturm 9. Eric Sozo 9. Eric Sozo 9.	2,170 2,170 2,148 66.8 63.6 62.3 59.1 155.0 142.2 137.4 135.5 129.4 20 20 20 20 20 15 15 15 15 15 15 15 15 15 15 15 15 15	2017 2018 2019 2019 2013 2017 2015 2017 2016 2020 2017 2016 2020 2017 2016 2020 2017 2016 2020 2017 2017 2018 2020 2018 2020 2021 2018 2020
1. Frank Harris 2. Frank Harris 3. Dalton Sturm 4. Dalton Sturm 5. Eric Soza Completion Percentate (min. 100 ct) 1. Frank Harris 2. Frank Harris 3. Eric Soza 4. Dalton Sturm 5. Blake Bogenshutz 7. Blake Bogenshutz 9 Basing Efficiency (min. 100 attem) 1. Frank Harris 2. Eric Soza 3. Dalton Sturm 5. Frank Harris 2. Eric Soza 3. Dalton Sturm 5. Frank Harris 4. Dalton Sturm 5. Frank Harris 4. Dalton Sturm 5. Eric Soza Dalton Sturm Startis 4. Dalton Sturm 5. Eric Soza 8. Eric Soza 9. Calton Sturm 5. Eric Soza 8. Eric Soza <	2,170 2,170 2,148 66.8 63.6 62.3 59.1 155.0 142.2 137.4 135.5 129.4 20 20 20 20 20 15 15 15 15 15 15 15 15 15 15 15 15 15	2017 2018 2019 2019 2013 2017 2015 2017 2016 2020 2017 2016 2020 2017 2016 2020 2017 2016 2020 2017 2017 2018 2020 2018 2020 2021 2018 2020

Yards Per Reception (min. 20 receptions)				
1 Josh Stewart	18.94	2016		
2. JaBryce Taylor	16.28	2015		
3 Kerry Thomas Jr	15.86	2016		
4. Kam Jones	14.82	2011		
5. De'Corian Clark	14.69	2021		

Receiving Yards Per Game

Receiving Taras Per Game		
1 Zakhari Franklin	83.3	
2. Zakhari Franklin	69.4	
3. Joshua Cephus	68.2	
4. Kam Jones	57.8	
5 De'Corian Clark	48.5	

Receiving Touchdowns

I	Kerry Ihomas Jr.	8	2016
	Zakhari Franklin	8	 2021
3	Zakhari Franklin	7	 2020
4	Joshua Cephus	6	 2021
5	David Morgan II	5	2015
	Josh Stewart	5	 2016
	Joshua Cephus	5	 2020
	De'Corian Clark	5	 2021

MISCELLANEOUS YARDS

Total Offense Yards

1	Eric Soza	3,088	2013
2.	Frank Harris	2,706	2021
3. 🗌	Dalton Sturm	2,730	2017
4	Dalton Sturm	2,483	2016
5	Eric Soza	2,449	2012

Total Offense Per Game (min. 5 games)

1	Frank Harris	270.6	2021
2	Eric Soza	257.3	2013
3.	Dalton Sturm	248.2	2017
4.	Eric Soza	244.9	2012
5.	Eric Soza	243.3	2011

All-Purpose Yards Per Game (min. 5 games)

I Sincere McCormick	145.3	2020
2. Sincere McCormick	126.2	2021
3. Jarveon Williams	100.8	2015
4. Kam Jones	98.1	2013
Sincere McCormick	98.1	2019

SCORING

Points by a kicker		
1 Hunter Duplessis	101	2021
2. Hunter Duplessis	91	2020
3 Jared Sackett	80	2017
4. Victor Falcon	79	2016
5. Sean lanno	71	2013

Touchdowns Responsible For

1 Eric Soza	26	2012
2 Dalton Sturm	24	2016
Frank Harris	24	2021
4 Frank Harris	21	2020
5 Eric Soza	19	2013

Extra Points

1 Hunter Duplessis	47	2021
2. Victor Falcon	43	2016
3 Hunter Duplessis	40	2020
4 Sean lanno	38	2013
5 Sean lanno	31	2011

Field Goals

1 Jared Sackett	19	2017
2. Hunter Duplessis	18	2021
3 Sean lanno	17	2014
Hunter Duplessis	17	2020
5 Jared Sackett	14	2018

Kickoffs

1 Daniel Portillo	68	2016
2. Hunter Duplessis	65	2021
3 Sean lanno	60	2013
4. Daniel Portillo	52	2017
5 Matthew Cluck	51	2019
6 Hunter Duplessis	46	2020

Touchbacks

I Hunter Duplessis	29	2021
2. Daniel Portillo	27	2016
3 Sean lanno	21	2013
4 Matthew Cluck	20	2019
5 Sean lanno	16	2014
Daniel Portillo	16	2015
Daniel Portillo	16	2015

1.	Inting Average (min. 20 atten	45.98	2020
2. 3.	Lucas Dean	44.36	2021
3.	Yannis Routsas	42.93	2018
4.	Yannis Routsas	42.00	2016
5.	Lucas Dean Lucas Dean Yannis Routsas Yannis Routsas Yannis Routsas	41.55	2017
P.			
1.	Kenny Harrison	24	2014
2.	Sheldon Jones	21	2020
_	Sheldon Jones	20	2021
3.	JaBryce Taylor	19	2016
5.	Kenny Harrison Sheldon Jones Sheldon Jones JaBryce Taylor Sheldon Jones	17	2019
Pu	unt Return Yards		
1.	Sheldon Jones	249	2021
2.	Kenny Harrison	208	2012
3.	Sheldon Jones Kenny Harrison JaBryce Taylor Erik Brown Derrick Dick	118	2014
4.	JaBryce Taylor	86	2016
5.	Erik Brown	75	2011
	Derrick Dick	75	2015
1.	Int Return Average (min. 5 at Kenny Harrison Sheldon Jones Greg Campbell Jr. Kenny Harrison Erik Brown	17.33	2012
2.	Sheldon Jones	13.1	2021
3.	Greg Campbell Jr.	9.29	2018
4.	Kenny Harrison	7.29	2013
5.	Erik Brown	6.82	2011
D	EFENSE		
0	uarterback Hurries		
1	Marcus Davenport	8	2016
	Marcus Davenport	8	2017
3	Igson Neill	07	2012
0.	losiah Taugeta	7	2016
-	Lorenzo Dantzler	7	2020
_	Trevor Harmanson	7	2020
_	Clarence Hicks	7	2020
-	Uarterback Hurries Marcus Davenport Jason Neill Josiah Tauaefa Lorenzo Dantzler Trevor Harmanson Clarence Hicks Lorenzo Dantzler	66	2021
E.	mhla Rosevarias		
1.	Lorenzo Dantzler	3	2021
2.	17 with 2		
6	ıcks		
30	Igron Noill	8.5	2015
1.	JUSUITIVEIII		
1.	Marcus Davenport	8.5	2017
1. 3.	Marcus Davenport Marlon Smith	8.5	2017
3. 4.	Marcus Davenport Marlon Smith Marcus Davenport	8.5 8.0 6.5	2017 211 2016
3. 4. 5.	Marcus Davenport Marlon Smith Marcus Davenport Brandon Reeves	8.5 8.0 6.5 6.0	2017 211 2016 2011
1. 3. 4. 5.	Marcus Davenport Marlon Smith Marcus Davenport Brandon Reeves Clarence Hicks	8.5 8.0 6.5 6.0 6.0	2017 211 2016 2011 2021
1. 3. 4. 5.	Marcus Davenport Marlon Smith Marcus Davenport Brandon Reeves Clarence Hicks Trumane Bell II	8.5 8.0 6.5 6.0 6.0 5.0	2017 211 2016 2011 2021 2021
1. 3. 4. 5.	Jason Neill Marcus Davenport Marlon Smith Brandon Reeves Clarence Hicks Trumane Bell II ckles for Loss		
1. 3. 4. 5.	eklos for Loss		
1. 3. 4. 5.	eklos for Loss		
1. 3. 4. 5.	eklos for Loss		
1. 3. 4. 5.	eklos for Loss		
1. 3. 4. 5.	eklos for Loss		
1. 3. 4. 5.			

«LONGEST PLAYS »

LONGEST PLAYS

Yards Player	Play	TD	Opponent	Date
92Jarveon Wi	lliams Rush	N	vs. Southern Miss	10/8/16
87Kam Jones	Kickoff Return	N	at Florida Atlantic	9/27/14
85Jarveon Wi	lliams Rush	Y	vs. Colorado State	9/26/15
84Kenny Harr	ison Kickoff Return	N	at Georgia State	9/15/12
84 <u>Kam Jones</u>	Rush	Y	at Tulsa	11/2/13
82Kenny Bias	Reception	Y	at New Mexico State	9/29/12
82Triston Wad	le Interception Retu	rnY	at Tulsa	11/2/13
82Michael Eg	wuagu Blocked FG Retu	rnY	at Louisiana Tech	11/12/16
81Rashad Wis	dom Interception Retu	rnY	at Texas State	9/12/20
81Sincere Mc	Cormick Rush	N	vs. Rice	10/16/21
80Jalen Rhode	es Rush	Y	vs. Southern Miss	10/8/16

LONGEST RUSHES

Yards Player	TD	Opponent	Date
92Jarveon Williams	N	vs. Southern Miss	10/8/16
85Jarveon Williams	Y	vs. Colorado State	9/26/15
84Kam Jones	Y	at Tulsa	11/2/13
81Sincere McCormick	N	vs. Rice	10/16/21
80Jalen Rhodes	Y	vs. Southern Miss	10/8/16
78Jarveon Williams	Y	vs. Rice	11/21/15
77Evans Okotcha	Y	vs. Minot State	11/17/11
75Sincere McCormick	Y	at UTEP	11/6/21
73Tyrell Clay	N	vs. Rice	10/21/17
71Brett Winnegan	Y	at Texas State	9/23/17
71 Frank Harris	N	vs. North Texas	11/28/20
70David Glasco II	N	vs. Southern Miss	11/13/14

LONGEST PASSES

Yards Player	TD	Opponent	Date
82Eric Soza (to Kenny Bias)	Y	at New Mexico State	9/29/12
77Dalton Sturm (to Josh Stewart)	N	vs. Southern Miss	10/8/16
75Dalton Sturm (to Josh Stewart)	Y	at Rice	10/15/16
75Lowell Narcisse (to Joshua Cephus)	Y	vs. Southern Miss	11/16/19
75Frank Harris (to Zakhari Franklin)	Y	at Lousiana Tech	10/23/21
73Dalton Sturm (to Kerry Thomas Jr.)	Y	vs. Charlotte	11/26/16
71Dalton Sturm (to Kerry Thomas Jr.)	Y	vs. Southern Miss	10/8/16
69Ryan Polite (to Evans Okotcha)	Y	vs. San Jose State	10/20/12
67Eric Soza (to Kenny Bias)	Y	vs. Oklahoma State	9/7/13
65Lowell Narcisse (to Zakhari Franklin)	N	at Old Dominion	11/9/19
63Eric Soza (to David Morgan II)	N	vs. Northeastern State	9/3/11
63Eric Soza (to Brandon Freeman)	Y	vs. Bacone	9/24/11

LONGEST KICKOFF RETURNS

Yards Player	TD	Opponent	Date
87Kam Jones			
84Kenny Harrison	N	at Georgia State	9/15/12
65Brett Winnegan	N	vs. Army	9/14/19
57Matt Guidry	N	at Middle Tennessee	11/5/16
51Brett Winnegan	N	at North Texas	10/14/17
48Matt Guidry	N	vs. Charlotte	11/26/16
44Matt Guidry	N	at Louisiana Tech	11/25/17
44B.J. Daniels	N	at Louisiana Tech	11/30/19
43Brennon Dingle	N	vs. Middle Tennessee	9/25/20
43Dadrian Taylor	N	vs. UNLV	10/2/21
41Kenny Harrison	N	vs. Bacone	9/24/11
41Dadrian Taylor	N	vs. Lamar	9/11/21

LONGEST PUNT RETURNS

Yards Player	TD	Opponent	Date
79Kenny Harrison	Y	vs. Texas State	_ 11/24/12
76Sheldon Jones	Y	vs. Lamar	9/11/21
62Kenny Harrison	N	vs. Oklahoma State	9/7/13
54Kenny Harrison	N	vs. Northwestern Oklahoma State	9/22/12
54Aaron Grubb	N	vs. Northwestern Oklahoma State	9/22/12
38Sheldon Jones	N	at Western Kentucky	10/9/21
36Matt Guidry	N	at Louisiana Tech	_ 11/12/16
34Kenny Harrison	N	vs. Arizona	9/4/14
33Sheldon Jones	N	vs. Middle Tennessee	9/18/21
31Kenny Harrison	N	at Oklahoma State	9/13/14

LONGEST INTERCEPTION RETURNS

Yards	Player	TD	Opponent	Date
82	Triston Wade			
81	_Rashad Wisdom	_Y	at Texas State	9/12/20
67	_Jason Neill	_Y	vs. Minot State	11/17/11
58	_Dadrian Taylor	_Y	at Texas A&M	_ 11/2/19
51	_Dadrian Taylor	_Y	at Louisiana Tech	_10/23/21
49	_Corey Mayfield Jr	_Y	vs. Rice	10/16/21)
44	_Antonio Parks	Ν	vs. Southern Miss	_ 11/13/21
40	_Michael Egwuagu	_Y	at UTEP	10/3/15
40	Trevor Harmanson	_Y	vs. Rice	10/16/21
38	_Triston Wade	_Y	vs. Northwestern Oklahoma State	9/22/12
36	_Mauricio Sanchez	Ν	at Houston	_8/29/14
35	_Nate Gaines	Ν	at Louisiana Tech	11/25/17
34	_Rashad Wisdom	_Y	vs. Rice	10/19/19
32	_Trevor Baker	Ν	at UTEP	_10/3/15

LONGEST FUMBLE RETURNS

Yards Player	TD	Opponent	Date
	_ N _	vs. North Texas	10/29/16
50Steven Kurfehs	Y	vs. San Jose State	10/20/12
44Charles Wiley	Y	vs. Lamar	9/11/21
34Marcus Davenport	Y	vs. Rice	10/21/17
27Lorenzo Dantzler	Y	vs. Texas State	9/22/18
22Josiah Tauaefa	Y	at Texas State	9/23/17
16Crosby Adams III	Y	vs. UAB	10/26/13
16Crosby Adams III	N	vs. Tulane	11/9/13

LONGEST FIELD GOALS

<u>Yards</u>	Player	Opponent	Date
	_Sean lanno	at Florida Atlantic	9/27/14
51	_Jared Sackett	vs. UTEP	9/29/18
51	_Sean lanno	_ at South Alabama	9/1/12
51	_Daniel Portillo	vs. Kansas State	9/12/15
51	_Hunter Duplessis	_ at UTEP	11/6/21
50	_Hunter Duplessis	_vs. Army	10/17/20
49	_Hunter Duplessis	_ at Florida Atlantic	10/31/20
49	_Hunter Duplessis	_vs. UTEP	11/14/20
48	_Sean lanno	vs. South Alabama	10/8/11
48	_Hunter Duplessis	_ at UAB	10/3/20
47	_Sean lanno	_ at South Alabama	_9/1/12
47	_Jared Sackett	vs. Baylor	_9/8/18

LONGEST PUNTS

Yards	Player	OpponentDate
69	_Kristian Stern _	at Oklahoma State9/13/14
67	_Lucas Dean	at Florida Atlantic10/31/20
63	_Yannis Routsas	vs. Baylor9/8/18
62	_Yannis Routsas	at UTEP10/3/15
61	_Yannis Routsas	at North Texas 10/14/17
60	_Kristian Stern _	at Tulsa 11/2/13
60	_Yannis Routsas	at Old Dominion9/24/16

LONGEST PLAYS AGAINST

*	longest	of	each	type	of	р	lay	
---	---------	----	------	------	----	---	-----	--

Yards	Player	Play	TD_	Team	Date
				UTEP	
96	_William Jackson	Interception Return	Y	Houston	9/28/13
91	_Jeremiah Haydel	Punt Return	Y	Texas State	9/12/20
85	_Cayleb Jones	Pass (Anu Solomon) _	Y	Arizona	9/4/14
89	_Ito Smith	Rush	Y	Southern Miss	10/7/17
78	_Brandon Wilson	Blocked FG Return	Y	Houston	9/28/13
74	_Marcus Ripley	Punt		Texas State	9/23/17
54	Zane Gonzalez	Field Goal		Arizona State	9/16/16
45	_SaQwan Edwards	Fumble Return	Y	New Mexico	8/31/13
45	_Kishawn McClain	Fumble Return	Y	North Texas	_ 10/31/15

« GAME SUPERLATIVES »

100-PLUS RUSHING YARDS (41)

Yards	Player	Att	Opponent	Da
			vs. North Texas	
97	Sincere McCormick	29	at Texas State	9/12/2
89	Sincere McCormick	22	at UTEP	10/5/
			at Charlotte	
84	Sincere McCormick	42	at Memphis	9/25/
74	Jalen Rhodes	15	at Texas State	9/23/
73	Sincere McCormick	32	at Southern Miss	11/21/2
70	Jarveon Williams	13	vs. Colorado State	9/26/
69	Sincere McCormick	21	at UTEP	11/6/
65	Jalen Rhodes	14	vs. Southern Miss	10/8/
65	Sincere McCormick	37	vs. Louisiana Tech	10/24/2
63	Jarveon Williams	22	vs. Rice	11/21/
			vs. Rice	
50	Sincere McCormick	22	at UAB	10/3/2
			at Tulsa	
			at Old Dominion	
			at UTEP	
			vs. Army	
			at New Mexico	
			vs. UTEP	
			vs. UIW	
			vs. Southern Miss	
			vs. Louisiana	
			at Western Kentucky	
			at Louisiana Tech	
			at Illinois	
			vs. Rice	
			at UTEP	
			vs. North Texas	
			at Louisiana Tech	
			at Middle Tennessee	
			vs. Southern Miss	
			vs. Bacone	
			vs. Minot State	
			vs. Louisiana Tech	
			vs. Middle Tennessee	
			at North Texas	
			vs. UTEP	
			vs. Stephen F. Austin	
			at Baylor	
			vs. Northeastern State	

300-PLUS PASSING YARDS (9)

Yards	Player	Comp-Att-Int	Opponent	Date
367	Dalton Sturm	27-43-1	vs. Southern Miss	10/7/17
349	Frank Harris	28-38-1	at Western Kentucky	10/9/21
332	Blake Bogenschutz	25-43-1	at Arizona	9/3/15
325	Lowell Narcisse	21-40-1	vs. Southern Miss	11/16/19
316	Eric Soza	29-40-3	vs. Houston	9/28/13
314	Eric Soza	23-41-0	at Louisiana Tech	11/3/12
312	Frank Harris	22-26-0	vs. UTEP	11/14/20
308	Eric Soza	24-41-2	vs. Oklahoma State	9/7/13
302	Ryan Polite	20-32-1	vs. San Jose State	10/20/12

100-PLUS RECEIVING YARDS (25)

	Player		Opponent	Date
			vs. UNT	11/24/18
160	De'Corian Clark	7	at Western Kentucky	10/9/21
155	Zakhari Franklin	10	at Illinois	9/4/21
145	Kerry Thomas Jr	5	vs. Charlotte	11/26/16
138	Zakhari Franklin	12	vs. Army	10/17/20
134	Zakhari Franklin	6	at Old Dominion	11/9/19
120	Kam Jones	8	at McNeese State	11/12/11
119	Zakhari Franklin	6	vs. Middle Tennessee	9/25/20
118	Zakhari Franklin	6	vs. UTEP	11/14/20
118	Zakhari Franklin	5	at Louisiana Tech	10/23/21
115	Zakhari Franklin	5	vs. Louisiana	12/26/20
114	Zakhari Franklin	8	vs. Middle Tennessee	9/18/21
114	Zakhari Franklin	10	at UTEP	11/6/21
113	Josh Stewart	7	at Louisiana Tech	11/12/16
109	David Morgan II	9	at Arizona	9/3/15
109	De'Corian Clark	7	vs. UNLV	10/2/21
108	Brandon Freeman	5	at UC Davis	10/15/11
108	Greg Campbell Jr	10	vs. Southern Miss	10/7/17
106	Kerry Thomas Jr	10	vs. Marshall	11/18/17
106	Joshua Cephus	8	vs. Southern Miss	11/13/21
103	Kam Jones	7	at Sam Houston State	10/1/11
103	Kam Jones	5	vs. South Alabama	10/8/11
103	Josh Stewart	2	at Rice	10/15/16
101	Cole Hubble	3	at Louisiana Tech	11/3/12
			vs. Southern Miss	

12-PLUS	TACKLES	(40)	
---------	---------	------	--

No.	Player	UA-A	Opponent	Date
19	Jamal Ligon			9/25/20
	Cody Rogers			
16	Kelechi Nwachuku	9-7	vs. Army	10/17/20
15	Duke Wheeler	10-5	vs. Louisiana Tech	10/10/15
15	Josiah Tauaefa	2-13	at Old Dominion	9/24/16
14	Duke Wheeler	11-3	at Charlotte	11/14/15
14	Andrew Martel	10-4	at Southern Miss	10/20/18
14	C.J. Levine	4-10	at Marshall	11/17/18
14	Josiah Tauaefa	8-6	vs. North Texas	11/24/18
13	Steven Kurfehs		at Southern Utah	9/17/11
13	Steven Kurfehs	9-4	at Sam Houston State	10/1/11
13	Brandon Reeves	4-9	vs. McNeese State	11/10/12
13	Duke Wheeler	6-7	vs. Old Dominion	11/7/15
13	Duke Wheeler	8-5	vs. Middle Tennessee	11/28/15
13	Josiah Tauaefa	9-4	vs. Alabama State	9/3/16
13	Josiah Tauaefa	7-6	vs. Louisiana Tech	10/13/18
13	Josiah Tauaefa	5-8	at Southern Miss	10/20/18
13	Darryl Godfrey	5-8	vs. FIU	11/10/18
13	Rashad Wisdom	9-4	at Florida Atlantic	10/31/20
13	Rashad Wisdom	6-7	vs. Louisiana	12/26/20
13	Rashad Wisdom	11-2	at Western Kentucky	10/9/21
12	Mauricio Sanchez	6-6	at Sam Houston State	10/1/11
12	Steven Kurfehs	9-3	vs. South Alabama	10/8/11
	Mark Waters			
12	Brandon Reeves	4-8	at South Alabama	9/1/12
12	Brandon Reeves	3-9	at New Mexico State	9/29/12
12	Brandon Reeves	6-6	at Rice	10/13/12
12	Nic Johnston	6-6	at Louisiana Tech	11/3/12
12	Triston Wade	9-3	at Arizona	9/14/13
12	Triston Wade	7-5	vs. Houston	9/28/13
12	Jens Jeters	4-8	vs. Southern Miss	11/13/14
	Nate Gaines			
12	Michael Egwuagu	5-7	at Colorado State	9/10/16
12	Josiah Tauaefa	5-7	vs. Southern Miss	10/8/16
12	La'Kel Bass	2-10	at Rice	10/15/16
12	C.J. Levine	7-5	at Southern Miss	10/20/18
12	Les Maruo	8-4	at Southern Miss	10/20/18
	C.J. Levine			
	Les Maruo			
12	Josiah Tauaefa	1-11	at Marshall	11/17/18

2-PLUS SACKS (27)

No	Player	Yds	Opponent	Date
4.0	Marlon Smith	27	vs. McMurry	9/10/11
3.0	Robert Singletary			
2.5	Marcos Curry	12	vs. Southern	9/16/17
2.5	Marcus Davenport	24	at North Texas	10/14/17
	Josiah Tauaefa		vs. Texas State	9/22/18
2.5	Clarence Hicks	18	at Louisiana Tech	10/23/21
2.0	Marlon Smith	16	at UC Davis	10/15/11
2.0	Codie Brooks	10	vs. Oklahoma State	9/7/13
2.0	Codie Brooks	99	at Marshall	10/5/13
2.0	Robert Singletary	16	at Marshall	10/5/13
2.0	Cody Rogers		vs. UTEP	10/25/14
2.0	Jason Neill	15	vs. North Texas	10/31/15
2.0	Jason Neill	9	at Charlotte	11/14/15
2.0	Marcus Davenport	6	vs. Rice	11/21/15
2.0	Jason Neill		vs. Rice	11/21/15
2.0	Marcus Davenport	2	vs. Alabama State	9/3/16
2.0	Josiah Tauaefa	14	vs. Alabama State	9/3/16
2.0	La'Kel Bass	12	at Middle Tennessee	11/5/16
2.0	Marcus Davenport	10	at Louisiana Tech	11/12/16
2.0	Marcus Davenport		vs. Rice	10/21/17
2.0	Lorenzo Dantzler	14	vs. UIW	8/31/19
2.0	Jarrod Carter-McLin	13	at UTEP	10/5/19
2.0	Jaylon Haynes	4	vs. Stephen F. Austin	9/19/20
2.0	Trumane Bell II	25	vs. Middle Tennessee	9/18/21
	Clarence Hicks			
2.0	Dadrian Taylor	10	vs. UNLV	10/2/21

2-PLUS INTERCEPTIONS (4)

No.	Player	Yds	Opponent	Date
2	Triston Wade	93	at Tulsa	11/2/13
2	Nate Gaines	11	at UTEP	10/3/15
2	Bennett Okotcha	14	at Southern Miss	10/17/15
2	Clayton Johnson	10	Rice	10/21/17

« OPPONENT SINGLE-GAME RECORDS »

TEAM

Points: 69, Oklahoma State, 9/19/15 Touchdowns: 9, Oklahoma State, 9/19/15; Louisiana Tech, 11/12/16; Baylor, 9/7/19 First Downs: 35, Western Kentucky, 10/9/21 Rushing Attempts: 60, Army, 10/17/20 Rushing Yards: 419, UAB, 11/3/18 Rushing Touchdowns: 5, Baylor, 9/7/19; Texas A&M, 11/2/19 Passing Completions: 35, Oklahoma State, 9/7/13 Passing Attempts: 60, Western Kentucky, 10/9/21 Passing Yards: 523, Western Kentucky, 10/9/21 Passing Touchdowns: 6, Oklahoma State, 9/7/13 Total Plays: 89, Southern Miss, 10/8/16; Middle Tennessee, 9/25/20; Western Kentucky, 10/9/21 Total Offense: 670, Western Kentucky, 10/9/21 Third-Down Conversions: 12 (of 20), Rice, 11/8/14 Fourth-Down Conversions: 4 (of 5), Charlotte, 11/14/15 **Turnovers:** 6, Houston, 8/29/14 Tackles For Loss: 15, Arizona State, 9/1/18 Sacks: 9, Arizona State, 9/1/18 Forced Fumbles: 4, San Jose State, 10/20/12; Oklahoma State, 9/19/15 Fumble Recoveries: 5, San Jose State, 10/20/12; Oklahoma State, 9/19/15 Interceptions: 4, Houston, 9/28/13; FIU, 11/10/18 Passes Defended: 10, Marshall, 10/5/13 Safeties: 1, Sam Houston State, 10/1/11; Colorado State, 9/26/15 Extra Points: 9 (of 9), Oklahoma State, 9/19/15; 9 (of 9), Louisiana Tech, 11/12/16; 9 (of 9), Baylor, 9/7/19 Field Goals: 4, Arizona, 9/4/14; North Texas, 11/29/14; Southern Miss, 10/17/15; Arizona State, 9/16/16; UAB, 10/12/19; Louisiana Tech, 10/24/20 Kickoffs: 12, Oklahoma State, 9/19/15 **Touchbacks:** 8, Baylor, 9/7/19 Kickoff Returns: 8 (4x), last, Southern Miss, 10/8/16 Kickoff Return Yards: 185, UTEP, 11/14/20 Punts: 10 (4x) last Rice, 10/16/21 Punt Returns: 6, Sam Houston State, 10/1/11 Punt Return Yards: 149, Texas State, 9/12/20 Blocked Kicks: 2, McMurry, 9/10/11 Penalties: 15 (for 157), Louisiana Tech, 11/3/12

INDIVIDUAL

Points: 18, (5x), last, Isaiah Spiller, Texas A&M, 11/2/19 Touchdowns: 3, (5x), last, Isaiah Spiller, Texas A&M, 11/2/19 Rushing Attempts: 30, Nick Wilson, Arizona, 9/4/14; Jasen Oden, Colorado State, 9/26/15 Rushing Yards: 217, Isaiah Spiller, Texas A&M, 11/2/19 Longest Rush: 89 (TD), Ito Smith, Southern Miss, 10/7/17 Rushing Touchdowns: 3, Kenneth Dixon, Louisiana Tech, 11/3/12; Isaiah Spiller, Texas A&M, 11/2/19 Passing Completions: 34, Cody Stroud, McNeese State, 11/10/12 Passing Attempts: 49, Ryan Metz, UTEP, 10/3/15 Passing Yards: 387, Isiah Brady, Charlotte, 11/17/18 Longest Passing Completion: 85 (TD), Anu Solomon to Cayleb Jones, Arizona, 9/4/14 Passing Touchdowns: 5, Brandon Doughty, WKU, 11/22/14; Bailey Zappe, WKU (10/9/21) Total Offense: 525, Bailey Zappe, WKU, 10/9/21 Receptions: 16, Jerreth Sterns, WKU, 10/9/21 Receiving Yards: 195, Jerreth Sterns, WKU, 10/9/21 Receiving Touchdowns: 2, Denzel Mims, Baylor, 9/7/19; Marcell Barbee, Texas State, 9/12/20; Gerrit Prince, UAB, 10/3/20; Jerreth Sterns, WKU, 10/9/21 Tackles: 18, Trey Baldwin, Louisiana Tech, 10/24/20 Tackles For Loss: 4.5, Larry Ogunjobi, Charlotte, 11/14/15; Myles Garrett, Texas A&M, 11/19/16 Sacks: 4.5, Myles Garrett, Texas A&M, 11/19/16 Forced Fumbles: 2, (3x), last Nick Gathrite, UTEP, 10/25/14 Fumble Recoveries: 2, Bene Benwikere, San Jose State, 10/20/12; Deric Robertson, Oklahoma State, 9/19/15 Interceptions: 2, Kenneth Jenkins, Sam Houston State, 10/1/11; Terrell Pinson, Louisiana Tech, 10/18/14 Longest Interception Return: 96 (TD), William Jackson, Houston, 9/28/13 Interception Touchdowns: 1, (11x), last, Ezekiel Barnett, Louisiana Tech, 10/24/20 Extra Points: 8 (of 8), Ben Grogan, Oklahoma State, 9/7/13 & 9/19/15; Jonathan Barnes, Louisiana Tech, 11/12/16 Field Goals: 4, (6x), last, Jacob Barnes, Louisiana Tech, 10/24/20 Longest Field Goal: 54, Zane Gonzalez, Arizona State, 9/16/16 Kickoffs: 10, Ben Grogan, Oklahoma State, 9/19/15; Jonathan Barnes, Louisiana Tech, 11/12/16 Touchbacks: 9, Nick Vogel, UAB, 11/3/18 Kickoff Returns: 7, Stanley Johnson, Bacone, 9/24/11 Kickoff Return Yards: 167, Walter Dawn, UTEP, 11/14/20 Longest Kickoff Return: 100 (TD), Autrey Golden, UTEP, 9/21/13 Punts: 10 (2x) last Charlie Mendez, Rice, 10/16/21 Longest Punt: 74, Marcus Ripley, Texas State, 9/23/17 Punt Returns: 5, Brandon Closner, Sam Houston State, 10/1/11 Punt Return Yards: 149, Jeremiah Haydel, Texas State, 9/12/20 Longest Punt Return: 91, Jeremiah Haydel, Texas State, 9/12/20 Blocked Kicks: 1, (12x) last Zaylin Wood, Middle Tennessee, 9/18/21

« ALAMODOME SINGLE-GAME RECORDS »

TEAM

NOTE: UTSA games only

Points: 59, Houston, 9/28/13 Touchdowns: 8, UTSA vs. Bacone, 9/24/11; Oklahoma State, 9/7/13; Houston, 9/28/13 First Downs: 31, UTSA vs. Oklahoma State, 9/7/13; Florida Atlantic, 11/23/19 Rushing Attempts: 60, Army, 10/17/20 Rushing Yards: 443, UTSA vs. North Texas, 11/28/20 Rushing Touchdowns: 6, UTSA vs. Northwestern Oklahoma State, 9/22/12; UTSA vs. Southern Miss, 10/8/16 Passing Completions: 36, UTSA vs. Houston, 9/28/13 Passing Attempts: 50, UTSA vs. Oklahoma State, 9/7/13; Southern Miss, 10/8/16 Passing Yards: 518, Oklahoma State, 9/7/13 Passing Touchdowns: 6, Oklahoma State, 9/7/13 Total Plays: 89, Southern Miss, 10/8/16; UTSA vs. UTEP, 10/22/16; Middle Tennessee, 9/25/20 Total Offense: 624, UTSA vs. North Texas, 11/28/20 Turnovers: 6, UTSA vs. Houston, 9/28/13 Sacks: 6, UTSA vs. Alabama State, 9/3/16 Interceptions: 4, FIU, 11/10/18 Forced Fumbles: 6, UTSA vs. FIU, 10/11/14 Fumble Recoveries: 5, San Jose State, 10/20/12 Extra Points: 8, UTSA vs. Bacone, 9/24/11; Oklahoma State, 9/7/13; Houston, 9/28/13 Field Goals: 4, UTSA vs. Bacone, 9/24/11; Arizona, 9/4/14; UTSA vs. Southern Miss, 11/13/14; Arizona State, 9/16/16; UAB, 10/12/19; Louisiana Tech, 10/24/20 Kickoffs: 11, UTSA vs. Bacone, 9/24/11 Touchbacks: 6, Arizona State, 9/16/16 Punts: 11, UTSA vs. UTEP, 10/25/14 Blocked Kicks: 2, McMurry, 9/10/11 Penalties: 15, UTSA vs. Northwestern Oklahoma State, 9/22/12 Penalty Yards: 145, UTSA vs. UIW, 8/31/19

INDIVIDUAL

Touchdowns: 3, Kenny Bias, UTSA vs. Oklahoma State, 9/7/13; Jalen Rhodes, UTSA vs. Southern Miss, 10/8/16; Walter Dawn, UTEP, 10/22/16; Sincere McCormick, UTSA vs. Louisiana Tech, 10/24/20 Rushing Attempts: 37, Sincere McCormick, UTSA vs. Louisiana Tech, 10/24/20 Rushing Yards: 251, Sincere McCormick, UTSA vs. North Texas, 11/28/20 Longest Rush: 92, Jarveon Williams, UTSA vs. Southern Miss, 10/8/16 Rushing Touchdowns: 3, Jalen Rhodes, UTSA vs. Southern Miss, 10/8/16 Passing Completions: 34, Cody Stroud, McNeese State, 11/10/12 Passing Attempts: 48, David Washington, Old Dominion, 11/7/15 Passing Yards: 378, David Washington, Old Dominion, 11/7/15 Longest Passing Completion: 85 (TD), Anu Solomon to Cayleb Jones, Arizona, 9/4/14 Passing Touchdowns: 4 (4x), last, Dalton Sturm, UTSA vs. Southern, 9/16/17 Receptions: 13, Trent Taylor, Louisiana Tech, 10/10/15 Receiving Yards: 182, Harrison Bryant, Florida Atlantic, 11/23/19 Longest Reception: 85 (TD), Cayleb Jones, Arizona, 9/4/14 Receiving Touchdowns: 2 (50x), last Zakhari Franklin, UTSA vs. Army, 10/17/20 Tackles: 19, Jamal Ligon, UTSA vs. Middle Tennessee, 9/25/20 Tackles For Loss: 4.5, Robert Singletary, UTSA vs. FIU, 10/11/14 Sacks: 4, Marlon Smith, UTSA vs. McMurry, 9/10/11 Longest Fumble Return: 59, Michael Egwuagu, UTSA vs. North Texas, 10/29/16 Interceptions: 2, Clayton Johnson, UTSA vs. Rice, 10/21/17 Longest Interception Return: 96 (TD), William Jackson, Houston, 9/28/13 Interception Touchdowns: 1 (12x), last, Ezekiel Barnett, Louisiana Tech, 10/24/20 Extra Points: 8 (of 8), Ben Grogan, Oklahoma State, 9/7/13 Field Goals: 4, Sean Ianno, UTSA vs. Bacone, 9/24/11; Casey Skowron, Arizona, 9/4/14; Sean Ianno, UTSA vs. Southern Miss, 11/13/14; Zane Gonzalez, Arizona State, 9/16/16; Nick Vogel, UAB, 10/12/19; Jonathan Barnes, Louisiana Tech, 10/24/20 Longest Field Goal: 54, Zane Gonzalez, Arizona State, 9/16/16 Kickoffs: 10, Sean Ianno, UTSA vs. Bacone, 9/24/11 Touchbacks: 6, Zane Gonzalez, Arizona State, 9/16/16 Kickoff Returns: 8, Kam Jones, UTSA vs. Oklahoma State, 9/7/13; Tez Parks, Southern Miss, 10/8/16 Longest Kickoff Return: 95, Walter Dawn, UTEP, 11/14/20 Punts: 11, Kristian Stern, UTSA vs. UTEP, 10/25/14 Longest Punt: 66, Chris Barnes, Rice, 10/19/19 Punting Average: 58.0, Chris Barnes, Rice, 10/19/19 Punt Returns: 7, JaBryce Taylor, UTSA vs. Alabama State, 9/3/16 Longest Punt Return: 79 (TD), Kenny Harrison, UTSA vs. Texas State, 11/24/12

«THE LAST TIME»

By UTSA	D 500-YARDS TOTAL OFFENSE 562, at UTEP (11/6/21)	By UTSA	S RUSHING AND 250 YARDS PASSING Frank Harris (262 passing, 104 rushing), vs.
By OTSA By Opp.	563, Middle Tennessee (9/25/20)		DRE RECEPTIONS
	D 600-YARDS TOTAL OFFENSE	By UTSA	10, Zakhari Franklin, at UTEP (11/6/21)
By UTSA	624, vs. North Texas (11/28/20)	By Opp.	16, Jerreth Sterns, WKU (10/9/21)
Зу Орр.	670, WKU (10/9/21)		MORE TD RECEPTIONS
By UTSA	0+ MORE POINTS 52, at WKU (10/9/21)	By UTSA By Opp.	De'Corian Clark, at WKU (10/9/21) 3, Denzel Mims, Baylor (9/07/19)
By Opp.	63, Baylor (9/07/19)		LD GOALS
	HED FOR 300 YARDS	By UTSA	3, Hunter Duplessis, at UTEP (11/6/21)
By UTSA	443, vs. North Texas (11/28/20)	By Opp.	3, James McCort, Illinois (9/4/21)
Ву Орр.	305, Army (10/17/20)		LD GOALS
50+ RUSH		By UTSA	4, Sean Ianno vs. Southern Miss (11/13/14
By UTSA By Opp.	62, at Memphis (9/25/21) 50, FAU (10/31/20)	By Opp.	4, Jacob Barnes, Louisiana Tech (10/24/20
5+ RUSHIN		By UTSA	FIELD GOAL 51, Hunter Duplessis, at UTEP (11/6/21)
By UTSA	5, vs. North Texas (11/28/20)	By Opp.	53, James McCort, Illinois (9/4/21)
Зу Орр.	5, at Baylor (9/07/19)		+ TACKLES
	SED FOR 500 YARDS	By UTSA	16, Kelechi Nwachuku, vs. Army (10/17/20
By UTSA	N/A	By Opp.	18, JJ Russell, Memphis (9/25/21)
Ву Орр.	523, WKU (10/9/21)		ERCEPTED THREE PASSES
IOO-YARD By UTSA	169, Sincere McCormick, at UTEP (11/6/21)	By UTSA By Opp.	3, at UAB (10/3/20) 4, vs. FIU (11/10/18)
Зу Орр.	123, Frank Gore Jr., Southern Miss (11/13/21)		KICK (PUNT/FG/PAT) RETURNED FOR S
	YARD RUSHERS	By UTSA	[FG] Michael Egwaugu [82-yard return]
By UTSA	Sincere McCormick (189) & Lowell Narcisse (115), at UTEP (10/5/19)	, í	(blocked by Kevin Strong Jr.), at Louisiana Te
Ву Орр.	Damarcus Smith (137) & Jeffrey Wilson (127), North Texas (10/31/15)	Ву Орр.	[PUNT] Markell Rice [8-yard return]
	-YARD RUSHERS		(blocked by Chris Williams), McMurry (9/1
By UTSA By Opp.	N/A N/A	BLOCKED By UTSA	FIELD GOAL Tariq Woolen, at Marshall (11/17/18)
200-YARD		— Ву Орр.	Zaylin Wood, Middle Tennessee (9/18/21)
By UTSA	N/A		POINT AFTER TOUCHDOWN
Ву Орр.	217, Isaiah Spiller, Texas A&M (11/2/19)	By UTSA	Peter Gray, vs. Middle Tennessee (9/25/20
50-YARD R	RUSH PLAY	Ву Орр.	Ryan Duran, Army (10/17/20)
By UTSA	52, B.J. Daniels, vs. UTEP (11/14/20)	SCORED A	
Ву Орр.	54, Israel Tucker, LA Tech (11/30/19)	By UTSA By Opp.	vs. Texas State (9/22/18) Colorado State (9/26/15)
SU-YARD R By UTSA	8 USH PLAY 65, Sincere McComrick, vs. North Texas (11/28/20)		URNED FOR TD
Зу Орр.	66, Anthony Adkins, Army (10/17/20)	By UTSA	Sheldon Jones (76 yards), vs. Lamar (9/11/
	USH PLAY	Ву́ Орр.	Grayland Arnold (73 yards) at Baylor (9/0
By UTSA	75, Sincere McCormick, at UTEP (11/6/21)	INTERCEP	TION RETURNED FOR TD
Ву Орр.	73, Spencer Brown, UAB (10/3/20)	By UTSA	Dadrian Taylor (51 yards), at Louisiana Tech
		By Opp.	Ezekial Barnett (60 yards), Louisiana Tech (1 ETURNED FOR TD
By UTSA By Opp.	81, Sincere McCormick vs. Rice (10/16/21) 89, Ito Smith, Southern Miss (10/07/17)	By UTSA	Charles Wiley (44 yards), vs. Lamar (9/11/
/	RUSH PLAY	— Ву Орр.	Juwan Foggle (3 yards), Charlotte (11/26/
By UTSA	92 yards, Jarveon Williams vs. Southern Miss (10/08/16)	60+ YARD	PUNT
Ву Орр.	N/A	By UTSA	63, Lucas Dean, at Memphis (9/25/21)
	SHING TDS	By Opp.	66, Charlie Mendes, Rice (10/16/21)
By UTSA	3, Sincere McCormick, at Louisiana Tech (10/23/21) 3, Isaiah Spiller, Texas A&M (11/2/19)	70+ YARD By UTSA	N/A
Ву Орр. 200 харр		By Opp.	74, Marcus Ripley, Texas State (9/23/17)
300-YARD By UTSA	349, Frank Harris, at WKU (10/9/21)		D 20 OR MORE FIRST DOWNS
By Opp.	307, Cameron Friel, UNLV (10/2/21)	By UTSA	28, at UTEP (11/6/21)
400-YARD	PASSER	By Opp.	20, UTEP (11/6/21)
By UTSA	N/A		D 30 OR MORE FIRST DOWNS
Ву Орр.	523, Brailey Zappe, WKU (10/9/21)	By UTSA	32, at WKU (10/9/21)
	N OVER A 70-YARD PASS PLAY	By Opp.	35, WKU (10/9/21)
By UTSA By Opp.	73 yards, Dalton Sturm to Kerry Thomas Jr. vs. Charlotte (11/26/16) 75, Jason Bean to Jaelon Darden, North Texas (11/28/20)	By UTSA	DPPONENT TO LESS THAN 100 YARDS RL 62, at Louisiana Tech (10/23/21)
	MORE TD PASSES	— Ву Огод Ву Орр.	78, Louisiana Tech (10/24/20)
By UTSA	3, Frank Harris vs. UTEP (11/14/20)		OPPONENT TO LESS THAN 100 YARDS PA
ЗҮ Орр.	3, J'MarSmith, LA Tech (11/30/19)	By UTSA	52, vs. Southern Miss (11/13/21)
	MORE TD PASSES	Ву Орр.	53, Army (10/17/20)
By UTSA	6, Frank Harris at WKU (10/9/21)		N OVERTIME GAME
Ву Орр.	5, Bailey Zappe, WKU (10/9/21)	— 2 01, at Te:	xas State (9/12/20)
IOO-YARD By UTSA	RECEIVER 106, Joshua Cephus, vs. Southern Miss (11/13/21)		
ву 015А Ву Орр.	100, Joshua Cephus, vs. Soumern Miss (11/13/21) 107, Smoke Harris, Louisiana Tech (10/23/21)		
	RECEIVER		
By UTSA	N/A		
у Орр.	N/A		
	S RECEIVING BY TWO OR MORE PLAYERS		
By UTSA	Greg Campbell Jr. (108) & Josh Stewart (101) vs. Southern Miss (10/7/17) Jerreth Sterns (195) Mitchell Tinsley (102) WKU (10/9/21)		

Jerreth Sterns (195), Mitchell Tinsley (102), WKU (10/9/21)

Frank Harris (262 passing, 104 rushing), vs. SFA (9/19/20) By UTSA **10 OR MORE RECEPTIONS** By UTSA 10, Zakhari Franklin, at UTEP (11/6/21) By Opp. 16, Jerreth Sterns, WKU (10/9/21) THREE OR MORE TD RECEPTIONS By UTSA De'Corian Clark, at WKU (10/9/21) By Opp. 3, Denzel Mims, Baylor (9/07/19) THREE FIELD GOALS By UTSA 3, Hunter Duplessis, at UTEP (11/6/21) by Opp. 3, James McCort, Illinois (9/4/21) FOUR FIELD GOALS By UTSA 4, Sean Ianno vs. Southern Miss (11/13/14) 4, Jacob Barnes, Louisiana Tech (10/24/20) By Opp. **50+ YARD FIELD GOAL** 51, Hunter Duplessis, at UTEP (11/6/21) By UTSA By Opp. 53, James McCort, Illinois (9/4/21) MADE 15+ TACKLES By UTSA 16, Kelechi Nwachuku, vs. Army (10/17/20) 18, JJ Russell, Memphis (9/25/21) Ву Орр. TEAM INTERCEPTED THREE PASSES By UTSA 3, at UAB (10/3/20) 4, vs. FIU (11/10/18) By Opp. BLOCKED KICK (PUNT/FG/PAT) RETURNED FOR SCORE By UTSA [FG] Michael Egwaugu [82-yard return] (blocked by Kevin Strong Jr.), at Louisiana Tech (11/12/16) [PUNT] Markell Rice [8-yard return] By Opp. (blocked by Chris Williams), McMurry (9/10/11) **BLOCKED FIELD GOAL** By UTSA Tarig Woolen, at Marshall (11/17/18) Zaylin Wood, Middle Tennessee (9/18/21) By Opp. **BLOCKED POINT AFTER TOUCHDOWN** By UTSA Peter Gray, vs. Middle Tennessee (9/25/20) Ryan Duran, Army (10/17/20) By Opp. SCORED A SAFETY By UTSA vs. Texas State (9/22/18) ý Opp. Colorado State (9/26/15) PUNT RETURNED FOR TD By UTSA Sheldon Jones (76 yards), vs. Lamar (9/11/21) By Opp. Grayland Arnold (73 yards) at Baylor (9/07/19) INTERCEPTION RETURNED FOR TD **Bv UTSA** Dadrian Taylor (51 yards), at Louisiana Tech (10/23/21) By Opp. Ezekial Barnett (60 yards), Louisiana Tech (10/24/20) FUMBLE RETURNED FOR TD Charles Wiley (44 yards), vs. Lamar (9/11/21) **Bv UTSA** Juwan Foggle (3 yards), Charlotte (11/26/16) By Opp. 60+ YARD PUNT By UTSA 63, Lucas Dean, at Memphis (9/25/21) by Opp. 66, Charlie Mendes, Rice (10/16/21) 70+ YARD PUNT By UTSA N/A 74, Marcus Ripley, Texas State (9/23/17) By Opp. **RECORDED 20 OR MORE FIRST DOWNS** By UTSA 28. at UTEP (11/6/21) By Opp. 20, UTEP (11/6/21) **RECORDED 30 OR MORE FIRST DOWNS** 32, at WKU (10/9/21) By UTSA By Opp. 35, WKU (10/9/21) LIMITED OPPONENT TO LESS THAN 100 YARDS RUSHING By UTSA 62, at Louisiana Tech (10/23/21) 78, Louisiana Tech (10/24/20) By Opp. LIMITED OPPONENT TO LESS THAN 100 YARDS PASSING By UTSA 52, vs. Southern Miss (11/13/21) by Opp. 53, Army (10/17/20) PLAYED AN OVERTIME GAME 2 OT, at Texas State (9/12/20)

By Opp.