MARK WALLINGTON • 0: (702) 895-4472 • C: (702) 528-6291 • EMAIL: mark.wallington@unlv.edu • @UNLVFBSID SARAH MICINSKI • 0: (702) 895-3207 • C: (509) 499-4656 • EMAIL: sarah.micinski@unlv.edu • @sarahsaj25

2021 REBEL QUICK FACTS

 ELEVATION:
 2,100 Feet

 FOUNDED:
 1957

 ENROLLMENT:
 31,142

ALL-TIME RECORD: 254-349-4 (54th year)

MW RECORD: 46-118 (23rd year)

RECORD IN STADIUM: 0-6 (2nd year)

HEAD COACH: Marcus Arroyo (SJSU '03)

ARROYO UNLV REC: 0-10 (2nd year)





GAME 5 ESFIT+

UNLV REBELS (0-4/0-1 Mountain West)

at

UTSA (4-0/1-0 Conference USA)

DATE: Saturday, Oct. 2, 2021

KICKOFF: 3:02 pm PT

SITE: Alamodome (36,582/Artificial Turf), San Antonio, TX

STREAM: ESPN+ (Doug Anderson & LaDarrin McLane)

RADIO: ESPN 1100 AM & 100.9 FM (Russ Langer, Caleb Herring & Steve Cofield)

ONLINE: Live Stats at www.unlvrebels.com



UNLV (0-4/0-1) heads to San Antonio for a first-ever meeting with **UTSA** (4-0/1-0) Saturday ... The game, which marks UNLV's first trip to the Lone Star State since playing at Houston in 2014, will be available on the digital streaming platform <u>ESPN+</u>, which requires a subscription ... This marks the second time in the first five weeks that the Rebels will face a team for the first time, joining the season-opener vs. Eastern Washington ... Last time out, the Rebels opened Mountain West play with a 38-30 loss at No. 18 Fresno State while the Roadrunners remained unbeaten with a 31-28 win at Memphis ... UNLV just finished playing three consecutive ranked FBS teams for the first time in program history and the Rebels' first five opponents, including UTSA (which is receiving votes in both polls) currently boast an eye-popping combined record of 17-4 ... UNLV stands 13-6 vs. programs

FBS ACTIVE CAREER RUSH LEADERS*

1.	3,296	Charles Williams	UNLV		
2.	3,090	Shai Werts (now a WR)	Louisville		
3.	3,003	Mohamed Ibrahim	Minnesota		
4.	2,992	Shamari Brooks	Tulsa		
5.	2,975	Ronnie Rivers	Fresno State		
6.	2,902	Sincere McCormick	UTSA		
*Reflects net yards gained on FBS level only					

currently in C-USA but has played against a team that was in the league at the time of the game just twice — a loss to North Texas in the 2014 Heart of Dallas Bowl and a home win over UTEP in 2018 ... The Roadrunners will return the game by coming to Allegiant Stadium on Sept. 25, 2027 ... The storied Alamodome will become the fifth indoor stadium that the Rebels will compete in, joining their own new home at Allegiant Stadium, the Houston Astrodome (1990), Idaho's Kibbie Dome (1977, 2010, 2017) and Idaho State's Holt Arena (1970, 1975) ... UNLV's Super Senior Charles Williams heads in with the most career net rushing yards gained on the FBS level (3,296) among all current players. UTSA's Sincere McCormick is sixth on that list with 2,902. Liberty's Joshua Mack has more career rush yards but a majority of them were gained on the FCS level before transferring to his current school ... UNLV PK Daniel Gutierrez has made 12 consecutive field goals, which is tied for the fourth-longest streak in the nation ... UTSA becomes the 10th school from the state of Texas that UNLV has faced (TCU, Houston, SMU, UTEP, North Texas, Rice, Baylor, West Texas A&M and Prairie View A&M) ... 11 current Rebels are Texas high school grads: Kevon Ivy (Dallas); Marsel McDuffie and Deamikkio Nathan (Grand Prairie); Johnathan Baldwin, Patrick Ballard and Ricky Johnson (Houston); Brennon Scott (Lancaster); Eliel Ehimare (Katy); Jaylen Lane (Pearland); Cameron Oliver (Richmond); and Phillip Hill (Spring).

DATE	OPPONENT TI	ME/SCORE	TV	SERIES	ATTEND	THE NOTE TO KNOW
Sept. 2	EASTERN WASH.	L, 35-33 (20T)	Stadium	EWU 1-0	21,970	Rebs score final 14 points in regulation to force OT
Sept. 11	at #23/25 Arizona State	L, 37-10	ESPN2	Tied 1-1	42,918	ASU scores final 23 points after halftime to pull away
Sept. 18	#14/14 IOWA STATE	L, 48-3	CBS SN	ISU 5-1	35,193	7th-largest crowd to see UNLV play in Las Vegas
Sept. 24	at #22/25 Fresno State	L, 38-30	CBS SN	FS 17-7	35,093	Bulldogs rally for final nine points to take thriller
Oct. 2	at UTSA	3:00 pm PT	ESPN+	First Meeting	1	Rebels with rare game vs. Conference USA opponent
Oct. 16	UTAH STATE	4:00 pm PT	CBS SN	USU 17-7		UNLV looking for first win over USU in MW play (0-4)
Oct. 21	SAN JOSE STATE (HC)	8:00 pm PT	CBS SN	SJSU 17-7-1		Rebels prevailed last time the Spartans visited in '19
Oct. 29	at UNR	7:00 pm PT	CBS SN	UNR 27-19		UNLV is 3-1 in last four trips to Mackay Stadium
Nov. 6	at New Mexico	4:00 pm PT	Stadium	Tied 12-12		Rebels have won two straight in Albuquerque
Nov. 13	HAWAI'I	1:00 pm PT	Spectrum Sports	UH 18-12		Ninth Island Trophy on the line again vs. Warriors
Nov. 19	SAN DIEGO STATE	8:30 pm PT	CBS SN	SDSU 20-10		Friday Night Lights: Senior home finale kicks off at 8:30
Nov. 26	at Air Force	12:30 pm PT	CBS SN	AFA 16-6		UNLV ends regular season at AFA for 1st time since 2001



2021 REBEL RUNDOWN

Record:	0-4
Home:	0-2
Away:	0-2
Day Games (Start before 5 pm):	0-0
Night Games (Start after 5 pm):	0-4
TV Games:	0-4
on CBS Sports Network	0-2
on Stadium	0-1
on ESPN2	0-1
on Spectrum	0-0
When Scoring First:	0-2
When Opponent Scores First:	0-2
When Leading at Halftime:	0-2
When Trailing at Halftime:	0-2
When Tied at Halftime:	0-0
When Leading After 3rd Quarter:	0-0
When Trailing After 3rd Quarter:	0-4
In Overtime Games:	0-1
When Scoring <20 Points:	0-2
When Scoring 20-29 Points:	0-0
When Scoring 30+ Points:	0-2
When Allowing <20 Points:	0-0
When Allowing 20-29 Points:	0-0
	0-0
When Allowing 30+ Points:	
When Rushing <100 Yards:	0-2
When Rushing 100-199 Yards:	0-2
When Rushing 200+ Yards:	0-0
When Passing <200 Yards:	0-3
When Passing 200-299 Yards:	0-1
When Passing 300+ Yards:	0-0
When <300 Yards Total Offense:	0-2
When 300+ Yards Total Offense:	0-2
When Allowing <100 Yds Rush:	0-2
When Allowing 100-199 Yds Rush:	0-1
When Allowing 200+ Yds Rush:	0-1
When Allowing <200 Yds Pass:	0-1
When Allowing 200-299 Yds Pass:	0-0
When Allowing 300+ Yds Pass:	0-3
When Allowing 400+ Yds Tot Off:	0-4
When Having 100-Yard Rusher:	0-2
When Allowing 100-Yard Rusher:	0-2
When Making No Turnovers:	0-1
When Making 1-2 Turnovers:	0-3
When Making 3+ Turnovers:	0-0
When No Takeaways:	0-0
When 1-2 Takeways:	0-3
When 3+ Takeaways:	0-3
When More Time of Poss:	
	0-2
When Playing on Artificial Turf:	0-3
When Playing on Natural Grass:	0-1
When Game Decided by TD or Less:	0-2
When Game Decided by EG or Less:	Λ1

#BEaREBEL

REBELATIONS...

The Rebels are one of 11 teams still perfect in the red zone this season (12-12) and one of just nine at 100% after having made double-digit trips inside the opponent 20-yard line ... After finishing last year at minus-four in turnovers, UNLV sits at plus-two this season, which is tied for 42nd in the FBS ... UNLV started a different quarterback in the first three games of the season (all of whom were making their first collegiate start) before Doug Brumfield took the opening snap at Fresno State for his second start. Former TCU transfer Justin Rogers started the season-opener before Brumfield relieved him in the second half. Brumfield then started at ASU before behing knocked out with an injury. That necessitated true freshman **Cameron** Friel making his collegiate debut vs. Iowa State in Week Three, making him the first true freshman to start at QB for UNLV since Omar Clayton in 2007 ... UNLV has already had four QBs attempt passes this fall as the ISU game also saw the Rebel debut of walk-on grad transfer Tate Martell, a summer addition who starred at Las Vegas' Bishop Gorman High School before signing with Ohio State and then transferring to Miami ... Brumfield, who threw his first two collegiate touchdown passes last week in Fresno, has led his team to scoring 58 of its 76 total points (76%) this season despite only appearing in all or parts of eight of 16 quarters (50%) ... As a rookie in 2020, Brumfield played in the final two games of the season, spelling six-game starting senior Max Gilliam ... During last year's abbreviated six-date schedule, UNLV started the same quarterback (Gilliam) for every game in a season for the first time since local product **Jon Den**ton out of Green Valley High School started all 12 in 1996 ... UNLV RB Charles Williams, who is a 2016 graduate of Fresno's Bullard High School, had his fifth and final meeting with Fresno State and ran for 102 yards and caught a career-high 96 receiving yards. In his career, the Chuck Wagon ended up averaging 109 rushing yards per game vs. his hometown Bulldogs ... The Rebels already have four interceptions (coming from three different players, including two from Phillip Hill) after only picking off two passes all of last season ... Senior Tyleek Collins was outstanding vs. Fresno State on Friday, hauling in four passes for 88 yards and rushing once for seven yards to go with 62 kickoff return yards and a long punt return that was wiped out by a penalty. The highlight came on the very first play of the second half when Brumfield found Collins for a screen that popped for an 80-yard touchdown that tied for the ninth-longest pass play in UNLV history ... Las Vegas native and former TCU transfer Adam Plant Jr. leads the team with two

SUPER SENIORS

Clayton Bradley (OL)
Giovanni Fauolo Sr. (TE)*
Julio Garcia II (OL)*
Daniel Godfrey (TE)*
Farrell Hester II (ILB)
Aaron Lewis (DB)
Kolo Uasike (DL)
Vic Viramontes (ILB)
Charles Williams (RB)*
*Sixth season at UNLV

QB sacks ... UNLV's roster includes nine Super Seniors made possible when the NCAA did not count 2020 against player eligibility because of COVID-19. The unusual group of Rebels includes four sixth-year players and one -- offensive lineman Clayton Bradley, who transferred to Las Vegas as a sixth-year graduate of USC a year ago and chose to play one more fall -- who is one of 18 players lining up for their SEVENTH season across the FBS this fall ... UNLV features four new full-time assistant coaches in 2021 (OL coach TJ Woods, WRs Jonathan Krause, CBs Clay Jennings and TEs Nate Longshore, the latter of whom spent 2020 as offensive analyst) as the staff continues to bring impressive combined on-field experience to Las Vegas. Not only is head coach Marcus Arroyo the first former Power Five coordinator to take over the Rebels, of his 10 current full-time assistant coaches, five came directly from P5 programs

spread out among the Pac-12 (3) and Big 12 (2). UNLV's head coach, offensive coordinator and defensive coordinator also boast NFL experience on their resumes. Arroyo was the interim offensive coordinator for the Tampa Bay Buccaneers in 2014, defensive coordinator **Peter Hansen** spent three years with the San Francisco 49ers in between stints at Stanford, and offensive coordinator **Glenn Thomas** spent six years with the Atlanta Falcons ... UNLV has not returned a punt for a touchdown in 20 years -- the longest drought in the nation. The last Rebel to do it was **Troy Mason**, who went 52 yards vs. San Diego State on Oct. 13, 2001, at Sam Boyd Stadium ... UNLV attracted no less than five Power 5 transfers from the portal this off-season: Former USC lineman **Connor Murphy** and former Arizona lineman **Kylan Wilborn** are both grad transfers on the two-deep while WR **Jordan Jakes** (Indiana), RB **Jayvaun Wilson** (Oregon) and walk-on QB Martell (Ohio State & Miami) are competing for time.

SIMPLY REB, PLEASE!

Please remember, UNLV (acronym on all references, please) is home to the **REBEL** football team -- not the Runnin' Rebels! Only the men's basketball team at UNLV is nicknamed the Runnin' Rebels.





ALLEGIANT STADIUM: HOME OF THE REBELS

allegiant stadium

Groundbreaking: Nov. 13, 2017 **Construction:** Jan. 2018-July 2020

First Football Game: Raiders vs. Saints, Sept. 21, 2020 First UNLV Game: Rebels vs. UNR, Oct. 31, 2020

Cost: \$1.9 billion **Capacity:** 65,000

Playing Surfaces: Artificial for UNLV/Natural Grass for NFL

Suites: 127 Club Seats: 8,000 Escalators: 48

Elevators: 22 Doors: 2,200 Structural Steel: 28.000 tons

Trees Planted: 425

Concrete: 105,000 cubic yards (enough to build a sidewalk from LA to Vegas)
South Video Board: 11,000 square feet



2021 RED ZONE REDUX

O I I				
	Atts	Scores	TD	FG
EASTERN WASH	5	5	3	2
at ASU	2	2	1	1
IOWA STATE	1	1	0	1
at Fresno State	4	4	3	1
at UTSA				

UTAH STATE SAN JOSE STATE at UNR at New Mexico HAWAI'I at San Diego State at Air Force

SEASON TOTAL 12 12 7 5
PCT. SCORING IN RED ZONE: 100%
PCT. SCORING TD IN RED ZONE: 58%

OPPONENTS

	Atts	Scores	TD	FG
EASTERN WASH	5	3	1	2
at ASU	6	5	4	1
IOWA STATE	7	6	5	1
at Fresno State	4	4	2	2
at UTSA				

UTAH STATE SAN JOSE STATE at UNR at New Mexico HAWAI'I

at San Diego State at Air Force

SEASON TOTAL 22 18 12 6
PCT. SCORING IN RED ZONE: 82%
PCT. SCORING TD IN RED ZONE: 55%

POINTS OFF TURNOVERS

UNLV OPP UNLV Nο PTS EWU EWU at ASU 0 at ASU ISU ISU at FS at FS at UTSA at UTSA USU USU SJSU SJSU at UNR at UNR at UNM at UNM UH UH at SDSU at SDSU at AFA at AFA TOTAL 4 TOTAL 6


UNLV: 6 Poss., 4 Scores (66%)

4 FG, 0 TD

OPP: 4 Poss., 3 Scores (75%)

2 FG, 1 TD











HEAD COACH @COACHARROYO

Marcus Arroyo was formally introduced Dec. 13, 2019, as the 12th head coach in the history of UNLV Football. Arroyo then used his next two months to hire a staff, win a Rose Bowl and then secure a record-setting recruiting haul of future Rebels.

Case in point: on Feb. 5, 2020, Arroyo announced his first UNLV recruiting class and the impressive group set multiple program records, including earning the No. 1 ranking in the Mountain West by Rivals and No. 2 by 247Sports. One year later, the 2021 class turned heads nationally, ranking eighth among all Group of 5 schools. Its standing of 67th overall was a stunning 36 spots higher than the average ranking for UNLV's classes in the decade previous to Arroyo's arrival on campus (averaged 103rd from 2010-19). In addition, the Class of 2021's average 247Sports per-player rating of .8324 shattered Year One's school-record mark of .8145. This also marked the first time since the introduction of the recruiting rankings that the Rebels finished in the top two of the Mountain West in consecutive years.

Arroyo, who turned 41 in January, took over the Rebels after most recently serving as assistant head coach and offensive coordinator at the University of Oregon. Behind his play-calling, the Ducks won 2019 Pac-12 Conference Championship and then defeated Wisconsin in the Rose Bowl, which marked the eighth bowl game of Arroyo's

career. During his time in Eugene, the Ducks went 28-12 overall, including winning 15 of their last 17 outings.

Arroyo was instrumental in the development of quarterback **Justin Herbert**, the MVP of the Rose Bowl who became the No. 6 overall NFL draft pick and went on to be named the NFL Rookie of the Year after setting multiple league records for a first-year player. Another one of Arroyo's players, offensive lineman **Penei Sewell**, became the first Oregon player to win the Outland Trophy, which is awarded to the most outstanding interior lineman in college football. Arroyo joined Oregon after spending two years as the running backs coach at Oklahoma State, and brought experience as a coach for every offensive position except the offensive line. Prior to going to Stillwater, Arroyo spent the 2014-15 season in the NFL as interim offensive coordinator and play-caller for the Tampa Bay Buccaneers. Before making the move to the NFL, Arroyo spent the 2013 college football season as the offensive coordinator and outside receivers coach at Southern Mississippi. Arroyo's first stint in the Pac-12 saw him spend 2011 and 2012 as the passing-game coordinator and play-caller at California. He spent the 2009 and 2010 campaigns at Wyoming as the offensive coordinator and quarterbacks coach, developing quarterback **Austyn Carta-Samuels** into the Mountain West Freshman of the Year in 2009. In fact, with UNLV rookie receiver **Kyle Williams** earning Freshman All-America and MW Freshman of the Year honors in 2020, Arroyo has now coached four freshman honorees in the last decade alone: WR Williams (UNLV), QB Carta-Samuels (Wyoming), QB **Nick Mullens** (C-USA All-Freshman Team at Southern Miss) and RB **Justice Hill** (Freshman All-America and nation's top rookie rusher at Oklahoma State).

Prior to his time in Laramie, Arroyo was the co-offensive coordinator for two seasons and quarterbacks coach for three campaigns at his alma mater, San Jose State. He was the quarterbacks coach and play-caller for the Spartans in 2006, and added co-offensive coordinator duties from 2007-08 under head coach **Dick Tomey.**

Arroyo began his coaching career with the Spartans in 2003 as an undergraduate assistant coach. He was the offensive coordinator at Prairie View A&M in 2004 before returning to SJSU as a graduate assistant in 2005.

A native of Colfax, California, Arroyo was a three-year letterman at San Jose State, where he played quarterback from 1998-2002. In 2000, he passed for 2,334 yards and 15 touchdowns while leading the Spartans to seven wins, their most in eight seasons. Arroyo graduated from San Jose State in 2003 with a degree in kinesiology. He is married to the former **Kelly Thoni** and the couple has one daughter, Cruz, born in Hattiesburg, Mississippi, in 2013, and recently welcomed a son, Noble Fox Arroyo, in July 2021.



COACHING EXPERIENCE

2020-PR UNLV - Head Coach

2018-19 Oregon – Assistant Head Coach, Offensive Coordinator, QBs

2017 Oregon – Co-Offensive Coordinator, Quarterbacks, Tight Ends

2015-16 Oklahoma State - Running Backs

2014 Tampa Bay Buccaneers (NFL) – Interim Offensive Coordinator

2013 Southern Mississippi – Offensive Coordinator, Outside Receivers

2011-12 California – Passing Game Coordinator

2009-10 Wyoming - Offensive Coordinator, Quarterbacks

2007-08 San Jose State - Co-Offensive Coordinator, Quarterbacks

2006 San Jose State - Quarterbacks, Play Caller

2005 San Jose State – Offensive Graduate Assistant

2004 Prairie View A&M – Offensive Coordinator

2003 San Jose State - Offensive Student Assistant

EDUCATION

San Jose State University, 2003 Bachelor's degree in kinesiology

PLAYING EXPERIENCE

1998-2002 San Jose State – Lettered three years at QB

PERSONAL DATA

Name: Marcus Arroyo Birthdate: Jan. 23, 1980 Birthplace: Colfax, CA

Family: Wife, Kelly; Daughter, Cruz; Son, Noble





RIDING THE "CHUCK WAGON"



UNLV CAREER RUSH YARDS

1.	3,733	Tim Cornett	2010-13
2.	3,551	Lexington Thomas	2015-18
3.	3,296	Charles Williams	2016-SA
4.	3,149	Mike Thomas	1973-74
5.	2,834	Dominique Dorsey	2001-04
6.	2,656	Kirk Jones	1983-86
7.	2,536	Michael Morton	1978-81
8.	2,013	Joe Haro	1998-2002
9.	1,932	Omar Love	1992-96
10.	1,925	Ickey Woods	1984-87

A veteran tailback who is one of nine Rebels returning for a Super Senior season this fall, Charles Billy Dee Williams Jr. was the 2019 regular-season rushing champion of the Mountain West and an honors candidate in what is his sixth and final campaign ... He has led the team in rushing in three different seasons ... In July he became the first Rebel football player ever named a CoSIDA Academic All-America Team member as he was one of four RBs on the 2020-21 list ... Named 2021 Second Team Preseason All-MW by Athlon and Mountain West Wire ... His 3,296 career rushing yards gained on the FBS level are the most for any current player in the nation ... The "Chuck Wagon" headed into 2021 ranking fourth on the school's career rushing list and after four games needs 256 yards to move past former teammate Lexington "Lightning" Thomas into second and is only 437 yards short of UNLV record-holder Tim Cornett, who posted 3,733 from 2010-13 ... Williams is also fourth among all Rebels with 12 career 100-yard rushing games and sixth with 22 all-time rushing touchdowns ... He became just the fourth Rebel to lead a conference in rushing yards during the 2019 regular season, joining former UNLV backs Dominique Dorsey (2004), Ickey Woods (1987) and Kirk Jones (1984) ... The top freshman running back in the conference in 2016 earned the starting spot as a sophomore in 2017 but suffered a season-ending injury in the opener and was instead awarded a medical redshirt while Lexington Thomas emerged as the team's top runner for two seasons ... Also an impressive student who already earned his bachelor's degree in May 2020 in journalism & media studies and is currently pursuing a master's in general studies ... Welcomed a daughter, Kamiyah, in March 2021



WILLIAMS' UNLV CAREER RUSHING STATS YEAR GP-GS ATT YDS AVG TD LG 2021 4-4 79 356 4.4 3 28

2021 4.4 28 2020 6-6 49 116 495 4.3 78 2019 12-12 212 1,257 5.9 11 2018 12-2 65 332 5.1 24 2017 93 40 1-1 12 7.8 2016 12-4 141 763 5.4 75 TOTAL 47-29 625 3.296 5.27 22

WILLIAMS' UNLY CAREER RECEIVING STATS

********	***************************************						
YEAR	GP-GS	REC	YDS	AVG	TD	LG	
2021	4-4	4	105	26.5	0	50	
2020	6-6	13	44	3.4	0	9	
2019	12-12	7	54	7.7	0	19	
2018	12-2	2	2	1.0	0	2	
2017	1-1	0	0	0	0	0	
2016	12-4	4	8	2.0	0	16	
TOTAL	47-29	30	213	7.1	0	50	

WILLIAMS' CAREER 100-YARD RUSHING GAMES (12)

OPPONENT	DATE	ATT	YDS	AVG	TD	LG
SAN JOSE STATE	11/23/19	27	186	6.9	3	51
EASTERN WASH	9/2/21	28	177	6.3	2	27
ARKANSAS STATE	9/7/19	19	168	8.8	1	78
FRESNO STATE	10/1/16	18	153	8.5	1	42
at Hawai'i	12/12/20	22	148	6.7	2	49
at Northwestern	9/14/19	16	144	9.0	2	65
SOUTHERN UTAH	8/31/19	15	143	9.5	3	29
at San Jose State	10/29/16	22	141	6.4	1	75
at UNR	11/30/19	20	138	6.9	1	75
FRESNO STATE	11/3/18	16	121	7.6	0	24
SAN DIEGO STATE	10/26/19	19	113	5.9	0	42
at Fresno State	9/24/21	19	102	5.4	1	28

CHARLIE'S ANGLES

UNLY CAREER RUSH TDS

1.	40	Lexington Thomas	2015-18
2.	37	Mike Thomas	1973-74
3.	35	Tim Cornett	2010-13
4.	25	Mack Gilchrist	1968-71
5.	24	Jason Thomas	2000-2002
6.	22	Charles Williams	2016-SA
u.	22	Charles Williams	2010-3A
		Glenn Carano	1973-76
7.	20	Glenn Carano	1973-76

UNLY CAREER 100-YD GAMES

•		•	
1.	18	Lexington Thomas	2015-18
2.	17	Mike Thomas	1973-74
3.	16	Tim Cornett	2010-13
4.	12	Charles Williams	2016-SA
5.	11	Dominique Dorsey	2001-04
6.	10	Kirk Jones	1983-86
7.	9	Ickey Woods	1984-87
	9	Joe Haro	1998-2002
	9	Michael Morton	1978-81

UNLY CAREER RUSH ATTEMPTS

•	•		//// // // // // // // // // // // // /	
1	۱.	769	Tim Cornett	2010-13
2	2.	631	Lexington Thomas	2015-18
3	3.	625	Charles Williams	2016-SA
4	1.	519	Dominique Dorsey	2001-04
Ę	5.	501	Kirk Jones	1983-86







COACH LOCATIONS

Where the UNLV coaches are located during games:

PREŠŠ BOX COACHES BOOTH

Glenn Thomas	OC/QE
Nate Longshore	TE
Kenwick Thompson	LB
Clay Jennings	CB
Ashton Ashcraft	GA
Nick Harvey	GA

SIDELINES

Marcus Arroyo	Head Coach
Peter Hansen	DC/ILB
Scott Baumgartner	ST/RB
Jonathan Krause	WR
TJ Woods	OL
Chad Kauha'aha'a	DL
Damon Magazu	S
Spencer Duncan	GA
Nick Brown	GA

REBEL STARTS CHART

KEDEL SIAN	1190	HARI	
PLAYER	2021	CAREER	CONSEC
Austin Ajiake	4	4	4
Noah Bean	0	7	
LeShaun Bell	2	2	
Clayton Bradley	3	6	
Doug Brumfield	2	2	1
Charlton Butt	0	4	
Tre Caine	0	6	
Tyleek Collins	2	13	2
Éliel Ehimare	1	5	
Naki Fahina	2	3	2
Gio Faulolo	8	27	8
Leif Fautanu	8	8	5
Cameron Friel	1	1	
Julio Garcia II	10	22	17
Daniel Gutierrez	10	26	22
Zyell Griffin	5	5	1
Farrell Hester II	0	21	
Phillip Hill	3	3	1
Bryce Jackson	8	11	
Steve Jenkins	5	7	4
Ricky Johnson	1	1	
Aaron Lewis	10	14	14
Tavis Malakius	0	2	
Chad Magyar	0	1	
Daviyon McDaniel	4	4	4
Connor Murphy	4	4	4
Cameron Oliver	3	3	3
Marcus Phiilips Jr.	0	3 1	
Adam Plant Jr.	10	10	10
	2	2	2
Tyson Player	1	1	
Justin Rogers Malakai Salu	0	6	
	6	6	
Tiger Shanks	6 4	6 4	6 4
Evan Silva			
Amani Trigg-Wrigh	t 1	1	1
Kolo Uasike	9	26	5
Vic Viramontes	0	6	
Davone Walden	1	2	1
Charles Williams	10	29	23
Kyle Williams	9	9	
Nohl Williams	7	7	
Jacoby Windmon	10	11	10
Shelton Zeon III	0	1	

#BEaREBEL

QB1(HUNDRED)

When **Max Gilliam** (pictured) bolted to a career-high 139 net yards rushing (despite being sacked six times) against Fresno State in 2020, he became the 11th different UNLV quarterback to post a century-mark game on the ground. There have been only 18 such games in history but a full 10 of those have

100-YD RUSHING GAMES BY A UNLV QB (18)

RK	YDS	AVG	TD	PLAYER	OPPONNENT	YÉAR
1.	193	7.7	1	Armani Rogers	at New Mexico	2017
2.	181	7.0	1	Armani Rogers	at Arkansas St	2018
3.	165	9.2	1	Hunkie Cooper	Oregon State	1991
4.	157	9.8	1	Kurt Palandech	Wyoming	2016
5.	148	9.3	1	Armani Rogers	at Air Force	2017
6.	147	9.8	1	Dalton Sneed	Fresno State	2016
7.	139	8.7	1	Max Gilliam	Fresno State	2020
8.	135	7.1	0	Omar Clayton	Colorado State	2007
9.	131	7.3	0	Johnny Stanton	Idaho	2016
10.	129	9.1	1	Travis Dixon	at Utah State	2007
11.	126	12.6	2	Jason Thomas	at Hawai'i	2000
12.	122	7.6	4	Armani Rogers	Prairie View A&M	2018
13.	111	10.4	2	Armani Rogers	Southern Utah	2019
14.	107	5.1	1	Jason Thomas	at Iowa State	2000
15.	104	6.1	1	Shane Steichen	Idaho	2005
16.	103	10.3	1	Armani Rogers	UTEP	2018
17.	103	8.6	0	Jason Thomas	at Arkansas	2001
18.	103	6.9	0	Derek Stott	Pacific	1991

happened since the start of the 2016 season. The list includes five from former Rebel **Armani Rogers** -- highlighted by a school-record 193-yard effort in a win at New Mexico in 2017. Rogers and **Jason Thomas** (three) are the only



STATES OF THE PROGRAM

From Hawaii to Florida, from Alaska to Australia -- the 2021 Rebels come from hometowns spread across the continent and beyond. In fact, no less than 19 different states and two countries are represented on this year's roster. While a vast majority of Rebels naturally hail from California (45) and Nevada (12), a state that continues to become even more fertile recruiting ground is Texas as a dozen UNLV players are products of the Lone Star State. Six Hawaiians are here as part of the Ninth Island. Meanwhile, Arizona and Georgia are home to no less than five current Rebels and talent-rich Louisiana and Oregon state supply four apiece. Washington and South Carolina both have three while Tennessee volunteered two Rebels. Florida, Alaska, Colorado, Illinois, Iowa, Michigan, New Jersey and Utah all are home to one UNLV player. In addition, punter **Charlton Butt** is the first Aussie to sign a scholarship with the program.

HISTORY MADE: PRIME CHUCK



This summer, running back Charles Williams became the first UNLV football player in history to be voted an academic All-American by the College Sports Information Directors of America (Co-SIDA). The Chuck Wagon, returns as a Super Senior this fall and was announced as one of four running backs on CoSIDA's 2020-21 Academic All-America® Division

I Football Teams. The native of Fresno, California, and graduate of Bullard High School ranks fourth on UNLV's career rushing list with 2,940 yards and needs 739 more to pass all-time leader **Tim Cornett** (2010-13). Also, named in May as UNLV's Mehdi Bouras Male Scholar-Athlete of the Year, Williams is pursuing his master's degree in general studies after earning a bachelor's in journalism & media studies in 2020. He has earned a spot on the Mountain West Academic All-Conference Team for four consecutive years and was a member of the Dean's Honor List his last four semesters as an undergraduate.







FERTITTA FOOTBALL COMPLEX: A STATE-OF-THE ART FOOTBALL HOME

On October 3, 2019, UNLV Athletics celebrated the official ribbon-cutting of its new, \$34.8 million, state-of-the-art training center the Fertitta Football Complex. Just over three years ago the department announced the largest single gift in its history as the Fertitta Family pledged an initial \$10 million toward the construction. The 73,000-square-foot, two-level complex was built on campus in the north end of the team's practice area and overlooks the Ernie Becker Sr. Football Fields at Bill "Wildcat" Morris Rebel Park. The FFC is now the day-to-day home of the program and includes an academic center, locker rooms, offices, meeting rooms, strength & conditioning center, media room, training table and nutrition bar, athletic training center, player lounge and even a barbershop.









WEEKLY WINNERS

The Rebels have had 67 all-time winners of the weekly awards since joining the MW:

OFFENSIVE PLAYER OF THE WEEK

FTHE WEEK
Nov. 24, 2019
Nov. 20, 2017
Nov. 14, 2016
Sept. 30, 2013
Sept. 16, 2013
Nov. 15, 2010
Sept. 21, 2009
Sept. 22, 2008
Sept. 24, 2007
Nov. 27, 2006
Dec. 2, 2002
Nov. 4, 2002
Oct. 29, 2001
Nov. 27, 2000
Oct. 2, 2000
Oct. 11, 1999 Kenyon Oblad, QB Armani Rogers, QB Kurt Palandech, QB Devante Davis, WR Caleb Herring, QB Tim Cornett, RB (Co-) Omar Clayton, QB Omar Clayton, QB (Co-) Frank Summers, RB`(Co-) Rocky Hinds, QB (Co-) Larry Croom, RB (Co-) Jason Thomas, QB Joe Haro, RB Nate Turner, WR Jason Thomas, QB Jeremi Rudolph, RB

PECIAL TEAMS PLAYER OF THE WEEK
Daniel Gutierrez, PK
Oct. 30, 2017
Logan Yunker, P
Oct. 5, 2015
Nicolai Bornand, PK
Nicolai Bornand, PK
Nolan Kohorst, PK
Logan Yunker, P
Sept. 30, 2013
Logan Yunker, P
Sept. 30, 2013
Logan Yunker, P
Sept. 32, 2013
Deants' Purvis KR
Oct. 31, 2011 Oct. 31, 2011 Nov. 29, 2010 Nov. 17, 2008 Deante' Purvis, KR Marcus Sullivan, KR (Co-) Kyle Watson, PK Nov. 17, 2008 Nov. 10, 2008 Sept. 15, 2008 Cct. 10, 2005 Sept. 12, 2005 Nov. 3, 2003 Sept. 13, 2003 Sept. 13, 2003 Sept. 1, 2003 Dec. 2, 2002 Cct. 15, 2001 Oct. 7, 2001 Nov. 13, 2000 Oct. 9, 2000 Oct. 11, 1999 Deante' Purvis, KR Malo Taumua, DL (Co-) Malo Taumua, DL (C Sergio Aguayo, PK Sergio Aguayo, PK Dillon Pieffer, PK Dillon Pieffer, PK Gary Cook, P Greg Estandia, TE Dillon Pieffer, PK Troy Mason, PR Gary Cook, P Troy Mason, KR Ray Cheetany P/Pk Ray Cheetany, P/PK Duane James, KR Oct. 11, 1999

#BEaREBEL


SCHOLARSHIP-HIP-HURRAY

Veteran place-kicker Daniel Gutierrez was surprised with a full scholarship during a scrimmage at Allegiant Stadium on August 11. The final play was a field-goal attempt and as expected, the senior nailed it with ease but then something unexpected happened as he was surprised with a highlight video on the stadium's big screen that closed with a special message that he was being put on full scholarship this fall. A two-year returning starter who has earned three letters after walking onto the squad out of Granada Hills Charter High School in California, Gutierrez



responded by turning in a career night in the opener vs. EWU, nailing all four of his field-goal attempts, including a personal-best 51-yarder and earning a spot as a Lou Groza Star of the Week. After hitting one attempt each at ASU, ISU and Fresno State, Gutierrez is currently tied for 10th in the nation with 1.75 FG per game and is one of just six kickers in the country to be perfect with more than six attempts. His career field goal numbers of 28-of-34 rank him first in school history with a percentage of 82.4 and he also heads into this week an impressive 20-of-21 all-time from 39 yards or closer. In 2020, he rebounded from missing his first field goal and extra-point attempt in the season opener at San Diego State to make all 16 of his remaining attempts on the year, which means he now has made 28 straight combined kicks overall.

WATCHING THE REBELS





A trio of Rebels made official Watch Lists during the preseason for their on-field talents. Senior wide receiver and kick returner Tyleek Collins is one of 57 players up for the 2021 Paul Hornung Award, which goes out annually to the most versatile player in major college football from the Louisville Sports Commission in honor of the late football legend Paul Hornung. Collins has led the team twice in kickoff returns and punt returns during his career, including both categories last fall. UNLV sophomore offensive lineman Leif Fautanu (LEEF faw-TAH-new) is one of 63 players from 31 FBS schools around the nation named to the 2021 Watch List for the Polynesian College Football Player of the Year Award. Finally, UNLV senior long snapper Rex Goossen is one of 31 players on the 2021 Patrick Mannelly Award Watch List, which was named after former Duke University and longtime Chicago Bears long snapper Patrick Mannelly. The award goes to college football's top player at the special teams position each year and Goossen is in his third season as the team's starting long snapper.





NON-SATURDAY SUCCESS

In its 53-year history, UNLV has played 18 Thursday games, 18 Friday contests, one Sunday matchup, one Wednesday outing and one Monday game on Labor Day 2005 at New Mexico. The Rebels hold an 8-9-1 record on Fridays and an overall non-Saturday record of 18-20-1.

UNLV ALL-TIME NON-SATURDAY GAMES

DAY	DATE	OPPONENT	J TV	RESULT	SCORE
Thursday	Oct. 22, 1970	At Cal State Fullerton	None	Won	20-10
Thursday	Nov. 26, 1970	NEVADA, RENO	None	Won	42-30
Friday	Sept. 21, 1973	MARSHALL	None	Won	31-9
Friday	Nov. 9, 1979	TENNESSEE STATE	None	Won	36-28
Friday	Nov. 23, 1979	LAMAR	None	Tied	10-10
Thursday	Sept. 2, 1982	BYU	WTBS	Lost	27-0
Thursday	Oct. 27, 1983	SAN DIEGO STATE	WTBS	Won	28-10
Thursday	Oct. 31, 1985	NEW MEXICO STATE	ESPN	Won	17-12
Thursday	Nov. 6, 1986	FRESNO STATE	ESPN	Lost	36-7
Thursday	Sept. 2, 1999	At North Texas	KLAS	Won	26-3
Thursday	Dec. 21, 2000	ARKANSAS	ESPN	Won	31-14
Thursday	Aug. 30, 2001	At Arkansas	ESPN	Lost	14-10
Friday	Sept. 7, 2001	NORTHWESTERN	ESPN	Lost	37-28
Friday	Aug. 29, 2003	TOLEDO	ESPN	Won	28-18
Friday	Sept. 19, 2003	HAWAII	ESPN2	Won	33-22
Sunday	Sept. 5, 2004	At Tennessee	ESPN	Lost	42-17
Friday	Oct. 8, 2004	At BYU	ESPN2	Won	24-20
Monday	Sept. 5, 2005	At New Mexico	ESPN2	Lost	24-22
Friday	Nov. 24, 2006	AIR FORCE	The Mtn.	Won	42-39
Thursday	Aug. 30, 2007	At Utah State	LV ONE	Won	23-16
Thursday	Nov. 13, 2008	WYOMING	CBS C	Won	22-14
Thursday	Nov. 18, 2010	AIR FORCE	CBS C	Lost	35-20
Thursday	Sept. 1, 2011	At Wisconsin	ESPN	Lost	51-17
Thursday	Aug. 30, 2012	MINNESOTA	CBS SN	Lost	30-27 (3OT)
Thursday	Aug. 28, 2013	At Minnesota	BTN	Lost	51-23
Thursday	Nov. 21, 2013	At Air Force	ESPNU	Won	41-21
Wednesday	Jan. 1, 2014	vs. North Texas (HoD Bowl) E	SPNU	Lost	36-14
Friday	Aug. 29, 2014	At Arizona `	ESPN	Lost	58-13
Friday	Oct. 10, 2014	FRESNO STATE	CBS SN	Won	30-27 (OT)
Friday	Oct. 16, 2015	At Fresno State	ESPN2	Lost	31-28 ` ′
Thursday	Sept. 1, 2016	JACKSON STATE	MWN/CI	Won	63-13
Friday	Nov. 18, 2016	At Boise State	ESPN2	Lost	42-25
Friday	Nov. 10, 2017	BYU	ESPN2	Lost	31-21
Friday	Nov. 17, 2017	At New Mexico	ESPN2	Won	38-35
Friday	Oct. 19, 2018	AIR FORCE	CBS SN	Lost	41-35
Friday	Oct. 18, 2019	At Fresno State	CBS SN	Lost	56-27
Friday	Nov. 27, 2020	WYOMING	FS1	Lost	45-14
Thursday	Sept. 2, 2021	EASTERN WASHINGTON	Stadium	Lost	35-33 (2OT)
Friday	Sept. 24, 2021	at Fresno State	CBS SN	Lost	38-30

UNLV IN OT

UNLV OVERTIME HISTORY (6-11)						
GAME	DATE	SCORE	OTs	PTS		
UNLV at San Diego State	Oct. 18, 1997	L, 20-17	1	0		
UNLV vs. San Jose State	Nov. 22, 1997	L, 55-48	1	0		
UNLV vs. Wyoming	Oct. 17, 1998	L, 28-25	1	0		
UNLV at Ole Miss	Oct. 28, 2000	L, 43-40	1	3		
UNLV vs. Wyoming	Nov. 2, 2002	W, 49-48	1	7		
UNLV vs. BYU	Oct. 25, 2003	L, 27-20	1	0		
UNLV vs. Wyoming	Nov. 6, 2004	L, 53-45	3	14		
UNLV vs. New Mexico	Oct. 14, 2006	L, 39-36	1	0		
UNLV at Arizona State	Sept. 13, 2008	W, 23-20	1	3		
UNLV vs. Iowa State	Sept. 20, 2008	W, 34-31	1	6		
UNLV vs. Minnesota	Aug. 30, 2012	L, 30-27	3	14		
UNLV vs. Fresno State	Oct. 19, 2014	W, 30-27	1	3		
UNLV vs. San Jose State	Oct. 10, 2015	L, 33-27	1	0		
UNLV vs. Idaho	Sept. 24, 2016	L, 33-30	1	3		
UNLV vs. Wyoming	Nov. 12, 2016	W, 69-66	3	17		
UNLV at UNR	Nov. 30, 2019	W, 33-30	1	6		
UNLV vs. EWU	Sept. 2, 2021	L, 35-33	2	13		

UNLV saw its two-game win streak in overtime snapped with a double-OT loss in the opener to Eastern Washington. It also dropped the program's home record in OT to 4-9. In 2016, the Rebels broke a two-game losing streak in overtime games with its historic 69-66 victory over Wyoming. It marked the only time that the Rebels won a game that went longer than one overtime period and set a school record for points in extra time with 17. In 2008, the Rebels won back-to-back OT games at No. 13 Arizona State and then at home vs. Big 12 team Iowa State.

2021 FOOTBALL STAFF

FOOTBALL OFFICE: (702) 895-3400 STAFF EMAIL: first name.last name@unlv.edu

Head Coach:

Marcus Arroyo (San Jose State 2003)

Defensive Coord./ILBs:

Peter Hansen (2nd Year/Arizona 2001)

Offensive Coord./QBs:

Glenn Thomas (2nd Year/Texas Tech 1998)

Special Teams Coord./Running Backs:

Scott Baumgartner (2nd Year/Pacific 1988)

Offensive Line/Run Game Coord.:

TJ Woods (1st Year/Azusa Pacific 2002)

Tight Ends:

Nate Longshore (1st Year/California 2008)

Wide Receivers:

Jonathan Krause (1st Year/Vanderbilt 2014)

Defensive Line:

Chad Kauha'aha'a (2nd Year/Utah 1997)

Assoc. Head Coach/Linebackers:

Kenwick Thompson (2nd Year/Harding 1992)

Cornerbacks:

Clay Jennings (1st Year/North Texas 1995)

Safeties:

Damon Magazu (2nd Year/ECU 2013)

Offensive Analyst:

Ian Shields (2nd Year/Oregon State 1994)

Defensive Analyst:

Larry Grant (1st Year/Ohio State 2010)

Graduate Assistant Coach (Off):

Austin Ashcraft (1st Year/Humboldt State 2016)

Graduate Assistant Coach (Off/ST):

James Brown (1st Year/Oregon 2018)

Graduate Assistant Coach (Def):

Spencer Duncan (2nd Year/Alabama 2015)

Graduate Assistant Coach (Def.):

Braduate Assistant Coach (Def.):

Nick Harvey (1st Year/Texas A&M 2018)

Director of Strength & Conditioning:

Matthew Fyle (2nd Year/North Georgia 2016)

Asst., Strength & Conditioning:
Brandon Garcia (2nd Year/WVSU 2016)

Director of Player Personnel:

Director of Player Personnel:

Gaizka Crowley (2nd Year/Florida St. 2010)

Chief Strategy Officer/Dir. of Recruiting:

Shelby McIntyre (2nd Year/Boise State 2016)

Football Video Operations:

Drew Scharenbroch (1st Year/Wisconsin 2009)

Director of FB Athletic Training:

Eric Avila (2nd Year/Slippery Rock 2010)

Director of FB Equipment:

Josh Hewitt (2nd Year/Avila University 2012)

Executive Asst. to the Head Coach:

Sara Doty (6th Year/UNLV 2011)

#BEaREBEL





BLACK ICE



UNLV added a fourth jersey color to its repertoire when it debuted a new black jersey and helmet for the season opener at Allegiant Stadium. It joined last year's new duds that included a darker anthracite color to go with red and white. In 2020, UNLV wore a white helmet for the first time in program history as part of **Coach Marcus Arroyo's** Nike makeover.

ALL-TIME WIESNER AWARDS

W1-1	ME MIEGHEN A	MILE
YEAR	PLAYER	POS
2002	Tony Terrell	OL
2003	Dominic Furio	OL
2004	Jamaal Brimmer	S
2005	Joe Miklos	S
2006	Erick Jackson	RB
2007	Chris Butler	TE
2008	Jacob Hales	DL
2009	Ryan Wolfe	WR
2010	Isaako Aaitui	DL
2011	Bryce Saldi	LB
2012	Aaron Reed	TE
2013	Max Johnson	FB
2014	Brian Roth	OL
2015	Sonny Sanitoa	DL
2016	David Greene Jr.	RB
2017	Kurt Palandech	QB
2018	Jocquez Kalili	CB
2019	Gabe McCoy	DE
2020	Austin Ajiake	LB
2021	Julio Garcia II	OL

#BEaREBEL

UNLV vs. RANKED

AP/COACH	OPPONENT	RESULT	DATE
2/2	at Tennessee	L, 62-3	8-31-96
4/4	TCU	L, 48-6	10-30-10
5/5	BOISE STATE	L, 48-21	11-5-11
5/5	WISCONSIN	L, 20-13	9-8-07
8/6	at TCU	L, 41-0	10-31-09
8/8	at BYU	W, 45-41	10-10-81
9/9	at Nebraska	L, 48-6	10-1-88
9/10	at Utah	L, 63-28	10-23-04
10/9	at Ohio State	L, 54-21	9-23-17
10/10	SMU	L, 38-21	12-1-84
11/10	at Wisconsin	L, 51-7	9-1-11
11/8	KANSAS STATE	L, 42-3	11-26-94
12/12	WISCONSIN	L, 41-21	9-4-10
12/12	TCU	L, 44-14	11-1-08
12/13 13/13	BYU UCLA	L, 54-14 L, 37-3	11-29-80 9-12-15
13/13 14/14	IOWA STATE	L, 48-3	9-12-15 9-18-21
14/14	at Wisconsin	L, 52-7	9-19-98
14/14	at Tennessee	L, 32-7 L, 42-17	9-5-04
14/15	at Wisconsin	W. 23-5	9-13-03
15/13	at Arizona State	W, 23-20 (OT	
16/15	BOISE STATE	L, 38-13	10-5-19
16/13	at Colorado State	W, 36-33	11-30-02
16/20	NORTHWESTERN	L, 37-28	9-7-01
17/18	at TCU	L, 56-9	12-3-11
17/18	at BYU	L, 42-23	10-25-08
17/19	at Fresno State	L, 38-14	10-19-13
18/18	at TCU	L, 51-3	11-12-05
18/20	BYU	L, 59-21	10-10-09
19/19	BYU	L, 29-0	10-23-99
19/20	at BYU	L, 63-28	10-12-96
19/21	at San Diego State	L, 41-10	10-7-17
20/20	at Utah	L, 38-10	9-11-10
20/20	BYU	L, 35-31	9-29-01
20/23	FRESNO STATE	L, 3-48	11-3-18
21/22	at Wisconsin	L, 18-3	9-11-04
22/25	at Fresno State	L, 38-30	9-24-21
22/23	at Boise State	L, 42-25	11-18-16
22/23 22/21	at Utah	L, 42-21 L, 24-14	9-6-08
22/21 23/25	at Clemson at Arizona State	L, 24-14 L, 37-10	9-4-93 9-11-21
24/22	at Boise State	L, 37-10 L, 32-7	10-20-12
24/22	HAWAII	L, 32-7 L, 49-14	9-15-07
24/NR	UTAH	L, 35-15	10-17-09
24/NR	at Houston	L, 37-9	9-8-90
25/25	NEVADA, RENO	L, 44-26	10-2-10
25/NR	at Hawaii	L, 59-21	12-4-10
NR/19	BYU	L, 27-0	9-2-82
NR/20	CS FULLERTON	W, 26-20	11-10-84
NR/24	OREGON STATE	L. 23-21	9-12-09
NR/25	WISCONSIN	L, 27-7	8-31-02

POLL POSITIONS

UNLV has played 51 teams ranked in at least one of the two major polls at the time of the game. The Rebels hold a 5-46 record against such competitors. The Rebels' most recent win over a ranked team came in 2008 when they upset No. 15/13 Arizona State, 23-20 in overtime (pictured, below). In fact, the last four UNLV wins over ranked opponents have come on the road.




GARCIA WINS WIESNER



Before UNLV's home-opening football game vs. EWU, Super Senior offensive lineman **Julio Garcia II** was recognized as this year's recipient of the Tom Wiesner Award (pronounced "WEEZE-ner). For the 20th consecutive year, the team selected the player who best exemplifies the courage, enthusiasm, dedication and toughness of the late Mr. **Tom Wiesner**. Garcia, who has started games in every season as a Rebel and is the team's nominee for the Wuerffel Trophy, was also a team captain in Week 1. An honors candidate who was named preseason Fourth

Team All-MW by Phil Steele and Third Team

by Athlon, Garcia is the fourth offensive lineman to earn the Wiesner. A Wisconsin native and three-time letterman on the Badger football team, Mr. Wiesner sought his fortune out West and became one of the Las Vegas' leading businessmen, philanthropists, politicians and ambassadors. The founder of the successful restaurants that are part of Big Dog's Hospitality Group, Mr. Wiesner helped guide Rebel Athletics from their infancy and was inducted into the UNLV Athletics Hall of Fame as a Distinguished Contributor in 1994. Also a member of the Nevada Board of Regents, he died in 2002 at the age of 63 after a battle with Leukemia.











GAME 1

Allegiant Stadium • Las Vegas, NV Sept. 2, 2021 • Att. 21,970



REBELS RALLY BUT FALL FOOT SHORT IN OPENER

LAS VEGAS (UNLVRebels.com) - UNLV finished a foot short of tying the game in double-overtime, being stopped at the goal-line on a two-point conversion attempt and falling 35-33 to Eastern Washington Thursday night at Allegiant Stadium.

Tharbady Tile	grit at 7 mogram otadiam.
EWU UNLV	0 6 0 14 -13 - 33 0 3 17 0 -15- 35
	FIRST QUARTER
	SECOND QUARTER
	Harrison 22-yard field goal 7:24
UNLV -	Gutierrez 48-yard field goal 3:11
UNLV -	Gutierrez 22-yard field goal 0:00
	THIRD QUARTER
EWU -	Chism III 31-yard pass from Barriere 10:40
	(Gutierrez kick)
EWU -	
	Merritt 1-yard run 3:43
2,,,0	(Gutierrez kick)
	FOURTH QUARTER
UNLV -	Gutierrez 47 yard field goal 13:40
	Gutierrez 47 yard field goal 13.40 Gutierrez 51-yard field goal 8:19
UNLV -	C. Williams 16-yard run 8:03
	(Reese 2-point conversion)
	OVERTIME
UNLV -	C. Williams 13-yard run
UNLV -	C. Williams 13-yard run

)
ere
iere

EV	
	22 17
Rushes-Yards 34-	
Passing Yards 3	74 140
Passes C-A-I 29-39	
Total Offense (Plays-Yds) 73-4	71 67-339
	0-0
Punt Returns-Yards 4	1-7 2-22
Kickoff Returns-Yards 2-	33 4-74
Interception-Yards 1-	·15 2-0
Punts (Number-Avg) 3-42	2.2 6-35.2
Fumbles-Lost (0-0
Penalties-Yards 5-	44 7-60
Possession Time 26:	18 32:02
Sacks-Yards 4-	23 3-14

RUSHING: EWU- Merritt 18-58; Barriere 9-32; Smith 2-8; Jackson 3-2; Lewis 1-2. UNLV- C. Williams 27-172; Brumfield 7-27; Wilson 1-9; Jenkins 2-5.

PASSING: EWU- Barriere 29-39-3-374.. **UNLV-** Rogers 7-11-0-23; Brumfield 5-12-0-117.

RECEIVING: EWU-Boston 8-106; Limu-Jones 6-75; Roberson 6-32; Chism 3-65; Gobel 2-32; Merritt 2-20; Ingraml 1-25; James 1-12; James 1-10). **UNLV-** K. Williams 6-87; Fauolo 2-15; Jenkins 2-6; Griffien 1-23: C. Willian

INTERCEPTIONS: EWU- Weed 1-15. UNLV- Hill 1-0; Oliver 1-0.

FUMBLES: EWU-None. UNLV-None.

SACKS: EWU- Graham 1.0-11; Jermone 2.0-4; Paleso'o 1.0; Brown 1.5. UNLV- Windmon 1.0; Hill 1.0; Plant 1.0.

TACKLES: EWU- Graham 13; Jerome 7; Doyle 7; Criner 7; Johnson 5; Smapson 4. UNLV- Windmon 10; Ajiake 10; Hill 9; Lewis 7; Murphy 6; Walden Jr. 5; Uasike 5; Jackson 5; Player 4. In the first-ever meeting with the Eagles, the Rebels, who rallied from a 20-6 deficit to send the game into overtime at 20 apiece, lost their first game played in their new stadium with full capacity for fans. Former TCU transfer Justin Rogers made his first career start at quarterback as UNLV led 6-3 at halftime. Freshman Doug Brumfield replaced him in the third quarter after EWU scored 17 unanswered points. The hosts kicked two field goals and then a 16-yard Charles Williams rush to draw within two before Brumfield threw a two-point conversion to Courtney Reese to knot the game.

The teams traded touchdowns twice in overtime but EWU made its two-point attempt to force the Rebels to go for two on what became the final play of the game.

REBEL OF THE GAME: Senior place-kicker Daniel Gutierrez tied a school record with four made field goals, including a career-long 51-yarder, which saw the former walk-on score his team's first 12 points, allowing them to mount the big comeback. Gutierrez was awarded a scholarship during fall camp.

STAT OF THE GAME: Senior running back Charles Williams finished with his second-most rushing yards as a Rebel, carrying the ball 27 times for 172 yards and the two scores.

REBEL NOTES

- Gutierrez improved to 25-of-31 on field goals in his career, which raised his career percentage to 80.6, which is the highest in school history
- The Chuck Wagon's big night gave him 3,112 yards in his career, making him just the fourth Rebel in history to reach the 3,000-yard mark
- Williams' 11th career 100-yard rushing game moved him into a tie with Dominique Dorsey (2001-04) in fourth place all-time at UNLV
- Williams' two rushing touchdowns moved him up two spots on the school's career list as his 21 all-time scores pushed him to sixth place
- UNLV got two interceptions vs. the Eagles, one by Phillip Hill and one by true freshman Cameron Oliver, to match the team's entire pick total from the short 2020 season
- The Rebels won the turnover battle 3-2 after Kue Olotoa forced and recovered a fumble on an EWU kickoff return to help complete the comeback in regulation
- Jacoby Windmon and Austin Ajiake each had 10 total tackles to pace UNLV
- Evan Silva made his Rebel debut at punter, finishing with six attempts for a 35.2-yard average - Former Oregon transfer Jayvaun Wilson got his first college carry, gaining nine yards
- UNLV fell to 24-30 all-time in season-openers and 19-10 when they happened at home
- The Rebels fell to 36-16-1 vs. teams that currently make up the Big Sky Conference





GAME 2

Sun Devil Stadium • Tempe, AZ Sept. 11, 2021 • Att. 42,918



NO. 23 ARIZONA STATE PULLS AWAY LATE

TEMPE, AZ (UNLVRebels.com) - UUNLV (0-2) held two modest leads before seeing No. 23 Arizona State (2-0) ultimately post a 37-10 victory Saturday night in front of 42,918 fans at Sun Devil Stadium in only the second all-time meeting between the schools located just 300 miles apart.

The Rebels, who won here in overtime in dramatic fashion back in 2008, led 3-0 and then 10-7 during the first half and were trailing 14-10 with under a minute left in the third quarter. That's when ASU scored back-to-back rushing touchdowns to pull away as UNLV's starting quarterback, Doug Brumfield, was knocked out of the game with an undisclosed injury. The hosts would score three total

3 7 0 0 -- 10 0 14 7 16 -- 37

touchdowns in a nine-minute span in the second half.

Brumfield, a redshirt freshman making his first collegiate start, jumped into the end zone for a four-yard score in the second guarter to post the Rebels' lone touchdown on a 10-play drive. UNLV was sparked early when cornerback Nohl Williams thwarted the Sun Devils' opening drive by intercepting Jayden Daniels in the end zone. The Rebels then made their way down field on a 16-play drive and scored first with a 28-yard field goal by Daniel Gutierrez

REBEL OF THE GAME: Brumfield had zero turnovers and led the team both in passing (60) and rushing yards (43) despite not playing for much of the second half.

STAT OF THE GAME: When Nohl Williams intercepted Jayden Daniels in the end zone on the game's opening drive, it marked the third pick of the young season for the Rebels, which already exceeds the squad's total of two from 2020's sixgame campaign.

	FIRST QUARTER
UNLV	Gutierrez 28-yard field goal 4:40
	SECOND QUARTER
ASU	J. Wilson 3-yard pass from J. Daniels
	(Zendejas kick) 13:42
UNLV	D. Brumfield 4-yard run
	(Gutierrez kick) 8:46

D. Ngata 13-yard rush (Zendejas kick) 2:56 THIRD QUARTER ASU

UNLV

ASU

R. White 9-yard run (Zendejas kick) 0:45 FOURTH QUARTER ASU

R. White 1-yard run (Zendejas kick) 13:10 ASU

L. Bunkley-Shelton 33-yard pass from Daniels (Zendejas kick) 8:45 C. Zendejas 22-yard kick 3:03

	UNLV	ASU
First Downs	11	29
Rushes-Yards	32-88	47-287
Passing Yards	67	175
Passes C-A-I	7-19-0	20-29-1
Total Offense (Plays-Yds)	51-155	76-462
Fumble Returns-Yards	0-0	0-0
Punt Returns-Yards	0-0	4-40
Kickoff Returns-Yards	1-10	3-52
Interception-Yards	1-0	0-0
Punts (Number-Avg)	8-39.6	2-29.0
Fumbles-Lost	0-0	0-0
Penalties-Yards	3-25	7-63
Possession Time	25:17	34:43
Sacks-Yards	1-4	5-28

RUSHING: UNLV- D. Brumfield 8-43; C. Williams 13 35; J. Wllson 6-20; Williams 1-6. **ASU-** Daniels 13-122 White 22-90; Ngata 6-64; Pearsall 1-14.

PASSING: UNLV- D. Brumfield 6-14-0-60; J. Rogers 1-5-0-7. **ASU-** J. Daniels 20-29-2-175.

RECEIVING: UNLV- K. Williams 2-27; Griffin 2-17; Jenkins 2-16; Fauolo 1-7. ASU - White 5-47; Pearsall 4-38; Wilson 4-38; Bunkley-Stanton 2-42; A. Johnson

INTERCEPTIONS: UNLV - Caine 1-23, SJSU - None

FUMBLES: UNLV - N. Williams 1-0. ASU - None.

SACKS: UNLV-Windmon 0.5-2; Dixon 0.5-3. **ASU**- Butler 2.0-11; Soelle 0.5-1; T. Johnson 1.0-7; G. Stansbury 1.0-5; Green 0.5-4..

TACKLES: UNLV - B. Jackson 9; Windmon 9; Ajiake 9; N. Williams 7; Aaron Lewis 5; Uasike 5. ASU - Butler 8; Soelle 6; T. Johnson 4; M. Robertsonl 4.

REBEL NOTES

- PK Daniel Gutierrez improved to 5-for-5 on field goals this season and 26-of-32 in his career, which raised his career percentage to 81.3 -- the highest in school history
- UNLV has not trailed after the first guarter this season, leading ASU by three and sitting in a scoreless tie in the Week One vs. FWU
- Charles Williams rushed for 35 tough yards on 13 carries, which gave him 3,147 yards in his career and moved him up to third in Rebel history
- Jacoby Windmon and Jalen Dixon combined for a sack on an ASU fourth down
- Windmon and fellow LB Austin Ajiake and DB Bryce Jackson tied for the team lead with nine total tackles each
- UNLV's last win over a ranked opponent was in Tempe nearly 13 years ago to the day when the Rebels stunned the No. 13 Sun Devils
- UNLV fell to 2-5 in games played in the Grand Canvon State
- Five Rebels who are natives of Arizona returned to play in their home state: Bryce Jackson, Connor Murphy, Kolo Uasike, Seth Robinson and Rex Goossen
- The game marked the first by UNLV vs. a Pac-12 Conference opponent since opening the 2018 season at No. 15 USC
- ASU was scheduled to start this home-andhome series last year at Allegiant Stadium before the pandemic led to the cancellation of the nonconference schedule. The Sun Devils will instead return the game in 2027





Allegiant Stadium • Las Vegas, NV Sept. 18, 2021 • Att. 35,193



REBELS FALL TO 14TH-RANKED CYCLONES

LAS VEGAS (UNLVRebels.com) - UNLV (0-3), forced to play a true freshman at quarterback because of an injury to starter Doug Brumfield, struggled to move the ball against a high-powered lowa State defense and the Cyclones (2-1) downed the Rebels 48-3 in front of a

ISU	UNLV
First Downs 27	
Rushes-Yards 37-184	
Passing Yards 309	
Passes C-A-I 23-30-0	
Total Offense (Plays-Yds) 67-493	
Fumble Returns-Yards 0-0	
Punt Returns-Yards 4-23	
Kickoff Returns-Yards 2-51	
Interception-Yards 1-5	0-0
Punts (Number-Avg) 1-36.0	
Fumbles-Lost 0-0	0-0
Penalties-Yards 5-52	
Possession Time 32:11	
Sacks-Yards 3-12	

big gathering at Allegiant Stadium Saturday night. In fact, the crowd of 35,931 marked the seventhlargest ever to watch a UNLV football game in Las Vegas.

Playing a ranked opponent for the second consecutive week for the first time since 2010. UNLV started a different quarterback for the third time in as many weeks as Cameron Friel from Hawai'i made his collegiate debut. He became the first true freshman to start at QB for the Rebels since Omar Clayton on Oct. 20. 2007. Graduate transfer and Las Vegas native Tate Martell also logged time to mark four Rebel signal-callers seeing the field in the season's first three games. Friel finished 8-of-13 passing for 67 yards and one interception.

The Cyclones, who were the highest-ranked team to face the Rebels in Las Vegas since No. 13 UCLA in 2015, led by 31 points before UNLV staged its best drive of the night, going 66 yards in 14 plays over 7:18, capped by a 30-yard field goal by Daniel

ISU's two big names were both impressive as quarterback Brock Purdy only missed on three of his 24 pass attempts for 288 yards and a trio of touchdowns while running back Breece Hall finished with 100 yards and two more scores for the visitors.

STAT OF THE GAME: PK Daniel Gutierrez improved to 6-for-6 on field goals this season and 27-of-33 in his career, which raised his career percentage to 81.8 -- the highest in school history

REBEL NOTES

- The teams tied in the turnover battle at one each. The Rebels earned their takeaway when safety Bryce Jackson forced a fumble that DL Kolo **Uasike** recovered
- UNLV trailed after the first quarter for the first time this season as Iowa State led 7-0
- Charles Williams rushed for 42 net yards on 19 carries, which gave him 3,189 yards in his career
- Safety Tyson Player, making his first career start, led the Rebels with 10 total tackles
- UNLV fell to 3-10 all-time vs. teams that were members of the Big 12 Conference at the time of the game
- ISU was scheduled to start this home-and-home series last year in Ames before the pandemic led to the cancellation of the nonconference schedule. The Rebels will instead head to play ISU on Sept. 14, 2030
- In a scheduling quirk, this marked the second time that UNLV played at Arizona State and then hosted Iowa State the very next week, also doing so in 2008 when they won both games
- The Cyclones improved to 5-1 all-time vs. the Rebels







GAME 4

Bulldog Stadium • Fresno, CA Sept. 24, 2021 • Att. 35,093



REBELS FALL LATE AT NO. 22 FRESNO STATE

FRESO, CA (UNLVRebels.com) - Tied Facing a ranked opponent for the third straight week for the first time in school history, UNLV (0-4/0-1) put a big scare in No. 22 Fresno State (4-1/1-0) before falling 38-30 in a thriller at Bulldog Stadium Friday night.

UNLV led for much of the game, jumping out to a 14-0 advantage at the end of the first quarter, 14-9 at halftime,

UNIV 14 0 7 9 -- 30 FRESNO ST 0 9 13 16 -- 38

S. Jenkins 2-yard pass from Brumfield (Gutierrez kick) 10:00

C. Williams 1-yard run (Gutierrez kick) 1:16 SECOND QUARTER

C. Silva 25-yard field goal 11:38 E. Brooks 18-yard pass from Haener (J. Cropper 2 point failed) 0:32 THIRD QUARTER

UNIV -T. Collins 80-yard pass from Brumfield (Gutierrez kick) 14:41

FS

(Sullente Auch) 14-41 J. Cropper 4-yard pass from Haener (Silva kick) 7:35 J. Cropper 23-yard pass from Haener (J. Haener 2 point failed) 3:47 FOURTH QUARTER

J. Cropper 25-yard pass from Haener (Silva kick) 12:21 C. Reese 6-yard run (C. Friel kick 2 point failed) 9:57

Gutierrez 30-yard field goal 6:38
 J. Cropper 26-yard pass from Haener (Silva kick) 4:53

C. Silva 31-yard field goal 2:29

	UNLV	FS
First Downs	18	23
Rushes-Yards	36-152	23-83
Passing Yards	281	378
Passes C-A-I	15-28-0	30-42-1
Total Offense (Plays-Yds)	64-433	65-461
Fumble Returns-Yard	s 0-0	0-0
Punt Returns-Yards	0-0	1-14
Kickoff Returns-Yard	s 4-62	6-140
Interception-Yards	1-16	0-0
Punts (Number-Avg)	6-37.3	5-41.4
Fumblès-Lost	1-1	0-0
Penalties-Yards	5-36	
Possession Time	31:36	28:24
Sacks-Yards	1-7	4-17

RUSHING: UNLV-C. Williams 19-102; Brumfield 4-39; Magyar 3-12; T. Collins 2-7; Reese 2-7. **FS-**Rivers 14-48; Kelly 1-28; Haener 4-12.

PASSING: UNLV-Friel 9-15-0-138; Brumfield 6-13-2-143. **FS-**Haener 30-42-5-378.

RECEIVING: UNLV-Collins 4-88; Jenkins 4-58; Williams 3-96; Griffin 1-20; Jakes 1-11; Fauolo 1-6.. FS-J. Cropper 10-108; Wheatfall 5-115; Kelly 4-28; Brooks 3-31; Jones 2-32; Rivers 2-22; Mims 2-4; Watson 1-23; Pauwels Jr. 1-15..

INTERCEPTIONS: UNLV-Hill 1-16. FS- None.

FUMBLES: UNLV-Friel 1. FS- NOne.

SACKS: UNLV-Plant Jr. 1.0-7. FS-Bailey 0.5-1; Maeva 1.0-1; Atkins 1.5-7; Perales 0.5-3; Mosby 1.0-5; Boehm 0.5-1.

TACKLES: UNLV-Windon 8; Ajaike 7; Jackson 6; Hill 5; Wilborn 5; Oliver 4; N. Williams 3. FS-Bailey 7; E. Williams 6; Gates 5; Maeva 5; Early. 4; Lux 4; Atkins 4.

and was up 30-29 with under seven minutes left before the Bulldogs scored the final nine points in front of a crowd of 35,093.

The Rebels, who were opening Mountain West play, were forced to play two different quarterbacks again as starter Doug Brumfield left the game with an injury. True freshman Cameron Friel spelled Brumfield, who actually returned in the third quarter to engineer an 80-vard catch-and-run for a score by Tyleek Collins that built the visitor's lead to 21-9. Brumfield threw his first two career touchdowns in finishing with 143 yards while Friel 9-of-15 attempts for 138 yards.

REBEL OF THE GAME: Playing in front of his hometown for the final time, including 50 family and friends in the UNLV section, Super Senior Charles Williams led his team in both rushing and receiving yards. He ran for 102 yards and one touchdown and caught three passes for a career-high 96 yards, including a 50-yard sprint. The Chuck Wagon averaged nearly 110 yards rushing per game in five career matchups with the Bulldogs.

STAT OF THE GAME: PK Daniel Gutierrez improved to 7-for-7 on field goals this season and 28-of-34 in his career, which raised his career percentage to 82.4 -- the highest in school history.

QUOTABLE: "I didn't want to disappoint them. I put it all on the line. It may be the last time they get to see me play in person because the next level is not guaranteed. So I wanted to give them all I could."

- UNLV Running Back Charles Williams about playing in front of his extended family

REBEL NOTES

- The Rebels fell to 13-27 in conference openers
- UNLV dropped to 8-9-1 in games played on Friday
- UNLV has now trailed after the first quarter in just one game this season - 7-0 last week vs. Iowa State This marked the third time FS was ranked while facing UNLV (2013, 2018)
- Jacoby Windmon led the way defensively, finishing with eight total tackles, including one TFL
- Las Vegas native Adam Plant had UNLV's lone QB sack for a loss of seven yards
- Phillip Hill hauled in his second interception of the season and the fourth by UNLV this season, which doubles the total the Rebels had in all six games in 2020
- The game featured two of the nation's top four running backs in career FBS rushing yards. Williams came in ranked No. 1 in the nation while FS standout Ronnie Rivers was fourth and finished with 48 yards on 14 carries
- UNLV outrushed the home team 152-83
- -The Rebels remained perfect in the red zone in 2021 by scoring all four times vs. the Bulldogs

REBEL OFFENSE

POS	NO	NAME (HGT, WGT, YR-EXP)
LT	76	Clayton Bradley (6-5, 295, SR-1L)
	72	Brandon Logan (6-6, 255, SO-TR)
LG	74	Julio Garcia II (6-3, 330, SR-4L)
	60	Amani Trigg-Wright (6-4, 305, JR-1L)
С	79	Leif Fautanu (6-2, 320, SO-1L)
	78	Jeminai Leuta-Ulu (6-3, 250, FR-RS)
RG	71	Daviyon McDaniel (6-3, 305, JR-TR)
	66	Mike Overland III (6-4, 320, FR-RS)
RT	70	Tiger Shanks (6-5, 345, FR-RS)
	77	Anthony Berry (6-6, 280, SO-TR)
TE	45	Giovanni Fauolo Sr. (6-2, 250, SR-4L)
	88	Shelton Zeon III (6-4, 230, JR-2L) -OR-
	19	Kaleo Ballungay (6-6, 260, FR-RS)
WR	4	Steve Jenkins (6-0, 185, JR-2L)
	9	Tyleek Collins (5-9, 170, SR-3L)
WR	3	Zyell Griffin (6-2, 185, SO-1L)
	86	Marcus Phillips (6-3, 215, JR-1L)
WR	1	Kyle Williams (6-0, 175, SO-1L)
	84	Kilinahe Mendiola-Jensen (6-1, 160, FR-HS)
QB	2	Doug Brumfield (6-5, 215, FR-RS) -OR-
	7	Cameron Friel (6-3, 220, FR-HS)
RB	8	Charles Williams (5-9, 200, SR-4L)
	36	Chad Magyar (6-2, 215, JR-2L)
	26	Courtney Reese (5-8, 155, SO-1L)

REBEL DEFENSE

POS	NO	NAME (HGT, WGT, YR-EXP)
SAM	8	Kylan Wilborn (6-2, 245, SR-TR)
	9	LeShaun Bell (6-3, 235, FR-HS)
DE	90	Connor Murphy (6-7, 270, SR-TR)
	96	Waisale Muavesi (6-2, 300, FR-RS)
NT	94	Kolo Uasike (6-0, 305, SR-4L)
	6	Naki Fahina (6-0, 275, JR-2L)
DE	62	Eliel Ehimare (6-2, 285, JR-1L)
	55	Tavis Malakius (6-2, 280, JR-1L)
WILL	7	Adam Plant Jr. (6-5, 250, JR-1L)
	22	Brennon Scott (6-1, 235, FR-RS)
MIKE	27	Austin Ajiake (6-2, 220, SR-3L)
	53	Farrell Hester III (6-1, 240, SR-4L)
JACK	4	Jacoby Windmon (6-2, 215, JR-2L)
	44	Kyle Beaudry (6-1, 220, JR-2L)
СВ	28	Aaron Lewis (5-9, 185, SR-2L)
	25	Cameron Oliver (6-1, 165, FR-HS)
SS	5	Phillip Hill (6-0, 190, JR-1L)
	14	Tyson Player (6-1, 180, SO-1L)
FS	24	Bryce Jackson (5-9, 190, SR-3L)
	0	Ricky Johnson (6-1, 160, SO-1L)
СВ	2	Nohl Williams (6-0, 170, SO-1L)
	13	Jeremiah Houston (6-0, 185, SR-1L)

REBEL SPECIALISTS

PK	32	Daniel Gutierrez (5-11, 215, SR-3L)	KR	2	Nohl Williams (6-0, 170, SO-1L)
	48	Ryan O'Hara (6-0, 185, SO-TR)		36	Chad Magyar (6-2, 215, SR-3L)
Р	56	Evan Silva (6-2, 185, JR-SQ)		9	Tyleek Collins (5-9, 170, JR-1L)
	46	Charlton Butt (6-2, 205, SO-1L)	PR	2	Nohl Williams (6-0, 170, SO-1L)
LS	52	Rex Gooseen (6-2, 185, SR-2L)		9	Tyleek Collins (5-9, 170, JR-1L)
	59	Walker Hardan (6-1, 235, SO-SQ)			,
Н	56	Evan Silva (6-2, 185, JR-SQ)			





34 Tyray O'Dell	33 Mychal Victor	32 Daniel Gutierrez	31 Devynn Holly	31 Josh Tihada	30 Austin Fiaseu	Tre Ca	28 Aaron Lewis	27 Austin Ajiake	26 Ose Egbase	26 Courtney Reese	25 Cameron Oliver	24 Sammy Green	Bryce	23 Jerrae Williams	22 Brennon Scott	21 Spencer Briggs	21 Johnathan Baldwin	20 Tavai Tuitasi	_	19 Kaleo Ballungay	Kamre	18 Shaun Grayson	17 Jaylen Lane	17 Jordan Jakes		Matthe	Tyson	13 Kalvin Souders		Dominic B	_	Vic Vir	 ⊣ r	9 LeShaun Bell	8 Charles Williams	8 Kylan Wilborn	7 Cameron Friel	3	⊼. Far	6 Javvaun Wilson	5 Justin Rogers		4 Steve Jenkins	4 Jacoby Windmon			 Doug Brumfield 		0 Ricky Johnson	NAME
_	2	4	4	0	_	4	4	4	2	4	4	0	4	0	ω	0	2	2	0	4	0	0	0	2	_	0	4	0	4	0	0	4	. 4	. 4	4	4	Ν.	4	4	ν ι	、 .	4	4	4	ω	4	ω	ω	ω	ନ
0	0	4	0	0	0	0	4	4	0	0	4	0	2	0	0	0	0	0	0	0	0	0	0	0	0	0	2	0	0	0	0	0	N 1	ν.	4	>	<u> </u>	4	2	o .	، د	ω.	4	4	ω	2	2	ω	- (တ္တ

2	4	4	0 -	4 4	4	4	2	4	4	0	4	0	ω (0	2 1	\	0 +	٥ م	o) C	· />	_	0	4	o 1	۰ ۵	0	4	4	4	4	4	2	4	4	2	2	4	4	4	ω	4	ω	ယေ	<u>ب</u>	Đ
0	4	0	00	0	4	4	0	0	4	0	2	0	0 (0	0 (0	0 0	> <	o	· c	0	0	0	2	0 0	>	0	0	2	2	4	0	_	4	2	0	_	ω	4	4	ω	2	2	ა .	→ 8	જુ
×		×		×	СВ	Б	×	×	SB		FS				× :	×	>	×						×	>	×		×	×	Б	RB	×		ᇤ	×	×	8 B	SS	₽R	Б	Ŗ	S	×	∯ ;	× :	Ē
×	 곳	×		×	СВ	Б		×	СВ		FS		×		× :	×	>	×						×	>	×		×	×	×	RB	×		₽	×	×	×	SS	₽R	Б	¥R	8	8	∯ ;	×	ΠSΔ
	Ŗ	×	>	< ×	СВ	Б		×	СВ		×		×				>	×			×	×		SS	>	×		×	₽R	Б	RB	×	8 B	Б	유			×	₽R	Б		×		Ş d	G 5	<u> </u>
	Ŗ	×		×	СВ	Б	×	×	CB		×		×				>	×			×			Ŧ	>	×		×	Ϋ́R	×	RB	×	×	Б	ᇛ			SS	₽R	Б	×	×	B		Ġ	S

98	97	96	95	94	91	90	89	88	86	85	84	83	82	<u>∞</u> 8	80 7	7 0	78	76	74	73	72	71	70	69	64	62	61	60	59	58	56	55	53	52	50	49	48	47	46	45	44	43	41	40	39	37	36	NAME
Jameson Helu	Nick Dimitris	Waisale Muavesi	Anthony Sagapolutele	Kolo Uasike	Noah McGregor	Connor Murphy	Malik Bradford	Shelton Zeon III	Marcus Phillips Jr.	Patrick Ballard	Kilinahe Mendiola-Jensen	Malik Wesley	Aaron Holloway	Kue Olotoa	Brye Lighon	Jeiiiiiai Leula-Oid	Anthony Berry	Clayton Bradley	Julio Garcia II	Alani Makihele	Brandon Logan	Daviyon McDaniel	Tiger Shanks	Marcus Miller	Will Bonkavich	Eliel Ehimare	Graham Keating III	Amani Trigg-Wright	Walker Hardan	Seth Robinson	Evan Silva	Tavis Malakius	Farrell Hester II	Rex Goossen	Jalen Dixon	Tim Mosley	Ryan O'Hara	Malcolm Johnson	Charlton Butt	Giovanni Fauolo Sr.	Kyle Beaudry	Malakai Salu	Rashod Tanner	Dondi Fuller	Daniel Godfrey	Davone Walden Jr.	Chad Magyar	ਜ਼
0	0	2	_	4	0	4	0	4	ω	2	2	0	0	4	o 1	> د	> N	4 (4	0	ω	4	4	0	0	4	0	4	0	0	4	4	2	ω	ω	0	0	0	_	4	4	_	0	4	ω	4	4	윤
0	0	0	0	4	0	4	0	0	0	0	0	0	0	0 (> +	- c	o	, ω	4	0	0	4	4	0	0	_	0		0	0	0	0	0	0	0	0	0	0	0	4	0	0	0	0	0	_	0	တ္တ
		×		몬		몬		×	×		×			×	c)	×	: 5	<u>ნ</u>		×	RG	곡			×		×			×	×		×						ਜ	×			×	×	×	×	EW C
				무		무		×						×	C)		5	ြ		×	RG	끅			믿		×			×	×	×	×	×				×	Ħ	×	×		×	×	×	×	ASU
		×	×	무		무		×	×	×				×	c)	×	; <u>_</u>	ြ		×	RG	곡			×		×			×	×	×	×	×					Ħ	×			×	×	×	×	SI
				몬		모		×	×	×	×			×	c)		×	-G			5	끅			×		RG			×	×		×	×					류	×			×		NICK	×	3

2021 REBEL FOOTBALL UNIV



2021 RESULTS (0-4, 0-1 MW)

Date	Opponent	W/L	Score	Attend
Sept. 2	E. WASHINGTON	L	33-35(20	OT) 21,970
Sept. 11	at #23 Arizona State	L	10-37	42,918
Sept. 18	#14 IOWA STATE	L	3-48	35,193
Sept. 24	at #22 Fresno State*	L	30-38	35,093
Oct. 2	at UTSA	3:00 p.r	n.	
Oct. 16	UTAH STATE*	4:00 p.	m.	
Oct. 21	SAN JOSE STATE*	8:00 p.	m.	
Oct. 29	at UNR*	7:00 p.r	n.	
Nov. 6	at New Mexico*	4:00 p.r	n.	
Nov. 13	HAWAI'I*	1:00 p.	m.	
Nov. 19	SAN DIEGO STATE*	1:00 p.	m.	
Nov. 26	at Air Force*	12:30 p	.m.	
*Mountain W	est Game	·		

Record	Overall	Home	Away	Neutral
All Games	0-4	0-2	0-2	0-0
Conference	0-1	0-0	0-1	0-0
Non-Conference	0-3	0-2	0-1	0-0

SCORE BY QUARTERS

	1st	2nd	3rd	4th	ОТ	Total
UNLV	17	13	10	23	13	76
Opponents	7	43	51	42	15	158

ATTENDANCE (AVG)

Total:	4/135,174	4/33,794
Home:	2/57,163	2/28,582
Away:	2/78,011	2/39,9005
Neutral:	0/0	0/0

UNLV TEAM STATISTICS

Team Statistics

	UNLV	OPP
Scoring	76	158
Points per game	19.0	39.5
Points Off Turnovers	9	10
First Downs	53	100
Rushing	28	40
Passing	21	55
Penalty	4	5
Rushing Yardage	479	654
Yards gained rushing	604	711
Yards lost rushing	125	57
Rushing attempts	143	141
Average per rush	3.3	4.6
Average per game	119.8	163.5
TDs Rushing	6	7
Passing Yardage	582	1221
Comp-Att-Int	44-89-2	101-139-4
Average per pass	6.5	8.8
Average per catch	13.2	12.1
Average per game	145.5	305.3
TDs Passing	2	13
Total offense	1061	1875
Total plays	232	280
Average per play	4.6	6.7
Average per game	265.3	468.8
Kick returns: #-Yards	5-72	11-227
Punt returns: #-Yards	2-22	12-84
Int returns: #-Yards	4-16	2-20
Kick return average	14.4	20.6
Punt return average	11.0	7.0
Int return average	4.0	10.0
Fumbles-Lost	2-2	3-2
Penalties-Yards	21-168	23-204
Average per game	42.0	51.0
Punts-Yards	27-1036	11-428
Average per punt	38.4	38.9
Net punt average	35.3	36.9
Kickoffs-Yards	16-917	29-1722
Average per kick	57.3	59.4
Net kick average	37.6	41.8
Time of possession / game	29:11	31:26
3rd-down conversion	15/55	22/48
3rd-down pct	27%	46%
4rd-down conversion	0/3	4/6
	5-25	15-80
Sacks by-Yards Misc Yards	0	13-60
	8	20
Touchdowns scored	-	
Field goals - attempts	7-7	7-10
On-Side kicks	0-0	0-0
Red-zone scores	(12-12) 100%	(18-21) 86%
Red-zone touchdowns	(7-12) 58%	(12-21) 57%
PAT-attempts	(6-8) 75%	(16-20) 80%
Attendance	57163	78011
Games / Avg per game	2/28582	2/39006
Neutral site games	-	0/0



2021 GAME-BY-GAME TEAM STATISTICS

TOTAL OFFENSE

Player	g	plays	rush	pass	total	avg/g
Doug Brumfield	3	58	109	320	429	143.0
Charles Williams	4	79	356	0	356	89.0
Cameron Friel	2	38	-26	205	179	89.5
Tate Martell	1	10	2	27	29	29.0
Jayvaun Wilson	2	7	29	0	29	14.5
Chad Magyar	4	4	15	0	15	3.8
Courtney Reese	4	6	9	0	9	2.3
Tyleek Collins	4	2	7	0	7	1.8
Kyle Williams	3	1	6	0	6	2.0
Steve Jenkins	4	2	5	0	5	1.3
Justin Rogers	2	25	-33	30	-3	-1.5
Total	4	232	479	582	1061	265.3
Opponents	4	280	654	1221	1875	468.8

PASSING

Player	gp	effic	comp-att-int	pct	yds	td	lg	avg/g
Doug Brumfield	3	124.3	17-39-1	43.6	320	2	80	106.7
Cameron Friel	2	115.1	17-28-1	60.7	205	0	50	102.5
Justin Rogers	2	65.8	8-16-0	50.0	30	0	9	15.0
Tate Martell	1	71.1	2-6-0	33.3	27	0	15	27.0
Total	4	107.3	44-89-2	49.4	582	2	80	145.5
Opponents	4	171.6	101-139-4	72.7	1221	13	55	305.3

RUSHING

Plana		-44		1			4.1	1	
Player	gp	att	gain	loss	net	avg	td	lg	avg/g
Charles Williams	4	79	368	12	356	4.5	3	28	89.0
Doug Brumfield	3	19	132	23	109	5.7	2	37	36.3
Jayvaun Wilson	2	7	33	4	29	4.1	0	13	14.5
Chad Magyar	4	4	15	0	15	3.8	0	7	3.8
Courtney Reese	4	6	14	5	9	1.5	1	6	2.3
Tyleek Collins	4	2	8	1	7	3.5	0	8	1.8
Kyle Williams	3	1	6	0	6	6.0	0	6	2.0
Steve Jenkins	4	2	5	0	5	2.5	0	4	1.3
Tate Martell	1	4	9	7	2	0.5	0	9	2.0
Cameron Friel	2	10	7	33	-26	-2.6	0	5	-13.0
Justin Rogers	2	9	7	40	-33	-3.7	0	5	-16.5
Total	4	143	604	125	479	3.3	6	37	119.8
Opponents	4	141	711	57	654	4.6	7	28	163.5

PUNTING

Player	no.	yds	avg	lg	tb	fc	i20	50+	blk
Evan Silva	21	808	38.5	56	1	5	3	1	0
Charlton Butt	6	228	38.0	45	0	0	0	0	0
Total	27	1036	38.4	56	1	5	3	1	0
Opponents	11	428	38.9	56	0	2	6	2	0

PUNT RETURNS

Player	no.	yds	avg	td	lg
Nohl Williams	2	22	11.0	0	22
Total	2	22	11.0	0	22
Opponents	12	84	7.0	0	17

INTERCEPTIONS

Player	no.	yds	avg	td	lg
Phillip Hill	2	16	8.0	0	16
Nohl Williams	1	0	0.0	0	0
Cameron Oliver	1	0	0.0	0	0
Total	4	16	4.0	0	16
Opponents	2	20	10.0	0	15

RECEIVING

Player	gp	no.	yds	avg	td	lg	avg/g
Steve Jenkins	4	9	103	11.4	1	44	25.8
Kyle Williams	3	9	117	13.0	0	58	39.0
Giovanni Fauolo	4	8	64	8.0	0	14	16.0
Tyleek Collins	4	5	103	20.6	1	80	25.8
Charles Williams	4	4	105	26.3	0	50	26.3
Zyell Griffin	3	4	60	15.0	0	23	20.0
Jordan Jakes	2	3	32	10.7	0	12	16.0
Courtney Reese	4	1	-8	-8.0	0	0	-2.0
Chad Magyar	4	1	6	6.0	0	6	1.5
Total	4	44	582	13.2	2	80	145.5
Opponents	4	101	1221	12.1	13	55	305.3

KICK RETURNS

Player	no.	yds	avg	td	lg
Tyleek Collins	4	74	18.5	0	25
Nohl Williams	1	10	10.0	0	10
Total	5	84	16.8	0	25
Opponents	7	102	14.6	0	25

SCORING

_									
Player	td	fg	kick	rush	rcv	pass	dxp	saf	pts
Daniel Gutierrez	-	7-7	5-5	-	-	-	-	-	26
Charles Williams	3	-	-	-	-	-	-	-	18
Doug Brumfield	2	-	-	-	-	1	-	-	12
Courtney Reese	1	-	-	-	1	-	-	-	8
Tyleek Collins	1	-	-	-	-	-	-	-	6
Steve Jenkins	1	-	-	-	-	-	-	-	6
Total	8	7-7	5-5	0	1	1	0	0	76
Opponents	20	7-10	15-16	0	1	1	0	0	158

ALL-PURPOSE

Player	g	rush	rcv	pr	kr	ir	total	avg/g
Charles Williams	4	356	105	0	0	0	461	115.3
Tyleek Collins	4	7	103	0	62	0	172	43.0
Kyle Williams	3	6	117	0	0	0	123	41.0
Doug Brumfield	3	109	0	0	0	0	109	36.3
Steve Jenkins	4	5	103	0	0	0	108	27.0
Giovanni Fauolo	4	0	64	0	0	0	64	16.0
Zyell Griffin	3	0	60	0	0	0	60	20.0
Nohl Williams	4	0	0	22	10	0	32	8.0
Jordan Jakes	2	0	32	0	0	0	32	16.0
Jayvaun Wilson	2	29	0	0	0	0	29	14.5
Chad Magyar	4	15	6	0	0	0	21	5.3
Phillip Hill	4	0	0	0	0	16	16	4.0
Tate Martell	1	2	0	0	0	0	2	2.0
Courtney Reese	4	9	-8	0	0	0	1	0.3
Cameron Friel	2	-26	0	0	0	0	-26	-13.0
Justin Rogers	2	-33	0	0	0	0	-33	-16.5
Total	4	479	582	22	72	16	1171	292.8
Opponents	4	654	1221	84	227	20	2206	551.5

FIELD GOALS

Player	fg	pct.	01-19	20-29	30-39	40-49	50-99	lg	blk
Daniel Gutierrez	7-7	100.0	0-0	2-2	2-2	2-2	1-1	51	0
Opponents	7-10	70.0	0-0	4-4	1-3	1-2	1-1	54	0



2021 INDIVIDUAL STATISTICS

DEFENSIVE STATISTICS

				Ta	ckles		Sacks	Pass	defen	se	Fumbl	Fumbles		cd
##	Player	gp	ua	а	tot	tfl/yds	no-yds	int-yds	brup	qbh	fr-yds	ff	kick	saf
4	Jacoby Windmon	4	22	12	34	2.5-10	1.5-6		1	· .				
27	Austin Ajiake	4	20	12	32									
24	Bryce Jackson	4	15	8	23				1			1		
5	Phillip Hill	4	18	4	22	1.5-3	1-2	2-16	1					
14	Tyson Player	4	9	9	18				1					
28	Aaron Lewis	3	13	4	17	0.5-0								
7	Adam Plant Jr.	4	8	7	15	3-17	2-15							
2	Nohl Williams	4	12	2	14			1-0						
25	Cameron Oliver	4	11	2	13	1.5-4		1-0						
90	Connor Murphy	3	4	7	11	1.5-1								
94	Kolo Uasike	4	4	7	11	1-3					1-0			
8	Kylan Wilborn	4	4	6	10				1					
37	Davone Walden Jr.	3	7	2	9									
0	Ricky Johnson	3	4	4	8									
22	Brennon Scott	3	4	2	6	1-1								
53	Farrell Hester II	2	1	4	5									
44	Kyle Beaudry	3	2	2	4									
40	Dondi Fuller	2	4		4									
81	Kue Olotoa	3	3		3						1-0	1		
36	Chad Magyar	3	3		3									
95	Anthony Sagapolutele	1	1	2	3									
55	Tavis Malakius	3	1	2	3									
9	LeShaun Bell	2	1	1	2									
62	Eliel Ehimare	2	1	1	2									
26	Ose Egbase	2	2		2	1-1								
6	Naki Fahina	1	2		2									
88	Shelton Zeon III	1	1		1									
29	Tre Caine	1	1		1									
21	Johnathan Baldwin	1	1		1									
20	Tavai Tuitasi	1		1	1									
77	Anthony Berry	1	1		1									
50	Jalen Dixon	1		1	1	0.5-2	0.5-2							
39	Daniel Godfrey	1	1		1									
	Totals	4	181	102	283	14-42	5-25	4-16	5	0	2-0	2	0	0
	Opponents	4	124	124	248	34-122	15-80	2-20	14	4	1-0	1	0	0

STARTING LINEUPS

OFFENSE

OPPONENT	WR	WR	LG	LT	С	RG	RT	TE/WR	QB	TE/WR/RB	RB	PK
EWU	Z. Griffin	K. Williams	Garcia	Bradley	Fautanu	McDaniel	Shanks	Fauolo	Rogers	Jenkins	C. Williams	Gutierrez
at Arizona State	Z. Griffin	K. Williams	Garcia	Bradley	Fautanu	McDaniel	Shanks	Fauolo	Brumfield	Jenkins	C. Williams	Gutierrez
IOWA STATE	T. Collins	K. Williams	Garcia	Bradley	Fautanu	McDaniel	Shanks	Fauolo	Friel	Jenkins	C. Williams	Gutierrez
at Fresno State	T. Collins	Z. Griffen	Garcia	McDaniele	Fautanu	A. Trigg-Wright	Shanks	Fauolo	Brumfield	Jenkins	C. Williams	Gutierrez
DEFENCE												
DEFENSE												
OPPONENT	DE	DT	DT	LB	LB	LB/DL/CB	NICK	CB/DE	SS	FS	СВ	Р
	DE Plant	DT Uasike	DT Murphy	LB Windmon	LB Ajiake	LB/DL/CB Bell	NICK Lewis	CB/DE N. Williams	SS Hill	FS Jackson	CB Oliver	P Silva
OPPONENT												
OPPONENT EWU	Plant	Uasike	Murphy	Windmon	Ajiake	Bell	Lewis	N. Williams	Hill	Jackson	Oliver	Silva



2021 GAME-BY-GAME TEAM STATISTICS

UNLV	RUSH	PASS	OFF.	1STDwn	POSS.	TOs	OPPONENT	RUSH	PASS	OFF.	1STDwn	Poss.	TOs
EWU	199	140	339	17	32:02	2	EWU	97	374	471	22	26:18	1
at Arizona State	88	67	155	11	25:17	0	at Arizona State	287	175	462	29	34:43	1
IOWA STATE	40	94	134	7	27:49	1	IOWA STATE	184	309	493	27	32:11	0
at Fresno State	152	281	433	18	31:26	1	at Fresno State	83	378	461	23	28:24	1

2021 TEAM SUPERLATIVES

UNLV

RUSHES	44	Eastern Wash. (09/02/2021)
YARDS RUSHING	199	Eastern Wash. (09/02/2021)
YARDS PER RUSH	4.5	Eastern Wash. (09/02/2021)
TD RUSHES	3	Eastern Wash. (09/02/2021)
PASS ATTEMPTS	28	at Fresno St. (09/24/2021)
PASS COMPLETIONS	15	at Fresno St. (09/24/2021)
YARDS PASSING	281	at Fresno St. (09/24/2021)
YARDS PER PASS	10.0	at Fresno St. (09/24/2021)
TD PASSES	2	at Fresno St. (09/24/2021)
TOTAL PLAYS	67	Eastern Wash. (09/02/2021)
TOTAL OFFENSE	433	at Fresno St. (09/24/2021)
YARDS PER PLAY	6.8	at Fresno St. (09/24/2021)
POINTS	33	Eastern Wash. (09/02/2021)
SACKS BY	3	Eastern Wash. (09/02/2021)
FIRST DOWNS	18	at Fresno St. (09/24/2021)
PENALTIES	7	Eastern Wash. (09/02/2021)
PENALTY YARDS	60	Eastern Wash. (09/02/2021)
TURNOVERS	2	Eastern Wash. (09/02/2021)
PUNTS	8	at Arizona St. (09/11/2021)
PUNTING AVG	40.6	lowa St. (09/18/2021)
LONG PUNT	56	lowa St. (09/18/2021)
PUNTS INSIDE 20	2	at Fresno St. (09/24/2021)
LONG PUNT RETURN	22	Eastern Wash. (09/02/2021)

OPPONENTS

RUSHES	47	at Arizona St. (09/11/2021)
YARDS RUSHING	290	at Arizona St. (09/11/2021)
YARDS PER RUSH	6.2	at Arizona St. (09/11/2021)
TD RUSHES	3	at Arizona St. (09/11/2021)
	3	lowa St. (09/18/2021)
PASS ATTEMPTS	42	at Fresno St. (09/24/2021)
PASS COMPLETIONS	30	at Fresno St. (09/24/2021)
YARDS PASSING	378	at Fresno St. (09/24/2021)
YARDS PER PASS	10.3	lowa St. (09/18/2021)
TD PASSES	5	at Fresno St. (09/24/2021)
TOTAL PLAYS	76	at Arizona St. (09/11/2021)
TOTAL OFFENSE	493	lowa St. (09/18/2021)
YARDS PER PLAY	7.4	lowa St. (09/18/2021)
POINTS	48	lowa St. (09/18/2021)
SACKS BY	5	at Arizona St. (09/11/2021)
FIRST DOWNS	29	at Arizona St. (09/11/2021)
PENALTIES	7	at Arizona St. (09/11/2021)
	7	lowa St. (09/18/2021)
PENALTY YARDS	63	at Arizona St. (09/11/2021)
TURNOVERS	3	Eastern Wash. (09/02/2021)
PUNTS	5	at Fresno St. (09/24/2021)
PUNTING AVG	42.3	Eastern Wash. (09/02/2021)
LONG PUNT	56	Eastern Wash. (09/02/2021)
PUNTS INSIDE 20	2	at Fresno St. (09/24/2021)
	2	at Arizona St. (09/11/2021)
LONG PUNT RETURN	17	at Arizona St. (09/11/2021)



2021 INDIVIDUAL SUPERLATIVES

UNLV

RUSHES	28	Charles Williams vs Eastern Wash. (09/02/2021)
YARDS RUSHING	177	Charles Williams vs Eastern Wash. (09/02/2021)
TD RUSHES	2	Charles Williams vs Eastern Wash. (09/02/2021)
LONG RUSH	37	Doug Brumfield at Fresno St. (09/24/2021)
PASS ATTEMPTS	15	Cameron Friel at Fresno St. (09/24/2021)
PASS COMPLETIONS	9	Cameron Friel at Fresno St. (09/24/2021)
YARDS PASSING	143	Doug Brumfield at Fresno St. (09/24/2021)
TD PASSES	2	Doug Brumfield at Fresno St. (09/24/2021)
LONG PASS	80	Doug Brumfield at Fresno St. (09/24/2021)
RECEPTIONS	6	Kyle Williams vs Eastern Wash. (09/02/2021)
YARDS RECEIVING	96	Charles Williams at Fresno St. (09/24/2021)
TD RECEPTIONS	1	
		Steve Jenkins at Fresno St. (09/24/2021)
LONG RECEPTION		Tyleek Collins at Fresno St. (09/24/2021)
PUNTS		Evan Silva vs Iowa St. (09/18/2021)
PUNTING AVG	44.5	Evan Silva at Arizona St. (09/11/2021)
LONG PUNT		Evan Silva vs Iowa St. (09/18/2021)
PUNTS INSIDE 20	2	Evan Silva at Fresno St. (09/24/2021)
LONG PUNT RETURN	22	Nohl Williams vs Eastern Wash. (09/02/2021)
LONG KICKOFF RETURN		Tyleek Collins at Fresno St. (09/24/2021)
TACKLES		Tyson Player vs Iowa St. (09/18/2021)
		Austin Ajiake vs Eastern Wash. (09/02/2021)
		Jacoby Windmon vs Eastern Wash. (09/02/2021)
SACKS	ŀ	Adam Plant Jr. at Fresno St. (09/24/2021)
	1	Phillip Hill vs Eastern Wash. (09/02/2021)
	1	Adam Plant Jr. vs Eastern Wash. (09/02/2021)
		Jacoby Windmon vs Eastern Wash. (09/02/2021)
TACKLES FOR LOSS	1	
	1	Jacoby Windmon at Fresno St. (09/24/2021)
	1	Cameron Oliver at Fresno St. (09/24/2021) Brennon Scott vs Iowa St. (09/18/2021)
	1 1	
	1	Adam Plant Jr. vs Eastern Wash. (09/02/2021)
	1	Jacoby Windmon vs Eastern Wash. (09/02/2021)
	1	Ose Egbase vs Eastern Wash. (09/02/2021)
	1	Phillip Hill vs Eastern Wash. (09/02/2021)
	_	

OPPONENT

RUSHES	22	Pachand White at Arizona St. (00/11/2021)
		Rachaad White at Arizona St. (09/11/2021)
YARDS RUSHING		Jayden Daniels at Arizona St. (09/11/2021)
TD RUSHES		Breece Hall vs Iowa St. (09/18/2021)
		Rachaad White at Arizona St. (09/11/2021)
LONG RUSH		Josh Kelly at Fresno St. (09/24/2021)
PASS ATTEMPTS		Jake Haener at Fresno St. (09/24/2021)
PASS COMPLETIONS		Jake Haener at Fresno St. (09/24/2021)
YARDS PASSING	378	Jake Haener at Fresno St. (09/24/2021)
TD PASSES	5	Jake Haener at Fresno St. (09/24/2021)
LONG PASS	55	Jake Haener at Fresno St. (09/24/2021)
RECEPTIONS	10	Jalen Cropper at Fresno St. (09/24/2021)
	10	Xavier Hutchinson vs Iowa St. (09/18/2021)
YARDS RECEIVING	133	Xavier Hutchinson vs Iowa St. (09/18/2021)
TD RECEPTIONS	4	Jalen Cropper at Fresno St. (09/24/2021)
LONG RECEPTION	55	Keric Wheatfall at Fresno St. (09/24/2021)
FIELD GOALS	2	Cesar Silva at Fresno St. (09/24/2021)
	2	Andrew Mevis vs Iowa St. (09/18/2021)
	2	Seth Harrison vs Eastern Wash. (09/02/2021)
LONG FIELD GOALS	54	Andrew Mevis vs Iowa St. (09/18/2021)
PUNTS	5	Carson King at Fresno St. (09/24/2021)
PUNTING AVG	42.3	Nick Kokich vs Eastern Wash. (09/02/2021)
LONG PUNT	56	Nick Kokich vs Eastern Wash. (09/02/2021)
PUNTS INSIDE 20	2	Carson King at Fresno St. (09/24/2021)
	2	Eddie Czaplicki at Arizona St. (09/11/2021)
LONG PUNT RETURN	17	D.J. Taylor at Arizona St. (09/11/2021)
LONG KICKOFF RETURN	29	Jordan Mims at Fresno St. (09/24/2021)
TACKLES	14	Ty Graham vs Eastern Wash. (09/02/2021)
SACKS	2	Darien Butler at Arizona St. (09/11/2021)
TACKLES FOR LOSS	3.5	Ty Graham vs Eastern Wash. (09/02/2021)
INTERCEPTIONS	1	Isheem Young vs Iowa St. (09/18/2021)
		Tre Weed vs Eastern Wash. (09/02/2021)
		1



2021 GAME-BY-GAME INDIVIDUAL STATISTICS

PASSING (Comp.-Att.-Int.-Yds.-TD)

OPPONENT	BRUMFIELD	ROGERS	FRIEL	TATE
EWU	5-12-0-117-0	7-11-0-23-0	DNP	DNP
at Arizona State	6-14-0-60-0	1-5-0-7-0	DNP	DNP
IOWA STATE	DNP	DNP	8-13-1-67-0	2-6-0-0
at Fresno State	6-13-0-143-2	NDP	9-15-0-138-0	DNP

RUSHING (Att.-Yds.-TD-Long)

OPPONENT EWU	C. WILLIAMS 27-172-2-27	BRUMFIELD 7-27-1-19	WILSON 1-9-0-9	MAGYAR	REESE	FRIEL DNP	MARTELL DNP
at Arizona State	13-35-0-6	8-43-1-14	6-20-0-13	-	-	DNP	DNP
IOWA STATE	19-42-0-8	DNP 4-30-0-37	DNP	1-3-0-3 3-12-0-7	-3-4-0-4 2-7-1-6	4-(-11)-0-1 6-(-15)-0-5	4-2-0-9 DNP
at Fresno State	19-102-1-28	4-39-0-37	DNP	3-12-0-7	2-7-1-6	6-(-15)	1-0-5

RECEIVING (Rec.-Yds.-TD-Long)

OPPONENT	JENKINS	K. WILLIAMS	T. COLLINS	C. WILLIAMS	FAUOLO	GRIFFIN
EWU	2-6-0-6	6-87-0-58	-	1-9-0-9	2-15-0-15	1-23-0-23
at Arizona State	2-16-0-14	2-27-0-15	1-0-0-0	-	1-7-0-7	2-17-0-11
IOWA STATE	1-3-0-13	1-3-0-3	1-15-0-15	-	4-36-0-14	-
at Erocno Stato	1 68 1 11	DND	4 88 1 80	3 06 0 50	1606	1 20 0 20

TACKLING (U-A-Tot-TFL-Int-PBU-Sacks)

OPPONENTCAINE	WINDMON	B. JACKSON	PLANT	AJIAKE	UASIKE	N. WILLIAMS	HILL	MURPHY
EWU	7-3-10-1.0-0-0-1.0	1-4-5-0-0-0	0-2-2-0-0-0	5-5-10-0-0-0	1-4-5-0-0-0	0-1-1-0-0-0-0	6-3-9-0-0-0	2-4-6-0-0-0
at Arizona State	6-3-95-0-05	7-2-9-0-0-0	1-2-35-0-0-0	6-3-9-0-0-0	2-2-4-1.0-0-0-0	5-2-7-0-1-0-1	2-0-2-0-0-0	2-1-3-1.0-0-0-0
IOWA STATE	3-4-7-0-0-0	2-1-3-0-0-0	3-4-75-0-0	2-4-6-0-0-0	0-0-0-0-0-0	3-0-3-0-0-0	5-1-6-0.5-0-0-0	0-2-2-0.5-0-0-0
at Fresno State	7-1-8-1.0-0-0-0	5-1-6-0-0-0	2-0-2-1.0-0-0-1.0	7-0-7-0-0-0	1-1-2-0-0-0	3-0-3-0-0-0	5-0-5-0-1-0-0	0-0-0-0-0-0

PUNTIN					FIELD G	OALS		
SILVA EWU at Arizona State IOWA STATE at Fresno State TOTALS	NO 6 2 7 6 21	YARDS 211 89 284 224 808	AVG 35.2 44.5 40.6 37.3 38.5	LG 43 46 56 46 56	GUTIERREZ EWU Arizona State IOWA STATE at Fresno State TOTALS	ATT 4 (48, 22, 47, 51) 1 (28) 1 (30) 1 (30) 7	MADE 4 1 1 1 7	PTS 12 3 3 3 21
BUTT EWU	NO DNP	YARDS	AVG	LG				
at Arizona State IOWA STATE at Fresno State	6 DNP DNP	228	38.0	45				
TOTALS	6	228	38.0	45				



THE LAST TIME

A KICKOFF WAS RETURNED FOR A TOUCHDOWN

UNLV: 98 yards by Deante' Purvis vs. Colorado State, Oct. 29, 2011 OPP: 99 yards by Anthony Hawkins at Colorado State, Nov. 2, 2019

A PUNT WAS RETURNED FOR A TOUCHDOWN

UNLV: 52 yards by Troy Mason vs. San Diego State, Oct. 13, 2001 OPP: 59 yards by DJ May vs. Wyoming, Nov. 12, 2016

A BLOCKED PUNT WAS RETURNED FOR A TOUCHDOWN UNLV: Charles Williams at Central Michigan, Sept. 17, 2016

UNLV: Charles Williams at Central Michigan, Sept. 17, 2016 OPP: Caden McDonald vs. San Diego State, Oct. 26, 2019

A BLOCKED FIELD GOAL WAS RETURNED FOR A TOUCHDOWN UNLV: 53 yards by Sidney Hodge vs. Wyoming, Nov. 17, 2012

UNLV: 53 yards by Sidney Hodge vs. Wyoming, Nov. 17, 2012 OPP: 51 yards by Martez Shabazz at Minnesota, Aug. 28, 2013

AN INTERCEPTION WAS RETURNED FOR A TOUCHDOWN

UNLV: 65 yards by Javin White at Ohio State, Sept. 23, 2017 OPP: 43 yards by Cortez Davis of Hawai'i, Nov. 16, 2019

A FUMBLE WAS RETURNED FOR A TOUCHDOWN

UNLV: 20 yards by Dominic Baldwin at San Diego State, Oct. 8, 2016 OPP: 18 yards by Justin Rice at Fresno State, Oct. 18, 2019

A CONVERSION ATTEMPT WAS RETURNED FOR TWO POINTS

UNLV: Never

OPP: Brand Ratcliff of New Mexico, Oct. 12, 2002

A SAFETY WAS RECORDED

UNLV: Team safety after a penalty was called on the kicker. vs. Prairie View A&M, Sept. 15, 2018

OPP: KOR Tyree Jackson steps into end zone and downs ball vs. Southern Utah, Aug. 31, 2019

A SHUTOUT WAS RECORDED ON THE ROAD

UNLV: 13-0 vs. Cal State Fullerton, Nov. 12, 1983 OPP: 37-0 at Nevada. Reno. Oct. 8, 2011

A SHUTOUT WAS RECORDED AT HOME

UNLV: 27-0 vs. Utah, Sept. 22, 2007 OPP: 7-0 by San Diego State, Nov. 8, 2003

A TEAM DID NOT COMMIT A TURNOVER

UNLV: vs UNR, Oct. 31, 2020 OPP: Iowa State, Sept. 18, 2021

A TEAM DID NOT PUNT

UNLV: vs. Tennessee Tech, Sept. 7, 1985 OPP: at Air Force. Nov. 19. 2011

A TEAM DID NOT HAVE A PENALTY

UNLV: at San Diego State, Oct. 8, 2016 OPP: at TCU. Dec. 3, 2011



Jon Denton's 503 yards vs. SDSU were an NCAA freshman record.

A TIE GAME WAS PLAYED

UNLV: 16-16 vs. San Jose State, Nov. 23, 1985

A TEAM BLOCKED A PUNT

UNLV: Johnny Stanton vs. San Jose St., Sept. 30, 2017 OPP: Tre Thompson vs. San Diego State, Oct. 24, 2020

A TEAM BLOCKED A FIELD GOAL

UNLV: Montrice Johns vs. Hawii, Nov. 16, 2019 OPP: Joe Kawulok of Colorado State. Nov. 14, 2015

AN INDIVIDUAL KICKED FOUR OR MORE FIELD GOALS

UNLV: 4 by Daniel Gutierrez vs. EWU, Sept. 2, 2021 OPP: 4 by Brandon Talton at UNR, Nov. 30, 2019

A 50-YARD FIELD GOAL WAS MADE

UNLV: 51 yards by Daniel Gutierrez vs. EWU, Sept. 2, 2021 OPP: 50 yards by Cayden Camper at CSU, Nov. 2, 2019

AN INDIVIDUAL SCORED FOUR OR MORE TOUCHDOWNS

UNLV: 5 by Armani Rogers vs. UNR, Nov. 24, 2018 OPP: 4 by Josh Love of San Jose State, Oct. 27, 2018

A TEAM HAD 600 OR MORE YARDS TOTAL OFFENSE

UNLV: 653 vs. Wyoming, Nov. 12, 2016 OPP: 664 by Ohio State, Sept. 23, 2017

A TEAM SCORED AT LEAST 50 POINTS

UNLV: 56 vs. Southern Utah, Aug. 31, 2019 OPP: 56 by Fresno State, Oct. 18, 2019

A TEAM SCORED AT LEAST 60 POINTS

UNLV: 69 vs. Wyoming, Nov. 12, 2016 OPP: 66 by Wyoming, Nov. 12, 2016

A PASS WAS COMPLETED FOR AT LEAST 70-79 YARDS

UNLV: 75 by Max Gilliam to Tyleek Collins at SJSU, Oct. 27, 2018 OPP: 76 by Hank Bachmeier to John Hightower vs BSU, Oct. 5, 2019

A PASS WAS COMPLETED FOR AT LEAST 80 YARDS OR MORE

UNLV: 94 by Armani Rogers to Devonte Boyd vs. Idaho, Sept. 9, 2017 OPP: 80, by Jordan Love to Jalen Greene of uSU, Oct. 13, 2018

AN INDIVIDUAL PASSED FOR AT LEAST 400 YARDS

UNLV: 401 by Jon Denton vs. SJSU, Nov. 22, 1997 OPP: 469 by Brett Rypien of Boise State, Oct. 31, 2015

AN INDIVIDUAL PASSED FOR AT LEAST 500 YARDS

UNLV: 503 by Jon Denton vs. SDSU, Nov. 16, 1996 OPP: 546 by Cody Ledbetter of NMSU, Nov. 18, 1995

AN INDIVIDUAL PASSED FOR AT LEAST 200 YARDS AND RUSHED FOR AT LEAST 100 YARDS

UNLV: 211 yards passing, 193 yards rushing by Armani Rogers at New Mexico, Nov. 17, 2017

OPP: 217 yards passing, 173 yards rushing by Isaiah Sanders of Air Force, Oct. 19, 2018

AN INDIVIDUAL COMPLETED AT LEAST 30 PASSES

UNLV: 34 by Caleb Herring vs. Hawai'i, Oct. 12, 2013 OPP: 37 by Josh Love of San Jose State, Nov. 23, 2019

AN INDIVIDUAL THREW AT LEAST FIVE INTERCEPTIONS

UNLV: 6 by Bob Stockham vs. USL, Nov. 20, 1993 OPP: 5 by Dave Henigan of Pacific, Oct. 3, 1992

AN INDIVIDUAL INTERCEPTED AT LEAST THREE PASSES

UNLV: 3 by Ed Saignes vs. Idaho State, Oct. 13, 1984 OPP: 3 by Darius Cunnigan of Pacific, Oct. 3, 1992

AN INDIVIDUAL HAD AT LEAST 10 RECEPTIONS

UNLV: 10 by Devonte Boyd vs. Wyoming, Nov. 12, 2016 OPP: 12 by Tre Walker of San Jose State, Nov. 23, 2019



Devonte Boyd caught the longest pass in UNLV history - a 94-yard TD strike from Armani Rogers at Idaho in 2017.

A TEAM PASSED FOR LESS THAN 100 YARDS

UNLV: 94 vs. Iowa State, Sept. 18, 2021 OPP: 99 vs Wyoming, Nov. 27, 2020

A TEAM HAD TWO RECEIVERS WITH AT LEAST 100 YARDS

UNLV: 116 by Devonte Boyd and 105 by Aaron Criswell vs. Boise State, Oct. 31, 2015

OPP: 11 by Khalil Shakir and 105 by John Hightower vs. Boise State. Oct. 5, 2019

AN INDIVIDUAL RUSHED FOR AT LEAST 200 YARDS

UNLV: 220 by Tim Cornett at Air Force, Nov. 21, 2013 OPP: 206 by Jeremy McNichols of Boise State, Nov. 18, 2016

A RUN WENT FOR AT LEAST 50-59 YARDS

UNLV: 55 by Lexington Thomas at Air Force., Oct. 14, 2017 OPP: 59 by Titus Swen at Wyoming, Sept. 28, 2019

A RUN WENT FOR AT LEAST 60-69 YARDS

UNLV: 65 by Chalres Williams at. Northwestern, Sept. 14, 2019 OPP: 67 by Tyrone Owens of New Mexico, Nov. 17, 2017

A RUN WENT FOR AT LEAST 70-79 YARDS

UNLV: 78 by Charles Williams vs. Ak St., Sept. 7, 2019 OPP: 72 by Brian Hill of Wyoming, Nov. 28, 2015

A RUN WENT FOR 80 YARDS OR MORE

UNLV: 80 by Charles Williams at UNR, Nov. 30, 2019 OPP: 83 by Tyler Ervin of San Jose State, Oct. 4, 2014

A TEAM RUSHED FOR AT LEAST 300 YARDS

UNLV: 331 vs Southern Utah, Aug. 30, 2019 OPP: 399 vs Wyoming, Nov 27, 2020

A TEAM RUSHED FOR LESS THAN 50 YARDS

UNLV: 40, vs. Iowa State, Sept. 18, 2021 OPP: 6 vs. Hawaii, Sept. 17, 2011

A TEAM HAD TWO RUNNERS WITH AT LEAST 100 YARDS

UNLV: 120 by RB Lexington Thomas and 122 by QB Armani Rogers, vs Prairie View A&M, Sept. 15, 2018

OPP: 136 by RB Titus Swen, 101 by QB Sean Chambers of Wyoming, Sept. 28, 2019



NO	NAME	POS	HGT	WGT	CL-EX	HOMETOWN	HICH SCHOOL (BBEVIOUS SCHOOL (S)
0	Ricky Johnson	DB	6-1	170	SO-1L	Houston, TX	HIGH SCHOOL/PREVIOUS SCHOOL(S) Cypress Falls HS
1	Kyle Williams	WR	6-0	180	SO-1L	Hawthorne, CA	St. Monica Catholic HS
2	Doug Brumfield	QB	6-5	215	FR-RS	Inglewood, CA	Junipero Serra HS
2	Nohl Williams	DB	6-0	180	SO-1L	Oxnard, CA	Pacifica HS
3	Zyell Griffin	WR	6-2	190	SO-1L	Vancouver, WA	Evergreen HS
4	Jacoby Windmon	ILB	6-2	230	JR-2L	New Orleans, LA	John Ehret HS
4	Steve Jenkins	WR	6-0	175	JR-2L	Los Angeles, CA	Narbonne HS
5	Phillip Hill	DB	6-0	190	JR-1L	Spring, TX	Klein Collins HS
5	Justin Rogers	QB	6-4	220	JR-1L	Shreveport, LA	Parkway HS/TCU
6	Jayvaun Wilson	RB	6-2	210	SO-TR	Los Angeles, CA	Valencia HS/Oregon
6	Naki Fahina	DL	6-0	275	JR-2L	Hawthorne, CA	Lawndale HS
7	Adam Plant Jr.	DL	6-5	250	JR-1L	Las Vegas, NV	Bishop Gorman HS/TCU
7	Cameron Friel	QB	6-3	220	FR-HS	Kaneohe, HI	Kailua HS
8	Kylan Wilborn*	OLB	6-2	250	SR-TR	Northridge, CA	Notre Dame HS/Arizona
8	Charles Williams*	RB	5-9	200	SR-4L	Fresno, CA	Bullard HS
9	LeShaun Bell	OLB	6-3	240	SO-1L	Thousand Oaks, CA	Calabasas HS
9	Tyleek Collins	WR	5-9	170	SR-3L	Savannah, GA	Hapeville Charter HS
10	Vic Viramontes*	ILB	6-2	220	SR-2L	Riverside, CA	Norco HS/Cal/Minnesota/Riverside CC
10 11	Deamikkio Nathan II	WR TE	6-0 6-2	185	FR-HS SR-3L	Grand Prairie, TX	South Grand Prairie HS Grace Brethren HS
11	Noah Bean Dominic Brown	DB	6-2	235 195	JR-1L	Simi Valley, CA Oxnard, CA	Oxnard HS/Ventura College
13	Jeremiah Houston	DB	6-0	190	SR-1L	Inglewood, CA	Westchester HS/Long Beach City College
13	Kalvin Souders	WR	6-2	205	FR-RS	Portland, OR	Central Catholic HS
14	Tyson Player	DB	6-1	175	SO-1L	Columbia, SC	Ridge View HS
14	Jared Heywood+	QB	6-0	190	SO-TR	Inglewood, CA	Inglewood HS/Rhode Island
15	Matthew Geeting+	QB	6-5	215	FR-HS	Chino, CA	Chino Hills HS
16	Tate Martell+	QB	5-11	205	JR-TR	Las Vegas, NV	Bishop Gorman HS/Ohio State/Miami
17	Jordan Jakes	WR	6-5	210	SO-TR	McDonough, GA	St. Frances Academy (MD)/Indiana
17	Jaylen Lane	DB	6-0	185	FR-HS	Pearland, TX	Shadow Creek HS
18	Shaun Grayson	TE	6-3	235	FR-HS	La Mirada, CA	La Mirada HS
18	Kamren Blanton	DB	5-11	170	FR-HS	Long Beach, CA	St. John Bosco HS
19	Kaleo Ballungay	TE	6-6	260	FR-RS	Tracy, CA	Kimball HS
19	Kevon Ivy	DL	6-3	270	FR-HS	Dallas, TX	Duncanville HS
20	Tavai Tuitasi	OLB	6-2	260	SR-1L	San Francisco, CA	South S.F. HS/City College of San Francisco
20	Avery Miguel+	RB	5-9	175	JR-SQ	Waimea, HI	Waimea HS
21	Johnathan Baldwin	DB	6-0	185	FR-HS	Houston, TX	Frank Dobie HS
21	Spencer Briggs	RB	5-11	200	FR-RS	Gallatin, TN	Gallatin HS
22 23	Brennon Scott Jerrae Williams+	OLB DB	6-1 5-10	235 185	FR-RS JR-TR	Lancaster, TX	Bishop Dunne Catholic HS John Ehret HS/Arkansas-Monticello
23 24	Bryce Jackson	DB	5-10 5-10	190	SR-3L	Westwego, LA Chandler, AZ	Chandler HS
24	Sammy Green	RB	5-10 5-8	170	FR-HS	Huntington Beach, CA	Huntington Beach HS
25	Cameron Oliver	DB	6-1	165	FR-HS	Richmond, TX	William B. Travis HS
26	Courtney Reese	RB	5-8	155	SO-1L	Naranja, FL	Southridge Senior HS
26	Ose Egbase	LB	6-4	225	FR-RS	Encino, CA	Crespi HS
27	Austin Ajiake	ILB	6-2	220	SR-3L	Fremont, CA	Bellarmine Prep
28	Aaron Lewis*	DB	5-9	185	SR-2L	R. Cucamonga, CA	R. Cucamonga HS/Chaffey College
29	Tre Caine	DB	6-1	200	SR-1L	Detroit, MI	University Liggett HS/Colgate
30	Austin Fiaseu	ILB	6-0	215	SO-SQ	Las Vegas, NV	Liberty HS
30	Jordan Riles+	WR	6-4	180	FR-HS	Long Beach, CA	Long Beach Poly HS
31	Josh Tihada+	RB	5-8	180	FR-RS	Lahaina, HI	Lahainaluna HS
31	Devynn Holly+	DB	5-11	185	SO-1L	Boulder, CO	Fairview HS
32	Daniel Gutierrez	PK	5-11	220	SR-3L	Los Angeles, CA	Granada Hills Charter HS
33	Mychal Victor	DB	6-3	200	SO-TR	Ventura, CA	Pomona HS/Ventura College
34	Tyray O'Dell+	LB	6-0	200	FR-HS	Gardena, CA	Junipero Serra HS
35	Christian Willis	WR	6-1	175	JR-TR	Sandy Spring, MD	Sherwood HS/City College of San Francisco
36	Chad Magyar	RB	6-2	215	JR-2L	R.S. Margarita CA	Santa Margarita HS
37	Davone Walden Jr.+	DB	6-1	175	SO-1L	Las Vegas, NV	Centennial HS
38 39	Marsel McDuffie	LB TE	6-1 5-8	250 235	FR-HS SR-4L	Grand Prairie, TX	South Grand Prairie HS Sierra Vista HS
39 40	Daniel Godfrey*+ Dondi Fuller+	ILB	5-8 6-0	235 215	SR-4L SR-1L	Las Vegas, NV Belleville, IL	Belleville East HS/New Mexico Highlands
40 41	Rashod Tanner+	DB	6-0 5-7	215 150	FR-HS	Waipahu, HI	Moanalua HS
43	Malakai Salu	ILB	6-0	230	JR-2L	Portland, OR	Central Catholic HS
44	Kyle Beaudry	ILB	6-1	235	JR-2L	Las Vegas, NV	Liberty HS
45	Giovanni Fauolo Sr.*	TE	6-2	255	SR-4L	Oakley, CA	Freedom HS
46		. –					
	Charlton Butt	Р	6-3	215	SO-1L	Victoria, Australia	Bacchus Marsh Grammar
47	Charlton Butt Malcolm Johnson	P OLB	6-3 6-0	215 260	SO-1L JR-1L	Victoria, Australia Mandeville, LA	Bacchus Marsh Grammar Mandeville HS





NO	NAME	POS	HGT	WGT	CL-EX	HOMETOWN	HIGH SCHOOL/PREVIOUS SCHOOL(S)
49	Tim Mosley	DL	6-3	275	JR-1L	Watts, CA	Dorsey HS
50	Jalen Dixon	DL	6-0	250	FR-RS	Seattle, WA	O'Dea HS
52	Rex Goossen+	LS	6-2	200	SR-2L	Scottsdale, AZ	Brophy College Prep/Arizona/Scottsdale CC
53	Farrell Hester II*	ILB	6-1	235	SR-4L	Las Vegas, NV	Bishop Gorman HS
54	Anthony Rosas	OL	6-3	320	FR-HS	Baldwin Park, CA	Sierra Vista HS
55	Tavis Malakius	DL	6-2	290	SR-2L	Macon, GA	Windsor Academy Fort Scott CC
56	Evan Silva+	P	6-2	185	JR-SQ	Encino, CA	Crespi Carmelite HS
58	Seth Robinson	DL	6-2	220	SO-1L	Scottsdale, AZ	Saguaro HS
59	Walker Hardan+	LS	6-1	235	SO-SQ	Bothell, WA	Bothell HS
60	Amani Trigg-Wright	OL	6-4	305	JR-1L	Oakland, CA	McClymonds HS
61	Graham Keating III	OL	6-5	290	FR-HS	Murfreesboro, TN	Oakland HS
62	Eliel Ehimare	DL	6-2	285	SR-2L	Katy, TX	Cinco Ranch HS/Cabrillo College
63	David Oxman+	OL	6-3	300	FR-HS	Alpharetta, GA	Alpharetta HS
64	Will Bonkavich+	OL	6-3	285	JR-TR	Henderson, NV	Green Valley HS/Ventura College
66	Mike Overland III+	OL	6-4	320	FR-RS	Las Vegas, NV	Cimmaron-Memorial HS
69	Marcus Miller	OL	6-4	305	FR-RS	Castro Valley, CA	Castro Valley HS
70	Tiger Shanks	OL	6-5	325	FR-1L	Lake Oswego, OR	Lake Oswego HS
71	Daviyon McDaniel	OL	6-3	305	JR-TR	Sumter, SC	Sumter HS/Charleston Southern
72	Brandon Logan	OL	6-6	270	SO-TR	Lakewood, CA	Artesia HS/Cerritos College
73	Alani Makihele	OL	6-3	360	FR-RS	Anchorage, AK	West HS
74	Julio Garcia II*	OL	6-3	330	SR-4L	Las Vegas, NV	Bishop Gorman HS
75	Anton Ambuehl	OL	6-6	280	FR-HS	Santa Monica, CA	Calabasas HS
76	Clayton Bradley*	OL	6-6	310	SR-1L	Orange, CA	Servite HS/USC
77	Anthony Berry	OL	6-6	280	SO-TR	Urbandale, IA	Urbandale HS/Iowa Central CC
78	Jeminai Leuta-Ulu	OL	6-3	340	FR-RS	Anaheim, CA	Servite HS
79	Leif Fautanu	OL	6-2	315	SO-1L	Honolulu, HI	University Laboratory School
80	Brye Lighon	TE	6-2	240	FR-HS	Murrieta, CA	Linfield Christian School
81	Kue Olotoa	ILB	6-2	220	SR-1L	Costa Mesa, CA	Orange Lutheran HS/Riverside CC
82	Aaron Holloway	WR	5-11	195	FR-HS	N. Las Vegas, NV	Legacy HS
83	Malik Wesley	WR	6-2	230	SO-SQ	Columbia, SC	Spring Valley HS
84	Kilinahe Mendiola-Jensen		6-1	160	FR-HS	Pearl City, HI	Punahou School
85	Patrick Ballard	WR	6-3	200	JR-2L	Houston, TX	Elkins HS
86	Marcus Phillips Jr.+	WR	6-3	215	JR-1L	Las Vegas, NV	Cimarron-Memorial HS
87	Adam Meyer+	TE	6-5	225	JR-SQ	Huntington Beach, CA	Ocean View HS
88	Shelton Zeon III	TE	6-4	230	JR-2L	Norcross, GA	Norcross HS
89	Malik Bradford+	WR	6-2	220	FR-HS	Compton, CA	Milikan HS
90	Connor Murphy	DL	6-7	260	SR-TR	Mesa, AZ	Brophy Prep/USC
91	Noah McGregor	DL	6-4	280	JR-SQ	Chatsworth, CA	Sierra Canyon HS/College of the Canyons
93	Sebastian McQuigg+	DL	6-5	275	FR-HS	San Diego, CA	Patrick Henry HS
94	Kolo Uasike*	DL	6-0	315	SR-4L	Mesa, AZ	Skyline HS
95	Anthony Sagapolutele+	DL	5-11	240	FR-HS	Honolulu, HI	St. Louis HS
96 96	Waisale Muavesi	DL	6-2	300	FR-RS	Provo, UT	Timpview HS
90 97	Nick Dimitris	DL	6-2 6-4	275	FR-HS	Watts, CA	Sierra Vista HS
97 98	Jameson Helu+	DL	6-0	275	FR-RS	Reno, NV	Bishop Manogue HS
96 99		DL	6-3	305	FR-RS		
99	Daniel Caloca	DL	0-3	303	LL-K2	Brawley, CA	Brawley Union HS

UNLV PRONUNCIATION GUIDE

Anton Ambuehl (75)	AM-bull
Austin Ajiake (27)	AH-g-kay
Patrick Ballard (85)	BAL-erd
Kaleo Ballungay (19)	
Kyle Beaudry (44)	BOE-dree
Will Bonkavich (64)	BON-kah-vich
Doug Brumfield (2)	BRUM-field
Charlton Butt (46)	
Daniel Caloca (99)	
Nick Dimitris (97)	dim-ME-tris
Ose Egbase (26)	OH-say egg-BAH-say
Eliel Ehimare (62)	L-e-L EH-him-R-ay
Naki Fahina (6)	
Leif Fautanu (79)	LEEF faw-TAH-new
Giovanni Fauolo (45)	fow-OH-low
Austin Fiaseu (30)	FEE-ah-sow
Cameron Friel (7)	FREEL
Zyell Griffin (3)	ZY-ell
Farrell Hester (53)	FARE-ul

Kevon Ivy (19)	KEY-von
Jeminai Leuta-Ulu (78)	GEMINI LEW-tah-EW-lew
Brye Lighon (80)	LIG-on
	ah-LON-ee MAH-kah-HELL-ee
Tavis Malakius (54)	
`	,
Jacoby Windmon (4)	WIND-min
Malik Wesley (83)	ma-I FFK
Chad Magyar (36)	Mag-YAR)kill-ah-nah-HEYMEN-dee-OH-lah-JEN-sinwhy-SAUL-aa MUH-ah-VES-eedah-MEEK-e-ohCOU-ah OH-lo-TE-ahSAH-gah-POLL-lew-TELL-ahMAL-ah-kye sah-LEWCO-low WAH-skayNOLLWIND-minma-LEEKcow-HA-ah-HA-ah

