

ITSA ROADRUNNERS

ATHLETICS COMMUNICATIONS CONTACTS: Brent Ingram (brent.ingram -8651 or Brady Meister brady.meister@utsa.edu; C: 712-870-3423)

NC	NOVEMBER (5-3)							
09	TRINITY [Texas]	W, 97-66						
12	at Oklahoma	L, 96-44						
15	TEXAS A&M-COMMERCE	L, 65-62						
16	DENVER ^	W, 78-64						
17	IUPUI ^	W, 60-57						
21	TEXAS A&M-COPRUS CHRISTI ^	L, 77-58						
24	LAMAR	W, 79-73						
29	ST. MARY'S	W, 75-65						

DECEMBER (1-3)

02	at Grand Canyon	L, 74-71
11	vs. Sam Houston #	W, 78-73
17	UTRGV	L, 68-50
21	at Illinois State	L, 81-64
22	OUR LADY OF THE LAKE	PPD (OLLU COVID)
30	at Middle Tennessee *	PPD (MT COVID)

JANUARY (2-8)

	(,	
01	at UAB *	L, 87-59
03	DALLAS CHRISTIAN	W, 101-48
06	SOUTHERN MISS *	L, 74-73
08	LOUISIANA TECH *	L, 79-63
13	at Old Dominion *	L, 83-51
15	at Charlotte *	L, 62-53
20	at UTEP *	L, 69-64
23	UTEP *	L, 59-54
27	FIU*	W, 73-66
29	FLORIDA ATLANTIC*	L, 73-64

FEBRUARY (0-0)

	at Rice *	7 p.m.
05	at North Texas *	5 p.m.
07	at Middle Tennessee *	6 p.m.
12	WESTERN KENTUCKY *	3 p.m.
17	at Southern Miss *	7 p.m.
19	at Louisiana Tech *	4 p.m.
24	UAB *	7 p.m.

MADCH (CA)

MAKCH (U-U)							
NORTH TEXAS *	7 p.m.						
RICE *	2 p.m.						
C-USA First Round!	TBD						
C-USA Quarterfinals!	TBD						
C-USA Semifinals!	TBD						
C-USA Championship!	TBD						
	NORTH TEXAS * RICE * C-USA First Round! C-USA Quarterfinals! C-USA Semifinals!	NORTH TEXAS * 7 p.m. RICE * 2 p.m. C-USA First Round! TBD C-USA Quarterfinals! TBD C-USA Semifinals! TBD					

Home Game at the Convocation Center

- ^ UTSA Multi-Team Event (San Antonio, Texas)
- * Conference USA Game
- ! Conference USA Championship (Frisco, Texas)

All times CENTRAL

Dates and times subject to change

THE UTSA BASKETBALL SHOW

SELECTED DATES

Hosted by Andy Everett, The UTSA Basketball Show Show airs on select days during the Conference USA season. Fans can join the show live at the SandBox, at the corner of Babcock and UTSA Blvd. via a live stream on the UTSA Athletics Facebook page, or tune in to The Ticket 760 and Ticket 760.com and everywhere fans want to listen via the free all-in-one iHeartRadio app.

Feb. 8 Feb. 14 Feb. 21 Feb. 28 March 7

UTSA ROADRUNNERS (8-14, 1-8 C-USA)



(12-8, 5-4 C-USA) 7 p.m. • Feb. 3 **Tudor Fieldhouse • Houston**

HEADLINES AND STORYLINES

- UTSA is coming off a split of games against the Florida league schools last weekend, posting a 73-66 win over FIU before falling vs. FAU 73-64 at home.
- The Roadrunners who played the week vs. UTEP with just six and seven scholarship players - returned to near full strength last week, returning leading scorers Dhieu Deing and Jordan Ivy-Curry vs. FIU and FAU.
- UTSA is led in scoring by sophomore Jordan Ivy-Curry, a 2020-21 C-USA All-Freshman Team selection, and junior center Jacob Germany.
- The Roadrunners welcome the addition of senior guard Darius McNeill for the 2021-22 season. McNeill, a former four-star recruit out of Houston, started his career with 58 starts over two years at Cal, where he broke the record for freshman 3-pointers made, before playing last year at SMU.
- UTSA is in the midst of an exciting time on campus as the move to The American Conference was announced in the fall of 2021. UTSA has been a member of Confernece USA since 2014 after a season in the Western Athletic Conference following a long history in the Southland.
- The Roadrunners must replace the two top scorers in program history in 2021-22, in guards Jhivvan Jackson and Keaton Wallace. The pair rank 1-2 in the UTSA record books in career scoring, with Jackson totaling the 52nd most points in college basketball history and Wallace chipping in 2,080 points, the 458th most in NCAA annals.
- UTSA is under the direction of sixth-year head coach Steve Henson, a member of the Kansas State Athletics Hall of Fame and the 2017-18 C-USA Coach of the Year. Henson played seven seasons in the NBA and is one of 24 current head coaches in the NCAA who played in the NBA.

SETTING THE SCENE

Live video **CUSATV**

Radio Ticket 760 AM

Andy Everett (play-by-play)

Pregame show starts 30 minutes before tipoff

Series vs. Rice: UTSA leads, 10-7 Rice 84, UTSA 69 Last Meeting:

Jan. 2, 2021 (Houston)

UTSA HEAD COACH STEVE HENSON

(Kansas State, 1990)

Career Record: 87-93 (6th year)

UTSA Record: same vs. Rice: 5-3

RICE HEAD COACH SCOTT PERA

(Penn State, 1989)

Career Record: 62-81 (4th year)

Rice Record: same vs. UTSA: 2-3

WE ARE UTSA

When referencing University of Texas at San Antonio Athletics, PLEASE USE THE ACRONYM UTSA AND THE NICKNAME **ROADRUNNERS**. Please refrain from using UT-San Antonio, Texas-San Antonio, UT-SA, or any other variation.




UTSA ROADRUNNERS AT A GLANCE									
Last Game Starters	Pos.	Ht.	Wt.	ClExp.	Hometown	G-GS	PPG	RPG	Other
1 Darius McNeill	G	6-3	185	SrTR	Houston, Texas	19-12	6.5	2.4	9.0 ppg in league
10 Erik Czumbel	G	6-3	200	Jr2L	Verona, Italy	22-6	2.9	2.4	team-high 47 asst.
12 Phoenix Ford	F	6-8	225	R-Sr2L	St. Petersburg, Fla.	19-3	2.8	3.4	31 off. boards
21 Jordan Ivy-Curry	G	6-2	180	So1L	La Marque, Texas	16-16	15.5	2.8	18 ppg last week
24 Jacob Germany	C	6-11	235	Jr2L	Kingston, Okla.	22-22	14.0	6.9	6 double-doubles
Key Reserves	Pos.	Ht.	Wt.	ClExp.	Hometown	G-GS	PPG	RPG	Other
4 Josh Farmer	F	6-9	195	FrHS	Houston, Texas	15-0	2.6	2.6	10.5 mpg
11 Lachlan Bofinger	F	6-6	220	So1L	Sydney, Australia	22-5	3.0	4.2	43.9% from field
20 Lamin Sabally	G	6-7	195	FrHS	Berlin, Germany	17-10	3.1	2.9	14.2 mpg
22 Christian Tucker	G	6-3	170	FrHS	Chandler, Ariz.	18-5	3.9	1.8	16.2 mpg
32 Isaiah Addo-Ankral	n G	6-6	200	So1L	Houston, Texas	12-0	2.4	1.4	33.3% from 3



Isaiah Addo-Ankrah G, 6-6, 200, So. Houston, Texas



Aleu Aleu G/F, 6-8, 180, Jr. Austin, Texas



Cedrick Alley Jr. F, 6-6, 230, Sr. Houston, Texas



Lachlan Bofinger F, 6-6, 220, So. Sydney, Australia



Erik Czumbel G, 6-3, 200, Jr. Verona, Italy



Dhieu Deing G, 6-5, 175, Jr. High Point, N.C.



Josh Farmer F, 6-9, 195, Fr. Houston, Texas



Phoenix Ford F, 6-8, 225, R-Sr. St. Petersburg, Fla.




Jacob Germany C, 6-11, 235, Jr. Kingston, Okla.



Jordan Ivy-Curry G, 6-2, 175, So. La Marque, Texas



Artan Jabbar G, 5-11, 185, Jr. Fort Worth, Texas



Azavier Johnson G, 6-5, 205, Fr. Las Vegas, Nev.



Darius McNeill G, 6-3, 185, Sr. Houston, Texas



Adrian Rodriguez F, 6-7, 245, R-Sr. Tulsa, Okla.



Lamin Sabally G, 6-7, 195, Fr. Berlin, Germany



Christian Tucker G, 6-3, 170, Fr. Chandler, Ariz.



Steve Henson Head Coach Sixth Year



Mike Peck Associate Head Coach Sixth Year



Scott Thompson Assistant Coach Sixth Year



Adam Hood Assistant Coach Sixth Year



Jeff Luster Director of Operations Seventh Year



Joseph Klein Graduate Assistant Manager First Year



Christian Wood Director of Basketball Performance Third Year



Josh Modica Athletics Trainer Ninth Year



Weston Kartes Video Coordinator First Year





(AS OF FFR. 1)

Wes	Western Division							
Rk.	Institution	C-USA	Overall					
1.	North Texas	8-1	15-4					
2.	UAB	7-2	17-5					
	Louisiana Tech	7-2	16-5					
4.	UTEP	6-3	13-8					
5.	Rice	5-4	12-8					
6.	Southern Miss	1-6	6-14					
7.	UTSA	1-8	8-14					
East	tern Division							
East <u>Rk.</u>		C-USA	0verall					
		C-USA 5-2	Overall 14-6					
Rk.	Institution							
Rk. 1.	Institution Middle Tenn.	5-2	14-6					
Rk. 1. 2.	Institution Middle Tenn. Florida Atlantic	5-2 5-3	14-6 12-9					
Rk. 1. 2. 3.	Institution Middle Tenn. Florida Atlantic Charlotte	5-2 5-3 4-3	14-6 12-9 11-8					
Rk. 1. 2. 3. 4.	Institution Middle Tenn. Florida Atlantic Charlotte Old Dominion	5-2 5-3 4-3 3-4	14-6 12-9 11-8 8-12					



UTSA QUICK FACTS

	_		
ERAI			

Name of Institution: The University of Texas at San Antonio

Location: San Antonio, Texas

Founded: 1969 Enrollment: 34,742 Nickname: Roadrunners

School Colors: Navy Blue (PMS 289), Orange (PMS 1665) & White

Arena (Capacity): Convocation Center (2,650)

Year Opened: 1975 Conference: Conference USA

President: Dr. Taylor Eighmy (Tufts, 1980)

Director of Athletics: Dr. Lisa Campos (Colorado State)

Athletic Department Phone: 210.458.4161 Ticket Office Phone: 210.458.UTSA (8872)

TEAM INFORMATION

2020-21 Overall Record: 15-11 **Home**: 12-2

Away: 2-8

Neutral: 1-1

Conference Record/Finish: 9-7/7th

Lettermen Returning/Lost: 9/5

Starters Returning/Lost: 2/3

Newcomers: 7

HISTORY

First Year of Basketball: 1981-82

All-Time Record: 600-601

All-Time Conference USA Record -- since 2013-14: 51-80

All-Time Conference USA Tournament Record -- since 2013-14: 3-8

Conference Regular Season Championships: 3 1990-91 (Trans America Athletic Conference) • 1991-92

(Southland Conference) • 2003-04 (Southland)

Conference Tournament Championships: 4

1988 (Trans America Athletic Conference) • 1999 (Southland Conference) • 2004 (Southland) • 2011 (Southland)

NCAA Tournament Appearances/Record: 4/1-4 (.200) 1988 • 1999 • 2004 • 2011

Last NCAA Postseason Opponent/Result: 2011

2021-22 UTSA ROADRUNNERS

No.	Name	Pos.	Ht.	Wt.	YrExp.	Hometown/Previous School
0	Cedrick Alley Jr.	F	6-6	230	R-Sr1L	Houston, Texas/Klein Forest HS/Houston
1	Darius McNeill	G	6-3	185	SrTR	Houston, Texas/Westfield HS/Cal/SMU
2	Aleu Aleu	G/F	6-8	180	JrTR	Austin, Texas/Austin HS/Temple CC
3	Dhieu Deing	G	6-5	175	JrTR	High Point, N.C./High Point Central HS/USC Aiken/Dodge City
4	Josh Farmer	F	6-9	195	FrHS	Houston, Texas/Sharpstown HS
5	Azavier Johnson	G	6-5	205	FrHS	Las Vegas, Nev./Faith Lutheran HS
10	Erik Czumbel	G	6-3	200	Jr2L	Verona, Italy/Liceo Leonardo da Vinci
11	Lachlan Bofinger	F	6-6	220	So1L	Sydney, Australia/Montverde Academy (Fla.)
12	Phoenix Ford	F	6-8	225	R-Sr2L	St. Petersburg, Fla./St. Petersburg HS/Richmond/Mississippi Gulf Coast
13	Artan Jabbar	G	5-11	185	Jr1L	Fort Worth, Texas/Southwest Christian School/Dallas Baptist
20	Lamin Sabally	G	6-7	195	FrHS	Berlin, Germany/Bella Vista [Ariz.] Prep
21	Jordan Ivy-Curry	G	6-2	175	So1L	La Marque, Texas/La Marque HS
22	Christian Tucker	G	6-3	170	FrHS	Chandler, Ariz./Gilbert Perry HS
24	Jacob Germany	C	6-11	235	Jr2L	Kingston, Okla./Kingston HS
25	Adrian Rodriguez	F	6-7	245	R-Sr3L	Tulsa, Okla./Union HS
32	Isaiah Addo-Ankrah	G	6-6	200	So1L	Houston, Texas/Second Baptist HS

Head Coach: Steve Henson (Sixth season • Kansas State, 1990)

Associate Head Coach: Mike Peck (Sixth season • Northwood, 1993)

Assistant Coach: Scott Thompson (Sixth season • Mississippi, 2002)
Assistant Coach: Adam Hood (Sixth season • Air Force, 2008)

Director of Operations: Jeff Luster (Seventh season • Tabor College, 1996)
Athletic Trainer: Josh Modica (Ninth season • Missouri State, 2010)

Director of Basketball Performance: Christian Wood

(Third season • Our Lady of the Lake University, 2017)

Video Coordinator: Weston Kartes (First season • Alma College, 2016)

Graduate Assistant Manager: Joseph Klein (First season • Alma College, 2016)

PRONUNCIATION GUIDE

- 2 Aleu (AHH-ley-you) Aleu (AHH-ley-you)
- 3 Dhieu (Dill) Deing (DING)
- 4 Artan (ARR-tin) Jabbar (JAH-bar) 5 Azavier (like A-Xavier) Johnson
- 10 Erik Czumbel (ZUM-bel)
- 11 Lachlan (LATCH-lan) Bofinger (BOFF-in-JER)
- 20 Lamin (LAY-men) Sabally (SAH-buh-lee)
- 32 Isaiah Addo-Ankra (AHH-do AN-krah)

SETTING THE STAGE

- The UTSA men's basketball team will start a three-game road swing including five of the next six games on the road traveling to face Houston on Thursday at 7 p.m. The game will be broadcast live on CUSA TV and Ticket 760 AM, with the Voice of the Roadrunners, Andy Everett, calling the action.
- UTSA (8-14, 1-8 Conference USA) is coming off a split last weekend against the Florida schools in the circuit, posting a 73-66 win over FIU on Thursday before falling in the final few minutes of a comeback bid vs. Florida Atlantic, 73-64. UTSA was buoyed by the return of several players who had missed significant time, including its top two scorers, Dheiu Deing and Jordan Ivy-Curry, in addition to Christian Tucker and Josh Farmer. Ivy-Curry averaged 18 and Deing 13.5 over the two games in their return to the court.

LEADING THE RUNNERS

- The Roadrunners are averaging 66.9 points, 40.9 rebounds, 10.8 assists, 5.6 steals and 2.9 blocks per game as a team, shooting 38 percent from the field and 27.6 percent from deep. Opponents are scoring 70.9 points per game, shooting 44.1 percent and 35.5 percent from 3-point range.
- Sophomore guard Jordan Ivy-Curry leads the team with 15.5 points and 2.8 rebounds per game, shooting 37.5 percent from 3-point range. Dhieu Deing averages 15.1 points and 5.7 rebounds per game, while junior center Jacob Germany riding a streak of two straight double-doubles chips in 14 points and 6.9 rebounds per game. Senior guard Darius McNeill averages 6.5 points and 2.4 rebounds per game, and 9.0 points per game in league play.

SERIES HISTORY, LAST MEETING

• The Roadrunners lead the series with the Owls, 10-7 but trail in games played in Houston, 6-4. UTSA fell in both meetings in Houston last year, 95-86 in the opener and 84-69 in the finale. It snapped a streak of four straight UTSA wins in the series. In the final meeting in 2020-21, Rice bombed in 14 3-pointers, making their first four triples and their first five shots to build an early lead, shooting 62.1 percent in the first half. UTSA got a team-leading 15 points from Keaton Wallace and 11 points and six rebounds from Jacob Germany. Jordan Ivy-Curry had 15 points — a then career high — while Lachlan Bofinger had eight points and six rebounds. Travis Eveee had 36 points the day before in a career night for the Owls and had 10 in the finale, while Chris Mullins had 20 points. Max Fielder had 18 points and four rebounds.



LAST TIME OUT

FAU 73, UTSA 64 // JAN. 29, 2022 /// SAN ANTONIO /// CONVOCATION CENTER

Score by Periods	1st	2nd	Total
Florida Atlantic	35	38	73
UTSA	38	26	64

GAME LEADERS	UTSA	FAU	
Points	lvy-Curry - 19	2 with 16	
Rebounds	Germany - 10	Martin - 9	
Assists	McNeill - 4	Martin - 4	

SAN ANTONIO -- Jordan Ivy-Curry had a team-leading 19 points but an early second-half run pushed Florida Atlantic to a 73-64 win over UTSA men's basketball, on Saturday afternoon at the Convocation Center.

UTSA (8-14, 1-8 Conference USA) saw its three-point halftime lead evaporate as FAU (12-9, 5-3 C-USA) used a 10-0 run early in the final stanza, featuring UTSA missing 11 of its first 13 shots, to regain a lead with 12 minutes left. The lead grew to a game-high nine with six minutes left before the Roadrunners rallied to cut the lead to one with three minutes left, making five straight shots.

The Owls regained a two-possession lead with two minutes left after a missed shot from the Roadrunners and were able to push it to six points with 36.3 seconds left and hold off the comeback bid to secure the win.

A native of La Marque, Texas, Ivy-Curry had 19 points to lead the Roadrunners on 7 of 24 shooting, sinking three 3-pointers, while adding three assists and three rebounds. Jacob Germany, a 6-foot-11 native of Kingston, Okla., had 11 points and 10 rebounds for his career-high six double-double of the year and the 12th of his career. Dhieu Deing, a product of High Point, N.C., had eight points, seven rebounds and two assists. Darius McNeill chipped in seven points and four rebounds. Phoenix Ford grabbed a career-high seven rebounds.

The game was rugged from the start, featuring 38 fouls called on the two teams, including 22 on the Roadrunners.

The Roadrunners finished the game shooting 33.8 percent from the field, while FAU shot 38.2 percent from the field and was 9 of 24 from deep. UTSA won the battle of the boards 47-41 and 19-8 on the offensive glass.

The Owls were led by 16 points each from Alijah Martin and Bryan Greenlee.

SCOUTING THE OWLS

- Rice (12-8, 5-4 C-USA) posted a split in its two games last weekend on the road, falling at Louisiana Tech on Thursday before bouncing back with a 14-point win at Southern Miss on Saturday. The Owns opened the league schedule with a 4-2 record to rank among the West Division leaders and after a two-game losing streak to the Bulldogs and Charlotte, pushed the Owls to 5-4 in league play.
- The Owls under the direction of fifth-year coach Scott Pera average 75.8 points, 36.9 rebounds, 15.8 assists, 4.9 steals and 2.0 blocks per game as a team in 2021-22, shooting 45.8 percent from the field and 37.6 percent from 3-point range. Opponents are scoring 73.4 points per game, shooting 43.6 percent from the field and 31.4 percent from distance.
- UMass transfer guard Carl Pierre leads the Owls with 15.2 points and 4.4 rebounds per game, while dynamic guards Travis Evee
 (14.5 points, 3.3 rebounds per game) a 6-foot-1 VMI transfer and sophomore guard Quincy Olivari (9.8 points, 5.4 rebounds
 per game) have lead the team in scoring. Six-foot-3 guard Chris Mullins owns 9.4 points and 2.3 rebounds per game while Max
 Fielder chips in 8.9 points and 8.2 rebounds per game.

STARTING LINEUP IN FLUX

 UTSA has used 12 different starting lineups through 22 games in 2021-22 and own 11 different starting lineups over the last 13contests.

REBOUNDING AMONG THE ELITE

 As of Jan. 25, UTSA ranks among the NCAA leaders in rebounds, offensive rebounds and rebounds per game. UTSA checks in No. 2 in the nation in offensive rebounds per game and No. 3 in total rebounds, also ranking 14th in rebounds per game. The Roadrunners lead the conference in total rebounds per game and offensive boards.

TUCKER FORCES WAY INTO THE LINEUP

• UTSA freshman guard Christian Tucker has forced his way into the starting lineup. A walk-on from Chandler, Ariz., Tucker has started five straight games as the lead point guard for the Roadrunners. He has averaged five poitns and four rebounds per game, owning a 16-10 assist-turnover ratio. Tucker is not a wide-eyed freshman and plays with a toughness, showcasing an ability to get to the line with hard-nosed drives. He comes from a basketball family as his father has served as the Director of Security for NBA teams including the Phoenix Suns and the Portland Trailblazers.

UTSA'S RECORD							
SITUATION	2021-22	HENSON ERA					
Overall	8-14	87-93					
at home	7-7	63-25					
on the road	0-7	18-54					
neutral site	1-0	5-14					
overtime games	0-0	4-4					
decided by 10 pts. or less	5-7	42-44					
decided by 5 pts. or less	2-2	17-17					
following a win	2-6	41-48					
following a loss	5-7	45-43					
in November in December	5-3 1-3	16-22 19-16					
in January	1-3 2-8	23-30					
in February	2-o 0-0	23-30 19-14					
in March	0-0	10-11					
Sunday	0-2	7-5					
Monday	0-2 2-1	7-5 4-5					
Tuesday	2-1	4-5					
Wednesday	2-0	10-10					
Thursday	1-4	20-28					
Friday	0-2	8-9					
Saturday	1-4	34-31					
leads at half	7-3	69-21					
trails at half	1-10	14-67					
tied at half	0-1	4-4					
scores less than 60	0-7	0-11					
scores 60-69	1-5	14-37					
scores 70-79	5-2	28-24					
scores 80-89	0-0	19-10					
scores 90+	2-0	22-2					
opp. scores less than 60	1-1	19-3					
opp. scores 60-69	5-4	31-11					
opp. scores 70-79	2-5	28-31					
opp. scores 80-89	0-3	7-29					
opp. scores 90+	0-1	1-16					
outrebounds opponent	6-7	65-27					
opponent outrebounds rebounds are equal	3-6 0-0	21-57 2-7					
shooting 50%+ FG	0-0	<u>2-7</u> 27-1					
shooting less than 50% FG	0-0 8-14	60-91					
opp. shooting 50%+ FG	0-4	3-29					
opp. shooting less than 50% F		82-64					
shooting 40%+ FG	6-3	66-35					
opp. shooting 40%+ FG	5-11	41-79					
shooting less than 40% FG	2-11	16-58					
opp. shooting less than 40% Fo	G 3-3	43-9					
more FTA than opponent	8-7	38-17					
fewer FTA than opponent	0-6	36-70					
equal FTA	0-0	4-4					
more TO than opponent	2-7	32-44					
fewer TO than opponent	6-7	49-41					
equal TO	0-0	6-7					
games decided by 1-3 pts.	1-3	11-14					
games decided by 4-6 pts.	3-2	18-11					
games decided by 7-10 pts.	1-2	14-23					
games decided by 11+ pts.	3-7	43-44					



SABALLY A BASKETBALL FAMILY

• UTSA freshman guard Lamin Sabally has become a key contributor for the Roadrunners in 2021–22. The 6-foot-7 native of Berlin, Germany has started eight of the 14 games he has played. Sabally comes from a deep basketball family, as his olders sister, Satou was the No. 2 overall pick in the 2020 WNBA Draft out of Oregon, currently playing for the Dallas Wings. His younger sister, Nyara, is a 6-5 forward at Oregon. Sabally moved to the Phoenix area in 2019 from Berlin, Germany, where he was rated as the 12th best prospect in Arizona and the 45th best small forwrad prospect in the nation as a high school senior by 247sports.

RETURNING FROM THE 2020-21 ROSTER

- UTSA returns several key contributors from a 2020-21 team that went 15-11 and 9-7 in league play to finish seventh overall in the standings. The Roadrunners must replace the top two scorers in program history, guards Jhivvan Jackson and Keaton Wallace, but return four players who earned starts last year. Among the returnees, including junior center Jacob Germany, who averaged 10.3 points and 6.0 rebounds per game, starting 24 of 26 games. Senior forward Cedrick Alley Jr., a former Texas Mr. Basketball and transfer from Houston, started 16 of 24 games, averaging 6.3 points and 4.4 rebounds per game. Sophomore guard Jordan Ivy-Curry, a 2020-21 C-USA All-Freshman Team selection, averaged 7.2 points and 2.8 rebounds per game, while making starts in the final 11 games of the year, eight UTSA wins. Junior point guard Erik Czumbel made seven starts as a sophomore, with senior forward Phoenix Ford making a pair of starts in the post.
- The Roadrunners averaged 78.8 points per game in 2020-21, allowing 73.3 points. UTSA shot 44.7 percent and 33.4 percent from 3-point range, with a 76.1 percent clip from the free-throw line. Opponents shot 42.3 percent as a team and 33.8 percent from range. UTSA owned a 38.5 average in rebounds per game, with 6.2 steals and 3.2 blocks.

REPLACING HISTORY

• The major storyline for the Roadrunners in 2021-22 is how will UTSA replace the top two scorers in program history? Four-year starting guards Jhivvan Jackson and Keaton Wallace lit up scoreboards throughout their careers as explosive scoring dynamos. Jackson finished his career tops in program history and 52nd in college basketball history with 2,551 career points. Wallace checked in second in program history and 458th in NCAA history with 2,080 career points. The pair combined as the second-highest scoring duo from the same recruiting class in NCAA history, behind only Duke's Johnny Dawkins and Mark Alaire. For four seasons, UTSA's offense revolved around getting quality looks for the two best scorers in program history and with the pair off to professional basketball, UTSA will have a different look in 2021-22. The Roadrunners will utilize junior center Jacob Germany, an athletic two-year starter, 6-foot-2 scoring guard Jordan lvy-Curry and senior Cedrick Alley Jr. as key elements in the offense. In addition, UTSA welcomes the addition of senior Darius McNeill, a former four-star recruit who set the Cal program record for freshman 3-pointers, before transferring to SMU last year.

THE GERM READY TO LEAD

• UTSA's returning leader is junior center Jacob Germany, a 6-foot-11 native of Kingston, Okla. A former four-star recruit, who at the time as the top recruit in program history, Germany has started 34 of 57 games in his two-year career. A remarkable athlete with the ability to jump out of the gym and who is also considered UTSA's fastest player from line-to-line, Germany has developed into a major post threat to score and has worked diligently at expanding his game as a shooter. After arriving to San Antonio with a projectable frame, Germany has solidified his 235-pound body to more adequately handle the rigors of post play in Conference USA. He averaged 10.3 points and 6.0 rebounds per game last year while playing 21.2 minutes per game. He finished with a 49.1 percent clip from the field overall with five double-doubles. He had a season-best 26 points and 12 rebounds against Florida Atlantic as a sophomore and went for 15 rebounds in a win at 0ld Dominion as a freshman.

HENSON IN SIXTH YEAR LEADING ROADRUNNERS

- The Roadrunners are led by sixth-year head coach Steve Henson, the 2017-18 Conference USA Coach of the Year.
- Henson, a former star player at Kansas State (1986-90), took over at UTSA for the 2015-16 season
 and has quickly transitioned the Roadrunners in an up-tempo, high-scoring offensive unit.
- The native of Kansas took over at UTSA after five years as an assistant at Oklahoma for Lon Kruger.
 Henson was also on the staff with Kruger for seven seasons at UNLV after a season at South Florida and with the Atlanta Hawks.
- A member of the Kansas State Athletics Hall of Fame who led K-State to four straight NCAA

- Tournaments, Henson owns program records for assists, assists per game, free-throw percentage, minutes played, minutes per game, starts, consecutive games played and consecutive starts. He ranks among the program best in nine categories, including 3-point field goals and percentage, steals, free throws, scoring and assist to turnover ratio.
- A two-sport standout at K-State, he was a decathlete and placed third as a sophomore and junior at the Big Eight Championships.
- He was a second-round pick of the Milwaukee Bucks in the 1990 NBA Draft going 44th overall

 and played seven years in the NBA and two seasons in Italy and Greece.
- Henson is one of 21 coaches in the NCAA who played in the NBA.
- Henson earned Mr. Basketball honors while playing for his legendary father at McPherson High School
- Henson has a knack for coaching elite scoring guards, including former Oklahoma standout Buddy Hield.

JUICE BACK FOR ENCORE

• A key returnee for the Roadrunners in 2021-22 is sophomore guard Jordan Ivy-Curry, who dons the nickname "Juice". A 2020-21 C-USA All-Freshman Team selection, Juice averaged 7.2 points and 2.8 rebounds per game last year, while shooting 47.8 percent from 3-point range in league games. After UTSA put Juice in the starting lineup for the final 11 games of the year, UTSA ripped off an 8-3 record. The 6-foot-2, 170 pound scoring dynamo, said he earned the nickname playing pickup basketball with older hoopers when he was young. His spark and energy, and ability to bring it against the older foes, earned him the nickname "Juice" by his opponents on the pickup court. Since gaining that nickname, Juice has lived up to it, scoring over 2,000 points at La Marque High School before coming to the Roadrunners. Despite playing in a backcourt with two of the top seven active scorers in college basketball and two of the top 15 in C-USA history, Ivy-Curry has shined.

RECRUITING SUCCESS

 UTSA has transformed the way the Roadrunners recruit under sixth-year head coach Steve Henson. Henson, along with assistant coaches Mike Peck, Adam Hood and Scott Thompson, have brought in four of the top five recruits in program history. The Roadrunners have three former four-star recruits on the roster in 2021-22, including junior center Jacob Germany, freshman 6-foot-9 forward Josh Farmer and former Cal/SMU transfer Darius McNeill.

WELCOME TO SAN ANTONIO, DARIUS

• UTSA's roster is buoyed by the addition of former four-star recruit, point guard Darius McNeill in 2021-22. McNeill, a former standout at Houston's Westfield High School, opened his career at Cal after receiving tons of recruiting interest. He set the Bears standard for freshman 3-pointers made, sinking 67 on 35.3 percent shooting. He averaged 11.3 points and 2.9 rebounds per game, with 2.2 assists per outing. McNeill started 30 of 32 games for the Bears as a freshman and had several breakout moments, including splashing a career-high 30 points with six assists vs. Cal State Fullerton in 2017-18. As a sophomore for the Bears, McNeill averaged 11.0 points and 1.4 rebounds per game, starting 28 of 31 outings, shooting 34.9 percent from range. After sitting out the 2019-20 season, McNeill went to SMU during the COVID-impacted 2020-21 campaign, making one start in 12 games, with 7.3 points and 2.6 rebounds per game. He had a 17 point outing at Temple on Dec. 30, and ent for 13 vs. Texas A&M-Corpus Christi and at Dayton.

WALLACE PLAYS IN SUMMER LEAGUE, DRAFTED INTO G LEAGUE

- UTSA basketball great Keaton Wallace was picked in the second round with the ninth overall selection in the 2021 NBA G League Draft by the Wisconsin Herd and traded to the Los Angeles Clippers affiliate.
- Wallace, a native of Dallas, Texas, played the 2021 NBA Summer League with the Memphis Grizzlies, where had had several breakout moments, including exploding for a team-high 20 points in his summer league debut against the Utah Jazz summer league roster.
- A 6-foot-3 guard who prepped at Richardson High School, Wallace exited his career at UTSA as the second all-time leading scorer in program history, netting 2,080 points in his career. He totaled the sixth-most points in Conference USA history and his total ranked 428th in NCAA basketball history. A four-time All-Conference USA selection, Wallace averaged 11.4 points and 3.1 rebounds per game during an all-freshman team campaign in 2017-18, before going for 20.2 points and 5.0 rebounds per game as a sophomore. He went for 18.8 points and 4.5 rebounds per game as a junior before averaging 16.8 points and 5.5 rebounds, with a career-best 3.4 assists per game in 2020-21.
- He ranks among the UTSA all-time leaders in points, ranking seventh in scoring average (16.8),





third in games played (125), four in starts (109), third in free-throw percentage (80.6), seventh in free-throws made (304), second in field goal (715), ninth in rebounds (554) and sixth in assists (355).

Combining with backcourt mate Jhivvan Jackson, the pair formed the second-highest scoring
duo of any single recruiting class in NCAA history, behind only Duke's Johnny Dawkins and
Mark Alarie in 1982-83. He was a two-time NABC All-District selection and a five-time C-USA
Player of the Week, including when he poured in a career-best 45 points in a win at Marshall
as a sophomore.

CEDRICK ALLEY A DEFENSIVE STOPPER

• Senior forward Cedrick Alley Jr. has developed a reputation throughout his career as a defensive stopper. A solidly built 6-foot-6, Alley opened his first three years as a former Texas Mr. Basketball at Houston. He was a weapon for the Cougs in 2018-19, starting 16 of 37 games played, averaging 4.6 points and 2.9 rebounds per game, connecting on 31 3-points. After playing in 23 games off the bench in 2019-20, Alley transferred to UTSA for the 2020-21 season. He started 16 games and played in 24, with 6.3 points and 4.4 rebounds per game, shooting 34 percent from range and 41.7 percent from the field. He took on prime defensive assignments throughout the year on the best opposing post players, locking up standout players including UTEP's Bryson Williams and WKU's Charles Bassey. As a senior in 2021-22, Alley has been rewarded with a "black shirt" during practice, signifying a player who is displaying the proper attention and intensity on the defensive end. He has stated throughout preseason that his top goal is to win C-USA Defensive Player of the Year honors and matchup nightly against the best player on the opposition.

ITALIAN CONNECTION

• For each year of the Coach Steve Henson era, UTSA has had an Italian point guard in the mix. For three years, 6-foot-3 guard Giovanni de Nicolao led the team, nightly setting up scoring guards Jhivvan Jackson and Keaton Wallace, and helping pace the defensive sets for an offensively inclined team. After graduating and moving on to professional basketball in Italy, UTSA turned to Verona, Italy, native Erik Czumbel to run the point for much of his first two years on campus. A 6-3 point guard, Czumbel has started 31 games over two seasons. A defensively focused guard, Czumbel has found his 3-point stroke throughout his career, hitting on 37.3 percent of his 3-point attempts, including a 38.5 percent clip in 2020-21.

THE AMERICAN COMES CALLING

- UTSA is in the midst of the most exciting time in its athletic history during the fall of 2021. The Roadrunners football team has broke into the top-25 for the first time in their 11-year history, sporting an 8-0 record heading into a matchup at UTEP on Nov. 6. UTSA has also announced that it will officially transition into The American Conference in the coming years after functioning as a member of Conference USA since 2014.
- "We are thrilled to be joining The American Conference. Our growth as a university and athletics program has been exciting to be involved in and this is one of the most important days in UTSA history," UTSA head coach Steve Henson said on the day of the announcement. "The American is one of the top basketball conferences in the nation, consistently putting multiple teams into the NCAA Tournament, and we will be honored to have the opportunity to compete in such a basketball-rich league. This is a tremendous opportunity to elevate our brand as a university and provide great opportunities for our student-athletes. We want to thank Dr. Campos and Commissioner Aresco for their vision for the future of our conference and university."

NEW RACE BUILDING

• The Roadrunners moved into a \$45.4 million facility in the fall of 2021, which includes among others, an academic center, practice fields, sports medicine and strength and conditioning centers, meeting rooms, student-athlete lounges and coaching and staff offices. The basketball staff has taken over the former football building and construction is underway on a new practice court for the facility and a renovated office space for Coach Steve Henson and the staff. It marks a big moment for UTSA athletics, which has been around just since 1981 and has only been playing football since 2011, with the university celebrating a 50th anniversary in 2019-20.

AUSTRALIAN BRUISER

• The Roadrunners return a sophomore bruiser in the post in 6-foot-6, 220-pound Lachlan Bofinger. A native of Sydney, Australia, who prepped at Montverde Academy in Florida, Bofinger adapted well to collegiate basketball in 2020-21 and has taken steps to improve his skill level entering an encore season. A dedicated force in the weight room, Bofinger has the ability to jump out of the gym and has developed a soft shooting touch in the offeseason.

SCHEDULE FEATURES 18 GAMES AT THE CONVO

- UTSA will play an 18-game home schedule, featuring nine conference games and nine non-conference matchups at the Convocation Center. UTSA's complete schedule is a 31-game slate, with 18 games in league play.
- "Our nonconference schedule, which includes competitive programs from the Big 12, Horizon League, Missouri Valley and WAC, will give us a good opportunity to prepare for the rigors of the C-USA season," Henson said. "One of our goals this year was to create more opportunities to play games in front of our fans in San Antonio and this will mark the most non-conference home games we've had in our time here. We are grateful to our stakeholders for their hard work, creativity and generosity in allowing us the opportunity to play more at the Convocation Center as we gear up for league play. We're excited to get this team out on the court and continue to progress towards our goals."

UP-TEMPO STYLE

 A hallmark of Coach Steve Henson's philosophy in building a program is the ability to play a fast-tempo style. The Roadrunners have ranked among the NCAA's top teams for the last four years in pace of play, including checking in 37th in adjusted tempo in 2020-21 according to KenPom rankings. UTSA ranked among the top in college basketball and consistently second or third in Conference USA in pace of play, allowing its student-athletes to play with a free style and showcase their talents to run the floor and shoot 3-pointers.

CHRISTIAN WOOD MAKING AN IMPACT

 A major impact on the UTSA basketball program has been third-year strength and conditioning coach Christian Wood. Wood, a former basketball standout at Our Lady of the Lake and one-time football athlete at UTSA has been named UTSA's Director of Basketball Performance before the 2021-22 season, focusing specifically on the Roadrunners basketball program. He has helped several athletes transform their frames, including center Jacob Germany, who has been a 235-pound force in the post, sophomore

STEVE HENSON VS. OPPONENTS

Arkansas 0-1 Bethany, KS 2-0 Bradley 0-1 Charlotte 3-3 Coastal Carolina 0-1 Dallas Christian 1-0 Denver 1-0 East Central 1-0 FIU 6-4 Florida Atlantic 4-8 FGCU 1-0 Fresno State 0-1 Grand Canyon 0-1 Houston Baptist 2-0 Illinois Chicago 0-1 Illinois State 1-1 IUPUI 1-0 James Madison 1-0 Lamar 3-1 Louisiana Tech 3-8 Marshall 3-4
Bradley 0-1 Charlotte 3-3 Coastal Carolina 0-1 Dallas Christian 1-0 Denver 1-0 East Central 1-0 FIU 6-4 Florida Atlantic 4-8 FGCU 1-0 Fresno State 0-1 Grand Canyon 0-1 Houston Baptist 2-0 Illinois-Chicago 0-1 Illinois State 1-1 IUPUI 1-0 James Madison 1-0 Lamar 3-1 Louisiana Tech 3-8 Marshall 3-4
Charlotte 3-3 Coastal Carolina 0-1 Dallas Christian 1-0 Denver 1-0 East Central 1-0 FIU 6-4 Florida Atlantic 4-8 FGCU 1-0 Fresno State 0-1 Grand Canyon 0-1 Houston Baptist 2-0 Illinois-Chicago 0-1 Illinois State 1-1 IUPUI 1-0 James Madison 1-0 Lamar 3-1 Louisiana Tech 3-8 Marshall 3-4
Coastal Carolina0-1Dallas Christian1-0Denver1-0East Central1-0FIU6-4Florida Atlantic4-8FGCU1-0Fresno State0-1Grand Canyon0-1Houston Baptist2-0Illinois-Chicago0-1Illinois State1-1IUPUI1-0James Madison1-0Lamar3-1Louisiana Tech3-8Marshall3-4
Dallas Christian 1-0 Denver 1-0 East Central 1-0 FIU 6-4 Florida Atlantic 4-8 FGCU 1-0 Fresno State 0-1 Grand Canyon 0-1 Houston Baptist 2-0 Illinois-Chicago 0-1 Illinois State 1-1 IUPUI 1-0 James Madison 1-0 Lamar 3-1 Louisiana Tech 3-8 Marshall 3-4
Denver 1-0 East Central 1-0 FIU 6-4 Florida Atlantic 4-8 FGCU 1-0 Fresno State 0-1 Grand Canyon 0-1 Houston Baptist 2-0 Illinois-Chicago 0-1 Illinois State 1-1 IUPUI 1-0 James Madison 1-0 Lamar 3-1 Louisiana Tech 3-8 Marshall 3-4
East Central 1-0 FIU 6-4 Florida Atlantic 4-8 FGCU 1-0 Fresno State 0-1 Grand Canyon 0-1 Houston Baptist 2-0 Illinois-Chicago 0-1 Illinois State 1-1 IUPUI 1-0 James Madison 1-0 Lamar 3-1 Louisiana Tech 3-8 Marshall 3-4
FIU 6-4 Florida Atlantic 4-8 FGCU 1-0 Fresno State 0-1 Grand Canyon 0-1 Houston Baptist 2-0 Illinois-Chicago 0-1 Illinois State 1-1 IUPUI 1-0 James Madison 1-0 Lamar 3-1 Louisiana Tech 3-8 Marshall 3-4
Florida Atlantic 4-8 FGCU 1-0 Fresno State 0-1 Grand Canyon 0-1 Houston Baptist 2-0 Illinois-Chicago 0-1 Illinois State 1-1 IUPUI 1-0 James Madison 1-0 Lamar 3-1 Louisiana Tech 3-8 Marshall 3-4
FGCU 1-0 Fresno State 0-1 Grand Canyon 0-1 Houston Baptist 2-0 Illinois-Chicago 0-1 Illinois State 1-1 IUPUI 1-0 James Madison 1-0 Lamar 3-1 Louisiana Tech 3-8 Marshall 3-4
Fresno State Grand Canyon O-1 Houston Baptist Ullinois-Chicago O-1 Illinois State UPUI James Madison Lamar Louisiana Tech Marshall O-1 Grand Canyon O-1 U-1 James Madison J-0 James Madison
Grand Canyon 0-1 Houston Baptist 2-0 Illinois-Chicago 0-1 Illinois State 1-1 IUPUI 1-0 James Madison 1-0 Lamar 3-1 Louisiana Tech 3-8 Marshall 3-4
Houston Baptist 2-0 Illinois-Chicago 0-1 Illinois State 1-1 IUPUI 1-0 James Madison 1-0 Lamar 3-1 Louisiana Tech 3-8 Marshall 3-4
Illinois-Chicago0-1Illinois State1-1IUPUI1-0James Madison1-0Lamar3-1Louisiana Tech3-8Marshall3-4
Illinois State 1-1 IUPUI 1-0 James Madison 1-0 Lamar 3-1 Louisiana Tech 3-8 Marshall 3-4
IUPUI 1-0 James Madison 1-0 Lamar 3-1 Louisiana Tech 3-8 Marshall 3-4
James Madison 1-0 Lamar 3-1 Louisiana Tech 3-8 Marshall 3-4
Lamar 3-1 Louisiana Tech 3-8 Marshall 3-4
Louisiana Tech3-8Marshall3-4
Marshall 3-4
Middle Tennessee 1-5
Nebraska 0-1
North Texas 2-6
Oklahoma 0-5
Oklahoma State 0-1
Old Dominion 3-5
Oregon State 0-3
Ottawa, AZ 1-0
Our Lady of the Lake 2-0
Prairie View A&M 1-1
Rice 5-3
Sam Houston State 1-1
Southeastern Oklahoma State 1-0
Southwestern Adventist 1-0
Southern Miss 6-6
St. Edward's 0-1
St. Mary's 1-0
South Dakota State 0-1
Sul Ross State 1-0
Texas A&M-Commerce 0-1
Texas A&M Corpus Christi 3-2
Texas State 3-1
Texas Tech 0-1
<u>Tulsa</u> 0-1
Trinity 1-0
UAB 5-7
UC Irvine 0-1
Utah State 0-1
Utah Valley 1-2
UT Permian Basin 1-0
UTEP 9-6
UTRGV 0-2
Western Kentucky 3-5



Lachlan Bofinger, a 220-pound Australian bruiser, senior forward Phoenix Ford, a 225 pound post weapon and Cedrick Alley Jr.

UTSA TO HOST NCAA REGIONAL IN 2021-22

UTSA will host an NCAA South Regional March 24-26 at the AT&T Center in San Antonio. This
comes a year after the Roadrunners served as the host institution for all 64 teams in the
women's championship in San Antonio, with the entirety of the tournament moved to the
Alamo City for COVID precautions.

LONE-STAR IMPACT

UTSA is proud of its Texas roots and that shows in the makeup of the roster. The Roadrunners
boast seven members of the 2021-22 roster who hail from Texas, including Isaiah Addo-Ankrah
(Houston), Aleu Aleu (Austin), Josh Farmer (Houston), Cedrick Alley Jr. (Houston), Jordan IvyCurry (La Marque), Artan Jabbar (Fort Worth) and Darius McNeill (Houston) each count Texas
as their home state.

RODRIGUEZ TO RETIRE FROM BASKETBALL

- UTSA men's basketball fifth-year senior forward Adrian Rodriguez has elected to retire from basketball for medical reasons.
- "Today is a hard day as I'm announcing that I am completing my career as a Roadrunner due to medical reasons," Rodriguez said. "I want to thank God for giving me the opportunity to play the game that I love for as long as I have. Without Him none of this would have been possible. I want to give a huge thank you to the Roadrunner Nation for the constant support throughout the years and hope you all have enjoyed it as much as I have. I have made so many life-long friendships throughout my time in a UTSA jersey. I have created amazing relationships with the coaches and staff. It gives me great comfort that I can call on them for anything. All the relationships I have created have only grown stronger through the good times and the bad. These past few years have taught me a lot about myself. During my time with Coach Henson, I have grown not only as a basketball player, but as a man and for that I am eternally grateful. Birds Up!"
- Rodriguez, a native of Tulsa, Okla., has battled injuries throughout his career as a Roadrunner. He suffered a season-ending injury in the season opener of his true freshman season on Nov. 12, 2017, a game that saw him opened his career with 10 points and eight rebounds in 14 minutes. He battled back to return to the court for the 2018-19 season, playing in 29 of UTSA's 32 games.
- "Adrian means so much to this program," UTSA head coach Steve Henson said. "He has been so vital to this program and the campus community since arriving here from Tulsa. His work ethic, positive attitude and passion for his school and teammates has been inspirational. After suffering an injury in his first collegiate game, Adrian worked daily at rehab in an effort to be the best teammate he can be and only through his hard work he was able to come back and become a key part of our roster for the last three years. His energy and positivity has been infectious and he has always been there for his teammates. It was a joy to coach him and I will always be in his corner. We know that Adrian is going to be successful in his next stage of life and that he will always be a Roadrunner."

HENSON ONE OF 24 FORMER NBA PLAYERS COACHING IN NCAA

- UTSA fifth-year head coach Steve Henson is one of 24 former NBA players to ascend to head coaching jobs during the 2021-22 season and is the only coach in Conference USA with NBA playing experience.
- Henson played nine years professionally, including time with the Milwaukee Bucks (1990-92), Atlanta Hawks (1992-93), Charlotte Hornets (1993), Portland Trailblazers (1994-95) and Detroit Pistons (1998-99).
- A Kansas State Athletics Hall of Famer as a two-sport athlete with the Wildcats, Henson was the 44th overall selection in the 1990 NBA Draft by the Bucks.
- Henson was a four-year starting point guard at Kansas State from 1986-90. He earned All-Big
 Eight Conference honors as a junior and senior and also was named an honorable mention
 All-American and team captain during each of his final two seasons. He was the first player in
 school history to play in four consecutive NCAA Tournaments and as a sophomore in 1987-88,
 he helped guide the Wildcats to a 25-9 record and a spot in the Elite Eight.
- Henson led Kansas State in scoring his final two years by averaging 18.5 points per game as a
 junior and 17.4 points per game as a senior. He holds three of the top four single-season free
 throw percentages in school history, including an NCAA-leading .925 mark as a sophomore,
 while he finished second in the country as a junior (.920).
- He still holds all-time program records for assists (582), assists per game (4.58), free-throw

percentage (.900), minutes played (4,474), minutes per game (35.2), starts (118), consecutive games played (127) and consecutive starts (118). Henson ranks among the best in school annals in nine other categories, including 3-point field goals (240/2nd), 3-point field goal percentage (.447/2nd), steals (190/2nd), 3-point field goal attempts (537/3rd), free throws (361/4th), assist-to-turnover ratio (1.98/4th), scoring (1,655/6th), games played (127/7th) and field goals (527/7th).

Former NBA Players as Head Coaches in NCAA

Steve Alford, Nevada

Speedy Claxton, Hofstra

Hubert Davis, North Carolina

Johnny Dawkins, Central Florida

Juan Dixon, Coppin State

Bryce Drew, Grand Canyon

Kim English, George Mason

Patrick Ewing, Georgetown

Penny Hardaway, Memphis

Steve Henson, Texas-San Antonio

Fred Hoiberg, Nebraska

Juwan Howard, Michigan

Lindsey Hunter, Mississippi Valley State

Bobby Hurley, Arizona State

Mark Madsen, Utah Valley State

Cuonzo Martin, Missouri

Aaron McKie, Temple

Fran O'Hanlon, Lafayette (ABA)

Lorenzo Romar, Pepperdine

Jerry Stackhouse, Vanderbilt

Reggie Theus, Bethune-Cookman

Darrell Walker, Little Rock

Mo Williams, Alabama State

Mike Woodson, Indiana

WIN THE BOARDS, WIN THE GAME

 A hallmark of UTSA head coach Steve Henson's system is the ability to win the battle of the boards. Over his career, UTSA is 65-27 - and went 12-2 in 2020-21 - when winning the rebounding battle. Last year, UTSA ranked No. 38 in the NCAA in rebounds per game and second in the league.

DEFENDING HOME COURT

- Under head coach Steve Henson, UTSA has posted a 63-25 record at the Convocation Center.
 The Roadrunners went 11-3 at home in 2016-17, 12-4 in 2017-18, 11-4 in 2018-19, 10-5 in 2019-20 and 12-2 in 2020-21.
- Prior to the Henson era, UTSA last posted consecutive 11-win home campaigns when the program went 11-3 in 2008-09, 2009-10 and 2010-11 as members of the Southland Conference.
- The 1991-92 team was the last Roadrunners squad to win more than 12 games at home, finishing 14-1.

PECK TO PARTICIPATE IN NEXT UP HEAD COACHES TRAINING INITIATIVE

- UTSA men's basketball associate head coach Mike Peck has been selected as one of 12
 participants around collegiate men's and women's basketball for the "Next Up" Head Coaches
 Training Initiative, announced by The Rising Coaches Diversity, Equity and Inclusion (DEI)
 Alliance.
- Peck, in his sixth year as UTSA's associate head coach, is a member of the Asian Coaches
 Association, which is one of 12 organizations that make up the DEI Alliance. The member
 organizations each nominated two coaches who are each poised to become head coaches —
 to represent their groups in the Next Up Initiative. Of the nominees, 12 coaches were selected
 by a DEI committee to participate in the Next Up Training Initiative in late October.
- Peck, who is charged with assisting in all aspects of the management of the Roadrunner program, works directly as UTSA's guard player development coach, a role that helped in the careers of standouts Jhivvan Jackson and Keaton Wallace. The guard duo became the top two scorers in program history, also ranking as the second-highest scoring pair from any single recruiting class in NCAA history.
- Peck joined the Roadrunners alongside sixth-year head coach Steve Henson in 2016-17 after a diverse coaching resume accrued at all levels of basketball. He spent five years as the head coach at prep powerhouse Findlay Prep in Henderson, Nev., posting a combined 157-8 (.950)





record as the winningest head coach in program history, including a perfect 33-0 season in 2009 and three ESPN National High School Championships (2009, 2010, 2012) and a national runner-up finish (2008). He then served as the head coach of the NBA D-League's Idaho Stampede, an affiliate of the Portland Trail Blazers, from 2012-14. He also served as an assistant coach at Santa Clara (2015-16), UNLV (2003-06), Saginaw Valley State (1998-03) and Northwood University (1997-98).

- The workshop will be led by founder and CEO of Renaissance Search and Consulting, Herb Courtney, who has led a number of national collegiate head coaching searches. The inaugural Next Up Initiative in 2020 was led by Katy Young Staudt of Turnkey Search.
- The mission of the DEI Alliance is to use its platform as leaders in sports to impact change in the profession and their communities.

UTSA MILESTONE WATCH

UTSA CA	REER REBOUNDING LIST			
RK	PLAYER	REB.	GAMES	YEARS
1.	Byron Frohnen	912	132	2016-19
2.	Jeromie Hill	842	122	2010-15
3.	Leon Watson	794	108	1996-00
4.	McEverett Powers	760	115	1998-02
5.	Devin Brown	751	105	1998-02
6.	Derrick Gervin	684	80	1982-85
7.	Bruce Wheatley	668	83	1987-90
8.	Keaton Wallace	554	125	2018-21
9.	Nick Allen	563	129	2018-19
10.	Devin Gibson	530	85	2007-11
11.	Reggie Minnieweather	517	113	1998-02
12.	Jhivvan Jackson	497	115	2018-21
13.	Calvin Haynes	467	108	1983-87
14.	Taju Olajuwon	461	83	1989-92
15.	Frank Hampton	452	59	1986-88
16.	JACOB GERMANY	448	79	2019-PRES.
17.	Tim Faulkner	442	101	1985-90
18.	LeRoy Hurd	440	55	2002-04
19.	Darren Webber	410	101	1993-97
20.	Rodney Smith	390	56	1992-94
21.	Ryan Bowie	386	62	2014-16
22.	Keith Horne	373	105	1988-92
23.	Tom Oswald	370	107	1992-96
	Keith Spencer	370	57	2006-08
25.	Marlon Anderson	365	56	1994-96
26.	David President	359	109	2001-05
27.	Cody Johnson	350	56	1994-96
28.	Giovanni De Nicolao	346	100	2016-19
	Lennell Moore	346	54	1986-88
30.	Lloyd Williams	343	110	1996-00

UTSA CAREER BLOCKS LIST

RK	PLAYER	BLOCKS	YEARS
1	Leon Watson	192	1996-00
2.	Tim Faulkner	112	1985-90
3.	McEverett Powers	105	1998-02
4.	Anthony Fuqua	93	2003-05
5.	Tom Oswald	85	1992-96
6.	JACOB GERMANY	75	2019-PRES.
7.	Jeromie Hill	69	2010-15
8.	Taju Olajuwon	66	1989-92
9.	Derrick Gervin	65	1982-85
10.	Rick Dovle	60	1982-84

UTSA CA	REER SCORING LIST			
RK	PLAYER	POINTS	GAMES	YEARS
1.	Jhivvan Jackson	2,551	115	2017-21
2.	Keaton Wallace	2,080	125	2017-21
3.	Devin Brown	1,922	105	1998-02
4.	Derrick Gervin	1,691	80	1982-85
5.	Devin Gibson	1,681	119	2007-11
6.	Jeromie Hill	1,674	122	2010-15
7.	Keith Horne	1,459	105	1988-92
8.	McEverett Powers	1,307	115	1998-02
9.	Ronnie Ellison	1,284	81	1989-92
10.	Leon Watson	1,221	108	1996-00
11.	Marlon Anderson	1,150	56	1994-96
12.	Calvin Haynes	1,143	108	1983-87
13.	Melvin Johnson III	1,113	92	2009-12
14.	Frank Hampton	1,067	59	1986-88
15.	Ike Thornton	1,064	108	1981-85
16.	LeRoy Hurd	1,027	55	2002-04
17.	Steve Meyer	1,001	67	1996-99
18.	Kannon Burrage	984	64	2011-13
19.	Ryan Bowie	965	62	2014-16
20.	Lloyd Williams	957	110	1996-00
21.	Reggie Minnieweather	950	113	1998-02
22.	Nick Allen	899	129	2015-19
23.	Dion Pettus	883	114	1985-89
	Eric Cooper	883	54	1987-89
25.	Byron Frohnen	863	132	2016-20
26.	Thad Wordlaw	851	104	1992-96
27.	Roderic Hall	835	53	1996-98
28.	Giovanni De Nicolao	823	100	2016-19
29.	Bruce Wheatley	815	83	1987-90
30.	Rodney Smith	809	56	1992-94
31.	Darryl Eaton	805	55	1989-91
32.	Keon Lewis	801	57	2013-15
33.	Andre Owens	793	56	2004-06
34.	Michael Hale III	774	61	2012-13
35.	Afis Olajuwon	763	76	1991-94
36.	Darren Webber	756	101	1993-97
37.	JACOB GERMANY	746	79	2019-PRES.
38.	Omar Johnson	729	61	2008-10
	Preston Ivory	729	86	1988-91
40.	Rapheal Posey	713	60	2003-05
41.	Tim Faulkner	710	101	1985-90
42.	Taju Olajuwon	676	83	1989-92
43.	Ike Akotaobi	673	81	1999-03
44.	Jon Havens	670	111	1999-03

45.

Morris Smith IV

665

62

2008-10



LAST TIME OUT

BOX SCORE VS. FAU (1/29/22)

Official Basketball Box Score -- Game Totals -- Final Statistics Fla. Atlantic vs UTSA 01/29/22 1:00 pm at San Antonio, TX

Fla. Atlantic 73 • 12-9,5-3 C-USA

			Total	3-Ptr		Re	bour	ıds							
**	Player		FG-FG	FG-FG	FT-FTA	Off	Def	Tot	PF	TP	Α	то	Blk	Stl	Min
50	Vladislav Goldin	f	2-3	0-0	0-0	1	4	5	5	4	1	3	2	1	17
02	Everett Winchester	g	2-7	0-1	0-0	0	2	2	0	4	1	- 1	0	0	13
04	BryanGreenlee	g	4-11	2-6	6-7	0	3	3	0	16	1	2	0	1	36
11	Michael Forrest	g	2-6	1-3	7-8	0	3	3	3	12	1	3	0	3	35
15	Alijah Martin	g	6-10	4-8	0-0	0	9	9	1	16	4	3	0	3	36
01	Madiaw Niang		0-0	0-0	0-0	0	0	0	1	0	0	0	0	0	2
03	GiancarloRosado		0-5	0-0	2-2	2	3	5	1	2	2	0	1	0	19
05	Bogdan Zimonjic		0-1	0-0	0-0	0	0	0	0	0	0	0	0	1	3
10	Johnell Davis		4-8	1-3	6-7	0	6	6	2	15	1	1	0	2	20
20	Bitumba Baruti		1-4	1-3	1-2	2	2	4	3	4	0	0	1	0	16
23	BrandonWeatherspoon		0-0	0-0	0-0	0	0	0	0	0	0	0	0	0	- 1
35	Dardan Kapiti		0-0	0-0	0-0	0	1	- 1	0	0	0	0	0	0	2
	Team					1	2	3							
	Totals		21-55	9-24	22-26	6	35	41	16	73	11	13	4	11	200

FG % 1st Half: 10-26 38.5% 2nd half: 11-29 37.9% Game: 21-55 38.2% 3FG % 1st Half: 2-9 22.2% 2nd half: 7-15 46.7% Game: 9-24 37.5%

UTSA 64 · 8-14.1-8 C-USA

			1 Otal	0-1 u			Journ	ius .							
**	Player		FG-FG	FG-FG	FT-FTA	Off	Def	Tot	PF	TP	Α	то	Blk	Stl	Min
12	Phoenix Ford	f	2-3	0-0	0-4	5	2	7	1	4	1	2	1	1	22
24	Jacob Germany	С	5-11	0-0	1-3	5	5	10	4	11	0	3	2	0	26
01	Darius McNeill	g	3-6	0-1	1-1	2	2	4	4	7	4	1	0	0	30
10	Erik Czumbel	g	1-7	1-5	0-0	0	5	5	4	3	1	2	0	0	21
21	Jordan Ivy-Curry	g	7-24	3-9	2-2	2	1	3	2	19	3	4	0	0	36
03	Dhieu Deing		3-14	2-10	0-0	1	6	7	4	8	2	0	0	3	33
04	Josh Farmer		0-1	0-0	0-0	0	0	0	1	0	0	0	0	0	- 1
11	Lachlan Bofinger		2-3	0-0	2-3	2	2	4	1	6	0	1	2	1	14
22	Christian Tucker		0-0	0-0	0-0	0	0	0	0	0	0	1	0	0	- 1
32	Isaiah Addo-Ankrah		2-5	2-4	0-0	2	1	3	1	6	1	1	0	0	16
	Team					0	4	4							
	Totals		25-74	8-29	6-13	19	28	47	22	64	12	15	5	5	200
	FG % 1st Half: 15-35 4	2.9%	2nd half	: 10-39	25.6%	Gi	ame:	25	-74	33.8	%				

FG % 1st Hall: 15-35 42.9% 2nd half: 10-39 25.6% Game: 25-74 33.8% 3FG % 1st Hall: 6-13 46.2% 2nd half: 2-16 12.5% Game: 8-29 27.6% FT % 1st Hall: 2-7 28.8% 2nd half: 4-6 65.7% Game: 6-13 46.2%

Officials: Alexander Thompson, Andrew Walton, Kerry Sitton

Attendance: 1129

Attendance: 1129 2021-22 Men's Basketball. Round: 0. Fla. Atlantic vs UTSA. Played at Convocat

Score by periods	1st	2nd	Total
Fla. Atlantic	35	38	73

RECAP

FAU 73, UTSA 64 // JAN. 29, 2022 /// SAN ANTONIO /// CONVOCATION CENTER

SAN ANTONIO -- Jordan Ivy-Curry had a team-leading 19 points but an early second-half run pushed Florida Atlantic to a 73-64 win over UTSA men's basketball, on Saturday afternoon at the Convocation Center.

UTSA (8-14, 1-8 Conference USA) saw its three-point halftime lead evaporate as FAU (12-9, 5-3 C-USA) used a 10-0 run early in the final stanza, featuring UTSA missing 11 of its first 13 shots, to regain a lead with 12 minutes left. The lead grew to a game-high nine with six minutes left before the Roadrunners rallied to cut the lead to one with three minutes left, making five straight shots.

The Owls regained a two-possession lead with two minutes left after a missed shot from the Roadrunners and were able to push it to six points with 36.3 seconds left and hold off the comeback bid to secure the win.

A native of La Marque, Texas, Ivy-Curry had 19 points to lead the Roadrunners on 7 of 24 shooting, sinking three 3-pointers, while adding three assists and three rebounds. Jacob Germany, a 6-foot-11 native of Kingston, Okla., had 11 points and 10 rebounds for his career-high six double-double of the year and the 12th of his career. Dhieu Deing, a product of High Point, N.C., had eight points, seven rebounds and two assists. Darius McNeill chipped in seven points and four rebounds. Phoenix Ford grabbed a career-high seven rebounds.

The game was rugged from the start, featuring 38 fouls called on the two teams, including 22 on the Roadrunners. The Roadrunners finished the game shooting 33.8 percent from the field, while FAU shot 38.2 percent from the field and was 9 of 24 from deep. UTSA won the battle of the boards 47-41 and 19-8 on the offensive glass.

The Owls were led by 16 points each from Alijah Martin and Bryan Greenlee.

LAST TIME VS. RICE

BOX SCORE @ RICE (1/2/21)

NCAA

Official Basketball Box Score - Final UTSA at Rice 01/02/21 Tudor Fieldhouse, Houston 2000, 21 Month Booketball Game Time: 2:00 PM Game Duration: 2:10

`																	Offi	cials: K	erry Sitton, Dar	nny Chance	Rob Foste
UTSA	- 69		Re	cord: 4-	5 (0-2)																
				FG	3P	FT	Re	bou	nds	Fo	uls	Ŧ	AS	τ0	CT	Blo	cks		Shoot	ing By Po	eriod
NO.	Name		Min	M-A	M-A	M-A	OR	DR	TOT	PF	FD	IP	AS	10	31	BS	BA	+/-	1st FG%	11-34	32.4%
24	Jacob Germany	С	23:09	4-11	0-0	3-3	4	2	6	1	2	11	0	0	0	0	1	-12	3PT%	0-10	0.0%
2	Jhivvan Jackson	G	27:32	4-8	1-4	1-2	0	4	4	4	3	10	1	3	1	2	0	-20	FT%	6-7	85.7%
10	Erik Czumbel	G	30:41	0-3	0-2	2-2	0	1	1	2	1	2	0	1	0	0	0	-24	2 nd FG%	14-34	41.2%
20	Eric Parrish	G	26:08	3-8	1-1	0-1	2	1	3	0	3	7	7	4	0	1	0	-23	3PT%	5-11	45.5%
22	Keaton Wallace	G	29:42	6-16	2-8	1-1	1	3	4	5	2	15	1	3	0	0	1	-16	FT%	8-11	72.7%
44	Luka Barisic		07:18	0-2	0-2	0-0	0	0	0	2	1	0	0	0	0	0	0	-9	GM FG%	25-68	36.8%
3	Jordan Ivy-Curry		19:50	5-14	1-3	4-5	5	1	6	1	4	15	1	0	3	0	1	7	3PT%	5-21	23.8%
11	Lachlan Bofinger		20:07	3-5	0-1	2-2	2	4	6	2	2	8	0	2	1	0	0	7	FT%	14-18	77.8%
25	Adrian Rodriguez		06:34	0-0	0-0	0-0	0	2	2	0	0	0	2	1	0	0	0	0	Dead	Ball Rebo	unds: 1, 0
12	Phoenix Ford		08:03	0-1	0-0	1-2	1	2	3	3	2	1	2	0	0	0	0	14			
1	Jaja Sanni		00:56	0-0	0-0	0-0	0	0	0	0	0	0	0	0	0	0	0	1			
Tear	n						1	1	2			0		0							
Tota	ls			25-68	5-21	14-18	16	21	37	20	20	69	14	14	5	3	3	-15			

Min F 29:44	FG M-A	-2 (2-0) 3P	FT							Te	chn	ical	Foul	s::N	ONE			
Min F 29:44	FG M-A		СТ	_														
F 29:44	M-A	3P	ГТ															
F 29:44			г			nds			TD	AS	5	ст	Blo	cks	+/-	Shootii	ng By Pe	riod
		M-A	M-A	OR	DR	TOT	PF	FD		AS		31	BS	BA		1st FG%	18-29	62.1
	3-7	2-5	0-0	0	8	8	1	_	8	4	1	0	0	1	23	3PT%	8-15	53.3
F 27:11	8-8	0-0	2-4	2	2	4	3	4	18	4	4	2	2	0	23	FT%	4-6	66.7
G 29:45	4-8	2-5	0-0	0	1	1	4	0	10	4	3	0	0	0	20	2 nd FG%	13-26	50.0
G 32:37	5-12	3-9	2-3	0	8	8	1	4	15	2	1	1	0	0	26	3PT%	3-13	23.1
G 31:58	7-10	3-5	3-6	2	4	6	2	4	20	3	3	2	0	0	16	FT%	7-13	53.8
11:53	2-4	1-2	3-4	1	1	2	2	6	8	0	0	0	1	1	-6	GM FG%	31-55	56.4
04:10	1-1	0-0	0-0	1	1	2	0	0	2	0	1	0	0	0	2	3PT%	11-28	39.3
16:26	1-2	0-0	0-0	0	2	2	1	0	2	2	1	1	0	0	1	FT%	11-19	57.9
06:37	0-1	0-0	1-2	0	0	0	3	1	1	0	0	0	0	1	-6	Dead	Ball Rebo	unds: 4
06:06	0-0	0-0	0-0	0	0	0	1	0	0	0	0	0	0	0	-12			
03:33	0-2	0-2	0-0	0	0	0	2	0	0	0	1	0	0	0	-12			
				1	3	4			0		1							
	31-55	11-28	11,10	7	30	37	20	22	0.4	40	10	^	3	Δ.	15			
	11:53 04:10 16:26 06:37 06:06	11:53 2-4 04:10 1-1 16:26 1-2 06:37 0-1 06:06 0-0 03:33 0-2	11:53 2-4 1-2 04:10 1-1 0-0 16:26 1-2 0-0 06:37 0-1 0-0 06:06 0-0 0-0 03:33 0-2 0-2	11:53 2-4 1-2 3-4 04:10 1-1 0-0 0-0 16:26 1-2 0-0 0-0 06:37 0-1 0-0 1-2 06:06 0-0 0-0 0-0 03:33 0-2 0-2 0-0	11:53 2-4 1-2 3-4 1 04:10 1-1 0-0 0-0 1 16:26 1-2 0-0 0-0 0 06:37 0-1 0-0 1-2 0 06:06 0-0 0-0 0-0 0	11:53 2-4 1-2 3-4 1 1 1 04:10 1-1 0-0 0-0 1 1 1 16:26 1-2 0-0 0-0 0 2 2 06:37 0-1 0-0 0-0 0-0 0 0 0 3:33 0-2 0-2 0-0 0-0 0 0 0 1 3 3	11:53	11:53 2-4 1-2 3-4 1 1 2 2 04:10 1-1 0-0 0-0 1 1 2 0 06:37 0-1 0-0 0-1 0-	1153 2-4 1-2 3-4 1 1 1 2 2 6 6 6 7 1 1 1 2 1 2 6 6 7 1 1 2 1 2 1 1 1 1 2 1 2 1 1 1 1 1 1 1	1153 2-4 1-2 3-4 1 1 2 2 6 8 4 4 1 1 2 2 6 8 8 4 1 1 2 2 6 8 8 1 1 1 2 2 6 8 1 1 1 2 2 6 8 1 1 1 2 2 6 8 1 1 1 2 2 6 8 1 1 1 2 2 6 1 1 1 1 1 1 1 1 1 1 1 1 1 1	1153 24 1.2 34 1 1 2 2 6 8 0 0 0 1 1 2 0 0 2 0 1 0 0 0 0 0 0 0 0	1153 24 1.2 3.4 1 1 2 2 6 8 0 0	1153 24 12 34 1 1 2 2 6 8 0 0 0 0 10 11 0 0 1 1	1153 24 1-2 34 1 1 2 2 6 8 0 0 0 1 1626 1-2 00 00 1 1 2 2 6 8 0 0 0 1 1626 1-2 00 00 0 2 2 1 0 2 2 1 1 0637 0-1 00 1-2 0 0 0 0 2 2 1 1 0 0638 0-0 0-0 0-0 0 0 0 0 0	1153 24 1-2 34 1 1 2 2 6 8 0 0 0 1 1	1153 24 1.2 34 1.1 2 2.6 8 0 0 0 1 1 6	1153 2-4 1-2 3-4 1 1 2 2 6 8 0 0 0 1 1 -6 EM FOX 0 0 0 1 1 -6 EM FOX 9 9 1 1 1 -6 EM FOX 9 9 9 9 9 9 9 9 9	1153 2-4 1-2 3-4 1 1 2 2 6 8 0 0 0 0 1 1 6 6 0 0 0 0 0 0 0 0 0 0 0 0

	UTSA		i e						
		Rice	Points from	UTSA	Rice	Period b	w Pa	rind S	coring
		32 (2 nd 13:30)	Turnovers	12	17	. ciioa c		2nd	TOT
Best Scoring Run	8(2 nd 10:19)	9(1 st 1:31)	Paint	32	32		28		
Lead Changes		0	Second Chance	14	13	UTSA	28	41	69
Times Tied		0	Fast Breaks	4	4	Rice	48	36	84
Time with Lead	00:00	39:21	Bench	24	13	nice	48	36	04

RECAP

RICE 84, UTSA 69 // JAN. 2, 2021 // HOUSTON // TUDOR FIELDHOUSE

HOUSTON -- Rice used a blistering hot start offensively to post the 84-69 win over UTSA men's basketball, on Saturday evening at the Tudor Fieldhouse.

UTSA (4-5, 0-2 Conference USA) fell victim to a second consecutive hot shooting performance from Rice (8-2, 2-0 C-USA) after the Owls bombed in 14 3-pointers in a 95-86 win on Friday afternoon.

The Owls made their first four 3-pointers and sank their first five shots to build a lead that the Roadrunners couldn't overcome. Rice shot 62.1 percent in the first half — including an 8 of 15 mark from distance — to build an early insurmountable lead.

UTSA was led by a 15-point outing from Keaton Wallace, who added four rebounds and an assist. UTSA also got 11 points and six boards from Jacob Germany, with Jhivvan Jackson — who set a C-USA record with 26.8 points per game last year — chipping in 10 points, four boards, two blocks and a steal. UTSA also got a career-high 15 points, five rebounds and three steals from freshman Jordan Ivy-Curry, and a career-high eight points with six boards from freshman Lachlan Bofinger. Junior Eric Parrish dished out a career-high seven assists, adding seven points and three boards.

The Roadrunners shot 36 percent from the field, held to 4 of 18 from distance. The Owls finished with a 57 percent shooting clip making 11 3-pointers.

Freshman guard Jordan Ivy-Curry — a product of La Marque High School — had seven points and a career-high tying six rebounds. Junior forward Cedrick Alley Jr. — making his second consecutive start — had six points, two rebounds and two steals. Junior guard Eric Parrish, a native of Cypress, Texas, had 16 points — his fourth double-figure game of the year — with three steals and one rebound.



UTSA IN NCAA RANKINGS

as of 1/31

	NCAA	C-USA	
Category	Rank	Rank	Value
3-pt Field Goal Attempts	167	9	453
Assist Turnover Ratio	287	14	0.86
Assists Per Game	314	14	10.8
Blocked Shots Per Game	209	9	2.9
Defensive Rebounds per Game	126	6	26.18
Fewest Fouls	161	8	331
Fewest Turnovers	232	11	278
Field-Goal Percentage	345	14	38.0
Field-Goal Percentage Defense	251	12	44.1
Free Throw Attempts	79	1	402
Free Throws Made	113	4	272
Free-Throw Percentage	274	14	67.7
Offensive Rebounds Per Game	2	1	14.68
Personal Fouls Per Game	61	5	15.0
Rebound Margin	116	5	2.9
Scoring Defense	226	10	70.9
Scoring Margin	281	13	-4.0
Scoring Offense	287	11	66.9
Steals Per Game	276	11	5.6
Three Pt FG Defense	286	12	35.5
Three-Point Field Goals Per Game	316	12	5.7
Three-Point Field-Goal Percentage	343	13	27.6
Total 3-point FGM	274	12	125
Total Assists	257	13	238
Total Blocks	170	8	64
Total Rebounds	3	1	899
Total Rebounds Per Game	14	1	40.86
Total Steals	221	11	124
Turnover Margin	185	9	0.1
Turnovers Forced	203	9	12.77
Turnovers Per Game	141	8	12.6
Won-Lost Percentage	273	13	36.4

UTSA INDIVIDUAL MISCELLANEOUS STATISTICS

DOUBLE FIGURE SCORING GAMES Player 18-19 19-20 20-21 21-22 Total

Addo-Ankrah	Х	Х	-	0	0
Aleu	Χ	X	X	2	2
Alley Jr.	Χ	X	4	5	9
Bofinger	Χ	Χ	1	0	1
Czumbel	Χ	4	2	1	7
Deing	Χ	X	Χ	12	12
Farmer	Χ	X	Χ	0	0
Ford	Χ	0	0	1	1
Germany	Χ	6	12	17	35
Ivy-Curry	Χ	X	6	11	17
Jabbar ´	Χ	X	Χ	0	0
Johnson	Χ	X	Χ	-	0
McNeill	Χ	Χ	Χ	4	4
Sabally	Χ	X	Χ	1	1
Tucker	Χ	X	Χ	2	2

20-POINT + SCORING GAMES

Player 18-19 19-20 20-21 21-22 Total

Addo-Ankrah	X	X	0	0	0
Aleu	Χ	X	Χ	0	0
Alley Jr.	Χ	X	0	1	1
Bofinger	Χ	X	0	0	0
Czumbel	Χ	0	0	0	0
Deing	Χ	X	Χ	4	4
Farmer	Χ	X	X	0	0
Ford	Χ		0	0	0
Germany	Χ	0	1	5	6
lvy-Curry	Χ	X	0	4	4
Jabbar	Χ	X	0	0	0
Johnson	Χ	X	Χ	-	0
McNeill	Χ	X	X	1	1
Sabally	Χ	X	Χ	0	0
Tucker	Х	X	Χ	0	9

DOUBLE FIGURE REBOUNDING GAMES

Player	18-19	19-20	20-21	21-22	Total
--------	-------	-------	-------	-------	-------

Addo-Ankrah	Х	Х	0	0	0
Aleu	Χ	X	Х	0	0
Alley Jr.	Χ	X	0	4	4
Bofinger	Χ	X	1	2	3
Czumbel	Χ	0	0	0	0
Deing	Χ	X	Х	1	1
Farmer	Χ	Χ	Х	0	0
Ford	Χ	0	0	0	0
Germany	Χ	2	5	6	13
lvy-Curry	Χ	Х	0	0	0
Jabbar	χ	X	0	0	0
Johnson	Χ	Х	X	_	0
McNeill	χ	X	Х	0	0
Sabally	X	X	X	Ó	Ō
Tucker	Х	X	X	Ö	Ō

DOUBLE-DOUBLES Player 18-19 19-20 20-21 21-22 Total

Addo-Ankrah	Х	Χ	0	0	0
Aleu	Χ	X	Х	0	0
Alley Jr.	Χ	X	0	2	2
Bofinger	Χ	X	1	0	1
Czumbel	Χ	0	0	0	0
Deing	Χ	X	Х	1	1
Farmer	Χ	X	Х	0	0
Ford	Χ	0	0	0	0
Germany	Χ	1	5	6	12
Ivy-Curry	Χ	X	0	0	0
Jabbar ´	Χ	X	0	0	0
Johnson	Χ	X	Х	-	0
McNeill	Χ	X	Х	0	0
Sabally	Χ	X	Х	0	0
Tucker	Χ	X	Х	0	0

UTSA SINGLE-GAME RECORDS

POINTS

52 by Roderic Hall vs. Maine (12/6/97)

FIELD GOALS MADE

22 by Derrick Gervin vs. Baylor (1/2/85)

FIELD GOALS ATTEMPTED

33 by Jhivvan Jackson at ODU (2/6/20)

HIGHEST FIELD GOAL PERCENTAGE (min. 10 att.)

92.0% (12-13) by Leon Watson vs. Texas College (11/22/98)

FREE THROWS MADE

20 by McEverett Powers vs. Texas-Arlington (1/24/02)

FREE THROWS ATTEMPTED

26 by McEverett Powers vs. Texas-Arlington (1/24/02)

FREE THROW PERCENTAGE (min. 10 att.)

100% (15-15) by Keaton Wallace vs. TAMU-CC (12/3/19)

100% (14-14) by Afis Olajuwon vs. Sam Houston St. (1/9/93)

100% (13-13) by Keon Lewis vs. Texas A&M-Corpus Christi (11/23/13)

100% (12-12) by Keon Lewis vs. UTPA (12/7/13)

100% (12-12) by Jhivvan Jackson vs. Illinois State (12/21/19)

100% (12-12) by Jhivvan Jackson vs. UTEP (1/18/20)

100% (11-11) by Devin Gibson vs. Samford (12/20/10)

100% (10-10) by Jeff Beverly vs. Texas State (11/25/16)

100% (10-10) by Steve Meyer vs. UTPA (12/9/97)

100% (10-10) by Travis Gabbidon vs. Colgate (1/2/09)

100% (10-10) by Omar Johnson vs. Central Arkansas (2/11/09)

REBOUNDS

25 by Lennell Moore vs. Centenary (1/5/87)

3-POINT FGS MADE

10 by J.R. Harris at UAB (1/7/16)

3-POINT FGS ATTEMPTED

17 by Marlon Anderson vs. Colorado (12/22/95)

ASSISTS

14 by Issy Washington vs. Jarvis Christian (11/29/86)

STEALS

8 by Taju Olajuwon vs. Samford (1/19/91)

8 by Kurt Attaway vs. Southeastern Louisiana (3/5/04)

BLOCKED SHOTS

6 by Tom Oswald vs. UL Monroe (1/20/96)

TURNOVERS

12 by Andrew Francis vs. Northwestern St. (1/13/07)

12 by Devin Gibson vs. Arkansas (12/12/07)



MISCELLANEOUS STATISTICS

Current Streak	Lost 1
Current Home Streak	Lost 1
Current Road/Neutral S	treakLost 5
Last Win	. Jan. 27, 2022 vs. FIU (73-66)
Last Home Win	. Jan. 27, 2022 vs. FIU (73-66)
Last Road Win	Feb. 6, 2021 at FIU (90-47)
Last Neutral Win Dec. 11, 2	021 vs. Sam Houston (78-73)
Last Loss	Jan. 29, 2022 vs. FAU (73-64)
Last Home Loss	Jan. 29, 2022 vs. FAU (73-64)
Last Road Loss	Jan. 20, 2022 at UTEP (69-64)
Last Neutral Loss Ma	rch 11, 2021 vs. WKU (80-67)

2021-22 RECORD BY STARTING LINEUP

Alley, Deing, Germany, Ivy-Curry, McNeill	3-3
Alley, Deing, Germany, Ivy-Curry, Sabally	3-1
Bofinger, Czumbel, Deing, Germany, Sabally	0-1
Alley, Czumbel, Deing, Germany, Sabally	0-1
Aleu, Alley, Deing, Ivy-Curry, Germany	0-1
Aleu, Bofinger, Ivy-Curry, Germany, Tucker	1-0
Aleu, Alley, Ivy-Curry, Germany, Tucker	0-2
Bofinger, Germany, McNeill, Sabally, Tucker	0-2
Bofinger, Czumbel, Germany, McNeill, Sabally	0-1
Czumbel, Ford, Germany, McNeill, Sabally	0-1
Czumbel, Ford, Germany, Ivy-Curry, McNeill	1-1

LEADING THE TEAM

- Following is the number of times a player led UTSA in scoring, rebounding, assists and steals.
- If two or more players tied for the team lead, all were credited for that game:

Player	Pts.	Reb.	Ast.	Stl.
Isiah Addo-Ankrah	0	0	0	3
Aleu Aleu	0	1	1	1
Cedrick Alley Jr.	1	4	1	5
Lachlan Bofinger	0	3	1	2
Erik Czumbel	1	0	9	2
Dhieu Deing	6	1	2	6
Josh Farmer	0	1	0	2
Phoenix Ford	0	1	0	0
Jacob Germany	6	9	1	5
Jordan Ivy-Curry	6	0	6	4
Artan Jabbar	0	0	0	0
Azavier Johnson	0	0	0	0
Darius McNeill	1	0	4	5
Lamin Sabally	0	2	0	0
Christian Tucker	1	0	5	2

UTSA SPECIALTY STATISTICS

			POINTS V	/IA ——		
ONENT	T/0	2ND CH	PAINT	FASTB	BENCH	
V	8	18	52	32	24	Τ

			in.					
T/0	2ND CH	PAINT	FASTB	BENCH	TIES	LEADS	W-L, SCORE	LEADS OVERCOME
8	18	52	32	24	2	5	W, 97-66	trailed 7 - 1st - 13:55
6	8	10	4	10	1	1	L, 44-96	lost 2 - 1st - 17:02
16	11	34	12	9	6	6	L, 62-65	lost - 7 - 2nd- 14:27
9	8	36	12	8	1	1	W, 78-64	trailed 7 - 1st - 11:48
13	14	24	10	5	1	2	W, 60-57	trailed 10 - 2nd - 6:44
sti 16	14	26	17	12	0	0	L, 58-77	wire-to-wire loss
12	11	32	14	21	0	1	W, 79-73	trailed by 2 - 1st- 19:44
9	13	36	32	20	1	2	W, 75-65	trailed by 5 - 1st - 15:16
5	20	28	3	6	2	4	L, 71-74	lost - 12 - 1st - 9:50
11	0	30	4	5	3	0	W, 78-73	wire-to-wire win
18	17	30	9	25	0	1	L, 50-68	lost - 6 - 2nd - 17:44
13	12	32	9	20	0	1	L, 64-81	lost - 3 - 1st - 18:55
14	7	34	4	14	0	0	L, 59-87	lost - 3 - 1st - 19:37
25	27	36	27	52	0	0	W, 101-48	wire-to-wire win
17	10	24	9	10	3	2	L, 73-74	lost - 5 - 2nd - 19:28
4	11	24	10	19	1	1	L, 63-79	lost - 1 - 1st-10:48
11	2	22	6	25	0	0	L, 83-51	wire-to-wire loss
16	13	32	19	21	0	0	L, 63-62	wire-to-wire loss
7	14	38	0	20	0	1	L, 64-69	lost - 13 - 1st - 0:39
9	9	32	13	16	1	1	L, 54-59	lost 1 - 1st - 18:36
4	23	32	15	21	0	2	W, 73-66	trailed by 5 - 2nd - 5:26
13	17	26	11	20	4	5	L, 64-73	lost - 4 - 2nd - 15:09
	8 6 16 9 13 sti 16 12 9 5 11 18 13 14 25 17 4 11 16 7	T/O 2ND CH 8 18 6 8 16 11 9 8 13 14 sti 16 14 12 11 9 13 5 20 11 0 18 17 13 12 14 7 25 27 17 10 4 11 11 2 16 13 7 14 9 9 4 23	T/O 2ND CH PAINT 8 18 52 6 8 10 16 11 34 9 8 36 13 14 24 sti 16 14 26 12 11 32 9 13 36 5 20 28 11 0 30 18 17 30 13 12 32 14 7 34 25 27 36 17 10 24 4 11 24 4 11 2 22 16 13 32 7 14 38 9 9 32 4 23 32	8 18 52 32 6 8 10 4 16 11 34 12 9 8 36 12 13 14 24 10 16 14 26 17 12 11 32 14 9 13 36 32 5 20 28 3 11 0 30 4 18 17 30 9 13 12 32 9 14 7 34 4 25 27 36 27 17 10 24 9 4 11 24 9 4 11 2 22 6 16 13 32 19 7 14 38 0 9 9 32 13 4 23 32 15	T/O 2ND CH PAINT FASTB BENCH 8 18 52 32 24 6 8 10 4 10 16 11 34 12 9 9 8 36 12 8 13 14 24 10 5 sti 16 14 26 17 12 12 11 32 14 21 9 13 36 32 20 5 20 28 3 6 11 0 30 4 5 18 17 30 9 25 13 12 32 9 20 14 7 34 4 14 25 27 36 27 52 17 10 24 9 10 4 11 24 10 19 11 </td <td>T/O 2ND CH PAINT FASTB BENCH TIES 8 18 52 32 24 2 6 8 10 4 10 1 16 11 34 12 9 6 9 8 36 12 8 1 13 14 24 10 5 1 16 14 26 17 12 0 12 11 32 14 21 0 9 13 36 32 20 1 5 20 28 3 6 2 11 0 30 4 5 3 18 17 30 9 25 0 13 12 32 9 20 0 14 7 34 4 14 0 25 27 36 27 52</td> <td>T/O 2ND CH PAINT FASTB BENCH TIES LEADS 8 18 52 32 24 2 5 6 8 10 4 10 1 1 16 11 34 12 9 6 6 9 8 36 12 8 1 1 13 14 24 10 5 1 2 sti 16 14 26 17 12 0 0 12 11 32 14 21 0 1 9 13 36 32 20 1 2 5 20 28 3 6 2 4 11 0 30 4 5 3 0 18 17 30 9 25 0 1 13 12 32 9 20 0 1 <!--</td--><td>T/O 2ND CH PAINT FASTB BENCH TIES LEADS W-L, SCORE 8 18 52 32 24 2 5 W, 97-66 6 8 10 4 10 1 1 L, 44-96 16 11 34 12 9 6 6 L, 62-65 9 8 36 12 8 1 1 W, 78-64 13 14 24 10 5 1 2 W, 60-57 sti 16 14 26 17 12 0 0 L, 58-77 12 11 32 14 21 0 1 W, 79-73 9 13 36 32 20 1 2 W, 75-65 5 20 28 3 6 2 4 L, 71-74 11 0 30 4 5 3 0 W, 78-73 <td< td=""></td<></td></td>	T/O 2ND CH PAINT FASTB BENCH TIES 8 18 52 32 24 2 6 8 10 4 10 1 16 11 34 12 9 6 9 8 36 12 8 1 13 14 24 10 5 1 16 14 26 17 12 0 12 11 32 14 21 0 9 13 36 32 20 1 5 20 28 3 6 2 11 0 30 4 5 3 18 17 30 9 25 0 13 12 32 9 20 0 14 7 34 4 14 0 25 27 36 27 52	T/O 2ND CH PAINT FASTB BENCH TIES LEADS 8 18 52 32 24 2 5 6 8 10 4 10 1 1 16 11 34 12 9 6 6 9 8 36 12 8 1 1 13 14 24 10 5 1 2 sti 16 14 26 17 12 0 0 12 11 32 14 21 0 1 9 13 36 32 20 1 2 5 20 28 3 6 2 4 11 0 30 4 5 3 0 18 17 30 9 25 0 1 13 12 32 9 20 0 1 </td <td>T/O 2ND CH PAINT FASTB BENCH TIES LEADS W-L, SCORE 8 18 52 32 24 2 5 W, 97-66 6 8 10 4 10 1 1 L, 44-96 16 11 34 12 9 6 6 L, 62-65 9 8 36 12 8 1 1 W, 78-64 13 14 24 10 5 1 2 W, 60-57 sti 16 14 26 17 12 0 0 L, 58-77 12 11 32 14 21 0 1 W, 79-73 9 13 36 32 20 1 2 W, 75-65 5 20 28 3 6 2 4 L, 71-74 11 0 30 4 5 3 0 W, 78-73 <td< td=""></td<></td>	T/O 2ND CH PAINT FASTB BENCH TIES LEADS W-L, SCORE 8 18 52 32 24 2 5 W, 97-66 6 8 10 4 10 1 1 L, 44-96 16 11 34 12 9 6 6 L, 62-65 9 8 36 12 8 1 1 W, 78-64 13 14 24 10 5 1 2 W, 60-57 sti 16 14 26 17 12 0 0 L, 58-77 12 11 32 14 21 0 1 W, 79-73 9 13 36 32 20 1 2 W, 75-65 5 20 28 3 6 2 4 L, 71-74 11 0 30 4 5 3 0 W, 78-73 <td< td=""></td<>

GAME MARGINS

6-10 points

			J	4	J	U	/	0	7	10	11	12	IJ	14	IJΤ	
Wins by	-	-	1	-	1	1	1	-	-	1	-	-	-	1	2	
Losses by	1	-	2	-	2	-	-	-	2	-	-	-	-	-	7	
UTSA IN GAME	S DECID	ED BY	,													
1-5 points	2-5		11-	-19 poi	nts		2-4									

1-3

UTSA TOP INDIVIDUAL PERFORMANCES

3-2

20 or more

POINTS	27, twice, last Dheiu Deing
	vs. St. Mary's (11/29/21)
STEALS	4, Cedrick Alley
	vs. Sam Houston (12/11/21)

REBOUNDS	14, Cedrick Alley Jr.
	vs. IUPUI (11/17/21)

BLOCKS	3, Jacob Germany
	vs. Sam Houston (12/11/21)

ASSISTS	8, Erik Czumbel
	at UTEP (1/20/22)





PERSONAL DATA Birthplace: Junction City, Kan. Wife: Cindy Sons: Quinton, Pearson

STEVE HENSON

Kansas State, 1990 | Sixth Season @ UTSA & Overall 87-93 career record | 63-25 Home

2021-22

- Led UTSA to a 15-11 record and a 9-7 mark in Conference USA.
- Opened the year 5-8 but finished with a fury 10-3 record.
- After inserting Jordan Ivy-Curry into the starting lineup, UTSA went 8-2.
- Jhivvan Jackson and Keaton Wallace finished their careers as two of the top scorers in college basketball history, ranking
 1-2 in UTSA history. The pair finished their careers as the second-highest scoring duo among a single recruiting class in NCAA history.
- Jackson finished his career as the 52nd highest scorer in NCAA history, winning three straight C-USA scoring crowns.
 Wallace ranked among the NCAA's top 475 all-time scorers.
- Ivy-Curry finished his season as a selection for the C-USA All-Freshman Team.

2019-20

- Roadrunners finished the year 13-19 and 7-11 in Conference USA, earning a berth in the league tournament.
- Team was paced by the nation's No. 2 leading scorer, Jackson, who shattered UTSA and C-USA single-season scoring
 average records with 26.8 points per game.
- Jackson broke the UTSA career and season scoring, and career and season field goals and 3-pointers made records during his junior season.
- Wallace combined with Jackson to average 45.6 points per game, the third-highest scoring duo in the nation and the tops among NCAA backcourts for the second consecutive year. The pair earned All-Conference USA honors.
- Senior forward Byron Frohnen Henson's first signee after taking the job in 2016 broke the UTSA career rebounding, games started and games played record, while starting 132 consecutive games over his four-year career.

2018-19

- Led UTSA to a second-place finish in Conference USA.
- Jackson and Wallace combined to lead the nation's backcourts in scoring average (43.1 points per game).
- Jackson won the C-USA scoring crown, with the duo named all-district by the NABC.
- Helped the Roadrunners move into the top pod of C-USA's inaugural bonus play.

2017-18

2017-18 CONFERENCE USA COACH OF THE YEAR

- Guided UTSA to an 20-15 overall record -- the program's most wins since 2010-11.
- Led UTSA to the CollegeInsider.com Postseason Tournament (CIT), which was UTSA's first postseason appearance since the 2011 NCAA Tournament.
- CIT first round win was the second postseason victory in program and UTSA athletics history.
- Won an opening round C-USA tournament game for second consecutive season -- UTSA's only two C-USA tourney wins since joining the conference.
- 11 Conference USA wins was the most by the Roadrunners since joining C-USA.
- Plus-six win improvement over last season after a plus-nine win improvement in year one.
- Developed Conference USA Freshman of the Year Jhivvan Jackson and Conference USA Sixth Player of the Year Deon Lyle. Jackson was also a second team All-Conference USA and All-Freshman Team selection. Keaton Wallace was an All-Freshman Team honoree.
- Led the Roadrunners to the No. 5 seed in the Conference USA Championship after being selected ninth in the preseason poll.
- Posted an 11-3 home record and won five C-USA road games.
- UTSA broke school record for 3-pointers in a season with 353.
- · Led UTSA to a top-200 RPI ranking.
- Has recruited and coached four of UTSA's top 10 freshman scorers, including Jackson (record holder) and Wallace (fourth).

COACHING EXPERIENCE

2016-Present: Head Coach, UTSA 2011-16: Assistant Coach, Oklahoma

2004-11: Assistant Coach, UNLV

2003-04: Assistant Coach, South Florida

2002-03: Assistant Coach, Atlanta Hawks

2001-02: Advance Scout, Atlanta Hawks 1999-2000: Assistant Coach, Illinois

PLAYING EXPERIENCE

Professional

1999: Scavolini Pesaro (Italy)

1999: Detroit Pistons

1998-99: Panionios (Greece)

1998: Detroit Pistons

1997-98: Grand Rapids Hoops (CBA)

1995-97: Virtus Roma (Italy)

1994-95: Portland Trail Blazers

1994: Mexico City Aztecas (CBA)

1994: Fargo-Moorhead Fever (CBA)

1993-94: Rapid City Thrillers (CBA)

1993: Charlotte Hornets

1992-93: Atlanta Hawks

1992: La Crosse Cathirds (CBA)

1990-92: Milwaukee Bucks

Collegiate

1986-90: Kansas State

High School

1982-86: McPherson [Kan.] High School



TEAM

Played a ranked team

vs. #25 Middle Tennessee (L, 86-70) (03/09/17)

Beat a ranked team

at #13 Arizona State (W, 87-85) (12/18/94)

Lost to a ranked team at home

vs. #18 Arkansas (L, 42-71) (11/30/81)

Lost to a ranked team on road

at #17 Utah State (L, 50-82) (11/19/19)

Lost to a ranked team at neutral site

vs. #25 Middle Tennessee (L, 86-70) (03/09/17)

Played an overtime game

vs. WKU (L, 73-77) (2/15/20)

Played a double-overtime game

at Charlotte (L, 108-114) (02/25/16)

Scored 130+ points

UTSA: 136 vs. East Central (W, 136-68) (11/22/08) Opp: N/A

Scored 120+ points

UTSA: 123 vs. SW Adventist (W, 123-43) (3/4/21) Opp: 121 vs. Centenary (L, 116-121) (1/4/90)

Scored 110+ points

UTSA: 116 at Marshall (W, 116-106) (2/2/19) Opp: 114 at Charlotte (L, 108-114) (02/25/16)

Scored 100+ points

UTSA: 101 vs. Dallas Christian (W, 101-48) (1/3/22) Opp: 105, Oklahoma (L, 105-66) (12/3/20)

Scored 90+ points

UTSA: 97, vs. Trinity (W, 97-66) (11/9/21) Opp: 96, Oklahoma (L, 96-44) (11/12/21)

Scored less than 50 points

UTSA: 44, at Oklahoma (11/12/21)

Opp: 47, FIU (2/6/21)

Shot 70+ percent from field

UTSA: N/A

Opp: 70.0% (42-60), UAB (1/07/16)

Shot 60+ percent from field

UTSA: 64.6% (51-79), vs. SW Adventist (3/4/21) Opp: 61.8% (34-55), Old Dominion (1/13/22)

Shot 50+ percent from field

UTSA: 57.6% (38-66), vs. UAB (1/27/21)

Opp: 55.0% (33-60), Illinois State (12/21/21)

Shot less than 40 percent from field

UTSA: 33.8% (25-74), vs. FAU (1/29/22) Opp: 38.2% (21-55), FAU (1/29/22)

Shot less than 30 percent from field

UTSA: 29.4% (20-68), at Charlotte (1/15/22) Opp: 26.1% (18-69), Dallas Christian (1/3/22)

Shot less than 25 percent from field

UTSA: 25.7% (19-74), UTRGV (12/17/21) Opp: 23.8% (15-63), Jarvis Christian (1/25/12)

Did not make a 3-pointer

UTSA: vs. Texas (1/05/94)
Opp: at Nicholls (1/14/09)

Won by 20+ points

UTSA: (31) (97-66), vs. Trinity (11/9/21) Opp: (28) (87-59), at UAB (1/2/22)

THE LAST TIME ...

Won by 30+ points

UTSA: (43) (90-47), at FIU (2/6/21) Opp: (32), (83-51), Old Dominion (1/13/22)

Won by 40+ points

UTSA: (43) (90-47), at FIU (2/6/21) Opp: (66) 50-116 at Texas (12/08/15)

Won by 50+ points

UTSA: (53) 101-48, vs. Dallas Christian (1/3/22) Opp: (52) 96-44, Oklahoma (11/12/21)

Won by 60+ points

UTSA: (80) 123-43 vs. SW Adventist (3/4/21) Opp: (66) 50-116 at Texas (12/08/15)

Scored 50+ points in a half

UTSA: 55 (1st), W, 101-48, vs. Dallas Christian (1/3/22) Opp: 50 (2nd), L 83-51, at Old Dominion

Scored 50 points in both halves

UTSA: 62 (1st), 63 (2nd) 125-64 vs. Ottawa (11/30/17) Opp: 51 (1st), 54 (2nd) 105-66, Oklahoma (12/3/20)

Had 5+ players score in double digits

UTSA: Aleu Aleu (13), Jordan Ivy-Curry (17), Darius McNeill (13), Jacob Germany (10), Lamin Sabally (15), vs. Dallas Christian (1/3/22)

Opp: Mikel Beyers (20), West (15), Taylor (12), Kinsey (10), Williams (10), Marshall (3/7/20)

Had 2+ 20-point scorers

UTSA: Jhivvan Jackson (23), Keaton Wallace (23), vs. SW Adventist (3/4/21)

Opp: Bryson Williams (24), Souley Boum (24), UTEP (1/28/21)

Had 3+ 20-point scorers

UTSA: Jhivvan Jackson (20), Byron Frohnen (21), Keaton Wallace (21), at HBU (11/26/18)

Opp: Donovan Sims (24), Antonio Green (21), James Hawthorne (20), MT (1/17/19)

PLAYER

Scored 50+ points

UTSA: 52, Roderic Hall, vs. Maine (12/6/97) Opp: 61, Wayman Tisdale, Oklahoma (12/28/83)

Scored 40+ points

UTSA: 45, Jhivvan Jackson, at ODU (2/6/20) Opp: 41,Mike Daum, South Dakota State (11/20/18)

Scored 30+ points

UTSA: 30, Keaton Wallace, vs. WKU (3/11/21) Opp: 36, Travis Evee, Rice (1/1/21)

Recorded a triple-double

UTSA: Devin Gibson, (28 pts, 10 reb, 10 ast) vs. Samford (3/9/11) Opp: Maurice Baker, Oklahoma State (19 pts, 14 reb, 10 ast) (1/3/01)

Recorded a double-double

UTSA: Jacob Germany (11 pts, 10 reb), vs. FAU (1/29/22) Opp: Kenneth Lofton Jr. (12 pts, 16 reb), LA Tech (1/8/22)

Two players recorded a double-double

UTSA: Cedrick Alley (24 pts, 11 reb), Jacob Germany (18 pts, 10 reb), at Grand Canyon (12/2/21)

Opp: Jamal Bieniemy (16 pts, 10 reb), Keonte Kennedy (10 pts, 14 reb), UTEP (1/30/21)

Recorded 20+ rebounds

UTSA: 20, Clarence McGee, vs Hardin-Simmons (2/27/88) Opp: 22, Wayman Tisdale, Oklahoma (12/28/83)

Recorded 15+ rebounds

UTSA: 15, Jacob Germany, at ODU (2/6/20) Opp: 16, Jared Savage, WKU (2/15/20)

Recorded 20+pts/20+reb

UTSA: Clarence McGee (20 pts, 20 reb), vs. Hardin-Simmons (2/27/88) Opp: Wayman Tisdale (61 pts, 22 reb), Oklahoma, (12/28/83)

Recorded 10+ assists

UTSA: 10, Giovanni De Nicolao, vs. FAU (2/9/19) Opp: 11, Tyree Griffin, Southern Miss (3/9/19)

Made 8+3-pointers

UTSA: 8, Keaton Wallace, vs. UAB (3/11/20) Opp: 8, Travis Evee, Rice (1/1/21)

Made 15+ free throws

UTSA: 15, Keaton Wallace, vs. Texas A&M-Corpus Christi (12/3/19) Opp: 15, Akeem Richmond, East Carolina (2/8/14)

Made 10+ free throws

UTSA: 12, Jhivvan Jackson, at North Texas (1/23/20) Opp: 11, Jacolby Pemberton, Lousiana Tech (1/16/21)

Recorded 10+ blocks

UTSA: N/A

Opp: 13, Wojciech Myrda, Louisiana-Monroe (1/17/02)

Recorded 5+ blocks

UTSA: 5, Jacob Germany, vs. Southern Miss (1/22/21)
Opp: 5, Osasumwen Osaghae, FIU (01/11/18)

Recorded 5+ steals

UTSA: 5, Keaton Wallace, vs. Wiley (11/22/19) Opp: 6, Dorian Lopez, St. Edwards (11/7/18)

Played every minute (regulation)

UTSA: Erik Czumbel, Darius McNeill, at UTEP (1/20/22) Opp: Taylan Grogan, Wiley College (11/22/19)

Two players played every minute (regulation)

UTSA: Erik Czumbel, Darius McNeill, at UTEP (1/20/22) Opp: Taevion Kinsey, Marshall (2/13/20)

Played every minute (+0T)

UTSA: Jordan Sims, at Tulsa (3/2/14) Opp: Jared Savage, WKU (2/15/20)

Played every minute (+20T)

UTSA: N/A

Opp: Jon Davis, Charlotte (2/25/16)

Fouled out

UTSA: Josh Farmer at Charlotte (1/15/22) Opp: Vladislav Goldin, FAU (1/29/22)

Two or more players fouled out


UTSA: Keaton Wallace, Erik Czumbel, at Oregon St. (12/16/20) Opp: Jame Harrison, Josh Nzeakor, vs. Lamar (3/14/18)



GAME-BY-GAME STARTING LINEUPS

OPPONENT	G	G	G/F	G/F	F/C	RECORD BY LINEUP
Trinity	Deing	McNeill	lvy-Curry	Alley Jr.	Germany	
at Oklahoma	Deing	McNeill	lvy-Curry	Alley Jr.	Germany	
Texas A&M-Commerece	Deing	McNeill	lvy-Curry	Alley Jr.	Germany	
Denver	Deing	McNeill	lvy-Curry	Alley Jr.	Germany	
IUPUI	Deing	McNeill	lvy-Curry	Alley Jr.	Germany	
Texas A&M-Corpus Christi	Deing	McNeill	lvy-Curry	Alley Jr.	Germany	3-3
Lamar	Deing	Sabally	lvy-Curry	Alley Jr.	Germany	
St. Mary's	Deing	Sabally	lvy-Curry	Alley Jr.	Germany	
at Grand Canyon	Deing	Sabally	lvy-Curry	Alley Jr.	Germany	
vs. Sam Houston	Deing	Sabally	lvy-Curry	Alley Jr.	Germany	3-1
UTRGV	Deing	Sabally	Czumbel	Bofinger	Germany	0-1
at Ilinois State	Deing	Sabally	Czumbel	Alley Jr.	Germany	0-1
at UAB	Deing	lvy-Curry	Aleu	Alley Jr.	Germany	0-1
Dallas Christian	Tucker	lvy-Curry	Aleu	Bofinger	Germany	1-0
Southern Miss	Tucker	lvy-Curry	Aleu	Alley Jr.	Germany	
LA Tech	Tucker	lvy-Curry	Aleu	Alley Jr.	Germany	0-2
at Old Dominion	Tucker	McNeill	Sabally	Bofinger	Germany	
at Charlotte	Tucker	McNeill	Sabally	Bofinger	Germany	0-2
at UTEP	Czumbel	McNeill	Sabally	Bofinger	Germany	0-1
UTEP	Czumbel	McNeill	Sabally	Ford	Germany	0-1
FIU	Czumbel	McNeill	lvy-Curry	Ford	Germany	
FAU	Czumbel	McNeill	lvy-Curry	Ford	Germany	1-1

CONVOCATION CENTER (OPENED: 1975; CAPACITY: 2,650)





COMBINED STATISTICS

RECORD:	OVERALL	HOME	AWAY	NEUTRAL
ALL GAMES	8-14	7-7	0-7	1-0
CONFERENCE	1-8	1-4	0-4	0-0
NON-CONFERENCE	7-6	6-3	0-3	1-0

					Total		3-Poir	nt	F-Thro	w		Rebou	ınds									
##	Player	gp-gs	min	avg	fg-fga	fg%	3fg-fga	3fg%	ft-fta	ft%	off	def	tot	avg	pf	dq	а	to	blk	stl	pts	avg
21	Jordan Ivy-Curry	16-16	467	29.2	86-232	.371	39-104	.375	37-47	.787	13	31	44	2.8	19	0	35	39	2	17	248	15.5
03	Dhieu Deing	15-13	425	28.3	77-219	.352	33-117	.282	39-52	.750	22	63	85	5.7	24	0	20	28	3	23	226	15.1
24	Jacob Germany	22-22	579	26.3	123-265	.464	1-9	.111	61-87	.701	63	89	152	6.9	41	0	12	45	20	13	308	14.0
0	Cedrick Alley Jr.	15-14	413	27.5	50-146	.342	16-55	.291	24-35	.686	33	69	102	6.8	25	0	25	21	5	18	140	9.3
01	Darius McNeill	19-12	426	22.4	48-111	.432	5-26	.192	23-27	.852	9	36	45	2.4	31	0	30	22	4	14	124	6.5
02	AleuAleu	10-4	151	15.1	12-36	.333	5-17	.294	13-16	.813	10	14	24	2.4	15	0	8	14	0	3	42	4.2
22	Christian Tucker	18-5	292	16.2	19-66	.288	3-22	.136	30-40	.750	4	28	32	1.8	26	0	23	25	5	8	71	3.9
20	LaminSabally	17-10	241	14.2	20-62	.323	7-21	.333	6-9	.667	22	28	50	2.9	8	0	4	14	4	2	53	3.1
11	Lachlan Bofinger	22-5	300	13.6	29-66	.439	0-6	.000	8-25	.320	39	54	93	4.2	21	0	19	13	8	9	66	3.0
10	Erik Czumbel	22-6	511	23.2	22-71	.310	4-28	.143	16-26	.615	4	49	53	2.4	48	0	47	17	5	7	64	2.9
12	Phoenix Ford	19-3	302	15.9	24-51	.471	1-5	.200	5-22	.227	31	34	65	3.4	46	2	8	14	4	6	54	2.8
04	Josh Farmer	15-0	157	10.5	15-47	.319	2-12	.167	7-11	.636	15	24	39	2.6	20	1	2	15	3	2	39	2.6
32	IsaiahAddo-Ankrah	12-0	113	9.4	9-30	.300	8-24	.333	3-3	1.000	5	12	17	1.4	5	0	2	4	1	2	29	2.4
13	Artan Jabbar	4-0	23	5.8	3-10	.300	1-7	.143	0-2	.000	0	2	2	0.5	2	0	3	1	0	0	7	1.8
	Team										53	43	96					6				
	Total	22	4400		537-1412	.380	125-453	.276	272-402	.677	323	576	899	40.9	331	3	238	278	64	124	1471	66.9
	Opponents	22	4400		575-1304	.441	183-516	.355	226-355	.637	209	627	836	38.0	362	6	330	281	89	150	1559	70.9

TEAM STATISTICS	UTSA	OPP
SCORING	1471	1559
Points per game	66.9	70.9
Scoringmargin	-4.0	-
FIELD GOALS-ATT	537-1412	575-1304
Field goal pct	.380	.441
3 POINT FG-ATT	125-453	183-516
3-point FG pct	.276	.355
3-pt FG made per game	5.7	8.3
FREE THROWS-ATT	272-402	226-355
Free throw pct	.677	.637
F-Throws made per game	12.4	10.3
REBOUNDS	899	836
Rebounds per game	40.9	38.0
Reboundingmargin	+2.9	-
ASSISTS	238	330
Assists per game	10.8	15.0
TURNOVERS	278	281
Turnovers per game	12.6	12.8
Turnovermargin	+0.1	-
Assist/turnoverratio	0.9	1.2
STEALS	124	150
Steals per game	5.6	6.8
BLOCKS	64	89
Blocks per game	2.9	4.0
ATTENDANCE	11906	31043
Homegames-Avg/Game	14-850	7-3992
Neutralsite-Avg/Game	=	1-3100

Score by Periods	1st	2nd	Totals
UTSA	699	772	1471
Opponents	691	868	1559

	Date	Opponent		Score	Att.
	11/09/21	TRINITY (TX)	W	97-66	1302
	11/12/21	at Oklahoma at Oklahoma	L	44-96	6320
	11/15/21	TEX. A&M-COMMERCE	L	62-65	914
#	11/16/21	DENVER	W	78-64	848
#	11/17/21	IUPUI	W	60-57	678
#	11/21/21	A&M-CORPUS CHRISTI	L	58-77	1065
	11/24/21	LAMAR UNIVERSITY	W	79-73	758
	11/29/21	ST. MARY'S (TX)	W	75-65	970
	12/02/21	at Grand Canyon	L	71-74	6844
٨	12/11/21	vs Sam Houston State	W	78-73	3100
	12/17/21	UTRGV	L	50-68	748
	12/21/21	at Illinois St.	L	64-81	2345
*	01/01/22	at UAB	L	59-87	2730
	01/03/22	DALLAS CHRISTIAN	W	101-48	278
*	01/06/22	SOUTHERN MISS.	L	73-74	718
*	01/08/22	LOUISIANA TECH	L	63-79	773
*	01/13/22	at Old Dominion	L	51-83	4657
*	01/15/22	at Charlotte	L	53-62	26
*	01/20/22	at UTEP	L	64-69	5021
*	01/23/22	UTEP	L	54-59	924
*	01/27/22	FIU	W	73-66	801
*	01/29/22	FLA. ATLANTIC	L	64-73	1129

^{* =} Conference game # = 210 San Antonio Shootout (San Antonio) ^ = Houston's Toyota Center



GAME HIGHS

Opponent	Date	Score	Points	Rebounds	Assists	Steals	Blocked shots
TRINITY (TX)	11/09/21	97-66	24-JacobGermany	7-Cedrick Alley Jr.	6-Darius McNeill	3-Dhieu Deing Erik Czumbel	2-Jacob Germany Cedrick Alley Jr.
atOklahoma	11/12/21	44-96	15-Dhieu Deing	5-Josh Farmer Phoenix Ford	3-Erik Czumbel	1-Cedrick Alley Jr. Jordan Ivy-Curry Josh Farmer Darius McNeill	1-Jacob Germany
TEX. A&M-COMMERCE	11/15/21	62-65	16-Dhieu Deing	12-Cedrick Alley Jr.	4-JordanIvy-Curry	2-Dhieu Deing Cedrick Alley Jr.	1-Lachlan Bofinger Jacob Germany Jordan Ivy-Curry
DENVER	11/16/21	78-64	27-Jordanlvy-Curry	11-LachlanBofinger	3-Jacob Germany Erik Czumbel	3-Jordan Ivy-Curry	1-Cedrick Alley Jr. Lachlan Bofinger
IUPUI	11/17/21	60-57	20-Dhieu Deing	14-Cedrick Alley Jr.	4-Jordan Ivy-Curry	3-Dhieu Deing	1-Jacob Germany
A&M-CORPUS CHRISTI	11/21/21	58-77	21-Jordanlvy-Curry	7-Dhieu Deing	3-Jordanlvy-Curry Erik Czumbel	3-Jordanlvy-Curry	1-Jacob Germany Erik Czumbel Cedrick Alley Jr. Dhieu Deing
LAMAR UNIVERSITY	11/24/21	79-73	26-Dhieu Deing	5-Lachlan Bofinger	4-Jordan lvy-Curry	2-Jacob Germany	2-Lachlan Bofinger Christian Tucker
ST. MARY'S (TX)	11/29/21	75-65	27-Dhieu Deing	12-Cedrick Alley Jr.	4-Dhieu Deing	2-Dhieu Deing Jacob Germany	1-Jacob Germany Lachlan Bofinger Erik Czumbel
at Grand Canyon	12/02/21	71-74	24-Cedrick Alley Jr.	11-Cedrick Alley Jr.	2-Jordan Ivy-Curry Christian Tucker Erik Czumbel	2-Cedrick Alley Jr.	1-Cedrick Alley Jr.
vs Sam Houston State UTRGV	12/11/21 12/17/21	78-73 50-68	26-Deing, Dhieu 16-Jacob Germany	8-JacobGermany 9-JacobGermany	3-Jordan Ivy-Curry 4-Erik Czumbel	4-Cedrick Alley Jr. 2-Dhieu Deing Cedrick Alley Jr.	3-Jacob Germany 2-Jacob Germany
at Illinois St.	12/21/21	64-81	17-JacobGermany	7-LaminSabally	2-Christian Tucker Dhieu Deing Erik Czumbel	2-Lachlan Bofinger Christian Tucker	1-Jacob Germany
at UAB	01/01/22	59-87	26-JacobGermany	10-JacobGermany	2-Erik Czumbel Aleu Aleu	2-Dhieu Deing	1-Christian Tucker Jacob Germany Josh Farmer
DALLAS CHRISTIAN	01/03/22	101-48	17-Jordanlvy-Curry	10-LachlanBofinger	6-Christian Tucker	2-Jordan Ivy-Curry Jacob Germany	2-LaminSabally Darius McNeill
SOUTHERN MISS.	01/06/22	73-74	23-JordanIvy-Curry	9-JacobGermany	3-Cedrick Alley Jr.	3-Jacob Germany Cedrick Alley Jr.	None
LOUISIANA TECH at Old Dominion	01/08/22 01/13/22		22-JordanIvy-Curry 16-Erik Czumbel	13-JacobGermany 7-JacobGermany	3-Christian Tucker 4-Darius McNeill	2-Darius McNeill 1-Aleu Aleu Darius McNeill	1-Phoenix Ford 1-Josh Farmer LaminSabally
at Charlotte	01/15/22	53-62	10-Christian Tucker	12-LaminSabally	2-Lachlan Bofinger Christian Tucker	2-Lachlan Bofinger	1-Christian Tucker LaminSabally Jacob Germany
at UTEP	01/20/22	64-69	21-JacobGermany	10-JacobGermany	8-Erik Czumbel	1-IsaiahAddo-Ankrah Jacob Germany	2-Erik Czumbel
UTEP	01/23/22	54-59	20-Darius McNeill	6-Phoenix Ford	3-Darius McNeill	1-Darius McNeill Isaiah Addo-Ankrah Josh Farmer Christian Tucker Erik Czumbel	1-Jacob Germany
FIU	01/27/22	73-66	23-JacobGermany	11-JacobGermany	5-Erik Czumbel	2-Dhieu Deing Darius McNeill	1-Jacob Germany Dhieu Deing Darius McNeill



GAME HIGHS

2021-22 UTSA Roadrunners Basketball UTSA Game-by-Game Highs (as of Jan 29, 2022) All games

Opponent	Date	Score	Points	Rebounds	Assists	Steals	Blocked shots
FLA. ATLANTIC	01/29/22	64-73	19-Jordanlvy-Curry	10-JacobGermany	4-Darius McNeill	3-Dhieu Deing	2-Jacob Germany
							Lachlan Bofinger



PER	40-N	MINIT	$\Gamma \mathbf{F} \cdot \mathbf{AV}$	ERAGES
	TV			

	TER TO MILITUE IE IT ERRIGED																			
##	Player	min	fgm	fga	pct	3fgm	3fga	pct	ftm	fta	pct	oreb	dreb	treb	pf	а	to	blk	stl	pts
0	Cedrick Alley Jr.	40	4.8	14.1	.342	1.5	5.3	.291	2.3	3.4	.686	3.2	6.7	9.9	2.4	2.4	2.0	0.5	1.7	13.6
32	IsaiahAddo-Ankrah	40	3.2	10.6	.300	2.8	8.5	.333	1.1	1.1	1.000	1.8	4.2	6.0	1.8	0.7	1.4	0.4	0.7	10.3
02	Aleu Aleu	40	3.2	9.5	.333	1.3	4.5	.294	3.4	4.2	.813	2.6	3.7	6.4	4.0	2.1	3.7	0.0	8.0	11.1
11	Lachlan Bofinger	40	3.9	8.8	.439	0.0	0.8	.000	1.1	3.3	.320	5.2	7.2	12.4	2.8	2.5	1.7	1.1	1.2	8.8
10	Erik Czumbel	40	1.7	5.6	.310	0.3	2.2	.143	1.3	2.0	.615	0.3	3.8	4.1	3.8	3.7	1.3	0.4	0.5	5.0
03	Dhieu Deing	40	7.2	20.6	.352	3.1	11.0	.282	3.7	4.9	.750	2.1	5.9	8.0	2.3	1.9	2.6	0.3	2.2	21.3
04	Josh Farmer	40	3.8	12.0	.319	0.5	3.1	.167	1.8	2.8	.636	3.8	6.1	9.9	5.1	0.5	3.8	8.0	0.5	9.9
12	Phoenix Ford	40	3.2	6.8	.471	0.1	0.7	.200	0.7	2.9	.227	4.1	4.5	8.6	6.1	1.1	1.9	0.5	8.0	7.2
24	JacobGermany	40	8.5	18.3	.464	0.1	0.6	.111	4.2	6.0	.701	4.4	6.1	10.5	2.8	8.0	3.1	1.4	0.9	21.3
21	Jordan Ivy-Curry	40	7.4	19.9	.371	3.3	8.9	.375	3.2	4.0	.787	1.1	2.7	3.8	1.6	3.0	3.3	0.2	1.5	21.2
13	Artan Jabbar	40	5.2	17.4	.300	1.7	12.2	.143	0.0	3.5	.000	0.0	3.5	3.5	3.5	5.2	1.7	0.0	0.0	12.2
01	Darius McNeill	40	4.5	10.4	.432	0.5	2.4	.192	2.2	2.5	.852	0.8	3.4	4.2	2.9	2.8	2.1	0.4	1.3	11.6
20	LaminSabally	40	3.3	10.3	.323	1.2	3.5	.333	1.0	1.5	.667	3.7	4.6	8.3	1.3	0.7	2.3	0.7	0.3	8.8
22	Christian Tucker	40	2.6	9.0	.288	0.4	3.0	.136	4.1	5.5	.750	0.5	3.8	4.4	3.6	3.2	3.4	0.7	1.1	9.7

GAME-BY-GAME COMPARISON

Opponent	1st	2nd	Score	Mar	Total FG	FG Pct	3-Pointers	3FG Pct	Free Throws	FT Pct	Rebou	unds	Assist	T/Over	Block	Steal	Fouls
TRINITY (TX)	49/30	48/36	97-66	+31	36-76/28-63	.474/.444	7-23/6-26	.304/.231	18-25/4-8	.720/.500	44/37	+7	24/17	8/20	5/1	12/1	13/18
Oklahoma	10/33	34/63	44-96	(52)	15-66/39-67	.227/.582	8-31/11-26	.258/.423	6-10/7-12	.600/.583	32/52	(20)	5/22	15/10	1/4	4/8	12/13
TEX. A&M-COMMERCE	31/29	31/36	62-65	(3)	25-62/21-47	.403/.447	3-17/5-19	.176/.263	9-19/18-31	.474/.581	41/35	+6	9/14	17/18	3/4	7/10	18/19
DENVER	42/35	36/29	78-64	+14	29-63/22-59	.460/.373	8-20/10-30	.400/.333	12-17/10-15	.706/.667	44/32	+12	10/14	9/11	2/4	4/3	14/13
IUPUI	28/33	32/24	60-57	+3	21-63/23-47	.333/.489	7-19/7-18	.368/.389	11-16/4-8	.688/.500	33/37	(4)	11/13	10/15	1/6	7/4	11/14
A&M-CORPUS CHRISTI	29/40	29/37	58-77	(19)	22-69/29-58	.319/.500	5-26/2-11	.192/.182	9-14/17-25	.643/.680	34/52	(18)	11/11	11/19	4/3	9/8	21/18
LAMAR UNIVERSITY	35/28	44/45	79-73	+6	25-53/26-62	.472/.419	6-20/6-21	.300/.286	23-28/15-24	.821/.625	31/40	(9)	14/12	12/13	5/2	5/6	18/21
ST. MARY'S (TX)	37/25	38/40	75-65	+10	24-59/25-72	.407/.347	4-14/5-26	.286/.192	23-34/10-18	.676/.556	52/38	+14	13/13	18/10	3/5	5/12	13/23
Grand Canyon	29/34	42/40	71-74	(3)	25-69/27-59	.362/.458	6-23/11-28	.261/.393	15-17/9-20	.882/.450	51/32	+19	8/15	13/8	1/3	3/8	22/16
Sam Houston State	42/24	36/49	78-73	+5	27-57/27-67	.474/.403	10-23/15-35	.435/.429	14-14/4-9	1000/.444	36/37	(1)	11/12	14/15	4/0	10/5	11/12
UTRGV	26/27	24/41	50-68	(18)	19-74/25-58	.257/.431	2-21/7-17	.095/.412	10-13/11-18	.769/.611	42/49	(7)	9/12	14/19	3/3	5/6	17/16
Illinois St.	28/39	36/42	64-81	(17)	25-66/33-60	.379/.550	3-20/9-23	.150/.391	11-19/6-12	.579/.500	36/40	(4)	9/21	10/15	1/2	7/7	18/23
UAB	31/49	28/38	59-87	(28)	22-63/32-65	.349/.492	2-15/10-21	.133/.476	13-19/13-17	.684/.765	33/45	(12)	8/16	12/9	3/2	4/9	14/16
DALLAS CHRISTIAN	55/12	46/36	101-48	+53	37-76/18-69	.487/.261	17-37/8-26	.459/.308	10-12/4-6	.833/.667	63/28	+35	21/14	21/19	9/2	7/11	10/16
SOUTHERN MISS.	32/32	41/42	73-74	(1)	24-63/28-57	.381/.491	8-20/6-20	.400/.300	17-25/12-18	.680/.667	40/36	+4	8/12	10/13	0/7	8/8	14/17
LOUISIANA TECH	26/40	37/39	63-79	(16)	25-59/30-62	.424/.484	5-17/14-28	.294/.500	8-15/5-12	.533/.417	41/32	+9	10/19	14/7	1/3	2/6	11/13
OldDominion	21/33	30/50	51-83	(32)	19-49/34-55	.388/.618	1-13/7-16	.077/.438	12-21/8-15	.571/.533	27/33	(6)	8/19	11/6	2/1	2/8	14/17
Charlotte	22/34	31/28	53-62	(9)	20-68/17-49	.294/.347	2-16/8-25	.125/.320	11-17/20-24	.647/.833	48/36	+12	7/14	13/12	3/8	4/5	18/19
UTEP	38/27	26/42	64-69	(5)	26-59/23-58	.441/.397	4-13/10-28	.308/.357	8-16/13-15	.500/.867	41/32	+9	10/17	8/4	4/7	2/5	12/13
UTEP	20/30	34/29	54-59	(5)	20-58/21-52	.345/.404	2-12/8-20	.167/.400	12-19/9-12	.632/.750	38/35	+3	7/14	13/14	1/11	5/6	15/15
FIU	30/22	43/44	73-66	+7	26-66/26-63	.394/.413	7-24/9-28	.292/.321	14-19/5-10	.737/.500	45/37	+8	13/18	10/11	3/7	7/3	13/14
FLA. ATLANTIC	38/35	26/38	64-73	(9)	25-74/21-55	.338/.382	8-29/9-24	.276/.375	6-13/22-26	.462/.846	47/41	+6	12/11	15/13	5/4	5/11	22/16

Note: Game totals are displayed in the format TEAM/OPPONENT for each category

C-USA 2020-21 RECAP

	Player of the Week (School)	Fresh of the Week
Week 1	Dyvion McKnight (WKU)	Tevin Brewer (FIU)
Week 2	Aly Khalifa (Charlotte)	Taefale Lenard Jr. (MT)
Week 3	Kenneth Lofton, Jr. (LAT)	Rashad Bolden (USM)
Week 4	Kenneth Lofton, Jr. (LAT)	Aly Khalifa (Charlotte)
Week 5	Taevion Kinsey (Marshall)	Denver Jones (FIU)
Week 6	Cameron Justice, WKU)	Kevin Kalu (UTEP)
Week 7	Jahmir Young (Charlotte)	Rashad Bolden (USM)
Week 8	Cobe Williams (LAT)	Aaron Scott (UNT)
Week 9	Carl Pierre (Rice)	Aaron Scott (UNT)
Week 10	Jordan Walker (UAB)	Teafale Lenard Jr. (MT)
Week 11	Jordan Walker (UAB)	Aaron Scott (UNT)
Week 12	Souley Boum (UTEP)	Aly Khalifa (Charlotte)

2020-21 C-USA PRESEASON POLL

- 1. UAB (8 first-place votes) 190 points
- 2. Louisiana Tech (6) 184 points
- 3. WKU 162 points
- 4. Marshall 147 points
- 5. Old Dominion 130 points
- 6. North Texas 124 points
- 7. Charlotte 110 points
- 8. Rice 104 points
- 9. Florida Atlantic 84 points
- 10. UTEP 82 points
- 11. UTSA 48 points
- 12. Southern Miss 42 points
- 13. FIU 36 points
- 14. Middle Tennessee 28 points

PRESEASON ALL-CONFERENCE TEAM

Jahmir Young, Charlotte, JR, G Taevion Kinsey, Marshall, SR, G Kenneth Lofton, Jr. LA Tech, FR, F Josh Anderson, WKU, SR, G Quincy Olivari, Rice, SO, G Tyler Stevenson, Southern Miss, JR, F Tavin Lovan, UAB, JR, G Souley Boum, UTEP, R-JR, G Thomas Bell, North Texas, SR, F Kalu Ezikpe, Old Dominion, JR, F Isaiah Crawford, LA Tech, SO, F





Points 20 vs. UTEP (1/23/22) **Rebounds** 9 vs. Dallas Christian (1/3/22) Field Goals Made
7, twice, last vs. UTEP (1/23/22) **Field Goal Attempts** 15 vs. UTEP (1/23/22) 3-Pt Field Goals Made 1, 4x, last at UTEP (1/20/22) **3-Pt Field Goal Attempts** 3, 3x, last vs. UTEP (1/23/22) Free Throws Made 6 vs. UTEP (1/23/22) **Free Throw Attempts** 7 vs. UTEP (1/23/22) <u>Assists</u> 6 vs. Trinity (11/6/21) <u>Steals</u> 2 vs. TAMU-CC (11/21/21)

2 vs. Dallas Christian (1/3/22) <u>Minutes</u> 40 at UTEP (1/20/22))

Blocked Shots

Career Highs

Points 30 vs. Cal State Fullerton (12/16/17) Rebounds vs. Dallas Christian (1/3/22) Field Goals Made 1 vs. Cal State Fullerton (12/16/17) **Field Goal Attempts** 17 twice, last vs. Stanford (3/7/18) 3-Pt Field Goals Made 6 vs. CSUN (11/28/17) **3-Pt Field Goal Attempts** 13 vs. San Jose State (12/21/18) Free Throws Made 6, 4x, last vs. UTEP (1/23/22) **Free Throws Attempt** 8 vs. Portland State (12/21/17) <u>Assists</u> 6, twice, last vs. Trinity (11/9/21) Steals 7 at UCLA (1/5/19) **Blocked Shots** 2, twice, last vs. Arizona State

(1/20/18)

1 • DARIUS McNEILL

6-3 • 185 • SENIOR - TR • GUARD
HOUSTON, TEXAS / WESTFIELD HS / CAL / SMU

As a Senior (2021-22)

- Made UTSA debut with 11 points and four rebounds, adding six assists and a steal in 29 minutes of the season opener vs. Trinity
- Played 30 minutes at Oklahoma with a steal and an assist
- Had consecutive six-point games in UTSA games vs. Texas A&M-Commerece and Denver
- Played five minutes in the first half in a win over Lamar before suffering an injury
- Bounced back after missing nearly a month due to injury, playing 14 minutes vs. UTRGV
- Logged nine minutes at Illinois State, banking in a free-throw line jumper, his first points in a month due to injury
- Had nine points in 18 minutes at UAB
- Had 13 points and nine rebounds in 17 minutes in a win over Dallas Christian
- Chiped in seven points in 17 minutes vs. Southern Miss
- Made first start since Nov. 21 on Jan. 13 at ODU
- Had the best game of his youthful UTSA career with 19 points playing the full 40 minutes at UTEP, connecting on 7 of 12 shots from the field
- Turned in 20 points on 7 of 15 shooting in the finale vs. UTEP, adding four reboudns and three assists
- Had seven points, all in the second half, in 30 minutes vs. FAU

McNeill's 2021-22 Game-by-Game

				Tota	ıl	3-Point	ters	Free th	rows		Rebou	nds								
Opponent	Date	gs	min	fg-fga	pct	3fg-fga	pct	ft-fta	pct	off	def	tot	avg	pf	а	t/o	blk	stl	pts	avg
TRINITY (TX)	11/09/21	*	29	4-6	.667	1-2	.500	2-3	.667	1	3	4	4.0	4	6	2	0	1	11	11.0
atOklahoma	11/12/21	*	30	0-3	.000	0-1	.000	0-0	.000	0	2	2	3.0	0	1	2	0	1	0	5.5
TEX. A&M-COMMERCE	11/15/21	*	21	2-3	.667	0-0	.000	2-2	1.000	0	0	0	2.0	1	1	0	0	0	6	5.7
DENVER	11/16/21		28	2-7	.286	0-1	.000	2-2	1.000	0	2	2	2.0	1	2	0	0	0	6	5.8
IUPUI	11/17/21	*	20	1-4	.250	1-2	.500	0-0	.000	0	1	1	1.8	1	0	0	0	0	3	5.2
A&M-CORPUS CHRISTI	11/21/21		25	1-5	.200	0-3	.000	0-0	.000	0	0	0	1.5	4	1	2	0	2	2	4.7
LAMAR UNIVERSITY	11/24/21		5	0-1	.000	0-1	.000	0-0	.000	0	1	1	1.4	2	0	0	0	0	0	4.0
UTRGV	12/17/21		14	0-2	.000	0-1	.000	0-0	000	0	0	0	1.3	4	0	1	1	1	0	3.5
at Illinois St.	12/21/21		9	1-1	1.000	0-0	.000	0-0	.000	0	0	0	1.1	0	0	0	0	0	2	3.3
at UAB	01/01/22		18	4-5	.800	0-1	.000	1-2	.500	0	3	1	1.1	0	1	1	0	1	9	3.9
DALLAS CHRISTIAN	01/03/22		17	5-8	.625	1-3	.333	2-2	1.000	2	7	9	1.8	2	3	1	2	1	13	4.7
SOUTHERN MISS.	01/06/22		17	3-7	.429	1-2	.500	0-0	.000	0	1	1	1.8	2	0	0	0	0	7	4.9
LOUISIANA TECH	01/08/22		21	3-7	429	0-1	.000	1-2	.500	0	4	4	1.9	1	1	2	0	2	7	5.1
at Old Dominion	01/13/22		19	14	.250	0-0	.000	0-0	.000	0	0	0	1.8	0	4	2	0	1	2	4.9
at Charlotte	01/15/22	*	25	3-9	.333	0-2	.000	0-0	.000	1	4	5	2.0	0	1	2	0	1	6	4.9
at UTEP	01/20/22	*	40	7-12	.583	1-2	.500	4-4	1.000	1	4	5	2.2	1	1	1	0	0	19	5.8
UTEP	01/23/22	*	36	7-15	.467	0-3	.000	6-7	.857	2	2	4	2.3	2	3	3	0	1	20	6.6
FIU	01/27/22	1	22	1-6	167	0-0	.000	2-2	1.000	0	2	2	2.3	2	1	2	1	2	4	6.5
FLA. ATLANTIC	01/29/22	*	30	3-6	.500	0-1	.000	1-1	1.000	2	2	4	2.4	4	4	1	0	0	7	6.5
Totals		12	426	48-111	.432	5-26	192	23-27	.852	9	36	45	2.4	31	30	22	4	14	124	6.5

Games played: 19 Minutes/game: 22.4 Points/game: 6.5 FG Pct: 43.2 3FG Pct: 19.2 FT Pct: 85.2 Rebounds/game: 2.4 Assists/game: 1.6 Turnovers/game: 1.2 Assist/turnover ratio: 1.4 Steals/game: 0.7 Blocks/game: 0.2

McNeill's Career Stats

			Total		3-Point		F-Throw	s		Rebo	unds								Scor	ng
Season	gp-gs	min/avg	fg-fga	pct	fg-fga	pct	ft-fta	pct	off	def	tot	avg	pf	fo	ast	to	blk	stl	pts	avg
2017-18*	32-30	1051/32.8	128-336	.381	67-190	.353	40-54	.741	10	84	94	2.9	76	2	70	70	6	39	363	11.3
2018-19*	31-28	1013/32.7	122-312	.391	66-189	.349	32-46	.696	7	37	44	1.4	69	0	28	34	2	46	342	11.0
2021-22	19-12	426/22.4	48-111	.432	5-26	.192	23-27	.852	9	36	45	2.4	31	0	30	22	4	14	124	6.5
TOTAL	19-12	426/22.4	48-111	.432	5-26	.192	23-27	.852	9	36	45	2.4	31	0	30	22	4	14	124	6.5
All*	82-70	2490/30.4	298-759	.393	138-405	.341	95-127	748	26	157	183	2.2	176	2	128	126	12	99	829	10.1



2 • ALEU ALEU

6-8 • 180 • JUNIOR - TR • GUARD / FORWARD AUSTIN, TEXAS / AUSTIN HS / TEMPLE CC

As a Junior (2021-22)

- Made NCAA debut with five minutes off the bench vs. Lamar, grabbing a rebound
- Logged three minutes as he returns from injury in a win over St. Mary's
- Went for his first four career points in a game at Grand Canyon, playing a career-long 11 minutes with three rebounds
- Had the best game of his youthful career in a win over Sam Houston at Houston's Toyota Center, playing 22 minutes, sinking a key corner 3-pointer, with three boards, two steals and two assists
- Missed the UTRGV and ISU games due to UTSA COVID-19 Health and Safety Protocols
- Made first career start at UAB, playing 26 minutes with six points, four rebounds and two assists
- Poured in 13 games on 5 of 7 shooting with five rebounds and two assists in 19 minutes in a win over Dallas Christian
- Had 11 points, seven rebounds and an assist in 23 minutes vs. Southern Miss
- Suffered a season-ending injury at Charlotte after hitting a 3-pointer

Season Highs

Points
13 vs. Dallas Christian (1/3/22)

Rebounds 7 vs. USM (1/6/22) Field Goals Made

5 vs. Dallas Christian (1/3/22)

Field Goal Attempts
7 vs. Dallas Christian (1/3/22)

3-Pt Field Goals Made 2 vs. Dallas Christian (1/3/22)

3-Pt Field Goal Attempts

4 vs. Dallas Christian (1/3/22)

Free Throws Made
6 at UAB (1/1/22)

Free Throw Attempts 6 at UAB (1/1/22)

Assists

2, 3x, last vs. Dallas Christian (1/3/22) **Steals**

2 vs. Sam Houston (12/11/21)

Blocked Shots

<u>Minutes</u>

26 at UAB (1/1/22)

Career Highs

Points

3 vs. Dallas Christian (1/3/22)

<u>Rebounds</u>

vs. USM (1/6/22)

Field Goals Made

5 vs. Dallas Christian (1/3/22)

Field Goal Attempts
7 vs. Dallas Christian (1/3/22)

3-Pt Field Goals Made

2 vs. Dallas Christian (1/3/22)

3-Pt Field Goal Attempts

4 vs. Dallas Christian (1/3/22)

Free Throws Made 6 at UAB (1/1/22)

Free Throw Attempts

6 at UAB (1/1/22)

Assists

2, 3x, last vs. Dallas Christian (1/3/22)

<u>Steals</u>

2 vs. Sam Houston (12/11/21)

Blocked Shots

<u>Minutes</u>

26 at UAB (1/1/22)

Aleu's 2021-22 Game-by-Game

				Tota	al	3-Poin	ters	Free th	rows		Rebou	nds								
Opponent	Date	gs	min	fg-fga	pct	3fg-fga	pct	ft-fta	pct	off	def	tot	avg	pf	а	t/o	blk	stl	pts	avg
LAMAR UNIVERSITY	11/24/21		5	0-3	.000	0-2	.000	0-0	.000	0	1	1	1.0	0	0	1	0	0	0	0.0
ST. MARY'S (TX)	11/29/21		3	0-1	.000	0-1	.000	0-0	.000	0	0	0	0.5	0	0	1	0	0	0	0.0
at Grand Canyon	12/02/21		11	1-3	.333	0-0	.000	2-2	1.000	2	1	3	1.3	2	0	0	0	0	4	1.3
vs Sam Houston State	12/11/21		22	1-5	:200	1-3	.333	0-0	.000	1	2	3	1.8	3	2	0	0	2	3	1.8
at UAB	01/01/22	*	26	0-5	.000	0-1	.000	6-6	1.000	2	2	4	2.2	3	2	1	0	0	6	2.6
DALLAS CHRISTIAN	01/03/22		19	5-7	.714	2-4	.500	1-2	.500	2	3	5	2.7	2	2	3	0	0	13	4.3
SOUTHERN MISS.	01/06/22	*	23	4-9	.444	1-3	.333	2-2	1.000	2	5	7	3.3	1	1	4	0	0	11	5.3
LOUISIANA TECH	01/08/22		19	0-1	.000	0-1	.000	0-0	.000	0	0	0	2.9	2	1	1	0	0	0	4.6
at Old Dominion	01/13/22		20	0-1	.000	0-1	.000	2-4	.500	1	0	1	2.7	2	0	2	0	1	2	4.3
at Charlotte	01/15/22		3	1-1	1.000	1-1	1.000	0-0	.000	0	0	0	2.4	0	0	1	0	0	3	4.2
Totals		4	151	12-36	.333	5-17	.294	13-16	.813	10	14	24	2.4	15	8	14	0	3	42	4.2

Games played: 10 Minutes/game: 15.1 Points/game: 4.2 FG Pct: 33.3 3FG Pct: 29.4 FT Pct: 81.3 Rebounds/game: 2.4 Assists/game: 0.8 Turnovers/game: 1.4 Assist/turnover ratio: 0.6 Steals/game: 0.3

Aleu's Career Stats

			Total		3-Point		F-Throws			Rebo	unds								Scori	ng
Season	gp-gs	min/avg	fg-fga	pct	fg-fga	pct	ft-fta	pct	off	def	tot	avg	pf	fo	ast	to	blk	stl	pts	avg
2021-22	10-4	151/15.1	12-36	.333	5-17	.294	13-16	813	10	14	24	2.4	15	0	8	14	0	3	42	4.2
TOTAL	10-4	151/15.1	12-36	.333	5-17	.294	13-16	813	10	14	24	2.4	15	0	8	14	0	3	42	4.2



Points C.

27 vs. St. Mary's (11/29/21)

<u>Rebounds</u>

11 vs. St. Mary's (11/29/21)

Field Goals Made

9 vs. St. Mary's (11/29/21) Field Goal Attempts

19 vs. TAMU-Commerce (11/15/21)

3-Pt Field Goals Made 5 at Oklahoma (11/12/21)

3-Pt Field Goal Attempts

12 at Oklahoma (11/12/21)

Free Throws Made

7 vs. Lamar (11/24/21) Free Throw Attempts

9 vs. St. Mary's (11/29/21)

Assists

4, twice, last vs. St. Mary's (11/29/21)

<u>Steals</u>

3, twice, last vs. IUPUI (11/17/21)

Blocked Shots

1, twice, last vs. TAMU-CC (11/21/21)

Minutes

34 at Illinois State (12/21/21)

Career Highs

<u>Points</u>

27 vs. St. Mary's (11/29/21)

<u>Rebounds</u>

11 vs. St. Mary's (11/29/21) Field Goals Made

9 vs. St. Mary's (11/29/21)

Field Goal Attempts
19 vs. TAMU-Commerce (11/15/21)

3-Pt Field Goals Made

5 at Oklahoma (11/12/21)

3-Pt Field Goal Attempts

12 at Oklahoma (11/12/21)

Free Throws Made 7 vs. Lamar (11/24/21)

Free Throw Attempts

9 vs. St. Mary's (11/29/21)

<u>Assists</u>

4, twice, last vs. St. Mary's (11/29/21)

<u>Steals</u>

3, twice, last vs. IUPUI (11/17/21)

Blocked Shots

I, twice, last vs. TAMU-CC (11/21/21)

Minutes

34 at Illinois State (12/21/21)

3 • DHEIU DEING

6-5 • 175 • JUNIOR - TR • GUARD

HIGH POINT, N.C. / HIGH POINT CENTRAL HS / USK AIKEN / DODGE CITY [KAN.] CC

As a Junior (2021-22)

- Made UTSA debut with 13 points, five rebounds, four assists and three steals in 23 minutes of the season opener vs. Trinity, splashing three 3-pointers
- Led the team with 15 points at Oklahoma, splashing five 3-pointers in 12 attempts
- Had 16 points and nine boards vs. Texas A&M-Commerece
- Went for 11 points and eight rebounds vs. Denver
- Had a career-high and game-best 20 points with five rebounds in a win over IUPUI, scoring seven straight points during a 9-0 run to close the game and 11 of UTSA's 16-3 run to finish off a comeback win, including the go-ahead free throws
- Went for 11 points and seven rebounds vs. Texas A&M-Corpus Christi
- Had a career-high 26 points, three assists and three rebounds in a win over Lamar, going 7 of 7 from the free-throw line
- Splashed 27 points with 11 rebounds for his first career double-double in a win over St. Mary's
- Had 11 points, four rebounds and an assist at Grand Canyon, going 5 of 13 from the field and 1 of 6 at Grand Canyon
- Poured in a game-high 26 points on 8 of 18 shooting and 4 of 10 from deep, adding a 6 of 6 mark from the line in a win over Sam Houston in Houston's Toyota Center, adding three boards, two steals and one assist in 32 minutes
- Had seven points and eight boards in a loss to UTRGV
- Collected 14 points, five rebounds and two assists in 34 minutes at Illinois State
- Returned to action after a seven game absence to go for 19 points including 15 in the second half in 26 minutes, adding four rebounds in a win over FIU
- Played 33 minutes off the bench with eight points and seven rebounds vs. FAU

Deing's 2021-22 Game-by-Game

Date 11/09/21 11/12/21 11/15/21 11/16/21	gs * *	23 26	fg-fga 4-7	.571	3fg-fga	pct	ft-fta	pct	off	def	tot	ava	pf		+10	hlk	otl	nto	
11/12/21 11/15/21	*			.571	2.0			pot	011	uei	ιοι	avg	μ	а	t/o	blk	stl	pts	avo
11/15/21	*	26	F 115		3-6	.500	2-3	.667	0	5	5	5.0	2	4	1	1	3	13	13.0
	*		5-15	.333	5-12	.417	0-0	.000	1	2	3	4.0	1	0	2	0	0	15	14.
11/16/21		32	6-19	.316	2-10	.200	2-2	1.000	3	6	9	5.7	2	0	2	0	2	16	14.
	F	23	4-9	.444	2-4	.500	1-3	.333	2	6	8	6.3	2	0	2	0	.0	11	13.8
11/17/21	*	27	7-17	.412	2-6	.333	4-6	.667	3	2	5	6.0	0	1	0	0	3	20	15.0
11/21/21	k	26	4-17	.235	1-10	.100	2-4	,500	3	4	7	6.2	0	1	2	1	1	11	14.
11/24/21	*	34	8-14	.571	3-7	.429	7-7	1.000	1	2	3	5.7	1	3	1	0	0	26	16.0
11/29/21	F	35	9-18	.500	3-9	.333	6-9	.667	2	9	11	6.4	1	4	3.	0	2	27	17.
12/02/21	*	26	5-13	.385	1-6	.167	0-0	.000	0	4	4	6.1	4	1	3	0	0	11	16.
12/11/21	E-	32	8-18	.444	4-10	.400	6-6	1.000	0	3	3	5.8	2	1	3	0	2	26	17.
12/17/21	*	27	3-18	.167	0-8	.000	1-2	.500	3	5	8	6.0	2	1	4	0	2	7	16.
12/21/21		34	5-16	.313	2-8	.250	2-2	1.000	1	4	5	5.9	0	2	2	0	+	14	16.
01/01/22	*	21	0-11	.000	0-4	.000	2-2	1.000	1	2	3	5.7	0	0	2	0	2	2	15.
1/27/22		26	6-13	.462	3-7	.429	4-6	.667	1	3	4	5.6	3	0	1	1	2	19	15.
01/29/22		33	3-14	.214	2-10	.200	0-0	.000	1	6	7	5.7	4	2	0	0	3	8	15.
	13	425	77-219	.352	33-117	.282	39-52	.750	22	63	85	5.7	24	20	28	3	23	226	15.
11212	1/21/21 1/24/21 1/29/21 1/29/21 1/11/21 1/17/21 1/01/22 1/27/22	21/21	21 21	21/21	21/21 * 26	21/21 * 26	21/21 * 26												

Games played: 15 Minutes/game: 28.3 Points/game: 15.1 FG Pct: 35.2 3FG Pct: 28.2 FT Pct: 75.0 Rebounds/game: 5.7 Assists/game: 1.3 Turnovers/game: 1.9 Assist/turnover ratio: 0.7 Steals/game: 1.5 Blocks/game: 0.2

Deing's Career Stats

			Total		3-Point		F-Throw	s		Rebo	unds								Scori	ng
Season	gp-gs	min/avg	fg-fga	pct	fg-fga	pct	ft-fta	pct	off	def	tot	avg	pf	fo	ast	to	blk	stl	pts	avg
2021-22	15-13	425/28.3	77-219	.352	33-117	.282	39-52	.750	22	63	85	5.7	24	0	20	28	3	23	226	15.1
TOTAL	15-13	425/28.3	77-219	352	33-117	.282	39-52	.750	22	63	85	5.7	24	0	20	28	3	23	226	15.1



Points

vs. Dallas Chrsitian (1/3/22)

<u>Rebounds</u>

9 vs. Dallas Chrsitian (1/3/22)

Field Goals Made

3, twice, last vs. Dallas Chrsitian

(1/3/22)**Field Goal Attempts**

8 at ISU (12/21/21) 3-Pt Field Goals Made

1, twice, last vs. Dallas Chrsitian

(1/3/22)

3-Pt Field Goal Attempts 3 at ISU (12/21/2

Free Throws Made

2, 3x, last vs. St. Mary's (11/29/21)

Free Throw Attempts

4 vs. TAMU-CC (11/21/21)

<u>Assists</u>

1, twice, last vs. St. Mary's (11/29/21) <u>Steals</u>

1 at Oklahoma (11/12/21)

Blocked Shots

3x, last at ODU (1/13/22)

Minutes

22 vs. Dallas Chrsitian (1/3/22)

Career Highs

Points

vs. Dallas Chrsitian (1/3/22) Rebounds

vs. Dallas Chrsitian (1/3/22)

Field Goals Made

twice, last vs. Dallas Chrsitian (1/3/22)

Field Goal Attempts

3-Pt Field Goals Made

1, twice, last vs. Dallas Chrsitian

3-Pt Field Goal Attempts

3 at ISU (12/21/21)

Free Throws Made

2, 3x, last vs. St. Mary's (11/29/21)

Free Throw Attempts 4 vs. TAMU-CC (11/21/21)

<u>Assists</u> , twice, last vs. St. Mary's (11/29/21)

Steals

1 at Oklahoma (11/12/21)

Blocked Shots
1, 3x, last at ODU (1/13/22)

<u>Minutes</u>

22 vs. Dallas Chrsitian (1/3/22)

4 • JOSH FARMER

6-9 • 195 • Freshman - HS • Foward HOUSTON, TEXAS / SHARPSTOWN HS

As a Freshman (2021-22)

- Made collegiate debut with six points, five rebounds and three buckets made in 16 minutes vs.
- Had five points and a team-leading five rebounds in 16 minutes at Oklahoma, making his first career 3-pointer
- Played three minutes in a comeback win over IUPUI
- Played nine minutes with four points vs. Texas A&M-Corpus Christi
- Logged five minutes for a short-handed squad vs. UTRGV
- Played a career-high tying 16 minutes at Illinois State with four points, three rebounds and eight shots attempted
- Had a career high seven points and nine rebounds in 22 minutes vs. Dallas Christian

• Returned to the court after msissing the road game at UTEP for COVID-19 protocols

• Missed UTSA's game at UTEP for UTSA COVID-19 Health & Safety Protocols

Farmer's 2021-22 Game-by-Game

				Tota		3-Poin	ters	Free th	rows		Rebou	nds								
Opponent	Date	gs	min	fg-fga	pct	3fg-fga	pct	ft-fta	pct	off	def	tot	avg	pf	а	t/o	blk	stl	pts	avg
TRINITY (TX)	11/09/21		16	3-6	.500	0-1	.000	0-0	.000	3	2	5	5.0	1	0	0	0	0	6	6.0
atOklahoma	11/12/21		16	1-5	_200	1-2	.500	2-2	1.000	2	3	5	5.0	1	0	4	0	1	5	5.5
IUPUI	11/17/21		3	0-0	.000	0-0	.000	0-0	.000	0	1	1	3.7	0	0	0	0	0	0	3.7
A&M-CORPUS CHRISTI	11/21/21		9	1-2	.500	0-1	.000	2-4	.500	0	2	2	3.3	0	0	0	0	0	4	3.8
LAMAR UNIVERSITY	11/24/21		8	0-1	.000	0-0	.000	0-0	.000	0	2	2	3.0	0	1	0	0	0	0	3.0
ST. MARY'S (TX)	11/29/21		6	0-0	.000	0-0	.000	2-3	.667	0	2	2	2,8	0	1	0	0	0	2	2.8
at Grand Canyon	12/02/21		4	0-3	.000	0-1	.000	0-0	.000	2	0	2	2.7	2	0	1	0	0	0	2.4
UTRGV	12/17/21		5	0-2	.000	0-0	.000	0-0	.000	1	1	2	2.6	1	0	1	0	0	.0	2.1
at Illinois St.	12/21/21		16	2-8	.250	0-3	.000	0-0	.000	3	0	3	2.7	2	0	0	0	0	4	2.3
at UAB	01/01/22		13	0-2	.000	0-1	.000	0-0	.000	0	1	1	2,5	2	0	1	1	0	0	2.1
DALLAS CHRISTIAN	01/03/22		22	3-6	.500	1-1	1.000	0-0	.000	4	5	9	3.1	2	0	5	1	0	7	2.5
at Old Dominion	01/13/22		11	2-5	.400	0-2	.000	0-0	.000	0	2	2	3.0	2	0	0	1	0	4	2.7
at Charlotte	01/15/22		17	1-3	.333	0-0	.000	1-2	.500	0	2	2	2.9	5	0	2	0	0	3	2.7
UTEP	01/23/22		10	2-3	.667	0-0	.000	0-0	.000	0	1	1	2,8	1	0	1	0	1	4	2.8
FLA. ATLANTIC	01/29/22		1	0-1	.000	0-0	.000	0-0	.000	0	0	0	2.6	1	0	0	0	0	0	2.6
Totals		0	157	15-47	319	2-12	.167	7-11	.636	15	24	39	2.6	20	2	15	3	2	39	2,6
Games played: 15 Minutes/game: 10.5 Points/game: 2.6 FG Pct: 31.9							As Tu	ssists/ga irnovers/	/game:2.6 me:0.1 /game:1.0 over ratio:											

Farmer's Career Stats

			Total		3-Point		F-Throws	6		Rebo	unds								Scori	ng
Season	gp-gs	min/avg	fg-fga	pct	fg-fga	pct	ft-fta	pct	off	def	tot	avg	pf	fo	ast	to	blk	stl	pts	avg
2021-22	15-0	157/10.5	15-47	.319	2-12	.167	7-11	.636	15	24	39	2.6	20	1	2	15	3	2	39	2.6
TOTAL	15-0	157/10.5	15-47	.319	2-12	.167	7-11	.636	15	24	39	2.6	20	1	2	15	3	2	39	2.6



10 • ERIK CZUMBEL

6-3 • 200 • JUNIOR-2L • GUARD VERONA, ITALY / LICEO LEONARDO DA VINCI

As a Junior (2021-22)

- Played 17 minutes off the bench in a season-opening win over Trinity, with three points, three steals and three assists
- Logged 27 minutes off the bench at Oklahoma
- Played a season-high 30 minutes in a win over Denver, with four points, three assists and three rebounds
- Had his fourth three-assist game in 21 minutes vs. Texas A&M-Corpus Christi
- Played 29 minutes with two points and three boards in a win over St. Mary's
- Grabbed five rebounds at Grand Canyon
- Played 11 minutes in a win over Sam Houston as he returned to action after missing practice during the week with non-COVID illness
- Went a season-high 31 minutes in his first start of the year vs. UTRGV
- Made second straight start with 23 minutes at ISU
- Sank his first 3-pointer of the year vs. Dallas Christian
- Had the most productive game of his career at ODU, setting career highs in points (16), field goals (seven), field-goals made (11) and minutes (32)
- Played a career-high 40 minutes for a shorthanded UTSA roster at UTEP, dishing out a career high eight assists and grabbing six rebounds
- Drilled a key 3-pointer to help UTSA rally from behind to beat FIU
- Had three points, five rebounds and an assist in 21 minutes vs. FAU

Season Highs

Points
16 at ODU (1/13/22)
Rebounds
6 at UTEP (1/20/22)
Field Goals Made
7 at ODU (1/13/22)
Field Goal Attempts
11 at ODU (1/13/22)
3-Pt Field Goals Made
1, twice, last at ODU (1/13/22)
3-Pt Goal Goal Attempts
1, and Go

3-Pt Field Goal Attempts 5, twice, last vs. FAU (1/29/22) Free Throws Made

6 at Charlotte (1/15/22)
Free Throw Attempts
6 at Charlotte (1/15/22)

<u>Assists</u> 8 at UTEP (1/20/22)

<u>Steals</u> 3 vs. Trinity (11/9/21)

Blocked Shots
1, twice, last vs. St. Mary's (11/29/21)
Minutes

40 at UTEP (1/20/22)

Czumbel's 2020-21 Game-by-Game

				Tota	al	3-Point	ers	Free th	rows		Rebou	nds								
Opponent	Date	gs	min	fg-fga	pct	3fg-fga	pct	ft-fta	pct	off	def	tot	avg	pf	a	t/o	blk	stl	pts	av
TRINITY (TX)	11/09/21		17	1-3	.333	0-0	.000	1-2	.500	0	1	1	1.0	2	3	0	0	3	3	3.0
at Oklahoma	11/12/21		27	1-4	.250	0-2	.000	0-1	.000	1	1	2	1.5	2	3	1	0	0	2	2.5
TEX. A&M-COMMERCE	11/15/21		23	1-3	.333	0-0	.000	0-1	.000	1	4	5	2.7	2	2	2	0	0	2	2.3
DENVER	11/16/21		30	1-4	.250	0-2	.000	2-2	1.000	0	3	3	2.8	1	3	0	0	0	4	2.8
IUPUI	11/17/21		27	0-1	.000	0-0	.000	0-0	.000	0	1	1	2.4	2	0	1	0	0	0	2.2
A&M-CORPUS CHRISTI	11/21/21		21	0-2	.000	0-2	.000	0-0	.000	0	3	3	2.5	2	3	0	1	0	0	1.6
LAMAR UNIVERSITY	11/24/21		12	1-1	1.000	0-0	.000	1-3	.333	0	0	0	2.1	4	0	2	0	0	3	2.0
ST. MARY'S (TX)	11/29/21		29	0-3	.000	0-1	.000	2-2	1.000	2	1	3	2.3	0	1	2	1	0	2	2.1
at Grand Canyon	12/02/21		24	0-1	.000	0-0	.000	0-0	.000	0	5	5	2.6	4	2	0	0	0	0	1.8
vs Sam Houston State	12/11/21		11	0-0	.000	0-0	000	0-0	.000	0	1	1	24	1	1	0	0	0	0	1.6
UTRGV	12/17/21	*	31	1-5	.200	0-1	.000	0-0	.000	0	1	1	2.3	1	4	0	0	0	2	1.6
at Illinois St.	12/21/21	12	23	2-5	.400	0-2	.000	0-0	.000	0	2	2	2.3	3.	2	1	0	1	4	1.3
at UAB	01/01/22		11	0-0	.000	0-0	.000	0-0	.000	0	0	0	2.1	0	2	1	0	0	0	1.
DALLAS CHRISTIAN	01/03/22		13	1-2	.500	1-2	.500	0-0	,000	0	2	2	2.1	1	2	0	1	1	3	13
SOUTHERN MISS.	01/06/22		25	1-1	1.000	0-0	.000	1-2	.500	0	2	2	2.1	3	1	0	0	0	3	1.9
LOUISIANA TECH	01/08/22		14	0-1	.000	0-0	.000	0-0	.000	0	2	2	2.1	0	1	0	0	0	0	1.1
at Old Dominion	01/13/22		32	7-11	.636	1-5	.200	1-3	.333	0	2	2	2.1	2	1	0	0	0	16	2.0
at Charlotte	01/15/22		30	0-4	.000	0-2	.000	6-6	1.000	0	3	3	2.1	4	1	0	0	0	6	2.8
at UTEP	01/20/22	*	40	1-5	.200	0-1	.000	0-0	.000	0	6	6	2.3	3	8	1	2	0	2	2.
UTEP	01/23/22		26	1-3	.333	0-1	.000	1-2	500	0	2	2	23	4	1	2	0	1	3	2.1
FIU	01/27/22	*	24	2-5	.400	1-2	.500	1-2	.500	0	2	2	2.3	3	5	2	0	1	6	2.9
FLA. ATLANTIC	01/29/22	18	21	1-7	.143	1-5	200	0-0	.000	0	5	5	2.4	4	1	2	0	0	3	2.
Totals		6	511	22-71	.310	4-28	.143	16-26	.615	4	49	53	2.4	48	47	17	5	7	64	2.

Games played: 22 Minutes/game: 23.2 Points/game: 2.9 FG Pct: 31.0 3FG Pct: 14.3 FT Pct: 61.5 Rebounds/game: 2.4 Assists/game: 2.1 Turnovers/game: 0.8 Assist/turnover ratio: 2.8 Steals/game: 0.3 Blocks/game: 0.2

Career Highs

Points 16 at ODU (1/13/22) Rebounds 6, 3x, last at UTEP (1/20/22) Field Goals Made Field Goal Attempts 11 at ODU (1/13/22) 3-Pt Field Goals Made **3-Pt Field Goal Attempts** vs. FAU (2/13/21) Free Throws Made 7 vs. Lamar (1<u>2/22/2</u>0) Free Throw Attempts 9 vs. Lamar (12/22/20) Assists 8 at UTEP (1/20/22) Steals 4 at FIU (2/6/21)

1, 6x, last vs. St. Mary's (11/29/21)

Blocked Shots

Czumbel's Career Stats

			Total		3-Point		F-Throw	s		Rebo	unds								Scori	ng
Season	gp-gs	min/avg	fg-fga	pct	fg-fga	pct	ft-fta	pct	off	def	tot	avg	pf	fo	ast	to	blk	stl	pts	avg
2019-20	32-24	708/22.1	44-116	.379	30-82	.366	15-17	.882	4	54	58	1.8	78	2	47	40	3	15	133	4.2
2020-21	25-7	566/22.6	30-77	.390	20-52	.385	23-29	.793	4	45	49	2.0	55	2	44	19	1	14	103	4.1
2021-22	22-6	511/23.2	22-71	.310	4-28	.143	16-26	.615	4	49	53	2.4	48	0	47	17	5	7	64	2.9
TOTAL	79-37	1785/22.6	96-264	.364	54-162	.333	54-72	.750	12	148	160	2.0	181	4	138	76	9	36	300	3.8



Points 8 vs. St. Mary's (11/29/21)

Rebounds 11 vs. Denver (11/16/21) Field Goals Made

4 vs. St. Mary's (11/29/21) **Field Goal Attempts**

8 vs. Trinity (11/9/21) 3-Pt Field Goals Made

3-Pt Field Goal Attempts

2 vs. Trinity (11/9/21) Free Throws Made 2, twice, last vs. FAU (1/29/22)

Free Throw Attempts

6 at ODU (1/13/22) Assists

3, twice, last vs. FIU (1/27/22) <u>Steals</u>

2, 3x, last at Charlotte (1/15/22)

Blocked Shots 2 vs. Lamar (11/24/21)

<u>Minutes</u>

27 at UTEP (1/20/22)

Career Highs

Points

14 vs. SW Adventist (3/4/21)

Rebounds

14 vs. SW Adventist (3/4/21)

Field Goals Made vs. SW Adventist (3/4/21)

Field Goal Attempts

11 vs. SW Adventist (3/4/21)

3-Pt Field Goals Made

3-Pt Field Goal Attempts 2 vs. Trinity (11/9/21)

Free Throws Made 2, 3x, last vs. FAU (1/29/22)

Free Throw Attempts

6 at ODU (1/13/22)

<u>Assists</u>

3, 3x, last vs. FIU (1/27/22)

<u>Steals</u> 3 vs. SW Adventist (3/4/21)

Blocked Shots

2, 3x, last vs. Lamar (11/24/21)

11 • LACHLAN BOFINGER

6-6 • 220 • SOPHOMORE - 1L • FORWARD SYDNEY, AUSTRALIA / MONTEVERDE ACADEMY [FLA.]

As a Sophomore (2021-22)

- Had six points, six rebounds and three assists in the season opener vs. Trinity
- Logged eight minutes at Oklahoma
- Grabbed 11 rebounds in 14 minutes vs. Denver, including a key chase-down block late in the game that was highlighted by Coach Steve Henson as a game-changing play
- Swatted two shots in a win over Lamar with four points and five rebounds in 13 minutes
- Had a strong second-half stretch before rolling his ankle in a win over St. Mary's, scoring eight points with three rebounds
- Made first career start vs. UTRGV, logging 16 minutes with three boards
- Grabbed a team-leading 10 rebounds in a win over Dallas Christian
- Had five rebounds and six points at ODU
- Grabbed nine rebounds in 22 minutes at Charlotte
- Had eight rebounds in 11 minutes vs. FIU
- Grabbed four boards with six points vs. FAU

Bofinger's 2021-22 Game-by-Game

				Tot	al	3-Point	ers	Free the	rows		Rebou	nds								
Opponent	Date	gs	min	fg-fga	pct	3fg-fga	pct	ft-fta	pct	off	def	tot	avg	pf	a	t/o	blk	sti	pts	avg
TRINITY (TX)	11/09/21		15	3-8	.375	0-2	.000	0-0	.000	3	3	6	6.0	0	3	1	0	1	6	6.0
atOklahoma	11/12/21		8	1-4	.250	0-1	.000	0-0	.000	1	2	3	4.5	1	0	0	0	0	2	4.0
TEX. A&M-COMMERCE	11/15/21		8	1-2	.500	0-0	.000	0-0	.000	0	0	0	3.0	0	0	1	1	0	2	3.3
DENVER	11/16/21		14	14	1.000	0-0	.000	0-0	.000	1	10	11	5.0	1	0	- 1	1	0	2	3.0
IUPUI	11/17/21		14	1-4	.250	0-0	.000	1-2	.500	1	0	1	4.2	1	1	1	0	2	3	3.0
A&M-CORPUS CHRISTI	11/21/21		6	1-3	.333	0-0	.000	0-0	.000	2	1	3	4.0	4	0	1	0	0	2	2.8
LAMAR UNIVERSITY	11/24/21		13	2-4	.500	0-1	.000	0-0	.000	2	3	5	4.1	0	1	2	2	0	4	3.0
ST. MARY'S (TX)	11/29/21		13	4-6	.667	0-0	.000	0-0	.000	3	0	3	4.0	0	1	0	1	0	8	3.6
at Grand Canyon	12/02/21		2	0-0	.000	0-0	.000	0-0	.000	0	0	0	3.6	0	0	1	0	0	0	3.2
vs Sam Houston State	12/11/21		5	0-0	.000	0-0	.000	0-0	.000	0	2	2	3.4	0	1	0	0	0	0	2.9
UTRGV	12/17/21	*	16	0-2	.000	0-1	.000	0-0	.000	2	1	3	3.4	2	1	0	0	0	0	2.6
at Illinois St.	12/21/21		10	1-1	1.000	0-0	.000	0-1	.000	2	0	2	3.3	2	1	0	0	2	2	2.6
at UAB	01/01/22		15	1-1	1.000	0-0	.000	1-3	.333	1	3	4	3.3	2	1	0	0	1	3	2.6
DALLAS CHRISTIAN	01/03/22	4	23	3-4	.750	0-0	.000	0-0	.000	6	4	10	3.8	D	2	0	0	0	6	2.9
SOUTHERN MISS.	01/06/22		11	0-0	.000	0-0	.000	0-1	.000	0	3	3	3.7	1	1	0	0	0	0	2.7
LOUISIANA TECH	01/08/22		19	1-1	1.000	0-0	.000	0-0	.000	1	2	3	3.7	1	1	1	0.	0	2	2.6
at Old Dominion	01/13/22	*	21	2-4	.500	0-1	.000	2-6	.333	2	3	5	3.8	0	0	1	0	0	6	2.8
at Charlotte	01/15/22	3	22	3-11	.273	0-0	.000	0-3	.000	6	3	9	4.1	D	2	- 1	0	2	6	3.0
at UTEP	01/20/22	*	27	0-1	.000	0-0	.000	0-2	.000	1	3	4	4.1	4	0	0	1	0	0	2.8
UTEP	01/23/22		13	2-6	.333	0-0	.000	2-4	.500	1	3	4	4.1	1	0	1	0	0	6	3.0
FIU	01/27/22		11	0-0	.000	0-0	.000	0-0	.000	2	6	8	4.2	0	3	0	0	0	0	2.9
FLA. ATLANTIC	01/29/22		14	2-3	.667	0-0	.000	2-3	.667	2	2	4	4.2	1	0	- 1	2	1	6	3.0
Totals		5	300	29-66	.439	0-6	.000	8-25	.320	39	54	93	4.2	21	19	13	8	9	66	3.0

Games played: 22 Minutes/game: 13.6 Points/game: 3.0 FG Pct: 43.9 3EG Pct: 0.0 FT Pct: 32.0

Rebounds/game: 4.2 Assists/game: 0.9 Turnovers/game: 0.6 Assist/turnover ratio: 1.5 Steals/game: 0.4 Blocks/game: 0.4

Bofinger's Career Stats

			Total		3-Point		F-Throws	s		Rebo	unds								Scori	ng
Season	gp-gs	min/avg	fg-fga	pct	fg-fga	pct	ft-fta	pct	off	def	tot	avg	pf	fo	ast	to	blk	stl	pts	avg
2020-21	17-0	168/9.9	26-50	.520	0-3	.000	2-4	.500	19	35	54	3.2	20	1	10	11	7	11	54	3.2
2021-22	22-5	300/13.6	29-66	.439	0-6	.000	8-25	.320	39	54	93	4.2	21	0	19	13	8	9	66	3.0
TOTAL	39-5	468/12.0	55-116	.474	0-9	.000	10-29	.345	58	89	147	3.8	41	1	29	24	15	20	120	3.1



12 • PHOENIX FORD

6-8 • 225 • R-SENIOR - 2L • FORWARD

St. Petersburg, Fla. / St. Petersburg HS / Richmond / Miss. Gulf Coast

As a Senior (2021-22)

- Grabbed three rebounds and had four points in a win over Trinity in the season opener
- Had five rebounds at Oklahoma in 11 minutes
- Played 14 minutes in outings vs. Texas A&M-Commerece and IUPUI
- Logged 20 minutes with three boards and two points vs. Texas A&M-Corpus Christi
- Sank his first career 3-point attempt in a win over Lamar, going for five points and three rebounds
- Played 21 minutes with three points and six boards in a win over St. Mary's
- Missed UTSA's games at Illinois State due to the birth of his first child and missed games vs. UAB and Dallas Christian due to COVID-19 protocols
- Returned to action with 10 minutes and two baords vs. Southern Miss
- Set new career highs in minutes (25), points (11), field goals (five) and field-goal attempts (eight) at
- Had six points and six rebounds vs. UTEP in the finale, making his first start of the year
- Played 22 minutes in his third straight start, going for a career-high seven rebounds

Season Highs

Points 11 at UTEP (1/20/22)

Rebounds vs. FAU (1/29/22) Field Goals Made

5 at UTEP (1/20/22) **Field Goal Attempts**

8 at UTEP (1/20/22) 3-Pt Field Goals Made

1 vs. Lamar (11/24/21) **3-Pt Field Goal Attempts**

1, 3x, last at Charlotte (1/15/22) Free Throws Made

2 vs. Trinity (11/9/21) **Free Throw Attempts**

4, 3x, last vs. FAU (1/29/22) Assists

2 vs. Lamar (11/24/21) <u>Steals</u>

1, 3x, last vs. Lamar (11/24/21)

Blocked Shots

1, twice, last vs. Sam Houston (12/11/21)

Minutes 25 at UTEP (1/20/22)

Ford's 2021-22 Game-by-Game

				Tot	al	3-Poin	ters	Free th	rows		Rebou	nds								
Opponent	Date	gs	min	fg-fga	pct	3fg-fga	pct	ft-fta	pct	off	def	tot	avg	pf	а	t/o	blk	stl	pts	avg
TRINITY (TX)	11/09/21		14	1-2	.500	0-0	.000	2-4	.500	3	0	3	3.0	0	1	0	0	1	4	4.0
at Oklahoma	11/12/21		11	0-1	.000	0-0	.000	0-2	.000	3	2	5	4.0	3	1	1	0	0	0	2.0
TEX. A&M-COMMERCE	11/15/21		14	1-2	.500	0-0	.000	0-2	.000	1	1	2	3.3	2	0	1	0	1	2	2.0
DENVER	11/16/21		10	0-1	.000	0-0	.000	0-0	.000	1	0	1	2.8	3	0	1	0	0	0	1.5
IUPUI	11/17/21		14	1-2	.500	0-0	.000	0-0	.000	2	0	2	2.6	3	1	1	0	1	2	1.6
A&M-CORPUS CHRISTI	11/21/21		20	1-2	.500	0.0	.000	0-0	.000	1	2	3	2.7	2	1	0	0	0	2	1.7
LAMAR UNIVERSITY	11/24/21		18	2-3	.667	1-1	1.000	0-0	.000	0	3	3	2.7	5	2	0	1	1	5	2.1
ST. MARY'S (TX)	11/29/21		21	1-3	.333	0-0	.000	1-4	.250	3	3	6	3.1	5	0	1	0	0	3	2.3
at Grand Canyon	12/02/21		11	0-2	.000	0-1	.000	0-0	.000	0	3	3	3.1	1	0	0	0	0	0	2.0
vs Sam Houston State	12/11/21		10	1-1	1.000	0-0	.000	0-0	.000	0	1	1	2.9	1	0	0	11	0	2	2.0
UTRGV	12/17/21		15	1-3	.333	0-0	.000	0-2	.000	4	1	5	3.1	2	0	2	0	0	2	2.0
SOUTHERN MISS:	01/06/22		10	0-0	.000	0-0	.000	0-0	.000	2	0	2	3.0	3	0.	0	0	0	0	1.8
LOUISIANA TECH	01/08/22		14	0-3	.000	0-0	.000	0-0	.000	2	1	3	3.0	2	0	2	1	0	0	1.7
at Old Dominion	01/13/22		19	1-1	1.000	0-0	.000	1-2	500	0	4	4	3.1	3	0	1	0	0	3	1.8
at Charlotte	01/15/22		19	3-6	.500	0-1	.000	0-0	.000	1	1	2	3.0	4	0	0	0	0	6	2.1
at UTEP	01/20/22		25	5-8	625	0-1	.000	1-2	500	.0	3	3	3.0	2	3	0	0	0	11	2.6
UTEP	01/23/22	*	21	3-6	.500	0-1	.000	0-0	.000	2	4	6	3.2	1	0	0	0	0	6	2.8
FIU	01/27/22	*	14	1-2	.500	0-0	.000	0-0	.000	1	3	4	3.2	3	0	2	0	1	2	2.8
FLA. ATLANTIC	01/29/22	*	22	2-3	.667	0-0	.000	0-4	.000	5	2	7	3.4	1	1	2	1	1	4	2.8
Totals		3	302	24-51	471	1-5	.200	5-22	.227	31	34	65	3.4	46	8	14	4	6	54	2.8

Games played: 19 Minutes/game: 15.9 Points/game: 2.8 EG Pct: 47.1 3FG Pct: 20.0 FT Pct: 22.7

Rebounds/game: 3.4 Assists/game: 0.4 Turnovers/game: 0.7 Assist/turnover ratio: 0.6 Steals/game: 0.3 Blocks/game: 0.2

UTSA Career Highs

Points 11 at UTEP (1/20/22) Rebounds

vs. FAU (1/29/22) Field Goals Made

5 at UTEP (1/20/22) **Field Goal Attempts**

3-Pt Field Goals Made

1 vs. Lamar (11/24/21) **3-Pt Field Goal Attempts**

1, 3x, last at Charlotte (1/15/22) Free Throws Made 4 vs. SW Adventist (3/4/21)

Free Throw Attempts 4, 4x, last vs. FAU (1/29/22)

Assists 2, 3x, last vs. Lamar (11/24/21)

<u>Steals</u>

2 vs. Our Lady of the Lake (12/20/20)

Blocked Shots

1, 4x, last vs. Sam Houston (12/11/21)

Ford's Career Stats

			Total		3-Point		F-Throw	s		Rebo	ounds								Scori	ng
Season	gp-gs	min/avg	fg-fga	pct	fg-fga	pct	ft-fta	pct	off	def	tot	avg	pf	fo	ast	to	blk	stl	pts	avg
2019-20	9-0	23/2.6	3-10	.300	0-0	.000	6-10	.600	7	4	11	1.2	4	0	0	2	1	0	12	1.3
2020-21	23-2	229/10.0	14-28	.500	0-0	.000	7-9	.778	23	37	60	2.6	48	1	9	9	1	6	35	1.5
2021-22	19-3	302/15.9	24-51	.471	1-5	.200	5-22	.227	31	34	65	3.4	46	2	8	14	4	6	54	2.8
TOTAL	51-5	554/10.9	41-89	.461	1-5	.200	18-41	.439	61	75	136	2.7	98	3	17	25	6	12	101	2.0
I '																				- 1



13 • ARTAN JABBAR

5-11 • 185 • JUNIOR - 1L • GUARD

FORT WORTH, TEXAS / SOUTHWEST CHRISTIAN SCHOOL / DALLAS BAPTIST

As a Junior (2021-22)

- Played five minutes off the bench in the season opener
- Saw action at Oklahoma, playing three minutes
- Played a minute at Illinois State, lofting a 3-pointer
- Logged 14 minutes with seven points scored in a win over Dallas Chrsitian
- Missed UTSA's trip to ODU and Charlotte due to non-COVID illness

Season Highs

Points

vs. Dallas Christian (1/3/22) **Rebounds**

2 vs. Dallas Christian (1/3/22)

Field Goals Made 3 vs. Dallas Christian (1/3/22)

Field Goal Attempts 7 vs. Dallas Christian (1/3/22)

3-Pt Field Goals Made
1 vs. Dallas Christian (1/3/22)

3-Pt Field Goal Attempts 4 vs. Dallas Christian (1/3/22)

Free Throws Made

Free Throw Attempts

2 vs. Trinity (11/9/21) <u>Assists</u>

2 vs. Trinity (11/9/21) <u>Steals</u>

Blocked Shots

Minutes

14 vs. Dallas Christian (1/3/22)

Career Highs

Points 14 vs. Dallas Christian (12/10/19) **Rebounds**

3 vs. SW Adventist (3/4/21) Field Goals Made

5 vs. Dallas Christian (12/10/19)

Field Goal Attempts
10 vs. Dallas Christian (12/10/19)

3-Pt Field Goals Made 4 vs. Dallas Christian (12/10/19)

3-Pt Field Goal Attempts

9 vs. Dallas Christian (12/10/19)

Free Throws Made
1, twice, last vs. St. Edwards (2/20/20)

Free Throw Attempts
2, 3x, last vs. Trinity (11/9/21)

<u>Assists</u>

2 vs. Trinity (11/19/21)

1, twice, last vs. Texas A&M-International (1/2/20)

Blocked Shots

Jabbar's 2021-22 Game-by-Game

						#13	Artan	Jabbar												
				Tota	ı	3-Point	ers	Free th	rows		Rebou	nds								
Opponent	Date	gs	min	fg-fga	pct	3fg-fga	pct	ft-fta	pct	off	def	tot	avg	pf	а	t/o	blk	stl	pts	avg
TRINITY (TX)	11/09/21		5	0-2	.000	0-2	.000	0-2	.000	0	0	0	0.0	0	2	0	0	0	0	0.0
at Oklahoma	11/12/21		3	0-0	.000	0-0	.000	0-0	.000	0	0	0	0.0	0	0	0	0	0	0	0.0
at Illinois St.	12/21/21		1	0-1	.000	0-1	.000	0-0	.000	0	0	0	0.0	0	0	0	0	0	0	0.0
DALLAS CHRISTIAN	01/03/22		14	3-7	.429	14	.250	0-0	.000	0	2	2	0.5	2	1	1	0	0	7	1.8
Totals		0	23	3-10	.300	1-7	.143	0-2	.000	0	2	2	0.5	2	3	1	0	0	7	1.8

Games played: 4 Minutes/game: 5.8 Points/game: 1.8 FG Pct: 30.0 3FG Pct: 14.3 FT Pct: 0.0

Rebounds/game: 0.5 Assists/game: 0.8 Turnovers/game: 0.3 Assist/turnover ratio: 3.0

Jabbar's Career Stats

			Total		3-Point		F-Throw	s		Rebo	unds								Scori	ng
Season	gp-gs	min/avg	fg-fga	pct	fg-fga	pct	ft-fta	pct	off	def	tot	avg	pf	fo	ast	to	blk	stl	pts	avg
2020-21	6-0	22/3.7	2-10	.200	2-9	.222	0-0	.000	0	4	4	0.7	0	0	0	1	0	0	6	1.0
2021-22	4-0	23/5.8	3-10	.300	1-7	.143	0-2	.000	0	2	2	0.5	2	0	3	1	0	0	7	1.8
TOTAL	10-0	45/4.5	5-20	.250	3-16	.188	0-2	.000	0	6	6	0.6	2	0	3	2	0	0	13	1.3
· ·																				



Points 15 vs. Dallas Christian (1/3/22)

Rebounds 12 at Charlotte (1/15/22) Field Goals Made

5 vs. Dallas Christian (1/3/22)

Field Goal Attempts 10 at Charlotte (1/15/22) 3-Pt Field Goals Made

4 vs. Dallas Christian (1/3/22) **3-Pt Field Goal Attempts**

4 vs. Dallas Christian (1/3/22)

Free Throws Made 2, twice, last at Charlotte (1/15/22)

Free Throw Attempts 4 at Charlotte (1/15/22)

<u>Assists</u> 2 vs. Dallas Christian (1/3/22)

<u>Steals</u> 1 vs. Trinity (11/9/21)

Blocked Shots

at ODU (1/13/22) **Minutes**

26 at Charlotte (1/15/22)

Career Highs

Points 15 vs. Dallas Christian (1/3/22) <u>Rebounds</u>

2 at Charlotte (1/15/22)

Field Goals Made

5 vs. Dallas Christian (1/3/22) Field Goal Attempts

10 at Charlotte (1/15/22)

3-Pt Field Goals Made 4 vs. Dallas Christian (1/3/22)

3-Pt Field Goal Attempts

4 vs. Dallas Christian (1/3/22) Free Throws Made

2, twice, last at Charlotte (1/15/22)

Free Throw Attempts

4 at Charlotte (1/15/22) **Assists**

2 vs. Dallas Christian (1/3/22)

<u>Steals</u> vs. Trinity (11/9/21)

Blocked Shots
1 at ODU (1/13/22)

Minutes

26 at Charlotte (1/15/22)

20 • LAMIN SABALLY

6-7 • 195 • Freshman - HS • Guard BERLIN, GERMANY / BELLA VISTA [ARIZ.] PREP

As a Freshman

- Had five points, four rebounds and one steal in his collegiate debut in the season opener vs. Trinity
- Made road collegiate debut with six minutes at Oklahoma
- Played 11 minutes with four points vs. Texas A&M-Corpus Christi
- Made first career start in a win over Lamar
- Played eight minutes with two points and three rebounds in his second career start, a win over St.
- · Made the start at his hometown Grand Canyon (played HS in Phoneix area), logging a career-high 15 minutes with four points and three boards
- Logged a career-high 17 minutes in his fourth straight start, a win over Sam Houston
- Played career-best 20 minutes at Illinois State, grabbing a career-high seven boards
- Sank his first four 3-pointers and had a career-high 15 points and six rebounds vs. Dallas Christian
- Second straight game in double figures, going for 10 points in 17 minutes vs. LA Tech, spalshing a pair of treys
- Grabbed a career-high 12 rebounds in 26 minutes at Charlotte

Sabally's 2021-22 Game-by-Game

				Tot	al	3-Poir	iters	Free th	rows		Rebou	nds								
Opponent	Date	gs	min	fg-fga	pct	3fg-fga	pct	ft-fta	pct	off	def	tot	avg	pf	а	t/o	blk	stl	pts	av
TRINITY (TX)	11/09/21		12	2-7	.286	0-1	.000	1-1	1.000	1	3	4	4.0	1	0	2	0	1	5	5.
at Oklahoma	11/12/21		6	0-0	.000	0-0	.000	0-0	.000	0	1	1	2.5	0	0	0	0	0	0	2.5
A&M-CORPUS CHRISTI	11/21/21		11	2-2	1.000	0-0	.000	0-0	.000	0	0	0	1.7	0	0	0	0	0	4	3.0
LAMAR UNIVERSITY	11/24/21	2	7	0-2	.000	0-1	.000	0-0	.000	2	0	2	1.8	0	0	1	0	0	0	2.3
ST. MARY'S (TX)	11/29/21	*	8	1-2	.500	0-0	.000	0-0	.000	2	1	3	2.0	0	0	0	0	0	2	2.2
at Grand Canyon	12/02/21	1	15	2-2	1.000	0-0	.,000	0-0	.000	1	2	3	2.2	0	0	0	0	0	4	2.5
vs Sam Houston State	12/11/21	*	17	0-1	.000	0-0	.000	0-0	.000	0	1	1	2.0	0	1	0	0	0	0	2.1
UTRGV	12/17/21	*	11	0-2	.000	0-1	.000	0-0	.000	1	1	2	2.0	1	0	2	0	0	0	1.5
at Illinois St.	12/21/21	*	20	0-4	.000	0-2	.000	0-0	.000	4	3	7	2.6	1	1	0	0	0	0	1.7
at UAB	01/01/22		5	0-0	.000	0-0	.000	0-0	.000	1	0	1	2.4	0	0	1	0	0	0	1.5
DALLAS CHRISTIAN	01/03/22		15	5-7	.714	4-4	1.000	1-2	.500	2	4	6	2.7	0	2	2	2	0	15	2.7
LOUISIANA TECH	01/08/22		17	3-5	.600	2-3	.667	2-2	1,000	0	0	0	2,5	0	0	0	0	0	10	3.3
at Old Dominion	01/13/22	×	22	1-6	.167	0-3	.000	0-0	.000	1	1	2	2.5	3	0	1	1	0	2	3.2
at Charlotte	01/15/22	10	26	2-10	.200	0-2	.000	2-4	.500	5	7	12	3.1	1	0	1	1	1	6	3.4
at UTEP	01/20/22	*	24	1-9	.111	0-3	.000	0-0	.000	1	2	3	3.1	0	0	3	0	0	2	3.3
UTEP	01/23/22	2	16	1-3	.333	1-1	1,000	0-0	.000	1	2	3	3.1	1	0	1	0	0	3	3.3
FIU	01/27/22		9	0-0	.000	0-0	.000	0-0	.000	0	0	0	2.9	0	0	0	0	0	0	3.1
Totals		10	241	20-62	.323	7-21	.333	6-9	.667	22	28	50	2.9	8	4	14	4	2	53	3.1
Games played: 17									game: 2.9	9										
Minutes/game: 14.2								sists/ga												
Points/game: 3.1									game: 0.8											
FG Pct: 32.3							As	sist/turn	over ratio	: 0.3										

Sabally's Career Stats

			Total		3-Point		F-Throw	s		Rebo	unds								Scori	ng
Season	gp-gs	min/avg	fg-fga	pct	fg-fga	pct	ft-fta	pct	off	def	tot	avg	pf	fo	ast	to	blk	stl	pts	avg
2021-22	17-10	241/14.2	20-62	.323	7-21	.333	6-9	.667	22	28	50	2.9	8	0	4	14	4	2	53	3.1
TOTAL	17-10	241/14.2	20-62	.323	7-21	.333	6-9	.667	22	28	50	2.9	8	0	4	14	4	2	53	3.1



Points 27 vs. Denver (11/16/21)

Rebounds

5 vs. USM (1/6/22)

Field Goals Made 10 vs. Denver (11/16/21)

Field Goal Attempts 24 vs. FAU (1/29/22)

3-Pt Field Goals Made 5, twice, last vs. Dallas Christian (1/3/22)

3-Pt Field Goal Attempts

11 vs. FIU (1/27/22) Free Throws Made 6 vs. USM (1/6/22)

Free Throw Attempts vs. USM (1/6/22)

<u>Assists</u>

4, 3x, last vs. Lamar (11/24/21)

<u>Steals</u>

3, twice, last vs. TAMU-CC (11/21/21) **Blocked Shots**

1 vs. TAMUC (11/15/21)

Minutes 36 vs. FAU (1/29/22)

Career Highs

Points

vs. Denver (11/16/21)

Rebounds

6, 3x, last at FIU (2/6/21) Field Goals Made

10 vs. Denver (11/16/21)

Field Goal Attempts

19 vs. Denver (1 1/16/21)

3-Pt Field Goals Made , twice last vs. Dallas Christian

3-Pt Field Goal Attempts

11 vs. FIU (1/27/2)

Free Throws Made 5 vs. Southern Miss (1/23/21)

Free Throw Attempts

6, twice, last vs. Southern Miss (1/23/21)

FG Pct: 37.1

3FG Pct: 37.5

FT Pct: 78.7

Assists 6 vs. SW Adventist (3/4/21)

Steals

4 vs. SW Adventist (3/4/21)

Blocked Shots 1, 4x, last vs. TAMUC (11/15/21)

21 • JORDAN IVY-CURRY

6-2 • 175 • SOPHOMORE - 1L • GUARD LA MARQUE, TEXAS / LA MARQUE HS

As a Sophomore

- Had a new career high with 19 points over 25 minutes, adding two assists and two steals in a season-opening win over Trinity
- Reached double figures for the second straight game to open the year, going for 10 points on 3 of 15 shooting at Oklahoma
- Had 14 points and four assists in 32 minutes vs. Texas A&M-Commerce
- Splashed a career-high 27 points on 10 of 19 shooting and 5 of 9 from deep in a win over Denver, adding four rebounds and three steals
- Had nine points and four assists in 35 minutes of a comeback win over IUPUI
- Went for 21 points, four rebounds, three assists and three steals vs. Texas A&M-Corpus Christi
- Had 13 points and four assists in 33 minutes in a win over Lamar
- Had five points and three rebounds in 19 minutes in a win over St. Mary's
- Went for 16 points, with four rebounds, three assists and one steal in 34 minutes of a win over Sam Houston in a return to the Greater Houston area at the Toyota Center
- Missed UTSA's game vs. UTRGV at at Illinois State due to UTSA COVID-19 Health and Safety Protocols
- Had a team-leaing 17 points in 18 minutes vs. Dallas Christian, sinking five 3-pointers
- Went for 23 points and five rebounds in 31 minutes vs. Southern Miss
- Splashed 22 points with three assists vs. Louisiana Tech on Jan. 8
- Missed UTSA's games at ODU, at Charlotte and at UTEP due to UTSA COVID-19 Health and Safety Protocols
- Returned to the court after missing four games to go for 17 points, four reboudns and three assists in 34 minutes vs. FIU
- Had a game-high 19 points, including three 3-pointers, vs. FAU

lvy-Curry's 2021-22 Game-by-Game

				Total		3-Poin	ters	Free th	rows		Rebou	nds								
Opponent	Date	gs	min	fg-fga	pct	3fg-fga	pct	ft-fta	pct	off	def	tot	avg	pf	а	ťο	blk	stl	pts	avg
TRINITY (TX)	11/09/21	×	25	6-12	.500	3-5	.600	4-4	1.000	1	0	1	1.0	1	2	0	0	2	19	19.0
atOklahoma	11/12/21	*	25	3-15	.200	14	.250	3-4	.750	0	3	3	2.0	0	0	1	0	1	10	14.5
TEX. A&M-COMMERCE	11/15/21	*	32	6-16	.375	1-4	.250	0-0	.000	1	1	2	2.0	2	4	6	1	1	13	14.0
DENVER	11/16/21	*	34	10-19	.526	5-9	.556	2-3	.667	1	3	4	2.5	1	1	4	0	3	27	17.3
IUPUI	11/17/21	*	35	3-14	.214	2-7	.286	1-2	.500	1	0	1	2.2	0	4	1	0	0	9	15.6
A&M-CORPUS CHRISTI	11/21/21	*	32	7-16	.438	3-6	.500	4-4	1.000	11	3	4	2.5	3	3	4	0	3	21	16.5
LAMAR UNIVERSITY	11/24/21	*	33	4-8	.500	1-3	.333	4-4	1.000	0	3	3	2.6	0	4	2	0	1	13	16.0
ST. MARY'S (TX)	11/29/21	1	19	2-7	.286	1-1	1.000	0-0	.000	0	3	3	2.6	0	3	4	0	0	5	14.6
at Grand Canyon	12/02/21	*	30	3-13	.231	2-8	.250	0-0	.000	3	0	3	2.7	3	2	3	0	1	8	13.9
vs Sam Houston State	12/11/21	18.	34	6-14	.429	2-6	.333	2-2	1.000	1	3	4	2.8	2	3	4	0	1	16	14.1
at UAB	01/01/22	*	20	3-10	.300	2-7	.286	1-2	.500	0	0	0	2.5	3	0	2	0	0	9	13.6
DALLAS CHRISTIAN	01/03/22	*	18	5-13	385	5-10	.500	2-2	1,000	0	11	1	2.4	0	2	2	1	2	17	13.9
SOUTHERN MISS.	01/06/22	*	31	7-18	.389	3-8	.375	6-7	.857	1	4	5	2.6	2	0	2	0	1	23	14.6
LOUISIANA TECH	01/08/22		29	9-17	.529	2-6	.333	2-7	.286	0	3	3	2.6	0	1	1	0	0	22	15.1
FIU	01/27/22	*	34	5-16	.313	3-11	.273	4-4	1.000	1	3	4	2.7	0	3	2	0	1	17	15.3
FLA. ATLANTIC	01/29/22	1	36	7-24	.292	3-9	.333	2-2	1.000	2	-10	3	2.8	2	3	4	0	0	19	15.5
Totals		16	467	86-232	.371	39-104	.375	37-47	.787	13	31	44	2.8	19	35	39	2	17	248	15.5
Games played: 16							Re	ehounds/	game: 2.8	3										
Minutes/game: 29.2								sists/gar		-										
Points/game: 15.5									game:2.4	!										

Ivy-Curry's Career Stats

Steals/game: 1.1

Blocks/game: 0.1

Assist/turnover ratio: 0.9

			Total		3-Point		F-Throw	s		Rebo	unds							ī	Scori	ng
Season	gp-gs	min/avg	fg-fga	pct	fg-fga	pct	ft-fta	pct	off	def	tot	avg	pf	fo	ast	to	blk	stl	pts	avg
2020-21	26-11	520/20.0	67-167	.401	24-64	.375	28-41	.683	38	34	72	2.8	44	1	40	21	3	19	186	7.2
2021-22	16-16	467/29.2	86-232	.371	39-104	.375	37-47	.787	13	31	44	2.8	19	0	35	39	2	17	248	15.5
TOTAL	42-27	987/23.5	153-399	.383	63-168	.375	65-88	.739	51	65	116	2.8	63	1	75	60	5	36	434	10.3
IOIAL	42-27	987/23.5	153-399	.383	63-168	.3/5	65-88	./39	51	65	116	2.8	63	1	/5	60	5	36	434	,



Points 12 at ISU (12/21/21)

Rebounds

vs. Dallas Christian (1/3/22)

Field Goals Made

4 at Charlotte (1/15/22)

Field Goal Attempts

14 at Charlotte (1/15/22) 3-Pt Field Goals Made

1, 3x, last vs. Dallas Christian (1/3/22)

3-Pt Field Goal Attempts

7 at Charlotte (1/15/22) Free Throws Made

6, twice, last at ISU (12/21/21)

Free Throw Attempts

10 at ISU (12/21/21) Assists

6 vs. Dallas Christian (1/3/22)

<u>Steals</u> 2 at ISU (12/21/21)

Blocked Shots

2 vs. Lamar (11/24/21)

Minutes

30 at Charlotte (1/15/22)

Career Highs

Points

12 at ISU (12/21/21)

<u>Rebounds</u>

9 vs. Dallas Christian (1/3/22)

Field Goals Made 4 at Charlotte (1/15/22)

Field Goal Attempts

14 at Charlotte (1/15/22)

3-Pt Field Goals Made

3x, last vs. Dallas Christian (1/3/22)

3-Pt Field Goal Attempts
7 at Charlette 11/35 (25) at Charlotte (1/15/22)

Free Throws Made

6, twice, last at ISU (12/21/21)

Free Throw Attempts

10 at ISU (12/21/21)

<u>Assists</u>

6 vs. Dallas Christian (1/3/22)

Steals

2 at ISU (12/21/21) **Blocked Shots**

2 vs. Lamar (11/24/21)

Minutes 30 at Charlotte (1/15/22)

22 • CHRISTIAN TUCKER

6-3 • 170 • Freshman - HS • Guard CHANDLER, ARIZ. / GILBERT PERRY HS

As a Freshman (2021-22)

- Made collegiate debut with 12 minutes including nine first-half minnutes in an outing vs. Texas A&M-Commerce, with a steal and three points
- Played five minutes with two points in a win over Denver and six minutes vs. IUPUI
- Turned in the best game of his youthful career, going for nine points and two blocks in 12 minutes, including a 6 of 7 stretch from the free-throw line
- Played a career-high 18 minutes off the bench in a win over St. Mary's, scoring five points with a rebound and a steal
- Played 14 minutes at Grand Canyon, a school he grew up near and where his father played, sinking a pair at the line and dishing out two assists
- Logged a career-high 25 minutes with eight points and a career-high four rebounds vs. UTRGV
- Had the best game of his youthful career, collecting 12 points, four rebounds, two steals and two assists in a career-high 29 minutes at Illinois State
- Dished out six assists and had a career-high nine rebounds in 24 minutes vs. Dallas Christian
- Made second straight start vs. Southern Miss, collecting four points and four rebounds in 24
- Reached double figures in scoring for the second time in his career with 10 points at Charlotte
- Returned to the court in the finale vs. UTEP after missing two games due to COVID-19 protocols

Tucker's 2021-22 Game-by-Game

				Total		3-Poin	ters	Free th	rows		Rebou	nds								
Opponent	Date	gs	min	fg-fga	pct	3fg-fga	pct	ft-fta	pct	off	def	tot	avg	pf	а	t/o	blk	stl	pts	avg
TEX. A&M-COMMERCE	11/15/21		12	1-2	.500	0-0	.000	1-2	.500	0	1	1	1.0	4	0	1	0	1	3	3.0
DENVER	11/16/21		5	1-2	.500	0-1	.000	0-0	.000	0	0	0	0.5	2	0	1	0	0	2	2.5
IUPUI	11/17/21		6	0-2	.000	0-0	.000	0-0	.000	0	0	0	0.3	1	0	2	0	0	0	1.7
A&M-CORPUS CHRISTI	11/21/21		2	0-2	.000	0-0	.000	0-0	.000	0	0	0	0.3	1	0	0	0	0	0	1.3
LAMAR UNIVERSITY	11/24/21		12	1-2	.500	1-1	1.000	6-7	.857	0	0	0	0.2	2	0	0	2	0	9	2.8
ST. MARY'S (TX)	11/29/21		18	1-3	.333	0-1	.000	3-4	.750	0	1	1	0.3	0	0	2	0	1	5	3.2
at Grand Canyon	12/02/21		14	0-1	.000	0-0	.000	2-2	1.000	0	0	0	0.3	3	2	0	0	0	2	3.0
vs Sam Houston State	12/11/21		4	0-0	.000	0-0	.000	0-0	.000	0	0	0	0.3	0	0	1	0	1	0	2.6
UTRGV	12/17/21		25	3-6	.500	1-3	.333	1-1	1.000	1	3	4	0.7	1	0	1	0	0	8	3.2
at Illinois St.	12/21/21		29	3-4	.750	0-0	.000	6-10	.600	0	4	4	1.0	4	2	4	0	2	12	4.1
at UAB	01/01/22		15	1-2	.500	0-0	.000	0-0	.000	0	0	0	0.9	1	1	1	1	0	2	3.9
DALLAS CHRISTIAN	01/03/22	1	24	1-7	.143	1-5	.200	2-2	1.000	0	9	9	1.6	1	6	3	1	1	5	4.0
SOUTHERN MISS.	01/06/22	*	24	1-4	.250	0-0	.000	2-2	1.000	2	2	4	1.8	2	2	0	0	1	4	4.0
LOUISIANA TECH	01/08/22	4	21	1-3	.333	0-1	.000	0-0	,000	1	2	3	1.9	1	3	2	0	0	2	3.9
at Old Dominion	01/13/22	*	26	1-6	.167	0-1	.000	2-2	1.000	0	2	2	1.9	1	3	3	0	0	4	3.9
at Charlotte	01/15/22	4	30	4-14	.286	0-7	.000	2-2	1.000	0	2	2	1.9	1	2	2	1	0	10	4.3
UTEP	01/23/22		24	0-6	.000	0-2	.000	3-6	.500	0	2	2	1.9	1	2	1	0	1	3	4.2
FLA. ATLANTIC	01/29/22		1	0-0	.000	0-0	.000	0-0	.000	0	0	0	1.8	0	0	1	0	0	0	3.9
Totals		5	292	19-66	.288	3-22	.136	30-40	.750	4	28	32	1.8	26	23	25	5	8	71	3.9

Games played: 18 Minutes/game: 16.2 Points/game: 3.9 FG Pct: 28.8 3FG Pct: 13.6 FT Pct: 75.0

Rebounds/game: 1.8 Assists/game: 1.3 Turnovers/game: 1.4 Assist/turnover ratio: 0.9 Steals/game: 0.4 Blocks/game: 0.3

Tucker's Career Stats

			Total		3-Point		F-Throw	s		Rebo	unds								Scori	ng
Season	gp-gs	min/avg	fg-fga	pct	fg-fga	pct	ft-fta	pct	off	def	tot	avg	pf	fo	ast	to	blk	stl	pts	avg
2021-22	18-5	292/16.2	19-66	.288	3-22	.136	30-40	.750	4	28	32	1.8	26	0	23	25	5	8	71	3.9
TOTAL	18-5	292/16.2	19-66	.288	3-22	.136	30-40	.750	4	28	32	1.8	26	0	23	25	5	8	71	3.9



Points 26 at UAB (1/1/22)

Rebounds

13 vs. LA Tech (1/8/22)

Field Goals Made

12 at UAB (1/1/22) **Field Goal Attempts**

23 at UAB (1/1/22)

3-Pt Field Goals Made

1 at Grand Canyon (12/2/21)

3-Pt Field Goal Attempts 3 at Oklahoma (11/12/21)

Free Throws Made

6, twice, last vs. Sam Houston (12/11/21)

Free Throw Attempts 8 vs. St. Mary's (11/29/21)

<u>Assists</u>

3 vs. Denver (11/16/21)

<u>Steals</u> 3 vs. USM (1/6/22) Blocked Shots

3 vs. Sam Houston (12/11/21)

<u>Minutes</u>

35 vs. FIU (1/27/22)

Career Highs

Points 26, twice, last at UAB (1/1/22)

Rebounds 15 at ODU (2/6/20)

Field Goals Made

13 vs. FAU (2/12/21)

Field Goal Attempts 23 at UAB (1/1/22)

3-Pt Field Goals Made

1 at Grand Canyon (12/2/21)

3-Pt Field Goal Attempts 3 at Oklahoma (11/12/21)

Free Throws Made

6, twice, last vs. Sam Houston (12/11/21)

Free Throw Attempts

8 vs. St. Mary's (11/29/21)

<u>Assists</u>

3, twice, last vs. Denver (11/16/21)

<u>Steals</u>

3 vs. USM (1/6/22)

Blocked Shots

5 vs. Southern Miss (1/22/21)

24 • JACOB GERMANY

6-11 • 235 • JUNIOR - 2L • CENTER KINGSTON, OKLA. / KINGSTON HS

As a Junior (2021-22)

- Went for his second career 20+ point game in the season opener vs. Trinity, collecting 24 points with three rebounds, 10 made buckets and two blocks
- Had six points and two rebounds at Oklahoma
- Chipped in five points and six rebounds vs. Texas A&M-Commerce
- Played 30 minutes with 17 points and eight rebounds vs. Denver, dishing out three assists from the
- Grabbed four rebounds with 15 points in 25 minutes vs. IUPUI
- Had a pair of steals vs. Texas A&M-Corpus Christi, owning five points and three boards
- Played 22 minutes with 13 points and four rebounds in a win over Lamar, including 10 points in the second half
- Despite battling foul trouble, played 19 minutes with 18 points and four rebounds in a win over St. Mary's
- Went for 18 points and 10 rebounds in 29 minutes at Grand Canyon, connecting on his first career 3-pointer and going 7 of 16 from the field
- Had 14 points, and a team-leading eight rebounds, adding three blocks and two assists in 30 minutes in a win over Sam Houston, going 6 of 6 from the line
- Battled cramps in UTSA's loss to UTRGV but went for 16 points, nine rebounds and two blocks in
- Had 17 points, five rebounds and a block in 30 minutes at Illinois State
- Had second double-double of the year at UAB, going for a career-high 26 points with six boards
- Went for 10 points and seven rebounds in 22 minutes vs. Dallas Christian
- Had 10 points and nine rebounds vs. Southern Miss
- Went for his third double-double of the year with 17 points and 13 rebounds vs. Louisiana Tech
- Had 12 points and seven boards in 29 minutes at ODU
- Went for his fourth double-double of the year with 21 points and 10 rebounds at UTEP
- Had his fifth double-double of the year with 23 points and 11 rebounds vs. FIU
- Earned second consecutive double-double with 11 points and 10 rebounds vs. FAU

Germany's 2021-22 Game-by-Game

				Total																
Opponent	Date	gs	min	fg-fga	pct	3fg-fga	pct	ft-fta	pct	off	def	tot	avg	pf	a	t/o	blk	stl	pts	avg
TRINITY (TX)	11/09/21	*	19	10-15	.667	0-0	.000	4-4	1.000	2	1	3	3.0	1	0	0	2	0	24	24.0
at Oklahoma	11/12/21		23	3-10	300	0-3	.000	0-0	.000	1	1	2	2.5	1	0	2	1	0	6	15.0
TEX. A&M-COMMERCE	11/15/21	*	26	1-3	.333	0-0	.000	3-6	.500	2	4	6	3.7	3	0	1	1	0	5	11.7
DENVER	11/16/21	*	30	6-13	.462	0-1	.000	5-7	714	3	5	B	4.8	2	3	2	0	0	17	13.0
IUPUI	11/17/21	*	25	6-11	.545	0-0	.000	3-4	.750	1	3	4	4.6	1	2	2	1	0	15	13.4
A&M-CORPUS CHRISTI	11/21/21	(*)	17	2-7	286	0-0	000	1-2	500	1	2	3	43	3	0	2	1	2	5	12.0
LAMAR UNIVERSITY	11/24/21	*	22	5-8	.625	0-1	.000	3-3	1.000	1	3	4	4.3	3	1	1	0	2	13	12.1
ST. MARY'S (TX)	11/29/21		19	6-11	545	0-0	.000	6-8	750	2	2	4	4.3	4	0	2	1	2	18	12.9
at Grand Canyon	12/02/21	*	29	7-16	.438	1-2	.500	3-3	1.000	6	4	10	4.9	2	1	3	0	0	18	13.4
vs Sam Houston State	12/11/21		30	4-6	.500	0-0	.000	6-6	1.000	0	8	В	5.2	0	2	3	3	0	14	13.5
UTRGV	12/17/21	*	25	5-14	.357	0-0	.000	6-6	1.000	5	4	9	5.5	0	0	2	2	0	16	13.7
at Illinois St.	12/21/21		30	7-14	500	0-1	.000	3-6	.500	4	1	5	5.5	4	.0	2	1	1	17	14.0
at UAB	01/01/22	*	34	12-23	.522	0-0	.000	2-4	.500	4	6	10	5.8	2	0	1	1	0	26	14.9
DALLAS CHRISTIAN	01/03/22	+	22	5-9	.556	0-0	.000	0-0	.000	4	3	7	5,9	0	1	3	0	2	10	14.6
SOUTHERN MISS.	01/06/22	*	30	4-10	.400	0-0	.000	2-4	.500	3	6	9	6.1	0	0	3	0	3	10	14.3
LOUISIANA TECH	01/08/22		25	7-14	500	0-0	.000	3-4	.750	5	8	13	6.6	2	.0	3	0	0	17	14.4
at Old Dominion	01/13/22	*	29	4-11	.364	0-0	.000	4-4	1.000	0	7	7	6.6	1	0	1	0	0	12	14.3
at Charlotte	01/15/22	(+)	26	2-9	222	0-0	.000	0-0	.000	2	3	5	6.5	3	1	3	1	0	4	13.7
at UTEP	01/20/22	*	27	9-18	.500	0-1	.000	3-8	.375	4	6	10	6.7	1	0	2	1	1	21	14.1
UTEP	01/23/22		30	3-12	250	0-0	.000	0-0	.000	3	1	4	6.6	3	0	3	1	0	6.	13.7
FIU	01/27/22	*	35	10-18	.556	0-0	.000	3-5	.600	5	6	11	6.8	1	1	1	1	0	23	14.1
FLA: ATLANTIC	01/29/22		26	5-11	.455	0-0	.000	1-3	.333	5	5	10	6.9	-4	0	3	2	0	11	14.0
Totals		22	579	123-265	.464	1-9	.111	61-87	.701	63	89	152	6.9	41	12	45	20	13	308	14.0
Games played: 22 Minutes/game: 26.3 Points/game: 14.0 FG Pct: 46.4 3FG Pct: 11.1 FT Pct: 70.1							As Tu As	ssists/gai irnovers/	/game:2.0 over ratio ne:0.6)										

Germany's Career Stats

			Total		3-Point		F-Throw	s		Rebo	unds								Scori	ng
Season	gp-gs	min/avg	fg-fga	pct	fg-fga	pct	ft-fta	pct	off	def	tot	avg	pf	fo	ast	to	blk	stl	pts	avg
2019-20	31-10	493/15.9	74-133	.556	0-1	.000	21-40	.525	40	100	140	4.5	50	3	9	23	25	15	169	5.5
2020-21	26-24	550/21.2	112-228	.491	0-0	.000	45-61	.738	59	97	156	6.0	45	0	11	21	30	5	269	10.3
2021-22	22-22	579/26.3	123-265	.464	1-9	.111	61-87	.701	63	89	152	6.9	41	0	12	45	20	13	308	14.0
TOTAL	79-56	1622/20.5	309-626	.494	1-10	.100	127-188	.676	162	286	448	5.7	136	3	32	89	75	33	746	9.4



32 • ISAIAH ADDO-ANKRAH

6-6 • 200 • SOPHOMORE - 1L • GUARD HOUSTON, TEXAS / SECOND BAPTIST HS

As a Sophomore (2021-22)

- Played the final five minutes in UTSA's season-opening win over Trinity, grabbing a rebound
- Played in his first career road game at Oklahoma, logging three minutes and sinking a free throw
- With UTSA shorthanded vs. UTRGV, played three minutes off the bench
- Played two minutes at Illinois State
- Had a career-high five points in 13 minutes vs. Dallas Christian
- Splashed a 3-pointer at Charlotte
- Was a story of UTSA's game at UTEP as he came off the bench for a shorthanded UTSA roster to bang three 3-pointers and play a career-high 17 minutes
- Played a career high 24 minutes and nailed a 3-pointer in the finale vs. UTEP
- Set a new career high with 25 minutes and six rebounds vs. FIU
- Drilled a pair of 3-pointers in 16 minutes vs. FAU, grabbing three rebounds

Season Highs

Points 9 at UTEP (1/20/22) Rebounds 6 vs. FIU (1/27/22)

Field Goals Made
3 at UTEP (1/20/22)

3-Pt Field Goal Attempts 5 at UTEP (1/20/22)

Free Throws Made

2 vs. Dallas Christian (1/3/22)

Free Throws Attompts

Free Throw Attempts
2 vs. Dallas Christian (1/3/22)
Assists

1 vs. UTEP (1/23/22)

<u>Steals</u>
1, twice, last vs. UTEP (1/23/22)

Blocked Shots
1 vs. Dallas Christian (1/3/22)
Minutes

25 vs. FIU (1/27/22)

Career Highs

Points
9 at UTEP (1/20/22)
Rebounds

6 vs. FIU (1/27/22) Field Goals Made

3, twice, last at UTEP (1/20/22)
Field Goal Attempts
6, 3x, last vs. FIU (1/27/22)

3-Pt Field Goals Made
3 at UTEP (1/20/22)

3-Pt Field Goal Attempts 5 at UTEP (1/20/22)

Free Throws Made 2, twice, last vs. Dallas Christian (1/3/22)

Free Throw Attempts
2, twice, last vs. Dallas Christian
(1/3/22)

Assists
1 vs. UTEP (1/23/22)

Steals

1, twice, last at UTEP (1/20/22)

Blocked Shots
1 vs. Dallas Christian (1/3/22)

<u>Minutes</u> 25 vs. FIU (1/27/22) Addo-Ankrah's 2021-22 Game-by-Game

					÷	#32 Isa	iah Ad	do-Anl	krah											
				Tot	al	3-Poir	nters	Free th	rows		Rebou	nds								
Opponent	Date	gs	min	fg-fga	pct	3fg-fga	pct	ft-fta	pct	off	def	tot	avg	pf	а	t/o	blk	stl	pts	avg
TRINITY (TX)	11/09/21		5	0-0	.000	0-0	.000	0-0	.000	0	1	1	1.0	0	0	0	0	0	0	0.0
atOklahoma	11/12/21		3	0-1	.000	0-1	.000	1-1	1.000	0	0	0	0.5	0	0	0	0	0	1	0.5
UTRGV	12/17/21		3	0-1	.000	0-1	.000	0-0	.000	0	0	0	0.3	1	0	0	0	0	0	0.3
at Illinois St.	12/21/21		2	0-0	.000	0-0	.000	0-0	.000	0	0	0	0.3	0	0	0	0	0	0	0.3
at UAB	01/01/22		2	0-0	.000	0-0	.000	0-0	.000	0	0	0	0.2	0	0	0	0	0	0	0.2
DALLAS CHRISTIAN	01/03/22		13	1-6	.167	1-4	.250	2-2	1.000	0	1	1	0.3	0	0	1	1	0	.5	1.0
at Old Dominion	01/13/22		1	0-0	.000	0-0	.000	0-0	.000	0	0	0	0.3	0	0	0	0	0	0	0.9
at Charlotte	01/15/22		2	1-1	1.000	1-1	1.000	0-0	.000	0	1	1	0.4	0	0	0	0	0	3	1.1
at UTEP	01/20/22		17	3-6	.500	3-5	.600	0-0	.000	1	1	2	0.6	1	0	1	0	1	9	2.0
UTEP	01/23/22		24	1-4	250	14	.250	0-0	.000	1	2	3	0.8	1	1	1	0	1	3	2.1
FIU	01/27/22		25	1-6	.167	0-4	.000	0-0	.000	1	5	6	1.3	1	0	0	0	0	2	2.1
FLA. ATLANTIC	01/29/22		16	2-5	.400	2-4	.500	0-0	.000	2	-1	3	1.4	1	1	1	0	0	6	2,4
Totals		0	113	9-30	.300	8-24	.333	3-3	1.000	5	12	17	1.4	5	2	4	1	2	29	2.4

Games played: 12 Minutes/game: 9.4 Points/game: 2.4 FG Pct: 30.0 3FG Pct: 33.3 FT Pct: 100.0 Rebounds/game: 1.4 Assists/game: 0.2 Turnovers/game: 0.3 Assist/turnover ratio: 0.5 Steals/game: 0.2 Blocks/game: 0.1

Addo-Ankrah's Career Stats

2020-21 6-0 17/2.8 4-7 .571 1.3 .333 2-2 1.000 0 2 2 0.3 0 0 0 1 0 1 11 1				Total		3-Point		F-Throw	s		Rebo	unds								Scori	ng
	Season	gp-gs	min/avg	fg-fga	pct	fg-fga	pct	ft-fta	pct	off	def	tot	avg	pf	fo	ast	to	blk	stl	pts	avg
2021-22 12-0 113/9 4 9-30 300 8-24 333 3-3 1000 5 12 17 1 4 5 0 2 4 1 2 29 2	2020-21	6-0	17/2.8	4-7	.571	1-3	.333	2-2	1.000	0	2	2	0.3	0	0	0	1	0	1	11	1.8
	2021-22	12-0	113/9.4	9-30	.300	8-24	.333	3-3	1.000	5	12	17	1.4	5	0	2	4	1	2	29	2.4
TOTAL 18-0 130/7.2 13-37 .351 9-27 .333 5-5 1.000 5 14 19 1.1 5 0 2 5 1 3 40 2	TOTAL	18-0	130/7.2	13-37	.351	9-27	.333	5-5	1.000	5	14	19	1.1	5	0	2	5	1	3	40	2.2



SEASON/CAREER SNAPSHOT

SEASON STATISTICS

CAREER STATISTICS

SUMMARY		min/g f	g% 3fg%	ft%	r/g		l blk	pts/g	gp-gs	min/g	fg%	3fg%	ft%	r/g	a/g	stl	blk	pts/g
Jordan Ivy-Curry	16-16	29.2 .3	375 .375	.787	2.8	2.2 1	7 2	15.5	42-27	23.5	.383	.375	.739	2.8	1.8	36	5	10.3
Dhieu Deing	15-13	28.3 .3	352 .282	.750	5.7	1.3 2	3 3	15.1	15-13	28.3	.352	.282	.750	5.7	1.3	23	3	15.1
JacobGermany	22-22	26.3 .4	164 .111	.701	6.9	0.5 1	3 20	14.0	79-56	20.5	.494	.100	.676	5.7	0.4	33	75	9.4
Cedrick Alley Jr.			342 .291	.686	6.8	1.7 1		9.3	39-30	23.3	.378		.742	5.3	1.2	34	14	7.4
Darius McNeill			132 .192	.852	2.4	1.6 1	4 4	6.5	19-12	22.4	.432		.852	2.4	1.6	14	4	6.5
Aleu Aleu			33 .294	.813	2.4		3 0	4.2	10-4	15.1	.333		.813	2.4	0.8	3	0	4.2
Christian Tucker	18-5		288 .136	.750	1.8		8 5	3.9	18-5	16.2	.288		.750	1.8	1.3	8	5	3.9
LaminSabally			323 .333	.667	2.9		2 4	3.1	17-10	14.2	.323		.667	2.9	0.2	2	4	3.1
Lachlan Bofinger			39 .000	.320	4.2		9 8	3.0	39-5	12.0	.474		.345	3.8	0.7	20	15	3.1
Erik Czumbel			310 .143	.615	2.4		7 5	2.9	79-37	22.6	.364		.750	2.0	1.7	36	9	3.8
Phoenix Ford			71 .200	.227	3.4		6 4	2.8	51-5	10.9	.461		.439	2.7	0.3	12	6	2.0
Josh Farmer			319 .167	.636	2.6		2 3	2.6	15-0	10.5	.319		.636	2.6	0.1	2	3	2.6
IsaiahAddo-Ankrah	12-0		300 .333	1.000	1.4		2 1	2.4	18-0	7.2	.351		1.000	1.1	0.1	3	1	2.2
Artan Jabbar	4-0		300 .143	.000	0.5		0 0	1.8	10-0	4.5	.250		.000	0.6	0.3	0	0	1.3
7 ii tari babbai	10	0.0 .0	.110	.000	0.0	0.0	0	1.0	1 10 0	1.0	.200	.100	.000	0.0	0.0	U	J	1.0
SCORING	fg-fga	fg%	3fg-fga	3fg%	ft-fta	ft%	pts	pts/g	fg-fga	fg	% 3	fg-fga	3fg%	ft-fta		ft%	pts	pts/g
Jordan Ivy-Curry	86-232		39-104	.375	37-47	.787	248	15.5	153-399			3-168	.375	65-88		39	434	10.3
Dhieu Deing	77-219		33-117	.282	39-52	.750	226	15.1	77-219			3-117	.282	39-52		50	226	15.1
JacobGermany	123-265	.464	1-9	.111	61-87	.701	308	14.0	309-626			1-10	.100	127-188	.6	76	746	9.4
Cedrick Alley Jr.	50-146			.291	24-35	.686	140	9.3	105-278			4-108	.315	46-62		42	290	7.4
Darius McNeill	48-111	.432		.192	23-27	.852	124	6.5	48-111	.43		5-26	.192	23-27		52	124	6.5
Aleu Aleu	12-36	.333	5-17	.294	13-16	.813	42	4.2	12-36	.33	33	5-17	.294	13-16	.8	13	42	4.2
Christian Tucker	19-66	.288	3-22	.136	30-40	.750	71	3.9	19-66	.28	38	3-22	.136	30-40	.7	50	71	3.9
LaminSabally	20-62	.323	7-21	.333	6-9	.667	53	3.1	20-62	.3	23	7-21	.333	6-9	.6	67	53	3.1
Lachlan Bofinger	29-66	.439	0-6	.000	8-25	.320	66	3.0	55-116	.4	74	0-9	.000	10-29	.3	45	120	3.1
Erik Czumbel Trik Czumbel	22-71	.310	4-28	.143	16-26	.615	64	2.9	96-264	.30	64 5	4-162	.333	54-72	.7	50	300	3.8
Phoenix Ford	24-51	.471	1-5	.200	5-22	.227	54	2.8	41-89	.40	31	1-5	.200	18-41	.4	.39	101	2.0
Josh Farmer	15-47	.319	2-12	.167	7-11	.636	39	2.6	15-47	.3	19	2-12	.167	7-11	.6	36	39	2.6
IsaiahAddo-Ankrah	9-30	.300	8-24	.333	3-3	1.000	29	2.4	13-37	.3	51	9-27	.333	5-5	1.0	00	40	2.2
Artan Jabbar	3-10	.300	1-7	.143	0-2	.000	7	1.8	5-20	.2	50	3-16	.188	0-2	.0	00	13	1.3
TOTALS	o-reb	d-reb	t-reb	pf	fo	ast	to	a/to	o-rel	o d	reb	t-reb	p pi	f fo	as	st	to	a/to
Jordan Ivy-Curry	13		44	19	0	35	39	0.9	5′		65	116			7		60	1.3
Dhieu Deina	22		85	24	0	20	28	0.7	22		63	85	24	0	2	0	28	0.7
JacobGermany	63			41	0	12	45	0.3	162		286	448			3		89	0.4
Cedrick Alley Jr.	33			25	0	25	21	1.2	65		142	207			4		44	1.1
Darius McNeill	9		45	31	0	30	22	1.4	9		36	45			3		22	1.4
AleuAleu	10			15	0	8	14	0.6	10		14	24				8	14	0.6
Christian Tucker	4			26	0	23	25	0.9	1		28	32			2		25	0.9
LaminSabally	22			8	0	4	14	0.3	22		28	50				4	14	0.3
Lachlan Bofinger	39			21	0	19	13	1.5	58		89	147			2		24	1.2
Erik Czumbel	4			48	0	47	17	2.8	12		148	160		-	13		76	1.8
Phoenix Ford	31			46	2	8	14	0.6	6		75	136			1		25	0.7
Josh Farmer	15			20	1	2	15	0.1	15		24	39		-		2	15	0.1
IsaiahAddo-Ankrah	5			5	Ö	2	4	0.5		5	14	19				2	5	0.4
Artan Jabbar	0			2	0	3	1	3.0			6	6				3	2	1.5
ritarroubbai	U		2	_	U	J		0.0		,	U	· ·		. 0		0	_	1.0