

UAB -	83		Re	cord: 20	-8 (11-	6)												
				FG	3P	FT	Re	ebou	Inds	Fo	uls	ТР	46	то	ST	Blo	cks	. /
NO.	Name		Min	M-A	M-A	M-A	OR	DR	тот	PF	FD	16	AS	10	51	BS	ва	+/-
5	KJ Buffen	F	30:52	6-9	2-3	2-3	0	2	2	2	2	16	2	1	0	1	0	8
15	Ty Brewer	F	27:38	6-11	0-1	0-0	5	2	7	2	0	12	1	1	1	1	0	-1
55	Trey Jemison	С	29:31	3-8	0-0	2-4	3	6	9	2	3	8	0	1	0	4	1	1
4	Eric Gaines	G	30:29	2-8	0-2	0-1	0	2	2	1	2	4	4	1	1	3	0	-5
10	Jordan Walker	G	29:12	8-19	4-9	5-6	0	4	4	4	5	25	4	0	1	0	2	5
12	Tony Toney		18:25	2-3	0-0	3-6	0	0	0	2	3	7	0	1	0	0	0	3
24	Efrem Johnson		12:35	1-2	1-1	0-0	0	1	1	3	0	3	0	0	0	0	0	7
0	Javian Davis		10:16	3-4	0-0	1-1	0	2	2	3	1	7	0	1	0	0	0	2
3	Tavin Lovan		11:02	0-0	0-0	1-2	0	1	1	1	1	1	0	0	2	0	0	5
Tear	Team								2			0		0				
Tota	Totals 31-64 7-16 14-						9	21	30	20	17	83	11	6	5	9	3	5
	Technical Fouls::NONE																	

	Shooti	ng By Pe	riod				
1 st	FG%	12-37	32.4%				
	3PT%	4-10	40.0%				
	FT%	7-11	63.6%				
2 nd	FG%	19-27	70.4%				
	3PT%	3-6	50.0%				
	FT%	7-12	58.3%				
GM	FG%	31-64	48.4%				
	3PT%	7-16	43.8%				
	FT%	14-23	60.9%				

Dead Ball Rebounds: 6, 1

UTSA	- 78		Re	cord: 8-	20 (2-1	5)												
				FG	3P	FT	Re	bou	Inds	Fo	uls	ΤР	46	то	ет	Blo	cks	. /
NO.	Name		Min	M-A	M-A	M-A	OR	DR	тот	PF	FD	IP	AS	10	51	BS	BA	+/-
14	Massal Diouf	F	15:45	2-3	0-0	1-2	3	3	6	1	2	5	0	2	0	2	0	12
0	John Buggs III	G	29:41	5-11	3-6	1-2	0	2	2	2	2	14	1	1	2	0	1	8
1	Japhet Medor	G	38:21	8-18	2-3	4-4	0	4	4	5	5	22	4	2	2	0	6	2
5	DJ Richards	G	28:41	3-11	2-8	6-8	1	7	8	1	5	14	0	2	0	0	0	6
20	Lamin Sabally	G	19:07	3-4	0-1	0-0	2	4	6	3	1	6	1	0	0	0	0	12
4	Josh Farmer		17:43	1-3	0-2	0-0	0	0	0	2	0	2	0	2	0	0	0	-18
22	Christian Tucker		17:09	0-1	0-1	1-2	0	1	1	2	1	1	1	1	1	1	0	-15
24	Jacob Germany		24:06	4-8	0-0	3-6	2	4	6	1	4	11	1	0	0	0	0	-17
25	Isaiah Addo-Ankrah		09:27	1-3	1-2	0-0	2	1	3	0	0	3	0	0	0	0	2	-15
Tear	n						5	1	6			0		2				
Totals 27-62 8-23 16-2							15	27	42	17	20	78	8	12	5	3	9	-5
Technical Fouls::NONE																		

Shooti	ng By Pe	eriod
1 st FG%	14-29	48.3%
3PT%	4-10	40.0%
FT%	9-16	56.3%
2 nd FG%	13-33	39.4%
3PT%	4-13	30.8%
FT%	7-8	87.5%
GM FG%	27-62	43.5%
3PT%	8-23	34.8%
FT%	16-24	66.7%

Dead Ball Rebounds: 6, 0

	UAB	UTSA								
			Points from	UAB UTSA		A Period by Period			Scorina	
Biggest lead	,	12 (1 st 15:49)	Turnovers	19	6		1st	2nd	TOT	
Best Scoring Run	13(1 st 10:15)	11(1 st 16:50)	Paint	36	34		0.5	40	-	
Lead Changes		7	Second Chance	10	15	UAB	35	48	83	
Times Tied		5	Fast Breaks	11	14	UTSA	44	37	78	
Time with Lead	05:56	30:26	Bench	18	17	0154	41	37	78	

BY GENTUS SPORTS



2022-23 Men's Basketball

Officials: John St. Clair, Shane Staggs, Brad Yorkovich

Period 1

UTSA	0 Buggs III J 1 Me	edor J	5 Richa	ards D	14 Diouf M	20 Sabally L
UAB	4 Gaines E 5 Bu	uffen K	10 Wal	ker J	15 Brewer T	55 Jemison T
Game Time	UTSA	S	Score	Diff		UAB
20:00	14 DIOUF M jumpball lost				55 JEMISON T jumpball w	<i>i</i> on
19:44	1 MEDOR J steal (1)				55 JEMISON T turnover ba	ad pass (1)
19:18	5 RICHARDS D foul drawn (1)				4 GAINES E foul shooting	(1 - 1)
19:18	5 RICHARDS D free throw 1 - 2 made (1)		1-0	1		
19:18	5 RICHARDS D free throw 2 - 2 made (2)		2-0	2		
19:04					15 BREWER T 2pt FG out missed	side the paint, step back jump shot
19:00	5 RICHARDS D defensive rebound (1)					
18:55	5 RICHARDS D 3pt FG , pull up jump shot made (5)		5-0	5		
18:32					55 JEMISON T 2pt FG in t	he paint, hook shot missed
18:26	5 RICHARDS D defensive rebound (2)					
18:22	5 RICHARDS D 2pt FG in the paint, driving layup miss	sed				
18:17	20 SABALLY L offensive rebound (1)					
18:17	20 SABALLY L 2pt FG second chance in the paint, lay (2)	yup made	7-0	7		
18:03					10 WALKER J 3pt FG , pu	ll up jump shot missed
17:56	5 RICHARDS D defensive rebound (3)					
17:49	1 MEDOR J 2pt FG in the paint, driving layup missed					
17:48	14 DIOUF M offensive rebound (1)					
17:47	14 DIOUF M 2pt FG second chance in the paint, layup	p made (2)	9-0	9		
17:46					Timeout 30 Sec	
17:46					4 GAINES E substitution of	ut
17:46					12 TONEY T substitution i	n
17:27					15 BREWER T 3pt FG , ju	mp shot missed
17:24	20 SABALLY L defensive rebound (2)					
17:24	20 SABALLY L foul drawn (1)				5 BUFFEN K foul persona	l (1 - 2)
17:07	5 RICHARDS D 3pt FG , jump shot missed					
17:04					55 JEMISON T defensive	rebound (1)
16:57					10 WALKER J 2pt FG in th	e paint, driving layup blocked
16:57	14 DIOUF M block (1)					
16:57	20 SABALLY L defensive rebound (3)					
16:50	1 MEDOR J 2pt FG fast break in the paint, driving layu (2)	up made	11-0	11		
16:35	20 SABALLY L foul shooting (1 - 1)				12 TONEY T foul drawn (1)
16:35			11-1	10	12 TONEY T free throw 1	- 2 made (1)
16:35					15 BREWER T substitution	n out
16:35					24 JOHNSON E substituti	on in
16:35					12 TONEY T free throw 2	- 2 missed
16:34	5 RICHARDS D defensive rebound (4)					
16:19	14 DIOUF M turnover travel (1)					
16:00					55 JEMISON T 2pt FG from missed	n turnover in the paint, hook shot
15:59					55 JEMISON T offensive r	ebound (2)
15:59	14 DIOUF M foul shooting (1 - 2)				55 JEMISON T foul drawn	(1)





Game Time

UTSA

Official Basketball Play by Play - First Half UAB at UTSA

02/18/23 Convocation Center, San Antonio 2022-23 Men's Basketball

Score Diff

Officials: John St. Clair, Shane Staggs, Brad Yorkovich

UAB

Game Time	UISA	Score	Diff	UAB
15:59		Timeou	it media	
15:59	5 RICHARDS D substitution out			
15:59	14 DIOUF M substitution out			
15:59	20 SABALLY L substitution out			
15:59	4 FARMER J substitution in			
15:59	22 TUCKER C substitution in			
15:59	24 GERMANY J substitution in			
15:59				55 JEMISON T free throw 1 - 2 missed
15:59				offensive dead ball rebound (1)
15:59		11-2	9	55 JEMISON T free throw 2 - 2 made (1)
15:49	0 BUGGS III J 3pt FG , jump shot made (3)	14-2	12	
15:49	24 GERMANY J assist (1)			
15:34				5 BUFFEN K 2pt FG outside the paint, jump shot missed
15:31				55 JEMISON T offensive rebound (3)
				55 JEMISON T 2pt FG second chance in the paint, dunk, made
15:31		14-4	10	(3)
15:31	24 GERMANY J foul shooting (1 - 3)			55 JEMISON T foul drawn (2)
15:31		14-5	9	55 JEMISON T free throw 1 - 1 made (4)
15:31				55 JEMISON T substitution out
15:31				0 DAVIS J substitution in
15:17	24 GERMANY J 2pt FG in the paint, layup made (2)	16-5	11	
15:17	1 MEDOR J assist (1)			
15:01		16-8	8	5 BUFFEN K 3pt FG , jump shot made (3)
15:01				10 WALKER J assist (1)
14:42	24 GERMANY J foul drawn (1)			0 DAVIS J foul personal (1 - 3)
14:42	0 BUGGS III J substitution out			
14:42	5 RICHARDS D substitution in			
14:36	4 FARMER J 2pt FG in the paint, driving layup made (2)	18-8	10	
14:21		18-10	8	0 DAVIS J 2pt FG in the paint, driving layup made (2)
14:21	4 FARMER J foul shooting (1 - 4)			0 DAVIS J foul drawn (1)
14:21				24 JOHNSON E substitution out
14:21				4 GAINES E substitution in
14:21		18-11	7	0 DAVIS J free throw 1 - 1 made (3)
13:52	1 MEDOR J 2pt FG outside the paint, floating jump shot missed			
13:49				5 BUFFEN K defensive rebound (1)
13:44	22 TUCKER C steal (1)			12 TONEY T turnover bad pass (1)
13:38	5 RICHARDS D 3pt FG from turnover, jump shot missed			
13:37	offensive rebound (9)			
13:37				12 TONEY T substitution out
13:37				3 LOVAN T substitution in
13:31	24 GERMANY J 2pt FG from turnover second chance outside the paint, turnaround jump shot missed			
13:28				0 DAVIS J defensive rebound (1)
13:20	5 RICHARDS D foul personal (1 - 5)			10 WALKER J foul drawn (1)
13:20	1 MEDOR J substitution out			
13:20	25 ADDO-ANKRAH I substitution in			
13:13		18-14	4	10 WALKER J 3pt FG , jump shot made (3)
13:13				4 GAINES E assist (1)
12:39	turnover shot clock (2)			





Official Basketball Play by Play - First Half UAB at UTSA

02/18/23 Convocation Center, San Antonio 2022-23 Men's Basketball

Game Time	UTSA	Score	Diff	Officials: John St. Clair, Shane Staggs, Brad Yorkovich
Game Time	UISA	Score	DIff	4 GAINES E 2pt FG from turnover in the paint, turnaround jump
12:28		18-16	2	shot made (2)
12:10	24 GERMANY J foul drawn (2)			0 DAVIS J foul shooting (2 - 4)
12:10	24 GERMANY J free throw 1 - 2 missed			
12:10	offensive dead ball rebound (1)			
12:10				0 DAVIS J substitution out
12:10				5 BUFFEN K substitution out
12:10				15 BREWER T substitution in
12:10				55 JEMISON T substitution in
12:10	24 GERMANY J free throw 2 - 2 missed			
12:09				55 JEMISON T defensive rebound (4)
12:00				4 GAINES E 2pt FG outside the paint, pull up jump shot missed
11:56				15 BREWER T offensive rebound (1)
11:56				15 BREWER T 2pt FG second chance outside the paint, jump shot missed
11:53	24 GERMANY J defensive rebound (1)			
11:46	4 FARMER J turnover travel (1)			
11:46		Timeou	t media	·
11:46	5 RICHARDS D substitution out			
11:46	22 TUCKER C substitution out			
11:46	24 GERMANY J substitution out			
11:46	0 BUGGS III J substitution in			
11:46	1 MEDOR J substitution in			
11:46	14 DIOUF M substitution in			
11:31		18-19	-1	10 WALKER J 3pt FG from turnover, pull up jump shot made (6)
11:31				4 GAINES E assist (2)
10:59	4 FARMER J 3pt FG , jump shot missed			
10:55				3 LOVAN T defensive rebound (1)
10:38				55 JEMISON T 2pt FG outside the paint, turnaround jump shot missed
10:35	14 DIOUF M defensive rebound (2)			
10:28	14 DIOUF M turnover bad pass (2)			4 GAINES E steal (1)
10:21				4 GAINES E 3pt FG from turnover, jump shot missed
10:20				15 BREWER T offensive rebound (2)
10:15		18-21	-3	15 BREWER T 2pt FG from turnover second chance in the pain layup made (2)
10:01	25 ADDO-ANKRAH I 3pt FG , jump shot made (3)	21-21	0	
10:01	0 BUGGS III J assist (1)			
09:35				10 WALKER J 3pt FG , pull up jump shot missed
09:32	14 DIOUF M defensive rebound (3)			
09:26	0 BUGGS III J turnover bad pass (1)			3 LOVAN T steal (1)
09:23	0 BUGGS III J foul shooting (1 - 6)			3 LOVAN T foul drawn (1)
09:23				3 LOVAN T free throw fast break 1 - 2 missed
09:23				offensive dead ball rebound (2)
09:23	4 FARMER J substitution out			
09:23	5 RICHARDS D substitution in			
09:23				15 BREWER T substitution out
09:23				5 BUFFEN K substitution in
09:23		21-22	-1	3 LOVAN T free throw fast break 2 - 2 made (1)
09:01	1 MEDOR J 2pt FG in the paint, layup blocked			





Official Basketball Play by Play - First Half UAB at UTSA

Game Time	UTSA	Score	Diff	UAB
09:01				55 JEMISON T block (1)
08:56				10 WALKER J defensive rebound (1)
08:43				55 JEMISON T 2pt FG in the paint, hook shot blocked
08:43	14 DIOUF M block (2)			
08:38	25 ADDO-ANKRAH I defensive rebound (1)			
08:34	1 MEDOR J 2pt FG in the paint, driving layup missed			
08:32	14 DIOUF M offensive rebound (4)			
08:32	14 DIOUF M foul drawn (1)			55 JEMISON T foul shooting (1 - 5)
08:32	14 DIOUF M free throw 1 - 2 missed			
08:32	offensive dead ball rebound (2)			
08:32				10 WALKER J substitution out
08:32				24 JOHNSON E substitution in
08:32	14 DIOUF M free throw 2 - 2 made (3)	22-22	0	
08:10				24 JOHNSON E 2pt FG outside the paint, pull up jump shot missed
08:07	5 RICHARDS D defensive rebound (5)			
07:54	jump ball situation			
07:54		Timeou	t media	
07:54				3 LOVAN T substitution out
07:54				12 TONEY T substitution in
07:46	5 RICHARDS D foul drawn (2)			24 JOHNSON E foul personal (1 - 6)
07:46	14 DIOUF M substitution out			
07:46	24 GERMANY J substitution in			
07:36	0 BUGGS III J 2pt FG outside the paint, pull up jump shot missed			
07:31	25 ADDO-ANKRAH I offensive rebound (2)			
07:29	25 ADDO-ANKRAH I 2pt FG second chance in the paint, layup blocked			
07:29				55 JEMISON T block (2)
07:25	25 ADDO-ANKRAH I offensive rebound (3)			
07:21	1 MEDOR J 2pt FG second chance in the paint, driving layup made (4)	24-22	2	
06:50				4 GAINES E 3pt FG , pull up jump shot missed
06:48				offensive dead ball rebound (3)
06:48	1 MEDOR J foul loose ball (1 - 7)			12 TONEY T foul drawn (2)
06:48	25 ADDO-ANKRAH I substitution out			
06:48	20 SABALLY L substitution in			
06:48				24 JOHNSON E substitution out
06:48				10 WALKER J substitution in
06:48		24-23	1	12 TONEY T 1&1 free throw 1 made (2)
06:48		24-24	0	12 TONEY T 1&1 free throw 2 made (3)
06:21	1 MEDOR J foul drawn (1)			5 BUFFEN K foul shooting (2 - 7)
06:21	1 MEDOR J free throw 1 - 2 made (5)	25-24	1	
06:21	0 BUGGS III J substitution out			
06:21	22 TUCKER C substitution in			
06:21				5 BUFFEN K substitution out
06:21				15 BREWER T substitution in
06:21	1 MEDOR J free throw 2 - 2 made (6)	26-24	2	
06:02				55 JEMISON T 2pt FG in the paint, dunk, missed
05:58	24 GERMANY J defensive rebound (2)			





Official Basketball Play by Play - First Half UAB at UTSA

02/18/23 Convocation Center, San Antonio 2022-23 Men's Basketball

Game Time	UTSA	Score	Diff	UAB				
05:54	5 RICHARDS D 2pt FG fast break in the paint, driving layup made (7)	28-24	4					
05:42		28-27	1	10 WALKER J 3pt FG , pull up jump shot made (9)				
05:35	22 TUCKER C turnover bad pass (1)							
05:35				55 JEMISON T substitution out				
05:35				0 DAVIS J substitution in				
05:23				10 WALKER J 2pt FG from turnover in the paint, driving layup missed				
05:20				15 BREWER T offensive rebound (3)				
05:19		28-29	-1	15 BREWER T 2pt FG from turnover second chance in the pa layup made (4)				
05:07	24 GERMANY J foul drawn (3)			10 WALKER J foul shooting (1 - 8)				
05:07	24 GERMANY J free throw 1 - 2 missed							
05:07	offensive dead ball rebound (3)							
05:07	24 GERMANY J free throw 2 - 2 made (3)	29-29	0					
04:57				10 WALKER J 2pt FG outside the paint, step back jump shot missed				
04:53				15 BREWER T offensive rebound (4)				
04:49				15 BREWER T 2pt FG second chance in the paint, floating ju shot missed				
04:46	1 MEDOR J defensive rebound (1)							
04:42	1 MEDOR J 2pt FG fast break in the paint, driving layup made (8)	31-29	2					
04:22		31-31	0	0 DAVIS J 2pt FG in the paint, layup made (5)				
04:07	1 MEDOR J 3pt FG , jump shot made (11)	34-31	3					
04:07	20 SABALLY L assist (1)							
03:47		34-33	1	10 WALKER J 2pt FG outside the paint, pull up jump shot ma (11)				
03:28	5 RICHARDS D 3pt FG , jump shot missed							
03:22	20 SABALLY L offensive rebound (4)							
03:22	20 SABALLY L 2pt FG second chance in the paint, layup made (4)	36-33	3					
03:09				0 DAVIS J 2pt FG in the paint, hook shot missed				
03:04	5 RICHARDS D defensive rebound (6)							
03:04	5 RICHARDS D foul drawn (3)			12 TONEY T foul personal (1 - 9)				
03:04		Timeou	t media					
03:04				12 TONEY T substitution out				
03:04				3 LOVAN T substitution in				
03:04	5 RICHARDS D 1&1 free throw 1 made (8)	37-33	4					
03:04	5 RICHARDS D 1&1 free throw 2 made (9)	38-33	5					
02:50				4 GAINES E 2pt FG in the paint, driving layup missed				
02:47	24 GERMANY J defensive rebound (3)							
02:34	24 GERMANY J 2pt FG outside the paint, turnaround jump shot missed							
02:31	5 RICHARDS D offensive rebound (7)							
02:31	5 RICHARDS D foul drawn (4)			3 LOVAN T foul shooting (1 - 10)				
02:31	5 RICHARDS D free throw 1 - 2 missed							
02:31	offensive dead ball rebound (4)							
02:31				0 DAVIS J substitution out				
02:31				3 LOVAN T substitution out				
02:31				24 JOHNSON E substitution in				
02:31				55 JEMISON T substitution in				



Official Basketball Play by Play - First Half UAB at UTSA

02/18/23 Convocation Center, San Antonio 2022-23 Men's Basketball

Game Time	UTSA	Score	Diff	UAB
02:31	5 RICHARDS D free throw 2 - 2 missed			
02:29				15 BREWER T defensive rebound (5)
02:14	jump ball situation			
02:02				4 GAINES E 2pt FG outside the paint, floating jump shot missed
02:00	20 SABALLY L defensive rebound (5)			
01:53	1 MEDOR J 3pt FG , jump shot blocked			
01:53				4 GAINES E block (1)
01:51	offensive rebound (25)			
01:39	5 RICHARDS D 3pt FG second chance, jump shot missed			
01:35				10 WALKER J defensive rebound (2)
01:29		38-35	3	10 WALKER J 2pt FG outside the paint, pull up jump shot made (13)
01:15	5 RICHARDS D turnover lost ball (1)			10 WALKER J steal (1)
01:11				10 WALKER J 2pt FG from turnover in the paint, driving layup blocked
01:11	22 TUCKER C block (1)			
01:09				offensive rebound (15)
01:09	5 RICHARDS D substitution out			
01:09	0 BUGGS III J substitution in			
01:09	20 SABALLY L substitution out			
01:09	24 GERMANY J substitution out			
01:09	4 FARMER J substitution in			
01:09	14 DIOUF M substitution in			
00:58				10 WALKER J 3pt FG from turnover second chance, pull up jump shot missed
00:52	0 BUGGS III J defensive rebound (1)			
00:51	22 TUCKER C foul drawn (1)			10 WALKER J foul shooting (2 - 11)
00:51	22 TUCKER C free throw fast break 1 - 2 made (1)	39-35	4	
00:51				10 WALKER J substitution out
00:51				12 TONEY T substitution in
00:51	22 TUCKER C free throw fast break 2 - 2 missed			
00:50				4 GAINES E defensive rebound (1)
00:49	22 TUCKER C foul personal (1 - 8)			4 GAINES E foul drawn (1)
00:49		1		4 GAINES E 1&1 free throw 1 missed
00:47	1 MEDOR J defensive rebound (2)	1		
00:31	1 MEDOR J 2pt FG in the paint, floating jump shot made (13)	41-35	6	
00:00				12 TONEY T 2pt FG outside the paint, step back jump shot missed
00:00		1		offensive dead ball rebound (4)
	EN	ID OF PERIOD		





UAB - 35

Officials: John St. Clair, Shane Staggs, Brad Yorkovich

			FG	3P	FT	Re	bou	inds	Fo	uls	ТР	AS	то	ет	Blocks		+/-
NO.	Name	Min	M-A	M-A	M-A	OR	DR	тот	PF	FD	IF	AS	10	31	BS	BA	+/-
5	KJ Buffen F	10:52	1-2	1-1	0-0	0	1	1	2	0	3	0	0	0	0	0	-3
15	Ty Brewer F	12:33	2-6	0-1	0-0	4	1	5	0	0	4	0	0	0	0	0	-13
55	Trey Jemison C	13:35	1-6	0-0	2-3	2	2	4	1	2	4	0	1	0	2	1	-9
4	Eric Gaines G	16:35	1-6	0-2	0-1	0	1	1	1	1	2	2	0	1	1	0	-7
10	Jordan Walker G	17:24	5-12	3-6	0-0	0	2	2	2	1	13	1	0	1	0	2	-1
12	Tony Toney	09:51	0-1	0-0	3-4	0	0	0	1	2	3	0	1	0	0	0	-3
24	Efrem Johnson	06:29	0-1	0-0	0-0	0	0	0	1	0	0	0	0	0	0	0	-2
0	Javian Davis	06:25	2-3	0-0	1-1	0	1	1	2	1	5	0	0	0	0	0	3
3	Tavin Lovan	06:16	0-0	0-0	1-2	0	1	1	1	1	1	0	0	1	0	0	5
Team						1	0	1			0		0				
Totals			12-37	4-10	7-11	7	9	16	11	8	35	3	2	3	3	3	-6
													1.		F .	L. N	

	Shooting By Period												
1 st	FG%	12-37	32.4%										
	3PT%	4-10	40.0%										
	FT%	7-11	63.6%										
GM	FG%	12-37	32.4%										
	3PT%	4-10	40.0%										
	FT%	7-11	63.6%										

Dead Ball Rebounds: 4, 0

UTSA	-	41	
UIUA	_	T 1	

Technical Fouls::NONE

			FG	3P	FT	Re	bou	nds	Fo	uls	ТР	10	то	ет	Blo	cks	+/-	
NO.	Name	Min	M-A	M-A	M-A	OR	DR	тот	PF	FD	IF	AS	10	31	BS	BA	+/-	
14	Massal Diouf F	09:10	1-1	0-0	1-2	2	2	4	1	1	3	0	2	0	2	0	11	
0	John Buggs III G	11:52	1-2	1-1	0-0	0	1	1	1	0	3	1	1	0	0	0	10	
1	Japhet Medor G	18:26	5-10	1-2	2-2	0	2	2	1	1	13	1	0	1	0	2	11	
5	DJ Richards G	15:11	2-7	1-5	4-6	1	6	7	1	4	9	0	1	0	0	0	7	
20	Lamin Sabally G	09:40	2-2	0-0	0-0	2	3	5	1	1	4	1	0	0	0	0	11	
4	Josh Farmer	07:45	1-2	0-1	0-0	0	0	0	1	0	2	0	1	0	0	0	-7	
22	Christian Tucker	10:34	0-0	0-0	1-2	0	0	0	1	1	1	0	1	1	1	0	-3	
24	Jacob Germany	10:50	1-3	0-0	1-4	0	3	3	1	3	3	1	0	0	0	0	-5	
25	Isaiah Addo-Ankrah	06:32	1-2	1-1	0-0	2	1	3	0	0	3	0	0	0	0	1	-5	
Tear	n					2	0	2			0		1					
Tota	ls		14-29	4-10	9-16	9	18	27	8	11	41	4	7	2	3	3	6	

Shooti	ng By Pe	eriod
1 st FG%	14-29	48.3%
3PT%	4-10	40.0%
FT%	9-16	56.3%
GM FG%	14-29	48.3%
3PT%	4-10	40.0%
FT%	9-16	56.3%

Dead Ball Rebounds: 4, 0

	UAB	UTSA								
.	••••		Points from	UAB	UTSA	Period by Period Scori				
	,	12 (1 st 15:49)	Turnovers	11	2		1st	2nd	TOT	
Best Scoring Run	13(1 st 10:15)	11(1 st 16:50)	Paint	12	20		05	40		
Lead Changes	4		Second Chance	10	9	UAB	35	48	83	
Times Tied	imes Tied 5		Fast Breaks	1	9	UTSA	41	37	78	
Time with Lead	02:33	13:49	Bench	9	9	015A	41	37	70	

Technical Fouls::NONE





Period 2

Quarter Starte	ers:					
UTSA	0 Buggs III J	1 Medor J	5 Rich	ards D	14 Diouf M	20 Sabally L
UAB	4 Gaines E	5 Buffen K	10 Wa	lker J	15 Brewer T	55 Jemison T
Game Time	UTSA		Score	Diff		UAB
20:00	4 FARMER J substitution out					
20:00	22 TUCKER C substitution out					
20:00	5 RICHARDS D substitution in					
20:00	20 SABALLY L substitution in					
20:00					12 TONEY T substitution of	put
20:00					24 JOHNSON E substitution	on out
20:00					5 BUFFEN K substitution i	n
20:00					10 WALKER J substitution	i in
19:45	0 BUGGS III J 2pt FG outside the paint, pull up jun blocked	np shot				
19:45					4 GAINES E block (2)	
19:41					55 JEMISON T defensive	rebound (5)
19:41			41-37	4	15 BREWER T 2pt FG fast	break in the paint, layup made (6)
19:41					10 WALKER J assist (2)	
19:25	1 MEDOR J 2pt FG outside the paint, pull up jump	shot missed				
19:21					10 WALKER J defensive r	ebound (3)
19:14					4 GAINES E 2pt FG outsid	e the paint, pull up jump shot missed
19:11	14 DIOUF M defensive rebound (5)					
18:54	0 BUGGS III J 3pt FG , jump shot missed					
18:50	14 DIOUF M offensive rebound (6)					
18:48	14 DIOUF M 2pt FG second chance in the paint, la	yup missed				
18:46					55 JEMISON T defensive	rebound (6)
18:30					5 BUFFEN K 2pt FG outsic	le the paint, jump shot missed
18:25					15 BREWER T offensive re	ebound (6)
18:24					15 BREWER T 2pt FG sec	ond chance in the paint, layup missed
18:23	defensive rebound (30)					
18:06	1 MEDOR J foul drawn (2)				55 JEMISON T foul persor	nal (2 - 1)
17:47	0 BUGGS III J 2pt FG in the paint, step back jump s	shot made (5)	43-37	6		
17:35					10 WALKER J 3pt FG , pul	ll up jump shot missed
17:31	0 BUGGS III J defensive rebound (2)					
17:26	0 BUGGS III J 3pt FG fast break, jump shot made (8)	46-37	9		
17:26	1 MEDOR J assist (2)					
17:02	20 SABALLY L foul shooting (2 - 1)				5 BUFFEN K foul drawn (1)
17:02					5 BUFFEN K free throw 1	- 2 missed
17:02					offensive dead ball rebour	nd (5)
17:02					15 BREWER T substitution	n out
17:02					3 LOVAN T substitution in	
17:02			46-38	8	5 BUFFEN K free throw 2	- 2 made (4)
16:54	0 BUGGS III J foul drawn (1)				10 WALKER J foul person	al (3 - 2)
16:45	14 DIOUF M 2pt FG in the paint, layup made (5)		48-38	10		
16:45	1 MEDOR J assist (3)					
16:21			48-40	8	5 BUFFEN K 2pt FG in the	paint, turnaround jump shot made (6)
16:07	1 MEDOR J foul drawn (3)				10 WALKER J foul person	al (4 - 3)





Official Basketball Play by Play - Second Half UAB at UTSA

02/18/23 Convocation Center, San Antonio 2022-23 Men's Basketball

UTSA	Score	Diff	UAB 10 WALKER J substitution out 55 JEMISON T substitution out
			EE IEMICON Toubatitution out
			0 DAVIS J substitution in
			12 TONEY T substitution in
BUGGS III J 3pt FG , pull up jump shot made (11)	51-40	11	
	51-43	8	5 BUFFEN K 3pt FG , jump shot made (9)
			4 GAINES E assist (3)
RICHARDS D 3pt FG , pull up jump shot made (12)	54-43	11	
4 DIOUF M foul drawn (2)			0 DAVIS J foul offensive (3 - 4)
			0 DAVIS J turnover offensive (1)
	Timeou	t media	
0 SABALLY L substitution out			
FARMER J substitution in			
RICHARDS D 2pt FG from turnover outside the paint, pull up mp shot missed			
			5 BUFFEN K defensive rebound (2)
	54-45	9	0 DAVIS J 2pt FG in the paint, layup made (7)
			5 BUFFEN K assist (1)
mp ball situation			
			3 LOVAN T steal (2)
	54-47	7	5 BUFFEN K 2pt FG from turnover in the paint, jump shot made (11)
			4 GAINES E assist (4)
4 GERMANY J 2pt FG in the paint, floating jump shot made (5)	56-47	9	
		-	
			4 GAINES E turnover bad pass (1)
BUGGS III J 2pt FG from turnover outside the paint, step back	58-47	11	
			5 BUFFEN K turnover bad pass (1)
Boddo in a spiri d nom turnover, step back jump shor missed			0 DAVIS J defensive rebound (2)
			12 TONEY T 2pt FG outside the paint, pull up jump shot made
	58-49	9	(5)
BUGGS III J foul drawn (2)			12 TONEY T foul shooting (2 - 5)
ffensive dead ball rebound (5)			
RICHARDS D substitution out			
			0 DAVIS J substitution out
			3 LOVAN T substitution out
			4 GAINES E substitution out
			15 BREWER T substitution in
			24 JOHNSON E substitution in
			55 JEMISON T substitution in
BLIGGS III I free throw 2 2 made (14)	50-40	10	
	33-49	10	
5 ADDO-ANKRAH I substitution in		1	
	DIOUF M foul drawn (2) SABALLY L substitution out ARMER J substitution in RICHARDS D 2pt FG from turnover outside the paint, pull up mp shot missed mp ball situation MEDOR J turnover lost ball (1) DIOUF M substitution out GERMANY J substitution in GERMANY J 2pt FG in the paint, floating jump shot made (5) MEDOR J assist (4) BUGGS III J steal (1) BUGGS III J 2pt FG from turnover outside the paint, step back mp shot made (13) BUGGS III J steal (2) BUGGS III J foul drawn (2) BUGGS III J free throw 1 - 2 missed ensive dead ball rebound (5)	DIOUF M foul drawn (2) Timeou SABALLY L substitution out ARMER J substitution in RCHARDS D 2pt FG from turnover outside the paint, pull up mp shot missed S4-45 mp ball situation MEDOR J turnover lost ball (1) DIOUF M substitution out GERMANY J substitution in S4-47 GERMANY J 2pt FG in the paint, floating jump shot made (5) S6-47 MEDOR J assist (4) BUGGS III J steal (1) BUGGS III J steal (2) SUGGS III J steal (2) SUGGS III J foul drawn (2) SUGGS III J foul drawn (2) SUGGS III J free throw 1 - 2 missed ensive dead ball rebound (5) RCHARDS D substitution in SUGGS III J free throw 2 - 2 made (14) SUGGS III J free throw 2 - 2 made (14) SUGGS III J free throw 2 - 2 made (14) SUGGS III J free throw 2 - 2 made (14) SUGGS III J free throw 2 - 2 made (14) SUGGS III J free throw 2 - 2 made (14) SUGGS III J free throw 2 - 2 made (14) SUGGS III J free throw 2 - 2 made (14) SUGGS III J free throw 2 - 2 made (14)	DIOUF M foul drawn (2) DIOUF M foul drawn (2) Timeout media SABALLY L substitution out ARMER J substitution in RCHARDS D 2pt FG from turnover outside the paint, pull up ps shot missed S4-45 9 54-45 9 0 54-45 9 0 54-47 7 54-47 7 54-47 7 54-47 7 54-47 7 54-47 1 54-47 9 AEDOR J turnover lost ball (1) DIOUF M substitution out GERMANY J substitution in 54-47 7 GERMANY J substitution in 54-47 1 GERMANY J 2pt FG in the paint, floating jump shot made (5) 56-47 9 AEDOR J assist (4) 3UGGS III J steal (1) 3UGGS III J steal (2) 3UGGS III J steal (2) 3UGGS III J steal (2) 3UGGS III J free throw 1 - 2 missed S8-49 9 3UGGS III J free throw 1 - 2 missed 3UGGS III J free throw 2 - 2 made (14) 3UGGS III J free throw 2 - 2 made (14) 3UGGS III J free throw 2 - 2 made (14)





Official Basketball Play by Play - Second Half UAB at UTSA

02/18/23 Convocation Center, San Antonio 2022-23 Men's Basketball

1		UTSA Score Diff						
11:56				15 BREWER T assist (1)				
11:19	turnover shot clock (9)							
11:19		Timeou	ıt media					
11:05		59-54	5	15 BREWER T 2pt FG from turnover outside the paint, pull up jump shot made (8)				
10:51	1 MEDOR J turnover bad pass (2)			15 BREWER T steal (1)				
10:48		59-56	3	15 BREWER T 2pt FG fast break from turnover in the paint, dunk, made (10)				
10:25	25 ADDO-ANKRAH I 3pt FG , jump shot blocked							
10:25				15 BREWER T block (1)				
10:25	offensive rebound (32)							
10:22	4 FARMER J turnover lost ball (2)							
10:18		59-58	1	12 TONEY T 2pt FG fast break from turnover in the paint, dunk, made (7)				
10:05	Timeout 30 Sec							
10:05	22 TUCKER C substitution out							
10:05	25 ADDO-ANKRAH I substitution out							
10:05	0 BUGGS III J substitution in							
10:05	5 RICHARDS D substitution in							
09:56	5 RICHARDS D turnover lost ball (2)							
09:53	0 BUGGS III J foul shooting (2 - 2)			12 TONEY T foul drawn (3)				
09:53				12 TONEY T free throw fast break 1 - 2 missed				
09:53				offensive dead ball rebound (6)				
09:53				12 TONEY T free throw fast break 2 - 2 missed				
09:52	24 GERMANY J defensive rebound (4)							
09:32	1 MEDOR J foul drawn (4)			24 JOHNSON E foul personal (2 - 6)				
09:14	5 RICHARDS D foul drawn (5)			24 JOHNSON E foul shooting (3 - 7)				
09:14	5 RICHARDS D free throw 1 - 2 made (13)	60-58	2					
09:14				24 JOHNSON E substitution out				
09:14				4 GAINES E substitution in				
09:14	5 RICHARDS D free throw 2 - 2 made (14)	61-58	3					
08:52		61-60	1	4 GAINES E 2pt FG outside the paint, floating jump shot made (4)				
08:34	1 MEDOR J 2pt FG in the paint, driving layup made (15)	63-60	3					
08:21				5 BUFFEN K 3pt FG , jump shot missed				
08:15				55 JEMISON T offensive rebound (7)				
08:14	jump ball situation							
08:14	1 MEDOR J steal (2)			15 BREWER T turnover lost ball (1)				
08:14				12 TONEY T substitution out				
08:14				10 WALKER J substitution in				
08:14	5 RICHARDS D substitution out							
08:14	22 TUCKER C substitution in							
08:02	1 MEDOR J 2pt FG from turnover in the paint, driving layup blocked							
08:02				55 JEMISON T block (3)				
08:02	offensive rebound (34)							
08:00	4 FARMER J 3pt FG from turnover second chance, jump shot missed							
07:56	24 GERMANY J offensive rebound (5)							
07:55	24 GERMANY J 2pt FG from turnover second chance in the paint, layup made (7)	65-60	5					





Official Basketball Play by Play - Second Half UAB at UTSA

02/18/23 Convocation Center, San Antonio 2022-23 Men's Basketball

Game Time	UTSA	Score	Diff	UAB
07:33		65-62	3	5 BUFFEN K 2pt FG in the paint, dunk, made (13)
07:33				10 WALKER J assist (3)
07:04	24 GERMANY J 2pt FG in the paint, turnaround jump shot missed			
07:01				55 JEMISON T defensive rebound (8)
06:59	1 MEDOR J foul personal (2 - 3)			4 GAINES E foul drawn (2)
06:59		Timeou	t media	
06:59	4 FARMER J substitution out			
06:59	20 SABALLY L substitution in			
06:59				4 GAINES E substitution out
06:59				24 JOHNSON E substitution in
06:54				10 WALKER J 2pt FG outside the paint, pull up jump shot missed
06:50	1 MEDOR J defensive rebound (3)			
06:38	24 GERMANY J 2pt FG in the paint, floating jump shot made (9)	67-62	5	
06:25				10 WALKER J 3pt FG , pull up jump shot missed
06:21	22 TUCKER C defensive rebound (1)			
06:18	1 MEDOR J 2pt FG fast break in the paint, driving layup made (17)	69-62	7	
06:18	22 TUCKER C assist (1)			
06:09				Timeout 30 Sec
05:52		69-64	5	55 JEMISON T 2pt FG in the paint, hook shot made (6)
05:31	20 SABALLY L 3pt FG , jump shot missed			
05:28				15 BREWER T defensive rebound (7)
05:20		69-66	3	10 WALKER J 2pt FG outside the paint, pull up jump shot ma (15)
04:57	1 MEDOR J 2pt FG in the paint, driving layup blocked			
04:57				5 BUFFEN K block (1)
04:52				55 JEMISON T defensive rebound (9)
04:50		69-68	1	15 BREWER T 2pt FG fast break in the paint, dunk, made (12
04:50				10 WALKER J assist (4)
04:24	24 GERMANY J 2pt FG outside the paint, jump shot missed			
04:21				24 JOHNSON E defensive rebound (1)
04:08				10 WALKER J 2pt FG outside the paint, pull up jump shot missed
04:04	20 SABALLY L defensive rebound (6)			
03:56	22 TUCKER C 3pt FG , jump shot missed			
03:55				defensive dead ball rebound (7)
03:55	22 TUCKER C foul loose ball (2 - 4)			10 WALKER J foul drawn (2)
03:55		Timeou	tmedia	
03:55	22 TUCKER C substitution out	meou		
03:55	24 GERMANY J substitution out			
03:55	5 RICHARDS D substitution in			
03:55	14 DIOUF M substitution in			
03:55				24 JOHNSON E substitution out
03:55				4 GAINES E substitution in
03:40		69-70	-1	55 JEMISON T 2pt FG in the paint, hook shot made (8)
03:40		09-70	-1	5 BUFFEN K assist (2)
03:40	20 SABALLY L 2pt FG outside the paint, turnaround jump shot made (6)	71-70	1	





02/18/23 Convocation Center, San Antonio 2022-23 Men's Basketball

Game Time	UTSA	Score	Diff	UAB
02:59	20 SABALLY L foul shooting (3 - 5)	00010	Diii	5 BUFFEN K foul drawn (2)
02:59		71-73	-2	5 BUFFEN K free throw 1 - 1 made (16)
02:59	14 DIOUF M substitution out		-	
02:59	24 GERMANY J substitution in			
02:31	Timeout 30 Sec			
02:29	0 BUGGS III J 2pt FG outside the paint, turnaround jump shot missed			
02:26				defensive rebound (28)
02:26	20 SABALLY L substitution out			
02:26	4 FARMER J substitution in			
02:14		71-75	-4	10 WALKER J 2pt FG in the paint, driving layup made (17)
02:00	1 MEDOR J 3pt FG , pull up jump shot made (20)	74-75	-1	
01:43	1 MEDOR J foul shooting (3 - 6)	14-15	-1	10 WALKER J foul drawn (3)
01:43		74-76	-2	10 WALKER J free throw 1 - 2 made (18)
01:43		74-70	-2 -3	10 WALKER J free throw 2 - 2 made (19)
	1 MEDOD 1 ant EC outside the point floating jump shot blocked	/4-//	-3	10 WALKER J Hee thow 2 - 2 made (19)
01:28	1 MEDOR J 2pt FG outside the paint, floating jump shot blocked			
01:28				55 JEMISON T block (4)
01:22				4 GAINES E defensive rebound (2)
01:02		74-80	-6	10 WALKER J 3pt FG , pull up jump shot made (22)
00:58				Timeout 60 Sec
00:58	4 FARMER J substitution out			
00:58	25 ADDO-ANKRAH I substitution in			
00:53	5 RICHARDS D 3pt FG , jump shot missed			
00:51	24 GERMANY J offensive rebound (6)			
00:47	1 MEDOR J foul drawn (5)			15 BREWER T foul shooting (1 - 8)
00:47	1 MEDOR J free throw 1 - 2 made (21)	75-80	-5	
00:47	24 GERMANY J substitution out			
00:47	25 ADDO-ANKRAH I substitution out			
00:47	4 FARMER J substitution in			
00:47	14 DIOUF M substitution in			
00:47	1 MEDOR J free throw 2 - 2 made (22)	76-80	-4	
00:43	1 MEDOR J foul personal (4 - 7)			55 JEMISON T foul drawn (3)
00:43	4 FARMER J substitution out			
00:43	14 DIOUF M substitution out			
00:43	24 GERMANY J substitution in			
00:43	25 ADDO-ANKRAH I substitution in			
00:43				10 WALKER J substitution out
00:43				12 TONEY T substitution in
00:43				55 JEMISON T 1&1 free throw 1 missed
00:41	5 RICHARDS D defensive rebound (8)			
00:29	1 MEDOR J 2pt FG in the paint, layup blocked			
00:29				4 GAINES E block (3)
00:29	offensive rebound (41)			
00:29				12 TONEY T substitution out
00:29				10 WALKER J substitution in
00:27	24 GERMANY J foul drawn (4)			15 BREWER T foul personal (2 - 9)
00:27				15 BREWER T substitution out
00:27				12 TONEY T substitution in
00:27	24 GERMANY J 1&1 free throw 1 made (10)	77-80	-3	





Official Basketball Play by Play - Second Half **UAB at UTSA** 02/18/23 Convocation Center, San Antonio

2022-23 Men's Basketball

Game Time	UTSA	Score	Diff	UAB
00:27	Timeout 60 Sec			
00:27	25 ADDO-ANKRAH I substitution out			
00:27	20 SABALLY L substitution in			
00:27	24 GERMANY J 1&1 free throw 2 made (11)	78-80	-2	
00:27	24 GERMANY J substitution out			
00:27	4 FARMER J substitution in			
00:18	4 FARMER J foul personal (2 - 8)			10 WALKER J foul drawn (4)
00:18	4 FARMER J substitution out			
00:18	20 SABALLY L substitution out			
00:18	24 GERMANY J substitution in			
00:18	25 ADDO-ANKRAH I substitution in			
00:18		78-81	-3	10 WALKER J 1&1 free throw 1 made (23)
00:18				55 JEMISON T substitution out
00:18				15 BREWER T substitution in
00:18				10 WALKER J 1&1 free throw 2 missed
00:16	1 MEDOR J defensive rebound (4)			
00:08	0 BUGGS III J 3pt FG , step back jump shot missed			
00:05				10 WALKER J defensive rebound (4)
00:05	1 MEDOR J foul personal (5 - 9)			10 WALKER J foul drawn (5)
00:05	1 MEDOR J substitution out			
00:05	22 TUCKER C substitution in			
00:05		78-82	-4	10 WALKER J 1&1 free throw 1 made (24)
00:05		78-83	-5	10 WALKER J 1&1 free throw 2 made (25)
00:05				10 WALKER J substitution out
00:05				55 JEMISON T substitution in
00:00	5 RICHARDS D 3pt FG , jump shot missed			
00:00	offensive dead ball rebound (6)			
		END OF GAME		
		UTSA 78-83 UAE	3	





UAB - 48

Officials: John St. Clair, Shane Staggs, Brad Yorkovich

			FG	3P	FT	Re	ebou	nds	Fo	uls	ΤР	10	то	ST	Blo	cks	+/-
NO.	Name	Min	M-A	M-A	M-A	OR	DR	тот	PF	FD	IF	AS	10	31	BS	BA	+/-
5	KJ Buffen F	20:00	5-7	1-2	2-3	0	1	1	0	2	13	2	1	0	1	0	11
15	Ty Brewer F	15:05	4-5	0-0	0-0	1	1	2	2	0	8	1	1	1	1	0	12
55	Trey Jemison C	15:56	2-2	0-0	0-1	1	4	5	1	1	4	0	0	0	2	0	10
4	Eric Gaines G	13:54	1-2	0-0	0-0	0	1	1	0	1	2	2	1	0	2	0	2
10	Jordan Walker G	11:48	3-7	1-3	5-6	0	2	2	2	4	12	3	0	0	0	0	6
3	Tavin Lovan	04:46	0-0	0-0	0-0	0	0	0	0	0	0	0	0	1	0	0	0
0	Javian Davis	03:51	1-1	0-0	0-0	0	1	1	1	0	2	0	1	0	0	0	-1
12	Tony Toney	08:34	2-2	0-0	0-2	0	0	0	1	1	4	0	0	0	0	0	6
24	Efrem Johnson	06:06	1-1	1-1	0-0	0	1	1	2	0	3	0	0	0	0	0	9
Team				0	1	1			0		0						
Tota	Totals 19-27 3-6 7-12					2	12	14	9	9	48	8	4	2	6	0	11
															F aul	L. NI	

Shooti	ng By Pe	eriod
2 nd FG%	19-27	70.4%
3PT%	3-6	50.0%
FT%	7-12	58.3%
GM FG%	19-27	70.4%
3PT%	3-6	50.0%
FT%	7-12	58.3%

Dead Ball Rebounds: 2, 1

UTSA	- 37
0104	

Technical Fouls::NONE

Technical Fouls::NONE

			FG	3P	FT	Re	ebou	nds	Fo	uls	ΤР	AS	то	ст	Blo	cks	+/-
NO.	Name	Min	M-A	M-A	M-A	OR	DR	тот	PF	FD	IF	A3	10	31	BS	ВА	+/-
14	Massal Diouf F	06:35	1-2	0-0	0-0	1	1	2	0	1	2	0	0	0	0	0	1
0	John Buggs III G	17:49	4-9	2-5	1-2	0	1	1	1	2	11	0	0	2	0	1	-2
1	Japhet Medor G	19:55	3-8	1-1	2-2	0	2	2	4	4	9	3	2	1	0	4	-9
5	DJ Richards G	13:30	1-4	1-3	2-2	0	1	1	0	1	5	0	1	0	0	0	-1
20	Lamin Sabally G	09:27	1-2	0-1	0-0	0	1	1	2	0	2	0	0	0	0	0	1
4	Josh Farmer	09:58	0-1	0-1	0-0	0	0	0	1	0	0	0	1	0	0	0	-11
24	Jacob Germany	13:16	3-5	0-0	2-2	2	1	3	0	1	8	0	0	0	0	0	-12
22	Christian Tucker	06:35	0-1	0-1	0-0	0	1	1	1	0	0	1	0	0	0	0	-12
25	Isaiah Addo-Ankrah	02:55	0-1	0-1	0-0	0	0	0	0	0	0	0	0	0	0	1	-10
Tean	1					3	1	4			0		1				
Tota	ls		13-33	4-13	7-8	6	9	15	9	9	37	4	5	3	0	6	-11

Shooti	ng By Pe	eriod
2 nd FG%	13-33	39.4%
3PT%	4-13	30.8%
FT%	7-8	87.5%
GM FG%	13-33	39.4%
3PT%	4-13	30.8%
FT%	7-8	87.5%

Dead Ball Rebounds: 2, 0

	UAB	UTSA									
			Points from	UAB	UTSA	Period by Period Scorin					
	, ,	11 (2 nd 16:03)	Turnovers	8	4		1st	2nd	TOT		
Best Scoring Run	9(2 nd 10:18)	5(2 nd 17:26)	Paint	24	14		05	40			
Lead Changes		3	Second Chance	0	6	UAB	35	48	83		
Times Tied		0	Fast Breaks	10	5	UTSA	44	37	78		
Time with Lead	03:23	16:22	Bench	9	8	0154	41	37	/0		

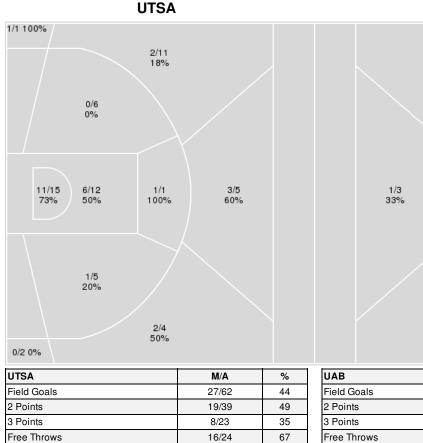


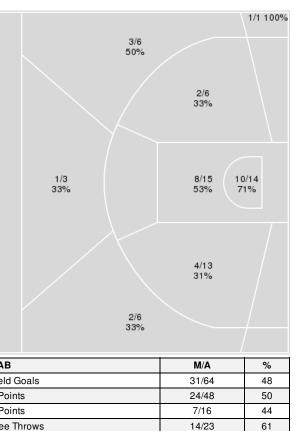


{ Players => 0, 1, 2, 3, 4, 5, 10, 11, 12, 13, 14, 20, 22, 24, 25; } FG Types => All; Results => All;

{ Players => All; } FG Types => All; Results => All;

UAB









UAB

No	Name	Mi	ns	Sc	ore	Point	s Diff	Points	per Min	Ass	sists	Rebo	ounds	Ste	als	Turn	overs
NU	Name	On	Off	On	Off	On	Off	On	Off	On	Off	On	Off	On	Off	On	Off
0	Javian Davis	10:16	29:44	26 - 24	57 - 54	2	3	2.53	1.92	5	6	6	24	1	4	4	2
3	Tavin Lovan	11:02	28:58	23 - 18	60 - 60	5	0	2.08	2.07	5	6	8	22	3	2	3	3
4	Eric Gaines	30:29	09:31	58 - 63	25 - 15	-5	10	1.90	2.63	8	3	24	6	4	1	6	0
5	KJ Buffen	30:52	09:08	67 - 59	16 - 19	8	-3	2.17	1.75	10	1	20	10	2	3	6	0
10	Jordan Walker	29:12	10:48	63 - 58	20 - 20	5	0	2.16	1.85	7	4	26	4	3	2	2	4
12	Tony Toney	18:25	21:35	45 - 42	38 - 36	3	2	2.44	1.76	5	6	11	19	2	3	5	1
15	Ty Brewer	27:38	12:22	52 - 53	31 - 25	-1	6	1.88	2.51	6	5	23	7	4	1	2	4
24	Efrem Johnson	12:35	27:25	26 - 19	57 - 59	7	-2	2.07	2.08	3	8	9	21	2	3	0	6
55	Trey Jemison	29:31	10:29	55 - 54	28 - 24	1	4	1.86	2.67	6	5	23	7	4	1	2	4

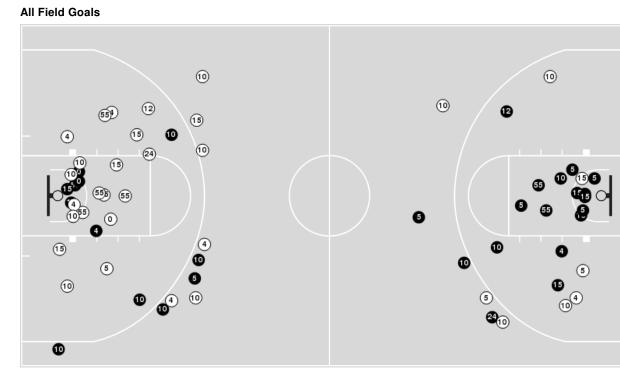
UTSA

No	Name	Mi	ns	Sc	ore	Point	s Diff	Points	per Min	Ass	sists	Rebo	ounds	Ste	als	Turn	overs
NO	Name	On	Off	On	Off	On	Off	On	Off	On	Off	On	Off	On	Off	On	Off
0	John Buggs III	29:41	10:19	63 - 55	15 - 28	8	-13	2.12	1.45	7	1	31	11	4	1	5	7
1	Japhet Medor	38:21	01:39	78 - 76	0 - 7	2	-7	2.03	0.00	8	0	41	1	5	0	10	2
4	Josh Farmer	17:43	22:17	28 - 46	50 - 37	-18	13	1.58	2.24	4	4	10	32	4	1	9	3
5	DJ Richards	28:41	11:19	60 - 54	18 - 29	6	-11	2.09	1.59	4	4	32	10	5	0	7	5
14	Massal Diouf	15:45	24:15	34 - 22	44 - 61	12	-17	2.16	1.81	3	5	19	23	1	4	4	8
20	Lamin Sabally	19:07	20:53	45 - 33	33 - 50	12	-17	2.35	1.58	4	4	23	19	1	4	3	9
22	Christian Tucker	17:09	22:51	30 - 45	48 - 38	-15	10	1.75	2.10	4	4	18	24	1	4	7	5
24	Jacob Germany	24:06	15:54	44 - 61	34 - 22	-17	12	1.83	2.14	5	3	23	19	4	1	8	4
25	lsaiah Addo-Ankrah	09:27	30:33	8 - 23	70 - 60	-15	10	0.85	2.29	1	7	13	29	0	5	7	5

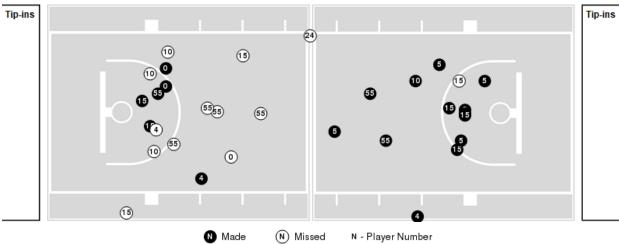




Players => AllFG Types=>AllResults=>All UAB



Blow Up Chart



)	Made	(N) N

Missed N - Player Number

UAB	M/A	%	UAB	M/A	%
Field Goals	31/64	48	Points in the Paint	36 (18 / 29)	62
2 Points	24/48	50	Fast Break Points	11 (7/12)	58
3 Points	7/16	44	Second Chance Points	10 (7/12)	58
Free Throws	14/23	61	Effective FG%	54	

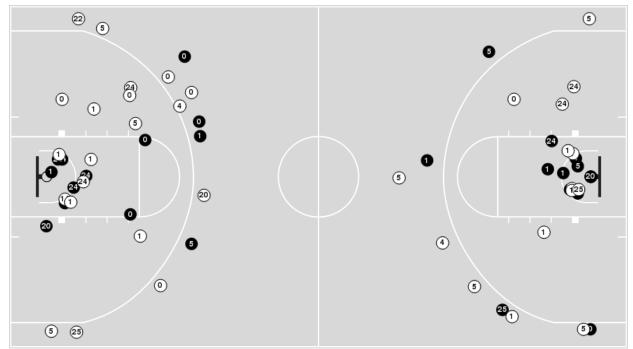




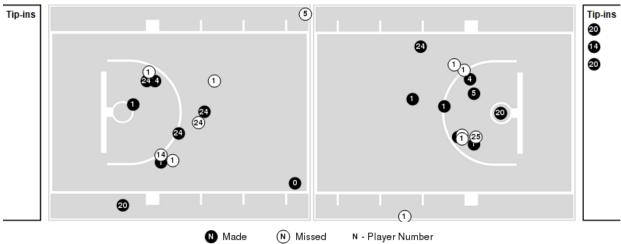
$Players => 0, 1, 2, 3, 4, 5, 10, 11, 12, 13, 14, 20, 22, 24, 25 FG \ Types => All Results => All Players => A$

UTSA









Made	N Missed	N - Play
------	----------	----------

UTSA	M/A	%	UTSA	M/A	%
Field Goals	27/62	44	Points in the Paint	34 (17 / 27)	63
2 Points	19/39	49	Fast Break Points	14 (8/9)	89
3 Points	8/23	35	Second Chance Points	15 (10/18)	56
Free Throws	16/24	67	Effective FG%	50	





UAB

Lineup	Quarter On	Time On	Quarter Off	Time Off	Time on Court	Score	Score Diff	Reb	Stl	Tov	Ass	PPP
4- Gaines E/ 5- Buffen K/ 10- Walker J/ 15- Brewer T/ 55- Jemison T/	1	20:00	1	17:46	02:14	0-9	-9	0	0	1	0	0.0000
5- Buffen K/ 10- Walker J/ 12- Toney T/ 15- Brewer T/ 55- Jemison T/	1	17:46	1	16:35	01:11	1-2	-1	1	0	0	0	0.4098
5- Buffen K/ 10- Walker J/ 12- Toney T/ 24- Johnson E/ 55- Jemison T/	1	16:35	1	15:31	01:04	4-3	1	2	0	0	0	1.4493
0- Davis J/ 5- Buffen K/ 10- Walker J/ 12- Toney T/ 24- Johnson E/	1	15:31	1	14:21	01:10	5-4	1	0	0	0	1	2.5000
0- Davis J/ 4- Gaines E/ 5- Buffen K/ 10- Walker J/ 12- Toney T/	1	14:21	1	13:37	00:44	1-0	1	1	0	1	0	0.6944
0- Davis J/ 3- Lovan T/ 4- Gaines E/ 5- Buffen K/ 10- Walker J/	1	13:37	1	12:10	01:27	5-0	5	1	0	0	1	2.5000
3- Lovan T/ 4- Gaines E/ 10- Walker J/ 15- Brewer T/ 55- Jemison T/	1	12:10	1	09:23	02:47	5-3	2	4	2	0	1	0.9191
3- Lovan T/ 4- Gaines E/ 5- Buffen K/ 10- Walker J/ 55- Jemison T/	1	09:23	1	08:32	00:51	1-0	1	1	0	0	0	0.6944
3- Lovan T/ 4- Gaines E/ 5- Buffen K/ 24- Johnson E/ 55- Jemison T/	1	08:32	1	07:54	00:38	0-1	-1	0	0	0	0	0.0000
4- Gaines E/ 5- Buffen K/ 12- Toney T/ 24- Johnson E/ 55- Jemison T/	1	07:54	1	06:48	01:06	0-2	-2	0	0	0	0	0.0000
4- Gaines E/ 5- Buffen K/ 10- Walker J/ 12- Toney T/ 55- Jemison T/	1	06:48	1	06:21	00:27	2-1	1	0	0	0	0	2.2727
4- Gaines E/ 10- Walker J/ 12- Toney T/ 15- Brewer T/ 55- Jemison T/	1	06:21	1	05:35	00:46	3-3	0	0	0	0	0	1.5000
0- Davis J/ 4- Gaines E/ 10- Walker J/ 12- Toney T/ 15- Brewer T/	1	05:35	1	03:04	02:31	6-8	-2	2	0	0	0	1.2000
0- Davis J/ 3- Lovan T/ 4- Gaines E/ 10- Walker J/ 15- Brewer T/	1	03:04	1	02:31	00:33	0-2	-2	0	0	0	0	0.0000
4- Gaines E/ 10- Walker J/ 15- Brewer T/ 24- Johnson E/ 55- Jemison T/ $$T$$	1	02:31	1	00:51	01:39	2-1	1	3	1	0	0	0.6667
4- Gaines E/ 12- Toney T/ 15- Brewer T/ 24- Johnson E/ 55- Jemison T/	1	00:51	2	20:00	00:52	0-2	-2	1	0	0	0	0.0000
4- Gaines E/ 5- Buffen K/ 10- Walker J/ 15- Brewer T/ 55- Jemison T/	2	20:00	2	17:02	02:58	2-5	-3	4	0	0	1	0.4505
3- Lovan T/ 4- Gaines E/ 5- Buffen K/ 10- Walker J/ 55- Jemison T/	2	17:02	2	16:07	00:55	3-2	1	0	0	0	0	2.0833
0- Davis J/ 3- Lovan T/ 4- Gaines E/ 5- Buffen K/ 12- Toney T/	2	16:07	2	12:16	03:51	9-10	-1	2	1	3	3	1.2857
5- Buffen K/ 12- Toney T/ 15- Brewer T/ 24- Johnson E/ 55- Jemison T/	2	12:16	2	09:14	03:02	9-2	7	0	1	0	1	1.8443
4- Gaines E/ 5- Buffen K/ 12- Toney T/ 15- Brewer T/ 55- Jemison T/	2	09:14	2	08:14	01:00	2-3	-1	1	0	1	0	1.0000
4- Gaines E/ 5- Buffen K/ 10- Walker J/ 15- Brewer T/ 55- Jemison T/	2	08:14	2	06:59	01:15	2-2	0	1	0	0	1	2.0000
5- Buffen K/ 10- Walker J/ 15- Brewer T/ 24- Johnson E/ 55- Jemison T/	2	06:59	2	03:55	03:04	6-4	2	3	0	0	1	1.0000
4- Gaines E/ 5- Buffen K/ 10- Walker J/ 15- Brewer T/ 55- Jemison T/	2	03:55	2	00:43	03:12	12-7	5	2	0	0	1	2.2556
4- Gaines E/ 5- Buffen K/ 12- Toney T/ 15- Brewer T/ 55- Jemison T/	2	00:43	2	00:29	00:14	0-0	0	0	0	0	0	0.0000
4- Gaines E/ 5- Buffen K/ 10- Walker J/ 15- Brewer T/ 55- Jemison T/	2	00:29	2	00:27	00:02	0-0	0	0	0	0	0	0.0000
4- Gaines E/ 5- Buffen K/ 10- Walker J/ 12- Toney T/ 55- Jemison T/	2	00:27	2	00:18	00:09	1-2	-1	0	0	0	0	2.2727
4- Gaines E/ 5- Buffen K/ 10- Walker J/ 12- Toney T/ 15- Brewer T/	2	00:18	2	00:05	00:13	2-0	2	1	0	0	0	1.5152
4- Gaines E/ 5- Buffen K/ 12- Toney T/ 15- Brewer T/ 55- Jemison T/	2	00:05	2	00:00	00:05	0-0	0	0	0	0	0	0.0000





UTSA

Lineup	Quarter On	Time On	Quarter Off	Time Off	Time on Court	Score	Score Diff	Reb	Stl	Τον	Ass	PPP
0- Buggs III J/ 1- Medor J/ 5- Richards D/ 14- Diouf M/ 20- Sabally L/	1	20:00	1	15:59	04:01	11-1	10	8	1	1	0	1.5988
0- Buggs III J/ 1- Medor J/ 4- Farmer J/ 22- Tucker C/ 24- Germany J/	1	15:59	1	14:42	01:17	5-7	-2	0	0	0	2	2.5000
1- Medor J/ 4- Farmer J/ 5- Richards D/ 22- Tucker C/ 24- Germany J/	1	14:42	1	13:20	01:22	2-3	-1	1	1	0	0	0.6667
4- Farmer J/ 5- Richards D/ 22- Tucker C/ 24- Germany J/ 25- Addo- Ankrah I/	1	13:20	1	11:46	01:34	0-5	-5	1	0	2	0	0.0000
0- Buggs III J/ 1- Medor J/ 4- Farmer J/ 14- Diouf M/ 25- Addo-Ankrah I/	1	11:46	1	09:23	02:23	3-5	-2	2	0	2	1	0.7500
0- Buggs III J/ 1- Medor J/ 5- Richards D/ 14- Diouf M/ 25- Addo-Ankrah I/	1	09:23	1	07:46	01:37	1-1	0	3	0	0	0	0.5319
0- Buggs III J/ 1- Medor J/ 5- Richards D/ 24- Germany J/ 25- Addo- Ankrah I/	1	07:46	1	06:48	00:58	2-0	2	2	0	0	0	2.0000
0- Buggs III J/ 1- Medor J/ 5- Richards D/ 20- Sabally L/ 24- Germany J/	1	06:48	1	06:21	00:27	1-2	-1	0	0	0	0	2.2727
1- Medor J/ 5- Richards D/ 20- Sabally L/ 22- Tucker C/ 24- Germany J/	1	06:21	1	01:09	05:12	13-11	2	8	0	2	1	1.2897
0- Buggs III J/ 1- Medor J/ 20- Sabally L/ 22- Tucker C/ 24- Germany J/	1	01:09	1	01:09	00:00	0-0	0	0	0	0	0	0.0000
0- Buggs III J/ 1- Medor J/ 4- Farmer J/ 14- Diouf M/ 22- Tucker C/	1	01:09	2	20:00	01:09	3-0	3	2	0	0	0	1.5957
0- Buggs III J/ 1- Medor J/ 5- Richards D/ 14- Diouf M/ 20- Sabally L/	2	20:00	2	15:15	04:45	13-8	5	4	0	0	2	1.6250
0- Buggs III J/ 1- Medor J/ 4- Farmer J/ 5- Richards D/ 14- Diouf M/	2	15:15	2	14:26	00:49	0-2	-2	0	0	1	0	0.0000
0- Buggs III J/ 1- Medor J/ 4- Farmer J/ 5- Richards D/ 24- Germany J/	2	14:26	2	12:16	02:10	4-4	0	0	2	0	1	1.1628
0- Buggs III J/ 1- Medor J/ 4- Farmer J/ 22- Tucker C/ 24- Germany J/	2	12:16	2	12:16	00:00	1-0	1	0	0	0	0	2.2727
1- Medor J/ 4- Farmer J/ 22- Tucker C/ 24- Germany J/ 25- Addo-Ankrah I/	2	12:16	2	10:05	02:11	0-9	-9	1	0	3	0	0.0000
0- Buggs III J/ 1- Medor J/ 4- Farmer J/ 5- Richards D/ 24- Germany J/	2	10:05	2	08:14	01:51	4-2	2	1	1	1	0	1.3889
0- Buggs III J/ 1- Medor J/ 4- Farmer J/ 22- Tucker C/ 24- Germany J/	2	08:14	2	06:59	01:15	2-2	0	2	0	0	0	1.0000
0- Buggs III J/ 1- Medor J/ 20- Sabally L/ 22- Tucker C/ 24- Germany J/	2	06:59	2	03:55	03:04	4-6	-2	3	0	0	1	0.6667
0- Buggs III J/ 1- Medor J/ 5- Richards D/ 14- Diouf M/ 20- Sabally L/	2	03:55	2	02:59	00:56	2-5	-3	0	0	0	0	2.0000
0- Buggs III J/ 1- Medor J/ 5- Richards D/ 20- Sabally L/ 24- Germany J/	2	02:59	2	02:26	00:33	0-0	0	0	0	0	0	0.0000
0- Buggs III J/ 1- Medor J/ 4- Farmer J/ 5- Richards D/ 24- Germany J/	2	02:26	2	00:58	01:28	3-7	-4	0	0	0	0	1.5000
0- Buggs III J/ 1- Medor J/ 5- Richards D/ 24- Germany J/ 25- Addo- Ankrah I/	2	00:58	2	00:47	00:10	1-0	1	1	0	0	0	2.2727
0- Buggs III J/ 1- Medor J/ 4- Farmer J/ 5- Richards D/ 14- Diouf M/	2	00:47	2	00:43	00:05	1-0	1	0	0	0	0	2.2727
0- Buggs III J/ 1- Medor J/ 5- Richards D/ 24- Germany J/ 25- Addo- Ankrah I/	2	00:43	2	00:27	00:16	1-0	1	2	0	0	0	2.2727
0- Buggs III J/ 1- Medor J/ 5- Richards D/ 20- Sabally L/ 24- Germany J/	2	00:27	2	00:27	00:00	1-0	1	0	0	0	0	2.2727
0- Buggs III J/ 1- Medor J/ 4- Farmer J/ 5- Richards D/ 20- Sabally L/	2	00:27	2	00:18	00:09	0-0	0	0	0	0	0	0.0000
0- Buggs III J/ 1- Medor J/ 5- Richards D/ 24- Germany J/ 25- Addo- Ankrah I/	2	00:18	2	00:05	00:13	0-1	-1	1	0	0	0	0.0000
0- Buggs III J/ 5- Richards D/ 22- Tucker C/ 24- Germany J/ 25- Addo- Ankrah I/	2	00:05	2	00:00	00:05	0-2	-2	0	0	0	0	0.0000





Lineup	Time	Score	Score Diff	Pts/Min	Reb	Stl	Tov	Ass	PPP
4- Gaines E/ 5- Buffen K/ 10- Walker J/ 15- Brewer T/ 55- Jemison T/	09:41	16-23	-7	1.6523	7	0	1	3	1.0840
0- Davis J/ 3- Lovan T/ 4- Gaines E/ 5- Buffen K/ 12- Toney T/	03:51	9-10	-1	2.3377	2	1	3	3	1.2857
5- Buffen K/ 10- Walker J/ 15- Brewer T/ 24- Johnson E/ 55- Jemison T/	03:04	6-4	2	1.9565	3	0	0	1	1.0000
5- Buffen K/ 12- Toney T/ 15- Brewer T/ 24- Johnson E/ 55- Jemison T/	03:02	9-2	7	2.9670	0	1	0	1	1.8443
3- Lovan T/ 4- Gaines E/ 10- Walker J/ 15- Brewer T/ 55- Jemison T/	02:47	5-3	2	1.7964	4	2	0	1	0.9191
0- Davis J/ 4- Gaines E/ 10- Walker J/ 12- Toney T/ 15- Brewer T/	02:31	6-8	-2	2.3841	2	0	0	0	1.2000
3- Lovan T/ 4- Gaines E/ 5- Buffen K/ 10- Walker J/ 55- Jemison T/	01:46	4-2	2	2.2642	1	0	0	0	1.3889
4- Gaines E/ 10- Walker J/ 15- Brewer T/ 24- Johnson E/ 55- Jemison T/	01:39	2-1	1	1.2121	3	1	0	0	0.666
0- Davis J/ 3- Lovan T/ 4- Gaines E/ 5- Buffen K/ 10- Walker J/	01:27	5-0	5	3.4483	1	0	0	1	2.500
4- Gaines E/ 5- Buffen K/ 12- Toney T/ 15- Brewer T/ 55- Jemison T/	01:19	2-3	-1	1.5190	1	0	1	0	0.819
5- Buffen K/ 10- Walker J/ 12- Toney T/ 15- Brewer T/ 55- Jemison T/	01:11	1-2	-1	0.8451	1	0	0	0	0.409
0- Davis J/ 5- Buffen K/ 10- Walker J/ 12- Toney T/ 24- Johnson E/	01:10	5-4	1	4.2857	0	0	0	1	2.500
4- Gaines E/ 5- Buffen K/ 12- Toney T/ 24- Johnson E/ 55- Jemison T/	01:06	0-2	-2	0.0000	0	0	0	0	0.000
5- Buffen K/ 10- Walker J/ 12- Toney T/ 24- Johnson E/ 55- Jemison T/	01:04	4-3	1	3.7500	2	0	0	0	1.449
4- Gaines E/ 12- Toney T/ 15- Brewer T/ 24- Johnson E/ 55- Jemison T/	00:52	0-2	-2	0.0000	1	0	0	0	0.000
4- Gaines E/ 10- Walker J/ 12- Toney T/ 15- Brewer T/ 55- Jemison T/	00:46	3-3	0	3.9130	0	0	0	0	1.500
0- Davis J/ 4- Gaines E/ 5- Buffen K/ 10- Walker J/ 12- Toney T/	00:44	1-0	1	1.3636	1	0	1	0	0.694
3- Lovan T/ 4- Gaines E/ 5- Buffen K/ 24- Johnson E/ 55- Jemison T/	00:38	0-1	-1	0.0000	0	0	0	0	0.000
4- Gaines E/ 5- Buffen K/ 10- Walker J/ 12- Toney T/ 55- Jemison T/	00:36	3-3	0	5.0000	0	0	0	0	2.272
0- Davis J/ 3- Lovan T/ 4- Gaines E/ 10- Walker J/ 15- Brewer T/	00:33	0-2	-2	0.0000	0	0	0	0	0.000
4- Gaines E/ 5- Buffen K/ 10- Walker J/ 12- Toney T/ 15- Brewer T/	00:13	2-0	2	9.2308	1	0	0	0	1.515





Lineup	Time	Score	Score Diff	Pts/Min	Reb	Stl	Tov	Ass	PPP
0- Buggs III J/ 1- Medor J/ 5- Richards D/ 14- Diouf M/ 20- Sabally L/	09:42	26-14	12	2.6804	12	1	1	2	1.6373
0- Buggs III J/ 1- Medor J/ 4- Farmer J/ 5- Richards D/ 24- Germany J/	05:29	11-13	-2	2.0061	1	3	1	1	1.3221
1- Medor J/ 5- Richards D/ 20- Sabally L/ 22- Tucker C/ 24- Germany J/	05:12	13-11	2	2.5000	8	0	2	1	1.2897
0- Buggs III J/ 1- Medor J/ 20- Sabally L/ 22- Tucker C/ 24- Germany J/	03:04	4-6	-2	1.3043	3	0	0	1	0.6667
0- Buggs III J/ 1- Medor J/ 4- Farmer J/ 22- Tucker C/ 24- Germany J/	02:32	8-9	-1	3.1579	2	0	0	2	1.8018
0- Buggs III J/ 1- Medor J/ 4- Farmer J/ 14- Diouf M/ 25- Addo-Ankrah I/	02:23	3-5	-2	1.2587	2	0	2	1	0.7500
1- Medor J/ 4- Farmer J/ 22- Tucker C/ 24- Germany J/ 25- Addo-Ankrah I/	02:11	0-9	-9	0.0000	1	0	3	0	0.0000
0- Buggs III J/ 1- Medor J/ 5- Richards D/ 14- Diouf M/ 25- Addo-Ankrah I/	01:37	1-1	0	0.6186	3	0	0	0	0.5319
0- Buggs III J/ 1- Medor J/ 5- Richards D/ 24- Germany J/ 25- Addo-Ankrah I/	01:37	4-1	3	2.4742	6	0	0	0	1.3889
4- Farmer J/ 5- Richards D/ 22- Tucker C/ 24- Germany J/ 25- Addo-Ankrah I/	01:34	0-5	-5	0.0000	1	0	2	0	0.0000
1- Medor J/ 4- Farmer J/ 5- Richards D/ 22- Tucker C/ 24- Germany J/	01:22	2-3	-1	1.4634	1	1	0	0	0.6667
0- Buggs III J/ 1- Medor J/ 4- Farmer J/ 14- Diouf M/ 22- Tucker C/	01:09	3-0	3	2.6087	2	0	0	0	1.5957
0- Buggs III J/ 1- Medor J/ 5- Richards D/ 20- Sabally L/ 24- Germany J/	01:00	2-2	0	2.0000	0	0	0	0	1.0638
0- Buggs III J/ 1- Medor J/ 4- Farmer J/ 5- Richards D/ 14- Diouf M/	00:54	1-2	-1	1.1111	0	0	1	0	0.4098
0- Buggs III J/ 1- Medor J/ 4- Farmer J/ 5- Richards D/ 20- Sabally L/	00:09	0-0	0	0.0000	0	0	0	0	0.0000
0- Buggs III J/ 5- Richards D/ 22- Tucker C/ 24- Germany J/ 25- Addo-Ankrah I/	00:05	0-2	-2	0.0000	0	0	0	0	0.0000

