

# **2021-22 DENVER MEN'S BASKETBALI**

GAME INFORMATION DATE: Nov. 15-17, 2021

OPPONENT: IUPUI (0-2) | UTSA (1-1) | Texas A&M CC (1-0) LOCATION: San Antonio, Texas ARENA & TIME: Convocation Center, Mon 4PM | Tue 6:30 PM | Wed 12 PM BROADCAST INFORMATION TV: CUSA TV (UTSA Game Only) RADIO: ESPN 1600 (For UTSA Game Only) ONLINE: CUSA TV (UTSA Game Only) LIVE STATS: Sidearm Stats

Men's Basketball Contact: Chris Smith

#### Office: 303-871-7555

### Email: christopher.smith726@du.edu

### **SCHEDULE**

Overall: 1-1, 0-0 SL

	Overall: 1-1, 0-0 5	L		
Home: 1-1   Away: 0-0   Neutral: 0-0				
Date	Opponent	Time/Result		
Nov. 9	REGIS	W, 68-65		
Nov. 12	OTTAWA (Ariz.)	L, 72-71		
Nov. 15		4 PM		
	at UTSA	6:30 PM		
Nov. 17	Texas A&M - CC	12 PM		
Nov. 21	HOUSTON BAPTIST	2 PM		
Nov. 24		2 PM		
Nov. 27		2 PM		
Dec. 2	at Wyoming	7 PM		
Dec. 5	at Texas State	12 PM		
Dec. 9	at New Mexico	TBA		
	at Dixie State	7 PM		
	UC SAN DIEGO	7 PM		
	WESTERN ILLINOIS*			
	ST. THOMAS*	2 PM		
Dec. 30		6 PM		
Jan. 1	at Kansas City*	6 PM		
Jan. 6	NORTH DAKOTA ST*			
Jan. 8		2 PM		
Jan. 13		6 PM		
Jan. 15	at South Dakota St*	1 PM		
Jan. 22	OMAHA*	2 PM		
Jan. 27	KANSAS CITY*	7 PM		
Jan. 29	ORAL ROBERTS	2 PM		
Feb. 3	at North Dakota*	6 PM		
Feb. 5	at North Dakota St*			
Feb. 10				
Feb. 12		2 PM		
	at Omaha*	6 PM		
Feb. 24		6 PM		
	at Western Illinois*	1 PM		
Mar. 5-8	SL Championship!	TBA		

All Times Mountain and subject to change

- ^ MTE Tournament
- \* Summit League Game
- ! Summit League Tour. in Sioux Falls, S.D.

Pronunciation Guide	•••••••••••••••••••••••••••••••••••••••
Lopez-Sanvicente	san-vi-CENT-te
Coban Porter	CO-ban
Touko Tainamo	TOE-koe TINE-ammo
Jeff Wulbrun	WOOL-brin
Rob Zewe	ZAY-wee

THE CUACHES
Denver Pioneers - Jeff Wulbrun, First Season
Record at Denver: 1-1 (.500)
Overall Record: Same
IUPUI Jaguars - Matt Crenshaw, First Season
Record at IUPUI: 0-2 (.000)
Overall Record: Same
UTSA Roadrunners - Steve Henson, Fifth Season
Record at UTSA: 79-79 (.500)
Overall Record: Same
Texas A&M CC Islanders - Steve Lutz, First Season
Record at Texas A&M CC: 1-1 (.500)
Overall Record: Same

## **SERIES HISTORY**

- This is the ninth meeting meeting in the all-time series against IUPUI.
- The Jaguars hold a 5-3 advantage in the series.
- IUPUI won the last meeting, 82-73 back on Feb. 19, 2017.
- This is the first meeting between the Pioneers and UTSA.
- This is the seventh meeting between Denver and Texas A&M CC.

• DU leads the all-times series 5-1 against the Islanders, having won the last five meetings.

• The two teams last met on Dec. 6, 2014, a 64-48 win for the Pioneers on the road.


### **DENVER PREVIOUS GAME STARTERS**



# **TEAM LEADERS IN STATS**

# **DENVER**

**UTSA** 







REBOUNDS





POINTS

FACTS ONLY

**5.0 PER GAME** 



Last time the Pioneers have won on a neutral site, 65-62 vs. Cal State Fullerton



3s a game Denver is allowing to its opponents



-

Game with at least three players in double figures



Most points scored by a Pioneer in a game this year



Percent Denver has allowed teams to shoot from 3 this year, 45th best in the NCAA



Point differental when Tevin Smith is on the floor for the Pioneers this year



PER rating for freshman Touko Tainamo through two games, tops on the team



Two games holding opponents to under 70 points in a contest last year

### **MEDIA INFORMATION**

Game Notes: Media members can receive the Pioneer Basketball game notes via email by contacting Assistant Director of Media Relations Chris Smith at christopher.smith726@du.edu.

Credentials: Media interested in obtaining season or game credentials should contact Chris Smith via email (christopher.smith726@du.edu), office phone (303-871-7555).

The Jeff Wulbrun Coach's Show: The Jeff Wulbrun Show starts its first season on selective Wednesdays from 6:30-7 p.m. MT on ESPN Radio 1600 AM. Tyler Maun hosts the show.

DU on ALTITUDE: The Pioneers will six make appearances on Altitude TV. Todd Romero (Play-byplay) will be back for a sixth season.

Interviews During The Week: All interview requests must be arranged through Chris Smith in the Denver Media Relations Office. Please contact Smith to arrange interviews during the week. Smith can be reached via email (christopher.smith726@du.edu), office phone (303-871-7555). Practice is open, but arrangements must be made in advance if you are planning on shooting B-roll footage. Coach Billups and Denver scholar-athletes are available for interviews on non-game days following practice or through special arrangements with Chris Smith.

Post-game Interviews: Postgame interviews will be conducted at a designated site following a 10-minute cooling-off period. Denver head coach Rodney Billups and selected players will be available for interviews. Media requests for both Denver and opposing coaches and players should be made to the DU men's basketball SID. Opponent requests will be forwarded to the visiting SID. The DU men's basketball locker room is closed to the media.

Camera Procedures: Photographers must work within the designated areas. Photographers may shoot from the right side of each end line of Magness Arena. Requests to photograph from any other location must be made in advance to the University of Denver Athletic Media Relations Department. The University of Denver reserves the right to accept or reject credential requests.

Radio: All radio stations wishing to broadcast from Hamilton Gymnasium should contact the University of Denver Athletic Communications Office at least one week prior to the event. Space will be provided for the official radio station of the visiting team; others will be accommodated as space permits. Phone lines must be arranged for all stations in advance.

Directions to DU: Take I-25 to the South University Boulevard exit. Proceed south to the first stop light (Buchtel Boulevard). Go through the Buchtel Boulevard intersection to the next block south (Jewell Avenue). Take a right on Jewell and proceed west approximately one-half block to the east entrance to the Ritchie Center. Media parking is just east of Joy Burns Arena (the easternmost part of the Ritchie Center) in lot 401.

#### Last Time Out

- Denver dropped its first contest of the season this past Friday, losing 72-71 to Ottawa (Ariz.).
- The Pioneers were led by KJ Hunt, who had a game-high 23 points.
- Touko Tainamo had a career-best 13 points off the bench.
- Jordan Johnson continued to his solid play from the guard position, scoring 12 points and handing out four assists.
- Tevin Smith and Payton Moore each added 10 points.

#### **About Denver**

- The Pioneers are averaging 69.5 points per game this year fifth in the Summit League.
- Denver is allowing 68.5 points per game on the season, fourth in the Summit League.
- DU is shooting 44.8 percent from the field, second in the Summit League last season.
- Denver is doing a good job holding the opponents to tough shots, allowing 41.3 percent shooting, fourth in the Summit League.
- The Pioneers rank second in the Summit League in steals per game, swiping 9.5 a night.
- The Crimson and Gold rank fourth in the Summit League at getting to the line, earning 17 attempts a game.
- DU ranks fifth in the Summit League in 3-point percentage at 31.6 percent in 2020-21.
- The Pioneers lead the Summit League in 3-point defense, allowing just a 21.7 percent make rate.
- KJ Hunt leads the team in scoring at 20.0 points per game, good for first in the Summit League.
- Payton Moore leads the team in rebounding, ripping down 7.0 boards a contest, 11th in the Summit League.
- Jordan Johnson ranks first in the Summit League in assists per game, handing out 4.0 a game.
- Moore is second in the Summit League in free throw attempts with 12.
- Johnson and Moore rank second in the Summit League in steals per game with a 2.5 average.

### About IUPUI

- The Jaguars are 0-2 on the year.
- IUPUI averages 43.5 points per contest.
- IUPUI give up 58.0 points a night this year.
- IUPUI is making 35.4 percent of its shots on the season.
- The Jaguars are hitting 16.2 percent of their 3s in 2021-22.
- IUPUI is getting outrebounded by opponents by 9.5 boards per game this year.
- IUPUI is averaging 7.0 assists per game on the season.
- BJ Maxwell is the team's leading scorer with an 11.0 points per game average.
- Bakari LaStrap leads the team in rebounding, pulling down 7.0 boards a contest.

### About UTSA

- The Roadrunners are 1-1 on the year.
- UTSA averages 70.5 points per contest.
- UTSA give up 81.0 points a night this year.
- UTSA is making 35.9 percent of its shots on the season.
- The Roadrunners are hitting 27.8 percent of their 3s in 2021-22.
- UTSA is being outrebounded by opponents by 6.5 boards per game this year.
- UTSA averages 14.5 assists per game.
- The Roadrunners are getting 8.0 steals per contest in 2021-22.
- Jacob Germany is the team's leading scorer with a 15.0 points per game average.
- Josh Farmer leads the team in rebounding, pulling down 5.0 per game.

# NOTES

### About Texas A&M CC

- The Islanders are 1-0 on the year.
- Texas A&M CC averages 102.0 points per contest,
- TAMCC give up 64.0 points a night this year.
- Texas A&M CC is making 58.8 percent of its shots on the season.
- The Islanders are hitting 50.0 percent of their 3s in 2021-22.
- Texas A&M CC is outrebounding opponents by 19.0 boards per game this year.
- TAMCC averages 30.0 assists per game in the 2020-21.
- Trevian Tennyson is the team's leading scorer with an 18.0 points per game average.
- De'Lazarus Keys leads the team in rebounding, pulling down 7.0 per game.

### The Long Ranger

• The Pioneers have made a 3-pointer in 459 straight games, dating back to Feb. 2, 2006.

### **Tev Time**

- Freshman Tevin Smith made his anticipated collegiate debut on Nov. 9 against Regis.
- The Danville, Illinois native scored 11 points in the contest, which he also started.
- Smith showcased a variety of scoring from all three levels.

### Made a Good First Impression

• Head coach Jeff Wulbrun got the result he was looking for in his coaching debut, knocking off Regis 68-65 on Nov. 9 in Hamilton Gymnasium.

• Wulbrun becomes just the third Pioneer head coach to win his debut game in the program's DI era (1998-present).

### Start It Right at Home

- The Pioneers have done well in home openers the past four seasons.
- DU has won its last four home openers dating back to 2018.

### **Instant Impact**

• Freshman Tevin Smith was named in the preseason as one of the top impact newcomers in the NCAA this by ESPN. com

- Smith, who hails from Danville, Ill., is the highest rated recruit to sign out of high school in program history.
- Smith was ranked as the No. 8 overall player in the state of Illinois last year and the No. 2 player at his position.

### It's Time

- Head coach Jeff Wulbrun begins a new era for Pioneer Basketball.
- Wulbrun enters his first season in charge in 2021-22.
- Wulbrun spent the past seasons at Stanford as an assistant and associate head coach under Jerrod Haase.

• With Stanford, Wulbrun helped land back-to-back-to-back top-tier recruiting classes, including top-10 classes in 2017 and 2020.

• Prior to working at Stanford, Wulbrun was with Haase at UAB, where helped guide the team to an NCAA Tournament appearance and win in 2015, the first in a decade for the program.

• Wulbrun has also worked on a coaching staff at Virigina Tech (2011-12), Illinois State (1993-97) and California (1986-93).

### We Want To Be An Elite-Level Defensive Team

• Denver has been a tough team to beat when it dials up the defense over the years.

• The Pioneers have a 44-29 (.602) record, 1-1 under Wulbrun, since 2016 when allowing 78 or fewer points in a contest.

### Welcome to the New Age

- Denver features a whole new look in 2021-22 with nine new players.
- The Pioneers have added three graduate transfers in KJ Hunt, Payton Moore and Michael Henn.

• Hunt, a Little Rock, Ark. native, brings veteran experience after a tournament as the starting point guard at Morehead State last season.

• Moore joins the Crimson and Gold after spending the past three seasons at Rice University.

• Henn brings an outside shooting touch and size to the frontcourt, spending last season at Portland in the West Coast Conference.

• DU adds its first-ever JUCO All-American signing in Jordan Johnson from Hinds Community College.

• Johnson scored a team-best 20.8 points last year at Hinds CC while handing out 7.0 assists and was named NJCAA Second Team All-American.

- Denver adds five freshman in Coban Porter, Tevin Smith, Touko Tainamo, Felipe Motta and Pedro Lopez-Sanvicente.
- Porter comes from a basketball royality, with brothers Michael Jr. and Jontay playing the NBA.



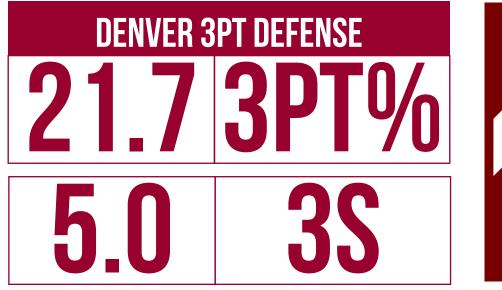
• Smith, a Danville, Ill. native, is the highest rated recruit to sign with the Pioneers out of high school according a 247 sports.


• Tainamo brings a toughness and size down on the low block after playing in Helsinki, Finland, where he was the captain of the U20 National Team.

• Motta brings some shooting to the wing with a 6-7 frame after playing at the NBA Global Academy.

• Lopez-Sanvicente, all the way from the Canary Islands, Spain, brings typical european big-man play with shooting and passing skills.

# TRENDING UP





# **SUMMIT LEAGUE NOTES**

#### AROUND THE SUMMIT LEAGUE

#### MAXIMIZING THE BUZZ

The buzz Oral Roberts' junior Max Abmas created in March during his squad's run to the Sweet 16 is carrying over to November as he the Rockwall, Texas native has been named a presason All-American by three publications and on the watch lists for the NABC Player of the Year, the Jersey Mikes Naismith Player of the Year and Bob Cousy Point Guard of the Year.

#### CAN THE JACKS MAKE IT EIGHT STRAIGHT?

SDSU has won at least a share of seven of the last eight regular season titles, including five straight. Third-year head Eric Henderson is 2-for-2 in terms of regular season titles after his squad won nine of 12 league contests during a 2021 league slate that saw four of the Jackrabbits' games cancelled by Covid-19.

#### SWEET RUN

Oral Roberts became the third Summit League team to reach the Sweet 16 in 2021 and the lowest seed to ever do so after the 15th-seeded Golden Eagles beat No. 2 Ohio State and No. 7 Florida before falling to No. 3 Arkansas by two points in the South Regional semifinal, 72-70.

#### NOTING THE PIONEERS

• The Pioneers are under the direction of first-year head coach Jeff Wilbrun, who is the only new coach among the league's 10 members this season.

• The former Stanford assistant has nine newcomers on his first DU roster, joining six returners.

• Senior Tristan Green is one of two returning starters Wilbrun inherits. He is the team's top returning scorer (5.9/g) and rebounder (4.6/g).

• Transfer K.J. Hunt started an NCAA Tournament game for Morehead State last season and will look to have an immediate impact on the program. Hunt averaged 6.9 ppg a year ago in 24 starts.

# **PRESEASON ALL-SUMMIT LEAGUE TEAMS**

### 2021-22 Preseason Summit League Player of the Year

Max Abmas – Oral Roberts

#### Preseason All-Summit League First Team

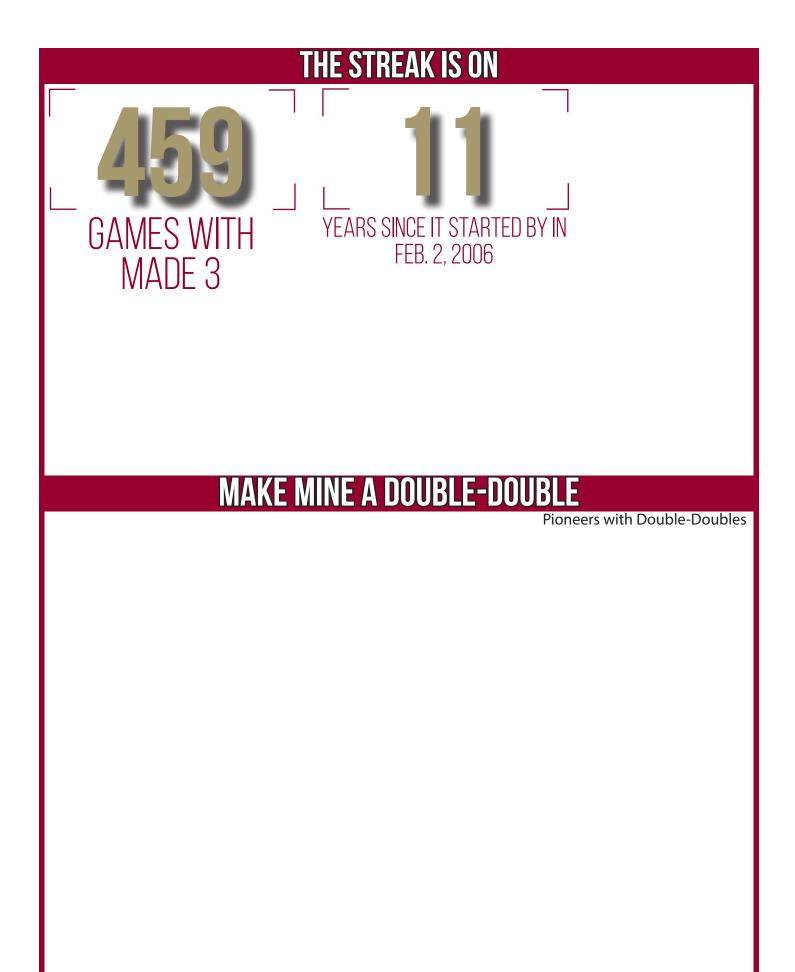
Max Abmas, Oral Roberts, Jr., G (24.5 ppg/3.2 rpg/3.9 apg)\* Josiah Allick, Kansas City, Jr., F (15.0 ppg/6.0 rpg/0.3 bpg) Sam Griesel, North Dakota State, Sr., G (11.5 ppg/6.4 rpg/3.0 apg) Rocky Kreuser, North Dakota State, Gr., F (15.7 ppg/7.0 rpg/0.7 bpg) Baylor Scheierman, South Dakota State, Jr., G (15.4 ppg/9.2 rpg/4.0 apg) Douglas Wilson, South Dakota State, Gr., F (16.8 ppg/5.4 rpg/0.6 bpg)

#### Preseason All-Summit League Second Team

Will Carius, Western Illinois, Gr., F (14.4 ppg/5.2 rpg/0.6 bpg)
Tyree Eady, North Dakota State, Sr., G (11.5 ppg/5.7 rpg/0.6 spg)
Noah Freidel, South Dakota State, Jr., G (16.0 ppg/4.2 rpg/0.9 spg)
Xavier Fuller, South Dakota, Sr., F (8.9 ppg/4.9 rpg/0.9 apg)
Tasos Kamateros, South Dakota, Jr., F (8.4 ppg/4.4 rpg/0.3 bpg)

# SUMMIT LEAGUE STANDINGS

School	Conf	Pct	Home	Away	Neu	Streak	Ovr.	Pct.	Home	Away	Neu.	Streak
North Dakota Stat	te 0-0	0.000	0-0	0-0	0-0		2-0	1.000	1-0	1-0	0-0	W2
South Dakota	0-0	0.000	0-0	0-0	0-0		1-0	1.000	0-0	0-0	1-0	W1
Western Illinois	0-0	0.000	0-0	0-0	0-0		2-0	1.000	1-0	1-0	0-0	W2
Denver	0-0	0.000	0-0	0-0	0-0		1-1	0.500	1-1	0-0	0-0	L1
Omaha	0-0	0.000	0-0	0-0	0-0		1-1	0.500	1-0	0-1	0-0	L1
Oral Roberts	0-0	0.000	0-0	0-0	0-0		1-1	0.500	1-0	0-1	0-0	W1
South Dakota Stat	te 0-0	0.000	0-0	0-0	0-0		1-1	0.500	1-0	0-1	0-0	L1
St. Thomas	0-0	0.000	0-0	0-0	0-0		1-1	0.500	1-0	0-1	0-0	W1
North Dakota	0-0	0.000	0-0	0-0	0-0		0-1	0.000	0-1	0-0	0-0	L1
Kansas City	0-0	0.000	0-0	0-0	0-0		0-2	0.000	0-0	0-2	0-0	L2
Ĺ						<u> </u>	$\Lambda$	<u></u>				
									as	of Nov. 1	4, 2021	



# **SEASON TOTALS/LINEUPS**

### DOUBLE-DIGIT SCORING

	Season	Career
Michael Henn	-	19
Payton Moore	1	9
KJ Hunt	2	8
Taelyr Gatlin	-	5
Tristan Green	-	3
Tevin Smith	2	2
Jordan Johnson	2	2
Touko Tainamo	1	11
Drake Muller	-	1
JaVonni Bickham	-	1

### DOUBLE-DIGIT REBOUNDING

Season

#### DOUBLE-DOUBLES

Season Career

Career

### **LEADING SCORER\***

	Season	Career
Tristan Green	-	2
KJ Hunt%	2	2
JaVonni Bickham	-	1
*Includes sharing lead		

g

#### **LEADING REBOUNDER\***

	Season	Career
Tristan Green	-	9
Taelyr Gatlin	-	2
Payton Moore%	2	2
Drake Muller	-	1
*Includes sharing lead		

% Just Denver career

**Career** STARTING LINEUPS

Opponent (Result) Regis	Guard Hunt	<b>Guard</b> Johnson		Smith	Forward Henn
Ottawa	Hunt	Johnson	Moore	Smith	Henn
STARTING LINEUPS F	RECORD				
Current Lineup in Bold Hunt-Johnson-Moore-Si	nith-Henn (1-1)				
SEASON/CAREER S				2021-22	Career
Taelyr Gatlin Michael Henn	<b>2021-22</b> - 2	<b>Career</b> 62 46	JaVonni Bickham Payton Moore	2	3 3 2 2
KJ Hunt Tristan Green	2	26 21	Jordan Johnson Tevin Smith	2 2	2
Drake Muller		5			

Drake Muller	-	5			
Speciality Stats	Paint	Off TO	2nd Ch	Bench	Result
Opponent	TM Opp.	TM Opp.	TM Opp.	TM Opp.	
Regis	28   32	16   15	06   04	15   14	W, 68-65
Ottawa (Ariz.)	36   40	23   13	12   20	16   26	L, 72-71

### **GENERAL INFORMATION**

Location	Denver, Colo.
Enrollment	
Founded	
Nickname	Pioneers
Colors	Crimson and Gold
National Affiliation	NCAA Division I
Conference	The Summit League
Chancellor	Jeremy Haefner
Alma Mater	Iowa '79
	Wisconsin '86
Vice Chancellor	Karlton Creech
Alma MaterN	lorth Carolina State '04
Ticket Office Phone	(303) 871-2336

### **TEAM INFORMATION**

Arena	Hamitlon Gymnasium
Capacity	2,500
2020-21 Record: 2-	19 (2-10 H, 0-9 R, 0-0 N)
2020-21 Summit Reco	ord:1-13 (1-5 H, 0-8 R)
2020-21 Summit Finis	sh:9th
Letterwinners returni	ng/lost6/11
Newcomers	

### **BASKETBALL STAFF**

Head CoachJeff Wulbrun
Alma MaterCal State Fullerton '84
Associate Head Coach Brandon Dunson
Alma MaterArizona State '12
Assistant CoachRob Zewe
Alma Mater Pittsburgh '15
Assistant Coach Rob Williams
Alma MaterUAB '13
Director of Basketball OpsNic Reynolds
Alma Mater Columbia College'18
Assistant Athletic Trainer Mike DeLuca
Alma MaterCentral Florida '15
Team DoctorDr. Girish Paranjape
Alma MaterOklahoma '92
Oklahoma State '96
Strength & Cond Gary Boros
Alma MaterMinnesota (Twin Cities) '11,
St. Cloud State '13
Sport Program Assistant Jeanie Okane
Alma Mater Iowa

### **TEAM HISTORY**

First Year of Bask	etball	
Overall all-time r	ecord 1,	305-1,374 (.489)
No. yrs. In NCAA	Tournament	t/Last 0/NA
No. yrs. In NIT/La	st	3/2013
Last postseason	opponent	Maryland
Result	L, 52-0	62 (NIT, 3/21/13)

#### **DU R**ecord When... All Sum. Leading at half: 1-0 Trailing at half: 0-1 Tied at half: \_\_\_\_ Playing overtime: Shooting 50% or better: ----Shooting between 40-49.9%: 1-1 Shooting less than 40%: Opps. shoots 50% or better: ---Opp. shoots between 40-49.9%: 0-1 **Opp. shoots less than 40%:** 1-0 Denver outrebounds its opponent: 1-0 Opp. outrebounds Denver: 0-1 Teams are tied in rebounds: Denver has 7 or more made 3s: 0-1 Denver has less than 7 made 3s 1-0 Denver shoots 70% FT or better: 0-1 ----Denver shoots less than 70% FT: 1-0 ----Scoring less than 50 points: \_\_\_\_ Scoring 50-59 points: ---Scoring 60-69 points: 1-0 Scoring 70-79 points: 0-1 Scoring 80-89 points: Scoring 90-99 points: Scoring 100 points or more: Allowing less than 50 points: Allowing 50-59 points: Allowing 60-69 points: 1-0 Allowing 70-79 points: 0-2 Allowing 80-89 points: ---Allowing 90 points or more: Pla Pla Pla Gai Ga Gai Pla

÷ .		
Playing in Hamilton Gymnasium	1-1	
Playing on the road:		
Playing on a neutral floor:		
Game decided by 1-4 points:	1-1	
Game decided by 5-10 points:		
Game decided by 11 points or more:		
Playing at night:	1-1	
Playing in the afternoon:		
Playing on Monday:		
Playing on Tuesday:	1-0	
Playing on Wednesday:		
Playing on Thursday:		
Playing on Friday:	0-1	
Playing on Saturday:		
Playing on Sunday:		
Playing in November:	1-1	
Playing in December:		
Playing in January:		
Playing in February:		
Playing in March:		
Playing on television:		

\*Altitude: \*Altitude 2:

### THE LAST TIME DU...

Won In Overtime 85-81 vs. North Dakota, (2/6/21)

Lost In Overtime L, 85-82 vs. North Dakota (2/5/21)

\_\_\_\_

\_\_\_\_

---

\_\_\_\_

---

----

---

----

----

\_\_\_\_

\_\_\_\_

---

----

---

---

----

\_\_\_\_

Plaved a Multi-Overtime Game W, 90-88 (2OT) vs. Oral Roberts (3/4/18)

**Played Consecutive Overtime Games** L, 85-82 vs. North Dakota (2/5/21) W, 85-81 vs. North Dakota (2/6/21)

Scored 100 Points 100 vs. Oral Roberts (2/20/20)

Allowed 100 Points 101 at No. 9 Gonzaga (12/21/18)

Team Shot 70% From Field 70.5% (31-44) vs. La-Monroe (12/19/09)

Team Shot 65% From Field 67.3% (35-52) vs. USC Upstate (12/9/17)

Team Shot 60% From Field 60.4% (29-48) vs. Fairfield (11/25/18)

Team Shot 90% From FT Line (min. 10 FTA) 92.3% (24-26) at Wyoming (2/3/19)

**Team Made 10 Three-Pointers** 10 at Western Illinois (2/13/21)

Team Made 15 Three-Pointers 15 vs. Montana State (12/18/18)

2+ Players With 20+ Points Jase Townsend (24) & Robert Jones (23) vs Regis (11/28/20)

**Five Players Scored In Double Figures** Hunt (23), Tainamo (13), Johnson (12), Moore (10), Smith (10) vs. Ottawa (11/12/21)

All Five Starters Scored In Double Figures Amigo (14), Murkey (14), Krafka (14), Pemberton (13) and Rosga (12) vs. South Dakota State (2/8/18)

Six Players Scored In Double Figures O'Neale (17), C. Hallam (12), Udofia (11), Olson (11), Engesser (11), Griffin (10) vs. Omaha (12/15/12)

**Individual With 30 Points** 

35, Jase Townsend vs. Oral Roberts (1/16/21)

**Individual With 40 Points** 

42, Ade Murkey at South Dakota (2/14/20)\* \*Division I Single-Game Record

Individual With 15 Rebounds

16, Daniel Amigo vs. St. Francis Brooklyn (11/25/17)

Individual With 10 Assists

13, Jake Pemberton at Fort Wayne (1/7/17)

**Recorded a Double-Double** 

Sam Hines Jr. (16 points, 10 rebounds) vs. Oral Roberts (1/16/21)

Individual With 7 Steals

8, Chase Hallam, vs. Seattle (2/7/13)\* \*Division I Single-Game Record

Individual With 6 Or More Three-Pointers 8, Jase Townsend vs. Omaha (1/18/20) **Didn't Attempt A Free Throw** 0, at Fort Wayne (2/13/16)

### **ROSTER BREAKDOWN**

### **ROSTER BY YEAR**

SENIORS (3): Gatlin, Green, Henn JUNIORS (4): Bickham, Hunt, Moore, Sanders IV

**SOPHOMORES (3):** Hess, Johnson, Muller **FRESHMEN (5):** Lopez-Sanvicente, Motta, Porter, Smith, Tainamo

#### **ROSTER BY POSITION**

GUARDS (8): Gatlin, Hess, Hunt, Johnson, Moore, Muller, Porter, Smith FORWARDS (7): Bickham, Green, Henn, Lopez-Sanvicente, Motta, Sanders IV, Tainamo

#### **ROSTER BY STATE/COUNTRY**

#### ARKANSAS (1): Hunt CALIFORNIA (1): Moore COLORADO (2): Hess, Sanders IV FINLAND (1): Tainamo ILLINOIS (1): Smith ITALY (1): Motta MINNESOTA (1): Bickham MISSISSIPPI (1): Gatlin MISSOURI (1): Porter SPAIN (1): Lopez-Sanvicente TENNESSE (1): Johnson TEXAS (2): Green, Muller WASHINGTON (1) Henn

#### ASSOCIATED PRESS POLL **TOP 25 RANKINGS** (as of Nov. 1, 2021) PREV RANK SCHOOL RECORD Ροιντς Gonzaga (55) 0-0 1,562 1 2 UCLA (8) 0-0 1,459 NR 3 0-0 Kansas 1,427 12 4 Villanova 0-0 1,332 18 5 Texas 0-0 1,315 9 6 Michigan 0-0 1,255 4 7 Purdue 0-0 1,213 20 Baylor 0-0 8 992 3 9 Duke 0-0 963 NR Kentucky 10 0-0 894 NR 11 Illinois 0-0 861 2 12 Memphis 0-0 NR 831 13 Oregon NR 0-0 775 14 Alabama 0-0 713 5 15 Houston 0-0 694 6 16 Arkansas 0-0 673 10 17 Ohio State 0-0 581 7 18 Tennessee 0-0 563 NR 19 North Carolina NR 0-0 547 20 Florida State 0-0 381 14 21 294 NR Maryland 0-0 22 Auburn 0-0 267 NR 23 St. Bonaventure 0-0 238 NR UConn NR 24 0-0 161 25 Virginia 0-0 125 15

First-place votets ()

# LAST TIME OUT

### Official Basketball Box Score -- Game Totals -- Final Statistics Ottawa (AZ) vs Denver 11/12/21 6:00 pm at Denver, CO

### Ottawa (AZ) 72 • 1-0

			Total	3-Ptr		Reb	oun	ds							
##	Player		FG-FGA	FG-FGA	FT-FTA	Off	Def	Tot	PF	TP	Α	то	Blk	Stl	Min
05	Devin Collins	f	3-5	1-2	0-0	1	4	5	4	7	2	1	0	0	16
35	Josiah De'laCerda	f	2-7	0-3	2-2	1	5	6	1	6	1	2	2	0	23
00	Marcus Williams	g	0-5	0-5	0-0	0	0	0	2	0	1	0	0	0	22
02	Kam Malbrough	g	7-18	0-2	2-2	5	4	9	1	16	3	4	1	0	32
03	Kolten Hitt	g	6-8	3-4	2-3	0	2	2	2	17	1	2	0	0	23
10	Player       FG-FGA       FG-FGA       FT-FTA       Off       Def       Tot       PF       TP       A       TO       Blk       Stl       Min         Devin Collins       f       3-5       1-2       0-0       1       4       5       4       7       2       1       0       0       1       0       0       1       0       0       1       0       0       1       0       0       1       0       0       1       0       0       1       0       0       1       0       0       1       0       0       1       0       0       0       1       0       0       1       0       0       0       1       0       0       0       1       0       0       0       2       1       0       0       0       2       0       0       1       0       3       3       1       0       3       3       1       0       3       3       1       0       3       3       1       0       3       3       1       1       1       1       1       1       1       1       1       1       1       1       1 <td>24</td>		24												
11	McKay Bundy		2-3	0-1	0-0	1	1	2	4	4	0	1	0	1	17
21	Jayce Catchings		4-11	1-2	0-1	0	4	4	3	9	0	5	0	0	19
23	Keshawn Bruner		4-4	1-1	0-0	1	2	3	2	9	4	2	1	2	24
	Team					2	1	3							
	Totals		30-65	6-21	6-8	12	24	36	20	72	14	17	4	4	200
3FG	6 % 1st Half: 5-15 33.3%	2nc	half: 1	-6 16.7	'% Gan	ne: 6	5-21	28	.6%						Deadball ebounds 3

### Denver 71 • 1-1,0-0 Summit L

			Total	3-Ptr		Reb	oun	ds							
##	Player		FG-FGA	FG-FGA	FT-FTA	Off	Def	Tot	PF	TP	Α	то	Blk	Stl	Min
24	Henn,Michael	f	0-2	0-2	0-0	0	3	3	1	0	3	2	0	0	18
00	Moore,Payton	g	4-10	0-0	2-2	2	4	6	1	10	0	2	0	3	29
01	Smith,Tevin	g	4-7	0-1	2-3	1	3	4	2	10	1	3	3	2	28
02	Hunt,KJ	g	9-14	2-4	3-4	1	2	3	3	23	4	2	1	0	34
11	Johnson,Jordan	g	4-13	2-7	2-3	1	2	3	3	12	4	1	1	2	34
04	Gatlin,Taelyr		0-2	0-0	0-0	1	0	1	0	0	1	1	0	1	10
05	Porter,Coban		1-2	1-1	0-0	0	0	0	0	3	1	1	0	1	10
10	Muller,Drake		0-1	0-1	0-0	0	1	1	1	0	0	1	0	0	2
15	Lopez Sanvicente, Ped		0-3	0-1	0-0	2	0	2	1	0	0	0	1	0	9
22	Green, Tristan		0-1	0-0	0-0	0	0	0	0	0	1	0	0	0	9
25	Tainamo,Touko		5-5	2-2	1-2	0	5	5	3	13	1	1	1	0	17
	Team					1	1	2				1			
	Totals		27-60	7-19	10-14	9	21	30	15	71	16	15	7	9	200
3FC	6 % 1st Half:       10-31       32.3%         6 % 1st Half:       2-8       25.0%         7 % 1st Half:       2-2       100.0	2nc	I half: 5	-29 58.6 -11 45.5 -12 66.7	5% Gan	ne: 7	7-60 7-19 0-14	36	.0% .8% .4%						Deadball ebounds 4,1

Officials: Shane Thurston,Levon Zakarian,John Yorkovich Technical fouls: Ottawa (AZ)-Jayce Catchings. Denver-None. Attendance: 981

2021-22 Men's Basketball. Round: 0. Denver vs Ottawa (AZ). Played at Hamilton

Score by periods	1st	2nd	Total
Ottawa (AZ)	39	33	72
Denver	24	47	71

# LAST TIME VS. IUPUI

#### Official Basketball Box Score -- Game Totals -- Final Statistics IUPUI vs Denver 2/19/17 1:30 p.m. at Denver, Colo. (Magness Arena)

### 2/19/17 1:30 p.m. at Denver, Colo. (Magness Arena)

### IUPUI 83 • 12-16, 6-8 SL

			Total	3-Ptr		Rel	ooun	ds							
##	Player		FG-FGA	FG-FGA	FT-FTA	Off	Def	Tot	PF	TP	Α	то	Blk	Stl	Min
15	O'LEARY, Matt	f	4-7	2-4	2-2	0	5	5	0	12	2	1	0	2	28
45	BRENNAN, Aaron	f	2-5	1-2	0-0	1	2	3	3	5	1	1	0	1	21
00	COMBS, Darell	g	6-10	2-5	4-6	0	6	6	4	18	3	2	0	2	26
05	THOMAS, Kellon	g	3-7	2-2	4-4	1	1	2	0	12	2	1	0	0	26
22	McCALL, D.J.	g	0-0	0-0	7-8	2	0	2	3	7	2	0	0	1	25
01	HENDERSON, T.J.		4-7	1-3	1-1	0	1	1	1	10	2	1	1	1	22
11	JAMES, Josh		0-2	0-0	0-0	1	3	4	3	0	0	0	0	0	8
24	HALL, Evan		4-6	0-0	0-2	1	1	2	3	8	0	2	0	0	21
25	PATTERSON, Ron		3-7	2-3	3-3	0	2	2	2	11	1	2	1	2	23
	Team					1	0	1							
	Totals		26-51	10-19	21-26	7	21	28	19	83	13	10	2	9	200
FG	5 % 1st Half: 10-23 43.5%	2nc	half: 16	-28 57.1	.% Gan	ne: 2	26-51	. 51	.0%					Γ	Deadball

 3FG % 1st Half:
 6-11
 54.5%
 2nd half:
 4-8
 50.0%
 Game:
 10-19
 52.6%

 FT % 1st Half:
 5-9
 55.6%
 2nd half:
 16-17
 94.1%
 Game:
 21-26
 80.8%

Deadball Rebounds 2

### Denver 72 • 16-11, 8-6 SL

			Total	3-Ptr		Reb	oun	ds							
##	Player		FG-FGA	FG-FGA	FT-FTA	Off I	Def	Tot	PF	TP	Α	то	Blk	Stl	Min
13	C.J. Bobbitt	f	2-6	0-0	0-0	2	1	3	5	4	0	1	0	0	12
44	Daniel Amigo	с	7-11	1-1	9-14	3	4	7	3	24	3	2	1	0	31
02	Joe Rosga	g	2-10	1-3	2-2	0	2	2	4	7	2	1	0	1	36
05	Jake Pemberton	g	7-9	2-4	0-0	0	2	2	1	16	5	5	0	1	38
15	Thomas Neff	g	3-9	1-5	0-0	1	2	3	5	7	1	2	0	0	35
00	Ade Murkey		2-3	0-0	3-3	0	2	2	1	7	0	1	0	1	4
03	Bradley George		1-2	0-1	0-0	0	1	1	1	2	0	0	0	1	9
11	Jake Krafka		1-2	0-1	0-1	0	4	4	0	2	0	0	0	0	16
24	Christian Mackey		1-1	0-0	0-0	2	0	2	0	2	1	0	0	0	9
32	Abiola Akintola		0-0	0-0	1-2	0	2	2	0	1	0	0	0	0	10
	Team					1	1	2							
	Totals		26-53	5-15	15-22	9	21	30	20	72	12	12	1	4	200
3FG	5 % 1st Half: 15-27 55.6% 5 % 1st Half: 3-9 33.3% 7 % 1st Half: 2-4 50.0%	2nc	l half: 2	-26 42.3 -6 33.3 -18 72.2	% Gan	ne: 5	6-53 5-15 5-22	33	.1% .3% .2%					-	Deadball ebounds 4

Officials: Rob Kueneman, Doran Gotchall, Todd Williams Technical fouls: IUPUI-None. Denver-None. Attendance: 1612

Score by periods	1st	2nd	Total
IUPUI	31	52	83
Denver	35	37	72

# LAST TIME VS. TEXAS A&M CC

### Official Basketball Box Score -- Game Totals -- Final Statistics IUPUI vs Denver 2/19/17 1:30 p.m. at Denver, Colo. (Magness Arena)

### IUPUI 83 • 12-16, 6-8 SL

			Total	3-Ptr		Ret	ooun	ds							
##	Player		FG-FGA	FG-FGA	FT-FTA	Off	Def	Tot	PF	ΤP	Α	то	Blk	Stl	Min
15	O'LEARY, Matt	f	4-7	2-4	2-2	0	5	5	0	12	2	1	0	2	28
45	BRENNAN, Aaron	f	2-5	1-2	0-0	1	2	3	3	5	1	1	0	1	21
00	COMBS, Darell	g	6-10	2-5	4-6	0	6	6	4	18	3	2	0	2	26
05	THOMAS, Kellon	g	3-7	2-2	4-4	1	1	2	0	12	2	1	0	0	26
22	McCALL, D.J.	g	0-0	0-0	7-8	2	0	2	3	7	2	0	0	1	25
01	HENDERSON, T.J.		4-7	1-3	1-1	0	1	1	1	10	2	1	1	1	22
11	JAMES, Josh		0-2	0-0	0-0	1	3	4	3	0	0	0	0	0	8
24	HALL, Evan		4-6	0-0	0-2	1	1	2	3	8	0	2	0	0	21
25	PATTERSON, Ron		3-7	2-3	3-3	0	2	2	2	11	1	2	1	2	23
	Team					1	0	1							
	Totals		26-51	10-19	21-26	7	21	28	19	83	13	10	2	9	200
FG	6 % 1st Half: 10-23 43.5%	2nc	l half: 16	-28 57.1	.% Gan	ne: 2	6-51	51	.0%					[	Deadball

3FG % 1st Half: 6-11 54.5% 2nd half: 4-8 50.0% Game: 10-19 52.6% FT % 1st Half: 5-9 55.6% 2nd half: 16-17 94.1% Game: 21-26 80.8%

Deadball Rebounds 2

### Denver 72 • 16-11, 8-6 SL

			Total	3-Ptr		Reb	oun	ds							
##	Player		FG-FGA	FG-FGA	FT-FTA	Off I	Def	Tot	PF	TP	Α	то	Blk	Stl	Min
13	C.J. Bobbitt	f	2-6	0-0	0-0	2	1	3	5	4	0	1	0	0	12
44	Daniel Amigo	с	7-11	1-1	9-14	3	4	7	3	24	3	2	1	0	31
02	Joe Rosga	g	2-10	1-3	2-2	0	2	2	4	7	2	1	0	1	36
05	Jake Pemberton	g	7-9	2-4	0-0	0	2	2	1	16	5	5	0	1	38
15	Thomas Neff	g	3-9	1-5	0-0	1	2	3	5	7	1	2	0	0	35
00	Ade Murkey		2-3	0-0	3-3	0	2	2	1	7	0	1	0	1	4
03	Bradley George		1-2	0-1	0-0	0	1	1	1	2	0	0	0	1	9
11	Jake Krafka		1-2	0-1	0-1	0	4	4	0	2	0	0	0	0	16
24	Christian Mackey		1-1	0-0	0-0	2	0	2	0	2	1	0	0	0	9
32	Abiola Akintola		0-0	0-0	1-2	0	2	2	0	1	0	0	0	0	10
	Team					1	1	2							
	Totals		26-53	5-15	15-22	9	21	30	20	72	12	12	1	4	200
3FC	6 % 1st Half:         15-27         55.6%           6 % 1st Half:         3-9         33.3%           7 % 1st Half:         2-4         50.0%	2nc		-26 42.3 -6 33.3 -18 72.2	% Gan	ne: 5	6-53 5-15 5-22	33	.1% .3% .2%					_	Deadball ebounds 4

Officials: Rob Kueneman, Doran Gotchall, Todd Williams Technical fouls: IUPUI-None. Denver-None. Attendance: 1612

Score by periods	1st	2nd	Total
IUPUI	31	52	83
Denver	35	37	72

# **2021-22 SEASON STATISTICS**

			Tota		3-Poi	nt	F-Thro	W	R	ebou	nds									
## Player	gp-gs	min avg	fg-fga	fg%	3fg-fga	3fg%	ft-fta	ft%	off	def	tot	avg	pf	dq	а	to	blk	stl	pts	avg
02 Hunt,KJ	2-2	66 33.0	16-31	.51	3-8	.37	5-7	.71	1	8	9	4.5	5	0	4	9	2	2	40	20.0
11 Johnson,Jordan	2-2	67 33.5	8-18	.44	4-10	.40	4-5	.80	1	6	7	3.5	4	0	8	3	1	5	24	12.0
01 Smith,Tevin	2-2	58 29.0	9-18	.50	1-5	.20	2-3	.66	2	4	6	3.0	4	0	3	3	3	2	21	10.5
25 Tainamo,Touko	2-0	31 15.5	8-9	.88	2-3	.66	1-2	.50	0	10	10	5.0	4	0	1	1	2	1	19	9.5
00 Moore,Payton	2-2	56 28.0	5-13	.38	0-0	.00	9-12	.75	2	12	14	7.0	3	0	1	4	0	5	19	9.5
05 Porter,Coban	2-0	25 12.5	3-8	.37	2-5	.40	0-0	.00	1	0	1	0.5	3	0	2	3	0	1	8	4.0
24 Henn,Michael	2-2	39 19.5	1-4	.25	0-2	.00	2-4	.50	1	8	9	4.5	4	0	4	3	0	0	4	2.0
15 Lopez Sanvicente,	2-0	19 9.5	1-6	.16	0-1	.00	0-1	.00	3	1	4	2.0	3	0	0	0	2	1	2	1.0
04 Gatlin,Taelyr	2-0	19 9.5	1-6	.16	0-3	.00	0-0	.00	1	0	1	0.5	4	0	1	1	0	1	2	1.0
22 Green,Tristan	2-0	15 7.5	0-2	.00	0-0	.00	0-0	.00	1	0	1	0.5	0	0	1	0	0	0	0	0.0
10 Muller,Drake	2-0	5 2.5	0-1	.00	0-1	.00	0-0	.00	0	1	1	0.5	1	0	0	2	0	1	0	0.0
Team									2	3	5					2				
Total	2	400	52-116	.44	12-38	.31	23-34	.67	15	53	68	34.0	35	0	25	31	10	19	139	69.5
Opponents	2	400	52-126	.41	10-46	.21	23-33	.69	21	51	72	36.0	38	-	23	32	7	15	137	68.5
Scoro by Poriods		1st	2nd	Tot	ala															

Date

11/9

11/23

Score by Periods	1st	2nd	lotals
Denver	58	81	139
Opponents	66	71	137

### **2021-22 TEAM STATISTICS**

TEAM STATISTICS			DEN	OPP
SCORING			139	137
Points per game			69.5	68.5
Scoring margin			+1.0	-
FIELD GOALS-ATT			52-116	52-126
Field goal pct			.448	.413
3 POINT FG-ATT			12-38	10-46
3-point FG pct			.316	.217
3-pt FG made per game			6.0	5.0
FREE THROWS-ATT			23-34	23-33
Free throw pct			.676	.697
F-Throws made per game			11.5	11.5
REBOUNDS			68	72
Rebounds per game			34.0	36.0
Rebounding margin			-2.0	-
ASSISTS			25	23
Assists per game			12.5	11.5
TURNOVERS			31	32
Turnovers per game			15.5	16.0
Turnover margin			+0.5	-
Assist/turnover ratio			0.8	0.7
STEALS			19	15
Steals per game			9.5	7.5
BLOCKS			10	7
Blocks per game			5.0	3.5
WINNING STREAK			0	-
Home win streak			0	-
ATTENDANCE			2588	0
Home games-Avg/Game			2-1294	0-0
Neutral site-Avg/Game			-	0-0
Score by Periods	1st	2nd	Totals	
Denver	58	81	139	
<b>O</b> • • • • • • • • •	~ ~	74	107	

66

71

137

Opponents

	RESUL	<b>S</b>
Opponent	Result	H
Regis	W, 68-65	

Ottawa (Ariz.)

 Result
 High Scorer

 W, 68-65
 Hunt, 17

 L, 72-72
 Hunt, 23

**High Reb.** Moore, 8 Moore, 6

## 2021-22 GAME HIGHS/LOWS

2021-22 Denver Men's Basketball Denver Team High/Low Analysis (as of Nov 14, 2021) All games

#### Denver - TEAM GAME HIGHS

POINTS	71		OTTAWA (AZ) (11/12/21)
	68		REGIS (CO) (11/09/21)
FIELD GOALS MADE	27		OTTAWA (AZ) (11/12/21)
	25		REGIS (CO) (11/09/21)
FIELD GOAL ATTEMPTS	60		OTTAWA (AZ) (11/12/21)
	56		REGIS (CO) (11/09/21)
FIELD GOAL PERCENTAGE	.450	(27-60)	OTTAWA (AZ) (11/12/21)
	.446	(25-56)	REGIS (CO) (11/09/21)
3 PT FIELD GOALS MADE	7		OTTAWA (AZ) (11/12/21)
	5		REGIS (CO) (11/09/21)
3 PT FG ATTEMPTS	19		OTTAWA (AZ) (11/12/21)
	19		REGIS (CO) (11/09/21)
3 PT FG PERCENTAGE	.368	(7-19)	OTTAWA (AZ) (11/12/21)
	.263	(5-19)	REGIS (CO) (11/09/21)
FREE THROWS MADE	13		REGIS (CO) (11/09/21)
	10		OTTAWA (AZ) (11/12/21)
FREE THROW ATTEMPTS	20		REGIS (CO) (11/09/21)
	14		OTTAWA (AZ) (11/12/21)
FREE THROW PERCENTAGE	.714	(10-14)	OTTAWA (AZ) (11/12/21)
	.650	(13-20)	REGIS (CO) (11/09/21)
REBOUNDS	38		REGIS (CO) (11/09/21)
	30		OTTAWA (AZ) (11/12/21)
ASSISTS	16		OTTAWA (AZ) (11/12/21)
	9		REGIS (CO) (11/09/21)
STEALS	10		REGIS (CO) (11/09/21)
	9		OTTAWA (AZ) (11/12/21)
BLOCKED SHOTS	7		OTTAWA (AZ) (11/12/21)
	3		REGIS (CO) (11/09/21)
TURNOVERS	16		REGIS (CO) (11/09/21)
50111.0	15		OTTAWA (AZ) (11/12/21)
FOULS	20		REGIS (CO) (11/09/21)
	15		OTTAWA (AZ) (11/12/21)

		Орро	nent - GAME HIGHS
POINTS	72		OTTAWA (AZ) (11/12/21)
	65		REGIS (CO) (11/09/21)
FIELD GOALS MADE	30		OTTAWA (AZ) (11/12/21)
	22		REGIS (CO) (11/09/21)
FIELD GOAL ATTEMPTS	65		OTTAWA (AZ) (11/12/21)
	61		REGIS (CO) (11/09/21)
FIELD GOAL PERCENTAGE	.462	(30-65)	OTTAWA (AZ) (11/12/21)
	.361	(22-61)	REGIS (CO) (11/09/21)
3 PT FIELD GOALS MADE	6		OTTAWA (AZ) (11/12/21)
	4		REGIS (CO) (11/09/21)
3 PT FG ATTEMPTS	25		REGIS (CO) (11/09/21)
	21		OTTAWA (AZ) (11/12/21)
3 PT FG PERCENTAGE	.286	(6-21)	OTTAWA (AZ) (11/12/21)
	.160	(4-25)	REGIS (CO) (11/09/21)
FREE THROWS MADE	17		REGIS (CO) (11/09/21)
	6		OTTAWA (AZ) (11/12/21)
FREE THROW ATTEMPTS	25		REGIS (CO) (11/09/21)
	8		OTTAWA (AZ) (11/12/21)
FREE THROW PERCENTAGE	.750	(6-8)	OTTAWA (AZ) (11/12/21)
	.680	(17-25)	REGIS (CO) (11/09/21)
REBOUNDS	36		OTTAWA (AZ) (11/12/21)
	36		REGIS (CO) (11/09/21)
ASSISTS	14		OTTAWA (AZ) (11/12/21)
	9		REGIS (CO) (11/09/21)
STEALS	11		REGIS (CO) (11/09/21)
	4		OTTAWA (AZ) (11/12/21)
BLOCKED SHOTS	4		OTTAWA (AZ) (11/12/21)
	3		REGIS (CO) (11/09/21)
TURNOVERS	17		OTTAWA (AZ) (11/12/21)
	15		REGIS (CO) (11/09/21)
FOULS	20		OTTAWA (AZ) (11/12/21)
	18		REGIS (CO) (11/09/21)

#### 2021-22 Denver Men's Basketball Denver High/Low Analysis (as of Nov 14, 2021) All games

#### Denver - GAME LOWS

POINTS	68		REGIS (CO) (11/09/21)
	71		OTTAWA (AZ) (11/12/21)
FIELD GOALS MADE	25		REGIS (CO) (11/09/21)
	27		OTTAWA (AZ) (11/12/21)
FIELD GOAL ATTEMPTS	56		REGIS (CO) (11/09/21)
	60		OTTAWA (AZ) (11/12/21)
FIELD GOAL PERCENTAGE	.446		
		(27-60)	
3 PT FIELD GOALS MADE	5		REGIS (CO) (11/09/21)
	7		OTTAWA (AZ) (11/12/21)
3 PT FG ATTEMPTS	19		REGIS (CO) (11/09/21)
	19		OTTAWA (AZ) (11/12/21)
3 PT FG PERCENTAGE	.263	(5-19)	
	.368	(7-19)	OTTAWA (AZ) (11/12/21)
FREE THROWS MADE	10		OTTAWA (AZ) (11/12/21)
	13		REGIS (CO) (11/09/21)
FREE THROW ATTEMPTS	14		OTTAWA (AZ) (11/12/21)
	20		REGIS (CO) (11/09/21)
FREE THROW PERCENTAGE	.650	(13-20)	
	.714	(10-14)	
REBOUNDS	30		OTTAWA (AZ) (11/12/21)
	38		REGIS (CO) (11/09/21)
ASSISTS	9		REGIS (CO) (11/09/21)
	16		OTTAWA (AZ) (11/12/21)
STEALS	9		OTTAWA (AZ) (11/12/21)
	10		REGIS (CO) (11/09/21)
BLOCKED SHOTS	3		REGIS (CO) (11/09/21)
	7		OTTAWA (AZ) (11/12/21)
TURNOVERS	15		OTTAWA (AZ) (11/12/21)
	16		REGIS (CO) (11/09/21)
FOULS	15		OTTAWA (AZ) (11/12/21)
	20		REGIS (CO) (11/09/21)

#### 2021-22 Denver Men's Basketball Denver High/Low Analysis (as of Nov 14, 2021) All games

#### **Opponent - GAME LOWS** REGIS (CO) (11/09/21) OTTAWA (AZ) (11/12/21) REGIS (CO) (11/09/21) 65 72 FIELD GOALS MADE 22 22 REGIS (CO) (11/09/21) 30 OTTAWA (AZ) (11/12/21) 61 REGIS (CO) (11/09/21) 65 OTTAWA (AZ) (11/12/21) .361 (22-61) .462 (30-65) .462 (30-65) .462 (11/12/21) .462 (30-65) .462 (11/12/21) .462 (11/12/21) .462 (11/12/21) .462 (11/12/21) .462 (11/12/21) .462 (11/12/21) .462 (11/12/21) .463 (-25) .4644 (11/12/21) .465 OTTAWA (AZ) (11/12/21) .466 (-21) .466 OTTAWA (AZ) (11/12/21) .466 OTTAWA (AZ) (11/12/21) .466 OTTAWA (AZ) (11/12/21) .47 REGIS (CO) (11/09/21) .47 REGIS (CO) (11/09/21) .47 REGIS (CO) (11/12/21) .48 OTTAWA (AZ) (11/12/21) .49 OTTAWA (AZ) (11/12/21) < FIELD GOAL ATTEMPTS FIELD GOAL PERCENTAGE 3 PT FIELD GOALS MADE 3 PT FG ATTEMPTS **3 PT FG PERCENTAGE** FREE THROWS MADE FREE THROW ATTEMPTS 8 OTTAWA (AZ) (11/12/21) REGIS (CO) (11/09/21) 25 (17-25) (6-8) REGIS (CO) (11/09/21) OTTAWA (AZ) (11/12/21) FREE THROW PERCENTAGE .680 .750 REBOUNDS 36 REGIS (CO) (11/09/21) OTTAWA (AZ) (11/12/21) 36 REGIS (CO) (11/09/21) OTTAWA (AZ) (11/12/21) OTTAWA (AZ) (11/12/21) REGIS (CO) (11/09/21) REGIS (CO) (11/09/21) OTTAWA (AZ) (11/12/21) ASSISTS 9 14 4 11 BLOCKED SHOTS 3 4 REGIS (CO) (11/09/21) OTTAWA (AZ) (11/12/21) REGIS (CO) (11/09/21) TURNOVERS 15 17 18 20 OTTAWA (AZ) (11/12/21)

#### 2021-22 Denver Men's Basketball Denver High/Low Analysis (as of Nov 14, 2021) All games

POINTS

STEALS

FOULS

	2021-22 POINTS-REBOUNDS-ASSISTS													
			00	01	02	04	05	10	11					
Opponent	Date	Score	MOORE,PA	SMITH, TEVI	HUNT,KJ	GATLIN, TAE	PORTER,CO	MULLER,DR	JOHNSON,J					
REGIS (CO)	11/09/21	68-65	<i>N</i> 9-8-1	11-2-2	17-6-0	2-0-0	5-1-1	0-0-0	12-4-4					
OTTAWA (AZ)	11/12/21	71-72	L 10-6-0	10-4-1	23-3-4	0-1-1	3-0-1	0-1-0	12-3-4					
			15	22	24	25								
Opponent	Date	Score	LOPEZ SAN	GREEN,TRI	HENN,MICH	TAINAMO,T	_							
REGIS (CO)	11/09/21	68-65	N 2-2-0	0-1-0	4-6-1	6-5-0	_							
OTTAWA (AZ)	11/12/21	71-72	L 0-2-0	0-0-1	0-3-3	13-5-1								

# 2021-22 DENVER GAME-BY-GAME

Opponent	Date	Score		fg-fga	pct	3fg-fga	pct	ft-fta	pct	off	def	tot	avg	pf	а	t/o	blk	stl	pts	avg
REGIS (CO)	11/09/	68-65	W	25-56	.44	5-19	.26	13-20	.65	6	32	38	38.0	20	9	16	3	10	68	68.0
OTTAWA (AZ)	11/12/	71-72	L	27-60	.45	7-19	.36	10-14	.71	9	21	30	34.0	15	16	15	7	9	71	69.5
Denver		139		52-116	.448	12-38	.316	23-34	.676	15	53	68	34.0	35	25	31	10	19	139	69.5
Opponents		137		52-126	.413	10-46	.217	23-33	.697	21	51	72	36.0	38	23	32	7	15	137	68.5

Games played: 2 Points/game: 69.5 FG Pct: 44.8 3FG Pct: 31.6 FT Pct: 67.6 Rebounds/game: 34.0 Assists/game: 12.5 Turnovers/game: 15.5 Assist/turnover ratio: 0.8 Steals/game: 9.5 Blocks/game: 5.0

## 2021-22 OPPONENT GAME-BY-GAME

Opponent	Date	Score		fg-fga	pct	3fg-fga	pct	ft-fta	pct	off	def	tot av	g pf	а	t/o	blk	stl	pts avg
REGIS (CO)	11/09/	68-65	W	22-61	.36	4-25	.16	17-25	.68	9	27	36 36.	) 18	9	15	3	11	65 65.0
OTTAWA (AZ)	11/12/	71-72	L	30-65	.46	6-21	.28	6-8	.75	12	24	36 36.	20	14	17	4	4	72 68.5
Opponents		137		52-126	.413	10-46	.217	23-33	.697	21	51	72 36.	) 38	23	32	7	15	137 68.5
Denver		139		52-116	.448	12-38	.316	23-34	.676	15	53	68 34.	35	25	31	10	19	139 69.5

Games played: 2 Points/game: 68.5 FG Pct: 41.3 3FG Pct: 21.7 FT Pct: 69.7 Rebounds/game: 36.0 Assists/game: 11.5 Turnovers/game: 16.0 Assist/turnover ratio: 0.7 Steals/game: 7.5 Blocks/game: 3.5

# 2021-22 TEAM COMPARISONS

#### 2021-22 Denver Men's Basketball Denver Team Game-by-Game Comparison (as of Nov 14, 2021) All games

Opponent	1st	2nd	Score	Mar	Total FG	FG Pct	3-Pointers	3FG Pct	Free Throw	FT Pct	Rebour	nds	Assist	T/Over	Block	Steal	Fouls
REGIS (CO)	34/27	34/38	68-65	+3	25-56/22-61	.446/.361	5-19/4-25	.263/.160	13-20/17-25	.650/.680	38/36	+2	9/9	16/15	3/3	10/11	20/18
OTTAWA (AZ)	24/39	47/33	71-72	(1)	27-60/30-65	.450/.462	7-19/6-21	.368/.286	10-14/6-8	.714/.750	30/36	(6)	16/14	15/17	7/4	9/4	15/20

Note: Game totals are displayed in the format TEAM/OPPONENT for each category

# 2021-22 DENVER PLAYER GAME HIGH

### 2021-22 Denver Men's Basketball Denver Player High/Low Analysis (as of Nov 14, 2021) All games

### **Denver - INDIVIDUAL GAME HIGHS**

Points	23		Hunt,KJ vs Ottawa (AZ) (11/12/21)
	17		Hunt,KJ vs Regis (CO) (11/09/21)
	13		Tainamo,Touko vs Ottawa (AZ) (11/12/21)
	12		Johnson,Jordan vs Ottawa (AZ) (11/12/21)
	12		Johnson,Jordan vs Regis (CO) (11/09/21)
Field Goals Made	9		Hunt,KJ vs Ottawa (AZ) (11/12/21)
	7		Hunt,KJ vs Regis (CO) (11/09/21)
Field Goal Att.	17		Hunt,KJ vs Regis (CO) (11/09/21)
	14		Hunt,KJ vs Ottawa (AZ) (11/12/21)
FG Pct (min 5 made)	1.000	(5-5)	Tainamo,Touko vs Ottawa (AZ) (11/12/21)
	.643	(9-14)	Hunt,KJ vs Ottawa (AZ) (11/12/21)
3-Point FG Made	2		Johnson,Jordan vs Ottawa (AZ) (11/12/21)
	2		Hunt,KJ vs Ottawa (AZ) (11/12/21)
	2		Tainamo,Touko vs Ottawa (AZ) (11/12/21)
	2		Johnson,Jordan vs Regis (CO) (11/09/21)
3-Point FG Att.	7		Johnson,Jordan vs Ottawa (AZ) (11/12/21)
	4		Hunt,KJ vs Ottawa (AZ) (11/12/21)
	4		Hunt,KJ vs Regis (CO) (11/09/21)
	4		Smith,Tevin vs Regis (CO) (11/09/21)
	4		Porter,Coban vs Regis (CO) (11/09/21)
3-Pt FG Pct (min 2 made)	1.000	(2-2)	Tainamo,Touko vs Ottawa (AZ) (11/12/21)
	.667	(2-3)	Johnson,Jordan vs Regis (CO) (11/09/21)
Free Throws Made	7		Moore,Payton vs Regis (CO) (11/09/21)
	3		Hunt,KJ vs Ottawa (AZ) (11/12/21)
Free Throw Att.	10		Moore,Payton vs Regis (CO) (11/09/21)
	4		Hunt,KJ vs Ottawa (AZ) (11/12/21)
	4		Henn,Michael vs Regis (CO) (11/09/21)
FT Pct (min 3 made)	.750	(3-4)	Hunt,KJ vs Ottawa (AZ) (11/12/21)
	.700	(7-10)	Moore, Payton vs Regis (CO) (11/09/21)
Rebounds	8		Moore,Payton vs Regis (CO) (11/09/21)
	6		Moore,Payton vs Ottawa (AZ) (11/12/21)
	6		Hunt,KJ vs Regis (CO) (11/09/21)
	6		Henn,Michael vs Regis (CO) (11/09/21)
Assists	4		Johnson,Jordan vs Ottawa (AZ) (11/12/21)
	4		Hunt,KJ vs Ottawa (AZ) (11/12/21)
	4		Johnson,Jordan vs Regis (CO) (11/09/21)
Steals	3		Moore, Payton vs Ottawa (AZ) (11/12/21)
	3		Johnson, Jordan vs Regis (CO) (11/09/21)
Blocked Shots	3		Smith, Tevin vs Ottawa (AZ) (11/12/21)
	1		Tainamo,Touko vs Ottawa (AZ) (11/12/21)
	1		Lopez Sanvicente, Ped vs Ottawa (AZ) (11/12/21)
	1		Johnson,Jordan vs Ottawa (AZ) (11/12/21)
	1		Hunt,KJ vs Ottawa (AZ) (11/12/21)
	1		Hunt,KJ vs Regis (CO) (11/09/21)
	1		Lopez Sanvicente, Ped vs Regis (CO) (11/09/21)
	1		Tainamo, Touko vs Regis (CO) (11/09/21)
Turnovers	7		Hunt,KJ vs Regis (CO) (11/09/21)
	3		Smith, Tevin vs Ottawa (AZ) (11/12/21)
Fouls	4		Gatlin, Taelyr vs Regis (CO) (11/09/21)
	3		Tainamo, Touko vs Ottawa (AZ) (11/12/21)
	3		Hunt,KJ vs Ottawa (AZ) (11/12/21)
	3		Johnson, Jordan vs Ottawa (AZ) (11/12/21)
	3		Porter, Coban vs Regis (CO) (11/09/21)

			2021-22	GAME-BY-GAN	<b>AE HIGHS</b>		
Opponent	Date	Score	Points	Rebounds	Assists	Steals	Blocked shots
Opponent REGIS (CO)		68-65	17-Hunt,KJ	8-Moore,Payton		3-Johnson,Jorda	1-Lopez Sanvice Hunt,KJ Tainamo,Touko
OTTAWA (AZ)	11/12/2	71-72	23-Hunt,KJ	6-Moore,Payton	4-Hunt,KJ Johnson,Jordan	3-Moore,Payton	3-Smith,Tevin





### **PAYTON MOORE**

6-4, 215, Junior, Guard Los Angeles, Calif. (Rice University)



				lotal		3-Point	ers	Free th	rows	ł	⊰ebou	nds	- 1							
Opponent	Date	gs	min	fg-fga	pct	3fg-fga	pct	ft-fta	pct	off	def	tot	avg	pf	а	t/o	blk	stl	pts	avg
REGIS (CO)	11/09/	*	27	1-3	.33	0-0	.00	7-10	.70	0	8	8	8.0	2	1	2	0	2	9	9.0
OTTAWA (AZ)	11/12/	*	29	4-10	.40	0-0	.00	2-2	1.00	2	4	6	7.0	1	0	2	0	3	10	9.5
Totals		2	56	5-13	.38	0-0	.00	9-12	.75	2	12	14	7.0	3	1	4	0	5	19	9.5

Games played: 2 Minutes/game: 28.0 Points/game: 9.5 FG Pct: 38.5 FT Pct: 75.0 Rebounds/game: 7.0 Assists/game: 0.5 Turnovers/game: 2.0 Assist/turnover ratio: 0.3 Steals/game: 2.5

### **CAREER STATS WITH DENVER**

Season	gp-gs	min/avg	fg-fga	pct	fg-fga	pct	ft-fta	pct	off	def	tot	avg	pf	fo	ast	to	blk	stl	pts	avg
2021-2																				
TOTAL	2-2	56/28.0	5-13	.385	0-0	.000	9-12	.750	2	12	14	7.0	3	0	1	4	0	5	19	9.5





### **TEVIN SMITH**

6-5, 195, Freshman, Guard Danville, Ill. (Danville H.S.)



				lotal		3-Point	ers	⊦ree th	rows	I	⊰ebou	Inds	I						
Opponent	Date	gs	min	fg-fga	pct	3fg-fga	pct	ft-fta	pct	off	def	tot	avg	pf	а	t/o	blk	stl	pts avg
REGIS (CO)	11/09/	*	30	5-11	.45	1-4	.25	0-0	.00	1	1	2	2.0	2	2	0	0	0	11 11.0
OTTAWA (AZ)	11/12/	*	28	4-7	.57	0-1	.00	2-3	.66	1	3	4	3.0	2	1	3	3	2	10 10.5
Totals		2	58	9-18	.50	1-5	.20	2-3	.66	2	4	6	3.0	4	3	3	3	2	21 10.5

Games played: 2 Minutes/game: 29.0 Points/game: 10.5 FG Pct: 50.0 3FG Pct: 20.0 FT Pct: 66.7 Rebounds/game: 3.0 Assists/game: 1.5 Turnovers/game: 1.5 Assist/turnover ratio: 1.0 Steals/game: 1.0 Blocks/game: 1.5

						C	AREE	R S1	TAT	S									
Season	gp-gs	min/avg	fg-fga	pct	fg-fga	pct	ft-fta	pct	off	def	tot	avg	pf	fo	ast	to	blk	stl	pts avg
2021-2 TOTAL	2-2 2-2	58/29.0 58/29.0		.500 .500	1-5 1-5	.200	2-3 2-3	.667 .667		4 4	6 6	3.0 3.0	4 4	0 0	3	3 3	3 3	2 2	21 10.5 21 10.5





### **KJ HUNT**

6-3, 170, Junior, Guard Little Rock, Ark. (Morehead State)



				Total		3-Point	ers	Free th	rows		Rebou	nds	1							
Opponent	Date	gs	min	fg-fga	pct	3fg-fga	pct	ft-fta	pct	off	def	tot	avg	pf	а	t/o	blk	stl	pts a	ivg
REGIS (CO)	11/09/	*	32	7-17	.41	1-4	.25	2-3	.66	0	6	6	6.0	2	0	7	1	2	17 17	7.0
OTTAWA (AZ)	11/12/	*	34	9-14	.64	2-4	.50	3-4	.75	1	2	3	4.5	3	4	2	1	0	23 20	0.C
Totals		2	66	16-31	.51	3-8	.37	5-7	.71	1	8	9	4.5	5	4	9	2	2	40 20	J.O

Games played: 2 Minutes/game: 33.0 Points/game: 20.0 FG Pct: 51.6 3FG Pct: 37.5 FT Pct: 71.4 Rebounds/game: 4.5 Assists/game: 2.0 Turnovers/game: 4.5 Assist/turnover ratio: 0.4 Steals/game: 1.0 Blocks/game: 1.0

# **CAREER STATS WITH DENVER**

Season	gp-gs	min/avg	fg-fga	pct	fg-fga	pct	ft-fta	pct	off	def	tot	avg	pf	fo	ast	to	blk	stl	pts avg
2021-2	2-2	66/33.0	16-31	.516	3-8	.375	5-7	.714	1	8	9	4.5	5	0	4	9	2	2	40 20.0
TOTAL	2-2	66/33.0	16-31	.516	3-8	.375	5-7	.714	1	8	9	4.5	5	0	4	9	2	2	40 20.0





### **KOREY HESS**

5-11, 160, Sophomore, Guard Centennial, Colo. (Arapahoe H.S.)



# **CAREER STATS**

Season	gp-gs	min/avg	fg-fga	pct	fg-fga	pct	ft-fta	pct	off	def	tot	avg	pf	fo	ast	to	blk	stl	pts	avg
2020-21	4-0	9/2.3	2-2	1.000	1-1	1.000	2-2	1.000	1	0	1	0.3	0	0	2	1	0	0	7	1.8
TOTAL	4-0	9/2.3	2-2	1.000	1-1	1.000	2-2	1.000	1	0	1	0.3	0	0	2	1	0	0	7	1.8

SINGLE-GAME HIGHS [all-time ranking]: Points: 5, at South Dakota -- 01/02/21 Rebounds: 1, at South Dakota -- 01/03/21 Assists: 1, at South Dakota -- 01/02/21; at North Dakota St. -- 01/23/21 FG made: 1, at South Dakota -- 01/02/21; at South Dakota -- 01/03/21 FG attempts: 1, at South Dakota -- 01/02/21; at South Dakota -- 01/03/21 3FG made: 1, at South Dakota -- 01/02/21 3FG attempts: 1, at South Dakota -- 01/02/21 FT made: 2, at South Dakota -- 01/02/21 FT attempts: 2, at South Dakota -- 01/02/21





### **TAELYR GATLIN**

6-3, 180, Senior, Guard Jackson, Miss. (Brighton H.S.)



				Total		3-Point	ers	Free th	rows	F	Rebou	Inds	1							
Opponent	Date	gs	min	fg-fga	pct	3fg-fga	pct	ft-fta	pct	off	def	tot	avg	pf	а	t/o	blk	stl	pts	avg
REGIS (CO)	11/09/		9	1-4	.25	0-3	.00	0-0	.00	0	0	0	0.0	4	0	0	0	0	2	2.0
OTTAWA (AZ)	11/12/		10	0-2	.00	0-0	.00	0-0	.00	1	0	1	0.5	0	1	1	0	1	0	1.0
Totals		0	19	1-6	.16	0-3	.00	0-0	.00	1	0	1	0.5	4	1	1	0	1	2	1.0

Games played: 2 Minutes/game: 9.5 Points/game: 1.0 FG Pct: 16.7 3FG Pct: 0.0 Rebounds/game: 0.5 Assists/game: 0.5 Turnovers/game: 0.5 Assist/turnover ratio: 1.0 Steals/game: 0.5

CA	RE		R S	TA	TS
----	----	--	-----	----	----

Season	gp-gs min/avg	fg-fga	pct	fg-fga	pct	ft-fta	pct	off	def	tot	avg	pf	fo	ast	to	blk	stl	pts	avg
2018-1	28-13 464/16.6	34-87	.391	14-45	.311	6-10	.600	4	29	33	1.2	36	1	40	35	3	10	88	3.1
2019-2	31-28 840/27.1	52-153	.340	19-74	.257						2.7						26	144	4.6
2020-2	21-20 528/25.1	36-90	.400	24-53	.453	15-22	.682	2	26	28	1.3	47	1	37	27	5	14	111	5.3
2021-2	2-0 19/9.5	1-6	.167	0-3	.000	0-0	.000	1	0	1	0.5	4	0	1	1	0	1	2	1.0
TOTAL	82-61 1851/22.	123-336	.366	57-175	.326	42-65	.646	11	134	145	1.8	157	3	116	105	13	51	345	4.2





## **COBAN PORTER**

6-4, 200, Freshman, Guard Columbia, Mo. (Link Prep)



				Total		3-Poin	ters	Free th	rows	I	Rebou	Inds	1							
Opponent	Date	gs	min	fg-fga	pct	3fg-fga	pct	ft-fta	pct	off	def	tot	avg	pf	а	t/o	blk	stl	pts	avg
REGIS (CO)	11/09/		15	2-6	.33	1-4	.25	0-0	.00	1	0	1	1.0	3	1	2	0	0	5	5.0
OTTAWA (AZ)	11/12/		10	1-2	.50	1-1	1.00	0-0	.00	0	0	0	0.5	0	1	1	0	1	3	4.0
Totals		0	25	3-8	.37	2-5	.40	0-0	.00	1	0	1	0.5	3	2	3	0	1	8	4.0

Games played: 2 Minutes/game: 12.5 Points/game: 4.0 FG Pct: 37.5 3FG Pct: 40.0 Rebounds/game: 0.5 Assists/game: 1.0 Turnovers/game: 1.5 Assist/turnover ratio: 0.7 Steals/game: 0.5

					•	C	AREEF	R ST	ATS	5	ľ									
Season	gp-gs	min/avg	fg-fga	pct	fg-fga	pct	ft-fta	pct	off	def	tot	avg	pf	fo	ast	to	blk	stl	pts a	avg
2021-2 TOTAL		25/12.5 25/12.5		.375 .375						0 0	1 1	0.5 0.5		0 0	2 2	3 3	0 0	1 1	8 4 8 4	





### **DRAKE MULLER**

6-4, 195, Sophomore, Guard Cedar Hills, Texas (Greenhill H.S.)



				lotal		3-Point	ers	Free thi	OWS	I	⊰ebou	Inds	Í							
Opponent	Date	gs	min	fg-fga	pct	3fg-fga	pct	ft-fta	pct	off	def	tot	avg	pf	а	t/o	blk	stl	pts	avg
REGIS (CO)	11/09/		3	0-0	.00	0-0	.00	0-0	.00	0	0	0	0.0	0	0	1	0	1	0	0.0
OTTAWA (AZ)	11/12/		2	0-1	.00	0-1	.00	0-0	.00	0	1	1	0.5	1	0	1	0	0	0	0.0
Totals		0	5	0-1	.00	0-1	.00	0-0	.00	0	1	1	0.5	1	0	2	0	1	0	0.0

Games played: 2 Minutes/game: 2.5 FG Pct: 0.0 3FG Pct: 0.0 Rebounds/game: 0.5 Turnovers/game: 1.0 Steals/game: 0.5

			CA	REER ST	ATS						
	gp-gs min/avg	fg-fga pct	fg-fga pct	ft-fta pct	off def	tot avg	pf	fo ast	to blk	stl	pts avg
2020-2 2021-2 TOTAL	19-5 218/11.5 2-0 5/2.5 21-5 223/10.6	13-41 .317 0-1 .000 13-42 .310	6-18 .333 0-1 .000 6-19 .316	7-8 .875 0-0 .000 7-8 .875	0 1	26 1.4 1 0.5 27 1.3	1	0 7 0 0 0 7	2 0	2 1 3	39 2.1 0 0.0 39 1.9





### **JORDAN JOHNSON**

6-1, 170, Sophomore, Guard Memphis, Tenn. (Hinds CC)



				Total	I	3-Point	ers	Free th	rows	I	Rebou	Inds	1							
Opponent	Date	gs	min	fg-fga	pct	3fg-fga	pct	ft-fta	pct	off	def	tot	avg	pf	а	t/o	blk	stl	pts	avg
REGIS (CO)	11/09/	*	33	4-5	.80	2-3	.66	2-2	1.00	0	4	4	4.0	1	4	2	0	3	12	12.0
OTTAWA (AZ)	11/12/	*	34	4-13	.30	2-7	.28	2-3	.66	1	2	3	3.5	3	4	1	1	2	12	12.0
Totals		2	67	8-18	.44	4-10	.40	4-5	.80	1	6	7	3.5	4	8	3	1	5	24	12.0

Games played: 2 Minutes/game: 33.5 Points/game: 12.0 FG Pct: 44.4 3FG Pct: 40.0 FT Pct: 80.0 Rebounds/game: 3.5 Assists/game: 4.0 Turnovers/game: 1.5 Assist/turnover ratio: 2.7 Steals/game: 2.5 Blocks/game: 0.5

						C	AREER	ST	ATS	)	·								
Season	gp-gs	min/avg	fg-fga	pct	fg-fga	pct	ft-fta	pct	off	def	tot	avg	pf	fo	ast	to	blk	stl	pts avg
2021-2 TOTAL		67/33.5 67/33.5						.800 .800		6 6	7 7	3.5 3.5		0	8 8	3 3	1 1	5 5	24 12.0 24 12.0





### **FELIPE MOTTA**

6-7, 196, Freshman, Forward Brindisi, Italy (NBA Global Academy)



# **CAREER STATS**





### PEDRO LOPEZ-SANVICENTE

6-8, 200, Freshman, Forward Canary Islands, Spain (Heidelberg School)



				Total		3-Point	ers	Free th	rows	F	Rebou	nds								
Opponent	Date	gs	min	fg-fga	pct	3fg-fga	pct	ft-fta	pct	off	def	tot	avg	pf	а	t/o	blk	stl	pts	avg
REGIS (CO)	11/09/		10	1-3	.33	0-0	.00	0-1	.00	1	1	2	2.0	2	0	0	1	1	2	2.0
OTTAWA (AZ)	11/12/		9	0-3	.00	0-1	.00	0-0	.00	2	0	2	2.0	1	0	0	1	0	0	1.0
Totals		0	19	1-6	.16	0-1	.00	0-1	.00	3	1	4	2.0	3	0	0	2	1	2	1.0

Games played: 2 Minutes/game: 9.5 Points/game: 1.0 FG Pct: 16.7 3FG Pct: 0.0 FT Pct: 0.0 Rebounds/game: 2.0 Steals/game: 0.5 Blocks/game: 1.0

						C	AREER													
Season	gp-gs	min/avg	fg-fga	pct	fg-fga	pct	ft-fta	pct	off	def	tot	avg	pf	fo	ast	to	blk	stl	pts	avg
2021-2 TOTAL	2-0 2-0	19/9.5 19/9.5	1-6 1-6	.167 .167	0-1 0-1	.000 .000	0-1 0-1	.000 .000		1 1	4 4	2.0 2.0	3 3	0 0	0 0	0 0	2 2	1 1	2 2	1.0 1.0



### **TRISTAN GREEN**

6-9, 220, Senior, Foward Boerne, Texas (Ranger Junior College)



				Total		3-Point	ers	Free th	rows	F	Rebou	Inds								
Opponent	Date	gs	min	fg-fga	pct	3fg-fga	pct	ft-fta	pct	off	def	tot	avg	pf	а	t/o	blk	stl	pts	avg
REGIS (CO)	11/09/		6	0-1	.00	0-0	.00	0-0	.00	1	0	1	1.0	0	0	0	0	0	0	0.0
OTTAWA (AZ)	11/12/		9	0-1	.00	0-0	.00	0-0	.00	0	0	0	0.5	0	1	0	0	0	0	0.0
Totals		0	15	0-2	.00	0-0	.00	0-0	.00	1	0	1	0.5	0	1	0	0	0	0	0.0

Games played: 2 Minutes/game: 7.5 FG Pct: 0.0 Rebounds/game: 0.5 Assists/game: 0.5 Assist/turnover ratio: 99.9

					C	AREEF	R ST	ATS	S										
Season	gp-gs min/avg	fg-fga	pct	fg-fga	pct	ft-fta	pct	off	def	tot	avg	pf	fo	ast	to	blk	stl	pts	avg
2019-2 2020-2 2021-2 TOTAL	28-9 412/14.7 19-12 450/23.7 2-0 15/7.5 49-21 877/17.9	25-57 . 39-102 . 0-2 . 64-161 .	382 000	5-20 17-59 0-0 22-79	.288 .000	18-28 0-0	.643 .000	16 1	55 72 0 127	72 88 1 161	4.6 0.5	41	2 3 0 5		31 0	15 10 0 25	10 12 0 22	113 0	0.0





### **JAMES SANDERS IV**

6-5, 200, Junior, Forward Fountain, Colo. Fountain-Fort Carson H.S.



## **CAREER STATS**

Season	gp-gs	min/avg	fg-fga	pct	fg-fga	pct	ft-fta	pct	off	def	tot	avg	pf	fo	ast	to	blk	stl	pts	avg
2020-21	5-0	35/7.0	4-7	.571	2-4	.500	1-3	.333	1	2	3	0.6	2	0	4	1	1	1	11	2.2
TOTAL	5-0	35/7.0	4-7	.571	2-4	.500	1-3	.333	1	2	3	0.6	2	0	4	1	1	1	11	2.2

SINGLE-GAME HIGHS [all-time ranking]: Points: 9, Regis (CO) -- 11/28/20 Rebounds: 2, Regis (CO) -- 11/28/20 Assists: 4, Regis (CO) -- 11/28/20 Steals: 1, Regis (CO) -- 11/28/20 Blocks: 1, Regis (CO) -- 11/28/20 FG made: 3, Regis (CO) -- 11/28/20 3FG made: 2, Regis (CO) -- 11/28/20 3FG attempts: 2, Regis (CO) -- 11/28/20





### **MICHAEL HENN**

6-8, 225, Senior, Forward Bellevue, Wash. (Portland)



				Total		3-Point	ers	Free th	rows	I	Rebou	unds	I							
Opponent	Date	gs	min	fg-fga	pct	3fg-fga	pct	ft-fta	pct	off	def	tot	avg	pf	а	t/o	blk	stl	pts	avg
REGIS (CO)	11/09/	*	21	1-2	.50	0-0	.00	2-4	.50	1	5	6	6.0	3	1	1	0	0	4	4.0
OTTAWA (AZ)	11/12/	*	18	0-2	.00	0-2	.00	0-0	.00	0	3	3	4.5	1	3	2	0	0	0	2.0
Totals		2	39	1-4	.25	0-2	.00	2-4	.50	1	8	9	4.5	4	4	3	0	0	4	2.0

Games played: 2 Minutes/game: 19.5 Points/game: 2.0 FG Pct: 25.0 3FG Pct: 0.0 FT Pct: 50.0 Rebounds/game: 4.5 Assists/game: 2.0 Turnovers/game: 1.5 Assist/turnover ratio: 1.3

# **CAREER STATS AT DENVER**

Season	gp-gs	min/avg	fg-fga	pct	fg-fga	pct	ft-fta	pct	off	def	tot	avg	pf	fo	ast	to	blk	stl	pts	avg
2021-2 TOTAL	2-2	39/19.5	1-4																	
TOTAL	2-2	39/19.5	1-4	.250	0-2	.000	2-4	.500	1	8	9	4.5	4	0	4	3	0	0	4	2.0





### **TOUKO TAINAMO**

6-9, 210, Freshman, Forward Helsinki, Finland (DME Academy)



				Tota	al	3-Poin	ters	Free th	rows	I	Rebou	Inds								
Opponent	Date	gs	min	fg-fga	pct	3fg-fga	pct	ft-fta	pct	off	def	tot	avg	pf	а	t/o	blk	stl	pts	avg
REGIS (CO)	11/09/		14	3-4	.75	0-1	.00	0-0	.00	0	5	5	5.0	1	0	0	1	1	6	6.0
OTTAWA (AZ)	11/12/		17	5-5	1.00	2-2	1.00	1-2	.50	0	5	5	5.0	3	1	1	1	0	13	9.5
Totals		0	31	8-9	.88	2-3	.66	1-2	.50	0	10	10	5.0	4	1	1	2	1	19	9.5

Games played: 2 Minutes/game: 15.5 Points/game: 9.5 FG Pct: 88.9 3FG Pct: 66.7 FT Pct: 50.0 Rebounds/game: 5.0 Assists/game: 0.5 Turnovers/game: 0.5 Assist/turnover ratio: 1.0 Steals/game: 0.5 Blocks/game: 1.0

CAREER STATS																			
Season	gp-gs	min/avg	fg-fga	pct	fg-fga	pct	ft-fta	pct	off	def	tot	avg	pf	fo	ast	to	blk	stl	pts avg
2021-2 TOTAL	2-0 2-0	31/15.5 31/15.5	8-9 8-9	.889 .889	2-3 2-3	.667 .667	1-2 1-2	.500 .500	0 0	10 10	10 10	5.0 5.0		0 0	1 1	1 1	2 2	1	19 9.5 19 9.5





### **JAVONNI BICKHAM**

6-6, 225, Junior, Forward Minneapolis, Minn. (Minnehaha Academy)



# **CAREER STATS**

Season	gp-gs	min/avg	fg-fga	pct	fg-fga	pct	ft-fta	pct	off	def	tot	avg	pf	fo	ast	to	blk	stl	pts	avg
2019-20	14-0	63/4.5	4-9	.444	0-1	.000	12-18	.667	5	9	14	1.0	13	0	0	4	2	0	20	1.4
2020-21	19-3	251/13.2	22-48	.458	0-0	.000	29-41	.707	17	20	37	1.9	44	1	12	17	2	12	73	3.8
TOTAL	33-3	314/9.5	26-57	.456	0-1	.000	41-59	.695	22	29	51	1.5	57	1	12	21	4	12	93	2.8

SINGLE-GAME HIGHS [all-time ranking]: Points: 10, at North Dakota St. -- 01/23/21 Rebounds: 5, Oral Roberts -- 01/15/21 Assists: 4, at North Dakota St. -- 01/22/21 Steals: 2, at South Dakota -- 01/02/21; North Dakota -- 02/06/21 Blocks: 1, 4 times FG made: 3, Oral Roberts -- 01/16/21; at North Dakota St. -- 01/23/21 FG attempts: 8, Oral Roberts -- 01/16/21 3FG attempts: 1, at Northern Colo. -- 12/17/19 ET made: 5, Oral Roberts -- 01/15/21



# JEFF WULBRUN Head Coach • First Season Cypress, Calif. Cal State Fullerton (1984)

Head coach Jeff Wulbrun enters his first season as the leader of the men's basketball program in 2021-22.

Wulbrun, who owns nearly three decades of experience as a basketball coach, spent the past five seasons at Stanford. After serving the first two years as an assistant coach, Wulbrun was elevated to the James C. Gaither Associate Head Coach of Men's Basketball prior to the 2018-19 season.

Working directly with the Cardinal forwards and centers, post play has been one of Wulbrun's specialties for over 30 years. He has developed a plethora of All-Pac-12 performers at Stanford, including Reid Travis and Michael Humphrey, who formed one of the top tandems in the conference, Josh Sharma, who excelled at his highest level during his senior season, and Oscar da Silva, who has emerged as a player who can work both the low and high post and take his opponents off the dribble. All four players feature heavily in the Cardinal record books.

Wulbrun also oversees Stanford's scheduling, where he has secured home games against some of the top programs in the nation, with both North Carolina (2017) and Kansas (2019), among others, visiting Maples Pavilion. A force in recruiting, Wulbrun has helped Stanford land backto-back-to-back top-tier recruiting classes, including top-10 classes in 2017 and 2020.

Stanford finished 20-12 overall in 2019-20, and remained solidly in contention for an NCAA Tournament berth throughout a season shortened by the COVID-19 global pandemic. Boasting the nation's No. 16-ranked scoring defense (KenPom No. 7), the Cardinal also shot its highest field goal percentage (.469) since 2003-04 and was led by junior Oscar da Silva (All-Pac-12 first team, 15.7 ppg, 6.4 rpg) and Tyrell Terry (All-Pac-12 honorable mention, 14.6 ppg, 4.5 rpg, 3.2 apg), who emerged as one of the nation's top freshmen.

The 2018-19 team won 15 games, and was led by NBA Draft choice KZ Okpala, who went to the Miami Heat. He joined over 30 players under Wulbrun that have gone on to professional careers, including NBA All-Stars Jason Kidd and Kevin Johnson. He also served as an assistant coach for the gold-medal-winning United States at the Maccabi Games in 2019 in Budapest, Hungary.

In Wulbrun's second season, Stanford won 19 games overall and returned to the postseason for the first time in three years. Stanford finished third in the Pac-12 standings and won 11 conference games in 2017-18, its best finish and most conference wins in 10 years. The '17-18 team posted its highest scoring average (75.9 ppg) in 16 seasons, and led the conference in rebounding (39.1 rpg).

Wulbrun has been a member of Haase's staff each of the last eight seasons at both Stanford and UAB. Wulbrun's relationship with Haase dates back nearly three decades when he first recruited and signed Haase as a member of the California coaching staff.

Over a successful coaching career that spans 30 years (20 years in college and 10 in high school), Wulbrun has helped guide three different collegiate programs – California, Illinois State and UAB – to the NCAA Tournament.

At each stop, Wulbrun has played a key role in bringing in highly-regarded recruiting classes, highlighted by top-10 classes at Stanford in 2017 and 2020, a top-30 class with the Cardinal in 2018 and a top-five class at California that included Haase and Jason Kidd. At UAB, Wulbrun was responsible for landing the top recruiting class in Conference USA. Known for identifying and recruiting international talent, Wulbrun has helped bring in top prospects from Australia, Germany and Lithuania to Stanford.

At UAB, Wulbrun was part of a coaching staff that guided the Blazers to 80 wins in the four-year span, including the 2016 Conference USA regular-season championship and the 2015 conference tournament title. In 2015, UAB earned its first NCAA Tournament berth since 2011 and captured the Blazers' first win in the NCAAs since 2005. The Blazers' 26 wins in 2015-16 were a school record. He recruited and helped develop UAB all-conference selections Chris Cokley and William Lee during his time with the Blazers. Lee finished his career as UAB's all-time leader in blocked shots (291) and Cokley completed his career third in UAB history in career scoring with 1,660 points.

Before reuniting with Haase at UAB, Wulbrun served on the staff at Virginia Tech (2011-12), Illinois State (1993-97) and California (1986-93).

A Cypress, California, native, Wulbrun was an assistant coach at California under Lou Campanelli for seven seasons, helping lead the Golden Bears to five postseason appearances. During his time in Berkeley, Wulbrun helped sign Haase out of South Lake Tahoe High School, along with Jason Kidd and Lamond Murray. Wulbrun also coached three-time NBA All-Star Kevin Johnson, who served eight years as the Mayor of Sacramento.

Wulbrun helped lead Illinois State to three postseason appearances, including the 1997 Missouri Valley Conference regular-season and tournament title and berth in the NCAA Tournament in his four seasons with the Redbirds. He was also was active in real estate sales and development in Illinois. He was appointed the Chief Operating Officer of Distinctive Designs, a residential construction company, in 1998.

During his seven successful years in the business world, Wulbrun also served as the head coach of Central Catholic High School in Bloomington, Illinois. He developed Central Catholic into one of the top high school programs in Illinois.

Wulbrun jumped back into collegiate coaching full time in 2011, working with Seth Greenberg at Virginia Tech for one season. He then reunited with Haase on his staff at UAB, when Haase was named the head coach of the Blazers in 2012.

Wulbrun holds a bachelor of arts in communications from Cal State Fullerton (1984). He and his wife, Jennie, are the proud parents of daughter, Kendall, and son, Jared. Kendall attended TCU, and is now the assistant director of admissions at Santa Clara University, and Jared attends Purdue University, where he is a member of the men's basketball team. Jennie works as a programs & events manager for the Positive Coaching Alliance.

### WULBRUN RECORD VS. OPPONENTS

IUPUI Ottawa (Ariz.) Regis Texas A&M CC UTSA	0-0
Ottawa (Ariz.)	0-1
Regis	1-0
Texas A&M CC	0-0
UTSA	0-0

WULBRUN YEAR	R-BY-YEAR RECORD			
YEAR	SCHOOL	POSITION	RECORD	NOTES
<u>2021-22</u>	Denver	Head Coach	1-1	
DENVER TOTALS	5 (One season)		1-1 (.500)	
			1.1 ( 500)	
HEAD COACH IC	OTALS (One season)		1-1 (.500)	

----

## **TV/RADIO ROSTER**



**0** Payton Moore G • JR • 6-4 Los Angeles, Calif.



**1** Tevin Smith G•FR•6-4 Danville, III.



**2** KJ Hunt G•JR•6-3 Little Rock, Ark.



**3** Korey Hess G•SO•5-11 Centennial, Colo.



**4** Taelyr Gatlin G•SR•6-3 Jackson, Miss.



**5** Coban Porter G•FR•6-4 Columbia, Mo.



**10** Drake Muller G•SO•6-4 Cedar Hill, Texas



**11** Jordan Johnson G•SO•6-1 Memphis, Tenn.



**13** Felipe Motta F•FR•6-7 Brindisi, Italy



**15** Pedro Lopez-Sanvicente F•FR•6-8 Canary Islands, Spain





**23** James Sanders IV F•JR•6-3 Fountain, Colo.



**24** Michael Henn F•SR•6-8 Bellevue, Wash.



**25** Touko Tainamo F•FR•6-9 Helsinki, Finland



**42** JaVonni Bickham F•JR•6-6 Minneapolis, Minn.



Jeff Wulbrun Head Coach First Year



Brandon Dunson Associate Head Coach First Year



Rob Zewe Assistant Coach First Year



Rob Williams Assistant Coach First Year



Nic Reynolds Director of Bask. Ops First Year