GAME 10 vs GCU • DEC. 18, 2021

ATHLETICS COMMUNICATIONS: One UTSA Circle • San Antonio, TX 78249 • CONTACT: Whitney Truax (whitney.truax@utsa.edu) • C: 817-584-7758 • goUTSA.com

UTSA SCHEDULE

NC	OVEMBER (1-4)		
09	SFA	CUSA.tv	L, 50-77
13	at Abilene Christian	ESPN+	L, 53-72
18	Texas State	CUSA.tv	L, 62-76
21	UIW	CUSA.tv	W, 66-60
28	at Minnesota	BTN+	L, 52-81
DE	CEMBER (2-2)		
04	at Arizona State #	ASU	L, 44-68
05	vs. Colorado State #		L, 48-52
13	Dartmouth	CUSA.tv	W, 49-39
17	vs. UTRGV %	ESPN+	W, 66-59
18	vs. Grand Canyon %	ESPN+	4 p.m.
20		SECN+	2 p.m.
30	Middle Tennessee *	CUSA.tv	7 p.m.
JA	NUARY (0-0)		
01	UAB *	CUSA.tv	2 p.m.
06	at Southern Miss *	CUSA.tv	6 p.m.
08	at Louisiana Tech *	CUSA.tv	2 p.m.
13	Old Dominion *	CUSA.tv	7 p.m.
15	Charlotte *	ESPN+	2 p.m.
20	UTEP *	ESPN+	7 p.m.
23	at UTEP *	CUSA.tv	2 p.m.
27	at FIU *	CUSA.tv	6 p.m.
29	at Florida Atlantic *	CUSA.tv	1 p.m.
FE	BRUARY (0-0)		
03	Rice *	CUSA.tv	7 p.m.
05	North Texas *	CUSA.tv	2 p.m.
13	at WKU *	CUSA.tv	1 p.m.
17	Southern Miss *	CUSA.tv	7 p.m.
19	Louisiana Tech *	CUSA.tv	2 p.m.
23	at UAB *		6 p.m.
м	ARCH (0-0)		
03	at North Texas *	CUSA.tv	6:30 p.m.
05	at Rice *	CUSA.tv	2 p.m.
08	First Round \$	ESPN+	TBD
09	Second Round \$	ESPN+	TBD
10	Quarterfinals \$	ESPN+/Stadium	TBD
11	Semifinals \$	Stadium	TBD
12	Championship \$	CBSSN	TBD
Ho	me Game at the Convo	ocation Center	
# -	ASU Classic (Tempe, Ar	iz.)	
% -	UTRGV South Padre Isl	and Classic	
* -	Conference USA Game		
\$-	Conference USA Champio	onship (Frisco, Texas)
	CENTRAL		

All times CENTRAL

Dates and times subject to change



UTSA Roadrunners 3-6

Conference USA

SETTING THE SCENE **GAME INFORMATION**

Saturday, Dec. 18 | 4 p.m. South Padre Island, Texas | South Padre **Convention Center**

SERIES VS. GCU

This is the first meeting between the two teams.

UTSA HEAD COACH

KAREN ASTON Alma mater: Little Rock, 1986 UTSA record: 2-6 Career record: 288-152 (14th season)

GCU HEAD COACH

MOLLY MILLER Alma mater: Drury, 2008 School record: 18-7 (1 season) Career record: 198-24 (7 seasons) vs. UTSA: N/A



Grand Canyon Lopes 5-4 WAC

STATS COMPARISON

GCU

75.1	POINTS PER GAME	54.4
66.1	OPP. POINTS PER GAME	64.9
33.2	REBOUNDING PER GAME	44.8
-2.0	REBOUNDING MARGIN	+8.0
.437	FIELD GOAL PCT.	.324
.362	3-POINT PCT.	.189
.642	FREE THROW PCT.	.707
15.2	ASSISTS PER GAME	9.3
16.2	TURNOVERS PER GAME	21.3
15.8	STEALS PER GAME	7.4
2.1	BLOCKED SHOTS PER GAME	3.1

WE ARE UTSA

When referencing University of Texas at San Antonio Athletics, please use the acronym UTSA and the nickname ROADRUN-NERS. Please refrain from using UT-San Antonio, Texas-San Antonio, UT-SA, Lady Roadrunners or any other variation.

HEADLINES AND STORYLINES

- UTSA opened the 41st season of basketball on Nov. 9, 2021 against SFA at 5 p.m. Head coach Karen Aston is in her first season at the helm. Her career record is 287-152 (.655).
- UTSA returns seven players from last season, including Emilie Baek, Elena Blanding, Kennedy Harrell, Ceyenne Mass, Charlene Mass, Kyleigh McGuire and Yuliyana Valcheva.
- The Roadrunners' 2020-21 schedule includes 13 home games. The road slate highlights a trip to Abilene, up north to Minnesota, to the west for a tournament at Arizona State and down south for the UTRGV South Padre tournament.
- UTSA will face a variety of Texas schools during the season, including SFA, Abilene Christian, Texas State, UIW, UTRGV, Texas A&M, North Texas, Rice and UTEP.

UTSA'S LAST STARTING LINE-UP







JR.•G

5-7



12 • LAPRAISJAH JOHNSON GR. • G 5-10

2 · JADYN PIMENTEL GR. • G 5-2

3 • ELENA BLANDING JR.•C 6-5

ULABO JR. • G 5-10

11 • CHARLNE MASS



2021-22 CONFERENCE USA STANDINGS

AS OF DEC. 17S

C-USA	<u>Overall</u>
0-0	7-0
0-0	7-2
0-0	7-2
0-0	6-3
0-0	6-3
0-0	5-3
0-0	3-6
0-0	8-2
0-0	8-2
0-0	6-3
0-0	7-4
0-0	4-4
0-0	4-5
0-0	3-5
	0-0 0-0 0-0 0-0 0-0 0-0 0-0 0-0 0-0 0-0



UTSA QUICK FACTS GENERAL INFORMATION

GLNERAL INFORMATION
Name of Institution: The University of Texas at San
Antonio
Location: San Antonio, Texas
Founded: 1969
Enrollment: 34,742
Nickname: Roadrunners
School Colors: Navy Blue (PMS 289), Orange (PMS 1665)
& White
Arena (Capacity): Convocation Center (2,650)
Year Opened: 1975
Conference: Conference USA
President: Dr. Taylor Eighmy (Tufts, 1980)
Director of Athletics: Lisa Campos (Colorado State)
Athletic Department Phone: 210.458.4161
Ticket Office Phone: 210.458.UTSA (8872)
TEAM INFORMATION
2020-21 Overall Record: 2-18
Home: 2-8
Away: 0-9
Neutral: 0-1
Conference Record/Finish: 0-14/14th
Letter winners Returning/Lost: 7/5
Starters Returning/Lost: 2/2
Newcomers: 8
HISTORY
First Year of Basketball: 1981-82
All-Time Record (pct.): 529-581 (.477)
All-Time Conference USA Record (pct.) since 2013-14:
41-71 (.366)
All-Time Conference USA Tournament Record: 2-5
Conference Regular Season Championships: 2
2002-03 (Southland Conference) • 2008-09 (Southland
Conference)
Conference Tournament Championships: 2
2008 (Southland Conference) • 2009 (Southland Conference)
NCAA Tournament Appearances/Record: 2/0-2
2008 • 2009
Last NCAA Postseason Opponent/Result: 2009
Lost to No. 2 seed Baylor, 87-82 OT (March 22, 2009)

2021-22 Roadrunners								
	Numerical							
No.	Name	Pos.	Ht.	Yr.	Hometown/Previous School			
0	Elyssa Coleman	F	6-3	R-Fr.	Houston, Texas/Texas			
1	Hailey Atwood	G	5-8	Jr.	Austin, Texas/Blinn College			
2	Jadyn Pimentel	G	5-2	Gr.	St. Louis, Mo./Lamar			
3	Elena Blanding	C	6-5	Jr.	Converse, Texas/Judson HS			
4	Leslie Hunter	G	5-6	Jr.	West Hills, Calif./Cal Poly			
5	Yuliyana Valcheva	F	6-1	Sr.	Varna, Bulgaria/Western Nebraska CC			
10	Queen Ulabo	G	5-10	Jr.	Yenagoa, Nigeria/Barton CC			
11	Charlene Mass	G	5-7	Jr.	Converse, Texas/Veterans Memorial HS			
12	Lapraisjah Johnson	G	5-10	Gr.	Killeen, Texas/Nevada			
13	Emilie Baek	G	5-8	Jr.	Horsholm, Denmark/Broward College			
21	Deborah Nwakamma	G	5-8	Jr.	Lagos, Nigeria/Grayson College			
22	Ceyenne Mass	G	5-10	Jr.	Converse, Texas/Karen Wagner HS			
23	Kyleigh McGuire	F	5-10	So.	Houston, Texas/Atascocita HS			
24	Kennedy Harrell	F	6-1	So.	Chicago, III./Whitney M. Young HS			
25	Shannan Mitchell	F	6-0	Jr.	South Holland, III./Thornwood HS			
40	Chantel Govan	G	5-6	Sr.	Converse, Texas/Cal Poly			
45	Ndeye Ciss	F	6-2	Jr.	Dakar, Senegal/Gulf Coast State			

Coaching Staff							
Name	Title	Seasons at UTSA	Alma Mater				
Karen Aston	Head Coach	First	Little Rock, 1986				
Jamie Carey	Associate Head Coach	First	Texas, 2004				
Empress Davenport	Assistant Coach/Recruiting Coordinator	First	Texas, 2016				
Cameron Miles	Assistant Coach	First	San Diego, 2013				
Lauren Fruits	Director of Operations	First	Central Methodist, 2006				
Stephanie Deschamps	Athletic Trainer	Second	Mary-Hardin Baylor, 2014				
Christian Wood	Director of Basketball Performance	Fifth	Our Lady of the Lake, 2017				

Pronunciation Guide						
Emilie Baek	beck	Elena Blanding	uh-len-uh			
Ndeye Ciss	nay sis	Chantel Govan	shan-tell go-van			
Kennedy Harrell	hair-uhl	Ceyenne Mass	SI-anne			
 Charlene Mass	shar-lean	Deborah Nwakamma	WAH-kaw-ma			
 Jadyn Pimentel	pee-men-tell	Queen Ulabo	ooh-la-bo			
 Yuliyana Valcheva	you-lee-ana VAL-chuh-vuh					

UTSA IN THE RANKINGS (AS OF DEC. 17)

	TEAM			
CATEGORY	STAT		C-USA	_NCAA
Scoring offense	53.00		14	
Scoring defense	65.63		_13	
Scoring margin	-12.63		14	
Free throw pct.	.688		_ 9	
Field goal pct	.322		14	
Field goal pct. defense _	.383		_ 8	
3-point FG pct	.168		14	
3-point FG pct. defense	.296		_11	
3-point FG made	2.00		14	
Rebounding offense	45.00		_ 2	
Rebounding defense	36.63		10	
Rebounding margin	+8.38		4	
Blocked shots	3.13		7	
Assists	9.00		14	
Steals				
Turnover margin	-6.25		14	
Assist/turnover ratio	0.41		14	
Offensive rebounds			_ 1	
Defensive rebounds	28.50		4	
	INDIVIDUAL			
NAME			C-USA	NCAA
Queen Ulabo	rebounding	_7.75_	8	
	FT pct	793	8	
	blocked shots	_0.88_	14	
	_off. rebounds	_3.38_	T-4	
	def. rebounds	4.38	T-15	
	FT .	0.44		

Lapraisjah Johnson _____ FT pct. _____.841 ____ 3 ____

2.75

2

steals

Jadyn Pimentel

MISCEL	LANEOUS STATISTICS
Current Streak	Won 2
Current Home Streak	Won 2
Current Road/Neutral Stre	eak Won 1
Last Win	Dec. 17, 2021at UTRGV (66-59)
Last Home Win	Dec. 13, 2021 vs Dartmouth (49-39)
Last Road Win	Jan. 9, 2019 at Louisiana Tech (82-73)
Last Neutral Win	March 7, 2018 vs Florida Atlantic (83-71)
Last Loss	Dec. 5, 2021 vs Colorado State (48-52)
Last Home Loss	Nov. 18, 2021 vs Texas State (62-76)
Last Road Loss	Dec. 17, 2021at UTRGV (66-59)
Last Neutral Loss	Dec. 5, 2021 vs Colorado State (48-52)

LEADING THE TEAM • Following is the number of times a player led UTSA in scoring, rebounding, assists and steals this season.

• If two or more players tied for the team lead, all were credited for that game:

guine.				
Player	Pts.	Reb.	Ast.	Stl.
Hailey Atwood	0	0	1	0
Emilie Baek	0	0	0	0
Elena Blanding	0	1	0	0
Ndeye Ciss	0	0	0	0
Elyssa Coleman	1	1	0	0
Chantel Govan	0	0	0	0
Kennedy Harrell	0	0	0	0
Leslie Hunter	0	0	0	0
Lapraisjah Johnson	5	2	3	1
Ceyenne Mass	0	0	1	0
Charlene Mass	2	0	3	1
Kyleigh McGuire	0	0	0	0
Shannan Mitchell	0	0	0	0
Deborah Nwakamma	0	0	0	0
Jadyn Pimentel	2	0	4	8
Queen Ulabo	1	5	0	1
Yuliyana Valcheva	0	0	0	0

	STARTING LINEUP RECORDS							
OPPONENT	G	G	G	G/F	F	RESULT		
STEPHEN F. AUSTIN	#1 Hailey Atwood	#11 Charlene Mass	#12 Lapraisjah Johnson	#10 Queen Ulabo	#3 Elena Blanding	L, 50-77		
at Abilene Christian	#2 Jadyn Pimentel	#11 Charlene Mass	#12 Lapraisjah Johnson	#3 Elena Blanding	#23 Kyleigh McGuire	L, 53-72		
TEXAS STATE	#2 Jadyn Pimentel	#11 Charlene Mass	#12 Lapraisjah Johnson	#10 Queen Ulabo	#0 Elyssa Coleman	L, 62-76		
UIW	#2 Jadyn Pimentel	#11 Charlene Mass	#12 Lapraisjah Johnson	#10 Queen Ulabo	#0 Elyssa Coleman	W, 66-60		
at Minnesota	#2 Jadyn Pimentel	#11 Charlene Mass	#12 Lapraisjah Johnson	#10 Queen Ulabo	#0 Elyssa Coleman	L, 52-81		
at Arizona State	#1 Hailey Atwood	#2 Jadyn Pimentel	#12 Lapraisjah Johnson	#10 Queen Ulabo	#5 Yuliyana Valcheva	L, 44-68		
vs Colorado State	#1 Hailey Atwood	#2 Jadyn Pimentel	#11 Charlene Mass	#10 Queen Ulabo	#5 Yuliyana Valcheva	L, 48-52		
DARTMOUTH	#1 Hailey Atwood	#2 Jadyn Pimentel	#12 Lapraisjah Johnson	#10 Queen Ulabo	#3 Elena Blanding	W, 49-39		
at UTRGV	#2 Jadyn Pimentel	#11 Charlene Mass	#12 Lapraisjah Johnson	#10 Queen Ulabo	#3 Elena Blanding	W, 66-59		
vs GCU								
at Texas A&M								
MIDDLE TENNESSEE								
UAB								
at Southern Miss								
at Louisiana Tech								
OLD DOMINION								
CHARLOTTE								
UTEP								
at UTEP								
at FIU								
at Florida Atlantic								
RICE								
NORTH TEXAS								
<u>at WKU</u>								
SOUTHERN MISS								
LOUISIANA TECH								
at UAB								
at North Texas								
at Rice								

ТН	IIS SEASON	Opponent Highest Scoring Q	uarters	Score First	2-4
SCO	OREBOARD	1Q	23, Texas State (11/18/21)	Opponent Scores First	1-2
In November	1-4	2Q	22, Texas State (11/18/21)		
In December	2-2	3Q	20, at Minnesota (11/28/21)	Lead at Half	3-0
In January	0-0	4Q	21, (2x) last at UTRGV (12/17/21)	Opponent Leads at Half	0-5
In February	0-0			Tie	0-1
In March	0-0	Opponent Lowest Scoring Qu	uarters		
		10	9, UIW (11/21/21)	Score more 3-pointers	0-0
On Sunday	1-2	2Q	9, vs Colorado State (12/5/21)	Opponent Scores More 3-pointers	3-5
On Monday	1-0	3Q	11, (2x) last at UTRGV (12/17/21)	Tie	0-1
On Tuesday	0-1	4Q	7, Dartmouth (12/13/21)		
On Wednesday	0-0			Make More Free Throws	2-2
On Thursday	0-1	Largest Halftime & Final Sco	re	Opponent Makes More Free Throws	1-3
On Friday	1-0	Half	37, Texas State (11/18/21)	Tie	0-1
On Saturday	0-2	Final	66, (2x) last at UTRGV (12/17/21)		
on Suturday	0 2			Grab More Rebounds	3-5
At home	2-2	Lowest Halftime & Final Sco	re	Opponent Grabs More Rebounds	0-0
On the Road	1-4	Half	13, at Arizona State (12/4/21)	Tie	0-1
on the nodu	1 4	Final	44, at Arizona State (12/4/21)		
Morning	0-0			Swipe More Steals	2-2
Afternoon	1-4	Opponent Largest Halftime	& Final Score	Opponent Swipes More Steals	1-3
Night	2-2	Half	45, Texas State (11/18/21)	Tie	0-1
night	2-2	Final	81, at Minnesota (11/28/21)		
Highest Scoring Quarters				Force More Turnovers	2-1
10	18, Texas State (11/18/21)	Opponent Lowest Halftime	& Final Score	Opponent Forces More Turnovers	1-5
2Q	19, Texas State (11/18/21)	Half	21, Dartmouth (12/13/21)	Tie	0-0
20 30	18, UIW (11/21/21)	Final	39, Dartmouth (12/13/21)		
4Q	27, at ACU (11/13/21)		, , , ,	UTSA Scores 59 Points or Less	1-5
τų	27, at ACO (11/15/21)	RECORD WHEN	THE ROADRUNNERS	UTSA Scores 60-69 Points	2-1
Lowest Scoring Quarters		Wear White	2-2	UTSA Scores 70-79 Points	0-0
10	8, at Arizona State (12/4/21)	Wear Orange	0-0	UTSA Scores 80+ Points	0-0
20	5, at Arizona State (12/4/21)	Wear Navy	1-4		
20 30	5, at Anzona State (12/4/21) 8, at ACU (11/13/21)			Games Decided by 3 Points or Less	0-0
4Q	8, Dartmouth (12/13/21)	Win the Opening Tip	3-3	Games Decided by 4-10 Points	3-1
τų	o, Darunouur (12/13/21)	Lose the Opening Tip	0-3	Games Decided by 11-20 Points	0-2
		······································		Games Decided by 20+ Points	0-3
					0.5

	NATIONAL PO	LLS - WEEK 6	
	ASSOCIATED PRESS	POLL - AP TOP 2	5
RK	TEAM	RECORD	PTS
1	South Carolina (30)	10-0	750
2	NC State	10-1	720
3	Stanford	6-2	651
4	Arizona	9-0	634
5	Baylor	9-1	620
6	Louisville	8-1	594
7	Tennessee	9-0	556
	UConn	6-2	556
9	Maryland	9-3	518
10	Indiana	8-2	515
11	Texas	7-1	464
12	Iowa State	10-1	402
13	Michigan	10-1	400
14	lowa	5-2	316
15	Duke	8-0	294
16	South Florida	6-3	254
17	Georgia	8-1	195
18	Georgia Tech	8-2	184
19	Kentucky	6-3	170
20	BYU	8-1	158
21	Notre Dame	9-2	146
22	LSU	7-1	123
23	Texas A&M	9-2	115
24	Ohio State	7-2	89
25	North Carolina	9-0	64

Others receiving votes: Oklahoma 63, Colorado 63, Florida Gulf Coast 52, DePaul 30, Nebraska 27, Oregon 13, Washington State 8, Oregon State 3, UCLA 2, West Virginia 1

USA TODAY COACHES POLL				
RK	TEAM	RECORD	PTS	
1	South Carolina (32)	9-0	800	
2	UConn	5-1	752	
3	NC State	8-1	748	
4	Stanford	5-2	688	
5	Louisville	7-1	669	
6	Baylor	8-1	611	
7	Maryland	8-2	574	
8	Indiana	6-2	572	
9	Tennessee	8-0	549	
10	Arizona	7-0	541	
11	Michigan	8-1	484	
12	Texas	6-1	451	
13	lowa	5-1	383	
14	Kentucky	6-1	348	
15	Texas A&M	8-1	329	
16	Iowa State	8-1	316	
17	BYU	8-0	219	
	Georgia	7-1	219	
19	South Florida	5-3	158	
20	Oregon State	4-2	144	
21	Ohio State	6-1	131	
22	Oregon	4-3	122	
23	Notre Dame	7-2	100	
24	North Carolina	8-0	88	
25	UCLA	5-2	66	
Otho	rs receiving votes: Florid	da Gulf Coact 50	Conzaga 54	

Others receiving votes: Florida Gulf Coast 59, Gonzaga 54, Duke 50, Georgia Tech 39, Colorado 32, UCF 20, Florida State 18, Oklahoma 14, Virginia Tech 13, Washington State 9, Kansas State 6, West Virginia 6, Nebraska 6, LSU 5, Long Beach State 3, Coastal Carolina 2, Missouri State 1, Princeton 1

DOUBLE FIGURE SCORING GAMES						
Player	18-19	19-20	20-21	21-22	Tota	
Atwood	х	х	Х	Х	Х	
Baek	Х	Х	3	Х	3	
Blanding	Х	Х	Х	Х	Х	
Ciss	х	х	х	Х	Х	
Coleman	х	х	х	2	2	
Govan	х	х	х	Х	Х	
Harrell	х	х	х	Х	Х	
Hunter	Х	х	х	Х	Х	
Johnson	Х	х	х	5	5	
Ce. Mass	х	х	х	1	1	
Ch. Mass	х	9	1	3	13	
McGuire	Х	х	1	Х	1	
Mitchell	Х	1	1	Х	2	
Nwakamma	х	х	х	Х	Х	
Pimentel	х	х	х	3	3	
Ulabo	х	х	х	2	2	
Valcheva	Х	Х	8	Х	8	

DOUBLE FIGURE REBOUNDING GAMES					
Player	18-19	19-20	20-21	21-22	Total
Atwood	Х	Х	Х	Х	Х
Baek	Х	Х	Х	Х	Х
Blanding	Х	Х	Х	Х	Х
Ciss	Х	Х	Х	Х	Х
Coleman	Х	Х	Х	1	1
Govan	Х	Х	Х	Х	Х
Harrell	Х	Х	Х	Х	Х
Hunter	Х	Х	Х	Х	Х
Johnson	Х	Х	Х	Х	Х
Ce. Mass	Х	Х	Х	Х	Х
Ch. Mass	х	Х	Х	Х	Х
McGuire	х	Х	1	Х	1
Mitchell	х	Х	Х	Х	Х
Nwakamma	х	Х	Х	Х	Х
Pimentel	х	х	х	Х	х
Ulabo	х	х	х	2	2
Valcheva	Х	Х	1	Х	1

	D	DUBLE-D	OUBLES		
Player	18-19	19-20	20-21	21-22	Total
Atwood	Х	х	Х	Х	Х
Baek	Х	Х	Х	Х	Х
Blanding	Х	Х	Х	Х	Х
Ciss	Х	Х	Х	Х	Х
Coleman	Х	Х	Х	1	1
Govan	Х	Х	Х	Х	Х
Harrell	Х	Х	Х	Х	Х
Hunter	Х	Х	Х	Х	Х
Johnson	Х	Х	Х	Х	Х
Ce. Mass	Х	Х	Х	Х	Х
Ch. Mass	Х	Х	Х	Х	Х
McGuire	Х	Х	1	Х	1
Mitchell	Х	Х	Х	Х	Х
Nwakamma	Х	Х	Х	Х	Х
Pimentel	Х	Х	Х	Х	Х
Ulabo	Х	Х	Х	1	1
Valcheva	Х	Х	1	Х	1
20-POINT SCORING GAMES					
	20-P0	INT SCO	RING GA	MES	
Player	20-P0 18-19	INT SCO 19-20	RING GA 20-21	MES 21-22	Total
<u>Player</u> Atwood					Total x
	18-19	19-20	20-21	21-22	
Atwood	18-19 x	19-20 X	20-21 X	21-22 X	х
Atwood Baek	18-19 X X	19-20 X X	20-21 X X	21-22 X X	X X
Atwood Baek Blanding	18-19 X X X	19-20 X X X	20-21 X X X	21-22 X X X	X X X
Atwood Baek Blanding Ciss	18-19 X X X X	19-20 X X X X X	20-21 X X X X	21-22 X X X X	X X X X
Atwood Baek Blanding Ciss Coleman	18-19 X X X X X X	19-20 X X X X X X	20-21 X X X X X X	21-22 X X X X X X	X X X X X
Atwood Baek Blanding Ciss Coleman Govan	18-19 X X X X X X X	19-20 X X X X X X X	20-21 X X X X X X X	21-22 X X X X X X X	X X X X X X
Atwood Baek Blanding Ciss Coleman Govan Harrell	18-19 X X X X X X X X	19-20 X X X X X X X X	20-21 X X X X X X X X	21-22 X X X X X X X X	X X X X X X X
Atwood Baek Blanding Ciss Coleman Govan Harrell Hunter	18-19 X X X X X X X X X	19-20 X X X X X X X X X	20-21 X X X X X X X X X	21-22 X X X X X X X X X	X X X X X X X X
Atwood Baek Blanding Ciss Coleman Govan Harrell Hunter Johnson	18-19 X X X X X X X X X X X	19-20 X X X X X X X X X X	20-21 X X X X X X X X X X X	21-22 X X X X X X X X X X	X X X X X X X X X
Atwood Baek Blanding Ciss Coleman Govan Harrell Hunter Johnson Ce. Mass	18-19	19-20 X X X X X X X X X X X	20-21 X X X X X X X X X X X X	21-22 X X X X X X X X X X X	X X X X X X X X X
Atwood Baek Blanding Ciss Coleman Govan Harrell Hunter Johnson Ce. Mass Ch. Mass	18-19 X X X X X X X X X X X X X	19-20 X X X X X X X X X X X X X	20-21 X X X X X X X X X X X X X	21-22 X X X X X X X X X X X X X	X X X X X X X X X X
Atwood Baek Blanding Ciss Coleman Govan Harrell Hunter Johnson Ce. Mass Ch. Mass McGuire Mitchell Nwakamma	18-19 X X X X X X X X X X X X X	19-20 X X X X X X X X X X X X X	20-21 X X X X X X X X X X X X X	21-22 X X X X X X X X X X X X X	x x x x x x x x x x x x x x x x x x
Atwood Baek Blanding Ciss Coleman Govan Harrell Hunter Johnson Ce. Mass Ch. Mass McGuire Mitchell Nwakamma Pimentel	18-19 x x x x x x x x x x x x x	19-20 X X X X X X X X X X X X X	20-21 X X X X X X X X X X X X X	21-22 X X X X X X X X X X X X X	X X X X X X X X X X X X X X X
Atwood Baek Blanding Ciss Coleman Govan Harrell Hunter Johnson Ce. Mass Ch. Mass McGuire Mitchell Nwakamma	18-19 x x x x x x x x x x x x x	19-20 X X X X X X X X X X X X X	20-21 X X X X X X X X X X X X X	21-22 x x x x x x x x x x x x x	x x x x x x x x x x x x x x x x x x x

UTSA SINGLE GAME RECORDS

POINTS

41 by Tesha Smith vs. Florida Atlantic (2/25/17)

FIELD GOALS MADE

18 by Tesha Smith vs. Florida Atlantic (2/25/17)

FIELD GOALS ATTEMPTED

33 by Tammy Rogers vs. Alaska Anchorage (2/23/91)

HIGHEST FIELD GOAL PERCENTAGE (min. 10 att.)

92.8% (13-14) by Starlite Williams vs. Alabama (12/5/86)

FREE THROWS MADE

17 by Amber Gregg vs. Texas State (2/26/11)* 17 by Monica Gibbs vs. Texas State (3/4/09)*

FREE THROWS ATTEMPTED

24 vs. Monica Gibbs vs. Texas State (3/4/09)*

FREE THROW PERCENTAGE (min. 10 att.)

100% (12-12) by Loryn Goodwin vs. Marshall (1/26/17) 100% (12-12) by Whitney York vs. Central Arkansas (2/10/10) 100% (11-11) by Starlite Williams vs. Nevada (11/29/86) 100% (10-10) by Lapraisjah Johnson vs. UIW (11/21/21)

REBOUNDS

24 by Margaret Martinovich vs. A&M-Kingsville (11/27/81)

3-POINT FGS MADE

8 by Terrie Davis vs. Lamar (1/12/08)

3-POINT FGS ATTEMPTED

16 by Jordan Stark vs. UT-Arlington (3/14/09) 16 by Simone Young at TCU (12/5/12)

ASSISTS

15 by Monica Gibbs vs. Huston-Tillotson (12/6/08)*

STEALS

9 by Mikayla Woods vs. Rice (1/25/20) 9 by Rhonda Hoffman vs. Sam Houston State (1/27/84)

BLOCKED SHOTS

8 by Alysse Davis vs. Huston-Tillotson (11/14/10) 8 by Kim Duncan vs. Texas State (1/24/85)

*Indicates Southland Conference record

UTSA TOP INDI	VIDUAL PERFORMANCES
POINTS	22, Jadyn Pimentel
	at UTRGV (12/17/21)
STEALS	5, Jadyn Pimentel
REBOUNDS	12, Elyssa Coleman UIW (11/21/21)
BLOCKS	3, Queen Ulabo SFA (11/9/21)
ASSISTS	4, Charlene Mass UIW (11/21/21)

Starting Lineup Records

Hailey Atwood, Elena Blanding, Queen Ulabo, Charlene Mass, Lapraisjah Johnson	0-1
Jadyn Pimentel, Elena Blanding, Charlene Mass, Lapraisjah Johnson, Kyleigh McGuire	0-1
Elyssa Coleman, Jadyn Pimenntel, Queen Ulabo, Charlene Mass, Lapraisjah Johnson	1-2
Hailey Atwood, Jadyn Pimentel, Yuliyana Valcheva, Queen Ulabo, Lapraisjah Johnson	0-1
Hailey Atwood, Jadyn Pimentel, Yuliyana Valcheva, Queen Ulabo, Charlene Mass	0-1
Hailey Atwodd, Jadyn Pimentel, Elena Blanding, Queen Ulabo, Lapraisjah Johnson	1-0
Jadyn Pimentel, Elena Blanding, Queen Ulabo, Charlene Mass, Lapraisjah Johnson	1-0

Elyssa Coleman named C-USA Freshman of the Week

Elyssa Coleman earned her first Conference USA accolade with a Freshman of the Week honor on Monday, announced by the conference office.

Coleman is the first Roadrunner to receive conference recognition this season.

The Houston, Texas, native recorded 26 points, 19 boards, three blocks and two steals this past week. She recorded her first career double-double, posting 14 points and 12 rebounds to help UTSAs defeat UIW in Karen Aston's first win as the head coach.

The freshman has seen action in all four contests this season. Coleman currently leads the team in in field goal percentage at .615 and field goals made with 4.0 per game this season. She ranks second on the team in scoring with 39 points, scoring average at 9.8 per game, rebounding with 26 and three blocked shots.

Coach Cam's Connections

Assistant coach Cameron Miles has two ties to UTSA. His uncle, Lloyd Williams, played at UTSA from 1996-00 and is on multiple top 10 career lists, including 3-point field goals, games started, assists and steals. Williams was also a volunteer assistant coach from 2002-03, then served an as assistant for the 04-05 campaign. Miles' other tie is his aunt, Amy Gusso, Williams' wife, who was an assistant coach for the women's team for the 2000-01 season and is currently the head coach at Nebraska.

Coach Aston's Records Against Opponents

Coacil Astoli s necolus Agailist Oppolients	
Stephen F. Austin	0-0
Abilene Christian	0-0
Texas State	2-0
UIW	0-0
Minnesota	0-1
Arizona State	1-0
Colorado State	0-0
Dartmouth	0-0
UTRGV	2-0
Grand Canyon	0-0
Texas A&M	2-0
Middle Tennessee	0-1
UAB	2-0
Southern Miss	1-0
Louisiana Tech	1-0
Old Dominion	0-2
Charlotte	0-0
UTEP	0-0
FIU	0-1
Florida Atlantic	0-2
Rice	2-0
North Texas	2-0
WKU	2-0

Aston inks three during early signing period

SAN ANTONIO – UTSA women's basketball head coach Karen Aston announced the addition of three signees to the 2022 Signing Class.

Madison Cockrell, Siena Guttadauro and Maya Linton will join the Roadrunners.

"This day is always an exciting day for college programs and for the young rising stars that make this their day," Aston said. "I am very grateful to our coaching staff, and current players for being THE part of this process. And of course, the student-athletes that are going to help our dreams and vision a reality here at UTSA. They all come from winning high school and club teams, and have families that thrive on culture, love, accountability and excellence. They will fit right into our circle of culture."

CONFERENCE USA SCHE	DULE
THIS WEEK	
Monday, Dec. 13	11.20
Southern at North Texas	11:30
Blue Mountain at Southern Miss UTEP at Texas State	6:00
UTEP at lexas state	7:00
<u>Tuesday, Dec. 14</u>	
FIU at Bethune-Cookman	12:00
Wednesday, Dec. 15	
WKU at Miami (Ohio)	10:00
Alderson Broaddus at Marshall	5:00
Arkansas Pine Bluff at UAB	6:00
Thursday, Dec. 16	
Rice at Sam Houston	6:30
Friday, Dec. 17	
Southern Illinois at Middle Tennessee	6:00
WKU at Fairleigh Dickinson	6:00
Wichita State at North Texas	6:30
<u>Saturday, Dec. 18</u>	
Old Dominion at Appalachian State	1:00
<u>Sunday, Dec. 19</u>	
Richmond at Florida Atlantic	11:00
UAB at Mercer	1:00
Southern Miss vs Alabama A&M	1:30
Rice at Texas A&M	2:00
UTEP at New Mexico	3:00
Middle Tennessee at Belmont	3:00
Louisiana Tech at UL-Lafayette	4:00
NEXT WEEK	
Monday, Dec. 20	
Binghamton at FIU	10:00
Southern Miss vs Richmond	11:00
Alabama A&M at Florida Atlantic	1:30
Marshall vs Oakland	4:30
<u>Tuesday, Nov. 21</u>	
North Texas at Oklahoma State	12:00
Grambling at UAB	11:00
UMass Lowell at FIU	12:00
Air Force at UTEP	12:00
Marshall vs Akron	4:30
Wednesday, Dec. 22	
Old Dominion at Temple	11:00
WKU at Temple	1:00
Davidson at Charlotte	1:30
Louisiana Tech at McNeese State	6:30
Wednesday, Dec. 29	
<u>Wednesday, Dec. 29</u> Texas College at Rice	6:00

"Madison Cockrell is a player I am super excited to join our program," Aston said. "Maddie plays at a very high pace, can guard the ball and can shoot the three. What I love the most, is her communication skills on the court and off. She has a very infectious personality and has a zest for life that is fun to be around. Maddie also plays for legendary Texas high school coach Andy Zihlman at Bishop Lynch. Having already won a state championship, she will bring a winning mindset with her to UTSA."

Cockrell joins Roadrunners after being a four-year letter winner, three of which at Bishop Lynch High School under head coach Andy Zhilman. She received District Defensive Player of the Year during her junior campaign. Cockrell was also named First Team All-State in 2021 and All Tournament at the 2021 State Tournament where she helped the Friars to a state championship. In her junior season, she recorded 10 points, 6.5 assists, three steals and three rebounds per game.

"Maddie Cockrell has developed into one of the top High School point guards in the State," Zhilman said. "Her ambition and relentless work ethic to continuously get better has helped her reach that level! She is high energy and has a fast-running motor! Can't wait to see her at the next level!"

Siena Guttadauro

Guttadauro comes to the Alamo City after playing three seasons at Archbishop Mitty High School under head coach Sue Phillips. She is part of the San Jose Cagers, a premier club that dons a 90 percent winning percentage.

"Siena is a crafty playmaker with dynamic ball skills and a high basketball I.Q.," Phillips said. "Siena is a winner, a worker and will bring that competitive mentality to UTSA. Siena is thrilled to be a Roadrunner and super excited to play for Coach Aston and her staff. Go Roadrunners!"

Guttadauro helped the Monarchs to two league and section finals. She was part of the 2020 Northern California Championship team. She averaged 4.5 points, 1.4 rebounds and 1.5 assists per game in her junior season.

"Siena is again, a very special young lady that comes from a traditional powerhouse high school program in California, led by Coach Sue Phillips," Aston said. "She has a very clear understanding of work, playing with IQ and having a winning mentality. Siena will bring guard depth to our team, in particular at the Combo guard position. She has play making ability, deep shooting range and more than anything, a very high ceiling for growth."

Maya Linton

Linton joins UTSA from Duncanville High School coached by LaJeanna Howard. She was a fouryear letter winner in her high school career. Linton helped the Panthers to a Bi-District and area title. She is part of the Drive Nation 17U EYBL club team.

"I am so excited to bring Maya into the fold here at UTSA," Aston said. "I love players with motors that run, and are what I call 'ball magnets.' Maya clearly fits this mold, and will make an impact on our program with her competitive edge and ability to give your team extra possessions. I sound like a broken record, but she also comes from a high school program in which Coach LaJeanna Howard demands excellence in all areas. Maya will be ready to defend, run and play at a high pace. It will be exciting to see where her work takes her in Roadrunner country."

Linton has received Defensive Player of the Year honors during her time at Duncanville. She has been awarded Second Team All-District and All-District Academic honors during her four years on the varsity squad.

"Maya is a low post performer who will excel at the next level," Howard said. "Her relentless pursuit for the basketball is unmatched, arguably being one of the nest rebounders in the state."

Roadrunner Debuts

Hailey Atwood, Queen Ulabo, Lapraisjah Johnson, Jadyn Pimentel, Elyssa Coleman, Chantel Govan and Leslie Hunter all made their Roadrunner debuts in the season opener against SFA.

Ndeye Ciss made her debut at Abilen Christian on Nov. 13.

Conference USA Preseason Poll and Team

WBB Preseason Poll (first place votes) 1. Charlotte (6) – 185 pts 2. Old Dominion (6) – 173 pts T3. Middle Tennessee (2) – 150 pts T3. North Texas – 150 pts T3. UTEP – 150 pts 6. LA Tech – 106 pts 7. FIU – 104 pts 8. Rice – 94 pts 9. Marshall – 85 pts 10. Florida Atlantic – 69 pts 11. UAB – 64 pts 12. WKU – 62 pts 13. Southern Miss – 56 pts 14. UTSA – 19 pts

Preseason Team/*Co-Preseason Player of the Year

*Quincy Noble, North Texas, R-Jr., G *Octavia Jett-Wilson, Charlotte, 5th year, G Iggy Allen, Old Dominion, Gr., G Katia Gallegos, UTEP, So., G Savannah Wheeler, Marshall, So, G Amari Young, Old Dominion, Sr., F Jada McMillian, Charlotte, Sr., G Ajah Wayne, Old Dominion, Sr., G/F

UTSA names Karen Aston head women's basketball coach

Karen Aston, the 2017 Big 12 Coach of the Year and a finalist for Naismith National Coach of the Year honors, on Monday was named the 10th women's basketball head coach in UTSA history.

Aston has a career record of 285-146 [.661] which includes head coaching positions at Charlotte, North Texas and Texas. In her 13 seasons as a head coach, Aston's teams have averaged 22 wins per year and have made a combined 10 postseason appearances.

"I could not be more delighted to welcome Karen Aston to lead the UTSA women's basketball program," UTSA Vice President for Intercollegiate Athletics Lisa Campos said. "Karen is a winner with a proven record of success. Her breadth of experience and ability to connect with students will position UTSA women's basketball to compete at a high level. Karen is committed to the student-athlete experience and their personal growth on and off the court. We are thrilled to welcome Karen into our UTSA family."

Aston is regarded as one of the top coaching minds in collegiate basketball and brings a decorated background to San Antonio, with a wealth of experience in the state and in Conference USA.

She is the second-winningest coach in Texas history – averaging 24.6 wins per year over her last seven seasons, leading her team to six NCAA Tournament appearances – and had five players picked in the WNBA Draft during her time in Austin.

"I am beyond thrilled to be the coach at UTSA," Aston said. "The vision and enthusiasm of Dr. Lisa Campos and President Taylor Eighmy made this such an easy decision for me and my family. They are committed to the student-athlete experience and to women's basketball and I share their commitment. I'm so excited to get back on the floor and help this program grow and to engage with the San Antonio community. I witnessed their passion for basketball and sports during my time in Texas and know that our program will blossom with their support. I want to thank the administration again for this opportunity. I am ready to roll up my sleeves and get to work. Go Runners!"

Aston comes to the Alamo City after serving as the head coach at the University of Texas from 2012-20 where she led the Longhorns to a 184-83 (.689) record in eight seasons. From 2015-18, her squads made four consecutive NCAA Sweet 16 showings, marking the first time that had been accomplished at Texas since 1990. Aston also directed the 2015-16 Longhorns to the program's first NCAA Elite Eight appearance since 2003.

She was named Big 12 Coach of the Year in 2017 and was one of four finalists for Naismith Women's Coach of the Year. In 2018, she was one of 10 semifinalists for the Naismith coaching honor. Known as a tireless recruiter, Aston signed five top-11 classes at Texas, including three ranked in the top five.

Aston, who also spent eight years (1998-06) as an assistant and associate head coach at Texas for Naismith Hall of Fame head coach Jody Conradt, stands as Texas' second-winningest coach all-time behind Conradt's 783 victories. Five of her players (Ariel Atkins, Nneka Enemkpali, Joyner Holmes, Imani McGee-Stafford and Sug Sutton) were drafted by WNBA teams.

Prior to Texas, Aston was the head coach at North Texas for the 2011-12 season where she tripled the Mean Green's victory total in one season. UNT went 15-16 that season after winning just five games the previous year.

Before her stint in Denton, Aston led another C-USA foe, Charlotte, from 2007-11. With the 49ers, Aston led the program to record-breaking heights, with 86 victories in four seasons, including a school-record 27 wins in 2010-11.

Aston led Charlotte to four consecutive postseason appearances and the 2009 Atlantic 10 Tournament Championship en route to the school's second ever NCAA Tournament appearance. In her final season with the 49ers, Aston's squad advanced to the WNIT Final Four.

Aston began her collegiate coaching career as an assistant coach at Baylor from 1994-96 before serving in the same role at North Texas for two seasons (1996-98). She then entered her first stop at Texas as an assistant from 1998-2000 before being promoted to associate head coach in 2000.

Before entering the collegiate coaching ranks, Aston was recognized as one of the top high school coaches in the nation. She coached five years at Vilonia High School [1988-93] in Vilonia, Ark., and one year at Fort Smith Northside [1993-94] in Fort Smith, Ark. She guided Fort Smith Northside to a 24-10 record and a fifth-place finish in Class 4A. For her efforts, she was named the Arkansas Northwest Region Coach of the Year.

While at Vilonia, Aston was not only the head basketball coach but also the head cross country and track & field coach. In 1992-93, she was named the Arkansas Basketball Coach of the Year after leading Vilonia to a 36-1 record and a Class 2A State Championship. Aston's cross country teams also claimed back-to-back state titles in 1991 and 1992.

A native of Benton, Ark., Aston was a two-time first-team all-state selection at Bryant High School. She capped her high school career by leading Bryant to the 1982 Arkansas Class 4A State Championship. Aston earned a bachelor of arts degree in physical education from Little Rock in 1987. She played two seasons of basketball at Little Rock after transferring from Ouachita Baptist.

In 2019, Aston was inducted into the Trojan Athletics Hall of Fame at Little Rock and the Bryant [Ark.] High School Athletic Hall of Honor.

Carey, Davenport join Aston's staff

Former Texas standouts Jamie Carey and Empress Davenport join the UTSA women's basketball staff, head coach Karen Aston announced on Friday.

Carey will serve as the associate head coach and Davenport as the recruiting coordinator.

Jamie Carey

Carey comes to Military City USA after spending the 2020-21 season at conference foe North Texas in the same position.

Prior to her short stint in Denton, Carey spent four years on the coaching staff of her alma mater, Texas, under Aston from 2014-20. She was an assistant coach from 2016-18 before being promoted to associate head coach for the final two years.

At Texas, Carey's was responsible for instructing players at the guard position, coordinating the team's offensive schemes and coordinating the team's recruiting efforts. During her time in Austin, the Longhorns complied as 95-37 (.720) record for an average of 24 wins per season. Texas earned three NCAA Tournament appearances and advanced to a pair of NCAA Sweet 16s. The Longhorns won 53 Big 12 Conference games during that stretch with two second-place finishes in league standings.

Before joining the staff at her alma mater, Carey served as an assistant coach at Colorado from 2014-16.

Carey has top-caliber experience at every level of basketball, including four years at USA Basket-

ball as the assistant women's national team director. She worked with all levels of the women's team program, helping to identify coaches and athletes for participation. Carey also assisted with organizing logistics for trials, training camps and international competitions, supported the athletes and staff on-site internally and assisted with practice for all national teams.

While working with USA Basketball, Carey was the head coach at Sand Creek High School in Colorado Springs, from 2011-14, leading the program to a 62-17 overall record, three Colorado Class 4A Great 8 State appearances and a pair of Pikes Peak Athletic Conference titles. She was named the 2014 Pikes Peak Athletic Conference Coach of the Year.

Prior to Sand Creek, Carey served as head coach at Legacy High School in Broomfield, Colo., from 2008-10, leading the team to a Colorado Class 5A runner-up finish in 2010.

Cary ranks 43rd in Texas history with 1,074 career points, where she was a two-time All-Big-12 selection and set the program standard for 3-point field goal percentage (.418). She was the 31st pick in the 2005 WNBA Draft and played four years with the Connecticut Sun.

She was named the 1999 Miss Colorado Basketball and was the 2000 Pac-10 Conference Freshman of the Year at Stanford, before transferring to finish her career at Texas. She was the 2004 recipient of the Jim Valvano Comeback Player of the Year Award.

Carey holds a bachelor of arts degree in sociology from Texas in 2004 and completed her master's of education in sport management at UT in 2006. *Empress Davenport* Davenport joins the Roadrunner staff after spending the last three years at Lamar.

Davenport recently completed her third year as an assistant coach at Lamar, where she worked with a pair of head coaches, including Robin Harmony (2018-19) and Aqua Franklin (2019-21).

Davenport helped Lamar to a historic 2018-19 season, with the Cardinals going 17-1 in the Southland and 24-7 overall. Six players earned all-conference honors under Davenport, with Miya Crump earning Southland Freshman of the Year honors and Chastadie Barrs claiming a pair of defensive player of the year accolades.

She was a four-year standout for the Longhorns, averaging nearly eight points, four rebounds and better than two assists per game during her collegiate career.

The Horns advanced to three NCAA Championships during Davenport's time on campus and recorded three 20-win seasons, including 31 wins in 2015-16. Davenport was a huge part in the Horns' 10-game turnaround as a sophomore.

Following her time in Austin, Davenport signed a contract with Alvik Basket, a professional team in Sweden. During her one season with Alvik, Davenport was the starting point guard where she guided her squad to the semifinals.

After a professional career overseas, Davenport returned to the U.S. to serve as an assistant coach with the Nike ProSkills EYBL. During her two years with EYBL, she conducted drills that helped improve athlete stamina, skills and performance. In addition to her work with EYBL, Davenport also served as a trainer for Full Throttle Basketball, where she created fitness plans for clients.

Davenport graduated from Texas with a bachelor's degree in applied learning and development in May 2016.

Aston adds Cameron Miles to coaching staff

UTSA women's basketball head coach Karen Aston announced the hiring of Cameron Miles as an assistant coach for the Roadrunners.

Miles comes to the Alamo City after spending the last two seasons at the College of Charleston in the same position.

Prior to working with the Cougars, Miles spent the 2016-19 seasons at Lamar where he served as the director of operations before being promoted to assistant coach in April of 2018.

With the Cardinals, Miles helped established one of the most success women's basketball programs in the Southland Conference. In the 2018-19 season, Lamar posted a 24-7 overall record, won the regular-season title and made its second-straight Women's NIT appearance. Miles was

part of a staff that led the Cardinals to national postseason tournaments for three consecutive seasons.

Miles comes from a family of basketball players. His sister, Ashlan, played at Lamar and is now the girl's head basketball coach at McKinney Christian Academy. His brother, C.J., is in his 15th season in the NBA and his older sister, Andrea, played basketball at Rogers State.

The Dallas, Texas, native played for four years at the University of San Diego where he netted a career-high 15 points against San Francisco and made an appearance in 114 games.

Miles played high school basketball at Dallas Skyline High School, earning all-state honors as a senior after averaging 15.5 points, 3.8 rebounds and 8.0 assists per game.

He also served on the coaching staff of Heroes Elite, an AAU team in the Dallas-Fort Worth Metroplex.

Miles earned a degree in ethnic studies from USD.

Lauren Fruits joins Aston's staff

UTSA women's basketball head coach Karen Aston announced the hiring of Lauren Fruits as the new director of operations for the Roadrunners.

Fruits was previously on Aston's staff at the University of Texas from 2018-20 in two different roles.

For the 2019-20 season, Fruits served as the special assistant in which her duties included overseeing and administering the Longhorns' recruiting efforts and served as the director of summer camps for the team.

Prior to serving in that role, Fruit was the team's graduate manager for the 2018-19 season where she coordinated schedule for managers and practice players, assisted with game and opponent scouting, coordinated community service appearances and was involved in on-campus recruiting.

From 2011-18, Fruits coached and taught business education at Lee's Summit North High school – her alma mater – in Lee's Summit, Mo. She was the head junior varsity girls basketball coach from 2014-18 and the varsity girls golf coach from 2016-19. She also served as an assistant for the junior varsity and varsity basketball teams from 2009-14 and for golf from 2013-15.

Fruits played basketball at Central Methodist University in Fayette, Mo. She was named the team's Most Valuable Player in 2006 and earned the Eagle Award in 2007. She earned a bachelor's degree in business with a minor in education in 2006 and a Masters of Education in 2009 from Central Methodist. In 2019, she earned a Masters of Education in sport management from Texas.

LAST TIME OUT

UTRGV 60, UTSA 50 | Nov. 30, 2020 | San Antonio, Texas

Score by Periods	1st	2nd	3rd	4th	Total
UTRGV	11	19	12	18	60
UTSA	15	10	12	13	69

SAN ANTONIO – The UTSA women's basketball team dropped at 50-60 decision to UTRGV Monday evening at the Convocation Center.

In the first quarter, the Roadrunners put the first points on the board until UTRGV scored at the 7:34 mark. UTSA hit an 8-0 run to lead 12-2 at the halfway point. Both teams hit a scoring drought during the quarter until the Vaqueros scored five points with 1:41 remaining to close the gap as the Roadrunners led 15-11 going into the second.

The entire second quarter was a battle for the ball as the scored stayed close all 10 minutes. UTRGV took its first lead (18-17) at the 6:04 mark. The score was tied twice until the Vaqueros hit a 5-0 run in the final minute to lead 30-25 at the half.

Coming out of the locker room, both teams struggled to find the basket with only four points scored in the first three minutes. UTRGV hit a five minute scoring drought as the Roadrunners scored seven points to close the gap to two (32-34) with 4:31 remaining. In the final three minutes of the third, the Vaqueros outscored the Roadrunners 8-5 to lead 42-37.

In the final 10 minutes of the game, UTRGV hit a 9-0 run to push the lead to 13 (57-44). Both teams continued to battle for the ball until the final buzzer.

UTRGV (20-9) H: 12-5, A: 8-3

H:	12-5, A: 8-:	5
Nov. 29, 1982	hW	71-40
Jan. 10, 1986		
Jan. 28, 1986	hW	69-58
Feb. 25, 1986	aL	
Jan. 21, 1987	aW	66-41
Feb. 21, 1987	hW	72-36
Feb. 24, 1990	hW	
Feb. 28, 1990	aW	80-58
Jan. 30, 1991	aW	
Feb. 28, 1991		
Nov. 30, 1991	aL	57-80
Dec. 16, 1991	hL	57-61
Dec. 1, 1992	aW	54-51
Dec. 9, 1992		
Nov. 30, 1994	aW	67-60
Dec. 9, 1995	hL	70-72
Nov. 23, 1996	hW	53-39
Jan. 27, 1997		
Nov. 15, 1997	hW	69-46
Dec. 2, 1998		
Nov. 14, 1998	hL	71-77
Nov. 24, 1999	hL	61-68
Dec. 7, 1999	aW	
Dec. 21, 2011		
Nov. 9, 2012	hW	68-34
Dec. 2, 2017		
Nov. 14, 2018	hW	61-58
Nov. 30, 2019		
Nov. 30, 2020	hL	50-60

	2021-22 0	TSA SEASON HIGHS
	IN	IDIVIDUAL
Points	22	Jadyn Pimentel at UTRGV (12/17/21)
Field Goals Made	6	Elyssa Coleman vs UIW (11/21/21
Field Goal Attempts	20	Jadyn Pimentel vs Colorado St. (12/05/21
FG Pct (min 5 made)	.625 (5-8)	Elyssa Coleman vs Texas St. (11/18/21
3-Point FG Made	3	Jadyn Pimentel vs Colorado St. (12/05/21
3-Point FG Attempts	8	Jadyn Pimentel vs Colorado St. (12/05/21
3-Point FG Pct (min 3 mad	e)375 (3-8)	Jadyn Pimentel vs Colorado St. (12/05/21
Free Throws Made	10	(2x) last 10 Jadyn Pimentel at UTRGV (12/17/21
Free Throw Attempts	12	Jadyn Pimentel at UTRGV (12/17/21
FT Pct (min 5 made)	1.000 (10-10)	LaPraisjah Johnson vs UIW (11/21/21
Rebounds	12	Elyssa Coleman vs UIW (11/21/21
Assists	4	_ (4x) last Jadyn Pimentel vs Colorado St. (12/05/21
Steals	5	(3x) last Jadyn Pimentel at UTRGV (12/17/21
Blocked Shots	3	Queen Ulabo vs SFA (11/09/21
Turnovers	8	Jadyn Pimentel vs UIW (11/21/21
Fouls	5	(4x) last Queen Ulabo at UTRGV (12/17/21
Minutes	36	_ LaPraisjah Johnson at Abilene Christian (11/13/21

		TEAM
Points	66	(2x) last at UTRGV (12/17/21)
Field Goals Made	21	(3x) last DARTMOUTH (12/13/21)
Field Goal Attempts	68	vs Colorado St. (12/05/21)
Field Goal Percentage	420 (21-50)	UIW (11/21/21)
3-Point FG Made	4	(3x) last at UTRGV (12/17/21)
3-Point FG Attempts	18	at Abilene Christian (11/13/21)
3-Point FG Percentage	364 (4-11)	at UTRGV (12/17/21)
Free Throws Made	22	UIW (11/21/21)
Free Throw Attempts	31	SFA (11/09/21)
Free Throw Percentage	842 (16-19)	TEXAS ST. (11/18/21)
Rebounds	54	vs Colorado St. (12/05/21)
Assists	13	TEXAS ST. (11/18/21)
Steals	11	at Abilene Christian (11/13/21)
Blocked Shots	6	UIW (11/21/21)
Turnovers	34	SFA (11/09/21)
Fouls	30	at Abilene Christian (11/13/21)

	2021-22 UTSA DOUBLE-DOUBLES	
Queen Ulabo		_ 12 points & 10 rebounds
Elyssa Coleman		_ 14 points & 12 rebounds

2021-22 OPPONENT SEASON HIGHS

	IN	DIVIDUAL
Points	23	Jasmine Powell at Minnesota (11/28/21)
Field Goals Made	7	(4x) last Taylor Muff at UTRGV (12/17/21)
Field Goal Attempts	19	Taylor Muff at UTRGV (12/17/21)
FG Pct (min 5 made)	714 (5-7)	Alexia Smith at Minnesota (11/28/21)
3-Point FG Made	5	(2x) last Taylor Muff at UTRGV (12/17/21)
3-Point FG Attempts	12	Destiny Jenkins vs UIW (11/21/21)
3-Point FG Pct (min 3 made)) _ 1.000 (3-3)	Ja'Kayla Bowie vs Texas St. (11/18/21)
Free Throws Made	7	Jasmine Powell at Minnesota (11/28/21)
Free Throw Attempts	12	Sara Bershers at UTRGV (12/17/21)
FT Pct (min 5 made)	1.000 (7-7)	Jasmine Powell at Minnesota (11/28/21)
Rebounds	10	Cali Clark vs Colorado St. (12/05/21)
Assists	8	(2x) last Jasmine Powell at Minnesota (11/28/21)
Steals	7	Destiny Jenkins vs UIW (11/21/21)
Blocked Shots	2	(8x) last Sara Bershers at UTRGV (12/17/21)
Turnovers	7	Mia Curtis vs Dartmouth (12/13/21)
Fouls	5	Emma Middleton at Abilene Christian (11/13/21)

	TI	EAM
Points	81	at Minnesota (11/28/21)
Field Goals Made	26	SFA (11/09/21)
Field Goal Attempts	65	SFA (11/09/21)
Field Goal Percentage	490 (25-51)	TEXAS ST. (11/18/21)
3-Point FG Made	99	(2x) last at Minnesota (11/28/21)
3-Point FG Attempts	27	at Arizona St. (12/04/21)
3-Point FG Percentage	450 (9-20)	TEXAS ST. (11/18/21)
Free Throws Made	23	at Abilene Christian (11/13/21)
Free Throw Attempts	32	at Abilene Christian (11/13/21)
Free Throw Percentage	733 (22-30)	at Minnesota (11/28/21)
Rebounds	44	at Minnesota (11/28/21)
Assists	20	at Minnesota (11/28/21)
Steals	13	SFA (11/09/21)
Blocked Shots	7	at Arizona St. (12/04/21)
Turnovers	20	at UTRGV (12/17/21)
Fouls	30	SFA (11/09/21)

2021-22 OPPONENT DOUBLE-DOUBLES

TEAM

PLAYED A RANKED TEAM at No. 22 Texas (L, 53-84) - 11/14/19

BEAT A RANKED TEAM vs No. 25 UTEP (W, 69-64) - 3/3/16

LOST TO A RANKED TEAM AT HOME vs No. 23 TCU (L, 59-83) - 11/19/10

LOST TO A RANKED TEAM ON THE ROAD at No. 22 Texas (L, 53-84) - 11/14/19

PLAYED AN OVERTIME GAME at Texas State (L, 69-74) - 12/4/19

PLAYED A DOUBLE-OVERTIME GAME vs Nicholls (W, 73-63) - 2/19/11

PLAYED A TRIPLE-OVERTIME GAME vs FIU (L, 103-107) - 2/6/21

SCORED 100+ POINTS UTSA: 103, vs FIU - 2/6/21 Opp: 107, vs FIU - 2/6/21

SCORED 90+ POINTS UTSA: 97 vs Sul Ross State (W, 97-47) - 11/10/17 Opp: 94 at North Texas (L, 55-94) - 2/22/20

SCORED LESS THAN 50 POINTS *UTSA: 48, vs Colorado State - 12/5/21* Opp: 37, vs Sul Ross State - 11/25/20

SHOT 50+ PERCENT FROM THE FIELD UTSA: 50.0% (40-80), vs FIU - 2/6/21 Opp: 56.1% (32-57), at Florida Atlantic - 2/13/21

SHOT LESS THAN 40 PERCENT FROM THE FIELD UTSA: 34.5% (20-58), at UTRGV, 12/17/21 Opp: 30.8% (16-52), at UTRGV, 12/17/21

SHOT LESS THAN 30 PERCENT FROM THE FIELD UTSA: 29.4% (20-68), vs Colorado State - 12/5/21 Opp: 28.6% (14-49), Dartmouth - 12/13/21

WON BY 20+ POINTS UTSA: (29) (73-44), vs Concordia Texas - 11/9/19 *Opp: (24) (44-68), at Arizona State - 12/4/21*

WON BY 35+ POINTS UTSA: (43) (80-37), vs Sul Ross State - 11/25/20 Opp: (39) (30-69), vs Louisiana Tech - 3/5/20

HAD 2+ 20-POINT SCORERS UTSA: Yuliyana Valcheva (25) & Mikayla Woods (27) & Karrington Donald (21), vs FIU - 2/6/21 Opp: Fujika Nimmo (28) & Jiselle Thomas (24) & Alexus Wykoff (20), vs FIU - 2/6/21

FORCED 30+ TURNOVERS UTSA: 30, vs Concordia Texas - 11/6/19 *Opp: 30, Texas State - 11/18/21*

THE LAST TIME...

PLAYER SCORED 40+ POINTS UTSA: 41, Tesha Smith, vs Florida Atlantic - 2/25/17 Opp: 43, Keila Shelton, vs Louisiana Tech -2/7/13

SCORED 30+ POINTS UTSA: 30, Mikayla Woods, vs Rice - 1/25/20 Opp: 30, Erica Ogumike, vs Rice - 1/25/20

RECORDED A TRIPLE-DOUBLE UTSA: Monica Gibbs (19 pts, 11 reb, 11 ast), at Texas A&M-Corpus Christi Opp: N/A

ONE PLAYER RECORDED A DOUBLE-DOUBLE UTSA: Elyssa Coleman (14 pts & 12 reb), UIW - 11/21/21 Opp: Iggy Allen (26 pts & 12 reb), at Florida Atlantic - 2/13/21

TWO PLAYERS RECORDED A DOUBLE-DOUBLE

UTSA: Yuilyana Valcheva (25 pts & 15 reb) & Kyleigh McGuire (12 pts & 13 reb), vs FIU - 2/6/21 Opp: Janeta Rozentale (17 pts & 10 reb) & Iggy Allen (23 pts & 16 reb), at Florida Atlantic - 2/12/21

RECORDED 20+ REBOUNDS UTSA: 23, Anika Anderson, vs Sam Houston State - 2/21/09 Opp: 20, Briana Wright, vs FIU - 2/13/16

RECORDED 15+ REBOUNDS UTSA: 15, Yuliyana Valcheva, vs FIU - 2/6/21 Opp: 16, Iqgy Allen, at Florida Atlantic - 2/12/21

TWO OR MORE PLAYERS RECORDED DOUBLE-DIGIT REBOUNDS

UTSA: Yuliyana Valcheva (15) & Kyleigh McGuire (13), vs FIU - 2/6/21 Opp: Janeta Rozentale (10) & Iggy Allen (16), at Florida Atlantic - 2/12/21

RECORDED 20+ POINTS & 20+ REBOUNDS

UTSA: Ashleigh Franklin (22 pts, 22 reb), at Sam Houston State - 2/20/10 Opp: Jessica Kuster (21 pts, 21 reb), vs Rice - 12/20/11

RECORDED 10+ ASSISTS UTSA: 10, Karrington Donald, vs Rice - 1/2/21 Opp: 10, Katia Gallegos, at UTEP - 1/18/20

MADE 8+ 3-POINTERS UTSA: 8, Terrie Davis, vs Lamar - 1/12/08 Opp: N/A

MADE 7+ 3-POINTERS UTSA: 7, Ashley Spatletta, vs UT Arlington - 2/9/13 Opp: N/A

MADE 6+ 3-POINTERS UTSA: 6, Carlie Heineman, vs Old Dominion - 1/13/18 Opp: 6, Madi Townley, at North Texas - 1/9/21 MADE 15+ FREE THROWS

UTSA: 15, Mikayla Woods, vs Sam Houston State - 12/8/19 Opp: 18, Jennie Simms, at Old Dominion - 2/27/16

MADE 10+ FREE THROWS UTSA: 10, Jadyn Pimentel, at UTRGV, 12/17/21 Opp: 10, Brooke Holle, at Texas State - 12/4/19

RECORDED 5+ BLOCKS UTSA: 5, Timea Toth, vs UTEP - 2/20/20 Opp: 7, Brittany Brewer, at Texas Tech - 12/29/19

RECORDED 5+ STEALS UTSA: 5, Jadyn Pimentel, at UTRGV, 12/17/21 Opp: 7, Destiny Jenkins, UIW - 11/21/21

PLAYED EVERY MINUTE (REGULATIONS) UTSA: Karrington Donald, at Southern Miss - 1/23/21 Opp: Jamaria Williams, at Florida Atlantic - 2/9/19

TWO PLAYERS PLAYED EVERY MINUTE (REGULATION)

UTSA: Chrystal Chidomere & Loryn Goodwin, vs Rice - 2/16/16 Opp: Abbey Sissom & Jess Louro, vs Middle Tennessee -1/11/18

PLAYED EVERY MINUTE (+OT) UTSA: Monica Gibbs, vs Baylor - 3/22/09 Opp: Destinee Rogers, at Central Arkansas - 2/11/09

PLAYED EVERY MINUTE (+20T) UTSA: Ashleigh Franklin, vs NIcholls - 2/19/11 Opp: Ricshanda Bickham & KK Babin, vs Nicholls - 2/19/11

FOULED OUT

UTSA: Queen Ulabo, at UTRGV, 12/17/21 Opp: Emma Middleton, at Abilene Christian - 11/13/21

TWO OR MORE PLAYERS FOULED OUT

UTSA: Elyssa Coleman & Kyleigh McGuire, SFA - 11/9/21 Opp: Abby Voss & Ra'Kyra Gabriel, at Florida Atlantic - 2/9/19

5 OR MORE PLAYERS SCORED IN DOUBLE DIGITS

UTSA: Yuliyana Valcheva (25), Kyleigh McGuire (12), Mikayla Woods (27), Karrington Donald (21), Charlene Mass (15), vs FIU - 2/6/21 Opp: Miyah Barnes (16), Trista Magee (11), Lea Kerstein (15), Rachael Childress (12), Imani Johnson (11), at UAB - 1/30/20

NO ONE SCORED IN DOUBLE DIGITS

UTSA: at Southern Miss- 3/2/19 Opp: vs Texas A&M-Kingsville —11/16/16

Italics - happened this season



ELYSSA COLEMAN

0 • REDSHIRT FRESHMAN

Forward

6-3

Houston, Texas

Texas

GAME-BY-GAME

				Total		3-Point	ers	Free throws			Rebo	unds	5						
Opponent	Date	GS	MIN	FG-FGA	РСТ	3FG-3FGA	РСТ	FT-FTA	РСТ	OFF	DEF	тот	AVG	PF	A T	O BL	.K STL	PTS	AVG
SFA	11/09/2021		08:58	2-2	1.000	0-0	.000	1-3	.333	2	0	2	2.0	5	0	1	0 1	5	5.0
at Abilene Christian	11/13/2021		09:43	3-6	.500	0-1	.000	2-4	.500	2	3	5	3.5	2	0	1	0 0	8	6.5
Texas St.	11/18/2021	*	25:03	5-8	.625	1-2	.500	1-2	.500	3	4	7	4.7	1	0	5	1 2	12	8.3
Incarnate Word	11/21/2021	*	25:55	6-10	.600	0-2	.000	2-5	.400	6	6	12	6.5	2	0	1	2 0	14	9.8
at Minnesota	11/28/2021	*	16:24	3-11	.273	0-0	.000	2-3	.667	3	1	4	6.0	2	0	0	0 1	8	9.4
at Arizona St.	12/04/2021		22:34	1-7	.143	0-0	.000	0-0	.000	2	0	2	5.3	0	1	0	1 0	2	8.2
vs Colorado St.	12/05/2021		06:37	1-3	.333	1-1	1.000	0-0	.000	0	2	2	4.9	0	0	0	0 0	3	7.4
Dartmouth	12/13/2021		17:45	1-5	.200	0-0	.000	2-2	1.000	0	3	3	4.6	2	1	0	2 0	4	7.0
at UTRGV	12/17/2021		06:29	1-3	.333	0-0	.000	0-0	.000	1	1	2	4.3	1	0	2	2 0	2	6.4
Totals		3	139:28	23-55	.418	2-6	.333	10-19	.526	19	20	39	4.3	15	2 1	0	84	58	6.4

Player Averages

Games Played	Minutes/ game	Points/ game	FG Pct	3FG Pct	FT Pct	Rebounds/ game	Assists/ game	Turnovers/ game	Assist/Turnover ratio	Steals/ game	Blocks/ game
9	15.5	6.4	41.8	33.3	52.6	4.3	0.2	1.1	0.2	0.4	0.9

CAREER HIGHS		
Statistic	Value	
Points	14	vs Incarnate Word 11/21/21
Rebounds	12	vs Incarnate Word 11/21/21
Assists	1	at Arizona St. 12/04/21, vs Dartmouth 12/13/21
Steals	2	vs Texas St. 11/18/21
Blocks	2	vs Dartmouth 12/13/21, at UTRGV 12/17/21, vs Incarnate Word 11/21/21
FG Made	6	vs Incarnate Word 11/21/21
FG Attempts	11	at Minnesota 11/28/21
3FG Made	1	vs Texas St. 11/18/21, vs Colorado St. 12/05/21
3FG Attempts	2	vs Texas St. 11/18/21, vs Incarnate Word 11/21/21
FT Made	2	4 times
FT Attempts	5	vs Incarnate Word 11/21/21



HAILEY ATWOOD

1 • JUNIOR

Guard 5-8

Austin, Texas

Blinn College

GAME-BY-GAME

				Tota	al	3-Pointers		Free throws		Rebounds									
Opponent	Date	GS	MIN	FG-FGA	РСТ	3FG-3FGA	РСТ	FT-FTA	РСТ	OFF	DEF	тот	AVG	PF	A T	O BLI	K STL	PTS	AVG
SFA	11/09/2021	*	20:35	2-7	.286	1-2	.500	0-0	.000	1	6	7	7.0	3	1	4 () 0	5	5.0
at Abilene Christian	11/13/2021		29:18	1-8	.125	0-5	.000	1-4	.250	2	3	5	6.0	1	0	4 1	3	3	4.0
Texas St.	11/18/2021		10:50	0-2	.000	0-2	.000	0-0	.000	1	1	2	4.7	4	0	1 () 0	0	2.7
Incarnate Word	11/21/2021		20:60	1-8	.125	0-3	.000	0-0	.000	0	2	2	4.0	2	0	1 () 0	2	2.5
at Minnesota	11/28/2021		18:14	0-2	.000	0-0	.000	0-0	.000	0	2	2	3.6	2	0	1 1	0	0	2.0
at Arizona St.	12/04/2021	*	25:01	2-5	.400	0-1	.000	0-0	.000	0	5	5	3.8	3	1	3 1	0	4	2.3
vs Colorado St.	12/05/2021	*	34:48	3-9	.333	0-3	.000	1-2	.500	2	5	7	4.3	1	1	1 () 0	7	3.0
Dartmouth	12/13/2021	*	34:14	0-8	.000	0-3	.000	0-0	.000	1	5	6	4.5	1	2	2 () 1	0	2.6
Totals		4	193:60	9-49	.184	1-19	.053	2-6	.333	7	29	36	4.5	17	5 1	.7 3	8 4	21	2.6

Player Averages

Games Played	Minutes/ game	Points/ game	FG Pct	3FG Pct	FT Pct	Rebounds/ game	Assists/ game	Turnovers/ game	Assist/Turnover ratio	Steals/ game	Blocks/ game
8	24.2	2.6	18.4	5.3	33.3	4.5	0.6	2.1	0.3	0.5	0.4

CAREER HIGHS		
Statistic	Value	
Points	7	vs Colorado St. 12/05/21
Rebounds	7	vs SFA 11/09/21, vs Colorado St. 12/05/21
Assists	2	vs Dartmouth 12/13/21
Steals	3	at Abilene Christian 11/13/21
Blocks	1	at Abilene Christian 11/13/21, at Minnesota 11/28/21, at Arizona St. 12/04/21
FG Made	3	vs Colorado St. 12/05/21
FG Attempts	9	vs Colorado St. 12/05/21
3FG Made	1	vs SFA 11/09/21
3FG Attempts	5	at Abilene Christian 11/13/21
FT Made	1	at Abilene Christian 11/13/21, vs Colorado St. 12/05/21
FT Attempts	4	at Abilene Christian 11/13/21



JADYN PIMENTEL

2 • GRADUATE STUDENT

Guard

5-2

St. Louis, Mo.

Lamar

GAME-BY-GAME

JAML-DI-UAML																				
				Tota	al	3-Point	ers	Free th	nrows		Rebo	und	5							
Opponent	Date	GS	MIN	FG-FGA	РСТ	3FG-3FGA	РСТ	FT-FTA	РСТ	OFF	DEF	тот	AVG	PF	A	то	BLK	STL	PTS	AVG
SFA	11/09/2021		29:26	1-7	.143	0-2	.000	1-2	.500	0	2	2	2.0	3	1	5	0	2	3	3.0
at Abilene Christian	11/13/2021	*	27:32	3-10	.300	1-6	.167	0-0	.000	1	2	3	2.5	4	4	3	0	4	7	5.0
Texas St.	11/18/2021	*	22:21	0-3	.000	0-0	.000	0-0	.000	1	3	4	3.0	2	2	2	0	0	0	3.3
Incarnate Word	11/21/2021	*	27:54	3-6	.500	1-2	.500	0-0	.000	0	1	1	2.5	2	3	8	0	1	7	4.3
at Minnesota	11/28/2021	*	30:42	3-11	.273	0-2	.000	2-2	1.000	1	3	4	2.8	3	1	2	0	3	8	5.0
at Arizona St.	12/04/2021	*	29:56	2-7	.286	0-3	.000	0-0	.000	1	4	5	3.2	2	3	2	0	5	4	4.8
vs Colorado St.	12/05/2021	*	34:52	5-20	.250	3-8	.375	0-2	.000	0	5	5	3.4	3	4	4	1	2	13	6.0
Dartmouth	12/13/2021	*	32:03	5-14	.357	0-5	.000	0-0	.000	2	1	3	3.4	2	2	2	0	5	10	6.5
at UTRGV	12/17/2021	*	32:14	5-12	.417	2-5	.400	10-12	.833	1	3	4	3.4	0	2	4	0	5	22	8.2
Totals		8	267:01	27-90	.300	7-33	.212	13-18	.722	7	24	31	3.4	21	22	32	1	27	74	8.2

Player Averages

Games Played	Minutes/ game	Points/ game	FG Pct	3FG Pct	FT Pct	Rebounds/ game	Assists/ game	Turnovers/ game	Assist/Turnover ratio	Steals/ game	Blocks/ game
9	29.7	8.2	30.0	21.2	72.2	3.4	2.4	3.6	0.7	3.0	0.1

CAREER HIGHS		
Statistic	Value	
Points	23	vs Pacific 12/20/18, at TCU 03/15/18
Rebounds	8	vs Sam Houston 02/16/19
Assists	8	vs Schreiner 12/04/17, at Nicholls St. 01/24/18, vs Denver 12/08/19
Steals	12	vs Abilene Christian 02/06/21
Blocks	2	vs Central Ark. 01/12/19
FG Made	10	at TCU 03/15/18
FG Attempts	22	at TCU 03/15/18
3FG Made	4	vs A&M-Corpus Christi 01/05/19
3FG Attempts	9	vs Pacific 12/20/18, at Baylor 11/10/17
FT Made	10	at UTRGV 12/17/21
FT Attempts	12	at UTRGV 12/17/21

pee-men-tell



ELENA BLANDING

3 • JUNIOR

Center

6-5

Converse, Texas

Judson HS

GAME-BY-GAME

AME DI CAME																				
				Tot	al	3-Pointe	ers	Free th	nrows		Rebo	unds	5							
Opponent	Date	GS	MIN	FG-FGA	РСТ	3FG-3FGA	РСТ	FT-FTA	РСТ	OFF	DEF	тот	AVG	PF	A	то	BLK	STL	PTS	AVG
SFA	11/09/2021	*	25:42	1-2	.500	0-0	.000	0-0	.000	3	5	8	8.0	3	1	3	0	0	2	2.0
at Abilene Christian	11/13/2021	*	18:18	3-6	.500	0-1	.000	0-0	.000	3	4	7	7.5	3	0	4	0	2	6	4.0
Texas St.	11/18/2021		08:18	0-2	.000	0-0	.000	0-0	.000	2	1	3	6.0	2	0	2	1	0	0	2.7
Incarnate Word	11/21/2021		06:33	2-2	1.000	0-0	.000	1-2	.500	1	2	3	5.3	0	0	0	0	0	5	3.3
at Minnesota	11/28/2021		10:28	0-1	.000	0-0	.000	2-2	1.000	2	1	3	4.8	1	0	3	0	0	2	3.0
at Arizona St.	12/04/2021		05:50	0-0	.000	0-0	.000	0-0	.000	0	0	0	4.0	0	0	0	0	0	0	2.5
vs Colorado St.	12/05/2021		18:31	2-5	.400	0-0	.000	1-2	.500	2	6	8	4.6	3	1	3	0	0	5	2.9
Dartmouth	12/13/2021	*	20:08	3-6	.500	0-0	.000	0-0	.000	2	2	4	4.5	1	1	2	0	0	6	3.3
at UTRGV	12/17/2021	*	11:38	1-2	.500	0-0	.000	0-0	.000	0	5	5	4.6	3	0	0	0	0	2	3.1
Totals		4	125:25	12-26	.462	0-1	.000	4-6	.667	15	26	41	4.6	16	3	17	1	2	28	3.1

Player Averages

Games Played	Minutes/ game	Points/ game	FG Pct	3FG Pct	FT Pct	Rebounds/ game	Assists/ game	Turnovers/ game	Assist/Turnover ratio	Steals/ game	Blocks/ game
9	13.9	3.1	46.2	0.0	66.7	4.6	0.3	1.9	0.2	0.2	0.1

CAREER HIGHS		
Statistic	Value	
Points	8	at FIU 03/07/20, at Western Ky. 02/15/20
Rebounds	8	vs SFA 11/09/21, vs Colorado St. 12/05/21
Assists	2	at FIU 03/07/20, at North Texas 02/22/20, vs Rice 01/01/21
Steals	2	at Abilene Christian 11/13/21
Blocks	2	at Sam Houston 12/18/20
FG Made	4	at FIU 03/07/20
FG Attempts	7	at FIU 03/07/20
3FG Attempts	1	at Abilene Christian 11/13/21
FT Made	2	at Western Ky. 02/15/20, at UTEP 01/18/20, at Minnesota 11/28/21
FT Attempts	3	vs Fla. Atlantic 01/02/20

uh-len-uh



LESLIE HUNTER

4 • JUNIOR

Guard 5-6

West Hills, Calif.

Cal Poly

GAME-BY-GAME

				Tot	al	3-Point	ers	Free th	rows		Rebo	unds	5						
Opponent	Date	GS	MIN	FG-FGA	РСТ	3FG-3FGA	РСТ	FT-FTA	РСТ	OFF	DEF	тот	AVG	PF	ΑΤ	O BLK	STL	PTS	AVG
SFA	11/09/2021		02:33	0-1	.000	0-0	.000	2-4	.500	0	1	1	1.0	0	0	0 0	0	2	2.0
Texas St.	11/18/2021		12:54	1-1	1.000	0-0	.000	0-0	.000	0	1	1	1.0	1	2	10	0	2	2.0
Incarnate Word	11/21/2021		00:15	0-0	.000	0-0	.000	0-0	.000	0	1	1	1.0	0	0	0 0	0	0	1.3
at Minnesota	11/28/2021		06:54	0-0	.000	0-0	.000	0-0	.000	0	0	0	0.8	2	0	0 0	0	0	1.0
at Arizona St.	12/04/2021		02:24	0-1	.000	0-0	.000	0-0	.000	1	0	1	0.8	1	0	0 0	0	0	0.8
at UTRGV	12/17/2021		00:08	0-0	.000	0-0	.000	0-0	.000	0	0	0	0.7	0	0	0 0	0	0	0.7
Totals		0	25:07	1-3	.333	0-0	.000	2-4	.500	1	3	4	0.7	4	2	L 0	0	4	0.7

Player Averages

Games Played	Minutes/ game	Points/ game	FG Pct	3FG Pct	FT Pct	Rebounds/ game	Assists/ game	Turnovers/ game	Assist/Turnover ratio	Steals/ game	Blocks/ game
6	4.2	0.7	33.3	0.0	50.0	0.7	0.3	0.2	2.0	0.0	0.0

AREER HIGHS		
Statistic	Value	
Points	16	vs Holy Names 01/02/20
Rebounds	1	9 times
Assists	2	vs Holy Names 01/02/20, vs Texas St. 11/18/21
Steals	2	vs Holy Names 01/02/20
FG Made	6	vs Holy Names 01/02/20
FG Attempts	8	vs Holy Names 01/02/20
3FG Made	1	vs Holy Names 01/02/20
3FG Attempts	1	5 times
FT Made	3	vs Holy Names 01/02/20
FT Attempts	4	vs Holy Names 01/02/20, at California Baptist 12/19/20, vs SFA 11/09/21



YULIYANA VALCHEVA

5 • SENIOR

Forward

6-1

Varna, Bulgaria

Western Nebraska CC

GAME-BY-GAME

ARE DI CARE	-																			
				Tot	al	3-Pointe	ers	Free th	rows	F	Rebo	unds	5							
Opponent	Date	GS	MIN	FG-FGA	РСТ	3FG-3FGA	РСТ	FT-FTA	РСТ	OFF	DEF	тот	AVG	PF	A 1	го е	BLK S	STL	PTS	AVG
SFA	11/09/2021		07:21	1-2	.500	0-0	.000	0-0	.000	2	1	3	3.0	1	0	2	0	0	2	2.0
at Abilene Christian	11/13/2021		15:32	1-5	.200	0-0	.000	0-0	.000	1	4	5	4.0	4	0	0	0	0	2	2.0
Texas St.	11/18/2021		07:07	1-1	1.000	0-0	.000	1-2	.500	1	0	1	3.0	2	0	2	0	1	3	2.3
Incarnate Word	11/21/2021		09:42	1-1	1.000	0-0	.000	0-0	.000	0	1	1	2.5	0	1	0	0	0	2	2.3
at Minnesota	11/28/2021		14:48	3-5	.600	0-0	.000	1-2	.500	1	1	2	2.4	2	0	1	0	0	7	3.2
at Arizona St.	12/04/2021	*	17:00	1-3	.333	0-0	.000	3-4	.750	4	0	4	2.7	2	0	3	0	1	5	3.5
vs Colorado St.	12/05/2021	*	14:15	1-6	.167	0-0	.000	0-0	.000	2	3	5	3.0	1	0	1	0	0	2	3.3
Dartmouth	12/13/2021		14:06	3-6	.500	0-0	.000	0-2	.000	4	2	6	3.4	1	0	0	1	0	6	3.6
at UTRGV	12/17/2021		21:24	2-6	.333	0-0	.000	1-2	.500	3	2	5	3.6	1	0	2	0	0	5	3.8
Totals		2	121:14	14-35	.400	0-0	.000	6-12	.500	18	14	32	3.6	14	1 1	11	1	2	34	3.8

Player Averages

Games Played	Minutes/ game	Points/ game	FG Pct	3FG Pct	FT Pct	Rebounds/ game	Assists/ game	Turnovers/ game	Assist/Turnover ratio	Steals/ game	Blocks/ game
9	13.5	3.8	40.0	0.0	50.0	3.6	0.1	1.2	0.1	0.2	0.1

Statistic	Value	
Points	25	vs FIU 02/06/21
Rebounds	15	vs FIU 02/06/21
Assists	4	at North Texas 01/08/21
Steals	1	8 times
Blocks	4	vs FIU 02/06/21
FG Made	9	vs FIU 02/06/21
FG Attempts	13	vs FIU 02/06/21, vs UAB 03/09/21
3FG Made	1	5 times
3FG Attempts	4	vs Louisiana Tech 01/16/21
FT Made	7	vs FIU 02/05/21, vs UAB 03/09/21
FT Attempts	11	vs FIU 02/05/21

you-lee-ana VAL-chuh-vuh



QUEEN ULABO

10 • JUNIOR

Guard

5-10

Yenagoa, Nigeria

Barton CC

GAME-BY-GAME

				Tota	al	3-Point	ers	Free th	nrows		Rebo	unds	5							
Opponent	Date	GS	MIN	FG-FGA	РСТ	3FG-3FGA	РСТ	FT-FTA	РСТ	OFF	DEF	тот	AVG	PF	A	то	BLK	STL	PTS	AVG
SFA	11/09/2021	*	28:50	3-7	.429	0-0	.000	1-2	.500	2	4	6	6.0	1	0	3	3	0	7	7.0
at Abilene Christian	11/13/2021		18:58	4-8	.500	0-0	.000	4-5	.800	7	3	10	8.0	3	2	2	0	1	12	9.5
Texas St.	11/18/2021	*	26:00	3-4	.750	0-0	.000	2-3	.667	3	5	8	8.0	3	2	3	0	3	8	9.0
Incarnate Word	11/21/2021	*	25:22	2-7	.286	0-0	.000	4-4	1.000	2	6	8	8.0	2	0	3	2	0	8	8.8
at Minnesota	11/28/2021	*	27:39	2-4	.500	0-0	.000	2-3	.667	1	5	6	7.6	4	1	4	0	2	6	8.2
at Arizona St.	12/04/2021	*	21:04	1-6	.167	0-0	.000	5-6	.833	3	5	8	7.7	2	0	1	0	1	7	8.0
vs Colorado St.	12/05/2021	*	34:15	3-7	.429	0-0	.000	0-0	.000	6	5	11	8.1	3	2	0	0	0	6	7.7
Dartmouth	12/13/2021	*	22:58	5-10	.500	0-1	.000	5-6	.833	3	2	5	7.8	3	0	3	2	3	15	8.6
at UTRGV	12/17/2021	*	33:55	1-8	.125	0-0	.000	3-3	1.000	2	4	6	7.6	5	1	2	1	0	5	8.2
Totals		8	239:00	24-61	.393	0-1	.000	26-32	.813	29	39	68	7.6	26	8	21	8	10	74	8.2

Player Averages

Games Played	Minutes/ game	Points/ game	FG Pct	3FG Pct	FT Pct	Rebounds/ game	Assists/ game	Turnovers/ game	Assist/Turnover ratio	Steals/ game	Blocks/ game
9	26.6	8.2	39.3	0.0	81.3	7.6	0.9	2.3	0.4	1.1	0.9

CAREER HIGHS		
Statistic	Value	
Points	15	vs Dartmouth 12/13/21
Rebounds	11	vs Colorado St. 12/05/21
Assists	2	at Abilene Christian 11/13/21, vs Texas St. 11/18/21, vs Colorado St. 12/05/21
Steals	3	vs Texas St. 11/18/21, vs Dartmouth 12/13/21
Blocks	3	vs SFA 11/09/21
FG Made	5	vs Dartmouth 12/13/21
FG Attempts	10	vs Dartmouth 12/13/21
3FG Attempts	1	vs Dartmouth 12/13/21
FT Made	5	at Arizona St. 12/04/21, vs Dartmouth 12/13/21
FT Attempts	6	at Arizona St. 12/04/21, vs Dartmouth 12/13/21

ooh-la-bo



CHARLENE MASS

11 • JUNIOR

Guard

5-7

Converse, Texas

Veterans Memorial HS

GAME-BY-GAME

				Tota	al	3-Point	ers	Free th	nrows		Rebo	und	5							
Opponent	Date	GS	MIN	FG-FGA	РСТ	3FG-3FGA	РСТ	FT-FTA	РСТ	OFF	DEF	гот	AVG	PF	Α	то	BLK	STL	PTS	AVG
SFA	11/09/2021	*	32:03	2-9	.222	1-4	.250	1-2	.500	1	0	1	1.0	2	2	4	0	2	6	6.0
at Abilene Christian	11/13/2021	*	13:59	0-6	.000	0-1	.000	0-0	.000	0	1	1	1.0	5	0	2	0	0	0	3.0
Texas St.	11/18/2021	*	25:46	2-10	.200	1-5	.200	6-6	1.000	1	2	3	1.7	4	2	3	0	2	11	5.7
Incarnate Word	11/21/2021	*	31:43	4-12	.333	1-4	.250	5-6	.833	0	3	3	2.0	2	4	0	0	0	14	7.8
at Minnesota	11/28/2021	*	29:28	2-9	.222	0-0	.000	0-0	.000	1	2	3	2.2	4	3	1	0	2	4	7.0
at Arizona St.	12/04/2021		29:06	5-13	.385	1-3	.333	3-4	.750	1	2	3	2.3	2	0	3	1	1	14	8.2
vs Colorado St.	12/05/2021	*	22:19	3-13	.231	0-3	.000	0-1	.000	0	1	1	2.1	0	2	0	0	1	6	7.9
at UTRGV	12/17/2021	*	17:35	4-10	.400	1-3	.333	0-0	.000	1	2	3	2.3	0	2	1	0	0	9	8.0
Totals		7	201:60	22-82	.268	5-23	.217	15-19	.789	5	13	18	2.3	19	15	14	1	8	64	8.0

Player Averages

Games Played	Minutes/ game	Points/ game	FG Pct	3FG Pct	FT Pct	Rebounds/ game	Assists/ game	Turnovers/ game	Assist/Turnover ratio	Steals/ game	Blocks/ game
8	25.2	8.0	26.8	21.7	78.9	2.3	1.9	1.8	1.1	1.0	0.1

CAREER HIGHS

Statistic	Value	
Points	16	vs Southwest (NM) 11/18/19
Rebounds	8	at Western Ky. 02/15/20
Assists	4	4 times
Steals	4	vs FIU 01/04/20
Blocks	2	at UTEP 01/18/20
FG Made	6	vs Concordia (TX) 11/06/19
FG Attempts	19	at UAB 01/30/20
3FG Made	2	at UTRGV 11/30/19
3FG Attempts	5	vs Texas St. 11/18/21
FT Made	7	at Louisiana Tech 01/09/20
FT Attempts	11	vs Southwest (NM) 11/18/19

shar-lean



LAPRAISJAH JOHNSON

12 • GRADUATE STUDENT

Guard

5-10

Killeen, Texas

Nevada

GAME-BY-GAME

				Tota	al	3-Pointe	ers	Free t	hrows		Rebo	unds	5							
Opponent	Date	GS	MIN	FG-FGA	РСТ	3FG-3FGA	РСТ	FT-FTA	РСТ	OFF	DEF	тот	AVG	PF	A	то	BLK	STL	PTS	AVG
SFA	11/09/2021	*	16:58	2-5	.400	0-0	.000	9-11	.818	2	2	4	4.0	3	1	5	0	1	13	13.0
at Abilene Christian	11/13/2021	*	36:03	4-11	.364	2-3	.667	3-6	.500	0	1	1	2.5	2	3	1	0	1	13	13.0
Texas St.	11/18/2021	*	31:09	5-13	.385	1-4	.250	2-2	1.000	0	5	5	3.3	0	4	3	1	0	13	13.0
Incarnate Word	11/21/2021	*	30:39	2-4	.500	0-0	.000	10-10	1.000	2	3	5	3.8	2	1	4	1	1	14	13.3
at Minnesota	11/28/2021	*	31:41	3-11	.273	0-0	.000	9-10	.900	1	8	9	4.8	3	2	6	0	1	15	13.6
at Arizona St.	12/04/2021	*	20:22	3-9	.333	0-2	.000	2-3	.667	2	1	3	4.5	4	1	3	0	1	8	12.7
vs Colorado St.	12/05/2021		30:30	2-5	.400	0-1	.000	2-2	1.000	0	7	7	4.9	3	1	1	0	0	6	11.7
Dartmouth	12/13/2021	*	23:48	1-8	.125	0-1	.000	0-0	.000	2	7	9	5.4	4	2	2	0	0	2	10.5
at UTRGV	12/17/2021	*	20:54	2-8	.250	0-1	.000	5-6	.833	3	1	4	5.2	4	3	3	0	0	9	10.3
Totals		8	242:04	24-74	.324	3-12	.250	42-50	.840	12	35	47	5.2	25	18	28	2	5	93	10.3

Player Averages

Games Played	Minutes/ game	Points/ game	FG Pct	3FG Pct	FT Pct	Rebounds/ game	Assists/ game	Turnovers/ game	Assist/Turnover ratio	Steals/ game	Blocks/ game
9	26.9	10.3	32.4	25.0	84.0	5.2	2.0	3.1	0.6	0.6	0.2

AREER HIGHS		
Statistic	Value	
Points	11	at Southern Miss. 01/22/21
Rebounds	8	vs FIU 02/05/21
Assists	3	at UTRGV 12/17/21
Steals	3	vs Sul Ross St. 11/25/20
Blocks	1	4 times
FG Made	5	at Southern Miss. 01/22/21
FG Attempts	9	at Southern Miss. 01/22/21, vs FIU 02/05/21
3FG Made	1	at Southern Miss. 01/22/21, at Southern Miss. 01/23/21
3FG Attempts	3	vs UAB 02/29/20
FT Made	3	vs Louisiana Tech 01/16/21, vs UAB 03/09/21, vs SFA 11/09/21
FT Attempts	7	vs Louisiana Tech 01/16/21



EMILIE BAEK

13 • JUNIOR

Guard

5-8

Horsholm, Denmark

Broward College

GAME-BY-GAME

				Tot	al	3-Point	ers	Free th	rows	R	ebo	unds	5					
Opponent	Date	GS	MIN	FG-FGA	PCT	3FG-3FGA	PCT	FT-FTA	РСТ	OFF [DEF	тот	AVG	PF A	то	BLK	STL	PTS AVG
at Abilene Christian	11/13/2021		09:18	1-3	.333	0-1	.000	0-0	.000	0	0	0	0.0	2 1	0	1	0	2 2.0
Texas St.	11/18/2021		09:31	1-1	1.000	1-1	1.000	0-0	.000	0	0	0	0.0	0 0	2	0	0	3 2.5
Incarnate Word	11/21/2021		06:47	0-0	.000	0-0	.000	0-0	.000	0	0	0	0.0	0 0	0	0	0	0 1.7
Totals		0	25:36	2-4	.500	1-2	.500	0-0	.000	0	0	0	0.0	2 1	2	1	0	5 1.7

Player Averages

 mes iyed	Minutes/ game	Points/ game	FG Pct	3FG Pct	FT Pct	Rebounds/ game	Assists/ game	Turnovers/ game	Assist/Turnover ratio	Steals/ game	Blocks/ game
3	8.5	1.7	50.0	50.0	0.0	0.0	0.3	0.7	0.5	0.0	0.3

CAREER HIGHS		
Statistic	Value	
Points	14	vs FIU 02/05/21
Rebounds	5	vs Northwestern St. 12/15/20
Assists	2	5 times
Steals	3	vs FIU 02/06/21, vs Rice 01/02/21
Blocks	1	at Abilene Christian 11/13/21
FG Made	5	vs FIU 02/05/21
FG Attempts	10	vs FIU 02/05/21, at Fla. Atlantic 02/12/21
3FG Made	4	vs FIU 02/05/21, at Fla. Atlantic 02/12/21, at Fla. Atlantic 02/13/21
3FG Attempts	9	at Fla. Atlantic 02/12/21
FT Made	4	vs Northwestern St. 12/15/20
FT Attempts	4	vs Northwestern St. 12/15/20

beck



CEYENNE MASS

22 • JUNIOR

Guard

5-10

Converse, Texas

Karen Wagner HS

GAME-BY-GAME


				Tot	al	3-Pointe	ers	Free th	rows		Rebo	unds	5							
Opponent	Date	GS	MIN	FG-FGA	РСТ	3FG-3FGA	РСТ	FT-FTA	РСТ	OFF	DEF	тот	AVG	PF	Α	TO E	BLK S	STL I	PTS	AVG
SFA	11/09/2021		10:33	1-3	.333	0-0	.000	3-5	.600	0	4	4	4.0	2	0	2	0	0	5	5.0
at Abilene Christian	11/13/2021		04:54	0-1	.000	0-0	.000	0-0	.000	0	0	0	2.0	2	0	0	1	0	0	2.5
Texas St.	11/18/2021		08:37	1-1	1.000	0-0	.000	0-0	.000	0	2	2	2.0	1	0	5	0	0	2	2.3
Incarnate Word	11/21/2021		02:02	0-0	.000	0-0	.000	0-0	.000	0	1	1	1.8	1	0	1	0	0	0	1.8
at Minnesota	11/28/2021		03:01	0-3	.000	0-1	.000	0-0	.000	1	0	1	1.6	0	0	0	0	0	0	1.4
at Arizona St.	12/04/2021		02:24	0-0	.000	0-0	.000	0-0	.000	0	1	1	1.5	0	0	0	0	0	0	1.2
Dartmouth	12/13/2021		10:35	2-4	.500	0-2	.000	0-1	.000	1	1	2	1.6	2	1	1	0	0	4	1.6
at UTRGV	12/17/2021		16:57	1-4	.250	0-0	.000	1-2	.500	1	3	4	1.9	3	3	2	0	1	3	1.8
Totals		0	59:04	5-16	.313	0-3	.000	4-8	.500	3	12	15	1.9	11	4	11	1	1	14	1.8

Player Averages

Games Played	Minutes/ game	Points/ game	FG Pct	3FG Pct	FT Pct	Rebounds/ game	Assists/ game	Turnovers/ game	Assist/Turnover ratio	Steals/ game	Blocks/ game
8	7.4	1.8	31.3	0.0	50.0	1.9	0.5	1.4	0.4	0.1	0.1

CAREER HIGHS		
Statistic	Value	
Points	11	at Southern Miss. 01/22/21
Rebounds	8	vs FIU 02/05/21
Assists	3	at UTRGV 12/17/21
Steals	3	vs Sul Ross St. 11/25/20
Blocks	1	4 times
FG Made	5	at Southern Miss. 01/22/21
FG Attempts	9	at Southern Miss. 01/22/21, vs FIU 02/05/21
3FG Made	1	at Southern Miss. 01/22/21, at Southern Miss. 01/23/21
3FG Attempts	3	vs UAB 02/29/20
FT Made	3	vs Louisiana Tech 01/16/21, vs UAB 03/09/21, vs SFA 11/09/21
FT Attempts	7	vs Louisiana Tech 01/16/21

SI-anne



KYLEIGH MCGUIRE

23 • SOPHOMORE

Forward 5-10 Houston, Texas

Atascocita HS

GAME-BY-GAME

	· ·																
				Tota	al	3-Point	ers	Free th	rows	R	ebo	unds					
Opponent	Date	GS	MIN	FG-FGA	РСТ	3FG-3FGA	РСТ	FT-FTA	РСТ	OFF [DEF "	ΤΟΤ Ανα	PF A	ТО	BLK	STL F	PTS AVG
SFA	11/09/2021		10:08	0-3	.000	0-0	.000	0-2	.000	1	3	4 4.0	5 0) 3	0	0	0 0.0
at Abilene Christian	11/13/2021	*	11:47	0-2	.000	0-0	.000	0-2	.000	1	0	1 2.5	1 0) 1	0	0	0 0.0
Totals		1	21:56	0-5	.000	0-0	.000	0-4	.000	2	3	5 2.5	6 0) 4	0	0	0.0

Player Averages

Games	Minutes/	Points/	FG	3FG	FT	Rebounds/	Assists/	Turnovers/	Assist/Turnover	Steals/	Blocks/
Played	game	game	Pct	Pct	Pct	game	game	game	ratio	game	game
2	11.0	0.0	0.0	0.0	0.0	2.5	0.0	2.0	0.0	0.0	

CAREER HIGHS		
Statistic	Value	
Points	12	vs FIU 02/06/21
Rebounds	13	vs FIU 02/06/21
Assists	1	vs UTRGV 11/30/20, at Fla. Atlantic 02/12/21, at UTEP 01/28/21
Steals	1	5 times
Blocks	1	vs Northwestern St. 12/15/20
FG Made	4	vs FIU 02/06/21
FG Attempts	8	vs FIU 02/06/21
FT Made	5	vs UTRGV 11/30/20
FT Attempts	8	vs FIU 02/06/21



KENNEDY HARRELL

24 • SOPHOMORE

Forward

6-1

Chicago, Ill.

Whitney M. Young HS

GAME-BY-GAME

				Tota	al	3-Pointers		Free throws												
Opponent	Date	GS	MIN	FG-FGA	РСТ	3FG-3FGA	РСТ	FT-FTA	РСТ	OFF	DEF	ΤΟΤ Αν	G PF /	A TC	BLK S	STL P	TS AV			
at Minnesota	11/28/2021		02:12	0-0	.000	0-0	.000	0-0	.000	0	0	0 0.0	0	0 0	0	0	0 0.			
Totals		0	02:12	0-0	.000	0-0	.000	0-0	.000	0	0	0.0	0 0	0 0	0	0	0 0.			

Player Averages

Games	Minutes/	Points/	FG	3FG	FT	Rebounds/	Assists/	Turnovers/	Assist/Turnover	Steals/	Blocks/
Played	game	game	Pct	Pct	Pct	game	game	game	ratio	game	game
1	2.2	0.0	0.0	0.0	0.0	0.0	0.0	0.0	0.0	0.0	

CAREER HIGHS	_	
Statisti	c Value	
Points	2	at North Texas 01/09/21, at Fla. Atlantic 02/13/21
Rebounds	3	at North Texas 01/09/21
Assists	1	at Southern Miss. 01/22/21
FG Made	1	at North Texas 01/09/21
FG Attempts	2	vs Louisiana Tech 01/16/21, at Fla. Atlantic 02/13/21
FT Made	2	at Fla. Atlantic 02/13/21
FT Attempts	2	at Fla. Atlantic 02/13/21

hair-uhl



CHANTEL GOVAN

40 • SENIOR

Guard 5-6

Converse, Texas

Cal Poly

GAME-BY-GAME

				Tota	al	3-Pointers		Free th	rows		Rebo	und	5							
Opponent	Date	GS	MIN	FG-FGA	РСТ	3FG-3FGA	РСТ	FT-FTA	РСТ	OFF	DEF	тот	AVG	PF	A	то	BLK S	STL P	TS /	AVG
SFA	11/09/2021		06:53	0-1	.000	0-0	.000	0-0	.000	0	0	0	0.0	0	0	1	0	0	0	0.0
at Arizona St.	12/04/2021		10:47	0-3	.000	0-2	.000	0-0	.000	1	0	1	0.5	0	0	2	0	0	0	0.0
Dartmouth	12/13/2021		19:20	0-2	.000	0-1	.000	0-0	.000	1	1	2	1.0	1	1	3	0	0	0	0.0
at UTRGV	12/17/2021		27:49	1-2	.500	1-2	.500	0-0	.000	1	1	2	1.3	1	1	1	0	3	3	0.8
Totals		0	64:49	1-8	.125	1-5	.200	0-0	.000	3	2	5	1.3	2	2	7	0	3	3	0.8

Player Averages

Gan Play		Minutes/ game	Points/ game	FG Pct	3FG Pct	FT Pct	Rebounds/ game	Assists/ game	Turnovers/ game	Assist/Turnover ratio	Steals/ game	Blocks/ game
	4	16.2	0.8	12.5	20.0	0.0	1.3	0.5	1.8	0.3	0.8	0.0

CAREER HIGHS		
Statistic	Value	
Points	9	at Cal St. Fullerton 01/30/20, at UC Santa Barbara 01/11/20
Rebounds	4	vs UC Irvine 01/23/21
Assists	6	vs Long Beach St. 02/08/20
Steals	4	vs UC Santa Barbara 02/26/20
Blocks	1	vs Fresno St. 11/06/19
FG Made	3	4 times
FG Attempts	7	vs Hawaii 02/06/20
3FG Made	3	at UC Santa Barbara 01/11/20
3FG Attempts	5	vs Cal St. Fullerton 02/15/20
FT Made	2	at Stanford 11/25/20
FT Attempts	4	at Denver 11/17/19



NDEYE CISS

45 • JUNIOR

Forward

6-2

Dakar, Senegal

Gulf Coast State

GAME-BY-GAME

				Tota	al	3-Pointe	ers	Free t	hrows	R	lebo	unds	5						
Opponent	Date	GS	MIN	FG-FGA	РСТ	3FG-3FGA	РСТ	FT-FTA	РСТ	OFF	DEF	тот	AVG	PF	ΑT	O BLI	(STL	PTS	AVG
at Abilene Christian	11/13/2021		04:39	0-1	.000	0-0	.000	0-0	.000	1	2	3	3.0	1	0	0 C	0	0	0.0
Texas St.	11/18/2021		12:23	2-5	.400	0-0	.000	4-4	1.000	1	0	1	2.0	2	1	0 0	0	8	4.0
Incarnate Word	11/21/2021		12:09	0-0	.000	0-0	.000	0-0	.000	0	2	2	2.0	2	0	2 1	0	0	2.7
at Minnesota	11/28/2021		08:30	1-2	.500	0-0	.000	0-0	.000	0	0	0	1.5	1	0	0 0	0	2	2.5
at Arizona St.	12/04/2021		13:32	0-2	.000	0-1	.000	0-0	.000	0	0	0	1.2	1	0	1 0	1	0	2.0
vs Colorado St.	12/05/2021		03:53	0-0	.000	0-0	.000	0-0	.000	0	2	2	1.3	1	0	2 0	0	0	1.7
Dartmouth	12/13/2021		05:04	1-3	.333	0-0	.000	0-0	.000	1	2	3	1.6	1	0	0 0	0	2	1.7
at UTRGV	12/17/2021		10:57	2-3	.667	0-0	.000	2-2	1.000	0	0	0	1.4	4	0	1 0	0	6	2.3
Totals		0	71:07	6-16	.375	0-1	.000	6-6	1.000	3	8	11	1.4	13	1	61	. 1	18	2.3

Player Averages

Games Played	Minutes/ game	Points/ game	FG Pct	3FG Pct	FT Pct	Rebounds/ game	Assists/ game	Turnovers/ game	Assist/Turnover ratio	Steals/ game	Blocks/ game
8	8.9	2.3	37.5	0.0	100.0	1.4	0.1	0.8	0.2	0.1	0.1

CAREER HIGHS

CAREER HIGHS		
Statistic	Value	
Points	8	vs Texas St. 11/18/21
Rebounds	3	at Abilene Christian 11/13/21, vs Dartmouth 12/13/21
Assists	1	vs Texas St. 11/18/21
Steals	1	at Arizona St. 12/04/21
Blocks	1	vs Incarnate Word 11/21/21
FG Made	2	vs Texas St. 11/18/21
FG Attempts	5	vs Texas St. 11/18/21
3FG Attempts	1	at Arizona St. 12/04/21
FT Made	4	vs Texas St. 11/18/21
FT Attempts	4	vs Texas St. 11/18/21



KAREN ASTON Head Coach

First Season Arkansas-Little Rock, 1986 Record at UTSA: First Season Career Record: 285-146 (.661)



JAMIE CAREY

ASSOCIATE HEAD COACH

First Season Texas, 2004



EMPRESS DAVENPORT ASSISTANT COACH/RECRUTITING COORD.

First Season Texas, 2016



CAMERON MILES ASSISTANT COACH

First Season San Diego, 2013



LAUREN FRUITS

DIRECTOR OF OPERATIONS

First Season Central Methodist, 2006



STEPHANIE DESCHAMPS

ASSISTANT ATHLETIC TRAINER

Second Season Mary-Hardin Baylor, 2014



CHRISTIAN WOOD

ASSISTANT DIRECTOR OF BASKETBALL PERFORMANCE

Fifth Season Our Lady of the Lake, 2017

2021-22 UTSA SEASON COMBINED STATS

Game Records					Score by Periods						
Record	Overall	Home	Away	Neutral	Team	1st	2nd	3rd	4th	ОТ	тот
ALL GAMES	3-6	2-2	1-3	0-1	UTSA	117	106	128	139	0	490
CONFERENCE	0-0	0-0	0-0	0-0		11/					
NON-CONFERENCE	3-6	2-2	1-3	0-1	Opponents	151	136	139	158	0	584

Team Box Score

No	Player				Tota		3-Poir	nt	F-Thr	ow		Rebo	ounds									
NO.	Player	GP-GS	MIN	AVG	FG-FGA	FG%	3FG-3FGA	3FG%	FT-FTA	FT%	OFF	DEF	тот	AVG	PF	DQ	Α	то	BLK	STL	PTS	AVG
12	JOHNSON, LaPraisjah	9-8	242:04	26.9	24-74	.324	3-12	.250	42-50	.840	12	35	47	5.2	25	0	18	28	2	5	93	10.3
10	ULABO, Queen	9-8	239:00	26.6	24-61	.393	0-1	.000	26-32	.813	29	39	68	7.6	26	1	8	21	8	10	74	8.2
2	PIMENTEL, Jadyn	9-8	267:01	29.7	27-90	.300	7-33	.212	13-18	.722	7	24	31	3.4	21	0	22	32	1	27	74	8.2
11	MASS, Charlene	8-7	201:60	25.2	22-82	.268	5-23	.217	15-19	.789	5	13	18	2.3	19	1	15	14	1	8	64	8.0
0	COLEMAN, Elyssa	9-3	139:28	15.5	23-55	.418	2-6	.333	10-19	.526	19	20	39	4.3	15	1	2	10	8	4	58	6.4
5	VALCHEVA, Yuliyana	9-2	121:14	13.5	14-35	.400	0-0	.000	6-12	.500	18	14	32	3.6	14	0	1	11	1	2	34	3.8
3	BLANDING, Elena	9-4	125:25	13.9	12-26	.462	0-1	.000	4-6	.667	15	26	41	4.6	16	0	3	17	1	2	28	3.1
1	ATWOOD, Hailey	8-4	193:60	24.2	9-49	.184	1-19	.053	2-6	.333	7	29	36	4.5	17	0	5	17	3	4	21	2.6
45	CISS, Ndeye	8-0	71:07	8.9	6-16	.375	0-1	.000	6-6	1.000	3	8	11	1.4	13	0	1	6	1	1	18	2.3
22	MASS, Ceyenne	8-0	59:04	7.4	5-16	.313	0-3	.000	4-8	.500	3	12	15	1.9	11	0	4	11	1	1	14	1.8
13	BAEK, Emilie	3-0	25:36	8.5	2-4	.500	1-2	.500	0-0	.000	0	0	0	0.0	2	0	1	2	1	0	5	1.7
20	GOVAN, Chantel	4-0	64:49	16.2	1-8	.125	1-5	.200	0-0	.000	3	2	5	1.3	2	0	2	7	0	3	3	0.8
4	HUNTER, Leslie	6-0	25:07	4.2	1-3	.333	0-0	.000	2-4	.500	1	3	4	0.7	4	0	2	1	0	0	4	0.7
23	MCGUIRE, Kyleigh	2-1	21:56	11.0	0-5	.000	0-0	.000	0-4	.000	2	3	5	2.5	6	1	0	4	0	0	0	0.0
24	HARRELL, Kennedy	1-0	02:12	2.2	0-0	.000	0-0	.000	0-0	.000	0	0	0	0.0	0	0	0	0	0	0	0	0.0
Теа	im										28	23	51					11				
Tot	al	9	1800		170-524	.324	20-106	.189	130-184	.707	152	251	403	44.8	191	4	84	192	28	67	490	54.4
Ор	ponents	9	1803		192-512	.375	60-199	.302	140-207	.676	102	229	331	36.8	173	1	131	144	30	78	584	64.9

Team Statistics

Team Results

	UTSA	OPP
Scoring	490	584
Points per game	54.4	64.9
Scoring margin	-10.4	-
Field goals-att	170-524	192-512
Field goal pct	.324	.375
3 point fg-att	20-106	60-199
3-point FG pct	.189	.302
3-pt FG made per game	2.2	6.7
Free throws-att	130-184	140-207
Free throw pct	.707	.676
F-Throws made per game	14.4	15.6
Rebounds	403	331
Rebounds per game	44.8	36.8
Rebounding margin	+8.0	-
Assists	84	131
Assists per game	9.3	14.6
Turnovers	192	144
Turnovers per game	21.3	16.0
Turnover margin	-5.3	-
Assist/turnover ratio	0.4	0.9
Steals	67	78
Steals per game	7.4	8.7
Blocks	28	30
Blocks per game	3.1	3.3
Winning streak	2	-
Home win streak	2	-
Attendance	2001	5768
Home games-Avg/Game	4-500	4-1442
Neutral site-Avg/Game	-	1-1530

eann Results				
Date	Opponent		Score	Att.
11/09/2021	SFA	L	50-77	541
11/13/2021	at Abilene Christian	L	53-72	554
11/18/2021	Texas St.	L	62-76	608
11/21/2021	Incarnate Word	w	66-60	394
11/28/2021	at Minnesota	L	52-81	3150
12/04/2021	at Arizona St.	L	44-68	1700
12/05/2021	vs Colorado St.	L	48-52	1530
12/13/2021	Dartmouth	w	49-39	458
12/17/2021	at UTRGV	W	66-59	364





2021-22 UTSA SEASON COMBINED STATS - CONFERENCE ONLY

2021-22 WOMEN'S BASKETBALL ROADRUNNERS 2021-22 POINT

2021-22 POINTS-REBOUNDS-ASSISTS

Onnonont	Date	Score		0	1	2	3	4	5	10	11	12	13	20
Opponent	Date	score		COLEMAN, EL	ATWOOD, HAI	PIMENTEL,J	BLANDING,E	HUNTER,LES	VALCHEVA,Y	ULABO,QUEE	MASS,CHARL	JOHNSON,LA	BAEK,EMILI	GOVAN,CHAN
SFA	11/09/2021	50-77	L	5-2-0	5-7-1	3-2-1	2-8-1	2-1-0	2-3-0	7-6-0	6-1-2	13-4-1	DNP	0-0-0
at Abilene Christian	11/13/2021	53-72	L	8-5-0	3-5-0	7-3-4	6-7-0	DNP	2-5-0	12-10-2	0-1-0	13-1-3	2-0-1	DNP
Texas St.	11/18/2021	62-76	L	12-7-0	0-2-0	0-4-2	0-3-0	2-1-2	3-1-0	8-8-2	11-3-2	13-5-4	3-0-0	DNP
Incarnate Word	11/21/2021	66-60	W	14-12-0	2-2-0	7-1-3	5-3-0	0-1-0	2-1-1	8-8-0	14-3-4	14-5-1	0-0-0	DNP
at Minnesota	11/28/2021	52-81	L	8-4-0	0-2-0	8-4-1	2-3-0	0-0-0	7-2-0	6-6-1	4-3-3	15-9-2	DNP	DNP
at Arizona St.	12/04/2021	44-68	L	2-2-1	4-5-1	4-5-3	0-0-0	0-1-0	5-4-0	7-8-0	14-3-0	8-3-1	DNP	0-1-0
vs Colorado St.	12/05/2021	48-52	L	3-2-0	7-7-1	13-5-4	5-8-1	DNP	2-5-0	6-11-2	6-1-2	6-7-1	DNP	DNP
Dartmouth	12/13/2021	49-39	W	4-3-1	0-6-2	10-3-2	6-4-1	DNP	6-6-0	15-5-0	DNP	2-9-2	DNP	0-2-1
at UTRGV	12/17/2021	66-59	W	2-2-0	DNP	22-4-2	2-5-0	0-0-0	5-5-0	5-6-1	9-3-2	9-4-3	DNP	3-2-1
				22	23	24	45	1						

Opponent	Date	Score		22	23	24	45
opponent	Date	Score		MASS,CEYEN	MCGUIRE,KY	HARRELL,KE	CISS,NDEYE
SFA	11/09/2021	50-77	L	5-4-0	0-4-0	DNP	DNP
at Abilene Christian	11/13/2021	53-72	L	0-0-0	0-1-0	DNP	0-3-0
Texas St.	11/18/2021	62-76	L	2-2-0	DNP	DNP	8-1-1
Incarnate Word	11/21/2021	66-60	W	0-1-0	DNP	DNP	0-2-0
at Minnesota	11/28/2021	52-81	L	0-1-0	DNP	0-0-0	2-0-0
at Arizona St.	12/04/2021	44-68	L	0-1-0	DNP	DNP	0-0-0
vs Colorado St.	12/05/2021	48-52	L	DNP	DNP	DNP	0-2-0
Dartmouth	12/13/2021	49-39	W	4-2-1	DNP	DNP	2-3-0
at UTRGV	12/17/2021	66-59	W	3-4-3	DNP	DNP	6-0-0



UTSA vs SFA - 11/9/21

FA -			1	Tice	ord: 1-			1-			-				_	_			_	_		-	
					FG	3P	FT			unds		uls	ΤР	AS	то	ST	Blo		+/-			ng By Pe	
	Name			Min	M-A	M-A	M-A	OF			PF	FD					BS	BA		1 st	FG%	8-17	47.1%
	Avery Britting			16:40	3-11	0-0	1-3	3		4	4	3	7	1	2	1	0	1	16		3PT%	3-8	37.5%
	Aiyana Johnso			26:54	3-8	0-0	3-4	5	0	5	3	7	9	1	1	1	2	1	12		FT%	3-4	75%
	BriAnna Mitch			23:13	2-7	1-3	0-0	0		1	3	1	5	3	0	2	0	0	25	2 nd	FG%	5-18	27.8%
	Stephanie Vis:			24:02	7-12	0-4	1-2	1	3	4	4	2	15	4	1	2	1	0	21		3PT%	1-6	16.79
	Zya Nugent	G		24:07	2-6	0-2	4-7	0		0	3	7	8	3	4	2	0	1	10		FT%	5-10	50%
	Tasharian Rob			28:22	4-9	3-7	0-1	2	1	3	2	1	11	2	0	3	0	0	22	3rd	FG%	5-15	33.39
	Aaliyah Johns			18:37	2-3	1-1	4-4	1	2	3	3	4	9	0	2	0	2	0	17		3PT%	2-5	40.09
	Tyler McClime	ent-Call		08:27	0-1	0-1	0-0	0		2	2	0	0	1	2	0	0	0	9		FT%	7-8	87.5%
	Angel Scott			13:40	2-3	2-3	4-6	1	1	2	2	2	10	0	2	2	0	0	-1	4 th	FG%	8-15	53.39
	Destini Lomba	ard		06:30	0-3	0-2	1-2	0		2	2	1	1	0	1	0	1	0	0		3PT%	1-5	20.09
1	Zoe Nelson			02:22	0-1	0-1	0-0	0		1	0	0	0	0	0	0	0	0	1		FT%	3-7	42.99
	Rebekah Crar	ne		02:22	0-0	0-0	0-0	0	1	1	1	0	0	0	1	0	0	0	1	GM	IFG%	26-65	40.09
	Brionna Scott			02:22	1-1	0-0	0-0	0		0	0	0	2	0	0	0	0	0	1		3PT%	7-24	29.29
32	Franziska Prir	nz	0	02:22	0-0	0-0	0-0	0	1	1	1	0	0	1	0	0	0	0	1		FT%	18-29	62.19
Feam	1							1	7	8			0		0					-	Dead	Ball Rebo	unds: 5
Fotal	s				26-65	7-24	18-29	14	23	37	30	28	77	16	16	13	6	3	27				
														Te	chni	ical	Foul	s::N	ONE				
ITSA	- 50			Rec	ord: 0-	1																	
			Т		FG	3P	FT	Be	bou	nds	Fou	ıls					Blog	cks			Shooti	ng By Pe	riod
NO.	Name			Min	M-A	M-A	M-A		DR			FD	TP	AS	то	ST		BA	+/-	1 st	EG%	4-12	33.39
3	Elena Blandin	a C	2 2	25:41	1-2	0-0	0-0	3	5	8	3	1	2	1	3	0	0	0	-14	Ľ.	3PT%	1-2	50.09
																0							09
	Hailey Atwood	4 6	1 2	20:35	2.7	1-2	0-0	1	6	7	3	1	5					0			FT%		
1	Hailey Atwood			20:35	2-7	1-2	0-0	1	6	7	3	1	5	1	4		0	0	-8 -19	ond	FT%	0-2	
1 10	Queen Ulabo	G	à 2	28:50	3-7	0-0	1-2	2	4	6	1	3	7	0	3	0	3	1	-19	2 nd	FG%	2-9	22.29
1 10 11	Queen Ulabo Charlene Mas	G is G	a 2 a 3	28:50 32:03	3-7 2-9	0-0 1-4	1-2 1-2	2 1	4 0	6 1	1 2	3	7 6	0 2	3 4	0 2	3 0	1	-19 -26	2 nd	FG% 3PT%	2-9 0-1	22.29
1 10 11 12	Queen Ulabo Charlene Mas LaPraisjah Jol	G is G hnson G	a 2 a 3	28:50 32:03 16:58	3-7 2-9 2-5	0-0 1-4 0-0	1-2 1-2 9-11	2 1 2	4 0 2	6 1 4	1 2 3	3 3 6	7 6 13	0 2 1	3 4 5	0 2 1	3 0 0	1 1 1	-19 -26 -9		FG% 3PT% FT%	2-9 0-1 9-11	22.29 0.09 81.89
1 10 11 12 2	Queen Ulabo Charlene Mas LaPraisjah Jol Jadyn Pimente	G is G hnson G el	6 2 6 3 6 1	28:50 32:03 16:58 29:26	3-7 2-9 2-5 1-7	0-0 1-4 0-0 0-2	1-2 1-2 9-11 1-2	2 1 2 0	4 0 2 2	6 1 4 2	1 2 3 3	3 3 6 6	7 6 13 3	0 2 1	3 4 5 5	0 2 1 2	3 0 0 0	1 1 1 1	-19 -26 -9 -25		FG% 3PT% FT% FG%	2-9 0-1 9-11 4-14	22.29 0.09 81.89 28.69
1 10 11 12 2 5	Queen Ulabo Charlene Mas LaPraisjah Jol Jadyn Piment Yuliyana Valch	G Is G hnson G Iel heva	6 2 6 3 6 1 2 0	28:50 32:03 16:58 29:26 07:21	3-7 2-9 2-5 1-7 1-2	0-0 1-4 0-0 0-2 0-0	1-2 1-2 9-11 1-2 0-0	2 1 2 0 2	4 0 2 2 1	6 1 4 2 3	1 2 3 3 1	3 3 6 6 1	7 6 13 3 2	0 2 1 1 0	3 4 5 5 2	0 2 1 2 0	3 0 0 0 0	1 1 1 1 0	-19 -26 -9 -25 -7		FG% 3PT% FT% FG% 3PT%	2-9 0-1 9-11 4-14 0-2	22.29 0.09 81.89 28.69 0.09
1 10 11 12 2 5 0	Queen Ulabo Charlene Mas LaPraisjah Jol Jadyn Piment Yuliyana Valch Elyssa Colem	G is G hnson G el heva ian	6 2 6 3 6 1 2 0 0	28:50 32:03 16:58 29:26 07:21 08:58	3-7 2-9 2-5 1-7 1-2 2-2	0-0 1-4 0-0 0-2 0-0 0-0	1-2 1-2 9-11 1-2 0-0 1-3	2 1 2 0 2 2	4 0 2 2 1 0	6 1 4 2 3 2	1 2 3 3 1 5	3 3 6 6 1 2	7 6 13 3 2 5	0 2 1 1 0 0	3 4 5 5 2 1	0 2 1 2 0 1	3 0 0 0 0 0	1 1 1 1 0 0	-19 -26 -9 -25 -7 -7	3rd	FG% 3PT% FT% FG% 3PT% FT%	2-9 0-1 9-11 4-14 0-2 6-11	22.29 0.09 81.89 28.69 0.09 54.59
1 10 11 12 2 5 0 22	Queen Ulabo Charlene Mas LaPraisjah Jol Jadyn Pimenti Yuliyana Valcl Elyssa Colem Ceyenne Mas	G Is G Innson G Iel Iel Ieva Ian Is	6 2 6 3 7 1 2 0 0 1	28:50 32:03 16:58 29:26 07:21 08:58 10:33	3-7 2-9 2-5 1-7 1-2 2-2 1-3	0-0 1-4 0-0 0-2 0-0 0-0 0-0 0-0	1-2 1-2 9-11 1-2 0-0 1-3 3-5	2 1 2 0 2 2 0	4 0 2 2 1 0 4	6 1 4 2 3 2 4	1 2 3 3 1 5 2	3 3 6 6 1 2 3	7 6 13 3 2 5 5	0 2 1 1 0 0 0	3 4 5 2 1 2	0 2 1 2 0 1 0	3 0 0 0 0 0 0	1 1 1 0 0	-19 -26 -9 -25 -7 -7 -7 -9	3rd	FG% 3PT% FT% FG% 3PT% FT% FG%	2-9 0-1 9-11 4-14 0-2 6-11 5-14	22.29 0.09 81.89 28.69 0.09 54.59 35.79
1 10 11 12 2 5 0 22 23	Queen Ulabo Charlene Mas LaPraisjah Jol Jadyn Pimenti Yuliyana Valcl Elyssa Colem Ceyenne Mas Kyleigh McGu	G Is G Innson G Iel heva Ian Is Iire	a 2 a 3 a 1 2 a 1 2 0 0 1 1	28:50 32:03 16:58 29:26 07:21 08:58 10:33 10:09	3-7 2-9 2-5 1-7 1-2 2-2 1-3 0-3	0-0 1-4 0-0 0-2 0-0 0-0 0-0 0-0 0-0	1-2 1-2 9-11 1-2 0-0 1-3 3-5 0-2	2 1 2 2 2 0 1	4 0 2 2 1 0 4 3	6 1 4 2 3 2 4 4	1 2 3 3 1 5 2 5	3 3 6 1 2 3 2	7 6 13 3 2 5 5 5 0	0 2 1 0 0 0 0	3 4 5 2 1 2 3	0 2 1 2 0 1 0 0	3 0 0 0 0 0 0 0 0	1 1 1 0 0 1 1	-19 -26 -9 -25 -7 -7 -7 -9 -7	3rd	FG% 3PT% FT% FG% 3PT% FG% 3PT%	2-9 0-1 9-11 4-14 0-2 6-11 5-14 1-3	22.29 0.09 81.89 28.69 0.09 54.59 35.79 33.39
1 10 11 12 2 5 0 22 23 20	Queen Ulabo Charlene Mas LaPraisjah Jol Jadyn Pimenti Yuliyana Valcl Elyssa Colem Ceyenne Mas Kyleigh McGu Chantel Govar	G Is G Innson G Iel heva Ian Is Iire	a 2 a 3 a 1 2 0 0 1 1 0	28:50 32:03 16:58 29:26 07:21 08:58 10:33 10:09 06:53	3-7 2-9 2-5 1-7 1-2 2-2 1-3 0-3 0-1	0-0 1-4 0-0 0-2 0-0 0-0 0-0 0-0 0-0 0-0	1-2 9-11 1-2 0-0 1-3 3-5 0-2 0-0	2 1 2 2 2 0 1 0	4 0 2 1 0 4 3 0	6 1 4 2 3 2 4 4 4 0	1 2 3 3 1 5 2 5 0	3 3 6 6 1 2 3 2 0	7 6 13 3 2 5 5 5 0 0	0 2 1 0 0 0 0 0 0	3 4 5 2 1 2 3 1	0 2 1 2 0 1 0 0 0 0 0	3 0 0 0 0 0 0 0 0 0	1 1 1 0 0 1 1 0	-19 -26 -9 -25 -7 -7 -9 -7 -7 -7	3rd 4th	FG% 3PT% FT% FG% 3PT% FG% 3PT% FT%	2-9 0-1 9-11 4-14 0-2 6-11 5-14 1-3 3-7	22.29 0.09 81.89 28.69 0.09 54.59 35.79 33.39 42.99
1 10 11 12 2 5 0 22 23 20 4	Queen Ulabo Charlene Mas LaPraisjah Jol Jadyn Piment Yuliyana Valci Elyssa Colem Ceyenne Mas Kyleigh McGu Chantel Govai Leslie Hunter	G Is G Innson G Iel heva Ian Is Iire	a 2 a 3 a 1 2 0 0 1 1 0	28:50 32:03 16:58 29:26 07:21 08:58 10:33 10:09	3-7 2-9 2-5 1-7 1-2 2-2 1-3 0-3	0-0 1-4 0-0 0-2 0-0 0-0 0-0 0-0 0-0	1-2 1-2 9-11 1-2 0-0 1-3 3-5 0-2	2 1 2 2 2 0 1 0 0 0	4 0 2 1 0 4 3 0 1	6 1 4 2 3 2 4 4 0 1	1 2 3 3 1 5 2 5	3 3 6 1 2 3 2	7 6 13 3 2 5 5 5 0 0 2	0 2 1 0 0 0 0	3 4 5 2 1 2 3 1 0	0 2 1 2 0 1 0 0	3 0 0 0 0 0 0 0 0	1 1 1 0 0 1 1	-19 -26 -9 -25 -7 -7 -7 -9 -7	3rd 4th	⁴ FG% 3PT% FG% 3PT% FG% 3PT% FG% FT% FG%	2-9 0-1 9-11 4-14 0-2 6-11 5-14 1-3 3-7 15-49	22.29 0.09 81.89 28.69 0.09 54.59 35.79 33.39 42.99 30.69
1 10 11 12 2 5 0 22 23 20 4 Team	Queen Ulabo Charlene Mas LaPraisjah Jol Jadyn Piment Yuliyana Valcl Elyssa Colem Ceyenne Mas Kyleigh McGu Chartel Govar Leslie Hunter	G Is G Innson G Iel heva Ian Is Iire	a 2 a 3 a 1 2 0 0 1 1 0	28:50 32:03 16:58 29:26 07:21 08:58 10:33 10:09 06:53	3-7 2-9 2-5 1-7 1-2 2-2 1-3 0-3 0-1 0-1	0-0 1-4 0-2 0-0 0-0 0-0 0-0 0-0 0-0 0-0	1-2 1-2 9-11 1-2 0-0 1-3 3-5 0-2 0-0 2-4	2 1 2 2 0 1 0 0 3	4 0 2 1 0 4 3 0 1 3	6 1 4 2 3 2 4 4 0 1 6	1 2 3 3 1 5 2 5 0 0	3 3 6 1 2 3 2 0 2	7 6 13 3 2 5 5 0 0 2 0	0 2 1 0 0 0 0 0 0 0 0	3 4 5 2 1 2 3 1 0 1	0 2 1 2 0 1 0 0 0 0 0	3 0 0 0 0 0 0 0 0 0 0	1 1 1 1 0 0 1 1 0 0	-19 -26 -9 -25 -7 -7 -7 -7 -7 -7 3	3rd 4th	FG% 3PT% FG% 3PT% FG% 3PT% FG% 3PT% FG% 3PT%	2-9 0-1 9-11 4-14 0-2 6-11 5-14 1-3 3-7 15-49 2-8	22.29 0.09 81.89 28.69 0.09 54.59 35.79 33.39 42.99 30.69 25.09
1 10 11 12 2 5 0 22 23 20 4	Queen Ulabo Charlene Mas LaPraisjah Jol Jadyn Piment Yuliyana Valcl Elyssa Colem Ceyenne Mas Kyleigh McGu Chartel Govar Leslie Hunter	G Is G Innson G Iel heva Ian Is Iire	a 2 a 3 a 1 2 0 0 1 1 0	28:50 32:03 16:58 29:26 07:21 08:58 10:33 10:09 06:53	3-7 2-9 2-5 1-7 1-2 2-2 1-3 0-3 0-1	0-0 1-4 0-2 0-0 0-0 0-0 0-0 0-0 0-0 0-0	1-2 9-11 1-2 0-0 1-3 3-5 0-2 0-0	2 1 2 2 0 1 0 0 3	4 0 2 1 0 4 3 0 1 3	6 1 4 2 3 2 4 4 0 1 6	1 2 3 3 1 5 2 5 0	3 3 6 1 2 3 2 0 2	7 6 13 3 2 5 5 5 0 0 2	0 2 1 0 0 0 0 0 0 0 0 0 0 0 0 0	3 4 5 2 1 2 3 1 0 1 34	0 2 1 2 0 1 0 0 0 0 0 0	3 0 0 0 0 0 0 0 0 0 0 0 0 0 0 0 0	1 1 1 0 0 1 1 0 0	-19 -26 -9 -25 -7 -7 -7 -7 -7 3 -7 27	3rd 4th	FG% 3PT% FG% 3PT% FG% 3PT% FT% FG% 3PT% FT%	2-9 0-1 9-11 4-14 0-2 6-11 5-14 1-3 3-7 15-49 2-8 18-31	22.29 0.09 81.89 28.69 0.09 54.59 35.79 33.39 42.99 30.69 25.09 58.19
1 10 11 12 2 5 0 22 23 20 4 Team	Queen Ulabo Charlene Mas LaPraisjah Jol Jadyn Piment Yuliyana Valcl Elyssa Colem Ceyenne Mas Kyleigh McGu Chartel Govar Leslie Hunter	G Is G Innson G Iel heva Ian Is Iire	a 2 a 3 a 1 2 0 0 1 1 0	28:50 32:03 16:58 29:26 07:21 08:58 10:33 10:09 06:53	3-7 2-9 2-5 1-7 1-2 2-2 1-3 0-3 0-1 0-1	0-0 1-4 0-2 0-0 0-0 0-0 0-0 0-0 0-0 0-0	1-2 1-2 9-11 1-2 0-0 1-3 3-5 0-2 0-0 2-4	2 1 2 2 0 1 0 0 3	4 0 2 1 0 4 3 0 1 3	6 1 4 2 3 2 4 4 0 1 6	1 2 3 3 1 5 2 5 0 0	3 3 6 1 2 3 2 0 2	7 6 13 3 2 5 5 0 0 2 0	0 2 1 0 0 0 0 0 0 0 0 0 0 0 0 0	3 4 5 2 1 2 3 1 0 1 34	0 2 1 2 0 1 0 0 0 0 0 0	3 0 0 0 0 0 0 0 0 0 0 0 0 0 0 0 0	1 1 1 0 0 1 1 0 0	-19 -26 -9 -25 -7 -7 -7 -7 -7 -7 3	3rd 4th	FG% 3PT% FG% 3PT% FG% 3PT% FT% FG% 3PT% FT%	2-9 0-1 9-11 4-14 0-2 6-11 5-14 1-3 3-7 15-49 2-8	22.29 0.09 81.89 28.69 0.09 54.59 35.79 33.39 42.99 30.69 25.09 58.19
1 10 11 12 2 5 0 22 23 20 4 Team	Queen Ulabo Charlene Mas LaPraisjah Jol Jadyn Piment Yuliyana Valcl Elyssa Colem Ceyenne Mas Kyleigh McGu Chartel Govar Leslie Hunter	G Is G Innson G Iel heva Ian Is Iire	a 2 a 3 a 1 2 0 0 1 1 1 0 0	28:50 32:03 16:58 29:26 07:21 08:58 10:33 10:09 06:53	3-7 2-9 2-5 1-7 1-2 2-2 1-3 0-3 0-1 0-1 15-49	0-0 1-4 0-0 0-2 0-0 0-0 0-0 0-0 0-0 0-0 2-8	1-2 1-2 9-11 1-2 0-0 1-3 3-5 0-2 0-0 2-4 18-31	2 1 2 2 0 1 0 0 3 17	4 0 2 2 1 0 4 3 0 1 3 31	6 1 4 2 3 2 4 4 0 1 6 48	1 2 3 3 1 5 2 5 0 0 28	3 3 6 6 1 2 3 2 0 2 30	7 6 13 3 2 5 5 5 0 0 2 0 2 0 50	0 2 1 0 0 0 0 0 0 0 0 0 0 0 0 0 0 0 0 0	3 4 5 2 1 2 3 1 0 1 34	0 2 1 2 0 1 0 0 0 0 0 0 0 0 0 0	3 0 0 0 0 0 0 0 0 0 0 0 0 0 0 0 0 0 5 7	1 1 1 0 0 1 1 0 0 6 s:: N	-19 -26 -9 -25 -7 -7 -7 -7 -7 3 -7 27	3rd 4th	FG% 3PT% FG% 3PT% FG% 3PT% FT% FG% 3PT% FT%	2-9 0-1 9-11 4-14 0-2 6-11 5-14 1-3 3-7 15-49 2-8 18-31	22.29 0.09 81.89 28.69 0.09 54.59 35.79 33.39 42.99 30.69 25.09 58.19
1 10 11 12 2 5 0 22 23 20 4 Team Total	Queen Ulabo Charlene Mas LaPraisjah Jol Jadyn Piment Yuliyana Valcl Elyssa Colem Ceyenne Mas Kyleigh McGu Chartel Govar Leslie Hunter	G Innson G Iel heva Ian Is Iire In SFA		28:50 32:03 16:58 29:26 07:21 08:58 10:33 10:09 06:53 02:33	3-7 2-9 2-5 1-7 1-2 2-2 1-3 0-3 0-1 0-1 15-49	0-0 1-4 0-0 0-2 0-0 0-0 0-0 0-0 0-0 0-0 0-0 0-0	1-2 1-2 9-11 1-2 0-0 1-3 3-5 0-2 0-0 2-4 18-31 from	2 1 2 2 0 1 0 0 3 17	4 0 2 2 1 0 4 3 0 1 3 31 SFA	6 1 4 2 3 2 4 4 4 0 1 6 48	1 2 3 3 1 5 2 5 0 0 28	3 3 6 6 1 2 3 2 0 2 30	7 6 13 3 2 5 5 5 0 0 2 0 2 0 50	0 2 1 1 0 0 0 0 0 0 0 0 0 0 0 0 0 0 0 0	3 4 5 2 1 2 3 1 0 1 3 4 echn	0 2 1 2 0 1 0 0 0 0 0 0 0 0 0 0 0 0 0 0	3 0 0 0 0 0 0 0 0 0 0 0 0 0 0 0 0 0 0 0	1 1 1 1 0 0 1 1 0 0 1 1 0 0 5 5::N	-19 -26 -9 -25 -7 -7 -7 -7 -7 3 -7 27	3rd 4th	FG% 3PT% FG% 3PT% FG% 3PT% FT% FG% 3PT% FT%	2-9 0-1 9-11 4-14 0-2 6-11 5-14 1-3 3-7 15-49 2-8 18-31	22.29 0.09 81.89 28.69 0.09 54.59 35.79 33.39 42.99 30.69 25.09 58.19
1 10 11 12 2 5 0 22 23 20 4 Fear Fotal	Queen Ulabo Charlene Mas LaPraisjah Jol Jadyn Piment Yuliyana Valci Elyssa Colem Ceyenne Mas Ceyenne Mas Ceyenne Mas Ceyenne Mas Leslie Hunter n Is est lead	G hnson G el heva is ire n SFA 29 (4 th 1:15)	2 3 3 1 2 0 0 0 1 1 1 0 0 0 0 1 1 0 0 0 0 0 0	28:50 32:03 16:58 29:26 07:21 08:58 10:33 10:09 06:53 02:33 UTSA (1 st 9:3	3-7 2-9 2-5 1-7 1-2 2-2 1-3 0-3 0-1 0-1 15-49 9) Tu	0-0 1-4 0-0 0-2 0-0 0-0 0-0 0-0 0-0 0-0	1-2 1-2 9-11 1-2 0-0 1-3 3-5 0-2 0-0 2-4 18-31 from	2 1 2 2 0 1 0 0 3 17	4 0 2 2 1 0 4 3 0 1 3 31 SFA 31	6 1 4 2 3 2 4 4 4 0 1 6 48 UTS	1 2 3 3 1 5 2 5 0 0 28	3 3 6 6 1 2 3 2 0 2 30	7 6 13 3 2 5 5 5 0 0 2 0 2 0 50	0 2 1 0 0 0 0 0 0 0 0 0 0 0 0 0 0 0 0 0	3 4 5 2 1 2 3 1 0 1 3 4 echn	0 2 1 2 0 1 0 0 0 0 0 0 0 0 0 0 0 0 0 0	3 0 0 0 0 0 0 0 0 0 0 0 0 0 0 0 0 0 0 0	1 1 1 1 0 0 1 1 0 0 1 1 0 0 5 5::N	-19 -26 -9 -25 -7 -7 -7 -7 -7 3 -7 27	3rd 4th	FG% 3PT% FG% 3PT% FG% 3PT% FT% FG% 3PT% FT%	2-9 0-1 9-11 4-14 0-2 6-11 5-14 1-3 3-7 15-49 2-8 18-31	22.29 0.09 81.89 28.69 0.09 54.59 35.79 33.39 42.99 30.69 25.09 58.19
1 10 11 12 2 5 0 22 23 20 4 Team Total Bigg Best	Queen Ulabo Charlene Mas LaPraisjah Jol Jadyn Piment Yuliyana Valck Elyssa Colem Ceyenne Mas Kyleigh McGu Chantel Gova Leslie Hunter h Is est lead Scoring Run	G is G hinson G el heva laan is jire n 29 (4 th 1:15) 13(1 st 0:57)	2 3 3 1 2 0 0 0 1 1 1 0 0 0 0 1 1 0 0 0 0 0 0	28:50 32:03 16:58 29:26 07:21 08:58 10:33 10:09 06:53 02:33	3-7 2-9 2-5 1-7 1-2 2-2 1-3 0-3 0-1 0-1 15-49 9) P (9) P (15-49)	0-0 1-4 0-0 0-2 0-0 0-0 0-0 0-0 0-0 0-0 0-0 2-8 2-8 2-8	1-2 1-2 9-11 1-2 0-0 1-3 3-5 0-2 0-0 2-4 18-31 from	2 1 2 2 0 1 0 0 3 17	4 0 2 2 1 0 4 3 0 1 3 31 31 34	6 1 4 2 3 2 4 4 4 0 1 6 48 UTS	1 2 3 3 1 5 2 5 0 0 28	3 3 6 6 1 2 3 2 0 2 30	7 6 13 3 2 5 5 5 0 0 2 0 50 50	0 2 1 1 0 0 0 0 0 0 0 0 0 0 0 0 0 0 0 0	3 4 5 5 2 1 2 3 1 0 1 34 echn Perio nd 3	0 2 1 2 0 1 0 0 0 0 0 0 0 0 0 0 0 0 0 0	3 0 0 0 0 0 0 0 0 0 0 0 0 0 0 0 0 0 0 0	1 1 1 1 0 0 1 1 0 0 0 5 5::N	-19 -26 -9 -25 -7 -7 -7 -7 -7 3 -7 27	3rd 4th	FG% 3PT% FG% 3PT% FG% 3PT% FT% FG% 3PT% FT%	2-9 0-1 9-11 4-14 0-2 6-11 5-14 1-3 3-7 15-49 2-8 18-31	22.29 0.09 81.89 28.69 0.09 54.59 35.79 33.39 42.99 30.69 25.09 58.19
1 10 11 12 2 5 0 22 23 20 4 Team Total Bigg Best .ead	Queen Ulabo Charlene Mas LaPraisjah Jol Jadyn Piment Yuliyana Valci Elyssa Colem Ceyenne Mas Kyleigh McGu Chantel Gova Leslie Hunter n Is Scoring Run Changes	C is C hnson C el heva ian SFA 29 (4 th 1.15) 13(1 ^{s1} 0.57)	2 3 3 1 2 0 0 0 1 1 1 0 0 0 0 1 1 0 0 0 0 0 0	28:50 32:03 16:58 29:26 07:21 08:58 10:33 10:09 06:53 02:33 UTSA (1 st 9:3	3-7 2-9 2-5 1-7 1-2 2-2 1-3 0-3 0-1 0-1 15-49 9) P (9) P (5 6) P (5	0-0 1-4 0-0 0-2 0-0 0-0 0-0 0-0 0-0 0-0 0-0 0-0	1-2 1-2 9-11 1-2 0-0 1-3 3-5 0-2 0-0 2-4 18-31 from rers	2 1 2 2 0 1 0 0 3 17	4 0 2 2 1 0 4 3 0 1 3 31 31 SFA 31 34 12	6 1 4 2 3 2 4 4 0 1 6 48 UTS 6 18 10	1 2 3 3 1 5 2 5 0 0 28	3 3 6 1 2 3 2 0 2 30 Pe	7 6 13 3 2 5 5 5 0 0 2 0 50 50	0 2 1 1 0 0 0 0 0 0 0 0 0 0 0 0 0 0 0 0	3 4 5 5 2 1 2 3 1 0 1 34 echn 34 9 erio	0 2 1 2 0 1 0 0 0 0 0 0 0 0 6 ical d Scored 44	3 0 0 0 0 0 0 0 0 0 0 0 0 0 0 0 0 0 0 0	1 1 1 1 0 0 1 1 0 0 0 5 5::N	-19 -26 -9 -25 -7 -7 -7 -7 -7 3 -7 27	3rd 4th	FG% 3PT% FG% 3PT% FG% 3PT% FT% FG% 3PT% FT%	2-9 0-1 9-11 4-14 0-2 6-11 5-14 1-3 3-7 15-49 2-8 18-31	22.2% 0.0% 81.8% 28.6% 0.0% 54.5% 35.7% 33.3% 42.9% 30.6% 25.0% 58.1%
1 10 11 12 2 5 0 22 23 20 4 Team Total Bigg Best Lead Time	Queen Ulabo Charlene Mas LaPraisjah Jol Jadyn Piment Yuliyana Valck Elyssa Colem Ceyenne Mas Kyleigh McGu Chantel Gova Leslie Hunter h Is est lead Scoring Run	G is G hinson G el heva laan is jire n 29 (4 th 1:15) 13(1 st 0:57)	2 3 3 1 2 0 0 1 1 0 0 1 1 0 0 0 1 1 0 0 0 0 1 1 0 0 0 0 0 1 1 0	28:50 32:03 16:58 29:26 07:21 08:58 10:33 10:09 06:53 02:33 UTSA (1 st 9:3	3.7 2.9 2.5 1.7 1.2 2.2 1.3 0.3 0.1 0.1 15-49 9 (6) P (P (P (P (P (P (P (P (0-0 1-4 0-0 0-2 0-0 0-0 0-0 0-0 0-0 0-0 0-0 0-0	1-2 1-2 9-11 1-2 0-0 1-3 3-5 0-2 0-0 2-4 18-31 from	2 1 2 2 0 1 0 0 3 17	4 0 2 2 1 0 4 3 0 1 3 31 31 34	6 1 4 2 3 2 4 4 4 0 1 6 48 UTS	1 2 3 3 1 5 2 5 0 0 28	3 3 6 1 2 3 2 0 2 30 Pe	7 6 13 2 5 5 5 0 0 2 0 50 50	0 2 1 1 0 0 0 0 0 0 0 0 0 0 0 0 0 0 0 0	3 4 5 5 2 1 2 3 1 0 1 3 4 echn 3 4 6 1	0 2 1 2 0 1 0 0 0 0 0 0 0 0 6 ical d Scored 44	3 0 0 0 0 0 0 0 0 0 0 0 0 0 0 0 0 0 0 0	1 1 1 0 0 1 1 0 0 0 5 5 ::N 9 7	-19 -26 -9 -25 -7 -7 -7 -7 -7 3 -7 27	3rd 4th	FG% 3PT% FG% 3PT% FG% 3PT% FT% FG% 3PT% FT%	2-9 0-1 9-11 4-14 0-2 6-11 5-14 1-3 3-7 15-49 2-8 18-31	22.29 0.09 81.89 28.69 0.09 54.59 35.79 33.39 42.99 30.69 25.09 58.19

UTSA at Abilene Christian - 11/13/21

	- 53			Rec	ord: 0	-2																	
					FG	3P	FT		bou		Fo	uls	ΤР	AS	то	ST	Blo		+/-		Shootin	ng By P	eriod
NO.	Name			Min	M-A	M-A	M-A	OR	DR	тот	PF	FD	IP	AS	10	51	BS	BA	+/-	1 st	FG%	5-16	31.3%
23	Kyleigh McGu	Jire	F	11:47	0-2	0-0	0-2	1	0	1	1	1	0	0	1	0	0	0	-19		3PT%	0-4	0.0%
3	Elena Blandin	g	С	18:17	3-6	0-1	0-0	3	4	7	3	4	6	0	4	2	0	0	-12		FT%	1-3	33.3%
2	Jadyn Piment	el	G	27:32	3-10	1-6	0-0	1	2	3	4	1	7	4	3	4	0	1	-4	2nd	FG%	3-19	15.8%
11	Charlene Mas	iS	G	13:59	0-6	0-1	0-0	0	1	1	5	0	0	0	2	0	0	0	-3		3PT%	0-6	0.0%
12	LaPraisjah Jo	hnson	G	36:02	4-11	2-3	3-6	0	1	1	2	3	13	3	1	1	0	1	-15		FT%	1-4	25%
5	Yuliyana Valc			15:32	1-5	0-0	0-0	1	4	5	4	1	2	0	0	0	0	0	-10	3rd	FG%	4-15	26.7%
1	Hailey Atwood	ł		29:18	1-8	0-5	1-4	2	3	5	1	3	3	0	4	3	1	0	-12		3PT%	0-2	0.0%
10	Queen Ulabo			18:58	4-8	0-0	4-5	7	3	10	3	4	12	2	2	1	0	1	3		FT%	0-2	0%
0	Elyssa Colem	an		09:44	3-6	0-1	2-4	2	3	5	2	3	8	0	1	0	0	1	1	4th	FG%	8-17	47.1%
13	Emilie Baek			09:18	1-3	0-1	0-0	0	0	0	2	0	2	1	0	0	1	0	-11		3PT%	3-6	50.0%
22	Ceyenne Mas	iS		04:54	0-1	0-0	0-0	0	0	0	2	0	0	0	0	0	1	0	-9		FT%	8-12	66.7%
	Ndeye Ciss			04:39	0-1	0-0	0-0	1	2	3	1	0	0	0	0	0	0	0	-4	GN	IFG%	20-67	29.9%
Tear	n							1	2	3			0		0						3PT%	3-18	16.7%
Tota	ls				20-67	3-18	10-21	19	25	44	30	20	53	10	18	11	3	4	-19		FT%	10-21	47.6%
														Te	chn	ical	Foul	s::N	ONE		Dead	Ball Reb	unds: 6, 0
Abile	ne Christian - 7	2		Rec	ord: 2	-0																	
					FG	3P	FT			nds		uls	ΤР	AS	то	ST		ocks	+/-			ng By P	
	Name			Min	M-A	M-A	M-A		DR		PF	FD				۰.	BS	BA		1 st	FG%	4-13	30.8%
23	Sarah Griswo			17:29	4-7	0-1	0-0	0	1	1	0	4	8	0	0	1	2	0	6		3PT%	0-6	0.0%
00	Kamryn Mraz			32:06	0-2	0-1	4-6	0	1	1	2	4	4	3	2	0	0	1	14		FT%	8-11	72.7%
3	Bella Earle			25:01	1-5	0-2	3-4	2	5	7	1	4	5	2	6	0	0	0	8	2 nd	FG%	7-12	58.3%
13	Paige Embors			13:16	1-2	1-2	0-0	0	1	1	1	1	3	1	1	1	0	0	3		3PT%	0-2	0.0%
22	Tatum Barber			25:53	4-10	1-3	4-4	1	3	4	3	4	13	4	1	3	0	0	14		FT%	5-6	83.3%
10	Taylor Morga	ı		10:43	2-6	1-4	2-2	0	5	5	0	1	7	0	2	0	0	1	13	3rd	FG%	6-15	40.0%
31	Madi Miller			28:11	3-6	2-3	3-6	2	4	6	3	5	11	5	3	2	0	1	9		3PT%	2-5	40.0%
1	Katie Horyna			02:36	0-0	0-0	0-0	0	0	0	0	0	0	0	0	0	0	0	-4		FT%	4-6	66.7%
4	Emma Middle			20:33	4-8	0-0	5-6	2	3	5	5	3	13	1	1	0	2	0	17	4 th	FG%	5-12	41.7%
20	Jamie Bonnar			16:58	2-5	0-2	2-3	1	3	4	1	2	6	1	1	1	0	0	4		3PT%	3-5	60.0%
	Nykale Crame			05:16	1-1	0-0	0-1	0	1	1	2	1	2	0	0	0	0	0	15		FT%	6-9	66.7%
21	Niyah Johnso			01:24	0-0	0-0	0-0	0	0	0	2	1	0	0	2	0	0	0	-3	GN	IFG%	22-52	42.3%
11	Alexis Babine	aux		00:34	0-0	0-0	0-0	0	1	1	0	0	0	0	0	0	0	0	-1		3PT%	5-18	27.8%
Tear								2	5	7			0		0						FT%	23-32	71.9%
Tota	ls				22-52	5-18	23-32	10	33	43	20	30	72	17	19	8	4	3	19		Dead	Ball Reb	unds: 4, 0
														Τe	chn	ical	Fou	s::N	ONE				
				ACU		oints	from	hu	TSA	AC													
		UTSA						U	134	AC		Pel	rioa	by P	erio								
Bigg	jest lead	UTSA 3 (1 st 3:03)		(4 th 8:2		urnov	ore		15	12				. le									
		3 (1 st 3:03)	33 ((4 th 8:2	4) T	urnov aint	ers	-	15 24	12				st 2r	-	-							
Best	Scoring Run		33 (15()		4) T 3) P	aint			24	30		UTS	1		-	r d 4 1 3 2		i3					
Best Leac	Scoring Run Changes	3 (1 st 3:03)	33 (15() 2	(4 th 8:2	4) T 3) P S	aint econc	Chance	e	24 12	30 8	1		1 5A 1	1 7	7 8	3 2	7 5	i3					
Best Lead Time	Scoring Run	3 (1 st 3:03)	33 (15() 2 4	(4 th 8:2	4) T 3) P S	aint	Chance	e	24	30	!	UTS AC	1 5A 1	-	7 8	-	7 5						

UTSA vs Texas State - 11/18/21

St TO ST ns n.4 +/- -/- <th -="" -<="" th="" tr<=""><th>By Period 518 44.4% 517 50.0% 24 50% 559 55.5% 24 50.0% 514 35.7% 524 50.0% 54 55.6% 54 50.0% 514 35.7% 52 50% 54 50% 50 70% 51 49.0% 52 45.0% 52 45.0% 7:26 65.4% III Rebourds: S.</th></th>	<th>By Period 518 44.4% 517 50.0% 24 50% 559 55.5% 24 50.0% 514 35.7% 524 50.0% 54 55.6% 54 50.0% 514 35.7% 52 50% 54 50% 50 70% 51 49.0% 52 45.0% 52 45.0% 7:26 65.4% III Rebourds: S.</th>	By Period 518 44.4% 517 50.0% 24 50% 559 55.5% 24 50.0% 514 35.7% 524 50.0% 54 55.6% 54 50.0% 514 35.7% 52 50% 54 50% 50 70% 51 49.0% 52 45.0% 52 45.0% 7:26 65.4% III Rebourds: S.
1 3 2 0 1 15 3PT% 5 1 1 1 0 2 PT% 5 PT% 5 3 2 0 0 0 15 2 PT% 3 2 0 0 18 2 PT% 1 3 2 0 0 18 2 PT% 1 1 0 0 14 3 PT% 1 1 0 0 0 11 1 0 0 0 11 1 1 0 0 0 14 3 PT% 1 1 0 0 0 1 3 PT% 1 3 PT% 1 3 PT% 1 PT% 1 PT% 3 PT%	5-10 50.0% 2-4 50% 5-9 55.6% 2-4 50.0% 0-14 71.4% 2-6 33.3% 3-6 50% 7-10 70.0% 0-0 0.0% 2-2 100% 5-51 49.0% 3-6 50% 7-10 70.6% 7-10 70.0% 0-0 0.0% 2-2 100% 3-551 49.0% 3-20 45.0% 7-26 65.4%	
1 1 1 0 2 FT% 2 effect FT% 3 2 0 0 1 3 STF% 2 effect FT% 1 STF% 2 STF% 2 STF% 3 STF% 2 STF% 2 STF% 2 STF% 2 STF% 3 3 STF% 3 STF% 3 STF% 3 STF% 3 3 STF% 3 3 STF% 3 3 3 3 3 3 3 3 3 3 3<	2-4 50% 5-9 55.6% 2-4 50.0% 0-14 71.4% 5-14 35.7% 2-6 33.3% 3-6 50% 7-10 70.0% 0-0 0.0% 2-2 100% 5-51 49.0% 3-20 45.0% 7-26 65.4%	
8 3 6 0 0 1 3 2 0 0 1 3PTK, 2 3 2 0 0 1 3PTK, 2 3 2 0 0 1 3PTK, 2 1 0 0 2 6 3PTK, 2 0 3 0 0 1 3PTK, 2 1 2 0 0 9 4 1 2 0 0 4 1 2 0 0 4 1 2 0 0 4 1 1 1 4 1 0 0 0 4 1 18 16 9 1 3 14 18 16 9 1 3 14 18 16 9 1 3 14 19 1 1 1 1	5-9 55.6% 2-4 50.0% 0-14 71.4% 5-14 35.7% 2-6 33.3% 3-6 50% 7-10 70.0% 0-0 0.0% 2-2 100% 5-51 49.0% 3-20 45.0% 7-26 65.4%	
3 2 0 0 1 3 2 1 3 2 1 3 2 1 3 2 1	24 50.0% 0-14 71.4% 5-14 35.7% 2-6 33.3% 3-6 50% 7-10 70.0% 0-0 0.0% 2-2 100% 5-51 49.0% 9-20 45.0% 7-26 65.4%	
3 2 0 0 0 8 1 0 0 0 1 8 3r/h, 2 1 2 0 0 1 1 3r/h, 2 5 1 2 0 0 0 1 1 57/h, 2 0 0 0 0 1 4 7 6 18 16 0 1 14 7 7 7 0 3 1 3 14 7	0-14 71.4% 5-14 35.7% 2-6 33.3% 3-6 50% 7-10 70.0% 0-0 0.0% 2-2 100% 5-51 49.0% 3-20 45.0% 7-26 65.4%	
1 0 0 2 6 0 3 0 0 1 3PT% 3PT% 1 2 0 0 0 9 FT% 3PT% 0 0 0 0 4 4 APT% 3PT% 18 16 9 1 3 14 APT% 3PT% 4 Technical Fouls:NONE FG% 5 APT% 3PT% 5 FT% 1 4S To ST Blocks ++ 5 Shoting 3PT% 0 5 2 1 6 6 3PT% 5	5-14 35.7% 2-6 33.3% 3-6 50% 7-10 70.0% 0-0 0.0% 2-2 100% 5-51 49.0% 3-20 45.0% 7-26 65.4%	
0 3 0 0 0 0 11 1 2 0 0 0 1 11 1 2 0 0 0 0 4 1 3 15 9 1 3 14 Technical Fouls:NONE M G% 2 1 6 7 % 1 6 7 % 1 7	2-6 33.3% 3-6 50% 7-10 70.0% 0-0 0.0% 2-2 100% 5-51 49.0% 3-20 45.0% 7-26 65.4%	
1 2 0 0 9 1 2 0 0 9 0 0 0 0 4 1 7 1 1 1 1 16 9 1 3 14 7 7 7 7 7 7 18 16 9 1 3 14 7 7 7 7 7 7 10 15 7 10 7 7 10 14 7 7 7 7 12 14 7 7 7 7 10 14 7 7 7 7 7 11 14 14 14 14 14 14 14 11 14 14 14 14 14 14 14 14 14 14 14 14 14 14	3-6 50% 7-10 70.0% 0-0 0.0% 2-2 100% 5-51 49.0% 9-20 45.0% 7-26 65.4%	
0 0 0 0 4 4 Free, 7 3 7 3 7 3 7 4 4 Free, 7 3 7 4 4 7 6 4 7 5 7 5 7 3 1 4 7 5 7 <td< td=""><td>7-10 70.0% 0-0 0.0% 2-2 100% 5-51 49.0% 3-20 45.0% 7-26 65.4%</td></td<>	7-10 70.0% 0-0 0.0% 2-2 100% 5-51 49.0% 3-20 45.0% 7-26 65.4%	
0 1 4 6 6 7 5 7 6 7 7 6 7 7 7 7 7 7 7	0-0 0.0% 2-2 100% 5-51 49.0% 9-20 45.0% 7-26 65.4%	
18 16 9 1 3 14 Technical Fouls::NONE GM F0% 2 3PT% 2 M F0% 2 3PT% 2 3PT% 2 M F0% 1 1 0 5 2 1 0 6 3PT%	2-2 100% 5-51 49.0% 3-20 45.0% 7-26 65.4%	
Technical Fouls::NONE GM FG% 2 3PT% 2 SPT% 1 To Bead Bai VS TO ST Blocks #/r 0 5 2 0 5 2 0 5 2	5-51 49.0% 9-20 45.0% 7-26 65.4%	
AS TO ST Blocks +/- 0 5 2 1 0 6	9-20 45.0% 7-26 65.4%	
Blocks +/- 0 5 2 1 0 6	7-26 65.4%	
Bis Bis Bis Fill Bis Bis <td></td>		
AS TO ST Blocks BS BA +/- 0 5 2 1 0 -6 Shooting 1 st FG% 6 3PT%	I Rebounds: 5,	
AS TO ST BS BA +/- 0 5 2 1 0 -6 3PT%		
AS TO ST BS BA +/- 0 5 2 1 0 -6 3PT%	By Doriod	
0 5 2 1 0 -6 3PT%	5-14 42.9%	
	1-4 42.9%	
	1-4 23.07 5-6 83.39	
	5-0 63.37 5-9 55.69	
	1-2 50.0%	
	8-8 100%	
3.10.0	5-14 35.79	
	0-5 0.0%	
	1-1 100%	
	5-14 35.7%	
3P1%	2-3 66.7%	
	2-4 50%	
	1-51 41.2%	
3P176 4	4-14 28.6%	
13 30 8 3 1 -14 FT% 1	6-19 84.2%	
	II Rebounds: 1,	
Technical Fouls::NONE Dead Bal		
by Period Scoring		
by Period Scoring		
y Period Scoring t 2nd 3rd 4th TOT		
2 3 4 3 0 1 0 2 1 0 2 2 0 2 0 2 0 5 2 1 1 13 30	0 1 1-15 FT% 1 0 0 0 9 gd FG% 5 0 1 0 11 397% 1 0 0 0 1 397% 1 0 0 0 2 FT% 1 0 0 0 1 4th FG% 5 0 0 0 8 ST% 1 0 0 0 8 ST% 1 0 0 0 8 ST% 1 0 0 0 9 GM FG% 2 0 0 0 9 GM FG% 2 1 8 3 1 -14 FT%	

UTSA vs UIW - 11/21/21

_	nate Word - 60		ne	cord: 1-				_		-					_			_	_		-	
				FG	3P	FT		bou		Fo		ΤР	AS	то	ST		cks	+/-			ng By Pe	
	Name		Min	M-A	M-A	M-A	OR		тот		FD				-	BS	BA			FG%	4-15	26.7%
13	Chloe Storer	F		0-1	0-0	0-0	1	0	1	2	0	0	0	1	0	0	0	-1		3PT%	1-3	33.39
15	Starr Omozee			1-4	0-1	2-2	1	3	4	4	2	4	3	4	1	0	0	-9		FT%	0-0	09
3	Jaaucklyn Mo			4-14	3-8	0-0	0	3	3	4	1	11	1	1	0	0	2	0	2nd	FG%	4-14	28.69
4	Destiny Jenki			7-17	5-12	2-2	0	1	1	3	4	21	1	3	7	0	1	-5		3PT%	0-4	0.0%
10	Destiny Terre	ll G		3-10	0-1	2-4	2	4	6	3	2	8	5	1	2	2	2	-2		FT%	6-9	66.7%
32	Tiana Gardne	r	23:54	3-10	0-0	2-5	4	2	6	3	4	8	3	3	1	0	1	-2	3rd	FG%	6-13	46.29
14	Brenna Perez		08:33	2-3	0-0	0-0	1	0	1	3	1	4	1	1	0	0	0	1	-	3PT%	2-3	66.7%
12	Ariel Williams		06:03	0-0	0-0	0-0	0	0	0	0	0	0	0	0	0	0	0	3		FT%	2-4	50%
2	Arielle Adams		08:56	2-4	0-1	0-0	0	2	2	0	0	4	0	0	0	0	0	-6	ath	FG%	8-22	36.49
35	Jamie Means		04:59	0-0	0-0	0-0	1	1	2	1	1	0	1	0	0	1	0	0	~	3PT%	5-13	38.5%
11	Myra Bell		04:43	0-0	0-0	0-0	0	0	0	0	0	0	0	1	0	0	0	-5		FT%	0-0	09
1	Kamryn Gibse	on	03:54	0-1	0-0	0-0	0	0	0	1	0	0	0	1	0	0	0	-4	GM	FG%	22-64	34.49
Tear	n						4	3	7			0		0					GIM	3PT%	8-23	34.47
Tota	le			22-64	8-23	8-13	14	19	33	24	15	60	15	16	11	3	6	-6		FT%	8-13	61.5%
. 010				22.01	0.20	0.0		10	00	2.4	10	00					Is::N		L	,.	Ball Rebo	
													10	scnn	icai	FOU	SIN	JINE		Dead	sail nebc	unds: 1,
JTSA	- 66		Re	cord: 1-			-			1-		-	-	-	-	i sere		-	-			
				FG	3P	FT			unds		uls	ΤР	AS	то	ST		ocks	+/-			ng By Pe	
	Name		Min	M-A	M-A	M-A		DR			FD		-	-	-	BS	BA			FG%	5-15	33.39
0	Elyssa Colem			6-10	0-2	2-5	6	6	12	2	3	14	0	1	0	2	0	3		3PT%	0-3	0.09
2	Jadyn Piment			3-6	1-2	0-0	0	1	1	2	3	7	3	8	1	0	0	17		FT%	3-3	1009
10	Queen Ulabo	G		2-7	0-0	4-4	2	6	8	2	6	8	0	3	0	2	2	7	2nd	FG%	6-13	46.29
11	Charlene Mas			4-12	1-4	5-6	0	3	3	2	3	14	4	0	0	0	0	6		3PT%	1-4	25.09
12	LaPraisjah Jol			2-4	0-0	10-10	2	3	5	2	6	14	1	4	1	1	1	-6		FT%	5-6	83.39
1	Hailey Atwood	i	20:59	1-8	0-3	0-0	0	2	2	2	0	2	0	1	0	0	0	-3	3rd	FG%	7-14	50.09
45	Ndeye Ciss		12:08	0-0	0-0	0-0	0	2	2	2	0	0	0	2	0	1	0	-7	-	3PT%	1-3	33.39
3	Elena Blanding	g	06:34	2-2	0-0	1-2	1	2	3	0	1	5	0	0	0	0	0	5		FT%	3-6	50%
13	Emilie Baek		06:47	0-0	0-0	0-0	0	0	0	0	1	0	0	0	0	0	0	5	ath	FG%	3-8	37.5%
22	Ceyenne Mas	S	02:02	0-0	0-0	0-0	0	1	1	1	1	0	0	1	0	0	0	-4	~	3PT%	0-1	0.09
5	Yuliyana Valc	heva	09:42	1-1	0-0	0-0	0	1	1	0	0	2	1	0	0	0	0	6		FT%	11-12	91.7%
4	Leslie Hunter		00:15	0-0	0-0	0-0	0	1	1	0	0	0	0	0	0	0	0	1	GM	FG%	21-50	42.0%
							1	4	5			0		1				-	Ciw	3PT%	2-11	18.2%
Tear	n																					10.2
				21-50	2-11	22-27			44	15	24	66	q	21	2	6	3	6		FT%	22.27	81.5%
Tear Tota				21-50	2-11	22-27	12		44	15	24	66	9	21	2	6	3	6	L	FT%	22-27	81.5%
					2-11	22-27			44	15	24	66					3 Is::N				22-27 Ball Rebo	
Tota	lls	UIW	UTS	•	1 1			32					Te	echn	ical	Fou	ls::N		L			
Tota		UIW 0 (1 st 10:00) 1		A [Points	s from		32 UIV	V UT	SA			Te od by	Per	ical iod :	Fou	ing					
Tota Bigg	ıls gest lead	0 (1 st 10:00) 1	11 (2 nd 6	A 6:03)	Points Turno	s from		32 UIV 20	V UT	SA			Te od by	Per	ical iod :	Fou	ing					
Tota Bigg Best	lls gest lead t Scoring Run	0 (1 st 10:00) 1 7(4 th 3:31)	11 (2 nd 6 9(2 nd 6	A 6:03) :03)	Points Turno Paint	s from vers	12	32 UIV 20 20	V UT	'SA 7	P		Te od by	Per	ical iod :	Fou	ing					
Tota Bigg Best Lead	ls gest lead t Scoring Run d Changes	0 (1 st 10:00) 1 7(4 th 3:31) 0	9(2 nd 6	A 6:03) :03)	Points Turno Paint Secon	s from wers nd Cha	12	32 UIV 20 20 7	V UT	SA 7 80 4	P	Perio	Te od by 1st	Per 2nd	ical iod : 3rd	Fou Scor 4th	ing TOT					
Tota Bigg Best Lead Time	lls gest lead t Scoring Run	0 (1 st 10:00) 1 7(4 th 3:31)	9(2 nd 6	A 6:03) :03)	Points Turno Paint	s from wers nd Chai Breaks	12	32 UIV 20 20	V UT	'SA 7	P	Perio	Te d by 1st 9	Per 2nd	ical iod : 3rd	Fou Scor 4th	ing TOT					

UTSA at Minnesota - 11/28/21

11.3M	- 52		Re	cord: 1-															_			
				FG	3P	FT		bou		Fo		ΤР	AS	то	ST	Blo		+/-			ng By Pe	
NO.	Name		Min	M-A	M-A	M-A	OR	DR	тот	PF	FD		AB	10	31	BS	BA		1 st	FG%	3-20	15.0
0	Elyssa Colema			3-11	0-0	2-3	3	1	4	2	3	8	0	0	1	0	1	-3		3PT%	0-1	0.0
2	Jadyn Pimentel			3-11	0-2	2-2	1	3	4	3	1	8	1	2	з	0	0	-22		FT%	5-6	83.3
10	Queen Ulabo	G	27:38	2-4	0-0	2-3	1	5	6	4	3	6	1	4	2	0	0	-11	2 nd	FG%	3-12	25.0
11	Charlene Mass			2-9	0-0	0-0	1	2	3	4	0	4	3	1	2	0	0	-27		3PT%	0-0	0.0
12	LaPraisjah Johr	nson G	31:41	3-11	0-0	9-10	1	8	9	3	5	15	2	6	1	0	2	-8		FT%	1-2	50
1	Hailey Atwood		18:14	0-2	0-0	0-0	0	2	2	2	0	0	0	1	0	1	0	-12	3rd	FG%	5-11	45.5
5	Yuliyana Valche	eva	14:48	3-5	0-0	1-2	1	1	2	2	1	7	0	1	0	0	0	-7	-	3PT%	0-0	0.0
22	Ceyenne Mass		03:01	0-3	0-1	0-0	1	0	1	0	0	0	0	0	0	0	0	-8		FT%	7-9	77.8
3	Elena Blanding		10:28	0-1	0-0	2-2	2	1	3	1	2	2	0	3	0	0	0	-19	ath	EG%	6-16	37.5
45	Ndeye Ciss		08:30	1-2	0-0	0-0	0	0	0	1	0	2	0	0	0	0	0	-11		3PT%	0-2	0.0
4	Leslie Hunter		06:54	0-0	0-0	0-0	0	0	0	2	0	0	0	0	0	0	0	-10		FT%	5-5	100
24	Kennedy Harrel		02:12	0-0	0-0	0-0	0	0	0	0	0	0	0	0	0	0	0	-7	~	FG%	17-59	28.8
Tear					-		6	2	8			0		2		-			GW	3PT%	0-3	20.0
Tota				17-59	0-3	18-22	17	25	42	24	15	52	7	20	9	1	3	-29		5P1%	18-22	81.8
1010					00	10 LL	.,	20	-12	2.4	10							ONE	L		Ball Rebo	
	esota - 81			cord: 6-									. '	ecnr	ncai	rou	ISTIN	ONE		Dead	ball Nebc	Junds: 2
ainne	esota - 81		не	FG	3 3P	FT				-		-	-	1				_			ng By Pe	
	Name		Min	FG M-A		FI M-A			Inds	PF	FD	ΤР	AS	то	ST	BIC	RA	+/-	-	FG%	7-16	43.8
		_			M-A									-					1 st			
30	Kadiatou Sissol			0-4	0-1	2-2	3		3	2	1	2	3	5	0	0	0	10		3PT%	3-7	42.9
35	Bailey Helgren	С		0-0	0-0	0-0	1	1	2	2	0	0	0	1	0	1	0	-1		FT%	3-3	100
3	Deja Winters	G		1-3	0-1	0-0	0		5	0	0	2	0	1	2	1	1	6	2 nd	FG%	7-19	36.8
4	Jasmine Powel	I G	26:42	6-13	4-7	7-7	1	5	6	1	6	23	8	1	1	0	0	29		3PT%	2-7	28.6
14	Sara Scalia	G		2-10	0-3	0-0	0		2	1	1	4	0	0	0	0	0	13		FT%	5-6	83.3
15	Kayla Mershon		04:54	0-2	0-1	0-0	0	0	0	0	0	0	Ő	0	0	0	0	-2	3 rd	FT% FG%	5-6 6-17	
15 54	Kayla Mershon Alanna Micheau		04:54 15:43	0-2 2-4	0-1 0-0	0-0 2-3	0	0	0 4	0 3	0	0	0	0	0 3	0	0	-2 -1	3 rd			35.3
15 54 1	Kayla Mershon Alanna Micheau Alexia Smith	цх	04:54 15:43 22:30	0-2 2-4 5-7	0-1 0-0 1-1	0-0 2-3 3-5	023	0 2 1	0 4 4	0 3 1	034	0 6 14	0 0 2	002	0 3 2	0 0 0	0 0 0	-2 -1 15	3 rd	FG%	6-17	35.3 28.6
15 54 1 13	Kayla Mershon Alanna Micheau Alexia Smith Gadiva Hubbard	цх d	04:54 15:43 22:30 14:59	0-2 2-4 5-7 3-6	0-1 0-0 1-1 3-6	0-0 2-3 3-5 0-0	0 2 3 0	0 2 1 0	0 4 4 0	0 3 1 0	0 3 4 1	0 6 14 9	0 0 2 3	0 0 2 0	0 3 2 1	0 0 0 0	0 0 0 0 0	-2 -1 15 29	Ŭ	FG% 3PT%	6-17 2-7	35.3 28.6 85.7
15 54 1 13 12	Kayla Mershon Alanna Micheau Alexia Smith Gadiva Hubbard Laura Bagwell H	ux d Katalinich	04:54 15:43 22:30 14:59 13:14	0-2 2-4 5-7 3-6 2-4	0-1 0-0 1-1 3-6 0-0	0-0 2-3 3-5 0-0 2-2	0 2 3 0 2	0 2 1 0 2	0 4 4 0 4	0 3 1 0	0 3 4 1	0 6 14 9 6	0 0 2 3 1	0 0 2 0 0	0 3 2 1	0 0 0 0	0 0 0 0 0 0 0	-2 -1 15 29 25	Ŭ	FG% 3PT% FT%	6-17 2-7 6-7	35.3 28.6 85.7 41.7
15 54 1 13 12 25	Kayla Mershon Alanna Micheau Alexia Smith Gadiva Hubbarn Laura Bagwell H Klarke Sconiers	ux d Katalinich	04:54 15:43 22:30 14:59 13:14 12:06	0-2 2-4 5-7 3-6 2-4 2-3	0-1 0-0 1-1 3-6 0-0 0-0	0-0 2-3 3-5 0-0 2-2 0-0	0 2 3 0 2 0	0 2 1 0 2 2 2 2	0 4 4 0 4 2	0 3 1 0 1 2	0 3 4 1 1 0	0 6 14 9 6 4	0 0 2 3 1 0	0 0 2 0 0 0	0 3 2 1 1 0	0 0 0 0 0 1	0 0 0 0 0 0 0 0 0 0 0	-2 -1 15 29 25 24	Ŭ	FG% 3PT% FT% FG%	6-17 2-7 6-7 5-12	35.3 28.6 85.7 41.7 40.0
15 54 1 13 12 25 43	Kayla Mershon Alanna Micheau Alexia Smith Gadiva Hubbare Laura Bagwell H Klarke Sconiers Grace Cummin	d Katalinich S	04:54 15:43 22:30 14:59 13:14 12:06 05:50	0-2 2-4 5-7 3-6 2-4 2-3 0-1	0-1 0-0 1-1 3-6 0-0 0-0 0-1	0-0 2-3 3-5 0-0 2-2 0-0 0-0 0-0	0 2 3 0 2 0 1	0 2 1 0 2 2 2 2 2	0 4 4 0 4 2 3	0 3 1 0 1 2 1	0 3 4 1 1 0 0	0 6 14 9 6 4 0	0 0 2 3 1 0 0	0 0 2 0 0 0 0 0	0 3 2 1 1 0 0	0 0 0 0 1	0 0 0 0 0 0 0 0 0 0 0 0 0 0	-2 -1 15 29 25	4 th	FG% 3PT% FT% FG% 3PT%	6-17 2-7 6-7 5-12 2-5	35.3 28.6 85.7 41.7 40.0 57.1
15 54 1 13 12 25	Kayla Mershon Alanna Micheau Alexia Smith Gadiva Hubbarn Laura Bagwell H Klarke Sconiers	d Katalinich S	04:54 15:43 22:30 14:59 13:14 12:06	0-2 2-4 5-7 3-6 2-4 2-3	0-1 0-0 1-1 3-6 0-0 0-0	0-0 2-3 3-5 0-0 2-2 0-0	0 2 3 0 2 0	0 2 1 0 2 2 2 2 2	0 4 4 0 4 2	0 3 1 0 1 2 1 0	0 3 4 1 1 0	0 6 14 9 6 4 0 5	0 2 3 1 0 0 1	0 0 2 0 0 0	0 3 2 1 1 0 0 0	0 0 0 0 1 0 0	0 0 0 0 0 0 0 0 0 0 0	-2 -1 15 29 25 24	4 th	FG% 3PT% FT% FG% 3PT% FT%	6-17 2-7 6-7 5-12 2-5 8-14	35.3 28.6 85.7 41.7 40.0 57.1 39.1
15 54 1 13 12 25 43	Kayla Mershon Alanna Micheau Alexia Smith Gadiva Hubbare Laura Bagwell H Klarke Sconiers Grace Cummin	d Katalinich s Ig le	04:54 15:43 22:30 14:59 13:14 12:06 05:50	0-2 2-4 5-7 3-6 2-4 2-3 0-1	0-1 0-0 1-1 3-6 0-0 0-0 0-1	0-0 2-3 3-5 0-0 2-2 0-0 0-0 0-0	0 2 3 0 2 0 1	0 2 1 0 2 2 2 2 2 2 2	0 4 4 0 4 2 3	0 3 1 0 1 2 1	0 3 4 1 1 0 0 4 1	0 6 14 9 6 4 0 5 1	0 0 2 3 1 0 0	0 0 2 0 0 0 0 0	0 3 2 1 1 0 0	0 0 0 0 1	0 0 0 0 0 0 0 0 0 0 0 0 0 0	-2 -1 15 29 25 24 5	4 th	FG% 3PT% FT% FG% 3PT% FT% FG%	6-17 2-7 6-7 5-12 2-5 8-14 25-64	35.3 28.6 85.7 41.7 40.0 57.1 39.1 34.6
15 54 1 13 12 25 43 21	Kayla Mershon Alanna Micheau Alexia Smith Gadiva Hubbari Laura Bagwell H Klarke Sconiers Grace Cummin Caroline Strand	d Katalinich s Ig le	04:54 15:43 22:30 14:59 13:14 12:06 05:50 13:33	0-2 2-4 5-7 3-6 2-4 2-3 0-1 1-4	0-1 0-0 1-1 3-6 0-0 0-0 0-0 0-1 0-2	0-0 2-3 3-5 0-0 2-2 0-0 0-0 3-5	0 2 3 0 2 0 1	0 2 1 0 2 2 2 2 2 0	0 4 4 0 4 2 3 2	0 3 1 0 1 2 1 0	0 3 4 1 1 0 0 4	0 6 14 9 6 4 0 5	0 2 3 1 0 0 1	0 0 2 0 0 0 0 0 1	0 3 2 1 1 0 0 0	0 0 0 0 1 0 0	0 0 0 0 0 0 0 0 0	-2 -1 15 29 25 24 5 -1	4 th	FG% 3PT% FG% 3PT% FT% FG% 3PT% FT%	6-17 2-7 6-7 5-12 2-5 8-14 25-64 9-26 22-30	35.3 28.6 85.7 41.7 40.0 57.1 39.1 34.6 73.3
15 54 1 13 12 25 43 21 5	Kayla Mershon Alanna Micheau Alexia Smith Gadiva Hubbar Laura Bagwell H Klarke Sconiers Grace Cummin Caroline Strand Maggie Czinano Erin Hedman	d Katalinich s Ig le	04:54 15:43 22:30 14:59 13:14 12:06 05:50 13:33 06:35	0-2 2-4 5-7 3-6 2-4 2-3 0-1 1-4 0-1	0-1 0-0 1-1 3-6 0-0 0-0 0-0 0-1 0-2 0-1	0-0 2-3 3-5 0-0 2-2 0-0 2-2 0-0 0-0 3-5 1-2	0 2 3 0 2 0 1 0 0	0 2 1 0 2 2 2 2 2 0 1	0 4 4 0 4 2 3 2 0	0 3 1 0 1 2 1 0 0 0	0 3 4 1 1 0 0 4 1	0 6 14 9 6 4 0 5 1	0 2 3 1 0 0 1 2	0 0 2 0 0 0 0 1	0 3 2 1 1 0 0 0 0 0	0 0 0 0 1 0 0 0 0	0 0 0 0 0 0 0 0 0 0 0	-2 -1 15 29 25 24 5 -1 -4	4 th	FG% 3PT% FG% 3PT% FT% FG% 3PT% FT%	6-17 2-7 6-7 5-12 2-5 8-14 25-64 9-26	35.3 28.6 85.7 41.7 40.0 57.1 39.1 34.6 73.3
15 54 1 13 12 25 43 21 5 10	Kayla Mershon Alanna Micheau Alexia Smith Gadiva Hubbaru Laura Bagwell H Klarke Sconiers Grace Cummin Caroline Strand Maggie Czinano Erin Hedman	d Katalinich s Ig le	04:54 15:43 22:30 14:59 13:14 12:06 05:50 13:33 06:35	0-2 2-4 5-7 3-6 2-4 2-3 0-1 1-4 0-1	0-1 0-0 1-1 3-6 0-0 0-0 0-0 0-1 0-2 0-1	0-0 2-3 3-5 0-0 2-2 0-0 0-0 3-5 1-2 2-4	0 2 3 0 2 0 1 0 2 2 2	0 2 1 0 2 2 2 2 2 2 0 1 2	0 4 4 0 4 2 3 2 0 3	0 3 1 0 1 2 1 0 0 1	0 3 4 1 1 0 0 4 1	0 6 14 9 6 4 0 5 1 5	0 2 3 1 0 0 1 2	0 2 0 0 0 0 0 1 1 0 2	0 3 2 1 1 0 0 0 0 0	0 0 0 0 1 0 0 0 0	0 0 0 0 0 0 0 0 0 0 0	-2 -1 15 29 25 24 5 -1 -4	4 th	FG% 3PT% FG% 3PT% FT% FG% 3PT% FT%	6-17 2-7 6-7 5-12 2-5 8-14 25-64 9-26 22-30	35.3 28.6 85.7 41.7 40.0 57.1 39.1 34.6 73.3
15 54 1 13 12 25 43 21 5 10 Tean	Kayla Mershon Alanna Micheau Alexia Smith Gadiva Hubbaru Laura Bagwell H Klarke Sconiers Grace Cummin Caroline Strand Maggie Czinano Erin Hedman	d Katalinich s Ig le	04:54 15:43 22:30 14:59 13:14 12:06 05:50 13:33 06:35	0-2 2-4 5-7 3-6 2-4 2-3 0-1 1-4 0-1 1-2	0-1 0-0 1-1 3-6 0-0 0-0 0-1 0-2 0-1 1-2	0-0 2-3 3-5 0-0 2-2 0-0 0-0 3-5 1-2 2-4	0 2 3 0 2 0 1 0 2 2 2	0 2 1 0 2 2 2 2 2 2 0 1 2	0 4 4 0 4 2 3 2 0 3 4	0 3 1 0 1 2 1 0 0 1	0 3 4 1 1 0 0 4 1 2	0 6 14 9 6 4 0 5 1 5 0	0 2 3 1 0 0 1 2 0 20	0 2 0 0 0 0 1 0 2 0 1 3 1 3	0 3 2 1 1 0 0 0 0 0 0 0 0 10	0 0 0 0 1 0 0 0 0 0 0	0 0 0 0 0 0 0 0 0 0 0 0	-2 -1 15 29 25 24 5 -1 -4 -2	4 th	FG% 3PT% FG% 3PT% FT% FG% 3PT% FT%	6-17 2-7 6-7 5-12 2-5 8-14 25-64 9-26 22-30	35.3 28.6 85.7 41.7 40.0 57.1 39.1 34.6 73.3
15 54 1 13 12 25 43 21 5 10 Tean	Kayla Mershon Alanna Micheau Alexia Smith Gadiva Hubbaru Laura Bagwell H Klarke Sconiers Grace Cummin Caroline Strand Maggie Czinano Erin Hedman	ux d Katalinich s ig le o	04:54 15:43 22:30 14:59 13:14 12:06 05:50 13:33 06:35 06:22	0-2 2-4 5-7 3-6 2-4 2-3 0-1 1-4 0-1 1-2 25-64	0-1 0-0 1-1 3-6 0-0 0-0 0-1 0-2 0-1 1-2 9-26	0-0 2-3 3-5 0-0 2-2 0-0 0-0 3-5 1-2 2-4	0 2 3 0 2 0 1 0 0 2 0 1 0 0 2 2 0 17	0 2 1 0 2 2 2 2 2 2 2 2 0 1 2 7 27	0 4 4 0 4 2 3 2 0 3 4 4 4	0 3 1 0 1 2 1 0 0 1 1 5	0 3 4 1 1 0 0 4 1 2	0 6 14 9 6 4 0 5 1 5 0	0 2 3 1 0 0 1 2 0 20	0 2 0 0 0 0 1 0 2 0 1 3 1 3	0 3 2 1 1 0 0 0 0 0 0 0 0 10	0 0 0 0 1 0 0 0 0 0 0	0 0 0 0 0 0 0 0 0 0 0 0	-2 -1 15 29 25 24 5 -1 -4 -2 29	4 th	FG% 3PT% FG% 3PT% FT% FG% 3PT% FT%	6-17 2-7 6-7 5-12 2-5 8-14 25-64 9-26 22-30	83.3' 35.3' 28.6' 85.7' 41.7' 40.0' 57.1' 39.1' 34.6' 73.3' ounds: 5
15 54 1 13 12 25 43 21 5 10 Tean Tota	Kayla Mershon Alanna Micheau Alexia Smith Gadiva Hubbar Laura Bagwell H Klarke Sconiers Grace Curmin Caroline Strand Maggie Czinano Erin Hedman n Is	ux d Katalinich s g le o UTSA	04:54 15:43 22:30 14:59 13:14 12:06 05:50 13:33 06:35 06:22 Minn	0-2 2-4 5-7 3-6 2-4 2-3 0-1 1-4 0-1 1-2 25-64	0-1 0-0 1-1 3-6 0-0 0-0 0-1 0-2 0-1 1-2 9-26	0-0 2-3 3-5 0-0 2-2 0-0 0-0 3-5 1-2 2-4	0 2 3 0 2 0 1 0 0 2 0 1 0 0 2 2 0 17	0 2 1 0 2 2 2 2 2 2 0 1 2	0 4 4 0 4 2 3 2 0 3 4 4 4	0 3 1 0 1 2 1 0 0 1 1 5	0 3 4 1 1 0 0 4 1 2 24	0 6 14 9 6 4 0 5 1 5 0 81	0 0 2 3 1 0 0 1 2 0 20 T	0 0 2 0 0 0 0 1 0 2 0 13 echr	0 3 2 1 1 0 0 0 0 0 0 0 0 0 0 0 0 0 0 0 0 0	0 0 0 0 1 0 0 0 0 0 0	0 0 0 0 0 0 0 0 0 0 0 0 0 0 1 1 s::N	-2 -1 15 29 25 24 5 -1 -4 -2 29	4 th	FG% 3PT% FG% 3PT% FT% FG% 3PT% FT%	6-17 2-7 6-7 5-12 2-5 8-14 25-64 9-26 22-30	35.3 28.6 85.7 41.7 40.0 57.1 39.1 34.6 73.3
15 54 1 13 12 25 43 21 5 10 Tean Tota Bigg	Kayla Mershon Alanna Micheau Alexia Smith Gadiva Hubbar Laura Bagwell Klarke Sconiers Grace Cummin Caroline Strandn Maggie Czinan Erin Hedman Is est lead 7	ux d <atalinich s ig le o UTSA 7 (1st 5:36) 33</atalinich 	04:54 15:43 22:30 14:59 13:14 12:06 05:50 13:33 06:35 06:22 Minn 8 (4 th 8:	0-2 2-4 5-7 3-6 2-4 2-3 0-1 1-4 0-1 1-2 25-64	0-1 0-0 1-1 3-6 0-0 0-0 0-0 0-1 0-2 0-1 1-2 9-26	0-0 2-3 3-5 0-0 2-2 0-0 0-0 3-5 1-2 2-4 2-4	0 2 3 0 2 0 1 0 0 2 0 1 0 0 2 2 0 17	0 2 1 0 2 2 2 2 2 2 2 2 2 2 2 0 1 2 7 27	0 4 4 0 4 2 3 2 0 3 3 4 4 4 4 4 4 4 1 21	0 3 1 0 1 2 1 0 0 1 1 15	0 3 4 1 1 0 0 4 1 2 24	0 6 14 9 6 4 0 5 1 5 0 81	0 0 2 3 1 0 1 2 0 20 T	0 0 2 0 0 0 0 1 0 2 0 13 echr	0 3 2 1 1 0 0 0 0 0 0 0 0 0 0 0 0 0 0 0 0 0	0 0 0 0 1 0 0 0 0 0 0 0 0 0 0 7 Foul	0 0 0 0 0 0 0 0 0 0 0 0 0 0 1 1 s::N	-2 -1 15 29 25 24 5 -1 -4 -2 29	4 th	FG% 3PT% FG% 3PT% FT% FG% 3PT% FT%	6-17 2-7 6-7 5-12 2-5 8-14 25-64 9-26 22-30	35.3 28.6 85.7 41.7 40.0 57.1 39.1 34.6 73.3
15 54 1 13 12 25 43 21 5 10 Tean Tota Bigg	Kayla Mershon Alanna Micheau Alexia Smith Gadiva Hubbar Laura Bagwell Klarke Sconiers Grace Cummin Caroline Strandn Maggie Czinan Erin Hedman Is est lead 7	ux d <atalinich s g le o v UTSA 7 (1st 5:36) 33</atalinich 	04:54 15:43 22:30 14:59 13:14 12:06 05:50 13:33 06:35 06:22 Minn	0-2 2-4 5-7 3-6 2-4 2-3 0-1 1-4 0-1 1-2 25-64	0-1 0-0 1-1 3-66 0-0 0-0 0-1 0-2 0-1 1-2 9-26	0-0 2-3 3-5 0-0 2-2 0-0 0-0 3-5 1-2 2-4 2-4	0 2 3 0 2 0 1 0 0 2 0 1 0 0 2 2 0 17	0 2 1 0 2 2 2 2 2 2 2 2 2 2 2 0 1 2 7 27	0 4 4 0 4 2 3 2 0 3 3 4 4 4 4 4 4 4 1 14	0 3 1 0 1 2 1 0 0 1 1 5 1 5	0 3 4 1 1 0 0 4 1 2 24	0 6 14 9 6 4 0 5 1 5 1 5 0 81	0 0 2 3 1 0 1 2 0 1 2 0 1 2 0 T by	0 0 0 0 0 0 1 0 2 0 0 1 1 0 2 0 1 3 echr Peric nd 3	0 3 2 1 1 0 0 0 0 0 0 0 0 0 0 0 0 0 0 0 0 0	0 0 0 0 1 0 0 0 0 0 0 0 0 0 0 0 0 0 0 0	0 0 0 0 0 0 0 0 0 0 0 0 1 1 s::N	-2 -1 15 29 25 24 5 -1 -4 -2 29	4 th	FG% 3PT% FG% 3PT% FT% FG% 3PT% FT%	6-17 2-7 6-7 5-12 2-5 8-14 25-64 9-26 22-30	35.3 28.6 85.7 41.7 40.0 57.1 39.1 34.6 73.3
15 54 1 13 12 25 43 21 5 10 Tean Tota Bigg	Kayla Mershon Alanna Micheau Alexia Smith Gadiva Hubbar Laura Bagwell Klarke Sconiers Grace Cummin Caroline Strandn Maggie Czinan Erin Hedman Is est lead 7	ux d <atalinich s ig le o UTSA 7 (1st 5:36) 33</atalinich 	04:54 15:43 22:30 14:59 13:14 12:06 05:50 13:33 06:35 06:22 Minn 8 (4 th 8:	0-2 2-4 5-7 3-6 2-4 2-3 0-1 1-4 0-1 1-2 25-64	0-1 0-0 1-1 3-6 0-0 0-0 0-1 0-2 0-1 1-2 9-26 9-26	0-0 2-3 3-5 0-0 2-2 0-0 0-0 3-5 1-2 2-4 2-4	0 2 3 0 2 0 1 0 0 2 2 0 17	0 2 1 0 2 2 2 2 2 2 2 2 2 2 2 0 1 2 7 27	0 4 4 0 4 2 3 2 0 3 3 4 4 4 4 4 4 4 1 21	0 3 1 0 1 2 1 0 0 1 1 5 1 5	0 3 4 1 1 0 0 4 1 2 24	0 6 14 9 6 4 0 5 1 5 1 5 0 81	0 0 2 3 1 0 1 2 0 1 2 0 1 2 0 T by	0 0 0 0 0 0 1 0 2 0 0 1 1 0 2 0 1 3 echr Peric nd 3	0 3 2 1 1 0 0 0 0 0 0 0 0 0 0 0 0 0 0 0 0 0	0 0 0 0 1 0 0 0 0 0 0 0 0 0 0 0 0 0 0 0	0 0 0 0 0 0 0 0 0 0 0 0 0 0 1 1 s::N	-2 -1 15 29 25 24 5 -1 -4 -2 29	4 th	FG% 3PT% FG% 3PT% FT% FG% 3PT% FT%	6-17 2-7 6-7 5-12 2-5 8-14 25-64 9-26 22-30	35.3 28.6 85.7 41.7 40.0 57.1 39.1 34.6 73.3
15 54 1 13 12 25 43 21 5 10 Tean Tota Bigg Best	Kayla Mershon Alanna Micheau Alexia Smith Gadiva Hubbar Laura Bagwell H Klarke Sconiers Grace Cummin Caroline Strand Maggie Czinane Erin Hedman n Is est lead 7 Scoring Run 7	ux d <atalinich s ig le o UTSA 7 (1st 5:36) 33</atalinich 	04:54 15:43 22:30 14:59 13:14 12:06 05:50 13:33 06:35 06:22 Minn 8 (4 th 8:	0-2 2-4 5-7 3-6 2-4 2-3 0-1 1-4 0-1 1-2 25-64 25-64 25-64	0-1 0-0 1-1 3-6 0-0 0-0 0-1 0-2 0-1 1-2 9-26 9-26 9-26	0-0 2-3 3-5 0-0 2-2 0-0 0-0 3-5 1-2 2-4 22-30 from	0 2 3 0 2 0 1 0 0 2 2 0 17	0 2 1 0 2 2 2 2 2 2 2 2 0 1 1 2 7 27 7 27	0 4 4 0 4 2 3 2 0 3 3 4 4 4 4 4 4 4 1 14	0 3 1 0 1 2 1 0 0 1 1 5	0 3 4 1 1 0 0 4 1 2 24	0 6 14 9 6 4 0 5 1 5 0 81 81	0 0 2 3 1 0 0 1 2 0 20 T by 1 1 1 1 1 1 1 1 1 1 1 1 1	0 0 2 0 0 0 1 0 2 0 1 1 0 2 0 1 3 echr 7 -	0 3 2 1 1 0 0 0 0 0 0 0 0 0 0 0 0 0 0 0 0 0	0 0 0 0 1 0 0 0 0 0 0 0 0 0 0 0 0 0 0 0	0 0 0 0 0 0 0 0 0 0 0 0 1 1 s::N	-2 -1 15 29 25 24 5 -1 -4 -2 29	4 th	FG% 3PT% FG% 3PT% FT% FG% 3PT% FT%	6-17 2-7 6-7 5-12 2-5 8-14 25-64 9-26 22-30	35.3 28.6 85.7 41.7 40.0 57.1 39.1 34.6 73.3

UTSA at Arizona State - 12/4/21

| | | | cord: 1- | |

 | _ | |
 |
 | | | |
 |
 | |
 | | | | | |
|--------------------|--|---|---|--
--
--
---|--
--
---|--|---|--
--

--
---|--|--
--|--|--|---|
| | | | FG | 3P | FT

 | Re | bou | nds
 | Fo
 | uls | ΤР | AS | то
 | ST
 | Blo | cks
 | +/- | | | ng By Pe | riod |
| Name | | Min | M-A | M-A | M-A

 | OR | DR | тот
 | PF
 | FD | | AS | 10
 | 31
 | BS | BA
 | +/- | 151 | FG% | 3-16 | 18.8% |
| Yuliyana Valcheva | F | 17:00 | 1-3 | 0-0 | 3-4

 | 4 | 0 | 4
 | 2
 | 2 | 5 | 0 | 3
 | 1
 | 0 | 1
 | -3 | | 3PT% | 0-4 | 0.0% |
| Hailey Atwood | G | 25:01 | 2-5 | 0-1 | 0-0

 | 0 | 5 | 5
 | 3
 | 2 | 4 | 1 | 3
 | 0
 | 1 | 1
 | -17 | | FT% | 2-3 | 66.7% |
| Jadyn Pimentel | G | 29:56 | 2-7 | 0-3 | 0-0

 | 1 | 4 | 5
 | 2
 | 2 | 4 | 3 | 2
 | 5
 | 0 | 0
 | -25 | 2 ⁿ | d FG% | 2-11 | 18.2% |
| Queen Ulabo | G | 21:04 | 1-6 | 0-0 | 5-6

 | 3 | 5 | 8
 | 2
 | 4 | 7 | 0 | 1
 | 1
 | 0 | 0
 | -20 | | 3PT% | 0-2 | 0.0% |
| LaPraisjah Johnson | G | 20:22 | 3-9 | 0-2 | 2-3

 | 2 | 1 | 3
 | 4
 | 1 | 8 | 1 | 3
 | 1
 | 0 | 2
 | -2 | | FT% | 1-2 | 50% |
| Elyssa Coleman | | 22:34 | 1-7 | 0-0 | 0-0

 | 2 | 0 | 2
 | 0
 | 2 | 2 | 1 | 0
 | 0
 | 1 | 2
 | -8 | 310 | FG% | 4-11 | 36.4% |
| Charlene Mass | | 29:06 | 5-13 | 1-3 | 3-4

 | 1 | 2 | 3
 | 2
 | 2 | 14 | 0 | 3
 | 1
 | 1 | 0
 | -8 | Ŭ | 3PT% | 1-3 | 33.3% |
| Ndeye Ciss | | 13:32 | 0-2 | 0-1 | 0-0

 | 0 | 0 | 0
 | 1
 | 1 | 0 | 0 | 1
 | 1
 | 0 | 0
 | -8 | | FT% | 7-8 | 87.5% |
| Elena Blanding | | 05:50 | 0-0 | 0-0 | 0-0

 | 0 | 0 | 0
 | 0
 | 0 | 0 | 0 | 0
 | 0
 | 0 | 0
 | -9 | att | EG% | 6 19 | 33.3% |
| Chantel Govan | | 10:47 | 0-3 | 0-2 | 0-0

 | 1 | 0 | 1
 | 0
 | 0 | 0 | 0 | 2
 | 0
 | 0 | 0
 | -12 | 4 | | | 0.0% |
| Leslie Hunter | | 02:24 | 0-1 | 0-0 | 0-0

 | 1 | 0 | 1
 | 1
 | 0 | 0 | 0 | 0
 | 0
 | 0 | 1
 | -5 | | | | 75% |
| Cevenne Mass | | 02:24 | 0-0 | 0-0 | 0-0

 | 0 | 1 | 1
 | 0
 | 0 | 0 | 0 | 0
 | 0
 | 0 | 0
 | -3 | ~ | | | 26.8% |
| | | | | |

 | | 3 | 5
 | ÷
 | | 0 | - |
 |
 | |
 | - | G | | | 26.8% |
| | | | 15.56 | 1.12 | 12.17

 | | |
 | 17
 | 16 | 44 | 6 |
 | 10
 | 3 | 7
 | -24 | | | | 76.5% |
| 3 | | | 13-30 | 1-12 | 10-17

 | 17 | 21 | 50
 | 17
 | 10 | 44 | |
 |
 | |
 | | L | | - | |
| | | | | |

 | | |
 |
 | | | 16 | ecnn
 | icai
 | Fou | IS::IN
 | ONE | | Dead | sall Hebo | iunas: 2, |
| ia St 68 | | Re | | |

 | _ | |
 | _
 | | | |
 | _
 | |
 | | _ | | | |
| | | | | |

 | | |
 |
 | | ΤР | AS | то
 | ST
 | |
 | +/- | | | | |
| | | | | |

 | | |
 |
 | | | - |
 | -
 | |
 | | 1 ⁵¹ | | | 57.1% |
| | | | | |

 | | |
 |
 | | | |
 |
 | · · |
 | | | | | 50.0% |
| | | | | |

 | | |
 |
 | | | |
 |
 | |
 | | | | | 33.3% |
| | | | | |

 | | |
 |
 | | | |
 |
 | |
 | | 2 ⁿ | d FG% | 5-15 | 33.3% |
| | | | | | ~ ~

 | | |
 |
 | | | |
 |
 | |
 | | | 3PT% | 1-7 | 14.3% |
| Jade Loville | G | | 1-8 | 0-2 | 5-6

 | 0 | |
 |
 | | | 1 |
 | 1
 | 0 | 0
 | 6 | | FT% | 1-2 | 50% |
| Gabriela Bosquez | | 18:28 | 1-2 | 1-2 | 0-0

 | 1 | | 1
 | 2
 | 0 | | 1 | 1
 | 0
 | 0 | 0
 | 14 | 3rd | FG% | 7-15 | 46.7% |
| Katelyn Levings | | 14:13 | 3-5 | 1-2 | 0-0

 | 1 | 3 | 4
 | 3
 | 1 | 7 | 0 | 0
 | 0
 | 1 | 1
 | 15 | | 3PT% | 2-7 | 28.6% |
| Sydney Erikstrup | | 11:14 | 1-5 | 0-4 | 1-1

 | 1 | 2 | 3
 | 2
 | 1 | 3 | 0 | 2
 | 0
 | 0 | 0
 | 3 | | FT% | 0-2 | 0% |
| Isadora Sousa | | 13:58 | 2-5 | 1-4 | 2-4

 | 2 | 2 | 4
 | 1
 | 2 | 7 | 1 | 1
 | 0
 | 0 | 0
 | 12 | att | FG% | 4-10 | 40.0% |
| Ayzhiana Basallo | | 13:33 | 2-3 | 2-3 | 0-0

 | 0 | 0 | 0
 | 1
 | 0 | 6 | 2 | 2
 | 0
 | 0 | 0
 | 8 | ~ | | | 0.0% |
| Imogen Greenslade | | 10:35 | 0-1 | 0-0 | 1-2

 | 0 | 2 | 2
 | 1
 | 2 | 1 | 1 | 1
 | 0
 | 2 | 0
 | 8 | | FT% | 10-11 | 90.9% |
| l . | | | | |

 | 2 | 5 | 7
 |
 | | 0 | | 0
 |
 | |
 | | GI | | | 44.4% |
| s | | | 24-54 | 8-27 | 12-18

 | 12 | 26 | 38
 | 17
 | 17 | 68 | 17 | 18
 | 10
 | 7 | 3
 | 24 | | | | 29.6% |
| | | | | |

 | | |
 |
 | | T | de se l s |
 |
 | | - 010
 | 14.00 | | | | 66.7% |
| | | | | |

 | | |
 |
 | | rec | | air
 | Juis
 | | 53
 | 1.55 | _ | Dead | Roll Rohr | unde: 3.1 |
| UTSA | 1 | ASU | - - | |

 | | |
 | _
 | | | |
 |
 | |
 | | | | | |
| | 105 | | | |

 | U | |
 |
 | Pe | riod | by F | Peric
 | d S
 | cori | ng
 | | | | | |
| - (| | | | | ers

 | | |
 |
 | | 1 | st 2 | nd 3
 | rd 4
 | th T | TC
 | | | | | |
| • •(• • • • |) 9 | (1 st 6:14 | | |

 | | |
 |
 | | | | - 4
 | ~
 | |
 | | | | | |
| Changes | 1 | | S | econd | Chano

 | ce | 9 | 12
 |
 | 013 | SA | 8 | 5 1
 | 6
 | 15 4 | 14
 | | | | | |
| s Tied | 2 | | Fa | ast Br | eaks

 | | 8 | 21
 |
 | | | |
 |
 | |
 | | | | | |
| with Lead 00:20 | T | 38:50 | В | ench |

 | | 16 | 27
 |
 | AS | U | 22 1 | 12 1
 | 6
 | 18 6 | 58
 | | | | | |
| | Elyssa Coleman
Charlene Mass
Nadeye Cliss
Elena Blanding
Charleta Govan
Leslie Hunter
Ceyenne Mass
s
s
s
s
s
s
s
s
s
s
s
s
s
s
s
s
s
s | Elyssa Coleman Charlene Mass Nateye Oiss Elena Blanding Charlen Govan Leslie Hunter Coeyenne Mass s Ast - 68 Name Maar Gillies Maar Gillies Jayde Van Hytte Taya Hanson Gladde Loville Gabriela Bosquez Katelyn Levings Sydney Erikstrup Isadot Loville S Stafeland 2 (1 ⁴¹ 9:33) 25 Scoring Run Ghanges 1 Sited 2 | Elyss Coleman 22:34 Charlon Mass 29:06 Ndeye Ciss 13:32 Eina Blanding 05:50 Charlen Mass 02:34 Charlen Covan 10:47 Lesie Hunter 02:24 s 10:47 Ast - 68 Re Name Min Mal Cilles F Mand Cilles F Mark of Antrythe F Jayde Van Hythe F Stafet Lowings 14:13 Stafet Sousa 13:23 Stafet Sousa 13:33 Image Greenslade 10:35 Stafet 2 (1 ^{eth} 9:33) Stafet Age 2 (1 ^{eth} 9:33) Stafet Age 2 (1 ^{eth} 9:34) Stafet Age 2 (1 ^{eth} 9:33) Stafet Age 2 (1 ^{eth} 9:14) Stafet Ag | Elyss Coleman 22:34 1.7 Charlere Mass 29:06 5-13 Nideye Ciss 13:32 0-2 Elona Blanding 05:50 0-0 Chantel Govan 10:47 0-3 Lesie Hunter 02:24 0-0 s 0:224 0-0 s 1:556 0 a St - 68 Record: 4 Name Min Ma Mael Gilles F. 29:33 4.7 Jayde Van Hyfte F. 13:44 3.3 Jaddan Simmons G. 24:46 3.7 Jadda Loville G. 22:30 1.8 Sudnei Bosquez 18:28 1.2 Katelyn Levings 14:13 3.55 sat - 24:54 13:32 2.3 Imogen Greenslade 10:35 0.1 s 24:54 1.2 Scoring Run (s(4 ^{III} 7:14) 9(1 ^{III} 6:14) 1.5 Scoring Run (s(4 ^{III} 7:14) 9(1 ^{III} 6:14) 1.5 St lead 2 (1 ^{IIIII} 5:3) < | Eryss Coleman 22-34 1-7 0-0 Charlone Mass 990 6 5-13 1-3 Ndeye Ciss 13-32 0-2 0-1 Elena Blanding 05-50 0-0 0-0 Chantel Govan 10-47 0-3 0-2 Leslie Hunter 02-24 0-1 0-0 Coyenne Mass 02-24 0-1 0-0 Coyenne Mass 02-24 0-1 0-0 Scogenne Mass 02-24 0-1 0-0 a St - 68 Record: 4-4 Mame Min M-A MA Mael Gilles F 23-34 7.0 3 Jayde Van Hytte F 13-44 3 0-0 Taya Hanson G 27-26 4.8 2.7 1.3 Jadde Loville G 22-30 1.8 0.2 1.2 1.2 Katerhule vings 14:13 3.5 1.2 1.2 1.2 1.2 1.2 1.2 1.2 </td <td>Elyssa Coleman 22:34 1:7 00 0.0 Charlone Mass 20:06 5:13 1:3 3.4 Ndeye Ciss 13:32 0:2 0:1 0:0 Elma Blanding 0:550 0:3 3.4 Ndeye Ciss 13:32 0:2 0:1 0:0 Elma Blanding 0:550 0:3 0:2 0:0 Chantel Govan 10:47 0:3 0:2 0:0 Lesie Hunter 0:2:24 0:1 0:0 0:0 s 15:56 1:12 13:17 a St - 68 Record: 4-4 3:0 0:0 0:0 Mare Min Ma Ma Ma Ma Ma Mare Gilles F 2:33 4:7 0:0 0:0 0:0 Jadda Simmons G 2:4:0 1:8 0:2 1:0 0:1 Jadda Loving 11:3:1 3:5 1:2 0:0 1:1 1:4 1:1 Stade tovine 12:28</td> <td>Eiyssa Coleman 22-34 1-7 0-0 0-0 2-2 Charlone Mass 2906 5-13 1-3 3-4 1 Ndeye Ciss 113-22 0-2 0-1 0-0 0</td> <td>Elyss 2 Goleman 2234 1.7 0.0 0.0 2 0.1 Charlon Mass 2906 5-13 1.3 0.2 0.1 0.0 0.0 0 0 Elna Blanding 0550 0.0 0.4 0.0 0.0 0 0.0<!--</td--><td>Elyssa Coleman 2234 1.7 0.0 0.0 2 0.2 Charlon Mass 2906 5-13 1.3 4 1 2 3 1 0.0 0.0 0</td><td>Elyssa Coleman 22:34 1.7 00 0.0 2 0 2 0 2 0 2 0 2 0 2 0 2 0 2 0 2 0 2 0 2 0 2 0 2 0 2 0 2 0 1 0 1 <th1< th=""> <th1< th=""></th1<></th1<></td><td>Elyss Coloman 22:34 1.7. 0.0 0.0 2.0 0.0 0.0 0.0 0.0 0.0 0.0 0.0 0.0 0.0 0.0 0.0 0.0 0.0 0.0 0.0 0.0
 0.0 1.1 0.0 0.0 0.0 1.1 0.0 0.0 0.0 1.1 0.0</td><td>Elyss Coleman 2234 1.7 0.0 0.0 2 0.2 0.2 2 1.4 Ndeye Clas 1332 0.2 0.1 1 0.0</td><td>Elyss Coloman 2234 1.7 0.0 0.0 2 0.2 0.2 2 1 Charlon Mass 2906 5-13 1.3 4 1 2 3 1 0.0 0.0 2 0 1 1 0 0 Ndeye Class 1332 0.2 0.1 0.0 <td< td=""><td>Elyssa Coloman 22:34 1:7 0:0 0:0 2 0:2 2 1 0 0 0 2 0:1 0 0 0 0 1 2 2 1 0 0 1 1 0 0 1 0 0 1 1 0 0 1 1 0 0 1 1 0 0 1 1 0 0 1 1 0 0 1 1 0 0 1 1 0<!--</td--><td>Elyss Coloman 22:34 1.7. 0.0 0.0 2 0.2 2 1.4 0.4 0.5 Charlon Mass 29:06 51:13 1.3 0.4 1.2 3 2 1.4 0.4 2 3 2 1.4 0.4 2 3 2 1.4 0.4 2 3 2 1.4 0.4 1 1.4 0.5 0.1 0.4 0.0</td><td>Elyss 2 Goleman 2234 1-7 00 0.0 2 0.2 2 1 0 0 1 1 0 0 1 1 0 0 1 1 0 0 1 1 0 0 1 1 0 0 1 1 0 0 1 1 0 0 1 1 0<td>Elyss 2 Goleman 2234 1.7 0.0 0.0 2 0.2 0.2 1 1 0 1 1 2 Charlon Mass 2906 513 1.3 1 0.0 0.0 0.0 0.0 0.0 1 1 0.0 0.0 1 1 0.0</td><td>Elyss Coloman 2234 1.7 0.0 0.0 0.2 0.2 2 1 0 0 1 2 1 0 1 2 8 Ndeye Class 13.32 0.2 0.4 1 2 3 1 1 0 0 8 Ndeye Class 13.32 0.2 0.4 0.0 0<!--</td--><td>Elyss Coloman 2234 1.7 0.0 0.0 2 0 2 1 0 0 1 2 8 9 Charlon Mass 2006 513 1.3 0 0.0 1 1 0 0 1 1 0 0 1 1 0 0 1 1 0 0 1 1 0 0 1 1 1 0 0 1 1 1 0 0 1 0 0 1 0</td><td>Elyss 2 Goleman 2234 1.7 0.0 0.0 2 0.2 2 1 0 1 2 -8 Charlon Mass 2936 513 1.3 0.0 0.0 0.0 0.0 0.0 0.0 1 1 0.0 1 2 -8 37 37 1 0.0 0.0 0.0 0.0 0.0 0.0 0.0 0.0 0.0 0.0
0.0 0.0</td><td>Elyss 2 Goleman 22:34 1.7 0.0 0.0 2 0.2 2 1 0.0 1 2 8 7 PCRs 4.11 Charlon Mass 29:06 5:13 1.3 4 1 2 3 1 1 0 0 1 1 0 0 1 1 0 0 1 1 0</td></td></td></td></td<></td></td> | Elyssa Coleman 22:34 1:7 00 0.0 Charlone Mass 20:06 5:13 1:3 3.4 Ndeye Ciss 13:32 0:2 0:1 0:0 Elma Blanding 0:550 0:3 3.4 Ndeye Ciss 13:32 0:2 0:1 0:0 Elma Blanding 0:550 0:3 0:2 0:0 Chantel Govan 10:47 0:3 0:2 0:0 Lesie Hunter 0:2:24 0:1 0:0 0:0 s 15:56 1:12 13:17 a St - 68 Record: 4-4 3:0 0:0 0:0 Mare Min Ma Ma Ma Ma Ma Mare Gilles F 2:33 4:7 0:0 0:0 0:0 Jadda Simmons G 2:4:0 1:8 0:2 1:0 0:1 Jadda Loving 11:3:1 3:5 1:2 0:0 1:1 1:4 1:1 Stade tovine 12:28 | Eiyssa Coleman 22-34 1-7 0-0 0-0 2-2 Charlone Mass 2906 5-13 1-3 3-4 1 Ndeye Ciss 113-22 0-2 0-1 0-0 0 | Elyss 2 Goleman 2234 1.7 0.0 0.0 2 0.1 Charlon Mass 2906 5-13 1.3 0.2 0.1 0.0 0.0 0 0 Elna Blanding 0550 0.0 0.4 0.0 0.0 0 0.0 </td <td>Elyssa Coleman 2234 1.7 0.0 0.0 2 0.2 Charlon Mass 2906 5-13 1.3 4 1 2 3 1 0.0 0.0 0</td> <td>Elyssa Coleman 22:34 1.7 00 0.0 2 0 2 0 2 0 2 0 2 0 2 0 2 0 2 0 2 0 2 0 2 0 2 0 2 0 2 0 2 0 1 0 1 <th1< th=""> <th1< th=""></th1<></th1<></td> <td>Elyss Coloman 22:34 1.7. 0.0 0.0 2.0 0.0 1.1 0.0 0.0 0.0 1.1 0.0 0.0 0.0 1.1 0.0</td> <td>Elyss Coleman 2234 1.7 0.0 0.0 2 0.2 0.2 2 1.4 Ndeye Clas 1332 0.2 0.1 1 0.0</td> <td>Elyss Coloman 2234 1.7 0.0 0.0 2 0.2 0.2 2 1 Charlon Mass 2906 5-13 1.3 4 1 2 3 1 0.0 0.0 2 0 1 1 0 0 Ndeye Class 1332 0.2 0.1
0.0 <td< td=""><td>Elyssa Coloman 22:34 1:7 0:0 0:0 2 0:2 2 1 0 0 0 2 0:1 0 0 0 0 1 2 2 1 0 0 1 1 0 0 1 0 0 1 1 0 0 1 1 0 0 1 1 0 0 1 1 0 0 1 1 0 0 1 1 0 0 1 1 0<!--</td--><td>Elyss Coloman 22:34 1.7. 0.0 0.0 2 0.2 2 1.4 0.4 0.5 Charlon Mass 29:06 51:13 1.3 0.4 1.2 3 2 1.4 0.4 2 3 2 1.4 0.4 2 3 2 1.4 0.4 2 3 2 1.4 0.4 1 1.4 0.5 0.1 0.4 0.0</td><td>Elyss 2 Goleman 2234 1-7 00 0.0 2 0.2 2 1 0 0 1 1 0 0 1 1 0 0 1 1 0 0 1 1 0 0 1 1 0 0 1 1 0 0 1 1 0 0 1 1 0<td>Elyss 2 Goleman 2234 1.7 0.0 0.0 2 0.2 0.2 1 1 0 1 1 2 Charlon Mass 2906 513 1.3 1 0.0 0.0 0.0 0.0 0.0 1 1 0.0 0.0 1 1 0.0</td><td>Elyss Coloman 2234 1.7 0.0 0.0 0.2 0.2 2 1 0 0 1 2 1 0 1 2 8 Ndeye Class 13.32 0.2 0.4 1 2 3 1 1 0 0 8 Ndeye Class 13.32 0.2 0.4 0.0 0<!--</td--><td>Elyss Coloman 2234 1.7 0.0 0.0 2 0 2 1 0 0 1 2 8 9 Charlon Mass 2006 513 1.3 0 0.0 1 1 0 0 1 1 0 0 1 1 0 0 1 1 0 0 1 1 0 0 1 1 1 0 0 1 1 1 0 0 1 0 0 1 0</td><td>Elyss 2 Goleman 2234 1.7 0.0 0.0 2 0.2 2 1 0 1 2 -8 Charlon Mass 2936 513 1.3 0.0 0.0 0.0 0.0 0.0 0.0 1 1 0.0 1 2 -8 37 37 1 0.0</td><td>Elyss 2 Goleman 22:34 1.7 0.0 0.0 2 0.2 2 1 0.0 1 2 8 7 PCRs 4.11 Charlon Mass 29:06 5:13 1.3 4 1 2 3 1 1 0 0 1 1 0 0 1 1 0 0 1 1 0</td></td></td></td></td<></td> | Elyssa Coleman 2234 1.7 0.0 0.0 2 0.2 Charlon Mass 2906 5-13 1.3 4 1 2 3 1 0.0 0.0 0 0 0 0 0 0 0 0 0 0 0 0 0 0
0 0 | Elyssa Coleman 22:34 1.7 00 0.0 2 0 2 0 2 0 2 0 2 0 2 0 2 0 2 0 2 0 2 0 2 0 2 0 2 0 2 0 2 0 1 0 1 <th1< th=""> <th1< th=""></th1<></th1<> | Elyss Coloman 22:34 1.7. 0.0 0.0 2.0 0.0 1.1 0.0 0.0 0.0 1.1 0.0 0.0 0.0 1.1 0.0 | Elyss Coleman 2234 1.7 0.0 0.0 2 0.2 0.2 2 1.4 Ndeye Clas 1332 0.2 0.1 1 0.0 | Elyss Coloman 2234 1.7 0.0 0.0 2 0.2 0.2 2 1 Charlon Mass 2906 5-13 1.3 4 1 2 3 1 0.0 0.0 2 0 1 1 0 0 Ndeye Class 1332 0.2 0.1 0.0 0 <td< td=""><td>Elyssa Coloman 22:34 1:7 0:0 0:0 2 0:2 2 1 0 0 0 2 0:1 0 0 0 0 1 2 2 1 0 0 1 1 0 0 1 0 0 1 1 0 0 1 1 0 0 1 1 0 0 1 1 0 0 1 1 0 0 1 1 0 0 1 1 0<!--</td--><td>Elyss Coloman 22:34 1.7. 0.0 0.0 2 0.2 2 1.4 0.4 0.5 Charlon Mass 29:06 51:13 1.3 0.4 1.2 3 2 1.4 0.4 2 3 2 1.4 0.4 2 3 2 1.4 0.4 2 3 2 1.4 0.4 1 1.4 0.5 0.1 0.4 0.0</td><td>Elyss 2 Goleman 2234 1-7 00 0.0 2 0.2 2 1 0 0 1 1 0 0 1 1 0 0 1 1 0 0 1 1 0 0 1 1 0 0 1 1 0 0 1 1 0 0 1 1 0<td>Elyss 2 Goleman 2234 1.7 0.0 0.0 2 0.2 0.2 1 1 0 1 1 2 Charlon Mass 2906 513 1.3 1 0.0 0.0 0.0 0.0 0.0 1 1 0.0 0.0 1 1 0.0</td><td>Elyss Coloman 2234 1.7 0.0 0.0 0.2 0.2 2 1 0 0 1 2 1 0 1 2 8 Ndeye Class 13.32 0.2 0.4 1 2 3 1 1 0 0
 8 Ndeye Class 13.32 0.2 0.4 0.0 0<!--</td--><td>Elyss Coloman 2234 1.7 0.0 0.0 2 0 2 1 0 0 1 2 8 9 Charlon Mass 2006 513 1.3 0 0.0 1 1 0 0 1 1 0 0 1 1 0 0 1 1 0 0 1 1 0 0 1 1 1 0 0 1 1 1 0 0 1 0 0 1 0</td><td>Elyss 2 Goleman 2234 1.7 0.0 0.0 2 0.2 2 1 0 1 2 -8 Charlon Mass 2936 513 1.3 0.0 0.0 0.0 0.0 0.0 0.0 1 1 0.0 1 2 -8 37 37 1 0.0</td><td>Elyss 2 Goleman 22:34 1.7 0.0 0.0 2 0.2 2 1 0.0 1 2 8 7 PCRs 4.11 Charlon Mass 29:06 5:13 1.3 4 1 2 3 1 1 0 0 1 1 0 0 1 1 0 0 1 1 0</td></td></td></td></td<> | Elyssa Coloman 22:34 1:7 0:0 0:0 2 0:2 2 1 0 0 0 2 0:1 0 0 0 0 1 2 2 1 0 0 1 1 0 0 1 0 0 1 1 0 0 1 1 0 0 1 1 0 0 1 1 0 0 1 1 0 0 1 1 0 0 1 1 0 </td <td>Elyss Coloman 22:34 1.7. 0.0 0.0 2 0.2 2 1.4 0.4 0.5 Charlon Mass 29:06 51:13 1.3 0.4 1.2 3 2 1.4 0.4 2 3 2 1.4 0.4 2 3 2 1.4 0.4 2 3 2 1.4 0.4 1 1.4 0.5 0.1 0.4 0.0</td> <td>Elyss 2 Goleman 2234 1-7 00 0.0 2 0.2 2 1 0 0 1 1 0 0 1 1 0 0 1 1 0 0 1 1 0 0 1 1 0 0 1 1 0 0 1 1 0 0 1 1 0<td>Elyss 2 Goleman 2234 1.7 0.0 0.0 2 0.2 0.2 1 1 0 1 1 2 Charlon Mass 2906 513 1.3 1 0.0 0.0 0.0 0.0 0.0 1 1 0.0 0.0 1 1 0.0</td><td>Elyss Coloman 2234 1.7 0.0 0.0 0.2 0.2 2 1 0 0 1 2 1 0 1 2 8 Ndeye Class 13.32 0.2 0.4 1 2 3 1 1 0 0 8 Ndeye Class 13.32 0.2 0.4 0.0 0<!--</td--><td>Elyss Coloman 2234 1.7 0.0 0.0 2 0 2 1 0 0 1 2 8 9 Charlon Mass 2006 513 1.3 0 0.0 1 1 0 0 1 1 0 0
 1 1 0 0 1 1 0 0 1 1 0 0 1 1 1 0 0 1 1 1 0 0 1 0 0 1 0</td><td>Elyss 2 Goleman 2234 1.7 0.0 0.0 2 0.2 2 1 0 1 2 -8 Charlon Mass 2936 513 1.3 0.0 0.0 0.0 0.0 0.0 0.0 1 1 0.0 1 2 -8 37 37 1 0.0</td><td>Elyss 2 Goleman 22:34 1.7 0.0 0.0 2 0.2 2 1 0.0 1 2 8 7 PCRs 4.11 Charlon Mass 29:06 5:13 1.3 4 1 2 3 1 1 0 0 1 1 0 0 1 1 0 0 1 1 0</td></td></td> | Elyss Coloman 22:34 1.7. 0.0 0.0 2 0.2 2 1.4 0.4 0.5 Charlon Mass 29:06 51:13 1.3 0.4 1.2 3 2 1.4 0.4 2 3 2 1.4 0.4 2 3 2 1.4 0.4 2 3 2 1.4 0.4 1 1.4 0.5 0.1 0.4 0.0 | Elyss 2 Goleman 2234 1-7 00 0.0 2 0.2 2 1 0 0 1 1 0 0 1 1 0 0 1 1 0 0 1 1 0 0 1 1 0 0 1 1 0 0 1 1 0 0 1 1 0 <td>Elyss 2 Goleman 2234 1.7 0.0 0.0 2 0.2 0.2 1 1 0 1 1 2 Charlon Mass 2906 513 1.3 1 0.0 0.0 0.0 0.0 0.0 1 1 0.0 0.0 1 1 0.0</td> <td>Elyss Coloman 2234 1.7 0.0 0.0 0.2 0.2 2 1 0 0 1 2 1 0 1 2 8 Ndeye Class 13.32 0.2 0.4 1 2 3 1 1 0 0 8 Ndeye Class 13.32 0.2 0.4 0.0 0<!--</td--><td>Elyss Coloman 2234 1.7 0.0 0.0 2 0 2 1 0 0 1 2 8 9 Charlon Mass 2006 513 1.3 0 0.0 1 1 0 0 1 1 0 0 1 1 0 0 1 1 0 0 1 1 0 0 1 1 1 0 0 1 1 1 0 0 1 0 0 1 0</td><td>Elyss 2 Goleman 2234 1.7 0.0 0.0 2 0.2 2 1 0 1 2 -8 Charlon Mass 2936 513 1.3 0.0 0.0 0.0 0.0 0.0 0.0 1 1 0.0 1 2 -8 37 37 1 0.0</td><td>Elyss 2 Goleman 22:34 1.7 0.0 0.0 2 0.2 2 1 0.0 1 2 8 7 PCRs 4.11 Charlon Mass 29:06 5:13 1.3 4 1 2 3
1 1 0 0 1 1 0 0 1 1 0 0 1 1 0</td></td> | Elyss 2 Goleman 2234 1.7 0.0 0.0 2 0.2 0.2 1 1 0 1 1 2 Charlon Mass 2906 513 1.3 1 0.0 0.0 0.0 0.0 0.0 1 1 0.0 0.0 1 1 0.0 | Elyss Coloman 2234 1.7 0.0 0.0 0.2 0.2 2 1 0 0 1 2 1 0 1 2 8 Ndeye Class 13.32 0.2 0.4 1 2 3 1 1 0 0 8 Ndeye Class 13.32 0.2 0.4 0.0 0 </td <td>Elyss Coloman 2234 1.7 0.0 0.0 2 0 2 1 0 0 1 2 8 9 Charlon Mass 2006 513 1.3 0 0.0 1 1 0 0 1 1 0 0 1 1 0 0 1 1 0 0 1 1 0 0 1 1 1 0 0 1 1 1 0 0 1 0 0 1 0</td> <td>Elyss 2 Goleman 2234 1.7 0.0 0.0 2 0.2 2 1 0 1 2 -8 Charlon Mass 2936 513 1.3 0.0 0.0 0.0 0.0 0.0 0.0 1 1 0.0 1 2 -8 37 37 1 0.0</td> <td>Elyss 2 Goleman 22:34 1.7 0.0 0.0 2 0.2 2 1 0.0 1 2 8 7 PCRs 4.11 Charlon Mass 29:06 5:13 1.3 4 1 2 3 1 1 0 0 1 1 0 0 1 1 0 0 1 1 0</td> | Elyss Coloman 2234 1.7 0.0 0.0 2 0 2 1 0 0 1 2 8 9 Charlon Mass 2006 513 1.3 0 0.0 1 1 0 0 1 1 0 0 1 1 0 0 1 1 0 0 1 1 0 0 1 1 1 0 0 1 1 1 0 0 1 0 0 1 0 | Elyss 2 Goleman 2234 1.7 0.0 0.0 2 0.2 2 1 0 1 2 -8 Charlon Mass 2936 513 1.3 0.0 0.0 0.0 0.0 0.0 0.0 1 1 0.0 1 2 -8 37 37 1 0.0 | Elyss 2 Goleman 22:34 1.7 0.0 0.0 2 0.2 2 1 0.0 1 2 8 7 PCRs 4.11 Charlon Mass 29:06 5:13 1.3 4 1 2 3 1 1 0 0 1 1 0 0 1 1 0 0 1 1 0 |

UTSA vs Colorado State - 12/5/21

	- 48			cord: 1-						_		_						_	-			
				FG	3P	FT		bou			uls	ΤР	AS	то	sт		cks	+/-		Shootin		
	Name		Min	M-A	M-A	M-A		DR			FD		-	-	-	BS	BA		1 st	FG%	7-20	35.0%
5	Yuliyana Valcl			1-6	0-0	0-0	2	3	5	1	1	2	0	1	0	0	1	0		3PT%	2-6	33.3%
1	Hailey Atwood			3-9	0-3	1-2	2	5	7	1	1	7	1	1	0	0	0	-6		FT%	0-1	0%
2	Jadyn Piment		34:52	5-20	3-8	0-2	0	5	5	3	3	13	4	4	2	1	0	-6	2 nd	FG%	3-17	17.6%
10	Queen Ulabo	G	34:15	3-7	0-0	0-0	6	5	11	3	2	6	2	0	0	0	0	0		3PT%	0-3	0.0%
11	Charlene Mas	is G	22:19	3-13	0-3	0-1	0	1	1	0	1	6	2	0	1	0	0	1		FT%	1-2	50%
45	Ndeye Ciss		03:53	0-0	0.0	0-0	0	2	2	1	0	0	0	2	0	0	0	-3	3rd	FG%	4-14	28.6%
0	Elyssa Colem	an	06:37	1-3	1-1	0-0	0	2	2	0	0	з	0	0	0	0	0	4	ĭ	3PT%	1-2	50.0%
12	LaPraisjah Jol	hnson	30:30	2-5	0-1	2-2	0	7	7	3	1	6	1	1	0	0	0	-2		FT%	3-6	50%
3	Elena Blandin	a	18:31	2-5	0-0	1-2	2	6	8	3	3	5	1	3	0	0	0	-8	•th	FG%	6-17	35.3%
Tean		<i>.</i>					4	2	6		-	0		2					4	3PT%	1-5	20.0%
Tota				20-68	4-16	4-9	16	38	54	15	12	48	11	14	3	1	1	-4		SP1%	1-5 0-0	20.0%
Tota	3			20.00	4-10	4-3	10	50	54	15										FT%	20-68	29.4%
											т	echr	nical	Fou	ls:B	landi	ng 3 ^{ro}	8:37	GN			
																				3PT% FT%	4-16 4-9	25.0% 44.4%
	ado St 52			cord: 7-																Dead	Ball Reb	ounds: 2,
201011	100 51 52		ne	FG	3P	FT		laha	unds	L E	ouls			1	1	DI.	ocks			Shooti	ng By Pi	oriod
NO	Name		Min	M-A	M-A	M-A		R DR					AS	то	ST	BS	BA	+/-		FG%	6-17	35.3%
	Kendvll Kinzer	r F	33:27	1-9	1-6	0-0	1		4	1		3	3	1	0	1	0	-1	1	3PT%	2-9	22.2%
							1.1									1 °					2-9	22.2%
	Karly Murphy	F	22:15	7-14	0-1	2-4	0		9	2		16	0	2	1	0	0	3		FT%		
4	McKenna Hof		32:43	4-8	1-1	3-4	0		8	2		12	5	2	0	0	1	7	2 nd	FG%	3-14	21.4%
																0		6		3PT%	1-4	25.0%
5	Upe Atosu	G	38:10	3-10			1						1									
11	Petra Farkas	G	38:10	0-5	0-5	0-0	0) 3	3	3	3 0	0	2	0	1	0	0	6		FT%	2-2	100%
11 22	Petra Farkas Cali Clark		38:10 17:45	0-5 2-11	0-5 0-2	0-0	03	3	3	3	8 0 2 1	0 5	2 0	0 1	1 1	0	0	6 1	3rd	FT% FG%		100%
11 22 23	Petra Farkas Cali Clark Anna Prim	G	38:10 17:45 09:07	0-5 2-11 1-2	0-5 0-2 1-1	0-0 1-1 0-0	0 3 0) 3 3 7) 1	3 10 1	3 2 0	8 0 2 1 0 0	0 5 3	2 0 0	0 1 1	1 1 1	0 0 0	0 0 0	6 1 -5	3rd	FT%	2-2	100%
11 22 23 33	Petra Farkas Cali Clark Anna Prim Bengisu Alper	G	38:10 17:45	0-5 2-11	0-5 0-2	0-0	03000) 3 5 7 1 1	3 10 1	3	8 0 2 1 0 0	0 5 3 0	2 0	0 1 1 0	1 1	0	0	6 1	3rd	FT% FG%	2-2 4-16	100% 25.0%
11 22 23	Petra Farkas Cali Clark Anna Prim Bengisu Alper	G	38:10 17:45 09:07	0-5 2-11 1-2	0-5 0-2 1-1	0-0 1-1 0-0	0 3 0) 3 3 7) 1	3 10 1	3 2 0	8 0 2 1 0 0	0 5 3	2 0 0	0 1 1	1 1 1	0 0 0	0 0 0	6 1 -5		FT% FG% 3PT%	2-2 4-16 0-3	100% 25.0% 0.0%
11 22 23 33	Petra Farkas Cali Clark Anna Prim Bengisu Alper	G	38:10 17:45 09:07	0-5 2-11 1-2	0-5 0-2 1-1	0-0 1-1 0-0	0 3 0 0) 3 3 7 1 1 1 2	3 10 1 1 3	3200	8 0 2 1 0 0	0 5 3 0 0	2 0 0	0 1 1 0	1 1 1	0 0 0	0 0 0	6 1 -5		FT% FG% 3PT% FT%	2-2 4-16 0-3 5-7	100% 25.0% 0.0% 71.4%
11 22 23 33 Tean	Petra Farkas Cali Clark Anna Prim Bengisu Alper	G	38:10 17:45 09:07	0-5 2-11 1-2 0-2	0-5 0-2 1-1 0-0	0-0 1-1 0-0 0-0	0 3 0 0) 3 3 7 1 1 2	3 10 1 1 3	3200	8 0 2 1 0 0 0 0	0 5 3 0 0	2 0 0 0	0 1 1 0 0 8	1 1 0 5	000000000000000000000000000000000000000	0 0 0 0 0	6 1 -5 3		FT% FG% 3PT% FT% FG%	2-2 4-16 0-3 5-7 5-14	100% 25.0% 0.0% 71.4% 35.7% 20.0%
11 22 23 33 Tean	Petra Farkas Cali Clark Anna Prim Bengisu Alper	G	38:10 17:45 09:07	0-5 2-11 1-2 0-2	0-5 0-2 1-1 0-0	0-0 1-1 0-0 0-0	0 3 0 0) 3 3 7 1 1 2	3 10 1 1 3	3200	8 0 2 1 0 0 0 0	0 5 3 0 0	2 0 0 0	0 1 1 0 0 8	1 1 0 5	000000000000000000000000000000000000000	0 0 0 0	6 1 -5 3	4 th	FT% FG% 3PT% FT% FG% 3PT% FT%	2-2 4-16 0-3 5-7 5-14 1-5 5-6	100% 25.0% 0.0% 71.4% 35.7% 20.0% 83.3%
11 22 23 33 Tean	Petra Farkas Cali Clark Anna Prim Bengisu Alper	G	38:10 17:45 09:07	0-5 2-11 1-2 0-2	0-5 0-2 1-1 0-0	0-0 1-1 0-0 0-0	0 3 0 0) 3 3 7 1 1 2	3 10 1 1 3	3200	8 0 2 1 0 0 0 0	0 5 3 0 0	2 0 0 0	0 1 1 0 0 8	1 1 0 5	000000000000000000000000000000000000000	0 0 0 0 0	6 1 -5 3	4 th	FT% FG% 3PT% FT% FG% 3PT%	2-2 4-16 0-3 5-7 5-14 1-5	100% 25.0% 0.0% 71.4% 35.7% 20.0% 83.3% 29.5%
11 22 23 33 Tean	Petra Farkas Cali Clark Anna Prim Bengisu Alper	G	38:10 17:45 09:07	0-5 2-11 1-2 0-2	0-5 0-2 1-1 0-0	0-0 1-1 0-0 0-0	0 3 0 0) 3 3 7 1 1 2	3 10 1 1 3	3200	8 0 2 1 0 0 0 0	0 5 3 0 0	2 0 0 0	0 1 1 0 0 8	1 1 0 5	000000000000000000000000000000000000000	0 0 0 0 0	6 1 -5 3	4 th	FT% FG% 3PT% FT% 3PT% FT% FT%	2-2 4-16 0-3 5-7 5-14 1-5 5-6 18-61	100% 25.0% 0.0% 71.4% 35.7% 20.0% 83.3% 29.5%
11 22 23 33 Tean	Petra Farkas Cali Clark Anna Prim Bengisu Alper	G	38:10 17:45 09:07	0-5 2-11 1-2 0-2	0-5 0-2 1-1 0-0	0-0 1-1 0-0 0-0	0 3 0 0) 3 3 7 1 1 2	3 10 1 1 3	3200	8 0 2 1 0 0 0 0	0 5 3 0 0	2 0 0 0	0 1 1 0 0 8	1 1 0 5	000000000000000000000000000000000000000	0 0 0 0 0	6 1 -5 3	4 th	FT% FG% 3PT% FT% 3PT% FT% 1FG% 3PT% FT%	2-2 4-16 0-3 5-7 5-14 1-5 5-6 18-61 4-21 12-15	100% 25.0% 0.0% 71.4% 35.7% 20.0% 83.3% 29.5% 19.0% 80.0%
11 22 23 33 Tean	Petra Farkas Cali Clark Anna Prim Bengisu Alper	G	38:10 17:45 09:07 08:23	0-5 2-11 1-2 0-2 18-61	0-5 0-2 1-1 0-0 4-21	0-0 1-1 0-0 0-0	0 3 0 0 1	0 3 8 7 0 1 0 1 2 3 35	3 10 1 1 3 6 41	3 2 0 0 0	3 0 2 1 0 0 0 0 2 14	0 5 3 0 0 52	2 0 0 11	0 1 1 0 8	1 1 0 5	0 0 0 1 Fou	0 0 0 1 Is::N	6 1 -5 3	4 th	FT% FG% 3PT% FT% 3PT% FT% 1FG% 3PT% FT%	2-2 4-16 0-3 5-7 5-14 1-5 5-6 18-61 4-21 12-15	100% 25.0% 0.0% 71.4% 35.7% 20.0% 83.3% 29.5% 19.0%
11 22 23 33 Tean Tota	Petra Farkas Cali Clark Anna Prim Bengisu Alper	G	38:10 17:45 09:07 08:23	0-5 2-11 1-2 0-2 18-61	0-5 0-2 1-1 0-0 4-21	0-0 1-1 0-0 0-0	0 3 0 0 1	0 3 3 7 0 1 2 3 35 UTS	3 10 1 3 41	3 2 0 0 11	3 0 2 1 0 0 0 0 2 14	0 5 3 0 0 52	2 0 0 11	0 1 1 0 8 echr	1 1 0 5 iical	0 0 0 1 Fou	0 0 0 1 Is::N	6 1 -5 3	4 th	FT% FG% 3PT% FT% 3PT% FT% 1FG% 3PT% FT%	2-2 4-16 0-3 5-7 5-14 1-5 5-6 18-61 4-21 12-15	100% 25.0% 0.0% 71.4% 35.7% 20.0% 83.3% 29.5% 19.0% 80.0%
11 22 23 33 Tean Tota	Petra Farkas Cali Clark Anna Prim Bengisu Alper s s	G UTSA 7 (1 st 2:59) 4	38:10 17:45 09:07 08:23 08:23	0-5 2-11 1-2 0-2 18-61 8) Tu	0-5 0-2 1-1 0-0 4-21	0-0 1-1 0-0 0-0	0 3 0 0 1	0 3 3 7 0 1 2 3 35 UTS 4	3 10 1 3 41 41	3 2 0 0 0 1 1 3 U 0	3 0 2 1 0 0 0 0 2 14	0 5 3 0 0 52	2 0 0 11	0 1 1 0 8	1 1 0 5 iical	0 0 0 1 Fou	0 0 0 1 Is::N	6 1 -5 3	4 th	FT% FG% 3PT% FT% 3PT% FT% 1FG% 3PT% FT%	2-2 4-16 0-3 5-7 5-14 1-5 5-6 18-61 4-21 12-15	100% 25.0% 0.0% 71.4% 35.7% 20.0% 83.3% 29.5% 19.0% 80.0%
11 22 23 33 Tean Tota Bigg Best	Petra Farkas Cali Clark Anna Prim Bengisu Alper s s s s est lead Scoring Run	G UTSA 7 (1 st 2:59) 4 9(1 st 2:59) 10	38:10 17:45 09:07 08:23 08:23	0-5 2-11 1-2 0-2 18-61 8) TL 39) P2	0-5 0-2 1-1 0-0 4-21	0-0 1-1 0-0 0-0 12-15	03300	0 3 3 7 0 1 2 3 35 UTS. 4 22	3 10 1 1 3 5 41	3 2 0 0 1 1 3 U 0 4	3 0 2 1 0 0 0 0 2 14	0 5 3 0 0 52	2 0 0 11 11 st 2	0 1 1 0 8 echn	1 1 0 5 iical	0 0 0 0 0 7 7 7	0 0 0 1 1 1 1 5::N	6 1 -5 3	4 th	FT% FG% 3PT% FT% 3PT% FT% 1FG% 3PT% FT%	2-2 4-16 0-3 5-7 5-14 1-5 5-6 18-61 4-21 12-15	100% 25.0% 0.0% 71.4% 35.7% 20.0% 83.3% 29.5% 19.0% 80.0%
11 22 23 33 Tean Tota Bigg Best Lead	Petra Farkas Cali Clark Anna Prim Bengisu Alper is s s est lead Scoring Run Changes	G UTSA 7 (1 st 2:59) 4 9(1 st 2:59) 10 10	38:10 17:45 09:07 08:23 08:23	0-5 2-11 1-2 0-2 18-61 8) TL 39) Pz Se	0-5 0-2 1-1 0-0 4-21	0-0 1-1 0-0 0-0 12-1 12-1 12-1 12-1 12-1	03300	0 3 3 7 1 1 2 3 3 35 UTS. 4 22 4	3 10 1 1 3 5 41	3 2 0 0 1 1 3	3 0 2 1 0 0 0 0 2 14	0 5 3 0 0 52	2 0 0 11 11 st 2	0 1 1 0 8 echn	1 1 0 5 iical	0 0 0 0 0 7 7 7	0 0 0 1 Is::N	6 1 -5 3	4 th	FT% FG% 3PT% FT% 3PT% FT% 1FG% 3PT% FT%	2-2 4-16 0-3 5-7 5-14 1-5 5-6 18-61 4-21 12-15	100% 25.0% 0.0% 71.4% 35.7% 20.0% 83.3% 29.5% 19.0% 80.0%
11 22 23 33 Tean Tota Bigg Best Lead Time	Petra Farkas Cali Clark Anna Prim Bengisu Alper s s s s est lead Scoring Run	G UTSA 7 (1 st 2:59) 4 9(1 st 2:59) 10	38:10 17:45 09:07 08:23 08:23	0-5 2-11 1-2 0-2 18-61 8) TL 39) Pa Se Fa	0-5 0-2 1-1 0-0 4-21	0-0 1-1 0-0 0-0 12-1 12-1 12-1 12-1 12-1	03300	0 3 3 7 0 1 2 3 35 UTS. 4 22	3 10 1 1 3 5 41	3 2 0 0 1 1 3 0 4 4 3	8 0 2 1 0 0 0 0 2 14	0 5 3 0 0 52 52	2 0 0 111 T	0 1 1 0 0 8 echn 3 7 1	1 1 1 5 iical	0 0 0 0 0 0 0 0 0 0 0 0 0 0 0 0 0 0 0	0 0 0 1 1 1 1 5::N	6 1 -5 3	4 th	FT% FG% 3PT% FT% 3PT% FT% 1FG% 3PT% FT%	2-2 4-16 0-3 5-7 5-14 1-5 5-6 18-61 4-21 12-15	100% 25.0% 0.0% 71.4% 35.7% 20.0% 83.3% 29.5% 19.0% 80.0%

UTSA vs Dartmouth - 12/13/21


	outh - 39		_	Recor							-				_				_	-		-	
					G	3P	FT		ebou			uls	тр	AS	то	ST	Blo		+/-			ng By Pe	
	Name		Mir		A-N	M-A	M-A		DR			FD		-	-	-	BS	BA		1 st	FG%	4-12	33.3
2	Grace Niekels				-11	1-3	0-2	0	1	1	2	1	9	1	1	0	0	2	-7		3PT%	2-5	40.0
3	Katie Douglas	G	22:4	3 ()-4	0-4	2-2	0	2	2	0	1	2	2	1	2	0	0	-4		FT%	1-2	50
5	Mia Curtis	G	30:3	6 3	3-8	2-5	0-0	0	3	3	1	2	8	2	7	0	0	0	-10	2nd	FG%	3-14	21.4
13	Mekkena Boy	rd G	27:1	7 (0-6	0-1	3-4	1	5	6	1	5	3	1	2	1	0	1	2	-	3PT%	1-7	14.3
21	Carrington Wa	ashburn G	23:2	6 1	1-5	0-3	1-1	0	3	3	2	2	3	0	2	0	1	1	3		FT%	3-4	75
14	Doreen Ariik		16:5	7 2	2-2	0-0	0-2	1	5	6	3	3	4	0	0	0	1	0	-16	ord	FG%	4-13	30.8
25	Rosie Jenning	ns	10:1	8 1	1-2	0-0	1-2	1	1	2	0	2	3	0	1	0	0	0	-5	3	3PT%	0-4	0.0
15	Victoria Page	, •	21:1)-3	0-2	1-2	0	3	3	1	2	1	0	3	1	0	1	-12		5P1%	3-5	60
4	Allie Harland		11:3		1-3	0-1	0-0	0	1	1	3	0	2	2	0	1	0	0	-1	434	FG%	3-10	30.0
31	Emma Koch		11:4		2-5	0-1	0-0	1	0	1	0	0	4	0	0	1	0	0	5	4			
1	Karina Mitche	JI	02:2		0-0	0-0	0-0	0	0	0	0	0	0	0	0	0	0	0	-4		3PT%	0-4	0.0
20	Jimena Abejo		02:0)-0)-0	0-0	0-0	0	0	0	0	0	0	0	1	0	0	0	-1		FT%	1-4	25
33	Isabella DiGio		02:0)-0)-0	0-0	0-0	0	1	1	0	0	0	0	0	0	0	0	0	GM	FG%	14-49	28.6
		vanni	02:0	4 (J=0	0+0	0-0		4	7	U	0		0	0	U	U	U	0		3PT%	3-20	15.0
Tean								3					0				_				FT%	8-15	53.3
Tota	ls			14	1-49	3-20	8-15	7	29	36	13	18	39	8	18	6	2	5	-10		Dead	Ball Rebo	unds: 4
														T	echr	nical	Fou	ls::N	ONE				
JTSA	- 49			Recor	d: 2-f	5																	
			1		FG	3P	FT	R	ebou	inde	Fo	uls		1			Bid	ocks			Shooti	ng By Pe	riod
NO	Name		Mi		M-A	M-A	M-A	OR		тот	PF	FD	TP	AS	то	ST	BS	BA	+/-	₁st	FG%	7-20	35.0
3	Elena Blandin	ia C			3-6	0-0	0.0	2	2	4	1	2	6	1	2	0	0	0	5		3PT%	0-3	0.0
1	Hailev Atwoo				3-0)-8	0-3	0-0	1	5	6	1	0	0	2	2	1	0	1	7		5P1%	0-3	0.0
														2									
2	Jadyn Piment				-14	0-5	0-0	2	1	3	2	1	10		2	5	0	0	6	2 ^{nc}	FG%	6-15	40.0
10	Queen Ulabo	G			-10	0-1	5-6	3	2	5	3	3	15	0	3	3	2	1	5		3PT%	0-1	0.0
12	LaPraisjah Jo				1-8	0-1	0-0	2	7	9	4	1	2	2	2	0	0	0	6		FT%	0-2	0'
0	Elyssa Colem		17:4		1-5	0-0	2-2	0	3	3	2	2	4	1	0	0	2	0	4	3rd	FG%	6-17	35.3
0 20	Elyssa Colerr Chantel Gova		17:4 19:2		1-5)-2	0-0 0-1	2-2 0-0	0 1	3 1	3 2	1	2 0	0	1	0 3	0	2 0	0	4 4	3 rd	FG% 3PT%	6-17 0-7	
				0 0					1				0 2							3 rd			0.0
20	Chantel Gova	in	19:2	0 0 14 1	0-2	0-1	0-0	1	1	2	1	0	0	1	3	0	0	0	4 3 3	Ŭ	3PT% FT%	0-7 3-4	0.0 ⁴ 75 ⁴
20 45	Chantel Gova Ndeye Ciss	in :heva	19:2 05:0	10 0 14 1 16 3	0-2 1-3	0-1 0-0	0-0 0-0	1	1	2	1 1	0 0	0 2	1	3 0	0	0 0	0	4 3	Ŭ	3PT% FT% FG%	0-7 3-4 2-14	0.0' 75' 14.3'
20 45 5	Chantel Gova Ndeye Ciss Yuliyana Valc Ceyenne Mas	in :heva	19:2 05:0 14:0	10 0 14 1 16 3	0-2 1-3 3-6	0-1 0-0 0-0	0-0 0-0 0-2	1 1 4	1 2 2	2 3 6	1 1 1	0 0 2	0 2 6	1 0 0	3 0 0	0 0 0	0 0 1	0 0 0	4 3 3	Ŭ	3PT% FT% FG% 3PT%	0-7 3-4 2-14 0-2	0.0 75 14.3 0.0
20 45 5 22 Tear	Chantel Gova Ndeye Ciss Yuliyana Valc Ceyenne Mas n	in :heva	19:2 05:0 14:0	10 0 14 1 16 3 15 2	0-2 1-3 3-6 2-4	0-1 0-0 0-0 0-2	0-0 0-0 0-2 0-1	1 1 4 1 3	1 2 2 1 4	2 3 6 2 7	1 1 1 2	0 0 2 2	0 2 6 4	1 0 0 1	3 0 0 1 2	0 0 0 0	0 0 1 0	0 0 0 0	4 3 3 7	4 th	3PT% FT% FG% 3PT% FT%	0-7 3-4 2-14 0-2 4-5	0.0' 75' 14.3' 0.0' 80'
20 45 5 22	Chantel Gova Ndeye Ciss Yuliyana Valc Ceyenne Mas n	in :heva	19:2 05:0 14:0	10 0 14 1 16 3 15 2	0-2 1-3 3-6	0-1 0-0 0-0	0-0 0-0 0-2 0-1	1 1 4 1	1 2 2 1 4	2 3 6 2	1 1 1 2	0 0 2	0 2 6 4	1 0 1 1 10	3 0 1 2 17	0 0 0 0	0 0 1 0	0 0 0 0 2	4 3 7	4 th	3PT% FT% FG% 3PT% FT% FG%	0-7 3-4 2-14 0-2 4-5 21-66	0.0' 75' 14.3' 0.0' 80' 31.8'
20 45 5 22 Tear	Chantel Gova Ndeye Ciss Yuliyana Valc Ceyenne Mas n	in :heva	19:2 05:0 14:0	10 0 14 1 16 3 15 2	0-2 1-3 3-6 2-4	0-1 0-0 0-0 0-2	0-0 0-0 0-2 0-1	1 1 4 1 3	1 2 2 1 4	2 3 6 2 7	1 1 1 2	0 0 2 2	0 2 6 4	1 0 1 1 10	3 0 1 2 17	0 0 0 0	0 0 1 0	0 0 0 0 2	4 3 3 7	4 th	3PT% FT% FG% 3PT% FT% FG% 3PT%	0-7 3-4 2-14 0-2 4-5 21-66 0-13	0.0' 75' 14.3' 0.0' 80' 31.8' 0.0'
20 45 5 22 Tear	Chantel Gova Ndeye Ciss Yuliyana Valc Ceyenne Mas n	in :heva	19:2 05:0 14:0	10 0 14 1 16 3 15 2	0-2 1-3 3-6 2-4	0-1 0-0 0-0 0-2	0-0 0-0 0-2 0-1	1 1 4 1 3	1 2 2 1 4	2 3 6 2 7	1 1 1 2	0 0 2 2	0 2 6 4	1 0 1 1 10	3 0 1 2 17	0 0 0 0	0 0 1 0	0 0 0 0 2	4 3 7	4 th	3PT% FT% 5G% 3PT% FT% 1FG% 3PT% FT%	0-7 3-4 2-14 0-2 4-5 21-66 0-13 7-11	0.0' 75' 14.3' 0.0' 80' 31.8' 0.0' 63.6'
20 45 5 22 Tear	Chantel Gova Ndeye Ciss Yuliyana Valc Ceyenne Mas n	in Heva SS	19:2 05:0 14:0 10:3	20 0 14 1 16 3 15 2 21	0-2 1-3 3-6 2-4	0-1 0-0 0-0 0-2	0-0 0-0 0-2 0-1	1 1 4 1 3	1 2 2 1 4	2 3 6 2 7	1 1 1 2	0 0 2 2	0 2 6 4	1 0 1 1 10	3 0 1 2 17	0 0 0 0	0 0 1 0	0 0 0 0 2	4 3 7	4 th	3PT% FT% 5G% 3PT% FT% 1FG% 3PT% FT%	0-7 3-4 2-14 0-2 4-5 21-66 0-13	0.0' 75' 14.3' 0.0' 80' 31.8' 0.0' 63.6'
20 45 5 22 Tear Tota	Chantel Gova Ndeye Ciss Yuliyana Valc Ceyenne Mas n Is	in iheva ss DAR	19:2 05:0 14:0 10:3	20 0 14 1 16 3 15 2 21	0-2 1-3 3-6 2-4 1-66	0-1 0-0 0-0 0-2	0-0 0-2 0-1 7-11	1 1 4 1 3 20	1 2 1 4 30	2 3 6 2 7 50	1 1 2 18	0 2 2 13	0 2 6 4 0 49	1 0 1 10 T	3 0 1 2 17 echr	0 0 0 9	0 1 0 5 Fou	0 0 0 2 Is::N	4 3 7	4 th	3PT% FT% 5G% 3PT% FT% 1FG% 3PT% FT%	0-7 3-4 2-14 0-2 4-5 21-66 0-13 7-11	0.0' 75' 14.3' 0.0' 80' 31.8' 0.0' 63.6'
20 45 5 22 Tear Tota	Chantel Gova Ndeye Ciss Yuliyana Valc Ceyenne Mas n	in iheva ss DAR	19:2 05:0 14:0 10:3	20 0 14 1 16 3 15 2 21	0-2 1-3 3-6 2-4 1-66	0-1 0-0 0-0 0-2	0-0 0-2 0-1 7-11	1 1 4 1 3 20	1 2 1 4 30	2 3 6 2 7 50	1 1 2 18	0 2 2 13	0 2 6 4 0 49	1 0 1 10 T	3 0 1 2 17 echr	0 0 0 9 nical	0 1 0 5 Fou	0 0 0 2 Is::N	4 3 7	4 th	3PT% FT% 5G% 3PT% FT% 1FG% 3PT% FT%	0-7 3-4 2-14 0-2 4-5 21-66 0-13 7-11	35.3 0.0 75 14.3 0.0 80 31.8 0.0 63.6
20 45 5 22 Tear Tota	Chantel Gova Ndeye Ciss Yuliyana Valc Ceyenne Mas n Is	n :heva SS DAR 6 (1 st 8:43) 12	19:2 05:0 14:0 10:3 UTS	0 0 14 1 16 0 15 2 21 A 0:20)	D-2 1-3 3-6 2-4 1-66	0-1 0-0 0-2 0-13	0-0 0-2 0-1 7-11	1 1 4 1 3 20	1 2 1 4 30	2 3 6 2 7 50	1 1 2 18 5A	0 2 2 13	0 2 6 4 0 49	1 0 1 10 T	3 0 1 2 17 echr	0 0 0 9 nical	0 1 0 5 Fou	0 0 0 2 Is::N	4 3 7	4 th	3PT% FT% 5G% 3PT% FT% 1FG% 3PT% FT%	0-7 3-4 2-14 0-2 4-5 21-66 0-13 7-11	0.0' 75' 14.3' 0.0' 80' 31.8' 0.0' 63.6'
20 45 5 22 Tear Tota Bigg Best	Chantel Gova Ndeye Ciss Yuliyana Valo Ceyenne Mas n Is est lead Scoring Run	n SS DAR 6 (1 st 8:43) 12 7(2 nd 6:07) 6	19:2 05:0 14:0 10:3	0 0 14 1 16 0 15 2 21 A 0:20)	D-2 1-3 3-6 2-4 1-66 Tu Pa	0-1 0-0 0-2 0-13	0-0 0-2 0-1 7-11	1 1 4 1 3 20	1 2 1 4 30 DAR 6 12	2 3 6 2 7 50	1 1 2 18 5A 1	0 2 2 13	0 2 6 4 0 49	1 0 1 10 T	3 0 1 2 17 echr	0 0 0 9 nical	0 1 0 5 Fou	0 0 0 2 Is::N	4 3 7	4 th	3PT% FT% 5G% 3PT% FT% 1FG% 3PT% FT%	0-7 3-4 2-14 0-2 4-5 21-66 0-13 7-11	0.0' 75' 14.3' 0.0' 80' 31.8' 0.0' 63.6'
20 45 5 22 Tean Tota Bigg Best Lead	Chantel Gova Ndeye Ciss Yuliyana Valc Ceyenne Mas n Is est lead Scoring Run Changes	n theva ss <u>DAR</u> 6 (1 st 8:43) 12 7(2 nd 6:07) 6 3	19:2 05:0 14:0 10:3 UTS	0 0 14 1 16 0 15 2 21 A 0:20)	0-2 1-3 3-6 2-4 1-66 Tu Pa Se	0-1 0-0 0-2 0-13	0-0 0-2 0-1 7-11 rom ers	1 1 4 1 3 20	1 2 2 1 4 30 DAR 6 12 4	2 3 6 2 7 50	1 1 2 18 5A 4 0	0 2 2 13	0 2 6 4 0 49	1 0 1 10 T	3 0 1 2 17 echr	0 0 0 9 nical	0 1 0 5 Fou	0 0 0 2 Is::N	4 3 7	4 th	3PT% FT% 5G% 3PT% FT% 1FG% 3PT% FT%	0-7 3-4 2-14 0-2 4-5 21-66 0-13 7-11	0.0' 75' 14.3' 0.0' 80' 31.8' 0.0' 63.6'
20 45 5 22 Tear Tota Bigg Best Lead	Chantel Gova Ndeye Ciss Yuliyana Valo Ceyenne Mas n Is est lead Scoring Run	n SS DAR 6 (1 st 8:43) 12 7(2 nd 6:07) 6	19:2 05:0 14:0 10:3 UTS	0 (0 14 1 16 2 15 2 2 A 0:20) :16)	0-2 1-3 3-6 2-4 1-66 Tu Pa Se Fa	0-1 0-0 0-2 0-13	0-0 0-2 0-1 7-11 rom ers	1 1 4 1 3 20	1 2 1 4 30 DAF 6 12	2 3 6 2 7 50	1 1 2 18 5A 4 0	0 2 2 13 Pe	0 2 6 4 0 49 49	1 0 1 10 10 1 10 1 1 1 1 1 1 1	3 0 1 2 17 echr Perio nd 3	0 0 0 9 nical	0 0 1 0 5 Fou corin	0 0 0 2 Is::N	4 3 7	4 th	3PT% FT% 5G% 3PT% FT% 1FG% 3PT% FT%	0-7 3-4 2-14 0-2 4-5 21-66 0-13 7-11	0.0' 75' 14.3' 0.0' 80' 31.8' 0.0' 63.6'




UTSA at UTRGV - 12/17/21

	- 66		Re	cord: 3-																	
				FG	3P	FT			Inds	Fo		ΤР	AS	то	сτ	Blo		+/-		ting By P	
NO.	Name		Min	M-A	M-A	M-A	OR	DR		PF	FD		-	10	31	BS	BA		1 st FG%	6-18	33.3%
3	Elena Blanding	С		1-2	0-0	0-0	0	5	5	3	1	2	0	0	0	0	0	5	3PT%	1-2	50.0%
2	Jadyn Pimentel	G		5-12	2-5	10-12	1	3	4	0	7	22	2	4	5	0	0	2	FT%	4-6	66.7%
10	Queen Ulabo	G	33:55	1-8	0-0	3-3	2	4	6	5	5	5	1	2	0	1	0	13	2nd FG%	7-17	41.2%
11	Charlene Mass	G	17:35	4-10	1-3	0-0	1	2	3	0	2	9	2	1	0	0	1	14	3PT%	2-4	50.0%
12	LaPraisjah Johnson	n G	20:54	2-8	0-1	5-6	3	1	4	4	6	9	з	3	0	0	2	1	FT%	2-2	100%
0	Elyssa Coleman		06:29	1-3	0-0	0-0	1		2	1	0	2	0	2	0	2	0	3	3rd FG%	5-11	45.5%
5	Yuliyana Valcheva		21:24	2-6	0-0	1-2	3	2	5	1	2	5	0	2	0	0	0	-7	3PT%	1-4	25.0%
40	Chantel Govan		27:49	1-2	1-2	0-0	1	1	2	1	0	3	1	1	з	0	0	2	FT%	6-8	75%
45	Ndeye Ciss		10:57	2-3	0-0	2-2	0	0	0	4	1	6	0	1	0	0	0	2	4th FG%	2-12	16.7%
22	Ceyenne Mass		16:57	1-4	0-0	1-2	1	3	4	3	1	3	3	2	1	0	0	2	3PT%		0.0%
4	Leslie Hunter		80:00	0-0	0-0	0-0	0	0	0	0	0	0	0	0	0	0	0	-2	FT%	10-11	90.9%
Tear	n						7	1	8			0		0					GM FG%	20-58	34.5%
Tota	ls			20-58	4-11	22-27	20	23	43	22	25	66	12	18	9	3	3	7	3PT%		36.4%
	-					1		-	-		-		Те			Foul	eNi	ONE	ET%	22-27	81.5%
													10	iciiii		oui	5		Dee	H Ball Bab	ounds: 3. 0
JTRG	iV - 59		Re	cord: 4-	6																
				FG	3P	FT		ebou		Fo	JIS	ΤР	AS	то	сτ	Blo	cks	+/-		ting By P	eriod
NO.	Name		Min	M-A	M-A	M-A	OR	DR	тот	PF	FD		~5		51	BS	BA	T /-	1 st FG%	3-9	33.3%
5	Taylor Muff	F	36:17	7-19	5-7	0-2	3	5	8	2	3	19	1	1	0	0	2	-8	3PT%	3-5	60.0%
11	Jena' Williams	G	33:32	1-4	0-1	6-6	1	3	4	1	4	8	4	1	2	0	0	-8	FT%	5-8	62.5%
21	Tiffany McGarity	G	15:23	0-2	0-1	3-4	1	0	1	1	1	3	0	1	0	0	0	-9	2 nd FG%	5-11	45.5%
22	KaCee Kyle	G	29:59	2-6	1-4	3-3	0	1	1	4	2	8	2	4	1	0	0	-9	3PT%	0-2	0.0%
33	Sara Bershers	G	36:34	3-12	1-5	6-12	3	4	7	4	7	13	1	4	1	2	1	-2	FT%	3-4	75%
24	Halie Jones		22:39	0-1	0-1	0-0	3	1	4	4	2	0	0	4	1	1	0	1	3 rd FG%	3-19	15.8%
2	Jessica Martino		04:38	0-0	0-0	0-0	0	0	0	2	1	0	0	2	0	0	0	1	3PT%		37.5%
23	Brooke Jessen		08:19	0-0	0-0	2-2	2	2	4	3	1	2	1	2	0	0	0	-5	ET%	2-4	50%
14	Burcu Soysal		10:40	3-7	0-0	0-0	2	0	2	4	1	6	0	1	1	0	0	4	⊿th FG%	5-13	38.5%
			01:59	0-1	0-1	0-0	0	0	0	0	0	0	0	0	0	0	0	0	3PT%		20.0%
0	A'nnika Saenz						3	4	7			0		0					5P1%	10-13	20.0%
0 Tear																		-	GM FG%		
Tear	n			16-52	7-20	20-29	18	20	38	25	22	59	9	20	6	3	3	-7		16 52	
	n			16-52	7-20	20-29	18		38	25	22	59	9 Te		6				3PT%	16-52	30.8%
Tear	n			16-52	7-20	20-29	18		38	25	22	59						-7 DNE			30.8% 35.0% 69.0%
Tear	n			16-52	7-20	20-29	18		38	25	22	59							3PT% FT%	7-20 20-29	35.0%
Tear	n Is	TSA	UTRG	v –				20			22		Te	chn	ical	Foul	s::N	ONE	3PT% FT%	7-20 20-29	35.0% 69.0%
Tear Tota	n Is U1	-		V Pe	pints	from		20	UTF	RGV	22		Te iod b	ochn	erioc	Foul	s::N	ONE	3PT% FT%	7-20 20-29	35.0% 69.0%
Tear Tota Bigg	n Ils Iest lead 14 (3'	rd 0:34) 4	4 (1 st 7:	V Pr 37) Tu	pints	from		20 TSA 18		RGV	22		Te iod b	ochn	erioc	Foul	s::N	ONE	3PT% FT%	7-20 20-29	35.0% 69.0%
Tear Tota Bigg Best	n Is Is Is Is Is Is Is Is Is Is Is Is Is	rd 0:34) 4 nd 8:25) 8		V Pr 37) Tu 30) Pr	oints urnov aint	from ers	U	20 TSA 18 14	UTF 2 1	RGV 10		Per	Te iod t	ochn oy Po st 2	ical I erioc nd 3	Foul I Sco rd 41	s::N	I DT	3PT% FT%	7-20 20-29	35.0% 69.0%
Tear Tota Bigg Best	m Is Vest lead 14 (3) Scoring Run 15(2 ^m I Changes	rd 0:34) 4 nd 8:25) 8 4	4 (1 st 7:	V Pe 37) Tu 30) Pa Se	oints urnov aint econd	from ers I Chanc	U	20 1TSA 18 14 13	UTF 2 1	1GV 10 8 0			Te iod t	ochn oy Po st 2	ical I erioc nd 3	Foul I Sco rd 41	s::N	I DT	3PT% FT%	7-20 20-29	35.0% 69.0%
Tear Tota Bigg Best Leac Time	m Is Is Is Is Is Is Is Is Is Is Is Is Is	rd 0:34) 4 nd 8:25) 8	4 (1 st 7:	V Pr 37) Tu 30) Pa Se Fa	oints urnov aint	from ers I Chanc	U	20 TSA 18 14	UTF 2 1	RGV 10		Per	Te iod t 1 A 1	oy Post 20	erioo nd 3 8 1	Foul I Sco rd 41	s::N pring h T(4 6	I DT 6	3PT% FT%	7-20 20-29	35.0% 69.0%

UTSA at Texas A&M - 12/20/21



UTSA vs Grand Canyon - 12/ 18/21



UTSA vs Middle Tennessee - 12/30/21