TSA ROADRUNNERS

ATHLETICS COMMUNICATIONS CONTACTS: Brent Ingram (brent.ingram@utsa.edu 8651 or Brady Meister brady.meister@utsa.edu; C: 712- 870-3423)

NC	OVEMBER (5-3)	
09	TRINITY [Texas]	W, 97-66
12	at Oklahoma	L, 96-44
15	TEXAS A&M-COMMERCE	L, 65-62
16	DENVER ^	W, 78-64
17	IUPUI ^	W, 60-57
21	TEXAS A&M-COPRUS CHRISTI ^	L, 77-58
24		W, 79-73
29	ST. MARY'S	W, 75-65
DE	CEMBER (1-1)	
02	at Grand Canyon	L, 74-71
11	vs. Sam Houston #	W, 78-73
17	UTRGV	7 p.m.
21	at Illinois State	2 p.m.
22	OUR LADY OF THE LAKE	7 p.m.
30	at Middle Tennessee *	4 p.m.
JA	NUARY (0-0)	
01	at UAB *	3 p.m.
06	SOUTHERN MISS *	7 p.m.
08	LOUISIANA TECH *	3 p.m.
13	at Old Dominion *	6 p.m.
15	at Charlotte *	3 p.m.
20	at UTEP *	3 p.m.
23	UTEP *	3 p.m.
27	FIU *	7 p.m.
29	FLORIDA ATLANTIC *	1 p.m.
FE	BRUARY (0-0)	
03	at Rice *	7 p.m.
05	at North Texas *	5 p.m.
13	WESTERN KENTUCKY *	12 p.m.
17	at Southern Miss *	7 p.m.
19	at Louisiana Tech *	4 p.m.
24	UAB *	7 p.m.
м	ARCH (0-0)	
03	NORTH TEXAS *	7 n m
03	NUKTH TEXAS * RICE *	7 p.m. 2 p.m.
	C-USA First Round !	z p.m. TBD
	C-USA Plist Round ! C-USA Quarterfinals !	TBD
	C-USA Quarterninais ! C-USA Semifinals !	TBD
	C-USA Semininais ! C-USA Championship !	TBD
	C-05A Championship :	עסו
	no Game at the Convocation Con	tor
Hor	ne Game at the Convocation Cen	
Hor ^_	UTSA Multi-Team Event (San Antonio	
Hor ∧ _ * - (UTSA Multi-Team Event (San Antonic Conference USA Game	o, Texas)
Hor ∧ - * - (! - (UTSA Multi-Team Event (San Antonic Conference USA Game onference USA Championship (Frisco	o, Texas)
Hor ∧ - * - (! - C All t	UTSA Multi-Team Event (San Antonic Conference USA Game onference USA Championship (Frisco imes CENTRAL	o, Texas)
Hor ∧ - * - (! - C All t	UTSA Multi-Team Event (San Antonic Conference USA Game onference USA Championship (Frisco	o, Texas)

THE UTSA BASKETBALL SHOW

SELECTED DATES

Hosted by Andy Everett, The UTSA Basketball Show Show airs on select days during the Conference USA season. Fans can join the show live at the SandBox, at the corner of Babcock and UTSA Blvd. via a live stream on the UTSA Athletics Facebook page, or tune in to The Ticket 760 and Ticket 760.com and everywhere fans want to listen via the free all-in-one iHeartRadio app.

	Jan. 17	Jan. 31	Feb. 14	Feb. 28
Jan. 11	Jan. 24	Feb. 7	Feb. 21	March 7

UTSA ROADRUNNERS
(6-4, 0-0 C-USA)
UTRGV VAQUEROS (4-7, 0-0 WAC) 7 p.m. • Dec. 17 Convocation Center • San Antonio
HEADLINES AND STORYLINES
UTSA returns five players who earned starts last year, including junior center
Jacob Germany, senior forward Cedrick Alley Jr., sophomore guard Jordan Ivy-
Curry junior guard Erik Czumbel and senior forward Phoenix Ford.
• Ivy-Curry earned C-USA All-Freshman Team honors in his collegiate debut
season last year, while Germany returns after starting 24 games and averaging
10.3 points and 6.0 rebounds per game.

• The Roadrunners welcome the addition of senior guard Darius McNeill for the 2021-22 season. McNeill, a former four-star recruit out of Houston, started his career with 58 starts over two years at Cal, where he broke the record for freshman 3-pointers made, before playing last year at SMU.

- UTSA is in the midst of an exciting time on campus as the move to The American Conference was announced in the fall of 2021, UTSA has been a member of Confernece USA since 2014 after a season in the Western Athletic Conference following a long history in the Southland.
- The Roadrunners must replace the two top scorers in program history in 2021-22, in guards Jhivvan Jackson and Keaton Wallace. The pair rank 1-2 in the UTSA record books in career scoring, with Jackson totaling the 52nd most points 458th
- UTSA fi
- UTSA is of the H Year, H coache

points in college bask 458th most in NCAA a UTSA finished the 202 UTSA is under the dire of the Kansas State At Year. Henson played coaches in the NCAA	eason v of sixth Hall of seasons		U'	D TS	f © AMBB				
		U	TSA	ROADI	<u>RUNNERS AT A</u>	GLAN	ICE		
Probable Starters	Pos.	Ht.	Wt.	ClExp.	Hometown	G-GS	PPG	RPG	Other
0 Cedrick Alley Jr.	F	6-6	230	R-Sr1L	Houston, Texas	10-10	9.6	7.8	4 10+ reb games
3 Dhieu Deing	G	6-5	175	JrTR	High Point, N.C.	10-10	17.6	5.8	10 straight with 10+
20 Lamin Sabally	G	6-7	195	FrHS	Berlin, Germany	7-4	2.1	2.0	4 straight starts
21 Jordan Ivy-Curry	G	6-2	175	So1L	La Marque, Texas	10-10	14.1	2.8	20 made 3's
24 Jacob Germany	C	6-11	235	Jr2L	Kingston, Okla.	10-10	13.5	5.2	18 pts, 10 reb at GCU
Key Reserves	Pos.	Ht.	Wt.	ClExp.	Hometown	G-GS	PPG	RPG	Other
1 Darius McNeill	G	6-3	185	SrTR	Houston, Texas	7-6	4.0	1.4	22.6 mpg
4 Josh Farmer	F	6-9	195	FrHS	Houston, Texas	7-0	2.4	2.7	8.9 mpg
10 Erik Czumbel	G	6-3	200	Jr2L	Verona, Italy	10-0	1.6	2.4	1st off bench in 9 gms
11 Lachlan Bofinger	F	6-6	220	So1L	Sydney, Australia	10-0	2.9	3.4	9.8 mpg
12 Phoenix Ford	F	6-8	225	R-Sr2L	St. Petersburg, Fla.	10-0	2.0	2.9	14.3 mpg

Radio Ticket 760 AM Andy Everett (play-by-play) Pregame show starts 30 minutes before tipoff Series vs. UTRGV: UTSA leads, 13-11 UTRGV 81, UTSA 64 Last Meeting: Nov. 28, 2020 (Edinburg, Texas) **UTSA HEAD COACH STEVE HENSON** (Kansas State, 1990) Career Record: 85-83 (6th year)

SETTING THE SCENE

Live video

UTSA Record: same vs. UTRGV: 0-1

CUSA TV

UTRGV HEAD COACH MATT FIGGER

(Eastern Kentucky, 1995)

Career Record: 76-51 (5th year) UTRGV Record: 4-7 (1st year) vs. UTSA: first meeting

WE ARE UTSA

When referencing University of Texas at San Antonio Athletics, PLEASE USE THE ACRONYM UTSA AND THE NICKNAME **ROADRUNNERS**. Please refrain from using UT-San Antonio, Texas-San Antonio, UT-SA, or any other variation.

2021-22 UTSA BASKETBALL





Isaiah Addo-Ankrah G, 6-6, 200, So. Houston, Texas



Dhieu Deing G, 6-5, 175, Jr. High Point, N.C.



Artan Jabbar G, 5-11, 185, Jr. Fort Worth, Texas



Christian Tucker G, 6-3, 170, Fr. Chandler, Ariz.



Jeff Luster **Director of Operations** Seventh Year



Aleu Aleu G/F, 6-8, 180, Jr. Austin, Texas



Josh Farmer F, 6-9, 195, Fr. Houston, Texas




Azavier Johnson G, 6-5, 205, Fr. Las Vegas, Nev.



Steve Henson Head Coach Sixth Year



Joseph Klein **Graduate Assistant Manager** First Year



Cedrick Alley Jr. F, 6-6, 230, Sr. Houston, Texas



Phoenix Ford F, 6-8, 225, R-Sr. St. Petersburg, Fla.



Darius McNeill G, 6-3, 185, Sr. Houston, Texas



Mike Peck Associate Head Coach Sixth Year



Christian Wood Director of Basketball Performance Third Year



Lachlan Bofinger F, 6-6, 220, So. Sydney, Australia



Jacob Germany C, 6-11, 235, Jr. Kingston, Okla.



Adrian Rodriguez F, 6-7, 245, R-Sr. Tulsa, Okla.



Scott Thompson Assistant Coach Sixth Year




Josh Modica **Athletics Trainer Ninth Year**



Erik Czumbel G, 6-3, 200, Jr. Verona, Italy



Jordan Ivy-Curry G, 6-2, 175, So. La Marque, Texas




Lamin Sabally G, 6-7, 195, Fr. Berlin, Germany



Adam Hood Assistant Coach Sixth Year



Weston Kartes Video Coordinator **First Year**





UTSA

GAME 11 vs. UTRGV // DEC. 17

/			-7
		(AS OF 12/	15)
Wes	stern Division		
Rk.	Institution	C-USA	Overall
1.	UAB	0-0	9-2
2.	Louisiana Tech	0-0	8-2
3	North Texas	0-0	6-3
4.	UTSA	0-0	6-4
5.	Rice	0-0	6-4
).	UTEP	0-0	5-4
	Southern Miss	0-0	3-7
East	tern Division		
Rk.	Institution	C-USA	Overall
Ι.	FIU	0-0	8-2
2.	Middle Tenn.	0-0	8-2
3.	Marshall	0-0	7-3
4.	WKU	0-0	7-4
5.	Florida Atlantic	0-0	6-4
б.	Charlotte	0-0	5-4
7.	Old Dominion	0-0	5-6



UTSA QUICK FACTS

GENERAL INFORMATION
Name of Institution: The University of Texas at San Antonio
Location: San Antonio, Texas
Founded: 1969
Enrollment: 34,742
Nickname: Roadrunners
School Colors : Navy Blue (PMS 289), Orange (PMS 1665) & White
Arena (Capacity): Convocation Center (2,650)
Year Opened: 1975
Conference: Conference USA
President: Dr. Taylor Eighmy (Tufts, 1980)
Director of Athletics: Dr. Lisa Campos (Colorado State)
Athletic Department Phone: 210.458.4161
Ticket Office Phone: 210.458.UTSA (8872)
TEAM INFORMATION
2020-21 Overall Record: 15-11
Home: 12-2
Away: 2-8
Neutral: 1-1
Conference Record/Finish: 9-7/7th
Lettermen Returning/Lost: 9/5
Starters Returning/Lost: 2/3
Newcomers: 7
HISTORY
First Year of Basketball: 1981-82
All-Time Record: 598-592
All-Time Conference USA Record since 2013-14: 50-72
All-Time Conference USA Tournament Record since 2013-14: 3-8
Conference Regular Season Championships: 3

All-Time Conference USA Record -- Since 2013-14: 30-72 All-Time Conference USA Tournament Record -- since 2013-14: 3-8 Conference Regular Season Championships: 3 1990-91 (Trans America Athletic Conference) • 1991-92 (Southland Conference) • 2003-04 (Southland) Conference Tournament Championships: 4 1988 (Trans America Athletic Conference) • 1999 (Southland Conference) • 2004 (Southland) • 2011 (Southland) NCAA Tournament Appearances/Record: 4/1-4 (.200) 1988 • 1999 • 2004 • 2011

Last NCAA Postseason Opponent/Result: 2011 Lost to No. 1 seed Ohio State, 75-46 (March 18, 2011)

No.	Name	Pos.	Ht.	Wt.	YrExp.	Hometown/Previous School			
0	Cedrick Alley Jr.	F	6-6	230	R-Sr1L	Houston, Texas/Klein Forest HS/Houston			
1	Darius McNeill	G	6-3	185	SrTR	Houston, Texas/Westfield HS/Cal/SMU			
2	Aleu Aleu	G/F	6-8	180	JrTR	Austin, Texas/Austin HS/Temple CC			
3	Dhieu Deing	G	6-5	175	JrTR	High Point, N.C./High Point Central HS/USC Aiken/Dodge City [Kan.] CC			
4	Josh Farmer	F	6-9	195	FrHS	Houston, Texas/Sharpstown HS			
5	Azavier Johnson	G	6-5	205	FrHS	Las Vegas, Nev./Faith Lutheran HS			
10	Erik Czumbel	G	6-3	200	Jr2L	Verona, Italy/Liceo Leonardo da Vinci			
11	Lachlan Bofinger	F	6-6	220	So1L	Sydney, Australia/Montverde Academy (Fla.)			
12	Phoenix Ford	F	6-8	225	R-Sr2L	St. Petersburg, Fla./St. Petersburg HS/Richmond/Mississippi Gulf Coast			
13	Artan Jabbar	G	5-11	185	Jr1L	Fort Worth, Texas/Southwest Christian School/Dallas Baptist			
20	Lamin Sabally	G	6-7	195	FrHS	Berlin, Germany/Bella Vista [Ariz.] Prep			
21	Jordan Ivy-Curry	G	6-2	175	So1L	La Marque, Texas/La Marque HS			
22	Christian Tucker	G	6-3	170	FrHS	Chandler, Ariz./Gilbert Perry HS			
24	Jacob Germany	C	6-11	235	Jr2L	Kingston, Okla./Kingston HS			
25	Adrian Rodriguez	F	6-7	245	R-Sr3L	Tulsa, Okla./Union HS			
32	Isaiah Addo-Ankrah	G	6-6	200	So1L	Houston, Texas/Second Baptist HS			
Head C	oach: Steve Henson (Six	th seaso	on • Kans	sas State	e, 1990)	PRONUNCIATION GUIDE			
Associa	te Head Coach: Mike Po	eck (Six	th seaso	n • Nort	hwood, 1993) 2 Aleu (AHH-ley-you) Aleu (AHH-ley-you)			
Assista	nt Coach: Scott Thomps	on (Sixt	h seasoi	n • Missi	ssippi, 2002)	3 Dhieu (DILL) Deing (DING)			
Assista	nt Coach: Adam Hood (S	Sixth se	ason • A	ir Force,	2008)	4 Artan (ARR-tin) Jabbar (JAH-bar)			
Directo	r of Operations: Jeff Lu	ıster (Se	eventh s	eason •]	Fabor College				
Athleti	c Trainer: Josh Modica (Ninth se	eason • I	Missouri	State, 2010)	10 Erik Czumbel (ZUM-bel)			
Directo	r of Basketball Perfor	mance	: Christia	an Wood	1	11 Lachlan (LATCH-lan) Bofinger (BOFF-in-JER)			
(Third	season • Our Lady of the	Lake Ur	niversity	, 2017)		20 Lamin (LAY-men) Sabally (SAH-buh-lee) 32 Isaiah Addo-Ankra (AHH-do AN-krah)			
Video C	oordinator: Weston Ka	rtes (Fir	st seaso	n • Alma	a College, 20 [°]	16) 32 Isaiah Addo-Ankra (AHH-do AN-krah)			
Gradua	Graduate Assistant Manager: Joseph Klein (First season • Arizona, 2021)								

2021-22 UTSA ROADRUNNERS

Student Managers: Ethan Gager, Jordan Litofksy, Todd Torres

SETTING THE STAGE

- The UTSA men's basketball team will look to continue a historic start to the year, hosting UTRGV on Friday at 7 p.m. at the Convocation Center. The game will be streamed live on CUSA TV and Ticket 760 AM.
- The Roadrunners have won five of their last seven games and are coming off a 78-73 win over Sam Houston in Houston's Toyota Center on Saturday. UTSA got double-figure scoring efforts from four players in the win and held the Bearkats to 40.3 percent from the field.

LEADING THE RUNNERS

- The Roadrunners have been led in scoring by junior Dhieu Deing, who averages 17.6 points and 5.8 rebounds per game. Sophomore guard Jordan Ivy-Curry chips in 14.1 points and 2.8 rebounds per game, with junior center Jacob Germany owning 13.5 points and 5.2 rebounds per outing. Senior forward Cedrick Alley Jr. averages 9.6 points and a team-leading 7.8 rebounds per game.
- As a team, UTSA is averaging 70.2 points, 39.8 rebounds, 11.6 assists, 6.6 steals and 2.9 blocks per game. The Roadrunners are shooting 39.1 percent as a team, holding foes to 44.4 percent from the field and 32.5 percent from 3-point range.

SCOUTING THE VAQUEROS

- UTRGV (4-7) has lost five straight games entering the tilt with the Roadrunners, including losses at Illinois, at Texas, on Tuesday vs. Texas Southern, and a home-and-home with Texas A&M-Corpus Christi. In Tuesday's loss to TSU, UTRGV fell behind 32-21 at halftime and couldn't overcome the hole, getting a 16 point, six-rebounds performance from Ray Quan Taylor. Ricky Nelson played the full 40 minutes and dished out nine assists. Justin Johnson had seven points and eight rebounds.
- Johnson leads the team with 18.2 points and 6.1 rebounds per game. Ricky Nelson chips in 11.5 points and 4.9 assists per game, while Marek Nelson averages 10.7 points and 3.9 rebounds per game. LaQuan Butler sports 9.9 points and 1.4 rebounds per game, with Taylor averaging a team-high 6.9 rebounds and adding 7.5 points per game.
- The Vaqueros average 72.6 points, 34 rebounds, 11.9 assists, 4.7 steals and 2.8 blocks per game as a team, shooting 45.2 percent from the field and 33.0 percent from range. Opponents are shooting 45.6 percent as a team and 30.1 percent from distance.





LAST TIME OUT

UTSA 78, SAM HOUSTON 73 // HOUSTON // TOYOTA CENTER // DEC. 11, 2021

Score by Periods	1st	2nd	Total	GAME LEADERS	UTSA Deing - 26	SHSU Lampley - 23
UTSA	42	36	78	Rebounds	Germany - 8	Flagg - 13
SHSU	24	49	73	Assists	lvy-Curry - 3	2 with 3

HOUSTON -- Dhieu Deing had a game-high 26 points to lead UTSA men's basketball to a 78-73 win over Sam Houston in Houston's Toyota Center, on Saturday evening.

UTSA (6-4) held off a furious second-half charge from Sam Houston (3-6) to secure the win, getting the game-high 26 from Deing and a timely 9-0 run in the final six minutes of the game.

With the game even at 63 with six minutes left, UTSA ripped off nine straight points to take an insurmountable lead, helping UTSA secure the win. UTSA owned a 42-24 lead at the half, shooting a blistering 53.6 percent in the frame and holding the Bearkats to 27.3 percent. Sam Houston shot 52.9 percent in the final stanza to flip the script and put pressure on the Roadrunners to execute down the stretch.

Deing, a 6-foot-5 junior guard, had a game-leading 26 points, just shy of his career high of 27 and marking the fourth game of the year he's reached 20+ points. Deing leads UTSA with 17.6 points per game, scoring in double figures in all 10 games on the year.

Cedrick Alley Jr., a product of Houston's Klein Forrest High School, followed up a 24-point, 11-rebound performance at Grand Canyon with 17 points, six rebounds and a career-high four steals in 35 minutes in his hometown.

BEST START TO A SEASON IN 12 TRIES

• UTSA's 6-4 start to the 2021-22 season is its best in 12 seasons, dating back to a 6-4 record to open the 2008-09 campaign. UTSA has won six of its first 10 games to open a season only nine times in its 41 year history. With a win over UTRGV, UTSA would equal the 2008-09 start to the season at 7-4. The best start to a season came in 1988-89, a 9-1 start and a 10-1 opening through 11 games.

1.	1988-89: 9-1; 10-1
2.	1989-90: 8-2; 8-3
	2009-10: 8-2; 8-3
4.	1984-85: 7-3; 7-4
	1987-88: 7-3; 7-4
	1990-91: 7-3; 8-3
	2001-02: 7-3; 8-3
8.	2008-09: 6-4; 7-4
	2021-22: 6-4; ??

SERIES HISTORY, LAST MEETING

UTSA leads the all-time series with UTRGV, 13-11, including a 6-5 mark in games played in San Antonio. UTSA has won five of
the last eight meetings in the series. Last year, UTSA fell, 81-64 at UTRGV in its second game of the year, played in Edinburg,
Texas. Jordan lvy-Curry led UTSA with 12 points, with Jhivvan Jackson adding 10 points and Keaton Wallace going for six points,
six rebounds and four assists. UTSA shot 41.7 percent in the loss, going 4 of 20 from deep. Sean Rhea scored 20 points for the
Vaqueros, one of four players in double figures. UTRGV shot 42.6 percent and was 10 of 23 from distance.

PLAYING FAST IN SEASON OPENER

- UTSA opened the season with a 97-66 win over Trinity [Texas] on Tuesday night at the Convocation Center.
- UTSA was led by four players in double figures, including junior center Jacob Germany who had 24 points and three rebounds. Jordan Ivy-Curry (19), Darius McNeill (11), Dhieu Deing (13) each scored in double figures as UTSA shot 47.4 percent from the field, owning margins in fast-break points (32-11), points off turnovers (29-8), points in the paint (52-38) and second-chance points (18-6).

RETURNING FROM THE 2020-21 ROSTER

• UTSA returns several key contributors from a 2020-21 team that went 15-11 and 9-7 in league play to finish seventh overall in the standings. The Roadrunners must replace the top two scorers in program history, guards Jhivvan Jackson and Keaton Wallace, but return four players who earned starts last year. Among the returnees, including junior center Jacob Germany, who averaged 10.3 points and 6.0 rebounds per game, starting 24 of 26 games. Senior forward Cedrick Alley Jr., a former Texas Mr. Basketball and transfer from Houston, started 16 of 24 games, averaging 6.3 points and 4.4 rebounds per game. Sophomore guard Jordan Ivy-Curry, a 2020-21 C-USA All-Freshman Team selection, averaged 7.2 points and 2.8 rebounds per game, while making starts in the final 11 games of the year, eight UTSA wins. Junior point guard Erik Czumbel made seven starts as a sophomore, with senior forward Phoenix Ford making a pair of starts in the post.

UTSA'S RECORD ...

UTSA'S RECORD							
SITUATION	2021-22	HENSON ERA					
	2021-22						
Overall	6-4 5-2	85-83					
at home on the road	5-2 0-2	61-20					
neutral site	0-2 1-0	18-49 5-14					
overtime games	0-0	4-4					
decided by 10 pts. or less	4-2	41-39					
decided by 5 pts. or less	2-1	17-16					
following a win	2-3	41-45					
following a loss	3-0	43-36					
in November	5-3	16-22					
in December	1-1	19-14					
in January	0-0	21-22					
in February	0-0	19-14					
in March	0-0	10-11					
Sunday	0-1	7-4					
Monday	1-1	3-5					
Tuesday	2-0	4-4					
Wednesday	2-0	10-10					
Thursday	0-1	19-25					
Friday	0-1	8-8					
Saturday	1-0	34-27					
leads at half	5-1	67-19					
trails at half	1-3	14-60					
tied at half	0-0	4-3					
scores less than 60	0-2	0-6					
scores 60-69	1-1	14-33					
scores 70-79	4-1	27-23					
scores 80-89	0-0	19-10					
scores 90+	1-0	21-2					
opp. scores less than 60	0-0	18-2					
opp. scores 60-69	4-1	30-8					
opp. scores 70-79	2-2	28-28					
opp. scores 80-89	0-0	7-26					
opp. scores 90+	0-1	1-16					
outrebounds opponent	4-1	63-21					
opponent outrebounds	3-2	21-53					
rebounds are equal	0-0	2-7					
shooting 50%+ FG	0-0	27-1					
shooting less than 50% FG	6-4	58-81					
opp. shooting 50%+ FG	0-2	3-27					
opp. shooting less than 50% F	G 6-2	80-56					
shooting 40%+ FG	5-1	65-33					
opp. shooting 40%+ FG	4-4	40-72					
shooting less than 40% FG	1-3	15-50					
opp. shooting less than 40% F	G 2-0	42-6					
more FTA than opponent	6-0	36-10					
fewer FTA than opponent	0-4	36-68					
equal FTA	0-0	4-4					
more TO than opponent	1-2	31-39					
fewer TO than opponent	5-2	48-36					
equal TO	0-0	6-7					
games decided by 1-3 pts.	1-2	11-13					
games decided by 4-6 pts.	2-0	17-9					
games decided by 7-10 pts.	1-0	14-21					
games decided by 11+ pts.	2-2	42-39					
5	-						

2021-22 UTSA BASKETBALL





 The Roadrunners averaged 78.8 points per game in 2020-21, allowing 73.3 points. UTSA shot 44.7 percent and 33.4 percent from 3-point range, with a 76.1 percent clip from the free-throw line. Opponents shot 42.3 percent as a team and 33.8 percent from range. UTSA owned a 38.5 average in rebounds per game, with 6.2 steals and 3.2 blocks.

REPLACING HISTORY

• The major storyline for the Roadrunners in 2021-22 is how will UTSA replace the top two scorers in program history? Four-year starting guards Jhivvan Jackson and Keaton Wallace lit up scoreboards throughout their careers as explosive scoring dynamos. Jackson finished his career tops in program history and 52nd in college basketball history with 2,551 career points. Wallace checked in second in program history and 458th in NCAA history with 2,080 career points. The pair combined as the second-highest scoring duo from the same recruiting class in NCAA history, behind only Duke's Johnny Dawkins and Mark Alaire. For four seasons, UTSA's offense revolved around getting quality looks for the two best scorers in program history and with the pair off to professional basketball, UTSA will have a different look in 2021-22. The Roadrunners will utilize junior center Jacob Germany, an athletic two-year starter, 6-foot-2 scoring guard Jordan lvy-Curry and senior Cedrick Alley Jr. as key elements in the offense. In addition, UTSA welcomes the addition of senior Darius McNeill, a former four-star recruit who set the Cal program record for freshman 3-pointers, before transferring to SMU last year.

THE GERM READY TO LEAD

• UTSA's returning leader is junior center Jacob Germany, a 6-foot-11 native of Kingston, Okla. A former four-star recruit, who at the time as the top recruit in program history, Germany has started 34 of 57 games in his two-year career. A remarkable athlete with the ability to jump out of the gym and who is also considered UTSA's fastest player from line-to-line, Germany has developed into a major post threat to score and has worked diligently at expanding his game as a shooter. After arriving to San Antonio with a projectable frame, Germany has solidified his 235-pound body to more adequately handle the rigors of post play in Conference USA. He averaged 10.3 points and 6.0 rebounds per game last year while playing 21.2 minutes per game. He finished with a 49.1 percent clip from the field overall with five double-doubles. He had a season-best 26 points and 12 rebounds against Florida Atlantic as a sophomore and went for 15 rebounds in a win at Old Dominion as a freshman.

HENSON IN SIXTH YEAR LEADING ROADRUNNERS

- The Roadrunners are led by sixth-year head coach Steve Henson, the 2017-18 Conference USA Coach of the Year.
- Henson, a former star player at Kansas State (1986-90), took over at UTSA for the 2015-16 season and has quickly transitioned the Roadrunners in an up-tempo, high-scoring offensive unit.
- The native of Kansas took over at UTSA after five years as an assistant at Oklahoma for Lon Kruger. Henson was also on the staff with Kruger for seven seasons at UNLV after a season at South Florida and with the Atlanta Hawks.
- A member of the Kansas State Athletics Hall of Fame who led K-State to four straight NCAA Tournaments, Henson owns program records for assists, assists per game, free-throw percentage, minutes played, minutes per game, starts, consecutive games played and consecutive starts. He ranks among the program best in nine categories, including 3-point field goals and percentage, steals, free throws, scoring and assist to turnover ratio.
- A two-sport standout at K-State, he was a decathlete and placed third as a sophomore and junior at the Big Eight Championships.
- He was a second-round pick of the Milwaukee Bucks in the 1990 NBA Draft going 44th overall
 – and played seven years in the NBA and two seasons in Italy and Greece.
- Henson is one of 21 coaches in the NCAA who played in the NBA.
- Henson earned Mr. Basketball honors while playing for his legendary father at McPherson High School.
- Henson has a knack for coaching elite scoring guards, including former Oklahoma standout Buddy Hield.

JUICE BACK FOR ENCORE

 A key returnee for the Roadrunners in 2021-22 is sophomore guard Jordan Ivy-Curry, who dons the nickname "Juice". A 2020-21 C-USA All-Freshman Team selection, Juice averaged 7.2 points and 2.8 rebounds per game last year, while shooting 47.8 percent from 3-point range in league games. After UTSA put Juice in the starting lineup for the final 11 games of the year, UTSA ripped off an 8-3 record. The 6-foot-2, 170 pound scoring dynamo, said he earned the nickname playing pickup basketball with older hoopers when he was young. His spark and energy, and ability to bring it against the older foes, earned him the nickname "Juice" by his opponents on the pickup court. Since gaining that nickname, Juice has lived up to it, scoring over 2,000 points at La Marque High School before coming to the Roadrunners. Despite playing in a backcourt with two of the top seven active scorers in college basketball and two of the top 15 in C-USA history, lvy-Curry has shined.

RECRUITING SUCCESS

 UTSA has transformed the way the Roadrunners recruit under sixth-year head coach Steve Henson. Henson, along with assistant coaches Mike Peck, Adam Hood and Scott Thompson, have brought in four of the top five recruits in program history. The Roadrunners have three former four-star recruits on the roster in 2021-22, including junior center Jacob Germany, freshman 6-foot-9 forward Josh Farmer and former Cal/SMU transfer Darius McNeill.

WELCOME TO SAN ANTONIO, DARIUS

• UTSA's roster is buoyed by the addition of former four-star recruit, point guard Darius McNeill in 2021-22. McNeill, a former standout at Houston's Westfield High School, opened his career at Cal after receiving tons of recruiting interest. He set the Bears standard for freshman 3-pointers made, sinking 67 on 35.3 percent shooting. He averaged 11.3 points and 2.9 rebounds per game, with 2.2 assists per outing. McNeill started 30 of 32 games for the Bears as a freshman and had several breakout moments, including splashing a career-high 30 points with six assists vs. Cal State Fullerton in 2017-18. As a sophomore for the Bears, McNeill averaged 11.0 points and 1.4 rebounds per game, starting 28 of 31 outings, shooting 34.9 percent from range. After sitting out the 2019-20 season, McNeill went to SMU during the COVID-impacted 2020-21 campaign, making one start in 12 games, with 7.3 points and 2.6 rebounds per game. He had a 17 point outing at Temple on Dec. 30, and ent for 13 vs. Texas A&M-Corpus Christi and at Dayton.

DEING PLAYS FOR SOUTH SUDAN IN AFROBASKET

- UTSA junior guard Dhieu Deing played for South Sudan in the 2021 FIBA African National Basketball Championship Aug. 24-Sept. 5 in Rwanda.
- Deing will suit up for his home nation in the 30th edition of the continental competition. The South Sudan team, coached by former 10-year NBA veteran Royal Ivey, has opened training camp in advance of the competition.
- This is South Sudan's first qualification to an international basketball tournament after gaining independence in 2011 as Africa's youngest country.

• Sudan is slated in Group D with Senegal, Cameroon and Uganda, part of a 16-team field.

- Deing, a 6-foot-5, 175-pound guard, transferred to UTSA after spending the 2020-21 season at Dodge City Community College in Kansas. He spent his freshman year at NCAA Division II USC Aiken in 2019-20 after completing his high school career as a two-time all-state honoree at High Point Central in High Point, N.C.
- Last year at Dodge City, Deing averaged 19.1 points and 4.7 rebounds per game, going for 20 or more points in 10 games. He had 30 or more in three games, including a season-high 34 points in early April. He shot 33.8 percent from 3-point range, 75.3 percent from the free-throw line and 39.1 percent from the field.

WALLACE PLAYS IN SUMMER LEAGUE, DRAFTED INTO G LEAGUE

- UTSA basketball great Keaton Wallace was picked in the second round with the ninth overall selection in the 2021 NBA G League Draft by the Wisconsin Herd and traded to the Los Angeles Clippers affiliate.
- Wallace, a native of Dallas, Texas, played the 2021 NBA Summer League with the Memphis Grizzlies, where had had several breakout moments, including exploding for a team-high 20 points in his summer league debut against the Utah Jazz summer league roster.
- A 6-foot-3 guard who prepped at Richardson High School, Wallace exited his career at UTSA as the second all-time leading scorer in program history, netting 2,080 points in his career. He totaled the sixth-most points in Conference USA history and his total ranked 428th in NCAA basketball history. A four-time All-Conference USA selection, Wallace averaged 11.4 points and 3.1 rebounds per game during an all-freshman team campaign in 2017-18, before going for 20.2 points and 5.0 rebounds per game as a sophomore. He went for 18.8 points and 4.5 rebounds per game as a junior before averaging 16.8 points and 5.5 rebounds, with a career-best 3.4 assists per game in 2020-21.
- He ranks among the UTSA all-time leaders in points, ranking seventh in scoring average (16.8), third in games played (125), four in starts (109), third in free-throw percentage (80.6), seventh in free-throws made (304), second in field goal (715), ninth in rebounds (554) and sixth in assists (355).

2021-22 UTSA BASKETBALL

Eres

#RunWithUs



 Combining with backcourt mate Jhivvan Jackson, the pair formed the second-highest scoring duo of any single recruiting class in NCAA history, behind only Duke's Johnny Dawkins and Mark Alarie in 1982-83. He was a two-time NABC All-District selection and a five-time C-USA Player of the Week, including when he poured in a career-best 45 points in a win at Marshall as a sophomore.

CEDRICK ALLEY A DEFENSIVE STOPPER

• Senior forward Cedrick Alley Jr. has developed a reputation throughout his career as a defensive stopper. A solidly built 6-foot-6, Alley opened his first three years as a former Texas Mr. Basketball at Houston. He was a weapon for the Cougs in 2018-19, starting 16 of 37 games played, averaging 4.6 points and 2.9 rebounds per game, connecting on 31 3-points. After playing in 23 games off the bench in 2019-20, Alley transferred to UTSA for the 2020-21 season. He started 16 games and played in 24, with 6.3 points and 4.4 rebounds per game, shooting 34 percent from range and 41.7 percent from the field. He took on prime defensive assignments throughout the year on the best opposing post players, locking up standout players including UTEP's Bryson Williams and WKU's Charles Bassey. As a senior in 2021-22, Alley has been rewarded with a "black shirt" during practice, signifying a player who is displaying the proper attention and intensity on the defensive end. He has stated throughout preseason that his top goal is to win C-USA Defensive Player of the Year honors and matchup nightly against the best player on the opposition.

ITALIAN CONNECTION

For each year of the Coach Steve Henson era, UTSA has had an Italian point guard in the mix. For three years, 6-foot-3 guard Giovanni de Nicolao led the team, nightly setting up scoring guards Jhivvan Jackson and Keaton Wallace, and helping pace the defensive sets for an offensively inclined team. After graduating and moving on to professional basketball in Italy, UTSA turned to Verona, Italy, native Erik Czumbel to run the point for much of his first two years on campus. A 6-3 point guard, Czumbel has started 31 games over two seasons. A defensively focused guard, Czumbel has found his 3-point stroke throughout his career, hitting on 37.3 percent of his 3-point attempts, including a 38.5 percent clip in 2020-21.

THE AMERICAN COMES CALLING

- UTSA is in the midst of the most exciting time in its athletic history during the fall of 2021. The Roadrunners football team has broke into the top-25 for the first time in their 11-year history, sporting an 8-0 record heading into a matchup at UTEP on Nov. 6. UTSA has also announced that it will officially transition into The American Conference in the coming years after functioning as a member of Conference USA since 2014.
- "We are thrilled to be joining The American Conference. Our growth as a university and athletics program has been exciting to be involved in and this is one of the most important days in UTSA history," UTSA head coach Steve Henson said on the day of the announcement. "The American is one of the top basketball conferences in the nation, consistently putting multiple teams into the NCAA Tournament, and we will be honored to have the opportunity to compete in such a basketball-rich league. This is a tremendous opportunity to elevate our brand as a university and provide great opportunities for our student-athletes. We want to thank Dr. Campos and Commissioner Aresco for their vision for the future of our conference and university."

NEW RACE BUILDING

The Roadrunners moved into a \$45.4 million facility in the fall of 2021, which includes among
others, an academic center, practice fields, sports medicine and strength and conditioning
centers, meeting rooms, student-athlete lounges and coaching and staff offices. The basketball
staff has taken over the former football building and construction is underway on a new practice
court for the facility and a renovated office space for Coach Steve Henson and the staff. It marks
a big moment for UTSA athletics, which has been around just since 1981 and has only been
playing football since 2011, with the university celebrating a 50th anniversary in 2019-20.

AUSTRALIAN BRUISER

 The Roadrunners return a sophomore bruiser in the post in 6-foot-6, 220-pound Lachlan Bofinger. A native of Sydney, Australia, who prepped at Montverde Academy in Florida, Bofinger adapted well to collegiate basketball in 2020-21 and has taken steps to improve his skill level entering an encore season. A dedicated force in the weight room, Bofinger has the ability to jump out of the gym and has developed a soft shooting touch in the offeseason.

SCHEDULE FEATURES 18 GAMES AT THE CONVO

- UTSA will play an 18-game home schedule, featuring nine conference games and nine non-conference matchups at the Convocation Center. UTSA's complete schedule is a 31-game slate, with 18 games in league play.
- "Our nonconference schedule, which includes competitive programs from the Big 12, Horizon League, Missouri Valley and WAC, will give us a good opportunity to prepare for the rigors of the C-USA season," Henson said. "One of our goals this year was to create more opportunities to play games in front of our fans in San Antonio and this will mark the most non-conference home games we've had in our time here. We are grateful to our stakeholders for their hard work, creativity and generosity in allowing us the opportunity to play more at the Convocation Center as we gear up for league play. We're excited to get this team out on the court and continue to progress towards our goals."

UP-TEMPO STYLE

 A hallmark of Coach Steve Henson's philosophy in building a program is the ability to play a fast-tempo style. The Roadrunners have ranked among the NCAA's top teams for the last four years in pace of play, including checking in 37th in adjusted tempo in 2020-21 according to KenPom rankings. UTSA ranked among the top in college basketball and consistently second or third in Conference USA in pace of play, allowing its student-athletes to play with a free style and showcase their talents to run the floor and shoot 3-pointers.

CHRISTIAN WOOD MAKING AN IMPACT

 A major impact on the UTSA basketball program has been third-year strength and conditioning coach Christian Wood. Wood, a former basketball standout at Our Lady of the Lake and one-time football athlete at UTSA has been named UTSA's Director of Basketball Performance before the 2021-22 season, focusing specifically on the Roadrunners basketball program. He has helped several athletes transform their frames, including center Jacob Germany, who has been a 235-pound force in the post, sophomore Lachlan Bofinger, a 220-pound Australian bruiser, senior forward Phoenix Ford, a 225 pound post weapon and Cedrick Alley Jr.

UTSA TO HOST NCAA REGIONAL IN 2021-22

 UTSA will host an NCAA South Regional March 24-26 at the AT&T Center in San Antonio. This comes a year after the Roadrunners served as the host institution for all 64 teams in the women's championship in San Antonio, with the entirety of the tournament moved to the Alamo City for COVID precautions.

STEVE HENSON VS. OPPONENTS

OPPONENT	HENSON
Arkansas	0-1
Bethany, KS	2-0
Bradley	0-1
Charlotte	3-1
Coastal Carolina	0-1
Denver	1-0
East Central	1-0
FIU	5-4
Florida Atlantic	4-7
FGCU	1-0
Fresno State	0-1
Grand Canyon	0-1
Houston Baptist	2-0
Illinois-Chicago	0-1
Illinois State	1-0
IUPUI	1-0
James Madison	1-0
Lamar	3-1
Louisiana Tech	3-7
Marshall	3-4
Middle Tennessee	1-5
Nebraska	0-1
North Texas	2-6
Oklahoma	0-5
Oklahoma State	0-1
Old Dominion	3-4
Oregon State	0-3
Ottawa, AZ	1-0
Our Lady of the Lake	2-0
Prairie View A&M	1-1
Rice	5-3
Sam Houston State	1-1
Southeastern Oklahoma State	1-0
Southwestern Adventist	1-0
Southern Miss	6-5
St. Edward's	0-1
St. Mary's	1-0
South Dakota State	0-1
Sul Ross State	1-0
Texas A&M-Commerce	0-1
Texas A&M Corpus Christi	3-2
Texas State	3-1
Texas Tech	0-1
Tulsa	0-1
Trinity	1-0
UAB	5-6
UC Irvine	0-1
Utah State	0-1
Utah valley	1-2
UT Permian Basin	1-2 1-0
UTEP	<u>1-0</u> 9-4
UTRGV	9-4 0-1
	0-1 3-5
Western Kentucky	3-3





LONE-STAR IMPACT

 UTSA is proud of its Texas roots and that shows in the makeup of the roster. The Roadrunners boast seven members of the 2021-22 roster who hail from Texas, including Isaiah Addo-Ankrah (Houston), Aleu Aleu (Austin), Josh Farmer (Houston), Cedrick Alley Jr. (Houston), Jordan Ivy-Curry (La Marque), Artan Jabbar (Fort Worth) and Darius McNeill (Houston) each count Texas as their home state.

RODRIGUEZ TO RETIRE FROM BASKETBALL

- UTSA men's basketball fifth-year senior forward Adrian Rodriguez has elected to retire from basketball for medical reasons.
- "Today is a hard day as I'm announcing that I am completing my career as a Roadrunner due to medical reasons," Rodriguez said. "I want to thank God for giving me the opportunity to play the game that I love for as long as I have. Without Him none of this would have been possible. I want to give a huge thank you to the Roadrunner Nation for the constant support throughout the years and hope you all have enjoyed it as much as I have. I have made so many life-long friendships throughout my time in a UTSA jersey. I have created amazing relationships with the coaches and staff. It gives me great comfort that I can call on them for anything. All the relationships I have created have only grown stronger through the good times and the bad. These past few years have taught me a lot about myself. During my time with Coach Henson, I have grown not only as a basketball player, but as a man and for that I am eternally grateful. Birds Up!"
- Rodriguez, a native of Tulsa, Okla., has battled injuries throughout his career as a Roadrunner. He suffered a season-ending injury in the season opener of his true freshman season on Nov. 12, 2017, a game that saw him opened his career with 10 points and eight rebounds in 14 minutes. He battled back to return to the court for the 2018-19 season, playing in 29 of UTSA's 32 games.
- "Adrian means so much to this program," UTSA head coach Steve Henson said. "He has been so vital to this program and the campus community since arriving here from Tulsa. His work ethic, positive attitude and passion for his school and teammates has been inspirational. After suffering an injury in his first collegiate game, Adrian worked daily at rehab in an effort to be the best teammate he can be and only through his hard work he was able to come back and become a key part of our roster for the last three years. His energy and positivity has been infectious and he has always been there for his teammates. It was a joy to coach him and I will always be in his corner. We know that Adrian is going to be successful in his next stage of life and that he will always be a Roadrunner."

HENSON ONE OF 24 FORMER NBA PLAYERS COACHING IN NCAA

- UTSA fifth-year head coach Steve Henson is one of 24 former NBA players to ascend to head coaching jobs during the 2021-22 season and is the only coach in Conference USA with NBA playing experience.
- Henson played nine years professionally, including time with the Milwaukee Bucks (1990-92), Atlanta Hawks (1992-93), Charlotte Hornets (1993), Portland Trailblazers (1994-95) and Detroit Pistons (1998-99).
- A Kansas State Athletics Hall of Famer as a two-sport athlete with the Wildcats, Henson was the 44th overall selection in the 1990 NBA Draft by the Bucks.
- Henson was a four-year starting point guard at Kansas State from 1986-90. He earned All-Big Eight Conference honors as a junior and senior and also was named an honorable mention All-American and team captain during each of his final two seasons. He was the first player in school history to play in four consecutive NCAA Tournaments and as a sophomore in 1987-88, he helped guide the Wildcats to a 25-9 record and a spot in the Elite Eight.
- Henson led Kansas State in scoring his final two years by averaging 18.5 points per game as a junior and 17.4 points per game as a senior. He holds three of the top four single-season free throw percentages in school history, including an NCAA-leading .925 mark as a sophomore, while he finished second in the country as a junior (.920).
- He still holds all-time program records for assists (582), assists per game (4.58), free-throw percentage (.900), minutes played (4,474), minutes per game (35.2), starts (118), consecutive games played (127) and consecutive starts (118). Henson ranks among the best in school annals in nine other categories, including 3-point field goals (240/2nd), 3-point field goal percentage (.447/2nd), steals (190/2nd), 3-point field goal attempts (537/3rd), free throws (361/4th), assist-to-turnover ratio (1.98/4th), scoring (1,655/6th), games played (127/7th) and field goals (527/7th).

Former NBA Players as Head Coaches in NCAA Steve Alford, Nevada Speedy Claxton, Hofstra

Hubert Davis, North Carolina Johnny Dawkins, Central Florida Juan Dixon, Coppin State Bryce Drew, Grand Canyon Kim English, George Mason Patrick Ewing, Georgetown Penny Hardaway, Memphis Steve Henson, Texas-San Antonio Fred Hoiberg, Nebraska Juwan Howard, Michigan Lindsey Hunter, Mississippi Valley State Bobby Hurley, Arizona State Mark Madsen, Utah Valley State Cuonzo Martin, Missouri Aaron McKie, Temple Fran O'Hanlon, Lafayette (ABA) Lorenzo Romar, Pepperdine Jerry Stackhouse, Vanderbilt Reggie Theus, Bethune-Cookman Darrell Walker, Little Rock Mo Williams, Alabama State Mike Woodson, Indiana

HENSON ERA NON-CONFERENCE BREAKDOWN

	2016-17	2017-18	2018-19	2019-20	2020-21
W-L	^5-8	@7-6	\$6-7	~6-7	*4-3
Scoring	66.8	87.2	74.8	77.7	81.3
FG%	39.2	44.8	42.1	42.2	43.5
3-point FG%	29.8	37.5	31.9	34.4	27.7
Opp. FG%	41.2	41.5	42.8	44.1	39.9
Opp. 3-point FG%	31.9	36.0	34.0	32.3	34.3
Rebounds	41.2	40.5	38.7	40.3	44.3
Assists	11.3	16.4	11.2	13.8	15.0
Turnovers	15.0	12.6	14.3	13.5	14.1
Steals	5.8	7.3	7.7	6.8	6.6
Blocks	2.1	3.5	2.2	3.4	4.3
Loading Cover	Dovorby (15	2) Jackson (17	0) Jackson (20	0) lackson (26	2) Inducon (17.0

Leading Scorer Beverly (15.2) Jackson (17.0) Jackson (20.9) Jackson (26.2) Jackson (17.0)

A: losses at Fresno State, Oregon State, Texas Tech

@: losses at Tulsa, Oklahoma, Nebraska

\$: losses vs. Oklahoma, at Oklahoma State, vs. Arkansas

 \sim : losses at #17/19 Utah State, Oklahoma, vs. Oregon State

*: losses at Oregon State, Oklahoma

WIN THE BOARDS, WIN THE GAME

 A hallmark of UTSA head coach Steve Henson's system is the ability to win the battle of the boards. Over his career, UTSA is 63-21 - and went 12-2 in 2020-21 - when winning the rebounding battle.Last year, UTSA ranked No. 38 in the NCAA in rebounds per game and second in the league.

DEFENDING HOME COURT

- Under head coach Steve Henson, UTSA has posted a 61-20 record at the Convocation Center. The Roadrunners went 11-3 at home in 2016-17, 12-4 in 2017-18, 11-4 in 2018-19, 10-5 in 2019-20 and 12-2 in 2020-21.
- Prior to the Henson era, UTSA last posted consecutive 11-win home campaigns when the program went 11-3 in 2008-09, 2009-10 and 2010-11 as members of the Southland Conference.
- The 1991-92 team was the last Roadrunners squad to win more than 12 games at home, finishing 14-1.

2021-22 UTSA BASKETBALL





PECK TO PARTICIPATE IN NEXT UP HEAD COACHES TRAINING INITIATIVE

- UTSA men's basketball associate head coach Mike Peck has been selected as one of 12 participants around collegiate men's and women's basketball for the "Next Up" Head Coaches Training Initiative, announced by The Rising Coaches Diversity, Equity and Inclusion (DEI) Alliance.
- Peck, in his sixth year as UTSA's associate head coach, is a member of the Asian Coaches Association, which is one of 12 organizations that make up the DEI Alliance. The member organizations each nominated two coaches – who are each poised to become head coaches – to represent their groups in the Next Up Initiative. Of the nominees, 12 coaches were selected by a DEI committee to participate in the Next Up Training Initiative in late October.
- Peck, who is charged with assisting in all aspects of the management of the Roadrunner program, works directly as UTSA's guard player development coach, a role that helped in the careers of standouts Jhivvan Jackson and Keaton Wallace. The guard duo became the top two scorers in program history, also ranking as the second-highest scoring pair from any single recruiting class in NCAA history.
- Peck joined the Roadrunners alongside sixth-year head coach Steve Henson in 2016-17 after a diverse coaching resume accrued at all levels of basketball. He spent five years as the head coach at prep powerhouse Findlay Prep in Henderson, Nev., posting a combined 157-8 (.950) record as the winningest head coach in program history, including a perfect 33-0 season in 2009 and three ESPN National High School Championships (2009, 2010, 2012) and a national runner-up finish (2008). He then served as the head coach of the NBA D-League's Idaho Stampede, an affiliate of the Portland Trail Blazers, from 2012-14. He also served as an assistant coach at Santa Clara (2015-16), UNLV (2003-06), Saginaw Valley State (1998-03) and Northwood University (1997-98).
- The workshop will be led by founder and CEO of Renaissance Search and Consulting, Herb Courtney, who has led a number of national collegiate head coaching searches. The inaugural Next Up Initiative in 2020 was led by Katy Young Staudt of Turnkey Search.
- The mission of the DEI Alliance is to use its platform as leaders in sports to impact change in the
 profession and their communities.

UTSA MILESTONE WATCH

UTSA CAR	EER REBOUNDING LIST								
RK	PLAYER	REB.	GAMES	YEARS					
1.	Byron Frohnen	912	132	2016-19					
2.	Jeromie Hill	842	122	2010-15					
3.	Leon Watson	794	108	1996-00					
4.	McEverett Powers	760	115	1998-02					
5.	Devin Brown	751	105	1998-02					
6.	Derrick Gervin	684	80	1982-85					
7.	Bruce Wheatley	668	83	1987-90					
8.	Keaton Wallace	554	125	2018-21					
9.	Nick Allen	563	129	2018-19					
10.	Devin Gibson	530	85	2007-11					
11.	Reggie Minnieweather	517	113	1998-02					
12.	Jhivvan Jackson	497	115	2018-21					
13.	Calvin Haynes	467	108	1983-87					
14.	Taju Olajuwon	461	83	1989-92					
15.	Frank Hampton	452	59	1986-88					
16.	Tim Faulkner	442	101	1985-90					
17.	LeRoy Hurd	440	55	2002-04					
18.	Darren Webber	410	101	1993-97					
19.	Rodney Smith	390	56	1992-94					
20.	Ryan Bowie	386	62	2014-16					
21.	Keith Horne	373	105	1988-92					
22.	Tom Oswald	370	107	1992-96					
	Keith Spencer	370	57	2006-08					
24.	Marlon Anderson	365	56	1994-96					
25.	David President	359	109	2001-05					
26.	Cody Johnson	350	56	1994-96					
27.	Jacob Germany	348	67	2019-Pres.					
28.	Giovanni De Nicolao	346	100	2016-19					
	Lennell Moore	346	54	1986-88					
30.	Lloyd Williams	343	110	1996-00					

UTSA CAREER BLOCKS LIST

• • • • • • • •			
RK	PLAYER	BLOCKS	YEARS
1	Leon Watson	192	1996-00
2.	Tim Faulkner	112	1985-90
3.	McEverett Powers	105	1998-02
4.	Anthony Fuqua	93	2003-05
5.	Tom Oswald	85	1992-96
6.	Jeromie Hill	69	2010-15
7.	Taju Olajuwon	66	1989-92
8.	Derrick Gervin	65	1982-85
	Jacob Germany	65	2019-Pres.
10.	Rick Doyle	60	1982-84



LAST TIME OUT

BOX SCORE VS. SAM HOUSTON (12/11/21)

UTSA 78 · 6-4

			Total 3-Ptr Rebounds												
##	Player		FG-FGA	FG-FGA	FT-FTA	Off	Def	Tot	PF	TP	Α	то	Blk	Stl	Min
00	Alley Jr.,Cedrick	•	7-10	3-4	0-0	1	5	6	2	17	0	3	0	4	35
03	Deing, Dhieu		8-18	4-10	6-6	0	3	3	2	26	1	3	0	2	32
20	Lamin Sabally		0-1	0-0	0-0	0	1	1	0	0	1	0	0	0	17
21	Jordan Ivy-Curry		6-14	2-6	2-2	1	3	4	2	16	3	4	0	1	34
24	Jacob Germany		4-8	0-0	6-6	0	8	8	0	14	2	3	3	0	30
02	Aleu,Aleu		1-5	1-3	0-0	1	2	3	3	3	2	0	0	2	22
10	Erik Czumbel		0-0	0-0	0-0	0	1	1	1	0	1	0	0	0	11
11	Lachlan Bofinger		0-0	0-0	0-0	0	2	2	0	0	1	0	0	0	5
12	Phoenix Ford		1-1	0-0	0-0	0	1	1	1	2	0	0	1	0	10
22	Christian Tucker		0-0	0-0	0-0	0	0	0	0	0	0	1	0	1	4
	Team					1	6	7							
	Totals		27-57	10-23	14-14	4	32	36	11	78	11	14	4	10	200
3	Totals [27-37] [0-23] [4+14] [4] 32 36 11 76 11 14 4 10 200 FG % 1st Half: 15-28 53.6% 2nd half: 12-29 41.4% Game: 27-57 47.4% Deadball 3FG % 1st Half: 7-15 46.7% 2nd half: 37.5% Game: 10-23 43.5% Rebounds FT % 1st Half: 5-5 100.0% 2nd half: 9-9 100.0% Game: 14-14 100.0% 0														

Sam Houston State 73 · 3-6

			Total 3-Ptr Rebounds												
##	Player		FG-FGA	FG-FGA	FT-FTA	Off	Def	Tot	PF	TP	Α	то	Blk	Stl	Min
01	Flagg,Savion	*	7-16	5-9	0-3	5	8	13	0	19	2	3	0	2	37
03	Lampley,Demarkus	*	8-17	7-15	0-0	0	2	2	2	23	3	0	0	1	35
11	May,Javion	*	0-3	0-1	0-0	3	1	4	2	0	0	0	0	0	25
12	Ikpe,Tristan	*	4-9	0-0	0-0	3	4	7	3	8	2	1	0	0	26
13	Ray,Jaden	*	2-7	1-2	2-2	0	2	2	0	7	3	3	0	1	29
00	Grant, Javon		2-5	1-4	0-0	0	1	1	0	5	2	2	0	1	10
02	Cook,Jarren		0-1	0-1	0-0	0	1	1	0	0	0	0	0	0	6
10	Nicholas Jr., Damon		1-3	0-0	2-2	0	0	0	1	4	0	0	0	0	7
24	Powers,Donte		1-4	1-3	0-0	0	1	1	1	3	0	3	0	0	13
40	Scroggins,Kian		1-1	0-0	0-2	0	2	2	3	2	0	3	0	0	9
54	Karwowski,Kuba		1-1	0-0	0-0	0	0	0	0	2	0	0	0	0	3
	Team					0	4	4							
	Totals		27-67	15-35	4-9	11	26	37	12	73	12	15	0	5	200
	FG % 1st Half: 9-33 27.3%			-34 52.	9% Ga		27-67		0.3%						Deadball
	3FG % 1st Half: 6-17 35.3%			18 50.			15-35		2.9%					F	Rebounds 2
	FT % 1st Half: 0-3 0.0%	2r	id half: 4	-6 66.	7% Gai	me:	4-9	4	4.4%						2

Officials: Technical fouls: UTSA-None. Sam Houston State-None. Attendance:

Score by periods	1st	2nd	Total
UTSA	42	36	78
Sam Houston State	24	49	73

RECAP

UTSA 78, SAM HOUSTON 73 // HOUSTON // TOYOTA CENTER // DEC. 11, 2021

HOUSTON -- Dhieu Deing had a game-high 26 points to lead UTSA men's basketball to a 78-73 win over Sam Houston in Houston's Toyota Center, on Saturday evening.

UTSA (6-4) held off a furious second-half charge from Sam Houston (3-6) to secure the win, getting the game-high 26 from Deing and a timely 9-0 run in the final six minutes of the game.

With the game even at 63 with six minutes left, UTSA ripped off nine straight points to take an insurmountable lead, helping UTSA secure the win. UTSA owned a 42-24 lead at the half, shooting a blistering 53.6 percent in the frame and holding the Bearkats to 27.3 percent. Sam Houston shot 52.9 percent in the final stanza to flip the script and put pressure on the Roadrunners to execute down the stretch.

Deing, a 6-foot-5 junior guard, had a game-leading 26 points, just shy of his career high of 27 and marking the fourth game of the year he's reached 20+ points. Deing leads UTSA with 17.6 points per game, scoring in double figures in all 10 games on the year.

Cedrick Alley Jr., a product of Houston's Klein Forrest High School, followed up a 24-point, 11-rebound performance at Grand Canyon with 17 points, six rebounds and a career-high four steals in 35 minutes in his hometown.

LAST TIME VS. UTRGV

BOX SCORE @ UTRGV (11/28/20)

Official Basketball Box Score -- Game Totals -- Final Statistics UTSA vs UTRGV 11/28/20 7:00 pm at Edinburg, Texas

UTSA 64 · 1-1.0-0 C-USA

			Total	3-Ptr			boun								
<i>33</i>	Player			FG-FGA	FT-FTA		Def			TP		то		Stl	Min
00		f	0-3	0-1	0-0	0	2	2	0	0	2	0	0	0	23
24	GERMANY, Jacob	с	2-8	0-0	2-2	4	1	5	2	6	0	1	2	0	14
10	CZUMBEL, Erik	g	3-5	3-5	0-0	0	4	4	1	9	3	0	0	0	28
20		g	2-6	0-2	0-0	2	3	5	3	4	1	1	2	0	26
22		g	2-7	0-3	2-2	0	6	6	4	6	4	5	0	1	32
02	Jhivvan Jackson		4-9	0-3	2-2	0	4	4	4	10	1	1	0	0	28
03	Jordan Ivy-Curry		4-10	0-2	4-6	1	2	3	3	12	2	1	0	1	15
11	BOFINGER, Lachlan		2-2	0-0	0-0	1	1	2	0	4	0	0	1	0	6
25	RODRIGUEZ, Adrian		2-2	0-0	0-0	0	2	2	3	4	1	1	0	0	13
44	BARISIC, Luka		4-8	1-4	0-0	0	0	0	0	9	3	2	0	0	15
	Team					1	0	1				1			
	Totals		25-60	4-20	10-12	9	25	34	20	64	17	13	5	2	200
UTRGV 81 • 1-1,0-0 WAC Total 3-Ptr Rebounds															
55	Player		FG-FGA	FG-FGA	FT-FTA		Def	Tot		TP		то		Stl	Min
		f	FG-FGA 6-10	1-1	FT-FTA 7-9	2	4	6	3	20	0	то 0	2	0	19
01	Sean Rhea Chris Freeman	f g	6-10 1-6	1-1 1-2	7-9 2-2	2 0	4	6 2	3 0	20 5	0		2 0	0	19 22
01	Sean Rhea Chris Freeman Quinton Johnson II		6-10 1-6 4-14	1-1 1-2 3-9	7-9 2-2 2-2	2 0 2	4 2 5	6 2 7	3 0 1	20 5 13	0 1 5	0 0 1	2 0 1	0 1 0	19 22 31
01 00 02	Sean Rhea Chris Freeman Quinton Johnson II Javon Levi	g	6-10 1-6	1-1 1-2	7-9 2-2	2 0	4 2 5 3	6 2 7 4	3 0	20 5 13 12	0	0	2 0	0	19 22 31 34
01 00 02	Sean Rhea Chris Freeman Quinton Johnson II Javon Levi Uche Dibiamaka	9 9	6-10 1-6 4-14 5-10 6-7	1-1 1-2 3-9 0-1 3-3	7-9 2-2 2-2 2-4 0-0	2 0 2 1	4 2 5 3 6	6 2 7 4 7	3 0 1 1	20 5 13 12 15	0 1 5 4 4	0 0 1 4 0	2 0 1 0 0	0 1 0 3 0	19 22 31 34 23
01 00 02 14	Sean Rhea Chris Freeman Quinton Johnson II Javon Levi Uche Dibiamaka Connor Raines	9 9	6-10 1-6 4-14 5-10	1-1 1-2 3-9 0-1 3-3 0-1	7-9 2-2 2-2 2-4 0-0 0-0	2 0 2 1 1 0	4 2 5 3 6 0	6 2 7 4 7 0	3 0 1 1 1	20 5 13 12 15 0	0 1 5 4 4 0	0 0 1 4 0 0	2 0 1 0 0 0	0 1 0 3 0 0	19 22 31 34 23 11
01 00 02 14 15	Sean Rhea Chris Freeman Quinton Johnson II Javon Levi Uche Dibiamaka Connor Raines Ricky Nelson	9 9	6-10 1-6 4-14 5-10 6-7 0-1 1-1	1-1 1-2 3-9 0-1 3-3 0-1 1-1	7-9 2-2 2-2 2-4 0-0 0-0 0-1	2 0 2 1 1 0 0	4 2 5 3 6 0 0	6 2 7 4 7 0 0	3 0 1 1 1 1 0	20 5 13 12 15 0 3	0 1 5 4 4 0	0 0 1 4 0 0	2 0 1 0 0 0 0	0 1 0 3 0 0 0	19 22 31 34 23 11 16
01 00 02 14 15 03 13 23	Sean Rhea Chris Freeman Quinton Johnson II Javon Levi Uche Dibiamaka Connor Raines Ricky Nelson Anthony Bratton	9 9	6-10 1-6 4-14 5-10 6-7 0-1 1-1 0-1	1-1 1-2 3-9 0-1 3-3 0-1 1-1 1-1 0-0	7-9 2-2 2-2 2-4 0-0 0-0 0-1 0-0	2 0 2 1 1 0 0 1	4 2 5 3 6 0 0 0	6 2 7 4 7 0 0	3 0 1 1 1 1 1 0 2	20 5 13 12 15 0 3 0	0 1 5 4 4 0 1 0	0 0 1 4 0 0 1 1	2 0 1 0 0 0 0 0	0 1 0 3 0 0 0 0 0	19 22 31 34 23 11 16 5
01 00 02 14 15 03 13	Sean Rhea Chris Freeman Quinton Johnson II Javon Levi Uche Dibiamaka Connor Raines Ricky Nelson Anthony Bratton Malik Lawrence-Ander	9 9	6-10 1-6 4-14 5-10 6-7 0-1 1-1 0-1 0-3	1-1 1-2 3-9 0-1 3-3 0-1 1-1 0-0 0-2	7-9 2-2 2-2 2-4 0-0 0-0 0-1 0-0 5-6	2 0 2 1 1 0 0 1 2	4 2 5 3 6 0 0 0 4	6 2 7 4 7 0 0 1 6	3 0 1 1 1 1 2 2	20 5 13 12 15 0 3 0 5	0 1 5 4 4 0 1 0 1	0 0 1 4 0 0 1 1 1	2 0 1 0 0 0 0 0 1	0 1 0 3 0 0 0 0 0 1	19 22 31 34 23 11 16 5 19
01 00 02 14 15 03 13 23	Sean Rhea Chris Freeman Quinton Johnson II Javon Levi Uche Dibiamaka Connor Raines Ricky Nelson Anthony Bratton Malik Lawrence-Ander LaQuan Butler	9 9	6-10 1-6 4-14 5-10 6-7 0-1 1-1 0-1	1-1 1-2 3-9 0-1 3-3 0-1 1-1 1-1 0-0	7-9 2-2 2-2 2-4 0-0 0-0 0-1 0-0	2 0 2 1 1 0 0 1 2 0	4 2 5 3 6 0 0 0 4 1	6 2 7 4 7 0 0 1 6	3 0 1 1 1 1 1 0 2	20 5 13 12 15 0 3 0	0 1 5 4 4 0 1 0	0 0 1 4 0 0 1 1 1 1 0	2 0 1 0 0 0 0 0	0 1 0 3 0 0 0 0 0	Min 19 22 31 34 23 11 16 5 19 20
01 00 14 15 03 13 23 24	Sean Rhea Chris Freeman Quinton Johnson II Javon Levi Uche Dibiamaka Connor Raines Ricky Nelson Anthony Bratton Malik Lawrence-Ander LaQuan Butler Team	9 9	6-10 1-6 4-14 5-10 6-7 0-1 1-1 0-1 0-3 3-8	1-1 1-2 3-9 0-1 3-3 0-1 1-1 1-1 0-0 0-2 1-3	7-9 2-2 2-2 2-4 0-0 0-0 0-1 0-0 5-6 1-2	2 0 2 1 1 0 0 1 2 0 4	4 2 5 3 6 0 0 4 1 1	6 2 7 4 7 0 0 1 6 1 5	3 0 1 1 1 1 2 2 3	20 5 13 12 15 0 3 0 5 8	0 1 5 4 4 0 1 0 1 3	0 0 1 4 0 0 1 1 1 1 0 1	2 0 1 0 0 0 0 1 0	0 1 0 3 0 0 0 0 1 2	19 22 31 34 23 11 16 5 19 20
14 15 03 13 23 24	Sean Rhea Chris Freeman Quinton Johnson II Javon Levi Uche Dibiamaka Connor Raines Ricky Nelson Anthony Bratton Malik Lawrence-Ander LaQuan Butler	9 9	6-10 1-6 4-14 5-10 6-7 0-1 1-1 0-1 0-3	1-1 1-2 3-9 0-1 3-3 0-1 1-1 0-0 0-2	7-9 2-2 2-2 2-4 0-0 0-0 0-1 0-0 5-6	2 0 2 1 1 0 0 1 2 0	4 2 5 3 6 0 0 0 4 1	6 2 7 4 7 0 0 1 6	3 0 1 1 1 1 2 2 3	20 5 13 12 15 0 3 0 5	0 1 5 4 4 0 1 0 1	0 0 1 4 0 0 1 1 1 1 0	2 0 1 0 0 0 0 0 1	0 1 0 3 0 0 0 0 0 1	19 22 31 34 23 11 16 5 19

Score by periods	1st	2nd	Total
UTSA	29	35	64
LITRGV	34	47	81

RECAP

UTRGV 81, UTSA 64 // NOV. 28, 2020 // EDINBURG, TEXAS

EDINBURG, Texas -- UTRGV used a strong outing from the arc to post a 81-64 win over UTSA men's basketball, on Saturday evening at the UTRGV Fieldhouse.

UTSA (1-1) couldn't overcome the hot shooting of UTRGV (1-1) in Edinburg, as the Roadrunners struggled from behind the 3-point line and the Vaqueros sank 10 of 23 attempts from deep, including a stretch of four consecutive made threes on four straight trips down the floor in the second half.

Nine Roadrunners scored in the game, led by freshman guard Jordan Ivy-Curry, who had 12 points in 15 minutes off the bench. Senior guard Jhivvan Jackson scored 10 points. Luka Barisic and Erik Czumbel each added nine points. Keaton Wallace chipped in six points and a team-leading six rebounds, adding a club-best four assists.

The Roadrunners shot just 41.7 percent from the field in the game, with UTRGV shooting 42.6 percent and 43.5 percent from range. UTSA went 4 of 20 from distance, with UTRGV owning a 39-34 margin in rebounding.

UTRGV was paced by four players in double figures, led by Sean Rhea's 22 points.

2021-22 UTSA BASKETBALL





UTRGV // DEC. 17 11 vs.

UTSA IN NCAA RAN	KINGS		
final 2020-21			
	NCAA	C-USA	
Category	Rank	Rank	Value
3-pt Field Goal Attempts	62	4	625
Assist Turnover Ratio	41	2	1.27
Assists Per Game	73	4	14.7
Blocked Shots Per Game	161	6	3.2
Defensive Rebounds per Game	65	6	29.9
Fewest Fouls	276	13	475
Fewest Turnovers	134	4	302
Field-Goal Percentage	124	7	44.7
Field-Goal Percentage Defense	121	7	42.3
Free Throw Attempts	212	10	401
Free Throws Made	167	8	305
Free-Throw Percentage	34	2	76.1
Offensive Rebounds Per Game	57	2	11.58
Personal Fouls Per Game	248	14	18.3
Rebound Margin	123	7	1.9
Scoring Defense	254	12	73.3
Scoring Margin	85	6	5.5
Scoring Offense	32	2	78.8
Steals Per Game	197	11	6.2
Three Pt FG Defense	184	7	33.8
Three-Point Field Goals Per Game	103	5	8.0
Three-Point Field-Goal Percentage	181	8	33.4
Total 3-point FGM	80	6	209
Total Assists	69	5	383
Total Blocks	124	7	83
Total Rebounds	64	4	1,001
Total Rebounds Per Game	38	2	38.5
Total Steals	140	10	161
Turnover Margin	57	3	2.3
Turnovers Forced	116	6	13.88
Turnovers Per Game	65	3	11.6
Won-Lost Percentage	127	7	57.7

UTSA INDIVIDUAL MISCELLANEOUS STATISTICS

DOUBLE FIG Player			GAMES 20-21	21-22	Total
Addo-Ankrah	Х	х	-	0	0
Aleu	Х	Х	Х	0	0
Alley Jr.	Х	Х	4	3	7
Bofinger	Х	Х	1	0	1
Czumbel	Х	4	2	0	6
Deing	Х	Х	Х	10	10
Farmer	Х	Х	Х	0	0
Ford	Х	0	0	0	0
Germany	Х	6	12	7	25
lvy-Curry	х	Х	6	6	12
Jabbar	Х	Х	Х	0	0
Johnson	Х	Х	Х	-	0
McNeill	Х	Х	Х	1	1
Sabally	Х	Х	Х	0	0
Tucker	Х	Х	х	0	0
20-POINT + Player			ES 20-21	21-22	Total
	10 17	17 20	2021		Iotai
Addo-Ankrah	Х	х	0	0	0
Aleu	Х	Х	Х	0	0
Alley Jr.	х	Х	0	1	1
Bofinger	Х	Х	0	0	0
Czumbel	Х	0	0	0	0

Х

Х

Х

Х

Deing

Farmer

Germany

Ford

Х

Х

0

4 0

0

1

4

0

0

Х

Х

0

1

22 2 lvy-Curry Х Х 0 Jabbar Х 0 0 0 Х 0 Johnson Х Х Х 0 McNeill 0 Х Х Х 0 0 Sabally Х Х Х Tucker 0 9 х х **DOUBLE FIGURE REBOUNDING GAMES** 20-21 21-22 Total 18-19 19-20 Player Addo-Ankrah х Х 0 0 0 Aleu 0 0 Х Х Х Alley Jr. 0 4 4 Х Х 2 Bofinger Х Х 1 1 Czumbel Х 0 0 0 0 1 Deing Х 1 Х Х Farmer 0 0 х х x 0 2 0 7 Ford 0 0 Х Germany Х 5 1 lvy-Curry 0 0 0 Х Х 0 0 Jabbar 0 Х Х Johnson 0 Х Х Х 0 McNeill 0 Х Х Х Sabally Х 0 0 х Х Tucker ٥ 0 х Х **DOUBLE-DOUBLES** 18-19 19-20 20-21 21-22 Total Player Addo-Ankrah ٥ C 0 х Х Aleu Ō 0 Х Х Х Alley Jr. 0 2 Х Х 2 Bofinger Х Х 1 0 1 Czumbel 0 0 0 0 Х Deing 1 1 Х Х х 0 0 Farmer Х х 0 х 0 0 0 Ford Х Germany 1 5 1 7 Х lvy-Curry Jabbar 0 0 0 Х Х Ō 0 0 Х Х Ō Johnson Х Х Х -0 0 McNeill Х Х 0 Х Sabally 0 Х Х Х 0 Tucker 0 х х х

UTSA SINGLE-GAME RECORDS

POINTS

52 by Roderic Hall vs. Maine (12/6/97)

FIELD GOALS MADE

22 by Derrick Gervin vs. Baylor (1/2/85)

FIELD GOALS ATTEMPTED

33 by Jhivvan Jackson at ODU (2/6/20)

HIGHEST FIELD GOAL PERCENTAGE (min. 10 att.)

92.0% (12-13) by Leon Watson vs. Texas College (11/22/98)

FREE THROWS MADE

20 by McEverett Powers vs. Texas-Arlington (1/24/02)

FREE THROWS ATTEMPTED

26 by McEverett Powers vs. Texas-Arlington (1/24/02)

FREE THROW PERCENTAGE (min. 10 att.)

100% (15-15) by Keaton Wallace vs. TAMU-CC (12/3/19) 100% (14-14) by Afis Olajuwon vs. Sam Houston St. (1/9/93) 100% (13-13) by Keon Lewis vs. Texas A&M-Corpus Christi (11/23/13) 100% (12-12) by Keon Lewis vs. UTPA (12/7/13) 100% (12-12) by Jhivvan Jackson vs. Illinois State (12/21/19) 100% (12-12) by Jhivvan Jackson vs. UTEP (1/18/20) 100% (11-11) by Devin Gibson vs. Samford (12/20/10) 100% (10-10) by Jeff Beverly vs. Texas State (11/25/16) 100% (10-10) by Steve Meyer vs. UTPA (12/9/97) 100% (10-10) by Travis Gabbidon vs. Colgate (1/2/09) 100% (10-10) by Omar Johnson vs. Central Arkansas (2/11/09)

REBOUNDS

25 by Lennell Moore vs. Centenary (1/5/87)

3-POINT FGS MADE

10 by J.R. Harris at UAB (1/7/16)

3-POINT FGS ATTEMPTED

17 by Marlon Anderson vs. Colorado (12/22/95)

ASSISTS

14 by Issy Washington vs. Jarvis Christian (11/29/86)

STEALS

8 by Taju Olajuwon vs. Samford (1/19/91) 8 by Kurt Attaway vs. Southeastern Louisiana (3/5/04)

BLOCKED SHOTS

6 by Tom Oswald vs. UL Monroe (1/20/96)

TURNOVERS

12 by Andrew Francis vs. Northwestern St. (1/13/07) 12 by Devin Gibson vs. Arkansas (12/12/07)

💫 #RunWithUs



UTSA

GAME 11 vs. UTRGV // DEC. 17

MISCELLANEOUS STATISTICS

Current Streak Won 1
Current Home Streak Won 2
Current Road/Neutral StreakWon 1
Last Win Dec. 11, 2021 vs. Sam Houston (78-73)
Last Home Win Nov. 29, 2021 vs. St. Mary's (75-65)
Last Road Win Feb. 6, 2021 at FIU (90-47)
Last Neutral Win Dec. 11, 2021 vs. Sam Houston (78-73)
Last Loss Dec. 2, 2021 at Grand Canyon (74-71)
Last Home LossNov. 21, 2021 vs. TAMU-CC (77-58)
Last Road Loss Dec. 2, 2021 at Grand Canyon (74-71)
Last Neutral Loss March 11, 2021 vs. WKU (80-67)

2021-22 RECORD BY STARTING LINEUP

Alley, Deing, Germany, Ivy-Curry, McNeill	3-3
Alley, Deing, Germany, Ivy-Curry, Sabally	3-1

UTSA SPECIALTY STATISTICS

			FUINTS 1						
OPPONENT	T/0	2ND CH	PAINT	FASTB	BENCH	TIES	LEADS	W-L, SCORE	LEADS OVERCOME
Trinity	8	18	52	32	24	2	5	W, 97-66	trailed 7 - 1st - 13:55
at Oklahoma	6	8	10	4	10	1	1	L, 44-96	lost 2 - 1st - 17:02
Texas A&M-Commerece	16	11	34	12	9	6	6	L, 62-65	lost - 7 - 2nd- 14:27
Denver	9	8	36	12	8	1	1	W, 78-64	trailed 7 - 1st - 11:48
IUPUI	13	14	24	10	5	1	2	W, 60-57	trailed 10 - 2nd - 6:44
Texas A&M-Corpus Chris	ti 16	14	26	17	12	0	0	L, 58-77	wire-to-wire loss
Lamar	12	11	32	14	21	0	1	W, 79-73	trailed by 2 - 1st- 19:44
St. Mary's	9	13	36	32	20	1	2	W, 75-65	trailed by 5 - 1st - 15:16
at Grand Canyon	5	20	28	3	б	2	4	L, 71-74	lost - 12 - 1st - 9:50
Sam Houston	11	0	30	4	5	3	0	W, 78-73	

LEADING THE TEAM

• Following is the number of times a player led UTSA in scoring, rebounding, assists and steals.

• If two or more players tied for the team lead, all were credited for that game:

Player	Pts.	Reb.	Ast.	Stl.
Isiah Addo-Ankrah	0	0	0	1
Aleu Aleu	0	1	0	0
Cedrick Alley Jr.	1	4	0	3
Lachlan Bofinger	0	2	0	0
Erik Czumbel	0	0	4	1
Dhieu Deing	6	1	1	3
Josh Farmer	0	1	0	1
Phoenix Ford	0	0	0	0
Jacob Germany	1	1	1	2
Jordan Ivy-Curry	2	0	6	3
Artan Jabbar	0	0	0	0
Azavier Johnson	0	0	0	0
Darius McNeill	0	0	1	1
Lamin Sabally	0	0	0	0
Christian Tucker	0	0	1	0

GAME MAR	GINS															
	1	2	3	4	5	6	7	8	9	10	11	12	13	14	15+	
Wins by	-	-	1	-	1	1	-	-	-	1	-	-	-	1	1	
Losses by	-	-	2	-	-	-	-	-	-	-	-	-	-	-	2	
UTSA IN GAMES	5 DECID	ED BY	1													
1-5 points	2-2		11-	·19 po	ints		1-1									
6-10 points	2-0		20	or mo	re		1-1									

UTSA TOP INDIVIDUAL PERFORMANCES

POINTS	27, twice, last Dheiu Deing vs. St. Mary's (11/29/21)	REBOUNDS	14, Cedrick Alley Jr.	ASSISTS	6, Darius McNeill
STEALS	4, Cedrick Alley		vs. IUPUI (11/17/21)		vs. Trinity (11/9/21)
	vs. Sam Houston (12/11/21)	BLOCKS	3, Jacob Germany		
			vs. Sam Houston (12/11/21)		

2021-22 UTSA BASKETBALL







STEVE HENSON

Kansas State, 1990 | Sixth Season @ UTSA & Overall 85-83 career record | 61-20 Home

PERSONAL DATA Birthplace: Junction City, Kan. Wife: Cindy Sons: Quinton, Pearson

- Led UTSA to a 15-11 record and a 9-7 mark in Conference USA.
- Opened the year 5-8 but finished with a fury 10-3 record.
- After inserting Jordan Ivy-Curry into the starting lineup, UTSA went 8-2.
- Jhivvan Jackson and Keaton Wallace finished their careers as two of the top scorers in college basketball history, ranking 1-2 in UTSA history. The pair finished their careers as the second-highest scoring duo among a single recruiting class in NCAA history.
- Jackson finished his career as the 52nd highest scorer in NCAA history, winning three straight C-USA scoring crowns.
 Wallace ranked among the NCAA's top 475 all-time scorers.
- Ivy-Curry finished his season as a selection for the C-USA All-Freshman Team.

2019-20

2021-22

- Roadrunners finished the year 13-19 and 7-11 in Conference USA, earning a berth in the league tournament.
- Team was paced by the nation's No. 2 leading scorer, Jackson, who shattered UTSA and C-USA single-season scoring average records with 26.8 points per game.
- Jackson broke the UTSA career and season scoring, and career and season field goals and 3-pointers made records during his junior season.
- Wallace combined with Jackson to average 45.6 points per game, the third-highest scoring duo in the nation and the tops among NCAA backcourts for the second consecutive year. The pair earned All-Conference USA honors.
- Senior forward Byron Frohnen Henson's first signee after taking the job in 2016 broke the UTSA career rebounding, games started and games played record, while starting 132 consecutive games over his four-year career.

2018-19

- Led UTSA to a second-place finish in Conference USA.
- Jackson and Wallace combined to lead the nation's backcourts in scoring average (43.1 points per game).
- Jackson won the C-USA scoring crown, with the duo named all-district by the NABC.
- Helped the Roadrunners move into the top pod of C-USA's inaugural bonus play.

2017-18 2017-18 CONFERENCE USA COACH OF THE YEAR

- Guided UTSA to an 20-15 overall record -- the program's most wins since 2010-11.
- Led UTSA to the CollegeInsider.com Postseason Tournament (CIT), which was UTSA's first postseason appearance since the 2011 NCAA Tournament.
- CIT first round win was the second postseason victory in program and UTSA athletics history.
- Won an opening round C-USA tournament game for second consecutive season -- UTSA's only two C-USA tourney wins
 since joining the conference.
- 11 Conference USA wins was the most by the Roadrunners since joining C-USA.
- Plus-six win improvement over last season after a plus-nine win improvement in year one.
- Developed Conference USA Freshman of the Year Jhivvan Jackson and Conference USA Sixth Player of the Year Deon Lyle. Jackson was also a second team All-Conference USA and All-Freshman Team selection. Keaton Wallace was an All-Freshman Team honoree.
- Led the Roadrunners to the No. 5 seed in the Conference USA Championship after being selected ninth in the preseason poll.
- Posted an 11-3 home record and won five C-USA road games.
- UTSA broke school record for 3-pointers in a season with 353.
- Led UTSA to a top-200 RPI ranking.
- Has recruited and coached four of UTSA's top 10 freshman scorers, including Jackson (record holder) and Wallace (fourth).

COACHING EXPERIENCE

2016-Present: Head Coach, UTSA 2011-16: Assistant Coach, Oklahoma 2004-11: Assistant Coach, UNLV 2003-04: Assistant Coach, South Florida 2002-03: Assistant Coach, Atlanta Hawks 2001-02: Advance Scout, Atlanta Hawks 1999-2000: Assistant Coach, Illinois

PLAYING EXPERIENCE

Professional 1999: Scavolini Pesaro (Italy) 1999: Detroit Pistons 1998-99: Panionios (Greece) 1998: Detroit Pistons 1997-98: Grand Rapids Hoops (CBA) 1995-97: Virtus Roma (Italy) 1994-95: Portland Trail Blazers 1994: Mexico City Aztecas (CBA) 1994: Fargo-Moorhead Fever (CBA) 1993-94: Rapid City Thrillers (CBA) 1993: Charlotte Hornets 1992-93: Atlanta Hawks 1992: La Crosse Catbirds (CBA) 1990-92: Milwaukee Bucks Collegiate 1986-90: Kansas State **High School** 1982-86: McPherson [Kan.] High School





TEAM

Played a ranked team vs. #25 Middle Tennessee (L, 86-70) (03/09/17)

Beat a ranked team

at #13 Arizona State (W, 87-85) (12/18/94)

Lost to a ranked team at home vs. #18 Arkansas (L, 42-71) (11/30/81)

Lost to a ranked team on road at #17 Utah State (L, 50-82) (11/19/19)

Lost to a ranked team at neutral site vs. #25 Middle Tennessee (L, 86-70) (03/09/17)

Played an overtime game vs. WKU (L, 73-77) (2/15/20)

Played a double-overtime game at Charlotte (L, 108-114) (02/25/16)

Scored 130+ points UTSA: 136 vs. East Central (W, 136-68) (11/22/08) Opp: N/A

Scored 120+ points UTSA: 123 vs. SW Adventist (W, 123-43) (3/4/21) Opp: 121 vs. Centenary (L, 116-121) (1/4/90)

Scored 110+ points UTSA: 116 at Marshall (W, 116-106) (2/2/19) Opp: 114 at Charlotte (L, 108-114) (02/25/16)

Scored 100+ points UTSA: 102 vs. Our Lady of the Lake (W, 102-70) (12/20/20) Opp: 105, Oklahoma (L, 105-66) (12/3/20)

Scored 90+ points UTSA: 97, vs. Trinity (W, 97-66) (11/9/21) Opp: 96, Oklahoma (L, 96-44) (11/12/21)

Scored less than 50 points UTSA: 44, at Oklahoma (11/12/21) Opp: 47, FIU (2/6/21)

Shot 70+ percent from field UTSA: N/A

Opp: 70.0% (42-60), UAB (1/07/16)

Shot 60+ percent from field UTSA: 64.6% (51-79), vs. SW Adventist (3/4/21) Opp: 60.0 (36-60), S. Dakota State (11/20/18)

Shot 50+ percent from field UTSA: 57.6% (38-66), vs. UAB (1/27/21) Opp: 58.2% (39-67), Oklahoma (11/12/21)

Shot less than 40 percent from field UTSA: 36.2% (25-69), at GCU (12/2/21) Opp: 34.7% (25-72), St. Mary's (11/29/21)

Shot less than 30 percent from field UTSA: 29.5% (18-61), at UTEP (1/30/21) Opp: 28.8% (23-80), OLLU (12/28/19)

Shot less than 25 percent from field UTSA: 22.7% (15-66), at Oklahoma (11/12/21) Opp: 23.8% (15-63), Jarvis Christian (1/25/12)

Did not make a 3-pointer UTSA: vs. Texas (1/05/94) Opp: at Nicholls (1/14/09)

Won by 20+ points UTSA: (31) (97-66), vs. Trinity (11/9/21) Opp: (25) (84-59), ODU (3/4/20)

THE LAST TIME ...

Won by 30+ points UTSA: (43) (90-47), at FIU (2/6/21) Opp: (39) 105-66, Oklahoma (12/3/20)

Won by 40+ points UTSA: (43) (90-47), at FIU (2/6/21) Opp: (66) 50-116 at Texas (12/08/15)

Won by 50+ points UTSA: (61) 125-64 vs. Ottawa (11/30/17) Opp: (52) 96-44, Oklahoma (11/12/21)

Won by 60+ points UTSA: (80) 123-43 vs. SW Adventist (3/4/21) <u>Opp: (66) 50-116 at Texas (12/08/15)</u>

Scored 50+ points in a half UTSA: 54 (2nd), W, 96-79 vs. UAB (2/27/21) Opp: 63 (2nd), L, 96-44 at Oklahoma (11/12/21)

Scored 50 points in both halves UTSA: 62 (1st), 63 (2nd) 125-64 vs. Ottawa (11/30/17) Opp: 51 (1st), 54 (2nd) 105-66, Oklahoma (12/3/20)

Had 5+ players score in double digits UTSA: Cedrick Alley Jr. (10), Erik Czumebl (11), Eric Parrish (15), Jhivvan Jackson (20), Keaton Wallace (14) Opp: Mikel Beyers (20), West (15), Taylor (12), Kinsey (10), Williams (10), Marshall (3/7/20)

Had 2+ 20-point scorers UTSA: Jhivvan Jackson (23), Keaton Wallace (23), vs. SW Adventist (3/4/21) Opp: Bryson Williams (24), Souley Boum (24), UTEP (1/28/21)

Had 3+ 20-point scorers UTSA: Jhivvan Jackson (20), Byron Frohnen (21), Keaton Wallace (21), at HBU (11/26/18) Opp: Donovan Sims (24), Antonio Green (21), James Hawthorne (20), MT (1/17/19)

PLAYER

Scored 50+ points UTSA: 52, Roderic Hall, vs. Maine (12/6/97) Opp: 61, Wayman Tisdale, Oklahoma (12/28/83)

Scored 40+ points UTSA: 45, Jhivvan Jackson, at ODU (2/6/20) Opp: 41,Mike Daum, South Dakota State (11/20/18)

Scored 30+ points UTSA: 30, Keaton Wallace, vs. WKU (3/11/21) Opp: 36, Travis Evee, Rice (1/1/21)

Recorded a triple-double UTSA: Devin Gibson, (28 pts, 10 reb, 10 ast) vs. Samford (3/9/11)

Opp: Maurice Baker, Oklahoma State (19 pts, 14 reb, 10 ast) (1/3/01) **Recorded a double-double** UTSA: Cedrick Alley (24 pts, 11 reb), Jacob Germany (18 pts, 10 reb),

at Grand Canyon (12/2/21) Opp: Savion Flagg (19 pts, 13 reb), Sam Houston (12/11/21)

Two players recorded a double-double UTSA: Cedrick Alley (24 pts, 11 reb), Jacob Germany (18 pts, 10 reb), at Grand Canyon (12/2/21) Opp: Jamal Bieniemy (16 pts, 10 reb), Keonte Kennedy (10 pts, 14 reb), UTEP (1/30/21)

Recorded 20+ rebounds

UTSA: 20, Clarence McGee, vs Hardin-Simmons (2/27/88) Opp: 22, Wayman Tisdale, Oklahoma (12/28/83)

Recorded 15+ rebounds UTSA: 15, Jacob Germany, at ODU (2/6/20) Opp: 16, Jared Savage, WKU (2/15/20)

Recorded 20+pts/20+reb UTSA: Clarence McGee (20 pts, 20 reb), vs. Hardin-Simmons (2/27/88) Opp: Wayman Tisdale (61 pts, 22 reb), Oklahoma, (12/28/83)

Recorded 10+ assists UTSA: 10, Giovanni De Nicolao, vs. FAU (2/9/19) Opp: 11, Tyree Griffin, Southern Miss (3/9/19)

Made 8+ 3-pointers UTSA: 8, Keaton Wallace, vs. UAB (3/11/20) Opp: 8, Travis Evee, Rice (1/1/21)

Made 15+ free throws UTSA: 15, Keaton Wallace, vs. Texas A&M-Corpus Christi (12/3/19) Opp: 15, Akeem Richmond, East Carolina (2/8/14)

Made 10+ free throws UTSA: 12, Jhivvan Jackson, at North Texas (1/23/20) Opp: 11, Jacolby Pemberton, Lousiana Tech (1/16/21)

Recorded 10+ blocks

Opp: 13, Wojciech Myrda, Louisiana-Monroe (1/17/02)

Recorded 5 + blocks UTSA: 5, Jacob Germany, vs. Southern Miss (1/22/21) Opp: 5, Osasumwen Osaqhae, FIU (01/11/18)

Recorded 5+ steals UTSA: 5, Keaton Wallace, vs. Wiley (11/22/19) Opp: 6, Dorian Lopez, St. Edwards (11/7/18)

Played every minute (regulation) UTSA:Jhivvan Jackson vs. Charlotte (3/10/21) Opp: Taylan Grogan, Wiley College (11/22/19)

Two players played every minute (regulation) UTSA: J.R. Harris, Ryan Bowie vs. Florida Atlantic (03/08/16) Opp: Taevion Kinsey, Marshall (2/13/20)

Played every minute (+OT) UTSA: Jordan Sims, at Tulsa (3/2/14) Opp: Jared Savage, WKU (2/15/20)

Played every minute (+20T) UTSA: N/A Opp: Jon Davis, Charlotte (2/25/16)

Fouled out UTSA: Phoenix Ford, vs. St. Mary's (11/29/21) Opp: Eric Lovett, FIU (2/5/21)

Two or more players fouled out UTSA: Keaton Wallace, Erik Czumbel, at Oregon St. (12/16/20) Opp: Jame Harrison, Josh Nzeakor, vs. Lamar (3/14/18)






GAME-BY-GAME STARTING LINEUPS

OPPONENT	G	G	G/F	G/F	F/C	RECORD BY LINEUP
Trinity	Deing	McNeill	lvy-Curry	Alley Jr.	Germany	
at Oklahoma	Deing	McNeill	lvy-Curry	Alley Jr.	Germany	
Texas A&M-Commerece	Deing	McNeill	lvy-Curry	Alley Jr.	Germany	
Denver	Deing	McNeill	lvy-Curry	Alley Jr.	Germany	
IUPUI	Deing	McNeill	lvy-Curry	Alley Jr.	Germany	
Texas A&M-Corpus Christi	Deing	McNeill	lvy-Curry	Alley Jr.	Germany	3-3
Lamar	Deing	Sabally	lvy-Curry	Alley Jr.	Germany	
St. Mary's	Deing	Sabally	lvy-Curry	Alley Jr.	Germany	
at Grand Canyon	Deing	Sabally	lvy-Curry	Alley Jr.	Germany	
Sam Houston	Deing	Sabally	lvy-Curry	Alley Jr.	Germany	3-1

CONVOCATION CENTER (OPENED: 1975; CAPACITY: 2,650)







COMBINED STATISTICS

RECORD:	OVERALL	HOME	AWAY	NEUTRAL
ALL GAMES	6-4	5-2	0-2	1-0
CONFERENCE	0-0	0-0	0-0	0-0
NON-CONFERENCE	6-4	5-2	0-2	1-0

					Total		3-Poi	nt	F-Thro	w		Rebou	nds									
##	Player	gp-gs	min	avg	fg-fga	fg%	3fg-fga	3fg%	ft-fta	ft%	off	def	tot	avg	pf	dq	а	to	blk	stl	pts	avg
03	Dhieu Deing	10-10	284	28.4	60-147	.408	26-80	.325	30-40	.750	15	43	58	5.8	15	0	15	19	2	13	176	17.6
21	Jordan Ivy-Curry	10-10	299	29.9	50-134	.373	21-53	.396	20-23	.870	9	19	28	2.8	12	0	26	26	1	13	141	14.1
24	Jacob Germany	10-10	240	24.0	50-102	.490	1-7	.143	34-43	.791	19	33	52	5.2	20	0	9	18	10	6	135	13.5
00	Cedrick Alley Jr.	10-10	289	28.9	34-90	.378	10-34	.294	18-26	.692	25	53	78	7.8	18	0	15	16	5	13	96	9.6
01	Darius McNeill	7-6	158	22.6	10-29	.345	2-10	.200	6-7	.857	1	9	10	1.4	13	0	11	6	0	4	28	4.0
11	Lachlan Bofinger	10-0	98	9.8	14-32	.438	0-4	.000	1-2	.500	13	21	34	3.4	7	0	7	8	5	3	29	2.9
22	Christian Tucker	8-0	73	9.1	4-14	.286	1-3	.333	12-15	.800	0	2	2	0.3	13	0	2	7	2	3	21	2.6
04	Josh Farmer	7-0	62	8.9	5-17	.294	1-5	.200	6-9	.667	7	12	19	2.7	4	0	2	5	0	1	17	2.4
20	Lamin Sabally	7-4	76	10.9	7-16	.438	0-2	.000	1-1	1.000	6	8	14	2.0	1	0	1	3	0	1	15	2.1
12	Phoenix Ford	10-0	143	14.3	8-19	.421	1-2	.500	3-12	.250	14	15	29	2.9	25	2	6	5	2	4	20	2.0
02	Aleu Aleu	4-0	41	10.3	2-12	.167	1-6	.167	2-2	1.000	3	4	7	1.8	5	0	2	2	0	2	7	1.8
10	Erik Czumbel	10-0	221	22.1	5-22	.227	0-7	.000	6-11	.545	4	20	24	2.4	20	0	18	8	2	3	16	1.6
32	Isaiah Addo-Ankrah	2-0	8	4.0	0-1	.000	0-1	.000	1-1	1.000	0	1	1	0.5	0	0	0	0	0	0	1	0.5
13	Artan Jabbar	2-0	8	4.0	0-2	.000	0-2	.000	0-2	.000	0	0	0	0.0	0	0	2	0	0	0	0	0.0
	Team										23	19	42					4				
	Total	10	2000		249-637	.391	64-216	.296	140-194	.722	139	259	398	39.8	153	2	116	127	29	66	702	70.2
	Opponents	10	2000		267-601	.444	78-240	.325	98-170	.576	109	283	392	39.2	167	2	143	139	32	65	710	71.0

TEAM STATISTICS	UTSA	OPP	Date	Opponent		Score	Att.
SCORING	702	710	11/09/21	TRINITY (TX)	W	97-66	1302
Points per game	70.2	71.0	11/12/21	at Oklahoma	L	44-96	6320
Scoring margin	-0.8	-	11/15/21	TEX. A&M-COMMERCE	L	62-65	914
FIELD GOALS-ATT	249-637	267-601	11/16/21	DENVER	W	78-64	848
Field goal pct	.391	.444	11/17/21	IUPUI	W	60-57	678
3 POINT FG-ATT	64-216	78-240	11/21/21	A&M-CORPUS CHRISTI	L	58-77	1065
3-point FG pct	.296	.325	11/24/21	LAMAR UNIVERSITY	W	79-73	758
3-pt FG made per game	6.4	7.8	11/29/21	ST. MARY'S (TX)	W	75-65	970
FREE THROWS-ATT	140-194	98-170	12/02/21	at Grand Canyon	L	71-74	6844
Free throw pct	.722	.576	12/11/21	vs Sam Houston State	W	78-73	0
F-Throws made per game	14.0	9.8					
REBOUNDS	398	392	* = Conference	aame			
Rebounds per game	39.8	39.2					
Rebounding margin	+0.6	-					
ASSISTS	116	143					
Assists per game	11.6	14.3					
TURNOVERS	127	139					
Turnovers per game	12.7	13.9					
Turnover margin	+1.2	-					
Assist/turnover ratio	0.9	1.0					
STEALS	66	65					
Steals per game	6.6	6.5					
BLOCKS	29	32					
Blocks per game	2.9	3.2					
ATTENDANCE	6535	13164					
Home games-Avg/Game	7-934	2-6582					
Neutral site-Avg/Game	-	1-0					

Score by Periods	1st	2nd	Totals
UTSA	332	370	702
Opponents	311	399	710

2021-22 UTSA BASKETBALL ARUnWithUs



GAME HIGHS

Onnonat	Dete	6	Deinte	Rebounds	Anninta	Steele	Dis skad shata
Opponent	Date		Points		Assists	Steals	Blocked shots
TRINITY (TX)	11/09/21	97-66	24-Jacob Germany	7-Cedrick Alley Jr.	6-Darius McNeill	3-Dhieu Deing	2-Jacob Germany
						Erik Czumbel	Cedrick Alley Jr.
at Oklahoma	11/12/21	44-96	15-Dhieu Deing	5-Josh Farmer	3-Erik Czumbel	1-Cedrick Alley Jr.	1-Jacob Germany
				Phoenix Ford		Jordan Ivy-Curry	
						Josh Farmer	
						Darius McNeill	
TEX. A&M-COMMERCE	11/15/21	62-65	16-Dhieu Deing	12-Cedrick Alley Jr.	4-Jordan Ivy-Curry	2-Dhieu Deing	1-Lachlan Bofinger
		02 00				Cedrick Alley Jr.	Jacob Germany
							Jordan Ivy-Curry
DENVER	11/16/21	78-64	27-Jordan Ivy-Curry	11-Lachlan Bofinger	3-Jacob Germany	3-Jordan Ivy-Curry	1-Cedrick Alley Jr.
DENVER	11/10/21	70-04	27-Joruan Ny-Gurry	11-Lacillari Dollinger	Erik Czumbel	5-50ruan ivy-Curry	,
	44/47/04	00 57					Lachlan Bofinger
IUPUI	11/17/21	60-57	20-Dhieu Deing	14-Cedrick Alley Jr.	4-Jordan Ivy-Curry	3-Dhieu Deing	1-Jacob Germany
A&M-CORPUS CHRISTI	11/21/21	58-77	21-Jordan Ivy-Curry	7-Dhieu Deing	3-Jordan Ivy-Curry	3-Jordan Ivy-Curry	1-Jacob Germany
					Erik Czumbel		Erik Czumbel
							Cedrick Alley Jr.
							Dhieu Deing
LAMAR UNIVERSITY	11/24/21	79-73	26-Dhieu Deing	5-Lachlan Bofinger	4-Jordan Ivy-Curry	2-Jacob Germany	2-Lachlan Bofinger
							Christian Tucker
ST. MARY'S (TX)	11/29/21	75-65	27-Dhieu Deing	12-Cedrick Alley Jr.	4-Dhieu Deing	2-Dhieu Deing	1-Jacob Germany
			Ū		°,	Jacob Germany	Lachlan Bofinger
						,	Erik Czumbel
at Grand Canyon	12/02/21	71-74	24-Cedrick Alley Jr.	11-Cedrick Alley Jr.	2-Jordan Ivy-Curry	2-Cedrick Alley Jr.	1-Cedrick Alley Jr.
	12/02/21	1114		The occurrence of the occurrence of the	Christian Tucker		r obunok / moy or.
					Erik Czumbel		
vs Sam Houston State	12/11/21	78-73	26 Daing Dhiau	9 Jacob Cormony		1 Codriek Allow In	2 Jacob Cormony
vs Sam Houston State	12/11/21	10-13	26-Deing,Dhieu	8-Jacob Germany	3-Jordan Ivy-Curry	4-Cedrick Alley Jr.	3-Jacob Germany







PER 40-MINUTE AVERAGES

			-			U 11														
##	Player	min	fgm	fga	pct	3fgm	3fga	pct	ftm	fta	pct	oreb	dreb	treb	pf	а	to	blk	stl	pts
00	Cedrick Alley Jr.	40	4.7	12.5	.378	1.4	4.7	.294	2.5	3.6	.692	3.5	7.3	10.8	2.5	2.1	2.2	0.7	1.8	13.3
32	Isaiah Addo-Ankrah	40	0.0	5.0	.000	0.0	5.0	.000	5.0	5.0	1.000	0.0	5.0	5.0	0.0	0.0	0.0	0.0	0.0	5.0
02	Aleu Aleu	40	2.0	11.7	.167	1.0	5.9	.167	2.0	2.0	1.000	2.9	3.9	6.8	4.9	2.0	2.0	0.0	2.0	6.8
11	Lachlan Bofinger	40	5.7	13.1	.438	0.0	1.6	.000	0.4	0.8	.500	5.3	8.6	13.9	2.9	2.9	3.3	2.0	1.2	11.8
10	Erik Czumbel	40	0.9	4.0	.227	0.0	1.3	.000	1.1	2.0	.545	0.7	3.6	4.3	3.6	3.3	1.4	0.4	0.5	2.9
03	Dhieu Deing	40	8.5	20.7	.408	3.7	11.3	.325	4.2	5.6	.750	2.1	6.1	8.2	2.1	2.1	2.7	0.3	1.8	24.8
04	Josh Farmer	40	3.2	11.0	.294	0.6	3.2	.200	3.9	5.8	.667	4.5	7.7	12.3	2.6	1.3	3.2	0.0	0.6	11.0
12	Phoenix Ford	40	2.2	5.3	.421	0.3	0.6	.500	0.8	3.4	.250	3.9	4.2	8.1	7.0	1.7	1.4	0.6	1.1	5.6
24	Jacob Germany	40	8.3	17.0	.490	0.2	1.2	.143	5.7	7.2	.791	3.2	5.5	8.7	3.3	1.5	3.0	1.7	1.0	22.5
21	Jordan Ivy-Curry	40	6.7	17.9	.373	2.8	7.1	.396	2.7	3.1	.870	1.2	2.5	3.7	1.6	3.5	3.5	0.1	1.7	18.9
13	Artan Jabbar	40	0.0	10.0	.000	0.0	10.0	.000	0.0	10.0	.000	0.0	0.0	0.0	0.0	10.0	0.0	0.0	0.0	0.0
01	Darius McNeill	40	2.5	7.3	.345	0.5	2.5	.200	1.5	1.8	.857	0.3	2.3	2.5	3.3	2.8	1.5	0.0	1.0	7.1
20	Lamin Sabally	40	3.7	8.4	.438	0.0	1.1	.000	0.5	0.5	1.000	3.2	4.2	7.4	0.5	0.5	1.6	0.0	0.5	7.9
22	Christian Tucker	40	2.2	7.7	.286	0.5	1.6	.333	6.6	8.2	.800	0.0	1.1	1.1	7.1	1.1	3.8	1.1	1.6	11.5

GAME-BY-GAME COMPARISON

Opponent	1st	2nd	Score	Mar	Total FG	FG Pct	3-Pointers	3FG Pct	Free Throws	FT Pct	Rebo	unds	Assist	T/Over	Block	Steal	Fouls
TRINITY (TX)	49/30	48/36	97-66	+31	36-76/28-63	.474/.444	7-23/6-26	.304/.231	18-25/4-8	.720/.500	44/37	+7	24/17	8/20	5/1	12/1	13/18
Oklahoma	10/33	34/63	44-96	(52)	15-66/39-67	.227/.582	8-31/11-26	.258/.423	6-10/7-12	.600/.583	32/52	(20)	5/22	15/10	1/4	4/8	12/13
TEX. A&M-COMMERCE	31/29	31/36	62-65	(3)	25-62/21-47	.403/.447	3-17/5-19	.176/.263	9-19/18-31	.474/.581	41/35	+6	9/14	17/18	3/4	7/10	18/19
DENVER	42/35	36/29	78-64	+14	29-63/22-59	.460/.373	8-20/10-30	.400/.333	12-17/10-15	.706/.667	44/32	+12	10/14	9/11	2/4	4/3	14/13
IUPUI	28/33	32/24	60-57	+3	21-63/23-47	.333/.489	7-19/7-18	.368/.389	11-16/4-8	.688/.500	33/37	(4)	11/13	10/15	1/6	7/4	11/14
A&M-CORPUS CHRISTI	29/40	29/37	58-77	(19)	22-69/29-58	.319/.500	5-26/2-11	.192/.182	9-14/17-25	.643/.680	34/52	(18)	11/11	11/19	4/3	9/8	21/18
LAMAR UNIVERSITY	35/28	44/45	79-73	+6	25-53/26-62	.472/.419	6-20/6-21	.300/.286	23-28/15-24	.821/.625	31/40	(9)	14/12	12/13	5/2	5/6	18/21
ST. MARY'S (TX)	37/25	38/40	75-65	+10	24-59/25-72	.407/.347	4-14/5-26	.286/.192	23-34/10-18	.676/.556	52/38	+14	13/13	18/10	3/5	5/12	13/23
Grand Canyon	29/34	42/40	71-74	(3)	25-69/27-59	.362/.458	6-23/11-28	.261/.393	15-17/9-20	.882/.450	51/32	+19	8/15	13/8	1/3	3/8	22/16
Sam Houston State	42/24	36/49	78-73	+5	27-57/27-67	.474/.403	10-23/15-35	.435/.429	14-14/4-9	1000/.444	36/37	(1)	11/12	14/15	4/0	10/5	11/12

Note: Game totals are displayed in the format TEAM/OPPONENT for each category





<u>Points</u> 24 at Grand Canyon (12/2/21) <u>Rebounds</u> 14 vs. IUPUI (11/17/21) Field Goals Made 7, twice, last vs. Sam Houston (12/11/21)Field Goal Attempts 15 at Grand Canyon (12/2/21) 3-Pt Field Goals Made 3 vs. Sam Houston (12/11/21) **3-Pt Field Goal Attempts** 5, 2x, last at Grand Canyon (12/2/21) Free Throws Made 8 at Grand Canyon (12/2/21) Free Throw Attempts 10 at Grand Canyon (12/2/21) Assists 3, twice, last vs. St. Mary's (11/29/21) <u>Steals</u> 4 vs. Sam Houston (12/11/21) **Blocked Shots** 2 vs. Trinity (11/9/21) <u>Minutes</u> 35 vs. Sam Houston (12/11/21)

0 • CEDRICK ALLEY JR.

6-6 • 230 • R-SENIOR - TR • FORWARD

HOUSTON, TEXAS / KLEIN FOREST HS / HOUSTON

<u>As a Senior (2021-22)</u>

• Led the team with seven rebounds in 20 minutes in a season-opening win over Trinity, adding six points and two blocks

- Scored three points in 22 minutes at Oklahoma
- Had 13 points and 12 rebounds for his first double-double of the year vs. Texas A&M-Commerece
- Grabbed a career-high 14 rebounds including eight offensive rebounds with eight points in a
- comeback win over IUPUI
- Had seven points and five boards vs. Texas A&M-Corpus Christi
- Logged 31 minutes with six points and four boards in a win over Lamar
- Snagged a game-high 12 rebounds in 29 minutes in a win over St. Mary's
- Had a career game at Grand Canyon, setting a career high with 24 points, adding 11 rebounds, going 7 of 15 from the field, 2 of 5 from deep and 8 of 10 from the 3-point line

• Finished with 17 points, six rebounds and a career-best four steals in 35 minutes in a return to his hometown to best Sam Houston in Houston's Toyota Center

Alley's 2021-22 Game-by-Game

Opponent	Date	gs	min	Total fg-fga	pct	3-Point 3fg-fga	ers pct	Free th ft-fta	rows pct	off	Rebou def	nds tot	avg	pf	2	t/o	blk	etl	pts	avg
TRINITY (TX)	11/09/21	<u>ys</u> *	20	2-8	.250	0-4	.000	2-2	1.000	0	7	7	7.0	 1	a 3	1	2	0	6	avı 6.0
at Oklahoma	11/12/21	*	22	1-8	.125	1-5	.200	0-0	.000	0	2	2	4.5	3	0	2	0	1	3	4.5
TEX. A&M-COMMERCE	11/15/21	*	32	6-12	.500	0-3	.000	1-4	.250	4	8	12	7.0	2	2	2	0	2	13	7.3
DENVER	11/16/21	*	26	4-7	.571	1-2	.500	0-0	.000	1	4	5	6.5	1	1	1	1	1	9	7.8
IUPUI	11/17/21	*	29	2-8	.250	2-4	.500	2-2	1.000	8	6	14	8.0	2	2	0	0	1	8	7.8
A&M-CORPUS CHRISTI	11/21/21	*	31	3-11	.273	1-4	.250	0-0	.000	3	2	5	7.5	2	2	0	1	1	7	7.7
LAMAR UNIVERSITY	11/24/21	*	31	2-6	.333	0-2	.000	2-4	.500	3	1	4	7.0	1	2	2	0	1	6	7.4
ST. MARY'S (TX)	11/29/21	*	29	0-5	.000	0-1	.000	3-4	.750	2	10	12	7.6	3	3	3	0	0	3	6.9
at Grand Canyon	12/02/21	*	34	7-15	.467	2-5	.400	8-10	.800	3	8	11	8.0	1	0	2	1	2	24	8.8
vs Sam Houston State	12/11/21	*	35	7-10	.700	3-4	.750	0-0	.000	1	5	6	7.8	2	0	3	0	4	17	9.6
Totals		10	289	34-90	.378	10-34	.294	18-26	.692	25	53	78	7.8	18	15	16	5	13	96	9.6
Games played: 10Rebounds/game: 7.8Minutes/game: 9.6Assists/game: 1.6FG Pct: 37.8Assist/furnover ratio: 0.93FG Pct: 29.4Steals/game: 1.3FT Pct: 69.2Blocks/game: 0.5																				
					Alle	ey′s C	Care	er S	itats											

			Total		3-Point		F-Throw	S		Rebo	ounds								Scori	ng
Season	gp-gs	min/avg	fg-fga	pct	fg-fga	pct	ft-fta	pct	off	def	tot	avg	pf	fo	ast	to	blk	sti	pts	avg
2018-19*	37-16	664/17.9	56-161	.348	31-116	.267	29-38	.763	36	73	109	2.9	43	0	26	26	9	17	172	4.6
2019-20*	23-0	206/9.0	11-33	.333	4-19	.211	4-12	.333	10	15	25	1.1	21	0	6	4	3	5	30	1.3
2020-21	24-16	496/20.7	55-132	.417	18-53	.340	22-27	.815	32	73	105	4.4	36	0	23	23	9	16	150	6.3
2021-22	10-10	289/28.9	34-90	.378	10-34	.294	18-26	.692	25	53	78	7.8	18	0	15	16	5	13	96	9.6
TOTAL	34-26	785/23.1	89-222	.401	28-87	.322	40-53	.755	57	126	183	5.4	54	0	38	39	14	29	246	7.2
All*	94-42	1655/17.6	156-416	.375	63-222	.284	73-103	.709	103	214	317	3.4	118	0	70	69	26	51	448	4.8

Career Highs

<u>Points</u> 24 at Grand Canyon (12/2/21) <u>Rebounds</u> 14 vs. IUPUI (11/17/21) Field Goals Made 7, 2x, last at Grand Canyon (12/2/21) Field Goal Attempts 15 at Grand Canyon (12/2/21) **3-Pt Field Goals Made** 5 at BYU (11/24/18) **3-Pt Field Goal Attempts** 8, twice, last at Rice (1/2/21)**Free Throws Made** 10 vs. LSU (12/12/18) Free Throw Attempts 12 vs. LSU (12/12/18) Assists 6 at BYU (11/24/18) <u>Steals</u> 3 vs. LSU (12/12/18) **Blocked Shots** 4 vs. Sam Houston (12/11/21) <u>Minutes</u> 35 vs. Sam Houston (12/11/21)

DARIUS McNEILL 1

6-3 • 185 • SENIOR - TR • GUARD HOUSTON, TEXAS / WESTFIELD HS / CAL / SMU

As a Senior (2021-22)

 Made UTSA debut with 11 points and four rebounds, adding six assists and a steal in 29 minutes of the season opener vs. Trinity

- Played 30 minutes at Oklahoma with a steal and an assist
- Had consecutive six-point games in UTSA games vs. Texas A&M-Commerece and Denver
- Played five minutes in the first half in a win over Lamar before suffering an injury

Season Highs <u>Points</u> 11 vs. Trinity (11/6/21) **Rebounds** 4 vs. Trinity (11/6/21) **Field Goals Made** 4 vs. Trinity (11/6/21) **Field Goal Attempts** vs. Denver (11/16/21) **3-Pt Field Goals Made** 1, twice, last vs. IUPUI (11/17/21) **3-Pt Field Goal Attempts** 3 vs. TAMU-CC (11/21/21) Free Throws Made 2, 3x, last vs. Denver (11/16/21) Free Throw Attempts 3 vs. Trinity (11/6/21) <u>Assists</u> 6 vs. Trinity (11/6/21) <u>Steals</u> 2 vs. TAMU-CC (11/21/21) **Blocked Shots** <u>Minutes</u> 30 at Oklahoma (11/12/21) **Career Highs** Points

CUID

30 vs. Cal State Fullerton (12/16/17) **Rebounds** 6, five times Field Goals Made 11 vs. Cal State Fullerton (12/16/17) Field Goal Attempts 17 twice, last vs. Stanford (3/7/18) 3-Pt Field Goals Made 6 vs. CSUN (11/28/17) **3-Pt Field Goal Attempts** 13 vs. San Jose State (12/21/18) Free Throws Made 6, 3x, last vs. Arizona State (1/19/19) Free Throws Attempt 8 vs. Portland State (12/21/17) <u>Assists</u> 6, twice, last vs. Trinity (11/9/21) Steals 7 at UCLA (1/5/19) **Blocked Shots** 2, twice, last vs. Arizona State (1/20/18)

2018-19*

2021-22

TOTAL

All*

31-28 1013/32.7

70-64 2222/31.7

158/22.6

7-6 158/22 P

7-6

122-312

10-29 345

10-29

260-677

McNeill's 2021-22 Game-by-Game

			7410		5 2		- 2 2	oui		y -C										
				Total		3-Po	inters	Free	hrows		Rebou	nds								
Opponent	Date	gs	min	fg-fga	pct	3fg-fg	a pci	ft-fta	pct	off	def	tot	avg	pf	а	t/o	blk	stl	pts	avg
TRINITY (TX)	11/09/2	1 *	29	4-6	.667	1-2	.500	2-3	.667	1	3	4	4.0	4	6	2	0	1	11	11.0
at Oklahoma	11/12/2	1 *	30	0-3	.000	0-1	.000	0-0	.000	0	2	2	3.0	0	1	2	0	1	0	5.5
TEX. A&M-COMMERCE	11/15/2	1 *	21	2-3	.667	0-0	.000	2-2	1.000	0	0	0	2.0	1	1	0	0	0	6	5.7
DENVER	11/16/2	1 *	28	2-7	.286	0-1	.000	2-2	1.000	0	2	2	2.0	1	2	0	0	0	6	5.8
IUPUI	11/17/2	1 *	20	1-4	.250	1-2	.500	0-0	.000	0	1	1	1.8	1	0	0	0	0	3	5.2
A&M-CORPUS CHRISTI	11/21/2	1 *	25	1-5	.200	0-3	.000	0-0	.000	0	0	0	1.5	4	1	2	0	2	2	4.7
LAMAR UNIVERSITY	11/24/2	1	5	0-1	.000	0-1	.000	0-0	.000	0	1	1	1.4	2	0	0	0	0	0	4.0
Totals		6	158	10-29	.345	2-10	.200	6-7	.857	1	9	10	1.4	13	11	6	0	4	28	4.0
Games played: 7 Minutes/game: 22.6 Points/game: 4.0 FG Pct: 34.5 3FG Pct: 20.0 FT Pct: 85.7				M		eill	2 2 5	ssists/g 'urnover ssist/tur teals/ga	s/game: 1 ame: 1.6 s/game: 0 nover ration me: 0.6	9 b: 1.8										
				-																
		Тс	otal	3-Pc	oint		F-Throws		Rebo	unds									Scol	ing
Season gp-gs r	nin/avg	fg-f	ga p	ct fg-fg	a p	oct	ft-fta	pct	off def	tot	avg	pf	fo	asi	t 1	to	blk	stl	pts	avg
2017-18* 32-30 105	51/32 8	128-3				53	40-54	.741	10 84	94	2.9	76	2	70) 7	70	6	39		11.3
		120 0				40	20 40		7 07	44	2.0	0	2				õ	40		44.0

66-189

2-10 200

2-10

135-389

349

200

.347

32-46 696 7 37 44 1.4 1.4 69 0 28 34 2 0 46

78-107

6-7 857 1 g 10

6-7 857 342 11.0

28 4 0

733 10.5

4.0

4

4 28

0

8 89

2 109 110

13 0 11 6

13 0 11 6

158

1.4

2.1

9 10

148

1

18 130

729

.391

345

.384



Points 4 at Grand Canyon (12/2/21) **Rebounds** 3, twice, last vs. Sam Houston (12/11/21)**Field Goals Made** , twice, last vs. Sam Houston (12/11/21)**Field Goal Attempts** 5 vs. Sam Houston (12/11/21) **3-Pt Field Goals Made** vs. Sam Houston (12/11/21) **3-Pt Field Goal Attempts** 3 vs. Sam Houston (12/11/21) Free Throws Made 2 at Grand Canyon (12/2/21) Free Throw Attempts 2 at Grand Canyon (12/2/21)

<u>Assists</u> 2 vs. Sam Houston (12/11/21) <u>Steals</u> 2 vs. Sam Houston (12/11/21) **Blocked Shots**

Minutes 22 vs. Sam Houston (12/11/21)

Points 4 at Grand Canyon (12/2/21) **Rebounds** 3, twice, last vs. Sam Houston (12/11/21)Field Goals Made 1, twice, last vs. Sam Houston (12/11/21)Field Goal Attempts vs. Sam Houston (12/11/21) 3-Pt Field Goals Made 1 vs. Sam Houston (12/11/21) **3-Pt Field Goal Attempts** 3 vs. Sam Houston (12/11/21) Free Throws Made 2 at Grand Canyon (12/2/21) Free Throw Attempts 2 at Grand Canyon (12/2/21) <u>Assists</u> 2 vs. Sam Houston (12/11/21)

Career Highs

<u>Steals</u> 2 vs. Sam Houston (12/11/21) **Blocked Shots**

Minutes

2021-22

TOTAL

4-0

4-0

41/10.3

41/10.3

22 vs. Sam Houston (12/11/21)

2 • ALEU ALEU 6-8 • 180 • JUNIOR - TR • GUARD / FORWARD AUSTIN, TEXAS / AUSTIN HS / TEMPLE CC

As a Junior (2021-22)

- Made NCAA debut with five minutes off the bench vs. Lamar, grabbing a rebound
- Logged three minutes as he returns from injury in a win over St. Mary's
- Went for his first four career points in a game at Grand Canyon, playing a career-long 11 minutes with three rebounds
- Had the best game of his youthful career in a win over Sam Houston at Houston's Toyota Center, playing 22 minutes, sinking a key corner 3-pointer, with three boards, two steals and two assists

Aleu's 2021-22 Game-by-Game

				Total		3-Point	ers	Free th	rows		Rebou	nds								
Opponent	Date	gs	min	fg-fga	pct	3fg-fga	pct	ft-fta	pct	off	def	tot	avg	pf	а	t/o	blk	stl	pts	av
LAMAR UNIVERSITY	11/24/21		5	0-3	.000	0-2	.000	0-0	.000	0	1	1	1.0	0	0	1	0	0	0	0
ST. MARY'S (TX)	11/29/21		3	0-1	.000	0-1	.000	0-0	.000	0	0	0	0.5	0	0	1	0	0	0	0
at Grand Canyon	12/02/21		11	1-3	.333	0-0	.000	2-2	1.000	2	1	3	1.3	2	0	0	0	0	4	1
vs Sam Houston State	12/11/21		22	1-5	.200	1-3	.333	0-0	.000	1	2	3	1.8	3	2	0	0	2	3	1.
Totals		0	41	2-12	.167	1-6	.167	2-2	1.000	3	4	7	1.8	5	2	2	0	2	7	1
Games played: 4 Minutes/game: 10.3 Points/game: 1.8 FG Pct: 16.7 3FG Pct: 16.7 -T Pct: 100.0					ΔΙε	u's C	As Tu As St	sists/gai rnovers/ sist/turn eals/gan	game: 0.5 over ratio: ne: 0.5	5										
					AIC		are		luis											
Season ɑɒ-ɑs mi	in/avg	Tot fg-fg		3-Po fg-fg		· · ·	hrows t-fta	oct of	Rebour def	nds tot		pf	fo	ast	to		lk	stl	Scori pts	-

2-2 1.000

2-2 1.000

3 4

3 4 7 1.8 1.8 5 0 2 2 2 2 0

5 0 7 7 1.8

1.8

0

UTSA PLAYER BIOS

1-6 .167

1-6 167

2-12 .167

2-12 .167



Points 27 vs. St. Mary's (11/29/21) **Rebounds** 11 vs. St. Mary's (11/29/21) Field Goals Made vs. St. Mary's (11/29/21) **Field Goal Attempts** 19 vs. TAMUC (11/15/21) **3-Pt Field Goals Made** 5 at Oklahoma (11/12/21) **3-Pt Field Goal Attempts** 12 at Oklahoma (11/12/21) Free Throws Made vs. Lamar (11/24/21) Free Throw Attempts 9 vs. St. Mary's (11/29/21) Assists 4, twice, last vs. St. Mary's (11/29/21) <u>Steals</u> 3, twice, last vs. IUPUI (11/17/21) **Blocked Shots** 1, twice, last vs. TAMU-CC (11/21/21) <u>Minutes</u> 35 vs. St. Mary's (11/29/21)

Career Highs

<u>Points</u>

vs. St. Mary's (11/29/21) **Rebounds** 11 vs. St. Mary's (11/29/21) **Field Goals Made** vs. St. Mary's (11/29/21) Field Goal Attempts 19 vs. TAMUC (11/15/21) **3-Pt Field Goals Made** 5 at Oklahoma (11/12/21) **3-Pt Field Goal Attempts** 12 at Oklahoma (11/12/21) Free Throws Made 7 vs. Lamar (11/2<u>4/2</u>1) Free Throw Attempts 9 vs. St. Mary's (11/29/21) <u>Assists</u> 4, twice, last vs. St. Mary's (11/29/21) <u>Steals</u> 3, twice, last vs. IUPUI (11/17/21) **Blocked Shots** 1, twice, last vs. TAMU-CC (11/21/21) **Minutes** 35 vs. St. Mary's (11/29/21)

3 • DHIEU DEING

6-5 • 175 • JUNIOR - TR • GUARD

HIGH POINT, N.C. / HIGH POINT CENTRAL HS / USC AIKEN / DODGE CITY [KAN.] CC

As a Junior (2021-22)

• Made UTSA debut with 13 points, five rebounds, four assists and three steals in 23 minutes of the season opener vs. Trinity, splashing three 3-pointers

- Led the team with 15 points at Oklahoma, splashing five 3-pointers in 12 attempts
- Had 16 points and nine boards vs. Texas A&M-Commerece
- Went for 11 points and eight rebounds vs. Denver

• Had a career-high and game-best 20 points with five rebounds in a win over IUPUI, scoring seven straight points during a 9-0 run to close the game and 11 of UTSA's 16-3 run to finish off a comeback win, including the go-ahead free throws

- Went for 11 points and seven rebounds vs. Texas A&M-Corpus Christi
- Had a career-high 26 points, three assists and three rebounds in a win over Lamar, going 7 of 7 from the free-throw line
- Splashed 27 points with 11 rebounds for his first career double-double in a win over St. Mary's
- Had 11 points, four rebounds and an assist at Grand Canyon, going 5 of 13 from the field and 1 of 6 at Grand Canyon
- Poured in a game-high 26 points on 8 of 18 shooting and 4 of 10 from deep, adding a 6 of 6 mark from the line in a win over Sam Houston in Houston's Toyota Center, adding three boards, two steals and one assist in 32 minutes

Deing's 2021-22 Game-by-Game

				Total		3-Point		Free th			Rebou									
Opponent	Date	gs	min	fg-fga	pct	3fg-fga	pct	ft-fta	pct	off	def	tot	avg	pf	a	t/o	blk		pts	a
TRINITY (TX)	11/09/21	*	23	4-7	.571	3-6	.500	2-3	.667	0	5	5	5.0	2	4	1	1	3	13	13
at Oklahoma	11/12/21	*	26	5-15	.333	5-12	.417	0-0	.000	1	2	3	4.0	1	0	2	0	0	15	14
TEX. A&M-COMMERCE	11/15/21		32	6-19	.316	2-10	.200	2-2	1.000	3	6	9	5.7	2	0	2	0	2	16	14
DENVER	11/16/21	*	23	4-9	.444	2-4	.500	1-3	.333	2	6	8	6.3	2	0	2	0	0	11	13
IUPUI	11/17/21	*	27	7-17	.412	2-6	.333	4-6	.667	3	2	5	6.0	0	1	0	0	3	20	15
A&M-CORPUS CHRISTI	11/21/21	*	26	4-17	.235	1-10	.100	2-4	.500	3	4	7	6.2	0	1	2	1	1	11	14
LAMAR UNIVERSITY	11/24/21	*	34	8-14	.571	3-7	.429	7-7	1.000	1	2	3	5.7	1	3	1	0	0	26	16
ST. MARY'S (TX)	11/29/21	*	35	9-18	.500	3-9	.333	6-9	.667	2	9	11	6.4	1	4	3	0	2	27	17
at Grand Canyon	12/02/21	*	26	5-13	.385	1-6	.167	0-0	.000	0	4	4	6.1	4	1	3	0	0	11	16
vs Sam Houston State	12/11/21	*	32	8-18	.444	4-10	.400	6-6	1.000	0	3	3	5.8	2	1	3	0	2	26	
					Deiı	ng′s	Car	eer	State	s										

			Total		3-Point		F-Throw	s		Rebo	unds								Scoring	
Season	gp-gs	min/avg	fg-fga	pct	fg-fga	pct	ft-fta	pct	off	def	tot	avg	pf	fo	ast	to	blk	stl	pts av	g
2021-22	10-10	284/28.4	60-147	.408	26-80	.325	30-40	.750	15	43	58	5.8	15	0	15	19	2	13	176 17.0	6
TOTAL	10-10	284/28.4	60-147	.408	26-80	.325	30-40	.750	15	43	58	5.8	15	0	15	19	2	13	176 17.0	6



Points 6 vs. Trinity (11/6/21) <u>Rebounds</u> 5, twice, last at Oklahoma (11/12/21) **Field Goals Made** 3 vs. Trinity (11/6/21) Field Goal Attempts 6 vs. Trinity (11/6/21) 3-Pt Field Goals Made 1 at Oklahoma (11/12/21) **3-Pt Field Goal Attempts** 2 at Oklahoma (11/12/21) Free Throws Made 2, 3x, last vs. St. Mary's (11/29/21) Free Throw Attempts 4 vs. TAMU-CC (11/21/21) <u>Assists</u> 1, twice, last vs. St. Mary's (11/29/21) **Steals** 1 at Oklahoma (11/12/21) **Blocked Shots**

<u>Minutes</u>

16, twice, last at Oklahoma (11/12/21)

4 • JOSH FARMER

6-9 • 195 • Freshman - HS • Foward HOUSTON, TEXAS / SHARPSTOWN HS

As a Freshman (2021-22)

• Made collegiate debut with six points, five rebounds and three buckets made in 16 minutes vs. Trinity

- Had five points and a team-leading five rebounds in 16 minutes at Oklahoma, making his first career 3-pointer
- Played three minutes in a comeback win over IUPUI
- Played nine minutes with four points vs. Texas A&M-Corpus Christi

Farmer's 2021-22 Game-by-Game

TRINITY (TX) 11/09/21 16 3-6 .500 0-1 .000 0-0 .000 3 2 5 5.0 1 0 0 0 6 6.00 at Oklahoma 11/12/21 16 1-5 .200 1-2 .500 2-2 1.000 2 3 5 5.0 1 0 0 0 6 6.0 IUPUI 11/12/21 16 1-5 .200 1-2 .500 2-2 1.000 2 3 5 5.0 1 0																					
TRINITY (TX) 11/09/21 16 3-6 .500 0-1 .000 0-0 .000 3 2 5 5.0 1 0 0 0 6 6.0 at Oklahoma 11/12/21 16 1-5 200 1-2 .500 2-2 1.000 2 3 5 5.0 1 0 4 0 1 5 5.5 IUPUI 11/17/21 3 0-0 .000 0-0 .000 0 1 1 3.7 0 0 0 0 0 3 3 5 5.0 1 0 4 0 1 5 5.5 IUPUI 11/17/21 3 0-0 0.00 0 0 0 0 0 3 0 0 0 4 3 0 0 0 0 0 0 3 0 0 0 0 3 0 0 0 0 0 3 0 0 0 0 0 0 0 0 0 <th></th>																					
at Oklahoma 11/12/21 16 1-5 .200 1-2 .500 2-2 1.000 2 3 5 5.0 1 0 4 0 1 5 5.5 IUPUI 11/17/21 3 0-0 .000 0-0 .000 0 1 1 3.7 0 0 0 0 0 3 3.7 A&M-CORPUS CHRISTI 11/2/121 9 1-2 .500 0-1 000 2-4 .500 0 2 2 3.3 0 0 0 0 4 3.8 LAMAR UNIVERSITY 11/2/121 8 0-1 .000 0-0 .000 0 2 2 3.3 0 0 0 0 3.0 ST. MARY'S (TX) 11/2/2/1 6 0-0 .000 0-0 .000 2 2 2 8 1 0 0 0 2 2 2 1 0 0 0 2 2 1 0 0 0 2 2 1 <td< th=""><th></th><th></th><th></th><th>gs</th><th></th><th></th><th></th><th></th><th></th><th></th><th></th><th></th><th></th><th></th><th></th><th>pf</th><th></th><th></th><th></th><th></th><th></th></td<>				gs												pf					
IUPUI 11/17/21 3 0-0 .000 0-0 .000 0-1 1 1 3.7 0 0 0 0 0 3.7 A&M-CORPUS CHRISTI 11/21/21 9 1-2 .500 0-1 .000 2-4 .500 0 2 2 3.3 0 0 0 0 0 4 3.8 LAMAR UNIVERSITY 11/24/21 8 0-1 .000 0-0 .000 0 2 2 3.0 0 1 0 0 0 0 0 3.0 ST. MARY'S (TX) 11/29/21 6 0-0 .000 0-0 .000 2 2 2.8 0 1 0 0 0 2 2.8 at Grand Canyon 12/02/21 4 0-3 .000 0-1 .000 2-0 .002 2 2.7 2 0 1 17 2.4 Totals 0 62 5-17 .294 1-5 .200 6-9 .667 7 12 19 <	4															1				-	
A&M-CORPUS CHRISTI 11/21/21 9 1-2 .500 0-1 .000 2.4 .500 0 2 2 3.3 0 0 0 0 4 3.8 LAMAR UNIVERSITY 11/24/21 8 0-1 .000 0-0 .000 0 2 2 3.3 0 0 0 0 0 0 0 3.8 LAMAR UNIVERSITY 11/24/21 8 0-1 .000 0-0 .000 0 2 2 3.0 0 1 0 0 0 3.0 ST. MARY'S (TX) 11/29/21 4 0-3 .000 0-1 .000 0 2 2 2.8 1 0 0 0 2 2.8 at Grand Canyon 12/02/21 4 0-3 .000 0-1 .000 0 0 0 0 0 2 2.8 1 0 0 0 2 2.4 Totals 0 62 5-17 .294 1-5 .200 6-9 .667														0 1		0	-				
LAMAR UNIVERSITY 11/24/21 8 0-1 .000 0-0 .000 0-0 .000 0 2 2 3.0 1 0 0 0 0 3.0 ST. MARY'S (TX) 11/29/21 6 0-0 .000 0-0 .000 2 2 2.8 1 0 0 0 2 2.8 at Grand Canyon 12/02/21 4 0-3 .000 0-1 .000 0-0 .000 2 2 2.8 1 0 0 0 2 2.8 at Grand Canyon 12/02/21 4 0-3 .000 0-1 .000 0-0 .000 2 2 2.8 1 0 0 0 2 2.8 at Grand Canyon 12/02/21 4 0-3 .000 0-1 .000 0 0 0 0 0 0 0 0 0 0 2 2.8 fotals 0 62 5-17 .294 1-5 .200 6-9 .667 7 12														2				-		-	
ST. MARY'S (TX) 11/29/21 6 0-0 .000 0-0 .000 2-3 .667 0 2 2 2.8 0 1 0 0 0 2 2.8 at Grand Canyon 12/02/21 4 0-3 .000 0-1 .000 0-0 .000 2 0 2 2 2.8 0 1 0 0 0 2 2.8 Itotals 0 62 5-17 .294 1-5 .200 6-9 .667 7 12 19 2.7 4 2 5 0 1 17 2.4 Games played: 7 Minutes/game: 8.9 Assists/game: 0.3 Assists/game: 0.7 Rebounds/game: 0.7 FG Pct: 29.4 Assist/turnover ratio: 0.4 Steals/game: 0.1 Steals/game: 0.1					-												1	-			
at Grand Canyon 12/02/21 4 0-3 .000 0-1 .000 0-0 .000 2 0 2 2.7 2 0 1 0 0 0 2.4 Totals 0 62 5-17 .294 1-5 .200 6-9 .667 7 12 19 2.7 4 2 5 0 1 17 2.4 Games played: 7 Minutes/game: 8.9 Assists/game: 0.3 Assists/game: 0.7 Assists/game: 0.7 FG Pct: 29.4 Tumovers/game: 0.7 Assist/tumover ratio: 0.4 Steals/game: 0.1 Steals/game: 0.1																	1	-			
Totals 0 62 5-17 .294 1-5 .200 6-9 .667 7 12 19 2.7 4 2 5 0 1 7 2.4 Games played: 7 Rebounds/game: 2.7 Assists/game: 0.3 Assists/game: 0.3 Points/game: 0.7 FG Pet: 29.4 Tumovers/game: 0.7 Assist/turnover ratio: 0.4 3FG Pet: 20.0 Steals/game: 0.1 Steals/game: 0.1					-												0	1			
Minutes/game: 8.9Assists/game: 0.3Points/game: 2.4Turnovers/game: 0.7FG Pct: 29.4Assist/turnover ratio: 0.43FG Pct: 20.0Steals/game: 0.1				0														5			
		Minutes/game: 8.9 Points/game: 2.4 FG Pct: 29.4 3FG Pct: 20.0							Ass Tui Ass	sists/gar novers/ sist/turn	me: 0.3 /game: 0.7 over ratio:	,									
						Fo	arn	ner's	Car	eer	State	S									
Farmer's Career Stats																					° I
Total 3-Point F-Throws Rebounds Scoring		Season gp-gs m	in/avg f	g-fga	pct	fg-fga	a po	ct 1	t-fta p	ct off	f def	tot	avg	pf	fo	ast	to	blk	stl	pts	avg

.200

1-5

1-5 .200 .667

.667

7 7 12 19

12

6-9

6-9

2.7 2.7

19

4 4 0 2 2 5 5 0 0

0

17 17

2.4

24

Career Highs
Points
6 vs. Trinity (11/6/21)
Rebounds
5, twice, last at Oklahoma (11/12/21)
Field Goals Made
3 vs. Trinity (11/6/21)
Field Goal Attempts
6 vs. Trinity (11/6/21)
3-Pt Field Goals Made
1 at Oklahoma (11/12/21)
3-Pt Field Goal Attempts
2 at Oklahoma (11/12/21)
Free Throws Made
2, 3x, last vs. St. Mary's (11/29/21)
Free Throw Attempts
4 vs. TAMU-CC (11/21/21)
Assists
1, twice, last vs. St. Mary's (11/29/21)
Steals
1 at Oklahoma (11/12/21)
Blocked Shots

<u>Minutes</u>

16, twice, last at Oklahoma

2021-22

TOTAL

62/8.9 62/8.9

7-0

7-0

5-17

5-17 .294

UTSA PLAYER BIOS

.294

5 • AZAVIER JOHNSON

6-5 • 205 • FRESHMAN - HS • GUARD LAS VEGAS, NEV. / FAITH LUTHERAN HS

As a Freshman (2021-22) • Has not seen game action

Season Highs Points Rebounds Field Goals Made **Field Goal Attempts** 3-Pt Field Goals Made **3-Pt Field Goal Attempts** Free Throws Made Free Throw Attempts Johnson's 2021-22 Game-by-Game Assists **Steals Blocked Shots Minutes Career Highs Points Rebounds** Field Goals Made Field Goal Attempts 3-Pt Field Goals Made **3-Pt Field Goal Attempts** Free Throws Made Free Throw Attempts Assists **Steals Blocked Shots Johnson's Career Stats Minutes**

10 • ERIK CZUMBEL



Season Highs

Points 4 vs. Denver (11/16/21) Rebounds 5, 2x, last at Grand Canyon (12/2/21) Field Goals Made 1, 4x, last vs. Denver (11/16/21) Field Goal Attempts 4, twice, last vs. Denver (11/16/21) 3-Pt Field Goals Made

3-Pt Field Goal Attempts

2, twice, last vs. Denver (11/16/21) Free Throws Made 2, twice, last vs. St. Mary's (11/29/21) Free Throw Attempts 3 vs. Lamar (11/24/21) Assists 3, 4x, last vs. TAMU-CC (11/21/21) Steals 3 vs. Trinity (11/9/21) Blocked Shots 1, twice, last vs. St. Mary's (11/29/21) Minutes 30 vs. Denver (11/16/21)

Career Highs

12 at Utah State (11/18/19) Rebounds 6, twice, last at Charlotte (2/8/20) Field Goals Made 4. 5x Field Goal Attempts 9, twice, last vs. FAU (2/13/21) 3-Pt Field Goals Made **3-Pt Field Goal Attempts** vs. FAU (2/13/21) Free Throws Made 7 vs. Lamar (12/22/20) Free Throw Attempts 9 vs. Lamar (12/22/20) <u>Assists</u> 5, 3x, last vs. SW Adventist (3/4/21) **Steals** 4 at FIU (2/6/21) **Blocked Shots**

1, 6x, last vs. St. Mary's (11/29/21)

6-3 • 200 • JUNIOR-2L • GUARD

VERONA, ITALY / LICEO LEONARDO DA VINCI

As a Junior (2021-22)

• Played 17 minutes off the bench in a season-opening win over Trinity, with three points, three steals and three assists

- Logged 27 minutes off the bench at Oklahoma
- Played a season-high 30 minutes in a win over Denver, with four points, three assists and three rebounds
- Had his fourth three-assist game in 21 minutes vs. Texas A&M-Corpus Christi
- Played 29 minutes with two points and three boards in a win over St. Mary's
- Grabbed five rebounds at Grand Canyon
- Played 11 minutes in a win over Sam Houston as he returned to action after missing practice
- during the week with non-COVID illness

Czumbel's 2020-21 Game-by-Game

						020				-										
				Tota		3-Point		Free th			Rebou									
Opponent TRINITY (TX)	Date 11/09/21	gs	<u>min</u> 17	fg-fga 1-3	pct .333	3fg-fga 0-0		ft-fta 1-2	pct .500	off 0	def 1	<u>tot</u>	avg	pf 2	а 3	<u>t/o</u>	blk 0	stl 3	pts 3	avg 3.0
at Oklahoma	11/12/21		27	1-3	.333	0-0	.000	0-1	.000	1	1	2	1.5	2	3	1	0	0	2	2.5
TEX. A&M-COMMERCE	11/12/21		27	1-4	.250	0-2	.000	0-1	.000	1	4	2	2.7	2	2	2	0	0	2	2.3
DENVER	11/16/21		30	1-3	.333	0-0	.000	2-2	1.000	0	4	3	2.7	2	2	2	0	0	4	2.3
IUPUI	11/17/21		27	0-1	.250	0-2	.000	2-2 0-0	.000	0	1	3	2.0	2	0	1	0	0	4	2.0
A&M-CORPUS CHRISTI	11/21/21		21	0-1	.000	0-0	.000	0-0	.000	0	3	3	2.4	2	3	0	1	0	0	1.8
LAMAR UNIVERSITY	11/21/21		12	1-1	1.000	0-2	.000	1-3	.000	0	0	0	2.5	4	0		0	0	3	2.0
ST. MARY'S (TX)	11/29/21		29	0-3	.000	0-0	.000	2-2	1.000	2	1	3	2.1		1	2	1		2	2.0
	12/02/21		29 24	0-3	.000	0-0	.000	2-2 0-0	.000		5	3 5	2.3	0	2			0		2.0
at Grand Canyon			24 11	0-0				0-0		0		5 1		4	2	0	0	0	0	
vs Sam Houston State	12/11/21	0	221	5-22	.000	0-0	.000	6-11	.000	0	20	24	2.4	1	18	0 8	0	0	0 16	1.6
Totals		0	221	5-22	.221	0-7	.000	0-11	.545	4	20	24	Z.4	20	18	8	2	3	10	1.0
Minutes/game: 22.1 Points/game: 1.6 FG Pct: 22.7 3FG Pct: 0.0 FT Pct: 54.5							Tu As Ste		/game: 0.8 over ratio ne: 0.3											

Czumbel's Career Stats

min/avg	fg-fga	pct	fg-fga	pct	ft-fta													
				por	II-II.a	pct	off	def	tot	avg	pf	fo	ast	to	blk	stl	pts	avg
708/22.1	44-116	.379	30-82	.366	15-17	.882	4	54	58	1.8	78	2	47	40	3	15	133	4.2
566/22.6	30-77	.390	20-52	.385	23-29	.793	4	45	49	2.0	55	2	44	19	1	14	103	4.1
221/22.1	5-22	.227	0-7	.000	6-11	.545	4	20	24	2.4	20	0	18	8	2	3	16	1.6
1495/22.3	79-215	.367	50-141	.355	44-57	.772	12	119	131	2.0	153	4	109	67	6	32	252	3.8
	566/22.6 221/22.1	566/22.6 30-77 221/22.1 5-22	566/22.6 30-77 .390 221/22.1 5-22 .227	566/22.6 30-77 .390 20-52 221/22.1 5-22 .227 0-7	566/22.6 30-77 .390 20-52 .385 221/22.1 5-22 .227 0-7 .000	566/22.6 30-77 .390 20-52 .385 23-29 221/22.1 5-22 .227 0-7 .000 6-11	566/22.6 30-77 .390 20-52 .385 23-29 .793 221/22.1 5-22 .227 0-7 .000 6-11 .545	566/22.6 30-77 .390 20-52 .385 23-29 .793 4 221/22.1 5-22 .227 0-7 .000 6-11 .545 4	566/22.6 30-77 .390 20-52 .385 23-29 .793 4 45 221/22.1 5-22 .227 0-7 .000 6-11 .545 4 20	566/22.6 30-77 .390 20-52 .385 23-29 .793 4 45 49 221/22.1 .5-22 .227 0-7 .000 6-11 .545 4 20 24	566/22.6 30-77 .390 20-52 .385 23-29 .793 4 45 49 2.0 221/22.1 5-22 .227 0-7 .000 6-11 .545 4 20 24 2.4	566/22.6 30-77 .390 20-52 .385 23-29 .793 4 45 49 2.0 55 221/22.1 5-22 .227 0-7 .000 6-11 .545 4 20 24 2.4 20	566/22.6 30-77 .390 20-52 .385 23-29 .793 4 45 49 2.0 55 2 221/22.1 5-22 .227 0-7 .000 6-11 .545 4 20 24 2.4 20 0	566/22.6 30-77 390 20-52 .385 23-29 .793 4 45 49 2.0 55 2 44 221/22.1 5-22 .227 0-7 .000 6-11 .545 4 20 24 2.4 20 0 18	566/22.6 30-77 .390 20-52 .385 23-29 .793 4 45 49 2.0 55 2 44 19 221/22.1 5-22 .227 0-7 .000 6-11 .545 4 20 24 2.4 20 0 18 8	566/22.6 30-77 .390 20-52 .385 23-29 .793 4 45 49 2.0 55 2 44 19 1 221/22.1 5-22 .227 0-7 .000 6-11 .545 4 20 24 2.4 20 0 18 8 2	566/22.6 30-77 .390 20-52 .385 23-29 .793 4 45 49 2.0 55 2 44 19 1 14 221/22.1 5-22 .227 0-7 .000 6-11 .545 4 20 24 2.0 0 18 8 2 3	566/22.6 30-77 .390 20-52 .385 23-29 .793 4 45 49 2.0 55 2 44 19 1 14 103 221/22.1 5-22 .227 0-7 .000 6-11 .545 4 20 24 2.4 20 0 18 8 2 3 16



Points 8 vs. St. Mary's (11/29/21) **Rebounds** 11 vs. Denver (11/16/21) **Field Goals Made** 4 vs. St. Mary's (11/29/21) **Field Goal Attempts** 8 vs. Trinity (11/9/21) 3-Pt Field Goals Made

3-Pt Field Goal Attempts 2 vs. Trinity (11/9/21) **Free Throws Made** 1 vs. IUPUI (11/17/21) Free Throw Attempts 2 vs. IUPUI (11/17/21) Assists 3 vs. Trinity (11/9/21) <u>Steals</u> 2 vs. IUPUI (11/17/21) **Blocked Shots** 2 vs. Lamar (11/24/21) <u>Minutes</u> 15 vs. Trinity (11/9/21)

11 • LACHLAN BOFINGER

6-6 • 220 • SOPHOMORE - 1L • FORWARD SYDNEY, AUSTRALIA / MONTEVERDE ACADEMY [FLA.]

As a Sophomore (2021-22)

- Had six points, six rebounds and three assists in the season opener vs. Trinity
- Logged eight minutes at Oklahoma
- Grabbed 11 rebounds in 14 minutes vs. Denver, including a key chase-down block late in the game that was highlighted by Coach Steve Henson as a game-changing play
- Swatted two shots in a win over Lamar with four points and five rebounds in 13 minutes
- Had a strong second-half stretch before rolling his ankle in a win over St. Mary's, scoring eight points with three rebounds

Opponent Date gs min forga pcl firta pcl firta pcl oit action oit st pits pits <thp< th=""><th></th><th></th><th></th><th>. </th><th>Tota</th><th></th><th>3-Point</th><th></th><th>Free thr</th><th></th><th></th><th>Rebou</th><th></th><th></th><th>_</th><th></th><th></th><th></th><th></th><th></th><th></th></thp<>				.	Tota		3-Point		Free thr			Rebou			_						
at Oklahoma' 11/12/21 8 1-4 250 0-1 000 0-0 000 1 2 2 3 45 1 0 0 0 0 2 2 1 TEX A&M-COMMERCE 11/15/21 8 1-2 500 0-0 000 0-0 000 1 1 0 1 1 5.0 0 0 1 1 0 2 3 MA-CORPUS CHRISTI 11/62/1 14 1-1 1.000 0-0 0.000 0-0 0.000 1 10 1 1 5.0 1 0 1 4.2 1 1 0 0 2 3 MAM-CORPUS CHRISTI 11/21/21 16 1.3 3.33 0-0 0.000 0-0 0.000 0 2 1 3 4.0 0 1 0 1 0 1 2 2 0 4 3 ST. MARY'S (TX) 11/29/21 13 2-4 500 0-1 000 0-0 0.000 0 2 3 5 4.1 0 1 2 2 0 4 3 ST. MARY'S (TX) 11/29/21 13 4-6 667 0-0 000 0-0 0.000 0 0 0 3 6 0 1 1 0 0 1 4 2 1 0 0 8 3 d Grand Carpyon 1202/1 2 0-0 0.000 0-0 0.000 0 0 0 3 6 0 1 1 0 0 0 0 0 3 ST. MARY'S (TX) 11/29/21 1 3 4-6 667 0-0 0.000 0-0 0.000 0 0 0 3 5 4.0 0 1 0 0 0 0 0 3 ST. MARY'S (TX) 11/29/21 1 3 4-6 667 0-0 0.000 0-0 0.000 0 0 0 3 5 4.0 0 1 0 0 0 0 0 3 ST. MARY'S (TX) 11/29/21 1 3 4-6 667 0-0 0.000 0-0 0.000 0 0 2 2 3 3.4 0 1 0 0 0 0 0 3 ST. MARY'S (TX) 11/29/21 1 3 4-6 667 0-0 0.000 0-0 0.000 0 0 2 2 2 3.4 0 1 0 0 0 0 0 0 3 ST. MARY'S (TX) 11/29/21 1 2 0-0 0.000 0-0 0.000 0 0 2 2 2 3.4 0 1 0 0 0 0 0 0 3 5 3 4.0 0 0 0 0 0 0 0 0 0 3 5 3 4.0 0 0 0 0 0 0 0 0 0 0 0 0 0 0 0 0 0 0	Opponent	Date	gs	min	fg-fga	pct	3fg-fga	pct	ft-fta	pct	off	def	tot		f					pts	
TEX.A&M-COMMERCE 11/15/21 8 1.2 500 0.0 0.00 0.0 0.0 0.0 1 10 1 10 2 2 DENVER 11/16/21 14 1.1 1.000 0.00 0.00 0.00 1 10 1 10 1 10 2 2 1 A&M-CORPUS CHRISTI 11/21/21 6 1.3 .333 0-0 0.000 0.00 2 1 3 4.0 4 0 1 0 2 0 2 0 4.0 0 1 0 2 0 4.0 0 1 0 0 0 0 0 0 0 1 0 0 2 0 4 0 1 0																					
DENVER 11/1621 14 1-1 1000 0-0 000 0-1 10 11 5.0 1 0 1 1 0 2 2 IUPUI 11/17/21 14 1-4 250 0-0 000 1-2 500 1 0 1 1 0 2 3 AM-CORPUS CHRIST 11/2/21 13 2-4 500 0-1 000 0-0 000 2 3 5 4.1 0 1 0 1 0 1 0 2 3 XIMARYS (TX) 11/2421 13 2-4 500 0-1 000 0-0 000 0 3 3 0 1 0 1 0 1 0 0 1 0 1 0 0 0 0 0 3 3 0 0 0 0 0 0 1 0 0 0 0 0 0 0 0 0 0 0 0 0 0 0 0 <td></td>																					
IUPUI 11/17/21 14 1-4 250 0-0 000 1-2 500 1 0 1 1 1 0 2 3 3 A&M-CORPUS CHRISTI 11/24/21 13 2-4 500 0-1 000 0-0 000 2 3 5 4.1 0 1 2 2 0 4 AMAR UNVERSITY 11/24/21 13 2-4 667 0-0 000 0-0 000 0 0 0 3 4.0 1 0 1 0 1 0 1 0 1 0 1 0 1 0 1 0 0 2 3 5 4.1 0 1 0 1 0 0 0 2 3 5 4.1 0 1 1 0 0 0 <td></td>																					
A&M-CORPUS CHRISTI 11/21/21 6 1-3 .333 0-0 000 0-0 000 2 1 3 4.0 0 1 0 0 2 1 LAMAR UNIVERSITY 11/24/21 13 2-4 500 0-1 000 0-0 000 2 3 5 4.1 0 1 2 0 4 0 1 1 2 0 4 0 1 0 0 2 1 3 4.0 0 1 0 0 2 0 4 0 1 1 0 0 0 3 6 0 <																					
LAMAR UNIVERSITY 11/24/21 13 2.4 500 0.1 000 0.0 000 2 3 5 4.1 0 1 2 2 0 4 1 ST.MARY'S (TX) 11/29/21 13 4.6 667 0.0 000 0.0 0.00 0.0 3 0 3 4.0 0 1 0 1 0 0 0 vs Sam Houston State 12/11/21 5 0.0 000 0.0 0.00 0.0 0.0 0 0 2 2 2 3.4 0 1 0 0 0 0 vs Sam Houston State 12/11/21 5 0.0 0.000 0.0 0.0 0.0 0 0 2 2 2 3.4 0 1 0 0 0 0 Totals 0 98 14-32 438 0.4 000 1-2 5.0 13 21 34 3.4 7 7 8 5 3 29 3 Games played: 10 Minutes/game: 9.8 Points/game: 2.9 FG Pct: 43.8 3FG Pct: 0.0 FT Pct: 50.0 Minutes/game: 0.3 Holocks/game: 0.5 Holocks/game: 0.5																	4				
ST. MARYYS (TX) 11/29/21 13 4-6 .667 0-0 .000 0-0 .000 3 0 3 4.0 0 1 0 1 0 8 : at Grand Canyon 12/02/21 2 0-0 .000 0-0 .000 0 0 0 3 4.0 0 1 0 0 0 0 3 4.0 0 1 0																	1				
at Grand Canyon 12/02/21 2 0-0 000 0-0 000 0-0 000 0 2 2 3.4 0 1 0 0 0 0 0 0 0 0 0 0 0 0 0 0 0 0 0																					
vs Sam Houston State 12/11/21 5 0-0 000 0-0 000 0 2 2 3.4 0 1 0 0 0 0 0 1 2 3.4 0 1 0 0 0 0 1 2 3.4 0 1 0 0 0 0 1 2 3.4 0 1 0 0 0 0 0 1 2 3.4 0 1 0 0 0 0 0 0 1 0 0 0 0 0 1 0 0 0 0 1 1 0 0 0 0 1 1 0 0 0 1 1 0 0 0 1 1 0 0 0 1 1 1 1 1 1 1 1 1 1 1 1 1 1 1 1 </td <td></td>																					
Totals 0 98 14-32 438 0-4 000 1-2 500 13 21 34 3.4 7 7 8 5 3 29 Games played: 10 Minutes/game: 9.8 Points/game: 9.8 PG Pct: 43.8 376 Pct: 0.0 FT Pct: 50.0 Rebounds/game: 0.7 Turnovers/game: 0.8 Assist/furnover ratio: 0.9 Steals/game: 0.3 Blocks/game: 0.3 Asis is strained to the state of the sta											-	-	-		-	-		-	-	-	
Games played: 10 Rebounds/game: 3.4 Minutes/game: 2.9 Turnovers/game: 0.8 FG Pct: 43.8 Assist/furnover ratio: 0.9 3FG Pct: 0.0 Steals/game: 0.3 FT Pct: 50.0 Blocks/game: 0.5		12/11/21																			
Minutes/game: 9.8 Assists/game: 0.7 Points/game: 2.9 Turovers/game: 0.8 FG Pct: 43.8 Assist/turover ratio: 0.9 3FG Pct: 0.0 Steals/game: 0.3 Blocks/game: 0.5 Blocks/game: 0.5	lotais		0	98	14-32	.438	0-4	.000	1-Z	.500	13	21	34	3.4	/	1	8	5	3	29	
	3FG Pct: 0.0					6		St Bl	eals/gam ocks/gam	e: 0.3 e: 0.5											

off pct def Season gp-gs min/avg fg-fga pct fg-fga pct ft-fta tot avg pf fo ast to blk stl pts avg 2020-21 17-0 168/9.9 26-50 .520 0-3 .000 2-4 .500 19 35 54 3.2 20 1 10 11 7 11 54 3.2 438 000 1-2 3.4 7 3 14 29 2021-22 10-0 98/98 14-32 0-4 500 13 21 34 7 0 8 5 29 17 TOTAL 27-0 266/9.9 40-82 488 0-7 000 3-6 .500 32 56 88 3.3 27 1 19 12 83 3.1

UTSA Career Highs Points

14 vs. SW Adventist (3/4/21) **Rebounds** 14 vs. SW Adventist (3/4/21) **Field Goals Made** vs. SW Adventist (3/4/21) Field Goal Attempts 11 vs. SW Adventist (3/4/21) **3-Pt Field Goals Made**

3-Pt Field Goal Attempts

2 vs. Trinity (11/9/21) Free Throws Made 2 at Rice (1/2/21) Free Throw Attempts 2, 3x, last vs. IUPUI (11/17/21) Assists 3, twice, last vs. Trinity (11/9/21) Steals 3 vs. SW Adventist (3/4/21) **Blocked Shots** 2, 3x, last vs. Lamar (11/24/21)

12 • PHOENIX FORD



Season Highs **Points** 5 vs. Lamar (11/24/21) **Rebounds** 6 vs. St. Mary's (11/29/21) Field Goals Made 2 vs. Lamar (11/24/21) **Field Goal Attempts** 3, twice, last vs. St. Mary's (11/29/21) **3-Pt Field Goals Made** 1 vs. Lamar (11/24/21) **3-Pt Field Goal Attempts** 1, 2x, last at Grand Canyon (12/2/21) Free Throws Made 2 vs. Trinity (11/9/21) Free Throw Attempts 4, twice, last vs. St. Mary's (11/29/21) Assists 2 vs. Lamar (11/24/21) <u>Steals</u> 1, 3x, last vs. Lamar (11/24/21) **Blocked Shots** 1, twice, last vs. Sam Houston (12/11/21)<u>Minutes</u> 21 vs. St. Mary's (11/29/21)

6-8 • 225 • R-SENIOR - 2L • FORWARD

ST. PETERSBURG, FLA. / ST. PETERSBURG HS / RICHMOND / MISS. GULF COAST

<u>As a Senior (2021-22)</u>

- Grabbed three rebounds and had four points in a win over Trinity in the season opener
- Had five rebounds at Oklahoma in 11 minutes
- Played 14 minutes in outings vs. Texas A&M-Commerece and IUPUI
- Logged 20 minutes with three boards and two points vs. Texas A&M-Corpus Christi
- Sank his first career 3-point attempt in a win over Lamar, going for five points and three rebounds in 18 minutes
- Played 21 minutes with three points and six boards in a win over St. Mary's

Ford's 2021-22 Game-by-Game

				Tota		3-Poin		Free thr			Reboui									
Opponent	Date	gs	min	fg-fga	pct	3fg-fga	pct	ft-fta	pct	off	def	tot	avg	pf	a		blk	stl	pts	a
TRINITY (TX)	11/09/21		14	1-2	.500	0-0	.000	2-4	.500	3	0	3	3.0	0	1	0	0	1	4	4
at Oklahoma										-				-		1	-	-	-	2
TEX.A&M-COMMERCE 11/15/21 14 1-2 .500 0-0 .000 0-2 .000 1 1 2 3.3 2 0 1 0 1 2 2 DENVER 11/15/21 10 0-1 .000 0-0 .000 0-0 .000 1 0 1 2 3.3 2 0 1 0 0 0 0 .000 1 0 1 2 3.3 2 0 1 0															2					
																				1
																				1
																				1
										-										2
																				2
										-		-			-		0	-	-	2
	12/11/21																1			2
Games played. 10 Minutes/game: 14.3 Points/game: 2.0 FG Pct: 42.1 3FG Pct: 50.0 FT Pct: 25.0							As Tu As Ste	sists/gam rnovers/g sist/turno eals/game	ie: 0.6 ame: 0.8 ver ratio e: 0.4	5										

			Total		3-Point		F-Throw	s	-	Rebo	unds								Scori	na
Season	gp-gs	min/avg	fg-fga	pct	fg-fga	pct	ft-fta	pct	off	def	tot	avg	pf	fo	ast	to	blk	stl	pts	avg
2019-20	9-0	23/2.6	3-10	.300	0-0	.000	6-10	.600	7	4	11	1.2	4	0	0	2	1	0	12	1.3
2020-21	23-2	229/10.0	14-28	.500	0-0	.000	7-9	.778	23	37	60	2.6	48	1	9	9	1	6	35	1.5
2021-22	10-0	143/14.3	8-19	.421	1-2	.500	3-12	.250	14	15	29	2.9	25	2	6	5	2	4	20	2.0
TOTAL	42-2	395/9.4	25-57	.439	1-2	.500	16-31	.516	44	56	100	2.4	77	3	15	16	4	10	67	1.6

UTSA Career Highs

6 vs. SW Adventist (3/4/21) **Rebounds** 6 vs. SW Adventist (3/4/21) Field Goals Made 2, 3x, last vs. Lamar (11/24/21) Field Goal Attempts 4 vs. Our Lady of the Lake (12/20/20) **3-Pt Field Goals Made** 1 vs. Lamar (11/24/21) **3-Pt Field Goal Attempts** 1, 2x, last at Grand Canyon (12/2/21) Free Throws Made 4 vs. SW Adventist (3/4/21) Free Throw Attempts 4, 3x, last vs. St. Mary's (11/29/21) Assists 2, 3x, last vs. Lamar (11/24/21) <u>Steals</u> 2 vs. Our Lady of the Lake (12/20/20) **Blocked Shots** 1, 4x, last vs. Sam Houston (12/11/21)

13 • ARTAN JABBAR

5-11 • 185 • JUNIOR - 1L • GUARD

FORT WORTH, TEXAS / SOUTHWEST CHRISTIAN SCHOOL / DALLAS BAPTIST

As a Junior (2021-22)

- Played five minutes off the bench in the season opener
- Saw action at Oklahoma, playing three minutes

Season Highs **Points**

Rebounds

Field Goals Made

Field Goal Attempts 2 vs. Trinity (11/9/21) 3-Pt Field Goals Made

3-Pt Field Goal Attempts 2 vs. Trinity (11/9/21) Free Throws Made

Free Throw Attempts 2 vs. Trinity (11/9/21) <u>Assists</u> 2 vs. Trinity (11/9/21) <u>Steals</u>

Blocked Shots

Points

<u>Assists</u>

<u>Steals</u>

(1/2/20)**Blocked Shots**

<u>Rebounds</u>

Minutes 5 vs. Trinity (11/9/21)

Career Highs

3 vs. SW Adventist (3/4/21) Field Goals Made


5 vs. Dallas Christian (12/10/19) Field Goal Attempts 10 vs. Dallas Christian (12/10/19) **<u>3-Pt Field Goals Made</u>** 4 vs. Dallas Christian (12/10/19) **3-Pt Field Goal Attempts** 9 vs. Dallas Christian (12/10/19) Free Throws Made

Free Throw Attempts 2, 3x, last vs. Trinity (11/9/21)

2 vs. Trinity (11/19/21)

Jabbar's 2021-22 Game-by-Game Free throws Total 3-Pointers Rebounds Opponent TRINITY (TX) Date fg-fga 3fg-fga ft-fta def tot avg pf a t/o blk stl min pct off pts gs avg 0 0.0 0 2 0 0 0 0 0.0 0 0 0 0 0 000 000 0-2 000 0 0 0 0.0 11/12/21 0 0.0 at Oklahoma 0-0 000 0-0 000 0-0 000 0 0 Totals .000 0-2 .000 0-2 .000 0 0.0 0 2 0 0 0 8 0 0 Games played: 2 Assists/game: 1.0 Minutes/game: 4.0 Assist/turnover ratio: 99.9 FG Pct: 0.0 3FG Pct: 0.0 FT Pct: 0.0 14 vs. Dallas Christian (12/10/19) 1, twice, last vs. St. Edwards (2/20/20) 1, twice, last vs. Texas A&M-International Jabbar's Career Stats 3-Point F-Throws Scoring Total Rebounds

fg-fga fg-fga ft-fta def Season gp-gs min/avg рс pct off tot pf fo ast to blk pts avg ро avg 2020-21 22/3.7 2-10 .200 2-9 .222 0-0 .000 0 0.7 0 0 0 0 1.0 6-0 4 4 6 1 2021-22 2-0 8/4.0 0-2 .000 0-2 .000 .000 0 0 0.0 0 0 2 0 0 0 0 0 0.0 0-2 0 TOTAL 30/3.8 2-12 .167 2-11 .182 0-2 .000 0 4 0.5 0 0 2 0 6 0.8 8-0 4 1



Points 5 vs. Trinity (11/9/21) <u>Rebounds</u> 4 vs. Trinity (11/9/21) Field Goals Made 2, 3x, last at Grand Canyon (12/2/21) **Field Goal Attempts** 7 vs. Trinity (11/9/21) 3-Pt Field Goals Made

3-Pt Field Goal Attempts 1 vs. Trinity (11/9/21)

Free Throws Made 1 vs. Trinity (11/9/21) Free Throw Attempts 1 vs. Trinity (11/9/21) <u>Assists</u>

<u>Steals</u>

1 vs. Trinity (11/9/21) **Blocked Shots**

Minutes

17 vs. Sam H

Houston (12/11/21)				Sa	bally	′s 20		22 (y-G	am	ne							
	Opponent TRINITY (TX)	Date 11/09/21	gs	<u>min</u> 12	fg-fga	al <u>pct</u>	3-Point 3fg-fga 0-1	ers pct	Free th ft-fta 1-1	nrows pct	off 1	Rebou def	nds tot 4	avg	pf	<u>a</u>	<u>t/o</u> t	<u>lk st</u> 0 1	pts	avg 5.0
areer Highs	at Oklahoma A&M-CORPUS CHRISTI LAMAR UNIVERSITY ST. MARY'S (TX) at Grand Canyon vs Sam Houston State	11/12/21 11/21/21 11/24/21 11/29/21 12/02/21 12/11/21	* * *	6 11 7 8 15 17	0-0 2-2 0-2 1-2 2-2 0-1	.000 1.000 .000 .500 1.000 .000	0-0 0-0 0-1 0-0 0-0 0-0 0-0	.000 .000 .000 .000 .000 .000	0-0 0-0 0-0 0-0 0-0 0-0	.000 .000 .000 .000 .000 .000	0 0 2 2 1	1 0 0 1 2	1 0 2 3 3 1	2.5 1.7 1.8 2.0 2.2 2.0	0 0 0 0 0	0 0 0 0 0 0	0 0 1 0 0 0		0	2.5 3.0
Ils Made at Grand Canyon (12/2/21) I Attempts (11/9/21) Goals Made Goal Attempts (11/9/21) ws Made (11/9/21) w Attempts (11/9/21)	Totals Games played: 7 Minutes/game: 10.9 Points/game: 2.1 FG Pct: 43.8 3FG Pct: 0.0 FT Pct: 100.0		4	76	7-16	.438	0-2	As Tu As	sists/ga rnovers/	/game: 0.4 over ratio	4	8	14	2.0	1	1	3	0 1	15	2.1
(11/9/21) Shots Houston (12/11/21)					S	aba	lly's	Car	eer	Stat	s									

20 • LAMIN SABALLY 6-7 • 195 • Freshman - HS • Guard

BERLIN, GERMANY / BELLA VISTA [ARIZ.] PREP

As a Freshman

- Had five points, four rebounds and one steal in his collegiate debut in the season opener vs. Trinity
- Made road collegiate debut with six minutes at Oklahoma
- Played 11 minutes with four points vs. Texas A&M-Corpus Christi
- Made first career start in a win over Lamar

• Played eight minutes with two points and three rebounds in his second career start, a win over St. Mary's

• Made the start at his hometown Grand Canyon (played HS in Phoneix area), logging a career-high 15 minutes with four points and three boards

• Logged a career-high 17 minutes in his fourth straight start, a win over Sam Houston

ame

Games played: 7Rebounds/game: 2.0Minutes/game: 10.9Assists/game: 0.1Points/game: 2.1Tumovers/game: 0.4FG Pct: 43.8Assist/turnover ratio: 0.33FG Pct: 0.0Steals/game: 0.1FT Pct: 100.0FT Pct: 0.0																					
Totals			4	76	7-16	.438	0-2	.000	1-1	1.000	6	8	14	2.0	1	1	3	0	1	15	2.1
is Sam Hol	iston State	12/11/21	*	17	0-1	.000	0-0	.000	0-0	.000	0	1	1	2.0	0	1	0	0	0	0	2.1
St. MARTS (1X) 11/29/21 8 1-2 .500 0-0 .000 2-1 3 2.0 0 0 0 0 2.2 2.2 at Grand Canyon 12/02/21 * 15 2-2 1.000 0-0 .000 1 2 3 2.2 0 0 0 0 4 2.5 vs Sam Houston State 12/11/21 * 17 0-1 .000 0-0 .000 0 1 1 2.0 0 1 0 0 0 2.1																					

Ca

Points 5 vs. Trinity (Rebounds 4 vs. Trinity Field Goals 2, 3x, last at **Field Goal** vs. Trinity 3-Pt Field

3-Pt Field G 1 vs. Trinity (Free Throw 1 vs. Trinity (Free Throw 1 vs. Trinity (Assists

Steals 1 vs. Trinity **Blocked Sh**

Minutes 17 vs. Sam H



Points 27 vs. Denver (11/16/21) **Rebounds** 4 vs. Denver (11/16/21) **Field Goals Made** 10 vs. Denver (11/16/21) **Field Goal Attempts** 19 vs. Denver (11/16/21) **3-Pt Field Goals Made** 5 vs. Denver (11/16/21) **3-Pt Field Goal Attempts** 9 vs. Denver (11/16/21) **Free Throws Made** 4, 3x, last vs. Lamar (11/24/21) Free Throw Attempts 4, 4x, last vs. Lamar (11/24/21) Assists 4, 3x, last vs. Lamar (11/24/21) <u>Steals</u> 3, twice, last vs. TAMU-CC (11/21/21) **Blocked Shots** 1 vs. TAMUC (11/15/21) **Minutes** 35 vs. IUPUI (11/17/21)

Career Highs <u>Points</u> 27 vs. Denver (11/16/21) **Rebounds** 6, 3x, last at FIU (2/6/21) Field Goals Made 10 vs. Denver (11/16/21) **Field Goal Attempts** 19 vs. Denver (11/16/21) **3-Pt Field Goals Made** 5 vs. Denver (11/16/21) **3-Pt Field Goal Attempts** vs. Denver (11/16/21) Free Throws Made 5 vs. Southern Miss (1/23/21) Free Throw Attempts 6, twice, last vs. Southern Miss (1/23/21) Assists 6 vs. SW Adventist (3/4/21) <u>Steals</u> 4 vs. SW Adventist (3/4/21) **Blocked Shots** 1, 4x, last vs. TAMUC (11/15/21)

21 • JORDAN IVY-CURRY

6-2 • 175 • SOPHOMORE - 1L • GUARD

LA MARQUE, TEXAS / LA MARQUE HS

As a Sophomore

- Had a new career high with 19 points over 25 minutes, adding two assists and two steals in a season-opening win over Trinity
- Reached double figures for the second straight game to open the year, going for 10 points on 3 of 15 shooting at Oklahoma
- Had 14 points and four assists in 32 minutes vs. Texas A&M-Commerce
- Splashed a career-high 27 points on 10 of 19 shooting and 5 of 9 from deep in a win over Denver, adding four rebounds and three steals
- Had nine points and four assists in 35 minutes of a comeback win over IUPUI
- Went for 21 points, four rebounds, three assists and three steals vs. Texas A&M-Corpus Christi
- Had 13 points and four assists in 33 minutes in a win over Lamar
- Had five points and three rebounds in 19 minutes in a win over St. Mary's
- Went for 16 points, with four rebounds, three assists and one steal in 34 minutes of a win over Sam Houston in a return to the Greater Houston area at the Toyota Center

lvy-Curry's 2021-22 Game-by-Game

										_										
				Total		3-Poin	ters	Free th	rows		Rebou	nds								
Opponent	Date	gs	min	fg-fga	pct	3fg-fga	pct	ft-fta	pct	off	def	tot	avg	pf	а		blk		pts	avg
TRINITY (TX)	11/09/21	*	25	6-12	.500	3-5	.600	4-4	1.000	1	0	1	1.0	1	2	0	0	2	19	19.0
at Oklahoma	11/12/21	*	25	3-15	.200	1-4	.250	3-4	.750	0	3	3	2.0	0	0	1	0	1	10	14.5
TEX. A&M-COMMERCE	11/15/21	*	32	6-16	.375	1-4	.250	0-0	.000	1	1	2	2.0	2	4	6	1	1	13	14.0
DENVER	11/16/21	*	34	10-19	.526	5-9	.556	2-3	.667	1	3	4	2.5	1	1	1	0	3	27	17.3
IUPUI	11/17/21		35	3-14	.214	2-7	.286	1-2	.500	1	0	1	2.2	0	4	1	0	0	9	15.6
A&M-CORPUS CHRISTI	11/21/21	*	32	7-16	.438	3-6	.500	4-4	1.000	1	3	4	2.5	3	3	4	0	3	21	16.5
LAMAR UNIVERSITY	11/24/21	*	33	4-8	.500	1-3	.333	4-4	1.000	0	3	3	2.6	0	4	2	0	1	13	16.0
ST. MARY'S (TX)	11/29/21		19	2-7	.286	1-1	1.000	0-0	.000	0	3	3	2.6	0	3	4	0	0	5	14.6
at Grand Canyon	12/02/21	*	30	3-13	.231	2-8	.250	0-0	.000	3	0	3	2.7	3	2	3	0	1	8	13.9
vs Sam Houston State	12/11/21	*	34	6-14	.429	2-6	.333	2-2	1.000	1	3	4	2.8	2	3	4	0	1	16	14.1
Totals		10	299	50-134	.373	21-53	.396	20-23	.870	9	19	28	2.8	12	26	26	1	13	141	14.1
Minutes/game: 29.9 Points/game: 14.1 FG Pct: 37.3 3FG Pct: 39.6 FT Pct: 87.0							Tu As St		game: 2.6 over ratio ne: 1.3											

Ivy-Curry's Career Stats

			Total		3-Point		F-Throw	s		Rebo	ounds								Scori	ng
Season	gp-gs	min/avg	fg-fga	pct	fg-fga	pct	ft-fta	pct	off	def	tot	avg	pf	fo	ast	to	blk	stl	pts	avg
2020-21	26-11	520/20.0	67-167	.401	24-64	.375	28-41	.683	38	34	72	2.8	44	1	40	21	3	19	186	7.2
2021-22	10-10	299/29.9	50-134	.373	21-53	.396	20-23	.870	9	19	28	2.8	12	0	26	26	1	13	141	14.1
TOTAL	36-21	819/22.8	117-301	.389	45-117	.385	48-64	.750	47	53	100	2.8	56	1	66	47	4	32	327	9.1



Points 9 vs. Lamar (11/24/21) <u>Rebounds</u> 1, twice, last vs. St. Mary's (11/29/21) Field Goals Made 1, 4x, last vs. St. Mary's (11/29/21) **Field Goal Attempts** 3 vs. St. Mary's (11/29/21) 3-Pt Field Goals Made 1 vs. Lamar (11/24/21) **3-Pt Field Goal Attempts** 1, 3x, last vs. St. Mary's (11/29/21) Free Throws Made 6 vs. Lamar (11/24/21) Free Throw Attempts 7 vs. Lamar (11/24/21) Assists 2 at Grand Canyon (12/2/21) <u>Steals</u> 1, 3x, last vs. Sam Houston (12/11/21) **Blocked Shots** 2 vs. Lamar (11/24/21) <u>Minutes</u> 18 vs. St. Mary's (11/29/21)

Career Highs

<u>Points</u> 9 vs. Lamar (11/24/21) <u>Rebounds</u> 1, twice, last vs. St. Mary's (11/29/21) Field Goals Made 1, 4x, last vs. St. Mary's (11/29/21) Field Goal Attempts 3 vs. St. Mary's (11/29/21) 3-Pt Field Goals Made vs. Lamar (11/24/21) 3-Pt Field Goal Attempts , 3x, last vs. St. Mary's (11/29/21) Free Throws Made 6 vs. Lamar (11/24/21) Free Throw Attempts vs. Lamar (11/24/21) <u>Assists</u> 2 at Grand Canyon (12/2/21) Steals 3x, last vs. Sam Houston (12/11/21) **Blocked Shots** 2 vs. Lamar (11/24/21) **Minutes** 18 vs. St. Mary's (11/29/21)

22 • CHRISTIAN TUCKER

6-3 • 170 • Freshman - HS • Guard

CHANDLER, ARIZ. / GILBERT PERRY HS

As a Freshman (2021-22)

• Made collegiate debut with 12 minutes - including nine first-half minnutes - in an outing vs. Texas A&M-Commerce, with a steal and three points

- Played five minutes with two points in a win over Denver and six minutes vs. IUPUI
- Turned in the best game of his youthful career, going for nine points and two blocks in 12 minutes, including a 6 of 7 stretch from the free-throw line
- Played a career-high 18 minutes off the bench in a win over St. Mary's, scoring five points with a rebound and a steal
- Played 14 minutes at Grand Canyon, a school he grew up near and where his father played,

sinking a pair at the line and dishing out two assists

Tucker's 2021-22 Game-by-Game

Opponent Date gs min fg-fga pcl 3fg-fga pcl ft-fa pcl off def tot ato bik st pts z TEX. A&M-COMMERCE 11/15/21 12 -2 .500 0-1 0.00 0 1 1 0 4 0 1 0 1 0 1 0 0 0.5 0 </th <th></th> <th></th> <th></th> <th></th> <th>Total</th> <th></th> <th>3-Poin</th> <th>ters</th> <th>Free th</th> <th>rows</th> <th></th> <th>Rebour</th> <th>nds</th> <th></th> <th></th> <th></th> <th></th> <th></th> <th></th> <th></th> <th></th>					Total		3-Poin	ters	Free th	rows		Rebour	nds								
DENVER 11/16/21 5 1-2 .500 0-1 .000 0-0 .000 0 0 0.5 2 0 1 0 0 2 IUPUI 11/17/21 6 0-2 .000 0-0 .000 0-0 .000 0 0 0 0.3 1 0 2 0 0 0 A&M-CORPUS CHRISTI 11/21/21 2 0-2 .000 0-0 .000 0-0 0.00 0 0 0.3 1 0																					
IUPUI 11/17/21 6 0-2 .000 0-0 .000 0-0 .000 0 0 0 0.3 1 0 2 0 0 0 0 0.3 1 0 2 0 0 0 0 0 0 0.3 1 0 2 0											-					-		-			
A&M-CORPUS CHRISTI 11/21/21 2 0-2 .000 0-0 .000 0 0 0 0.3 1 0 0 0 0 1 LAMAR UNIVERSITY 11/24/21 12 1-2 .500 1-1 1.000 6-7 .857 0 0 0.2 2 0 0 2 0 9 ST. MARY'S (TX) 11/29/21 18 1-3 .333 0-1 .000 3-4 .750 0 1 1 0.3 0 2 0 1 5 at Grand Canyon 12/02/21 14 0-1 .000 0-0 .000 2-2 1.000 0 0 0 3 2 0 0 2 2 1 0 1 0 1 0 1 0 1 0 1 0 1 0 1 0 1 0 1 0 1 0 1 0 1 0 1 0 1 0 1 0 1 0 1 0<											-								-		
LAMAR UNIVERSITY 11/24/21 12 1-2 .500 1-1 1.000 6-7 .857 0 0 0.2 2 0 0 2 0 9 ST. MARY'S (TX) 11/29/21 18 1-3 .333 0-1 .000 3-4 .750 0 1 1 0.3 0 0 2 0 0 2 0 0 2 0 0 2 0 0 2 0 0 2 0 1 5 at Grand Canyon 12/02/21 14 0-1 .000 0-0 .000 0 0 0 0 3 2 0 0 0 2 0 0 1 0 0 0 2 0 0 0 2 0 1 0 0 0 0											-								-		
ST. MARY'S (TX) 11/29/21 18 1-3 .333 0-1 .000 3-4 .750 0 1 1 0.3 0 0 2 0 0 2 0 0 2 0 0 2 0 0 2 0 0 2 0 0 0 2 0 0 0 2 0 0 0 2 0 0 0 2 0 0 0 2 0 1 0 1 0 1 0 1 0 1 0 1 0 1 0 1 0 1 0 1 0 1 0 1 0 1 0 1 0 1 0 <td></td> <td>-</td> <td></td> <td></td> <td></td> <td></td> <td></td> <td></td> <td></td> <td>-</td> <td></td> <td></td>											-								-		
at Grand Canyon 12/02/21 14 0-1 .000 0-0 .000 2-2 1.000 0 0 0.3 3 2 0 0 2 vs Sam Houston State 12/11/21 4 0-0 .000 0-0 .000 0 0 0 0.3 3 2 0 0 2 Totals 0 73 4-14 .286 1-3 .333 12-15 .800 0 2 2 0.3 13 2 7 2 3 21 Games played: 8 Rebounds/game: 0.3 Assists/game: 0.3 Assists/game: 0.3 Turnovers/game: 0.3 Turnovers/game: 0.9 S<																					
vs Sam Houston State 12/11/21 4 0-0 .000 0-0 .000 0 0 0 0.3 0 1 0 1 0 Totals 0 73 4-14 .286 1-3 .333 12-15 .800 0 2 2 0.3 13 2 7 2 3 21 Games played: 8 Rebounds/game: 0.3 Assists/game: 0.3 Assists/game: 0.3 7 2 3 21 Games played: 8 Rebounds/game: 9.1 Assists/game: 0.3 7 2 3 21 Points/game: 2.6 Turnovers/game: 0.9 Assist//unover ratio: 0.3 5<							• •														
Totals 0 73 4-14 .286 1-3 .333 12-15 .800 0 2 2 0.3 13 2 7 2 3 21 Games played: 8 Rebounds/game: 0.3 Rebounds/game: 0.3 Assists/game: 0.3 Points/game: 0.3 Points/game: 0.3 Points/game: 0.3 Points/game: 0.9 FG Pdt: 28.6 Assist/unrover ratio: 0.3 Steals/game: 0.4 Steals/g											-								0		
Games played: 8Rebounds/game: 0.3Minutes/game: 9.1Assists/game: 0.3Points/game: 2.6Turnovers/game: 0.9FG Pct: 2.6Assist/furnover ratio: 0.33FG Pct: 33.3Steals/game: 0.4		12/11/21										0				0					
Minutes/game: 9.1 Assists/game: 0.3 Points/game: 2.6 Turnovers/game: 0.9 FG Pct: 28.6 Assist/turnover ratio: 0.3 3FG Pct: 33.3 Steals/game: 0.4	Totals		0	73	4-14	.286	1-3	.333	12-15	.800	0	2	2	0.3	13	2	7	2	3	21	
	Minutes/game: 9.1 Points/game: 2.6 FG Pct: 28.6 3FG Pct: 33.3							As Tu As St	ssists/gan urnovers/g ssist/turno eals/gam	ne: 0.3 game: 0.9 over ratio e: 0.4	9										

			Total		3-Point		F-Throw	s		Rebo	unds								Scori	ng
Season	gp-gs	min/avg	fg-fga	pct	fg-fga	pct	ft-fta	pct	off	def	tot	avg	pf	fo	ast	to	blk	stl	pts	avg
2021-22	8-0	73/9.1	4-14	.286	1-3	.333	12-15	.800	0	2	2	0.3	13	0	2	7	2	3	21	2.6
TOTAL	8-0	73/9.1	4-14	.286	1-3	.333	12-15	.800	0	2	2	0.3	13	0	2	7	2	3	21	2.6



Points 24 vs. Trinity (11/9/21) Rebounds 10 at Grand Canyon (12/2/21) **Field Goals Made** 10 vs. Trinity (11/9/21) **Field Goal Attempts** 16 at Grand Canyon (12/2/21) **3-Pt Field Goals Made** 1 at Grand Canyon (12/2/21) **3-Pt Field Goal Attempts** 3 at Oklahoma (11/12/21) Free Throws Made 6, twice, last vs. Sam Houston (12/11/21)Free Throw Attempts 8 vs. St. Mary's (11/29/21) <u>Assists</u> 3 vs. Denver (11/16/21) <u>Steals</u> 2, 3x, last vs. St. Mary's (11/29/21) **Blocked Shots** 3 vs. Sam Houston (12/11/21) <u>Minutes</u> 30, twice, last vs. Sam Houston (12/11/21)

Career Highs

Points 26 vs. FAU (2/12/21) **Rebounds** 15 at ODU (2/6/20) Field Goals Made 13 vs. FAU (2/12/21) **Field Goal Attempts** 21 vs. FAU (2/12/21) 3-Pt Field Goals Made 1 at Grand Canyon (12/2/21) **3-Pt Field Goal Attempts** 3 at Oklahoma (11/12/21) Free Throws Made 6, twice, last vs. Sam Houston (12/11/21) Free Throw Attempts 8 vs. St. Mary's (11/29/21) <u>Assists</u> 3, twice, last vs. Denver (11/16/21) <u>Steals</u> 2, 5x, last vs. St. Mary's (11/29/21) **Blocked Shots** 5 vs. Southern Miss (1/22/21)

24 • JACOB GERMANY

6-11 • 235 • JUNIOR - 2L • CENTER

KINGSTON, OKLA. / KINGSTON HS

As a Junior (2021-22)

• Went for his second career 20+ point game in the season opener vs. Trinity, collecting 24 points with three rebounds, 10 made buckets and two blocks

- Had six points and two rebounds at Oklahoma
- Chipped in five points and six rebounds vs. Texas A&M-Commerce
- Played 30 minutes with 17 points and eight rebounds vs. Denver, dishing out three assists from the post
- Grabbed four rebounds with 15 points in 25 minutes vs. IUPUI
- Had a pair of steals vs. Texas A&M-Corpus Christi, owning five points and three boards
- Played 22 minutes with 13 points and four rebounds in a win over Lamar, including 10 points in the second half
- Despite battling foul trouble, played 19 minutes with 18 points and four rebounds in a win over St. Mary's
- Went for 18 points and 10 rebounds in 29 minutes at Grand Canyon, connecting on his first career 3-pointer and going 7 of 16 from the field

 Had 14 points, and a team-leading eight rebounds, adding three blocks and two assists in 30 minutes in a win over Sam Houston, going 6 of 6 from the line

Germany's 2021-22 Game-by-Game

				- /	-	-			-				-							
				Total		3-Point		Free th			Rebou									
Opponent	Date	gs *	min	fg-fga	pct	3fg-fga	pct	ft-fta	pct	off	def	tot	avg	pf	a			stl	pts	avg
TRINITY (TX)	11/09/21		19	10-15	.667	0-0	.000	4-4	1.000	2	1	3	3.0	1	0	0	2	0	24	24.0
at Oklahoma	11/12/21	*	23	3-10	.300	0-3	.000	0-0	.000	1	1	2	2.5	1	0	2	1	0		15.0
TEX. A&M-COMMERCE	11/15/21	*	26	1-3	.333	0-0	.000	3-6	.500	2	4	6	3.7	3	0	1	1	0		11.7
DENVER	11/16/21		30	6-13	.462	0-1	.000	5-7	.714	3	5	8	4.8	2	3	2	0	0		13.0
	11/17/21	*	25	6-11 2-7	.545	0-0	.000	3-4 1-2	.750	1	3	4	4.6	1	2	2	1	0		13.4
A&M-CORPUS CHRISTI	11/21/21	*	17		.286	0-0	.000		.500	1	2	3	4.3	3	0	2	1	2		
AMAR UNIVERSITY	11/24/21 11/29/21	*	22 19	5-8	.625	0-1 0-0	.000	3-3 6-8	1.000	1	3 2	4	4.3	3	1	1	0	2		12.1
ST. MARY'S (TX)		*	29	6-11 7-16	.545	1-2	.000	3-3	.750 1.000	6	4	4	4.3 4.9	4	1	2	0	2		12.9
at Grand Canyon	12/02/21	*	30	4-8	.438	0-0		3-3 6-6		0	8		4.9 5.2				3	0		
vs Sam Houston State	12/11/21	10	240	<u>4-8</u> 50-102	.490	1-7	.000	34-43	1.000	19	33	8 52	5.2	0 20	2	3 18	10	6		13.5
Games played: 10 Rebounds/game: 5.2 Minutes/game: 24.0 Assist/game: 0.9 Points/game: 13.5 Tumovers/game: 1.0 FG Pet: 49.0 Assist/furnover ratio: 0.5 3FG Pet: 14.3 Steals/game: 1.6 FT Pct: 79.1 Blocks/game: 1.0																				
				Ge	rm	any	's Co	aree	er St	ats										
		Total		3-Poi	nt	F-T	hrows		Rebo	ounds									1	corin

Season min/avg fg-fga pct fg-fga pct ft-fta pct off def tot avg ast to blk stl pts avg gp-gs p 2019-20 31-10 493/15.9 74-133 .556 0-1 .000 21-40 .525 40 100 140 4.5 50 3 9 23 25 15 169 2020-21 26-24 550/21.2 112-228 .491 0-0 .000 45-61 .738 59 97 156 6.0 45 0 11 21 30 5 269 10.3 2021-22 10-10 240/24.0 50-102 .490 1-7 .143 34-43 .791 19 33 52 5.2 20 0 9 18 10 6 135 13.5 TOTAL 236-463 .510 125 5.2 29 26 67-44 1283/19.1 1-8 100-144 .694 118 230 348 115 3 62 65 573

5.5

8.6



Season Highs <u>Points</u> 1 at Oklahoma (11/12/21) <u>Rebounds</u> 1 vs. Trinity (11/9/21) <u>Field Goals Made</u>

Field Goal Attempts 1 at Oklahoma (11/12/21) 3-Pt Field Goals Made

3-Pt Field Goal Attempts 1 at Oklahoma (11/12/21) Free Throws Made 1 at Oklahoma (11/12/21) Free Throw Attempts 1 at Oklahoma (11/12/21) Assists

Steals

Points

Assists

<u>Steals</u> 1 at FIU (2/6/21) <u>Blocked Shots</u>

Minutes 7 vs. SWAU (3/4/21)

Blocked Shots

<u>Minutes</u> 5 vs. Trinity (11/9/21)

7 vs. SWAU (3/4/21) **Rebounds**

 1, 3x, last vs. Trinity (11/9/21)

 Field Goals Made

 3 vs. SWAU (3/4/21)

 Field Goal Attempts

 5 vs. SWAU (3/4/21)

 3-Pt Field Goals Made

 1 vs. SWAU (3/4/21)

 3-Pt Field Goal Attempts

 3 vs. SWAU (3/4/21)

 3-Pt Field Goal Attempts

 3 vs. SWAU (3/4/21)

 Free Throws Made

 2 vs. OLLU (12/20/20)

 Free Throw Attempts

 2 vs. OLLU (12/20/20)

Career Highs

32 • ISAIH ADDO-ANKRAH

6-6 • 200 • SOPHOMORE - 1L • GUARD

HOUSTON, TEXAS / SECOND BAPTIST HS

As a Sophomore (2021-22)

- Played the final five minutes in UTSA's season-opening win over Trinity, grabbing a rebound
- Played in his first career road game at Oklahoma, logging three minutes and sinking a free throw

Addo-Ankrah's 2021-22 Game-by-Game

				Total		3-Point		Free th			Rebour									
Opponent	Date	gs		fg-fga	pct	3fg-fga	pct	ft-fta	pct	off	def			pf		t/o		stl	pts	
TRINITY (TX)	11/09/21		5	0-0	.000	0-0	.000	0-0	.000	0	1	1	1.0	0	0	0	0	0	0	(
at Oklahoma	11/12/21		3	0-1	.000	0-1	.000	1-1	1.000	0	0	0	0.5	0	0	0	0	0	1	C
Totals		0	8	0-1	.000	0-1	.000	1-1	1.000	0	1	1	0.5	0	0	0	0	0	1	C
Games played: 2 Minutes/game: 4.0 Points/game: 0.5 FG Pct: 0.0 3FG Pct: 0.0 FT Pct: 100.0							Ré	ebounds/	ʻgame: 0.	5										

4-7 .571 1-3 .333 2-2 1.000 .000 0-1 0-1 .000 1-1 1.000 .500 .250 4-8 1-4 3-3 1.000

pct

F-Throws

ft-fta

Rebounds

1 1

off def tot

0 2 2

0

0 3 3

pct

avg

0.3 0.5

0.4

fo ast to blk

Õ

0 0 0

0

0 0 0 1 0 1 11 1.8

0

0 0

Scoring

st

0 1

1 0

1 12

pts avg

0.5

1.5

3-Point

fg-fga

UTSA PLAYER BIOS

Total

fg-fga pc

Season

2020-21

2021-22

TOTAL

gp-gs

6-0

2-0

8-0

min/avg

17/2.8

8/4.0

25/3.1

SEASON/CAREER SNAPSHOT

SEASON STATISTICS

111755

GAME 11 vs. UTRGV // DEC. 17

CAREER STATISTICS

SUMMARY	gp-gs r	nin/g fç	3fg%	ft%	r/g	a/g s	ti bik	pts/g	gp-gs	min/g	fg%	3fg%	ft%	r/g	a/g	stl	blk	pts/g
Dhieu Deing	10-10	28.4 .4	08 .325	.750	5.8	1.5 1	32	17.6	10-10	28.4	.408	.325	.750	5.8	1.5	13	2	17.6
Jordan Ivy-Curry	10-10		73 .396	.870	2.8	2.6 1	31	14.1	36-21	22.8	.389		.750	2.8	1.8	32	4	9.1
Jacob Germany	10-10	24.0 .4	90 .143	.791	5.2		6 10	13.5	67-44	19.1	.510		.694	5.2	0.4	26	65	8.6
Cedrick Alley Jr.	10-10	28.9.3	78 .294	.692	7.8	1.5 1	35	9.6	34-26	23.1	.401	.322	.755	5.4	1.1	29	14	7.2
Darius McNeill	7-6 2		45 .200	.857	1.4		4 0	4.0	7-6	22.6	.345		.857	1.4	1.6	4	0	4.0
Lachlan Bofinger	10-0	9.8 .4	38 .000	.500	3.4	0.7	35	2.9	27-0	9.9	.488	.000	.500	3.3	0.6	14	12	3.1
Christian Tucker	8-0	9.1 .2	86 .333	.800	0.3		32	2.6	8-0	9.1	.286	.333	.800	0.3	0.3	3	2	2.6
Josh Farmer	7-0		94 .200	.667	2.7	0.3	1 0	2.4	7-0	8.9	.294		.667	2.7	0.3	1	0	2.4
Lamin Sabally	7-4 [·]	10.9 .4	38 .000	1.000	2.0	0.1	1 0	2.1	7-4	10.9	.438	.000	1.000	2.0	0.1	1	0	2.1
Phoenix Ford	10-0	14.3 .4	21 .500	.250	2.9	0.6	42	2.0	42-2	9.4	.439	.500	.516	2.4	0.4	10	4	1.6
Aleu Aleu	4-0	10.3 .1	67 .167	1.000	1.8	0.5	20	1.8	4-0	10.3	.167	.167	1.000	1.8	0.5	2	0	1.8
Erik Czumbel	10-0		27 .000	.545	2.4	1.8	32	1.6	67-31	22.3	.367		.772	2.0	1.6	32	6	3.8
Isaiah Addo-Ankrah	2-0	4.0 .0	000. 00	1.000	0.5		0 0	0.5	8-0	3.1	.500	.250	1.000	0.4	0.0	1	0	1.5
Artan Jabbar	2-0	4.0 .0	000. 00	.000	0.0	1.0	0 0	0.0	8-0	3.8	.167	.182	.000	0.5	0.3	0	0	0.8
SCORING	fg-fga	fg%	3fg-fga	3fg%	ft-fta	ft%	pts	pts/g	fg-fga	fr	1% 3	lfg-fga	3fg%	ft-fta		ft%	pts	pts/g
Dhieu Deina	60-147	.408	26-80	.325	30-40	.750	176	17.6	60-147			26-80	.325	30-40		50	176	17.6
Jordan Ivy-Curry	50-147	.400	20-00	.325	20-23	.870	141	14.1	117-30			5-117	.325	48-64		50	327	9.1
Jacob Germany	50-134	.490	1-7	.143	34-43	.791	135	14.1	236-46		09 4 10	1-8	.125	100-144		94	573	8.6
Cedrick Alley Jr.	34-90	.490	10-34	.143	18-26	.692	96	9.6	89-222			28-87	.322	40-53		94 55	246	7.2
Darius McNeill	10-29	.345	2-10	.294	6-7	.092	28	4.0	10-29			2-10	.200	40-33 6-7		55 57	240	4.0
Lachlan Bofinger	14-32	.345	0-4	.200	1-2	.500	20	2.9	40-82		45 88	0-7	.200	3-6		00	83	4.0
Christian Tucker	4-14	.430	1-3	.000	12-15	.800	29	2.9	40-02		86	1-3	.000	12-15		00	21	2.6
Josh Farmer	5-17	.200	1-5	.333	6-9	.667	17	2.0	5-17		94	1-5	.200	6-9		67	17	2.0
	7-16	.294	0-2	.200	1-1	1.000	15	2.4	7-16		94 38	0-2	.200	1-1	0. 1.0		15	2.4
Lamin Sabally Phoenix Ford	8-19	.430	1-2	.500	3-12	.250	20	2.1	25-57		30 39	1-2	.500	16-31		16	67	1.6
	2-12	.421	1-2	.167	2-2	1.000	20	2.0	25-57	.4		1-2	.167	2-2	.0 1.0		7	1.8
Aleu Aleu	5-22	.107	0-7	.000	2-2 6-11		16		79-215			i0-141	.355	2-2 44-57			252	3.8
Erik Czumbel						.545		1.6								72		
Isaiah Addo-Ankrah	0-1	.000	0-1	.000	1-1	1.000	1	0.5	4-8		00	1-4	.250	3-3	1.0		12	1.5
Artan Jabbar	0-2	.000	0-2	.000	0-2	.000	0	0.0	2-12	. 1	67	2-11	.182	0-2	.0	00	6	0.8
TOTALS	o-reb	d-reb	t-reb	pf	fo	ast	to	a/to	o-re		-reb	t-ret			as		to	a/to
Dhieu Deing	15	43	58	15	0	15	19	0.8	1	5	43	58			1		19	0.8
Jordan Ivy-Curry	9	19	28	12	0	26	26	1.0	4		53	100		<u>6</u> 1	6		47	1.4
Jacob Germany	19	33	52	20	0	9	18	0.5	11		230	348		53	2		62	0.5
Cedrick Alley Jr.	25	53	78	18	0	15	16	0.9	5	7	126	183			3	8	39	1.0
Darius McNeill	1	9	10	13	0	11	6	1.8		1	9	10) 13	30	1	1	6	1.8
Lachlan Bofinger	13	21	34	7	0	7	8	0.9	3	2	56	88	3 27	71	1	7	19	0.9
Christian Tucker	0	2	2	13	0	2	7	0.3		0	2	2		30		2	7	0.3
Josh Farmer	7	12	19	4	0	2	5	0.4		7	12	19) 4	4 0		2	5	0.4
Lamin Sabally	6	8	14	1	0	1	3	0.3		6	8	14	1	1 0		1	3	0.3
Phoenix Ford	14	15	29	25	2	6	5	1.2	4	4	56	100) 77	7 3	1	5	16	0.9
Aleu Aleu	3	4	7	5	0	2	2	1.0		3	4	7				2	2	1.0
Erik Czumbel	4	20	24	20	0	18	8	2.3	1:	2	119	131	153	3 4	10	9	67	1.6
Isaiah Addo-Ankrah	0	1	1	0	0	0	0	0.0		0	3	3	3 (0 0		0	1	0.0
Artan Jabbar	0	0	0	0	0	2	0	0.0		0	4	4	l () 0		2	1	2.0

