

# WOMEN'S BASKETBALL 2021-22 Game Notes

SID: Kylie Magar, Assistant Director of Athletic Communications • kmagar@fau.edu • C: 425-647-9584 FAU • Department of Athletics • 777 Glades Rd • Boca Raton, FL 33431

Game Information		
Date	Saturday, Jan. 29, 2022	
Time	2 p.m.	
Location	Boca Raton, Fla.	
	Abessinio Court at FAU Arena	
TV	CUSA.TV	
Online	CUSA.TV	
Stats	fausports.com	
Twitter	@FAUWBB	
Instagram	@FAUWBB	

## **Series History**

Overall	7-5
Home	4-1
Away	
Neutral	0-1
Streak	W4
Last Meeting Score	W, 79-50
LM Location	
LM Date	Feb. 13, 2021

2021-22 SCHEDULE		
Date	Opponent	Time/Result
11/5	vs. Saint Leo (Exhibition)	W, 75-60
11/10	vs. Palm Beach Atlantic	W, 88-41
11/14	vs. Bethune-Cookman	W, 85-65
11/18	at Miami	L, 56-46
11/21	at North Florida	L (OT), 85-79
11/26	vs. Tulsa+	L, 70-68
11/27	vs. Davidson+	L, 61-58
12/2	at Kennesaw State	W, 63-45
12/5	at Boise State	L, 76-64
112/7	vs. Florida Memorial	W, 71-63
12/19	vs. Richmond\$	L, 81-63
12/20	vs. Alabama A&M\$	L, 65-63
12/30	at Charlotte*	Postponed
1/8	vs. Marshall*	L, 66-51
1/13	vs. Middle Tennessee*	L, 60-56
1/15	vs. UAB*	L, 82-65
1/17	at Old Dominion*	L, 61-48
1/20	at WKU*	L, 73-49
1/22	at Marshall*	L (OT), 57-44
1/27	vs. UTEP*	W, 54-52
1/29	vs. UTSA*	2 p.m.
2/3	at Louisiana Tech*	7:30 p.m.
2/5	at Southern Miss*	3 p.m.
2/10	vs. WKU*	6 p.m.
2/17	at North Texas	8 p.m.
2/10	vs. WKU*	6 p.m.
2/17	at North Texas*	8 p.m.
2/19	at Middle Tennessee*	3 p.m.
2/24	vs. Old Dominion*	6 p.m.
2/26	vs. Charlotte*	2 p.m.
3/2	vs. FIU*	6 p.m.
3/5	at FIU*	Noon
Confere	nce USA Tournament	

Home games in bold \* Conference USA game + Air Force Reserve C-USA Championships (Frisco, Texas) All fitmes EST

Game FAU at UTSA 19			
<b>Florida Atl</b> 5-13 (1-6 C- H: 4-7   A: 1-6	USA)	<b>UTSA</b> 4-15 (1-7 C-US H: 3-6   A: 1-7	
Last game:	W, 54-52 vs. UTEP Jan. 27	Last game:	L, 81-53 at FIU Jan. 27
Head coach: Overall: At FAU:	Jennifer Sullivan (Memphis '05) 5-13 (first season) Same	Head coach: Overall: At UTSA:	Karen Aston (Little Rock '87) 289-161 (14th season) 4-15 (first season)

## About the Owls

- Jennifer Sullivan is in her first season at the helm of the FAU women's basketball program. She is a 16-year
- FAU is set to host its annual National Girls and Women in Sports Day celebration on Saturday
  FAU is set to host its annual National Girls and Women in Sports Day celebration on Saturday
  The Owls are coming off a huge league win over UTEP, 54-52, which broke an eight-game losing skid and earned the Owls their first Conference USA victory of the season
  FAU brings back eight student-athletes from the 2020-21 team, all of whom have seen time on a college
- court

- Amber Gaston leads the Owls with 12.6 points per game and a .525 field goal percentage Janeta Rozentale has a team's most 8.3 rebounds per game Kynadi Kuykendoll leads the way with 3.1 assists per game (55 total) FAU has four Owls averaging double digits in scoring (Gaston, Rita Pleskevich, Rozentale and Alexa Zaph) The Owls stand second in free throw percentage (.751) and fourth in defensive rebounds per game (26.9) in
- C-USA

## **Owl Updates**

- The Owls were picked to finish 10th in C-USA, as voted on by the league's head coaches

- FAU is coming off the 2020-21 season with an 11-11 (8-8 C-USA) record with eight conference wins being the most the Owls have achieved in C-USA
   The Owls also won its first C-USA Tournament game last season to play in the quarterfinals
   FAU welcomes two first-year members who will play this season to the squad. Kynadi Kuykendoll is a junior college transfer from NJCAA National Champion Northwest Florida State College and Simona Henshaw is a true freshman from London

- Series History vs. the Roadrunners
  FAU holds a 7-5 advantage over the Roadrunners in the all-time series
  FAU is 4-1 at home, 3-3 on the road and 0-1 at a neutral site vs. UTSA
  The series began in 2014, the Owls' first year in C-USA. Both team's first meeting came on March 1, 2014, which resulted in a 71-69 win on the road for FAU
  FAU and UTSA have played agets at have there at least another page based warrsings the 2013 14 segrent.
- TAU and UTSA have played each other at least once each year since the 2013-14 season The last four games of the series have gone the Owls' way, with FAU winning five of the last six matchups
- Last season, the Owls swept the Roadrunners in the back-to-back series played in Boca Raton. In the first of • two games, FAU beat UTSA, 72-59. Janeta Rozentale tallied 17 points and 10 rebounds, while Alexa Zaph was just shy of a double-double with 11 points and eight boards

## **Last Starting Five**

#1 Rita Pleskevich	#15 Sofia Galeron	#23 Kynadi Kuykendol	#30 Janeta Rozentale	H34 Alexa Zaph
<b>GP/GS:</b> 18/18	GP/GS: 18/9	<b>GP/GS:</b> 18/15	<b>GP/GS:</b> 16/15	<b>GP/GS:</b> 16/16
<b>PPG:</b> 11.0	<b>PPG:</b> 7.9	<b>PPG:</b> 3.8	<b>PPG:</b> 11.8	<b>PPG:</b> 10.7
<b>RPG:</b> 3.7	<b>RPG:</b> 7.6	<b>RPG:</b> 2.2	<b>RPG:</b> 8.3	<b>RPG:</b> 3.6
<b>APG:</b> 1.9	<b>APG:</b> 1.8	<b>APG:</b> 3.1	<b>APG:</b> 1.6	<b>APG:</b> 1.4
MPG: 32.4	MPG: 29.3	<b>MPG:</b> 29.7	MPG: 28.3	MPG: 30.1



# **GAME NOTES**

# Miscellaneous Stats

Largest Non-Conference Win Under Sully: 47 points, vs. Palm Beach Atlantic (11/10/21) 2021-22: Same

Largest Conference Win Under Sully: 2 points, vs. UTEP (1/27/22) 2021-22: Same

## Laraest Loss

Under Sully: 24 points, at WKU (1/20/22) 21-22: Same

### Largest Halftime Lead

## Points in a Half

FAU Most: 51 points vs. Bethune-Cookman Least: 17 points, at WKU

Opponent Most: 49 points, UAB Least: 19 points, Palm Beach Atlantic

## Quarters

FAU	
Highest Points Total	
Lowest Points Total	4, at Marshall
Highest FG Percentage	75.0 vs. Bethune-Cookman
Lowest FG Percentage	

Opponent	
Highest Points Total	
Lowest Points Total7	, Palm Beach Atlantic, Miami &
	Kennesaw State
Highest FG Percentage	
Lowest FG Percentage	6.67, Marshall

## **Team Season Highs**

really beasen night	
Points	
FG%	52.7, vs. Palm Beach Atlantic
FGs made	
3-point FG%	50.0, vs. Palm Beach Atlantic &
	Bethune-Cookman
3-point FGs made	9, vs. Bethune-Cookman
FT%	
FTs made	
FTs attempted	
Rebounds	
Assists 17, vs. Alabo	ama A&M & Palm Beach Atlantic
Steals	
Blocks	

### Team Season Lows

Points	
FG%	
3-point FG%	
FT%	
Rebounds	
Turnovers	

## **Stat Comparison** FAU UTSA 61.9.....53.9 .751......FT% .......682 12.2.....8.8 -4.1 ......TO Margin .....-4.0 5.9......8.1 2.2.....Blocks/gm ...... 2.8

The Owls beat the Roadrunners in the second game of the series as well, defeating the Roadrunners, 77-50. **Rozentale** captured 15 points, **Allie Tylka** logged 14 points and eight boards and **Sofia Galeron** registered 10 points off the bench

- Scouting UTSA
   UTSA was projected to finish 14th in the C-USA Preseason Poli, as voted on by the league's
  - LaPraisian Johnson leads the Roadrunners with 9.7 points per game Queen Ulabo has a team's most 6.0 rebounds
  - Jadyn Pimentel leads the Roadrunners with 2.3 assists per game, as well as 2.8 steals per game The Roadrunners are led by Karen Aston, who is in her first season in San Antonio. She has a well-established reputation as a head coach, mension weth at the helm at Texas

## Last Time Out

previously at the helm at Texas

- FAU broke its eight-game losing streak after defeating UTEP, 54-52, on Thursday night The win also marked FAU's first C-USA win of the season
- Alexa Zaph delivered the game-winning basket with 13 seconds left in the game Rita Pleskevich had one of the best performances of her career with 21 points off 7-for-19 shooting
- Janeta Rozentale recorded eight points and 10 boards The Owls held UTEP to 15.4% shooting (2-for-13)
- FAU capitalized off UTEP miscues, tallying 17 of their points off turnovers

- An Owl Win Means... The Owls will extend their winning streak to two games Head coach Jennifer Sullivan will earn back-to-back wins for the second time this season FAU will extend its winning streak vs. the Pagdrupper to fue agreement Roadrunners to five games

### Α

- **Force to Be Reckoned with** Janeta Rozentale has scored in double digits in nine games, as well as has notched 10+ rebounds in six and double-doubles in five She is coming off eight points and 10 rebounds in the Owls' win over UTEP Her best performance was just recently against UAB, in which she tallied a career-high 21 points off 7-for-20 shooting with six boards and a career-best five steals **Rozentale** is third in free throw percentage (817), fourth in rebounding (8.25), sixth in defensive rebounds per game (5.44), eighth in offensive boards per game (2.81) and 14th in blocks per game (0.81) In past five games, has logged 12.2 PPG and 7.6 RPG

- One of eight with 4+ double-doubles and one of six with 10+ rebound games in C-USA Leading the team in rebounds The forward is the Owls' leading returner in scoring and rebounding. She is coming off last season having averaged 9.9 PPG and 7.9 RPG

## **Steady Improvement Coming**

- teady Improvement Coming Sofia Galeron has been deathly beyond the arc and on the glass this season, and is quickly progressing to averaging a double-double Tallied six points, four rebounds and three assists vs. UTEP Has earned a double-double in four of the past eight games. She is tied for the fourth most (with Janeta Rozentale) in C-USA this season In last six games, has averaged 9.5 PPG and 8.2 RPG She has logged a 2 activity in the

- RPG She has logged a 3-pointer in all but three games with nine multi-three-pointer games Has been crashing the boards hard, tallying 7+ rebounds in 13 games In C-USA standings, sits at No. 4 in defensive rebounds (5.61), No. 7 in rebounding (7.61) and 12th in 3-pointers per game (1.61) One of eight with 4+ double-doubles and one of six with 6+ 10-rebound games in C-USA In her final nine games last season, she averaged 10.2 PPG, 1.8 3-pointers per game and 3.5 rebounds per game

- You're a Rookie, She's a Vet Amber Gaston is the only player on the team who has been at FAU for four years Gaston has registered double digit scoring performances in 11 of her 14 game
  - performances in 11 of her 14 game appearances The forward logged a career-high 25 points with 12 rebounds at North Florida to mark one of the best performances of her career Ranks No. 11 in blocks (1.07), No. 15 in offensive rebounds per game (2.50), No. 16 in rebounding (6.43) and No. 18 in scoring (12.57) in C-USA Leads team in scoring and blocks One of 10 in C-USA with 3+ double-doubles Awarded C-USA Player of the Week (Dec. 13,

Situational Records

<u>Situational Reco</u>	<u>oras</u>
	Under Sully 2021-22
At home	
On the road	
In overtime	0-20-2
On Mondays	0-2 0-2
On Tuesdays	
On Wednesdays	
On Thursdays	
On Fridays	
On Saturdays	
On Sundays	
In November	
In December	
In January	
In February	
In March	0-00-0
When leading after the first quarter	5_7 5_7
When trailing after the first quarter	
When tied after the first quarter	
When leading at halftime	4-34-3
When trailing at halftime	1-101-10
When tied at halftime	0-00-0
When leading after the third quarter	
When trailing after the third quarter	
When tied after the third quarter	0-00-0
When leading with five minutes left	5-1 5-1
When trailing with five minutes left	
When tied with five minutes left	
	0-1
When outrebounding opponents	
When being outrebounded	0-90-9
Equal rebounds	
Shooting 50% or better	
Shooting 40-49%	
Shooting 30-39%	
Shooting below 30%	
Allowing 50% or better	
Allowing 40-49%	
Allowing 30-39%	
Holding to below 30%	
Scoring <50 points	0-4 0-4
Scoring 50-59 points	
Scoring 60-69 points	
Scoring 70-79 points	
Scoring 80-89 points	
Scoring >90 points	
Holding opponents <50 points	
Allowing 50-59 points	
Allowing 60-69 points	
Allowing 70-79 points	
Allowing 80-89 points	
Allowing >90 points	
When FAU has more turnovers	
When opponent has more turnovers	
Equal amount of turnovers	1-01-0
When starting:	
Pleskevich/Kuykendoll/Rozentale/Gaston	/7aph 4-5
Pleskevich/Galeron/Kuykendoll/Rozentale	
Pleskevich/Galeron/Kuykendoll/Gaston/Z	
Pleskevich/Galeron/Rozentale/Gaston/Zo	
Plaskavich/Hanshaw/Calaron/Caston/Ca	apri0-1

Pleskevich/Henshaw/Galeron/Gaston/Carter.....0-2

Overall	
Road	L4
Consecutive Games w Team	
Sofia Galeron	9

### Consecutive double-digit scoring Rita Pleskevich.....

### Consecutive starts

Rita Pleskevich1	8
Sofia Galeron	9
Alexa Zaph	7
Kynadi Kuykendoll	
Janeta Rozentale	

## Consecutive games played

Sofia Galeron24
Rita Pleskevich22
Kynadi Kuykendoll18
Nikola Ozola7
Janeta Rozentale7
Alexa Zaph7
Bre Beck 1
Amber Gaston1

## **Benchmark Games**

Dooble-aigii scoiliig
FAU Career 21-22
Amber Gaston
Rita Pleskevich1710
Alexa Zaph9
Janeta Rozentale169
Sofia Galeron
Kynadi Kuykendoll 1 1
Allie Tylka0
Nikola Ozola

## 20+ points scoring

	Career	21-22
Amber Gaston		1
Rita Pleskevich		1
Janeta Rozental	e1	1
Alexa Zaph		1

### **Double-doubles**

	Career	21-22
Sofia Galeron		4
Janeta Rozenta	le8	4
Amber Gaston		

## 10+ rebounds

	Career	21-22
Janeta Rozenta	ıle 11	6
Sofia Galeron	6	6
Amber Gaston.	5	3

## 5+ Assists

Career	
Kynadi Kuykendoll 4	4
Bre Beck 2	1
Sofia Galeron2	1
Rita Pleskevich1.	1
Alexa Zaph6	0
Nikola Ozola2	0

## 4+ Steals

C	Career	21-22
Janeta Rozentale.	1	1
Rita Pleskevich	1	0
Alexa Zaph	1	0

## 3+ Blocks

	Career	21-22
Janeta Rozenta	le 4	2
Amber Gaston	8	1
Sofia Galeron		0

# **GAME NOTES**

2021) following a double-double performance of 19 points and 13 rebounds in the Owls' win over Florida Memorial

## Court General

- Alexa Zaph plays a mix of point guard and coming off the ball
  Registered five points, including the go-ahead bucket in the Owls' 54-52 win over UTEP
- Logged her 100th career assist vs. Marshall (1/8) where she had four dimes Delivered the best performance of her career against North Florida,
- Sits sixth in free throw percentage (.783) in C-USA
   Led team with 56 assists, while fallying nine double digit scoring games in 2020-21

- Big Year 2 Loading Rita Pleskevich has been a big team player in her fifth year of playing
- **Rita Pleskevich** has been a big team player in her tittin year of playing collegiate basketball Coming off one of the best performances of her career in the UTEP win after logging 21 points off 7-for-19 shooting along with four rebounds across 39 minutes Pulled down a career-high nine rebounds at Old Dominion Has logged 3+ assists per game in six games, including a career-high five dimes against Alabama A&M No. 12 in C-USA in minutes, averaging 32.6 per game

- Dishing Out Dimes
  Kynadi Kuykendoll leads team in assists with 3.1 per game, 55 total
  Coming off five points and three assists, including a dime on the game-winning basket against UTEP
  Kuykendoll tallied her first double digit scoring game, in which she logged 10 points with three assists vs. Middle Tennessee
  As the team's starting point guard, sits at No. 7 in assist/turnover ratio (1.34) and No. 13 in assists (3.06)
  Bre Beck handled the ball extremely well in the Owls' season opener versus Palm Beach Atlantic, dishing out eight assists, which marked a career-high

- career-high

## Veteran Team

- For the first time in a while for FAU women's basketball, the team is upperclassmen heavy Simona Henshaw is the team's lone true freshman with FAU also having one sophomore, five juniors and four seniors

## Magic from the Charity Stripe

- Agic from the Charity Stripe FAU is second in free throw percentage (.751) The Owls are No. 4 in free throws made (251) in the conference Janeta Rozentale leads the team with an .817 percentage (.588-for-71), which is third in the league. Alexa Zaph follows with a .783 mark (54-for-69), putting her sixth in C-USA FAU has drastically improved from the charity stripe compared to last season. The Owls are 75.1 percent from the line this season vs. 63.3 percent a year before that Last season, Rozentale was a 49.4 percent (40-for-81) free throw shooter
- shooter

- Hot Off the Glass
  The Owls are No. 6 in in total rebounds (682) and eighth in rebounding offense (37.9) in C-USA
  FAU is fourth in the conference in defensive boards per game (26.94)
  Janeta Rozentale is No. 4 in C-USA in rebounds per game (8.25 RPG), while Sofia Galeron follows in seventh (7.61 RPG) and Amber Gaston in 16th (6.43 RPG)
  FAU is the only school in the conference with two players in the top 10 in rebounding (Rozentale and Caleron)
- 10 in rebounding (Rozentale and Galeron)

## **Offensive Pieces**

- The Owls are seventh in 3-pointers made (100) and sixth in 3-point attempts (345) in C-USA The team has logged two 80-point games FAU's 47-point scoring margin vs. PBA was the biggest since 2013, when FAU took down Florida Memorial by 77 points (120-43)

### **Defensive Efforts**

The Owls are continuously improving its defense, standing at No. 6 in the conference in field goal percentage defense (.383) FAU has held opponents to less than 60 points five times this season

### **Double Trouble**

- Sofia Galeron and Janeta Rozentale lead the team with four doubledoubles Galeron and Rozentale are two of eight in C-USA with 4+ double-
- Amber Gaston and Janeta Rozentale tallied double-doubles in the Gaston has logged three double-doubles each this season Rozentale now has eight career double-doubles

## Staff Updates

- Tatt Updates Jennifer Sullivan became the sixth head coach in FAU women's basketball history. She is a 16-year assistant coach whose previous stops include Tennessee, Ohio State and Missouri State Jessica Jackson joins forces with Sullivan once again as the assistant coach/recruiting coordinator. Her last stop was at Tennessee as the director of recruiting operations One of Sullivan's former players at Missouri State in Kenzie Kostas joins the Owls in her first year at FAU after serving five years at Central Missouri Another familiar foe in the Missouri Velley Conference with the T

- Another familiar foe in the Missouri Valley Conference is **Matt Ruffing**, who had a 10-year stint at Evansville. He served five years as an assistant and the previous five as the head coach of the Aces **Arianne Stinson** is in her fifth season with the program and serves as
- the director of basketball operations

## Newcomers

- Simona Henshaw represents the Owls as the only true freshman on the roster. She is a two-time U16 National Champion and 2020 Great Britain U18 International Team member Kynadi Kuykendoll is coming off an NJCAA National Championship at Northwest Florida State. As an All-Panhandle Conference Second

## **Quick Facts**

Boca Raton, Fla.
Owls
Blue and Red
rena "The Burrow"
Conference USA
Dr. John Kelly
Brian White
FAUSports.com

## **Basketball History**

buskelbull history	
First year	
First year as Division I	
Seasons played	
All-time record	
Division I record	
C-USA Record (9 Seasons)	
Conference Titles	
C-USA Tournament	
NCAA Tournament Appearance	əs0-1
All-time home record	
Best season record	23-6 (1990-91)
Best D-I record	20-11 (2005-06)
Conference titles	
NCAA-T appearance	
NCAA-T record	0-1
WNIT record	
Conference affiliations	
C	
	2013-current

## **Coachina Staff**

oouoning oran	
Head coach	
Alma mater	Memphis, 2005
Seasons	first season
Assistant coach	Jessica Jackson
Alma mater	West Carolina, 2010
Seasons	first season
Assistant coach	Kenzie Kostas
Alma mater	Missouri State, 2016
Seasons	first season
Assistant coach	Matt Ruffing
Alma mater	Dayton, 2009
Seasons	first season
Director of basketball operation	ations Arianne Stinson
Seasons	fifth season
Athletic trainer	Dannie Burningham
S&C coach	
Academic advisor	Marqueshia Stallworth

## **C-USA Standings**

Ea	st C-03A Sh	anang	3
123456 <b>7</b>	Charlotte WKU Middle Tennessee Marshall Old Dominion FlU Florida Atlantic	9-6 14-6 14-4 11-6 14-4 10-7 <b>5-13</b>	5-0 7-2 6-2 6-2 4-2 2-4 <b>1-6</b>
<b>We</b> 123 45 67	est UAB UTEP Southern Miss North Texas Louisiana Tech Rice UTSA	12-6 12-6 11-7 8-8 10-8 6-8 4-15	5-2 4-4 3-4 2-4 2-5 1-5 1-7



# **GAME NOTES**

Team selection, she averaged 4.8 PPG and 4.2 assists per game, while shooting 45.7% from the field as a sophomore

## **Pro Owls**

- ro Owls Astou Gaye (2019-21) signed with Nantes Reze Basket in France last summer. She is currently averaging 8.4 PPG and 4.4 RPG Alumna Crystal Primm (2019-20) is in her second year playing pro in Spain, playing for Al-Qazeres. This season, she averages 10.7 PPG, 8.2 RPG and 2.2 APG Ali Gorrell (2013-16) enters her sixth year playing at the professional level. She signed for Helios in Switzerland. Last season with the Newcastle Eagles, Gorrell stuffed up the stat sheet, averaging 23.6 PPG, 7.5 RPG, 5.3 APG and 2.5 SPG in 20 games

- Yolanda... The Legend
  FAU Hall of Famer Yolanda Griffith (1992-93) was named to the Naismith Basketball Hall of Fame's Class of 2021, becoming one of 16 inductees
  Named an All-American and earned the title as the Division II Kodak Player of the Year
  Holds school records to this day in single-game rebounds (33), single-game points (46), single-game field goals (21), single-season rebounding average (16.0), single-season points (621) and single-season rebounds (352)
  Played 11 seasons in the WNBA, earning seven All-Star nods and league MVP with the Sacramento Monarchs in 1999

- A Star on the Ice and Court
  Brittany Bowe (2006-10), also an FAU Hall of Famer, qualified for three events and will compete in two, at the 2022 Winter Olympic Games
  Bowe will be competing in the 1,000 and 1,500-meter speedskating events. She originally qualified for the 500 meters, but gave up her spot to teammate and friend Erin Jackson, a story that made national headlines
  This marks Bowe's third Olympics
  At FAU, she started in 88 career games and was a Sun Belt All-Conference Team selection. During her senior season, she logged 12.2 PPG, 4.1 RPG and 4.7 APG

- Owls Represented Across the World

   • The Owls have five international players on the team with four countries represented (Latvia, Russia, Spain and United Kingdom)

   • Five Owls had the chance to play with for their home country at the 2019 European
- Championship Nikola Ozola and Rozentale (Latvia), Sofia Galeron (Spain) and Rita Pleskevich (Russia)
- Ozola and Rozentale (adva), sola Galeron (spain) and kild reskevich (kossid) played in their respective age groups
   Ozola and Rozentale led Latvia to a 10th place finish with Ozola averaging 7.3 points and 3.5 rebounds per game through seven games and Rozentale putting up six points and 7.6 boards per game in 2019
   Pleskevich is a 2017 FIBA U19 World Cup gold medalist after beating the U.S. 86-82 in the championship game

## 2020-21 Year in Review

- 2U2U-21 Tear In KeVIEW
  The Owls finished the season with an 11-11 record (8-8 in Conference USA) play
  FAU's eight conference wins marked the most for the team since joining the league in 2013. The Owls also won their first C-USA Tournament game with a 72-66 win over UAB in the opening round of the tournament
  The Owls earned the third seed out of the east in the C-USA Tournament, finishing with the sixth best record in the league
  Janeta Rozentale is the leading returner from last year, having averaged 9.9 PPG and 7.9 RPG with four double-doubles

## Last time it happened...

Scored 25+ points	25, Amber Gaston at North Florida 11/21/21
Scored 30+ points	
Scored 40+ points	
Made 10+ field goals	
Made 20+ field goals	
Attempted 20+ field goals	
Made 10+ threes	11, Kat Wright at Charlotte 1/30/16
Made 10+ free throws	
Made 15+ free throws	
Had 15+ rebounds 16	5, Janeta Rozentale vs. Florida Memorial 12/7/21
Had 10+ assists	
Had consecutive double-doubles3, Sof	a Galeron, vs. Alabama A&M, Marshall & Middle
Tennessee	(12/20/21-1/13/22)

Team

<u>Team</u>	
Scored 90+ points	104 vs. Florida Memorial 12/18/20
Scored 95+ points	104 vs. Florida Memorial 12/18/20
Scored 100+ points	104 vs. Florida Memorial 12/18/20
Made 35+ field goals	40 vs. Florida Memorial 12/18/20
Made 15+ three pointers	
Made 30+ free throws	32 vs. Florida Memorial 11/16/13
Made 25+ free throws	
Made 20+ free throws	
Had 50+ rebounds	60 vs. Florida Memorial 12/7/21
Had 20+ assists	
Had 15+ steals	17 vs. Florida Memorial 12/18/20
Had 20+ steals	33 vs. Florida Memorial 11/11/13
Had 30+ steals	33 vs. Florida Memorial 11/16/13
Two players with a double-double in a game	vs. Florida Memorial 12/7/21
Three players with a double-double in a game	vs. North Texas 1/11/20
Two players with 20-or-more points	at North Florida 11/21/21
Three players with 20-or-more points	at UTSA 1/25/18
Four players scoring in double figures	vs. Florida Memorial 12/7/21
-	

	Stat Rank	ings	
Team Category	Number	C-USA Rank	Nat'l Rank
Scoring offense	61.9 ppg	13th	-
Scoring defense	64.4 ppg	9th	-
Scoring margin	-2.44	13th	-
Free throw %	.751	2nd	-
Free throw attempts Free throws made	334 251	8th 4th	- 47th
Field goal %	.388	12th	-
Field goal % defense	.383	6th	-
3-pt. FG %	.290	11th	-
3-pt. FG % defense	.286	9th	-
3-pt. FG made	100	7th	-
3-pt. FG made/gm	5.56 345	9th	-
3-pt FG attempts Total Rebounds	682	6th 6th	-
Rebounding offense (avg.)	37.9	8th	-
Rebounding defense (avg.)	37.0	9th	-
Rebounding margin	0.89	10th	-
Blocked shots	40	12th	-
Blocked shots/gm	2.22	13th	-
Assists	219 12.17	5th 8th	-
Assists/gm Steals	12.17	12th	-
Steals/gm	5.89	13th	_
Fewest turnovers	307	11th	-
Turnovers/gm	17.06	9th	-
Turnover margin	-4.06	13th	-
Turnovers forced/gm	13.0	14th	-
Assist/Turnover ratio Offensive rebounds/gm	0.71 10.94	10th 14th	-
Defensive rebounds/gm	26.94	4th	-
Defensive rebound %	.674	10th	-
Offensive rebound %	.314	12th	-
Fewest fouls	282	5th	-
Individual			
Category Janeta Rozentale	Number	C-USA Rank	Naf'i Rank
FT%	.817	3rd	-
Rebounds/gm	8.25	4th	-
Def. Rebounds/gm	5.44	6th	-
Off. Rebounds/gm	2.81	8th	-
Blocks/gm	0.81	14th	-
Amber Gaston			
Blocks/gm	1.07	11th	-
Off. Rebounds/gm	2.50	T-15th	-
Rebounds/gm	6.43	16th	-
Points/gm	12.57	18th	-
Sofia Galeron			
Def. Rebounds/gm	5.61	4th	-
Rebounds/gm	7.61	7th	-
3PT FG/gm	1.61	12th	-
Kynadi Kuykendoll			
Assist/TO Ratio	1.34	7th	-
Assists/gm	3.06	13th	-
Rita Pleskevich			
Minutes/gm	32.59	12th	-
-			
<b>Alexa Zaph</b> FT%	.783	6th	
F1/0	./03	0111	-

## 2021-22 C-USA Preseason



# FAU OWLS ROSTER

## Numerical

No.	Name	Pos.	HT.	Cl.	Hometown/Prev. School
00	Marta Garcia	F	6-3	So.	Sevilla, Spain/Arizona
1	Rita Pleskevich	G	5-8	R-Sr.	Moscow, Russia/Washington
3	Simona Henshaw	G	5-9	Fr.	London, UK/City of London Academy Southwark
4	Bre Beck	G	5-8	Sr.	Chicago, Ill./Wabash Valley
5	Nikola Ozola	G	5-7	Jr.	Jurmala, Latvia/Pumpuru
12	Allie Tylka	G	6-0	Jr.	Wauconda, III./Wauconda
15	Sofia Galeron	F	6-2	R-Sr.	Burgos, Spain/Boise State
23	Kynadi Kuykendoll	G	5-7	Jr.	Memphis, Tenn./Northwest Florida State
30	Janeta Rozentale	F	6-0	R-Jr.	Dobeles, Latvia/USF
32	Amber Gaston	F	6-2	Sr.	Vicksburg, Miss./Warren Central
34	Alexa Zaph	G	5-8	Jr.	Jupiter, Fla./Oxbridge Academy

## Alphabetical

No.	Name	Pos.	HT.	Cl.	Hometown / Prev. School
4	Bre Beck	G	5-8	Sr.	Chicago, Ill./Wabash Valley
15	Sofia Galeron	F	6-2	R-Sr.	Burgos, Spain/Boise State
00	Marta Garcia	F	6-3	So.	Sevilla, Spain/Arizona
32	Amber Gaston	F	6-2	Sr.	Vicksburg, Miss./Warren Central
3	Simona Henshaw	G	5-9	Fr.	London, UK/City of London Academy
					Southwark
23	Kynadi Kuykendoll	G	5-7	Jr.	Memphis, Tenn./Northwest Florida State
5	Nikola Ozóla	G	5-7	Jr.	Jurmala, Latvia/Pumpuru
1	Rita Pleskevich	G	5-8	R-Sr.	Moscow, Russia/Washington
30	Janeta Rozentale	F	6-0	R-Jr.	Dobeles, Latvia/USF
12	Allie Tylka	G	6-0	Jr.	Wauconda, Ill./Wauconda
34	Alexa Zaph	G	5-8	Ĵr.	Jupiter, Fla./Oxbridge Academy
		-		<b>J</b>	

Staff

Head Coach: Jennifer Sullivan (first season; Memphis '05) Assistant Coach/Recruiting Coordinator: Jessica Jackson (first season; Western Carolina '10) Assistant Coach: Kenzie Kostas (first season; Missouri State '16) Assistant Coach: Matt Ruffing (first season; Dayton '07) Director of Basketball Operations: Arianne Stinson (fifth season)

## **Pronunciation Guide**

Name	First	Last
Sofia Galeron		Gal-er-OWN
Amber Gaston		Gas-ton
Astou Gaye	Uh-STEW	Gay
Kynadi Kúykendoll	Ken-UGH-dee	Kurk-en-doll
Nikola Ozola	Nik-O-la	Oh-ZO-la
Rita Pleskevich	Ree-TUH	Ples-KUH-vich
Janeta Rozentale	YUH-net-UH	ROE-zen-tall-ae
Állie Tylka		Til-kuh

## **Nicknames**

Simona Henshaw Nikola Ozola Sofia Galeron Kynadi Kuykendoll Janeta Rozentale Alexa Zaph Coach Sullivan

Niko Sof Κ Netta Lex Sully

Sim

## By Class...

Freshmen (1) Simona Henshav

Sophomores (1) Marta Garcia

Juniors (5) Kynadi Kuykendoll Nikola Ozola Janeta Rozentale Allie Tylka Alexa Zaph

Seniors (4) Bre Beck Sofia Galeron Amber Gaston Rita Pleskevich

## By Geographic Location...

Illinois (2) Bre Bec Allie Tylka

Florida (1) Alexa Zaph

Mississippi (1) Amber Gaston

Tennessee (1) Kynadi Kuykendoll

# International Latvia (2)

Nikola Ozola Janeta Rozentale

**Spain (2)** Marta Garcia Sofia Galeron

Russia (1) Rita Pleskevich

United Kingdom (1) Simona Henshaw

## By Position...

Guards (7) Bre Beck Simona Henshaw Kynadi Kuykendoll Nikola Ozola **Rita Pleskevich** Allie Tylka Alexa Zaph

Forwards (4) Sofia Galeron Amber Gaston Marta Garcia Janeta Rozentale



# **OVERALL STATS**

# 

## 2021-22 Fla. Atlantic Women's Basketball **Combined Team Statistics** All games

Page 1/1 as of Jan 28, 2022

Game Records			_ Score by Periods									
Record	Overall	Home	Away	Neutral	Team	1st	2nd	3rd	4th	ОТ	тот	
ALL GAMES	5-13	4-7	1-6	0-0	Fla. Atlantic	287	227	281	307	13	1115	
CONFERENCE	1-6	1-3	0-3	0-0	Fid. Atlantic	-		-		13	1115	
NON-CONFERENCE	4-7	3-4	1-3	0-0	Opponents	256	281	285	305	32	1159	

	Disver		Total			3-Point F-Throw			Rebounds													
NO.	Player	GP-GS	MIN	AVG	FG-FGA	FG%	3FG-3FGA	3FG%	FT-FTA	FT%	OFF	DEF	тот	AVG	PF	DQ	Α	то	BLK	STL	PTS	AVG
32	GASTON, Amber	14-13	366:31	26.2	64-122	.525	2-12	.167	46-65	.708	35	55	90	6.4	36	0	9	27	15	15	176	12.6
30	ROZENTALE, Janeta	16-15	454:29	28.4	61-141	.433	8-35	.229	58-71	.817	45	87	132	8.3	53	2	24	43	13	23	188	11.8
1	PLESKEVICH, Rita	18-18	586:35	32.6	78-192	.406	20-64	.313	22-24	.917	17	49	66	3.7	24	1	35	35	0	14	198	11.0
34	ZAPH, Alexa	16-16	482:49	30.2	49-171	.287	19-73	.260	54-69	.783	5	53	58	3.6	43	0	23	54	1	10	171	10.7
15	GALERON, Sofia	18-9	524:21	29.1	52-136	.382	29-83	.349	10-14	.714	36	101	137	7.6	34	0	32	22	8	14	143	7.9
11	GAUTHIER, Juliette	2-0	31:16	15.6	3-11	.273	2-4	.500	7-7	1.000	1	3	4	2.0	4	0	2	2	0	0	15	7.5
33	CARTER, Kimia	12-2	146:57	12.2	21-48	.438	5-11	.455	23-30	.767	1	7	8	0.7	16	0	4	15	0	2	70	5.8
23	KUYKENDOLL, Kynadi	18-15	535:21	29.7	25-76	.329	4-20	.200	14-22	.636	5	34	39	2.2	48	1	55	41	1	13	68	3.8
12	TYLKA, Allie	6-0	59:58	10.0	6-26	.231	1-15	.067	4-6	.667	2	2	4	0.7	5	0	0	9	0	2	17	2.8
5	OZOLA, Nikola	14-0	173:43	12.4	11-26	.423	6-18	.333	3-4	.750	0	4	4	0.3	6	0	11	11	0	3	31	2.2
3	HENSHAW, Simona	15-2	147:09	9.8	6-19	.316	3-7	.429	7-12	.583	5	15	20	1.3	9	0	4	14	2	6	22	1.5
4	BECK, Bre	15-0	140:52	9.4	6-17	.353	1-3	.333	3-10	.300	2	12	14	0.9	4	0	20	17	0	4	16	1.1
Теа	am										43	63	106					17				
Tot	tal	18	3650		382-985	.388	100-345	.290	251-334	.751	197	485	682	37.9	282	4	219	307	40	106	1115	61.9
Op	ponents	18	3650		428-1118	.383	102-357	.286	201-271	.742	235	431	666	37.0	314	5	213	234	54	145	1159	64.4

Team	Statistics
------	------------

Team Statistics			Team Results	•			
	FAU	OPP	Date	Opponent		Score	Att
Scoring	1115	1159	11/10/2021	Palm Beach Atl.	W	88-41	188
Points per game	61.9	64.4	11/14/2021	Bethune-Cookman	W	85-65	536
Scoring margin	-2.4	-	11/18/2021	at Miami (FL)	L	46-56	1087
Field goals-att	382-985	428-1118	11/21/2021	at North Florida	Lot	79-85	215
Field goal pct	.388	.383	11/26/2021	Tulsa	L	68-70	417
3 point fg-att	100-345	102-357	11/27/2021	Davidson	L	58-61	372
3-point FG pct	.290	.286	12/02/2021	at Kennesaw St.	W	63-45	527
3-pt FG made per game	5.6	5.7	12/05/2021	at Boise St.	L	64-76	505
Free throws-att	251-334	201-271	12/07/2021	Fla. Memorial	W	71-63	379
Free throw pct	.751	.742	12/19/2021	Richmond	L	63-81	407
F-Throws made per game	13.9	11.2	12/20/2021	Alabama A&M	L	63-65	386
Rebounds	682	666	01/08/2022	Marshall	L	51-66	351
Rebounds per game	37.9	37.0	01/13/2022	Middle Tenn.	L	56-60	372
Rebounding margin	+0.9	-	01/15/2022	UAB	L	65-82	396
Assists	219	213	01/17/2022	at Old Dominion	L	48-61	1477
Assists per game	12.2	11.8	01/20/2022	at Western Ky.	L	49-73	709
Turnovers	307	234	01/22/2022	at Marshall	Lot	44-57	651
Turnovers per game	17.1	13.0	01/27/2022	UTEP	W	54-52	405
Turnover margin	-4.1	-					
Assist/turnover ratio	0.7	0.9					
Steals	106	145					
Steals per game	5.9	8.1					
Blocks	40	54					
Blocks per game	2.2	3.0					
Winning streak	1	-					
Home win streak	1	-					
Attendance	4209	5171					
Home games-Avg/Game	11-383	7-739					
=							

0-0



Neutral site-Avg/Game



# **CONFERENCE USA STATS**

## 2021-22 Fla. Atlantic Women's Basketball Combined Team Statistics In Conference games

Page 1/1 as of Jan 28, 2022

Game Records					Score by Periods						
Record	Overall	Home	Away	Neutral	Team	1st	2nd	3rd	4th	от	тот
ALL GAMES	1-6	1-3	0-3	0-0		105	75	88	90	0	367
CONFERENCE	1-6	1-3	0-3	0-0	Fia. Atlantic		-		55	0	
NON-CONFERENCE	0-0	0-0	0-0	0-0	Opponents	93	105	107	133	13	451

					Tota		3-Poi	nt	F-Thr	row		Reb	ounds	5								
No.	Player	GP-GS	MIN	AVG	FG-FGA	FG%	3FG-3FGA	3FG%	FT-FTA	FT%	OFF	DEF	тот	AVG	PF	DQ	Α	то	BLK	STL	PTS	AVG
30	ROZENTALE, Janeta	7-6	211:02	30.1	27-63	.429	6-19	.316	18-22	.818	16	33	49	7.0	29	2	11	23	6	15	78	11.1
1	PLESKEVICH, Rita	7-7	235:04	33.6	28-70	.400	6-22	.273	12-13	.923	8	22	30	4.3	11	1	8	14	0	4	74	10.6
15	GALERON, Sofia	7-7	230:30	32.9	23-63	.365	17-45	.378	4-4	1.000	15	44	59	8.4	20	0	13	8	3	5	67	9.6
34	ZAPH, Alexa	7-7	212:26	30.3	18-69	.261	4-34	.118	20-28	.714	3	22	25	3.6	18	0	10	22	0	4	60	8.6
32	GASTON, Amber	3-2	69:50	23.3	5-17	.294	1-5	.200	10-13	.769	4	13	17	5.7	6	0	2	9	0	2	21	7.0
23	KUYKENDOLL, Kynadi	7-6	231:18	33.0	13-40	.325	1-10	.100	3-4	.750	2	10	12	1.7	17	1	20	20	0	7	30	4.3
12	TYLKA, Allie	6-0	59:58	10.0	6-26	.231	1-15	.067	4-6	.667	2	2	4	0.7	5	0	0	9	0	2	17	2.8
3	HENSHAW, Simona	5-0	43:19	8.7	2-4	.500	1-2	.500	3-4	.750	3	2	5	1.0	1	0	1	4	1	2	8	1.6
33	CARTER, Kimia	2-0	21:16	10.6	1-3	.333	1-2	.500	0-0	.000	0	3	3	1.5	3	0	1	6	0	0	3	1.5
5	OZOLA, Nikola	7-0	85:05	12.2	3-13	.231	0-9	.000	3-4	.750	0	2	2	0.3	2	0	4	6	0	2	9	1.3
4	BECK, Bre	5-0	25:11	5.0	0-2	.000	0-0	.000	0-0	.000	1	0	1	0.2	1	0	1	1	0	0	0	0.0
Теа	im										16	25	41					8				
Tot	tal	7	1425		126-370	.341	38-163	.233	77-98	.786	70	178	248	35.4	113	4	71	130	10	43	367	52.4
Op	ponents	7	1425		164-422	.389	37-135	.274	86-120	.717	98	177	275	39.3	100	2	92	89	18	56	451	64.4

	FAU	OPF
Scoring	367	451
Points per game	52.4	64.4
Scoring margin	-12.0	-
Field goals-att	126-370	164-422
Field goal pct	.341	.389
3 point fg-att	38-163	37-135
3-point FG pct	.233	.274
3-pt FG made per game	5.4	5.3
Free throws-att	77-98	86-120
Free throw pct	.786	.717
F-Throws made per game	11.0	12.3
Rebounds	248	275
Rebounds per game	35.4	39.3
Rebounding margin	-3.9	-
Assists	71	92
Assists per game	10.1	13.1
Turnovers	130	89
Turnovers per game	18.6	12.7
Turnover margin	-5.9	-
Assist/turnover ratio	0.5	1.0
Steals	43	56
Steals per game	6.1	8.0
Blocks	10	18
Blocks per game	1.4	2.6
Winning streak	1	-
Home win streak	1	-
Attendance	1524	2837
Home games-Avg/Game	4-381	3-946
Neutral site-Avg/Game	-	0-0

Team Results				
Date	Opponent		Score	Att.
01/08/2022	Marshall	L	51-66	351
01/13/2022	Middle Tenn.	L	56-60	372
01/15/2022	UAB	L	65-82	396
01/17/2022	at Old Dominion	L	48-61	1477
01/20/2022	at Western Ky.	L	49-73	709
01/22/2022	at Marshall	Lot	44-57	651
01/27/2022	UTEP	W	54-52	405



# Head Coach Jennifer Sullivan First Season Memphis '05

Sixteen-year coaching veteran Jennifer Sullivan was named the head coach of the Florida Atlantic University women's basketball team, as announced by FAU Vice President and Director of Athletics Brian White on April 15, 2021. Sullivan is the sixth head coach to lead the Owls' women's basketball program.

Sullivan made her way to Boca Raton from the University of Tennessee, where she served as an assistant coach for two seasons under direction of Kellie Harper. In her two campaigns with the Lady Vols, Sullivan helped the squad compile a 38-18 record, including a trip to the 2021 NCAA Tournament.

Coming off the 2020-21 season, the Lady Vols finished third in the SEC with a 9-4 league mark, 17-8 overall. The Lady Vols led the SEC in field goal percentage defense (.363), while sitting second in rebounds per game (45.5) and rebounding margin (12.8) in the league. The team finished 13th in the final AP Top-25 poll.

In her first season with the Lady Vols, Sullivan helped UT build a foundation after returning just one starter from the 2018-19 squad. The Lady Vols tied for third in the SEC at 10-6 after being projected to finish seventh. The 2019-20 team ranked second nationally in blocks per game (6.9), third in defensive rebounds per game (31.2) and sixth in field goal percentage defense (33.8). Sullivan helped mentor its initial two players to SEC recognition, which included All-SEC First Team selection Rennia Davis (current WNBA player for the Minnesota Lynx) and SEC All-Freshman honoree Jordan Horston.

Prior to her time in Knoxville, Sullivan spent one season at Ohio State (2018-19). In her one year in Columbus, the Buckeyes went on to win 10 of their final 15 regular season games to finish fifth in the Big Ten with a 10-8 mark.

From 2013-18, Sullivan enjoyed a great deal of success on the court and on the recruiting trail at Missouri State University. In her first recruiting class, four all-state players led the Lady Bears to 79 wins and four postseason appearances, while scoring more than 3,100 points and grabbing more than 1,500 rebounds among them. During her time in Springfield, Missouri State put up a 93-69 record, while earning four postseason appearances, one in the NCAA Tournament and three in the WNIT.

Prior to her stint with the Lady Bears, Sullivan served as an associate head coach at Louisiana during the 2012-13 season. With the Ragin' Cajuns, Sullivan served as the team's recruiting coordinator and handled the guard development and scheduling.

Sullivan spent the three prior years with Arkansas State in her hometown of Jonesboro, Arkansas. She served as the recruiting coordinator and handled summer camps, academic monitoring and opponent scouting. Sullivan also acquired experience at McNeese State and Memphis, her alma matter. Sullivan's coaching career began in Memphis as an assistant coach at Rhodes College, where she helped lead the team to a 34-18 record over the course of two seasons.

A four-year letterwinner and three-year starter at Memphis, Sullivan played for the Tigers from 2001-05. She finished her Memphis career with 800 points, 310 rebounds and 99 steals, while being a key component of the 2004 Tiger squad that advanced to the second round of the WNIT. Sullivan graduated from Memphis in 2005 with a bachelor's degree in communications.

# Sully's File

## 2021-present

Head Coach, Florida Atlantic • Hired on April 15, 2021

## 2019-2021

Assistant Coach, Tennessee

- Team compiled a 38-18 record
- Helped lead the team to the NCAA Tournament
- Served on Kellie Harper's staff

## 2018-19:

Assistant Coach, Ohio State

• Served on Kevin McGuff's staff

## 2013-18:

Assistant Coach, Missouri State

- Played a significant role in the Lady Bears' recruiting efforts
- Program earned four postseason appearances
- A part of Kellie Harper's staff

## 2012-13:

Associate Head Coach, Louisiana

- Led the way in recruiting, while handling ball development and scheduling
- A member of Gary Brodhead's staff

## 2009-12:

Assistant Coach, Arkansas State

- Spearheaded the program's recruiting efforts
- Served on Brian Boyer's staff

## 2008-09:

- Assistant Coach, McNeese State
- Served on Brooks Donald-Williams' staff

## 2005-07:

Assistant Coach, Rhodes College • A part of Matt Dean's staff

Sully'	s Record Year-by-	Year
Year	School	Record
2021-22	Florida Atlantic	5-13
	Total:	5-13



Points Career: 21, vs. UTEP (1/27/22) Season: Same

<u>Rebounds</u> Career: 9, at Old Dominion (1/17/22) Season: Same

Assists Career: 5, vs. Alabama A&M (12/20/21) Season: Same

<u>Steals</u> Career: 4, at. Middle Tennessee (1/1/21) Season: 2, 3 times Last: vs. Middle Tennessee (1/13/22)

<u>Blocks</u> Career: 1, vs. Florida Memorial (12/18/20) Season: N/A

<u>FG Made</u>

Career: 7, 4 times Last: vs. UTEP (1/27/22) Season: 7, 3 times Last: vs. UTEP (1/27/22)

FG Attempts Career: 19, vs. UTEP (1/27/22) & at Middle Tennessee (1/2/21) Season: 19, vs. UTEP (1/27/22)

<u>3-Point FG Made</u> Career: 4, at WKU (2/6/21) & at Middle Tennessee (1/2/21) Season: 3, vs. Tulsa (11/26/21)

<u>3-Point FG Attempts</u> Career: 13, at Middle Tennessee (1/2/21) Season: 7, at Miami (11/18/21)

Free Throws Made Career: 5, vs. UTEP (1/27/22) Season: Same

<u>Free Throw Attempts</u> Career: 6, vs. UTEP (1/27/22) Season: Same

# **Rita Pleskevich** 5-8 • Redshirt Senior • Guard

Moscow, Russia • Washington

## 2021-22 Statistics

## #1 PLESKEVICH, Rita

				Tot	al	3-Point	ers	Free th	rows	F	Rebo	unds	5							
Opponent	Date	GS	MIN	FG-FGA	PCT	3FG-3FGA	PCT	FT-FTA	PCT	OFF	DEF	тот	AVG	PF	Α	то	BLK	STL	PTS	AVG
Palm Beach Atl.	11/10/2021	*	20:37	7-11	.636	1-4	.250	0-0	.000	0	0	0	0.0	2	1	2	0	1	15	15.0
Bethune-Cookman	11/14/2021	*	25:29	5-10	.500	2-2	1.000	2-2	1.000	1	4	5	2.5	0	0	2	0	1	14	14.5
at Miami (FL)	11/18/2021	*	35:16	5-13	.385	2-7	.286	0-0	.000	2	3	5	3.3	0	4	2	0	2	12	13.7
at North Florida	11/21/2021	*	34:35	6-14	.429	2-6	.333	0-0	.000	2	2	4	3.5	2	3	2	0	2	14	13.8
Tulsa	11/26/2021	*	32:12	6-11	.545	3-5	.600	0-0	.000	0	0	0	2.8	2	4	4	0	0	15	14.0
Davidson	11/27/2021	*	36:20	2-6	.333	0-2	.000	2-2	1.000	1	1	2	2.7	1	3	2	0	1	6	12.7
at Kennesaw St.	12/02/2021	*	31:18	3-10	.300	1-2	.500	0-0	.000	1	6	7	3.3	1	4	3	0	1	7	11.9
at Boise St.	12/05/2021	*	26:53	2-9	.222	1-3	.333	2-2	1.000	0	1	1	3.0	1	1	1	0	1	7	11.3
Fla. Memorial	12/07/2021	*	35:37	3-8	.375	1-2	.500	4-4	1.000	1	2	3	3.0	2	1	2	0	1	11	11.2
Richmond	12/19/2021	*	35:55	4-17	.235	0-6	.000	0-0	.000	1	3	4	3.1	2	1	1	0	0	8	10.9
Alabama A&M	12/20/2021	*	37:19	7-13	.538	1-3	.333	0-1	.000	0	5	5	3.3	0	5	0	0	0	15	11.3
Marshall	01/08/2022	*	22:26	4-4	1.000	1-1	1.000	0-0	.000	0	2	2	3.2	5	0	1	0	0	9	11.1
Middle Tenn.	01/13/2022	*	30:54	4-10	.400	0-2	.000	2-2	1.000	2	2	4	3.2	0	1	1	0	2	10	11.0
UAB	01/15/2022	*	34:07	3-9	.333	0-3	.000	3-3	1.000	1	1	2	3.1	1	1	0	0	0	9	10.9
at Old Dominion	01/17/2022	*	40:00	2-8	.250	1-2	.500	2-2	1.000	1	8	9	3.5	1	2	3	0	1	7	10.6
at Western Ky.	01/20/2022	*	27:01	2-6	.333	1-3	.333	0-0	.000	1	3	4	3.6	0	1	8	0	0	5	10.3
at Marshall	01/22/2022	*	41:33	6-14	.429	1-5	.200	0-0	.000	2	3	5	3.6	3	2	1	0	1	13	10.4
UTEP	01/27/2022	*	39:04	7-19	.368	2-6	.333	5-6	.833	1	3	4	3.7	1	1	0	0	0	21	11.0
Totals		18	586:35	78-192	.406	20-64	.313	22-24	.917	17	49	66	3.7	24	35	35	0	14	198	11.0

## **Player Averages**

Games Played	Minutes/ game	Points/ game	FG Pct	3FG Pct	FT Pct	Rebounds/ game	Assists/ game	Turnovers/ game	Assist/Turnover ratio	Steals/ game	Blocks/ game
18	32.6	11.0	40.6	31.3	91.7	3.7	1.9	1.9	1.0	0.8	0.0

## **Career Statistics**

				Field G	oals	3-Poir	nt	F-Thr	ows		Rebo	ounds							Sco	ring
SEASON	TEAM	GP-GS	MIN/AVG	FG-FGA	FG%	3FG-3FGA	3FG%	FT-FTA	FT%	OFF	DEF	тот	AVG	PF-FO	Α	то	BLK	STL	PTS	AVG
2019-20	UW	30-21	497/16.6	37-113	.327	11-50	.220	2-4	.500	9	36	45	1.5	24-0	33	49	0	11	87	2.9
2020-21	FAU	17-13	523/30.8	54-160	.338	23-83	.277	12-16	.750	23	42	65	3.8	29-0	34	44	1	12	143	8.4
2021-22	FAU	17-17	548/32.2	71-173	.410	18-58	.310	17-18	.944	16	46	62	3.6	23-1	34	35	0	14	177	10.4
TOTAL FO	R FAU	34-30	1070/31.5	125-333	.375	41-141	.291	29-34	.853	39	88	127	3.7	52-1	68	79	1	26	320	9.4
TOTA	AL.	64-51	1568/24.5	162-446	.363	52-191	.272	31-38	.816	48	124	172	2.7	76-1	101	128	1	37	407	6.4



Points Career: 8, at WKU (1/20/22) Season: Same

<u>Rebounds</u> Career: 4, vs. Florida Memorial (12/7/21) Season: Same

<u>Assists</u> Career: 1, 4 times Last: at WKU (1/20/22) Season: Same

<u>Steals</u> Career: 2, at WKU (1/20/22) Season: Same

<u>Blocks</u> Career: 1, at WKU (1/20/22) & vs. Palm Beach Atlantic (11/10/21) Season: Same

FG Made Career: 2, at WKU (1/20/22) Season: Same

<u>FG Attempts</u> Career: 3, 4 times Last: at WKU (1/20/22) Season: Same

<u>3-Point FG Made</u> Career: 1, 3 times Last: at WKU (1/20/22) Season: Same

<u>3-Point FG Attempts</u> Career: 2, at WKU (1/20/22) & at Boise State (12/5/21) Season: Same

Free Throws Made Career: 3, at WKU (1/20/22) Season: Same

<u>Free Throw Attempts</u> Career: 4, at WKU (1/20/22) & vs. Florida Memorial (12/7/21) Season: Same

# Simona Henshaw

5-9 • Freshman • Guard

London, United Kingdom • City of London Academy Southwark

## 2021-22 Statistics

## #3 HENSHAW, Simona

				Tota	al	3-Point	ers	Free th	nrows	1	Rebo	unds	;							
Opponent	Date	GS	MIN	FG-FGA	РСТ	3FG-3FGA	РСТ	FT-FTA	РСТ	OFF	DEF	тот	AVG	PF	Α	то	BLK	STL	PTS	AVG
Palm Beach Atl.	11/10/2021		13:25	0-2	.000	0-0	.000	2-2	1.000	0	3	3	3.0	3	0	2	1	1	2	2.0
Bethune-Cookman	11/14/2021		09:30	1-2	.500	1-1	1.000	1-2	.500	0	2	2	2.5	0	0	0	0	1	4	3.0
at Miami (FL)	11/18/2021		10:38	0-0	.000	0-0	.000	0-0	.000	0	0	0	1.7	1	0	1	0	0	0	2.0
at North Florida	11/21/2021		03:38	0-0	.000	0-0	.000	0-0	.000	0	0	0	1.3	0	0	0	0	0	0	1.5
Tulsa	11/26/2021		03:02	0-0	.000	0-0	.000	0-0	.000	0	2	2	1.4	0	0	0	0	0	0	1.2
Davidson	11/27/2021		04:58	0-0	.000	0-0	.000	0-0	.000	0	0	0	1.2	0	0	1	0	0	0	1.0
at Boise St.	12/05/2021		04:08	1-2	.500	1-2	.500	0-0	.000	0	0	0	1.0	0	0	0	0	0	3	1.3
Fla. Memorial	12/07/2021		14:15	0-3	.000	0-1	.000	1-4	.250	1	3	4	1.4	0	1	3	0	0	1	1.3
Richmond	12/19/2021	*	22:10	1-3	.333	0-1	.000	0-0	.000	0	3	3	1.6	2	1	1	0	1	2	1.3
Alabama A&M	12/20/2021	*	18:05	1-3	.333	0-0	.000	0-0	.000	1	0	1	1.5	2	1	2	0	1	2	1.4
Marshall	01/08/2022		01:13	0-0	.000	0-0	.000	0-0	.000	0	0	0	1.4	0	0	0	0	0	0	1.3
UAB	01/15/2022		02:02	0-0	.000	0-0	.000	0-0	.000	1	0	1	1.3	0	0	0	0	0	0	1.2
at Old Dominion	01/17/2022		04:51	0-0	.000	0-0	.000	0-0	.000	0	0	0	1.2	0	0	0	0	0	0	1.1
at Western Ky.	01/20/2022		23:44	2-3	.667	1-2	.500	3-4	.750	2	1	3	1.4	0	1	3	1	2	8	1.6
at Marshall	01/22/2022		11:29	0-1	.000	0-0	.000	0-0	.000	0	1	1	1.3	1	0	1	0	0	0	1.5
Totals		2	147:09	6-19	.316	3-7	.429	7-12	.583	5	15	20	1.3	9	4	14	2	6	22	1.5

### **Player Averages**

Games Played	Minutes/ game	Points/ game	FG Pct	3FG Pct	FT Pct	Rebounds/ game	Assists/ game	Turnovers/ game	Assist/Turnover ratio	Steals/ game	Blocks/ game
15	9.8	1.5	31.6	42.9	58.3	1.3	0.3	0.9	0.3	0.4	0.1

## **Career Statistics**

	SON TEAM GP-GS MIN/AVG FG-FGA					3-Poir	nt	F-Thr	ows	I	Rebo	und	5						Sco	ring
SEASON	TEAM	GP-GS	MIN/AVG	FG-FGA	FG%	3FG-3FGA	3FG%	FT-FTA	FT%	OFF	DEF	тот	AVG	PF-FO	Α	то	BLK	STL	PTS	AVG
2021-22	FAU	15-2	147/9.8	6-19	.316	3-7	.429	7-12	.583	5	15	20	1.3	9-0	4	14	2	6	22	1.5
TOTA	۱L	15-2	147/9.8	6-19	.316	3-7	.429	7-12	.583	5	15	20	1.3	9-0	4	14	2	6	22	1.5



Points Career: 14, vs. Southern Miss (2/27/21) Season: 7, vs. Richmond (12/19/21)

Rebounds Career: 5, vs. Southern Miss (2/27/21)

Season: 4, vs. Palm Beach Atlantic (11/10/21)

<u>Assists</u> Career: 8, vs. Palm Beach Atlantic (11/10/21) Season: Same

Steals

Career: 2, 3 times Last: vs. Palm Beach Atlantic (11/10/21) Season: 2, vs. Palm Beach Atlantic (11/10/21)

<u>Blocks</u> Career: 1, vs. Southern Miss (2/27/21) Season: N/A

FG Made Career: 5, vs. Southern Miss (2/27/21) Season: 3, vs. Alabama A&M (12/20/21)

<u>FG Attempts</u> Career: 7, vs. Southern Miss (2/27/21) Season: 5, vs. Richmond (12/19/21)

<u>3-Point FG Made</u> Career: 2, vs. Southern Miss (2/27/21) Season: 1, vs. Richmond (12/19/21)

<u>3-Point FG Attempts</u> Career: 4, vs. Southern Miss (2/27/21) Season: 1, 3 times Last: vs. Alabama A&M (12/20/21)

Free Throws Made Career: 5, vs. North Florida (11/30/20) Season: 2, vs. Richmond (12/19/21) & Palm Beach Atlantic (11/10/21)

<u>Free Throw Attempts</u> Career: 7, vs. North Florida (11/30/20) Season: 4, vs. Richmond (12/19/21)

# **Bre Beck** 5-8 • Senior • Guard Chicago, Ill. • Wabash Valley



## 2021-22 Statistics

## #4 BECK, Bre

				Tot	al	3-Point	ers	Free th	rows		Rebo	unds	5							
Opponent	Date	GS	MIN	FG-FGA	PCT	3FG-3FGA	PCT	FT-FTA	PCT	OFF	DEF	тот	AVG	PF	Α	то	BLK	STL	PTS	AVG
Palm Beach Atl.	11/10/2021		21:47	1-1	1.000	0-0	.000	0-2	.000	0	4	4	4.0	1	8	3	0	2	2	2.0
Bethune-Cookman	11/14/2021		11:44	0-1	.000	0-0	.000	0-2	.000	0	1	1	2.5	0	1	3	0	0	0	1.0
at Miami (FL)	11/18/2021		08:39	0-0	.000	0-0	.000	1-2	.500	0	1	1	2.0	0	0	1	0	0	1	1.0
at North Florida	11/21/2021		04:32	0-1	.000	0-1	.000	0-0	.000	0	0	0	1.5	0	1	1	0	0	0	0.8
Davidson	11/27/2021		03:28	0-0	.000	0-0	.000	0-0	.000	0	0	0	1.2	1	1	1	0	1	0	0.6
at Kennesaw St.	12/02/2021		04:45	0-0	.000	0-0	.000	0-0	.000	0	0	0	1.0	0	1	0	0	0	0	0.5
at Boise St.	12/05/2021		08:39	0-3	.000	0-0	.000	0-0	.000	0	1	1	1.0	0	0	2	0	1	0	0.4
Fla. Memorial	12/07/2021		03:08	0-0	.000	0-0	.000	0-0	.000	0	1	1	1.0	0	0	1	0	0	0	0.4
Richmond	12/19/2021		23:54	2-5	.400	1-1	1.000	2-4	.500	1	2	3	1.2	0	3	1	0	0	7	1.1
Alabama A&M	12/20/2021		25:05	3-4	.750	0-1	.000	0-0	.000	0	2	2	1.3	1	4	3	0	0	6	1.6
Marshall	01/08/2022		02:56	0-1	.000	0-0	.000	0-0	.000	0	0	0	1.2	1	1	0	0	0	0	1.5
UAB	01/15/2022		05:46	0-1	.000	0-0	.000	0-0	.000	1	0	1	1.2	0	0	0	0	0	0	1.3
at Old Dominion	01/17/2022		04:23	0-0	.000	0-0	.000	0-0	.000	0	0	0	1.1	0	0	1	0	0	0	1.2
at Western Ky.	01/20/2022		09:02	0-0	.000	0-0	.000	0-0	.000	0	0	0	1.0	0	0	0	0	0	0	1.1
UTEP	01/27/2022		03:04	0-0	.000	0-0	.000	0-0	.000	0	0	0	0.9	0	0	0	0	0	0	1.1
Totals		0	140:52	6-17	.353	1-3	.333	3-10	.300	2	12	14	0.9	4	20	17	0	4	16	1.1

## **Player Averages**

Games Played	Minutes/ game	Points/ game	FG Pct	3FG Pct	<b>FT Pct</b> 30.0	Rebounds/ game	Assists/ game	Turnovers/ game	Assist/Turnover ratio	Steals/ game	Blocks/ game
15	9.4	1.1	35.3	33.3	30.0	0.9	1.3	1.1	1.2	0.3	0.0

## **Career Statistics**

				Field G	oals	3-Poir	nt	F-Thr	ows		Rebo	unds	5						Sco	ring
SEASON	TEAM	GP-GS	MIN/AVG	FG-FGA	FG%	3FG-3FGA	3FG%	FT-FTA	FT%	OFF	DEF	тот	AVG	PF-FO	Α	то	BLK	STL	PTS	AVG
2020-21	FAU	13-0	184/14.2	13-30	.433	2-10	.200	20-31	.645	4	22	26	2.0	25-1	20	20	1	7	48	3.7
2021-22	FAU	14-0	138/9.8	6-17	.353	1-3	.333	3-10	.300	2	12	14	1.0	4-0	20	17	0	4	16	1.1
TOTA	AL.	27-0	322/11.9	19-47	.404	3-13	.231	23-41	.561	6	34	40	1.5	29-1	40	37	1	11	64	2.4



Points Career: 14, at Southern Miss (3/5/20) Season: 6, 3 times Last: at WKU (1/20/22)

<u>Rebounds</u> Career: 5, at FIU (1/16/21) Season: 1, 4 times Last: at WKU (1/20/22)

<u>Assists</u> Career: 7, at Western Michigan (11/24/19) Season: 3, vs. Tulsa (11/26/21)

<u>Steals</u> Career: 3, vs. Southern Miss (2/13/20) & vs. Rice (1/9/20) Season: 1, 3 times Last: at WKU (1/20/22)

<u>Blocks</u> Career: 1, at Middle Tennessee (1/16/20) Season: N/A

<u>FG Made</u> Career: 5, at Southern Miss (3/5/20) Season: 3, at WKU (1/20/22)

<u>FG Attempts</u> Career: 9, at Southern Miss (3/5/20) Season: 6, at WKU (1/20/22)

<u>3-Point FG Made</u> Career: 3, at Southern Miss (3/5/20) Season: 2, vs. Davidson (11/27/21) & vs. Palm Beach Atlantic (11/10/21)

<u>3-Point FG Attempts</u> Career: 6, at Southern Miss (3/5/20) Season: 3, at WKU (1/20/22) & at Kennesaw State (12/2/21)

Free Throws Made Career: 5, at UTEP (1/4/20) Season: 3, vs. UTEP (1/27/22)

<u>Free Throw Attempts</u> Career: 6, vs. Old Dominion (1/9/21) Season: 4, vs. UTEP (1/27/22)

# Nikola Ozola 5-7 • Junior • Guard

Jurmala, Latvia • Pumpuru

## 2021-22 Statistics

## #5 OZOLA, Nikola

				Tot	al	3-Point	ers	Free th	rows		Rebo	unds	5							
Opponent	Date	GS	MIN	FG-FGA	РСТ	3FG-3FGA	PCT	FT-FTA	PCT	OFF	DEF	тот	AVG	PF	Α	то	BLK	STL	PTS	AVG
Palm Beach Atl.	11/10/2021		12:47	2-3	.667	2-2	1.000	0-0	.000	0	1	1	1.0	2	0	1	0	1	6	6.0
Bethune-Cookman	11/14/2021		10:00	0-0	.000	0-0	.000	0-0	.000	0	0	0	0.5	0	1	0	0	0	0	3.0
at Miami (FL)	11/18/2021		08:22	1-1	1.000	0-0	.000	0-0	.000	0	0	0	0.3	1	0	1	0	0	2	2.7
at North Florida	11/21/2021		12:34	1-2	.500	1-1	1.000	0-0	.000	0	1	1	0.5	0	1	1	0	0	3	2.8
Tulsa	11/26/2021		16:36	0-1	.000	0-1	.000	0-0	.000	0	0	0	0.4	0	3	0	0	0	0	2.2
Davidson	11/27/2021		12:13	2-2	1.000	2-2	1.000	0-0	.000	0	0	0	0.3	1	0	0	0	0	6	2.8
at Kennesaw St.	12/02/2021		16:06	2-4	.500	1-3	.333	0-0	.000	0	0	0	0.3	0	2	2	0	0	5	3.1
Marshall	01/08/2022		18:07	0-2	.000	0-2	.000	0-0	.000	0	1	1	0.4	1	2	1	0	1	0	2.8
Middle Tenn.	01/13/2022		09:37	0-0	.000	0-0	.000	0-0	.000	0	0	0	0.3	0	0	0	0	0	0	2.4
UAB	01/15/2022		13:09	0-2	.000	0-2	.000	0-0	.000	0	0	0	0.3	0	0	1	0	0	0	2.2
at Old Dominion	01/17/2022		06:54	0-2	.000	0-1	.000	0-0	.000	0	0	0	0.3	0	0	0	0	0	0	2.0
at Western Ky.	01/20/2022		21:49	3-6	.500	0-3	.000	0-0	.000	0	1	1	0.3	1	1	2	0	1	6	2.3
at Marshall	01/22/2022		02:21	0-0	.000	0-0	.000	0-0	.000	0	0	0	0.3	0	0	1	0	0	0	2.2
UTEP	01/27/2022		13:08	0-1	.000	0-1	.000	3-4	.750	0	0	0	0.3	0	1	1	0	0	3	2.2
Totals		0	173:43	11-26	.423	6-18	.333	3-4	.750	0	4	4	0.3	6	11	11	0	3	31	2.2

## **Player Averages**

Games Played	Minutes/ game	Points/ game	FG Pct	3FG Pct	FT Pct	Rebounds/ game	Assists/ game	Turnovers/ game	Assist/Turnover ratio	Steals/ game	Blocks/ game
14	12.4	2.2	42.3	33.3	75.0	0.3	0.8	0.8	1.0	0.2	0.0

## **Career Statistics**

				Field G	oals	3-Poir	nt	F-Thr	ows		Rebo	und	5						Sco	ring
SEASON	TEAM	GP-GS	MIN/AVG	FG-FGA	FG%	3FG-3FGA	3FG%	FT-FTA	FT%	OFF	DEF	тот	AVG	PF-FO	Α	то	BLK	STL	PTS	AVG
2019-20	FAU	30-19	657/21.9	29-111	.261	17-69	.246	26-33	.788	6	22	28	0.9	65-1	50	75	1	18	101	3.4
2020-21	FAU	13-2	281/21.6	15-46	.326	6-30	.200	7-11	.636	11	18	29	2.2	21-0	29	18	0	5	43	3.3
2021-22	FAU	13-0	161/12.4	11-25	.440	6-17	.353	0-0	.000	0	4	4	0.3	6-0	10	10	0	3	28	2.2
тот	AL	56-21	1099/19.6	55-182	.302	29-116	.250	33-44	.750	17	44	61	1.1	92-1	89	103	1	26	172	3.1



## Allie Tylka 6-0 • Junior • Guard Wauconda, III. • Wauconda



## 2021-22 Statistics

## #12 TYLKA, Allie

				Tota	al	3-Pointe	ers	Free t	nrows		Rebou	nds	5							
Opponent	Date	GS	MIN	FG-FGA	РСТ	3FG-3FGA	PCT	FT-FTA	PCT	OFF	DEF T	οт	AVG	PF	A	то	BLK	STL	PTS	AVG
Marshall	01/08/2022		03:43	0-3	.000	0-2	.000	2-2	1.000	0	0	0	0.0	0	0	1	0	0	2	2.0
Middle Tenn.	01/13/2022		12:33	2-6	.333	0-3	.000	0-0	.000	0	0	0	0.0	1	0	3	0	1	4	3.0
UAB	01/15/2022		08:45	0-2	.000	0-1	.000	0-0	.000	0	0	0	0.0	1	0	0	0	1	0	2.0
at Old Dominion	01/17/2022		02:57	0-0	.000	0-0	.000	0-0	.000	1	0	1	0.3	0	0	2	0	0	0	1.5
at Western Ky.	01/20/2022		18:06	3-9	.333	1-5	.200	0-2	.000	0	1	1	0.4	2	0	2	0	0	7	2.6
at Marshall	01/22/2022		13:53	1-6	.167	0-4	.000	2-2	1.000	1	1	2	0.7	1	0	1	0	0	4	2.8
Totals		0	59:58	6-26	.231	1-15	.067	4-6	.667	2	2	4	0.7	5	0	9	0	2	17	2.8

### Player Averages

Games Played	Minutes/ game	Points/ game	FG Pct	3FG Pct	FT Pct	Rebounds/ game	Assists/ game	Turnovers/ game	Assist/Turnover ratio	Steals/ game	Blocks/ game
6	10.0	2.8	23.1	6.7	66.7	0.7	0.0	1.5	0.0	0.3	0.0

## Career/Season Highs

Points Career: 19, vs. North Florida (11/30/20) Season: 7, at WKU (1/20/22)

Rebounds Career: 8, vs. UTSA (2/13/21) Season: 2, at Marshall (1/22/22)

<u>Assists</u> Career: 4, vs. UTSA (2/13/21) Season: N/A

<u>Steals</u> Career: 3, 4 times Last: vs. UTSA (2/13/21) Season: 1, vs. UAB (1/15/22) & vs. Middle Tennessee (1/13/22)

Blocks Career: 1, at Old Dominion (2/26/20) & at Southern Miss (3/5/20) Season: N/A

FG Made Career: 8, vs. North Florida (11/30/20) Season: 3, at WKU (1/20/22)

FG Attempts Career: 14, vs. North Florida (11/30/20) Season: 9, at WKU (1/20/22)

<u>3-Point FG Made</u> Career: 3, vs. North Florida (11/30/20) & vs. UTSA (2/13/21) Season: 1, at WKU (1/20/22)

<u>3-Point FG Attempts</u> Career: 8, at Old Dominion (2/26/20) Season: 5, at WKU (1/20/22)

Free Throws Made Career: 5, vs. Florida Memorial (12/18/20) & vs. FlU Season: 2, at Marshall (1/22/22) & vs. Marshall (1/8/22)

<u>Free Throw Attempts</u> Career: 7, vs. FIU (1/15/21) Season: 2, 3 times Last: at Marshall (1/22/22)

## **Career Statistics**

				Field G	oals	3-Poir	nt	F-Thr	ows	1	Rebo	und	5						Sco	ring
SEASON	TEAM	GP-GS	MIN/AVG	FG-FGA	FG%	3FG-3FGA	3FG%	FT-FTA	FT%	OFF	DEF	тот	AVG	PF-FO	Α	то	BLK	STL	PTS	AVG
2019-20	FAU	23-3	234/10.2	15-52	.288	8-31	.258	10-14	.714	8	10	18	0.8	29-1	7	16	2	10	48	2.1
2020-21	FAU	16-15	398/24.9	41-116	.353	19-62	.306	19-27	.704	23	34	57	3.6	53-0	18	31	1	21	120	7.5
2021-22	FAU	6-0	60/10.0	6-26	.231	1-15	.067	4-6	.667	2	2	4	0.7	5-0	0	9	0	2	17	2.8
тоти	AL.	45-18	692/15.4	62-194	.320	28-108	.259	33-47	.702	33	46	79	1.8	87-1	25	56	3	33	185	4.1



## Sofia Galeron 6-2 • Redshirt Senior • Forward

Burgos, Spain • Boise State

# #15

## 2021-22 Statistics

### #15 GALERON, Sofia

				Tota	al	3-Pointe	ers	Free th	irows		Rebo	unds								
Opponent	Date	GS	MIN	FG-FGA	PCT	3FG-3FGA	PCT	FT-FTA	PCT	OFF	DEF	тот	AVG	PF	A	то	BLK	STL	PTS	AVG
Palm Beach Atl.	11/10/2021		21:13	3-7	.429	2-3	.667	3-4	.750	2	6	8	8.0	0	2	1	0	1	11	11.0
Bethune-Cookman	11/14/2021		22:00	4-8	.500	2-4	.500	0-0	.000	5	2	7	7.5	2	1	0	0	2	10	10.5
at Miami (FL)	11/18/2021		24:19	1-3	.333	1-3	.333	0-0	.000	0	2	2	5.7	1	1	1	1	0	3	8.0
at North Florida	11/21/2021		26:48	3-7	.429	1-5	.200	0-1	.000	0	6	6	5.8	2	0	2	0	1	7	7.8
Tulsa	11/26/2021		21:59	0-3	.000	0-1	.000	0-0	.000	3	5	8	6.2	0	0	1	1	0	0	6.2
Davidson	11/27/2021		23:37	2-4	.500	1-2	.500	1-1	1.000	2	6	8	6.5	2	2	1	0	2	6	6.2
at Kennesaw St.	12/02/2021		23:17	1-3	.333	0-1	.000	2-4	.500	1	2	3	6.0	1	2	2	1	0	4	5.9
at Boise St.	12/05/2021		31:54	5-9	.556	2-6	.333	0-0	.000	1	6	7	6.1	3	0	0	0	1	12	6.6
Fla. Memorial	12/07/2021		25:41	2-12	.167	0-6	.000	0-0	.000	2	9	11	6.7	1	4	3	0	1	4	6.3
Richmond	12/19/2021	*	35:24	4-8	.500	1-2	.500	0-0	.000	2	5	7	6.7	1	3	1	1	1	9	6.6
Alabama A&M	12/20/2021	*	37:39	4-9	.444	2-5	.400	0-0	.000	3	8	11	7.1	1	4	2	1	0	10	6.9
Marshall	01/08/2022	*	33:03	4-10	.400	2-6	.333	0-0	.000	4	6	10	7.3	1	0	0	0	1	10	7.2
Middle Tenn.	01/13/2022	*	32:28	5-9	.556	4-7	.571	0-0	.000	2	9	11	7.6	2	5	0	0	0	14	7.7
UAB	01/15/2022	*	30:52	4-11	.364	4-7	.571	0-0	.000	2	2	4	7.4	3	2	0	1	1	12	8.0
at Old Dominion	01/17/2022	*	36:50	5-12	.417	3-10	.300	0-0	.000	1	10	11	7.6	4	2	5	0	0	13	8.3
at Western Ky.	01/20/2022	*	31:25	2-7	.286	1-3	.333	4-4	1.000	3	4	7	7.6	2	1	1	0	2	9	8.4
at Marshall	01/22/2022	*	40:40	1-6	.167	1-5	.200	0-0	.000	2	10	12	7.8	4	0	1	1	0	3	8.1
UTEP	01/27/2022	*	25:12	2-8	.250	2-7	.286	0-0	.000	1	3	4	7.6	4	3	1	1	1	6	7.9
Totals		9	524:21	52-136	.382	29-83	.349	10-14	.714	36	101	137	7.6	34	32	22	8	14	143	7.9

### Player Averages

Games Played	Minutes/ game	Points/ game	FG Pct	3FG Pct	FT Pct	Rebounds/ game	Assists/ game	Turnovers/ game	Assist/Turnover ratio	Steals/ game	Blocks/ game
18	29.1	7.9	38.2	34.9	71.4	7.6	1.8	1.2	1.5	0.8	0.4

Points Career: 17, vs. Southern Miss (2/26/21) Season: 14, vs. Middle Tennessee (1/13/22)

<u>Rebounds</u> Career: 12, at Marshall (1/22/22) Season: Same

Assists Career: 6, at Middle Tennessee (1/1/21) Season: 5, vs. Middle Tennessee (1/13/22)

### <u>Steals</u> Career: 3.

Career: 3, vs. Old Dominion (1/8/21) & vs. Southern Miss (2/27/21) Season: 2, at WKU (1/20/22) & vs. Bethune-Cookman (11/14/21)

Blocks

Career: 4, vs. UAB (3/10/21) Season: 1, 8 times Last: vs. UTEP (1/27/22)

## FG Made

Career: 7, vs. Southern Miss (2/26/21) Season: 5, 3 times Last: at Old Dominion (1/17/22)

### FG Attempts

Career: 12, 3 fimes Last: at Old Dominion (1/17/22) Season: 12, at Old Dominion (1/17/22) & vs. Florida Memorial (12/7/21)

### 3-Point FG Made

Career: 4, 3 times Last: vs. Middle Tennessee (1/13/22) Season: 4, vs. UAB (1/15/22) & vs. Middle Tennessee (1/13/22)

<u>3-Point FG Attempts</u> Career: 10, at Old Dominion (1/17/22) & at WKU (2/6/21) Season: 10, at Old Dominion (1/17/22)

Free Throws Made Career: 4, at WKU (1/20/22) & at Charlotte (3/5/21) Season: 4, at WKU (1/20/22)

Free Throw Attempts

Career: 4, 4 times Last: at WKU (1/20/22) Season: 4, 3 times Last: at WKU (1/20/22)

## **Career Statistics**

				Field G	bals	3-Poir	nt	F-Thr	ows		Rebo	unds							Sco	ring
SEASON	TEAM	GP-GS	MIN/AVG	FG-FGA	FG%	3FG-3FGA	3FG%	FT-FTA	FT%	OFF	DEF	тот	AVG	PF-FO	Α	то	BLK	STL	PTS	AVG
2020-21	FAU	20-7	553/27.7	52-132	.394	34-91	.374	10-12	.833	30	54	84	4.2	47-1	33	28	17	17	148	7.4
2021-22	FAU	17-8	499/29.4	50-128	.391	27-76	.355	10-14	.714	35	98	133	7.8	30-0	29	21	7	13	137	8.1
TOTA	AL.	37-15	1052/28.4	102-260	.392	61-167	.365	20-26	.769	65	152	217	5.9	77-1	62	49	24	30	285	7.7



Points Career: 10, vs. Middle Tennessee (1/13/22)

Career: 5, vs. Florida Memorial (12/7/21) & vs. Tulsa (11/26/21)

# Kynadi Kuykendoll 5-7 • Junior • Guard

Memphis, Tenn. • Northwest Florida State

# #23

## 2021-22 Statistics

### #23 KUYKENDOLL, Kynadi

				Tot	al	3-Point	ers	Free ti	nrows	1	Rebo	und	5							
Opponent	Date	GS	MIN	FG-FGA	PCT	3FG-3FGA	PCT	FT-FTA	PCT	OFF	DEF	тот	AVG	PF	Α	то	BLK	STL	PTS	AVG
Palm Beach Atl.	11/10/2021	*	16:43	1-4	.250	0-1	.000	2-2	1.000	0	0	0	0.0	3	1	1	0	0	4	4.0
Bethune-Cookman	11/14/2021	*	24:40	2-4	.500	0-1	.000	0-2	.000	0	2	2	1.0	4	3	0	0	2	4	4.0
at Miami (FL)	11/18/2021	*	30:13	0-1	.000	0-1	.000	0-2	.000	0	0	0	0.7	4	1	6	0	0	0	2.7
at North Florida	11/21/2021	*	39:18	0-3	.000	0-1	.000	0-0	.000	0	2	2	1.0	2	6	2	0	0	0	2.0
Tulsa	11/26/2021	*	27:04	2-5	.400	2-3	.667	2-2	1.000	1	4	5	1.8	1	4	1	0	0	8	3.2
Davidson	11/27/2021	*	34:25	1-4	.250	0-1	.000	0-0	.000	0	2	2	1.8	3	5	3	0	1	2	3.0
at Kennesaw St.	12/02/2021	*	23:20	1-3	.333	0-0	.000	0-0	.000	0	4	4	2.1	3	2	2	1	1	2	2.9
at Boise St.	12/05/2021	*	32:27	3-7	.429	1-2	.500	0-2	.000	2	1	3	2.3	3	6	1	0	1	7	3.4
Fla. Memorial	12/07/2021	*	27:48	0-1	.000	0-0	.000	7-8	.875	0	5	5	2.6	4	2	3	0	0	7	3.8
Richmond	12/19/2021		23:40	2-3	.667	0-0	.000	0-0	.000	0	2	2	2.5	1	3	1	0	1	4	3.8
Alabama A&M	12/20/2021		24:26	0-1	.000	0-0	.000	0-0	.000	0	2	2	2.5	3	2	1	0	0	0	3.5
Marshall	01/08/2022		20:56	1-1	1.000	0-0	.000	0-0	.000	0	2	2	2.4	2	1	1	0	0	2	3.3
Middle Tenn.	01/13/2022	*	35:07	5-9	.556	0-2	.000	0-0	.000	1	0	1	2.3	2	3	1	0	2	10	3.8
UAB	01/15/2022	*	39:09	2-5	.400	0-0	.000	2-2	1.000	0	3	3	2.4	1	4	1	0	1	6	4.0
at Old Dominion	01/17/2022	*	34:05	1-4	.250	0-0	.000	0-0	.000	1	1	2	2.3	5	3	9	0	2	2	3.9
at Western Ky.	01/20/2022	*	32:57	1-8	.125	0-2	.000	0-0	.000	0	1	1	2.3	0	5	3	0	2	2	3.8
at Marshall	01/22/2022	*	35:41	1-7	.143	1-5	.200	0-0	.000	0	2	2	2.2	4	1	1	0	0	3	3.7
UTEP	01/27/2022	*	33:23	2-6	.333	0-1	.000	1-2	.500	0	1	1	2.2	3	3	4	0	0	5	3.8
Totals		15	535:21	25-76	.329	4-20	.200	14-22	.636	5	34	39	2.2	48	55	41	1	13	68	3.8

## **Player Averages**

Games Played	Minutes/ game	Points/ game	FG Pct	3FG Pct	FT Pct	Rebounds/ game	Assists/ game	Turnovers/ game	Assist/Turnover ratio	Steals/ game	Blocks/ game
18	29.7	3.8	32.9	20.0	63.6	2.2	3.1	2.3	1.3	0.7	0.1

<u>Assists</u> Career: 6, at Boise State (12/5/21) & at North Florida (11/21/21)

Season: Same <u>Rebounds</u>

Season: Same

Season: Same

Steals Career: 2, 4 times Last: at WKU (1/20/22) Season: Same

Blocks Career: 1, at Kennesaw State (12/2/21) Season: Same

<u>FG Made</u> Career: 5, vs. Middle Tennessee (1/13/22) Season: Same

FG Attempts Career: 9, vs. Middle Tennessee (1/13/22) Season: Same

<u>3-Point FG Made</u> Career: 2, vs. Tulsa (11/26/21) Season: Same

<u>3-Point FG Attempts</u> Caeer: 5, at Marshall (1/22/22) Season: Same

Free Throws Made Career: 7, vs. Florida Memorial (12/7/21) Season: Same

Free Throw Attempts Career: 8, vs. Florida Memorial (12/7/21) Season: Same

## **Career Statistics**

				Field G	ioals	3-Poir	nt	F-Thr	ows	I	Rebo	unds	5						Sco	ring
SEASON	ON TEAM GP-GS MIN/AVG FG-FGA F			FG%	3FG-3FGA	3FG%	FT-FTA	FT%	OFF	DEF	тот	AVG	PF-FO	Α	то	BLK	STL	PTS	AVG	
2021-22	FAU	17-14	502/29.5	23-70	.329	4-19	.211	13-20	.650	5	33	38	2.2	45-1	52	37	1	13	63	3.7
тоти	AL	17-14	502/29.5	23-70	.329	4-19	.211	13-20	.650	5	33	38	2.2	45-1	52	37	1	13	63	3.7



Points Career: 21, vs. UAB (1/15/22) Season: Same

<u>Rebounds</u> Career: 16, vs. Florida Memorial (12/7/21) Season: Same

### <u>Assists</u>

Career: 4, vs. Southern Miss (2/27/21) & vs. Vermont+ (12/17/18) Season: 3, vs. Marshall (1/8/22) & Bethune-Cookman (11/14/21)

<u>Steals</u> Career: 5, vs. UAB (1/15/22) Season: Same

**Blocks** 

Career: 3, 4 times Last: at Old Dominion (1/17/22) Season: 3, at Old Dominion (1/17/22) & at Kennesaw State (12/2/21)

FG Made Career: 7, vs. UAB (1/15/22) Season: Same

<u>FG Attempts</u> Career: 20, vs. UAB (1/15/22) Season: Same

<u>3-Point FG Made</u> Career: 2, 4 times Last: vs. UAB (1/15/22) Season: 2, vs. UAB (1/15/22) & vs. Marshall (1/8/22)

<u>3-Point FG Attempts</u> Career: 6, at Marshall (1/22/22) Season: Same

<u>Free Throws Made</u> Career: 9, vs. Bethune-Cookman (11/14/21) Season: Same

Free Throw Attempts Career: 13, at FIU (1/16/21) Season: 10, vs. Bethune-Cookman (11/14/21)

+ at USF

## Janeta Rozentale 6-0 • Redshirt Junior • Forward

6-U • Reashirt Junior • Forward

Dobeles, Latvia • USF

## 2021-22 Statistics

#3

### #30 ROZENTALE, Janeta

				Tot	al	3-Point	ers	Free t	hrows		Rebo	unds	5							
Opponent	Date	GS	MIN	FG-FGA	PCT	3FG-3FGA	PCT	FT-FTA	PCT	OFF	DEF	тот	AVG	PF	Α	то	BLK	STL	PTS	AVG
Palm Beach Atl.	11/10/2021	*	22:01	3-5	.600	0-1	.000	0-4	.000	2	6	8	8.0	2	1	3	1	2	6	6.0
Bethune-Cookman	11/14/2021	*	28:09	4-8	.500	1-2	.500	9-10	.900	3	8	11	9.5	3	3	1	0	1	18	12.0
at Miami (FL)	11/18/2021	*	25:37	3-8	.375	1-1	1.000	4-4	1.000	3	4	7	8.7	2	2	4	0	2	11	11.7
at North Florida	11/21/2021	*	23:10	3-8	.375	0-5	.000	2-2	1.000	2	4	6	8.0	4	1	3	0	0	8	10.8
Tulsa	11/26/2021	*	29:55	5-7	.714	0-0	.000	6-6	1.000	4	6	10	8.4	3	2	2	1	0	16	11.8
Davidson	11/27/2021	*	27:21	4-8	.500	0-1	.000	5-6	.833	3	5	8	8.3	1	1	2	0	0	13	12.0
at Kennesaw St.	12/02/2021	*	29:14	3-8	.375	0-2	.000	3-3	1.000	4	9	13	9.0	1	1	3	3	1	9	11.6
at Boise St.	12/05/2021	*	34:01	6-14	.429	0-2	.000	6-7	.857	1	3	4	8.4	4	1	1	0	2	18	12.4
Fla. Memorial	12/07/2021	*	23:59	3-12	.250	0-2	.000	5-7	.714	7	9	16	9.2	4	1	1	2	0	11	12.2
Marshall	01/08/2022	*	33:53	3-8	.375	2-5	.400	0-0	.000	4	3	7	9.0	5	3	4	1	3	8	11.8
Middle Tenn.	01/13/2022		21:22	2-4	.500	0-1	.000	5-6	.833	1	3	4	8.5	4	2	1	0	1	9	11.5
UAB	01/15/2022	*	33:52	7-20	.350	2-5	.400	5-6	.833	2	4	6	8.3	4	2	3	0	5	21	12.3
at Old Dominion	01/17/2022	*	33:46	5-9	.556	0-1	.000	2-2	1.000	3	4	7	8.2	4	0	6	3	3	12	12.3
at Western Ky.	01/20/2022	*	16:06	2-2	1.000	1-1	1.000	2-2	1.000	0	5	5	8.0	5	1	2	0	3	7	11.9
at Marshall	01/22/2022	*	36:52	5-14	.357	1-6	.167	2-3	.667	2	8	10	8.1	4	1	6	1	0	13	12.0
UTEP	01/27/2022	*	35:10	3-6	.500	0-0	.000	2-3	.667	4	6	10	8.3	3	2	1	1	0	8	11.8
Totals		15	454:29	61-141	.433	8-35	.229	58-71	.817	45	87	132	8.3	53	24	43	13	23	188	11.8

## **Player Averages**

Games Played	Minutes/ game	Points/ game	FG Pct	3FG Pct	FT Pct	Rebounds/ game	Assists/ game	Turnovers/ game	Assist/Turnover ratio	Steals/ game	Blocks/ game
16	28.4	11.8	43.3	22.9	81.7	8.3	1.5	2.7	0.6	1.4	0.8

## **Career Statistics**

				Field G	oals	3-Poir	nt	F-Thre	ows		Rebo	ounds							Sco	ring
SEASON	TEAM	AM         GP-GS         MIN/AVG         FG-FGA         FG           AU         17-12         469/27.6         61-128         .4			FG%	3FG-3FGA	3FG%	FT-FTA	FT%	OFF	DEF	тот	AVG	PF-FO	Α	то	BLK	STL	PTS	AVG
2020-21	FAU	17-12	469/27.6	61-128	.477	7-32	.219	40-81	.494	55	80	135	7.9	62-5	23	37	22	10	169	9.9
2021-22	FAU	15-14	419/28.0	58-135	.430	8-35	.229	56-68	.824	41	81	122	8.1	50-2	22	42	12	23	180	12.0
тот	AL	32-26	888/27.8	119-263	.452	15-67	.224	96-149	.644	96	161	257	8.0	112-7	45	79	34	33	349	10.9



<u>Points</u> Career: 25, at North Florida (11/21/21)

<u>Rebounds</u> Career: 13, vs. Florida Memorial (12/7/21) & vs. Palm Beach Atlantic (11/10/21)

Assists Career: 3, at Hampton (11/14/19) & vs. Bradley (11/23/18) Season: 2, vs. Florida Memorial

# Amber Gaston

6-0 • Senior • Forward

Vicksburg, Miss. • Warren Central

## 2021-22 Statistics

#32

## #32 GASTON, Amber

				Tot	al	3-Point	ers	Free th	irows		Rebo	ound	s							
Opponent	Date	GS	MIN	FG-FGA	PCT	3FG-3FGA	PCT	FT-FTA	PCT	OFF	DEF	тот	AVG	PF	A	то	BLK	STL	PTS	AVG
Palm Beach Atl.	11/10/2021	*	23:21	5-7	.714	0-0	.000	5-7	.714	4	9	13	13.0	2	1	1	2	1	15	15.0
Bethune-Cookman	11/14/2021	*	21:57	4-4	1.000	0-0	.000	2-4	.500	2	4	6	9.5	3	1	0	1	0	10	12.5
at Miami (FL)	11/18/2021	*	21:10	4-6	.667	1-2	.500	1-2	.500	0	3	3	7.3	4	0	1	2	0	10	11.7
at North Florida	11/21/2021	*	36:24	8-16	.500	0-2	.000	9-11	.818	6	6	12	8.5	1	1	3	0	1	25	15.0
Tulsa	11/26/2021	*	24:14	5-9	.556	0-0	.000	4-6	.667	2	1	3	7.4	3	0	1	0	1	14	14.8
Davidson	11/27/2021	*	24:04	4-7	.571	0-0	.000	4-6	.667	2	1	3	6.7	4	0	1	0	2	12	14.3
at Kennesaw St.	12/02/2021	*	26:16	5-9	.556	0-1	.000	3-3	1.000	3	3	6	6.6	1	0	2	2	3	13	14.1
at Boise St.	12/05/2021	*	30:33	6-12	.500	0-1	.000	2-4	.500	3	4	7	6.6	3	1	3	2	3	14	14.1
Fla. Memorial	12/07/2021	*	32:06	9-11	.818	0-0	.000	1-3	.333	7	6	13	7.3	3	2	3	2	0	19	14.7
Richmond	12/19/2021	*	31:48	5-11	.455	0-0	.000	4-5	.800	2	1	3	6.9	2	0	2	0	2	14	14.6
Alabama A&M	12/20/2021	*	24:48	4-13	.308	0-1	.000	1-1	1.000	0	4	4	6.6	4	1	1	4	0	9	14.1
Marshall	01/08/2022	*	20:53	3-7	.429	1-4	.250	3-3	1.000	1	5	6	6.6	2	1	5	0	0	10	13.8
Middle Tenn.	01/13/2022	*	26:10	0-6	.000	0-1	.000	5-6	.833	0	3	3	6.3	3	0	1	0	1	5	13.1
UTEP	01/27/2022		22:48	2-4	.500	0-0	.000	2-4	.500	3	5	8	6.4	1	1	3	0	1	6	12.6
Totals		13	366:31	64-122	.525	2-12	.167	46-65	.708	35	55	90	6.4	36	9	27	15	15	176	12.6

## **Player Averages**

ames layed	Minutes/ game	Points/ game	FG Pct	3FG Pct	FT Pct	Rebounds/ game	Assists/ game	Turnovers/ game	Assist/Turnover ratio	Steals/ game	Blocks/ game
14	26.2	12.6	52.5	16.7	70.8	6.4	0.6	1.9	0.3	1.1	1.1

## <u>Steals</u>

Season: Same

Season: Same

Career: 3, 3 times Last: at Boise State (12/5/21) Season: 3, at Boise State (12/5/21) & at Kennesaw State (12/2/21)

<u>Blocks</u>

Career: 4, 3 times Last: vs. Alabama A&M (12/20/21) Season: 4, vs. Alabama A&M (12/20/21)

FG Made

Career: 9, vs. Florida Memorial (12/7/21) Season: Same

<u>FG Attempts</u> Career: 16, at North Florida (11/21/21) & at North Texas (2/14/19) Season: 13, vs. Alabama A&M (12/20/21)

<u>3-Point FG Made</u> Career: 1, 8 times Last: vs. Marshall (1/8/22) Season: 1, vs. Marshall (1/8/22) & at Miami (11/18/21)

<u>3-Point FG Attempts</u> Career: 4, vs. Marshall (1/8/22) Season: Same

Free Throws Made Career: 9, at North Florida (11/21/21) & vs. Southern Miss (2/27/21) Season: 9, at North Florida (11/21/21)

<u>Free Throw Attempts</u> Career: 11, at North Florida (11/21/21) Season: Same

## **Career Statistics**

				Field G	oals	3-Poir	nt	F-Thro	ws		Rebo	unds							Sco	ring
SEASON	TEAM	GP-GS	MIN/AVG	FG-FGA	FG%	3FG-3FGA	3FG%	FT-FTA	FT%	OFF	DEF	тот	AVG	PF-FO	Α	то	BLK	STL	PTS	AVG
2018-19	FAU	26-16	535/20.6	79-155	.510	1-12	.083	41-79	.519	50	66	116	4.5	70-4	12	61	19	15	200	7.7
2019-20	FAU	25-3	370/14.8	42-93	.452	4-11	.364	21-37	.568	20	46	66	2.6	50-2	8	39	15	15	109	4.4
2020-21	FAU	21-9	304/14.5	46-83	.554	1-6	.167	26-50	.520	39	31	70	3.3	63-4	8	38	24	5	119	5.7
2021-22	FAU	13-13	344/26.4	62-118	.525	2-12	.167	44-61	.721	32	50	82	6.3	35-0	8	24	15	14	170	13.1
тоти	AL	85-41	1552/18.3	229-449	.510	8-41	.195	132-227	.581	141	193	334	3.9	218-10	36	162	73	49	598	7.0



Points Career: 22, at North Florida (11/21/21) Season: Same

<u>Rebounds</u>

Career: 8, vs. UTSA (2/12/21) Season: 7, vs. Middle Tennessee (1/13/22) & at Miami (11/18/21)

<u>Assists</u> Career: 6, at Charlotte (3/5/21) & vs. Siena (11/19/19) Season: 4, vs. Marshall (1/8/22)

<u>Steals</u> Career: 4, vs. Florida Memorial (12/18/20) Season: 3, vs. Tulsa (11/26/21)

<u>Blocks</u> Career: 1, at Boise State (12/5/21) & at WKU (2/5/21) Season: 1, at Boise State (12/5/21)

<u>FG Made</u> Career: 7, vs. UAB (1/15/22) Season: Same

FG Attempts Career: 18, at North Florida (11/21/21) Season: Same

<u>3-Point FG Made</u> Career: 4, vs. Southern Miss (2/27/21) & vs. Marshall (3/7/20) Season: 3, at Kennesaw State (12/2/21) & at North Florida (11/21/21)

<u>3-Point FG Attempts</u> Career: 11, at Middle Tennessee (1/1/21) Season: 10, at Marshall (1/22/22)

Free Throws Made Career: 7, 3 times

Last: at North Florida (11/21/21) Season: 7, at North Florida (11/21/21) & vs. Bethune-Cookman (11/14/21)

<u>Free Throw Attempts</u> Career: 10, at UTEP (1/4/20) Season: 9, at Old Dominion (1/17/22)

## Alexa Zaph 5-8 • Junior • Guard Jupiter, Fla. • Oxbridge Academy

## 2020-21 Statistics

## #34 ZAPH, Alexa

				Tota	al	3-Point	ers	Free t	hrows		Rebo	unds	5	-						
Opponent	Date	GS	MIN	FG-FGA	PCT	3FG-3FGA	PCT	FT-FTA	PCT	OFF	DEF	тот	AVG	PF	Α	то	BLK	STL	PTS	AVG
Palm Beach Atl.	11/10/2021	*	18:52	3-4	.750	1-1	1.000	3-4	.750	0	1	1	1.0	3	3	1	0	1	10	10.0
Bethune-Cookman	11/14/2021	*	30:03	5-12	.417	2-6	.333	7-8	.875	0	6	6	3.5	2	0	8	0	0	19	14.5
at Miami (FL)	11/18/2021	*	28:10	1-6	.167	0-2	.000	3-6	.500	0	7	7	4.7	3	1	7	0	0	5	11.3
at North Florida	11/21/2021	*	38:02	6-18	.333	3-9	.333	7-7	1.000	0	3	3	4.3	4	2	2	0	0	22	14.0
Tulsa	11/26/2021	*	35:36	3-15	.200	2-7	.286	4-6	.667	1	2	3	4.0	3	2	2	0	3	12	13.6
Davidson	11/27/2021	*	29:38	3-13	.231	2-7	.286	2-2	1.000	1	5	6	4.3	1	0	3	0	1	10	13.0
at Kennesaw St.	12/02/2021	*	34:29	5-12	.417	3-3	1.000	4-4	1.000	0	4	4	4.3	2	0	3	0	0	17	13.6
at Boise St.	12/05/2021	*	27:52	1-7	.143	1-2	.500	0-0	.000	0	1	1	3.9	4	2	3	1	0	3	12.3
Fla. Memorial	12/07/2021	*	27:41	4-15	.267	1-2	.500	4-4	1.000	0	2	2	3.7	3	3	3	0	1	13	12.3
Marshall	01/08/2022	*	27:14	2-10	.200	1-7	.143	2-4	.500	0	3	3	3.6	4	4	4	0	0	7	11.8
Middle Tenn.	01/13/2022	*	26:09	1-6	.167	0-0	.000	2-2	1.000	0	7	7	3.9	3	1	5	0	1	4	11.1
UAB	01/15/2022	*	32:18	7-16	.438	1-7	.143	2-2	1.000	1	3	4	3.9	1	1	2	0	0	17	11.6
at Old Dominion	01/17/2022	*	36:13	4-11	.364	0-4	.000	6-9	.667	1	2	3	3.8	1	2	3	0	2	14	11.8
at Western Ky.	01/20/2022	*	19:50	1-8	.125	0-2	.000	3-4	.750	0	2	2	3.7	2	0	2	0	0	5	11.3
at Marshall	01/22/2022	*	42:31	2-12	.167	2-10	.200	2-2	1.000	1	2	3	3.7	4	0	2	0	1	8	11.1
UTEP	01/27/2022	*	28:11	1-6	.167	0-4	.000	3-5	.600	0	3	3	3.6	3	2	4	0	0	5	10.7
Totals		16	482:49	49-171	.287	19-73	.260	54-69	.783	5	53	58	3.6	43	23	54	1	10	171	10.7

### **Player Averages**

Games Played	Minutes/ game	Points/ game	FG Pct	3FG Pct	FT Pct	Rebounds/ game	Assists/ game	Turnovers/ game	Assist/Turnover ratio	Steals/ game	Blocks/ game
16	30.2	10.7	28.7	26.0	78.3	3.6	1.4	3.4	0.4	0.6	0.1

## **Career Statistics**

				Field G	oals	3-Poi	nt	F-Thro	ws		Rebo	unds							Sco	ring
SEASON	TEAM	GP-GS	MIN/AVG	FG-FGA	FG%	3FG-3FGA	3FG%	FT-FTA	FT%	OFF	DEF	тот	AVG	PF-FO	Α	то	BLK	STL	PTS	AVG
2019-20	FAU	29-2	453/15.6	37-123	.301	19-69	.275	31-43	.721	5	34	39	1.3	35-0	30	58	0	18	124	4.3
2020-21	FAU	20-20	565/28.2	56-157	.357	23-77	.299	30-39	.769	10	45	55	2.8	54-1	56	53	1	20	165	8.3
2021-22	FAU	15-15	455/30.3	48-165	.291	19-69	.275	51-64	.797	5	50	55	3.7	40-0	21	50	1	10	166	11.1
тот	AL	64-37	1472/23.0	141-445	.317	61-215	.284	112-146	.767	20	129	149	2.3	129-1	107	161	2	48	455	7.1



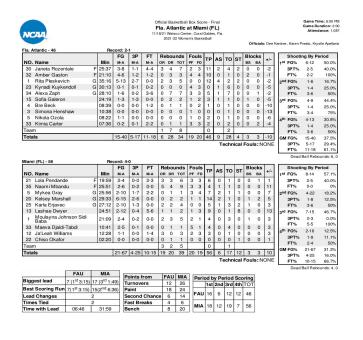
vC	aa.						n Bea	ach /	ball Bo: Atl. at urt at FA komen's I	Fla	Atla	antio				Officia	als: Jei	sse Oir	ver, Kevir	Game E	Time: 6:00 Duration: endance: ;, Marlon W
Palm	Beach Atl 41		Re	FG	)-0 3P	FT	Date	ound		uls	-	—	- 1	_	Blo	al an		_	Charth	na By Pe	ula d
NO	Name		Min	FG M-A	3P M-A	FI M-A	Reb			FD	ΤР	AS	то	ST	BIO	CKS RA	+/-		Shootii FG%	2-18	erioa 11.1%
3	Alisa Marlow	F		0-4	0-2	0-0		1 2		0	0	1	0	0	0	0	-24		3PT%	0-3	0.0%
32		F	14:50	0-1	0-0	1-2		3 6		3	1	0	1	1	0	0	-6		FT%	4-4	1009
5	Kash Avuso	G		6-20	2-4	2-2		2 5		1	16	0	3	3	0	0	-20	2nd	FG%	5-16	31.39
12	Maria Benitez-Zav			0-1	0-0	2-2				1	2	0	1	0	0	0	0	-	3PT%	1-4	25.09
23	Jahnae Midget	G		3-11	0-4	1-1		1 3		4	7	0	0	0	0	0	-23		FT%	3-4	75%
10	Mariyah Fletcher		13:22	0-4	0-0	0-0		0 2		2	Ó	0	õ	0	1	2	-24	3rd	FG%	4-21	19.0%
2	Sia Williams		19:06	3-13	0-3	2-2		1 5		2	8	0	4	1	0	1	-23		3PT%	1-10	10.0%
22	Chelsea Aalim		14:47	0-3	0-0	3-4	0			3	3	Ő	2	1	õ	0	-20		FT%	3-5	60%
11	Avree Carpenter		16:26	1-4	0-1	0-0		1 1		1	2	1	1	0	0	1	-21		FG%	2-15	13.3%
21	England Bennett		06:24	0-3	0-3	2-2	0	1 1	1 0	1	2	0	0	0	0	0	-16		3PT%	0-3	0.0%
13	Kailev Kidwell		10:49	0-2	0-1	0-0		D 1		0	õ	1	3	0	õ	õ	-23		FT%	3-4	75%
15	Courtni Demorest		11.19	0-3	0-2	0-0	0	1 1	1 0	0	0	0	0	0	0	0	-15		FG%	13-70	18.6%
24	Jada Garbutt		10:24	0-1	0-0	0-2	2	2 4	4 4	2	0	0	3	1	1	õ	-20		3PT%	2-20	10.0%
Геа	n						4 .	4 8	2		0		1	_					FT%	13-17	76.5%
Tot				13-70	2-20	13-17	22 1	8 4	0 26	20	41	3	19	7	2	4	-47		Dead	Ball Rebo	ounds: 2,
Ot					2 20								echn	ical	Foul	ls: N	ONE				
	Atlantic - 88		Re	cord: 1	1-0			01100				Т					ONE	_	Shooti	va By Pe	ariod
la.			Re			FT M-A		ound	is Fo	uls	тр			nical ST		Is: N ocks BA	ONE +/-		Shootii FG%	ng By Pe 7-12	
la. /	Atlantic - 88	F	Min	FG	-0 3P	FT	Reb OR D		is Fo	uls	TP 6	Т			Blo	ocks		1 <sup>st</sup>			58.39
la.	Atlantic - 88 Name	F	Min 22:01	FG M-A	-0 3P M-A	FT M-A	Reb OR D	RT	Is Fo DT PF 3 2	uls FD		T AS	то	ѕт	Blo BS	BA	+/-	1 <sup>st</sup>	FG%	7-12	58.3% 0.0%
1a. /	Atlantic - 88 Name Janeta Rozentale		Min 22:01 23:21	FG M-A 3-5	-0 3P M-A 0-1	FT M-A 0-4	Reb OR E 2 4	<b>ят</b> 6 8	ts Fo or PF 3 2 3 2	FD 2	6	<b>AS</b>	<b>то</b> 3	<b>ST</b>	Blo BS	BA 0	<b>+/-</b> 22	1 <sup>st</sup>	FG% 3PT%	7-12 0-4	58.3% 0.0% 63.6%
1a. NO 30 32	Atlantic - 88 Name Janeta Rozentale Amber Gaston	F	Min 22:01 23:21 20:37	FG M-A 3-5 5-7	-0 3P M-A 0-1 0-0	FT M-A 0-4 5-7	Reb OR 2 4 9	<b>ят</b> 6 8 9 1	1s Fo or PF 3 2 3 2 0 2	uls FD 2 9	6 15	<b>AS</b> 1	<b>TO</b> 3 1	<b>ST</b> 2 1	Blo BS 1 2	BA 0	<b>+/-</b> 22 19	1 <sup>st</sup> 2 <sup>nd</sup>	FG% 3PT% FT% FG% 3PT%	7-12 0-4 7-11 9-17 1-1	58.3% 0.0% 63.6% 52.9% 100.0%
1a. NO 30 32 1	Atlantic - 88 Name Janeta Rozentale Amber Gaston Rita Pleskevich	F	Min 22:01 23:21 20:37 16:43	FG M-A 3-5 5-7 7-11	-0 3P M-A 0-1 0-0 1-4	FT M-A 0-4 5-7 0-0	Reb 0R 1 2 0 4 1 0 0	<mark>як то</mark> 6 8 9 1 0 (	ts Fo or PF 3 2 3 2 0 2 0 3	FD 2 9 0	6 15 15	<b>AS</b> 1 1	<b>TO</b> 3 1 2	<b>ST</b> 2 1	Blo BS 1 2 0	BA 0 0	<b>+/-</b> 22 19 17	1 <sup>st</sup> 2 <sup>nd</sup>	FG% 3PT% FT% FG% 3PT% FT%	7-12 0-4 7-11 9-17 1-1 0-0	58.3% 0.0% 63.6% 52.9% 100.0%
1a. NO 30 32 1 23	Atlantic - 88 Name Janeta Rozentale Amber Gaston Rita Pleskevich Kynadi Kuykendoll	F G	Min 22:01 23:21 20:37 16:43	FG M-A 3-5 5-7 7-11 1-4	-0 3P M-A 0-1 0-0 1-4 0-1	FT M-A 0-4 5-7 0-0 2-2	Reb 0R 1 2 1 4 1 0 1 0 1	<mark>я то</mark> 6 8 9 1 0 0	Is         Fc           or         PF           3         2           3         2           0         2           0         3           1         3	PD 2 9 0 1	6 15 15 4	<b>AS</b> 1 1 1 1	<b>TO</b> 3 1 2 1	2 1 1 0	Blo BS 1 2 0 0	BA 0 0 0 0	+/- 22 19 17 13	1 <sup>st</sup> 2 <sup>nd</sup> 3 <sup>rd</sup>	FG% 3PT% FT% FG% 3PT% FT% FG%	7-12 0-4 7-11 9-17 1-1 0-0 6-13	58.3% 0.0% 63.6% 52.9% 100.0% 0% 46.2%
NO 30 32 1 23 34	Atlantic - 88 Name Janeta Rozentale Amber Gaston Rita Pleskevich Kynadi Kuykendoll Alexa Zaph	F G	Min 22:01 23:21 20:37 16:43 18:52	FG M-A 3-5 5-7 7-11 1-4 3-4	-0 3P M-A 0-1 0-0 1-4 0-1 1-1	FT M-A 0-4 5-7 0-0 2-2 3-4	Reb 0R 1 2 0 4 5 0 0 0 0	<b>R TO</b> 6 8 9 1 0 0 1 7	dis Fo or PF 3 2 3 2 0 2 0 3 1 3 4 1	UIS FD 2 9 0 1 3	6 15 15 4 10	<b>AS</b> 1 1 1 1 3	<b>TO</b> 3 1 2 1 1	<b>ST</b> 2 1 1 0	Blo BS 1 2 0 0 0	BA 0 0 0 0 0 0	+/- 22 19 17 13 14	1 <sup>st</sup> 2 <sup>nd</sup> 3 <sup>rd</sup>	FG% 3PT% FT% FG% 3PT% FT% FG% 3PT%	7-12 0-4 7-11 9-17 1-1 0-0 6-13 2-4	58.3% 0.0% 63.6% 52.9% 100.0% 0% 46.2% 50.0%
1a. NO 30 32 1 23 34 4	Atlantic - 88 Name Janeta Rozentale Amber Gaston Rita Pleskevich Kynadi Kuykendoll Alexa Zaph Bre Beck	F G	Min 22:01 23:21 20:37 16:43 18:52 21:47	FG M-A 3-5 5-7 7-11 1-4 3-4 1-1	-0 3P M-A 0-1 0-0 1-4 0-1 1-1 0-0	FT M-A 0-4 5-7 0-0 2-2 3-4 0-2	Reb OR 1 2 1 4 1 0 1 0 1 0 1 1 1	<b>ar to</b> 5 8 9 1 0 0 1 7 4 4	Is         Fc           or         PF           3         2           3         2           0         2           0         2           1         3           4         1           4         1	Uls FD 2 9 0 1 3 1	6 15 15 4 10 2	<b>AS</b> 1 1 1 1 3 8	<b>TO</b> 3 1 2 1 1 3	<b>ST</b> 2 1 1 0 1 2	Blo BS 1 2 0 0 0 0	BA 0 0 0 0 0 0 0	+/- 22 19 17 13 14 33	1 <sup>st</sup> 2 <sup>nd</sup> 3 <sup>rd</sup>	FG% 3PT% FT% 3PT% FT% FG% 3PT% FT%	7-12 0-4 7-11 9-17 1-1 0-0 6-13 2-4 8-14	58.3% 0.0% 63.6% 52.9% 100.0% 0% 46.2% 50.0% 57.1%
1a. 1 30 32 1 23 34 4 11	Atlantic - 88 Name Janeta Rozentale Amber Gaston Rita Pleskevich Kynadi Kuykendoll Alexa Zaph Bre Beck Juliette Gauthier	F G	Min 22:01 23:21 20:37 16:43 18:52 21:47 14:48	FG M-A 3-5 5-7 7-11 1-4 3-4 1-1 2-8	-0 3P M-A 0-1 0-0 1-4 0-1 1-1 1-1 0-0 1-2	FT M-A 0-4 5-7 0-0 2-2 3-4 0-2 4-4	Reb OR 1 2 0 4 9 0 0 0 0 1 3 2 0	088 TO 6 8 9 1 0 0 0 0 1 1 3 4	Is         Fc           or         PF           3         2           3         2           3         2           3         2           3         2           3         2           3         2           3         2           3         2           3         2           3         2           3         3           4         1           3         0	FD 2 9 0 1 3 1 3	6 15 15 4 10 2 9	<b>AS</b> 1 1 1 1 3 8 0	<b>TO</b> 3 1 2 1 1 3 1	<b>ST</b> 2 1 1 0 1 2 0	Blo BS 1 2 0 0 0 0 0 0 0	0 BA 0 0 0 0 0 0 0 0 0 0	+/- 22 19 17 13 14 33 21	1 <sup>st</sup> 2 <sup>nd</sup> 3 <sup>rd</sup> 4 <sup>th</sup>	FG% 3PT% FG% 3PT% FT% FG% 3PT% FT% FG%	7-12 0-4 7-11 9-17 1-1 0-0 6-13 2-4 8-14 7-13	58.3% 0.0% 63.6% 52.9% 100.0% 0% 46.2% 50.0% 57.1% 53.8%
NO 30 32 1 23 34 4 11 15	Attantic - 88 Name Janeta Rozentale Amber Gaston Rita Pleskevich Kynadi Kuykendoll Alexa Zaph Bre Beck Juliette Gauthier Sofia Galeron	F G	Min 22:01 23:21 20:37 16:43 18:52 21:47 14:48 21:13	FG M-A 3-5 5-7 7-11 1-4 3-4 1-1 2-8 3-7	-0 3P M-A 0-1 0-0 1-4 0-1 1-1 1-1 0-0 1-2 2-3	FT M-A 0-4 5-7 0-0 2-2 3-4 0-2 4-4 3-4	Reb 0R 1 2 0 4 9 0 0 0 0 1 3 2 0 1 0	088 TO 6 8 9 1 0 0 0 0 1 7 4 4 3 4 6 8	Is         Fc           DT         PF           3         2           3         2           3         2           3         2           3         2           3         2           3         2           3         2           3         4           4         1           3         0           1         1	PD 2 9 0 1 3 1 3 3	6 15 15 4 10 2 9 11	<b>AS</b> 1 1 1 1 3 8 0 2	<b>TO</b> 3 1 2 1 1 3 1 3 1 1	<b>ST</b> 2 1 1 0 1 2 0 1	Blo BS 1 2 0 0 0 0 0 0 0 0	0 0 0 0 0 0 0 0 0 0 0 0 0 0 0 0 0 0 0	+/- 22 19 17 13 14 33 21 34	1 <sup>st</sup> 2 <sup>nd</sup> 3 <sup>rd</sup> 4 <sup>th</sup>	FG% 3PT% FG% 3PT% FG% 3PT% FG% 3PT%	7-12 0-4 7-11 9-17 1-1 0-0 6-13 2-4 8-14 7-13 4-5	58.3% 0.0% 63.6% 52.9% 100.0% 0% 46.2% 50.0% 57.1% 53.8% 80.0%
NO 30 32 1 23 34 4 11 15 33	Attantic - 88 Name Janeta Rozentale Amber Gaston Rita Pleskevich Kynadi Kuykendoll Alexa Zaph Bre Beck Juliette Gauthier Sofia Galeron Kimia Carter	F G	Min 22:01 23:21 20:37 16:43 18:52 21:47 14:48 21:13 14:26	FG M-A 3-5 5-7 7-11 1-4 3-4 1-1 2-8 3-7 2-3	-0 3P M-A 0-1 0-0 1-4 0-1 1-1 0-0 1-2 2-3 0-0	FT M-A 0-4 5-7 0-0 2-2 3-4 0-2 4-4 3-4 4-4	Reb 08 1 2 0 4 9 0 0 0 0 1 3 2 0 1 0 1 0	OR         TO           6         8           9         1           0         0           0         0           11         1           3         4           6         8           0         1           1         1           3         4           6         8           0         1	Is         Fc           0T         PF           3         2           3         2           3         2           0         2           0         3           1         3           4         1           3         0           1         1           3         0           1         1           3         3	PD 2 9 0 1 3 1 3 1 3 1	6 15 15 4 10 2 9 11 8	T AS 1 1 1 1 1 3 8 0 2 0	<b>TO</b> 3 1 2 1 1 3 1 1 2 2	ST 2 1 1 0 1 2 0 1 2	Blo BS 1 2 0 0 0 0 0 0 0 0 0 0 0 0 0	0 BA 0 0 0 0 0 0 0 0 0 1 1	+/- 22 19 17 13 14 33 21 34 29	1 <sup>st</sup> 2 <sup>nd</sup> 3 <sup>rd</sup> 4 <sup>th</sup>	FG% 3PT% FT% 3PT% FG% 3PT% FG% 3PT% FG% 3PT% FT%	7-12 0-4 7-11 9-17 1-1 0-0 6-13 2-4 8-14 7-13 4-5 8-8	58.3% 0.0% 63.6% 52.9% 100.0% 0% 46.2% 50.0% 57.1% 53.8% 80.0% 100%
NO 30 32 1 23 34 4 11 15 33 3 3	Atlantic - 88 Name Janeta Rozentale Amber Gaston Rita Pleskevich Kynadi Kuykendoll Alexa Zaph Bre Beck Juliette Gauthier Sofia Galeron Kimia Carter Simona Henshaw Nikola Ozola	F G	Min 22:01 23:21 20:37 16:43 18:52 21:47 14:48 21:13 14:26 13:25	<b>FG</b> <b>M-A</b> 3-5 5-7 7-11 1-4 3-4 1-1 2-8 3-7 2-3 0-2	-0 3P M-A 0-1 0-0 1-4 0-1 1-1 0-0 1-2 2-3 0-0 0-0 0-0	FT M-A 0-4 5-7 0-0 2-2 3-4 0-2 4-4 3-4 4-4 2-2	Reb 08 1 2 0 4 9 0 0 0 0 1 3 2 0 1 0 0 3 0 3 0 4 0 4 0 4 0 4 0 4 0 4 0 4 0 4	08 TO 5 8 9 1 0 0 0 0 1 1 4 4 5 8 0 1 3 3	Is         Fc           OT         PF           3         2           3         2           3         2           0         2           0         3           1         3           4         1           3         0           1         1           3         3           1         2           3         3           1         2	PD 2 9 0 1 3 1 3 1 3 1 3 1 3	6 15 15 4 10 2 9 11 8 2	T AS 1 1 1 1 1 3 8 0 2 0 0	<b>TO</b> 3 1 2 1 1 3 1 1 2 2 2	ST 2 1 1 0 1 2 0 1 2 1 2	Blo BS 1 2 0 0 0 0 0 0 0 0 1 1	BA 0 0 0 0 0 0 0 0 1 1 0	+/- 22 19 17 13 14 33 21 34 29 19	1 <sup>st</sup> 2 <sup>nd</sup> 3 <sup>rd</sup> 4 <sup>th</sup> GM	FG% 3PT% FG% 3PT% FG% 3PT% FG% 3PT% FG% FG%	7-12 0-4 7-11 9-17 1-1 0-0 6-13 2-4 8-14 7-13 4-5 8-8 29-55	58.3% 0.0% 63.6% 52.9% 100.0% 546.2% 50.0% 57.1% 53.8% 80.0% 100% 52.7%
NO 30 32 1 23 34 4 11 15 33 3 5	Atlantic - 88 Name Janeta Rozentale Amber Gaston Rita Pleskevich Kynadi Kuykeh Kynadi Kuykeh Bre Beck Juliette Gauthier Sofia Galeron Kimia Carter Simona Henshaw Nikola Ozola n	F G	Min 22:01 23:21 20:37 16:43 18:52 21:47 14:48 21:13 14:26 13:25	<b>FG</b> <b>M-A</b> 3-5 5-7 7-11 1-4 3-4 1-1 2-8 3-7 2-3 0-2	-0 3P M-A 0-1 0-0 1-4 0-1 1-1 0-0 1-2 2-3 0-0 0-0 2-2	FT M-A 0-4 5-7 0-0 2-2 3-4 0-2 4-4 3-4 4-4 2-2	Reb 08 1 2 0 4 9 0 0 0 0 1 3 2 0 1 0 0 3 0 3 0 4 0 4 0 4 0 4 0 4 0 4 0 4 0 4	OR         TO           6         8           9         1           0         0           0         0           1         1           3         3           1         1           1         1           4         7	dis         Fc           OT         PF           3         2           3         2           0         2           0         2           0         3           1         3           4         1           3         0           1         1           3         3           1         2           7	PD 2 9 0 1 3 1 3 1 3 1 3 1 3	6 15 15 4 10 2 9 11 8 2 6	T AS 1 1 1 1 1 3 8 0 2 0 0	<b>TO</b> 3 1 2 1 1 3 1 2 2 1 2 1 2 1 2 1 2 1 2 1 1 2 1 1 2 1 1 2 1 1 2 1 1 2 1 1 2 1 1 2 1 1 2 1 1 2 1 1 2 1 1 2 1 1 2 1 1 2 1 1 2 1 1 2 1 1 2 1 1 2 1 1 1 2 1 1 2 1 1 2 1 1 1 2 1 1 1 2 1 1 1 2 1 1 1 1 1 2 1 1 1 1 1 1 1 1 1 1 1 1 1	ST 2 1 1 0 1 2 0 1 2 1 2	Blo BS 1 2 0 0 0 0 0 0 0 0 1 1	BA 0 0 0 0 0 0 0 0 1 1 0	+/- 22 19 17 13 14 33 21 34 29 19	1 <sup>st</sup> 2 <sup>nd</sup> 3 <sup>rd</sup> 4 <sup>th</sup> GM	FG% FT% FG% 3PT% FG% 3PT% FG% 3PT% FG% 3PT%	7-12 0-4 7-11 9-17 1-1 0-0 6-13 2-4 8-14 7-13 4-5 8-8 29-55 7-14	58.3% 0.0% 63.6% 52.9% 100.0% 52.9% 50.0% 57.1% 53.8% 80.0% 100% 52.7% 50.0%
NO 30 32 1 23 34 4 11 15 33 3 5 Tea	Atlantic - 88 Name Janeta Rozentale Amber Gaston Rita Pleskevich Kynadi Kuykendol Alexa Zaph Bre Beck Juliette Gauthier Sofia Galeron Kimia Carter Simona Henshaw Nikola Ozola n	F G G G	Min 22:01 23:21 20:37 16:43 18:52 21:47 14:48 21:13 14:26 13:25 12:47	FG M-A 3-5 5-7 7-11 1-4 3-4 1-1 2-8 3-7 2-3 0-2 2-3	-0 3P M-A 0-1 0-0 1-4 0-1 1-1 0-0 1-2 2-3 0-0 0-0 2-2	FT M-A 0-4 5-7 0-0 2-2 3-4 0-2 4-4 3-4 4-4 2-2 0-0	Reb OR 1 2 1 4 9 0 1 0 1 0 1 1 3 1 0 0 3	OR         TO           6         8           9         1           0         0           0         0           1         1           3         3           1         1           1         1           4         7	dis         Fc           OT         PF           3         2           3         2           0         2           0         2           0         3           1         3           4         1           3         0           1         1           3         3           1         2           7	PD 2 9 0 1 3 1 3 1 3 1 3 0	6 15 15 4 10 2 9 11 8 2 6 0	AS 1 1 1 1 1 1 1 1 3 8 0 2 0 0 0 1 1 1 1 1 1 1 1 1 1 1 1 1	<b>TO</b> 3 1 2 1 1 2 1 1 2 1 1 2 1 1 2 1 1 2 1 1 2 1 1 2 1 1 2 1 1 2 1 1 1 2 1 1 1 2 1 1 1 2 1 1 1 2 1 1 1 2 1 1 1 2 1 1 1 2 1 1 1 2 1 1 1 2 1 1 1 1 1 1 1 1 1 1 1 1 1	ST 2 1 1 0 1 2 0 1 2 1 1 2 1 1 1 2	Blo BS 1 2 0 0 0 0 0 0 0 0 0 0 1 0	BA 0 0 0 0 0 0 0 0 1 1 1 0 0 2	+/- 222 19 17 13 14 33 21 34 29 19 14 47	1 <sup>st</sup> 2 <sup>nd</sup> 3 <sup>rd</sup> 4 <sup>th</sup> GM	FG% 3PT% FG% 3PT% FG% 3PT% FG% 3PT% FG% 3PT% FG% 3PT% FG%	7-12 0-4 7-11 9-17 1-1 0-0 6-13 2-4 8-14 7-13 4-5 8-8 29-55	58.3% 0.0% 63.6% 52.9% 100.0% 50.0% 57.1% 53.8% 80.0% 100% 52.7% 50.0% 69.7%
NO 30 32 1 23 34 4 11 15 33 3 5 Tea Tot	Atlantic - 88 Name Janeta Rozentale Amber Gaston Rita Pleskevich Kynadi Kuykendol Alexa Zaph Bre Back Juliette Gauthier Sofia Galeron Kimia Carter Simona Henshaw Nikola Ozola n 1 1 1	PBA	Min 22:01 23:21 20:37 16:43 18:52 21:47 14:48 21:13 14:26 13:25 12:47 <b>FAU</b>	ecord: 1 FG M-A 3-5 5-7 7-11 1-4 3-4 1-1 2-8 3-7 2-3 0-2 2-3 29-55	-0 3P M-A 0-1 0-0 1-4 0-1 1-1 0-0 1-2 2-3 0-0 0-0 2-2	FT M-A 0-4 5-7 0-0 2-2 3-4 0-2 4-4 3-4 4-4 2-2 0-0 23-33	Reb           OR         0           2         0           4         2           0         0           0         0           1         2           0         0           1         3           113         3	R         To           6         8           9         1           0         0           0         0           0         0           1         1           3         4           4         4           3         3           11         1           3         3           3         3           3         1           14         1           3         7	dis         Fc           OT         PF           3         2           3         2           0         2           0         2           0         3           1         3           4         1           3         0           1         1           3         3           1         2           7	PD 2 9 0 1 3 1 3 1 3 0 26	6 15 15 4 10 2 9 11 8 2 6 0 88	AS 1 1 1 1 1 1 1 3 8 0 2 0 0 0 1 1 7 T	TO 3 1 2 1 1 3 1 1 2 2 1 0 18 echn	ST 2 1 1 0 1 2 0 1 2 1 1 1 12 12 11 12 12 11 12 12	Blo BS 1 2 0 0 0 0 0 0 0 0 0 0 0 1 0 0 4 Foul	2 2 2 2 2 2 2 1 1 1 1 1 1 1 1 1 1 1 1 1	+/- 222 19 17 13 14 33 21 34 29 19 14 47	1 <sup>st</sup> 2 <sup>nd</sup> 3 <sup>rd</sup> 4 <sup>th</sup> GM	FG% 3PT% FG% 3PT% FG% 3PT% FG% 3PT% FG% 3PT% FG% 3PT% FG%	7-12 0-4 7-11 9-17 1-1 0-0 6-13 2-4 8-14 7-13 4-5 8-8 29-55 7-14 23-33	58.3% 0.0% 63.6% 52.9% 100.0% 50.0% 57.1% 53.8% 80.0% 100% 52.7% 50.0% 69.7%
NO 30 32 1 23 34 4 11 15 33 3 5 Tea Bigg	Atlantic - 88 Name Amber Gaston Rita Pieskwich Kynadi Kuykendöl Jaketa Zaph Bre Beck Juliette Gauthier Sofia Galeron Kimia Carter Simona Henshaw Nikola Ozola n Jas	PBA [st 9:07) 47	Min 22:01 23:21 20:37 16:43 18:52 21:47 14:48 21:13 14:26 13:25 12:47 <b>FAU</b>	ecord: 1 FG M-A 3-5 5-7 7-11 1-4 3-4 1-1 2-8 3-7 2-3 0-2 2-3 29-55	-0 3P M·A 0-1 0-0 1-4 0-1 1-1 0-0 1-2 2-3 0-0 0-0 0-0 2-2 7-14	FT M-A 0-4 5-7 0-0 2-2 3-4 0-2 4-4 3-4 4-4 2-2 0-0 23-33 from	Reb           08         1           2         1           0         1           0         1           1         1           0         3           113         3	R         To           6         8           9         1           0         0           0         0           1         1           3         4           4         4           3         3           11         1           3         3           3         3           3         1           14         1           3         7	Iss         Fc           or         PF           3         2           3         2           0         2           0         2           1         3           4         1           3         0           1         1           3         2           7         00	PD 2 9 0 1 3 1 3 1 3 0 26	6 15 15 4 10 2 9 11 8 2 6 0 88	AS 1 1 1 1 1 1 1 1 1 1 1 1 1	TO 3 1 2 1 1 2 1 1 2 1 1 2 1 1 2 1 1 2 1 1 1 2 1 1 1 2 1 1 2 1 1 2 1 1 2 1 1 2 1 1 2 1 1 2 1 1 2 1 1 2 1 1 2 1 1 2 1 1 2 1 1 2 2 1 1 2 2 1 1 2 2 1 1 2 2 1 1 2 2 1 1 2 2 1 1 2 2 1 1 2 2 1 1 2 2 1 1 2 2 1 1 2 2 1 1 2 2 1 2 2 2 1 2 2 2 2 1 2 2 2 2 2 2 2 2 2 2 2 2 2	ST 2 1 1 0 1 2 0 1 2 1 1 1 12 11 12 10 12 1 10 1 2 0 1 2 1 1 0 1 2 0 1 1 2 0 1 1 2 0 1 1 2 0 1 1 2 0 1 1 2 0 1 1 2 0 1 1 2 0 1 1 2 0 1 1 2 1 1 1 2 0 1 1 2 1 1 1 2 1 1 1 2 1 1 1 2 1 1 1 1 1 1 1 1 1 1 1 1 1	Blo BS 1 2 0 0 0 0 0 0 0 0 1 0 4	0 0 0 0 0 0 0 0 0 0 0 0 1 1 0 0 2 1 1 0 0 0 0 0 0 0 0 0 0 0 0 0	+/- 222 19 17 13 14 33 21 34 29 19 14 47	1 <sup>st</sup> 2 <sup>nd</sup> 3 <sup>rd</sup> 4 <sup>th</sup> GM	FG% 3PT% FG% 3PT% FG% 3PT% FG% 3PT% FG% 3PT% FG% 3PT% FG%	7-12 0-4 7-11 9-17 1-1 0-0 6-13 2-4 8-14 7-13 4-5 8-8 29-55 7-14 23-33	58.3% 0.0% 63.6% 52.9% 100.0% 50.0% 57.1% 53.8% 80.0% 100% 52.7% 50.0% 69.7%
NO 30 32 1 23 34 4 11 15 33 3 5 Tea Bigg	Name Name Caston Amber Gaston Kta Pleskwich Kynadi Kuykendöl Alexa Zaph Bre Beck Juliette Gauthier Sofia Galeron Kimia Carter Simona Henshaw Nikola Ozola n als Ingest lead 4 (1	PBA 819:07) 47	Min 22:01 23:21 20:37 16:43 18:52 21:47 14:48 21:13 14:26 13:25 12:47 <b>FAU</b>	ecord: 1 FG M-A 3-5 5-7 7-11 1-4 3-4 1-1 2-8 3-7 2-3 2-3 29-55 16) 10 10 10 10 10 10 10 10 10 10	H-0           3P           M-A           0-1           0-0           1-4           0-1           1-2           2-3           0-0           2-2           7-14           Points           Furmo           Paint	FT M-A 5-7 0-0 2-2 3-4 0-2 4-4 3-4 4-4 2-2 0-0 23-33 23-33	Reb           OR         I           2         I           4         I           0         I           1         I           0         I           1         I           0         I           1         I           0         I           1         I           0         I           1         I           0         I           1         I           0         I           1         I           0         I           1         I           0         I           1         I           0         I           1         I           0         I           1         I           0         I      I         I      I         I         I      I         I         I      I         I         I      I         I         I      I         I         I      I         I         I      I         I         I      I         I	R         TO           6         8           9         1           0         0           0         0           11         1           4         4           3         4           6         8           0         1           13         3           11         1           13         3           14         7           5         5           BA         1	ds         Fc           pr         pr           3         2           3         2           0         2           1         3           4         1           3         0           1         3           1         3           1         3           7         7           FAU         7	Pe	6 15 15 4 10 2 9 11 8 2 6 0 88 88	T AS 1 1 1 1 1 1 1 1 1 1 1 1 1	TO 3 1 2 1 1 3 1 1 2 2 1 0 18 eerio d 3re	ST 2 1 1 0 1 2 0 1 2 1 1 1 1 2 1 1 1 2 1 1 2 1 1 2 1 1 2 1 1 2 1 1 2 1 1 2 1 1 2 1 1 2 1 1 2 1 1 2 1 1 2 1 1 2 1 1 2 1 1 2 1 1 2 1 1 2 1 1 1 2 1 1 1 2 1 1 1 2 1 1 1 2 1 1 1 2 1 1 1 1 2 1 1 1 1 2 1 1 1 1 1 1 1 1 1 1 1 1 1	Blo BS 1 2 0 0 0 0 0 0 0 0 0 1 0 0 1 0 0 1 0 0 1 0 0 1 0 0 0 1 0	0 0 0 0 0 0 0 0 0 0 0 1 1 0 0 0 1 1 0 0 0 0 0 0 0 0 0 0 0 0 0	+/- 222 19 17 13 14 33 21 34 29 19 14 47	1 <sup>st</sup> 2 <sup>nd</sup> 3 <sup>rd</sup> 4 <sup>th</sup> GM	FG% 3PT% FG% 3PT% FG% 3PT% FG% 3PT% FG% 3PT% FG% 3PT% FG%	7-12 0-4 7-11 9-17 1-1 0-0 6-13 2-4 8-14 7-13 4-5 8-8 29-55 7-14 23-33	58.3% 0.0% 63.6% 52.9% 100.0% 50.0% 57.1% 53.8% 80.0% 100% 52.7% 50.0% 69.7%
NO 30 32 1 23 34 4 11 15 33 3 5 Tea Tot Bigg	Name Janeta Rozentale Amber Gaston Rita Pleskevich Kynadi Kuykendöll Alexa Zaph Bre Back Kimia Carter Stina Gatteron Kimia Carter Simora Henshaw Nikola Ozola n gest lead 4 (1 5 Coring Run 4 (1	PBA [st 9:07) 47	Min 22:01 23:21 20:37 16:43 18:52 21:47 14:48 21:13 14:26 13:25 12:47 <b>FAU</b> 7 (4 <sup>th</sup> 1:	ecord: 1 FG M-A 3-5 5-7 7-11 1-4 3-4 1-1 2-8 3-7 2-3 2-3 29-55 16) 10 10 10 10 10 10 10 10 10 10	H-0           3P           M-A           0-1           0-0           1-4           0-1           1-2           2-3           0-0           2-2           7-14           Points           Furmo           Paint	FT M-A 0-4 5-7 0-0 2-2 3-4 0-2 4-4 3-4 4-4 2-2 0-0 23-33 from	Reb           OR         I           2         I           0         I           0         I           1         I           0         I           1         I           0         I           1         I           0         I           1         I           0         I           1         I           0         I           1         I           0         I           1         I           0         I           1         I           0         I           13         I           I         I           I         I           I         I           I         I           I         I           I         I           I         I           I         I           I         I           I         I           I         I           I         I           I         I           I         I <tr< td=""><td>R         TO           6         8           9         1           0         0           0         0           11         1           44         4           45         8           10         1           13         3           14         1           13         3           14         1           17         5           BA         1           8         8</td><td>Is         Fc           001         PF           3         2           3         2           3         2           0         2           0         3           4         1           3         0           1         1           3         3           1         2           7         00           200         20</td><td>PD 2 9 0 1 3 1 3 1 3 0 26</td><td>6 15 15 4 10 2 9 11 8 2 6 0 88 88</td><td>T AS 1 1 1 1 1 1 1 1 1 1 1 1 1</td><td>TO 3 1 2 1 1 3 1 2 1 1 2 1 2 1 0 18 Perioo d 3re</td><td>ST 2 1 1 0 1 2 0 1 2 1 1 1 1 2 1 1 1 2 1 1 2 1 1 2 1 1 2 1 1 2 1 1 2 1 1 2 1 1 2 1 1 2 1 1 2 1 1 2 1 1 2 1 1 2 1 1 2 1 1 2 1 1 2 1 1 2 1 1 1 2 1 1 1 2 1 1 1 2 1 1 1 2 1 1 1 2 1 1 1 1 2 1 1 1 1 2 1 1 1 1 1 1 1 1 1 1 1 1 1</td><td>Blo BS 1 2 0 0 0 0 0 0 0 0 0 1 0 0 1 0 0 1 0 0 1 0 0 1 0 0 0 1 0</td><td>0 0 0 0 0 0 0 0 0 0 0 1 1 0 0 1 1 0 0 0 0 0 0 0 0 0 0 0 0 0</td><td>+/- 222 19 17 13 14 33 21 34 29 19 14 47</td><td>1<sup>st</sup> 2<sup>nd</sup> 3<sup>rd</sup> 4<sup>th</sup> GM</td><td>FG% 3PT% FG% 3PT% FG% 3PT% FG% 3PT% FG% 3PT% FG% 3PT% FG%</td><td>7-12 0-4 7-11 9-17 1-1 0-0 6-13 2-4 8-14 7-13 4-5 8-8 29-55 7-14 23-33</td><td>58.3% 0.0% 63.6% 52.9% 100.0% 50.0% 57.1% 53.8% 80.0% 100% 52.7% 50.0% 69.7%</td></tr<>	R         TO           6         8           9         1           0         0           0         0           11         1           44         4           45         8           10         1           13         3           14         1           13         3           14         1           17         5           BA         1           8         8	Is         Fc           001         PF           3         2           3         2           3         2           0         2           0         3           4         1           3         0           1         1           3         3           1         2           7         00           200         20	PD 2 9 0 1 3 1 3 1 3 0 26	6 15 15 4 10 2 9 11 8 2 6 0 88 88	T AS 1 1 1 1 1 1 1 1 1 1 1 1 1	TO 3 1 2 1 1 3 1 2 1 1 2 1 2 1 0 18 Perioo d 3re	ST 2 1 1 0 1 2 0 1 2 1 1 1 1 2 1 1 1 2 1 1 2 1 1 2 1 1 2 1 1 2 1 1 2 1 1 2 1 1 2 1 1 2 1 1 2 1 1 2 1 1 2 1 1 2 1 1 2 1 1 2 1 1 2 1 1 2 1 1 1 2 1 1 1 2 1 1 1 2 1 1 1 2 1 1 1 2 1 1 1 1 2 1 1 1 1 2 1 1 1 1 1 1 1 1 1 1 1 1 1	Blo BS 1 2 0 0 0 0 0 0 0 0 0 1 0 0 1 0 0 1 0 0 1 0 0 1 0 0 0 1 0	0 0 0 0 0 0 0 0 0 0 0 1 1 0 0 1 1 0 0 0 0 0 0 0 0 0 0 0 0 0	+/- 222 19 17 13 14 33 21 34 29 19 14 47	1 <sup>st</sup> 2 <sup>nd</sup> 3 <sup>rd</sup> 4 <sup>th</sup> GM	FG% 3PT% FG% 3PT% FG% 3PT% FG% 3PT% FG% 3PT% FG% 3PT% FG%	7-12 0-4 7-11 9-17 1-1 0-0 6-13 2-4 8-14 7-13 4-5 8-8 29-55 7-14 23-33	58.3% 0.0% 63.6% 52.9% 100.0% 50.0% 57.1% 53.8% 80.0% 100% 52.7% 50.0% 69.7%
NO 30 32 1 23 34 4 11 15 33 3 5 Tea Bige Bes	Name Janete Rozentale Amber Gaston Rita Pleskevich Kynadi Kuykendoll Alexa Zaph Bre Back Juliette Gauther Juliette Gauther Simona Henshaw Nikola Ozola n gest lead 4 (1 6 Scoring Run 4 (1	PBA 1819:07) 12	Min 22:01 23:21 20:37 16:43 18:52 21:47 14:48 21:13 14:26 13:25 12:47 <b>FAU</b> 7 (4 <sup>th</sup> 1:	FG           3-5           5-7           7-11           1-4           3-4           1-1           2-3           2-3           29-55           16)           16)           16)           16)           16)           16)	H-0           3P           M-A           0-1           0-0           1-4           0-1           1-2           2-3           0-0           2-2           7-14           Points           Furmo           Paint	FT M-A 0-4 5-7 0-0 2-2 4-4 3-4 4-4 3-4 4-4 2-2 0-0 23-33 from vers d Char reaks	Reb           OR         1           2         1           4         1           0         1           1         2           1         1           0         1           1         1           0         1           1         1           0         1           1         1           0         2           13         3           Image: Provide the second se	R         TC           6         8           9         1           0         0           0         0           1         -           -         4           4         4           3         4           3         3           11         1           44         -           33         3           31         1           14         -           33         -           8         1           8         1           8         1	ds         Fc           DT         PF           3         2           0         2           0         2           0         3           1         1           3         0           1         1           3         3           1         2           7         00           200         20	Pe	6 15 15 4 10 2 9 11 8 2 6 0 88 88 11 88 88	T AS 1 1 1 1 1 1 1 1 1 1 1 1 1	TO 3 1 2 1 1 3 1 1 2 2 1 0 18 echn Perioo 12 12 1 1 1 1 2 1 1 1 1 2 1 1 1 1 1 2 1 1 1 1 1 1 1 2 1 1 1 1 1 2 1 1 1 1 1 2 1 1 1 1 1 1 1 1 1 1 1 1 1	ST 2 1 1 0 1 2 0 1 2 1 1 1 1 2 1 1 1 2 0 1 2 1 1 2 0 1 2 1 1 2 0 1 2 1 1 2 0 1 2 1 1 2 0 1 2 1 2 1 1 2 2 1 1 2 1 1 2 1 1 1 2 1 1 1 1 1 1 1 1 1 1 1 1 1	Blo BS 1 2 0 0 0 0 0 0 0 0 0 0 0 0 0 0 0 0 0 0	00000000000000000000000000000000000000	+/- 222 19 17 13 14 33 21 34 29 19 14 47	1 <sup>st</sup> 2 <sup>nd</sup> 3 <sup>rd</sup> 4 <sup>th</sup> GM	FG% 3PT% FG% 3PT% FG% 3PT% FG% 3PT% FG% 3PT% FG% 3PT% FG%	7-12 0-4 7-11 9-17 1-1 0-0 6-13 2-4 8-14 7-13 4-5 8-8 29-55 7-14 23-33	58.3% 0.0% 63.6% 52.9% 100.0% 50.0% 57.1% 53.8% 80.0% 100% 52.7% 50.0% 69.7%

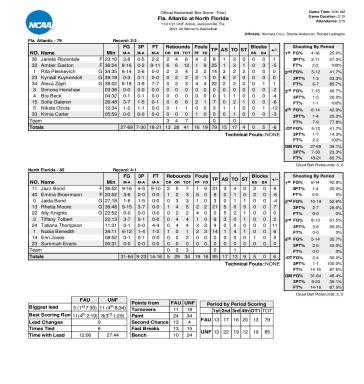
	n Hacke	Tim Ha	ls: Ti	Officials:	Official	5						0	Offici	Officie	Officia	Offici	Officia	Offic	Officia	Offici	Offic	Offic	Offi	Of	011	01	Off	Of	01	Of	01	0																						ial I <b>anti</b> :a Rato	\tla	Atla	Atla	na, Bo	la.	Fla	FI	FI	F Ar	It F	at I	at	A at	n a	n a	n F/	an t F	at F	at	at	at	t at	t at	na t at	t at	t at	t at	na t at	na t at	na tal	na rt al	na rt al	na rt al	na rt al	ma rta	na rt al	ma rta	ma rta	na tal	na tal	na tal	na tal	na tal	na tal	ma rta	ma rt a	ma rt a	ma rt a	na rt a	ma art a	ma art a	m	cn	kr	ok Co	io C	nio	Co	Co	-C
			_				_	_	_	_	_												-	-	-		-	-				-	_		_	_	_	_	_	_	_	_	_	_	_	_	_	_	_	_	_	_	_	_	_	_	_	_	_				-	_				_		_		_	_	_	_	_	-	-	-	-	-	-	-	-									-	-	-	-	-	-									_							_
Shooti st FG%	+/-	+/-					ST	st	ST	ST	зт																								т	ST	ST	ST	ST	ST	ST	ST	ST	ST	sт	ST	ST	ST	SI	s	ols	ro	то	ST	AS	AS	AS	P	TP	TF	lτ	þ																																																				
3PT%		0					4	1	1	4	+																						÷		.	4	4	4	4	1	4	4	4	1	1	4	4	4	1	۰.	+	1	4		0		1 9	2	12	10	١.	ŧ.																																													+					-		
SP1%																																																																																																											d.							
nd FG%																																																																																																											н							
																																																																																																											ł							
3PT% FT%																																																															1																																												ł							
																																																															ł.																																												t,							
rd FG%																																																																																																											T.							
3PT% FT%		-6					0																																														1		0				0						2									2																																	t,			0				)
							1																										Т																				1		0				11						1									0																																	T.			1				í
	<u> </u>	-5	0																							10	0	0	0	0	0	0			<u>' 1</u>					<u> </u>		<u> </u>	<u> </u>	_	. 1				<u>'</u>	+ '			1		0	0	10												·																								0	0	0	0	0	0					Ľ	1	1	+	_	_	<u> </u>		_	_	_	
th FG%						-		-	-		_													_																																														-	-	-	÷	-	-	-		-	-	-	-	-	-	-																														
th FG% 3PT%		00	. 1		0.4	-	7		7	-	-	-		0			0	0	0	0								0						-	- 1	-7	-7	-7	-7	1	-7	-7	-7	-	- 1	-7	-7	-7		+ -					0	0	<u> </u>			0					4.7	477		_																					_				0	0	0	0	0	0			0	0					+			3		_	_	1
th FG% 3PT% FT%		-20	<u> </u>		· ·	_	7		· ·			_		-	-	-	-	-	-	-	-	-											_	_																	3	13	13	3 1	8	-			0 65				7	7	17	17	17	1	1.1	4	4	24		24	24	24	24	24	24	24			24	24	24	24	24	24	2	24	2	2	24	24	24	24	24	24	2	2	2	2	2	2	2	1				3		_	3	8
th FG% 3PT%			<u> </u>		0 1 Fouls:	_			· ·			_		-	-	-	-	-	-	-	-	-											_	_																	3	13	13	3 1	-	-							7	7	17	17	13	- 1	1	4	4	24		24	24	24	24	24	24	24			24	24	24	24	24	24	2	24	2	2	24	24	24	24	24	24	2	2	2	2	2	2	2	1							3	
th FG% 3PT% FT% M FG% 3PT% FT% Dead			::NC	ouls:1	Fouls:	_			· ·			al F	Foul	Fouls	Fouls	Foul	Fouls	Foul	Foul	Foul	Fou	Fou	Fou	Fo	Fo	Fo	Fo	Fo	Fo	Fo	Fo	Fo	_	_																	3	13	13	3 1	-	-				65	e	e											24								24	24		_	-	-	-	-		-			_	_	_	_	_	_						-	-			1	31	31	3			8
th FG% 3PT% FT% M FG% 3PT% FT% Dead Shooti	DNE	IONE	::NC	ouls::N	Fouls:	al F	nical		nica	lical	cal	al F	Foul	Fouls	Fouls	Foul	Fouls	Foul	Fouls	Foul	Fou	Fou	Fou	Fo	Foi	Fo	Foi	Fo	Fo	Fo	Fo	Fo	al	al F	al	lical	nica	nica	nica	nical	nical	nical	nical	ical	ical	ical	lical	nica	nica	inic	3 hni	13 chn	13 ech	Tec	-	1	-	35	65	65	s	s	Is	JIS	uls	oul	ou	-0	Fo	Fo	F	F	24	F	F						24	24		•	3	3	3	3	3	3	3	3	•	•	•	•	•	•	3				s	s	s	s	ds	1	nd	31	ou	01	00	8
th FG% 3PT% FT% M FG% 3PT% FT% Dead Shooti at FG%	+/-	+/-	::NC	OUIS::N Blocks BS BA	Fouls: Block	al F	nical	o s	nicai	st	cal	al F	Foul Blo BS	Fouls Bloc BS	Bloc	Foul: Blo BS	Fouls Bloc BS	Foul Blo BS	Foul: Blor BS	Foul Blo BS	Fou Blo BS	Fou Ble BS	Fou	Fo B	For BI	Fc	For BI	Fo B	B	B	Fc	E	al ST	al F	st	iical	nica ST	nica ST	nica ST	nical ST	nical ST	nical ST	nical ST	ical ST	ST	ical ST	iical	nica ST	nica D S		3 hni	13 chn TO	13 ech	B 1: Tec	AS	A	PA	35 TP	65 TP	65	s D	s D	Is	JIS	F	oul	ou F I	FO	Fo	Fc	F	F	24	F	F	1					24	24		1 1	3	3	3	3	3	3	3	3	1 1	1 1	1 1	1 1	1 1	1 1	3				S T	ST	ST	IS DT	dis ot	1 Inde	nd TC	31 un	DU R	OL	DR	8 DF
th FG% 3PT% FT% 3PT% FT% Dead Shooti at FG% 3PT%	+/-	ONE +/- 13	KS BA 0	Blocks BS BA	Block BS E	al F	nical ST	o S	nica ST	ICAI	cal ST	al F	Foul Blo BS 0	Fouls Bloc BS 0	Fouls Bloc BS 0	Foul: Blo BS 0	Bloc BS 0	Foul Blo BS 0	Foul: Bloc BS 0	Foul Blo BS 0	Fou Blo BS 0	Fou Ble BS 0	Fou BI BS 0	Fo B	For BI BS	E B	For BI BS	Fo B	B	B	E B	E	al I	al F	st	ST	nica S1	nica S1	nica S1	nical ST	nical ST	nical ST	nical ST	ical ST	sT 1	ical ST	ST	nica S1	nica o s	nic	3 :hni 1	13 chn TO 1	13 'echi 5 TC	3 1: Tec AS 1 3	AS 3	A:	P A	35 TP 18	65 TP 18	65	S D D	s D	Is FD 5	JIS FD 5	FC 5	oul F F	F I	<b>Fo</b> 7 <b>F</b> 3	Fo PF 3	Fc PF 3	Fi PF	Fp	24	F	F	1					24	24		i r	3	3	3	3	3	3	3	3	i r	i r	i r	i r	i r	i r	3				S T	S T	S T	IS DT	dis ot	1 10 11	лd тс 1	31 un	B B	OR 8	DR 8	8 DF
th FG% 3PT% FT% M FG% 3PT% FT% Dead Shooti at FG% 3PT% FT%	+/- 13 14	+/- 13 14	::NC	Blocks BS BA 0 0 1 0	Block BS E	al F	nical	o s 1 1 0 0	nica 0 S1 1 0	IICAI	cal ST 1 0	al F	Foul Blo BS 0 1	Bloc BS 0 1	Bloc BS 0 1	Blo BS 0	Bloc BS 0 1	Foul Blo BS 0	Blor BS 0 1	Foul Blo BS 0	Fou Blo BS 0 1	Fou Ble BS 0	Fou BI BS 0	Fo B B	For BI BS 0	E B	For BI BS 0	Fo B B	B	B	E B	E	al   5T 1 0	al F	st 1	IICAI	nica 51 1 0	nica 51 1 0	nica 51 1 0	nical ST	nical ST 1 0	nical ST 1 0	nical ST 1 0	Ical	ST 1 0	Ical	IICAI	nica 51 1 0	nica		3 :hni 1 0	13 chn TO 1 0	13 ech	AS 1 3 1	AS 3 1	A:	P A	<b>TP</b> 18 10	65 TP 18 10	65	S D D	5 5 4	1s 5 4	JIS FD 5 4	FC 5 4	oul F F	F I	<b>Fo</b> 3 3	Fo PF 3 3	Fc PF 3 3	Fr PF 3	F P S S	24	F	F	1		: 1	: 1	: 1	24	24	: 1	a r	8	8	8	8	3	8	3	3	a r	a r	a r	a r	a r	a r	3				S T	S T	S T	IS DT 1	dis от 11	1 11 11 6	лd тс 1	31 un	3 8 4	01 0R 8 4	00 DR 8 4	8 bc DF 8 4
th FG% 3PT% FT% M FG% 3PT% FT% Dead Shooti at FG% 3PT% FT% FT%	+/- 13 14 19	+/- 13 14 19	::NC BA 0 0	Blocks BS BA 0 0 1 0 0 0	Block BS E 0 1	al F 1 0	nical	o S 1 1 2 1	nica 0 S1 1 0	ical	cal 5T 1 0	al F	Foul Blo BS 0 1 0	Bloc BS 0 1 0	Bloc BS 0 1 0	Foul: Blo BS 0 1 0	Bloc BS 0 1 0	Foul Blo BS 0 1 0	Blor BS 0 1 0	Foul Blo BS 0 1 0	Fou Blo BS 0 1 0	Fou Bla BS 0 1 0	Fou BI BS 0 1 0	Fo B 0 1	Fо В В 0 1 0	Fo	Fо В В 0 1 0	Fo B 0 1	B	B B C 1	Fo	E	al 5T 1 0	al F 1 0	<b>ST</b> 1 0	1 0 1	nica 1 1	nica 1 1	nica 1 1	st 1 1	st 1 1	st 1 1	st 1 1	ical 5T 1 0	<b>ST</b> 1 1	ical 5T 1 0	1 0 1	nica 1 1	) S		3 :hni 1 0 2	13 chn 1 2	13 ech	AS 1 3 1 0	AS 3 1 0	A:	P A 8 3 0 1	<b>TP</b> 18 10 14	65 18 10	65	S D D	S D 5 4 4	1s FD 5 4 4	<b>JIS</b> FD 5 4 4	FE 5 4 4	oul F F	F 1		Fo PF 3 3 0	Fc PF 3 3 0	Fr PF 3 3	F P C C C	24 F P	F	F	8					24	24		¢.	B T	B T	B T	B T	3	B T	3	3	¢.	¢.	¢.	¢.	¢.	¢.	3				S T	S T	S T	IS DT 1	dis от 11 6 5	1 11 11 6 5	пd тс 1 €	31 un	3 R 3 1	01 0R 8 4 4	00 00 8 4 4	8 bc DF 8 4 4
th FG% 3PT% FT% M FG% 3PT% FT% Dead Shooti at FG% 3PT% FT% nd FG% 3PT%	+/- 13 14 19 21	+/- 13 14 19 21	::NC BA 0 0 0 0	Blocks BS BA 0 0 1 0 0 0 0 0	Block BS E 0 1	al F 1 2	1 0 1 2	0 S 1 1 2 1 0 2	nica 0 S1 1 0 1 2	ical 5T 1 0 1 2	cal 5T 1 2	al F	Foul Blo BS 0 1 0 0 0	Bloc BS 0 1 0 0	Bloc BS 0 1 0 0	<b>Blo</b> BS 0 1 0 0	Bloc BS 0 1 0 0	Foul Blo BS 0 1 0	Blog BS 0 1 0 0	Foul Blo BS 0 1 0	Fou Bla BS 0 1 0 0	Fou Bla B 0 1 0 0	For BI 0 1 0	Fo B 0 1 0	Fо В 0 1 0	Fo	Fо В 0 1 0	Fo B 0 1 0	B B C C	B B C 1 C	E B (	E	al 5T 1 0 1	al F 1 2	st 1 2	1 0 1 2	nica 1 0 1 2	nica 1 0 1 2	nica 1 0 1 2	1 1 2	1 1 1 2	1 1 1 2	1 1 1 2	ical 5T 1 0 1 2	ical 1 0 1 2	ical 1 0 1 2	1 0 1 2	nica 1 0 1 2		nic	3 thni 1 0 2 0	13 chn 1 0 2 0	13 ech	AS 1 3 1 0 3	AS 3 1 0 3	A:	P A 8 3 0 1 4 0	<b>TP</b> 18 10 14 4	65 18 10 14 4	65 1 1	S D D	S D 5 4 4 3	1s FD 5 4 3	JIS FD 5 4 3	FE 5 4 3	oul = = = = 4 = 4	F 1 3 3	7 F 3 3 0 4	Fo 9F 3 3 0 4	Fc PF 3 3 4	Fr PF 3 3 0 4	F P S S C Z	24 F P	F	F	1					24	24		F	B T	B T	B T	B T	3	B T	3	3	F	F	F	F	F	F	3				S T	S T	S T	IS T 1	11 01 11 6 5 2	1 11 11 6 5 2	nd 1 1 2	31 un	3 8 4 4 2	0R 8 4 4 2	DR 8 4 2	8 bc bc 8 4 4 2
th FG% 3PT% FT% M FG% 3PT% FT% Dead Shooti at FG% 3PT% FT% FT%	+/- 13 14 19 21 25	+/- 13 14 19 21 25	::NC BA 0 0 0 0	Blocks BS BA 0 0 1 0 0 0 0 0 0 0 0 0	Block BS E 0 1 0 0	al F 1 2 0	1 5 1 0 1 2 0	0 S	nica 0 S1 1 0 1 2 0	ICal 5T 1 0 1 2 0	cal ST 1 2 0	al F	Foul Blo BS 0 1 0 0 0 0	Bloc BS 0 1 0 0 0	Bloc BS 0 1 0 0 0 0	<b>Blo</b> BS 0 1 0 0 0	Bloc BS 0 1 0 0 0 0	<b>Blo</b> BS 0 1 0 0 0	<b>Blo</b> BS 0 1 0 0 0	<b>Blo</b> BS 0 1 0 0 0	Fou BIC BS 0 1 0 0 0 0	Fou Bla BS 0 1 0 0 0 0	For BI BS 0 1 0 0 0	Fo	For BI 0 1 0 0	Fo	For BI 0 1 0 0	Fo	B ( ( ( ( (	B B C C C C C	Fo	E	al 5T 1 0 1 2 0	al F 1 2 0	<b>ST</b> 1 2 0	ST 1 0 1 2 0	nica 51 1 0 1 2 0	nica 51 1 0 1 2 0	nica 51 1 0 1 2 0	1 0 1 2 0	1 0 1 2 0	1 0 1 2 0	1 0 1 2 0	ical 5T 1 0 1 2 0	ical 5T 1 0 1 2 0	ical 5T 1 0 1 2 0	ST 1 0 1 2 0	nica 51 1 0 1 2 0	nica ) S (1 1 2 (1)		3 chni 1 0 2 0 8	13 chn TO 1 0 2 0 8	13 ech	AS 1 3 1 0 3 0	AS 3 1 0 3 0	A:	P A 8 3 0 4 0 4 0 9 0	<b>TP</b> 18 10 14 4 19	65 18 10 14 4 19	65 1	6 5 1 3	S D 5 4 4 3 4	Is FD 5 4 3 4	JIS FD 5 4 3 4	5 4 3 4	<b>oul</b> = <b>F</b> = 4 = 4 = 4	F 1 3 3 1 2	3 3 4 2	Fo 9F 3 3 0 4 2	Fc PF 3 3 0 4 2	Fr PF 3 3 0 4 2	F P C C Z	24	F	F	1					24	24		s r	3	3	3	3	3	3	3	3	s r	s r	s r	s r	s r	s r	3				S T	S T	S T	1 5 5 5 5 5 5 5 5 5 5 5 5 5 5 5 5 5 5 5	11 01 11 6 5 2 6	1 11 6 5 2 6	пd то 1 € 2 6	31 un	3 8 4 4 2 3	01 08 4 4 2 6	DR 8 4 4 2 6	8 bc bc 8 4 4 2 6
th FG% 3PT% FT% 3PT% FT% Dead Shooti at FG% 3PT% FT% Ad FG% 3PT% FT%	+/- 13 14 19 21 25 14	+/- 13 14 19 21 25 14	<b>ks</b> <b>BA</b> 0 0 0 0 0 0 0	Blocks BS BA 0 0 1 0 0 0 0 0 0 0 0 0 0 0	<b>Block</b> <b>BS</b> E 0 1 0 0 0 0 0	al F 1 2 2	1 0 1 2 0 2	0 S 1 1 2 1 3 0 2 2 3 0 2 2	nica 0 S1 0 1 2 0 2	ST 1 0 1 2 0 2	cal ST 1 2 0 2	al F	Foul Blo BS 0 1 0 0 0 0 0 0	Bloc BS 0 1 0 0 0 0 0	Bloc BS 0 1 0 0 0 0 0 0	<b>Blo</b> BS 0 1 0 0 0 0 0	Bloc BS 0 1 0 0 0 0 0 0 0	<b>Blo</b> BS 0 1 0 0 0 0	Blor BS 0 1 0 0 0 0 0	<b>Blo</b> BS 0 1 0 0 0 0	Fou Bla BS 0 1 0 0 0 0 0	Fou Bla BS 0 1 0 0 0 0 0	For BI BS 0 1 0 0 0 0 0 0 0	Fo	For BI BS 0 1 0 0 0 0 0 0 0 0 0		For BI BS 0 1 0 0 0 0 0 0 0 0 0	Fo	Г Бо В (( () () () ()	B B C C C C C C C C C C C C C C C C C C		E	al 5T 1 0 1 2 0 2	al F 1 2 2	st 1 1 2 0 2	ST 1 0 1 2 0 2	nica S1 1 0 1 2 0 2	nica S1 1 0 1 2 0 2	nica S1 1 0 1 2 0 2	1 0 1 2 0 2	ST 1 0 1 2 0 2	ST 1 0 1 2 0 2	ST 1 0 1 2 0 2	ical ST 1 0 1 2 0 2	<b>ST</b> 1 0 1 2 0 2	ical ST 1 0 1 2 0 2	ST 1 0 1 2 0 2	nica S1 1 0 1 2 0 2			3 thni 1 0 2 0 8 0	13 chn 1 0 2 0 8 0	13 echi 1 0 2 0 8 0	AS 1 3 1 0 3 0 1	<b>AS</b> 3 1 0 3 0 1	As As 1 0 3 0 0 1 1	P A 8 3 4 0 9 0	<b>TP</b> 18 10 14 4 19 10	65 TF 18 10 14 4 19 10	65 1	5 5 1 3 1	S D 5 4 4 3 4 0	1s 5 4 4 3 4 0	IIS FD 5 4 3 4 3 4 0	FE 5 4 4 3 4 0	oul = = = = 4 = 4 = 4 = 4 = 4 = 4 = 4 = 4 =	F 1 3 3 1 2 2	3 3 4 2 2	Fo 3 3 4 2 2	Fc PF 3 3 0 4 2 2	Fr PF 3 3 0 4 2 2	F P 3 3 0 4 2 2	24	F F 1	F F 1	1					24	24		a r	3 T	3 T	3 T	3 T	3	3 T	3	3	a r	a r	a r	a r	a r	a r	3				S T	S T	S T	IS 1 5 5 7	11 6 5 6 7	1 11 6 5 2 6 7	nd TC 1 6 2 6 7	31 un	3 1 1 2 2	01 08 4 4 2 6 2	DR 8 4 4 2 6 2	8 0 0 1 8 4 4 2 6 2
th FG% 3PT% FT% M FG% 3PT% FT% Dead Shooti at FG% 3PT% FT% Nd FG% 3PT% rT%	+/- 13 14 19 21 25 14 0	+/- 13 14 19 21 25 14 0	<b>ks</b> BA 0 0 0 0 0 0 0 0	Blocks BS BA 0 0 1 0 0 0 0 0 0 0 0 0 0 0 0 0 0 0	<b>Block</b> <b>BS</b> E 0 1 0 0 0 0 0 0 0 0 0 0 0 0 0	<b>al F</b> <b>iT</b> 1 2 2 1	<b>ST</b> 1 0 1 2 0 2 1	0 S 1 1 2 1 3 0 2 2 3 0 1 2 3 1 1 2 1 2 1 2 1 2 1 2 1 2 1 2 1	nica 0 S1 1 0 1 2 0 2 1	ST 1 0 1 2 0 2 1	cal ST 1 0 1 2 0 2 1	al F	Foul BIO BS 0 1 0 0 0 0 0 0 0	<b>Bloc</b> BS 0 1 0 0 0 0 0	Bloc BS 0 1 0 0 0 0 0 0 0	<b>Blo</b> BS 0 1 0 0 0 0 0 0	Bloc BS 0 1 0 0 0 0 0 0 0	<b>Blo</b> BS 0 1 0 0 0 0 0	<b>Blo</b> BS 0 1 0 0 0 0 0 0	<b>Blo</b> BS 0 1 0 0 0 0 0	Fou BIC BS 0 1 0 0 0 0 0 0 0 0	Fou Bli BS 0 1 0 0 0 0 0 0 0 0	For BI BS 0 1 0 0 0 0 0 0 0 0 0	Fo	For B8 0 1 0 0 0 0 0 0 0 0 0 0 0		For B8 0 1 0 0 0 0 0 0 0 0 0 0 0	Fo	B B () () () () () () () () () ()	B B C C C C C C C C C C C C C C C C C C		E	al 5T 1 0 1 2 1 1 2 1	<b>al F</b> <b>iT</b> 1 2 2 1	st 1 0 1 2 1	ST 1 0 1 2 0 2 1	nica SI 1 0 1 2 0 2 1	nica SI 1 0 1 2 0 2 1	nica SI 1 0 1 2 0 2 1	ST 1 0 1 2 0 2 1	ST 1 0 1 2 0 2 1	ST 1 0 1 2 0 2 1	ST 1 0 1 2 0 2 1	ical 5T 1 0 1 2 0 2 1	<b>ST</b> 1 0 1 2 0 2 1	ical 5T 1 0 1 2 0 2 1	ST 1 0 1 2 0 2 1	nica SI 1 0 1 2 0 2 1	nica S 1 1 1 1 1 1 1 1 1 1 1 1 1		3 hni 1 0 2 0 8 0 0 0	13 chn 1 0 2 0 8 0 0 0	13 ech	AS 1 3 1 3 1 0 3 0 1 0	AS 3 1 0 3 0 1 0	As As 1 0 3 0 1 0 1 0 1 0	P A 8 (1) 4 (1) 9 (1) 9 (1)	<b>TP</b> 18 10 14 4 19 10 4	65 18 10 14 4 19 10 4	65 1	5 1 1 1 1	s D 5 4 4 3 4 0 1	1s 5 4 3 4 0	JIS FD 5 4 3 4 0 1	FE 5 4 4 3 4 0 1	oul = = = = 4 = 4 = 4 = 4 = 4 = 4 = 4 = 4 =	F 1 3 3 1 2 2	3 3 4 2 0	Fo PF 3 3 0 4 2 0	FC PF 3 3 0 4 2 2 0	Fr PF 3 3 0 4 2 2 0	F P 3 3 0 4 2 2 0	24			8					24	24		F	3 T	3 T	3 T	3 T	3	3 T	3	3	F	F	F	F	F	F	3				S T	S T	S T	IS 01 1 3 3 7 2 3	115 01 11 6 5 2 6 7 2	1 11 6 5 2 6 7 2	nd 1 6 2 7 2	31 un	3 1 1 2 2 2	0R 8 4 4 2 6 2 2	DR 8 4 4 2 6 2 2	8 bc bc 8 4 4 2 6 2 2
th FG% 3PT% FT% MI FG% 3PT% FT% Dead Shooti 3PT% FT% FT% FT% FT% FT% FT%	+/- 13 14 19 21 25 14 0 -3	+/- 13 14 19 21 25 14 0 -3	<b>ks</b> <b>BA</b> 0 0 0 0 0 0 0 0 0 0	Blocks BS BA 0 0 1 0 0 0 0 0 0 0 0 0 0 0 0 0 0 0	<b>Block</b> BS E 0 1 0 0 0 0 0	al F 1 2 2 1 2 2 1 2 2 1 2 2 1 2 2 1 2 2 1 2 2 2 1 2 2 2 2 2 2 2 2 2 2 2 2 2	st 1 0 1 2 0 2 1 0	0 S 1 1 2 1 3 0 2 2 1 2 3 0 1 3 0	nica 1 0 1 2 0 2 1 0	ST 1 0 1 2 0 2 1 0	cal ST 1 0 1 2 0 2 1 0	al F	Foul BIO BS 0 1 0 0 0 0 0 0 0 0 0 0	Bloc BS 0 1 0 0 0 0 0 0 0 0 0	Bloc BS 0 1 0 0 0 0 0 0 0 0 0 0	<b>Bio</b> BS 0 1 0 0 0 0 0 0 0	Bloc BS 0 1 0 0 0 0 0 0 0 0 0 0	<b>Bio</b> BS 0 1 0 0 0 0 0 0	<b>Blo</b> BS 0 1 0 0 0 0 0 0 0 0	<b>Bio</b> BS 0 1 0 0 0 0 0 0	<b>Bid</b> <b>BS</b> 0 1 0 0 0 0 0 0 0	<b>Blues</b> 0 1 0 0 0 0 0 0 0	For BI BS 0 1 0 0 0 0 0 0 0 0 0 0 0	B B C C C C C C C C C C C C C C C C C C	BI BS 0 1 0 0 0 0 0 0 0 0 0 0 0 0		BI BS 0 1 0 0 0 0 0 0 0 0 0 0 0 0	B B C C C C C C C C C C C C C C C C C C	B 0 0 0 0 0 0 0 0 0 0 0 0 0 0 0 0 0 0 0	B B C C C C C C C C C C C C C C C C C C		E	al 1 5T 1 0 2 1 0	al F 1 2 2 1 2 2 1 2 2 1 2 2 1 2 2 1 2 2 1 2 2 2 1 2 2 2 2 2 2 2 2 2 2 2 2 2	st 1 0 2 1 0	ST 1 0 1 2 0 2 1 0	nica S1 1 0 1 2 0 2 1 0	nica S1 1 0 1 2 0 2 1 0	nica S1 1 0 1 2 0 2 1 0	st 1 0 1 2 0 2 1 0	st 1 0 1 2 0 2 1 0	st 1 0 1 2 0 2 1 0	st 1 0 1 2 0 2 1 0	ical ST 1 0 1 2 0 2 1 0	ical 5T 1 0 1 2 0 2 1 0	ical 5T 1 0 1 2 0 2 1 0	ST 1 0 1 2 0 2 1 0	nica S1 1 0 1 2 0 2 1 0	nica S S 1 ( 2 ( 2 1 ( ( 2 ( 2 ( 1 ( ( 2 ( 1 ( 2 ( 1 ( ) ( 1 ( ) ( ) ( ) ( ) ( ) ( ) ( ) ( ) ( ) ( ) ( ) ( ) ( ) ( ) ( ) ) ( ) ) ( ) ( ) ) ( ) ) ( ) ) ( ) ) ) ( ) ) ) ( ) ) ) ( ) ) ) ) ) ) ) ) ) ) ) ) )		3 chni 1 0 2 0 8 0 0 3	<b>TO</b> 1 0 2 0 8 0 0 3	13 ech	AS 1 3 1 3 1 0 3 0 1 0 1 0 1	AS 3 1 0 3 0 1 0 1	As As 1 0 3 0 1 1 0 1 1 0 1 1 1 1 1 1 1 1 1 1 1 1 1	P A 88 ( 44 ( 99 ( 0 (	<b>TP</b> 18 10 14 4 19 10 4 0	65 18 10 14 19 10 4 0	65 1 1 1	5 1 3 1 2	5 D 5 4 4 3 4 0 1 2	1s 5 4 4 3 4 0 1 2	<b>FD</b> 5 4 3 4 0 1 2	FE 5 4 4 3 4 0 1 2	oul = = = = 4 = 4 = 4 = 4 = 4 = 4 = 4 = 4 =	F 1 3 3 3 1 2 2 0	3 3 4 2 0 0	Fo 3 3 4 2 0 0	FC PF 3 3 0 4 2 2 0 0	Fr PF 3 3 0 4 2 2 0 0	F P S S C 4 2 2 C C	24								24	24		B T	3 T	3 T	3 T	3 T	3	3 T	3	3	B T	B T	B T	B T	B T	B T	3				S T	S T	S T	IS 0T 1 3 3 7 2 1	15 01 1 6 5 2 6 7 2 1	1 11 6 5 2 6 7 2 1	nd TC 1 6 2 6 7 2 1	31 un	3 1 1 2 2 1	0R 8 4 4 2 6 2 2 1	DR 8 4 4 2 6 2 2 1	8 0 0 1 8 4 4 2 2 2 1
th FG% 3PT% FT% MI FG% 3PT% FT% Dead Shooti at FG% 3PT% FT% FT% FT% FT% FT% FT% FT% FT% FT% F	+/- 13 14 19 21 25 14 0 -3 -1	+/- 13 14 19 21 25 14 0 -3 -1	<b>ks</b> <b>BA</b> 0 0 0 0 0 0 0 0 0 0 0 0 0 0 0 0 0 0 0	Blocks BS BA 0 0 1 0 0 0 0 0 0 0 0 0 0 0 0 0 0 0 0 0	Fouls: Block BS E 0 1 0 0 0 0 0 0 0 0 0 0 0 0 0	al F 1 1 2 1 1 2 1 1 2 1 1 2 1 1 2 1 1 2 1 1 2 1 1 2 1 1 2 1 1 1 2 1 1 1 2 1 1 1 2 1 1 1 2 1 1 1 2 1 1 1 2 1 1 1 1 1 1 2 1 1 1 1 1 1 1 1 1 1 1 1 1	<b>ST</b> 1 0 1 2 0 2 1 0 0 0	0 S 1 1 1 2 1 3 0 1 2 3 0 1 0 1 0	nica 1 0 1 0 1 2 0 2 1 0 0 2 1 0 0 0 2 1 0 0 0 1 0 0 1 0 0 1 0 0 0 0 0 0 0 0 0 0 0 0 0	ST 1 0 1 2 0 2 1 0 0 0	<b>ST</b> 1 0 1 2 0 2 1 0 0 0	al F	Foul BS 0 1 0 0 0 0 0 0 0 0 0 0 0 0 0 0 0 0 0	<b>Bloc</b> BS 0 1 0 0 0 0 0 0 0 0 0 0 0	Bloc BS 0 1 0 0 0 0 0 0 0 0 0 0 0 0 0 0 0 0 0	Foul: Blo BS 0 1 0 0 0 0 0 0 0 0 0 0 0 0 0	Bloc BS 0 1 0 0 0 0 0 0 0 0 0 0 0 0 0 0 0	<b>Blo</b> <b>BS</b> 0 1 0 0 0 0 0 0 0 0 0 0 0 0 0	<b>Blo</b> BS 0 1 0 0 0 0 0 0 0 0 0 0 0 0 0 0 0	<b>Blo</b> <b>BS</b> 0 1 0 0 0 0 0 0 0 0 0 0 0 0 0	Blc BS 0 1 0 0 0 0 0 0 0 0 0 0 0	Bli BS 0 1 0 0 0 0 0 0 0 0 0 0 0	For BI BS 0 1 0 0 0 0 0 0 0 0 0 0 0 0 0 0	B: B: C C C C C C C C C C C C C	BI BS 0 1 0 0 0 0 0 0 0 0 0 0 0 0 0 0 0 0 0		BI BS 0 1 0 0 0 0 0 0 0 0 0 0 0 0 0 0 0 0 0	B: B: C C C C C C C C C C C C C	В В ( ( ( ( ( ( ( ( ( ( ( ( ( ( ( ())))))))	B B C C C C C C C C C C C C C C C C C C		E	al 1 5T 1 0 2 1 0 0 0	al F 1 1 2 1 1 2 1 1 2 1 1 2 1 1 2 1 1 2 1 1 2 1 1 2 1 1 2 1 1 1 2 1 1 1 2 1 1 1 2 1 1 1 2 1 1 1 2 1 1 1 2 1 1 1 1 1 1 2 1 1 1 1 1 1 1 1 1 1 1 1 1	31 2 1 2 1 2 1 0 2 1 0 0 0 0 0 0 0 0 0 0	ST 1 0 1 2 0 2 1 0 0 0	nica S1 1 0 1 2 0 2 1 0 0 0	nica S1 1 0 1 2 0 2 1 0 0 0	nica S1 1 0 1 2 0 2 1 0 0 0	ST 1 0 1 2 0 2 1 0 0 0	5T	5T	5T	ical ST 1 0 1 2 0 2 1 0 0 0 0	ical ST 1 0 1 2 0 2 1 0 0 0 0	ical 5T 1 0 1 2 0 2 1 0 0 0	ST 1 0 1 2 0 2 1 0 0 0	nica S1 1 0 1 2 0 2 1 0 0 0	D S		3 thni 1 0 2 0 8 0 0 3 1	<b>TO</b> 1 0 2 0 8 0 0 3 1	13 ech 1 0 2 0 8 0 0 3 1	AS 1 3 1 3 1 0 3 0 1 0 1 2	AS 3 1 0 3 0 1 0 1 2	As As 1 0 3 0 0 1 0 1 0 1 0 1 0 1 0 1 0 1 0 1 0 1 0 0 1 1 0 0 0 1 1 0 0 0 0 1 1 0 0 0 0 0 0 0 0 0 0 0 0 0	P A 88 (1) 14 (1) 14 (1) 14 (1) 14 (1) 15 (1)	<b>TP</b> 18 10 14 4 19 10 4 0 6	65 18 10 14 4 19 10 4 0 6	65 1	6 5 1 1 2 1	5 5 4 1 2 1	IS FD 5 4 4 3 4 0 1 2 1	<b>JIS</b> <b>FD</b> 5 4 3 4 0 1 2 1	Puls FC 5 4 4 3 4 0 1 2 1	oul	F 1 3 3 1 2 2 2 3	<b>FO</b> 3 3 4 2 0 3	Fo 3 3 0 4 2 0 0 3	FC PF 3 3 0 4 2 2 0 0 3	Fi PF 3 3 0 4 2 2 0 0 3	F P 3 3 0 4 2 2 0 0 3	24								24	24		F	3	3	3	3	3	3	3	3	F	F	F	F	F	F	3				S T	S T	S T	1 5 7 2	11 6 5 2 6 7 2 1 0	1 11 6 5 2 6 7 2 1 0	nd 1 6 2 6 7 2 1 0	31 un	3 8 4 4 2 2 1	0R 8 4 4 2 6 2 2 1 0	DR 8 4 4 2 6 2 2 1 0	8 bc 8 4 2 2 1 0
th FG% 3PT% FT% MM FG% 3PT% FT% Dead Shooti at FG% 3PT% FT% FT% FT% FT% FT% SPT% SPT% th FG% 3PT%	+/- 13 14 19 21 25 14 0 -3	+/- 13 14 19 21 25 14 0 -3 -1	:::NC iks BA 0<	Blocks BS BA 0 0 1 0 0 0 0 0 0 0 0 0 0 0 0 0 0 0 0 0	Fouls: Block BS E 0 1 0 0 0 0 0 0 0 0 0 0 0 0 0	al F 1 1 2 1 1 2 1 1 2 1 1 2 1 1 2 1 1 2 1 1 2 1 1 2 1 1 2 1 1 1 2 1 1 1 2 1 1 1 2 1 1 1 2 1 1 1 2 1 1 1 2 1 1 1 1 1 1 2 1 1 1 1 1 1 1 1 1 1 1 1 1	st 1 0 1 2 0 2 1 0	O S <sup>2</sup> 1 1 2 1 2 2 3 0 2 2 1 1 3 0 1 0 0 0 0 0	nica 1 0 1 0 1 2 0 2 1 0 0 2 1 0 0 0 2 1 0 0 0 1 0 0 1 0 0 1 0 0 0 0 0 0 0 0 0 0 0 0 0	ST 1 0 1 2 0 2 1 0 0 0	<b>ST</b> 1 0 1 2 0 2 1 0 0 0	al F	Foul BS 0 1 0 0 0 0 0 0 0 0 0 0 0 0 0 0 0 0 0	<b>Bloc</b> BS 0 1 0 0 0 0 0 0 0 0 0 0 0	Bloc BS 0 1 0 0 0 0 0 0 0 0 0 0 0 0 0 0 0 0 0	Foul: Blo BS 0 1 0 0 0 0 0 0 0 0 0 0 0 0 0	Bloc BS 0 1 0 0 0 0 0 0 0 0 0 0 0 0 0 0 0	<b>Blo</b> <b>BS</b> 0 1 0 0 0 0 0 0 0 0 0 0 0 0 0	<b>Blo</b> BS 0 1 0 0 0 0 0 0 0 0 0 0 0 0 0 0 0	<b>Blo</b> <b>BS</b> 0 1 0 0 0 0 0 0 0 0 0 0 0 0 0	Blc BS 0 1 0 0 0 0 0 0 0 0 0 0 0	Bli BS 0 1 0 0 0 0 0 0 0 0 0 0 0	For BI BS 0 1 0 0 0 0 0 0 0 0 0 0 0 0 0 0	B: B: C C C C C C C C C C C C C	BI BS 0 1 0 0 0 0 0 0 0 0 0 0 0 0 0 0 0 0 0		BI BS 0 1 0 0 0 0 0 0 0 0 0 0 0 0 0 0 0 0 0	B: B: C C C C C C C C C C C C C	В В ( ( ( ( ( ( ( ( ( ( ( ( ( ( ( ())))))))	B B C C C C C C C C C C C C C C C C C C		E	al 1 5T 1 0 2 1 0 0 0	al F 1 1 2 1 1 2 1 1 2 1 1 2 1 1 2 1 1 2 1 1 2 1 1 2 1 1 2 1 1 1 2 1 1 1 2 1 1 1 2 1 1 1 2 1 1 1 2 1 1 1 2 1 1 1 1 1 1 2 1 1 1 1 1 1 1 1 1 1 1 1 1	31 2 1 2 1 2 1 0 2 1 0 0 0 0 0 0 0 0 0 0	ST 1 0 1 2 0 2 1 0 0 0	nica S1 1 0 1 2 0 2 1 0 0 0	nica S1 1 0 1 2 0 2 1 0 0 0	nica S1 1 0 1 2 0 2 1 0 0 0	ST 1 0 1 2 0 2 1 0 0 0	ST 1 0 1 2 0 2 1 0 0 0	ST 1 0 1 2 0 2 1 0 0 0	ST 1 0 1 2 0 2 1 0 0 0	ical ST 1 0 1 2 0 2 1 0 0 0 0	ical ST 1 0 1 2 0 2 1 0 0 0 0	ical 5T 1 0 1 2 0 2 1 0 0 0	ST 1 0 1 2 0 2 1 0 0 0	nica S1 1 0 1 2 0 2 1 0 0 0	D S		3 thni 1 0 2 0 8 0 0 3 1 0	<b>TO</b> 1 0 2 0 8 0 0 3 1 0	13 ech 1 0 2 0 8 0 0 3 1 0	AS 1 3 1 3 1 0 3 0 1 0 1 0 1 2 1	AS 3 1 0 3 0 1 0 1 2	A: A: 3 1 0 3 3 0 0 1 0 1 0 1 0 1 0 1 0 1 0 1 0 1 0 0 1 1 0 0 1 1 0 0 0 1 1 0 0 0 0 1 1 0 0 0 0 0 0 0 0 0 0 0 0 0	P A 88 3 00 1 44 0 99 0 14 0 14 0 14 0 14 0 14 0 14 0 14 0 14	<b>TP</b> 18 10 14 4 19 10 4 0 6 0	65 18 10 14 19 10 4 0 6 0	65 1 1 1	6 5 1 1 2 1	5 5 4 1 2 1	IS FD 5 4 4 3 4 0 1 2 1	<b>FD</b> 5 4 3 4 0 1 2	Puls FC 5 4 4 3 4 0 1 2 1	oul	F 1 3 3 1 2 2 2 3	<b>FO</b> 3 3 4 2 0 3	Fo 3 3 0 4 2 0 0 3	FC PF 3 3 0 4 2 2 0 0	Fi PF 3 3 0 4 2 2 0 0 3	F P 3 3 0 4 2 2 0 0 3	24								24	24		F	3	3	3	3	3	3	3	3	F	F	F	F	F	F	3				S T	S T	S T	1 5 7 2 1 ))	15 0 1 1 6 5 2 6 7 2 1 0 0	1 11 6 5 2 6 7 2 1 0 0	nd TC 1 6 7 2 1 0 0	31 un	3 R 3 1 2 2 1 0 0	0 R 8 4 4 2 6 2 2 1 0 0	0 F 8 4 4 2 6 2 2 1 0 0	8 <b>b</b> <b>c</b> <b>c</b> <b>c</b> <b>c</b> <b>c</b> <b>c</b> <b>c</b> <b>c</b>
th FG% 3PT% FT% MI FG% 3PT% FT% Dead Shooti at FG% 3PT% FT% 3PT% FT% rT% FT% FT% FT% FT%	+/- 13 14 19 21 25 14 0 -3 -1 1	+/- 13 14 19 21 25 14 0 -3 -1 1	<b>ks</b> <b>BA</b> 0 0 0 0 0 0 0 0 0 0 0 0 0 0	Blocks BS BA 0 0 1 0 0 0 0 0 0 0 0 0 0 0 0 0 0 0 0 0	<b>Bioci</b> BS E 0 1 0 0 0 0 0 0 0 0 0 0 0 0	al F T 1 2 2 1 2 2 1 2 2 1 2 2 1 2 2 1 2 2 1 2 2 1 2 2 1 2 2 2 1 2 2 2 1 2 2 2 2 2 2 2 2 2 2 2 2 2	5 ST 1 0 1 2 0 2 1 0 0 0 0	O         S <sup>2</sup> 1         1           2         1           3         0           2         1           3         0           1         0           2         1           3         0           1         0           0         0	D S1 1 0 1 1 0 1 2 0 2 1 0 0 0 0 0 0 0 0 0 0 0 0 0	ST 1 0 2 1 0 0 0	<b>ST</b> 1 0 1 2 0 2 1 0 0 0 0	al F	Foul Blo BS 0 1 0 0 0 0 0 0 0 0 0 0 0 0 0	Bloc BS 0 1 0 0 0 0 0 0 0 0 0 0 0 0 0 0 0 0	Bloc BS 0 1 0 0 0 0 0 0 0 0 0 0 0 0 0 0 0	Blo BS 0 1 0 0 0 0 0 0 0 0 0 0 0 0 0	Bloc BS 0 1 0 0 0 0 0 0 0 0 0 0 0 0 0	<b>Bio</b> BS 0 1 0 0 0 0 0 0 0 0	Bion BS 0 1 0 0 0 0 0 0 0 0 0 0 0 0 0 0 0 0	<b>Bio</b> BS 0 1 0 0 0 0 0 0 0 0	Fou Bld BS 0 1 0 0 0 0 0 0 0 0 0 0 0	Fou BI BS 0 1 0 0 0 0 0 0 0 0 0 0 0	<b>BI</b> BS 0 1 0 0 0 0 0 0 0 0 0 0 0	Fo B B C C C C C C C C C C C C C C C C C	Bi Bi 0 1 0 0 0 0 0 0 0 0 0 0 0 0		Bi Bi 0 1 0 0 0 0 0 0 0 0 0 0 0 0	Fo B B C C C C C C C C C C C C C C C C C	B B ( ( ( ( ( ( ( ( ( ( ( ( ( ( ( ( ( (	B: B: C C C C C C C C C C C C C			al 5T 1 0 1 2 1 0 0 0 0 0	al F T 1 2 2 1 2 2 1 2 2 1 2 2 1 2 2 1 2 2 1 2 2 1 2 2 1 2 2 2 1 2 2 2 2 2 2 2 2 2 2 2 2 2	al ST 1 0 2 1 0 0 0 0	ST 1 0 1 2 1 0 0 0 0	51 51 1 0 2 1 0 0 0 0 0	51 51 1 0 2 1 0 0 0 0 0	51 51 1 0 2 1 0 0 0 0 0	ST 1 0 1 2 0 2 1 0 0 0 0	ST 1 0 1 2 1 0 0 0 0	ST 1 0 1 2 1 0 0 0 0	ST 1 0 1 2 1 0 0 0 0	ical ST 1 0 1 2 1 0 0 0 0 0	<b>ST</b> 1 0 1 2 1 0 0 0 0	ical 1 1 2 1 0 2 1 0 0 0 0 0	ST 1 0 1 2 1 0 0 0 0	51 51 1 0 2 1 0 0 0 0 0			3 chni 1 0 2 0 8 0 0 3 1 0 0 0 3	<b>TO</b> 1 0 2 0 8 0 3 1 0 0 3	13 echi 5 7 0 8 0 0 3 1 0 0 0 0 0 0 0 0 0 0	AS 1 AS 1 3 1 0 3 0 1 0 1 2 1 1 2 1	AS 3 1 0 3 0 1 0 1 2 1	As As 1 0 3 0 0 1 0 1 0 1 0 1 0 1 0 1 0 1 0 1 0 0 1 0 0 1 0 0 0 1 1 0 0 0 0 0 0 0 0 0 0 0 0 0	P A 88 ( 44 ( 44 ( 44 ( 44 ( 44 ( 44 ( 44 (	<b>TP</b> 18 10 14 4 19 10 4 0 6 0 0	65 18 10 14 4 19 10 4 0 6 0 0	65 1 1 1	6 5 1 3 1 2 1	s p 5 4 3 4 0 1 2 1 0	IS 5 4 4 3 4 0 1 2 1 0	IS FD 5 4 3 4 0 1 2 1 0	FE 5 4 4 3 4 0 1 2 1 0	oul = = = = 4 = 4 = 4 = 4 = 4 = 4 = 4 = 4 =	F 1 3 3 3 3 3 3 3 3 3 3 3 3 3 3 3 3 3 3 3	Fo 3 3 0 4 2 0 0 3 0 0	Fo 3 3 0 4 2 0 0 3 0 0 3 0	FC PF 3 3 0 4 2 2 0 0 3 0	Fi PF 3 3 0 4 2 2 0 0 3 0	F P 3 3 0 4 2 2 0 0 3 0	24 F P 3 3 0 0 0 0 0 0								24	24		F	3 T	3 T	3 T	3 T	3	3 T	3	3	F	F	F	F	F	F	3	B	B	B	ST	S	S	IS 1 3 5 2 1 3 7 2 1 3 7 2 1 3 7 2 1 3 7 2 1 3 7 2 1 3 7 2 1 3 7 2 1 3 7 7 2 1 3 7 7 1 3 7 7 1 3 7 7 1 3 7 7 1 3 7 7 7 7 7 7 7 7 7 7 7 7 7	1s 0T 1 6 5 2 6 7 2 1 0 5	1 1 1 1 1 1 6 5 2 6 7 2 1 0 5 5	nd TC 1 6 7 2 1 0 0 5	31 un	3 <b>P</b> <b>R</b> <b>R</b> <b>R</b> <b>R</b> <b>R</b> <b>R</b> <b>R</b> <b>R</b>	01 08 4 4 2 2 1 0 4 4 2 2 1 0 4 4 4 2 2 1 0 4 4 4 2 2 1 0 0 4 4 4 2 1 0 0 0 0 0 0 0 0 0 0 0 0 0	DR 8 4 4 2 6 2 2 1 0 0 4	8 0 0 1 8 4 4 2 2 1 0 0 4
th FG% 3PT% FT% MM FG% 3PT% FT% Dead Shooti at FG% 3PT% FT% FT% FT% FT% FT% SPT% SPT% th FG% 3PT%	+/- 13 14 19 21 25 14 0 -3 -1 1 20	+/- 13 14 19 21 14 0 -3 -1 1 20	<b>KS</b> BA 0 0 0 0 0 0 0 0 0 0 0 0 0 0 0 0 0 0	Blocks BS BA 0 0 0 0 0 0 0 0 0 0 0 0 0 0 0	<b>Bioci</b> BS E 0 1 0 0 0 0 0 0 0 0 0 0 0 0	al F 1 1 2 1 2 1 2 1 2 1 2 7	ST 1 0 1 0 1 0 0 0 0 7 7	O S 1 1 1 1 2 1 2 3 0 1 2 3 0 1 2 3 0 1 0 0 2 1 0 0 0 0 0 0 0 0 0 0 0 0 0 0	SI           1           0           1           0           1           0           1           0           1           0           1           0           0           0           0           0           0           0           0           0           0           0           0           0	ST 1 0 1 2 0 2 1 0 0 0 7	cal ST 1 0 1 2 1 0 2 1 0 0 0 0 7	al F	Foul Blo BS 0 1 0 0 0 0 0 0 0 0 0 1	Bloc BS 0 1 0 0 0 0 0 0 0 0 0 0 1	Bloc BS 0 1 0 0 0 0 0 0 0 0 0 0 1	Blo BS 0 1 0 0 0 0 0 0 0 0 0 0 1	Bloc BS 0 1 0 0 0 0 0 0 0 0 0 0 1	<b>Blo</b> <b>B</b> 0 1 0 0 0 0 0 0 0 0 1 1 1 1	Bion BS 0 1 0 0 0 0 0 0 0 0 0 0 0 1	<b>Blo</b> <b>B</b> 0 1 0 0 0 0 0 0 0 0 1 1 1 1	<b>Bid</b> <b>BS</b> 0 1 0 0 0 0 0 0 0 1 1 1	Fou Bla BS 0 1 0 0 0 0 0 0 0 0 0 0 1	For BI BS 0 1 0 0 0 0 0 0 0 0 0 0 0 0 0 0	Fo B B C C C C C C C C C C C C C C C C C	BI BS 0 1 0 0 0 0 0 0 0 0 0 0 1		BI BS 0 1 0 0 0 0 0 0 0 0 0 0 1	Fo B B C C C C C C C C C C C C C C C C C	B 0 0 0 0 0 0 0 0 0 0 0 0 0 0 0 0 0 0 0	B: B: C C C C C C C C C C C C C			al 5T 1 0 1 2 1 0 2 1 0 0 7	al F 1 1 2 1 2 1 2 1 2 1 2 7	ST 1 0 1 2 1 0 0 0 7	ST 1 0 1 2 0 2 1 0 0 0 0 7	nica S1 1 0 1 2 1 0 2 1 0 0 0 7	nica S1 1 0 1 2 1 0 2 1 0 0 0 7	nica S1 1 0 1 2 1 0 2 1 0 0 0 7	ST 1 0 1 2 0 2 1 0 0 0 7	ST 1 0 1 2 0 2 1 0 0 0 0 7	ST 1 0 1 2 0 2 1 0 0 0 0 7	ST 1 0 1 2 0 2 1 0 0 0 0 7	ical 1 1 2 1 0 2 1 0 0 0 7	ST 1 0 2 1 0 0 2 1 0 0 0 7	ical 5T 1 0 1 2 1 0 0 2 1 0 0 0 7	ST 1 0 1 2 0 2 1 0 0 0 0 7	nica S1 1 0 1 2 1 0 2 1 0 0 0 7	nica ) S (0 1 2 (0 2 1 (0 (0 (0 (0 (0 (0 (0 (0 (0 (0		3 chni 1 0 2 0 3 1 0 0 3 1 0 0 1 5 1 0 0 1 0 0 1 0 0 1 0 0 1 0 0 1 0 0 1 0 0 0 0 0 0 0 0 0 0 0 0 0	<b>TO</b> 1 0 2 0 8 0 0 3 1 0 0 15	13 echi 5 TC 1 0 2 0 8 0 0 3 1 0 0 15 15	AS 1 3 1 3 1 3 1 0 3 0 1 0 1 2 1 1 2 1 1 2 1 1 2 1 1 2 1 1 2 1 1 1 1 1 1 1 1 1 1 1 1 1	AS 3 1 0 3 0 1 2 1 12	As As 1 0 3 0 0 1 0 1 0 1 0 1 0 1 0 1 0 1 0 0 1 1 0 0 0 1 1 0 0 0 1 1 0 0 0 0 0 1 1 0 0 0 0 0 0 0 0 0 0 0 0 0	P A 88 ( 00 ( 44 ( 99 ( 00 ( )) ( )) ( )) ( )) ( ))	<b>TP</b> 18 10 14 4 19 10 4 0 6 0	65 18 10 14 4 19 10 4 0 6 0 0	65 1 1 1	6 5 1 3 1 2 1	s p 5 4 3 4 0 1 2 1 0	IS 5 4 4 3 4 0 1 2 1 0	<b>JIS</b> <b>FD</b> 5 4 3 4 0 1 2 1	FE 5 4 4 3 4 0 1 2 1 0	oul = = = = 4 = 4 = 4 = 4 = 4 = 4 = 4 = 4 =	F 1 3 3 3 3 3 3 3 3 3 3 3 3 3 3 3 3 3 3 3	For 3 3 0 4 2 0 0 3 0 0	Fo 3 3 0 4 2 0 0 3	FC PF 3 3 0 4 2 2 0 0 3 0	Fi PF 3 3 0 4 2 2 0 0 3 0	F P 3 3 0 4 2 2 0 0 3 0	24 F P 3 3 0 0 0 0 0 0								24	24		F	3 T	3 T	3 T	3 T	3	3 T	3	3	F	F	F	F	F	F	3	B	B	B	ST	S	S	IS 1 3 5 2 1 3 7 2 1 3 7 2 1 3 7 2 1 3 7 2 1 3 7 2 1 3 7 2 1 3 7 2 1 3 7 7 2 1 3 7 7 1 3 7 7 7 7 7 7 7 7 7 7 7 7 7	1s 0T 1 6 5 2 6 7 2 1 0 5	1 11 6 5 2 6 7 2 1 0 0	nd TC 1 6 7 2 1 0 0 5	31 un	3 1 2 2 1 2 1 2 1 2 1 2 1 2 1 2 1 2 1 2 1 2 1 2 1 2 1 1 1 1 1 1 1 1 1 1 1 1 1	01 08 4 4 2 2 1 0 4 4 2 2 1 0 4 4 4 2 2 1 0 4 4 4 2 2 1 0 0 4 4 4 2 1 0 0 0 0 0 0 0 0 0 0 0 0 0	DR 8 4 4 2 6 2 2 1 0 0 4	8 b 0 0 7 8 4 4 2 2 2 1 0 0
st nd	-9 -23 -16 -17 -14 -9	-9 -23 1 -16 -17 -14 -9	BA 0 0 0 0 0 0 1	IS         BA           0         0           0         0           0         0           0         0           0         0           0         0           0         0           0         0           0         0           0         0           0         0           0         0           0         1	0 0 0 0 0 0 0 0 0 0 0 0 0 0		1 0 3 0 2	1 0 3 0 0 2	1 0 3 0 0 2	1 0 3 0 0 2	1 0 3 0 0 2		BS 0 0 0 0 0 0 0 0	BS 0 0 0 0 0 0 0 0	BS 0 0 0 0 0 0 0 0	BS 0 0 0 0 0 0 0	BS E 0 0 0 0 0 0 0	BS 0 0 0 0 0 0 0	BS 0 0 0 0 0 0 0 0	BS 0 0 0 0 0 0 0	BS 0 0 0 0 0 0 0	BS 0 0 0 0 0 0 0	85 0 0 0 0 0 0 0	85 0 0 0 0 0 0 0	85 0 0 0 0 0 0 0 0	81 0 0 0 0 0 0 0 0 0	85 0 0 0 0 0 0 0 0	85 0 0 0 0 0 0 0	85 0 0 0 0 0 0 0 0 0 0	85 0 0 0 0 0 0 0 0	81 0 0 0 0 0 0 0 0 0 0	B: 0 0 0 0 0 0 0 0 0			1 0 3 0 2	1 0 3 0 0 2	1 0 3 0 0 2	1 0 3 0 0 2	1 0 3 0 0 2	1 0 3 0 2	1 0 3 0 2	1 0 3 0 2	1 0 3 0 2	1 0 3 0 0 2	1 0 3 0 0 2	1 0 3 0 0 2	1 0 3 0 0 2	1 0 3 0 0 2	1 0 3 0 0 2		1 1 2) 3 1 3	1 1 0 3 1 3 1 3	1 1 0 3 1 3 1	3 1 2 1 0 0 2 3 0 1 0 3 1 1	3 2 0 2 0 0 1	3 2 0 2 0 0 1	3 2 0 2 0 0 1	13 7 2 22 0 8 2	13 7 2 22 0 8 2	13 7 2 22 0 8 2	1 · · · W - · · ·	1		D 1 4 2 1 4 0	FD 1 4 2 2 1 4 0	FD 1 4 2 2 1 4 0	1 4 2 1 4 0				F 5 3 3 4 3	7F 1 5 3 3 3 4 3	PF 1 5 3 3 3 4 3	PF 1 5 3 3 3 4 3	PF 1 5 3 3 3 4 3	PF 1 5 3 3 3 4 3	PF 1 5 3 3 4 3	PF 1 5 3 3 3 4 3	PF 1 5 3 3 3 4 3	PF 1 5 3 3 3 4 3	PF 1 5 3 3 3 4 3	PF 1 5 3 3 3 4 3	PF 1 5 3 3 3 4 3	PH 1 5 3 3 3 4 3	Pf 1 5 3 3 3 4 3	Pf 1 5 3 3 3 4 3	Pf 1 5 3 3 3 4 3	Pf 1 5 3 3 3 4 3	PI 1 5 3 3 3 4 3	Pf 1 5 3 3 3 4 3	PI 1 5 3 3 3 4 3	PI 1 5 3 3 3 4 3	PH 1 5 3 3 3 4 3	PH 1 5 3 3 3 4 3	PH 1 5 3 3 3 4 3	PH 1 5 3 3 3 4 3	PH 1 5 3 3 3 4 3	PH 1 5 3 3 3 4 3	PI 1 5 3 3 3 4 3	P 1 5 0 0 0 4 0	P 1 5 0 0 0 4 0	P 1 5 0 0 0 4 0	P	P	P			bT i i i	от 4 5 4 5 2 4 3	10 10 10 10 10 10 10 10 10 10 10 10 10 1	T)		1	R 1 1 2 2 2

	0.00	TAU	Points from	B-CU							
Biggest lead	0.4510.54	24 (4 <sup>th</sup> 7:07)				Peric					
55				12	10		1st	2nd	3rd	4th	TOT
Best Scoring Run	7(1st 0:35)	11(3 <sup>rd</sup> 8:02)	Paint	28	28	-					
_ead Changes		2	Second Chance	12	10	B-CU	13	13	15	24	65
Times Tied		2	Fast Breaks	4	12	FAU	40	19	26	05	85
Fime with Lead	00:58	36:11	Bench	21	20	FAU	15	19	20	25	85

## UIVESTATS







### 

👝 LIVESTATS



EIVESTATS







NC	an.					Of 11/26/21	Tu Abes	Baskett Isa at sinio Coi 21-22 W	Fla.	Atla	antic rena, l	•	laton		0	ficial	: Mai Fi	arsben		Game Tim Game Du Atter	nation: 1: ndance: 4
fulsa	- 70		Be	cord: 5-	0										Č				9.1001110	April 10010 1	
				FG	3P	FT	Reb	ounds	F	ouls	тр	AS	то	ST	Blo	cks			Shooti	ng By Pe	riod
NO.	Name		Min	M-A	M-A	M-A	DR C	DR TOT	PF	FD	112	AS	10	51	BS	BA	+/-	1 <sup>st</sup>	FG%	4-14	28.69
13	Jessika Evan	s F	06:40	0-0	0.0	0-0	0	0 0	3	1	0	1	1	0	1	0	-11		3PT%	1-3	33.39
10	Maya Mayber	ту G	35:45	7-15	5-9	4-4	1	3 4	3	4	23	1	1	0	0	1	2		FT%	2-2	1003
11	Maddie Bittle	G	30:49	4-8	0-1	2-3	0	4 4	1	3	10	2	0	1	0	1	3	2nd	FG%	10-13	76.99
12	Wyvette Mayl	berry G	30:05	5-11	1-3	0-0	1	4 5	4	0	11	2	2	0	0	0	-1		3PT%	4-6	66.7%
21	Rebecca Les	cay G	33:47	1-7	0.0	0-2	3	5 8	4	2	2	5	1	2	1	0	1		FT%	0-2	09
2	Temira Poinde	exter	33:20	7-12	1-2	3-3	2	1 3	2	2	18	1	0	3	1	0	13	ard	FG%	8-18	44.49
5	Delanie Craw	ford	26:43	3-6	0-1	0-0	0	22	1	0	6	3	0	1	1	0	5	Ľ	3PT%	2.4	50.09
24	Madi Washing	ton	02:51	0-0	0-0	0-0	0	0 0	0	0	0	0	0	0	0	0	-2		FT%	0-0	09
Tean	n						4	0 4	-		0		0						FG%	5-14	35.79
Total	s			27-59	7-16	9-12	11 1	9 30	18	12	70	15	5	7	4	2	2	4	3PT%	0-3	0.09
	-											т	oobr	ical	Fou	lev:N	ONE		FT%	7-8	87.5%
													ecili	iicai	100	10IV	ONL		FG%	27-59	45.89
																			3PT%	7-16	43.89
																			FT%	9-12	75.09
la. A	tlantic - 68		Re	cord: 2-					_			_	_	_			_	_		Ball Rebo	
				FG	3P	FT		bound		ouls		AS	то	ST		ocks	+/-		Shooti	ng By Pe	riod
NO.	Name	tala 🖉	Min	FG M-A	3P M-A	M-A	OR	DR TO	TP	F FD	TP				BS	BA		1 <sup>st</sup>	Shooti FG%	ng By Pe 6-16	ariod 37.5%
NO. 30	Name Janeta Rozer		Min 29:55	FG M-A 5-7	3P M-A 0-0	M-A 6-6	OR 4	<b>DR TC</b> 6 1	T P	F FD	16	2	2	0	BS 1	ва 0	-1	1 <sup>st</sup>	Shootii FG% 3PT%	6-16 1-5	ariod 37.5% 20.0%
NO. 30 32	Name Janeta Rozer Amber Gasto	n F	Min 29:55 24:14	FG M-A 5-7 5-9	3P M-A 0-0 0-0	M-A 6-6 4-6	0R 4 2	DR TO 6 1	T P	F FD 3 4 3 4	16 14	2	2	0	вs 1 0	ва 0 1	-1 4	1 <sup>st</sup>	Shootin FG% 3PT% FT%	ng By Pe 6-16 1-5 4-4	ariod 37.5% 20.0% 100%
NO. 30 32 1	Name Janeta Rozer Amber Gasto Rita Pleskevi	n F ch G	Min 29:55 24:14 32:12	FG M-A 5-7 5-9 6-11	3P M-A 0-0 0-0 3-5	M-A 6-6 4-6 0-0	0R 4 2 0	DR TC 6 1 1 3 0 0	T P	F FD 3 4 3 4 2 1	16 14 15	2 0 4	2 1 4	0 1 0	BS 1 0 0	ва 0 1	-1 4 -8	1 <sup>st</sup> 2 <sup>nd</sup>	Shootii FG% 3PT% FT% FG%	ng By Pe 6-16 1-5 4-4 3-13	20.09 23.19
NO. 30 32 1 23	Name Janeta Rozen Amber Gasto Rita Pleskevi Kynadi Kuyke	n F ch G endoll G	Min 29:55 24:14 32:12 27:04	FG M-A 5-7 5-9 6-11 2-5	3P M-A 0-0 3-5 2-3	M-A 6-6 4-6 0-0 2-2	OR 4 2 0 1	DR TO 6 1 1 3 0 0 4 5	TP	F FD 3 4 3 4 2 1 1 3	16 14 15 8	2 0 4 4	2 1 4 1	0 1 0 0	BS 1 0 0 0	BA 0 1 1 0	-1 4 -8 6	1 <sup>st</sup> 2 <sup>nd</sup>	Shootii FG% 3PT% FT% FG% 3PT%	ng By Pe 6-16 1-5 4-4 3-13 0-1	ariod 37.5% 20.0% 100% 23.1% 0.0%
NO. 30 32 1 23 34	Name Janeta Rozer Amber Gasto Rita Pleskevie Kynadi Kuyke Alexa Zaph	n F ch G	Min 29:55 24:14 32:12 27:04 35:36	FG M-A 5-7 5-9 6-11 2-5 3-15	3P M-A 0-0 3-5 2-3 2-7	M-A 6-6 4-6 0-0 2-2 4-6	OR 4 2 0 1	DR TO 6 1 1 3 0 0 4 5 2 3	T P	F FD 3 4 3 4 2 1 1 3 3 4	16 14 15 8 12	2 0 4 4 2	2 1 4 1 2	0 1 0 0 3	BS 1 0 0 0 0	BA 0 1 1 0 1	-1 4 -8 6 -7	1 <sup>st</sup> 2 <sup>nd</sup>	Shootin FG% 3PT% FT% FG% 3PT% FT%	ng By Pe 6-16 1-5 4-4 3-13 0-1 2-4	20.09 20.09 1009 23.19 0.09 509
NO. 30 32 1 23 34 5	Name Janeta Rozer Amber Gasto Rita Pleskevie Kynadi Kuyke Alexa Zaph Nikola Ozola	n F ch G andoll G G	Min 29:55 24:14 32:12 27:04 35:36 16:36	FG M-A 5-7 5-9 6-11 2-5 3-15 0-1	3P M-A 0-0 3-5 2-3 2-7 0-1	M-A 6-6 4-6 0-0 2-2 4-6 0-0	OR 4 2 0 1 1 0	DR TO 6 1 1 3 0 0 4 5 2 3 0 0	T P	F FD 3 4 3 4 2 1 1 3 3 4 0 0	16 14 15 8 12 0	2 0 4 4 2 3	2 1 4 1 2 0	0 1 0 0 3 0	BS 1 0 0 0 0 0 0	BA 0 1 1 0 1 0	-1 4 -8 6 -7 3	1 <sup>st</sup> 2 <sup>nd</sup> 3 <sup>rd</sup>	Shootin FG% 3PT% FT% FG% 3PT% FT% FG%	ng By Pe 6-16 1-5 4-4 3-13 0-1 2-4 5-8	20.09 20.09 1009 23.19 0.09 509 62.59
NO. 30 32 1 23 34 5 15	Name Janeta Rozer Amber Gasto Rita Pleskevie Kynadi Kuyke Alexa Zaph Nikola Ozola Sofia Galeron	n F ch G andoll G G	Min 29:55 24:14 32:12 27:04 35:36 16:36 21:59	FG M-A 5-7 5-9 6-11 2-5 3-15 0-1 0-3	3P M-A 0-0 3-5 2-3 2-7 0-1 0-1	M-A 6-6 4-6 0-0 2-2 4-6 0-0 0-0 0-0	OR 4 2 0 1 1 0 3	DR TO 6 11 1 3 0 0 4 5 2 3 0 0 5 8	T P	F FD 3 4 3 4 2 1 1 3 3 4 0 0 0 1	16 14 15 8 12 0 0	2 0 4 4 2 3 0	2 1 4 1 2 0	0 1 0 3 0 0 0	BS 1 0 0 0 0 0 1	BA 0 1 1 0 1 0 1 0	-1 4 -8 6 -7 3 -3	1 <sup>st</sup> 2 <sup>nd</sup> 3 <sup>rd</sup>	Shootin FG% 3PT% FT% FG% 3PT% FG% 3PT%	ng By Pe 6-16 1-5 4-4 3-13 0-1 2-4 5-8 3-4	eriod 37.5% 20.0% 100% 23.1% 0.0% 50% 62.5% 75.0%
NO. 30 32 1 23 34 5 15 33	Name Janeta Rozer Amber Gasto Rita Pleskevii Kynadi Kuyke Alexa Zaph Nikola Ozola Sofia Galeron Kimia Carter	n F ch G mdoll G G	Min 29:55 24:14 32:12 27:04 35:36 16:36 21:59 09:22	FG M-A 5-7 5-9 6-11 2-5 3-15 0-1 0-3 1-2	3P M-A 0-0 3-5 2-3 2-7 0-1 0-1 1-2	M-A 6-6 4-6 0-0 2-2 4-6 0-0 0-0 0-0 0-0	OR 4 2 0 1 1 0 3 0	DR TO 6 1 1 3 0 0 4 5 2 3 0 0 5 8 0 0	T P	F FD 3 4 3 4 2 1 1 3 3 4 0 0 0 1 0 1	16 14 15 8 12 0 0 3	2 0 4 2 3 0 0	2 1 4 1 2 0 1 1	0 1 0 3 0 0 0 0	BS 1 0 0 0 0 0 1 0	BA 0 1 1 0 1 0 1 0 1 0	-1 4 -8 6 -7 3 -3 -2	1 <sup>st</sup> 2 <sup>nd</sup> 3 <sup>rd</sup>	Shooti FG% 3PT% FT% FG% 3PT% FG% 3PT% FT%	ng By Pe 6-16 1-5 4-4 3-13 0-1 2-4 5-8 3-4 3-4	eriod 37.59 20.09 1009 23.19 0.09 509 62.59 75.09 75.09
NO. 30 32 1 23 34 5 15 33 3 3	Name Janeta Rozer Amber Gasto Rita Pleskevi Kynadi Kuyke Alexa Zaph Nikola Ozola Sofia Galeron Kimia Carter Simona Hens	n F ch G mdoll G G	Min 29:55 24:14 32:12 27:04 35:36 16:36 21:59	FG M-A 5-7 5-9 6-11 2-5 3-15 0-1 0-3	3P M-A 0-0 3-5 2-3 2-7 0-1 0-1	M-A 6-6 4-6 0-0 2-2 4-6 0-0 0-0 0-0	OR 4 2 0 1 1 0 3 0 0 0	DR TO 6 11 1 3 0 0 4 5 2 3 0 0 5 8 0 0 2 2	T P	F FD 3 4 3 4 2 1 1 3 3 4 0 0 0 1 0 1	16 14 15 8 12 0 0 3 0	2 0 4 4 2 3 0	2 1 4 1 2 0 1 1 1 0	0 1 0 3 0 0 0	BS 1 0 0 0 0 0 1	BA 0 1 1 0 1 0 1 0	-1 4 -8 6 -7 3 -3	1 <sup>st</sup> 2 <sup>nd</sup> 3 <sup>rd</sup>	Shootii FG% 3PT% FG% 3PT% FG% 3PT% FG% FG% FG%	ng By Pe 6-16 1-5 4-4 3-13 0-1 2-4 5-8 3-4 3-4 3-4 8-16	eriod 37.5% 20.0% 100% 23.1% 0.0% 50% 62.5% 75.0% 75.0% 75% 50.0%
NO. 30 32 1 23 34 5 15 33 3 3 Tean	Name Janeta Rozer Amber Gasto Rita Pleskevik Kynadi Kuyke Alexa Zaph Nikola Ozola Sofia Galeron Kimia Carter Simona Hens	n F ch G mdoll G G	Min 29:55 24:14 32:12 27:04 35:36 16:36 21:59 09:22	FG M-A 5-7 5-9 6-11 2-5 3-15 0-1 0-3 1-2 0-0	3P M-A 0-0 3-5 2-3 2-7 0-1 0-1 1-2 0-0	M-A 6-6 4-6 0-0 2-2 4-6 0-0 0-0 0-0 0-0 0-0 0-0	OR 4 2 0 1 1 0 3 0 0 0 3	DR TO 6 11 1 3 0 0 4 5 2 3 0 0 5 8 0 0 2 2 3 6	T P	F F0 3 4 3 4 2 1 1 3 3 4 0 0 1 1 0 1 0 0	TP 16 14 15 8 12 0 0 3 0 0 3 0	2 0 4 4 2 3 0 0 0 0	2 1 4 1 2 0 1 1 1 0 0	0 1 0 3 0 0 0 0 0 0	BS 1 0 0 0 0 0 1 0 0 0	BA 0 1 1 0 1 0 1 0 0	-1 4 -8 6 -7 3 -3 -3 -2 -2	1 <sup>st</sup> 2 <sup>nd</sup> 3 <sup>rd</sup> 4 <sup>th</sup>	Shootin FG% 3PT% FG% 3PT% FG% 3PT% FG% 3PT% FG% 3PT%	ng By Pe 6-16 1-5 4-4 3-13 0-1 2-4 5-8 3-4 3-4 3-4 8-16 4-9	eriod 37.59 20.09 1009 23.19 0.09 509 62.59 75.09 75.09 75.09 75.09 44.49
NO. 30 32 1 23 34 5 15 33 3 3 Tean	Name Janeta Rozer Amber Gasto Rita Pleskevik Kynadi Kuyke Alexa Zaph Nikola Ozola Sofia Galeron Kimia Carter Simona Hens	n F ch G mdoll G G	Min 29:55 24:14 32:12 27:04 35:36 16:36 21:59 09:22	FG M-A 5-7 5-9 6-11 2-5 3-15 0-1 0-3 1-2 0-0	3P M-A 0-0 3-5 2-3 2-7 0-1 0-1 1-2 0-0	M-A 6-6 4-6 0-0 2-2 4-6 0-0 0-0 0-0 0-0	OR 4 2 0 1 1 0 3 0 0 0 3	DR TO 6 11 1 3 0 0 4 5 2 3 0 0 5 8 0 0 2 2	T P	F FD 3 4 3 4 2 1 1 3 3 4 0 0 0 1 0 1	TP 16 14 15 8 12 0 0 3 0 0 3 0	2 0 4 4 2 3 0 0 0 0 15	2 1 4 1 2 0 1 1 1 0 0 1 1 1 0 0 1 12	0 1 0 3 0 0 0 0 0 0 0	BS 1 0 0 0 0 1 0 0 0 2	BA 0 1 1 0 1 0 1 0 0 0 4	-1 4 -8 6 -7 3 -3 -2 -2 -2	1 <sup>st</sup> 2 <sup>nd</sup> 3 <sup>rd</sup> 4 <sup>th</sup>	Shootin FG% 3PT% FG% 3PT% FG% 3PT% FG% 3PT% FG% 3PT% FT%	ng By Pe 6-16 1-5 4-4 3-13 0-1 2-4 5-8 3-4 3-4 3-4 8-16 4-9 7-8	eriod 37.5% 20.0% 23.1% 0.0% 62.5% 75.0% 75% 50.0% 44.4% 87.5%
NO. 30 32 1 23 34 5 15 33 3 3 Tean	Name Janeta Rozer Amber Gasto Rita Pleskevik Kynadi Kuyke Alexa Zaph Nikola Ozola Sofia Galeron Kimia Carter Simona Hens	n F ch G mdoll G G	Min 29:55 24:14 32:12 27:04 35:36 16:36 21:59 09:22	FG M-A 5-7 5-9 6-11 2-5 3-15 0-1 0-3 1-2 0-0	3P M-A 0-0 3-5 2-3 2-7 0-1 0-1 1-2 0-0	M-A 6-6 4-6 0-0 2-2 4-6 0-0 0-0 0-0 0-0 0-0 0-0	OR 4 2 0 1 1 0 3 0 0 0 3	DR TO 6 11 1 3 0 0 4 5 2 3 0 0 5 8 0 0 2 2 3 6	T P	F F0 3 4 3 4 2 1 1 3 3 4 0 0 1 1 0 1 0 0	TP 16 14 15 8 12 0 0 3 0 0 3 0	2 0 4 4 2 3 0 0 0 0 15	2 1 4 1 2 0 1 1 1 0 0 1 1 1 0 0 1 12	0 1 0 3 0 0 0 0 0 0 0	BS 1 0 0 0 0 1 0 0 0 2	BA 0 1 1 0 1 0 1 0 0 0 4	-1 4 -8 6 -7 3 -3 -3 -2 -2	1 <sup>st</sup> 2 <sup>nd</sup> 3 <sup>rd</sup> 4 <sup>th</sup> GM	Shootin FG% 3PT% FG% 3PT% FG% 3PT% FG% 3PT% FG% FG%	ng By Pe 6-16 1-5 4-4 3-13 0-1 2-4 5-8 3-4 3-4 8-16 4-9 7-8 22-53	eriod 37.5% 20.0% 23.1% 0.0% 62.5% 75.0% 75% 50.0% 44.4% 87.5% 41.5%
NO. 30 32 1 23 34 5 15 33 3 3 Tean	Name Janeta Rozer Amber Gasto Rita Pleskevik Kynadi Kuyke Alexa Zaph Nikola Ozola Sofia Galeron Kimia Carter Simona Hens	n F ch G mdoll G G	Min 29:55 24:14 32:12 27:04 35:36 16:36 21:59 09:22	FG M-A 5-7 5-9 6-11 2-5 3-15 0-1 0-3 1-2 0-0	3P M-A 0-0 3-5 2-3 2-7 0-1 0-1 1-2 0-0	M-A 6-6 4-6 0-0 2-2 4-6 0-0 0-0 0-0 0-0 0-0 0-0	OR 4 2 0 1 1 0 3 0 0 0 3	DR TO 6 11 1 3 0 0 4 5 2 3 0 0 5 8 0 0 2 2 3 6	T P	F F0 3 4 3 4 2 1 1 3 3 4 0 0 1 1 0 1 0 0	TP 16 14 15 8 12 0 0 3 0 0 3 0	2 0 4 4 2 3 0 0 0 0 15	2 1 4 1 2 0 1 1 1 0 0 1 1 1 0 0 1 12	0 1 0 3 0 0 0 0 0 0 0	BS 1 0 0 0 0 1 0 0 0 2	BA 0 1 1 0 1 0 1 0 0 0 4	-1 4 -8 6 -7 3 -3 -2 -2 -2	1 <sup>st</sup> 2 <sup>nd</sup> 3 <sup>rd</sup> 4 <sup>th</sup> GM	Shootin FG% 3PT% FG% 3PT% FG% 3PT% FG% 3PT% FG% 3PT%	ng By Pe 6-16 1-5 4-4 3-13 0-1 2-4 5-8 3-4 3-4 8-16 4-9 7-8 22-53 8-19	eriod 37.53 20.03 1009 23.13 0.09 509 62.59 75.03 759 50.09 44.49 87.59 41.59 42.19
NO. 30 32 1 23 34 5 15 33 3 3 Tean	Name Janeta Rozer Amber Gasto Rita Pleskevik Kynadi Kuyke Alexa Zaph Nikola Ozola Sofia Galeron Kimia Carter Simona Hens	n F ch G mdoll G G	Min 29:55 24:14 32:12 27:04 35:36 16:36 21:59 09:22	FG M-A 5-7 5-9 6-11 2-5 3-15 0-1 0-3 1-2 0-0	3P M-A 0-0 3-5 2-3 2-7 0-1 0-1 1-2 0-0	M-A 6-6 4-6 0-0 2-2 4-6 0-0 0-0 0-0 0-0 0-0 0-0	OR 4 2 0 1 1 0 3 0 0 0 3	DR TO 6 11 1 3 0 0 4 5 2 3 0 0 5 8 0 0 2 2 3 6	T P	F F0 3 4 3 4 2 1 1 3 3 4 0 0 1 1 0 1 0 0	TP 16 14 15 8 12 0 0 3 0 0 3 0	2 0 4 4 2 3 0 0 0 0 15	2 1 4 1 2 0 1 1 1 0 0 1 1 1 0 0 1 12	0 1 0 3 0 0 0 0 0 0 0	BS 1 0 0 0 0 1 0 0 0 2	BA 0 1 1 0 1 0 1 0 0 0 4	-1 4 -8 6 -7 3 -3 -2 -2 -2	1 <sup>st</sup> 2 <sup>nd</sup> 3 <sup>rd</sup> 4 <sup>th</sup> GM	Shootin FG% 3PT% FG% 3PT% FG% 3PT% FG% 3PT% FG% 3PT% FG% 3PT% FG% 5PT%	ng By Pe 6-16 1-5 4-4 3-13 0-1 2-4 5-8 3-4 3-4 8-16 4-9 7-8 22-53 8-19 16-20	eriod 37.53 20.03 1009 23.13 0.09 509 62.59 75.03 759 50.09 44.49 87.59 41.59 42.19 80.09
NO. 30 32 1 23 34 5 15 33 3 3 Tean	Name Janeta Rozer Amber Gasto Rita Pleskevik Kynadi Kuyke Alexa Zaph Nikola Ozola Sofia Galeron Kimia Carter Simona Hens	n F ch G indoll G haw	Min 29:55 24:14 32:12 27:04 35:36 16:36 21:59 09:22 03:02	FG M-A 5-7 5-9 6-11 2-5 3-15 0-1 1-2 0-0 22-53	3P M-A 0-0 3-5 2-3 2-7 0-1 0-1 1-2 0-0 8-19	M-A 6-6 4-6 0-0 2-2 4-6 0-0 0-0 0-0 0-0 0-0 0-0	OR 4 2 0 1 1 0 3 0 0 3 14	DR TO 6 1 1 3 0 0 4 5 2 3 0 0 5 8 0 0 2 2 3 6 23 3	T P D ( 2 4 4 4 4 4 4 4 4 4 4 4 4 4	F F0 3 4 3 4 2 1 1 3 3 4 0 0 1 1 0 1 0 0	TP 16 14 15 8 12 0 0 3 0 0 3 0	2 0 4 4 2 3 0 0 0 0 15	2 1 4 1 2 0 1 1 1 0 0 1 1 1 0 0 1 12	0 1 0 3 0 0 0 0 0 0 0	BS 1 0 0 0 0 1 0 0 0 2	BA 0 1 1 0 1 0 1 0 0 0 4	-1 4 -8 6 -7 3 -3 -2 -2 -2	1 <sup>st</sup> 2 <sup>nd</sup> 3 <sup>rd</sup> 4 <sup>th</sup> GM	Shootin FG% 3PT% FG% 3PT% FG% 3PT% FG% 3PT% FG% 3PT% FG% 3PT% FG% 5PT%	ng By Pe 6-16 1-5 4-4 3-13 0-1 2-4 5-8 3-4 3-4 8-16 4-9 7-8 22-53 8-19	eriod 37.53 20.03 1009 23.13 0.09 509 62.59 75.03 759 50.09 44.49 87.59 41.59 42.19 80.09
NO. 30 32 1 23 34 5 15 33 3 Tean Total	Name Janeta Rozer Amber Gasto Rita Pleskevio Kynadi Kuyke Alexa Zaph Nikola Ozola Sofia Galeron Kimia Carter Simona Hens I	n F ch G indoll G haw	Min 29:55 24:14 32:12 27:04 35:36 16:36 21:59 09:22 03:02 09:22 03:02	FG M-A 5-7 5-9 6-11 2-5 3-15 0-1 0-3 1-2 0-0 22-53	3P M-A 0-0 3-5 2-3 2-7 0-1 0-1 1-2 0-0 8-19	MA 6-6 4-6 0-0 2-2 4-6 0-0 0-0 0-0 0-0 0-0 0-0 16-20	OR 4 2 0 1 1 0 3 0 0 3 14 Tt	DR         TO           6         11           1         3           0         0           4         5           2         3           0         0           2         2           3         6           23         3           Ilsa         F.	T P D ( 1 ( 1 ( 1 ( 1 ( 1 ( 1 ( 1 ( 1	F FD 3 4 3 4 2 1 1 3 3 4 2 1 1 3 3 4 0 0 0 1 0 1 0 1 0 1 2 18	TP 16 14 15 8 12 0 0 3 0 0 0 68 riod	2 0 4 4 2 3 0 0 0 0 0 115 T	2 1 4 1 2 0 1 1 1 0 0 1 1 1 0 0 1 12 echr	0 1 0 0 3 0 0 0 0 0 0 0 0 0 0 0 0 0 0 0	BS 1 0 0 0 1 0 0 1 0 0 Fou	BA 0 1 1 0 1 0 0 0 4 s::N	-1 4 -8 6 -7 3 -3 -2 -2 -2	1 <sup>st</sup> 2 <sup>nd</sup> 3 <sup>rd</sup> 4 <sup>th</sup> GM	Shootin FG% 3PT% FG% 3PT% FG% 3PT% FG% 3PT% FG% 3PT% FG% 3PT% FG% 5PT%	ng By Pe 6-16 1-5 4-4 3-13 0-1 2-4 5-8 3-4 3-4 8-16 4-9 7-8 22-53 8-19 16-20	eriod 37.53 20.03 1009 23.13 0.09 509 62.59 75.03 759 50.09 44.49 87.59 41.59 42.19 80.09
NO. 30 32 1 23 34 5 15 33 3 Tean Total Bigg	Name Janeta Rozer Amber Gasto Rita Pleskevi Kynadi Kuyke Alexa Zaph Nikola Ozola Sofia Galeron Kimia Carter Simona Hens I Is est lead	n F ch G indoll G haw Tulsa 14 (3 <sup>rd</sup> 5:53) 7	Min 29:55 24:14 32:12 27:04 35:36 16:36 21:59 09:22 03:02 7(1 <sup>st</sup> 7::	FG M-A 5-7 5-9 6-11 2-5 3-15 0-1 0-3 1-2 0-0 22-53	3P M-A 0-0 0-0 3-5 2-3 2-7 0-1 1-2 0-0 8-19 0-1 1-2 0-0 8-19	MA 6-6 4-6 0-0 2-2 4-6 0-0 0-0 0-0 0-0 0-0 0-0 16-20	OR 4 2 0 1 1 0 3 0 0 3 14 Tt	DR         TO           6         11           1         3           0         0           4         5           2         3           0         0           2         2           3         6           23         3           Ilsa         F.           14         14	T P C C C C C C C C C C C C C C C	F FD 3 4 3 4 2 1 1 3 3 4 2 1 1 3 3 4 0 0 0 1 0 1 0 1 0 1 2 18	TP 16 14 15 8 12 0 0 3 0 0 0 68 riod	2 0 4 4 2 3 0 0 0 0 0 115 T	2 1 4 1 2 0 1 1 1 0 0 1 1 1 0 0 1 12 echr	0 1 0 0 3 0 0 0 0 0 0 0 0 0 0 0 0 0 0 0	BS 1 0 0 0 1 0 0 1 0 0 Fou	BA 0 1 1 0 1 0 0 0 4 s::N	-1 4 -8 6 -7 3 -3 -2 -2 -2	1 <sup>st</sup> 2 <sup>nd</sup> 3 <sup>rd</sup> 4 <sup>th</sup> GM	Shootin FG% 3PT% FG% 3PT% FG% 3PT% FG% 3PT% FG% 3PT% FG% 3PT% FG% 5PT%	ng By Pe 6-16 1-5 4-4 3-13 0-1 2-4 5-8 3-4 3-4 8-16 4-9 7-8 22-53 8-19 16-20	eriod 37.53 20.03 1009 23.13 0.09 509 62.59 75.03 759 50.09 44.49 87.59 41.59 42.19 80.09
NO. 30 32 1 23 34 5 15 33 3 Tean Total Bigg Best	Name Janota Rozer Amber Gasto Rita Pleskevik Kynadi Kuyke Alexa Zaph Nikola Zola Sofia Galeron Kimia Carter Simona Hens Is est lead Scoring Run	n F ch G indoll G haw Tulsa 14 (3 <sup>rd</sup> 5:53) 2 8(2 <sup>nd</sup> 2:17) 8	Min 29:55 24:14 32:12 27:04 35:36 16:36 21:59 09:22 03:02 09:22 03:02	FG M-A 5-7 5-9 6-11 2-5 3-15 0-1 0-3 1-2 0-0 22-53 22-53	3P M-A 0-0 3-5 2-3 2-7 0-1 1-2 0-0 8-19 bints 1 prove	MA 6-6 4-6 0-0 2-2 4-6 0-0 0-0 0-0 0-0 0-0 0-0 16-20	OR 4 2 0 1 1 0 3 0 0 3 14 TL	DR         TO           6         11           1         3           0         0           4         5           2         3           0         0           5         8           0         0           2         3           2         3           23         3           114         26	T P ) ( ) ( ) ( ) ( ) ( ) ( ) ( ) (	F FD 3 4 3 4 2 1 1 3 3 4 2 1 1 3 3 4 0 0 1 1 0 1 0 0 2 18 Pe	TP 16 14 15 8 12 0 0 3 0 0 0 68 riod	2 0 4 4 2 3 0 0 0 0 0 0 15 T	2 1 4 1 2 0 1 1 1 0 0 12 echr	0 1 0 3 0 0 0 0 0 0 0 0 0 0 0 0 0 0 0 0	BS 1 0 0 0 0 1 0 0 1 0 0 1 0 0 1 0 0 1 0 0 0 1 0 0 0 0 0 1 0 0 0 0 0 0 0 0 0 0 0 0 0	BA 0 1 1 0 1 0 1 0 0 0 4 9 T	-1 4 -8 6 -7 3 -3 -2 -2 -2	1 <sup>st</sup> 2 <sup>nd</sup> 3 <sup>rd</sup> 4 <sup>th</sup> GM	Shootin FG% 3PT% FG% 3PT% FG% 3PT% FG% 3PT% FG% 3PT% FG% 3PT% FG% 5PT%	ng By Pe 6-16 1-5 4-4 3-13 0-1 2-4 5-8 3-4 3-4 8-16 4-9 7-8 22-53 8-19 16-20	eriod 37.5% 20.0% 100% 23.1% 0.0% 50% 62.5% 75.0% 75.0% 75.0% 75.0% 75.0% 75.0% 75.0% 75.0% 75.0% 75.0% 75.0% 75.0% 44.4% 87.5% 44.4% 87.5% 44.5% 42.1% 80.0% 80.0%
NO. 30 32 1 23 34 5 15 33 3 Tean Total Bigg Best Lead	Name Janeta Rozer Amber Gasto Rita Pleskevi Kynadi Kuyke Alexa Zaph Nikola Ozola Sofia Galeron Kimia Carter Simona Hens I Is est lead	n F ch G indoll G haw Tulsa 14 (3 <sup>rd</sup> 5:53) 7	Min 29:55 24:14 32:12 27:04 35:36 16:36 21:59 09:22 03:02 7(1 <sup>st</sup> 7::	FG M-A 5-7 5-9 6-11 2-5 3-15 0-1 0-3 1-2 0-0 22-53 31) 22-53 31) PT 146) S	3P M-A 0-0 3-5 2-3 2-7 0-1 1-2 0-0 8-19 bints 1 prove	MA 6-6 4-6 0-0 2-2 4-6 0-0 0-0 0-0 0-0 0-0 16-20	OR 4 2 0 1 1 0 3 0 0 3 14 TL 6	DR         TC           6         11           1         3           0         0           4         5           2         3           0         0           2         2           3         6           23         3           4         5           2         2           3         6	T P C C C C C C C C C C C C C C C	F FD 3 4 3 4 2 1 1 3 3 4 2 1 1 3 3 4 0 0 1 1 0 1 0 0 2 18 Pe	TP 16 14 15 8 12 0 0 3 0 0 68 riod	2 0 4 4 2 3 0 0 0 0 0 0 15 T	2 1 4 1 2 0 1 1 1 0 0 12 echr	0 1 0 3 0 0 0 0 0 0 0 0 0 0 0 0 0 0 0 0	BS 1 0 0 0 0 1 0 0 1 0 0 1 0 0 1 0 0 1 0 0 0 1 0 0 0 0 0 1 0 0 0 0 0 0 0 0 0 0 0 0 0	BA 0 1 1 0 1 0 1 0 0 0 4 9 T	-1 4 -8 6 -7 3 -3 -2 -2 -2	1 <sup>st</sup> 2 <sup>nd</sup> 3 <sup>rd</sup> 4 <sup>th</sup> GM	Shootin FG% 3PT% FG% 3PT% FG% 3PT% FG% 3PT% FG% 3PT% FG% 3PT% FG% 5PT%	ng By Pe 6-16 1-5 4-4 3-13 0-1 2-4 5-8 3-4 3-4 8-16 4-9 7-8 22-53 8-19 16-20	eriod 37.5% 20.0% 100% 23.1% 0.0% 50% 62.5% 75.0% 75.0% 75.0% 75.0% 75.0% 75.0% 75.0% 75.0% 75.0% 75.0% 75.0% 75.0% 44.4% 87.5% 44.4% 87.5% 44.5% 42.1% 80.0% 80.0%

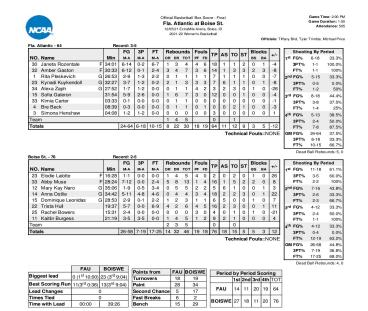
NC	aa.						Dav	ids	ketball on at Court 2 Wom	at FAL	At	lant na, B	ic	aton	01	licials:	Jeis	ie Oliv	er, Carla Ro	Gar	me Dur Atteni	ne: 2:30 PM nation: 1:44 dance: 377 ris Sauceda
avid	son - 61		Re	cord: 5-																		
				FG	3P	FT			inds	Fou		TP	AS	то	ST	Blo		+/-			By Per	
	Name		Min	M-A	M-A	M-A			TOT		FD					BS	BA		1 <sup>st</sup> FG9		-13	30.8%
	Adelaide Fuller		25:45	4-9	0-0	0-0	2	2	4	3	2	8	0	2	1	0	0	-7	3PT		1-4	25.0%
	Chloe Welch	G	33:36	4-12	1-5	4-4	2	2	4	1	4	13	3	1	2	2	0	-5	FT9		2-2	100%
10	Sarah Konstans	G		2-3	0-1	0-0	1	1	2	3	2	4	1	1	2	0	0	4	2nd FG?		-20	40.0%
14	Cassidy Gould	G		3-8	0-3	2-2	1	0	1	1	1	8	2	4	1	0	0	4	3PT		2-8	25.0%
	Cameron Tabor	G		1-9	1-8	2-2	1	5	6	2	1	5	1	0	0	0	0	4	FT9		1-1	100%
33	Elle Sutphin		21:56	1-3	0-1	2-2	2	2	4	2	1	4	0	3	1	1	0	7	3rd FG?		-10	50.0%
44	Issy Morgan		24:58	6-9	4-6	3-4	1	2	3	4	4	19	3	2	0	1	0	9	3PT		2-7	28.6%
30	Sallie Schutz		05:03	0-0	0-0	0-0	0	1	1	0	0	0	0	0	0	0	0	2	FT9	, 3	3-4	75%
32	Tomisin Adenupe		02:29	0-1	0-0	0-0	0	0	0	0	0	0	0	0	0	0	0	-3	4th FG?	. 4	-11	36.4%
Fean	n						0	4	4			0		0					3PT	% 1	1-5	20.0%
				21-54		13-14	10	19	29	16	15	61	10 Te	13 echni	7 cal	4 Fouls	0 8::N	3 DNE	FT% GM FG% 3PT FT% De	5 21 % 6- 13	7-7 1-54 i-24 3-14 I Rebou	100% 38.9% 25.0% 92.9% unds:0,0
	ls tlantic - 58		Re	cord: 2-	4							61				Foul	8::N		GM FG9 3PT FT9 De	5 21 % 6- 13 ad Ball	1-54 i-24 3-14 I Rebou	38.9% 25.0% 92.9% unds:0.0
la. A	tlantic - 58			cord: 2- FG	4 3P	FT	Re	bou	inds	Fou	uls	61 TP				Fouls	s::N		GM FG 3PT FT De Sho	5 21 % 6- 13 ad Ball oting I	1-54 i-24 3-14 I Rebou By Per	38.9% 25.0% 92.9% unds:0.0
1a. A NO.	tlantic - 58 Name		Min	cord: 2- FG M-A	4 3P M-A	FT M-A	Re	bou	Inds TOT	Fou	uls FD	TP	Te	TO	st	Fouls Blog BS	s::N cks BA	+/-	GM FG9 3PT FT9 De Sho	21 % 6 13 ad Ball oting 1	1-54 i-24 3-14 I Rebou <b>By Per</b> i-11	38.9% 25.0% 92.9% unds:0,0 <b>riod</b> 45.5%
1a. A NO. 30	tlantic - 58 Name Janeta Rozentale		Min 27:21	cord: 2- FG M-A 4-8	4 3P M-A 0-1	FT M-A 5-6	Re or	bou DR 5	inds TOT 8	Fou PF	JIS FD 4	<b>TP</b> 13	Te AS 1	TO 2	cal ST	Blor BS 0	cks BA 0	+/- -3	GM FG3 3PT FT9 De Sho 1 <sup>st</sup> FG9 3PT	5 21 5 6 13 ad Ball oting 1 5 5 % 1	1-54 i-24 3-14 I Rebou <b>By Per</b> i-11 1-3	38.9% 25.0% 92.9% unds:0,0 riod 45.5% 33.3%
1a. A NO. 30 32	tlantic - 58 Name Janeta Rozentale Amber Gaston	F	Min 27:21 24:04	cord: 2- FG M-A 4-8 4-7	4 3P M-A 0-1 0-0	FT M-A 5-6 4-6	Re oR 3 2	bou DR 5	Inds TOT 8 3	Fou PF	JIS FD 4 6	<b>TP</b> 13 12	Te AS 1 0	TO 2 1	cal ST 0 2	Bloo BS 0 0	cks BA 0 0	+/- -3 -3	GM FG3 3PT FT9 De Sho 1 <sup>st</sup> FG9 3PT FT9	5 21 % 6 13 ad Ball oting I 5 5 % 1 % 1	1-54 i-24 3-14 I Rebou By Per i-11 1-3 1-4	38.9% 25.0% 92.9% unds:0.0 riod 45.5% 33.3% 100%
Ia. A NO. 30 32 1	tlantic - 58 Name Janeta Rozentale Amber Gaston Rita Pleskevich	F	Min 27:21 24:04 36:20	Cord: 2- FG M-A 4-8 4-7 2-6	4 3P M-A 0-1 0-0 0-2	FT M-A 5-6 4-6 2-2	Re 0R 3 2 1	<b>bou</b> DR 5 1	Inds TOT 8 3 2	Fol PF 1 4	<b>JIS</b> FD 4 6	<b>TP</b> 13 12 6	Te AS 1 0 3	<b>TO</b>	<b>ST</b> 0 2 1	Bloo BS 0 0	cks BA 0 0 0	+/- -3 -3 4	GM FG9 3PT FT9 De Sho 1 <sup>st</sup> FG9 3PT FT9 2 <sup>nd</sup> FG9	21 % 6 13 ad Ball oting 1 5 % 1 4 4	1-54 i-24 3-14 I Rebou By Per i-11 1-3 1-4 i-10	38.9% 25.0% 92.9% unds: 0, 0 <b>riod</b> 45.5% 33.3% 100% 30.0%
1a. A NO. 30 32 1 23	tlantic - 58 Name Janeta Rozentale Amber Gaston Rita Pleskevich Kynadi Kuykendo	F G	Min 27:21 24:04 36:20 34:25	Cord: 2- FG M-A 4-8 4-7 2-6 1-4	4 3P M-A 0-1 0-0 0-2 0-1	FT M-A 5-6 4-6 2-2 0-0	Re oR 3 2 1 0	DR 5 1 2	Inds TOT 8 3 2 2	Fot PF 1 4 1 3	uls FD 4 6 1 0	<b>TP</b> 13 12 6 2	Te AS 1 0 3 5	<b>TO</b> 2 1 2 3	<b>ST</b> 0 2 1	Bloo BS 0 0 0 0	2ks BA 0 0 1	+/- -3 -3 4 7	GM FG9 3PT FT9 De Sho 1 <sup>st</sup> FG9 3PT FT9 2 <sup>nd</sup> FG9 3PT	5 21 5 6 13 ad Ball oting I 5 5 76 1 5 4 5 3 76 1 5 3 76 1 5 3 76 1 7 4 7 4 7 5 7 7 7 1 7 1 7 1 7 1 7 1 7 1 7 1	1-54 i-24 3-14 I Rebou By Per i-11 1-3 4-4 1-10 1-3	38.9% 25.0% 92.9% unds:0.0 <b>riod</b> 45.5% 33.3% 100% 30.0% 33.3%
1a. A NO. 30 32 1 23 34	tlantic - 58 Name Janeta Rozentale Amber Gaston Rita Pleskevich Kynadi Kuykend Alexa Zaph	F	Min 27:21 24:04 36:20 34:25 29:38	Cord: 2- FG M-A 4-8 4-7 2-6 1-4 3-13	4 3P M-A 0-1 0-0 0-2 0-1 2-7	FT M-A 5-6 4-6 2-2 0-0 2-2	Re OR 3 2 1 0	<b>bol</b> 5 1 1 2 5	inds тот 8 3 2 2 6	Fol PF 1 4 1 3 1	<b>JIS</b> FD 4 6 1 0 2	TP 13 12 6 2 10	Te AS 1 0 3 5 0	<b>TO</b> 2 1 2 3 3	<b>ST</b> 0 2 1 1	Blor BS 0 0 0 0 0	CKS BA 0 0 1 3	+/- -3 -3 4 7 -3	GM FG9 3PT FT9 De 1st FG9 3PT FT9 2nd FG9 3PT FT9	21 5 6 13 ad Ball oting I 5 5 % 1 4 3 3 % 1 5 5 % 1 5 5 5 5 5 5 5 5 5 5 5 5 5 5 5 5 5 5 5	1-54 i-24 3-14 I Rebou By Per i-11 1-3 1-4 i-10 1-3 5-5	38.9% 25.0% 92.9% unds:0,0 45.5% 33.3% 100% 30.0% 33.3% 100%
<b>NO.</b> 30 32 1 23 34 5	ttantic - 58 Name Janeta Rozentale Amber Gaston Rita Pieskevich Kynadi Kuykendo Alexa Zaph Nikola Ozola	F G	Min 27:21 24:04 36:20 34:25 29:38 12:13	согd: 2- FG M-A 4-8 4-7 2-6 1-4 3-13 2-2	4 3P M-A 0-1 0-0 0-2 0-1 2-7 2-2	FT M-A 5-6 4-6 2-2 0-0 2-2 0-0	Re or 3 2 1 0 1 0	bou DR 5 1 2 5 0	Inds TOT 8 3 2 2 6 0	Fol PF 1 4 1 3 1 1	uls FD 4 6 1 0 2 0	TP 13 12 6 2 10 6	<b>AS</b> 1 0 3 5 0 0	TO 2 1 2 3 3 0	<b>ST</b> 0 2 1 1 1 0	Blo BS 0 0 0 0 0 0 0 0 0	скя ва 0 0 1 3 0	+/- -3 -3 4 7 -3 -4	GM FG9 3PT FT9 De Sho 1st FG9 3PT FT9 2nd FG9 3PT FT9 3rd FG9	21 % 6- 13 ad Ball oting I 5- % 1 4 3- 5- 5- 5- 5- 5- 5- 5- 5- 5- 5- 5- 5- 5-	1-54 i-24 3-14 I Rebou By Per i-11 1-3 1-3 1-4 i-10 1-3 5-5 i-10	38.9% 25.0% 92.9% unds: 0, 0 <b>riod</b> 45.5% 33.3% 100% 33.3% 100% 50.0%
<b>NO.</b> 30 32 1 23 34 5 15	ttantic - 58 Name Janeta Rozentale Amber Gaston Rita Pieskevich Kynadi Kuykendo Alexa Zaph Nikola Ozola Sofia Galeron	F G	Min 27:21 24:04 36:20 34:25 29:38 12:13 23:37	Cord: 2- FG M-A 4-8 4-7 2-6 1-4 3-13 2-2 2-4	4 3P M-A 0-1 0-2 0-1 2-7 2-2 1-2	FT M-A 5-6 4-6 2-2 0-0 2-2 0-0 1-1	Re or 3 2 1 0 1 0 2	bou DR 5 1 1 2 5 0 6	Inds TOT 8 3 2 2 6 0 8	Fot PF 1 4 1 3 1 1 2	uls FD 4 6 1 0 2 0 2	<b>TP</b> 13 12 6 2 10 6 6	Te AS 1 0 3 5 0 0 2	TO 2 1 2 3 3 0 1	<b>ST</b> 0 2 1 1 1 2 2	Bloo BS 0 0 0 0 0 0 0 0 0 0	2ks BA 0 0 1 3 0 0	+/- -3 -3 4 7 -3 -4 -2	GM FG9 3PT FT9 De 1st FG9 3PT FT9 2nd FG9 3PT FT9 3rd FG9 3PT	21 % 6 13 ad Ball oting I 5 % 1 % 1 % 5 % 5 % 1 % 1	1-54 i-24 3-14 I Rebou By Per i-11 1-3 4-4 i-10 1-3 5-5 i-10 1-3	38.9% 25.0% 92.9% unds: 0, 0 fiod 45.5% 33.3% 100% 33.3% 100% 50.0% 33.3%
Ia. A NO. 30 32 1 23 34 5 15 33	tlantic - 58 Name Janeta Gaston Rita Pleskevich Kynadi Kuykendo Alexa Zaph Nikola Ozola Sofia Galeron Kimia Carter	F G II G G	Min 27:21 24:04 36:20 34:25 29:38 12:13 23:37 03:56	согd: 2- FG M-A 4-8 4-7 2-6 1-4 3-13 2-2 2-4 0-1	4 3P M-A 0-1 0-2 0-1 2-7 2-2 1-2 0-0	FT M-A 5-6 4-6 2-2 0-0 2-2 0-0 1-1 3-3	Re or 3 2 1 0 1 0 2 0	bou DR 5 1 2 5 0 6 0	<b>Inds</b> TOT 8 3 2 2 6 0 8 0 8 0	Fot PF 1 4 1 3 1 1 2 1	uls FD 4 6 1 0 2 0 2 1	<b>TP</b> 13 12 6 2 10 6 6 3	<b>AS</b> 1 0 3 5 0 0 2 0	TO 2 1 2 3 3 0 1 0	<b>ST</b> 0 2 1 1 1 2 0 2 0	Bloo BS 0 0 0 0 0 0 0 0 0 0 0 0 0 0	CKS BA 0 0 0 1 3 0 0 0 0	+/- -3 -3 4 7 -3 -4 -2 -9	GM FG9 3PT FT9 De 1st FG9 3PT FT9 2nd FG9 3PT FT9 3rd FG9 3PT FT9	21 % 6- 13 ad Ball oting I oting I o 5- % 1 5- % 1 5- % 1 5- % 1 5- % 1 5- % 5- % 1 3- % 5- % 1 3- % 1 3- % 5- % 1 3- % 1 5- % 1 5- % 1 5- % 1 % 1 5- % 1 % 1 5- % 1 % 1 % 1 % 5- % 1 % 1 % 1 % 1 % 1 % 1 % 1 % 1	1-54 -24 3-14 I Rebou By Per -11 1-3 4-4 1-3 5-5 -10 1-3 5-8	38.9% 25.0% 92.9% unds:0,0 45.5% 33.3% 100% 33.3% 100% 50.0% 33.3% 62.5%
Ia. A NO. 30 32 1 23 34 5 15 33 3 3	ttantic - 58 Name Janeta Rozentale Amber Gaston Rita Pleskevich Kynadi Kuykendo Alexa Zaph Nikola Ozola Sofia Galeron Kimia Carter Simona Henshaw	F G II G G	Min 27:21 24:04 36:20 34:25 29:38 12:13 23:37 03:56 04:58	согd: 2- FG M-A 4-8 4-7 2-6 1-4 3-13 2-2 2-4 0-1 0-0	4 3P M-A 0-1 0-0 0-2 0-1 2-7 2-2 1-2 0-0 0-0 0-0	FT M-A 5-6 4-6 2-2 0-0 2-2 0-0 1-1 3-3 0-0	Re or 3 2 1 0 1 0 2 0 0 0	bol DR 5 1 2 5 0 6 0 0 0	Inds TOT 8 3 2 2 6 0 8 0 0 0	Fot PF 1 4 1 3 1 1 2 1 0	uls FD 4 6 1 0 2 0 2 1 0	TP 13 12 6 2 10 6 6 3 0	<b>AS</b> 1 0 3 5 0 0 2 0 0 0	<b>TO</b> 2 1 2 3 3 0 1 0 1	Cal ST 0 2 1 1 1 1 0 2 0 0 0	Bloo BS 0 0 0 0 0 0 0 0 0 0 0 0 0 0 0 0 0 0	CKS BA 0 0 0 1 3 0 0 0 0 0 0 0 0	+/- -3 -3 4 7 -3 -4 -2 -9 2	GM FG <sup>9</sup> 3PT FT <sup>9</sup> De 1 <sup>st</sup> FG <sup>9</sup> 3PT FT <sup>9</sup> 2 <sup>nd</sup> FG <sup>9</sup> 3 <sup>rd</sup> FG <sup>9</sup> 3 <sup>rd</sup> FG <sup>9</sup> 3 <sup>rd</sup> FG <sup>9</sup> 4 <sup>th</sup> FG <sup>9</sup>	21 % 6 13 ad Ball oting I 5 % 1 4 5 5 % 1 5 5 % 1 5 5 5 5 5 5 5 5 5 5 5 5 5	1-54 -24 3-14 I Rebou By Per -11 1-3 4-4 1-3 5-5 -10 1-3 5-8 -14	38.9% 25.0% 92.9% unds:0,0 45.5% 33.3% 100% 33.3% 100% 50.0% 33.3% 62.5% 35.7%
Ia. A NO. 30 32 1 23 34 5 15 33 3 4	ttantic - 58 Name Janeta Rozentale Amber Gaston Rita Pleskevich Kynadi Kuykendo Alexa Zaph Nikola Ozola Sofia Galeron Kimia Carter Simona Henshaw Bre Beck	F G II G G	Min 27:21 24:04 36:20 34:25 29:38 12:13 23:37 03:56	согd: 2- FG M-A 4-8 4-7 2-6 1-4 3-13 2-2 2-4 0-1	4 3P M-A 0-1 0-2 0-1 2-7 2-2 1-2 0-0	FT M-A 5-6 4-6 2-2 0-0 2-2 0-0 1-1 3-3	Re or 3 2 1 0 1 0 2 0 0 0 0	<b>bol</b> <b>DR</b> 5 1 1 2 5 0 6 0 0 0 0 0	Inds TOT 8 3 2 2 6 0 8 0 0 0 0 0	Fot PF 1 4 1 3 1 1 2 1	uls FD 4 6 1 0 2 0 2 1	<b>TP</b> 13 12 6 2 10 6 3 0 0	<b>AS</b> 1 0 3 5 0 0 2 0	TO 2 1 2 3 3 0 1 1 1 1	<b>ST</b> 0 2 1 1 1 2 0 2 0	Bloo BS 0 0 0 0 0 0 0 0 0 0 0 0 0 0	CKS BA 0 0 0 1 3 0 0 0 0	+/- -3 -3 4 7 -3 -4 -2 -9	GM FG3 3PT FT9 De 1st FG3 3PT FT9 2nd FG3 3PT FT9 3rd FG3 3rd FG3 3PT FT9 4 <sup>th</sup> FG3 3PT	21 % 6 13 ad Ball oting I 5 % 1 4 5 5 % 5 % 5 % 2	1-54 -24 3-14 I Rebou By Per -11 1-3 4-4 1-10 1-3 5-5 -10 1-3 5-8 -14 2-6	38.9% 25.0% 92.9% unds: 0, 0 <b>riod</b> 45.5% 33.3% 100% 30.0% 33.3% 100% 50.0% 33.3% 50.0% 33.3%
Ia. A NO. 30 32 1 23 34 5 15 33 3 4 Fean	ttantic - 58 Name Janeta Rozentale Amber Gaston Rita Pleskevich Kynadi Kuykendo Alexa Zaph Nikola Ozola Sofia Galeron Nikola Ozola Sofia Galeron Kimia Carter Simona Henshaw Bre Beck 1	F G II G G	Min 27:21 24:04 36:20 34:25 29:38 12:13 23:37 03:56 04:58	cord: 2- FG M-A 4-8 4-7 2-6 1-4 3-13 2-2 2-4 0-1 0-0 0-0	4 3P M-A 0-1 0-2 0-1 2-7 2-2 1-2 0-0 0-0 0-0 0-0	FT M-A 5-6 4-6 2-2 0-0 2-2 0-0 2-2 0-0 1-1 3-3 0-0 0-0	Re OR 3 2 1 0 1 0 2 0 0 0 0 0 0 0	<b>bol</b> <b>DR</b> 5 1 1 2 5 0 6 0 0 0 0 4	inds TOT 8 3 2 2 6 0 8 0 0 0 0 4	Fot PF 1 4 1 3 1 1 2 1 0 1	JIS FD 4 6 1 0 2 0 2 1 0 0 2	<b>TP</b> 13 12 6 2 10 6 6 3 0 0 0	<b>AS</b> 1 0 3 5 0 0 2 0 0 1	TO 2 1 2 3 3 0 1 1 1 1 1	<b>ST</b> 0 2 1 1 1 2 0 0 0 1	Bloo BS 0 0 0 0 0 0 0 0 0 0 0 0 0 0 0 0 0 0	Cks BA 0 0 0 1 3 0 0 0 0 0 0 0 0 0 0	+/- -3 -3 4 7 -3 4 7 -3 -4 -2 -9 2 -4	GM FG3 3PT FT9 De 1st FG9 3PT FT9 2nd FG9 3PT FT9 3rd FG9 3PT FT9 4 <sup>th</sup> FG9 3PT FT9 FT9	5 21 % 6 3 13 ad Ball oting I 5 5 % 1 5 5 % 1 5 5 % 5 % 2 % 3	1-54 -24 3-14 I Rebou By Per -11 1-3 4-4 1-10 1-3 5-5 -10 1-3 5-8 -14 2-6 3-3	38.9% 25.0% 92.9% unds: 0, 0 riod 45.5% 33.3% 100% 30.0% 33.3% 100% 50.0% 33.3% 62.5% 33.3% 62.5% 33.3%
Ia. A NO. 30 32 1 23 34 5 15 33 3 4 Fean	ttantic - 58 Name Janeta Rozentale Amber Gaston Rita Pleskevich Kynadi Kuykendo Alexa Zaph Nikola Ozola Sofia Galeron Nikola Ozola Sofia Galeron Kimia Carter Simona Henshaw Bre Beck 1	F G II G G	Min 27:21 24:04 36:20 34:25 29:38 12:13 23:37 03:56 04:58	согd: 2- FG M-A 4-8 4-7 2-6 1-4 3-13 2-2 2-4 0-1 0-0	4 3P M-A 0-1 0-2 0-1 2-7 2-2 1-2 0-0 0-0 0-0 0-0	FT M-A 5-6 4-6 2-2 0-0 2-2 0-0 1-1 3-3 0-0	Re or 3 2 1 0 1 0 2 0 0 0 0	<b>bol</b> <b>DR</b> 5 1 1 2 5 0 6 0 0 0 0 0	Inds TOT 8 3 2 2 6 0 8 0 0 0 0 0	Fot PF 1 4 1 3 1 1 2 1 0	JIS FD 4 6 1 0 2 0 2 1 0 0 2	<b>TP</b> 13 12 6 2 10 6 3 0 0	Te AS 1 0 3 5 0 0 2 0 0 1 1 12	TO 2 1 2 3 3 0 1 1 1 1 1 5	ST 0 2 1 1 1 2 0 0 0 1 8	Bloo BS 0 0 0 0 0 0 0 0 0 0 0 0 0 0 0 0 0 0	Cks BA 0 0 0 1 3 0 0 0 0 0 0 0 0 0 4	+/- -3 -3 4 7 -3 4 7 -3 -4 -2 -9 2 4 -3	GM FG3 3PT FT3 Do 1st FG3 3PT FT3 2nd FG3 3PT FT3 3rd FG3 3PT FT3 4 <sup>th</sup> FG3 3PT FT3 GM FG3	5 213 5 213 5 213 5 313 5 5- 5	1-54 i-24 3-14 I Rebou By Per i-11 1-3 i-10 1-3 5-5 i-10 1-3 5-8 i-14 2-6 3-3 8-45	38.9% 25.0% 92.9% unds: 0, 0 45.5% 33.3% 100% 30.0% 33.3% 62.5% 33.3% 62.5% 33.3% 62.5% 33.3% 62.5% 33.3% 62.5% 33.3%
Ia. A NO. 30 32 1 23 34 5 15 33 3 4 Fean	ttantic - 58 Name Janeta Rozentale Amber Gaston Rita Pleskevich Kynadi Kuykendo Alexa Zaph Nikola Ozola Sofia Galeron Nikola Ozola Sofia Galeron Kimia Carter Simona Henshaw Bre Beck 1	F G II G G	Min 27:21 24:04 36:20 34:25 29:38 12:13 23:37 03:56 04:58	cord: 2- FG M-A 4-8 4-7 2-6 1-4 3-13 2-2 2-4 0-1 0-0 0-0	4 3P M-A 0-1 0-2 0-1 2-7 2-2 1-2 0-0 0-0 0-0 0-0	FT M-A 5-6 4-6 2-2 0-0 2-2 0-0 2-2 0-0 1-1 3-3 0-0 0-0	Re OR 3 2 1 0 1 0 2 0 0 0 0 0 0 0	<b>bol</b> <b>DR</b> 5 1 1 2 5 0 6 0 0 0 0 4	inds TOT 8 3 2 2 6 0 8 0 0 0 0 4	Fot PF 1 4 1 3 1 1 2 1 0 1	JIS FD 4 6 1 0 2 0 2 1 0 0 2	<b>TP</b> 13 12 6 2 10 6 6 3 0 0 0	Te AS 1 0 3 5 0 0 2 0 0 1 1 12	TO 2 1 2 3 3 0 1 1 1 1 1 5	ST 0 2 1 1 1 2 0 0 0 1 8	Bloo BS 0 0 0 0 0 0 0 0 0 0 0 0 0 0 0 0 0 0	Cks BA 0 0 0 1 3 0 0 0 0 0 0 0 0 0 4	+/- -3 -3 4 7 -3 4 7 -3 -4 -2 -9 2 4 -3	GM FG3 3PT FT3 Do 1st FG3 3PT FT3 2nd FG3 3PT FT3 3rd FG3 3PT FT3 4 <sup>th</sup> FG3 3PT FT3 GM FG3 3PT	5 21 % 6 3 ad Ball oting I 5 5 5 5 % 1 4 5 5 5 5 5 5 5 5 5 5 5 5 5 5	1-54 3-24 3-14 I Rebot I R	38.9% 25.0% 92.9% unds:0.0 45.5% 33.3% 100% 30.0% 33.3% 100% 62.5% 35.7% 33.3% 100% 40.0%
Ia. A NO. 30 32 1 23 34 5 15 33 3 4 Fean	ttantic - 58 Name Janeta Rozentale Amber Gaston Rita Pleskevich Kynadi Kuykendo Alexa Zaph Nikola Ozola Sofia Galeron Nikola Ozola Sofia Galeron Kimia Carter Simona Henshaw Bre Beck 1	F G II G G	Min 27:21 24:04 36:20 34:25 29:38 12:13 23:37 03:56 04:58	cord: 2- FG M-A 4-8 4-7 2-6 1-4 3-13 2-2 2-4 0-1 0-0 0-0	4 3P M-A 0-1 0-2 0-1 2-7 2-2 1-2 0-0 0-0 0-0 0-0	FT M-A 5-6 4-6 2-2 0-0 2-2 0-0 2-2 0-0 1-1 3-3 0-0 0-0	Re OR 3 2 1 0 1 0 2 0 0 0 0 0 0 0	<b>bol</b> <b>DR</b> 5 1 1 2 5 0 6 0 0 0 0 4	inds TOT 8 3 2 2 6 0 8 0 0 0 0 4	Fot PF 1 4 1 3 1 1 2 1 0 1	JIS FD 4 6 1 0 2 0 2 1 0 0 2	<b>TP</b> 13 12 6 2 10 6 6 3 0 0 0	Te AS 1 0 3 5 0 0 2 0 0 1 1 12	TO 2 1 2 3 3 0 1 1 1 1 1 5	ST 0 2 1 1 1 2 0 0 0 1 8	Bloo BS 0 0 0 0 0 0 0 0 0 0 0 0 0 0 0 0 0 0	Cks BA 0 0 0 1 3 0 0 0 0 0 0 0 0 0 4	+/- -3 -3 4 7 -3 4 7 -3 -4 -2 -9 2 4 -3	GM FG3 3PT FT3 De Sho 1 <sup>st</sup> FG3 3PT FT3 2 <sup>nd</sup> FG3 3PT FT3 3 <sup>rd</sup> FG3 3PT FT3 4 <sup>th</sup> FG3 3PT FT3 GM FG3 3PT FT5 FT3	5 21 % 6 3 ad Ball oting I 5 5 % 1 4 5 3 % 1 5 5 5 5 5 5 5 5 5 5 5 5 5 5 5	1-54 3-24 3-14 I Rebou By Performance 1-13 1-3 1-3 1-3 1-3 1-3 1-3 1-	38.9% 25.0% 92.9% 45.5% 33.3% 100% 30.0% 33.3% 100% 62.5% 33.3% 62.5% 33.3% 62.5% 33.3% 62.5% 33.3% 62.5% 33.3% 62.5% 33.3% 62.5% 50.0% 85.0%
NO. 30 32 1 23 34 5 15 33 3 3 3	tiantic - 58 Name Janeta Rozentale Amber Gaston Rita Pleskevich Kynadi Kuykevich Kynadi Kuykevich Nikola Ozola Sofia Galeron Nikola Ozola Sofia Galeron Kimia Carter Simona Henshaw Besch 1 S	F G II G	Min 27:21 24:04 36:20 34:25 29:38 12:13 23:37 03:56 04:58 03:28	cord: 2- FG M-A 4-8 4-7 2-6 1-4 3-13 2-2 2-4 0-1 0-0 0-0	4 3P M-A 0-1 0-2 0-1 2-7 2-2 1-2 0-0 0-0 0-0 0-0	FT M-A 5-6 4-6 2-2 0-0 2-2 0-0 2-2 0-0 1-1 3-3 0-0 0-0	Re OR 3 2 1 0 1 0 2 0 0 0 0 0 0 0	<b>bol</b> <b>DR</b> 5 1 1 2 5 0 6 0 0 0 0 4	inds TOT 8 3 2 2 6 0 8 0 0 0 0 4	Fot PF 1 4 1 3 1 1 2 1 0 1	JIS FD 4 6 1 0 2 0 2 1 0 0 2	<b>TP</b> 13 12 6 2 10 6 6 3 0 0 0	Te AS 1 0 3 5 0 0 2 0 0 1 1 12	TO 2 1 2 3 3 0 1 1 1 1 1 5	ST 0 2 1 1 1 2 0 0 0 1 8	Bloo BS 0 0 0 0 0 0 0 0 0 0 0 0 0 0 0 0 0 0	Cks BA 0 0 0 1 3 0 0 0 0 0 0 0 0 0 4	+/- -3 -3 4 7 -3 4 7 -3 -4 -2 -9 2 4 -3	GM FG3 3PT FT3 De Sho 1 <sup>st</sup> FG3 3PT FT9 2 <sup>nd</sup> FG3 3PT FT9 3 <sup>rd</sup> FG3 3PT FT9 4 <sup>th</sup> FG3 3PT FT9 GM FG3 3PT FT9 FT9	5 21 % 6 3 ad Ball oting I 5 5 % 1 4 5 3 % 1 5 5 5 5 5 5 5 5 5 5 5 5 5 5 5	1-54 3-24 3-14 I Rebou By Performance 1-13 1-3 1-3 1-3 1-3 1-3 1-3 1-	38.9% 25.0% 92.9% unds:0,0 45.5% 33.3% 100% 33.3% 100% 33.3% 62.5% 33.3% 100% 33.3%
Ia. A NO. 30 32 1 23 34 5 15 33 3 4 Tean Tota	ttantic - 58 Name Janeta Rozentale Amber Gaston Rita Pleakevich Kynadi Kuykerdo Akeva Zaph Nikola Ozola Sofia Galeron Kimia Carter Simona Henshaw Bre Beck	F G II G G	Min 27:21 24:04 36:20 34:25 29:38 12:13 23:37 03:56 04:58 03:28 03:28	cord: 2- FG M-A 4-8 4-7 2-6 4-7 2-6 1-4 3-13 2-2 2-4 0-1 0-0 0-0 0-0 18-45	4 3P M-A 0-1 0-2 0-1 2-7 2-2 1-2 0-0 0-0 0-0 0-0	FT M-A 5-6 4-6 2-2 0-0 2-2 0-0 2-2 0-0 1-1 3-3 0-0 0-0 17-20	Re OR 3 2 1 0 1 0 2 0 0 0 0 9	bol DR 5 1 1 2 5 0 6 0 0 0 0 0 4 24	inds TOT 8 3 2 2 6 0 8 0 0 0 0 4	Fot PF 1 4 1 1 3 1 1 2 1 0 1 1 5	uls FD 4 6 1 0 2 0 2 1 0 0 0 1 6	<b>TP</b> 13 12 6 2 10 6 6 3 0 0 0 58	Te AS 1 0 3 5 0 0 2 0 0 1 1 12	TO 2 1 2 3 0 1 1 1 1 1 5 chn	Cal ST 0 2 1 1 1 1 0 2 0 0 1 1 8 8 cal	Blo BS 0 0 0 0 0 0 0 0 0 0 0 0 0	Cks BA 0 0 0 1 3 0 0 0 0 0 0 0 0 0 4	+/- -3 -3 4 7 -3 4 7 -3 -4 -2 -9 2 4 -3	GM FG3 3PT FT3 De Sho 1 <sup>st</sup> FG3 3PT FT9 2 <sup>nd</sup> FG3 3PT FT9 3 <sup>rd</sup> FG3 3PT FT9 4 <sup>th</sup> FG3 3PT FT9 GM FG3 3PT FT9 FT9	5 21 % 6 3 ad Ball oting I 5 5 % 1 4 5 3 % 1 5 5 5 5 5 5 5 5 5 5 5 5 5 5 5	1-54 3-24 3-14 I Rebou By Performance 1-13 1-3 1-3 1-3 1-3 1-3 1-3 1-	38.9% 25.0% 92.9% 45.5% 33.3% 100% 30.0% 33.3% 62.5% 35.7% 33.3% 100% 62.5% 35.7% 33.3% 62.5% 35.7% 33.3%

Biggest lead 6											
		6 (1 <sup>st</sup> 7:01)		14	13		1st	2nd	3rd	4th	TOT
Best Scoring Run	3(2 <sup>nd</sup> 8:28)	6(1st 7:01)	Paint	28	24	-					
Lead Changes	1	3	Second Chance	16	2	Dave	11	19	15	16	61
Times Tied	1	1	Fast Breaks	8	2	FAU	40	40	40	45	50
Time with Lead	18:57	16:26	Bench	23	15	FAU	15	12	10	15	58



la At	tlantic - 63		Re	cord: 3-	4																	
				FG	3P	FT			unds	Fo		тр	AS	то	ST		ocks	+/-			ng By Pe	
	Name		Min	M-A	M-A	M-A		DR		PF	FD					BS	BA			FG%	5-15	33.3%
	Janeta Rozentale		29:14	3-8	0-2	3-3	4	9	13	1	2	9	1	3	1	3	1	10		3PT%	1-2	50.0%
	Amber Gaston	F		5-9	0-1	3-3	3	3	6	1	6	13	0	2	3	2	0	13		FT%	6-8	75%
	Rita Pleskevich	G		3-10	1-2	0-0	1	6	7	1	2	7	4	3	1	0	0	19	2nd	FG%	3-11	27.3%
	Kynadi Kuykendoll	G		1-3	0.0	0-0	0	4	4	3	1	2	2	2	1	1	0	14		3PT%	0-2	0.0%
	Alexa Zaph	G		5-12	3-3	4-4	0	4	4	2	4	17	0	3	0	0	0	20		FT%	5-7	71.4%
	Nikola Ozola		16:06	2-4	1-3	0-0	0	0	0	0	0	5	2	2	0	0	0	9	3rd	FG%	8-16	50.0%
15	Sofia Galeron		23:17	1-3	0-1	2-4	1	2	3	1	2	4	2	2	0	1	0	15		3PT%	2-4	50.0%
33	Kimia Carter		11:15	2-6	0-1	2-5	0	1	1	1	3	6	1	0	0	0	0	-9		FT%	1-2	50%
4	Bre Beck		04:45	0-0	0.0	0.0	0	0	0	0	0	0	1	0	0	0	0	-1	ath	FG%	6-13	46.2%
-+																						
-	n						3	1	4			0		1						3PT%	2-5	40.0%
Team				22-55	5-13	14-19		<u> </u>	4	10	20	0 63	13	1	6	7	1	18		3PT% FT%	2-5	
Team				22-55	5-13	14-19		<u> </u>		10	20		_	18			<u> </u>		GM	FT%	2-2	40.0% 100%
Team				22-55	5-13	14-19		<u> </u>		10	20		_	18			<u> </u>	18 ONE	GM	FT% FG%	2-2 22-55	100% 40.0%
Team Total			Re	cord: 2-	6		12	30	42				_	18	ical	Foul	Is::N		GМ	FT% FG% 3PT% FT% Dead I	2-2 22-55 5-13 14-19 Ball Rebo	100% 40.0% 38.5% 73.7% punds:3,
Feam Fotal	esaw St 45			cord: 2- FG	6 3P	FT	12 Rel	30	42 nds	Fou	IIS .	63	те	18 Ischn	st	Foul	cks	ONE		FT% IFG% 3PT% FT% Dead	2-2 22-55 5-13 14-19 Ball Rebo	100% 40.0% 38.5% 73.7% punds: 3, eriod
Feam Fotal	ls		Re	cord: 2-	6		12	30	42 nds	Fou	ie I	63	те	18 Ischn	st	Foul	Is::N			FT% FG% 3PT% FT% Dead I	2-2 22-55 5-13 14-19 Ball Rebo	100% 40.0% 38.5% 73.7% punds: 3, eriod
Team Total	esaw St 45	F	Min 17:47	cord: 2- FG	6 3P	FT	12 Rel	30 DR 2	42 nds	Fou PF	IIS .	63	те	18 ichn TO 3	st	Foul	cks BA	ONE		FT% 3PT% FT% Dead I Shootin FG% 3PT%	2-2 22-55 5-13 14-19 Ball Rebo ng By Pe 3-14 0-3	100% 40.0% 38.5% 73.7% bunds: 3, eriod 21.4% 0.0%
Team Total	ls esaw St 45 Name	F	Min 17:47	FG M-A	6 3P M-A	FT M-A	Rel or	30 DR	42 nds ToT	Fou	IIS FD	63 TP	Te	18 Ichn	ical ST	Foul Blo BS	cks BA	ONE +/-		FT% IFG% 3PT% FT% Dead I Shootin FG%	2-2 22-55 5-13 14-19 Ball Rebo ng By Pe 3-14	100% 40.0% 38.5% 73.7% punds: 3, eriod 21.4%
Team Total Kenne NO. 10 20 0	is esaw St 45 Name Alexis Poole Stacle Jones Amani Johnson	F	Min 17:47 12:05 38:41	Cord: 2- FG M-A 3-4 0-0 7-16	6 M-A 0-0 0-0 2-5	FT M-A 1-1 0-2 3-4	Rel or	30 DR 2 0 4	42 nds ToT 3 1 6	Fol PF 3 3 0	IIS FD 2 1 3	63 7 0 19	те АS 0	18 chn TO 3 2	<b>ST</b> 3 1 3	Foul Blo BS 0 0	cks BA 1 0	+/- -10 0 -14	1 <sup>st</sup>	FT% 3PT% FT% Dead I Shootin FG% 3PT%	2-2 22-55 5-13 14-19 Ball Rebo ng By Pe 3-14 0-3	100% 40.0% 38.5% 73.7% punds: 3, eriod 21.4% 0.0% 50%
Team Total NO. 10 20 0 15	IS esaw St 45 Name Alexis Poole Stacle Jones Amani Johnson Jah'Che Whittield	F G G	Min 17:47 12:05 38:41 26:24	FG M-A 3-4 0-0	6 M-A 0-0 0-0	FT M-A 1-1 0-2	Rel or 1	30 30 0 0 4 3	42 nds ToT 3 1 6 4	Fol PF 3 3 0 2	IS FD 2 1	63 7 0 19 9	<b>AS</b> 0 1 1 1	18 chn TO 3 3	ST 3 1	Foul Blo BS 0 0	cks BA 1 0 1 2	+/- -10 0 -14 -7	1 <sup>st</sup>	FT% 3PT% FT% Dead I Shootin FG% 3PT% FT%	2-2 22-55 5-13 14-19 Ball Rebo 3-14 0-3 1-2	100% 40.0% 38.5% 73.7% punds: 3, eriod 21.4% 0.0% 50% 35.7%
Team Total NO. 10 20 0 15 23	IS Name Alexis Poole Stacie Jones Amani Johnson Jah'Che Whitlield Brel'Lyn Snipes	F	Min 17:47 12:05 38:41 26:24 05:41	FG M-A 3-4 0-0 7-16 4-14 0-2	6 M-A 0-0 0-0 2-5	FT M-A 1-1 0-2 3-4 1-2 0-0	12 0R 1 1 2	30 DR 2 0 4 3 0	42 nds ToT 3 1 6 4 0	Fol PF 3 3 0 2 2	IS FD 2 1 3 1	63 TP 7 0 19 9 0	<b>AS</b> 0 1 1 1 0	18 chn TO 3 2	ical ST 3 1 3 0 0	<b>Blo</b> <b>BS</b> 0 0 0 0 0 0 0	cks BA 1 0 1 2 0	+/- -10 0 -14 -7 -2	1 <sup>st</sup>	FT% 1 FG% 3PT% FT% Dead1 Shootir FG% 3PT% FT% 1 FG%	2-2 22-55 5-13 14-19 Ball Rebo 3-14 0-3 1-2 5-14	100% 40.0% 38.5% 73.7% bunds: 3, eriod 21.4% 0.0%
Team Total NO. 10 20 0 15 23	IS esaw St 45 Name Alexis Poole Stacle Jones Amani Johnson Jah'Che Whittield	F G G	Min 17:47 12:05 38:41 26:24	FG M-A 3-4 0-0 7-16 4-14	6 3P M-A 0-0 2-5 0-4	FT M-A 1-1 0-2 3-4 1-2	12 Rel OR 1 1 2 1	30 30 0 0 4 3	42 nds Tor 3 1 6 4 0 2	Fol PF 3 3 0 2	IIS FD 2 1 3 1	63 7 0 19 9	<b>AS</b> 0 1 1 1	18 chn 3 3 2 1	<b>ST</b> 3 1 3 0	Foul Blo Bs 0 0 0 0	cks BA 1 0 1 2 0 1	+/- -10 0 -14 -7	1 <sup>st</sup> 2 <sup>nd</sup>	FT% 1 FG% 3PT% FT% Dead1 Shootir FG% 3PT% FT% 4 FG% 3PT%	2-2 22-55 5-13 14-19 Ball Rebo 3-14 0-3 1-2 5-14 2-6	100% 40.0% 38.5% 73.7% bunds:3, eriod 21.4% 0.0% 50% 35.7% 33.3%
Team Total NO. 10 20 0 15 23 32 25	IS Name Alexis Poole Stacie Jones Amani Johnson Jah'Che Whiteld Ber'Lyn Snipes Julia Rodriguez Gabi Legister	F G G	Min 17:47 12:05 38:41 26:24 05:41 12:48 12:15	Cord: 2- FG M-A 3-4 0-0 7-16 4-14 0-2 0-2 0-2 0-1	6 3P M-A 0-0 2-5 0-4 0-0 0-0 0-0 0-0	FT M-A 1-1 0-2 3-4 1-2 0-0 0-0 0-0 0-0	<b>Rel</b> 0R 1 1 2 1 0 0 2	30 DR 2 0 4 3 0 2 0	42 nds ToT 3 1 6 4 0 2 2	Fol PF 3 3 0 2 2 0 4	IIS FD 2 1 3 1 1 0 0	63 TP 7 0 19 9 0 0 0	AS 0 1 1 1 0 0 1	18 echn 3 3 2 1 1 1 1	ST 3 1 3 0 0 0 0	<b>Blo</b> <b>BS</b> 0 0 0 0 0 1	cks BA 1 0 1 2 0 1 0	+/- -10 0 -14 -7 -2 -3 -12	1 <sup>st</sup> 2 <sup>nd</sup>	FT% 1 FG% 3 PT% FT% Dead 1 Shootir FG% 3 PT% 1 FG% 3 PT% FT% 1 FG% 3 PT% FT%	2-2 22-55 5-13 14-19 Ball Rebo 3-14 0-3 1-2 5-14 2-6 1-1	100% 40.0% 38.5% 73.7% ounds:3, eriod 21.4% 0.0% 50% 35.7% 33.3% 100%
Team Total Total NO. 10 20 0 15 23 32 25 12	is Name Alexis Poole Stacie Jones Amani Johnson Jah'Che Whitfield Bre Lyn Snipes Julia Rodriguez Gabi Legister Amaris Baker	F G G	Min 17:47 12:05 38:41 26:24 05:41 12:48 12:15 27:41	FG M-A 3-4 0-0 7-16 4-14 0-2 0-2 0-1 2-10	6 M-A 0-0 0-0 2-5 0-4 0-0 0-0 0-0 0-0 0-0 0-0 0-5	FT M-A 1-1 0-2 3-4 1-2 0-0 0-0 0-0 0-0 0-0 0-0	Rel           0R           1           2           1           0           2           1           0           1	30 DR 2 0 4 3 0 2 0 0 0 0 0	42 nds ToT 3 1 6 4 0 2 2 2 1	Fol PF 3 3 0 2 2 0 4 1	IIS FD 2 1 3 1 1 0 0 0	63 TP 7 0 19 9 0 0 0 4	<b>AS</b> 0 1 1 1 0 0 1 1 1	18 echn 3 3 2 1 1 1 1 0	<b>ST</b> 3 1 3 0 0 0	<b>Blo</b> <b>BS</b> 0 0 0 0 0 0 0 0 0	cks BA 1 0 1 2 0 1 0 2	+/- -10 0 -14 -7 -2 -3	1 <sup>st</sup> 2 <sup>nd</sup>	FT% FG% 3PT% FT% Dead Shootir FG% 3PT% FT% 4FG% 3PT% FT% FT% 4FG% 3PT% FT% FG% 3PT% 5000000000000000000000000000000000000	2-2 22-55 5-13 14-19 Ball Rebo 3-14 0-3 1-2 5-14 2-6 1-1 7-17	100% 40.0% 38.5% 73.7% ounds:3, eriod 21.4% 0.0% 50% 35.7% 33.3% 100% 41.2%
Cenne NO. 10 20 0 15 23 32 25 12 24	s saw St 45 Name Alexis Poole Stacle Jones Amani Johnson Jah'Che Whitfield Bre'Lyn Snipes Julia Rodriguez Gabi Legister Amaris Baker Prencis Harden	F G G	Min 17:47 12:05 38:41 26:24 05:41 12:48 12:15 27:41 15:05	FG M-A 3-4 0-0 7-16 4-14 0-2 0-2 0-1 2-10 0-5	6 M-A 0-0 0-0 2-5 0-4 0-0 0-0 0-0 0-0 0-0 0-5 0-0	FT M-A 1-1 0-2 3-4 1-2 0-0 0-0 0-0 0-0 0-0 0-0 0-0 0-0	Ret           0R           1           2           1           0           2           1           3	30 DR 2 0 4 3 0 2 0 4 3 0 2 0 4 3 0 2 0 4	42 nds ToT 3 1 6 4 0 2 2 1 7	Fot PF 3 3 0 2 0 4 1 1	IIS . FD 2 1 3 1 1 0 0 0 0	63 TP 7 0 19 9 0 0 0 4 0	<b>AS</b> 0 1 1 1 0 0 1 1 1 0 0	18 echn 3 3 2 1 1 1 1 0 3	ST 3 1 3 0 0 0 0 1 0	<b>Blo</b> <b>BS</b> 0 0 0 0 0 0 1 0 0 0 0 0 0 0 0 0 0 0 0 0	cks BA 1 0 1 2 0 1 0 2 0	+/- -10 0 -14 -7 -2 -3 -12 -24 -4	1 <sup>st</sup> 2 <sup>nd</sup> 3 <sup>rd</sup>	FT% FG% 3PT% FG% 3PT% FG% 3PT% FG% 3PT%	2-2 22-55 5-13 14-19 Ball Rebc <b>ng By Pe</b> 3-14 0-3 1-2 5-14 2-6 1-1 7-17 1-2	100% 40.0% 38.5% 73.7% bunds:3, eriod 21.4% 50% 35.7% 33.3% 100% 41.2% 50.0% 75%
Team Total NO. 10 20 0 15 23 32 25 12 24 14	is staw St 45 Name Alexis Poole Stacle Jones Amani Johnson JahrChe Whitfield Bre'Lyn Snipes Julia Rodriguez Gabi Legister Amaris Baker Prencis Harden Ashiby Free	F G G	Min 17:47 12:05 38:41 26:24 05:41 12:48 12:15 27:41 15:05 08:45	FG M-A 3-4 0-0 7-16 4-14 0-2 0-2 0-1 2-10 0-5 1-3	6 3P M-A 0-0 2-5 0-4 0-0 0-0 0-0 0-0 0-5 0-0 1-3	FT M-A 1-1 0-2 3-4 1-2 0-0 0-0 0-0 0-0 0-0 0-0 0-0 0-0	I2           Rel           OR           1           2           1           0           2           1           3           0	30 DR 2 0 4 3 0 2 0 4 3 0 2 0 4 3 0 2 0 4 3 0 2 0 4 3 0 2 0 4 3 0 2 0 4 3 0 2 0 4 3 0 2 0 1 1 1 1 1 1 1 1 1 1 1 1 1	42 nds TOT 3 1 6 4 0 2 2 1 7 2	Fot PF 3 3 0 2 2 0 4 1 1	IS . FD 2 1 3 1 1 0 0 0 0 1	63 TP 7 0 19 9 0 0 0 4 0 3	<b>AS</b> 0 1 1 1 0 0 1 1 0 0 1 1 0 0	18 echn 3 3 2 1 1 1 1 1 0 3 0	ST 3 1 3 0 0 0 0 1 0 0 0	<b>Blo</b> <b>BS</b> 0 0 0 0 0 0 0 0 0 0 0 0 0	cks BA 1 0 1 2 0 1 0 2 0 0 0	+/- -10 0 -14 -7 -2 -3 -12 -24 -4 -4 -4	1 <sup>st</sup> 2 <sup>nd</sup> 3 <sup>rd</sup>	FT% 3PT% FG% 3PT% FG% 3PT% FT% 4 FG% 3PT% FT% 4 FG% 3PT% FT%	2-2 22-55 5-13 14-19 Ball Rebc <b>ng By Pe</b> 3-14 0-3 1-2 5-14 2-6 1-1 7-17 1-2 3-4	100% 40.0% 38.5% 73.7% bunds:3, eriod 21.4% 50% 35.7% 33.3% 100% 41.2% 50.0% 75%
Team Total NO. 10 20 0 15 23 32 25 12 24 14 30	seaw SL - 45 Name Alexis Poole Stacle Jones Amani Johnson Jah'Che Whitfidi Bre'Lyn Snipes Julia Rodriguez Gabi Legister Amaris Baker Prencis Harden Ashiley Free Gillian Piccolino	F G G	Min 17:47 12:05 38:41 26:24 05:41 12:48 12:15 27:41 15:05 08:45 04:09	FG M-A 3-4 0-0 7-16 4-14 0-2 0-2 0-1 2-10 0-5 1-3 0-2	6 3P M-A 0-0 2-5 0-4 0-0 0-0 0-0 0-0 0-5 0-0 1-3 0-2	FT M-A 1-1 0-2 3-4 1-2 0-0 0-0 0-0 0-0 0-0 0-0 0-0 0-0 0-0 0	Ret           0R           1           2           1           0           2           1           3           0           0	30 DR 2 0 4 3 0 2 0 4 3 0 2 0 4 3 0 2 1 1	42 nds ToT 3 1 6 4 0 2 2 1 7 2 1	For pF 3 3 0 2 0 4 1 1 2	IS . FD 2 1 3 1 1 0 0 0 0 0 1 0	63 TP 7 0 19 9 0 0 0 4 0 3 0	AS 0 1 1 1 0 0 1 1 0 0 0 0	18 cchn 3 2 1 1 1 1 0 3 0 1	<b>ST</b> 3 1 3 0 0 0 0 0 1 0 0 0 0 0	<b>Blo</b> <b>BS</b> 0 0 0 0 0 0 0 0 0 0 0 0 0	Cks BA 1 0 1 2 0 1 0 2 0 0 0 0 0	+/- -10 0 -14 -7 -2 -3 -12 -24 -4 -4 -4 -7	1 <sup>st</sup> 2 <sup>nd</sup> 3 <sup>rd</sup>	FT% FT% Shootir FG% 3PT% FT% FG% 3PT% FT% FG% SPT% FT% FG%	2-2 22-55 5-13 14-19 Ball Rebc 3-14 0-3 1-2 5-14 2-6 1-1 7-17 1-2 3-4 3-17	100% 40.0% 38.5% 73.7% ounds:3, eriod 21.4% 50% 35.7% 35.7% 33.3% 100% 41.2% 50% 75% 17.6%
Team Total NO. 10 20 0 15 23 32 25 12 24 14 30	is staw St 45 Name Alexis Poole Stacle Jones Amani Johnson JahrChe Whitfield Bre'Lyn Snipes Julia Rodriguez Gabi Legister Amaris Baker Prencis Harden Ashiby Free	F G G	Min 17:47 12:05 38:41 26:24 05:41 12:48 12:15 27:41 15:05 08:45	FG M-A 3-4 0-0 7-16 4-14 0-2 0-2 0-1 2-10 0-5 1-3	6 3P M-A 0-0 2-5 0-4 0-0 0-0 0-0 0-0 0-5 0-0 1-3	FT M-A 1-1 0-2 3-4 1-2 0-0 0-0 0-0 0-0 0-0 0-0 0-0 0-0	Ret           0R           1           2           1           0           2           1           3           0           1           3           1           1	30 DR 2 0 4 3 0 2 0 4 3 0 2 0 4 3 0 2 0 4 3 0 2 0 4 3 0 2 0 4 3 0 2 0 4 3 0 2 0 4 3 0 2 0 1 1 1 1 1 1 1 1 1 1 1 1 1	42 nds ToT 3 1 6 4 0 2 2 1 7 2 1 5	Fot PF 3 3 0 2 2 0 4 1 1	IS . FD 2 1 3 1 1 0 0 0 0 1	63 TP 7 0 19 9 0 0 4 0 3 0 3 0 3	<b>AS</b> 0 1 1 1 0 0 1 1 0 0 1 1 0 0	18 cchn 3 3 2 1 1 1 1 1 0 3 0 1 2	ST 3 1 3 0 0 0 0 1 0 0 0	<b>Blo</b> <b>BS</b> 0 0 0 0 0 0 0 0 0 0 0 0 0	cks BA 1 0 1 2 0 1 0 2 0 0	+/- -10 0 -14 -7 -2 -3 -12 -24 -4 -4 -4	1 <sup>st</sup> 2 <sup>nd</sup> 3 <sup>rd</sup> 4 <sup>th</sup>	FT% FT% FT% Dead I Shootir FG% 3PT% FT% FG% 3PT% FT% FG% 3PT% FT%	2-2 22-55 5-13 14-19 Ball Rebc 3-14 0-3 1-2 5-14 2-6 1-1 7-17 1-2 3-4 3-17 0-8	100% 40.0% 38.5% 73.7% ounds:3, eriod 21.4% 0.0% 50% 35.7% 33.3% 100% 41.2% 50.0% 75% 17.6% 0.0%
Team Total NO. 10 20 0 15 23 32 25 12 24 14 30	is  saw St 45  Name Alexs Poole Stacle Jones Amani Johnson JahrChe Whitfield Bre'Lyn Snipes JahrChe Whitfield Bre'Lyn Snipes JahrChe Whitfield Amaris Baker Prencis Harden Ashiey Free Gillian Piccolino Yamani Paul	F G G	Min 17:47 12:05 38:41 26:24 05:41 12:48 12:15 27:41 15:05 08:45 04:09	FG M-A 3-4 0-0 7-16 4-14 0-2 0-2 0-1 2-10 0-5 1-3 0-2	6 3P M-A 0-0 2-5 0-4 0-0 0-0 0-0 0-0 0-0 0-0 1-3 0-2 0-0	FT M-A 1-1 0-2 3-4 1-2 0-0 0-0 0-0 0-0 0-0 0-0 0-0 0-0 0-0 0	Ret           0R           1           2           1           0           2           1           3           0           0	30 DR 2 0 4 3 0 2 0 4 3 0 2 0 4 3 0 2 1 1	42 nds ToT 3 1 6 4 0 2 2 1 7 2 1	For pF 3 3 0 2 0 4 1 1 2	IS . FD 2 1 3 1 1 0 0 0 0 0 1 0	63 TP 7 0 19 9 0 0 0 4 0 3 0	AS 0 1 1 1 0 0 1 1 0 0 0 0	18 cchn 3 2 1 1 1 1 0 3 0 1	<b>ST</b> 3 1 3 0 0 0 0 0 1 0 0 0 0 0	<b>Blo</b> <b>BS</b> 0 0 0 0 0 0 0 0 0 0 0 0 0	Cks BA 1 0 1 2 0 1 0 2 0 0 0 0 0	+/- -10 0 -14 -7 -2 -3 -12 -24 -4 -4 -4 -7	1 <sup>st</sup> 2 <sup>nd</sup> 3 <sup>rd</sup> 4 <sup>th</sup>	FT% FG% 3PT% FT% Dead1 Shootir FG% 3PT% FT% FT% FG% 3PT% FT% FG% 3PT% FG% 3PT% FG% 3PT% FG%	2-2 22-55 5-13 14-19 Ball Reb: <b>ng By Pe</b> 3-14 0-3 1-2 5-14 2-6 1-1 7-17 1-2 3-4 3-17 0-8 1-3	100% 40.0% 38.5% 73.7% bunds:3, eriod 21.4% 0.0% 35.7% 33.3% 100% 41.2% 50.0% 75% 17.6% 0.0% 33.3%





BY CENTRY SPORTS



2021-22 Florida Atlantic University Women's Basketball Game Notes

EV CENTING SPORTS



-	АЛ					12/07/2			2 Wom				uua m	100	or	ficial	: Mic:	ihel Mc	Conel	Xomara	Gruz, Dan	ny Gonzal
la. M	emorial - 63		Re	cord: 0-	2																	
				FG	3P	FT	Re	bou	nds	Fo	uls	ΤР	AS	то	sт	Blo	cks	+/-			ng By Pe	eriod
NO.	Name		Min	M-A	M-A	M-A	OR	DR	TOT	PF	FD		~5	10	51	BS	BA	<b>T</b> /-	1 <sup>st</sup>	FG%	5-16	31.3%
0	Monique Esbrand	G	26:47	1-4	0-0	0.0	0	4	4	4	1	2	0	2	5	0	0	-14		3PT%	1-4	25.0%
1	Chantel Barnett	G	36:26	4-16	2.6	7-8	1	7	8	3	4	17	0	2	3	0	0	-11		FT%	4-6	66.7%
21	Alyiah Deen-Ahmad	G	35:33	3-9	0-1	2-2	0	1	1	2	2	8	2	1	1	0	2	-9	210	FG%	8-17	47.1%
23	Keaynna Tolbert	G	35:57	10-23	3-9	3-7	1	5	6	3	7	26	4	3	3	0	1	-2		3PT%	2-6	33.3%
43	Da'Merreya Johnson	G	15:14	0-0	0-0	0.0	0	3	3	3	1	0	0	0	0	0	0	-7		FT%	1-1	100%
11	Natalia Leguizamon		34:11	2-8	1-4	3-4	1	2	3	3	3	8	1	0	3	2	0	-2	310	FG%	4-17	23.5%
32	Hanifa Neal		02:43	0-0	0-0	0-0	0	0	0	1	0	0	0	0	0	0	0	-1	ľ	3PT%	2-6	33.3%
33	Diamond Mays		07:56	0-2	0-1	0-0	0	1	1	0	0	0	0	0	0	0	1	5		FT%	3-4	75%
	Destiny Mairn		05:13	1-1	0-0	0-0	0	0	0	2	0	2	0	1	0	0	0	1	ath	FG%	4-13	30.8%
							2	2	4			0		2				_	4			20.0%
22																						
22 ean	n			21-63	6-21	15-21	5	25	30	21	18	63	7	11	15	2	4	-8		3PT%	1-5	
22 ean	n			21-63	6-21	15-21	5	25	30	21	18					_	-	-		FT%	7-10	70%
22 ean	n			21-63	6-21	15-21	5	25	30	21						_	-	-8 1:10	GN	FT% FG%	7-10 21-63	70%
22 ean	n			21-63	6-21	15-21	5	25	30	21						_	-	-	GN	FT%	7-10	70% 33.3% 28.6%
22 Tean	n			21-63	6-21	15-21	5	25	30	21						_	-	-	GN	FT% FG% 3PT% FT%	7-10 21-63 6-21 15-21	70% 33.3% 28.6% 71.4%
22 Team	n		Re	21-63		15-21	5	25	30	21						_	-	-	GN	FT% FG% 3PT% FT%	7-10 21-63 6-21	70% 33.3% 28.6% 71.4%
22 ean otal	n IS		Re			15-21 FT		25		21 Fo	те	echn	ical	Foul	s:Es	brar	-	1:10	GN	FT% FG% 3PT% FT% Dead	7-10 21-63 6-21 15-21	70% 33.3% 28.6% 71.4% punds: 4,
a. A	n IS		Re	cord: 4-	5		Re		inds	Fo	те					brar	nd 3 <sup>n</sup>	-		FT% FG% 3PT% FT% Dead	7-10 21-63 6-21 15-21 Ball Rebo	70% 33.3% 28.6% 71.4% punds: 4,
a. A	n Is tlantic - 71	F		cord: 4- FG	5 3P	FT	Re	bou	inds	Fo	Te	echn	ical	Foul	s:Es	brar	nd 3 <sup>n</sup>	1:10		FT% IFG% 3PT% FT% Dead Shooti	7-10 21-63 6-21 15-21 Ball Rebo	70% 33.3% 28.6% 71.4% ounds: 4, ariod 34.8%
22 Team Total	n Is tlantic - 71 Name	F	Min	cord: 4- FG M-A	5 3P M-A	FT M-A	Re	bou	Inds TOT	Fo	Te uls FD	TP	AS	Foul	s:Es	Blo	nd 3 <sup>n</sup> ocks BA	1:10 +/-		FT% IFG% 3PT% FT% Dead Shooti FG%	7-10 21-63 6-21 15-21 Ball Rebo ng By Pe 8-23	70% 33.3% 28.6% 71.4% ounds:4, artiod 34.8% 20.0%
22 Team Total	n Is tlantic - 71 Name Janeta Rozentale		Min 23:59	cord: 4- FG M-A 3-12	5 3P M-A 0-2	FT M-A 5-7	Re or	bou DR 9	Inds TOT 16	Fo PF 4	Te uls FD 4	TP 11	AS 1	Foul TO	s:Es ST 0	Blc BS 2	ocks BA 0	1:10 +/- 11	158	FT% 3PT% FT% Dead Shooti FG% 3PT%	7-10 21-63 6-21 15-21 Ball Rebo ng By Pe 8-23 1-5	70% 33.3% 28.6% 71.4% ounds: 4, artiod 34.8% 20.0% 60%
22 Team Total Ia. A NO. 30 32 1	n Is tiantic - 71 Name Janeta Rozentale Amber Gaston	F	Min 23:59 32:06	cord: 4- FG M-A 3-12 9-11	5 M-A 0-2 0-0	FT M-A 5-7 1-3	Re or 7 7	bou DR 9 6	nds тот 16 13	Fo PF 4 3	Te uls FD 4 4	TP 11 19	AS 1 2	TO 1 3	s:Es ST 0 0	Blc BS 2 2	ocks BA 0	+/-	158	FT% 3PT% FT% Dead Shooti FG% 3PT% FT%	7-10 21-63 6-21 15-21 Ball Rebo ng By Pe 8-23 1-5 3-5	70% 33.3% 28.6% 71.4% ounds:4, and 34.8% 20.0% 60% 37.5%
22 Fean Total 10 10 10 10 10 10 10 10 10 10	n Is Itantic - 71 Name Janeta Rozentale Amber Gaston Rita Pleskevich	F G G	Min 23:59 32:06 35:37	Cord: 4- FG M-A 3-12 9-11 3-8	5 М-А 0-2 0-0 1-2	FT M-A 5-7 1-3 4-4	Re 0R 7 7	<b>bou</b> DR 9 6 2	nds тот 16 13 3	Fo PF 4 3 2	Te FD 4 1	TP 11 19 11	AS 1 2	Foul 1 3 2	s:Es ST 0 1	Blc BS 2 2 0	ocks BA 0 0 0	+/- 11 13 14	158	FT% IFG% 3PT% FT% Dead Shooti FG% 3PT% FT%	7-10 21-63 6-21 15-21 Ball Rebo 8-23 1-5 3-5 6-16	70% 33.3% 28.6% 71.4% ounds:4, ariod 34.8% 20.0% 60% 37.5% 25.0%
22 Team Total NO. 30 32 1 23 34	tlantic - 71 Name Janeta Rozentale Amber Gaston Rita Pleskevich Rita Pleskevich Kynadi Kuykendoll	F G G	Min 23:59 32:06 35:37 27:48	согd: 4- FG м-А 3-12 9-11 3-8 0-1	5 M-A 0-2 0-0 1-2 0-0	FT M-A 5-7 1-3 4-4 7-8	Re or 7 7 1 0	9 6 2 5	inds TOT 16 13 3 5	Fo PF 4 3 2 4	Te uls FD 4 4 1 4	TP 11 19 11 7	AS 1 2 1 2	Foul 1 3 2 3	s:Es ST 0 1 0	Bic BS 2 2 0 0	ocks BA 0 0 0 0	+/- 11 13 14 4	1 <sup>st</sup> 2 <sup>m</sup>	FT% 3PT% FT% Dead Shooti FG% 3PT% FT% FG% 3PT% FT%	7-10 21-63 6-21 15-21 Ball Rebc 8-23 1-5 3-5 6-16 1-4	70% 33.3% 28.6% 71.4% ounds:4, 34.8% 20.0% 60% 37.5% 25.0% 75%
22 Team Total NO. 30 32 1 23 34 3	n is tiantie - 71 Name Janeta Rozentale Amber Gaston Kynadi Kuykendöll Akexa Zaph	F G G	Min 23:59 32:06 35:37 27:48 27:41	Cord: 4- FG M-A 3-12 9-11 3-8 0-1 4-15	5 <b>3P</b> M-A 0-2 0-0 1-2 0-0 1-2	FT M-A 5-7 1-3 4-4 7-8 4-4	Re or 7 7 1 0 0	9 6 2 5 2	Inds TOT 16 13 3 5 2	Fo PF 4 3 2 4 3	Te FD 4 4 1 4 3	TP 11 19 11 7 13	AS 1 2 1 2 3	Foul 1 3 2 3 3	s:Es 0 1 0	Bic BS 2 2 0 0 0	ocks BA 0 0 0 1	+/- 11 13 14 4 5	1 <sup>st</sup> 2 <sup>m</sup>	FT% 3PT% FT% Dead Shooti FG% 3PT% FT% FG% 3PT% FT% FG% FT% FG%	7-10 21-63 6-21 15-21 Ball Rebo 8-23 1-5 3-5 6-16 1-4 3-4 5-18	70% 33.3% 28.6% 71.4% unds:4, eriod 34.8% 20.0% 60% 37.5% 25.0% 75% 27.8%
22 Total Total Ia. A NO. 30 32 1 23 34 3 15	tantic - 71 Name Janeta Rozentale Amber Gaston Kynadi Kuykendoll Alexa Zaph Simona Henshaw	F G G	Min 23:59 32:06 35:37 27:48 27:41 14:15	Cord: 4- FG M-A 3-12 9-11 3-8 0-1 4-15 0-3	5 <b>3P</b> M-A 0-2 0-0 1-2 0-0 1-2 0-1	FT M-A 5-7 1-3 4-4 7-8 4-4 1-4	Re 0R 7 1 0 0	9 6 2 5 2 3	nds ToT 16 13 3 5 2 4	Fo PF 4 3 2 4 3 0	Te uls FD 4 4 1 4 3 2	TP 11 19 11 7 13 1	AS 1 2 1 2 3 1	Foul 1 3 2 3 3 3	s:Es 0 0 1 0 1 0	Bic BS 2 2 0 0 0 0	ocks BA 0 0 0 1 1	+/- 11 13 14 4 5 -1	1 <sup>st</sup> 2 <sup>m</sup>	FT% 3PT% FT% Dead Shooti FG% 3PT% FG% 3PT% FG% 3PT%	7-10 21-63 6-21 15-21 Ball Rebc 8-23 1-5 3-5 6-16 1-4 3-4 5-18 0-5	70% 33.3% 28.6% 71.4% ounds:4, eriod 34.8% 20.0% 60% 37.5% 25.0% 75% 25.0% 75% 0.0%
22 Team Total 10 30 32 1 23 34 3 15 4	n is tiantic - 71 Name Janeta Rozentale Amber Gaston Rita Pleskevich Kynadi Kuykendoll Alexa Zaph Alexa Zaph Simona Henshaw Sofia Galeron	F G G	Min 23:59 32:06 35:37 27:48 27:41 14:15 25:41	Cord: 4 FG M-A 3-12 9-11 3-8 0-1 4-15 0-3 2-12	5 <b>3P</b> M-A 0-2 0-0 1-2 0-0 1-2 0-1 0-6	FT M-A 5-7 1-3 4-4 7-8 4-4 1-4 0-0	Re or 7 7 1 0 0 1 2	9 6 2 5 2 3 9	nds ToT 16 13 3 5 2 4 11	Fo PF 4 3 2 4 3 0 1	Te FD 4 4 1 4 3 2 0	TP 111 19 111 7 13 1 4	AS 1 2 1 2 3 1 4	<b>TO</b> 1 3 2 3 3 3 3	s:Es 0 1 0 1 1 0	Bic BS 2 2 0 0 0 0 0 0 0	ocks BA 0 0 0 1 1 0	+/- 11 13 14 4 5 -1 -7	1 <sup>st</sup> 2 <sup>nt</sup> 3 <sup>rd</sup>	FT% 3PT% FT% Dead Shooti FG% 3PT% FT% FG% 3PT% FT% FG% 3PT% FT%	7-10 21-63 6-21 15-21 Ball Rebc 8-23 1-5 3-5 6-16 1-4 3-4 5-18 0-5 7-9	70% 33.3% 28.6% 71.4% ounds: 4, 34.8% 20.0% 60% 37.5% 25.0% 75% 25.0% 75% 27.8% 0.0% 77.8%
22 Fean Total 10 10 10 10 10 10 10 10 10 10	n Is Tantie - 71 Name Janota Rozentale Amber Gaston Rita Pleskevich Kynad Kuykendoll Alexa Zaph Simona Henshaw Sofia Galeron Bre Beck Kimia Carter	F G G	Min 23:59 32:06 35:37 27:48 27:41 14:15 25:41 03:08	cord: 4- FG 9-11 3-8 0-1 4-15 0-3 2-12 0-0	5 3P M-A 0-2 0-0 1-2 0-0 1-2 0-1 0-6 0-0	FT M-A 5-7 1-3 4-4 7-8 4-4 1-4 0-0 0-0	Re or 7 7 1 0 0 1 2 0	bou pr 9 6 2 5 2 3 9 1	nds TOT 16 13 3 5 2 4 11 1	Fo PF 4 3 2 4 3 0 1 0	Te FD 4 4 1 4 3 2 0 0	TP 11 19 11 7 13 1 4 0	AS 1 2 1 2 3 1 4 0	<b>TO</b> 1 3 2 3 3 3 3 1	ST 0 1 0 1 0 1 0	Blc BS 2 2 0 0 0 0 0 0 0 0 0 0	ecks BA 0 0 0 0 1 1 0 0 0	+/- 111 13 14 4 5 -1 -7 -1	1 <sup>st</sup> 2 <sup>nt</sup> 3 <sup>rd</sup>	FT% FG% 3PT% FG% 3PT% FG% 3PT% FG% 3PT% FT% FG% 3PT% FT% FG% 3PT% FG% 3PT% FG%	7-10 21-63 6-21 15-21 Ball Rebc 8-23 1-5 3-5 6-16 1-4 3-4 5-18 0-5 7-9 3-8	70% 33.3% 28.6% 71.4% ounds: 4, 34.8% 20.0% 60% 37.5% 25.0% 75% 25.0% 75% 27.8% 0.0% 77.8% 37.5%
22 ean rotal rotal 10 30 32 1 23 33 15 4 33 rean	n Is Name Janeta Rozentale Amber Gaston Rita Pleskevich Kynao Kaykendoll Aloxa Zaph Simona Henshaw Sofia Galeron Bre Beck Kimia Carter A	F G G	Min 23:59 32:06 35:37 27:48 27:41 14:15 25:41 03:08	Cord: 4- FG M-A 3-12 9-11 3-8 0-1 4-15 0-3 2-12 0-0 1-3	5 3P M-A 0-2 0-0 1-2 0-0 1-2 0-1 0-6 0-0 0-1	FT M-A 5-7 1-3 4-4 7-8 4-4 1-4 0-0 0-0 3-4	Re or 7 7 1 0 0 1 2 0 0 3	bou pr 9 6 2 5 2 3 9 1 0 2	nds <u>TOT</u> 16 13 3 5 2 4 11 1 0 5	Fo PF 4 3 2 4 3 0 1 0 1	Te FD 4 4 1 4 3 2 0 0 2	TP 11 19 11 7 13 1 4 0 5 0	AS 1 2 1 2 3 1 4 0 1	<b>TO</b> 1 3 2 3 3 3 3 1 1 1	ST 0 1 0 1 0 1 0	Bic BS 2 2 0 0 0 0 0 0 0 0 0 0 0 0	ecks BA 0 0 0 1 1 0 0 0 0 0	+/- 11 13 14 4 5 -1 -7 -7 2	1 <sup>st</sup> 2 <sup>nt</sup> 3 <sup>rd</sup>	FT% FG% 3PT% FG% 3PT% FG% 3PT% FG% 3PT% FG% 3PT% FG% 3PT%	7-10 21-63 6-21 15-21 Ball Rebc 8-23 1-5 3-5 6-16 1-4 3-4 5-18 0-5 7-9 3-8 0-0	70% 33.3% 28.6% 71.4% ounds:4, eriod 34.8% 20.0% 60% 37.5% 25.0% 75% 27.8% 0.0% 37.5% 0.0%
22 ean rotal rotal 10 30 32 1 23 33 15 4 33 rean	n Is Name Janeta Rozentale Amber Gaston Rita Pleskevich Kynao Kaykendoll Aloxa Zaph Simona Henshaw Sofia Galeron Bre Beck Kimia Carter A	F G G	Min 23:59 32:06 35:37 27:48 27:41 14:15 25:41 03:08	cord: 4- FG 9-11 3-8 0-1 4-15 0-3 2-12 0-0	5 3P M-A 0-2 0-0 1-2 0-0 1-2 0-1 0-6 0-0	FT M-A 5-7 1-3 4-4 7-8 4-4 1-4 0-0 0-0 3-4	Re or 7 7 1 0 0 1 2 0 0 0	<b>bou</b> 9 6 2 5 2 3 9 1 0	nds TOT 16 13 3 5 2 4 11 1 0	Fo PF 4 3 2 4 3 0 1 0 1	Te FD 4 4 1 4 3 2 0 0	TP 11 19 11 7 13 1 4 0 5	AS 1 2 1 2 3 1 4 0 1 15	<b>TO</b> 1 3 2 3 3 3 3 1 1 1 1 2 1	ST 0 0 1 0 1 0 1 0 3	Bic BS 2 2 0 0 0 0 0 0 0 0 0 0 4	ecks BA 0 0 0 0 1 1 1 0 0 0 2	+/- 111 13 14 4 5 -1 -7 -1 2 8	1 <sup>st</sup> 2 <sup>ne</sup> 3 <sup>rd</sup> 4 <sup>th</sup>	FT% FG% 3PT% FG% 3PT% FG% 3PT% FG% 3PT% FT% FG% 3PT% FT% FG% 3PT% FT%	7-10 21-63 6-21 15-21 Ball Robo 8-23 1-5 3-5 6-16 1-4 3-4 5-18 0-5 7-9 3-8 0-0 12-16	70% 33.3% 28.6% 71.4% Dunds:4, 34.8% 20.0% 60% 37.5% 25.0% 75% 27.8% 0.0% 77.8% 37.5% 0.0% 77.8% 37.5% 0.0% 75%
22 Team Total Ia. A NO. 30 32 1 23 34 3 15 4	n Is Name Janeta Rozentale Amber Gaston Rita Pleskevich Kynao Kaykendoll Aloxa Zaph Simona Henshaw Sofia Galeron Bre Beck Kimia Carter A	F G G	Min 23:59 32:06 35:37 27:48 27:41 14:15 25:41 03:08	Cord: 4- FG M-A 3-12 9-11 3-8 0-1 4-15 0-3 2-12 0-0 1-3	5 3P M-A 0-2 0-0 1-2 0-0 1-2 0-1 0-6 0-0 0-1	FT M-A 5-7 1-3 4-4 7-8 4-4 1-4 0-0 0-0 3-4	Re or 7 7 1 0 0 1 2 0 0 3	bou pr 9 6 2 5 2 3 9 1 0 2	nds <u>TOT</u> 16 13 3 5 2 4 11 1 0 5	Fo PF 4 3 2 4 3 0 1 0 1	Te FD 4 4 1 4 3 2 0 0 2	TP 11 19 11 7 13 1 4 0 5 0	AS 1 2 1 2 3 1 4 0 1 15	<b>TO</b> 1 3 2 3 3 3 3 1 1 1 1 2 1	ST 0 0 1 0 1 0 1 0 3	Bic BS 2 2 0 0 0 0 0 0 0 0 0 0 4	ecks BA 0 0 0 0 1 1 1 0 0 0 2	+/- 11 13 14 4 5 -1 -7 -7 2	1 <sup>st</sup> 2 <sup>ne</sup> 3 <sup>rd</sup> 4 <sup>th</sup>	FT% FG% 3PT% FT% Dead Shooti FG% 3PT% FG% 3PT% FG% 3PT% FG% 3PT% FG% 3PT% FG% 3PT% FG% 3PT% FG%	7-10 21-63 6-21 15-21 Ball Rebo 8-23 1-5 3-5 6-16 1-4 3-4 5-18 0-5 7-9 3-8 0-0 12-16 22-65	70% 33.3% 28.6% 71.4% ounds:4, ariod 34.8% 20.0% 60% 37.5% 27.8% 0.0% 77.8% 37.5% 0.0% 77.8% 33.8%
22 ean rotal rotal 10 30 32 1 23 33 15 4 33 rean	n Is Name Janeta Rozentale Amber Gaston Rita Pleskevich Kynao Kaykendoll Aloxa Zaph Simona Henshaw Sofia Galeron Bre Beck Kimia Carter A	F G G	Min 23:59 32:06 35:37 27:48 27:41 14:15 25:41 03:08	Cord: 4- FG M-A 3-12 9-11 3-8 0-1 4-15 0-3 2-12 0-0 1-3	5 3P M-A 0-2 0-0 1-2 0-0 1-2 0-1 0-6 0-0 0-1	FT M-A 5-7 1-3 4-4 7-8 4-4 1-4 0-0 0-0 3-4	Re or 7 7 1 0 0 1 2 0 0 3	bou pr 9 6 2 5 2 3 9 1 0 2	nds <u>TOT</u> 16 13 3 5 2 4 11 1 0 5	Fo PF 4 3 2 4 3 0 1 0 1	Te FD 4 4 1 4 3 2 0 0 2	TP 11 19 11 7 13 1 4 0 5 0	AS 1 2 1 2 3 1 4 0 1 15	<b>TO</b> 1 3 2 3 3 3 3 1 1 1 1 2 1	ST 0 0 1 0 1 0 1 0 3	Bic BS 2 2 0 0 0 0 0 0 0 0 0 0 4	ecks BA 0 0 0 0 1 1 1 0 0 0 2	+/- 111 13 14 4 5 -1 -7 -1 2 8	1 <sup>st</sup> 2 <sup>ne</sup> 3 <sup>rd</sup> 4 <sup>th</sup>	FT% FG% 3PT% FG% 3PT% FG% 3PT% FG% 3PT% FT% FG% 3PT% FT% FG% 3PT% FT%	7-10 21-63 6-21 15-21 Ball Robo 8-23 1-5 3-5 6-16 1-4 3-4 5-18 0-5 7-9 3-8 0-0 12-16	70% 33.3% 28.6% 71.4% ounds:4, eriod 34.8% 20.0% 60% 37.5% 25.0% 75% 27.8% 0.0% 37.5% 0.0% 77.8% 0.0%

			Points from		FAU	Perio					
Biggest lead	a cond a con	9 (4 <sup>th</sup> 0:24)									
55			Turnovers	18	10		1st	2nd	3rd	4th	TOT
Best Scoring Run	7(2nd 1:46)	8(1 <sup>st</sup> 6:43)	Paint	26	38						
Lead Changes	2	2	Second Chance	4	15	FMU	15	19	13	16	63
Times Tied	4	L L	Fast Breaks	19	8	FAU		40	17	40	74
Time with Lead	00:42	36:15	Bench	10	10	FAU	20	10	17	10	1

NCAA					1	Ricl	al Basko nmon essinio C 1021-22	d at I ourt at	FAU A	Atlan	tic	aton						Game Tim Game Du Atte	
														Of	ficials	: Xiom	ra Cruz, Josh H	lowell, Ne	onta Wil
Richmond - 81		Re	cord: 7-		_			_		_						_			
			FG	3P	FT		bound		ouls	TP	AS	то	ST	Blo		+/-		ng By Pe	
NO. Name		Min	M-A	M-A	M-A	OR	DR T							BS	BA		1 <sup>st</sup> FG%	6-15	40.
11 Cayla William			3-4	2-3	0.0	1		2 4		8	0	1	0	0	0	5	3PT%	0-7	0.
20 Addie Budnik			5-9	0-2	1-1	1		5 2		11	5	2	0	3	0	23	FT%	0-0	
1 Grace Towns		28:32	1-6	0-2	0-0	1		5 1		2	8	3	1	0	0	6	2 <sup>nd</sup> FG%	5-13	38.
24 Kate Klimkiev			6-13	1-6	0-0	1		5 2		13	1	0	2	0	0	9	3PT%	2-6	33.
32 Siobhan Rya	n G	31:34	3-8	1-4	2-2	1		6 4		9	1	0	1	0	1	21	FT%	2-2	10
12 Claire Holt		07:18	2-2	0-0	0-0	0		0 1		4	1	1	0	0	0	-3	3rd FG%	11-19	57.
15 Emma Squire		24:41	10-13	6-9	2-2	0		3 1		28	0	3	2	0	0	7	3PT%	4-8	50.
0 Sydney Boon		10:23	1-2	0-0	2-2	0		1 (		4	2	2	0	0	0	12	FT%	2-2	10
2 Aniyah Carpe		02:33	0-0	0-0	0-0	0		D 1		0	0	0	0	0	0	6	4th FG%	10-13	76.
21 Kylee Lewan		09:28	1-3	0-0	0-0	1		1 1		2	1	0	0	0	0	5	3PT%	4-5	80.
10 Madelyn Neff		01:25	0-0	0-0	0.0	0		0 0		0	0	0	0	0	0	-1	FT%	3-3	10
33 Maya Ettle		01:05	0-0	0-0	0-0	0		1 1	0	0	1	0	0	0	0	0	GM FG%	32-60	53.
41 Angel Burgos	5	01:05	0-0	0-0	0-0	0		0 0	0	0	0	0	0	0	0	0	3PT%	10-26	38.
Team						2	4	6		0		1					FT%	7-7	100.
Totals			32-60	10-26	3 7-7	8	27 3	15 1	B 11	81	20	13	6	3	1	18	Dead	Ball Reb	aunds
la. Atlantic - 63		Re	cord: 4-		ET	D,	boun	de la	oule	_	_	echn			_		Shooti	na By B	ariad
		Re	FG M-A	6 3P M-A	FT M-A		boun		ouls	тр	AS		ST	Bloc	_	+/-	Shootin 1 <sup>st</sup> FG%	ng By Po 7-15	
	ı F	Min	FG	3P			DR 1		F FD	<b>TP</b> 9	_			Bloc	cks				46.
NO. Name		Min 35:24	FG M-A	3P M-A	M-A	OR	DR 1	от F 7	F FD	· · ·	AS	то	ST	Bloc	BA	+/-	1 <sup>st</sup> FG%	7-15	46. 33.
NO. Name 15 Sofia Galeror	n F	Min 35:24	FG M-A 4-8	3P M-A 1-2	M-A 0-0	OR 2	DR 1 5	от F 7 3	F FD	9	<b>AS</b> 3	<b>TO</b>	<b>ST</b>	Bloc BS	BA 0	*/- -13	1 <sup>st</sup> FG% 3PT%	7-15 1-3	46. 33. 10
NO. Name 15 Sofia Galeron 32 Amber Gasto	n F ch G	Min 35:24 31:48	FG M-A 4-8 5-11	3P M-A 1-2 0-0	M-A 0-0 4-5	0R 2 2	DR 1 5	от F 7 - 3 - 4 -	F FD	9 14	AS 3 0	<b>TO</b> 1 2	<b>ST</b>	Bloc BS 1 0	0 0	*/- -13 -10	1 <sup>st</sup> FG% 3PT% FT%	7-15 1-3 5-5	46. 33. 10 35.
NO. Name 15 Sofia Galeror 32 Amber Gasto 1 Rita Pleskevi	n F ch G shaw G	Min 35:24 31:48 35:55	FG M-A 4-8 5-11 4-17	3P M-A 1-2 0-0 0-6	M-A 0-0 4-5 0-0	0R 2 2 1	DR 1 5 1 3	от F 7 7 3 1 4 1 3 1	F FD 0 2 7 2 1	9 14 8	AS 3 0 1	<b>TO</b> 1 2 1	<b>ST</b> 1 2 0	Bloc BS 1 0 0	<b>BA</b> 0 0 1	*/- -13 -10 -20	1 <sup>st</sup> FG% 3PT% FT% 2 <sup>nd</sup> FG%	7-15 1-3 5-5 6-17	46. 33. 10 35. 25.
NO. Name 15 Sofia Galeror 32 Amber Gasto 1 Rita Pleskevi 3 Simona Hens	n F ch G shaw G	Min 35:24 31:48 35:55 22:09	FG M-A 4-8 5-11 4-17 1-3	3P M-A 1-2 0-0 0-6 0-1	M-A 0-0 4-5 0-0 0-0	0R 2 2 1 0	DR 1 5 1 3 3 1	от F 7 - 3 - 4 - 3 - 1 - 3	F FD 0 2 7 2 1 2 0	9 14 8 2	AS 3 0 1 1	<b>TO</b> 1 2 1 1	<b>ST</b> 1 2 0 1	Bloc BS 1 0 0 0	0 0 1 0	+/- -13 -10 -20 -16	1 <sup>st</sup> FG% 3PT% FT% 2 <sup>nd</sup> FG% 3PT% FT%	7-15 1-3 5-5 6-17 1-4 2-2	46. 33. 10 35. 25. 10
NO. Name 15 Sofia Galeror 32 Amber Gasto 1 Rita Pleskevi 3 Simona Hens 33 Kimia Carter	n F ch G shaw G G	Min 35:24 31:48 35:55 22:09 27:10	FG M-A 4-8 5-11 4-17 1-3 7-13	3P M-A 1-2 0-0 0-6 0-1 0-1	M-A 0-0 4-5 0-0 0-0 5-7	0R 2 2 1 0 0	DR 1 5 1 3 3 1 2	от F 7 - 3 - 4 - 3 - 1 - 3	F FD 2 7 2 1 2 0 3 6 0 3	9 14 8 2 19	AS 3 0 1 1	<b>TO</b> 1 2 1 1 1	<b>ST</b> 1 2 0 1 0	Bloc BS 1 0 0 0 0	<b>BA</b> 0 0 1 0 1	+/- -13 -10 -20 -16 -14	1 <sup>st</sup> FG% 3PT% FT% 2 <sup>nd</sup> FG% 3PT% FT% 3 <sup>rd</sup> FG%	7-15 1-3 5-5 6-17 1-4 2-2 6-14	46. 33. 10 35. 25. 10 42.
NO. Name 15 Sofia Galeror 32 Amber Gasto 1 Rita Pleskevi 3 Simona Hens 33 Kimia Carter 4 Bre Beck	n F ch G shaw G G	Min 35:24 31:48 35:55 22:09 27:10 23:54	FG M-A 4-8 5-11 4-17 1-3 7-13 2-5	3P M-A 1-2 0-0 0-6 0-1 0-1 1-1	M-A 0-0 4-5 0-0 0-0 5-7 2-4	0R 2 2 1 0 0 1	DR 1 5 1 3 3 1 2	OT F 7 3 4 4 4 3 4 1 3 3 0	F FD 2 7 2 1 2 0 3 6 0 3	9 14 8 2 19 7	AS 3 0 1 1 1 3	<b>TO</b> 1 2 1 1 1 1	<b>ST</b> 1 2 0 1 0 0	Bloc 88 1 0 0 0 0 0	Cks BA 0 1 0 1 1 1	+/- -13 -10 -20 -16 -14 -13	1 <sup>st</sup> FG% 3PT% FT% 2 <sup>nd</sup> FG% 3PT% FT%	7-15 1-3 5-5 6-17 1-4 2-2	46. 33. 10 35. 25. 10 42. 0.
NO. Name 15 Sofia Galeror 32 Amber Gasto 1 Rita Pleskevi 3 Simona Hens 33 Kimia Carter 4 Bre Beck 23 Kynadi Kuyke Team	n F ch G shaw G G	Min 35:24 31:48 35:55 22:09 27:10 23:54	FG M-A 4-8 5-11 4-17 1-3 7-13 2-5	3P M-A 1-2 0-0 0-6 0-1 0-1 1-1 0-0	M-A 0-0 4-5 0-0 0-0 5-7 2-4	0R 2 2 1 0 0 1 0	DR 1 5 1 3 3 1 2 2 2	0T F 7 3 2 4 2 3 2 1 3 3 0 2 2	F FD 2 7 2 1 2 0 3 6 0 3 1 1	9 14 8 2 19 7 4	AS 3 0 1 1 1 3	<b>TO</b> 1 2 1 1 1 1 1	<b>ST</b> 1 2 0 1 0 0	Bloc 88 1 0 0 0 0 0	Cks BA 0 1 0 1 1 1	+/- -13 -10 -20 -16 -14 -13	1 <sup>st</sup> FG% 3PT% FT% 2 <sup>nd</sup> FG% 3PT% FT% 3 <sup>rd</sup> FG% 3PT%	7-15 1-3 5-5 6-17 1-4 2-2 6-14 0-2	46. 33. 10 35. 25. 10 42. 0. 4
<ul> <li>32 Amber Gasto</li> <li>1 Rita Pleskevi</li> <li>3 Simona Hens</li> <li>33 Kimia Carter</li> <li>4 Bre Beck</li> <li>23 Kynadi Kuyke</li> </ul>	n F ch G shaw G G	Min 35:24 31:48 35:55 22:09 27:10 23:54	FG M-A 4-8 5-11 4-17 1-3 7-13 2-5 2-3	3P M-A 1-2 0-0 0-6 0-1 0-1 1-1 0-0	M-A 0-0 4-5 0-0 0-0 5-7 2-4 0-0	OR 2 2 1 0 0 1 0 4	DR 1 5 1 3 3 1 2 2 2	ot F 7 3 2 4 2 3 2 1 3 3 0 2 2	F FD 2 7 2 1 2 0 3 6 0 3 1 1	9 14 8 2 19 7 4 0	AS 3 0 1 1 1 3 3 12	TO 1 2 1 1 1 1 1 2 10	ST 1 2 0 1 0 0 1 5	Bloc 85 1 0 0 0 0 0 0 0 0	Cks BA 0 1 0 1 1 1 0 3	+/- -13 -10 -20 -16 -14 -13 -4 -18	1 <sup>st</sup> FG% 3PT% FT% 2 <sup>nd</sup> FG% 3PT% FT% 3 <sup>rd</sup> FG% 3PT% FT%	7-15 1-3 5-5 6-17 1-4 2-2 6-14 0-2 2-5	46. 33. 10 35. 25. 10 42. 0. 42.
NO. Name 15 Sofia Galeror 32 Amber Gasto 1 Rita Pleskevi 3 Simona Hens 33 Kimia Carter 4 Bre Beck 23 Kynadi Kuyke Team	n F ch G shaw G G	Min 35:24 31:48 35:55 22:09 27:10 23:54	FG M-A 4-8 5-11 4-17 1-3 7-13 2-5 2-3	3P M-A 1-2 0-0 0-6 0-1 0-1 1-1 0-0	M-A 0-0 4-5 0-0 0-0 5-7 2-4 0-0	OR 2 2 1 0 0 1 0 4	DR 1 5 1 3 3 1 2 2 2	ot F 7 3 2 4 2 3 2 1 3 3 0 2 2	F FD 2 7 2 1 2 0 3 6 0 3 1 1	9 14 8 2 19 7 4 0	AS 3 0 1 1 1 3 3 12	TO 1 2 1 1 1 1 1 2 10	ST 1 2 0 1 0 0 1 5	Bloc 85 1 0 0 0 0 0 0 1	Cks BA 0 1 0 1 1 1 0 3	+/- -13 -10 -20 -16 -14 -13 -4 -18	1 <sup>st</sup> FG% 3PT% FT% 2 <sup>nd</sup> FG% 3PT% FT% 3 <sup>rd</sup> FG% 3PT% FT% 4 <sup>th</sup> FG%	7-15 1-3 5-5 6-17 1-4 2-2 6-14 0-2 2-5 6-14	46. 33. 10 35. 25. 10 42. 0. 4 2. 0. 4 2. 0.
NO. Name 15 Sofia Galeror 32 Amber Gasto 1 Rita Pleskevi 3 Simona Hens 33 Kimia Carter 4 Bre Beck 23 Kynadi Kuyke Team	n F ch G shaw G G	Min 35:24 31:48 35:55 22:09 27:10 23:54	FG M-A 4-8 5-11 4-17 1-3 7-13 2-5 2-3	3P M-A 1-2 0-0 0-6 0-1 0-1 1-1 0-0	M-A 0-0 4-5 0-0 0-0 5-7 2-4 0-0	OR 2 2 1 0 0 1 0 4	DR 1 5 1 3 3 1 2 2 2	ot F 7 3 2 4 2 3 2 1 3 3 0 2 2	F FD 2 7 2 1 2 0 3 6 0 3 1 1	9 14 8 2 19 7 4 0	AS 3 0 1 1 1 3 3 12	TO 1 2 1 1 1 1 1 2 10	ST 1 2 0 1 0 0 1 5	Bloc 85 1 0 0 0 0 0 0 1	Cks BA 0 1 0 1 1 1 0 3	+/- -13 -10 -20 -16 -14 -13 -4 -18	1 <sup>st</sup> FG% 3PT% FT% 2 <sup>nd</sup> FG% 3PT% FT% 3 <sup>rd</sup> FG% 3PT% 4 <sup>th</sup> FG% 3PT%	7-15 1-3 5-5 6-17 1-4 2-2 6-14 0-2 2-5 6-14 0-2	46. 33. 10 35. 25. 10 42. 0. 4 42. 0. 5
NO. Name 15 Sofia Galeror 32 Amber Gasto 1 Rita Pleskevi 3 Simona Hens 33 Kimia Carter 4 Bre Beck 23 Kynadi Kuyke Team	n F ch G shaw G G	Min 35:24 31:48 35:55 22:09 27:10 23:54	FG M-A 4-8 5-11 4-17 1-3 7-13 2-5 2-3	3P M-A 1-2 0-0 0-6 0-1 0-1 1-1 0-0	M-A 0-0 4-5 0-0 0-0 5-7 2-4 0-0	OR 2 2 1 0 0 1 0 4	DR 1 5 1 3 3 1 2 2 2	ot F 7 3 2 4 2 3 2 1 3 3 0 2 2	F FD 2 7 2 1 2 0 3 6 0 3 1 1	9 14 8 2 19 7 4 0	AS 3 0 1 1 1 3 3 12	TO 1 2 1 1 1 1 1 2 10	ST 1 2 0 1 0 0 1 5	Bloc 85 1 0 0 0 0 0 0 1	Cks BA 0 1 0 1 1 1 0 3	+/- -13 -10 -20 -16 -14 -13 -4 -18	1 <sup>st</sup> FG% 3PT% FT% 2 <sup>nd</sup> FG% 3PT% FT% 3 <sup>rd</sup> FG% 3PT% FT% 4 <sup>th</sup> FG% 3PT% FT%	7-15 1-3 5-5 6-17 1-4 2-2 6-14 0-2 2-5 6-14 0-2 2-5	46. 33. 10 35. 25. 10 42. 4 42. 5 5 41.
NO. Name 15 Sofia Galeror 32 Amber Gasto 1 Rita Pleskevi 3 Simona Hens 33 Kimia Carter 4 Bre Beck 23 Kynadi Kuyke Team	n F ch G shaw G G	Min 35:24 31:48 35:55 22:09 27:10 23:54	FG M-A 4-8 5-11 4-17 1-3 7-13 2-5 2-3	3P M-A 1-2 0-0 0-6 0-1 0-1 1-1 0-0	M-A 0-0 4-5 0-0 0-0 5-7 2-4 0-0	OR 2 2 1 0 0 1 0 4	DR 1 5 1 3 3 1 2 2 2	ot F 7 3 2 4 2 3 2 1 3 3 0 2 2	F FD 2 7 2 1 2 0 3 6 0 3 1 1	9 14 8 2 19 7 4 0	AS 3 0 1 1 1 3 3 12	TO 1 2 1 1 1 1 1 2 10	ST 1 2 0 1 0 0 1 5	Bloc 85 1 0 0 0 0 0 0 1	Cks BA 0 1 0 1 1 1 0 3	+/- -13 -10 -20 -16 -14 -13 -4 -18	1 <sup>st</sup> FG% 3PT% 2 <sup>nd</sup> FG% 3PT% FT% 3 <sup>rd</sup> FG% 3PT% FT% 4 <sup>th</sup> FG% 3PT% FT% GM FG%	7-15 1-3 5-5 6-17 1-4 2-2 6-14 0-2 2-5 6-14 0-2 2-4 25-60	46. 33. 10 35. 25. 10 42. 0. 4 42. 5 41. 18.
NO. Name 15 Sofia Galeror 32 Amber Gasto 1 Rita Pleskevi 3 Simona Hens 33 Kimia Carter 4 Bre Beck 23 Kynadi Kuyke Team	in F ch G ihaw G andoll	Min 35:24 31:48 35:55 22:09 27:10 23:54 23:40	FG M-A 4-8 5-11 4-17 1-3 7-13 2-5 2-3 25-60	3P M-A 1-2 0-0 0-6 0-1 0-1 1-1 0-0	M-A 0-0 4-5 0-0 0-0 5-7 2-4 0-0	OR 2 2 1 0 0 1 0 4	DR 1 5 1 3 3 1 2 2 2	ot F 7 3 2 4 2 3 2 1 3 3 0 2 2	F FD 2 7 2 1 2 0 3 6 0 3 1 1	9 14 8 2 19 7 4 0	AS 3 0 1 1 1 3 3 12	TO 1 2 1 1 1 1 1 2 10	ST 1 2 0 1 0 0 1 5	Bloc 85 1 0 0 0 0 0 0 1	Cks BA 0 1 0 1 1 1 0 3	+/- -13 -10 -20 -16 -14 -13 -4 -18	1 <sup>st</sup> FG% 3PT% FT% 2 <sup>nd</sup> FG% 3PT% FT% 3 <sup>rd</sup> FG% 3PT% FT% 4 <sup>th</sup> FG% 3PT% FT% GM FG% 3PT% FT%	7-15 1-3 5-5 6-17 1-4 2-2 6-14 0-2 2-5 6-14 0-2 2-5 6-14 0-2 2-4 25-60 2-11	46. 33. 10 35. 25. 10 42. 0. 44 42. 5. 41. 18. 68.
NO. Name 15 Sofia Galeror 22 Amber Gasto 1 Rita Pleskevi 3 Simona Hens 3 Kimia Carter 4 Bre Beck 23 Kynadi Kuyke Team Totals	n F ch G ihaw G endoll Rich	Min 35:24 31:48 35:55 22:09 27:10 23:54 23:40 FAU	FG M-A 4-8 5-11 4-17 1-3 2-5 2-3 25-60	3P M-A 1-2 0-0 0-6 0-1 0-1 1-1 0-0	M-A 0-0 4-5 0-0 0-0 5-7 2-4 0-0 11-16	OR 2 2 1 0 0 1 0 4	DR 1 5 1 3 3 1 2 2 2	ot F 7 3 2 4 2 3 1 3 1 3 1 2 2 9 1	F FD 0 2 7 2 1 2 0 3 6 0 3 6 0 3 1 1 1 1 1 1 1 1 1 1 1 1 1	9 14 8 2 19 7 4 0 63	AS 3 0 1 1 3 3 12 To	TO 1 2 1 1 1 1 1 1 2 10 echn	ST 1 2 0 1 0 0 1 5 ical	Bloc BS 1 0 0 0 0 0 0 0 1 Foul:	2ks BA 0 0 1 0 1 1 0 3 3 5::N	+/- -13 -10 -20 -16 -14 -13 -4 -18	1 <sup>st</sup> FG% 3PT% FT% 2 <sup>nd</sup> FG% 3PT% FT% 3 <sup>rd</sup> FG% 3PT% FT% 4 <sup>th</sup> FG% 3PT% FT% GM FG% 3PT% FT%	7-15 1-3 5-5 6-17 1-4 2-2 6-14 0-2 2-5 6-14 0-2 2-5 6-14 0-2 2-4 25-60 2-11 11-16	46. 33. 10 35. 25. 10 42. 0. 44 42. 5. 41. 18. 68.
NO. Name 15 Sofia Galeror 32 Amber Gasto 1 Rita Pleskevi 3 Simona Hons 3 Kimia Carter 4 Bre Bock 23 Kynadi Kuyke Team Totals Biggest lead	n F ch G ihaw G andoll 19 (4 <sup>th</sup> 4:17) 1	Min 35:24 31:48 35:55 22:09 27:10 23:54 23:40	FG M-A 4-8 5-11 4-17 1-3 7-13 2-5 2-3 25-60	3P M-A 1-2 0-0 0-6 0-1 0-1 1-1 0-0 2-11	M-A 0-0 4-5 0-0 5-7 2-4 0-0 11-16	OR 2 2 1 0 0 1 0 4	DR 1 5 1 3 3 1 2 2 2 19 3	ot F 7 3 2 4 2 3 1 3 1 3 1 2 2 9 1	F FD 0 2 7 2 1 2 0 3 6 0 3 6 0 3 1 1 1 1 1 1 1 1 1 1 1 1 1	9 14 8 2 19 7 4 0 63	AS 3 0 1 1 1 3 12 To 12 12	TO 1 2 1 1 1 1 1 2 10 echn	ST 1 2 0 1 0 1 5 ical	Bloc BS 1 0 0 0 0 0 1 Foul: corin	2ks BA 0 0 1 0 1 1 0 1 1 0 3 3 s::N	+/- -13 -10 -20 -16 -14 -13 -4 -18	1 <sup>st</sup> FG% 3PT% FT% 2 <sup>nd</sup> FG% 3PT% FT% 3 <sup>rd</sup> FG% 3PT% FT% 4 <sup>th</sup> FG% 3PT% FT% GM FG% 3PT% FT%	7-15 1-3 5-5 6-17 1-4 2-2 6-14 0-2 2-5 6-14 0-2 2-5 6-14 0-2 2-4 25-60 2-11 11-16	46. 33. 10 35. 25. 10 42. 0. 44 42. 5. 41. 18. 68.
NO. Name 15 Sofia Galeror 22 Amber Gasto 1 Rita Pleskevi 3 Simona Hens 3 Kimia Carter 4 Bre Beck 23 Kynadi Kuyke Team Totals	n F ch G ishaw G andoll <b>Rich</b> 19 (4 <sup>th</sup> 4:17) 1	Min 35:24 31:48 35:55 22:09 27:10 23:54 23:40 FAU	FG M-A 4-8 5-11 1-3 7-13 2-5 2-3 25-60 25-60	3P M-A 1-2 0-0 0-6 0-1 1-1 0-0 2-11 2-11 Points Turno' Paint	MA 0-0 4-5 0-0 0-0 5-7 2-4 0-0 11-16	OR 2 2 1 0 0 1 0 4 10	DR 1         1           5         1           3         1           2         2           19         1           12         12           42         42	OT         FAL           17         -           3         2           4         3           3         1           3         1           3         1           3         1           3         1           3         1           3         1           2         -           6         -           29         1	F FD 2 7 2 1 2 0 3 6 0 3 1 1 1 18 P	9 14 8 2 19 7 4 0 63 63	AS 3 0 1 1 3 3 12 To st 2r	TO 1 2 1 1 1 1 1 1 1 2 10 echn	ST 1 2 0 1 0 1 5 ical d 4t	Bloc BS 1 0 0 0 0 0 1 Foul: Corin h TC	2ks BA 0 0 1 0 1 1 0 1 1 0 3 3 5::N	+/- -13 -10 -20 -16 -14 -13 -4 -18	1 <sup>st</sup> FG% 3PT% FT% 2 <sup>nd</sup> FG% 3PT% FT% 3 <sup>rd</sup> FG% 3PT% FT% 4 <sup>th</sup> FG% 3PT% FT% GM FG% 3PT% FT%	7-15 1-3 5-5 6-17 1-4 2-2 6-14 0-2 2-5 6-14 0-2 2-5 6-14 0-2 2-4 25-60 2-11 11-16	46. 33. 10 35. 25. 10 42. 0. 44 42. 5. 41. 18. 68.
NO. Name 15 Sofia Galeror 32 Amber Gasto 1 Rita Pleskevi 3 Simona Hons 3 Kimia Carter 4 Bre Bock 23 Kynadi Kuyke Team Totals Biggest lead	n F ch G ishaw G andoll <u>Rich</u> 19 (4 <sup>th</sup> 4:17) 1	Min 35:24 31:48 35:55 22:09 27:10 23:54 23:40 FAU 2 (2 <sup>nd</sup>	FG M-A 4-8 5-11 1-3 7-13 2-5 2-3 25-60 25-60	3P M-A 1-2 0-0 0-6 0-1 0-1 1-1 0-0 2-11 2-11 Points Turno	MA 0-0 4-5 0-0 0-0 5-7 2-4 0-0 11-16	OR 2 2 1 0 0 1 0 4 10	DR 1         1           5         1           3         1           2         2           19         1           12         12           42         42	or         F           7         3           3         2           3         1           3         1           2         -           6         -           29         1	F FD 2 7 2 1 2 0 3 6 0 3 1 1 1 18 P	9 14 8 2 19 7 4 0 63 63	AS 3 0 1 1 1 3 12 To 12 12	TO 1 2 1 1 1 1 1 1 1 1 1 1 2 10 echn	ST 1 2 0 1 0 1 5 ical d 4t	Bloc BS 1 0 0 0 0 0 1 Foul: Corin h TC	2ks BA 0 0 1 0 1 1 0 1 1 0 3 3 5::N	+/- -13 -10 -20 -16 -14 -13 -4 -18	1 <sup>st</sup> FG% 3PT% FT% 2 <sup>nd</sup> FG% 3PT% FT% 3 <sup>rd</sup> FG% 3PT% FT% 4 <sup>th</sup> FG% 3PT% FT% GM FG% 3PT% FT%	7-15 1-3 5-5 6-17 1-4 2-2 6-14 0-2 2-5 6-14 0-2 2-5 6-14 0-2 2-4 25-60 2-11 11-16	46. 33. 10 35. 25. 10 42. 0. 44 42. 5. 41. 18. 68.
NO. Name 15 Sofia Galeror 22 Amber Gasto 3 Simona Hens 3 Kimia Catter 4 Bre Bock 23 Kynad Kuyke Team Totals Biggest lead Best Scoring Run	Rich         G           9ndoll         91           19 (4 <sup>th</sup> 4:17) 1         12(4 <sup>th</sup> 4:17)	Min 35:24 31:48 35:55 22:09 27:10 23:54 23:40 FAU 2 (2 <sup>nd</sup>	FG M-A 4-8 5-11 1-3 7-13 2-5 2-3 25-60 25-60	3P M-A 1-2 0-0 0-6 0-1 1-1 0-0 2-11 2-11 Points Turno' Paint	0-0 4-5 0-0 0-0 5-7 2-4 0-0 11-16 s from vers d Cha	OR 2 2 1 0 0 1 0 4 10	DR 1         1           5         1           3         1           2         2           19         1           12         12           42         42	OT         FAL           17         -           3         2           4         3           3         1           3         1           3         1           3         1           3         1           3         1           3         1           2         -           6         -           29         1	F FD 2 7 2 1 2 0 3 6 3 1 1 1 1 18 FP R	9 14 8 2 19 7 4 0 63 63	AS 3 0 1 1 3 3 12 To st 2r	TO 1 2 1 1 1 1 1 1 1 1 1 1 1 1 1	ST 1 2 0 1 0 1 0 1 5 ical d 4t 3 2	Bloc BS 1 0 0 0 0 0 1 Foul: Foul: 7 81	2ks BA 0 0 1 1 0 1 1 0 3 3 5::N	+/- -13 -10 -20 -16 -14 -13 -4 -18	1 <sup>st</sup> FG% 3PT% FT% 2 <sup>nd</sup> FG% 3PT% FT% 3 <sup>rd</sup> FG% 3PT% FT% 4 <sup>th</sup> FG% 3PT% FT% GM FG% 3PT% FT%	7-15 1-3 5-5 6-17 1-4 2-2 6-14 0-2 2-5 6-14 0-2 2-5 6-14 0-2 2-4 25-60 2-11 11-16	46. 33. 100 35. 25.0 42.1 0.0 42.1 0.0 42.1 0.0 41. 51 51 51 68.1

EIVESTATS



	ZAA,		_				lab	ama bessir	asketbi A&I nio Cou -22 Wo	M at rt at F	Fla AU A	. Atl	antie			Offic	cials:	Natash	a Ca	my, Jelisse		uration: ndance
Alaba	ma A&M - 65		Rec	FG	3 3P	FT	Re	bou	inds	Fo	ıls	TP	46	то	ет	Blo	cks	+/-	Г	Shooti	ng By P	eriod
	Name		Min	M-A	M-A	M-A			TOT	PF					31	85	BA		15	t FG%	11-21	52
21	Dariauna Lewis	F		3-7	0-0	3-5	3	5	8	4	7	9	3	5	1	4	3	-3		3PT%	3-5	60.
22	Teliyah Jeter	F		0-6	0-0	1-2	2	3	5	2	2	1	1	1	0	0	0	4		FT%	3-5	e
0	Darian Burgin	G		7-14	2-4	0-0	0	3	3	0	0	16	1	0	2	0	0	-2	2 <sup>r</sup>	d FG%	4-15	26
5	Nigeria Jones	G		9-23	1-4	0-0	3	2	5	2	2	19	1	1	1	0	0	-8		3PT%	0-3	0.
15	Jill Harris	G		4-5	2-3	0-0	1	2	3	2	0	10	5	1	1	0	0	1		FT%	0-0	
	Jada Clowers		28:54	3-6	0-0	0-0	3	5	8	2	0	6	1	0	1	3	1	3	3"	d FG%	4-15	26
30			03:55	0-0	0-0	0-0	0	0	0	0	0	0	0	0	0	0	0	2	1	3PT%	1-2	50
4	Quantaijah Huffman									11	2	4	0	0	0	0		13				
4 12	Zhordan Shannon		17:04	2-6	0-0	0-0	2	1	3	<u> </u>	6		0		0		<u> </u>	15		FT%	1-2	5
4	Zhordan Shannon		17:04	2-6 28-67	1	10.0	2	1 3 24	5 40		-	0	12	0	6	7	5	2	4 <sup>t</sup>	FT% FG% 3PT%	1-2 9-16	56.

																			FT%
	tlantic - 63		Ba	ord: 4-7															Dead
	Name		Min	FG M-A	3P M-A	FT M-A		bou DR	nds тот	Fo PF	uls FD	ΤР	AS	то	ST	Blc BS	BA	*/-	Shoot 1 <sup>st</sup> FG%
15	Sofia Galeron	F	37:40	4-9	2-5	0-0	3	8	11	1	2	10	4	2	0	1	0	2	3PT%
32	Amber Gaston	F	24:48	4-13	0-1	1-1	0	4	4	4	5	9	1	1	0	4	4	-1	FT%
1	Rita Pleskevich	G	37:19	7-13	1-3	0-1	0	5	5	0	2	15	5	0	0	0	0	-1	2nd FG%
3	Simona Henshaw	G	18:05	1-3	0-0	0-0	1	0	1	2	0	2	1	2	1	0	1	7	3PT%
33	Kimia Carter	G	32:37	7-14	3-3	4-5	0	0	0	2	3	21	0	1	0	0	2	2	FT%
23	Kynadi Kuykendoll		24:26	0-1	0-0	0-0	0	2	2	3	0	0	2	1	0	0	0	-14	3rd FG%
4	Bre Beck		25:05	3-4	0-1	0-0	0	2	2	1	1	6	4	3	0	0	0	-5	3PT%
Tear	n						5	3	8			0		1					FT%
Tota	ls			26-57	6-13	5.7	9	24	33	13	13	63	17	11	1	5	7	-2	4th FG%
													1	ech	nical	Fou	IIS::N	IONE	3PT% FT%

Shoot	ing By P	eriod
1 <sup>st</sup> FG%	5-18	27.8%
3PT%	1-5	20.0%
FT%	3-4	75%
2 <sup>nd</sup> FG%	8-16	50.0%
3PT%	2-3	66.7%
FT%	0-1	0%
3rd FG%	7-11	63.6%
3PT%	1-3	33.3%
FT%	0-0	0%
4th FG%	6-12	50.0%
3PT%	2-2	100.0%
FT%	2-2	100%
GM FG%	26-57	45.6%
3PT%	6-13	46.2%
FT%	5-7	71.4%

	AAMU	FAU	Points from	AAMU	FAU	Perio	d by	Dor	lod 9	Scol	ina		
Biggest lead	16 (2 <sup>nd</sup> 9:48)	5 (1 <sup>st</sup> 9:11)	Turnovers	10	6			2nd					
Best Scoring Run	11(1 <sup>st</sup> 5:36)	10(2nd 5:15)	Paint	42	34						-		
Lead Changes	5	5	Second Chance	16	8	AAMU	28	8	10	19	65		
Times Tied	e	3	Fast Breaks	6	5	FAU		18	15	16	63		
Time with Lead	27:44	09:36	Bench	10	6	FAU	14	18					

Aarsh	nall - 66		Re	cord: 8	-4 (3-0)										5					z, Stephar	
				FG	3P	FT	Re	bour	nds	Fou	IS T	A	з то	ST	Blo	cks			Shootir	ng By Pe	eriod
NO.	Name		Min	M-A	M-A	M-A	OR	DR	тот	PF F	• ''			5	BS	BA	+/-	1 <sup>st</sup>	FG%	5-15	33.3%
34	Lorelei Roper	F	36:11	2-4	0-0	1-2	4	4	8	2	3 5	0	0	3	0	0	12		3PT%	0-4	0.09
3	CC Mays	G	16:18	3-6	1-1	0-0	1	2	3	3	1 7	0	0	1	0	0	4		FT%	2-2	1003
4	Savannah Wh	neeler G	36:16	8-19	2-4	6-8	1	6	7	3	6 2	4 1	2	1	0	0	17	2nd	FG%	4-16	25.09
10	Aaliyah Dunha	am G	33:26	0-9	0-3	2-2	1	4	5	0	7 2	5	1	1	0	0	20		3PT%	1-4	25.09
33	Brianah Ferby	G	35:00	6-14	3-9	5-6	1	3	4		3 2	0 1	2	2	0	0	12		FT%	2-4	50%
	Aarionna Red	man	19:34	1-3	0-1	0.0	1	0	1	3	1 2	0	1	0	0	0	10	3rd	FG%	5-19	26.39
0	Kia Sivils		12:52	1-2	0-0	2-2	1	0	1	0	1 4	0	1	1	2	1	2	1	3PT%	1-5	20.03
23	Alexis Johnso	n	09:08	1-5	0-1	0-0	1	0	1	1	0 2	1	0	1	0	0	0		FT%	1-2	50%
21	Sarah Liberato	ore	01:15	0-0	0-0	0-0	0	0	0	0	D C	0	0	0	0	0	-2	ath	FG%	8-12	66.73
Tean	n						5	2	7		C		1				-	1	3PT%	4-6	66.73
Tota	ls			22-62	6-19	16-2	0 16	21	37	15 2	2 6	6 8	8	10	2	1	15		FT%	11-12	91.79
													Fech	lical		eN	ONE	GM	FG%	22-62	35.5%
													com	ncui			0.112	1	3PT%	6-19	31.69
																		1	FT%	16-20	80.09
la. A	tlantic - 51		Re	cord: 4		FT	Reh	ound	0	Foule	-	_			Blog	ke		_	Shootiu	na By Pr	
				FG	3P	FT		ound		Fouls	ТР	AS	то	ST	Blog		+/-	, st		ng By Pe	eriod
NO.	Name		Min	FG M-A	3P M-A	M-A	OR D	OR TO	DT F	PF FC					BS	ва		1 <sup>st</sup>	FG%	5-13	eriod 38.5%
NO. 15	Name Sofia Galeron		Min 33:03	FG M-A 4-10	3P M-A 2-6	M-A 0-0	OR E	ов то 6 1	от и 0	PF FC	10	0	0	1	BS 0	ва 0	-8	1 <sup>st</sup>	FG% 3PT%	5-13 2-8	ariod 38.5% 25.0%
NO. 15 30	Name Sofia Galeron Janeta Rozer	ntale F	Min 33:03 33:53	FG M-A 4-10 3-8	3P M-A 2-6 2-5	M-A 0-0 0-0	0R 0 4 4	оя то 6 1 3 7	от г 0 7	PF FC 1 4 5 5	10 8	03	0 4	1 3	вs 0 1	ва 0 0	-8 -8	Ĺ	FG% 3PT% FT%	5-13 2-8 0-0	ariod 38.5% 25.0%
NO. 15 30 32	Name Sofia Galeron Janeta Rozer Amber Gasto	ntale F	Min 33:03 33:53 20:52	FG M-A 4-10 3-8 3-7	3P M-A 2-6 2-5 1-4	M-A 0-0 0-0 3-3	0R E 4 4 1	6 1 3 7 5 6	от в 0 7 6	PF FC 1 4 5 5 2 3	10 8 10	0 3 1	045	1 3 0	BS 0 1 0	ва 0 0	-8 -8 -16	Ĺ	FG% 3PT% FT% FG%	5-13 2-8 0-0 4-12	ariod 38.5% 25.0% 0% 33.3%
NO. 15 30 32 1	Name Sofia Galeron Janeta Rozer Amber Gasto Rita Pleskevia	ntale F n F ch G	Min 33:03 33:53 20:52 22:26	FG M-A 4-10 3-8 3-7 4-4	3P M-A 2-6 2-5 1-4 1-1	M-A 0-0 0-0 3-3 0-0	08 0 4 4 1 0	6 10 3 7 5 6 2 2	от в 0 7 5	PF FC 1 4 5 5 2 3 5 0	10 8 10 9	0 3 1 0	0 4 5 1	1 3 0 0	BS 0 1 0 0	BA 0 1 0	-8 -8 -16 -6	Ĺ	FG% 3PT% FT% FG% 3PT%	5-13 2-8 0-0 4-12 4-7	ariod 38.5% 25.0% 0% 33.3% 57.1%
NO. 15 30 32 1 34	Name Sofia Galeron Janeta Rozer Amber Gasto Rita Pleskevia Alexa Zaph	ntale F n F ch G G	Min 33:03 33:53 20:52 22:26 27:14	FG M-A 4-10 3-8 3-7 4-4 2-10	3P M-A 2-6 2-5 1-4 1-1 1-7	M-A 0-0 3-3 0-0 2-4	OR 1 4 1 0 0	6 1 3 7 5 6 2 2 3 3	0 7 6 2 8	PF FC 1 4 5 5 2 3 5 0 4 2	10 8 10 9 7	0 3 1 0 4	0 4 5 1 4	1 3 0 0 0	BS 0 1 0 0 0	BA 0 1 0 0	-8 -8 -16 -6 -9	2 <sup>nd</sup>	FG% 3PT% FT% FG% 3PT% FT%	5-13 2-8 0-0 4-12 4-7 2-2	ariod 38.5% 25.0% 33.3% 57.1% 100%
NO. 15 30 32 1 34 23	Name Sofia Galeron Janeta Rozer Amber Gasto Rita Pleskevik Alexa Zaph Kynadi Kuyke	ntale F n F ch G G	Min 33:03 33:53 20:52 22:26 27:14 20:56	FG M-A 4-10 3-8 3-7 4-4 2-10 1-1	3P M-A 2-6 2-5 1-4 1-1 1-7 0-0	M-A 0-0 3-3 0-0 2-4 0-0	OR 1 4 1 0 0 0	0R TO 6 10 3 7 5 6 2 2 3 3 2 2	0 7 8 2 8 8	PF FC 1 4 5 5 2 3 5 0 4 2 2 0	10 8 10 9 7 2	0 3 1 0 4 1	0 4 5 1 4 1	1 3 0 0 0 0	BS 0 1 0 0 0 0	BA 0 0 1 0 0 0	-8 -8 -16 -6 -9 -20	2 <sup>nd</sup>	FG% 3PT% FT% FG% 3PT% FT% FG%	5-13 2-8 0-0 4-12 4-7 2-2 5-12	38.59 25.09 09 33.39 57.19 1009 41.79
NO. 15 30 32 1 34 23 33	Name Sofia Galeron Janeta Rozer Amber Gasto Rita Pleskevik Alexa Zaph Kynadi Kuyke Kimia Carter	ntale F n F ch G G	Min 33:03 33:53 20:52 22:26 27:14 20:56 15:36	FG M-A 4-10 3-8 3-7 4-4 2-10 1-1 1-2	3P M-A 2-6 2-5 1-4 1-1 1-7 0-0 1-2	M-A 0-0 3-3 0-0 2-4 0-0 0-0	08 0 4 4 1 0 0 0 0	0R TC 6 1 3 7 5 6 2 2 3 3 2 2 3 3	0 7 5 2 3 3	PF FD 1 4 5 5 2 3 5 0 4 2 2 0 1 0	10 8 10 9 7 2 3	0 3 1 0 4 1	0 4 5 1 4 1 4	1 3 0 0 0 0 0 0	BS 0 1 0 0 0 0 0 0	BA 0 0 1 0 0 0 0 0	-8 -8 -16 -6 -9 -20 -4	2 <sup>nd</sup>	FG% 3PT% FT% FG% 3PT% FG% 3PT%	5-13 2-8 0-0 4-12 4-7 2-2 5-12 1-7	eriod 38.5% 25.0% 0% 33.3% 57.1% 100% 41.7% 14.3%
NO. 15 30 32 1 34 23	Name Sofia Galeron Janeta Rozer Amber Gasto Rita Pleskevik Alexa Zaph Kynadi Kuyke Kimia Carter Nikola Ozola	n F n F ch G endoll	Min 33:03 33:53 20:52 22:26 27:14 20:56	FG M-A 4-10 3-8 3-7 4-4 2-10 1-1	3P M-A 2-6 2-5 1-4 1-1 1-7 0-0	M-A 0-0 3-3 0-0 2-4 0-0	08 1 4 4 1 0 0 0 0 0 0	08 TC 6 11 3 7 5 6 2 2 3 3 2 2 3 3 1 1	DT F 0 7 5 2 3 3 3 1	PF FD 1 4 5 5 2 3 5 0 4 2 2 0 1 0 1 0	10 8 10 9 7 2	0 3 1 0 4 1 1 2	0 4 5 1 4 1	1 3 0 0 0 0	BS 0 1 0 0 0 0	BA 0 0 1 0 0 0	-8 -8 -16 -6 -9 -20 -4 1	2 <sup>nd</sup> 3 <sup>rd</sup>	FG% 3PT% FT% FG% 3PT% FG% 3PT% FT%	5-13 2-8 0-0 4-12 4-7 2-2 5-12 1-7 1-1	eriod 38.59 25.09 93.39 57.19 1009 41.79 14.39 1009
NO. 15 30 32 1 34 23 33 5 3	Name Sofia Galeron Janeta Rozer Amber Gasto Rita Pleskevik Alexa Zaph Kynadi Kuyke Kimia Carter Nikola Ozola Simona Hens	n F n F ch G endoll	Min 33:03 33:53 20:52 22:26 27:14 20:56 15:36 18:07 01:13	FG M-A 4-10 3-8 3-7 4-4 2-10 1-1 1-2 0-2 0-0	3P M-A 2-6 2-5 1-4 1-1 1-7 0-0 1-2 0-2 0-0	M-A 0-0 3-3 0-0 2-4 0-0 0-0 0-0 0-0 0-0	08 0 4 4 1 0 0 0 0 0 0 0 0	08 TC 6 11 3 7 5 6 2 2 3 3 2 2 3 3 1 1 0 0	DT F 0 7 3 3 4 2 3 3 4 2 3 3 4 3 3 4 3 4 3 4 3 4	PF FC 1 4 5 5 2 3 5 0 4 2 2 0 1 0 1 0 0 0	10 8 10 9 7 2 3 0 0 0	0 3 1 0 4 1 1 2 0	0 4 5 1 4 1 4 1 4 1	1 3 0 0 0 0 0 0 1 0	BS 0 1 0 0 0 0 0 0 0 0 0 0	BA 0 1 0 0 0 0 0 0 0 0	-8 -8 -16 -6 -9 -20 -4 1 -6	2 <sup>nd</sup> 3 <sup>rd</sup>	FG% 3PT% FT% FG% 3PT% FG% 3PT% FT% FG%	5-13 2-8 0-0 4-12 4-7 2-2 5-12 1-7 1-1 4-11	eriod 38.59 25.09 09 33.39 57.19 1009 41.79 14.39 1009 36.49
NO. 15 30 32 1 34 23 33 5	Name Sofia Galeron Janeta Rozer Amber Gasto Rita Pleskevik Alexa Zaph Kynadi Kuyke Kimia Carter Nikola Ozola Simona Hens Allie Tylka	n F n F ch G endoll	Min 33:03 33:53 20:52 22:26 27:14 20:56 15:36 18:07 01:13 03:44	FG M-A 4-10 3-8 3-7 4-4 2-10 1-1 1-2 0-2	3P M-A 2-6 2-5 1-4 1-1 1-7 0-0 1-2 0-2	M-A 0-0 3-3 0-0 2-4 0-0 0-0 0-0 0-0 0-0 2-2	08 1 4 4 1 0 0 0 0 0 0 0 0 0 0 0	OR         TO           6         14           3         7           5         6           2         2           3         3           2         2           3         3           1         1           0         0           0         0	DT F 0 7 2 3 3 3 3 3 1 0 0	PF FC 1 4 5 5 2 3 5 0 4 2 2 0 1 0 1 0 0 0 0 1	10 8 10 9 7 2 3 0	0 3 1 0 4 1 1 2	0 4 5 1 4 1 4 1 4 1 0	1 3 0 0 0 0 0 0 1	BS 0 1 0 0 0 0 0 0 0 0	BA 0 1 0 0 0 0 0 0	-8 -16 -6 -9 -20 -4 1 -6 3	2 <sup>nd</sup> 3 <sup>rd</sup>	FG% 3PT% FG% 3PT% FG% 3PT% FG% 3PT%	5-13 2-8 0-0 4-12 4-7 2-2 5-12 1-7 1-1 4-11 1-7	eriod 38.59 25.09 33.39 57.19 1009 41.79 14.39 1009 36.49 14.39
NO. 15 30 32 1 34 23 33 5 3 12 4	Name Sofia Galeron Janeta Rozer Amber Gasto Rita Pleskevik Alexa Zaph Kynadi Kuyke Kimia Carter Nikola Ozola Simona Hens Allie Tylka Bre Beck	n F n F ch G endoll	Min 33:03 33:53 20:52 22:26 27:14 20:56 15:36 18:07 01:13	FG M-A 4-10 3-8 3-7 4-4 2-10 1-1 1-2 0-2 0-0 0-3	3P M-A 2-6 2-5 1-4 1-1 1-7 0-0 1-2 0-2 0-0 0-2	M-A 0-0 3-3 0-0 2-4 0-0 0-0 0-0 0-0 0-0	OR 1 4 4 0 0 0 0 0 0 0 0 0 0 0 0 0	OR         TO           6         14           3         7           5         6           2         2           3         3           3         3           1         1           0         0           0         0	DT F 0 7 8 2 8 8 1 0 0 0	PF FC 1 4 5 5 2 3 5 0 4 2 2 0 1 0 1 0 0 0 0 1	10 8 10 9 7 2 3 0 0 2 0	0 3 1 0 4 1 1 2 0 0	0 4 5 1 4 1 4 1 4 1 0 1	1 3 0 0 0 0 0 0 1 0 0 0	BS 0 1 0 0 0 0 0 0 0 0 0 0 0 0 0	BA 0 0 1 0 0 0 0 0 0 0 0 1	-8 -8 -16 -6 -9 -20 -4 1 -6	2 <sup>nd</sup> 3 <sup>rd</sup> 4 <sup>th</sup>	FG% 3PT% FT% FG% 3PT% FG% 3PT% FT% SPT% FC%	5-13 2-8 0-0 4-12 4-7 2-2 5-12 1-7 1-1 4-11 1-7 4-6	eriod 38.59 25.09 09 33.39 57.19 1009 41.79 14.39 1009 36.49 14.39 66.79
NO. 15 30 32 1 34 23 33 5 3 12 4 Tean	Name Sofia Galeron Janeta Rozer Amber Gasto Rita Pleskevik Alexa Zaph Kynadi Kuyke Kimia Carter Nikola Ozola Simona Hens Allie Tylka Bre Beck n	n F n F ch G endoll	Min 33:03 33:53 20:52 22:26 27:14 20:56 15:36 18:07 01:13 03:44	FG M-A 4-10 3-8 3-7 4-4 2-10 1-1 1-2 0-2 0-0 0-3 0-1	3P M-A 2-6 2-5 1-4 1-1 1-7 0-0 1-2 0-2 0-0 0-2 0-0	M-A 0-0 3-3 0-0 2-4 0-0 0-0 0-0 0-0 0-0 2-2 0-0	OR 0 4 4 1 0 0 0 0 0 0 0 0 0 0 0 0 0 0 0 0	OR         TO           6         10           3         7           5         6           2         2           3         3           2         2           3         3           1         1           0         0           0         0           2         2	DT F 0 7 8 2 8 8 9 9 9 9 9 9 9 9 9 9 9 9 9 9 9 9	PF FC 1 4 5 5 2 3 5 0 4 2 2 0 1 0 1 0 0 0 0 1 1 0 1 0	10 8 10 9 7 2 3 0 0 2 0 0 2 0 0	0 3 1 0 4 1 1 2 0 0 1	0 4 5 1 4 1 4 1 0 1 0 1	1 3 0 0 0 0 0 0 1 0 0 0	BS 0 1 0 0 0 0 0 0 0 0 0 0 0 0 0	BA 0 0 1 0 0 0 0 0 0 0 0 1 0	·8 ·16 ·6 ·9 ·20 ·4 1 ·6 3 ·2 ·2	2 <sup>nd</sup> 3 <sup>rd</sup> 4 <sup>th</sup>	FG% 3PT% FT% FG% 3PT% FG% 3PT% FG% 3PT% FT% FG%	5-13 2-8 0-0 4-12 4-7 2-2 5-12 1-7 1-1 4-11 1-7 4-6 18-48	eriod 38.53 25.03 09 33.33 57.19 1009 41.79 14.33 1009 36.49 14.39 66.79 37.59
NO. 15 30 32 1 34 23 33 5 3 12 4	Name Sofia Galeron Janeta Rozer Amber Gasto Rita Pleskevik Alexa Zaph Kynadi Kuyke Kimia Carter Nikola Ozola Simona Hens Allie Tylka Bre Beck n	n F n F ch G endoll	Min 33:03 33:53 20:52 22:26 27:14 20:56 15:36 18:07 01:13 03:44	FG M-A 4-10 3-8 3-7 4-4 2-10 1-1 1-2 0-2 0-0 0-3	3P M-A 2-6 2-5 1-4 1-1 1-7 0-0 1-2 0-2 0-0 0-2 0-0	M-A 0-0 3-3 0-0 2-4 0-0 0-0 0-0 0-0 0-0 2-2 0-0	OR 0 4 4 1 0 0 0 0 0 0 0 0 0 0 0 0 0 0 0 0	OR         TO           6         14           3         7           5         6           2         2           3         3           3         3           1         1           0         0           0         0	DT F 0 7 8 2 8 8 9 9 9 9 9 9 9 9 9 9 9 9 9 9 9 9	PF FC 1 4 5 5 2 3 5 0 4 2 2 0 1 0 1 0 0 0 0 1	10 8 10 9 7 2 3 0 0 2 0 0 2 0 0	0 3 1 0 4 1 1 2 0 0 1 1 3	0 4 5 1 4 1 4 1 0 1 0 1 0 1 22	1 3 0 0 0 0 0 1 0 0 0 0 5	BS 0 1 0 0 0 0 0 0 0 0 0 0 0 0 0 0 1	BA 0 0 1 0 0 0 0 0 0 0 0 0 0 0 1 0 0 2	-8 -16 -6 -9 -20 -4 1 -6 3 -2 -15	2 <sup>nd</sup> 3 <sup>rd</sup> 4 <sup>th</sup>	FG% 3PT% FG% 3PT% FG% 3PT% FG% 3PT% FG% 3PT% FG% 3PT%	5-13 2-8 0-0 4-12 4-7 2-2 5-12 1-7 1-1 4-11 1-7 4-6 18-48 8-29	eriod 38.53 25.09 09 33.33 57.19 1009 41.79 14.33 1009 36.49 14.33 66.79 37.59 27.69
NO. 15 30 32 1 34 23 33 5 3 12 4 Tean	Name Sofia Galeron Janeta Rozer Amber Gasto Rita Pleskevik Alexa Zaph Kynadi Kuyke Kimia Carter Nikola Ozola Simona Hens Allie Tylka Bre Beck n	n F n F ch G endoll	Min 33:03 33:53 20:52 22:26 27:14 20:56 15:36 18:07 01:13 03:44	FG M-A 4-10 3-8 3-7 4-4 2-10 1-1 1-2 0-2 0-0 0-3 0-1	3P M-A 2-6 2-5 1-4 1-1 1-7 0-0 1-2 0-2 0-0 0-2 0-0	M-A 0-0 3-3 0-0 2-4 0-0 0-0 0-0 0-0 0-0 2-2 0-0	OR 0 4 4 1 0 0 0 0 0 0 0 0 0 0 0 0 0 0 0 0	OR         TO           6         10           3         7           5         6           2         2           3         3           2         2           3         3           1         1           0         0           0         0           2         2	DT F 0 7 8 2 8 8 9 9 9 9 9 9 9 9 9 9 9 9 9 9 9 9	PF FC 1 4 5 5 2 3 5 0 4 2 2 0 1 0 1 0 0 0 0 1 1 0 1 0	10 8 10 9 7 2 3 0 0 2 0 0 2 0 0	0 3 1 0 4 1 1 2 0 0 1 1 3	0 4 5 1 4 1 4 1 0 1 0 1	1 3 0 0 0 0 0 1 0 0 0 0 5	BS 0 1 0 0 0 0 0 0 0 0 0 0 0 0 0 0 1	BA 0 0 1 0 0 0 0 0 0 0 0 0 0 0 1 0 0 2	-8 -16 -6 -9 -20 -4 1 -6 3 -2 -15	2 <sup>nd</sup> 3 <sup>rd</sup> 4 <sup>th</sup>	FG% 3PT% FG% 3PT% FG% 3PT% FG% 3PT% FG% 3PT% FG% 3PT% FG%	5-13 2-8 0-0 4-12 4-7 2-2 5-12 1-7 1-1 4-11 1-7 4-6 18-48 8-29 7-9	eriod 38.59 25.09 09 33.39 57.19 1009 41.79 14.39 14.39 14.39 66.79 37.59 27.69 77.89
NO. 15 30 32 1 34 23 33 5 3 12 4 Tean	Name Sofia Galeron Janeta Rozer Amber Gasto Rita Pleskevik Alexa Zaph Kynadi Kuyke Kimia Carter Nikola Ozola Simona Hens Allie Tylka Bre Beck n	ntale F n F Ch G endoll haw	Min 33:03 33:53 20:52 22:26 27:14 20:56 15:36 18:07 01:13 03:44 02:56	FG M-A 4-10 3-8 3-7 4-4 2-10 1-1 1-2 0-2 0-0 0-3 0-1 18-48	3P M-A 2-6 2-5 1-4 1-1 1-7 0-0 1-2 0-2 0-0 0-2 0-0 0-2 0-0 0-2 0-0 0-2 0-0 0-2 0-0 0-2 0-0 0-2 0-0 0-2 0-0 0-2 0-0 0-2 0-0 0-2 0-2	M-A 0-0 3-3 0-0 2-4 0-0 0-0 0-0 0-0 2-2 0-0 7-9	OR 0 4 4 0 0 0 0 0 0 0 0 0 0 0 0 0 0 0 0 0	OR         TO           6         1           3         7           5         6           2         2           3         3           2         2           3         3           1         1           0         0           0         0           2         2           27         3	00 7 33 22 33 1 0 0 0 0 0 0 0 0 0 0 0 0 0 0 0 7 7 7 8 3 8 2 2 8 3 8 1 0 0 7 7 7 8 3 8 2 2 8 3 8 10 9 7 7 7 7 7 7 7 7 7 7 7 7 7 7 7 7 7 7	PF FC 1 4 5 5 2 3 5 0 4 2 2 0 1 0 1 0 0 1 0 0 0 1 1 0 22 15 22 15	10 8 10 9 7 2 3 0 0 2 0 0 2 0 0	0 3 1 0 4 1 1 2 0 0 1 1 3	0 4 5 1 4 1 4 1 0 1 0 1 0 1 22	1 3 0 0 0 0 0 1 0 0 0 0 5	BS 0 1 0 0 0 0 0 0 0 0 0 0 0 0 0 0 1	BA 0 0 1 0 0 0 0 0 0 0 0 0 0 0 1 0 0 2	-8 -16 -6 -9 -20 -4 1 -6 3 -2 -15	2 <sup>nd</sup> 3 <sup>rd</sup> 4 <sup>th</sup>	FG% 3PT% FG% 3PT% FG% 3PT% FG% 3PT% FG% 3PT% FG% 3PT% FG%	5-13 2-8 0-0 4-12 4-7 2-2 5-12 1-7 1-1 4-11 1-7 4-6 18-48 8-29	eriod 38.59 25.09 09 33.39 57.19 1009 41.79 14.39 14.39 14.39 66.79 37.59 27.69 77.89
NO. 15 30 32 1 34 23 33 5 3 12 4 Tean Tota	Name Sofia Galeron Janeta Rozer Amber Gasto Rita Pleskevik Alexa Zaph Kynadi Kuyke Kimia Carter Nikola Ozola Simona Hens Allie Tylka Bre Beck m	ntale F n F Ch G Smdoll haw	Min 33:03 33:53 20:52 22:26 27:14 20:56 15:36 18:07 01:13 03:44 02:56	FG M-A 4-10 3-8 3-7 4-4 2-10 1-1 1-2 0-2 0-0 0-3 0-1 18-48	3P M-A 2-6 2-5 1-4 1-1 1-7 0-0 1-2 0-2 0-0 0-2 0-0 0-2 0-0 0-2 0-0 0-2 0-0 0-2 0-0 0-2 0-0 0-2 0-0 0-2 0-0 0-2 0-0 0-2 0-0 0-2 0-0 0-2 0-2	M-A 0-0 0-0 3-3 0-0 2-4 0-0 0-0 0-0 0-0 0-0 2-2 0-0 7-9	OR 0 4 4 0 0 0 0 0 0 0 0 0 0 0 0 0 0 0 0 0	Image: Note of the second se	FAL	PF FC 1 4 5 5 2 3 5 0 4 2 2 0 1 0 1 0 0 1 0 0 0 1 1 0 22 15 2 15	10 8 10 9 7 2 3 0 0 2 0 0 2 0 0 5 1	0 3 1 0 4 1 1 2 0 0 1 1 3 13	0 4 5 1 4 1 4 1 4 1 0 1 0 1 22 Fechn	1 3 0 0 0 0 0 0 0 0 0 0 0 0 0 0 0 0 0 0	BS 0 1 0 0 0 0 0 0 0 0 0 0 0 0 0 0 0 0 0	BA 0 0 1 0 0 0 0 0 0 0 0 0 0 0 0 0 0 0 0	-8 -16 -6 -9 -20 -4 1 -6 3 -2 -15	2 <sup>nd</sup> 3 <sup>rd</sup> 4 <sup>th</sup>	FG% 3PT% FG% 3PT% FG% 3PT% FG% 3PT% FG% 3PT% FG% 3PT% FG%	5-13 2-8 0-0 4-12 4-7 2-2 5-12 1-7 1-1 4-11 1-7 4-6 18-48 8-29 7-9	eriod 38.59 25.09 09 33.39 57.19 1009 41.79 14.39 14.39 14.39 66.79 37.59 27.69 77.89
NO. 15 30 1 32 1 34 23 33 5 3 12 4 Tean Tota Bigg	Name Sofia Galeron Janeta Rozer Amber Gasto Rita Pleskevik Alexa Zaph Kynadi Kuyke Kimia Carter Nikola Ozola Simona Hens Allie Tylka Bre Beck m Is Simona Hens Allie Tylka Bre Beck	MU         MU           16 (4 <sup>th</sup> 0:29) [6	Min 33:03 33:53 20:52 22:26 15:36 18:07 01:13 03:44 02:56 FAU 3 (2 <sup>nd</sup> 2:	FG M-A 4-10 3-8 3-7 4-4 2-10 1-1 1-2 0-2 0-0 0-3 0-1 18-48 21)	3P M-A 2-6 2-5 1-4 1-7 0-0 1-2 0-2 0-0 0-2 0-0 0-2 0-0 0-2 0-0 0-2 0-0 0-2 0-0 0-2 0-0 0-2 0-0 0-2 0-0 0-2 0-2	M-A 0-0 0-0 3-3 0-0 2-4 0-0 0-0 0-0 0-0 0-0 2-2 0-0 7-9	OR 0 4 4 0 0 0 0 0 0 0 0 0 0 0 0 0 0 0 0 0	Image: No. 1         Image: No. 1<	FAL 6	PF FC 1 4 5 5 2 3 2 3 2 3 2 3 2 3 4 2 2 0 1 0 1 0 0 0 0 1 1 0 22 15 J P	10 8 10 9 7 2 3 0 0 2 0 0 2 0 0 5 1	0 3 1 0 4 1 1 2 0 0 1 1 3 13	0 4 5 1 4 1 4 1 0 1 0 1 22	1 3 0 0 0 0 0 0 0 0 0 0 0 0 0 0 0 0 0 0	BS 0 1 0 0 0 0 0 0 0 0 0 0 0 0 0 0 0 0 0	BA 0 0 1 0 0 0 0 0 0 0 0 0 0 0 0 0 0 0 0	-8 -16 -6 -9 -20 -4 1 -6 3 -2 -15	2 <sup>nd</sup> 3 <sup>rd</sup> 4 <sup>th</sup>	FG% 3PT% FG% 3PT% FG% 3PT% FG% 3PT% FG% 3PT% FG% 3PT% FG%	5-13 2-8 0-0 4-12 4-7 2-2 5-12 1-7 1-1 4-11 1-7 4-6 18-48 8-29 7-9	eriod 38.59 25.09 09 33.39 57.19 1009 41.79 14.39 14.39 14.39 66.79 37.59 27.69 77.89
NO. 15 30 32 1 33 5 3 12 4 Tean Tota Bigg Best	Name Sofia Galeron Janeta Rozer Amber Gasto Rita Pleskevi Alexa Zaph Kynad Kuykk Kimia Carter Nikola Ozola Simona Hens Alile Tylka Bre Bock Br Bs Is	MU         F           6(4 <sup>th</sup> 0:29)         6           8(3 <sup>rd</sup> 9:12)         6	Min 33:03 33:53 20:52 22:26 27:14 20:56 15:36 18:07 01:13 03:44 02:56	FG M-A 4-10 3-8 3-7 4-4 2-10 1-1 1-2 0-2 0-2 0-0 0-3 0-1 18-48	3P M-A 2-6 2-5 1-4 1-7 0-0 1-2 0-2 0-0 0-2 0-0 0-2 0-0 0-2 0-0 0-2 0-0 0-2 0-0 0-2 0-0 0-2 0-0 0-2 0-0 0-2 0-0 0-2 0-0 0-2 0-0 0-2 0-0 0-2 0-0 0-2 0-0 0-2 0-2	M-A 0-0 0-0 3-3 0-0 2-4 0-0 0-0 0-0 0-0 0-0 2-2 0-0 7-9 7-9	0 R 1 4 4 1 0 0 0 0 0 0 0 0 0 0 0 0 0 0 0 0	Image: Note of the second se	FAL 6 12	PF FC 1 4 5 5 2 3 4 2 2 0 4 2 2 0 1 0 1 0 0 0 0 1 1 0 22 15 <b>J</b>	10 8 10 9 7 2 3 0 0 2 0 0 5 1 erioc	0 3 1 0 4 1 1 2 0 0 1 1 13 13 st 2r	0 4 5 1 4 1 4 1 4 1 0 1 1 0 1 1 22 Fech	1 3 0 0 0 0 0 0 0 0 0 0 0 0 0 0 0 0 0 0	BS 0 1 0 0 0 0 0 0 0 0 0 0 0 0 0 0 0 0 0	BA 0 0 1 0 0 0 0 0 0 0 0 0 0 0 0 0 0 0 0	-8 -16 -6 -9 -20 -4 1 -6 3 -2 -15	2 <sup>nd</sup> 3 <sup>rd</sup> 4 <sup>th</sup>	FG% 3PT% FG% 3PT% FG% 3PT% FG% 3PT% FG% 3PT% FG% 3PT% FG%	5-13 2-8 0-0 4-12 4-7 2-2 5-12 1-7 1-1 4-11 1-7 4-6 18-48 8-29 7-9	eriod 38.59 25.09 09 33.39 57.19 1009 41.79 14.39 14.39 66.79 37.59 27.69 77.89
NO. 15 30 32 1 34 23 33 5 3 12 4 Tean Tota Bigg Best Lead	Name Sofia Galeron Janeta Rozer Amber Gasto Rita Pleskevi Alexa Zaph Kynad Kuyke Kimia Carter Nikola Ozola Simona Hens Alile Tylka Bre Beck n is Scoring Run I Changes	MU           16 (4 <sup>th</sup> 0:29) &           8(3 <sup>rd</sup> 9:12) &	Min 33:03 33:53 20:52 22:26 15:36 18:07 01:13 03:44 02:56 FAU 3 (2 <sup>nd</sup> 2:	FG M-A 4-10 3-8 3-7 4-4 2-10 1-1 1-2 0-2 0-0 0-3 0-1 18-48 21) 1 18-48	3P M-A 2-6 2-5 1-1 1-7 0-0 1-2 0-0 0-2 0-0 0-2 0-0 8 8-29 Points Turnov Paint Second	M-A 0-0 0-0 3-3 0-0 2-4 0-0 0-0 0-0 0-0 0-0 2-2 0-0 7-9 7-9 from ers	0 R 1 4 4 1 0 0 0 0 0 0 0 0 0 0 0 0 0 0 0 0	R         TC           6         11           3         7           5         6           2         2           3         3           3         2           3         3           1         1           0         0           0         0           2         2           27         3           MU         25           20         11	FAL 6 12 10	PF FC 1 4 5 5 2 3 4 2 2 0 4 2 2 0 1 0 1 0 0 0 0 1 1 0 22 15 <b>J</b>	10 8 10 9 7 2 3 0 0 2 0 0 2 5 1 8 10 9 9 7 7 2 3 0 0 0 2 5 1 8 10 9 9 7 7 2 10 9 9 7 7 2 10 9 9 7 7 10 9 9 9 7 7 10 9 9 9 7 7 10 9 9 9 7 7 10 9 9 9 7 7 10 9 9 9 7 7 10 9 9 9 7 7 10 9 9 9 7 7 10 9 9 9 7 7 10 9 9 7 7 10 9 9 9 7 7 10 9 9 9 7 7 7 10 9 9 9 7 7 7 10 9 9 9 7 7 7 10 9 9 9 7 7 7 10 9 9 9 7 7 7 10 9 9 9 7 7 7 10 9 9 9 9 7 7 7 10 9 9 9 9 7 7 7 10 9 9 9 9 7 7 7 10 9 9 9 9 9 9 9 9 9 9 9 9 9 9 9 9 9 9	0 3 1 0 4 1 1 2 0 0 1 1 13 13 st 2r	0 4 5 1 4 1 4 1 4 1 0 1 0 1 22 Fecha Perio	1 3 0 0 0 0 0 0 0 0 0 0 0 0 0 0 0 0 0 0	BS 0 1 0 0 0 0 0 0 0 0 0 0 0 0 0 0 0 0 0	BA 0 0 1 0 0 0 0 0 0 0 0 0 0 0 0 0 0 0 0	-8 -16 -6 -9 -20 -4 1 -6 3 -2 -15	2 <sup>nd</sup> 3 <sup>rd</sup> 4 <sup>th</sup>	FG% 3PT% FG% 3PT% FG% 3PT% FG% 3PT% FG% 3PT% FG% 3PT% FG%	5-13 2-8 0-0 4-12 4-7 2-2 5-12 1-7 1-1 4-11 1-7 4-6 18-48 8-29 7-9	eriod 38.59 25.09 09 33.39 57.19 1009 41.79 14.39 14.39 66.79 37.59 27.69 77.89
NO. 15 30 32 1 34 23 33 5 3 12 4 Tean Tota Bigg Best Lead Time	Name Sofia Galeron Janeta Rozer Amber Gasto Rita Pleskevi Alexa Zaph Kynad Kuykk Kimia Carter Nikola Ozola Simona Hens Alile Tylka Bre Bock Br Bs Is	MU         F           6(4 <sup>th</sup> 0:29)         6           8(3 <sup>rd</sup> 9:12)         6	Min 33:03 33:53 20:52 22:26 15:36 18:07 01:13 03:44 02:56 FAU 3 (2 <sup>nd</sup> 2:	FG M-A 4-10 3-8 3-7 4-4 2-10 1-1 1-2 0-2 0-0 0-3 0-1 18-48 21) 18-48	3P M-A 2-6 2-5 1-4 1-7 0-0 1-2 0-2 0-0 0-2 0-0 0-2 0-0 0-2 0-0 0-2 0-0 0-2 0-0 0-2 0-0 0-2 0-0 0-2 0-0 0-2 0-0 0-2 0-0 0-2 0-0 0-2 0-0 0-2 0-0 0-2 0-0 0-2 0-2	M-A 0-0 0-0 3-3 0-0 2-4 0-0 0-0 0-0 0-0 0-0 2-2 0-0 7-9 7-9 from ers	0 R 1 4 4 1 0 0 0 0 0 0 0 0 0 0 0 0 0 0 0 0	Image: Note of the second se	FAL 6 12	PF FC 1 4 5 5 2 3 5 0 4 2 2 0 1 0 0 0 0 1 1 0 22 15 <b>J</b>	10 8 10 9 7 2 3 0 0 0 2 0 0 0 5 1 1 1 1 1 1 1 1 1 1 1 1 1 1 1 1	0 3 1 0 4 1 1 2 0 0 1 1 13 13 st 2r	0 4 5 1 4 1 4 1 4 1 4 1 0 1 1 22 Fech 8 7 7 7	1 3 0 0 0 0 0 0 0 0 1 0 0 0 1 0 0 0 1 0 0 0 1 5 5 5 5 6 6 6 6 6 7 7 7 7 7 7 7 7 7 7 7 7 7	BS 0 1 0 0 0 0 0 0 0 0 0 0 0 0 0 0 0 0 0	BA 0 0 1 0 0 0 0 0 0 0 0 0 0 0 0 0 0 0 0	-8 -16 -6 -9 -20 -4 1 -6 3 -2 -15	2 <sup>nd</sup> 3 <sup>rd</sup> 4 <sup>th</sup>	FG% 3PT% FG% 3PT% FG% 3PT% FG% 3PT% FG% 3PT% FG% 3PT% FG%	5-13 2-8 0-0 4-12 4-7 2-2 5-12 1-7 1-1 4-11 1-7 4-6 18-48 8-29 7-9	38.59 25.09 09 33.39 57.19 1009 41.79 14.39 1009 36.49 14.39 66.79 37.59 27.69 77.89



2021-22 Florida Atlantic University Women's Basketball Game Notes



<image/> <section-header><section-header><section-header><section-header><section-header><section-header><section-header><section-header><section-header><text><text><text></text></text></text></section-header></section-header></section-header></section-header></section-header></section-header></section-header></section-header></section-header>	<image/> <text><text><text><text></text></text></text></text>
	tr C Series
<image/> <image/> <image/> <image/> <image/> <image/> <text><text><text></text></text></text>	<section-header><section-header><text><text><text></text></text></text></section-header></section-header>

ST GENERAL SPORTS

2021-22 Florida Atlantic University Women's Basketball Game Notes

WKU



# **Box Scores**

NCAA	Oficial Basketball Box Score - Final File, Atlantic at Marshall 0/2222 Can Henderson Certer, Hurtington 1227: 22 Wommin Balantala Officiales T	Game Time: 1:00 PM Game Duration: 2:13 Altendance: 631 W Larance, Natosha Harris, Cara Secgie	NCAA
NO. Name         Min         Max         No.           15         Solia Galeron         F         40.40         1-6           30         Janeta Rozentalo         F         8652         5-14           31         Rita Pieskevich         G         3541         1-7         3423           31         Rita Pieskevich         G         3541         1-7         34           34         Alexa Zaph         G         3541         1-7         34           32         Alexa Zaph         G         25421         2-12         3         3imona Henshaw         1129         0-1         1           32         Alexa Zaph         G         3533         1-6         0         5         Nikola Ozola         02-21         0-0         0           Tearn		Shooling By Period           14" Fork         5-15         33.3%           3PT%         13         12.5%           FFN         1-1         100%           24" FOR         23.3         15.4%           3PT%         0-2         0.5%           3" FON         4-14         25%           3" FON         4-14         25%           3" FON         5-6         83.3%           4" FOK         5-10         50.0%           3" FT%         5-6         33.3%	UTEP - S2           NO. Name           2 Toal Battle           2 Toal Battle           21 Elina Arke           3 Kaita Gallegos           5 Destiny Thurman           15 Avery Crouse           22 Erin Wilson           00 Marii Petree           55 Brenda Fortana           23 Elana Cabral           40 Adhel Tac           Team           Totals
24         Kennedi Colclough         F         4038         5-12         1           34         Lorele Roper         F         8042         0.3         0         4         Savannah Wheeler         6         4.317         6.44         2         10         Alaiyah Dunham         G         36.09         1.7         13         36.09         1.7         13         37         7         2         3         CC Mays         2.236         1.61         12         3.40xis         Johnson         0.92.2         1.61         2.3         1.7         1.2         3         CC Mays         2.236         1.61         1.2         3.05         N.03         0.3234         0.31         0.238         0.11         0.3         0.40xis         0.922         0.11         0.3         0.40xis         0.858         0.11         0.3         0.40xis         0.23         0.2         1.02         0.2         1.02         0.2         1.02	P         TC         Rebounds         Four press         PT         AB         TO         ST         Blocks           44         46         5         5         3         15         0         3         1         0         1         0         1         15           44         46         5         5         3         15         0         3         1         0         1         0         1         15           0         02         4         4         2         0         1         1	BPT%         0.35         17.1%           FT%         0.5         85.7%           Dead Ball Retounds: 1.0           Term South and Sall Retounds: 1.0           Part South and and and and and and and and	Fia. Allantic - 54 NO. Narne 15 Sofia Galeron 30 Janeta Rozentale 1 Rita Pieskwich 23 Kynadi Kuykendol 34 Aexa Zaph 5 Nikola Ozola 32 Amber Gaston 4 Bre Back Team Totals
Biggest lead         3 (1st 8:04)         13 (1st 07 0:38)         Tu           Best Scoring Run         7(1st 0:50)         14(1st 07 0:38)         Pa           Lead Changes         11         Se         Final Section of the	Ints from         FAU MAR         Period by Period Scoring           movers         11         10         1st [2nd]3rd[4th] OT1 TOT           Int         12         18         0         3           ordOthone         8         13         FAU         12         4         16         12         0         44           at Breaks         0         3         MAR         9         10         15         10         13         57	3PT%         1-1         100.0%           FT%         6-12         50%           GM F0%         16-83         30.2%           3PT%         7.3         30.4%           FT%         18-30         60.0%           Dead Bail Retourns: 5, 0         0	Biggest lead 7 (2 and 2) Best Scoring Run 7 (2 and 2) Lead Changes Times Tied Time with Lead 19:55
C LIVESTATS			tr 🕲 Genius

Game Time: 6:00 PM Game Duration: 1:58 Attendance: 405 Official Basketball Box Score - Final UTEP at Fla. Atlantic 01/27/22 Abessinio Court at FAU Arena, Boca Raton 2021-22 Women's Basketball 
 Network 128 64-0

 Nu
 FG
 30°
 FT
 Rebounds
 Four
 70°
 85
 85
 84
 94

 1025
 44
 0.0
 0.2
 1
 7
 1
 5
 0
 1
 0
 0
 0
 1
 1
 5
 0.8
 1
 5
 0
 1
 0
 0
 0
 1
 1
 5
 0.8
 1
 1
 0
 0
 0
 1
 1
 1
 0
 0
 0
 0
 1
 1
 1
 1
 0
 0
 0
 1
 1
 1
 0
 0
 0
 1
 1
 1
 1
 0
 0
 0
 1
 1
 1
 0
 0
 0
 0
 0
 0
 0
 0
 0
 0
 0
 0
 0
 0
 0
 0
 0
 0
 0
 0
 0
 0
 0
 0
 0
 0
 0 1"5" FG% 3PT% FT% 2"1" FG% 3PT% FT% 3"1" FT% 4" FG% 3PT% FT% GM FG% 3PT% FT% 7-17 1-4 0-0 5-16 1-4 2-2 4-10 0-2 4-8 4-11 0-3 4-6 20-54 2-13 10-16 41.2% 25.0% 0% 31.3% 25.0% 100% 40.0% 0.0% 50% 36.4% 0.0% 66.7% 37.0% 15.4% 62.5% Technical Fouls: Thurman 
 Record: 513 (1-6)
 FG
 39
 FR
 Rebounds
 Fouls
 Pr
 AS
 TO
 ST
 Blocks
 + 

 F2 5:12
 2:6
 2:7
 0:0
 1
 3
 4
 1
 6
 3
 1
 1
 1
 0
 0
 5
 3
 4
 1
 6
 3
 1
 1
 1
 0
 0
 0
 0
 1
 1
 1
 0
 0
 0
 0
 0
 1
 1
 0
 0
 0
 0
 0
 1
 1
 0
 1
 0
 0
 0
 0
 0
 0
 0
 0
 0
 0
 0
 0
 0
 0
 0
 0
 0
 0
 0
 0
 0
 0
 0
 0
 0
 0
 0
 0
 0
 0
 0
 0
 0
 0
 0
 0
 0
 0
 0
 0
 0
 0
 0
 0

 Shooting By P.

 1\*t F0%
 4.12

 3PT%
 1.6

 FT%
 9.15

 2rd F0%
 3.13

 3PT%
 2.7

 FT%
 1.6

 FT%
 1.2

 SPT%
 0.2

 FT%
 1.2

 SPT%
 1.2

 SPT%
 1.2

 GM F0%
 1.7

 SPT%
 1.4

 FT%
 1.7

 GM F0%
 1.750

 SPT%
 1.64

 FT%
 16.24

 Dead Ball Rebo
 Tobal Rebo
 iod 33.3% 16.7% 60% 23.1% 28.6% 0% 33.3% 0.0% 50% 46.2% 25.0% 34.0% 21.1% 66.7% 
 P
 FAU
 Points from
 UTEP FAU
 Period by Period Scoring

 0.30) [0 (4 % 7:8)
 Turnovers
 7
 17
 1st 2nd 3rd 4th TOT

 2000] [0 (4 % 7:8)
 Paint
 30
 18
 UTEP FAU
 UTEP 15
 13
 12
 12
 52

 9
 Fast Breaks
 1
 2
 56
 13
 12
 12
 52

 55
 13:40
 Bench
 1
 9
 FAU
 18
 8
 9
 9
 54

 FAU

 6:39)
 6 (2 nd 9:48)

 2:00)
 9 (4 th 7:18)





## TEAM RECORDS Season

<u>Most Points Scored</u> 1, 2,517 in 1990-91 (29 games) 2, 2,418 in 2001-02 (31 games) 3, 2,412 in 1988-89 (29 games) 4, 2,367 in 1989-90 (29 games) 5, 2,331 in 2013-14 (30 games)

### Highest Scoring Average

1. 86.8 in 1990-91 (2.517 pts./29 games) 2. 83.2 in 1988-89 (2.412 pts./29 games) 3. 81.6 in 1989-90 (2.367 pts./29 games) 4. 81.3 in 1992-93 (2.275 pts./28 games) 5. 78.0 in 2001-02 (2.418 pts./31 games)

### Highest Scoring Margin

1. +19.4 in 1988-89 2. +17.0 in 1990-91 3. +15.8 in 1986-87 4. +14.4 in 1989-90 5. +12.6 in 1992-93

## Most Points Allowed

1. 2,379 in 2001-02 (31 games) 2. 2,282 in 2006-07 (31 games) 3. 2,190 in 2000-01 (28 games) 4. 2,189 in 2013-14 (30 games) 5. 2,185 in 1999-00 (29 games)

### Highest Scoring Avg. Allowed

1.78.2 in 2000-01 (28 games) 2.76.9 in 1998-99 (26 games) 3.76.7 in 2001-02 (31 games) 4.75.4 in 1997-98 (27 games) 5.75.3 in 1999-00 (29 games)

### Most Field Goals Made

1. 982 in 1990-91 (29 games) 2. 964 in 1988-89 (29 games) 964 in 1989-90 (29 games) 4. 905 in 1992-93 (28 games) 5. 839 in 2001-02 (31 games)

## Most Field Goals Attempted

1. 2,339 in 1988-89 (29 games) 2. 2,226 in 1990-91 (29 games) 3. 2,180 in 1989-90 (29 games) 4. 2,096 in 1992-93 (28 games) 5. 2,081 in 2001-02 (31 games)

### Highest Field Goal Percentage 1, 48.6% in 1986-87

2. 44.2% in 1985-86 44.2% in 1989-90 4. 44.1% in 1990-91 5. 43.5% in 1999-00

### Most 3 pt. FGs Made

1. 294 in 2015-16 (30 games) 2. 264 in 2013-14 (30 games) 3. 211 in 2019-20 (30 games) 3. 206 in 2014-15 (30 games) 5. 195 in 2016-17 (29 games)

### Most 3 pt. FGs Attempted 1. 839 in 2015-16 (30 games) 2. 831 in 2013-14 (30 games) 3. 720 in 2019-20 (30 games) 4. 650 in 2014-15 (30 games)

5. 638 in 2016-17 (29 games)

## Highest 3-pt. FG Percentage

1, 36.9% in 2004-05 (158-513) 2, 35.0% in 2015-16 (294-839) 3, 34.6% in 1987-88 (18-52) 4, 34.5% in 1996-97 (110-319) 5, 34.3% in 1997-98 (154-449)

Most Free Throws Made 1. 604 in 2001-02 (31 games) 2. 524 in 2002-03 (28 games) 3. 492 in 1990-91 (29 games) 4. 452 in 2005-06 (31 games) 5. 445 in 2003-04 (28 games)

# TEAM/GAME/INDIVIDUAL RECORDS

3. 23 Three Times

4 10 Two Times

(12/18/20)

Points

(1/22/93)

(12/2/04)

Tenn. (1/5/19)

Most Blocked Shots

1. 13 vs. Louisiana (1/2/13)

3. 11 vs. Samford (3/3/01)

Quarter Records

Points Scored by FAU

Least: 3, Siena (11/19/19)

Most Points in a Season

2. 589 Valene Harris (1988-89)

3. 587 Valene Harris (1989-90)

4. 578 Sally Watson (1986-87)

5. 540 Kim Hicks (1990-91)

2. 22.2 lggy Allen (2020-21)

22.2 Sally Watson (1986-87)

4. 20.6 Tiffany Collins (1991-92)

5. 20.3 Valene Harris (1988-89)

2, 1,401 Tiffany Collins (1988-91)

4. 1,176 Valene Harris (1988-89)

7. 1,075 Brittany Bowe (2006-10)

10. 996 Breana Turner (2008-13)

1. 20.3 Valene Harris (1988-89)

3. 14.6 Tamica Pierce (2001-02)

5. 14.5 Sheridan Andrews (1998-99)

7. 12.7 Shontavia Williams (2002-05)

Field Goals Made in a Game

2. 14 Iggy Allen at WKU (2/5/21)

1. 21 Yolanda Griffith at West Georgia

14 Sheridan Andrews vs. Troy (1/6/00)

14 Shontavia Williams vs. Lipscomb

Field Goals Made in a Season

Field Goals Made in a Career

3. 490 Shontavia Williams (2002-05)

4. 486 Tamala Vaughn (1996-97, 99-00)

5. 461 Amanda Whitney (1993-95, 97)

1, 264 Valene Harris (1989-90)

3, 260 Valene Harris (1988-89)

4. 247 Sally Watson (1986-87)

1.551 Tiffany Collins (1988-91)

2. 524 Valene Harris (1988-89)

5. 241 Kim Hicks (1990-91)

2. 262 Yolanda Griffith (1992-93)

14.6 Ali Gorrell (2014-16)

6. 13.7 Angle Smith (1994-95)

2. 17.0 Kim Hicks (1989-90)

8. 1,070 Sherri Pla (1994-97)

(Min. 40 games)

**Field Goals** 

(1/22/93)

(12/2/04)

Most Career Points

1. 621 Yolanda Griffith (1992-93)

2. 12 vs. Eastern Michigan (12/19/02)

Most: 35 points, vs. Florida Memorial

Points Scored by Opponent

Most: 36 points, Southern Miss (2/18/17)

Most Points Scored in a Single Game

1. 46-Yolanda Griffith at West Georgia

2. 38-Shontavia Williams vs. Lipscomb

Highest Season Scoring Average 1. 28.2 Yolanda Griffith (1992-93)

1. 1,406 Shontavia Williams (2002-05)

3. 1,187 Amanda Whitney (1993-95, 97)

5. 1,165 Tamala Vaughn (1996-97,99-00)

6. 1,158 LaTorria Matthews (1997-00)

9. 1,014 Sasha Cedeño (2014-2018)

Highest Career Scoring Average

INDIVIDUAL RECORDS

Least: 3 points, vs. FGCU (12/11/16) & Middle

## Most FTs Attempted

1. 879 in 2001-02 (31 games) 2. 711 in 2002-03 (28 games) 3. 703 in 2005-06 (31 games) 4. 699 in 2003-04 (28 games) 5. 696 in 1988=89 (29 games)

## Highest FT Percentage

- 1. 73.7% in 2002-03 (524-711) 2. 71.9% in 2014-15 (360-501) 71.9% in 2017-18 (397-552)
- 4. 71.7% in 2017-18 (397-552) 5. 71.1% in 1990-91 (492-692)

### Most Rebounds

- 1. 1,506 in 1990-91 (29 games) 2. 1,4996 in 1988-89 (29 games)
- 3. 1,373 in 1989-90 (29 games) 4. 1,363 in 1992-93 (28 games)
- 4. 1,303 in 2001-02 (31 games)

### Highest Rebounding Average

1. 51.9 in 1990-91 (29 games) 2. 51.6 in 1988-89 (29 games) 3. 48.7 in 1992-93 (28 games) 4. 47.3 in 1989-90 (29 games) 5. 47.0 in 1991-92 (26 games)

### Most Assists

1. 547 in 1990-91 (29 games) 2. 534 in 1989-90 (29 games) 3. 499 in 1988-89 (29 games) 4. 480 in 1992-93 (28 games) 5. 476 in 2005-06 (31 games)

## Highest Assists Avgerage

1. 18.9 in 1990-91 2. 18.4 in 1989-90 3. 17.2 in 1988-89 4. 17.1 in 1992-93 5. 15.5 in 2000-01

## <u>Most Blocks</u>

- 1. 145 in 2000-01 (28 games) 2. 126 in 2005-06 (31 games) 3. 125 in 2007-08 (28 games)
- 125 in 1989-90 (29 games) 5. 113 in 1990-91 (29 games)
- 5. 113 III 1770-71 (27 games)

### Most Steals

1. 628 in 1988-89 (29 games) 2. 494 in 1990-91 (29 games) 494 in 1992-93 (28 games) 4. 444 in 1989-90 (29 games) 5. 391 in 2001-02 (31 games)

Most Victories

23 in 1990-91 (23-6)

Most Consecutive Victories 1. 13 in 1986-87 (1/5/87 to 2/21/87) 2. 12 in 1990-91 (12/8/90 to 1/19/91) 3. 11 in 1985-86 (1/6/86-2/1/86)

### Most Consecutive Losses 1.21 (12/16/16 to 11/20/17) 2.12 (1/2/07 to 2/15/07)

2. 12 (1/3/07 to 2/15/07) 3. 11 (12/12/18-1/19/19)

## Single Game

- Most Points Scored 1. 121 vs. Barry (1/30/89)
- 2. 120 vs. Florida Memorial (11/16/13) 3. 111 vs. St. Leo (11/21/89)
- 111 vs. Florida Memorial (1/26/93) 111 vs. Webber (12/6/14)

## Largest Margin of Victory 77 vs. Florida Memorial (11/16/13)

Largest Margin of Defeat 82 at Tennessee 26-108 (1/21/92)

Most Points Allowed 115 at Valdosta State (11/28/87) Fewest Points Scored 20 vs. USF (3/15/12)

Fewest Points Allowed 15 vs. St. Leo (1/5/87)

### Most Points Scored (both teams) 212 at Claflin, 101-111 (2/2/91)

### Fewest Points Scored (both teams) 72 vs. St. Leo, 57-15 (1/5/87)

## Most Field Goals Made

1. 43 vs. Troy (1/16/99) 2. 40 vs. Florida Memorial (12/18/20) 40 vs. Florida Memorial (11/16/13) 40 vs. Troy (1/6/00)

## Most Field Goal Attempts

1.92 vs. Florida Memorial (12/18/20) 2.86 vs. North Florida (11/23/96) 3.85 at Troy (2/15/01)

4. 85 vs. Stetson (2/21/02)

### <u>Highest Field Goal Percentage</u>

- 1. 60.8% at Jacksonville State (1/27/00)
- 2. 59.3% at North Texas (1/6/2010)
- 3. 58.9% vs. Troy (1/6/10)
- 4. 58.8% vs. Florida Memorial (11/16/13)
- 5. 58.0% at Georgia State (2/3/01)

### Most 3-point FGs Made

- 1. \*20 vs. UTEP (3/5/14)
- 2. 17 vs. Marshall (1/7/16)
- 3. 15 vs. Bethune-Cookman (12/29/15)
- 4. 14 at Montana (12/19/15) 14 vs. Delaware State (11/27/15)

### Most 3-point FG Attempts

- 1. 47 vs. UTEP (3/5/14) 2. 45 at Charlotte (1/30/16)
- 3. 39 at Middle Tennessee (1/1/21)
- 4. 37 at Southern Miss (3/5/20)
- 5. 36 at WKU (2/5/21)
- 36 at Middle Tennessee (1/2/21) 36 vs. Hampton (11/7/18)
- 8. 35 at Tulane (11/18/18)
- 35 at Ohio State (11/10/13) 10. 34 vs. Florida Memorial (12/18/20) 34 vs. Rice (1/9/20)

## Highest 3-point FGs Percentage

- (Minimum 10 made) 1. 63.2% vs. Morehead State 12-19 (11/27/04)
- 2. 58.8% Twice (10-17)

### Most Free Throws Made

1. 35 at Belmont (2/11/02) 2. 34 vs. Lehigh (12/28/96) 3. 32 Five Times

## Most Free Throw Attempts

- 1. 51 vs. Lehigh (12/28/96)
- 2. 46 vs. Florida Memorial (11/16/13) 46 vs. South Florida (12/28/01)

### Most Rebounds

- 1. 67 vs. Stetson (2/21/02) 2. 64 vs. Florida Memorial (12/18/20) 3. 63 vs. South Florida (2/15/01) 4. 61 at Troy (2/15/01)
- . .

## Most Assists

Most Steals

2021-22 Florida Atlantic University Women's Basketball Game Notes

- 1. 28 vs. Webber (11/12/10) 28 vs. Jacksonville State (2/12/98) 3. 26 Two Times
- Last: vs. Florida Memorial (12/18/20) 4. 25 Three Times

1.\*33 vs. Florida Memorial (11/16/13)

2. 24 vs. Jacksonville (3/6/03)

24 vs. Campbell (12/29/06)

- 6. 425 Kim Hicks (1989-90)
- 7. 403 LaTorria Matthews (1997-00)
- 8. 377 Breana Turner (2008-13)
- 377 Sherri Pla (1994-97)
- 10. 351 Sasha Cedeño (2014-2018)

### Field Goal Attempts in Game

1. 32 Yolanda Griffith at West Georgia (1/22/93) 2. 28 Shontavia Williams vs. Lipscomb (12/2/04)

### Field Goal Attempts in Season

- 1. 524 Valene Harris (1988-89)
- 2. 470 Tiffany Collins (1991-92)
- 3. 468 Valene Harris (1989-90) 4. 438 Kim Hicks (1990-91)
- 5. 435 Sally Watson (1986-87)

### Field Goal Attempts in Career

- 1. 1306 Shontavia Williams (2002-05)
- 2. 1262 Tiffany Collins (1988-91)
- 3. 1053 Tamala Vaughn (1996-97, 99-00)
- 4. 1045 Amanda Whitney (1993-95, 97) 5. 992 Valene Harris (1988-89)

### Highest FG% in a Game (Minimum 9 made)

100% Amanda Bulin vs. Kennesaw State, 9-9 (2/1/06) 90% Crystal Boyland at Stetson 9-10 (1/9/03)

### Highest FG% in a Season (Minimum 100 made)

- 1. 63.1% Yolanda Griffith (1992-93)
- 2. 56.8% Sally Watson (1986-87)
- 3. 56.4% Valene Harris (1989-90)
- 4. 55.5% Sheridan Andrews (1999-00)
- 5. 55.2% Melinda Myers (2015-16)

## Highest FG% in a Career

- <u>(Minimum 200 made)</u>
- 1. 63.1% Yolanda Griffith (1992-93)
- 2. 56.8% Sally Watson (1986-87) 3. 52.8% Valene Harris (1988-90)
- 4. 52.2% Sheridan Andrews (1998-99)
- 5. 52.0% Kim Hick (1989-90)

### **3-Point Field Goals**

- 3-PT FGs Made in a Game
- 1.11\* Kat Wright at Charlotte (1/30/16)
- 2. 9 Kimberly Smith at Tulsa (2/8/14)
- 3. 8 Jessie Castaneda at Ga. State (2/6/97)
- 4. 7 Latavia Dempsey vs. Rice (1/11/14) 7 Malia Kency vs WIU (11/23/14)

### Most 3-PT Made in a Season

- 1.90 Kimberly Smith (2013-14)
- 2. 87 Kat Wright (2015-16)
- 3. 66 LaTorria Matthews (1997-98)
- 4. 63 Lyrell Barfield (2009-10)
- 5. 61 LaTorria Matthews (2000-01)
- 6. 60 Jessie Castaneda (1996-97)
- 7. 57 Cristal Randolph (2003-04)
- 8. 55 Morgan Robinson (2015-16)
- 9. 52 Malia Kency (2014-15)

### Most 3-PTs Made in a Career 1. 220 LaTorria Matthews (1997-00)

- 2. 197 Kimberly Smith (2010-14)
- 3. 176 Malia Kency (2014-2018)
- 4. 170 Sasha Cedeño (2014-2018)
- 5. 155 Cristal Randolph (2003-06)
- 6. 145 Kat Wright (2013-16)
- 7. 133 Latavia Dempsey (2013-14)
- 8. 128 Morgan Robinson (2013-16) 9. 118 Sanja Culina (1996-99)
- 10. 105 Lyrell Barfield (2009-11)
- 105 Teri Stamps (2008-12)

### Most 3-PT Attempts in Season 1. 241 Kimberly Smith (2013-14)

- 2. 217 Kat Wright (2015-16)
- 3. 186 Lyrell Barfield (2009-10)
- 4. 173 Cristal Randolph (2004-05)
- 5. 163 LaTorria Matthews 1997-98
- 6. 161 Morgan Robinson (2015-16) 7. 159 Sasha Cedeño (2014-15)
- 8. 158 Jessie Castaneda (1996-97)
- 9. 157 LaTarria Matthews (2000-01)
- 10. 154 Kimberly Smith (2012-13)
- Most 3-PT Attempts in Career 1. 601 Kimberly Smith (2010-13)

2. 574 LaTorria Matthews (1997-00) 3. 505 Malia Kency (2014-2018) 6. 349 Tamica Pierce (2001-03)

9. 291 Breana Turner (2008-13)

10. 286 Ali Gorrell (2014-16)

(1/3/1998)

(12/28/2002)

(2/11/2002)

(2/23/2002)

(1/25/2003)

(1/13/2004)

Highest FT% in a Season

Highest FT% in a Career

(Minimum 100 made)

(Minimum 30 made)

7. 311 Yonka Moses (1994-95, 97-98)

Highest FT% in a Game (Min 10)

100% Angie Rodgers vs. Long Island 13-13

100% Tamica Pierce vs. Jacksonville 10-10

100% Tamica Pierce at Belmont 10-10

100% Tamica Pierce at UCF 11-11

1. 87.5% Sherry Dishman (1984-85)

2. 86.0% Jennifer Olson (2002-03)

3. 84.8% Janka Deckerova (2001-02)

4. 84.4% Janka Deckerova (2002-03)

5. 84.4% Christy Cowherd (1991-92)

1 83.0% LaTorria Matthews (1997-00)

3. 78.0% Janka Deckerova (2000-03)

2. 79.4% Angle Rodgers (2001-02)

5. 77.7% Tamica Pierce (2001-02)

Most Rebounds in a Career

1. 939 Tiffany Collins (1988-1992)

3. 599 Kristy Halvorson (1997-02)

4. 575 Melinda Myers (2014-18)

8. 507 Ra'Kyra Gabriel (2015-19)

9. 489 Valene Harris (1988-90)

10. 474 Raven Doyle (2013-18)

1. 16.0 Yolanda Griffith (1992-93)

2. 10.0 Yolanda Gregory (1992-93)

Most Rebounds in a Single Game

33 Yolanda Griffith vs. FIU (2/27/93)

Most Rebounds in a Season

1. 352 Yolanda Griffith (1992-93) 2. 301 Tiffany Collins (1991-92)

5. 252 Kristy Halvorson (2001-02)

Most Rebs/Game in a Season

1. 16.0 Yolanda Griffith (1992-93) 2. 11.6 Tiffany Collins (1991-92)

5. 10.0 Yolanda Gregory (1992-93)

29 Astrid Soulette at Claflin (1/10/90)

1.181 Shuteamia Brayboy (2005-06)

3. 159 Shuteamia Brayboy (2006-07)

Highest Assists per Game in a Season (Minimum 20 games)

2. 5.8 Shuteamia Brayboy (2005-06)

3. 5.1 Shuteamia Brayboy (2006-07)

3. 10.9 lggy Allen (2020-21)

10.0 Kim Hicks (1990-91)

Most Assists in a Game

Most Assists in a Season

2. 180 Astrid Soulette (1989-90)

4. 136 Brittany Bowe (2009-10)

5. 129 Danneal Ford (2017-18)

1. 6.2 Astrid Soulette (1989-90)

4. 4.7 Brittany Bowe (2009-10)

4.7 Sherri Pla (1997-98)

2021-22 Florida Atlantic University Women's Basketball Game Notes

Assists

3. 290 Kim Hicks (1990-91) 4. 255 Valene Harris (1988-89)

6. 529 Kim Hicks (1989-91)

(Minimum 20 games)

3. 9.1 Kim Hicks (1989-91)

4. 8.5 Tiffany Collins (1988-92)

5. 8.4 Valene Harris (1988-90)

2. 615 Shontavia Williams (2002-06)

5. 542 Tamala Vaughn (1996-98,99-01)

7. 520 Amanda Whitney (1993-96,97-98)

Most Rebounds/Game in a Career

78.0% Ali Gorrell (2014-16)

Rebounds

100% Trineca McCleod at UCF 10-10

100% Sherri Pla at Campbell 10-10

311 Kristy Halvorson (1998-01)

Most Assists in a Career

3. 392 Rita Mosley (1996-99)

6. 328 Julie Goad (2000-03)

8. 273 Takia Brooks (2013-14)

9. 260 Malia Kency (2014-2018)

10. 236 Danneal Ford (2015-2019)

Highest Assists per Game in a

Career (Minimum 40 games)

2. 4.3 Brittany Bowe (2008-10)

5. 3.6 Chantale Jones (1998-01)

2. 109 DeeAnna Hanscom (2000-03)

3. 105 Breana Cox Kone (2005-08)

4. 104 Kristy Halvorson (1997-01)

5. 89 Chenise Miller (2012-14)

6.86 Ruta Griniute (1999-00)

7.74 Sasha Cedeño (2014-18)

8. 73 Amber Gaston (2018-pres.)

9. 69 Yolanda Griffith (1992-93)

10. 67 Ra'Kyra Gabriel (2015-19)

1. 12 Deeanna Hanscom vs. Eastern Michigan

2. 10 Ruta Griniute vs. Samford (3/3/01)

\*Conference USA record

Blocks in a Single Game

(12/19/02)

3. 3.8 Sherri Pla (1994-97)

Blocks

4. 3.7 Rita Mosley (1996-99)

Career Blocked Shots

1. 124 Kim Hicks (1989-91)

1. 4.7 Shuteamia Brayboy (2004-08)

4. 385 Brittany Bowe (2006-10)

5. 354 Chantale Jones (1998-01)

7. 283 LaTorria Matthews (1997-00)

2. 413 Sherri Pla (1994-97)

1. 491 Shuteamia Brayboy (2004-08)

- 4. 474 Sasha Cedeño (2014-2018)
- 5. 449 Cristal Randolph (2003-06)
- 6. 427 Morgan Robinson (2012-16)
- 7. 420 Kat Wright (2013-16)
- 8. 369 Janka Deckerova (2000-03)
- 9. 346 Teri Stamps (2008-12) 10. 334 Sanja Culina (1996-99)

## Highest 3-PT% in a Game

- (<u>Minimum 5 made</u>) 1. 85.7% Kat Wright vs. Marshall (1/7/16), 6-7 85.7% Sanja Culina vs. Samford
- (2/25/99), 6-7 85.7% Morgan Robinson vs. North Texas
- (1/25/14), 6-7 4. 83.3% Iggy Allen vs. Southern Miss
- (2/26/21), 5-6 5. 80% Jessie Castaneda at Ga. State
- (2/6/97), 8-10
- Highest 3-PT% in a Season
- (Minimum 30 made)
- 1. 45.2% Teri Stamps (2009-10)
- 2. 44.2% Sasha Cedeño (2015-16)
- 3. 40.9% Amanda Whitney (1995-96) 4. 40.5% LaTorria Matthews (1997-98)
- 4. 40.5% Latoria Matthews (1997-98 5. 40.5% Sharia Young (2003-04)
- 40.5% Andrea Taylor (2008-09)

### Highest 3-PT% in Career

- (Minimum 75 made)
- 1. 38.3% LaTorria Matthews (1997-00)
- 2. 38.0% Malia Kency (2014-16)
- 3. 37.4% Amanda Whitney (1993-95, 97)
- 4. 36.1% Sasha Cedeño (2014-18)
- 5. 35.6% Sharia Young (2002-05)

### Free Throws

- <u>Most FT Made in a Game</u> 1. 15 Shontavia Williams vs. Mercer
- (3/10/06) 2. 15 Brittany Bowe vs. MTSU(2/23/08)
- 3. 14 Ali Gorrell at Southern Miss (1/14/16)
- 4. 13 Tee Bias at Stetson (2/15/97)
   13 Ali Gorrell vs. Akron (11/13/15)
   13 Angie Rodgers vs. Long Island (12/28/02)

### Most FT Made in a Season 1. 168 Tamica Pierce (2001-02)

2. 140 Vicki Bentkowski (1987-88)

6. 126 Shontavia Williams (2005-06)

10. 105 Shontavia Williams (2004-05)

1. 394 Shontavia Williams (2002-05)

7. 122 Vicki Bentkowski (1988-89)

8. 110 Mistoria Brown (2006-07)

9. 107 Shaneese Bailey 2014-15

Most FT Made in a Career

2. 297 Tiffany Collins (1988-91)

3. 273 Brittany Bowe (2006-10)

4. 271 Tamica Pierce 2001-02

6. 262 Vicki Bentkowski (1987-88)

9. 214 Yonka Moses (1994-95, 97-98)

7. 228 Chatele Jones (1998-01)

10. 212 Breana Turner (2008-13)

Most FT Attempts in a Game

1. 20 Brittany Bowe vs. MT (2/23/08)

2. 18 Brittany Bowe at Troy (2/20/10)

Most FT Attempts in a Season

1. 219 Tamica Pierce (2001-02)

3. 213 Vicki Bentkowski (1987-88)

4. 181 Vicki Bentkowski (1988-89)

5. 171 Shontavia Williams (2005-06)

Most FT Attempts in a Career 1. 545 Shontavia Williams (2002-05)

2. 425 Tiffany Collins (1988-91)

4. 394 Vicki Bentkowski (1987-89)

5. 381 Chantale Jones (1998-01)

3. 402 Sherri Pla (1994-97)

2. 214 Crystal Primm (2019-20)

18 Ali Gorrell at Southern Miss (1/14/16)

5. 264 Sherri Pla (1994-97)

8. 223 Ali Gorrell (2014-16)

3. 137 Crystal Primm (2019-20)

4. 134 Ali Gorrell (2015-16)

5. 129 Missy Glaser (2005-06)



# **TV Roster**



Marta Garcia

So. • F • Sevilla, Spain



Rita Pleskevich Ree-TAH Ples-ka-vich R-Sr. • G • Moscow, Russia



Simona Henshaw Fr. • G • London, UK



Bre Beck

Sr. • G • Chicago, III.



Nikola Ozola Nick-O-la Oh-ZO-lah Jr. • G • Jurmala, Latvia



Allie Tylka TIL-ka Jr. • G • Wauconda, III.



Sofia Galeron Gal-er-OWN R-Sr. • F • Burgos, Spain



Kynadi Kuykendoll Ken-uh-DEE Kirk-enDOLL Jr. • G • Memphis, Tenn.



Janeta Rozentale Yuh-net-uh ROE-zen-tall-ae R-Jr. • F • Dobeles, Latvia



Amber Gaston Sr. • F • Vicksburg, Miss.



Alexa Zaph Jr. • G • Jupiter, Fla.



	TV/R	adio Chart	
00	Marta Garcia	GP-GS     PPG     RPG     APG     MPG       Season     -     -     -     -     -       Career     -     -     -     -     -	<ul> <li>Has not seen action</li> <li>Spent freshman season at Arizona</li> <li>The 21-6 Wildcats made a run in the NCAA Tournament to reach the title game</li> <li>Played in five games for the Wildcats before suffering a season- ending injury</li> <li>Helped lead Spain to a bronze medal at the U19 Women's Basketball World Cup</li> </ul>
1	Rita Pleskevich	GP-GS         PPG         RPG         APG         MPG           Season         18-18         11.0         3.6         1.9         32.4           Career         35-31         9.7         3.7         2.0         31.7	<ul> <li>Third leading scorer on team with 10 double digit scoring games</li> <li>Corning off a career-high 21 points (7-for-19) in the win over UTEP</li> <li>Achieved a career-high nine boards at ODU</li> <li>No. 12 in minutes in C-USA with 32.6 minutes per game</li> <li>Shooting 40.6% from the field (78-for-192)</li> <li>Transferred from Washington (2.9 PPG, 1.5 RPG and 1.1 APG)</li> <li>Scored 940 points across 59 games at Broward College</li> </ul>
	mona Henshaw Fr.   G   FR   5-9 n, UK.   City of London Academy Southwark Major: Business Management	GP-GS         PPG         RPG         APG         MPG           Season         15-2         1.5         1.3         0.3         9.8           Career         15-2         1.5         1.3         0.3         9.8	<ul> <li>Did not see action vs. UTEP</li> <li>Logged a career-high eight points, three boards &amp; two steals at WKU</li> <li>Earned back-to-back starts at FAU Pre-Christmas Tournament</li> <li>Only true freshman on the roster</li> <li>London product played with Great Britain U18 Team</li> <li>Celebrated as a two-time U16 National Champion</li> <li>Tabbed a U18 MVP and National Champion</li> </ul>
4	Bre Beck Sr.   G   1L   5-8 Chicago, III.   Wabash Valley Major: Interdisciplinary Studies	GP-GS         PPG         RPG         APG         MPG           Season         15-0         1.1         0.9         1.3         9.5           Career         27-0         2.3         1.4         1.4         11.6	<ul> <li>Coming off UTEP game having played three minutes off the bench</li> <li>Averaged 6.5 PPG, 3.5 APG and 2.5 RPG at FAU Pre-Christmas Tournament</li> <li>Logged a career-high eight assists vs. Palm Beach Atlantic</li> <li>Had career-high 14 points and five boards vs. Southern Miss last year</li> <li>Named to All-Conference Team at Wabash Valley College, where she played 19 games w/ 17 starts to average 11.3 PPG &amp; 5.8 APG</li> </ul>
5	Nikola Ozola Jr.   G   2L   5-7 Jurmala, Latvia   Pumpuru Major: Psychology	GP-GS         PPG         RPG         APG         MPG           Season         14-0         2.2         0.3         0.8         12.6           Career         57-21         3.1         1.1         1.6         19.6	<ul> <li>Delivered three points over 13 minutes played off bench vs. UTEP</li> <li>Has logged a season-high six points three times this year</li> <li>Sat out four games prior to Marshall contest</li> <li>In games played, has tallied a 3-pointer in four contests</li> <li>Went 2-2 from beyond the arc vs. Palm Beach Atlantic &amp; Davidson</li> <li>Led Latvia to 10th place at the '19 U20 European Championships</li> </ul>
12	Allie Tylka Jr.   G   1L   6-0 Wauconda, III.   Wauconda Major: Business	GP-GS         PPG         RPG         APG         MPG           Season         6-0         2.8         0.7         0.0         10.0           Career         45-18         4.1         1.8         0.6         15.4	<ul> <li>Made first appearance in nearly 11 months vs. Marshall after rehabbing an ACL injury</li> <li>Did not see action vs. UTEP</li> <li>Tallied a season-high seven points at WKU</li> <li>Finished 17th in steals per game in C-USA (1.3 SPG) and notched a 3-pointer in all but five games last season</li> <li>Earned career-high 19 points and three 3-pointers vs. UNF in 2020</li> <li>Appeared in 23 games with three starts in 2019-20</li> </ul>
15	Sofia Galeron R-Sr.   F   1L   6-2 Burgos, Spain   Boise State Major: International Business	CP-GS         PPG         RPG         APG         MPG           Season         18-9         7.9         7.6         1.8         29.3           Career         38-16         7.7         5.8         1.7         28.5	<ul> <li>Has tallied a 3-pointer in all but three games this season</li> <li>Logged a double-double in four of the past eight games</li> <li>Tallied a career-high 12 rebounds at Marshall</li> <li>In last six games, has averaged 9.5 PPG and 8.2 RPG</li> <li>Logged a season-high 14 points vs. Middle Tennessee</li> <li>Has been a monster on the boards after 13 games w/ 7+ boards</li> <li>No. 7 in rebounding &amp; 4 in defensive boards (5.6) in C-USA</li> <li>Led Spain to 7-0 mark at FIBA 3x3 U-18 European Champ Qualifiers</li> </ul>
	Ir.   G   TR.   5-7 Pemphis, Tenn.   Northwest Florida State Major: Athletic Training	GP-GS         PPG         RPG         APG         MPG           Season         18-15         3.8         2.2         3.1         29.7           Career         18-15         3.8         2.2         3.1         29.7	<ul> <li>No. 7 in assist/turnover ratio (1.34) &amp; 13 in assists/gm in C-USA</li> <li>Had first double digit scoring game w/ 10 points vs. Middle Tennessee</li> <li>Had five assists at WKU, marking fourth game with 5+ dimes</li> <li>Big contributor to Northwest Florida State winning the 2021 NICAA National Championship</li> <li>All-Panhandle Conference Second Team selection</li> <li>Averaged 4.8 PPG and 4.2 APG while shooting 45.7% from the field</li> </ul>
30	R-Ir.   F   1L   6-0 Dobeles, Latvia   USF Major: Communication Studies	GP-GS         PPG         RPG         APG         MPG           Season         16-15         11.8         8.3         1.5         28.3           Career         33-27         10.8         8.1         1.4         27.9	<ul> <li>Logged 10 rebounds with eight rebounds vs. UTEP</li> <li>In last five game appearances, has logged 12.2 PPG and 7.6 RPG</li> <li>Earned career-high 21 points (7-20 FG) and five steals vs. UAB</li> <li>Has had four double-doubles &amp; six 10+ rebound games this year</li> <li>Sits No. 3 in free throw percentage (&amp;21), 4 in rebounding, 6 in defensive rbds/gm (5.4) &amp; 10 in offensive boards/gm (2.8) in C-USA</li> <li>Leads the team in rebounding</li> <li>Had 6.0 PPG and 7.6 RPG to guide Latvia to 10th at '19 Euro Champs</li> </ul>
32	Amber Gaston Sr.   F.   3L   6-2 Vicksburg, Miss.   Warren Central Major: Biological Sciences	GP-GS         PPG         RPG         APG         MPG           Season         14-13         12.6         6.4         0.6         26.1           Career         86-41         7.0         4.0         0.4         18.3	<ul> <li>Has logged double digits in scoring in 11 of 14 games</li> <li>Made her first appearance vs. UTEP after missing the previous four contests, logging six points and eight rebounds</li> <li>Named C-USA Player of the Week w/19 points &amp; 13 boards vs. FMU</li> <li>Had career game vs. North Florida with 25 points and 12 boards</li> <li>Only player who has been on the team all four years</li> <li>No. 10 in blocks (1.07), 15th in offensive rebounds (2.5), 16th in rebounding and 18th in scoring in C-USA</li> <li>No. 8 all-time in career blocks at FAU (73)</li> </ul>
34	Alexa Zaph Jr.   G   2L   5-8 Jupiter, Fla.   Oxbridge Academy Major: Health Science	GP-GS         PPG         RPG         APG         MPG           Season         16-16         10.7         3.7         1.4         30.1           Career         65-38         7.1         2.4         1.7         23.0	<ul> <li>Playing more of the wing this season</li> <li>Coming off five points vs. UTEP, including the game-winning bucket</li> <li>Best performance this season came at North Florida, where she tallied a career-high 22 points</li> <li>Now has over 100 assists in her career</li> <li>No. 7 in free throw percentage (.783)</li> <li>In 2020-21, started 20 games at point guard</li> <li>Logged five assists in four straight games late last season, including matching a career-high six at Charlotte (3/5)</li> </ul>
HC	ennifer Sullivan	Career: 5-13 (1st)   FAU: Same • First season at the helm • 16-year coaching veteran	AC Jesica Jackson Jesica Jackson Kenzie Kosta Kenzie Kosta Kenzie Kosta Kenzie Kosta Kenzie Kosta Kenzie Kosta