

ATHLETICS COMMUNICATIONS CONTACT: Brady Meister (brady.meister@utsa.edu; C: 712-870-3423)

NOVEMBER (0-0)						
02		W, 93-60				
07	()	7 p.m.				
11	at Texas A&M-Corpus Chriti	7 p.m.				
14		7 p.m.				
17	TEXAS STATE	7 p.m.				
22	PRAIRIE VIEW A&M	7 p.m.				
25	GRAMBLING STATE ^	7:30 p.m.				
27	DARTMOUTH ^	7:30 p.m.				
28	UIW ^	4:30 p.m.				
DE	CEMBER (0-0)					
10	at New Mexico	3 p.m.				
13	at Utah	8 p.m.				
18	BETHUNE-COOKMAN	3 p.m.				
22	NORTH TEXAS	7 p.m.				
29	at Louisiana Tech *	6 p.m.				
31	at UAB *	3 p.m.				
	NUARY (0-0)					
05		7 p.m.				
07		3 p.m.				
11		8 p.m.				
14	at Charlotte *	1 p.m.				
16	RICE *	7 p.m.				
19		7 p.m.				
21	FIU *	3 p.m.				
26	at North Texas *	8 p.m.				
28	LOUISIANA TECH *	3 p.m.				
EE	BRUARY (0-0)					
02	at Western Kentucky *	7 p.m.				
02	at Middle Tennessee *	5 p.m.				
11	UTEP *	3 p.m.				
16	at Rice *	7 p.m.				
18		3 p.m.				
23	at Florida Atlantic *	6 p.m.				
25	at FIU *	6 p.m.				
25	utito	0 p.m.				
M	ARCH (0-0)					
02		7 p.m.				
08	C-USA First Round !	TBD				
09		TBD				
10	C-USA Semifinals !	TBD				
		TOD				

Home Game at the Convocation Center

~ - 210 San Antonio Shootout (San Antonio, Texas)

* - Conference USA Game

11 C-USA Championship !

! - Conference USA Championship (Frisco, Texas)

All times CENTRAL

Dates and times subject to change

THE UTSA BASKETBALL SHOW

TBD

SELECTED DATES

Hosted by Andy Everett, **The UTSA Basketball Show Show** airs on select days during the Conference USA season. Fans can join the show live at the SandBox, at the corner of Babcock and UTSA Blvd. via a live stream on the UTSA Athletics Facebook page, or tune in to The Ticket 760 and Ticket760.com and everywhere fans want to listen via the free all-in-one iHeartRadio app.

Jan 2	Jan 17	Jan 30	Feb 13	Feb 27
Jan 9	Jan 23	Feb 6	Feb 20	March 13

UTSA ROADRUNNERS (0-0, 0-0 C-USA)
\sim
R
TRIŇITY
TRINITY TIGERS
(0-0, 0-0 SCAC)
7 p.m. • November 7
Convocation Center • San Antonio, Texas

HEADLINES AND STORYLINES

- UTSA will open the 42nd season in program history against cross-town foe Trinity for the second straight season on Monday night at 7 p.m.
- UTSA returns seven players who earned starts last season, including senior center Jacob Germany, senior guard Erik Czumbel, junior wing Isaiah Addo-Ankrah, senior forward Aleu Aleu, junior forward Lachlan Bofinger, sophomore guard Christian Tucker and sophomore forward Lamin Sabally.
- Germany earned All-Conference USA Honorable Mention last season after averaging 15.2 points and 7.3 boards.
- Germany already ranks among the program leaders in points scored, rebounds and blocks and looks to continue to climb the record books.
- UTSA is in the midst of an exciting time on campus as the move to The American Conference was announced in the fall of 2021. UTSA has been a member of Conference USA since 2014 after a season in the Western Athletic Conference following a long history in the Southland and will be competing in its final year of Conference USA action.
- UTSA is under the direction of seventh-year head coach Steve Henson, a member of the Kansas State Athletics Hall of Fame and the 2017-18 C-USA Coach of the Year. Henson played seven seasons in the NBA and is the only Conference USA coach who played and coached in the NBA. Henson is one of 24 current college coaches to have played in the NBA.

SETTING	THE SCENE			
Live video	CUSA.tv			
Radio	Ticket 760 AM			
Andy	· Everett (play-by-play)			
	Tim Carter (analyst)			
Pregame show st	arts 30 minutes before tipof			
Series vs. Trinity:	UTSA leads, 2-0			
Last Meeting:	UTSA 97, Trinity 66			
Nov	v. 9, 2021 (San Antonio)			
UTSA HE	AD COACH			
STEVE	HENSON			
	(Kansas State, 1990)			
Career Rec	ord: 89-101 (7th year)			
	UTSA Record: same			
	vs. Trinity: 1-0			
TRINITY H	EAD COACH			
JIMMI	(SMITH			
(Mar	y-Hardin Baylor, 2004)			
Career Reco	rd: 122-157 (8th year)			
	ecord: 33-8 (3rd year)			
	vs. UTSA: 1-5			
WE AF	REUTSA			
When referencing Univer	sity of Texas at San Antonic			

When referencing University of Texas at San Antonio Athletics, PLEASE USE THE ACRONYM <u>UTSA</u> AND THE NICKNAME <u>ROADRUNNERS</u>. Please refrain from using UT-San Antonio, Texas-San Antonio, UT-SA, or any other variation.



UTSA ROADRUNNERS AT A GLANCE									
Potential Starters	Pos.	Ht.	Wt.	ClExp.	Hometown	G-GS	PPG	RPG	2022 Notes
1 Japhet Medor	G	6-0	168	SrTR	Wellington, Fla.	-	-	-	-
0 John Buggs III	G	6-3	185	R-SoTR	Homer, La.	-	-	-	-
10 Erik Czumbel	G	6-3	196	Sr3L	Verona, Italy	32-16	4.8	2.3	Led team in assists
25 Isaiah Addo-Ankral	h G	6-7	200	Jr2L	Houston, Texas	22-6	5.6	1.7	43% from 3
24 Jacob Germany	C	6-11	238	Sr3L	Kingston, Okla.	32-32	15.2	7.3	10 double-doubles
Key Reserves	Pos.	Ht.	Wt.	ClExp.	Hometown	G-GS	PPG	RPG	2022 Notes
22 Christian Tucker	G	6-3	178	So1L	Chandler, Ariz.	26-6	3.3	1.7	Second in asssists
11 Lachlan Bofinger	F	6-7	223	Jr2L	Sydney, Australia	32-11	3.5	3.9	Second in rebounds
20 Lamin Sabally	F	6-8	204	So1L	Berlin, Germany	21-10	3.0	2.5	Second-lowest T0%
2 Aleu Aleu	F	6-9	190	Sr1L	Austin, Texas	10-4	4.2	2.4	Returns healthy
4 Josh Farmer	F	6-10	198	So1L	Houston, Texas	24-6	2.3	2.3 E	mbraced role of backup

2022-23 UTSA BASKETBALL



2022-23 UTSA MEN'S BASKETBALL ROSTER



Isaiah Addo-Ankrah G, 6-7, 200, Jr. Houston, Texas



Erik Czumbel G, 6-3, 196, Sr. Verona, Italy



Carlton Linguard Jr. C, 7-0, 218, Sr. San Antonio, Texas



Steve Henson Head Coach Seventh Year



Jiana Hook **Assistant Athletic Trainer** Second Year



Sam Aldirawi F, 6-5, 202, Fr. Houston, Texas



Massal Diouf F, 6-9, 240, Fr. Gouda, Netherlands



Japhet Medor G, 6-0, 168, Sr. Wellington, Fla.



Mike Peck **Associate Head Coach** Seventh Year



Weston Kartes **Video Coordinator** Second Year



Aleu Aleu G/F, 6-9, 190, Sr. Austin, Texas



Josh Farmer F, 6-10, 198, So. Houston, Texas




DJ Richards G, 6-5, 180, Fr. Houston, Texas




Scott Thompson **Assistant Coach** Seventh Year



Lachlan Bofinger F, 6-7, 223, Jr. Sydney, Australia



Jacob Germany C, 6-11, 238, Sr. Kingston, Okla.



Lamin Sabally F, 6-8, 204, So. Berlin, Germany



Adam Hood **Assistant Coach** Seventh Year




Jordan Litofsky **Graduate Assistant First Year**



John Buggs III G, 6-3, 185, R-So. Homer, La.



Azavier Johnson G, 6-5, 202, R-Fr. Las Vegas, Nev.



Christian Tucker G, 6-3, 178, So. Chandler, Ariz.



Kyle Drennan **Director of Operations First Year**



Luke Stuart **Graduate Assistant First Year**



Zac Rogers **Director of Player Development First Year**





Second Year



E USA								
	STANDINGS							
	AS OF NOV. 7							
Rk.	Institution	C-USA	Overall					
1.	UAB	0-0	0-0					
2.	Western Kentucky	0-0	0-0					
3.	North Texas	0-0	0-0					
4.	Middle Tennessee	0-0	0-0					
5.	Florida Atlantic	0-0	0-0					
6.	Louisiana Tech	0-0	0-0					
7.	Rice	0-0	0-0					
8.	UTEP	0-0	0-0					
9.	Charlotte	0-0	0-0					
10.	FIU	0-0	0-0					
11.	UTSA	0-0	0-0					



UTSA QUICK FACTS

GENERAL INFORMATION
Name of Institution: The University of Texas at San Antonio
Location: San Antonio, Texas
Founded: 1969
Enrollment: 34,312
Nickname: Roadrunners
School Colors : Navy Blue (PMS 289), Orange (PMS 1665) & White
Arena (Capacity): Convocation Center (2,650)
Year Opened: 1975
Conference: Conference USA
President: Dr. Taylor Eighmy (Tufts, 1980)
Director of Athletics: Dr. Lisa Campos (Colorado State)
Athletic Department Phone: 210.458.4161
Ticket Office Phone: 210.458.UTSA (8872)
TEAM INFORMATION
2021-22 Overall Record: 10-22
Home: 8-10
Away: 1-11
Neutral: 1-1
Conference Record/Finish: 3-15/13th
Lettermen Returning/Lost: 8/6
Starters Returning/Lost: 2/3
Newcomers: 6
HISTORY
First Year of Basketball: 1981-82
All-Time Record: 601-611 (49.6)
All-Time Conference USA Record since 2013-14: 53-87
All-Time Conference USA Tournament Record since 2013-14: 3-8
Conference Regular Season Championships: 3
1990-91 (Trans America Athletic Conference) • 1991-92
(Southland Conference) • 2003-04 (Southland)
Conference Tournament Championships: 4
1988 (Trans America Athletic Conference) • 1999 (Southland
Conference) • 2004 (Southland) • 2011 (Southland)
NCAA Tournament Appearances/Record: 4/1-4 (.200)
1988 • 1999 • 2004 • 2011
Last NCAA Postseason Opponent/Result: 2011
Lost to No. 1 seed Ohio State, 75-46 (March 18, 2011)

Name	Pos.	Ht.	Wt.	YrExp.	Hometown/Previous School
John Buggs III	G	6-3	185	R-SoTR	Homer, La./Summerfield HS/Putnam Science Academy/UMass/Hill Colleg
Japhet Medor	G	6-0	168	SrTR	Wellington, Fla./Lake Worth HS/Santa Fe [Fla.]/Hillsborough [Fla.] CC
Aleu Aleu	G/F	6-9	190	Sr1L	Austin, Texas/Austin HS/Temple CC
Azavier Johnson	G	6-5	202	R-FrRS	Las Vegas, Nev./Faith Lutheran HS
Josh Farmer	F	6-10	198	So1L	Houston, Texas/Sharpstown HS
DJ Richards	G	6-5	180	FrHS	Houston, Texas/Cypress Creek HS/Montverde [Fla.] Academy
Erik Czumbel	G	6-3	196	Sr3L	Verona, Italy/Liceo Leonardo da Vinci
Lachlan Bofinger	F	6-7	223	Jr2L	Sydney, Australia/Montverde Academy (Fla.)
Sam Aldirawi	F	6-5	202	FrHS	Houston, Texas/Cinco Ranch HS
Carlton Linguard Jr.	C	7-0	240	SrTR	San Antonio, Texas/Stevens HS/Temple CC/Kansas State
Massal Diouf	F	6-9	195	FrHS	Gouda, Netherlands/Western Canada Prep Academy
Lamin Sabally	F	6-8	204	So1L	Berlin, Germany/Bella Vista [Ariz.] Prep
Christian Tucker	G	6-3	178	So1L	Chandler, Ariz./Gilbert Perry HS
Jacob Germany	C	6-11	238	Sr3L	Kingston, Okla./Kingston HS
Isaiah Addo-Ankrah	G	6-7	200	Jr2L	Houston, Texas/Second Baptist HS

2022-23 IITSA ROADRIINNERS

Head Coach: Steve Henson (Seventh season • Kansas State, 1990) Associate Head Coach: Mike Peck (Seventh season • Northwood, 1993) Assistant Coach: Scott Thompson (Seventh season • Mississippi, 2002) Assistant Coach: Adam Hood (Seventh season • Air Force, 2008) Director of Operations: Kyle Drennan (First season • Colorado, 2009) Director of Basketball Operations: Zac Rogers (First season • Oklahoma, 2016) Video Coordinator: Weston Kartes (Second season • Central Michigan, 2018) Assistant Athletic Trainer: Jiana Hook (Second season • San Diego State, 2016) Graduate Assistant Manager: Joseph Klein (Second season • Arizona, 2021) Graduate Assistant Manager: Jordan Litofsky (First season • UTSA, 2022) Graduate Assistant Manager: Luke Stuart (First season • Trinity, 2022)

PRONUNCIATION GUIDE

- Japhet (juh-fet) Medor (Meh-dur)
- 2 Aleu (AHH-ley-you) Aleu (AHH-ley-you)
- 3 Azavier (Uh-Źavier) Johnson
- 10 Erik Czumbel (Sume-bel)
- 11 Lachlan (LOCK-lan) Bofinger (BOFF-injure)
- Massal (Muh-saul) Diouf (Djewf)
 Lamin (Luh-mean) Sabally (suh-buh-lee)
- 25 Isaiah Addo-Ankra (add-oh AIN-kruh)

SETTING THE STAGE

- The UTSA men's basketball team officially begins its 2022-23 season tomorrow night, hosting the Trinity Tigers in the season lidlifter. Tomorrow's game will be streamed on CUSA.tv, broadcast on Ticket 760 AM and is scheduled to tipoff at 7 p.m.
- The Roadrunners are looking to begin the season with a win for the third straight season, having won their openers against Trinity
 in 2021 and UT Permian Basin in 2020. Trinity on the other hand is trying to carry its momentum from last season into 2022. The
 Tigers appeared in its conference's title game last season where it fell to St. Thomas in the championship game after finishing
 second in the conference during the regular season.

LEADING THE RUNNERS

- UTSA returns eight contributing players from last year's team, seven of which had made starts at some point. Amongst the returners are 2021-22 mainstays Jacob Germany and Erik Czumbel. Germany led UTSA in minutes played, field goal percentage, rebounds, blocks and scoring, averaging 15.2 points per contest. Czumbel led the 'Runners in assists, totaling 90, and really controlled the UTSA offense. Other returning contributors include wing Isaiah Addo-Ankrah, forward Aleu Aleu, forward Lachlan Bofinger, forward Josh Farmer, forward Lamin Sabally and guard Christian Tucker.
- Having lost 45.6 points per game from last season, UTSA will look to infuse six newcomers into the fold. The most prominent
 of the newcomers are JUCO guards John Buggs III and Japhet Medor. Buggs III shot over 40% from three this past season at Hill
 College and began his collegiate career at UMass before heading to Hill College. He enters UTSA as a redshirt sophomore. Medor
 comes to UTSA having last played for Hillsborough [Fla.] Community College. Medor is a senior who figures to step into the
 starting point guard spot.
- Three of the remaining four newcomers are true freshmen and will be experiencing their first taste of college ball this winter. DJ Richards, Massal Diouf and Sam Aldirawi are all in their first season with the Roadrunners and are looking to help contribute. UTSA also welcomes back Azavier Johnson, a redshirt freshman who will also look to contribute in his first college basketball action.
- The final newcomer is Carlton Linguard Jr. who returns to San Antonio after two years with the Kansas State Wildcats. Linguard Jr. was a local star, playing his high school ball at Stevens High School, helping lead the Falcons to 39 wins and consecutive trips to the UIL Class 6A State Tournament over his final two years. As a senior, he averaged 15.3 points, 7.5 rebounds and 1.3 blocks in 31 games for Coach Michael Raynes.

SCOUTING TRINITY

- Trinity returns 16 players from last season, including its top five scorers from a year ago. Two different Tigers averaged doubledigit points (Enzo Sechi and Tanner Brown) eand figure to again be featured heavily on offense.
- Sechi, last year's leading scorer, averaged 14.4 points per game and returns to head the Trinity offense in the post. Sechi is flanked
 on the perimeter by the four other top returning scorers. Brown (13.3 ppg) was the biggest threat last season while A.J. Clark
 (9.2), Jacob Harvey (8.3) and Kaleb Jenkins (9.3) will also be players to watch.

2022-23 UTSA BASKETBALL



Eres



LAST TIME OUT

UTSA 93, SCHREINER 60 // NOVEMBER 2, 2022 // SAN ANTONIO // CONVOCATION CENTER

Score by Periods	1st	2nd	Total	GAME LEADERS Points	UTSA Buggs III - 17	SCHREINER Jackson - 11
Screiner	29	31	60	Rebounds	Germany - 9	Ned - 3
UTSA	56	37	93	Assists	Medor - 10	Cervantes - 3

SAN ANTONIO -- UTSA had little issue with Schreiner University in its exhibition match on Wednesday evening, defeating the Mountaineers 93-60 at the Convocation Center behind a complete team performance.

UTSA had 11 student-athletes contribute points toward the 33-point victory, led by JUCO transfer John Buggs III. Buggs poured in 17 points as he was one of five Roadrunners who tallied double-digit points on the night. Jacob Germany (15), Isaiah Addo-Ankrah (12), DJ Richards (12) and Josh Farmer (10) were the other Roadrunners who scored in double figures.

Six Roadrunners shot at least 50% from the field and the Roadrunners as a team recorded a 51.5 shooting percentage from the field. UTSA's efficiency carried beyond the arc too, as the Roadrunners knocked down their threes at a 42.9% clip.

UTSA outrebounded Schreiner 44-21 and had 21 second-chance points due to its hard work on the glass. The Roadrunners also got great production from its bench as the second unit chipped in 45 points, just under half of the team's total points.

UTSA and Schreiner got out to a pretty back-and-forth affair in the early goings of the game as each team sat with 10 points at the first media timeout. Out of the break, UTSA was able to gain some distance, putting itself up by five as the two teams reached the under-twelve timeout. UTSA found its footing from there, ripping off a 20-8 run and taking a commanding 37-20 lead. At the undereight, Jacob Germany was the first player to reach double-digits as the Kingston, Okla. native had 10 early points. The Roadrunners were able to coast into halftime comfortably, holding a 56-29 lead.

The second half was more of the same for the Roadrunners as the team came out firing, expanding its lead to 28 and forcing a Mountaineer timeout. Germany had moved to 15 points while both Addo-Ankrah (12) and Buggs (11) joined him in the double-figure scoring column. The Roadrunners' second-half lead grew to be as large 34 before Schreiner rattled off a 12-0 run to bring the game closer. UTSA countered with a new lineup, regaining its 34-point lead and eventually going on to win the game by 33.

BASKETBALL RUNS IN THE FAMILY

• Basketball is a part of life for every UTSA player, but for two Roadrunners, basketball runs in the family. Sophomore forward Lamin Sabally and freshman guard DJ Richards each have siblings that are set to compete in the upcoming WNBA season. Sabally, a 6-8 wing born in Berlin, Germany, comes from a deep basketball family. His oldest sister, Satou, was the No. 2 overall pick in the 2020 WNBA Draft out of Oregon and currently plays for the Dallas Wings. His other sister Nyara, a 6-5 forward from Oregon, was drafted fifth overall in 2022 by the New York Liberty and is set to make her debut this year after missing the 2022 campaign with injury. Richards, a 6-5 guard out of Houston, comes from a professional basketball family too as his sister also plays in the WNBA. His sister? None other than former national champion from Baylor, DiDi Richards. Richards won the Naismith Defensive Player of the Year in college and was selected in the 2021 WNBA draft by the New York Liberty. Richards is teammates with Sabally's sister Nyara on the Liberty. After her rookie year, Richards was named to the WNBA All-Rookie Team.

GERMANY CLIMBING THE RECORD BOOKS

- Senior center Jacob Germany is back for his fourth year as a Roadrunner and looks to build upon his already impressive resume. Last season, Germany led UTSA in scoring and rebounding and was named an Honorable Mention All-Conference USA.
- Germany ranks highly among school leaders in points, rebounds and blocks. Entering tonight, Germany ranks 22nd in points scored (923), tenth in rebounds (531) and sixth in blocks (80).
- Germany has also cracked the top ten in two other statistical categories for the Roadrunners. His 50.1 career field goal percentage
 places him as the eighth-best efficient scorer in school history. Last season, Germany made 196 field goals, giving him the tenth
 most made field goals in a single season in school history.

ROADRUNNERS GET OLDER, GAIN EXPERIENCE

- It's not often you see a starting lineup in college where each player is in their fourth year of college, however, that is exactly what UTSA has.
- JUCO product Japhet Medor spent two seasons at Santa Fe [Fla.] College before enrolling at Hillsborough College for the 2021-22 campaign. This upcoming season will be his fourth collegiate season.
- JUCO product John Buggs III began his collegiate career at UMass where he had to redshirt due to injury. After his freshman campaign, he transferred to Hill College where he again had to redshirt due to injury. Finally healthy, Buggs III competed in the 2021-22 campaign for Hill, shooting over 45% from deep. Though technically a redshirt sophomore, Buggs III will be in his fourth year of college.
- Junior wing Isaiah Addo-Ankrah had an unusual path to the starting lineup at UTSA, as the Houston native originally was a
 practice player for the University of Houston women's basketball team. Addo-Ankrah then transferred to UTSA after one year at
 Houston and was a walk-on who eventually forced Coach Henson's hand into playing him and has evolved into a starting-caliber
 player as he enters his fourth year of school.

UTSA'S RECORD ...

UTSA'S RECORD								
		HENSON						
SITUATION	2022-23	ERA						
Overall	0-0	88-101						
at home	0-0	64-28						
on the road	0-0	19-58						
neutral site	0-0	5-15						
overtime games	0-0	5-4						
decided by 10 pts. or less	0-0	42-47						
decided by 5 pts. or less	0-0	17-17						
following a win	0-0	41-50						
following a loss	0-0	47-49						
in November	0-0	16-22						
in December	0-0	19-16						
in January	0-0	23-30						
in February	0-0	20-20						
in March	0-0	11-13						
Sunday	0-0	7-5						
Monday	0-0	4-6						
Tuesday	0-0	4-6						
Wednesday	0-0	10-10						
Thursday	0-0	21-31						
Friday	0-0	8-9						
Saturday	0-0	35-34						
leads at half	0-0	69-22						
trails at half	0-0	14-74						
tied at half	0-0	5-4						
scores less than 60	0-0	0-14						
scores 60-69	0-0	14-39						
scores 70-79	0-0	28-27						
scores 80-89	0-0	19-10						
scores 90+	0-0	23-2						
opp. scores less than 60	0-0	19-4						
opp. scores 60-69	0-0	31-14						
opp. scores 70-79	0-0	28-33						
opp. scores 80-89	0-0	7-30						
opp. scores 90+	0-0	1-18						
outrebounds opponent	0-0	65-29						
opponent outrebounds	0-0	22-63						
rebounds are equal	0-0	2-7						
shooting 50%+ FG	0-0	27-2						
shooting less than 50% FG	0-0	62-98						
opp. shooting 50%+ FG	0-0	3-33						
opp. shooting less than 50% F	G 0-0	84-68						
shooting 40%+ FG	0-0	67-40						
opp. shooting 40%+ FG	0-0	42-86						
shooting less than 40% FG	0-0	16-61						
opp. shooting less than 40% F	G 0-0	43-9						
more FTA than opponent	0-0	38-17						
fewer FTA than opponent	0-0	37-77						
equal FTA	0-0	4-4						
more TO than opponent	0-0	32-50						
fewer TO than opponent	0-0	50-44						
equal TO	0-0	6-7						
games decided by 1-3 pts.	0-0	11-15						
games decided by 4-6 pts.	0-0	18-12						
games decided by 7-10 pts.	0-0	14-24						
games decided by 11+ pts.	0-0	44-49						
- / / / / /								

2022-23 UTSA BASKETBALL



 Senior mainstays Jacob Germany and Erik Czumbel took the more traditional path, playing three years with the Roadrunners before entering their fourth season.

THE STORY OF ISAIAH ADDO-ANKRAH

- 6'7" wing Isaiah Addo-Ankrah's path to playing time isn't one you see often. Addo-Ankrah began his collegiate career at Houston where he worked as a practice player on the women's basketball team. He got a call from Coach Peck asking if he'd come to UTSA and walk on to the program.
- During his first season with UTSA, as a walk-on, Addo-Ankrah found himself helping program legends Jhivvan Jackson and Keaton Wallace run their individual shooting drills. Isaiah would emulate the duo's workout after helping and started to become a better player because of it.
- During his sophomore season, when UTSA traveled to UTEP on Jan. 20, 2022, with just six scholarship players due to injuries and COVID-19 concerns, the Roadrunners threw Addo-Ankrah into the playing rotation. Addo-Ankrah staked a claim to playing time with his performance in that game and hasn't looked back, seeing his role continue to expand.

REDISTRIBUTING ROLES

 Having lost 45.6 points per game from last season, UTSA will look to fill the scoring void. Amongst the possible solutions are JUCO guards Japhet Medor and John Buggs III who will likely be the starting backcourt and pace the Roadrunner offense. Jacob Germany will continue to be the focal point in the paint while Erik Czumbel and Isaiah Addo-Ankrah will flank the backcourt. Czumbel will move off-ball after being the primary ball-handler last year and Addo-Ankrah enters the starting lineup after starting just six games last year. Aleu Aleu, Lachlan Bofinger, Josh Farmer, Lamin Sabally and Christian Tucker figure to be featured heavily off the bench, stabilizing their roles.

SOLIDIFYING THE STARTING LINEUP

 UTSA used 14 different starting lineups last season and is hoping that the redistributed roles stick for the 2022-23 campaign. Injuries, COVID eligiblity and cohesion were the main issues that forced so many roster changes.

GERMANY POSTING DOUBLE-DOUBLES

 Senior center Jacob Germany had ten double-doubles last year, a new career best for the Kingston, Okla., native. A 6-foot-11 former four-star recruit, Germany has 16 double-doubles in his career. He also has seven games where he missed out on a double-double by one or two rebounds.

REBOUNDING AMONG THE ELITE

 Last season, UTSA ranks among the NCAA leaders in rebounds, offensive rebounds and rebounds per game. UTSA checked in at No. 16 in the nation in offensive rebounds per game (12.72) and No. 61 in total rebounds, also ranking 39th in rebounds per game.

RETURNING FROM THE 2021-22 ROSTER

- UTSA returns several key contributors from the 2021-22 team. In total, UTSA returns eight letterwinners and seven players who have started a game at UTSA.
- Among the returnee is senior center Jacob Germany, who averaged 15.2 points and 7.3 rebounds per game, starting all 32 games. Fellow senior, guard Erik Czumbel, started 16 of 32 games, averaging 4.8 points and 2.4 assists per game. Junior wing Isaiah Addo-Ankrah made six starts as a sophomore.
- The Roadrunners averaged 67.3 points per game in 2021-22, allowing 72.3 points. UTSA shot 39.6 percent and 29.4 percent from 3-point range, with a 68.2 percent clip from the free-throw line. Opponents shot 45.6 percent as a team and 35.9 percent from range. UTSA owned a 38.3 average in rebounds per game, with 6.2 steals and 3.2 blocks.

BOUNCING BACK

- The major storyline for the Roadrunners in 2022-23 is how will UTSA rstabilize itslef after a
 season that didn't meet program standards? Now two years removed from the departure of
 program stars Jhivvan Jackson and Keaton Wallace, UTSA is still looking to find a consistent
 scoring threat. The pair combined as the second-highest scoring duo from the same recruiting
 class in NCAA history, behind only Duke's Johnny Dawkins and Mark Alaire. For four seasons,
 UTSA's offense revolved around getting quality looks for the two best scorers in program history
 and with the pair off to professional basketball.
- The Roadrunners will utilize senior center Jacob Germany, an athletic three-year starter, 6 foot

point guard Japhet Medor and redshirt sophomore guard John Buggs III as key elements in the offense.

HENSON IN SEVENTH YEAR LEADING ROADRUNNERS

- The Roadrunners are led by seventh-year head coach Steve Henson, the 2017-18 Conference USA Coach of the Year.
- Henson, a former star player at Kansas State (1986-90), took over at UTSA for the 2015-16 season and has quickly transitioned the Roadrunners in an up-tempo, high-scoring offensive unit.
- The native of Kansas took over at UTSA after five years as an assistant at Oklahoma for Lon Kruger. Henson was also on the staff with Kruger for seven seasons at UNLV after a season at South Florida and with the Atlanta Hawks.
- A member of the Kansas State Athletics Hall of Fame who led K-State to four straight NCAA Tournaments, Henson owns program records for assists, assists per game, free-throw percentage, minutes played, minutes per game, starts, consecutive games played and consecutive starts. He ranks among the program best in nine categories, including 3-point field goals and percentage, steals, free throws, scoring and assist to turnover ratio.
- A two-sport standout at K-State, he was a decathlete and placed third as a sophomore and junior at the Big Eight Championships.
- He was a second-round pick of the Milwaukee Bucks in the 1990 NBA Draft going 44th overall and played seven years in the NBA and two seasons in Italy and Greece.
- Henson is one of 24 coaches in the NCAA who played in the NBA.
- Henson earned Mr. Basketball honors while playing for his legendary father at McPherson High School.
- Henson has a knack for coaching elite scoring guards, including former Oklahoma standout Buddy Hield and former UTSA standouts Jhivvan Jackson and Keaton Wallace.

RECRUITING SUCCESS

 UTSA has transformed the way the Roadrunners recruit under seventh-year head coach Steve Henson. Henson, along with assistant coaches Mike Peck, Adam Hood and Scott Thompson, have brought in four of the top five recruits in program history. The Roadrunners have two former four-star recruits on the roster in 2022-23, including senior center Jacob Germany and freshman 6-foot-10 forward Josh Farmer.

CARLTON COMES HOME

• UTSA's roster got considerably taller when Carlton Linguard Jr. announced his pledge to the Roadrunners this past offseason. Linguard Jr., a 7-foot San Antonio native, played his high school ball at Stevens and returns to the Alamo City hoping to help the Roadrunners. Linguard Jr. hopes to be eligible for the second semester as transfer rules have the seven-footer sidelined until further notice. Linguard Jr. comes to UTSA after two seasons with the Kansas State Wildcats. Across his two seasons in Manhattan, Linguard Jr. averaged 1.8 points per game as well as 1.3 rebounds per game. Linguard Jr. posted a career-high in points against the Iowa State Cyclones in 2021, putting 10 on the board. He tallied a career-high five boards against West Virginia in the 2022 campaign. Prior to his time as a Wildcat, Linguard Jr. spent a year at Temple CC. At Temple, Linguard Jr. helped lead the team to a 24-7 record, where he averaged 13.3 points - on 51.4 percent shooting and 9 of 34 from deep – with 9.5 rebounds and 3.6 blocks per game in 30 outings. Linguard had 12 double-doubles in his lone junior college year. He scored in double figures in 25 of 30 games, had double-figure boards in 13 games and at least four blocks in 15 outings, including an 11-block outing. He was a three-year letterwinner and a two-year starter at Stevens High School where he helped lead the Falcons to 39 wins and consecutive trips to the UIL Class 6A State Tournament over his final two years. As a senior, he averaged 15.3 points, 7.5 rebounds and 1.3 blocks in 31 games for Coach Michael Raynes.

WALLACE STARS IN THE G LEAGUE

- UTSA basketball great Keaton Wallace was picked in the second round with the ninth overall
 selection in the 2021 NBA G League Draft by the Wisconsin Herd and traded to the Los Angeles
 Clippers affiliate G-League team, the Ontario Clippers.
- Wallace, a native of Dallas, Texas, played the 2021 NBA Summer League with the Memphis Grizzlies where he exploded for a team-high 20 points in his summer league debut against the Utah Jazz summer league roster before playing the G-League season with the Clippers.
- Wallace averaged 18.1 points per game with the Ontario Clippers over the 2021-22 season, shooting 46.7% from the field and a blazing 41.3% from beyond the arc. Wallace's all-around game translated too as he averaged 5.7 rebounds and 5.2 assists to go along with his 18.1



points per game. Wallace was the second-leading scorer for the Ontario Clippers and led the team in steals with 1.7. Wallace signed an Exhibit-10 contract with the Los Angeles Clippers this offseason before being waived and returning to the Ontario roster.

THE AMERICAN COMES CALLING

- UTSA is in the midst of the most exciting time in its athletic history during the fall of 2022. The Roadrunners football team broke into the top-25 for the first time in their 12-year history last season as it went on to win the Conference USA Championship. UTSA has also announced that it will officially transition into The American Conference this summer after functioning as a member of Conference USA since 2014.
- "We are thrilled to be joining The American Conference. Our growth as a university and athletics program has been exciting to be involved in and this is one of the most important days in UTSA history," UTSA head coach Steve Henson said on the day of the announcement. "The American is one of the top basketball conferences in the nation, consistently putting multiple teams into the NCAA Tournament, and we will be honored to have the opportunity to compete in such a basketball-rich league. This is a tremendous opportunity to elevate our brand as a university and provide great opportunities for our student-athletes. We want to thank Dr. Campos and Commissioner Aresco for their vision for the future of our conference and university."

UTSA ATHLETICS PLANNING MORE IMPROVEMENTS

- The Roadrunners moved into the RACE (Roadrunner Athletic Center of Excellence) building, a \$45.4 million facility, in the fall of 2021. The building features among others, an academic center, practice fields, sports medicine and strength and conditioning centers, meeting rooms, student-athlete lounges and coaching and staff offices.
- The basketball staff has taken over the former football building and construction is underway on a new practice court for the facility and a renovated office space for Coach Steve Henson and the staff. It marks a big moment for UTSA athletics, which has been around just since 1981 and has only been playing football since 2011, with the university celebrating a 50th anniversary in 2019-20.
- UTSA is also in the process of finishing renovations at Park West, the home of UTSA soccer and T&F. The Park West renovations are just the next step in the long run of improvements UTSA has scheduled. As mentioned, basketball will be receiving a new practice court facility and improvements to both baseball and softball fields are also in the fold.

AUSTRALIAN BRUISER

The Roadrunners return a junior bruiser in the post in 6-foot-7, 220-pound Lachlan Bofinger. A
native of Sydney, Australia, who prepped at Montverde Academy in Florida, Bofinger adapted
well to collegiate basketball in 2020-21 and has taken steps to improve his skill level entering
his third season. A dedicated force in the weight room, Bofinger has the ability to jump out of
the gym and has developed a soft shooting touch in the offeseason.

BASKETBALL: COACH HENSON STYLE

- A hallmark of Coach Steve Henson's philosophy in building a program is the ability to play a
 fast-tempo style. The Roadrunners have ranked among the NCAA's top teams for the last five
 years in pace of play, including checking in 37th in adjusted tempo in 2020-21 according to
 KenPom rankings. UTSA ranked among the top in college basketball and consistently second or
 third in Conference USA in pace of play, allowing its student-athletes to play with a free style
 and showcase their talents to run the floor and shoot 3-pointers.
- Coach Henson has made it a focus to eliminate tough jumpers from the shot chart this offseason, preaching to his team to try for points at the hoop, three pointers, or getting fouled in the act of scoring. He and the other coaches have been high on effective field goal percentage and have really takend that stat into account over the offseason.

ALEU ALEU FULLY LOADED

UTSA senior forward Aleu Aleu is healthy and ready for the 2022-23 season. Last year, Aleu
was in and out of practice with injuries and was only able to participate in 10 games where he
made four starts. With a full offseason behind him, the Austin product is ready to compete and
contribute to the Roadrunners night in and night out.

THE POSTSEASON BELONGS IN SAN ANTONIO

• UTSA hosted the NCAA South Regional March at the AT&T Center last season where it saw (2) Villanova defeat (5) Houston on its way to the Final Four. (11) Michigan and (1) Arizona were the other schools that competed in the Regional.

 UTSA also served as the host institution for all 64 teams in the women's NCAA Tournament with the entirety of the tournament moved to the Alamo City for COVID precautions in 2020.

HOUSTON 'RUNNERS

- UTSA likes to recruit Texas players, but no city was recruited harder than Houston was. This season, four Roadrunners call H-Town home as Josh Farmer (Sharpstown HS), Isaiah Addo-Ankrah (Second Baptist HS), DJ Richards (Cypress Creek HS) and Sam Aldirawi (Cinco Ranch HS) all hail from Houston.
- Other Texas players include: Carlton Linguard Jr. (San Antonio/Stevens HS) and Aleu Aleu (Austin/Austin HS).

DEFENDING HOME COURT

- Under head coach Steve Henson, UTSA has posted a 64-28 record at the Convocation Center. The Roadrunners went 11-3 at home in 2016-17, 12-4 in 2017-18, 11-4 in 2018-19, 10-5 in 2019-20,12-2 in 2020-21 and 8-10 in 2021-22.
- Prior to the Henson era, UTSA last posted consecutive 11-win home campaigns when the program went 11-3 in 2008-09, 2009-10 and 2010-11 as members of the Southland Conference.
- The 1991-92 team was the last Roadrunners squad to win more than 12 games at home, finishing 14-1.

NEW FACES ON THE BENCH

- The Roadrunners are not only welcoming six newcomers to the court, but are also welcoming three newcomers to the bench.
- Kyle Drennan joins the Roadrunners as their Director of Basketball Operations after serving as either a coach or a director of operations for the last four seasons. Most recently, he was an assistant coach at Maine after previously serving as the operations director at Illinois-Chicago. He was the head coach at McCook [Neb.] College in 2019-20 after serving as the director of operations at McNeese.
- Zac Rogers enters his first season season with the Roadrunners staff after spending three years with Oklahoma Baptist as an assistant coach. Rogers has been tabbed as the Player Development Coach and has helped develop three NBA players (Buddy Hield, Isaiah Cousins, Mason Jones) during his time with Coach Henson and Lon Kruger at Oklahoma.
- Luke Stuart joins the Roadrunners as a graduate asistant after a three-year playing career at Trinity. Stuart was named to the SCAC All-Sportsmanship Team (2019-20) and was a twotime SCAC Winter Academic Honor Roll student. Stuart graduated from Trinity in the spring of 2022 with a degree in Environmental Geo Science. He will assist directly in the day-to-day management of the UTSA basketball program, including practice execution.

STEVE HENSON VS. OPPONENTS

OPPONENT	HENSON
Arkansas	0-1
Bethany, KS	2-0
Bradley	0-1
Charlotte	3-3
Coastal Carolina	0-1
Dallas Christian	<u> </u>
Denver	1-0
East Central	1-0
FIU	6-4
Florida Atlantic	4-8
FGCU	<u>1-0</u>
Fresno State	0-1
Grand Canyon	0-1
Houston Baptist	2-0
Illinois-Chicago	2-0 0-1
Illinois State	<u>1-1</u>
	1-0
James Madison	1-0
Lamar Lawisiana Tash	3-1
Louisiana Tech	3-9
Marshall	3-4
Middle Tennessee	1-6
Nebraska	0-1
North Texas	2-8
<u>Oklahoma</u>	0-5
Oklahoma State	0-1
Old Dominion	3-5
Oregon State	0-3
Ottawa, AZ	1-0
Our Lady of the Lake	2-0
Prairie View A&M	1-1
Rice	6-4
Sam Houston State	1-1
Southeastern Oklahoma State	1-0
Southwestern Adventist	1-0
Southern Miss	7-7
St. Edward's	0-1
St. Mary's	1-0
South Dakota State	0-1
Sul Ross State	1-0
Texas A&M-Commerce	0-1
Texas A&M Corpus Christi	3-2
Texas State	3-1
Texas Tech	0-1
Tulsa	0-1
Trinity	1-0
UAB	5-8
UC Irvine	0-1
Utah State	0-1
Utah Valley	1-2
UT Permian Basin	1-0
UTEP	9-6
UTRGV	0-2
Western Kentucky	3-6



RUNNERS PACE

- This offseason, coach Steve Henson implemented a new team acronym for his program; Runners PACE. The phrase was the idea of the coaching staff who was hoping to instill a new sense of culture and admittedly was inspired by the football team's 210 Triangle of Toughness.
- PACE stands for P)rocess, A)ccountability, C)onsistency and E)xcellence. These four pillars are
 mindsets/attitudes that the 2022-23 Roadrunner team plans to hang its hat on and emulate in
 the season.

INTERNATIONAL FLAVOR

 UTSA has four atudent-athletes on the roster who were not born in the United States. Erik Czumbel (Italy), Lachlan Bofinger (Australia), Lamin Sabally (Germany) and Massal Diouf (Netherlands) each give UTSA some international flavor.

HENSON ONE OF 23 FORMER NBA PLAYERS COACHING IN NCAA

- UTSA seventh-year head coach Steve Henson is one of 23 former NBA players to ascend to head coaching jobs during the 2022-23 season and is the only coach in Conference USA with NBA playing experience.
- Henson played nine years professionally, including time with the Milwaukee Bucks (1990-92), Atlanta Hawks (1992-93), Charlotte Hornets (1993), Portland Trailblazers (1994-95) and Detroit Pistons (1998-99).
- A Kansas State Athletics Hall of Famer as a two-sport athlete with the Wildcats, Henson was the 44th overall selection in the 1990 NBA Draft by the Bucks.
- Henson was a four-year starting point guard at Kansas State from 1986-90. He earned All-Big Eight Conference honors as a junior and senior and also was named an honorable mention All-American and team captain during each of his final two seasons. He was the first player in school history to play in four consecutive NCAA Tournaments and as a sophomore in 1987-88, he helped guide the Wildcats to a 25-9 record and a spot in the Elite Eight.
- Henson led Kansas State in scoring his final two years by averaging 18.5 points per game as a
 junior and 17.4 points per game as a senior. He holds three of the top four single-season free
 throw percentages in school history, including an NCAA-leading .925 mark as a sophomore,
 while he finished second in the country as a junior (.920).
- He still holds all-time program records for assists (582), assists per game (4.58), free-throw percentage (.900), minutes played (4,474), minutes per game (35.2), starts (118), consecutive games played (127) and consecutive starts (118). Henson ranks among the best in school annals in nine other categories, including 3-point field goals (240/2nd), 3-point field goal percentage (.447/2nd), steals (190/2nd), 3-point field goal attempts (537/3rd), free throws (361/4th), assist-to-turnover ratio (1.98/4th).

Former NBA Players as Head Coaches in NCAA

Steve Alford, Nevada Speedy Claxton, Hofstra Hubert Davis, North Carolina Johnny Dawkins, Central Florida Juan Dixon, Coppin State Bryce Drew, Grand Canyon Kim English, George Mason Patrick Ewing, Georgetown Penny Hardaway, Memphis Steve Henson, UTSA Fred Hoiberg, Nebraska Juwan Howard, Michigan Lindsey Hunter, Mississippi Valley State Bobby Hurley, Arizona State Mark Madsen, Utah Valley State Aaron McKie, Temple Kenny Payne, Louisville Lorenzo Romar, Pepperdine Jerry Stackhouse, Vanderbilt Reggie Theus, Bethune-Cookman Darrell Walker, Little Rock Mo Williams, Jackson State Mike Woodson, Indiana

UTSA MILESTONE WATCH

UTSA CA	REER BLOCKS LIST		
RK	PLAYER	BLOCKS	YEARS
1	Leon Watson	192	1996-00
2.	Tim Faulkner	112	1985-90
3.	McEverett Powers	105	1998-02
4.	Anthony Fuqua	93	2003-05
5.	Tom Oswald	85	1992-96
6.	JACOB GERMANY	80	2019-PRES.
7.	Jeromie Hill	69	2010-15
8.	Taju Olajuwon	66	1989-92
9.	Derrick Gervin	65	1982-85
10.	Rick Doyle	60	1982-84

2022-23 UTSA BASKETBALL

Eng-



UTSA M	ILESTONE WATCH			
RK	PLAYER	POINTS	GAMES	YEARS
1.	Jhivvan Jackson	2,551	115	2017-21
2.	Keaton Wallace	2,080	125	2017-21
3.	Devin Brown	1,922	105	1998-02
4.	Derrick Gervin	1,691	80	1982-85
5.	Devin Gibson	1,681	119	2007-11
6.	Jeromie Hill	1,674	122	2010-15
7.	Keith Horne	1,459	105	1988-92
8.	McEverett Powers	1,307	115	1998-02
9.	Ronnie Ellison	1,284	81	1989-92
10.	Leon Watson	1,221	108	1996-00
11.	Marlon Anderson	1,150	56	1994-96
12.	Calvin Haynes	1,143	108	1983-87
13.	Melvin Johnson III	1,113	92	2009-12
14.	Frank Hampton	1,067	59	1986-88
15.	Ike Thornton	1,064	108	1981-85
16.	LeRoy Hurd	1,027	55	2002-04
17.	Steve Meyer	1,001	67	1996-99
18.	Kannon Burrage	984	64	2011-13
19.	Ryan Bowie	965	62	2014-16
20.	Lloyd Williams	957	110	1996-00
21.	Reggie Minnieweather	950	113	1998-02
22.	JACOB GERMANY	923	89	2019-PRES.
23.	Nick Allen	899	129	2015-19
24.	Dion Pettus	883	114	1985-89
	Eric Cooper	883	54	1987-89

UTSA MILESTONE WATCH									
UTSA CAREER REBOUNDING LIST									
RK	PLAYER	REB.	GAMES	YEARS					
1.	Byron Frohnen	912	132	2016-19					
2.	Jeromie Hill	842	122	2010-15					
3.	Leon Watson	794	108	1996-00					
4.	McEverett Powers	760	115	1998-02					
5.	Devin Brown	751	105	1998-02					
б.	Derrick Gervin	684	80	1982-85					
7.	Bruce Wheatley	668	83	1987-90					
8.	Keaton Wallace	554	125	2018-21					
9.	Nick Allen	563	129	2018-19					
10.	JACOB GERMANY	531	89	2019-PRES.					
11.	Devin Gibson	530	85	2007-11					
12.	Reggie Minnieweather	517	113	1998-02					
13.	Jhivvan Jackson	497	115	2018-21					
14.	Calvin Haynes	467	108	1983-87					
15.	Taju Olajuwon	461	83	1989-92					
16.	Frank Hampton	452	59	1986-88					
17.	Tim Faulkner	442	101	1985-90					
18.	LeRoy Hurd	440	55	2002-04					
19.	Darren Webber	410	101	1993-97					
20.	Rodney Smith	390	56	1992-94					
21.	Ryan Bowie	386	62	2014-16					
22.	Keith Horne	373	105	1988-92					
23.	Tom Oswald	370	107	1992-96					
	Keith Spencer	370	57	2006-08					
25.	Marlon Anderson	365	56	1994-96					
26.	David President	359	109	2001-05					
27.	Cody Johnson	350	56	1994-96					
28.	Giovanni De Nicolao	346	100	2016-19					
	Lennell Moore	346	54	1986-88					
30.	Lloyd Williams	343	110	1996-00					

LAST TIME VS. TRINITY

BOX SCORE VS. TRINITY (11/9/2021)

VC	244)					11/0		onvoca	tion 0	X) at I Center, S an's Basi	an Anto		xas							Attend	ance: 1,3
	ч (TX) - 66			cord: 1-				2021-	22 M	ans Basi	enteri				01	ficials	: Chris	Hudson, B	rad Yi	arkovich, E	loug Geor
init	y (1X) - 66		He	FG	3P	FT	Be	bound	İs	Fouls	1				Blo	cks		Sł	ooti	na By Pe	riod
Ю .	Name		Min	M-A	M-A	M-A	OR	DR T	от	PF FD	TP	AS	то	ST	BS	BA	+/-	1 st FC	3%	13-31	41.9%
33	David Nickell	F	11:20	2-5	0-1	0-0	1		5	2 0	4	0	0	0	1	0	-2	3P	T%	3-13	23.1%
3	Ben Hanley	G	17:40	4-9	1-3	0-0	0		5	1 0	9	5	3	0	0	1	1	ET	*6	1-3	33.3%
5	Kaleb Jenkins	G	10:33	2-7	0-2	0-0	0		3	2 1	4	0	1	0	0	1	-13	2nd FC	246	15-32	46.93
11	Tanner Brown	G	14:49	3-7	2-5	1-1	0		1	0 2	9	0	1	1	0	1	-4		17%	3-13	23.19
22	A.J. Clark	G	13:58	2-3	0-1	0-0	0		2	0 1	4	5	3	0	0	0	-5	38		3-13	23.19
20	Braxton Barry		08:16	1-2	0-0	0-1	1		1	3 1	2	0	0	0	0	0	1		~		
10	Jacob Harvey		17:38	2-4	1-3	0-0	0		0	0 0	5	1	0	0	0	0	-16	GM FC		28-63	44.49
34	Abdullah Roberts		80:00	0-2	0-2	0-0	1		1	2 1			3	0	0	0	-17		Т%	6-26 4-8	23.19
4	Ashton Owens		10:45 06:30	2-3	1-2	0-0	0		0	0 1	5	1	1	0	0	0	-15	FT			50.0%
40	Michael Marquez Griffin Levine		08:08	2-3	0-0	1.2	0		4	0 2	5	1	0	0	0	0	-10 -9	C	Dead	Ball Rebo	unds: 0,
23	Jack Williams		08:24	2.3	0-1	0-0	0		0	1 1	4	0	2	0	0	0	-10				
14	Jacob Milbouse		09.24	1.2	1-1	2.2	1		1	1 1	5	0	1	0	0	1	-15				
44	Mason Roberts		04:30	0-1	0-0	0-0	0		0	2 0	0	0	0	0	0	1	-18				
15	Pierce Mathews		08:02	0.2	0-1	0-1	1		2	0 1	0	0	2	0	0	0	-13				
24	Gravson Herr		06:56	1.2	0-1	0-0	0		0	0 0	2	0	0	0	0	0	-6				
45	Nathan Thompson		03:31	0-0	0-0	0-0	0	3	3	0 0	0	0	0	ō	0	0	1				
1	Elijah De La Garza		09:19	2-3	0-1	0-1	0	0	0	1 0	4	0	1	0	0	0	-2				
21	Cole Anderson		03:21	0-0	0.0	0-0	0		0	1 0	0	1	0	0	0	0	1				
30	Kai Allen		04:54	1-3	0-1	0-0	0	0	0	0 0	2	0	0	0	0	0	-1				
42	Grant Jacobs		04:54	0-0	0-0	0-0	1	1	2	0 0	0	1	0	0	0	0	-1				
25	Jaxson Kapellusch		04:01	1.1	0-0	0-0	0	0	0	0 0	2				0		-1				
												0	0	0		0					
	Jules Nunn		04:01	0-1	0-0	0-0	0		1	0 0	0	0	0	0	0	0	-1				
32		_						1													
32 earr	1						0	1 2	1		0		0 1 20	0	0	0	-1 -31				
32 earr	1		04:01	0-1	0-0 6-26	0-0	0	1 2	1	0 0	0	0	0 1 20	0	0	0	-1				
32 earr otal	s - 97		04:01	0-1 28-63 cord: 1-1 FG	0-0 6-26 0 3P	0-0 4-8	0 4 11	1 2 26	1 6 37	0 0 18 13	0 0 66	0	0 1 20 Tec	0 1 chnic	0 1 al Fo	0 5 uls:1	-1 -31 NONE		iooti	ng By Pe	riod
32 earr otal	s - 97 Name		04:01 Re	0-1 28-63 cord: 1-1 FG M-A	0-0 6-26 0 3P M-A	0-0 4-8 FT M-A	0 4 11 F	1 26 26 1 1 26	1 6 37 1ds TOT	0 0 18 13 Foul PF F	0 0 66 5 0	0 17 AS	0 1 20 Teo	0 1 chnic	0 1 al Fo Blo BS	0 5 uls:1 bcks BA	-1 -31 NONE +/*			ng By Pe 19-34	riod 55.9%
32 earr otal	s - 97 Name Cedrick Alley Jr.	F	04:01 Re Min 20:16	0-1 28-63 cord: 1-1 FG M-A 2-8	0-0 6-26 0 3P M-A 0-4	0-0 4-8 FT M-A 2-2	0 4 11 0F 0F	1 2 26	1 6 37 1ds TOT 7	0 0 18 13 Foul PF F	0 66 5 7 1 6	0 17 AS	0 1 20 Teo 1	0 1 chnic 0 5T 0	0 al Fo Blo BS 2	0 5 uls: bcks BA 0	-1 -31 NONE +/- 30	Sł 1 st FC			
32 earr otal TSA NO. 24	s - 97 Name Cedrick Alley Jr. Jacob Germany	C	04:01 Re Min 20:16 19:10	0-1 28-63 cord: 1-4 FG M-A 2-8 10-15	0-0 6-26 0 3P M-A 0-4 0-0	0-0 4-8 FT M-A 2-2 4-4	0 4 11 0F 0 2	1 26 26 26 26 20 26 20 20 20 20 20 20 20 20 20 20 20 20 20	1 6 37 1ds 101 7 3	0 0 18 13 Foul PF F 1 1	0 0 66 5 7 7 6 3 24	0 17 AS	0 1 20 Tex 1 0	0 1 chnic 0 0 0	0 al Fo BS 2 2	0 5 uls: BA 0 1	-1 -31 NONE +/* 30 12	Sł 1 st FC	9% T%	19-34	55.9% 25.0%
32 earr otal TSA 10.	s - 97 Name Cedrick Alley Jr. Jacob Germany Darius McNeill	G	04:01 Res 20:16 19:10 28:13	0-1 28-63 cord: 1- FG M-A 2-8 10-15 4-6	0-0 6-26 3P M-A 0-4 0-0 1-2	0-0 4-8 FT M-A 2-2 4-4 2-3	0 4 11 0 F 0 F 0 F 0 F 0 F	1 2 26 26 26 20 26 20 20 20 20 20 20 20 20 20 20 20 20 20	1 6 37 1ds 105 7 3 4	0 0 18 13 Foul PF F 1 1 4	0 0 66 5 7 1 6 3 24 2 11	0 17 AS 3 4 0 6	0 1 20 Tex 1 0 2	0 1 chnic 0 0 1	0 al Fo BS 2 2 2 0	0 5 uls: BA 0 1	-1 -31 NONE +/* 30 12 23	Sł 1 st FC 3P	9% T% %	19-34 3-12	55.9% 25.0%
32 earr otal NO. 0 24 1 3	s - 97 Name Cedrick Alley Jr. Jacob Germany Darius McNeill Dirisu Deing	G	04:01 Res Min 20:16 19:10 28:13 23:01	0-1 28-63 FG M-A 2-8 10-15 4-6 4-7	0-0 6-26 0 3P M-A 0-4 0-0 1-2 3-6	0-0 4-8 FT M-A 2-2 4-4 2-3 2-3	0 4 11 0 F 0 0 2 1 0	1 2 26 26 26 20 26 20 20 20 20 20 20 20 20 20 20 20 20 20	1 6 37 1ds 101 7 3 4 5	0 0 18 13 Foul PF F 1 1 4 2	0 0 66 5 7 6 1 6 3 24 2 11 2 13	0 17 AS 3 4 0 6 8 4	0 1 20 Tes 1 0 2 1	0 1 chnic 0 0 1 3	0 al Fo BS 2 2 0 1	0 5 uls: BA 0 1 0 0	-1 -31 NONE +/- 30 12 23 25	SH 1 st FC 3P FT 2 nd FC	3% T% %	19-34 3-12 8-13 17-42	55.9% 25.0% 61.5% 40.5%
32 earr otal TSA 0 24 1 3 21	s - 97 Name Codrick Alley Jr. Jacob Germany Darius McNeili Dhieu Deing Jordan Ivy-Curry	G	04:01 Rev 20:16 19:10 28:13 23:01 25:12	0-1 28-63 FG M-A 2-8 10-15 4-6 4-7 6-12	0-0 6-26 0 3P M-A 0-4 0-0 1-2 3-6 3-5	0-0 4-8 FT M-A 2-2 4-4 2-3 2-3 4-4	0 4 11 0 F 0 0 2 1 0 1	1 26 26 26 26 20 26 20 7 1 3 5 0	1 6 37 37 7 3 4 5 1	0 0 18 13 Foul PF F 1 1 2 2 1	0 0 66 5 7 1 6 3 24 2 11 2 13 8 19 19 19 19 19 19 19 19 19 19	0 17 AS 3 4 0 6 8 4 9 2	0 1 20 Tec 1 0 2 1 0 2 1 0	0 1 chnic 0 0 1 3 2	0 al Fo BS 2 2 0 1 0	0 5 uls: BA 0 1 0 0 0 0	-1 -31 NONE +/- 30 12 23 25 22	St 1 st FC 3P FT 2 nd FC 3P	5% 7% % 5% 7%	19-34 3-12 8-13 17-42 4-11	55.9% 25.0% 61.5% 40.5% 36.4%
32 eam otal rsa 10 24 1 3 21 10	s - 97 Name Cedrick Alley Jr. Jacob Germany Darius McNell Dhisu Deing Jordan Ivy-Curry Enk Czumbel	G	04:01 Res 20:16 19:10 28:13 23:01 25:12 17:34	0-1 28-63 cord: 1- FG M-A 2-8 10-15 4-6 4-7 6-12 1-3	0-0 6-26 0 3P M-A 0-4 0-0 1-2 3-6 3-5 0-0	0-0 4-8 FT M-A 2-2 4-4 2-3 2-3 4-4 1-2	0 4 11 0 F 0 F 0 F 0 F 0 F 0 F 0 F 0 F 0 F	1 26 26 26 26 26 20 26 20 20 20 20 20 20 20 20 20 20 20 20 20	1 6 37 nds TOT 7 3 4 5 1 1	0 0 18 13 Foul PF F 1 1 2 2 2	0 66 5 7 7 6 1 6 3 24 2 11 2 13 3 19 2 3	0 17 AS 3 4 0 6 4 9 2 3	0 1 20 Tex 1 0 2 1 0 0 0	0 1 chnic 0 0 1 3 2 3	0 al Fo Blo BS 2 2 2 0 1 0 0	0 uls: BA 0 1 0 0 0 0 0	-1 -31 NONE +/- 30 12 23 25 22 14	SH 1 st FC 3P FT 2 nd FC 3P FT	5% 1% % 5% 1%	19-34 3-12 8-13 17-42 4-11 10-12	55.9% 25.0% 61.5% 40.5% 36.4% 83.3%
32 earr otal TSA 0 24 1 3 21 10 11	s S Name Cadrick Alley Jr. Jacob Germany Darius McNeili Dhieu Darig Jodra Iny-Carry Erik Cizumbel Lachtan Belinger	G	04:01 Res 20:16 19:10 28:13 23:01 25:12 17:34 14:59	0-1 28-63 Cord: 1-1 FG M-A 2-8 10-15 4-6 4-7 6-12 1-3 3-8	0-0 6-26 0 3P M-A 0-4 0-0 1-2 3-6 3-5 0-0 0-2	0-0 4-8 FT M-A 2-2 4-4 2-3 2-3 4-4 1-2 0-0	0 4 11 0 0 2 1 0 1 0 1 3	1 26 26 26 26 26 20 7 1 3 5 0 1 3 5 0 1 3	1 6 37 7 3 4 5 1 1 6	0 0 18 13 Foul PF F 1 1 2 2 0	0 66 5 7 7 7 7 7 7 7 7 7 7 7 7 7 7 7 7 7	0 17 AS 3 4 0 6 8 4 2 3 3 3	0 1 20 Tex 1 0 2 1 0 0 1 1 0	0 1 chnic 0 0 1 3 2 3 1	0 al Fo BS 2 2 0 1 0 0 0	0 5 uls: BA 0 1 0 0 0 0 0 0 0	-1 -31 NONE +/- 30 12 23 25 22 14 4	SH 1 st FC 3P FT 2 nd FC 3P FT GM FC	3% 17% % 3% 17% %	19-34 3-12 8-13 17-42 4-11 10-12 36-76	55.9% 25.0% 61.5% 40.5% 36.4% 83.3% 47.4%
32 earr otal NO. 0 24 1 3 21 10 11 12	s - 97 Name Codrick Alley Jr. Jacob Germany Darius McNeill Drisu Deing Jordan Ivy Carry Erk Czumbel Lachlan Bolinger Phoenix Ford	G	04:01 Rev 20:16 19:10 28:13 23:01 25:12 17:34 14:59 13:44	0-1 28-63 FG M-A 2-8 10-15 4-6 4-7 6-12 1-3 3-8 1-2	0-0 6-26 0 3P M-A 0-4 0-0 1-2 3-6 3-5 0-0 0-2 0-0	0-0 4-8 FT M-A 2-2 4-4 2-3 2-3 4-4 1-2 0-0 2-4	0 4 11 0 F OF 0 2 1 0 2 1 0 1 0 3 3 3	1 26 26 26 26 26 26 20 7 1 3 5 0 1 3 0 1 3 0	1 6 37 7 3 4 5 1 1 6 3	0 0 18 13 Foul PF F 1 1 2 2 0 0 0	0 0 66 5 7 7 7 7 7 7 7 7 7 7 7 7 7 7 7 7 7	0 17 AS 3 1 0 6 8 4 2 3 3 3 1	0 1 20 Ter 1 0 2 1 0 0 1 0 0 1 0	0 1 chnic 0 0 1 3 2 3 1 1	0 1 al Fo BS 2 2 0 1 0 0 0 0 0 0 0	0 5 socks BA 0 1 0 0 0 0 0 0 0 0 0	-1 -31 NONE 4/* 30 12 23 25 22 14 4 12	St 1 st FC 3P FT 2 nd FC 3P FT GM FC 3P	5% 7% 5% 7% 5% 5%	19-34 3-12 8-13 17-42 4-11 10-12 36-76 7-23	55.9% 25.0% 61.5% 36.4% 83.3% 47.4% 30.4%
32 earr otal NO. 24 1 3 21 10 11 12 4	s97 Name Codrick Alley Jr. Jacob Germany Darius McNeil Dhieu Deing Jordan Ivy-Carry Erik Carumbel Lachtan Bolinger Phoenic Ford Josh Farmer	G	04:01 Rev 20:16 19:10 28:13 23:01 25:12 17:34 14:59 13:44 16:11	0-1 28-63 FG M-A 2-8 10-15 4-6 4-7 6-12 1-3 3-8 1-2 3-6	0-0 6-26 3P M-A 0-4 0-0 1-2 3-6 3-5 0-0 0-2 0-0 0-1	0-0 4-8 FT M-A 2-2 4-4 2-3 2-3 4-4 1-2 0-0 2-4 0-0	0 4 11 0 F OF 0 2 1 0 2 1 0 1 0 3 3 3 3 3	1 26 26 3 DR 7 1 3 5 0 1 3 0 1 3 0 2	1 6 37 7 3 4 5 1 1 6 3 5	0 0 18 13 Foul PF F 1 3 4 3 2 3 1 3 2 3 0 3 1 4 1 3 2 3 0 3 1 4 1 3 1 3 1 3 1 3 1 3 1 3 1 3 1 3	0 0 66 s TF 1 6 3 2 4 1 6 2 3 1 9 2 3 1 6 2 4 0 0 0 0 0 0 0 0 0 0 0 0 0 0 0 0 0 0	0 17 AS 4 3 4 0 6 6 8 4 2 3 3 1 0	0 1 20 Tec 1 0 2 1 0 0 1 0 0 0 0	0 1 chnic 0 0 1 3 2 3 1 1 1 0	0 1 al Fo BS 2 2 2 0 1 0 0 0 0 0 0 0 0	0 5 wuls:: BA 0 1 0 0 0 0 0 0 0 0 0 0	-1 -31 NONE 4/- 30 12 23 25 22 24 14 4 12 5	SH 1 st FC 3P FT 2 nd FC 3P FT GM FC 3P FT	3% 17% 3% 3% 7% 3% 7%	19-34 3-12 8-13 17-42 4-11 10-12 36-76 7-23 18-25	55.9% 25.0% 61.5% 40.5% 36.4% 83.3% 47.4% 30.4% 72.0%
32 earr otal TSA 0 24 1 3 21 10 11 12 4 20	s - 97 Name Codrick Alley Jr. Jacob Germany Darius McNeill Drisu Deing Jordan Ivy Carry Erk Czumbel Lachlan Bolinger Phoenix Ford	G	04:01 Rev 20:16 19:10 28:13 23:01 25:12 17:34 14:59 13:44	0-1 28-63 FG M-A 2-8 10-15 4-6 4-7 6-12 1-3 3-8 1-2	0-0 6-26 0 3P M-A 0-4 0-0 1-2 3-6 3-5 0-0 0-2 0-0	0-0 4-8 FT M-A 2-2 4-4 2-3 2-3 4-4 1-2 0-0 2-4	0 4 11 0 F OF 0 2 1 0 2 1 0 1 0 3 3 3	1 26 26 26 26 26 7 7 1 3 5 0 1 3 0 1 3 0	1 6 37 7 3 4 5 1 1 6 3	0 0 18 13 Foul PF F 1 1 2 2 0 0 0	0 0 66 7 7 7 7 7 7 7 7 7 7 7 7 7 7 7 7 7	0 17 AS 3 1 0 6 8 4 2 3 3 3 1	0 1 20 Ter 1 0 2 1 0 0 1 0 0 1 0	0 1 chnic 0 0 1 3 2 3 1 1	0 1 al Fo BS 2 2 0 1 0 0 0 0 0 0 0	0 5 socks BA 0 1 0 0 0 0 0 0 0 0 0	-1 -31 NONE 4/* 30 12 23 25 22 14 4 12	SH 1 st FC 3P FT 2 nd FC 3P FT GM FC 3P FT	3% 17% 3% 3% 7% 3% 7%	19-34 3-12 8-13 17-42 4-11 10-12 36-76 7-23	55.9% 25.0% 61.5% 40.5% 36.4% 83.3% 47.4% 30.4% 72.0%
32 team total TSA NO. 0 24 1 3 21 10 11 12 4 20 13	s - 97 Name Codrick Alley Jr. Jacob Germany Danius McNell Dirisu Deing Jordan Ivy Carry Erk Czumbel Lachlan Bolinger Phoenix Ford Josh Farmer Lamin Sabally	G	Rev Min 20:16 19:10 28:13 23:01 25:12 17:34 14:59 13:44 16:11 11:52	0-1 28-63 Cord: 1-1 FG M-A 2-8 10-15 4-6 4-7 6-12 1-3 3-8 1-2 3-6 2-7	0-0 6-26 3P M-A 0-4 0-0 1-2 3-6 3-5 0-0 0-2 0-0 0-1 0-1	0-0 4-8 FT M-A 2-2 4-4 2-3 2-3 4-4 1-2 0-0 2-4 0-0 2-4 0-0 1-1	0 4 11 0 F OF 0 2 1 0 1 0 1 0 3 3 3 3 1	1 26 26 26 7 1 3 5 0 1 3 0 2 3 0 2 3	1 6 37 10 5 1 5 4 5 4	0 0 18 13 Foul PF F 1 2 2 1 2 2 1 1 2 1 1 1 1 1 1 1 1 1 1 1 1 1	0 0 66 7 7 7 7 7 7 7 7 7 7 7 7 7 7 7 7 7	0 17 AS 4 3 4 0 6 6 8 4 2 3 3 1 0 0 0	0 1 20 Tec 1 0 2 1 0 0 1 0 0 2	0 1 chnic 0 0 1 3 2 3 1 1 0 1	0 1 al Fo BS 2 2 2 0 1 0 0 0 0 0 0 0 0 0 0 0	0 5 00ks 8A 0 1 0 0 0 0 0 0 0 0 0 0 0 0 0 0	-1 -31 NONE 4/- 30 12 23 25 22 22 14 4 12 5 6	SH 1 st FC 3P FT 2 nd FC 3P FT GM FC 3P FT	3% 17% 3% 3% 7% 3% 7%	19-34 3-12 8-13 17-42 4-11 10-12 36-76 7-23 18-25	55.9% 25.0% 61.5% 40.5% 36.4% 83.3% 47.4% 30.4% 72.0%
32 earr otal NO. 0 24 1 3 21 10 11 12	s - 97 Name Codrick Alley Jr. Jacob Germany Darius McNeil Dhieu Doing Jordan Ivy-Cary Erik Carumbel Lachtan Bolinger Phoenic Ford Josh Farmer Lamin Sabally Artan Jabbar	G	04:01 Res 20:16 19:10 28:13 23:01 25:12 17:34 14:59 13:44 16:11 11:52 04:54	0-1 28-63 FG M-A 2-8 10-15 4-6 4-7 6-12 1-3 3-8 1-2 3-8 1-2 3-6 2-7 0-2	0-0 3P M-A 0-4 0-0 1-2 3-6 3-5 0-0 0-2 0-0 0-1 0-1 0-2	0-0 4-8 FT M-A 2-2 4-4 2-3 2-3 4-4 1-2 0-0 2-4 0-0 0-2-4 0-0 1-1 0-2	0 4 11 0 F OF 0 2 1 0 2 1 0 1 0 3 3 3 3 1 0	1 2 26 3 8 DR 7 1 3 5 0 1 3 0 2 3 0	1 6 37 1015 7 3 4 5 1 1 6 3 5 4 0	0 0 18 13 Foul PF F 1 1 2 2 1 2 2 1 1 2 1 1 1 2 1 1 1 2 1 1 1 1 1 1 1 1 1 1 1 1 1	0 0 66 7 7 7 7 7 7 7 7 7 7 7 7 7 7 7 7 7	0 17 AS AS 3 1 0 6 8 4 2 3 3 1 0 0 0 2	0 1 20 Tes 1 0 2 1 0 0 1 0 0 1 0 0 0 2 0 0	0 1 1 0 0 0 1 3 2 3 1 1 0 1 0 1 0	0 al Fo BS 2 2 0 1 0 0 0 0 0 0 0 0 0 0 0 0 0	0 5 00ks 8A 0 1 0 0 0 0 0 0 0 0 0 0 0 0 0 0 0 0 0	-1 -31 NONE 4/- 30 12 23 25 22 22 14 4 12 5 6 1	SH 1 st FC 3P FT 2 nd FC 3P FT GM FC 3P FT	3% 17% 3% 3% 7% 3% 7%	19-34 3-12 8-13 17-42 4-11 10-12 36-76 7-23 18-25	55.9% 25.0% 61.5% 40.5% 36.4% 83.3% 47.4% 30.4% 72.0%
32 earr otal TSA 0 24 1 3 21 10 11 12 4 20 13 32 22	S Codrick Alley Jr. Codrick Alley Jr. Jacob Germany Darius McNeill Darius McNeill Darius McNeill Lonomic Berger Lonomic Berger Lonomic Berger Lonomic Sabally Artan Jabbar Isaiah Addo-Ankrah Christland Tucker	G	Min 20:16 19:10 28:12 17:34 14:59 13:44 16:11 04:54 04:35	0-1 28-63 FG M-A 2-8 10-15 4-6 4-7 6-12 1-3 3-8 1-2 3-8 1-2 3-6 2-7 0-2 0-0	0-0 6-26 0 3P M-A 0-4 0-0 1-2 3-6 0-0 0-1 0-2 0-0 0-1 0-2 0-0	0-0 4-8 FT M-A 2-2 4-4 2-3 2-3 4-4 1-2 0-0 2-4 0-0 1-1 0-2 0-0	0 4 11 0 F OF 0 2 1 0 2 1 0 0 3 3 3 3 3 3 1 0 0 0 0	1 2 26 3 0 1 3 0 2 3 0 1 3 0 2 3 0 1 1	1 6 37 7 3 4 5 1 1 6 3 5 4 0 1	0 0 18 13 Foul PF F 1 1 2 2 1 2 2 1 1 2 1 1 1 2 1 1 1 2 1 1 1 1 1 1 1 1 1 1 1 1 1	0 0 66 7 7 7 7 7 7 7 7 7 7 7 7 7 7 7 7 7	0 17 AS 3 1 0 6 8 4 2 3 3 1 0 0 2 0	0 1 20 Tes 1 0 2 1 0 0 1 0 0 1 0 0 0 2 0 0 0 0	0 1 1 0 0 0 1 3 2 3 1 1 0 1 0 0 0 0 0 1 3 3 1 1 0 0 0 0 0	0 al Fo BS 2 2 0 1 0 0 0 0 0 0 0 0 0 0 0 0 0 0 0 0	0 5 bocks BA 0 1 0 0 0 0 0 0 0 0 0 0 0 0 0 0 0 0 0	-1 -31 NONE 30 12 23 25 22 14 4 12 5 6 1 1 1	SH 1 st FC 3P FT 2 nd FC 3P FT GM FC 3P FT	3% 17% 3% 3% 7% 3% 7%	19-34 3-12 8-13 17-42 4-11 10-12 36-76 7-23 18-25	55.9% 25.0% 61.5% 40.5% 36.4% 83.3% 47.4% 30.4% 72.0%
32 earr otal TSA 0 24 1 3 21 10 11 12 4 20 13 32 22 earr	s - 97 Name Codrick Alley Jr. Jacob Gamany Back Alley Jr. Jacob Gamany Dhita Daka Dhita Daka Dhita Daka Lordan hyv Cary Erik Carumbel Lachtan Bolinger Phoenix Ford Jach Farmer Jachta Babay Anti-Anti-Anti-Anti-Anti-Anti-Anti-Anti-	G	Min 20:16 19:10 28:12 17:34 14:59 13:44 16:11 04:54 04:35	0-1 28-63 FG M-A 2-8 10-15 4-6 4-7 6-12 1-3 3-8 1-2 3-8 1-2 3-6 2-7 0-2 0-0	0-0 6-26 0 3P M-A 0-4 0-0 1-2 3-6 0-0 0-1 0-2 0-0 0-1 0-2 0-0	0-0 4-8 FT M-A 2-2 4-4 2-3 2-3 4-4 1-2 0-0 2-4 0-0 1-1 0-2 0-0	0 4 11 0 0 2 1 0 2 1 0 0 2 1 0 0 3 3 3 3 3 1 0 0 0 0 4	1 26 3 0 1 3 0 1 3 0 2 3 0 1 0 0 1 0 0 0	1 6 37 1015 7 3 4 5 1 1 6 3 5 4 0 1 0	0 0 18 13 Foul PF F 1 1 2 2 1 2 2 1 1 2 1 1 1 2 1 1 1 2 1 1 1 1 1 1 1 1 1 1 1 1 1	0 0 0 66 5 7 7 7 7 7 7 7 7 7 7 7 7 7	0 17 AS 3 1 0 6 8 4 2 3 3 1 0 0 2 0	0 1 20 Tec 1 0 0 1 0 0 1 0 0 0 0 0 0 0 0 0 0 0 0	0 1 1 0 0 0 1 3 2 3 1 1 0 1 0 0 0 0 0 1 3 3 1 1 0 0 0 0 0	0 al Fo BS 2 2 0 1 0 0 0 0 0 0 0 0 0 0 0 0 0 0 0 0	0 5 bocks BA 0 1 0 0 0 0 0 0 0 0 0 0 0 0 0 0 0 0 0	-1 -31 NONE 30 12 23 25 22 14 4 12 5 6 1 1 1	SH 1 st FC 3P FT 2 nd FC 3P FT GM FC 3P FT	3% 17% 3% 3% 7% 3% 7%	19-34 3-12 8-13 17-42 4-11 10-12 36-76 7-23 18-25	55.9% 25.0% 61.5% 40.5% 36.4% 83.3% 47.4% 30.4% 72.0%
32 earr otal TSA 0 24 1 3 21 10 11 12 4 20 13 32 22 earr	s - 97 Name Codrick Alley Jr. Jacob Gamany Back Alley Jr. Jacob Gamany Dhita Daka Dhita Daka Dhita Daka Lordan hyv Cary Erik Carumbel Lachtan Bolinger Phoenix Ford Jach Farmer Jachta Babay Anti-Anti-Anti-Anti-Anti-Anti-Anti-Anti-	G	Min 20:16 19:10 28:12 17:34 14:59 13:44 16:11 04:54 04:35	0-1 28-63 FG 4-6 4-7 6-12 1-3 3-8 1-2 3-6 2-7 0-2 0-0 0-0	0-0 6-26 0 3P M-A 0-4 0-4 0-4 0-2 0-2 0-0 0-1 0-1 0-2 0-0 0-1 0-2 0-0 0-1 0-2 0-0 0-2 0-2 0-2 0-2 0-2 0-2	0-0 4-8 FT M-A 2-2 4-4 2-3 2-3 4-4 1-2 0-0 2-4 0-0 0-0 0-0 0-0	0 4 11 0 0 2 1 0 2 1 0 0 2 1 0 0 3 3 3 3 3 1 0 0 0 0 4	1 26 3 0 1 3 0 1 3 0 2 3 0 1 0 0 1 0 0 0	1 6 37 7 3 4 5 1 1 6 3 5 4 0 1 0 4 4	0 0 0 18 13 PF F 1 1 1 2 2 2 0 1 1 1 1 2 2 2 0 1 1 1 1 1 0 1 0 1 1 1 1 1 1 2 2 2 0 1 0 1 1 1 1 1 1 1 1 1 1 1 1 1	0 0 0 66 5 5 5 5 5 5 5 5 5 5 5 5 5	0 ASS ASS ASS ASS ASS ASS ASS ASS ASS AS	0 1 20 Tex 1 0 2 1 0 0 0 0 0 0 0 0 0 0 0 0 0 0 0 0	0 1 1 5 5 5 5 5 7 0 0 0 0 1 3 2 3 1 1 0 0 0 0 1 3 2 3 1 1 0 0 0 0 0 1 1 5 5 5 5 5 5 5 5 5 5 5 5 5	0 1 al Fo BS 2 2 0 1 0 0 0 0 0 0 0 0 0 0 0 0 0	0 5 5 8 8 8 0 1 0 0 0 0 0 0 0 0 0 0 0 0 0 0 0	-1 -1 -1 NONE +/- 30 12 23 22 22 14 4 12 5 6 1 1 0	St 1 st FC 3F 2 nd FC 3F GM FC 3F GM FT 1	3% 17% 3% 3% 7% 3% 7%	19-34 3-12 8-13 17-42 4-11 10-12 36-76 7-23 18-25	55.9% 25.0% 61.5% 40.5% 36.4% 83.3% 47.4% 30.4% 72.0%
32 earr otal TSA 0 24 1 3 21 10 11 12 4 20 13 32 22 earr	s - 97 Name Codrick Alley Jr. Jacob Gamany Back Alley Jr. Jacob Gamany Dhita Daka Dhita Daka Dhita Daka Lordan hyv Cary Erik Carumbel Lachtan Bolinger Phoenix Ford Jach Farmer Jachta Babay Anti-Anti-Anti-Anti-Anti-Anti-Anti-Anti-	GG	Min 20:16 19:10 28:12 17:34 14:59 13:44 16:11 04:54 04:35	0-1 28-63 FG M-A 2-8 10-15 4-7 6-12 1-3 3-8 2-7 0-2 0-0 0-0 36-76	0-0 6-26 0 3P M-A 0-4 0-4 0-4 0-4 0-4 0-4 0-2 0-0 0-1 0-2 0-0 0-1 0-2 0-0 0-1 0-2 0-4 0-4 0-4 0-2 0-4 0-4 0-4 0-4 0-4 0-4 0-4 0-4	0-0 4-8 FT M-A 2-2 4-4 2-3 2-3 4-4 2-3 2-3 4-4 1-2 0-0 0-0 1-1 0-2 4 0-0 0-0 18-22 18-22	0 4 11 0 0 2 1 0 0 2 1 0 0 1 0 3 3 3 3 1 1 0 0 0 0 4 4 5 1 8	1 2 26 3 DR 7 1 3 5 0 1 3 0 2 3 0 1 3 0 2 3 0 1 3 0 1 3 0 1 3 0 1 3 0 1 3 0 1 1 1 1 1 0 1 1 1 1 1 1 1 1 1 1 1 1 1	1 6 37 7 3 4 5 1 1 6 3 5 4 0 1 0 4 4 4 4 4	0 0 0 18 13 Foul PF F 1 1 1 2 2 2 0 1 0 2 1 1 0 1 0 1 0 1 1 1 1 1 1 2 2 2 1 1 1 1 1 1 1	0 0 0 0 66 5 7 7 7 7 7 7 7 7 7 7 7 7 7	0 AS 3 17 AS 3 3 1 0 6 4 2 3 3 1 0 0 2 0 0 0 7 24 Tech	0 1 20 Tec 1 0 0 2 1 0 0 0 1 0 0 0 1 0 0 0 1 8 8	0 5 5 5 5 5 5 5 5 5 5 5 5 5	0 1 al Fo BS 2 2 0 1 0 0 0 0 0 0 0 0 0 0 0 0 0	0 5 5 8 8 8 0 1 0 0 0 0 0 0 0 0 0 0 0 0 0 0 0	-1 -1 -1 NONE +/- 30 12 23 22 22 14 4 12 5 6 1 1 0 31	St 1 st FC 3F 2 nd FC 3F GM FC 3F GM FT 1	3% 17% 3% 3% 7% 3% 7%	19-34 3-12 8-13 17-42 4-11 10-12 36-76 7-23 18-25	55.9% 25.0% 61.5% 40.5% 36.4% 83.3% 47.4% 30.4% 72.0%
32 earr otal 1 0 24 1 3 21 10 11 12 4 20 13 32 22 earr otal	Ordina Anky Jr. Ordina Anky Jr. Ordina Anky Jr. Jacob Germany Danisa McNell Drikes Deling Drikes Deling Ordina Delinger Photosis Ford Josh Frame Lannis Sabaly Lankis Bolinger Sabaly Tu	C G G G	04:01 Rev 20:16 19:10 19:10 19:12 19:10 19:14 10:11 11:52 04:54 00:19 TSA	0-1 28-63 cord: 14 FG MA 2-8 10-15 4-6 4-7 6-12 3-8 1-2 3-8 1-2 3-8 1-2 3-8 1-2 0-0 0-0 0-0 0-0 0-0 0-0 0-0 0-0 0-0 0	0-0 6-26 0 3P M-A 0-4 0-0 1-2 3-5 3-5 0-0 0-2 0-0 0-1 0-2 0-0 0-1 0-2 0-0 0-1 0-2 0-0 0-2 0-2 0-2 0-2 0-2 0-2	0-0 4-8 FT M-A 2-2 4-4 2-3 2-3 4-4 2-3 2-3 4-4 1-2 0-0 0-0 1-1 0-2 4 0-0 0-0 18-22 18-22	0 4 11 0 0 2 1 0 0 2 1 0 0 1 0 0 3 3 3 1 1 0 0 0 0 4 4 1 5 7 7 7 7 7 7 7 7 7 7 7 7 7 7 7 7 7 7	1 2 26 3 0 1 3 5 0 1 3 0 1 3 0 1 0 0 1 2 3 0 1 1 0 0 1 1 0 0 1 0 0 1 0 0 0 0 0 0 0 0 0 0 0 0 0	1 6 37 7 3 4 5 1 1 6 3 5 4 0 1 0 4 4 4 4 4	0 0 0 18 13 PF F 1 1 1 2 2 2 0 1 1 1 1 2 2 2 0 1 1 1 1 1 0 1 0 1 1 1 1 1 1 2 2 2 0 1 0 1 1 1 1 1 1 1 1 1 1 1 1 1	0 0 0 0 0 0 0 0 0 0 0 0 0 0	0 AS 3 17 AS 3 3 1 0 6 4 2 3 3 1 0 0 2 0 0 0 0 1 7 24 Tech	0 1 20 Tec 1 0 0 1 0 0 1 0 0 1 0 0 0 1 0 0 0 1 0 0 0 1 0 0 0 1 0 0 0 1 0 0 0 0 1 0 0 0 0 0 0 0 0 0 0 0 0 0	0 5 5 5 5 5 5 5 5 5 5 5 5 5	0 1 al Fo BS 2 2 0 1 0 0 0 0 0 0 0 0 0 0 0 0 0	0 5 5 8 8 8 0 1 0 0 0 0 0 0 0 0 0 0 0 0 0 0 0	-1 -1 -1 NONE +/- 30 12 23 22 22 14 4 12 5 6 1 1 0 31	St 1 st FC 3F 2 nd FC 3F GM FC 3F GM FT 1	3% 17% 3% 3% 7% 3% 7%	19-34 3-12 8-13 17-42 4-11 10-12 36-76 7-23 18-25	55.9% 25.0% 61.5% 40.5% 36.4% 83.3% 47.4% 30.4% 72.0%
32 earr otal TSA 1 24 1 21 10 11 22 13 32 21 10 11 12 4 20 13 32 22 earr otal	S S S Carlot Alary Jr. Cardioc Alary Jr. Cardioc Alary Jr. Cardioc Alary Jr. Cardioc Machine Diness Diring Jodata hyr-Carry Erik Caruthel Lachtan Bolinger Phoness Food Erik Caruthel Lachtan Bolinger Phoness Food S S S S S S S S S S S S S S S S S S	C G G G U 3 (2	04:01 Ref 20:16 19:10 19:13 23:01 25:12 17:45 13:44 16:11 11:52 04:54 04:35 00:19 TSA	0-1 28-63 cord: 14 FG M-A 2-8 10-15 4-6 4-7 6-12 1-3 3-8 1-2 3-6 1-2 3-7 0-2 0-0 0-0 36-76 Point: Turno	0-0 6-26 0 3P M-A 0-4 0-0 1-2 3-5 3-5 0-0 0-2 0-0 0-1 0-2 0-0 0-1 0-2 0-0 0-1 0-2 0-0 0-2 0-2 0-2 0-2 0-2 0-2	0-0 4-8 FT M-A 2-2 4-4 2-3 2-3 4-4 2-3 2-3 4-4 1-2 0-0 0-0 1-1 0-2 4 0-0 0-0 18-22 18-22	0 4 11 0 0 2 1 0 0 2 1 0 0 1 0 0 3 3 3 1 0 0 0 4 4 5 1 8	1 2 26 26 2 0 1 3 0 1 3 0 2 3 0 1 0 0 0 0 1 26 UTSA 29	1 6 37 7 3 4 5 1 1 6 3 5 4 0 1 0 4 4 4 4 4	0 0 0 18 13 Foul PF F 1 1 1 2 2 2 0 1 0 2 1 1 0 1 0 1 0 1 1 1 1 1 1 2 2 2 1 1 1 1 1 1 1	0 0 0 0 66 5 7 7 7 7 7 7 7 7 7 7 7 7 7	0 AS 3 17 AS 3 3 1 0 6 4 2 3 3 1 0 0 2 0 0 0 7 24 Tech	0 1 20 Tec 1 0 0 2 1 0 0 0 1 0 0 0 1 0 0 0 1 8 8	0 5 5 5 5 5 5 5 5 5 5 5 5 5	0 1 al Fo BS 2 2 0 1 0 0 0 0 0 0 0 0 0 0 0 0 0	0 5 5 8 8 8 0 1 0 0 0 0 0 0 0 0 0 0 0 0 0 0 0	-1 -1 -1 NONE +/- 30 12 23 22 22 14 4 12 5 6 1 1 0 31	St 1 st FC 3F 2 nd FC 3F GM FC 3F GM FT 1	3% 17% 3% 3% 7% 3% 7%	19-34 3-12 8-13 17-42 4-11 10-12 36-76 7-23 18-25	55.9% 25.0% 61.5% 40.5% 36.4% 83.3% 47.4% 30.4% 72.0%
32 earr otal TSA 0 24 1 3 21 10 11 12 4 20 13 32 22 earr otal 899 iest		C G G G U 3 (2	04:01 Rev 20:16 19:10 19:10 19:12 19:10 19:14 10:11 11:52 04:54 00:19 TSA	0-1 28-63 cord: 14 FG M-A 2-8 4-7 6-12 1-3 3-8 1-2 3-6 2-7 0-2 0-0 0-0 36-76 Point: Turno Paint	0-0 6-26 0 3P M-A 0-4 0-0 1-2 3-5 0-0 0-2 0-0 0-1 0-1 0-2 0-0 0-1 0-1 0-2 0-0 0-1 0-2 0-0 0-1 0-2 0-1 0-1 0-2 0-1 0-2 0-1 0-2 0-2 0-2 0-2 0-2 0-2 0-2 0-2	0-0 4-8 FT M-A 2-2 4-4 2-3 2-3 4-4 1-2 0-0 0-0 0-0 0-0 18-22	0 4 11 F OF O 2 1 0 2 1 0 1 0 1 0 0 1 0 0 1 0 0 1 0 1 0 0 1 0 1 0 0 1 0 1 0 1 0 0 1 0 0 1 0 1 0 0 0 1 0 0 0 1 0 0 0 0 0 1 0 0 0 0 0 0 0 0 0 0 0 0 0	1 2 226 3 DR 7 7 1 3 5 0 1 3 5 0 1 3 0 1 3 0 1 2 3 0 1 1 2 3 0 1 1 2 5 0 1 1 2 2 6 1 1 1 2 2 6 1 1 1 1 1 1 1 1 1 1 1 1 1	1 6 37 7 3 4 5 1 1 6 3 5 4 0 1 0 4 4 4 4 4	0 0 0 18 13 Foul PF F 1 1 1 2 2 2 0 1 0 2 1 1 0 1 0 1 0 1 1 1 1 1 1 2 2 2 1 1 1 1 1 1 1	0 0 0 0 0 0 0 0 0 0 0 0 0 0	0 AS 3 17 AS 3 3 1 0 6 4 2 3 3 1 0 0 2 0 0 0 0 1 7 24 Tech	0 1 20 Tec 1 0 0 1 0 0 1 0 0 1 0 0 0 1 0 0 0 1 0 0 0 1 0 0 0 1 0 0 0 1 0 0 0 0 1 0 0 0 0 0 0 0 0 0 0 0 0 0	0 ST 0 0 1 3 2 3 1 1 0 0 1 3 2 3 1 1 0 0 1 3 2 3 1 1 0 0 0 1 3 2 3 1 1 0 0 0 1 5 T F F F F F F F F F F F F F	0 1 al Fo BS 2 2 0 1 0 0 0 0 0 0 0 0 0 0 0 0 0	0 5 5 8 8 8 0 1 0 0 0 0 0 0 0 0 0 0 0 0 0 0 0	-1 -1 -1 NONE +/- 30 12 23 22 22 14 4 12 5 6 1 1 0 31	St 1 st FC 3F 2 nd FC 3F GM FC 3F GM FT 1	3% 17% 3% 3% 7% 3% 7%	19-34 3-12 8-13 17-42 4-11 10-12 36-76 7-23 18-25	55.9% 25.0% 61.5% 40.5% 36.4% 83.3% 47.4% 30.4% 72.0%
32 earr otal TSA 0 24 1 3 21 10 11 12 4 20 13 32 22 earr otal 8gg iest ead	S S S Carlot Alary Jr. Cardioc Alary Jr. Cardioc Alary Jr. Cardioc Alary Jr. Cardioc Machine Diness Diring Jodata hyr-Carry Erik Caruthel Lachtan Bolinger Phoness Food Erik Caruthel Lachtan Bolinger Phoness Food S S S S S S S S S S S S S S S S S S	C G G G U 3 (2	04:01 Ref 20:16 19:10 19:13 23:01 25:12 17:45 13:44 16:11 11:52 04:54 04:35 00:19 TSA	0-1 2863 cord: 14 FG M-A 28 10-15 46 28 10-15 46 1-2 3-8 10-15 4-7 6-12 1-3 3-8 1-2 1-2 3-8 1-2 1-2 3-8 1-2 1-2 3-8 1-2 1-2 1-2 1-2 1-2 1-2 1-2 1-2	0-0 6-26 0 3P M-A 0-4 0-0 1-2 3-5 3-5 0-0 0-2 0-0 0-1 0-2 0-0 0-1 0-2 0-0 0-1 0-2 0-0 0-2 0-2 0-2 0-2 0-2 0-2	0-0 4-8 FT M-A 2-2 4-4 2-3 2-3 4-4 1-2 0-0 0-0 0-0 0-0 18-22	0 4 11 0 0 2 1 0 0 2 1 0 0 1 0 0 3 3 3 1 0 0 0 4 4 5 1 8	1 2 26 26 2 0 1 3 0 1 3 0 2 3 0 1 0 0 0 0 1 26 UTSA 29	1 6 37 7 3 4 5 1 1 6 3 5 4 0 1 0 4 4 4 4 4	0 0 0 18 13 PF F 1 1 1 2 2 1 1 2 0 0 1 1 1 2 0 0 1 1 1 1 1 3 2 3 1 1 1 3 1 3 1 3 1 3 1 3 1 3 1	0 0 0 66 5 5 7 7 6 6 6 6 7 7 7 7 7 7 7 7 7 7 7 7 7	0 AS 3 1 0 6 4 2 3 3 1 0 0 2 0 0 0 0 7 24 Tech iod S	0 1 20 Tec TO 0 1 0 2 1 0 0 1 0 0 1 0 0 1 0 0 1 0 0 1 0 0 1 0 0 1 0 0 1 0 0 0 1 0 0 0 0 0 0 0 0 0 0 0 0 0	0 ST 0 0 1 3 2 3 1 1 0 0 1 3 2 3 1 1 0 0 1 3 2 3 1 1 0 0 0 1 3 2 3 1 1 0 0 0 1 5 T F F F F F F F F F F F F F	0 1 al Fo BS 2 2 0 1 0 0 0 0 0 0 0 0 0 0 0 0 0	0 5 5 8 8 8 0 1 0 0 0 0 0 0 0 0 0 0 0 0 0 0 0	-1 -1 -1 NONE +/- 30 12 23 22 22 14 4 12 5 6 1 1 0 31	St 1 st FC 3F 2 nd FC 3F GM FC 3F GM FT 1	3% 17% 3% 3% 7% 3% 7%	19-34 3-12 8-13 17-42 4-11 10-12 36-76 7-23 18-25	55.9% 25.0% 61.5% 40.5% 36.4% 83.3% 47.4% 30.4% 72.0%

RECAP

UTSA 97, TRINITY 66 // NOV. 9, 2022 // SAN ANTONIO // CONVOCATION CENTER

SAN ANTONIO -- Jacob Germany had 24 points to lead four UTSA men's basketball standouts in double figures, fueling a 97-66 win over Trinity [Texas] in the season opener for the Roadrunners, on Tuesday night at the Convocation Center.

UTSA (1-0) rolled to a season-opening win over Trinity (1-0) on Tuesday night behind the quartet of double-figure scorers. Germany had 24 points on 10 of 15 shooting in just 19 minutes of action, adding three rebounds and two blocks.

Sophomore guard Jordan Ivy-Curry chipped in 19 points with two assists and two steals in 26 minutes, sinking three 3-pointers in the second half. Newcomer Dhieu Deing had 13 points, five rebounds, four assists and two steals and fellow newcomer Darius McNeill had 11 points, six assists, four rebounds and a steal in 28 minutes.

The Roadrunners shot 47.4 percent in the game on 36 of 76 shooting, sinking seven 3-pointers. UTSA limited Trinity to 44.4 percent from the field, owning a 44-37 advantage on rebounds, a 52-38 margin in points in the paint, a 32-11 margin in fast-break points and an 18-6 lead in second-chance points. UTSA owned a 49-30 halftime advantage and outscored TU by 12 in the second half.

UTSA also got six points and a team-leading seven rebounds from Cedrick Alley Jr., who added three assists and two blocks. Lachlan Bofinger had six points, six rebounds and three assists in 15 minutes.





GAME 1 vs. TRINITY // NOVEMBER 7

GAME I vs. IRINITY /	/					
UTSA IN NCAA RAN	IKINGS		Г			
as of 11/7				l	JTSA	INDIV
	NCAA	C-USA		MISC	ELLA	NEOUS
Category	Rank	Rank Va	lue			
3-pt Field Goal Attempts				DOUBLE FIG		
Assist Turnover Ratio				Player	19-20	20-21
Assists Per Game						
Blocked Shots Per Game				Addo-Ankrah	X	0
Defensive Rebounds per Game				Aldirawi Aleu	X X	X X
Fewest Fouls				Bofinger	X	1
Fewest Turnovers Field-Goal Percentage				Buggs III	x	x
Field-Goal Percentage Defense				Czumbel	4	2
Free Throw Attempts				Diouf	Х	х
Free Throws Made				Farmer	Х	Х
Free-Throw Percentage				Germany	6	12
Offensive Rebounds Per Game				Johnson	X	X
Personal Fouls Per Game				Linguard Jr. Medor	X	1
Rebound Margin				Richards	X X	X X
Scoring Defense				Sabally	x	x
Scoring Margin				Tucker	x	x
Scoring Offense				Tucker	~	~
Steals Per Game				20-P0INT +	SCORIN	IG GAME
Three Pt FG Defense				Player	19-20	20-21
Three-Point Field Goals Per Game						-
Three-Point Field-Goal Percentage				Addo-Ankrah	Х	0
Total 3-point FGM				Aldirawi	Х	Х
Total Assists				Aleu	X	X
Total Blocks				Bofinger Buggs III	X X	0 x
Total Rebounds				Czumbel	Ô	Ô
Total Rebounds Per Game				Diouf	x	x
Total Steals				Farmer	X	x
Turnovers Forced				Germany	0	1
Turnovers Per Game				Johnson	Х	Х
Won-Lost Percentage				Linguard Jr.	Х	0
				Medor	Х	Х
				Richards	Х	Х
				Sabally	X	X
				Tucker	Х	х
				DOUBLE FIG	URF RF	BOUNDI
				Player		20-21
				Addo-Ankrah	х	0
				Aldirawi	x	x
				Aleu	x	x
				Bofinger	Х	1
				Buggs III	Х	х
				Czumbel	0	0
				Diouf	Х	Х
				Farmer	X	X
				Germany	2	5
				Johnson Linguard Jr.	X X	x 0
				Medor	x	x
				Richards	x	x
				Sabally	x	x
				Tucker	X	X
				DOUBLE-DO Player		20-21
						•
				Addo-Ankrah	X	0
				Aldirawi	X	X
				Aleu Bofinger	X X	х 1
				Buggs III	X X	X
				Czumbel	ô	ô
				Diouf	x	x
				Farmer	x	Х
				Germany	1	5
				Johnson	Х	х
				Linguard Jr.	Х	0
				Medor	X	Х
					v	v
				Richards Sabally	X X	X X

VIDUAL S STATISTICS

MISC		NLUU	5516		C
OUBLE FIG Player			GAMES 21-22	22-23	Total
ddo-Ankrah	Х	0	4	-	4
ldirawi	Х	Х	Х	-	0
leu	х	Х	2 2	-	2
Sofinger	х	1	2	-	2 3 0
ll spou	х	Х	Х	-	0
zumbel	4	2	4	-	10
)iouf	Х	Х	Х	-	0
armer	х	Х	0	-	0
iermany	6	12	25	-	43
ohnson	х	Х	-	-	0
inguard Jr.	Х	1	0	-	1
Nedor	Х	Х	Х	-	0
lichards	Х	Х	Х	-	0 1
abally	Х	Х	1	-	1
ucker	Х	Х	2	-	2
0-POINT +					
Player	19-20	20-21	21-22	22-23	Total
ddo-Ankrah	Х	0	1	-	1
ldirawi	Х	Х	Х	-	0
leu	Х	Х	0	-	0

Ō

Х

1

_

_

_

-

Ō

0

1

0

х 0 0 9 0 8 _ _ 0 _ 0 0 Х -0 Х 0 0 _ 0 0 ING GAMES 21-22 22-23 Total 0 0 0 х 0 Ō _ 2 3 _ х 0 _ 0 0 -0 Х 0 0 17 _ 10 _ _ 0 0 0 -_ 0 Х 0 Х _ 0 0 _ 0 0 21-22 22-23 Total 0 0 0 х 0 -0 _ 0 _ х 1 _ 0 1 0 х 0 _ 0 10 _ 16 -0 0 -0 Ō _ Х -0 Х 0 _ 0 Tucker 0 0 х х

UTSA SINGLE-GAME RECORDS

POINTS

52 by Roderic Hall vs. Maine (12/6/97)

FIELD GOALS MADE

22 by Derrick Gervin vs. Baylor (1/2/85)

FIELD GOALS ATTEMPTED

33 by Jhivvan Jackson at ODU (2/6/20)

HIGHEST FIELD GOAL PERCENTAGE (min. 10 att.)

92.0% (12-13) by Leon Watson vs. Texas College (11/22/98)

FREE THROWS MADE

20 by McEverett Powers vs. Texas-Arlington (1/24/02)

FREE THROWS ATTEMPTED

26 by McEverett Powers vs. Texas-Arlington (1/24/02)

FREE THROW PERCENTAGE (min. 10 att.)

100% (15-15) by Keaton Wallace vs. TAMU-CC (12/3/19) 100% (14-14) by Afis Olajuwon vs. Sam Houston St. (1/9/93) 100% (13-13) by Keon Lewis vs. Texas A&M-Corpus Christi (11/23/13) 100% (12-12) by Keon Lewis vs. UTPA (12/7/13) 100% (12-12) by Jhivvan Jackson vs. Illinois State (12/21/19) 100% (12-12) by Jhivvan Jackson vs. UTEP (1/18/20) 100% (11-11) by Devin Gibson vs. Samford (12/20/10) 100% (10-10) by Jeff Beverly vs. Texas State (11/25/16) 100% (10-10) by Steve Meyer vs. UTPA (12/9/97) 100% (10-10) by Travis Gabbidon vs. Colgate (1/2/09) 100% (10-10) by Omar Johnson vs. Central Arkansas (2/11/09)

REBOUNDS

25 by Lennell Moore vs. Centenary (1/5/87)

3-POINT FGS MADE

10 by J.R. Harris at UAB (1/7/16)

3-POINT FGS ATTEMPTED

17 by Marlon Anderson vs. Colorado (12/22/95)

ASSISTS

14 by Issy Washington vs. Jarvis Christian (11/29/86)

STEALS

8 by Taju Olajuwon vs. Samford (1/19/91) 8 by Kurt Attaway vs. Southeastern Louisiana (3/5/04)

BLOCKED SHOTS

6 by Tom Oswald vs. UL Monroe (1/20/96)

TURNOVERS

12 by Andrew Francis vs. Northwestern St. (1/13/07) 12 by Devin Gibson vs. Arkansas (12/12/07)



MISCELLANEOUS STATISTICS

Current StreakLo	st 1
Current Home StreakWo	on 1
Current Road/Neutral StreakLo	st 2
Last WinMarch 5, 2022 vs. Rice (82-	71)
Last Home WinMarch 5, 2022 vs. Rice (82-	71)
Last Road Win . Feb. 17, 2022 at Southern Miss (98-79,	, ot)
Last Neutral Win Dec. 11, 2021 vs. Sam Houston (78-	73)
Last LossMarch 8, 2022 vs. USM (64-	·67)
Last Home Loss March 3, 2022 vs. North Texas (59-	48)
Last Road LossFeb. 19, 2022 at LA Tech (95-	71)
Last Neutral LossMarch 8, 2022 vs. USM (64-	67)

2022-23 RECORD BY STARTING LINEUP

Medor, Buggs III, Czumbel, Addo-Ankrah, Germany..0-0

LEADING THE TEAM

• Following is the number of times a player led UTSA in scoring, rebounding, assists and steals.

• If two or more players tied for the team lead, all were credited for that game:

<u>Player</u>	Pts.	Reb.	Ast.	Stl.
Isaiah Addo-Ankrah	0	0	0	0
Sam Aldirawi	0	0	0	0
Aleu Aleu	0	0	0	0
Lachlan Bofinger	0	0	0	0
John Buggs III	0	0	0	0
Erik Czumbel	0	0	0	0
Massal Diouf	0	0	0	0
Josh Farmer	0	0	0	0
Jacob Germany	0	0	0	0
Azavier Johnson	0	0	0	0
Carlton Linguard Jr.	0	0	0	0
Japhet Medor	0	0	0	0
DJ Richards	0	0	0	0
Lamin Sabally	0	0	0	0
Christian Tucker	0	0	0	0

———— POINTS VIA ————									
OPPONENT	T/0	2ND CH	PAINT	FASTB	BENCH	TIES	LEADS	W-L, SCORE	LEADS OVERCOME
Trinity									
at TAMUCC									
St. Mary's									
Texas State									
Prairie View A&M									
Grambling State									
Dartmouth									
UIW									
at New Mexico									
at Utah									
Bethune-Cookman									
North Texas									
at Louisiana Tech									
at UAB									
Middle Tennessee									
Western Kentucky									
at UTEP									
at Charlotte									
Rice									
Florida Atlantic									
FIU									
at North Texas									
Louisiana Tech									
at Western Kentucky									
at Middle Tennessee									

UTSA SPECIALTY STATISTICS

POINTS VIA –

GAME MARGINS 1 2 7 8 9 10 11 12 13 14 15+ 3 4 5 6 Wins by Losses by UTSA IN GAMES DECIDED BY 1-5 points 0-0 11-19 points 0-0 6-10 points 0-0 20 or more 0-0

UTSA TOP INDIVIDUAL PERFORMANCES

POINTS	N/A	REBOUNDS	N/A	ASSISTS	N/A
	vs. N/A		vs. N/A		N/A
STEALS	N/A	BLOCKS	N/A		
	vs. N/A		N/A		

UTEP at Rice UAB

at FIU

Charlotte

at Florida Atlantic



PERSONAL DATA Birthplace: Junction City, Kan. Wife: Cindy Sons: Quinton, Pearson

COACHING EXPERIENCE

2016-Present: Head Coach, UTSA 2011-16: Assistant Coach, Oklahoma 2004-11: Assistant Coach, UNLV 2003-04: Assistant Coach, South Florida 2002-03: Assistant Coach, Atlanta Hawks 2001-02: Advance Scout, Atlanta Hawks 1999-2000: Assistant Coach, Illinois

PLAYING EXPERIENCE

Professional

- 1999: Scavolini Pesaro (Italy) 1999: Detroit Pistons 1998-99: Panionios (Greece)
- 1998: Detroit Pistons
- 1997-98: Grand Rapids Hoops (CBA)
- 1995-97: Virtus Roma (Italy)
- 1994-95: Portland Trail Blazers
- 1994: Mexico City Aztecas (CBA)
- 1994: Fargo-Moorhead Fever (CBA)
- 1993-94: Rapid City Thrillers (CBA)
- 1993: Charlotte Hornets
- 1992-93: Atlanta Hawks
- 1992: La Crosse Catbirds (CBA) 1990-92: Milwaukee Bucks
- Collegiate
- Collegiale
- 1986-90: Kansas State High School
- 1982-86: McPherson [Kan.] High School

STEVE HENSON

Kansas State, 1990 | Seventh Season @ UTSA & Overall 89-101 career record | 64-28 Home

2021-22

- Jacob Germany was named Honorable Mention All-Conference USA.
- Developed former walk-on Isaiah Addo-Ankrah into a solid rotational player who is now in-line to start in 2022-23.

2020-21

- Led UTSA to a 15-11 record and a 9-7 mark in Conference USA.
- Opened the year 5-8 but finished with a fury 10-3 record.
- After inserting Jordan lvy-Curry into the starting lineup, UTSA went 8-2.
- Jhivvan Jackson and Keaton Wallace finished their careers as two of the top scorers in college basketball history, ranking 1-2 in UTSA history. The pair finished their careers as the second-highest scoring duo among a single recruiting class in NCAA history.
- Jackson finished his career as the 52nd highest scorer in NCAA history, winning three straight C-USA scoring crowns. Wallace ranked among the NCAA's top 475 all-time scorers.
- Ivy-Curry finished his season as a selection for the C-USA All-Freshman Team.

2019-20

- Roadrunners finished the year 13-19 and 7-11 in Conference USA, earning a berth in the league tournament.
- Team was paced by the nation's No. 2 leading scorer, Jackson, who shattered UTSA and C-USA single-season scoring average records with 26.8 points per game.
- Jackson broke the UTSA career and season scoring, and career and season field goals and 3-pointers made records during his junior season.
 Wallace combined with Jackson to average 45.6 points per game, the third-highest scoring duo in the nation and the tops among NCAA
- backcourts for the second consecutive year. The pair earned All-Conference USA honors.
- Senior forward Byron Frohnen Henson's first signee after taking the job in 2016 broke the UTSA career rebounding, games started and games played record, while starting 132 consecutive games over his four-year career.

2018-19

- Led UTSA to a second-place finish in Conference USA.
- Jackson and Wallace combined to lead the nation's backcourts in scoring average (43.1 points per game).
- Jackson won the C-USA scoring crown, with the duo named all-district by the NABC.
- Helped the Roadrunners move into the top pod of C-USA's inaugural bonus play.

Overall

- Named the sixth head men's basketball coach in UTSA history on April 1, 2016.
- Led UTSA to a plus-nine win improvement in first season, going from five wins in season prior to arrival to 14 wins.
- Included in the 14 wins were the program's first C-USA tournament win and a triumph over I-35 rival Texas State. UTSA defeated three of the C-USA's top four team with its wins over Louisiana Tech, Old Dominion and UTEP.
- Directed the Roadrunners to one of the most improved defensive teams in the nation in 2016-17. In the year prior to arrival, UTSA ranked in the bottom five of Division I, allowing opponents to shoot 50.8 percent from the field and 40.8 percent behind the arc en route to 84.3 points per game. Under Henson's tutelage, the Roadrunners cut those numbers down to 43.4 percent shooting from the field, 35 percent behind the arc and just 69.4 points allowed per game. The team's 69.4 points allowed ranked in the top third of Division I and UTSA limited opponents to fewer than 60 points nine times after doing so just once the year prior.
- Was named Conference USA Coach of the Year in 2017-18 after leading UTSA to a 20-15 record the program's most wins since 2010-11.
- Led UTSA to the CollegeInsider.com Postseason Tournament (CIT), which was UTSA's first postseason appearance since the 2011 NCAA Tournament in the 2017-18 season.
- His 2017-18 squad broke the UTSA school record for 3-pointers in a season with 353.
- 11 Conference USA wins in 2017-18 were the most by the Roadrunners since joining C-USA.
- Coached 2016-17 C-USA All-Freshman Team selection Byron Frohnen, 2017-18 C-USA Freshman of the Year, second team All-CUSA and C-USA All-Freshman Team selection Jhivvan Jackson, 2017-18 C-USA All-Freshman Team honoree Keaton Wallace.
- Spent five seasons on Lon Kruger's staff at Oklahoma (2011-16), helping guide the squad to four consecutive 20-win seasons and NCAA Tournament berths, culminating this spring with the program's fifth appearance in the Final Four and its first since 2002.
- Mentored 2015-16 National Player of the Year and Buddy Hield, who was selected No. 6 overall by the New Orleans Pelicans in the NBA Draft.
- Inducted into the Kansas Sports Hall of Fame in October 2009 and the Kansas State Athletics Hall of Fame in October 2013.



TEAM

Played a ranked team vs. #25 Middle Tennessee (L, 86-70) (03/09/17)

Beat a ranked team

at #13 Arizona State (W, 87-85) (12/18/94)

Lost to a ranked team at home vs. #18 Arkansas (L, 42-71) (11/30/81)

Lost to a ranked team on road at #17 Utah State (L, 50-82) (11/19/19)

Lost to a ranked team at neutral site vs. #25 Middle Tennessee (L, 86-70) (03/09/17)

Played an overtime game at Southern Miss (W, 98-79) (2/17/22)

Played a double-overtime game at Charlotte (L, 108-114) (02/25/16)

Scored 130+ points UTSA: 136 vs. East Central (W, 136-68) (11/22/08) Opp: N/A

Scored 120+ points UTSA: 123 vs. SW Adventist (W, 123-43) (3/4/21) Opp: 121 vs. Centenary (L, 116-121) (1/4/90)

Scored 110+ points UTSA: 116 at Marshall (W, 116-106) (2/2/19) Opp: 114 at Charlotte (L, 108-114) (02/25/16)

Scored 100+ points UTSA: 101 vs. Dallas Christian (W, 101-48) (1/3/22) Opp: 105, Oklahoma (L, 105-66) (12/3/20)

Scored 90+ points UTSA: 98, at Southern Miss (W, 98-79) (2/17/22) Opp: 96, Oklahoma (L, 96-44) (11/12/21)

Scored less than 50 points UTSA: 44, at Oklahoma (11/12/21) Opp: 47, FIU (2/6/21)

Shot 70+ percent from field UTSA: N/A

Opp: 70.0% (42-60), UAB (1/07/16)

Shot 60+ percent from field UTSA: 64.6% (51-79), vs. SW Adventist (3/4/21) Opp: 62.3% (33-53), Rice (2/3/22)

Shot 50+ percent from field UTSA: 51.7% (30-58), vs. Rice (3/5/22) Opp: 53.7% (29-54), MTSU (2/7/22)

Shot less than 40 percent from field UTSA: 39.6% (19-48), vs. UNT (3/3/22) Opp: 38.2% (21-55), FAU (1/29/22)

Shot less than 30 percent from field UTSA: 29.2% (14-48), at North Texas (2/5/22) Opp: 26.1% (18-69), Dallas Christian (1/3/22)

Shot less than 25 percent from field UTSA: 25.7% (19-74), UTRGV (12/17/21) Opp: 23.8% (15-63), Jarvis Christian (1/25/12)

THE LAST TIME ...

Did not make a 3-pointer UTSA: vs. Texas (1/05/94) Opp: at Nicholls (1/14/09)

Won by 20+ points UTSA: (31) (97-66), vs. Trinity (11/9/21) Opp: (24) (95-71), at LA Tech (2/19/22)

Won by 30+ points UTSA: (43) (90-47), at FIU (2/6/21) Opp: (32), (83-51), Old Dominion (1/13/22)

Won by 40+ points UTSA: (43) (90-47), at FIU (2/6/21) Opp: (66) 50-116 at Texas (12/08/15)

Won by 50+ points UTSA: (53) 101-48, vs. Dallas Christian (1/3/22) Opp: (52) 96-44, Oklahoma (11/12/21)

Won by 60+ points UTSA: (80) 123-43 vs. SW Adventist (3/4/21) Opp: (66) 50-116 at Texas (12/08/15)

Scored 50+ points in a half UTSA: 55 (1st), W, 101-48, vs. Dallas Christian (1/3/22) Opp: 50 (2nd), L 83-51, at Old Dominion

Scored 50 points in both halves UTSA: 62 (1st), 63 (2nd) 125-64 vs. Ottawa (11/30/17) Opp: 51 (1st), 54 (2nd) 105-66, Oklahoma (12/3/20)

Had 5+ players score in double digits UTSA: Addo-Ankrah (21), Deing (26), Germany (16), Czumbel (16), McNeill (14) (2021) Opp: Max Fielder (22), Carl Pierre (19), Travis Evee (16), Quincy Olivari (12), Mylyjael Poteat (12), Rice (2/3/22)

Had 2+ 20-point scorers UTSA: Dhieu Deing (26), Isaiah Addo-Ankrah (21), at Southern Miss (2/17/22)

Opp: Bryson Williams (24), Souley Boum (24), UTEP (1/28/21) Had 3+ 20-point scorers

UTSA: Jhivvan Jackson (20), Byron Frohnen (21), Keaton Wallace (21), at HBU (11/26/18) Opp: Donovan Sims (24), Antonio Green (21), James Hawthorne (20), MT (1/17/19)

PLAYER

Scored 50+ points UTSA: 52, Roderic Hall, vs. Maine (12/6/97) Opp: 61, Wayman Tisdale, Oklahoma (12/28/83)

Scored 40+ points UTSA: 45, Jhivvan Jackson, at ODU (2/6/20) Opp: 41,Mike Daum, South Dakota State (11/20/18)

Scored 30+ points UTSA: 30, Keaton Wallace, vs. WKU (3/11/21) Opp: 30, Keaston Willis, LA Tech (2/19/22)

Recorded a triple-double UTSA: Devin Gibson, (28 pts, 10 reb, 10 ast) vs. Samford (3/9/11) Opp: Maurice Baker, Oklahoma State (19 pts, 14 reb, 10 ast) (1/3/01)

Recorded a double-double UTSA: Jacob Germany (28 pts, 12 reb), vs. Southern Miss (3/8/22) Opp: Max Fiedler (11 pts, 10 reb), Rice (3/5/22)

Eres

Two players recorded a double-double

UTSA: Dhieu Deing (26 pts, 10 reb), Erik Czumbel (16 pts, 11 asts), at Southern Miss (2/17/22) Opp: DeAndre Pinckney (17 pts, 11 reb), Tyler Stevenson (19 pts, 12 reb), Southern Miss (2/17/22)

Recorded 20+ rebounds UTSA: 20, Clarence McGee, vs Hardin-Simmons (2/27/88) Opp: 22, Wayman Tisdale, Oklahoma (12/28/83)

Recorded 15+ rebounds UTSA: 15, Jacob Germany, at ODU (2/6/20) Opp: 16, Jared Savage, WKU (2/15/20)

Recorded 20+pts/20+reb UTSA: Clarence McGee (20 pts, 20 reb), vs. Hardin-Simmons (2/27/88) Opp: Wayman Tisdale (61 pts, 22 reb), Oklahoma, (12/28/83)

Recorded 10+ assists UTSA: 11, Erik Czumbel, at Southern Miss (2/17/22) Opp: 11, Tyree Griffin, Southern Miss (3/9/19)

Made 8+ 3-pointers UTSA: 8, Keaton Wallace, vs. UAB (3/11/20) Opp: 8, Keaston Willis, LA Tech (2/19/22)

Made 15+ free throws UTSA: 15, Keaton Wallace, vs. Texas A&M-Corpus Christi (12/3/19) Opp: 15, Akeem Richmond, East Carolina (2/8/14)

Made 10+ free throws UTSA: 12, Jhivvan Jackson, at North Texas (1/23/20) Opp: 11, Jacolby Pemberton, Lousiana Tech (1/16/21)

Recorded 10+ blocks UTSA: N/A Opp: 13, Wojciech Myrda, Louisiana-Monroe (1/17/02)

Recorded 5+ blocks UTSA: 5, Jacob Germany, vs. Southern Miss (1/22/21)

Opp: 5, Osasumwen Osaghae, FIU (01/11/18)

Recorded 5+ steals UTSA: 5, Keaton Wallace, vs. Wiley (11/22/19) Opp: 6, Dorian Lopez, St. Edwards (11/7/18)

Played every minute (regulation) UTSA: Erik Czumbel & Darius McNeill, at UTEP (1/20/22) Opp: Walyn Napper, Southern Miss (3/8/22)

Two players played every minute (regulation) UTSA: Erik Czumbel & Darius McNeill, at UTEP (1/20/22) Opp: Taevion Kinsey & Taylan Grogan, Marshall (2/13/20)

Played every minute (+OT) UTSA: Jordan Sims, at Tulsa (3/2/14) Opp: Jared Savage, WKU (2/15/20)

Played every minute (+20T) UTSA: N/A Opp: Jon Davis, Charlotte (2/25/16)

Fouled out UTSA: Phoenix Ford, vs. Southern Miss (3/8/22) Opp: DeAndre Pinckney, Southern Miss (3/8/22)

Two or more players fouled out UTSA: Keaton Wallace, Erik Czumbel, at Oregon St. (12/16/20) Opp: Jame Harrison, Josh Nzeakor, vs. Lamar (3/14/18)

#RunnersPACE



GAME-BY-GAME STARTING LINEUPS

OPPONENT	1	2	3	4	5	RECORD BY LINEUP
Trinity						
at Texas A&M-Corpus-Christi						
St. Mary's						
Texas State						
Prairie View A&M						
Grambling State						
Dartmouth						
UIW						
at New Mexico						
at Utah						
Bethune-Cookman						
North Texas						
at Louisiana Tech						
at UAB						
Middle Tennessee						
Western Kentucky						
at UTEP						
at Charlotte						
Rice						
Florida Atlantic						
FIU						
at North Texas						
Louisiana Tech						
at Western Kentucky						
at Middle Tennessee						
UTEP at Rice						
at Rice						
UAB						
at Florida Atlantic						
at FIU						
Charlotte						

CONVOCATION CENTER (OPENED: 1975; CAPACITY: 2,650)

