

UTSA ROADRUNNERS

ATHLETICS COMMUNICATIONS CONTACTS: Brent Ingram (brent.ingram) -8651 or Brady Meister brady.meister@utsa.edu; C: 712- 870-3423)

	AIHLETICS COMMUNI	CATIONS CON	IACIS
NC	OVEMBER (5-3)		
09	TRINITY [Texas]	W, 97-66	
12	at Oklahoma	L, 96-44	
15	TEXAS A&M-COMMERCE	L, 65-62	
16	DENVER ^	W, 78-64	
17	IUPUI ^	W, 60-57	
21	TEXAS A&M-COPRUS CHRISTI ^	L, 77-58	
24	LAMAR	W, 79-73	
29	ST. MARY'S	W, 75-65	
DE	CEMPED (1.2)		
02	at Grand Canyon	L, 74-71	
11	vs. Sam Houston #	L, 74-71 W, 78-73	
17	UTRGV	,	
		L, 68-50	
21		2 p.m.	
22		PPD	
30	at Middle Tennessee *	4 p.m.	
JA	NUARY (0-0)		
01	at UAB *	3 p.m.	
06	SOUTHERN MISS *	7 p.m.	
08	LOUISIANA TECH *	3 p.m.	
13	at Old Dominion *	6 p.m.	
15	at Charlotte *	3 p.m.	
20	at UTEP *	3 p.m.	
23	UTEP *	3 p.m.	
27	FIU *	7 p.m.	
29	FLORIDA ATLANTIC *	1 p.m.	
FE	BRUARY (0-0)		
_	at Rice *	7 p.m.	
05		5 p.m.	
13	WESTERN KENTUCKY *	12 p.m.	
17		7 p.m.	
19	at Louisiana Tech *	4 p.m.	
24		7 p.m.	
		•	
_	ARCH (0-0)		
03		7 p.m.	
05		2 p.m.	
	C-USA First Round!	TBD	
	C-USA Quarterfinals!	TBD	
11	C-USA Semifinals!	TBD	
12		TBD	
	ne Game at the Convocation Cen		
Λ	IITSA Multi-Team Event (San Antonio	lavac)	

- ^ UTSA Multi-Team Event (San Antonio, Texas)
- * Conference USA Game
- ! Conference USA Championship (Frisco, Texas) All times CENTRAL

Dates and times subject to change

THE UTSA BASKETBALL SHOW

SELECTED DATES

Hosted by Andy Everett, The UTSA Basketball Show Show airs on select days during the Conference USA season. Fans can join the show live at the SandBox, at the corner of Babcock and UTSA Blvd. via a live stream on the UTSA Athletics Facebook page, or tune in to The Ticket 760 and Ticket 760.com and everywhere fans want to listen via the free all-in-one iHeartRadio app.

Jan. 3	Jan. 17	Jan. 31	Feb. 14	Feb. 28
Jan. 11	Jan. 24	Feb. 7	Feb. 21	March 7





ILLINOIS STATE REDBIRDS

(7-5, 1-0 The Valley) 2 p.m. • Dec. 21 Redbird Arena • Normal, III.

HEADLINES AND STORYLINES

- · UTSA returns five players who earned starts last year, including junior center Jacob Germany, senior forward Cedrick Alley Jr., sophomore guard Jordan Ivy-Curry junior guard Erik Czumbel and senior forward Phoenix Ford.
- Ivy-Curry earned C-USA All-Freshman Team honors in his collegiate debut season last year, while Germany returns after starting 24 games and averaging 10.3 points and 6.0 rebounds per game.
- The Roadrunners welcome the addition of senior guard Darius McNeill for the 2021-22 season. McNeill, a former four-star recruit out of Houston, started his career with 58 starts over two years at Cal, where he broke the record for freshman 3-pointers made, before playing last year at SMU.
- UTSA is in the midst of an exciting time on campus as the move to The American Conference was announced in the fall of 2021, UTSA has been a member of Confernece USA since 2014 after a season in the Western Athletic Conference following a long history in the Southland.
- The Roadrunners must replace the two top scorers in program history in 2021-22, in guards Jhivvan Jackson and Keaton Wallace. The pair rank 1-2 in the UTSA record books in career scoring, with Jackson totaling the 52nd most points in college basketball history and Wallace chipping in 2,080 points, the 458th most in NCAA annals.
- UTSA finished the 2020-21 season winners of 10 of its final 13 games.
- UTSA is under the direction of sixth-year head coach Steve Henson, a member of the Kansas State Athletics Hall of Fame and the 2017-18 C-USA Coach of the Year. Henson played seven seasons in the NBA and is one of 24 current head coaches in the NCAA who played in the NBA.

SETTING THE SCENE

Live video

Radio Ticket 760 AM

Jay Howard (play-by-play)

Pregame show starts 30 minutes before tipoff

Series vs. ISU: UTSA leads, 2-1 UTSA 89, ISU 70 **Last Meeting:** Dec. 21, 2019 (San Antonio)

UTSA HEAD COACH STEVE HENSON

(Kansas State, 1990)

ESPN+

Career Record: 85-83 (6th year)

UTSA Record: same vs. ISU: 1-0

ILLINOIS STATE HEAD COACH DAN MULLER

(Illinois State, 1998)

Career Record: 163-143 (8th year)

ISU Record: same vs. UTSA: 0-1

WE ARE UTSA

When referencing University of Texas at San Antonio Athletics, PLEASE USE THE ACRONYM UTSA AND THE NICKNAME **ROADRUNNERS**. Please refrain from using UT-San Antonio, Texas-San Antonio, UT-SA, or any other variation.



UTSA ROADRUNNERS AT A GLANCE									
Probable Starters	Pos.	Ht.	Wt.	ClExp.	Hometown	G-GS	PPG	RPG	Other
0 Cedrick Alley Jr.	F	6-6	230	R-Sr1L	Houston, Texas	11-10	10.1	7.7	4 10+ reb games
3 Dhieu Deing	G	6-5	175	JrTR	High Point, N.C.	11-11	16.6	6.0	10 games with 10+
20 Lamin Sabally	G	6-7	195	FrHS	Berlin, Germany	8-5	1.9	2.0	5 straight starts
21 Jordan Ivy-Curry	G	6-2	175	So1L	La Marque, Texas	10-10	14.1	2.8	20 made 3's
24 Jacob Germany	(6-11	235	Jr2L	Kingston, Okla.	11-11	13.7	5.5	2 double-doubles
Key Reserves	Pos.	Ht.	Wt.	ClExp.	Hometown	G-GS	PPG	RPG	Other
1 Darius McNeill	G	6-3	185	SrTR	Houston, Texas	8-6	3.5	1.3	21.5 mpg
4 Josh Farmer	F	6-9	195	FrHS	Houston, Texas	8-0	2.1	2.6	8.4 mpg
10 Erik Czumbel	G	6-3	200	Jr2L	Verona, Italy	11-1	1.6	2.3	1st off bench in 9 gms
11 Lachlan Bofinger	F	6-6	220	So1L	Sydney, Australia	11-1	2.6	3.4	10.4 mpg
12 Phoenix Ford	F	6-8	225	R-Sr2L	St. Petersburg, Fla.	11-0	2.0	3.1	14.4 mpg



Isaiah Addo-Ankrah G, 6-6, 200, So. Houston, Texas




Aleu Aleu G/F, 6-8, 180, Jr. Austin, Texas



Cedrick Alley Jr. F, 6-6, 230, Sr. Houston, Texas



Lachlan Bofinger F, 6-6, 220, So. Sydney, Australia




Erik Czumbel G, 6-3, 200, Jr. Verona, Italy



Dhieu Deing G, 6-5, 175, Jr. High Point, N.C.




Josh Farmer F, 6-9, 195, Fr. Houston, Texas



Phoenix Ford F, 6-8, 225, R-Sr. St. Petersburg, Fla.



Jacob Germany C, 6-11, 235, Jr. Kingston, Okla.



Jordan Ivy-Curry G, 6-2, 175, So. La Marque, Texas




Artan Jabbar G, 5-11, 185, Jr. Fort Worth, Texas




Azavier Johnson G, 6-5, 205, Fr. Las Vegas, Nev.



Darius McNeill G, 6-3, 185, Sr. Houston, Texas



Adrian Rodriguez F, 6-7, 245, R-Sr. Tulsa, Okla.



Lamin Sabally G, 6-7, 195, Fr. Berlin, Germany



Christian Tucker G, 6-3, 170, Fr. Chandler, Ariz.



Steve Henson Head Coach Sixth Year



Mike Peck Associate Head Coach Sixth Year



Scott Thompson Assistant Coach Sixth Year



Adam Hood Assistant Coach Sixth Year



Jeff Luster Director of Operations Seventh Year



Joseph Klein Graduate Assistant Manager First Year



Christian Wood
Director of Basketball Performance
Third Year



Josh Modica Athletics Trainer Ninth Year



Weston Kartes Video Coordinator First Year





(AS OF 12/15)

Wes	tern Division		
Rk.	Institution	C-USA	Overall
1.	UAB	0-0	9-2
2.	Louisiana Tech	0-0	8-2
3	North Texas	0-0	6-3
4.	UTSA	0-0	6-4
5.	Rice	0-0	6-4
6.	UTEP	0-0	5-4
7.	Southern Miss	0-0	3-7
East	tern Division		
East Rk.		C-USA	0verall
		C-USA 0-0	Overall 8-2
Rk.	Institution		
Rk. 1.	Institution FIU	0-0	8-2
Rk. 1. 2.	Institution FIU Middle Tenn.	0-0 0-0	8-2 8-2
Rk. 1. 2. 3.	Institution FIU Middle Tenn. Marshall	0-0 0-0 0-0	8-2 8-2 7-3
Rk. 1. 2. 3. 4.	Institution FIU Middle Tenn. Marshall WKU	0-0 0-0 0-0 0-0	8-2 8-2 7-3 7-4



UTSA QUICK FACTS

GENERAL INFORMATION

Name of Institution: The University of Texas at San Antonio

Location: San Antonio, Texas

Founded: 1969 Enrollment: 34,742

Nickname: Roadrunners

School Colors: Navy Blue (PMS 289), Orange (PMS 1665) & White

Arena (Capacity): Convocation Center (2,650)

Year Opened: 1975

Conference: Conference USA

President: Dr. Taylor Eighmy (Tufts, 1980)

Director of Athletics: Dr. Lisa Campos (Colorado State)

Athletic Department Phone: 210.458.4161

Ticket Office Phone: 210.458.UTSA (8872)

TEAM INFORMATION

2020-21 Overall Record: 15-11 **Home**: 12-2

Away: 2-8

Neutral: 1-1

Conference Record/Finish: 9-7/7th

Lettermen Returning/Lost: 9/5

Starters Returning/Lost: 2/3

Newcomers: 7

HISTORY

First Year of Basketball: 1981-82

All-Time Record: 598-592

All-Time Conference USA Record -- since 2013-14: 50-72

All-Time Conference USA Tournament Record -- since 2013-14: 3-8

Conference Regular Season Championships: 3

1990-91 (Trans America Athletic Conference) • 1991-92 (Southland Conference) • 2003-04 (Southland)

Conference Tournament Championships: 4

1988 (Trans America Athletic Conference) • 1999 (Southland Conference) • 2004 (Southland) • 2011 (Southland)

NCAA Tournament Appearances/Record: 4/1-4 (.200) 1988 • 1999 • 2004 • 2011

Last NCAA Postseason Opponent/Result: 2011

Lost to No. 1 seed Ohio State, 75-46 (March 18, 2011)

2021-22 UTSA ROADRUNNERS

No.	Name	Pos.	Ht.	Wt.	YrExp.	Hometown/Previous School
0	Cedrick Alley Jr.	F	6-6	230	R-Sr1L	Houston, Texas/Klein Forest HS/Houston
1	Darius McNeill	G	6-3	185	SrTR	Houston, Texas/Westfield HS/Cal/SMU
2	Aleu Aleu	G/F	6-8	180	JrTR	Austin, Texas/Austin HS/Temple CC
3	Dhieu Deing	G	6-5	175	JrTR	High Point, N.C./High Point Central HS/USC Aiken/Dodge City [Kan.] CC
4	Josh Farmer	F	6-9	195	FrHS	Houston, Texas/Sharpstown HS
5	Azavier Johnson	G	6-5	205	FrHS	Las Vegas, Nev./Faith Lutheran HS
10	Erik Czumbel	G	6-3	200	Jr2L	Verona, Italy/Liceo Leonardo da Vinci
11	Lachlan Bofinger	F	6-6	220	So1L	Sydney, Australia/Montverde Academy (Fla.)
12	Phoenix Ford	F	6-8	225	R-Sr2L	St. Petersburg, Fla./St. Petersburg HS/Richmond/Mississippi Gulf Coast
13	Artan Jabbar	G	5-11	185	Jr1L	Fort Worth, Texas/Southwest Christian School/Dallas Baptist
20	Lamin Sabally	G	6-7	195	FrHS	Berlin, Germany/Bella Vista [Ariz.] Prep
21	Jordan Ivy-Curry	G	6-2	175	So1L	La Marque, Texas/La Marque HS
22	Christian Tucker	G	6-3	170	FrHS	Chandler, Ariz./Gilbert Perry HS
24	Jacob Germany	C	6-11	235	Jr2L	Kingston, Okla./Kingston HS
25	Adrian Rodriguez	F	6-7	245	R-Sr3L	Tulsa, Okla./Union HS
32	Isaiah Addo-Ankrah	G	6-6	200	So1L	Houston, Texas/Second Baptist HS

Head Coach: Steve Henson (Sixth season • Kansas State, 1990)

Associate Head Coach: Mike Peck (Sixth season • Northwood, 1993)

Assistant Coach: Scott Thompson (Sixth season • Mississippi, 2002)

Assistant Coach: Adam Hood (Sixth season • Air Force, 2008)

Director of Operations: Jeff Luster (Seventh season • Tabor College, 1996) **Athletic Trainer:** Josh Modica (Ninth season • Missouri State, 2010)

Director of Basketball Performance: Christian Wood

(Third season • Our Lady of the Lake University, 2017)

Video Coordinator: Weston Kartes (First season • Alma College, 2016)
Graduate Assistant Manager: Joseph Klein (First season • Arizona, 2021)

Student Managers: Ethan Gager, Jordan Litofksy, Todd Torres

PRONUNCIATION GUIDE

- 2 Aleu (AHH-ley-you) Aleu (AHH-ley-you)
- 3 Dhieu (DILL) Deing (DING)
- 4 Artan (ARR-tin) Jabbar (JAH-bar) 5 Azavier (like A-Xavier) Johnson
- 10 Erik Czumbel (ZUM-bel)
- 11 Lachlan (LATCH-lan) Bofinger (BOFF-in-JER)
- 20 Lamin (LAY-men) Sabally (SAH-buh-lee)
- 32 Isaiah Addo-Ankra (AHH-do AN-krah)

SETTING THE STAGE

- UTSA men's basketball will hit the road to face Illinois State on Tuesday at 2 p.m. on Ticket 760 AM and ESPN+.
- UTSA (6-5) will now wrap up its non-conference slate with ISU before opening up the league slate at Middle Tennessee and UAB. The Roadrunners have won five of their last eight games, including three wins in the last five.
- UTSA is coming off a 68-50 loss to UTRGV on Friday night in the Convocation Center that saw the Vaqueros use a 20-3 run in the second half to erase a UTSA lead and secure the win. UTSA saw UTRGV score 14 straight points and post a 33-11 run over a nineminute stretch.

LEADING THE RUNNERS

- The Roadrunners have averaged 68.4 points, 40.0 rebounds, 11.4 assists, 6.5 steals and 2.9 blocks per game as a team, shooting 37.7 percent and holding foes to a 44.3 clip from the field. UTSA is shooting 27.8 percent from 3-point range, with foes shooting 33.1 percent from distance.
- Junior guard Dhieu Deing leads the team with 16.6 points and 6.0 rebounds per game. Jordan lvy-Curry adds 14.1 points and 2.8 rebounds per game, while Jacob Germany sports 13.7 points and 5.5 rebounds per outing. Cedrick Alley Jr. leads the team with 7.7 rebounds per game, averaging 10.1 points per outing.

SCOUTING THE REDBIRDS

- Illinois State (7-5, 1-0 The Valley) has won three straight games entering the clash with the Roadrunners, including opening league play with a 85-64 beatdown of Ball State on Saturday. The Redbirds have won five of their last six games, with the lone loss coming vs. Jackson State. As a team, ISU is averaging 80.3 points, 36.8 rebounds, 12.1 assists, 14.7 turnovers, 7.2 steals and 6.6 blocks per game, shooting 45.4 percent as a team and holding foes to 42.9 percent. ISU is averaging 38.5 percent from distance, with foes shooting 37.5 percent.
- Antonio Reeves averages 20.8 points and 3.8 rebounds per game to lead the team. Sy Chatman averages 14.1 points and a team-leading 6.8 rebounds per game. Josiah Strong sports 12.9 points and 3.2 rebounds per game. Mark Freeman adds 9.9 points and 2.8 rebounds, while Kendall Lewis sports 9.3 points and 5.8 rebounds per game.



LAST TIME OUT

UTRGV 68, UTSA 50 // SAN ANTONIO // DEC. 17 // SAN ANTONIO

Score by Periods	1st	2nd	Total
UTRGV	27	31	68
SHSU	26	24	50

GAME LEADERS	UTSA	UTRGV
Points	Germany - 16	Nelson - 13
Rebounds	Germany - 9	Taylor - 9
Assists	Czumbel - 4	Johnson - 4

SAN ANTONIO -- A 20-3 run in the second half pushed UTRGV past UTSA men's basketball, 68-50 on Friday night at the Convocation Center

UTSA (6-5) held a 32-27 lead after scoring the first six points of the second half before UTRGV (5-7) rallied with a 20-3 run, including scoring 14 straight points, to post the win over the Roadrunners. The run grew to 33-11 in the second half as the Vaqueros were able to rally past UTSA.

UTSA was led by senior forward Cedrick Alley Jr. and junior center Jacob Germany. Alley, a native of Houston, had 15 points and seven rebounds. Germany, a native of Kingston, Okla., finished with 16 points and nine rebounds, going 6 of 6 from the line. Dhieu Deing was held to seven points and eight rebounds.

The Roadrunners shot 25 percent, making just 18 baskets. UTSA had nine assists and UTRGV won the battle of the boards, 49-42. A native of La Marque, Texas, in the greater Houston area, Jordan Ivy-Curry had 16 points, four rebounds and three assists in 34 minutes.

BEST START TO A SEASON IN 12 TRIES

- UTSA's 6-4 start to the 2021-22 season was its best in 12 seasons, dating back to a 6-4 record to open the 2008-09 campaign. UTSA has won six of its first 10 games to open a season only nine times in its 41 year history. With a win over UTRGV, UTSA would equal the 2008-09 start to the season at 7-4. The best start to a season came in 1988-89, a 9-1 start and a 10-1 opening through 11 games.
 - 1. 1988-89: 9-1; 10-1 2. 1989-90: 8-2; 8-3 2009-10: 8-2; 8-3 4. 1984-85: 7-3; 7-4 1987-88: 7-3; 7-4 1990-91: 7-3; 8-3
 - 2001-02: 7-3; 8-3 8. 2008-09: 6-4; 7-4

2021-22: 6-4; 6-5

SERIES HISTORY, LAST MEETING

UTSA leads the all-time series with Illinois Staste, 2-1, having won the last two meetings. In the meeting in 2019, UTSA posted an
89-70 win, getting 41 points from Jhivvan Jackson. Jackson went 12 of 25 from the field and 5 of 11 from deep, connecting on all
12 free throws and adding five rebounds. UTSA also got 10 points and six boards from Byron Frohnen and eight points from Luka
Barisic, Atem Bior and Knox Hellums. UTSA shot 43.9 percent from the field and was 7 of 18 from deep, while ISU shot 40.3 percent
and 5 of 24 from range. Keith Fisher led ISU with 20 points and seven rebounds.

PLAYING FAST IN SEASON OPENER

- UTSA opened the season with a 97-66 win over Trinity [Texas] on Tuesday night at the Convocation Center.
- UTSA was led by four players in double figures, including junior center Jacob Germany who had 24 points and three rebounds. Jordan Ivy-Curry (19), Darius McNeill (11), Dhieu Deing (13) each scored in double figures as UTSA shot 47.4 percent from the field, owning margins in fast-break points (32-11), points off turnovers (29-8), points in the paint (52-38) and second-chance points (18-6).

RETURNING FROM THE 2020-21 ROSTER

• UTSA returns several key contributors from a 2020-21 team that went 15-11 and 9-7 in league play to finish seventh overall in the standings. The Roadrunners must replace the top two scorers in program history, guards Jhivvan Jackson and Keaton Wallace, but return four players who earned starts last year. Among the returnees, including junior center Jacob Germany, who averaged 10.3 points and 6.0 rebounds per game, starting 24 of 26 games. Senior forward Cedrick Alley Jr., a former Texas Mr. Basketball and transfer from Houston, started 16 of 24 games, averaging 6.3 points and 4.4 rebounds per game. Sophomore guard Jordan lvy-Curry, a 2020-21 C-USA All-Freshman Team selection, averaged 7.2 points and 2.8 rebounds per game, while making starts in the final 11 games of the year, eight UTSA wins. Junior point guard Erik Czumbel made seven starts as a sophomore, with senior forward Phoenix Ford making a pair of starts in the post.

UTSA'S RECORD						
SITUATION	2021-22	HENSON ERA				
Overall	6-5	85-84				
at home	5-3	61-21				
on the road	0-2	18-49				
neutral site	1-0	5-14				
overtime games	0-0	4-4				
decided by 10 pts. or less	4-2	41-39				
decided by 5 pts. or less	4-2 2-1	17-16				
following a win	2-4	41-46				
following a loss	3-0	43-36				
in November	5-3	16-22				
in December	1-2	19-15				
in January	0-0	21-22				
in February	0-0	19-14				
in March	0-0	10-11				
Sunday	0-1	7-4				
Monday	1-1	3-5				
Tuesday	2-0	4-4				
Wednesday	2-0	10-10				
Thursday	0-1	19-25				
Friday	0-2	8-9				
Saturday	1-0	34-27				
leads at half	5-1	67-19				
trails at half	1-4	14-61				
tied at half	0-0	4-3				
scores less than 60	0-3	0-7				
scores 60-69	1-1	14-33				
scores 70-79	4-1	27-23				
scores 80-89	0-0	19-10				
scores 90+	1-0	21-2				
opp. scores less than 60	0-0	18-2				
opp. scores 60-69	4-2	30-9				
opp. scores 70-79	2-2	28-28				
opp. scores 80-89	0-0	7-26				
opp. scores 90+	0-1	1-16				
outrebounds opponent	4-1	63-21				
opponent outrebounds	3-3	21-54				
rebounds are equal	0-0	2-7				
shooting 50%+ FG	0-0	27-1				
shooting less than 50% FG	6-5	58-82				
opp. shooting 50%+ FG	0-2	3-27				
opp. shooting less than 50% F		80-57				
shooting 40%+ FG	5-1	65-33				
opp. shooting 40%+ FG	4-5 1-4	40-73				
shooting less than 40% FG		15-51				
opp. shooting less than 40% F		42-6				
more FTA than opponent	6-0	36-10 36-60				
fewer FTA than opponent	0-5	36-69 4-4				
equal FTA	0-0					
more TO than opponent	1-2	31-39				
fewer TO than opponent	5-3	48-37 6.7				
equal TO	0-0	6-7				
games decided by 1-3 pts.	1-2	11-13				
games decided by 4-6 pts.	2-0	17-9 14-21				
games decided by 7-10 pts.	1-0	14-21 42-40				
games decided by 11+ pts.	2-3	42-40				



• The Roadrunners averaged 78.8 points per game in 2020-21, allowing 73.3 points. UTSA shot 44.7 percent and 33.4 percent from 3-point range, with a 76.1 percent clip from the free-throw line. Opponents shot 42.3 percent as a team and 33.8 percent from range. UTSA owned a 38.5 average in rebounds per game, with 6.2 steals and 3.2 blocks.

REPLACING HISTORY

•The major storyline for the Roadrunners in 2021-22 is how will UTSA replace the top two scorers in program history? Four-year starting guards Jhivvan Jackson and Keaton Wallace lit up scoreboards throughout their careers as explosive scoring dynamos. Jackson finished his career tops in program history and 52nd in college basketball history with 2,551 career points. Wallace checked in second in program history and 458th in NCAA history with 2,080 career points. The pair combined as the second-highest scoring duo from the same recruiting class in NCAA history, behind only Duke's Johnny Dawkins and Mark Alaire. For four seasons, UTSA's offense revolved around getting quality looks for the two best scorers in program history and with the pair off to professional basketball, UTSA will have a different look in 2021-22. The Roadrunners will utilize junior center Jacob Germany, an athletic two-year starter, 6-foot-2 scoring guard Jordan lvy-Curry and senior Cedrick Alley Jr. as key elements in the offense. In addition, UTSA welcomes the addition of senior Darius McNeill, a former four-star recruit who set the Cal program record for freshman 3-pointers, before transferring to SMU last year.

THE GERM READY TO LEAD

• UTSA's returning leader is junior center Jacob Germany, a 6-foot-11 native of Kingston, Okla. A former four-star recruit, who at the time as the top recruit in program history, Germany has started 34 of 57 games in his two-year career. A remarkable athlete with the ability to jump out of the gym and who is also considered UTSA's fastest player from line-to-line, Germany has developed into a major post threat to score and has worked diligently at expanding his game as a shooter. After arriving to San Antonio with a projectable frame, Germany has solidified his 235-pound body to more adequately handle the rigors of post play in Conference USA. He averaged 10.3 points and 6.0 rebounds per game last year while playing 21.2 minutes per game. He finished with a 49.1 percent clip from the field overall with five double-doubles. He had a season-best 26 points and 12 rebounds against Florida Atlantic as a sophomore and went for 15 rebounds in a win at 0ld Dominion as a freshman.

HENSON IN SIXTH YEAR LEADING ROADRUNNERS

- The Roadrunners are led by sixth-year head coach Steve Henson, the 2017-18 Conference USA Coach of the Year.
- Henson, a former star player at Kansas State (1986-90), took over at UTSA for the 2015-16 season and has quickly transitioned the Roadrunners in an up-tempo, high-scoring offensive unit.
- The native of Kansas took over at UTSA after five years as an assistant at Oklahoma for Lon Kruger. Henson was also on the staff with Kruger for seven seasons at UNLV after a season at South Florida and with the Atlanta Hawks.
- A member of the Kansas State Athletics Hall of Fame who led K-State to four straight NCAA
 Tournaments, Henson owns program records for assists, assists per game, free-throw percentage,
 minutes played, minutes per game, starts, consecutive games played and consecutive starts. He
 ranks among the program best in nine categories, including 3-point field goals and percentage,
 steals, free throws, scoring and assist to turnover ratio.
- A two-sport standout at K-State, he was a decathlete and placed third as a sophomore and junior at the Big Eight Championships.
- He was a second-round pick of the Milwaukee Bucks in the 1990 NBA Draft going 44th overall

 and played seven years in the NBA and two seasons in Italy and Greece.
- Henson is one of 21 coaches in the NCAA who played in the NBA.
- Henson earned Mr. Basketball honors while playing for his legendary father at McPherson High School.
- Henson has a knack for coaching elite scoring guards, including former Oklahoma standout Buddy Hield.

JUICE BACK FOR ENCORE

• A key returnee for the Roadrunners in 2021-22 is sophomore guard Jordan Ivy-Curry, who dons the nickname "Juice". A 2020-21 C-USA All-Freshman Team selection, Juice averaged 7.2 points and 2.8 rebounds per game last year, while shooting 47.8 percent from 3-point range in league games. After UTSA put Juice in the starting lineup for the final 11 games of the year, UTSA ripped off an 8-3 record. The 6-foot-2, 170 pound scoring dynamo, said he earned the nickname playing pickup basketball with older hoopers when he was young. His spark and energy, and ability to bring it against the older foes, earned him the nickname "Juice" by his opponents on the pickup court. Since gaining that nickname, Juice has lived up to it, scoring over 2,000 points at La Marque High School before coming to the Roadrunners. Despite playing in a backcourt with two of the top seven active scorers in college basketball and two of the top 15 in C-USA history, lvy-Curry has shined.

RECRUITING SUCCESS

 UTSA has transformed the way the Roadrunners recruit under sixth-year head coach Steve Henson. Henson, along with assistant coaches Mike Peck, Adam Hood and Scott Thompson, have brought in four of the top five recruits in program history. The Roadrunners have three former four-star recruits on the roster in 2021-22, including junior center Jacob Germany, freshman 6-foot-9 forward Josh Farmer and former Cal/SMU transfer Darius McNeill.

WELCOME TO SAN ANTONIO, DARIUS

• UTSA's roster is buoyed by the addition of former four-star recruit, point guard Darius McNeill in 2021-22. McNeill, a former standout at Houston's Westfield High School, opened his career at Cal after receiving tons of recruiting interest. He set the Bears standard for freshman 3-pointers made, sinking 67 on 35.3 percent shooting. He averaged 11.3 points and 2.9 rebounds per game, with 2.2 assists per outing. McNeill started 30 of 32 games for the Bears as a freshman and had several breakout moments, including splashing a career-high 30 points with six assists vs. Cal State Fullerton in 2017-18. As a sophomore for the Bears, McNeill averaged 11.0 points and 1.4 rebounds per game, starting 28 of 31 outings, shooting 34.9 percent from range. After sitting out the 2019-20 season, McNeill went to SMU during the COVID-impacted 2020-21 campaign, making one start in 12 games, with 7.3 points and 2.6 rebounds per game. He had a 17 point outing at Temple on Dec. 30, and ent for 13 vs. Texas A&M-Corpus Christi and at Dayton.

DEING PLAYS FOR SOUTH SUDAN IN AFROBASKET

- UTSA junior guard Dhieu Deing played for South Sudan in the 2021 FIBA African National Basketball Championship Aug. 24-Sept. 5 in Rwanda.
- Deing will suit up for his home nation in the 30th edition of the continental competition. The South Sudan team, coached by former 10-year NBA veteran Royal Ivey, has opened training camp in advance of the competition.
- This is South Sudan's first qualification to an international basketball tournament after gaining independence in 2011 as Africa's youngest country.
- Sudan is slated in Group D with Senegal, Cameroon and Uganda, part of a 16-team field.
- Deing, a 6-foot-5, 175-pound guard, transferred to UTSA after spending the 2020-21 season at Dodge City Community College in Kansas. He spent his freshman year at NCAA Division II USC Aiken in 2019-20 after completing his high school career as a two-time all-state honoree at High Point Central in High Point, N.C.
- Last year at Dodge City, Deing averaged 19.1 points and 4.7 rebounds per game, going for 20 or more points in 10 games. He had 30 or more in three games, including a season-high 34 points in early April. He shot 33.8 percent from 3-point range, 75.3 percent from the free-throw line and 39.1 percent from the field.

WALLACE PLAYS IN SUMMER LEAGUE, DRAFTED INTO G LEAGUE

- UTSA basketball great Keaton Wallace was picked in the second round with the ninth overall selection in the 2021 NBA G League Draft by the Wisconsin Herd and traded to the Los Angeles Clippers affiliate.
- Wallace, a native of Dallas, Texas, played the 2021 NBA Summer League with the Memphis Grizzlies, where had had several breakout moments, including exploding for a team-high 20 points in his summer league debut against the Utah Jazz summer league roster.
- A 6-foot-3 guard who prepped at Richardson High School, Wallace exited his career at UTSA as the second all-time leading scorer in program history, netting 2,080 points in his career. He totaled the sixth-most points in Conference USA history and his total ranked 428th in NCAA basketball history. A four-time All-Conference USA selection, Wallace averaged 11.4 points and 3.1 rebounds per game during an all-freshman team campaign in 2017-18, before going for 20.2 points and 5.0 rebounds per game as a sophomore. He went for 18.8 points and 4.5 rebounds per game as a junior before averaging 16.8 points and 5.5 rebounds, with a career-best 3.4 assists per game in 2020-21.
- He ranks among the UTSA all-time leaders in points, ranking seventh in scoring average (16.8), third in games played (125), four in starts (109), third in free-throw percentage (80.6), seventh in free-throws made (304), second in field goal (715), ninth in rebounds (554) and sixth in assists (355).





Combining with backcourt mate Jhivvan Jackson, the pair formed the second-highest scoring
duo of any single recruiting class in NCAA history, behind only Duke's Johnny Dawkins and
Mark Alarie in 1982-83. He was a two-time NABC All-District selection and a five-time C-USA
Player of the Week, including when he poured in a career-best 45 points in a win at Marshall
as a sophomore.

CEDRICK ALLEY A DEFENSIVE STOPPER

• Senior forward Cedrick Alley Jr. has developed a reputation throughout his career as a defensive stopper. A solidly built 6-foot-6, Alley opened his first three years as a former Texas Mr. Basketball at Houston. He was a weapon for the Cougs in 2018-19, starting 16 of 37 games played, averaging 4.6 points and 2.9 rebounds per game, connecting on 31 3-points. After playing in 23 games off the bench in 2019-20, Alley transferred to UTSA for the 2020-21 season. He started 16 games and played in 24, with 6.3 points and 4.4 rebounds per game, shooting 34 percent from range and 41.7 percent from the field. He took on prime defensive assignments throughout the year on the best opposing post players, locking up standout players including UTEP's Bryson Williams and WKU's Charles Bassey. As a senior in 2021-22, Alley has been rewarded with a "black shirt" during practice, signifying a player who is displaying the proper attention and intensity on the defensive end. He has stated throughout preseason that his top goal is to win C-USA Defensive Player of the Year honors and matchup nightly against the best player on the opposition.

ITALIAN CONNECTION

• For each year of the Coach Steve Henson era, UTSA has had an Italian point guard in the mix. For three years, 6-foot-3 guard Giovanni de Nicolao led the team, nightly setting up scoring guards Jhivvan Jackson and Keaton Wallace, and helping pace the defensive sets for an offensively inclined team. After graduating and moving on to professional basketball in Italy, UTSA turned to Verona, Italy, native Erik Czumbel to run the point for much of his first two years on campus. A 6-3 point guard, Czumbel has started 31 games over two seasons. A defensively focused guard, Czumbel has found his 3-point stroke throughout his career, hitting on 37.3 percent of his 3-point attempts, including a 38.5 percent clip in 2020-21.

THE AMERICAN COMES CALLING

- UTSA is in the midst of the most exciting time in its athletic history during the fall of 2021. The Roadrunners football team has broke into the top-25 for the first time in their 11-year history, sporting an 8-0 record heading into a matchup at UTEP on Nov. 6. UTSA has also announced that it will officially transition into The American Conference in the coming years after functioning as a member of Conference USA since 2014.
- "We are thrilled to be joining The American Conference. Our growth as a university and athletics program has been exciting to be involved in and this is one of the most important days in UTSA history," UTSA head coach Steve Henson said on the day of the announcement. "The American is one of the top basketball conferences in the nation, consistently putting multiple teams into the NCAA Tournament, and we will be honored to have the opportunity to compete in such a basketball-rich league. This is a tremendous opportunity to elevate our brand as a university and provide great opportunities for our student-athletes. We want to thank Dr. Campos and Commissioner Aresco for their vision for the future of our conference and university."

NEW RACE BUILDING

• The Roadrunners moved into a \$45.4 million facility in the fall of 2021, which includes among others, an academic center, practice fields, sports medicine and strength and conditioning centers, meeting rooms, student-athlete lounges and coaching and staff offices. The basketball staff has taken over the former football building and construction is underway on a new practice court for the facility and a renovated office space for Coach Steve Henson and the staff. It marks a big moment for UTSA athletics, which has been around just since 1981 and has only been playing football since 2011, with the university celebrating a 50th anniversary in 2019-20.

AUSTRALIAN BRUISER

 The Roadrunners return a sophomore bruiser in the post in 6-foot-6, 220-pound Lachlan Bofinger. A native of Sydney, Australia, who prepped at Montverde Academy in Florida, Bofinger adapted well to collegiate basketball in 2020-21 and has taken steps to improve his skill level entering an encore season. A dedicated force in the weight room, Bofinger has the ability to jump out of the gym and has developed a soft shooting touch in the offeseason.

SCHEDULE FEATURES 18 GAMES AT THE CONVO

- UTSA will play an 18-game home schedule, featuring nine conference games and nine non-conference matchups at the Convocation Center. UTSA's complete schedule is a 31-game slate, with 18 games in league play.
- "Our nonconference schedule, which includes competitive programs from the Big 12, Horizon League, Missouri Valley and WAC, will give us a good opportunity to prepare for the rigors of the C-USA season," Henson said. "One of our goals this year was to create more opportunities to play games in front of our fans in San Antonio and this will mark the most non-conference home games we've had in our time here. We are grateful to our stakeholders for their hard work, creativity and generosity in allowing us the opportunity to play more at the Convocation Center as we gear up for league play. We're excited to get this team out on the court and continue to progress towards our goals."

UP-TEMPO STYLE

 A hallmark of Coach Steve Henson's philosophy in building a program is the ability to play a fast-tempo style. The Roadrunners have ranked among the NCAA's top teams for the last four years in pace of play, including checking in 37th in adjusted tempo in 2020-21 according to KenPom rankings. UTSA ranked among the top in college basketball and consistently second or third in Conference USA in pace of play, allowing its student-athletes to play with a free style and showcase their talents to run the floor and shoot 3-pointers.

CHRISTIAN WOOD MAKING AN

• A major impact on the UTSA basketball program has been third-year strength and conditioning coach Christian Wood. Wood, a former basketball standout at Our Lady of the Lake and one-time football athlete at UTSA has been named UTSA's Director of Basketball Performance before the 2021-22 season, focusing specifically on the Roadrunners basketball program. He has helped several athletes transform their frames, including center Jacob Germany, who has been a 235-pound force in the post, sophomore Lachlan Bofinger, a 220-pound Australian bruiser, senior forward Phoenix Ford, a 225 pound post weapon and Cedrick Alley Jr.

UTSA TO HOST NCAA REGIONAL IN 2021-22

 UTSA will host an NCAA South Regional March 24-26 at the AT&T Center in San Antonio. This comes a year after the Roadrunners served as the host institution for all 64 teams in the women's championship in San Antonio, with the entirety of the tournament moved to the Alamo City for COVID precautions.

STEVE HENSON VS. OPPONENTS

OPPONENT	HENSON
Arkansas	0-1
Bethany, KS	2-0
Bradley	0-1
Charlotte	3-1
Coastal Carolina	0-1
Denver	1-0
East Central	1-0
FIU	5-4
Florida Atlantic	4-7
FGCU	1-0
Fresno State	0-1
Grand Canyon	0-1
Houston Baptist	2-0
Illinois-Chicago	0-1
Illinois State	1-0
IUPUI	1-0
James Madison	1-0
Lamar	3-1
Louisiana Tech	3-7
Marshall	3-4
Middle Tennessee	1-5
Nebraska	0-1
North Texas	2-6
Oklahoma	0-5
Oklahoma State	0-1
Old Dominion	3-4
Oregon State	0-3
Ottawa, AZ	1-0
Our Lady of the Lake	2-0
Prairie View A&M	1-1
Rice	5-3
Sam Houston State	1-1
Southeastern Oklahoma State	1-0
Southwestern Adventist	1-0
Southern Miss	6- <u>5</u>
St. Edward's	0-1
St. Mary's	1-0
South Dakota State	0-1
Sul Ross State	1-0
Texas A&M-Commerce	0-1
Texas A&M Corpus Christi	3-2
Texas State	3-1
Texas Tech	0-1
Tulsa	0-1
<u>Trinity</u>	1-0
UAB	5-6
UC Irvine	0-1
Utah State	0-1
Utah valley	1-2
UT Permian Basin	1-0
UTEP	9-4
UTRGV	0-2
Western Kentucky	3-5



LONE-STAR IMPACT

UTSA is proud of its Texas roots and that shows in the makeup of the roster. The Roadrunners
boast seven members of the 2021-22 roster who hail from Texas, including Isaiah Addo-Ankrah
(Houston), Aleu Aleu (Austin), Josh Farmer (Houston), Cedrick Alley Jr. (Houston), Jordan IvyCurry (La Marque), Artan Jabbar (Fort Worth) and Darius McNeill (Houston) each count Texas
as their home state.

RODRIGUEZ TO RETIRE FROM BASKETBALL

- UTSA men's basketball fifth-year senior forward Adrian Rodriguez has elected to retire from basketball for medical reasons.
- "Today is a hard day as I'm announcing that I am completing my career as a Roadrunner due to medical reasons," Rodriguez said. "I want to thank God for giving me the opportunity to play the game that I love for as long as I have. Without Him none of this would have been possible. I want to give a huge thank you to the Roadrunner Nation for the constant support throughout the years and hope you all have enjoyed it as much as I have. I have made so many life-long friendships throughout my time in a UTSA jersey. I have created amazing relationships with the coaches and staff. It gives me great comfort that I can call on them for anything. All the relationships I have created have only grown stronger through the good times and the bad. These past few years have taught me a lot about myself. During my time with Coach Henson, I have grown not only as a basketball player, but as a man and for that I am eternally grateful. Birds Up!"
- Rodriguez, a native of Tulsa, Okla., has battled injuries throughout his career as a Roadrunner. He
 suffered a season-ending injury in the season opener of his true freshman season on Nov. 12,
 2017, a game that saw him opened his career with 10 points and eight rebounds in 14 minutes.
 He battled back to return to the court for the 2018-19 season, playing in 29 of UTSA's 32 games.
- "Adrian means so much to this program," UTSA head coach Steve Henson said. "He has been so vital to this program and the campus community since arriving here from Tulsa. His work ethic, positive attitude and passion for his school and teammates has been inspirational. After suffering an injury in his first collegiate game, Adrian worked daily at rehab in an effort to be the best teammate he can be and only through his hard work he was able to come back and become a key part of our roster for the last three years. His energy and positivity has been infectious and he has always been there for his teammates. It was a joy to coach him and I will always be in his corner. We know that Adrian is going to be successful in his next stage of life and that he will always be a Roadrunner."

HENSON ONE OF 24 FORMER NBA PLAYERS COACHING IN NCAA

- UTSA fifth-year head coach Steve Henson is one of 24 former NBA players to ascend to head coaching jobs during the 2021-22 season and is the only coach in Conference USA with NBA playing experience.
- Henson played nine years professionally, including time with the Milwaukee Bucks (1990-92), Atlanta Hawks (1992-93), Charlotte Hornets (1993), Portland Trailblazers (1994-95) and Detroit Pistons (1998-99).
- A Kansas State Athletics Hall of Famer as a two-sport athlete with the Wildcats, Henson was the 44th overall selection in the 1990 NBA Draft by the Bucks.
- Henson was a four-year starting point guard at Kansas State from 1986-90. He earned All-Big Eight Conference honors as a junior and senior and also was named an honorable mention All-American and team captain during each of his final two seasons. He was the first player in school history to play in four consecutive NCAA Tournaments and as a sophomore in 1987-88, he helped guide the Wildcats to a 25-9 record and a spot in the Elite Eight.
- Henson led Kansas State in scoring his final two years by averaging 18.5 points per game as a junior and 17.4 points per game as a senior. He holds three of the top four single-season free throw percentages in school history, including an NCAA-leading .925 mark as a sophomore, while he finished second in the country as a junior (.920).
- He still holds all-time program records for assists (582), assists per game (4.58), free-throw percentage (.900), minutes played (4,474), minutes per game (35.2), starts (118), consecutive games played (127) and consecutive starts (118). Henson ranks among the best in school annals in nine other categories, including 3-point field goals (240/2nd), 3-point field goal percentage (.447/2nd), steals (190/2nd), 3-point field goal attempts (537/3rd), free throws (361/4th), assist-to-turnover ratio (1.98/4th), scoring (1,655/6th), games played (127/7th) and field goals (527/7th).

Former NBA Players as Head Coaches in NCAA

Steve Alford, Nevada Speedy Claxton, Hofstra

Hubert Davis, North Carolina Johnny Dawkins, Central Florida Juan Dixon, Coppin State Bryce Drew, Grand Canyon Kim English, George Mason Patrick Ewing, Georgetown Penny Hardaway, Memphis Steve Henson, Texas-San Antonio Fred Hoiberg, Nebraska Juwan Howard, Michigan Lindsey Hunter, Mississippi Valley State Bobby Hurley, Arizona State Mark Madsen, Utah Valley State Cuonzo Martin, Missouri Aaron McKie, Temple Fran O'Hanlon, Lafayette (ABA) Lorenzo Romar, Pepperdine Jerry Stackhouse, Vanderbilt Reggie Theus, Bethune-Cookman Darrell Walker, Little Rock Mo Williams, Alabama State Mike Woodson, Indiana

HENSON ERA NON-CONFERENCE BREAKDOWN

	2016-17	2017-18	2018-19	2019-20	2020-21
W-L	^5-8	@7-6	\$6-7	~6-7	*4-3
Scoring	66.8	87.2	74.8	77.7	81.3
FG%	39.2	44.8	42.1	42.2	43.5
3-point FG%	29.8	37.5	31.9	34.4	27.7
Opp. FG%	41.2	41.5	42.8	44.1	39.9
Opp. 3-point FG%	31.9	36.0	34.0	32.3	34.3
Rebounds	41.2	40.5	38.7	40.3	44.3
Assists	11.3	16.4	11.2	13.8	15.0
Turnovers	15.0	12.6	14.3	13.5	14.1
Steals	5.8	7.3	7.7	6.8	6.6
Blocks	2.1	3.5	2.2	3.4	4.3
Leading Scorer	Beverly (15.	Jackson (17.	0) Jackson (20.	9) Jackson (26.	2) Jackson (17.0)

^: losses at Fresno State, Oregon State, Texas Tech

@: losses at Tulsa, Oklahoma, Nebraska

\$: losses vs. Oklahoma, at Oklahoma State, vs. Arkansas

~: losses at #17/19 Utah State, Oklahoma, vs. Oregon State

WIN THE BOARDS, WIN THE GAME

 A hallmark of UTSA head coach Steve Henson's system is the ability to win the battle of the boards. Over his career, UTSA is 63-21 - and went 12-2 in 2020-21 - when winning the rebounding battle. Lastyear, UTSA ranked No. 38 in the NCAA in rebounds per game and second in the league.

DEFENDING HOME COURT

- Under head coach Steve Henson, UTSA has posted a 61-21 record at the Convocation Center.
 The Roadrunners went 11-3 at home in 2016-17, 12-4 in 2017-18, 11-4 in 2018-19, 10-5 in 2019-20 and 12-2 in 2020-21.
- Prior to the Henson era, UTSA last posted consecutive 11-win home campaigns when the program went 11-3 in 2008-09, 2009-10 and 2010-11 as members of the Southland Conference.
- The 1991-92 team was the last Roadrunners squad to win more than 12 games at home, finishing 14-1.

^{*:} losses at Oregon State, Oklahoma



PECK TO PARTICIPATE IN NEXT UP HEAD COACHES TRAINING INITIATIVE

- UTSA men's basketball associate head coach Mike Peck has been selected as one of 12
 participants around collegiate men's and women's basketball for the "Next Up" Head Coaches
 Training Initiative, announced by The Rising Coaches Diversity, Equity and Inclusion (DEI)
 Alliance.
- Peck, in his sixth year as UTSA's associate head coach, is a member of the Asian Coaches
 Association, which is one of 12 organizations that make up the DEI Alliance. The member
 organizations each nominated two coaches who are each poised to become head coaches —
 to represent their groups in the Next Up Initiative. Of the nominees, 12 coaches were selected
 by a DEI committee to participate in the Next Up Training Initiative in late October.
- Peck, who is charged with assisting in all aspects of the management of the Roadrunner program, works directly as UTSA's guard player development coach, a role that helped in the careers of standouts Jhivvan Jackson and Keaton Wallace. The guard duo became the top two scorers in program history, also ranking as the second-highest scoring pair from any single recruiting class in NCAA history.
- Peck joined the Roadrunners alongside sixth-year head coach Steve Henson in 2016-17 after a diverse coaching resume accrued at all levels of basketball. He spent five years as the head coach at prep powerhouse Findlay Prep in Henderson, Nev., posting a combined 157-8 (.950) record as the winningest head coach in program history, including a perfect 33-0 season in 2009 and three ESPN National High School Championships (2009, 2010, 2012) and a national runner-up finish (2008). He then served as the head coach of the NBA D-League's Idaho Stampede, an affiliate of the Portland Trail Blazers, from 2012-14. He also served as an assistant coach at Santa Clara (2015-16), UNLV (2003-06), Saginaw Valley State (1998-03) and Northwood University (1997-98).
- The workshop will be led by founder and CEO of Renaissance Search and Consulting, Herb Courtney, who has led a number of national collegiate head coaching searches. The inaugural Next Up Initiative in 2020 was led by Katy Young Staudt of Turnkey Search.
- The mission of the DEI Alliance is to use its platform as leaders in sports to impact change in the profession and their communities.

UTSA MILESTONE WATCH

UTSA CA	REER REBOUNDING LIST			
RK	PLAYER	REB.	GAMES	YEARS
1.	Byron Frohnen	912	132	2016-19
2.	Jeromie Hill	842	122	2010-15
3.	Leon Watson	794	108	1996-00
4.	McEverett Powers	760	115	1998-02
5.	Devin Brown	751	105	1998-02
6.	Derrick Gervin	684	80	1982-85
7.	Bruce Wheatley	668	83	1987-90
8.	Keaton Wallace	554	125	2018-21
9.	Nick Allen	563	129	2018-19
10.	Devin Gibson	530	85	2007-11
11.	Reggie Minnieweather	517	113	1998-02
12.	Jhivvan Jackson	497	115	2018-21
13.	Calvin Haynes	467	108	1983-87
14.	Taju Olajuwon	461	83	1989-92
15.	Frank Hampton	452	59	1986-88
16.	Tim Faulkner	442	101	1985-90
17.	LeRoy Hurd	440	55	2002-04
18.	Darren Webber	410	101	1993-97
19.	Rodney Smith	390	56	1992-94
20.	Ryan Bowie	386	62	2014-16
21.	Keith Horne	373	105	1988-92
22.	Tom Oswald	370	107	1992-96
	Keith Spencer	370	57	2006-08
24.	Marlon Anderson	365	56	1994-96
25.	David President	359	109	2001-05
26.	Jacob Germany	357	68	2019-Pres.
27.	Cody Johnson	350	56	1994-96
28.	Giovanni De Nicolao	346	100	2016-19
	Lennell Moore	346	54	1986-88
30.	Lloyd Williams	343	110	1996-00

UTSA CAREER BLOCKS LIST

RK	PLAYER	BLOCKS	YEARS
1	Leon Watson	192	1996-00
2.	Tim Faulkner	112	1985-90
3.	McEverett Powers	105	1998-02
4.	Anthony Fuqua	93	2003-05
5.	Tom Oswald	85	1992-96
6.	Jeromie Hill	69	2010-15
7.	Jacob Germany	67	2019-Pres.
8.	Taju Olajuwon	66	1989-92
9.	Derrick Gervin	65	1982-85
10.	Rick Dovle	60	1982-84



LAST TIME OUT

BOX SCORE VS. UTRGV (12/17/21)

UTRGV 68 · 5-7,0-0 WAC

			Total				boun	ds							
##	Player		FG-FGA	FG-FGA	FT-FTA	Off	Def	Tot	PF	TP	Α	TO	Blk	Stl	Min
30	RayQuan Taylor	f	3-4	0-0	0-1	2	7	9	2	6	0	4	1	1	17
00	Mike Adewunmi	g	3-7	1-1	1-2	3	4	7	1	8	0	- 1	- 1	0	27
01	Justin Johnson	g	2-10	0-2	0-0	1	4	5	0	4	4	2	1	1	34
05	Ricky Nelson	g	2-5	0-1	4-6	0	3	3	3	8	- 1	2	0	- 1	33
10	BJ Simmons	g	4-11	3-6	1-3	2	1	3	2	12	3	2	0	0	29
11	Marek Nelson		4-5	0-0	5-6	1	6	7	3	13	2	4	0	2	26
13	Xavier Johnson		4-9	3-6	0-0	0	2	2	2	11	2	1	0	1	14
23	Donte Houston Jr.		3-6	0-1	0-0	3	5	8	3	6	0	2	0	0	17
32	LaQuan Butler		0-1	0-0	0-0	0	0	0	0	0	0	0	0	0	3
	Team					1	4	5				1			
	Totals		25-58	7-17	11-18	13	36	49	16	68	12	19	3	6	200
	BFG % 1st Half: 3-9	33.3% 21	nd half: 4	i-26 57.	0% Gai		25-58 7-17	4	3.1%						Deadball lebounds

UTSA 50 · 6-5.0-0 C-USA

11	Player			al 3-Ptr			Rebounds								
11	riayei		FG-FGA	FG-FGA	FT-FTA	Off	Def	Tot	PF	TP	Α	TO	Blk	StI	Min
	Lachlan Bofinger	f	0-2	0-1	0-0	2	1	3	2	0	- 1	0	0	0	16
24	Jacob Germany	С	5-14	0-0	6-6	5	4	9	0	16	0	2	2	0	25
03	Dhieu Deing	g	3-18	0-8	1-2	3	5	8	2	7	- 1	4	0	2	27
10	Erik Czumbel	g	1-5	0-1	0-0	0	1	1	1	2	4	0	0	0	31
20	Lamin Sabally	g	0-2	0-1	0-0	1	1	2	1	0	0	2	0	0	11
00	Cedrick Alley Jr.		6-19	1-5	2-2	2	5	7	2	15	3	1	0	2	28
01	Darius McNeill		0-2	0-1	0-0	0	0	0	4	0	0	1	1	- 1	14
04	Josh Farmer		0-2	0-0	0-0	1	1	2	1	0	0	1	0	0	5
12	Phoenix Ford		1-3	0-0	0-2	4	1	5	2	2	0	2	0	0	15
22	Christian Tucker		3-6	1-3	1-1	1	3	4	1	8	0	1	0	0	25
32	Isaiah Addo-Ankrah		0-1	0-1	0-0	0	0	0	1	0	0	0	0	0	3
	Team					1	0	1							
	Totals		19-74	2-21	10-13	20	22	42	17	50	9	14	3	5	200
	FG % 1st Half: 9-34 26.5% FG % 1st Half: 1-10 10.0% FT % 1st Half: 7-8 87.5%	2n	d half: 1-	-40 25.0 -11 9.1 -5 60.0	1% Gar	ne:	19-74 2-21 10-13		5.7% 9.5% 6.9%						Deadball lebounds 2
	FG % 1st Half: 9-34 26.5% FG % 1st Half: 1-10 10.0%	2n	d half: 10 d half: 1)-40 25.0 -11 9.1	0% Gar 1% Gar	ne: ne:	19-74 2-21	2	5.7% 9.5%	50	9	14		3	

Officials: Olandis Poole, Antinio Petty, Gary Maxwell Technical fouls: UTRGV-Marek Nelson. UTSA-Cedrick Alley Jr. Attendance: 748

2021-22 Men's Basketball. Round: 0. UTRGV vs UTSA. Played at Convocation Cente

Score by periods	1st	2nd	Total
UTRGV	27	41	68
LITSA	26	24	50

RECAP

UTRGV 68, UTSA 50 // SAN ANTONIO // DEC. 17 // SAN ANTONIO

SAN ANTONIO -- A 20-3 run in the second half pushed UTRGV past UTSA men's basketball, 68-50 on Friday night at the Convocation Center.

UTSA (6-5) held a 32-27 lead after scoring the first six points of the second half before UTRGV (5-7) rallied with a 20-3 run, including scoring 14 straight points, to post the win over the Roadrunners. The run grew to 33-11 in the second half as the Vagueros were able to rally past UTSA.

UTSA was led by senior forward Cedrick Alley Jr. and junior center Jacob Germany. Alley, a native of Houston, had 15 points and seven rebounds. Germany, a native of Kingston, Okla., finished with 16 points and nine rebounds, going 6 of 6 from the line. Dhieu Deing was held to seven points and eight rebounds.

The Roadrunners shot 25 percent, making just 18 baskets. UTSA had nine assists and UTRGV won the battle of the boards, 49-42.

A native of La Marque, Texas, in the greater Houston area, Jordan Ivy-Curry had 16 points, four rebounds and three assists in 34 minutes.

LAST TIME VS. ISU

BOX SCORE @ UTRGV (11/28/20)

Illinois St. at UTSA 13-32 2-12 6-9 25-62 5-24

	·												Te	echn	ical	Fou	ls::N	ONE			
JTSA	l - 89		Re	cord: 5-	7																
				FG	3P	FT	Re	bou	nds	Fo	uls	TD	AS	то	ст	Blo	cks	+/-	Shooti	ng By Po	riod
NO.	Name		Min	M-A	M-A	M-A	OR	DR	TOT	PF	FD	IP	AS	10	31	BS	BA	+/-	1 st FG%	19-33	57.69
3	Byron Frohnen	F	21:19	5-9	0-0	0-0	3	3	6	3	2	10	2	2	0	0	0	20	3PT%	4-9	44.49
44	Luka Barisic	F	12:50	1-1	0-0	6-6	1	2	3	3	4	8	2	0	0	0	0	9	FT%	11-14	78.69
2	Jhivvan Jackson	G	30:42	12-25	5-11	12-12	0	5	5	3	9	41	2	2	1	0	0	35	2 nd FG%	10-33	30.31
10	Erik Czumbel	G	25:26	1-5	1-3	0-0	0	5	5	1	0	3	3	2	0	0	0	16	3PT%	3-9	33.31
22	Keaton Wallace	G	25:39	1-7	0-1	3-4	1	5	6	3	4	5	2	3	0	1	1	9	FT%	13-14	92.91
23	Atem Bior		15:26	4-5	0-0	0-0	1	4	5	2	1	8	0	0	1	0	0	12	GM FG%	29-66	43.91
24	Jacob Germany		12:36	1-4	0-0	0-0	0	2	2	1	0	2	1	2	1	0	1	-6	3PT%	7-18	38.91
21	Knox Hellums		26:03	3-4	1-2	1-2	3	2	5	3	1	8	1	2	0	0	0	17	FT%	24-28	85.7
25	Adrian Rodriguez		14:16	1-1	0-0	1-2	2	0	2	3	2	3	1	1	1	0	0	9	Dead	Ball Rebo	unds: 3
11	Adokiye Iyaye		06:51	0-2	0-1	1-2	0	0	0	0	1	1	0	0	0	0	0	-10			
5	Makani Whiteside		03:29	0-1	0-0	0-0	0	1	1	0	0	0	0	0	0	0	1	-6			
12	Phoenix Ford		03:29	0-2	0-0	0-0	1	0	1	0	0	0	0	0	0	0	1	-6			
32	Austin Timperman		01:54	0-0	0-0	0-0	0	0	0	0	0	0	0	0	0	0	0	-4			
Tea	n						3	1	4			0		0							
Tota	als			29-66	7-18	24-28	15	30	45	22	24	89	14	14	4	1	4	19			

	ISU	UTSA	Points from	ISU	UTSA	Period b	n Do	riod C	ooring
Biggest lead	0 (15 20:00)	25 (2 nd 3:44)	Turnovers	12	23	Period L			
			IUITIOVEIS				1st	2nd	TOT
Best Scoring Run	7(2 ^{na} 19:29)	13(15:5:31)	Paint	36	34	ISU	36	34	70
Lead Changes		0	Second Chance	6	16	ISU	36	34	70
Times Tied		1	Fast Breaks	13	16	UTSA	53	36	89
Time with Lead	00:00	39:09	Bench	31	22	UISA	53	36	69

RECAP

UTSA 89, ILLINOIS STATE 70 // DEC. 19, 2019 // SAN ANTONIO // CONVOCATION CENTER

SAN ANTONIO -- Jhivvan Jackson — the nation's leading scorer — went for a season-high 41 points to lead UTSA men's basketball to an 89-70 rout of Illinois State on Saturday afternoon at the Convocation Center.

UTSA (5-7) earned its fourth win in its last five games, and its fourth straight home win, by besting Illinois State (5-7) with a well-rounded performance on Saturday. The Roadrunners rode a hotshooting first half – including 25 points in the stanza from Jackson – to build a big early lead and cruise to the win over the Redbirds.

A native of Bayamon, Puerto Rico, Jackson entered the day as the nation's leading scorer and upped his average to 26.8 points per game through UTSA's first 12 outings of 2019-20. He was 12 of 25 from the field and 5 of 11 from 3-point land, adding a perfect 12 of 12 mark from the freethrow line. It marked the seventh-most points in UTSA single-game history.

"He's always had the ability and a lot of his big games are just the result of him making special plays," UTSA head coach Steve Henson said. "Texas State, the other day, he had 20 in the first half and that wasn't because of the plays we were calling necessarily. Although I do think we're using him better then we have at any point in his career, moving in space better. He was just hot, doing special things there.

Jackson, a member of the Oscar Robertson Trophy Watch List, given to the nation's best player, has four straight games with at least 28 points and has at least 20 points in 10 of 12 games as a junior. He owns a career-high five games with 30 or more points in 2019-20 and has scored 30 or more in 12 games in his career. It marked the second-highest scoring output of the career for Jackson, who went for a league-record 46 points at Western Kentucky as a sophomore.



UTSA IN NCAA RANKINGS

final 2020-21

	NCAA	C-USA	
Category	Rank	Rank	Value
3-pt Field Goal Attempts	62	4	625
Assist Turnover Ratio	41	2	1.27
Assists Per Game	73	4	14.7
Blocked Shots Per Game	161	6	3.2
Defensive Rebounds per Game	65	6	29.9
Fewest Fouls	276	13	475
Fewest Turnovers	134	4	302
Field-Goal Percentage	124	7	44.7
Field-Goal Percentage Defense	121	7	42.3
Free Throw Attempts	212	10	401
Free Throws Made	167	8	305
Free-Throw Percentage	34	2	76.1
Offensive Rebounds Per Game	57	2	11.58
Personal Fouls Per Game	248	14	18.3
Rebound Margin	123	7	1.9
Scoring Defense	254	12	73.3
Scoring Margin	85	6	5.5
Scoring Offense	32	2	78.8
Steals Per Game	197	11	6.2
Three Pt FG Defense	184	7	33.8
Three-Point Field Goals Per Game	103	5	8.0
Three-Point Field-Goal Percentage	181	8	33.4
Total 3-point FGM	80	6	209
Total Assists	69	5	383
Total Blocks	124	7	83
Total Rebounds	64	4	1,001
Total Rebounds Per Game	38	2	38.5
Total Steals	140	10	161
Turnover Margin	57	3	2.3
Turnovers Forced	116	6	13.88
Turnovers Per Game	65	3	11.6
Won-Lost Percentage	127	7	57.7

UTSA INDIVIDUAL MISCELLANEOUS STATISTICS

DOUBLE FIGURE SCORING GAMES Player 18-19 19-20 20-21 21-22 Total

Χ	Х	-	0	0
Χ	X	X	0	0
Χ	X	4	4	8
Χ	X	1	0	1
Χ	4	2	0	6
Χ	X	Χ	10	10
Χ	X	Χ	0	0
Χ	0	0	0	0
Χ	6	12	8	26
Χ	X	6	6	12
Χ	X	Χ	0	0
Χ	X	Χ	-	0
Χ	X	Χ	1	1
Χ	X	Χ	0	0
Χ	X	Χ	0	0
	X X X X X X X X X X X X X X X X X X X	x x x x x x x 4 x x x x x x x x x 0 x x 6 x x x x x x x	x x x 4 x x 4 x x 1 x 4 2 x x x x x x x x x x x x x x x x x	x x x 0 x x 4 4 x x 1 0 x 4 2 0 x x x 10 x x x 10 x x x 0 x 0 0 0 x 6 12 8 x x 6 6 x x x x 0 x x x 0 x 0 0 0

20-POINT + SCORING GAMES

Player 18-19 19-20 20-21 21-22 Total

Addo-Ankrah	Х	Х	0	0	0
Aleu	Χ	X	Х	0	0
Alley Jr.	Χ	X	0	1	1
Bofinger	Χ	X	0	0	0
Czumbel	Χ	0	0	0	0
Deing	Χ	X	Х	4	4
Farmer	Χ	X	Х	0	0
Ford	Χ		0	0	0
Germany	Χ	0	1	1	2
lvy-Curry	Χ	X	0	2	2
Jabbar	Χ	X	0	0	0
Johnson	Χ	X	Х	-	0
McNeill	Χ	X	Х	0	0
Sabally	Χ	X	Х	0	0
Tucker	Χ	Χ	Х	0	9

DOUBLE FIGURE REBOUNDING GAMES

Player	18-19	19-20	20-21	21-22	Total

Addo-Ankrah	Х	Х	0	0	0
Aleu	Χ	Χ	Х	0	0
Alley Jr.	Χ	X	0	4	4
Bofinger	Χ	Χ	1	1	2
Czumbel	Χ	0	0	0	0
Deing	Χ	Χ	Х	1	1
Farmer	Χ	Χ	Х	0	0
Ford	Χ	0	0	0	0
Germany	Χ	2	5	1	7
lvy-Curry	Χ	Χ	0	0	0
Jabbar É	Χ	X	0	0	0
Johnson	Χ	X	Х	-	0
McNeill	Χ	Χ	Х	0	0
Sabally	Χ	X	Х	0	0
Tucker	Х	Χ	Х	0	0

DOUBLE-DOUBLES Player 18-19 19-20 20-21 21-22 Total

Addo-Ankrah	Х	Х	0	0	0
Aleu	Х	Χ	Х	0	0
Alley Jr.	Χ	Χ	0	2	2
Bofinger	Χ	X	1	0	1
Czumbel	Χ	0	0	0	0
Deing	Χ	X	Х	1	1
Farmer	Χ	Χ	Х	0	0
Ford	Χ	0	0	0	0
Germany	Χ	1	5	1	7
lvy-Curry	Х	Х	0	0	0
Jabbar ´	Χ	Χ	0	0	0
Johnson	Χ	Χ	Х	-	0
McNeill	Х	Х	Х	0	0
Sabally	Χ	Χ	Х	0	0
Tucker	Х	Х	Х	0	0

UTSA SINGLE-GAME RECORDS

POINTS

52 by Roderic Hall vs. Maine (12/6/97)

FIELD GOALS MADE

22 by Derrick Gervin vs. Baylor (1/2/85)

FIELD GOALS ATTEMPTED

33 by Jhivvan Jackson at ODU (2/6/20)

HIGHEST FIELD GOAL PERCENTAGE (min. 10 att.)

92.0% (12-13) by Leon Watson vs. Texas College (11/22/98)

FREE THROWS MADE

20 by McEverett Powers vs. Texas-Arlington (1/24/02)

FREE THROWS ATTEMPTED

26 by McEverett Powers vs. Texas-Arlington (1/24/02)

FREE THROW PERCENTAGE (min. 10 att.)

100% (15-15) by Keaton Wallace vs. TAMU-CC (12/3/19)

100% (14-14) by Afis Olajuwon vs. Sam Houston St. (1/9/93)

100% (13-13) by Keon Lewis vs. Texas A&M-Corpus Christi (11/23/13)

100% (12-12) by Keon Lewis vs. UTPA (12/7/13)

100% (12-12) by Jhivvan Jackson vs. Illinois State (12/21/19)

100% (12-12) by Jhivvan Jackson vs. UTEP (1/18/20)

100% (11-11) by Devin Gibson vs. Samford (12/20/10)

100% (10-10) by Jeff Beverly vs. Texas State (11/25/16)

100% (10-10) by Steve Meyer vs. UTPA (12/9/97)

100% (10-10) by Travis Gabbidon vs. Colgate (1/2/09)

100% (10-10) by Omar Johnson vs. Central Arkansas (2/11/09)

REBOUNDS

25 by Lennell Moore vs. Centenary (1/5/87)

3-POINT FGS MADE

10 by J.R. Harris at UAB (1/7/16)

3-POINT FGS ATTEMPTED

17 by Marlon Anderson vs. Colorado (12/22/95)

ASSISTS

14 by Issy Washington vs. Jarvis Christian (11/29/86)

STEALS

8 by Taju Olajuwon vs. Samford (1/19/91)

8 by Kurt Attaway vs. Southeastern Louisiana (3/5/04)

BLOCKED SHOTS

6 by Tom Oswald vs. UL Monroe (1/20/96)

TURNOVERS

12 by Andrew Francis vs. Northwestern St. (1/13/07)

12 by Devin Gibson vs. Arkansas (12/12/07)



MISCELLANEOUS STATISTICS

2021-22 RECORD BY STARTING LINEUP

Alley, Deing, Germany, Ivy-Curry, McNeill3-3
Alley, Deing, Germany, Ivy-Curry, Sabally3-1
Bofinger Czumbel, Deing, Germany, Sabally0-1

LEADING THE TEAM

- Following is the number of times a player led UTSA in scoring, rebounding, assists and steals.
- If two or more players tied for the team lead, all were credited for that game:

<u>Player</u>	Pts.	Reb.	Ast.	Stl.
Isiah Addo-Ankrah	0	0	0	1
Aleu Aleu	0	1	0	0
Cedrick Alley Jr.	1	4	0	4
Lachlan Bofinger	0	2	0	0
Erik Czumbel	0	0	5	1
Dhieu Deing	6	1	1	4
Josh Farmer	0	1	0	1
Phoenix Ford	0	0	0	0
Jacob Germany	2	2	1	2
Jordan Ivy-Curry	2	0	6	3
Artan Jabbar	0	0	0	0
Azavier Johnson	0	0	0	0
Darius McNeill	0	0	1	1
Lamin Sabally	0	0	0	0
Christian Tucker	0	0	1	0

UTSA SPECIALTY STATISTICS

PUINTS VIA ———									
OPPONENT	T/0	2ND CH	PAINT	FASTB	BENCH	TIES	LEADS	W-L, SCORE	LEADS OVERCOME
Trinity	8	18	52	32	24	2	5	W, 97-66	trailed 7 - 1st - 13:55
at Oklahoma	6	8	10	4	10	1	1	L, 44-96	lost 2 - 1st - 17:02
Texas A&M-Commerece	16	11	34	12	9	6	6	L, 62-65	lost - 7 - 2nd- 14:27
Denver	9	8	36	12	8	1	1	W, 78-64	trailed 7 - 1st - 11:48
IUPUI	13	14	24	10	5	1	2	W, 60-57	trailed 10 - 2nd - 6:44
Texas A&M-Corpus Chris	sti 16	14	26	17	12	0	0	L, 58-77	wire-to-wire loss
Lamar	12	11	32	14	21	0	1	W, 79-73	trailed by 2 - 1st- 19:44
St. Mary's	9	13	36	32	20	1	2	W, 75-65	trailed by 5 - 1st - 15:16
at Grand Canyon	5	20	28	3	6	2	4	L, 71-74	lost - 12 - 1st - 9:50
Sam Houston	11	0	30	4	5	3	0	W, 78-73	
UTRGV	18	17	30	9	25	0	1	L, 50-68	lost - 6 - 2nd - 17:44

GAME MAR	GINS															
	1	2	3	4	5	6	7	8	9	10	11	12	13	14	15+	
Wins by	-	-	1	-	1	1	-	-	-	1	-	-	-	1	1	
Losses by	-	-	2	-	-	-	-	-	-	-	-	-	-	-	3	
UTSA IN GAMES	UTSA IN GAMES DECIDED BY															
1-5 points	2-2		11-	-19 po	ints		1-2									
6-10 points	2-0		20	or mo	re		1-1									

UTSA TOP INDIVIDUAL PERFORMANCES

POINTS	27, twice, last Dheiu Deing
	vs. St. Mary's (11/29/21)
STEALS	4, Cedrick Alley
	vs. Sam Houston (12/11/21)

REBOUNDS	14, Cedrick Alley Jr.
	vs. IUPUI (11/17/21)
BLOCKS	3, Jacob Germany

vs. Sam Houston (12/11/21)

ASSISTS	6, Darius McNeill
	vs. Trinity (11/9/21)

2021-22 UTSA BASKETBALL #RunWithUs



PERSONAL DATA Birthplace: Junction City, Kan. Wife: Cindy Sons: Quinton, Pearson

STEVE HENSON

Kansas State, 1990 | Sixth Season @ UTSA & Overall 85-84 career record | 61-21 Home

2021-22

- Led UTSA to a 15-11 record and a 9-7 mark in Conference USA.
- Opened the year 5-8 but finished with a fury 10-3 record.
- After inserting Jordan Ivy-Curry into the starting lineup, UTSA went 8-2.
- Jhivvan Jackson and Keaton Wallace finished their careers as two of the top scorers in college basketball history, ranking
 1-2 in UTSA history. The pair finished their careers as the second-highest scoring duo among a single recruiting class in NCAA history.
- Jackson finished his career as the 52nd highest scorer in NCAA history, winning three straight C-USA scoring crowns.
 Wallace ranked among the NCAA's top 475 all-time scorers.
- Ivy-Curry finished his season as a selection for the C-USA All-Freshman Team.

2019-20

- Roadrunners finished the year 13-19 and 7-11 in Conference USA, earning a berth in the league tournament.
- Team was paced by the nation's No. 2 leading scorer, Jackson, who shattered UTSA and C-USA single-season scoring average records with 26.8 points per game.
- Jackson broke the UTSA career and season scoring, and career and season field goals and 3-pointers made records during his junior season.
- Wallace combined with Jackson to average 45.6 points per game, the third-highest scoring duo in the nation and the tops among NCAA backcourts for the second consecutive year. The pair earned All-Conference USA honors.
- Senior forward Byron Frohnen Henson's first signee after taking the job in 2016 broke the UTSA career rebounding, games started and games played record, while starting 132 consecutive games over his four-year career.

2018-19

- Led UTSA to a second-place finish in Conference USA.
- Jackson and Wallace combined to lead the nation's backcourts in scoring average (43.1 points per game).
- Jackson won the C-USA scoring crown, with the duo named all-district by the NABC.
- Helped the Roadrunners move into the top pod of C-USA's inaugural bonus play.

2017-18

2017-18 CONFERENCE USA COACH OF THE YEAR

- Guided UTSA to an 20-15 overall record -- the program's most wins since 2010-11.
- Led UTSA to the CollegeInsider.com Postseason Tournament (CIT), which was UTSA's first postseason appearance since the 2011 NCAA Tournament.
- CIT first round win was the second postseason victory in program and UTSA athletics history.
- Won an opening round C-USA tournament game for second consecutive season -- UTSA's only two C-USA tourney wins since joining the conference.
- \bullet 11 Conference USA wins was the most by the Roadrunners since joining C-USA.
- Plus-six win improvement over last season after a plus-nine win improvement in year one.
- Developed Conference USA Freshman of the Year Jhivvan Jackson and Conference USA Sixth Player of the Year Deon Lyle. Jackson was also a second team All-Conference USA and All-Freshman Team selection. Keaton Wallace was an All-Freshman Team honoree.
- Led the Roadrunners to the No. 5 seed in the Conference USA Championship after being selected ninth in the preseason poll.
- Posted an 11-3 home record and won five C-USA road games.
- UTSA broke school record for 3-pointers in a season with 353.
- · Led UTSA to a top-200 RPI ranking.
- Has recruited and coached four of UTSA's top 10 freshman scorers, including Jackson (record holder) and Wallace (fourth).

COACHING EXPERIENCE

2016-Present: Head Coach, UTSA 2011-16: Assistant Coach, Oklahoma

2004-11: Assistant Coach, UNLV

2003-04: Assistant Coach, South Florida

2002-03: Assistant Coach, Atlanta Hawks

2001-02: Advance Scout, Atlanta Hawks 1999-2000: Assistant Coach, Illinois

PLAYING EXPERIENCE

Professional

1999: Scavolini Pesaro (Italy)

1999: Detroit Pistons

1998-99: Panionios (Greece)

1998: Detroit Pistons

1997-98: Grand Rapids Hoops (CBA)

1995-97: Virtus Roma (Italy)

1994-95: Portland Trail Blazers

1994: Mexico City Aztecas (CBA)

1994: Fargo-Moorhead Fever (CBA)

1993-94: Rapid City Thrillers (CBA)

1993: Charlotte Hornets

1992-93: Atlanta Hawks

1992: La Crosse Cathirds (CBA)

1990-92: Milwaukee Bucks

Collegiate

1986-90: Kansas State

High School

1982-86: McPherson [Kan.] High School

TEAM

Played a ranked team

vs. #25 Middle Tennessee (L, 86-70) (03/09/17)

Beat a ranked team

at #13 Arizona State (W, 87-85) (12/18/94)

Lost to a ranked team at home

vs. #18 Arkansas (L, 42-71) (11/30/81)

Lost to a ranked team on road

at #17 Utah State (L, 50-82) (11/19/19)

Lost to a ranked team at neutral site

vs. #25 Middle Tennessee (L, 86-70) (03/09/17)

Played an overtime game

vs. WKU (L, 73-77) (2/15/20)

Played a double-overtime game

at Charlotte (L, 108-114) (02/25/16)

Scored 130+ points

UTSA: 136 vs. East Central (W, 136-68) (11/22/08) Opp: N/A

Scored 120+ points

UTSA: 123 vs. SW Adventist (W, 123-43) (3/4/21) Opp: 121 vs. Centenary (L, 116-121) (1/4/90)

Scored 110+ points

UTSA: 116 at Marshall (W, 116-106) (2/2/19) Opp: 114 at Charlotte (L, 108-114) (02/25/16)

Scored 100+ points

UTSA: 102 vs. Our Lady of the Lake (W, 102-70) (12/20/20) Opp: 105, Oklahoma (L, 105-66) (12/3/20)

Scored 90+ points

Opp: 47, FIU (2/6/21)

UTSA: 97, vs. Trinity (W, 97-66) (11/9/21) Opp: 96, Oklahoma (L, 96-44) (11/12/21)

Scored less than 50 points

UTSA: 44, at Oklahoma (11/12/21)

Shot 70+ percent from field

UTSA: N/A

Opp: 70.0% (42-60), UAB (1/07/16)

Shot 60+ percent from field

UTSA: 64.6% (51-79), vs. SW Adventist (3/4/21) Opp: 60.0 (36-60), S. Dakota State (11/20/18)

Shot 50+ percent from field

UTSA: 57.6% (38-66), vs. UAB (1/27/21) Opp: 58.2% (39-67), Oklahoma (11/12/21)

Shot less than 40 percent from field

UTSA: 36.2% (25-69), at GCU (12/2/21)

Opp: 34.7% (25-72), St. Mary's (11/29/21)

Shot less than 30 percent from field

UTSA: 29.5% (18-61), at UTEP (1/30/21) Opp: 28.8% (23-80), OLLU (12/28/19)

Shot less than 25 percent from field

UTSA: 25.7% (19-74), UTRGV (12/17/21) Opp: 23.8% (15-63), Jarvis Christian (1/25/12)

Did not make a 3-pointer

UTSA: vs. Texas (1/05/94) Opp: at Nicholls (1/14/09)

Won by 20+ points

UTSA: (31) (97-66), vs. Trinity (11/9/21) Opp: (25) (84-59), ODU (3/4/20)

THE LAST TIME ...

Won by 30+ points

UTSA: (43) (90-47), at FIU (2/6/21) Opp: (39) 105-66, Oklahoma (12/3/20)

Won by 40+ points

UTSA: (43) (90-47), at FIU (2/6/21) Opp: (66) 50-116 at Texas (12/08/15)

Won by 50+ points

UTSA: (61) 125-64 vs. Ottawa (11/30/17) Opp: (52) 96-44, Oklahoma (11/12/21)

Won by 60+ points

UTSA: (80) 123-43 vs. SW Adventist (3/4/21) Opp: (66) 50-116 at Texas (12/08/15)

Scored 50+ points in a half

UTSA: 54 (2nd), W, 96-79 vs. UAB (2/27/21) Opp: 63 (2nd), L, 96-44 at Oklahoma (11/12/21)

Scored 50 points in both halves

UTSA: 62 (1st), 63 (2nd) 125-64 vs. Ottawa (11/30/17) Opp: 51 (1st), 54 (2nd) 105-66, Oklahoma (12/3/20)

Had 5+ players score in double digits

UTSA: Cedrick Alley Jr. (10), Erik Czumebl (11), Eric Parrish (15), Jhivvan Jackson (20), Keaton Wallace (14)

Opp: Mikel Beyers (20), West (15), Taylor (12), Kinsey (10), Williams (10), Marshall (3/7/20)

Had 2+ 20-point scorers

UTSA: Jhivvan Jackson (23), Keaton Wallace (23), vs. SW Adventist (3/4/21)

Opp: Bryson Williams (24), Souley Boum (24), UTEP (1/28/21)

Had 3+ 20-point scorers

UTSA: Jhivvan Jackson (20), Byron Frohnen (21), Keaton Wallace (21), at HBU (11/26/18)

Opp: Donovan Sims (24), Antonio Green (21), James Hawthorne (20), MT (1/17/19)

PLAYER

Scored 50+ points

UTSA: 52, Roderic Hall, vs. Maine (12/6/97) Opp: 61, Wayman Tisdale, Oklahoma (12/28/83)

Scored 40+ points

UTSA: 45, Jhivvan Jackson, at ODU (2/6/20) Opp: 41,Mike Daum, South Dakota State (11/20/18)

Scored 30+ points

UTSA: 30, Keaton Wallace, vs. WKU (3/11/21) Opp: 36, Travis Evee, Rice (1/1/21)

Recorded a triple-double

UTSA: Devin Gibson, (28 pts, 10 reb, 10 ast) vs. Samford (3/9/11) Opp: Maurice Baker, Oklahoma State (19 pts, 14 reb, 10 ast) (1/3/01)

Recorded a double-double

UTSA: Cedrick Alley (24 pts, 11 reb), Jacob Germany (18 pts, 10 reb), at Grand Canyon (12/2/21)

Opp: Savion Flagg (19 pts, 13 reb), Sam Houston (12/11/21)

Two players recorded a double-double

UTSA: Cedrick Alley (24 pts, 11 reb), Jacob Germany (18 pts, 10 reb), at Grand Canyon (12/2/21)

Opp: Jamal Bieniemy (16 pts, 10 reb), Keonte Kennedy (10 pts, 14 reb), UTEP (1/30/21)

Recorded 20+ rebounds

UTSA: 20, Clarence McGee, vs Hardin-Simmons (2/27/88) Opp: 22, Wayman Tisdale, Oklahoma (12/28/83)

Recorded 15+ rebounds

UTSA: 15, Jacob Germany, at ODU (2/6/20) Opp: 16, Jared Savage, WKU (2/15/20)

Recorded 20+pts/20+reb

UTSA: Clarence McGee (20 pts, 20 reb), vs. Hardin-Simmons (2/27/88) Opp: Wayman Tisdale (61 pts, 22 reb), Oklahoma, (12/28/83)

Recorded 10+ assists

UTSA: 10, Giovanni De Nicolao, vs. FAU (2/9/19) Opp: 11, Tyree Griffin, Southern Miss (3/9/19)

Made 8+ 3-pointers

UTSA: 8, Keaton Wallace, vs. UAB (3/11/20) Opp: 8, Travis Evee, Rice (1/1/21)

Made 15+ free throws

UTSA: 15, Keaton Wallace, vs. Texas A&M-Corpus Christi (12/3/19) Opp: 15, Akeem Richmond, East Carolina (2/8/14)

Made 10+ free throws

UTSA: 12, Jhivvan Jackson, at North Texas (1/23/20) Opp: 11, Jacolby Pemberton, Lousiana Tech (1/16/21)

Recorded 10+ blocks

UTSA: N/A

Opp: 13, Wojciech Myrda, Louisiana-Monroe (1/17/02)

Recorded 5+ blocks

UTSA: 5, Jacob Germany, vs. Southern Miss (1/22/21)
Opp: 5, Osasumwen Osaghae, FIU (01/11/18)

Recorded 5+ steals

UTSA: 5, Keaton Wallace, vs. Wiley (11/22/19) Opp: 6, Dorian Lopez, St. Edwards (11/7/18)

Played every minute (regulation)

UTSA: Jhivvan Jackson vs. Charlotte (3/10/21) Opp: Taylan Grogan, Wiley College (11/22/19)

Two players played every minute (regulation)

UTSA: J.R. Harris, Ryan Bowie vs. Florida Atlantic (03/08/16) Opp: Taevion Kinsey, Marshall (2/13/20)

Played every minute (+0T)

UTSA: Jordan Sims, at Tulsa (3/2/14) Opp: Jared Savage, WKU (2/15/20)

Played every minute (+20T)

UTSA: N/A

Opp: Jon Davis, Charlotte (2/25/16)

Fouled out

UTSA: Phoenix Ford, vs. St. Mary's (11/29/21) Opp: Eric Lovett, FIU (2/5/21)

Two or more players fouled out

UTSA: Keaton Wallace, Erik Czumbel, at Oregon St. (12/16/20) Opp: Jame Harrison, Josh Nzeakor, vs. Lamar (3/14/18)






GAME-BY-GAME STARTING LINEUPS

OPPONENT	G	G	G/F	G/F	F/C	RECORD BY LINEUP
Trinity	Deing	McNeill	lvy-Curry	Alley Jr.	Germany	
at Oklahoma	Deing	McNeill	lvy-Curry	Alley Jr.	Germany	
Texas A&M-Commerece	Deing	McNeill	lvy-Curry	Alley Jr.	Germany	
Denver	Deing	McNeill	lvy-Curry	Alley Jr.	Germany	
IUPUI	Deing	McNeill	lvy-Curry	Alley Jr.	Germany	
Texas A&M-Corpus Christi	Deing	McNeill	lvy-Curry	Alley Jr.	Germany	3-3
Lamar	Deing	Sabally	lvy-Curry	Alley Jr.	Germany	
St. Mary's	Deing	Sabally	lvy-Curry	Alley Jr.	Germany	
at Grand Canyon	Deing	Sabally	lvy-Curry	Alley Jr.	Germany	
Sam Houston	Deing	Sabally	lvy-Curry	Alley Jr.	Germany	3-1
UTRGV	Deing	Sabally	Czumbel	Bofinger	Germany	0-1

CONVOCATION CENTER (OPENED: 1975; CAPACITY: 2,650)



COMBINED STATISTICS

RECORD:	OVERALL	HOME	AWAY	NEUTRAL
ALL GAMES	6-5	5-3	0-2	1-0
CONFERENCE	0-0	0-0	0-0	0-0
NON-CONFERENCE	6-5	5-3	0-2	1-0

					Total		3-Poi	nt	F-Thro	w		Rebou	ınds									
##	Player	gp-gs	min	avg	fg-fga	fg%	3fg-fga	3fg%	ft-fta	ft%	off	def	tot	avg	pf	dq	а	to	blk	stl	pts	avg
03	Dhieu Deing	11-11	311	28.3	63-165	.382	26-88	.295	31-42	.738	18	48	66	6.0	17	0	16	23	2	15	183	16.6
21	Jordan Ivy-Curry	10-10	299	29.9	50-134	.373	21-53	.396	20-23	.870	9	19	28	2.8	12	0	26	26	1	13	141	14.1
24	Jacob Germany	11-11	265	24.1	55-116	.474	1-7	.143	40-49	.816	24	37	61	5.5	20	0	9	20	12	6	151	13.7
0	Cedrick Alley Jr.	11-10	317	28.8	40-109	.367	11-39	.282	20-28	.714	27	58	85	7.7	20	0	18	17	5	15	111	10.1
01	Darius McNeill	8-6	172	21.5	10-31	.323	2-11	.182	6-7	.857	1	9	10	1.3	17	0	11	7	1	5	28	3.5
22	Christian Tucker	9-0	98	10.9	7-20	.350	2-6	.333	13-16	.813	1	5	6	0.7	14	0	2	8	2	3	29	3.2
11	Lachlan Bofinger	11-1	114	10.4	14-34	.412	0-5	.000	1-2	.500	15	22	37	3.4	9	0	8	8	5	3	29	2.6
04	Josh Farmer	8-0	67	8.4	5-19	.263	1-5	.200	6-9	.667	8	13	21	2.6	5	0	2	6	0	1	17	2.1
12	Phoenix Ford	11-0	158	14.4	9-22	.409	1-2	.500	3-14	.214	18	16	34	3.1	27	2	6	7	2	4	22	2.0
20	Lamin Sabally	8-5	87	10.9	7-18	.389	0-3	.000	1-1	1.000	7	9	16	2.0	2	0	1	5	0	1	15	1.9
02	Aleu Aleu	4-0	41	10.3	2-12	.167	1-6	.167	2-2	1.000	3	4	7	1.8	5	0	2	2	0	2	7	1.8
10	Erik Czumbel	11-1	252	22.9	6-27	.222	0-8	.000	6-11	.545	4	21	25	2.3	21	0	22	8	2	3	18	1.6
32	Isaiah Addo-Ankrah	3-0	11	3.7	0-2	.000	0-2	.000	1-1	1.000	0	1	1	0.3	1	0	0	0	0	0	1	0.3
13	Artan Jabbar	2-0	8	4.0	0-2	.000	0-2	.000	0-2	.000	0	0	0	0.0	0	0	2	0	0	0	0	0.0
	Team										24	19	43					4				
	Total	11	2200		268-711	.377	66-237	.278	150-207	.725	159	281	440	40.0	170	2	125	141	32	71	752	68.4
	Opponents	11	2200		292-659	.443	85-257	.331	109-188	.580	122	319	441	40.1	183	2	155	158	35	71	778	70.7

TEAM STATISTICS	UTSA	OPP
SCORING	752	778
Points per game	68.4	70.7
Scoring margin	-2.4	_
FIELD GOALS-ATT	268-711	292-659
Field goal pct	.377	.443
3 POINT FG-ATT	66-237	85-257
3-point FG pct	.278	.331
3-pt FG made per game	6.0	7.7
FREE THROWS-ATT	150-207	109-188
Free throw pct	.725	.580
F-Throws made per game	13.6	9.9
REBOUNDS	440	441
Rebounds per game	40.0	40.1
Rebounding margin	-0.1	_
ASSISTS	125	155
Assists per game	11.4	14.1
TURNOVERŠ	141	158
Turnovers per game	12.8	14.4
Turnover margin	+1.5	_
Assist/turnover ratio	0.9	1.0
STEALS	71	71
Steals per game	6.5	6.5
BLOCKS	32	35
Blocks per game	2.9	3.2
ATTENDANCE	7283	16264
Home games-Avg/Game	8-910	2-6582
Neutral site-Avg/Game	-	1-3100

Score by Periods	1st	2nd	Totals
UTSA	358	394	752
Opponents	338	440	778

	Date	Opponent		Score	Att.
	11/09/21	TRINITY (TX)	W	97-66	1302
	11/12/21	at Oklahoma	L	44-96	6320
	11/15/21	TEX. A&M-COMMERCE	L	62-65	914
#	11/16/21	DENVER	W	78-64	848
#	11/17/21	IUPUI	W	60-57	678
#	11/21/21	A&M-CORPUS CHRISTI	L	58-77	1065
	11/24/21	LAMAR UNIVERSITY	W	79-73	758
	11/29/21	ST. MARY'S (TX)	W	75-65	970
	12/02/21	at Grand Canyon	L	71-74	6844
٨	12/11/21	vs Sam Houston State	W	78-73	3100
	12/17/21	UTRGV	L	50-68	748

^{* =} Conference game # = 210 San Antonio Shootout (San Antonio) ^ = Houston's Toyota Center



GAME HIGHS

Opponent	Date	Score	Points	Rebounds	Assists	Steals	Blocked shots
TRINITY (TX)	11/09/21	97-66	24-Jacob Germany	7-Cedrick Alley Jr.	6-Darius McNeill	3-Dhieu Deing Erik Czumbel	2-Jacob Germany Cedrick Alley Jr.
at Oklahoma	11/12/21	44-96	15-Dhieu Deing	5-Josh Farmer Phoenix Ford	3-Erik Czumbel	1-Cedrick Alley Jr. Jordan Ivy-Curry Josh Farmer Darius McNeill	1-Jacob Germany
TEX. A&M-COMMERCE	11/15/21	62-65	16-Dhieu Deing	12-Cedrick Alley Jr.	4-Jordan Ivy-Curry	2-Dhieu Deing Cedrick Alley Jr.	1-Lachlan Bofinger Jacob Germany Jordan Ivy-Curry
DENVER	11/16/21	78-64	27-Jordan Ivy-Curry	11-Lachlan Bofinger	3-Jacob Germany Erik Czumbel	3-Jordan Ivy-Curry	1-Cedrick Alley Jr. Lachlan Bofinger
IUPUI	11/17/21	60-57	20-Dhieu Deing	14-Cedrick Alley Jr.	4-Jordan Ivy-Curry	3-Dhieu Deing	1-Jacob Germany
A&M-CORPUS CHRISTI	11/21/21	58-77	21-Jordan Ivy-Curry	7-Dhieu Deing	3-Jordan Ivy-Curry Erik Czumbel	3-Jordan Ivy-Curry	1-Jacob Germany Erik Czumbel Cedrick Alley Jr. Dhieu Deing
LAMAR UNIVERSITY	11/24/21	79-73	26-Dhieu Deing	5-Lachlan Bofinger	4-Jordan Ivy-Curry	2-Jacob Germany	2-Lachlan Bofinger Christian Tucker
ST. MARY'S (TX)	11/29/21	75-65	27-Dhieu Deing	12-Cedrick Alley Jr.	4-Dhieu Deing	2-Dhieu Deing Jacob Germany	1-Jacob Germany Lachlan Bofinger Erik Czumbel
at Grand Canyon	12/02/21	71-74	24-Cedrick Alley Jr.	11-Cedrick Alley Jr.	2-Jordan Ivy-Curry Christian Tucker Erik Czumbel	2-Cedrick Alley Jr.	1-Cedrick Alley Jr.
vs Sam Houston State	12/11/21	78-73	26-Deing, Dhieu	8-Jacob Germany	3-Jordan Ivy-Curry	4-Cedrick Alley Jr.	3-Jacob Germany
UTRGV	12/17/21	50-68	16-Jacob Germany	9-Jacob Germany	4-Erik Czumbel	2-Dhieu Deing Cedrick Alley Jr.	2-Jacob Germany



PER 40-MINUTE AVERAGES

##	Player	min	fgm	fga	pct	3fgm	3fga	pct	ftm	fta	pct	oreb	dreb	treb	pf	а	to	blk	stl	pts
0	Cedrick Alley Jr.	40	5.0	13.8	.367	1.4	4.9	.282	2.5	3.5	.714	3.4	7.3	10.7	2.5	2.3	2.1	0.6	1.9	14.0
32	Isaiah Addo-Ankrah	40	0.0	7.3	.000	0.0	7.3	.000	3.6	3.6	1.000	0.0	3.6	3.6	3.6	0.0	0.0	0.0	0.0	3.6
02	Aleu Aleu	40	2.0	11.7	.167	1.0	5.9	.167	2.0	2.0	1.000	2.9	3.9	6.8	4.9	2.0	2.0	0.0	2.0	6.8
11	Lachlan Bofinger	40	4.9	11.9	.412	0.0	1.8	.000	0.4	0.7	.500	5.3	7.7	13.0	3.2	2.8	2.8	1.8	1.1	10.2
10	Erik Czumbel	40	1.0	4.3	.222	0.0	1.3	.000	1.0	1.7	.545	0.6	3.3	4.0	3.3	3.5	1.3	0.3	0.5	2.9
03	Dhieu Deing	40	8.1	21.2	.382	3.3	11.3	.295	4.0	5.4	.738	2.3	6.2	8.5	2.2	2.1	3.0	0.3	1.9	23.5
04	Josh Farmer	40	3.0	11.3	.263	0.6	3.0	.200	3.6	5.4	.667	4.8	7.8	12.5	3.0	1.2	3.6	0.0	0.6	10.1
12	Phoenix Ford	40	2.3	5.6	.409	0.3	0.5	.500	8.0	3.5	.214	4.6	4.1	8.6	6.8	1.5	1.8	0.5	1.0	5.6
24	Jacob Germany	40	8.3	17.5	.474	0.2	1.1	.143	6.0	7.4	.816	3.6	5.6	9.2	3.0	1.4	3.0	1.8	0.9	22.8
21	Jordan Ivy-Curry	40	6.7	17.9	.373	2.8	7.1	.396	2.7	3.1	.870	1.2	2.5	3.7	1.6	3.5	3.5	0.1	1.7	18.9
13	Artan Jabbar	40	0.0	10.0	.000	0.0	10.0	.000	0.0	10.0	.000	0.0	0.0	0.0	0.0	10.0	0.0	0.0	0.0	0.0
01	Darius McNeill	40	2.3	7.2	.323	0.5	2.6	.182	1.4	1.6	.857	0.2	2.1	2.3	4.0	2.6	1.6	0.2	1.2	6.5
20	Lamin Sabally	40	3.2	8.3	.389	0.0	1.4	.000	0.5	0.5	1.000	3.2	4.1	7.4	0.9	0.5	2.3	0.0	0.5	6.9
22	Christian Tucker	40	2.9	8.2	.350	0.8	2.4	.333	5.3	6.5	.813	0.4	2.0	2.4	5.7	0.8	3.3	0.8	1.2	11.8

GAME-BY-GAME COMPARISON

Opponent	1st	2nd	Score	Mar	Total FG	FG Pct	3-Pointers	3FG Pct	Free Throws	FT Pct	Rebo	unds	Assist	T/Over	Block	Steal	Fouls
TRINITY (TX)	49/30	48/36	97-66	+31	36-76/28-63	.474/.444	7-23/6-26	.304/.231	18-25/4-8	.720/.500	44/37	+7	24/17	8/20	5/1	12/1	13/18
Oklahoma	10/33	34/63	44-96	(52)	15-66/39-67	.227/.582	8-31/11-26	.258/.423	6-10/7-12	.600/.583	32/52	(20)	5/22	15/10	1/4	4/8	12/13
TEX. A&M-COMMERCE	31/29	31/36	62-65	(3)	25-62/21-47	.403/.447	3-17/5-19	.176/.263	9-19/18-31	.474/.581	41/35	+6	9/14	17/18	3/4	7/10	18/19
DENVER	42/35	36/29	78-64	+14	29-63/22-59	.460/.373	8-20/10-30	.400/.333	12-17/10-15	.706/.667	44/32	+12	10/14	9/11	2/4	4/3	14/13
IUPUI	28/33	32/24	60-57	+3	21-63/23-47	.333/.489	7-19/7-18	.368/.389	11-16/4-8	.688/.500	33/37	(4)	11/13	10/15	1/6	7/4	11/14
A&M-CORPUS CHRISTI	29/40	29/37	58-77	(19)	22-69/29-58	.319/.500	5-26/2-11	.192/.182	9-14/17-25	.643/.680	34/52	(18)	11/11	11/19	4/3	9/8	21/18
LAMAR UNIVERSITY	35/28	44/45	79-73	+6	25-53/26-62	.472/.419	6-20/6-21	.300/.286	23-28/15-24	.821/.625	31/40	(9)	14/12	12/13	5/2	5/6	18/21
ST. MARY'S (TX)	37/25	38/40	75-65	+10	24-59/25-72	.407/.347	4-14/5-26	.286/.192	23-34/10-18	.676/.556	52/38	+14	13/13	18/10	3/5	5/12	13/23
Grand Canyon	29/34	42/40	71-74	(3)	25-69/27-59	.362/.458	6-23/11-28	.261/.393	15-17/9-20	.882/.450	51/32	+19	8/15	13/8	1/3	3/8	22/16
Sam Houston State	42/24	36/49	78-73	+5	27-57/27-67	.474/.403	10-23/15-35	.435/.429	14-14/4-9	1000/.444	36/37	(1)	11/12	14/15	4/0	10/5	11/12
UTRGV	26/27	24/41	50-68	(18)	19-74/25-58	.257/.431	2-21/7-17	.095/.412	10-13/11-18	.769/.611	42/49	(7)	9/12	14/19	3/3	5/6	17/16

Note: Game totals are displayed in the format TEAM/OPPONENT for each category

C-USA 2020-21 RECAP

Player of the Week (School) Fresh of the Week

Week 1 Dyvion McKnight (WKU) Tevin Brewer (FIU) Week 2 Aly Khalifa (Charlotte) Taefale Lenard Jr. (MT) Week 3 Kenneth Lofton, Jr. (LAT) Rashad Bolden (USM) Aly Khalifa (Charlotte) Week 4 Kenneth Lofton, Jr. (LAT) Week 5 Taevion Kinsey (Marshall) Denver Jones (FIU) Week 6 Cameron Justice, WKU) Kevin Kalu (UTEP)

2020-21 C-USA PRESEASON POLL

- 1. UAB (8 first-place votes) 190 points
- 2. Louisiana Tech (6) 184 points
- 3. WKU 162 points
- 4. Marshall 147 points
- 5. Old Dominion 130 points
- 6. North Texas 124 points
- 7. Charlotte 110 points
- 8. Rice 104 points
- 9. Florida Atlantic 84 points
- 10. UTEP 82 points
- 11. UTSA 48 points
- 12. Southern Miss 42 points
- 13. FIU 36 points
- 14. Middle Tennessee 28 points

PRESEASON ALL-CONFERENCE TEAM

Jahmir Young, Charlotte, JR, G
Taevion Kinsey, Marshall, SR, G
Kenneth Lofton, Jr. LA Tech, FR, F
Josh Anderson, WKU, SR, G
Quincy Olivari, Rice, SO, G
Tyler Stevenson, Southern Miss, JR, F
Tavin Lovan, UAB, JR, G
Souley Boum, UTEP, R-JR, G
Thomas Bell, North Texas, SR, F
Kalu Ezikpe, Old Dominion, JR, F
Isaiah Crawford, LA Tech, SO, F





Season Highs

<u>Points</u> 24 at Grand Canyon (12/2/21)

<u>Rebounds</u> 14 vs. IUPUI (11/17/21)

Field Goals Made 7, twice, last vs. Sam Houston

(12/11/21)**Field Goal Attempts**

19 vs. UTRGV (12/17/21) **3-Pt Field Goals Made**

3 vs. Sam Houston (12/11/21) **3-Pt Field Goal Attempts**

5, 3x, last vs. UTRGV (12/17/21) Free Throws Made 8 at Grand Canyon (12/2/21)

Free Throw Attempts
10 at Grand Canyon (12/2/21)

Assists 3, 3x, last vs. UTRGV (12/17/21)

<u>Steals</u> 4 vs. Sam Houston (12/11/21)

Blocked Shots 2 vs. Trinity (11/9/21)

<u>Minutes</u>

35 vs. Sam Houston (12/11/21)

Career Highs

<u>Points</u> 24 at Grand Canyon (12/2/21) <u>Rebounds</u>

14 vs. IUPUI (11/17/21)

Field Goals Made 7, 2x, last at Grand Canyon (12/2/21)

Field Goal Attempts 19 vs. UTRGV (12/17/21)

3-Pt Field Goals Made 5 at BYU (11/24/18)

3-Pt Field Goal Attempts 8, twice, last at Rice (1/2/21)

Free Throws Made 10 vs. LSU (12/12/18)

Free Throw Attempts 12 vs. LSU (12/12/18)

Assists 6 at BYU (11/24/18)

Steals 3 vs. LSU (12/12/18)

Blocked Shots

4 vs. Sam Houston (12/11/21)

<u>Minutes</u>

35 vs. Sam Houston (12/11/21)

O • CEDRICK ALLEY JR.

6-6 • 230 • R-SENIOR - TR • FORWARD HOUSTON, TEXAS / KLEIN FOREST HS / HOUSTON

As a Senior (2021-22)

- Led the team with seven rebounds in 20 minutes in a season-opening win over Trinity, adding six points and two blocks
- Scored three points in 22 minutes at Oklahoma
- Had 13 points and 12 rebounds for his first double-double of the year vs. Texas A&M-Commercee
- Grabbed a career-high 14 rebounds including eight offensive rebounds with eight points in a comeback win over IUPUI
- Had seven points and five boards vs. Texas A&M-Corpus Christi
- Logged 31 minutes with six points and four boards in a win over Lamar
- Snagged a game-high 12 rebounds in 29 minutes in a win over St. Mary's
- Had a career game at Grand Canyon, setting a career high with 24 points, adding 11 rebounds, going 7 of 15 from the field, 2 of 5 from deep and 8 of 10 from the 3-point line
- Finished with 17 points, six rebounds and a career-best four steals in 35 minutes in a return to his hometown to best Sam Houston in Houston's Toyota Center
- Had 15 points and seven rebounds vs. UTRGV

Alley's 2021-22 Game-by-Game

				Total		3-Point	ers	Free th	rows		Rebou	nds								
Opponent	Date	gs	min	fg-fga	pct	3fg-fga	pct	ft-fta	pct	off	def	tot	avg	pf	а	t/o	blk	stl	pts	avg
TRINITY (TX)	11/09/21	*	20	2-8	.250	0-4	.000	2-2	1.000	0	7	7	7.0	1	3	1	2	0	6	6.0
at Oklahoma	11/12/21	*	22	1-8	.125	1-5	.200	0-0	.000	0	2	2	4.5	3	0	2	0	1	3	4.5
TEX. A&M-COMMERCE	11/15/21	*	32	6-12	.500	0-3	.000	1-4	.250	4	8	12	7.0	2	2	2	0	2	13	7.3
DENVER	11/16/21	*	26	4-7	.571	1-2	.500	0-0	.000	1	4	5	6.5	1	1	1	1	1	9	7.8
IUPUI	11/17/21	*	29	2-8	.250	2-4	.500	2-2	1.000	8	6	14	8.0	2	2	0	0	1	8	7.8
A&M-CORPUS CHRISTI	11/21/21	*	31	3-11	.273	1-4	.250	0-0	.000	3	2	5	7.5	2	2	0	1	1	7	7.7
LAMAR UNIVERSITY	11/24/21	*	31	2-6	.333	0-2	.000	2-4	.500	3	1	4	7.0	1	2	2	0	1	6	7.4
ST. MARY'S (TX)	11/29/21	*	29	0-5	.000	0-1	.000	3-4	.750	2	10	12	7.6	3	3	3	0	0	3	6.9
at Grand Canyon	12/02/21	*	34	7-15	.467	2-5	.400	8-10	.800	3	8	11	8.0	1	0	2	1	2	24	8.8
vs Sam Houston State	12/11/21	*	35	7-10	.700	3-4	.750	0-0	.000	1	5	6	7.8	2	0	3	0	4	17	9.6
UTRGV	12/17/21		28	6-19	.316	1-5	.200	2-2	1.000	2	5	7	7.7	2	3	1	0	2	15	10.1
Totals		10	317	40-109	.367	11-39	.282	20-28	.714	27	58	85	7.7	20	18	17	5	15	111	10.1

Games played: 11 Minutes/game: 28.8 Points/game: 10.1 FG Pct: 36.7 3FG Pct: 28.2 FT Pct: 71.4

Rebounds/game: 7.7 Assists/game: 1.6 Turnovers/game: 1.5 Assist/turnover ratio: 1.1 Steals/game: 1.4 Blocks/game: 0.5

Alley's Career Stats

			Total		3-Point		F-Throw	s		Rebo	ounds								Scori	ng
Season	gp-gs	min/avg	fg-fga	pct	fg-fga	pct	ft-fta	pct	off	def	tot	avg	pf	fo	ast	to	blk	stl	pts	avg
2018-19*	37-16	664/17.9	56-161	.348	31-116	.267	29-38	.763	36	73	109	2.9	43	0	26	26	9	17	172	4.6
2019-20*	23-0	206/9.0	11-33	.333	4-19	.211	4-12	.333	10	15	25	1.1	21	0	6	4	3	5	30	1.3
2020-21	24-16	496/20.7	55-132	.417	18-53	.340	22-27	.815	32	73	105	4.4	36	0	23	23	9	16	150	6.3
2021-22	11-10	317/28.8	40-109	.367	11-39	.282	20-28	.714	27	58	85	7.7	20	0	18	17	5	15	111	10.1
TOTAL	35-26	813/23.2	95-241	.394	29-92	.315	42-55	.764	59	131	190	5.4	56	0	41	40	14	31	261	7.5
All*	95-42	1683/17.7	162-435	.372	64-227	.282	75-105	.714	105	219	324	3.4	120	0	73	70	26	53	463	4.9
l '																				



DARIUS McNEILL

6-3 • 185 • SENIOR - TR • GUARD HOUSTON, TEXAS / WESTFIELD HS / CAL / SMU

As a Senior (2021-22)

- Made UTSA debut with 11 points and four rebounds, adding six assists and a steal in 29 minutes of the season opener vs. Trinity
- Played 30 minutes at Oklahoma with a steal and an assist
- Had consecutive six-point games in UTSA games vs. Texas A&M-Commerece and Denver
- Played five minutes in the first half in a win over Lamar before suffering an injury
- Bounced back after missing nearly a month due to injury, playing 14 minutes vs. UTRGV

Season Highs

<u>Points</u>

11 vs. Trinity (11/6/21)

Rebounds

4 vs. Trinity (11/6/21) Field Goals Made

4 vs. Trinity (11/6/21)

Field Goal Attempts vs. Denver (11/16/21)

3-Pt Field Goals Made

1, twice, last vs. IUPUI (11/17/21)

3-Pt Field Goal Attempts 3 vs. TAMU-CC (11/21/21)

Free Throws Made

2, 3x, last vs. Denver (11/16/21)

Free Throw Attempts 3 vs. Trinity (11/6/21)

<u>Assists</u>

6 vs. Trinity (11/6/21)

<u>Steals</u> 2 vs. TAMU-CC (11/21/21)

Blocked Shots

1 vs. UTRGV (12/17/21)

Minutes 30 at Oklahoma (11/12/21)

Career Highs

Points

30 vs. Cal State Fullerton (12/16/17)

Rebounds

6, five times

Field Goals Made

11 vs. Cal State Fullerton (12/16/17)

Field Goal Attempts 17 twice, last vs. Stanford (3/7/18)

3-Pt Field Goals Made

6 vs. CSUN (11/28/17)

3-Pt Field Goal Attempts

13 vs. San Jose State (12/21/18)

Free Throws Made

6, 3x, last vs. Arizona State (1/19/19)

Free Throws Attempt 8 vs. Portland State (12/21/17)

Assists
6, twice, last vs. Trinity (11/9/21) Steals

7 at UCLA (1/5/19)

Blocked Shots

2, twice, last vs. Arizona State (1/20/18)

McNeill's 2021-22 Game-by-Game

				Tota		3-Point	ers	Free th	rows		Rebou	nds								
Opponent	Date	gs	min	fg-fga	pct	3fg-fga	pct	ft-fta	pct	off	def	tot	avg	pf	а	t/o	blk	stl	pts	avg
TRINITY (TX)	11/09/21	*	29	4-6	.667	1-2	.500	2-3	.667	1	3	4	4.0	4	6	2	0	1	11	11.0
at Oklahoma	11/12/21	*	30	0-3	.000	0-1	.000	0-0	.000	0	2	2	3.0	0	1	2	0	1	0	5.5
TEX. A&M-COMMERCE	11/15/21	*	21	2-3	.667	0-0	.000	2-2	1.000	0	0	0	2.0	1	1	0	0	0	6	5.7
DENVER	11/16/21	*	28	2-7	.286	0-1	.000	2-2	1.000	0	2	2	2.0	1	2	0	0	0	6	5.8
IUPUI	11/17/21	*	20	1-4	.250	1-2	.500	0-0	.000	0	1	1	1.8	1	0	0	0	0	3	5.2
A&M-CORPUS CHRISTI	11/21/21	*	25	1-5	.200	0-3	.000	0-0	.000	0	0	0	1.5	4	1	2	0	2	2	4.7
LAMAR UNIVERSITY	11/24/21		5	0-1	.000	0-1	.000	0-0	.000	0	1	1	1.4	2	0	0	0	0	0	4.0
UTRGV	12/17/21		14	0-2	.000	0-1	.000	0-0	.000	0	0	0	1.3	4	0	1	1	1	0	3.5
Totals		6	172	10-31	.323	2-11	.182	6-7	.857	1	9	10	1.3	17	11	7	1	5	28	3.5

Games played: 8 Minutes/game: 21.5 Points/game: 3.5 FG Pct: 32.3 3FG Pct: 18.2 FT Pct: 85.7

Rebounds/game: 1.3 Assists/game: 1.4 Turnovers/game: 0.9 Assist/turnover ratio: 1.6 Steals/game: 0.6 Blocks/game: 0.1

McNeill's Career Stats

			Total		3-Point		F-Throw	s		Rebo	unds								Scori	ng
Season	gp-gs	min/avg	fg-fga	pct	fg-fga	pct	ft-fta	pct	off	def	tot	avg	pf	fo	ast	to	blk	stl	pts	avg
2017-18*	32-30	1051/32.8	128-336	.381	67-190	.353	40-54	.741	10	84	94	2.9	76	2	70	70	6	39	363	11.3
2018-19*	31-28	1013/32.7	122-312	.391	66-189	.349	32-46	.696	7	37	44	1.4	69	0	28	34	2	46	342	11.0
2021-22	8-6	172/21.5	10-31	.323	2-11	.182	6-7	.857	1	9	10	1.3	17	0	11	7	1	5	28	3.5
TOTAL	8-6	172/21.5	10-31	.323	2-11	.182	6-7	.857	1	9	10	1.3	17	0	11	7	1	5	28	3.5
All*	71-64	2236/31.5	260-679	.383	135-390	.346	78-107	.729	18	130	148	2.1	162	2	109	111	9	90	733	10.3



2 • ALEU ALEU

6-8 • 180 • JUNIOR - TR • GUARD / FORWARD AUSTIN, TEXAS / AUSTIN HS / TEMPLE CC

As a Junior (2021-22)

- Made NCAA debut with five minutes off the bench vs. Lamar, grabbing a rebound
- Logged three minutes as he returns from injury in a win over St. Mary's
- Went for his first four career points in a game at Grand Canyon, playing a career-long 11 minutes with three rebounds
- Had the best game of his youthful career in a win over Sam Houston at Houston's Toyota Center, playing 22 minutes, sinking a key corner 3-pointer, with three boards, two steals and two assists
- Missed the UTRGV game due to UTSA Health and Safety Protocols

Season Highs

Points 4 at Grand Canyon (12/2/21) <u>Rebounds</u>

3, twice, last vs. Sam Houston (12/11/21)

Field Goals Made

, twice, last vs. Sam Houston (12/11/21)

Field Goal Attempts

5 vs. Sam Houston (12/11/21) 3-Pt Field Goals Made

l vs. Sam Houston (12/11/21)

3-Pt Field Goal Attempts 3 vs. Sam Houston (12/11/21)

Free Throws Made 2 at Grand Canyon (12/2/21) Free Throw Attempts

2 at Grand Canyon (12/2/21)

<u>Assists</u> 2 vs. Sam Houston (12/11/21)

<u>Steals</u>

2 vs. Sam Houston (12/11/21)

Blocked Shots

Minutes

22 vs. Sam Houston (12/11/21)

Aleu's 2021-22 Game-by-Game

				Tota		3-Point	ers	Free th	rows		Rebou	nds								
Opponent	Date	gs	min	fg-fga	pct	3fg-fga	pct	ft-fta	pct	off	def	tot	avg	pf	а	t/o	blk	stl	pts	avg
LAMAR UNIVERSITY	11/24/21		5	0-3	.000	0-2	.000	0-0	.000	0	1	1	1.0	0	0	1	0	0	0	0.0
ST. MARY'S (TX)	11/29/21		3	0-1	.000	0-1	.000	0-0	.000	0	0	0	0.5	0	0	1	0	0	0	0.0
at Grand Canyon	12/02/21		11	1-3	.333	0-0	.000	2-2	1.000	2	1	3	1.3	2	0	0	0	0	4	1.3
vs Sam Houston State	12/11/21		22	1-5	.200	1-3	.333	0-0	.000	1	2	3	1.8	3	2	0	0	2	3	1.8
Totals		0	41	2-12	.167	1-6	.167	2-2	1.000	3	4	7	1.8	5	2	2	0	2	7	1.8

Games played: 4 Minutes/game: 10.3 Points/game: 1.8 FG Pct: 16.7 3FG Pct: 16.7 FT Pct: 100.0

Rebounds/game: 1.8 Assists/game: 0.5 Turnovers/game: 0.5 Assist/turnover ratio: 1.0 Steals/game: 0.5

Career Highs

Points

4 at Grand Canyon (12/2/21) Rebounds

3, twice, last vs. Sam Houston (12/11/21)

Field Goals Made

1, twice, last vs. Sam Houston (12/11/21)

Field Goal Attempts

vs. Sam Houston (12/11/21) 3-Pt Field Goals Made
1 vs. Sam Houston (12/11/21)

3-Pt Field Goal Attempts 3 vs. Sam Houston (12/11/21)

Free Throws Made 2 at Grand Canyon (12/2/21)

Free Throw Attempts 2 at Grand Canyon (12/2/21)

<u>Assists</u>

2 vs. Sam Houston (12/11/21) <u>Steals</u>

2 vs. Sam Houston (12/11/21) **Blocked Shots**

Minutes

22 vs. Sam Houston (12/11/21)

Aleu's Career Stats

			Total		3-Point		F-Throw	s		Rebo	unds								Scori	ng
Season	gp-gs	min/avg	fg-fga	pct	fg-fga	pct	ft-fta	pct	off	def	tot	avg	pf	fo	ast	to	blk	stl	pts	avg
2021-22	4-0	41/10.3	2-12	.167	1-6	.167	2-2	1.000	3	4	7	1.8	5	0	2	2	0	2	7	1.8
TOTAL	4-0	41/10.3	2-12	.167	1-6	.167	2-2	1.000	3	4	7	1.8	5	0	2	2	0	2	7	1.8



Season Highs

Points

27 vs. St. Mary's (11/29/21)

Rebounds

11 vs. St. Mary's (11/29/21) Field Goals Made

vs. St. Mary's (11/29/21)

Field Goal Attempts

19 vs. TAMUC (11/15/21)

3-Pt Field Goals Made 5 at Oklahoma (11/12/21)

3-Pt Field Goal Attempts

12 at Oklahoma (11/12/21)

Free Throws Made

vs. Lamar (11/24/21)

Free Throw Attempts 9 vs. St. Mary's (1<u>1/29/</u>21)

Assists

4, twice, last vs. St. Mary's (11/29/21)

<u>Steals</u>

3, twice, last vs. IUPUI (11/17/21)

Blocked Shots

1, twice, last vs. TAMU-CC (11/21/21) <u>Minutes</u>

35 vs. St. Mary's (11/29/21)

Career Highs

Points

vs. St. Mary's (11/29/21)

Rebounds

11 vs. St. Mary's (11/29/21)

Field Goals Made vs. St. Mary's (11/29/21)

Field Goal Attempts

19 vs. TAMUC (11/15/21)

3-Pt Field Goals Made

5 at Oklahoma (11/12/21) **3-Pt Field Goal Attempts**

12 at Oklahoma (11/12/21)

Free Throws Made

7 vs. Lamar (11/24/21)

Free Throw Attempts 9 vs. St. Mary's (11/29/21)

Assists

4, twice, last vs. St. Mary's (11/29/21)

<u>Steals</u>

3, twice, last vs. IUPUI (11/17/21)

Blocked Shots

1, twice, last vs. TAMU-CC (11/21/21)

Minutes

35 vs. St. Mary's (11/29/21)

DHIEU DEING

6-5 • 175 • JUNIOR - TR • GUARD

HIGH POINT, N.C. / HIGH POINT CENTRAL HS / USC AIKEN / DODGE CITY [KAN.] CC

As a Junior (2021-22)

- Made UTSA debut with 13 points, five rebounds, four assists and three steals in 23 minutes of the season opener vs. Trinity, splashing three 3-pointers
- Led the team with 15 points at Oklahoma, splashing five 3-pointers in 12 attempts
- Had 16 points and nine boards vs. Texas A&M-Commerece
- Went for 11 points and eight rebounds vs. Denver
- Had a career-high and game-best 20 points with five rebounds in a win over IUPUI, scoring seven straight points during a 9-0 run to close the game and 11 of UTSA's 16-3 run to finish off a comeback win, including the go-ahead free throws
- Went for 11 points and seven rebounds vs. Texas A&M-Corpus Christi
- Had a career-high 26 points, three assists and three rebounds in a win over Lamar, going 7 of 7 from the free-throw line
- Splashed 27 points with 11 rebounds for his first career double-double in a win over St. Mary's
- Had 11 points, four rebounds and an assist at Grand Canyon, going 5 of 13 from the field and 1 of 6 at Grand Canyon
- Poured in a game-high 26 points on 8 of 18 shooting and 4 of 10 from deep, adding a 6 of 6 mark from the line in a win over Sam Houston in Houston's Toyota Center, adding three boards, two steals and one assist in 32 minutes
- Had seven points and eight boards in a loss to UTRGV

Deing's 2021-22 Game-by-Game

				Total		3-Point	ters	Free th	rows		Rebou	nds								
Opponent	Date	gs	min	fg-fga	pct	3fg-fga	pct	ft-fta	pct	off	def	tot	avg	pf	а	t/o	blk	stl	pts	avg
TRINITY (TX)	11/09/21	×	23	4-7	.571	3-6	.500	2-3	.667	0	5	5	5.0	2	4	1	1	3	13	13.0
at Oklahoma	11/12/21	*	26	5-15	.333	5-12	.417	0-0	.000	1	2	3	4.0	1	0	2	0	0	15	14.0
TEX. A&M-COMMERCE	11/15/21	*	32	6-19	.316	2-10	.200	2-2	1.000	3	6	9	5.7	2	0	2	0	2	16	14.7
DENVER	11/16/21	*	23	4-9	.444	2-4	.500	1-3	.333	2	6	8	6.3	2	0	2	0	0	11	13.8
IUPUI	11/17/21	*	27	7-17	.412	2-6	.333	4-6	.667	3	2	5	6.0	0	- 1	0	0	3	20	15.0
A&M-CORPUS CHRISTI	11/21/21	*	26	4-17	.235	1-10	.100	2-4	.500	3	4	7	6.2	0	1	2	1	1	11	14.3
LAMAR UNIVERSITY	11/24/21	*	34	8-14	.571	3-7	.429	7-7	1.000	1	2	3	5.7	1	3	1	0	0	26	16.0
ST. MARY'S (TX)	11/29/21	*	35	9-18	.500	3-9	.333	6-9	.667	2	9	11	6.4	1	4	3	0	2	27	17.4
at Grand Canyon	12/02/21	*	26	5-13	.385	1-6	.167	0-0	.000	0	4	4	6.1	4	1	3	0	0	11	16.7
vs Sam Houston State	12/11/21	*	32	8-18	.444	4-10	.400	6-6	1.000	0	3	3	5.8	2	1	3	0	2	26	17.6
UTRGV	12/17/21	*	27	3-18	.167	0-8	.000	1-2	.500	3	5	8	6.0	2	1	4	0	2	7	16.6
Totals		11	311	63-165	.382	26-88	.295	31-42	.738	18	48	66	6.0	17	16	23	2	15	183	16.6

Games played: 11 Minutes/game: 28.3 Points/game: 16.6 FG Pct: 38.2 3FG Pct: 29.5 FT Pct: 73.8

Rebounds/game: 6.0 Assists/game: 1.5 Turnovers/game: 2.1 Assist/turnover ratio: 0.7 Steals/game: 1.4 Blocks/game: 0.2

Deing's Career Stats

			Total		3-Point		F-Throws	s		Rebo	unds								Scori	ng
Season	gp-gs	min/avg	fg-fga	pct	fg-fga	pct	ft-fta	pct	off	def	tot	avg	pf	fo	ast	to	blk	stl	pts	avg
2021-22	11-11	311/28.3	63-165	.382	26-88	.295	31-42	.738	18	48	66	6.0	17	0	16	23	2	15	183	16.6
TOTAL	11-11	311/28.3	63-165	.382	26-88	.295	31-42	.738	18	48	66	6.0	17	0	16	23	2	15	183	16.6



4 • JOSH FARMER

6-9 • 195 • Freshman - HS • Foward HOUSTON, TEXAS / SHARPSTOWN HS

As a Freshman (2021-22)

- Made collegiate debut with six points, five rebounds and three buckets made in 16 minutes vs.
- Had five points and a team-leading five rebounds in 16 minutes at Oklahoma, making his first career 3-pointer
- Played three minutes in a comeback win over IUPUI
- Played nine minutes with four points vs. Texas A&M-Corpus Christi
- Logged five minutes for a short-handed squad vs. UTRGV

Season Highs

Points

6 vs. Trinity (11/6/21)

<u>Rebounds</u>

5, twice, last at Oklahoma (11/12/21)

Field Goals Made

3 vs. Trinity (11/6/21) **Field Goal Attempts**

6 vs. Trinity (11/6/21)

3-Pt Field Goals Made

1 at Oklahoma (11/12/21)

3-Pt Field Goal Attempts

2 at Oklahoma (11/12/21)

Free Throws Made
2, 3x, last vs. St. Mary's (11/29/21)

Free Throw Attempts
4 vs. TAMU-CC (11/21/21)

<u>Assists</u>

1, twice, last vs. St. Mary's (11/29/21)

<u>Steals</u>

1 at Oklahoma (11/12/21)

Blocked Shots

Minutes

16, twice, last at Oklahoma (11/12/21)

Career Highs

Points

6 vs. Trinity (11/6/21)

<u>Rebounds</u>

5, twice, last at Oklahoma (11/12/21)

Field Goals Made

3 vs. Trinity (11/6/21) **Field Goal Attempts**

6 vs. Trinity (11/6/21)

3-Pt Field Goals Made

1 at Oklahoma (11/12/21) **3-Pt Field Goal Attempts**

2 at Oklahoma (11/12/21)

Free Throws Made

2, 3x, last vs. St. Mary's (11/29/21)

Free Throw Attempts
4 vs. TAMU-CC (11/21/21)

<u>Assists</u>

1, twice, last vs. St. Mary's (11/29/21)

Steals

1 at Oklahoma (11/12/21)

Blocked Shots

<u>Minutes</u> 16, twice, last at Oklahoma (11/12/21)

Farmer's 2021-22 Game-by-Game

				Tota	1	3-Point	ers	Free th	rows		Rebou	nds	-							
Opponent	Date	gs	min	fg-fga	pct	3fg-fga	pct	ft-fta	pct	off	def	tot	avg	pf	а	t/o	blk	stl	pts	avg
TRINITY (TX)	11/09/21		16	3-6	.500	0-1	.000	0-0	.000	3	2	5	5.0	1	0	0	0	0	6	6.0
at Oklahoma	11/12/21		16	1-5	.200	1-2	.500	2-2	1.000	2	3	5	5.0	1	0	4	0	1	5	5.5
IUPUI	11/17/21		3	0-0	.000	0-0	.000	0-0	.000	0	1	1	3.7	0	0	0	0	0	0	3.7
A&M-CORPUS CHRISTI	11/21/21		9	1-2	.500	0-1	.000	2-4	.500	0	2	2	3.3	0	0	0	0	0	4	3.8
LAMAR UNIVERSITY	11/24/21		8	0-1	.000	0-0	.000	0-0	.000	0	2	2	3.0	0	1	0	0	0	0	3.0
ST. MARY'S (TX)	11/29/21		6	0-0	.000	0-0	.000	2-3	.667	0	2	2	2.8	0	1	0	0	0	2	2.8
at Grand Canyon	12/02/21		4	0-3	.000	0-1	.000	0-0	.000	2	0	2	2.7	2	0	1	0	0	0	2.4
UTRGV	12/17/21		5	0-2	.000	0-0	.000	0-0	.000	1	1	2	2.6	1	0	1	0	0	0	2.1
Totals		0	67	5-19	.263	1-5	.200	6-9	.667	8	13	21	2.6	5	2	6	0	1	17	2.1

Games played: 8 Minutes/game: 8.4 Points/game: 2.1 FG Pct: 26.3 3FG Pct: 20.0 FT Pct: 66.7

Rebounds/game: 2.6 Assists/game: 0.3 Turnovers/game: 0.8 Assist/turnover ratio: 0.3 Steals/game: 0.1

Farmer's Career Stats

			Total		3-Point		F-Throws	s		Rebo	unds								Scori	ng
Season	gp-gs	min/avg	fg-fga	pct	fg-fga	pct	ft-fta	pct	off	def	tot	avg	pf	fo	ast	to	blk	stl	pts	avg
2021-22	8-0	67/8.4	5-19	.263	1-5	.200	6-9	.667	8	13	21	2.6	5	0	2	6	0	1	17	2.1
TOTAL	8-0	67/8.4	5-19	.263	1-5	.200	6-9	.667	8	13	21	2.6	5	0	2	6	0	1	17	2.1



5 • AZAVIER JOHNSON

6-5 • 205 • Freshman - HS • Guard Las Vegas, Nev. / Faith Lutheran HS

Johnson's 2021-22 Game-by-Game

As a Freshman (2021-22)

• Has not seen game action

Season	Highs
--------	-------

Points

Rebounds

Field Goals Made

Field Goal Attempts

3-Pt Field Goals Made

3-Pt Field Goal Attempts

Free Throws Made

Free Throw Attempts

Assists

<u>Steals</u>

Blocked Shots

<u>Minutes</u>

Career Highs

<u>Points</u>

Rebounds

Field Goals Made

Field Goal Attempts

3-Pt Field Goals Made

3-Pt Field Goal Attempts

Free Throws Made

Free Throw Attempts

<u>Assists</u>

<u>Steals</u>

Blocked Shots

<u>Minutes</u>

Johnson's Career Stats



10 • ERIK CZUMBEL

6-3 • 200 • JUNIOR-2L • GUARD VERONA, ITALY / LICEO LEONARDO DA VINCI

As a Junior (2021-22)

- Played 17 minutes off the bench in a season-opening win over Trinity, with three points, three steals and three assists
- Logged 27 minutes off the bench at Oklahoma
- Played a season-high 30 minutes in a win over Denver, with four points, three assists and three
- Had his fourth three-assist game in 21 minutes vs. Texas A&M-Corpus Christi
- Played 29 minutes with two points and three boards in a win over St. Mary's
- Grabbed five rebounds at Grand Canyon
- Played 11 minutes in a win over Sam Houston as he returned to action after missing practice during the week with non-COVID illness
- Went a season-high 31 minutes in his first start of the year vs. UTRGV

Season Highs

Points

4 vs. Denver (11/16/21)

<u>Rebounds</u>

5, 2x, last at Grand Canyon (12/2/21) Field Goals Made

1, 4x, last vs. Denver (11/16/21)

Field Goal Attempts
4, twice, last vs. Denver (11/16/21)

3-Pt Field Goals Made

3-Pt Field Goal Attempts

2, twice, last vs. Denver (11/16/21)

Free Throws Made

2, twice, last vs. St. Mary's (11/29/21)

Free Throw Attempts

3 vs. Lamar (11/24/21) **Assists**

4 vs. UTRGV (12/17/21) <u>Steals</u>

3 vs. Trinity (11/9/21)

Blocked Shots
1, twice, last vs. St. Mary's (11/29/21)

Minutes

31 vs. UTRGV (12/17/21)

Czumbel's 2020-21 Game-by-Game

				Tota	al	3-Point	ters	Free th	rows		Rebou	nds								
Opponent	Date	gs	min	fg-fga	pct	3fg-fga	pct	ft-fta	pct	off	def	tot	avg	pf	а	t/o	blk	stl	pts	avg
TRINITY (TX)	11/09/21		17	1-3	.333	0-0	.000	1-2	.500	0	1	1	1.0	2	3	0	0	3	3	3.0
at Oklahoma	11/12/21		27	1-4	.250	0-2	.000	0-1	.000	1	1	2	1.5	2	3	1	0	0	2	2.5
TEX. A&M-COMMERCE	11/15/21		23	1-3	.333	0-0	.000	0-1	.000	1	4	5	2.7	2	2	2	0	0	2	2.3
DENVER	11/16/21		30	1-4	.250	0-2	.000	2-2	1.000	0	3	3	2.8	1	3	0	0	0	4	2.8
IUPUI	11/17/21		27	0-1	.000	0-0	.000	0-0	.000	0	1	1	2.4	2	0	1	0	0	0	2.2
A&M-CORPUS CHRISTI	11/21/21		21	0-2	.000	0-2	.000	0-0	.000	0	3	3	2.5	2	3	0	1	0	0	1.8
LAMAR UNIVERSITY	11/24/21		12	1-1	1.000	0-0	.000	1-3	.333	0	0	0	2.1	4	0	2	0	0	3	2.0
ST. MARY'S (TX)	11/29/21		29	0-3	.000	0-1	.000	2-2	1.000	2	1	3	2.3	0	1	2	1	0	2	2.0
at Grand Canyon	12/02/21		24	0-1	.000	0-0	.000	0-0	.000	0	5	5	2.6	4	2	0	0	0	0	1.8
vs Sam Houston State	12/11/21		11	0-0	.000	0-0	.000	0-0	.000	0	1	1	2.4	1	1	0	0	0	0	1.6
UTRGV	12/17/21	*	31	1-5	.200	0-1	.000	0-0	.000	0	1	1	2.3	1	4	0	0	0	2	1.6
Totals		1	252	6-27	.222	0-8	.000	6-11	.545	4	21	25	2.3	21	22	8	2	3	18	1.6

Games played: 11 Minutes/game: 22.9 Points/game: 1.6 FG Pct: 22.2 3FG Pct: 0.0 FT Pct: 54.5

Rebounds/game: 2.3 Assists/game: 2.0 Turnovers/game: 0.7 Assist/turnover ratio: 2.8 Steals/game: 0.3 Blocks/game: 0.2

Career Highs

Points

12 at Utah State (11/18/19) Rebounds

6, twice, last at Charlotte (2/8/20)

Field Goals Made

Field Goal Attempts

9, twice, last vs. FAU (2/13/21) 3-Pt Field Goals Made

3-Pt Field Goal Attempts vs. FAU (2/13/21)

Free Throws Made

7 vs. Lamar (12<u>/22/2</u>0)

Free Throw Attempts

9 vs. Lamar (12/22/20) <u>Assists</u>

5, 3x, last vs. SW Adventist (3/4/21)

<u>Steals</u> 4 at FIU (2/6/21)

Blocked Shots

1, 6x, last vs. St. Mary's (11/29/21)

Czumbel's Career Stats

			Total		3-Point		F-Throw	s		Rebo	unds								Scori	ng
Season	gp-gs	min/avg	fg-fga	pct	fg-fga	pct	ft-fta	pct	off	def	tot	avg	pf	fo	ast	to	blk	stl	pts	avg
2019-20	32-24	708/22.1	44-116	.379	30-82	.366	15-17	.882	4	54	58	1.8	78	2	47	40	3	15	133	4.2
2020-21	25-7	566/22.6	30-77	.390	20-52	.385	23-29	.793	4	45	49	2.0	55	2	44	19	1	14	103	4.1
2021-22	11-1	252/22.9	6-27	.222	0-8	.000	6-11	.545	4	21	25	2.3	21	0	22	8	2	3	18	1.6
TOTAL	68-32	1526/22.4	80-220	.364	50-142	.352	44-57	.772	12	120	132	1.9	154	4	113	67	6	32	254	3.7



11 • LACHLAN BOFINGER

6-6 • 220 • SOPHOMORE - 1L • FORWARD SYDNEY, AUSTRALIA / MONTEVERDE ACADEMY [FLA.]

<u>As a Sophomore (2021-22)</u>

- Had six points, six rebounds and three assists in the season opener vs. Trinity
- Logged eight minutes at Oklahoma
- Grabbed 11 rebounds in 14 minutes vs. Denver, including a key chase-down block late in the game that was highlighted by Coach Steve Henson as a game-changing play
- Swatted two shots in a win over Lamar with four points and five rebounds in 13 minutes
- Had a strong second-half stretch before rolling his ankle in a win over St. Mary's, scoring eight points with three rebounds
- Made first career start vs. UTRGV, logging 16 minutes with three boards

Season Highs

Points 8 vs. St. Mary's (11/29/21)

Rebounds
11 vs. Denver (11/16/21)
Field Goals Made

4 vs. St. Mary's (11/29/21) Field Goal Attempts

8 vs. Trinity (11/9/21) **3-Pt Field Goals Made**

3-Pt Field Goal Attempts

2 vs. Trinity (11/9/21) Free Throws Made 1 vs. IUPUI (11/17/21)

Free Throw Attempts 2 vs. IUPUI (11/17/21)

<u>Assists</u> 3 vs. Trinity (11/9/21)

<u>Steals</u> 2 vs. IUPUI (11/17/21)

Blocked Shots

2 vs. Lamar (11/24/21)

<u>Minutes</u>

16 vs. UTRGV (12/17/21)

Bofinger's 2021-22 Game-by-Game | Total | 3-Pointers | Free throws | Rebounds

				Tota	al	3-Point	ers	Free the	rows		Rebou	nds								
Opponent	Date	gs	min	fg-fga	pct	3fg-fga	pct	ft-fta	pct	off	def	tot	avg	pf	а	t/o	blk	stl	pts	avg
TRINITY (TX)	11/09/21		15	3-8	.375	0-2	.000	0-0	.000	3	3	6	6.0	0	3	1	0	1	6	6.0
at Oklahoma	11/12/21		8	1-4	.250	0-1	.000	0-0	.000	1	2	3	4.5	1	0	0	0	0	2	4.0
TEX. A&M-COMMERCE	11/15/21		8	1-2	.500	0-0	.000	0-0	.000	0	0	0	3.0	0	0	1	1	0	2	3.3
DENVER	11/16/21		14	1-1	1.000	0-0	.000	0-0	.000	1	10	11	5.0	1	0	1	1	0	2	3.0
IUPUI	11/17/21		14	1-4	.250	0-0	.000	1-2	.500	1	0	1	4.2	1	1	1	0	2	3	3.0
A&M-CORPUS CHRISTI	11/21/21		6	1-3	.333	0-0	.000	0-0	.000	2	1	3	4.0	4	0	1	0	0	2	2.8
LAMAR UNIVERSITY	11/24/21		13	2-4	.500	0-1	.000	0-0	.000	2	3	5	4.1	0	1	2	2	0	4	3.0
ST. MARY'S (TX)	11/29/21		13	4-6	.667	0-0	.000	0-0	.000	3	0	3	4.0	0	1	0	1	0	8	3.6
at Grand Canyon	12/02/21		2	0-0	.000	0-0	.000	0-0	.000	0	0	0	3.6	0	0	1	0	0	0	3.2
vs Sam Houston State	12/11/21		5	0-0	.000	0-0	.000	0-0	.000	0	2	2	3.4	0	1	0	0	0	0	2.9
UTRGV	12/17/21	*	16	0-2	.000	0-1	.000	0-0	.000	2	1	3	3.4	2	1	0	0	0	0	2.6
Totals		1	114	14-34	.412	0-5	.000	1-2	.500	15	22	37	3.4	9	8	8	5	3	29	2.6

Games played: 11 Minutes/game: 10.4 Points/game: 2.6 FG Pct: 41.2 3FG Pct: 0.0 FT Pct: 50.0 Rebounds/game: 3.4 Assists/game: 0.7 Turnovers/game: 0.7 Assist/turnover ratio: 1.0 Steals/game: 0.3 Blocks/game: 0.5

UTSA Career Highs

Points
14 vs. SW Adventist (3/4/21)
Rebounds
14 vs. SW Adventist (3/4/21)
Field Goals Made
7 vs. SW Adventist (3/4/21)
Field Goal Attempts

11 vs. SW Adventist (3/4/21)
3-Pt Field Goals Made

3-Pt Field Goal Attempts

2 vs. Trinity (11/9/21) Free Throws Made

2 at Rice (1/2/21)
Free Throw Attempts
2, 3x, last vs. IUPUI (11/17/21)

Assists
3, twice, last vs. Trinity (11/9/21)

<u>Steals</u> 3 vs. SW Adventist (3/4/21)

Blocked Shots

2, 3x, last vs. Lamar (11/24/21)

Bofinger's Career Stats

			Total		3-Point		F-Throw	s		Rebo	unds								Scori	ng
Season	gp-gs	min/avg	fg-fga	pct	fg-fga	pct	ft-fta	pct	off	def	tot	avg	pf	fo	ast	to	blk	stl	pts	avg
2020-21	17-0	168/9.9	26-50	.520	0-3	.000	2-4	.500	19	35	54	3.2	20	1	10	11	7	11	54	3.2
2021-22	11-1	114/10.4	14-34	.412	0-5	.000	1-2	.500	15	22	37	3.4	9	0	8	8	5	3	29	2.6
TOTAL	28-1	282/10.1	40-84	.476	0-8	.000	3-6	.500	34	57	91	3.3	29	1	18	19	12	14	83	3.0



12 • PHOENIX FORD

6-8 • 225 • R-SENIOR - 2L • FORWARD

St. Petersburg, Fla. / St. Petersburg HS / Richmond / Miss. Gulf Coast

As a Senior (2021-22)

- Grabbed three rebounds and had four points in a win over Trinity in the season opener
- Had five rebounds at Oklahoma in 11 minutes
- Played 14 minutes in outings vs. Texas A&M-Commerce and IUPUI
- Logged 20 minutes with three boards and two points vs. Texas A&M-Corpus Christi
- Sank his first career 3-point attempt in a win over Lamar, going for five points and three rebounds
- Played 21 minutes with three points and six boards in a win over St. Mary's

Season Highs

Points

5 vs. Lamar (11/24/21)

Rebounds

6 vs. St. Mary's (11/29/21)

Field Goals Made

2 vs. Lamar (11/24/21) **Field Goal Attempts**

3, twice, last vs. St. Mary's (11/29/21)

3-Pt Field Goals Made

1 vs. Lamar (11/24/21)

3-Pt Field Goal Attempts

1, 2x, last at Grand Canyon (12/2/21) Free Throws Made

2 vs. Trinity (1 1/9/21)

Free Throw Attempts

4, twice, last vs. St. Mary's (11/29/21)

Assists

2 vs. Lamar (11/24/21)

<u>Steals</u>

1, 3x, last vs. Lamar (11/24/21)

Blocked Shots

1, twice, last vs. Sam Houston (12/11/21)

<u>Minutes</u>

21 vs. St. Mary's (11/29/21)

UTSA Career Highs

Points

6 vs. SW Adventist (3/4/21)

Rebounds

6 vs. SW Adventist (3/4/21) Field Goals Made

2, 3x, last vs. Lamar (11/24/21)

Field Goal Attempts

4 vs. Our Lady of the Lake (12/20/20)

3-Pt Field Goals Made

1 vs. Lamar (11/24/21)

3-Pt Field Goal Attempts

1, 2x, last at Grand Canyon (12/2/21)

Free Throws Made

4 vs. SW Adventist (3/4/21)

Free Throw Attempts 4, 3x, last vs. St. Mary's (11/29/21)

Assists 2, 3x, last vs. Lamar (11/24/21)

<u>Steals</u> 2 vs. Our Lady of the Lake (12/20/20)

Blocked Shots

1, 4x, last vs. Sam Houston (12/11/21)

Ford's 2021-22 Game-by-Game

				Tota	al	3-Poin	ters	Free th	rows		Rebou	nds								
Opponent	Date	gs	min	fg-fga	pct	3fg-fga	pct	ft-fta	pct	off	def	tot	avg	pf	а	t/o	blk	stl	pts	avg
TRINITY (TX)	11/09/21		14	1-2	.500	0-0	.000	2-4	.500	3	0	3	3.0	0	1	0	0	1	4	4.0
at Oklahoma	11/12/21		11	0-1	.000	0-0	.000	0-2	.000	3	2	5	4.0	3	1	1	0	0	0	2.0
TEX. A&M-COMMERCE	11/15/21		14	1-2	.500	0-0	.000	0-2	.000	1	1	2	3.3	2	0	1	0	1	2	2.0
DENVER	11/16/21		10	0-1	.000	0-0	.000	0-0	.000	1	0	1	2.8	3	0	1	0	0	0	1.5
IUPUI	11/17/21		14	1-2	.500	0-0	.000	0-0	.000	2	0	2	2.6	3	1	1	0	1	2	1.6
A&M-CORPUS CHRISTI	11/21/21		20	1-2	.500	0-0	.000	0-0	.000	1	2	3	2.7	2	1	0	0	0	2	1.7
LAMAR UNIVERSITY	11/24/21		18	2-3	.667	1-1	1.000	0-0	.000	0	3	3	2.7	5	2	0	1	1	5	2.1
ST. MARY'S (TX)	11/29/21		21	1-3	.333	0-0	.000	1-4	.250	3	3	6	3.1	5	0	1	0	0	3	2.3
at Grand Canyon	12/02/21		11	0-2	.000	0-1	.000	0-0	.000	0	3	3	3.1	1	0	0	0	0	0	2.0
vs Sam Houston State	12/11/21		10	1-1	1.000	0-0	.000	0-0	.000	0	1	1	2.9	1	0	0	1	0	2	2.0
UTRGV	12/17/21		15	1-3	.333	0-0	.000	0-2	.000	4	1	5	3.1	2	0	2	0	0	2	2.0
Totals		0	158	9-22	.409	1-2	.500	3-14	.214	18	16	34	3.1	27	6	7	2	4	22	2.0

Games played: 11 Minutes/game: 14.4 Points/game: 2.0 FG Pct: 40.9 3EG Pct: 50.0 FT Pct: 21.4

Rebounds/game: 3.1 Assists/game: 0.5 Turnovers/game: 0.6 Assist/turnover ratio: 0.9 Steals/game: 0.4 Blocks/game: 0.2

Ford's Career Stats

			Total		3-Point		F-Throw	s		Rebo	unds								Scori	ng
Season	gp-gs	min/avg	fg-fga	pct	fg-fga	pct	ft-fta	pct	off	def	tot	avg	pf	fo	ast	to	blk	stl	pts	avg
2019-20	9-0	23/2.6	3-10	.300	0-0	.000	6-10	.600	7	4	11	1.2	4	0	0	2	1	0	12	1.3
2020-21	23-2	229/10.0	14-28	.500	0-0	.000	7-9	.778	23	37	60	2.6	48	1	9	9	1	6	35	1.5
2021-22	11-0	158/14.4	9-22	.409	1-2	.500	3-14	.214	18	16	34	3.1	27	2	6	7	2	4	22	2.0
TOTAL	43-2	410/9.5	26-60	.433	1-2	.500	16-33	.485	48	57	105	2.4	79	3	15	18	4	10	69	1.6



13 • ARTAN JABBAR

5-11 • 185 • JUNIOR - 1L • GUARD

FORT WORTH, TEXAS / SOUTHWEST CHRISTIAN SCHOOL / DALLAS BAPTIST

As a Junior (2021-22)

- Played five minutes off the bench in the season opener
- Saw action at Oklahoma, playing three minutes

Season Highs

Points

Rebounds

Field Goals Made

Field Goal Attempts 2 vs. Trinity (11/9/21) 3-Pt Field Goals Made

3-Pt Field Goal Attempts 2 vs. Trinity (11/9/21) Free Throws Made

Free Throw Attempts 2 vs. Trinity (11/9/21) Assists 2 vs. Trinity (11/9/21)

Steals
Blocked Shots

<u>Minutes</u>

5 vs. Trinity (11/9/21)

Career Highs

Points 14 vs. Dallas Christian (12/10/19) Rebounds

3 vs. SW Adventist (3/4/21) Field Goals Made

5 vs. Dallas Christian (12/10/19)

Field Goal Attempts
10 vs. Dallas Christian (12/10/19)

3-Pt Field Goals Made 4 vs. Dallas Christian (12/10/19) 3-Pt Field Goal Attempts

9 vs. Dallas Christian (12/10/19)

Free Throws Made

1, twice, last vs. St. Edwards (2/20/20)

Free Throw Attempts
2, 3x, last vs. Trinity (11/9/21)

<u>Assists</u> 2 vs. Trinity (11/19/21)

<u>Steals</u>

1, twice, last vs. Texas A&M-International (1/2/20)

Blocked Shots

Jabbar's 2021-22 Game-by-Game

			Total		3-Point	ers	Free th	rows		Rebou	nds								
Opponent	Date gs	min	fg-fga	pct	3fg-fga	pct	ft-fta	pct	off	def	tot	avg	pf	а	t/o	blk	stl	pts	avg
TRINITY (TX)	11/09/21	5	0-2	.000	0-2	.000	0-2	.000	0	0	0	0.0	0	2	0	0	0	0	0.0
at Oklahoma	11/12/21	3	0-0	.000	0-0	.000	0-0	.000	0	0	0	0.0	0	0	0	0	0	0	0.0
Totals	0	8	0-2	.000	0-2	.000	0-2	.000	0	0	0	0.0	0	2	0	0	0	0	0.0

Games played: 2 Minutes/game: 4.0 FG Pct: 0.0 3FG Pct: 0.0 FT Pct: 0.0 Assists/game: 1.0 Assist/turnover ratio: 99.9

Jabbar's Career Stats

			Total		3-Point		F-Throw	s		Rebo	unds								Scori	ng
Season	gp-gs	min/avg	fg-fga	pct	fg-fga	pct	ft-fta	pct	off	def	tot	avg	pf	fo	ast	to	blk	stl	pts	avg
2020-21	6-0	22/3.7	2-10	.200	2-9	.222	0-0	.000	0	4	4	0.7	0	0	0	1	0	0	6	1.0
2021-22	2-0	8/4.0	0-2	.000	0-2	.000	0-2	.000	0	0	0	0.0	0	0	2	0	0	0	0	0.0
TOTAL	8-0	30/3.8	2-12	.167	2-11	.182	0-2	.000	0	4	4	0.5	0	0	2	1	0	0	6	0.8



20 • LAMIN SABALLY

6-7 • 195 • Freshman - HS • Guard BERLIN, GERMANY / BELLA VISTA [ARIZ.] PREP

As a Freshman

- Had five points, four rebounds and one steal in his collegiate debut in the season opener vs. Trinity
- Made road collegiate debut with six minutes at Oklahoma
- Played 11 minutes with four points vs. Texas A&M-Corpus Christi
- Made first career start in a win over Lamar
- Played eight minutes with two points and three rebounds in his second career start, a win over St.
- · Made the start at his hometown Grand Canyon (played HS in Phoneix area), logging a career-high 15 minutes with four points and three boards
- Logged a career-high 17 minutes in his fourth straight start, a win over Sam Houston

Season Highs

Points

5 vs. Trinity (11/9/21)

Rebounds

4 vs. Trinity (11/9/21) Field Goals Made

2, 3x, last at Grand Canyon (12/2/21)

Field Goal Attempts vs. Trinity (1 1/9/21)

3-Pt Field Goals Made

3-Pt Field Goal Attempts

1 vs. Trinity (11/9/21) Free Throws Made 1 vs. Trinity (11/9/21)

Free Throw Attempts 1 vs. Trinity (11/9/21)

<u>Assists</u>

<u>Steals</u>

l vs. Trinity (11/9/21)

Blocked Shots

Minutes

17 vs. Sam Houston (12/11/21)

Career Highs

<u>Points</u>

5 vs. Trinity (11/9/21)

Rebounds

4 vs. Trinity (11/9/21)

Field Goals Made

3x, last at Grand Canyon (12/2/21)

Field Goal Attempts

7 vs. Trinity (11/9/21)
3-Pt Field Goals Made

3-Pt Field Goal Attempts

1 vs. Trinity (11/9/21)

Free Throws Made

1 vs. Trinity (11/9/21)

Free Throw Attempts 1 vs. Trinity (11/9/21)

Assists

<u>Steals</u>

l vs. Trinity (11/9/21)

Blocked Shots

Minutes

17 vs. Sam Houston (12/11/21)

Sabally's 2021-22 Game-by-Game

			,		. 1			_					1							
				Tota	al	3-Point	ters	Free th	rows		Rebou	nds								
Opponent	Date	gs	min	fg-fga	pct	3fg-fga	pct	ft-fta	pct	off	def	tot	avg	pf	а	t/o	blk	stl	pts	avg
TRINITY (TX)	11/09/21		12	2-7	.286	0-1	.000	1-1	1.000	1	3	4	4.0	1	0	2	0	1	5	5.0
at Oklahoma	11/12/21		6	0-0	.000	0-0	.000	0-0	.000	0	1	1	2.5	0	0	0	0	0	0	2.5
A&M-CORPUS CHRISTI	11/21/21		11	2-2	1.000	0-0	.000	0-0	.000	0	0	0	1.7	0	0	0	0	0	4	3.0
LAMAR UNIVERSITY	11/24/21	*	7	0-2	.000	0-1	.000	0-0	.000	2	0	2	1.8	0	0	1	0	0	0	2.3
ST. MARY'S (TX)	11/29/21	*	8	1-2	.500	0-0	.000	0-0	.000	2	1	3	2.0	0	0	0	0	0	2	2.2
at Grand Canyon	12/02/21	*	15	2-2	1.000	0-0	.000	0-0	.000	1	2	3	2.2	0	0	0	0	0	4	2.5
vs Sam Houston State	12/11/21	*	17	0-1	.000	0-0	.000	0-0	.000	0	1	1	2.0	0	1	0	0	0	0	2.1
UTRGV	12/17/21	*	11	0-2	.000	0-1	.000	0-0	.000	1	1	2	2.0	1	0	2	0	0	0	1.9
Totals		5	87	7-18	.389	0-3	.000	1-1	1.000	7	9	16	2.0	2	1	5	0	1	15	1.9

Games played: 8 Minutes/game: 10.9 Points/game: 1.9 FG Pct: 38.9 3FG Pct: 0.0 FT Pct: 100.0

Rebounds/game: 2.0 Assists/game: 0.1 Turnovers/game: 0.6 Assist/turnover ratio: 0.2 Steals/game: 0.1

Sabally's Career Stats

			Total		3-Point		F-Throw	/s		Rebo	unds								Scori	ng
Season	gp-gs	min/avg	fg-fga	pct	fg-fga	pct	ft-fta	pct	off	def	tot	avg	pf	fo	ast	to	blk	stl	pts	avg
2021-22	8-5	87/10.9	7-18	.389	0-3	.000	1-1	1.000	7	9	16	2.0	2	0	1	5	0	1	15	1.9
TOTAL	8-5	87/10.9	7-18	.389	0-3	.000	1-1	1.000	7	9	16	2.0	2	0	1	5	0	1	15	1.9



Season Highs

Points 27 vs. Denver (11/16/21)

Rebounds 4 vs. Denver (11/16/21)

Field Goals Made 10 vs. Denver (11/16/21)

Field Goal Attempts 19 vs. Denver (11/16/21)

3-Pt Field Goals Made 5 vs. Denver (11/16/21)

3-Pt Field Goal Attempts vs. Denver (11/16/21)

Free Throws Made 4, 3x, last vs. Lamar (11/24/21)

Free Throw Attempts 4, 4x, last vs. Lamar (11/24/21) Assists

4, 3x, last vs. Lamar (11/24/21) <u>Steals</u>

3, twice, last vs. TAMU-CC (11/21/21)

Blocked Shots 1 vs. TAMUC (11/15/21)

Minutes 35 vs. IUPUI (11/17/21)

Career Highs

<u>Points</u> 27 vs. Denver (11/16/21)

Rebounds 6, 3x, last at FIU (2/6/21)

Field Goals Made 10 vs. Denver (11/16/21)

Field Goal Attempts 19 vs. Denver (11/16/21) 3-Pt Field Goals Made

5 vs. Denver (11/16/21) **3-Pt Field Goal Attempts**

vs. Denver (11/16/21) Free Throws Made

5 vs. Southern Miss (1/23/21) Free Throw Attempts

6, twice, last vs. Southern Miss (1/23/21)

Assists 6 vs. SW Adventist (3/4/21) Steals

4 vs. SW Adventist (3/4/21) Blocked Shots

1, 4x, last vs. TAMUC (11/15/21)

21 • JORDAN IVY-CURRY

6-2 • 175 • SOPHOMORE - 1L • GUARD LA MARQUE, TEXAS / LA MARQUE HS

As a Sophomore

- Had a new career high with 19 points over 25 minutes, adding two assists and two steals in a season-opening win over Trinity
- Reached double figures for the second straight game to open the year, going for 10 points on 3 of 15 shooting at Oklahoma
- Had 14 points and four assists in 32 minutes vs. Texas A&M-Commerce
- Splashed a career-high 27 points on 10 of 19 shooting and 5 of 9 from deep in a win over Denver, adding four rebounds and three steals
- Had nine points and four assists in 35 minutes of a comeback win over IUPUI
- Went for 21 points, four rebounds, three assists and three steals vs. Texas A&M-Corpus Christi
- Had 13 points and four assists in 33 minutes in a win over Lamar
- Had five points and three rebounds in 19 minutes in a win over St. Mary's
- Went for 16 points, with four rebounds, three assists and one steal in 34 minutes of a win over Sam Houston in a return to the Greater Houston area at the Toyota Center
- Missed UTSA's game vs. UTRGV due to UTSA Health and Safety Protocols

lvy-Curry's 2021-22 Game-by-Game

				Total		3-Poin	ters	Free th	rows		Rebou	nds								
Opponent	Date	gs	min	fg-fga	pct	3fg-fga	pct	ft-fta	pct	off	def	tot	avg	pf	а	t/o	blk	stl	pts	avg
TRINITY (TX)	11/09/21	*	25	6-12	.500	3-5	.600	4-4	1.000	1	0	1	1.0	1	2	0	0	2	19	19.0
at Oklahoma	11/12/21	*	25	3-15	.200	1-4	.250	3-4	.750	0	3	3	2.0	0	0	1	0	1	10	14.5
TEX. A&M-COMMERCE	11/15/21	*	32	6-16	.375	1-4	.250	0-0	.000	1	1	2	2.0	2	4	6	1	1	13	14.0
DENVER	11/16/21	*	34	10-19	.526	5-9	.556	2-3	.667	1	3	4	2.5	1	1	1	0	3	27	17.3
IUPUI	11/17/21	*	35	3-14	.214	2-7	.286	1-2	.500	1	0	1	2.2	0	4	1	0	0	9	15.6
A&M-CORPUS CHRISTI	11/21/21	×	32	7-16	.438	3-6	.500	4-4	1.000	1	3	4	2.5	3	3	4	0	3	21	16.5
LAMAR UNIVERSITY	11/24/21	*	33	4-8	.500	1-3	.333	4-4	1.000	0	3	3	2.6	0	4	2	0	1	13	16.0
ST. MARY'S (TX)	11/29/21	*	19	2-7	.286	1-1	1.000	0-0	.000	0	3	3	2.6	0	3	4	0	0	5	14.6
at Grand Canyon	12/02/21	*	30	3-13	.231	2-8	.250	0-0	.000	3	0	3	2.7	3	2	3	0	1	8	13.9
vs Sam Houston State	12/11/21	*	34	6-14	.429	2-6	.333	2-2	1.000	1	3	4	2.8	2	3	4	0	1	16	14.1
Totals		10	299	50-134	.373	21-53	.396	20-23	.870	9	19	28	2.8	12	26	26	1	13	141	14.1

Games played: 10 Minutes/game: 29.9 Points/game: 14.1 FG Pct: 37.3 FT Pct: 87.0

Rebounds/game: 2.8 Assists/game: 2.6 Turnovers/game: 2.6 Assist/turnover ratio: 1.0 Steals/game: 1.3 Blocks/game: 0.1

Ivy-Curry's Career Stats

			Total		3-Point		F-Throw	s		Rebo	unds								Scori	ng
Season	gp-gs	min/avg	fg-fga	pct	fg-fga	pct	ft-fta	pct	off	def	tot	avg	pf	fo	ast	to	blk	stl	pts	avg
2020-21	26-11	520/20.0	67-167	.401	24-64	.375	28-41	.683	38	34	72	2.8	44	1	40	21	3	19	186	7.2
2021-22	10-10	299/29.9	50-134	.373	21-53	.396	20-23	.870	9	19	28	2.8	12	0	26	26	1	13	141	14.1
TOTAL	36-21	819/22.8	117-301	.389	45-117	.385	48-64	.750	47	53	100	2.8	56	1	66	47	4	32	327	9.1



22 • CHRISTIAN TUCKER

6-3 • 170 • Freshman - HS • GUARD CHANDLER, ARIZ. / GILBERT PERRY HS

As a Freshman (2021-22)

- Made collegiate debut with 12 minutes including nine first-half minnutes in an outing vs. Texas A&M-Commerce, with a steal and three points
- Played five minutes with two points in a win over Denver and six minutes vs. IUPUI
- Turned in the best game of his youthful career, going for nine points and two blocks in 12 minutes, including a 6 of 7 stretch from the free-throw line
- Played a career-high 18 minutes off the bench in a win over St. Mary's, scoring five points with a rebound and a steal
- Played 14 minutes at Grand Canyon, a school he grew up near and where his father played, sinking a pair at the line and dishing out two assists
- Logged a career-high 25 minutes with eight points and a career-high four rebounds vs. UTRGV

Season Highs

Points 9 vs. Lama

9 vs. Lamar (11/24/21)

Rebounds

4 vs. UTRGV (12/17/21) Field Goals Made

3 vs. UTRGV (12/17/21)

Field Goal Attempts

6 vs. UTRGV (12/17/21)

3-Pt Field Goals Made
1, twice, last vs. UTRGV (12/17/21)

3-Pt Field Goal Attempts

3 vs. UTRGV (12/17/21)

Free Throws Made

6 vs. Lamar (1 1/24/21)

Free Throw Attempts 7 vs. Lamar (11/24/21)

<u>Assists</u>

2 at Grand Canyon (12/2/21) Steals

1, 3x, last vs. Sam Houston (12/11/21) Blocked Shots

2 vs. Lamar (11/24/21)

<u>Minutes</u>

25 vs. UTRGV (12/17/21)

Career Highs

Points (1.1

9 vs. Lamar (11/24/21)

Rebounds 4 vs. UTRGV (12/17/21)

Field Goals Made

3 vs. UTRGV (12/17/21)

Field Goal Attempts

6 vs. UTRGV (12/17/21)

3-Pt Field Goals Made

1, twice, last vs. UTRGV (12/17/21)

3-Pt Field Goal Attempts

3 vs. UTRGV (12/17/21)

Free Throws Made 6 vs. Lamar (11/24/21)

Free Throw Attempts

7 vs. Lamar (11/24/21)

<u>Assists</u>

2 at Grand Canyon (12/2/21)

<u>Steals</u>

1, 3x, last vs. Sam Houston (12/11/21)

Blocked Shots

2 vs. Lamar (11/24/21)

Minutes

25 vs. UTRGV (12/17/21)

Tucker's 2021-22 Game-by-Game

				Total		3-Poin	ters	Free th	rows		Rebou	nds								
Opponent	Date	gs	min	fg-fga	pct	3fg-fga	pct	ft-fta	pct	off	def	tot	avg	pf	а	t/o	blk	stl	pts	avg
TEX. A&M-COMMERCE	11/15/21		12	1-2	.500	0-0	.000	1-2	.500	0	1	1	1.0	4	0	1	0	1	3	3.0
DENVER	11/16/21		5	1-2	.500	0-1	.000	0-0	.000	0	0	0	0.5	2	0	1	0	0	2	2.5
IUPUI	11/17/21		6	0-2	.000	0-0	.000	0-0	.000	0	0	0	0.3	1	0	2	0	0	0	1.7
A&M-CORPUS CHRISTI	11/21/21		2	0-2	.000	0-0	.000	0-0	.000	0	0	0	0.3	1	0	0	0	0	0	1.3
LAMAR UNIVERSITY	11/24/21		12	1-2	.500	1-1	1.000	6-7	.857	0	0	0	0.2	2	0	0	2	0	9	2.8
ST. MARY'S (TX)	11/29/21		18	1-3	.333	0-1	.000	3-4	.750	0	1	1	0.3	0	0	2	0	1	5	3.2
at Grand Canyon	12/02/21		14	0-1	.000	0-0	.000	2-2	1.000	0	0	0	0.3	3	2	0	0	0	2	3.0
vs Sam Houston State	12/11/21		4	0-0	.000	0-0	.000	0-0	.000	0	0	0	0.3	0	0	1	0	1	0	2.6
UTRGV	12/17/21		25	3-6	.500	1-3	.333	1-1	1.000	1	3	4	0.7	1	0	1	0	0	8	3.2
Totals		0	98	7-20	.350	2-6	.333	13-16	.813	1	5	6	0.7	14	2	8	2	3	29	3.2

Games played: 9 Minutes/game: 10.9 Points/game: 3.2 FG Pot: 35.0 3FG Pot: 33.3 FT Pot: 81.3 Rebounds/game: 0.7 Assists/game: 0.2 Turnovers/game: 0.9 Assist/turnover ratio: 0.3 Steals/game: 0.3 Blocks/game: 0.2

Tucker's Career Stats

			Total		3-Point		F-Throw	s		Rebo	unds								Scori	ng
Season	gp-gs	min/avg	fg-fga	pct	fg-fga	pct	ft-fta	pct	off	def	tot	avg	pf	fo	ast	to	blk	stl	pts	avg
2021-22	9-0	98/10.9	7-20	.350	2-6	.333	13-16	.813	1	5	6	0.7	14	0	2	8	2	3	29	3.2
TOTAL	9-0	98/10.9	7-20	.350	2-6	.333	13-16	.813	1	5	6	0.7	14	0	2	8	2	3	29	3.2



Season Highs

<u>Points</u> 24 vs. Trinity (11/9/21)

Rebounds

10 at Grand Canyon (12/2/21)

Field Goals Made

10 vs. Trinity (11/9/21) Field Goal Attempts

16 at Grand Canyon (12/2/21)

3-Pt Field Goals Made

1 at Grand Canyon (12/2/21)

3-Pt Field Goal Attempts 3 at Oklahoma (11/12/21)

Free Throws Made

6, twice, last vs. Sam Houston (12/11/21)

Free Throw Attempts

8 vs. St. Mary's (11/29/21)

<u>Assists</u>

3 vs. Denver (11/16/21)

<u>Steals</u>

2, 3x, last vs. St. Mary's (11/29/21) Blocked Shots

3 vs. Sam Houston (12/11/21)

<u>Minutes</u>

30, twice, last vs. Sam Houston (12/11/21)

Career Highs

Points

26 vs. FAU (2/12/21)

Rebounds

15 at ODU (2/6/20) Field Goals Made

13 vs. FAU (2/12/21)

Field Goal Attempts

21 vs. FAU (2/12/21) 3-Pt Field Goals Made

1 at Grand Canyon (12/2/21)

3-Pt Field Goal Attempts

3 at Oklahoma (11/12/21)

Free Throws Made

6, twice, last vs. Sam Houston (12/11/21) Free Throw Attempts

8 vs. St. Mary's (11/29/21)

Assists 3, twice, last vs. Denver (11/16/21)

<u>Steals</u> 2, 5x, last vs. St. Mary's (11/29/21)

Blocked Shots

5 vs. Southern Miss (1/22/21)

24 • JACOB GERMANY

6-11 • 235 • JUNIOR - 2L • CENTER KINGSTON, OKLA. / KINGSTON HS

As a Junior (2021-22)

- Went for his second career 20+ point game in the season opener vs. Trinity, collecting 24 points with three rebounds, 10 made buckets and two blocks
- Had six points and two rebounds at Oklahoma
- Chipped in five points and six rebounds vs. Texas A&M-Commerce
- Played 30 minutes with 17 points and eight rebounds vs. Denver, dishing out three assists from the
- Grabbed four rebounds with 15 points in 25 minutes vs. IUPUI
- Had a pair of steals vs. Texas A&M-Corpus Christi, owning five points and three boards
- Played 22 minutes with 13 points and four rebounds in a win over Lamar, including 10 points in the second half
- Despite battling foul trouble, played 19 minutes with 18 points and four rebounds in a win over St. Mary's
- Went for 18 points and 10 rebounds in 29 minutes at Grand Canyon, connecting on his first career 3-pointer and going 7 of 16 from the field
- Had 14 points, and a team-leading eight rebounds, adding three blocks and two assists in 30 minutes in a win over Sam Houston, going 6 of 6 from the line
- Battled cramps in UTSA's loss to UTRGV but went for 16 points, nine rebounds and two blocks in 25 minutes

Germany's 2021-22 Game-by-Game

				Total		3-Point	ers	Free th	rows		Rebou	nds								
Opponent	Date	gs	min	fg-fga	pct	3fg-fga	pct	ft-fta	pct	off	def	tot	avg	pf	а	t/o	blk	stl	pts	avg
TRINITY (TX)	11/09/21	*	19	10-15	.667	0-0	.000	4-4	1.000	2	1	3	3.0	1	0	0	2	0	24	24.0
at Oklahoma	11/12/21	*	23	3-10	.300	0-3	.000	0-0	.000	1	1	2	2.5	1	0	2	1	0	6	15.0
TEX. A&M-COMMERCE	11/15/21	*	26	1-3	.333	0-0	.000	3-6	.500	2	4	6	3.7	3	0	1	1	0	5	11.7
DENVER	11/16/21	*	30	6-13	.462	0-1	.000	5-7	.714	3	5	8	4.8	2	3	2	0	0	17	13.0
IUPUI	11/17/21	*	25	6-11	.545	0-0	.000	3-4	.750	1	3	4	4.6	1	2	2	1	0	15	13.4
A&M-CORPUS CHRISTI	11/21/21	*	17	2-7	.286	0-0	.000	1-2	.500	1	2	3	4.3	3	0	2	1	2	5	12.0
LAMAR UNIVERSITY	11/24/21	*	22	5-8	.625	0-1	.000	3-3	1.000	1	3	4	4.3	3	1	1	0	2	13	12.1
ST. MARY'S (TX)	11/29/21	*	19	6-11	.545	0-0	.000	6-8	.750	2	2	4	4.3	4	0	2	1	2	18	12.9
at Grand Canyon	12/02/21	*	29	7-16	.438	1-2	.500	3-3	1.000	6	4	10	4.9	2	1	3	0	0	18	13.4
vs Sam Houston State	12/11/21	*	30	4-8	.500	0-0	.000	6-6	1.000	0	8	8	5.2	0	2	3	3	0	14	13.5
UTRGV	12/17/21	*	25	5-14	.357	0-0	.000	6-6	1.000	5	4	9	5.5	0	0	2	2	0	16	13.7
Totals		11	265	55-116	.474	1-7	.143	40-49	.816	24	37	61	5.5	20	9	20	12	6	151	13.7

Games played: 11 Minutes/game: 24.1 Points/game: 13.7 FG Pct: 47.4 3FG Pct: 14-3 FT Pct: 81.6

Rebounds/game: 5.5 Assists/game: 0.8 Turnovers/game: 1.8 Assist/turnover ratio: 0.5 Steals/game: 0.5 Blocks/game: 1.1

Germany's Career Stats

			Total		3-Point		F-Throw	s		Rebo	ounds								Scori	ng
Season	gp-gs	min/avg	fg-fga	pct	fg-fga	pct	ft-fta	pct	off	def	tot	avg	pf	fo	ast	to	blk	stl	pts	avg
2019-20	31-10	493/15.9	74-133	.556	0-1	.000	21-40	.525	40	100	140	4.5	50	3	9	23	25	15	169	5.5
2020-21	26-24	550/21.2	112-228	.491	0-0	.000	45-61	.738	59	97	156	6.0	45	0	11	21	30	5	269	10.3
2021-22	11-11	265/24.1	55-116	.474	1-7	.143	40-49	.816	24	37	61	5.5	20	0	9	20	12	6	151	13.7
TOTAL	68-45	1308/19.2	241-477	.505	1-8	.125	106-150	.707	123	234	357	5.3	115	3	29	64	67	26	589	8.7



32 • ISAIH ADDO-ANKRAH

6-6 • 200 • SOPHOMORE - 1L • GUARD HOUSTON, TEXAS / SECOND BAPTIST HS

As a Sophomore (2021-22)

- Played the final five minutes in UTSA's season-opening win over Trinity, grabbing a rebound
- Played in his first career road game at Oklahoma, logging three minutes and sinking a free throw
- With UTSA shorthanded vs. UTRGV, played three minutes off the bench

Season Highs

Points
1 at Oklahoma (11/12/21)
Rebounds
1 vs. Trinity (11/9/21)
Field Goals Made

Field Goal Attempts
1, twice, last vs. UTRGV (12/17/21)

3-Pt Field Goals Made

3-Pt Field Goal Attempts
1, twice, last vs. UTRGV (12/17/21)
Free Throws Made
1 at Oklahoma (11/12/21)
Free Throw Attempts
1 at Oklahoma (11/12/21)

Assists
Steals

Blocked Shots

<u>Minutes</u>

5 vs. Trinity (11/9/21)

Career Highs

Points vs. SWAU (3/4/21) Rebounds 1, 3x, last vs. Trinity (11/9/21) Field Goals Made 3 vs. SWAU (3/4/21) Field Goal Attempts 5 vs. SWAU (3/4/21) 3-Pt Field Goals Made 1 vs. SWAU (3/4/21) **3-Pt Field Goal Attempts** 3 vs. SWAU (3/4/21) Free Throws Made 2 vs. OLLU (12/20/20) Free Throw Attempts 2 vs. OLLU (12/20/20) Assists

Steals
1 at FIU (2/6/21)
Blocked Shots

<u>Minutes</u> 7 vs. SWAU (3/4/21) Addo-Ankrah's 2021-22 Game-by-Game

					#	#32 Isaia	ah Ad	do-Ank	rah											
	Total 3-Pointers Free throws Rebounds ponent Date gs min fg-fga pct 3fg-fga pct ft-fta pct off def tot avg pf a t/o blk stl pts avg																			
Opponent	Date	gs	min	fg-fga	pct	3fg-fga	pct	ft-fta	pct	off	def	tot	avg	pf	а	t/o	blk	stl	pts	avg
TRINITY (TX)	11/09/21		5	0-0	.000	0-0	.000	0-0	.000	0	1	1	1.0	0	0	0	0	0	0	0.0
at Oklahoma	11/12/21		3	0-1	.000	0-1	.000	1-1	1.000	0	0	0	0.5	0	0	0	0	0	1	0.5
UTRGV	12/17/21		3	0-1	.000	0-1	.000	0-0	.000	0	0	0	0.3	1	0	0	0	0	0	0.3
Totals		0	11	0-2	.000	0-2	.000	1-1	1.000	0	1	1	0.3	1	0	0	0	0	1	0.3

Games played: 3 Minutes/game: 3.7 Points/game: 0.3 FG Pct: 0.0 3FG Pct: 0.0 FT Pct: 100.0 Rebounds/game: 0.3

Addo-Ankrah's Career Stats

			Total		3-Point		F-Throv	/s		Rebo	unds								Scori	ng
Season	gp-gs	min/avg	fg-fga	pct	fg-fga	pct	ft-fta	pct	off	def	tot	avg	pf	fo	ast	to	blk	stl	pts	avg
2020-21	6-0	17/2.8	4-7	.571	1-3	.333	2-2	1.000	0	2	2	0.3	0	0	0	1	0	1	11	1.8
2021-22	3-0	11/3.7	0-2	.000	0-2	.000	1-1	1.000	0	1	1	0.3	1	0	0	0	0	0	1	0.3
TOTAL	9-0	28/3.1	4-9	.444	1-5	.200	3-3	1.000	0	3	3	0.3	1	0	0	1	0	1	12	1.3



SEASON/CAREER SNAPSHOT

SEASON STATISTICS

CAREER STATISTICS

SUMMARY	gp-gs	min/g	fg%	3fg%	ft%	r/g	a/g s	tl blk	pts/g	gp-gs	min/g	fg%	6 3fg%	ft%	r/g	a/g	stl	blk	pts/g
Dhieu Deing	11-11	28.3	.382	.295	.738	6.0	1.5 1	5 2	16.6	11-11	28.3	.382	2 .295	.738	6.0	1.5	15	2	16.6
Jordan Ivy-Curry	10-10	29.9	.373	.396	.870	2.8	2.6 1	3 1	14.1	36-21	22.8	.389	.385	.750	2.8	1.8	32	4	9.1
Jacob Germany	11-11	24.1	.474	.143	.816	5.5	0.8	6 12	13.7	68-45	19.2	.505	.125	.707	5.3	0.4	26	67	8.7
Cedrick Alley Jr.	11-10	28.8	.367	.282	.714	7.7	1.6 1	5 5	10.1	35-26	23.2	.394	1 .315	.764	5.4	1.2	31	14	7.5
Darius McNeill	8-6	21.5	.323	.182	.857	1.3	1.4	5 1	3.5	8-6	21.5	.323	.182	.857	1.3	1.4	5	1	3.5
Christian Tucker	9-0	10.9	.350	.333	.813	0.7	0.2	3 2	3.2	9-0	10.9	.350	.333	.813	0.7	0.2	3	2	3.2
Lachlan Bofinger	11-1	10.4	.412	.000	.500	3.4	0.7	3 5	2.6	28-1	10.1	.476	.000	.500	3.3	0.6	14	12	3.0
Josh Farmer	8-0	8.4	.263	.200	.667	2.6	0.3	1 0	2.1	8-0	8.4	.263	3 .200	.667	2.6	0.3	1	0	2.1
Phoenix Ford	11-0	14.4	.409		.214	3.1	0.5	4 2	2.0	43-2	9.5	.433		.485	2.4	0.3	10	4	1.6
Lamin Sabally	8-5	10.9	.389		1.000	2.0	0.1	1 0	1.9	8-5	10.9	.389		1.000	2.0	0.1	1	0	1.9
Aleu Aleu	4-0	10.3	.167		1.000	1.8	0.5	2 0	1.8	4-0	10.3	.167		1.000	1.8	0.5	2	0	1.8
Erik Czumbel	11-1	22.9	.222		.545	2.3	2.0	3 2	1.6	68-32	22.4	.364		.772	1.9	1.7	32	6	3.7
Isaiah Addo-Ankrah	3-0	3.7	.000		1.000	0.3	0.0	0 0	0.3	9-0	3.1	.444		1.000	0.3	0.0	1	0	1.3
Artan Jabbar	2-0	4.0	.000		.000	0.0	1.0	0 0	0.0	8-0	3.8	.167		.000	0.5	0.3	0	0	0.8
0000000			۰, ۰		05.0/		5 10/						., ,	05.01					
SCORING Dhieu Deing	fg-fg : 63-16			fg-fga 26-88	.295	ft-fta 31-42	ft% .738		pts/g 16.6	fg-fga 63-165	: 1		3fg-fga 26-88	.295	ft-fta 31-42		138 138	pts 183	pts/g 16.6
	50-13			21-53	.396	20-23	.730		14.1	117-30			20-00 15-117	.385	48-64		50	327	9.1
Jordan Ivy-Curry	55-11			1-7	.143	40-49	.816		13.7	241-47		505 505	1-8	.125	106-150		07	589	8.7
Jacob Germany				1-7	.282	20-28				95-241			29-92		42-55		64	261	7.5
Cedrick Alley Jr.	40-10						.714		10.1					.315					
Darius McNeill	10-3			2-11	.182	6-7	.857	28	3.5	10-31		323	2-11	.182	6-7		57	28	3.5
Christian Tucker	7-20			2-6	.333	13-16	.813		3.2	7-20		350	2-6	.333	13-16		13	29	3.2
Lachlan Bofinger	14-34			0-5	.000	1-2	.500		2.6	40-84		176	0-8	.000	3-6		00	83	3.0
Josh Farmer	5-19			1-5	.200	6-9	.667		2.1	5-19		263	1-5	.200	6-9		67	17	2.1
Phoenix Ford	9-22			1-2	.500	3-14	.214		2.0	26-60		133	1-2	.500	16-33		85	69	1.6
Lamin Sabally	7-18			0-3	.000	1-1	1.000		1.9	7-18		389	0-3	.000	1-1	1.0		15	1.9
Aleu Aleu	2-12			1-6	.167	2-2	1.000		1.8	2-12		167	1-6	.167	2-2	1.0		7	1.8
Erik Czumbel	6-27			0-8	.000	6-11	.545		1.6	80-220	-		50-142	.352	44-57		72	254	3.7
Isaiah Addo-Ankrah	0-2	.00		0-2	.000	1-1	1.000		0.3	4-9		144	1-5	.200	3-3	1.0		12	1.3
Artan Jabbar	0-2	.00	00	0-2	.000	0-2	.000	0	0.0	2-12		167	2-11	.182	0-2	.0	00	6	0.8
TOTALS	o-re	b d-re	eb	t-reb	pf	fo	ast	to	a/to	o-re	b	d-reb	t-rek	о р	f fo	as	st	to	a/to
Dhieu Deing	1	8 4	18	66	17	0	16	23	0.7	1	8	48	66			1	6	23	0.7
Jordan Ivy-Curry		9	19	28	12	0	26	26	1.0	4	7	53	100) 56	3 1	6	6	47	1.4
Jacob Germany	2	4 3	37	61	20	0	9	20	0.5	12	3	234	357			2	9	64	0.5
Cedrick Alley Jr.	2	.7	58	85	20	0	18	17	1.1	5	9	131	190) 56	6 0	4	1	40	1.0
Darius McNeill		1	9	10	17	0	11	7	1.6		1	9	10) 17	7 0	1	1	7	1.6
Christian Tucker		1	5	6	14	0	2	8	0.3		1	5	6	5 14	1 0		2	8	0.3
Lachlan Bofinger			22	37	9	0	8	8	1.0	3		57	9				8	19	0.9
Josh Farmer			13	21	5	0	2	6	0.3		8	13	2				2	6	0.3
Phoenix Ford		-	16	34	27	2	6	7	0.9	4	-	57	105		-	1		18	0.8
Lamin Sabally		7	9	16	2	0	1	5	0.3		7	9	16				1	5	0.2
Aleu Aleu		3	4	7	5	0	2	2	1.0		3	4	7				2	2	1.0
Erik Czumbel			21	25	21	0	22	8	2.8	1:		120	132			11		67	1.7
Isaiah Addo-Ankrah		0	1	1	1	0	0	0	0.0		0	3	132				0	1	0.0
		0	0	0	0	0	2	0	0.0		0	4	2				2	1	2.0
Artan Jabbar		U	U	U	U	U	2	U	0.0		U	4	2	+ (J		_	ı	2.0