

2021 UTSA ROADRUNNERS FOOTBALL GAME NOTES

UTSA ATHLETICS COMMUNICATIONS · ONE UTSA CIRCLE · SAN ANTONIO, TEXAS 78249

Kyle Stephens • kyle.stephens@utsa.edu • (210) 887-3636 Brent Ingram • brent.ingram@utsa.edu • (210) 845-8651

« WE ARE UTSA »

When referencing the University of Texas at San Antonio Athletics, **PLEASE USE THE ACRONYM <u>UTSA</u> AND THE NICKNAME <u>ROADRUNNERS</u>. Please refrain from using UT-San Antonio, Texas-San Antonio, UT-SA, 'Runners or any other variation.**



« SCHEDULE & RESULTS »

Overall 8-0 · Home 4-0 · Road 4-0 · C-USA 4-0 Date Opponent Time/Result 9.4 _____at Illinois (Big Ten Network) _____ W, 37-30 9.11 _____Lamar (ESPN3) _______W, 54-0 9.18 _____Middle Tennessee* (ESPN+) ______ W, 27-13 __ W, 31-28 9.25 ____at Memphis (ESPNU) _____ 10.2___UNLV (ESPN+)____ W, 24-17 10.9 _____at WKU* (Stadium) _____ W, 52-46 10.16____Rice* (ESPN+) ______W, 45-0 10.23 ____at Louisiana Tech* (Stadium) ____ W, 45-16 11.6 ____at UTEP* (ESPN2) ____ _9:15 p.m. 11.13 ____Southern Miss* (ESPN+) _____ 2:30 p.m. 11.20____UAB* (ESPN Networks) ______2:30 p.m. 11.27 ____at North Texas* (ESPN Networks) _____ 1 p.m. all times Central \cdot * Conference USA game \cdot (TV) denotes television network

« CONFERENCE USA STANDINGS »

(AS OF OCT. 30)

West Division	C-USA	Overall
UTSA	4-0	8-0
UTEP	3-1	6-2
UAB	3-1	5-3
Rice	2-2	3-5
Louisiana Tech		2-6
North Texas	1-3	2-6
Southern Miss		1-7

East Division	C-USA	Overall
Florida Atlantic	3-1	5-3
Marshall	3-1	5-3
WKU	3-1	4-4
Charlotte	2-2	4-4
Middle Tennessee	2-2	4-4
Old Dominion		2-6
FIU	0-4	1 <i>-7</i>

« C-USA SCHEDULE »

On page 4



GAME #9



16/18 UTSA ROADRUNNERS (8-0, 4-0)

AT UTEP MINERS (6-2, 3-1)

Saturday, Nov. 6 | 9:15 p.m. CT Sun Bowl | El Paso, Texas

Television	ESPN2	
Clay Matvick (play-by-play), Rocky Boiman (analy	vst), Tiffany Blackmon (reporter)	
RadioTicket 760 AM/SiriusXM 8		
Pregame show starts at 7 p.m. CT		
Andy Everett (play-by-play), Jay Riley (analyst), Pat Evans (reporter)		
Live Stats	goUTSA.com	
Series History	UTSA leads, 6-2	
Last Meeting U	TSA 52, UTEP 21 (11/14/20)	

« OPENING DRIVE »

- + UTSA is nationally ranked for the third straight week, appearing at No. 16 in the AP Top 25 and No. 18 in the USA TODAY Sports AFCA Coaches Poll.
- + The Roadrunners are 8-0 for the first time in school history and currently riding a program-record eight-game winning streak, tied for the third-longest active streak
- + UTSA is one of only six undefeated FBS teams, and the only one from the state of
- + The Roadrunners are bowl eligible for the second straight and fourth overall season.
- + Head coach Jeff Traylor is 15-5 at the helm of the Roadrunners, the best 20-game start for a UTSA coach.
- + UTSA has won 11 of its last 12 contests dating back to last season.
- + Saturday will mark the ninth meeting between UTSA and UTEP.
- + The Roadrunners have won four straight meetings with the Miners and lead the series, 6-2, including a perfect 4-0 mark in El Paso.

SETTING THE SCENE

Off to the best overall and conference starts in school history, No. 16/18 UTSA (8-0, 4-0) will travel to El Paso to face UTEP (6-2, 3-1) in a key Conference USA West Division matchup this Saturday, Nov. 6. Kickoff is set for 9:15 p.m. CT at the Sun Bowl and the game will be televised nationally on ESPN2. The only undefeated FBS team from the state of Texas, the Roadrunners are riding a program-record eight-game winning streak and have won 11 of their last 12 games dating back to last season's 52-21 home victory over the Miners.







« UTSA FOOTBALL QUICK FACTS »

Nickname	_ The University of Texas at San Antonio
Colors Orange (I	Roadrunners PMS 1665), Navy Blue (289) and White
Founded	1969
Enrollment	34,/34
Athletics Director	34,734 Dr. Taylor Eighmy (Tufts '80) Dr. Lisa Campos (Colorado State) (210) 458-8149 (210) 458-8872 CAA Division I Football Bowl Subdivision
Athletics Department Phone	(210) 458 8140
Ticket Office Phone	(210) 458-8872
Affiliation No.	CAA Division I Football Bowl Subdivision
Conference	Conference USA (West Division)
Stadium (Capacity)	Alamodome (36,582)
Playing Surface	Alamodome (36,582)
Press Box Phone	(210) 704-6200
Coaching Staff	
Head Coach	Jeff Traylor (Stephen F. Austin '90)
Career Record (Years)	Jeff Traylor (Stephen F. Austin '90) 15-5 (2) Barry Lunney Jr. (Associate
Assistant Coaches	Barry Lunney Jr. (Associate
Head Coach/Offensive Coord	dinator/Quarterbacks), Jess Loepp (co
), Rod Wright (co-Defensive Coordinator,
	pecial Teams Coordinator), Nick Grahan
(Cornerbacks), Julian Grittin (Ru	unning Backs), Matt Mattox (Run Game
Coordinator/Ottensive Line), V	Will Stein (Passing Game Coordinator)
Wide Receivers), Brad Sherrod (Linbebackers), Kurt Traylor (Tight Ends)
Analysts (Offense)	Justin Burke, Sean Davis, Pavit Patel Zach Brown, Drew Rhodes, Zak Sauve
Analysts (Defense)	Zach Brown, Drew Rhodes, Zak Sauve Chris Roberts
Graduate Assistants	Chris Roberts
Graduate Assistants	ich (Offense), Hunter Rittimann (Offense)
Und Strongth & Conditioning C	ich (Offense), Hunter Kiffimann (Offense)
Director of Operations	CoachRyan File
Director of Player Personnel	Kevin Brown
Chief of Staff	Matt Turner
Player Development Coordinato	Matt Turner
Head of Equipment Operations	Tyler Renard
Video Coordinator	Alex Nicasio
Video Production Assistant	Joshua Guerra
Head Football Trainer	Nik Turner
Senior Administrative Assistant	James Gellida
Football Office Phone	James Gellido (210) 458-5011
Team Information	
2020 Record	7-5 (.583)
2020 C-USA Record/Finish	5-2 (.714)/2nd, Wesi
Letterwinners Returning/Lost	
Starters Returning (O/D/ST)	70/10 24 (10/11/3)
Starters Lost (O/D/ST)	1 (1/0/0)
Starters Lost (O/D/ST) Offensive Formation	1 (1/0/0) Multiple
Starters Lost (O/D/ST) Offensive Formation Defensive Formation	
Starters Lost (O/D/ST) Offensive Formation Defensive Formation Program History	1 (1/0/0) 1 (1/0/0) Multiple3-4
Starters Lost (O/D/ST) Offensive Formation Defensive Formation Program History First Year_	1 (1/0/0)1 Multiple3-4
Starters Lost (O/D/ST) Offensive Formation Defensive Formation Program History First Year All-Time Record	1 (1/0/0)1 Multiple3-4201160-66 (.476)
Starters Lost (O/D/ST) Offensive Formation Defensive Formation Program History First Year All-Time Record All-Time Home Record	1 (1/0/0)1 Multiple3-4201160-66 (.476)35-28 (.555)
Starters Lost (O/D/ST) Offensive Formation Defensive Formation Program History First Year All-Time Record All-Time Home Record All-Time Away Record	1 (1/0/0
Starters Lost (O/D/ST) Offensive Formation Defensive Formation Program History First Year All-Time Record All-Time Away Record All-Time Neutral Record	1 (1/0/0 Multiple 3-2
Starters Lost (O/D/ST) Offensive Formation Defensive Formation Program History First Year All-Time Record All-Time Home Record All-Time Away Record	1 (1/0/0)
Starters Lost (O/D/ST) Offensive Formation Defensive Formation Program History First Year All-Time Record All-Time Away Record All-Time Neutral Record	1 (1/0/0) Multiple 3-4
Starters Lost (O/D/ST) Offensive Formation Defensive Formation Program History First Year All-Time Record All-Time Away Record All-Time Neutral Record All-Time Conference Record Athletics Communication	1 (1/0/0 Multiple 3-2 2011 60-66 (.476 35-28 (.555 25-37 (.403 0-1 (.000 37-36 (.507) WAC: 3-3 (.500), 2012 C-USA: 34-33 (.507), 2013-presen
Starters Lost (O/D/ST) Offensive Formation Defensive Formation Program History First Year All-Time Record All-Time Away Record All-Time Away Record All-Time Conference Record All-Time Conference Record Athletics Communication Associate AD (primary contains)	
Starters Lost (O/D/ST) Offensive Formation Defensive Formation Program History First Year All-Time Record All-Time Away Record All-Time Away Record All-Time Conference Record All-Time Conference Record Associate AD (primary conta	2011 2011 2011 3-4 2011 60-66 (.476) 35-28 (.555) 25-37 (.403) 0-1 (.000) 37-36 (.507) WAC: 3-3 (.500), 2012 C-USA: 34-33 (.507), 2013-presen
Starters Lost (O/D/ST) Offensive Formation Defensive Formation Program History First Year All-Time Record All-Time Home Record All-Time Neutral Record All-Time Conference Record All-Time Conference Record Athletics Communication Associate AD (primary conta	2011 2011 2011 2011 2011 2012 2012 2012
Starters Lost (O/D/ST) Offensive Formation Defensive Formation Program History First Year All-Time Record All-Time Home Record All-Time Neutral Record All-Time Conference Record All-Time Conference Record Associate AD (primary conta	2011 2011 2011 2011 2012 2018 3-28 (.555) 25-37 (.403) 0-1 (.000) 37-36 (.507) WAC: 3-3 (.500), 2012 C-USA: 34-33 (.507), 2013-presen Style Stephens@utsa.edu (210) 887-3636 y contact) Brent Ingram
Starters Lost (O/D/ST) Offensive Formation Defensive Formation Program History First Year All-Time Record All-Time Home Record All-Time Neutral Record All-Time Conference Record All-Time Conference Record All-Time Conference Record Associate AD (primary conta Email Phone Associate Director (secondar Email	2011 2011 2011 2011 60-66 (.476 35-28 (.555) 25-37 (.403) 0-1 (.000) 37-36 (.507) WAC: 3-3 (.500), 2012 C-USA: 34-33 (.507), 2013-presen Stephens@utsa.edu (210) 887-3636 y contact) Brent Ingram@utsa.edu brent.ingram@utsa.edu
Starters Lost (O/D/ST) Offensive Formation Defensive Formation Program History First Year All-Time Record All-Time Home Record All-Time Neutral Record All-Time Conference Record All-Time Conference Record All-Time Conference Record Associate AD (primary contaction) Associate Director (secondar Email Phone Phone	1 (1/0/0 Multiple 3-2 2011 60-66 (.476 35-28 (.555) 25-37 (.403) 0-1 (.000) 37-36 (.507) WAC: 3-3 (.500), 2012 C-USA: 34-33 (.507), 2013-presen

TUNING IN

Saturday's game will be televised nationally on ESPN2 and is available on WatchESPN.com and the ESPN app. Clay Matvick (play-by-play), Rocky Boiman (analyst) and Tiffany Blackmon (reporter) have the call. The contest will air live on Ticket 760 AM in the San Antonio area, on SiriusXM channel 81 and on the SiriusXM app channel 81. Andy Everett (play-by-play), Jay Riley (analyst) and Pat Evans (reporter) will call the action. The pregame show will begin at 7 p.m. CT and there will be a 45-minute postgame show. The radio broadcast also can be heard online at Ticket760.com and via the iHeartRadio and The Varsity Network apps.

UTSA OFF TO RECORD STARTS

The Roadrunners have stormed out to the best overall (8-0) and conference (4-0) starts in program history and currently are riding a school-record eight-game winning streak, tied for the third-longest active streak in the FBS. The Roadrunners are one of only six undefeated FBS teams — and the only one from the state of Texas — as of games played Oct. 30. The Roadrunners have won 11 of their last 12 contests dating back to last season with the only loss a 31-24 setback to No. 16 Louisiana in the First Responder Bowl on Dec. 26, 2020, in Dallas. The previous best overall start to a season before the first loss came when the 2012 team started 5-0, while the best start to a conference schedule was 2-0 in 2018.

ROADRUNNERS SOAR UP NATIONAL POLLS

UTSA has soared to the highest national rankings in program history this week, appearing at No. 16 in the Associated Press Top 25 and No. 18 in the USA TODAY Sports AFCA Coaches Poll. The Roadrunners received 460 votes to jump seven spots from No. 23 to 16th in this week's AP Top 25. UTSA first cracked the AP Top 25 at No. 24 two weeks ago before moving up one spot after the 45-16 win at Louisiana Tech. This also marks the sixth consecutive week and seventh time overall UTSA has received votes in the poll. On Sept. 20, 2020, UTSA collected two votes in the AP Top 25 Poll, a first for the program. The Roadrunners received 401 votes this week to move from No. 22 to 18th in the USA TODAY Sports AFCA Coaches Poll. UTSA made its first appearance in the top 25 in program annals at No. 25 on Oct. 17 and this marks the eighth straight week the Roadrunners have collected votes in that poll. The Roadrunners also have landed in the Football Writers Association of America/National Football Foundation Super 16 Poll for the first time, appearing at No. 16 with 27 points this week.

REMEMBER NOVEMBER

UTSA won all three games in the month of November last season in the debut campaign for head coach Jeff Traylor. The Roadrunners rolled past UTEP 52-21, outlasted Southern Miss 23-20 on the road and scored a 49-17 triumph over North Texas a year ago this month. UTSA is 19-19 all-time in games played in the 11th month of the calendar year.

UTSA RUNS PAST LOUISIANA TECH FOR EIGHTH STRAIGHT WIN

Sincere McCormick rushed for 113 yards and three touchdowns, Zakhari Frankin had 118 receiving yards and a pair of scores and Clarence Hicks posted two and a half sacks to lead UTSA to a 45-16 victory over Louisiana Tech on Oct. 23 at Joe Aillet Stadium. The Roadrunners erased an early deficit to register their first-ever win against the Bulldogs in Ruston. McCormick's third straight and sixth 100-yard game of the season helped pace a balanced offensive attack that piled up 406 total yards, 213 on the ground and 193 through the air. Franklin's third 100-yard output of the fall came via five catches and he became the school's all-time receptions leader (132). Meanwhile, Hicks led a defense that equaled season highs for sacks with six and tackles for loss with 10. The six sacks actually tied the school record for a game done twice previously, including against UNLV earlier this year. The Pensacola, Fla., native totaled four tackles with 2.5 sacks and a pair of guarterback hurries. DeQuarius Henry and Jahmal Sam also had a sack apiece, as a total of six Roadrunners had a hand in a sack and nine players were part of a TFL. Dadrian Taylor posted four tackles and a 51-yard interception return for a touchdown, UTSA's fifth defensive TD of the season, and Jarrett Preston came up with his first career INT on the final play of the contest.

SCOUTING UTEP

The Miners dropped to 6-2 overall and 3-1 in Conference USA after a 28-25 road setback at the hands of Florida Atlantic on Saturday. UTEP is averaging 24.9 points and 393.9 yards of offense of game while allowing 20.4 points and 294.8 yards per contest. Gavin Hardison has thrown for 1,876 yards and 10 touchdowns on 114-of-204 passing and his favorite target has been Jacob Cowing, who has caught 41 passes for 811 yards and four TDs. Ronald Awatt paces the ground game with 504 yards and four scores on 98 carries. Breon Hayward leads the defense with 61 tackles, while Praise Amaewhule has 29 stops, including 11.5 tackles for loss and 5.5 sacks. Head coach Dana Dimel is 11-29 in his fourth season at the helm.

SERIES HISTORY

Saturday will mark the ninth meeting between UTSA and UTEP. The Roadrunners have won four straight meetings with the Miners and lead the all-time series, 6-2, including a perfect 4-0 mark in El Paso. In fact, the road team won the first five matchups before UTSA broke that streak with a 30-21 home victory in 2018.

Date	Location	Score
9/21/13	El Paso	W, 32-13
10/25/14	San Antonio	L, 0-34
10/3/15	El Paso	W, 25-6
10/22/16	San Antonio	L, 49-52 (5OT)
10/28/17	El Paso	W, 31-14
9/29/18	San Antonio	W, 30-21
10/5/19	El Paso	W, 26-16
11/14/20	San Antonio	W, 52-21

WHO'S COUNTING?

Now in their 11th season of play, the Roadrunners will play the 127th game in program history on Saturday when they face UTEP on the road. UTSA is 60-66 all time and 25-37 in true road contests. By comparison, UTEP has been playing football since 1914.

CELEBRATING 10TH ANNIVERSARY

This fall, UTSA is celebrating the 10th anniversary of its inaugural 2011 season. The Roadrunners started their football program from scratch and, following a practice year in 2010, played their first season as an FCS Independent in 2011 before joining the Western Athletic Conference for the 2012 campaign. UTSA moved into its current league home — Conference USA — in 2013 and became a full-fledged FBS member starting with the 2014 season. The Roadrunners set NCAA modern startup program records in 2011 by drawing 56,743 fans to their inaugural game against Northeastern State and by averaging 35,521 fans for their six home contests that season. UTSA made its first postseason appearance at the 2016 New Mexico Bowl in its sixth season of play and registered its first win against a team from a Power 5 conference the following season with a 17-10 victory over Baylor. UTSA now has posted at least six wins in six of the 11 seasons in program history and it has reached the seven-win plateau four times, including in both years of the Jeff Traylor era. This year's squad has matched the 2012 team by winning a program-record eight games, while the Roadrunners finished with seven victories in 2013 and 2020.

TRAYLOR AIMS TO BUILD ON FIRST-YEAR SUCCESS

Second-year UTSA head coach Jeff Traylor made history in several ways in his first season at the helm in 2020, and his second campaign is off to a resounding start. The Roadrunners opened the season with the program's second triumph over a team from a Power Five conference in the 37-30 road win over Illinois and then posted a 54-0 rout of Lamar, the program's first shutout and largest margin of victory. He became the first coach in program history to post back-to-back 3-0 starts after the 27-13 victory over Middle Tennessee on Sept. 18. One week later, Traylor guided the Roadrunners to the largest comeback win in school history, as UTSA overcame a 21-0 deficit for a 31-28 road triumph over Memphis. UTSA matched the best start in program history by running their record to 5-0 following the 24-17 win against UNLV and then improved to 6-0 for the first time in school annals following the 52-46 road win over WKU. The Roadrunners logged their second shutout of the season with the 45-0 rout of Rice before winning for the first time in Ruston with a 45-16 triumph over Louisiana Tech in their last outing, improving to 8-0 overall and 4-0 in conference, both program firsts. Last fall, he became the first head coach in program annals to win his first three games and to notch seven victories in his debut season. Traylor boasts more than 30 years of coaching experience, including a highly successful 15-year career as head coach at Gilmer High School, where he led his hometown Buckeyes to three state championships and two state runner-up finishes and posted a 175-26 (.871) record. Named the third head coach in UTSA history on Dec. 9, 2019, Traylor previously was the associate head coach and running backs coach at Arkansas (2018-19) and SMU (2017) after two seasons at Texas serving as associate head coach for the offense and receivers coach in 2016 and special teams coordinator and tight ends coach in 2015. On Sunday, he agreed to a contract extension that will keep him in San Antonio through 2031.

UTSA COLLECTS C-USA WEEKLY AWARDS

Five Roadrunners have earned a combined six Conference USA weekly awards this season. Frank Harris was named C-USA Offensive Player of the Week on Oct. 11 for his record-setting performance in the 52-46 win at WKU. He completed 28 of 38 passes for 349 yards and a school-record six touchdowns while also rushing for 51 yards for a program-best 400 yards of total offense and catching a 23-yard TD pass. On Sept. 27, Hunter Duplessis picked up his second C-USA Special Teams Player of the Week honor of the year after drilling the game-winning 42-yard field

« RADIO BROADCAST INFO »

All UTSA football games will be carried live in the San Antonio area on Ticket 760 AM, online at Ticket 760.com and via the free iHeartRadio app and The Varsity Network.

Andy Everett, the play-by-play voice of the Roadrunners, will be joined for football broadcasts by analyst Jay Riley along with sideline reporter Pat Evans. There will be twohour pregame and 45-minute postgame shows for each broadcast.

Everett also will host "The Jeff Traylor Radio Show", from 7-8 p.m. each Wednesday (subject to change) live from the Sand Box (7280 UTSA Blvd). The show will air live on Ticket 760 AM, online at Ticket 760.com and via the free iHeartRadio app and The Varsity Network.



Record

Conference USA..

Teams are tied after 3rd quarter....

Game goes to overtime



8-0

4-0

2-0

4-0

4-0

4-0 1-0

7-0

4-0

vs. West Non-Conference.... Home Road Day Night. UTSA scores on first possession..

UTSA BY THE NUMBERS

Opponent scores on first possession...... 1-0 UTSA scores first .. 6-0 Opponent scores first .. 2-0 UTSA leads after 1st quarter...... 5-0 Opponent leads after 1st quarter..... Teams are tied after 1st quarter...... 1-0 UTSA leads at halftime 7-0 Opponent leads at halftime 1-0 0-0 Teams are tied at halftime UTSA leads after 3rd auarter ... 7-0 1-0 Opponent leads after 3rd quarter..... 0-0

Scores less than 20 pts	0-0
Scores 20+ points.	
Scores 30+ points	6-0
Allows less than 20 pts	
Allows 20+ points.	2-0
Allows 30+ points	
'	
UTSA has more total yards	6-0
Opponent has more total yards	

UTSA has more total yards	6-0
Opponent has more total yards	2-0
UTSA has more rushing yards	8-0
Opponent has more rushing yards	
UTSA has more passing yards	4-0
Opponent has more passing yards	4-0
Rushes for fewer than 100 yards	0-0
Rushes for more than 100 yards	
Rushes for 200+ yards	4-0
Passes for 200+ yards	5-0
Passes for 300+ yards	2-0
,	

UTSA has 100-yard rusher	6-0
Opponent has 100-yard rusher	0-0
UTSA has 100-yard receiver	
Opponent has 100-yard receiver	
- FP	

THIS WEEK IN C-USA

<u>Saturday, No</u>

Louisiana Tech at UAB* (CBSSN)

11 a.m.

North Texas at Southern Miss* (ESPN+)

2 p.m.

Middle Tennessee at WKU* (Stadium)

2:30 p.m.

Rice at Charlotte* (ESPN+)

2:30 p.m.

Marshall at Florida Atlantic* (CBSSN/FB)

5 p.m.

Old Dominion at FIU* (ESPN3)

6 p.m.

UTSA at UTEP* (ESPN Networks)

9:15 p.m.

* Conference USA game

All times Central



RECORDS BY UNIFORM COMBO

Blue Helmets (39-44)	Record
Blue Jerseys/Blue Pants	
Blue Jerseys/Orange Pants	
Blue Jerseys/White Pants	9-7
Orange Jerseys/Blue Pants	2-3
Orange Jerseys/Orange Pants	2-3
Orange Jerseys/White Pants	
White Jerseys/Blue Pants	4-9
White Jerseys/Orange Pants	2-4
White Jerseys/White Pants	
Gray Jerseys/Blue Pants	
Gray Jerseys/Gray Pants	
White Helmets (20-22)	Record
Blue Jerseys/Blue Pants	2-1
Blue Jerseys/Orange Pants	
Blue Jerseys/White Pants	5-5
Orange Jerseys/Orange Pants	1-1
Orange Jerseys/White Pants	1-3
White Jerseys/Blue Pants	2-2
White Jerseys/Orange Pants	
White Jerseys/White Pants	
Lead Jerseys/White Pants	0-1
, .	
Black Helmets (1-0)	Record
Black Jerseys/Black Pants	1-0

goal as time expired while Clarence Hicks grabbed a share of the defensive award after registering six tackles, three tackles for loss, a pair of sacks and a forced fumble in the 31-28 comeback win over Memphis. Trumane Bell II was named C-USA Defensive Player of the Week on Sept. 20 after posting four tackles, 2.5 tackles for loss, two sacks, a pair of quarterback hurries and a forced fumble to help the Roadrunners hold Middle Tennessee to 199 yards of offense, including only eight on the ground. Sheldon Jones was honored as C-USA Special Teams Player of the Week on Sept. 13 after returning a punt 76 yards for a touchdown in the 54-0 victory over Lamar, while Duplessis received special teams recognition the previous week after going 3 for 3 on field goals and 4 of 4 on extra points in the season-opening victory over Illinois.

UTSA's C-USA Player of the Week Honorees

Offense

10/11 Frank Harris

Defense

9/20 Trumane Bell II 9/27 Clarence Hicks

Special Teams

9/6 Hunter Duplessis 9/13 Sheldon Jones 9/27 Hunter Duplessis

UTSA PAIR GARNERS PRESEASON ALL-AMERICA ACCOLADES

Sincere McCormick and Lucas Dean both earned spots on preseason All-America squads. McCormick was named a preseason second-team All-America running back by Athlon Sports, Phil Steele, Sporting News, USA TODAY and Walter Camp, while Dean is a preseason second-team choice at punter by Sporting News.

NINE ROADRUNNERS LAND ON WATCH LISTS

The preseason honors have piled up for UTSA, as an unprecedented nine Roadrunners have landed on watch lists for national awards. Leading the way is All-America running back Sincere McCormick, who appears on four different watch lists, while Hunter Duplessis, Frank Harris and Rashad Wisdom each have made a pair of lists.

Watch List	Player
Chuck Bednarik Award	Rashad Wisdom
Biletnikoff Award	Zakhari Franklin
Davey O'Brien National Quarterback Award	Frank Harris
Doak Walker Award	Sincere McCormick
Earl Campbell Tyler Rose Award	Sincere McCormick
Jim Thorpe Award	Rashad Wisdom
John Mackey Award	Leroy Watson
Lou Groza Award	Hunter Duplessis
Manning Award	Frank Harris
Maxwell Award	Sincere McCormick
Outland Trophy	Spencer Burford
Polynesian Player of the Year Award	Ahofitu Maka
Ray Guy Award	Lucas Dean
Walter Camp Player of the Year Award	Sincere McCormick
Wuerffel Trophy	Hunter Duplessis

ROADRUNNERS PICKED SECOND IN C-USA WEST

UTSA has been picked to finish second in Conference USA's West Division in a vote by media members who cover the league. The Roadrunners received nine first-place votes and have been projected second behind defending conference champion UAB, which collected 15 first-place votes. Louisiana Tech is predicted to finish third in the West Division, followed by Southern Miss, Rice, North Texas and UTEP. The complete preseason polls can be found on page 5.

TRACKING UTSA'S OPPONENTS				
Opponent	Result	Opp. Record	Opp. Last Game	Opp. Next Game
at Illinois	W, 37-30	3-6	L, 14-20 vs. Rutgers	at Minnesota (Nov. 6)
vs. Lamar	W. 54-0	2-6	L, 10-42 at Eastern Kentucky	at Tarleton State (Nov. 6)
vs. Middle Tennessee	W, 27-13	4-4	W, 35-10 vs. Southern Miss	at WKU (Nov. 6)
at Memphis	W, 31-28	4-4	L, 7-24 at UCF	at SMU (Nov. 6)
vs. UNLV	W, 24-17	0-8	L, 20-51 at Nevada	at New Mexico (Nov. 6)
at WKU	W, 52-46	4-4	W, 45-13 vs. Charlotte	vs. Middle Tennessee (Nov. 6)
vs. Rice	W, 45-0	3-5	L, 24-30 (OT) vs. North Texas	at Charlotte (Nov. 6)
at Louisiana Tech	W, 45-16	2-6	L, 20-23 at Old Dominion	at UAB (Nov. 6)
at UTEP	<u> </u>	6-2	L, 25-28 at Florida Atlantic	vs. UTSA (Nov. 6)
vs. Southern Miss	_	1-7	L, 10-35 at Middle Tennessee	vs. North Texas (Nov. 6)
vs. UAB	_	5-3	L, 24-30 vs. Rice	vs. Louisiana Tech (Nov. 6)
North Texas	<u> </u>	2-6	W, 30-24 (OT) at Rice	at Southern Miss (Nov. 6)

UTSA DUO COLLECTS C-USA PRESEASON HONORS

UTSA punter Lucas Dean has been named Conference USA Preseason Special Teams Player of the Year and running back Sincere McCormick has been chosen as C-USA Preseason Offensive Player of the Year in a vote by the league's head coaches. Both players won their respective conference superlative awards following their sophomore seasons in 2020, marking the first time UTSA picked up two such honors in the same year, while McCormick also was named C-USA Freshman of the Year in 2019.

BURFORD, WOOLEN PEGGES FOR PAIR OF PRE-DRAFT LISTS

UTSA offensive lineman Spencer Burford and cornerback Tariq Woolen have been named to the 2021-22 NFL Players Association Collegiate Bowl Big Board, as well as the Reese's Senior Bowl Watch List. Burford, a San Antonio Wagner High School product, earned second-team all-conference honors last season after appearing in 11 games and drawing 10 starts at right or left tackle. He allowed just three hits on the quarterback and four sacks in 388 pass-blocking snaps in 2020, according to Pro Football Focus. Woolen, a Fort Worth native, appeared in 11 contests and made seven starts at cornerback last fall in his first full season on the defensive side of the ball. He registered 35 tackles, including 20 solo stops, 2.5 tackles for loss and 1.5 sacks, and also posted four pass breakups, two quarterback hurries and one interception.

HIGH-SCORING ROADRUNNERS

UTSA has emerged as one of the highest-scoring teams in the nation this season, ranking second in Conference USA and 11th in the FBS at 39.4 points per game. The Roadrunners have topped the 30-point barrier in six games and have surpassed 50 points twice this fall, including in the 52-46 shootout win at WKU on Oct. 9. UTSA has posted 45 points in each of its last two games and is averaging 47.3 points over the last three contests. With 315 points scored through eight games, the Roadrunners are within range of the program's single-season record of 379 points scored in 13 contests in 2016, and they have their sights set on taking down the points-per-game standard of 31.2 established in 12 games in 2012.

SCORING IN UNCONVENTIONAL WAYS

While UTSA might be averaging 39.4 points per game, not all of the scoring has come from the offense. The Roadrunners have found ways to reach the end zone in the other two phases of the game, as well. UTSA ranks second in the FBS behind Ohio State with five defensive touchdowns — three interception returns and a pair of fumble returns — to go with one special teams TD this year. The Roadrunners are one of eight FBS teams to have scored in all three phases in a game this season. Additionally, UTSA has broken the school record with three interception return touchdowns this season, all coming in the last two

UTSA's Non-Offensive Touchdowns

<u>Touchdown</u>	Play	Opponent
Sheldon Jones	76-yard punt return	Lamar (9/11)
Charles Wiley	44-yard fumble return	Lamar (9/11)
Lorenzo Dantzler	3-yard fumble return	Middle Tennessee (9/18)
Trevor Harmanson	40-yard interception return	Rice (10/16)
Corey Mayfield Jr.	49-yard interception return	Rice (10/16)
Dadrian Taylor	51-yard interception return	Louisiana Tech (10/23)

LIMITING PENALTIES

UTSA ranks as one of the least-penalized teams in the nation through eight games this season. The Roadrunners have committed only 30 penalties for 316 yards, league-best figures that stand second and 12th nationally, respectively. UTSA's averages of 3.75 penalties and 39.5 penalty yards per game also lead Conference USA and rank first and 11th among FBS teams. The program record for fewest penalties committed in a season is 63 set in 10 games in 2011.

OFFENSE DOING DAMAGE VIA AIR AND GROUND

Under the direction of second-year offensive coordinator Barry Lunney Jr., the Roadrunners have featured an offensive attack that can do damage on the ground and through the air. UTSA opened the 2021 season by piling up 497 yards of offense with 280 passing and 217 rushing in the 37-30 road win over Illinois. In the 54-0 rout of Lamar, a trio of quarterbacks combined to attempt 32 passes, completing 26 for 321 yards, while the Roadrunners rushed 29 times for 106 yards. In the 27-13 victory over Middle Tennessee, UTSA piled up 277 passing yards on 26-of-45 passing while running 44 times for 175 yards before posting 205 rushing yards and 194 passing yards in the 31-28 comeback win at Memphis. The Roadrunners threw for 278 yards and ran for 104 in the 24-17 victory over UNLV and then logged their top offensive yardage total of the season with 564, including a season-high 372 passing yards, in the 52-46 win at WKU. UTSA rushed for a season-high 261 yards as part of a 403-yard output in the 45-0 shutout of Rice on Oct. 16. The Roadrunners unleashed a balanced attack in the 45-16 road win over Louisiana Tech on Oct. 23, running for 213 yards and throwing for 193. On the season, UTSA is averaging 257.1 passing yards and 184.1 rushing yards per outing to rank third in Conference USA in total offense (441.2 ypg).

SINCERE SUCCESS

After enjoying one of the most heralded seasons in program history in 2020, UTSA running back Sincere McCormick is continuing that success in his third year. The Converse Judson High School product started 2021 off on the right foot by piling up 117 yards on 31 carries in the 37-30 road win over Illinois on Sept. 4. He followed that outing with a two-touchdown performance in the 54-0 rout of Lamar, moving him atop the program's career rushing TD chart. He posted 105 yards on 23 carries in the 27-13 triumph over Middle Tennessee before breaking his own school record with 41 carries for 184 yards and three

STATS LEADERS

PASSING

COMP - ATT - INT - YDS - TD **PLAYER** Frank Harris 151 - 220 - 3 - 1,793 - 16 Josh Adkins 15 - 23 - 0 - 164 - 2 Eddie Lee Marburger 2 - 4 - 0 - 69 - 0

RUSHING

PLAYER	ATT - YDS - TD
Sincere McCormick	190 - 891 - 9
Frank Harris	55 - 270 - 2
Brenden Brady	38 - 140 - 2
B.J. Daniels	24 - 140 - 1
Jaylon Lott	7 - 19 - 0
Kevorian Barnes	6 - 16 - 0
Josh Adkins	4 - 6 - 0
Kaedric Cobbs	3 - 18 - 0
Joshua Cephus	2 - 11 - 0
Justin Rodriguez	2 - 4 - 0

RECEIVING

REC - YDS - TD
48 - 531 - 5
45 - 572 - 6
29 - 431 - 5
10 - 117 - 1
9 - 85 - 0
8 - 103 - 1
5 - 29 - 0
2 - 84 - 0
2 - 26 - 1
2 - 21 - 0
2 - 20 - 0
2 - 18 - 0

TACKLES

PLAYER	TOT - TFL - SACK
Rashad Wisdom	47 - 4.0 - 0.0
Trevor Harmanson	34 - 2.5 - 1.0
Dadrian Taylor	33 - 3.5 - 2.5
Jamal Ligon	27 - 0.5 - 0.5
Antonio Parks	25 - 1.0 - 0.0
Charles Wiley	24 - 6.5 - 2.5
Tariq Woolen	23 - 2.5 - 0.0
Clarence Hicks	22 - 10.0 - 6.0
Denzel Feaster	21 - 0.5 - 0.0
Corey Mayfield Jr.	19 - 0.0 - 0.0
Ken Robinson	18 - 2.5 - 0.0
Jaylon Haynes	18 - 1.0 - 0.0
Clifford Chattman	18 - 0.5 - 0.5
Kelechi Nwachuku	18 - 0.0 - 0.0
Asyrus Simon	16 - 2.0 - 0.5
Brandon Matterson	15 - 1.0 - 0.5
Trumane Bell II	14 - 5.5 - 4.0
Jahmal Sam	13 - 1.0 - 1.0
Avery Morris	13 - 1.0 - 0.0
Dru Prox	12 - 2.0 - 1.5
DeQuarius Henry	11 - 4.5 - 1.5
Donyai Taylor	10 - 0.0 - 0.0

C-USA PRESEASON POLL

WEST DIVISION

- 1. UAB (15)
- 2. UTSA (9) 3. Louisiana Tech
- 4. Southern Miss
- 5. Rice
- 6. North Texas
 7. UTEP

EAST DIVISION

- 1. Marshall (17) 2. Florida Atlantic (6)
- 3. WKU (1)
- 4. Charlotte
- 5. Middle Tennessee
- 6. FIU
- 7. Old Dominion

(first place votes in parentheses)

100-YARD RUSHERS				
Player 2021 Career				
Sincere McCormick	6	16		
Frank Harris	0	3		
Brenden Brady	0	1		
Lowell Narcisse	0	1		

100-YARD RECEIVERS			
Player	2021	Career	
Zakhari Franklin	3	8	
De'Corian Clark	2	2	
Sheldon Jones 0 1			

INTERCEPTIONS			
Player	2021	Career	
Rashad Wisdom	0	5	
Corey Mayfield Jr.	2	4	
Trevor Harmanson	1	2	
Clarence Hicks	1	2	
Dadrian Taylor	1	2	
Tariq Woolen	1	2	
Antonio Parks	0	1	
Jahmal Sam	1	1	
Jarrett Preston	1	1	

Donyai Taylor

SACKS LEADERS Player 2021 Career **DeQuarius Henry** 0.5 10.5 10.0 Lorenzo Dantzler 20 Trumane Bell II 3.0 8.0 Jaylon Haynes 0.0 7.0 Clarence Hicks 3.5 5.5 2.5 Charles Wiley 4.5 Jamal Ligon 0.0 40 Brandon Matterson 0.0 2.5 Dadrian Taylor 2.5 2.5 0.0 2.0 Christian Clayton Trevor Harmanson 1.0 2.0 Rashad Wisdom 0.0 20 Dru Prox 1.5 1.5 Tariq Woolen 0.0 1.5 De'Marco Guidry 0.0 1.0 Corey Mayfield Jr. 0.0 1.0 Clifford Chattman 0.5 0.5

DOUBLE-FIGURE TACKLERS			
Player	2021	Career	
Rashad Wisdom	1	6	
Jamal Ligon	0	1	
Kelechi Nwachuku	0	1	
Ken Robinson	0	1	
Trevor Harmanson	0	1	

CAREER GAMES PLAYED

Most Games Played at UTSA (min. 40):

B.J. Daniels (53); Dominic Pastucci (50); DeQuarius Henry (47); Jaylon Haynes (45); Lorenzo Dantzler (44); Hunter Duplessis (42); Sheldon Jones (42); Tyler Mahnke (42); Corey Mayfield Jr. (41); Dadrian Taylor (40); Tariq Woolen (40)

Most Games Played (min. 40):

Antonio Parks (55), B.J. Daniels (53), Charles Wiley (53); Dominic Pastucci (50), DeQuarius Henry (47); Jaylon Haynes (45); Lorenzo Dantzler (44); Hunter Duplessis (42); Sheldon Jones (42); Tyler Mahnke (42); Corey Mayfield Jr. (41); Dadrian Taylor (40); Tariq Woolen (40)

TDs in the 31-28 comeback win at Memphis, earning him Earl Campbell Tyler Rose Award National Player of the Week accolades. He rushed for 89 yards and a TD in the win over UNLV before rushing for 120 on 23 carries in the 52-46 win at WKU. McCormick gashed Rice for 117 yards on 13 totes, including a career-long 81-yard sprint, before posting 113 yards and three scores on 23 rushes in the 45-16 win at Louisiana Tech for his conference-best sixth 100-yard game of the season and school-record 16th of his career. He now has 891 yards (11th/FBS) and nine scores on 190 rushes this fall, and only eight of his carries have resulted in negative yardage. A preseason All-American by five national publications (Athlon Sports, Phil Steele, Sporting News, USA TODAY and Walter Camp), he has been pegged as the C-USA Preseason Offensive Player of the Year and the Best Running Back in the state of Texas by Dave Campbell's Texas Football. He also appears on preseason watch lists for the Doak Walker, Earl Campbell Tyler Rose, Maxwell and Walter Camp Player of the Year Awards. The honors are nothing new for McCormick, as he earned a long list of accolades in 2020 including being named a secondteam All-American by both the Football Writers Association of America and Phil Steele. He was one of five finalists for the Earl Campbell Tyler Rose Award and a semifinalist for the Doak Walker Award after rushing for 1,467 yards and 11 touchdowns on 249 carries, all UTSA records. McCormick was tabbed Dave Campbell's Texas Football Texas College Player of the Year and an All-Texas College First Team selection, as well as the Conference USA Offensive Player of the Year and a first-team all-conference performer. He led the league and ranked second nationally behind Iowa State's Breece Hall in rushing yards while posting a conference-best seven 100-yard rushing games.

REWRITING THE RECORD BOOK

With just 31 games as a Roadrunner to his name, Sincere McCormick has rewritten the program's record book. UTSA's career rushing leader with 3,341 yards, he currently ranks second among active FBS players in rushes per game (19.87), third in rushing yards per game (107.8) and fifth in rushing yards. He owns the best averages for rushing yards per attempt (5.4) and game (107.8) in program annals. His 16 career 100-yard rushing games and 121.0 all-purpose yards per outing also stand at the top of the program's career chart. McCormick eclipsed David Glasco's UTSA standard of 20 career rushing TDs with two scores in the 54-0 rout of Lamar on Sept. 11, and he now has 28. He raced past Jarveon Williams' career rushing attempts mark of 474 earlier this season and now has 616 carries. He also is the program's all-time leader in points scored by a non-kicker with 174. Last fall, he smashed the school's single-season standards with 1,467 rushing yards, 11 rushing TDs and 249 carries. The 2020 Conference USA Offensive Player of the Year also set single-season marks with seven 100-yard rushing games and 133.4 rushing yards per contest, and he shattered his own all-purpose mark with 1,598 yards.

Sincere McCormick's UTSA Records

Game

251 rushing yards (vs. North Texas, 11/28/20) **3** rushing TDs (3x, last at Louisiana Tech, 10/23/21)

42 rushes (vs. Memphis, 9/25/21)

<u>Season</u>

1,467 rushing yards (2020)

11 rushing touchdowns (2020)

249 rushes (2020)

133.4 rushing yards/game (2020)

7 100-yard rushing games (2020)

1,598 all-purpose yards (2020)

145.3 all-purpose yards/game (2020)

Career

3,341 rushing yards

28 rushing touchdowns

29 total touchdowns

174 points (non-kicker)

616 rushes

5.4 yards/rush

107.8 rushing yards/game

16 100-yard rushing games

3,751 all-purpose yards

121.0 all-purpose yards/game

QB ROOM LOADED WITH EXPERIENCE

UTSA is in rare company when it comes to the experience found in the quarterback room. The Roadrunners were one of only 15 teams with three or more QBs who had an FBS start entering the season. Frank Harris has started 22 games under center during his UTSA career and owns a 16-6 record, while Josh Adkins made 20 starts at New Mexico State before transferring to UTSA prior to a 2020 campaign that saw him make one start for the Roadrunners. Lowell Narcisse has earned the starting nod in eight contests over the last three seasons as a Roadrunner.

OVERCOMING ADVERSITY

UTSA quarterback Frank Harris has overcome a series of challenging setbacks due to injury over the past half-decade to emerge as one of the top dual threats in the nation. A member of watch lists for the Davey O'Brien National Quarterback and Manning Awards, the lefthander has battled back from two knee injuries, including one that knocked him out for the entire 2018 season, and a shoulder injury that ended his 2019 campaign after four games to appear in 23 contests with 22 starts (16-6 record). He opened this season by throwing for 280 yards and a touchdown on 20-of-32 passing, and he also ran for 33 yards and a TD to help UTSA score a 37-30 road victory over Illinois. He followed that by

completing 13 of 15 passes for 118 yards in the 54-0 rout of Lamar. Harris threw for 264 yards and a pair of scores on 24-of-39 passing and he added 56 rushing yards in the 27-13 victory over Middle Tennessee before hitting on 18-of-28 passes for 186 yards and a TD in the comeback win at Memphis. He completed 80% (24-30) of his passes for 278 yards and two TDs in the 24-17 win over UNLV. Harris turned in arguably his top performance as a Roadrunner in the 52-46 win at WKU, completing 28 of 38 passes for a career-best 349 yards and school-record six touchdowns to earn Manning Award QB of the Week and C-USA Offensive Player of the Week honors. He rushed for 51 yards, giving him the single-game total offense program mark of 400, and he also caught a 23-yard TD pass and forced a fumble on his only interception of the night against the Hilltoppers. After throwing for 318 yards and four TDs and rushing for 106 yards in his last two outings, the Schertz Clemens High School product now has completed 151 of 220 passes for 1,793 yards and 16 touchdowns, while he has thrown for 3,909 yards and 31 touchdowns on 376-of-561 passing as a Roadrunner. He currently owns UTSA career records for completion percentage (.670) and passing efficiency (139.9), while he ranks third in passing yards and TDs.

TARGETING THIS TRIO

Joshua Cephus, De'Corian Clark and Zakhari Franklin have teamed up to give UTSA a formidable receiving trio this season, combining for 1,534 yards and 16 touchdowns on 122 receptions through the first eight games. Cephus leads the team with 48 catches for 531 yards and five TDs. Despite missing the UNLV game, Franklin paces the squad with 572 receiving yards and six TDs and he stands second with 45 receptions. Clark exploded onto the scene in the month of October with 19 of his 29 receptions, 304 of his 431 yards and four of his five scores. Franklin, a Cedar Hill High School product, has become the program's all-time receiving yardage (1,757) and receptions (132) leader, doing so in just 26 career contests. Cephus, a Houston native who tied the UTSA single-season record with 58 receptions in 2020, now ranks fourth in program annals with 114 career catches and 1,231 yards. All three receivers were part of UTSA's 2019 signing class and have seen action in each of the past three seasons.

EXPERIENCE UP FRONT

UTSA boasts one of the most experienced offensive lines in the country. Entering this season, nine different Roadrunners owned at least two starts, the second-best total in the country behind Minnesota's 10. Leading the way is the senior trio of Spencer Burford, Kevin Davis and Ahofitu Maka with a combined 104 starts during their UTSA careers. Burford, a San Antonio Wagner graduate and member of the Outland Trophy watch list, has made 37 starts at both guard and tackle. Maka, a Hawaiian who appears on the watch list for the Polynesian College Football Player of the Year, has drawn 31 starts with all but one at center. Those two Roadrunners earned second-team All-Conference USA accolades last fall after helping UTSA set school records for rushing yards (2,585), rushing yards per game (215.4), yards per rush (5.21) and rushing touchdowns (24). Davis a native of Angleton, Texas, has earned 36 career starts, including 14 at center.

UTSA's Offensive Line	Starts
Spencer Burford	37
Kevin Davis	36
Ahofitu Maka	31
Makai Hart	15
Terrell Haynes	14
Dominic Pastucci	11
Jalyn Galmore	7
Brandon Rolfe	6
Demetris Allen	3

PROTECTING THE QB

Total

UTSA's experienced offensive line has emerged as one of the best in the nation when it comes to protecting the quarterback. Through eight games, the group has yielded only seven sacks, a conference-best average of 0.88 per game that ranks seventh in the FBS. The Roadrunners have surrendered just one sack in the last four contests while attempting 112 passes over that stretch.

TAKING CARE OF THE FOOTBALL

The Roadrunners rank among the best in the nation when it comes to taking care of the football. UTSA has committed only seven turnovers through the first eight contests to lead Conference USA and rank 17th in the FBS in turnovers lost. UTSA has lost four fumbles and thrown only three interceptions, which paces the league and stands ninth in the country. The Roadrunners have been turnover-free in each of the last two games and last turned the ball over in the 52-46 win at WKU on Oct. 9.

DEFENSIVE PROWESS

Under the direction of co-defensive coordinators Jess Loepp and Rod Wright, UTSA's defense has emerged as one of the best in the nation in several categories. The Roadrunners are allowing a league-best 79.4 rushing yards per contest to rank third in the nation behind Wisconsin (49.6) and Georgia (75.6). Additionally, UTSA stands third in Conference USA in both turnovers gained (16) and total defense (333.5 ypg), marks that rank 16th and 33rd, respectively, in the FBS. In the home opener on Sept. 11, the Roadrunners posted the first shutout in school history in a 54-0 rout of Lamar. UTSA allowed just 122 yards of offense — then a school record — and held the Cardinals to 89 rushing yards and only 33 passing yards. For an encore, the Roadrunners limited Middle Tennessee to 199 yards, including just eight on the ground, which is tied for the third-fewest rushing yards allowed in a game in program annals and the 12th-best performance in the FBS this fall. The Roadrunners surrendered 78 rushing yards in the

ASSOCIATED PRESS TOP 25 POLL

Wee	ek 10 (Oct. 31)	
Rk.	Team	Record
1.	Georgia	8-0
2.	Cincinnati	8-0
3.	Alabama	<i>7</i> -1
4.	Oklahoma	9-0
5.	Michigan State	8-0
6.	Ohio State	<i>7</i> -1
7.	Oregon	<i>7</i> -1
8.	Notre Dame	<i>7</i> -1
9.	Michigan	<i>7</i> -1
10.	Wake Forest	8-0
11.	Oklahoma State	<i>7</i> -1
12.	Auburn	6-2
13.	Texas A&M	6-2
14.	Baylor	<i>7</i> -1
15.	Ole Miss	6-2
16.	UTSA	8-0
17.	BYU	7-2
18.	Kentucky	6-2
19.	lowa	6-2
20.	Houston	<i>7</i> -1
21.	Coastal Carolina	<i>7</i> -1
22.	Penn State	5-3
23.	SMU	<i>7</i> -1
24.	Louisiana	<i>7</i> -1
25.	Fresno State	7-2
Others Receiving Votes: Pittsburgh 117, NC State 104, Wisconsin		

Others Receiving Votes: Pittsburgh 117, NC State 104, Wisconsin 91, Mississippi State 79, Arkansas 72, Minnesota 51, San Diego State 50, Appalachian State 23, Utah 11, Iowa State 9, Nevada 2.

USA TODAY SPORTS AFCA COACHES POLL

Wook 10/04 211

Wee	ek 10 (Oct. 31)	
Rk.	Team	Record
1.	Georgia	8-0
2.	Cincinnati	8-0
3.	Alabama	<i>7</i> -1
4.	Oklahoma	9-0
5.	Ohio State	<i>7</i> -1
6.	Michigan State	8-0
7.	Oregon	<i>7</i> -1
8.	Notre Dame	<i>7</i> -1
9.	Wake Forest	8-0
10.	Michigan	7-1
11.	Oklahoma State	7-1
12.	Texas A&M	6-2
13.	Baylor	7-1
14.	Auburn	6-2
15.	Ole Miss	6-2
16.	lowa	6-2
17.	Kentucky	6-2
18.	UTSA	8-0
19.	Houston	7-1
20.	BYU	7-2
21.	Coastal Carolina	<i>7</i> -1
22.	NC State	6-2
23.	Penn State	5-3
24.	SMU	<i>7</i> -1
25.	Pittsburgh	6-2
Othe	ers Receiving Votes: Louisiana 156: Fr	esno State 73: San Diego

Others Receiving Votes: Louisiana 156; Fresno State 73; San Diego State 65; Arkansas 65; Minnesota 29; Wisconsin 26; Mississippi State 20; Utah 10; Appalachian State 10; Air Force 9; Liberty 4; Iowa State 4; Clemson 4; Arizona State 1.

comeback win at Memphis and yielded only 35 in the 24-17 victory over UNLV, capping a four-game stretch that saw them allow just 210 rushing yards combined. UTSA held Rice to 102 total yards to better the program standard for fewest yards allowed in a game, and they limited the Owls to only 36 yards through the air. The Roadrunners are the only FBS team to hold two opponents — Rice and Lamar — to fewer than 40 passing yards in a game this season. In the last outing, UTSA yielded only 62 rushing yards to Louisiana Tech, the sixth opponent to gain fewer than 100 yards on the ground this fall.

CREATING TURNOVERS

The Roadrunners have displayed a knack for creating turnovers during the Jeff Traylor era. Through the first eight games this season, UTSA has tallied 16 takeaways, the 16th-best total among FBS teams. The Roadrunners boast an even split with eight interceptions and eight fumble recoveries in 2021. Corey Mayfield Jr. paces the unit with two interceptions while Trevor Harmanson, Clarence Hicks, Jarrett Preston, Jahmal Sam, Dadrian Taylor and Tariq Woolen have one pick apiece. Lorenzo Dantzler is tied for the national lead with three fumble recoveries this fall and Ken Robinson has fallen on a pair of loose balls, while Caleb Cantrell, Lamonte McDougle and Charles Wiley all have one recovery each. Last season, UTSA forced 19 turnovers to lead C-USA and rank 19th in the country. Eleven of those takeaways came via an interception, good for first in the league and 23rd nationally, while the Roadrunners' eight recoveries ended up 25th among FBS teams.

EXPERIENCE ON THE EDGE

UTSA boasts a ton of experience throughout its 2021 roster, especially at both outside linebacker positions. The defense made the switch to a 3-4 base alignment prior to the 2020 campaign and the dividends paid off, as the Roadrunners led the conference in sacks (25), tackles for loss (85), interceptions (11), takeaways (19) and turnover margin (+7) a season ago. Most of that production is back this fall. On one edge, a pair of super seniors are back at the "Will" spot in Charles Wiley and DeQuarius Henry. Wiley, a native of Stockbridge, Georgia, who transferred from Mississippi last year, earned honorable mention All-Conference USA accolades after posting 43 tackles, a team-high 10 tackles for loss, a pair of sacks and four quarterback hurries. Henry, a Houston native, owns 21 tackles for loss and 11.5 sacks in 47 career contests. On the other side at the "Sam" position, super senior Clarence Hicks and the Taylor brothers — senior Dadrian and sophomore Donyai — now boast a combined 31 stops behind the line of scrimmage and four interceptions during their careers. On the season, the Roadrunners have registered 56 tackles for loss and 23 sacks to rank in the top 25 nationally in both categories.

A DISRUPTIVE FORCE

Outside linebacker Clarence Hicks has developed into a disruptive force on the edge for UTSA this season. The super senior has registered 22 tackles, including a team-best 10 tackles for loss and six sacks to rank 15th and 21st in TFL and sacks per game in the FBS. He also owns two pass breakups, four quarterback hurries, one interception and a forced fumble through eight games. A native of Pensacola, Fla., he opened the campaign with three stops, including a TFL, in the 37-30 road victory over Illinois. He notched four tackles, including a sack for a 5-yard loss in the win against Middle Tennessee before turning in arguably his top game as a Roadrunner in the comeback win at Memphis. Hicks led UTSA with six tackles, including three behind the line of scrimmage and a pair of sacks. His strip sack in the fourth quarter led to a 12-yard fumble return by Lorenzo Dantzler that set up the game-tying score, and he was named Conference USA co-Defensive Player of the Week for his performance against the Tigers. Hicks was part of a key sack in the 24-17 win over UNLV, combining with DeQuarius Henry to drop the Rebels quarterback on fourth down in the final minute to seal the win. He made yet another key play in the final minute of a game, picking off WKU's Bailey Zappe inside the UTSA 5-yard line to secure a 52-46 victory. Hicks recorded 2.5 sacks and a pair of pressures in the 45-16 win at Louisiana Tech in his last outing. For his UTSA career, he has tallied 93 tackles, 24.5 TFL to rank third in program history, eight sacks, five pass breakups, three forced fumbles and a pair of INTs.

A WILY VETERAN

UTSA outside linebacker Charles Wiley has emerged as one of the leaders on the defensive side of the ball. The super senior has registered 24 tackles, including 6.5 tackles for loss and 2.5 sacks, as well as three quarterback hurries and a fumble recovery. He had three stops and returned a fumble 44 yards for a touchdown in UTSA's 54-0 rout of Lamar before registering five tackles, including 1.5 sacks for a total of 12 yards, and a pair of pressures in the 27-13 victory against Middle Tennessee. He posted three tackles,

including a half-tackle for loss, in the 24-17 win over UNLV and then tallied five stops and a PBU versus WKU and a sack for a 22-yard loss in the 45-0 shutout of Rice. A native of Stockbridge Ga., who transferred from Ole Miss in 2020, Wiley has piled up 124 tackles, including 28.5 behind the line of scrimmage, during his collegiate career with 67 stops, 16.5 TFL and 4.5 sacks coming in his two seasons at UTSA.

DANTZLER TOPS FBS IN RECOVERIES

UTSA super senior defensive lineman Lorenzo Dantzler is tied with five other FBS players for the national lead with three fumble recoveries this season, all coming during a three-game stretch earlier this fall. The Starkville, Miss., native scooped up a fumble caused on a strip sack by Trumane Bell II and returned it three yards for a touchdown in the 27-13 victory over Middle Tennessee on Sept. 18. One week later in the 31-28 comeback win at Memphis, Dantzler picked up a fumble caused by Clarence Hicks on a strip sack and rambled 12 yards to the Tigers 7-yard line to set up the tying TD in the fourth quarter. On Oct. 2, he pounced on a loose ball that resulted from a strip sack by Dru Prox late in the third quarter of the 24-17 triumph over UNLV. Dantzler now has four career fumble recoveries, tied for second in school history, and a pair of fumble return touchdowns.

WISDOM IN THE SECONDARY

UTSA safety Rashad Wisdom has emerged as one of the unquestioned team leaders during his two-plus years on campus. One of seven current Roadrunners who starred at Converse Judson High School, he has played in 31 games and drawn 29 starts at safety during his career. He landed on preseason watch lists for the Chuck Bednarik and Jim Thorpe Awards after a sensational sophomore season that saw him earn first-team all-conference and Dave Campbell's Texas Football All-Texas College honors. Wisdom led the Roadrunners and ranked second in C-USA with 95 tackles and he picked off a league-high four passes, which tied the program's single-season record. He also recorded a team-best 60 solo stops, 2.5 tackles for loss, a pair of forced fumbles and a pass breakup in 2020 and he returned an interception 81 yards for a touchdown for his second career pick-six, which is tied atop the program's all-time list, in the 51-48 double-overtime victory against Texas State last September. He started off his third year as a Roadrunner by making three tackles, forcing a fumble and breaking up a pass in UTSA's 37-30 season-opening victory over Illinois. He added three more stops despite playing less than a half in the 54-0 shutout of Lamar before pacing the defense with six stops in the 27-13 victory over Middle Tennessee. Wisdom tallied five tackles, including one behind the line, and a PBU in the 31-28 comeback win over Memphis, and then led the Roadrunners with eight stops in the 24-17 victory against UNLV. In the win at WKU, he logged his sixth career doubledigit game with a career high-tying 13 tackles, including matching the UTSA record with 11 solo stops. He led the team in tackles for the third straight game with six in the 45-0 shutout of Rice and he paces the defense with 47 total tackles and 34 solo stops to go along with three PBUs, one hurry and a forced fumble this season. Wisdom's family has captured the hearts of the UTSA football program and the San Antonio community over the past two years by sharing the story of Rashad's younger brother, Bryce, who was diagnosed with cancer in 2019 and passed away at the age of 17 in July 2020.

RIQ THE FREAK

Tariq Woolen's development into one of UTSA's starting cornerbacks is unique. The Fort Worth native, whose nickname is Rig, started his college career as a wide receiver, catching 24 passes for 263 yards and a touchdown over his first two seasons. Late in his redshirt sophomore campaign, Woolen made the switch to the defensive side of the ball and posted a pair of tackles as a cornerback in the season finale against Louisiana Tech. Prior to the 2020 campaign, Woolen decided to make the position change permanent. That decision paid off as he emerged as one of the team's top defensive backs with 35 tackles, 2.5 tackles for loss, five pass breakups and an interception last fall. Earlier this year, he made Bruce Feldman's annual Freaks List, landing at the No. 6 spot out of 101 college football players after turning in eye-opening numbers during summer strength and conditioning testing. He leaped 11 feet, five inches in the broad jump and clocked a time of 4.34 second in the 40yard dash, in which he hit 23.33 miles per hour. Woolen started off his senior season with a bang, recording a career-high nine tackles and a pass breakup in the 37-30 road triumph over Illinois. He added his second PBU of the year in the 54-0 shutout of Lamar before posting a TFL and a PBU in the 27-13 victory over Middle Tennessee and two more stops in the 31-28 comeback win at Memphis. Woolen picked off his second career pass and tallied three tackles in the 24-17 win over UNLV and then registered three tackles in the win at WKU. He is tied for the team lead with four passes defended and his three

PBUs this season give him eight for his career.

VETERAN CORNER PROVIDES STEADY PRESENCE

With the most games played (41) and starts (29) among UTSA's cornerbacks, Corey Mayfield Jr. is one of the leaders in the secondary. A product of North Forney High School, Mayfield has appeared in all eight games and made seven starts this season. He has posted 19 tackles, including 17 solo stops, a team-high two interceptions and a pair of pass breakups. He picked off his first pass of his fourth campaign to go along with two tackles in the 27-13 win over Middle Tennessee. He made three stops in the comeback win at Memphis and logged a season-best five tackles in the 52-46 road triumph over WKU. Mayfield logged his second interception of the season and fourth of his career when he stepped in front of a pass and returned it 49 yards to the end zone in the 45-0 shutout of Rice. He is just outside the UTSA top five in career interceptions and his 17 career passes defended stand one shy of fifth place in program annals.

TACKLING MACHINE

UTSA inside linebacker Trevor Harmanson has emerged as one of the team's top tacklers during his time as a Roadrunner. The Dickinson High School product transferred to UTSA in 2019 following one season at Blinn College, and he made an immediate impact with 48 tackles, including 8.5 behind the line of scrimmage in his debut campaign. He enjoyed a breakout season in 2020, earning honorable mention All-Conference USA accolades after ranking second on the team with 73 tackles, including nine TFL, to go along with seven quarterback hurries, three pass breakups, an interception, one forced fumble and a fumble recovery. Harmanson, a preseason all-league pick by Athlon Sports and Phil Steele, opened his 2021 campaign by tying for the team high with nine tackles, which included a team-best seven solo stops, in the 37-30 road win over Illinois. Despite playing less than a half in the 54-0 rout of Lamar, he tallied three stops. He then made a pair of tackles, including being part of a fourth-down stop, in the 27-13 victory over Middle Tennessee before posting four tackles in the 31-28 comeback win at Memphis. Harmanson logged nine stops during a two-game stretch in wins over UNLV and WKU, before recording a sack and returning an interception 40 yards for a touchdown in the 45-0 shutout of Rice. Following a five-tackle performance in the win at Louisiana Tech, he ranks second on the team with 34 tackles this season and has recorded 155 total tackles and 20 TFL in 32 games as a Roadrunner.

D-LINE FACTORY

In its short history, UTSA has made a name for itself by producing defensive linemen who have moved on to the professional ranks. Headlining that list is 2018 NFL first round draft pick Marcus Davenport, the 2017 Conference USA Defensive Player of the Year and a current member of the New Orleans Saints. Several current Roadrunners have their eyes on joining the likes of Davenport, current Detroit Lions defensive linemen Kevin Strong Jr., Eric Banks, Ashaad Mabry, Jason Neill and Brian Price. Leading the way is super senior Jaylon Haynes, a two-time honorable mention all-conference performer with 22.5 tackles for loss — tied for fifth on UTSA's career chart — and seven sacks in 45 career games. The Roadrunners' experienced line also includes super senior Lorenzo Dantzler, who earned honorable mention all-league recognition a year ago and boasts 21.5 TFL and 10 sacks in 44 games as a Roadrunner. Brandon Matterson, a fourth-year player from San Antonio Brandeis High School, also made C-USA's honorable mention list in 2020 and he has logged 68 tackles and nine TFL in 37 career contests.

DEPENDABLE DUPLESSIS

UTSA place-kicker Hunter Duplessis has developed into a dependable option with his right leg. A member of the Lou Groza Award preseason watch list, he started his super senior season by making all three field-goal attempts and going 4 for 4 on extra points in the 37-30 road win over Illinois, earning Conference USA Special Teams Player of the Week honors for his performance. He turned in his second straight and fourth career three-fieldgoal game after connecting from 46 yards twice and again from 41 in the 54-0 shutout of Lamar. Duplessis, who landed on the semifinalist list for the William V. Campbell Trophy for the second straight year, went 2 for 4 on field goals and 3 for 3 on PATs in the win over Middle Tennessee and then made all four PATs and drilled the game-winning 42-yarder as time expired in the 31-28 win over Memphis, earning him his second C-USA weekly award. He made one field goal against UNLV and was good on his only try from 35 yards to go along with tying the UTSA record with seven PATs in the 52-46 win at WKU. He made six extra points and his only FG attempt in each of the last two contests and now has 39 career field goals and 104 extra points

UTSA NCAA/C-USA RANKING SUMMARY

(as of aames			

	NCAA	C-USA	
Category	Rank	Rank	Value
3rd Down Conversion Pct	24	3	.462
3rd Down Conversion Pct Defense	32	4	.351
4th Down Conversion Pct	25	3	.667
4th Down Conversion Pct Defense	12	ī	.300
Blocked Kicks	_	_	_
Blocked Kicks Allowed	49	3	1
Blocked Punts	-	-	
Blocked Punts Allowed	1	1	0
Completion Pct	19	2	.675
Defensive TDs	2	ī	5
Fewest Penalties	2	i	30
Fewest Penalties/Gm	2	i	3.75
Fewest Penalty Yards	12	i	316
Fewest Penalty Yards/Gm	11	i	39.5
First Downs Defense	34	4	146
First Downs Offense	23	3	192
Fumbles Lost	48	4	4
Fumbles Recovered	11	3	8
Kickoff Return Defense	85	8	22.12
Kickoff Returns	9	2	25.17
Net Punting	50	4	40.57
Passes Had Intercepted	9	1	3
Passes Intercepted	35	4	8
Passing Offense	44	5	257.1
Passing Yards Allowed	101	11	254.1
Passing Yards/Completion	71	8	12.1
Punt Return Defense	57	3	6.6
Punt Returns	20	3	13.19
Red Zone Defense	15	5	.737
Red Zone Offense	18	1	.919
Rushing Defense	3	i	79.4
Rushing Offense	45	2	184.1
Sacks Allowed	7	ī	0.88
Scoring Defense	17	i	18.8
Scoring Offense	10	2	39.4
Tackles for Loss Allowed	49	3	4.38
Team Passing Efficiency	18	2	158.53
Team Passing Efficiency Defense	81	8	136.61
Team Sacks	19	2	2.88
Team Tackles for Loss	22	3	6.4
Time of Possession	33	5	31:02
Total Defense	32	3	333.5
Total Offense	32	3	441.2
Turnover Margin	5	2	+9
Turnovers Gained	16	3	16
Turnovers Lost	17	1	7
101110101010101	17		,

	NCAA	C-USA	
Category	Rank	Rank	Value
Completion Pct	21	2	.683
Field Goals/Gm	10	1	1.62
Fumbles Recovered	1	1	3
Fumbles Recovered	7	3	2
Passing Efficiency	22	3	157.7
Passing TDs	22	2	16
Points Responsible For	26	2	114
Points Responsible For/Gm	29	3	14.2
Punt Return TDs	3	1	1
Punt Return Avg	8	1	13.1
Receiving TDs	24	3	6
Receiving Yards/Gm	30	4	81.7
Receptions/Gm	22	2	6.4
Receptions/Gm	29	3	6.0
Rushing TDs	25	2	9
Rushing Yards	11	2	891
Rushing Yards/Gm	11	2	111.4
Sacks/Gm	21	3	0.75
Scoring	16	2	9.8
Tackles for Loss/Gm	15	4	1.2
Total Points	14	2	78
ankings listed			
	Completion Pct Field Goals/Gm Fumbles Recovered Fumbles Recovered Passing Efficiency Passing TDs Points Responsible For Points Responsible For/Gm Punt Return TDs Punt Return Avg Receiving TDs Receiving TDs Receptions/Gm Receptions/Gm Receptions/Gm Rushing TDs Rushing Yards Rushing Yards Rushing Yards Sacks/Gm Saccks/Gm Scoring Tackles for Loss/Gm	Completion Pct Field Goals/Gm 10 Fumbles Recovered 1 Fumbles Recovered 7 Passing Efficiency 22 Passing TDs 22 Points Responsible For Points Responsible For/Gm 29 Punt Return TDs 3 Punt Return TDs 4 Receiving TDs 24 Receiving Yards/Gm 30 Receptions/Gm 22 Receptions/Gm 29 Rushing TDs 25 Rushing Yards 11 Rushing Yards/Gm 11 Sacks/Gm 21 Scoring 16 Tackles for Loss/Gm 15 Total Points	Category Rank Rank Completion Pct 21 2 Field Goals/Gm 10 1 Fumbles Recovered 1 1 Fumbles Recovered 7 3 Passing Efficiency 22 3 Passing TDs 22 2 Points Responsible For 26 2 Points Responsible For/Gm 29 3 Punt Return TDs 3 1 Punt Return Avg 8 1 Receiving TDs 24 3 Receptions/Gm 20 2 Receptions/Gm 29 3 Rushing TDs 25 2 Rushing TDs 25 2 Rushing Yards/Gm 11 2 Sacks/Gm 21 3 Scoring 16 2 Tackles for Loss/Gm 15 4 Total Points 14 2

for 221 points, totals that stand second in school history. He currently shares the C-USA lead with 13 field goals and ranks 10th in the FBS with 1.62 field goals per game. The San Antonio Cole High School product was a Phil Steele honorable mention All-American, Lou Groza semifinalist and first-team all-conference selection in 2020 after he made 17 of 20 field goals and 40 of 41 PATs, marks that both rank second on the school's single-season chart. Also an excellent student, he was the 2020-21 C-USA Football Scholar Athlete of the Year, a C-USA All-Academic Team selection, a Campbell Trophy semifinalist and a first-team CoSIDA Academic All-District honoree. Duplessis earned his bachelor's degree as a double major in cyber security and information systems, graduating with a 3.78 GPA in August 2020, and he currently is studying technology management while earning an MBA degree.

PUNTER FROM DOWN UNDER

In its short history, UTSA has developed consistent success in the punting game with the likes of Kristian Stern and Yannis Routsas, a 2017 Ray Guy Award semifinalist. Lucas Dean has emerged as the next in that strong punting lineage. A product of Prokick Australia and the first Roadrunner from Down Under, Dean has used an Australian Rules Football background to help provide UTSA with a weapon in the kicking game since his arrival on campus in 2019. As a true freshman, he averaged 40.8 yards on 65 punts and booted 12 of 50-plus yards. Dean provided quite the encore in 2020, shattering UTSA's single-season punting average record with a 46.0 mark to lead Conference USA and rank sixth nationally. A semifinalist for the Ray Guy Award, he was named C-USA Special Teams Player of the Year and a second-team All-American by the Sporting News. Dean registered 27 punts that pinned opponents inside the 20-yard line, including 15 inside the 10 and seven inside the 5, and he recorded 21 punts of 50-plus yards, including a career-best 67-yarder against Florida Atlantic, during his sophomore season. Dean opened his third season by averaging 44.2 yards on five punts with one inside the 20 and a long of 55 in the 37-30 road victory over Illinois. He averaged 50.8 yards on five punts with three inside the 20 and a long of 63 in the 31-28 win at Memphis and 45.6 yards on five punts with three inside the 20 against Rice. Dean, who is on the Ray Guy Award watch list and has been tabbed a preseason second-team All-American by the Sporting News, currently averages 44.1 yards per punt (33rd/FBS) with 12 of his 30 kicks inside the 20.

JONES EMERGES AS PUNT RETURN THREAT

Sheldon Jones has emerged as one of the top punt returners in the nation this season. The New Orleans native currently leads Conference USA and ranks eighth in the FBS with an average punt return of 13.1 yards. Jones, whose nickname is Sticks, has returned 20 punts for 262 yards in 2021. He returned a punt 76 yards for a touchdown in the 54-0 rout of Lamar on Sept. 11 and he had five returns for 68 yards, including 33- and 22-yarders in the second half of the 27-13 victory over Middle Tennessee. He logged a 38-yard return against WKU that prevented UTSA from starting a second-half possession from inside its own 10-yard line and had six returns for 39 yards with a long of 14 in the win over Rice. Jones became just the second Roadrunner to return a punt for a score, joining Kenny Harrison (2012 vs. Texas State). He owns UTSA career records for punt returns (63) and has amassed 381 punt return yards as a Roadrunner, and his current average of 6.0 yards per return ranks fourth on the school's career chart.

DOWN TO THE WIRE

UTSA is no stranger to close contests dating back to last season, as 13 of its last 20 have been one-score ballgames in the fourth quarter. In the season opener, UTSA held off Illinois 37-30 in a game that saw the Illini have a chance to tie things up with two throws into the end zone in the final seconds. The Roadrunners rallied from a 21-0 first-quarter deficit for a 31-28 victory over Memphis, as Hunter Duplessis' 42-yard field goal as time expired sealed the win. UTSA held off UNLV 24-17 on Oct. 2 before securing a 52-46 win at WKU a week later with an interception by Clarence Hicks in the final minute. In 2020, UTSA's matchups against Texas State, Stephen F. Austin, Middle Tennessee, UAB, No. 15 BYU, Army, Louisiana Tech, Southern Miss and No. 16 Louisiana all were one-score games in the final stanza. The Roadrunners posted a 5-4 record in those contests and are 4-0 this season for a combined mark of 9-4.

HISTORIC WIN TO OPEN 2021

UTSA's 37-30 road win over Illinois in the season opener marked the program's second victory against a team from a Power Five conference and the first against a Big Ten Conference school. The Roadrunners' first win versus a Power Five program was a 17-10 triumph over Baylor on Sept. 9, 2017, in Waco. UTSA also improved to 9-2 overall in season openers with that victory.

RECORDS FALL IN HOME OPENER

Several program records fell in the 54-0 victory over Lamar in the home opener on Sept. 11. It marked the first shutout in school history, as the previous standard for fewest points allowed was three done three times, the last against Rice in 2018. UTSA also registered the largest margin of victory, nipping the previous mark of 53 set in the 56-3 win over Northwestern Oklahoma State in 2012. The Roadrunners limited Lamar to just 122 yards of offense, eclipsing the previous program record for fewest yards allowed of 149 established against Southern in 2017 but since broken by surrendering only 102 yards to Rice on Oct. 16. UTSA's point total in that win over the Cardinals marked the third most scored in a game.

OVERCOMING DEFICITS

UTSA's rally from a 21-point deficit in the 31-28 victory over Memphis on Sept. 25 marked the largest comeback win in school history. In 2011, the Roadrunners overcame a 14-0 deficit in a 17-14 overtime win over Georgia State, which stood as the program record until the come-from-behind victory against the Tigers. UTSA has rallied for a win from a 13-point deficit three times, most recently in a 27-26 triumph over Louisiana Tech last October at the Alamodome. Additionally, the Roadrunners trailed Louisiana by a 24-7 count in the third quarter of the 2020 First Responder Bowl before rallying to tie the score at 24-24 in an eventual 31-24 setback last December.

Largest Deficits Overcome In Win

Deficit	Final	Opponent	Date
21 (0-21)	31-28	at Memphis	9/25/21
14 (0-14)	17-14 (OT)	vs. Georgia State	10/29/11
13 (6-19)	27-26	vs. Louisiana Tech	10/24/20
13 (10-23)	24-23	at Old Dominion	11/9/19
13 (0-13)	21 - 13	at New Mexico	8/31/13
10 (0-10)	34-24	vs. Rice	11/21/15
10 (0-10)	16-13	vs. FIU	10/11/14

TV BIRDS

Saturday's game against UTEP will be televised nationally on ESPN2, marking 105 straight televised/streamed appearances for the Roadrunners. All 12 of UTSA's regular season games have been selected for broadcast, which will extend that streak to at least 108. The last UTSA game that was not broadcast was the 2012 season finale against Texas State.

BROTHERLY DUOS

UTSA has two sets of brothers on the 2021 roster in offensive lineman Kevin Davis and wide receiver Isaiah Davis, along with outside linebackers Dadrian and Donyai Taylor.

DOZEN ROADRUNNERS BACK FOR SUPER SENIOR SEASON

A dozen UTSA football seniors elected to return to the Roadrunners for an extra year of eligibility in 2021, taking advantage of an NCAA blanket waiver for all 2020 fall sports student-athletes due to the COVID-19 pandemic. The 12 Roadrunners who are back for their super senior season are:

Myles Benning, TE

B.J. Daniels, RB

Lorenzo Dantzler, DL

Hunter Duplessis, PK

Jalyn Galmore, OL

Jaylon Haynes, DL DeQuarius Henry, OLB

Classes Links OLD

Clarence Hicks, OLB

Antonio Parks, S

Dominic Pastucci, OL

Leroy Watson, TE

Charles Wiley, OLB

A FOCUS ON RECRUITING TEXAS

UTSA's 115-man roster features 90 players — 78% — who hail from the state of Texas. The next-closest state is Louisiana with seven, while there are five players from Mississippi. California and Florida are considered home for three players apiece and two are from Georgia. UTSA has one player each from Iowa, Hawai'i, Tennessee and Virginia, while Lucas Dean is the first Roadrunner from Australia.

KEEPING THEM HOME

UTSA head coach Jeff Traylor and his staff have placed an emphasis on recruiting the city of San Antonio and surrounding area. The current roster includes 29 players from Greater San Antonio with a team-high seven hailing from perennial power Converse Judson High School.

Player (High School)

Josh Adkins (Smithson Valley)

Rudy Aleman Jr. (Warren)

Brenden Brady (Steele)

Spencer Burford (Wagner)

Oscar Cardenas (Brandeis)

JayVeon Cardwell (Steele) Cade Collenback (O'Connor)

Hunter Duplessis (Cole)

Frank Harris (Clemens)

Caden Holt (New Braunfels Canyon) Jaden Jones (East Central) Ethan Laing (Boerne Champion) Caleb Lewis (Steele) De'Anthony Lewis (Judson) Frankie Martinez (East Central) Brandon Matterson (Brandeis) Sincere McCormick (Judson) Trey Moore (Smithson Valley) Xavier Player (Steele) Jalen Rainey (Brandeis) Jaren Randle (Johnson) Robert Rigsby (Judson) Justin Rodriguez (Johnson) Daniel Santallana (East Central) Kamron Scott (Judson) Xavier Spencer (Judson)

UTSA'S 210 TRIANGLE OF TOUGHNESS

Dre Spriggs (Harlan)

Julon Williams (Judson)

Rashad Wisdom (Judson)

UTSA head coach Jeff Traylor has installed many new ideas, including his Culture Pillars: Integrity, Passion, Mental & Physical Toughness, Selfless and Perfect Effort. As part of that new culture, the players voted after fall camp on who would earn single-digit jersey numbers, a reward for representing mental and physical toughness on and off the field. The numbers 2, 1 and 0 — San Antonio's area code — were chosen for the players voted to represent the 210 Brand, the UTSA Triangle of Toughness. Below are the single-digit jersey numbers as voted by their teammates:

- 0 Frank Harris, Rashad Wisdom
- 1 Jaylon Haynes, Leroy Watson
- 2 Joshua Cephus, Charles Wiley
- 3 Sincere McCormick, Tariq Woolen
- 4 Zakhari Franklin, Antonio Parks
- 5 Brenden Brady, Hunter Duplessis
- 6 Lorenzo Dantzler
- 7 Dadrian Taylor
- 8 Josh Adkins, Jamal Ligon
- 9 Clarence Hicks

Trevor Harmanson also was voted into the single-digit group but elected to stay in No 15, while offensive linemen Spencer Burford, Makai Hart and Ahofitu Maka also received the necessary votes but cannot change to a single-digit number due to their position.

LEADERSHIP COUNCIL ELECTED

UTSA has elected a Leadership Council made up of representatives from each position group.

Quarterbacks — Josh Adkins, Frank Harris
Running Backs — Brenden Brady, Sincere McCormick
Wide Receivers — Joshua Cephus
Tight Ends — Leroy Watson
Offensive Line — Spencer Burford, Ahofitu Maka
Defensive Line — Lorenzo Dantzler, Jaylon Haynes
Inside Linebackers — Jamal Ligon
Outside Linebackers (S) — Dadrian Taylor
Outside Linebackers (W) — Charles Wiley
Safeties — Rashad Wisdom
Cornerbacks — Ken Robinson
Special Teams — Myles Benning, Kelechi Nwachuku
Specialists — Hunter Duplessis

UP NEXT

UTSA will return home to host Southern Miss on Saturday, Nov. 13. Kickoff is set for 2:30 p.m. at the Alamodome and the game will air on ESPN+ and Ticket 760 AM

« UTSA COACHING STAFF SPEED CHART »

« ON THE SIDELINE»



Jeff Traylor Head Coach



Barry Lunney Jr.
Offensive Coordinator/
Quarterbacks



Jess Loepp Co-Defensive Coordinator/Safeties



Rod Wright
Co-Defensive Coordinator/
Defensive Line



Tommy Perry Special Teams Coordinator



Matt Mattox
Run Game Coordinator/
Offensive Line



Will Stein
Passing Game Coordinator/
Wide Receivers



Julian Griffin Running Backs



Nick Graham Cornerbacks

« IN THE BOOTH »



Kurt Traylor Tight Ends



Brad Sherrod Linebackers

« UTSA FOOTBALL MEDIA POLICY »

The UTSA Athletics Communications Office assists members of the media with their coverage of all 17 Roadrunners sports by coordinating interviews and providing feature ideas, notes, statistics and any other information needed to cover the athletics department. Media members may check the UTSA Athletic's official website - goUTSA.com - for the latest information on all Roadrunners sports.

INTERVIEW POLICY

All interviews with UTSA student-athletes and coaches must be arranged at least 24 hours in advance by contacting the Athletics Communications Office. Telephone interviews are available to the media on a "call-back" basis ONLY and at a time that is convenient for the interviewee. Contact information (i.e., cell phone numbers) for student-athletes and coaches WILL NOT be provided to the media.

MEDIA AVAILABILITY

During the season, UTSA head coach Jeff Traylor will be available during a Monday media roundtable session. Coach Traylor and student-athletes will be available post-practice on Tuesdays and Wednesdays. All interview requests for the week should be made by 3 p.m. on Mondays.

PRACTICE POLICIES

UTSA football practices take place at the RACE practice fields on the Main Campus. Practices are closed during the season. Questions pertaining to practice schedules and specific media information regarding coverage for all other sports may be directed to Kyle Stephens and/or Brent Ingram.

POSTGAME PROCEDURES

Following a brief cooling-off period, UTSA head coach Jeff Traylor and requested student-athletes will be made available for interviews via Zoom or in a socially distanced settina.

CREDENTIALS

Media members may request credentials to cover UTSA's six home football games by visiting goUTSA.com/fbcredentials.

CONFERENCE USA

Conference USA provides digital media guides, notes, league statistics and standings, logos and video content online at conferenceusa.com. The football media relations contact is Jordan Stepp and he can be reached at (805) 551-8648 or jstepp@c-usa.org.

« WHO TO CONTACT »

Associate AD/Athletics Communications Kyle Stephens

cell: (210) 887-3636 email: kyle.stephens@utsa.edu

Associate Athletics Communications Director Brent Ingram

cell: (210) 845-8651 email: brent.ingram@utsa.edu

« ON THE INTERNET »

goUTSA.com

The official website of UTSA Athletics is the home for all the football information you need. Schedules, results, rosters, bios, stats, releases, game notes and the 2019 media guide and supplement can be found here.

ConferenceUSA.com

The official website of Conference USA contains updated standings, results, schedules, stats, releases, notes and much more.

utepminers.com

The official website of UTSA's opponent this week.

« FOLLOW UTSA ON SOCIAL MEDIA »

UTSA Athletics

f)/UTSAAthletics

@UTSAAthletics

(回)@UTSAAthletics

UTSA Football

)/UTSAFTBL

y)@UTSAFTBL

@CoachTraylor

@UTSAFTBL

collegepressbox

collegepressbox is the official media website for Division I football. Access and download game notes, quotes, statistics, media guides, headshots, logos and more for all FBS schools, conferences, postseason games, awards and the College Football Playoff. For access, please register for an account at collegepressbox.com/register.

« UTSA ROADRUNNERS FOOTBALL WEEKLY SCHEDULE (SUBJECT TO CHANGE) » MONDAY, TUESDAY. WEDNESDAY, THURSDAY. FRIDAY. SATURDAY. SUNDAY. NOV. 1 NOV. 2 NOV. 3 NOV. 4 NOV. 5 NOV. 6 NOV.7 Off Day Practice (closed) Practice (closed) **Game Day** Practice (closed)

« No Media Availability »

9:30 a.m. Media Roundtable with Jeff Travlor via Zoom

10:15 a.m. Coach Traylor & player interviews after practice Practice (closed) 10:15 a.m. Coach Traylor & player

interviews after practice **Jeff Traylor Radio Show**

Sand Box (7280 UTSA Blvd)

7-8 p.m. Ticket 760 AM Practice (closed)

« No Media Availability »

vs. UTEP 9:15 p.m. CT | ESPN2

Postgame Interviews Locker room closed, Coach Traylor & players available after 10-minute cooling off period

« No Media Availability »



JEFF Traylor

Head Coach Second Season (Stephen F. Austin, '90) @CoachTraylor

Introduced as UTSA head coach on Dec. 9, 2019, Jeff Traylor has had an immediate and positive impact on the program in a short period of time.

The third head coach in school history, Traylor guided the Roadrunners to a 7-5 overall record, a runner-up finish in Conference USA's West Division with a 5-2 mark and an appearance in the 2020 SERVPRO First Responder Bowl in his first season at the helm. The seven wins are the most by a first-year UTSA head coach, while the Roadrunners notched the best overall and conference win totals since the 2013 team went 7-5 and 6-2. UTSA received votes in a national poll, collecting two votes for the Associated Press Top 25 following the 3-0 start, for the first time in program history during Traylor's debut campaign.

The 2020 season also saw the Roadrunners recognized with an unprecedented number of individual awards on both the conference and national levels.

Lucas Dean, Hunter Duplessis and Sincere McCormick received All-America accolades, while McCormick also was a finalist for the Earl Campbell Tyler Rose Award. Additionally, Duplessis (Campbell Trophy, Lou Groza Award) and McCormick (Doak Walker Award) were national award semifinalists, while Frank Harris made the Davey O'Brien QB Class of 2020. Dean was tabbed C-USA Special Teams Player of the Year and McCormick was named C-USA Offensive Player of the Year, while a total of 23 Roadrunners were recognized by the league's head coaches, including 19 as all-conference and four on the all-freshman team. The Roadrunners collected a program-record 11 C-USA Player of the Week certificates — seven more than any previous year — and a trio of national player of the week accolades in McCormick (Earl Campbell Tyler Rose National Player of the Week), Dean (Ray Guy Award Punter of the Week) and Rashad Wisdom (Jim Thorpe Award Player of the Week).

Traylor has 30 years of coaching experience including a highly successful 15-year career as head coach at Gilmer High School, where he led teams to three state championships and two state runner-up finishes and won more than 87% of his games, a winning percentage that ranks 10th all-time in Texas high school history.

Prior to coming to the Alamo City, the Gilmer native served as associate head coach and running backs coach for two seasons at Arkansas, where he helped sign the school's first top-20 recruiting class. Prior to that, he served in the same role at SMU for the 2017 season. He began his collegiate coaching career as the special teams coordinator and tight ends coach at Texas in 2015 before becoming the Longhorns' associate head coach for offense and wide receivers coach the following year.

Traylor's impact on the offense was felt immediately in his first season at Arkansas, as his running backs corps racked up 1,721 yards and 11 touchdowns in 2018. The unit was led by Rakeem Boyd, who rushed for more than 100 yards in three different SEC games, including a season-best 113 against Vanderbilt. The Houston Stratford High School product took over the starting tailback role in the fifth game of the season came and his most impressive stretch of the season came during a four-game stretch against Alabama, Ole Miss, Tulsa and Vanderbilt, as he topped the century mark three times and totaled 423 yards. His 102 yards against Alabama made him the first Arkansas running back to eclipse 100 yards against the Crimson Tide since Darren McFadden in 2007.

In Traylor's second season coaching the Arkansas running backs, Boyd rushed for 1,133 yards and eight touchdowns on 184 carries (6.2 avg.) to spearhead a ground game that accumulated 1,766 yards. Boyd topped 100 yards in five contests, including a season-best 185 and two

scores on just eight attempts against Western Kentucky. He also rushed for 100-plus against Portland State (114), Colorado State (122), Kentucky (134) and Mississippi (114).

Prior to his time at Arkansas, Traylor spent the 2017 season as associate head coach and running backs coach at SMU under Chad Morris. He also served as the Mustangs' interim coach before joining Morris' staff at Arkansas.

During his one year at SMU, Traylor's running backs piled up 2,223 yards on the ground. Three players rushed for 500-plus yards, with Xavier Jones leading the group at 1,075. The Mustangs topped the 200-yard mark on the ground six times, including a season-best 311 in a win against Arkansas State. SMU ranked in the top 20 nationally in several offensive categories, including 12th in scoring offense and 15th in total offense.

Prior to his time in Dallas, Traylor spent two seasons at Texas. He was the tight ends coach and special teams coordinator in 2015 and then the associate head for offense and wide receivers coach in 2016, when the Longhorns boasted the nation's No. 16-ranked offense that averaged 491.3 yards per game. During his time as the lead recruiter, he helped the Longhorns sign the No. 7-ranked recruiting class in the country in backto-back years and was named Scout.com's Big 12 Recruiter of the Year. He recruited punter Michael Dickson, who went on to earn multiple All-America honors, win Big 12 Conference Special Teams Player of the Year in 2016 and 2017 as well as the 2017 Ray Guy Award, and currently punts for the Seattle Seahawks.

Traylor built his hometown program into a prep powerhouse during his 15-year tenure leading the Buckeyes.

A four-time Texas High School Coach of the Year, he posted a 175-26 record (.871 winning percentage) and led Gilmer to five state championship game appearances, three state titles (2004, '09, '14) and 12 district crowns. The Buckeyes turned in a pair of perfect 16-0 seasons, won 10-or-more games 11 times and registered seven 13-win seasons and three 15-win campaigns during his career.

In 2014, his undefeated Class 4A Division II state championship team boasted one of the most prolific offenses in Texas prep history. Gilmer scored 950 points, the second-most in state history, averaging 59.4 points and 536.1 yards over the 16-game season. The Buckeyes topped 60 points nine times, including two 80-point performances. Gilmer also averaged 536.1 total yards per game (8,577 yards) behind a balanced 293.9 passing yards and 242.1 rushing yards per contest. The defense was equally dominant, allowing only 276 points (17.3) with five single-digit efforts and two shutouts, while recording 23 interceptions and forcing 17 fumbles. Gilmer closed out the season with a win over West Orange-Stark and had eight different players earn 4A All-State honors from either the Associated Press or Texas Sports Writers Association.

Gilmer's two other state titles under Traylor both came in Class 3A in 2004 (Division II) and 2009 (Division I), before the change in class structure in Texas high school football moved the school into 4A. After 15 years on its sidelines, Gilmer renamed Buckeye Stadium to Jeff Traylor Stadium to honor his successful career.

Inducted into the East Texas Coaches Association Hall of Honor in 2019, Traylor has received numerous coaching honors, including being named Coach of the Decade (2000s) by the Tyler Morning Telegraph. He is a 12-time District Coach of the Year, four-time East Texas Coach of the Year and a four-time Ted Jeffries Award winner. He has received the Carl Padilla Coach of the Year, KYKX Coach of the Year and Old Coach Network Coach of the Year awards twice each.

Traylor began his coaching career as an assistant coach at Big Sandy High School in 1990-93 before a seven-year stint (1994-2000) at Jacksonville High School where he served as passing coordinator, defensive backs coach, receivers coach and special teams coordinator. There, he helped coach future NFL quarterbacks Josh McCown and Luke McCown and former Texas A&M standout signal-caller Randy McCown.

A 1986 graduate of Gilmer High School, Traylor earned both undergraduate (1990) and graduate (2002) degrees in education from Stephen F. Austin while playing football as a walk-on.

He and his wife, Cari, have three children: Jordan, Jacob and Jaci.

«2021 UTSA ROSTER»

ALPHABETIC	CAL
Name	#
Josh Adkins	8
Rudy Aleman Jr.	<i>7</i> 1
Demetris Allen	73
Ernesto Almaraz	64
Kevorian Barnes	31
Walker Baty	97
Trumane Bell II	49
Myles Benning	37
Sean Berry	36
Tre'Von Bradley	81
Brenden Brady	5
Brandon Brown	90
Jordan Brown	63
Spencer Burford	<i>7</i> 4
Caleb Cantrell	53
Oscar Cardenas	84
JayVeon Cardwell	16
Joshua Cephus	2
Clifford Chattman	10
De'Corian Clark	88
Christian Clayton	95
Gregory Clayton Jr.	83
Kaedric Cobbs	17
Cade Collenback	52
Ke'Chawn Compton	45
Je'Vaun Dabon	28
B.J. Daniels	33
Lorenzo Dantzler	6
Isaiah Davis	14
Kevin Davis	61
Lucas Dean	35
Dan Dishman	80
Hunter Duplessis	5
Kyle Eaves	29
Denzel Feaster	20
Zakhari Franklin	4
Jalyn Galmore	70
Karch Gardiner	32
Ronnie Garza	79
River Gordon	72
Peter Gray	86
Dywan Griffin	14
De'Marco Guidry	41
Ronald Gurley	35
Trevor Harmanson	15
Frank Harris	0
Makai Hart	77
Nate Hawkins	37
Jaylon Haynes	1
Terrell Haynes	58
DeQuarius Henry	45
Clarence Hicks	9
Caden Holt	32
	17
Allen Horace II	16

					NUME	RICAL
#	Name	Pos.	Ht.		YrExp.	Hometown (High School/Previous School[s])
0	Frank Harris	QB	6-0	200	Sr2L	Schertz, Texas (Clemens HS)
<u>0</u> 1	Rashad Wisdom Jaylon Haynes	S DL	5-9 6-2	205 300	Jr2L Sr4L	Converse, Texas (Judson HS) Wharton, Texas (Wharton HS)
1	Leroy Watson	TE	6-5	275	Sr2L	Snellville, Ga. (Shiloh HS/Hutchinson [Kan.] CC)
2	Joshua Cephus	WR	6-3	190	Jr2L	Houston, Texas (Dekaney HS)
2	Charles Wiley	OLB	6-3	255	Sr1L	Stockbridge, Ga. (Stockbridge HS/Mississippi)
3	Sincere McCormick	RB	5-9	205	Jr2L	Converse, Texas (Judson HS)
3	Tariq Woolen	СВ	6-4	205	Sr3L	Fort Worth, Texas (Arlington Heights HS)
4	Zakhari Franklin	WR	6-1	185	Jr2L	Cedar Hill, Texas (Cedar Hill HS)
4	Antonio Parks	S RB	5-8	190	Sr2L	Reserve, La. (East St. John HS/Arizona)
<u>5</u>	Brenden Brady Hunter Duplessis	PK/P	5-11 5-9	215 190	Sr3L Sr3L	Cibolo, Texas (Steele HS) San Antonio, Texas (Cole HS)
6	Lorenzo Dantzler	DL	6-1	260	Sr3L	Starkville, Miss. (Starkville HS/East Mississippi CC)
7	Dadrian Taylor	OLB	5-11	175	Sr3L	Shiner, Texas (Shiner HS)
8	Josh Adkins	QB	6-2	220	Sr1L	Bulverde, Texas (Smithson Valley HS/New Mexico State)
8	Jamal Ligon	ILB	6-2	220	So1L	Tyler, Texas (Lee HS)
9	Clarence Hicks	OLB	6-2	225	Sr2L	Pensacola, Fla. (Pine Forest HS/Hutchinson [Kan.] CC)
10	Clifford Chattman	<u> </u>	6-5	190	SrTR	New Orleans, La. (McDonogh 35 HS/Texas A&M)
10	Lowell Narcisse	QB_	6-2	255	Sr2L	Vacherie, La. (St. James HS/LSU/Mississippi Gulf Coast CC)
11 11	Kelechi Nwachuku Tykee Ogle-Kellogg	S WR	6-0 6-5	210 200	Jr2L Jr2L	McAllen, Texas (Memorial HS) Alcoa, Tenn. (Alcoa HS)
12	Eddie Lee Marburger	QB	6-1	205	FrHS	McAllen, Texas (Sharyland Pioneer HS)
12	Donyai Taylor	OLB	6-1	205	So1L	Shiner, Texas (Shiner HS)
13	Sheldon Jones	WR	5-9	160	Sr3L	New Orleans, La. (Warren Easton HS)
13	Jahmal Sam	S	5-9	185	So1L	New Orleans, La. (Warren Easton HS)
14	Isaiah Davis	WR	6-1	195	So1L	El Paso, Texas (Pebble Hills HS)
14	Dywan Griffin	СВ	5-11	180	Jr2L	New Orleans, La. (Landry-Walker HS)
<u>15</u>	Trevor Harmanson	ILB	6-3	225	Sr2L	Dickinson, Texas (Dickinson HS/Blinn CC)
15 16	Cade Stoever JayVeon Cardwell	WR CB	5-10 5-11	190 195	<u>Jr1L</u> Jr1L	Wimberley, Texas (Wimberley HS) Cibolo, Texas (Steele HS/Oklahoma State)
16	Allen Horace II	TE	6-4	250	So1L	Crockett, Texas (Crockett HS)
16	Dru Prox	ILB	6-2	225	SrTR	Kaufman, Texas (Kaufman HS/Kansas)
17	Kaedric Cobbs	RB	5-10	210	So1L	Denton, Texas (Guyer HS)
<u>17</u>	Asyrus Simon	DL	6-4	265	So1L	Humble, Texas (Atascocita HS)
18	Malik Jones	OLB	6-2	190	SoTR	Grenada, Miss. (Grenada HS/Mississippi Gulf Coast CC)
18	Cam Peters	QB	6-4	205	FrSQ	Stafford, Texas (Stafford HS)
<u>19</u>	Zach Rangel	QB	6-2	205	JrSQ	Austin, Texas (Stony Point HS/Mt. San Antonio [Calif.] College)
<u>19</u> 20	Julon Williams Denzel Feaster	WR ILB	5-9 6-3	190 225	Jr1L SrTR	Converse, Texas (Judson HS/Houston) Austin, Texas (Manor HS/Kansas)
20	Cameron Wilkins	ILB	6-2	230	SrTR	Del Valle, Texas (Del Valle HS/Missouri)
21	Ken Robinson	СВ	5-11	175	So1L	Grand Prairie, Texas (South Grand Prairie HS)
21	Justin Rodriguez	RB	5-7	180	FrSQ	San Antonio, Texas (Johnson HS)
22	Ryan Shockency	S	6-0	185	Jr1L	Rosenberg, Texas (Lamar Consolidated HS/Mary Hardin-Baylor)
23	Xavier Spencer	СВ	6-1	185	So1L	Converse, Texas (Judson HS)
24	Jalen Rainey	CB	6-4	200	FrHS	San Antonio, Texas (Brandeis HS)
24	Dre Spriggs Avery Morris	WR ILB	6-3 6-2	170 225	FrHS So1L	San Antonio, Texas (Harlan HS) Humble, Texas (Atascocita HS)
25 26	Corey Mayfield Jr.	СВ	5-11	190	Sr3L	Forney, Texas (North Forney HS)
27	Jarrett Preston	S	6-0	190	Jr2L	Missouri City, Texas (Ridge Point HS)
28	Je'Vaun Dabon	S	6-1	180	So1L	Houston, Texas (Cypress Ridge HS)
28	Jaylon Lott	RB	6-0	215	So1L	Carrollton, Texas (Hebron HS)
29	Kyle Eaves	WR	5-9	145	FrSQ	Austin, Texas (Lake Travis HS)
29	Xavier Player	СВ	6-0	175	FrTR	Cibolo, Texas (Steele HS/Oklahoma State/Blinn JC)
30	De'Anthony Lewis	RB	6-1	195	FrHS	Converse, Texas (Judson HS)
31	Kevorian Barnes	RB	5-10	195	FrHS	San Augustine, Texas (San Augustine HS)
32 32	Karch Gardiner Caden Holt	WR ILB	5-9 6-1	180 215	SoTR FrHS	El Paso, Texas (Del Valle HS/Arkansas) New Braunfels, Texas (Canyon HS)
33	B.J. Daniels	RB	6-1	210	Sr4L	Melbourne, Fla. (Palm Bay HS)
33	Lamonte McDougle	DL	6-0	290	JrTR	Pompano Beach, Fla. (Deerfield Beach HS/Washington State)
34	Colby McBerty	P/PK	6-5	180	FrSQ	College Station, Texas (A&M Consolidated HS)
34	JaCorey Hyder	TE	6-3	245	FrHS	Woodville, Texas (Woodville HS)
35	Lucas Dean	Р	6-2	205	Jr2L	Dunsborough, Australia (St Mary MacKillop College)
35	Ronald Gurley	<u>S</u>	6-2	210	FrSQ	Killeen, Texas (Harker Heights HS)
36	Sean Berry	CB	5-10	175	So1L	Dallas, Texas (Wilson HS)
37 37	Myles Benning Nate Hawkins	TE ILB	6-0 6-0	250 220	Sr2L	The Colony, Texas (The Colony HS/Navy) Katy, Texas (Seven Lakes HS)
38	Tyler Mahnke	ILB	6-3	235	FrSQ Sr3L	San Jose, Calif. (Round Rock [Texas] HS)
39	Kyle Wakefield	ILB	6-0	210	JrSQ	Austin, Texas (Lake Travis HS/Trinity Valley CC)

«2021 UTSA ROSTER»

ALPHABETICAL

ALPHADEIICAL	
Name	#
Malik Jones	18
Jaden Jones	50
Sheldon Jones	13
Ethan Laing	91
Luke Lapeze	<u>76</u>
Caleb Lewis	54
De'Anthony Lewis	30
Kennedy Lewis	85
Jamal Ligon	8
Jaylon Lott	28
Tyler Mahnke	38
Ahofitu Maka	55
Eddie Lee Marburger	12
Frankie Martinez	68
Brandon Matterson	99
Corey Mayfield Jr.	26
Colby McBerty	34
Sincere McCormick	3
Lamonte McDougle	33
Trey Moore	<u>56</u>
Avery Morris	25
Lowell Narcisse	10
Kelechi Nwachuku	11
Tykee Ogle-Kellogg	11
Everett Ornstein	92
Antonio Parks	4
Dominic Pastucci	66
Cam Peters	18
Xavier Player	29
Jarrett Preston	27
Dru Prox	16
Jalen Rainey	24
Jaren Randle	82
Zach Rangel	19
Robert Rigsby	62
Jimmori Robinson	40
Ken Robinson	21
Justin Rodriguez	21
Brandon Rolfe	<i>7</i> 5
Jahmal Sam	13
Daniel Santallana	78
Kamron Scott	65
Gavin Sharp	87
Ryan Shockency	22
Asyrus Simon	17
Xavier Spencer	23
Dre Spriggs	24
Cade Stoever	15
Dadrian Taylor	7
<u>Donyai Taylor</u>	12
Ronald Triplette	44
Kyle Wakefield	39
Leroy Watson	1
Charles Wiley	2
Cameron Wilkins	20
Julon Williams	19
Monte Williams	69
Rashad Wisdom	0
Tariq Woolen	3
Alex Wyant	56

NUMERICAL

#	Name	Pos.	Ht.	Wt.	YrExp.	Hometown (High School/Previous School[s])
10	Jimmori Robinson	OLB	6-6	235	SoTR	Alexandria, Va. (Hayfield Secondary HS/Monroe [N.Y.] College)
11	De'Marco Guidry	ILB	6-0	220	Sr2L	La Marque, Texas (La Marque HS)
14	Ronald Triplette	DL	6-2	260	FrTR	Houston, Texas (Shadow Creek HS/Kansas State)
45	Ke'Chawn Compton	TE	6-2	240	JrSQ	Beaumont, Texas (Central HS)
45	DeQuarius Henry	OLB	6-3	240	Sr4L	Houston, Texas (Sharpstown HS)
49	Trumane Bell II	DL	6-2	255	Jr2L	Dallas, Texas (Lake Highlands HS)
50	Jaden Jones	DL	6-2	300	FrSQ	San Antonio, Texas (East Central HS)
52	Cade Collenback	LS	6-2	240	Jr1L	San Antonio, Texas (O'Connor HS/Tyler JC)
53	Caleb Cantrell	LS	5-11	215	Sr2L	Hurst, Texas (Birdville HS/Wyoming)
54	Caleb Lewis	OLB	6-3	225	FrHS	Cibolo, Texas (Steele HS)
55	Ahofitu Maka	OL	6-3	335	Sr2L	Honolulu, Hawai'i (Punahou HS/Independence [Kan.] CC)
56	Trey Moore	OLB	6-2	250	FrHS	Spring Branch, Texas (Smithson Valley HS)
56	Alex Wyant	OL	6-5	310	JrTR	Santa Ana, Calif. (Foothill HS/Orange Coast College/UConn)
58	Terrell Haynes	OL	6-3	340	Jr2L	Arlington, Texas (Seguin HS)
51	Kevin Davis	OL	6-3	335	Sr3L	Angleton, Texas (Angleton HS)
52	Robert Rigsby	OL	6-4	330	FrHS	Converse, Texas (Judson HS)
53	Jordan Brown	OL	6-3	325	FrSQ	Manvel, Texas (Manvel HS)
54	Ernesto Almaraz	OL	6-2	295	Jr1L	Los Angeles, Calif. (Salesian HS/East Los Angeles College)
35	Kamron Scott	OL	6-4	340	FrHS	Converse, Texas (Judson HS)
56	Dominic Pastucci	OL	6-5	315	Sr4L	Pflugerville, Texas (Hendrickson HS)
58	Frankie Martinez	OL	6-3	295	FrHS	San Antonio, Texas (East Central HS)
59	Monte Williams	OL	6-2	310	So1L	Mesquite, Texas (Horn HS)
70	Jalyn Galmore	OL	6-5	295	Sr2L	Batesville, Miss. (South Panola HS/Itawamba [Miss.] CC)
71	Rudy Aleman Jr.	OL	6-1	315	JrSQ	San Antonio, Texas (Warren HS)
72	River Gordon	OL	6-4	305	FrHS	Mansfield, Texas (Mansfield HS)
73	Demetris Allen	OL	6-3	285	So1L	Hattiesburg, Miss. (Hattiesburg HS)
74	Spencer Burford	OL	6-5	295	Sr3L	San Antonio, Texas (Wagner HS)
75	Brandon Rolfe	OL	6-3	310	Sr1L	Dallas, Texas (Commerce HS/Ellsworth [lowa] CC)
76	Luke Lapeze	OL	6-5	305	FrHS	Humble, Texas (Summer Creek HS)
77	Makai Hart	OL	6-4	300	Sr1L	Clinton, Iowa (Clinton HS/Trinity Valley [Texas] CC)
78	Daniel Santallana	OL	6-3	295	FrSQ	San Antonio, Texas (East Central HS)
79	Ronnie Garza	OL	6-6	295	FrHS	Edinburg, Texas (Vela HS)
30	Dan Dishman	TE	6-5	235	FrSQ	Seabrook, Texas (Clear Falls HS)
31	Tre'Von Bradley	WR	6-1	185	JrTR	Cleburne, Texas (Cleburne HS/Houston)
32	Jaren Randle	WR	6-2	185	FrSQ	San Antonio, Texas (Johnson HS)
33	Gregory Clayton Jr.	WR	5-10	180	Sr1L	Convent, La. (Lutcher HS/Trinity Valley [Texas] CC)
34	Oscar Cardenas	TE	6-4	275	So1L	San Antonio, Texas (Brandeis HS)
35	Kennedy Lewis	WR	6-3	190	FrTR	Melissa, Texas (Melissa HS/Texas)
36	Peter Gray	TE	6-4	250	Jr1L	Tupelo, Miss. (Tupelo HS)
37	Gavin Sharp	TE	6-5	235	Sr3L	Leander, Texas (Rouse HS)
38	De'Corian Clark	WR	6-2	210	Jr2L	Fort Worth, Texas (Wyatt HS)
90	Brandon Brown	DL	6-2	305	FrTR	Katy, Texas (Morton Ranch HS/Tulane)
91	Ethan Laing	P	5-11	190	FrHS	Boerne, Texas (Champion HS)
92	Everett Ornstein	PK	6-0	175	So1L	Houston, Texas (Langham Creek HS)
95	Christian Clayton	DL	6-2	275	So1L	Fort Worth, Texas (South Hills HS)
97	Walker Baty	DL	6-3	290	So1L	Liberty Hill, Texas (Liberty Hill HS)
99	Brandon Matterson	DL	6-2	290	Sr3L	San Antonio, Texas (Brandeis HS)

PRONOUNCIATION GUIDE

Rudy Aleman Jr. ALL-eh-mahn Ernesto Almaraz all-mah-RAHS key-VORE-ee-ahn **Kevorian** Barnes Walker Baty BÁE-tee Tre'Von Bradley TRAY-vahn BUR-ferd Spencer Burford CAN-trell Caleb Cantrell CAR-den-ahs Oscar Cardenas Joshua Cephus SEE-fuss Kaedric Cobbs KAY-drick Ke'Chawn Compton KEY-shawn Je'Vaun Dabon jah-VAHN day-BAHN Hunter **Duplessis** due-PLESS-iss **Zakhari** Franklin zah-CAR-ee dah-WAHN Dywan Griffin Makai Hart mah-KYE **DeQuarius** Henry deh-QUARE-ee-us

LIGG-in

Jamal **Ligon**

Tyler Mahnke Ahofitu Maka Lamonte McDougle Lowell Narcisse Kelechi Nwachuku Everett Ornstein Dominic Pastucci Xavier Player Jimmori Robinson Brandon Rolfe Daniel Santallana **Jahmal** Sam Asyrus Simon Xavier Spencer Cade **Stoever Dadrian** Taylor **Donyai** Taylor Julon Williams Tariq Woolen

MAHN-key ah-ho-FEE-too MAH-kah lah-MONT mc-DOO-gull low-ELL NAR-cease keh-LETCH-ee wah-CHOO-koo ORN-steen pass-TOO-chee EX-ave-yer jih-MORE-ee (rhymes with golf) san-tah-YAHN-ah jah-MALL ah-CY-russ EX-ave-yer STOW-ver DAY-dree-uhn DON-yay jue-LAHN tah-REEK

Coaching Staff Barry **Lunney** Jr. LUNN-ee LEPP Jess **Loepp** shah-ROD Brad Sherrod STINE Will Stein

FIE-low Ryan Filo

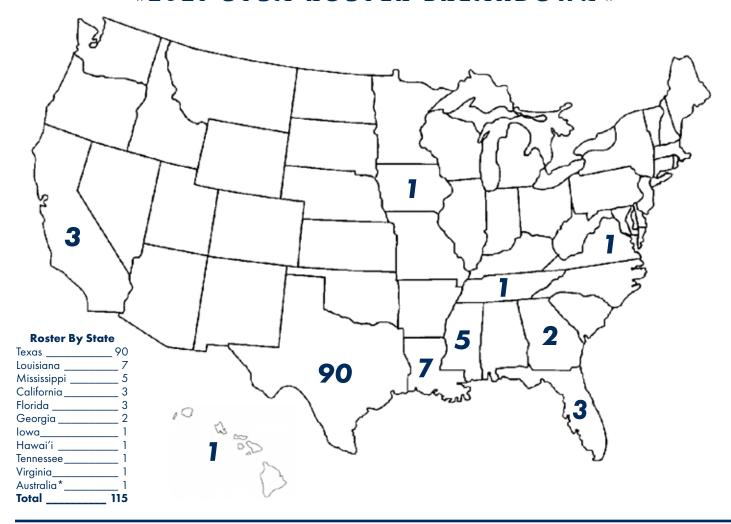
Hometowns Beaumont

Boerne Bulverde Cibolo La Marque Pflugerville Schertz Vacherie

BO-mont BURN-ee bull-VUR-dee CIB-oh-lo lah-MARK FLEW-ger-vill SHIRTS

VACH-uh-ree

«2021 UTSA ROSTER BREAKDOWN»



Super Seniors (12)

Myles Benning B.J. Daniels Lorenzo Dantzler **Hunter Duplessis** Jalyn Galmore Jaylon Haynes DeQuarius Henry Clarence Hicks Antonio Parks Dominic Pastucci Leroy Watson Charles Wiley

Seniors (24)

Josh Adkins Brenden Brady Spencer Burford Caleb Cantrell Clifford Chattman Gregory Clayton Jr. Kevin Davis Denzel Feaster De'Marco Guidry Trevor Harmanson Frank Harris Makai Hart Sheldon Jones Tyler Mahnke Ahofitu Maka Brandon Matterson

Corey Mayfield Jr. Lowell Narcisse Dru Prox Brandon Rolfe Gavin Sharp Dadrian Taylor Cameron Wilkins Tariq Woolen

Juniors (26)

Rudy Aleman Jr. Ernesto Almaraz Trumane Bell II Tre'Von Bradley JayVeon Cardwell Joshua Cephus De'Corian Clark Cade Collenback Ke'Chawn Compton Lucas Dean Zakhari Franklin Peter Gray Dywan Griffin Terrell Haynes Sincere McCormick Lamonte McDougle Kelechi Nwachuku Tykee Ogle-Kellogg Jarrett Preston Zach Rangel Ryan Shockency

Cade Stoever Kyle Wakefield Julon Williams Rashad Wisdom Alex Wyant

Sophomores (23)

Demetris Allen Walker Baty Sean Berry Oscar Cardenas Christian Clayton Kaedric Cobbs Je'Vaun Dabon Isaiah Davis Karch Gardiner Allen Horace II Malik Jones Jamal Ligon Jaylon Lott Colby McBerty Avery Morris **Everett Ornstein** Jimmori Robinson Ken Robinson Jahmal Sam Asyrus Simon Xavier Spencer Donyai Taylor Monte Williams

Freshmen (30)

Kevorian Barnes Brandon Brown Jordan Brown Dan Dishman **Kyle Eaves** Ronnie Garza River Gordon Ronald Gurley Nate Hawkins Caden Holt JaCorey Hyder Jaden Jones Ethan Laing Luke Lapeze Caleb Lewis De'Anthony Lewis Kennedy Lewis Eddie Lee Marburger Frankie Martinez Trey Moore Cam Peters Xavier Player Jalen Rainey Jaren Randle Robert Rigsby Justin Rodriguez Daniel Santallana Kamron Scott Dre Spriggs **Ronald Triplette**

«2021 UTSA STARTERS BREAKDOWN»

STARTERS RETURNING (24)

OFFENSE (10)

Pos.	#	Name (2020 games/starts)	Height	Weight	Year-Exp.	Hometown (High School/Previous School)
_QB	0	Frank Harris (11/10)	6-0	200	Sr2L	Schertz, Texas (Clemens HS)
RB	3	Sincere McCormick (11/11)	5-9	200	Jr2L	Converse, Texas (Judson HS)
WR	12	Joshua Cephus (12/12)	6-3	185	Jr2L	Spring, Texas (Dekaney HS)
WR	18	Zakhari Franklin (10/9)	6-1	185	Jr2L	Cedar Hill, Texas (Cedar Hill HS)
TE	4	Leroy Watson (12/11)	6-5	260	Sr2L	Snellville, Ga. (Shiloh HS/Hutchinson [Kan.] CC)
OL	74	Spencer Burford (11/10)	6-4	300	Sr3L	San Antonio, Texas (Wagner HS)
OL	61	Kevin Davis (10/10)	6-3	315	Sr3L	Angleton, Texas (Angleton HS)
OL	77	Makai Hart (9/8)	6-4	295	Sr1L	Clinton, Iowa (Clinton HS/Trinity Valley [Texas] CC)
OL	58	Terrell Haynes (11/6)	6-3	305	Jr2L	Arlington, Texas (Seguin HS)
С	55	Ahofitu Maka (11/11)	6-3	320	Sr2L	Honolulu, Hawai'i (Punahou HS/Independence [Kan.] CC)

DEFENSE (11)

Pos.	#	Name (2020 games/starts)	Height	Weight	Year-Exp.	Hometown (High School/Previous School)
DL	98	Lorenzo Dantzler (12/9)	6-2	245	Sr3L	Starkville, Miss. (Starkville HS/East Mississippi CC)
DL	1	Jaylon Haynes (9/8)	6-2	290	Sr4L	Wharton, Texas (Wharton HS)
DL	99	Brandon Matterson (10/10)	6-2	300	Sr3L	San Antonio, Texas (Brandeis HS)
LB	15	Trevor Harmanson (12/8)	6-3	230	Sr2L	Dickinson, Texas (Dickinson HS/Blinn CC)
LB	9	Clarence Hicks (12/8)	6-2	225	Sr2L	Pensacola, Fla. (Pine Forest HS/Hutchinson [Kan.] CC)
LB	88	Jamal Ligon (11/9)	6-3	245	So1L	Tyler, Texas (Lee HS)
LB	96	Charles Wiley (12/11)	6-2	245	Sr1L	Stockbridge, Ga. (Stockbridge HS/Mississippi)
S	4	Antonio Parks (12/10)	5-9	190	Sr2L	Reserve, La. (East St. John HS/Arizona)
S	0	Rashad Wisdom (12/10)	5-10	205	Jr2L	Converse, Texas (Judson HS)
СВ	26	Corey Mayfield Jr. (12/12)	5-11	195	Sr3L	Forney, Texas (North Forney HS)
СВ	20	Taria Woolen (11/7)	6-5	210	Sr3L	Fort Worth, Texas (Arlington Heights HS)

SPECIAL TEAMS (3)

Pos.	#	Name (2020 games)	Height	Weight	Year-Exp.	Hometown (High School/Previous School)
PK	48	Hunter Duplessis (12)	5-8	200	Sr3L	San Antonio, Texas (Cole HS)
P	35	Lucas Dean (12)	6-2	195	Jr2L	Dunsborough, Australia (St Mary MacKillop College)
DS	53	Caleb Cantrell (11)	5-11	205	Sr2L	Hurst, Texas (Birdville HS/Wyoming)

STARTERS LOST (1)

OFFENSE (1)

Pos.	#	Name (2020 games/starts)	Height	Weight	Hometown (High School/Previous School)
WR	6	Brennon Dingle (12/7)	5-10	180	Baltimore, Md. (Perry Hall HS/UMass)

DEFENSE (0)

SPECIAL TEAMS (0)

^{* 2020} roster numbers used

« 2021 UTSA DEPTH CHART »

(as of Nov. 1)

	OFFENSE \\ M	ULTIPLE	DEFENSE // 3-4					
LEFT	TACKLE	NOTES	DEFE	NSIVE END	NOTES			
74 70	Spencer Burford, 6-5, 295, Sr3L [39/37] Jalyn Galmore, 6-5, 295, *Sr2L [15/7]	Outland Trophy watch list started at LT vs. Memphis	6 49 or 17	Lorenzo Dantzler, 6-1, 260, *Sr2L [44/26] Trumane Bell II, 6-2, 255, Jr2L [32/0] Asyrus Simon, 6-4, 265, So1L [10/0]	leads FBS w/ 3 FR in '21 2.5 TFL, 2 SACK, FF vs. Middle Tenn. 4 TOT, 2 TFL, 0.5 SACK vs. LA Tech			
	GUARD	NOTES	NOS	EGUARD	NOTES			
75 73	Brandon Rolfe, 6-3, 310, Sr1L [16/6] Demetris Allen, 6-3, 285, So1L [11/3]	4 straight starts at LG Earned start at LT vs. Middle Tenn.	1 33	Jaylon Haynes, 6-2, 300, *Sr4L [45/28] Lamonte McDougle, 6-0, 290, JrTR [7/0]	22.5 TFL, 7 SACK in UTSA career 3 TOT vs. LA Tech			
CENT	ER	NOTES		NICH (F. FNID	NOTES			
55 64	Ahofitu Maka, 6-3, 335, Sr2L [31/31] Ernesto Almaraz, 6-4, 280, SoTR [5/0]	2nd-team all-conf in '20 2nd-team all-league in JUCO	99 90	Brandon Matterson, 6-2, 290, Sr3L [37/15] Brandon Brown, 6-2, 305, FrTR [8/2]	NOTES 3 TOT, 0.5 SACK vs. WKU 2 straight starts on DL			
RIGH	IT GUARD	NOTES	or 95	Christian Clayton, 6-2, 275, So1L [23/0]	2 TOT vs. Rice			
58 61 or 66	Terrell Haynes, 6-3, 340, Jr2L [31/14] Kevin Davis, 6-3, 335, Sr3L [36/36] Dominic Pastucci, 6-5, 315, *Sr4L [50/11]	14 straight starts on OL has started every game of his career earned starts on OL in 3 of last 4 years		Ronald Triplette, 6-2, 260, FrTR [2/0] SIDE LINEBACKER (WILL)	110 TOT, 30 TFL, 6 SACK in HS NOTES			
RIGH	T TACKLE	NOTES	2 45 or 40	Charles Wiley, 6-3, 255, *SrTR [20/19] DeQuarius Henry, 6-3, 240, *Sr2L [47/1] Jimmori Robinson, 6-6, 235, SoTR [3/0]	6.5 TFL, 2.5 SACK, FR TD this year 21 TFL, 11.5 SACK in UTSA career 2 TOT this season			
77 68	Makai Hart, 6-4, 300, Sr1L [16/15] Frankie Martinez, 6-3, 295, FrHS [6/0]	2nd-team all-conf in '20 3-sport athlete at East Central HS	INSI	DE LINEBACKER	NOTES			
QUA	RTERBACK	NOTES	15 38	Trevor Harmanson, 6-3, 225, Sr2L [32/27] Tyler Mahnke, 6-3, 235, Sr3L [42/3]	SACK, 40-yd INT ret TD vs. Rice 6 TOT, 1.5 TFL, QBH this season			
0 8 10	Frank Harris, 6-0, 200, Sr2L [23/22] Josh Adkins, 6-2, 220, Sr1L [9/1] Lowell Narcisse, 6-2, 255, Sr2L [15/8]	16-6 record as starting QB at UTSA 11-13, 134, 2 TD vs. Lamar 17-20, 229 yds, 2 TD vs. BYU in '20	or 16	Dru Prox, 6-2, 225, SrTR [7/1] DE LINEBACKER	2 TOT, 0.5 TFL in start vs. Rice			
TAILE	ACK	NOTES	8 20	Jamal Ligon, 6-2, 220, So1L [17/14]	27 TOT (11 UA) this season 21 TOT (12 UA) in '21			
3 33 28	Sincere McCormick, 5-9, 205, Jr2L [31/30] B.J. Daniels, 6-2, 205, Sr3L [53/1] Jaylon Lott, 6-0, 215, So1L [14/0]	3,341 rush yds, 28 TD in UTSA career 7 att, 54 yds, TD vs. Rice 4 att, 13 yds vs. Lamar	or 25	Denzel Feaster, 6-2, 225, SrTR [8/2] Avery Morris, 6-2, 225, So1L [13/0] SIDE LINEBACKER (SAM)	13 TOT, TFL this year			
WIDE	RECEIVER (X)	NOTES	9	Clarence Hicks, 6-2, 225, *Sr2L [32/15]	2.5 SACK, 2 QBH vs. LA Tech			
88 81	De'Corian Clark, 6-2, 210, Jr2L [29/6] Tre'Von Bradley, 6-1, 185, JrTR [8/1]	19 rec, 304 yds, 4 TD last 4 gms 7-yd rush, 7-yd catch vs. Rice	or 7 12	Dadrian Taylor, 5-11, 175, Sr2L [40/8] Donyai Taylor, 6-1, 205, So1L [20/0]	5 TOT, 51-yd INT TD vs. LA Tech 10 TOT, QBH this season			
WIDI	DECEMENT (E)	NOTES	SAFI	TY	NOTES			
2 15	Joshua Cephus, 6-3, 190, Jr2L [32/25] Cade Stoever, 5-10, 190, Jr1L [5/0]	NOTES 114 rec, 1,231 yds, 11 TD for career 2 rec, 84 yds, long of 60 vs. Lamar	4 11	Antonio Parks, 5-8, 190, Sr2L [32/18] Kelechi Nwachuku, 6-0, 210, Jr2L [35/8]	7 TOT (6 UA) vs. WKU 2 TOT, FR vs. LA Tech			
		, , ,	SAFI	TY	NOTES			
4 13	Zakhari Franklin, 6-1, 185, Jr2L [26/20] Sheldon Jones, 5-9, 160, Sr3L [42/18]	UTSA-record 1,757 career rec yds 52 rec, 467 yds for career	0 13	Rashad Wisdom, 5-9, 205, So1L [32/30] Jahmal Sam, 5-9, 185, SoHS [14/2]	41 TOT, 30 UA last 6 gms 13 TOT, SACK, INT, PBU last 4 gms			
or 11	Tykee Ogle-Kellogg, 6-5, 200, Jr2L [28/6]	10 rec, 117 yds, TD this year	COR	NERBACK	NOTES			
TIGH	T END (Y)	NOTES	3 23	Tariq Woolen, 6-4, 205, Sr3L [40/20, 15-CB] Xavier Spencer, 6-1, 185, So1L [18/0]	23 TOT, 2.5 TFL, INT, 3 PBU in '21 2 TOT (2 UA) this season			
1 84	Leroy Watson, 6-5, 275, *Sr2L [32/29] Oscar Cardenas, 6-4, 275, So1L [24/3]	Mackey Award watch list 8 rec, 103 yds, TD this year	COR	NERBACK	NOTES			
or 87 Gavin Sharp, 6-5, 235, Sr3L [37/14] 34 rec, 265 yds, TD in UTSA career 80 Dan Dishman, 6-5, 235, FrSQ [6/0] 2 rec, 20 yds vs. Memphis		26 or 21 29	Corey Mayfield Jr., 5-11, 190, Sr3L [41/29] Ken Robinson, 5-11, 175, So1L [21/6] Xavier Player, 6-0, 175, FrTR [5/0]	49-yd INT ret TD, 2 PBU vs. Rice 14 TOT, 3 PBU, 1.5 TFL last 3 gms Super Team pick in HS				

[#/#] denotes number of UTSA career games played/starts • or - players are listed in alphabetical order by last name • * - denotes super senior SPECIAL TEAMS

PLA	CE-KICKER	NOTES	l PUN	IT RETURN	NOTES
5 92	Hunter Duplessis, 5-9, 190, *Sr3L [42] Everett Ornstein, 6-0, 175, So1L [8]	Lou Groza Award watch list 1 st career FG (23 yds) vs. Lamar	13 2	Sheldon Jones, 5-9, 160, Sr3L [42] Joshua Cephus, 6-3, 190, Jr2L [32]	13.1 punt return avg (8th/FBS) 48 rec, 531 yds, 5 TD in '21
но	LDER	NOTES	KIC	KOFF	NOTES
35 2	Lucas Dean, 6-2, 205, Jr2L [32] Joshua Cephus, 6-3, 190, Jr2L [32]	'20 C-USA Special Teams POY UTSA-record 58 rec in '20	5 or 92	Hunter Duplessis, 5-9, 190, *Sr3L [42] Everett Ornstein, 6-0, 175, So1L [8]	126 career KO, 44 TB 30 KO, 14 TB in career
LON	NG SNAPPER	NOTES	KIC	K RETURN	NOTES
53 52	Caleb Cantrell, 5-11, 215, Sr2L [29] Cade Collenback, 6-2, 240, Jr1L [5]	87 clean snaps this season PAT/FG snapper in last 5 games in '20	7 33	Dadrian Taylor, 5-11, 175, Sr3L [40] B.J. Daniels, 6-1, 210, *Sr4L [53]	2 40+ yd returns this year 25.7 KOR avg, long of 44 in '19
PUI	NTER	NOTES			
35 5	Lucas Dean, 6-2, 205, Jr2L [32] Hunter Duplessis, 5-9, 190, *Sr3L [42]	50.8 avg, 3 I20, long of 63 vs. Memphis 1 st-team all-conf PK in '20			

« 2021 UTSA STATISTICS »

SCHEDULE/RESULTS

Date	_Opponent	Result	Score	Record	Time	Attend
Sept. 4	_at Illinois	W	37-30	1-0	3:32	33,906
Sept. 11	_LAMAR	W	54-0	2-0	2:55	16,229
Sept. 18	_MIDDLE TENNESSEE *	W	27-13	3-0, 1-0	3:21	16,202
Sept. 25	_at Memphis	W	31-28	4-0	3:23	29,264
Oct. 2	_UNLV	W	24-17	5-0	3:12	20,154
Oct. 9	_at WKU *	W	52-46	6-0, 2-0	3:39	15,243
Oct. 16	_RICE *	W	45-0	7-0, 3-0	2:54	27,515
Oct. 23	_at Louiaiana Tech *	W	45-16	8-0, 4-0	3:13	18,314

^{*}Conference USA game

TEAM STATISTICS	UTSA	OPP
SCORING	315	150
POINTS PER GAMEPOINTS OFF TURNOVERS	39.4	18.8
POINTS OFF TURNOVERS	69	17
FIRST DOWNS	192	146
RUSHING	 81	46
PASSING	95	86
PENALTY		
RUSHING YARDAGE	1 473	635
YARDS GAINED RUSHING	1,612	912
YARDS LOST RUSHING	139	277
RUSHING ATTEMPTS	342	255
AVERAGE PER RUSH	43	255
AVERAGE PER GAME		
TDS RUSHING		
PASSING YARDAGE	2.057	2 022
COMP-ATT-INT	170-251-3	155-263-8
AVERAGE PER PASS	0.2	133-203-6
AVERAGE PER CATCH	0.2	/./
AVERAGE PER CATCHAVERAGE PER GAME	2571	IJ.I
AVERAGE PER GAME	237.1	234.1
TDS PASSING	19	13
TOTAL OFFENSE	3530	2,008
TOTAL PLAYS	593	518
AVERAGE PER PLAYAVERAGE PER GAME	6.0	5.2
AVERAGE PER GAME	441.2	333.5
KICK RETURNS: #-YARDS		
PUNT RETURNS: #-YARDS	21-277	10-66
INT RETURNS: #-YARDS	8-146	3-61
KICK RETURN AVERAGE	25.2	22.1
PUNT RETURN AVERAGE	13.2	6.6
INT RETURN AVERAGE	18.2	20.3
FUMBLES-LOST	10-4	14-9
PENALTIES-YARDS	30-316	53-445
AVERAGE PER GAME	39.5	55.6
PUNTS-YARDS		
AVERAGE PER PUNT	44.1	44.8
NET PUNT AVERAGE	40.6	38.6
KICKOFFS-YARDS	60-3 <i>7</i> 41	34-2,092
AVERAGE PER KICK	62.3	61.5
NET KICK AVERAGE	42.7	38.7
TIME OF POSSESSION/GAME	31:02	28:58
3RD-DOWN CONVERSIONS	55/119	40/114
3RD-DOWN PCT	46%	35%
4TH-DOWN CONVERSIONS	8/12	3/10
4TH-DOWN PCT	67%	30%
SACKS BY-YARDS	23-185	7-35
MISC YARDS	0	0
TOUCHDOWNS SCORED	39	19
FIELD GOALS-ATTEMPTS	14-18	7-10
ON-SIDE KICKS		
RED-ZONE SCORES	(34-37) 92%	(11-10) 71%
RED-ZONE TOUCHDOWNS	(24-37) 65%	(0-10) 17%
PAT-ATTEMPTS		
ATTENDANCEGAMES/AVG PER GAME	4/20.025	
	4/ 20,025	4/ 24,182

RECORD BREAKDOWN

Overall	8-0
Conference USA	4-0
Non-conference	4-0
Home	4-0
Away	4-0
Neutral	0-0
Day	1-0
Night	
Indoor	4-0
Outdoor	
Artificial surface	8-0
Natural grass	
Win coin toss	3-0
Lose coin toss	
Televised	8-0
Score first	6-0
Opponent scores first	2-0
Leading after 1st quarter	5-0
Trailing after 1st quarter	
Tied after 1st quarter	
Leading at half	7-0
Trailing at half	
Tied at half	
Leading after 3rd quarter	7-0
Trailing after 3rd quarter	
Tied after 3rd quarter	

SCORE BY QUARTERS

	<u>1 st</u>	2nd	3rd	<u>4th</u>	<u>Tota</u>
UTSA	72	96	69	78	315
Opp.	48	31	23	48	150

« 2021 UTSA INDIVIDUAL STATISTICS »

RUSHING

Player	G	Att	_ Gain_	Loss _	_ Net_	_Avg_	_TD	_Long	_Avg/G
Sincere McCormick	8	190 _	912	21	891	_ 4.7 _	_ 9_	81	111.4
Frank Harris	8	55	309	39	270	_ 4.9 _	_ 2_	23 _	33.8
Brenden Brady	5	38	148	8	140	_ 3.7 _	_ 2_	33 _	28.0
B.J. Daniels	8	24	143	18	125	_ 5.2 _	_ 1_	28 _	15.6
Jaylon Lott	4	7 _	20	1	19	_ 2.7 _	_ 0_	7	4.8
Kaedric Cobbs	3	3	18	0	18	_ 6.0 _	_ 0_	8	6.0
Kevorian Barnes	1_	6	19	3	16	_ 2.7 _	_ 0_	11 _	16.0
Joshua Cephus	8	2	11	0	11	_ 5.5 _	_ 0_	6	1.4
Tre'Von Bradley	8	1	7	0	7	_ 7.0 _	_0_	7	0.9
De'Corian Clark	8	1	7	0	7	_ 7.0 _	_0_	7	0.9
Josh Adkins	4	4	14	8	6	1.5 _	_ 0_	11 _	1.5
Justin Rodriguez	2	2	4	0	4	_ 2.0 _	_0_	3	2.0
TEAM	7	99	0	41	-41_	-4.6	0_	0	-5.9
Total	8	342 _	1612	139	_ 1,473 _	4.3 _	14 _	81 _	184.1
Opponents	8	255 _	912	277	635 _	2.5 _	_ 3 _	19 _	79.4

PASSING

Player	_ G_	Effic	Cmp-Att-Int	Pct	_ Yds _	_TD_	Lng	Avg/G
Frank Harris	_ 8 _	_ 158.37	_ 151-220-3 _	_ 68.6 _	_ 1793 _	_ 16 _	75 _	_ 224.1
Josh Adkins	_ 4_	_ 153.81	15-23-0	_ 65.2 _	_ 164 _	_ 2_	_32_	41.0
Eddie Lee Marburger	_ 1_	_ 194.90	2-4-0	_ 50.0 _	69	_ 0_	60_	69.0
Brenden Brady	_ 5_	83.60	1-2-0	_ 50.0 _	8	_ 0_	8	1.6
TEAM	_7_	0.00	0-1-0	0.0	0	_ 0	_ 0	0.0
Joshua Cephus	8	623.20	1-1-0	100.0	23	_1_	23	2.9
Total	8	159.16	170-251-3 _	67.7	_2,057_	_ 19_	_ 75 _	257.1
Opponents	8	_ 136.61 _	155-263-8 _	58.9	_2,033_	_ 15 _	_ 63 _	254.1

RECEIVING

KECEIVING							
Player	G	No	Yds	Avg_	_TD_	Long	Avg/G
Joshua Cephus	8	48	531	11.1	5	47	66.4
Zakhari Franklin	7	45	572	12.7	6 _	75	81.7
De'Corian Clark	8	29	431	14.9	5 _	44	53.9
Tykee Ogle-Kellogg	8	10	117	11.7	_1_		14.6
Sincere McCormick	8	9	85	9.4	0 _	19	10.6
Oscar Cardenas	8	8	103	12.9	_1_	25	12.9
Tre'Von Bradley	8	5	29	5.8	0 _	8	3.6
Cade Stoever	5	2	84	42.0	0 _	60	16.8
Frank Harris	8	2	26	13.0	1 _	23	3.2
Leroy Watson	8	2	21	10.5	0 _	13	2.6
Dan Dishman	6	2	20	10.0	0 _	13	3.3
Brenden Brady	5	2	18	9.0	0 _	13	3.6
Gavin Sharp	5	1	10	10.0	0 _	10	2.0
Justin Rodriguez	2	1_	9	9.0	0 _	9	4.5
Sheldon Jones	8	1	7	7.0	0 _	7	0.9
Julon Williams	2	1	0	0.0	0 _	0	0.0
Kaedric Cobbs	3	1	2	2.0	0 _	0	-0.7
B.J. Daniels	8	1	-4	-4.0	0	00	-0.5
Total	8	170	2,057	12.1	19_	75	257.1
Opponents	8	155	2,033	13.1	15 _	63	254.1

FIELD GOALS

Player	_FGM-FGA_	Pct	1-19_	_20-29_	30-39	40-49	50-99	_ Lg _	Blk	
Hunter Duplessis_	13-17	76.5	_ 0-0 _	3-3	6-8	4-5	_ 0-1	_46_	_ 1	
Everett Ornstein _	1-1	100.0	0-0	1-1	0-0	0-0	0-0	23	0	

FG SEQUENCE	UTSA	OPPONENTS			
Illinois					
Lamar	(46),(46),(41),(23)	-			
Middle Tennessee	52,(30),31,(38)				
Memphis	(42)	52			
UNLV	(25),33,45	(34)			
WKU	(35)	(34),55,(27)			
Rice	(30)	-			
Louisiana Tech	(38)	(35),46			

Numbers in (parentheses) indicate field goal was made.

TOTAL OFFENSE

Player	G	Plays	Rush_	_Pass	_ Total_	Avg/G
Frank Harris	8	275	270	1,793	2,063	_ 257.9
Sincere McCormick	8	190	891	0	891 _	_ 111.4
Josh Adkins	4	27	6	164	170 _	42.5
Brenden Brady	5	40	140	8	148 _	29.6
B.J. Daniels	8	24	125	0	125 _	15.6
Eddie Lee Marburger	1	4	0	69	69	69.0
Joshua Cephus	8	3	11	23	34	4.2
Jaylon Lott	4	7	19	0	19	4.8
Kaedric Cobbs					18	
Kevorian Barnes	1	6	16	0	16	16.0
Tre'Von Bradley	8	1	7	0	7	0.9
De'Corian Clark	8	1	7	0_	7	0.9
Justin Rodriguez	2	2	4	0	4	2.0
TEAM	7	10	-41	00	-41	-5.9
Total	8	593	1,473_	_2,057	3,530_	_ 441.2
Opponents	8	518	635_	_2,033	2,668	_333.5

PUNT RETURNS

Player	No	Yds	Avg	TD	Long
Sheldon Jones	20	262	13.1	1	76
Cade Stoever	1	15	15.0	00	15
Total	21	277	13.2	1	76
Opponents	10	66	6.6	0	23

INTERCEPTIONS

Player	No	Yds	Avg	TD	Long
Corey Mayfield Jr.	2	49	24.5	1	49
Jahmal Sam	1	6	6.0	0	6
Trevor Harmanson	1	40	40.0	1	40
Tariq Woolen	1	0	0.0	0	0
Clarence Hicks	1	0	0.0	0	0
Jarrett Preston	1	0	0.0	0	0
Dadrian Taylor	11	51	51.0	1	51
Total	8	146	18.2	3	51
Opponents		61	20.3	0	56

KICK RETURNS

Player	No	Yds	Avg	TD	Long
Dadrian Taylor	6	151	25.2	0	43
Total	66	151	25.2	0	43
Opponents	24	531	22.1	0	40

FUMBLE RETURNS

Player	No	Yds	Avg	TD	Long
Lorenzo Dantzler	2	15	7.5	1	12
Charles Wiley	1	44	44.0	1	44
Total	3	59	19.7	2	44
Opponents	1		0.0	1	0

Hunter Duplessis	0 _	_ 13-17 _	_39-39 _	0-0	0	0-0_	0	0 <i>7</i> 8
Sincere McCormick	9 _	0-0	0-0	0-0 _	0_	0-0	0	0 54
Zakhari Franklin	6 _	0-0	0-0	0-0 _	0_	0-0	0	0 36
De'Corian Clark	5 _	0-0	0-0	0-0 _	0_	0-0	0	0 30
Joshua Cephus	5 _	0-0	0-0	0-0 _	0_	0-0	0	0 30
Frank Harris	3 _	0-0	0-0	0-0 _	0_	0-0	0	0 18
Brenden Brady	2 _	0-0	0-0	0-0 _	0_	0-0	0	0 12
Dadrian Taylor	1 _	0-0	0-0	0-0 _	0_	0-0	0	06
B.J. Daniels	1 _	0-0	0-0	0-0 _	0_	0-0	0	06
Oscar Cardenas	1 _	0-0	0-0	0-0 _	0_	0-0	0	06
Tykee Ogle-Kellogg	1 _	0-0	0-0	0-0 _	0_	0-0	0	06
Sheldon Jones								
Corey Mayfield Jr	1 _	0-0	0-0	0-0 _	0_	0-0	0	06
Trevor Harmanson	1 _	0-0	0-0	0-0 _	0_	0-0	0	06
Charles Wiley	1 _	0-0	0-0	0-0 _	0_	0-0	0	06
Lorenzo Dantzler	1 _	0-0	0-0	0-0 _	0_	0-0	0	06
Everett Ornstein	0	1-1	0-0	0-0	0	0-0	00	0.3
Total	39	_ 14-18_	39-39	0-0	0	0-0	0	0 315
Opponents	19	7-10 _	15-15	0-1	0	0-3	0	0 150

« 2021 UTSA INDIVIDUAL STATISTICS »

ALL-PURPOSE

ALL FURFUSE								
Player								
Sincere McCormick						0	976	122.0
Zakhari Franklin	_7 _	0	572	0	0	0	572	81 <i>.7</i>
Joshua Cephus	_8 _	11	531	0	0	0	542	67.8
De'Corian Clark						0	438 _	54.8
Frank Harris	_8_	270	26	0	0	0	296 _	37.0
Sheldon Jones	_8_	0	7	_ 262_	0	0	269 _	33.6
Dadrian Taylor	_8_	0	0	0	151 _	51 _	202 _	25.2
Brenden Brady	_5 _	140	18	0_	0	0	158	31.6
B.J. Daniels	_8_	125	4	0	0	0	121	15.1
Tykee Ogle-Kellogg	_8_	0	117	0_	0	0	117	14.6
Oscar Cardenas	_8_	0	103	0	0	0	103 _	12.9
Cade Stoever	_5_	0	84	15 _	0	0	99	19.8
Corey Mayfield Jr	_8_	0	0	0_	0	_ 49 _	49	6.1
Trevor Harmanson	_8_	0	0	0	0	_ 40 _	40	5.0
Tre'Von Bradley	8	7	29	0	0	0_	36	4.5
Leroy Watson	_8_	0	21	0_	0	0	21	2.6
Dan Dishman	_6_	0	20	0_	0	0	20	3.3
Jaylon Lott	_4 _	19	0	0_	0	0_	19	4.8
Kevorian Barnes	_1_	16	0	0_	0	0	16	16.0
Kaedric Cobbs	_3 _	18	2	0	0	0_	16	5.3
Justin Rodriguez	_2 _	4	9	0	0	0_	13	6.5
Gavin Sharp	_5_	0	10	0	0	0_	10	2.0
Josh Adkins	_4_	6	0	0	0	0_	6	1.5
Jahmal Sam	_4_	0	0	0	0	6	6	1.5
TEAM	7	-41	0	0_	0	0	-41	-5.9
Total	_8_	1,473	2,057	_ 277	151	_146_	4,104	513.0
Opponents	8	635	2,033	66	531	61	3,326	415.8

PUNTING

Player	No	Yds	Avg	_ Long _	TB	FC _	120 _	50+ _	_Blk
Lucas Dean	30	1323	44.1	63	2	8	12	5	0
Total	30	1,323	44.1	63	2	8	12	5	0
Opponents	48	2,152	44.8	67	1	11	16	12	0

KICKOFFS

Player	No	Yds	Avg	TB _	OB	Retn_	Net .	Yd Line
Hunter Duplessis	50	3,104 _	_ 62.1 _	21	2			
Everett Ornstein	10	637	63.7	5	2			
Total	60	3,741	62.3	26	4_	_ 531_	42.7	22
Opponents	34	2,092	61.5	25	0	151	38.7	26

«2021 UTSA DEFENSIVE STATISTICS»

				Tackle	s		Sacks	Pass Defe	ense		Fumbles		Blkd	
## _	Player	GP-GS_	Solo	_Ast_	Total	TFL-Yds	No-Yds	Int-Yds _	_ BU	Qbh _	Rcv-Yds	_ FF	Kick _	_ Saf
0	_ Rashad Wisdom	8-8	34 _	13	47	4.0-7	·	·	3	1	·	1	·	
15	_ Trevor Harmanson	8-7	21 _	13	34	2.5-13	1.0-9				·			
7	_ Dadrian Taylor	8-2	23 _	10	33	3.5-14	2.5-13	1-51						
8	_ Jamal Ligon	6-5	11	16	27	0.5-3	0.5-3		1	1				
	_ Antonio Parks	8-8	16 _	9	25	1.0-1	·	·	2_	·	·			
2	_ Charles Wiley	8-8	12	12	24	6.5-44	2.5-34		1	3	1-44			
	_ Tariq Woolen	8-8			23			1-0	3	1				
	_ Clarence Hicks	8-7	15 _	7 _	22	10.0-54	6.0-43	1-0	2_	4		1		
20 _	_ Denzel Feaster	8-2	12	9	21	0.5-2								
	_ Corey Mayfield Jr													
	_ Clifford Chattman				18		0.5-4					1		
	 _ Ken Robinson				18									
	_Jaylon Haynes									 3				
							·				2-0	 1		
	_ Asyrus Simon				16		0.5-3							
	_ Brandon Matterson					1.0-5					·	·		
	Trumane Bell II	8-0			13 14		4.0-37	·	_ · _	' 3	·	·	·-	
_	_ Jahmal Sam					1.0-9	1.0-9	1-6	·		·		·	
	_ Avery Morris					1.0-7		·_		 1	·	·	·_	
	_ Dru Prox						 1.5-13			·	·		·_	
	_ DeQuarius Henry										·		·-	
43 _ 12							1.5-12						·	
	_ Christian Clayton	8-0					··			' 2	·		·	
	_ Brandon Brown	8-2					·		·		·	_ ·	·	
	_ Lamonte McDougle	7-0					·			·	1-0		·	
	_ Ryan Shockency	8-0			6		·				1-0		·	
	_ Tyler Mahnke	8-0					·				·		—·—	
	Lorenzo Dantzler	8-0 8-8					· 1.0-1		— · —		· 3-15			_
	Jarrett Preston	6-6 6-0		! -			1.0-1	1-0	—·—	0	3-13		·	
		8-0		·-	3 2				·	·	·		·_	
	_ Jimmori Robinson	3-0 6-0	·-				·	·	'	·	·		·	
	_ Sean Berry		' _	'_				·-	— · —	·	·		·-	
	_ B.J. Daniels	8-0	' -	'_	2	·	·	·-	— · —	·	·		·-	
	_ Caleb Cantrell													
	_ Malik Jones													
	_ Xavier Spencer													
	_ Walker Baty													
	_ Xavier Player													
	_ Caden Holt													—
	Oscar Cardenas													—
	_ Frank Harris													
	_ De'Anthony Lewis													
	_ Sincere McCormick													
14	_ Dywan Griffin													
4	Zakhari Franklin													
							23-185							
	Opponents	8-0	335_	292 _	627	37.0-104	7-35	3-61	21	35	4-0	5	1	

« 2021 GAME-BY-GAME COMPARISONS »

OFFENSE

		RUSHI	NG						PASSING										Total		
DateOpponent	_No.	Yds _	_TD_	_Lg	No.	Yds _	_TD _	Lg _	Cmp-Att-Int	Yds	_TD	Lg _	_ No _	_Yds	TD	_ Lg_	No_	_Yds_	TD_	_ Lg_	Off
Sept. 4 at Illinois	50_	217 _	_ 3	33 .	20 _	280 _	_ 1_	43 _	20-32-0	280	_ 1_	43 _	0_	0_	0_	0_	0 _	_ 16 _	0	16_	497
Sept. 11 _ LAMAR	29	106 _	_ 2_	18 _	24	295 _	_ 2_	60_	24-29-0	295	_ 2_	60 _	0	0_	0_	0_	2 _	_ 80 _	_ 1	_ 76_	401
Sept. 18 _ MIDDLE TENNESSEE	44	175 _	_ 0	23 .	26 _	277 _	_ 2_	33 _	26-45-2	277_	_ 2_	33 _	1	_ 24_	0_	_ 24_	5 _	_ 68 _	0	_ 33_	452
Sept. 25 _ at Memphis	62_	205_	_ 3	_22	19 _	194 _	_ 1_	47 _	19-30-0	194	_ 1_	47 _	0	0_	0_	0_	1 _	7_	0	7_	399
Oct. 2 UNLV	41	104 _	_ 1_	12 .	24	278 _	_ 2_	32 _	24-30-0	278_	_ 2_	32 _	2	_ 62_	0_	_ 43_	1 _	2	0	2_	382
Oct. 9 at WKU	37	192 _	_ 0	_ 16 .	29	372 _	_ 7_	44_	29-39-1	372_	_ 7_	44 _	0	0_	0_	0_	2 _	_ 37 _	0	_ 38_	564
Oct. 16 RICE	38	261 _	_ 2_	81 _	14 _	142 _	_ 2_	30 _	14-24-0	142	_ 2_	30 _	0	0_	0_	0 _	7 _	_ 54 _	0	15_	403
Oct. 23 at Louisiana Tech	41_	213	3	_47	12	193	2_	75	12-19-0	193	2	75	2_	24_	0_	23_	1_	13	0	13_	406
Totals	_342	1,473	_14	_ 81	_170	2,057	19_	75	_ 170-251-3_	_ 2,057	_19	_75_	6 _	_ 151	0	_ 43 _	21 _	277	_ 1_	76	_ 3,530
Opponent	_255	_ 635_	_ 3 _	_ 19	_155	2,033	15_	63	_ 155-263-8_	_2,033	_15	_63_	_ 24_	_531	0	_ 40_	10_	66 _	_ 0_	23	_ 2,668

Games: 8 Avg/rush: 4.3 Avg/catch: 12.1 Pass effic: 159.16 KR avg: 25.2 PR avg: 13.2 All purpose avg/game: 513.0 Total offense avg/gm: 441.2

DEFENSE

			TACKLE	S		SACKS	FU/	MBLES			Pass	Blkd		KPTS		OFF
Date	_Opponent	_ Solo_	Ast	Total _	_ TFL-Yds _	_No-Yds_	_FF_	FR-Yds_	Int-Yds	QBH _	Brk _	Kick_	_ Made-Att	Run _ Ro	v_Saf	_T/O_ Pts
Sept. 4	_at Illinois	37	34	71	0.0-12	0.0-0	1 _	0-0	0-0	2	5	0	4-4	0 (00	4
Sept. 11	_LAMAR	26	40	66	5.0-28	0.0-0	_1_	2-0	0-0	2	3	0	6-6	0 (00	_ 48
Sept. 18	_MIDDLE TENNESSEE	26	24	50	9.0-56	_ 5.0-49 _	_1_	1-3	1-0	_ 10	1	0	3-3	0 (00	_ 27
Sept. 25	_at Memphis	34	20	54	<i>7</i> .0-26	2.0-15	2	2-12	0-0	1	3	0	4-4	0 (00	31
Oct. 2	_UNLV	43	20	63	9.0-43	6.0-33	_1_	1-0	2-6	7	0	0	3-3	0 (00	_ 24
Oct. 9	_ at WKU	51	22	73	1.0-7	1.0-7	_1_	1-0	1-0	3	9	0	7-7	0 (00	_ 52
Oct. 16	RICE	34	28	62	_ 10.0-57 _	_ 3.0-37 _	0	0-0	2-89	3	3	0	6-6	0 (00	_ 45
Oct. 23	at Louisiana Tech	38	36	74	10.0-54	6.0-44	_1_	1-0	2-51	3	22	0	6-6	0(00	<u>45</u>
	_ Totals	287 _	224 _	511	_56.0-270_	_23.0-185_	8	9-59	8-146	31	26	0	39-39	0(00	_ 315
	_ Opponent	335 _	292 _	627 _	_ 37.0-104 _	7.0-35	5	4-0	3-61	35	21	1_	15-15	00	00	150

SPECIAL TEAMS

		PUNTING								FIELD	KICKOFFS						
DateOpponent	No .	Yds	Avg _	Long_	_ Blkd_	_ TB_	FC_	50+_	_ 120	Att-Made	_Long	_Blkd	No_	Yds	Avg	ТВ	ОВ
Sept. 4at Illinois	5	221	44.2 _	55	0	0_	2_	1_	1	3-3	0	0	8	498	62.2	3 _	3
Sept. 11LAMAR	0_	0	0.0	0	0	0_	0_	0_	0	4-4	46 _	0	11	699	63.5	4_	0
Sept. 18MIDDLE TENNESSEE	4 _	166 _	41.5 _	48	0	0_	2 _	0	1	4-2	38 _	1	6	371	61.8	4_	1
Sept. 25at Memphis	5 _	254 _	50.8 _	63	0	0_	2 _	3	3	1-1	42 _	0	5	324	64.8	3_	0
Oct. 2UNLV	3 _	121	40.3 _	42	0	0_	2 _	0	1	3-1	25 _	0	5	292	58.4	3 _	0
Oct. 9at WKU	3 _	118	39.3 _	45	0	0_	0_	0	1	1-1	35 _	0	9	556	61.8	3 _	0
Oct.16RICE	5 _	228 _	45.6 _	51	0	1_	0_	1	3	1-1	30 _	0	8	491	61.4	3 _	0
Oct. 23 at Louisiana Tech	5	215	43.0	48	00	1_	0_	0_	22	1-1	38	0	8	510	63.8	3	0
Totals	30 _	1,323 _	44.1 _	63	0	2	8	5	12	18-14	46 _	1	60	3,741	62.3	26 _	_ 4
Opponent	48 _	2,152 _	44.8_	67	0	1_	11 _	12	16	10-7	53 _	0	34	_ 2,092 _	61.5	25 _	_ 0

RED ZONE

		Times	Times	Total		Rush	Pass	FGs		Faile	d to sco	re inside l	RZ	
DateOpponent	Score	_ In RZ _	Scored_	Pts	TDs	TDs	TDs	Made	FGA _	Downs	_ Int _	Fumb _	_ Half_ G	ame
Sept. 4 at Illinois W	37-30 _	6	6	30	3	2	1	3	0	0	0	0	0	_ 0
Sept. 11LAMARW	48-0	5	5	27	3	2	1	2	0	0	0	0	0	_ 0
Sept. 18MIDDLE TENNESSEEW	27-13 _	3	2	10	1	0	1	1	0	0	1	0	0	0
Sept. 25 at Memphis W	31-28 _	4	4	28	4	3	1	0	0	0	0	0	0	_ 0
Oct. 02 UNLV W	24-17 _	4	3	17	2	1	1	1	1	0	0	0	0	_ 0
Oct. 9 at WKU W	52-46 _	5	5	31	4	0	4	1	0	0	0	0	0	0
Oct. 16W	45-0	5	5	31	4	2	2	1	0	0	0	0	0	_ 0
Oct 23at Louisiana TechW	45-16	4	4	24	3	22	1	1	0	00	0	00	00	0
Totals - 34 of 37 (91.9%)		37	34	198	24	12	12	10	2	0	1	0	0	_ 0

«OPPONENTS GAME-BY-GAME STATISTICS»

OFFENSE

		RUSH	ING			RECEIV	ING		PA	SSING			KI	CK RE	TURN	S	PI	UNT RE	TURN	12	Total
DateOpponent	No.	Yds _	_TD_	_Lg	No.	Yds _	_TD	Lg _	Cmp-Att-Int	Yds_	_TD	Lg _	_ No _	_Yds_	TD	_ Lg_	No_	_Yds_	_TD_	Lg_	Off
Sept. 4 at Illinois	35_	146 _	_ 0_	18	22	266 _	_ 3_	31 _	22-43-0	266_	3_	31 _	1_	18	0_	_ 18_	0 _	12	_ 0_	14_	412
Sept. 11 _ LAMAR	36_	89 _	_ 0_	11 _	8	33	_ 0_	14 _	8-16-0	33	0_	14 _	5	_ 98_	0_	_ 23_	0 _	0_	_ 0_	0 _	122
Sept. 18 _ MIDDLE TENNESSEE	25_	8	_ 0_	12	14	191 _	_ 2_	46 _	14-30-1	191 _	_ 2_	46 _	0_	0 _	0_	0_	1 _	5	_ 0_	5 _	199
Sept. 25 _ at Memphis	32_	78 _	_ 2_	12	15	329 _	_ 1_	60_	15-25-0	329_	_ 1_	60 _	2	_ 52_	0_	_ 27_	1 _	_ 23 _	_ 0_	23_	398
Oct. 2 UNLV	29_	35 _	_ 0_	14	25	314 _	_ 2_	63_	26-38-2	316	_ 2_	63 _	1	_ 22_	0	_ 22_	1 _	6_	_ 0_	6_	351
Oct. 9 at WKU	29_	147 _	_ 1_	12	38	523 _	_ 5_	55 _	38-60-1	523	5_	55 _	6_	_ 144 _	0_	_ 40_	1 _	1	_ 0_	1_	670
Oct. 16 RICE	36_	66 _	_ 0_	13	8	36	_ 0_	9	8-16-2	36	_ 0_	9	4	_ 91_	0	_ 26_	1 _	4	_ 0_	0_	102
Oct. 23 at Louisiana Tech	33	62	0_	19	26	339	2_	47	26-38-2	339_	2_	47	5	106	0_	27_	3	23	0_	16_	401
Opponent totals	255	_ 635_	_ 3 _	_ 19	_155	2,033	15	63	_ 155-263-8_	_2,033	_15	_63_	_ 24_	_531	0	_ 40_	10_	_ 66 _	_ 0_	23	_ 2,668
UŤŚA	342	_ 1473	_14	_ 81	_170	2,057	19	75	_ 170-251-3_	_ 2,057	_19	_75_	6 _	_ 151	0	_ 43 _	21_	277	_ 1_	76	_3,530

Games: 8 Avg/rush: 2.5 Avg/catch: 13.1 Pass effic: 136.61 KR avg: 22.1 PR avg: 6.6 All purpose avg/game: 415.8 Total offense avg/gm: 333.5

DEFENSE

		TACKLE	S		SACKS	FU	MBLES			P	ass I	Blkd)	(PTS		OFF
DateOpponent	Solo_	Ast _	Total _	_ TFL-Yds _	_No-Yds_	FF.	_FR-Yds_	_ Int-Yds _	QBH	_ Brk _	_ Kick	_ Made-Att	_ Run_	_Rcv _	Saf _	T/O_Pts
Sept. 4at Illinois	44	44	88	6.0-19	1.0-6	0 _	0-0	0-0	3	4	0 _	3-3	0_	0	0	3
Sept. 11LAMAR	31	32	63	4.0-12	1.0-4	_1.	0-0	0-0	3	0	0	0-0	0	0	0	0
Sept. 18MIDDLE TENNESSEE	46	50	96	6.0-20	2.0-5	_1.	1-56	2-0	_ 10 _	3	1 _	1-1	0_	0	0	_ 13
Sept. 25at Memphis	48	56	104	10.0-27 _	2.0-16	_0	1-0	0-0	5	2	0	4-4	0_	0	0	_ 28
Oct. 2UNLV	49	26	75	2.0-4	0.0-0	_0	0-0	0-0	1_	3	0	2-2	0_	0	0	_ 17
Oct. 9at WKU	45	22	67	1.0-2	0.0-0	_1.	1-0	1-5	3	5	0 _	4-4	0_	0	0	_ 46
Oct. 16RICE	44	24	68	5.0-10	1.0-4	_2	0-0	0-0	5	2	0	0-0	0_	0	0	0
Oct. 23 at Louisiana Tech	25	38_	63_	3.0-10	0.0-0	_0_	0-0	0-0	5	2	0	1-1	0_	0	00	<u>16</u>
Opponent totals	335	292 _	627	_ 37.0-104_	7.0-35	5_	4-0	3-61	35	21	1	15-15	_ 0 _	_ 0	0	_ 150
UTSA	287	224 _	511	_56.0-270_	_23.0-185_	8_	9-59	8-146	31	26	0	39-39	_ 0 _	_ 0	0	_ 315

SPECIAL TEAMS

				PUI	NTING					FIELD	GOAL	S			CICKOFFS	ذ	
DateOpponent	No	Yds_	Avg	Long_	_ Blkd_	_ TB_	FC_	50+_	_ 120_	Att-Made	_Long	_Blkd	No_	Yds	Avg	ТВ	OB
Sept. 4at Illinois	5	245	49.0	56	0	0_	2 _	2	4	3-3	0	0	7	455	65.0	7_	0
Sept. 11LAMAR	8	299	37.4	46	0	0_	2_	0_	1	0-0	0	0	1	64	64.0	0_	0
Sept. 18MIDDLE TENNE	SSEE 10	441	44.1	64	0	0_	2_	4	5	0-0	0	0	3	146	48.7	1_	0
Sept. 25at Memphis	6	240	40.0	51	0	0 _	2 _	1_	2	1-0	0	0	5	325	65.0	5 _	0
Oct. 2UNLV	2	89_	44.5	45	0	0_	1_	0	1	1-1	34 _	0	4	205	51.2	0_	0
Oct. 9at WKU	2	122_	61.0	67	0	0 _	0_	2	0	3-2	34 _	0	9	585	65.0	9_	0
Oct. 16RICE	10	478	47.8	66	0	0_	0_	2	1	0-0	0	0	1	65	65.0	1_	0
Oct. 23 at Louisiana Tech	5	238	47.6	62_	00	1_	2_	1_	2	2-1	35	0	4	247	61.8_	2_	0
Opponent totals	48	2,152	44.8_	67	0	1_	11 _	12	16	10-7	53 _	0	34	_ 2,092 _	61.5	25 _	_ 0
UTSA	30	1,323	44.1	63	0	2_	8	5 _	12	18-14	46 _	1	60	3,741	62.3	26	_ 4

RED ZONE

			Times	Times	Total		Rush	Pass	FGs		Faile	d to sco	re inside l	RZ	
DateOpponent		Score	_ In RZ _	Scored_	Pts	_ TDs_	TDs	TDs	Made	FGA _	Downs	_ Int _	Fumb _	_ Half_ (Game
Sept. 4at Illinois\	₩	37-30 _	4	3	17	2	0	2	1	0	1	0	0	0	_ 0
Sept. 11LAMAR\	₩	_ 48-0	0	0	0	0	0	0	0	0	0	0	0	0	_ 0
Sep 18MIDDLE TENNESSEE\	W	27-13 _	2	1	7	1	0	1	0	0	0	1_	0	0	_ 0
Sept. 25at Memphis\	₩	31-28 _	2	2	14	2	2	0	0	0	0	0	0	0	_ 0
Oct. 02UNLV\	W	24-17 _	3	2	10	1	0	1	1	0	1	0	0	0	_ 0
Oct. 9at WKU\	W	52-46 _	6	5	26	3	1	2	2	0	0	1	0	0	_ 0
Oct 16Rice\	₩	_ 45-0	0	0	0	0	0	0	0	0	0	0	0	0	_ 0
Oct 23 at Louisiana Tech	W	45-16	22	1	3	00	00	0	1	00	0	1	00	00	0
Totals - 14 of 19 (73.7%)			19	14	77	9	3	6	5	0	2	3	0	0	_ 0

« 2021 UTSA MISCELLANEOUS STATISTICS »

Starters Summary											
Offense	QB	ТВ	WR	WR	TE/WR	TE	LT	LG	С	RG	RT
at Illinois	Harris	McCormick	Franklin	Cephus	Cardenas	Watson	Burford	Haynes	Maka	Davis	Hart
vs. Lamar	Harris	McCormick	Franklin	Cephus	Clark	Watson	Burford	Haynes	Maka	Davis	Galmore
vs. Middle Tennessee	Harris	McCormick	Franklin	Cephus	Cardenas	Watson	Allen	Haynes	Maka	Davis	Hart
at Memphis	Harris	McCormick	Franklin	Cephus	Clark	Watson	Galmore	Haynes	Maka	Davis	Hart
ys. UNLV	Harris	McCormick	Bradley	Cephus	Clark	Watson	Burford	Rolfe	Maka	Haynes	Hart
at WKU	Harris	McCormick	Franklin	Cephus	Clark	Watson	Burford	Rolfe	Maka	Haynes	Hart
vs. Rice	Harris	McCormick	Franklin	Cephus	Clark	Watson	Burford	Rolfe	Maka	Haynes	Hart
at Louisina Tech	Harris	McCormick	Franklin	Cephus	Clark	Watson	Burford	Rolfe	Maka	Haynes	Hart
Defense	DL	NG	DL/LB	LB	LB	LB	LB/S	S	S	СВ	СВ
at Illinois	Dantzler	Haynes	Matterson	Wiley	Harmanson	Ligon	Hicks	Parks	Wisdom	Woolen	Mayfield Jr.
vs. Lamar	Dantzler	Haynes	Matterson	Wiley	Harmanson	Ligon	Da. Taylor	Parks	Wisdom	Woolen	Robinson
vs. Middle Tennessee	Dantzler	Haynes	Matterson	Wiley	Harmanson	Ligon	Hicks	Parks	Wisdom	Woolen	Mayfield Jr.
at Memphis	Dantzler	Haynes	Matterson	Wiley	Harmanson	Ligon	Hicks	Parks	Wisdom	Woolen	Mayfield Jr.
vs. UNLV	Dantzler	Haynes	Matterson	Wiley	Harmanson	Ligon	Hicks	Parks	Wisdom	Woolen	Mayfield Jr.
at WKU	Dantzler	Haynes	Wiley	Harmanson	Da. Taylor	Hicks	Sam	Parks	Wisdom	Woolen	Mayfield Jr.
vs. Rice	Dantzler	Haynes	Brown	Wiley	Prox	Feaster	Hicks	Parks	Wisdom	Woolen	Mayfield Jr.
at Lousiana Tech	Dantzler	Haynes	Brown	Wiley	Harmanson	Feaster	Hicks	Parks	Wisdom	Woolen	Mayfield Jr.

Team Game Captains

- at Illinois Jaylon Haynes, Charles Wiley, Rashad Wisdom
- vs. Lamar Joshua Cephus, Frank Harris, Leroy Watson, Rashad Wisdom
- vs. Middle Tennessee— Brenden Brady, Sincere McCormick, Antonio Parks, Rashad Wisdom
- at Memphis Hunter Duplessis, Antonio Parks, Rashad Wisdom
- vs. UNLV Josh Adkins, Makai Hart, Ahofitu Maka, Rashad Wisdom
- at WKU Lorenzo Dantzler, Clarence Hicks, Dadrian Taylor, Rashad Wisdom
- vs. Rice Spencer Burford, Myles Benning, Ken Robinson, Rashad Wisdom
- at Louisiana Tech Trevor Harmanson, Kelechi Nwachuku, Rashad Wisdom, Tariq Woolen

TRIANGLE OF TOUGHNESS PLAYERS OF THE WEEK

- Week 1: Brenden Brady, Spencer Burford, Kevin Davis, Zakhari Franklin, Frank Harris, Terrell Haynes, Sincere McCormick
- Week 2: Josh Adkins, Demetris Allen, Spencer Burford, Ahofitu Maka, Leroy Watson
- Week 3: Oscar Cardenas, Joshua Cephus, Kevin Davis, Makai Hart
- Week 4: Demetris Allen, Joshua Cephus, Zakhari Franklin, Sincere McCormick, Brandon Rolfe, Leroy Watson Week 5: Joshua Cephus, De'Corian Clark, Frank Harris, Makai Hart, Sincere McCormick
- Week 6: Spencer Burford, De'Corian Clark, Frank Harris, Makai Hart, Terrell Haynes, Ahofitu Maka, Sincere McCormick, Brandon Rolfe, Leroy Watson
- Week 7: Oscar Cardenas, Joshua Cephus, B.J. Daniels, Frank Harris, Makai Hart, Ahofitu Maka, Leroy Watson
- Week 8: Zakhari Franklin, Frank Harris, Makai Hart, Sincere McCormick

- <u>Defense</u>
 Week 1: Jaylon Haynes, Charles Wiley, Tariq Woolen
- Week 2: Clifford Chattman, Denzel Feaster, DeQuarius Henry, Jamal Ligon, Brandon Matterson, Lamonte McDougle, Asyrus Simon
- Week 3: Trumane Bell II, Brandon Brown, Lorenzo Dantzler, Denzel Feaster, Trevor Harmanson, Clarence Hicks, Jamal Ligon, Corey Mayfield Jr., Charles Wiley, Rashad Wisdom
- Week 4: Christian Clayton, Lorenzo Dantzler, DeQuarius Henry, Clarence Hicks, Corey Mayfield Jr., Kelechi Nwachuku, Asyrus Simon, Dadrian Taylor
- Week 5: Trumane Bell II, Brandon Brown, Lorenzo Dantzler, Jaylon Haynes, DeQuarius Henry, Dru Prox, Ken Robinson, Dadrian Taylor,
- Week 6: Clarence Hicks, Brandon Matterson, Ken Robinson, Charles Wiley
- Week 7: Brandon Brown, Trevor Harmanson, Clarence Hicks, Corey Mayfield Jr., Avery Morris, Ken Robinson, Rashad Wisdom
- Week 8: Trumane Bell II, Clarence Hicks, Asyrus Simon, Dadrian Taylor

Special Teams

- Week 1: Caleb Cantrell, Kelechi Nwachuku
- Week 2: Hunter Duplessis, Sheldon Jones, Dadrian Taylor
- Week 3: B.J. Daniels, Kelechi Nwachuku, Dadrian Taylor
- Week 4: Oscar Cardenas, Lucas Dean, Hunter Duplessis, Dominic Pastucci
- Week 5: Dadrian Taylor
- Week 6: Hunter Duplessis, Donyai Taylor
- Week 7: Tyler Mahnke, Donyai Taylor
- Week 8: Xavier Spencer

SCOUT TEAM PLAYERS OF THE WEEK

- Week 1: JaCorey Hyder (Offense); Caden Holt (Defense); Justin Rodriguez (Special Teams)
- Week 2: Robert Rigsby (Offense); Caleb Lewis (Defense); Nate Hawkins (Special Teams)
- Week 2: Kamron Scott (Offense); Je'Vaun Dabon, Ronald Gurley (Defense); Jaren Randle (Special Teams
- Week 4: Zach Rangel (Offense); Jaden Jones (Defense); Dre Spriggs (Special Teams)
- Week 5: Kevorian Barnes (Offense); Jalen Rainey (Defense); Justin Rodriguez (Special Teams)
- Week 6: Dre Spriggs (Offense); Dywan Griffin (Defense); Kyle Eaves (Special Teams) Week 7: Jaren Randle (Offense); Malik Jones (Defense); Dre Spriggs (Special Teams)
- Week 8: Kennedy Lewis (Offense); Nate Hawkins (Defense); Caden Holt (Special Teams)

« 2021 SUPERLATIVES »

INDIVIDUAL

Pushos	42	Sincere McCormick at Memphis (Sept. 25)
Vards Pushing	19/	Sincere McCormick at Memphis (Sept. 25)
		Sincere McCormick at Memphis (Sept. 25)
ID Kusiles		Sincere McCormick at Louisiana Tech (Oct. 23)
Lang Push	22	Sincere McCormick at Louisiana Tech (Oct. 23)
Pass attampts	33	Brenden Brady at Illinois (Sept. 4) Frank Harris vs. Middle Tennessee (Sept. 18)
Pass completions	39	
Variation Description	240	Frank Harris at WKU (Oct. 9)
ID rasses	0	Frank Harris at WKU (Oct. 9) Frank Harris at Louisiana Tech (Oct. 23)
		Zakhari Franklin at Illinois (Sept. 4)
		Zakhari Franklin at Illinois (Sept. 4) Zakhari Franklin at Illinois (Sept. 4)
		Zakhari Franklin at Illinois (Sept. 4) Zakhari Franklin at Illinois (Sept. 4)
1D Receptions	I	Zakhari Franklin ar Illinois (Sept. 4) Zakhari Franklin vs Lamar (Sept. 11)
		Zakhari Franklin vs. Middle Tennessee (Sept. 18)
		Joshua Cephus vs. Middle Tennessee (Sept. 18)
		Joshua Cephus vs. UNLV (Oct. 2)
		De'Corian Clark vs. UNLV (Oct. 2)
		Zakhari Franklin at Memphis (Sept. 25)
Long Reception		
Field Goals	3	Hunter Duplessis at Illinois (Sept. 4)
		Hunter Duplessis vs Lamar (Sept. 11)
Long Field Goal	46	Hunter Duplessis vs Lamar (Sept. 11)
Punts	5	
		Lucas Dean at Memphis (Sep 25, 2021)
		Lucas Dean vs Rice (Oct 16, 2021)
		Lucas Dean at Louisiana Tech (Oct. 23)
Punting Avg	44.2	
B 1	50.0	Lucas Dean at Memphis (Sept. 25)
Punting Avg	50.8	Lucas Dean at Memphis (Sept. 25)
		Lucas Dean at Memphis (Sept. 25)
Punts inside 20	3	Lucas Dean at Memphis (Sept. 25)
	7/	Lucas Dean vs Rice (Oct. 16)
Long Punt Keturn	/0	Sheldon Jones vs Lamar (Sept. 11) Dadrian Taylor vs. Lamar (Sept. 11)
Long Kickoff Kefurn	41	Dadrian laylor vs. Lamar (Sept. 11)
lackles	13	Rashad Wisdom at WKU (Oct. 9)
Tackles For Loss		Clarence Hicks at Louisiana Tech (Oct. 23) Clarence Hicks at Memphis (Sept. 25)
interceptions		Corey Mayfield Jr. vs. Middle Tennessee (Sept. 18)
		Jahmal Sam vs. UNLV (Oct. 2)
		Tariq Woolen vs. UNLV (Oct. 2)
		Clarence Hicks at WKU (Oct. 9)
		Trevor Harmanson vs Rice (Oct. 16)
		Corey Mayfield Jr. vs Rice (Oct. 16)
		Dadrian Taylor at Louisiana Tech (Oct. 23)
		Jarrett Preston at Louisiana Tech (Oct. 23)

TEAM

Rushes	62	at Memphis (Sept. 25)
		vs Rice (Oct. 16)
		vs Rice (Oct. 16)
TD Rushes	3	at Illinois (Sept. 4)
		at Memphis (Sept. 25)
		at Louisiana Tech (Oct. 23)
Pass attempts	45	vs. Middle Tennessee (Sept. 18)
Pass completions	29	at WKU (Oct. 9)
Yards Passing	372	at WKU (Oct. 9)
Yards Per Pass	10.2	at Louisiana Tech (Oct. 23)
TD Passes	7	at WKU (Oct. 9)
Total Plays	92	at Memphis (Sept. 25)
Total Offense	564	at WKU (Oct. 9)
Yards Per Play	7.4	at WKU (Oct. 9)
		vs Lamar (Sept. 11)
Sacks By	6	vs UNLV (Oct. 2)
		at Louisiana Tech (Oct. 23)
First Downs	32	at WKU (Oct. 9)
Penalties	7	vs. Middle Tennessee (Sept. 18)
Penalty Yards	67	at Louisiana Tech (Oct. 23)
Turnovers	3	vs. Middle Tennessee (Sept. 18)
Interceptions By	2	vs UNLV (Oct. 2)
' '		vs Rice (Oct. 16)
		at Louisiana Tech (Oct. 23)
Punts	5	at Illinois (Sept. 4)
		at Memphis (Sept. 25)
		vs Rice (Oct. 16)
		at Louisiana Tech (Oct. 23)
Punting Avg	50.8	at Memphis (Sept. 25)
		at Memphis (Sept. 25)
		at Memphis (Sept. 25)
Long Punt Return	76	vs Lamar (Sept. 11)

OPPONENT INDIVIDUAL

Rushes	20	Brandon Thomas, Memphis (Sept. 25)
Yards Rushing		
-		Rodrigues Clark, Memphis (Sept. 25)
		Brandon Thomas, Memphis (Sept. 25)
		Adam Cofield, WKU (Oct. 9)
Long Rush	19	Marcus Williams Jr., Louisiana Tech (Oct. 23)
Pass attempts	60	Bailey Zappe, WKU (Oct. 9)
Pass completions	38	Bailey Zappe, WKU (Oct. 9)
Yards Passing	523	Bailey Zappe, WKU (Oct. 9)
TD Passes	5	Bailey Zappe, WKU (Oct. 9)
		Cameron Friel, UNLV (Oct. 2)
Receptions	16	Jerreth Sterns, WKU (Oct. 9)
Yards Receiving	195	Jerreth Sterns, WKU (Oct. 9)
TD Receptions	2	Daniel Barker, Illinois (Sept. 4)
		Jerreth Sterns, WKU (Oct. 9)
Long Reception	63	Steve Jenkins, UNLV (Oct. 2)
Field Goals	3	James McCourt, Illinois (Sept. 4)
Long Field Goal	53	James McCourt, Illinois (Sept. 4)
Punts	10	Kyle Ulbrich, Middle Tennessee (Sept. 18)
		Charlie Mendes, Rice (Oct. 16)
Punting Avg	61.0	John Heggerty, WKU (Oct. 9)
Long Punt	67	John Heggerty, WKU (Oct. 9)
		Kyle Ulbrich, Middle Tennessee (Sept. 18)
Long Punt Return	23	Calvin Austin III, Memphis (Sept. 25)
Long Kickoff Return	40	Beanie Bishop, WKU (Oct. 9)
Tackles	18	Russell JJ Memphis (Sept. 25)
Sacks	1.0	5 times
		Xavier Cullens, Memphis (Sept. 25)
Tackles For Loss	3.5	Xavier Cullens, Memphis (Sept. 25)
Interceptions	2	Quincy Riley, Middle Tennessee (Sept. 18)

OPPONENT TEAM

Rushes	36	Lamar (Sept. 11)
		Rice (Oct. 16)
Yards Rushing	146	Illinois (Sept. 4)
Yards Per Rush	5.1	WKU (Oct. 9)
	2	
Pass attempts	60	WKU (Oct. 9)
Pass completions	38	WKU (Oct. 9)
		WKU (Oct. 9)
	13.2	
		WKU (Oct. 9)
Total Plays	89	WKU (Oct. 9)
Total Offense	670	WKU (Oct. 9)
		WKU (Oct. 9)
		WKU (Oct. 9)
		Middle Tennessee (Sept. 18)
		Memphis (Sept. 25)
First Downs	35	WKU (Oct. 9)
Penalties	8	Memphis (Sept. 25)
		WKU (Oct. 9)
		Louisiana Tech (Oct. 23)
Penalty Yards	78	Louisiana Tech (Oct. 23)
Turnovers	3	UNLV (Oct. 2)
		Louisiana Tech (Oct. 23)
Interceptions By		Middle Tennessee (Sept. 18)
		Middle Tennessee (Sept. 18)
		Rice (Oct. 16)
Punting Avg		WKU (Oct. 9)
		WKU (Oct. 9)
		Middle Tennessee (Sept. 18)
		Memphis (Sept. 25)

« 2021 UTSA LONG PLAYS »

LONG PLAY CHART

	D.	LONG PLAY CHART	
Yards	Play Type	Player	Opponent
		Sincere McCormick Sheldon Jones	
/0	PK	Sheldon Jones	Lamar
75 *	Pass	Zakhari Franklin from Frank Harris	LA Tech
66*	Rush	Sincere McCormick	LA Tech
60	Pass	Cade Stoever from Eddie Lee Marburger _	Lamar
C1 *	INIT	Dadrian Taylor	LATI
31	INI	Dadrian laylor	LA lech
49*	INT	Corey Mayfield Jr	Rice
47	Pass	Joshua Cephus from Frank Harris	Memphis
		Charles Wiley	
44	Pass	De'Corian Clark from Frank Harris	WKU
43	Pass	De'Corian Clark from Frank Harris	Illinois
43	KR	Dadrian Taylor	UNLV
43	Pass	De'Corian Clark from Frank Harris	Illinois
		De'Corian Clark from Frank Harris	
		Dadrian Taylor	
40	Pass	Joshua Cephus	WKU
40*	INT	Trevor Harmanson	Rice
38	PR	Sheldon Jones	WKU
37	Pass	Joshua Cephus from Frank Harris	Illinois
34	Pass	Tykee Ogle-Kellogg from Frank Harris	LA Tech
		Sheldon Jones	
33*	Rush	Brenden Brady	Illinois
33*	Pass	Zakhari Franklin from Frank Harris	Middle lennessee
33*	Rush	Brenden Brady	Illinois
32*	Pass	Zakhari Franklin from Josh Adkins	Lamar
		Joshua Cephus from Frank Harris	
32^	Pass	Zakhari Franklin from Josh Adkins	Lamar
31 31 *	Pass	Zakhari Franklin from Frank Harris	Lamar
	Pass	De'Corian Clark from Frank Harris	UNLV
		De'Corian Clark from Frank Harris	
30	Pass	Joshua Cephus from Frank Harris	Kice
20	Durch	B.J. Daniels	I A Took
20	KUSII	bJ. Dulliels	LA lecti
27	Pass	Joshua Cephus from Frank Harris	lamar
		De'Corian Clark from Frank Harris	
25	Pass	Zakhari Franklin from Frank Harris	Illinois
25	Pass	Oscar Cardenas from Frank Harris	Rice
24	KR	Dadrian Taylor	Middle Tennessee
24	Pass	Cade Stoever from Josh Adkins	
		Oscar Cardenas from Frank Harris	
24	KR	Dadrian Taylor	Middle Tennessee
24	Pass	Cade Stoever from Josh Adkins	Lamar
23	Rush	Frank Harris	Middle Tennessee
23*	Pass	Frank Harris from Joshua Cephus	WKU
23	Pass	Zakhari Franklin from Frank Harris	LA Tech
22	Pass	Zakhari Franklin from Frank Harris	Middle Tennessee
22	Rush	Sincere McCormick	Memphis
22	PR	Sheldon Jones	Middle Tennessee
21	Rush	B.J. Daniels	Rice
21	Rush	Frank Harris	LA lech
22	D I	S: M-C:-I	44 1 1 -
22	Rush	Sincere McCormick	Memphis
20	Pass	Zakhari Franklin from Frank Harris	Illinois
20	Pass	Zakhari Franklin from Frank Harris	Middle lennessee
		Tykee Ogle-Kellogg from Frank Harris	
20	Pass	Zakhari Franklin from Frank Harris	Illinois
20	rass	Tykee Ogle-Kellogg from Frank Harris	Lamar
		Joshua Cephus from Frank Harris	
		Zakhari Franklin from Frank Harris	
20	KUSh	Frank Harris	Rice

^{*} touchdown scored on play

LONG PLAYS BY THE NUMBERS

Long Plays By Yards	No.	TD
100+	0	0
90-99	0	0
80-89	1	0
70-79	2	2
60-69	2	1
50-59	1	1
40-49	10	4
30-39	12	5
20-29	19	1
Long Plays By Type	No.	TD
Rushing	8	2
Passing	30	7
Punt returns	4	1
Kick returns	3	0
Interceptions	3	3
Fumble returns	1	1
TOTAL	49	14

LONG PLAYS BY PLAYER

Player	No.	TD	R	Р	KR	PR	IR	FR
Zakhari Franklin	9	3	0	9	0	0	0	0
Joshua Cephus	7	0	0	7	0	0	0	0
De'Corian Clark	6	3	0	6	0	0	0	0
Sheldon Jones	4	1	0	0	0	4	0	0
Dadrian Taylor	4	1	0	0	3	0	1	0
Cade Stoever	2	0	0	2	0	0	0	0
Frank Harris	4	0	3	1	0	0	0	0
Oscar Cardenas	2	0	0	1	0	0	0	0
Trevor Harmanson	1	0	0	0	0	0	1	0
Corey Mayfield Jr.	1	0	0	0	0	0	1	0
Charles Wiley	1	1	0	0	0	0	0	1
Brenden Brady	1	1	1	0	0	0	0	0
B.J. Daniels	2	0	2	0	0	0	0	0
Sincere McCormick	2	1	2	0	0	0	0	0
Tykee Ogle-Kellogg	2	0	0	2	0	0	0	0
TOTAL	49	14	8	29	3	4	3	1

LONGEST PLAYS

Rushing

Sincere McCormick vs. Rice (10/16/21)

Rushing Touchdown

33 Brenden Brady vs. Illinois (9/4/21)

<u>Passing</u>

Zakhari Franklin at LA Tech (10/23/21)

Passing Touchdown

75 Zakhari Franklin at LA Tech (10/23/21)

Punt Return

Sheldon Jones vs. Lamar (9/11/21)

Kick Return

43 Dadrian Taylor vs. UNLV (10/2/21)

Interception Return

51 Dadrian Taylor at LA Tech (10/23/21)

Fumble Return

44 Charles Wiley vs. Lamar (9/11/21)

<u>Punt</u>

63 Lucas Dean vs. Memphis (9/25/21)

Field Goal

46 Hunter Duplessis, twice vs. Lamar (9/11/21)



SATURDAY, SEPT. 4 UTSA 37, ILLINOIS 30 CHAMPAIGN, ILL. (MEMORIAL STADIUM)

CHAMPAIGN, III. - Frank Harris passed for 280 yards and Zakhari Franklin had a career-best 155 receiving yards to help lead UTSA to a 37-30 victory over Illinois on Saturday night at Memorial

The Roadrunners led throughout in logging the program's second victory against a team from a Power Five conference, improving to 9-2 all-time in season openers in the process. UTSA's other triumph

over a P5 program was a 17-10 decision over Baylor in the 2017 lid-lifter.

Harris and Franklin led an offense that piled up 497 yards in the Roadrunners' first meeting with a Big Ten Conference school, as Sincere McCormick registered his fourth straight 100-yard game on the ground with 117 yards on 31 carries. Brenden Brady added 67 yards and a pair of scores on 11 totes. Harris completed 20 of 32 passes and tossed one touchdown pass to Franklin, who had a game-high 10 receptions. Joshua Cephus pitched in with six catches for 73 yards.

Defensively, Trevor Harmanson and Tariq Woolen posted nine tackles apiece, while Jamal Ligon and Dadrian Taylor each made six stops.

Attendance: 33,906	1	2	3	4	Final
UTSA (1-0)	7	13	3	14	37
Illinois (1-1)	0	14	3	13	30

14 plays, 60 yards, TOP: 2:56

			v	
	RING SU		•	
1 st	1:32	UTSA	Frank Harris 9 yd run (Hunter Duplessis kick)	7.0
0 1	11 01	LITCA	13 plays, 94 yards, TOP: 4:40	7-0
2nd	11:31	UTSA	Brenden Brady 7 yd run (Hunter Duplessis kick)	
	0.01		9 plays, 61 yards, TOP: 3:43	14-0
	9:21	ILL	Deuce Spann 31 yd pass from (James McCort kick)	
			5 plays, 65 yards, TOP: 2:10	14-7
	6:24	UTSA	Hunter Duplessis 32 yd field goal	
			9 plays, 60 yards, TOP: 2:57	17-7
	2:46	ILL	Daniel Barker 14 yd pass from (James McCort kick)	
			8 plays, 75 yards, TOP: 3:38	17-14
	0:47	UTSA	Hunter Duplessis 28 yd field goal	
			5 plays, 15 yards, TOP: 1:01	20-14
3rd	9:22	ILL	James McCort 52 yd field goal	
			4 plays, -2 yards, TOP: 1:26	20-17
	3:19	UTSA	Hunter Duplessis 27 yd field goal	
			10 plays, 75 yards, TOP: 3:39	23-17
4th	14:15	ILL	McCourt,James 53 yd field goal	
			8 plays, 30 yards, TOP: 4:04	23-20
	12:37	UTSA	Zakhari Franklin 19 yd pass from (Hunter Duplessis kick)	
			5 plays, 75 yards, TOP: 1:38	30-20
	9:56	ILL	Daniel Barker 15 yd pass from (James McCort kick)	
			6 plays, 75 yards, TOP: 2:41	30-27
	4:57	UTSA	Brenden Brady 33 yd run (Hunter Duplessis kick)	
			10 plays, 75 yards, TOP: 4:59	37-27
	1:55	ILL	James McCort 32 yd field goal	

	UTSA	Illinois
FIRST DOWNS	26	24
RUSHES-YARDS (NET)	50-217	35-146
PASSING YDS (NET)	280	266
PASSES ATT-COMP-INT	32-20-0	43-22-0
TOTAL OFFENSE PLAYS-YARDS	82-497	78-412
FUMBLE RETURNS-YARDS	0-0	0-0
PUNT RETURNS-YARDS	0-16	0-12
KICKOFF RETURNS-YARDS	0-0	1-18
INTERCEPTION RETURNS-YARDS	0-0	0-0
PUNTS (NUMBER-AVG)	5-44.2	5-49.0
FUMBLES-LOST	1-1	3-1
PENALTIES-YARDS	3-43	7-61
POSSESSION TIME	30:42	29:18
THIRD-DOWN CONVERSIONS	9 OF 17	8 OF 18
FOURTH-DOWN CONVERSIONS	0 OF 0	1 OF 2
RED-ZONE SCORES-CHANCES	6-6	3-4
SACKS BY: NUMBER-YARDS	0-0	1-0

RUSHING: UTSA-Sincere McCormick 31-117; Brenden Brady 11-67; Frank Harris 8-33. Illinois-Reggie Love III 11-39; Artur Sitkowski 6-33; Mike Epstein 9-32; Jakari Norwood 4-26; Josh McCray 5-16.

PASSING: UTSA-Frank Harris 20-32-0-280. Illinois-Artur Sitkowski 22-42-0-266: TEAM 0-1-0-0.

RECEIVING: UTSA-Zakhari Franklin 10-155: Joshua Cephus 6-73: Bradley.Tre'Von 2-10: De'Corian Clark -43; Sincere McCormick 1-minus 1. Illinois-Isaiah Williams 8-101; Daniel Barker 5-74; Donny Navarro 3-24; Case Washington 2-20; Deuce Spann 1-31; Reggie Love III 1-7; Luke Ford 1-5; Mike Epstein 1-4.



SATURDAY, SEPT. 11 UTSA 54, LAMAR O SAN ANTONIO (ALAMODOME)

SAN ANTONIO - Sheldon Jones returned a punt for a touchdown, Charles Wiley had a score on a fumble return and UTSA posted the first shutout and largest margin of victory in program history in a 54-0 rout of Lamar on Saturday night at the Alamodome.

The Roadrunners racked up 427 yards of offense and held the Cardinals (1-1) to 122 yards — the fewest yards allowed in school

history — in racing out to their second straight 2-0 start to a season. UTSA's 54-point margin of victory bettered the previous standard of 53 set in the 56-3 triumph over Northwestern Oklahoma State in 2012

Jones registered the second punt return TD in school annals when he fielded the ball off one bounce and dashed 76 yards to paydirt to put UTSA on top just three minutes into the game. The New Orleans native now joins Kenny Harrison, who had a 79-yard punt return in the 2012 win over Texas State, as the only two Roadrunners to return a punt for a score.

Meanwhile, Wiley scooped up a loose ball in the second quarter and rambled 44 yards to the end zone to help push the home team's lead to 27-0. The Stockbridge, Ga., native now owns the third longest fumble return in school history and the second longest that resulted in a score.

Attendance: 16,229	1	2	3	4	Final
Lamar (1-1)	0	0	0	0	0
UTSA (2-0)	13	21	10	10	54

SCORING SUMMARY

12:04	UTSA	Sheldon Jones 76 yd punt return (Hunter Duplessis kick)	0-7
8:18	UTSA	Hunter Duplessis 46 yd field goal	
		5 plays, 29 yards TOP: 1:12	0-10
3:11	UTSA		
			0-13
14:04	UTSA		
			0-20
9:14	UTSA		0-27
0:55	UTSA		
			0-34
13:42	UTSA		
			0-41
7:29	UTSA		
			0-44
14:06	UTSA		
			0-51
4:58	UTSA		
		9 plays, 79 yards, TOP: 4:45	0-54
	8:18 3:11 14:04	8:18 UTSA 3:11 UTSA 14:04 UTSA 9:14 UTSA 0:55 UTSA 13:42 UTSA 7:29 UTSA 14:06 UTSA	8:18 UTSA Hunter Duplessis 46 yd field goal 5 plays, 29 yards TOP: 1:12 3:11 UTSA Hunter Duplessis 46 yd field goal 7 plays, 22 yards, TOP: 1:54 14:04 UTSA Sincere McCormick 18 yd run (Hunter Duplessis kick) 6 plays, 74 yards, TOP: 2:09 9:14 UTSA Charles Wiley 44 yd fumble return (Hunter Duplessis kick) 0:55 UTSA Sincere McCormick 6 yd run (Hunter Duplessis kick) 11-65 5:08 13:42 UTSA Zakhari Franklin 32 yd pass from Josh Adkins (Hunter Duplessis kick) 1 play, 32 yards, TOP: 0:00 7:29 UTSA Hunter Duplessis 41 yd field goal 8 plays, 36 yards, TOP: 4:32 14:06 UTSA De'Corian Clark 16 yd pass from Josh Adkins (Hunter Duplessis kick) 10 plays, 59 yards, TOP: 5:32

	Lamar	UTSA
FIRST DOWNS	10	20
RUSHES-YARDS (NET)	36-89	29-106
PASSING YDS (NET)	33	321
PASSES ATT-COMP-INT	16-8-0	32-26-0
TOTAL OFFENSE PLAYS-YARDS	52-122	61-427
FUMBLE RETURNS-YARDS	0-0	1-44
PUNT RETURNS-YARDS	0-0	2-80
KICKOFF RETURNS-YARDS	5-98	1-41
INTERCEPTION RETURNS-YARDS	0-0	0-0
PUNTS (NUMBER-AVG)	8-37.4	0-0.0
FUMBLES-LOST	3-2	1-0
PENALTIES-YARDS	6-45	2-15
POSSESSION TIME	30:27	29:33
THIRD-DOWN CONVERSIONS	3 OF 13	10 OF 15
FOURTH-DOWN CONVERSIONS	0 OF 1	1 OF 1
RED-ZONE SCORES-CHANCES	0-0	5-5
SACKS BY: NUMBER-YARDS	1-4	0-0

RUSHING: Lamar University-James Jones 13-50; Jalen Dummett 8-17; Chaz Ward 6-15; ,Dawud Shorts 2-5; Hunter Batten 1-5; Kirkland Banks 1-5; Jaylon Jackson 2-3; Michael Chandler 1-minus 1; TEAM 2-minus 10. UTSA-Sincere McCormick 7-46; Kaedric Cobbs 3-19; BJ. Daniels 5-16; Jaylon Lott 4-12; Brenden Brady 3-12; Joshua Cephus 1-6; Justin Rodriguez 2-4; Frank Harris 1-3; Josh Adkins 1-minus 4; TEAM 2-minus 8.

PASSING: Lamar University-Jalen Dummett 6-11-0-33; Michael Chandler 0-2-0-0. UTSA-Frank Harris 13-15-0-118; Josh Adkins 11-13-0-134; Eddie Lee Marburger 2-4-0-69.

RECEIVING: Lamar University-Jeremy Davis 2-19; Marcell Johnson 2-minus 3; Dawud Shorts 1-14; Jaylon Jackson 1-3. UTSA-Joshua Cephus 6-51; Zakhari Franklin 4-77; De'Corian Clark 4-38; Cade Stoever 2-84; Tykee Ogle-Kellogg 2-24; Oscar Cardenas 1-19; Leroy Watson 1 - 13; Justin Rodriguez 1-9; Sheldon Jones 1-7: Brenden Brady 1-5: Julon Williams 1-0: Kaedric Cobbs 1-minus 2: B.J. Daniels 1-minus 4

37-30



SATURDAY, SEPT. 18 UTSA 27, MIDDLE TENNESSEE 13 SAN ANTONIO (ALAMODOME)

SAN ANTONIO — UTSA held Middle Tennessee to fewer than 200 yards of offense and off the scoreboard until the final three and a half minutes in a 27-13 victory in the Conference USA opener for both teams on Saturday at the Alamodome.

The Roadrunners limited the Blue Raiders (1-2) to only eight rushing yards in registering their second straight and fourth overall 3-0 start to a season. UTSA posted nine tackles for loss, including five sacks,

and now has allowed just 321 total yards in the last two games combined followed last week's 54-0 shutout of lamar

Rashad Wisdom paced the defense with six tackles, while Charles Wiley tallied five stops, including 1.5 sacks, and a pair of quarterback hurries. Trumane Bell II led all players with two sacks and 2.5 tackles for loss in a four-tackle performance, and Lorenzo Dantzler had three QB pressures and his second career fumble return for a touchdown.

Offensively, Frank Harris completed 24 of 39 passes for 264 yards and two TDs. Zakhari Franklin hauled in eight passes for 114 yards — his second 100-yard receiving game of the year and seventh of his career — and a touchdown, while Joshua Cephus also caught eight balls for 84 yards and a score. Sincere McCormick topped the 100-yard mark on the ground for the second time this season and 12th of his career with 105 yards on 23 rushes, as he became the program's all-time leader in rushing attempts with 487.

Attendance: 16,202	1	2	3	4	Final
Middle Tennessee (1-2, 0-1)	0	0	0	13	13
UTSA (3-0, 1-0)	7	3	7	10	27

SCORING SUMMARY

1 st	3:01	UTSA	Zakhari Franklin 33 yd pass from Frank Harris (Hunter Duplessis kick)	
			7 plays, 86 yards, TOP: 2:48	7-0
2nd	2:22	UTSA	Hunter Duplessis 30 yd field goal	
			16 plays, 72 yards, TOP: 6:30	10-0
3rd	10:08	UTSA	Joshua Cephus 12 yd pass from Frank Harris (Hunter Duplessis kick)	
			15 plays, 76 yards, TOP: 4:45	
4th	12:56	UTSA	Lorenzo Dantzler 3 yd fumble return (Hunter Duplessis kick)	24-0
	8:01	UTSA	Hunter Duplessis 38 yd field goal	
			7 plays, 21 yards, TOP: 3:21	27-0
	3:28	MT	Jimmy Marshall 23 yd pass from Chase Cunningham (2 pt failed)	
			4 plays, 54 yards, TOP: 1:50	27-6
	00:57	MT	Jarrin Pierece 16 yd pass from Chase Cunningham (Zeke Rankin kick)	27-13
			4 plays, 69 yards, TOP: 1:23	

	MT	UTSA
FIRST DOWNS	11	23
RUSHES-YARDS (NET)	25-8	44-175
PASSING YDS (NET)	191	277
PASSES ATT-COMP-INT	30-14-1	45-26-2
TOTAL OFFENSE PLAYS-YARDS	199	452
FUMBLE RETURNS-YARDS	0-0	1-3
PUNT RETURNS-YARDS	1-5	5-68
KICKOFF RETURNS-YARDS	0-0	1-24
INTERCEPTION RETURNS-YARDS	2-56	1-0
PUNTS (NUMBER-AVG)	10-441	4-166
FUMBLES-LOST	1-1	1-1
PENALTIES-YARDS	5-47	7-60
POSSESSION TIME	23:03	36:59
THIRD-DOWN CONVERSIONS	2 OF 14	10 OF 20
FOURTH-DOWN CONVERSIONS	0 OF 1	1 OF 1
RED-ZONE SCORES-CHANCES	1 OF 2	2 OF 4
SACKS BY: NUMBER-YARDS	2-5	5-46

RUSHING: MT-Amir Rasul 8-23; Martell Pettaway 6-23; Frank Peasant 2-1; Mike Diliello 1-0; Micaleus Elder 1-minus 2; Chase Cunningham 4-minus 12; Bailey Hockman 3-minus 25. UTSA-Sincere McCormick 23-105; Frank Harris 10-56; Brenden Brady 8-18; B.J. Daniels 2-minus 2. Team-1-minus 2.

PASSING: MT-Chase Cunningham 9-18-0-150; Bailey Hockman 5-12-1-41. **UTSA-**Frank Harris 24-39-2-264; Josh Adkins 2-5-0-13: Brenden Brady 0-1-0-0.

RECEIVING: MT-Izaiah Gathings 3-65; Jimmy Marshall 2-51; Yusel Ali 2-25; JaMichael Thompson 2-20; Jarrin Pierce 2-15; D England-Chisolm 2-10; Martell Pettowa 1-5. UTSA-Zakhari Franklin 8-114; Joshus Cephus 8-84; De Corian Clark 5-46; Oscar Cardenas 2-15; Sincere McCormick 2-6; Tre/Yon Bradley 1-6.

SATURDAY, SEPT. 25 UTSA 31, MEMPHIS 28 MEMPHIS (LIBERTY BOWL)

MEMPHIS — Sincere McCormick piled up 217 all-purpose yards, Clarence Hicks posted a pair of sacks and Hunter Duplessis kicked a 42-yard field goal as time expired to help UTSA rally from a 21-point deficit for a 31-28 victory over Memphis on Saturday, snapping the Tigers' 17-game winning streak at Liberty Bowl Memorial Stadium.

The Roadrunners, who improved to 4-0 for the first time since 2012, found themselves down 21-0 a little more than nine minutes into their first meeting with the Tigers (3-1). UTSA stormed back to tie the score at 28-all with 10 and a half minutes left to play before completing the rally with Duplessis' game winner, sending Memphis to its first home non-conference loss in 23 games.

McCormick broke his own school record by rushing 41 times for 184 yards and three touchdowns, and the Converse Judson High School product added 33 receiving yards on three catches to lead the offense. It marked his third 100-yard rushing performance of the season and program-best 13th of his career.

Frank Harris completed 18 of 28 passes for 186 yards and a score. Zakhari Franklin had a teamhigh seven receptions for 51 yards and a TD and Joshua Cephus caught six passes for 82 yards.

UTSA finished the first quarter with zero total yards, but outgained the Tigers 399-230 over the final 45 minutes in the school-record comeback. The Roadrunners also finished the game with a 35:42-24:18 advantage in time of possession.

Meanwhile, Hicks tallied a team-high six tackles, including three tackles for loss and his pair of sacks. The super senior's strip sack of Memphis quarterback Seth Henigan with a little more than 10 minutes left resulted in a Lorenzo Dantzler fumble recovery and 12-yard return to the Tigers 7-yard line. Four plays later on fourth-down-and-goal from the 1, McCormick found the end zone for the third time to help the Roadrunners knot the score.

UTSA's defense forced a punt and with 2:46 remaining the Roadrunners began their gamewinning drive. McCormick carried seven times on the possession, including a 22-yard dash to the Memphis 24 for a first down. From there, UTSA used McCormick to run the clock down to two seconds for Duplessis' game winner from 42 yards.

Attendance: 29,264	1	2	3	4	Final
UTSA (4-0)	0	7	7	17	31
Memphis (3-1)	21	0	7	0	28

SCORING SUMMARY

ı	1 st	12:20	LAT	Smoke Harris 47 yd pass fromAustin Kendall (Jacob Barnes kick)	
ı				6 plays, 82 yards, TOP: 2:35	0-7
ı		11:44	UTSA	Zakhari Franklin 75 yd pass from Frank Harris (Hunter Duplessis kick)	
ı				2 plays, 75 yards, TOP: 0:36	7-7
ı		03:37	LAT	Jacob Barnes35 yd field goal	
ı				7 plays, 68 yards, TOP: 2:12	7-10
ı	2nd	14:22	UTSA	Sincere McCormick 2 yd run (Hunter Duplessis kick)	
ı				7 plays, 68 yards, TOP: 2:12	14-10
ı		03:12	UTSA	and the second of the second o	
ı				10 plays, 72 yards, TOP: 4:28	21-10
ı	3rd	12:36	UTSA	Dadrian Taylor 51 yd interception return (Hunter Duplessis kick)	28-10
ı	4th	13:46	UTSA	Sincere McCormick 47 yd run (Hunter Duplessis kick), ,	
ı				4 plays, 87 yards, TOP: 1:36	35-10
ı		12:38	UTSA	Sincere McCormick 1 yd run (Hunter Duplessis kick)	
ı				2 plays, 22 yards, TOP: 1:01	42-10
ı		09:31	LAT	Samuel Emilus 21 yd pass fromAustin Kendall (Griffin Hebert pass failed)	
ı				7 plays, 75 yards, TOP: 3:07	42-16
ı		01:06	UTSA	Hunter Duplessis 38 yd field goal	
ı				7 plays, 36 yards, TOP: 4:12	45-16

	UTSA	LA Tech
FIRST DOWNS	21	22
RUSHES-YARDS (NET)	41-213	33-62
PASSING YDS (NET)	193	339
PASSES ATT-COMP-INT	19-12-0	38-26-2
TOTAL OFFENSE PLAYS-YARDS	60-406	71-401
FUMBLE RETURNS-YARDS	0-0	0-0
PUNT RETURNS-YARDS	1-13	3-23
KICKOFF RETURNS-YARDS	2-24	5-106
INTERCEPTION RETURNS-YARDS	2-51	0-0
PUNTS (NUMBER-AVG)	5-43.0	5-47.6
FUMBLES-LOST	0-0	2-1
PENALTIES-YARDS	5-67	8-78
POSSESSION TIME	27:18	32:42
THIRD-DOWN CONVERSIONS	3 OF 10	6 OF 15
FOURTH-DOWN CONVERSIONS	0 OF 0	0 OF 1
RED-ZONE SCORES-CHANCES	4-4	1-2
SACKS BY: NUMBER-YARDS	6-44	0-0

RUSHING: UTSA-Sincere McCormick 23-113; Frank Harris 8-59; B.J. Daniels 8-39; Josh Adkins 1-3; TEAM 1-minus 1. Louisiana Tech-Marcus Williams Jr. 13-66; Keyon Brooks 3-22; Aaron Allen 2-2; Greg Garner 5-1; Austin Kendall 10-minus 29.

PASSING: UTSA-Frank Harris 12-19-0-193. Louisiana Tech-Austin Kendall 23-34-1-279; Aaron Allen 3-4-1-60

RECEIVING: UTSA-Zakhari Franklin 5-118; De'Corian Clark 2-12; Joshua Cephus 2-11; Tykee Ogle-Kellogg 1-34; Gavin Sharp 1-10; Leroy Watson 1-8. Louisiana Tech-Smoke Harris 7-108; Bub Means 4-73; Isaiah Graham 4-26; Marcus Williams Jr. 3-36; Griffin Hebert 2-24; Keyon Brooks 2-19; Samuel Emilus 1-21; Tre Harris 1-14; Kyle Maxwell 1-14; Praise Okorie 1-4.

INTERCEPTIONS: UTSA-Dadrian Taylor 1-51; Jarrett Preston 1-0. Louisiana Tech-None

FUMBLES: UTSA-None. Louisiana Tech-TEAM 1-0; Means, Bub 1-1



SATURDAY, OCT. 2 UTSA 24, UNLV 17 SAN ANTONIO (ALAMODOME)

SAN ANTONIO — Frank Harris passed for 278 yards and two touchdowns and Dadrian Taylor registered a pair of sacks, as UTSA held off UNLV 24-17 to equal the best start in program history on Saturday at the Alamodome.

The Roadrunners built a 24-10 second-half lead but had to hold off the Rebels (0-5) in the final minute, using a sack from DeQuarius

Henry and Clarence Hicks on fourth down to seal the win and match the 2012 team's 5-0 start as the best in school history. UTSA's eighth win in the last nine games also improved second-year head coach Jeff Traylor to 12-5.

Harris completed 24 of 30 passes in logging his third 200-yard passing game of the year. Joshua Cephus was his favorite target, catching eight passes for 84 yards and a TD, while De'Corian Clark recorded his first 100-yard receiving game with 109 yards and a score on seven receptions. Sincere McCormick added 89 rushing yards and a touchdown on 29 carries.

Meanwhile, Taylor's two sacks led a six-sack night for the UTSA defense, which posted nine total tackles behind the line of scrimmage. The Shiner native had seven total stops, five solo.

Rashad Wisdom led all Roadrunners with eight tackles, while Antonio Parks and Jamal Ligon turned in six tackles apiece to help the defense hold UNIV to 35 rushing yards, the fourth straight game holding an opponent to fewer than 100 yards on the ground.

Attendance: 20,154	1	2	3	4	Final
UNLV (0-5)	7	3	0	7	17
LITCA (F O)	7	10	7	^	2.4

SCORING SUMMARY

1 st	04:48	UTSA	Joshua Cephus 9 yd pass from Frank Harris (Hunter Duplessis kick)	
			14 plays, 92 yards, TOP: 5:13	0-7
	04:31	UNLV	Steve Jenkins 63 yd pass from Cameron Friel (Dani Gutierrez kick)	
			1 play, 63 yards, TOP: 0:17	7-7
2nd	09:00	UNLV	Dani Gutierrez 34 yd field goal	
			14 plays, 76 yards, TOP: 8:06	10-7
	06:32	UTSA	Hunter Duplessis 25 yd field goal	
			7 plays, 68 yards, TOP: 2:28	10-10
	00:21	UTSA	Sincere McCormick 1 yd run (Hunter Duplessis kick)	
			12 plays, 49 yards, TOP: 4:01	10-17
3rd	02:55	UTSA	De'Corian Clark 31 yd pass from Frank Harris (Hunter Duplessis kick)	
			4 plays, 53 yards, TOP:1:23	10-24
4th	06:46	UNLV	Zyell Griffin 9 yd pass from Justin Rogers (Dani Gutierrez kick)	
			15 plays, 80 yards, TOP: 6:43	17-24

	UNLV	UTSA
FIRST DOWNS	20	23
RUSHES-YARDS (NET)	29-35	41-104
PASSING YDS (NET)	316	278
PASSES ATT-COMP-INT	38-26-2	30-24-0
TOTAL OFFENSE PLAYS-YARDS	67-351	71-382
FUMBLE RETURNS-YARDS	0-0	0-0
PUNT RETURNS-YARDS	1-6	1-2
KICKOFF RETURNS-YARDS	1-22	2-62
INTERCEPTION RETURNS-YARDS	0-0	2-6
PUNTS (NUMBER-AVG)	2-44.5	3-40.3
FUMBLES-LOST	1-1	1-0
PENALTIES-YARDS	7-36	3-25
POSSESSION TIME	30:41	29:19
THIRD-DOWN CONVERSIONS	5 OF 13	6 OF 15
FOURTH-DOWN CONVERSIONS	1 OF 3	1 OF 2
RED-ZONE SCORES-CHANCES	2-3	3-4
SACKS BY: NUMBER-YARDS	0-0	6-33

RUSHING: UNLY-Charlie Williams 15-48; had Magyar 4-12; Courtney Reese 1-2; Williams, Kyle 1-1; Cameron Friel 8-minus 28. UTSA-Sincere McCormick 29-89; Frank Harris 7-22; Brenden Brady 3-7; TEAM 2-minus 14.

PASSING: UNLV-Cameron Friel 25-37-2-307; Justin Rogers 1-1-0-9. UTSA-Frank Harris 24-30-0-278.

RECEIVING: UNLV-Giovanni Fauolo 6-40; Steve Jenkins 5-114; Kilinahe Mendiola-Jensen 5-62; Kyle Williams 5-42; Zyell Griffin 3-46; Charlie Williams 1-4; Courtney Reese 0-6. UTSA-Joshua Cephus 8-84; De'Carian Clark 7-109; Tykee Ogle-Kellogg 3-19; Oscar Cardenas 2-25; Sincere McCormick 1-19; Brenden Brady 1-13; Tre'Von Bradley 1-6; Frank Harris 1-3.

INTERCEPTIONS: UNLV-None. UTSA-Jahmal Sam 1-6; Tariq Woolen 1-0.

FUMBLES: UNLV-Cameron Friel 1-1. UTSA-TEAM 1-0

SATURDAY, OCT. 9 UTSA 52, WKU 46 BOWLING GREEN, KY. (SMITH STADIUM)

BOWLING GREEN, Ky. — Frank Harris threw for a school-record six touchdowns and Clarence Hicks intercepted a pass at the 3-yard line in the final minute, as UTSA held on for a 52-46 win over WKU in Conference USA action on Saturday night at Houchens-Smith Stadium.

Harris completed 28 of 38 passes for 347 yards on the night and also caught one TD pass, giving him seven total scores on the night, to help lead the Roadrunners to the first 6-0 start in school history and to a 2-0 league record. The Schertz Clemens High School product also rushed for 51 yards, giving him a school-record 400 yards of total offense. He found De'Corian Clark seven times for a career-best 160 yards and program-record three touchdown receptions.

UTSA built a 52-43 lead late in the contest but the Hilltoppers (1-4) cut the deficit to six after Brayden Narveson drilled a 27-yard field goal with 4:22 left to play.

WKU then got the ball back with 3:21 left and drove deep inside UTSA territory in the final minute. On third down and goal from the 15, Hicks dropped back into coverage and dove in front of Bailey Zappe's 60th pass attempt of the night, securing the game-sealing interception and make the Roadrunners bowl eligible for the second straight season.

Sincere McCormick logged his fourth 100-yard rushing game of the season and school-record 14th of his career with 120 yards on 23 carries, while Joshua Cephus had eight catches for 83 yards and a TD and Zakhari Franklin hauled in eight passes for 50 yards to help UTSA pile up 564 yards of offense.

Attendance: 15,243	1	2	3	4	Final
UTSA (6-0, 2-0)	14	14	14	10	52
WKII (1 4 0 1)	10	1.4	13	0	16

SCORING SUMMARY

1 st	14:13	UTSA	De'Corian Clark 30 yd pass from Frank Harris (Hunter Duplessis kick)	
			3 plays, 75 yards, TOP: 0:47	7-0
	10:11	WKU	Brayden Narveson 34 yd field goal	
			8 plays, 54 yards, TOP: 3:56	7-3
	05:03	UTSA	Tykee Ogle-Kellogg 15 yd pass from Frank Harris (Hunter Duplessis kick)	
			14 plays, 75 yards, TOP: 5:08	14-3
	00:49	WKU	Jerreth Sterns 3 yd pass from Bailey Zappe (Brayden Narveson kick)	
			12 plays, 58 yards, TOP: 4:04	14-10
2nd	11:22	WKU	Adam Cofield 10 yd run (Brayden Narveson kick)	
			8 plays, 74 yards, TOP: 3:26	14-17
	08:25	UTSA	Frank Harris 23 yd pass from Joshua Cephus (Hunter Duplessis kick)	
			8 plays, 75 yards, TOP: 2:57	21-17
	04:47	WKU	Dalvin Smith 33 yd pass from Bailey Zappe (Brayden Narveson kick)	
			9 plays, 82 yards, TOP: 3:32	21-24
	00:40	UTSA	Oscar Cardenas 11 yd pass from Frank Harris (Hunter Duplessis kick)	
			3 plays, 32 yards, TOP: 0:32	28-24
3rd	12:46	WKU	Malachi Corley 24 yd pass from Bailey Zappe (Brayden Narveson kick)	
			3 plays, 24 yards, TOP: 0:52	28-31
	10:38	UTSA	De'Corian Clark 18 yd pass from Frank Harris (Hunter Duplessis kick)	
			6 plays, 75 yards, TOP: 2:08	35-31
	06:06	UTSA	Joshua Cephus 3 yd pass from Frank Harris (Hunter Duplessis kick)	
			7 plays, 57 yards, TOP: 3:55	42-31
	00:50	WKU	Mitchell Tinsley 40 yd pass from Bailey Zappe (Bailey Zappe rush failed)	
			3 plays, 95 yards, TOP: 0:33	42-37
4th	10:01	UTSA	Hunter Duplessis 35 yd field goal	
			10 play, 57 yards, TOP: 5:49	45-37
	08:04	WKU	Jerreth Sterns 20 yd pass from Bailey Zappe (Bailey Zappe pass failed)	
			7 plays, 75 yards, TOP: 1:57	45-43
	06:39	UTSA	De'Corian Clark 43 yd pass from Frank Harris (Hunter Duplessis kick)	
			4 plays, 75 yards, TOP: 1:25	52-43
	04:22	WKU	Brayden Narveson 27 yd field goal,	
			10 plays, 66 yards, TOP: 2:17	52-46

	UTSA	WKU
FIRST DOWNS	32	35
RUSHES-YARDS (NET)	37-192	29-147
PASSING YDS (NET)	372	523
PASSES ATT-COMP-INT	39-29-1	60-38-1
TOTAL OFFENSE PLAYS-YARDS	76-564	89-670
FUMBLE RETURNS-YARDS	0-0	0-0
PUNT RETURNS-YARDS	2-37	1-1
KICKOFF RETURNS-YARDS	0-0	6-144
INTERCEPTION RETURNS-YARDS	1-0	1-5
PUNTS (NUMBER-AVG)	3-39.3	2-61.0
FUMBLES-LOST	2-1	1-1
PENALTIES-YARDS	3-25	8-77
POSSESSION TIME	29:56	30:04
THIRD-DOWN CONVERSIONS	4 OF 11	9 OF 16
FOURTH-DOWN CONVERSIONS	3 OF 3	0 OF 1
RED-ZONE SCORES-CHANCES	5-5	5-6
SACKS BY: NUMBER-YARDS	1-7	0-0

RUSHING: UTSA-Sincere McCormick 23-120; Frank Harris 9-51; B.J. Daniels 2-18; Joshua Cephus 1-5; TEAM 2-minus 2. WKU-Adam Cofield 9-65; Noah Whittington 8-49; Kyle Robichaux 6-31; Bailey Zappe 6-2.

PASSING: UTSA-Frank Harris 28-38-1-349; Joshua Cephus 1-1-0-23. WKU-Bailey Zappe 38-60-1-523.

RECEIVING: UTSA-Joshua Cephus 8-83; Zakhari Franklin 8-50; De'Corian Clark 7-160; Sincere McCormick 2-22; Oscar Cardenas 2-19; Frank Harris 1-23; Tykee Ogle-Kellogg 1-15. WKU-Jerreth Stems 16-195; Mitchell Tinsley, 5-102; Daewood Davis 5-75; Dalvin Smith 2-43; Malachi Corley 2-33; Josh Sterns 2-28; Joey Beljan 2-17; Adam Cofield 1-12; Ben Ratzlaff 1-9; C.J. Jones 1-5; Noah Whittington 1-4.

INTERCEPTIONS: UTSA-Clarence Hicks 1-0. WKU-A.J. Brathwaite 1-5.

FUMBLES: UTSA-Sheldon Jones 1-1; Frank Harris 1-0. WKU-A.J. Brathwaite 1-1.



SATURDAY, Oct. 16 UTSA 45, RICE O SAN ANTONIO (ALAMODOME)

SAN ANTONIO - Trevor Harmanson and Corey Mayfield Jr. each had an interception return for a touchdown and Joshua Cephus caught a pair of TD passes to lead UTSA to a 45-0 shutout of Rice in Conference USA action on Saturday night in front of 27,515 fans at the Alamodome.

The Roadrunners held the Owls to 102 yards of offense — a school

record for fewest yards allowed — to improve to 7-0 overall and 3-0 in league play for the first time in school history with their second shutout of the season and largest margin of victory in a conference game. UTSA now is riding the longest winning streak in gram annals and has won 10 of its last 11 contests dating back to last season.

The two interception returns for scores marked the third time UTSA has posted two defensive touchdowns in a game and the first since the 25-6 win at UTEP in 2015. It was Mayfield's second INT of the season and fourth of his career, while Harmanson picked off a pass for the second time as a Roadrunner to go along with a sack for a 9-yard loss.

Offensively, UTSA piled up 403 yards of offense, including a season-high 261 on the ground. Sincere McCormick led the way by posting his fifth 100-yard game of the season and school-record 15th of his career with 117 yards on 13 carries (9.0 ypc), while B.J. Daniels added 54 yards on seven rushes.

Frank Harris completed 12 of 19 passes for 125 yards and two touchdowns and also ran for 47 yards on five totes. His favorite target was Cephus, who had four catches for 63 yards and the two scores.

Attendance: 27,515	11	2	3	4	Final
Rice (2-4, 1-1)	0	0	0	0	0
UTSA (7-0, 3-0)	17	14	14	0	45

SCORING SUMMARY

1 st	10:58	UTSA	Frank Harris 7 yd run (Hunter Duplessis kick)	
			9 plays, 75 yards, TOP: 4:02	0-7
	04:28	UTSA	Hunter Duplessis 30 yd field goal	
			12 plays, 55 yards, TOP: 4:44	0-10
	00:40	UTSA	B.J. Daniels 11 yd run (Hunter Duplessis kick)	
			3 plays, 94 yards, TOP: 1:23	0-17
2nd	13:21	UTSA	Trevor Harmanson 40 yd interception return (Hunter Duplessis kick)	0-24
	00:26	UTSA	Joshua Cephus 2 yd pass from Frank Harris (Hunter Duplessis kick)	
			7 plays, 75 yards, TOP: 1:26	0-31
3rd	13:06	UTSA	Corey Mayfield Jr. 49 yd interception return (Hunter Duplessis kick)	0-38
	04:08	UTSA	Joshua Cephus 12 yd pass from Frank Harris (Hunter Duplessis kick)	
			7 plays, 60 yards, TOP: 4:06	0-45

	Rice	UTSA
FIRST DOWNS	8	22
RUSHES-YARDS (NET)	36-66	38-261
PASSING YDS (NET)	36	142
PASSES ATT-COMP-INT	16-8-2	24-14-0
TOTAL OFFENSE PLAYS-YARDS	52-102	62-403
FUMBLE RETURNS-YARDS	0-0	0-0
PUNT RETURNS-YARDS	14	7-54
KICKOFF RETURNS-YARDS	4-91	0-0
INTERCEPTION RETURNS-YARDS	0-0	2-89
PUNTS (NUMBER-AVG)	10-47.8	5-45.6
FUMBLES-LOST	0-0	2-0
PENALTIES-YARDS	4-28	3-35
POSSESSION TIME	31:11	28:49
THIRD-DOWN CONVERSIONS	3 OF 14	4 OF 11
FOURTH-DOWN CONVERSIONS	0 OF 1	0 OF 1
RED-ZONE SCORES-CHANCES	0-0	5-5
SACKS BY: NUMBER-YARDS	1-4	3-37

RUSHING: Rice-Ari Broussard 10-61; Jordan Myers 7-20; Khalan Griffin 9-20; Cameron Montgomery 2-minus 6; Cedric Patterson III 1-minus 7; Luke McCaffrey 5-minus 7; Jake Constantine 2-minus 15. UTSA-Sincere McCormick 13-117; B.J. Daniels 7-54; Frank Harris 5-47; Kevorian Barnes 6-16; Tre'Von Bradley 1-7; Josh Adkins 2-7; De'Corian Clark 1-7; Jaylon Lott 3-6.

PASSING: Rice-Luke McCaffrey 5-10-1-15; Jake Constantine 3-6-1-21. UTSA-Frank Harris 12-19-0-125;

RECEIVING: Rice-Cedric Patterson III 4-19; Jake Bailey 2-13; Jack Bradley 1-6; Jordan Myers 1-minus 2. UTSA-Joshua Cephus 4-63; De'Corian Clark 3-23; Zakhari Franklin 3-7; Tykee Ogle-Kellogg 2-17; Oscar Cardenas 1-25; Tre'Von Bradley 1-7.

INTERCEPTIONS: Rice-None. UTSA-Corey Mayfield Jr. 1-49; Trevor Harmanson 1-40

FUMBLES: Rice-None. UTSA-Joshua Cephus 1-0; Jaylon Lott 1-0.

SATURDAY, Oct. 23 UTSA 45, LOUISIANA TECH 16 RUSTON, LA. (JOE AILLET STADIUM)

RUSTON, La. - Sincere McCormick rushed for 113 yards and three touchdowns, Zakhari Frankin had 118 receiving yards and a pair of scores and Clarence Hicks posted two and a half sacks to lead No. 24 UTSA to a 45-16 victory over Louisiana Tech in Conference USA action on Saturday night at Joe Aillet Stadium.

The Roadrunners erased an early deficit to register their first-ever win against the Bulldogs (2-5, 1-2) in Ruston, running their school-record winning streak to eight games to start the season. UTSA also improved to 4-0 in league play for the first time in program history, staying atop the C-USA West Division.

McCormick's third straight and sixth 100-yard game of the season and school-record 16th of his career helped pace a balanced offensive attack that piled up 406 total yards, 213 on the ground and 193 through the air. For the second time this season and third time in his career, the Converse Judson High School product reached the end zone three times to match the school record.

Franklin's third 100-yard output of the fall and UTSA-record eighth of his career led the aerial attack, and he did his damage on just five catches. The Cedar Hill native also became the school's all-time receptions leader, as the career receiving yardage record-holder now has 132.

Meanwhile, Hicks led a pressure defense that equaled season highs for sacks with six and tackles for loss with 10. The six sacks actually tied the school record for a game done twice previously, including against UNLV earlier this month. The Pensacola, Fla., native totaled four tackles with 2.5 sacks and a pair of quarterback hurries.

Attendance: 18,314	1	2	3	4	Final
UTSA (8-0, 4-0)	7	14	7	17	45
Louisiana Tech (2-5, 1-2)	10	0	0	6	16

SCORING SUMMARY

1 st	13:24	MEM	Ward Ducksworth 0 yd fumble recovery (Joe Doyle kick)	0-7
	09:23	MEM	Rodrigues Clark 7 yd run (Joe Doyle kick) 8 plays, 62 yards, TOP: 3:20	0-14
	06:22	MEM	Calvin Austin III 60 yd pass from Seth Henigan (Joe Doyle kick)	
1			5 plays, 81 yards, TOP: 1:32	0-21
2nd	09:54	UTSA	Sincere McCormick 12 yd run (Hunter Duplessis kick)	
1			12 plays, 87 yards, TOP: 4:56	7-21
3rd	05:25	UTSA	Sincere McCormick 8 yd run (Hunter Duplessis kick)	
1			11 plays, 66 yards, TOP: 3:19	14-21
	02:44	MEM	Brandon Thomas 1 yd run (Joe Doyle kick)	
1			7 plays, 73 yards, TOP: 2:36	14-28
4th	13:35	UTSA	Zakhari Franklin 7 yd pass from Frank Harris (Hunter Duplessis kick)	
1			9 plays, 75 yards, TOP: 4:09	21-28
	10:30	UTSA	Sincere McCormick 1 yd run (Hunter Duplessis kick)	
			4 plays, 19 yards, TOP: 1:32	28-28
	00:00	UTSA	Hunter Duplessis 42 yd field goal	
			9 plays, 47 yards, TOP: 2:46	31-28

	UTSA	Memphis
FIRST DOWNS	25	16
RUSHES-YARDS (NET)	62-205	32-78
PASSING YDS (NET)	194	329
PASSES ATT-COMP-INT	30-19-0	25-15-0
TOTAL OFFENSE PLAYS-YARDS	92-399	57-398
FUMBLE RETURNS-YARDS	1-12	1-0
PUNT RETURNS-YARDS	1-7	1-23
KICKOFF RETURNS-YARDS	0-0	2-52
INTERCEPTION RETURNS-YARDS	0-0	0-0
PUNTS (NUMBER-AVG)	5-50.8	6-40.0
FUMBLES-LOST	2-1	3-2
PENALTIES-YARDS	4-46	8-73
POSSESSION TIME	35:42	24:18
THIRD-DOWN CONVERSIONS	9 OF 20	4 OF 12
FOURTH-DOWN CONVERSIONS	2 OF 4	1 OF 1
RED-ZONE SCORES-CHANCES	4-4	2-2
SACKS BY: NUMBER-YARDS	2-15	2-16

RUSHING: UTSA-Sincere McCormick 41-184: Brenden Brady 13-36: Frank Harris 7-minus 1: TFAM 1-minus 14. **Memphis-**Brandon Thomas 20-73; Rodrigues Clark 2-11; Gabriel Rogers 1-4; Marquavi Weaver 1-0; TEAM 1-minus 9; Seth Henigan 7-minus 10.

PASSING: UTSA-Frank Harris 18-28-0-186; Brenden Brady 1-1-0-8; TEAM 0-1-0-0. Memphis-Seth Heniaan 15-25-0-329.

RECEIVING: UTSA-Zakhari Franklin 7-51; Joshua Cephus 6-82; Sincere McCormick 3-33; Dan Dishman 2-20; Tykee Ogle-Kellogg 1-8. Memphis-Sean Dykes 6-167; Calvin Austin III 6-142; Brandon Thomas 3-20.

FUMBLES: UTSA-TEAM 2-1. Memphis-Seth Henigan 1-1; Brandon Thomas 1-1; TEAM 1-0.



JOSH **ADKINS**

QUARTERBACK

6-2 • 220 • Senior - 1L Bulverde, Texas

GA	REER	STA	1181	IU	5 LZU1	18-1	y @	NIME	STJ		
Year	G-GS	Rush	Yds	TD	Comp.	Att.	Int.	Pct.	Yds.	TD	Long
2018	10-8	86	117	0	222	393	9	56.5	2,563	13	60
2019	12-12	106	41	4	275	437	15	62.9	2,588	14	53
2020	5-1	2	9	0	18	33	0	54.5	270	1	48
2021	4-0	4	6	0	15	23	0	65.2	164	2	32
Totals	31-21	198	73	4	530	886	24	59.8	5,585	30	60

2021 GAME-	BY-GAM	E						
Opponent	Comp AttInt.	Yds.	TD	Long	Rush	Yds.	TD	Long
at Illnois		DNP						
vs. Lamar	11-13-0	134	2	32	1	-4	0	0
vs. Middle Tenn.	2-5-0	13	0	7	0	0	0	0
at Memphis		DNP						
vs. UNLV		DNP						
at WKU		DNP						
vs. Rice	2-5-0	17	0	10	2	7	0	11
at LA Tech	0-0-0	0	0	0	1	3	0	3
Totals	15-23-0	164	2	32	4	6	0	11

2020 GAME	-BY-GAN	lE .						
Opponent	Comp AttInt.	Yds.	TD	Long	Rush	Yds.	TD	Long
at Texas State		DNP						
vs. SFA		DNP						
vs. Middle Tennesse	16-28-0	233	1	48	1	1	0	1
at UAB	0-1-0	0	0	0	0	0	0	0
at #15 BYU		DNP						
vs. Army		DNP						
vs. LA Tech		DNP						
at FAU		DNP						
vs. UTEP	0-2-0	0	0	0	1	8	0	8
at Southern Miss		DNP						
vs. North Texas	2-2-0	37	0	33	0	0	0	0
vs. #16 Louisiana		DNP						
Totals	18-33-0	270	1	48	2	9	0	8

2019 GAME-	BY-GAN	IE (@	NIM	ST)				
Opponent	Comp AttInt.	Yds.	TD	Long	Rush	Yds.	TD	Long
at #23 Washington St.	28-42-2	221	0	22	6	-8	1	10
at #2 Alabama	19-30-1	145	1	44	6	-12	0	6
vs. San Diego St.	26-41-2	299	1	35	13	-26	0	7
at New Mexico	30-47-1	335	3	53	15	32	3	7
vs. Fresno State	26-46-3	210	1	21	6	9	0	10
vs. Liberty	20-30-2	265	0	41	13	24	0	12
at Central Michigan	24-40-1	263	3	36	8	14	0	8
at Georgia Southern	13-23-2	59	0	10	6	-11	0	3
at Ole Miss	25-35-0	127	0	14	14	9	0	9
vs. UIW	28-38-0	316	2	42	7	2	0	7
vs. UTEP	18-30-0	175	0	33	4	7	0	5
at Liberty	18-35-1	173	3	35	8	1	0	21
Totals	275-437-15	2,588	14	53	106	41	4	21

2018 GAME-	·BY-GAM	E l@	ÙÙ	211				
Opponent	Comp AttInt.	Yds.	TD	Long	Rush	Yds.	TD	Long
vs. Wyoming		DNP						
at Minnesota		DNP						
at Utah State	2-3-0	10	0	9	1	1	0	1
vs. New Mexico	12-21-2	168	1	58	9	20	0	6
at UTEP	9-18-0	156	1	53	12	16	0	9
vs. Liberty	34-51-0	402	4	41	6	21	0	21
at Louisiana-Lafayette	25-44-1	284	1	51	6	-17	0	8
vs. Georgia Southern	25-38-1	295	0	26	9	5	0	21
at Texas State	29-59-2	275	0	35	13	40	0	17
vs. Alcorn State	32-44-0	396	4	60	5	11	0	12
at BYU	25-61-2	264	1	25	14	5	0	8
at Liberty	29-54-1	313	1	24	11	15	0	14
Totals	222-393-9	2,563	13	60	86	117	0	21



31

KEVORIAN BARNES

RUNNING BACK

5-10 • 195 • Freshman - HS San Augustine, Texas

CA	REER	STA	TIST	ICS							
Year	G-GS	Att.	Yds.	Avg.	TD	LG	Rec.	Yds.	Avg.	TD	LG
2021	1-0	6	16	2.7	0	11	0	0	0	0	0
Totals	1-0	6	16	2.7	0	11	0	0	0	0	0

2021 G	AME-	BY-G	AME					
Opponent	Att.	Yds.	TD	Long	Rec.	Yds.	TD	Long
at Illinois				DNP				
vs. Lamar				DNP				
vs. MT				DNP				
at Memphis				DNP				
vs. UNLV				DNP				
at WKU				DNP				
vs. Rice	6	16	0	11	0	0	0	0
at LA Tech				DNP				
Totals	6	16	0	11	0	0	0	0



97

WALKER **BATY**

DEFENSIVE LINE

6-3 • 290 • Sophomore - 1L Liberty Hill, Texas

CA	REEF	R STA	TISTIC	S					
ear	Pos.	G-GS	Tackles	Sacks-Yds.	TFL-Yds.	FF	FR	PBU	QBH
020	DL	7-0	1	0-0	0-0	0	0	0	0
021	DL	3-0	1	0-0	0-0	0	0	0	0
otals		10-0	2	0-0	0-0	0	0	0	0

BY-GAM	E					
Tackles	Sacks	TFL-Y	FC	PBU	Int.	QBH
1	0-0	0-0	0	0	0	0
0	0-0	0-0	0	0	0	0
0	0-0	0-0	0	0	0	0
	DNP					
	DNP					
	DNP					
	DNP					
	DNP					
1	0-0	0-0	0	0	0	0
	1 0 0	1 0-0 0 0-0 0 0-0 DNP DNP DNP DNP DNP	Tackles Sacks TFL-Y 1 0-0 0-0 0 0-0 0-0 0 0-0 0-0 DNP	Tackles Sacks TFL-Y FC 1 0-0 0-0 0 0 0-0 0-0 0 0 0-0 0-0 0 DNP	Tackles Sacks TFL-Y FC PBU 1 0-0 0-0 0 0 0 0-0 0-0 0 0 DNP	Tackles Sacks TFL-Y FC PBU Int. 1 0-0 0-0 0

2020 GAME-	BY-GAN	IE .					
Opponent	Tackles	Sacks	TFL-Y	FC	PBU	Int.	QBH
at Texas State		DNP					
vs. SFA	0	0-0	0-0	0	0	0	0
vs. MT		DNP					
at UAB	0	0-0	0-0	0	0	0	0
at #15 BYU		DNP					
vs. Army		DNP					
vs. LA Tech	0	0-0	0-0	0	0	0	0
at FAU	1	0-0	0-0	0	0	0	0
vs. UTEP	0	0-0	0-0	0	0	0	0
at Southern Miss	0	0-0	0-0	0	0	0	0
vs. North Texas	0	0-0	0-0	0	0	0	0
vs. #16 Louisiana		DNP					
Totals	1	0-0	0-0	0	0	0	0



49

TRUMANE BELL II

DEFENSIVE LINE

6-2 • 255 • Junior - 2L Dallas, Texas

CA	REE	R STA	TISTIC	S					
Year	Pos.	G-GS	Tackles	Sacks-Yds.	TFL-Yds.	FF	FR	PBU	QBH
2019	DT	12-0	2	0-0	1.0-4	0	0	0	2
2020	DL	12-0	15	4.5-26	6.5-34	0	0	0	1
2021	DL	8-0	14	4.0-37	5.5-48	1	0	0	3
Totals		32-0	31	13.0-86	8.5-63	1	0	0	6

2021 GAME-BY-GAME												
Opponent	Tackles	Sacks	TFL-Y	FC	PBU	Int.	QBH					
at Illinois	1	0-0	0-0	0	0	0	0					
vs. Lamar	2	0-0	1.0-9	0	0	0	0					
vs. Middle Tenn.	4	2.0-25	2.5-27	1	0	0	2					
at Memphis	0	0-0	0-0	0	0	0	0					
vs. UNLV	1	1.0-3	1.0-3	0	0	0	1					
at WKU	1	0.5-4	0.5-4	0	0	0	0					
vs. Rice	1	0-0	0-0	0	0	0	0					
at LA Tech	4	0.5-3	0.5-3	0	0	0	0					
Totals	14	4.0-37	5.5-48	1	0	0	3					

2020 GAME-	BY-GAN	IE .					
Opponent	Tackles	Sacks	TFL-Y	FC	PBU	Int.	QBH
at Texas State	2	1.0-7	1.0-7	0	0	0	0
vs. SFA	0	0-0	0-0	0	0	0	0
vs. MT	3	0.5-4	1.5-9	0	0	0	0
at UAB	0	0-0	0-0	0	0	0	1
at #15 BYU	1	0-0	0-0	0	0	0	0
vs. Army	1	0-0	0-0	0	0	0	0
vs. LA Tech	1	0-0	0.5-2	0	0	0	0
at FAU	3	1.0-2	1.5-3	0	0	0	0
vs. UTEP	1	1.0-12	1.0-12	0	0	0	0
at Southern Miss	1	1.0-1	1.0-1	0	0	0	0
vs. North Texas	1	0-0	0-0	0	0	0	0
vs. #16 Louisiana	0	0-0	0-0	0	0	0	0
Totals	15	4.5-26	6.5-34	0	0	0	1

2019 GAME-BY-GAME												
Opponent	Tackles	Sacks	TFL-Y	FC	PBU	Int.	QBH					
vs. UIW	1	0-0	1.0-4	0	0	0	2					
at Baylor	0	0-0	0-0	0	0	0	0					
vs. Army	0	0-0	0-0	0	0	0	0					
at UNT	1	0-0	0-0	0	0	0	0					
at UTEP	0	0-0	0-0	0	0	0	0					
vs. UAB	0	0-0	0-0	0	0	0	0					
vs. Rice	0	0-0	0-0	0	0	0	0					
vs. Texas A&M	0	0-0	0-0	0	0	0	0					
at ODU	0	0-0	0-0	0	0	0	0					
vs. USM	0	0-0	0-0	0	0	0	0					
vs. FAU	0	0-0	0-0	0	0	0	0					
at LA Tech	0	0-0	0-0	0	0	0	0					
Totals	2	0-0	1.0-4	0	0	0	2					



TRE'VON
BRADLEY

WIDE RECEIVER

6-1 • 185 • Junior - TR Cleburne, Texas

CA	CAREER STATISTICS (2018-20 AT HOUSTON)											
Year	G-GS	Att.	Yds.	Avg.	TD	LG	Rec.	Yds.	Avg.	TD	LG	
2018	12-0	0	0	0	0	0	3	59	19.7	0	26	
2019	12-7	0	0	0	0	0	16	326	20.4	1	67	
2020	6-4	0	0	0	0	0	18	228	12.7	0	39	
2021	8-0	1	7	7.0	0	7	5	29	5.8	0	8	
Totals	38-11	1	7	7.0	0	7	42	642	15.3	1	67	

2021 G	AME-	BY-G	AME					
Opponent	Att.	Yds.	TD	Long	Rec.	Yds.	TD	Long
at Illinois	0	0	0	0	2	10	0	8
vs. Lamar	0	0	0	0	0	0	0	0
vs. MT	0	0	0	0	1	6	0	6
at Memphis	0	0	0	0	0	0	0	0
vs. UNLV	0	0	0	0	1	6	0	6
at WKU	0	0	0	0	0	0	0	0
vs. Rice	1	7	0	7	1	7	0	7
at LA Tech	0	0	0	0	0	0	0	0
Totals	1	7	0	7	5	29	0	8



5

BRADY

RUNNING BACK

5-11 • 215 • Senior - 3L Cibolo, Texas

CA	REER	STA	TIST	ICS							
Year	G-GS	Att.	Yds.	Avg.	TD	LG	Rec.	Yds.	Avg.	TD	LG
2018	12-1	49	221	4.5	1	27	8	44	5.5	0	15
2019	12-0	67	284	4.2	2	24	14	115	8.2	0	23
2020	6-1	50	239	4.8	1	36	7	48	6.9	0	18
2021	5-0	38	140	3.7	2	33	2	18	9.0	0	13
Totals	35-2	204	884	4.3	6	36	31	225	7.3	0	23

2021 G	AME-	BY-G	AME					
Opponent	Att.	Yds.	TD	Long	Rec.	Yds.	TD	Long
at Illinois	11	67	2	33	0	0	0	0
vs. Lamar	3	12	0	11	1	5	0	5
vs. MT	8	18	0	8	0	0	0	0
at Memphis	12	36	0	10	0	0	0	0
vs. UNLV	3	7	0	3	1	13	0	13
at WKU			DNP					
vs. Rice			DNP					
at LA Tech			DNP					
Totals	38	140	2	33	2	18	0	13

Opponent	Att.	Yds.	TD	Long	Rec.	Yds.	TD	Long
at Texas St.	8	47	0	13	2	6	0	9
vs. SFA	2	4	0	5	1	8	0	8
vs. MT		DNP						
at UAB		DNP						
at #15 BYU		DNP						
vs. Army		DNP						
vs. LA Tech		DNP						
at FAU	1	1	0	1	0	0	0	0
vs. UTEP	26	124	0	36	2	26	0	18
at S. Miss	7	35	0	11	0	0	0	0
vs. UNT	6	28	1	11	2	8	0	9
vs. #16 LA		DNP						
Totals	50	239	1	36	7	48	0	18

2019 G	2019 GAME-BY-GAME												
Opponent	Att.	Yds.	TD	Long	Rec.	Yds.	TD	Long					
vs. UIW	7	28	1	10	5	47	0	22					
at Baylor	5	26	0	13	0	0	0	0					
vs. Army	2	4	0	4	1	7	0	7					
at UNT	5	11	0	6	1	12	0	12					
at UTEP	2	4	0	5	0	0	0	0					
vs. UAB	0	0	0	0	0	0	0	0					
vs. Rice	7	34	0	13	1	3	0	3					
at TAMU	4	18	0	8	1	2	0	2					
at ODU	7	26	0	11	3	42	0	23					
vs. USM	3	22	0	11	0	0	0	0					
vs. FAU	15	86	0	24	1	3	0	3					
at LA Tech	8	22	1	8	1	-1	0	0					
Totals	67	284	2	24	14	115	0	23					

2018 G	2018 GAME-BY-GAME												
Opponent	Att.	Yds.	TD	Long	Rec.	Yds.	TD	Long					
at Ariz. St.	2	6	0	3	1	7	0	7					
vs. Baylor	0	0	0	0	0	0	0	0					
at Kansas St.	1	2	0	2	0	0	0	0					
vs. TXST	0	0	0	0	0	0	0	0					
vs. UTEP	0	0	0	0	0	0	0	0					
at Rice	0	0	0	0	0	0	0	0					
vs. LA Tech	0	0	0	0	0	0	0	0					
at USM	8	36	0	17	1	11	0	11					
at UAB	8	42	0	21	1	1	0	1					
vs. FIU	9	42	0	17	3	2	0	4					
at Marshall	10	4	0	4	1	15	0	15					
vs. UNT	11	89	1	27	1	8	0	8					
Totals	49	221	1	27	8	44	0	15					



90

BROWN

DEFENSIVE LINE

6-2 • 305 • Freshman - TR Katy, Texas

CAREER STATISTICS (2020 AT TULANE)											
Year	Pos.	G-GS	Tackles	Sacks-Yds.	TFL-Yds.	FF	FR	PBU	QBH		
2020	DL	1-0	1	0-0	0-0	0	0	0	0		
2021	DL	8-2	7	0-0	0-0	0	0	3	0		
Totals		9-2	8	0-0	0-0	0	0	3	0		

2021 GAME-BY-GAME												
Opponent	Tackles	Sacks	TFL-Y	FC	PBU	Int.	QBH					
at Illinois	0	0-0	0-0	0	0	0	0					
vs. Lamar	0	0-0	0-0	0	0	0	0					
vs. Middle Tenn.	1	0-0	0-0	0	0	0	0					
at Memphis	0	0-0	0-0	0	0	0	0					
vs. UNLV	2	0-0	0-0	0	0	0	0					
at WKU	0	0-0	0-0	0	3	0	0					
vs. Rice	2	0-0	0-0	0	0	0	0					
at LA Tech	2	0-0	0-0	0	0	0	0					
Totals	7	0-0	0-0	0	3	0	0					



OSCAR CARDENAS

TIGHT END



CA	REER	STA	TIST	ICS							
Year	G-GS	Att.	Yds.	Avg.	TD	LG	Rec.	Yds.	Avg.	TD	LG
2020	12-1	0	0	0	0	0	3	46	15.3	0	21
2021	8-2	0	0	0	0	0	8	103	12.9	1	25
Totals	20-3	0	0	0	0	0	11	149	13.5	1	25

2021 G	AME-	BY-G	AME					
Opponent	Att.	Yds.	TD	Long	Rec.	Yds.	TD	Long
at Illinois	0	0	0	0	0	0	0	0
vs. Lamar	0	0	0	0	1	19	0	19
vs. MT	0	0	0	0	2	15	0	8
at Memphis	0	0	0	0	0	0	0	0
vs. UNLV	0	0	0	0	2	25	0	24
at WKU	0	0	0	0	2	19	1	11
vs. Rice	0	0	0	0	1	25	0	25
at LA Tech	0	0	0	0	0	0	0	0
Totals	0	0	0	0	8	103	1	25

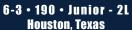
2020 G	AME-	-BY-G	AME					
Opponent	Att.	Yds.	TD	Long	Rec.	Yds.	TD	Long
at Texas St.	0	0	0	0	0	0	0	0
vs. SFA	0	0	0	0	0	0	0	0
vs. MT	0	0	0	0	0	0	0	0
at UAB	0	0	0	0	0	0	0	0
at #15 BYU	0	0	0	0	0	0	0	0
vs. Army	0	0	0	0	0	0	0	0
vs. LA Tech	0	0	0	0	0	0	0	0
at FAU	0	0	0	0	0	0	0	0
vs. UTEP	0	0	0	0	1	18	0	18
at S. Miss	0	0	0	0	0	0	0	0
vs. UNT	0	0	0	0	1	7	0	7
vs. #16 LA	0	0	0	0	1	21	0	21
Totals	0	0	0	0	3	46	0	21



2

JOSHUA **CEPHUS**

WIDE RECEIVER



CA	REER	STA	TIST	ICS							
Year	G-GS	Att.	Yds.	Avg.	TD	LG	Rec.	Yds.	Avg.	TD	LG
2019	12-7	0	0	0	0	0	8	153	19.1	1	75
2020	12-12	2	-13	0	0	0	58	547	9.4	5	35
2021	8-8	2	11	5.5	0	6	48	531	11.1	5	47
Totals	32-27	4	-2	0	0	6	114	1,231	10.8	11	75

2021 G	AME-	BY-G	AME					
Opponent	Att.	Yds.	TD	Long	Rec.	Yds.	TD	Long
at Illinois	0	0	0	0	6	73	0	37
vs. Lamar	1	6	0	6	6	51	0	27
vs. MT	0	0	0	0	8	84	1	20
at Memphis	0	0	0	0	6	82	0	47
vs. UNLV	0	0	0	0	8	84	1	32
at WKU	1	5	0	5	8	83	1	40
vs. Rice	0	0	0	0	4	63	2	30
at LA Tech	0	0	0	0	2	11	0	6
Totals	2	11	0	6	48	531	5	47

2020 G	AME	-BY-6	AME					
Opponent	Att.	Yds.	TD	Long	Rec.	Yds.	TD	Long
at Texas St.	1	-2	0	0	6	44	1	25
vs. SFA	0	0	0	0	8	89	1	35
vs. MT	0	0	0	0	5	30	1	14
at UAB	0	0	0	0	3	42	0	23
at #15 BYU	0	0	0	0	4	58	0	32
vs. Army	0	0	0	0	5	46	0	11
vs. LA Tech	0	0	0	0	4	14	0	7
at FAU	1	-11	0	0	5	63	0	18
vs. UTEP	0	0	0	0	5	58	0	19
at S. Miss	0	0	0	0	5	44	0	18
vs. UNT	0	0	0	0	5	33	1	8
vs.#16 LA	0	0	0	0	3	26	1	11
Totals	2	-13	0	0	58	547	5	35

2019 G	AME-	BY-G	AME					
Opponent	Att.	Yds.	TD	Long	Rec.	Yds.	TD	Long
vs. UIW	0	0	0	0	0	0	0	0
at Baylor	0	0	0	0	2	23	0	17
vs. Army	0	0	0	0	2	16	0	11
at UNT	0	0	0	0	0	0	0	0
at UTEP	0	0	0	0	0	0	0	0
vs. UAB	0	0	0	0	0	0	0	0
vs. Rice	0	0	0	0	0	0	0	0
at TAMU	0	0	0	0	0	0	0	0
at ODU	0	0	0	0	1	19	0	19
vs. USM	0	0	0	0	3	95	1	75
vs. FAU	0	0	0	0	0	0	0	0
at LA Tech	0	0	0	0	0	0	0	0
Totals	0	0	0	0	8	153	0	75



10

CLIFFORD CHATTMAN

SAFETY

6-5 • 190 • Senior - TR New Orleans, La.

CA	REE	R STA	TISTIC	S (2016-	20 AT 1	ΕX	AS I	A&M)
'ear	Pos.	G-GS	Tackles	Sacks-Yds.	TFL-Yds.	FF	FR	PBU	QBH
016	S	12-0	7	0-0	0-0	0	1	1	0
019	S	13-3	28	0-0	0-0	0	0	4	0
:021	S	4-0	18	0.5-4	0.5-4	1	0	2	0
otals		29-3	53	0.5-4	0.5-4	1	1	7	0

2021 GAME-	BY-GAM	E					
Opponent	Tackles	Sacks	TFL-Y	FC	PBU	Int.	QBH
at Illinois	5	0-0	0-0	0	2	0	0
vs. Lamar	6	0-0	0-0	1	0	0	0
vs. Middle Tenn.	4	0.5-4	0.5-4	0	0	0	0
at Memphis	3	0-0	0-0	0	0	0	0
vs. UNLV		DNP					
at WKU		DNP					
vs. Rice		DNP					
at LA Tech		DNP					
Totals	18	0.5-4	0.5-4	1	2	0	0



88

DE'CORIAN CLARK

WIDE RECEIVER

6-2 • 210 • Junior - 2L Fort Worth, Texas

GA	KEEK	9 I A	11121	169							
Year	G-GS	Att.	Yds.	Avg.	TD	LG	Rec.	Yds.	Avg.	TD	LG
2019	8-0	0	0	0	0	0	1	5	5.0	0	5
2020	11-0	1	12	12.0	0	12	8	58	7.2	1	15
2021	8-6	1	7	7.0	0	7	29	431	14.9	5	44
Totals	27-6	2	19	9.5	0	12	38	494	13.0	6	44

2021 G	AME-	BY-G	AME					
Opponent	Att.	Yds.	TD	Long	Rec.	Yds.	TD	Long
at Illinois	0	0	0	0	1	43	0	43
vs. Lamar	0	0	0	0	4	38	1	16
vs. MT	0	0	0	0	5	46	0	16
at Memphis	0	0	0	0	0	0	0	0
vs. UNLV	0	0	0	0	7	109	1	31
at WKU	0	0	0	0	7	150	3	44
vs. Rice	1	7	0	7	3	23	0	11
at LA Tech	0	0	0	0	2	12	0	6
Totals	1	7	0	7	29	431	5	44

2020 G	AME-	BY-G	AME					
Opponent	Att.	Yds.	TD	Long	Rec.	Yds.	TD	Long
at Texas St.	0	0	0	0	6	41	0	13
vs. SFA	0	0	0	0	1	2	0	2
vs. MT	0	0	0	0	0	0	0	0
at UAB	0	0	0	0	0	0	0	0
at #15 BYU	0	0	0	0	0	0	0	0
vs. Army	0	0	0	0	0	0	0	0
vs. LA Tech	0	0	0	0	0	0	0	0
at FAU	0	0	0	0	0	0	0	0
vs. UTEP	1	12	0	12	0	0	0	0
at S. Miss	0	0	0	0	0	0	0	0
vs. UNT	0	0	0	0	1	15	1	15
vs. #16 LA		DNP						
Totals	1	12	0	12	8	48	1	15

2019 GAME-BY-GAME										
Opponent	Att.	Yds.	TD	Long	Rec.	Yds.	TD	Long		
vs. UIW		DNP								
at Baylor	0	0	0	0	0	0	0	0		
vs. Army	0	0	0	0	0	0	0	0		
at UNT	0	0	0	0	0	0	0	0		
at UTEP		DNP								
vs. UAB		DNP								
vs. Rice	0	0	0	0	0	0	0	0		
at TAMU	0	0	0	0	0	0	0	0		
at ODU	0	0	0	0	0	0	0	0		
vs. USM	0	0	0	0	0	0	0	0		
vs. FAU		DNP								
at LA Tech	0	0	0	0	1	5	0	5		
Totals	0	0	0	0	1	5	0	5		



CHRISTIAN CLAYTON

DEFENSIVE LINE

6-2 • 275 • Sophomore - 1L Fort Worth, Texas

CA	AREER STATISTICS										
Year	Pos.	G-GS	Tackles	Sacks-Yds.	TFL-Yds.	FF	FR	PBU	QBH		
2019	DT	3-0	0	0-0	0-0	0	0	0	0		
2020	DL	12-0	21	2.0-11	7.5-25	1	2	0	0		
2021	DL	8-0	9	0-0	0-0	0	0	0	2		
Totals		23-0	30	2.0-11	7.5-25	1	2	0	2		

2021 GAME-BY-GAME										
Opponent	Tackles	Sacks	TFL-Y	FC	PBU	Int.	QBH			
at Illinois	2	0-0	0-0	0	0	0	0			
vs. Lamar	0	0-0	0-0	0	0	0	0			
vs. Middle Tenn.	0	0-0	0-0	0	0	0	0			
at Memphis	3	0-0	0-0	0	0	0	0			
vs. UNLV	1	0-0	0-0	0	0	0	0			
at WKU	0	0-0	0-0	0	0	0	1			
vs. Rice	2	0-0	0-0	0	0	0	1			
at LA Tech	1	0-0	0-0	0	0	0	0			
Totals	8	0-0	0-0	0	0	0	2			

2020 GAME-BY-GAME										
Opponent	Tackles	Sacks	TFL-Y	FC	PBU	Int.	QBH			
at Texas State	1	0-0	0-0	0	0	0	0			
vs. SFA	2	0-0	1.0-1	1	0	0	0			
vs. MT	1	0-0	1.0-3	0	0	0	0			
at UAB	4	0-0	2.0-6	0	0	0	0			
at #15 BYU	0	0-0	0-0	0	0	0	0			
vs. Army	2	1.0-3	2.0-6	0	0	0	0			
vs. LA Tech	2	0-0	0-0	0	0	0	0			
at FAU	3	0-0	0.5-1	0	0	0	0			
vs. UTEP	1	0-0	0-0	0	0	0	0			
at Southern Miss	0	0-0	0-0	0	0	0	0			
vs. North Texas	4	1.0-8	1.0-8	0	0	0	0			
vs. #16 Louisiana	1	0-0	0-0	0	0	0	0			
Totals	21	2.0-11	7.5-25	1	0	0	0			

2019 GAME-BY-GAME										
Opponent	Tackles	Sacks	TFL-Y	FC	PBU	Int.	QBH			
vs. UIW		DNP								
at Baylor		DNP								
vs. Army		DNP								
at UNT		DNP								
at UTEP		DNP								
vs. UAB		DNP								
vs. Rice	0	0-0	0-0	0	0	0	0			
at Texas A&M	0	0-0	0-0	0	0	0	0			
at ODU	0	0-0	0-0	0	0	0	0			
vs. USM		DNP								
vs. FAU		DNP								
at LA Tech		DNP								
Totals	0	0-0	0-0	0	0	0	0			



CAREER STATISTICS

vs. UNLV at WKU

vs. Rice at LA Tech Totals **17**

KAEDRIC COBBS

RUNNING BACK

-2 0 0

5-10 • 210 • Sophomore - 1L Denton, Texas

Year G-GS Att. Yds. Avg. TD LG Rec. Yds. Avg. TD LG

2020	11-0	11	56	5.1	1	24	0	0	0	0	0
2021	3-0	3	19	6.3	0	9	1	-2	0	0	0
Totals	14-0	14	75	5.8	1	24	1	-2	0	0	0
20	21 G/	AME-	BY-G	AME							
Oppor	nent	Att.	Yds.	TD	Lo	ong	Re	ec.	Yds.	TD	Long
at Illino	ois	0	0	0		0	()	0	0	0
vs. Lan		3	0 19	0		9	1		-2	0	0
								l .			

DNP

3 19 0

2020 G	AME-	-BY-G	AME					
Opponent	Att.	Yds.	TD	Long	Rec.	Yds.	TD	Long
at Texas St.	0	0	0	0	0	0	0	0
vs. SFA	0	0	0	0	0	0	0	0
vs. MT	0	0	0	0	0	0	0	0
at UAB		DNP						
at #15 BYU	0	0	0	0	0	0	0	0
vs. Army	0	0	0	0	0	0	0	0
vs. LA Tech	0	0	0	0	0	0	0	0
at FAU	1	2	0	2	0	0	0	0
vs. UTEP	4	34	1	24	0	0	0	0
at S. Miss	1	4	0	4	0	0	0	0
vs. UNT	2	6	0	5	0	0	0	0
vs. #16 LA	3	10	0	4	0	0	0	0
Totals	11	56	1	24	0	0	0	0



28

JE'VAUN DABON

SAFETY

6-1 • 180 • Sophomore - 1L Houston, Texas

GA	CAREER STATISTICS											
Year	Pos.	G-GS	Tackles	Sacks-Yds.	TFL-Yds.	FF	FR	PBU	QBH			
2020	S	6-0	1	0-0	0-0	0	0	0	0			
2021	S	0-0	0	0-0	0-0	0	0	0	0			
Totals		6-0	1	0-0	0-0	0	0	0	0			

2021 GAME-	BY-GAM	IE .					
Opponent	Tackles	Sacks	TFL-Y	FC	PBU	Int.	QBH
at Illinois		DNP					
vs. Lamar		DNP					
vs. MT		DNP					
at Memphis		DNP					
vs. UNLV		DNP					
at WKU		DNP					
vs. Rice		DNP					
at LA Tech		DNP					
Totals	0	0-0	0-0	0	0	0	0

2020 GAME-BY-GAME										
Opponent	Tackles	Sacks	TFL-Y	FC	PBU	Int.	QBH			
at Texas State		DNP								
vs. SFA		DNP								
vs. MT	0	0-0	0-0	0	0	0	0			
at UAB	0	0-0	0-0	0	0	0	0			
at #15 BYU	0	0-0	0-0	0	0	0	0			
vs. Army		DNP								
vs. LA Tech		DNP								
at FAU		DNP								
vs. UTEP	0	0-0	0-0	0	0	0	0			
at Southern Miss	0	0-0	0-0	0	0	0	0			
vs. North Texas	1	0-0	0-0	0	0	0	0			
vs. #16 Louisiana		DNP								
Totals	1	0-0	0-0	0	0	0	0			



B.J. **DANIELS**

RUNNING BACK

6-1 • 210 • Senior - 4L Melbourne, Fla.

REER	STA	TIST	ICS							
G-GS	Att.	Yds.	Avg.	TD	LG	Rec.	Yds.	Avg.	TD	LG
9-0	13	55	4.2	0	9	1	1	1.0	0	1
12-1	87	322	3.7	3	36	4	27	6.8	0	9
12-0	11	60	5.5	0	18	0	0	0	0	0
12-0	23	129	5.6	2	52	1	0	0	0	0
8-0	24	125	5.2	1	28	1	-4	0	0	0
53-1	158	691	4.4	6	52	7	24	3.4	0	9
	9-0 12-1 12-0 12-0 8-0	G-GS Att. 9-0 13 12-1 87 12-0 11 12-0 23 8-0 24	G-GS Att. Yds. 9-0 13 55 12-1 87 322 12-0 11 60 12-0 23 129 8-0 24 125	9-0 13 55 4.2 12-1 87 322 3.7 12-0 11 60 5.5 12-0 23 129 5.6 8-0 24 125 5.2	G-GS Att. Vds. Avg. TD 9-0 13 55 4.2 0 12-1 87 322 3.7 3 12-0 11 60 5.5 0 12-0 23 129 5.6 2 8-0 24 125 5.2 1	G-GS Att. Yds. Avg. TD LG 9-0 13 55 4.2 9 9 12-1 87 322 3.7 3 36 12-0 11 60 5.5 0 18 12-0 23 129 5.6 2 52 8-0 24 125 5.2 1 28	G-GS Att. Vds. Avg. TD LG Rec. 9-0 13 55 4.2 0 9 1 12-1 87 322 3.7 3 36 4 12-0 11 60 5.5 0 18 0 12-0 23 129 5.6 2 52 1 8-0 24 125 5.2 1 28 1	G-GS Att. Vds. Avg. TD LG Rec. Vds. 9-0 13 55 4.2 0 9 1 1 12-1 87 322 3.7 3 36 4 27 12-0 11 60 5.5 0 18 0 0 12-0 23 129 5.6 2 52 1 0 8-0 24 125 5.2 1 28 1 4	G-GS Att. Vds. Avg. TD LG Rec. Vds. Avg. 9-0 13 55 4.2 0 9 1 1 1.0 12-1 87 322 3.7 3 36 4 27 6.8 12-0 11 60 5.5 0 18 0 0 0 12-0 23 129 5.6 2 52 1 0 0 8-0 24 125 5.2 1 28 1 -4 0	G-GS Att. Vds. Avg. TD LG Rec. Yds. Avg. TD 9-0 13 55 4.2 0 9 1 1 1.0 0 12-1 87 322 3.7 3 36 4 27 6.8 0 12-0 11 60 5.5 0 18 0 0 0 0 12-0 23 129 5.6 2 52 1 0 -4 0 0 8-0 24 125 5.2 1 28 1 -4 0 0

2021 GAME-BY-GAME											
Opponent	Att.	Yds.	TD	Long	Rec.	Yds.	TD	Long			
at Illinois	0	0	0	0	0	0	0	0			
vs. Lamar	5	16	0	6	1	-4	0	0			
vs. MT	2	-2	0	4	0	0	0	0			
at Memphis	0	0	0	0	0	0	0	0			
vs. UNLV	0	0	0	0	0	0	0	0			
at WKU	2	18	0	13	0	0	0	0			
vs. Rice	7	54	1	21	0	0	0	0			
at LA Tech	8	39	0	28	0	0	0	0			
Totals	24	125	1	28	1	-4	0	0			

2020 GAME-BY-GAME										
Opponent	Att.	Yds.	TD	Long	Rec.	Yds.	TD	Long		
at Texas St.	0	0	0	0	0	0	0	0		
vs. SFA	1	1	0	1	0	0	0	0		
vs. MT	1	3	0	3	0	0	0	0		
at UAB	2	3	0	3	0	0	0	0		
at #15 BYU	4	7	0	3	1	0	0	0		
vs. Army	0	0	0	0	0	0	0	0		
vs. LA Tech	3	9	0	4	0	0	0	0		
at FAU	1	6	0	6	0	0	0	0		
vs. UTEP	8	81	1	52	0	0	0	0		
at S. Miss	0	0	0	0	0	0	0	0		
vs. UNT	3	19	1	9	0	0	0	0		
vs. #16 LA	0	0	0	0	0	0	0	0		
Totals	23	129	2	52	1	0	0	0		

2019 GAME-BY-GAME									
Opponent	Att.	Yds.	TD	Long	Rec.	Yds.	TD	Long	
vs. UIW	6	42	0	18	0	0	0	0	
at Baylor	1	3	0	3	0	0	0	0	
vs. Army	0	0	0	0	0	0	0	0	
at UNT	0	0	0	0	0	0	0	0	
at UTEP	4	15	0	6	0	0	0	0	
vs. UAB	0	0	0	0	0	0	0	0	
vs. Rice	0	0	0	0	0	0	0	0	
at TAMU	0	0	0	0	0	0	0	0	
at ODU	0	0	0	0	0	0	0	0	
vs. USM	0	0	0	0	0	0	0	0	
vs. FAU	0	0	0	0	0	0	0	0	
at LA Tech	0	0	0	0	0	0	0	0	
Totals	11	60	0	18	0	0	0	0	

2018 GAME-BY-GAME										
Opponent	Att.	Yds.	TD	Long	Rec.	Yds.	TD	Long		
vs. Ariz. St.	9	24	1	5	0	0	0	0		
vs. Baylor	16	90	1	36	1	9	0	9		
at Kansas St.	16	47	0	8	1	6	0	6		
vs. TXST	12	38	0	10	0	0	0	0		
vs. UTEP	3	9	0	5	0	0	0	0		
at Rice	13	61	1	18	0	0	0	0		
vs. LA Tech	7	18	0	6	0	0	0	0		
at USM	2	7	0	4	1	8	0	8		
at UAB	3	2	0	3	0	0	0	0		
vs. FIU	2	16	0	11	1	4	0	4		
at Marshall	4	10	0	5	0	0	0	0		
vs. UNT	0	0	0	0	0	0	0	0		
Totals	71	442	5	75	8	82	1	31		

2017 GA	AME-	BY-G	AME					
Opponent	Att.	Yds.	TD	Long	Rec.	Yds.	TD	Long
vs. Southern	11	48	0	9	1	1	0	1
at TXST	2	7	0	5	0	0	0	0
at UNT	0	0	0	0	0	0	0	0
vs. Rice	0	0	0	0	0	0	0	0
at UTEP	0	0	0	0	0	0	0	0
at FIU	0	0	0	0	0	0	0	0
vs. UAB	0	0	0	0	0	0	0	0
vs. Marshall	0	0	0	0	0	0	0	0
at LA Tech	0	0	0	0	0	0	0	0
Totals	13	55	0	9	1	1	0	1





LORENZO

DANTZLER

DEFENSIVE LINE

6-1 • 260 • Senior - 3L Starkville, Miss.

GA	KEEF	i SIA	112116	5					
Year	Pos.	G-GS	Tackles	Sacks-Yds.	TFL-Yds.	FF	FR	PBU	QBH
2018	DE	12-9	27	3.5-19	8.5-29	2	1	0	2
2019	DE	12-0	22	4.5-34	6.5-37	0	0	1	5
2020	DL	12-9	31	1.0-2	5.5-36	1	0	1	7
2021	DL	8-8	4	1.0-1	1.0-1	0	3	0	6
Totals		44-26	84	10.0-56	21.5-103	3	4	2	20

2021 GAME-BY-GAME										
Opponent	Tackles	Sacks	TFL-Y	FC	PBU	Int.	QBH			
at Illinois	0	0-0	0-0	0	0	0	1			
vs. Lamar	0	0-0	0-0	0	0	0	0			
vs. Middle Tenn.	0	0-0	0-0	0	0	0	3			
at Memphis	1	0-0	0-0	0	0	0	1			
vs. UNLV	1	1.0-1	1.0-1	0	0	0	1			
at WKU	0	0-0	0-0	0	0	0	0			
vs. Rice	0	0-0	0-0	0	0	0	0			
at LA Tech	2	0-0	0-0	0	0	0	0			
Totals	4	1.0-1	1.0-1	0	0	0	6			

2020 GAME-BY-GAME										
Opponent	Tackles	Sacks	TFL-Y	FC	PBU	Int.	QBH			
at Texas State	0	0-0	0-0	0	0	0	0			
vs. SFA	1	0-0	0-0	0	0	0	0			
vs. MT	5	0-0	0.5-1	0	0	0	2			
at UAB	4	0-0	2.0-11	0	0	0	2			
at #15 BYU	0	0-0	0-0	0	0	0	0			
vs. Army	2	0-0	0-0	0	0	0	0			
vs. LA Tech	4	0-0	0-0	0	0	0	2			
at FAU	2	0-0	0.5-2	0	0	0	0			
vs. UTEP	4	1.0-2	1.5-3	1	0	0	0			
at Southern Miss	3	0-0	1.0-19	0	0	0	0			
vs. North Texas	4	0-0	0-0	0	0	0	0			
vs. #16 Louisiana	2	0-0	0-0	0	1	0	1			
Totals	31	1.0-2	5.5-36	1	1	0	7			

2019 GAME-BY-GAME										
Opponent	Tackles	Sacks	TFL-Y	FC	PBU	Int.	QBH			
vs. UIW	4	2.0-14	2.0-14	0	0	0	0			
at Baylor	0	0-0	1.0-2	0	0	0	1			
vs. Army	1	0-0	0-0	0	0	0	0			
at UNT	3	0-0	1.0-1	0	0	0	1			
at UTEP	1	0-0	0-0	0	0	0	0			
vs. UAB	1	0-0	0-0	0	0	0	1			
vs. Rice	0	0-0	0-0	0	0	0	0			
at Texas A&M	2	0-0	0-0	0	0	0	0			
at ODU	2	0-0	0-0	0	0	0	1			
vs. USM	1	0.5-6	0.5-6	0	0	0	0			
vs. FAU	1	0.5-6	0.5-6	0	0	0	0			
at LA Tech	4	1.0-5	1.0-5	0	1	0	1			
Totals	22	6.5-37	4.5-34	0	0	0	5			

2018 GAME-	BY-GAN	E					
Opponent	Tackles	Sacks	TFL-Y	FC	PBU	Int.	QBH
at Arizona State	1	0-0	0-0	0	0	0	0
vs. Baylor	3	1.0-4	2.0-7	1	0	0	0
at Kansas State	0	0-0	0-0	0	0	0	0
vs. Texas State	1	0-0	0-0	0	0	0	1
vs. UTEP	3	0-0	2.0-2	0	0	0	0
at Rice	2	1.0-5	1.0-5	1	0	0	0
vs. LA Tech	3	1.0-7	1.5-9	0	0	0	1
at Southern Miss	0	0-0	0-0	0	0	0	0
at UAB	1	0-0	0-0	0	0	0	0
vs. FIU	4	0-0	0.5-1	0	0	0	0
at Marshall	6	0.5-3	1.0-4	0	0	0	0
vs. North Texas	3	0-0	0.5-1	0	0	0	0
Totals	27	3.5-19	8.5-29	2	0	0	2



LUCAS **DEAN**

PUNTER

6-2 • 205 • Junior - 2L Dunsborough, Australia

CAREER STATISTICS										
Year	G	Р	Yds	Long	Avg	120	50 +			
2019	12	65	2,651	56	40.8	16	12			
2020	12	57	2,621	67	46.0	27	19			
2021	8	30	1,323	63	44.1	12	5			
Totals	31	147	6,380	67	43.4	53	36			

2021 GAME-	BY-GAME			
Opponent	Punts	Avg.	Long	Inside 20
at Illinois	5	44.2	55	1
vs. Lamar	0	0.0	0	0
vs. MT	4	41.5	48	1
at Memphis	5	50.8	63	3
vs. UNLV	3	40.3	42	1
at WKU	3	39.3	45	1
vs. Rice	5	45.6	51	3
at LA Tech	5	43.0	48	2
Totals	30	44.1	63	12

2020 GAME-	BY-GAME			
Opponent	Punts	Avg.	Long	Inside 20
at Texas State	8	47.8	57	3
vs. SFA	4	42.0	57	3
vs. MT	6	49.2	57	3
at UAB	6	45.0	55	5
at #15 BYU	5	45.2	59	2
vs. Army	4	43.0	50	1
vs. LA Tech	4	46.5	53	1
at FAU	8	47.9	67	2
vs. UTEP	1	39.0	39	0
at Southern Miss	6	47.7	55	5
vs. North Texas	3	46.7	52	2
vs. #16 Louisiana	2	37.0	38	0
Totals	57	46.0	67	27



80

DAN DISHMAN

TIGHT END

6-5 • 235 • Freshman - SQ Seabrook, Texas

CA	REER	STA	TIST	ICS							
Year	G-GS	Att.	Yds.	Avg.	TD	LG	Rec.	Yds.	Avg.	TD	LG
2021	6-0	0	0	0	0	0	2	20	10.0	0	13
Totals	6-0	0	Λ.	0	_	0		20	10.0		12

2021 G	2021 GAME-BY-GAME											
Opponent	Att.	Yds.	TD	Long	Rec.	Yds.	TD	Long				
at Illinois	0	0	0	0	0	0	0	0				
vs. Lamar	0	0	0	0	0	0	0	0				
vs. MT	0	0	0	0	0	0	0	0				
at Memphis	0	0	0	0	2	20	0	13				
vs. UNLV	0	0	0	0	0	0	0	0				
at WKU	0	0	0	0	0	0	0	0				
vs. Rice			DNP									
at LA Tech			DNP									
Totals	0	0	0	0	2	20	0	13				



5

HUNTER **DUPLESSIS**

PLACE-KICKER/ PUNTER

5-9 • 190 • Senior - 3L San Antonio, Texas

CA	REER	STAT	ISTICS				
Year	G	FGM	FGA	Long	%	PAT	Points
2017	1	0	0	0	0	0	0
2018	9	0	0	0	0	0	0
2019	12	9	11	43	81.8	25-25	52
2020	12	17	20	50	85.0	40-41	91
2021	8	13	17	46	76.5	39-39	78
Totals	42	39	38	50	81.2	104-105	221

2021 GAME-I	2021 GAME-BY-GAME									
Opponent	FG	FGA	Long	PAT						
at Illinois	3	3	32	4-4						
vs. Lamar	3	3	46	6-6						
vs. Middle Tenn.	2	4	38	3-3						
at Memphis	1	1	42	4-4						
vs. UNLV	1	3	25	3-3						
at WKU	1	1	35	7-7						
vs. Rice	1	1	30	6-6						
at LA Tech	1	1	38	6-6						
Totals	13	17	46	39-39						

2020 GAME-E	BY-GAME			
Opponent	FG	FGA	Long	PAT
at Texas State	3	3	42	6-6
vs. SFA	1	1	28	3-3
vs. MT	3	3	35	4-4
at UAB	2	2	48	1-1
at #15 BYU	2	2	39	2-2
vs. Army	1	1	50	1-2
vs. LA Tech	2	3	37	3-3
at FAU	1	1	49	0-0
vs. UTEP	1	1	49	7-7
at Southern Miss	0	0	-	3-3
vs. North Texas	0	1	-	7-7
vs. #16 Louisiana	1	2	20	3-3
Totals	17	20	50	40-41

2019 GAME-	BY-GAME			
Opponent	FG	FGA	Long	PAT
UIW	0	0	0	5-5
at Baylor	0	0	0	2-2
Army	0	1	0	1-1
at UNT	1	2	25	0-0
at UTEP	2	2	43	2-2
vs. UAB	0	0	0	2-2
vs. Rice	1	1	34	2-2
at Texas A&M	0	0	0	2-2
at ODU	1	1	22	3-3
vs. USM	1	1	25	2-2
vs. FAU	1	1	41	1-1
at LA Tech	2	2	28	3-3
Totals	9	11	43	25-25



20

DENZEL FEASTER

INSIDE LINEBACKER

6-3 • 225 • Senior - TR Austin, Texas

CA	CAREER STATISTICS (2015-20 AT KANSAS)									
Year	Pos.	G-GS	Tackles	Sacks-Yds.	TFL-Yds.	FF	FR	PBU	QBH	
2015	LB	6-0	0	0-0	0-0	0	0	0	0	
2016	LB	7-0	8	0-0	0-0	1	1	0	0	
2018	LB	12-1	8	0-0	1.0-5	0	1	0	0	
2020	LB	5-5	20	0-0	1.5-1	1	0	0	0	
2021	LB	8-2	21	0-0	0.5-2	0	0	0	0	
Totals		38-8	57	0-0	3.0-8	2	2	0	0	

2021 GAME-BY-GAME										
Opponent	Tackles	Sacks	TFL-Y	FC	PBU	Int.	QBH			
at Illinois	4	0-0	0-0	0	0	0	0			
vs. Lamar	3	0-0	0-0	0	0	0	0			
vs. Middle Tenn.	2	0-0	0-0	0	0	0	0			
at Memphis	2	0-0	0-0	0	0	0	0			
vs. UNLV	4	0-0	0.5-2	0	0	0	0			
at WKU	0	0-0	0-0	0	0	0	0			
vs. Rice	2	0-0	0-0	0	0	0	0			
at LA Tech	4	0-0	0-0	0	0	0	0			
Totals	21	0-0	0.5-2	0	0	0	0			



ZAKHARI

FRANKLIN

WIDE RECEIVER



CA	CAREER STATISTICS											
Year	G-GS	Att.	Yds.	Avg.	TD	LG	Rec.	Yds.	Avg.	TD	LG	
2019	9-4	0	0	0	0	0	38	491	12.9	3	65	
2020	10-9	1	8	8.0	0	8	49	694	14.2	7	52	
2021	7-7	0	0	0	0	0	45	572	12.7	6	75	
Totals	26-20	1	8	8.0	0	8	132	1,757	13.3	16	75	

2021 G	2021 GAME-BY-GAME												
Opponent	Att.	Yds.	TD	Long	Rec.	Yds.	TD	Long					
at Illinois	0	0	0	0	10	155	1	25					
vs. Lamar	0	0	0	0	4	77	1	32					
vs. MT	0	0	0	0	8	114	1	33					
at Memphis	0	0	0	0	7	51	1	12					
vs. UNLV			DNP										
at WKU	0	0	0	0	8	50	0	19					
vs. Rice	0	0	0	0	3	7	0	3					
at LA Tech	0	0	0	0	5	118	2	75					
Totals	0	0	0	0	45	572	6	75					

2020 G	AME-	BY-G	AME					
Opponent	Att.	Yds.	TD	Long	Rec.	Yds.	TD	Long
at Texas St.		DNP						
vs. SFA		DNP						
vs. MT	0	0	0	0	6	119	1	48
at UAB	0	0	0	0	2	10	0	11
at #15 BYU	1	8	0	8	7	79	1	32
vs. Army	0	0	0	0	12	138	2	24
vs. LA Tech	0	0	0	0	2	24	0	21
at FAU	0	0	0	0	3	20	0	13
vs. UTEP	0	0	0	0	6	118	1	45
at S. Miss	0	0	0	0	3	22	1	9
vs. UNT	0	0	0	0	3	49	0	23
vs. #16 LA	0	0	0	0	5	115	1	52
Totals	1	8	0	8	49	694	7	52

2019 G	2019 GAME-BY-GAME										
Opponent	Att.	Yds.	TD	Long	Rec.	Yds.	TD	Long			
vs. UIW	0	0	0	0	1	7	0	7			
at Baylor	0	0	0	0	1	6	0	6			
vs. Army		DNP									
at UNT	0	0	0	0	3	17	0	8			
at UTEP		DNP									
vs. UAB		DNP									
vs. Rice	0	0	0	0	4	26	2	10			
at TAMU	0	0	0	0	4	46	0	20			
at ODU	0	0	0	0	6	134	0	65			
vs. USM	0	0	0	0	7	97	0	35			
vs. FAU	0	0	0	0	7	98	1	40			
at LA Tech	0	0	0	0	5	60	0	24			
Totals	0	0	0	0	38	491	3	65			



86

PETER GRAY

TIGHT END



CA	CAREER STATISTICS										
Year	Pos.	G-GS	Tackles	Sacks-Yds.	TFL-Yds.	FF	FR	PBU	QBH		
2018	DL	3-0	3	0-0	0-0	0	0	0	0		
2019	DL	0-0	0	0-0	0-0	0	0	0	0		
2020	DL	9-1	3	0-0	0.5-2	0	0	0	0		
Totals		12-1	6	0-0	0.5-2	0	0	0	0		

2021 G	AME-	BY-G	AME					
Opponent	Att.	Yds.	TD	Long	Rec.	Yds.	TD	Long
at Illinois			DNP					
vs. Lamar			DNP					
vs. MT			DNP					
at Memphis			DNP					
vs. UNLV			DNP					
at WKU			DNP					
vs. Rice			DNP					
at LA Tech			DNP					
Totals	0	0	0	0	0	0	0	0

2020 GAME-BY-GAME										
Opponent	Tackles	Sacks	TFL-Y	FC	PBU	Int.	QBH			
at Texas State	1	0-0	0.5-2	0	0	0	0			
vs. SFA	0	0-0	0-0	0	0	0	0			
vs. MT	1	0-0	0-0	0	0	0	0			
at UAB	0	0-0	0-0	0	0	0	0			
at #15 BYU		DNP								
vs. Army		DNP								
vs. LA Tech		DNP								
at FAU	0	0-0	0-0	0	0	0	0			
vs. UTEP	0	0-0	0-0	0	0	0	0			
at Southern Miss	0	0-0	0-0	0	0	0	0			
vs. North Texas	1	0-0	0-0	0	0	0	0			
vs. #16 Louisiana	0	0-0	0-0	0	0	0	0			
Totals	3	0-0	0.5-2	0	0	0	0			



14

DYWAN GRIFFIN

CORNERBACK

5-11 • 180 • Junior - 2L New Orleans, La.

CA	CAREER STATISTICS											
Year	G-GS	Att.	Yds.	Avg.	TD	LG	Rec.	Yds.	Avg.	TD	LG	
2019	11-1	2	9	4.5	0	7	7	26	3.7	0	10	
2020	1-0	0	0	0	0	0	0	0	0	0	0	
2021	3-0	0	0	0	0	0	0	0	0	0	0	
Totals	15-1	2	9	4.5	0	7	7	26	3.7	0	10	

2021 GAME-BY-GAME										
Opponent	Tackles	Sacks	TFL-Y	FC	PBU	Int.	QBH			
at Illinois		DNP								
vs. Lamar	0	0-0	0-0	0	1	0	0			
vs. Middle Tenn.		DNP								
at Memphis		DNP								
vs. UNLV		DNP								
at WKU	0	0-0	0-0	0	0	0	0			
vs. Rice		DNP								
at LA Tech		DNP								
Totals	0	0-0	0-0	0	1	0	0			

2020 GAME-BY-GAME										
Opponent	Tackles	Sacks	TFL-Y	FC	PBU	Int.	QBH			
at Texas State		DNP								
vs. SFA		DNP								
vs. MT		DNP								
at UAB		DNP								
at #15 BYU		DNP								
vs. Army		DNP								
vs. LA Tech		DNP								
at FAU		DNP								
vs. UTEP	0	0-0	0-0	0	0	0	0			
at Southern Miss		DNP								
vs. North Texas		DNP								
vs. #16 Louisiana		DNP								
Totals	0	0-0	0-0	0	0	0	0			

2019 GAME-BY-GAME										
Opponent	Att.	Yds.	TD	Long	Rec.	Yds.	TD	Long		
vs. UIW	0	0	0	0	0	0	0	0		
at Baylor	0	0	0	0	1	3	0	3		
vs. Army		DNP								
at UNT	0	0	0	0	1	6	0	6		
at UTEP	0	0	0	0	1	2	0	2		
vs. UAB	1	7	0	7	0	0	0	0		
vs. Rice	0	0	0	0	1	1	0	1		
at TAMU	0	0	0	0	1	10	0	10		
at ODU	0	0	0	0	0	0	0	0		
vs. USM	0	0	0	0	1	4	0	4		
vs. FAU	1	2	0	2	1	0	0	0		
at LA Tech	0	0	0	0	0	0	0	0		
Totals	2	9	0	7	7	26	0	10		



DE'MARCO GUIDRY

INSIDE LINEBACKER

6-0 • 220 • Senior - 3L La Marque, Texas

CA	CAREER STATISTICS										
Year	Pos.	G-GS	Tackles	Sacks-Yds.	TFL-Yds.	FF	FR	PBU	QBH		
2018	LB	8-0	8	0-0	1.0-4	0	0	0	0		
2019	LB	3-0	6	0-0	0-0	0	1	0	1		
2020	LB	10-0	27	1.0-7	2.0-9	1	0	0	0		
2021	LB	0-0	0	0	0	0	0	0	0		
Totals		21-0	41	1.0-7	3.0-13	1	1	0	1		

2021 GAME-	2021 GAME-BY-GAME											
Opponent	Tackles	Sacks	TFL-Y	FC	PBU	Int.	QBH					
at Illinois		DNP										
vs. Lamar		DNP										
vs. Middle Tenn.		DNP										
at Memphis		DNP										
vs. UNLV		DNP										
at WKU		DNP										
vs. Rice		DNP										
at LA Tech		DNP										
Totals	0	0-0	0-0	0	0	0	0					

2020 GAME-I	BY-GAN	IE .					
Opponent	Tackles	Sacks	TFL-Y	FC	PBU	Int.	QBH
at Texas State	4	0-0	0.5-0	0	0	0	0
vs. SFA	0	0-0	0-0	0	0	0	0
vs. MT	2	1.0-7	1.0-7	0	0	0	0
at UAB	1	0-0	0-0	0	0	0	0
at #15 BYU	2	0-0	0-0	0	0	0	0
vs. Army	2	0-0	0-0	0	0	0	0
vs. LA Tech	3	0-0	0-0	0	0	0	0
at FAU	5	0-0	0.5-2	0	0	0	0
vs. UTEP		DNP					
at Southern Miss		DNP					
vs. North Texas	3	0-0	0-0	0	0	0	0
#16 Louisiana	5	0-0	0-0	1	0	0	0
Totals	27	1.0-7	2.0-9	1	0	0	0

2019 GAME-E	BY-GAM	E					
Opponent	Tackles	Sacks	TFL-Y	FC	PBU	Int.	QBH
vs. UIW	2	0-0	0-0	0	0	0	0
at Baylor		DNP					
vs. Army	1	0-0	0-0	0	0	0	0
at UNT	3	0-0	0-0	0	0	0	1
at UTEP		DNP					
vs. UAB		DNP					
vs. Rice		DNP					
at Texas A&M		DNP					
at ODU		DNP					
vs. USM		DNP					
vs. FAU		DNP					
at LA Tech		DNP					
Totals	6	0-0	0-0	0	0	0	1

2018 GAME-	BY-GAM	E					
Opponent	Tackles	Sacks	TFL-Y	FC	PBU	Int.	QBH
vs. UTEP	2	0-0	0-0	0	0	0	0
at Rice	1	0-0	0-0	0	0	0	0
vs. LA Tech	3	0-0	0-0	0	0	0	0
at Southern Miss	0	0-0	0-0	0	0	0	0
at UAB	2	0-0	1.0-4	0	0	0	0
vs. FIU	0	0-0	0-0	0	0	0	0
at Marshall	0	0-0	0-0	0	0	0	0
vs. North Texas	0	0-0	0-0	0	0	0	0
Totals	8	0-0	1.0-4	0	0	0	0





TREVOR HARMANSON

INSIDE LINEBACKER

6-3 • 225 • Senior - 2L Dickinson, Texas

UA	KEEF	i STA	TISTIC	5					
Year	Pos.	G-GS	Tackles	Sacks-Yds.	TFL-Yds.	FF	FR	PBU	QBH
2019	LB	12-8	48	0-0	8.5-19	0	1	1	0
2020	LB	12-12	73	1.0-4	9.0-31	1	1	3	7
2021	LB	8-7	34	1.0-9	2.5-13	0	0	0	0
Totals		32-27	155	2.0-13	20.0-63	1	2	4	7

2021 GAME-B	Y-GAM	E					
Opponent	Tackles	Sacks	TFL-Y	FC	PBU	Int.	QBH
at Illinois	9	0-0	0-0	0	0	0	0
vs. Lamar	3	0-0	0-0	0	0	0	0
vs. MT	2	0-0	0-0	0	0	0	0
at Memphis	4	0-0	0-0	0	0	0	0
vs. UNLV	4	0-0	1.0-2	0	0	0	0
at WKU	5	0-0	0-0	0	0	0	0
vs. Rice	2	1.0-9	1.0-9	0	0	1	0
at LA Tech	5	0-0	0.5-2	0	0	0	0
Totals	34	1.0-9	2.5-13	0	0	1	0

Opponent	Tackles	Sacks	TFL-Y	FC	PBU	Int.	QBH
at Texas State	5	0-0	0.5-0	0	0	0	0
vs. SFA	7	0.5-2	1.5-3	0	0	0	2
vs. MT	8	0-0	1.5-13	0	0	0	1
at UAB	4	0-0	1.0-3	0	0	1	0
at #15 BYU	5	0-0	1.0-1	0	0	0	0
vs. Army	5	0-0	0-0	0	0	0	0
vs. LA Tech	8	0.5-2	0.5-2	0	0	0	1
at FAU	7	0-0	2.0-4	0	0	0	1
vs. UTEP	2	0-0	0-0	0	0	0	0
at Southern Miss	8	0-0	0-0	0	1	0	0
vs. North Texas	9	0-0	0-0	1	1	0	2
vs. #16 Louisiana	5	0-0	0-0	0	1	0	0
Totals	73	1.0-4	9.0-31	1	3	1	7

2019 GAME-E	BY-GAM	E					
Opponent	Tackles	Sacks	TFL-Y	FC	PBU	Int.	QBH
vs. UIW	2	0-0	0-0	0	0	0	0
at Baylor	1	0-0	1.0-1	0	0	0	0
vs. Army	0	0-0	0-0	0	0	0	0
at UNT	1	0-0	0-0	0	0	0	0
at UTEP	7	0-0	3.0-6	0	0	0	0
vs. UAB	8	0-0	1.0-6	0	0	0	0
vs. Rice	4	0-0	0-0	0	0	0	0
at Texas A&M	1	0-0	0-0	0	0	0	0
at ODU	3	0-0	1.0-3	0	0	0	0
vs. USM	10	0-0	0-0	0	1	0	0
vs. FAU	7	0-0	1.0-1	0	0	0	0
at LA Tech	4	0-0	1.5-2	0	0	0	0
Totals	48	0-0	8.5-19	0	1	0	0



0

FRANK HARRIS

QUARTERBACK

6-0 • 200 • Senior - 2L Schertz, Texas

CA	REER	STA	(18)	IU	5						
Year	G-GS	Rush	Yds	TD	Comp.	Att.	Int.	Pct.	Yds.	TD	Long
2019	4-4	39	126	0	66	91	2	72.5	486	3	37
2020	11-10	95	528	9	159	250	6	63.6	1,630	12	54
2021	8-8	55	270	2	151	220	3	16	1,793	16	75
Totals	23-22	189	924	11	376	561	11	67.0	3,909	31	75

2021 GAMI	:-BY-GAM	E						
Opponent	Comp AttInt.	Yds.	TD	Long	Rush	Yds.	TD	Long
at Illinois	20-32-0	280	1	43	8	33	1	17
vs. Lamar	13-15-0	118	0	31	1	3	0	3
vs. Middle Tenn.	24-39-2	264	2	33	10	56	0	23
at Memphis	18-28-0	186	1	47	7	-1	0	9
vs. UNLV	24-30-0	278	2	32	7	22	0	7
at WKU	28-38-1	349	6	44	9	51	0	14
vs. Rice	12-19-0	125	2	30	5	47	1	20
at LA Tech	12-19-0	193	2	75	8	59	0	21
Totals	151-220-3	1,793	16	75	55	270	2	23

2020 GAM	E-BY-GAN	E						
Opponent	Comp AttInt.	Yds.	TD	Long	Rush	Yds.	TD	Long
at Texas State	23-31-0	169	1	44	11	51	3	23
vs. SFA	23-36-1	269	1	35	17	104	2	23
vs. MT	7-13-0	70	1	25	4	7	0	20
at UAB		DNP						
at #15 BYU	7-13-1	58	0	21	2	4	0	3
vs. Army	3-8-0	31	1	20	3	21	0	8
vs. LA Tech	18-33-2	189	0	54	10	5	0	10
at FAU	12-26-0	109	0	18	14	66	0	50
vs. UTEP	22-26-0	312	3	45	5	43	2	35
at Southern Miss	12-19-1	71	1	18	5	23	0	9
vs. North Texas	19-24-0	144	2	23	6	113	1	71
vs. #16 Louisiana	13-21-1	208	2	54	18	91	1	15
Totals	159-250-6	1,630	12	54	95	528	9	71

2019 GAI	ME-BY-GAM	E						
Opponent	Comp AttInt.	Yds.	TD	Long	Rush	Yds.	TD	Long
vs. UIW	28-36-1	206	3	36	15	123	0	24
at Baylor	15-24-0	93	0	17	9	3	0	8
vs. Army	23-31-1	187	0	37	14	1	0	7
at UNT	0-0-0	0	0	0	1	-1	0	-1
at UTEP		DNP						
vs. UAB		DNP						
vs. Rice		DNP						
at TAMU		DNP						
at ODU		DNP						
vs. USM		DNP						
vs. FAU		DNP						
at LA Tech		DNP						
Totals	66-91-2	486	3	37	39	126	0	24



CAREER STATISTICS



JAYLON **HAYNES**

DEFENSIVE LINEMAN

6-2 • 300 • Senior - 4L Wharton, Texas

Year	Pos.	G-GS	Tackles	Sacks-Yds.	TFL-Yds.	FF	FR	PBU	QBH
2017	DT	4-0	4	0-0	1.0-7	0	0	0	0
2018	DT	12-1	18	1.0-7	2.0-9	1	0	0	0
2019	DT	12-10	40	2.0-9	12.5-35	1	1	2	6
2020	DL	9-8	20	4.0-12	6.0-15	0	0	0	3
2021	DL	8-8	18	0-0	1.0-2	0	0	0	3
Totals		45-27	100	7.0-28	22.5-62	2	1	2	12

2021 GAME-	·BY-GAM	E					
Opponent	Tackles	Sacks	TFL-Y	FC	PBU	Int.	QBH
at Illinois	4	0-0	1.0-2	0	0	0	0
vs. Lamar	1	0-0	0-0	0	0	0	0
vs. Middle Tenn.	1	0-0	0-0	0	0	0	2
at Memphis	1	0-0	0-0	0	0	0	0
vs. UNLV	5	0-0	0-0	0	0	0	1
at WKU	0	0-0	0-0	0	0	0	0
vs. Rice	2	0-0	0-0	0	0	0	0
at LA Tech	4	0-0	0-0	0	0	0	0
Totals	18	0-0	1.0-2	0	0	0	3

2020 GAME-	BY-GAN	IE.					
Opponent	Tackles	Sacks	TFL-Y	FC	PBU	Int.	QBH
at Texas State	4	1.0-2	2.0-4	0	0	0	0
vs. SFA	6	2.0-4	3.0-5	0	0	0	0
vs. MT	0	0-0	0-0	0	0	0	1
at UAB		DNP					
at #15 BYU		DNP					
vs. Army	3	0-0	0-0	0	0	0	0
vs. LA Tech	1	0-0	0-0	0	0	0	1
at FAU		DNP					
vs. UTEP	1	0-0	0-0	0	0	0	0
at Southern Miss	1	0-0	0-0	0	0	0	0
vs. North Texas	3	1.0-6	1.0-6	0	0	0	1
vs. #16 Louisiana	1	0-0	0-0	0	0	0	0
Totals	20	4.0-12	6.0-15	0	0	0	3

2019 GAME-BY-GAME											
Opponent	Tackles	Sacks	TFL-Y	FC	PBU	Int.	QBH				
vs. UIW	3	1.0-7	1.0-7	0	0	0	2				
at Baylor	0	0-0	0-0	0	0	0	0				
vs. Army	7	0-0	0-0	0	0	0	0				
at UNT	2	0-0	1.0-1	0	0	0	0				
at UTEP	2	0-0	0-0	0	0	0	1				
vs. UAB	2	0-0	0.5-2	0	0	0	0				
vs. Rice	5	0-0	3.0-5	0	1	0	0				
at Texas A&M	5	0-0	0.5-1	0	0	0	0				
at ODU	4	1.0-2	2.5-4	0	0	0	0				
vs. USM	3	0-0	3.0-9	1	0	0	0				
vs. FAU	4	0-0	1.0-6	0	1	0	3				
at LA Tech	3	0-0	0-0	0	0	0	0				
Totals	40	3.0-16	125-35	1	2	0	6				

2018 GAME-	BY-GAM	E					
Opponent	Tackles	Sacks	TFL-Y	FC	PBU	Int.	QBH
at Arizona State	3	0-0	0-0	0	0	0	0
vs. Baylor	2	1.0-7	1.0-7	0	0	0	0
at Kansas State	2	0-0	1.0-2	1	0	0	0
vs. Texas State	0	0-0	0-0	0	0	0	0
vs. UTEP	3	0-0	0-0	0	0	0	0
at Rice	2	0-0	0-0	0	0	0	0
vs. LA Tech	0	0-0	0-0	0	0	0	0
at Southern Miss	1	0-0	0-0	0	0	0	0
at UAB	3	0-0	0-0	0	0	0	0
vs. FIU	0	0-0	0-0	0	0	0	0
at Marshall	2	0-0	0-0	0	0	0	0
vs. North Texas	0	0-0	0-0	0	0	0	0
Totals	18	1.0-7	2.0-9	1	0	0	0

2017 GAME-	2017 GAME-BY-GAME										
Opponent	Tackles	Sacks	TFL-Y	FC	PBU	Int.	QBH				
vs. Houston		DNP									
at Baylor		DNP									
vs. Southern	1	0-0	1.0-1	0	0	0	0				
at Texas State	1	0-0	0-0	0	0	0	0				
vs. Southern Miss		DNP									
at North Texas		DNP									
vs. Rice		DNP									
at UTEP	1	0-0	0-0	0	0	0	0				
at FIU		DNP									
vs. UAB		DNP									
vs. Marshall	1	0-0	0-0	0	0	0	0				
at LA Tech		DNP									
Totals	4	0-0	1.0-1	0	0	0	0				





DEQUARIUS **HENRY**

OUTSIDE LINEBACKER

6-3 • 240 • Senior - 4L Houston, Texas

CA	RHH	ł STA	TISTIC	S					
Year	Pos.	G-GS	Tackles	Sacks-Yds.	TFL-Yds.	FF	FR	PBU	QBH
2017	DE	3-0	2	0-0	0.5-1	0	0	0	0
2018	DE	12-0	24	4.0-28	5.0-30	2	1	0	2
2019	DE	12-0	29	5.0-34	9.0-50	1	0	0	3
2020	LB	12-1	22	1.0-6	2.0-7	1	0	0	1
2021	LB	8-0	11	1.5-12	4.5-21	0	0	0	2
Totals		47-1	88	11.5-80	21.0-109	4	1	0	8

2021 GAME-BY-GAME												
Opponent	Tackles	Sacks	TFL-Y	FC	PBU	Int.	QBH					
at Illinois	0	0-0	0-0	0	0	0	1					
vs. Lamar	2	0-0	0-0	0	0	0	0					
vs. Middle Tenn.	0	0-0	0-0	0	0	0	0					
at Memphis	3	0-0	1.0-4	0	0	0	0					
vs. UNLV	3	0.5-4	1.5-8	0	0	0	0					
at WKU	0	0-0	0-0	0	0	0	0					
vs. Rice	2	0-0	1.0-1	0	0	0	1					
at LA Tech	1	1.0-8	1.0-8	0	0	0	0					
Totals	11	1.5-12	4.5-21	0	0	0	2					

2020 GAME-BY-GAME												
Opponent	Tackles	Sacks	TFL-Y	FC	PBU	Int.	QBH					
at Texas State	4	0-0	0-0	0	0	0	1					
vs. SFA	2	0-0	1.0-1	0	0	0	0					
vs. MT	3	0-0	0-0	0	0	0	0					
at UAB	3	0-0	0-0	0	0	0	0					
at #15 BYU	1	0-0	0-0	0	0	0	0					
vs. Army	1	0-0	0-0	0	0	0	0					
vs. LA Tech	0	0-0	0-0	0	0	0	0					
at FAU	1	0-0	0-0	0	0	0	0					
vs. UTEP	1	1.0-6	1.0-6	1	0	0	0					
at Southern Miss	0	0-0	0-0	0	0	0	0					
vs. North Texas	4	0-0	0-0	0	0	0	0					
vs. #16 Louisiana	2	0-0	0-0	0	0	0	0					
Totals	22	1.0-6	2.0-7	1	0	0	1					

2019 GAME-I	BY-GAN	E					
Opponent	Tackles	Sacks	TFL-Y	FC	PBU	Int.	QBH
vs. UIW	2	1.0-1	1.0-1	0	0	0	0
at Baylor	1	0-0	0-0	0	0	0	0
vs. Army	2	0-0	0-0	0	0	0	0
at UNT	0	0-0	0-0	0	0	0	0
at UTEP	3	1.0-8	2.0-13	0	0	0	0
vs. UAB	4	0-0	0-0	0	0	0	0
vs. Rice	6	1.5-17	3.5-24	1	0	0	0
at Texas A&M	3	0-0	0-0	0	0	0	1
at ODU	1	0-0	0-0	0	0	0	0
vs. USM	2	0.5-5	0.5-5	0	0	0	0
vs. FAU	1	0-0	0-0	0	0	0	2
at LA Tech	4	1.0-3	2.0-7	0	0	0	0
Totals	29	5.0-34	9.0-50	1	0	0	3

2018 GAME-	BY-GAM	E					
Opponent	Tackles	Sacks	TFL-Y	FC	PBU	Int.	QBH
at Arizona State	0	0-0	0-0	0	0	0	0
vs. Baylor	1	0-0	0-0	0	0	0	0
at Kansas State	2	0-0	0-0	0	0	0	0
vs. Texas State	1	1.0-8	1.0-8	0	0	0	0
vs. UTEP	6	1.0-3	2.0-5	1	0	0	0
at Rice	3	0-0	0-0	0	0	0	0
vs. LA Tech	3	1.0-8	1.0-8	1	0	0	0
at Southern Miss	2	0-0	0-0	0	0	0	0
at UAB	1	0-0	0-0	0	0	0	0
vs. FIU	3	1.0-9	1.0-9	0	0	0	1
at Marshall	1	0-0	0-0	0	0	0	1
vs. North Texas	1	0-0	0-0	0	0	0	0
Totals	24	4.0-28	5.0-30	2	0	0	2

2017 GAME-BY-GAME											
Opponent	Tackles	Sacks	TFL-Y	FC	PBU	Int.	QBH				
vs. Houston		DNP									
at Baylor	1	0-0	0-0	0	0	0	0				
vs. Southern	0	0-0	0-0	0	0	0	0				
at Texas State	1	0-0	0.5-1	0	0	0	0				
vs. Southern Miss		DNP									
at North Texas		DNP									
vs. Rice		DNP									
at UTEP											
at FIU		DNP									
vs. UAB		DNP									
vs. Marshall											
at LA Tech		DNP									
Totals	4	0-0	1.0-1	0	0	0	0				





CLARENCE **HICKS**

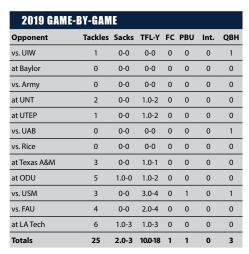
OUTSIDE LINEBACKER

6-2 • 225 • Senior - 2L Pensacola, Fla.

CA	REE	ł STA	TISTIC	5					
Year	Pos.	G-GS	Tackles	Sacks-Yds.	TFL-Yds.	FF	FR	PBU	QBH
2019	DE	12-0	25	2.0-3	10.0-18	1	0	1	3
2020	LB	12-8	46	0.0-0	4.5-11	1	0	2	7
2021	LB	8-7	22	6.0-43	10.0-54	1	0	2	4
Totals		32-15	93	8.0-46	24.5-83	3	0	5	14

2021 GAME-	BY-GAM	E					
Opponent	Tackles	Sacks	TFL-Y	FC	PBU	Int.	QBH
at Illinois	3	0-0	1.0-1	0	0	0	0
vs. Lamar	0	0-0	0-0	0	0	0	0
vs. Middle Tenn.	4	1.0-5	1.0-5	0	0	0	0
at Memphis	6	2.0-15	3.0-19	1	0	0	0
vs. UNLV	1	0.5-5	0.5-5	0	0	0	1
at WKU	2	0-0	0-0	0	0	1	1
vs. Rice	2	0-0	2.0-6	0	2	0	0
at LA Tech	4	2.5-18	2.5-18	0	0	0	2
Totals	22	6.0-43	10.0-54	1	2	1	4

2020 GAME	-BY-GAN	le 💮					
Opponent	Tackles	Sacks	TFL-Y	FC	PBU	Int.	QBH
at Texas State	4	0-0	1.5-4	0	1	0	0
vs. SFA	5	0-0	0.5-0	1	0	0	0
vs. MT	6	0-0	0-0	0	0	0	1
at UAB	2	0-0	0-0	0	0	0	0
at #15 BYU	2	0-0	0-0	0	0	0	0
vs. Army	4	0-0	0-0	0	0	0	0
vs. LA Tech	4	0-0	0.5-2	0	0	0	1
at FAU	5	0-0	0.5-2	0	0	0	0
vs. UTEP	1	0-0	0-0	0	0	0	2
at Southern Miss	3	0-0	1.0-1	0	1	0	2
vs. North Texas	4	0-0	0-0	0	0	1	1
vs. #16 Louisiana	6	0-0	1.0-2	0	0	0	0
Totals	46	0-0	4.5-11	1	2	1	7





18

MALIK JONES

OUTSIDE LINEBACKER

6-2 • 190 • Sophomore - TR Grenada, Miss.

CA	CAREER STATISTICS											
Year	Pos.	G-GS	Tackles	Sacks-Yds.	TFL-Yds.	FF	FR	PBU	QBH			
2021	LB	8-0	2	0-0	0-0	0	0	0	0			
Totals		8-0	2	0-0	0-0	0	0	0	0			

2021 GAME-I	BY-GAM	E					
Opponent	Tackles	Sacks	TFL-Y	FC	PBU	Int.	QBH
at Illinois	0	0-0	0-0	0	0	0	0
vs. Lamar	2	0-0	0-0	0	0	0	0
vs. Middle Tenn.	0	0-0	0-0	0	0	0	0
at Memphis	0	0-0	0-0	0	0	0	0
vs. UNLV	0	0-0	0-0	0	0	0	0
at WKU	0	0-0	0-0	0	0	0	0
vs. Rice	0	0-0	0-0	0	0	0	0
at LA Tech	0	0-0	0-0	0	0	0	0
Totals	2	0-0	0-0	0	0	0	0



SHELDON

WIDE RECEIVER

5-9 • 160 • Senior - 3L New Orleans, La.

CA	CAREER STATISTICS												
Year	G-GS	Att.	Yds.	Avg.	TD	LG	Rec.	Yds.	Avg.	TD	LG		
2018	10-2	1	3	3.0	0	3	10	74	7.4	0	18		
2019	12-10	1	-4	-4.0	0	-4	31	259	8.4	0	36		
2020	12-6	0	0	0.0	0	0	11	134	12.2	0	27		
2021	7-0	0	0	0.0	0	0	1	7	7.0	0	7		
Totals	41-18	2	-1	-0.5	0	3	53	474	8.9	0	36		

2021 G	AME-	BY-G	AME					
Opponent	Att.	Yds.	TD	Long	Rec.	Yds.	TD	Long
at Illinois	0	0	0	0	0	0	0	0
vs. Lamar	0	0	0	0	1	7	0	7
vs. MT	0	0	0	0	0	0	0	0
at Memphis	0	0	0	0	0	0	0	0
vs. UNLV	0	0	0	0	0	0	0	0
at WKU	0	0	0	0	0	0	0	0
vs. Rice	0	0	0	0	0	0	0	0
at LA Tech	0	0	0	0	0	0	0	0
Totals	0	0	0	0	1	7	0	7

2020 G	AME:	-BY-G	AME					
Opponent	Att.	Yds.	TD	Long	Rec.	Yds.	TD	Long
at Texas St.	0	0	0	0	2	14	0	9
vs. SFA	0	0	0	0	4	54	0	27
vs. MT	0	0	0	0	1	16	0	16
at UAB	0	0	0	0	1	16	0	16
at #15 BYU	0	0	0	0	1	21	0	21
vs. Army	0	0	0	0	0	0	0	0
vs. LA Tech	0	0	0	0	1	10	0	10
at FAU	0	0	0	0	0	0	0	0
vs. UTEP	0	0	0	0	0	0	0	0
at S. Miss	0	0	0	0	0	0	0	0
vs. UNT	0	0	0	0	1	3	0	3
vs. #16 LA	0	0	0	0	0	0	0	0
Totals	0	0	0	0	11	134	0	27

2019 G	AME-	BY-G	AME					
	Att.	Yds.	TD	Long	Rec.	Yds.	TD	Long
vs. UIW	0	0	0	0	2	8	0	5
at Baylor	0	0	0	0	2	10	0	5
vs. Army	0	0	0	0	3	13	0	14
at UNT	0	0	0	0	6	41	0	12
at UTEP	0	0	0	0	0	0	0	0
vs. UAB	0	0	0	0	0	0	0	0
vs. Rice	0	0	0	0	2	15	0	13
at TAMU	0	0	0	0	0	0	0	0
at ODU	0	0	0	0	3	8	0	4
vs. USM	0	0	0	0	2	31	0	18
vs. FAU	0	0	0	0	2	13	0	10
at LA Tech	0	0	0	0	8	115	0	36
Totals	0	0	0	0	31	259	0	36

2018 G	AME-	BY-G	AME					
	Att.	Yds.	TD	Long	Rec.	Yds.	TD	Long
at Ariz. St.	0	0	0	0	1	8	0	8
at Kansas St.	0	0	0	0	0	0	0	0
vs. TXST	1	3	0	3	0	0	0	0
vs. UTEP	0	0	0	0	1	8	0	8
at Rice	0	0	0	0	0	0	0	0
vs. LA Tech	0	0	0	0	2	10	0	6
at UAB	0	0	0	0	0	0	0	0
vs. FIU	0	0	0	0	0	0	0	0
at Marshall	0	0	0	0	3	18	0	11
vs. UNT	0	0	0	0	3	30	0	18
Totals	1	3	0	3	10	74	0	18



85

KENNEDY **LEWIS**

WIDE RECEIVER

6-3 • 190 • Freshman - TR Melissa, Texas

CARFFR STATISTICS (2020 AT TEXAS)

U.	UNILLII UTATIUTIUU (2020 AT TERAU)												
Year	G-GS	Att.	Yds.	Avg.	TD	LG	Rec.	Yds.	Avg.	TD	LG		
2020	2-0	0	0	0	0	0	1	37	37.0	0	37		
2021	1-0	0	0	0	0	0	0	0	0	0	0		
Totals	3-0	0	0	0	0	0	1	37	37.0	0	37		

2021 G	AME-	BY-G	AME					
Opponent	Att.	Yds.	TD	Long	Rec.	Yds.	TD	Long
at Illinois			DNP					
vs. Lamar	0	0	0	0	0	0	0	0
vs. MT			DNP					
at Memphis			DNP					
vs. UNLV			DNP					
at WKU			DNP					
vs. Rice			DNP					
at LA Tech			DNP					
Totals	0	0	0	0	0	0	0	0



8

JAMAL **LIGON**

INSIDE LINEBACKER

6-2 • 220 • Sophomore - 1L Tyler, Texas

CAREER STATISTICS										
Year	Pos.	G-GS	Tackles	Sacks-Yds.	TFL-Yds.	FF	FR	PBU	QBH	
2020	LB	11-9	72	4.0-26	7.5-42	2	2	1	4	
2021	LB	6-5	27	0.5-3	0.5-3	0	0	1	1	
Totals		17-15	99	4.5-29	8.0-45	2	2	2	5	

2021 GAME-	2021 GAME-BY-GAME										
Opponent	Tackles	Sacks	TFL-Y	FC	PBU	Int.	QBH				
at Illinois	6	0-0	0-0	0	0	0	0				
vs. Lamar	5	0-0	0-0	0	0	0	0				
vs. Middle Tenn.	4	0-0	0-0	0	0	0	0				
at Memphis	1	0-0	0-0	0	1	0	0				
vs. UNLV	6	0-0	0-0	0	0	0	1				
at WKU			DNP								
vs. Rice			DNP								
at LA Tech	6	0.5-3	0.5-3	0	0	0	0				
Totals	27	0.5-3	0.5-3	0	1	0	1				

2020 GAME-	BY-GAN	IE .					
Opponent	Tackles	Sacks	TFL-Y	FC	PBU	Int.	QBH
at Texas State	4	1.0-2	1.0-2	0	0	0	0
vs. SFA	2	0-0	1.0-13	0	0	0	0
vs. MT	19	1.5-10	1.5-10	0	0	0	2
at UAB	5	0-0	0-0	1	0	0	0
at #15 BYU	3	0-0	0-0	0	0	0	0
vs. Army	9	0-0	0-0	0	0	0	0
vs. LA Tech	7	0.5-2	1.5-4	0	1	0	0
at FAU	3	0-0	0.5-0	0	0	0	0
vs. UTEP	7	0-0	0.5-1	0	0	0	1
at Southern Miss	9	1.0-12	1.0-12	1	0	0	0
vs. North Texas	4	0-0	0-0	0	1	0	0
vs. #16 Louisana		DNP					
Totals	72	4.0-26	7.5-42	2	2	0	3



28

JAYLON **LOTT**

RUNNING BACK

6-0 • 215 • Sophomore - 1L Carroliton, Texas

CA	CAREER STATISTICS (2020 AT TEXAS)											
Year	G-GS	Att.	Yds.	Avg.	TD	LG	Rec.	Yds.	Avg.	TD	LG	
2020	10-0	0	0	0	0	0	0	0	0	0	0	
2021	4-0	7	19	2.7	0	7	0	0	0	0	0	
Totals	14-0	7	19	2.7	0	7	0	0	0	0	0	

2021 G	AME-	BY-G	AME					
Opponent	Att.	Yds.	TD	Long	Rec.	Yds.	TD	Long
at Illinois			DNP					
vs. Lamar	4	13	0	5	0	0	0	0
vs. MT			DNP					
at Memphis	0	0	0	0	0	0	0	0
vs. UNLV	0	0	0	0	0	0	0	0
at WKU			DNP					
vs. Rice	3	6	0	7	0	0	0	0
at LA Tech			DNP					
Totals	7	19	0	7	0	0	0	0

2020 G	AME:	BY-G	AME					
Opponent	Att.	Yds.	TD	Long	Rec.	Yds.	TD	Long
at Texas St.			DNP					
vs. SFA	0	0	0	0	0	0	0	0
vs. MT	0	0	0	0	0	0	0	0
at UAB	0	0	0	0	0	0	0	0
at #15 BYU	0	0	0	0	0	0	0	0
vs. Army	0	0	0	0	0	0	0	0
vs. LA Tech	0	0	0	0	0	0	0	0
at FAU	0	0	0	0	0	0	0	0
vs. UTEP			DNP					
at S. Miss	0	0	0	0	0	0	0	0
vs. UNT	0	0	0	0	0	0	0	0
vs. #16 LA	0	0	0	0	0	0	0	0
Totals	23	129	2	52	1	0	0	0



TYLER **MAHNKE**

INSIDE LINEBACKER

6-3 • 235 • Senior - 3L San Jose, Calif.

CA	CAREER STATISTICS									
Year	Pos.	G-GS	Tackles	Sacks-Yds.	TFL-Yds.	FF	FR	PBU	QBH	
2018	LB	12-0	6	0-0	0-0	0	0	0	0	
2019	LB	12-0	5	0-0	0-0	0	0	0	0	
2020	LB	10-3	34	0-0	2.0-3	1	0	2	0	
2021	LB	8-0	6	0-0	1.5-3	0	0	0	1	
Totals		42-3	51	0-0	3.5-6	1	0	2	1	

2021 GAME-BY-GAME											
Opponent	Tackles	Sacks	TFL-Y	FC	PBU	Int.	QBH				
at Illinois	1	0-0	0-0	0	0	0	0				
vs. Lamar	1	0-0	0.5-0	0	0	0	0				
vs. Middle Tenn.	0	0-0	0-0	0	0	0	1				
at Memphis	0	0-0	0-0	0	0	0	0				
vs. UNLV	0	0-0	0-0	0	0	0	0				
at WKU	0	0-0	0-0	0	0	0	0				
vs. Rice	2	0-0	1.0-3	0	0	0	0				
at LA Tech	2	0-0	0-0	0	0	0	0				
Totals	6	0-0	1.5-3	0	0	0	1				

2020 GAME-BY-GAME										
Opponent	Tackles	Sacks	TFL-Y	FC	PBU	Int.	QBH			
at Texas State	7	0-0	0.5-1	0	0	0	0			
vs. SFA		DNP								
vs. MT		DNP								
at UAB	1	0-0	0-0	0	0	0	0			
at #15 BYU	1	0-0	0-0	0	1	0	0			
vs. Army	3	0-0	0-0	0	0	0	0			
vs. LA Tech	1	0-0	0-0	1	0	0	0			
at FAU	4	0-0	0.5-1	0	1	0	0			
vs. UTEP	2	0-0	0-0	0	0	0	0			
at Southern Miss	2	0-0	0-0	0	0	0	0			
vs. North Texas	5	0-0	1.0-1	0	0	0	0			
vs. #16 Louisiana	8	0-0	0-0	0	0	0	0			
Totals	34	0-0	2.0-3	1	2	0	0			

2019 GAMI							
Opponent	Tackles	Sacks	TFL-Y	FC	PBU	Int.	QBH
vs. UIW	1	0-0	0-0	0	0	0	0
at Baylor	3	0-0	0-0	0	0	0	0
vs. Army	0	0-0	0-0	0	0	0	0
at UNT	0	0-0	0-0	0	0	0	0
at UTEP	0	0-0	0-0	0	0	0	0
vs. UAB	0	0-0	0-0	0	0	0	0
vs. Rice	0	0-0	0-0	0	0	0	0
at Texas A&M	0	0-0	0-0	0	0	0	0
at ODU	0	0-0	0-0	0	0	0	0
vs. USM	0	0-0	0-0	0	0	0	0
vs. FAU	0	0-0	0-0	0	0	0	0
at LA Tech	1	0-0	0-0	0	0	0	0
Totals	5	0-0	0-0	0	0	0	0

2018 GAME-	2018 GAME-BY-GAME											
Opponent	Tackles	Sacks	TFL-Y	FC	PBU	Int.	QBH					
at Arizona State	0	0-0	0-0	0	0	0	0					
vs. Baylor	0	0-0	0-0	0	0	0	0					
at Kansas State	1	0-0	0-0	0	0	0	0					
vs. Texas State	0	0-0	0-0	0	0	0	0					
vs. UTEP	2	0-0	0-0	0	0	0	0					
at Rice	1	0-0	0-0	0	0	0	0					
vs. LA Tech	0	0-0	0-0	0	0	0	0					
at Southern Miss	0	0-0	0-0	0	0	0	0					
at UAB	0	0-0	0-0	0	0	0	0					
vs. FIU	2	0-0	0-0	0	0	0	0					
at Marshall	0	0-0	0-0	0	0	0	0					
vs. North Texas	0	0-0	0-0	0	0	0	0					
Totals	6	0-0	0-0	0	0	0	0					



99

BRANDON MATTERSON

DEFENSIVE LINE

6-2 • 290 • Senior - 3L San Antonio, Texas

GA	11144	1 9 I A	119116	9					
Year	Pos.	G-GS	Tackles	Sacks-Yds.	TFL-Yds.	FF	FR	PBU	QBH
2018	DT	10-0	10	0-0	1.5-5	0	0	0	0
2019	DT	9-0	13	0-0	2.0-6	1	1	0	0
2020	DL	10-10	30	2.0-19	4.5-23	0	0	0	4
2021	DL	8-7	15	0.5-4	1.0-5	0	0	0	0
Totals		37-16	68	2.5-23	9.0-39	1	1	0	4

2021 GAME-	2021 GAME-BY-GAME										
Opponent	Tackles	Sacks	TFL-Y	FC	PBU	Int.	QBH				
at Illinois	2	0-0	0-0	0	0	0	0				
vs. Lamar	3	0-0	0-0	0	0	0	0				
vs. Middle Tenn.	4	0-0	0.5-1	0	0	0	0				
at Memphis	3	0-0	0-0	0	0	0	0				
vs. UNLV	0	0-0	0-0	0	0	0	0				
at WKU	3	0.5-4	0.5-4	0	0	0	0				
vs. Rice	0	0-0	0-0	0	0	0	0				
at LA Tech	0	0-0	0-0	0	0	0	1				
Totals	15	0.5-4	1.0-5	0	0	0	0				

2020 GAME-	2020 GAME-BY-GAME												
Opponent	Tackles	Sacks	TFL-Y	FC	PBU	Int.	QBH						
at Texas State	1	0-0	0-0	0	0	0	0						
vs. SFA	4	0-0	0.5-1	0	0	0	1						
vs. MT	0	0-0	0-0	0	0	0	0						
at UAB	3	0-0	0-0	0	0	0	0						
at #15 BYU	4	0-0	1.0-2	0	0	0	0						
vs. Army	4	0-0	0-0	0	0	0	0						
vs. LA Tech	3	1.0-13	1.0-13	0	0	0	1						
at FAU	5	1.0-6	2.0-7	0	0	0	1						
vs. UTEP		DNP											
at Southern Miss		DNP											
vs. North Texas	2	0-0	0-0	0	0	0	1						
vs. #16 Louisiana	4	0-0	0-0	0	0	0	0						
Totals	30	2.0-19	4.5-23	0	0	0	4						

2019 GAME-	BY-GAM	IE .					
Opponent	Tackles	Sacks	TFL-Y	FC	PBU	Int.	QBH
vs. UIW	0	0-0	0-0	0	0	0	0
at Baylor	1	0-0	0-0	0	0	0	0
vs. Army	2	0-0	1-4	1	0	0	0
at UNT	3	0-0	0-0	0	0	0	0
at UTEP		DNP					
vs. UAB	2	0-0	1.0-2	0	0	0	0
vs. Rice		DNP					
at Texas A&M		DNP					
at ODU	2	0-0	0-0	0	0	0	0
vs. USM	2	0-0	0-0	0	0	0	0
vs. FAU	0	0-0	0-0	0	0	0	0
at LA Tech	1	0-0	0-0	0	0	0	0
Totals	12	0-0	2.0-6	1	0	0	0



12

EDDIE LEE MARBURGER

QUARTERBACK

6-1 • 205 • Freshman - HS McAllen, Texas

CAREER STATISTICS												
Year	G-GS	Rush	Yds	TD	Comp.	Att.	Int.	Pct.	Yds.	TD	Long	
2021	1-0	0	0	0	2	4	0	50.0	69	0	60	
Totals	1-0	0	0	0	2	4	0	50.0	69	0	60	

2021 GAME-BY-GAME												
Opponent	Comp AttInt.	Yds.	TD	Long	Rush	Yds.	TD	Long				
at Illnois		DNP										
vs. Lamar	2-4-0	69	0	60	0	0	0	0				
vs. Middle Tenn.		DNP										
at Memphis		DNP										
vs. UNLV		DNP										
at WKU		DNP										
vs. Rice		DNP										
at LA Tech		DNP										
Totals	2-4-0	69	0	60	0	0	0	0				



COREY MAYFIELD JR.

CORNERBACK

5-11 • 190 • Senior - 3L Forney, Texas

CAREER STATISTICS											
Year	Pos.	G-GS	Tackles	Sacks-Yds.	TFL-Yds.	FF	FR	PBU	QBH		
2018	СВ	10-2	10	0-0	0-0	0	0	0	0		
2019	СВ	11-8	19	0-0	1.0-2	0	0	4	0		
2020	СВ	12-12	37	1.0-9	3.0-11	1	0	6	1		
2021	СВ	8-7	19	0-0	0-0	0	0	2	0		
Totals		41-28	85	1.0-9	4.0-13	1	0	12	1		

2021 GAME-BY-GAME												
Opponent	Tackles	Sacks	TFL-Y	FC	PBU	Int.	QBH					
at Illinois	2	0-0	0-0	0	0	0	0					
vs. Lamar	1	0-0	0-0	0	0	0	0					
vs. Middle Tenn.	2	0-0	0-0	0	0	1	0					
at Memphis	3	0-0	0-0	0	0	0	0					
vs. UNLV	1	0-0	0-0	0	0	0	0					
at WKU	5	0-0	0-0	0	0	0	0					
vs. Rice	2	0-0	0-0	0	2	1	0					
at LA Tech	3	0-0	0-0	0	0	0	0					
Totals	19	0-0	0-0	0	2	2	0					

2020 GAME-BY-GAME												
Opponent	Tackles	Sacks	TFL-Y	FC	PBU	Int.	QBH					
at Texas State	4	0-0	1.0-1	0	0	1	0					
vs. SFA	2	0-0	0-0	0	0	0	0					
vs. MT	5	0-0	0-0	0	1	0	0					
at UAB	2	0-0	0	0	0	1	0					
at #15 BYU	6	0-0	0-0	1	1	0	0					
vs. Army	2	1.0-9	1.0-9	0	1	0	0					
vs. LA Tech	4	0-0	0-0	0	2	0	1					
at FAU	4	0-0	1.0-1	0	1	0	0					
vs. UTEP	3	0-0	0-0	0	0	0	0					
at Southern Miss	2	0-0	0-0	0	0	0	0					
vs. North Texas	1	0-0	0-0	0	0	0	0					
vs. #16 Louisiana	2	0-0	0-0	0	0	0	0					
Totals	37	0-0	3.0-11	1	5	2	1					

2019 GAME-BY-GAME												
Opponent	Tackles	Sacks	TFL-Y	FC	PBU	Int.	QBH					
vs. UIW	1	0-0	0-0	0	0	0	0					
at Baylor	4	0-0	1.0-2	0	2	0	0					
vs. Army	0	0-0	0-0	0	0	0	0					
at UNT	2	0-0	0-0	0	0	0	0					
at UTEP	3	0-0	0-0	0	1	0	0					
vs. UAB	4	0-0	0-0	0	1	0	0					
vs. Rice	0	0-0	0-0	0	0	0	0					
at Texas A&M	2	0-0	0-0	0	0	0	0					
at ODU	2	0-0	0-0	0	0	0	0					
vs. USM	0	0-0	0-0	0	0	0	0					
vs. FAU	1	0-0	0-0	0	0	0	0					
at LA Tech		DNP										
Totals	19	0-0	1.0-2	0	4	0	0					

2018 GAME-BY-GAME											
Opponent	Tackles	Sacks	TFL-Y	FC	PBU	Int.	QBH				
at Kansas State	0	0-0	0-0	0	0	0	0				
vs. Texas State	2	0-0	0-0	0	0	0	0				
vs. UTEP	0	0-0	0-0	0	0	0	0				
at Rice	0	0-0	0-0	0	0	0	0				
vs. LA Tech	1	0-0	0-0	0	0	0	0				
at Southern Miss	0	0-0	0-0	0	1	0	0				
at UAB	1	0-0	0-0	0	0	0	0				
vs. FIU	2	0-0	0-0	0	0	0	0				
at Marshall	3	0-0	0-0	0	0	0	0				
vs. North Texas	1	0-0	0-0	0	0	0	0				
Totals 10 0-0 00 0 1 0 0											



3

SINCERE McCORMICK

RUNNING BACK

5-9 • 205 • Junior - 2L Converse, Texas

CA	REER	STA	ITIST	ICS							
Year	G-GS	Att.	Yds.	Avg.	TD	LG	Rec.	Yds.	Avg.	TD	LG
2019	12-11	177	983	5.6	8	54	24	194	8.1	1	44
2020	11-11	249	1,467	5.9	11	69	20	131	6.6	0	30
2021	8-8	190	891	4.7	9	81	9	85	9.4	0	19
Totals	31-30	616	3,341	5.4	28	81	53	410	7.7	1	44

2021 GAME-BY-GAME												
Opponent	Att.	Yds.	TD	Long	Rec.	Yds.	TD	Long				
at Illinois	31	117	0	13	1	-1	0	0				
vs. Lamar	7	46	2	18	0	0	0	0				
vs. MT	23	105	0	13	2	12	0	9				
at Memphis	42	184	3	22	3	33	0	12				
vs. UNLV	29	89	1	12	1	19	0	19				
at WKU	23	120	0	16	2	22	0	13				
vs. Rice	13	117	0	81	0	0	0	0				
at LA Tech	23	113	3	47	0	0	0	0				
Totals	190	891	9	81	9	85	0	19				
2020 GAME-BY-GAME												

Opponent	Att.	Yds.	TD	Long	Rec.	Yds.	TD	Long
at Texas St.	29	197	1	58	2	8	0	6
vs. SFA	19	98	0	37	4	47	0	30
vs. MT	19	82	2	16	2	25	0	24
at UAB	22	150	1	27	0	0	0	0
at #15 BYU	11	42	0	23	2	0	0	23
vs. Army	18	133	0	26	1	0	0	0
vs. LA Tech	37	165	3	45	2	12	0	11
at FAU	16	54	0	8	2	17	0	9
vs. UTEP			DNP					
at S. Miss	32	173	2	69	2	10	0	7
vs. UNT	23	251	2	65	1	3	0	3
vs. Louisiana	23	122	0	29	0	0	0	0
Totals	249	1,467	11	69	18	122	0	30

2019 G	AME-	BY-G	AME					
Opponent	Att.	Yds.	TD	Long	Rec.	Yds.	TD	Long
vs. UIW	12	74	0	47	5	18	0	8
at Baylor	12	87	2	54	0	0	0	0
vs. Army	5	28	1	11	3	26	0	10
at UNT	16	62	0	20	1	1	0	1
at UTEP	22	189	1	51	1	7	0	7
vs. UAB	16	34	1	12	1	15	0	15
vs. Rice	14	94	1	32	2	39	0	33
at TAMU	12	43	0	18	2	43	0	44
at ODU	23	137	2	46	3	11	0	6
vs. USM	16	44	0	13	1	14	0	14
vs. FAU	12	76	0	28	1	8	0	8
at LA Tech	17	119	0	51	4	12	1	6
Totals	177	983	8	54	24	194	1	44



33

LAMONTE **McDOUGLE**

DEFENSIVE LINE

6-0 • 290 • Junior - TR Pompano Beach, Fla.

CAREER STATISTICS (2017 AT WVU, 2019 AT WSU)											
Year	Pos.	G-GS	Tackles	Sacks-Yds.	TFL-Yds.	FF	FR	PBU	QBH		
2017	DL	13-9	23	2.0-15	4.0-18	1	1	0	0		
2019	DL	13-1	14	0-0	2.5-4	0	1	0	0		
2021	DL	7-0	6	0-0	0.5-1	0	0	0	0		
Totals		33-10	42	2.0-15	7.0-23	1	2	0	0		

2021 GAME-BY-GAME												
Opponent	Tackles	Sacks	TFL-Y	FC	PBU	Int.	QBH					
at Illinois	0	0-0	0-0	0	0	0	0					
vs. Lamar	1	0-0	0.5-1	0	0	0	0					
vs. Middle Tenn.	0	0-0	0-0	0	0	0	0					
at Memphis	0	0-0	0-0	0	0	0	0					
vs. UNLV	1	0-0	0-0	0	0	0	0					
at WKU			DNP									
vs. Rice	1	0-0	0-0	0	0	0	0					
at LA Tech	3	0-0	0-0	0	0	0	0					
Totals	6	0-0	0.5-1	0	0	0	0					



AVERY MORRIS

INSIDE LINEBACKER

6-2 • 225 • Sophomore - 1L Humble, Texas

CAREER STATISTICS											
Year	Pos.	G-GS	Tackles	Sacks-Yds.	TFL-Yds.	FF	FR	PBU	QBH		
2020	LB	5-0	1	0-0	0-0	0	0	0	0		
2021	LB	8-0	13	0-0	1.0-2	1	0	0	1		
Totals		13-0	14	0-0	1.0-2	1	0	0	1		

2021 GAME-BY-GAME											
Opponent	Tackles	Sacks	TFL-Y	FC	PBU	Int.	QBH				
at Illinois	0	0-0	0-0	0	0	0	0				
vs. Lamar	5	0-0	0-0	0	0	0	1				
vs. Middle Tenn.	2	0-0	1.0-2	0	0	0	0				
at Memphis	0	0-0	0-0	0	0	0	0				
vs. UNLV	0	0-0	0-0	0	0	0	0				
at WKU	2	0-0	0-0	0	0	0	0				
vs. Rice	3	0-0	0-0	0	0	0	0				
at LA Tech	1	0-0	0-0	1	0	0	0				
Totals	13	0-0	1.0-2	1	0	0	1				

2020 GAME-BY-GAME										
Opponent	Tackles	Sacks	TFL-Y	FC	PBU	Int.	QBH			
at Texas State		DNP								
vs. SFA	1	0-0	0-0	0	0	0	0			
vs. MT	0	0-0	0-0	0	0	0	0			
at UAB		DNP								
at #15 BYU		DNP								
vs. Army		DNP								
vs. LA Tech		DNP								
at FAU		DNP								
vs. UTEP	0	0-0	0-0	0	0	0	0			
at Southern Miss	0	0-0	0-0	0	0	0	0			
vs. North Texas	0	0-0	0-0	0	0	0	0			
#16 Louisiana		DNP								
Totals	1	0-0	0-0	0	0	0	0			



10

NARCISSE

QUARTERBACK

6-2 • 255 • Senior - 2L Vacherie, La.

CA	CAREER STATISTICS											
Year	G-GS	Rush	Yds	TD	Comp.	Att.	Int.	Pct.	Yds.	TD	Long	
2019	11-7	118	492	4	107	201	5	53.2	1,226	8	65	
2020	4-1	32	126	0	35	56	0	62.5	417	3	34	
2021	0-0	0	0	0	0	0	0	0.0	0	0	0	
Totals	16-8	150	618	4	142	257	5	55.3	1,643	11	65	

-BY-GAM	E						
Comp AttInt.	Yds.	TD	Long	Rush	Yds.	TD	Long
	DNP						
	DNP						
	DNP						
	DNP						
	DNP						
	DNP						
	DNP						
	DNP						
0-0-0	0	0	0	0	0	0	0
	Comp AttInt.	Attint. Pos. DNP DNP DNP DNP DNP DNP DNP DN	Comp-AttInt. Yds. TD DNP DNP DNP DNP DNP DNP DNP D	CompAttint. DNP DNP DNP DNP DNP DNP DNP DN	Yds. TD Long Rush	Yds. TD Long Rush Yds.	Yds. TD Long Rush Yds. TD

2020 GAME-BY-GAME											
Opponent	Comp AttInt.	Yds.	TD	Long	Rush	Yds.	TD	Long			
at Texas State	DNP										
vs. SFA	0-0-0	0	0	0	6	24	0	7			
vs. MT	DNP										
at UAB	2-5-0	33	0	23	7	42	0	25			
at #15 BYU	17-20-0	229	2	34	9	13	0	14			
vs. Army	16-31-0	155	1	24	10	47	0	20			
vs. LA Tech	DNP										
at FAU	DNP										
vs. UTEP	DNP										
at S. Miss	DNP										
vs. UNT	DNP										
vs. #16 LA	DNP										
Totals	35-56-0	417	3	34	32	126	0	25			

2019 GAME-BY-GAME											
Opponent	Comp AttInt.	Yds.	TD	Long	Rush	Yds.	TD	Long			
vs. UIW	0-0-0	0	0	0	2	8	0	4			
at Baylor	2-6-0	9	0	6	3	12	0	5			
vs. Army	0-1-0	0	0	0	2	7	1	5			
at UNT	16-36-2	124	0	25	15	98	0	42			
at UTEP	6-14-0	46	1	18	19	115	1	21			
vs. UAB	8-19-0	94	0	35	17	89	1	25			
vs. Rice	19-29-1	212	2	33	7	32	0	14			
at Texas A&M	7-14-0	90	0	44	15	54	1	13			
at ODU	18-23-0	240	1	65	12	29	0	8			
vs. USM	21-40-1	325	2	75	18	31	0	13			
vs. FAU	10-19-1	86	2	26	7	20	0	13			
at LA Tech		DNP									
Totals	107-201-5	1,226	8	75	118	492	4	42			



KELECHI NWACHUKU

SAFETY

6-0 • 210 • Junior - 2L McAllen, Texas

CAREER STATISTICS										
Year	Pos.	G-GS	Tackles	Sacks-Yds.	TFL-Yds.	FF	FR	PBU	QBH	
2018	S	3-0	0	0-0	0-0	0	0	0	0	
2019	S	12-6	36	0-0	1.0-4	0	0	3	0	
2020	S	12-2	56	0-0	0-0	0	0	3	0	
2021	S	8-0	18	0-0	0-0	1	2	0	0	
Totals		36-8	110	0-0	1.0-4	1	2	6	0	

2021 GAME-BY-GAME												
Opponent	Tackles	Sacks	TFL-Y	FC	PBU	Int.	QBH					
at Illinois	1	0-0	0-0	0	0	0	0					
vs. Lamar	2	0-0	0-0	0	0	0	0					
vs. Middle Tenn.	2	0-0	0-0	0	0	0	0					
at Memphis	4	0-0	0-0	1	0	0	0					
vs. UNLV	0	0-0	0-0	0	0	0	0					
at WKU	2	0-0	0-0	0	0	0	0					
vs. Rice	5	0-0	0-0	0	0	0	0					
at LA Tech	2	0-0	0-0	0	0	0	0					
Totals	18	0-0	0-0	1	0	0	0					

2020 GAME	-BY-GAN	IE					
Opponent	Tackles	Sacks	TFL-Y	FC	PBU	Int.	QBH
at Texas State	2	0-0	0-0	0	0	0	0
vs. SFA	4	0-0	0-0	0	0	0	0
vs. MT	4	0-0	0-0	0	2	0	0
at UAB	2	0-0	0-0	0	0	0	0
at #15 BYU	7	0-0	0-0	0	0	0	0
vs. Army	16	0-0	0-0	0	0	0	0
vs. LA Tech	6	0-0	0-0	0	0	0	0
at FAU	5	0-0	0-0	0	0	0	0
vs. UTEP	0	0-0	0-0	0	0	0	0
at Southern Miss	3	0-0	0-0	0	0	0	0
vs. North Texas	6	0-0	0-0	0	1	0	0
vs. #16 Louisiana	0	0-0	0-0	0	0	0	0
Totals	56	0-0	0-0	0	3	0	0

2019 GAME-	BY-GAM	E					
Opponent	Tackles	Sacks	TFL-Y	FC	PBU	Int.	QBH
vs. UIW	1	0-0	0-0	0	0	0	0
at Baylor	2	0-0	0-0	0	0	0	0
vs. Army	1	0-0	0-0	0	0	0	0
at UNT	0	0-0	0-0	0	1	0	0
at UTEP	1	0-0	0-0	0	0	0	0
vs. UAB	2	0-0	0-0	0	2	0	0
vs. Rice	3	0-0	0-0	0	0	0	0
at Texas A&M	6	0-0	0-0	0	0	0	0
at ODU	3	0-0	0-0	0	0	0	0
vs. USM	2	0-0	0-0	0	0	0	0
vs. FAU	6	0-0	1.0-4	0	0	0	0
at LA Tech	9	0-0	0-0	0	0	0	0
Totals	36	0-0	1.0-4	0	3	0	0



TYKEE OGLE-KELLOGG

WIDE RECEIVER

6-5 • 200 • Junior - 2L Alcoa, Tenn.

CA	REER	STA	TIST	ICS							
Year	G-GS	Att.	Yds.	Avg.	TD	LG	Rec.	Yds.	Avg.	TD	LG
2018	11-6	0	0	0	0	0	14	179	12.8	3	36
2019	3-0	0	0	0	0	0	6	57	9.5	1	36
2020	6-0	0	0	0	0	0	11	169	15.4	1	54
2021	8-0	0	0	0	0	0	10	117	11.7	1	34
Totals	28-6	0	0	0	0	0	41	522	12.7	6	54

2021 G	2021 GAME-BY-GAME									
Opponent	Att.	Yds.	TD	Long	Rec.	Yds.	TD	Long		
at Illinois	0	0	0	0	0	0	0	0		
vs. Lamar	0	0	0	0	2	24	0	20		
vs. MT	0	0	0	0	0	0	0	0		
at Memphis	0	0	0	0	1	8	0	8		
vs. UNLV	0	0	0	0	3	19	0	7		
at WKU	0	0	0	0	1	15	1	15		
vs. Rice	0	0	0	0	2	17	0	10		
at LA Tech	0	0	0	0	1	34	0	34		
Totals	0	0	0	0	10	117	1	34		

2020 G	AME	-BY-G	AME					
Opponent	Att.	Yds.	TD	Long	Rec.	Yds.	TD	Long
at Texas St.		DNP						
vs. SFA		DNP						
vs. MT		DNP						
at UAB		DNP						
at #15 BYU		DNP						
vs. Army	0	0	0	0	0	0	0	0
vs. LA Tech	0	0	0	0	4	96	0	54
at FAU	0	0	0	0	3	23	0	11
vs. UTEP	0	0	0	0	2	32	1	17
at S. Miss	0	0	0	0	0	0	0	0
vs. UNT	0	0	0	0	2	18	0	10
vs. #16 LA		DNP						
Totals	0	0	0	0	11	169	1	54

2019 G	AME-	BY-G	AME					
	Att.	Yds.	TD	Long	Rec.	Yds.	TD	Long
vs. UIW	0	0	0	0	1	36	1	36
at Baylor	0	0	0	0	4	15	0	5
vs. Army	0	0	0	0	1	6	0	6
at UNT		DNP						
at UTEP		DNP						
vs. UAB		DNP						
vs. Rice		DNP						
at TAMU		DNP						
at ODU		DNP						
vs. USM		DNP						
vs. FAU		DNP						
at LA Tech		DNP						
Totals	0	0	0	0	6	56	1	36

2018 G	AME-	BY-G	AME					
Opponent	Att.	Yds.	TD	Long	Rec.	Yds.	TD	Long
at Ariz. St.	0	0	0	0	2	18	0	9
vs. Baylor	0	0	0	0	2	18	0	11
at Kansas St.	0	0	0	0	3	38	0	24
vs. TXST	0	0	0	0	1	7	1	7
vs. UTEP	0	0	0	0	2	41	1	26
at Rice	0	0	0	0	0	0	0	0
vs. LA Tech	0	0	0	0	0	0	0	0
at USM	0	0	0	0	1	11	0	11
at UAB	0	0	0	0	0	0	0	0
vs. FIU	0	0	0	0	1	36	1	36
at Marshall	0	0	0	0	2	10	0	5
Totals	0	0	0	0	14	179	3	36



92

EVERETT ORNSTEIN

PLACE-KICKER

6-0 • 175 • Sophomore - 1L Houston, Texas

CA	11441	STATI	ISTICS				
Year	G	ко	YDS	AVG	ТВ	ОВ	
2020	5	20	1,190	59.5	9	0	
2021	3	10	637	63.7	5	2	
Totals	8	30	1,827	60.9	14	2	

2021 GAME-I	BY-GAME			
Opponent	FG	FGA	Long	PAT
at Illinois	0	0	0	0-0
vs. Lamar	1	1	23	0-0
vs. Middle Tenn.		DNP		
at Memphis	0	0	0	0
vs. UNLV		DNP		
at WKU		DNP		
vs. Rice		DNP		
at LA Tech		DNP		
Totals	1	1	23	0-0



4

ANTONIO PARKS

SAFETY

5-8 • 190 • Senior - 2L Reserve, La.

CA	CAREER STATISTICS (2017-18 AT ARIZONA)										
Year	Pos.	G-GS	Tackles	Sacks-Yds.	TFL-Yds.	FF	FR	PBU	QBH		
2017	S	13-0	7	0-0	0-0	0	0	1	0		
2018	S	11-0	2	0-0	0-0	0	0	0	0		
2019	S	11-0	10	0-0	0-0	1	0	0	0		
2020	S	12-10	50	0-0	4.0-9	1	1	2	2		
2021	S	8-8	25	0-0	1.0-1	0	0	2	0		
Totals		56-18	94	0-0	1.0-1	2	1	5	2		

2021 GAME-BY-GAME										
Opponent	Tackles	Sacks	TFL-Y	FC	PBU	Int.	QBH			
at Illinois	5	0-0	0-0	0	0	0	0			
vs. Lamar	0	0-0	0-0	0	0	0	0			
vs. Middle Tenn.	2	0-0	1.0-1	0	0	0	0			
at Memphis	1	0-0	0-0	0	1	0	0			
vs. UNLV	6	0-0	0-0	0	0	0	0			
at WKU	7	0-0	0-0	0	0	0	0			
vs. Rice	1	0-0	0-0	0	0	0	0			
at LA Tech	3	0-0	0-0	0	1	0	0			
Totals	25	0-0	1.0-1	0	2	0	0			

2020 GAME-	2020 GAME-BY-GAME										
Opponent	Tackles	Sacks	TFL-Y	FC	PBU	Int.	QBH				
at Texas State	3	0-0	0-0	0	0	0	0				
vs. SFA	3	0-0	0-0	0	0	0	0				
vs. MT	5	0-0	1.0-2	0	0	0	0				
at UAB	5	0-0	1.0-2	0	0	0	1				
at #15 BYU	7	0-0	1.0-2	0	0	0	0				
vs. Army	2	0-0	1.0-3	0	1	0	0				
vs. LA Tech	6	0-0	0-0	1	0	1	0				
at FAU	2	0-0	0-0	0	0	0	0				
vs. UTEP	2	0-0	0-0	0	0	0	0				
at Southern Miss	3	0-0	0-0	0	0	0	0				
vs. North Texas	4	0-0	0-0	0	1	0	0				
#16 Louisiana	8	0-0	0-0	0	0	0	1				
Totals	50	0-0	4.0-9	1	2	1	2				

2019 GAME-	BY-GAM	E					
Opponent	Tackles	Sacks	TFL-Y	FC	PBU	Int.	QBH
vs. UIW	DNP						
at Baylor	0	0-0	0-0	0	0	0	0
vs. Army	0	0-0	0-0	0	0	0	0
at UNT	0	0-0	0-0	0	0	0	0
at UTEP	0	0-0	0-0	0	0	0	0
vs. UAB	2	0-0	0-0	1	0	0	0
vs. Rice	2	0-0	0-0	0	0	0	0
at Texas A&M	0	0-0	0-0	0	0	0	0
at ODU	0	0-0	0-0	0	0	0	0
vs. USM	0	0-0	0-0	0	0	0	0
vs. FAU	0	0-0	0-0	0	0	0	0
at LA Tech	1	0-0	0-0	0	0	0	0
Totals	10	0-0	0-0	1	0	0	0



JARRETT

PRESTON

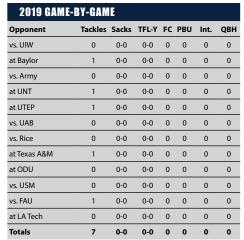
SAFETY

6-0 • 190 • Junior - 2L Missouri City, Texas

GA	111441	1 9 I A	119116	9					
Year	Pos.	G-GS	Tackles	Sacks-Yds.	TFL-Yds.	FF	FR	PBU	QBH
2018	LB	4-0	0	0-0	0-0	0	0	0	0
2019	LB	12-0	7	0-0	0-0	0	0	0	0
2020	S	8-0	3	0-0	0-0	0	0	0	0
2021	S	6-0	3	0-0	1.0-4	0	0	0	0
Totals		30-0	13	0-0	1.0-4	0	0	0	0

2021 GAME-	BY-GAM	E					
Opponent	Tackles	Sacks	TFL-Y	FC	PBU	Int.	QBH
at Illinois	0	0-0	0-0	0	0	0	0
vs. Lamar	2	0-0	1.0-4	0	0	0	0
vs. Middle Tenn.	0	0-0	0-0	0	0	0	0
at Memphis			DNP				
vs. UNLV			DNP				
at WKU	0	0-0	0-0	0	0	0	0
vs. Rice	1	0-0	0-0	0	0	0	0
at LA Tech	0	0-0	0-0	0	0	1	0
Totals	3	0-0	1.0-4	0	0	1	0

2020 GAME-	BY-GAN	IE .					
Opponent	Tackles	Sacks	TFL-Y	FC	PBU	Int.	QBH
at Texas State	2	0-0	0-0	0	0	0	0
vs. SFA	0	0-0	0-0	0	0	0	0
vs. MT	0	0-0	0-0	0	0	0	0
at UAB	0	0-0	0-0	0	0	0	0
at #15 BYU	0	0-0	0-0	0	0	0	0
vs. Army	0	0-0	0-0	0	0	0	0
vs. LA Tech	1	0-0	0-0	0	0	0	0
at FAU		DNP					
vs. UTEP		DNP					
at Southern Miss		DNP					
vs. North Texas		DNP					
vs. #16 Louisiana	0	0-0	0-0	0	0	0	0
Totals	3	0-0	0-0	0	0	0	0





17

DRU **Prox**

INSIDE LINEBACKER

6-2 • 225 • Senior - TR <u>K</u>aufman, Texas

GA	REE	ł STA	TISTIC	S (2017-	20 AT K	(AlX	SA	SJ	
Year	Pos.	G-GS	Tackles	Sacks-Yds.	TFL-Yds.	FF	FR	PBU	QBH
2017	LB	7-0	12	0-0	0.5-1	0	0	0	0
2018	LB	12-0	4	0-0	0-0	0	0	0	0
2019	LB	4-4	39	2.0-22	2.5-22	1	0	1	0
2020	LB	3-3	23	0-0	3.5-17	0	0	0	0
2021	LB	7-1	12	1.5-13	2.0-14	1	0	0	1
Totals		33-8	89	3.5-35	8.5-54	2	0	1	1

2021 GAME-	BY-GAN	E					
Opponent	Tackles	Sacks	TFL-Y	FC	PBU	Int.	QBH
at Illinois	3	0-0	0.5-1	0	0	0	0
vs. Lamar	1	0-0	0-0	0	0	0	0
vs. Middle Tenn.		DNP					
at Memphis	3	0-0	0-0	0	0	0	0
vs. UNLV	1	1.0-10	1.0-10	1	0	0	0
at WKU	1	0-0	0-0	0	0	0	0
vs. Rice	2	0.5-3	0.5-3	0	0	0	1
at LA Tech	1	0-0	0-0	0	0	0	0
Totals	12	1.5-13	2.0-14	1	0	0	1



40

JIMMORI ROBINSON

OUTSIDE LINEBACKER

6-6 • 235 • Sophomore - TR Alexandria, Va.

CA	REEF	R STA	TISTIC	S					
Year	Pos.	G-GS	Tackles	Sacks-Yds.	TFL-Yds.	FF	FR	PBU	QBH
2021	LB	3-0	2	0-0	0-0	0	0	0	0
Totals		3-0	2	0-0	0-0	0	0	0	0

2021 GAME-	BY-GAM	E					
Opponent	Tackles	Sacks	TFL-Y	FC	PBU	Int.	QBH
at Illinois		DNP					
vs. Lamar	1	0-0	0-0	0	0	0	0
vs. Middle Tenn.	0	0-0	0-0	0	0	0	0
at Memphis		DNP					
vs. UNLV		DNP					
at WKU		DNP					
vs. Rice	1	0-0	0-0	0	0	0	0
at LA Tech		DNP					
Totals	2	0-0	0-0	0	0	0	0



21

KEN Robinson

CORNERBACK

5-11 • 175 • Sophomore - 1L Grand Prairie, Texas

CA	REE	R STA	TISTIC	S					
Year	Pos.	G-GS	Tackles	Sacks-Yds.	TFL-Yds.	FF	FR	PBU	QBH
2019	СВ	4-0	1	0-0	0-0	0	0	0	0
2020	СВ	9-5	28	0-0	1.0-2	1	0	3	0
2021	СВ	8-1	18	0-0	2.5-5	0	0	4	0
Totals		21-7	47	0-0	3.5-7	1	0	7	0

2021 GAME-	BY-GAM	E					
Opponent	Tackles	Sacks	TFL-Y	FC	PBU	Int.	QBH
at Illinois	0	0-0	0-0	0	1	0	0
vs. Lamar	3	0-0	1.0-1	0	0	0	0
vs. Middle Tenn.	0	0-0	0-0	0	0	0	0
at Memphis	0	0-0	0-0	0	0	0	0
vs. UNLV	1	0-0	0-0	0	0	0	0
at WKU	5	0-0	0-0	0	3	0	0
vs. Rice	5	0-0	1.5-4	0	0	0	0
at LA Tech	4	0-0	0-0	0	0	0	0
Totals	18	0-0	2.5-5	0	4	0	0

2020 GAME-	BY-GAN	IE .					
Opponent	Tackles	Sacks	TFL-Y	FC	PBU	Int.	QBH
at Texas State		DNP					
vs. SFA		DNP					
vs. MT		DNP					
at UAB	0	0-0	0-0	0	0	0	0
at #15 BYU	3	0-0	0-0	0	0	0	0
vs. Army	10	0-0	0-0	1	0	0	0
vs. LA Tech	2	0-0	1.0-2	0	0	0	0
at FAU	2	0-0	0-0	0	0	0	0
vs. UTEP	5	0-0	0-0	0	1	0	0
at Southern Miss	4	0-0	0-0	0	0	0	0
vs. North Texas	1	0-0	0-0	0	1	0	0
vs. #16 Louisiana	1	0-0	0-0	0	1	0	0
Totals	28	0-0	1.0-2	1	3	0	0

Opponent	Tackles	Sacks	TFL-Y	FC	PBU	Int.	QBH
vs. UIW	0	0-0	0-0	0	0	0	0
at Baylor	5	0-0	0-0	1	0	0	0
vs. Army	1	0-0	0-0	0	0	0	0
at UNT	1	0-0	0-0	0	0	0	0
at UTEP	1	0-0	0-0	0	0	0	0
vs. UAB	0	0-0	0-0	0	0	0	0
vs. Rice	2	0-0	0-0	0	0	0	0
at Texas A&M	1	0-0	0-0	0	0	0	0
at ODU	0	0-0	0-0	0	0	0	0
vs. USM	5	0-0	0-0	1	0	0	0
vs. FAU	5	0-0	0.5-1	0	0	0	0
at LA Tech	3	0-0	0-0	0	0	0	0
Totals	24	0-0	0.5-1	2	0	0	0

2019 GAME-	BY-GAN	E					
Opponent	Tackles	Sacks	TFL-Y	FC	PBU	Int.	QBH
vs. UIW	0	0-0	0-0	0	0	0	0
at Baylor	1	0-0	0-0	0	0	0	0
vs. Army		DNP					
at UNT	0	0-0	0-0	0	0	0	0
at UTEP		DNP					
vs. UAB		DNP					
vs. Rice		DNP					
at Texas A&M		DNP					
at ODU		DNP					
vs. USM		DNP					
vs. FAU		DNP					

0-0

at LA Tech

CAREE

S

S

Totals



2010 CAME-RV-CAME

GAVIN SHARP

TIGHT END

6-5 • 235 • Senior - 3L Leander, Texas



2018 GAME-BY-GAME

Att. Yds.

TD

Rec.

Yds. TD Long

114 0 36

-2

Opponent

vs. Baylor

vs. TXST

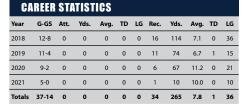
vs. UTEP


at Rice

at USM

vs. LA Tech

at Kansas St.





5-9 · 185	• Sophomore -	1
Mou	Orloope Le	

ŧ	j-9 ·		• Soph Orlean		e -	1L			vs.
	R STA	TISTIC	S						vs.
	G-GS	Tackles	Sacks-Yds.	TFL-Yds.	FF	FR	PBU	QBH	at l
	12-2	24	0-0	0.5-1	2	0	0	0	Tot
	0-0	0	0-0	0-0	0	0	0	0	
	4-0	13	1.0-9	1.0-9	0	0	1	0	Op

0-0 0 0 0

JAMAL

SAM

SAFETY

0-0 0 0

Totals	16-2	37	1.0-9	1.5-	10	2	0 1	0
2021 GA	ME-	BY-GAM	E					
Opponent		Tackles	Sacks	TFL-Y	FC	PBU	Int.	QBH
at Illinois			DNP					
vs. Lamar			DNP					
vs. Middle Teni	ո.		DNP					
at Memphis			DNP					
vs. UNLV		2	0-0	0-0	0	0	1	0
at WKU		5	0-0	0-0	0	1	0	0
vs. Rice		3	0-0	0-0	0	0	0	0
at LA Tech		3	1.0-9	1.0-9	0	0	0	0
Totals		13	1.0-9	1.0-9	0	1	1	0

2021 G	AIVIE-	BY-G	AME					
Opponent	Att.	Yds.	TD	Long	Rec.	Yds.	TD	Long
at Illinois			DNP					
vs. Lamar	0	0	0	0	0	0	0	0
vs. MT			DNP					
at Memphis	0	0	0	0	0	0	0	0
vs. UNLV	0	0	0	0	0	0	0	0
at WKU			DNP					
vs. Rice	0	0	0	0	0	0	0	0
at LA Tech	0	0	0	0	1	10	0	10
Totals	0	0	0	0	1	10	0	10
2020 G	ΔMF.	.RV-f	ΔMF					

Totals	0	0	0	0	1	10	0	10
2020 G	AME	-BY-G	AME					
Opponent	Att.	Yds.	TD	Long	Rec.	Yds.	TD	Long
at Texas St.	0	0	0	0	1	2	0	2
vs. SFA	0	0	0	0	1	8	0	8
vs. MT	0	0	0	0	1	17	0	17
at UAB	0	0	0	0	0	0	0	0
at #15 BYU	0	0	0	0	1	21	0	21
vs. Army		DNP						
vs. LA Tech	0	0	0	0	2	19	0	10
at FAU	0	0	0	0	0	0	0	0
vs. UTEP		DNP						
at S. Miss		DNP						
vs. UNT	0	0	0	0	0	0	0	0
vs. #16 LA	0	0	0	0	0	0	0	0
Totals	0	0	0	0	6	67	0	21

6-0 • 185 • Junior - 1L Rosenberg, Texas

CA	CAREER STATISTICS											
Year	Pos.	G-GS	Tackles	Sacks-Yds	. TFL-Y	ds.	FF	FR	PBU	QBH		
2020	S	9-0	3	0-0	0-0	,	0	0	0	0		
2021	S	8-0	6	0-0	0-0	0-0		0	0	0		
Totals		17-0	15	0-0	0-0	,	0	0	0	0		
20	21 G	AME-	BY-GAI	ME								
Орро	nent		Tackle	s Sacks	TFL-Y	FC	PBU	J I	nt.	QBH		
at Illin	ois		0	0-0	0-0	0	0		0	0		
vs Lan	nar		3	0-0	0-0	0	0		0	0		

Opponent	Tackles	Sacks	TFL-Y	FC	PBU	Int.	QBH
at Illinois	0	0-0	0-0	0	0	0	0
vs. Lamar	3	0-0	0-0	0	0	0	0
vs. Middle Tenn.	0	0-0	0-0	0	0	0	0
at Memphis	1	0-0	0-0	0	0	0	0
vs. UNLV	0	0-0	0-0	0	0	0	0
at WKU	0	0-0	0-0	0	0	0	0
vs. Rice	2	0-0	0-0	0	0	0	0
at LA Tech	0	0-0	0-0	0	0	0	0
Totals	6	0-0	0-0	0	0	0	0

2020 GAME-	BY-GAN	E					
Opponent	Tackles	Sacks	TFL-Y	FC	PBU	Int.	QBH
at Texas State		DNP					
vs. SFA		DNP					
vs. MT	0	0-0	0-0	0	0	0	0
at UAB	0	0-0	0-0	0	0	0	0
at #15 BYU	1	0-0	0-0	0	0	0	0
vs. Army	0	0-0	0-0	0	0	0	0
vs. LA Tech	0	0-0	0-0	0	0	0	0
at FAU		DNP					
vs. UTEP	0	0-0	0-0	0	0	0	0
at Southern Miss	1	0-0	0-0	0	0	0	0
vs. North Texas	0	0-0	0-0	0	0	0	0
vs. #16 Louisiana	1	0-0	0-0	0	0	0	0
Totals	3	0-0	0-0	0	0	0	0



ASYRUS CIMON

SIMON

DEFENSIVE LINE

6-4 • 265 • Sophomore - 1L Humble, Texas

CA	CAREER STATISTICS												
Year	Pos.	G-GS	Tackles	Sacks-Yds.	TFL-Yds.	FF	FR	PBU	QBH				
2020	DL	2-0	3	0-0	0-0	0	0	0	0				
2021	DL	8-0	16	0.5-3	2.0-7	0	0	0	0				
Totals		10-0	19	0.5-3	2.0-7	0	0	0	0				

2021 GAME-BY-GAME											
Opponent	Tackles	Sacks	TFL-Y	FC	PBU	Int.	QBH				
at Illinois	1	0-0	0-0	0	0	0	0				
vs. Lamar	4	0-0	0-0	0	0	0	0				
vs. Middle Tenn.	1	0-0	0-0	0	0	0	0				
at Memphis	3	0-0	0-0	0	0	0	0				
vs. UNLV	0	0-0	0-0	0	0	0	0				
at WKU	2	0-0	0-0	0	0	0	0				
vs. Rice	1	0-0	0-0	0	0	0	0				
at LA Tech	4	0.5-3	2.0-7	0	0	0	0				
Totals	16	0.5-3	2.0-7	0	0	0	0				

2020 GAME-I	BY-GAN	1E					
Opponent	Tackles	Sacks	TFL-Y	FC	PBU	Int.	QBH
at Texas State		DNP					
vs. SFA		DNP					
vs. MT		DNP					
at UAB		DNP					
at #15 BYU	2	0-0	0-0	0	0	0	0
vs. Army	1	0-0	0-0	0	0	0	0
vs. LA Tech		DNP					
at FAU		DNP					
vs. UTEP		DNP					
at Southern Miss		DNP					
vs. North Texas		DNP					
vs. #16 Louisiana		DNP					
Totals	3	0-0	0-0	0	0	0	0



23

XAVIER SPENCER

CORNERBACK

6-1 • 185 • Sophomore - 1L Converse, Texas

CA	REE	R STA	TISTIC	S					
Year	Pos.	G-GS	Tackles	Sacks-Yds.	TFL-Yds.	FF	FR	PBU	QBH
2020	СВ	10-0	7	0-0	0-0	0	0	0	0
2021	СВ	8-0	2	0-0	0-0	0	0	0	0
Totals		18-0	7	0-0	0-0	0	0	0	0

2021 GAME-I	BY-GAM	E					
Opponent	Tackles	Sacks	TFL-Y	FC	PBU	Int.	QBH
at Illinois	0	0-0	0-0	0	0	0	0
vs. Lamar	0	0-0	0-0	0	0	0	0
vs. Middle Tenn.	0	0-0	0-0	0	0	0	0
at Memphis	0	0-0	0-0	0	0	0	0
vs. UNLV	0	0-0	0-0	0	0	0	0
at WKU	0	0-0	0-0	0	0	0	0
vs. Rice	0	0-0	0-0	0	0	0	0
at LA Tech	2	0-0	0-0	0	0	0	0
Totals	2	0-0	0-0	0	0	0	0

2020 GAME	-BY-GAN	IE .					
Opponent	Tackles	Sacks	TFL-Y	FC	PBU	Int.	QBH
at Texas State	1	0-0	0-0	0	0	0	0
vs. SFA	1	0-0	0-0	0	0	0	0
vs. MT	2	0-0	0-0	0	0	0	0
at UAB	1	0-0	0-0	0	0	0	0
at #15 BYU	0	0-0	0-0	0	0	0	0
vs. Army	0	0-0	0-0	0	0	0	0
vs. LA Tech	2	0-0	0-0	0	0	0	0
at FAU		DNP					
vs. UTEP		DNP					
at Southern Miss	0	0-0	0-0	0	0	0	0
vs. North Texas	0	0-0	0-0	0	0	0	0
vs. #16 Louisiana	0	0-0	0-0	0	0	0	0
Totals	7	0-0	0-0	0	0	0	0



15

CADE

STOEVER

WIDE RECEIVER

5-10 • 190 • Junior - 1L Wimberley, Texas

CA	REER	STA	ITIST	ICS							
Year	G-GS	Att.	Yds.	Avg.	TD	LG	Rec.	Yds.	Avg.	TD	LG
2020	1-0	0	0	0.0	0	0	0	0	0.0	0	0
2021	3-0	0	0	0.0	0	0	2	84	42.0	0	60
Totals	4-0	0	0	0.0	0	0	2	84	42.0	0	60

2021 G	AME-	BY-G	AME					
Opponent	Att.	Yds.	TD	Long	Rec.	Yds.	TD	Long
at Illinois			DNP					
vs. Lamar	0	0	0	0	2	84	0	60
vs. MT	0	0	0	0	0	0	0	0
at Memphis			DNP					
vs. UNLV	0	0	0	0	0	0	0	0
at WKU			DNP					
vs. Rice	0	0	0	0	0	0	0	0
at LA Tech	0	0	0	0	0	0	0	0
Totals	0	0	0	0	2	84	0	60



DADRIAN

TAYLOR

OUTSIDE LINEBACKER

5-11 • 175 • Senior - 3L Shiner, Texas

CA	REE	R STA	TISTIC	S					
Year	Pos.	G-GS	Tackles	Sacks-Yds.	TFL-Yds.	FF	FR	PBU	QBH
2018	S	12-0	12	0-0	0-0	0	0	2	0
2019	S	10-2	9	0-0	0-0	0	0	0	0
2020	OLB	10-4	17	0-0	3.0-3	0	1	2	1
2021	OLB	8-2	33	2.5-13	3.5-14	0	0	0	0
Totals		40-8	71	2.5-13	6.5-17	0	1	4	1

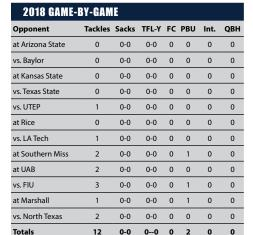
ZUZI GAME-I	SY-GAM	E					
Opponent	Tackles	Sacks	TFL-Y	FC	PBU	Int.	QBH
at Illinois	6	0-0	0-0	0	0	0	0
vs. Lamar	2	0-0	0-0	0	0	0	0
vs. Middle Tenn.	0	0-0	0-0	0	0	0	0
at Memphis	2	0-0	1.0-1	0	0	0	0
vs. UNLV	7	2.0-10	2.0-10	0	0	0	0
at WKU	8	0-0	0-0	0	0	0	0
vs. Rice	3	0.5-3	0.5-3	0	0	0	0
at LA Tech	5	0-0	0-0	0	0	1	0
Totals	33	2.5-13	3.5-14	0	0	1	0

2020 GAME-	BY-GAN	IE .					
Opponent	Tackles	Sacks	TFL-Y	FC	PBU	Int.	QBH
at Texas State	1	0-0	0-0	0	0	0	0
vs. SFA	1	0-0	0-0	0	0	0	0
vs. MT		DNP					
at UAB	3	0-0	1.0-1	0	1	0	0
at #15 BYU	1	0-0	0-0	0	0	0	1
vs. Army	0	0-0	0-0	0	0	0	0
vs. LA Tech	4	0-0	0-0	0	1	0	0
at FAU	2	0-0	0-0	0	0	0	0
vs. UTEP	2	0-0	0-0	0	0	0	0
at Southern Miss	3	0-0	2.0-2	0	0	0	0
vs. North Texas		DNP					
vs. #16 Louisiana	0	0-0	0-0	0	0	0	0
Totals	17	0-0	3.0-3	0	2	0	1

2019 GAME	-BY-GAM	E					
Opponent	Tackles	Sacks	TFL-Y	FC	PBU	Int.	QBH
vs. UIW	4	0-0	0-0	0	0	0	0
at Baylor	0	1.0-2	0-0	0	0	0	0
vs. Army		DNP					
at UNT	0	0-0	0-0	0	0	0	0
at UTEP	1	0-0	0-0	0	0	0	0
vs. UAB	0	0-0	0-0	0	0	0	0
vs. Rice	0	0-0	0-0	0	0	0	0
at Texas A&M	2	0-0	0-0	0	0	1	0
at ODU	0	0-0	0-0	0	0	0	0
vs. USM	2	0-0	0-0	0	0	0	0
vs. FAU	0	0-0	0-0	0	0	0	0
at LA Tech		DNP					
Totals	9	0-0	0-0	0	0	1	0

2020 GAME-	BY-GAN	lE .					
Opponent	Tackles	Sacks	TFL-Y	FC	PBU	Int.	QBH
at Texas State	1	0-0	0-0	0	0	0	0
vs. SFA	0	0-0	0-0	0	0	0	0
vs. MT	1	0-0	0-0	0	0	1	0
at UAB	0	0-0	0-0	0	0	0	0
at #15 BYU	0	0-0	0-0	0	0	0	0
vs. Army	1	0-0	0-0	0	0	0	0
vs. LA Tech	1	0-0	0-0	0	0	0	0
at FAU	0	0-0	0-0	0	0	0	0
vs. UTEP	2	0-0	0-0	0	0	0	0
at Southern Miss	1	0-0	0-0	0	0	0	0
vs. North Texas	2	0-0	0-0	0	0	0	0
vs. #16 Louisiana	1	0-0	0-0	0	0	0	0
Totals	10	0-0	0-0	0	0	1	0

2019 G	AME-	BY-G	AME					
Opponent	Att.	Yds.	TD	Long	Rec.	Yds.	TD	Long
vs. UIW	0	0	0	0	1	12	0	12
at Baylor	0	0	0	0	0	0	0	0
vs. Army	0	0	0	0	1	37	0	37
at UNT	0	0	0	0	0	0	0	0
at UTEP	0	0	0	0	0	0	0	0
vs. UAB	0	0	0	0	0	0	0	0
vs. Rice	0	0	0	0	0	0	0	0
at TAMU	0	0	0	0	0	0	0	0
at ODU	0	0	0	0	0	0	0	0
vs. USM	0	0	0	0	1	5	0	5
vs. FAU	0	0	0	0	1	2	1	2
at LA Tech	0	0	0	0	0	0	0	0
Totals	0	0	0	0	4	56	1	37





LEROY WATSON

TIGHT END



19

JULON **WILLIAMS**

WIDE RECEIVER

6-5 • 275 • Senior - 2L Snellville, Ga.

A	A	
1	-	
4		

CARFFR STATISTICS

DONYAI TAYLOR

OUTSIDE LINEBACKER

CA	REER	STA	TIST	ICS							
Year	G-GS	Att.	Yds.	Avg.	TD	LG	Rec.	Yds.	Avg.	TD	LG
2019	12-10	0	0	0	0	0	4	56	14.0	1	37
2020	12-11	0	0	0	0	0	14	176	12.6	0	26
2021	8-8	0	0	0	0	0	2	21	10.5	0	13
Totals	32-29	0	0	0	0	0	20	253	12.6	1	37

12.6	1	37	2021	2-0	
			Totals	13-0	
ds.	TD	Long	2	D21 G	ΑN
0	0	0	Орро	onent	Α
13	0	13	at Illii	nois	
0	0	0	vs. La	mar	
0	0	0	vs. M	Т	
0	0	0	at Me	mphis	
0	0	0	vs. UI	NLV	
0	0	0	at Wh	(U	
8	0	8	vs. Ri	ce	

2021 G	AME-	BY-G	AME					
Opponent	Att.	Yds.	TD	Long	Rec.	Yds.	TD	Long
at Illinois	0	0	0	0	0	0	0	0
vs. Lamar	0	0	0	0	1	13	0	13
vs. MT	0	0	0	0	0	0	0	0
at Memphis	0	0	0	0	0	0	0	0
vs. UNLV	0	0	0	0	0	0	0	0
at WKU	0	0	0	0	0	0	0	0
vs. Rice	0	0	0	0	0	0	0	0
at LA Tech	0	0	0	0	1	8	0	8
Totals	0	0	0	0	2	21	0	13

2020 G	AME-	BY-G	AME					
Opponent	Att.	Yds.	TD	Long	Rec.	Yds.	TD	Long
at Texas St.	0	0	0	0	0	0	0	0
vs. SFA	0	0	0	0	1	19	0	19
vs. MT	0	0	0	0	2	23	0	15
at UAB	0	0	0	0	1	-1	0	0
at #15 BYU	0	0	0	0	3	49	0	24
vs. Army	0	0	0	0	0	0	0	0
vs. LA Tech	0	0	0	0	0	0	0	0
at FAU		DNP						
vs. UTEP	0	0	0	0	4	46	0	26
at S. Miss	0	0	0	0	0	0	0	0
vs. UNT	0	0	0	0	1	3	0	3
vs. #16 LA	0	0	0	0	2	37	0	23
Totals	0	0	0	0	14	176	0	26

5-9 • 190 • Junior - 1L Converse, Texas

CA	REER	STA	TIST	ics i	[20	18 /	AT HO	DUST	(NO		
Year	G-GS	Att.	Yds.	Avg.	TD	LG	Rec.	Yds.	Avg.	TD	LG
2018	2-0	0	0	0	0	0	3	61	20.3	0	48
2020	9-0	0	0	0	0	0	5	22	4.4	0	11
2021	2-0	0	0	0	0	0	0	0	0	0	0
Totals	13-0	0	0	0	0	0		22	4.4	0	11

2021 G	AME-	BY-G	AME					
Opponent	Att.	Yds.	TD	Long	Rec.	Yds.	TD	Long
at Illinois			DNP					
vs. Lamar	0	0	0	0	0	0	0	0
vs. MT			DNP					
at Memphis			DNP					
vs. UNLV			DNP					
at WKU			DNP					
vs. Rice	0	0	0	0	0	0	0	0
at LA Tech			DNP					
Totals	0	0	0	0	0	0	0	0

2020 G	AME-	-BY-G	AME					
Opponent	Att.	Yds.	TD	Long	Rec.	Yds.	TD	Long
at Texas St.	0	0	0	0	0	0	0	0
vs. SFA	0	0	0	0	0	0	0	0
vs. MT	0	0	0	0	1	1	0	1
at UAB		DNP						
at #15 BYU	0	0	0	0	1	-1	0	0
vs. Army		DNP						
vs. LA Tech	0	0	0	0	1	10	0	10
at FAU	0	0	0	0	0	0	0	0
vs. UTEP	0	0	0	0	1	11	0	11
at S. Miss		DNP						
vs. UNT	0	0	0	0	1	1	0	1
vs. #16 LA	0	0	0	0	0	0	0	0
Totals	0	0	0	0	5	22	0	11

6-1 • 205 • Sophomore - 1L Shiner, Texas

•			110110								
Year	Pos.	G-GS	Tackles	Sacks-Yds.	TFL-Yds.	FF	FR	PBU	QBH		
2020	S	12-0	10	0-0	0-0	0	0	0	0		
2021	OLB	8-0	10	0-0	0-0	0	0	0	0		
Totals		20-0	20	0-0	0-0	0	0	0	0		
20	2021 GAME-BY-GAME										
Oppo	nent		Tackle	s Sacks	TFL-Y FC	PBI	U I	nt.	овн		

2021 GAME-BY-GAME											
Opponent	Tackles	Sacks	TFL-Y	FC	PBU	Int.	QBH				
at Illinois	0	0-0	0-0	0	0	0	0				
vs. Lamar	2	0-0	0-0	0	0	0	0				
vs. Middle Tenn.	1	0-0	0-0	0	0	0	0				
at Memphis	1	0-0	0-0	0	0	0	0				
vs. UNLV	0	0-0	0-0	0	0	0	0				
at WKU	2	0-0	0-0	0	0	0	0				
vs. Rice	3	0-0	0-0	0	0	0	0				
at LA Tech	1	0-0	0-0	0	0	0	0				
Totals	10	0-0	0-0	0	0	0	0				



CHARLES WILEY

OUTSIDE LINEBACKER

6-3 • 255 • Senior - 1L Strockbridge, Ga.

CA	CAREER STATISTICS (2017-19 AT OLE MISS)											
Year	Pos.	G-GS	Tackles	Sacks-Yds.	TFL-Yds.	FF	FR	PBU	QBH			
2017	LB	9-0	6	0-0	1.0-2	0	0	0	0			
2018	LB	12-3	24	2.5-10	6.0-19	0	0	0	0			
2019	LB	12-0	27	3.0-21	5.0-25	0	0	0	0			
2020	LB	12-11	43	2.0-19	10.0-46	0	1	1	4			
2021	LB	8-8	24	2.5-34	6.5-44	0	1	1	3			
Totals		53-22	125	10.0-84	28.5-135	0	2	2	7			

2021 GAME-	BY-GAM	E					
Opponent	Tackles	Sacks	TFL-Y	FC	PBU	Int.	QBH
at Illinois	2	0-0	1.5-4	0	0	0	0
vs. Lamar	3	0-0	0-0	0	0	0	0
vs. Middle Tenn.	5	1.5-12	1.5-12	0	0	0	2
at Memphis	1	0-0	1.0-1	0	0	0	0
vs. UNLV	3	0-0	0.5-2	0	0	0	1
at WKU	5	0-0	0-0	0	1	0	0
vs. Rice	2	1.0-22	1.0-22	0	0	0	0
at LA Tech	3	0-0	1.0-3	0	0	0	0
Totals	24	2.5-34	6.5-44	0	1	0	3

2020 GAME	-BY-GAN	lE .					
Opponent	Tackles	Sacks	TFL-Y	FC	PBU	Int.	QBH
at Texas State	3	1.0-9	2.5-11	0	0	0	1
vs. SFA	1	0-0	1.0-3	0	0	0	0
vs. MT	5	0-0	0-0	0	0	0	1
at UAB	0	0-0	0-0	0	0	0	0
at #15 BYU	6	0-0	1.0-5	0	0	0	1
vs. Army	6	0-0	0-0	0	0	0	0
vs. LA Tech	3	0-0	0-0	0	0	0	0
at FAU	8	0-0	3.5-16	0	0	0	0
vs. UTEP	1	0-0	0-0	0	0	0	0
at Southern Miss	1	0-0	0-0	0	1	0	0
vs. North Texas	5	1.0-10	1.0-10	0	0	0	1
vs. #16 Louisiana	4	0-0	1.0-1	0	0	0	0
Totals	43	2 0-19	10.0-46	0	1	0	4



0

RASHAD WISDOM

SAFETY



3

TARIQ WOOLEN

CORNER BACK

5-9 • 205 • Junior - 2L Converse, Texas

CA	REE	R STA	TISTIC	S					
Year	Pos.	G-GS	Tackles	Sacks-Yds.	TFL-Yds.	FF	FR	PBU	QBH
2019	S	12-12	44	2.0-8	5.5-33	1	1	1	1
2020	S	12-10	95	0-0	2.5-5	2	0	1	0
2021	S	8-8	47	0-0	4.0-7	1	0	3	1
Totals		32-30	186	2.0-8	11.0-44	4	1	5	2

2021 GAME-	BY-GAM	E					
Opponent	Tackles	Sacks	TFL-Y	FC	PBU	Int.	QBH
at Illinois	3	0-0	1.0-3	1	1	0	0
vs. Lamar	3	0-0	0-0	0	0	0	0
vs. Middle Tenn.	6	0-0	0-0	0	0	0	0
at Memphis	5	0-0	1.0-1	0	1	0	0
vs. UNLV	8	0-0	0-0	0	0	0	0
at WKU	13	0-0	0-0	0	0	0	1
vs. Rice	6	0-0	1.0-2	0	0	0	0
at LA Tech	2	0-0	1.0-1	0	1	0	0
Totals	47	0-0	4.0-7	1	3	0	1

2020 GAME-	BY-GAN	lE .					
Opponent	Tackles	Sacks	TFL-Y	FC	PBU	Int.	QBH
at Texas State	10	0-0	1.5-3	0	0	1	0
vs. SFA	9	0-0	0-0	0	0	0	0
vs. MT	9	0-0	0-0	0	0	0	0
at UAB	5	0-0	0-0	0	0	1	0
at #15 BYU	3	0-0	0-0	0	0	0	0
vs. Army	4	0-0	0-0	0	0	0	0
vs. LA Tech	10	0-0	0-0	0	1	0	0
at FAU	13	0-0	1.0-2	0	0	0	0
vs. UTEP	9	0-0	0-0	2	0	0	0
at Southern Miss	7	0-0	0-0	0	0	1	0
vs. North Texas	3	0-0	0-0	0	0	1	0
vs. #16 Louisiana	13	0-0	0-0	0	0	0	0
Totals	95	0-0	2.5-5	2	1	4	0

2019 GAME-	BY-GAM	E					
Opponent	Tackles	Sacks	TFL-Y	FC	PBU	Int.	QBH
vs. UIW	2	0-0	1.0-4	0	0	0	0
at Baylor	3	1.0-2	1.0-2	0	0	0	1
vs. Army	6	1.0-6	1.0-6	0	0	0	0
at UNT	4	0-0	1.0-16	0	0	0	0
at UTEP	4	0-0	0-0	0	1	0	0
vs. UAB	4	0-0	0-0	0	0	0	0
vs. Rice	3	0-0	0.5-4	0	0	1	0
at Texas A&M	1	0-0	0-0	0	0	0	0
at ODU	2	0-0	0-0	0	0	0	0
vs. USM	2	0-0	0-0	0	0	0	0
vs. FAU	10	0-0	1.0-1	1	0	0	0
at LA Tech	3	0-0	0-0	0	0	0	0
Totals	44	2.0-8	5.5-33	1	1	1	1

6-4 • 205 • Senior - 3L Fort Worth, Texas

CA	REER	OFF	ENSI	VE S	TAT	IST	ICS				
Year	G-GS	Att.	Yds.	Avg.	TD	LG	Rec.	Yds.	Avg.	TD	LG
2018	12-3	0	0	0	0	0	15	158	10.5	1	33
2019	9-3	0	0	0	0	0	9	105	11.7	0	25
2020	11-7	0	0	0	0	0	0	0	0	0	0
2021	8-8	0	0	0	0	0	0	0	0	0	0
Totals	40-21	0	0	0	0	0	24	263	11.0	1	33

CA	REER	DEF	ENSIVI	STATIS'	rics				
Year	Pos.	G-GS	Tackles	Sacks-Yds.	TFL-Yds.	FF	FR	PBU	QBH
2018	WR	12-3	0	0-0	0-0	0	0	0	0
2019	WR/CB	9-3	2	0-0	0-0	0	0	0	0
2020	СВ	11-7	35	1.5-11	2.5-12	0	0	4	2
2021	СВ	8-8	23	0-0	2.5-6	0	0	3	0
Totals		40-21	60	1.5-11	5.0-18	0	0	7	2

2021 GAME-	BY-GAM	E					
Opponent	Tackles	Sacks	TFL-Y	FC	PBU	Int.	QBH
at Illinois	9	0-0	1.0-1	0	1	0	0
vs. Lamar	0	0-0	0-0	0	1	0	0
vs. Middle Tenn.	1	0-0	1.0-1	0	1	0	0
at Memphis	2	0-0	0-0	0	0	0	0
vs. UNLV	3	0-0	0-0	0	0	1	1
at WKU	3	0-0	0-0	0	0	0	0
vs. Rice	3	0-0	0.5-4	0	0	0	0
at LA Tech	2	0-0	0-0	0	0	0	0
Totals	22	0-0	2.5-6	0	3	1	0

2020 GAME-	BY-GAN	IE .					
Opponent	Tackles	Sacks	TFL-Y	FC	PBU	Int.	QBH
at Texas State	5	1.0-10	1.0-10	0	0	0	1
vs. SFA	5	0.5-1	0.5-1	0	4	0	0
vs. MT	5	0-0	0-0	0	0	1	0
at UAB	0	0-0	0-0	0	0	0	0
at #15 BYU	4	0-0	0-0	0	0	0	0
vs. Army		DNP					
vs. LA Tech	1	0-0	0-0	0	0	0	0
at FAU	1	0-0	0-0	0	0	0	0
vs. UTEP	0	0-0	0-0	0	0	0	0
at Southern Miss	3	0-0	1.0-1	0	0	0	0
vs. North Texas	5	0-0	0-0	0	0	0	1
vs. #16 Louisiana	6	0-0	0-0	0	0	0	0
Totals	35	1.5-11	2.5-12	0	4	1	2

2019 G	AME-	BY-G	AME					
	Att.	Yds.	TD	Long	Rec.	Yds.	TD	Long
vs. UIW	0	0	0	0	1	10	0	10
at Baylor	0	0	0	0	1	7	0	7
vs. Army	0	0	0	0	0	0	0	0
at UNT	0	0	0	0	1	25	0	25
at UTEP	0	0	0	0	2	16	0	8
vs. UAB	0	0	0	0	2	14	0	9
vs. Rice	0	0	0	0	2	33	0	19
at TAMU		DNP						
at ODU		DNP						
vs. USM		DNP						
vs. FAU	0	0	0	0	0	0	0	0
at LA Tech	0	0	0	0	0	0	0	0
Totals	0	0	0	0	9	105	0	25

2019 GAME-I	BY-GAM	E					
Opponent	Tackles	Sacks	TFL-Y	FC	PBU	Int.	QBH
vs. UIW	0	0-0	0-0	0	0	0	0
at Baylor	0	0-0	0-0	0	0	0	0
vs. Army	0	0-0	0-0	0	0	0	0
at UNT	0	0-0	0-0	0	0	0	0
at UTEP	0	0-0	0-0	0	0	0	0
vs. UAB	0	0-0	0-0	0	0	0	0
vs. Rice	0	0-0	0-0	0	0	0	0
at Texas A&M		DNP					
at ODU		DNP					
vs. USM		DNP					
vs. FAU	0	0-0	0-0	0	0	0	0
at LA Tech	2	0-0	0-0	0	0	0	0
Totals	2	0-0	0-0	0	0	0	0

2018 G	AME-	BY-G	AME					
Opponent	Att.	Yds.	TD	Long	Rec.	Yds.	TD	Long
at Ariz. St.	0	0	0	0	3	51	0	33
vs. Baylor	0	0	0	0	1	7	0	7
at Kansas St.	0	0	0	0	1	6	0	6
vs. TXST	0	0	0	0	2	8	0	4
vs. UTEP	0	0	0	0	0	0	0	0
at Rice	0	0	0	0	1	23	0	23
vs. LA Tech	0	0	0	0	2	20	0	15
at USM	0	0	0	0	0	0	0	0
at UAB	0	0	0	0	0	0	0	0
vs. FIU	0	0	0	0	2	10	0	7
at Marshall	0	0	0	0	0	0	0	0
vs. UNT	0	0	0	0	3	33	1	15
Totals	0	0	0	0	15	158	1	33

« CAREER RECORD WATCH »

RUSHING			Receiving Yards			Touchdowns		
Rushe			1 Zakhari Franklin			1 Sincere McCormick	29	2019-pres.
1 Sincere McCormick			2 Kerry Thomas Jr		2014-17	David Glasco II		2011-14
2 Jarveon Williams			3 Kam Jones		2011-14	3 Jarveon Williams Jalen Rhodes	20 20	2013-16 2015-18
3 Jalen Rhodes	421	2015-18	5 Josh Stewart		2019-pres.	5. Evans Okotcha		
Rushing Yards			3 30311 31eWd11	1,200	2010-17	J Evalls Oxolella	''	2011-10
1 Sincere McCormick	3,341	2019-pres.	Yards Per Reception (min. 40 reception)			Touchdowns Responsible For		
2 Jarveon Williams	2,393	2013-16	1 Kenny Bias			1 Eric Soza		
3 Jalen Rhodes	1,996	2015-18	Cole Hubble Josh Stewart		2011-14 2016-17	2 Dalton Sturm 3 Frank Harris	56 43	2014-17 2019-pres.
Double - Venda Dan Attances (e.i.e.)	150		4 Evans Okotcha		2011-13	4. Sincere McCormick		
Rushing Yards Per Attempt (min. 1 Sincere McCormick		2019-pres.	5 Zakhari Franklin		2019-pres.	4 Sincere Mccorinick		2017-pies.
2 Jarveon Williams	5.05					Extra Points		
3 Jalen Rhodes			Receiving Yards Per Game			1 Sean lanno		
			1 Zakhari Franklin			2 Hunter Duplessis		
Rushing Yards Per Game (min. 10		0010	2 Josh Stewart 3 Joshua Cephus	50.0	2016-17 2019-pres.	3 Victor Falcon 4 Jared Sackett		
1 Sincere McCormick 2 Jarveon Williams			4. Kerry Thomas Jr.	35.4		4 Juled Suckell		2017-10
3. Frank Harris			5 Greg Campbell Jr	34.3		Field Goals		
							49	
Rushing Touchdowns			Receiving Touchdowns	17	2014 17	2 Hunter Duplessis		2017-pres.
1 Sincere McCormick			1 Kerry Thomas Jr	17	2014-17 2019-pres.	3 Jared Sackett 4 Victor Falcon		
David Glasco II Jarveon Williams			3 Joshua Cephus				13	2013-17
4 Jalen Rhodes			4 David Morgan II	8	2011-15	SPECIAL TEAMS		
			Josh Stewart		2016-17			
PASSING			De'Corian Clark		2019-pres.	Kickoffs	170	0014.17
Duration Att.			Tykee Ogle-Kellogg	6	2018-pres.	1 Daniel Portillo 2. Sean lanno		
Passing Attempts 1. Eric Soza	966	2011-13	MISCELLANEOUS			3. Hunter Duplessis		
	811	2014-17				4 Matthew Cluck		
3 Frank Harris		2019-pres.	Total Offense Yards					
4 Lowell Narcisse	257	2019-20		7,970	2011-13	Touchbacks	40	2014 17
Description Committee			2 Dalton Sturm 3 Frank Harris	6,995 4 833	2014-17 2019-pres.	1 Daniel Portillo 2 Sean lanno		
Passing Completions 1 Eric Soza	57/	2011-13	4. Sincere McCormick	4 ,833 3,341	2019-pres. 2019-pres.	3. Hunter Duplessis	44	2017-pres
	482	2011-13	5 Jarveon Williams			4 Josh Ward	29	2011-14
3 Frank Harris	376	2019-pres.				5 Matthew Cluck	20	2019
4 Lowell Narcisse	142	2019-20	Total Offense Yards Per Game (min			Pt		
Descion Von I			1 Eric Soza			Punts 1 Yannis Routsas	254	2015-18
Passing Yards 1. Eric Soza	6,952	2011-13	3. Dalton Sturm	210.1 199.9	2014-17	2 Kristian Stern		2013-18
2 Dalton Sturm		2014-17	4 Lowell Narcisse	150.7	2019-pres.		152	
3. Frank Harris		2019-pres.	5 Sincere McCormick			4 Josh Ward	61	2011-14
4 Lowell Narcisse						5 Daniel Portillo	4	2014-17
Descise Vend D. O.			All-Purpose Yards 1 Sincere McCormick	2 751	2019-pres.	Punting Average (min 40 attemp	te)	
Passing Yards Per Game 1. Eric Soza	217.2	2011-13	2 Jarveon Williams		2013-16	1. Lucas Dean		2019-pres.
2 Frank Harris			3 Kam Jones	3,403	2011-14	2 Yannis Routsas		
	164.8		4 Jalen Rhodes			3 Kristian Stern		
4 Blake Bogenschutz	147.4	2014-15						
5 Ryan Polite	120.8	2012	All-Purpose Yards Per Game 1 Sincere McCormick	121.0	2019-pres.	Punt Returns 1 Sheldon Jones	63	2018-pres.
Completion Percentage (min. 100	attempte		2 Jarveon Williams	121.0 80.5			63	2018-pres. 2011-14
1 Frank Harris	69.2	2019-pres.	3 Kam Jones	69.9	2011-14	3 JaBryce Taylor	21	2015-16
2 Tucker Carter	59.5	2012-14						
	59.4	2011-13	Games Played	50	001/	DEFENSE		
	59.4	2014-17	1 B.J. Daniels 2 Dominic Pastucci	53 49	2016-pres. 2017-pres.	Tackles For Loss		
5 Blake Bogenschutz	58.5	2014-15	3 Eric Banks	48	2017-pres. 2016-19	1 Marcus Davenport	38.0	2014-17
Passing Efficiency (min. 100 atten	npts)		4 Carl Austin III	47	2015-19	2 Kevin Strong Jr	26.5	2015-18
1 Frank Harris		2019-pres.	Jarrod Carter-McLin		2016-19	3 Clarence Hicks	24.5	2019-pres.
2 Dalton Sturm	134.7	2014-17	Reed Darragh	47	2013-17	4 Jason Neill	23.5	2011-15
3 Eric Soza	130.8	2011-13	C.J. Levine Andrew Martel	47 47	2015-18 2016-19	5 Josiah Tauaefa	22.5 22.5	2016-18 2017-pres.
4 Lowell Narcisse	119.2	2019-pres. 2014-15	Yannis Routsas	47 47	2016-19	Lorenzo Dantzler	22.5 21.5	2017-pres. 2018-pres.
5 Blake Bogenschutz	113.3	2014-13	DeQuarius Henry	47	2017-pres.	DeQuarius Henry	21.0	2010-pres. 2016-pre.
Passing Touchdowns			Jaylon Haynes	45	2016-pres.	Trevor Harmanson	20.0	2018-pres.
1 Dalton Sturm	49	2014-17	Lorenzo Dantzler	44	2018-pres.			
	46	2011-13	SCORING			Sacks Marsus Davannart	22.0	2014 17
3 Frank Harris	31	2019-pres.	JUNITU			1 Marcus Davenport 2 Jason Neill	22.0 14.0	2014-17 2011-15
4 Lowell Narcisse	''	2019-pres.	Points			3 Josiah Tauaefa	11.5	2016-18
RECEIVING			1 Sincere McCormick	174	2019-pres.	DeQuarius Henry	11.5	2017-pres.
			2 David Glasco II	134	2011-14	5 Cody Rogers	9.0	2011-14
Receptions			2 Jarveon Williams	120	2013-16	Lorenzo Dantzler	10.0	2018-pres.
	132	2019-pres.	Jalen Rhodes 5 Evans Okotcha	120 114	2015-18 2011-13	Quarterback Hurries		
2 Kam Jones	130 127	2011-14 2014-17	S Erans Growing	(17		1 Marcus Davenport	21	2014-17
4 Joshua Cephus		2014-17	Points by a Kicker			2 Lorenzo Dantzler	20	2018-pres.
	94	2012-15	1 Sean lanno	256	2011-14	3 Jason Neill	17	2011-15
			2 Hunter Duplessis	221	2017-pres.	4 Cody Rogers	14	2011-14
			2 1	140	0017 10			
			3 Jared Sackett 4 Victor Falcon	140 86	2017-18 2015-17	5 Josiah Tauaefa	13	2016-18

«SEASON RECORD WATCH»

			Yards Per Reception (min. 20 rec		2016	Punting Average (min. 20 atten		2020
Rushes			2 IgBryce Taylor	16 28	2015	2 Lucas Dean		2020 2021
Sincere McCormick	249	2020	3 Kerry Thomas Jr	15.86	2016	3 Yannis Routsas	42.93	2018
2 Jarveon Williams	207	2016	4 De'Corian Clark	14.9	2021	4 Yannis Routsas		2016
3. Sincere McCormick	190	2021	5 Kam Jones	14.82	2011	5 Yannis Routsas	41.55	2017
Sincere McCormick Jarveon Williams		2019 2015	Receiving Yards Per Game			Punt Returns		
5 Jul veon vviiliums	1/3	2015	1 Zakhari Franklin	81.7	2021	1. Kenny Harrison	24	2014
Rushing Yards			2 Zakhari Franklin	69.4	2020	2. Sheldon Jones	21	2020
1 Sincere McCormick	1,467	2020	3 Joshua Cephus 4. Kam Jones	66.4 57.8	2021 2011	Sheldon Jones 3. JaBryce Taylor 5. Sheldon Jones	20	2021 2016
Jarveon Williams Sincere McCormick	1,042 983	2015 2019	5 De'Corian Clark	53.9	2021	5. Sheldon Jones	i,	2019
4. Jarveon Williams		2016						
5. Sincere McCormick	891	2021	Receiving Touchdowns	•	001/	Punt Return Yards		
5 11 W 1 5 6			1 Kerry Thomas Jr 2. Zakhari Franklin	8	2016 2021	1 Sheldon Jones 2 Kenny Harrison	249	2021 2012
Rushing Yards Per Game 1 Sincere McCormick	133.4	2020	3. Zakhari Franklin		2020	3 Kenny Harrison		
2. Sincere McCormick	111.4	2021	4. David Morgan II	5	2015	4 JaBrýce Taylor	86	2016
3 Jarveon Williams	94.7	2015	Josh Stewart	5	2016	5 Erik Brown	75	2011
4 Sincere McCormick 5 Jarveon Williams	81.9	2019 2016	Joshua Cephus Joshua Cephus		2020 2021	Derrick Dick	75	2015
5 Jarveon vvilliams	09.2	2016		5	2021	Punt Return Average (min. 5 at	tempts)	
Rushing Touchdowns			MISSELL ANEQUIS VA	DC .		1 Kenny Harrison	17.33	2012
1 Sincere McCormick		2020	MISCELLANEOUS YAR	מעא		2. Sheldon Jones	13.1	2021 2018
2 Jalen Rhodes Frank Harris	9	2016 2020	Total Offense Yards			3 Greg Campbell Jr 4 Kenny Harrison		2013
	ģ	2021	1 Eric Soza	3,088	2013	5 Erik Brown	6.82	2011
5 Jarveon Williams	88	2015	2 Dalton Sturm		2017	DEFENCE		
Evan Okotcha	8	2012	3 Dalton Sturm 4 Eric Soza		2016 2012	DEFENSE		
Jarveon Williams Sincere McCormick	8	2016 2019	5 Eric Soza	2,433	2012	Quarterback Hurries		
	o	2019	Frank Harris		2021	1 Marcus Davenport	8	2016
PASSING						Marcus Davenport		2017
Descine Assessed			Total Offense Per Game (min. 5 1. Frank Harris		2021	3 Jason Neill Josiah Tauaefa	7	2012 2016
Passing Attempts 1. Eric Soza	377	2013	2 Eric Soza	257.3	2013	Lorenzo Dantzler		2020
2. Eric Soza	307	2011	3. Dalton Sturm	248.2	2017	Trevor Harmanson		2020
3 Dalton Sturm	299	2016	4 Eric Soza	244.9	2012		7	2020
4 Dalton Sturm		2017	5 Eric Soza	243.3	2011	Lorenzo Dantzler	6	2021
5 Eric Soza Frank Harris	282 220	2012 2021	All-Purpose Yards Per Game (m	in. 5 games)		Fumble Recoveries		
- Trank Harris	220		1 Sincere McCormick	145.3	2020	1 Lorenzo Dantzler	3	2021
Passing Completions			2 Sincere McCormick	123.0	2021	2 16 with 2		
1 Eric Soza	236	2013	3 Jarveon Williams 4 Kam Jones	100.8 98.1	2015 2013	Sacks		
2 Dalton Sturm 3. Eric Soza		201 <i>7</i> 2011	Sincere McCormick	98.1	2019	1. Jason Neill	8.5	2015
4 Dalton Sturm		2016				Maraus Davannart	0.5	2017
5 Fric Soza	166	2012	SCORING			3 Marlon Smith	8.0	211
Frank Harris	151	2021	Points by a kicker			4 Marcus Davenport 5 Brandon Reeves	6.5 6.0	2016 2011
Passing Yards			1 Hunter Duplessis	91	2020	Clarence Hicks	6.0	2021
1. Eric Soza	2, <i>7</i> 19	2013	2 Jared Sackett	80	2017			
		2013						
2 Dalton Sturm	2,185	2017	3 Victor Falcon	79	2016	Tackles for Loss	17.5	2017
Dalton Sturm Dalton Sturm	2,185 2,170	201 <i>7</i> 2016	3 Victor Falcon	79	2016 2021	Marcus Davenport	17.5 12.5	2017
2. Dalton Sturm 3. Dalton Sturm 4. Eric Soza	2,185 2,170 2,148	2017 2016 2011	3 Victor Falcon	79	2016	Marcus Davenport Jaylon Haynes Josiah Tayaefa	12.5 11.5	2019 2018
2. Dalton Sturm 3. Dalton Sturm 4. Eric Soza 5. Eric Soza	2,185 2,170	201 <i>7</i> 2016	Victor Falcon Hunter Duplessis Sean lanno Touchdowns Responsible For	79 78 71	2016 2021 2013	Marcus Davenport Jaylon Haynes Josiah Tauaefa Irson Neill	12.5 11.5 11.0	2019 2018 2015
2 Dalton Sturm	2,185 2,170 2,148 2,085 1,763	2017 2016 2011 2012	3 Victor Falcon 4 Hunter Duplessis 5 Sean lanno Touchdowns Responsible For 1 Eric Soza	79 78 71	2016 2021 2013 2013	Marcus Davenport Joylon Haynes Josiah Tauaefa Jason Neill La'Kel Bass	12.5 11.5 11.0 11.0	2019 2018 2015 2016
Dalton Sturm Dalton Sturm Eric Soza Frank Harris Completion Percentate (min. 100 of the control of the contr	2,185 2,170 2,148 2,085 1,763	2017 2016 2011 2012 2021	Victor Falcon Hunter Duplessis Sean lanno Touchdowns Responsible For Eric Soza Dalton Sturm	79 78 71 26 24	2016 2021 2013 2013 2012 2016	Marcus Davenport Jaylon Haynes Josiah Tauaefa Irson Neill	12.5 11.5 11.0 11.0	2019 2018 2015
Dalton Sturm Dalton Sturm Eric Soza Frank Harris Completion Percentate (min. 100 of the property Harris) Frank Harris	2,185 2,170 2,148 2,085 1,763 uttempts)	2017 2016 2011 2012	Victor Falcon Hunter Duplessis Sean lanno Eric Soza Dollton Sturm Frank Harris Frank Harris Frank Harris	79 78 71 26 24 21	2016 2021 2013 2012 2016 2020 2013	Marcus Davenport Joylon Haynes Josiah Tauaefa Jason Neill La'Kel Bass	12.5 11.5 11.0 11.0	2019 2018 2015 2016
2.	2,185 2,170 2,148 2,085 1,763 attempts 68.6 63.6 62.6	2017 2016 2011 2012 2021 2021 2021 2020 2013	Victor Falcon Hunter Duplessis Sean lanno Touchdowns Responsible For Fric Soza Dalton Sturm Frank Harris	79 78 71 26 24 21	2016 2021 2013 2013 2012 2016 2020	Marcus Davenport Joylon Haynes Josiah Tauaefa Jason Neill La'Kel Bass	12.5 11.5 11.0 11.0	2019 2018 2015 2016
Dalton Sturm Dalton Sturm Dalton Sturm Eric Soza Frank Harris Completion Percentate (min. 100 of 1. Frank Harris Frank Harris Frank Harris Dalton Sturm	2,185 2,170 2,148 2,085 1,763 uttempts) 68.6 63.6 62.6 62.3	2017 2016 2011 2012 2021 2021 2020 2013 2017	3. Victor Falcon 4. Hunter Duplessis 5. Sean lanno Touchdowns Responsible For 1. Eric Soza 2. Dollton Sturm 3. Frank Harris 4. Eric Soza Frank Harris	79 78 71 26 24 21	2016 2021 2013 2012 2016 2020 2013	Marcus Davenport Joylon Haynes Josiah Tauaefa Jason Neill La'Kel Bass	12.5 11.5 11.0 11.0	2019 2018 2015 2016
2.	2,185 2,170 2,148 2,085 1,763 attempts 68.6 63.6 62.6	2017 2016 2011 2012 2021 2021 2021 2020 2013	3. Victor Falcon 4. Hunter Duplessis 5. Sean lanno Touchdowns Responsible For 1. Eric Soza 2. Dalton Sturm 3. Frank Harris 4. Eric Soza Frank Harris Extra Points	79 78 71 26 24 21 19	2016 2021 2013 2012 2016 2020 2013 2021	Marcus Davenport Joylon Haynes Josiah Tauaefa Jason Neill La'Kel Bass	12.5 11.5 11.0 11.0	2019 2018 2015 2016
2.	2,185 2,170 2,148 2,085 1,763 attempts) 68.6 63.6 62.6 62.3 59.1	2017 2016 2011 2012 2021 2021 2020 2013 2017	3. Victor Falcon 4. Hunter Duplessis 5. Sean lanno Touchdowns Responsible For 1. Eric Soza 2. Dalton Sturm 3. Frank Harris 4. Eric Soza Frank Harris Extra Points 1. Victor Falcon 2. Hunter Duplessis	79	2016 2021 2013 2012 2016 2020 2013 2021 2016 2020	Marcus Davenport Joylon Haynes Josiah Tauaefa Jason Neill La'Kel Bass	12.5 11.5 11.0 11.0	2019 2018 2015 2016
Dalton Sturm Dalton Sturm Eric Soza Frank Harris Frank Harris Frank Harris Frank Harris Frank Harris Frank Harris Frank Harris Frank Harris Frank Harris Frank Harris Frank Harris Frank Harris Frank Harris	2,185 2,170 2,148 2,085 1,763 uttempts) 68.6 63.6 62.6 62.3 59.1	2017 2016 2011 2012 2021 2021 2020 2013 2017 2015	3. Victor Falcon 4. Hunter Duplessis 5. Sean lanno Touchdowns Responsible For 1. Eric Soza 2. Dollton Sturm 3. Frank Harris 4. Eric Soza Frank Harris Extra Points 1. Victor Falcon 2. Hunter Duplessis 3. Hunter Duplessis	79 78 71 26 24 21 19 19 19 43 43 40	2016 2021 2013 2013 2016 2020 2013 2021 2016 2020 2020 2021	Marcus Davenport Joylon Haynes Josiah Tauaefa Jason Neill La'Kel Bass	12.5 11.5 11.0 11.0	2019 2018 2015 2016
2.	2,185 2,170 2,148 2,085 1,763 attempts) 68.6 63.6 62.6 62.3 59.1	2017 2016 2011 2012 2021 2021 2020 2013 2017 2015	3. Victor Falcon 4. Hunter Duplessis 5. Sean lanno Touchdowns Responsible For 1. Eric Soza 2. Dalton Sturm 3. Frank Harris 4. Eric Soza Frank Harris Extra Points 1. Victor Falcon 2. Hunter Duplessis 3. Hunter Duplessis	79 78 71 26 24 21 19 19 39 38	2016 2021 2013 2013 2016 2020 2013 2021 2016 2020 2020 2021 2016 2020 2021 2013	Marcus Davenport Joylon Haynes Josiah Tauaefa Jason Neill La'Kel Bass	12.5 11.5 11.0 11.0	2019 2018 2015 2016
2.	2,185 2,170 2,148 2,085 1,763 2dttempts) 68.6 63.6 62.6 62.3 59.1 158.3 142.2 137.4	2017 2016 2011 2012 2021 2021 2020 2013 2017 2015 2021 2012 2012 2012 2017	3. Victor Falcon 4. Hunter Duplessis 5. Sean lanno Touchdowns Responsible For 1. Eric Soza 2. Dalton Sturm 3. Frank Harris 4. Eric Soza Frank Harris Extra Points 1. Victor Falcon 2. Hunter Duplessis 4. Sean lanno 5. Sean lanno	79 78 71 26 24 21 19 19 19 43 43 40	2016 2021 2013 2013 2016 2020 2013 2021 2016 2020 2020 2021	Marcus Davenport Joylon Haynes Josiah Tauaefa Jason Neill La'Kel Bass	12.5 11.5 11.0 11.0	2019 2018 2015 2016
2.	2,185 2,170 2,148 2,085 1,763 attempts) 68.6 63.6 62.6 62.3 59.1	2017 2016 2011 2012 2021 2021 2020 2013 2017 2015	3. Victor Falcon 4. Hunter Duplessis 5. Sean lanno Touchdowns Responsible For 1. Eric Soza 2. Dalton Sturm 3. Frank Harris 4. Eric Soza Frank Harris Extra Points 1. Victor Falcon 2. Hunter Duplessis 3. Hunter Duplessis 4. Sean lanno 5. Sean lanno Field Goals	79 78 71 26 24 21 19 19 39 38 31	2016 2021 2013 2013 2016 2020 2013 2021 2016 2020 2021 2016 2020 2021 2013 2011	Marcus Davenport Joylon Haynes Josiah Tauaefa Jason Neill La'Kel Bass	12.5 11.5 11.0 11.0	2019 2018 2015 2016
2.	2,185 2,170 2,148 2,085 1,763 attempts) 68.6 63.6 62.6 62.3 59.1 158.3 142.2 137.4 135.5	2017 2016 2011 2012 2021 2021 2020 2013 2017 2015 2012 2012 2012 2017 2016	3. Victor Falcon 4. Hunter Duplessis 5. Sean lanno Touchdowns Responsible For 1. Eric Soza 2. Dalton Sturm 3. Frank Harris 4. Eric Soza Frank Harris Extra Points 1. Victor Falcon 2. Hunter Duplessis 3. Hunter Duplessis 4. Sean lanno 5. Sean lanno Field Goals 1. Jared Sackett	79	2016 2021 2013 2013 2016 2020 2020 2021 2016 2020 2021 2011 201	Marcus Davenport Joylon Haynes Josiah Tauaefa Jason Neill La'Kel Bass	12.5 11.5 11.0 11.0	2019 2018 2015 2016
2. Dalton Sturm 3. Dalton Sturm 4. Eric Soza 5. Eric Soza - Frank Harris Completion Percentate (min. 100 of 1. Frank Harris 2. Frank Harris 3. Eric Soza 4. Dalton Sturm 5. Blake Bogenshutz Passing Efficiency (min. 100 attem 1. Frank Harris 2. Eric Soza 3. Dalton Sturm 5. Dalton Sturm 5. Frank Harris 6. Frank Harris 7. Eric Soza 7. Dalton Sturm 8. Dalton Sturm 9. Frank Harris 9. Frank Harris 9. Frank Harris	2,185 2,170 2,148 2,085 1,763 attempts) 68.6 63.6 62.6 62.3 59.1 158.3 142.2 137.4 135.5 129.4	2017 2016 2011 2012 2021 2020 2020 2013 2017 2015 2020 2016 2016 2020	3. Victor Falcon 4. Hunter Duplessis 5. Sean lanno Touchdowns Responsible For 1. Eric Soza 2. Dalton Sturm 3. Frank Harris 4. Eric Soza Frank Harris Extra Points 1. Victor Falcon 2. Hunter Duplessis 3. Hunter Duplessis 4. Sean lanno 5. Sean lanno Field Goals 1. Jared Sackett 2. Sean lanno	79 78 78 71 26 24 21 19 19 39 38 31	2016 2021 2013 2013 2016 2020 2013 2021 2016 2020 2013 2011 2017 2014	Marcus Davenport Joylon Haynes Josiah Tauaefa Jason Neill La'Kel Bass	12.5 11.5 11.0 11.0	2019 2018 2015 2016
2.	2,185 2,170 2,148 2,085 1,763 attempts) 68.6 63.6 62.6 62.3 59.1 158.3 142.2 137.4 135.5	2017 2016 2011 2012 2021 2021 2020 2013 2017 2015 2012 2012 2012 2017 2016	3. Victor Falcon 4. Hunter Duplessis 5. Sean lanno Touchdowns Responsible For 1. Eric Soza 2. Dalton Sturm 3. Frank Harris 4. Eric Soza Frank Harris Extra Points 1. Victor Falcon 2. Hunter Duplessis 3. Hunter Duplessis 4. Sean lanno 5. Sean lanno Field Goals 1. Jared Sackett 2. Sean lanno Hunter Duplessis 4. Jared Sackett 4. Jared Sackett 5. Jared Sackett 6. Jared Sackett 7. Jared Sackett 8. Jared Sackett 8. Jared Sackett 9. Jared Sackett	79 78 71 26 24 21 19 19 39 38 31 19 17 17	2016 2021 2013 2013 2016 2020 2013 2021 2016 2020 2021 2011 2017 2014 2020 2021 2017 2014 2020 2020 2021	Marcus Davenport Joylon Haynes Josiah Tauaefa Jason Neill La'Kel Bass	12.5 11.5 11.0 11.0	2019 2018 2015 2016
2. Dalton Sturm 3. Dalton Sturm 4. Eric Soza 5. Eric Soza - Frank Harris Completion Percentate (min. 100 of 1. Frank Harris 2. Frank Harris 3. Eric Soza 4. Dalton Sturm 5. Blake Bogenshutz Passing Efficiency (min. 100 attem 1. Frank Harris 2. Eric Soza 3. Dalton Sturm 4. Dalton Sturm 5. Frank Harris 7. Frank Harris 8. Frank Harris 9. Eric Soza 9. Dalton Sturm 9. Dalton Sturm 9. Eric Soza 1. Dalton Sturm 9. Eric Soza 1. Eric Soza 9. Dalton Sturm 9. Frank Harris 9. Frank Harris	2,185 2,170 2,148 2,085 1,763 2ttempts) 68.6 63.6 62.6 62.3 59.1 158.3 142.2 137.4 135.5 129.4	2017 2016 2011 2012 2021 2021 2020 203 2017 2015 2016 2020 2018 2017 2016 2020 2018 2017 2016 2020	3. Victor Falcon 4. Hunter Duplessis 5. Sean lanno Touchdowns Responsible For 1. Eric Soza 2. Dalton Sturm 3. Frank Harris 4. Eric Soza Frank Harris Extra Points 1. Victor Falcon 2. Hunter Duplessis 3. Hunter Duplessis 4. Sean lanno 5. Sean lanno Field Goals 1. Jared Sackett 2. Sean lanno Hunter Duplessis	79 78 71 26 24 21 19 19 39 38 31	2016 2021 2013 2013 2016 2020 2013 2021 2016 2020 2021 2011 2017 2017 2014 2020	Marcus Davenport Joylon Haynes Josiah Tauaefa Jason Neill La'Kel Bass	12.5 11.5 11.0 11.0	2019 2018 2015 2016
2.	2,185 2,170 2,148 2,085 1,763 attempts) 68.6 63.6 62.6 62.3 59.1 158.3 142.2 137.4 135.5 129.4	2017 2016 2011 2012 2021 2021 2020 2013 2017 2015 2016 2020 2018 2019 2010 2010 2010 2010 2010 2010 2010	3. Victor Falcon 4. Hunter Duplessis 5. Sean lanno Touchdowns Responsible For 1. Eric Soza 2. Dalton Sturm 3. Frank Harris 4. Eric Soza Frank Harris Extra Points 1. Victor Falcon 2. Hunter Duplessis 3. Hunter Duplessis 4. Sean lanno 5. Sean lanno Field Goals 1. Jared Sackett 2. Sean lanno Hunter Duplessis 4. Jared Sackett 5. Hunter Duplessis	79 78 71 26 24 21 19 19 39 38 31 19 17 17	2016 2021 2013 2013 2016 2020 2013 2021 2016 2020 2021 2011 2017 2014 2020 2021 2017 2014 2020 2020 2021	Marcus Davenport Joylon Haynes Josiah Tauaefa Jason Neill La'Kel Bass	12.5 11.5 11.0 11.0	2019 2018 2015 2016
2. Dalton Sturm 3. Dalton Sturm 4. Eric Soza 5. Eric Soza - Frank Harris Completion Percentate (min. 100 of 1. Frank Harris 2. Frank Harris 3. Eric Soza 4. Dalton Sturm 5. Blake Bogenshutz Passing Efficiency (min. 100 attem 1. Frank Harris 2. Eric Soza 3. Dalton Sturm 4. Dalton Sturm 5. Frank Harris 7. Frank Harris 8. Frank Harris 9. Eric Soza 9. Dalton Sturm 9. Dalton Sturm 9. Eric Soza 1. Dalton Sturm 9. Eric Soza 1. Eric Soza 9. Dalton Sturm 9. Frank Harris 9. Frank Harris	2,185 2,170 2,148 2,085 1,763 2ttempts) 68.6 63.6 62.6 62.3 59.1 158.3 142.2 137.4 135.5 129.4	2017 2016 2011 2012 2021 2021 2020 203 2017 2015 2016 2020 2018 2017 2016 2020 2018 2017 2016 2020	3. Victor Falcon 4. Hunter Duplessis 5. Sean lanno Touchdowns Responsible For 1. Eric Soza 2. Dalton Sturm 3. Frank Harris 4. Eric Soza Frank Harris Extra Points 1. Victor Falcon 2. Hunter Duplessis 3. Hunter Duplessis 4. Sean lanno 5. Sean lanno 5. Sean lanno Field Goals 1. Jared Sackett 2. Sean lanno Hunter Duplessis 4. Jared Sackett 5. Hunter Duplessis	79 78 71 26 24 21 19 19 39 38 31 19 17 17	2016 2021 2013 2013 2016 2020 2013 2021 2016 2020 2021 2011 2017 2014 2020 2021 2017 2014 2020 2020 2021	Marcus Davenport Joylon Haynes Josiah Tauaefa Jason Neill La'Kel Bass	12.5 11.5 11.0 11.0	2019 2018 2015 2016
2.	2,185 2,170 2,148 2,085 1,763 attempts) 68.6 63.6 62.6 62.3 59.1 158.3 142.2 137.4 135.5 129.4	2017 2016 2011 2012 2021 2021 2020 2013 2017 2015 2016 2020 2018 2019 2010 2010 2010 2010 2010 2010 2010	3. Victor Falcon 4. Hunter Duplessis 5. Sean lanno Touchdowns Responsible For 1. Eric Soza 2. Dalton Sturm 3. Frank Harris 4. Eric Soza Frank Harris Extra Points 1. Victor Falcon 2. Hunter Duplessis 3. Hunter Duplessis 4. Sean lanno 5. Sean lanno Field Goals 1. Jared Sackett 2. Sean lanno Hunter Duplessis 4. Jared Sackett 5. Hunter Duplessis Kickoffs 1. Daniel Portillo 2. Sean lanno	79 78 71 26 24 21 19 19 19 39 38 31 17 17 14 13 68 68	2016 2021 2013 2013 2016 2020 2013 2021 2016 2020 2011 2017 2017 2014 2020 2018 2021 2018 2021 2018 2021	Marcus Davenport Joylon Haynes Josiah Tauaefa Jason Neill La'Kel Bass	12.5 11.5 11.0 11.0	2019 2018 2015 2016
2.	2,185 2,170 2,148 2,085 1,763 attempts) 68.6 63.6 62.6 62.3 59.1 158.3 142.2 137.4 135.5 129.4	2017 2016 2011 2012 2021 2021 2020 2013 2017 2015 2016 2020 2018 2019 2010 2010 2010 2010 2010 2010 2010	3. Victor Falcon 4. Hunter Duplessis 5. Sean lanno Touchdowns Responsible For 1. Eric Soza 2. Dalton Sturm 3. Frank Harris 4. Eric Soza Frank Harris Extra Points 1. Victor Falcon 2. Hunter Duplessis 3. Hunter Duplessis 4. Sean lanno 5. Sean lanno 5. Sean lanno Field Goals 1. Jared Sackett 2. Sean lanno Hunter Duplessis 4. Jared Sackett 5. Hunter Duplessis Kickoffs 1. Daniel Portillo 2. Sean lanno 3. Daniel Portillo	79 78 71 26 24 21 19 19 19 43 40 39 38 31 17 17 17 14 13	2016 2021 2013 2013 2013 2016 2020 2013 2021 2016 2020 2021 2017 2017 2014 2020 2018 2021 2016 2020 2017 2017 2017 2017 2017 2018 2017 2017 2018 2017	Marcus Davenport Joylon Haynes Josiah Tauaefa Jason Neill La'Kel Bass	12.5 11.5 11.0 11.0	2019 2018 2015 2016
2.	2,185 2,170 2,148 2,085 1,763 2ttempts) 68.6 63.6 62.6 62.3 59.1 142.2 137.4 135.5 129.4 20 20 20 16 15 14	2017 2016 2011 2012 2021 2021 2020 2013 2017 2015 2016 2020 2018 2017 2016 2020 2018 2017 2016 2020	3. Victor Falcon 4. Hunter Duplessis 5. Sean lanno Touchdowns Responsible For 1. Eric Soza 2. Dalton Sturm 3. Frank Harris 4. Eric Soza Frank Harris Extra Points 1. Victor Falcon 2. Hunter Duplessis 3. Hunter Duplessis 4. Sean lanno 5. Sean lanno Field Goals 1. Jared Sackett 2. Sean lanno Hunter Duplessis 4. Jared Sackett 5. Hunter Duplessis 6. Jared Sackett 7. Sean lanno 7. Hunter Duplessis 8. Jared Sackett 9. Sean lanno 9. Hunter Duplessis 9. Jared Sackett 9. Sean lanno 9. Hunter Duplessis 9. Jared Sackett 9. Sean lanno 9. Hunter Duplessis 9. Jared Sackett 9. Sean lanno 9. Jared Sackett 9. Hunter Duplessis 9. Jared Sackett 9. Hunter Duplessis 9. Jared Sackett 9. Jared Sacke	79 78 78 71 26 24 21 19 19 19 19 17 17 17 14 13 68 60 52 51	2016 2021 2013 2013 2012 2016 2020 2013 2021 2016 2020 2021 2011 2017 2014 2020 2018 2021 2018 2010 2016 2020 2018 2017 2017 2018 2017 2019 2018 2017 2019	Marcus Davenport Joylon Haynes Josiah Tauaefa Jason Neill La'Kel Bass	12.5 11.5 11.0 11.0	2019 2018 2015 2016
2. Dalton Sturm 3. Dalton Sturm 4. Eric Soza 5. Eric Soza 7- Frank Harris Completion Percentate (min. 100 of 1) 1. Frank Harris 2. Frank Harris 5. Blake Bogenshutz Passing Efficiency (min. 100 attem) 1. Frank Harris 2. Eric Soza 3. Dalton Sturm 5. Frank Harris 2. Eric Soza 3. Dalton Sturm 5. Frank Harris 7. Frank Harris 8. Frank Harris 9. Eric Soza 9. Dalton Sturm 1. Eric Soza 9. Dalton Sturm 2. Eric Soza 9. Dalton Sturm 5. Frank Harris 4. Dalton Sturm 5. Eric Soza 9. Dalton Sturm 6. Eric Soza 9. Dalton Sturm 7. Eric Soza 9. Dalton Sturm 8. Eric Soza 9. Dalton Sturm 9. Eric Soza 9. Er	2,185 2,170 2,148 2,085 1,763 attempts) 68.6 63.6 62.6 62.3 59.1 158.3 142.2 137.4 135.5 129.4	2017 2018 2019 2019 2021 2021 2020 2013 2017 2015 2012 2012 2014 2020 2012 2016 2020 2011 2011 2016 2020	3. Victor Falcon 4. Hunter Duplessis 5. Sean lanno Touchdowns Responsible For 1. Eric Soza 2. Dalton Sturm 3. Frank Harris 4. Eric Soza Frank Harris Extra Points 1. Victor Falcon 2. Hunter Duplessis 3. Hunter Duplessis 4. Sean lanno 5. Sean lanno 5. Sean lanno Field Goals 1. Jared Sackett 2. Sean lanno Hunter Duplessis 4. Jared Sackett 5. Hunter Duplessis Kickoffs 1. Daniel Portillo 2. Sean lanno 3. Daniel Portillo	79 78 71 26 24 21 19 19 19 43 40 39 38 31 17 17 14 13	2016 2021 2013 2013 2013 2016 2020 2013 2021 2016 2020 2021 2017 2017 2014 2020 2018 2021 2016 2020 2017 2017 2017 2017 2017 2018 2017 2017 2018 2017	Marcus Davenport Joylon Haynes Josiah Tauaefa Jason Neill La'Kel Bass	12.5 11.5 11.0 11.0	2019 2018 2015 2016
2. Dalton Sturm 3. Dalton Sturm 4. Eric Soza 5. Eric Soza - Frank Harris Completion Percentate (min. 100 of 1. Frank Harris 2. Frank Harris 3. Eric Soza 4. Dalton Sturm 5. Blake Bogenshutz Passing Efficiency (min. 100 attem 1. Frank Harris 2. Eric Soza 3. Dalton Sturm 5. Eric Soza 3. Dalton Sturm 6. Dalton Sturm 7. Frank Harris 8. Eric Soza 9. Dalton Sturm 9. Dalton Sturm 9. Eric Soza 1. Eric Soza 1. Eric Soza 2. Eric Soza 3. Dalton Sturm 5. Eric Soza 4. Dalton Sturm 5. Eric Soza 5. Eric Soza 6. Dalton Sturm 7. Eric Soza 7. Dalton Sturm 8. Eric Soza 8. Frank Harris 9. Eric Soza 8. Frank Harris 9. Eric Soza 8. Frank Harris 9. Eric Soza 9. Dalton Sturm 9. Eric Soza 9. Eric So	2,185 2,170 2,148 2,085 1,763 2ttempts) 68.6 63.6 62.6 62.3 59.1 142.2 137.4 135.5 129.4 20 20 20 16 15 14	2017 2018 2021 2021 2021 2021 2020 2013 2017 2015 2012 2017 2016 2020 2018 2017 2011 2017 2016 2020 2017 2016 2020 2017 2017 2018 2017 2011	3. Victor Falcon 4. Hunter Duplessis 5. Sean lanno Touchdowns Responsible For 1. Eric Soza 2. Dalton Sturm 3. Frank Harris 4. Eric Soza Frank Harris Extra Points 1. Victor Falcon 2. Hunter Duplessis 3. Hunter Duplessis 4. Sean lanno 5. Sean lanno Field Goals 1. Jared Sackett 2. Sean lanno Hunter Duplessis 4. Jared Sackett 5. Hunter Duplessis Mickoffs 1. Daniel Portillo 2. Sean lanno Sickett 5. Hunter Duplessis 4. Jared Sackett 5. Hunter Duplessis 6. Hunter Duplessis	79 78 78 71 26 24 21 19 19 19 19 19 11 43 40 39 38 31 17 17 17 14 13 68 60 52 51	2016 2021 2013 2013 2016 2020 2013 2021 2016 2020 2011 2017 2014 2020 2018 2021 2016 2020 2018 2017 2017 2016 2019 2017 2019 2017 2019 2019 2021	Marcus Davenport Joylon Haynes Josiah Tauaefa Jason Neill La'Kel Bass	12.5 11.5 11.0 11.0	2019 2018 2015 2016
2. Dalton Sturm 3. Dalton Sturm 4. Eric Soza 5. Eric Soza 7- Frank Harris Completion Percentate (min. 100 of 1). Frank Harris 3. Eric Soza 4. Dalton Sturm 5. Blake Bogenshutz Passing Efficiency (min. 100 attem) 1. Frank Harris 2. Eric Soza 3. Dalton Sturm 4. Dalton Sturm 5. Frank Harris 7. Frank Harris 8. Frank Harris 9. Eric Soza 9. Dalton Sturm 1. Eric Soza 1. Eric Soza 2. Dalton Sturm 5. Frank Harris 8. Eric Soza 9. Dalton Sturm 1. Eric Soza 2. Dalton Sturm 5. Eric Soza 3. Frank Harris 4. Dalton Sturm 5. Eric Soza 8. Ereceliving 8. Erecelions 1. Greg Campbell Jr. 1. Joshua Cephus 3. Kerry Thomas Jr. 4. Zakhari Franklin	2,185 2,170 2,148 2,085 1,763 uttempts) 68.6 63.6 62.6 62.3 59.1 158.3 142.2 137.4 135.5 129.4 20 20 16 16 15 14	2017 2018 2019 2021 2021 2021 2020 2013 2017 2015 2016 2017 2016 2020 2018 2017 2011	3. Victor Falcon 4. Hunter Duplessis 5. Sean lanno Touchdowns Responsible For 1. Eric Soza 2. Dalton Sturm 3. Frank Harris 4. Eric Soza Frank Harris Extra Points 1. Victor Falcon 2. Hunter Duplessis 3. Hunter Duplessis 4. Sean lanno 5. Sean lanno 5. Sean lanno Hunter Duplessis 4. Jared Sackett 2. Sean lanno Hunter Duplessis 4. Jared Sackett 5. Hunter Duplessis 6. Matthew Cluck 5. Hunter Duplessis 7. Daniel Portillo 7. Sean lanno 8. Daniel Portillo 8. Hunter Duplessis 9. Hunter Duplessis 1. Daniel Portillo 9. Sean lanno 9. Hunter Duplessis 1. Daniel Portillo 9. Sean lanno 9. Hunter Duplessis 1. Daniel Portillo 9. Sean lanno 9. Hunter Duplessis 1. Hunter Duplessis	79 78 78 71 26 24 21 19 19 19 19 19 11 43 40 39 38 31 17 17 14 13 68 60 552 51 50 46	2016 2021 2013 2013 2016 2020 2013 2021 2016 2020 2011 2017 2014 2020 2018 2021 2016 2020 2018 2017 2017 2019 2021 2018 2020 208 2021 2018 2020 208 2020 208 2020 208 2020 208 2020 208 2020 208 2020 208 2020 208 2020 208 2020	Marcus Davenport Joylon Haynes Josiah Tauaefa Jason Neill La'Kel Bass	12.5 11.5 11.0 11.0	2019 2018 2015 2016
2.	2,185 2,170 2,148 2,085 1,763 attempts) 68.6 63.6 62.6 62.3 59.1 158.3 142.2 137.4 135.5 129.4 20 20 16 15 14	2017 2016 2011 2012 2021 2021 2020 2013 2017 2015 2016 2020 2011 2017 2016 2020 2011 2017 2016 2020 2011 2017 2016 2020 2018 2020 2018 2020 2015 2020 2021	3. Victor Falcon 4. Hunter Duplessis 5. Sean lanno Touchdowns Responsible For 1. Eric Soza 2. Dalton Sturm 3. Frank Harris 4. Eric Soza Frank Harris Extra Points 1. Victor Falcon 2. Hunter Duplessis 3. Hunter Duplessis 4. Sean lanno 5. Sean lanno Field Goals 1. Jared Sackett 2. Sean lanno Hunter Duplessis 4. Jared Sackett 5. Hunter Duplessis Mickoffs 1. Daniel Portillo 2. Sean lanno Sickett 5. Hunter Duplessis 4. Jared Sackett 5. Hunter Duplessis 6. Hunter Duplessis	79 78 78 71 26 24 21 19 19 19 19 19 11 43 40 39 38 31 17 17 17 14 13 68 60 52 51	2016 2021 2013 2013 2016 2020 2013 2021 2016 2020 2011 2017 2014 2020 2018 2021 2016 2020 2018 2017 2017 2016 2019 2017 2019 2017 2019 2019 2021	Marcus Davenport Joylon Haynes Josiah Tauaefa Jason Neill La'Kel Bass	12.5 11.5 11.0 11.0	2019 2018 2015 2016
2. Dalton Sturm 3. Dalton Sturm 4. Eric Soza 5. Eric Soza 7- Frank Harris Completion Percentate (min. 100 of 1) 1. Frank Harris 2. Frank Harris 3. Eric Soza 4. Dalton Sturm 5. Blake Bogenshutz Passing Efficiency (min. 100 attemt) 1. Frank Harris 2. Eric Soza 3. Dalton Sturm 4. Dalton Sturm 5. Frank Harris 7. Frank Harris 8. Frank Harris 9. Eric Soza 9. Dalton Sturm 1. Eric Soza 2. Eric Soza 2. Eric Soza 3. Eric	2,185 2,170 2,148 2,085 1,763 uttempts) 68.6 63.6 62.6 62.3 59.1 158.3 142.2 137.4 135.5 129.4 20 20 16 16 15 14	2017 2018 2019 2021 2021 2021 2020 2013 2017 2015 2016 2017 2016 2020 2018 2017 2011	3. Victor Falcon 4. Hunter Duplessis 5. Sean lanno Touchdowns Responsible For 1. Eric Soza 2. Dalton Sturm 3. Frank Harris 4. Eric Soza Frank Harris Extra Points 1. Victor Falcon 2. Hunter Duplessis 3. Hunter Duplessis 4. Sean lanno 5. Sean lanno 6. Sean lanno Field Goals 1. Jared Sackett 2. Sean lanno Hunter Duplessis 4. Jared Sackett 5. Hunter Duplessis 6. Hunter Duplessis 7. Daniel Portillo 8. Sean lanno 8. Hunter Duplessis 9. Hunter Duplessis 1. Daniel Portillo 9. Sean lanno 9. Hunter Duplessis 1. Daniel Portillo 9. Sean lanno 9. Hunter Duplessis 6. Hunter Duplessis 7. Hunter Duplessis 8. Hunter Duplessis 9. Hunter Duplessis	79 78 78 71 26 24 21 19 19 19 19 19 17 17 17 14 13 68 60 52 51 50 46	2016 2021 2013 2013 2016 2020 2016 2020 2013 2011 2016 2020 2011 2017 2014 2020 2018 2017 2019 2021 2010 2016 2013 2017 2019 2020 2018 2017 2019 2020 2018 2017 2019 2020 2018 2017 2019 2020 2018 2020 2018 2017 2019 2020	Marcus Davenport Joylon Haynes Josiah Tauaefa Jason Neill La'Kel Bass	12.5 11.5 11.0 11.0	2019 2018 2015 2016
2.	2,185 2,170 2,148 2,085 1,763 attempts) 68.6 63.6 62.6 62.3 59.1 158.3 142.2 137.4 135.5 129.4 20 20 16 15 14	2017 2016 2011 2012 2021 2021 2020 2013 2017 2015 2016 2020 2011 2017 2016 2020 2011 2011 2011 2011 2011 2011	3. Victor Falcon 4. Hunter Duplessis 5. Sean lanno Touchdowns Responsible For 1. Eric Soza 2. Dalton Sturm 3. Frank Harris 4. Eric Soza Frank Harris Extra Points 1. Victor Falcon 2. Hunter Duplessis 3. Hunter Duplessis 4. Sean lanno 5. Sean lanno 6. Sean lanno 7. Jared Sackett 8. Jared Sackett 9. Hunter Duplessis 9. Jared Sackett 9. Sean lanno 9. Daniel Portillo 9. Sean lanno 9. Daniel Portillo 9. Sean lanno 9. Daniel Portillo 9. Sean lanno 9. Hunter Duplessis 9. H	79 78 78 71 26 24 21 19 19 19 43 40 39 38 31 17 17 17 14 13 68 60 52 51 50 46 27 21 20	2016 2021 2013 2013 2013 2016 2020 2013 2021 2016 2020 2021 2017 2014 2020 2018 2017 2019 2019 2010 2010 2010 2010 2010 2010	Marcus Davenport Joylon Haynes Josiah Tauaefa Jason Neill La'Kel Bass	12.5 11.5 11.0 11.0	2019 2018 2015 2016
2.	2,185 2,170 2,148 2,085 1,763 21tempts) 68.6 63.6 62.6 62.3 59.1 19ts) 158.3 142.2 137.4 135.5 129.4 20 20 16 15 14 58 58 58 52 49 48 48 45	2017 2016 2011 2012 2021 2021 2021 2020 2013 2017 2015 2016 2020 2018 2010 2011 2011 2011 2011 2011	3. Victor Falcon 4. Hunter Duplessis 5. Sean lanno Touchdowns Responsible For 1. Eric Soza 2. Dalton Sturm 3. Frank Harris 4. Eric Soza Frank Harris Extra Points 1. Victor Falcon 2. Hunter Duplessis 3. Hunter Duplessis 4. Sean lanno 5. Sean lanno 5. Sean lanno Field Goals 1. Jared Sackett 2. Sean lanno Hunter Duplessis 4. Jared Sackett 5. Hunter Duplessis Kickoffs 1. Daniel Portillo 2. Sean lanno 3. Daniel Portillo 4. Matthew Cluck 5. Hunter Duplessis 6. Hunter Duplessis 7. Daniel Portillo 9. Sean lanno 9. Hunter Duplessis 9. Sean lanno 9. Sean lanno 9. Hunter Duplessis 9. Sean lanno 9. Hunter Duplessis 9. Sean lanno 9. Hunter Duplessis 9. Sean lanno 9	79 78 78 71 26 24 21 19 19 19 19 17 17 14 13 68 60 52 51 50 46 27 21 20 16	2016 2021 2013 2013 2019 2016 2020 2013 2021 2016 2020 2021 2017 2014 2020 2018 2021 2016 2020 2018 2021 2016 2010 2017 2019 2020 2018 2021 2020 2018 2021 2020 2018 2021 2019 2020	Marcus Davenport Joylon Haynes Josiah Tauaefa Jason Neill La'Kel Bass	12.5 11.5 11.0 11.0	2019 2018 2015 2016
2. Dalton Sturm 3. Dalton Sturm 4. Eric Soza 5. Eric Soza 7- Frank Harris Completion Percentate (min. 100 of 1. Frank Harris 3. Eric Soza 4. Dalton Sturm 5. Blake Bogenshutz Passing Efficiency (min. 100 attem) 1. Frank Harris 2. Eric Soza 3. Dalton Sturm 5. Frank Harris 2. Eric Soza 3. Dalton Sturm 5. Frank Harris 4. Dalton Sturm 5. Frank Harris 7. Frank Harris 8. Eric Soza 9. Dalton Sturm 1. Eric Soza 9. Dalton Sturm 5. Frank Harris 7. Eric Soza 9. Dalton Sturm 8. Eric Soza 9. Dalton Sturm 9. Eric Soza 1. Zaltanis 9. Eric Soza RECEIVING Receptions 1. Greg Campbell Jr. 9. Joshua Cephus 3. Kerry Thomas Jr. 4. Zakhari Franklin 5. Joshua Cephus 7. Zakhari Franklin 8. Ecceiving Yards 1. Zakhari Franklin 8. Ecceiving Yards 8. Eric Soza 8. Eric Soza 8. Eric Soza 8. Eric Soza 9.	2,185 2,170 2,148 2,085 1,763 2ittempts) 68.6 63.6 62.6 62.3 59.1 142.2 137.4 135.5 129.4 20 20 16 15 14	2017 2018 2020 2011 2019 2020 2013 2017 2015 2016 2017 2018 2020 2018 2020 2018 2020 2018 2020 2018 2020 2018 2020 2018 2020 2018 2020 2018 2020 2018 2020 2018 2020 2018 2020 2018 2020 2018 2020 2018 2020 2018 2020 2021 2021	3. Victor Falcon 4. Hunter Duplessis 5. Sean lanno 1. Eric Soza 2. Dalton Sturm 3. Frank Harris 4. Eric Soza Frank Harris 5. Victor Falcon 2. Hunter Duplessis 3. Hunter Duplessis 4. Sean lanno 5. Sean lanno 6. Sean lanno 7. Jared Sackett 7. Jared Sackett 8. Jared Sackett 9. Jar	79 78 78 71 26 24 21 19 19 19 43 40 39 38 31 17 17 17 14 13 68 60 52 51 50 46 27 21 20	2016 2021 2013 2013 2013 2016 2020 2013 2021 2016 2020 2021 2017 2014 2020 2018 2017 2019 2019 2010 2010 2010 2010 2010 2010	Marcus Davenport Joylon Haynes Josiah Tauaefa Jason Neill La'Kel Bass	12.5 11.5 11.0 11.0	2019 2018 2015 2016
2.	2,185 2,170 2,148 2,085 1,763 21tempts) 68.6 63.6 62.6 62.3 59.1 19ts) 158.3 142.2 137.4 135.5 129.4 20 20 16 15 14 58 58 58 52 49 48 48 45	2017 2016 2011 2012 2021 2021 2021 2020 2013 2017 2015 2016 2020 2018 2010 2011 2011 2011 2011 2011	3. Victor Falcon 4. Hunter Duplessis 5. Sean lanno Touchdowns Responsible For 1. Eric Soza 2. Dalton Sturm 3. Frank Harris 4. Eric Soza Frank Harris Extra Points 1. Victor Falcon 2. Hunter Duplessis 3. Hunter Duplessis 4. Sean lanno 5. Sean lanno 5. Sean lanno Field Goals 1. Jared Sackett 2. Sean lanno Hunter Duplessis 4. Jared Sackett 5. Hunter Duplessis Kickoffs 1. Daniel Portillo 2. Sean lanno 3. Daniel Portillo 4. Matthew Cluck 5. Hunter Duplessis 6. Hunter Duplessis 7. Daniel Portillo 9. Sean lanno 9. Hunter Duplessis 9. Sean lanno 9. Sean lanno 9. Hunter Duplessis 9. Sean lanno 9. Hunter Duplessis 9. Sean lanno 9. Hunter Duplessis 9. Sean lanno 9	79 78 71 26 24 21 19 19 19 19 19 17 17 17 14 13 68 60 52 51 50 46 27 21 20 16 16	2016 2021 2013 2018 2019 2016 2020 2018 2017 2017 2014 2020 2018 2021 2016 2020 2018 2017 2019 2019 2021 2019 2019 2019 2019 2019	Marcus Davenport Joylon Haynes Josiah Tauaefa Jason Neill La'Kel Bass	12.5 11.5 11.0 11.0	2019 2018 2015 2016
2. Dalton Sturm 3. Dalton Sturm 4. Eric Soza 5. Eric Soza 7- Frank Harris Completion Percentate (min. 100 of 1. Frank Harris 2. Frank Harris 3. Eric Soza 4. Dalton Sturm 5. Blake Bogenshutz Passing Efficiency (min. 100 attemt) 1. Frank Harris 2. Eric Soza 3. Dalton Sturm 4. Dalton Sturm 5. Frank Harris 7. Frank Harris 8. Frank Harris 9. Eric Soza 9. Dalton Sturm 1. Eric Soza 9. Dalton Sturm 5. Frank Harris 9. Frank Harris 9. Eric Soza 1. Eric Soza 1. Eric Soza 1. Eric Soza 2. Dalton Sturm 5. Eric Soza 3. Frank Harris 6. Eric Soza 7. Dalton Sturm 7. Eric Soza 8. EECEIVING 8. Eeceptions 1. Greg Campbell Jr. Joshua Cephus 3. Kerry Thomas Jr. 4. Zakhari Franklin 5. Joshua Cephus 7. Zakhari Franklin 8. Eeceiving Yards 1. Zakhari Franklin 8. Eric Soza 9. Joshua Cephus 9. Zakhari Franklin 9. Josh Stewart 9. Josh Stewart 9. Zakhari Franklin 1. Zakhari Franklin 2. Josh Stewart 3. Greg Campbell Jr. 4. Kam Jones 5. Zakhari Franklin	2,185 2,175 2,176 2,148 2,085 1,763 uttempts) 68.6 63.6 62.6 62.3 59.1 utts) 158.3 142.2 137.4 135.5 132.4 20 20 20 16 15 14 58 58 58 58 58 58 58 58 58 58 58 58 58	2017 2018 2018 2019 2019 2019 2019 2019 2019 2019 2019	3. Victor Falcon 4. Hunter Duplessis 5. Sean lanno 1. Eric Soza 2. Dalton Sturm 3. Frank Harris 4. Eric Soza Frank Harris 5. Victor Falcon 2. Hunter Duplessis 3. Hunter Duplessis 4. Sean lanno 5. Sean lanno 6. Sean lanno 7. Jared Sackett 7. Jared Sackett 8. Jared Sackett 9. Jar	79 78 71 26 24 21 19 19 19 19 19 17 17 17 14 13 68 60 52 51 50 46 27 21 20 16 16	2016 2021 2013 2018 2019 2016 2020 2018 2017 2017 2014 2020 2018 2021 2016 2020 2018 2017 2019 2019 2021 2019 2019 2019 2019 2019	Marcus Davenport Joylon Haynes Josiah Tauaefa Jason Neill La'Kel Bass	12.5 11.5 11.0 11.0	2019 2018 2015 2016
2. Dalton Sturm 3. Dalton Sturm 4. Eric Soza 5. Eric Soza 6. Eric Soza 7. Frank Harris Completion Percentate (min. 100 of 1. Frank Harris 7. Eric Soza 8. Eric Soza 9. Eric Soza 9. Dalton Sturm 9. Eric Soza 9. Dalton Sturm	2,185 2,170 2,148 2,085 1,763 attempts) 68.6 63.6 62.6 62.3 59.1 158.3 142.2 137.4 135.5 129.4 20 20 16 15 14 58 58 58 52 49 48 45 694 682 658 578 572 566	2017 2016 2011 2012 2021 2021 2020 2013 2017 2015 2016 2020 2018 2017 2016 2020 2018 2020 2018 2020 2018 2020 2020	3. Victor Falcon 4. Hunter Duplessis 5. Sean lanno 1. Eric Soza 2. Dalton Sturm 3. Frank Harris 4. Eric Soza Frank Harris 5. Victor Falcon 2. Hunter Duplessis 3. Hunter Duplessis 4. Sean lanno 5. Sean lanno 6. Sean lanno 7. Jared Sackett 7. Jared Sackett 8. Jared Sackett 9. Jar	79 78 71 26 24 21 19 19 19 19 19 17 17 17 14 13 68 60 52 51 50 46 27 21 20 16 16	2016 2021 2013 2018 2019 2016 2020 2018 2017 2017 2014 2020 2018 2021 2016 2020 2018 2017 2019 2019 2021 2019 2019 2019 2019 2019	Marcus Davenport Joylon Haynes Josiah Tauaefa Jason Neill La'Kel Bass	12.5 11.5 11.0 11.0	2019 2018 2015 2016
2. Dalton Sturm 3. Dalton Sturm 4. Eric Soza 5. Eric Soza 7. Frank Harris Completion Percentate (min. 100 of 1. Frank Harris 2. Frank Harris 3. Eric Soza 4. Dalton Sturm 5. Blake Bogenshutz Passing Efficiency (min. 100 attem 1. Frank Harris 2. Eric Soza 3. Dalton Sturm 5. Frank Harris 6. Frank Harris 7. Frank Harris 7. Frank Harris 8. Eric Soza 9. Dalton Sturm 9. Frank Harris 9. Eric Soza 1. Dalton Sturm 9. Eric Soza 1. Eric Soza 1. Eric Soza 2. Dalton Sturm 5. Frank Harris 7. Eric Soza 8. EECEIVING 8. EECEIVING 8. Eecetions 1. Greg Campbell Jr. Joshua Cephus 3. Kerry Thomas Jr. 4. Zakhari Franklin 5. Joshua Cephus 7. Zakhari Franklin 8. Eeceiving Yards 1. Zakhari Franklin 8. Eric Soza 9. Joshua Cephus 9. Zakhari Franklin 9. Joshua Cephus 9. Zakhari Franklin	2,185 2,175 2,176 2,148 2,085 1,763 uttempts) 68.6 63.6 62.6 62.3 59.1 utts) 158.3 142.2 137.4 135.5 132.4 20 20 20 16 15 14 58 58 58 58 58 58 58 58 58 58 58 58 58	2017 2018 2018 2019 2019 2019 2019 2019 2019 2019 2019	3. Victor Falcon 4. Hunter Duplessis 5. Sean lanno 1. Eric Soza 2. Dalton Sturm 3. Frank Harris 4. Eric Soza Frank Harris 5. Victor Falcon 2. Hunter Duplessis 3. Hunter Duplessis 4. Sean lanno 5. Sean lanno 6. Sean lanno 7. Jared Sackett 7. Jared Sackett 8. Jared Sackett 9. Jar	79 78 71 26 24 21 19 19 19 19 19 17 17 17 14 13 68 60 52 51 50 46 27 21 20 16 16	2016 2021 2013 2018 2019 2016 2020 2018 2017 2017 2014 2020 2018 2021 2016 2020 2018 2017 2019 2019 2021 2019 2019 2019 2019 2019	Marcus Davenport Joylon Haynes Josiah Tauaefa Jason Neill La'Kel Bass	12.5 11.5 11.0 11.0	2019 2018 2015 2016

«LONGEST PLAYS»

LONGEST PLAYS

Yards	Player	Play	TD	Opponent	Date
92	Jarveon Williams	Rush	_ N	vs. Southern Miss	10/8/16
87	Kam Jones	Kickoff Return	_ N _	at Florida Atlantic	9/27/14
85	Jarveon Williams	Rush	Y	vs. Colorado State	9/26/15
84	_Kenny Harrison	Kickoff Return	_ N_	at Georgia State	9/15/12
84	Kam Jones	Rush	Y	at Tulsa	11/2/13
82	_Kenny Bias	Reception	Y	at New Mexico State	9/29/12
82	Triston Wade	Interception Return	Y	at Tulsa	11/2/13
82	_Michael Egwuagu	Blocked FG Return	Y	at Louisiana Tech	11/12/16
81	_Rashad Wisdom	Interception Return	Y	at Texas State	9/12/20
81	_Sincere McCormick	Rush	_ N _	vs. Rice	10/16/21
80	Jalen Rhodes	Rush	Y	vs. Southern Miss	10/8/16

LONGEST RUSHES

Yards Player	TD	Opponent	Date
92Jarveon Williams		vs. Southern Miss	10/8/16
85Jarveon Williams	Y	vs. Colorado State	9/26/15
84Kam Jones	Y	at Tulsa	11/2/13
80Jalen Rhodes	Y	vs. Southern Miss	10/8/16
78Jarveon Williams	Y	vs. Rice	11/21/15
77Evans Okotcha	Y	vs. Minot State	11/17/11
73Tyrell Clay	N	vs. Rice	10/21/17
71Brett Winnegan	Y	at Texas State	9/23/17
71Frank Harris	N	vs. North Texas	11/28/20
70 David Glasco II	N	vs. Southern Miss	11/13/14

LONGEST PASSES

Yards Player	TD	Opponent	<u>Date</u>
82Eric Soza (to Kenny Bias)	Y	at New Mexico State	9/29/12
77Dalton Sturm (to Josh Stewart)	N	vs. Southern Miss	10/8/16
75Dalton Sturm (to Josh Stewart)	Y	at Rice	10/15/16
75Lowell Narcisse (to Joshua Cephus)	Y	vs. Southern Miss	11/16/19
75Frank Harris (to Zakhari Franklin)	Y	at Lousiana Tech	10/23/21
73Dalton Sturm (to Kerry Thomas Jr.)	Y	vs. Charlotte	11/26/16
71Dalton Sturm (to Kerry Thomas Jr.)	Y	vs. Southern Miss	10/8/16
69Ryan Polite (to Evans Okotcha)	Y	vs. San Jose State	10/20/12
67Eric Soza (to Kenny Bias)	Y	vs. Oklahoma State	9/7/13
65Lowell Narcisse (to Zakhari Franklin)	N	at Old Dominion	11/9/19
63Eric Soza (to David Morgan II)	N	vs. Northeastern State	9/3/11
63Eric Soza (to Brandon Freeman)	Y	vs. Bacone	9/24/11

LONGEST KICKOFF RETURNS

Yards Player	_TD_	Opponent	Date
87Kam Jones	_ N	at Florida Atlantic	9/27/14
84Kenny Harrison	_ N	at Georgia State	9/15/12
65Brett Winnegan	_ N	vs. Army	9/14/19
57Matt Guidry	_ N	at Middle Tennessee	11/5/16
51Brett Winnegan	_ N	at North Texas	10/14/17
48Matt Guidry	_ N	vs. Charlotte	11/26/16
44Matt Guidry	_ N	at Louisiana Tech	11/25/17
44B.J. Daniels	_ N	at Louisiana Tech	11/30/19
43Brennon Dingle	_ N	vs. Middle Tennessee	9/25/20
43Dadrian Taylor	_ N	vs. UNLV	10/2/21
41Kenny Harrison	_ N	vs. Bacone	9/24/11
41Dadrian Taylor	_ N _	vs. Lamar	9/11/21

LONGEST PUNT RETURNS

Yards	Player	TD_	Opponent	Date
79	Kenny Harrison	Y	vs. Texas State	11/24/12
76	_Sheldon Jones	Y	vs. Lamar	9/11/21
62	_Kenny Harrison	_ N	vs. Oklahoma State	9/7/13
54	_Kenny Harrison	_ N	vs. Northwestern Oklahoma State	9/22/12
54	_Aaron Grubb	_ N	vs. Northwestern Oklahoma State	9/22/12
38	_Sheldon Jones	N	at Western Kentucky	10/9/21
36	_Matt Guidry	_ N	at Louisiana Tech	_ 11/12/16
34	_Kenny Harrison	_ N	vs. Arizona	9/4/14
33	_Sheldon Jones	_ N	vs. Middle Tennessee	9/18/21
31	_Kenny Harrison	_ N	at Oklahoma State	9/13/14

LONGEST INTERCEPTION RETURNS

Yards Player	TD	Opponent	Date
82Triston Wade	Y	at Tulsa	11/2/13
81Rashad Wisdom	Y	at Texas State	9/12/20
67Jason Neill	Y	vs. Minot State	_ 11/17/11
58Dadrian Taylor	Y	at Texas A&M	11/2/19
51Dadrian Taylor	Y	at Louisiana Tech	_10/23/21
49Corey Mayfield Jr	Y	vs. Rice	_ 10/16/21)
40Michael Egwuagu	Y	at UTEP	10/3/15
40Trevor Harmanson	Y	vs. Rice	10/16/21
38Triston Wade	Y	vs. Northwestern Oklahoma State _	9/22/12
36Mauricio Sanchez	N	at Houston	8/29/14
35Nate Gaines	N	at Louisiana Tech	11/25/17
34Rashad Wisdom	Y	vs. Rice	_10/19/19
32Trevor Baker	N	at UTEP	10/3/15

LONGEST FUMBLE RETURNS

Yards Player	TD	Opponent	Date
59Michael Egwuagu	N	vs. North Texas	10/29/16
50Steven Kurfehs	Y	vs. San Jose State	10/20/12
44Charles Wiley	Y	vs. Lamar	9/11/21
34Marcus Davenport	Y	vs. Rice	10/21/17
27Lorenzo Dantzler	Y	vs. Texas State	9/22/18
22Josiah Tauaefa	Y	at Texas State	9/23/17
16Crosby Adams III	Y	vs. UAB	10/26/13
16 Crosby Adams III	N	vs. Tulane	11/9/13

LONGEST FIELD GOALS

<u>Yards</u>	_Player	Opponent	Date
53	_Sean lanno	at Florida Atlantic	9/27/14
51	_Jared Sackett	vs. UTEP	9/29/18
51	_Sean lanno	at South Alabama	9/1/12
51	_Daniel Portillo	vs. Kansas State	9/12/15
50	_Hunter Duplessis	vs. Army	10/17/20
49	_Hunter Duplessis	at Florida Atlantic	10/31/20
49	_Hunter Duplessis	vs. UTEP	11/14/20
48	_Sean lanno	vs. South Alabama	10/8/11
48	_Hunter Duplessis	at UAB	10/3/20
47	_Sean lanno	at South Alabama	9/1/12
47	_Jared Sackett	vs. Baylor	9/8/18

LONGEST PUNTS

Yards Player	Opponent	Date	
69Kristian Stern	at Oklahoma State	9/13/14	
67Lucas Dean	at Florida Atlantic	10/31/20	
63Yannis Routsas	vs. Baylor	9/8/18	
62Yannis Routsas	at UTEP	10/3/15	
61Yannis Routsas	at North Texas	10/14/17	
60Kristian Stern	at Tulsa	11/2/13	
60Yannis Routsas	at Old Dominion	9/24/16	

LONGEST PLAYS AGAINST

* longest of each type of play

Yards Player	Play	TD	Team	Date
100Autrey Golden	Kickoff Return	Y	UTEP	9/21/13
96William Jackson	Interception Return	Y	Houston	9/28/13
91Jeremiah Haydel	Punt Return	Y	Texas State	9/12/20
85Cayleb Jones	Pass (Anu Solomon) _	Y	Arizona	9/4/14
89Ito Smith	Rush	Y	Southern Miss	10/7/17
78Brandon Wilson	Blocked FG Return _	Y	Houston	9/28/13
74Marcus Ripley	Punt		Texas State	9/23/17
54Zane Gonzalez	Field Goal		Arizona State	9/16/16
45SaQwan Edwards	Fumble Return	Y	New Mexico	8/31/13
45Kishawn McClain	Fumble Return	Y	North Texas	10/31/15

« GAME SUPERLATIVES »

100-PLUS RUSHING YARDS (40)

Yards	Player	Att	Opponent	Date
251	Sincere McCormick	23	vs. North Texas	11/28/20
			at Texas State	
189	Sincere McCormick	22	at UTEP	10/5/19
186	Jarveon Williams	19	at Charlotte	11/14/15
184	Sincere McCormick	42	at Memphis	9/25/21
174	Jalen Rhodes	15	at Texas State	9/23/17
173	Sincere McCormick	32	at Southern Miss	11/21/20
170	Jarveon Williams	13	vs. Colorado State	9/26/15
165	Jalen Rhodes	14	vs. Southern Miss	10/8/16
165	Sincere McCormick	37	vs. Louisiana Tech	10/24/20
163	Jarveon Williams	22	vs. Rice	11/21/15
153	Tyrell Clay	11	vs. Rice	10/21/17
150	Sincere McCormick	22	at UAB	10/3/20
135	David Glasco II	21	at Tulsa	11/2/13
134	Sincere McCormick	23	at Old Dominion	11/9/19
133	Jarveon Williams	28	at UTEP	10/3/1
133	Sincere McCormick	18	vs. Army	10/17/20
25	Jarveon Williams	16	at New Mexico	12/17/16
			vs. UTEP	
			vs. UIW	
122	Jarveon Williams	15	vs. Southern Miss	10/8/10
22	Sincere McCormick	23	vs. Louisiana	12/26/20
120	Sincere McCormick	23	at Western Kentucky	10/9/2
119	Sincere McCormick	17	at Louisiana Tech	11/30/19
117	Sincere McCormick	31	at Illinois	9/4/2
117	Sincere McCormick	13	vs. Rice	10/16/2
115	Lowell Narcisse*	19	at UTEP	10/5/19
113	Frank Harris*	6	vs. North Texas	11/28/20
113	Sincere McCormick	23	at Louisiana Tech	10/23/2
109	Jarveon Williams	21	at Middle Tennessee	11/5/10
			vs. Southern Miss	
106	Evans Okotcha	8	vs. Bacone	9/24/1
105	Brandon Armstrong	10	vs. Minot State	11/19/1
05	Evans Okotcha	26	vs. Louisiana Tech	11/30/13
			vs. Middle Tennessee	
			at North Texas	
			vs. UTEP	
			vs. Stephen F. Austin	
			at Baylor	
			vs. Northeastern State	

300-PLUS PASSING YARDS (9)

Yards	Player	Comp-Att-Int	Opponent	Date
367	Dalton Sturm	27-43-1	vs. Southern Miss	10/7/17
349	Frank Harris	28-38-1	at Western Kentucky	10/9/21
332	Blake Bogenschutz	25-43-1	at Arizona	9/3/15
325	Lowell Narcisse	21-40-1	vs. Southern Miss	11/16/19
316	Eric Soza	29-40-3	vs. Houston	9/28/13
314	Eric Soza	23-41-0	at Louisiana Tech	11/3/12
312	Frank Harris	22-26-0	vs. UTEP	11/14/20
308	Eric Soza	24-41-2	vs. Oklahoma State	9/7/13
302	Ryan Polite	20-32-1	vs. San Jose State	10/20/12

100-PLUS RECEIVING YARDS (23)

100-PLUS RECEIVING TARDS (23)				
Yards	Player	Rec	Opponent	Date
186	Greg Campbell Jr	11	vs. UNT	11/24/18
160	De'Corian Clark	7	at Western Kentucky	10/9/21
155	Zakhari Franklin	10	at Illinois	9/4/21
145	Kerry Thomas Jr	5	vs. Charlotte	11/26/16
138	Zakhari Franklin	12	vs. Army	10/17/20
134	Zakhari Franklin	6	at Old Dominion	11/9/19
120	Kam Jones	8	at McNeese State	11/12/11
119	Zakhari Franklin	6	vs. Middle Tennessee	9/25/20
118	Zakhari Franklin	6	vs. UTEP	11/14/20
118	Zakhari Franklin	5	at Louisiana Tech	10/23/21
115	Zakhari Franklin	5	vs. Louisiana	12/26/20
114	Zakhari Franklin	8	vs. Middle Tennessee	9/18/21
113	Josh Stewart	7	at Louisiana Tech	11/12/16
109	David Morgan II	9	at Arizona	9/3/15
109	De'Corian Clark	7	vs. UNLV	10/2/21
108	Brandon Freeman	5	at UC Davis	10/15/11
108	Greg Campbell Jr	10	vs. Southern Miss	10/7/17
106	Kerry Thomas Jr	10	vs. Marshall	11/18/17
103	Kam Jones	7	at Sam Houston State	10/1/11
103	Kam Jones	5	vs. South Alabama	10/8/11
103	Josh Stewart	2	at Rice	10/15/16
101	Cole Hubble	3	at Louisiana Tech	11/3/12
101	Josh Stewart	5	vs. Southern Miss	10/7/17

12-PLUS TACKLES (40)

No	Player		Opponent	Date
		8-11	vs. Middle Tennessee	9/25/20
16	Cody Rogers	7-9	at McNeese State	11/12/11
16	Kelechi Nwachuku	9-7	vs. Army	10/17/20
	Duke Wheeler		vs. Louisiana Tech	
15	Josiah Tauaefa		at Old Dominion	
14	Duke Wheeler	11-3	at Charlotte	11/14/15
14	Andrew Martel	10-4	at Southern Miss	10/20/18
14	C.J. Levine	4-10	at Marshall	11/17/18
14	Josiah Tauaefa	8-6	vs. North Texas	11/24/18
13	Steven Kurfehs	8-5	at Southern Utah	9/17/11
13	Steven Kurfehs	9-4	at Sam Houston State	10/1/11
13	Brandon Reeves	4-9	vs. McNeese State	11/10/12
13	Duke Wheeler	6-7	vs. Old Dominion	11/7/15
13	Duke Wheeler	8-5	vs. Middle Tennessee	11/28/15
13	Josiah Tauaefa	9-4	vs. Alabama State	9/3/16
13	Josiah Tauaefa	7-6	vs. Louisiana Tech	10/13/18
13	Josiah Tauaefa	5-8	at Southern Miss	10/20/18
13	Darryl Godfrey	5-8	vs. FIU	11/10/18
13	Rashad Wisdom	9-4	at Florida Atlantic	10/31/20
13	Rashad Wisdom	6-7	vs. Louisiana	12/26/20
13	Rashad Wisdom	11-2	at Western Kentucky	10/9/21
12	Mauricio Sanchez	6-6	at Sam Houston State	10/1/11
			vs. South Alabama	
12	Mark Waters	4-8	vs. Minot State	11/19/12
12	Brandon Reeves	4-8	at South Alabama	9/1/12
12	Brandon Reeves	3-9	at New Mexico State	9/29/12
12	Brandon Reeves	6-6	at Rice	10/13/12
12	Nic Johnston	6-6	at Louisiana Tech	11/3/12
			at Arizona	
			vs. Houston	
12	Jens Jeters	4-8	vs. Southern Miss	11/13/14
12	Nate Gaines	9-3	vs. Louisiana Tech	10/10/15
12	Michael Egwuagu	5-7	at Colorado State	9/10/16
12	Josiah Tauaefa	5-7	vs. Southern Miss	10/8/16
			at Rice	
12	C.J. Levine	7-5	at Southern Miss	10/20/18
12	Les Maruo	8-4	at Southern Miss	10/20/18
			at UAB	
			vs. FIU	
12	Josiah Tauaefa	1-11	at Marshall	11/17/18

2-PLUS SACKS (27)

No	Player	Yds	Opponent	Date
4.0	Marlon Smith		vs. McMurry	9/10/11
3.0	Robert Singletary	17	vs. FIU	10/11/14
2.5	Marcos Curry	12	vs. Southern	9/16/17
2.5	Marcus Davenport	24	at North Texas	10/14/17
2.5	Josiah Tauaefa	20	vs. Texas State	9/22/18
2.5	Clarence Hicks	18	at Louisiana Tech	10/23/21
2.0	Marlon Smith	16	at UC Davis	10/15/11
2.0	Codie Brooks	10	vs. Oklahoma State	9/7/13
2.0	Codie Brooks	9	at Marshall	10/5/13
2.0	Robert Singletary	16	at Marshall	10/5/13
2.0	Cody Rogers	8	vs. UTEP	10/25/14
2.0	Jason Neill	15	vs. North Texas	10/31/15
2.0	Jason Neill	9	at Charlotte	11/14/15
2.0	Marcus Davenport	6	vs. Rice	11/21/15
2.0	Jason Neill	8	vs. Rice	11/21/15
2.0	Marcus Davenport	2	vs. Alabama State	9/3/16
2.0	Josiah Tauaefa	14	vs. Alabama State	9/3/16
2.0	La'Kel Bass	12	at Middle Tennessee	11/5/16
2.0	Marcus Davenport	10	at Louisiana Tech	11/12/16
2.0	Marcus Davenport	8	vs. Rice	10/21/17
2.0	Lorenzo Dantzler	14	vs. UIW	8/31/19
2.0	Jarrod Carter-McLin	13	at UTEP	10/5/19
	Jaylon Haynes			
	Trumane Bell II			
	Clarence Hicks			
2.0	Dadrian Taylor	10	vs. UNLV	10/2/21

2-PLUS INTERCEPTIONS (4)

No.	Player	Yds	Opponent	Date
2	Triston Wade	93	at Tulsa	11/2/13
2	Nate Gaines	11	at UTEP	10/3/15
2	Bennett Okotcha	14	at Southern Miss	10/17/15
2	Clayton Johnson	10	Rice	10/21/17

« OPPONENT SINGLE-GAME RECORDS »

TEAM

Points: 69, Oklahoma State, 9/19/15

Touchdowns: 9, Oklahoma State, 9/19/15; Louisiana Tech, 11/12/16; Baylor, 9/7/19

First Downs: 35, Western Kentucky, 10/9/21 **Rushing Attempts:** 60, Army, 10/17/20 **Rushing Yards:** 419, UAB, 11/3/18

Rushing Touchdowns: 5, Baylor, 9/7/19; Texas A&M, 11/2/19

Passing Completions: 35, Oklahoma State, 9/7/13 Passing Attempts: 60, Western Kentucky, 10/9/21 Passing Yards: 523, Western Kentucky, 10/9/21 Passing Touchdowns: 6, Oklahoma State, 9/7/13

Total Plays: 89, Southern Miss, 10/8/16; Middle Tennessee, 9/25/20; Western Kentucky, 10/9/21

Total Offense: 670, Western Kentucky, 10/9/21 **Third-Down Conversions:** 12 (of 20), Rice, 11/8/14 **Fourth-Down Conversions:** 4 (of 5), Charlotte, 11/14/15

Turnovers: 6, Houston, 8/29/14 **Tackles For Loss:** 15, Arizona State, 9/1/18

Sacks: 9, Arizona State, 9/1/18

Forced Fumbles: 4, San Jose State, 10/20/12; Oklahoma State, 9/19/15 Fumble Recoveries: 5, San Jose State, 10/20/12; Oklahoma State, 9/19/15

Interceptions: 4, Houston, 9/28/13; FIU, 11/10/18

Passes Defended: 10, Marshall, 10/5/13

Safeties: 1, Sam Houston State, 10/1/11; Colorado State, 9/26/15

Extra Points: 9 (of 9), Oklahoma State, 9/19/15; 9 (of 9), Louisiana Tech, 11/12/16; 9 (of 9), Baylor, 9/7/19

Field Goals: 4, Arizona, 9/4/14; North Texas, 11/29/14; Southern Miss, 10/17/15; Arizona State, 9/16/16; UAB, 10/12/19; Louisiana Tech, 10/24/20

Kickoffs: 12, Oklahoma State, 9/19/15 **Touchbacks:** 8, Baylor, 9/7/19

Kickoff Returns: 8 (4x), last, Southern Miss, 10/8/16 Kickoff Return Yards: 185, UTEP, 11/14/20

Punts: 10 (4x) last Rice, 10/16/21

Punt Returns: 6, Sam Houston State, 10/1/11

Punt Return Yards: 149, Texas State, 9/12/20

Blocked Kicks: 2, McMurry, 9/10/11

Penalties: 15 (for 157), Louisiana Tech, 11/3/12

INDIVIDUAL

Points: 18, (5x), last, Isaiah Spiller, Texas A&M, 11/2/19 **Touchdowns:** 3, (5x), last, Isaiah Spiller, Texas A&M, 11/2/19

Rushing Attempts: 30, Nick Wilson, Arizona, 9/4/14; Jasen Oden, Colorado State, 9/26/15

Rushing Yards: 217, Isaiah Spiller, Texas A&M, 11/2/19 Longest Rush: 89 (TD), Ito Smith, Southern Miss, 10/7/17

Rushing Touchdowns: 3, Kenneth Dixon, Louisiana Tech, 11/3/12; Isaiah Spiller, Texas A&M, 11/2/19

Passing Completions: 34, Cody Stroud, McNeese State, 11/10/12

Passing Attempts: 49, Ryan Metz, UTEP, 10/3/15 Passing Yards: 387, Isiah Brady, Charlotte, 11/17/18

Longest Passing Completion: 85 (TD), Anu Solomon to Cayleb Jones, Arizona, 9/4/14

Passing Touchdowns: 5, Brandon Doughty, WKU, 11/22/14; Bailey Zappe, WKU (10/9/21)

Total Offense: 525, Bailey Zappe, WKU, 10/9/21 Receptions: 16, Jerreth Sterns, WKU, 10/9/21 Receiving Yards: 195, Jerreth Sterns, WKU, 10/9/21

Receiving Touchdowns: 2, Denzel Mims, Baylor, 9/7/19; Marcell Barbee, Texas State, 9/12/20; Gerrit Prince, UAB, 10/3/20; Jerreth Sterns, WKU, 10/9/21

Tackles: 18, Trey Baldwin, Louisiana Tech, 10/24/20

Tackles For Loss: 4.5, Larry Ogunjobi, Charlotte, 11/14/15; Myles Garrett, Texas A&M, 11/19/16

Sacks: 4.5, Myles Garrett, Texas A&M, 11/19/16

Forced Fumbles: 2, (3x), last Nick Gathrite, UTEP, 10/25/14

Fumble Recoveries: 2, Bene Benwikere, San Jose State, 10/20/12; Deric Robertson, Oklahoma State, 9/19/15 Interceptions: 2, Kenneth Jenkins, Sam Houston State, 10/1/11; Terrell Pinson, Louisiana Tech, 10/18/14

Longest Interception Return: 96 (TD), William Jackson, Houston, 9/28/13 Interception Touchdowns: 1, (11x), last, Ezekiel Barnett, Louisiana Tech, 10/24/20

Extra Points: 8 (of 8), Ben Grogan, Oklahoma State, 9/7/13 & 9/19/15; Jonathan Barnes, Louisiana Tech, 11/12/16

Field Goals: 4, (6x), last, Jacob Barnes, Louisiana Tech, 10/24/20 Longest Field Goal: 54, Zane Gonzalez, Arizona State, 9/16/16

Kickoffs: 10, Ben Grogan, Oklahoma State, 9/19/15; Jonathan Barnes, Louisiana Tech, 11/12/16

Touchbacks: 9, Nick Vogel, UAB, 11/3/18

Kickoff Returns: 7, Stanley Johnson, Bacone, 9/24/11 Kickoff Return Yards: 167, Walter Dawn, UTEP, 11/14/20 Longest Kickoff Return: 100 (TD), Autrey Golden, UTEP, 9/21/13

Punts: 10 (2x) last Charlie Mendez, Rice, 10/16/21
Longest Punt: 74, Marcus Ripley, Texas State, 9/23/17
Punt Returns: 5, Brandon Closner, Sam Houston State, 10/1/11
Punt Return Yards: 149, Jeremiah Haydel, Texas State, 9/12/20
Longest Punt Return: 91, Jeremiah Haydel, Texas State, 9/12/20
Blocked Kicks: 1, (12x) last Zaylin Wood, Middle Tennessee, 9/18/21

«THE LAST TIME»

SURPASSED 500-YARDS TOTAL OFFENSE 564, at WKU (10/9/21) By UTSA 563, Middle Tennessee (9/25/20) By Opp **SURPASSED 600-YARDS TOTAL OFFENSE** By UTSA 624, vs. North Texas (11/28/20) 670, WKU (10/9/21) By Opp. **SCORED 50+ MORE POINTS** By UTSA 52, at WKU (10/9/21) Ву Орр. 63, Baylor (9/07/19) **TEAM RUSHED FOR 300 YARDS** 443, vs. North Texas (11/28/20) By UTSA 305, Army (10/17/20) Ву Орр **50+ RUSHES** By UTSA 62, at Memphis (9/25/21) 50, FAU (10/31/20) Ву Орр 5+ RUSHING TDS By UTSA 5, vs. North Texas (11/28/20) Ву Орр. 5, at Baylor (9/07/19) **TEAM PASSED FOR 500 YARDS** By UTSA N/A By Opp. 523, WKU (10/9/21) **100-YARD RUSHER** By UTSA 113, Sincere McCormick, at Louisiana Tech (10/23/21) Ву Орр 127, Elijah Mitchell, Louisiana (12/26/20) **TWO 100-YARD RUSHERS** Sincere McCormick (189) & Lowell Narcisse (115), at UTEP (10/5/19) By UTSA Damarcus Smith (137) & Jeffrey Wilson (127), North Texas (10/31/15) Ву Орр **THREE 100-YARD RUSHERS** By UTSA N/A Ву Орр. **200-YARD RUSHER** By UTSA Ву Орр 217, Isaiah Spiller, Texas A&M (11/2/19) **50-YARD RUSH PLAY** 52, B.J. Daniels, vs. UTEP (11/14/20) By UTSA Ву Орр 54, Israel Tucker, LA Tech (11/30/19) **60-YARD RUSH PLAY** By UTSA 65, Sincere McComrick, vs. North Texas (11/28/20) Ву Орр. 66, Anthony Adkins, Army (10/17/20) **70-YARD RUSH PLAY** By UTSA 73, Tyrell Clay vs. Rice (10/21/17) 73, Spencer Brown, UAB (10/3/20) By Opp. **80-YARD RUSH PLAY** By UTSA 81, Sincere McCormick vs. Rice (10/16/21) Ву Орр. 89, Ito Smith, Southern Miss (10/07/17) 90-YARD RUSH PLAY By UTSA 92 yards, Jarveon Williams vs. Southern Miss (10/08/16) By Opp. **THREE RUSHING TDS** 3, Sincere McCormick, at Louisiana Tech (10/23/21) By UTSA By Opp. 3, Isaiah Spiller, Texas A&M (11/2/19) **300-YARD PASSER** 349, Frank Harris, at WKU (10/9/21) By UTSA Ву Орр 307, Cameron Friel, UNLV (10/2/21) **400-YARD PASSER**

By UTSA

523, Brailey Zappe, WKU (10/9/21) Ву Орр

SCORED ON OVER A 70-YARD PASS PLAY

By UTSA 73 yards, Dalton Sturm to Kerry Thomas Jr. vs. Charlotte (11/26/16) Ву Орр. 75, Jason Bean to Jaelon Darden, North Texas (11/28/20)

THREE OR MORE TD PASSES By UTSA 3, Frank Harris vs. UTEP (11/14/20)

3, J'MarSmith, LA Tech (11/30/19) BY Opp. **FOUR OR MORE TD PASSES** 6, Frank Harris at WKU (10/9/21)

Ву Орр 5, Bailey Zappe, WKU (10/9/21)

By UTSA

100-YARD RECEIVER By UTSA 118, Zakhari Franklin, at Louisiana Tech (10/23/21) Ву Орр. 107, Smoke Harris, Louisiana Tech (10/23/21)

200-YARD RECEIVER By UTSA N/A N/A Ву Орр

100 YARDS RECEIVING BY TWO OR MORE PLAYERS

By UTSA Greg Campbell Jr. (108) & Josh Stewart (101) vs. Southern Miss (10/7/17) By Opp Jerreth Sterns (195), Mitchell Tinsley (102), WKU (10/9/21)

100 YARDS RUSHING AND 250 YARDS PASSING

Frank Harris (262 passing, 104 rushing), vs. SFA (9/19/20) **10 OR MORE RECEPTIONS** 10, Zakhari Franklin, at Illinois (9/4/21) By UTSA Ву Орр. 16, Jerreth Sterns, WKU (10/9/21)

THREE OR MORE TD RECEPTIONS

De'Corian Clark, at WKU (10/9/21) By UTSA 3, Denzel Mims, Baylor (9/07/19) By Opp.

THREE FIELD GOALS

By UTSA 3, Hunter Duplessis, vs. Lamar (9/11/21) By Opp. 3, James McCort, Illinois (9/4/21)

FOUR FIELD GOALS

By UTSA 4, Sean lanno vs. Southern Miss (11/13/14) 4, Jacob Barnes, Louisiana Tech (10/24/20) By Opp.

50+ YARD FIELD GOAL

By UTSA 50, Hunter Duplessis, vs. Army (10/17/20) By Opp. 53, James McCort, Illinois (9/4/21)

MADE 15+ TACKLES

16, Kelechi Nwachuku, vs. Army (10/17/20) By UTSA 18, JJ Russell, Memphis (9/25/21) By Opp.

TEAM INTERCEPTED THREE PASSES By UTSA 3, at UAB (10/3/20) 4, vs. FIU (11/10/18) By Opp.

BLOCKED KICK (PUNT/FG/PAT) RETURNED FOR SCORE

By UTSA [FG] Michael Egwaugu [82-yard return]

(blocked by Kevin Strong Jr.), at Louisiana Tech (11/12/16)

[PUNT] Markell Rice [8-yard return] Ву Орр.

(blocked by Chris Williams), McMurry (9/10/11)

BLOCKED FIELD GOAL

By UTSA Tariq Woolen, at Marshall (11/17/18) Zaylin Wood, Middle Tennessee (9/18/21) By Opp.

BLOCKED POINT AFTER TOUCHDOWN By UTSA Peter Gray, vs. Middle Tennessee (9/25/20)

By Opp. Ryan Duran, Army (10/17/20)

SCORED A SAFETY

By UTSA vs. Texas State (9/22/18) Ву Орр. Colorado State (9/26/15)

PUNT RETURNED FOR TD

By UTSA Sheldon Jones (76 yards), vs. Lamar (9/11/21) By Opp. Grayland Arnold (73 yards) at Baylor (9/07/19)

INTERCEPTION RETURNED FOR TD

By UTSA Dadrian Taylor (51 yards), at Louisiana Tech (10/23/21) Ezekial Barnett (60 yards), Louisiana Tech (10/24/20) By Opp.

FUMBLE RETURNED FOR TD

By UTSA Charles Wiley (44 yards), vs. Lamar (9/11/21) Juwan Foggle (3 yards), Charlotte (11/26/16) By Opp.

60+ YARD PUNT

By UTSA 63, Lucas Dean, at Memphis (9/25/21) By Opp. 66, Charlie Mendes, Rice (10/16/21)

70+ YARD PUNT By UTSA

By Opp. 74, Marcus Ripley, Texas State (9/23/17)

RECORDED 20 OR MORE FIRST DOWNS

By UTSA 23, vs. UNLV (10/2/21) By Opp. 20, UNLV (10/2/21)

RECORDED 30 OR MORE FIRST DOWNS

32, at WKU (10/9/21) By UTSA By Opp. 35, WKU (10/9/21)

LIMITED OPPONENT TO LESS THAN 100 YARDS RUSHING

By UTSA 62, at Louisiana Tech (10/23/21) By Opp. 78, Louisiana Tech (10/24/20)

LIMITED OPPONENT TO LESS THAN 100 YARDS PASSING

36, vs. Rice (10/16/21) By UTSA By Opp. 53, Army (10/17/20)

PLAYED AN OVERTIME GAME

2 OT, at Texas State (9/12/20)