

## SCORE BY QUARTERS

Team	1st	2nd	3rd	4th	Total
North Texas	7	3	10	7	27
UTSA	7	17	10	14	48

## SCORING SUMMARY

Qtr	Time	Scoring Play	V-H
1st	12:04	UTSA - #31 K.Barnes 27 yd rush (#42 J.Sackett kick), 7-75, 02:56	0-7
1st	08:09	UNT - #6 I.Ragsdale 2 yd rush (#0 E.Mooney kick), 11-70, 03:55	7-7
2nd	10:34	UNT - #0 E.Mooney 22 yd FG, 14-93, 05:10	10-7
2nd	08:25	UTSA - #0 F.Harris 11 yd rush (#42 J.Sackett kick), 2-15, 00:35	10-14
2nd	01:12	UTSA - #42 J.Sackett 42 yd FG, 14-65, 05:40	10-17
2nd	00:11	UTSA - #4 Z.Franklin 32 yd pass from #0 F.Harris (#42 J.Sackett kick), 3-62, 00:26	10-24
3rd	12:26	UNT - #0 E.Mooney 24 yd FG, 9-68, 02:34	13-24
3rd	10:33	UTSA - #4 Z.Franklin 14 yd pass from #0 F.Harris (#42 J.Sackett kick), 5-75, 01:53	13-31
3rd	08:42	UNT - #16 J.Shorter 36 yd pass from #2 A.Aune (#0 E.Mooney kick), 6-65, 01:44	20-31
3rd	01:47	UTSA - #42 J.Sackett 43 yd FG, 14-49, 06:55	20-34
4th	13:34	UNT - #23 I.Johnson 1 yd rush (#0 E.Mooney kick), 8-64, 03:09	27-34
4th	11:09	UTSA - #4 Z.Franklin 39 yd pass from #0 F.Harris (#42 J.Sackett kick), 5-75, 02:25	27-41
4th	04:07	UTSA - #9 O.Cardenas 16 yd pass from #0 F.Harris (#42 J.Sackett kick), 3-21, 00:22	27-48

## TIME DETAILS

Kickoff time: 06:37 PM End of Game: 10:00 PM Total elapsed: 03:23

#### OFFICIALS

Referee: Rory Bernard Umpire: Jeremy Epps Linesman: Jerry Harris Line judge: Jeremiah Harris Back judge: Aaron Hochuli Field judge: Dannye Fowler Side judge: Jonathan Bullock Center judge: Nate Jastram Replay Official: Brad Smith

#### WEATHER

Indoor 74 F





# FULL GAME

## NORTH TEXAS

RUSHING			No.	G	ain	Loss	Ν	et	TD	)	Lg	Avg
Ikaika Ragsdale			17	1	14	6	1(	80	1		56	6.4
Ayo Adeyi			12	5	50	0	5	60	0		12	4.2
Austin Aune			3	1	13	1	1	2	0		7	4.0
Isaiah Johnson			2		3	0	:	3	1		2	1.5
TEAM			1		0	1	-	1	0		0	-1.0
	Tota	ls:	35	1	80	8	17	72	2		56	4.9
PASSING			C	C-A-	·I	Yds	Т	D	Lo	ong		Sack
Austin Aune			14	1-29	-2	194	-	1	Ę	51		0
Kaylon Horton			_	)-1-(	0	0		)		0		0
	Tot	als:	14	1-30	-2	194	1	1	5	51		0
RECEIVING			TA	R	No.	Yard	s	YA	NC	T		Long
Kaylon Horton			4	ŀ	3	58		1	3	0		51
Jake Roberts			4	ŀ	3	31		ę	)	0		12
Jyaire Shorter			4	ŀ	2	48		8	3	1		36
Var'Keyes Gumms			6	5	2	13		8	3	0		7
Ja'Mori Maclin			2	2	1	20		1	1	0		20
Damon Ward			3	3	1	13		4	1	0		13
Roderic Burns			3		1	6		C	)	0		6
Jordan Smart			2		1	5		1	1	0		5
Asher Alberding			1		0	0		C	)	0		0
Zhighlil McMillan			1		0	0		0	)	0		0
	Tot	<u> - 1</u>	- 30	0	14	194	L I	- 5	4	1		51
	Tot	a15.							ļ			
PUNTING	101	a15.	No	).	Yds	Avg		Lor	-		20	ТВ
PUNTING Bernardo Rodriguez			<b>Nc</b> 3	). 	<b>Yds</b> 141	47.0	)	56	6		1	0
Bernardo Rodriguez		als:	Nc 3 3	). 	Yds 141 141	47.0 47.0	)		6 6		1 1	0 0
	Tot	als: Pu	No 3 3 nt	).	Yds 141 141	47.0 47.0 Kicko	) ) ff	56 56	6 6	Inte	1 1 erce	0 0
Bernardo Rodriguez	Tot No	als: Pu Yd	No 3 3 nt s L	). _g	Yds 141 141 No	47.0 47.0 Kicko Yds	) ) ff L	56 56	6 6 Nc	Inte	1 1 erce ⁄ds	0 0 ept Lg
Bernardo Rodriguez RETURNS Roderic Burns	Tot No	als: Pur Yd	No 3 nt s L	<b>-g</b>	Yds 141 141 No 0	47.0 47.0 <b>47.0</b> <b>Yds</b> 0	) ) ff L	56 56 .g 0	6 6 Nc	Inte	1 erce /ds 0	0 0 ept Lg 0
Bernardo Rodriguez         RETURNS         Roderic Burns         Christian Lee	<b>Tot</b> <b>No</b> 1	als: Pur Yd 4	No 3 3 nt s L	<b>-g</b> 4	Yds 141 141 No 0 2	47.0 47.0 Kicko Yds 0 10	) ) ff L	56 56 .9 0 5	6 6 Nc 0	Inte	1 1 erce /ds 0 0	0 0 pt Lg 0 0
Bernardo Rodriguez         RETURNS         Roderic Burns         Christian Lee         Grady Brewer	<b>Tot</b> <b>No</b> 1 0 0	als: Pur Yd 4 0	No 3 3 nt s L	<b>-g</b> 4 0	Yds 141 141 No 0 2 1	47.0 47.0 Kicko Yds 0 10 0	) ) ff L ((	56 59 0 5 0	6 5 Nc 0 0	Inte	1 erce /ds 0 0 0	0 <b>0</b> <b>b</b> <b>Lg</b> 0 0 0 0
Bernardo Rodriguez         RETURNS         Roderic Burns         Christian Lee         Grady Brewer         Kaylon Horton	<b>Tot</b> <b>No</b> 1 0 0	als: Pur Yd 4 0 0	No 3 3 nt s L	<b>9</b> 4 0 0 0	Yds 141 141 No 0 2 1 1	47.0 47.0 <b>Kicko</b> Yds 0 10 0 35	) ) ff L () () () () () () () () () () () () ()	56 59 0 5 0 85	6 6 7 7 7 7 7 7 7 7 7 7 7 7 7 7 7 7 7 7	Inte	1 erce /ds 0 0 0 0	0 0 pt Lg 0 0 0 0 0 0
Bernardo Rodriguez  RETURNS  Roderic Burns Christian Lee Grady Brewer Kaylon Horton Asher Alberding	<b>Tot</b> <b>No</b> 1 0 0 0 0	als: Pur Yd 0 0 0	No 3 3 nt s L		Yds 141 141 No 0 2 1 1 1 2	47.0 47.0 <b>47.0</b> <b>Yds</b> 0 10 0 35 0	) ) fff L () () () ()	56 56 0 5 0 55 0	5 6 0 0 0 0 0	Inte	1 erce /ds 0 0 0 0 0	0 <b>0</b> <b>2</b> <b>1</b> <b>1</b> <b>1</b> <b>1</b> <b>1</b> <b>1</b> <b>1</b> <b>1</b>
Bernardo Rodriguez  RETURNS  Roderic Burns Christian Lee Grady Brewer Kaylon Horton Asher Alberding  Totals:	<b>Tot</b> <b>No</b> 1 0 0	als: Pur Yd 4 0 0	No 3 3 nt s L		Yds 141 141 No 0 2 1 1 1 2 6	47.0 47.0 <b>Kicko</b> <b>Yds</b> 0 10 0 35 0 45	) ) fff L () () () ()	56 59 0 5 0 85 0 <b>85</b>	5 5 Nc 0 0 0 0 0 0 0 0 0 0	Inte o	1 1 2 7 4 7 4 5 7 6 7 7 6 7 7 7 7 7 7 7 7 7 7 7 7 7	0 <b>0</b> <b>2</b> <b>1</b> <b>1</b> <b>1</b> <b>1</b> <b>1</b> <b>1</b> <b>1</b> <b>1</b>
Bernardo Rodriguez  RETURNS  Roderic Burns Christian Lee Grady Brewer Kaylon Horton Asher Alberding  Totals: FIELD GOALS	<b>Tot</b> <b>No</b> 1 0 0 0 0	als: Pur Yd 0 0 0	No 3 3 nt s L		Yds 141 141 No 0 2 1 1 2 6 7	47.0 47.0 <b>Yds</b> 0 10 0 35 0 <b>45</b> ime	) ) fff L () () () ()	56 56 0 55 0 85 0 85 0 85	6 6 7 7 7 7 7 7 7 7 7 7 7 7 7 7 7 7 7 7	Inte	1 erce /ds 0 0 0 0 0 0 0 0 0 0 0 0 0	0 0 2 2 2 2 2 3 2 3 3 4 5 5 5 5 5 5 5 5 5 5 5 5 5
Bernardo Rodriguez RETURNS Roderic Burns Christian Lee Grady Brewer Kaylon Horton Asher Alberding Totals: FIELD GOALS Ethan Mooney	<b>Tot</b> <b>No</b> 1 0 0 0 0	als: Pur Yd 0 0 0	No 3 3 3 1 3 1 3 1 3 1 1 4 1 1 1 1 1 1 1 1		Yds 141 141 0 2 1 1 2 6 7 7	47.0 47.0 <b>Yds</b> 0 10 0 35 0 45 ime 0:34	) ) fff L () () () ()	56 50 5 5 0 55 0 55 0 55 0 55 0 22	6 6 7 7 7 7 7 7 7 7 7 7 7 7 7 7 7 7 7 7		1 erce /ds 0 0 0 0 0 0 0 <b>Res</b>	0 <b>0</b> <b>1</b> <b>1</b> <b>1</b> <b>1</b> <b>1</b> <b>1</b> <b>1</b> <b>1</b>
Bernardo Rodriguez  RETURNS  Roderic Burns Christian Lee Grady Brewer Kaylon Horton Asher Alberding  Totals: FIELD GOALS Ethan Mooney Ethan Mooney	<b>Tot</b> <b>No</b> 1 0 0 0 0	als: Pur Yd 0 0 0	No 3 3 3 1 3 1 3 1 1 4 1 1 1 1 1 1 1 1 1 1	-g 4 0 0 0 4 0 0 0 4 0 0 0 0 4 0 0 0 0 0	Yds 141 141 No 0 2 1 1 2 6 7 1 1 2 6 7 1 1 1 2 6	47.0 47.0 <b>Yds</b> 0 10 0 35 0 45 ime 0:34 2:26	) ff L ( ( 3 ( 3	56 56 9 0 55 0 55 0 55 0 55 0 22 24	<b>Nc</b> <b>N</b> c 0 0 0 0 0 0 <b>0</b> <b>1</b> <b>1</b> <b>1</b> <b>1</b> <b>1</b> <b>1</b> <b>1</b> <b>1</b>		1 1 2 7 3 7 4 5 7 6 7 7 7 7 7 7 7 7 7 7 7 7 7	0 0 2 2 2 2 3 3 4 5 5 5 5 5 5 5 5 5 5 5 5 5
Bernardo Rodriguez  RETURNS  Roderic Burns Christian Lee Grady Brewer Kaylon Horton Asher Alberding  Totals: FIELD GOALS Ethan Mooney KICKOFFS	<b>Tot</b> <b>No</b> 1 0 0 0 0	als: Pur Yd 0 0 0	No 3 3 3 1 3 1 3 1 4 1 4 1 4 1 4 1 4 1 4 1	9. 9 4 0 0 0 0 0 0 4 0 2 0 2 0 2 0 1 0 0 0 0 0 0 0 0 0 0 0 0	Yds 141 141 No 0 2 1 1 2 6 T 1 1 2 6 T 1 1 1 7 2	47.0 47.0 <b>Kicko</b> 7ds 0 10 0 35 0 45 ime 0:34 2:26 irds	) fff L () () () () () () () () () () () () ()	56 56 0 55 0 55 0 55 0 55 0 55 22 24 24 24	<b>Nc</b> <b>N</b> c 0 0 0 0 0 <b>S</b> t 2 4	TE	1 1 2 7 3 7 4 5 7 6 7 7 7 7 7 7 7 7 7 7 7 7 7	0 ppt Lg 0 0 0 0 0 0 0 0 0 0 0 0 0
Bernardo Rodriguez  RETURNS  Roderic Burns Christian Lee Grady Brewer Kaylon Horton Asher Alberding  Totals: FIELD GOALS Ethan Mooney Ethan Mooney KICKOFFS Ethan Mooney	<b>Tot</b> <b>No</b> 1 0 0 0 0	als: Pur Yd 0 0 0	Nc           3	<b></b>	Yds 141 141 0 2 1 1 2 6 T 1 1 2 6 T 1 1 1 2 6 3	47.0 47.0 Kicko Yds 0 10 0 35 0 45 ime 0:34 2:26 rds 90	) fff () () () () () () () () () () () () ()	56 56 0 55 0 55 0 55 0 22 24 22 24 55.0	5 5 7 7 7 7 7 7 7 7 7 7 7 7 7 7 7 7 7 7	TE 6	1 1 2 2 3 3 4 4 5 5 5 5 5 5 5 5 5 5 5 5 5	0 0 2 2 2 2 3 2 3 3 4 5 5 5 5 5 5 5 5 5 5 5 5 5
Bernardo Rodriguez  RETURNS  Roderic Burns Christian Lee Grady Brewer Kaylon Horton Asher Alberding  Totals: FIELD GOALS Ethan Mooney Ethan Mooney Ethan Mooney ALL-PURPOSE	<b>Tot</b> <b>No</b> 1 0 0 0 0	als: Pur Yd 0 0 0	Noc 3 3 3 1 3 5 4 4 4 4 6 7 7 7 7 7 7 7 7 7 7 7 7 7 7 7	-9       4       0    <	Yds 141 141 141 0 2 1 1 2 6 T 1 1 2 6 T 1 1 1 2 6 7 8 7 8 7 8 8	47.0 47.0 Kicko Yds 0 10 0 35 0 45 0 35 0 45 0 35 0 45 0 35 0 3	6 R	56 50 0 55 0 55 0 55 0 55 0 22 24 24 0 55.0 7 1 9 55.0 7 1 9 1 9 1 9 1 9 1 9 1 9 1 9 1 9 1 9 1	<b>N</b> c <b>0</b> 0 0 0 0 0 <b>0</b> <b>0</b> <b>0</b> <b>1</b> <b>1</b> <b>1</b> <b>1</b> <b>1</b> <b>1</b> <b>1</b> <b>1</b>	TE 6	1 1 2 2 3 3 4 4 5 5 5 5 5 5 5 5 5 5 5 5 5	0 ppt Lg 0 0 0 0 0 0 0 0 0 0 0 0 0
Bernardo Rodriguez  RETURNS  Roderic Burns Christian Lee Grady Brewer Kaylon Horton Asher Alberding  Totals: FIELD GOALS Ethan Mooney Ethan Mooney KICKOFFS Ethan Mooney ALL-PURPOSE Ikaika Ragsdale	<b>Tot</b> <b>No</b> 1 0 0 0 0	als: Pur Yd 0 0 0	Noc 3 3 3 1 3 5 4 4 4 4 4 4 4 4 4 4 4 4 4 4 4 4 4 4	<b></b>	Yds 141 141 0 2 1 1 2 6 T 1 1 2 6 T 1 1 2 6 T 1 1 2 6 T 1 1 2 6 7 8 6 7 8 8 6 7 8 9 8 9 8 9 8 9 8 9 8 9 9 9 9 9 9 9 9	47.0 47.0 47.0 Vds 0 10 0 35 0 45 0 35 0 45 0 35 0 45 0 34 2:26 rds 90 0 v KI	6 R	56 56 0 55 0 55 0 55 0 22 24 35 55.0 9 6 55.0 0 0	Ncc           0           0           0           0           0           0           0           1           2           4           0           R	TE 6 IR 0	1 1 2 2 3 3 4 4 5 5 5 5 5 5 5 5 5 5 5 5 5	0 0 2 2 2 2 3 3 4 3 5 4 5 5 5 5 5 5 5 5 5 5 5 5 5
Bernardo Rodriguez  RETURNS  Roderic Burns Christian Lee Grady Brewer Kaylon Horton Asher Alberding  Totals: FIELD GOALS Ethan Mooney Ethan Mooney KICKOFFS Ethan Mooney KICKOFFS Ikaika Ragsdale Kaylon Horton	<b>Tot</b> <b>No</b> 1 0 0 0 0	als: Pur Yd 0 0 0	No 3 3 3 1 3 1 3 1 4 2 3 1 4 6 6 8 1	-g       4       0	Yds 141 141 141 0 2 1 1 2 6 T 1 1 2 6 T 1 1 1 2 6 7 8 7 8 7 8 8	47.0 47.0 Kicko Yds 0 10 0 35 0 45 ime 0:34 2:26 rds 90 v Ki 0 3 3 3 4 5 0 0 4 5 0 0 10 0 0 10 0 0 10 0 10 0 0 10 0 10 0 10 0 10 0 10 0 10 0 10 0 10 0 0 10 0 10 0 0 10 1	6 5	56 56 0 55 0 55 0 55 0 55 0 55 0 55 0 9 55 0 9 55 0 0 9 5 0 0 9 5 0 0 9 0 9	3       3 <t< td=""><td>TE 6</td><td>1 1 2 2 3 3 4 4 5 5 5 5 5 5 5 5 5 5 5 5 5</td><td>0 ppt Lg 0 0 0 0 0 0 0 0 0 0 0 0 0</td></t<>	TE 6	1 1 2 2 3 3 4 4 5 5 5 5 5 5 5 5 5 5 5 5 5	0 ppt Lg 0 0 0 0 0 0 0 0 0 0 0 0 0
Bernardo Rodriguez  RETURNS  Roderic Burns Christian Lee Grady Brewer Kaylon Horton Asher Alberding  Totals: FIELD GOALS Ethan Mooney Ethan Mooney KICKOFFS Ethan Mooney ALL-PURPOSE Ikaika Ragsdale	<b>Tot</b> <b>No</b> 1 0 0 0 0	als: Pur Yd 0 0 0	No           3	-g       4       0	Yds 141 141 No 0 2 1 1 2 6 T 1 1 2 6 T Ya 3 Rc 0 5 5	47.0 47.0 Kicko Yds 0 10 0 35 0 45 7 10 0 35 0 45 7 10 0 35 0 45 7 10 0 35 0 45 7 10 0 35 0 45 10 0 10 0 35 0 45 10 0 10 0 35 0 45 10 0 10 0 35 0 45 10 0 10 0 35 0 45 10 0 10 0 35 0 45 10 0 10 0 35 0 45 10 10 0 35 0 45 10 10 0 10 10 0 10 10 0 10 1	6 R 5 5	56 56 0 55 0 55 0 55 0 22 24 35 55.0 9 6 55.0 0 0	Nc           0	TE 6 IR 0	1 1 2 2 3 3 4 4 5 5 5 5 5 5 5 5 5 5 5 5 5	0 0 1 0 0 0 0 0 0 0 0 0 0 0 0 0

UTSA - Frank Harris 2-0

#### UTSA

RUSHING	No	. G	ain	Loss	Net	TD	Lç	g Avg
Kevorian Barnes	28	3 .	177	2	175	1	40	) 6.2
Frank Harris	16	5	71	22	49	1	18	3.1
Kaedric Cobbs	1		5	0	5	0	5	5.0
TEAM	2		0	2	-2	0	0	-1.0
Tota	ls: 47	'   :	253	26	227	2	40	4.8
PASSING		C-A	<b>\-I</b>	Yds	TD	Lo	ng	Sack
Frank Harris	3	32-3	7-0	341	4	3	9	2
Joshua Cephus		1-1	-0	3	0	3	3	0
Tota	als: 3	33-3	8-0	344	4	3	9	2
RECEIVING	T	AR	No.	Yard	s Y/	AC	TD	Long
Joshua Cephus		12	11	84	6	57	0	14
Zakhari Franklin		12	10	144	6	52	3	39
Oscar Cardenas		6	6	84	4	6	1	23
Tykee Ogle-Kellogg		3	2	13	1	5	0	7
Dan Dishman		2	2	9		7	0	5
Kevorian Barnes		1	1	7	1	2	0	7
Frank Harris		1	1	3		9	0	3
Kaedric Cobbs		1	0	0		0	0	0
Tota	als: 3	38	33	344	2	18	4	39

PUNTING			No.	Yds	Avg	Lo	ng	In20	тв
Lucas Dean			2	83	41.5	4	6	1	0
	Tot	als:	2	83	41.5	4	6	1	0
RETURNS		Puni	t .	I	Kickof	f	h	nterce	pt
	No	Yds	Lg	No	Yds	Lg	No	Yds	Lg
Clifford Chattman	0	0	0	0	0	0	1	27	27
Ken Robinson	0	0	0	0	0	0	1	0	0
Totals:	0	0	0	0	0	0	2	27	27

FIELD GOALS	Qtr	Tim	ie	Dist	R	esult
Jared Sackett	2nd	01:1	12	42	G	OOD
Jared Sackett	3rd	01:4	47	43	G	OOD
KICKOFFS	No.	Yard	S	Avg	тв	OB
Tate Sandell	9	414		46.0	1	0
ALL-PURPOSE	Rush	Rcv	KR	PR	IR	Total
Kevorian Barnes	175	7	0	0	0	182
Zakhari Franklin	0	144	0	0	0	144
Oscar Cardenas	0	84	0	0	0	84
Joshua Cephus	0	84	0	0	0	84

POWERED BY **Sequences** 



FULL GAME	UNT	UTSA
FIRST DOWNS	19	32
Rushing	9	12
Passing	8	19
Penalty	2	1
NET YARDS RUSHING	172	227
Rushing Attempts	35	47
Average Per Rush	4.9	4.8
Rushing Touchdowns	2	2
Yards Gained Rushing	180	253
Yards Lost Rushing	8	26
NET YARDS PASSING	194	344
Completions-Attempts-Int	14-30-2	33-38-0
Average Per Attempt	6.5	9.1
Average Per Completion	13.9	10.4
Passing Touchdowns	1	4
TOTAL OFFENSE YARDS	366	571
Total offense plays	65	85
Average Gain Per Play	5.6	6.7
Fumbles: Number-Lost	0-0	2-0
Penalties: Number-Yards	8-39	9-69
PUNTS-YARDS	3-141	2-83
Average Yards Per Punt	47.0	41.5
Net Yards Per Punt	47	39.5
Inside 20	1	1
50+ Yards	1	0
Touchbacks	0	0
Fair catch	2	1
KICKOFF-YARDS	6-390	9-414
Average Yards Per Kickoff	65.0	46.0
Net Yards Per Kickoff	40	38
Touchbacks	6	1
Fair Catch Yards	0	2
Punt returns: Number-Yards-TD	1-4-0	0-0-0
Average Per Return	4.0	0.0
Kickoff returns: Number-Yds-TD	6-45-0	0-0-0
Average Per Return	7.5	0.0
Interceptions: Number-Yds-TD	0-0-0	2-27-0
Fumble Returns: Number-Yds-TD	0-0-0	0-0-0
Miscellaneous Yards	0	0
Possession Time	22:17	37:43
1st Quarter	04:39	10:21
2nd Quarter	07:24	07:36
3rd Quarter	06:12	08:48
4th Quarter	04:02	10:58
Third-Down Conversions	2-10	7-14
Fourth-Down Conversions	2-3	2-3
Red-Zone Scores-Chances	4-4	4-5
Touchdowns	2-4	3-5
Field goals	2-4	1-5
Sacks By: Number-Yards	2-9	0-0
PAT Kicks	3-3	6-6
2Pts Conversions	0-0	0-0
Field Goals	2-2	2-2
Points off Turnover	0	7
	Jan State St	





# FULL GAME NORTH TEXAS

# Name		Solo	Ast	Total	Sacks-Yds	TFL-Yds	FF	FR-Yds	Int-Yds	BrUp	Blks	QBH
1 KD Davis		5	9	14	0.0-0	0.0-0	0	0-0	0-0	0	0	0
25 Sean-Thomas Faulk	ner	6	5	11	0.0-0	0.0-0	0	0-0	0-0	0	0	0
7 Quinn Whitlock		4	6	10	0.0-0	0.0-0	0	0-0	0-0	0	0	0
2 DeShawn Gaddie		6	3	9	0.0-0	0.0-0	1	0-0	0-0	1	0	0
13 Logan Wilson		6	3	9	0.0-0	0.0-0	0	0-0	0-0	0	0	0
10 Roderick Brown		3	5	8	0.0-0	0.5-1	0	0-0	0-0	0	0	0
3 Larry Nixon III		4	3	7	0.0-0	1.0-1	0	0-0	0-0	0	0	0
21 Kevin Wood		2	5	7	0.0-0	0.0-0	0	0-0	0-0	0	0	0
51 Fatafehi Vailea		1	3	4	0.0-0	0.0-0	0	0-0	0-0	0	0	0
26 Ridge Texada		3	0	3	0.0-0	0.0-0	0	0-0	0-0	0	0	0
44 Mazin Richards		3	0	3	0.0-0	2.0-6	0	0-0	0-0	1	0	0
5 Tom Trieb		3	0	3	2.0-9	2.0-9	0	0-0	0-0	0	0	0
42 Sifa Leota		1	1	2	0.0-0	0.0-0	0	0-0	0-0	0	0	0
77 Kaci Moreka		1	0	1	0.0-0	0.0-0	0	0-0	0-0	0	0	0
99 Cam Robertson		0	1	1	0.0-0	0.5-1	0	0-0	0-0	0	0	0
	Totals	48	44	92	2.0-9	6.0-18	1	0-0	0-0	2	0	0

# UTSA

#	Name		Solo	Ast	Total	Sacks-Yds	TFL-Yds	FF	FR-Yds	Int-Yds	BrUp	Blks	QBH
1	Trevor Harmanson		6	3	9	0.0-0	1.0-4	0	0-0	0-0	0	0	1
4	Clifford Chattman		6	3	9	0.0-0	0.5-1	0	0-0	1-27	1	0	0
2	Corey Mayfield Jr.		5	1	6	0.0-0	0.0-0	0	0-0	0-0	1	0	0
8	Jamal Ligon		4	2	6	0.0-0	0.0-0	0	0-0	0-0	0	0	0
31	Trey Moore		2	3	5	0.0-0	1.0-1	0	0-0	0-0	4	0	0
6	Kelechi Nwachuku		3	0	3	0.0-0	0.0-0	0	0-0	0-0	0	0	0
21	Ken Robinson		2	1	3	0.0-0	0.5-1	0	0-0	1-0	1	0	1
10	Nicktroy Fortune		2	0	2	0.0-0	0.0-0	0	0-0	0-0	0	0	0
7	Dadrian Taylor		2	0	2	0.0-0	0.0-0	0	0-0	0-0	2	0	1
94	Joe Evans		1	1	2	0.0-0	0.0-0	0	0-0	0-0	0	0	1
33	Lamonte McDougle		0	2	2	0.0-0	0.0-0	0	0-0	0-0	0	0	0
12	Donyai Taylor		1	0	1	0.0-0	0.0-0	0	0-0	0-0	0	0	0
34	Martavius French		1	0	1	0.0-0	0.0-0	0	0-0	0-0	0	0	0
47	Tate Sandell		1	0	1	0.0-0	0.0-0	0	0-0	0-0	0	0	0
22	Ryan Shockency		1	0	1	0.0-0	0.0-0	0	0-0	0-0	0	0	0
28	Je'Vaun Dabon		1	0	1	0.0-0	0.0-0	0	0-0	0-0	0	0	0
41	Nick Booker-Brown		0	1	1	0.0-0	0.0-0	0	0-0	0-0	0	0	0
9	Brandon Brown		0	1	1	0.0-0	0.0-0	0	0-0	0-0	0	0	0
39	Kyle Wakefield		0	1	1	0.0-0	0.0-0	0	0-0	0-0	0	0	0
13	Owen Pewee		0	1	1	0.0-0	0.0-0	0	0-0	0-0	0	0	0
17	Asyrus Simon		0	1	1	0.0-0	0.0-0	0	0-0	0-0	0	0	0
98	Tai Leonard		0	1	1	0.0-0	0.0-0	0	0-0	0-0	0	0	0
44	Ronald Triplette		0	0	0	0.0-0	0.0-0	0	0-0	0-0	0	0	1
		Totals	38	22	60	0.0-0	3.0-7	0	0-0	2-27	9	0	5





## NORTH TEXAS

Pos	##	OFFENSE	Pos	##	OFFENSE
WR	14	Burns, Roderic	QB	0	Harris, Frank
WR	16	Shorter, Jyaire	WR	11	Ogle-Kellogg, Tykee
QB	2	Aune, Austin	WR	2	Cephus, Joshua
OL	54	Nwaiwu, Febechi	RB	31	Barnes, Kevorian
RB	6	Ragsdale, Ikaika	WR	4	Franklin, Zakhari
OL	64	Duncan, Jett	OL	55	Maka, Ahofitu
OL	65	Blair, Gabe	OL	58	Haynes, Terrell
OL	72	Mose, Manase	OL	61	Davis, Kevin
OL	77	Moreka, Kaci	OL	64	Almaraz, Ernesto
WR	8	Ward, Damon	OL	67	Baty, Walker
TE	87	Roberts, Jake	TE	9	Cardenas, Oscar
Pos	##	DEFENSE	Pos	##	DEFENSE
LB	1	Davis, KD	LB	1	Harmanson, Trevor
ΤK	10	Brown, Roderick	CB	10	Fortune, Nicktroy
IK S	10 13	Brown, Roderick Wilson, Logan	CB DL	10 17	Fortune, Nicktroy Simon, Asyrus
		*			, ,
S	13	Wilson, Logan	DL	17	Simon, Asyrus
S DB	13 2	Wilson, Logan Gaddie, DeShawn	DL CB	17 2	Simon, Asyrus Mayfield Jr., Corey
S DB DB	13 2 25	Wilson, Logan Gaddie, DeShawn Faulkner, Sean-Thomas	DL CB LB	17 2 31	Simon, Asyrus Mayfield Jr., Corey Moore, Trey
S DB DB DB	13 2 25 26	Wilson, Logan Gaddie, DeShawn Faulkner, Sean-Thomas Texada, Ridge	DL CB LB S	17 2 31 4	Simon, Asyrus Mayfield Jr., Corey Moore, Trey Chattman, Clifford
S DB DB DB LB	13 2 25 26 3	Wilson, Logan Gaddie, DeShawn Faulkner, Sean-Thomas Texada, Ridge Nixon III, Larry	DL CB LB S S	17 2 31 4 6	Simon, Asyrus Mayfield Jr., Corey Moore, Trey Chattman, Clifford Nwachuku, Kelechi
S DB DB DB LB DL	13 2 25 26 3 44	Wilson, Logan Gaddie, DeShawn Faulkner, Sean-Thomas Texada, Ridge Nixon III, Larry Richards, Mazin	DL CB LB S S LB	17 2 31 4 6 7	Simon, Asyrus Mayfield Jr., Corey Moore, Trey Chattman, Clifford Nwachuku, Kelechi Taylor, Dadrian

**UTSA** 

#### North Texas

0-Mooney, Ethan, 13-Lyles, Khatib, 15-Smart, Jordan, 15-Kropp, Carson, 19-Brown, Jordan, 20-Guillory, Alphie, 21-Wood, Kevin, 22-Crosby, Keelan, 23-Johnson, Isaiah, 24-Jackson, Zahodri, 27-West, Harold, 30-Gumms, Var'Keyes, 32-Rodriguez, Bernardo, 34-Drummond, Bryce, 36-Smith, Jaylen, 39-Adeyi, Ayo, 41-Horton, Kaylon, 42-Leota, Sifa, 46-Brewer, Grady, 5-Trieb, Tom, 5-Bush, Tommy, 50-Hadley, J.P., 6-Thompson, Loronzo, 68-Byers, Daxton, 71-Asenuga, Leke, 78-Carroll, Daizion, 80-McMillan, Zhighlil, 84-Lee, Christian, 88-Kautai, Xzavior, 89-Alberding, Asher, 9-Maclin, Ja'Mori, 9-Jackson, Enoch, 90-Roach, Kaghen, 95-Rausaw, Kortlin, 99-Robertson, Cam

#### UTSA

11-Frazier, Zah, 12-Taylor, Donyai, 13-Pewee, Owen, 14-Davis, Isaiah, 15-Carpenter, Chris, 15-Bell II, Trumane, 16-Holt, Caden, 17-Cobbs, Kaedric, 18-Jones, Malik, 21-Robinson, Ken, 22-Shockency, Ryan, 25-Morris, Avery, 28-Dabon, Je'Vaun, 29-Player, Xavier, 33-McDougle, Lamonte, 34-French, Martavius, 39-Wakefield, Kyle, 40-Robinson, Jimmori, 41-Booker-Brown, Nick, 42-Sackett, Jared, 43-Brown, Kaleb, 44-Triplette, Ronald, 47-Sandell, Tate, 5-Dean, Lucas, 52-Collenback, Cade, 53-Cantrell, Caleb, 68-Martinez, Frankie, 74-He'Bert, Payne, 75-Tatafu, Venly, 76-Lapeze, Luke, 80-Dishman, Dan, 98-Leonard, Tai





## NORTH TEXAS

			Drive Start	ed		Drive E	nded	Consu	ned
Team	Qtr	Spot	Time	Obtained	Spot	Time	How lost	PI - Yds	TOP
UNT	1st	UNT30	12:04	Kickoff	UTSA00	08:09	*TOUCHDOWN	11 - 70	03:55
UNT		UNT01	00:44	Downs	UTSA06	10:34	*FIELD GOAL	14 - 93	05:10
UNT	2nd	UNT23	09:39	Punt	UNT29	09:00	Interception	2 - 6	00:39
UNT		UNT30	08:20	Kickoff	UNT46	06:52	Punt	5 - 16	01:28
UNT		UNT25	01:12	Kickoff	UNT21	00:37	Punt	34	00:35
UNT		UNT33	00:08	Kickoff	UNT32	00:00	End of half	11	00:08
UNT	3rd	UNT25	15:00	Kickoff	UTSA07	12:26	*FIELD GOAL	9 - 68	02:34
UNT		UNT35	10:26	Kickoff	UTSA00	08:42	<b>*TOUCHDOWN</b>	6 - 65	01:44
UNT		UNT36	01:43	Kickoff	UTSA00	13:34	<b>*TOUCHDOWN</b>	8 - 64	03:09
UNT	4th	UNT19	11:05	Kickoff	UNT19	10:57	Interception	1 - 0	00:08
UNT		UNT19	05:52	Punt	UNT21	04:29	Downs	4 - 2	01:23
UNT		UNT15	04:03	Kickoff	UNT11	03:06	Punt	34	00:57

North Texas	Q1	Q2	Q3	Q4	H1	H2	Total
Time of possession	04:39	07:24	06:12	04:02	12:03	10:14	22:17
3rd down conversions	1-4	0-2	1-2	0-2	1-6	1-4	2-10
Average field position	UNT16	UNT28	UNT32	UNT18	UNT24	UNT25	UNT24
4th down conversions	2-2	0-0	0-0	0-1	2-2	0-1	2-3

## UTSA

			Drive Started	1		Cons	umed		
Team	Qtr	Spot	Time	Obtained	Spot	Time	How lost	PI - Yds	TOP
UTSA	1st	UTSA25	15:00	Kickoff	UNT00	12:04	*TOUCHDOWN	7 - 75	02:56
UTSA		UTSA25	08:09	Kickoff	UNT01	00:44	Downs	19 - 74	07:25
UTSA	2nd	UTSA25	10:34	Kickoff	UTSA31 09:39 Punt		3 - 6	00:55	
UTSA		UNT15	09:00	Interception	UNT00	08:25	*TOUCHDOWN	2 - 15	00:35
UTSA		UTSA10	06:52	Punt	UNT25	01:12	*FIELD GOAL	14 - 65	05:40
UTSA		UTSA38	00:37	Punt	UNT00	00:11	*TOUCHDOWN	3 - 62	00:26
UTSA	3rd	UTSA25	12:26	Kickoff	UNT00	10:33	*TOUCHDOWN	5 - 75	01:53
UTSA		UTSA25	08:42	Kickoff	UNT26	01:47	*FIELD GOAL	14 - 49	06:55
UTSA	4th	UTSA25	13:34	Kickoff	UNT00	11:09	*TOUCHDOWN	5 - 75	02:25
UTSA		UTSA31	10:57	Interception	UTSA48	05:52	Punt	7 - 17	05:05
UTSA		UNT21	04:29	Downs	UNT00	04:07	*TOUCHDOWN	3 - 21	00:22
UTSA		UTSA33	03:06	Punt	UTSA44	00:00	End of half	5 - 11	03:06
UTSA			Q1	Q2	Q3	Q4	H1	H2	Total
Time of po	ossession		10:21	07:36	08:48	10:58	17:57	19:46	37:43
3rd down o	conversions		3-5	1-4	1-2	2-3	4-9	3-5	7-14
Average fi	eld position		UTSA25	UTSA40	UTSA25	UTSA42	UTSA35	UTSA36	UTSA36
4th down o	conversions		1-2	1-1	0-0	0-0	2-3	0-0	2-3





		Drive Started		1	Drive E	Consumed			
Team	Qtr	Spot	Time	Obtained	Spot	Time	How lost	PI - Yds	TOP
UTSA	1st	UTSA25	15:00	Kickoff	UNT00	12:04	*TOUCHDOWN	7 - 75	02:56
UNT		UNT30	12:04	Kickoff	UTSA00	08:09	<b>*TOUCHDOWN</b>	11 - 70	03:55
UTSA		UTSA25	08:09	Kickoff	UNT01	00:44	Downs	19 - 74	07:25
UNT		UNT01	00:44	Downs	UTSA06	10:34	*FIELD GOAL	14 - 93	05:10
UTSA	2nd	UTSA25	10:34	Kickoff	UTSA31	09:39	Punt	3 - 6	00:55
UNT		UNT23	09:39	Punt	UNT29	09:00	Interception	2 - 6	00:39
UTSA		UNT15	09:00	Interception	UNT00	08:25	<b>*TOUCHDOWN</b>	2 - 15	00:35
UNT		UNT30	08:20	Kickoff	UNT46	06:52	Punt	5 - 16	01:28
UTSA		UTSA10	06:52	Punt	UNT25	01:12	*FIELD GOAL	14 - 65	05:40
UNT		UNT25	01:12	Kickoff	UNT21	00:37	Punt	34	00:35
UTSA		UTSA38	00:37	Punt	UNT00	00:11	<b>*TOUCHDOWN</b>	3 - 62	00:26
UNT		UNT33	00:08	Kickoff	UNT32	00:00	End of half	11	00:08
UNT	3rd	UNT25	15:00	Kickoff	UTSA07	12:26	*FIELD GOAL	9 - 68	02:34
UTSA		UTSA25	12:26	Kickoff	UNT00	10:33	<b>*TOUCHDOWN</b>	5 - 75	01:53
UNT		UNT35	10:26	Kickoff	UTSA00	08:42	<b>*TOUCHDOWN</b>	6 - 65	01:44
UTSA		UTSA25	08:42	Kickoff	UNT26	01:47	*FIELD GOAL	14 - 49	06:55
UNT		UNT36	01:43	Kickoff	UTSA00	13:34	<b>*TOUCHDOWN</b>	8 - 64	03:09
UTSA	4th	UTSA25	13:34	Kickoff	UNT00	11:09	<b>*TOUCHDOWN</b>	5 - 75	02:25
UNT		UNT19	11:05	Kickoff	UNT19	10:57	Interception	1 - 0	00:08
UTSA		UTSA31	10:57	Interception	UTSA48	05:52	Punt	7 - 17	05:05
UNT		UNT19	05:52	Punt	UNT21	04:29	Downs	4 - 2	01:23
UTSA		UNT21	04:29	Downs	UNT00	04:07	<b>*TOUCHDOWN</b>	3 - 21	00:22
UNT		UNT15	04:03	Kickoff	UNT11	03:06	Punt	34	00:57
UTSA		UTSA33	03:06	Punt	UTSA44	00:00	End of half	5 - 11	03:06



UTSA

**1st Quarter** North Texas wins toss and defers; TSA will receive; UNT will defend North end-zone. #0 E.Mooney kickoff 65 yards to the UTSA00, Touchback. UTSA drive starts at 15:00 1-10 UTSA25 No Huddle-Shotgun #31 K.Barnes rush left for 6 yards gain to the UTSA31 (#7 Q.Whitlock), out of bounds. 2-4 UTSA31 No Huddle-Shotgun #0 F.Harris pass complete short right to #2 J.Cephus for 7 yards to the UTSA38 (#26 R.Texada), out P1 of bounds, 1ST DOWN. 1-10 UTSA38 No Huddle-Shotgun #0 F.Harris pass complete short right to #4 Z.Franklin for 8 yards to the UTSA46 (#2 D.Gaddie), out of bounds. UTSA46 No Huddle-Shotgun #0 F.Harris pass complete short right to #4 Z.Franklin for 9 yards to the UNT45 (#2 D.Gaddie; #3 P2 2-2 L.Nixon III), 1ST DOWN. 1-10 UNT45 No Huddle-Shotgun #0 F.Harris pass complete deep middle to #2 J.Cephus for 14 yards to the UNT31 (#13 L.Wilson), 1ST P3 DOWN. 1-10 UNT31 No Huddle-Shotgun #0 F.Harris pass complete short right to #2 J.Cephus for 4 yards to the UNT27 (#13 L.Wilson) No Huddle-Shotgun #31 K.Barnes rush middle for 27 yards gain to the UNT00 TOUCHDOWN, clock 12:04, 1ST DOWN. #42 J.Sackett kick attempt good (H: #5 L.Dean, LS: #52 C.Collenback). UNT27 2-6 R4 UNT03 North Texas 0, UTSA 7. 7 plays, 75 yards, 02:56 #47 T.Sandell kickoff 40 yards to the UNT25 fair catch by #84 C.Lee at UNT25 PENALTY UTSA Offside 5 yards from UNT25 to UNT30. North Texas drive starts at 12:04 1-10 UNT30 No Huddle-Shotgun #6 I.Ragsdale rush middle for 5 yards gain to the UNT35 (#1 T.Harmanson) UNT35 No Huddle-Shotgun #2 A.Aune pass complete short middle to #87 J.Roberts for 9 yards to the UNT44 (#2 C.Mayfield Jr.), P1 2-5 1ST DOWN 1-10 UNT44 No Huddle-Shotgun #2 A.Aune pass complete short right to #30 V.Gumms for 6 yards to the UNT50 (#10 N.Fortune), out of bounds. 2-4 UNT50 No Huddle-Shotgun #6 I.Ragsdale rush middle for 8 yards gain to the UTSA42 (#1 T.Harmanson), 1ST DOWN. R2 1-10 UTSA42 No Huddle-Shotgun #2 A.Aune pass incomplete short middle to #16 J.Shorter. UTSA42 Shotgun #2 A.Aune pass complete deep middle to #8 D.Ward for 13 yards to the UTSA29 (#6 K.Nwachuku), 1ST DOWN. P3 2 - 101-10 UTSA29 No Huddle-Shotgun #2 A.Aune pass complete deep right to #9 J.Maclin for 20 yards to the UTSA09 (#2 C.Mayfield Jr.), out P4 of bounds, 1ST DOWN. 1-G UTSA09 Shotgun #6 I.Ragsdale rush middle for 1 yard gain to the UTSA08 (#12 D.Taylor). 2-G UTSA08 Shotgun #6 I.Ragsdale rush left for 4 yards loss to the UTSA12 (#1 T.Harmanson) 3-G UTSA12 Shotgun #2 A.Aune pass complete short left to #87 J.Roberts for 10 yards to the UTSA02 (#2 C.Mayfield Jr.). UTSA02 Shotgun #6 I.Ragsdale rush middle for 2 yards gain to the UTSA00 TOUCHDOWN, clock 08:09. UTSA03 #0 E.Mooney kick attempt good (H: #32 B.Rodriguez, LS: #50 J.Hadley). 4-G North Texas 7, UTSA 7. 11 plays, 70 yards, 03:55 #0 E.Mooney kickoff 65 yards to the UTSA00, Touchback. UTSA drive starts at 08:09 1-10 UTSA25 No Huddle-Shotgun #31 K.Barnes rush middle for 9 yards gain to the UTSA34 (#25 S.Faulkner; #7 Q.Whitlock). No Huddle-Shotgun #31 K.Barnes rush middle for 1 yard gain to the UTSA35 (#1 K.Davis; #10 R.Brown), 1ST DOWN. 2-1 UTSA34 R5 No Huddle-Shotgun #0 F.Harris pass complete short right to #4 Z.Franklin for 8 yards to the UTSA43 (#2 D.Gaddie). 1-10 UTSA35 UTSA43 No Huddle-Shotgun #31 K.Barnes rush middle for 1 yard gain to the UTSA44 (#10 R.Brown). 2-2 UTSA44 No Huddle-Shotgun #0 F.Harris rush middle for 2 yards gain to the UTSA46 (#3 L.Nixon III), 1ST DOWN. 3-1 R6 No Huddle-Shotgun #0 F.Harris pass incomplete short left to #11 T.Ogle-Kellogg PENALTY UNT Offside (#9 E.Jackson) 5 1-10 UTSA46 yards from UTSA46 to UNT49. NO PLAY. No Huddle-Shotgun #0 F.Harris rush middle for 5 yards loss to the UTSA46 (#44 M.Richards). 1-5 UNT49 2-10 UTSA46 No Huddle-Shotgun #31 K.Barnes rush middle for 4 yards gain to the UTSA50 (#21 K.Wood) UNT50 No Huddle-Shotgun #0 F.Harris pass complete short right to #4 Z.Franklin for 5 yards to the UNT45 (#26 R.Texada), out of 3-6 bounds 4-1 UNT45 No Huddle-Shotgun #0 F.Harris rush middle for 7 yards gain to the UNT38 (#25 S.Faulkner; #13 L.Wilson), 1ST DOWN. R7 No Huddle-Shotgun #31 K.Barnes rush middle for 3 yards gain to the UNT35 (#51 F.Vailea; #21 K.Wood). 1-10 UNT38 2-7 UNT35 No Huddle-Shotgun #0 F.Harris pass incomplete short left to #4 Z.Franklin. 3-7 UNT35 No Huddle-Shotgun #0 F.Harris pass complete short middle to #4 Z.Franklin for 8 yards to the UNT27 (#2 D.Gaddie), 1ST **P8** DOWN. 1-10 UNT27 No Huddle-Shotgun #0 F.Harris pass incomplete short middle to #4 Z.Franklin. No Huddle-Shotgun #31 K.Barnes rush middle for 7 yards gain to the UNT20 (#1 K.Davis; #21 K.Wood). 2-10 UNT27 No Huddle-Shotgun #0 F.Harris pass complete deep left to #9 O.Cardenas for 11 yards to the UNT09 (#1 K.Davis; #2 P9 3-3 UNT20 D.Gaddie), 1ST DOWN. UNT09 No Huddle-Shotgun #31 K.Barnes rush middle for 8 yards gain to the UNT01 (#21 K.Wood; #25 S.Faulkner). 1-G 2-G UNT01 No Huddle-Shotgun #0 F. Harris rush middle for 0 yards to the UNT01 (#7 Q. Whitlock). 3-G UNT01 No Huddle-Shotgun #31 K.Barnes rush middle for 0 yards to the UNT01 (#10 R.Brown; #51 F.Vailea). 4-G UNT01 No Huddle-Shotgun #31 K.Barnes rush middle for 0 yards to the UNT01 (#10 R.Brown; #2 D.Gaddie). 19 plays, 74 yards, 07:25 North Texas drive starts at 00:44 PENALTY UNT False Start (#54 F.Nwaiwu). NO PLAY. 1-10 UNT01 Shotgun #6 I.Ragsdale rush left for 56 yards gain to the UTSA43 (#2 C.Mayfield Jr.), out of bounds, 1ST DOWN. R5 1-10 UNT01 1-10 UTSA43 Shotgun #2 A.Aune pass complete short middle to #41 K.Horton for 4 yards to the UTSA39 (#4 C.Chattman). Time 1st Downs Conversions

Poss т Rushing Summary 8 1 R Ρ Penalties Score х 3rd 4td Passing North Texas 04:39 2 3 0 5 0-1 1-1 6-68 6-7-0-62 2-5 7 4 5 9 1-2 10:21 0 3-515-70 9-11-0-74 1 - 5









FIRST QUARTER									UNT				UTSA		
Score									7				7		
FIRST DOWNS									5				9		
RUSHES-YARDS (N	IET)								6-68				15-70		
PASSING YDS (NET	Т)								62				74		
Passes Cmp-Att-Int									6-7-0				9-11-0	)	
TOTAL OFFENSE F	PLAYS-YA	RDS							13-130				26-144	1	
Fumble Returns-Yard	ds								0-0				0-0		
Punt Returns-Yards									0-0				0-0		
Kickoff Returns-Yard	ls								0-0				0-0		
Interception Returns-	-Yards								0-0				0-0		
Punts (Number-Avg)									0-0.0				0-0.0		
Fumbles-Lost									0-0				0-0		
Penalties-Yards									2-5				1-5		
Possession Time									04:39				10:21		
Third-Down Conversi	ions								0 of 1				3 of 5		
Fourth-Down Conver	sions								1 of 1				1 of 2		
Red-Zone Scores-Ch	nances								2-2				0-1		
	N	ORTH	TEXAS							UT	SA				
Rushing	No.	Gain	Loss	Net	TD	Lg	Avg	Rushing	No.	Gain	Loss	Net	TD	Lg	Avg
Ikaika Ragsdale	6	72	4	68	1	56	11.3	Kevorian Barnes	11	66	0	66	1	27	6.0
								Frank Harris	4	9	5	4	0	7	1.0
Passing	C-A-	4	′ds ˈ	ГD	Long		Sack	Passing	C-4	A-I	Yds	TD	Long	I	Sack
Austin Aune	6-7-0	C	62	0	20		0	Frank Harris	9-1	1-0	74	0	14		0
Receiving	TAR	No.	Yards	Y/	AC 1	ΓD	Long	Receiving	TAR	No.	Yards	s YA		D	Long
Jake Roberts	2	2	19	:	3	0	10	Zakhari Franklin	7	5	38	1	7	0	9

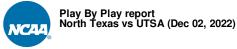
neceiving	IAN	ΝΟ.	Talus	TAC		Long				
Jake Roberts	2	2	19	3	0	10				
Ja'Mori Maclin	1	1	20	11	0	20				
Damon Ward	1	1	13	4	0	13				
Var'Keyes Gumms	1	1	6	8	0	6				
Punting	No.	Yds	Avg	Long	In20	тв				
Punt Returns	No.		Yards	TD	L	.ong				
Kick Returns	No.		Yards	TD	L	.ong				
Tackles	UA-A	4	Total	Sack	s	TFL				
DeShawn Gaddie	3-3		6	0.0		0.0				
Kevin Wood	1-3		4	0.0		0.0				
Roderick Brown	1-3		4	0.0	1	0.0				
KD Davis	0-3		3	0.0		0.0				
Qtr Time Scoring Play										

 1st
 12:04
 UTSA - #31 K.Barnes 27 yd rush (#42 J.Sackett kick), 7-75, 02:56

 1st
 08:09
 UNT - #6 I.Ragsdale 2 yd rush (#0 E.Mooney kick), 11-70, 03:55

Receiving	TAR	No.	Yards	YAC	TD	Long
Zakhari Franklin	7	5	38	17	0	9
Joshua Cephus	3	3	25	24	0	14
Oscar Cardenas	1	1	11	6	0	11
Punting	No.	Yds	Avg	Long	In20	ТВ
Punt Returns	No.		Yards	TD	L	ong
Kick Returns	No.		Yards	TD	L	.ong
Tackles	UA-	4	Total	Sack	s	TFL
Corey Mayfield Jr.	4-0		4	0.0		0.0
Trevor Harmanson	3-0		3	0.0	1	1.0
Clifford Chattman	1-0		1	0.0		0.0
Donyai Taylor	1-0		1	0.0	1	0.0
						V-H
						0-7
						7-7



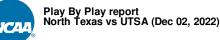


# 2nd Quarter

3-3	UTSA36	No Huddle-Shotgun #39 A.Adeyi rush middle for 3 yards gain to the UTSA36 (#8 J.Ligon; #33 L.McDougle). No Huddle-Shotgun #6 I.Ragsdale rush middle for 4 yards gain to the UTSA32 (#1 T.Harmanson), 1ST DOWN. No Huddle-Shotgun #2 A.Aune pass incomplete short middle to #41 K.Horton QB hurried by #44 R.Triplette.	R6
		No Huddle-Shotgun #2 A.Aune pass complete short right to #15 J.Smart for 5 yards to the UTSA27, out of bounds at UTSA27.	
3-5	UTSA27	No Huddle-Shotgun #2 A.Aune pass incomplete short middle to #30 V.Gumms broken up by #7 D.Taylor, 1ST DOWN, PENALTY UTSA Pass Interference (#7 D.Taylor) 9 yards from UTSA27 to UTSA18, 1ST DOWN. NO PLAY.	X7
		No Huddle-Shotgun #2 A.Aune pass complete short right to #30 V.Gumms for 7 yards to the UTSA11 (#4 C.Chattman). No Huddle-Shotgun #2 A.Aune pass incomplete short middle to #8 D.Ward broken up by #21 K.Robinson.	
3-3	UTSA11	No Huddle-Shotgun #6 I.Ragsdale rush middle for 1 yard gain to the UTSA10 (#94 J.Evans).	
		Shotgun #6 I.Ragsdale rush right for 4 yards gain to the UTSA06 (#4 C.Chattman), 1ST DOWN. No Huddle-Shotgun #2 A.Aune pass incomplete short middle to #89 A.Alberding.	R8
		Shotgun #23 I.Johnson rush right for 2 yards gain to the UTSA04 (#1 T.Harmanson; #8 J.Ligon).	
3-G	UTSA04	Shotgun #6 I.Ragsdale rush left for 2 yards loss to the UTSA06 (#21 K.Robinson; #4 C.Chattman).	
4-G	UTSA06	#0 E.Mooney field goal attempt from 22 yards GOOD (H: #32 B.Rodriguez, LS: #50 J.Hadley), clock 10:34. North Texas 10, UTSA 7.	
		14 plays, 93 yards, 05:10	
IITEA	drivo etr	#0 E.Mooney kickoff 65 yards to the UTSA00, Touchback. arts at 10:34	
		No Huddle-Shotgun #0 F.Harris pass complete short left to #2 J.Cephus for 1 yard to the UTSA26 (#7 Q.Whitlock; #13 L.Wilson).	
		No Huddle-Shotgun #0 F.Harris pass complete short left to #80 D.Dishman for 5 yards to the UTSA31 (#42 S.Leota).	
3-4 4-4		No Huddle-Shotgun #0 F.Harris pass incomplete short left to #17 K.Cobbs broken up by #44 M.Richards. #5 L.Dean punt 46 yards to the UNT23 fair catch by #14 R.Burns at UNT23. <i>3 plays, 6 yards, 00:55</i>	
		rive starts at 09:39	
	UNT23 UNT29	No Huddle-Shotgun #2 A.Aune rush left for 6 yards gain to the UNT29 (#4 C.Chattman). Shotgun #2 A.Aune pass intercepted by #4 C.Chattman at UNT42 #4 C.Chattman return 27 yards to the UNT15 (#77	
	0	K.Moreka).	
UTSA	drive sta	2 plays, 6 yards, 00:39	
	UNT15	No Huddle-Shotgun #0 F.Harris pass complete short right to #4 Z.Franklin for 4 yards to the UNT11 (#2 D.Gaddie), out of bounds.	
2-6	UNT11	No Huddle-Shotgun #0 F.Harris rush middle for 11 yards gain to the UNT00 TOUCHDOWN, clock 08:25, 1ST DOWN.	R10
	UNT03	#42 J.Sackett kick attempt good (H: #5 L.Dean, LS: #52 C.Collenback). North Texas 10, UTSA 14.	
		2 plays, 15 yards, 00:35	
North	h Toyae d	#47 T.Sandell kickoff 40 yards to the UNT25 #84 C.Lee return 5 yards to the UNT30 (#34 M.French). rive starts at 08:20	
	UNT30	No Huddle-Shotgun #39 A.Adeyi rush middle for 3 yards gain to the UNT33 (#1 T.Harmanson).	
	UNT33	Shotgun #39 A.Adeyi rush middle for 12 yards gain to the UNT45 (#21 K.Robinson), 1ST DOWN.	R9
	UNT45 UNT46	No Huddle-Shotgun #39 A.Adeyi rush middle for 1 yard gain to the UNT46 (#8 J.Ligon). No Huddle-Shotgun #2 A.Aune pass incomplete short right to #30 V.Gumms QB hurried by #1 T.Harmanson.	
3-9	UNT46	Shotgun #2 A.Aune pass incomplete short left to #14 R.Burns broken up by #31 T.Moore QB hurried by #21 K.Robinson.	
4-9	UNT46	#32 B.Rodriguez punt 44 yards to the UTSA10 fair catch by #15 C.Carpenter at UTSA10.	
UTSA	drive sta	5 plays, 16 yards, 01:28 arts at 06:52	
1-10	UTSA10	No Huddle-Shotgun #0 F.Harris rush middle for 2 yards gain to the UTSA12 (#7 Q.Whitlock; #1 K.Davis).	
2-8		PENALTY UTSA False Start (#67 W.Baty) 5 yards from UTSA12 to UTSA07. NO PLAY. No Huddle-Shotgun #31 K.Barnes rush middle for 5 yards gain to the UTSA12 (#10 R.Brown; #1 K.Davis).	
3-8	UTSA12	No Huddle-Shotgun #0 F.Harris pass complete deep left to #2 J.Cephus for 12 yards to the UTSA24 (#1 K.Davis), 1ST	P11
#2.10	Cenhus in	DOWN. jured on the play.	
1-10	UTSA24	No Huddle-Shotgun #31 K.Barnes rush middle for 12 yards gain to the UTSA36 (#7 Q.Whitlock), 1ST DOWN.	R12
		No Huddle-Shotgun #0 F.Harris pass complete short left to #80 D.Dishman for 4 yards to the UTSA40 (#13 L.Wilson).	V10
2-6	UTSA40	No Huddle-Shotgun #0 F.Harris pass incomplete short left to #11 T.Ogle-Kellogg broken up by #2 D.Gaddie PENALTY UNT Pass Interference (#2 D.Gaddie) 4 yards from UTSA40 to UTSA44, 1ST DOWN. NO PLAY.	X13
1-10	UTSA44	No Huddle-Shotgun #0 F.Harris rush middle for 4 yards gain to the UTSA48 fumbled by #0 F.Harris at UTSA49 forced by #2 D.Gaddie recovered by UTSA #9 O.Cardenas at UTSA48 (#3 L.Nixon III).	
2-6		No Huddle-Shotgun #31 K.Barnes rush middle for 5 yards gain to the UNT47 (#7 Q.Whitlock).	
3-1 4-1	UNT47 UNT47	No Huddle-Shotgun #0 F.Harris pass incomplete short left to #11 T.Ogle-Kellogg. No Huddle-Shotgun #0 F.Harris pass complete deep middle to #9 O.Cardenas for 11 yards to the UNT36 (#51 F.Vailea),	P14
	011147	1ST DOWN.	
	UNT36	No Huddle-Shotgun #0 F.Harris rush middle for 11 yards gain to the UNT25 (#25 S.Faulkner), 1ST DOWN.	R15
1-10	UNT25	No Huddle-Shotgun #31 K.Barnes rush middle for 7 yards gain to the UNT18 (#7 Q.Whitlock; #1 K.Davis). (01:32) Timeout by UNT.	
2-3	UNT18	No Huddle-Shotgun #31 K.Barnes rush middle for 0 yards to the UNT18 (#10 R.Brown).	
3-3	UNT18	(01:22) Timeout by UNT. No Huddle-Shotgun #0 F.Harris sacked for loss of 7 yards to the UNT25 (#5 T.Trieb).	
		(01:16) Timeout by UNT.	
4-10	UNT25	#42 J.Sackett field goal attempt from 42 yards GOOD (H: #5 L.Dean, LS: #52 C.Collenback), clock 01:12.	r
		North Texas 10, UTSA 17. 14 plays, 65 yards, 05:40	

14 plays, 65 yards, 05:40

POWERED BY **Benius sports** 



#47 T.Sandell kickoff 42 yards to the UNT23 fair catch by #89 A.Alberding at UNT23.

# North Texas drive starts at 01:12

- 1-10 UNT25 PENALTY UNT Delay Of Game 5 yards from UNT25 to UNT20. NO PLAY.
- 1-15 UNT20 No Huddle-Shotgun #39 A.Adeyi rush middle for 0 yards to the UNT20 (#31 T.Moore).
- 2-15 UNT20 No Huddle-Shotgun #2 A.Aune pass incomplete short middle to #30 V.Gumms.
- 3-15 UNT20 No Huddle-Shotgun #39 A.Adeyi rush middle for 1 yard gain to the UNT21 (#31 T.Moore; #41 N.Booker-Brown). (00:45) Timeout by TSA.
- 4-14 UNT21 #32 B.Rodriguez punt 41 yards to the UTSA38 fair catch by #15 C.Carpenter at UTSA38.
  - 3 plays, -4 yards, 00:35

## UTSA drive starts at 00:37

- 1-10 UTSA38 No Huddle-Shotgun #0 F.Harris pass complete deep middle to #9 O.Cardenas for 17 yards to the UNT45 (#1 K.Davis; #13 P16 L.Wilson), 1ST DOWN.
- #13 L.Wilson injured on the play.
- 1-10 UNT45 No Huddle-Shotgun #0 F.Harris pass complete deep middle to #9 O.Cardenas for 45 yards to the UNT00 TOUCHDOWN P17 nullified by penalty, clock 00:18, 1ST DOWN, PENALTY UTSA Illegal Block in Back (#11 T.Ogle-Kellogg) 10 yards from UNT22 to UNT32.
- 1-10 UNT32 No Huddle-Shotgun #0 F.Harris pass complete deep right to #4 Z.Franklin for 32 yards to the UNT00 TOUCHDOWN, clock P18 00:11, 1ST DOWN.

# UNT03 #42 J.Sackett kick attempt good (H: #5 L.Dean, LS: #52 C.Collenback)

#### North Texas 10, UTSA 24. 3 plays, 62 yards, 00:26

#47 T.Sandell kickoff 32 yards to the UNT33 #46 G.Brewer return 0 yards to the UNT33, End Of Play.

#### North Texas drive starts at 00:08

1-10 UNT33 Kneel down by #2 A.Aune at UNT32 for loss of 1 yards.

	-1 yards, 00:08

		Time		1st D	owns		Conve	rsions			
Summary	Score	Poss	R	Р	Х	т	3rd	4td	Rushing	Passing	Penalties
North Texas	3	07:24	3	0	1	4	1-5	1-1	13-34	2-9-1-12	2-9
UTSA	17	07:36	3	5	1	9	1-4	1-1	10-50	9-11-0-109	3-24





SECOND QUARTER	UNT	UTSA
Score	3	17
FIRST DOWNS	4	9
RUSHES-YARDS (NET)	13-34	10-50
PASSING YDS (NET)	12	109
Passes Cmp-Att-Int	2-9-1	9-11-0
TOTAL OFFENSE PLAYS-YARDS	22-46	21-159
Fumble Returns-Yards	0-0	0-0
Punt Returns-Yards	0-0	0-0
Kickoff Returns-Yards	2-5	0-0
Interception Returns-Yards	0-0	1-27
Punts (Number-Avg)	2-42.5	1-46.0
Fumbles-Lost	0-0	1-0
Penalties-Yards	2-9	3-24
Possession Time	07:24	07:36
Third-Down Conversions	1 of 5	1 of 4
Fourth-Down Conversions	1 of 1	1 of 1
Red-Zone Scores-Chances	0-0	2-2
NORTH TEXAS	UTSA	

# NORTH TEXAS

				-			
Rushing	No.	Gain	Loss	Net	TD	Lg	Avg
Ayo Adeyi	6	20	0	20	0	12	3.3
Ikaika Ragsdale	4	9	2	7	0	4	1.8
Austin Aune	1	6	0	6	0	6	6.0
Isaiah Johnson	1	2	0	2	0	2	2.0
Passing	C-A-I	Y	/ds	TD	Long	g	Sack
Austin Aune	2-9-1		12	0	7		0
Receiving	TAR	No.	Yard	s Y/	AC	TD	Long
Var'Keyes Gumms	3	1	7	(	0	0	7
Jordan Smart	1	1	5		1	0	5
Kaylon Horton	1	0	0	(	0	0	0
Roderic Burns	2	0	0	(	0	0	0
Punting	No.	Yds	Avg	Lo	ng	In20	тв
Bernardo Rodriguez	2	85	42.5	44	4	1	0
Punt Returns	No.		Yards		TD	L	.ong
Kick Returns	No.		Yards		TD	L	.ong
Christian Lee	1		5		0		5
Grady Brewer	1		0		0		0
Tackles	UA-	4	Total		Sacks	;	TFL
KD Davis	1-4		5		0.0		0.0
Quinn Whitlock	2-3		5		0.0		0.0
Logan Wilson	1-2		3		0.0		0.0
DeShawn Gaddie	2-0		2		0.0		0.0
Qtr Time Scoring Pl	ay						

		013	A				
Rushing	No.	Gain	Loss	Net	TD	Lg	Avg
Kevorian Barnes	5	29	0	29	0	12	5.8
Frank Harris	5	28	7	21	1	11	4.2
Oscar Cardenas	0	0	0	0	0	0	0.0

Passing	C-A-	I	Yds	TD	Long	Sack
Frank Harris	9-11-	0	109	1	32	1
Receiving	TAR	No.	Yards	YAC	TD	Long
Oscar Cardenas	3	3	51	25	0	23
Zakhari Franklin	2	2	36	5	1	32
Joshua Cephus	2	2	13	11	0	12
Dan Dishman	2	2	9	7	0	5
Punting	No.	Yds	Avg	Long	In20	тв
Lucas Dean	1	46	46.0	46	0	0
Punt Returns	No.		Yards	TC	) L	ong
Kick Returns	No.		Yards	TC	) [	ong

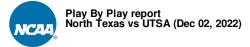
Tackles	UA-A	Total	Sacks	TFL	Tackles	UA-A	Total	Sacks	TFL
KD Davis	1-4	5	0.0	0.0	Clifford Chattman	3-1	4	0.0	0.5
Quinn Whitlock	2-3	5	0.0	0.0	Jamal Ligon	1-2	3	0.0	0.0
Logan Wilson	1-2	3	0.0	0.0	Trevor Harmanson	2-1	3	0.0	0.0
DeShawn Gaddie	2-0	2	0.0	0.0	Ken Robinson	1-1	2	0.0	0.5
Qtr Time Scoring F	Play								V-H
2nd 10:34 UNT - #0	E.Mooney 22 y	/d FG, 14-93,	05:10						3-0
2nd 08:25 UTSA - #0	) F.Harris 11 y	d rush (#42 J	.Sackett kick),	2-15, 00:35					3-7
2nd 01:12 UTSA - #4	42 J.Sackett 4	2 yd FG, 14-6	65, 05:40						3-10
2nd 00:11 UTSA - #4	4 Z.Franklin 32	yd pass fron	n #0 F.Harris (a	#42 J.Sacke	tt kick), 3-62, 00:26				3-17

POWERED BY	genius	sports
------------	--------	--------

#### 2rd O o ret

		3rd Quarter	
North	ı Texas d	#47 T.Sandell kickoff 65 yards to the UNT00, Touchback. rive starts at 15:00	
1-10 2-7 3-7 3-12 3-7 1-10	UNT25 UNT28 UNT28 UNT23 UNT23 UNT28 UNT35 UNT38	No Huddle-Shotgun #6 I.Ragsdale rush middle for 3 yards gain to the UNT28 (#9 B.Brown; #94 J.Evans). No Huddle-Shotgun #2 A.Aune pass incomplete short right to #8 D.Ward broken up by #4 C.Chattman. PENALTY UNT False Start (#72 M.Mose) 5 yards from UNT28 to UNT23. NO PLAY. PENALTY UTSA Offside (#41 N.Booker-Brown) 5 yards from UNT23 to UNT28. NO PLAY. No Huddle-Shotgun #2 A.Aune rush left for 7 yards gain to the UNT35 (#21 K.Robinson), 1ST DOWN. Shotgun #2 A.Aune pass complete short middle to #41 K.Horton for 3 yards to the UNT38 (#4 C.Chattman). No Huddle-Shotgun #2 A.Aune pass complete deep middle to #41 K.Horton for 51 yards to the UTSA11 (#6 K.Nwachuku), 1ST DOWN.	R10 P11
2-10 3-6	UTSA11 UTSA07	Shotgun #41 K.Horton pass incomplete short right to #30 V.Gumms broken up by #7 D.Taylor QB hurried by #7 D.Taylor. No Huddle-Shotgun #6 I.Ragsdale rush middle for 4 yards gain to the UTSA07 (#1 T.Harmanson; #33 L.McDougle). No Huddle-Shotgun #2 A.Aune pass incomplete short right to #87 J.Roberts broken up by #31 T.Moore. #0 E.Mooney field goal attempt from 24 yards GOOD (H: #32 B.Rodriguez, LS: #50 J.Hadley), clock 12:26.	
		North Texas 13, UTSA 24. 9 plays, 68 yards, 02:34	
		#0 E.Mooney kickoff 65 yards to the UTSA00, Touchback.	
1-10	UTSA25	arts at 12:26 No Huddle-Shotgun #0 F.Harris pass complete short right to #2 J.Cephus for 3 yards to the UTSA28 (#25 S.Faulkner). No Huddle-Shotgun #0 F.Harris pass complete deep left to #2 J.Cephus for 11 yards to the UTSA39, out of bounds at	P19
1-10	UTSA39	UTSA39, 1ST DOWN. No Huddle-Shotgun #31 K.Barnes rush middle for 40 yards gain to the UNT21 (#25 S.Faulkner), out of bounds, 1ST DOWN.	R20
1-10	UNT21	No Huddle-Shotgun #0 F.Harris pass complete short left to #2 J.Cephus for 7 yards to the UNT14 (#2 D.Gaddie), out of bounds.	
2-3	UNT14	No Huddle-Shotgun #0 F.Harris pass complete deep right to #4 Z.Franklin for 14 yards to the UNT00 TOUCHDOWN, clock 10:33, 1ST DOWN.	P21
<u> </u>	UNT03	#42 J.Sackett kick attempt good (H: #5 L.Dean, LS: #52 C.Collenback). North Texas 13, UTSA 31.	
		5 plays, 75 yards, 01:53	
North	Toxoo d	#47 T.Sandell kickoff 65 yards to the UNT00 #41 K.Horton return 35 yards to the UNT35 (#47 T.Sandell).	
	UNT35	rive starts at 10:26 No Huddle-Shotgun #6 I.Ragsdale rush middle for 7 yards gain to the UNT42 (#8 J.Ligon).	
	UNT42	No Huddle-Shotgun #2 A.Aune pass complete short left to #14 R.Burns for 6 yards to the UNT48 (#4 C.Chattman), 1ST DOWN.	P12
	UNT48 UTSA48	No Huddle-Shotgun #39 A.Adeyi rush middle for 4 yards gain to the UTSA48 (#1 T.Harmanson). No Huddle-Shotgun #39 A.Adeyi rush middle for 10 yards gain to the UTSA38 (#7 D.Taylor), 1ST DOWN.	R13
1-10	UTSA38	No Huddle-Shotgun #39 A.Adeyi rush middle for 2 yards gain to the UTSA36 (#7 D.Taylor). No Huddle-Shotgun #2 A.Aune pass complete deep left to #16 J.Shorter for 36 yards to the UTSA00 TOUCHDOWN, clock	
	UTSA03	08:42, 1ST DOWN, PENALTY UTSA Pass Interference declined. #0 E.Mooney kick attempt good (H: #32 B.Rodriguez, LS: #50 J.Hadley) PENALTY UTSA Offside declined.	
		North Texas 20, UTSA 31. 6 plays, 65 yards, 01:44	
		#0 E.Mooney kickoff 65 yards to the UTSA00, Touchback.	
		arts at 08:42 No Huddle-Shotgun #0 F.Harris pass complete short right to #2 J.Cephus for 4 yards to the UTSA29 (#13 L.Wilson).	
2-6	UTSA29	No Huddle-Shotgun #0 F.Harris rush left for 9 yards gain to the UTSA38 (#21 K.Wood), out of bounds, 1ST DOWN. No Huddle-Shotgun #0 F.Harris pass complete short left to #11 T.Ogle-Kellogg for 7 yards to the UTSA45 (#25 S.Faulkner).	R22
	UTSA50	No Huddle-Shotgun #31 K.Barnes rush middle for 5 yards gain to the UTSA50 (#5 T.Trieb), 1ST DOWN. No Huddle-Shotgun #0 F.Harris sacked for loss of 2 yards to the UTSA48 (#5 T.Trieb). No Huddle-Shotgun #31 K.Barnes rush right for 1 yard loss to the UTSA47 (#3 L.Nixon III).	R23
3-13	UTSA47	PENALTY UTSA False Start (#67 W.Baty) 5 yards from UTSA47 to UTSA42. NO PLAY. No Huddle-Shotgun #0 F.Harris rush right for 18 yards gain to the UNT40 (#13 L.Wilson), out of bounds, 1ST DOWN.	R24
1-10	UNT40	No Huddle-Shotgun #17 K.Cobbs rush middle for 5 yards gain to the UNT35 (#1 K.Davis).	
	UNT35 UNT26	No Huddle-Shotgun #31 K.Barnes rush middle for 9 yards gain to the UNT26 (#26 R.Texada), 1ST DOWN. No Huddle-Shotgun #2 J.Cephus pass complete deep left to #0 F.Harris for 26 yards to the UNT00 TOUCHDOWN nullified by penalty, clock 03:19 PENALTY UTSA Holding declined UTSA Personal Foul (#74 P.He'Bert) 15 yards from UNT23 to UNT38.	R25
2-21 3-10	UNT38 UNT37 UNT26 UNT26	No Huddle-Shotgun #0 F.Harris rush middle for 1 yard gain to the UNT37 (#25 S.Faulkner; #51 F.Vailea). No Huddle-Shotgun #0 F.Harris pass complete deep middle to #2 J.Cephus for 11 yards to the UNT26 (#13 L.Wilson). No Huddle-Shotgun #0 F.Harris pass incomplete short left to #2 J.Cephus broken up by #2 D.Gaddie. #42 J.Sackett field goal attempt from 43 yards GOOD (H: #5 L.Dean, LS: #52 C.Collenback), clock 01:47. North Texas 20, UTSA 34.	
		14 plays, 49 yards, 06:55	<u> </u>
	<b>Texas d</b> UNT36	#47 T.Sandell kickoff 34 yards to the UNT31 #84 C.Lee return 5 yards to the UNT36 (#39 K.Wakefield; #13 O.Pewee). rive starts at 01:43	D15
	UNT48	No Huddle-Shotgun #2 A.Aune pass complete deep left to #16 J.Shorter for 12 yards to the UNT48 (#4 C.Chattman; #2 C.Mayfield Jr.), 1ST DOWN. No Huddle-Shotgun #2 A.Aune pass complete deep right to #87 J.Roberts for 12 yards to the UTSA40 (#10 N.Fortune),	P15 P16
		1ST DOWN. No Huddle-Shotgun #6 I.Ragsdale rush middle for 4 yards gain to the UTSA36 (#17 A.Simon; #31 T.Moore).	110
		Shotgun #2 A.Aune pass intercepted by #6 K.Nwachuku at UTSA18 QB hurried by #41 N.Booker-Brown, End Of Play	X17





PENALTY UTSA Holding (#4 C.Chattman) 10 yards from UTSA36 to UTSA26, 1ST DOWN. NO PLAY. 1-10 UTSA26 Shotgun #6 I.Ragsdale rush middle for 3 yards gain to the UTSA23 (#8 J.Ligon).

		Time		1st D	owns		Conve	ersions			
Summary	Score	Poss	R	Р	Х	Т	3rd	4td	Rushing	Passing	Penalties
North Texas	10	06:12	2	5	1	8	1-2	0-0	9-44	6-9-0-120	1-5
UTSA	10	08:48	5	2	0	7	1-2	0-0	9-84	8-9-0-60	4-35





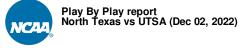
THIRD QUARTER									UNT				UTSA	۱.	
Score									10				10		
FIRST DOWNS									8				7		
RUSHES-YARDS (NE	T)								9-44				9-84		
PASSING YDS (NET)	)								120				60		
Passes Cmp-Att-Int									6-9-0				8-9-0		
TOTAL OFFENSE PL	AYS-Y	ARDS							18-164				18-14	4	
Fumble Returns-Yards	6								0-0				0-0		
Punt Returns-Yards									0-0				0-0		
Kickoff Returns-Yards									2-40				0-0		
Interception Returns-	′ards								0-0				0-0		
Punts (Number-Avg)									0-0.0				0-0.0		
Fumbles-Lost									0-0				0-0		
Penalties-Yards									1-5				4-35		
Possession Time									06:12				08:48	;	
Third-Down Conversion	ns								1 of 2				1 of 2	2	
Fourth-Down Convers	ions								0 of 0				0 of 0	)	
Red-Zone Scores-Cha	inces								2-2				1-1		
	Ν	ORTH '	TEXAS							UTS	6A				
Rushing	No.	Gain	Loss	Net	TD	Lg	Avg	Rushing	No.	Gain	Loss	Net	TD	Lg	Avg

No.	Gain	Loss	Net	TD	Lg	Avg
5	21	0	21	0	7	4.2
3	16	0	16	0	10	5.3
1	7	0	7	0	7	7.0
C-A-I		Yds	TD	Lon	g	Sack
6-8-0		120	1	51		0
0-1-0		0	0	0		0
TAR	No	. Yard	ls Y	AC	TD	Long
2	2	54		7	0	51
2	2	48		8	1	36
2	1	12		6	0	12
1	1	6		0	0	6
No.	Yds	s Avg	Lo	ng	In20	тв
No.		Yards		TD	L	.ong
No.		Yards		TD	L	.ong
1		35		0		35
1		5		0		5
UA-	A	Total		Sack	S	TFL
3-1	1	4		0.0		0.0
3-0	)	3		0.0		0.0
2-(	)	2		1.0		1.0
1-(	)	1		0.0		0.0
ay						
	5 3 1 <b>C-A-I</b> 6-8-0 0-1-0 <b>TAR</b> 2 2 2 2 1 <b>No.</b> <b>No.</b> <b>No.</b> <b>No.</b> <b>No.</b> <b>1</b> 1 <b>UA</b> 3- <sup>-</sup> 3- <sup>0</sup> 2-(1)	5         21           3         16           1         7           C-A-I         -           6-8-0         -           0-1-0         -           TAR         No.           2         2           2         2           2         2           2         1           1         1           No.         Yds           No.         -           1         1           1         -           3-1         -           3-1         -           3-0         -           2-0         -	5     21     0       3     16     0       1     7     0       C-A-I     V     V       6-8-0     12∪       0-1-0     0       TAR     No.     Yard       2     2     48       2     2     48       2     1     12       1     1     6       No.     Yards       No.     Yards       1     1       1     35       1     5       UA-X     35       1     5       3-1     33       3-0     3       2-0     2	5       21       0       21         3       16       0       16         1       7       0       7         C-A-I       Yds       TD         6-8-0       120       1       7         6-8-0       120       1       7         6-8-0       120       1       7         6-8-0       120       1       7         6-8-0       120       1       7         7       2       2       54       7         72       2       48       7       7         2       2       48       7       7         1       1       6       1       1         1       1       6       1       1         No.       Yards       X       1       1         1       35       1       1       1         3-1       5       1       1       1         3-1       4       3       1       1         3-1       4       3       1       1         3-2       2       2       2       2       1         3-2	5       21       0       21       0         3       16       0       16       0         1       7       0       7       0         C-A-I       Yds       TD       Lon         6-8-0       120       1       51         0-1-0       0       7       0         TAR       No.       Yards       YAC         2       2       54       7         2       2       48       8         2       1       12       6         1       1       6       0         1       1       6       0         No.       Yards       Apple       1         No.       Yards       0.0       1         1       35       0       1         1       5       0.0       1         3-0       3       0.0       1         3-1       4       0.0       1         3-2       2       1       1       0.0         3-3       0.0       2       1.0       0.0	No.       No.

		UT	SA				
Rushing	No.	Gain	Loss	Net	TD	Lg	Avg
Kevorian Barnes	4	54	1	53	0	40	13.2
Frank Harris	4	28	2	26	0	18	6.5
Kaedric Cobbs	1	5	0	5	0	5	5.0
Passing	C-A-I		Yds	TD	Long	I	Sack
Frank Harris	7-8-0		57	1	14		1
Joshua Cephus	1-1-0		3	0	3		0
Receiving	TAR	No.	Yard	s Y/	AC '	TD	Long
Joshua Cephus	6	5	36	2	1	0	11
Zakhari Franklin	1	1	14	1	7	1	14
Tykee Ogle-Kellogg	1	1	7	-	7	0	7
Frank Harris	1	1	3	ę	Э	0	3
Punting	No.	Yds	Avg	Lo	ng	In20	тв
Punt Returns	No.		Yards		TD	L	.ong
Kick Returns	No.		Yards		TD		ong

Uninstian L	ee	1	Э	0	Э					
Tackles		UA-A	Total	Sacks	TFL	Tackles	UA-A	Total	Sacks	TFL
Sean-Thom	nas Faulkner	3-1	4	0.0	0.0	Clifford Chattman	2-1	3	0.0	0.0
Logan Wils	on	3-0	3	0.0	0.0	Dadrian Taylor	2-0	2	0.0	0.0
Tom Trieb		2-0	2	1.0	1.0	Jamal Ligon	2-0	2	0.0	0.0
DeShawn (	Gaddie	1-0	1	0.0	0.0	Trevor Harmanson	1-1	2	0.0	0.0
Qtr Time	Scoring Play	,								V-H
3rd 12:26	UNT - #0 E.M	ooney 24 y	d FG, 9-68, 0	)2:34						3-0
3rd 10:33	UTSA - #4 Z.I	Franklin 14	yd pass from	1 #0 F.Harris (4	#42 J.Sacke	ett kick), 5-75, 01:53				3-7
3rd 08:42	UNT - #16 J.S	Shorter 36 y	d pass from	#2 A.Aune (#0	E.Mooney	kick), 6-65, 01:44				10-7
3rd 01:47	UTSA - #42 J	.Sackett 43	3 yd FG, 14-4	9, 06:55						10-10

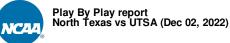




		4th Quarter	
2-7	UTSA23	Shotgun #39 A.Adeyi rush middle for 9 yards gain to the UTSA14 (#6 K.Nwachuku), 1ST DOWN.	R18
		Shotgun #39 A.Adeyi rush middle for 4 yards gain to the UTSA10 (#8 J.Ligon). Shotgun #6 I.Ragsdale rush middle for 9 yards gain to the UTSA01 (#98 T.Leonard; #31 T.Moore), 1ST DOWN. The	R19
2-0	UISAIU	previous play is under review. The ruling on the field is confirmed.	n19
1-G	UTSA01	Shotgun #23 I.Johnson rush middle for 1 yard gain to the UTSA00 TOUCHDOWN, clock 13:34.	
	UTSA03	#0 E.Mooney kick attempt good (H: #32 B.Rodriguez, LS: #50 J.Hadley) PENALTY UNT Holding (#90 K.Roach) 10 yards from UTSA03 to UTSA03. NO PLAY.	
	UTSA03	#0 E.Mooney kick attempt good (H: #32 B.Rodriguez, LS: #50 J.Hadley).	
		North Texas 27, UTSA 34.	
		<i>8 plays, 64 yards, 03:09</i> #0 E.Mooney kickoff 65 yards to the UTSA00, Touchback.	
UTSA	drive sta	arts at 13:34	
		No Huddle-Shotgun #31 K.Barnes rush middle for 1 yard gain to the UTSA26 (#7 Q.Whitlock; #3 L.Nixon III).	
2-9	UTSA26	No Huddle-Shotgun #31 K.Barnes rush middle for 4 yards loss to the UTSA22 (#10 R.Brown) PENALTY UNT Offside (#44 M.Richards) 5 yards from UTSA26 to UTSA31. NO PLAY.	
2-4	UTSA31	No Huddle-Shotgun #0 F.Harris pass complete deep left to #4 Z.Franklin for 17 yards to the UTSA48 (#44 M.Richards),	P26
		1ST DOWN.	
		No Huddle-Shotgun #31 K.Barnes rush left for 6 yards gain to the UNT46 (#25 S.Faulkner). No Huddle-Shotgun #0 F.Harris pass complete short right to #31 K.Barnes for 7 yards to the UNT39 (#1 K.Davis), 1ST	P27
2 7	011140	DOWN.	121
1-10	UNT39	No Huddle-Shotgun #0 F.Harris pass complete deep middle to #4 Z.Franklin for 39 yards to the UNT00 TOUCHDOWN,	P28
	UNT03	clock 11:09, 1ST DOWN. #42 J.Sackett kick attempt good (H: #5 L.Dean, LS: #52 C.Collenback).	
	011100	North Texas 27, UTSA 41.	
		5 plays, 75 yards, 02:25	
		#47 T.Sandell kickoff 46 yards to the UNT19 #89 A.Alberding return 0 yards to the UNT19 (#22 R.Shockency), out of bounds.	
North	n Texas d	rive starts at 11:05	
1-10	UNT19	No Huddle-Shotgun #2 A.Aune pass intercepted by #21 K.Robinson at UTSA31 #21 K.Robinson return 0 yards to the UTSA31.	
IITSA	drivo et	1 plays, 0 yards, 00:08 arts at 10:57	
		No Huddle-Shotgun #31 K.Barnes rush middle for 7 yards gain to the UTSA38 (#1 K.Davis).	
2-3	UTSA38	No Huddle-Shotgun #0 F.Harris pass complete short left to #11 T.Ogle-Kellogg for 6 yards to the UTSA44 (#25 S.Faulkner;	P29
1-10	LITSA44	#21 K.Wood), out of bounds, 1ST DOWN. No Huddle-Shotgun #31 K.Barnes rush middle for 3 yards gain to the UTSA47 (#1 K.Davis).	
#1 K.	Davis inju	red on the play.	
2-7	UTSA47	No Huddle-Shotgun #0 F.Harris pass complete short right to #2 J.Cephus for 10 yards to the UNT43 (#7 Q.Whitlock; #42 S.Leota), 1ST DOWN.	P30
1-10	UNT43	No Huddle-Shotgun #0 F.Harris rush middle for 6 yards loss to the UNT49 fumbled by #0 F.Harris at UNT46 recovered by	
		UTSA #2 J.Cephus at UNT49, End Of Play. The previous play is under review. The ruling on the field is confirmed.	
2-16	UNT49	No Huddle-Shotgun #31 K.Barnes rush middle for 4 yards gain to the UNT45 (#10 R.Brown). (06:47) Timeout by TSA.	
3-12	UNT45	PENALTY UTSA False Start (#4 Z.Franklin) 5 yards from UNT45 to UNT50. NO PLAY.	
	UNT50	No Huddle-Shotgun #0 F.Harris rush middle for 2 yards loss to the UTSA48 (#99 C.Robertson; #10 R.Brown).	
4-19	UTSA48	#5 L.Dean punt 37 yards to the UNT15 #14 R.Burns return 4 yards to the UNT19 (#28 J.Dabon). 7 plays, 17 yards, 05:05	
North	n Texas d	rive starts at 05:52	
1-10	UNT19	No Huddle-Shotgun #2 A.Aune pass incomplete short left to #16 J.Shorter broken up by #2 C.Mayfield Jr. QB hurried by	
2-10	UNT19	#94 J.Evans. No Huddle-Shotgun #6 I.Ragsdale rush middle for 3 yards gain to the UNT22 (#4 C.Chattman; #1 T.Harmanson).	
3-7	UNT22	No Huddle-Shotgun #2 A.Aune rush middle for 1 yard loss to the UNT21 (#31 T.Moore).	
4-8	UNT21	No Huddle-Shotgun #2 A.Aune pass incomplete short middle to #30 V.Gumms broken up by #31 T.Moore.	
UTSA	drive sta	4 plays, 2 yards, 01:23 arts at 04:29	
	UNT21	No Huddle-Shotgun #0 F.Harris rush middle for 6 yards gain to the UNT15 (#3 L.Nixon III).	
~ 1		(04:19) Timeout by UNT.	
2-4	UNT15	No Huddle-Shotgun #31 K.Barnes rush middle for 1 yard loss to the UNT16 (#44 M.Richards). (04:14) Timeout by UNT.	
3-5	UNT16	No Huddle-Shotgun #0 F.Harris pass complete deep middle to #9 O.Cardenas for 16 yards to the UNT00 TOUCHDOWN,	P31
		clock 04:07, 1ST DOWN. #42   Sackatt kick attempt good (H: #5   Dean   S: #52 C Collephack)	
	UNT03	#42 J.Sackett kick attempt good (H: #5 L.Dean, LS: #52 C.Collenback). North Texas 27, UTSA 48.	
		3 plays, 21 yards, 00:22	
Now	Toyoo d	#47 T.Sandell kickoff 50 yards to the UNT15 #89 A.Alberding return 0 yards to the UNT15, out of bounds at UNT15.	
	UNT15	rive starts at 04:03 No Huddle-Shotgun #39 A.Adeyi rush left for 1 yard gain to the UNT16 (#2 C.Mayfield Jr.).	
2-9	UNT16	PENALTY UNT False Start 5 yards from UNT16 to UNT11. NO PLAY.	
2-14	UNT11	No Huddle-Shotgun #2 A.Aune pass incomplete short right to #15 J.Smart broken up by #7 D.Taylor.	

2-14 UNT11 No Huddle-Shotgun #2 A.Aune pass incomplete short right to #15 J.Smart broken up by #7 D.Taylor.
3-14 UNT11 No Huddle-Shotgun #2 A.Aune pass incomplete short left to #9 J.Maclin broken up by #31 T.Moore. (03:23) Timeout by UNT. (03:23) Timeout by TSA.
4-14 UNT11 #32 B.Rodriguez punt 56 yards to the UTSA33.

POWERED BY genius sports



#### UTSA drive starts at 03:06

## 3 plays, -4 yards, 00:57

- 1-10 UTSA33 No Huddle-Shotgun #31 K.Barnes rush middle for 5 yards gain to the UTSA38 (#1 K.Davis; #21 K.Wood).
  2-5 UTSA38 No Huddle-Shotgun #31 K.Barnes rush middle for 2 yards gain to the UTSA40 (#1 K.Davis; #3 L.Nixon III).
- 3-3 UTSA40 Shotgun #0 F.Harris pass complete short left to #9 O.Cardenas for 6 yards to the UTSA46 (#25 S.Faulkner), 1ST DOWN. 1-10 UTSA46 Kneel down by #0 F.Harris at UTSA45 for loss of 1 yards. P32
- 2-11 UTSA45 Kneel down by #0 F.Harris at UTSA44 for loss of 1 yards.

#### 5 plays, 11 yards, 03:06

		Time		1st D	owns		Conve	rsions			
Summary	Score	Poss	R	Р	Х	Т	3rd	4td	Rushing	Passing	Penalties
North Texas	7	04:02	2	0	0	2	0-2	0-1	7-26	0-5-1-0	3-20
UTSA	14	10:58	0	7	0	7	2-3	0-0	13-23	7-7-0-101	1-5





7-14

FOURTH QUARTER	R								UNT				UTSA	۱	
Score									7				14		
FIRST DOWNS									2				7		
RUSHES-YARDS (I	NET)								7-26				13-23		
PASSING YDS (NE	T)								0				101		
Passes Cmp-Att-Int									0-5-1				7-7-0		
TOTAL OFFENSE	PLAYS-Y	ARDS							12-26				20-124	4	
Fumble Returns-Yar	rds								0-0				0-0		
Punt Returns-Yards									1-4				0-0		
Kickoff Returns-Yar	ds								2-0				0-0		
Interception Returns	s-Yards								0-0				1-0		
Punts (Number-Avg	)								1-56.0				1-37.0	)	
Fumbles-Lost									0-0				1-0		
Penalties-Yards									3-20				1-5		
Possession Time									04:02				10:58	1	
Third-Down Convers	sions								0 of 2				2 of 3	;	
Fourth-Down Conve	rsions								0 of 1				0 of 0	)	
Red-Zone Scores-C	hances								0-0				1-1		
	Ν	ORTH '	TEXAS							UTS	6A				
Rushing	No.	Gain	Loss	Net	TD	Lg	Avg	Rushing	No.	Gain	Loss	Net	TD	Lg	Avg
A . A . L	0		0					K	0			07	~		

Rushing	No.	Gain	Loss	Net	TD	Lg	Avg	Rushing	No.	Gain	Loss	Net	TD	Lg	A
Ayo Adeyi	3	14	0	14	0	9	4.7	Kevorian Barnes	8	28	1	27	0	7	3
Ikaika Ragsdale	2	12	0	12	0	9	6.0	Joshua Cephus	0	0	0	0	0	0	C
Isaiah Johnson	1	1	0	1	1	1	1.0	Frank Harris	3	6	8	-2	0	6	-(
Austin Aune	1	0	1	-1	0	0	-1.0	TEAM	2	0	2	-2	0	0	-
Passing	C-A-I	Y	′ds T	D	Long	3	Sack	Passing	C-A-I	Y	ds	TD	Long	l	Sac
Austin Aune	0-5-1		0	0	0		0	Frank Harris	7-7-0	1	01	2	39		0
Receiving	TAR	No.	Yards	YA	C 1	TD	Long	Receiving	TAR	No.	Yard	s YA	AC .	TD	Lo
Zhighlil McMillan	1	0	0	(	)	0	0	Zakhari Franklin	2	2	56	2	3	1	3
Jyaire Shorter	1	0	0	(	)	0	0	Oscar Cardenas	2	2	22	1	5	1	1
Var'Keyes Gumms	1	0	0	(	)	0	0	Joshua Cephus	1	1	10	1	1	0	1
Jordan Smart	1	0	0	(	)	0	0	Kevorian Barnes	1	1	7	1	2	0	7
Punting	No.	Yds	Avg	Lor	ng	In20	тв	Punting	No.	Yds	Avg	Loi	ng	In20	•
Bernardo Rodriguez	1	56	56.0	56	6	0	0	Lucas Dean	1	37	37.0	37	7	1	
Punt Returns	No.		Yards		TD	L	ong	Punt Returns	No.		Yards		TD	L	ong
Roderic Burns	1		4		0		4								
Kick Returns	No.		Yards	•	TD	L	ong	Kick Returns	No.		Yards		TD	L	ong
Asher Alberding	2		0		0		0								
Tackles	UA-	A	Total		Sacks	;	TFL	Tackles	UA-	A	Total	:	Sacks		TF
KD Davis	3-2	2	5		0.0		0.0	Trey Moore	1-1		2		0.0		1.0
Larry Nixon III	1-2	2	3		0.0		0.0	Clifford Chattman	0-1		1		0.0		0.
Sean-Thomas Faulkner	2-1	1	3		0.0		0.0	Corey Mayfield Jr.	1-0		1		0.0		0.
Kevin Wood	0-2	2	2		0.0		0.0	Jamal Ligon	1-0		1		0.0		0.
Qtr Time Scoring Pla	ay														v
4th 13:34 UNT - #23 I	.Johnso	on 1 yd	rush (#0	E.Moo	ney ki	ck), 8-	64, 03:09								7
4th 11:09 UTSA - #4 2	Z.Frank	lin 39 y	d pass fro	om #0	F.Harr	is (#42	2 J.Sacke	kick), 5-75, 02:25							7

4th 04:07 UTSA - #9 O.Cardenas 16 yd pass from #0 F.Harris (#42 J.Sackett kick), 3-21, 00:22

