

2021 UTSA ROADRUNNERS FOOTBALL GAME NOTES

UTSA ATHLETICS COMMUNICATIONS · ONE UTSA CIRCLE · SAN ANTONIO, TEXAS 78249

Kyle Stephens • kyle.stephens@utsa.edu • (210) 887-3636 Brent Ingram • brent.ingram@utsa.edu • (210) 845-8651

« WE ARE UTSA »

When referencing the University of Texas at San Antonio Athletics, PLEASE USE THE ACRONYM <u>UTSA</u> AND THE NICKNAME <u>ROADRUNNERS</u>. Please refrain from using UT-San Antonio, Texas-San Antonio, UT-SA, 'Runners or any other variation.



« SCHEDULE & RESULTS »

Overall 11-1 · Home 6-0 · Road 5-1 · C-USA 7-1

Date	Opponent	Time/Result
9.4	_at Illinois (Big Ten Network)	W, 37-30
9.11	Lamar (ESPN3)	W, 54-0
9.18	Middle Tennessee* (ESPN+)	W, 27-13
9.25	_at Memphis (ESPNU)	W, 31-28
10.2	UNLV (ESPN+)	W, 24-17
10.9	at WKU* (Stadium)	W, 52-46
10.16	Rice* (ESPN+)	W, 45-0
10.23	_at Louisiana Tech* (Stadium)	W, 45-16
11.6	_at UTEP* (ESPN2)	W, 44-23
11.13	Southern Miss* (ESPN+)	W, 27-17
11.20	UAB* (ESPN+)	W, 34-31
11.27	_at North Texas* (ESPN+)	L, 23-45
12.3	WKU^ (CBSSN)	6 p.m

all times Central \cdot * Conference USA game^ 2021 Ryan Conference USA Championship Game • (TV) denotes television network

« CONFERENCE USA STANDINGS »

(AS OF NOV. 27)

West Division	C-USA	Overall
UTSA	<i>7-1</i>	11-1
UAB	6-2	8-4
North Texas	5-3	6-6
UTEP		7-5
Rice		4-8
Louisiana Tech	2-6	3-9
Southern Miss	2-6	3-9

East Division	C-USA	Overall
WKU	<i>7</i> -1	8-4
Marshall	5-3	7-5
Old Dominion		6-6
Middle Tennessee	4-4	6-6
Florida Atlantic	3-5	5-7
Charlotte		5-7
FIU		1-11

« C-USA SCHEDULE »

On page 4



GAME #13 CONFERENCE USA CHAMPIONSHIP GAME





UTSA ROADRUNNERS (11-1, 7-1)

VS.

WKU HILLTOPPERS (8-4, 7-1)

Friday, Dec. 3 | 6 p.m.
Alamodome | San Antonio, Texas

Television	CBS Sports Network	
Rich Waltz (play-by-play), Aaron Taylo	or (analyst), Jenny Dell (reporter)	
Radio	Ticket 760 AM/SiriusXM 85	
Pregame show starts at 4 p.m.		
Andy Everett (play-by-play), Jay Riley (analyst), Pat Evans (reporter)		
.ive Stats goUTSA.co		
Series HistoryTied,		
Last Meeting	UTSA 52, WKU 46 (10/9/21)	

« OPENING DRIVE »

- + UTSA will make its first conference championship game appearance on Friday night.
- + The Roadrunners won the C-USA West Division title and will face East Division champion WKU for the second time this season and third time overall, marking the first time they have played the same opponent twice in one year.
- + UTSA is 2-1 all-time in games played on a Friday and 3-3 in non-Saturday contests.
- + The Roadrunners have won a school-record nine straight home games.
- + UTSA is receiving votes this week in both the AP Top 25 and USA TODAY Sports AFCA Coaches Poll.
- + Jeff Traylor is 18-6 at the helm of the Roadrunners, the best 24-game start for a UTSA coach.
- + UTSA has won 14 of its last 16 contests dating back to last season.

SETTING THE SCENE

UTSA will make its first conference championship game appearance when it hosts WKU for the 2021 Ryan Conference USA Championship Game in a nationally televised matchup on Friday, Dec. 3. Kickoff for the second meeting this season between the Roadrunners (11-1, 7-1) and Hilltoppers (8-4, 7-1) is set for 6 p.m. at the Alamodome. UTSA will look to bounce back from its first loss of the season, while WKU enters the contest having won its last seven games since dropping the 52-46 shootout to UTSA on Oct. 9 in Bowling Green, Ky.







« UTSA FOOTBALL QUICK FACTS »

General Information
Name The University of Texas at San Antonio Nickname Roadrunners
Colors Orange (PMS 1665), Navy Blue (289) and White
Founded 1969
Enrollment 34,734 President Dr. Taylor Eighmy (Tufts '80) Athletics Director Dr. Lisa Campos (Colorado State)
President Dr. Taylor Eighmy (Tutts '80)
Athletics DirectorDr. Lisa Campos (Colorado State) Athletics Department Phone (210) 458-8149
Ticket Office Phone (210) 458-8872
Ticket Office Phone (210) 458-8872 Affiliation NCAA Division I Football Bowl Subdivision
Conference LISA (West Division)
Stadium (Capacity) Alamodome (36,582) Playing Surface FusionH XP2 Synthetic Turf
Playing Surface FusionH XP2 Synthetic Turf
Press Box Phone(210) 704-6200
Coaching Staff
Head CoachJeff Traylor (Stephen F. Austin '90)
Head CoachJeff Traylor (Stephen F. Austin '90) Career Record (Years)18-6 (2) Assistant CoachesBarry Lunney Jr. (Associate
Assistant Coaches Barry Lunney Jr. (Associate
Head Coach/Offensive Coordinator/Quarterbacks), Jess Loepp (co-
Defensive Coordinator/Safeties), Rod Wright (co-Defensive Coordinator/
Defensive Line), Tommy Perry (Special Teams Coordinator), Nick Graham (Cornerbacks), Julian Griffin (Running Backs), Matt Mattox (Run Game
Coordinator/Offensive Line), Will Stein (Passing Game Coordinator/
Wide Receivers), Brad Sherrod (Linbebackers), Kurt Traylor (Tight Ends)
Analysts (Offense)Justin Burke, Sean Davis, Pavit Patel
Analysts (Offense) Justin Burke, Sean Davis, Pavit Patel Analysts (Defense) Zach Brown, Drew Rhodes, Zak Sauve
Analyst (Special Teams)Chris Roberts
Graduate Assistants Cutter Leftwich (Offense), Hunter Rittimann (Offense)
Head Strength & Conditioning CoachRyan Filo
Director of Operations Kevin Brown
Director of Operations Kevin Brown Director of Player Personnel Joe Price
Chief of Staff Matt Turner
Player Development Coordinator Damon Williams
Head of Equipment Operations Tyler Renard
Video CoordinatorAlex Nicasio Video Production Assistant Joshua Guerra
Head Football Trainer Nik Turner
Senior Administrative AssistantJames Gellido
Football Office Phone (210) 458-5011
Team Information
2020 Record
Letterwinners Returning/Lost70/10
Letterwinners Returning/Lost
Starters Lost (O/D/ST) 1 (1/0/0)
Offensive Formation Multiple
Defensive Formation3-4
Program History
First Year 2011
All-Time Record63-67 (.485)
All-Time Home Record
All-Time Away Record 26-38 (.406) All-Time Neutral Record 0-1 (.000)
All-Time Conference Record
WAC: 3-3 (.500), 2012
C-USA: 37-34 (.521), 2013-present
Athletics Communications
Associate AD (primary contact) Kyle Stephens
Email kyle.stephens@utsa.edu
Associate Director (secondary contact) Brent Ingram
Email brent.ingram@utsa.edu
Phone (210) 845-8651
Address One UTSA Circle, San Antonio, TX 78249 Website goUTSA.com
gou15A.com

TUNING IN

Saturday's game will be televised nationally on CBS Sports Network. Rich Waltz (play-by-play), Aaron Taylor (analyst) and Jenny Dell (reporter) have the call. The contest will air live on Ticket 760 AM in the San Antonio area, on SiriusXM channel 85 and SiriusXM app channel 85. Andy Everett (play-by-play), Jay Riley (analyst) and Pat Evans (reporter) will call the action. The pregame show will begin at 4 p.m. and there will be a 45-minute postgame show. The radio broadcast also can be heard online at Ticket760.com and via the iHeartRadio and The Varsity Network apps.

ROADRUNNERS CLAIM C-USA WEST CROWN

UTSA captured the program's first Conference USA West Division title and earned the right to host the 2021 Ryan Conference USA Championship Game on Friday night with the 34-31 comeback win over UAB on Nov. 20. The Roadrunners unseated the three-time defending division champion Blazers and will be the first team besides UAB to represent the West in the league's title tilt since North Texas in 2017.

FRIDAY NIGHT LIGHTS

Friday nights in the state of Texas are known for high school football. While college football typically is played on Saturdays, UTSA is no stranger to having a game moved to a weeknight for television. In 2014, the Roadrunners opened the year with a 27-7 victory over Houston on a Friday night broadcast on ESPNU. UTSA also played a pair of Thursday night contests that fall, including a 26-23 setback to Arizona and a 12-10 win against Southern Miss in a CBS Sports Network telecast. UTSA played its 2015 season lid-lifter on a Thursday at Arizona, and then hosted Arizona State in a Friday night showdown on ESPN2 at the Alamodome in 2016. The Roadrunners beat Middle Tennessee 37-35 in another CBSSN broadcast on Friday, Sept, 25, 2020, which is the last time the Roadrunners played a non-Saturday game. In 2012, UTSA was scheduled to open the year on a Thursday versus South Alabama, but that game was postponed to Saturday, Sept. 1, due to Hurricane Isaac. UTSA is 3-3 in regular season games that were not held on a Saturday including 2-1 on Fridays.

UTSA's Non-Saturday Games

Date	Opponent	Result
8/29/14	at Houston	W, 27-7
9/4/14	Arizona	L, 23-26
11/13/14	Southern Miss	W, 12-10
9/3/15	at Arizona	L, 32-42
9/16/16	Arizona State	L, 28-32
9/25/20	Middle Tennessee	W, 37-35

HOME SWEET DOME

UTSA has won a school-record nine straight home games beginning with last season's 27-26 comeback win over Louisiana Tech on Oct. 24. In fact, the Roadrunners reeled off three straight victories at the Alamodome last year to close out Jeff Traylor's debut campaign and they have come out on top in all six home contests this fall. UTSA is 37-28 all-time in home games, including 11-1 under Traylor.

RECORD-SETTING SEASON

Under the direction of second-year head coach Jeff Traylor, UTSA has set several program benchmarks in 2021. UTSA won its first 11 games, a school record for single-season victories and the longest winning streak in program annals. The Roadrunners also came out on top in each of their first seven Conference USA contests, a program record for most league victories in a season and a stretch that pushed their conference winning streak to 10 dating back to the 2020 campaign before the loss to North Texas. UTSA also enjoyed a six-week stretch of being ranked in both the AP Top 25 and USA TODAY Sports AFCA Coaches Poll, appearing as high as No. 15. The Roadrunners, who have won 14 of their last 16 contests dating back to last season, will make more history with their first C-USA Championship Game appearance on Friday night at the Alamodome. The previous best overall start to a season before the first loss came when the 2012 team started 5-0, while the best start to a conference schedule was 2-0 in 2018.

ROADRUNNERS RECEIVING VOTES

After being ranked in both the AP Top 25 and USA TODAY Sports AFCA Coaches Poll for six consecutive weeks, appearing as high as No. 15 (AP), UTSA is receiving votes in both major polls this week. The Roadrunners received 58 votes in the most recent AP poll, second behind Wisconsin among teams receiving votes outside the top 25. UTSA first cracked the AP Top 25 at No. 24 on Oct. 17 before moving up one position after the 45-16 win at Louisiana Tech and then to 16th on Oct. 31 before being ranked 15th for three straight weeks until the loss to North Texas. This marks the 10th consecutive week and 11th time overall UTSA has received votes in the poll. On Sept. 20, 2020, UTSA collected two votes in the AP Top 25, a first for the program. The Roadrunners received 36 votes in this week's USA TODAY Coaches Poll to stand second behind Wisconsin among others receiving votes. UTSA made its first appearance in the coaches poll at No. 25 on Oct. 17 and were ranked as high

as 16th on Nov. 7. This marks the 12th straight week the Roadrunners have collected votes in that poll. UTSA also made appearances in the College Football Playoff rankings for three weeks in a row, debuting at No. 23 on Nov. 9 before moving up to 22nd for two straight weeks.

SCOUTING WKU

The Hilltoppers have won seven straight games since UTSA scored a 52-46 victory on Oct. 9 in Bowling Green, Ky., and will enter Friday's matchup at 8-4 on the season. WKU is averaging 43.2 points and 524.7 yards per game — both league bests — while allowing 27.0 points and 411.3 yards per contest. Bailey Zappe has completed 406 of 581 passes for 4,968 yards and 52 touchdowns against nine interceptions. Jerreth Sterns is the top receiver with 127 catches for 1,539 yards and 12 TDs, while Mitchell Tinsley has 1,126 yards and 10 scores on 71 receptions. Noah Whittington paces the ground game with 452 yards on 90 rushes. Antwon Kincade and DeAngelo Malone lead the defense with 79 tackles apiece, while Malone has a team-best 12 tackles for loss and 5.5 sacks. Head coach Tyson Helton is 22-15 in his third season at the helm.

SERIES HISTORY

Saturday will mark the second meeting between UTSA and WKU this season and the third overall. The series is tied at 1-1 after the Roadrunners' 52-46 win on Oct. 9 in Bowling Green, Ky. The Hilltoppers scored a 45-7 home victory in the inaugural meeting on Nov. 22, 2014, in Bowling Green, Ky.

UTSA/WKU Series History

Date	Location	<u>Score</u>
11/22/14	Bowling Green	L, 7-45
10/9/21	Bowling Green	W, 52-46

LAST MEETING

Frank Harris threw for a school-record six touchdowns and Clarence Hicks intercepted a pass at the 3-yard line in the final minute, as UTSA held on for a 52-46 win over WKU in Conference USA action last Saturday night at Houchens-Smith Stadium. Harris completed 28 of 38 passes for 347 yards on the night and also caught one TD pass, giving him seven total scores on the night. He found De'Corian Clark seven times for a career-best 160 yards and a program-record three touchdown receptions. UTSA built a 52-43 lead late in the contest but the Hilltoppers cut the deficit to six after Brayden Narveson drilled a 27-yard field goal with 4:22 left to play. WKU then got the ball back with 3:21 left and drove deep inside UTSA territory in the final minute. On third down and goal from the 15, Hicks dropped back into coverage and dove in front of Bailey Zappe's 60th pass attempt of the night, securing the game-sealing interception. Sincere McCormick logged his fourth 100-yard rushing game of the season and school-record 14th of his career with 120 yards on 23 carries, while Joshua Cephus had eight catches for 83 yards and a TD and Zakhari Franklin hauled in eight passes for 50 yards to help UTSA pile up 564 yards of offense. Meanwhile, Rashad Wisdom led all players with 13 tackles, including 11 solo stops. Dadrian Taylor added eight tackles and Antonio Parks made six to lead the defense.

WHO'S COUNTING?

Now in their 11th season of play, the Roadrunners will play the 131st game in program history on Friday when they face WKU in the 2021 Ryan Conference USA Championship Game at the Alamodome. UTSA is 63-67 all time and 37-28 at home. By comparison, WKU has been playing football since 1913 and owns an all-time record of 595-416-31.

LAST TIME OUT

North Texas converted three first-half fumble recoveries into 21 points and rushed for 340 yards in a 45-23 victory over UTSA on a cool and rainy Saturday afternoon at Apogee Stadium. Frank Harris rushed for 97 yards and a touchdown and threw for 59 yards, while Brenden Brady and Sincere McCormick added 71 and 60 yards on the ground, respectively. UNT, which saw Ikaika Ragsdale rush for 142 yards and two touchdowns and DeAndre Torrey go for 108 and three scores, used the three first-half takeaways to build a 31-13 halftime lead. Hunter Duplessis made three field goals for the second straight game and fourth time overall this season.

CELEBRATING 10TH ANNIVERSARY

This fall, UTSA is celebrating the 10th anniversary of its inaugural 2011 season. The Roadrunners started their football program from scratch and, following a practice year in 2010, played their first season as an FCS Independent in 2011 before joining the Western Athletic Conference for the 2012 campaign. UTSA moved into its current league home — Conference USA — in 2013 and became a full-fledged FBS member starting with the 2014 season. The Roadrunners set NCAA modern startup program records in 2011 by drawing 56,743 fans to their inaugural game against Northeastern State and by averaging 35,521 fans for their six home contests that season. UTSA made its first postseason appearance at the 2016 New Mexico Bowl in its sixth season of play and registered its first win against a team from a Power 5

« RADIO BROADCAST INFO »

All UTSA football games will be carried live in the San Antonio area on Ticket 760 AM, online at *Ticket* 760.com and via the free iHeartRadio app and The Varsity Network.

Andy Everett, the play-by-play voice of the Roadrunners, will be joined for football broadcasts by analyst Jay Riley along with sideline reporter Pat Evans. There will be two-hour pregame and 45-minute postgame shows for each broadcast.

Everett also will host "The Jeff Traylor Radio Show", from 7-8 p.m. each Wednesday (subject to change) live from the Sand Box (7280 UTSA Blvd). The show will air live on Ticket 760 AM, online at *Ticket760.com* and via the free iHeartRadio app and The Varsity Network.





UTSA BY THE NUMBERS

Record	11.1
Conference USA	
vs. West	
vs. East	
Non-Conference	
Home	
Road	
Day	
Night	
UTSA scores on first possession	
Opponent scores on first possession	
UTSA scores first	
Opponent scores first	
UTSA leads after 1st quarter	
Opponent leads after 1st quarter	
Teams are tied after 1st quarter	
UTSA leads at halftime	
Opponent leads at halftime	
Teams are tied at halftime	
UTSA leads after 3rd quarter	
Opponent leads after 3rd quarter	
Teams are tied after 3rd quarter	
Game goes to overtime	0-0
Scores less than 20 pts	0-0
Scores 20+ points.	11-1
Scores 30+ points	8-0
Allows less than 20 pts	
Allows 20+ points	4-1
Allows 30+ points	3-1
UTSA has more total yards	8 0
Opponent has more total yards	
UTSA has more rushing yards	
Opponent has more rushing yards	
UTSA has more passing yards	
Opponent has more passing yards	
Rushes for fewer than 100 yards	
Rushes for more than 100 yards	1 -0
Rushes for 200+ yards	10-1 5 ₋ 1
Passes for 200+ yards	
Passes for 300+ yards.	
'	
UTSA has 100-yard rusher	7-0
Opponent has 100-yard rusher	
UTSA has 100-yard receiver	
Opponent has 100-yard receiver	7-0

THIS WEEK IN C-USA

Friday, Dec. 3

WKU at UTSA* (CBSSN) 6 p.m.
* 2021 Ryan Conference USA Championship Game

C-USA RDA HALL OF FAME CELEBRATION

Russell D. Anderson is the standalone inductee of the Conference USA 2021 Hall of Fame Class. Anderson passed away suddenly in April at the age of 50. He had recently been honored by his C-USA colleagues for 25 years of service with the league. He is part of the foundation of Conference USA. His contributions were remarkable, and his passion and dedication were evident in everything he did for the league. We are proud to commemorate his lasting legacy to our conference.



RECORDS BY UNIFORM COMBO

Blue Helmets (41-44)	Record
Blue Jerseys/Blue Pants	9-6
Blue Jerseys/Orange Pants	
Blue Jerseys/White Pants	9-7
Orange Jerseys/Blue Pants	
Orange Jerseys/Orange Pants	2-3
Orange Jerseys/White Pants	
White Jerseys/Blue Pants	4-9
White Jerseys/Orange Pants	3-4
White Jerseys/White Pants	6-12
Gray Jerseys/Blue Pants	1-0
Gray Jerseys/Gray Pants	
White Helmets (21-23)	Record
Blue Jerseys/Blue Pants	2-1
Blue Jerseys/Orange Pants	2-0
Blue Jerseys/White Pants	5-5
Orange Jerseys/Orange Pants	1-1
Orange Jerseys/White Pants	1 2
	1-3
White Jerseys/Blue Pants	
	2-2
White Jerseys/Blue Pants	2-2 1-4
White Jerseys/Blue Pants White Jerseys/Orange Pants	2-2 1-4 7-6
White Jerseys/Blue Pants White Jerseys/Orange Pants White Jerseys/White Pants	2-2 1-4 7-6
White Jerseys/Blue Pants White Jerseys/Orange Pants White Jerseys/White Pants	2-2 1-4 7-6

conference the following season with a 17-10 victory over Baylor. UTSA now has posted at least six wins in six of the 11 seasons in program history and it has reached the seven-win plateau four times, including in both years of the Jeff Traylor era. This year's squad has surpassed the 2012 team that went 8-4 by winning a program-record 11 games, while the Roadrunners finished with seven victories in 2013 and 2020.

TRAYLOR OFF TO RESOUNDING START AT UTSA

Second-year UTSA head coach Jeff Traylor, a member of the Paul "Bear" Bryant Awards Coach of the Year watch list, made history in several ways in his first season at the helm in 2020. He has guided the Roadrunners to an 11-1 record, the Conference USA West Division title with a 7-1 league mark and six consecutive weeks in the top 25 during his second campaign. The Roadrunners opened the season with the program's second triumph over a team from a Power Five conference in the 37-30 road win over Illinois and then posted a 54-0 rout of Lamar, the program's first shutout and largest margin of victory. He became the first coach in program history to post back-to-back 3-0 starts after the 27-13 victory over Middle Tennessee on Sept. 18. One week later, Traylor guided the Roadrunners to the largest comeback win in school history, as UTSA overcame a 21-0 deficit for a 31-28 road triumph over Memphis. UTSA matched the best start in program history by running their record to 5-0 following the 24-17 win against UNLV and then improved to 6-0 for the first time in school annals following the 52-46 road win over WKU. The Roadrunners logged their second shutout of the season with the 45-0 rout of Rice before winning for the first time in Ruston with a 45-16 triumph over Louisiana Tech. UTSA broke the school record for wins in a season following the 44-23 road win over UTEP before back-toback home victories over Southern Miss and UAB made it 11 straight wins to start the season. Last fall, Traylor became the first head coach in program annals to win his first three games and to notch seven victories in his debut season. He boasts more than 30 years of coaching experience, including a highly successful 15-year career as head coach at Gilmer High School, where he led his hometown Buckeyes to three state championships and two state runner-up finishes and posted a 175-26 (.871) record. Named the third head coach in UTSA history on Dec. 9, 2019, Traylor previously was the associate head coach and running backs coach at Arkansas (2018-19) and SMU (2017) after two seasons at Texas serving as associate head coach for the offense and receivers coach in 2016 and special teams coordinator and tight ends coach in 2015. On Oct. 31, Traylor agreed to a contract extension that will keep him in San Antonio through 2031.

BACKFIELD PAIR NAMED NATIONAL AWARD SEMIFINALISTS

UTSA quarterback Frank Harris and running back Sincere McCormick were chosen as two of 16 semifinalists for the Earl Campbell Tyler Rose Award, which recognizes the top offensive player in college football with ties to the state of Texas. It marks the second straight year McCormick has made this semifinalist list, as he was one of five finalists a year ago. McCormick also was one of 10 semifinalists for the Doak Walker Award for the second consecutive season, while Harris was a Davey O'Brien National Quarterback Award semifinalist for the first time in his career.

BURFORD, WOOLEN INVITED TO PRESEASON ALL-STAR GAMES

UTSA offensive lineman Spencer Burford and cornerback Tariq Woolen each received invitations to play in three postseason all-star games. The two players have accepted invitations to the Reese's Senior Bowl, and both also were invited to the East-West Shrine Bowl and NFLPA Collegiate Bowl.

HIGH-SCORING ROADRUNNERS

UTSA has emerged as one of the highest-scoring teams in the nation this season, ranking second in Conference USA and 14th in the FBS at 36.9 points per game. The Roadrunners have topped the 30-point barrier in eight games and have surpassed 50 points twice this fall, including in the 52-46 shootout win at WKU on Oct. 9. UTSA ended up scoring 40-plus points in a four-game stretch — a program record — and is averaging 38.6 points over the last seven contests. With 443 points scored through 12 games, the Roadrunners have shattered the program's single-season record of 379 points scored in 13 contests in 2016, and they have their sights set on taking down the points-per-game standard of 31.2 established in 12 games in 2012.

SCORING IN UNCONVENTIONAL WAYS

While UTSA might be averaging 36.9 points per game, not all of the scoring has come from the offense. The Roadrunners have found ways to reach the end zone in the other two phases of the game,

TRACKING UTSA'S OPPONENTS				
Opponent	Result	Opp. Record	Opp. Last Game	Opp. Next Game
at Illinois	W, 37-30	5-7	W, 47-14 vs. Northwestern	
vs. Lamar	W. 54-0	2-9	L, 6-42 vs. Stephen F. Austin	
vs. Middle Tennessee	W, 27-13	6-6	W, 27-17 at Florida Atlantic	vs. Toledo (Dec. 17)
at Memphis	W, 31-28	6-6	W, 33-28 vs. Tulane	TBD
vs. UNLV	W, 24-17	2-10	L, 14-48 at Air Force	_
at WKU	W, 52-46	8-4	W, 53-21 at Marshall	at UTSA (Dec. 3)
vs. Rice	W, 45-0	4-8	W, 35-31 vs. Louisiana Tech	
at Louisiana Tech	W, 45-16	3-9	L, 31-35 at Rice	<u> </u>
at UTEP	W, 44-23	7-5	L, 25-42 at UAB	TBD
vs. Southern Miss	W, 27-17	3-9	W, 37-17 vs. FIU	<u> </u>
vs. UAB	W, 34-31	8-4	W, 42-25 vs. UTEP	TBD
North Texas	L, 23-45	6-6	W, 45-23 vs. UTSA	TBD

as well. UTSA ranks third in the FBS behind Nevada and Ohio State with five defensive touchdowns — three interception returns and a pair of fumble returns — to go along with one special teams TD this year. The Roadrunners are one of 11 FBS teams to have scored in all three phases in a single game this season, doing so in the 54-0 shutout of Lamar on Sept. 11. Additionally, UTSA has broken the school record with three interception return touchdowns this season, all of which occurred in back-to-back games in October.

UTSA's Non-Offensive Touchdowns

<u>Touchdown</u>	Play	Opponent
Sheldon Jones	76-yard punt return	Lamar (9/11)
Charles Wiley	44-yard fumble return	Lamar (9/11)
Lorenzo Dantzler	3-yard fumble return	Middle Tennessee (9/18)
Trevor Harmanson	40-yard interception return	Rice (10/16)
Corey Mayfield Jr.	49-yard interception return	Rice (10/16)
Dadrian Taylor	51-yard interception return	Louisiana Tech (10/23)

LIMITING PENALTIES

UTSA ranks as one of the least-penalized teams in the nation through 12 games this season. The Roadrunners have committed only 54 penalties for 548 yards, league-best figures that stand 12th and 34th nationally, respectively. UTSA's averages of 4.5 penalties and 45.67 penalty yards per game also lead Conference USA and rank 12th and 35th, respectively, among FBS teams. The program record for fewest penalties committed in a season is 63 set in 10 games in 2011.

OFFENSE DOING DAMAGE VIA AIR AND GROUND

Under the direction of second-year offensive coordinator Barry Lunney Jr., the Roadrunners have featured an offensive attack that can do damage on the ground and through the air. UTSA opened the 2021 season by piling up 497 yards of offense with 280 passing and 217 rushing in the 37-30 road win over Illinois. In the 54-0 rout of Lamar, a trio of quarterbacks combined to attempt 32 passes, completing 26 for 321 yards, while the Roadrunners rushed 29 times for 106 yards. In the 27-13 victory over Middle Tennessee, UTSA piled up 277 passing yards on 26-of-45 passing while running 44 times for 175 yards before posting 205 rushing and 194 passing in the 31-28 comeback win at Memphis. The Roadrunners threw for 278 yards and ran for 104 in the 24-17 victory over UNLV and then logged their top offensive yardage total of the season with 564, including a season-high 372 passing yards, in the 52-46 win at WKU. UTSA rushed for 261 as part of a 403-yard output in the 45-0 shufout of Rice on Oct. 16. The Roadrunners unleashed a balanced attack in road wins over Louisiana Tech and UTEP, running for 213 yards and throwing for 193 against the Bulldogs and then tallying a season-high 276 rushing yards and 286 passing yards for a total of 562 versus the Miners. On the season, UTSA is averaging 254.5 passing yards and 179.0 rushing yards (2nd/C-USA) per outing to rank fourth in the league in total offense (433.5 ypg).

SINCERE SUCCESS

After enjoying one of the most heralded seasons in program history in 2020, UTSA running back Sincere McCormick is continuing that success in his third year. The Converse Judson High School product started the season off on the right foot by piling up 117 yards on 31 carries in the 37-30 road win over Illinois on Sept. 4. He followed that outing with a two-touchdown performance in the 54-0 rout of Lamar, moving him atop the program's career rushing TD chart. He posted 105 yards on 23 carries in the 27-13 triumph over Middle Tennessee before breaking his own school record with 41 carries for 184 yards and three TDs in the 31-28 comeback win at Memphis, earning him Earl Campbell Tyler Rose Award National Player of the Week accolades. He rushed for 120 on 23 carries in the 52-46 win at WKU and gashed Rice for 117 yards on 13 totes, including a career-long 81-yard sprint, before posting 113 yards and three scores on 23 rushes in the 45-16 win at Louisiana Tech. McCormick went for 169 yards on 21 carries, including a 75-yard TD dash on the second play from scrimmage, in the 44-23 road win over UTEP for his school record-tying seventh 100-yard game of the season and UTSA-best 17th of his career. He has topped the 1,000-yard barrier for the second straight season, as he now has 1,275 yards (8th/FBS) and 12 scores on 262 rushes this fall. A preseason All-American by five national publications (Athlon Sports, Phil Steele, Sporting News, USA TODAY and Walter Camp), he has been pegged as the C-USA Preseason Offensive Player of the Year and the Best Running Back in the state of Texas by Dave Campbell's Texas Football. A semifinalist for the Doak Walker and Earl Campbell Tyler Rose Awards for the second straight season, he earned a long list of accolades in 2020 including being named a second-team All-American by both the Football Writers Association of America and Phil Steele. He was one of five finalists for the Earl Campbell Tyler Rose Award, the Dave Campbell's Texas Football Texas College Player of the Year and an All-Texas College First Team selection, as well as the Conference USA Offensive Player of the Year and a first-team all-conference performer after rushing for a school-record 1,467 yards and 11 touchdowns on 249 carries.

REWRITING THE RECORD BOOK

With just 35 games as a Roadrunner to his name, Sincere McCormick has rewritten the program's record book. UTSA's career rushing leader with 3,725 yards, he currently ranks second among active FBS players in rushes (19.66), fourth in rushing yards per game (106.4) and fifth in rushing yards. He owns the best averages for rushing yards per attempt (5.4) and game in program annals. His 17 career 100-yard rushing games and 120.0 all-purpose yards per outing also stand at the top of the program's career chart. McCormick eclipsed David Glasco's UTSA standard of 20 career rushing TDs with two scores in the 54-0 rout of Lamar on Sept. 11, and he now has 31. He raced past Jarveon Williams' career rushing attempts mark of 474 earlier this season and now has 688 carries. He also is the program's all-time leader in points scored by a non-kicker with 192. Last fall, he smashed the school's single-season standards with 1,467 rushing yards, 11 rushing TDs and 249 carries. The 2020

STATS LEADERS

PASSING

COMP - ATT - INT - YDS - TD **PLAYER** Frank Harris 222 - 334 - 5 - 2.688 - 23 Josh Adkins 18 - 32 - 0 - 192 - 2 4 - 8 - 0 - 143 - 1 Eddie Lee Marburger

RUSHING

PLAYER	ATT - YDS - TD
Sincere McCormick	262 - 1,275 - 12
Frank Harris	94 - 484 - 5
Brenden Brady	43 - 211 - 2
B.J. Daniels	34 - 161 - 1
Josh Adkins	9 - (-22) - 0
Jaylon Lott	7 - 19 - 0
Kevorian Barnes	6 - 16 - 0
Kaedric Cobbs	3 - 18 - 0
Joshua Cephus	2 - 11 - 0
Justin Rodriguez	2 - 4 - 0

RECEIVING

PLAYER	REC - YDS - TD
Zakhari Franklin	67 - 871 - 10
Joshua Cephus	66 <i>- 7</i> 58 <i>-</i> 6
De'Corian Clark	42 - 624 - 5
Sincere McCormick	19 - 149 - 0
Oscar Cardenas	12 - 176 - 2
Tykee Ogle-Kellogg	10 - 117 - 1
Tre'Von Bradley	6 - 96 - 0
Leroy Watson	6 - 54 - 1
Cade Stoever	3 - 89 - 0
Gavin Sharp	3 - 39 - 0
Frank Harris	2 - 26 - 1
Dan Dishman	2 - 20 - 0
Brenden Brady	2 - 18 - 0

TACKLES

PLAYER	TOT - TFL - SACK
Rashad Wisdom	79 - 4.0 - 0.0
Trevor Harmanson	55 - 2.5 - 1.0
Jamal Ligon	53 - 0.5 - 0.5
Dadrian Taylor	42 - 4.5 - 2.5
Antonio Parks	39 - 1.0 - 0.0
Denzel Feaster	31 - 1.5 - 0.0
Clarence Hicks	31 - 14.0 - 8.0
Charles Wiley	31 - 8.0 - 2.5
Corey Mayfield Jr.	30 - 3.0 - 1.0
Jahmal Sam	29 - 3.0 - 1.0
Jaylon Haynes	28 - 3.5 - 1.0
Ken Robinson	27 - 2.5 - 0.0
Asyrus Simon	25 - 3.0 - 0.5
Kelechi Nwachuku	25 - 0.0 - 0.0
Tariq Woolen	23 - 2.5 - 0.0

SINCERE MCCORMICK'S UTSA RECORDS

251 rushing yards (vs. North Texas, 11/28/20) 3 rushing TDs (3x, last at Louisiana Tech, 10/23/21) **41** rushes (vs. Memphis, 9/25/21)

Season 1,467 rushing yards (2020) 12 rushing touchdowns (2021)

262 rushes (2021)

2021 rushes (2021)
133.4 rushing yards/game (2020)
7 100-yard rushing games (2020, 2021)
1,598 all-purpose yards (2020)
145.3 all-purpose yards/game (2020)

Career
3,725 rushing yards
31 rushing touchdowns

32 total touchdowns 192 points (non-kicker) 688 rushes

5.4 yards/rush
106.4 rushing yards/game
17 100-yard rushing games **4,199** all-purpose yards

100-YARD RUSHERS				
Player 2021 Career				
Sincere McCormick	7	17		
Frank Harris	0	3		
Brenden Brady	0	1		
Lowell Narcisse	0	1		

100-YARD RECEIVERS				
Player 2021 Career				
Zakhari Franklin	4	9	Ì	
De'Corian Clark	3	3		
Joshua Cephus	1	1		
Sheldon Jones	0	1		

INTERCEPTIONS			
Player	2021	Career	
Rashad Wisdom	0	5	
Corey Mayfield Jr.	2	4	
Trevor Harmanson	1	2	
Clarence Hicks	1	2	
Antonio Parks	1	2	
Dadrian Taylor	1	2	
Tariq Woolen	1	2	
Jamal Ligon	1	1	
Jahmal Sam	1	1	
Jarrett Preston	1	1	
Donyai Taylor	0	1	

SACKS LEADERS			
Player	2021	Career	
DeQuarius Henry	1.5	11.5	
Lorenzo Dantzler	2.0	11.0	
Clarence Hicks	8.0	10.0	
Trumane Bell II	5.0	9.5	
Jaylon Haynes	1.0	8.0	
Charles Wiley	2.5	4.5	
Jamal Ligon	0.5	4.5	
Brandon Matterson	0.5	2.5	
Dadrian Taylor	2.5	2.5	
Christian Clayton	0.0	2.0	
Trevor Harmanson	1.0	2.0	
Corey Mayfield Jr.	1.0	2.0	
Rashad Wisdom	0.0	2.0	
Dru Prox	1.5	1.5	
Tariq Woolen	0.0	1.5	

DOUBLE-FIGURE TACKLERS			
Player	2021	Career	
Rashad Wisdom	3	8	
Jamal Ligon	0	1	
Kelechi Nwachuku	0	1	
Ken Robinson	0	1	
Trevor Harmanson	0	1	

CAREER GAMES PLAYED

Most Games Played at UTSA (min. 40):

B.J. Daniels (57); Dominic Pastucci (54); DeQuarius Henry (51); Jaylon Haynes (49); Lorenzo Dantzler (47); Hunter Duplessis (46); Sheldon Jones (46); Tyler Mahnke (46); Corey Mayfield Jr. (45); Dadrian Taylor (44); Spencer Burford (43); Gavin Sharp (41); Tariq Woolen (40)

Most Games Played (min. 40):

Antonio Parks (59), B.J. Daniels (57), Charles Wiley (57); Dominic Pastucci (54), DeQuarius Henry (51); Jaylon Haynes (49); Lorenzo Dantzler (47); Hunter Duplessis (46); Sheldon Jones (46); Tyler Mahnke (46); Corey Mayfield Jr. (45); Dadrian Taylor (44); Spencer Burford (43); Denzel Feaster (42); Tre'Von Bradley (41); Gavin Sharp (41); Tariq Woolen (40)

Conference USA Offensive Player of the Year also set single-season marks with seven 100-yard rushing games — which he has tied this fall — and 133.4 rushing yards per contest, and he shattered his own all-purpose mark with 1,598 yards.

QB ROOM LOADED WITH EXPERIENCE

UTSA is in rare company when it comes to the experience found in the quarterback room. The Roadrunners were one of only 15 teams with three or more QBs who had an FBS start entering the season. Frank Harris has started 26 games under center during his UTSA career and owns a 19-7 record, while Josh Adkins made 20 starts at New Mexico State before transferring to UTSA prior to a 2020 campaign that saw him make one start for the Roadrunners. Lowell Narcisse has earned the starting nod in eight contests over the last three seasons as a Roadrunner.

OVERCOMING ADVERSITY

Frank Harris has overcome a series of challenging setbacks due to injury over the past half-decade to emerge as one of the top dual-threat quarterbacks in the nation. A semifinalist for the Davey O'Brien National Quarterback and Earl Campbell Tyler Rose Awards, the lefthander has battled back from two knee injuries, including one that knocked him out for the entire 2018 season, and a shoulder injury that ended his 2019 campaign after four games to appear in 27 contests with 26 starts (19-7 record). He opened this season by throwing for 280 yards and a touchdown on 20-of-32 passing, and he also ran for 33 yards and a TD to help UTSA score a 37-30 road victory over Illinois. He passed for 264 yards and a pair of scores and added 56 rushing yards in the 27-13 victory over Middle Tennessee and completed 80% (24-30) of his passes for 278 yards and two TDs in the 24-17 win over UNLV. Harris turned in arguably his top performance as a Roadrunner in the 52-46 win at WKU, completing 28 of 38 passes for a career-best 349 yards and school-record six touchdowns to earn Manning Award QB of the Week and C-USA Offensive Player of the Week honors. He rushed for 51 yards, giving him the single-game total offense program mark of 400, and he also caught a 23-yard TD pass and forced a fumble on his only interception of the night against the Hilltoppers. The Schertz Clemens High School product accounted for 362 yards and four scores in the 44-23 road triumph over UTEP, completing 22 of 34 passes for 286 yards and 2 TDs and rushing for 76 yards and 2 scores. He logged his second 300-yard game of the year with 323 and three TDs on 25-of-36 passing in the 34-31 win over UAB, earning player of the week plaudits from both the Earl Campbell Tyler Rose Award and C-USA. He now has completed 222 of 334 passes for 2,693 yards and a school-record 23 touchdowns this fall, and 447 of 675 passes for 4,809 yards and 38 touchdowns as a Roadrunner. He currently owns UTSA career records for completion percentage (.662) and passing efficiency (140.8), while he ranks third in passing yards and TDs.

TARGETING THIS TRIO

Joshua Cephus, De'Corian Clark and Zakhari Franklin have teamed up to give UTSA a formidable receiving trio this season, combining for 2,253 yards and 21 touchdowns on 175 receptions through 12 games. Despite missing the UNLV game, Franklin paces the squad with 871 receiving yards and 10 TDs on 67 receptions, all school records. Cephus is one catch behind Franklin for the program standard in receptions (66) and has 758 yards and six TDs. Clark — whose nickname "J.T." is short for his middle name, John Thomas — exploded onto the scene in the month of October with 19 of his 42 receptions, 304 of his 624 yards and four of his five scores, and he recently logged his third 100-yard game of the year with 104 on six catches in the win over UAB. The trio's individual yardage totals this year all currently stand in the program's top six seasons of all-time, with Franklin and Cephus ranking 1-2 and Clark in sixth. Franklin, a Cedar Hill High School product, has become the program's all-time receiving yardage (2,061), receptions (154) and receiving TDs (20) leader, doing so in just 30 career contests. Cephus, a Houston native, now ranks second on the program's career list with 132 catches and fourth with 1,458 yards. All three receivers were part of UTSA's 2019 signing class and have seen action in each of the past three seasons.

MAKING HIS MARK

UTSA wide receiver Zakhari Franklin is making his mark as one of Conference USA's top pass-catchers. The third-year wide receiver has registered four 100-yard performances this season and nine for his career, both school records. He opened the 2021 campaign by catching 10 passes for 155 yards and a touchdown in the 37-30 road victory over Illinois and then surpassed the century mark again with 114 yards and a score on eight catches in the 27-13 win versus Middle Tennessee. The Cedar Hill native topped 100 yards and scored a pair of touchdowns in back-to-back outings, going for 118 yards on five catches in the 45-16 road triumph over Louisiana Tech before catching 10 balls for 114 yards in the 44-23 win at UTEP. He caught six passes for 97 yards and two TDs in the win over UAB. Franklin leads the Roadrunners with 871 receiving yards and 10 TDs on 67 catches, all school records. He ranks second in C-USA and 15th nationally in receiving touchdowns and is in the top six in the league in receptions and yards per contest.

EXPERIENCE UP FRONT

UTSA boasts one of the most experienced offensive lines in the country, as the unit now has a combined 181 starts among its roster. Leading the way is the senior trio of Spencer Burford, Kevin Davis and Ahofitu Maka with a combined 115 starts during their UTSA careers. Burford, a San Antonio Wagner graduate and member of the Outland Trophy watch list, has made 41 starts at both guard and tackle. Maka, a Hawaiian who appears on the watch list for the Polynesian College Football Player of the Year, has drawn 35 starts with all but one at center. Those two Roadrunners earned second-team All-Conference USA accolades last fall after helping UTSA set school records for rushing yards (2,585), rushing yards per game (215.4), yards per rush (5.21) and rushing touchdowns (24). Davis a native of Angleton, Texas, has earned 39 career starts, including 14 at center. UTSA's line also has shown adaptability and versatility, as the Roadrunners have used six different starting lineups through 12 games, tied for the

fourth-most combinations used this season in the FBS.

UTSA's Offensive Lin	e Starts
Spencer Burford	41
Kevin Davis	39
Ahofitu Maka	35
Makai Hart	18
Terrell Haynes	18
Dominic Pastucci	11
Jalyn Galmore	8
Brandon Rolfe	7
Demetris Allen	3
Total	181

DEFENSIVE PROWESS

Under the direction of co-defensive coordinators Jess Loepp and Rod Wright, UTSA's defense has emerged as one of the best in Conference USA in several categories. The Roadrunners lead the league by allowing just 22.2 points per game, good for 33rd in the FBS, and they stand second in C-USA and 20th nationally in rushing defense (121.6). UTSA has dialed up the pressure throughout the year with 80 tackles for loss, second in the conference, and a program-record 29 sacks. In the home opener on Sept. 11, the Roadrunners posted the first shutout in school history in a 54-0 rout of Lamar. UTSA allowed just 122 yards of offense — then a school record — and held the Cardinals to 89 rushing yards and only 33 passing yards. For an encore, the Roadrunners limited Middle Tennessee to 199 yards, including just eight on the ground, which is tied for the third-fewest rushing yards allowed in a game in program annals and the 18th-best performance in the FBS this fall. The Roadrunners surrendered 78 rushing yards in the comeback win at Memphis and yielded only 35 in the 24-17 victory over UNLV, capping a four-game stretch that saw them allow just 210 rushing yards combined. UTSA held Rice to 102 total yards to better the program standard for fewest yards allowed in a game, and they limited the Owls to only 36 yards through the air. In fact, the Roadrunners are one of only three FBS teams to hold two opponents — Rice and Lamar — to fewer than 40 passing yards in a game this season. UTSA yielded only 62 rushing yards to Louisiana Tech, the sixth opponent to gain fewer than 100 yards on the ground this fall. In the win over Southern Miss, UTSA surrendered only 189 total yards — the fourth opponent this season held below 200 — and gave up only 52 passing yards, the third time holding a foe to fewer than 60 yards through the air in 2021.

CREATING TURNOVERS

The Roadrunners have displayed a knack for creating turnovers during the Jeff Traylor era. Through the first 12 games this season, UTSA has tallied 22 takeaways, the 15th-best total among FBS teams. The Roadrunners boast a near-even split with 12 fumbles recovered (5th/FBS) and 10 interceptions in 2021. Lorenzo Dantzler is tied for third among FBS players with three fumble recoveries this fall, while Kelechi Nwachuku and Charles Wiley have two apiece (19th/FBS). Caleb Cantrell, Denzel Feaster, Brandon Matterson, Lamonte McDougle and Jahmal Sam all have one recovery each. Corey Mayfield Jr. paces the Roadrunners with two interceptions while Trevor Harmanson, Clarence Hicks, Jamal Ligon, Antonio Parks, Jarrett Preston, Jahmal Sam, Dadrian Taylor and Tariq Woolen have one pick apiece. Last season, UTSA forced 19 turnovers to lead C-USA and rank 19th in the country. Eleven of those takeaways came via an interception, good for first in the league and 23rd nationally, while the Roadrunners' eight recoveries ended up 25th among FBS teams.

A DISRUPTIVE FORCE

Outside linebacker Clarence Hicks has developed into a disruptive force on the edge for UTSA this season. The super senior has registered 31 tackles and is flirting with a pair of program records, as he has 14 tackles for loss and eight sacks through 12 contests. He is just a half-sack shy of the program standard of 8.5 shared by Marcus Davenport and Jason Neill, while he is within range of Davenport's TFL mark of 17.5. Hicks, who leads C-USA and ranks 31st in the FBS with 0.67 sacks per game, also owns four quarterback hurries, two pass breakups, one interception and a forced fumble this fall. A native of Pensacola, Fla., he opened the campaign with three stops, including a TFL, in the 37-30 road victory over Illinois. He notched four tackles, including a sack for a 5-yard loss in the win against Middle Tennessee before turning in arguably his top game as a Roadrunner in the comeback win at Memphis with six tackles, including three behind the line of scrimmage and a pair of sacks. His strip sack in the fourth quarter led to a 12-yard fumble return by Lorenzo Dantzler that set up the gametying score, and he was named Conference USA co-Defensive Player of the Week for his performance against the Tigers. Hicks was part of a key sack in the 24-17 win over UNLV, combining with DeQuarius Henry to drop the Rebels quarterback on fourth down in the final minute to seal the win. He made yet another key play in the final minute of a game, picking off WKU's Bailey Zappe inside the UTSA 5-yard line to secure a 52-46 victory. Hicks recorded 2.5 sacks and a pair of pressures in the 45-16 win at Louisiana Tech and he collected C-USA Defensive Player of the Week honors for a second time after posting three TFLs and two sacks in the 34-31 win over UAB. For his UTSA career, he has tallied 102 tackles, 28.5 TFL to rank second in program history, 10 sacks, five pass breakups, three forced fumbles and a pair of INTs.

A WILY VETERAN

UTSA outside linebacker Charles Wiley has emerged as one of the leaders on the defensive side of the ball. The super senior has registered 31 tackles, including eight tackles for loss and 2.5 sacks, as well as five quarterback hurries and two fumble recoveries. He had three stops and returned a fumble 44 yards for a touchdown in UTSA's 54-0 rout of Lamar before registering five tackles, including 1.5 sacks for a total of 12 yards, and a pair of pressures in the 27-13 victory against Middle Tennessee. He posted three tackles, including a half-tackle for loss, in the 24-17 win over UNLV and then tallied

ASSOCIATED PRESS TOP 25 POLL

Weel	(14 (Nov. 28)	
Rk.	Team	Record
1.	Georgia	12-0
2.	Michigan	11-1
3.	Cincinnati	12-0
4.	Alabama	11-1
5.	Oklahoma State	11-1
6.	Notre Dame	11-1
7.	Ohio State	10-2
8.	Ole Miss	10-2
9.	Baylor	10-2
10.	Oregon	10-2
11.	Michigan State	10-2
12.	BYU	10-2
13.	Oklahoma	10-2
14.	Utah	9-3
15.	lowa	10-2
16.	Houston	11-1
1 <i>7</i> .	Pittsburgh	10-2
18.	Wake Forest	10-2
19.	San Diego State	11-1
20.	Louisiana	11-1
21.	NC State	9-3
22.	Clemson	9-3
23.	Arkansas	8-4
24.	Texas A&M	8-4
25.	Kentucky	9-3
Others	Receiving Votes: Wisconsin 68, UTSA 58, Appala	chian State 50,
	ota 37, Purdue 21, Mississippi State 7, Penn State 5, Army 5	

USA TODAY SPORTS AFCA COACHES POLL

Wee	k 14 (Nov. 28)	
Rk.	Team	Record
1.	Georgia	12-0
2.	Alabama	11-1
2. 3. 4. 5. 6. 7.	Michigan	11-1
4.	Cincinnati	12-0
5.	Oklahoma State	11-1
6.	Notre Dame	11-1
7.	Ohio State	10-2
8.	Ole Miss	10-2
9.	Baylor	10-2
10.	Oregon	10-2
11.	Oklahoma	10-2
12.	lowa	10-2
13.	Michigan State	10-2
14.	BYU	10-2
15.	Pittsburgh	10-2
16.	Houston	11-1
1 <i>7</i> .	Utah	9-3
18.	Wake Forest	10-2
19.	San Diego State	11-1
20.	NC State	9-3
21.	Louisiana	11-1
22.	Kentucky	9-3
23.	Texas A&M	8-4
24.	Clemson	9-3
25.	Arkansas	8-4
Other	s Receiving Votes: Wisconsin	100; UTSA 36; Appalachian State 30;

Others Receiving Votes: Wisconsin 100; UTSA 36; Appalaction State 30; Air Force 16; Minnesota 13; Purdue 11; Utah State 8; Coastal Carolina 8; Penn State 5; UCLA 3; Fresno State 3; Mississippi State 2.

COLLEGE FOOTBALL PLAYOFF RANKINGS

Wee Rk.	k 13 (Nov. 23) Team	Record
1.	Georgia	11-0
2.	Ohio State	10-1
3.	Alabama	10-1
4.	Cincinnati	11-0
5.	Michigan	10-1
6.	Notre Dame	10-1
7.	Oklahoma State	10-1
8.	Baylor	9-2
9.	Ole Miss	9-2
10.	Oklahoma	10-1
11.	Oregon	9-2
12.	Michigan State	9-2
13.	BYU	9-2
14.	Wisconsin	8-3
15.	Texas A&M	8-3
16.	lowa	9-2
1 <i>7</i> .	Pittsburgh	9-2
18.	Wake Forest	9-2
19.	Utah	8-3
20.	NC State	8-3
21.	San Diego State	10-1
22.	UTSA	11-0
23.	Clemson	8-3
24.	Houston	10-1
25.	Arkansas	7-4

five stops and a PBU versus WKU and a sack for a 22-yard loss in the 45-0 shutout of Rice. He recovered his second fumble of the fall in the 27-17 win over Southern Miss and now ranks 19th among FBS players in that category. A native of Stockbridge Ga., who transferred from Ole Miss in 2020, Wiley has piled up 131 tackles, including 30 behind the line of scrimmage, during his collegiate career with 74 stops, 18 TFL and 4.5 sacks coming in his two seasons at UTSA.

WISDOM IN THE SECONDARY

UTSA safety Rashad Wisdom has emerged as one of the team leaders during his two-plus years on campus. One of seven current Roadrunners who starred at Converse Judson High School, he has played in 36 games and drawn 34 starts at safety during his career. He landed on preseason watch lists for the Chuck Bednarik and Jim Thorpe Awards after a sensational sophomore season that saw him earn first-team all-conference and Dave Campbell's Texas Football All-Texas College honors. Wisdom paced the Roadrunners and ranked second in C-USA with 95 tackles and he picked off a leaguehigh four passes, which tied the program's single-season record. He also recorded a team-best 60 solo stops, 2.5 tackles for loss, a pair of forced fumbles and a pass breakup in 2020 and he returned an interception 81 yards for a touchdown for his second career pick-six, which is tied atop the program's all-time list, in the 51-48 double-overtime victory against Texas State last September. He started off his third year as a Roadrunner by making three tackles, forcing a fumble and breaking up a pass in UTSA's 37-30 season-opening victory over Illinois. He paced the defense with six stops in the 27-13 victory over Middle Tennessee and then tallied five tackles, including one behind the line, and a PBU in the 31-28 comeback win over Memphis. Wisdom logged a career high-tying 13 tackles, including matching the UTSA record with 11 solo stops, in the road win over WKU. He also made double-digit tackles with 10 in the 44-23 road triumph over UTEP and again in the 34-31 home triumph over UAB. He paces the defense with 79 total tackles and 59 solo stops to go along with six PBUs, one hurry and a forced fumble this season. Wisdom's family has captured the hearts of the UTSA football program and the San Antonio community over the past two years by sharing the story of Rashad's younger brother, Bryce, who was diagnosed with cancer in 2019 and passed away at the age of 17 in July 2020.

RIQ THE FREAK

Tariq Woolen's development into one of UTSA's starting cornerbacks is unique. The Fort Worth native, whose nickname is Rig, started his college career as a wide receiver, catching 24 passes for 263 yards and a touchdown over his first two seasons. Late in his redshirt sophomore campaign, Woolen made the switch to the defensive side of the ball and posted a pair of tackles as a cornerback in the season finale against Louisiana Tech. Prior to the 2020 campaign, Woolen decided to make the position change permanent. That decision paid off as he emerged as one of the team's top defensive backs with 35 tackles, 2.5 tackles for loss, five pass breakups and an interception last fall. Earlier this year, he made Bruce Feldman's annual Freaks List, landing at the No. 6 spot out of 101 college football players after turning in eyeopening numbers during summer strength and conditioning testing. He leaped 11 feet, five inches in the broad jump and clocked a time of 4.34 seconds in the 40-yard dash, in which he hit 23.33 miles per hour. Woolen started off his senior season with a bang, recording a career-high nine tackles and a pass breakup in the 37-30 road triumph over Illinois. He added his second PBU of the year in the 54-0 shutout of Lamar before posting a TFL and a PBU in the 27-13 victory over Middle Tennessee and two more stops in the 31-28 comeback win at Memphis. Woolen picked off his second career pass and tallied three tackles in the 24-17 win over UNLV and then registered three tackles in the win at WKU. He has 23 tackles, three PBUs, one interception and a hurry in eight games this season.

VETERAN CORNER PROVIDES STEADY PRESENCE

With the most games played (45) and starts (33) among UTSA's cornerbacks, Corey Mayfield Jr. is one of the leaders in the secondary. A product of North Forney High School, Mayfield has appeared in all 12 games and made 11 starts this season. He has posted 30 tackles, including 27 solo stops, three tackles for loss, one sack, a team-high two interceptions and a pair of pass breakups. He picked off his first pass of his fourth campaign to go along with two tackles in the 27-13 win over Middle Tennessee. He made three stops in the comeback win at Memphis and logged a season-best five tackles in the 52-46 road triumph over WKU. Mayfield logged his second interception of the season and fourth of his career when he stepped in front of a pass and returned it 49 yards to the end zone in the 45-0 shutout of Rice. He played a key role in another takeaway in the Southern Miss win, as his strip-sack in the fourth quarter led to Charles Wiley's 8-yard fumble return that set up the final score. The son of former Oklahoma and NFL defensive lineman Corey

Mayfield is just outside the UTSA top five in career interceptions and his 17 career passes defended stand one shy of fifth place in program annals.

TACKLING MACHINE

UTSA inside linebacker Trevor Harmanson has emerged as one of the team's top tacklers during his time as a Roadrunner. The Dickinson High School product transferred to UTSA in 2019 following one season at Blinn College, and he made an immediate impact with 48 tackles, including 8.5 behind the line of scrimmage, in his debut campaign. He enjoyed a breakout season in 2020, earning honorable mention All-Conference USA accolades after ranking second on the team with 73 tackles, including nine TFL, to go along with seven quarterback hurries, three pass breakups, an interception, one forced fumble and a fumble recovery. Harmanson, a preseason allleague pick by Athlon Sports and Phil Steele, opened his 2021 campaign by tying for the team high with nine tackles, which included a team-best seven solo stops, in the 37-30 road win over Illinois. He made a pair of tackles, including being part of a fourth-down stop, in the 27-13 victory over Middle Tennessee before posting four tackles in the 31-28 comeback win at Memphis. Harmanson logged nine stops during a two-game stretch in wins over UNLV and WKU, before recording a sack and returning an interception 40 yards for a touchdown in the 45-0 shutout of Rice. He matched his season with nine stops and forced a fumble that led to the go-ahead score in the 27-17 win over Southern Miss. Harmanson has made 10 tackles over the past two games and ranks second on the team with 55 tackles and 34 solo stops. He has recorded 176 total tackles, 20 TFL, eight QB hurries, two interceptions, two forced fumbles and a pair of fumble recoveries in 36 games as a Roadrunner.

D-LINE FACTORY

In its short history, UTSA has made a name for itself by producing defensive linemen who have moved on to the professional ranks. Headlining that list is 2018 NFL first round draft pick Marcus Davenport, the 2017 Conference USA Defensive Player of the Year and a current member of the New Orleans Saints. Several current Roadrunners have their eyes on joining the likes of Davenport, current Tennessee Titans defensive linemen Kevin Strong Jr., Eric Banks, Ashaad Mabry, Jason Neill and Brian Price. Leading the way is super senior Jaylon Haynes, a two-time honorable mention all-conference performer with 25 tackles for loss — fourth on UTSA's career chart — and eight sacks in 49 career games. The Roadrunners' experienced line also includes super senior Lorenzo Dantzler, who earned honorable mention all-league recognition a year ago and boasts 22.5 TFL and 11 sacks in 47 games as a Roadrunner. Brandon Matterson, a fourth-year player from San Antonio Brandeis High School, also made C-USA's honorable mention list in 2020 and he has logged 74 tackles, nine TFL and six QB hurries in 41 career contests.

DEPENDABLE DUPLESSIS

UTSA place-kicker Hunter Duplessis has developed into a dependable option with his right leg during his career. A three-time Conference USA Special Teams Player of the Week this season, he has made 23 of 28 field goals and 53 extra points — both school records — in 2021. The former walkon started his super senior season by making all three field-goal attempts and going 4 for 4 on extra points in the 37-30 road win over Illinois. He turned in his second straight three-field-goal game after connecting from 46 yards twice and again from 41 in the 54-0 shutout of Lamar. Duplessis, who landed on the semifinalist list for the William V. Campbell Trophy and was a Burlsworth Trophy nominee for the second straight year, went 2 for 4 on field goals and 3 for 3 on PATs in the win over Middle Tennessee and then made all four PATs and drilled the game-winning 42-yarder as time expired in the 31-28 win over Memphis. He was good on his only try from 35 yards to go along with tying the UTSA record with seven PATs in the 52-46 win at WKU and he drilled all three field goal tries in the road win over UTEP, including a career-long 51-yarder that is tied for the second-longest kick in program history. He matched his career long and also connected from 49 in the 34-31 win over UAB and turned in his fourth three-field-goal game of the season versus North Texas. He now has 49 career field goals to tie Sean lanno's UTSA record and rank 24th among active FBS players and he has broken program marks with 118 extra points and 265 points scored. He currently leads C-USA with 23 field goals and ranks third in the FBS with 1.92 field goals per game. The San Antonio Cole High School product was a Phil Steele honorable mention All-American, Lou Groza semifinalist and first-team all-conference selection in 2020 after he made 17 of 20 field goals and 40 of 41 PATs. Also an excellent student, he is a two-time first-team CoSIDA Academic All-District honoree, the 2020-21 C-USA Football Scholar Athlete of the Year and a C-USA All-Academic Team selection. Duplessis earned his bachelor's degree as a double major in cyber security and information

systems, graduating with a 3.78 GPA in August 2020, and he currently carries a 4.0 GPA in technology management as part of an MBA program.

PUNTER FROM DOWN UNDER

In its short history, UTSA has developed consistent success in the punting game with the likes of Kristian Stern and Yannis Routsas, a 2017 Ray Guy Award semifinalist. Lucas Dean has emerged as the next in that strong punting lineage. A product of Prokick Australia and the first Roadrunner from Down Under, Dean has used an Australian Rules Football background to help provide UTSA with a weapon in the kicking game since his arrival on campus in 2019. As a true freshman, he averaged 40.8 yards on 65 punts and booted 12 of 50-plus yards. Dean provided quite the encore in 2020, shattering UTSA's single-season punting average record with a 46.0 mark to lead Conference USA and rank sixth nationally. A semifinalist for the Ray Guy Award, he was named C-USA Special Teams Player of the Year and a second-team All-American by the Sporting News. Dean registered 27 punts that pinned opponents inside the 20-yard line, including 15 inside the 10 and seven inside the 5, and he recorded 21 punts of 50-plus yards during his sophomore season. Dean opened his third year by averaging 44.2 yards on five punts with one inside the 20 and a long of 55 in the 37-30 road victory over Illinois. He averaged 50.8 yards on five punts with three inside the 20 and a long of 63 in the 31-28 win at Memphis and 45.6 yards on five punts with three inside the 20 against Rice. He averaged 47.0 yards on three punts with two inside the 10-yard line, including a 51-yarder that pinned Southern Miss at the 2, before posting a 50.2 mark on four punts that included a school-record 73-yard bomb in the win over UAB. Dean, a preseason second-team All-American by the Sporting News, averaged 51.2 yards on four punts including a 63-yarder that was downed at the North Texas 3-yard line, and he currently averages 45.6 yards per punt with 18 of his 41 kicks inside the 20.

UTSA COLLECTS C-USA WEEKLY AWARDS

UTSA has earned a combined nine Conference USA weekly awards this season. Hunter Duplessis leads the way as a three-time C-USA Special Teams Player of the Week honoree, while Frank Harris and Clarence Hicks have been named the league's offensive and defensive player of the week twice, respectively. Additionally, Trumane Bell II picked up C-USA Defensive Player of the Week accolades on Sept. 20 and Sheldon Jones earned the special teams award one week prior.

UTSA's C-USA Player of the Week Honorees Offense

10/11 Frank Harris 11/22 Frank Harris

Defense

9/20 Trumane Bell II 9/27 Clarence Hicks 11/22 Clarence Hicks

Special Teams

9/6 Hunter Duplessis 9/13 Sheldon Jones 9/27 Hunter Duplessis 11/22 Hunter Duplessis

HISTORIC WIN TO OPEN 2021

UTSA's 37-30 road win over Illinois in the season opener marked the program's second victory against a team from a Power Five conference and the first against a Big Ten Conference school. The Roadrunners' first win versus a Power Five program was a 17-10 triumph over Baylor on Sept. 9, 2017, in Waco. UTSA also improved to 9-2 overall in season openers with that victory.

RECORDS FALL IN HOME OPENER

Several program records fell in the 54-0 victory over Lamar in the home opener on Sept. 11. It marked the first shutout in school history, as the previous standard for fewest points allowed was three done three times, the last against Rice in 2018. UTSA also registered the largest margin of victory, nipping the previous mark of 53 set in the 56-3 win over Northwestern Oklahoma State in 2012. The Roadrunners limited Lamar to just 122 yards of offense, eclipsing the previous program record for fewest yards allowed of 149 established against Southern in 2017 but since broken by surrendering only 102 yards to Rice on Oct. 16. UTSA's point total in that win over the Cardinals marked the third most scored in a game.

UTSA NCAA/C-USA RANKING SUMMARY

(as of games played on Nov. 27)

_	NCAA	C-USA	
Category	Rank	Rank	Value
3rd Down Conversion Pct	25	2	.445
3rd Down Conversion Pct Defense	43	4	.366
4th Down Conversion Pct	46	5	.588
4th Down Conversion Pct Defense	39	4	.438
Blocked Kicks	-	-	-
Blocked Kicks Allowed	32	2	1
Blocked Punts	-	-	-
Blocked Punts Allowed	11	11	0
Completion Pct	32	3	.649
Defensive TDs	4	2	5
Fewest Penalties	12	1	54
Fewest Penalties/Gm	12	1	4.5
Fewest Penalty Yards	34	11	548
Fewest Penalty Yards/Gm	35	11	45.67
First Downs Defense	32	3	222
First Downs Offense	34	4	271
Fumbles Lost	48	2	6
Fumbles Recovered	5	2	12
Kickoff Return Defense	77	9	22.03
Kickoff Returns	24	1	24.75
Net Punting	12	1	42.95
Passes Had Intercepted	14	1	5
Passes Intercepted	51	6	10
Passing Offense	46	5	254.5
Passing Yards Allowed	63	5	225.2
Passing Yards/Completion	61	6	12.41
Punt Return Defense	27	3	5.75
Punt Returns	27	3	10.85
Red Zone Defense	15	4	.743
Red Zone Offense	28	2	.891
Rushing Defense	20	2	121.6
Rushing Offense	48	2	179.0
Sacks Allowed	26	5	1.5
Scoring Defense	33	1	22.2
Scoring Offense	14	2	36.9
Tackles for Loss Allowed	51	6	5.17
Team Passing Efficiency	24	3	153.47
Team Passing Efficiency Defense	84	8	138.63
Team Sacks	54	6	2.42
Team Tackles for Loss	42	2	6.2
Time of Possession		9	29:36
Total Defense	37	3	346.8
Total Offense	42	4	433.5
Turnover Margin	5	1	<u> </u>
Turnovers Gained	15	4	22
Turnovers Lost	18	1	11

		NCAA	C-USA	
Player	Category	Rank	Rank	Value
Frank Harris	Completion Pct	27	3	.663
Hunter Duplessis	Field Goals/Gm	3	1	1.92
Lorenzo Dantzler	Fumbles Recovered	3	1	3
Kelechi Nwachuku	Fumbles Recovered	19	3	2
Charles Wiley	Fumbles Recovered	19	3	2
Frank Harris	Passing TDs	25	3	23
Frank Harris	Points Responsible For	22	3	174
Frank Harris	Points Responsible For/Gm	26	3	14.5
Sheldon Jones	Punt Return TDs	5	1	1
Sheldon Jones	Punt Return Avg	6	2	12.0
Zakhari Franklin	Receiving TDs	15	2	10
Zakhari Franklin	Receptions/Gm	29	2	6.1
Sincere McCormick	Rushing Yards	8	1	1,275
Sincere McCormick	Rushing Yards/Gm	9	1	106.2
Hunter Duplessis	Scoring	3	2	10.2
Hunter Duplessis	Total Points	3	2	122
* only top-30 NCAA ra	nkings listed			

OVERCOMING DEFICITS

UTSA's rally from a 21-point deficit in the 31-28 victory over Memphis on Sept. 25 marked the largest comeback win in school history. In 2011, the Roadrunners overcame a 14-0 deficit in a 17-14 overtime win over Georgia State, which stood as the program record until the come-from-behind victory against the Tigers. UTSA has rallied for a win from a 13-point deficit three times, most recently in a 27-26 triumph over Louisiana Tech last October at the Alamodome. Additionally, the Roadrunners trailed Louisiana by a 24-7 count in the third quarter of the 2020 First Responder Bowl before rallying to tie the score at 24-24 in an eventual 31-24 setback last December.

Largest Deficits Overcome In Win

Deficit	Final	Opponent	Date
21 (0-21)	31-28	at Memphis	9/25/21
14 (0-14)	17-14 (OT)	vs. Georgia State	10/29/11
13 (6-19)	27-26	vs. Louisiana Tech	10/24/20
13 (10-23)	24-23	at Old Dominion	11/9/19
13 (0-13)	21-13	at New Mexico	8/31/13
10 (0-10)	34-24	vs. Rice	11/21/15
10 (0-10)	16-13	vs. FIU	10/11/14

COMEBACK KINGS

UTSA has rallied from second-half deficits four times this season, including in two of the last three games. The Roadrunners trailed UAB by four points before Frank Harris' game-winning touchdown pass to Oscar Cardenas lifted UTSA to a 34-31 victory on Nov. 20. The week prior, Southern Miss took a 17-10 advantage early in the third quarter before the Roadrunners closed the game with 17 unanswered points. UTSA overcame a 31-28 deficit at WKU on Oct. 9 for a 52-46 win on the road. The Roadrunners also trailed Memphis 21-0 early, 28-14 late in the third quarter and by seven in the fourth before squeaking out a 31-28 victory on Sept. 25.

DOWN TO THE WIRE

UTSA is no stranger to close contests dating back to last season, as 15 of its last 24 have been one-score ballgames in the fourth quarter. In the season opener, UTSA held off Illinois 37-30 in a game that saw the Illini have a chance to tie things up with two throws into the end zone in the final seconds. The Roadrunners rallied from a 21-0 first-quarter deficit for a 31-28 victory over Memphis, as Hunter Duplessis' 42-yard field goal as time expired sealed the win. UTSA held off UNLV 24-17 on Oct. 2 before securing a 52-46 win at WKU a week later with an interception by Clarence Hicks in the final minute. The Roadrunners broke a 17-17 fourth-quarter deadlock against Southern Miss with two late scores in a 10-point victory before upending UAB 34-31 on a TD pass with three seconds remaining in their last outing. In 2020, UTSA's matchups against Texas State, Stephen F. Austin, Middle Tennessee, UAB, No. 15 BYU, Army, Louisiana Tech, Southern Miss and No. 16 Louisiana all were one-score games in the final stanza. The Roadrunners posted a 5-4 record in those contests and are 6-0 this season for a combined mark of 11-4.

UTSA PAIR GARNERS PRESEASON ALL-AMERICA ACCOLADES

Sincere McCormick and Lucas Dean both earned spots on preseason All-America squads. McCormick was named a preseason second-team All-America running back by Athlon Sports, Phil Steele, Sporting News, USA TODAY and Walter Camp, while Dean is a preseason second-team choice at punter by Sporting News.

C-USA PRESEASON POLL

WEST DIVISION

- 1. UAB (15)
- 2. UTSA (9) 3. Louisiana Tech
- 4. Southern Miss
- 5. Rice
- 6. North Texas
- 7. UTEP

EAST DIVISION

- 1. Marshall (17)
- 2. Florida Atlantic (6)
- 3. WKU (1) 4. Charlotte
- 5. Middle Tennessee
- 6. FIU
- 7. Old Dominion
- (first place votes in parentheses)

ROADRUNNERS PICKED SECOND **IN C-USA WEST**

UTSA has been picked to finish second in Conference USA's West Division in a vote by media members who cover the league. The Roadrunners received nine first-place votes and have been projected second behind defending conference champion UAB, which collected 15 first-place votes. Louisiana Tech is predicted to finish third in the West Division, followed by Southern Miss, Rice, North Texas and UTEP.

DUO COLLECTS C-USA **PRESEASON HONORS**

UTSA punter Lucas Dean was named Conference USA Preseason Special Teams Player of the Year and running back Sincere McCormick was chosen as C-USA Preseason Offensive Player of the Year in a vote by the league's head coaches. Both players won their respective conference superlative awards following their sophomore seasons in 2020, marking the first time UTSA picked up two such honors in the same year, while McCormick also was named C-USA Freshman of the Year in 2019.

NINE ROADRUNNERS LAND ON WATCH LISTS

An unprecedented nine Roadrunners landed on preseason watch lists for national awards. Leading the way is All-America running back Sincere McCormick, who appeared on four different watch lists, while Hunter Duplessis, Frank Harris and Rashad Wisdom each made a pair of lists.

Player
Rashad Wisdom
Zakhari Franklin
d Frank Harris
Sincere McCormick
Sincere McCormick
Rashad Wisdom
Leroy Watson
Hunter Duplessis
Frank Harris
Sincere McCormick
Spencer Burford
Ahofitu Maka
Lucas Dean
Sincere McCormick
Hunter Duplessis

Saturday's C-USA Championship Game against WKU will be televised nationally on CBS Sports Network marking 109 straight televised/streamed appearances for the Roadrunners. The last UTSA game that was not broadcast was the 2012 season finale against Texas State.

BROTHERLY DUOS

UTSA has two sets of brothers on the 2021 roster in offensive lineman Kevin Davis and wide receiver Isaiah Davis, along with outside linebackers Dadrian and Donyai Taylor.

DOZEN ROADRUNNERS BACK FOR SUPER SENIOR SEASON

A dozen UTSA football seniors elected to return to the Roadrunners for an extra year of eligibility in 2021, taking advantage of an NCAA blanket waiver for all 2020 fall sports student-athletes due to the COVID-19 pandemic. The 12 Roadrunners who are back for their super senior season are:

Myles Benning, TE B.J. Daniels, RB Lorenzo Dantzler, DL Hunter Duplessis, PK Jalyn Galmore, OL Jaylon Haynes, DL DeQuarius Henry, OLB Clarence Hicks, OLB Antonio Parks, S Dominic Pastucci, OL Leroy Watson, TE Charles Wiley, OLB

A FOCUS ON RECRUITING TEXAS

UTSA's 115-man roster features 90 players — 78% — who hail from the state of Texas. The next-closest state is Louisiana with seven, while there are five players from Mississippi. California and Florida are considered home for three players apiece and two are from Georgia. UTSA has one player each from Iowa, Hawai'i, Tennessee and Virginia, while Lucas Dean is the first Roadrunner from Australia.

KEEPING THEM HOME

UTSA head coach Jeff Traylor and his staff have placed an emphasis on recruiting the city of San Antonio and surrounding area. The current roster includes 29 players from Greater San Antonio with a team-high seven hailing from perennial power Converse Judson High School.

Player (High School)

Josh Adkins (Smithson Valley) Rudy Aleman Jr. (Warren) Brenden Brady (Steele) Spencer Burford (Wagner) Oscar Cardenas (Brandeis)

JayVeon Cardwell (Steele) Cade Collenback (O'Connor) Hunter Duplessis (Cole) Frank Harris (Clemens) Caden Holt (New Braunfels Canyon) Jaden Jones (East Central) Ethan Laing (Boerne Champion) Caleb Lewis (Steele) De'Anthony Lewis (Judson) Frankie Martinez (East Central) Brandon Matterson (Brandeis) Sincere McCormick (Judson) Trey Moore (Smithson Valley) Xavier Player (Steele) Jalen Rainey (Brandeis) Jaren Randle (Johnson) Robert Rigsby (Judson) Justin Rodriguez (Johnson) Daniel Santallana (East Central) Kamron Scott (Judson)

UTSA'S 210 TRIANGLE OF TOUGHNESS

Xavier Spencer (Judson) Dre Spriggs (Harlan) Julon Williams (Judson) Rashad Wisdom (Judson)

UTSA head coach Jeff Traylor has installed many new ideas, including his Culture Pillars: Integrity, Passion, Mental & Physical Toughness, Selfless and Perfect Effort. As part of that new culture, the players voted after fall camp on who would earn single-digit jersey numbers, a reward for representing mental and physical toughness on and off the field. The numbers 2, 1 and 0 San Antonio's area code — were chosen for the players voted to represent the 210 Brand, the UTSA Triangle of Toughness. Below are the single-digit jersey numbers as voted by their teammates:

- 0 Frank Harris, Rashad Wisdom
- 1 Jaylon Haynes, Leroy Watson
- 2 Joshua Cephus, Charles Wiley
- 3 Sincere McCormick, Tariq Woolen
- 4 Zakhari Franklin, Antonio Parks
- 5 Brenden Brady, Hunter Duplessis
- 6 Lorenzo Dantzler
- 7 Dadrian Taylor
- 8 Josh Adkins, Jamal Ligon
- 9 Clarence Hicks

Trevor Harmanson also was voted into the single-digit group but elected to stay in No 15, while offensive linemen Spencer Burford, Makai Hart and Ahofitu Maka also received the necessary votes but cannot change to a single-digit number due to their position.

LEADERSHIP COUNCIL ELECTED

Prior to the season, UTSA elected a Leadership Council made up of representatives from each position group.

Quarterbacks — Josh Adkins, Frank Harris

Running Backs — Brenden Brady, Sincere McCormick

Wide Receivers — Joshua Cephus

Tight Ends — Leroy Watson

Offensive Line — Spencer Burford, Ahofitu Maka Defensive Line — Lorenzo Dantzler, Jaylon Haynes

Inside Linebackers — Jamal Ligon

Outside Linebackers (S) — Dadrian Taylor

Outside Linebackers (W) — Charles Wiley

Safeties — Rashad Wisdom

Cornerbacks — Ken Robinson

Special Teams — Myles Benning, Kelechi Nwachuku

Specialists — Hunter Duplessis

UP NEXT

UTSA will await its bowl destination, which is expected to be announced on Sunday, Dec. 5.

« UTSA COACHING STAFF SPEED CHART »

« ON THE SIDELINE»



Jeff Traylor Head Coach



Barry Lunney Jr. Offensive Coordinator/ **Quarterbacks**



Jess Loepp Co-Defensive Coordinator/Safeties



Rod Wright Co-Defensive Coordinator/ **Defensive Line**



Tommy Perry Special Teams Coordinator



Matt Mattox Run Game Coordinator/ Offensive Line



Will Stein Passing Game Coordinator/ **Wide Receivers**



Julian Griffin Running Backs



Nick Graham Cornerbacks

« IN THE BOOTH »



Kurt Traylor Tight Ends



Brad Sherrod Linebackers

« UTSA FOOTBALL MEDIA POLICY »

The UTSA Athletics Communications Office assists members of the media with their coverage of all 17 Roadrunners sports by coordinating interviews and providing feature ideas, notes, statistics and any other information needed to cover the athletics department. Media members may check the UTSA Athletic's official website — goUTSA.com — for the latest information on all Roadrunners sports.

INTERVIEW POLICY

All interviews with UTSA student-athletes and coaches must be arranged at least 24 hours in advance by contacting the Athletics Communications Office. Telephone interviews are available to the media on a "call-back" basis ONLY and at a time that is convenient for the interviewee. Contact information (i.e., cell phone numbers) for student-athletes and coaches WILL NOT be provided to the media.

MEDIA AVAILABILITY

During the season, UTSA head coach Jeff Traylor will be available during a Monday media roundtable session. Coach Traylor and student-athletes will be available post-practice on Tuesdays and Wednesdays. All interview requests for the week should be made by 3 p.m. on Mondays.

PRACTICE POLICIES

UTSA football practices take place at the RACE practice fields on the Main Campus. Practices are closed during the season. Questions pertaining to practice schedules and specific media information regarding coverage for all other sports may be directed to Kyle Stephens and/or Brent Ingram.

POSTGAME PROCEDURES

Following a brief cooling-off period, UTSA head coach Jeff Traylor and requested student-athletes will be made available for interviews via Zoom or in a socially distanced setting.

CREDENTIALS

Media members may request credentials to cover UTSA's six home football games by visiting goUTSA.com/fbcredentials.

CONFERENCE USA

Conference USA provides digital media guides, notes, league statistics and standings, logos and video content online at conferenceusa.com. The football media relations contact is Jordan Stepp and he can be reached at (805) 551-8648 or jstepp@c-usa.org.

« WHO TO CONTACT »

Associate AD/Athletics Communications Kyle Stephens

cell: (210) 887-3636 email: kyle.stephens@utsa.edu

Associate Athletics Communications Director Brent Ingram

cell: (210) 845-8651 email: brent.ingram@utsa.edu

« ON THE INTERNET »

goUTSA.com

The official website of UTSA Athletics is the home for all the football information you need. Schedules, results, rosters, bios, stats, releases, game notes and the 2019 media guide and supplement can be found here.

ConferenceUSA.com

The official website of Conference USA contains updated standings, results, schedules, stats, releases, notes and much more.

wkusports.com

The official website of UTSA's opponent this week.

« FOLLOW UTSA ON SOCIAL MEDIA »

UTSA Athletics

f /UTSAAthletics

(**y**)@UTSAAthletics

@@UTSAAthletics

UTSA Football

f /UTSAFTBL

@UTSAFTBL

(🔰)@CoachTraylor

@UTSAFTBL

collegepressbox

collegepressbox is the official media website for Division I football. Access and download game notes, quotes, statistics, media guides, headshots, logos and more for all FBS schools, conferences, postseason games, awards and the College Football Playoff. For access, please register for an account at collegepressbox.com/register.

« UTSA ROADRUNNERS FOOTBALL WEEKLY SCHEDULE (SUBJECT TO CHANGE) » MONDAY, TUESDAY. WEDNESDAY, THURSDAY. FRIDAY. SATURDAY. SUNDAY. NOV. 29 **NOV. 30** DEC. 1 DEC. 2 DEC. 3 DEC. 4 DEC. 5 Practice (closed) Practice (closed) Practice (closed) Practice (closed) Off **Game Day** TRD 6 p.m. | CBSSN 10:15 a.m. 11 a.m. **Jeff Traylor Radio Show** « No Media Availability » « No Media Availability » Jeff Traylor & player Jeff Traylor & Tyson 7-8 p.m. Postgame Interviews Ticket 760 AM Helton Conference USA nterviews after practice Locker room closed. Championship Game Sand Box (7280 UTSA Blvd) Coach Traylor & players Press Conference via available after cooling Zoom off period



JEFF Traylor

Head Coach Second Season (Stephen F. Austin, '90) @CoachTraylor

Introduced as UTSA head coach on Dec. 9, 2019, Jeff Traylor has had an immediate and positive impact on the program in a short period of time.

The third head coach in school history, Traylor guided the Roadrunners to a 7-5 overall record, a runner-up finish in Conference USA's West Division with a 5-2 mark and an appearance in the 2020 SERVPRO First Responder Bowl in his first season at the helm. The seven wins are the most by a first-year UTSA head coach, while the Roadrunners notched the best overall and conference win totals since the 2013 team went 7-5 and 6-2. UTSA received votes in a national poll, collecting two votes for the Associated Press Top 25 following the 3-0 start, for the first time in program history during Traylor's debut campaign.

The 2020 season also saw the Roadrunners recognized with an unprecedented number of individual awards on both the conference and national levels.

Lucas Dean, Hunter Duplessis and Sincere McCormick received All-America accolades, while McCormick also was a finalist for the Earl Campbell Tyler Rose Award. Additionally, Duplessis (Campbell Trophy, Lou Groza Award) and McCormick (Doak Walker Award) were national award semifinalists, while Frank Harris made the Davey O'Brien QB Class of 2020. Dean was tabbed C-USA Special Teams Player of the Year and McCormick was named C-USA Offensive Player of the Year, while a total of 23 Roadrunners were recognized by the league's head coaches, including 19 as all-conference and four on the all-freshman team. The Roadrunners collected a program-record 11 C-USA Player of the Week certificates — seven more than any previous year — and a trio of national player of the week accolades in McCormick (Earl Campbell Tyler Rose National Player of the Week), Dean (Ray Guy Award Punter of the Week) and Rashad Wisdom (Jim Thorpe Award Player of the Week).

Traylor has 30 years of coaching experience including a highly successful 15-year career as head coach at Gilmer High School, where he led teams to three state championships and two state runner-up finishes and won more than 87% of his games, a winning percentage that ranks 10th all-time in Texas high school history.

Prior to coming to the Alamo City, the Gilmer native served as associate head coach and running backs coach for two seasons at Arkansas, where he helped sign the school's first top-20 recruiting class. Prior to that, he served in the same role at SMU for the 2017 season. He began his collegiate coaching career as the special teams coordinator and tight ends coach at Texas in 2015 before becoming the Longhorns' associate head coach for offense and wide receivers coach the following year.

Traylor's impact on the offense was felt immediately in his first season at Arkansas, as his running backs corps racked up 1,721 yards and 11 touchdowns in 2018. The unit was led by Rakeem Boyd, who rushed for more than 100 yards in three different SEC games, including a season-best 113 against Vanderbilt. The Houston Stratford High School product took over the starting tailback role in the fifth game of the season came and his most impressive stretch of the season came during a four-game stretch against Alabama, Ole Miss, Tulsa and Vanderbilt, as he topped the century mark three times and totaled 423 yards. His 102 yards against Alabama made him the first Arkansas running back to eclipse 100 yards against the Crimson Tide since Darren McFadden in 2007.

In Traylor's second season coaching the Arkansas running backs, Boyd rushed for 1,133 yards and eight touchdowns on 184 carries (6.2 avg.) to spearhead a ground game that accumulated 1,766 yards. Boyd topped 100 yards in five contests, including a season-best 185 and two

scores on just eight attempts against Western Kentucky. He also rushed for 100-plus against Portland State (114), Colorado State (122), Kentucky (134) and Mississippi (114).

Prior to his time at Arkansas, Traylor spent the 2017 season as associate head coach and running backs coach at SMU under Chad Morris. He also served as the Mustangs' interim coach before joining Morris' staff at Arkansas.

During his one year at SMU, Traylor's running backs piled up 2,223 yards on the ground. Three players rushed for 500-plus yards, with Xavier Jones leading the group at 1,075. The Mustangs topped the 200-yard mark on the ground six times, including a season-best 311 in a win against Arkansas State. SMU ranked in the top 20 nationally in several offensive categories, including 12th in scoring offense and 15th in total offense.

Prior to his time in Dallas, Traylor spent two seasons at Texas. He was the tight ends coach and special teams coordinator in 2015 and then the associate head for offense and wide receivers coach in 2016, when the Longhorns boasted the nation's No. 16-ranked offense that averaged 491.3 yards per game. During his time as the lead recruiter, he helped the Longhorns sign the No. 7-ranked recruiting class in the country in backto-back years and was named Scout.com's Big 12 Recruiter of the Year. He recruited punter Michael Dickson, who went on to earn multiple All-America honors, win Big 12 Conference Special Teams Player of the Year in 2016 and 2017 as well as the 2017 Ray Guy Award, and currently punts for the Seattle Seahawks.

Traylor built his hometown program into a prep powerhouse during his 15-year tenure leading the Buckeyes.

A four-time Texas High School Coach of the Year, he posted a 175-26 record (.871 winning percentage) and led Gilmer to five state championship game appearances, three state titles (2004, '09, '14) and 12 district crowns. The Buckeyes turned in a pair of perfect 16-0 seasons, won 10-or-more games 11 times and registered seven 13-win seasons and three 15-win campaigns during his career.

In 2014, his undefeated Class 4A Division II state championship team boasted one of the most prolific offenses in Texas prep history. Gilmer scored 950 points, the second-most in state history, averaging 59.4 points and 536.1 yards over the 16-game season. The Buckeyes topped 60 points nine times, including two 80-point performances. Gilmer also averaged 536.1 total yards per game (8,577 yards) behind a balanced 293.9 passing yards and 242.1 rushing yards per contest. The defense was equally dominant, allowing only 276 points (17.3) with five single-digit efforts and two shutouts, while recording 23 interceptions and forcing 17 fumbles. Gilmer closed out the season with a win over West Orange-Stark and had eight different players earn 4A All-State honors from either the Associated Press or Texas Sports Writers Association.

Gilmer's two other state titles under Traylor both came in Class 3A in 2004 (Division II) and 2009 (Division I), before the change in class structure in Texas high school football moved the school into 4A. After 15 years on its sidelines, Gilmer renamed Buckeye Stadium to Jeff Traylor Stadium to honor his successful career.

Inducted into the East Texas Coaches Association Hall of Honor in 2019, Traylor has received numerous coaching honors, including being named Coach of the Decade (2000s) by the Tyler Morning Telegraph. He is a 12-time District Coach of the Year, four-time East Texas Coach of the Year and a four-time Ted Jeffries Award winner. He has received the Carl Padilla Coach of the Year, KYKX Coach of the Year and Old Coach Network Coach of the Year awards twice each.

Traylor began his coaching career as an assistant coach at Big Sandy High School in 1990-93 before a seven-year stint (1994-2000) at Jacksonville High School where he served as passing coordinator, defensive backs coach, receivers coach and special teams coordinator. There, he helped coach future NFL quarterbacks Josh McCown and Luke McCown and former Texas A&M standout signal-caller Randy McCown.

A 1986 graduate of Gilmer High School, Traylor earned both undergraduate (1990) and graduate (2002) degrees in education from Stephen F. Austin while playing football as a walk-on.

He and his wife, Cari, have three children: Jordan, Jacob and Jaci.

«2021 UTSA ROSTER»

ALPHABETIC	CAL
Name	#
Josh Adkins	8
Rudy Aleman Jr.	<i>7</i> 1
Demetris Allen	73
Ernesto Almaraz	64
Kevorian Barnes	31
Walker Baty	97
Trumane Bell II	49
Myles Benning	37
Sean Berry	36
Tre'Von Bradley	81
Brenden Brady	5
Brandon Brown	90
Jordan Brown	63
Spencer Burford	<i>7</i> 4
Caleb Cantrell	53
Oscar Cardenas	84
JayVeon Cardwell	16
Joshua Cephus	2
Clifford Chattman	10
De'Corian Clark	88
Christian Clayton	95
Gregory Clayton Jr.	83
Kaedric Cobbs	17
Cade Collenback	52
Ke'Chawn Compton	45
Je'Vaun Dabon	28
B.J. Daniels	33
Lorenzo Dantzler	6
Isaiah Davis	14
Kevin Davis	61
Lucas Dean	35
Dan Dishman	80
Hunter Duplessis	5
Kyle Eaves	29
Denzel Feaster	20
Zakhari Franklin	4
Jalyn Galmore	70
Karch Gardiner	32
Ronnie Garza	79
River Gordon	72
Peter Gray	86
Dywan Griffin	14
De'Marco Guidry	41
Ronald Gurley	35
Trevor Harmanson	15
Frank Harris	0
Makai Hart	77
Nate Hawkins	37
Jaylon Haynes	1
Terrell Haynes	58
DeQuarius Henry	45
Clarence Hicks	9
Caden Holt	32
	17
Allen Horace II	16

	NUMERICAL							
#	Name	Pos.	Ht.		YrExp.	Hometown (High School/Previous School[s])		
0	Frank Harris	QB	6-0	200	Sr2L	Schertz, Texas (Clemens HS)		
<u>0</u> 1	Rashad Wisdom Jaylon Haynes	S DL	5-9 6-2	205 300	Jr2L Sr4L	Converse, Texas (Judson HS) Wharton, Texas (Wharton HS)		
1	Leroy Watson	TE	6-5	275	Sr2L	Snellville, Ga. (Shiloh HS/Hutchinson [Kan.] CC)		
2	Joshua Cephus	WR	6-3	190	Jr2L	Houston, Texas (Dekaney HS)		
2	Charles Wiley	OLB	6-3	255	Sr1L	Stockbridge, Ga. (Stockbridge HS/Mississippi)		
3	Sincere McCormick	RB	5-9	205	Jr2L	Converse, Texas (Judson HS)		
3	Tariq Woolen	СВ	6-4	205	Sr3L	Fort Worth, Texas (Arlington Heights HS)		
4	Zakhari Franklin	WR	6-1	185	Jr2L	Cedar Hill, Texas (Cedar Hill HS)		
4	Antonio Parks	S RB	5-8	190	Sr2L	Reserve, La. (East St. John HS/Arizona)		
<u>5</u>	Brenden Brady Hunter Duplessis	PK/P	5-11 5-9	215 190	Sr3L Sr3L	Cibolo, Texas (Steele HS) San Antonio, Texas (Cole HS)		
6	Lorenzo Dantzler	DL	6-1	260	Sr3L	Starkville, Miss. (Starkville HS/East Mississippi CC)		
7	Dadrian Taylor	OLB	5-11	175	Sr3L	Shiner, Texas (Shiner HS)		
8	Josh Adkins	QB	6-2	220	Sr1L	Bulverde, Texas (Smithson Valley HS/New Mexico State)		
8	Jamal Ligon	ILB	6-2	220	So1L	Tyler, Texas (Lee HS)		
9	Clarence Hicks	OLB	6-2	225	Sr2L	Pensacola, Fla. (Pine Forest HS/Hutchinson [Kan.] CC)		
10	Clifford Chattman	<u> </u>	6-5	190	SrTR	New Orleans, La. (McDonogh 35 HS/Texas A&M)		
10	Lowell Narcisse	QB_	6-2	255	Sr2L	Vacherie, La. (St. James HS/LSU/Mississippi Gulf Coast CC)		
11 11	Kelechi Nwachuku Tykee Ogle-Kellogg	S WR	6-0 6-5	210 200	Jr2L Jr2L	McAllen, Texas (Memorial HS) Alcoa, Tenn. (Alcoa HS)		
12	Eddie Lee Marburger	QB	6-1	205	FrHS	McAllen, Texas (Sharyland Pioneer HS)		
12	Donyai Taylor	OLB	6-1	205	So1L	Shiner, Texas (Shiner HS)		
13	Sheldon Jones	WR	5-9	160	Sr3L	New Orleans, La. (Warren Easton HS)		
13	Jahmal Sam	S	5-9	185	So1L	New Orleans, La. (Warren Easton HS)		
14	Isaiah Davis	WR	6-1	195	So1L	El Paso, Texas (Pebble Hills HS)		
14	Dywan Griffin	СВ	5-11	180	Jr2L	New Orleans, La. (Landry-Walker HS)		
<u>15</u>	Trevor Harmanson	ILB	6-3	225	Sr2L	Dickinson, Texas (Dickinson HS/Blinn CC)		
15 16	Cade Stoever JayVeon Cardwell	WR CB	5-10 5-11	190 195	<u>Jr1L</u> Jr1L	Wimberley, Texas (Wimberley HS) Cibolo, Texas (Steele HS/Oklahoma State)		
16	Allen Horace II	TE	6-4	250	So1L	Crockett, Texas (Crockett HS)		
16	Dru Prox	ILB	6-2	225	SrTR	Kaufman, Texas (Kaufman HS/Kansas)		
17	Kaedric Cobbs	RB	5-10	210	So1L	Denton, Texas (Guyer HS)		
<u>17</u>	Asyrus Simon	DL	6-4	265	So1L	Humble, Texas (Atascocita HS)		
18	Malik Jones	OLB	6-2	190	SoTR	Grenada, Miss. (Grenada HS/Mississippi Gulf Coast CC)		
18	Cam Peters	QB	6-4	205	FrSQ	Stafford, Texas (Stafford HS)		
<u>19</u>	Zach Rangel	QB	6-2	205	JrSQ	Austin, Texas (Stony Point HS/Mt. San Antonio [Calif.] College)		
<u>19</u> 20	Julon Williams Denzel Feaster	WR ILB	5-9 6-3	190 225	Jr1L SrTR	Converse, Texas (Judson HS/Houston) Austin, Texas (Manor HS/Kansas)		
20	Cameron Wilkins	ILB	6-2	230	SrTR	Del Valle, Texas (Del Valle HS/Missouri)		
21	Ken Robinson	СВ	5-11	175	So1L	Grand Prairie, Texas (South Grand Prairie HS)		
21	Justin Rodriguez	RB	5-7	180	FrSQ	San Antonio, Texas (Johnson HS)		
22	Ryan Shockency	S	6-0	185	Jr1L	Rosenberg, Texas (Lamar Consolidated HS/Mary Hardin-Baylor)		
23	Xavier Spencer	СВ	6-1	185	So1L	Converse, Texas (Judson HS)		
24	Jalen Rainey	CB	6-4	200	FrHS	San Antonio, Texas (Brandeis HS)		
24	Dre Spriggs Avery Morris	WR ILB	6-3 6-2	170 225	FrHS So1L	San Antonio, Texas (Harlan HS) Humble, Texas (Atascocita HS)		
25 26	Corey Mayfield Jr.	СВ	5-11	190	Sr3L	Forney, Texas (North Forney HS)		
27	Jarrett Preston	S	6-0	190	Jr2L	Missouri City, Texas (Ridge Point HS)		
28	Je'Vaun Dabon	S	6-1	180	So1L	Houston, Texas (Cypress Ridge HS)		
28	Jaylon Lott	RB	6-0	215	So1L	Carrollton, Texas (Hebron HS)		
29	Kyle Eaves	WR	5-9	145	FrSQ	Austin, Texas (Lake Travis HS)		
29	Xavier Player	СВ	6-0	175	FrTR	Cibolo, Texas (Steele HS/Oklahoma State/Blinn JC)		
30	De'Anthony Lewis	RB	6-1	195	FrHS	Converse, Texas (Judson HS)		
31	Kevorian Barnes	RB	5-10	195	FrHS	San Augustine, Texas (San Augustine HS)		
32 32	Karch Gardiner Caden Holt	WR ILB	5-9 6-1	180 215	SoTR FrHS	El Paso, Texas (Del Valle HS/Arkansas) New Braunfels, Texas (Canyon HS)		
33	B.J. Daniels	RB	6-1	210	Sr4L	Melbourne, Fla. (Palm Bay HS)		
33	Lamonte McDougle	DL	6-0	290	JrTR	Pompano Beach, Fla. (Deerfield Beach HS/Washington State)		
34	Colby McBerty	P/PK	6-5	180	FrSQ	College Station, Texas (A&M Consolidated HS)		
34	JaCorey Hyder	TE	6-3	245	FrHS	Woodville, Texas (Woodville HS)		
35	Lucas Dean	Р	6-2	205	Jr2L	Dunsborough, Australia (St Mary MacKillop College)		
35	Ronald Gurley	<u>S</u>	6-2	210	FrSQ	Killeen, Texas (Harker Heights HS)		
36	Sean Berry	CB	5-10	175	So1L	Dallas, Texas (Wilson HS)		
37 37	Myles Benning Nate Hawkins	TE ILB	6-0 6-0	250 220	Sr2L	The Colony, Texas (The Colony HS/Navy) Katy, Texas (Seven Lakes HS)		
38	Tyler Mahnke	ILB	6-3	235	FrSQ Sr3L	San Jose, Calif. (Round Rock [Texas] HS)		
39	Kyle Wakefield	ILB	6-0	210	JrSQ	Austin, Texas (Lake Travis HS/Trinity Valley CC)		

«2021 UTSA ROSTER»

ALPHABETICAL

ALPHADEIICAL	
Name	#
Malik Jones	18
Jaden Jones	50
Sheldon Jones	13
Ethan Laing	91
Luke Lapeze	<u>76</u>
Caleb Lewis	54
De'Anthony Lewis	30
Kennedy Lewis	85
Jamal Ligon	8
Jaylon Lott	28
Tyler Mahnke	38
Ahofitu Maka	55
Eddie Lee Marburger	12
Frankie Martinez	68
Brandon Matterson	99
Corey Mayfield Jr.	26
Colby McBerty	34
Sincere McCormick	3
Lamonte McDougle	33
Trey Moore	<u>56</u>
Avery Morris	25
Lowell Narcisse	10
Kelechi Nwachuku	11
Tykee Ogle-Kellogg	11
Everett Ornstein	92
Antonio Parks	4
Dominic Pastucci	66
Cam Peters	18
Xavier Player	29
Jarrett Preston	27
Dru Prox	16
Jalen Rainey	24
Jaren Randle	82
Zach Rangel	19
Robert Rigsby	62
Jimmori Robinson	40
Ken Robinson	21
Justin Rodriguez	21
Brandon Rolfe	<i>7</i> 5
Jahmal Sam	13
Daniel Santallana	78
Kamron Scott	65
Gavin Sharp	87
Ryan Shockency	22
Asyrus Simon	17
Xavier Spencer	23
Dre Spriggs	24
Cade Stoever	15
Dadrian Taylor	7
<u>Donyai Taylor</u>	12
Ronald Triplette	44
Kyle Wakefield	39
Leroy Watson	1
Charles Wiley	2
Cameron Wilkins	20
Julon Williams	19
Monte Williams	69
Rashad Wisdom	0
Tariq Woolen	3
Alex Wyant	56

NUMERICAL

#	Name	Pos.	Ht.	Wt.	YrExp.	Hometown (High School/Previous School[s])
10	Jimmori Robinson	OLB	6-6	235	SoTR	Alexandria, Va. (Hayfield Secondary HS/Monroe [N.Y.] College)
11	De'Marco Guidry	ILB	6-0	220	Sr2L	La Marque, Texas (La Marque HS)
14	Ronald Triplette	DL	6-2	260	FrTR	Houston, Texas (Shadow Creek HS/Kansas State)
45	Ke'Chawn Compton	TE	6-2	240	JrSQ	Beaumont, Texas (Central HS)
45	DeQuarius Henry	OLB	6-3	240	Sr4L	Houston, Texas (Sharpstown HS)
49	Trumane Bell II	DL	6-2	255	Jr2L	Dallas, Texas (Lake Highlands HS)
50	Jaden Jones	DL	6-2	300	FrSQ	San Antonio, Texas (East Central HS)
52	Cade Collenback	LS	6-2	240	Jr1L	San Antonio, Texas (O'Connor HS/Tyler JC)
53	Caleb Cantrell	LS	5-11	215	Sr2L	Hurst, Texas (Birdville HS/Wyoming)
54	Caleb Lewis	OLB	6-3	225	FrHS	Cibolo, Texas (Steele HS)
55	Ahofitu Maka	OL	6-3	335	Sr2L	Honolulu, Hawai'i (Punahou HS/Independence [Kan.] CC)
56	Trey Moore	OLB	6-2	250	FrHS	Spring Branch, Texas (Smithson Valley HS)
56	Alex Wyant	OL	6-5	310	JrTR	Santa Ana, Calif. (Foothill HS/Orange Coast College/UConn)
58	Terrell Haynes	OL	6-3	340	Jr2L	Arlington, Texas (Seguin HS)
51	Kevin Davis	OL	6-3	335	Sr3L	Angleton, Texas (Angleton HS)
52	Robert Rigsby	OL	6-4	330	FrHS	Converse, Texas (Judson HS)
53	Jordan Brown	OL	6-3	325	FrSQ	Manvel, Texas (Manvel HS)
54	Ernesto Almaraz	OL	6-2	295	Jr1L	Los Angeles, Calif. (Salesian HS/East Los Angeles College)
35	Kamron Scott	OL	6-4	340	FrHS	Converse, Texas (Judson HS)
56	Dominic Pastucci	OL	6-5	315	Sr4L	Pflugerville, Texas (Hendrickson HS)
58	Frankie Martinez	OL	6-3	295	FrHS	San Antonio, Texas (East Central HS)
59	Monte Williams	OL	6-2	310	So1L	Mesquite, Texas (Horn HS)
70	Jalyn Galmore	OL	6-5	295	Sr2L	Batesville, Miss. (South Panola HS/Itawamba [Miss.] CC)
71	Rudy Aleman Jr.	OL	6-1	315	JrSQ	San Antonio, Texas (Warren HS)
72	River Gordon	OL	6-4	305	FrHS	Mansfield, Texas (Mansfield HS)
73	Demetris Allen	OL	6-3	285	So1L	Hattiesburg, Miss. (Hattiesburg HS)
74	Spencer Burford	OL	6-5	295	Sr3L	San Antonio, Texas (Wagner HS)
75	Brandon Rolfe	OL	6-3	310	Sr1L	Dallas, Texas (Commerce HS/Ellsworth [lowa] CC)
76	Luke Lapeze	OL	6-5	305	FrHS	Humble, Texas (Summer Creek HS)
77	Makai Hart	OL	6-4	300	Sr1L	Clinton, Iowa (Clinton HS/Trinity Valley [Texas] CC)
78	Daniel Santallana	OL	6-3	295	FrSQ	San Antonio, Texas (East Central HS)
79	Ronnie Garza	OL	6-6	295	FrHS	Edinburg, Texas (Vela HS)
30	Dan Dishman	TE	6-5	235	FrSQ	Seabrook, Texas (Clear Falls HS)
31	Tre'Von Bradley	WR	6-1	185	JrTR	Cleburne, Texas (Cleburne HS/Houston)
32	Jaren Randle	WR	6-2	185	FrSQ	San Antonio, Texas (Johnson HS)
33	Gregory Clayton Jr.	WR	5-10	180	Sr1L	Convent, La. (Lutcher HS/Trinity Valley [Texas] CC)
34	Oscar Cardenas	TE	6-4	275	So1L	San Antonio, Texas (Brandeis HS)
35	Kennedy Lewis	WR	6-3	190	FrTR	Melissa, Texas (Melissa HS/Texas)
36	Peter Gray	TE	6-4	250	Jr1L	Tupelo, Miss. (Tupelo HS)
37	Gavin Sharp	TE	6-5	235	Sr3L	Leander, Texas (Rouse HS)
38	De'Corian Clark	WR	6-2	210	Jr2L	Fort Worth, Texas (Wyatt HS)
90	Brandon Brown	DL	6-2	305	FrTR	Katy, Texas (Morton Ranch HS/Tulane)
91	Ethan Laing	P	5-11	190	FrHS	Boerne, Texas (Champion HS)
92	Everett Ornstein	PK	6-0	175	So1L	Houston, Texas (Langham Creek HS)
95	Christian Clayton	DL	6-2	275	So1L	Fort Worth, Texas (South Hills HS)
97	Walker Baty	DL	6-3	290	So1L	Liberty Hill, Texas (Liberty Hill HS)
99	Brandon Matterson	DL	6-2	290	Sr3L	San Antonio, Texas (Brandeis HS)

PRONOUNCIATION GUIDE

Rudy Aleman Jr. ALL-eh-mahn Ernesto Almaraz all-mah-RAHS key-VORE-ee-ahn **Kevorian** Barnes Walker Baty BÁE-tee Tre'Von Bradley TRAY-vahn BUR-ferd Spencer Burford CAN-trell Caleb Cantrell CAR-den-ahs Oscar Cardenas Joshua Cephus SEE-fuss Kaedric Cobbs KAY-drick Ke'Chawn Compton KEY-shawn Je'Vaun Dabon jah-VAHN day-BAHN Hunter **Duplessis** due-PLESS-iss **Zakhari** Franklin zah-CAR-ee dah-WAHN Dywan Griffin Makai Hart mah-KYE **DeQuarius** Henry deh-QUARE-ee-us

LIGG-in

Jamal **Ligon**

Tyler Mahnke Ahofitu Maka Lamonte McDougle Lowell Narcisse Kelechi Nwachuku Everett Ornstein Dominic Pastucci Xavier Player Jimmori Robinson Brandon Rolfe Daniel Santallana **Jahmal** Sam Asyrus Simon Xavier Spencer Cade **Stoever Dadrian** Taylor **Donyai** Taylor Julon Williams Tariq Woolen

MAHN-key ah-ho-FEE-too MAH-kah lah-MONT mc-DOO-gull low-ELL NAR-cease keh-LETCH-ee wah-CHOO-koo ORN-steen pass-TOO-chee EX-ave-yer jih-MORE-ee (rhymes with golf) san-tah-YAHN-ah jah-MALL ah-CY-russ EX-ave-yer STOW-ver DAY-dree-uhn DON-yay jue-LAHN tah-REEK

Coaching Staff Barry **Lunney** Jr. LUNN-ee LEPP Jess **Loepp** shah-ROD Brad Sherrod STINE Will Stein

FIE-low Ryan Filo

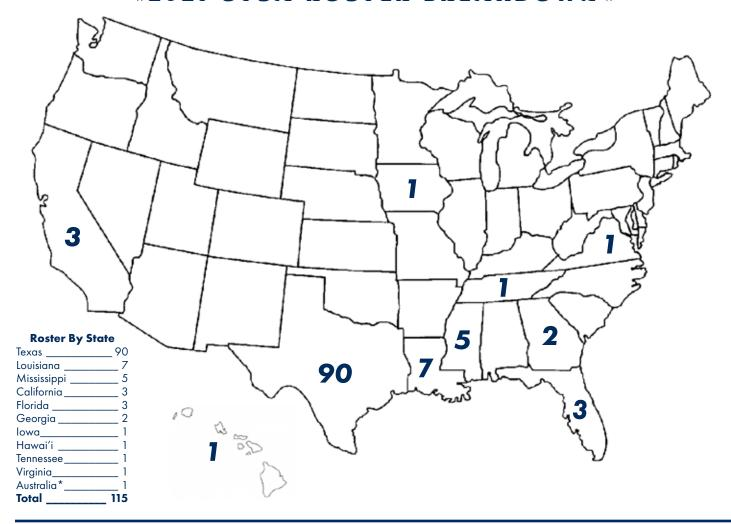
Hometowns Beaumont

Boerne Bulverde Cibolo La Marque Pflugerville Schertz Vacherie

BO-mont BURN-ee bull-VUR-dee CIB-oh-lo lah-MARK FLEW-ger-vill SHIRTS

VACH-uh-ree

«2021 UTSA ROSTER BREAKDOWN»



Super Seniors (12)

Myles Benning B.J. Daniels Lorenzo Dantzler **Hunter Duplessis** Jalyn Galmore Jaylon Haynes DeQuarius Henry Clarence Hicks Antonio Parks Dominic Pastucci Leroy Watson Charles Wiley

Seniors (24)

Josh Adkins Brenden Brady Spencer Burford Caleb Cantrell Clifford Chattman Gregory Clayton Jr. Kevin Davis Denzel Feaster De'Marco Guidry Trevor Harmanson Frank Harris Makai Hart Sheldon Jones Tyler Mahnke Ahofitu Maka Brandon Matterson

Corey Mayfield Jr. Lowell Narcisse Dru Prox Brandon Rolfe Gavin Sharp Dadrian Taylor Cameron Wilkins Tariq Woolen

Juniors (26)

Rudy Aleman Jr. Ernesto Almaraz Trumane Bell II Tre'Von Bradley JayVeon Cardwell Joshua Cephus De'Corian Clark Cade Collenback Ke'Chawn Compton Lucas Dean Zakhari Franklin Peter Gray Dywan Griffin Terrell Haynes Sincere McCormick Lamonte McDougle Kelechi Nwachuku Tykee Ogle-Kellogg Jarrett Preston Zach Rangel Ryan Shockency

Cade Stoever Kyle Wakefield Julon Williams Rashad Wisdom Alex Wyant

Sophomores (23)

Demetris Allen Walker Baty Sean Berry Oscar Cardenas Christian Clayton Kaedric Cobbs Je'Vaun Dabon Isaiah Davis Karch Gardiner Allen Horace II Malik Jones Jamal Ligon Jaylon Lott Colby McBerty Avery Morris **Everett Ornstein** Jimmori Robinson Ken Robinson Jahmal Sam Asyrus Simon Xavier Spencer Donyai Taylor Monte Williams

Freshmen (30)

Kevorian Barnes Brandon Brown Jordan Brown Dan Dishman **Kyle Eaves** Ronnie Garza River Gordon Ronald Gurley Nate Hawkins Caden Holt JaCorey Hyder Jaden Jones Ethan Laing Luke Lapeze Caleb Lewis De'Anthony Lewis Kennedy Lewis Eddie Lee Marburger Frankie Martinez Trey Moore Cam Peters Xavier Player Jalen Rainey Jaren Randle Robert Rigsby Justin Rodriguez Daniel Santallana Kamron Scott Dre Spriggs Ronald Triplette

«2021 UTSA STARTERS BREAKDOWN»

STARTERS RETURNING (24)

OFFENSE (10)

Pos.	#	Name (2020 games/starts)	Height	Weight	Year-Exp.	Hometown (High School/Previous School)
_QB	0	Frank Harris (11/10)	6-0	200	Sr2L	Schertz, Texas (Clemens HS)
RB	3	Sincere McCormick (11/11)	5-9	200	Jr2L	Converse, Texas (Judson HS)
WR	12	Joshua Cephus (12/12)	6-3	185	Jr2L	Spring, Texas (Dekaney HS)
WR	18	Zakhari Franklin (10/9)	6-1	185	Jr2L	Cedar Hill, Texas (Cedar Hill HS)
TE	4	Leroy Watson (12/11)	6-5	260	Sr2L	Snellville, Ga. (Shiloh HS/Hutchinson [Kan.] CC)
OL	74	Spencer Burford (11/10)	6-4	300	Sr3L	San Antonio, Texas (Wagner HS)
_OL	61	Kevin Davis (10/10)	6-3	315	Sr3L	Angleton, Texas (Angleton HS)
OL	77	Makai Hart (9/8)	6-4	295	Sr1L	Clinton, Iowa (Clinton HS/Trinity Valley [Texas] CC)
OL	58	Terrell Haynes (11/6)	6-3	305	Jr2L	Arlington, Texas (Seguin HS)
С	55	Ahofitu Maka (11/11)	6-3	320	Sr2L	Honolulu, Hawai'i (Punahou HS/Independence [Kan.] CC)

DEFENSE (11)

Pos.	#	Name (2020 games/starts)	Height	Weight	Year-Exp.	Hometown (High School/Previous School)
DL	98	Lorenzo Dantzler (12/9)	6-2	245	Sr3L	Starkville, Miss. (Starkville HS/East Mississippi CC)
DL	1	Jaylon Haynes (9/8)	6-2	290	Sr4L	Wharton, Texas (Wharton HS)
DL	99	Brandon Matterson (10/10)	6-2	300	Sr3L	San Antonio, Texas (Brandeis HS)
LB	15	Trevor Harmanson (12/8)	6-3	230	Sr2L	Dickinson, Texas (Dickinson HS/Blinn CC)
LB	9	Clarence Hicks (12/8)	6-2	225	Sr2L	Pensacola, Fla. (Pine Forest HS/Hutchinson [Kan.] CC)
LB	88	Jamal Ligon (11/9)	6-3	245	So1L	Tyler, Texas (Lee HS)
LB	96	Charles Wiley (12/11)	6-2	245	Sr1L	Stockbridge, Ga. (Stockbridge HS/Mississippi)
S	4	Antonio Parks (12/10)	5-9	190	Sr2L	Reserve, La. (East St. John HS/Arizona)
S	0	Rashad Wisdom (12/10)	5-10	205	Jr2L	Converse, Texas (Judson HS)
СВ	26	Corey Mayfield Jr. (12/12)	5-11	195	Sr3L	Forney, Texas (North Forney HS)
СВ	20	Taria Woolen (11/7)	6-5	210	Sr3L	Fort Worth, Texas (Arlington Heights HS)

SPECIAL TEAMS (3)

Pos.	#	Name (2020 games)	Height	Weight	Year-Exp.	Hometown (High School/Previous School)
PK	48	Hunter Duplessis (12)	5-8	200	Sr3L	San Antonio, Texas (Cole HS)
P	35	Lucas Dean (12)	6-2	195	Jr2L	Dunsborough, Australia (St Mary MacKillop College)
DS	53	Caleb Cantrell (11)	5-11	205	Sr2L	Hurst, Texas (Birdville HS/Wyoming)

STARTERS LOST (1)

OFFENSE (1)

Pos.	#	Name (2020 games/starts)	Height	Weight	Hometown (High School/Previous School)
WR	6	Brennon Dingle (12/7)	5-10	180	Baltimore, Md. (Perry Hall HS/UMass)

DEFENSE (0)

SPECIAL TEAMS (0)

^{* 2020} roster numbers used

« 2021 UTSA DEPTH CHART »

(as of Nov. 29)

	OFFENSE \\ M	ULTIPLE	DEFENSE // 3-4			
LEFT	TACKLE	NOTES	DEFENSIVE END	NOTES		
74 70	Spencer Burford, 6-5, 295, Sr3L [43/41] Jalyn Galmore, 6-5, 295, *Sr2L [19/8]	Accepted Senior Bowl invite starts at LT vs. Memphis, USM	6 Lorenzo Dantzler, 6-1, 260, *Sr2L [47/29] 49 Trumane Bell II, 6-2, 255, Jr2L [36/0] or 17 Asyrus Simon, 6-4, 265, So1L [14/1]	11-yd SACK vs UAB 7.5 TFL, 5 SACK this year 5 TOT, TFL in 1st start vs. UNT		
	GUARD	NOTES	NOSEGUARD	NOTES		
58 73 or 75	Terrell Haynes, 6-3, 340, Jr2L [35/18] Demetris Allen, 6-3, 285, So1L [14/3] Brandon Rolfe, 6-3, 310, Sr1L [20/7]	18 straight starts on OL Earned start at LT vs. Middle Tenn. 5 starts at LG this season	90 Brandon Brown, 6-2, 305, FrTR [12/6] 33 Lamonte McDougle, 6-0, 290, JrTR [11/0]	4 TOT, 1.5 TFL, FF vs. UAB 3 TOT vs. LA Tech		
CENT	ER	NOTES	DEFENSIVE END	NOTES		
55 64	Ahofitu Maka, 6-3, 335, Sr2L [35/35] Ernesto Almaraz, 6-4, 280, SoTR [8/0]	2nd-team all-conf in '20 2nd-team all-league in JUCO	1 Jaylon Haynes, 6-2, 300, *Sr4L [49/32] 95 Christian Clayton, 6-2, 275, So1L [27/0] or 99 Brandon Matterson, 6-2, 290, Sr3L [41/15]	25 TFL, 8 SACK in UTSA career 3 TOT. 0.5 TFL vs. UAB 2 TOT, FF, FR vs. UNT		
	IT GUARD	NOTES	OUTSIDE LINEBACKER (WILL)	NOTES		
61 66	Kevin Davis, 6-3, 335, Sr3L [39/39] Dominic Pastucci, 6-5, 315, *Sr4L [54/11]	has started every game of his career earned starts on OL in 3 of last 4 years	2 Charles Wiley, 6-3, 255, *SrTR [24/23] 45 DeQuarius Henry, 6-3, 240, *Sr2L [51/1] or 40 Jimmori Robinson, 6-6, 235, SoTR [3/0]	8 TFL, 2.5 SACK, 2 FR this year 21 TFL, 11.5 SACK in UTSA career 2 TOT this season		
77	Makai Hart, 6-4, 300, Sr1L [19/18]	2nd-team all-conf in '20	INSIDE LINEBACKER	NOTES		
68	Frankie Martinez, 6-3, 295, FrHS [8/0]	3-sport athlete at East Central HS	15 Trevor Harmanson, 6-3, 225, Sr2L [36/31]	19 TOT (11 UA), FF last 3 gms		
	RTERBACK	NOTES	38 Tyler Mahnke, 6-3, 235, Sr3L [46/3] or 16 Dru Prox, 6-2, 225, SrTR [9/1]	8 TOT, 1.5 TFL, QBH this season 2 TOT, 0.5 TFL in start vs. Rice		
0 8 10	Frank Harris, 6-0, 200, Sr2L [27/26] Josh Adkins, 6-2, 220, Sr1L [11/1] Lowell Narcisse, 6-2, 255, Sr2L [15/8]	400 total yds, 7 TD vs. WKU 11-13, 134, 2 TD vs. Lamar 17-20, 229 yds, 2 TD vs. BYU in '20	INSIDE LINEBACKER	NOTES		
TAILE	BACK	NOTES	8 Jamal Ligon, 6-2, 220, So1L [21/18] 20 Denzel Feaster, 6-2, 225, SrTR [12/2] or 25 Avery Morris, 6-2, 225, So1L [15/0]	23 TOT (12 UA), INT last 3 gms 31 TOT (17 UA), 1.5 TFL, FR in '21 15 TOT, TFL this year		
3 5 or 33	Sincere McCormick, 5-9, 205, Jr2L [35/34] Brenden Brady, 5-11, 215, Sr3L [36/3] B.J. Daniels, 6-2, 205, Sr3L [57/1]	3,725 rush yds, 31 TD in UTSA career 5 att, 71 yds, long of 56 vs. UNT 7 att, 54 yds, TD vs. Rice	OUTSIDE LINEBACKER (SAM)	NOTES		
	E RECEIVER (X)	NOTES	9 Clarence Hicks, 6-2, 225, *Sr2L [36/19] or 7 Dadrian Taylor, 5-11, 175, Sr2L [44/8] 12 Donyai Taylor, 6-1, 205, So1L [24/0]	14 TFL, 8 SACK, INT this season 5 TOT, 51 -yd INT TD vs. LA Tech 4 TOT, 0.5 TFL vs. UNT		
88 81	De'Corian Clark, 6-2, 210, Jr2L [33/9] Tre'Von Bradley, 6-1, 185, JrTR [11/1]	6 rec, 104 yds vs. UAB 67-yd TD catch vs. UNT	SAFETY	NOTES		
WIDI	E RECEIVER (F)	NOTES	4 Antonio Parks, 5-8, 190, Sr2L [35/22]	6 TOT (4 UA) vs. UNT		
2	Joshua Cephus, 6-3, 190, Jr2L [36/29]	132 rec, 1,458 yds, 12 TD for career	11 Kelechi Nwachuku, 6-0, 210, Jr2L [39/8]	5 TOT (3 UA) vs. UNT		
15	Cade Stoever, 5-10, 190, Jr1L [9/0]	2 rec, 84 yds, long of 60 vs. Lamar	SAFETY	NOTES		
	E RECEIVER (Z)	NOTES	0 Rashad Wisdom, 5-9, 205, So1L [36/34] 13 Jahmal Sam, 5-9, 185, SoHS [18/2]	73 TOT, 55 UA last 10 gms 29 TOT, 3 TFL, INT, FR last 8 gms		
4 13 or 11	Zakhari Franklin, 6-1, 185, Jr2L [30/24] Sheldon Jones, 5-9, 160, Sr3L [46/18] Tykee Ogle-Kellogg, 6-5, 200, Jr2L [29/6]	UTSA-record 871 rec yds in '21 52 rec, 467 yds for career 10 rec, 117 yds, TD this year	CORNERBACK	NOTES		
	T END (Y)	NOTES	21 Ken Robinson, 5-11, 175, So1L [25/10] or 3 Tariq Woolen, 6-4, 205, Sr3L [40/20, 15-CB] 13 Jahmal Sam, 5-9, 185, SoHS [18/2]	27 TOT, team-high 7 PBU in '21 23 TOT, 2.5 TFL, INT, 3 PBU in '21 6 TOT, TFL vs. UNT		
1 84	Leroy Watson, 6-5, 275, *Sr2L [36/33] Oscar Cardenas, 6-4, 275, So1L [28/4]	24-yd TD catch vs. USM 2 rec, 29 yds vs. UAB		NOTES		
or 87	Gavin Sharp, 6-5, 235, Sr3L [41/14]	2 rec, 29 yds vs. UTEP	CORNERBACK	NOTES		
80	Dan Dishman, 6-5, 235, FrSQ [7/0]	2 rec, 20 yds vs. Memphis	26 Corey Mayfield Jr., 5-11, 190, Sr3L [45/33] 23 Xavier Spencer, 6-1, 185, So1L [22/0] 29 Xavier Player, 6-0, 175, FrTR [8/0]	30 TOT, 2 TFL, 2 INT this year 6 TOT (4 UA) this season TOT vs. Rice		
			I			

[#/#] denotes number of UTSA career games played/starts • • • r - players are listed in alphabetical order by last name • * - denotes super senior

		SPECIA	L TEA	MS	
PLA	ACE-KICKER	NOTES	PUN	IT RETURN	NOTES
5 92	Hunter Duplessis, 5-9, 190, *Sr3L [46] Everett Ornstein, 6-0, 175, So1L [8]	UTSA-record 23 FG, 53 PAT in '20 1st career FG (23 yds) vs. Lamar	13 or 15	Sheldon Jones, 5-9, 160, Sr3L [46] Cade Stoever, 5-10, 190, Jr1L [9]	12.0 punt return avg (6th/FBS) 3 ret, 9 yds vs. UNT
НО	LDER	NOTES	KIC	KOFF	NOTES
35 2	Lucas Dean, 6-2, 205, Jr2L [36] Joshua Cephus, 6-3, 190, Jr2L [36]	'20 C-USA Special Teams POY 66 rec, 758 yds, 6 TD in '21	5 or 92	Hunter Duplessis, 5-9, 190, *Sr3L [46) Everett Ornstein, 6-0, 175, So1L [8]	154 career KO, 58 TB 30 KO, 14 TB in career
LOI	NG SNAPPER	NOTES	KIC	K RETURN	NOTES
53 52	Caleb Cantrell, 5-11, 215, Sr2L [33] Cade Collenback, 6-2, 240, Jr1L [5]	123 clean snaps this season PAT/FG snapper in last 5 games in '20	7 33	Dadrian Taylor, 5-11, 175, Sr3L [44] B.J. Daniels, 6-1, 210, *Sr4L [57]	2 40+ yd returns this year 25.7 KOR avg, long of 44 in '19
PUI	NTER	NOTES			
35 5	Lucas Dean, 6-2, 205, Jr2L [36] Hunter Duplessis, 5-9, 190, *Sr3L [46]	49.7 avg, 6 I20 last 3 gms 1 st-team all-conf PK in '20			

« 2021 UTSA STATISTICS »

SCHEDULE/RESULTS

DateOpponent	Result	Score	Record	Time	Attend
Sept. 4at Illinois	W	37-30	1-0	3:32	33,906
Sept. 11LAMAR	W	54-0	2-0	2:55	16,229
Sept. 18MIDDLE TENNESSEE *	W	27-13	3-0, 1-0	3:21	16,202
Sept. 25at Memphis	W	31-28	4-0	3:23	29,264
Oct. 2UNLV	W	24-17	5-0	3:12	20,154
Oct. 9at WKU *	W	52-46	6-0, 2-0	3:39	15,243
Oct. 16RICE *	W	45-0	7-0, 3-0	2:54	27,515
Oct. 23at Louiaiana Tech *	W	45-16	8-0, 4-0	3:13	18,314
Nov. 6at UTEP *	W	44-23	9-0, 5-0	3:21	31,658
Nov. 13SOUTHERN MISS *	W	27-17	10-0, 6-0	3:39	30,105
Nov. 20UAB	W	34-31	11-0, 7-0	3:28	35,147
Nov. 27at North Texas	LL	23-45	11-1, <i>7</i> -1	03:14	16,933

TEAM STATISTICS	UTSA	OPI
scoring	443	260
POINTS PER GAME	36.9	22.2
POINTS OFF TURNOVERS	79	24
first downs	271	222
rushing	114	92
PASSING	133	109
PENALTY	24	2
rushing yardage	2,148	1,459
YARDS GAINED RUSHING	2,424	1,859
YARDS LOST RUSHING		
RUSHING ATTEMPTS	478	433
AVERAGE PER RUSH	4.5	3.4
AVERAGE PER GAME	179.0	121.0
TDS RUSHING	20	12
PASSING YARDAGE	3.054	2.702
COMP-ATT-INT	246-378-5	197-339-10
AVERAGE PER PASS	81	8.0
AVERAGE PER CATCH	12.4	13.7
AVERAGE PER GAME	254.5	225 1
TDS PASSING	27	20
TOTAL OFFENSE	5 202	4 16
TOTAL PLAYS	856	77
AVERAGE PER PLAY	61	5,4
AVERAGE PER GAME	433.5	346.8
KICK RETURNS: #-YARDS	8-108	31-710
PUNT RETURNS: #-YARDS	26-282	12-60
INT RETURNS: #-YARDS	10-100	5-119
KICK RETURN AVERAGE	24.8	22 (
DINIT DETIIDNI AVENAGE	10.8	22.0
PUNT RETURN AVERAGE INT RETURN AVERAGE	10.0	3.0
ELIMBLES-LOST	10-7	23.0
FUMBLES-LOSTPENALTIES-YARDS	54-548	02-73
AVERAGE PER GAME	54 546 45 7	72 73/
DINITE VADDE	41 1 970	44200
PUNTS-YARDS	41-1,0/U	04-2,609
AVERAGE PER PUNTNET PUNT AVERAGE	43.0	43.5
NET PUNT AVERAGE	43.0	39.2
KICKOFFS-YARDS	88-3,420	33-3,39/
AVERAGE PER KICK	01./	01.8
NET KICK AVERAGE	41.8	41.
TIME OF POSSESSION/GAME	29:36	30:24
3RD-DOWN CONVERSIONS	/// 1/4	60/164
3RD-DOWN PCT	44%	3/%
4TH-DOWN CONVERSIONS		
4TH-DOWN PCT	59%	44%
SACKS BY-YARDS		
MISC YARDS	0	
touchdowns scored		
FIELD GOALS-ATTEMPTS	24-29	11 - 10
on-side kicks	1-0	0-
red-zone scores	(49-55) 89%	(26-35) 74%
on-side kicks red-zone scores red-zone touchdowns	(32-55) 58%	(18-35) 51%
PAT-ATTEMPTS	(53-53) 100%	(29-30) 97%
attendance	145,352	145,318
GAMES/AVG PER GAME	6/24 225	6/24 220

RECORD BREAKDOWN

Overall	11-1
Conference USA	<i>7</i> -1
Non-conference	
Home	6-0
Away	5-1
Neutral	0-0
Day	3-1
Night	8-0
Indoor	6-0
Outdoor	5-1
Artificial surface	11-1
Natural grass	
Win coin toss	5-1
Lose coin toss	
Televised	11-1
Score first	8-0
Opponent scores first	3-1
Leading after 1st quarter	6-0
Trailing after 1st quarter	
Tied after 1st quarter	
Leading at half	8-0
Trailing at half	
Tied at half	
Leading after 3rd quarter	9-0
Trailing after 3rd quarter	
Tied after 3rd quarter	

SCORE BY QUARTERS

	<u>1 st</u>	2nd	<u>3rd</u>	4th	<u>Total</u>
UTSA	98	140	93	112	443
Орр.	85	68	51	62	266

« 2021 UTSA INDIVIDUAL STATISTICS »

RUSHING

Player	_G_	Att	_Gain	_Loss _	_ Net	_Avg_	_TD .	_Long_	Avg/G
Sincere McCormick	12 _	262 _	1,320	45	_ 1,275 _	_ 4.9 _	_ 12	81	106.2
Frank Harris	12 _	94	597	113	484	_ 5.1 _	_ 5 _	69	40.3
Brenden Brady	_6_	43	219	8	211	_ 4.9 _	_ 2 _	56	35.2
B.J. Daniels	12 _	34	182	21	161	_ 4.7 _	_1_	28	13.4
Jaylon Lott	_ 4	7	20	1	19	_ 2.7 _	_ 0_	7	4.8
Kaedric Cobbs	_ 3_	3	18	0	18	_ 6.0 _	_ 0_	8	6.0
Kevorian Barnes	_ 1_	6	19	3	16	_ 2.7 _	_ 0_	11	16.0
Joshua Cephus	12 _	2	11	0	11	_ 5.5 _	_ 0_	6	0.9
Tre'Von Bradley	11 _	1	7	0	7	_ 7.0 _	_ 0_	7	0.6
De'Corian Clark	12 _	1	7	0	7	_ 7.0 _	_ 0_	7	0.6
Justin Rodriguez	2	2	4	0	4	_ 2.0 _	_0_	3	2.0
Eddie Lee Marburger	2	1	3	0	3	_ 3.0 _	_0_	3	1.5
Josh Adkins	6	9	17	39	22	2.4 _	_0_	11	3.7
TEAM	10	13	0	46	46	3.5	_ 0_	0	4.6
Total	12	478 _	2,424 _	276	_ 2,148 _	4.5 _	_20_	81	179.0
Opponents	12	433_	1,859 _	400	_ 1,459 _	3.4 _	12_	42	121.6

PASSING

Player	_G_	Effic	Cmp-Att-Int	Pct	_ Yds _	_TD_	Lng	Avg/G
Frank Harris	_ 12 _	153.80	_ 222-334-5 _	_ 66.5 _	_2,688	_23_	_ 75 _	_ 224.0
Josh Adkins	_6_	127.27	18-32-0	_ 56.2 _	192 _	_ 2	_ 32 _	32.0
Eddie Lee Marburger	_ 2_	241.40 _	4-8-0	_ 50.0 _	_ 143 _	_ 1	_67_	<i>7</i> 1.5
Brenden Brady	_6_	83.60	1-2-0	_ 50.0 _	8	_ 0	8	1.3
Joshua Cephus	_ 12 _	623.20	1-1-0	_100.0_	23	_ 1	_ 23 _	1.9
TEAM	_10	0.00	0-1-0	0.0	0	0	0	0.0
Total	_12_	153.87 _	246-378-5 _	_65.1_	_3,054_	_ 27 _	_ 75 _	254.5
Opponents	_12_	138.63 _	_ 197-339-10 _	58.1	_2,702_	_20 _	_ 74 _	225.2

RECEIVING

KEGEIVIIIO							
Player	G	No	Yds	Avg	TD _	Long	Avg/G
Zakhari Franklin	11 _	67	871	13.0	10 _	75	79.2
Joshua Cephus	12	66	758	11.5	6 _	47	63.2
De'Corian Clark	12	42	624	14.9	5 _	48	52.0
Sincere McCormick	12	19	149	7.8	0 _	19	12.4
Oscar Cardenas	12	12	176	14.7_	2 _	28	14.7
Tykee Ogle-Kellogg	9	10	117	11.7	1 _	34	13.0
Tre'Von Bradley	11	6	96	16.0	1 _	67	8.7
Leroy Watson	12	6	54	9.0	1 _	24	4.5
Cade Stoever	9	3	89	29.7	0 _	60	9.9
Gavin Sharp	9	3	39	13.0	0 _	18	4.3
Frank Harris	12	2	26	13.0	1 _	23	
Dan Dishman	7	2	20	10.0	0 _	13	2.9
Brenden Brady	6	2	18	9.0	0 _	13	3.0
Justin Rodriguez	2	1	9	9.0	0 _	9	4.5
Isaiah Davis	3	1	7	7.0	0 _	7	2.3
Sheldon Jones			7	<i>7</i> .0	0 _	7	0.6
Julon Williams	2	1	0	0.0	0 _	0	0.0
Kaedric Cobbs	3	1	-2	-2.0	0 _	0	-0.7
B.J. Daniels	12	1	-4	-4.0	0	0	-0.3
Total	12	246	3,054	12.4	27_	75	254.5
Opponents	12	197	2,702	13.7	20_	74	225.2

FIELD GOALS

Player	_FGM-FGA_	Pct	1-19_	_20-29_	30-39 _	_ 40-49	50-99	_ Lg _ BI	k
Hunter Duplessis	23-28	_ 82.1	0-0 _	7-7	7-9 _	7-9	_ 2-3	_ 51 1	
Everett Ornstein	1-1	_100.0	_ 0-0 _	1-1	0-0	0-0	_ 0-0	_ 23 0)

FG SEQUENCE	UTSA	OPPONENT:
	(32, 28, 27)	
Lamar	(46),(46),(41),(23)	
Middle Tennessee	52,(30),31,(38)	
Memphis	(42)	52
UNLV	(25),33,45	(34)
WKU	(35)	(34),55,(27)
Rice	(30)	
Louisiana Tech	(38)	(35),46
UTEP	(51),(41),(33)	38,(50)
Southern Miss	(23),47,(24)	43,(36)
UAB	(51),(49)	(23)
North Texas	(29),(27),(42)	(34)

Numbers in (parentheses) indicate field goal was made.

TOTAL OFFENSE

Player	G	Plays	Rush _	Pass _	_ Total_	Avg/G
Frank Harris			484_	2,688	_ 3,172	_264.3
Sincere McCormick	12	262	1,275_	0	_ 1,275	_ 106.2
Brenden Brady	6	45	211	8	219 _	_ 36.5
Josh Adkins	6	41	22	192	170 _	28.3
B.J. Daniels	12	34	161_	0	161 _	13.4
Eddie Lee Marburger	2	9	3	143 _	146 _	73.0
Joshua Cephus	12	3	11	23 _	34	2.8
Jaylon Lott	4	7	19	0	19	4.8
Kaedric Cobbs	3	3	18	0	18	6.0
Kevorian Barnes	1	6	16	0	16	16.0
Tre'Von Bradley	11	1	7	0	7	0.6
De'Corian Clark	12	1	7	0	7	0.6
Justin Rodriguez	2	2	4	0	4	2.0
TEAM	10	14	-46	00	-46	-4.6
Total	12	856	2,148_	_3,054	5,202_	_433.5
Opponents	12	772	1,459_	_2,702	_4,161	346.8

PUNT RETURNS

Player	No	Yds	Avg	TD _	Long
Sheldon Jones	22	264	12.0	1	76
Cade Stoever	4	18	4.5	0	15
Total	26	282	10.8	1	76
Opponents	12	69	5.8	0	23

INTERCEPTIONS

Player	No	Yds	Avg	TD _	Long
Corey Mayfield Jr.		49	24.5	1	49
Jahmal Sam	1	6	6.0	0	6
Jamal Ligon	1	0	0.0	0	0
Clarence Hicks	1	0	0.0	0	0
Jarrett Preston	1	0	0.0	0	0
Dadrian Taylor	1	51	51.0	1_	51
Trevor Harmanson	1	40	40.0	1_	40
Antonio Parks	1	44	44.0	0	44
Taria Woolen	1	0	0.0	0	0
Total	10	190	19.0	3	51
Opponents	5	118	23.6	1	56

KICK RETURNS

Player	No	Yds	Avg	TD	Long
Dadrian Taylor	8	198	24.8	0	43
Total	8	198	24.8	0	43
Opponents	34	749	22.0	0	63

FUMBLE RETURNS

Player	No	Yds	Avg	TD	Long
Charles Wiley	2	52	26.0	1	44
Lorenzo Dantzler	2	15	7.5	11	12
Total	4	67	16.8	2	44
Opponents	1	11	11.0	1	11

SCORING			P/					
Player	TD_	FGs	Kick	Rush	Rcv _	Pass	DXP _	_Saf Pts
Hunter Duplessis	0 _	_ 23-28 _	_53-53 _	0-0 _	0_	0-0	0	0 122
Sincere McCormick	12 _	0-0	0-0	0-0 _	0_	_ 0-0	0	0 72
Zakhari Franklin	10 _	0-0	0-0	0-0 _	0_	_ 0-0	0	0 60
Joshua Cephus	6 _	0-0	0-0	0-0 _	0_	_ 0-0	0	0 36
Frank Harris	6 _	0-0	0-0	0-0 _	0_	_ 0-0	0	0 36
De'Corian Clark	5 _	0-0	0-0	0-0 _	0_	_ 0-0	0	0 30
Brenden Brady	2 _	0-0	0-0	0-0 _	0_	_ 0-0	0	0 12
Oscar Cardenas	2 _	0-0	0-0	0-0 _	0_	_ 0-0	0	0 12
B.J. Daniels	1 _	0-0	0-0	0-0 _	0_	_ 0-0	0	06
Dadrian Taylor	1 _	0-0	0-0	0-0 _	0_	_ 0-0	0	06
Leroy Watson	1 _	0-0	0-0	0-0 _	0_	_ 0-0	0	06
Tre'Von Bradley	1 _	0-0	0-0	0-0 _	0_	_ 0-0	0	06
Tykee Ogle-Kellogg	1_	0-0	0-0	0-0 _	0_	0-0	0	06
Trevor Harmanson	1 _	0-0	0-0	0-0 _	0_	_ 0-0	0	06
Sheldon Jones	1 _	0-0	0-0	0-0 _	0_	_ 0-0	0	06
Corey Mayfield Jr	1_	0-0	0-0	0-0 _	0_	0-0	0	06
Lorenzo Dantzler	1_	0-0	0-0	0-0 _	0_	0-0	0	06
Charles Wiley	1 _	0-0	0-0	0-0 _	0_	0-0	0	06
Everett Ornstein	0	1-1	0-0	0-0	0	0-0	00	0.3
Total	53	_ 24-29_	53-53_	0-0 _	0	0-0	0	0 443
Opponents	34	_ 11-16_	29-30_	0-1 _	0	0-3	0	0 266

« 2021 UTSA INDIVIDUAL STATISTICS »

ALL-PURPOSE

Player	_G_	Rush _	Rec	PR _	_KOR_	IR	Tot	Avg/G
Sincere McCormick								
Zakhari Franklin	_ 11	0	871	0	0	0_	871	79.2
Joshua Cephus	12_	11	<i>7</i> 58	0_	0	0_	769	64.1
De'Corian Clark	12_	7	624	0	0	0_	631	52.6
Frank Harris	12_	484	26	0_	0	0_	510	42.5
Sheldon Jones	12_	0	7	_ 264_	0	0_	271	22.6
Dadrian Taylor	12_	0	0	0_	198 _	51 _	249	20.8
Brenden Brady	6	211	18	0	0	0_	229	38.2
Oscar Cardenas	_ 12	0	176	0	0	0_	176	14.7
B.J. Daniels	_ 12	161	4	0	0	0_	157	13.1
Tykee Ogle-Kellogg								
Cade Stoever	_9_	0	89	18	0	0_	107	11.9
Tre'Von Bradley	_ 11	7	96	0	0	0_	103 _	9.4
Leroy Watson								
Corey Mayfield Jr.	_ 12	0	0	0_	0	_ 49 _	49	4.1
Antonio Parks								
Trevor Harmanson	_ 12	0	0	0	0	_ 40 _	40	3.3
Gavin Sharp	_9_	0	39	0	0	0_	39	4.3
Dan Dishman	_7_	0	20	0	0	0_	20	2.9
Jaylon Lott	4	19	0	0	0	0_	19	4.8
Kevorian Barnes								
Kaedric Cobbs	3	18	2	0	0	0_	16	5.3
Justin Rodriguez	2	4	9	0_	0	0	13	6.5
Isaiah Davis	3	0	7	0	0	0_	7	2.3
Jahmal Sam	8	0	0	0	0	6_	6	0.8
Eddie Lee Marburger	_2 _	3	0	0	0	0_	3	1.5
Josh Adkins	_6_	22	0	0	0	0_	22	3.7
TEAM	10_	46	0	0	0	0	-46	-4.6
Total	_ 12 _	2148	3,054 _	_ 282_	198	190	5,872 _	489.3
Opponents	_ 12 _	1459	2,702 _	69 _	749	118	5,097 _	424.8

PUNTING

Player	No	Yds	Avg	_ Long _	TB	FC	120 _	50+ _	_Blk
Lucas Dean	41	1870	45.6	73	2	11	18	10	0
Total	41	1870	45.6	73	2	11	18	10	0
Opponents	64	2809	43.9	67	_ 1 _	18	18	13	0

KICKOFFS

Player	No.	Yds	Avg	TB	_ OB _	_Retn_	Net	Yd Line
Hunter Duplessis	_ 78_	4789	_ 61.4 _	35	2 _			
Everett Ornstein	10	637	63.7	5	2			
Total	_88	5426	61.7	40	4	_ 749_	41.8	23
Opponents	55	3397	61.8	37	0	198	41.3	23

TRIANGLE OF TOUGHNESS PLAYERS OF THE WEEK

Offense

Week 1: Brenden Brady, Spencer Burford, Kevin Davis, Zakhari Franklin, Frank Harris, Terrell Haynes, Sincere McCormick

Week 2: Josh Adkins, Demetris Allen, Spencer Burford, Ahofitu Maka, Leroy Watson

Week 3: Oscar Cardenas, Joshua Cephus, Kevin Davis, Makai Hart

Week 4: Demetris Allen, Joshua Cephus, Zakhari Franklin, Sincere McCormick, Brandon Rolfe, Leroy Watson

Week 5: Joshua Cephus, De'Corian Clark, Frank Harris, Makai Hart, Sincere McCormick

Week 6: Spencer Burford, De'Corian Clark, Frank Harris, Makai Hart, Terrell Haynes, Ahofitu Maka, Sincere McCormick, Brandon Rolfe, Leroy Watson

Week 7: Oscar Cardenas, Joshua Cephus, B.J. Daniels, Frank Harris, Makai Hart, Ahofitu Maka, Leroy Watson

Week 8: Zakhari Franklin, Frank Harris, Makai Hart, Sincere McCormick

Week 9: Oscar Cardenas, Joshua Cephus, De'Corian Clark, Zakhari Franklin, Frank Harris, Makai Hart, Ahofitu Maka, Sincere McCormick, Brandon Rolfe, Leroy Watson

Week 10: Joshua Cephus, Jalyn Galmore, Leroy Watson

Week 11: Oscar Cardenas, Joshua Cephus, De'Corian Clark, Kevin Davis, Zakhari Franklin, Frank Harris, Makai Hart, Terrell Haynes

Week 12: Makai Hart, Leroy Watson

Defense

Week 1: Jaylon Haynes, Charles Wiley, Tariq Woolen

Week 2: Clifford Chattman, Denzel Feaster, DeQuarius Henry, Jamal Ligon, Brandon Matterson, Lamonte McDougle, Asyrus Simon

Week 3: Trumane Bell II, Brandon Brown, Lorenzo Dantzler, Denzel Feaster, Trevor Harmanson, Clarence Hicks, Jamal Ligon, Corey Mayfield Jr., Charles Wiley, Rashad Wisdom

Week 4: Christian Clayton, Lorenzo Dantzler, DeQuarius Henry, Clarence Hicks, Corey Mayfield Jr., Kelechi Nwachuku, Asyrus Simon, Dadrian Taylor

Week 5: Trumane Bell II, Brandon Brown, Lorenzo Dantzler, Jaylon Haynes, DeQuarius Henry, Dru Prox, Ken Robinson, Dadrian Taylor,

Week 6: Clarence Hicks, Brandon Matterson, Ken Robinson, Charles Wiley

Week 7: Brandon Brown, Trevor Harmanson, Clarence Hicks, Corey Mayfield Jr., Avery Morris, Ken Robinson, Rashad Wisdom

Week 8: Trumane Bell II, Clarence Hicks, Asyrus Simon, Dadrian Taylor

Week 9: Brandon Brown, Lamonte McDougle

Week 10: Brandon Brown, Trevor Harmanson, Jaylon Haynes, Jamal Ligon, Brandon Matterson, Corey Mayfield Jr., Jahmal Sam, Charles Wiley

Week 11: Brandon Brown, Lorenzo Dantzler, Clarence Hicks, Jamal Ligon, Jahmal Sam, Rashad Wisdom

Week 12: Brandon Brown, Corey Mayfield Jr., Asyrus Simon, Donyai Taylor

Special Team

Week 1: Caleb Cantrell, Kelechi Nwachuku

Week 2: Hunter Duplessis, Sheldon Jones, Dadrian Taylor

Week 3: B.J. Daniels, Kelechi Nwachuku, Dadrian Taylor

Week 4: Oscar Cardenas, Lucas Dean, Hunter Duplessis, Dominic Pastucci

Week 5: Dadrian Taylor

Week 6: Hunter Duplessis, Donyai Taylor

Week 7: Tyler Mahnke, Donyai Taylor

Week 8: Xavier Spencer

Week 9: Hunter Duplessis

Week 10: Lucas Dean

Week 11: Lucas Dean, Hunter Duplessis, Dadrian Taylor

Week 12: Lucas Dean, Hunter Duplessis, Denzel Feaster

SCOUT TEAM PLAYERS OF THE WEEK

Week 1: Caden Holt, JaCorey Hyder; Justin Rodriguez

Week 2: Nate Hawkins, Caleb Lewis, Robert Rigsby

Week 2: Je'Vaun Dabon, Ronald Gurley, Jaren Randle, Kamron Scott

Week 4: Jaden Jones, Zach Rangel, Dre Spriggs

Week 5: Kevorian Barnes, Jalen Rainey, Justin Rodriguez

Week 6: Kyle Eaves, Dywan Griffin, Dre Spriggs

Week 7: Malik Jones, Jaren Randle, Dre Spriggs

Week 8: Nate Hawkins, Caden Holt, Kennedy Lewis

Week 9: Kaedric Cobbs, Ke'Chawn Compton, Je'Vaun Dabon

Week 10: Kamron Scott, Dre Spriggs, Cameron Wilkins

Week 11: Karch Gardiner, Caden Holt, Ronald Triplette

Week 12: Caden Holt, Cam Peters, Justin Rodriguez

«2021 UTSA DEFENSIVE STATISTICS»

		Tacl		Tackles	5		Sacks	Pass Defe	ense		Fumbles		Blkd	
##_	_ Player	GP-GS_	Solo	_Ast _	_Total _	TFL-Yds	No-Yds	Int-Yds _	_ BU	Qbh	_ Rcv-Yds	_ FF	Kick	_ Saf
0	_ Rashad Wisdom	12-12	59	20	79	4.0-7	·		6	1	·	1		
15	_ Trevor Harmanson	12-11	34	21	55	2.5-13	1.0-9	1-40		1	·	1		
8	_ Jamal Ligon	10-9	24	29	53	0.5-3	0.5-3	1-0	1	2	·	·		
7	_ Dadrian Taylor	12-2	29	13	42	4.5-16	2.5-13	1-51		1				
4	_ Antonio Parks	12-12	26	13	39	1.0-1		1-44	4					
9	_ Clarence Hicks	12-11	21	10	31	14.0-72	8.0-50	1-0	2	4		1		
	Denzel Feaster					1.5-4								
2	Charles Wiley	12-12	16	15_	31	8.0-46	2.5-34		1	5	2-52			
	_ Corey Mayfield Jr	12-11					1.0-10					1		
	Jahmal Sam							1-6						
	Jaylon Haynes						1.0-10							
	_ Ken Robinson													
	_ Asyrus Simon												· -	
	Kelechi Nwachuku	12-0					:		_ : _		· 2-0	1		
	_ Tariq Woolen				23		·				v	· -		
	_ Brandon Matterson				20 21		0.5-4				1-0	· 1	·_	
	_ Brandon Brown				20			··			1-0		:	<u> </u>
_							· 5.0-44				·	'		
_	_ Clifford Chattman							·		3		'	·-	<u> </u>
	_ Dru Prox	4-0 9-1			10 17		0.5-4 1.5-13	· · · · · · · · · · · · · · · · · · ·			·	'		<u> </u>
_		9-1 12-0									·-	_' _	—·-	<u> </u>
	_ DeQuarius Henry							·			·	—·—		<u> </u>
	_ Christian Clayton				15		·-			2	·-		·	<u> </u>
	_ Avery Morris	10-0			15		·				·-	'	·_	<u> </u>
12	_ Donyai Taylor						·							
	_ Lamonte McDougle								_ : _			—·—	<u> </u>	<u> </u>
	_ Lorenzo Dantzler	11-11					2.0-12		'	6	3-15	—·—	—·—	<u> </u>
_	_ Tyler Mahnke	12-0					·				·		<u> </u>	<u> </u>
	_ Ryan Shockency	12-0					·							
_	_ Xavier Spencer	12-0					·					·	·-	<u> </u>
							·-					—·—	—·-	<u> </u>
	_ Jarrett Preston	7-0	3				·		- · -				<u> </u>	<u> </u>
	_ Caleb Cantrell	12-0	1 _	2	3		·				1-0			<u> </u>
	_ Jimmori Robinson													
	_ B.J. Daniels													
	_ Malik Jones													
	_ Walker Baty													<u> </u>
	_ Xavier Player													<u> </u>
	_ Caden Holt													<u> </u>
	_ Kyle Wakefield													
	_ Trey Moore													
	_ Oscar Cardenas													
	_ De'Anthony Lewis													
	_ Frank Harris													
88 _	_ De'Corian Clark	12-9	1 _		1	·	·	·-			·			
5	_ Hunter Duplessis	12-0	·	1_	1	·	·	·			·	·	·_	
3	_ Sincere McCormick	12-12	1 _		1	·		·			·		·	
14	_ Dywan Griffin	2-0	·		·	·		·	1_	·_	·		·_	
4	Zakhari Franklin	11 - 11									1-0			
	_ Total	12-0	441 _	330 _	771	80-351	29-230	10-190 _	_ 36 _	39	13-67	_ 13	·	·
	_ Opponents	12-0	467 _	408 _	875	64.0-213	18-111	5-118	_ 35 _	47	7-11	_ 10	1	

« 2021 GAME-BY-GAME COMPARISONS »

OFFENSE

		RUSH	ING			RECEIVING PASSING							KICK RETURNS					JNT RE	TURN	IS	Total
DateOpponent	No.	Yds _	_TD_	_Lg	_ No	Yds _	_TD	Lg _	Cmp-Att-Int	Yds	_TD	Lg _	_ No _	_Yds _	_TD	_Lg_	_No_	_ Yds _	_TD_	_ Lg_	Off
Sept. 4 at Illinois	50_	217 _	3	33	20 _	280 _	_ 1_	43_	20-32-0	280	_ 1_	43	0_	0	_ 0_	0	0 _	_ 16 _	_ 0	_ 16_	497
Sept. 11 _ LAMAR	29_	106_	_ 2_	18	24	295 _	_ 2_	60_	24-29-0	295	2_	60 _	0_	0	_ 0_	0	2 _	_ 80 _	_ 1	_ 76_	401
Sept. 18 _ MIDDLE TENNESSEE	44_	175 _	_ 0_	23	26 _	277 _	_ 2_	33 _	26-45-2	277	_ 2_	33 _	1	_ 24	_ 0_	_ 24	5 _	_ 68 _	_ 0	_ 33_	452
Sept. 25 _ at Memphis	62_	205_	3	_22	19 _	194 _	_ 1_	47 _	19-30-0	194	_ 1_	47 _	0	0	_ 0_	0	1 _	7_	_ 0	7_	399
Oct. 2 UNLV	41_	104_	_ 1_	12	24 _	278 _	_ 2_	32 _	24-30-0	278	_ 2_	32 _	2	_ 62	_ 0_	_ 43	1 _	2_	_ 0	2_	382
Oct. 9 at WKU	37_	192 _	0	16	29 _	372 _	_ 7_	44 _	29-39-1	372	7_	44 _	0	0	_ 0_	0	2 _	_ 37 _	_ 0	_ 38_	564
Oct. 16 RICE	38_	261 _	_ 2_	81	14_	142 _	_ 2_	30_	14-24-0	142	_ 2_	30 _	0_	0	_ 0_	0	7 _	_ 54 _	_ 0	_ 15_	403
Oct. 23 at Louisiana Tech	41_	213 _	3	_47	12 _	193 _	_ 2_	75 _	12-19-0	193	_ 2_	<i>7</i> 5 _	2	_ 24	_ 0_	_ 23	1 _	13	_ 0	_ 13_	406
Nov. 6 at UTEP	42_	276 _	3	75	22 _	285 _	_ 2_	48_	22-34-0	286	2_	48 _	0_	0	_ 0_	0	0 _	0_	_ 0	0_	562
Nov. 13 _ SOUTHERN MISS	26_	143 _	_ 1_	_34	17 _	227 _	_ 2_	40_	17-30-2	227	2_	40 _	0_	0	_ 0_	0	0 _	0_	_ 0	0_	370
Nov. 20 _ UAB	34_	52 _	_ 1_	11	25 _	323 _	_ 3_	54_	25-36-0	323	3_	54 _	1_	_ 25	_ 0_	_ 25	1 _	1_	_ 0	0_	375
Nov. 27 _ at North Texas	35	205	1_	_69	12	161	_1_	67	12-27-0	161_	1_	67	1_	22	0_	22_	4	4	0	9	366
Totals	478	_2148	_20	_ 81	_246	3054_	_ 27 _	75	_ 246-378-5_	_ 3054_	_27	_75_	8 _	_198 _	0 _	_ 43 _	_ 26_	282	_ 1	76	_ 5202
Opponent	433	_1459	_12	_42	_ 197	2702_	_20_	74	_197-339-10 _	_ 2702_	_20	_ 74 _	_ 34_	_749 _	0	_ 63_	_ 12_	_69_	_ 0	23	_ 4161

Games: 12 Games: 12 Avg/rush: 4.5 Avg/catch: 12.4 Pass effic: 153.87 KR avg: 24.8 PR avg: 10.8 All purpose avg/game: 489.3 Total offense avg/gm: 433.5

DEFENSE

			TACKLES	S		SACKS	FUA	ABLES			Pass	Blkd	2	KPTS			OFF	
Date	_Opponent	_ Solo_	Ast	_Total _	TFL-Yds _	_No-Yds_	_FF_	FR-Yds_	Int-Yds_	QBH _	Brk _	_ Kick_	_ Made-Att	Run	_ Rcv_	Saf	_T/O_F	Pts
Sept. 4	_at Illinois	37	34	71 _	0.0-12	0.0-0	1	0-0	0-0	2	5	0	4-4	0 _	0_	0 _	4	
Sept. 11	_LAMAR	26	40	66 _	5.0-28	0.0-0	_1_	2-0	0-0	2	3	0	6-6	0 _	0_	0 _	_ 48	
Sept. 18	_MIDDLE TENNESSEE	26	24	50	9.0-56	5.0-49	1	1-3	1-0	10	1	0	3-3	0 _	0_	0 _	_ 27	
Sept. 25	_ at Memphis	34	20	54 _	<i>7</i> .0-26	2.0-15	2	2-12	0-0	1	3	0	4-4	0 _	0_	0 _	31	
Oct. 2	_UNLV	43	20	63	9.0-43	6.0-33	1	1-0	2-6	7	0	0	3-3	0 _	0	0 _	_ 24	
Oct. 9	_at WKU	51	22	73	1.0-7	1.0-7	_1_	1-0	1-0	3	9	0	7-7	0 _	0_	0 _	_ 52	
Oct. 16	_RICE	34	28	62	10.0-57 _	3.0-37	0	0-0	2-89	3	3	0	6-6	0 _	0	0 _	_ 45	
Oct. 23	_at Louisiana Tech	38	36	74	10.0-54 _	6.0-44	1	1-0	2-51	3	2	0	6-6	0 _	0	0 _	_ 45	
Nov. 6	_at UTEP	33	18	51	5.0-12	1.0-7	0	0-0	0-0	3	6	0	5-5	0 _	0_	0 _	_ 44	
Nov. 13	_SOUTHERN MISS	37	28	65	6.0-33	2.0-20	2	2-8	1-44	0	1	0	3-3	0 _	0	0 _	_ 27	
Nov. 20	_UAB	41	22	63 _	8.0-31	3.0-18	2	0-0	1-0	4	2	0	4-4	0 _	0_	0 _	_ 34	
Nov. 27	at North Texas	43	38	81	5.0-5	0.0-0	_1_	2-0	0-0	1	1	0	2-2	0	0	0	23	
	Totals	441 _	_ 330	771 _	_80.0-351_	_29.0-230	_ 13	13-67	10-190	39	36	0	53-53	0	0_	0 _	_443	
		467 _	408	875 _	64.0-213_	_ 18.0-111 _	_ 10	_7-11	5-118	47	35	1	30-29	0	0_	0_	_266	

SPECIAL TEAMS

				PUN	NTING					FIELD		ŀ	CICKOFF	5			
DateOpponent	_ No .	Yds	_ Avg _	Long_	_ Blkd_	_ TB	FC	_ 50+_	_ I20 <u></u>	Att-Made	_Long	_Blkd	_ No_	Yds	Avg	TB	_OB
Sept. 4at Illinois	5	221	_ 44.2 _	55	0	0	2	1	1	3-3	0	0	8	498	62.2	3_	3
Sept. 11LAMAR	0 _	0	0.0	0	0	0	0_	0_	0	4-4	46 _	0	11	699	63.5	4_	0
Sept. 18MIDDLE TENNESSEE	4 _	166	41.5	48	0	0	2	0_	1	4-2	38 _	1	6	371	61.8	4 _	1
Sept. 25at Memphis	5 _	254	50.8	63	0	0	2	3	3	1-1	42	0	5	324	64.8	3_	0
Oct. 2UNLV	3 _	121	_ 40.3 _	42	0	0	2	0_	1	3-1	25	0	5	292	58.4	3 _	0
Oct. 9at WKU	3	118	39.3	45	0	0	0_	0	1	1-1	35 _	0	9	556	61.8	3_	0
Oct.16RICE	5 _	228	45.6	51	0	1	0_	1	3	1-1	30 _	0	8	491	61.4	3_	0
Oct. 23at Louisiana Tech	5 _	215	43.0	48	0	1	0_	0_	2	1-1	38 _	0	8	510	63.8	3 _	0
Nov. 6at UTEP	0_	0	0.0	0	0	0	0_	0_	0	3-3	51 _	0	9	590	65.6	7_	0
Nov. 13SOUTHERN MISS	3 _	141	47.0	51	0	0	1	1	2	3-2	24 _	0	6	338	56.3	1_	0
Nov. 20UAB	4 _	201	_ 50.2 _	<i>7</i> 3	0	0	1_	2	3	2-2	51 _	0	7	390	55.7	3 _	0
Nov. 27 <u>at North Texas</u>	4_	205	51.2	63	0	0	1_	22	1	3-3	42	00	66	367	61.2	3_	0
Totals	41 _	1870	_ 45.6	73	0	2	11	10	18	29-24	51 _	1	88	5426	61.7	40 _	_ 4
Opponent	64 _	2809 _	_ 43.9			1	18	13	18	16-11	53 _	0	55	3397	61.8	37 _	_ 0

RED ZONE

			Times	Times	Total		Rush	Pass	FGs		Failed to score inside RZ							
DateOpponent		Score	_ In RZ _	Scored_	Pts	TDs	TDs	TDs	Made	FGA	_ Downs	_ Int _	Fumb	_ Half_	Game			
Sept. 4 at Illinois	W	37-30 _	6	6	30	3	2	1	3	0	0	0	0	0	0			
Sept. 11LAMAR	W	_ 48-0	5	5	27	3	2	1	2	0	0	0	0	0	0			
Sept. 18MIDDLE TENNESSEE	W	27-13 _	3	2	10	1	0	1	1	0	0	1	0	0	0			
Sept. 25 at Memphis	W	31-28 _	4	4	28	4	3	1	0	0	0	0	0	0	0			
Oct. 02UNLV	W	24-17 _	4	3	17	2	1	1	1	1	0	0	0	0	0			
Oct. 9at WKU	W	52-46 _	5	5	31	4	0	4	1	0	0	0	0	0	0			
Oct. 16 Rice	W	_ 45-0	5	5	31	4	2	2	1	0	0	0	0	0_	0			
Oct 23 at Louisiana Tech	W	45-16 _	4	4	24	3	2	1	1	0	0	0	0	0	0			
Nov 06at UTEP	W	44-23 _	7	6	34	4	2	2	2	0	0	0	0	1_	0			
Nov. 13 Southern Miss	W	27-17 _	5	3	13	1	1	0	2	0	1	0	0	1_	0			
Nov. 20 UAB	W	34-31 _	3	3	21	3	1	2	0	0	0	0	0	0	0			
Nov 27 at North Texas	L	23-45	3	3	9	0	00	0	3	0	00	0	00	0	0			
Totals - 49 of 55 (89.1%)			55	49	275	32	16	16	17	2	1	1	0	2_	0			

«OPPONENTS GAME-BY-GAME STATISTICS»

OFFENSE

		RUSH	ING			RECEIV	/ING		PA	SSING			K	CK RE	TURN:	S	PUNT RETURNS				Total
DateOpponent	No.	Yds _	_TD_	_Lg	No.	Yds _	_TD _	Lg _	_ Cmp-Att-Int .	Yds	_TD	Lg _	_ No	_Yds_	_TD	Lg_	No_	_ Yds _	_TD	Lg	_ Off
Sept. 4 at Illinois	35_	146 _	_ 0_	18	22 _	266 _	_ 3_	31 _	22-43-0	266	3	31 _	1_	18	_ 0_	_ 18_	0 _	12	_ 0_	14	412
Sept. 11 _ LAMAR	36_	89 _	_ 0_	11 .	8	33	_ 0_	14 _	8-16-0	33	0	14 _	5	_ 98_	_ 0_	_ 23_	0 _	0	_ 0_	0	122
Sept. 18 _ MIDDLE TENNESSEE _	25_	8	_ 0_	12	14 _	191 _	_ 2_	46_	14-30-1	191	_ 2_	46 _	0_	0_	_ 0_	0 _	1 _	5	_ 0_	5	199
Sept. 25 _ at Memphis	32_	78 _	_ 2_	12	15 _	329 _	_ 1_	60_	15-25-0	329	_ 1_	60 _	2	_ 52_	_ 0_	_ 27_	1 _	_ 23 _	_ 0_	23	398
Oct. 2 UNLV	29_	35 _	_ 0_	14	25 _	314 _	_ 2_	63_	26-38-2	316	_ 2_	63 _	1_	_ 22_	_ 0_	_ 22_	1 _	6	_ 0_	6_	351
Oct. 9 at WKU	29_	147 _	_ 1_	12 .	38 _	523 _	_ 5_	55 _	38-60-1	523	5	55 _	6_	_ 144 _	_ 0_	_ 40_	1 _	1_	_ 0_	1_	_ 670
Oct. 16 RICE	36_	66 _	_ 0_	13	8	36	_ 0_	_ 9_	8-16-2	36	_ 0_	9	4	_ 91_	_ 0_	_ 26_	1 _	4	_ 0_	0	102
Oct. 23 at Louisiana Tech	33_	62 _	_ 0_	19	26 _	339 _	_ 2_	47 _	26-38-2	339	_ 2_	47 _	5	_ 106 _	_ 0_	_ 27_	3 _	_ 23 _	_ 0_	16	401
Nov. 6 at UTEP	32_	127 _	_ 0_	32	13 _	247 _	_ 3_	42 _	13-30-0	247	3	42 _	2	_ 40_	_ 0_	_ 21_	0 _	0	_ 0_	0	_ 374
Nov. 13 _ SOUTHERN MISS	47_	137 _	_ 1_	29	4	52	_ 0_	32 _	4-7-1	52	0	32 _	5	138 _	_ 0_	_ 63_	0 _	0	_ 0_	0	189
Nov. 20 _ UAB	39_	220_	_ 2_	32	15 _	254 _	_ 2_	_ 74 _	15-22-1	254	_ 2_	74 _	2	_ 23_	_ 0_	_ 18_	1 _	3	_ 0_	3	_ 474
Nov. 27 _ at North Texas	60	340	6	42	_10	116	0_	48	10-17-0	116	0_	48	1_	17	0_	17_	1_	00	0_	00	456
Opponent totals	433	_1459	_12	_ 42	_ 197	2702	_ 20 _	74	_197-339-10 _	_ 2702_	_20	_ 74 _	_ 34_	_749 .	0 _	_ 63 _	12 _	_ 69 _	_ 0_	23 _	4161
UTSA	478	_2148	_20	_ 81	_246	3054	_ 27 _	75	_ 246-378-5_	_ 3054_	_27	_75_	8 _	_198	0 _	_ 43 _	26_	282	_ 1_	76 _	5202

Games: 12 Avg/rush: 3.4 Avg/catch: 13.7 Pass effic: 138.63 KR avg: 22.0 PR avg: 5.8 All purpose avg/game: 424.8 Total offense avg/gm: 346.8

DEFENSE

		TACKLE	S		SACKS	FU	MBLES				Pass	Blkd)	(PTS		OFF
DateOpponent	_ Solo_	Ast _	Total _	TFL-Yds _	_No-Yds_	_ FF_	_FR-Yds_	_ Int-Yds _	QBH	_ Brk _	Kick	_ Made-Att	_ Run_	Rcv_	Saf_	T/O_Pts
Sept. 4at Illinois	44	44	88	6.0-19	1.0-6	0 _	0-0	0-0	3	4 _	0	3-3	0_	0	0_	3
Sept. 11LAMAR	31	32	63	4.0-12	1.0-4	1_	0-0	0-0	3	0_	0	0-0	0	0	0_	0
Sept. 18MIDDLE TENNESSEE	46	50	96	6.0-20	2.0-5	1 _	1-56	2-0	10 _	3	1	1-1	0_	0	0_	_ 13
Sept. 25at Memphis	48	56	104	10.0-27 _	_ 2.0-16 _	0 _	1-0	0-0	5	2 _	0	4-4	0_	0	0_	28
Oct. 2UNLV	49	26	75	2.0-4	0.0-0	0 _	0-0	0-0	1	3	0	2-2	0	0	0_	_ 17
Oct. 9at WKU	45	22	67 _	1.0-2	0.0-0	1_	1-0	1-5	3	5 _	0	4-4	0_	0	0_	_ 46
Oct. 16RICE	44	24	68	5.0-10	1.0-4	2 _	0-0	0-0	5	2_	0	0-0	0_	0	0	0
Oct. 23at Louisiana Tech	25	38	63	3.0-10	0.0-0	0 _	0-0	0-0	5	2 _	0	1-1	0	0	0	16
Nov. 6at UTEP	36	34	70 _	5.0-13	0.0-0	0 _	0-0	0-0	0_	5 _	0	3-2	0_	0	0	_ 23
Nov. 13SOUTHERN MISS	24	24	48	5.0-9	1.0-4	0 _	0-0	2-57	5	2 _	0	2-2	0	0	0	_ 17
Nov. 20UAB	40	32	72	10.0-47 _	_ 5.0-36 _	2	0-0	0-0	4	2 _	0	4-4	0_	0	0	31
Nov. 27at North Texas	32	26	58	7.0-40	5.0-36	3_	3-11	0-0	3	5	0	6-6	0_	0	0	45
Opponent totals	467 _	408 _	875 _	64.0-213_	_ 18.0-111 _	_ 10	7-11	5-118	47 _	35_	1_	30-29	0 _	_ 0	0	_266
UTSA	441 _	330 _	771 _	80.0-3 <i>5</i> 1_	_29.0-230	_ 13 .	13-67	10-190 _	39 _	36_	0 _	53-53	0 _	_ 0	0	_ 443

SPECIAL TEAMS

				PUN	NTING					FIELD	GOALS	5		K	CICKOFFS	ذ	
DateOpponent	No _	_ Yds	_ Avg _	Long_	_ Blkd_	_ TB	_ FC	_ 50+_	120	Att-Made	_Long	_Blkd	_ No_	Yds	Avg	ТВ	OB
Sept. 4at Illinois	5	_ 245 _	49.0	56	0	0	2	2	4	3-3	0	0	7	455	65.0	7_	0
Sept. 11LAMAR	8	_ 299 _	37.4	46	0	0	2	0_	1	0-0	0	0	1	64	64.0	0_	0
Sept. 18MIDDLE TENNESSEE	10	_ 441 _	44.1	64	0	0	2	4	5	0-0	0	0	3	146	48.7	1_	0
Sept. 25at Memphis	6	_ 240 _	40.0	51	0	0	2	1_	2	1-0	0	0	5	325	65.0	5 _	0
Oct. 2UNLV	2	89	44.5	45	0	0	1 _	0_	1	1-1	34 _				51.2	0_	0
Oct. 9at WKU	2	122	61.0	67	0	0	0	2	0	3-2	34 _	0	9	585	65.0	9_	0
Oct. 16RICE	10	_ 478 _	47.8	66	0	0	0	2	1	0-0	0	0	1	65	65.0	1_	0
Oct. 23at Louisiana Tech	5	_ 238 _	47.6 _	62	0	1	2	1_	2	2-1	35 _	0	4	247	61.8	2_	0
Nov. 6at UTEP	3	110	36.7 _	47	0	0	1_	0_	0	2-1	50 _	0	4	225	56.2	3 _	0
Nov. 13SOUTHERN MISS	4	175	43.8	46	0	0	3	0_	0	2-1	36 _	0	4	260	65.0	4_	0
Nov. 20UAB	5	211	42.2	50	0	0	3	1_	1	1-1	23 _	0	5	325	65.0	4_	0
Nov. 27at North Texas	4_	161	40.2	47	0	0	0	0	1	1-1	34	0	8	495	61.9	1_	0
Opponent totals	64 _	_2809 _	43.9	67	0	1_	18	13	18	16-11	53 _	0	55	3397	61.8	37 .	_ 0
UTSA	41 _	1870	45.6	73	0	2	11	10	18	29-24	51	1	88	5426	61.7	40 _	_ 4

RED ZONE

KID ZONI			Times	Times	Total		Rush	Pass	FGs		Faile	d to sco	re inside I	R7	
DateOpponent		Score_		_Scored_		_ TDs_		TDs		FGA	_ Downs				Game
Sept. 4at Illinois	W _	37-30	4	3	17	2	0	2	1	0_	1	0	0	0	0
Sept. 11LAMAR	W _	48-0	0	0	0	0	0	0	0	0	0	0	0	0	0
Sep 18MIDDLE TENNESSEE	W _	_ 27-13 _	2	1	7	1	0	1	0	0	0	1	0	0	0
Sept. 25at Memphis	W _	_ 31-28 _	2	2	14	2	2	0	0	0	0	0	0	0	0
Oct. 02UNLV	W _	_ 24-17 _	3	2	10	1	0	1	1	0	1	0	0	0	0
Oct. 9at WKU	W _	_ 52-46 _	6	5	26	3	1	2	2	0	0	1	0	0	0
Oct 16Rice	W _	45-0	0	0	0	0	0	0	0	0	0	0	0	0	0
Oct 23at Louisiana Tech	W _	_ 45-16 _	2	1	3	0	0	0	1	0	0	1	0	0	0
Nov. 6at UTEP	W _	_ 44-23 _	3	1	7	1	0	1	0	1	1	0	0	0	0
Nov 13Southern Miss	W _	_ 27-17 _	3	2	10	1	1	0	1	1	0	0	0	0	0
Nov 20UAB	W _	_ 34-31 _	3	3	17	2	2	0	1	0	0	0	0	0	0
Nov. 27 at North Texas	L	23-45	7	6	38	5	5	00	1	00	00	0	11	0	0
Totals - 26 of 35 (74.3%)			35	26	149	18	11	7	8	2	3	3	1	0	0

«2021 UTSA MISCELLANEOUS STATISTICS»

	Starters Summary												
Offense	QB	ТВ	WR	WR	TE/WR	TE	LT	LG	С	RG	RT		
at Illinois	Harris	McCormick	Franklin	Cephus	Cardenas	Watson	Burford	Haynes	Maka	Davis	Hart		
vs. Lamar	Harris	McCormick	Franklin	Cephus	Clark	Watson	Burford	Haynes	Maka	Davis	Galmore		
vs. Middle Tennessee	Harris	McCormick	Franklin	Cephus	Cardenas	Watson	Allen	Haynes	Maka	Davis	Hart		
at Memphis	Harris	McCormick	Franklin	Cephus	Clark	Watson	Galmore	Haynes	Maka	Davis	Hart		
vs. UNLV	Harris	McCormick	Bradley	Cephus	Clark	Watson	Burford	Rolfe	Maka	Haynes	Hart		
at WKU	Harris	McCormick	Franklin	Cephus	Clark	Watson	Burford	Rolfe	Maka	Haynes	Hart		
vs. Rice	Harris	McCormick	Franklin	Cephus	Clark	Watson	Burford	Rolfe	Maka	Haynes	Hart		
at Louisina Tech	Harris	McCormick	Franklin	Cephus	Clark	Watson	Burford	Rolfe	Maka	Haynes	Hart		
at UTEP	Harris	McCormick	Franklin	Cephus	Clark	Watson	Burford	Rolfe	Maka	Haynes	Hart		
Southern Miss	Harris	McCormick	Franklin	Cephus	Cardenas	Watson	Galmore	Haynes	Maka	Davis	Burford		
UAB	Harris	McCormick	Franklin	Cephus	Clark	Watson	Burford	Haynes	Maka	Davis	Hart		
at UNT	Harris	McCormick	Franklin	Cephus	Clark	Watson	Burford	Haynes	Maka	Davis	Hart		
Defense	DL	DL	DL/LB	LB	LB	LB	LB/S	S	S	СВ	СВ		
at Illinois	Dantzler	Haynes	Matterson	Wiley	Harmanson	Ligon	Hicks	Parks	Wisdom	Woolen	Mayfield Jr.		
vs. Lamar	Dantzler	Haynes	Matterson	Wiley	Harmanson	Ligon	Da. Taylor	Parks	Wisdom	Woolen	Robinson		
vs. Middle Tennessee	Dantzler	Haynes	Matterson	Wiley	Harmanson	Ligon	Hicks	Parks	Wisdom	Woolen	Mayfield Jr.		
at Memphis	Dantzler	Haynes	Matterson	Wiley	Harmanson	Ligon	Hicks	Parks	Wisdom	Woolen	Mayfield Jr.		
vs. UNLV	Dantzler	Haynes	Matterson	Wiley	Harmanson	Ligon	Hicks	Parks	Wisdom	Woolen	Mayfield Jr.		
at WKU	Dantzler	Haynes	Wiley	Harmanson	Da. Taylor	Hicks	Sam	Parks	Wisdom	Woolen	Mayfield Jr.		
vs. Rice	Dantzler	Haynes	Brown	Wiley	Prox	Feaster	Hicks	Parks	Wisdom	Woolen	Mayfield Jr.		
at Lousiana Tech	Dantzler	Haynes	Brown	Wiley	Harmanson	Feaster	Hicks	Parks	Wisdom	Woolen	Mayfield Jr.		
at UTEP	Dantzler	Haynes	Brown	Wiley	Harmanson	Ligon	Hicks	Parks	Wisdom	Robinson	Mayfield Jr.		
Southern Miss	Dantzler	Haynes	Brown	Wiley	Harmanson	Ligon	Hicks	Parks	Wisdom	Robinson	Mayfield Jr.		
UAB	Dantzler	Haynes	Brown	Wiley	Harmanson	Ligon	Hicks	Parks	Wisdom	Robinson	Mayfield Jr.		
at UNT	Simon	Haynes	Brown	Wiley	Harmanson	Ligon	Hicks	Parks	Wisdom	Robinson	Mayfield Jr.		

Team Game Captains

- at Illinois Jaylon Haynes, Charles Wiley, Rashad Wisdom
- vs. Lamar Joshua Cephus, Frank Harris, Leroy Watson, Rashad Wisdom
- vs. Middle Tennessee— Brenden Brady, Sincere McCormick, Antonio Parks, Rashad Wisdom
- at Memphis Hunter Duplessis, Antonio Parks, Rashad Wisdom
- vs. UNLV Josh Adkins, Makai Hart, Ahofitu Maka, Rashad Wisdom
- at WKU Lorenzo Dantzler, Clarence Hicks, Dadrian Taylor, Rashad Wisdom
- vs. Rice Spencer Burford, Myles Benning, Ken Robinson, Rashad Wisdom
- at Louisiana Tech Trevor Harmanson, Kelechi Nwachuku, Rashad Wisdom, Tariq Woolen
- at UTEP Clarence Hicks, Dadrian Taylor, Charles Wiley, Rashad Wisdom
- Southern Miss Joshua Cephus, Frank Harris, Leroy Watson, Rashad Wisdom
- **UAB** Jaylon Haynes, Charles Wiley, Rashad Wisdom
- at UNT Myles Benning, Zakhari Franklin, Ken Robinson, Rashad Wisdom

« 2021 SUPERLATIVES »

INDIVIDUAL

Rushes	42	Sincere McCormick at Memphis (Sept. 25)
		Sincere McCormick at Memphis (Sept. 25)
TD Rushes	3	Sincere McCormick at Memphis (Sept. 25)
15 11001100		Sincere McCormick at Louisiana Tech (Oct. 23)
Long Rush	33	Brenden Brady at Illinois (Sept. 4)
		Frank Harris vs. Middle Tennessee (Sept. 18)
		Frank Harris at WKU (Oct. 9)
		Frank Harris at WKU (Oct. 9)
		Frank Harris at WKU (Oct. 9)
Long Pass	5 75	Frank Harris at Louisiana Tech (Oct. 23)
Pecentions	10	Zakhari Franklin at Illinois (Sept. 4)
		Zakhari Franklin at UTEP (Nov. 6)
Yards Receiving	155	Zakhari Franklin at Illinois (Sept. 4)
		Zakhari Franklin at Illinois (Sept. 4)
15 Receptions		Zakhari Franklin vs Lamar (Sept. 11)
		Zakhari Franklin vs. Middle Tennessee (Sept. 18)
		Joshua Cephus vs. Middle Tennessee (Sept. 18)
		De'Corian Clark vs Lamar (Sept. 11)
		Joshua Cephus vs. UNLV (Oct. 2)
		De'Corian Clark vs. UNLV (Oct. 2)
		Zakhari Franklin at Memphis (Sept. 25)
Lang Danas Man	75	Zakhari Franklin at Memphis (Sept. 23) Zakhari Franklin at Louisiana Tech (Oct. 23)
		Hunter Duplessis at Illinois (Sept. 4)
rield Godis	s	
		Hunter Duplessis vs Lamar (Sept. 11)
	<i>E</i> 1	Hunter Duplessis at North Texas (Nov. 27)
Long Field Godi	31	Hunter Duplessis at UTEP (Nov. 6)
D .	5	Hunter Duplessis vs UAB (Nov. 20)
Punts	s	
		Lucas Dean at Memphis (Sep 25.)
		Lucas Dean vs Rice (Oct. 16)
D .: 4	51.0	Lucas Dean at Louisiana Tech (Oct. 23)
		Lucas Dean at North Texas (Nov. 27)
		Lucas Dean at Memphis (Sept. 25)
Long Punt	/3	Lucas Dean vs UAB (Nov. 20)
Punts inside 20	3	Lucas Dean at Memphis (Sept. 25)
		Lucas Dean vs Rice (Oct. 16)
Long Punt Return	/6	Sheldon Jones vs Lamar (Sept. 11)
		Dadrian Taylor vs. Lamar (Sept. 11)
Tackles		
		Clarence Hicks at Louisiana Tech (Oct. 23)
Tackles For Loss	3.0	Clarence Hicks at Memphis (Sept. 25)
		Clarence Hicks vs UAB (Nov. 20)
Interceptions		Corey Mayfield Jr. vs. Middle Tennessee (Sept. 18)
		Jahmal Sam vs. UNLV (Oct. 2)
		Tariq Woolen vs. UNLV (Oct. 2)
		Clarence Hicks at WKU (Oct. 9)
		Trevor Harmanson vs Rice (Oct. 16)
		Corey Mayfield Jr. vs Rice (Oct. 16)
		Dadrian Taylor at Louisiana Tech (Oct. 23)
		Jarrett Preston at Louisiana Tech (Oct. 23)
		Antonio Parks vs Southern Miss (Nov. 13)
		Jamal Ligon vs UAB (Nov. 20)
TEAM		

TEAM

Rushes	62	at Memphis (Sept. 25)
Yards Rushing	276	at UTEP (Nov. 6)
Yards Per Rush	6.9	vs Rice (Oct. 16)
TD Rushes	3	at Illinois (Sept. 4)
		at Memphis (Sept. 25)
		at Louisiana Tech (Oct. 23)
		at UTEP (Nov 6.)
Pass attempts	45	vs. Middle Tennessee (Sept. 18)
Pass completions	29	at WKU (Oct. 9) at WKU (Oct. 9)
Yards Passing	372	at WKU (Oct. 9)
Yards Per Pass	10.2	at Louisiana Tech (Oct. 23)
		at WKU (Oct. 9)
Total Plays	92	at Memphis (Sept. 25)
Total Offense	564	at WKU (Oct. 9)
Yards Per Play	7.4	at WKU (Oct. 9)
Points	54	vs Lamar (Sept. 11)
Sacks By	6	vs UNLV (Oct. 2)
		at Louisiana Tech (Oct. 23)
First Downs	32	at WKU (Oct. 9)
Penalties	9	at UTEP (Nov 6.)
Penalty Yards	85	at UTEP (Nov 6.)
Turnovers	3	vs. Middle Tennessee (Sept. 18)
		at North Texas (Nov. 27)
Interceptions By	2	vs UNLV (Oct. 2)
		vs Rice (Oct. 16)
		at Louisiana Tech (Oct. 23)
Punts		at Illinois (Sept. 4)
		at Memphis (Sept. 25)
		vs Rice (Oct. 16)
		at Louisiana Tech (Oct. 23)
		at North Texas (Nov. 27)
		vs UAB (Nov. 20)
		at Memphis (Sept. 25)
Long Punt Return	76	vs Lamar (Sept. 11)

OPPONENT INDIVIDUAL

Rushes	20	Brandon Thomas, Memphis (Sept. 25)
		Frank Gore Jr., Southern Miss (Nov. 13)
Yards Rushing	146	Ikaika Ragsdale, North Texas (Nov. 27)
TD Rushes	3	DeAndre Torrey, North Texas (Nov. 27)
Long Rush	42	Ayo Adeyi, North Texas (Nov. 27)
Pass attempts	60	Bailey Zappe, WKU (Oct. 9)
Pass completions	38	Bailey Zappe, WKU (Oct. 9)
		Bailey Zappe, WKU (Oct. 9)
TD Passes	5	Bailey Zappe, WKU (Oct. 9)
Long Pass	74	Dylan Hopkins, UAB (Nov. 20)
Receptions	16	Jerreth Sterns, WKU (Oct. 9)
Yards Receiving	195	Jerreth Sterns, WKU (Oct. 9)
TD Receptions	2	Daniel Barker, Illinois (Sept. 4)
		Jerreth Sterns, WKU (Oct. 9)
		Tyrin Smith, at UTEP (Nov. 6)
		Tre Shropshire, UAB (Nov. 20)
Long Reception	74	Tre Shropshire, UAB (Nov. 20)
Field Goals	3	James McCourt, Illinois (Sept. 4)
Long Field Goal	53	James McCourt, Illinois (Sept. 4)
Punts	10	Kyle Ulbrich, Middle Tennessee (Sept. 18)
		Charlie Mendes, Rice (Oct. 16)
Punting Avg	61.0	John Heggerty, WKU (Oct. 9)
Long Punt	67	John Heggerty, WKU (Oct. 9)
Punts inside 20	5	Kyle Ulbrich, Middle Tennessee (Sept. 18)
Long Punt Return	23	Calvin Austin III,Memphis (Sept. 25)
Long Kickoff Return	63	Camron Harrell, vs Southern Miss (Nov. 13)
Tackles	18	Russell JJ Memphis (Sept. 25)
Sacks	3.0	Grayson Murphy, North Texas (Nov. 27)
Tackles For Loss	3.5	Xavier Cullens, Memphis (Sept. 25)
Interceptions	2	Quincy Riley, Middle Tennessee (Sept. 18)

OPPONENT TEAM

Rushes	60	North Texas (Nov. 27)
Yards Rushing	340	North Texas (Nov. 27)
Yards Per Rush	5.7	North Texas (Nov. 27)
TD Rushes	6	North Texas (Nov. 27)
Pass attempts	60	WKU (Oct. 9)
Pass completions	38	WKU (Oct. 9)
Yards Passing	523	WKU (Oct. 9)
Yards Per Pass	13.2	Memphis (Sept. 25)
TD Passes	5	WKU (Oct. 9)
Total Plays	89	WKU (Oct. 9)
Total Offense	670	WKU (Oct. 9)
Yards Per Play	7.8	UAB (Nov. 20)
Points	46	WKU (Oct. 9)
Sacks By	5	UAB (Nov. 20)
		North Texas (Nov. 27)
First Downs	35	WKU (Oct. 9)
Penalties	16	Southern Miss (Nov. 13)
		UAB (Nov. 20)
Turnovers	3	UNLV (Oct. 2)
		Louisiana Tech (Oct. 23)
		Southern Miss (Nov. 13)
Interceptions By	2	Middle Tennessee (Sept. 18)
		Southern Miss (Nov. 13)
Punts	10	Middle Tennessee (Sept. 18)
		Rice (Oct. 16)
Punting Avg	61.0	WKU (Oct. 9)
Long Punt	67	WKU (Oct. 9)
Punts inside 20	5	Middle Tennessee (Sept. 18)
Long Punt Return	23	Memphis (Sept. 25)

« 2021 UTSA LONG PLAYS »

LONG PLAY CHART

Yards	Play Type	Player	Opponent
81	Rush	Sincere McCormick	
76*		Sheldon Jones	Lama
75 *		Zakhari Franklin from Frank Harris	
75 * 69*		Sincere McCormick Frank Harris	UN
		Tre'Von Bradley from Eddie Lee Marburger	UN
66*	Rush	Sincere McCormick	LA Tecl
60		Cade Stoever from Eddie Lee Marburger	Lama
		Brenden Brady	UN
51 *		Zakhari Franklin from Frank Harris Dadrian Taylor	UAI
		Corey Mayfield Jr	
48		De'Corian Clark from Frank Harris	
47		Joshua Cephus from Frank Harris	
		Charles Wiley De'Corian Clark from Frank Harris	Lama
44	INT	Antonio Parks	Southern Mis
43	Pass	De'Corian Clark from Frank Harris	Illinoi
43	KR	Dadrian Taylor	UNL\
43		De'Corian Clark from Frank Harris	
		De'Corian Clark from Frank Harris Dadrian Taylor	
40	Pass	Joshua Cephus	tdild
40*	INT	Trevor Harmanson	Rice
40*	Pass	Trevor Harmanson Joshua Cephus from Frank Harris	Southern Miss
38	PR	Sheldon Jones	WKL
		Joshua Cephus from Frank Harris Joshua Cephus from Frank Harris	
		Joshua Cephus from Frank Harris Tykee Ogle-Kellogg from Frank Harris	
		Zakhari Franklin from Frank Harris	
	Rush	Frank Harris	Southern Mis
33	PR	Sheldon Jones	Middle Tennessee
33* 33*	Rush	Brenden Brady Zakhari Franklin from Frank Harris	Illinoi:
33 * 33 *	Pass Rush	Zakhari Franklin from Frank Harris Brenden Brady	Middle iennessee
33	Pass	De'Corian Clark from Frank Harris	UAE
		Zakhari Franklin from Josh Adkins	
		Joshua Cephus from Frank Harris	
32* 32	Pass	Zakhari Franklin from Josh Adkins Zakhari Franklin from Frank Harris	Lama
32 31	rass Pass	Zakhari Franklin from Frank Harris	UTER
	Pass	De'Corian Clark from Frank Harris	UNL
30*	Pass	De'Corian Clark from Frank Harris	WKL
30	Pass	Joshua Cephus from Frank Harris	Rice
29 29	Pass	Joshua Cephus from Frank Harris	Southern Mis
29 29	rass Pass	Zakhari Franklin from Frank Harris De'Corian Clark from Frank Harris	Soumern Mis
28	Rush	B.J. Daniels	LA Tecl
28	Pass	Oscar Cardenas from Frank Harris	UAE
		Joshua Cephus from Frank Harris	
		De'Corian Clark from Frank Harris Zakhari Franklin from Frank Harris	
25 25	rass Pass	Oscar Cardenas from Frank Harris	Rice
		Frank Harris	
25	KR	Dadrian Taylor	UAE
		Dadrian Taylor	Middle Tennessee
		Cade Stoever from Josh Adkins	
		Oscar Cardenas from Frank Harris Dadrian Taylor	UNL\ Middle Tennessee
		Cade Stoever from Josh Adkins	
		Oscar Cardenas from Frank Harris	UTEI
		Leroy Watson from Frank Harris	
		Frank Harris	
23* 23	Pass	Frank Harris from Joshua Cephus Zakhari Franklin from Frank Harris	WKU
		Zakhari Franklin from Frank Harris	
22	Rush	Sincere McCormick	Memphi
		Sheldon Jones	
		B.J. Daniels	
21 21	Kush	Frank Harris Joshua Cephus from Frank Harris	
		Joshua Cephus from Frank Harris Sincere McCormick	
20	Pass	Zakhari Franklin from Frank Harris	Illinoi
20	Pass	Zakhari Franklin from Frank Harris	Middle Tennessee
20	Pass	Tykee Ogle-Kellogg from Frank Harris	Lama
		Zakhari Franklin from Frank Harris	
		Tykee Ogle-Kellogg from Frank Harris Joshua Cephus from Frank Harris	
20	Pass	Zakhari Franklin from Frank Harris	Middle Tennessee
	D 1	Frank Harris	Rice
20	Kusn		KICE

^{*} touchdown scored on play

LONG PLAYS BY THE NUMBERS

Long Plays By Yards	No.	TD
100+	0	0
90-99	0	0
80-89	1	0
70-79	3	3
60-69	4	3
50-59	3	2
40-49	13	5
30-39	17	5
20-29	30	2
Long Plays By Type	No.	TD
Rushing	14	4
Passing	46	11
Punt returns	4	1
Kick returns	4	0
Interceptions	4	3
Fumble returns	1	1
TOTAL	73	20

LONG PLAYS BY PLAYER

Player	No.	TD	R	Р	KR	PR	IR	FR
Zakhari Franklin	13	4	0	13	0	0	0	0
Joshua Cephus	11	1	0	11	0	0	0	0
De'Corian Clark	9	3	0	9	0	0	0	0
Frank Harris	8	1	7	1	0	0	0	0
Dadrian Taylor	5	1	0	0	4	0	1	0
Oscar Cardenas	5	0	0	5	0	0	0	0
Sheldon Jones	4	1	0	0	0	4	0	0
Sincere McCormick	3	2	3	0	0	0	0	0
Cade Stoever	2	0	0	2	0	0	0	0
B.J. Daniels	2	0	2	0	0	0	0	0
Tykee Ogle-Kellogg	2	0	0	2	0	0	0	0
Brenden Brady	2	1	2	0	0	0	0	0
Trevor Harmanson	1	0	0	0	0	0	1	0
Corey Mayfield Jr.	1	0	0	0	0	0	1	0
Charles Wiley	1	1	0	0	0	0	0	1
Tre'Von Bradley	1	1	0	1	0	0	0	0
Antonio Parks	1	0	0	0	0	0	1	0
Leroy Watson	1	1	0	1	0	0	0	0
TOTAL	73	20	14	46	4	4	4	1

LONGEST PLAYS

<u>Rushing</u>

Sincere McCormick vs. Rice (10/16/21)

Rushing Touchdown

75 Sincere McCormick at UTEP (11/6/21)

Passing

Zakhari Franklin at LA Tech (10/23/21)

Passing Touchdown

75 Zakhari Franklin at LA Tech (10/23/21)

Punt Return

76 Sheldon Jones vs. Lamar (9/11/21)

Kick Return

43 Dadrian Taylor vs. UNLV (10/2/21)

Interception Return

51 Dadrian Taylor at LA Tech (10/23/21)

Fumble Return

44 Charles Wiley vs. Lamar (9/11/21)

<u>Punt</u>

3 Lucas Dean vs. UAB (11/20/21)

Field Goal

51 Hunter Duplessis vs. UTEP (11/6/21) 51 Hunter Duplessis vs. UAB (11/20/21)



SATURDAY, SEPT. 4 UTSA 37, ILLINOIS 30 CHAMPAIGN, ILL. (MEMORIAL STADIUM)

CHAMPAIGN, III. - Frank Harris passed for 280 yards and Zakhari Franklin had a career-best 155 receiving yards to help lead UTSA to a 37-30 victory over Illinois on Saturday night at Memorial

The Roadrunners led throughout in logging the program's second victory against a team from a Power Five conference, improving to 9-2 all-time in season openers in the process. UTSA's other triumph

over a P5 program was a 17-10 decision over Baylor in the 2017 lid-lifter.

Harris and Franklin led an offense that piled up 497 yards in the Roadrunners' first meeting with a Big Ten Conference school, as Sincere McCormick registered his fourth straight 100-yard game on the ground with 117 yards on 31 carries. Brenden Brady added 67 yards and a pair of scores on 11 totes. Harris completed 20 of 32 passes and tossed one touchdown pass to Franklin, who had a game-high 10 receptions. Joshua Cephus pitched in with six catches for 73 yards.

Defensively, Trevor Harmanson and Tariq Woolen posted nine tackles apiece, while Jamal Ligon and Dadrian Taylor each made six stops.

Attendance: 33,906	1	2	3	4	Final
UTSA (1-0)	7	13	3	14	37
Illinois (1-1)	0	14	3	13	30

14 plays, 60 yards, TOP: 2:56

			v	
	RING SU		•	
1 st	1:32	UTSA	Frank Harris 9 yd run (Hunter Duplessis kick)	7.0
0 1	11 01	LITCA	13 plays, 94 yards, TOP: 4:40	7-0
2nd	11:31	UTSA	Brenden Brady 7 yd run (Hunter Duplessis kick)	
	0.01		9 plays, 61 yards, TOP: 3:43	14-0
	9:21	ILL	Deuce Spann 31 yd pass from (James McCort kick)	
			5 plays, 65 yards, TOP: 2:10	14-7
	6:24	UTSA	Hunter Duplessis 32 yd field goal	
			9 plays, 60 yards, TOP: 2:57	17-7
	2:46	ILL	Daniel Barker 14 yd pass from (James McCort kick)	
			8 plays, 75 yards, TOP: 3:38	17-14
	0:47	UTSA	Hunter Duplessis 28 yd field goal	
			5 plays, 15 yards, TOP: 1:01	20-14
3rd	9:22	ILL	James McCort 52 yd field goal	
			4 plays, -2 yards, TOP: 1:26	20-17
	3:19	UTSA	Hunter Duplessis 27 yd field goal	
			10 plays, 75 yards, TOP: 3:39	23-17
4th	14:15	ILL	McCourt,James 53 yd field goal	
			8 plays, 30 yards, TOP: 4:04	23-20
	12:37	UTSA	Zakhari Franklin 19 yd pass from (Hunter Duplessis kick)	
			5 plays, 75 yards, TOP: 1:38	30-20
	9:56	ILL	Daniel Barker 15 yd pass from (James McCort kick)	
			6 plays, 75 yards, TOP: 2:41	30-27
	4:57	UTSA	Brenden Brady 33 yd run (Hunter Duplessis kick)	
			10 plays, 75 yards, TOP: 4:59	37-27
	1:55	ILL	James McCort 32 yd field goal	

	UTSA	Illinois
FIRST DOWNS	26	24
RUSHES-YARDS (NET)	50-217	35-146
PASSING YDS (NET)	280	266
PASSES ATT-COMP-INT	32-20-0	43-22-0
TOTAL OFFENSE PLAYS-YARDS	82-497	78-412
FUMBLE RETURNS-YARDS	0-0	0-0
PUNT RETURNS-YARDS	0-16	0-12
KICKOFF RETURNS-YARDS	0-0	1-18
INTERCEPTION RETURNS-YARDS	0-0	0-0
PUNTS (NUMBER-AVG)	5-44.2	5-49.0
FUMBLES-LOST	1-1	3-1
PENALTIES-YARDS	3-43	7-61
POSSESSION TIME	30:42	29:18
THIRD-DOWN CONVERSIONS	9 OF 17	8 OF 18
FOURTH-DOWN CONVERSIONS	0 OF 0	1 OF 2
RED-ZONE SCORES-CHANCES	6-6	3-4
SACKS BY: NUMBER-YARDS	0-0	1-0

RUSHING: UTSA-Sincere McCormick 31-117; Brenden Brady 11-67; Frank Harris 8-33. Illinois-Reggie Love III 11-39; Artur Sitkowski 6-33; Mike Epstein 9-32; Jakari Norwood 4-26; Josh McCray 5-16.

PASSING: UTSA-Frank Harris 20-32-0-280. Illinois-Artur Sitkowski 22-42-0-266: TEAM 0-1-0-0.

RECEIVING: UTSA-Zakhari Franklin 10-155: Joshua Cephus 6-73: Bradley.Tre'Von 2-10: De'Corian Clark -43; Sincere McCormick 1-minus 1. Illinois-Isaiah Williams 8-101; Daniel Barker 5-74; Donny Navarro 3-24; Case Washington 2-20; Deuce Spann 1-31; Reggie Love III 1-7; Luke Ford 1-5; Mike Epstein 1-4.



SATURDAY, SEPT. 11 UTSA 54, LAMAR O SAN ANTONIO (ALAMODOME)

SAN ANTONIO - Sheldon Jones returned a punt for a touchdown, Charles Wiley had a score on a fumble return and UTSA posted the first shutout and largest margin of victory in program history in a 54-0 rout of Lamar on Saturday night at the Alamodome.

The Roadrunners racked up 427 yards of offense and held the Cardinals (1-1) to 122 yards — the fewest yards allowed in school

history — in racing out to their second straight 2-0 start to a season. UTSA's 54-point margin of victory bettered the previous standard of 53 set in the 56-3 triumph over Northwestern Oklahoma State in 2012.

Jones registered the second punt return TD in school annals when he fielded the ball off one bounce and dashed 76 yards to paydirt to put UTSA on top just three minutes into the game. The New Orleans native now joins Kenny Harrison, who had a 79-yard punt return in the 2012 win over Texas State, as the only two Roadrunners to return a punt for a score.

Meanwhile, Wiley scooped up a loose ball in the second quarter and rambled 44 yards to the end zone to help push the home team's lead to 27-0. The Stockbridge, Ga., native now owns the third longest fumble return in school history and the second longest that resulted in a score.

Attendance: 16,229	1	2	3	4	Final
Lamar (1-1)	0	0	0	0	0
UTSA (2-0)	13	21	10	10	54

		ARY

1 st	12:04	UTSA	Sheldon Jones 76 yd punt return (Hunter Duplessis kick)	0-7
	8:18	UTSA	Hunter Duplessis 46 yd field goal	
			5 plays, 29 yards TOP: 1:12	0-10
	3:11	UTSA	Hunter Duplessis 46 yd field goal	
			7 plays, 22 yards, TOP: 1:54	0-13
2nd	14:04	UTSA	Sincere McCormick 18 yd run (Hunter Duplessis kick)	
			6 plays, 74 yards, TOP: 2:09	0-20
	9:14	UTSA	Charles Wiley 44 yd fumble return (Hunter Duplessis kick)	0-27
	0:55	UTSA	Sincere McCormick 6 yd run (Hunter Duplessis kick)	
			11-65 5:08	0-34
3rd	13:42	UTSA	Zakhari Franklin 32 yd pass from Josh Adkins (Hunter Duplessis kick)	
			1 play, 32 yards, TOP: 0:00	0-41
	7:29	UTSA	Hunter Duplessis 41 yd field goal	
			8 plays, 36 yards, TOP: 4:32	0-44
4th	14:06	UTSA	De'Corian Clark 16 yd pass from Josh Adkins (Hunter Duplessis kick)	
			10 plays, 59 yards, TOP: 5:32	0-51
	4:58	UTSA	Everett Ornstein 23 yd field goal	
			9 plays, 79 yards, TOP: 4:45	0-54

	Lamar	UTSA
FIRST DOWNS	10	20
RUSHES-YARDS (NET)	36-89	29-106
PASSING YDS (NET)	33	321
PASSES ATT-COMP-INT	16-8-0	32-26-0
TOTAL OFFENSE PLAYS-YARDS	52-122	61-427
FUMBLE RETURNS-YARDS	0-0	1-44
PUNT RETURNS-YARDS	0-0	2-80
KICKOFF RETURNS-YARDS	5-98	1-41
INTERCEPTION RETURNS-YARDS	0-0	0-0
PUNTS (NUMBER-AVG)	8-37.4	0-0.0
FUMBLES-LOST	3-2	1-0
PENALTIES-YARDS	6-45	2-15
POSSESSION TIME	30:27	29:33
THIRD-DOWN CONVERSIONS	3 OF 13	10 OF 15
FOURTH-DOWN CONVERSIONS	0 OF 1	1 OF 1
RED-ZONE SCORES-CHANCES	0-0	5-5
SACKS BY: NUMBER-YARDS	1-4	0-0

RUSHING: Lamar University-James Jones 13-50; Jalen Dummett 8-17; Chaz Ward 6-15; ,Dawud Shorts 2-5; Hunter Batten 1-5; Kirkland Banks 1-5; Jaylon Jackson 2-3; Michael Chandler 1-minus 1; TEAM 2-minus 10. UTSA-Sincere McCormick 7-46; Kaedric Cobbs 3-19; BJ. Daniels 5-16; Jaylon Lott 4-12; Brenden Brady 3-12; Joshua Cephus 1-6; Justin Rodriguez 2-4; Frank Harris 1-3; Josh Adkins 1-minus 4; TEAM 2-minus 8.

PASSING: Lamar University-Jalen Dummett 6-11-0-33; Michael Chandler 0-2-0-0. UTSA-Frank Harris 13-15-0-118; Josh Adkins 11-13-0-134; Eddie Lee Marburger 2-4-0-69.

RECEIVING: Lamar University-Jeremy Davis 2-19; Marcell Johnson 2-minus 3; Dawud Shorts 1-14; Jaylon Jackson 1-3. UTSA-Joshua Cephus 6-51; Zakhari Franklin 4-77; De'Corian Clark 4-38; Cade Stoever 2-84; Tykee Ogle-Kellogg 2-24; Oscar Cardenas 1-19; Leroy Watson 1 - 13; Justin Rodriguez 1-9; Sheldon Jones 1-7: Brenden Brady 1-5: Julon Williams 1-0: Kaedric Cobbs 1-minus 2: B.J. Daniels 1-minus 4

37-30



SATURDAY, SEPT. 18 UTSA 27, MIDDLE TENNESSEE 13 SAN ANTONIO (ALAMODOME)

SAN ANTONIO — UTSA held Middle Tennessee to fewer than 200 yards of offense and off the scoreboard until the final three and a half minutes in a 27-13 victory in the Conference USA opener for both teams on Saturday at the Alamodome.

The Roadrunners limited the Blue Raiders (1-2) to only eight rushing yards in registering their second straight and fourth overall 3-0 start to a season. UTSA posted nine tackles for loss, including five sacks,

and now has allowed just 321 total yards in the last two games combined followed last week's 54-0 shutout of lamar

Rashad Wisdom paced the defense with six tackles, while Charles Wiley tallied five stops, including 1.5 sacks, and a pair of quarterback hurries. Trumane Bell II led all players with two sacks and 2.5 tackles for loss in a four-tackle performance, and Lorenzo Dantzler had three QB pressures and his second career fumble return for a touchdown.

Offensively, Frank Harris completed 24 of 39 passes for 264 yards and two TDs. Zakhari Franklin hauled in eight passes for 114 yards — his second 100-yard receiving game of the year and seventh of his career — and a touchdown, while Joshua Cephus also caught eight balls for 84 yards and a score. Sincere McCormick topped the 100-yard mark on the ground for the second time this season and 12th of his career with 105 yards on 23 rushes, as he became the program's all-time leader in rushing attempts with 487.

Attendance: 16,202	1	2	3	4	Final
Middle Tennessee (1-2, 0-1)	0	0	0	13	13
UTSA (3-0, 1-0)	7	3	7	10	27

SCORING SUMMARY

1 st	3:01	UTSA	Zakhari Franklin 33 yd pass from Frank Harris (Hunter Duplessis kick)	
			7 plays, 86 yards, TOP: 2:48	7-0
2nd	2:22	UTSA	Hunter Duplessis 30 yd field goal	
			16 plays, 72 yards, TOP: 6:30	10-0
3rd	10:08	UTSA	Joshua Cephus 12 yd pass from Frank Harris (Hunter Duplessis kick)	
			15 plays, 76 yards, TOP: 4:45	
4th	12:56	UTSA	Lorenzo Dantzler 3 yd fumble return (Hunter Duplessis kick)	24-0
	8:01	UTSA	Hunter Duplessis 38 yd field goal	
			7 plays, 21 yards, TOP: 3:21	27-0
	3:28	MT	Jimmy Marshall 23 yd pass from Chase Cunningham (2 pt failed)	
			4 plays, 54 yards, TOP: 1:50	27-6
	00:57	MT	Jarrin Pierece 16 yd pass from Chase Cunningham (Zeke Rankin kick)	27-13
			4 plays, 69 yards, TOP: 1:23	

	MT	UTSA
FIRST DOWNS	11	23
RUSHES-YARDS (NET)	25-8	44-175
PASSING YDS (NET)	191	277
PASSES ATT-COMP-INT	30-14-1	45-26-2
TOTAL OFFENSE PLAYS-YARDS	199	452
FUMBLE RETURNS-YARDS	0-0	1-3
PUNT RETURNS-YARDS	1-5	5-68
KICKOFF RETURNS-YARDS	0-0	1-24
INTERCEPTION RETURNS-YARDS	2-56	1-0
PUNTS (NUMBER-AVG)	10-441	4-166
FUMBLES-LOST	1-1	1-1
PENALTIES-YARDS	5-47	7-60
POSSESSION TIME	23:03	36:59
THIRD-DOWN CONVERSIONS	2 OF 14	10 OF 20
FOURTH-DOWN CONVERSIONS	0 OF 1	1 OF 1
RED-ZONE SCORES-CHANCES	1 OF 2	2 OF 4
SACKS BY: NUMBER-YARDS	2-5	5-46

RUSHING: MT-Amir Rasul 8-23; Martell Pettaway 6-23; Frank Peasant 2-1; Mike Diliello 1-0; Micaleus Elder 1-minus 2; Chase Cunningham 4-minus 12; Bailey Hockman 3-minus 25. UTSA-Sincere McCormick 23-105; Frank Harris 10-56; Brenden Brady 8-18; B.J. Daniels 2-minus 2. Team-1-minus 2.

PASSING: MT-Chase Cunningham 9-18-0-150; Bailey Hockman 5-12-1-41. **UTSA-**Frank Harris 24-39-2-264; Josh Adkins 2-5-0-13: Brenden Brady 0-1-0-0.

RECEIVING: MT-Izaiah Gathings 3-65; Jimmy Marshall 2-51; Yusel Ali 2-25; JaMichael Thompson 2-20; Jarrin Pierce 2-15; D England-Chisolm 2-10; Martell Pettowa 1-5. UTSA-Zakhari Franklin 8-114; Joshus Cephus 8-84; De Corian Clark 5-46; Oscar Cardenas 2-15; Sincere McCormick 2-6; Tre/Yon Bradley 1-6.

SATURDAY, SEPT. 25 UTSA 31, MEMPHIS 28 MEMPHIS (LIBERTY BOWL)

MEMPHIS — Sincere McCormick piled up 217 all-purpose yards, Clarence Hicks posted a pair of sacks and Hunter Duplessis kicked a 42-yard field goal as time expired to help UTSA rally from a 21-point deficit for a 31-28 victory over Memphis on Saturday, snapping the Tigers' 17-game winning streak at Liberty Bowl Memorial Stadium.

The Roadrunners, who improved to 4-0 for the first time since 2012, found themselves down 21-0 a little more than nine minutes into their first meeting with the Tigers (3-1). UTSA stormed back to tie the score at 28-all with 10 and a half minutes left to play before completing the rally with Duplessis' game winner, sending Memphis to its first home non-conference loss in 23 games.

McCormick broke his own school record by rushing 41 times for 184 yards and three touchdowns, and the Converse Judson High School product added 33 receiving yards on three catches to lead the offense. It marked his third 100-yard rushing performance of the season and program-best 13th of his career.

Frank Harris completed 18 of 28 passes for 186 yards and a score. Zakhari Franklin had a teamhigh seven receptions for 51 yards and a TD and Joshua Cephus caught six passes for 82 yards.

UTSA finished the first quarter with zero total yards, but outgained the Tigers 399-230 over the final 45 minutes in the school-record comeback. The Roadrunners also finished the game with a 35:42-24:18 advantage in time of possession.

Meanwhile, Hicks tallied a team-high six tackles, including three tackles for loss and his pair of sacks. The super senior's strip sack of Memphis quarterback Seth Henigan with a little more than 10 minutes left resulted in a Lorenzo Dantzler fumble recovery and 12-yard return to the Tigers 7-yard line. Four plays later on fourth-down-and-goal from the 1, McCormick found the end zone for the third time to help the Roadrunners knot the score.

UTSA's defense forced a punt and with 2:46 remaining the Roadrunners began their gamewinning drive. McCormick carried seven times on the possession, including a 22-yard dash to the Memphis 24 for a first down. From there, UTSA used McCormick to run the clock down to two seconds for Duplessis' game winner from 42 yards.

Attendance: 29,264	1	2	3	4	Final
UTSA (4-0)	0	7	7	17	31
Memphis (3-1)	21	0	7	0	28

SCORING SUMMARY

ı	1 st	12:20	LAT	Smoke Harris 47 yd pass fromAustin Kendall (Jacob Barnes kick)	
ı				6 plays, 82 yards, TOP: 2:35	0-7
ı		11:44	UTSA	Zakhari Franklin 75 yd pass from Frank Harris (Hunter Duplessis kick)	
ı				2 plays, 75 yards, TOP: 0:36	7-7
ı		03:37	LAT	Jacob Barnes35 yd field goal	
ı				7 plays, 68 yards, TOP: 2:12	7-10
ı	2nd	14:22	UTSA	Sincere McCormick 2 yd run (Hunter Duplessis kick)	
ı				7 plays, 68 yards, TOP: 2:12	14-10
ı		03:12	UTSA	and the second of the second o	
ı				10 plays, 72 yards, TOP: 4:28	21-10
ı	3rd	12:36	UTSA	Dadrian Taylor 51 yd interception return (Hunter Duplessis kick)	28-10
ı	4th	13:46	UTSA	Sincere McCormick 47 yd run (Hunter Duplessis kick), ,	
ı				4 plays, 87 yards, TOP: 1:36	35-10
ı		12:38	UTSA	Sincere McCormick 1 yd run (Hunter Duplessis kick)	
ı				2 plays, 22 yards, TOP: 1:01	42-10
ı		09:31	LAT	Samuel Emilus 21 yd pass fromAustin Kendall (Griffin Hebert pass failed)	
ı				7 plays, 75 yards, TOP: 3:07	42-16
ı		01:06	UTSA	Hunter Duplessis 38 yd field goal	
ı				7 plays, 36 yards, TOP: 4:12	45-16

	UTSA	LA Tech
FIRST DOWNS	21	22
RUSHES-YARDS (NET)	41-213	33-62
PASSING YDS (NET)	193	339
PASSES ATT-COMP-INT	19-12-0	38-26-2
TOTAL OFFENSE PLAYS-YARDS	60-406	71-401
FUMBLE RETURNS-YARDS	0-0	0-0
PUNT RETURNS-YARDS	1-13	3-23
KICKOFF RETURNS-YARDS	2-24	5-106
INTERCEPTION RETURNS-YARDS	2-51	0-0
PUNTS (NUMBER-AVG)	5-43.0	5-47.6
FUMBLES-LOST	0-0	2-1
PENALTIES-YARDS	5-67	8-78
POSSESSION TIME	27:18	32:42
THIRD-DOWN CONVERSIONS	3 OF 10	6 OF 15
FOURTH-DOWN CONVERSIONS	0 OF 0	0 OF 1
RED-ZONE SCORES-CHANCES	4-4	1-2
SACKS BY: NUMBER-YARDS	6-44	0-0

RUSHING: UTSA-Sincere McCormick 23-113; Frank Harris 8-59; B.J. Daniels 8-39; Josh Adkins 1-3; TEAM 1-minus 1. Louisiana Tech-Marcus Williams Jr. 13-66; Keyon Brooks 3-22; Aaron Allen 2-2; Greg Garner 5-1; Austin Kendall 10-minus 29.

PASSING: UTSA-Frank Harris 12-19-0-193. Louisiana Tech-Austin Kendall 23-34-1-279; Aaron Allen 3-4-1-60

RECEIVING: UTSA-Zakhari Franklin 5-118; De'Corian Clark 2-12; Joshua Cephus 2-11; Tykee Ogle-Kellogg 1-34; Gavin Sharp 1-10; Leroy Watson 1-8. Louisiana Tech-Smoke Harris 7-108; Bub Means 4-73; Isaiah Graham 4-26; Marcus Williams Jr. 3-36; Griffin Hebert 2-24; Keyon Brooks 2-19; Samuel Emilus 1-21; Tre Harris 1-14; Kyle Maxwell 1-14; Praise Okorie 1-4.

INTERCEPTIONS: UTSA-Dadrian Taylor 1-51; Jarrett Preston 1-0. Louisiana Tech-None

FUMBLES: UTSA-None. Louisiana Tech-TEAM 1-0; Means, Bub 1-1



SATURDAY, OCT. 2 UTSA 24, UNLV 17 SAN ANTONIO (ALAMODOME)

SAN ANTONIO — Frank Harris passed for 278 yards and two touchdowns and Dadrian Taylor registered a pair of sacks, as UTSA held off UNLV 24-17 to equal the best start in program history on Saturday at the Alamodome.

The Roadrunners built a 24-10 second-half lead but had to hold off the Rebels (0-5) in the final minute, using a sack from DeQuarius

Henry and Clarence Hicks on fourth down to seal the win and match the 2012 team's 5-0 start as the best in school history. UTSA's eighth win in the last nine games also improved second-year head coach Jeff Traylor to 12-5.

Harris completed 24 of 30 passes in logging his third 200-yard passing game of the year. Joshua Cephus was his favorite target, catching eight passes for 84 yards and a TD, while De'Corian Clark recorded his first 100-yard receiving game with 109 yards and a score on seven receptions. Sincere McCormick added 89 rushing yards and a touchdown on 29 carries.

Meanwhile, Taylor's two sacks led a six-sack night for the UTSA defense, which posted nine total tackles behind the line of scrimmage. The Shiner native had seven total stops, five solo.

Rashad Wisdom led all Roadrunners with eight tackles, while Antonio Parks and Jamal Ligon turned in six tackles apiece to help the defense hold UNIV to 35 rushing yards, the fourth straight game holding an opponent to fewer than 100 yards on the ground.

Attendance: 20,154	1	2	3	4	Final
UNLV (0-5)	7	3	0	7	17
LITCA (F O)	7	10	7	^	2.4

SCORING SUMMARY

1 st	04:48	UTSA	Joshua Cephus 9 yd pass from Frank Harris (Hunter Duplessis kick)	
			14 plays, 92 yards, TOP: 5:13	0-7
	04:31	UNLV	Steve Jenkins 63 yd pass from Cameron Friel (Dani Gutierrez kick)	
			1 play, 63 yards, TOP: 0:17	7-7
2nd	09:00	UNLV	Dani Gutierrez 34 yd field goal	
			14 plays, 76 yards, TOP: 8:06	10-7
	06:32	UTSA	Hunter Duplessis 25 yd field goal	
			7 plays, 68 yards, TOP: 2:28	10-10
	00:21	UTSA	Sincere McCormick 1 yd run (Hunter Duplessis kick)	
			12 plays, 49 yards, TOP: 4:01	10-17
3rd	02:55	UTSA	De'Corian Clark 31 yd pass from Frank Harris (Hunter Duplessis kick)	
			4 plays, 53 yards, TOP:1:23	10-24
4th	06:46	UNLV	Zyell Griffin 9 yd pass from Justin Rogers (Dani Gutierrez kick)	
			15 plays, 80 yards, TOP: 6:43	17-24

	UNLV	UTSA
FIRST DOWNS	20	23
RUSHES-YARDS (NET)	29-35	41-104
PASSING YDS (NET)	316	278
PASSES ATT-COMP-INT	38-26-2	30-24-0
TOTAL OFFENSE PLAYS-YARDS	67-351	71-382
FUMBLE RETURNS-YARDS	0-0	0-0
PUNT RETURNS-YARDS	1-6	1-2
KICKOFF RETURNS-YARDS	1-22	2-62
INTERCEPTION RETURNS-YARDS	0-0	2-6
PUNTS (NUMBER-AVG)	2-44.5	3-40.3
FUMBLES-LOST	1-1	1-0
PENALTIES-YARDS	7-36	3-25
POSSESSION TIME	30:41	29:19
THIRD-DOWN CONVERSIONS	5 OF 13	6 OF 15
FOURTH-DOWN CONVERSIONS	1 OF 3	1 OF 2
RED-ZONE SCORES-CHANCES	2-3	3-4
SACKS BY: NUMBER-YARDS	0-0	6-33

RUSHING: UNLY-Charlie Williams 15-48; had Magyar 4-12; Courtney Reese 1-2; Williams, Kyle 1-1; Cameron Friel 8-minus 28. UTSA-Sincere McCormick 29-89; Frank Harris 7-22; Brenden Brady 3-7; TEAM 2-minus 14.

PASSING: UNLV-Cameron Friel 25-37-2-307; Justin Rogers 1-1-0-9. UTSA-Frank Harris 24-30-0-278.

RECEIVING: UNLV-Giovanni Fauolo 6-40; Steve Jenkins 5-114; Kilinahe Mendiola-Jensen 5-62; Kyle Williams 5-42; Zyell Griffin 3-46; Charlie Williams 1-4; Courtney Reese 0-6. UTSA-Joshua Cephus 8-84; De'Corian Clark 7-109; Tykee Ogle-Kellogg 3-19; Oscar Cardenas 2-25; Sincere McCormick 1-19; Brenden Brady 1-13; Tre'Von Bradley 1-6; Frank Harris 1-3.

INTERCEPTIONS: UNLV-None. UTSA-Jahmal Sam 1-6; Tariq Woolen 1-0.

FUMBLES: UNLV-Cameron Friel 1-1. UTSA-TEAM 1-0.

SATURDAY, OCT. 9 UTSA 52, WKU 46 BOWLING GREEN, KY. (SMITH STADIUM)

BOWLING GREEN, Ky. — Frank Harris threw for a school-record six touchdowns and Clarence Hicks intercepted a pass at the 3-yard line in the final minute, as UTSA held on for a 52-46 win over WKU in Conference USA action on Saturday night at Houchens-Smith Stadium.

Harris completed 28 of 38 passes for 347 yards on the night and also caught one TD pass, giving him seven total scores on the night, to help lead the Roadrunners to the first 6-0 start in school history and to a 2-0 league record. The Schertz Clemens High School product also rushed for 51 yards, giving him a school-record 400 yards of total offense. He found De'Corian Clark seven times for a career-best 160 yards and program-record three touchdown receptions.

UTSA built a 52-43 lead late in the contest but the Hilltoppers (1-4) cut the deficit to six after Brayden Narveson drilled a 27-yard field goal with 4:22 left to play.

WKU then got the ball back with 3:21 left and drove deep inside UTSA territory in the final minute. On third down and goal from the 15, Hicks dropped back into coverage and dove in front of Bailey Zappe's 60th pass attempt of the night, securing the game-sealing interception and make the Roadrunners bowl eligible for the second straight season.

Sincere McCormick logged his fourth 100-yard rushing game of the season and school-record 14th of his career with 120 yards on 23 carries, while Joshua Cephus had eight catches for 83 yards and a TD and Zakhari Franklin hauled in eight passes for 50 yards to help UTSA pile up 564 yards of offense.

Attendance: 15,243	1	2	3	4	Final
UTSA (6-0, 2-0)	14	14	14	10	52
WKII (1 4 0 1)	10	1.4	13	0	16

SCORING SUMMARY

1 st	14:13	UTSA	De'Corian Clark 30 yd pass from Frank Harris (Hunter Duplessis kick)	
			3 plays, 75 yards, TOP: 0:47	7-0
	10:11	WKU	Brayden Narveson 34 yd field goal	
			8 plays, 54 yards, TOP: 3:56	7-3
	05:03	UTSA	Tykee Ogle-Kellogg 15 yd pass from Frank Harris (Hunter Duplessis kick)	
			14 plays, 75 yards, TOP: 5:08	14-3
	00:49	WKU	Jerreth Sterns 3 yd pass from Bailey Zappe (Brayden Narveson kick)	
			12 plays, 58 yards, TOP: 4:04	14-10
2nd	11:22	WKU	Adam Cofield 10 yd run (Brayden Narveson kick)	
			8 plays, 74 yards, TOP: 3:26	14-17
	08:25	UTSA	Frank Harris 23 yd pass from Joshua Cephus (Hunter Duplessis kick)	
			8 plays, 75 yards, TOP: 2:57	21-17
	04:47	WKU	Dalvin Smith 33 yd pass from Bailey Zappe (Brayden Narveson kick)	
			9 plays, 82 yards, TOP: 3:32	21-24
	00:40	UTSA	Oscar Cardenas 11 yd pass from Frank Harris (Hunter Duplessis kick)	
			3 plays, 32 yards, TOP: 0:32	28-24
3rd	12:46	WKU	Malachi Corley 24 yd pass from Bailey Zappe (Brayden Narveson kick)	
			3 plays, 24 yards, TOP: 0:52	28-31
	10:38	UTSA	De'Corian Clark 18 yd pass from Frank Harris (Hunter Duplessis kick)	
			6 plays, 75 yards, TOP: 2:08	35-31
	06:06	UTSA	Joshua Cephus 3 yd pass from Frank Harris (Hunter Duplessis kick)	
			7 plays, 57 yards, TOP: 3:55	42-31
	00:50	WKU	Mitchell Tinsley 40 yd pass from Bailey Zappe (Bailey Zappe rush failed)	
			3 plays, 95 yards, TOP: 0:33	42-37
4th	10:01	UTSA	Hunter Duplessis 35 yd field goal	
			10 play, 57 yards, TOP: 5:49	45-37
	08:04	WKU	Jerreth Sterns 20 yd pass from Bailey Zappe (Bailey Zappe pass failed)	
			7 plays, 75 yards, TOP:1:57	45-43
	06:39	UTSA	De'Corian Clark 43 yd pass from Frank Harris (Hunter Duplessis kick)	
			4 plays, 75 yards, TOP: 1:25	52-43
	04:22	WKU	Brayden Narveson 27 yd field goal,	
			10 plays, 66 yards, TOP: 2:17	52-46

	UTSA	WKU
FIRST DOWNS	32	35
RUSHES-YARDS (NET)	37-192	29-147
PASSING YDS (NET)	372	523
PASSES ATT-COMP-INT	39-29-1	60-38-1
TOTAL OFFENSE PLAYS-YARDS	76-564	89-670
FUMBLE RETURNS-YARDS	0-0	0-0
PUNT RETURNS-YARDS	2-37	1-1
KICKOFF RETURNS-YARDS	0-0	6-144
INTERCEPTION RETURNS-YARDS	1-0	1-5
PUNTS (NUMBER-AVG)	3-39.3	2-61.0
FUMBLES-LOST	2-1	1-1
PENALTIES-YARDS	3-25	8-77
POSSESSION TIME	29:56	30:04
THIRD-DOWN CONVERSIONS	4 OF 11	9 OF 16
FOURTH-DOWN CONVERSIONS	3 OF 3	0 OF 1
RED-ZONE SCORES-CHANCES	5-5	5-6
SACKS BY: NUMBER-YARDS	1-7	0-0

RUSHING: UTSA-Sincere McCormick 23-120; Frank Harris 9-51; B.J. Daniels 2-18; Joshua Cephus 1-5; TEAM 2-minus 2. WKU-Adam Cofield 9-65; Noah Whittington 8-49; Kyle Robichaux 6-31; Bailey Zappe 6-2.

PASSING: UTSA-Frank Harris 28-38-1-349; Joshua Cephus 1-1-0-23. WKU-Bailey Zappe 38-60-1-523.

RECEIVING: UTSA-Joshua Cephus 8-83; Zakhari Franklin 8-50; De'Corian Clark 7-160; Sincere McCormick 2-22; Oscar Cardenas 2-19; Frank Harris 1-23; Tykee Ogle-Kellogg 1-15. WKU-Jerreth Stems 16-195; Mitchell Tinsley, 5-102; Daewood Davis 5-75; Dalvin Smith 2-43; Malachi Corley 2-33; Josh Sterns 2-28; Joey Beljan 2-17; Adam Cofield 1-12; Ben Ratzlaff 1-9; C.J. Jones 1-5; Noah Whittington 1-4.

INTERCEPTIONS: UTSA-Clarence Hicks 1-0. WKU-A.J. Brathwaite 1-5.

FUMBLES: UTSA-Sheldon Jones 1-1; Frank Harris 1-0. WKU-A.J. Brathwaite 1-1.



SATURDAY, Oct. 16 UTSA 45, RICE O SAN ANTONIO (ALAMODOME)

SAN ANTONIO - Trevor Harmanson and Corey Mayfield Jr. each had an interception return for a touchdown and Joshua Cephus caught a pair of TD passes to lead UTSA to a 45-0 shutout of Rice in Conference USA action on Saturday night in front of 27,515 fans at the Alamodome.

The Roadrunners held the Owls to 102 yards of offense — a school

record for fewest yards allowed — to improve to 7-0 overall and 3-0 in league play for the first time in school history with their second shutout of the season and largest margin of victory in a conference game. UTSA now is riding the longest winning streak in gram annals and has won 10 of its last 11 contests dating back to last season.

The two interception returns for scores marked the third time UTSA has posted two defensive touchdowns in a game and the first since the 25-6 win at UTEP in 2015. It was Mayfield's second INT of the season and fourth of his career, while Harmanson picked off a pass for the second time as a Roadrunner to go along with a sack for a 9-yard loss.

Offensively, UTSA piled up 403 yards of offense, including a season-high 261 on the ground. Sincere McCormick led the way by posting his fifth 100-yard game of the season and school-record 15th of his career with 117 yards on 13 carries (9.0 ypc), while B.J. Daniels added 54 yards on seven rushes.

Frank Harris completed 12 of 19 passes for 125 yards and two touchdowns and also ran for 47 yards on five totes. His favorite target was Cephus, who had four catches for 63 yards and the two scores.

Attendance: 27,515	11	2	3	4	Final
Rice (2-4, 1-1)	0	0	0	0	0
UTSA (7-0, 3-0)	17	14	14	0	45

SCORING SUMMARY

1 st	10:58	UTSA	Frank Harris 7 yd run (Hunter Duplessis kick)	
			9 plays, 75 yards, TOP: 4:02	0-7
	04:28	UTSA	Hunter Duplessis 30 yd field goal	
			12 plays, 55 yards, TOP: 4:44	0-10
	00:40	UTSA	B.J. Daniels 11 yd run (Hunter Duplessis kick)	
			3 plays, 94 yards, TOP: 1:23	0-17
2nd	13:21	UTSA	Trevor Harmanson 40 yd interception return (Hunter Duplessis kick)	0-24
	00:26	UTSA	Joshua Cephus 2 yd pass from Frank Harris (Hunter Duplessis kick)	
			7 plays, 75 yards, TOP: 1:26	0-31
3rd	13:06	UTSA	Corey Mayfield Jr. 49 yd interception return (Hunter Duplessis kick)	0-38
	04:08	UTSA	Joshua Cephus 12 yd pass from Frank Harris (Hunter Duplessis kick)	
			7 plays, 60 yards, TOP: 4:06	0-45

	Rice	UTSA
FIRST DOWNS	8	22
RUSHES-YARDS (NET)	36-66	38-261
PASSING YDS (NET)	36	142
PASSES ATT-COMP-INT	16-8-2	24-14-0
TOTAL OFFENSE PLAYS-YARDS	52-102	62-403
FUMBLE RETURNS-YARDS	0-0	0-0
PUNT RETURNS-YARDS	14	7-54
KICKOFF RETURNS-YARDS	4-91	0-0
INTERCEPTION RETURNS-YARDS	0-0	2-89
PUNTS (NUMBER-AVG)	10-47.8	5-45.6
FUMBLES-LOST	0-0	2-0
PENALTIES-YARDS	4-28	3-35
POSSESSION TIME	31:11	28:49
THIRD-DOWN CONVERSIONS	3 OF 14	4 OF 11
FOURTH-DOWN CONVERSIONS	0 OF 1	0 OF 1
RED-ZONE SCORES-CHANCES	0-0	5-5
SACKS BY: NUMBER-YARDS	1-4	3-37

RUSHING: Rice-Ari Broussard 10-61; Jordan Myers 7-20; Khalan Griffin 9-20; Cameron Montgomery 2-minus 6; Cedric Patterson III 1-minus 7; Luke McCaffrey 5-minus 7; Jake Constantine 2-minus 15. UTSA-Sincere McCormick 13-117; B.J. Daniels 7-54; Frank Harris 5-47; Kevorian Barnes 6-16; Tre'Von Bradley 1-7; Josh Adkins 2-7; De'Corian Clark 1-7; Jaylon Lott 3-6.

PASSING: Rice-Luke McCaffrey 5-10-1-15; Jake Constantine 3-6-1-21. UTSA-Frank Harris 12-19-0-125;

RECEIVING: Rice-Cedric Patterson III 4-19; Jake Bailey 2-13; Jack Bradley 1-6; Jordan Myers 1-minus 2. UTSA-Joshua Cephus 4-63; De'Corian Clark 3-23; Zakhari Franklin 3-7; Tykee Ogle-Kellogg 2-17; Oscar Cardenas 1-25; Tre'Von Bradley 1-7.

INTERCEPTIONS: Rice-None. UTSA-Corey Mayfield Jr. 1-49; Trevor Harmanson 1-40

FUMBLES: Rice-None. UTSA-Joshua Cephus 1-0; Jaylon Lott 1-0.

SATURDAY, Oct. 23 UTSA 45, LOUISIANA TECH 16 RUSTON, LA. (JOE AILLET STADIUM)

RUSTON, La. - Sincere McCormick rushed for 113 yards and three touchdowns, Zakhari Frankin had 118 receiving yards and a pair of scores and Clarence Hicks posted two and a half sacks to lead No. 24 UTSA to a 45-16 victory over Louisiana Tech in Conference USA action on Saturday night at Joe Aillet Stadium.

The Roadrunners erased an early deficit to register their first-ever win against the Bulldogs (2-5, 1-2) in Ruston, running their school-record winning streak to eight games to start the season. UTSA also improved to 4-0 in league play for the first time in program history, staying atop the C-USA West Division.

McCormick's third straight and sixth 100-yard game of the season and school-record 16th of his career helped pace a balanced offensive attack that piled up 406 total yards, 213 on the ground and 193 through the air. For the second time this season and third time in his career, the Converse Judson High School product reached the end zone three times to match the school record.

Franklin's third 100-yard output of the fall and UTSA-record eighth of his career led the aerial attack, and he did his damage on just five catches. The Cedar Hill native also became the school's all-time receptions leader, as the career receiving yardage record-holder now has 132.

Meanwhile, Hicks led a pressure defense that equaled season highs for sacks with six and tackles for loss with 10. The six sacks actually tied the school record for a game done twice previously, including against UNLV earlier this month. The Pensacola, Fla., native totaled four tackles with 2.5 sacks and a pair of quarterback hurries.

Attendance: 18,314	1	2	3	4	Final
UTSA (8-0, 4-0)	7	14	7	17	45
Louisiana Tech (2-5, 1-2)	10	0	0	6	16

SCORING SUMMARY

1 st	13:24	MEM	Ward Ducksworth 0 yd fumble recovery (Joe Doyle kick)	0-7
1	09:23	MEM	Rodrigues Clark 7 yd run (Joe Doyle kick)	
1			8 plays, 62 yards, TOP: 3:20	0-14
1	06:22	MEM	Calvin Austin III 60 yd pass from Seth Henigan (Joe Doyle kick)	
1			5 plays, 81 yards, TOP: 1:32	0-21
2nd	09:54	UTSA	Sincere McCormick 12 yd run (Hunter Duplessis kick)	
1			12 plays, 87 yards, TOP: 4:56	7-21
3rd	05:25	UTSA	Sincere McCormick 8 yd run (Hunter Duplessis kick)	
			11 plays, 66 yards, TOP: 3:19	14-21
1	02:44	MEM	Brandon Thomas 1 yd run (Joe Doyle kick)	
			7 plays, 73 yards, TOP: 2:36	14-28
4th	13:35	UTSA	Zakhari Franklin 7 yd pass from Frank Harris (Hunter Duplessis kick)	
			9 plays, 75 yards, TOP: 4:09	21-28
1	10:30	UTSA	Sincere McCormick 1 yd run (Hunter Duplessis kick)	
1			4 plays, 19 yards, TOP: 1:32	28-28
	00:00	UTSA	Hunter Duplessis 42 yd field goal	
			9 plays, 47 yards, TOP: 2:46	31-28

	UTSA	Memphis
FIRST DOWNS	25	16
RUSHES-YARDS (NET)	62-205	32-78
PASSING YDS (NET)	194	329
PASSES ATT-COMP-INT	30-19-0	25-15-0
TOTAL OFFENSE PLAYS-YARDS	92-399	57-398
FUMBLE RETURNS-YARDS	1-12	1-0
PUNT RETURNS-YARDS	1-7	1-23
KICKOFF RETURNS-YARDS	0-0	2-52
INTERCEPTION RETURNS-YARDS	0-0	0-0
PUNTS (NUMBER-AVG)	5-50.8	6-40.0
FUMBLES-LOST	2-1	3-2
PENALTIES-YARDS	4-46	8-73
POSSESSION TIME	35:42	24:18
THIRD-DOWN CONVERSIONS	9 OF 20	4 OF 12
FOURTH-DOWN CONVERSIONS	2 OF 4	1 OF 1
RED-ZONE SCORES-CHANCES	4-4	2-2
SACKS BY: NUMBER-YARDS	2-15	2-16

RUSHING: UTSA-Sincere McCormick 41-184: Brenden Brady 13-36: Frank Harris 7-minus 1: TFAM 1-minus 14. **Memphis-**Brandon Thomas 20-73; Rodrigues Clark 2-11; Gabriel Rogers 1-4; Marquavi Weaver 1-0; TEAM 1-minus 9; Seth Henigan 7-minus 10.

PASSING: UTSA-Frank Harris 18-28-0-186; Brenden Brady 1-1-0-8; TEAM 0-1-0-0. Memphis-Seth Heniaan 15-25-0-329.

RECEIVING: UTSA-Zakhari Franklin 7-51; Joshua Cephus 6-82; Sincere McCormick 3-33; Dan Dishman 2-20; Tykee Ogle-Kellogg 1-8. Memphis-Sean Dykes 6-167; Calvin Austin III 6-142; Brandon Thomas 3-20.

FUMBLES: UTSA-TEAM 2-1. Memphis-Seth Henigan 1-1; Brandon Thomas 1-1; TEAM 1-0.

SATURDAY, NOV. 6 UTSA 44, UTEP 23 EL PASO (SUN BOWL)

EL PASO — Sincere McCormick rushed for 169 yards and Zakhari Franklin racked up 114 receiving yards and two touchdown catches to help lead No. 16 UTSA to a 44-23 victory over UTEP in Conference USA action on Saturday night in front of 31,658 fans at the Sun Bowl.

The Roadrunners extended their school-record winning streak to nine games in running their overall record to 9-0 — their most victories in a season — and league mark to 5-0. UTSA also improved to 5-0 all-time against the Miners (6-3, 3-2) in El Paso with their 12th win in the last 13 aames.

McCormick logged his seventh 100-yard performance of the season, tying his own school standard, and UTSA-record 17th of his career on 21 carries, surpassing the 1,000-yard barrier for the second straight season in the process (1,060). The Converse Judson High School product also had a touchdown on the ground and caught a pair of passes for 20 yards.

Franklin did his damage through the air, catching 10 passes en route to his fourth 100-yard output of the season, matching his own UTSA record and extending his career mark to nine.

Frank Harris directed the offense to its fourth straight game of scoring 40 or more points. The Schertz Clemens High School graduate completed 22 of 34 passes for 286 yards and two touchdowns and he also ran for 76 yards and a pair of scores, helping UTSA tally 562 yards of offense, including a season-best 276 rushing.

Rashad Wisdom paced the defense with 10 tackles, including eight solo stops, to go with a pass breakup. Antonio Parks posted a pair of PBUs and three tackles, while Trumane Bell II, Brandon Brown, Jaylon Haynes, Denzel Feaster and Charles Wiley recorded a tackle for loss apiece.

Attendance: 31,658	1	2	3	4	Final
UTSA (9-0, 5-0)	16	14	7	7	44
UTEP (6-3, 3-2)	6	3	7	7	23

SCORING SUMMARY

300	K 40 50	,,,,,,,,,,,,,,,,,,,,,,,,,,,,,,,,,,,,,,,	•	
1 st	14:43	UTSA	Sincere McCormick 75 yd run (Hunter Duplessis kick)	
			2 plays, 75 yards, TOP: 0:17	7-0
	12:13	UTSA	Hunter Duplessis 51 yd field goal	
			7 plays, 36 yards, TOP: 2:12	10-0
	07:29	UTSA		
			7 plays, 33 yards, TOP: 3:17	13-0
	05:21	UTEP	Tyrin Smith 35 yd pass fromGavin Hardison (Gavin Baechle kick failed)	
			5 plays, 75 yards, TOP: 2:08	13-6
	00:00	UTSA	Hunter Duplessis 33 yd field goal	
			13 plays, 59 yards, TOP: 5:21	16-6
2nd	05:03	UTSA	Frank Harris 1 yd run (Hunter Duplessis kick)	
			11 plays, 81 yards, TOP: 4:31	23-6
	00:27	UTSA	Zakhari Franklin 7 yd pass from Frank Harris (Hunter Duplessis kick)	
			9 plays, 80 yards, TOP: 2:16	30-6
	00:00	UTEP	Gavin Baechle 50 yd field goal	
			4 plays, 43 yards, TOP: 0:27	30-9
3rd	04:13	UTSA	Zakhari Franklin 7 yd pass from Frank Harris (Hunter Duplessis kick)	
			13 plays, 96 yards, TOP: 4:22	37-9
	00:28	UTEP	Tyrin Smith 42 yd pass fromGavin Hardison (Gavin Baechle kick)	
			8 plays, 79 yards, TOP: 3:37	37-16
4th	10:45	UTSA	Frank Harris 3 yd run (Hunter Duplessis kick)	
			8 plays, 75 yards, TOP: 4:43	44-16
	06:42	UTEP	Justin Garrett 7 yd pass fromGavin Hardison (Gavin Baechle kick)	
			11 plays, 75 yards, TOP: 4:03	44-23

	UTSA	UTEP
FIRST DOWNS	28	20
RUSHES-YARDS (NET)	42-276	32-127
PASSING YDS (NET)	286	247
PASSES ATT-COMP-INT	34-22-0	30-13-0
TOTAL OFFENSE PLAYS-YARDS	76-562	62-374
FUMBLE RETURNS-YARDS	0-0	0-0
PUNT RETURNS-YARDS	0-0	0-0
KICKOFF RETURNS-YARDS	0-0	2-40
INTERCEPTION RETURNS-YARDS	0-0	0-0
PUNTS (NUMBER-AVG)	0-0.0	3-36.7
FUMBLES-LOST	0-0	1-0
PENALTIES-YARDS	9-85	7-55
POSSESSION TIME	33:41	26:19
THIRD-DOWN CONVERSIONS	7 OF 14	7 OF 14
FOURTH-DOWN CONVERSIONS	1 OF 1	2 OF 3
RED-ZONE SCORES-CHANCES	6-7	1-3
SACKS BY: NUMBER-YARDS	1-7	0-0

RUSHING: UTSA-Sincere McCormick 21-169; Frank Harris 9-76; BJ. Daniels 8-34; Leroy Watson 1-1; TEAM 3-minus 4. UTEP-Ronald 1Awatt 6-83; Deion Hankins 8-21; Jacob Cowing 1-10; Gavin Hardison 6-8; James Tupou 1-5.

PASSING: UTSA-Frank Harris 22-34-0-286. UTEP-Gavin Hardison 13-30-0-247

RECEIVING: UTSA-Zakhari Franklin 10-114; Joshua Cephus 3-45; De'Corian Clark 2-48; Gavin Sharp 2-29; Sincere McCormick 2-20; Oscar Cardenas 1-24; Cade Stoever 1-5. UTEP-Jacob Cowing 5-112; Tyrin Smith 3-91; Justin Garrett 3-26; Ronald Awatt 1-11; FReynaldo Flores 1-7.

FUMBLES: UTSA-None. UTEP-TEAM 1-0



SATURDAY, Nov. 13 UTSA 27, SOUTHERN MISS 17 SAN ANTONIO (ALAMODOME)

SAN ANTONIO — UTSA forced three turnovers in the fourth quarter to help the Roadrunners outlast Southern Miss 27-17 in Conference USA action on Saturday in front of a season-high 30.105 fans at the Alamodome.

UTSA used the key takeaways to help break a 17-17 tie after three quarters and run its record to 10-0 overall and 6-0 in the league. The Roadrunners came up with a pair of fumble recoveries and

an interception in the final six minutes and 39 seconds to help seal their program-record eighth straight home win and push their school-record winning streak to double figures.

Trevor Harmanson forced a fumble on Golden Eagles quarterback Antavio Willis that was recovered by Jahmal Sam at the Southern Miss 33-yard line to help set up Hunter Duplessis for a 24-yard field goal with 4:39 left that gave UTSA the lead for good at 20-17.

On Southern Miss' next possession deep in its own territory, Corey Mayfield Jr. stripped the ball loose from Willis and Charles Wiley scooped it up and returned it to the 9-yard line. On the next play, Sincere McCormick pounded his way into the end zone to help provide the final 10-point margin.

Antonio Parks then picked off a Willis pass attempt on the next drive and raced 44 yards down the sideline to the USM 10 with a little more than two minutes left to play to help seal UTSA's 13th win in the last 14 contests

McCormick rushed for 90 yards and the touchdown on 19 carries, while Joshua Cephus registered his first 100-yard receiving game with eight catches for 106 yards, including a 40-yard catchand-run score just before halftime that helped knot the score at 10-10.

Frank Harris completed 17 of 30 passes for 227 yards and two TDs and the Schertz Clemens High School product added 54 yards on the ground to help the offense post 370 yards for the day.

Meanwhile, the defense limited the Golden Eagles to 189 yards, the fourth time holding an opponent to fewer than 200 yards this season. UTSA also yielded just 53 passing yards, the third time allowing 60 or less yards through the air this season.

Jamal Ligon led the way with nine tackles, Harmanson made eight stops and Rashad Wisdom posted six tackles for the Roadrunners. Jaylon Haynes had four tackles, including 1.5 behind the line of scrimmage and a sack while Mayfield Jr. logged a pair of stops for loss and a sack as part of three total tackles.

Attendance: 30,105	1	2	3	4	Final
Southern Miss (1-0, 0-6)	0	10	7	0	17
UTSA (10-0, 6-0)	0	10	7	10	27

SCORING SUMMARY

2nd	13:00	UTSA	Hunter Duplessis 23 yd field goal	
			6 plays, 40 yards, TOP: 1:39	0-3
	10:32	USM	Frank Gore 9 yd run (Brig Bourgeois kick)	
			4 plays, 18 yards, TOP: 2:28	7-3
	02:19	USM	Brig Bourgeois 36 yd field goal	
			11 plays, 49 yards, TOP: 6:16	10-3
	01:21	UTSA	Joshua Cephus 40 yd pass from Frank Harris (Hunter Duplessis kick)	
			4 plays, 75 yards, TOP: 0:58	10-10
3rd	14:13	USM	Natrone Brooks 34 yd interception return (Brig Bourgeois kick)	17-10
	00:00	UTSA	Leroy Watson 24 yd pass from Frank Harris (Hunter Duplessis kick)	
			8 plays, 58 yards, TOP: 3:00	17-17
4th	04:39	UTSA	Hunter Duplessis 24 yd field goal	
			6 plays, 28 yards, TOP: 2:00	17-20
	04:19	UTSA	Sincere McCormick 9 yd run (Hunter Duplessis kick)	
			1 play, 9 yards, TOP: 0:06	17-27
l				

	USM	UTSA
FIRST DOWNS	10	16
RUSHES-YARDS (NET)	47-137	26-143
PASSING YDS (NET)	52	227
PASSES ATT-COMP-INT	7-4-1	30-17-2
TOTAL OFFENSE PLAYS-YARDS	54-189	56-370
FUMBLE RETURNS-YARDS	0-0	1-8
PUNT RETURNS-YARDS	0-0	0-0
KICKOFF RETURNS-YARDS	5-138	0-0
INTERCEPTION RETURNS-YARDS	2-57	1-44
PUNTS (NUMBER-AVG)	4-43.8	3-47.0
FUMBLES-LOST	4-2	0-0
PENALTIES-YARDS	16-88	4-45
POSSESSION TIME	37:14	22:46
THIRD-DOWN CONVERSIONS	1 OF 11	5 OF 13
FOURTH-DOWN CONVERSIONS	1 OF 2	0 OF 1
RED-ZONE SCORES-CHANCES	2-3	3-5
SACKS BY: NUMBER-YARDS	1-4	2-20

RUSHING: Southern Miss-Frank Gore 20-123; Antavio Willis 19-46; Dajon Richard 3-12; Team 5-minus 44. UTSA-Sincere McCormick 19-90; Frank Harris 6-54; TEAM 1-minus 1.

PASSING: Southern Miss-Antavio Willis 2-4-1-19; Frank Gore 2-3-0-33. UTSA-Frank Harris 17-30-2-227.

RECEIVING: Southern Miss-Jason Brownlee 3-51; Brad Dennis 1-1. UTSA-Joshua Cephus 8-106; Zakhari Franklin 3-64; Sincere McCormick 2-7; De'Corian Clark 2-6; Leroy Watson 1-24; Oscar Cardenas 1-20.

INTERCEPTIONS: Southern Miss-Natrone Brooks 1-34; Eric Scott 1-23. UTSA-Antonio Parks 1-44.

FUMBLES: Southern Miss-Antavio Willis 2-2; Team 2-0. UTSA-None



SATURDAY, NOV. 20 UTSA 34, UAB 31 SAN ANTONIO (ALAMODOME)

SAN ANTONIO — Oscar Cardenas caught a touchdown pass from Frank Harris with three seconds left to lift No. 15 UTSA to a 34-31 victory over UAB, clinching the Conference USA West Division title on Saturday in front of a season-high 35,147 at the Alamodome.

Trailing by four points with one minute and six seconds left and no timeouts remaining, the Roadrunners (11-0, 7-0) drove 77 yards for

the winning score to push their school-record winning streak to 11 games and their league winning streak to 10, and secure the right to host the 2021 Ryan Conference USA Championship Game at 6 p.m. on Friday, Dec. 3. UTSA also won for the program-record ninth straight time at home in the fifth-largest crowd in school annals.

Cardenas also had a 28-yard reception on the second play of the final drive that moved the ball from the UTSA 23-yard line out to midfield. Harris then completed consecutive passes to De'Corian Clark for six and 33 yards, setting up the Roadrunners at the UAB 10. Harris, who threw for 323 yards and three TDs on 25-of-36 passing, scrambled down to the 1-yard line only to be stopped short with nine seconds left on the clock. Following an incompletion on second and goal, Harris scooped up a low snap and found Cardenas, who hauled in the game-winner after a deflection near the back of the end zone.

Hunter Duplessis — who made a pair of key field goals — drilled the extra point to give UTSA a three-point cushion and then Dadrian Taylor made the game-clinching tackle on the ensuing kickoff to end the game.

The defending conference champion Blazers (7-4, 5-2) took a 31-27 lead with 5:19 remaining on a 15-yard TD run by Dwayne McBride, who rushed for 114 yards on 24 carries.

That score came after UTSA took its first lead of the day at 27-24 on a 49-yard field goal by Duplessis with 1:21 left in the third quarter.

Attendance: 35,147	1	2	3	4	Final
UAB (7-4, 5-2)	14	10	0	7	31
UTSA (11-0, 7-0)	7	10	10	7	34

sco	RING SL	IMMAD	v	
1 st	14:08	UAB	Tre Shropshire 74 yd pass from Dylan Hopkins (Matt Quinn kick)	
			2 plays, 75 yards, TOP: 0:52	7-0
	04:16	UTSA	Zakhari Franklin 15 yd pass from Frank Harris (Hunter Duplessis kick)	
			12 plays, 73 yards, TOP: 4:43	7-7
	00:08	UAB	Tre Shropshire 40 yd pass from Hopkins, Dylan (Matt Quinn kick)	
			7 plays, 77 yards, TOP: 4:08	14- <i>7</i>
2nd	10:24	UTSA	Sincere McCormick 8 yd run (Hunter Duplessis kick)	
			11 plays, 75 yards, TOP: 4:44	14-14
	05:41	UAB	Dylan Hopkins 8 yd run (Matt Quinn kick)	
			8 plays, 75 yards, TOP: 4:43	21-14
	02:18	UTSA	Hunter Duplessis 51 yd field goal	
			7 plays, 42 yards, TOP: 3:23	21 - 17
	00:00	UAB	Matt Quinn 23 yd field goal	
			9 plays, 69 yards, TOP: 2:18	24-17
3rd	14:09	UTSA	Zakhari Franklin 54 yd pass from Frank Harris (Hunter Duplessis kick)	
			3 plays, 75 yards, TOP: 0:51	24-24
	01:21	UTSA	Hunter Duplessis 49 yd field goal	
			6 plays, 13 yards, TOP: 1:57	24-27
4th	05:19	UAB	DeWayne McBride 16 yd run (Matt Quinn kick)	
			6 plays, 44 yards, TOP: 3:30	31-27
		1.170.4		

00:03 UTSA Oscar Cardenas 1 yd pass from Frank Harris (Hunter Duplessis kick)

7 plays, 77 yards, TOP: 1:03

	UAB	UTSA
FIRST DOWNS	19	19
RUSHES-YARDS (NET)	39-220	34-52
PASSING YDS (NET)	254	323
PASSES ATT-COMP-INT	22-15-1	36-25-0
TOTAL OFFENSE PLAYS-YARDS	61-474	70-375
FUMBLE RETURNS-YARDS	0-0	0-0
PUNT RETURNS-YARDS	1-3	1-1
KICKOFF RETURNS-YARDS	2-23	1-25
INTERCEPTION RETURNS-YARDS	0-0	1-0
PUNTS (NUMBER-AVG)	5-42.2	4-50.2
FUMBLES-LOST	2-0	3-0
PENALTIES-YARDS	13-124	6-35
POSSESSION TIME	33:00	27:00
THIRD-DOWN CONVERSIONS	5 OF 12	8 OF 15
FOURTH-DOWN CONVERSIONS	0 OF 0	0 OF 1
RED-ZONE SCORES-CHANCES	3-3	3-3
SACKS BY: NUMBER-YARDS	5-36	3-18

RUSHING: UAB-DeWayne McBride 24-144; Dylan Hopkins 9-36; Jermaine Brown Jr. 4-28; Lucious Stanley 2-12. UTSA-Sincere McCormick 20-65; Frank Harris 14-minus 13.

PASSING: UAB-Dylan Hopkins 15-22-1-254. UTSA-Frank Harris 25-36-0-323.

RECEIVING: UAB-Gerrit Prince 4-62; Tre Shropshire 3-130; Rajae' Johnson-Sanders 3-32; Hayden Pittman 3-18; DeWayne McBride 1-7; Samari Rudolph 1-5. UTSA-De'Corian Clark 6-104; Zakhari Franklin 6-97; Joshua Cephus 5-58; Sincere McCormick 5-29; Oscar Cardenas 2-29; Leroy Watson 1-6.

INTERCEPTIONS: UAB-None. UTSA-Jamal Ligon 1-0.

FUMBLES: UAB-DeWayne McBride 2-0. UTSA-Frank Harris 2-0; Sheldon Jones 1-0.

Saturday, Nov. 27 North Texas 45, UTSA 23 Denton, Texas (Apogee Stadium)

DENTON, Texas — North Texas converted three first-half fumble recoveries into 21 points and rushed for 340 yards in a 45-23 victory over UTSA on a cool and rainy Saturday afternoon at Apogee Stadium.

The Mean Green (6-6, 5-3) ended the Roadrunners' perfect season, dropping the Conference USA West Division champions to 11-1 overall and 7-1 in the league. The loss also snapped UTSA-record streaks for consecutive overall and conference wins at 11 and 10, respectively.

Frank Harris rushed for 97 yards and a touchdown and threw for 59 yards, while Brenden Brady and Sincere McCormick added 71 and 60 yards on the ground, respectively.

UNT, which saw Ikaika Ragsdale rush for 142 yards and two touchdowns and DeAndre Torrey go for 108 and three scores, used the three first-half takeaways to build a 31-13 halftime lead.

After a 34-yard field goal by Ethan Mooney on the game's opening possession gave the Mean Green a 3-0 lead, UNT recovered a fumble at the UTSA 26-yard line on the ensuing kickoff return. Four plays, later DeAndre Torrey found the end zone from two yards to make it 10-0.

Hunter Duplessis split the uprights from 29 yards with 5:05 left in the opening quarter to get the visitors on the board.

UTSA turned it over again deep on its own end of the field, this time on a muffed punt that UNT recovered at the 15-yard line. Four plays later, Torrey found paydirt again from four yards out to help increase the lead to 17-3.

The Roadrunners pulled to within 17-6 after Duplessis kicked a 27-yard field goal early in the second stanza. After the defense forced a punt, Harris scrambled and broke several tackles on his way to a 69-yard touchdown to help cut the Mean Green advantage to four midway through the second.

UNT answered with an eight-play, 77-yard march that resulted in a 15-yard TD run by Ragsdale.

Attendance: 16,933	1	2	3	4	Final
UTSA (11-1, 7-1)	3	10	0	10	23
North Texas (6-6, 5-3)	17	14	14	0	45

sco	RING SU	JMMAR	Y	
1 st	12:09	UNT	Ethan Mooney 34 yd field goal, ,	
			7 plays, 58 yards, TOP: 2:51	0-3
	10:13	UNT	DeAndre Torrey 2 yd run (Ethan Mooney kick)	
			4 plays, 26 yards, TOP: 1:47	0-10
	05:05	UTSA		
			5 plays, 23 yards, TOP: 2:08	3-10
	00:32	UNT	DeAndre Torrey 4 yd run (Ethan Mooney kick)	
			4 plays, 15 yards, TOP: 1:44	3-17
2nd	10:23	UTSA		
			14 plays, 65 yards, TOP: 5:09	6-17
	08:20	UTSA	the state of the s	
			2 plays, 69 yards, TOP: 0:24	13-17
	05:17	UNT	Ikaika Ragsdale 15 yd run (Ethan Mooney kick)	
			8 plays, 77 yards, TOP: 2:55	13-24
	03:04	UNT	DeAndre Torrey 19 yd run (Ethan Mooney kick)	
			2 plays, 25 yards, TOP: 0:52	13-31
3rd	07:52	UNT	Ikaika Ragsdale 10 yd run (Ethan Mooney kick)	
			13 plays, 70 yards, TOP: 5:53	13-38
	03:52	UNT	Ayo Adeyi 42 yd run (Ethan Mooney kick)	
4.1			5 plays, 57 yards, TOP: 2:28	13-45
4th	08:35	UTSA	,	
	00.10		5 plays, 57 yards, TOP: 2:28	16-45
	02:48	UISA	Tre'Von Bradley 67 yd pass from Eddie Lee Marburger (Hunter Duplessis kick	
			3 plays, 79 yards, TOP: 0:59	23-45

	UTSA	UNT
FIRST DOWNS	16	27
RUSHES-YARDS (NET)	35-205	60-340
PASSING YDS (NET)	161	116
PASSES ATT-COMP-INT	27-12-0	17-10-0
TOTAL OFFENSE PLAYS-YARDS	62-366	77-456
FUMBLE RETURNS-YARDS	0-0	1-11
PUNT RETURNS-YARDS	4-4	1-0
KICKOFF RETURNS-YARDS	1-22	1-17
INTERCEPTION RETURNS-YARDS	0-0	0-0
PUNTS (NUMBER-AVG)	4-51.2	4-40.2
FUMBLES-LOST	6-3	3-2
PENALTIES-YARDS	5-67	3-25
POSSESSION TIME	23:25	36:35
THIRD-DOWN CONVERSIONS	2 OF 13	7 OF 13
FOURTH-DOWN CONVERSIONS	1 OF 2	1 OF 1
RED-ZONE SCORES-CHANCES	3-3	6-7
SACKS BY: NUMBER-YARDS	0-0	5-36

RUSHING: UTSA-Frank Harris 10-97; Brenden Brady 5-71; Sincere McCormick 12-60; Eddie Lee Marburger 1-3; BJ. Daniels 2-2; Josh Adkins 5-minus 28. North Texas-Ikaika Ragsdale 20-146; DeAndre Torrey 23-108; Ayo Adeyi 7-77; Austin Aune 4-14; Dawson Nobriga 1-2; Keith Jackson 2-0; Bryson Jackson 1-minus 1; TEAM 2-minus 6.

PASSING: UTSA-Frank Harris 7-14-0-59; Josh Adkins 3-9-0-28; Eddie Lee Marburger 2-4-0-74. North Texas-Austin Aune 10-17-0-116.

RECEIVING: UTSA-De'Corian Clark 3-35; Zakhari Franklin 3-24; Joshua Cephus 2-18; Tre'Von Brodley 1-67; Sincere McCormick 1-8; Isaiah Davis 1-7; Leroy Watson 1-2. North Texas-Khatib Lyles 3-50; DeAndre Torrey 2-19; Roderic Burns 2-13; Jason Pirtle 1-19; Jake Roberts 1-11; Bryson Jackson 1-4.

FUMBLES: UTSA-frank Harris 3-1; Dadrian Taylor 1-1; B.J. Daniels 1-0; Sheldon Jones 1-1. North Texas-TEAM 1-0; Ikaika Ragsdale 1-1; Austin Aune 1-1.

31-34



8

JOSH **ADKINS**

QUARTERBACK

6-2 • 220 • Senior - 1L Bulverde, Texas

CA	REER	STA	1151	Ш	S (201	8-1	9@	NMS	STJ		
Year	G-GS	Rush	Yds	TD	Comp.	Att.	Int.	Pct.	Yds.	TD	Long
2018	10-8	86	117	0	222	393	9	56.5	2,563	13	60
2019	12-12	106	41	4	275	437	15	62.9	2,588	14	53
2020	5-1	2	9	0	18	33	0	54.5	270	1	48
2021	6-0	6	-22	0	15	23	0	65.2	164	2	32
Totals	33-21	200	45	4	533	895	24	59.5	5,614	30	60

2021 GAME-	·BY-GAM	E						
Opponent	Comp AttInt.	Yds.	TD	Long	Rush	Yds.	TD	Long
at Illnois		DNP						
vs. Lamar	11-13-0	134	2	32	1	-4	0	0
vs. Middle Tenn.	2-5-0	13	0	7	0	0	0	0
at Memphis		DNP						
vs. UNLV		DNP						
at WKU		DNP						
vs. Rice	2-5-0	17	0	10	2	7	0	11
at LA Tech	0-0-0	0	0	0	1	3	0	3
at UTEP	0-0-0	0	0	0	0	0	0	0
Southern Miss		DNP						
vs. UAB		DNP						
at UNT	3-9-0	28	0	15	5	-28	0	3
Totals	18-32-0	192	2	32	9	-22	0	11

2020 GAME	-BY-GAN	1E						
Opponent	Comp AttInt.	Yds.	TD	Long	Rush	Yds.	TD	Long
at Texas State		DNP						
vs. SFA		DNP						
vs. Middle Tennesse	16-28-0	233	1	48	1	1	0	1
at UAB	0-1-0	0	0	0	0	0	0	0
at #15 BYU		DNP						
vs. Army		DNP						
vs. LA Tech		DNP						
at FAU		DNP						
vs. UTEP	0-2-0	0	0	0	1	8	0	8
at Southern Miss		DNP						
vs. North Texas	2-2-0	37	0	33	0	0	0	0
vs. #16 Louisiana		DNP						
Totals	18-33-0	270	1	48	2	9	0	8

2019 GAME-	BY-GAN	IE (@	NW	ST)				
Opponent	Comp AttInt.	Yds.	TD	Long	Rush	Yds.	TD	Long
at #23 Washington St.	28-42-2	221	0	22	6	-8	1	10
at #2 Alabama	19-30-1	145	1	44	6	-12	0	6
vs. San Diego St.	26-41-2	299	1	35	13	-26	0	7
at New Mexico	30-47-1	335	3	53	15	32	3	7
vs. Fresno State	26-46-3	210	1	21	6	9	0	10
vs. Liberty	20-30-2	265	0	41	13	24	0	12
at Central Michigan	24-40-1	263	3	36	8	14	0	8
at Georgia Southern	13-23-2	59	0	10	6	-11	0	3
at Ole Miss	25-35-0	127	0	14	14	9	0	9
vs. UIW	28-38-0	316	2	42	7	2	0	7
vs. UTEP	18-30-0	175	0	33	4	7	0	5
at Liberty	18-35-1	173	3	35	8	1	0	21
Totals	275-437-15	2,588	14	53	106	41	4	21

2018 GAME-BY-GAME (@ NMST)											
Opponent	Comp AttInt.	Yds.	TD	Long	Rush	Yds.	TD	Long			
vs. Wyoming		DNP									
at Minnesota		DNP									
at Utah State	2-3-0	10	0	9	1	1	0	1			
vs. New Mexico	12-21-2	168	1	58	9	20	0	6			
at UTEP	9-18-0	156	1	53	12	16	0	9			
vs. Liberty	34-51-0	402	4	41	6	21	0	21			
at Louisiana-Lafayette	25-44-1	284	1	51	6	-17	0	8			
vs. Georgia Southern	25-38-1	295	0	26	9	5	0	21			
at Texas State	29-59-2	275	0	35	13	40	0	17			
vs. Alcorn State	32-44-0	396	4	60	5	11	0	12			
at BYU	25-61-2	264	1	25	14	5	0	8			
at Liberty	29-54-1	313	1	24	11	15	0	14			
Totals	222-393-9	2,563	13	60	86	117	0	21			





KEVORIAN BARNES

RUNNING BACK

5-10 • 195 • Freshman - HS San Augustine, Texas

CA	REER	STA	TIST	ICS							
Year	G-GS	Att.	Yds.	Avg.	TD	LG	Rec.	Yds.	Avg.	TD	LG
2021	1-0	6	16	2.7	0	11	0	0	0	0	0
Totals	1-0	6	16	2.7	0	11	0	0	0	0	0





97

WALKER BATY

DEFENSIVE LINE

6-3 • 290 • Sophomore - 1L Liberty Hill, Texas

CA	CAREER STATISTICS												
Year	Pos.	G-GS	Tackles	Sacks-Yds.	TFL-Yds.	FF	FR	PBU	QBH				
2020	DL	7-0	1	0-0	0-0	0	0	0	0				
2021	DL	3-0	1	0-0	0-0	0	0	0	0				
Totals		10-0	2	0-0	0-0	0	0	0	0				

2021 GAME-	BY-GAM	E					
Opponent	Tackles	Sacks	TFL-Y	FC	PBU	Int.	QBH
at Illinois	1	0-0	0-0	0	0	0	0
vs. Lamar	0	0-0	0-0	0	0	0	0
vs. Middle Tenn.	0	0-0	0-0	0	0	0	0
at Memphis		DNP					
vs. UNLV		DNP					
at WKU		DNP					
vs. Rice		DNP					
at LA Tech		DNP					
at UTEP		DNP					
Southern Miss		DNP					
vs. UAB		DNP					
at UNT		DNP					
Totals	1	0-0	0-0	0	0	0	0

2020 GAME-	2020 GAME-BY-GAME											
Opponent	Tackles	Sacks	TFL-Y	FC	PBU	Int.	QBH					
at Texas State		DNP										
vs. SFA	0	0-0	0-0	0	0	0	0					
vs. MT		DNP										
at UAB	0	0-0	0-0	0	0	0	0					
at #15 BYU		DNP										
vs. Army		DNP										
vs. LA Tech	0	0-0	0-0	0	0	0	0					
at FAU	1	0-0	0-0	0	0	0	0					
vs. UTEP	0	0-0	0-0	0	0	0	0					
at Southern Miss	0	0-0	0-0	0	0	0	0					
vs. North Texas	0	0-0	0-0	0	0	0	0					
vs. #16 Louisiana		DNP										
Totals	1	0-0	0-0	0	0	0	0					





TRUMANE BELL II

DEFENSIVE LINE

6-2 • 255 • Junior - 2L Dallas, Texas

GA	CAREER STATISTICS												
Year	Pos.	G-GS	Tackles	Sacks-Yds.	TFL-Yds.	FF	FR	PBU	QBH				
2019	DT	12-0	2	0-0	1.0-4	0	0	0	2				
2020	DL	12-0	15	4.5-26	6.5-34	0	0	0	1				
2021	DL	12-0	19	5.0-44	7.5-56	1	0	0	3				
Totals		36-0	36	9.5-70	15.0-94	1	0	0	6				

2021 GAME-	BY-GAM	E					
Opponent	Tackles	Sacks	TFL-Y	FC	PBU	Int.	QBH
at Illinois	1	0-0	0-0	0	0	0	0
vs. Lamar	2	0-0	1.0-9	0	0	0	0
vs. Middle Tenn.	4	2.0-25	2.5-27	1	0	0	2
at Memphis	0	0-0	0-0	0	0	0	0
vs. UNLV	1	1.0-3	1.0-3	0	0	0	1
at WKU	1	0.5-4	0.5-4	0	0	0	0
vs. Rice	1	0-0	0-0	0	0	0	0
at LA Tech	4	0.5-3	0.5-3	0	0	0	0
at UTEP	1	1.0-7	1.0-7	0	0	0	0
S. Miss	1	0-0	0-0	0	0	0	0
vs. UAB	1	0-0	0-0	0	0	0	0
at UNT	2	0-0	1.0-1	0	0	0	0
Totals	19	5.0-44	7.5-56	1	0	0	3

2020 GAME			TEL 1/		DDII		0011
Opponent	Tackles	Sacks	TFL-Y	FC	PBU	Int.	QBH
at Texas State	2	1.0-7	1.0-7	0	0	0	0
vs. SFA	0	0-0	0-0	0	0	0	0
vs. MT	3	0.5-4	1.5-9	0	0	0	0
at UAB	0	0-0	0-0	0	0	0	1
at #15 BYU	1	0-0	0-0	0	0	0	0
vs. Army	1	0-0	0-0	0	0	0	0
vs. LA Tech	1	0-0	0.5-2	0	0	0	0
at FAU	3	1.0-2	1.5-3	0	0	0	0
vs. UTEP	1	1.0-12	1.0-12	0	0	0	0
at Southern Miss	1	1.0-1	1.0-1	0	0	0	0
vs. North Texas	1	0-0	0-0	0	0	0	0
vs. #16 Louisiana	0	0-0	0-0	0	0	0	0
Totals	15	4.5-26	6.5-34	0	0	0	1

2019 GAME-I	BY-GAN	IE .					
Opponent	Tackles	Sacks	TFL-Y	FC	PBU	Int.	QBH
vs. UIW	1	0-0	1.0-4	0	0	0	2
at Baylor	0	0-0	0-0	0	0	0	0
vs. Army	0	0-0	0-0	0	0	0	0
at UNT	1	0-0	0-0	0	0	0	0
at UTEP	0	0-0	0-0	0	0	0	0
vs. UAB	0	0-0	0-0	0	0	0	0
vs. Rice	0	0-0	0-0	0	0	0	0
vs. Texas A&M	0	0-0	0-0	0	0	0	0
at ODU	0	0-0	0-0	0	0	0	0
vs. USM	0	0-0	0-0	0	0	0	0
vs. FAU	0	0-0	0-0	0	0	0	0
at LA Tech	0	0-0	0-0	0	0	0	0
Totals	2	0-0	1.0-4	0	0	0	2





TRE'VON

BRADLEY

WIDE RECEIVER

6-1 • 185 • Junior - TR Cleburne, Texas

CA	CAREER STATISTICS (2018-20 AT HOUSTON)											
Year	G-GS	Att.	Yds.	Avg.	TD	LG	Rec.	Yds.	Avg.	TD	LG	
2018	12-0	0	0	0	0	0	3	59	19.7	0	26	
2019	12-7	0	0	0	0	0	16	326	20.4	1	67	
2020	6-4	0	0	0	0	0	18	228	12.7	0	39	
2021	11-0	1	7	7.0	0	7	6	96	16.0	1	67	
Totals	41-11	1	7	7.0	0	7	43	709	16.5	2	67	





5

BRADY

RUNNING BACK

5-11 • 215 • Senior - 3L Cibolo, Texas

CA	CAREER STATISTICS											
Year	G-GS	Att.	Yds.	Avg.	TD	LG	Rec.	Yds.	Avg.	TD	LG	
2018	12-1	49	221	4.5	1	27	8	44	5.5	0	15	
2019	12-0	67	284	4.2	2	24	14	115	8.2	0	23	
2020	6-1	50	239	4.8	1	36	7	48	6.9	0	18	
2021	6-0	43	211	4.9	2	56	2	18	9.0	0	13	
Totals	36-2	209	955	4.6	6	56	31	225	7.3	0	23	

2021 G	AME-	BY-G	AME					
Opponent	Att.	Yds.	TD	Long	Rec.	Yds.	TD	Long
at Illinois	11	67	2	33	0	0	0	0
vs. Lamar	3	12	0	11	1	5	0	5
vs. MT	8	18	0	8	0	0	0	0
at Memphis	12	36	0	10	0	0	0	0
vs. UNLV	3	7	0	3	1	13	0	13
at WKU			DNP					
vs. Rice			DNP					
at LA Tech			DNP					
at UTEP			DNP					
vs. S. Miss			DNP					
vs. UAB			DNP					
at UNT	5	71	0	56	0	0	0	0
Totals	43	211	2	56	2	18	0	13

2020 G	AME:	-BY-G	AME					
Opponent	Att.	Yds.	TD	Long	Rec.	Yds.	TD	Long
at Texas St.	8	47	0	13	2	6	0	9
vs. SFA	2	4	0	5	1	8	0	8
vs. MT		DNP						
at UAB		DNP						
at #15 BYU		DNP						
vs. Army		DNP						
vs. LA Tech		DNP						
at FAU	1	1	0	1	0	0	0	0
vs. UTEP	26	124	0	36	2	26	0	18
at S. Miss	7	35	0	11	0	0	0	0
vs. UNT	6	28	1	11	2	8	0	9
vs. #16 LA		DNP						
Totals	50	239	1	36	7	48	0	18

2019 G	AM E-	BY-G	AME					
Opponent	Att.	Yds.	TD	Long	Rec.	Yds.	TD	Long
vs. UIW	7	28	1	10	5	47	0	22
at Baylor	5	26	0	13	0	0	0	0
vs. Army	2	4	0	4	1	7	0	7
at UNT	5	11	0	6	1	12	0	12
at UTEP	2	4	0	5	0	0	0	0
vs. UAB	0	0	0	0	0	0	0	0
vs. Rice	7	34	0	13	1	3	0	3
at TAMU	4	18	0	8	1	2	0	2
at ODU	7	26	0	11	3	42	0	23
vs. USM	3	22	0	11	0	0	0	0
vs. FAU	15	86	0	24	1	3	0	3
at LA Tech	8	22	1	8	1	-1	0	0
Totals	67	284	2	24	14	115	0	23

2018 G	AME-	BY-G	AME					
Opponent	Att.	Yds.	TD	Long	Rec.	Yds.	TD	Long
at Ariz. St.	2	6	0	3	1	7	0	7
vs. Baylor	0	0	0	0	0	0	0	0
at Kansas St.	1	2	0	2	0	0	0	0
vs. TXST	0	0	0	0	0	0	0	0
vs. UTEP	0	0	0	0	0	0	0	0
at Rice	0	0	0	0	0	0	0	0
vs. LA Tech	0	0	0	0	0	0	0	0
at USM	8	36	0	17	1	11	0	11
at UAB	8	42	0	21	1	1	0	1
vs. FIU	9	42	0	17	3	2	0	4
at Marshall	10	4	0	4	1	15	0	15
vs. UNT	11	89	1	27	1	8	0	8
Totals	49	221	1	27	8	44	0	15



90

BRANDON BROWN

DEFENSIVE LINE

6-2 • 305 • Freshman - TR Katy, Texas

GA	CAREER STATISTICS (2020 AT TULANE)										
Year	Pos.	G-GS	Tackles	Sacks-Yds.	TFL-Yds.	FF	FR	PBU	QBH		
2020	DL	1-0	1	0-0	0-0	0	0	0	0		
2021	DL	12-6	20	0-0	3.0-3	1	0	3	0		
Totals		13-6	21	0-0	3.0-3	1	0	3	0		

2021 GAME	-BY-GAM	E					
Opponent	Tackles	Sacks	TFL-Y	FC	PBU	Int.	QBH
at Illinois	0	0-0	0-0	0	0	0	0
vs. Lamar	0	0-0	0-0	0	0	0	0
vs. Middle Tenn.	1	0-0	0-0	0	0	0	0
at Memphis	0	0-0	0-0	0	0	0	0
vs. UNLV	2	0-0	0-0	0	0	0	0
at WKU	0	0-0	0-0	0	3	0	0
vs. Rice	2	0-0	0-0	0	0	0	0
at LA Tech	2	0-0	0-0	0	0	0	0
at UTEP	3	0-0	1.0-1	0	0	0	0
vs. S. Miss	2	0-0	0-0	0	0	0	0
vs. UAB	4	0-0	1.5-2	1	0	0	0
at UNT	4	0-0	0.5-0	0	0	0	0
Totals	20	0-0	3.0-3	1	3	0	0



84

OSCAR CARDENAS

TIGHT END

6-4 • 275 • Sophomore - 1L San Antonio, Texas

CA	REER	STA	TIST	ICS							
Year	G-GS	Att.	Yds.	Avg.	TD	LG	Rec.	Yds.	Avg.	TD	LG
2020	12-1	0	0	0	0	0	3	46	15.3	0	21
2021	12-3	0	0	0	0	0	12	176	14.7	2	28
Totals	24-4	0	0	0	0	0	15	222	14.8	2	28

2021 G	AME-	BY-G	AME					
Opponent	Att.	Yds.	TD	Long	Rec.	Yds.	TD	Long
at Illinois	0	0	0	0	0	0	0	0
vs. Lamar	0	0	0	0	1	19	0	19
vs. MT	0	0	0	0	2	15	0	8
at Memphis	0	0	0	0	0	0	0	0
vs. UNLV	0	0	0	0	2	25	0	24
at WKU	0	0	0	0	2	19	1	11
vs. Rice	0	0	0	0	1	25	0	25
at LA Tech	0	0	0	0	0	0	0	0
at UTEP	0	0	0	0	1	24	0	24
vs. S. Miss	0	0	0	0	1	20	0	20
vs. UAB	0	0	0	0	2	29	1	28
at UNT	0	0	0	0	0	0	0	0
Totals	0	0	0	0	12	176	2	28

2020 GAME-BY-GAME									
Opponent	Att.	Yds.	TD	Long	Rec.	Yds.	TD	Long	
at Texas St.	0	0	0	0	0	0	0	0	
vs. SFA	0	0	0	0	0	0	0	0	
vs. MT	0	0	0	0	0	0	0	0	
at UAB	0	0	0	0	0	0	0	0	
at #15 BYU	0	0	0	0	0	0	0	0	
vs. Army	0	0	0	0	0	0	0	0	
vs. LA Tech	0	0	0	0	0	0	0	0	
at FAU	0	0	0	0	0	0	0	0	
vs. UTEP	0	0	0	0	1	18	0	18	
at S. Miss	0	0	0	0	0	0	0	0	
vs. UNT	0	0	0	0	1	7	0	7	
vs. #16 LA	0	0	0	0	1	21	0	21	
Totals	0	0	0	0	3	46	0	21	



2

JOSHUA **CEPHUS**

WIDE RECEIVER

6-3 • 190 • Junior - 2L Houston, Texas

CAREER STATISTICS											
Year	G-GS	Att.	Yds.	Avg.	TD	LG	Rec.	Yds.	Avg.	TD	LG
2019	12-7	0	0	0	0	0	8	153	19.1	1	75
2020	12-12	2	-13	0	0	0	58	547	9.4	5	35
2021	12-12	2	11	5.5	0	6	66	758	11.5	6	47
Totals	36-31	4	-2	0	0	6	132	1,458	11.0	12	75

Opponent	Att.	Yds.	TD	Long	Rec.	Yds.	TD	Long
at Illinois	0	0	0	0	6	73	0	37
vs. Lamar	1	6	0	6	6	51	0	27
vs. MT	0	0	0	0	8	84	1	20
at Memphis	0	0	0	0	6	82	0	47
vs. UNLV	0	0	0	0	8	84	1	32
at WKU	1	5	0	5	8	83	1	40
vs. Rice	0	0	0	0	4	63	2	30
at LA Tech	0	0	0	0	2	11	0	6
at UTEP	0	0	0	0	3	45	0	21
vs. S. Miss	0	0	0	0	8	106	1	40
vs. UAB	0	0	0	0	5	58	0	38
at UNT	0	0	0	0	2	18	0	11
Totals	2	11	0	6	66	758	6	47

2020 G	AME.	·BY-6	AME					
Opponent	Att.	Yds.	TD	Long	Rec.	Yds.	TD	Long
at Texas St.	1	-2	0	0	6	44	1	25
vs. SFA	0	0	0	0	8	89	1	35
vs. MT	0	0	0	0	5	30	1	14
at UAB	0	0	0	0	3	42	0	23
at #15 BYU	0	0	0	0	4	58	0	32
vs. Army	0	0	0	0	5	46	0	11
vs. LA Tech	0	0	0	0	4	14	0	7
at FAU	1	-11	0	0	5	63	0	18
vs. UTEP	0	0	0	0	5	58	0	19
at S. Miss	0	0	0	0	5	44	0	18
vs. UNT	0	0	0	0	5	33	1	8
vs.#16 LA	0	0	0	0	3	26	1	11
Totals	2	-13	0	0	58	547	5	35

2019 G	AM E-	BY-G	AME					
Opponent	Att.	Yds.	TD	Long	Rec.	Yds.	TD	Long
vs. UIW	0	0	0	0	0	0	0	0
at Baylor	0	0	0	0	2	23	0	17
vs. Army	0	0	0	0	2	16	0	11
at UNT	0	0	0	0	0	0	0	0
at UTEP	0	0	0	0	0	0	0	0
vs. UAB	0	0	0	0	0	0	0	0
vs. Rice	0	0	0	0	0	0	0	0
at TAMU	0	0	0	0	0	0	0	0
at ODU	0	0	0	0	1	19	0	19
vs. USM	0	0	0	0	3	95	1	75
vs. FAU	0	0	0	0	0	0	0	0
at LA Tech	0	0	0	0	0	0	0	0
Totals	0	0	0	0	8	153	0	75



<u> 10</u>

CLIFFORD CHATTMAN

SAFETY

6-5 • 190 • Senior - TR New Orleans, La.

GA	CAREER STATISTICS (2016-20 AT TEXAS A&M)											
Year	Pos.	G-GS	Tackles	Sacks-Yds.	TFL-Yds.	FF	FR	PBU	QBH			
2016	S	12-0	7	0-0	0-0	0	1	1	0			
2019	S	13-3	28	0-0	0-0	0	0	4	0			
2021	S	4-0	18	0.5-4	0.5-4	1	0	2	0			
Totals		29-3	53	0.5-4	0.5-4	1	1	7				

2021 GAME	-BY-GAM	E					
Opponent	Tackles	Sacks	TFL-Y	FC	PBU	Int.	QBH
at Illinois	5	0-0	0-0	0	2	0	0
vs. Lamar	6	0-0	0-0	1	0	0	0
vs. Middle Tenn.	4	0.5-4	0.5-4	0	0	0	0
at Memphis	3	0-0	0-0	0	0	0	0
vs. UNLV		DNP					
at WKU		DNP					
vs. Rice		DNP					
at LA Tech		DNP					
at UTEP		DNP					
vs. S. Miss		DNP					
vs. UAB		DNP					
at UNT		DNP					
Totale	10	0 F 4	0 F 4	1		_	



88

DE'CORIAN CLARK

WIDE RECEIVER

6-2 • 210 • Junior - 2L Fort Worth, Texas

GA	MHH	PILE	11191	169							
Year	G-GS	Att.	Yds.	Avg.	TD	LG	Rec.	Yds.	Avg.	TD	LG
2019	8-0	0	0	0	0	0	1	5	5.0	0	5
2020	11-0	1	12	12.0	0	12	8	58	7.2	1	15
2021	12-10	1	7	7.0	0	7	42	624	14.9	5	48
Totals	31-10	2	19	9.5	0	12	51	687	13.5	6	48

2021 G	AME-	BY-G	AME					
Opponent	Att.	Yds.	TD	Long	Rec.	Yds.	TD	Long
at Illinois	0	0	0	0	1	43	0	43
vs. Lamar	0	0	0	0	4	38	1	16
vs. MT	0	0	0	0	5	46	0	16
at Memphis	0	0	0	0	0	0	0	0
vs. UNLV	0	0	0	0	7	109	1	31
at WKU	0	0	0	0	7	150	3	44
vs. Rice	1	7	0	7	3	23	0	11
at LA Tech	0	0	0	0	2	12	0	6
at UTEP	0	0	0	0	2	48	0	48
vs. S. Miss	0	0	0	0	2	6	0	7
vs. UAB	0	0	0	0	6	104	0	33
at UNT	0	0	0	0	3	35	0	18
Totals	1	7	0	7	42	624	5	48

2020 G	AME.	-BY-G	AME					
Opponent	Att.	Yds.	TD	Long	Rec.	Yds.	TD	Long
at Texas St.	0	0	0	0	6	41	0	13
vs. SFA	0	0	0	0	1	2	0	2
vs. MT	0	0	0	0	0	0	0	0
at UAB	0	0	0	0	0	0	0	0
at #15 BYU	0	0	0	0	0	0	0	0
vs. Army	0	0	0	0	0	0	0	0
vs. LA Tech	0	0	0	0	0	0	0	0
at FAU	0	0	0	0	0	0	0	0
vs. UTEP	1	12	0	12	0	0	0	0
at S. Miss	0	0	0	0	0	0	0	0
vs. UNT	0	0	0	0	1	15	1	15
vs. #16 LA		DNP						
Totals	1	12	0	12	8	48	1	15

2019 G	AME-	BY-G	AME					
Opponent	Att.	Yds.	TD	Long	Rec.	Yds.	TD	Long
vs. UIW		DNP						
at Baylor	0	0	0	0	0	0	0	0
vs. Army	0	0	0	0	0	0	0	0
at UNT	0	0	0	0	0	0	0	0
at UTEP		DNP						
vs. UAB		DNP						
vs. Rice	0	0	0	0	0	0	0	0
at TAMU	0	0	0	0	0	0	0	0
at ODU	0	0	0	0	0	0	0	0
vs. USM	0	0	0	0	0	0	0	0
vs. FAU		DNP						
at LA Tech	0	0	0	0	1	5	0	5
Totals	0	0	0	0	1	5	0	5



CHRISTIAN

DEFENSIVE LINE

6-2 • 275 • Sophomore - 1L Fort Worth, Texas

CA	CAREER STATISTICS										
Year	Pos.	G-GS	Tackles	Sacks-Yds.	TFL-Yds.	FF	FR	PBU	QBH		
2019	DT	3-0	0	0-0	0-0	0	0	0	0		
2020	DL	12-0	21	2.0-11	7.5-25	1	2	0	0		
2021	DL	12-0	15	0-0	0.5-0	0	0	0	2		
Totals		27-0	36	2.0-11	8.0-25	1	2	0	2		

2021 GAME-BY-GAME											
Opponent	Tackles	Sacks	TFL-Y	FC	PBU	Int.	QBH				
at Illinois	2	0-0	0-0	0	0	0	0				
vs. Lamar	0	0-0	0-0	0	0	0	0				
vs. Middle Tenn.	0	0-0	0-0	0	0	0	0				
at Memphis	3	0-0	0-0	0	0	0	0				
vs. UNLV	1	0-0	0-0	0	0	0	0				
at WKU	0	0-0	0-0	0	0	0	1				
vs. Rice	2	0-0	0-0	0	0	0	1				
at LA Tech	1	0-0	0-0	0	0	0	0				
at UTEP	0	0-0	0-0	0	0	0	0				
vs. S. Miss	2	0-0	0-0	0	0	0	0				
vs. UAB	3	0-0	0.5-0	0	0	0	0				
at UNT	1	0-0	0-0	0	0	0	0				
Totals	15	0-0	0.5-0	0	0	0	2				

2020 GAME-BY-GAME											
Opponent	Tackles	Sacks	TFL-Y	FC	PBU	Int.	QBH				
at Texas State	1	0-0	0-0	0	0	0	0				
vs. SFA	2	0-0	1.0-1	1	0	0	0				
vs. MT	1	0-0	1.0-3	0	0	0	0				
at UAB	4	0-0	2.0-6	0	0	0	0				
at #15 BYU	0	0-0	0-0	0	0	0	0				
vs. Army	2	1.0-3	2.0-6	0	0	0	0				
vs. LA Tech	2	0-0	0-0	0	0	0	0				
at FAU	3	0-0	0.5-1	0	0	0	0				
vs. UTEP	1	0-0	0-0	0	0	0	0				
at Southern Miss	0	0-0	0-0	0	0	0	0				
vs. North Texas	4	1.0-8	1.0-8	0	0	0	0				
vs. #16 Louisiana	1	0-0	0-0	0	0	0	0				
Totals	21	2.0-11	7.5-25	1	0	0	0				

2019 GAME-	BY-GAN	IE .					
Opponent	Tackles	Sacks	TFL-Y	FC	PBU	Int.	QBH
vs. UIW		DNP					
at Baylor		DNP					
vs. Army		DNP					
at UNT		DNP					
at UTEP		DNP					
vs. UAB		DNP					
vs. Rice	0	0-0	0-0	0	0	0	0
at Texas A&M	0	0-0	0-0	0	0	0	0
at ODU	0	0-0	0-0	0	0	0	0
vs. USM		DNP					
vs. FAU		DNP					
at LA Tech		DNP					
Totals	0	0-0	0-0	0	0	0	0



17

KAEDRIC **COBBS**


RUNNING BACK



CA	CAREER STATISTICS													
Year	G-GS	Att.	Yds.	Avg.	TD	LG	Rec.	Yds.	Avg.	TD	LG			
2020	11-0	11	56	5.1	1	24	0	0	0	0	0			
2021	3-0	3	19	6.3	0	9	1	-2	0	0	0			
Totals	14-0	14	75	5.8	1	24	1	-2	0	0	0			

2021 GAME-BY-GAME											
Opponent	Att.	Yds.	TD	Long	Rec.	Yds.	TD	Long			
at Illinois	0	0	0	0	0	0	0	0			
vs. Lamar	3	19	0	9	1	-2	0	0			
vs. MT	0	0	0	0	0	0	0	0			
at Memphis			DNP								
vs. UNLV			DNP								
at WKU			DNP								
vs. Rice			DNP								
at LA Tech			DNP								
at UTEP			DNP								
vs. S. Miss			DNP								
vs. UAB			DNP								
at UNT			DNP								
Totals	3	19	0	9	1	-2	0	0			

2020 G	AME-	-BY-G	AME					
Opponent	Att.	Yds.	TD	Long	Rec.	Yds.	TD	Long
at Texas St.	0	0	0	0	0	0	0	0
vs. SFA	0	0	0	0	0	0	0	0
vs. MT	0	0	0	0	0	0	0	0
at UAB		DNP						
at #15 BYU	0	0	0	0	0	0	0	0
vs. Army	0	0	0	0	0	0	0	0
vs. LA Tech	0	0	0	0	0	0	0	0
at FAU	1	2	0	2	0	0	0	0
vs. UTEP	4	34	1	24	0	0	0	0
at S. Miss	1	4	0	4	0	0	0	0
vs. UNT	2	6	0	5	0	0	0	0
vs. #16 LA	3	10	0	4	0	0	0	0
Totals	11	56	1	24	0	0	0	0



28

JE'VAUN DABON

SAFETY

6-1 • 180 • Sophomore - 1L Houston, Texas

CA	CAREER STATISTICS												
Year	Pos.	G-GS	Tackles	Sacks-Yds.	TFL-Yds.	FF	FR	PBU	QBH				
2020	S	6-0	1	0-0	0-0	0	0	0	0				
2021	S	0-0	0	0-0	0-0	0	0	0	0				
Totals		6-0	1	0-0	0-0	0	0	0	0				

2021 GAM	E-BY-GAN	IE .					
Opponent	Tackles	Sacks	TFL-Y	FC	PBU	Int.	QBH
at Illinois		DNP					
vs. Lamar		DNP					
vs. MT		DNP					
at Memphis		DNP					
vs. UNLV		DNP					
at WKU		DNP					
vs. Rice		DNP					
at LA Tech		DNP					
at UTEP		DNP					
vs. S. Miss		DNP					
vs. UAB		DNP					
at UNT		DNP					
Totals	0	0-0	0-0	0	0	0	0

2020 GAME-BY-GAME											
Opponent	Tackles	Sacks	TFL-Y	FC	PBU	Int.	QBH				
at Texas State		DNP									
vs. SFA		DNP									
vs. MT	0	0-0	0-0	0	0	0	0				
at UAB	0	0-0	0-0	0	0	0	0				
at #15 BYU	0	0-0	0-0	0	0	0	0				
vs. Army		DNP									
vs. LA Tech		DNP									
at FAU		DNP									
vs. UTEP	0	0-0	0-0	0	0	0	0				
at Southern Miss	0	0-0	0-0	0	0	0	0				
vs. North Texas	1	0-0	0-0	0	0	0	0				
vs. #16 Louisiana		DNP									
Totals	1	0-0	0-0	0	0	0	0				



B.J. **DANIELS**

RUNNING BACK

6-1 • 210 • Senior - 4L Melbourne, Fla.

Vala		CAREER STATISTICS											
ıas.	Avg.	TD	LG	Rec.	Yds.	Avg.	TD	LG					
55	4.2	0	9	1	1	1.0	0	1					
322	3.7	3	36	4	27	6.8	0	9					
60	5.5	0	18	0	0	0	0	0					
129	5.6	2	52	1	0	0	0	0					
161	4.7	1	28	1	-4	0	0	0					
727	4.4	6	52	7	24	3.4	0	9					
	55 322 60 129 161	55 4.2 322 3.7 60 5.5 129 5.6 161 4.7	55 4.2 0 322 3.7 3 60 5.5 0 129 5.6 2 161 4.7 1	55 4.2 0 9 322 3.7 3 36 60 5.5 0 18 129 5.6 2 52 161 4.7 1 28	55 42 0 9 1 322 3.7 3 36 4 60 5.5 0 18 0 129 5.6 2 52 1 161 4.7 1 28 1	55 4.2 0 9 1 1 322 3.7 3 36 4 27 60 5.5 0 18 0 0 129 5.6 2 52 1 0 161 4.7 1 28 1 -4	55 42 0 9 1 1 1.0 322 3.7 3 36 4 27 6.8 60 5.5 0 18 0 0 0 129 5.6 2 52 1 0 0 161 4.7 1 28 1 -4 0	322 3.7 3 36 4 27 6.8 0 60 5.5 0 18 0 0 0 0 129 5.6 2 52 1 0 0 0 161 4.7 1 28 1 -4 0 0					

2021 GAME-BY-GAME												
Opponent	Att.	Yds.	TD	Long	Rec.	Yds.	TD	Long				
at Illinois	0	0	0	0	0	0	0	0				
vs. Lamar	5	16	0	6	1	-4	0	0				
vs. MT	2	-2	0	4	0	0	0	0				
at Memphis	0	0	0	0	0	0	0	0				
vs. UNLV	0	0	0	0	0	0	0	0				
at WKU	2	18	0	13	0	0	0	0				
vs. Rice	7	54	1	21	0	0	0	0				
at LA Tech	8	39	0	28	0	0	0	0				
at UTEP	8	34	0	14	0	0	0	0				
vs. S. Miss	0	0	0	0	0	0	0	0				
vs. UAB	0	0	0	0	0	0	0	0				
at UNT	2	2	0	5	0	0	0	0				
Totals	34	161	1	28	1	-4	0	0				

2020 G	AME-	-BY-G	AME					
Opponent	Att.	Yds.	TD	Long	Rec.	Yds.	TD	Long
at Texas St.	0	0	0	0	0	0	0	0
vs. SFA	1	1	0	1	0	0	0	0
vs. MT	1	3	0	3	0	0	0	0
at UAB	2	3	0	3	0	0	0	0
at #15 BYU	4	7	0	3	1	0	0	0
vs. Army	0	0	0	0	0	0	0	0
vs. LA Tech	3	9	0	4	0	0	0	0
at FAU	1	6	0	6	0	0	0	0
vs. UTEP	8	81	1	52	0	0	0	0
at S. Miss	0	0	0	0	0	0	0	0
vs. UNT	3	19	1	9	0	0	0	0
vs. #16 LA	0	0	0	0	0	0	0	0
Totals	23	129	2	52	1	0	0	0

2019 GAME-BY-GAME											
Opponent	Att.	Yds.	TD	Long	Rec.	Yds.	TD	Long			
vs. UIW	6	42	0	18	0	0	0	0			
at Baylor	1	3	0	3	0	0	0	0			
vs. Army	0	0	0	0	0	0	0	0			
at UNT	0	0	0	0	0	0	0	0			
at UTEP	4	15	0	6	0	0	0	0			
vs. UAB	0	0	0	0	0	0	0	0			
vs. Rice	0	0	0	0	0	0	0	0			
at TAMU	0	0	0	0	0	0	0	0			
at ODU	0	0	0	0	0	0	0	0			
vs. USM	0	0	0	0	0	0	0	0			
vs. FAU	0	0	0	0	0	0	0	0			
at LA Tech	0	0	0	0	0	0	0	0			
Totals	11	60	0	18	0	0	0	0			

2018 GAME-BY-GAME											
Opponent	Att.	Yds.	TD	Long	Rec.	Yds.	TD	Long			
vs. Ariz. St.	9	24	1	5	0	0	0	0			
vs. Baylor	16	90	1	36	1	9	0	9			
at Kansas St.	16	47	0	8	1	6	0	6			
vs. TXST	12	38	0	10	0	0	0	0			
vs. UTEP	3	9	0	5	0	0	0	0			
at Rice	13	61	1	18	0	0	0	0			
vs. LA Tech	7	18	0	6	0	0	0	0			
at USM	2	7	0	4	1	8	0	8			
at UAB	3	2	0	3	0	0	0	0			
vs. FIU	2	16	0	11	1	4	0	4			
at Marshall	4	10	0	5	0	0	0	0			
vs. UNT	0	0	0	0	0	0	0	0			
Totals	71	442	5	75	8	82	1	31			
0047.0											

2017 G	ME-	BY-G	AME					
Opponent	Att.	Yds.	TD	Long	Rec.	Yds.	TD	Long
vs. Southern	11	48	0	9	1	1	0	1
at TXST	2	7	0	5	0	0	0	0
at UNT	0	0	0	0	0	0	0	0
vs. Rice	0	0	0	0	0	0	0	0
at UTEP	0	0	0	0	0	0	0	0
at FIU	0	0	0	0	0	0	0	0
vs. UAB	0	0	0	0	0	0	0	0
vs. Marshall	0	0	0	0	0	0	0	0
at LA Tech	0	0	0	0	0	0	0	0
Totals	13	55	0	9	1	1	0	1



LORENZO DANTZLER

DEFENSIVE LINE

6-1 • 260 • Senior - 3L Starkville, Miss.

CA	REEF	R STA	TISTIC	S					
Year	Pos.	G-GS	Tackles	Sacks-Yds.	TFL-Yds.	FF	FR	PBU	QBH
2018	DE	12-9	27	3.5-19	8.5-29	2	1	0	2
2019	DE	12-0	22	4.5-34	6.5-37	0	0	1	5
2020	DL	12-9	31	1.0-2	5.5-36	1	0	1	7
2021	DL	11-11	9	2.0-12	2.0-12	0	3	1	6
Totals		47-29	89	11.0-67	22.5-114	3	4	3	20

2021 GAME-	BY-GAM	E					
Opponent	Tackles	Sacks	TFL-Y	FC	PBU	Int.	QBH
at Illinois	0	0-0	0-0	0	0	0	1
vs. Lamar	0	0-0	0-0	0	0	0	0
vs. Middle Tenn.	0	0-0	0-0	0	0	0	3
at Memphis	1	0-0	0-0	0	0	0	1
vs. UNLV	1	1.0-1	1.0-1	0	0	0	1
at WKU	0	0-0	0-0	0	0	0	0
vs. Rice	0	0-0	0-0	0	0	0	0
at LA Tech	2	0-0	0-0	0	0	0	0
at UTEP	2	0-0	0-0	0	0	0	0
vs. S. Miss	1	0-0	0-0	0	0	0	0
vs. UAB	2	1.0-11	1.0-11	0	1	0	0
at UNT			DNP				
Totals	9	2.0-12	2.0-12	0	1	0	6

2020 GAME-	BY-GAN	IE .					
Opponent	Tackles	Sacks	TFL-Y	FC	PBU	Int.	QBH
at Texas State	0	0-0	0-0	0	0	0	0
vs. SFA	1	0-0	0-0	0	0	0	0
vs. MT	5	0-0	0.5-1	0	0	0	2
at UAB	4	0-0	2.0-11	0	0	0	2
at #15 BYU	0	0-0	0-0	0	0	0	0
vs. Army	2	0-0	0-0	0	0	0	0
vs. LA Tech	4	0-0	0-0	0	0	0	2
at FAU	2	0-0	0.5-2	0	0	0	0
vs. UTEP	4	1.0-2	1.5-3	1	0	0	0
at Southern Miss	3	0-0	1.0-19	0	0	0	0
vs. North Texas	4	0-0	0-0	0	0	0	0
vs. #16 Louisiana	2	0-0	0-0	0	1	0	1
Totals	31	1.0-2	5.5-36	1	1	0	7

2019 GAMI	-BY-GAM	E					
Opponent	Tackles	Sacks	TFL-Y	FC	PBU	Int.	QBH
vs. UIW	4	2.0-14	2.0-14	0	0	0	0
at Baylor	0	0-0	1.0-2	0	0	0	1
vs. Army	1	0-0	0-0	0	0	0	0
at UNT	3	0-0	1.0-1	0	0	0	1
at UTEP	1	0-0	0-0	0	0	0	0
vs. UAB	1	0-0	0-0	0	0	0	1
vs. Rice	0	0-0	0-0	0	0	0	0
at Texas A&M	2	0-0	0-0	0	0	0	0
at ODU	2	0-0	0-0	0	0	0	1
vs. USM	1	0.5-6	0.5-6	0	0	0	0
vs. FAU	1	0.5-6	0.5-6	0	0	0	0
at LA Tech	4	1.0-5	1.0-5	0	1	0	1
Totals	22	6.5-37	4.5-34	0	0	0	5

Opponent	Punts	Avg.	Long	Inside 20
at Illinois	5	44.2	55	1
vs. Lamar	0	0.0	0	0
vs. MT	4	41.5	48	1
at Memphis	5	50.8	63	3
vs. UNLV	3	40.3	42	1
at WKU	3	39.3	45	1
vs. Rice	5	45.6	51	3
at LA Tech	5	43.0	48	2
at UTEP	0	0.0	0	0
vs. S. Miss	3	47.0	51	2
vs. UAB	4	50.2	73	3
at UNT	4	51.2	63	1
Totals	36	45.6	73	18

2021 G	AME-	BY-G	AME					
Opponent	Att.	Yds.	TD	Long	Rec. Yds.		TD	Long
at Illinois	0	0	0	0	0	0	0	0
vs. Lamar	0	0	0	0	0	0	0	0
vs. MT	0	0	0	0	0	0	0	0
at Memphis	0	0	0	0	2	20	0	13
vs. UNLV	0	0	0	0	0	0	0	0
at WKU	0	0	0	0	0	0	0	0
vs. Rice			DNP					
at LA Tech			DNP					
at UTEP			DNP					
vs. S. Miss			DNP					
vs. UAB			DNP					
at UNT	0	0	0	0	0	0	0	0
Totals	0	0	0	0	2	20	0	13



2020 GAME-	BY-GAME			
Opponent	Punts	Avg.	Long	Inside 20
at Texas State	8	47.8	57	3
vs. SFA	4	42.0	57	3
vs. MT	6	49.2	57	3
at UAB	6	45.0	55	5
at #15 BYU	5	45.2	59	2
vs. Army	4	43.0	50	1
vs. LA Tech	4	46.5	53	1
at FAU	8	47.9	67	2
vs. UTEP	1	39.0	39	0
at Southern Miss	6	47.7	55	5
vs. North Texas	3	46.7	52	2
vs. #16 Louisiana	2	37.0	38	0
Totals	57	46.0	67	27



HUNTER DUPLESSIS

PLACE-KICKER/ PUNTER

8	WA	
1	1 1 1	
5	3	P
	~	

35

LUCAS **DEAN**

PUNTER



80

DAN **DISHMAN**

TIGHT END



CA	CAREER STATISTICS							
Year	G	P	Yds	Long	Avg	120	50+	
2019	12	65	2,651	56	40.8	16	12	
2020	12	57	2,621	67	46.0	27	19	
2021	12	41	1,870	73	45.6	18	10	
Totals	35	163	7.142	73	43.8	59	40	



CAREER STATISTICS											
Year	G-GS	Att.	Yds.	Avg.	TD	LG	Rec.	Yds.	Avg.	TD	LG
2021	6-0	0	0	0	0	0	2	20	10.0	0	13
Totals	6-0	0	0	0	0	0	2	20	10.0	0	13

5-9 • 190 • Senior - 3L
San Antonio, Texas

CA	REER	STATI	STICS				
Year	G	FGM	FGA	Long	%	PAT	Points
2017	1	0	0	0	0	0	0
2018	9	0	0	0	0	0	0
2019	12	9	11	43	81.8	25-25	52
2020	12	17	20	50	85.0	40-41	91
2021	12	23	28	51	82.1	53-53	122
Totals	46	49	59	51	83.1	118-119	265

2021 GAME-	BY-GAME			
Opponent	FG	FGA	Long	PAT
at Illinois	3	3	32	4-4
vs. Lamar	3	3	46	6-6
vs. Middle Tenn.	2	4	38	3-3
at Memphis	1	1	42	4-4
vs. UNLV	1	3	25	3-3
at WKU	1	1	35	7-7
vs. Rice	1	1	30	6-6
at LA Tech	1	1	38	6-6
at UTEP	3	3	51	5-5
vs. S. Miss	2	3	24	3-3
vs. UAB	2	2	51	4-4
at UNT	3	3	42	2-2
Totals	23	28	51	53-53

2020 GAME-	BY-GAME			
Opponent	FG	FGA	Long	PAT
at Texas State	3	3	42	6-6
vs. SFA	1	1	28	3-3
vs. MT	3	3	35	4-4
at UAB	2	2	48	1-1
at #15 BYU	2	2	39	2-2
vs. Army	1	1	50	1-2
vs. LA Tech	2	3	37	3-3
at FAU	1	1	49	0-0
vs. UTEP	1	1	49	7-7
at Southern Miss	0	0	-	3-3
vs. North Texas	0	1	-	7-7
vs. #16 Louisiana	1	2	20	3-3
Totals	17	20	50	40-41

2019 GAME-	BY-GAME			
Opponent	FG	FGA	Long	PAT
UIW	0	0	0	5-5
at Baylor	0	0	0	2-2
Army	0	1	0	1-1
at UNT	1	2	25	0-0
at UTEP	2	2	43	2-2
vs. UAB	0	0	0	2-2
vs. Rice	1	1	34	2-2
at Texas A&M	0	0	0	2-2
at ODU	1	1	22	3-3
vs. USM	1	1	25	2-2
vs. FAU	1	1	41	1-1
at LA Tech	2	2	28	3-3
Totals	9	11	43	25-25



DENZEL FEASTER

INSIDE LINEBACKER

6-3 • 225 • Senior - TR Austin, Texas

UA	CAREER STATISTICS (2015-20 AT KANSAS)										
Year	Pos.	G-GS	Tackles	Sacks-Yds.	TFL-Yds.	FF	FR	PBU	QBH		
2015	LB	6-0	0	0-0	0-0	0	0	0	0		
2016	LB	7-0	8	0-0	0-0	1	1	0	0		
2018	LB	12-1	8	0-0	1.0-5	0	1	0	0		
2020	LB	5-5	20	0-0	1.5-1	1	0	0	0		
2021	LB	12-2	31	0-0	0.5-2	1	1	0	0		
Totals		42-8	67	0-0	3.0-8	3	3	0	0		

2021 GAME-BY-GAME											
Opponent	Tackles	Sacks	TFL-Y	FC	PBU	Int.	QBH				
at Illinois	4	0-0	0-0	0	0	0	0				
vs. Lamar	3	0-0	0-0	0	0	0	0				
vs. Middle Tenn.	2	0-0	0-0	0	0	0	0				
at Memphis	2	0-0	0-0	0	0	0	0				
vs. UNLV	4	0-0	0.5-2	0	0	0	0				
at WKU	0	0-0	0-0	0	0	0	0				
vs. Rice	2	0-0	0-0	0	0	0	0				
at LA Tech	4	0-0	0-0	0	0	0	0				
at UTEP	4	0-0	1.0-2	0	0	0	0				
vs. S. Miss	1	0-0	0-0	0	0	0	0				
vs. UAB	1	0-0	0-0	1	0	0	0				
at UNT	4	0-0	0-0	0	0	0	0				
Totals	31	0-0	0.5-2	1	0	0	0				



4

ZAKHARI **FRANKLIN**

WIDE RECEIVER

6-1 • 185 • Junior - 2L Cedar Hill, Texas

CA	REER	STA	TIST	ICS							
Year	G-GS	Att.	Yds.	Avg.	TD	LG	Rec.	Yds.	Avg.	TD	LG
2019	9-4	0	0	0	0	0	38	491	12.9	3	65
2020	10-9	1	8	8.0	0	8	49	694	14.2	7	52
2021	11-11	0	0	0	0	0	67	871	13.0	10	75
Totals	30-24	1	8	8.0	0	8	154	2,056	13.4	20	75
20	21 G <i>i</i>	ME-	BY-6	AME							

2021 G	AME-	BY-G	AME					
Opponent	Att.	Yds.	TD	Long	Rec.	Yds.	TD	Long
at Illinois	0	0	0	0	10	155	1	25
vs. Lamar	0	0	0	0	4	77	1	32
vs. MT	0	0	0	0	8	114	1	33
at Memphis	0	0	0	0	7	51	1	12
vs. UNLV			DNP					
at WKU	0	0	0	0	8	50	0	19
vs. Rice	0	0	0	0	3	7	0	3
at LA Tech	0	0	0	0	5	118	2	75
at UTEP	0	0	0	0	1	114	2	32
vs. S. Miss	0	0	0	0	3	64	0	34
vs. UAB	0	0	0	0	6	97	2	54
at UNT	0	0	0	0	3	24	0	12
Totals	0	0	0	0	67	871	10	75

2020 G	AME.	-BY-G	AME					
Opponent	Att.	Yds.	TD	Long	Rec.	Yds.	TD	Long
at Texas St.		DNP						
vs. SFA		DNP						
vs. MT	0	0	0	0	6	119	1	48
at UAB	0	0	0	0	2	10	0	11
at #15 BYU	1	8	0	8	7	79	1	32
vs. Army	0	0	0	0	12	138	2	24
vs. LA Tech	0	0	0	0	2	24	0	21
at FAU	0	0	0	0	3	20	0	13
vs. UTEP	0	0	0	0	6	118	1	45
at S. Miss	0	0	0	0	3	22	1	9
vs. UNT	0	0	0	0	3	49	0	23
vs. #16 LA	0	0	0	0	5	115	1	52
Totals	1	8	0	8	49	694	7	52

2019 G	AME-	BY-G	AME					
Opponent	Att.	Yds.	TD	Long	Rec.	Yds.	TD	Long
vs. UIW	0	0	0	0	1	7	0	7
at Baylor	0	0	0	0	1	6	0	6
vs. Army		DNP						
at UNT	0	0	0	0	3	17	0	8
at UTEP		DNP						
vs. UAB		DNP						
vs. Rice	0	0	0	0	4	26	2	10
at TAMU	0	0	0	0	4	46	0	20
at ODU	0	0	0	0	6	134	0	65
vs. USM	0	0	0	0	7	97	0	35
vs. FAU	0	0	0	0	7	98	1	40
at LA Tech	0	0	0	0	5	60	0	24
Totals	0	0	0	0	38	491	3	65



86

PETER GRAY

TIGHT END

6-4 • 250 • Junior - 1L Tupelo, Miss.

CA	CAREER STATISTICS											
Year	Pos.	G-GS	Tackles	Sacks-Yds.	TFL-Yds.	FF	FR	PBU	QBH			
2018	DL	3-0	3	0-0	0-0	0	0	0	0			
2019	DL	0-0	0	0-0	0-0	0	0	0	0			
2020	DL	9-1	3	0-0	0.5-2	0	0	0	0			
Totals		12-1	6	0-0	0.5-2	0	0	0	0			

2021 G	AME-	BY-G	AME					
Opponent	Att.	Yds.	TD	Long	Rec.	Yds.	TD	Long
at Illinois			DNP					
vs. Lamar			DNP					
vs. MT			DNP					
at Memphis			DNP					
vs. UNLV			DNP					
at WKU			DNP					
vs. Rice			DNP					
at LA Tech			DNP					
at UTEP			DNP					
vs. S. Miss			DNP					
vs. UAB			DNP					
at UNT			DNP					
Totals	0	0	0	0	0	0	0	0

2020 GAME-	BY-GAN	IE .					
Opponent	Tackles	Sacks	TFL-Y	FC	PBU	Int.	QBH
at Texas State	1	0-0	0.5-2	0	0	0	0
vs. SFA	0	0-0	0-0	0	0	0	0
vs. MT	1	0-0	0-0	0	0	0	0
at UAB	0	0-0	0-0	0	0	0	0
at #15 BYU		DNP					
vs. Army		DNP					
vs. LA Tech		DNP					
at FAU	0	0-0	0-0	0	0	0	0
vs. UTEP	0	0-0	0-0	0	0	0	0
at Southern Miss	0	0-0	0-0	0	0	0	0
vs. North Texas	1	0-0	0-0	0	0	0	0
vs. #16 Louisiana	0	0-0	0-0	0	0	0	0
Totals	3	0-0	0.5-2	0	0	0	0





DYWAN GRIFFIN

CORNERBACK

5-11 • 180 • Junior - 2L New Orleans, La.

CA	REER	STA	ITIST	ICS							
Year	G-GS	Att.	Yds.	Avg.	TD	LG	Rec.	Yds.	Avg.	TD	LG
2019	11-1	2	9	4.5	0	7	7	26	3.7	0	10
2020	1-0	0	0	0	0	0	0	0	0	0	0
2021	2-0	0	0	0	0	0	0	0	0	0	0
T-4-1-		-		4.5		-	-	26		_	10

2021 GAME	-BY-GAM	E					
Opponent	Tackles	Sacks	TFL-Y	FC	PBU	Int.	QBH
at Illinois		DNP					
vs. Lamar	0	0-0	0-0	0	1	0	0
vs. Middle Tenn.		DNP					
at Memphis		DNP					
vs. UNLV		DNP					
at WKU	0	0-0	0-0	0	0	0	0
vs. Rice		DNP					
at LA Tech		DNP					
at UTEP		DNP					
vs. S. Miss		DNP					
vs. UAB		DNP					
at UNT		DNP					
Totals	0	0-0	0-0	0	1	0	0

2020 GAME-	BY-GAN	A E					
Opponent	Tackles	Sacks	TFL-Y	FC	PBU	Int.	QBH
at Texas State		DNP					
vs. SFA		DNP					
vs. MT		DNP					
at UAB		DNP					
at #15 BYU		DNP					
vs. Army		DNP					
vs. LA Tech		DNP					
at FAU		DNP					
vs. UTEP	0	0-0	0-0	0	0	0	0
at Southern Miss		DNP					
vs. North Texas		DNP					
vs. #16 Louisiana		DNP					
Totals	0	0-0	0-0	0	0	0	0

2019 G	AME-	BY-G	AME					
Opponent	Att.	Yds.	TD	Long	Rec.	Yds.	TD	Long
vs. UIW	0	0	0	0	0	0	0	0
at Baylor	0	0	0	0	1	3	0	3
vs. Army		DNP						
at UNT	0	0	0	0	1	6	0	6
at UTEP	0	0	0	0	1	2	0	2
vs. UAB	1	7	0	7	0	0	0	0
vs. Rice	0	0	0	0	1	1	0	1
at TAMU	0	0	0	0	1	10	0	10
at ODU	0	0	0	0	0	0	0	0
vs. USM	0	0	0	0	1	4	0	4
vs. FAU	1	2	0	2	1	0	0	0
at LA Tech	0	0	0	0	0	0	0	0
Totals	2	9	0	7	7	26	0	10



41 DE'MARCO GUIDRY

INSIDE LINEBACKER

6-0 • 220 • Senior - 3L La Marque, Texas

CA	REEF	R STA	TISTIC	S					
Year	Pos.	G-GS	Tackles	Sacks-Yds.	TFL-Yds.	FF	FR	PBU	QBH
2018	LB	8-0	8	0-0	1.0-4	0	0	0	0
2019	LB	3-0	6	0-0	0-0	0	1	0	1
2020	LB	10-0	27	1.0-7	2.0-9	1	0	0	0
2021	LB	0-0	0	0	0	0	0	0	0
Totals		21-0	41	1.0-7	3.0-13	1	1	0	1

2021 GAME-	BY-GAM	E					
Opponent	Tackles	Sacks	TFL-Y	FC	PBU	Int.	QBH
at Illinois		DNP					
vs. Lamar		DNP					
vs. Middle Tenn.		DNP					
at Memphis		DNP					
vs. UNLV		DNP					
at WKU		DNP					
vs. Rice		DNP					
at LA Tech		DNP					
at UTEP		DNP					
vs. S. Miss		DNP					
vs. UAB		DNP					
at UNT		DNP					
Totals	0	0-0	0-0	0	0	0	0

2020 GAME-	2020 GAME-BY-GAME											
Opponent	Tackles	Sacks	TFL-Y	FC	PBU	Int.	QBH					
at Texas State	4	0-0	0.5-0	0	0	0	0					
vs. SFA	0	0-0	0-0	0	0	0	0					
vs. MT	2	1.0-7	1.0-7	0	0	0	0					
at UAB	1	0-0	0-0	0	0	0	0					
at #15 BYU	2	0-0	0-0	0	0	0	0					
vs. Army	2	0-0	0-0	0	0	0	0					
vs. LA Tech	3	0-0	0-0	0	0	0	0					
at FAU	5	0-0	0.5-2	0	0	0	0					
vs. UTEP		DNP										
at Southern Miss		DNP										
vs. North Texas	3	0-0	0-0	0	0	0	0					
#16 Louisiana	5	0-0	0-0	1	0	0	0					
Totals	27	1.0-7	2.0-9	1	0	0	0					

2019 GAME-	BY-GAM	E					
Opponent	Tackles	Sacks	TFL-Y	FC	PBU	Int.	QBH
vs. UIW	2	0-0	0-0	0	0	0	0
at Baylor		DNP					
vs. Army	1	0-0	0-0	0	0	0	0
at UNT	3	0-0	0-0	0	0	0	1
at UTEP		DNP					
vs. UAB		DNP					
vs. Rice		DNP					
at Texas A&M		DNP					
at ODU		DNP					
vs. USM		DNP					
vs. FAU		DNP					
at LA Tech		DNP					
Totals	6	0-0	0-0	0	0	0	1

2018 GAME-BY-GAME											
Opponent	Tackles	Sacks	TFL-Y	FC	PBU	Int.	QBH				
vs. UTEP	2	0-0	0-0	0	0	0	0				
at Rice	1	0-0	0-0	0	0	0	0				
vs. LA Tech	3	0-0	0-0	0	0	0	0				
at Southern Miss	0	0-0	0-0	0	0	0	0				
at UAB	2	0-0	1.0-4	0	0	0	0				
vs. FIU	0	0-0	0-0	0	0	0	0				
at Marshall	0	0-0	0-0	0	0	0	0				
vs. North Texas	0	0-0	0-0	0	0	0	0				
Totals	8	0-0	1.0-4	0	0	0	0				



15
TREVOR
HARMANSON

INSIDE LINEBACKER

6-3 • 225 • Senior - 2L Dickinson, Texas

CA	REE	R STA	TISTIC	S					
Year	Pos.	G-GS	Tackles	Sacks-Yds.	TFL-Yds.	FF	FR	PBU	QBH
2019	LB	12-8	48	0-0	8.5-19	0	1	1	0
2020	LB	12-12	73	1.0-4	9.0-31	1	1	3	7
2021	LB	12-11	55	1.0-9	2.5-13	1	0	0	1
Totals		35-30	170	2.0-13	20.0-63	2	2	4	8

2021 GAME-I	2021 GAME-BY-GAME											
Opponent	Tackles	Sacks	TFL-Y	FC	PBU	Int.	QBH					
at Illinois	9	0-0	0-0	0	0	0	0					
vs. Lamar	3	0-0	0-0	0	0	0	0					
vs. MT	2	0-0	0-0	0	0	0	0					
at Memphis	4	0-0	0-0	0	0	0	0					
vs. UNLV	4	0-0	1.0-2	0	0	0	0					
at WKU	5	0-0	0-0	0	0	0	0					
vs. Rice	2	1.0-9	1.0-9	0	0	1	0					
at LA Tech	5	0-0	0.5-2	0	0	0	0					
at UTEP	2	0-0	0-0	0	0	0	1					
vs. S. Miss	9	0-0	0-0	1	0	0	0					
vs. UAB	6	0-0	0-0	0	0	0	0					
at UNT	4	0-0	0-0	0	0	0	0					
Totals	55	1.0-9	2.5-13	1	0	1	1					

2020 GAME	-BY-GAM	E					
Opponent	Tackles	Sacks	TFL-Y	FC	PBU	Int.	QBH
at Texas State	5	0-0	0.5-0	0	0	0	0
vs. SFA	7	0.5-2	1.5-3	0	0	0	2
vs. MT	8	0-0	1.5-13	0	0	0	1
at UAB	4	0-0	1.0-3	0	0	1	0
at #15 BYU	5	0-0	1.0-1	0	0	0	0
vs. Army	5	0-0	0-0	0	0	0	0
vs. LA Tech	8	0.5-2	0.5-2	0	0	0	1
at FAU	7	0-0	2.0-4	0	0	0	1
vs. UTEP	2	0-0	0-0	0	0	0	0
at Southern Miss	8	0-0	0-0	0	1	0	0
vs. North Texas	9	0-0	0-0	1	1	0	2
vs. #16 Louisiana	5	0-0	0-0	0	1	0	0
Totals	73	1.0-4	9.0-31	1	3	1	7

2019 GAME-I	2019 GAME-BY-GAME											
Opponent	Tackles	Sacks	TFL-Y	FC	PBU	Int.	QBH					
vs. UIW	2	0-0	0-0	0	0	0	0					
at Baylor	1	0-0	1.0-1	0	0	0	0					
vs. Army	0	0-0	0-0	0	0	0	0					
at UNT	1	0-0	0-0	0	0	0	0					
at UTEP	7	0-0	3.0-6	0	0	0	0					
vs. UAB	8	0-0	1.0-6	0	0	0	0					
vs. Rice	4	0-0	0-0	0	0	0	0					
at Texas A&M	1	0-0	0-0	0	0	0	0					
at ODU	3	0-0	1.0-3	0	0	0	0					
vs. USM	10	0-0	0-0	0	1	0	0					
vs. FAU	7	0-0	1.0-1	0	0	0	0					
at LA Tech	4	0-0	1.5-2	0	0	0	0					
Totals	48	0-0	8.5-19	0	1	0	0					



FRANK HARRIS

QUARTERBACK

6-0 • 200 • Senior - 2L Schertz, Texas

CA	CAREER STATISTICS											
Year	G-GS	Rush	Yds	TD	Comp.	Att.	Int.	Pct.	Yds.	TD	Long	
2019	4-4	39	126	0	66	91	2	72.5	486	3	37	
2020	11-10	95	528	9	159	250	6	63.6	1,630	12	54	
2021	12-12	94	484	5	222	334	5	66.5	2,688	23	75	
Totals	27-26	228	1,138	14	447	675	13	66.2	4,804	38	75	

2021 GAM	E-BY-GAM	E						
Opponent	Comp AttInt.	Yds.	TD	Long	Rush	Yds.	TD	Long
at Illinois	20-32-0	280	1	43	8	33	1	17
vs. Lamar	13-15-0	118	0	31	1	3	0	3
vs. Middle Tenn.	24-39-2	264	2	33	10	56	0	23
at Memphis	18-28-0	186	1	47	7	-1	0	9
vs. UNLV	24-30-0	278	2	32	7	22	0	7
at WKU	28-38-1	349	6	44	9	51	0	14
vs. Rice	12-19-0	125	2	30	5	47	1	20
at LA Tech	12-19-0	193	2	75	8	59	0	21
at UTEP	21-33-0	286	2	48	9	76	2	25
vs. S. Miss	17-30-2	227	2	40	6	54	0	34
vs. UAB	25-36-0	323	3	54	14	-13	0	11
at UNT	7-14-0	59	0	18	10	97	1	69
Totals	222-334-5	2,688	23	75	94	484	5	69

2020 GAME-	BY-GAN	E						
Opponent	Comp AttInt.	Yds.	TD	Long	Rush	Yds.	TD	Long
at Texas State	23-31-0	169	1	44	11	51	3	23
vs. SFA	23-36-1	269	1	35	17	104	2	23
vs. MT	7-13-0	70	1	25	4	7	0	20
at UAB		DNP						
at #15 BYU	7-13-1	58	0	21	2	4	0	3
vs. Army	3-8-0	31	1	20	3	21	0	8
vs. LA Tech	18-33-2	189	0	54	10	5	0	10
at FAU	12-26-0	109	0	18	14	66	0	50
vs. UTEP	22-26-0	312	3	45	5	43	2	35
at Southern Miss	12-19-1	71	1	18	5	23	0	9
vs. North Texas	19-24-0	144	2	23	6	113	1	71
vs. #16 Louisiana	13-21-1	208	2	54	18	91	1	15
Totals	159-250-6	1,630	12	54	95	528	9	71

2019 GAI	ME-BY-GAM	E						
Opponent	Comp AttInt.	Yds.	TD	Long	Rush	Yds.	TD	Long
vs. UIW	28-36-1	206	3	36	15	123	0	24
at Baylor	15-24-0	93	0	17	9	3	0	8
vs. Army	23-31-1	187	0	37	14	1	0	7
at UNT	0-0-0	0	0	0	1	-1	0	-1
at UTEP		DNP						
vs. UAB		DNP						
vs. Rice		DNP						
at TAMU		DNP						
at ODU		DNP						
vs. USM		DNP						
vs. FAU		DNP						
at LA Tech		DNP						
Totals	66-91-2	486	3	37	39	126	0	24





JAYLON HAYNES

DEFENSIVE LINEMAN

6-2 • 300 • Senior - 4L Wharton, Texas

CAREER STATISTICS										
Year	Pos.	G-GS	Tackles	Sacks-Yds.	TFL-Yds.	FF	FR	PBU	QBH	
2017	DT	4-0	4	0-0	1.0-7	0	0	0	0	
2018	DT	12-1	18	1.0-7	2.0-9	1	0	0	0	
2019	DT	12-10	40	2.0-9	12.5-35	1	1	2	6	
2020	DL	9-8	20	4.0-12	6.0-15	0	0	0	3	
2021	DL	12-12	28	1.0-10	3.5-14	0	0	0	5	
Totals		49-31	110	8.0-38	25.0-74	2	1	2	14	

2021 GAME	2021 GAME-BY-GAME											
Opponent	Tackles	Sacks	TFL-Y	FC	PBU	Int.	QBH					
at Illinois	4	0-0	1.0-2	0	0	0	0					
vs. Lamar	1	0-0	0-0	0	0	0	0					
vs. Middle Tenn.	1	0-0	0-0	0	0	0	2					
at Memphis	1	0-0	0-0	0	0	0	0					
vs. UNLV	5	0-0	0-0	0	0	0	1					
at WKU	0	0-0	0-0	0	0	0	0					
vs. Rice	2	0-0	0-0	0	0	0	0					
at LA Tech	4	0-0	0-0	0	0	0	0					
at UTEP	3	0-0	1.0-1	0	0	0	0					
vs. S. Miss	3	1.0-10	1.5-11	0	0	0	0					
vs. UAB	3	0-0	0-0	0	0	0	2					
at UNT	1	0-0	0-0	0	0	0	0					
Totals	28	0-0	2.0-3	0	0	0	5					

Opponent	Tackles	Sacks	TFL-Y	FC	PBU	Int.	QBH
at Texas State	4	1.0-2	2.0-4	0	0	0	0
vs. SFA	6	2.0-4	3.0-5	0	0	0	0
vs. MT	0	0-0	0-0	0	0	0	1
at UAB		DNP					
at #15 BYU		DNP					
vs. Army	3	0-0	0-0	0	0	0	0
vs. LA Tech	1	0-0	0-0	0	0	0	1
at FAU		DNP					
vs. UTEP	1	0-0	0-0	0	0	0	0
at Southern Miss	1	0-0	0-0	0	0	0	0
vs. North Texas	3	1.0-6	1.0-6	0	0	0	1
vs. #16 Louisiana	1	0-0	0-0	0	0	0	0
Totals	20	4.0-12	6.0-15	0	0	0	3

2019 GAME-BY-GAME											
Opponent	Tackles	Sacks	TFL-Y	FC	PBU	Int.	QBH				
vs. UIW	3	1.0-7	1.0-7	0	0	0	2				
at Baylor	0	0-0	0-0	0	0	0	0				
vs. Army	7	0-0	0-0	0	0	0	0				
at UNT	2	0-0	1.0-1	0	0	0	0				
at UTEP	2	0-0	0-0	0	0	0	1				
vs. UAB	2	0-0	0.5-2	0	0	0	0				
vs. Rice	5	0-0	3.0-5	0	1	0	0				
at Texas A&M	5	0-0	0.5-1	0	0	0	0				
at ODU	4	1.0-2	2.5-4	0	0	0	0				
vs. USM	3	0-0	3.0-9	1	0	0	0				
vs. FAU	4	0-0	1.0-6	0	1	0	3				
at LA Tech	3	0-0	00	0	0	0	0				
Totals	40	3.0-16	12.5-35	1	2	0	6				

2018 GAME-BY-GAME											
Opponent	Tackles	Sacks	TFL-Y	FC	PBU	Int.	QBH				
at Arizona State	3	0-0	0-0	0	0	0	0				
vs. Baylor	2	1.0-7	1.0-7	0	0	0	0				
at Kansas State	2	0-0	1.0-2	1	0	0	0				
vs. Texas State	0	0-0	0-0	0	0	0	0				
vs. UTEP	3	0-0	0-0	0	0	0	0				
at Rice	2	0-0	0-0	0	0	0	0				
vs. LA Tech	0	0-0	0-0	0	0	0	0				
at Southern Miss	1	0-0	0-0	0	0	0	0				
at UAB	3	0-0	0-0	0	0	0	0				
vs. FIU	0	0-0	0-0	0	0	0	0				
at Marshall	2	0-0	0-0	0	0	0	0				
vs. North Texas	0	0-0	0-0	0	0	0	0				
Totals	18	1.0-7	2.0-9	1	0	0	0				

2017 GAME-	BY-GAM	E					
Opponent	Tackles	Sacks	TFL-Y	FC	PBU	Int.	QBH
vs. Houston		DNP					
at Baylor		DNP					
vs. Southern	1	0-0	1.0-1	0	0	0	0
at Texas State	1	0-0	0-0	0	0	0	0
vs. Southern Miss		DNP					
at North Texas		DNP					
vs. Rice		DNP					
at UTEP	1	0-0	0-0	0	0	0	0
at FIU		DNP					
vs. UAB		DNP					
vs. Marshall	1	0-0	0-0	0	0	0	0
at LA Tech		DNP					
Totals	4	0-0	1.0-1	0	0	0	0





DEQUARIUS **HENRY**

OUTSIDE LINEBACKER

6-3 • 240 • Senior - 4L Houston, Texas

CA	REEF	R STA	TISTIC	S					
Year	Pos.	G-GS	Tackles	Sacks-Yds.	TFL-Yds.	FF	FR	PBU	QBH
2017	DE	3-0	2	0-0	0.5-1	0	0	0	0
2018	DE	12-0	24	4.0-28	5.0-30	2	1	0	2
2019	DE	12-0	29	5.0-34	9.0-50	1	0	0	3
2020	LB	12-1	22	1.0-6	2.0-7	1	0	0	1
2021	LB	12-0	15	1.5-12	4.5-21	0	0	0	2
Totals		51-1	92	11.5-80	21.0-109	4	1	0	8

2021 GAME-BY-GAME										
Opponent	Tackles	Sacks	TFL-Y	FC	PBU	Int.	QBH			
at Illinois	0	0-0	0-0	0	0	0	1			
vs. Lamar	2	0-0	0-0	0	0	0	0			
vs. Middle Tenn.	0	0-0	0-0	0	0	0	0			
at Memphis	3	0-0	1.0-4	0	0	0	0			
vs. UNLV	3	0.5-4	1.5-8	0	0	0	0			
at WKU	0	0-0	0-0	0	0	0	0			
vs. Rice	2	0-0	1.0-1	0	0	0	1			
at LA Tech	1	1.0-8	1.0-8	0	0	0	0			
at UTEP	0	0-0	0-0	0	0	0	0			
vs. S. Miss	2	0-0	0-0	0	0	0	0			
vs. UAB	0	0-0	0-0	0	0	0	0			
at UNT	2	0-0	0-0	0	0	0	0			
Totals	15	1.5-12	4.5-21	0	0	0	2			

2020 GAME	-BY-GAN	E					
Opponent	Tackles	Sacks	TFL-Y	FC	PBU	Int.	QBH
at Texas State	4	0-0	0-0	0	0	0	1
vs. SFA	2	0-0	1.0-1	0	0	0	0
vs. MT	3	0-0	0-0	0	0	0	0
at UAB	3	0-0	0-0	0	0	0	0
at #15 BYU	1	0-0	0-0	0	0	0	0
vs. Army	1	0-0	0-0	0	0	0	0
vs. LA Tech	0	0-0	0-0	0	0	0	0
at FAU	1	0-0	0-0	0	0	0	0
vs. UTEP	1	1.0-6	1.0-6	1	0	0	0
at Southern Miss	0	0-0	0-0	0	0	0	0
vs. North Texas	4	0-0	0-0	0	0	0	0
vs. #16 Louisiana	2	0-0	0-0	0	0	0	0
Totals	22	1.0-6	2.0-7	1	0	0	1

2019 GAME-I	BY-GAM	E					
Opponent	Tackles	Sacks	TFL-Y	FC	PBU	Int.	QBH
vs. UIW	2	1.0-1	1.0-1	0	0	0	0
at Baylor	1	0-0	0-0	0	0	0	0
vs. Army	2	0-0	0-0	0	0	0	0
at UNT	0	0-0	0-0	0	0	0	0
at UTEP	3	1.0-8	2.0-13	0	0	0	0
vs. UAB	4	0-0	0-0	0	0	0	0
vs. Rice	6	1.5-17	3.5-24	1	0	0	0
at Texas A&M	3	0-0	0-0	0	0	0	1
at ODU	1	0-0	0-0	0	0	0	0
vs. USM	2	0.5-5	0.5-5	0	0	0	0
vs. FAU	1	0-0	0-0	0	0	0	2
at LA Tech	4	1.0-3	2.0-7	0	0	0	0
Totals	29	5.0-34	9.0-50	1	0	0	3

2018 GAME-BY-GAME										
Opponent	Tackles	Sacks	TFL-Y	FC	PBU	Int.	QBH			
at Arizona State	0	0-0	0-0	0	0	0	0			
vs. Baylor	1	0-0	0-0	0	0	0	0			
at Kansas State	2	0-0	0-0	0	0	0	0			
vs. Texas State	1	1.0-8	1.0-8	0	0	0	0			
vs. UTEP	6	1.0-3	2.0-5	1	0	0	0			
at Rice	3	0-0	0-0	0	0	0	0			
vs. LA Tech	3	1.0-8	1.0-8	1	0	0	0			
at Southern Miss	2	0-0	0-0	0	0	0	0			
at UAB	1	0-0	0-0	0	0	0	0			
vs. FIU	3	1.0-9	1.0-9	0	0	0	1			
at Marshall	1	0-0	0-0	0	0	0	1			
vs. North Texas	1	0-0	0-0	0	0	0	0			
Totals	24	4.0-28	5.0-30	2	0	0	2			

2017 GAME-	BY-GAM	E					
Opponent	Tackles	Sacks	TFL-Y	FC	PBU	Int.	QBH
vs. Houston		DNP					
at Baylor	1	0-0	0-0	0	0	0	0
vs. Southern	0	0-0	0-0	0	0	0	0
at Texas State	1	0-0	0.5-1	0	0	0	0
vs. Southern Miss		DNP					
at North Texas		DNP					
vs. Rice		DNP					
at UTEP							
at FIU		DNP					
vs. UAB		DNP					
vs. Marshall							
at LA Tech		DNP					
Totals	4	0-0	1.0-1	0	0	0	0





CLARENCE **HICKS**

OUTSIDE LINEBACKER

6-2 • 225 • Senior - 2L Pensacola, Fla.

GA	11144	1 9 I A	119116	9					
Year	Pos.	G-GS	Tackles	Sacks-Yds.	TFL-Yds.	FF	FR	PBU	QBH
2019	DE	12-0	25	2.0-3	10.0-18	1	0	1	3
2020	LB	12-8	46	0.0-0	4.5-11	1	0	2	7
2021	LB	12-10	31	8.0-50	14.0-72	1	0	2	4
Totals		36-19	102	10.0-53	28.5-101	3	0	5	14

2021 GAME	-BY-GAM	E					
Opponent	Tackles	Sacks	TFL-Y	FC	PBU	Int.	QBH
at Illinois	3	0-0	1.0-1	0	0	0	0
vs. Lamar	0	0-0	0-0	0	0	0	0
vs. Middle Tenn.	4	1.0-5	1.0-5	0	0	0	0
at Memphis	6	2.0-15	3.0-19	1	0	0	0
vs. UNLV	1	0.5-5	0.5-5	0	0	0	1
at WKU	2	0-0	0-0	0	0	1	1
vs. Rice	2	0-0	2.0-6	0	2	0	0
at LA Tech	4	2.5-18	2.5-18	0	0	0	2
at UTEP	2	0-0	0-0	0	0	0	0
vs. S. Miss	3	0-0	1.0-4	0	0	0	0
vs. UAB	3	2.0-7	3.0-14	0	0	0	0
at UNT	1	0-0	0-0	0	0	0	0
Totals	31	8.0-50	28.5-101	1	2	1	4

2020 GAME-	BY-GAN	E					
Opponent	Tackles	Sacks	TFL-Y	FC	PBU	Int.	QBH
at Texas State	4	0-0	1.5-4	0	1	0	0
vs. SFA	5	0-0	0.5-0	1	0	0	0
vs. MT	6	0-0	0-0	0	0	0	1
at UAB	2	0-0	0-0	0	0	0	0
at #15 BYU	2	0-0	0-0	0	0	0	0
vs. Army	4	0-0	0-0	0	0	0	0
vs. LA Tech	4	0-0	0.5-2	0	0	0	1
at FAU	5	0-0	0.5-2	0	0	0	0
vs. UTEP	1	0-0	0-0	0	0	0	2
at Southern Miss	3	0-0	1.0-1	0	1	0	2
vs. North Texas	4	0-0	0-0	0	0	1	1
vs. #16 Louisiana	6	0-0	1.0-2	0	0	0	0
Totals	46	0-0	4.5-11	1	2	1	7

2019 GAME-I	BY-GAM	E					
Opponent	Tackles	Sacks	TFL-Y	FC	PBU	Int.	QBH
vs. UIW	1	0-0	0-0	0	0	0	1
at Baylor	0	0-0	0-0	0	0	0	0
vs. Army	0	0-0	0-0	0	0	0	0
at UNT	2	0-0	1.0-2	0	0	0	0
at UTEP	1	0-0	1.0-2	0	0	0	0
vs. UAB	0	0-0	0-0	0	0	0	1
vs. Rice	0	0-0	0-0	0	0	0	0
at Texas A&M	3	0-0	1.0-1	0	0	0	0
at ODU	5	1.0-0	1.0-2	0	0	0	0
vs. USM	3	0-0	3.0-4	0	1	0	1
vs. FAU	4	0-0	2.0-4	0	0	0	0
at LA Tech	6	1.0-3	1.0-3	0	0	0	0
Totals	25	2.0-3	10.0-18	1	1	0	3





MALIK JONES

OUTSIDE LINEBACKER

6-2 • 190 • Sophomore - TR Grenada, Miss.

CA	REE	R STA	TISTIC	S					
Year	Pos.	G-GS	Tackles	Sacks-Yds.	TFL-Yds.	FF	FR	PBU	QBH
2021	LB	12-0	2	0-0	0-0	0	0	0	0
Totals		12-0	2	0-0	0-0	0	0	0	0

2021 GAME	BY-GAM	E					
Opponent	Tackles	Sacks	TFL-Y	FC	PBU	Int.	QBH
at Illinois	0	0-0	0-0	0	0	0	0
vs. Lamar	2	0-0	0-0	0	0	0	0
vs. Middle Tenn.	0	0-0	0-0	0	0	0	0
at Memphis	0	0-0	0-0	0	0	0	0
vs. UNLV	0	0-0	0-0	0	0	0	0
at WKU	0	0-0	0-0	0	0	0	0
vs. Rice	0	0-0	0-0	0	0	0	0
at LA Tech	0	0-0	0-0	0	0	0	0
at UTEP	0	0-0	0-0	0	0	0	0
vs. S. Miss	0	0-0	0-0	0	0	0	0
vs. UAB	0	0-0	0-0	0	0	0	0
at UNT	0	0-0	0-0	0	0	0	0
Totals	2	0-0	0-0	0	0	0	0



13 SHELDON JONES

WIDE RECEIVER

5-9 • 160 • Senior - 3L New Orleans, La.

CA	CAREER STATISTICS													
Year	G-GS	Att.	Yds.	Avg.	TD	LG	Rec.	Yds.	Avg.	TD	LG			
2018	10-2	1	3	3.0	0	3	10	74	7.4	0	18			
2019	12-10	1	-4	-4.0	0	-4	31	259	8.4	0	36			
2020	12-6	0	0	0.0	0	0	11	134	12.2	0	27			
2021	12-0	0	0	0.0	0	0	1	7	7.0	0	7			
Totals	46-18	2	-1	-0.5	0	3	53	474	8.9	0	36			

2021 G	AME-	BY-G	AME					
Opponent	Att.	Yds.	TD	Long	Rec.	Yds.	TD	Long
at Illinois	0	0	0	0	0	0	0	0
vs. Lamar	0	0	0	0	1	7	0	7
vs. MT	0	0	0	0	0	0	0	0
at Memphis	0	0	0	0	0	0	0	0
vs. UNLV	0	0	0	0	0	0	0	0
at WKU	0	0	0	0	0	0	0	0
vs. Rice	0	0	0	0	0	0	0	0
at LA Tech	0	0	0	0	0	0	0	0
at UTEP	0	0	0	0	0	0	0	0
vs. S. Miss	0	0	0	0	0	0	0	0
vs. UAB	0	0	0	0	0	0	0	0
at UNT	0	0	0	0	0	0	0	0
Totals	0	0	0	0	1	7	0	7

2020 G	AME	-BY-G	AME					
Opponent	Att.	Yds.	TD	Long	Rec.	Yds.	TD	Long
at Texas St.	0	0	0	0	2	14	0	9
vs. SFA	0	0	0	0	4	54	0	27
vs. MT	0	0	0	0	1	16	0	16
at UAB	0	0	0	0	1	16	0	16
at #15 BYU	0	0	0	0	1	21	0	21
vs. Army	0	0	0	0	0	0	0	0
vs. LA Tech	0	0	0	0	1	10	0	10
at FAU	0	0	0	0	0	0	0	0
vs. UTEP	0	0	0	0	0	0	0	0
at S. Miss	0	0	0	0	0	0	0	0
vs. UNT	0	0	0	0	1	3	0	3
vs. #16 LA	0	0	0	0	0	0	0	0
Totals	0	0	0	0	11	134	0	27

	Att.	Yds.	TD	Long	Rec.	Yds.	TD	Long
vs. UIW	0	0	0	0	2	8	0	5
at Baylor	0	0	0	0	2	10	0	5
vs. Army	0	0	0	0	3	13	0	14
at UNT	0	0	0	0	6	41	0	12
at UTEP	0	0	0	0	0	0	0	0
vs. UAB	0	0	0	0	0	0	0	0
vs. Rice	0	0	0	0	2	15	0	13
at TAMU	0	0	0	0	0	0	0	0
at ODU	0	0	0	0	3	8	0	4
vs. USM	0	0	0	0	2	31	0	18
vs. FAU	0	0	0	0	2	13	0	10
at LA Tech	0	0	0	0	8	115	0	36
Totals	0	0	0	0	31	259	0	36

ZUIO UAME-DI-UAME												
	Att.	Yds.	TD	Long	Rec.	Yds.	TD	Long				
at Ariz. St.	0	0	0	0	1	8	0	8				
at Kansas St.	0	0	0	0	0	0	0	0				
vs. TXST	1	3	0	3	0	0	0	0				
vs. UTEP	0	0	0	0	1	8	0	8				
at Rice	0	0	0	0	0	0	0	0				
vs. LA Tech	0	0	0	0	2	10	0	6				
at UAB	0	0	0	0	0	0	0	0				
vs. FIU	0	0	0	0	0	0	0	0				
at Marshall	0	0	0	0	3	18	0	11				
vs. UNT	0	0	0	0	3	30	0	18				
Totals	1	3	0	3	10	74	0	18				



85
KENNEDY
LEWIS

WIDE RECEIVER

6-3 • 190 • Freshman - TR Melissa, Texas

CA	REER	STA	TIST	ics i	20:	20	AT TI	EXAS	1		
Year	G-GS	Att.	Yds.	Avg.	TD	LG	Rec.	Yds.	Avg.	TD	LG
2020	2-0	0	0	0	0	0	1	37	37.0	0	37
2021	1-0	0	0	0	0	0	0	0	0	0	0
Totals	3-0		0				1	37	37.0		37

2021 G	AME-	BY-G	AME					
Opponent	Att.	Yds.	TD	Long	Rec.	Yds.	TD	Long
at Illinois			DNP					
vs. Lamar	0	0	0	0	0	0	0	0
vs. MT			DNP					
at Memphis			DNP					
vs. UNLV			DNP					
at WKU			DNP					
vs. Rice			DNP					
at LA Tech			DNP					
at UTEP			DNP					
vs. S. Miss			DNP					
vs. UAB			DNP					
at UNT			DNP					
Totals	0	0	0	0	0	0	0	0



JAMAL LIGON

INSIDE LINEBACKER

6-2 • 220 • Sophomore - 1L Tyler, Texas

CA	REE	R STA	TISTIC	S					
Year	Pos.	G-GS	Tackles	Sacks-Yds.	TFL-Yds.	FF	FR	PBU	QBH
2020	LB	11-9	72	4.0-26	7.5-42	2	2	1	4
2021	LB	10-9	53	0.5-3	0.5-3	0	0	1	2
Totals		21-19	125	4.5-29	8.0-45	2	2	2	6

2021 GAME-	BY-GAM	E					
Opponent	Tackles	Sacks	TFL-Y	FC	PBU	Int.	QBH
at Illinois	6	0-0	0-0	0	0	0	0
vs. Lamar	5	0-0	0-0	0	0	0	0
vs. Middle Tenn.	4	0-0	0-0	0	0	0	0
at Memphis	1	0-0	0-0	0	1	0	0
vs. UNLV	6	0-0	0-0	0	0	0	1
at WKU			DNP				
vs. Rice			DNP				
at LA Tech	6	0.5-3	0.5-3	0	0	0	0
at UTEP	3	0-0	0-0	0	0	0	0
vs. S. Miss	9	0-0	0-0	0	0	0	0
vs. UAB	8	0-0	0-0	0	0	1	1
at UNT	6	0-0	0-0	0	0	0	0
Totals	53	0.5-3	0.5-3	0	1	1	2

vs. UAB	8	0-0	0-0	0	0	1	1
at UNT	6	0-0	0-0	0	0	0	0
Totals	53	0.5-3	0.5-3	0	1	1	2
2020 GAME	-BY-GAN	1E					
Opponent	Tackles	Sacks	TFL-Y	FC	PBU	Int.	QBH
at Texas State	4	1.0-2	1.0-2	0	0	0	0
vs. SFA	2	0-0	1.0-13	0	0	0	0
vs. MT	19	1.5-10	1.5-10	0	0	0	2
at UAB	5	0-0	0-0	1	0	0	0
at #15 BYU	3	0-0	0-0	0	0	0	0
vs. Army	9	0-0	0-0	0	0	0	0
vs. LA Tech	7	0.5-2	1.5-4	0	1	0	0
at FAU	3	0-0	0.5-0	0	0	0	0
vs. UTEP	7	0-0	0.5-1	0	0	0	1
at Southern Miss	9	1.0-12	1.0-12	1	0	0	0
vs. North Texas	4	0-0	0-0	0	1	0	0



vs. #16 Louisana
Totals

28

72 4.0-26 7.5-42 2 2 0 3

JAYLON **LOTT**

RUNNING BACK

6-0 • 215 • Sophomore - 1L Carrollton, Texas

U A	IKEER	5 I A	11121	IU5 I	ZU	ZU	AI II	:MAS	J		
Year	G-GS	Att.	Yds.	Avg.	TD	LG	Rec.	Yds.	Avg.	TD	LG
2020	10-0	0	0	0	0	0	0	0	0	0	0
2021	4-0	7	19	2.7	0	7	0	0	0	0	0
Totals	14-0	7	19	2.7		7		0	0		0

2021 G	AME-	BY-G	AME					
Opponent	Att.	Yds.	TD	Long	Rec.	Yds.	TD	Long
at Illinois			DNP					
vs. Lamar	4	13	0	5	0	0	0	0
vs. MT			DNP					
at Memphis	0	0	0	0	0	0	0	0
vs. UNLV	0	0	0	0	0	0	0	0
at WKU			DNP					
vs. Rice	3	6	0	7	0	0	0	0
at LA Tech			DNP					
at UTEP			DNP					
vs. S. Miss			DNP					
vs. UAB			DNP					
at UNT			DNP					
Totals	7	19	0	7	0	0	0	0

2020 G	AME:	-BY-G	AME					
Opponent	Att.	Yds.	TD	Long	Rec.	Yds.	TD	Long
at Texas St.			DNP					
vs. SFA	0	0	0	0	0	0	0	0
vs. MT	0	0	0	0	0	0	0	0
at UAB	0	0	0	0	0	0	0	0
at #15 BYU	0	0	0	0	0	0	0	0
vs. Army	0	0	0	0	0	0	0	0
vs. LA Tech	0	0	0	0	0	0	0	0
at FAU	0	0	0	0	0	0	0	0
vs. UTEP			DNP					
at S. Miss	0	0	0	0	0	0	0	0
vs. UNT	0	0	0	0	0	0	0	0
vs. #16 LA	0	0	0	0	0	0	0	0
Totals	23	129	2	52	1	0	0	0



38

TYLER **MAHNKE**

INSIDE LINEBACKER

6-3 • 235 • Senior - 3L San Jose, Calif.

GA	111441	1 9 I A	119116	9					
Year	Pos.	G-GS	Tackles	Sacks-Yds.	TFL-Yds.	FF	FR	PBU	QBH
2018	LB	12-0	6	0-0	0-0	0	0	0	0
2019	LB	12-0	5	0-0	0-0	0	0	0	0
2020	LB	10-3	34	0-0	2.0-3	1	0	2	0
2021	LB	12-0	8	0-0	1.5-3	0	0	0	1
Totals		46-3	53	0-0	3.5-6	1	0	2	1

2021 GAME-	BY-GAM	E					
Opponent	Tackles	Sacks	TFL-Y	FC	PBU	Int.	QBH
at Illinois	1	0-0	0-0	0	0	0	0
vs. Lamar	1	0-0	0.5-0	0	0	0	0
vs. Middle Tenn.	0	0-0	0-0	0	0	0	1
at Memphis	0	0-0	0-0	0	0	0	0
vs. UNLV	0	0-0	0-0	0	0	0	0
at WKU	0	0-0	0-0	0	0	0	0
vs. Rice	2	0-0	1.0-3	0	0	0	0
at LA Tech	2	0-0	0-0	0	0	0	0
at UTEP	0	0-0	0-0	0	0	0	0
vs. S. Miss	0	0-0	0-0	0	0	0	0
vs. UAB	0	0-0	0-0	0	0	0	0
at UNT	2	0-0	0-0	0	0	0	0
Totals	8	0-0	1.5-3	0	0	0	1

2020 GAME-	2020 GAME-BY-GAME									
Opponent	Tackles	Sacks	TFL-Y	FC	PBU	Int.	QBH			
at Texas State	7	0-0	0.5-1	0	0	0	0			
vs. SFA		DNP								
vs. MT		DNP								
at UAB	1	0-0	0-0	0	0	0	0			
at #15 BYU	1	0-0	0-0	0	1	0	0			
vs. Army	3	0-0	0-0	0	0	0	0			
vs. LA Tech	1	0-0	0-0	1	0	0	0			
at FAU	4	0-0	0.5-1	0	1	0	0			
vs. UTEP	2	0-0	0-0	0	0	0	0			
at Southern Miss	2	0-0	0-0	0	0	0	0			
vs. North Texas	5	0-0	1.0-1	0	0	0	0			
vs. #16 Louisiana	8	0-0	0-0	0	0	0	0			
Totals	34	0-0	2.0-3	1	2	0	0			

2019 GAME-	BY-GAM	E					
Opponent	Tackles	Sacks	TFL-Y	FC	PBU	Int.	QBH
vs. UIW	1	0-0	0-0	0	0	0	0
at Baylor	3	0-0	0-0	0	0	0	0
vs. Army	0	0-0	0-0	0	0	0	0
at UNT	0	0-0	0-0	0	0	0	0
at UTEP	0	0-0	0-0	0	0	0	0
vs. UAB	0	0-0	0-0	0	0	0	0
vs. Rice	0	0-0	0-0	0	0	0	0
at Texas A&M	0	0-0	0-0	0	0	0	0
at ODU	0	0-0	0-0	0	0	0	0
vs. USM	0	0-0	0-0	0	0	0	0
vs. FAU	0	0-0	0-0	0	0	0	0
at LA Tech	1	0-0	0-0	0	0	0	0
Totals	5	0-0	0-0	0	0	0	0

2018 GAME-BY-GAME									
Opponent	Tackles	Sacks	TFL-Y	FC	PBU	Int.	QBH		
at Arizona State	0	0-0	0-0	0	0	0	0		
vs. Baylor	0	0-0	0-0	0	0	0	0		
at Kansas State	1	0-0	0-0	0	0	0	0		
vs. Texas State	0	0-0	0-0	0	0	0	0		
vs. UTEP	2	0-0	0-0	0	0	0	0		
at Rice	1	0-0	0-0	0	0	0	0		
vs. LA Tech	0	0-0	0-0	0	0	0	0		
at Southern Miss	0	0-0	0-0	0	0	0	0		
at UAB	0	0-0	0-0	0	0	0	0		
vs. FIU	2	0-0	0-0	0	0	0	0		
at Marshall	0	0-0	0-0	0	0	0	0		
vs. North Texas	0	0-0	0-0	0	0	0	0		
Totals	6	0-0	0-0	0	0	0	0		



BRANDON MATTERSON

DEFENSIVE LINE

6-2 • 290 • Senior - 3L San Antonio, Texas

GA	KEEF	i SIA	112116	5					
Year	Pos.	G-GS	Tackles	Sacks-Yds.	TFL-Yds.	FF	FR	PBU	QBH
2018	DT	10-0	10	0-0	1.5-5	0	0	0	0
2019	DT	9-0	13	0-0	2.0-6	1	1	0	0
2020	DL	10-10	30	2.0-19	4.5-23	0	0	0	4
2021	DL	12-8	21	0.5-4	1.0-5	1	1	0	2
Totals		41-17	74	2.5-23	9.0-39	2	2	0	6

2021 GAME-	BY-GAM	E					
Opponent	Tackles	Sacks	TFL-Y	FC	PBU	Int.	QBH
at Illinois	2	0-0	0-0	0	0	0	0
vs. Lamar	3	0-0	0-0	0	0	0	0
vs. Middle Tenn.	4	0-0	0.5-1	0	0	0	0
at Memphis	3	0-0	0-0	0	0	0	0
vs. UNLV	0	0-0	0-0	0	0	0	0
at WKU	3	0.5-4	0.5-4	0	0	0	0
vs. Rice	0	0-0	0-0	0	0	0	0
at LA Tech	0	0-0	0-0	0	0	0	1
at UTEP	1	0-0	0-0	0	0	0	1
vs. S. Miss	2	0-0	0-0	0	0	0	0
vs. UAB	1	0-0	0-0	0	0	0	0
at UNT	2	0-0	0-0	1	0	0	0
Totals	20	0.5-4	1.0-5	1	0	0	2

2020 GAME-	BY-GAN	IE .					
Opponent	Tackles	Sacks	TFL-Y	FC	PBU	Int.	QBH
at Texas State	1	0-0	0-0	0	0	0	0
vs. SFA	4	0-0	0.5-1	0	0	0	1
vs. MT	0	0-0	0-0	0	0	0	0
at UAB	3	0-0	0-0	0	0	0	0
at #15 BYU	4	0-0	1.0-2	0	0	0	0
vs. Army	4	0-0	0-0	0	0	0	0
vs. LA Tech	3	1.0-13	1.0-13	0	0	0	1
at FAU	5	1.0-6	2.0-7	0	0	0	1
vs. UTEP		DNP					
at Southern Miss		DNP					
vs. North Texas	2	0-0	0-0	0	0	0	1
vs. #16 Louisiana	4	0-0	0-0	0	0	0	0
Totals	30	2.0-19	4.5-23	0	0	0	4

2019 GAME-I	BY-GAN	IE .					
Opponent	Tackles	Sacks	TFL-Y	FC	PBU	Int.	QBH
vs. UIW	0	0-0	0-0	0	0	0	0
at Baylor	1	0-0	0-0	0	0	0	0
vs. Army	2	0-0	1-4	1	0	0	0
at UNT	3	0-0	0-0	0	0	0	0
at UTEP		DNP					
vs. UAB	2	0-0	1.0-2	0	0	0	0
vs. Rice		DNP					
at Texas A&M		DNP					
at ODU	2	0-0	0-0	0	0	0	0
vs. USM	2	0-0	0-0	0	0	0	0
vs. FAU	0	0-0	0-0	0	0	0	0
at LA Tech	1	0-0	0-0	0	0	0	0
Totals	12	0-0	2.0-6	1	0	0	0



12

EDDIE LEE MARBURGER

QUARTERBACK

6-1 • 205 • Freshman - HS McAllen, Texas

CA	CAREER STATISTICS										
Year	G-GS	Rush	Yds	TD	Comp.	Att.	Int.	Pct.	Yds.	TD	Long
2021	2-0	1	3	0	4	8	0	50.0	143	1	67
Totals	2-0	1	3	0	4	8	0	50.0	143	1	67





26

COREY
MAYFIELD JR.

CORNERBACK

5-11 • 190 • Senior - 3L Forney, Texas

CA	CAREER STATISTICS										
Year	Pos.	G-GS	Tackles	Sacks-Yds.	TFL-Yds.	FF	FR	PBU	QBH		
2018	СВ	10-2	10	0-0	0-0	0	0	0	0		
2019	СВ	11-8	19	0-0	1.0-2	0	0	4	0		
2020	СВ	12-12	37	1.0-9	3.0-11	1	0	6	1		
2021	СВ	12-11	30	1.0-10	3.0-16	1	0	2	0		
Totals		45-33	96	2.0-19	7.0-29	2	0	12	1		

2021 GAME-	BY-GAM	IE .					
Opponent	Tackles	Sacks	TFL-Y	FC	PBU	Int.	QBH
at Illinois	2	0-0	0-0	0	0	0	0
vs. Lamar	1	0-0	0-0	0	0	0	0
vs. Middle Tenn.	2	0-0	0-0	0	0	1	0
at Memphis	3	0-0	0-0	0	0	0	0
vs. UNLV	1	0-0	0-0	0	0	0	0
at WKU	5	0-0	0-0	0	0	0	0
vs. Rice	2	0-0	0-0	0	2	1	0
at LA Tech	3	0-0	0-0	0	0	0	0
at UTEP	2	0-0	0-0	0	0	0	0
vs. S. Miss	6	1.0-10	2.0-15	1	0	0	0
vs. UAB	2	0-0	0-0	0	0	0	0
at UNT	4	0-0	1.0-1	0	0	0	0
Totals	30	0-0	3.0-16	0	2	2	0

2020 GAME-BY-GAME										
Opponent	Tackles	Sacks	TFL-Y	FC	PBU	Int.	QBH			
at Texas State	4	0-0	1.0-1	0	0	1	0			
vs. SFA	2	0-0	0-0	0	0	0	0			
vs. MT	5	0-0	0-0	0	1	0	0			
at UAB	2	0-0	0	0	0	1	0			
at #15 BYU	6	0-0	0-0	1	1	0	0			
vs. Army	2	1.0-9	1.0-9	0	1	0	0			
vs. LA Tech	4	0-0	0-0	0	2	0	1			
at FAU	4	0-0	1.0-1	0	1	0	0			
vs. UTEP	3	0-0	0-0	0	0	0	0			
at Southern Miss	2	0-0	0-0	0	0	0	0			
vs. North Texas	1	0-0	0-0	0	0	0	0			
vs. #16 Louisiana	2	0-0	0-0	0	0	0	0			
Totals	37	0-0	3.0-11	1	5	2	1			

2019 GAME-BY-GAME										
Opponent	Tackles	Sacks	TFL-Y	FC	PBU	Int.	QBH			
vs. UIW	1	0-0	0-0	0	0	0	0			
at Baylor	4	0-0	1.0-2	0	2	0	0			
vs. Army	0	0-0	0-0	0	0	0	0			
at UNT	2	0-0	0-0	0	0	0	0			
at UTEP	3	0-0	0-0	0	1	0	0			
vs. UAB	4	0-0	0-0	0	1	0	0			
vs. Rice	0	0-0	0-0	0	0	0	0			
at Texas A&M	2	0-0	0-0	0	0	0	0			
at ODU	2	0-0	0-0	0	0	0	0			
vs. USM	0	0-0	0-0	0	0	0	0			
vs. FAU	1	0-0	0-0	0	0	0	0			
at LA Tech		DNP								
Totals	19	0-0	1.0-2	0	4	0	0			

2018 GAME-BY-GAME											
Opponent	Tackles	Sacks	TFL-Y	FC	PBU	Int.	QBH				
at Kansas State	0	0-0	0-0	0	0	0	0				
vs. Texas State	2	0-0	0-0	0	0	0	0				
vs. UTEP	0	0-0	0-0	0	0	0	0				
at Rice	0	0-0	0-0	0	0	0	0				
vs. LA Tech	1	0-0	0-0	0	0	0	0				
at Southern Miss	0	0-0	0-0	0	1	0	0				
at UAB	1	0-0	0-0	0	0	0	0				
vs. FIU	2	0-0	0-0	0	0	0	0				
at Marshall	3	0-0	0-0	0	0	0	0				
vs. North Texas	1	0-0	0-0	0	0	0	0				
Totals	10	0-0	00	0	1	0	0				



SINCERE McCORMICK

RUNNING BACK

5-9 • 205 • Junior - 2L Converse, Texas

GA	KEEK	211	11121	IUS							
Year	G-GS	Att.	Yds.	Avg.	TD	LG	Rec.	Yds.	Avg.	TD	LG
2019	12-11	177	983	5.6	8	54	24	194	8.1	1	44
2020	11-11	249	1,467	5.9	11	69	20	131	6.6	0	30
2021	12-12	262	1,275	4.9	12	81	19	149	7.8	0	19
Totals	35-34	688	3,725	5.4	31	81	63	474	7.5	1	44

2021 G	AME-	BY-G	AME					
Opponent	Att.	Yds.	TD	Long	Rec.	Yds.	TD	Long
at Illinois	31	117	0	13	1	-1	0	0
vs. Lamar	7	46	2	18	0	0	0	0
vs. MT	23	105	0	13	2	12	0	9
at Memphis	42	184	3	22	3	33	0	12
vs. UNLV	29	89	1	12	1	19	0	19
at WKU	23	120	0	16	2	22	0	13
vs. Rice	13	117	0	81	0	0	0	0
at LA Tech	23	113	3	47	0	0	0	0
at UTEP	21	169	1	75	2	20	0	13
vs. S. Miss	19	90	1	17	2	7	0	7
vs. UAB	20	65	1	8	5	29	0	13
at UNT	12	60	0	15	1	8	0	8
Totals	262	1,275	12	81	19	149	0	19

2020 G	AME	-BY-G	AME					
Opponent	Att.	Yds.	TD	Long	Rec.	Yds.	TD	Long
at Texas St.	29	197	1	58	2	8	0	6
vs. SFA	19	98	0	37	4	47	0	30
vs. MT	19	82	2	16	2	25	0	24
at UAB	22	150	1	27	0	0	0	0
at #15 BYU	11	42	0	23	2	0	0	23
vs. Army	18	133	0	26	1	0	0	0
vs. LA Tech	37	165	3	45	2	12	0	11
at FAU	16	54	0	8	2	17	0	9
vs. UTEP			DNP					
at S. Miss	32	173	2	69	2	10	0	7
vs. UNT	23	251	2	65	1	3	0	3
vs. Louisiana	23	122	0	29	0	0	0	0
Totals	249	1,467	11	69	18	122	0	30

2019 G	AME-	BY-G	AME					
Opponent	Att.	Yds.	TD	Long	Rec.	Yds.	TD	Long
vs. UIW	12	74	0	47	5	18	0	8
at Baylor	12	87	2	54	0	0	0	0
vs. Army	5	28	1	11	3	26	0	10
at UNT	16	62	0	20	1	1	0	1
at UTEP	22	189	1	51	1	7	0	7
vs. UAB	16	34	1	12	1	15	0	15
vs. Rice	14	94	1	32	2	39	0	33
at TAMU	12	43	0	18	2	43	0	44
at ODU	23	137	2	46	3	11	0	6
vs. USM	16	44	0	13	1	14	0	14
vs. FAU	12	76	0	28	1	8	0	8
at LA Tech	17	119	0	51	4	12	1	6
Totals	177	983	8	54	24	194	1	44



33

LAMONTE **McDOUGLE**

DEFENSIVE LINE

6-0 • 290 • Junior - TR Pompano Beach, Fla.

CA	1844	R STA	TISTIC	S (2017 A	IT WVU, 2	2019) AT	WSI	J)
Year	Pos.	G-GS	Tackles	Sacks-Yds.	TFL-Yds.	FF	FR	PBU	QBH
2017	DL	13-9	23	2.0-15	4.0-18	1	1	0	0
2019	DL	13-1	14	0-0	2.5-4	0	1	0	0
2021	DL	11-0	11	0-0	1.0-2	0	0	0	0
Totals		38-10	48	2.0-15	7.5-24	1	2	0	0

2021 GAME-BY-GAME											
Opponent	Tackles	Sacks	TFL-Y	FC	PBU	Int.	QBH				
at Illinois	0	0-0	0-0	0	0	0	0				
vs. Lamar	1	0-0	0.5-1	0	0	0	0				
vs. Middle Tenn.	0	0-0	0-0	0	0	0	0				
at Memphis	0	0-0	0-0	0	0	0	0				
vs. UNLV	1	0-0	0-0	0	0	0	0				
at WKU			DNP								
vs. Rice	1	0-0	0-0	0	0	0	0				
at LA Tech	3	0-0	0-0	0	0	0	0				
at UTEP	1	0-0	0-0	0	0	0	0				
vs. S. Miss	1	0-0	0-0	0	0	0	0				
vs. UAB	1	0-0	1.0-1	0	0	0	0				
at UNT	1	0-0	0-0	0	0	0	0				
Totals	11	0-0	1.0-2	0	0	0	0				



AVERY MORRIS

INSIDE LINEBACKER

6-2 • 225 • Sophomore - 1L Humble, Texas

CA	REE	R STA	TISTIC	S					
Year	Pos.	G-GS	Tackles	Sacks-Yds.	TFL-Yds.	FF	FR	PBU	QBH
2020	LB	5-0	1	0-0	0-0	0	0	0	0
2021	LB	10-0	15	0-0	1.0-2	1	0	0	1
Totals		15-0	16	0-0	1.0-2	1	0	0	1

2021 GAME-	2021 GAME-BY-GAME										
Opponent	Tackles	Sacks	TFL-Y	FC	PBU	Int.	QBH				
at Illinois	0	0-0	0-0	0	0	0	0				
vs. Lamar	5	0-0	0-0	0	0	0	1				
vs. Middle Tenn.	2	0-0	1.0-2	0	0	0	0				
at Memphis	0	0-0	0-0	0	0	0	0				
vs. UNLV	0	0-0	0-0	0	0	0	0				
at WKU	2	0-0	0-0	0	0	0	0				
vs. Rice	3	0-0	0-0	0	0	0	0				
at LA Tech	1	0-0	0-0	1	0	0	0				
at UTEP	0	0-0	0-0	0	0	0	0				
vs. S. Miss			DNP								
vs. UAB			DNP								
at UNT	2	0-0	0-0	0	0	0	0				
Totals	15	0-0	1.0-2	1	0	0	1				

2020 GAME-	2020 GAME-BY-GAME												
Opponent	Tackles	Sacks	TFL-Y	FC	PBU	Int.	QBH						
at Texas State		DNP											
vs. SFA	1	0-0	0-0	0	0	0	0						
vs. MT	0	0-0	0-0	0	0	0	0						
at UAB		DNP											
at #15 BYU		DNP											
vs. Army		DNP											
vs. LA Tech		DNP											
at FAU		DNP											
vs. UTEP	0	0-0	0-0	0	0	0	0						
at Southern Miss	0	0-0	0-0	0	0	0	0						
vs. North Texas	0	0-0	0-0	0	0	0	0						
#16 Louisiana		DNP											
Totals	1	0-0	0-0	0	0	0	0						



10

LOWELL NARCISSE

QUARTERBACK

6-2 • 255 • Senior - 2L Vacherie, La.

CA	REER	STA	TIST	TIC:	S						
Year	G-GS	Rush	Yds	TD	Comp.	Att.	Int.	Pct.	Yds.	TD	Long
2019	11-7	118	492	4	107	201	5	53.2	1,226	8	65
2020	4-1	32	126	0	35	56	0	62.5	417	3	34
2021	0-0	0	0	0	0	0	0	0.0	0	0	0
Totals	16-8	150	618	4	142	257	5	55.3	1,643	11	65

2021 GAM	E-BY-GAM	E						
Opponent	Comp AttInt.	Yds.	TD	Long	Rush	Yds.	TD	Long
at Illinois		DNP						
vs. Lamar		DNP						
vs. Middle Tenn.		DNP						
at Memphis		DNP						
vs. UNLV		DNP						
at WKU		DNP						
vs. Rice		DNP						
at LA Tech		DNP						
at UTEP		DNP						
vs. S. Miss		DNP						
vs. UAB		DNP						
at UNT		DNP						
Totals	0-0-0	0	0	0	0	0	0	0

	Comp							
Opponent	AttInt.	Yds.	TD	Long	Rush	Yds.	TD	Long
at Texas State	DNP							
vs. SFA	0-0-0	0	0	0	6	24	0	7
vs. MT	DNP							
at UAB	2-5-0	33	0	23	7	42	0	25
at #15 BYU	17-20-0	229	2	34	9	13	0	14
vs. Army	16-31-0	155	1	24	10	47	0	20
vs. LA Tech	DNP							
at FAU	DNP							
vs. UTEP	DNP							
at S. Miss	DNP							
vs. UNT	DNP							
vs. #16 LA	DNP							
Totals	35-56-0	417	3	34	32	126	0	25

2019 GAN	NE-BY-GAM	IE.						
Opponent	Comp AttInt.	Yds.	TD	Long	Rush	Yds.	TD	Long
vs. UIW	0-0-0	0	0	0	2	8	0	4
at Baylor	2-6-0	9	0	6	3	12	0	5
vs. Army	0-1-0	0	0	0	2	7	1	5
at UNT	16-36-2	124	0	25	15	98	0	42
at UTEP	6-14-0	46	1	18	19	115	1	21
vs. UAB	8-19-0	94	0	35	17	89	1	25
vs. Rice	19-29-1	212	2	33	7	32	0	14
at Texas A&M	7-14-0	90	0	44	15	54	1	13
at ODU	18-23-0	240	1	65	12	29	0	8
vs. USM	21-40-1	325	2	75	18	31	0	13
vs. FAU	10-19-1	86	2	26	7	20	0	13
at LA Tech		DNP						
Totals	107-201-5	1.226	8	75	118	492	4	42



11

KELECHI NWACHUKU

SAFETY

6-0 • 210 • Junior - 2L McAllen, Texas

CA	REE	R STA	TISTIC	S					
Year	Pos.	G-GS	Tackles	Sacks-Yds.	TFL-Yds.	FF	FR	PBU	QBH
2018	S	3-0	0	0-0	0-0	0	0	0	0
2019	S	12-6	36	0-0	1.0-4	0	0	3	0
2020	S	12-2	56	0-0	0-0	0	0	3	0
2021	S	12-0	25	0-0	0-0	1	2	0	0
Totals		40-8	117	0-0	1 0-4	1	2	6	0

2021 GAME-BY-GAME											
Opponent	Tackles	Sacks	TFL-Y	FC	PBU	Int.	QBH				
at Illinois	1	0-0	0-0	0	0	0	0				
vs. Lamar	2	0-0	0-0	0	0	0	0				
vs. Middle Tenn.	2	0-0	0-0	0	0	0	0				
at Memphis	4	0-0	0-0	1	0	0	0				
vs. UNLV	0	0-0	0-0	0	0	0	0				
at WKU	2	0-0	0-0	0	0	0	0				
vs. Rice	5	0-0	0-0	0	0	0	0				
at LA Tech	2	0-0	0-0	0	0	0	0				
at UTEP	0	0-0	0-0	0	0	0	0				
vs. S. Miss	2	0-0	0-0	0	0	0	0				
vs. UAB	0	0-0	0-0	0	0	0	0				
at UNT	5	0-0	0-0	0	0	0	0				
Totals	25	0-0	0-0	1	0	0	0				

2020 GAME-BY-GAME											
Opponent	Tackles	Sacks	TFL-Y	FC	PBU	Int.	QBH				
at Texas State	2	0-0	0-0	0	0	0	0				
vs. SFA	4	0-0	0-0	0	0	0	0				
vs. MT	4	0-0	0-0	0	2	0	0				
at UAB	2	0-0	0-0	0	0	0	0				
at #15 BYU	7	0-0	0-0	0	0	0	0				
vs. Army	16	0-0	0-0	0	0	0	0				
vs. LA Tech	6	0-0	0-0	0	0	0	0				
at FAU	5	0-0	0-0	0	0	0	0				
vs. UTEP	0	0-0	0-0	0	0	0	0				
at Southern Miss	3	0-0	0-0	0	0	0	0				
vs. North Texas	6	0-0	0-0	0	1	0	0				
vs. #16 Louisiana	0	0-0	0-0	0	0	0	0				
Totals	56	0-0	0-0	0	3	0	0				

2019 GAME-	2019 GAME-BY-GAME											
Opponent	Tackles	Sacks	TFL-Y	FC	PBU	Int.	QBH					
vs. UIW	1	0-0	0-0	0	0	0	0					
at Baylor	2	0-0	0-0	0	0	0	0					
vs. Army	1	0-0	0-0	0	0	0	0					
at UNT	0	0-0	0-0	0	1	0	0					
at UTEP	1	0-0	0-0	0	0	0	0					
vs. UAB	2	0-0	0-0	0	2	0	0					
vs. Rice	3	0-0	0-0	0	0	0	0					
at Texas A&M	6	0-0	0-0	0	0	0	0					
at ODU	3	0-0	0-0	0	0	0	0					
vs. USM	2	0-0	0-0	0	0	0	0					
vs. FAU	6	0-0	1.0-4	0	0	0	0					
at LA Tech	9	0-0	0-0	0	0	0	0					
Totals	36	0-0	1.0-4	0	3	0	0					



TYKEE OGLE-KELLOGG

WIDE RECEIVER

6-5 • 200 • Junior - 2L Alcoa, Tenn.

CA	REER	STA	TIST	ICS							
Year	G-GS	Att.	Yds.	Avg.	TD	LG	Rec.	Yds.	Avg.	TD	LG
2018	11-6	0	0	0	0	0	14	179	12.8	3	36
2019	3-0	0	0	0	0	0	6	57	9.5	1	36
2020	6-0	0	0	0	0	0	11	169	15.4	1	54
2021	9-0	0	0	0	0	0	10	117	11.7	1	34
Totals	29-6						41	522	127	-6	54

2021 G	AME-	BY-G	AME					
Opponent	Att.	Yds.	TD	Long	Rec.	Yds.	TD	Long
at Illinois	0	0	0	0	0	0	0	0
vs. Lamar	0	0	0	0	2	24	0	20
vs. MT	0	0	0	0	0	0	0	0
at Memphis	0	0	0	0	1	8	0	8
vs. UNLV	0	0	0	0	3	19	0	7
at WKU	0	0	0	0	1	15	1	15
vs. Rice	0	0	0	0	2	17	0	10
at LA Tech	0	0	0	0	1	34	0	34
at UTEP			DNP					
vs. S. Miss			DNP					
vs. UAB	0	0	0	0	0	0	0	0
at UNT			DNP					
Totals	0	0	0	0	10	117	1	34

2020 G	2020 GAME-BY-GAME											
Opponent	Att.	Yds.	TD	Long	Rec.	Yds.	TD	Long				
at Texas St.		DNP										
vs. SFA		DNP										
vs. MT		DNP										
at UAB		DNP										
at #15 BYU		DNP										
vs. Army	0	0	0	0	0	0	0	0				
vs. LA Tech	0	0	0	0	4	96	0	54				
at FAU	0	0	0	0	3	23	0	11				
vs. UTEP	0	0	0	0	2	32	1	17				
at S. Miss	0	0	0	0	0	0	0	0				
vs. UNT	0	0	0	0	2	18	0	10				
vs. #16 LA		DNP										
Totals	0	0	0	0	11	169	1	54				

2019 GAME-BY-GAME											
	Att.	Yds.	TD	Long	Rec.	Yds.	TD	Long			
vs. UIW	0	0	0	0	1	36	1	36			
at Baylor	0	0	0	0	4	15	0	5			
vs. Army	0	0	0	0	1	6	0	6			
at UNT		DNP									
at UTEP		DNP									
vs. UAB		DNP									
vs. Rice		DNP									
at TAMU		DNP									
at ODU		DNP									
vs. USM		DNP									
vs. FAU		DNP									
at LA Tech		DNP									
Totals	0	0	0	0	6	56	1	36			

Totals	0	0	0	0	6	56	1	36
2018 G	AME-	BY-G	AME					
Opponent	Att.	Yds.	TD	Long	Rec.	Yds.	TD	Long
at Ariz. St.	0	0	0	0	2	18	0	9
vs. Baylor	0	0	0	0	2	18	0	11
at Kansas St.	0	0	0	0	3	38	0	24
vs. TXST	0	0	0	0	1	7	1	7
vs. UTEP	0	0	0	0	2	41	1	26
at Rice	0	0	0	0	0	0	0	0
vs. LA Tech	0	0	0	0	0	0	0	0
at USM	0	0	0	0	1	11	0	11
at UAB	0	0	0	0	0	0	0	0
vs. FIU	0	0	0	0	1	36	1	36
at Marshall	0	0	0	0	2	10	0	5
Totals	0	0	0	0	14	179	3	36



92

EVERETT ORNSTEIN

PLACE-KICKER

6-0 • 175 • Sophomore - 1L Houston, Texas

CAREER STATISTICS									
Year	G	ко	YDS	AVG	ТВ	ОВ			
2020	5	20	1,190	59.5	9	0			
2021	3	10	637	63.7	5	2			
Totals	8	30	1,827	60.9	14	2			

2021 GAME-I	BY-GAME	2021 GAME-BY-GAME											
Opponent	FG	FGA	Long	PAT									
at Illinois	0	0	0	0-0									
vs. Lamar	1	1 23 (
vs. Middle Tenn.		DNP											
at Memphis	0	0	0	0									
vs. UNLV		DNP											
at WKU		DNP											
vs. Rice		DNP											
at LA Tech		DNP											
at UTEP		DNP											
vs. S. Miss		DNP											
vs. UAB		DNP											
at UNT		DNP											
Totals	1	1	23	0-0									



4

ANTONIO PARKS

SAFETY

5-8 • 190 • Senior - 2L Reserve, La.

GA	GAREER STATISTICS (2017-10 AT ARIZUNA)										
Year	Pos.	G-GS	Tackles	Sacks-Yds.	TFL-Yds.	FF	FR	PBU	QBH		
2017	S	13-0	7	0-0	0-0	0	0	1	0		
2018	S	11-0	2	0-0	0-0	0	0	0	0		
2019	S	11-0	10	0-0	0-0	1	0	0	0		
2020	S	12-10	50	0-0	4.0-9	1	1	2	2		
2021	S	12012	39	0-0	1.0-1	0	0	4	0		
Totals		60-22	108	0-0	1.0-1	2	1	7	2		

2021 GAME-BY-GAME											
Opponent	Tackles	Sacks	TFL-Y	FC	PBU	Int.	QBH				
at Illinois	5	0-0	0-0	0	0	0	0				
vs. Lamar	0	0-0	0-0	0	0	0	0				
vs. Middle Tenn.	2	0-0	1.0-1	0	0	0	0				
at Memphis	1	0-0	0-0	0	1	0	0				
vs. UNLV	6	0-0	0-0	0	0	0	0				
at WKU	7	0-0	0-0	0	0	0	0				
vs. Rice	1	0-0	0-0	0	0	0	0				
at LA Tech	3	0-0	0-0	0	1	0	0				
at UTEP	3	0-0	0-0	0	2	0	0				
vs. S. Miss	2	0-0	0-0	0	0	1	0				
vs. UAB	3	0-0	0-0	0	0	0	0				
at UNT	6	0-0	0-0	0	0	0	0				
Totals	36	0-0	1.0-1	0	4	1	0				

2020 GAME-BY-GAME											
Opponent	Tackles	Sacks	TFL-Y	FC	PBU	Int.	QBH				
at Texas State	3	0-0	0-0	0	0	0	0				
vs. SFA	3	0-0	0-0	0	0	0	0				
vs. MT	5	0-0	1.0-2	0	0	0	0				
at UAB	5	0-0	1.0-2	0	0	0	1				
at #15 BYU	7	0-0	1.0-2	0	0	0	0				
vs. Army	2	0-0	1.0-3	0	1	0	0				
vs. LA Tech	6	0-0	0-0	1	0	1	0				
at FAU	2	0-0	0-0	0	0	0	0				
vs. UTEP	2	0-0	0-0	0	0	0	0				
at Southern Miss	3	0-0	0-0	0	0	0	0				
vs. North Texas	4	0-0	0-0	0	1	0	0				
#16 Louisiana	8	0-0	0-0	0	0	0	1				
Totals	50	0-0	4.0-9	1	2	1	2				

2019 GAME-BY-GAME											
Opponent	Tackles	Sacks	TFL-Y	FC	PBU	Int.	QBH				
vs. UIW	DNP										
at Baylor	0	0-0	0-0	0	0	0	0				
vs. Army	0	0-0	0-0	0	0	0	0				
at UNT	0	0-0	0-0	0	0	0	0				
at UTEP	0	0-0	0-0	0	0	0	0				
vs. UAB	2	0-0	0-0	1	0	0	0				
vs. Rice	2	0-0	0-0	0	0	0	0				
at Texas A&M	0	0-0	0-0	0	0	0	0				
at ODU	0	0-0	0-0	0	0	0	0				
vs. USM	0	0-0	0-0	0	0	0	0				
vs. FAU	0	0-0	0-0	0	0	0	0				
at LA Tech	1	0-0	0-0	0	0	0	0				
Totals	10	0-0	0-0	1	0	0	0				



JARRETT PRESTON

SAFETY

6-0 • 190 • Junior - 2L Missouri City, Texas

GA	CAREER STATISTICS								
Year	Pos.	G-GS	Tackles	Sacks-Yds.	TFL-Yds.	FF	FR	PBU	QBH
2018	LB	4-0	0	0-0	0-0	0	0	0	0
2019	LB	12-0	7	0-0	0-0	0	0	0	0
2020	S	8-0	3	0-0	0-0	0	0	0	0
2021	S	7-0	3	0-0	1.0-4	0	0	0	0
Totals		31-0	13	0-0	1.0-4	0	0	0	0

2021 GAME-BY-GAME										
Opponent	Tackles	Sacks	TFL-Y	FC	PBU	Int.	QBH			
at Illinois	0	0-0	0-0	0	0	0	0			
vs. Lamar	2	0-0	1.0-4	0	0	0	0			
vs. Middle Tenn.	0	0-0	0-0	0	0	0	0			
at Memphis			DNP							
vs. UNLV			DNP							
at WKU	0	0-0	0-0	0	0	0	0			
vs. Rice	1	0-0	0-0	0	0	0	0			
at LA Tech	0	0-0	0-0	0	0	1	0			
at UTEP			DNP							
vs. S. Miss			DNP							
vs. UAB			DNP							
at UNT	0	0-0	0-0	0	0	0	0			
Totals	3	0-0	1.0-4	0	0	1	0			

2020 GAME-BY-GAME										
Opponent	Tackles	Sacks	TFL-Y	FC	PBU	Int.	QBH			
at Texas State	2	0-0	0-0	0	0	0	0			
vs. SFA	0	0-0	0-0	0	0	0	0			
vs. MT	0	0-0	0-0	0	0	0	0			
at UAB	0	0-0	0-0	0	0	0	0			
at #15 BYU	0	0-0	0-0	0	0	0	0			
vs. Army	0	0-0	0-0	0	0	0	0			
vs. LA Tech	1	0-0	0-0	0	0	0	0			
at FAU		DNP								
vs. UTEP		DNP								
at Southern Miss		DNP								
vs. North Texas		DNP								
vs. #16 Louisiana	0	0-0	0-0	0	0	0	0			
Totals	3	0-0	0-0	0	0	0	0			

2019 GAMI	C-DI-UAM	-					
Opponent	Tackles	Sacks	TFL-Y	FC	PBU	Int.	QBH
vs. UIW	0	0-0	0-0	0	0	0	0
at Baylor	1	0-0	0-0	0	0	0	0
vs. Army	0	0-0	0-0	0	0	0	0
at UNT	1	0-0	0-0	0	0	0	0
at UTEP	1	0-0	0-0	0	0	0	0
vs. UAB	0	0-0	0-0	0	0	0	0
vs. Rice	0	0-0	0-0	0	0	0	0
at Texas A&M	1	0-0	0-0	0	0	0	0
at ODU	0	0-0	0-0	0	0	0	0
vs. USM	0	0-0	0-0	0	0	0	0
vs. FAU	1	0-0	0-0	0	0	0	0
at LA Tech	0	0-0	0-0	0	0	0	0
Totals	7	0-0	0-0	0	0	0	0



17

DRU **Prox**

INSIDE LINEBACKER

6-2 • 225 • Senior - TR Kaufman, Texas

GΑ	IKIEE	i SIA	119110	6 LZU17-	ZU AI K	1111	9 A S	91	
Year	Pos.	G-GS	Tackles	Sacks-Yds.	TFL-Yds.	FF	FR	PBU	QBH
2017	LB	7-0	12	0-0	0.5-1	0	0	0	0
2018	LB	12-0	4	0-0	0-0	0	0	0	0
2019	LB	4-4	39	2.0-22	2.5-22	1	0	1	0
2020	LB	3-3	23	0-0	3.5-17	0	0	0	0
2021	LB	9-1	17	1.5-13	2.0-14	1	0	0	1
Totals		35-8	94	3.5-35	8.5-54	2	0	1	1

2021 GAME-I	BY-GAM	E					
Opponent	Tackles	Sacks	TFL-Y	FC	PBU	Int.	QBH
at Illinois	3	0-0	0.5-1	0	0	0	0
vs. Lamar	1	0-0	0-0	0	0	0	0
vs. Middle Tenn.		DNP					
at Memphis	3	0-0	0-0	0	0	0	0
vs. UNLV	1	1.0-10	1.0-10	1	0	0	0
at WKU	1	0-0	0-0	0	0	0	0
vs. Rice	2	0.5-3	0.5-3	0	0	0	1
at LA Tech	1	0-0	0-0	0	0	0	0
at UTEP	4	0-0	0-0	0	0	0	0
vs. S. Miss	1	0-0	0-0	0	0	0	0
vs. UAB		DNP					
at UNT		DNP					
Totals	17	1.5-13	2.0-14	1	0	0	1



JIMMORI ROBINSON

OUTSIDE LINEBACKER

6-6 • 235 • Sophomore - TR Alexandria, Va.

CA	CAREER STATISTICS											
Year	Pos.	G-GS	Tackles	Sacks-Yds.	TFL-Yds.	FF	FR	PBU	QBH			
2021	LB	3-0	2	0-0	0-0	0	0	0	0			
Totals		3-0	2	0-0	0-0	0	0	0	0			

2021 GAME-	BY-GAM	E					
Opponent	Tackles	Sacks	TFL-Y	FC	PBU	Int.	QBH
at Illinois		DNP					
vs. Lamar	1	0-0	0-0	0	0	0	0
vs. Middle Tenn.	0	0-0	0-0	0	0	0	0
at Memphis		DNP					
vs. UNLV		DNP					
at WKU		DNP					
vs. Rice	1	0-0	0-0	0	0	0	0
at LA Tech		DNP					
at UTEP		DNP					
vs. S. Miss		DNP					
vs. UAB		DNP					
at UNT		DNP					
Totals	2	0-0	0-0	0	0	0	0



21

KEN Robinson

CORNERBACK

5-11 • 175 • Sophomore - 1L Grand Prairie, Texas

CA	CAREER STATISTICS											
Year	Pos.	G-GS	Tackles	Sacks-Yds.	TFL-Yds.	FF	FR	PBU	QBH			
2019	СВ	4-0	1	0-0	0-0	0	0	0	0			
2020	СВ	9-5	28	0-0	1.0-2	1	0	3	0			
2021	СВ	11-4	24	0-0	2.5-5	0	0	7	0			
Totals		24-10	53	0-0	3.5-7	1	0	10	0			

2021 GAME	-BY-GAM	E					
Opponent	Tackles	Sacks	TFL-Y	FC	PBU	Int.	QBH
at Illinois	0	0-0	0-0	0	1	0	0
vs. Lamar	3	0-0	1.0-1	0	0	0	0
vs. Middle Tenn.	0	0-0	0-0	0	0	0	0
at Memphis	0	0-0	0-0	0	0	0	0
vs. UNLV	1	0-0	0-0	0	0	0	0
at WKU	5	0-0	0-0	0	3	0	0
vs. Rice	5	0-0	1.5-4	0	0	0	0
at LA Tech	4	0-0	0-0	0	0	0	0
at UTEP	1	0-0	0-0	0	2	0	0
vs. S. Miss	2	0-0	0-0	0	1	0	0
vs. UAB	3	0-0	0-0	0	0	0	0
at UNT	3	0-0	0-0	0	0	0	0
Totals	24	0-0	2.5-5	0	7	0	0

2020 GAME-	BY-GAN	IE .					
Opponent	Tackles	Sacks	TFL-Y	FC	PBU	Int.	QBH
at Texas State		DNP					
vs. SFA		DNP					
vs. MT		DNP					
at UAB	0	0-0	0-0	0	0	0	0
at #15 BYU	3	0-0	0-0	0	0	0	0
vs. Army	10	0-0	0-0	1	0	0	0
vs. LA Tech	2	0-0	1.0-2	0	0	0	0
at FAU	2	0-0	0-0	0	0	0	0
vs. UTEP	5	0-0	0-0	0	1	0	0
at Southern Miss	4	0-0	0-0	0	0	0	0
vs. North Texas	1	0-0	0-0	0	1	0	0
vs. #16 Louisiana	1	0-0	0-0	0	1	0	0
Totals	28	0-0	1.0-2	1	3	0	0

2019 GAME-	BY-GAM	E					
Opponent	Tackles	Sacks	TFL-Y	FC	PBU	Int.	QBH
vs. UIW	0	0-0	0-0	0	0	0	0
at Baylor	1	0-0	0-0	0	0	0	0
vs. Army		DNP					
at UNT	0	0-0	0-0	0	0	0	0
at UTEP		DNP					
vs. UAB		DNP					
vs. Rice		DNP					
at Texas A&M		DNP					
at ODU		DNP					
vs. USM		DNP					
vs. FAU		DNP					
at LA Tech	0	0-0	0-0	0	0	0	0
Totals	1	0-0	0-0	0	0	0	0



13

JAMAL **SAM**

SAFETY

5-9 • 185 • Sophomore - 1L New Orleans, La.

CA	CAREER STATISTICS											
Year	Pos.	G-GS	Tackles	Sacks-Yds.	TFL-Yds.	FF	FR	PBU	QBH			
2019	S	12-2	24	0-0	0.5-1	2	0	0	0			
2020	S	0-0	0	0-0	0-0	0	0	0	0			
2021	S	8-1	29	1.0-9	3.0-11	0	0	1	0			
Totals		20-3	53	1.0-9	3.5-12	2	0	1	0			

2021 GAME-	BY-GAM	E					
Opponent	Tackles	Sacks	TFL-Y	FC	PBU	Int.	QBH
at Illinois		DNP					
vs. Lamar		DNP					
vs. Middle Tenn.		DNP					
at Memphis		DNP					
vs. UNLV	2	0-0	0-0	0	0	1	0
at WKU	5	0-0	0-0	0	1	0	0
vs. Rice	3	0-0	0-0	0	0	0	0
at LA Tech	3	1.0-9	1.0-9	0	0	0	0
at UTEP	2	0-0	0-0	0	0	0	0
vs. S. Miss	3	0-0	0-0	0	0	0	0
vs. UAB	5	0-0	1.0-1	0	0	0	0
at UNT	6	0-0	1.0-1	0	0	0	0
Totals	29	1 0-9	3 5-11	0	1	1	0

2019 GAME-	BY-GAN	E					
Opponent	Tackles	Sacks	TFL-Y	FC	PBU	Int.	QBH
vs. UIW	0	0-0	0-0	0	0	0	0
at Baylor	5	0-0	0-0	1	0	0	0
vs. Army	1	0-0	0-0	0	0	0	0
at UNT	1	0-0	0-0	0	0	0	0
at UTEP	1	0-0	0-0	0	0	0	0
vs. UAB	0	0-0	0-0	0	0	0	0
vs. Rice	2	0-0	0-0	0	0	0	0
at Texas A&M	1	0-0	0-0	0	0	0	0
at ODU	0	0-0	0-0	0	0	0	0
vs. USM	5	0-0	0-0	1	0	0	0
vs. FAU	5	0-0	0.5-1	0	0	0	0
at LA Tech	3	0-0	0-0	0	0	0	0
Totals	24	0-0	0.5-1	2	0	0	0



GAVIN SHARP

TIGHT END

6-5 • 235 • Senior - 3L Leander, Texas

CA	CAREER STATISTICS												
Year	G-GS	Att.	Yds.	Avg.	TD	LG	Rec.	Yds.	Avg.	TD	LG		
2018	12-8	0	0	0	0	0	16	114	7.1	0	36		
2019	11-4	0	0	0	0	0	11	74	6.7	1	15		
2020	9-2	0	0	0	0	0	6	67	11.2	0	21		
2021	9-0	0	0	0	0	0	3	39	13.0	0	18		
Totals	41-14	0	0	0	0	0	38	294	8.2	1	36		

2021 G	AME-	BY-G	AME					
Opponent	Att.	Yds.	TD	Long	Rec.	Yds.	TD	Long
at Illinois			DNP					
vs. Lamar	0	0	0	0	0	0	0	0
vs. MT			DNP					
at Memphis	0	0	0	0	0	0	0	0
vs. UNLV	0	0	0	0	0	0	0	0
at WKU			DNP					
vs. Rice	0	0	0	0	0	0	0	0
at LA Tech	0	0	0	0	1	10	0	10
at UTEP	0	0	0	0	2	29	0	18
vs. S. Miss	0	0	0	0	0	0	0	0
vs. UAB	0	0	0	0	0	0	0	0
at UNT	0	0	0	0	0	0	0	0
Totals	0	0	0	0	3	10	0	10

2020 G	AME-	-BY-G	AME					
Opponent	Att.	Yds.	TD	Long	Rec.	Yds.	TD	Long
at Texas St.	0	0	0	0	1	2	0	2
vs. SFA	0	0	0	0	1	8	0	8
vs. MT	0	0	0	0	1	17	0	17
at UAB	0	0	0	0	0	0	0	0
at #15 BYU	0	0	0	0	1	21	0	21
vs. Army		DNP						
vs. LA Tech	0	0	0	0	2	19	0	10
at FAU	0	0	0	0	0	0	0	0
vs. UTEP		DNP						
at S. Miss		DNP						
vs. UNT	0	0	0	0	0	0	0	0
vs. #16 LA	0	0	0	0	0	0	0	0
Totals	0	0	0	0	6	67	0	21

2019 G	AME-	BY-G	AME					
	Att.	Yds.	TD	Long	Rec.	Yds.	TD	Long
vs. UIW	0	0	0	0	3	18	1	10
at Baylor	0	0	0	0	0	0	0	0
vs. Army	0	0	0	0	3	23	0	12
at UNT	0	0	0	0	0	0	0	0
at UTEP	0	0	0	0	0	0	0	0
vs. UAB	0	0	0	0	0	0	0	0
vs. Rice	0	0	0	0	1	9	0	9
at TAMU	0	0	0	0	2	20	0	15
at ODU		DNP						
vs. USM	0	0	0	0	1	0	0	0
vs. FAU	0	0	0	0	0	0	0	0
at LA Tech	0	0	0	0	1	4	0	4
Totals	0	0	0	0	11	74	1	15
0040.0		DW 0						

2018 G	AME-	BY-G	AME					
Opponent	Att.	Yds.	TD	Long	Rec.	Yds.	TD	Long
at Ariz. St.	0	0	0	0	1	4	0	4
vs. Baylor	0	0	0	0	1	5	0	5
at Kansas St.	0	0	0	0	0	0	0	0
vs. TXST	0	0	0	0	5	26	0	10
vs. UTEP	0	0	0	0	1	4	0	4
at Rice	0	0	0	0	1	0	0	0
vs. LA Tech	0	0	0	0	1	0	0	0
at USM	0	0	0	0	1	9	0	9
at UAB	0	0	0	0	2	42	0	36
vs. FIU	0	0	0	0	2	26	0	18
at Marshall	0	0	0	0	1	-2	0	0
vs. UNT	0	0	0	0	0	0	0	0
Totals	0	0	0	0	16	114	0	36



22

RYAN SHOCKENCY

SAFETY

6-0 • 185 • Junior - 1L Rosenberg, Texas

CA	REEF	R STA	TISTIC	S					
Year	Pos.	G-GS	Tackles	Sacks-Yds.	TFL-Yds.	FF	FR	PBU	QBH
2020	S	9-0	3	0-0	0-0	0	0	0	0
2021	S	12-0	8	0-0	0-0	0	0	0	0
Totals		21-0	17	0-0	0-0	0	0	0	0



2020 GAME-	BY-GAN	IE .					
Opponent	Tackles	Sacks	TFL-Y	FC	PBU	Int.	QBH
at Texas State		DNP					
vs. SFA		DNP					
vs. MT	0	0-0	0-0	0	0	0	0
at UAB	0	0-0	0-0	0	0	0	0
at #15 BYU	1	0-0	0-0	0	0	0	0
vs. Army	0	0-0	0-0	0	0	0	0
vs. LA Tech	0	0-0	0-0	0	0	0	0
at FAU		DNP					
vs. UTEP	0	0-0	0-0	0	0	0	0
at Southern Miss	1	0-0	0-0	0	0	0	0
vs. North Texas	0	0-0	0-0	0	0	0	0
vs. #16 Louisiana	1	0-0	0-0	0	0	0	0
Totals	3	0-0	0-0	0	0	0	0



17

ASYRUS **SIMON**

DEFENSIVE LINE

6-4 • 265 • Sophomore - 1L Humble, Texas

CA	REE	R STA	TISTIC	S					
Year	Pos.	G-GS	Tackles	Sacks-Yds.	TFL-Yds.	FF	FR	PBU	QBH
2020	DL	2-0	3	0-0	0-0	0	0	0	0
2021	DL	12-1	25	0.5-3	3.0-8	0	0	0	0
Totals		14-1	28	0.5-3	3.0-8	0	0	0	0

2021 GAME-	BY-GAM	E					
Opponent	Tackles	Sacks	TFL-Y	FC	PBU	Int.	QBH
at Illinois	1	0-0	0-0	0	0	0	0
vs. Lamar	4	0-0	0-0	0	0	0	0
vs. Middle Tenn.	1	0-0	0-0	0	0	0	0
at Memphis	3	0-0	0-0	0	0	0	0
vs. UNLV	0	0-0	0-0	0	0	0	0
at WKU	2	0-0	0-0	0	0	0	0
vs. Rice	1	0-0	0-0	0	0	0	0
at LA Tech	4	0.5-3	2.0-7	0	0	0	0
at UTEP	0	0-0	0-0	0	0	0	0
vs. S. Miss	3	0-0	0-0	0	0	0	0
vs. UAB	1	0-0	0-0	0	0	0	0
at UNT	5	0-0	1.0-1	0	0	0	0
Totals	20	0.5-3	2.0-7	0	0	0	0

2021 GAME-	·BY-GAM	E					
Opponent	Tackles	Sacks	TFL-Y	FC	PBU	Int.	QBH
at Illinois	0	0-0	0-0	0	0	0	0
vs. Lamar	0	0-0	0-0	0	0	0	0
vs. Middle Tenn.	0	0-0	0-0	0	0	0	0
at Memphis	0	0-0	0-0	0	0	0	0
vs. UNLV	0	0-0	0-0	0	0	0	0
at WKU	0	0-0	0-0	0	0	0	0
vs. Rice	0	0-0	0-0	0	0	0	0
at LA Tech	2	0-0	0-0	0	0	0	0
at UTEP	3	0-0	0-0	0	0	0	0
vs. S. Miss	0	0-0	0-0	0	0	0	0
vs. UAB	0	0-0	0-0	0	0	0	0
at UNT	1	0-0	0-0	0	0	0	0
Totals	6	0-0	0-0	0	0	0	0

2021 G	AME-	BY-G	AME					
Opponent	Att.	Yds.	TD	Long	Rec.	Yds.	TD	Long
at Illinois			DNP					
vs. Lamar	0	0	0	0	2	84	0	60
vs. MT	0	0	0	0	0	0	0	0
at Memphis			DNP					
vs. UNLV	0	0	0	0	0	0	0	0
at WKU			DNP					
vs. Rice	0	0	0	0	0	0	0	0
at LA Tech	0	0	0	0	0	0	0	0
at UTEP	0	0	0	0	1	5	0	5
vs. S. Miss	0	0	0	0	0	0	0	0
vs. UAB	0	0	0	0	0	0	0	0
at UNT	0	0	0	0	0	0	0	0
Totals	0	0	0	0	3	89	0	60







DADRIAN TAYLOR
OUTSIDE LINEBACKER

4	-	9	4
	-	-	
	6	-	
4			

23

XAVIER SPENCER

CORNERBACK

CA	RHH	i STA	TISTIC	S					
Year	Pos.	G-GS	Tackles	Sacks-Yds.	TFL-Yds.	FF	FR	PBU	QBH
2018	S	12-0	12	0-0	0-0	0	0	2	0
2019	S	10-2	9	0-0	0-0	0	0	0	0
2020	OLB	10-4	17	0-0	3.0-3	0	1	2	1
2021	OLB	12-2	42	2.5-13	4.5-16	0	0	0	1
Totals		44-8	80	2.5-13	7.5-19	0	1	4	2

Sophomore - 1L erse. Texas

CAREER STATISTICS											
Year	Pos.	G-GS	Tackles	Sacks-Yds.	TFL-Yds.	FF	FR	PBU	QBH		
2020	СВ	10-0	7	0-0	0-0	0	0	0	0		
2021	СВ	12-0	6	0-0	0-0	0	0	0	0		
Totals		22-0	11	0-0	0-0	0	0	0	0		



CADE STOEVER

WIDE RECEIVER

5-10 • 190 • Junior - 1	l
Wimberley, Texas	

CA	REER	STA	TIST	ICS							
Year	G-GS	Att.	Yds.	Avg.	TD	LG	Rec.	Yds.	Avg.	TD	LG
2020	1-0	0	0	0.0	0	0	0	0	0.0	0	0
2021	7-0	0	0	0.0	0	0	3	89	29.7	0	60
Totals	8-0	0	0	0.0	0	0	3	89	29.7	0	60

2021 GAME-I	BY-GAM	E					
Opponent	Tackles	Sacks	TFL-Y	FC	PBU	Int.	QBH
at Illinois	6	0-0	0-0	0	0	0	0
vs. Lamar	2	0-0	0-0	0	0	0	0
vs. Middle Tenn.	0	0-0	0-0	0	0	0	0
at Memphis	2	0-0	1.0-1	0	0	0	0
vs. UNLV	7	2.0-10	2.0-10	0	0	0	0
at WKU	8	0-0	0-0	0	0	0	0
vs. Rice	3	0.5-3	0.5-3	0	0	0	0
at LA Tech	5	0-0	0-0	0	0	1	0
at UTEP	0	0-0	0-0	0	0	0	0
vs. S. Miss	2	0-0	1.0-2	0	0	0	0
vs. UAB	3	0-0	0-0	0	0	0	0
at UNT	4	0-0	0-0	0	0	0	1
Totals	42	2.5-13	4.5-16	0	0	1	1

2020 GAME-	BY-GAN	IE .					
Opponent	Tackles	Sacks	TFL-Y	FC	PBU	Int.	QBH
at Texas State	1	0-0	0-0	0	0	0	0
vs. SFA	1	0-0	0-0	0	0	0	0
vs. MT		DNP					
at UAB	3	0-0	1.0-1	0	1	0	0
at #15 BYU	1	0-0	0-0	0	0	0	1
vs. Army	0	0-0	0-0	0	0	0	0
vs. LA Tech	4	0-0	0-0	0	1	0	0
at FAU	2	0-0	0-0	0	0	0	0
vs. UTEP	2	0-0	0-0	0	0	0	0
at Southern Miss	3	0-0	2.0-2	0	0	0	0
vs. North Texas		DNP					
vs. #16 Louisiana	0	0-0	0-0	0	0	0	0
Totals	17	0-0	3.0-3	0	2	0	1

2019 GAME-I	BY-GAM	E					
Opponent	Tackles	Sacks	TFL-Y	FC	PBU	Int.	QBH
vs. UIW	4	0-0	0-0	0	0	0	0
at Baylor	0	1.0-2	0-0	0	0	0	0
vs. Army		DNP					
at UNT	0	0-0	0-0	0	0	0	0
at UTEP	1	0-0	0-0	0	0	0	0
vs. UAB	0	0-0	0-0	0	0	0	0
vs. Rice	0	0-0	0-0	0	0	0	0
at Texas A&M	2	0-0	0-0	0	0	1	0
at ODU	0	0-0	0-0	0	0	0	0
vs. USM	2	0-0	0-0	0	0	0	0
vs. FAU	0	0-0	0-0	0	0	0	0
at LA Tech		DNP					
Totals	9	0-0	0-0	0	0	1	0

2018 GAME-	BY-GAM	E					
Opponent	Tackles	Sacks	TFL-Y	FC	PBU	Int.	QBH
at Arizona State	0	0-0	0-0	0	0	0	0
vs. Baylor	0	0-0	0-0	0	0	0	0
at Kansas State	0	0-0	0-0	0	0	0	0
vs. Texas State	0	0-0	0-0	0	0	0	0
vs. UTEP	1	0-0	0-0	0	0	0	0
at Rice	0	0-0	0-0	0	0	0	0
vs. LA Tech	1	0-0	0-0	0	0	0	0
at Southern Miss	2	0-0	0-0	0	1	0	0
at UAB	2	0-0	0-0	0	0	0	0
vs. FIU	3	0-0	0-0	0	1	0	0
at Marshall	1	0-0	0-0	0	1	0	0
vs. North Texas	2	0-0	0-0	0	0	0	0
Totals	12	0-0	00	0	2	0	0



DONYAI TAYLOR

OUTSIDE LINEBACKER



LEROY

WATSON

TIGHT END

6-1 • 205 • Sophomore - 1L Shiner, Texas

CA	REE	R STA	TISTIC	S					
Year	Pos.	G-GS	Tackles	Sacks-Yds.	TFL-Yds.	FF	FR	PBU	QBH
2020	S	12-0	10	0-0	0-0	0	0	0	0
2021	OLB	12-0	14	0-0	0.5-1	0	0	0	0
Totals		24-0	24	0-0	0.5-1	0	0	0	0

2021 GAME-	-BY-GAM	E					
Opponent	Tackles	Sacks	TFL-Y	FC	PBU	Int.	QBH
at Illinois	0	0-0	0-0	0	0	0	0
vs. Lamar	2	0-0	0-0	0	0	0	0
vs. Middle Tenn.	1	0-0	0-0	0	0	0	0
at Memphis	1	0-0	0-0	0	0	0	0
vs. UNLV	0	0-0	0-0	0	0	0	0
at WKU	2	0-0	0-0	0	0	0	0
vs. Rice	3	0-0	0-0	0	0	0	0
at LA Tech	1	0-0	0-0	0	0	0	0
at UTEP	0	0-0	0-0	0	0	0	0
vs. S. Miss	0	0-0	0-0	0	0	0	0
vs. UAB	0	0-0	0-0	0	0	0	0
at UNT	4	0-0	0.5-1	0	0	0	0
Totals	14	0-0	0.5-1	0	0	0	0

2020 GAME	-BY-GAN	1E					
Opponent	Tackles	Sacks	TFL-Y	FC	PBU	Int.	QBH
at Texas State	1	0-0	0-0	0	0	0	0
vs. SFA	0	0-0	0-0	0	0	0	0
vs. MT	1	0-0	0-0	0	0	1	0
at UAB	0	0-0	0-0	0	0	0	0
at #15 BYU	0	0-0	0-0	0	0	0	0
vs. Army	1	0-0	0-0	0	0	0	0
vs. LA Tech	1	0-0	0-0	0	0	0	0
at FAU	0	0-0	0-0	0	0	0	0
vs. UTEP	2	0-0	0-0	0	0	0	0
at Southern Miss	1	0-0	0-0	0	0	0	0
vs. North Texas	2	0-0	0-0	0	0	0	0
vs. #16 Louisiana	1	0-0	0-0	0	0	0	0
Totals	10	0-0	0-0	0	0	1	0



CA	CAREER STATISTICS											
Year	G-GS	Att.	Yds.	Avg.	TD	LG	Rec.	Yds.	Avg.	TD	LG	
2019	12-10	0	0	0	0	0	4	56	14.0	1	37	
2020	12-11	0	0	0	0	0	14	176	12.6	0	26	
2021	12-12	0	0	0	0	0	6	54	9.0	1	24	
Totals	36-33	0	0	0	0	0	24	286	11.9	2	37	

2021 G	AME-	BY-G	AME					
Opponent	Att.	Yds.	TD	Long	Rec.	Yds.	TD	Long
at Illinois	0	0	0	0	0	0	0	0
vs. Lamar	0	0	0	0	1	13	0	13
vs. MT	0	0	0	0	0	0	0	0
at Memphis	0	0	0	0	0	0	0	0
vs. UNLV	0	0	0	0	0	0	0	0
at WKU	0	0	0	0	0	0	0	0
vs. Rice	0	0	0	0	0	0	0	0
at LA Tech	0	0	0	0	1	8	0	8
at UTEP	0	0	0	0	1	1	0	1
vs. S. Miss	0	0	0	0	1	24	1	24
vs. UAB	0	0	0	0	1	6	0	6
at UNT	0	0	0	0	1	2	0	2
Totals	0	0	0	0	6	54	1	24

2020 GAME-BY-GAME												
Opponent	Att.	Yds.	TD	Long	Rec.	Yds.	TD	Long				
at Texas St.	0	0	0	0	0	0	0	0				
vs. SFA	0	0	0	0	1	19	0	19				
vs. MT	0	0	0	0	2	23	0	15				
at UAB	0	0	0	0	1	-1	0	0				
at #15 BYU	0	0	0	0	3	49	0	24				
vs. Army	0	0	0	0	0	0	0	0				
vs. LA Tech	0	0	0	0	0	0	0	0				
at FAU		DNP										
vs. UTEP	0	0	0	0	4	46	0	26				
at S. Miss	0	0	0	0	0	0	0	0				
vs. UNT	0	0	0	0	1	3	0	3				
vs. #16 LA	0	0	0	0	2	37	0	23				
Totals	0	0	0	0	14	176	0	26				

2019 GAME-BY-GAME										
Opponent	Att.	Yds.	TD	Long	Rec.	Yds.	TD	Long		
vs. UIW	0	0	0	0	1	12	0	12		
at Baylor	0	0	0	0	0	0	0	0		
vs. Army	0	0	0	0	1	37	0	37		
at UNT	0	0	0	0	0	0	0	0		
at UTEP	0	0	0	0	0	0	0	0		
vs. UAB	0	0	0	0	0	0	0	0		
vs. Rice	0	0	0	0	0	0	0	0		
at TAMU	0	0	0	0	0	0	0	0		
at ODU	0	0	0	0	0	0	0	0		
vs. USM	0	0	0	0	1	5	0	5		
vs. FAU	0	0	0	0	1	2	1	2		
at LA Tech	0	0	0	0	0	0	0	0		
Totals	0	0	0	0	4	56	1	37		

2020 GAME-BY-GAME											
Opponent	Att.	Yds.	TD	Long	Rec.	Yds.	TD	Long			
at Texas St.	0	0	0	0	0	0	0	0			
vs. SFA	0	0	0	0	0	0	0	0			
vs. MT	0	0	0	0	1	1	0	1			
at UAB		DNP									
at #15 BYU	0	0	0	0	1	-1	0	0			
vs. Army		DNP									
vs. LA Tech	0	0	0	0	1	10	0	10			
at FAU	0	0	0	0	0	0	0	0			
vs. UTEP	0	0	0	0	1	11	0	11			
at S. Miss		DNP									
vs. UNT	0	0	0	0	1	1	0	1			
vs. #16 LA	0	0	0	0	0	0	0	0			
Totals	0	0	0	0	5	22	0	11			

2020 GAME	BY-GAN	IE .					
Opponent	Tackles	Sacks	TFL-Y	FC	PBU	Int.	QBH
at Texas State	3	1.0-9	2.5-11	0	0	0	1
vs. SFA	1	0-0	1.0-3	0	0	0	0
vs. MT	5	0-0	0-0	0	0	0	1
at UAB	0	0-0	0-0	0	0	0	0
at #15 BYU	6	0-0	1.0-5	0	0	0	1
vs. Army	6	0-0	0-0	0	0	0	0
vs. LA Tech	3	0-0	0-0	0	0	0	0
at FAU	8	0-0	3.5-16	0	0	0	0
vs. UTEP	1	0-0	0-0	0	0	0	0
at Southern Miss	1	0-0	0-0	0	1	0	0
vs. North Texas	5	1.0-10	1.0-10	0	0	0	1
vs. #16 Louisiana	4	0-0	1.0-1	0	0	0	0
Totals	43	2.0-19	10.0-46	0	1	0	4



JULON **WILLIAMS**

WIDE RECEIVER



CHARLES

WILEY

OUTSIDE LINEBACKER



RASHAD **WISDOM**

SAFETY

5-9 • 190 • Junior - 1L Converse, Texas

CARFFR ST	PATISTICS	[2018 AT	TRUCK TO	MI

Year	G-GS	Att.	Yds.	Avg.	TD	LG	Rec.	Yds.	Avg.	TD	LG
2018	2-0	0	0	0	0	0	3	61	20.3	0	48
2020	9-0	0	0	0	0	0	5	22	4.4	0	11
2021	2-0	0	0	0	0	0	0	0	0	0	0
Totals	13-0	0	0	0	0	0	5	22	4.4	0	11

2020	9-0	0	0	0	0	0	5	22	4.4	0	11
2021	2-0	0	0	0	0	0	0	0	0	0	0
otals	13-0	0	0	0	0	0	5	22	4.4	0	11
20	21 G	AME-	BY-G	AME							
Орроі	nent	Att.	Yds.	TD	Lo	ong	Re	ec.	Yds.	TD	Lon

ZUZI GAME-DI-GAME											
Opponent	Att.	Yds.	TD	Long	Rec.	Yds.	TD	Long			
at Illinois			DNP								
vs. Lamar	0	0	0	0	0	0	0	0			
vs. MT			DNP								
at Memphis			DNP								
vs. UNLV			DNP								
at WKU			DNP								
vs. Rice	0	0	0	0	0	0	0	0			
at LA Tech			DNP								
at UTEP			DNP								
vs. S. Miss			DNP								
vs. UAB			DNP								
at UNT			DNP								
Totals	0	0	0	0	0	0	0	0			

6-3 • 255 • Senior - 1L Strockbridge, Ga.

CA	REE	R STA	TISTIC	S (2017-	19 AT 0	LE	MIS	S]	
Year	Pos.	G-GS	Tackles	Sacks-Yds.	TFL-Yds.	FF	FR	PBU	QBH
2017	LB	9-0	6	0-0	1.0-2	0	0	0	0
2018	LB	12-3	24	2.5-10	6.0-19	0	0	0	0
2019	LB	12-0	27	3.0-21	5.0-25	0	0	0	0
2020	LB	12-11	43	2.0-19	10.0-46	0	1	1	4
2021	LB	12-12	31	2.5-34	8.0-46	0	1	1	5
Totals		57-26	132	10.0-84	30137	0	2	2	9

2021 GAME-BY-GAME												
Opponent	Tackles	Sacks	TFL-Y	FC	PBU	Int.	QBH					
at Illinois	2	0-0	1.5-4	0	0	0	0					
vs. Lamar	3	0-0	0-0	0	0	0	0					
vs. Middle Tenn.	5	1.5-12	1.5-12	0	0	0	2					
at Memphis	1	0-0	1.0-1	0	0	0	0					
vs. UNLV	3	0-0	0.5-2	0	0	0	1					
at WKU	5	0-0	0-0	0	1	0	0					
vs. Rice	2	1.0-22	1.0-22	0	0	0	0					
at LA Tech	3	0-0	1.0-3	0	0	0	0					
at UTEP	3	0-0	1.0-1	0	0	0	1					
vs. S. Miss	2	0-0	0.5-1	0	0	0	0					
vs. UAB	0	0-0	0-0	0	0	0	1					
at UNT	2	0-0	0-0	0	0	0	0					
Totals	32	2.5-34	8.0-46	0	1	0	6					

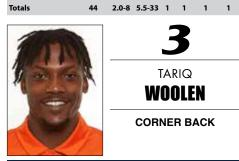
5-9 • 205 • Junior - 2L Converse, Texas

CA	REE	R STA	TISTIC	S					
Year	Pos.	G-GS	Tackles	Sacks-Yds.	TFL-Yds.	FF	FR	PBU	QBH
2019	S	12-12	44	2.0-8	5.5-33	1	1	1	1
2020	S	12-10	95	0-0	2.5-5	2	0	1	0
2021	S	12-12	79	0-0	4.0-7	1	0	6	1
Totals		36-34	218	2.0-8	12.0-45	4	1	8	2

2021 GAME-I	BY-GAM	E					
Opponent	Tackles	Sacks	TFL-Y	FC	PBU	Int.	QBH
at Illinois	3	0-0	1.0-3	1	1	0	0
vs. Lamar	3	0-0	0-0	0	0	0	0
vs. Middle Tenn.	6	0-0	0-0	0	0	0	0
at Memphis	5	0-0	1.0-1	0	1	0	0
vs. UNLV	8	0-0	0-0	0	0	0	0
at WKU	13	0-0	0-0	0	0	0	1
vs. Rice	6	0-0	1.0-2	0	0	0	0
at LA Tech	2	0-0	1.0-1	0	1	0	0
at UTEP	10	0-0	0-0	0	1	0	0
vs. S. Miss	6	0-0	0-0	0	0	0	0
vs. UAB	10	0-0	0-0	0	1	0	0
at UNT	6	0-0	0-0	0	1	0	0
Totals	79	0-0	4.0-7	1	6	0	1

2020 GAME	-BY-GAN	E					
Opponent	Tackles	Sacks	TFL-Y	FC	PBU	Int.	QBH
at Texas State	10	0-0	1.5-3	0	0	1	0
vs. SFA	9	0-0	0-0	0	0	0	0
vs. MT	9	0-0	0-0	0	0	0	0
at UAB	5	0-0	0-0	0	0	1	0
at #15 BYU	3	0-0	0-0	0	0	0	0
vs. Army	4	0-0	0-0	0	0	0	0
vs. LA Tech	10	0-0	0-0	0	1	0	0
at FAU	13	0-0	1.0-2	0	0	0	0
vs. UTEP	9	0-0	0-0	2	0	0	0
at Southern Miss	7	0-0	0-0	0	0	1	0
vs. North Texas	3	0-0	0-0	0	0	1	0
vs. #16 Louisiana	13	0-0	0-0	0	0	0	0
Totals	95	0-0	2.5-5	2	1	4	0

vs. #16 Louisiana	13	0-0	0-0	0	0	0	0
Totals	95	0-0	2.5-5	2	1	4	0
2019 GAME-	BY-GAM	IE .					
Opponent	Tackles	Sacks	TFL-Y	FC	PBU	Int.	QBH
vs. UIW	2	0-0	1.0-4	0	0	0	0
at Baylor	3	1.0-2	1.0-2	0	0	0	1
vs. Army	6	1.0-6	1.0-6	0	0	0	0
at UNT	4	0-0	1.0-16	0	0	0	0
at UTEP	4	0-0	0-0	0	1	0	0
vs. UAB	4	0-0	0-0	0	0	0	0
vs. Rice	3	0-0	0.5-4	0	0	1	0
at Texas A&M	1	0-0	0-0	0	0	0	0
at ODU	2	0-0	0-0	0	0	0	0
vs. USM	2	0-0	0-0	0	0	0	0
vs. FAU	10	0-0	1.0-1	1	0	0	0



at LA Tech

0-0 0-0 0 0 0

TARIQ WOOLEN

CORNER BACK

6-4 • 205 • Senior - 3L Fort Worth, Texas

U A	IKEER	Uff	EN21	AF 2	IAI	121	IUS				
Year	G-GS	Att.	Yds.	Avg.	TD	LG	Rec.	Yds.	Avg.	TD	LG
2018	12-3	0	0	0	0	0	15	158	10.5	1	33
2019	9-3	0	0	0	0	0	9	105	11.7	0	25
2020	11-7	0	0	0	0	0	0	0	0	0	0
2021	8-8	0	0	0	0	0	0	0	0	0	0
Totals	40-21	0	0	0	0	0	24	263	11.0	1	33

CA	CAREER DEFENSIVE STATISTICS										
Year	Pos.	G-GS	Tackles	Sacks-Yds.	TFL-Yds.	FF	FR	PBU	QBH		
2018	WR	12-3	0	0-0	0-0	0	0	0	0		
2019	WR/CB	9-3	2	0-0	0-0	0	0	0	0		
2020	СВ	11-7	35	1.5-11	2.5-12	0	0	4	2		
2021	СВ	8-8	23	0-0	2.5-6	0	0	3	0		
Totals		40-21	60	1.5-11	5.0-18	0	0	7	2		

2021 GAME-	BY-GAM	E					
Opponent	Tackles	Sacks	TFL-Y	FC	PBU	Int.	QBH
at Illinois	9	0-0	1.0-1	0	1	0	0
vs. Lamar	0	0-0	0-0	0	1	0	0
vs. Middle Tenn.	1	0-0	1.0-1	0	1	0	0
at Memphis	2	0-0	0-0	0	0	0	0
vs. UNLV	3	0-0	0-0	0	0	1	1
at WKU	3	0-0	0-0	0	0	0	0
vs. Rice	3	0-0	0.5-4	0	0	0	0
at LA Tech	2	0-0	0-0	0	0	0	0
at UTEP			DNP				
vs. S. Miss			DNP				
vs. UAB			DNP				
at UNT			DNP				
Totals	22	0-0	2.5-6	0	3	1	0

2020 GAME-	BY-GAN	IE .					
Opponent	Tackles	Sacks	TFL-Y	FC	PBU	Int.	QBH
at Texas State	5	1.0-10	1.0-10	0	0	0	1
vs. SFA	5	0.5-1	0.5-1	0	4	0	0
vs. MT	5	0-0	0-0	0	0	1	0
at UAB	0	0-0	0-0	0	0	0	0
at #15 BYU	4	0-0	0-0	0	0	0	0
vs. Army		DNP					
vs. LA Tech	1	0-0	0-0	0	0	0	0
at FAU	1	0-0	0-0	0	0	0	0
vs. UTEP	0	0-0	0-0	0	0	0	0
at Southern Miss	3	0-0	1.0-1	0	0	0	0
vs. North Texas	5	0-0	0-0	0	0	0	1
vs. #16 Louisiana	6	0-0	0-0	0	0	0	0
Totals	35	1.5-11	2.5-12	0	4	1	2

2019 6	IAME-	BY-G	AME					
	Att.	Yds.	TD	Long	Rec.	Yds.	TD	Long
vs. UIW	0	0	0	0	1	10	0	10
at Baylor	0	0	0	0	1	7	0	7
vs. Army	0	0	0	0	0	0	0	0
at UNT	0	0	0	0	1	25	0	25
at UTEP	0	0	0	0	2	16	0	8
vs. UAB	0	0	0	0	2	14	0	9
vs. Rice	0	0	0	0	2	33	0	19
at TAMU		DNP						
at ODU		DNP						
vs. USM		DNP						
vs. FAU	0	0	0	0	0	0	0	0
at LA Tech	0	0	0	0	0	0	0	0
Totals	0	0	0	0	9	105	0	25

2019 GAME-I	BY-GAM	E					
Opponent	Tackles	Sacks	TFL-Y	FC	PBU	Int.	QBH
vs. UIW	0	0-0	0-0	0	0	0	0
at Baylor	0	0-0	0-0	0	0	0	0
vs. Army	0	0-0	0-0	0	0	0	0
at UNT	0	0-0	0-0	0	0	0	0
at UTEP	0	0-0	0-0	0	0	0	0
vs. UAB	0	0-0	0-0	0	0	0	0
vs. Rice	0	0-0	0-0	0	0	0	0
at Texas A&M		DNP					
at ODU		DNP					
vs. USM		DNP					
vs. FAU	0	0-0	0-0	0	0	0	0
at LA Tech	2	0-0	0-0	0	0	0	0
Totals	2	0-0	0-0	0	0	0	0

2018 G	ΔMF-	RV-G	ΔMF					
Opponent		Yds.	TD	Long	Rec.	Yds.	TD	Long
at Ariz. St.	0	0	0	0	3	51	0	33
vs. Baylor	0	0	0	0	1	7	0	7
at Kansas St.	0	0	0	0	1	6	0	6
vs. TXST	0	0	0	0	2	8	0	4
vs. UTEP	0	0	0	0	0	0	0	0
at Rice	0	0	0	0	1	23	0	23
vs. LA Tech	0	0	0	0	2	20	0	15
at USM	0	0	0	0	0	0	0	0
at UAB	0	0	0	0	0	0	0	0
vs. FIU	0	0	0	0	2	10	0	7
at Marshall	0	0	0	0	0	0	0	0
vs. UNT	0	0	0	0	3	33	1	15
Totals	0	0	0	0	15	158	1	33

« CAREER RECORD WATCH »

RUSHING			Receiving Yards				hdowns		
Rushes			1 Zakhari Franklin		2019-pres. 2014-17	1	_ Sincere McCormick David Glasco II	32	2019-pres.
	688	2019-pres.	Kerry Thomas Jr Kam Jones		2014-17		_ Jarveon Williams		2013-16
Jarveon Williams Jalen Rhodes	4/4 421	2013-16 2015-18	4 Joshua Cephus		2019-pres.		Jalen Rhodes	20	2015-18
J Jaieli Kilodes	421	2013-16	5 Josh Stewart				_ Evans Okotcha		
Rushing Yards			V D D 11 1 40						
1 Sincere McCormick			Yards Per Reception (min. 40 rece 1. Kenny Bias		2011-15		hdowns Responsible For Eric Soza	42	2011-13
Jarveon Williams Jalen Rhodes		2013-16 2015-18	2. Cole Hubble	16.23	2011-13		Dalton Sturm	02 56	2011-13
3 Jaien knodes	1,990	2013-16	3 Josh Stewart		2016-17		Frank Harris	52	
Rushing Yards Per Attempt (min.	150 attempts)		4 Evans Okotcha		2011-13		Sincere McCormick		2019-pres.
1 Sincere McCormick		2019-pres.	5 Zakhari Franklin	13.35	2019-pres.				
2 Jarveon Williams	5.05	2013-16					a Points		
3 Jalen Rhodes	4.74	2015-18	Receiving Yards Per Game	40.5	2019-pres.	1.—	_ Hunter Duplessis	118 109	2017-20 2011-14
Buching Yanda Bay Come (min 16			1 Zakhari Franklin 2 Josh Stewart	50.0		3.—	Sean Ianno Victor Falcon	109 47	2015-17
Rushing Yards Per Game (min. 10 1 Sincere McCormick		2010-pros	3 Joshua Cephus	40.5	2019-pres.		_ Jared Sackett		
2 Jarveon Williams			4. Kerry Thomas Jr.	35.4					
	43.6		5 Greg Campbell Jr	34.3	2015-18		l Goals		
			Description Translations			1	_ Sean lanno Hunter Duplessis	49	2011-14 2017-pres.
Rushing Touchdowns	01	0010	Receiving Touchdowns 1 Zakhari Franklin	20	2019-pres.	2		33	
1 Sincere McCormick 2. David Glasco II			2 Kerry Thomas Jr				Victor Falcon		
Jarveon Williams			3 Joshua Cephus						20.0 ./
4 Jalen Rhodes			4 David Morgan II	8	2011-15	SPI	ECIAL TEAMS		
			Josh Stewart		2016-17				
PASSING			De'Corian Clark		2019-pres.	Kick		170	2014.17
B 1 40 1			Tykee Ogle-Kellogg	6	2018-pres.		_ Daniel Portillo Sean Ianno		
Passing Attempts 1. Eric Soza	966	2011-13	MISCELLANEOUS				_ Sean Ianno Hunter Duplessis		
	900 811	2014-17					Matthew Cluck		
3. Frank Harris	675	2019-pres.	Total Offense Yards						
4 Lowell Narcisse		2019-20	1 Eric Soza	7,970	2011-13		hbacks		
			2 Dalton Sturm	6,995	2014-17		_ Daniel Portillo	62	2014-17
Passing Completions		0011 10	3 Frank Harris 4 Sincere McCormick	5,942	2019-pres. 2019-pres.		_ Hunter Duplessis Sean lanno		
	574 482	2011-13 2014-17	5 Jarveon Williams		2019-pres. 2013-16		_ Josh Ward	47 29	
3. Frank Harris	447	2014-17 2019-pres.	5: <u> </u>	2,0 , 0	20.0 .0		Matthew Cluck		
4 Lowell Narcisse		2019-20	Total Offense Yards Per Game (mi						
			1 Eric Soza			Punt			
Passing Yards			2 Frank Harris				_ Yannis Routsas		2015-18
1 Eric Soza	6,952	2011 - 13		199.9	2014-17	2	_ Kristian Stern		2011-14
2 Dalton Sturm		2014-17	4 Lowell Narcisse 5 Sincere McCormick	150.7	2019-pres. 2019-pres.		Lucas Dean Josh Ward	163	2019-pres.
3 Frank Harris 4 Lowell Narcisse	4,804	2019-pres. 2019-pres.	5 Sincere McCormick	100.4	2017-pies.		Daniel Portillo	01	2014-17
4 LOWER HUICESSE	1,040		All-Purpose Yards						
Passing Yards Per Game			1 Śincere McCormick	4,199	2019-pres.		ing Average (min 40 attemp		
	217.2	2011 - 13	2 Jarveon Williams		2013-16		_ Lucas Dean		
2 Frank Harris			3 Kam Jones 4 Jalen Rhodes	3,144	2011-14 2015-18		_ Yannis Routsas _ Kristian Stern		
3 Dalton Sturm 4 Blake Bogenschutz	164.8		4 Jalen Kilodes	2,409	2013-16	J	_ Krislidii Sierii	40.//	2011-14
5 Ryan Polite			All-Purpose Yards Per Game			Punt	Returns		
o kydii rollic	120.0	2012	1 Sincere McCormick	120.0	2019-pres.		Sheldon Jones	65	2018-pres.
Completion Percentage (min. 100	attempts)		2 Jarveon Williams	80.5		2		43	2011-14
1 Frank Harris	66.2	2019-pres.	3 Kam Jones	69.9	2011-14	3	_ JaBryce Taylor	21	2015-16
2 Tucker Carter	59.5	2012-14	Games Played			DEI	FENSE		
	59.4 59.4	2011 - 13 2014 - 17	1 B.J. Daniels	57	2016-pres.	DEI	LITUL		
5 Blake Bogenschutz	59.4 58.5	2014-17	2. Dominic Pastucci		2010-pres. 2017-pres.	Tack	les For Loss		
o blake bogelischutz	50.5	2014-13	3 DeQuarius Henry	51	2017-pres.	1	Marcus Davenport	38.0	2014-17
Passing Efficiency (min. 100 atter	mpts)		4 Jaylon Haynes	49	2016-pres.		Clarence Hicks	28.5	2019-pres.
1 Frank Harris	140.7	2019-pres.	5 Eric Banks	48	2016-19		_ Kevin Strong Jr		2015-18
2 Dalton Sturm	134.7	2014-17	6 Carl Austin III	47 47	2015-19		_ Jaylon Haynes	25.0 23.5	2017-pres. 2011-15
3 Eric Soza	130.8	2011-13	Jarrod Carter-McLin Reed Darragh	4/ 47	2016-19 2013-17		_ Jason Neill _ Josiah Tauaefa	23.5 22.5	2011-15
4 Lowell Narcisse		2019-pres. 2014-15	CJ. Levine	4/ 47	2015-17		Lorenzo Dantzler	22.5	2018-pres.
5 Blake Rogenschutz	110.0	2014-13	Andrew Martel	47	2016-19		DeQuarius Henry	21.0	2016-pre.
5 Blake Bogenschutz			Yannis Routsas	47	2015-18		Trevor Harmanson		2018-pres.
5 Blake Bogenschutz Passing Touchdown									
Passing Touchdown 1 Dalton Sturm	49	2014-17	Lorenzo Dantzler	47	2018-pres.				
Passing Touchdown 1 Dalton Sturm	49 46	2011 - 13	Lorenzo Dantzler		2018-pres.	Sack		00.0	0014.17
Passing Touchdown 1. Dallon Sturm 2. Eric Soza 3. Frank Harris	49 46 38	2011-13 2019-pres.			2018-pres.	1	Marcus Davenport		2014-17
Passing Touchdown 1 Dalton Sturm	49 46 38	2011 - 13	Lorenzo Dantzler		2018-pres.	1	Marcus Davenport _ Jason Neill	14.0	2011-15
Passing Touchdown 1. Dalton Sturm 2. Eric Soza 3. Frank Harris 4. Lowell Narcisse	49 46 38	2011-13 2019-pres.	Lorenzo Dantzler		2018-pres.	1	Marcus Davenport	14.0 11.5	
Passing Touchdown 1. Dallon Sturm 2. Eric Soza 3. Frank Harris	49 46 38	2011-13 2019-pres.	Lorenzo Dantzler SCORING Points 1. Sincere McCormick 2. David Glasco II	47 192 134	2019-pres. 2011-14	1 2 3	Marcus Davenport Jason Neill Josiah Tauaefa	14.0 11.5	2011-15 2016-18
Passing Touchdown 1. Dalton Sturm 2. Eric Soza 3. Frank Harris 4. Lowell Narcisse	49 46 38	2011-13 2019-pres.	Lorenzo Dantzler SCORING Points 1. Sincere McCormick 2. David Glasco II 2. Jarveon Williams		2019-pres. 2011-14 2013-16	1 2 3	Marcus Davenport Jason Neill Josiah Tauaefa DeQuarius Henry	14.0 11.5 11.5	2011-15 2016-18 2017-pres.
Passing Touchdown 1 Dalton Sturm 2 Eric Soza 3 Frank Harris 4 Lowell Narcisse RECEIVING Receptions 1 Zakhari Franklin	49 46 38 11		Lorenzo Dantzler SCORING Points 1. Sincere McCormick 2. David Glasco II 2. Jarveon Williams Jalen Rhodes	192 134 120 120		1 2 3 5 6	Marcus Davenport Jason Neill Josich Tauaefa DeQuarius Henry Lorenzo Dantzler Clarence Hicks	14.0 11.5 11.5 11.0	2011-15 2016-18 2017-pres. 2018-pres.
Passing Touchdown 1.	49 46 38 11 154 132		Lorenzo Dantzler SCORING Points 1. Sincere McCormick 2. David Glasco II 2. Jarveon Williams		2019-pres. 2011-14 2013-16	1 2 3 5 6 Qua	Marcus Davenport Jason Neill Josiah Tauaefa DeQuarius Henry Lorenzo Dantzler Clarence Hicks	14.0 11.5 11.5 11.0 10.0	2011-15 2016-18 2017-pres. 2018-pres. 2019-pres.
Passing Touchdown	49 46 38 11	2011-13 2019-pres. 2019-pres. 2019-pres. 2011-14	Lorenzo Dantzler SCORING Points 1. Sincere McCormick 2. David Glasco II 2. Jarveon Williams Jalen Rhodes 5. Evans Okotcha	192 134 120 120		1 2 3 5 6 Qual	Marcus Davenport Jason Neill Josiah Tauaefa DeQuarius Henry Lorenzo Dantzler Clarence Hicks rterback Hurries Marcus Davenport	14.0 11.5 11.5 11.0 10.0	2011-15 2016-18 2017-pres. 2018-pres. 2019-pres.
Passing Touchdown	49 46 38 11 154 132 130 127	2011-13 _2019-pres. _2019-pres. 2019-pres. 2019-pres. 2011-14 2014-17	Lorenzo Dantzler SCORING Points 1. Sincere McCormick 2. David Glasco II 2. Jarveon Williams Jalen Rhodes	192 134 120 120		1 2 3 5 6 Qua 1 2	Marcus Davenport Jason Neill Josiah Tauaefa DeQuarius Henry Lorenzo Dantzler Clarence Hicks	14.0 11.5 11.5 11.0 10.0	2011-15 2016-18 2017-pres. 2018-pres. 2019-pres.
Passing Touchdown	49 46 38 11 154 132 130 127		Lorenzo Dantzler SCORING Points 1. Sincere McCormick 2. David Glasco II 2. Jarveon Williams Jalen Rhodes 5. Evans Okotcha Points by a Kicker	192134120120114		1 2 3 5 6. Qua 1 2 3	Marcus Davenport Jason Neill Josiah Tauaefa DeQuarius Henry Lorenzo Dantzler Clarence Hicks **rterback Hurries** Marcus Davenport Lorenzo Dantzler Lorenzo Dantzler	14.0 11.5 11.5 11.0 10.0 21 20	2011-15 2016-18 2017-pres. 2018-pres. 2019-pres. 2014-17 2018-pres.
Passing Touchdown	49 46 38 11 154 132 130 127	2011-13 _2019-pres. _2019-pres. 2019-pres. 2019-pres. 2011-14 2014-17	Lorenzo Dantzler SCORING Points 1. Sincere McCormick 2. David Glasco II 2. Jarveon Williams Jalen Rhodes 5. Evans Okotcha Points by a Kicker 1. Hunter Duplessis	192 134 120 120 114 265 256 140	2019-pres. 2011-14 2013-16 2015-18 2011-13	1 2 3 5 6 Qua 1 2 3 4	Marcus Davenport	14.0 11.5 11.5 11.0 10.0 21 20 17	2011-15 2016-18 2017-pres. 2018-pres. 2019-pres. 2018-pres. 2011-15 2011-14

«SEASON RECORD WATCH»

RUSHING			Yards Per Reception (min. 20 reception		Punting Average (min. 20 attem		0000
Bushes				18.94 2016 16.28 2015		45.98 45.61	2020 2021
Rushes 1. Sincere McCormick	262 2	021		15.86 2016		42.93	2018
2 Sincere McCormick		020	4 De'Corian Clark	14.92021	4 Yannis Routsas		2016
3 Jarveon Williams		016	5 Kam Jones	14.82 2011	5 Yannis Routsas	41.55	2017
4 Sincere McCormick		019	D :: Y D 0		B .B.		
5 Jarveon Williams	173 2	1015	Receiving Yards Per Game 1. Zakhari Franklin	79.2 2021	Punt Returns 1. Kenny Harrison	24	2014
Rushing Yards				69.4 2020		22	2021
1 Sincere McCormick	1,467 2	020	3 Joshua Cephus	63.22021	3 Sheldon Jones	21	2020
2 Sincere McCormick		021		57.82011	4 JaBryce Taylor	19	2016
3 Jarveon Williams		015	5 De Corian Clark	52.02021	5 Sheldon Jones	17	2019
4. Sincere McCormick 5. Jarveon Williams		019	Receiving Touchdowns		Punt Return Yards		
S Surveon ************************************		.010	1. Zakhari Franklin	_102021	1 Sheldon Jones	264	2021
Rushing Yards Per Game			2. Kerry Thomas Jr.	82016			2012
1 Sincere McCormick		020 021	3 Zakhari Franklin 4 Joshua Cephus	_72020 6 2021		118	2014 2016
2 Sincere McCormick 3 Jarveon Williams		2015	5 David Morgan II		5 Frik Brown	75	2011
4 Sincere McCormick	81.92	019	Josh Stewart	5 2016	Derrick Dick	75	2015
5 Jarveon Williams	69.22	016	Joshua Cephus				
Burkling Tourish days			De'Corian Clark	_ 52021	Punt Return Average (min. 5 atte		2012
Rushing Touchdowns 1 Sincere McCormick	12 2	021	MISCELLANEOUS YARDS		2. Sheldon Jones	12.00	2021
2 Sincere McCormick		020			3 Greg Campbell Jr		2018
3 Jalen Rhodes	92	016	Total Offense Yards		4 Kenny Harrison		2013
Frank Harris	92	020	1 Frank Harris ; 2 Eric Soza ;	3,1722021 3,088 2013	5 Erik Brown	6.82	2011
5 Jarveon Williams Evan Okotcha		2015	3 Dalton Sturm :	2,730 2017	DEFENSE		
Jarveon Williams	82	016	4 Dalton Sturm :	2,483 2016			
Sincere McCormick		019	5 Eric Soza	2,449 2012		0	0017
PASSING			Total Offense Per Game (min. 5 games)		Marcus Davenport Marcus Davenport	8 8	2016 2017
1 AJJING			1 Frank Harris	264.32021	3 Jason Neill	6 7	
Passing Attempts			2 Eric Soza	257.3 2013	Josiah Tauaefa	7	2016
1. Eric Soza		013	3 Dalton Sturm :	248.2 2017	Lorenzo Dantzler		2020
2. Frank Harris 3. Eric Soza		021	4 Eric Soza				2020 2020
4. Dalton Sturm		016	5 Ene 302d	2011	Clarence Hicks Lorenzo Dantzler	6	2021
5 Dalton Sturm		017	All-Purpose Yards Per Game (min. 5 ga		Charles Wiley	5	2021
			1 Sincere McCormick		Jaylon Haynes	5	2021
Passing Completions 1. Eric Soza	236	2013	2. Sincere McCormick 3. Jarveon Williams	118.72021 100.8 2015	Fumble Recoveries		
2. Frank Harris		021	4. Kam Jones	98.1 2013	1. Lorenzo Dantzler	3	2021
3 Dalton Sturm		017	Sincere McCormick	98.1 2019	2 17 with 2		
4 Eric Soza		2011	SCORING				
5 Dalton Sturm	169 2	016	SCORING		<u>Sacks</u> 1 Jason Neill	8.5	2015
Passing Yards			Points by a kicker		Manage Dayman and	0.5	2017
1 Eric Soza		2013	1 Hunter Duplessis	1222021	3 Marlon Smith	8.0	211
2 Frank Harris		021	Hunter Duplessis Jared Sackett	_912020 80 2017	5 Marcus Davenport	8.0	2021 2016
3 Dalton Sturm		017 016	4. Victor Falcon	_60 2017 79 2016	6 Brandon Reeves	6.5	2010
5. Eric Soza		2011	5. Sean lanno	71 2013		5.0	2021
Completion Percentate (min. 100			Touchdowns Responsible For	27 2021	Tackles for Loss	17.5	2017
1 Frank Harris 2 Frank Harris		021 020	1 Frank Harris 2 Eric Soza	26 2021	1 Marcus Davenport 2 Clarence Hicks		2021
3 Eric Soza		2013	Dalton Sturm	24 2016	3 Jaylon Haynes		2019
4 Dalton Sturm	62.3	017	4. Frank Harris	_212020		11.5	2018
5 Blake Bogenshutz	59.12	015	5 Eric Soza	_19 2013	5 Jason Neill La'Kel Bass		2015 2016
Passing Efficiency (min. 100 atte	mamac)		Extra Points		La Kei bass	11.0	2010
1 Frank Harris		021	1 Hunter Duplessis	_512021			
2 Eric Soza	142.2	2012	2 Victor Falcon 3 Hunter Duplessis	_43 2016			
3 Dalton Sturm		017	Hunter Duplessis Sean lanno	_402020 38 2013			
4 Dalton Sturm 5 Frank Harris		016 020	5 Sean lanno	31 2013			
Passing Touchdowns			Field Goals	00			
1 Frank Harris		021	1 Hunter Duplessis 2 Jared Sackett	232021 2017			
2 Eric Soza Dalton Sturm		2012 2016	3 Sean lanno	17 2014			
4 Dalton Sturm		017	Hunter Duplessis	172020			
5 Eric Soza	141	2011	5 Jared Sackett	_14 2018			
RECEIVING			Kickoffs				
NEGET VIII			1 Hunter Duplessis	_782021			
Receptions			2 Daniel Portillo	68 2016			
1 Zakhari Franklin		021	3 Sean lanno 4. Daniel Portillo	_60 2013 _52 2017			
2 Joshua Cephus 3 Greg Campbell Jr		021 2018	4 Daniel Portillo 5 Matthew Cluck	_51 2019			
Joshua Cephus		020	6 Hunter Duplessis	462020			
5 Kerry Thomas Jr	522	015	·				
6 Zakhʻari Franklin	492	020	Touchbacks 1. Hunter Duplessis	35 2021			
Receiving Yards			2 Daniel Portillo	27 2016			
1 Zakhari Franklin	871 2	021	3 Sean lanno	21 2013			
Joshua Cephus	7582	021	4 Matthew Cluck	20 2019			
3 Zakhari Franklin		020	5 Sean lanno Daniel Portillo	_16 2014 16 2015			
4 Josh Stewart 5 Greg Campbell Jr		016 018	Daniel Portillo	16 2015			
6. De'Corian Clark		021		2010			

«LONGEST PLAYS»

LONGEST PLAYS

Yards Player	Play	TD	Opponent	<u>Date</u>
92Jarveon Williams	Rush	_ N	_vs. Southern Miss	10/8/16
87Kam Jones	Kickoff Return	_ N	at Florida Atlantic	9/27/14
85Jarveon Williams	Rush	Y	vs. Colorado State	9/26/15
84Kenny Harrison	Kickoff Return	_ N	at Georgia State	9/15/12
84Kam Jones	Rush	Y	at Tulsa	11/2/13
82Kenny Bias	Reception	Y	_ at New Mexico State	9/29/12
82Triston Wade	Interception Return	Y	_ at Tulsa	11/2/13
82Michael Egwuagu	Blocked FG Return	Y	_ at Louisiana Tech	11/12/16
81Rashad Wisdom	Interception Return	Y	_ at Texas State	9/12/20
81Sincere McCormick	Rush	_ N	vs. Rice	10/16/21
80Jalen Rhodes	Rush	Y	vs. Southern Miss	10/8/16

LONGEST RUSHES

Yards Player	TD	Opponent	<u>Date</u>
92Jarveon Williams	N		
85Jarveon Williams	Y	vs. Colorado State	9/26/15
84Kam Jones	Y	at Tulsa	11/2/13
81Sincere McCormick	N	vs. Rice	10/16/21
80Jalen Rhodes	Y	vs. Southern Miss	10/8/16
78Jarveon Williams	Y	vs. Rice	11/21/15
77Evans Okotcha	Y	vs. Minot State	11/17/11
75Sincere McCormick	Y	at UTEP	11/6/21
73Tyrell Clay	N	vs. Rice	10/21/17
71Brett Winnegan	Y	at Texas State	9/23/17
71Frank Harris	N	vs. North Texas	11/28/20
70David Glasco II	N	vs. Southern Miss	11/13/14
69 Frank Harris	Υ	at North Texas	11/27/21

LONGEST PASSES

Yards Player	TD	Opponent	<u>Date</u>
82Eric Soza (to Kenny Bias)	Y	at New Mexico State	9/29/12
77Dalton Sturm (to Josh Stewart)	_ N _	vs. Southern Miss	10/8/16
75Dalton Sturm (to Josh Stewart)	Y	at Rice	10/15/16
75Lowell Narcisse (to Joshua Cephus)	Y	vs. Southern Miss	11/16/19
75Frank Harris (to Zakhari Franklin)	Y	at Lousiana Tech	10/23/21
73Dalton Sturm (to Kerry Thomas Jr.)	Y	vs. Charlotte	11/26/16
71Dalton Sturm (to Kerry Thomas Jr.)	Y	vs. Southern Miss	10/8/16
69Ryan Polite (to Evans Okotcha)	Y	vs. San Jose State	10/20/12
67Eric Soza (to Kenny Bias)	Y	vs. Oklahoma State	9/7/13
67Eddie Lee Marbuger (to Tre'Von Bradley)	Y	at North Texas	11/27/21
65Lowell Narcisse (to Zakhari Franklin)	_ N _	at Old Dominion	11/9/19
63Eric Soza (to David Morgan II)	_ N _	vs. Northeastern State	9/3/11
63Eric Soza (to Brandon Freeman)	Y	vs. Bacone	9/24/11

LONGEST KICKOFF RETURNS

Yards Player	TD	Opponent	Date
87Kam Jones	_ N	at Florida Atlantic	9/27/14
84Kenny Harrison	_ N	at Georgia State	9/15/12
65Brett Winnegan	_ N _	vs. Army	9/14/19
57Matt Guidry	_ N	at Middle Tennessee	11/5/16
51Brett Winnegan	_ N	at North Texas	10/14/17
48Matt Guidry	_ N _	vs. Charlotte	11/26/16
44Matt Guidry	_ N	at Louisiana Tech	11/25/17
44B.J. Daniels	_ N _	at Louisiana Tech	11/30/19
43Brennon Dingle	_ N	vs. Middle Tennessee	9/25/20
43Dadrian Taylor	_ N	vs. UNLV	10/2/21
41Kenny Harrison	_ N _	vs. Bacone	9/24/11
41Dadrian Taylor	_ N _	vs. Lamar	9/11/21

LONGEST PUNT RETURNS

Yards Player	TD	Opponent	<u>Date</u>
79Kenny Harrison	Y	vs. Texas State	_ 11/24/12
76Sheldon Jones	Y	vs. Lamar	9/11/21
62Kenny Harrison	N	vs. Oklahoma State	9/7/13
54Kenny Harrison	N	vs. Northwestern Oklahoma State_	9/22/12
54Aaron Grubb	N	vs. Northwestern Oklahoma State	9/22/12
38Sheldon Jones	N	at Western Kentucky	10/9/21
36Matt Guidry	N	at Louisiana Tech	_ 11/12/16
34Kenny Harrison	N	vs. Arizona	9/4/14
33Sheldon Jones	N	vs. Middle Tennessee	9/18/21
31Kenny Harrison	N	at Oklahoma State	9/13/14

LONGEST INTERCEPTION RETURNS

Yards Player	TD	Opponent	Date
82Triston Wade		at Tulsa	11/2/13
81Rashad Wisdom	Y	at Texas State	9/12/20
67Jason Neill	Y	vs. Minot State	_ 11/17/11
58Dadrian Taylor	Y	at Texas A&M	11/2/19
51Dadrian Taylor	Y	at Louisiana Tech	10/23/21
49Corey Mayfield Jr	Y	vs. Rice	_ 10/16/21)
44Antonio Parks	N	vs. Southern Miss	11/13/21
40Michael Egwuagu	Y	at UTEP	10/3/15
40Trevor Harmanson	Y	vs. Rice	10/16/21
38Triston Wade	Y	vs. Northwestern Oklahoma State _	9/22/12
36Mauricio Sanchez	N	at Houston	8/29/14
35Nate Gaines	N	at Louisiana Tech	11/25/17
34Rashad Wisdom	Y	vs. Rice	_10/19/19
32Trevor Baker	N _	at UTEP	10/3/15

LONGEST FUMBLE RETURNS

Yards Player	TD	Opponent	Date
59Michael Egwuagu	N	vs. North Texas	10/29/16
50Steven Kurfehs	Y	vs. San Jose State	10/20/12
44Charles Wiley	Y	vs. Lamar	9/11/21
34Marcus Davenport	Y	vs. Rice	10/21/17
27Lorenzo Dantzler	Y	vs. Texas State	9/22/18
22Josiah Tauaefa	Y	at Texas State	9/23/17
16Crosby Adams III	Y	vs. UAB	10/26/13
16Crosby Adams III	N	vs. Tulane	11/9/13

LONGEST FIELD GOALS

Yards	Player	Opponent	Date
	_Sean lanno	at Florida Atlantic	9/27/14
51	_Jared Sackett	vs. UTEP	9/29/18
	_Sean lanno		
51	_Daniel Portillo	vs. Kansas State	9/12/15
51	_Hunter Duplessis	at UTEP	11/6/21
51	_Hunter Duplessis	vs. UAB	11/20/21
50	_Hunter Duplessis	vs. Army	10/17/20
49	_Hunter Duplessis	at Florida Atlantic	10/31/20
49	_Hunter Duplessis	vs. UTEP	11/14/20
49	_Hunter Duplessis	vs. UAB	11/20/21
48	_Sean lanno	vs. South Alabama	10/8/11
	_Hunter Duplessis	at UAB	10/3/20
47	_Sean lanno	at South Alabama	9/1/12
47		vs. Baylor	9/8/18

LONGEST PUNTS

Date
/20/21
7/13/14
)/31/20
/27/21
9/8/18
0/3/15
)/14/17
11/2/13
/24/16

LONGEST PLAYS AGAINST

* longest of each type of play	*	longest	of	each	type	of p	lay
--------------------------------	---	---------	----	------	------	------	-----

Yards	Player	Play	TD_	Team	<u>Date</u>
				UTEP	
96	_William Jackson	Interception Return	_Y _	Houston	9/28/13
91		Punt Return	_Y _	Texas State	9/12/20
85		Pass (Anu Solomon)	_Y _	Arizona	9/4/14
89	_Ito Smith	Rush	_Y _	Southern Miss	10/7/17
78	_Brandon Wilson	Blocked FG Return	_Y _	Houston	9/28/13
74	_Marcus Ripley	Punt		Texas State	9/23/17
54	_Zane Gonzalez	Field Goal		Arizona State	9/16/16
45	_SaQwan Edwards	Fumble Return	_Y _	New Mexico	8/31/13
45	Kishawn McClain	Fumble Return	Υ	North Texas	10/31/15

« GAME SUPERLATIVES »

100-PLUS RUSHING YARDS (41)

Yards	Player	Att	Opponent	Date
251	Sincere McCormick	23	vs. North Texas	11/28/20
197	Sincere McCormick	29	at Texas State	9/12/20
			at UTEP	
186	Jarveon Williams	19	at Charlotte	11/14/15
			at Memphis	
			at Texas State	
			at Southern Miss	
70	Jarveon Williams	13	vs. Colorado State	9/26/15
69	Sincere McCormick	21	at UTEP	11/6/21
65	Jalen Rhodes	14	vs. Southern Miss	10/8/16
165	Sincere McCormick	37	vs. Louisiana Tech	10/24/20
			vs. Rice	
			vs. Rice	
			at UAB	
			at Tulsa	
			at Old Dominion	
			at UTEP	
			vs. Army	
			at New Mexico	
			vs. UTEP	
			vs. UIW	
			vs. Southern Miss	
22	Sincere McCormick	23	vs. Louisiana	12/26/20
			at Western Kentucky	
			at Louisiana Tech	
			at Illinois	
17	Sincere McCormick	13	vs. Rice	10/16/21
			at UTEP	
			vs. North Texas	
13	Sincere McCormick	23	at Louisiana Tech	10/23/21
			at Middle Tennessee	
			vs. Southern Miss	
			vs. Bacone	
105	Brandon Armstrong	10	vs. Minot State	11/19/11
			vs. Louisiana Tech	
			vs. Middle Tennessee	
			at North Texas	
			vs. UTEP	
			vs. Stephen F. Austin	
			at Baylor	
	Eric Soza*			

300-PLUS PASSING YARDS (10)

000 1 E03 1 A331110 1 ARD3 (10)					
Player	Comp-Att-Int_	Opponent	Date		
Dalton Sturm	27-43-1	vs. Southern Miss	10/7/17		
Frank Harris	28-38-1	at Western Kentucky	10/9/21		
Blake Bogenschutz	25-43-1	at Arizona	9/3/15		
Lowell Narcisse	21-40-1	vs. Southern Miss	11/16/19		
Frank Harris	25-36-0	vs. UAB	11/20/21		
Eric Soza	29-40-3	vs. Houston	9/28/13		
Eric Soza	23-41-0	at Louisiana Tech	11/3/12		
Frank Harris	22-26-0	vs. UTEP	11/14/20		
Eric Soza	24-41-2	vs. Oklahoma State	9/7/13		
Ryan Polite	20-32-1	vs. San Jose State	10/20/12		
	Player Dalton Sturm Frank Harris Blake Bogenschutz Lowell Narcisse Frank Harris Eric Soza Frank Harris Fric Soza Frank Harris Eric Soza	Player Comp-Att-Int Dalton Sturm 27-43-1 Frank Harris 28-38-1 Blake Bogenschutz 25-43-1 Lowell Narcisse 21-40-1 Frank Harris 25-36-0 Eric Soza 29-40-3 Eric Soza 23-41-0 Frank Harris 22-26-0 Eric Soza 24-41-2	Player Comp-Att-Int Opponent Dalton Sturm 27-43-1 vs. Southern Miss Frank Harris 28-38-1 at Western Kentucky Blake Bogenschutz 25-43-1 at Arizona Lowell Narcisse 21-40-1 vs. Southern Miss Frank Harris 25-36-0 vs. UAB Eric Soza 29-40-3 vs. Houston Eric Soza 23-41-0 at Louisiana Tech Frank Harris 22-26-0 vs. UTEP Eric Soza 24-41-2 vs. Oklahoma State		

100-PLUS RECEIVING YARDS (26)

100-PLUS RECEIVING TARDS (20)				
<u>Yards</u>	Player	Rec	Opponent	Date
186	Greg Campbell Jr	11	vs. UNT	11/24/18
160	De'Corian Clark	7	at Western Kentucky	10/9/21
155	Zakhari Franklin	10	at Illinois	9/4/21
145	Kerry Thomas Jr	5	vs. Charlotte	11/26/16
138	Zakhari Franklin	12	vs. Army	10/17/20
134	Zakhari Franklin	6	at Old Dominion	11/9/19
120	Kam Jones	8	at McNeese State	11/12/11
119	Zakhari Franklin	6	vs. Middle Tennessee	9/25/20
118	Zakhari Franklin	6	vs. UTEP	11/14/20
118	Zakhari Franklin	5	at Louisiana Tech	10/23/21
115	Zakhari Franklin	5	vs. Louisiana	12/26/20
114	Zakhari Franklin	8	vs. Middle Tennessee	9/18/21
114	Zakhari Franklin	10	at UTEP	11/6/21
	Josh Stewart			
109	David Morgan II	9	at Arizona	9/3/15
109	De'Corian Clark	7	vs. UNLV	10/2/21
108	Brandon Freeman	5	at UC Davis	10/15/11
108	Greg Campbell Jr	10	vs. Southern Miss	10/7/17
106	Kerry Thomas Jr	10	vs. Marshall	11/18/17
106	Joshua Cephus	8	vs. Southern Miss	11/13/21
104	De'Corian Clark	6	vs. UAB	11/20/21
103	Kam Jones	7	at Sam Houston State	10/1/11
103	Kam Jones	5	vs. South Alabama	10/8/11
103	Josh Stewart	2	at Rice	10/15/16
101	Cole Hubble	3	at Louisiana Tech	11/3/12
101	Josh Stewart	5	vs. Southern Miss	10/7/17

12-PLUS TACKLES (40)

No.	Player	UA-A	Opponent	Date
			vs. Middle Tennessee	
			at McNeese State	
			vs. Army	
	Duke Wheeler		vs. Louisiana Tech	
			at Old Dominion	
			at Charlotte	
			at Southern Miss	
			at Marshall	
14	Josiah Tauaefa	8-6	vs. North Texas	11/24/18
13	Steven Kurfehs	8-5	at Southern Utah	9/17/11
13	Steven Kurfehs	9-4	at Sam Houston State	10/1/11
13	Brandon Reeves	4-9	vs. McNeese State	11/10/12
13	Duke Wheeler	6-7	vs. Old Dominion	11/7/15
13	Duke Wheeler	8-5	vs. Middle Tennessee	11/28/15
13	Josiah Tauaefa	9-4	vs. Alabama State	9/3/16
13	Josiah Tauaefa	7-6	vs. Louisiana Tech	10/13/18
			at Southern Miss	
13	Darryl Godfrey	5-8	vs. FIU	11/10/18
13	Rashad Wisdom	9-4	at Florida Atlantic	10/31/20
			vs. Louisiana	
			at Western Kentucky	
12	Mauricio Sanchez	6-6	at Sam Houston State	10/1/11
			vs. South Alabama	
			vs. Minot State	
12	Brandon Reeves	4-8	at South Alabama	9/1/12
12	Brandon Reeves	3-9	at New Mexico State	9/29/12
			at Rice	
			at Louisiana Tech	
			at Arizona	
			vs. Houston	
			vs. Southern Miss	
			vs. Louisiana Tech	
			at Colorado State	
			vs. Southern Miss	
			at Rice	
			at Southern Miss	
			at Southern Miss	
			at UAB	
			vs. FIU	
12	Josiah Tauaefa	1-11	at Marshall	11/17/18

2-PLUS SACKS (28)

No.	Player	Yds	Opponent	Date
4.0	Marlon Smith	27	vs. McMurry	9/10/11
3.0	Robert Singletary			
2.5	Marcos Curry	12	vs. Southern	9/16/17
2.5	Marcus Davenport	24	at North Texas	10/14/17
2.5	Josiah Tauaefa	20	vs. Texas State	9/22/18
2.5	Clarence Hicks	18	at Louisiana Tech	10/23/21
2.0	Marlon Smith	16	at UC Davis	10/15/11
2.0	Codie Brooks	10	vs. Oklahoma State	9/7/13
2.0	Codie Brooks	99	at Marshall	10/5/13
2.0	Robert Singletary	16	at Marshall	10/5/13
2.0	Cody Rogers	8	vs. UTEP	10/25/14
2.0	Jason Neill	15	vs. North Texas	10/31/15
2.0	Jason Neill	9	at Charlotte	11/14/15
2.0	Marcus Davenport	6	vs. Rice	11/21/15
2.0	Jason Neill	8	vs. Rice	11/21/15
2.0	Marcus Davenport	2	vs. Alabama State	9/3/16
2.0	Josiah Tauaefa	14	vs. Alabama State	9/3/16
2.0	La'Kel Bass	12	at Middle Tennessee	11/5/16
2.0	Marcus Davenport	10	at Louisiana Tech	11/12/16
2.0	Marcus Davenport	8	vs. Rice	10/21/17
2.0	Lorenzo Dantzler	14	vs. UIW	8/31/19
2.0	Jarrod Carter-McLin	13	at UTEP	10/5/19
2.0	Jaylon Haynes	4	vs. Stephen F. Austin	9/19/20
2.0	Trumane Bell II	25	vs. Middle Tennessee	9/18/21
	Clarence Hicks			
	Dadrian Taylor			
2.0	Clarence Hicks	7	vs. UAB	11/20/21

2-PLUS INTERCEPTIONS (4)

2 1 100 1111111111111111111111111111111					
No	Player	Yds	Opponent	Date	
2	Triston Wade	93	at Tulsa	11/2/13	
2	Nate Gaines	11	at UTEP	10/3/15	
2	Bennett Okotcha	14	at Southern Miss	10/17/15	
2	Clayton Johnson	10	Pico	10 /21 /17	

« OPPONENT SINGLE-GAME RECORDS »

TEAM

Points: 69, Oklahoma State, 9/19/15

Touchdowns: 9, Oklahoma State, 9/19/15; Louisiana Tech, 11/12/16; Baylor, 9/7/19

First Downs: 35, Western Kentucky, 10/9/21 **Rushing Attempts:** 60, Army, 10/17/20 **Rushing Yards:** 419, UAB, 11/3/18

Rushing Touchdowns: 5, Baylor, 9/7/19; Texas A&M, 11/2/19

Passing Completions: 35, Oklahoma State, 9/7/13 Passing Attempts: 60, Western Kentucky, 10/9/21 Passing Yards: 523, Western Kentucky, 10/9/21 Passing Touchdowns: 6, Oklahoma State, 9/7/13

Total Plays: 89, Southern Miss, 10/8/16; Middle Tennessee, 9/25/20; Western Kentucky, 10/9/21

Total Offense: 670, Western Kentucky, 10/9/21 **Third-Down Conversions:** 12 (of 20), Rice, 11/8/14 **Fourth-Down Conversions:** 4 (of 5), Charlotte, 11/14/15

Turnovers: 6, Houston, 8/29/14 **Tackles For Loss:** 15, Arizona State, 9/1/18

Sacks: 9, Arizona State, 9/1/18

Forced Fumbles: 4, San Jose State, 10/20/12; Oklahoma State, 9/19/15 Fumble Recoveries: 5, San Jose State, 10/20/12; Oklahoma State, 9/19/15

Interceptions: 4, Houston, 9/28/13; FIU, 11/10/18

Passes Defended: 10, Marshall, 10/5/13

Safeties: 1, Sam Houston State, 10/1/11; Colorado State, 9/26/15

Extra Points: 9 (of 9), Oklahoma State, 9/19/15; 9 (of 9), Louisiana Tech, 11/12/16; 9 (of 9), Baylor, 9/7/19

Field Goals: 4, Arizona, 9/4/14; North Texas, 11/29/14; Southern Miss, 10/17/15; Arizona State, 9/16/16; UAB, 10/12/19; Louisiana Tech, 10/24/20

Kickoffs: 12, Oklahoma State, 9/19/15

Touchbacks: 8, Baylor, 9/7/19

Kickoff Returns: 8 (4x), last, Southern Miss, 10/8/16 Kickoff Return Yards: 185, UTEP, 11/14/20 Punts: 10 (4x) last Rice, 10/16/21 Punt Returns: 6, Sam Houston State, 10/1/11 Punt Return Yards: 149, Texas State, 9/12/20 Blocked Kicks: 2, McMurry, 9/10/11 Penalties: 15 (for 157), Louisiana Tech, 11/3/12

INDIVIDUAL

Points: 18, (5x), last, Isaiah Spiller, Texas A&M, 11/2/19 **Touchdowns:** 3, (5x), last, Isaiah Spiller, Texas A&M, 11/2/19

Rushing Attempts: 30, Nick Wilson, Arizona, 9/4/14; Jasen Oden, Colorado State, 9/26/15

Rushing Yards: 217, Isaiah Spiller, Texas A&M, 11/2/19 **Longest Rush:** 89 (TD), Ito Smith, Southern Miss, 10/7/17

Rushing Touchdowns: 3, Kenneth Dixon, Louisiana Tech, 11/3/12; Isaiah Spiller, Texas A&M, 11/2/19

Passing Completions: 34, Cody Stroud, McNeese State, 11/10/12

Passing Attempts: 49, Ryan Metz, UTEP, 10/3/15 Passing Yards: 387, Isiah Brady, Charlotte, 11/17/18

Longest Passing Completion: 85 (TD), Anu Solomon to Cayleb Jones, Arizona, 9/4/14

Passing Touchdowns: 5, Brandon Doughty, WKU, 11/22/14; Bailey Zappe, WKU (10/9/21)

Total Offense: 525, Bailey Zappe, WKU, 10/9/21 Receptions: 16, Jerreth Sterns, WKU, 10/9/21 Receiving Yards: 195, Jerreth Sterns, WKU, 10/9/21

Receiving Touchdowns: 2, Denzel Mims, Baylor, 9/7/19; Marcell Barbee, Texas State, 9/12/20; Gerrit Prince, UAB, 10/3/20; Jerreth Sterns, WKU, 10/9/21

Tackles: 18, Trey Baldwin, Louisiana Tech, 10/24/20

Tackles For Loss: 4.5, Larry Ogunjobi, Charlotte, 11/14/15; Myles Garrett, Texas A&M, 11/19/16

Sacks: 4.5, Myles Garrett, Texas A&M, 11/19/16

Forced Fumbles: 2, (3x), last Nick Gathrite, UTEP, 10/25/14

Fumble Recoveries: 2, Bene Benwikere, San Jose State, 10/20/12; Deric Robertson, Oklahoma State, 9/19/15 **Interceptions:** 2, Kenneth Jenkins, Sam Houston State, 10/1/11; Terrell Pinson, Louisiana Tech, 10/18/14

Longest Interception Return: 96 (TD), William Jackson, Houston, 9/28/13 Interception Touchdowns: 1, (11x), last, Ezekiel Barnett, Louisiana Tech, 10/24/20

Extra Points: 8 (of 8), Ben Grogan, Oklahoma State, 9/7/13 & 9/19/15; Jonathan Barnes, Louisiana Tech, 11/12/16

Field Goals: 4, (6x), last, Jacob Barnes, Louisiana Tech, 10/24/20 Longest Field Goal: 54, Zane Gonzalez, Arizona State, 9/16/16

Kickoffs: 10, Ben Grogan, Oklahoma State, 9/19/15; Jonathan Barnes, Louisiana Tech, 11/12/16

Touchbacks: 9, Nick Vogel, UAB, 11/3/18

Kickoff Returns: 7, Stanley Johnson, Bacone, 9/24/11 Kickoff Return Yards: 167, Walter Dawn, UTEP, 11/14/20 Longest Kickoff Return: 100 (TD), Autrey Golden, UTEP, 9/21/13

Punts: 10 (2x) last Charlie Mendez, Rice, 10/16/21
Longest Punt: 74, Marcus Ripley, Texas State, 9/23/17
Punt Returns: 5, Brandon Closner, Sam Houston State, 10/1/11
Punt Return Yards: 149, Jeremiah Haydel, Texas State, 9/12/20
Longest Punt Return: 91, Jeremiah Haydel, Texas State, 9/12/20
Blocked Kicks: 1, (12x) last Zaylin Wood, Middle Tennessee, 9/18/21

« ALAMODOME SINGLE-GAME RECORDS »

TEAM

NOTE: UTSA games only

Points: 59, Houston, 9/28/13

Touchdowns: 8, UTSA vs. Bacone, 9/24/11; Oklahoma State, 9/7/13; Houston, 9/28/13

First Downs: 31, UTSA vs. Oklahoma State, 9/7/13; Florida Atlantic, 11/23/19

Rushing Attempts: 60, Army, 10/17/20

Rushing Yards: 443, UTSA vs. North Texas, 11/28/20

Rushing Touchdowns: 6, UTSA vs. Northwestern Oklahoma State, 9/22/12; UTSA vs. Southern Miss, 10/8/16

Passing Completions: 36, UTSA vs. Houston, 9/28/13

Passing Attempts: 50, UTSA vs. Oklahoma State, 9/7/13; Southern Miss, 10/8/16

Passing Yards: 518, Oklahoma State, 9/7/13 Passing Touchdowns: 6, Oklahoma State, 9/7/13

Total Plays: 89, Southern Miss, 10/8/16; UTSA vs. UTEP, 10/22/16; Middle Tennessee, 9/25/20

Total Offense: 624, UTSA vs. North Texas, 11/28/20

Turnovers: 6, UTSA vs. Houston, 9/28/13 Sacks: 6, UTSA vs. Alabama State, 9/3/16 Interceptions: 4, FIU, 11/10/18

Forced Fumbles: 6, UTSA vs. FIU, 10/11/14
Fumble Recoveries: 5, San Jose State, 10/20/12

Extra Points: 8, UTSA vs. Bacone, 9/24/11; Oklahoma State, 9/7/13; Houston, 9/28/13

Field Goals: 4, UTSA vs. Bacone, 9/24/11; Arizona, 9/4/14; UTSA vs. Southern Miss, 11/13/14; Arizona State, 9/16/16; UAB, 10/12/19; Louisiana Tech, 10/24/20

Kickoffs: 11, UTSA vs. Bacone, 9/24/11 Touchbacks: 6, Arizona State, 9/16/16 Punts: 11, UTSA vs. UTEP, 10/25/14 Blocked Kicks: 2, McMurry, 9/10/11

Penalties: 15, UTSA vs. Northwestern Oklahoma State, 9/22/12

Penalty Yards: 145, UTSA vs. UIW, 8/31/19

INDIVIDUAL

Touchdowns: 3, Kenny Bias, UTSA vs. Oklahoma State, 9/7/13; Jalen Rhodes, UTSA vs. Southern Miss, 10/8/16; Walter Dawn, UTEP, 10/22/16; Sincere McCormick,

UTSA vs. Louisiana Tech, 10/24/20

Rushing Attempts: 37, Sincere McCormick, UTSA vs. Louisiana Tech, 10/24/20 Rushing Yards: 251, Sincere McCormick, UTSA vs. North Texas, 11/28/20 Longest Rush: 92, Jarveon Williams, UTSA vs. Southern Miss, 10/8/16 Rushing Touchdowns: 3, Jalen Rhodes, UTSA vs. Southern Miss, 10/8/16 Passing Completions: 34, Cody Stroud, McNeese State, 11/10/12 Passing Attempts: 48, David Washington, Old Dominion, 11/7/15 Passing Yards: 378, David Washington, Old Dominion, 11/7/15

Longest Passing Completion: 85 (TD), Anu Solomon to Cayleb Jones, Arizona, 9/4/14

Passing Touchdowns: 4 (4x), last, Dalton Sturm, UTSA vs. Southern, 9/16/17

Receptions: 13, Trent Taylor, Louisiana Tech, 10/10/15

Receiving Yards: 182, Harrison Bryant, Florida Atlantic, 11/23/19 Longest Reception: 85 (TD), Cayleb Jones, Arizona, 9/4/14

Receiving Touchdowns: 2 (50x), last Zakhari Franklin, UTSA vs. Army, 10/17/20

Tackles: 19, Jamal Ligon, UTSA vs. Middle Tennessee, 9/25/20
Tackles For Loss: 4.5, Robert Singletary, UTSA vs. FIU, 10/11/14

Sacks: 4, Marlon Smith, UTSA vs. McMurry, 9/10/11

Longest Fumble Return: 59, Michael Egwuagu, UTSA vs. North Texas, 10/29/16

Interceptions: 2, Clayton Johnson, UTSA vs. Rice, 10/21/17

Longest Interception Return: 96 (TD), William Jackson, Houston, 9/28/13 Interception Touchdowns: 1 (12x), last, Ezekiel Barnett, Louisiana Tech, 10/24/20

Extra Points: 8 (of 8), Ben Grogan, Oklahoma State, 9/7/13

Field Goals: 4, Sean lanno, UTSA vs. Bacone, 9/24/11; Casey Skowron, Arizona, 9/4/14; Sean lanno, UTSA vs. Southern Miss, 11/13/14; Zane Gonzalez, Arizona State, 9/16/16; Nick Vogel, UAB, 10/12/19; Jonathan Barnes, Louisiana Tech, 10/24/20

Longest Field Goal: 54, Zane Gonzalez, Arizona State, 9/16/16

Kickoffs: 10, Sean lanno, UTSA vs. Bacone, 9/24/11 **Touchbacks:** 6, Zane Gonzalez, Arizona State, 9/16/16

Kickoff Returns: 8, Kam Jones, UTSA vs. Oklahoma State, 9/7/13; Tez Parks, Southern Miss, 10/8/16

Longest Kickoff Return: 95, Walter Dawn, UTEP, 11/14/20

Punts: 11, Kristian Stern, UTSA vs. UTEP, 10/25/14 Longest Punt: 66, Chris Barnes, Rice, 10/19/19 Punting Average: 58.0, Chris Barnes, Rice, 10/19/19

Punt Returns: 7, JaBryce Taylor, UTSA vs. Alabama State, 9/3/16

Longest Punt Return: 79 (TD), Kenny Harrison, UTSA vs. Texas State, 11/24/12

«THE LAST TIME»

SURPASSED 500-YARDS TOTAL OFFENSE 562, at UTEP (11/6/21) By UTSA 563, Middle Tennessee (9/25/20) By Opp **SURPASSED 600-YARDS TOTAL OFFENSE** By UTSA 624, vs. North Texas (11/28/20) 670, WKU (10/9/21) By Opp. **SCORED 50+ MORE POINTS** 52, at WKU (10/9/21) By UTSA Ву Орр. 63, Baylor (9/07/19) **TEAM RUSHED FOR 300 YARDS** 443, vs. North Texas (11/28/20) By UTSA 340, North Texas (11/27/21) Ву Орр **50+ RUSHES** By UTSA 62, at Memphis (9/25/21) Ву Орр. 60, North Texas (11/27/21) 5+ RUSHING TDS By UTSA 5, vs. North Texas (11/28/20) Ву Орр. 6, North Texas (11/27/21) **TEAM PASSED FOR 500 YARDS** By UTSA N/A By Opp. 523, WKU (10/9/21) **100-YARD RUSHER** By UTSA 169, Sincere McCormick, at UTEP (11/6/21) Ву Орр 146, Ikaika Ragsdale, North Texas; 108, DeAndre Torrey, North Texas (11/27/21) **TWO 100-YARD RUSHERS** Sincere McCormick (189) & Lowell Narcisse (115), at UTEP (10/5/19) By UTSA 146, Ikaika Ragsdale, North Texas; 108, DeAndre Torrey, North Texas (11/27/21) Ву Орр **THREE 100-YARD RUSHERS** By UTSA N/A Ву Орр. N/A **200-YARD RUSHER** By UTSA By Opp. 217, Isaiah Spiller, Texas A&M (11/2/19) **50-YARD RUSH PLAY** 52, B.J. Daniels, vs. UTEP (11/14/20) By UTSA Ву Орр 54, Israel Tucker, LA Tech (11/30/19) **60-YARD RUSH PLAY** By UTSA 65, Sincere McComrick, vs. North Texas (11/28/20) Ву Орр. 66, Anthony Adkins, Army (10/17/20) **70-YARD RUSH PLAY** By UTSA 75, Sincere McCormick, at UTEP (11/6/21) 73, Spencer Brown, UAB (10/3/20) By Opp. **80-YARD RUSH PLAY** By UTSA 81, Sincere McCormick vs. Rice (10/16/21) 89, Ito Smith, Southern Miss (10/07/17) Ву Орр **90-YARD RUSH PLAY** By UTSA 92 yards, Jarveon Williams vs. Southern Miss (10/08/16) By Opp. **THREE RUSHING TDS** 3, Sincere McCormick, at Louisiana Tech (10/23/21) By UTSA Ву Орр. 3, DeAndre Torrey, North Texas (11/27/21) **300-YARD PASSER** By UTSA 323, Frank Harris, vs. UAB (11/20/21) Ву Орр 307, Cameron Friel, UNLV (10/2/21) **400-YARD PASSER** By UTSA 523, Brailey Zappe, WKU (10/9/21) Ву Орр SCORED ON OVER A 70-YARD PASS PLAY By UTSA 73 yards, Dalton Sturm to Kerry Thomas Jr. vs. Charlotte (11/26/16) Ву Орр. 74 yards, Dylan Hopkins to Tre Shropshire, UAB (11/20/21) THREE OR MORE TD PASSES By UTSA 3, Frank Harris vs. UAB (11/20/21)

3, J'MarSmith, LA Tech (11/30/19) BY Opp

FOUR OR MORE TD PASSES 6, Frank Harris at WKU (10/9/21) By UTSA Ву Орр 5, Bailey Zappe, WKU (10/9/21)

100-YARD RECEIVER 104, De'Corian Clark, vs. UAB (11/20/21) By UTSA Ву Орр. 130, Tre Shropshire, UAB (11/20/21)

200-YARD RECEIVER By UTSA N/A N/A By Opp.

100 YARDS RECEIVING BY TWO OR MORE PLAYERS

By UTSA Greg Campbell Jr. (108) & Josh Stewart (101) vs. Southern Miss (10/7/17) Jerreth Sterns (195), Mitchell Tinsley (102), WKU (10/9/21) Ву Орр

100 YARDS RUSHING AND 250 YARDS PASSING

Frank Harris (262 passing, 104 rushing), vs. SFA (9/19/20)

10 OR MORE RECEPTIONS 10, Zakhari Franklin, at UTEP (11/6/21) By UTSA Ву Орр. 16, Jerreth Sterns, WKU (10/9/21)

THREE OR MORE TD RECEPTIONS

De'Corian Clark, at WKU (10/9/21) By UTSA 3, Denzel Mims, Baylor (9/07/19) By Opp.

THREE FIELD GOALS

By UTSA 3, Hunter Duplessis, at North Texas (11/27/21)

By Opp. 3, James McCort, Illinois (9/4/21)

FOUR FIELD GOALS

By UTSA 4, Sean lanno vs. Southern Miss (11/13/14) 4, Jacob Barnes, Louisiana Tech (10/24/20) By Opp.

50+ YARD FIELD GOAL

51, Hunter Duplessis, vs. UAB (11/20/21) By UTSA By Opp. 53, James McCort, Illinois (9/4/21)

MADE 15+ TACKLES

16, Kelechi Nwachuku, vs. Army (10/17/20) By UTSA 18, JJ Russell, Memphis (9/25/21) By Opp.

TEAM INTERCEPTED THREE PASSES By UTSA 3, at UAB (10/3/20) 4, vs. FIU (11/10/18) By Opp.

BLOCKED KICK (PUNT/FG/PAT) RETURNED FOR SCORE

By UTSA [FG] Michael Egwaugu [82-yard return]

(blocked by Kevin Strong Jr.), at Louisiana Tech (11/12/16)

[PUNT] Markell Rice [8-yard return] Ву Орр.

(blocked by Chris Williams), McMurry (9/10/11)

BLOCKED FIELD GOAL

By UTSA Tariq Woolen, at Marshall (11/17/18) Zaylin Wood, Middle Tennessee (9/18/21) By Opp.

BLOCKED POINT AFTER TOUCHDOWN By UTSA Peter Gray, vs. Middle Tennessee (9/25/20) Ryan Duran, Army (10/17/20)

By Opp. **SCORED A SAFETY**

By UTSA vs. Texas State (9/22/18)

Ву Орр. Colorado State (9/26/15)

PUNT RETURNED FOR TD

By UTSA Sheldon Jones (76 yards), vs. Lamar (9/11/21) By Opp. Grayland Arnold (73 yards) at Baylor (9/07/19)

INTERCEPTION RETURNED FOR TD

By UTSA Dadrian Taylor (51 yards), at Louisiana Tech (10/23/21) Ezekial Barnett (60 yards), Louisiana Tech (10/24/20) By Opp.

FUMBLE RETURNED FOR TD

By UTSA Charles Wiley (44 yards), vs. Lamar (9/11/21) Juwan Foggle (3 yards), Charlotte (11/26/16) By Opp.

60+ YARD PUNT

By UTSA 63, Lucas Dean, at North Texas (11/27/21) By Opp. 66, Charlie Mendes, Rice (10/16/21)

70+ YARD PUNT

By UTSA 73, Lucas Dean, UAB (11/20/21) 74, Marcus Ripley, Texas State (9/23/17) By Opp.

RECORDED 20 OR MORE FIRST DOWNS 28, at UTEP (11/6/21) By UTSA

By Opp. 27, North Texas (11/27/21)

RECORDED 30 OR MORE FIRST DOWNS By UTSA 32, at WKU (10/9/21)

35, WKU (10/9/21) By Opp.

LIMITED OPPONENT TO LESS THAN 100 YARDS RUSHING

By UTSA 62, at Louisiana Tech (10/23/21) By Opp. 78. Louisiana Tech (10/24/20)

LIMITED OPPONENT TO LESS THAN 100 YARDS PASSING

By UTSA 52, vs. Southern Miss (11/13/21) By Opp. 53, Army (10/17/20)

PLAYED AN OVERTIME GAME

2 OT, at Texas State (9/12/20)