

# 2021 UTSA ROADRUNNERS FOOTBALL GAME NOTES

UTSA ATHLETICS COMMUNICATIONS · ONE UTSA CIRCLE · SAN ANTONIO, TEXAS 78249

Kyle Stephens • kyle.stephens@utsa.edu • (210) 887-3636 Brent Ingram • brent.ingram@utsa.edu • (210) 845-8651

#### « WE ARE UTSA »

When referencing the University of Texas at San Antonio Athletics, **PLEASE USE THE ACRONYM <u>UTSA</u> AND THE NICKNAME <u>ROADRUNNERS</u>. Please refrain from using UT-San Antonio, Texas-San Antonio, UT-SA, 'Runners or any other variation.** 



#### « SCHEDULE & RESULTS »

Overall 5-0 · Home 3-0 · Road 2-0 · C-USA 1-0 Date Opponent Time/Result 9.4 \_\_\_\_\_at Illinois (Big Ten Network) \_\_\_\_\_ W, 37-30 9.11 \_\_\_\_\_Lamar (ESPN3) \_\_\_\_\_\_\_W, 54-0 9.18 \_\_\_\_\_Middle Tennessee\* (ESPN+) \_\_\_\_\_\_ W, 27-13 \_\_ W, 31-28 9.25 \_\_\_\_at Memphis (ESPNU) \_\_\_\_\_ 10.2\_\_\_\_UNLV (ESPN+)\_\_\_\_\_ \_\_\_\_W, 24-17 10.9 \_\_\_\_at WKU\* (Stadium) \_\_\_\_ \_\_\_\_\_ 6 p.m. 10.16\_\_\_\_Rice\* (ESPN+) \_\_\_\_\_\_5 p.m. 10.23 \_\_\_\_at Louisiana Tech \* (Stadium) \_\_\_\_\_ 6 p.m. 11.6 \_\_\_\_at UTEP \* (ESPN Networks) \_\_\_\_ 11.13 \_\_\_\_Southern Miss \* (ESPN Networks) \_\_\_\_ 2:30 p.m. 11.20\_\_\_\_UAB\* (ESPN Networks) \_\_\_\_\_\_2:30 p.m. 11.27 \_\_\_\_at North Texas\* (ESPN Networks) \_\_\_\_\_ 1 p.m. all times Central  $\cdot$  \* Conference USA game  $\cdot$  (TV) denotes television network

#### « CONFERENCE USA STANDINGS »

(AS OF OCT. 2)

West Division	C-USA	Overall
UTSA	1-0	5-0
UTEP		4-1
UAB	1-0	3-2
Louisiana Tech	1-0	2-3
Rice	1-0	2-3
Southern Miss	0-1	1-4
North Texas	0-2	1-3

East Division	C-USA	Overall
Charlotte	1-0	3-2
Florida Atlantic	1-0	3-2
WKU	0-0	1-3
Middle Tennessee		2-3
Marshall	0-1	2-3
FIU	0-1	1-4
Old Dominion	0-1	1-4

# « C-USA SCHEDULE »

On page 4



GAME #6



# **UTSA ROADRUNNERS (5-0, 1-0)**

ΔΤ

# WKU HILLTOPPERS (1-3, 0-0)

Saturday, Oct. 9 | 6 p.m.

Houchens-Smith Stadium | Bowling Green, Ky.

Televis	ion	Stadium (KMYS-CW 35 in San Antonio)
	Chris Voste	ers (play-by-play), Sed Bonner (analyst)
Radio		Ticket 760 AM
	I	Pregame show starts at 4 p.m.
	Andy Everett (play-	oy-play), Jay Riley (analyst), Pat Evans (reporter)
Live St	ats	goUTSA.com
Series	History	WKU leads, 1-0
Last M	eeting	WKU 45, UTSA 7 (11/22/14)

#### « OPENING DRIVE »

- + UTSA is 5-0 for the second time in school history, joining the 2012 team that won its first five games.
- + Head coach Jeff Traylor is 12-5 at the helm of the Roadrunners, the best 17game start for a UTSA coach.
- + UTSA has won eight of its last nine contests dating back to last season.
- + The Roadrunners are receiving votes in both the USA TODAY Sports AFCA Coaches (13) and AP Top 25 (10) Polls.
- + Saturday will mark the second meeting between UTSA and WKU, which won the only previous matchup 45-7 on Nov. 22, 2014, in Bowling Green.
- UTSA ranks fifth in the FBS in rushing defense with a league-best 71.2 yards allowed per game and has held its last four opponents to fewer than 100 yards on the ground.

#### **SETTING THE SCENE**

Off to the second 5-0 start in program history, UTSA will return to Conference USA play this Saturday, Oct. 9, against WKU. Kickoff for the second meeting between the Roadrunners and Hilltoppers (1-3) is set for 6 p.m. at Houchens-Smith Stadium in Bowling Green, Ky. UTSA, which is receiving votes in both major polls for the second straight week, has won eight of its last nine games dating back to last season and is one win shy of matching the longest winning streak in school history.







#### « UTSA FOOTBALL QUICK FACTS »

General Information	
Name	_ The University of Texas at San Antonio
Nickname	Roadrunner Roadrunner (289) and White
Colors Orange (F	MS 1665), Navy Blue (289) and White
Founded	1969 34,734
Enrollment	34,734 Dr. Taylor Eighmy (Tufts '80
President	Dr. laylor Eighmy (lutts '80
Athletics Director	Dr. Lisa Campos (Colorado State (210) 458-814
Athletics Department Phone	(210) 458-8149
Ticket Office Phone	(210) 458-887 (210) 458-887 (210) 458-887 (210) 458-887
AttiliationN	CAA Division I Football Bowl Subdivision
Conterence	Conference USA (West Division
Stadium (Capacity)	Alamodome (36,582 FusionH XP2 Synthetic Tur
Playing Surtace	FusionH XP2 Synthetic Tur
Press Box Phone	(210) 704-6200
Coaching Staff	
Head Coach	Jeff Traylor (Stephen F. Austin '90
Career Record (Years)	Jeff Traylor (Stephen F. Austin '90 12-5 (2 Barry Lunney Jr. (Associa
Assistant Coaches	Barry Lunney Jr. (Associa
Head Coach/Offensive Coord	inator/Quarterbacks), Jess Loepp (co
	Rod Wright (co-Defensive Coordinator
Defensive Line). Tommy Perry (Sr	pecial Teams Coordinator), Nick Graha
(Cornerbacks) Julian Griffin (Ru	inning Backs), Matt Mattox (Run Gam
Coordinator/Offensive Line) W	Vill Stein (Passing Game Coordinator
Wide Receivers) Brad Sherrod (1	Linbebackers), Kurt Traylor (Tight Ends)
Analysts (Offense)	Justin Burke Sean Davis Pavit Pate
Analysis (Oriense)	Justin Burke, Sean Davis, Pavit Pate _ Zach Brown, Drew Rhodes, Zak Sauv Chris Robert
Anglyst (Special Teams)	Chris Robert
Graduate Assistants	Cilis Roberi
Cuttor Leftwi	ch (Offense), Hunter Rittimann (Offense
	oachRyan Fil
Disastar of Operations	Vavia Provi
Director of Operations	Kevin Brow Joe Pric
Chief of Chaff	Matt Turne
Discours Development Counting	Maii iurie
Player Development Coordinator	Damon William
Head of Equipment Operations	Tyler Renard
video Coordinator	Alex Nicasio
VIGEO PRODUCTION ASSISTANT	Joshua Guern
Head Football Irainer	Nik Turne
Senior Administrative Assistant	James Gellid (210) 458-501
rootball Office Phone	(210) 438-301
Team Information	
2020 Record	7-5 (.583
2020 C-USA Record/Finish	
Letterwinners Returning/Lost	
Starters Returning (O/D/ST)	24 (10/11/3
Starters Lost (O/D/ST)	1 (1/0/0
Offensive Formation	Multipl
	3
Program History	
First Year	201
All The Devel	57-66 (.463
All-Time Kecora	
All-Time Record All-Time Home Record	34-28 (.548
All-Time Home Record	34-28 (.548
All-Time Home Record All-Time Away Record All-Time Neutral Record	34-28 (.548 23-37 (.383 0-1 (.000
All-Time Home Record All-Time Away Record All-Time Neutral Record	34-28 (.548 23-37 (.383
All-Time Home Record All-Time Away Record All-Time Neutral Record	34-28 (.548 23-37 (.383
All-Time Home Record All-Time Away Record All-Time Neutral Record All-Time Conference Record	
All-Time Home Record All-Time Away Record All-Time Neutral Record All-Time Conference Record	34-28 (.548 23-37 (.383 0-1 (.000 34-36 (.486 WAC: 3-3 (.500), 201 C-USA: 31-33 (.484), 2013-presen
All-Time Home Record All-Time Away Record All-Time Neutral Record All-Time Conference Record All-Time Conference Record	34-28 (.548 23-37 (.383 0-1 (.000 34-36 (.486 WAC: 3-3 (.500), 201 C-USA: 31-33 (.484), 2013-preser
All-Time Home Record All-Time Away Record All-Time Neutral Record All-Time Conference Record All-Time Conference Record Athletics Communication Associate AD (primary contact	34-28 (.548 23-37 (.383 0-1 (.000 34-36 (.486 WAC: 3-3 (.500), 201 C-USA: 31-33 (.484), 2013-preser
All-Time Home Record All-Time Away Record All-Time Neutral Record All-Time Conference Record Athletics Communication Associate AD (primary contaction and gradien)	34-28 (.548 23-37 (.383 0-1 (.000 34-36 (.486 WAC: 3-3 (.500), 201 C-USA: 31-33 (.484), 2013-preser
All-Time Home Record All-Time Away Record All-Time Neutral Record All-Time Conference Record Athletics Communication Associate AD (primary contaction and primary contaction and prim	34-28 (.548 23-37 (.383 0-1 (.000 34-36 (.486 WAC: 3-3 (.500), 201 C-USA: 31-33 (.484), 2013-preser
All-Time Home Record	34-28 (.548 23-37 (.383 0-1 (.000 34-36 (.486 WAC: 3-3 (.500), 201 C-USA: 31-33 (.484), 2013-preser   Kyle Stephens kyle.stephens@utsa.ed (210) 887-3636
All-Time Home Record	34-28 (.548 23-37 (.383 0-1 (.000 34-36 (.486 WAC: 3-3 (.500), 201 C-USA: 31-33 (.484), 2013-preser style_stephens@utsa.ed (210) 887-363( y contact)
All-Time Home Record	34-28 (.548 23-37 (.383 0-1 (.000 34-36 (.486 WAC: 3-3 (.500), 201 C-USA: 31-33 (.484), 2013-preser style_stephens@utsa.ed (210) 887-363( y contact)
All-Time Home Record	34-28 (.548 23-37 (.383 0-1 (.000 34-36 (.486 WAC: 3-3 (.500), 201: C-USA: 31-33 (.484), 2013-preser

#### **TUNING IN**

Saturday's game will be televised by Stadium and is scheduled to air in the San Antonio area on KMYS-TV or WOAI-2 (AT&T U-Verse 7; DirecTV 3; Grande 7/807; GVTC 3/503; Spectrum 7/1212, YouTube TV). Please visit WatchStadium.com for a channel finder and live streaming options or check local listings for availability in your area. Chris Vosters (play-by-play) and Sed Bonner (analyst) have the call. The contest will air live on Ticket 760 AM in the San Antonio area and on SiriusXM app channel 983. Andy Everett (play-by-play), Jay Riley (analyst) and Pat Evans (reporter) will call the action. The pregame show will begin at 4 p.m. and there will be a 45-minute postgame show. The radio broadcast also can be heard online at Ticket760.com and via the iHeartRadio and The Varsity Network apps.

#### **ROADRUNNERS RECEIVING VOTES**

For the second straight week, UTSA is receiving both in both major polls. The Roadrunners are receiving 13 votes in the latest USA TODAY Sports AFCA Coaches Poll, the fourth consecutive week they have received a vote. UTSA received 10 votes in this week's Associated Press Top 25 Poll, marking the second week in a row the Roadrunners have been recognized in that poll. Last year, the Roadrunners received two votes in the AP Top 25 Poll for the week of Sept. 20, a program first. UTSA is the only Conference USA team receiving votes in either poll this week.

#### UTSA HOLDS OFF UNLY, EQUALS BEST START

Frank Harris passed for 278 yards and two touchdowns and Dadrian Taylor registered a pair of sacks, as UTSA held off UNLV 24-17 to equal the best start in program history last Saturday at the Alamodome. The Roadrunners built a 24-10 second-half lead but had to hold off the Rebels in the final minute, using a sack from DeQuarius Henry and Clarence Hicks on fourth down to seal the win and match the 2012 team's 5-0 start as the best in school history. UTSA's eighth win in the last nine games also improved second-year head coach Jeff Traylor to 12-5. Harris completed 24 of 30 passes in logging his third 200-yard passing game of the year. Joshua Cephus was his favorite target, catching eight passes for 84 yards and a TD, while De'Corian Clark recorded his first 100-yard receiving game with 109 yards and a score on seven receptions. Sincere McCormick added 89 rushing yards and a touchdown on 29 carries. Meanwhile, Taylor's two sacks led a six-sack night for the UTSA defense, which posted nine total tackles behind the line of scrimmage and held UNLV to 35 rushing yards, the fourth straight game limiting an opponent to fewer than 100 yards on the ground.

# **ROADRUNNERS OFF TO RECORD START**

UTSA is off to a 5-0 start for the second time in program history, joining the 2012 team that also won its first five games. The Roadrunners have won eight of their last nine contests dating back to last season and the current five-game winning streak stands one shy of the school record accomplished twice. UTSA won six straight games starting with the 2011 finale against Minot State and including the 5-0 start to the 2012 campaign. The Roadrunners matched that streak by winning their last five contests in 2013 and the 2014 season opener at Houston.

#### **SCOUTING WKU**

The Hilltoppers fell to 1-3 on the season with a 48-31 road setback to nationally ranked Michigan State on Oct. 2. WKU opened the year with a 59-21 rout of UT Martin before dropping close contests to Army (38-35) and Indiana (33-31). The Hilltoppers boast one of the most prolific offenses in the nation, averaging an FBS-best 441.5 passing yards per game while ranking ninth in the nation in total offense (520.5 ypg). Quarterback Bailey Zappe has thrown for 1,712 yards and 16 touchdowns on 133-of-183 (72.7%) passing. Jerreth Sterns is the top receiver with 40 catches for 546 yards and five TDs. Noah Whittington paces the ground game with 111 yards on 21 rushes. Antwon Kincade is the top tackler with 36 stops, while Preseason C-USA Defensive Player of the Year DeAngelo Malone has posted 32 tackles, including 2.5 for loss and 1.5 sacks. Head coach Tyson Helton is 15-14 in his third season at the helm.

### **SERIES HISTORY**

Saturday will mark the second meeting between UTSA and WKU. The Hilltoppers scored a 45-7 victory in the only previous matchup on Nov. 22, 2014, in Bowling Green, Ky.

#### WHO'S COUNTING?

Now in their 11th season of play, the Roadrunners will play the 124th game in program history on Saturday when they face WKU on the road. UTSA is 57-66 all-time and 23-37 in road games. By comparison, WKU has been playing football since 1913 and owns an all-time record of 588-415-31.

#### SEPTEMBER SUCCESS

UTSA head coach Jeff Traylor remained undefeated in the month of September following the 31-28 come-from-behind victory over Memphis on Sept. 25, as the Roadrunners improved to 7-0 under their second-year head coach in the ninth month of the calendar year. Traylor guided UTSA to a 3-0 mark in September in his debut campaign after the Roadrunners defeated Texas State, Stephen F. Austin and Middle Tennessee a year ago.

#### OVERCOMING DEFICITS

UTSA's rally from a 21-point deficit in the 31-28 victory over Memphis on Sept. 25 marked the largest comeback win in school history. In 2011, the Roadrunners overcame a 14-0 deficit in a 17-14 overtime win over Georgia State, which stood as the program record until the come-from-behind victory against the Tigers. UTSA has rallied for a win from a 13-point deficit three times, most recently in a 27-26 triumph over Louisiana Tech last October at the Alamodome. Additionally, the Roadrunners trailed Louisiana by a 24-7 count in the third quarter of the 2020 First Responder Bowl before rallying to tie the score at 24-24 in an eventual 31-24 setback last December.

#### **Largest Deficits Overcome In Win**

Deficit	Final	Opponent	Date
21 (0-21)	31-28	at Memphis	9/25/21
14 (0-14)	17-14 (OT)	vs. Georgia State	10/29/11
13 (6-19)	27-26	vs. Louisiana Tech	10/24/20
13 (10-23)	24-23	at Old Dominion	11/9/19
13 (0-13)	21-13	at New Mexico	8/31/13
10 (0-10)	34-24	vs. Rice	11/21/15
10 (0-10)	16-13	vs. FIU	10/11/14

#### **HISTORIC WIN TO OPEN 2021**

UTSA's 37-30 road win over Illinois in the season opener marked the program's second victory against a team from a Power Five conference and the first against a Big Ten Conference school. The Roadrunners' first win versus a Power Five program was a 17-10 triumph over Baylor on Sept. 9, 2017, in Waco. UTSA also improved to 9-2 overall in season openers with that victory.

#### **RECORDS FALL IN HOME OPENER**

Several program records fell in the 54-0 victory over Lamar in the home opener on Sept. 11. It marked the first shutout in school history, as the previous standard for fewest points allowed was three done three times, the last against Rice in 2018. UTSA also registered the largest margin of victory, nipping the previous mark of 53 set in the 56-3 win over Northwestern Oklahoma State in 2012. The Roadrunners limited Lamar to just 122 yards of offense, eclipsing the previous program record for fewest yards allowed of 149 established against Southern in 2017. UTSA's point total is the third-most scored in a game.

# **CELEBRATING 10TH ANNIVERSARY**

This fall, UTSA is celebrating the 10th anniversary of its inaugural 2011 season. The Roadrunners started their football program from scratch and, following a practice year in 2010, played their first season as an FCS Independent in 2011 before joining the Western Athletic Conference for the 2012 campaign. UTSA moved into its current league home — Conference USA — in 2013 and became a full-fledged FBS member starting with the 2014 season. The Roadrunners set NCAA modern startup program records in 2011 by drawing 56,743 fans to their inaugural game against Northeastern State and by averaging 35,521 fans for their six home contests that season. UTSA made its first postseason appearance at the 2016 New Mexico Bowl in its sixth season of play and registered its first win against a team from a Power 5 conference the following season with a 17-10 victory over Baylor. UTSA has posted at least six wins in five of the 10 seasons in program history and it has reached the seven-win plateau three times, including in Jeff Traylor's debut campaign last fall. The 2012 team won a program-record eight games, while the Roadrunners notched seven victories in 2013 and again last year.

#### TRAYLOR AIMS TO BUILD ON FIRST-YEAR SUCCESS

Second-year UTSA head coach Jeff Traylor made history in several ways in his first season at the helm in 2020, and his second campaign is off to a resounding start. The Roadrunners opened the season with the program's second triumph over a team from a Power Five conference in the 37-30 road win over Illinois and then posted a 54-0 rout of Lamar, the program's first shutout and largest margin of victory. He became the first coach in program history to post back-to-back 3-0 starts after the 27-13 victory over Middle Tennessee on Sept. 18. One week later, Traylor guided the Roadrunners to the largest comeback win in school history, as UTSA overcame a 21-0 deficit for a 31-28 road triumph over Memphis. Last Saturday, UTSA matched the best start in program history by running their record to 5-0 following the 24-17

## « RADIO BROADCAST INFO »

All UTSA football games will be carried live in the San Antonio area on Ticket 760 AM, online at *Ticket760.com* and via the free iHeartRadio app and The Varsity Network.

Andy Everett, the play-by-play voice of the Roadrunners, will be joined for football broadcasts by analyst Jay Riley along with sideline reporter Pat Evans. There will be two-hour pregame and 45-minute postgame shows for each broadcast.

Everett also will host "The Jeff Traylor Radio Show", from 7-8 p.m. each Wednesday (subject to change) live from the Sand Box (7280 UTSA Blvd.) beginning on Sept. 1. The show will air live on Ticket 760 AM, online at *Ticket* 760.com and via the free iHeartRadio app and The Varsity Network.





## UTSA BY THE NUMBERS

Record	1-0 0-0 1-0 4-0 3-0 2-0
11911	
UTSA scores on first possession	1-0
Opponent scores on first possession	0-0
UTSA scores first	4-0
Opponent scores first	
UTSA leads after 1 st quarter	
Opponent leads after 1st quarter	1-0
Teams are tied after 1st quarter	1-0
UTSA leads at halftime	
Opponent leads at halftime	
Teams are tied at halftime	
UTSA leads after 3rd quarter	
Opponent leads after 3rd quarter	
Teams are tied after 3rd quarter	
Game goes to overtime	0-0
Scores less than 20 pts	0-0
Scores 20+ points	
Scores 30+ points	
Allows less than 20 pts	
Allows 20+ points	
Allows 30+ points	
UTSA has more total yards	
Opponent has more total yards	
UTSA has more rushing yards	5-0
Opponent has more rushing yards	
UTSA has more passing yards	
Opponent has more passing yards	
Rushes for fewer than 100 yards	
Rushes for more than 100 yards	5-0
Rushes for 200+ yards	2-0
Passes for 200+ yards	4-0
Passes for 300+ yards	1-0
UTSA has 100-yard rusher	3-0
Opponent has 100-yard rusher	
UTSA has 100-yard receiver	3-0
Opponent has 100-yard receiver	3-0
-FF	

#### THIS WEEK IN C-USA

#### Friday, Oct. 8

Charlotte at FIU\* (CBSSN) 6 p.m.

#### Saturday, Oct. 9

Old Dominion at Marshall* (CBSSN/FB)	1 p.m.
Florida Atlantic at UAB* (Stadium)	2:30 p.m.
Middle Tennessee at Liberty (ESPN3)	2:30 p.m.
North Texas at Missouri (SEC Network)	3 p.m.
UTSA at WKU* (Stadium)	6 p.m.
UTEP at Southern Miss* (ESPN3)	6 p.m.
*	

\* Conference USA Game



## RECORDS BY UNIFORM COMBO

Blue Helmets (37-44)	Record
Blue Jerseys/Blue Pants	9-6
Blue Jerseys/Orange Pants	2-0
Blue Jerseys/White Pants	8-7
Orange Jerseys/Blue Pants	2-3
Orange Jerseys/Orange Pants	2-3
Orange Jerseys/White Pants	
White Jerseys/Blue Pants	4-9
White Jerseys/Orange Pants	2-4
White Jerseys/White Pants	5-12
Gray Jerseys/Blue Pants	1-0
Gray Jerseys/Gray Pants	1-0
White Helmets (19-22)	Record
White Helmets (19-22) Blue Jerseys/Blue Pants	
· · · · · · · · · · · · · · · · · · ·	2-1
Blue Jerseys/Blue Pants	2-1 1-0
Blue Jerseys/Blue PantsBlue Jerseys/Orange Pants	2-1 1-0 5-5
Blue Jerseys/Blue Pants Blue Jerseys/Orange Pants Blue Jerseys/White Pants	2-1 1-0 5-5 1-1
Blue Jerseys/Blue Pants Blue Jerseys/Orange Pants Blue Jerseys/White Pants Orange Jerseys/Orange Pants	2-1 1-0 5-5 1-1 1-3
Blue Jerseys/Blue Pants Blue Jerseys/Orange Pants Blue Jerseys/White Pants Orange Jerseys/Orange Pants Orange Jerseys/White Pants	2-1 1-0 5-5 1-1 1-3 2-2
Blue Jerseys/Blue Pants Blue Jerseys/Orange Pants Blue Jerseys/White Pants Orange Jerseys/Orange Pants Orange Jerseys/White Pants White Jerseys/Blue Pants	2-1 1-0 5-5 1-1 1-3 2-2 0-4
Blue Jerseys/Blue Pants Blue Jerseys/Orange Pants Blue Jerseys/White Pants Orange Jerseys/Orange Pants Orange Jerseys/White Pants White Jerseys/Blue Pants White Jerseys/Orange Pants	2-1 1-0 5-5 1-1 1-3 2-2 0-4 7-5
Blue Jerseys/Blue Pants Blue Jerseys/Orange Pants Blue Jerseys/White Pants Orange Jerseys/Orange Pants Orange Jerseys/White Pants White Jerseys/Blue Pants White Jerseys/Orange Pants White Jerseys/White Pants	2-1 1-0 5-5 1-1 1-3 2-2 0-4 7-5
Blue Jerseys/Blue Pants Blue Jerseys/Orange Pants Blue Jerseys/White Pants Orange Jerseys/Orange Pants Orange Jerseys/White Pants White Jerseys/Blue Pants White Jerseys/Orange Pants White Jerseys/White Pants	2-1 1-0 5-5 1-1 1-3 2-2 0-4 7-5
Blue Jerseys/Blue Pants Blue Jerseys/Orange Pants Blue Jerseys/White Pants Orange Jerseys/Orange Pants Orange Jerseys/White Pants White Jerseys/Blue Pants White Jerseys/Orange Pants White Jerseys/White Pants Lead Jerseys/White Pants	2-1 1-0 5-5 1-1 1-3 2-2 0-4 7-5 0-1 

win against UNLV. Last fall, he became the first head coach in program annals to win his first three games and to notch seven victories in his debut season. Traylor boasts more than 30 years of coaching experience, including a highly successful 15-year career as head coach at Gilmer High School, where he led his hometown Buckeyes to three state championships and two state runner-up finishes and posted a 175-26 (.871) record. Named the third head coach in UTSA history on Dec. 10, 2019, Traylor previously was the associate head coach and running backs coach at Arkansas (2018-19) and SMU (2017) after two seasons at Texas serving as associate head coach for the offense and receivers coach in 2016 and special teams coordinator and tight ends coach in 2015.

#### **UTSA COLLECTS C-USA WEEKLY AWARDS**

Four Roadrunners have earned a combined five Conference USA weekly awards this season. Hunter Duplessis picked up his second C-USA Special Teams Player of the Week honor of the year on Sept. 27 after drilling the game-winning 42-yard field goal as time expired while Clarence Hicks grabbed a share of the defensive award after registering six tackles, three tackles for loss, a pair of sacks and a forced fumble in the 31-28 comeback win over Memphis. Trumane Bell II was named C-USA Defensive Player of the Week on Sept. 20 after posting four tackles, 2.5 tackles for loss, two sacks, a pair of quarterback hurries and a forced fumble to help the Roadrunners hold Middle Tennessee to 199 yards of offense, including only eight on the ground. Sheldon Jones was honored as C-USA Special Teams Player of the Week on Sept. 13 after returning a punt 76 yards for a touchdown in the 54-0 victory over Lamar, while Duplessis received special teams recognition the previous week after going 3 for 3 on field goals and 4 of 4 on extra points in the season-opening victory over Illinois.

# UTSA's C-USA Player of the Week Honorees

## **Defense**

9/20 Trumane Bell II 9/27 Clarence Hicks

## **Special Teams**

9/6 Hunter Duplessis 9/13 Sheldon Jones 9/27 Hunter Duplessis

#### **DUPLESSIS NAMED CAMPBELL TROPHY SEMIFINALIST**

UTSA senior Hunter Duplessis has been named a semifinalist for the William V. Campbell Trophy for the second straight year. Celebrating its 32nd year, the Campbell Trophy recognizes an individual as the absolute best football scholar-athlete in the nation for his combined academic success, football performance and exemplary leadership. Nominated by their schools, which are limited to one nominee each, candidates for the awards must be a senior or graduate student in their final year of playing eligibility, have a GPA of at least 3.2 on a 4.0 scale, have outstanding football ability as a first team player or significant contributor and have demonstrated strong leadership and citizenship.

#### **UTSA PAIR GARNERS PRESEASON ALL-AMERICA ACCOLADES**

Sincere McCormick and Lucas Dean both earned spots on preseason All-America squads. McCormick was named a preseason second-team All-America running back by Athlon Sports, Phil Steele, Sporting News, USA TODAY and Walter Camp, while Dean is a preseason second-team choice at punter by Sporting News.

## **UTSA DUO COLLECTS C-USA PRESEASON HONORS**

UTSA punter Lucas Dean has been named Conference USA Preseason Special Teams Player of the Year and running back Sincere McCormick has been chosen as C-USA Preseason Offensive Player of the Year in a vote by the league's head coaches. Both players won their respective conference superlative awards following their sophomore seasons in 2020, marking the first time UTSA picked up two such honors in the same year, while McCormick also was named C-USA Freshman of the Year in 2019.

TRACKING UTSA'S OPPONENTS				
Opponent	Result	Opp. Record	Opp. Last Game	Opp. Next Game
at Illinois	W, 37-30	2-4	W, 24-14 vs. Charlotte	vs. Wisconsin (Oct. 9)
vs. Lamar	W. 54-0	2-2	L, 0-56 vs. Abilene Christian	at Sam Houston (Oct. 9)
vs. Middle Tennessee	W, 27-13	2-3	W, 34-28 vs. Marshall	at Liberty (Oct. 9)
at Memphis	W, 31-28	3-2	L, 31-34 at Temple	at Tulsa (Oct. 9)
vs. UNLV	W, 24-17	0-5	L, 17-24 at UTSA	vs. Utah State (Oct. 16)
at WKU		1-3	L, 31-48 at Michigan State	vs. UTSA (Oct. 9)
vs. Rice	_	2-3	W, 24-19 vs. Southern Miss	at UTSA (Oct. 16)
at Louisiana Tech		2-3	L, 27-34 at NC State	at UTEP (Oct. 16)
at UTEP		4-1	W, 28-21 vs. Old Dominion	at Southern Miss (Oct. 9)
vs. Southern Miss		1-4	L, 19-24 at Rice	vs. UTEP (Oct. 9)
vs. UAB		3-2	L, 12-36 vs. Liberty	vs. Florida Atlantic (Oct. 9)
North Texas	_	1-3	L, 17-24 at Louisiana Tech	at Missouri (Oct. 9)

#### **NINE ROADRUNNERS LAND ON WATCH LISTS**

The preseason honors have piled up for UTSA, as an unprecedented nine Roadrunners have landed on watch lists for national awards. Leading the way is All-America running back Sincere McCormick, who appears on four different watch lists, while Hunter Duplessis, Frank Harris and Rashad Wisdom each have made a pair of lists.

Watch List	Player
Chuck Bednarik Award	Rasĥad Wisdom
Biletnikoff Award	Zakhari Franklin
Davey O'Brien National Quarterback Award	Frank Harris
Doak Walker Award	Sincere McCormick
Earl Campbell Tyler Rose Award	Sincere McCormick
Jim Thorpe Award	Rashad Wisdom
John Mackey Award	Leroy Watson
Lou Groza Award	Hunter Duplessis
Manning Award	Frank Harris
Maxwell Award	Sincere McCormick
Outland Trophy	Spencer Burford
Polynesian Player of the Year Award	Ahofitu Maka
Ray Guy Award	Lucas Dean
Walter Camp Player of the Year Award	Sincere McCormick
Wuerffel Trophy	Hunter Duplessis

#### **ROADRUNNERS PICKED SECOND IN C-USA WEST**

UTSA has been picked to finish second in Conference USA's West Division in a vote by media members who cover the league. The Roadrunners received nine first-place votes and have been projected second behind defending conference champion UAB, which collected 15 first-place votes, Louisiana Tech is predicted to finish third in the West Division, followed by Southern Miss, Rice, North Texas and UTEP.

#### 2021 Conference USA Predicted Order of Finish **WEST DIVISION**

- 1. UAB (15)
- 2. UTSA (9)
- 3. Louisiana Tech
- 4. Southern Miss
- 5 Rice
- 6. North Texas
- 7. UTEP

### **EAST DIVISION**

- 1. Marshall (17)
- 2. Florida Atlantic (6)
- 3. WKU (1)
- 4. Charlotte
- 5. Middle Tennessee
- 6. FIU 7. Old Dominion
- (first place votes in parentheses)

## **BURFORD, WOOLEN PEGGED FOR PAIR OF PRE-DRAFT LISTS**

UTSA offensive lineman Spencer Burford and cornerback Tariq Woolen have been named to the 2021-22 NFL Players Association Collegiate Bowl Big Board, as well as the Reese's Senior Bowl Watch List. Burford, a San Antonio Wagner High School product, earned second-team all-conference honors last season after appearing in 11 games and drawing 10 starts at right or left tackle. He allowed just three hits on the quarterback and four sacks in 388 pass-blocking snaps in 2020, according to Pro Football Focus. Woolen, a Fort Worth native, appeared in 11 contests and made seven starts at cornerback last fall in his first full season on the defensive side of the ball. He registered 35 tackles, including 20 solo stops, 2.5 tackles for loss and 1.5 sacks, and also posted four pass breakups, two quarterback hurries and one interception

# **DOZEN ROADRUNNERS BACK FOR SUPER SENIOR SEASONS**

A dozen UTSA football seniors elected to return to the Roadrunners for an extra year of eligibility in 2021, taking advantage of an NCAA blanket waiver for all 2020 fall sports student-athletes due to the COVID-19 pandemic. The 12 Roadrunners who are back for their super senior season are:

Myles Benning, TE B.J. Daniels, RB Lorenzo Dantzler, DL Hunter Duplessis, PK Jalyn Galmore, OL Jaylon Haynes, DL DeQuarius Henry, OLB Clarence Hicks, OLB Antonio Parks, S Dominic Pastucci, OL Leroy Watson, TE Charles Wiley, OLB

## STAT LEADERS (2021)

#### **PASSING**

**PLAYER** COMP - ATT - INT - YDS - TD Frank Harris 99 - 144 - 2 - 1,126 - 6 Josh Adkins 13 - 18 - 0 - 147 - 2 2-4-0-69-0 Eddie Lee Marburger

#### **RUSHING**

PLAYER	ATT - YDS - TD
Sincere McCormick	131 - 541 - 6
Brenden Brady	38 - 140 - 2
Frank Harris	33 - 113 - 1
Kaedric Cobbs	3 - 19 - 0
B.J. Daniels	7 - 14 - 0
Jaylon Lott	4 - 12 - 0
Joshua Cephus	1 - 6 - 0
Justin Rodriguez	2 - 4 - 0

#### **RECEIVING**

PLAYER	REC - YDS - TD
Joshua Cephus	34 - 374 - 2
Zakhari Franklin	29 - 397 - 4
De'Corian Clark	17 - 236 - 2
Sincere McCormick	7 - 63 - 0
Tykee Ogle-Kellogg	6 - 51 - 0
Oscar Cardenas	5 - 59 - 0
Tre'Von Bradley	4 - 22 - 0
Cade Stoever	2 - 84 - 0
Dan Dishman	2 - 20 - 0
Brenden Brady	2 - 18 - 0

#### **TACKLES**

PLAYER	TOT - TFL - SACK
Rashad Wisdom	26 - 2.0 - 0.0
Trevor Harmanson	22 - 1.0 - 0.0
Jamal Ligon	21 - 0.0 - 0.0
Clifford Chattman	18 - 0.5 - 0.5
Dadrian Taylor	17 - 3.0 - 2.0
Tariq Woolen	15 - 2.0 - 0.0
Denzel Feaster	15 - 0.5 - 0.0
Clarence Hicks	14 - 5.5 - 3.5
Antonio Parks	14 - 1.0 - 0.0
Charles Wiley	14 - 4.5 - 1.5
Brandon Matterson	12 - 0.5 - 0.0
Corey Mayfield Jr.	9 - 0.0 - 0.0
Kelechi Nwachuku	9 - 0.0 - 0.0
Asyrus Simon	9 - 0.0 - 0.0
DeQuarius Henry	8 - 2.5 - 0.5
Trumane Bell II	8 - 4.5 - 3.0
Dru Prox	8 - 1.5 - 1.0
Avery Morris	7 - 1.0 - 0.0



100-YARD RUSHERS				
Player 2021 Career				
Sincere McCormick	3	13		
Frank Harris	0	3		
Brenden Brady	0	1		
Lowell Narcisse	0	1		

100-YARD RECEIVERS				
Player 2021 Career				
Zakhari Franklin	2	7		
De'Corian Clark	1	1		
Sheldon Jones	0	1		

INTERCEPTIONS					
Player 2021 Career					
Rashad Wisdom	0	5			
Corey Mayfield Jr.	1	3			
Tariq Woolen	1	2			
Clarence Hicks	0	1			
SaVion Harris	0	1			
Antonio Parks	0	1			
Jahmal Sam	1	1			
Dadrian Taylor	0	1			
Donyai Taylor	0	1			

SACKS LEADERS			
Player	2021	Career	
DeQuarius Henry	0.5	10.5	
Lorenzo Dantzler	2.0	10.0	
Jaylon Haynes	0.0	7.0	
Trumane Bell II	3.0	7.5	
Clarence Hicks	3.5	5.5	
Jamal Ligon	0.0	4.0	
Charles Wiley	1.5	3.5	
Christian Clayton	0.0	2.0	
Brandon Matterson	0.0	2.0	
Dadrian Taylor	2.0	2.0	
Rashad Wisdom	0.0	2.0	
Tariq Woolen	0.0	1.5	
Trevor Harmanson	0.0	1.0	
De'Marco Guidry	0.0	1.0	
Corey Mayfield Ír.	0.0	1.0	
Dru Prox	1.0	1.0	
Clifford Chattman	0.5	0.5	

DOUBLE-FIGURE TACKLERS				
Player 2021 Career				
Rashad Wisdom	0	5		
Jamal Ligon	0	1		
Kelechi Nwachuku	0	1		
Ken Robinson	0	1		
Trevor Harmanson	0	1		

## STAT SUPERLATIVES

#### Most Games Played at UTSA (min. 40):

B.J. Daniels (50); Dominic Pastucci (47); DeQuarius Henry (44); Jaylon Haynes (42); Lorenzo Dantzler (41)

#### Most Games Played (min. 40):

Antonio Parks (52), B.J. Daniels (50), Charles Wiley (50); Dominic Pastucci (47), DeQuarius Henry (44); Jaylon Haynes (42); Lorenzo Dantzler (41)

#### Consecutive Games with a Tackle (min. 20): Rashad Wisdom (28), Trevor Harmanson (25)

#### **PLAYING IN A FIFTH YEAR**

UTSA boasts 10 players who now have played in a game for a fifth year, marking the fourth-highest total in the FBS. The Roadrunners are tied with Colorado State, Texas Tech and Toledo on the list that is paced by WKU's 14, followed by Louisiana Tech (13), Houston (11) and Pitt (11). Below is a list of Roadrunners who have appeared in a game for a fifth season:

B.J. Daniels (2017-20)
Hunter Duplessis (2017-20)
Denzel Feaster (2015-16, '18, '20)
Jaylon Haynes (2017-20)
DeQuarius Henry (2017-20)
Lamonte McDougle (2017-20)
Antonio Parks (2017-20)
Dominic Pastucci (2017-20)
Dru Prox (2017-20)
Charles Wiley (2017-20)

# **DEFENSIVE PROWESS**

Under the direction of co-defensive coordinators Jess Loepp and Rod Wright, UTSA's defense has emerged as one of the best in the nation. In the home opener on Sept. 11, the Roadrunners posted the first shutout in school history in a 54-0 rout of Lamar. UTSA allowed just 122 yards of offense, also a school record, and held the Cardinals to 89 rushing yards. For an encore, the Roadrunners limited Middle Tennessee to 199 yards, including just eight on the ground, which is tied for the third-fewest rushing yards allowed in a game in program annals. The Roadrunners surrendered 78 rushing yards in the comeback win at Memphis and yielded only 35 in the 24-17 victory over UNLV, pushing the streak to four straight opponents limited to fewer than 100 yards on the ground. In fact, UTSA has allowed just 210 rushing yards combined in the last four contests. UTSA currently ranks 21 st in the FBS in total defense, giving up a conference-best 298.2 yards per game. The rushing defense has been stout, allowing a league-best 71.2 yards per contest to rank fifth in the nation. UTSA also leads the league and 26th in the country in scoring defense (17.6 ppg). The defense has scored a pair of touchdowns themselves on fumble returns in back-to-back weeks by Charles Wiley and Lorenzo Dantzler, and they are one of 19 FBS teams with multiple defensive scores this season.

#### **EXPERIENCE ON THE EDGE**

UTSA boasts a ton of experience throughout its 2021 roster, especially at both outside linebacker positions. The defense made the switch to a 3-4 base alignment prior to the 2020 campaign and the dividends paid off, as the Roadrunners led the conference in sacks (25), tackles for loss (85), interceptions (11), takeaways (19) and turnover margin (+7) a season ago. Most of that production returns this fall. On one edge, a pair of super seniors are back at the "Will" spot in Charles Wiley and DeQuarius Henry. Wiley, a native of Stockbridge, Georgia, who transferred from Mississippi last year, earned honorable mention All-Conference USA accolades after posting 43 tackles, a team-high 10 tackles for loss, a pair of sacks and four quarterback hurries. Henry, a Houston native, owns 19 tackles for loss and 10.5 sacks in 44 career contests. On the other side at the "Sam" position, super senior Clarence Hicks and the Taylor brothers — senior Dadrian and sophomore Donyai — now boast a combined 26 stops behind the line of scrimmage and three interceptions during their careers.

#### A DISRUPTIVE FORCE

Outside linebacker Clarence Hicks has developed into a disruptive force on the edge for UTSA this season. The super senior has registered 5.5 tackles for loss and 3.5 sacks through five games, good for second in Conference USA in sacks per contest (0.7). A native of Pensacola, Fla., he opened the campaign with three stops, including a TFL, in the 37-30 road victory over Illinois. He notched four tackles, including a sack for a 5-yard loss in the win against Middle Tennessee before turning in arguably his top game as a Roadrunner in the comeback win at Memphis. Hicks led UTSA with six tackles, including three behind the line of scrimmage and a pair of sacks. His strip sack in the fourth quarter led to a 12-yard fumble return by Lorenzo Dantzler that set up the game-tying score, and he was named Conference USA co-Defensive Player of the Week for his performance against the Tigers. Hicks was part of a key sack in the 24-17 win over UNLV last Saturday, combining with DeQuarius Henry to drop the Rebels quarterback on fourth down in the final minute to seal the win. For his UTSA career, he has tallied 85 tackles, 20 TFL, 5.5 sacks, four pass breakups, three forced fumbles and an interception.

#### A WILY VETERAN

UTSA outside linebacker Charles Wiley has emerged as one of the leaders on the defensive side of the ball. The super senior has registered 14 tackles, including 4.5 tackles for loss and 1.5 sacks, as well as three quarterback hurries and a fumble recovery. He had three stops and returned a fumble 44 yards for a touchdown in UTSA's 54-0 rout of Lamar before registering five tackles, including 1.5 sacks for a total of 12 yards, and a pair of pressures in the 27-13 victory against Middle Tennessee. He had three tackles, including a half-tackle for loss, in the 24-17 win over UNLV in his last outing. A native of Stockbridge, Wiley has piled up 114 tackles, including 26.5 behind the line of scrimmage, during his collegiate career with 57 stops, 14.5 TFL and 3.5 sacks coming in his two seasons at UTSA.

#### **DANTZLER TOPS FBS IN RECOVERIES**

UTSA super senior defensive lineman Lorenzo Dantzler leads all FBS players with three fumble recoveries this season, all coming in the last three contests. The Starkville, Miss., native scooped up a fumble caused on a strip sack by Trumane Bell II and returned it three yards for a touchdown in the 27-13 victory over

Middle Tennessee on Sept. 18. One week later in the 31-28 comeback win at Memphis, Dantzler picked up a fumble caused by Clarence Hicks on a strip sack and rambled 12 yards to the Tigers 7-yard line to set up the tying TD in the fourth quarter. Last Saturday, he pounced on a loose ball that resulted from a strip sack by Dru Prox late in the third quarter of the 24-17 triumph over UNLV. Dantzler now has four career fumble recoveries, tied for second in school history, and a pair of fumble return touchdowns.

#### WISDOM IN THE SECONDARY

UTSA safety Rashad Wisdom has emerged as one of the team leaders during his two-plus years on campus. One of seven Roadrunners who starred at Converse Judson High School, he has played in 29 games and drawn 27 starts at safety during his career. He has landed on preseason watch lists for the Chuck Bednarik and Jim Thorpe Awards after a sensational sophomore season that saw him earn first-team all-conference and Dave Campbell's Texas Football All-Texas College honors. Wisdom led the Roadrunners and ranked second in C-USA with 95 tackles and he picked off a league-high four passes, which tied the program's single-season record. He also recorded a team-best 60 solo stops, 2.5 tackles for loss, a pair of forced fumbles and a pass breakup in 2020 and he returned an interception 81 yards for a touchdown for his second career pick-six, which is tied atop the program's all-time list, in the 51-48 double-overtime victory against Texas State last September. He started off his third year as a Roadrunner by making three tackles, forcing a fumble and breaking up a pass in UTSA's 37-30 season-opening victory over Illinois. He added three more stops despite playing less than a half in the 54-0 shutout of Lamar before pacing the defense with six stops in the 27-13 victory over Middle Tennessee. Wisdom tallied five tackles, including one behind the line, and a PBU in the 31-28 comeback win over Memphis, and then led the Roadrunners with eight stops in the 24-17 victory against UNLV in his last outing. He leads the team lead with 26 total tackles and 17 solo stops this season. Wisdom's family captured the hearts of the UTSA football program and the San Antonio community over the past two years by sharing the story of Rashad's younger brother, Bryce, who was diagnosed with cancer in 2019 and passed away at the age of 17 in July 2020.

#### **RIQ THE FREAK**

Tariq Woolen's development into one of UTSA's starting cornerbacks is unique. The Fort Worth native, whose nickname is Rig, started his college career as a wide receiver, catching 24 passes for 263 yards and a touchdown over his first two seasons. Late in his redshirt sophomore campaign, Woolen made the switch to the defensive side of the ball and posted a pair of tackles as a cornerback in the season finale against Louisiana Tech. Prior to the 2020 campaign, Woolen decided to make the position change permanent. That decision paid off as he emerged as one of the team's top defensive backs with 35 tackles, 2.5 tackles for loss, five pass breakups and an interception last fall. Earlier this year, he made Bruce Feldman's annual Freaks List, landing at the No. 6 spot out of 101 college football players after turning in eye-opening numbers during summer strength and conditioning testing. He leaped 11 feet, five inches in the broad jump and clocked a time of 4.34 second in the 40-yard dash, in which he hit 23.33 miles per hour. Woolen started off his senior season with a bang, recording a career-high nine tackles and a pass breakup in the 37-30 road triumph over Illinois. He added his second PBU of the year in the 54-0 shutout of Lamar before posting a TFL and a PBU in the 27-13 victory over Middle Tennessee and two more stops in the 31-28 comeback win at Memphis. Woolen picked off his second career pass and tallied three tackles in the 24-17 win over UNLV in his last outing. He leads the Roadrunners with four passes defended and three pass breakups this season and he has eight PBUs for his career.

#### **TACKLING MACHINE**

UTSA inside linebacker Trevor Harmanson has emerged as one of the team's top tacklers during his time as a Roadrunner. The Dickinson High School product transferred to UTSA in 2019 following one season at Blinn College, and he made an immediate impact with 48 tackles, including 8.5 behind the line of scrimmage in his debut campaign. He enjoyed a breakout season in 2020, earning honorable mention All-Conference USA accolades after ranking second on the team with 73 tackles, including nine TFL, to go along with seven quarterback hurries, three pass breakups, an interception, one forced fumble and a fumble recovery. Harmanson, a preseason all-league pick by Athlon Sports and Phil Steele, opened his 2021 campaign by tying for the team high with nine tackles, which included a team-best seven solo stops, in the 37-30 road win over Illinois. Despite playing less than a half in the 54-0 rout of Lamar, he tallied three stops. He then made a pair of tackles, including being part of a fourth-down stop, in the 27-13 victory over Middle Tennessee before posting four tackles in the 31-28 comeback win at Memphis. Harmanson logged four stops, including one TFL, in the 24-17 victory against UNLV and now ranks second on the team with 22 tackles this season. He has recorded 143 total tackles and 18.5 TFL in 29 games as a Roadrunner.

#### **D-LINE FACTORY**

In its short history, UTSA has made a name for itself by producing defensive linemen who have moved on to the professional ranks. Headlining that list is 2018 NFL first round draft pick Marcus Davenport, the 2017 Conference USA Defensive Player of the Year and a current member of the New Orleans Saints. Several current Roadrunners have their eyes on joining the likes of Davenport, current Detroit Lions defensive linemen Eric Banks and Kevin Strong Jr., Ashaad Mabry, Jason Neill and Brian Price. Leading the way is super senior Jaylon Haynes, a two-time honorable mention all-conference performer with 22.5 tackles for loss — tied for fourth on UTSA's career chart — and seven sacks in 42 career games. The Roadrunners' experienced line also includes super senior Lorenzo Dantzler, who earned honorable mention all-league recognition a year ago and boasts 21.5 TFL and 10 sacks in 41 games as a Roadrunner. Brandon Matterson, a fourth-year player from San Antonio Brandeis

## **ASSOCIATED PRESS TOP 25 POLL**

Week 6 (Oct. 3)			
Rk.	Team	Record	
1.	Alabama (53)	5-0	
2.	Georgia (9)	5-0	
3.	lowa	5-0	
4.	Penn State	5-0	
5.	Cincinnati	4-0	
6.	Oklahoma	5-0	
7.	Ohio State	4-1	
8.	Oregon	4-1	
9.	Michigan	5-0	
10.	BYU	5-0	
11.	Michigan State	5-0	
12.	Oklahoma State	5-0	
13.	Arkansas	4-1	
14.	Notre Dame	4-1	
15.	Coastal Carolina	5-0	
16.	Kentucky	5-0	
1 <i>7</i> .	Ole Miss	3-1	
18.	Auburn	4-1	
19.	Wake Forest	5-0	
20.	Florida	3-2	
21.	Texas	4-1	
22.	Arizona State	4-1	
23.	NC State	4-1	
24.	SMU	5-0	
25.	San Diego State	4-0	

Others Receiving Votes: Clemson 96, Texas A&M 41, Oregon State 27, Baylor 24, Mississippi State 18, Virginia Tech 13, Stanford 11, UTSA 10, Pittsburgh 6, Fresno State 5, Texas Tech 4, Western Michigan 3, Appalachian State 2, Kansas State 2, Boston College 1, UCLA 1

#### USA TODAY SPORTS AFCA COACHES POLL

Wee	ek 5 (Sept. 26)	
Rk.	Team	Record
1.	Alabama (63)	5-0
2.	Georgia (2)	5-0
3.	lowa	5-0
4.	Penn State	5-0
5.	Oklahoma	5-0
6.	Cincinnati	4-0
7.	Ohio State	4-1
8.	Michigan	5-0
9.	Oregon	4-1
10.	BYU	5-0
11.	Michigan State	5-0
12.	Oklahoma State	5-0
13.	Notre Dame	4-1
14.	Kentucky	5-0
15.	Coastal Carolina	5-0
16.	Arkansas	4-1
17.	Ole Miss	3-1
18.	Florida	3-2
19.	Auburn	4-1
20.	Wake Forest	5-0
21.	Clemson	3-2
22.	NC State	4-1
23.	Texas	4-1
24.	SMU	5-0
25.	Arizona State	4-1

Others Receiving Votes: Texas A&M 105; San Diego State 103; Baylor 40; Pittsburgh 34; Oregon State 27; Iowa State 27; Virginia Tech 24; Boston College 14; UTSA 13; Appalachian State 11; Fresno State 8; Liberty 7; Mississippi State 6; North Carolina 5; Maryland 5; Western Michigan 2; Texas Tech 2; Louisiana 1; Nevada 1.

High School, also made C-USA's honorable mention list in 2020 and he has logged 65 tackles and 8.5 TFL during his career.

## A BALANCED ATTACK

Under the direction of second-year offensive coordinator Barry Lunney Jr., the Roadrunners have featured an offensive attack that can do damage on the ground and through the air. UTSA opened the 2021 season by piling up 497 yards of offense with 280 passing and 217 rushing in the 37-30 road win over Illinois. In the 54-0 rout of Lamar, a trio of quarterbacks combined to attempt 32 passes, completing 26 for 321 yards, while the offense ran 29 times for 106 yards. In the 27-13 victory over Middle Tennessee, UTSA piled up 277 passing yards on 26-of-45 passing while rushing 44 times for 175 yards before posting 205 rushing yards and 194 passing yards in the 31-28 comeback win at Memphis. In their last outing, the Roadrunners threw for 278 yards and ran for 104 in the 24-17 victory over UNLV. On the season, UTSA is averaging 270.0 passing yards and 161.4 rushing yards per outing to rank fourth in Conference USA in total offense (431.4 ypg). A season ago, UTSA gained a program-record 2,585 yards on the ground, an average of 215.4 per game, and tallied 2,399 yards through the air (199.9 ypg) en route to a 7-5 record and an appearance in the SERVPRO First Responder Bowl. The offense surpassed the school record for total offense in each of the last two home games in 2020, registering 600 total yards — a season-best 312 passing and 288 rushing — in the 52-21 win over UTEP on Nov. 14, only to eclipse that with 624 yards, including a program-best 443 on the ground, in the 49-17 victory over North Texas two weeks later.

#### **SINCERE SUCCESS**

After enjoying one of the most heralded seasons in program history in 2020, UTSA running back Sincere McCormick is looking to continue that success in his third year. The Converse Judson High School product started 2021 off on the right foot by piling up 117 yards on 31 carries in the 37-30 road win over Illinois on Sept. 4. He followed that outing with a two-touchdown performance in the 54-0 rout of Lamar, moving him atop the program's career rushing TD chart. He posted 105 yards on 23 carries in the 27-13 triumph over Middle Tennessee before breaking his own school record with 41 carries for 184 yards and three TDs in the 31-28 comeback win at Memphis. His third 100-yard game of the season and 13th of his career earned him Earl Campbell Tyler Rose Award National Player of the Week accolades. He rushed for 89 yards and a TD in the win over UNLV and now has 541 yards (10th/FBS) and six scores (21st/FBS) on 131 rushes this fall. A preseason All-American by five national publications (Athlon Sports, Phil Steele, Sporting News, USA TODAY and Walter Camp), he has been pegged as the C-USA Preseason Offensive Player of the Year and the Best Running Back in the state of Texas by Dave Campbell's Texas Football. He also appears on preseason watch lists for the Doak Walker, Earl Campbell Tyler Rose, Maxwell and Walter Camp Player of the Year Awards. The honors are nothing new for McCormick, as he earned a long list of accolades in 2020 including being named a second-team All-American by both the Football Writers Association of America and Phil Steele. He also was one of five finalists for the Earl Campbell Tyler Rose Award and a semifinalist for the Doak Walker Award. After rushing for 1,467 yards and 11 touchdowns on 249 carries — all UTSA single-season records — McCormick was tabbed Dave Campbell's Texas Football Texas College Player of the Year and an All-Texas College First Team selection, as well as the Conference USA Offensive Player of the Year and a first-team all-conference performer. He led the league and ranked second nationally behind Iowa State's Breece Hall in rushing yards while logging a conference-best seven 100-yard rushing games. The 2019 C-USA Freshman of the Year and FWAA Freshman All-American registered the top two and five of the top 10 rushing games in the league last fall.

## **REWRITING THE RECORD BOOK**

With just 28 games as a Roadrunner to his name, Sincere McCormick has rewritten the program's record book. UTSA's career rushing leader with 2,991 yards, he currently leads all active FBS players in career rushes per game (19.89) and ranks second in rushing yards per game (106.8) and seventh in rushing yards. He also owns the best averages for rushing yards per attempt (5.4) and game (106.8). His 13 career 100-yard rushing games and 120.7 all-purpose yards per outing also stand at the top of the program's career chart. McCormick eclipsed David Glasco's UTSA standard of 20 career rushing TDs with two scores in the 54-0 rout of Lamar on Sept. 11, and he now has 25 after reaching paydirt four times over the last two games. He raced past Jarveon Williams' previous career rushing attempts mark of 474 earlier this season and now has 557 carries. He also is the program's all-time

leader in points scored by a non-kicker with 156. Last fall, he smashed the school's single-season standards with 1,467 rushing yards, 11 rushing TDs and 249 carries. The 2020 Conference USA Offensive Player of the Year also set single-season marks with seven 100-yard rushing games and 133.4 rushing yards per contest, and he shattered his own all-purpose mark with 1,598 yards.

#### Sincere McCormick's UTSA Records

#### Game

**251** rushing yards (vs. North Texas, 11/28/20)

**3** rushing TDs (vs. Louisiana Tech, 10/24/20; vs. Memphis, 9/25/21)

**42** rushes (vs. Memphis, 9/25/21)

#### Season

1,467 rushing yards (2020)

11 rushing touchdowns (2020)

249 rushes (2020)

**133.4** rushing yards/game (2020)

**7** 100-yard rushing games (2020)

**1,598** all-purpose yards (2020)

**145.3** all-purpose yards/game (2020)

#### <u>Career</u>

2,991 rushing yards

25 rushing touchdowns

**26** total touchdowns

156 points (non-kicker)

557 rushes

5.4 yards/rush

106.8 rushing yards/game

13 100-yard rushing games

120.7 all-purpose yards/game

#### **QB ROOM LOADED WITH EXPERIENCE**

UTSA is in rare company when it comes to the experience found in the quarterback room. The Roadrunners were one of only 15 teams with three or more QBs who had an FBS start entering the season. Frank Harris has started 19 games under center during his UTSA career and owns a 13-6 record, while Josh Adkins made 20 starts at New Mexico State before transferring to UTSA prior to a 2020 campaign that saw him make one start for the Roadrunners. Lowell Narcisse has earned the starting nod in eight contests over the last three seasons as a Roadrunner.

## **OVERCOMING ADVERSITY**

UTSA quarterback Frank Harris has overcome a series of challenging setbacks due to injury over the past half-decade to emerge as one of the top dual threats in the nation, as he has been named to preseason watch lists for the Davey O'Brien National Quarterback and Manning Awards. The lefthander has battled back from two knee injuries, including one that knocked him out for the entire 2018 season, and a shoulder injury that ended his 2019 campaign after four games to appear in 20 contests with 19 starts (13-6 record). He opened this season by throwing for 280 yards and a touchdown on 20-of-32 passing, and he also ran for 33 yards and a TD to help UTSA score a 37-30 road victory over Illinois. He followed that by completing 13 of 15 passes for 118 yards in the 54-0 rout of Lamar. Harris threw for 264 yards and a pair of scores on 24-of-39 passing and he added 56 rushing yards in the 27-13 victory over Middle Tennessee before hitting on 18-of-28 passes for 186 yards and a TD in the comeback win at Memphis. In his last outing, he completed 80% (24-30) of his passes for 278 yards and two TDs in the 24-17 win over UNLV. For the season, the Schertz Clemens High School product has completed 99 of 144 passes for 1,126 yards and six touchdowns, while he has thrown for 3,242 yards and 21 touchdowns on 324-of-485 passing as a Roadrunner. He currently owns UTSA's career record for completion percentage (.668), while he ranks third all-time in passing yards, passing touchdowns and passing efficiency (133.1). An honorable mention all-conference selection a season ago, Harris played in 11 contests and drew 10 starts, setting the program's single-season standard by completing 63.6% (159-250) of his passes for 1,630 yards and 12 TDs while also rushing for 528 yards and nine scores on 95 carries.

## **DYNAMIC DUO**

Joshua Cephus and Zakhari Franklin have paired up since 2019 to give UTSA a dynamic receiving duo. They have made their presence known through the first month of this season, as both rank in the top 15 in the FBS in receptions per game. Franklin racked up a career-best 155 receiving yards — the second-best single-game total in school history — and a touchdown on a

game-high 10 catches in the 37-30 season-opening victory over Illinois. He followed that with four receptions for 77 yards and his second TD of the year in the 54-0 rout of Lamar before registering his school-record seventh 100-yard showing with 114 yards and a score on eight catches in the 27-13 victory over Middle Tennessee. After catching seven passes for 51 yards and a score in the 31-28 win at Memphis, he now ranks 17th in the nation in receiving yards per game (99.2) and 12th in receptions per contest (7.2). The Biletnikoff Award preseason watch list member has caught a pass in all 23 career games — the 18th-longest active streak in the FBS — and now has 116 receptions for 1,582 yards (48 yards shy of the UTSA record) and 14 TDs. Meanwhile, Cephus caught six passes for 73 yards against the Fighting Illini and followed that with six catches for 51 yards in the 54-0 shutout of Lamar. He hauled in eight receptions for 84 yards and his first TD of the season in the 27-13 win over Middle Tennessee before posting six catches for 82 yards versus Memphis. He had eight catches for 84 yards and a touchdown in the 24-17 victory against UNLV and now stands 15th in the country in receptions per game (6.8). Cephus also surpassed the 1,000-yard barrier for career receiving yards versus the Rebels and now has 1,074 yards and eight scores on 100 receptions in 29 career games.

#### **EXPERIENCE UP FRONT**

UTSA boasts one of the most experienced offensive lines in the country. Entering this season, nine different Roadrunners owned at least two starts, the second-best total in the country behind Minnesota's 10. Leading the way is the senior trio of Spencer Burford, Kevin Davis and Ahofitu Maka with a combined 98 starts during their UTSA careers. Burford, a San Antonio Wagner graduate and member of the Outland Trophy watch list, has made 34 starts at both guard and tackle. Maka, a Hawaiian who appears on the watch list for the Polynesian College Football Player of the Year, has drawn 28 starts with all but one at center. Those two Roadrunners earned second-team All-Conference USA accolades last fall after helping UTSA set school records for rushing yards (2,585), rushing yards per game (215.4), yards per rush (5.21) and rushing touchdowns (24). Davis a native of Angleton, Texas, leads all UTSA offensive linemen with 36 career starts, including 14 at center.

<b>UTSA's Offensive Lin</b>	<u>ne Starts</u>
Kevin Davis	36
Spencer Burford	34
Ahofitu Maka	28
Dominic Pastucci	11
Makai Hart	12
Terrell Haynes	11
Jalyn Galmore	7
Demetris Allen	3
Brandon Rolfe	3
Total	146

#### **DEPENDABLE DUPLESSIS**

UTSA place-kicker Hunter Duplessis has developed as a dependable option with his right leg. A member of the Lou Groza Award preseason watch list, he started his super senior season by making all three field-goal attempts and going 4 for 4 on extra points in the 37-30 road win over Illinois, earning Conference USA Special Teams Player of the Week honors for his performance. He turned in his second straight and fourth overall three-fieldgoal game after connecting from 46 yards twice and again from 41 in the 54-0 shutout of Lamar. Duplessis, who is a semifinalist for the William V. Campbell Trophy for the second straight year, went 2 for 4 on field goals and 3 for 3 on PATs in the win over Middle Tennessee and then made all four PATs and drilled the game-winning 42-yarder as time expired in the 31-28 win over Memphis, earning him his second C-USA weekly award. Against UNLV, he split the uprights for the 10th time this season and now has made 36 career field goals and 85 extra points for 193 points, totals that stand second in school history. He currently shares the C-USA lead with 10 field goals and ranks third in the FBS with 2.0 field goals per game. The San Antonio Cole High School product was a Phil Steele honorable mention All-American, Lou Groza semifinalist and first-team all-conference selection in 2020 after he made 17 of 20 field goals and 40 of 41 PATs, marks that both rank second on the school's single-season chart. Duplessis finished ninth nationally in field goals made, 21st in field-goal percentage (.850) and 25th in field goals per game (1.42), and he scored a UTSA-record 91 points. Also an excellent student, he was the 2020-21 C-USA Football Scholar Athlete of the Year, a C-USA All-Academic Team selection, a Campbell Trophy semifinalist and a first-team CoSIDA Academic All-District honoree. Duplessis earned

### UTSA NCAA/C-USA RANKING SUMMARY

f aames		

Category	NCAA Rank	C-USA Rank	Value
3rd Down Conversion Pct	14	3	.506
3rd Down Conversion Pct Defense	26	2	.319
4th Down Conversion Pct	45	5	.625
4th Down Conversion Pct Defense	49	6	.429
Blocked Kicks	-	-	-
Blocked Kicks Allowed	68	3	1
Blocked Punts	-	-	-
Blocked Punts Allowed	1	1	0
Completion Pct	21	2	.680
Defensive TDs	5	1	2
Fewest Penalties	6	1	19
Fewest Penalties/Gm	4	1	3.8
Fewest Penalty Yards	14	1	189
Fewest Penalty Yards/Gm	11	1	<i>37</i> .8
First Downs Defense	28	3	81
First Downs Offense	28	3	11 <i>7</i>
Fumbles Lost	62	5	3
Fumbles Recovered	7	3	6
Kickoff Return Defense	69	7	21.11
Kickoff Returns	9	1	31. <i>7</i> 5
Net Punting	28	1	42.12
Passes Had Intercepted	22	2	2
Passes Intercepted	77	6	3
Passing Offense	38	6	270.0
Passing Yards Allowed	72	7	227.0
Passing Yards/Completion	82	10	11. <i>7</i> 4
Punt Return Defense	94	8	9.2
Punt Returns	14	2	15. <i>7</i> 3
Red Zone Defense	24	5	.727
Red Zone Offense	58	6	.870
Rushing Defense	5	1	<i>7</i> 1.2
Rushing Offense	67	7	161.4
Sacks Allowed	15	1	1.2
Scoring Defense	26	1	17.6
Scoring Offense	34	3	34.6
Tackles for Loss Allowed	70	9	5.8
Team Passing Efficiency	44	6	148.40
Team Passing Efficiency Defense	<i>7</i> 4	6	133.38
Team Sacks	40	2	2.6
Team Tackles for Loss	37	2	6.8
Time of Possession	21	4	32:27
Total Defense	21	1	298.2
Total Offense	46	4	431.4
Turnover Margin	25	2	+4
Turnovers Gained	25	3	9
Turnovers Lost	37	3	5

Player	Category	NCAA Rank	C-USA Rank	Value
Frank Harris	Completion Pct	21	2	.688
Hunter Duplessis	Field Goals/Gm	3	1	2.0
Lorenzo Dantzler	Fumbles Recovered	1	1	3
Lamonte McDougle	Fumbles Recovered	28	7	1
Kelechi Nwachuku	Fumbles Recovered	28	7	1
Charles Wiley	Fumbles Recovered	28	7	1
Sheldon Jones	Punt Return TDs	3	1	1
Sheldon Jones	Punt Returns	5	1	15. <i>7</i>
Zakhari Franklin	Receiving TDs	22	3	4
Zakhari Franklin	Receiving Yards/Gm	1 <i>7</i>	3	99.2
Zakhari Franklin	Receptions/Gm	12	2	7.2
Joshua Cephus	Receptions/Gm	15	3	6.8
Sincere McCormick	Rushing TDs	21	2	6
Sincere McCormick	Rushing Yards	10	1	541
Sincere McCormick	Rushing Yards/Gm	12	2	108.2
Hunter Duplessis	Scoring	18	2	10.0
Hunter Duplessis	Total Points	18	2	50
* only top-30 NCAA ro	ankings listed			

his bachelor's degree as a double major in cyber security and information systems, graduating with a 3.78 GPA in August 2020, and he currently is studying technology management in postgraduate work.

#### **PUNTER FROM DOWN UNDER**

In its short history, UTSA has developed consistent success in the punting game with the likes of Kristian Stern and Yannis Routsas, a 2017 Ray Guy Award semifinalist. Lucas Dean has emerged as the next in that strong punting lineage. A product of Prokick Australia and the first Roadrunner from Down Under, Dean has used an Australian Rules Football background to help provide UTSA with a weapon in the kicking game since his arrival on campus in 2019. As a true freshman, he averaged 40.8 yards on 65 punts and booted 12 of 50-plus yards. He also pinned opponents inside the 20-yard line 16 times and induced 28 fair catches. Dean provided quite the encore in 2020,

shattering UTSA's single-season punting average record with a 46.0 mark to lead Conference USA and rank sixth nationally. A semifinalist for the Ray Guy Award, he was named C-USA Special Teams Player of the Year and a second-team All-American by the Sporting News. Dean registered 27 punts that pinned opponents inside the 20-yard line, including 15 inside the 10 and seven inside the 5, and he recorded 21 punts of 50-plus yards, including a career-best 67-yarder against Florida Atlantic, during his sophomore season. Dean opened his third season by averaging 44.2 yards on five punts with one inside the 20 and a long of 55 in the 37-30 road victory over Illinois. He averaged 50.8 yards on five punts with three inside the 20 and a long of 63 in the 31-28 win at Memphis. Dean, who is on the Ray Guy Award watch list and has been tabbed a preseason second-team All-American by the Sporting News, currently ranks third in C-USA with a 44.8-yard average.

#### **JONES EMERGES AS PUNT RETURN THREAT**

Sheldon Jones has emerged as one of the top punt returners in the nation this season. The New Orleans native currently leads Conference USA and ranks fifth in the FBS with an average punt return of 15.7 yards. Jones, whose nickname is Sticks, has returned 11 punts for 173 yards in 2021. He returned a punt 76 yards for a touchdown in the 54-0 rout of Lamar on Sept. 11 and he had five returns for 68 yards, including 33- and 22-yarders in the second half of the 27-13 victory over Middle Tennessee. Jones is one of 27 FBS players with a punt return TD this year and he became just the second Roadrunner to return a punt for a score, joining Kenny Harrison (2012 vs. Texas State). He owns UTSA career records for punt returns (54) and has amassed 292 punt return yards as a Roadrunner.

#### **LIMITING PENALTIES**

UTSA ranks as one of the least-penalized teams in the nation through five games this season. The Roadrunners have committed only 19 penalties for 189 yards so far, league-best figures that stand sixth and 14th nationally, respectively. UTSA's averages of 3.8 penalties and 37.8 penalty yards per game also lead Conference USA and rank fourth and 11th among FBS teams. The program record for fewest penalties committed in a season is 63 in 2011.

#### **TV BIRDS**

Saturday's game against WKU will be televised by Stadium, marking 102 straight televised/streamed appearances for the Roadrunners. All 12 of UTSA's regular season games have been selected for broadcast, which will extend that streak to at least 108. The last UTSA game that was not broadcast was the 2012 season finale against Texas State.

#### **DOWN TO THE WIRE**

UTSA is no stranger to close contests dating back to last season, as 12 of its last 17 have been one-score ballgames in the fourth quarter. In the season opener, UTSA held off Illinois 37-30 in a game that saw the Illini have a chance to tie things up with two throws into the end zone in the final seconds. The Roadrunners rallied from a 21-0 first-quarter deficit for a 31-28 victory over Memphis, as Hunter Duplessis' 42-yard field goal as time expired sealed the win. Last Saturday, UTSA held off UNLV 24-17 to improve to 5-0 on the year. The Roadrunners opened the 2020 campaign with a double-overtime decision at Texas State that saw the Bobcats rally to tie the score with 1:16 left to play before UTSA escaped with a 51-48 win after Hunter Duplessis' field goal in the second extra frame. UTSA's home opener versus Stephen F. Austin saw the Roadrunners storm out to a 17-0 advantage only to have the Lumberjacks climb back to within 17-10 until a Frank Harris touchdown run with 7:08 left to play secured a 24-10 victory. UTSA held a 37-29 fourth-quarter lead over Middle Tennessee on Sept. 25 before a Blue Raiders score with 1:04 left on the clock made it a two-point contest. The pass attempt on the two-point try fell incomplete, sending UTSA to its first 3-0 start since 2017. On Oct. 3, the Roadrunners trailed UAB by a 21-6 count early in the final stanza before a Sincere McCormick touchdown dash pulled UTSA to within 21-13 with 10:31 remaining. In a road matchup with No. 15 BYU the following Saturday, the Roadrunners cut a 21-6 deficit to one score after a 32-yard TD pass from Lowell Narcisse to Zakhari Franklin early in the fourth. After the Cougars pushed their lead to 27-13 with 2:18 left to play, Narcisse found Brennon Dingle for a 34-yard scoring connection that helped make it 27-20 with 1:17 left, but BYU held on for the win after recovering an onside kick. Against Army West Point, Franklin hauled in an 11-yard touchdown pass from Harris with 14:06 left to play to cut the deficit to 21-16, but the Black Knights answered with a TD of their own less than two minutes later to help seal a 28-16 win. UTSA rallied from a 13-point deficit with a pair of fourth-quarter touchdowns to pull out a 27-26 triumph over Louisiana Tech on Oct. 24 and held off Southern Miss by a 23-20 count on Nov. 21 in Hattiesburg, while the SERVPRO First Responder Bowl saw the Roadrunners erase a 24-7 deficit to No. 16 Louisiana and knot the score at 24-all early in the fourth quarter before a late Ragin' Cajuns touchdown proved to be the difference.

#### **BROTHERLY DUOS**

UTSA has two sets of brothers on the 2021 roster in offensive lineman Kevin Davis and wide receiver Isaiah Davis, along with outside linebackers Dadrian and Donyai Taylor.

#### A FOCUS ON RECRUITING TEXAS

UTSA's 115-man roster features 90 players — 78% — who hail from the state of Texas. The next-closest state is Louisiana with seven, while there are five players from Mississippi. California and Florida are considered home for three players apiece and two are from Georgia. UTSA has one player each from Iowa, Hawai'i, Tennessee and Virginia, while Lucas Dean is the first Roadrunner from Australia.

#### **KEEPING THEM HOME**

UTSA head coach Jeff Traylor and his staff have placed an emphasis on recruiting the city of San Antonio and surrounding area. The current roster includes 29 players from Greater San Antonio with a team-high seven hailing from perennial power Converse Judson High School.

#### Player (High School)

Josh Adkins (Smithson Valley)

Rudy Aleman Jr. (Warren)

Brenden Brady (Steele)

Spencer Burford (Wagner) Oscar Cardenas (Brandeis)

JayVeon Cardwell (Steele)

Cade Collenback (O'Connor)

Hunter Duplessis (Cole)

Frank Harris (Clemens)

Caden Holt (New Braunfels Canyon)

Jaden Jones (East Central)

Ethan Laing (Boerne Champion)

Caleb Lewis (Steele)

De'Anthony Lewis (Judson)

Frankie Martinez (East Central)

Brandon Matterson (Brandeis)

Sincere McCormick (Judson)

Trey Moore (Smithson Valley)

Xavier Player (Steele)

Jalen Rainey (Brandeis)

Jaren Randle (Johnson)

Robert Rigsby (Judson)

Justin Rodriguez (Johnson)

Daniel Santallana (East Central)

Kamron Scott (Judson)

Xavier Spencer (Judson)

Dre Spriggs (Harlan)

Julon Williams (Judson)

Rashad Wisdom (Judson)

## **UTSA'S 210 TRIANGLE OF TOUGHNESS**

UTSA head coach Jeff Traylor has installed many new ideas, including his Culture Pillars: Integrity, Passion, Mental & Physical Toughness, Selfless and Perfect Effort. As part of that new culture, the players voted after fall camp on who would earn single-digit jersey numbers, a reward for representing mental and physical toughness on and off the field. The numbers 2, 1 and 0 — San Antonio's area code — were chosen for the players voted to represent the 210 Brand, the UTSA Triangle of Toughness. Below are the single-digit jersey numbers as voted by their teammates:

- 0 Frank Harris, Rashad Wisdom
- 1 Jaylon Haynes, Leroy Watson
- 2 Joshua Cephus, Charles Wiley
- 3 Sincere McCormick, Tariq Woolen
- 4 Zakhari Franklin, Antonio Parks
- 5 Brenden Brady, Hunter Duplessis
- 6 Lorenzo Dantzler
- 7 Dadrian Taylor
- 8 Josh Adkins, Jamal Ligon
- 9 Clarence Hicks

Trevor Harmanson also was voted into the single-digit group but elected to stay in No 15, while offensive linemen Spencer Burford, Makai Hart and Ahofitu Maka also received the necessary votes but cannot change to a single-digit number due to their position.

## LEADERSHIP COUNCIL ELECTED

UTSA has elected a Leadership Council made up of representatives from each position group.

Quarterbacks — Josh Adkins, Frank Harris

Running Backs — Brenden Brady, Sincere McCormick

Wide Receivers - Joshua Cephus

Tight Ends — Leroy Watson

Offensive Line — Spencer Burford, Ahofitu Maka

Defensive Line — Lorenzo Dantzler, Jaylon Haynes

Inside Linebackers — Jamal Ligon

Outside Linebackers (S) — Dadrian Taylor

Outside Linebackers (W) — Charles Wiley

Safeties — Rashad Wisdom

Cornerbacks — Ken Robinson

Special Teams — Myles Benning, Kelechi Nwachuku

Specialists — Hunter Duplessis

#### **UP NEXT**

UTSA will return home to host Rice for the annual Homecoming game on Saturday, Oct. 16. Kickoff is scheduled for 5 p.m. at the Alamodome and the game will air on ESPN+ and Ticket 760 AM.

## TRIANGLE OF TOUGHNESS PLAYERS OF THE WEEK

#### **Offense**

**Week 1:** Brenden Brady, Spencer Burford, Kevin Davis, Zakhari Franklin, Frank Harris, Terrell Haynes, Sincere McCormick

Week 2: Josh Adkins, Demetris Allen, Spencer Burford, Ahofitu Maka, Leroy Watson

Week 3: Oscar Cardenas, Joshua Cephus, Kevin Davis, Makai Hart

**Week 4:** Demetris Allen, Joshua Cephus, Zakhari Franklin, Sincere McCormick, Brandon Rolfe, Leroy Watson

**Week 5:** Joshua Cephus, De'Corian Clark, Frank Harris, Makai Hart, Sincere McCormick

#### **Defense**

Week 1: Jaylon Haynes, Charles Wiley, Tariq Woolen

Week 2: Clifford Chattman, Denzel Feaster, DeQuarius Henry, Jamal Ligon, Brandon Matterson, Lamonte McDougle, Asyrus Simon

**Week 3:** Trumane Bell II, Brandon Brown, Lorenzo Dantzler, Denzel Feaster, Trevor Harmanson, Clarence Hicks, Jamal Ligon, Corey Mayfield Jr., Charles Wiley, Rashad Wisdom

Week 4: Christian Clayton, Lorenzo Dantzler, DeQuarius Henry, Clarence Hicks, Corey Mayfield Jr., Kelechi Nwachuku, Asyrus Simon, Dadrian Taylor

**Week 5:** Trumane Bell II, Brandon Brown, Lorenzo Dantzler, Jaylon Haynes, DeQuarius Henry, Dru Prox, Ken Robinson, Dadrian Taylor,

#### **Special Teams**

Week 1: Caleb Cantrell, Kelechi Nwachuku

Week 2: Hunter Duplessis, Sheldon Jones, Dadrian Taylor

Week 3: B.J. Daniels, Kelechi Nwachuku, Dadrian Taylor

Week 4: Oscar Cardenas, Lucas Dean, Hunter Duplessis, Dominic Pastucci

Week 5: Dadrian Taylor

#### SCOUT TEAM PLAYERS OF THE WEEK

Week 1: JaCorey Hyder (Offense); Caden Holt (Defense); Justin Rodriguez (Special Teams)

Week 2: Robert Rigsby (Offense); Caleb Lewis (Defense); Nate Hawkins (Special Teams)

**Week 2:** Kamron Scott (Offense); Je'Vaun Dabon, Ronald Gurley (Defense); Jaren Randle (Special Teams

Week 4: Zach Rangel (Offense); Jaden Jones (Defense); Dre Spriggs (Special Teams)

#### « UTSA COACHING STAFF SPEED CHART »

#### « ON THE SIDELINE »



Jeff Traylor Head Coach



Barry Lunney Jr.
Offensive Coordinator/
Quarterbacks



Jess Loepp Co-Defensive Coordinator/Safeties



Rod Wright
Co-Defensive Coordinator/
Defensive Line



Tommy Perry
Special Teams
Coordinator



Matt Mattox
Run Game Coordinator/
Offensive Line



Will Stein
Passing Game Coordinator/
Wide Receivers



Julian Griffin Running Backs



Nick Graham Cornerbacks

#### « IN THE BOOTH »



Kurt Traylor Tight Ends



Brad Sherrod Linebackers

#### « UTSA FOOTBALL MEDIA POLICY »

The UTSA Athletics Communications Office assists members of the media with their coverage of all 17 Roadrunners sports by coordinating interviews and providing feature ideas, notes, statistics and any other information needed to cover the athletics department. Media members may check the UTSA Athletic's official website — goUTSA.com — for the latest information on all Roadrunners sports.

### **INTERVIEW POLICY**

All interviews with UTSA student-athletes and coaches must be arranged at least 24 hours in advance by contacting the Athletics Communications Office. Telephone interviews are available to the media on a "call-back" basis ONLY and at a time that is convenient for the interviewee. Contact information (i.e., cell phone numbers) for student-athletes and coaches WILL NOT be provided to the media.

## **MEDIA AVAILABILITY**

During the season, UTSA head coach Jeff Traylor will be available during a Monday media roundtable session. Coach Traylor and student-athletes will be available post-practice on Tuesdays and Wednesdays. All interview requests for the week should be made by 3 p.m. on Mondays.

#### PRACTICE POLICIES

UTSA football practices take place at the RACE practice fields on the Main Campus. Practices are closed during the season. Questions pertaining to practice schedules and specific media information regarding coverage for all other sports may be directed to Kyle Stephens and/or Brent Ingram.

#### **POSTGAME PROCEDURES**

Following a brief cooling-off period, UTSA head coach Jeff Traylor and requested student-athletes will be made available for interviews via Zoom or in a socially distanced setting.

## **CREDENTIALS**

Media members may request credentials to cover UTSA's six home football games by visiting goUTSA.com/fbcredentials.

#### **CONFERENCE USA**

Conference USA provides digital media guides, notes, league statistics and standings, logos and video content online at conferenceusa.com. The football media relations contact is Jordan Stepp and he can be reached at (805) 551-8648 or jstepp@c-usa.org.

Sand Box (7280 UTSA Blvd)

#### « WHO TO CONTACT »

Associate AD/Athletics Communications Kyle Stephens

cell: (210) 887-3636 email: kyle.stephens@utsa.edu

**Associate Athletics Communications Director Brent Ingram** 

cell: (210) 845-8651 email: brent.ingram@utsa.edu

## « ON THE INTERNET »

### goUTSA.com

The official website of UTSA Athletics is the home for all the football information you need. Schedules, results, rosters, bios, stats, releases, game notes and the 2019 media guide and supplement can be found here.

#### ConferenceUSA.com

The official website of Conference USA contains updated standings, results, schedules, stats, releases, notes and much more.

#### wkusports.com

The official website of UTSA's opponent this week.

#### « FOLLOW UTSA ON SOCIAL MEDIA »

#### **UTSA Athletics**

f / UTSAAthletics

@UTSAAthletics

@@UTSAAthletics

## **UTSA Football**

f / UTSAFTBL

@UTSAFTBL

**●** @CoachTraylor

@@UTSAFTBL

# collegepressbox

collegepressbox is the official media website for Division I football. Access and download game notes, quotes, statistics, media guides, headshots, logos and more for all FBS schools, conferences, postseason games, awards and the College Football Playoff. For access, please register for an account at collegepressbox.com/register.

#### « UTSA ROADRUNNERS FOOTBALL WEEKLY SCHEDULE (SUBJECT TO CHANGE) » MONDAY, TUESDAY. WEDNESDAY, THURSDAY, FRIDAY. SATURDAY. SUNDAY. OCT. 4 OCT. 5 OCT. 6 **OCT. 7 OCT. 8 OCT. 9 OCT. 10** Off Day Practice (closed) Practice (closed) Practice (closed) Practice (closed) **Game Day** Practice (closed) 9:30 a.m. 9:30 a.m. 9:30 a.m. « No Media Availability » « No Media Availability » 6 p.m. | Stadium « No Media Availability » Media Roundtable with Coach Traylor & player Coach Traylor & player Postgame Interviews Jeff Travlor via Zoom interviews after practice interviews after practice Locker room closed. Coach Traylor & players available **Jeff Traylor Radio Show** after 10-minute cooling off 7-8 p.m. period Ticket 760 AM



# JEFF TRAYLOR

Head Coach
Second Season
(Stephen F. Austin, '90)
@CoachTraylor

Introduced as UTSA head coach on Dec. 9, 2019, Jeff Traylor has had an immediate and positive impact on the program in a short period of time

The third head coach in school history, Traylor guided the Roadrunners to a 7-5 overall record, a runner-up finish in Conference USA's West Division with a 5-2 mark and an appearance in the 2020 SERVPRO First Responder Bowl in his first season at the helm. The seven wins are the most by a first-year UTSA head coach, while the Roadrunners notched the best overall and conference win totals since the 2013 team went 7-5 and 6-2. UTSA received votes in a national poll, collecting two votes for the Associated Press Top 25 following the 3-0 start, for the first time in program history during Traylor's debut campaign.

The 2020 season also saw the Roadrunners recognized with an unprecedented number of individual awards on both the conference and national levels.

Lucas Dean, Hunter Duplessis and Sincere McCormick received All-America accolades, while McCormick also was a finalist for the Earl Campbell Tyler Rose Award. Additionally, Duplessis (Campbell Trophy, Lou Groza Award) and McCormick (Doak Walker Award) were national award semifinalists, while Frank Harris made the Davey O'Brien QB Class of 2020. Dean was tabbed C-USA Special Teams Player of the Year and McCormick was named C-USA Offensive Player of the Year, while a total of 23 Roadrunners were recognized by the league's head coaches, including 19 as all-conference and four on the all-freshman team. The Roadrunners collected a program-record 11 C-USA Player of the Week certificates — seven more than any previous year — and a trio of national player of the week accolades in McCormick (Earl Campbell Tyler Rose National Player of the Week), Dean (Ray Guy Award Punter of the Week) and Rashad Wisdom (Jim Thorpe Award Player of the Week).

Traylor has 30 years of coaching experience including a highly successful 15-year career as head coach at Gilmer High School, where he led teams to three state championships and two state runner-up finishes and won more than 87% of his games, a winning percentage that ranks 10th all-time in Texas high school history.

Prior to coming to the Alamo City, the Gilmer native served as associate head coach and running backs coach for two seasons at Arkansas, where he helped sign the school's first top-20 recruiting class. Prior to that, he served in the same role at SMU for the 2017 season. He began his collegiate coaching career as the special teams coordinator and tight ends coach at Texas in 2015 before becoming the Longhorns' associate head coach for offense and wide receivers coach the following year.

Traylor's impact on the offense was felt immediately in his first season at Arkansas, as his running backs corps racked up 1,721 yards and 11 touchdowns in 2018. The unit was led by Rakeem Boyd, who rushed for more than 100 yards in three different SEC games, including a season-best 113 against Vanderbilt. The Houston Stratford High School product took over the starting tailback role in the fifth game of the season came and his most impressive stretch of the season came during a four-game stretch against Alabama, Ole Miss, Tulsa and Vanderbilt, as he topped the century mark three times and totaled 423 yards. His 102 yards against Alabama made him the first Arkansas running back to eclipse 100 yards against the Crimson Tide since Darren McFadden in 2007.

In Traylor's second season coaching the Arkansas running backs, Boyd rushed for 1,133 yards and eight touchdowns on 184 carries (6.2 avg.) to spearhead a ground game that accumulated 1,766 yards. Boyd topped 100 yards in five contests, including a season-best 185 and two

scores on just eight attempts against Western Kentucky. He also rushed for 100-plus against Portland State (114), Colorado State (122), Kentucky (134) and Mississippi (114).

Prior to his time at Arkansas, Traylor spent the 2017 season as associate head coach and running backs coach at SMU under Chad Morris. He also served as the Mustangs' interim coach before joining Morris' staff at Arkansas.

During his one year at SMU, Traylor's running backs piled up 2,223 yards on the ground. Three players rushed for 500-plus yards, with Xavier Jones leading the group at 1,075. The Mustangs topped the 200-yard mark on the ground six times, including a season-best 311 in a win against Arkansas State. SMU ranked in the top 20 nationally in several offensive categories, including 12th in scoring offense and 15th in total offense.

Prior to his time in Dallas, Traylor spent two seasons at Texas. He was the tight ends coach and special teams coordinator in 2015 and then the associate head for offense and wide receivers coach in 2016, when the Longhorns boasted the nation's No. 16-ranked offense that averaged 491.3 yards per game. During his time as the lead recruiter, he helped the Longhorns sign the No. 7-ranked recruiting class in the country in backto-back years and was named Scout.com's Big 12 Recruiter of the Year. He recruited punter Michael Dickson, who went on to earn multiple All-America honors, win Big 12 Conference Special Teams Player of the Year in 2016 and 2017 as well as the 2017 Ray Guy Award, and currently punts for the Seattle Seahawks.

Traylor built his hometown program into a prep powerhouse during his 15-year tenure leading the Buckeyes.

A four-time Texas High School Coach of the Year, he posted a 175-26 record (.871 winning percentage) and led Gilmer to five state championship game appearances, three state titles (2004, '09, '14) and 12 district crowns. The Buckeyes turned in a pair of perfect 16-0 seasons, won 10-or-more games 11 times and registered seven 13-win seasons and three 15-win campaigns during his career.

In 2014, his undefeated Class 4A Division II state championship team boasted one of the most prolific offenses in Texas prep history. Gilmer scored 950 points, the second-most in state history, averaging 59.4 points and 536.1 yards over the 16-game season. The Buckeyes topped 60 points nine times, including two 80-point performances. Gilmer also averaged 536.1 total yards per game (8,577 yards) behind a balanced 293.9 passing yards and 242.1 rushing yards per contest. The defense was equally dominant, allowing only 276 points (17.3) with five single-digit efforts and two shutouts, while recording 23 interceptions and forcing 17 fumbles. Gilmer closed out the season with a win over West Orange-Stark and had eight different players earn 4A All-State honors from either the Associated Press or Texas Sports Writers Association.

Gilmer's two other state titles under Traylor both came in Class 3A in 2004 (Division II) and 2009 (Division I), before the change in class structure in Texas high school football moved the school into 4A. After 15 years on its sidelines, Gilmer renamed Buckeye Stadium to Jeff Traylor Stadium to honor his successful career.

Inducted into the East Texas Coaches Association Hall of Honor in 2019, Traylor has received numerous coaching honors, including being named Coach of the Decade (2000s) by the Tyler Morning Telegraph. He is a 12-time District Coach of the Year, four-time East Texas Coach of the Year and a four-time Ted Jeffries Award winner. He has received the Carl Padilla Coach of the Year, KYKX Coach of the Year and Old Coach Network Coach of the Year awards twice each.

Traylor began his coaching career as an assistant coach at Big Sandy High School in 1990-93 before a seven-year stint (1994-2000) at Jacksonville High School where he served as passing coordinator, defensive backs coach, receivers coach and special teams coordinator. There, he helped coach future NFL quarterbacks Josh McCown and Luke McCown and former Texas A&M standout signal-caller Randy McCown.

A 1986 graduate of Gilmer High School, Traylor earned both undergraduate (1990) and graduate (2002) degrees in education from Stephen F. Austin while playing football as a walk-on.

He and his wife, Cari, have three children: Jordan, Jacob and Jaci.

# «2021 UTSA ROSTER»

ALPHABETIC	CAL
Name	#
Josh Adkins	8
Rudy Aleman Jr.	<i>7</i> 1
Demetris Allen	73
Ernesto Almaraz	64
Kevorian Barnes	31
Walker Baty	97
Trumane Bell II	49
Myles Benning	37
Sean Berry	36
Tre'Von Bradley	81
Brenden Brady	5
Brandon Brown	90
Jordan Brown	63
Spencer Burford	<i>7</i> 4
Caleb Cantrell	53
Oscar Cardenas	84
JayVeon Cardwell	16
Joshua Cephus	2
Clifford Chattman	10
De'Corian Clark	88
Christian Clayton	95
Gregory Clayton Jr.	83
Kaedric Cobbs	17
Cade Collenback	52
Ke'Chawn Compton	45
Je'Vaun Dabon	28
B.J. Daniels	33
Lorenzo Dantzler	6
Isaiah Davis	14
Kevin Davis	61
Lucas Dean	35
Dan Dishman	80
Hunter Duplessis	5
Kyle Eaves	29
Denzel Feaster	20
Zakhari Franklin	4
Jalyn Galmore	70
Karch Gardiner	32
Ronnie Garza	79
River Gordon	72
Peter Gray	86
Dywan Griffin	14
De'Marco Guidry	41
Ronald Gurley	35
Trevor Harmanson	15
Frank Harris	0
Makai Hart	77
Nate Hawkins	37
Jaylon Haynes	1
Terrell Haynes	58
DeQuarius Henry	45
Clarence Hicks	9
Caden Holt	32
	17
Allen Horace II	16

	NUMERICAL						
#	Name	Pos.	Ht.		YrExp.	Hometown (High School/Previous School[s])	
0	Frank Harris	QB	6-0	200	Sr2L	Schertz, Texas (Clemens HS)	
<u>0</u> 1	Rashad Wisdom  Jaylon Haynes	S DL	5-9 6-2	205 300	Jr2L Sr4L	Converse, Texas (Judson HS) Wharton, Texas (Wharton HS)	
1	Leroy Watson	TE	6-5	275	Sr2L	Snellville, Ga. (Shiloh HS/Hutchinson [Kan.] CC)	
2	Joshua Cephus	WR	6-3	190	Jr2L	Houston, Texas (Dekaney HS)	
2	Charles Wiley	OLB	6-3	255	Sr1L	Stockbridge, Ga. (Stockbridge HS/Mississippi)	
3	Sincere McCormick	RB	5-9	205	Jr2L	Converse, Texas (Judson HS)	
3	Tariq Woolen	СВ	6-4	205	Sr3L	Fort Worth, Texas (Arlington Heights HS)	
4	Zakhari Franklin	WR	6-1	185	Jr2L	Cedar Hill, Texas (Cedar Hill HS)	
4	Antonio Parks	S RB	5-8	190	Sr2L	Reserve, La. (East St. John HS/Arizona)	
<u>5</u>	Brenden Brady Hunter Duplessis	PK/P	5-11 5-9	215 190	Sr3L Sr3L	Cibolo, Texas (Steele HS) San Antonio, Texas (Cole HS)	
6	Lorenzo Dantzler	DL	6-1	260	Sr3L	Starkville, Miss. (Starkville HS/East Mississippi CC)	
7	Dadrian Taylor	OLB	5-11	175	Sr3L	Shiner, Texas (Shiner HS)	
8	Josh Adkins	QB	6-2	220	Sr1L	Bulverde, Texas (Smithson Valley HS/New Mexico State)	
8	Jamal Ligon	ILB	6-2	220	So1L	Tyler, Texas (Lee HS)	
9	Clarence Hicks	OLB	6-2	225	Sr2L	Pensacola, Fla. (Pine Forest HS/Hutchinson [Kan.] CC)	
10	Clifford Chattman	<u> </u>	6-5	190	SrTR	New Orleans, La. (McDonogh 35 HS/Texas A&M)	
10	Lowell Narcisse	QB_	6-2	255	Sr2L	Vacherie, La. (St. James HS/LSU/Mississippi Gulf Coast CC)	
11 11	Kelechi Nwachuku Tykee Ogle-Kellogg	S WR	6-0 6-5	210 200	Jr2L Jr2L	McAllen, Texas (Memorial HS)  Alcoa, Tenn. (Alcoa HS)	
12	Eddie Lee Marburger	QB	6-1	205	FrHS	McAllen, Texas (Sharyland Pioneer HS)	
12	Donyai Taylor	OLB	6-1	205	So1L	Shiner, Texas (Shiner HS)	
13	Sheldon Jones	WR	5-9	160	Sr3L	New Orleans, La. (Warren Easton HS)	
13	Jahmal Sam	S	5-9	185	So1L	New Orleans, La. (Warren Easton HS)	
14	Isaiah Davis	WR	6-1	195	So1L	El Paso, Texas (Pebble Hills HS)	
14	Dywan Griffin	СВ	5-11	180	Jr2L	New Orleans, La. (Landry-Walker HS)	
<u>15</u>	Trevor Harmanson	ILB	6-3	225	Sr2L	Dickinson, Texas (Dickinson HS/Blinn CC)	
15 16	Cade Stoever JayVeon Cardwell	WR CB	5-10 5-11	190 195	<u>Jr1L</u> Jr1L	Wimberley, Texas (Wimberley HS)  Cibolo, Texas (Steele HS/Oklahoma State)	
16	Allen Horace II	TE	6-4	250	So1L	Crockett, Texas (Crockett HS)	
16	Dru Prox	ILB	6-2	225	SrTR	Kaufman, Texas (Kaufman HS/Kansas)	
17	Kaedric Cobbs	RB	5-10	210	So1L	Denton, Texas (Guyer HS)	
<u>17</u>	Asyrus Simon	DL	6-4	265	So1L	Humble, Texas (Atascocita HS)	
18	Malik Jones	OLB	6-2	190	SoTR	Grenada, Miss. (Grenada HS/Mississippi Gulf Coast CC)	
18	Cam Peters	QB	6-4	205	FrSQ	Stafford, Texas (Stafford HS)	
<u>19</u>	Zach Rangel	QB	6-2	205	JrSQ	Austin, Texas (Stony Point HS/Mt. San Antonio [Calif.] College)	
<u>19</u> 20	Julon Williams  Denzel Feaster	WR ILB	5-9 6-3	190 225	Jr1L SrTR	Converse, Texas (Judson HS/Houston)  Austin, Texas (Manor HS/Kansas)	
20	Cameron Wilkins	ILB	6-2	230	SrTR	Del Valle, Texas (Del Valle HS/Missouri)	
21	Ken Robinson	СВ	5-11	175	So1L	Grand Prairie, Texas (South Grand Prairie HS)	
21	Justin Rodriguez	RB	5-7	180	FrSQ	San Antonio, Texas (Johnson HS)	
22	Ryan Shockency	S	6-0	185	Jr1L	Rosenberg, Texas (Lamar Consolidated HS/Mary Hardin-Baylor)	
23	Xavier Spencer	СВ	6-1	185	So1L	Converse, Texas (Judson HS)	
24	Jalen Rainey	CB	6-4	200	FrHS	San Antonio, Texas (Brandeis HS)	
24	Dre Spriggs Avery Morris	WR ILB	6-3 6-2	170 225	FrHS So1L	San Antonio, Texas (Harlan HS) Humble, Texas (Atascocita HS)	
25 26	Corey Mayfield Jr.	СВ	5-11	190	Sr3L	Forney, Texas (North Forney HS)	
27	Jarrett Preston	S	6-0	190	Jr2L	Missouri City, Texas (Ridge Point HS)	
28	Je'Vaun Dabon	S	6-1	180	So1L	Houston, Texas (Cypress Ridge HS)	
28	Jaylon Lott	RB	6-0	215	So1L	Carrollton, Texas (Hebron HS)	
29	Kyle Eaves	WR	5-9	145	FrSQ	Austin, Texas (Lake Travis HS)	
29	Xavier Player	СВ	6-0	175	FrTR	Cibolo, Texas (Steele HS/Oklahoma State/Blinn JC)	
30	De'Anthony Lewis	RB	6-1	195	FrHS	Converse, Texas (Judson HS)	
31	Kevorian Barnes	RB	5-10	195	FrHS	San Augustine, Texas (San Augustine HS)	
32 32	Karch Gardiner Caden Holt	WR ILB	5-9 6-1	180 215	SoTR FrHS	El Paso, Texas (Del Valle HS/Arkansas)  New Braunfels, Texas (Canyon HS)	
33	B.J. Daniels	RB	6-1	210	Sr4L	Melbourne, Fla. (Palm Bay HS)	
33	Lamonte McDougle	DL	6-0	290	JrTR	Pompano Beach, Fla. (Deerfield Beach HS/Washington State)	
34	Colby McBerty	P/PK	6-5	180	FrSQ	College Station, Texas (A&M Consolidated HS)	
34	JaCorey Hyder	TE	6-3	245	FrHS	Woodville, Texas (Woodville HS)	
35	Lucas Dean	Р	6-2	205	Jr2L	Dunsborough, Australia (St Mary MacKillop College)	
35	Ronald Gurley	<u>S</u>	6-2	210	FrSQ	Killeen, Texas (Harker Heights HS)	
36	Sean Berry	CB	5-10	175	So1L	Dallas, Texas (Wilson HS)	
37 37	Myles Benning Nate Hawkins	TE ILB	6-0 6-0	250 220	Sr2L	The Colony, Texas (The Colony HS/Navy)  Katy, Texas (Seven Lakes HS)	
38	Tyler Mahnke	ILB	6-3	235	FrSQ Sr3L	San Jose, Calif. (Round Rock [Texas] HS)	
39	Kyle Wakefield	ILB	6-0	210	JrSQ	Austin, Texas (Lake Travis HS/Trinity Valley CC)	

# «2021 UTSA ROSTER»

# **ALPHABETICAL**

ALPHADEIICAL	
Name	#
Malik Jones	18
Jaden Jones	50
Sheldon Jones	13
Ethan Laing	91
Luke Lapeze	<u>76</u>
Caleb Lewis	54
De'Anthony Lewis	30
Kennedy Lewis	85
Jamal Ligon	8
Jaylon Lott	28
Tyler Mahnke	38
Ahofitu Maka	55
Eddie Lee Marburger	12
Frankie Martinez	68
Brandon Matterson	99
Corey Mayfield Jr.	26
Colby McBerty	34
Sincere McCormick	3
Lamonte McDougle	33
Trey Moore	<u>56</u>
Avery Morris	25
Lowell Narcisse	10
Kelechi Nwachuku	11
Tykee Ogle-Kellogg	11
Everett Ornstein	92
Antonio Parks	4
Dominic Pastucci	66
Cam Peters	18
Xavier Player	29
Jarrett Preston	27
Dru Prox	16
Jalen Rainey	24
Jaren Randle	82
Zach Rangel	19
Robert Rigsby	62
Jimmori Robinson	40
Ken Robinson	21
Justin Rodriguez	21
Brandon Rolfe	<i>7</i> 5
Jahmal Sam	13
Daniel Santallana	78
Kamron Scott	65
Gavin Sharp	87
Ryan Shockency	22
Asyrus Simon	17
Xavier Spencer	23
Dre Spriggs	24
Cade Stoever	15
Dadrian Taylor	7
<u>Donyai Taylor</u>	12
Ronald Triplette	44
Kyle Wakefield	39
Leroy Watson	1
Charles Wiley	2
Cameron Wilkins	20
Julon Williams	19
Monte Williams	69
Rashad Wisdom	0
Tariq Woolen	3
Alex Wyant	56

## **NUMERICAL**

#	Name	Pos.	Ht.	Wt.	YrExp.	Hometown (High School/Previous School[s])
10	Jimmori Robinson	OLB	6-6	235	SoTR	Alexandria, Va. (Hayfield Secondary HS/Monroe [N.Y.] College)
11	De'Marco Guidry	ILB	6-0	220	Sr2L	La Marque, Texas (La Marque HS)
14	Ronald Triplette	DL	6-2	260	FrTR	Houston, Texas (Shadow Creek HS/Kansas State)
45	Ke'Chawn Compton	TE	6-2	240	JrSQ	Beaumont, Texas (Central HS)
45	DeQuarius Henry	OLB	6-3	240	Sr4L	Houston, Texas (Sharpstown HS)
49	Trumane Bell II	DL	6-2	255	Jr2L	Dallas, Texas (Lake Highlands HS)
50	Jaden Jones	DL	6-2	300	FrSQ	San Antonio, Texas (East Central HS)
52	Cade Collenback	LS	6-2	240	Jr1L	San Antonio, Texas (O'Connor HS/Tyler JC)
53	Caleb Cantrell	LS	5-11	215	Sr2L	Hurst, Texas (Birdville HS/Wyoming)
54	Caleb Lewis	OLB	6-3	225	FrHS	Cibolo, Texas (Steele HS)
55	Ahofitu Maka	OL	6-3	335	Sr2L	Honolulu, Hawai'i (Punahou HS/Independence [Kan.] CC)
56	Trey Moore	OLB	6-2	250	FrHS	Spring Branch, Texas (Smithson Valley HS)
56	Alex Wyant	OL	6-5	310	JrTR	Santa Ana, Calif. (Foothill HS/Orange Coast College/UConn)
58	Terrell Haynes	OL	6-3	340	Jr2L	Arlington, Texas (Seguin HS)
51	Kevin Davis	OL	6-3	335	Sr3L	Angleton, Texas (Angleton HS)
52	Robert Rigsby	OL	6-4	330	FrHS	Converse, Texas (Judson HS)
53	Jordan Brown	OL	6-3	325	FrSQ	Manvel, Texas (Manvel HS)
54	Ernesto Almaraz	OL	6-2	295	Jr1L	Los Angeles, Calif. (Salesian HS/East Los Angeles College)
35	Kamron Scott	OL	6-4	340	FrHS	Converse, Texas (Judson HS)
56	Dominic Pastucci	OL	6-5	315	Sr4L	Pflugerville, Texas (Hendrickson HS)
58	Frankie Martinez	OL	6-3	295	FrHS	San Antonio, Texas (East Central HS)
59	Monte Williams	OL	6-2	310	So1L	Mesquite, Texas (Horn HS)
70	Jalyn Galmore	OL	6-5	295	Sr2L	Batesville, Miss. (South Panola HS/Itawamba [Miss.] CC)
71	Rudy Aleman Jr.	OL	6-1	315	JrSQ	San Antonio, Texas (Warren HS)
72	River Gordon	OL	6-4	305	FrHS	Mansfield, Texas (Mansfield HS)
73	Demetris Allen	OL	6-3	285	So1L	Hattiesburg, Miss. (Hattiesburg HS)
74	Spencer Burford	OL	6-5	295	Sr3L	San Antonio, Texas (Wagner HS)
75	Brandon Rolfe	OL	6-3	310	Sr1L	Dallas, Texas (Commerce HS/Ellsworth [lowa] CC)
76	Luke Lapeze	OL	6-5	305	FrHS	Humble, Texas (Summer Creek HS)
77	Makai Hart	OL	6-4	300	Sr1L	Clinton, Iowa (Clinton HS/Trinity Valley [Texas] CC)
78	Daniel Santallana	OL	6-3	295	FrSQ	San Antonio, Texas (East Central HS)
79	Ronnie Garza	OL	6-6	295	FrHS	Edinburg, Texas (Vela HS)
30	Dan Dishman	TE	6-5	235	FrSQ	Seabrook, Texas (Clear Falls HS)
31	Tre'Von Bradley	WR	6-1	185	JrTR	Cleburne, Texas (Cleburne HS/Houston)
32	Jaren Randle	WR	6-2	185	FrSQ	San Antonio, Texas (Johnson HS)
33	Gregory Clayton Jr.	WR	5-10	180	Sr1L	Convent, La. (Lutcher HS/Trinity Valley [Texas] CC)
34	Oscar Cardenas	TE	6-4	275	So1L	San Antonio, Texas (Brandeis HS)
35	Kennedy Lewis	WR	6-3	190	FrTR	Melissa, Texas (Melissa HS/Texas)
36	Peter Gray	TE	6-4	250	Jr1L	Tupelo, Miss. (Tupelo HS)
37	Gavin Sharp	TE	6-5	235	Sr3L	Leander, Texas (Rouse HS)
38	De'Corian Clark	WR	6-2	210	Jr2L	Fort Worth, Texas (Wyatt HS)
90	Brandon Brown	DL	6-2	305	FrTR	Katy, Texas (Morton Ranch HS/Tulane)
91	Ethan Laing	P	5-11	190	FrHS	Boerne, Texas (Champion HS)
92	Everett Ornstein	PK	6-0	175	So1L	Houston, Texas (Langham Creek HS)
95	Christian Clayton	DL	6-2	275	So1L	Fort Worth, Texas (South Hills HS)
97	Walker Baty	DL	6-3	290	So1L	Liberty Hill, Texas (Liberty Hill HS)
99	Brandon Matterson	DL	6-2	290	Sr3L	San Antonio, Texas (Brandeis HS)

## PRONOUNCIATION GUIDE

Rudy Aleman Jr. ALL-eh-mahn Ernesto Almaraz all-mah-RAHS key-VORE-ee-ahn **Kevorian** Barnes Walker Baty BÁE-tee Tre'Von Bradley TRAY-vahn BUR-ferd Spencer Burford CAN-trell Caleb Cantrell CAR-den-ahs Oscar Cardenas Joshua Cephus SEE-fuss Kaedric Cobbs KAY-drick Ke'Chawn Compton KEY-shawn Je'Vaun Dabon jah-VAHN day-BAHN Hunter **Duplessis** due-PLESS-iss **Zakhari** Franklin zah-CAR-ee dah-WAHN Dywan Griffin Makai Hart mah-KYE **DeQuarius** Henry deh-QUARE-ee-us

LIGG-in

Jamal **Ligon** 

Tyler Mahnke Ahofitu Maka Lamonte McDougle Lowell Narcisse Kelechi Nwachuku Everett Ornstein Dominic Pastucci Xavier Player Jimmori Robinson Brandon Rolfe Daniel Santallana **Jahmal** Sam Asyrus Simon **Xavier** Spencer Cade **Stoever Dadrian** Taylor **Donyai** Taylor Julon Williams Tariq Woolen

MAHN-key ah-ho-FEE-too MAH-kah lah-MONT mc-DOO-gull low-ELL NAR-cease keh-LETCH-ee wah-CHOO-koo ORN-steen pass-TOO-chee EX-ave-yer jih-MORE-ee (rhymes with golf) san-tah-YAHN-ah jah-MALL ah-CY-russ EX-ave-yer STOW-ver DAY-dree-uhn DON-yay jue-LAHN tah-REEK

**Coaching Staff** Barry **Lunney** Jr. LUNN-ee LEPP Jess **Loepp** shah-ROD Brad Sherrod STINE Will Stein

FIE-low Ryan Filo

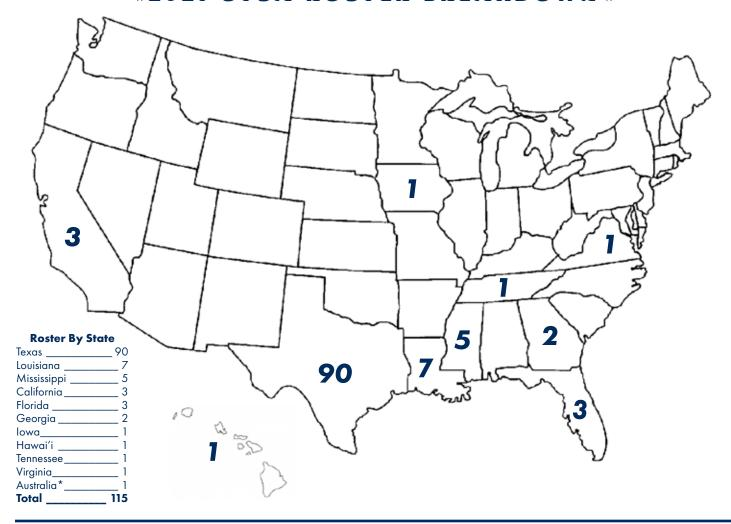
Hometowns Beaumont

Boerne Bulverde Cibolo La Marque Pflugerville Schertz Vacherie

BO-mont BURN-ee bull-VUR-dee CIB-oh-lo lah-MARK FLEW-ger-vill SHIRTS

VACH-uh-ree

# «2021 UTSA ROSTER BREAKDOWN»



#### Super Seniors (12)

Myles Benning B.J. Daniels Lorenzo Dantzler **Hunter Duplessis** Jalyn Galmore Jaylon Haynes DeQuarius Henry Clarence Hicks Antonio Parks Dominic Pastucci Leroy Watson Charles Wiley

#### Seniors (24)

Josh Adkins Brenden Brady Spencer Burford Caleb Cantrell Clifford Chattman Gregory Clayton Jr. Kevin Davis Denzel Feaster De'Marco Guidry Trevor Harmanson Frank Harris Makai Hart Sheldon Jones Tyler Mahnke Ahofitu Maka Brandon Matterson

Corey Mayfield Jr. Lowell Narcisse Dru Prox Brandon Rolfe Gavin Sharp Dadrian Taylor Cameron Wilkins Tariq Woolen

## Juniors (26)

Rudy Aleman Jr. Ernesto Almaraz Trumane Bell II Tre'Von Bradley JayVeon Cardwell Joshua Cephus De'Corian Clark Cade Collenback Ke'Chawn Compton Lucas Dean Zakhari Franklin Peter Gray Dywan Griffin Terrell Haynes Sincere McCormick Lamonte McDougle Kelechi Nwachuku Tykee Ogle-Kellogg Jarrett Preston Zach Rangel Ryan Shockency

Cade Stoever Kyle Wakefield Julon Williams Rashad Wisdom Alex Wyant

### Sophomores (23)

Demetris Allen Walker Baty Sean Berry Oscar Cardenas Christian Clayton Kaedric Cobbs Je'Vaun Dabon Isaiah Davis Karch Gardiner Allen Horace II Malik Jones Jamal Ligon Jaylon Lott Colby McBerty Avery Morris **Everett Ornstein** Jimmori Robinson Ken Robinson Jahmal Sam Asyrus Simon Xavier Spencer Donyai Taylor Monte Williams

#### Freshmen (30)

**Kevorian Barnes** Brandon Brown Jordan Brown Dan Dishman **Kyle Eaves** Ronnie Garza River Gordon Ronald Gurley Nate Hawkins Caden Holt JaCorey Hyder Jaden Jones Ethan Laing Luke Lapeze Caleb Lewis De'Anthony Lewis Kennedy Lewis Eddie Lee Marburger Frankie Martinez Trey Moore Cam Peters Xavier Player Jalen Rainey Jaren Randle Robert Rigsby Justin Rodriguez Daniel Santallana Kamron Scott Dre Spriggs **Ronald Triplette** 

# «2021 UTSA STARTERS BREAKDOWN»

# **STARTERS RETURNING (24)**

# OFFENSE (10)

Pos.	#	Name (2020 games/starts)	Height	Weight	Year-Exp.	Hometown (High School/Previous School)
_QB	0	Frank Harris (11/10)	6-0	200	Sr2L	Schertz, Texas (Clemens HS)
RB	3	Sincere McCormick (11/11)	5-9	200	Jr2L	Converse, Texas (Judson HS)
WR	12	Joshua Cephus (12/12)	6-3	185	Jr2L	Spring, Texas (Dekaney HS)
WR	18	Zakhari Franklin (10/9)	6-1	185	Jr2L	Cedar Hill, Texas (Cedar Hill HS)
TE	4	Leroy Watson (12/11)	6-5	260	Sr2L	Snellville, Ga. (Shiloh HS/Hutchinson [Kan.] CC)
OL	74	Spencer Burford (11/10)	6-4	300	Sr3L	San Antonio, Texas (Wagner HS)
OL	61	Kevin Davis (10/10)	6-3	315	Sr3L	Angleton, Texas (Angleton HS)
OL	77	Makai Hart (9/8)	6-4	295	Sr1L	Clinton, Iowa (Clinton HS/Trinity Valley [Texas] CC)
OL	58	Terrell Haynes (11/6)	6-3	305	Jr2L	Arlington, Texas (Seguin HS)
С	55	Ahofitu Maka (11/11)	6-3	320	Sr2L	Honolulu, Hawai'i (Punahou HS/Independence [Kan.] CC)

# **DEFENSE (11)**

Pos.	#	Name (2020 games/starts)	Height	Weight	Year-Exp.	Hometown (High School/Previous School)
DL	98	Lorenzo Dantzler (12/9)	6-2	245	Sr3L	Starkville, Miss. (Starkville HS/East Mississippi CC)
DL	1	Jaylon Haynes (9/8)	6-2	290	Sr4L	Wharton, Texas (Wharton HS)
DL	99	Brandon Matterson (10/10)	6-2	300	Sr3L	San Antonio, Texas (Brandeis HS)
LB	15	Trevor Harmanson (12/8)	6-3	230	Sr2L	Dickinson, Texas (Dickinson HS/Blinn CC)
LB	9	Clarence Hicks (12/8)	6-2	225	Sr2L	Pensacola, Fla. (Pine Forest HS/Hutchinson [Kan.] CC)
LB	88	Jamal Ligon (11/9)	6-3	245	So1L	Tyler, Texas (Lee HS)
LB	96	Charles Wiley (12/11)	6-2	245	Sr1L	Stockbridge, Ga. (Stockbridge HS/Mississippi)
S	4	Antonio Parks (12/10)	5-9	190	Sr2L	Reserve, La. (East St. John HS/Arizona)
S	0	Rashad Wisdom (12/10)	5-10	205	Jr2L	Converse, Texas (Judson HS)
СВ	26	Corey Mayfield Jr. (12/12)	5-11	195	Sr3L	Forney, Texas (North Forney HS)
СВ	20	Taria Woolen (11/7)	6-5	210	Sr3L	Fort Worth, Texas (Arlington Heights HS)

# **SPECIAL TEAMS (3)**

Pos.	#	Name (2020 games)	Height	Weight	Year-Exp.	Hometown (High School/Previous School)
PK	48	Hunter Duplessis (12)	5-8	200	Sr3L	San Antonio, Texas (Cole HS)
P	35	Lucas Dean (12)	6-2	195	Jr2L	Dunsborough, Australia (St Mary MacKillop College)
DS	53	Caleb Cantrell (11)	5-11	205	Sr2L	Hurst, Texas (Birdville HS/Wyoming)

# **STARTERS LOST (1)**

# OFFENSE (1)

Pos.	#	Name (2020 games/starts)	Height	Weight	Hometown (High School/Previous School)
WR	6	Brennon Dingle (12/7)	5-10	180	Baltimore, Md. (Perry Hall HS/UMass)

# **DEFENSE (0)**

# **SPECIAL TEAMS (0)**

<sup>\* 2020</sup> roster numbers used

# « 2021 UTSA DEPTH CHART »

(as of Oct. 4)

	OFFENSE \\ M	ULTIPLE		DEFENSE //	3-4
LEFT	TACKLE	NOTES	DEFE	NSIVE END	NOTES
74 73	Spencer Burford, 6-5, 295, Sr3L [36/34] Demetris Allen, 6-3, 285, So1L [9/3]	Outland Trophy watch list Earned start at LT vs. Middle Tenn.	6 49 <b>or</b> 17	Lorenzo Dantzler, 6-1, 260, *Sr2L [41/23] Trumane Bell II, 6-2, 255, Jr2L [29/0] Asyrus Simon, 6-4, 265, So1L [7/0]	leads FBS w/ 3 FR in '21 2.5 TFL, 2 SACK, FF vs. Middle Tenn. 3 TOT vs. Memphis
	GUARD	NOTES	NOS	SEGUARD	NOTES
75 68 <b>CENT</b>	Brandon Rolfe, 6-3, 310, Sr1L [13/3] Frankie Martinez, 6-3,295, FrHS [4/0]	earned 1st start of '21 vs. UNLV 3-sport athlete at East Central HS	1 90 or 33	Jaylon Haynes, 6-2, 300, *Sr4L [42/25] Brandon Brown, 6-2, 305, FrTR [5/0] Lamonte McDougle, 6-0, 290, JrTR [5/0]	22.5 TFL, 7 SACK in UTSA career 2 TOT vs. UNLV fumble recovery vs. Lamar
55 64	Ahofitu Maka, 6-3, 335, Sr2L [28/28] Ernesto Almaraz, 6-4, 280, SoTR [3/0]	2nd-team all-conf in '20 2nd-team all-league in JUCO	DEFE	ENSIVE END Brandon Matterson, 6-2, 290, Sr3L [34/15]	NOTES 12 TOT, 0.5 TFL this year
RIGH	T GUARD	NOTES	97	Walker Baty, 6-3, 290, So1L [10/0]	All-CenTex selection in HS
58 66	Terrell Haynes, 6-3, 340, Jr2L [28/11] Dominic Pastucci, 6-5, 315, *Sr4L [47/11]	11 straght starts on OL earned starts on OL in 3 of last 4 years	or 95 or 44	Christian Clayton, 6-2, 275, So1L [20/0] Ronald Triplette, 6-2, 260, FrTR [2/0]	3 TOT vs. Memphis 110 TOT, 30 TFL, 6 SACK in HS
			OUT	SIDE LINEBACKER (WILL)	NOTES
77 70	T TACKLE  Makai Hart, 6-4, 300, Sr1L [13/12]  Jalyn Galmore, 6-5, 295, *Sr2L [12/7]	NOTES  2nd-team all-conf in '20 started at LT vs. Memphis	2 45 <b>or</b> 40	Charles Wiley, 6-3, 255, *SrTR [17/16] DeQuarius Henry, 6-3, 240, *Sr2L [44/1] Jimmori Robinson, 6-6, 235, SoTR [2/0]	14 TOT, 4.5 TFL, 1.5 SACK in '21 19 TFL, 10.5 SACK in UTSA career all-state prepster w/ 14 SACK in '18
QUA	RTERBACK	NOTES	INSI	DE LINEBACKER	NOTES
0 8 10	Frank Harris, 6-0, 200, Sr2L [20/19] Josh Adkins, 6-2, 220, Sr1L [7/1] Lowell Narcisse, 6-2, 255, Sr2L [15/8]	13-6 record as starting QB at UTSA 11-13, 134, 2 TD vs. Lamar 17-20, 229 yds, 2 TD vs. BYU in '20	15 38 <b>or</b> 16	Trevor Harmanson, 6-3, 225, Sr2L [29/25] Tyler Mahnke, 6-3, 235, Sr3L [39/3] Dru Prox, 6-2, 225, SrTR [4/0]	9 TOT (7 UA) vs. Illinois 34 TOT, 2 TFL, 2 PBU last year SACK, FF vs. UNLV
TAILE	BACK	NOTES	INSI	DE LINEBACKER	NOTES
3 5	Sincere McCormick, 5-9, 205, Jr2L [28/27] Brenden Brady, 5-11, 215, Sr3L [35/3]	2,991 rush yds, 25 TD in UTSA career 67 rush yds, 2 TD vs. Illinois	8 20 <b>or</b> 25	Jamal Ligon, 6-2, 220, So1L [16/14] Denzel Feaster, 6-2, 225, SrTR [5/0] Avery Morris, 6-2, 225, So1L [10/0]	21 TOT (9 UA) this season 15 TOT (8 UA) in '21 7 TOT, TFL this year
WIDE	RECEIVER (X)	NOTES			
81 or 88 WIDE	Tre'Von Bradley, 6-1, 185, JrTR [5/1] De'Corian Clark, 6-2, 210, Jr2L [26/3]  E RECEIVER (F)	37 rec, 613 yds in 31 gms at Houston 7 rec, 109 yds, TD vs. UNLV NOTES	9 or 7 12	SIDE LINEBACKER (SAM)  Clarence Hicks, 6-2, 225, *Sr2L [29/12]  Dadrian Taylor, 5-11, 175, Sr2L [37/7]  Donyai Taylor, 6-1, 205, So1L [17/0]	NOTES  11 TOT, 3.5 SACK last 3 games 7 TOT, 2 SACK vs. UNLV 10 TOT, 28-yd INT return in '20
2	Joshua Cephus, 6-3, 190, Jr2L [29/22]	1,074 yds, 8 TD in UTSA career	SAFE	TY	NOTES
	Cade Stoever, 5-10, 190, Jr1L [3/0]  E RECEIVER (Z)	2 rec, 84 yds, long of 60 vs. Lamar NOTES	4	Antonio Parks, 5-8, 190, Sr2L [28/15] Kelechi Nwachuku, 6-0, 210, Jr2L [32/8]	14 TOT, TFL, PBU this season 4 TOT, FF, FR vs. Memphis
4 13	Zakhari Franklin, 6-1, 185, Jr2L [23/17] Sheldon Jones, 5-9, 160, Sr3L [39/18]	116 rec, 1,582 yds 14 TD in career 52 rec, 467 yds for career	SAFE	TY	NOTES
or 11	Tykee Ogle-Kéllogg, 6-5, 200, Jr2L [25/6]	3 rec, 19 yds vs. UNLV	0 10	Rashad Wisdom, 5-9, 205, So1L [29/27] Clifford Chattman, 6-5, 190, SrTR [4/0]	20 TOT, 13 UA last 3 games 18 TOT, 2 PBU, FF this season
1	<b>T END (Y)</b> Leroy Watson, 6-5, 275, *Sr2L [29/26]	Mackey Award watch list	COR	NERBACK	NOTES
84 or 87 80	Oscar Cardenas, 6-4, 275, So11 [21/3] Gavin Sharp, 6-5, 235, Sr31 [35/14] Dan Dishman, 6-5, 235, FrSQ [5/0]	2 rec, 25 yds vs. UNIV 33 rec, 255 yds, TD in UTSA career 2 rec, 20 yds vs. Memphis	3 23	Tariq Woolen, 6-4, 205, Sr3L [37/17, 12-CB] Xavier Spencer, 6-1, 185, So1L [14/0]	3 TOT, INT vs. UNLV 7 TOT (6 UA) last season
				NERBACK	NOTES
			26 or 21 29	Corey Mayfield Jr., 5-11, 190, Sr3L [38/26] Ken Robinson, 5-11, 175, So1L [18/6] Xavier Player, 6-0, 175, FrTR [2/0]	2 TOT, red-zone INT vs. Middle Tenn. '20 C-USA All-Freshman Team Super Team pick in HS

[#/#] denotes number of UTSA career games played/starts • or - players are listed in alphabetical order by last name • \* - denotes super senior

		SPECIA	LIEA	.MS	
PL/	CE-KICKER	NOTES	PUN	NT RETURN	NOTES
5 92	Hunter Duplessis, 5-9, 190, *Sr3L [39] Everett Ornstein, 6-0, 175, So1L [8]	Lou Groza Award watch list 1st career FG (23 yds) vs. Lamar	13 4	Sheldon Jones, 5-9, 160, Sr3L [39] Zakhari Franklin, 6-1, 185, Jr2L [23]	15.7 punt return avg (5th/FBS) 2+ catches in all 23 career games
но	LDER	NOTES	KIC	KOFF	NOTES
35 2	Lucas Dean, 6-2, 205, Jr2L [29] Joshua Cephus, 6-3, 190, Jr2L [29]	'20 C-USA Special Teams POY UTSA-record 58 rec in '20	5 <b>or</b> 92	Hunter Duplessis, 5-9, 190, *Sr3L [39) Everett Ornstein, 6-0, 175, So1L [8]	101 career KO, 35 TB 30 KO, 14 TB in career
LOI	NG SNAPPER	NOTES	KIC	K RETURN	NOTES
53 52	Caleb Cantrell, 5-11, 215, Sr2L [26] Cade Collenback, 6-2, 240, Jr1L [5]	52 clean snaps this season PAT/FG snapper in last 5 games in '20	7 33	Dadrian Taylor, 5-11, 175, Sr3L [37] B.J. Daniels, 6-1, 210, *Sr4L [50]	2 40+ yd returns this year 25.7 KOR avg, long of 44 in '19
PUI	NTER	NOTES			
35 5	Lucas Dean, 6-2, 205, Jr2L [29] Hunter Duplessis, 5-9, 190, *Sr3L [39]	50.8 avg, 3 I20, long of 63 vs. Memphis 1 st-team all-conf PK in '20			

# « 2021 UTSA STATISTICS »

# **SCHEDULE/RESULTS**

DateOpponent	Result _	Score	Record	Time	Attend
Sept. 4at Illinois	W	37-30	1-0	3:32	33,906
Sept. 11LAMAR	W	54-0	2-0	2:55	16,229
Sept. 18MIDDLE TENNESSEE *	W	27-13	3-0, 1-0	3:21	16,202
Sept. 25at Memphis	W	31-28	4-0	3:23	29,264
Oct. 2 UNLV	W	24-17	5-0	3:12	20,154

<sup>\*</sup>Conference USA game

TEAM STATISTICS		
SCORING	173	88
POINTS PER GAME	34.6	17.6
POINTS OFF TURNOVERS	48	10
FIRST DOWNS	117	81
rushing	43	27
PASSING	65	47
PENALTY	9	7
RUSHING YARDAGE	807	360
YARDS GAINED RUSHING	922	515
YARDS LOST RUSHING	115	155
RUSHING ATTEMPTS	226	157
AVERAGE PER RUSH	3.6	2.3
AVERAGE PER GAME	161.4	72.0
TDS RUSHING		
PASSING YARDAGE	1.350	1.135
COMP-ATT-INT	115-169-2	83-149-3
AVERAGE PER PASS	8.0	7.6
AVERAGE PER CATCH		
AVERAGE PER GAME	270.0	227.0
TDS PASSING	8	8
TOTAL OFFENSE	2 157	1 495
TOTAL PLAYS	305	306
AVERAGE PER PLAY	5.5	
AVERAGE PER GAME	421.4	200.0
KICK RETURNS: #-YARDS	4 107	279.0
DILLIT DETLIBRIC. # VADDC	4-12/	9-190
PUNT RETURNS: #-YARDS INT RETURNS: #-YARDS	11-1/3	J-40
KICK RETURN AVERAGE		
PUNT RETURN AVERAGE	15./	9.2
INT RETURN AVERAGE	2.0	28.0
FUMBLES-LOST	6-3	11-/
PENALTIES-YARDS	19-189	33-262
AVERAGE PER GAME	3/.8	52.4
PUNTS-YARDS	1/-/62	31-1314
AVERAGE PER PUNT	44.8	42.4
NET PUNT AVERAGE	42.1	36.8
KICKOFFS-YARDS	35-2,119	20-1,195
AVERAGE PER KICK	60.5	59.8
NET KICK AVERAGE	43.0	37.2
TIME OF POSSESSION/GAME	32:27	27:33
3RD-DOWN CONVERSIONS	44/87	22/69
3RD-DOWN PCT	51%	32%
4TH-DOWN CONVERSIONS	5/8	3/7
4TH-DOWN PCT	62%	43%
SACKS BY-YARDS	13-97	6-31
MISC YARDS	0	0
Touchdowns scored	20	11
FIELD GOALS-ATTEMPTS	11-15	4-5
ON-SIDE KICKS	1-0	0-1
red-zone scores red-zone touchdowns	(20-23) 87%	(8-11) 73%
RED-ZONE TOUCHDOWNS	(13-23) 57%	(6-11) 55%
PAT-ATTEMPTS	(20-20) 100%	(10-10) 100%
ATTENDANCE	52,585	63 170
GAMES/AVG PER GAME	3/17528	2/31 585
NEUTRAL SITE GAMES	0/ 1/,020	2/31,303 0/0

# **RECORD BREAKDOWN**

Overall	5-0
Conference USA	1-0
Non-conference	4-0
Home	3-0
Away	2-0
Neutral	0-0
Day	1-0
Night	
Indoor	3-0
Outdoor	
Artificial surface	5.0
Natural grass	
<u> </u>	
Win coin toss	2-0
Lose coin toss	3-0
Televised	5-0
Score first	4-0
Opponent scores first	1-0
Leading after 1st quarter	3-0
Trailing after 1st quarter	
Tied after 1st quarter	1-0
Leading at half	4-0
Trailing at half	
Tied at half	
Leading after 3rd quarter	4-0
Trailing after 3rd quarter	
Tied after 3rd quarter	

# **SCORE BY QUARTERS**

	<u>1 st</u>	2nd	<u>3rd</u>	<u>4th</u>	OT	<u>Total</u>
UTSA	34	54	34	51	0	173
Орр.	28	1 <i>7</i>	10	33	0	88

# « 2021 UTSA INDIVIDUAL STATISTICS »

## **RUSHING**

Player	G	Att	_Gain_	_Loss _	_Net_	_Avg_	_TD	_Long	_Avg/G
Sincere McCormick	5	131 _	558	17	_ 541 _	4.1 _	_ 6_	22 _	108.2
Brenden Brady	5	38	148	8	_ 140 _	3.7 _	_ 2_	33 _	28.0
Frank Harris	5	33	150	37	113	3.4 _	_ 1_	23 _	22.6
Kaedric Cobbs	3	3	18	0	18	6.0 _	_ 0_	8	6.0
B.J. Daniels	5	7	25	11	14	2.0 _	_ 0_	6	2.8
Jaylon Lott	3	4	13	0	13	3.2 _	_ 0_	5	4.3
Joshua Cephus	5	1	6	0	6	6.0 _	_ 0_	6	1.2
Justin Rodriguez	1	2	4	0	4	2.0 _	0_	3	4.0
Josh Adkins	2	1	0	4	4	4.0 _	_ 0_	0	2.0
TEAM	5	6	00	38	-38	-6.3	0_	0	-7.6
Total	5	226_	922	115	807 _	3.6_	_ 9 _	33 _	161.4
Opponents	5	157 _	515	155	360_	2.3 _	_ 2 _	18	72.0

#### **PASSING**

Player	_G_	Effic	_ Cmp-Att-Int	Pct	Yds _	_TD_	Lng	Avg/G
Frank Harris	5_	_ 145.41 _	99-144-2	_ 68.8 _	_ 1,126 _	_ 6_	47 _	_ 225.2
Josh Adkins	_ 2_	_ 177.49 _	13-18-0	_ 72.2 _	147 _	_ 2_	32 _	<i>7</i> 3.5
Eddie Lee Marburger	_ 1_	_ 194.90 _	2-4-0	_ 50.0 _	69_	_ 0_	60_	69.0
Brenden Brady	5_	83.60 _	1-2-0	_ 50.0 _	8	_ 0_	8	1.6
TEAM	5_	0.00	0-1-0	0.0	00	0	0	0.0
Total	5 _	_ 148.40 _	115-169-2 _	_68.0	_ 1,350 _	8 _	60 _	270.0
Opponents	5 _	_ 133.38 _	83-149-3	_55.7_	_ 1,135 _	8 _	63 _	227.0

#### **RECEIVING**

Player	G	No	Yds	Avg_	_TD	Long	Avg/G
Joshua Cephus	5	34	374	11.0	2	47	74.8
Zakhari Franklin	4	29	397	13.7	4	33	99.2
De'Corian Clark	5	17	236	13.9	2	43	47.2
Sincere McCormick	5	7	63	9.0	0	19	12.6
Tykee Ogle-Kellogg	5	6	51	8.5	0	20	10.2
Oscar Cardenas	5	5	59	11.8	0 _	24	11.8
Tre'Von Bradley	5	4	22	5.5	0	8	4.4
Cade Stoever	3	2	84	42.0	0	60	28.0
Dan Dishman	5	2	20	10.0	0 _	13	4.0
Brenden Brady	5	2	18	9.0	0	13	3.6
Leroy Watson	5	1	13	13.0	0	13	2.6
Justin Rodriguez	1	1	9	9.0	0 _	9	9.0
Sheldon Jones	5	1	7	7.0	0	7	1.4
Frank Harris	5	1	3	3.0	0	3	0.6
Julon Williams	3	1	0	0.0	0 _	0	0.0
Kaedric Cobbs	3	1	2	2.0	0	0	0.7
B.J. Daniels	5	1	-4	4.0	0	0	-0.8
Total	5	115	1,350	11.7	8	60	270.0
Opponents	5	82	1,133	13.8	8	63	226.6

## **FIELD GOALS**

Player	_FGM-FGA_	Pct	1-19_	_20-29_	30-39	40-49	50-99	_ Lg _	Blk
Hunter Duplessis	10-14	_ 71.4 _	_ 0-0 _	3-3	3-5 _	4-5	_ 0-1	_46_	_ 1
Everett Ornstein	1-1	100.0	0-0	1-1	0-0	0-0	0-0	23	0

FG SEQUENCE	UTSA	OPPONENTS
Illinois	(32, 28, 27)	(52, 53, 32)
Lamar	(46),(46),(41),(23)	·
Middle Tennessee	52,(30),31,(38)	
Memphis	(42)	52
UNLV	(25),33,45	(34)

Numbers in (parentheses) indicate field goal was made.

# **TOTAL OFFENSE**

Player	G	Plays	Rush _	_Pass	_Total_	Avg/G
Frank Harris	5	177	113	1,126	1,239	_ 247.8
Sincere McCormick	5	131	541	0	541 _	_ 108.2
Brenden Brady	5	40	140	8	148 _	29.6
Josh Adkins	2	19	4	_ 147 _	143 _	<i>7</i> 1.5
Eddie Lee Marburger	1	4	0	_ 69 _	69	69.0
Kaedric Cobbs	3	3	18	0	18	6.0
B.J. Daniels	5	7	14	0	14	2.8
Jaylon Lott	3	4	13	0	13	4.3
Joshua Cephus	5	1	6	0	6	1.2
Justin Rodriguez	1	2	4	0	4	4.0
TEAM	5	7	-38_	0	-38	<u>-7.6</u>
Total	5	395	807	_1,350_	_2,157_	_ 431.4
Opponents	5	306	360	_ 1,135 _	1,495	_ 299.0

## **PUNT RETURNS**

Player	No	Yds	Avg	TD	Long
Sheldon Jones	11	173	15. <i>7</i>	1	76
Total	11	173	15.7	1	76
Opponents	5	46	9.2	0	23

# **INTERCEPTIONS**

Player	No	Yds	Avg	TD	Long
Corey Mayfield Jr.	1	0	0.0	0	0
Tariq Woolen	1	0	0.0	0	0
Jahmal Sam	1	6	6.0	0	6
Total	3	6	2.0	0	6
Opponents	2	56	28.0	0	56

# **KICK RETURNS**

Player	No	Yds	Avg	TD	Long
Dadrian Taylor	4	127	31.8	0	43
Total	4	127	31.8	0	43
Opponents	99	190	21.1	0	27

## **FUMBLE RETURNS**

Player	No	Yds	Avg	TD	Long
Lorenzo Dantzler	2	15	7.5	1	12
Charles Wiley	1	44	44.0	1	44
Total	3	59	19.7	2	44
Opponents	0	0	0.0	1	0

SCORING		1	F	PATs					
Player	TD	FGs	Kick _	_ Rush _	_ Rcv_	Pass	_DXP	Saf	Points
Hunter Duplessis	0	10-14	20-20 _	0-0	0	_ 0-0 _	0_	0	50
Sincere McCormick	_6_	0-0	0-0	0-0	0	_ 0-0 _	0_	0	36
Zakhari Franklin	4	0-0	0-0	0-0	0	_ 0-0 _	0_	0	24
De'Corian Clark	_ 2	0-0	0-0	0-0	0	_ 0-0 _	0_	0	12
Joshua Cephus	2	0-0	0-0	0-0	0	_ 0-0 _	0_	0	12
Brenden Brady	2	0-0	0-0	0-0	0	_ 0-0 _	0_	0	12
Sheldon Jones	_1_	0-0	0-0	0-0	0	_ 0-0 _	0_	0	6
Lorenzo Dantzler	_1_	0-0	0-0	0-0	0	_ 0-0 _	0_	0	6
Charles Wiley	_1_	0-0	0-0	0-0	0	_ 0-0 _	0_	0	6
Frank Harris	_1_	0-0	0-0	0-0	0	_ 0-0 _	0_	0	6
Everett Ornstein	_0	1-1	0-0	0-0	0	0-0	0	0	3
Total	_20 _	11 - 15	20-20 _	0-0	0_	0-0 _	0	0	173
Opponents	_ 11	4-5	10-10 _	0-0	0_	0-1 _	0	0	88

## **ALL-PURPOSE**

Player	G_	Rush _	Rec	PR _	_KOR_	IR	Tot	Avg/G
Sincere McCormick	5	541	63	0	0	0	604 _	120.8
Zakhari Franklin	4	0	397	0	0	0_	397 _	99.2
Joshua Cephus	5	6	374	0	0	0_	380 _	76.0
De'Corian Clark	5	0	236	0	0	0_	236 _	47.2
Sheldon Jones	5	0	7	_ 173 _	0	0_	180	36.0
Brenden Brady								
Dadrian Taylor	5	0	0	0	127 _	0_	127	25.4
Frank Harris	5	113	3	0	0	0_	116	23.2
Cade Stoever	3	0	84	0	0	0_	84	28.0
Oscar Cardenas	5 _	0	59	0	0	0_	59	11.8
Tykee Ogle-Kellogg	5 _	0	51	0	0	0_	51	10.2
Tre'Von Bradley	5 _	0	22	0	0	0_	22	4.4
Dan Dishman	5 _	0	20	0	0	0_	20	4.0
Kaedric Cobbs	3 _	18	2	0	0	0_	16	5.3
Jaylon Lott	3 _	13	0	0	0	0_	13	4.3
Justin Rodriguez	1 _	4	9	0	0	0_	13	13.0
Leroy Watson	5 _	0	13	0	0	0_	13	2.6
B.J. Daniels	5 _	14	4	0	0	0_	10	2.0
Jahmal Sam	2 _	0	0_	0	0	6_	6	3.0
Josh Adkins	2 _	4	0	0	0	0_	4	2.0
TEAM	5	-38	0	0	0	0	-38	-7.6
Total	5	807	1,350 _	173_	127	6	2,463 _	492.6
Opponents	5	360	1,133	46	190	56	1,785 _	357.0

# **PUNTING**

Player	No	Yds	Avg	_ Long _	TB	FC	120 _	50+ _	_Blk
Lucas Dean_	17	762	44.8	63	00	8	6	4	0
Total	17	762	44.8	63	0	8	6	4	0
Opponents	31	1,314	42.4	64	0	9	13	7	0

# **KICKOFFS**

Player	No	Yds	Avg	TB _	_ OB	_ Retn_	Net _	Yd Line
Hunter Duplessis	25	1,482 _	_ 59.3 _	12	2			
Everett Ornstein	10	637	63.7	5	2			
Total	35	2,119	60.5	17	4_	_ 190_	43.0	22
Opponents	20	1.195	59.8	13	0	127	37.2	27

# **«2021 UTSA DEFENSIVE STATISTICS»**

				Tackle	s		Sacks	Pass Def	ense		Fumbles		Blkd	
##_	_ Player	GP-GS_	Solo	_Ast_	Total _	TFL-Yds	No-Yds	Int-Yds _	_ BU	Qbh	_ Rcv-Yds	_ FF	Kick	_ Saf
0	Rashad Wisdom	5-5	17	9	26	2.0-4	·		2			1		
15	Trevor Harmanson	5-5	12	10	22	1.0-2					·		·	
8	Jamal Ligon	5-5	9	12	21	·	·		1	1	·			
10 _	Clifford Chattman						0.5-4				·	1 _		
7 _	Dadrian Taylor	5-1	13	4 _	17	3.0-11	2.0-10				·			
3	Tariq Woolen	5-5	10	5	15	2.0-2	·	1-0	3	1_	·			
	Denzel Feaster		8	7	15	0.5-2	·				·			
9	Clarence Hicks	5-4	8	6 _	14	5.5-30	3.5-25			1_	·	1 _	·	
4	Antonio Parks	5-5	7	7	14	1.0-1	·		1_		·			
2	_ Charles Wiley	5-5	6	8	14	4.5-19	1.5-12			3	1-44			
1	Jaylon Haynes	5-5	5	7	12	1.0-2	·	·		3				
99 _	Brandon Matterson	5-5	4	8	12	0.5-1					·			
11	_ Kelechi Nwachuku	5-0	5	4 _	9	·					1-0	1		
17 _	Asyrus Simon	5-0	2	7 _	9						·			
26 _	_ Corey Mayfield Jr	5-4	7	2 _	9			1-0			·			
45 _	DeQuarius Henry	5-0	4	4	8	2.5-12	0.5-4	·		1_	·			
49 _	Trumane Bell II	5-0	4	4	8	4.5-42	3.0-31			3		1		
16 _	Dru Prox	4-0	4	4	8	1.5-11	1.0-10					1		
25 _	Avery Morris	5-0	2	5	7	1.0-2	·			1_	·			
95 _	_ Christian Clayton	5-0	1	5	6					·				
12	Donyai Taylor	5-0	2	2	4					1	·			
22 _	Ryan Shockency	5-0	4		4						·			
21	Ken Robinson	5-1	1	3	4	1.0-1			1		·			
90 _	Brandon Brown	5-0	2	1 _	3		·							
6	Lorenzo Dantzler	5-5	2		2	1.0-1	1.0-1			6	3-15			
18	Malik Jones	5-0		2	2									
33 _	Lamonte McDougle	5-0	1	1 _	2	0.5-1					1-0			
53 _	_ Caleb Cantrell	5-0	1	1 _	2						1-0			
13	Jahmal Sam	2-0	2		2	·	·	1-6		·				
38 _	Tyler Mahnke	5-0	·	2	2	0.5-0	·	·		1_				
36 _	Sean Berry	5-0	1	1	2									
27 _	Jarrett Preston	3-0	2	·	2	1.0-4		·		·				
32 _	Caden Holt	1-0		1 _	1		·			·				
40 _	Jimmori Robinson	2-0		1 _	1				1					
97 _	Walker Baty	3-0		1 _	1	·	·	·			·			
33 _	B.J. Daniels	5-0	1		1	·					·			
30 _	De'Anthony Lewis	2-0	1 _		1	·	·	·			·			
84 _	Oscar Cardenas	5-2	1		1	·	·				·			
3	Sincere McCormick	5-5	1		1	·	·				·			
14	Dywan Griffin	1-0				<u>.</u>		<u>.</u>	1					
	Total	5-0	164 _	138 _	302	35-152	13-97	3-6	12	22 _	7-59	6	·_	
	_ Opponents	5-0	221 _	_208	429	28.0-82	6-31	2-56	12	22 _	3-0	2_	1	

# « 2021 GAME-BY-GAME COMPARISONS »

## **OFFENSE**

		RUSH	ING			RECEIV	/ING		PA	SSING			KI	CK RET	URN	S	Pl	JNT RE	TURN	IS	Total
DateOpponent	No	_Yds_	_TD_	_Lg	No.	Yds _	_TD	Lg _	Cmp-Att-Int	Yds	_TD	Lg _	No_	_Yds _	_TD	Lg_	No_	_ Yds _	_TD_	_ Lg_	Off
Sept. 4 at Illinois	50	_ 217 _	3	33	20 _	280 _	_ 1_	43_	20-32-0	280	_ 1_	43	_ 0_	0	_ 0_	0	0 _	_ 16 _	_ 0	16_	497
Sept. 11 _ LAMAR	29	_ 106_	_ 2_	18 _	24	295 _	_ 2_	60_	24-29-0	295	_ 2_	60 _	_ 0_	0	_ 0_	_0_	2 _	_ 80 _	_ 1	_ 76_	401
Sept. 18 _ MIDDLE TENNESSEE	44	_ 175 _	_ 0_	23 .	26 _	277 _	_ 2_	33 _	26-45-2	277	_ 2_	33 _	_ 1_	_ 24	_ 0_	24_	5 _	_ 68 _	_ 0	33	452
Sept. 25 _ at Memphis	62_	_205_	_ 3_	22 .	19 _	194 _	_ 1_	47 _	19-30-0	194	_ 1_	47 _	_ 0_	0	_ 0_	_0_	1 _	7_	_ 0	7 _	399
Oct. 2 UNLV	41	104	1	12	24	278	2_	32	24-30-0	278	2_	32	2	62	0_	43_	1_	2	00	2	382
Totals	226	807_	_ 9_	_33	_ 115	1,350	_8	60	_ 115-169-2 _	_ 1,350	_ 8 _	_ 60 _	4 _	_127 _	0 _	43_	_ 11 _	173	_ 1_	76	_ 2,157
Opponent	157 _	360_	_ 2_	_ 18	_ 82_	1,133	_8	63	83-149-3 _	_ 1,135	_ 8 _	_ 63 _	9 _	_190 _	0 _	27_	5 _	_ 46 _	_ 0_	23	_ 1,495

Games: 5 Avg/rush: 3.6 Avg/catch: 11.7 Pass effic: 148.40 KR avg: 31.8 PR avg: 15.7

All purpose avg/game: 492.6

## **DEFENSE**

		TACKLE	S		SACKS	FU	MBLES			Pass	Blkd	2	KPTS			OFF
DateOpponent	_ Solo_	Ast _	Total _	TFL-Yds _	_No-Yds_	_ FF_	FR-Yds_	Int-Yds_	_ QBH _	Brk	_ Kick	_ Made-Att	Run	_ Rcv_	Saf	_T/O_ Pts
Sept. 4 at Illinois	37	34	<i>7</i> 1	0.0-12	0.0-0	_1_	0-0	0-0	2	5	0	4-4	0 _	0_	0 _	4
Sept. 11LAMAR	26	40	66 _	5.0-28	0.0-0	1 _	2-0	0-0	2	3	0	6-6	0 _	0_	0 _	48
Sept. 18MIDDLE TENNESSEE	26	24	50	9.0-56	_ 5.0-49 _	_1_	1-3	1-0	10	1_	0	3-3	0 _	0_	0 _	27
Sept. 25 at Memphis	34	20	54	<i>7</i> .0-26	_ 2.0-15 _	2 _	_ 2-12 _	0-0	1	3	0	4-4	0 _	0_	0 _	31
Oct. 2UNLV	43	20	63	9.0-43	6.0-33	1_	1-0	2-6	7	0	0	3-3	0	0_	0	24
Totals	164 _	_ 138_	302 _	_ 35.0-152_	13.0-97_	_ 6_	_ 7-59 _	3-6	22	12	0	20-20 _	0 _	_ 0 _	0	_ 173
Opponent	221 _	_ 208_	429	28.0-82 _	6.0-31 _	_ 2_	3-0	2-56 _	22	12	1	10-10 _	0 _	_ 0 _	0	88

# **SPECIAL TEAMS**

				PUN	NTING					FIELD	GOAL	S		- 1	CICKOFF	5	
DateOpponent	No _	Yds	Avg _	Long_	_ Blkd_	_ TB_	FC_	50+_	_ I20 <u>_</u>	Att-Made	_Long	_Blkd	No	Yds	Avg	тв	OB
Sept. 4at Illinois	5	221	44.2 _	55	0	0_	2 _	1	1	3-3	0	0	8	498	62.2	3 _	3
Sept. 11LAMAR	0 _	0	0.0	0	0	0_	0_	0_	0	4-4	46 _	0	11	658	59.8	4_	0
Sept. 18MIDDLE TENNESSEE	4	166 _	41.5 _	48	0	0 _	2 _	0_	1	4-2	38 _	1	6	347	57.8	4_	1
Sept. 25at Memphis	5	254	50.8 _	63	0	0_	2 _	3	3	1-1	42 _	0	5	324	64.8	3_	0
Oct. 2UNLV	3	121	40.3	42	0	0_	2	0_	1	3-1	25	0	5	292	58.4	3_	0
Totals	17 _	_ 762	_ 44.8 _	63	0	0	8	4	6	15-11	46 _	1	35	_ 2,119_	_ 60.5 _	17	_ 4
Opponent	31	_1,314_	42.4	64	0	0	9	7	13	5-4	53	0	20	1,195	59.8	13	0

# **RED ZONE**

		Times	Times	Total		Rush	Pass	FGs		Faile	d to sco	re inside	RZ	
Date Opponent	Score_	In RZ	_Scored_	Pts	TDs_	TDs	TDs	Made	FGA	Downs	_ Int _	Fumb_	_ Half_	Game
Sept. 4 at Illinois W	37-30 _	6	6	30	3	2	1	3	0	0	0	0	0	_ 0
Sept. 11LAMARW	48-0_	5	5	27	3	2	1	2	0	0	0	0	0	_ 0
Sept. 18MIDDLE TENNESSEEW	27-13 _	3	2	10	1	0	1	1	0	0	1	0	0	_ 0
Sept. 25 at Memphis W	31-28 _	4	4	28	4	3	1	0	0	0	0	0	0	_ 0
Oct. 02 UNLV W	24-17	4	3	17	2	1	1	1	1	0	0	0	0	0
Totals - 20 of 23 (87.0%)		23	20	112	13 _	8	5	7	2	0	1	0	0	0

# «OPPONENTS GAME-BY-GAME STATISTICS»

# **OFFENSE**

		RUSH	ING			RECEIV	'ING		PA	SSING			K	ICK RET	URN	S	P	UNT RE	TURN	15	Total
DateOpponent	No	Yds _	_TD_	_Lg	No.	Yds _	_TD	Lg _	Cmp-Att-Int	Yds	_TD	Lg _	_ No	Yds _	_TD	_ Lg_	No_	Yds _	_TD_	Lg_	Off
Sept. 4 at Illinois	35	146 _	_ 0_	18 _	22	266 _	_ 3_	31 _	22-43-0	266	_ 3_	31 _	1	18	_ 0_	_ 18_	0 _	12	_ 0_	14_	412
Sept. 11 _ LAMAR	36	89 _	_ 0_	11 _	8	30	_ 0_	14 _	8-16-0	30	_ 0_	14 _	5	98	_ 0_	_ 23_	0 _	0_	_ 0_	0_	119
Sept. 18 _ MIDDLE TENNESSEE	25	8	_ 0_	12 .	14	191 _	_ 2_	46 _	14-30-1	191	_ 2_	46 _	0_	0	_ 0_	0 _	1 _	5	_ 0_	5 _	199
Sept. 25 _ at Memphis	32	78 _	_ 2_	12 .	15 _	329 _	_ 1_	60_	15-25-0	329	_ 1_	60 _	2 _	52	_ 0_	_ 27_	1 _	_ 23 _	_ 0	23_	398
Oct. 2 UNLV	29	35	0	14	25	314	2_	63	26-38-2	316	2_	63	1_	22	0_	22	1_	6	0	6	351
Opponent totals	157 _	_ 360_	_ 2_	_ 18	_ 82_	1,133	_8	63	83-149-3 _	_ 1135_	_ 8 _	63 _	9 _	_ 190 _	0	_ 27_	5 _	46 _	_ 0_	23	_ 1,495
UŤŚA	226	807	9	33	115	1,350	8	60	115-169-2	1350	8	60	4	127	0	43	11	173	- 1	76	2,157

Games: 5 Avg/rush: 2.3 Avg/catch: 13.8 Pass effic: 133.38 KR avg: 21.1 PR avg: 9.2

All purpose avg/game: 357.0 Total offense avg/gm: 299.0

# **DEFENSE**

		TACKLE	S		SACKS	FU	MBLES			F	Pass I	3lkd	>	PTS		OFF
DateOpponent	Solo _	Ast _	Total _	TFL-Yds _	_No-Yds_	_ FF_	FR-Yds_	_ Int-Yds _	QBH	_ Brk _	_ Kick _	_ Made-Att	_ Run_	Rcv_	Saf _	T/O_Pts
Sept. 4at Illinois	44	44	88	6.0-19	1.0-6	0 _	0-0	0-0	3	4	0	3-3	0	0	0_	3
Sept. 11LAMAR	31	32	63	4.0-12	1.0-4	1_	0-0	0-0	3	0_	0	0-0	0_	0	0_	0
Sept. 18MIDDLE TENNESSEE	46	50	96	6.0-20	2.0-5	1_	1-56	2-0	_ 10 _	3	1 _	1-1	0	0	0_	13
Sept. 25at Memphis	48	56	104	10.0-27 _	_ 2.0-16 _	0 _	1-0	0-0	5	2_	0	4-4	0_	0	0	_ 28
Oct. 2 UNLV	49	26	75	2.0-4	0.0-0	0	0-0	0-0	1_	3	00	2-2	0_	0	0	<u>17</u>
Opponent totals	221	_ 208 _	429 _	_ 28.0-82 _	6.0-31	2_	3-0	2-56	22	12	1	10-10	0 _	_ 0	0	88
UTSA	164	138 _	302_	_35.0-152_	13.0-97 _	6_	7-59	3-6	22	12	0	20-20	0 _	_ 0	0	_ 173

# **SPECIAL TEAMS**

				PUI	NTING					FIELD	GOAL:	S		ŀ	(ICKOFF:	5	
DateOpponent	_ No _	Yds	Avg _	Long_	_ Blkd_	_ TB_	FC_	50+_	_ 120	Att-Made	_Long	_Blkd	No	Yds	Avg	TB _ (	OB
Sept. 4at Illinois	5	_ 245 _	49.0 _	56	0	0_	2 _	2	4	3-3	0	0	7	455	65.0	7	0
Sept. 11LAMAR	8	_ 299 _	37.4 _	46	0	0_	2 _	0	1	0-0	0	0	1	64	64.0	0	_0
Sept. 18MIDDLE TENNESSEE	10	_ 441 _	44.1 _	64	0	0_	2 _	4	5	0-0	0	0	3	146	48.7	1	_0
Sept. 25at Memphis	6_	_ 240 _	40.0 _	51	0	0_	2 _	1_	2	1-0	0	0	5	325	65.0	5	0
Oct. 2 UNLV	22	89	44.5	45	0	0_	1	00	1	1-1	34	0	4	205	51.2	0	0
Opponent totals	31	1,314	42.4_	64	0	0_	9 _	7	13	5-4	53 _	0	20	1,195	59.8	13	0
UTSA	17 _	762	44.8_	63	0	0	8	4	6	15-11	46 _	1	35	2,119	60.5	17	4

# **RED ZONE**

		Times	Times	Total		Rush	Pass	FGs		Faile	d to sco	re inside I	₹Z	
Date Opponent	Score	_ In RZ _	Scored_	Pts	TDs_	TDs	TDs	Made	FGA	Downs	_ Int _	Fumb _	_ Half_ (	Game
Sept. 4at IllinoisW	_ 37-30 _	4	3	17	2	0	2	1	0	1	0	0	0	_ 0
Sept. 11LAMARW _	48-0	0	0	0	0	0	0	0	0	0	0	0	0	_ 0
Sep 18WIDDLE TENNESSEEW _	_ 27-13 _	2	1	7	1	0	1	0	0	0	1	0	0	_ 0
Sept. 25at MemphisW _	_ 31-28 _	2	2	14	2	2	0	0	0	0	0	0	0	_ 0
Oct. 02 UNLV W	24-17	3	2	10	1	00	1	1	0	1	00	00	0	0
Totals - 8 of 11 (72.7%)		11	8	48	6	2	4	2	0_	2	1	0	0	_0

# **«2021 UTSA MISCELLANEOUS STATISTICS»**

				St	arters Summ	ary					
Offense	QB	ТВ	WR	WR	TE/WR	TE	LT	LG	С	RG	RT
at Illinois	Harris	McCormick	Franklin	Cephus	Cardenas	Watson	Burford	Haynes	Maka	Davis	Hart
vs. Lamar	Harris	McCormick	Franklin	Cephus	Clark	Watson	Burford	Haynes	Maka	Davis	Galmore
vs. Middle Tennessee	Harris	McCormick	Franklin	Cephus	Cardenas	Watson	Allen	Haynes	Maka	Davis	Hart
at Memphis	Harris	McCormick	Franklin	Cephus	Clark	Watson	Galmore	Haynes	Maka	Davis	Hart
vs. UNLV	Harris	McCormick	Bradley	Cephus	Clark	Watson	Burford	Rolfe	Maka	Haynes	Hart
<u>Defense</u>	DL	NG	DL	OLB	LB	LB	OLB	S	S	СВ	СВ
at Illinois	Dantzler	Haynes	Matterson	Wiley	Harmanson	Ligon	Hicks	Parks	Wisdom	Woolen	Mayfield Jr.
vs. Lamar	Dantzler	Haynes	Matterson	Wiley	Harmanson	Ligon	Da. Taylor	Parks	Wisdom	Woolen	Robinson
vs. Middle Tennessee	Dantzler	Haynes	Matterson	Wiley	Harmanson	Ligon	Hicks	Parks	Wisdom	Woolen	Mayfield Jr.
at Memphis	Dantzler	Haynes	Matterson	Wiley	Harmanson	Ligon	Hicks	Parks	Wisdom	Woolen	Mayfield Jr.
vs. UNLV	Dantzler	Haynes	Matterson	Wiley	Harmanson	Ligon	Hicks	Parks	Wisdom	Woolen	Mayfield Jr.

# **Team Game Captains**

- at Illinois Jaylon Haynes, Charles Wiley, Rashad Wisdom
- **vs. Lamar** Joshua Cephus, Frank Harris, Leroy Watson, Rashad Wisdom
- vs. Middle Tennessee— Brenden Brady, Sincere McCormick, Antonio Parks, Rashad Wisdom
- at Memphis Hunter Duplessis, Antonio Parks, Rashad Wisdom
- **vs. UNLV** Josh Adkins, Makai Hart, Ahofitu Maka, Rashad Wisdom

# « 2021 SUPERLATIVES »

# **INDIVIDUAL**

Rushes	42	Sincere McCormick at Memphis (Sept. 25)
	184	Sincere McCormick at Memphis (Sept. 25)
TD Rushes	3	Sincere McCormick at Memphis (Sept. 25)
Long Rush	33	
Pass attempts	39	Frank Harris vs. Middle Tennessee (Sept. 18)
Pass completions	24	Frank Harris vs. Middle Tennessee (Sept. 18)
		Frank Harris vs UNLV (Oct. 2)
Yards Passing		Frank Harris at Illinois (Sept. 4)
TD Passes		Josh Adkins vs Lamar (Sept. 11)
	2	Frank Harris vs. Middle Tennessee (Sept. 18)
		Frank Harris vs. UNLV (Oct. 2)
Long Pass	60	Eddie Lee Marburger vs Lamar (Sept. 11)
		Zakhari Franklin at Illinois (Sept. 4)
Yards Receiving	155	Zakhari Franklin at Illinois (Sept. 4)
TD Receptions	1	Zakhari Franklin at Illinois (Sept. 4)
		Zakhari Franklin vs Lamar (Sept. 11)
		Zakhari Franklin vs. Middle Tennessee (Sept. 18)
		Joshua Cephus vs. Middle Tennessee (Sept. 18)
		De'Corian Clark vs Lamar (Sept. 11)
		Joshua Cephus vs. UNLV (Oct. 2)
		De'Corian Clark vs. UNLV (Oct. 2)
		Zakhari Franklin at Memphis (Sept. 25)
	60	Cade Stoever vs. Lamar (Sept. 11)
Field Goals	3	Hunter Duplessis at Illinois (Sept. 4)
		Hunter Duplessis vs Lamar (Sept. 11)
Long Field Goal		
Punts	5	Lucas Dean at Illinois (Sept. 4)
Punting Avg	44.2	
		Lucas Dean at Memphis (Sept. 25)
Punting Avg		
		Lucas Dean at Memphis (Sept. 25)
		Lucas Dean at Memphis (Sept. 25)
		Sheldon Jones vs Lamar (Sept. 11)
		Dadrian Taylor vs. Lamar (Sept. 11)
Tackles	9	
0 1		Trevor Harmanson at Illinois (Sept. 4)
Sacks	2.0	Trumane Bell II vs. Middle Tennessee (Sept. 18)
		Clarence Hicks at Memphis (Sept. 25)
		Dadrian Taylor vs. UNLV (Oct. 2)
Tackles For Loss		
Interceptions	1	Corey Mayfield Jr. vs. Middle Tennessee (Sept. 18)
Interceptions	1	Corey Mayfield Jr. vs. Middle Tennessee (Sept. 18)Jahmal Sam vs. UNLV (Oct. 2)Tariq Woolen vs. UNLV (Oct. 2)

# **TEAM**

Rushes	62	at Memphis (Sept. 25)
Yards Rushing	217	at Illinois (Sept. 4)
		at Illinois (Sept. 4)
TD Rushes	3	at Illinois (Sept. 4)
		at Memphis (Sept. 25)
		vs. Middle Tennessee (Sept. 18)
Pass completions	26	vs. Lamar (Sept. 11)
		vs. Middle Tennessee (Sept. 18)
Yards Passing	321	vs. Lamar (Sept. 11)
Yards Per Pass	10.0	vs Lamar (Sept. 11)
	2	vs Lamar (Sept. 11)
		vs. Middle Tennessee (Sept. 18)
		vs UNLV (Oct. 2)
Total Plays	92	at Memphis (Sept. 25)
		at Illinois (Sept. 4)
Yards Per Play	7.0	vs Lamar (Sept. 11)
Points	54	vs Lamar (Sept. 11)
		vs UNLV (Oct. 2)
		at Illinois (Sept. 4)
		vs. Middle Tennessee (Sept. 18)
Penalty Yards	60	vs. Middle Tennessee (Sept. 18)
		vs. Middle Tennessee (Sept. 18)
Interceptions By	2	vs UNLV (Oct. 2)
		at Illinois (Sept. 4)
		at Memphis (Sept. 25)
Punting Avg	50.8	at Memphis (Sept. 25)
		at Memphis (Sept. 25)
		at Memphis (Sept. 25)
		vs Lamar (Sept. 11)

# **OPPONENT INDIVIDUAL**

Rushes	20	Brandon Thomas, Memphis (Sept. 25)
Yards Rushing	73	
TD Rushes	1	· · · · · · · · · · · · · · · · · · ·
		Brandon Thomas, Memphis (Sept. 25)
Long Rush	18	
		Jakari Norwood, Illinois (Sept. 4)
Pass attempts	42	Artur Sitkowski, Illinois (Sept. 4)
		Cameron Friel, vs UNLV (Oct. 2)
		Henigan, Seth, Memphis (Sept. 25)
TD Passes	3	Artur Sitkowski, Illinois (Sept. 4)
Long Pass	63	Cameron Friel, UNLV (Oct. 2)
		Isaiah Williams, Illinois (Sept. 4)
Yards Receiving	167	Dykes,Sean, Memphis (Sept. 25)
TD Receptions	2	Daniel Barker, Illinois (Sept. 4)
Long Reception	63	Steve Jenkins, UNLV (Oct. 2)
Field Goals	3	James McCourt, Illinois (Sept. 4)
Long Field Goal	53	James McCourt, Illinois (Sept. 4)
Punts	10	Kyle Ulbrich, Middle Tennessee (Sept. 18)
Punting Avg	49.0	Blake Hayes, Illinois (Sept. 4)
Long Punt	64	Kyle Ulbrich, Middle Tennessee (Sept. 18)
Punts inside 20	5	Kyle Ulbrich, Middle Tennessee (Sept. 18)
Long Punt Return	23	Calvin Austin III, Memphis (Sept. 25)
Long Kickoff Return	27	Gabriel Rogers, Memphis (Sept. 25)
Tackles	18	JJ, Russell Memphis (Sept. 25)
Sacks	1.0	5 times
		Xavier Cullens, Memphis (Sept. 25)
Tackles For Loss	3.5	Xavier Cullens, Memphis (Sept. 25)
		Quincy Riley, Middle Tennessee (Sept. 18)

# **OPPONENT TEAM**

Rushes	36	Lamar (Sept. 11)
Yards Rushing	146	Illinois (Sept. 4)
Yards Per Rush	4.2	Illinois (Sept. 4)
TD Rushes	2	Memphis (Sept. 25)
Pass attempts	43	Illinois (Sept. 4)
Pass completions	26	UNLV (Oct. 2)
Yards Passing	329	Memphis (Sept. 25)
Yards Per Pass	13.2	Memphis (Sept. 25)
TD Passes	3	Illinois (Sept. 4)
Total Plays	78	Illinois (Sept. 4)
Total Offense	412	Illinois (Sept. 4)
Yards Per Play	7.0	Memphis (Sept. 25)
Points	30	Illinois (Sept. 4)
Sacks By	2	Middle Tennessee (Sept. 18)
		Memphis (Sept. 25)
First Downs	24	Illinois (Sept. 4)
Penalties	8	Memphis (Sept. 25)
Penalty Yards	73	Memphis (Sept. 25)
Turnovers	3	UNLV (Oct. 2)
Interceptions By	2	Middle Tennessee (Sept. 18)
Punts	10	Middle Tennessee (Sept. 18)
Punting Avg	49.0	Illinois (Sept. 4)
Long Punt	64	Middle Tennessee (Sept. 18)
Punts inside 20	5	Middle Tennessee (Sept. 18)
Long Punt Return	23	Memphis (Sept. 25)

# « 2021 UTSA LONG PLAYS »

#### LONG PLAY CHART

60         Pass         Cade Stoever from Eddie Lee Marburger         Lamar           47         Pass         Joshua Cephus from Frank Harris         Memphis           44*         FR         Charles Wiley         Lamar           43         Pass         De'Corian Clark from Frank Harris         Illinois           43         KR         Dadrian Taylor         UNLIV           43         Pass         De'Corian Clark from Frank Harris         Illinois           41         KR         Dadrian Taylor         Lamar           37         Pass         Joshua Cephus from Frank Harris         Illinois           33         PR         Sheldon Jones         Middle Tennessee           33*         Rush         Brenden Brady         Illinois           33*         Pass         Zakhari Franklin from Frank Harris         Middle Tennessee		Play	2010 I LAI CHARI	
60       Pass       Cade Stoever from Eddie Lee Marburger       Lamar         47       Pass       Joshua Cephus from Frank Harris       Memphis         44*       FR       Charles Wiley       Lamar         43       Pass       De'Corian Clark from Frank Harris       Illinois         43       KR       Dadrian Taylor       UNIV         43       Pass       De'Corian Clark from Frank Harris       Illinois         41       KR       Dadrian Taylor       Lamar         41       KR       Dadrian Taylor       Lamar         37       Pass       Joshua Cephus from Frank Harris       Illinois         33       PR       Sheldon Jones       Middle Tennessee         33*       Rush       Brenden Brady       Illinois         33*       Pass       Zakhari Franklin from Frank Harris       Middle Tennessee         33*       Rush       Brenden Brady       Illinois         32*       Pass       Zakhari Franklin from Frank Harris       UNIV         32*       Pass       Joshua Cephus from Frank Harris       UNIV         32*       Pass       Zakhari Franklin from Frank Harris       UNIV         31*       Pass       Zakhari Franklin from Frank Harris <t< th=""><th>Yards</th><th>Type</th><th>Player</th><th>Opponent</th></t<>	Yards	Type	Player	Opponent
47     Pass     Joshua Cephus from Frank Harris     Memphis       44*     FR     Charles Wiley     Lamar       43     Pass     De'Corian Clark from Frank Harris     Illinois       43     KR     Dadrian Taylor     UNIV       43     Pass     De'Corian Clark from Frank Harris     Illinois       41     KR     Dadrian Taylor     Lamar       41     KR     Dadrian Taylor     Lamar       37     Pass     Joshua Cephus from Frank Harris     Illinois       33     PR     Sheldon Jones     Middle Tennessee       33*     Rush     Brenden Brady     Illinois       33*     Pass     Zakhari Franklin from Frank Harris     Middle Tennessee       33*     Rush     Brenden Brady     Illinois       32*     Pass     Zakhari Franklin from Frank Harris     UNIV       32*     Pass     Joshua Cephus from Frank Harris     UNIV       32*     Pass     Zakhari Franklin from Frank Harris     Lamar       31     Pass     Zakhari Franklin from Frank Harris     UNIV       27     Pass     Zakhari Franklin from Frank Harris     UNIV       27     Pass     Zakhari Franklin from Frank Harris     UNIV       28     Pass     Zakhari Franklin from Frank Harr	76*	PR	Sheldon Jones	
44* FR Charles Wiley Lamar 43 Pass De'Corian Clark from Frank Harris Illinois 43 KR Dadrian Taylor UNIV 43 Pass De'Corian Clark from Frank Harris Illinois 41 KR Dadrian Taylor Lamar 37 Pass Joshua Cephus from Frank Harris Illinois 38 PR Sheldon Jones Middle Tennessee 39 Middle Tennessee 31* Pass Zakhari Franklin from Frank Harris Middle Tennessee 31* Pass Zakhari Franklin from Josh Adkins Lamar 32 Pass Joshua Cephus from Frank Harris UNIV 32* Pass Zakhari Franklin from Josh Adkins Lamar 31 Pass Zakhari Franklin from Frank Harris Lamar 31 Pass Zakhari Franklin from Frank Harris UNIV 32* Pass Joshua Cephus from Frank Harris Lamar 31 Pass Zakhari Franklin from Frank Harris UNIV 32* Pass Joshua Cephus from Frank Harris Lamar 31 Pass Zakhari Franklin from Frank Harris UNIV 32* Pass De'Corian Clark from Frank Harris UNIV 32* Pass Joshua Cephus from Frank Harris UNIV 32* Pass Joshua Cephus from Frank Harris UNIV 32* Pass Joshua Cephus from Frank Harris UNIV 34* Pass De'Corian Clark from Frank Harris UNIV 35* Pass Joshua Cephus from Frank Harris UNIV 36* Pass De'Corian Clark from Frank Harris UNIV 37* Pass Joshua Cephus from Frank Harris UNIV 38* De'Corian Clark from Frank Harris UNIV 39* Pass Zakhari Franklin from Frank Harris UNIV 40* KR Dadrian Taylor Middle Tennessee 40* Pass Cade Stoever from Josh Adkins Lamar 40* Pass Cade Stoever from Josh Adkins Lamar 40* Pass Cade Stoever from Josh Adkins Lamar 40* Pass Cakhari Frank Harris Middle Tennessee 40* Pass Cakhari Frank Harris Middle Tennessee 40* Pass Cakhari Frank Harris Middle Tennessee 40* Pass Zakhari Franklin from Frank Harris Middle Tennessee 40* Pass Zakhari Franklin from Frank Harris Middle Tennessee 40* Pass Zakhari Franklin from Frank Harris Middle Tennessee 40* Pass Zakhari Franklin from Frank Harris Middle Tennessee 40* Pass Zakhari Franklin from Frank Harris Middle Tennessee 40* Pass Zakhari Franklin from Frank Harris Middle Tennessee 40* Pass Zakhari Franklin from Frank Harris Middle Tennessee	60	Pass	Cade Stoever from Eddie Lee Marburger _	Lamar
43       Pass       De'Corian Clark from Frank Harris       Illinois         43       KR       Dadrian Taylor       UNIV         41       KR       Dadrian Taylor       Lamar         37       Pass       Joshua Cephus from Frank Harris       Illinois         33       PR       Sheldon Jones       Middle Tennessee         33*       Rush       Brenden Brady       Illinois         33*       Rush       Brenden Brady       Middle Tennessee         33*       Rush       Brenden Brady       Illinois         32*       Pass       Zakhari Franklin from Frank Harris       Middle Tennessee         32*       Pass       Zakhari Franklin from Frank Harris       UNLV         32*       Pass       Joshua Cephus from Frank Harris       UNLV         32*       Pass       Zakhari Franklin from Frank Harris       Lamar         31*       Pass       De'Corian Clark from Frank Harris       UNLV         27       Pass       Joshua Cephus from Frank Harris       UNLV         27       Pass       Joshua Cephus from Frank Harris       UNLV         28       Pass       De'Corian Clark from Frank Harris       UNLV         29       Pass       Zakhari Franklin from Frank	47	Pass	Joshua Cephus from Frank Harris	Memphis
43 KR Dadrian Taylor UNIV 43 Pass De'Corian Clark from Frank Harris Illinois 41 KR Dadrian Taylor Lamar 37 Pass Joshua Cephus from Frank Harris Illinois 38 PR Sheldon Jones Middle Tennessee 33 * Rush Brenden Brady Illinois 33 * Pass Zakhari Franklin from Frank Harris Middle Tennessee 33 * Rush Brenden Brady Illinois 32 * Pass Zakhari Franklin from Josh Adkins Lamar 32 Pass Joshua Cephus from Frank Harris UNIV 32 * Pass Zakhari Franklin from Josh Adkins Lamar 31 Pass Zakhari Franklin from Josh Adkins Lamar 32 Pass Joshua Cephus from Frank Harris UNIV 32 * Pass Zakhari Franklin from Frank Harris Lamar 31 Pass Zakhari Franklin from Frank Harris Lamar 31 Pass De'Corian Clark from Frank Harris UNIV 27 Pass Joshua Cephus from Frank Harris UNIV 28 De'Corian Clark from Frank Harris UNIV 40 Pass De'Corian Clark from Frank Harris UNIV 41 KR Dadrian Taylor Middle Tennessee 42 Pass Cade Stoever from Josh Adkins Lamar 44 Pass Oscar Cardenas from Frank Harris UNIV 45 Pass Cade Stoever from Josh Adkins Lamar 46 Pass Cade Stoever from Josh Adkins Lamar 47 Pass Oscar Cardenas from Frank Harris UNIV 48 KR Dadrian Taylor Middle Tennessee 49 Pass Cade Stoever from Josh Adkins Lamar 40 Pass Zakhari Franklin from Frank Harris Middle Tennessee 40 Pass Zakhari Franklin from Frank Harris Middle Tennessee 41 Pass Cade Stoever from Josh Adkins Lamar 42 Pass Cade Stoever from Josh Adkins Lamar 43 Rush Frank Harris Middle Tennessee 44 Pass Cade Stoever from Josh Adkins Lamar 45 Pass Zakhari Franklin from Frank Harris Middle Tennessee 46 Pass Zakhari Franklin from Frank Harris Middle Tennessee 47 Pass Zakhari Franklin from Frank Harris Middle Tennessee 48 Pass Zakhari Franklin from Frank Harris Middle Tennessee 49 Pass Zakhari Franklin from Frank Harris Middle Tennessee 40 Pass Zakhari Franklin from Frank Harris Middle Tennessee 40 Pass Zakhari Franklin from Frank Harris Middle Tennessee 40 Pass Zakhari Franklin from Frank Harris Middle Tennessee	44*	FR	Charles Wiley	Lamar
43       Pass       De'Corian Clark from Frank Harris       Illinois         31       Ras       Joshua Cephus from Frank Harris       Illinois         33       PR       Sheldon Jones       Middle Tennessee         33*       Rush       Brenden Brady       Illinois         33*       Poss       Zakhari Franklin from Frank Harris       Middle Tennessee         33*       Rush       Brenden Brady       Illinois         32*       Pass       Zakhari Franklin from Josh Adkins       Lamar         32*       Pass       Joshua Cephus from Frank Harris       UNIV         32*       Pass       Joshua Cephus from Frank Harris       UNIV         32*       Pass       Zakhari Franklin from Josh Adkins       Lamar         31*       Pass       Zakhari Franklin from Frank Harris       UNIV         27       Pass       Joshua Cephus from Frank Harris       UNIV         24       Pass       Zakhari Franklin from Frank Harris       UNIV         25       Pass<	43	Pass		
43       Pass       De'Corian Clark from Frank Harris       Illinois         31       Ras       Joshua Cephus from Frank Harris       Illinois         33       PR       Sheldon Jones       Middle Tennessee         33*       Rush       Brenden Brady       Illinois         33*       Poss       Zakhari Franklin from Frank Harris       Middle Tennessee         33*       Rush       Brenden Brady       Illinois         32*       Pass       Zakhari Franklin from Josh Adkins       Lamar         32*       Pass       Joshua Cephus from Frank Harris       UNIV         32*       Pass       Joshua Cephus from Frank Harris       UNIV         32*       Pass       Zakhari Franklin from Josh Adkins       Lamar         31*       Pass       Zakhari Franklin from Frank Harris       UNIV         27       Pass       Joshua Cephus from Frank Harris       UNIV         24       Pass       Zakhari Franklin from Frank Harris       UNIV         25       Pass<	43	KR	Dadrian Taylor	UNLV
41 KR Dadrian Taylor Lamar 37 Pass Joshua Cephus from Frank Harris Illinois 38 PR Sheldon Jones Middle Tennessee 38 Rush Brenden Brady Illinois 38 Pass Zakhari Franklin from Frank Harris Middle Tennessee 38 Rush Brenden Brady Illinois 32 Pass Zakhari Franklin from Josh Adkins Lamar 32 Pass Joshua Cephus from Frank Harris UNILY 32 Pass Zakhari Franklin from Josh Adkins Lamar 31 Pass Zakhari Franklin from Josh Adkins Lamar 31 Pass Zakhari Franklin from Frank Harris Lamar 31 Pass De'Corian Clark from Frank Harris UNILY 27 Pass De'Corian Clark from Frank Harris UNILY 28 Pass Zakhari Franklin from Frank Harris Lamar 29 Pass Joshua Cephus from Frank Harris UNILY 29 Pass De'Corian Clark from Frank Harris Lamar 20 Pass De'Corian Clark from Frank Harris UNILY 21 Pass De'Corian Clark from Frank Harris UNILY 22 Pass Zakhari Franklin from Frank Harris UNILY 23 Pass Zakhari Franklin from Frank Harris UNILY 24 KR Dadrian Taylor Middle Tennessee 24 Pass Oscar Cardenas from Frank Harris UNILY 24 KR Dadrian Taylor Middle Tennessee 24 Pass Cade Stoever from Josh Adkins Lamar 24 Pass Cade Stoever from Josh Adkins Lamar 25 Pass Zakhari Franklin from Frank Harris Middle Tennessee 26 Pass Zakhari Franklin from Frank Harris Middle Tennessee 27 Rush Sincere McCormick Memphis 28 Pass Zakhari Franklin from Frank Harris Middle Tennessee 29 Pass Zakhari Franklin from Frank Harris Middle Tennessee 20 Pass Zakhari Franklin from Frank Harris Illinois 20 Pass Zakhari Franklin from Frank Harris Lamar 20 Pass Zakhari Franklin from Frank Harris Lamar 20 Pass Joshua Cephus from Frank Harris Illinois 20 Pass Joshua Cephus from Frank Harris Illinois	43	Pass	De'Corian Clark from Frank Harris	Illinois
33     PR     Sheldon Jones     Middle Tennessee       33*     Rush     Brenden Brady     Illinois       33*     Pass     Zakhari Franklin from Frank Harris     Middle Tennessee       33*     Rush     Brenden Brady     Illinois       32*     Pass     Zakhari Franklin from Josh Adkins     Lamar       32 Pass     Joshua Cephus from Frank Harris     UNLV       32*     Pass     Zakhari Franklin from Josh Adkins     Lamar       31 Pass     Zakhari Franklin from Frank Harris     Lamar       31*     Pass     De'Corian Clark from Frank Harris     UNLV       27     Pass     Joshua Cephus from Frank Harris     UNLV       27     Pass     Joshua Cephus from Frank Harris     UNLV       25     Pass     De'Corian Clark from Frank Harris     UNLV       25     Pass     Zakhari Franklin from Frank Harris     UNLV       24     Ras     Cade Stoever from Josh Adkins     Lamar       24     Pass     Oscar Cardenas from Frank Harris     UNLV       24     Pass     Oscar Cardenas from Frank Harris     UNLV       24     Pass     Oscar Cardenas from Frank Harris     UNLV       24     Pass     Cade Stoever from Josh Adkins     Lamar       24     Pass     Zak	41			
33* Rush Brenden Brady Illinois 33* Pass Zakhari Franklin from Frank Harris Middle Tennessee 32* Pass Joshua Cephus from Frank Harris UNIV 32* Pass Zakhari Franklin from Josh Adkins Lamar 32 Pass Joshua Cephus from Frank Harris UNIV 32* Pass Zakhari Franklin from Josh Adkins Lamar 31 Pass Zakhari Franklin from Josh Adkins Lamar 31* Pass De'Corian Clark from Frank Harris Lamar 32* Pass Joshua Cephus from Frank Harris UNIV 27* Pass Joshua Cephus from Frank Harris UNIV 27* Pass Joshua Cephus from Frank Harris UNIV 28* Joshua Cephus from Frank Harris UNIV 29* Pass Joshua Cephus from Frank Harris UNIV 29* Pass Zakhari Franklin from Frank Harris UNIV 20* Pass Zakhari Franklin from Frank Harris UNIV 21* KR Dadrian Taylor Middle Tennessee 22* Pass Oscar Cardenas from Frank Harris UNIV 24* KR Dadrian Taylor Middle Tennessee 24* Pass Cade Stoever from Josh Adkins Lamar 25* Cade Stoever from Josh Adkins Lamar 26* Pass Zakhari Franklin from Frank Harris Middle Tennessee 27* Pass Zakhari Franklin from Frank Harris Middle Tennessee 28* Rush Sincere McCormick Memphis 29* Pass Zakhari Franklin from Frank Harris Middle Tennessee 29* Rush Sincere McCormick Memphis 20* Pass Zakhari Franklin from Frank Harris Illinois 20* Pass Zakhari Franklin from Frank Harris Middle Tennessee 20* Pass Zakhari Franklin from Frank Harris Middle Tennessee 20* Pass Zakhari Franklin from Frank Harris Illinois 20* Pass Zakhari Franklin from Frank Harris Illinois 20* Pass Zakhari Franklin from Frank Harris Illinois 20* Pass Joshua Cephus from Frank Harris Illinois 20* Pass Joshua Cephus from Frank Harris Middle Tennessee	37	Pass	Joshua Cephus from Frank Harris	Illinois
33* Rush Brenden Brady Illinois 33* Pass Zakhari Franklin from Frank Harris Middle Tennessee 32* Pass Joshua Cephus from Frank Harris UNIV 32* Pass Zakhari Franklin from Josh Adkins Lamar 32 Pass Joshua Cephus from Frank Harris UNIV 32* Pass Zakhari Franklin from Josh Adkins Lamar 31 Pass Zakhari Franklin from Josh Adkins Lamar 31* Pass De'Corian Clark from Frank Harris Lamar 32* Pass Joshua Cephus from Frank Harris UNIV 27* Pass Joshua Cephus from Frank Harris UNIV 27* Pass Joshua Cephus from Frank Harris UNIV 28* Joshua Cephus from Frank Harris UNIV 29* Pass Joshua Cephus from Frank Harris UNIV 29* Pass Zakhari Franklin from Frank Harris UNIV 20* Pass Zakhari Franklin from Frank Harris UNIV 21* KR Dadrian Taylor Middle Tennessee 22* Pass Oscar Cardenas from Frank Harris UNIV 24* KR Dadrian Taylor Middle Tennessee 24* Pass Cade Stoever from Josh Adkins Lamar 25* Cade Stoever from Josh Adkins Lamar 26* Pass Zakhari Franklin from Frank Harris Middle Tennessee 27* Pass Zakhari Franklin from Frank Harris Middle Tennessee 28* Rush Sincere McCormick Memphis 29* Pass Zakhari Franklin from Frank Harris Middle Tennessee 29* Rush Sincere McCormick Memphis 20* Pass Zakhari Franklin from Frank Harris Illinois 20* Pass Zakhari Franklin from Frank Harris Middle Tennessee 20* Pass Zakhari Franklin from Frank Harris Middle Tennessee 20* Pass Zakhari Franklin from Frank Harris Illinois 20* Pass Zakhari Franklin from Frank Harris Illinois 20* Pass Zakhari Franklin from Frank Harris Illinois 20* Pass Joshua Cephus from Frank Harris Illinois 20* Pass Joshua Cephus from Frank Harris Middle Tennessee	33	PR	Sheldon Jones	Middle Tennessee
33*     Pass     Zakhari Franklin from Frank Harris     Middle Tennessee       33*     Rush     Brenden Brady     Illinois       32*     Pass     Zakhari Franklin from Josh Adkins     Lamar       32     Pass     Joshua Cephus from Frank Harris     UNILY       32*     Pass     Zakhari Franklin from Josh Adkins     Lamar       31     Pass     Zakhari Franklin from Frank Harris     Lamar       31*     Pass     De'Corian Clark from Frank Harris     UNIV       27     Pass     Joshua Cephus from Frank Harris     UNIV       25     Pass     De'Corian Clark from Frank Harris     UNIV       25     Pass     Zakhari Franklin from Frank Harris     UNIV       24     Rass     Cade Stoever from Josh Adkins     Lamar       24     Pass     Oscar Cardenas from Frank Harris     UNIV       24     Pass     Oscar Cardenas from Frank Harris     UNIV       24     Pass     Oscar Cardenas from Frank Harris     UNIV       24     Pass     Cade Stoever from Josh Adkins     Lamar       24     Pass     Cade Stoever from Josh Adkins     Lamar       24     Pass     Cade Stoever from Josh Adkins     Lamar       25     Pass     Zakhari Franklin from Frank Harris     Middle Tennessee <td></td> <td> Rush</td> <td> Brenden Brady</td> <td>Illinois</td>		Rush	Brenden Brady	Illinois
32*         Pass         Zakhari Franklin from Josh Adkins         Lamar           32         Pass         Joshua Cephus from Frank Harris         UNLV           32*         Pass         Zakhari Franklin from Frank Harris         Lamar           31         Pass         Zakhari Franklin from Frank Harris         Lamar           31*         Pass         De'Corian Clark from Frank Harris         UNLV           27         Pass         Joshua Cephus from Frank Harris         UNLV           28         Pass         De'Corian Clark from Frank Harris         UNLV           25         Pass         Zakhari Franklin from Frank Harris         UNLV           24         Pass         Zakhari Franklin from Frank Harris         Illinois           24         Pass         Cade Stoever from Josh Adkins         Lamar           24         Pass         Oscar Cardenas from Frank Harris         UNLV           24         Pass         Oscar Cardenas from Frank Harris         UNLV           24         Pass         Cade Stoever from Josh Adkins         Lamar           24         Pass         Cade Stoever from Josh Adkins         Lamar           23         Rush         Frank Harris         Middle Tennessee           24         Pas	33*	Pass	Zakhari Franklin from Frank Harris	Middle Tennessee
32*         Pass         Zakhari Franklin from Josh Adkins         Lamar           32         Pass         Joshua Cephus from Frank Harris         UNIV           32*         Pass         Zakhari Franklin from Josh Adkins         Lamar           31         Pass         Zakhari Franklin from Frank Harris         Lamar           31*         Pass         De'Corian Clark from Frank Harris         UNIV           27         Pass         Joshua Cephus from Frank Harris         UNIV           27         Pass         Joshua Cephus from Frank Harris         UNIV           28         Pass         De'Corian Clark from Frank Harris         UNIV           29         Pass         Zakhari Franklin from Frank Harris         UNIV           24         Ras         Zakhari Franklin from Frank Harris         UNIV           24         Pass         Cade Stoever from Josh Adkins         Lamar           24         Pass         Oscar Cardenas from Frank Harris         UNIV           24         Pass         Cade Stoever from Josh Adkins         Lamar           24         Pass         Cade Stoever from Josh Adkins         Lamar           23         Rush         Frank Harris         Middle Tennessee           24         Pass	33*	Rush	Brenden Brady	Illinois
32         Pass         Joshua Cephus from Frank Harris         UNIV           32*         Pass         Zakhari Franklin from Josh Adkins         Lamar           31         Pass         Zakhari Franklin from Frank Harris         Lamar           31*         Pass         De'Corian Clark from Frank Harris         UNIV           27         Pass         Joshua Cephus from Frank Harris         UNIV           26         Pass         De'Corian Clark from Frank Harris         UNIV           25         Pass         Zakhari Franklin from Frank Harris         UNIV           24         KR         Dadrian Taylor         Middle Tennessee           24         Pass         Oscar Cardenas from Frank Harris         UNIV           24         Pass         Oscar Cardenas from Frank Harris         UNIV           24         Pass         Oscar Cardenas from Frank Harris         UNIV           24         Pass         Cade Stoever from Josh Adkins         Lamar           25         Pass	32*	Pass	Zakhari Franklin from Josh Adkins	Lamar
31         Pass         Zakhari Franklin from Frank Harris         Lamar           31 *         Pass         De'Corian Clark from Frank Harris         UNLV           27         Pass         Joshua Cephus from Frank Harris         Lamar           26         Pass         De'Corian Clark from Frank Harris         UNLV           25         Pass         De'Corian Taylor mrank Harris         Middle Tennessee           24         KR         Dadrian Taylor mrank Harris         Middle Tennessee           24         Pass         Oscar Cardenas from Frank Harris         UNLV           24         Ras         Oscar Cardenas from Frank Harris         Middle Tennessee           24         Pass         Oscar Cardenas from Frank Harris         Middle Tennessee           24         Pass         Cade Stoever from Josh Adkins         Lamar           23         Rush         Frank Harris         Middle Tennessee           24         Pass         Zakhari Franklin from Frank Harris         Middle Tennessee           22         Pass         Zakhari Franklin from Frank Harris         Middle Tennessee           22         Rush         Sincere McCormick         Memphis           20         Pass         Zakhari Franklin from Frank Harris         Middle Tennessee<				
31*         Pass         De'Corian Clark from Frank Harris         UNIV           27         Pass         Joshua Cephus from Frank Harris         Lamar           26         Pass         De'Corian Clark from Frank Harris         UNIV           25         Pass         Zakhari Franklin from Frank Harris         Illinois           24         KR         Dadrian Taylor         Middle Tennessee           24         Pass         Cade Stoever from Josh Adkins         Lamar           24         Pass         Oscar Cardenas from Frank Harris         Middle Tennessee           24         Pass         Cade Stoever from Josh Adkins         Lamar           23         Rush         Frank Harris         Middle Tennessee           24         Pass         Zakhari Franklin from Frank Harris         Middle Tennessee           22         Pass         Zakhari Franklin from Frank Harris         Middle Tennessee           22         Rush         Sincere McCormick         Memphis           22         Rush         Sincere McCormick         Memphis           20         Pass         Zakhari Franklin from Frank Harris         Illinois           20         Pass         Zakhari Franklin from Frank Harris         Lamar           20	32*	Pass	Zakhari Franklin from Josh Adkins	Lamar
27         Pass         Joshua Cephus from Frank Harris         Lamar           26         Pass         De'Corian Clark from Frank Harris         UNLV           25         Pass         Zakhari Franklin from Frank Harris         Illinois           24         KR         Dadrian Taylor         Middle Tennessee           24         Pass         Oscar Cardenas from Frank Harris         UNLV           24         Pass         Oscar Cardenas from Frank Harris         UNLV           24         KR         Dadrian Taylor         Middle Tennessee           24         Pass         Cade Stoever from Josh Adkins         Lamar           23         Rush         Frank Harris         Middle Tennessee           22         Pass         Zakhari Franklin from Frank Harris         Middle Tennessee           22         Rush         Sincere McCormick         Memphis           22         Rush         Sincere McCormick         Memphis           22         Rush         Sincere McCormick         Memphis           20         Pass         Zakhari Franklin from Frank Harris         Illinois           20         Pass         Zakhari Franklin from Frank Harris         Middle Tennessee           20         Pass         Zakhari	31	Pass	Zakhari Franklin from Frank Harris	Lamar
26         Pass         De'Corian Clark from Frank Harris         UNIV           25         Pass         Zakhari Franklin from Frank Harris         Illinois           24         KR         Dadrian Taylor         Middle Tennessee           24         Pass         Oscar Cardenas from Frank Harris         UNIV           24         Pass         Oscar Cardenas from Frank Harris         UNIV           24         Pass         Cade Stoever from Josh Adkins         Lamar           24         Pass         Cade Stoever from Josh Adkins         Lamar           23         Rush         Frank Harris         Middle Tennessee           22         Pass         Zakhari Franklin from Frank Harris         Middle Tennessee           22         Rush         Sincere McCormick         Memphis           22         Rush         Sincere McCormick         Memphis           22         Rush         Sincere McCormick         Memphis           20         Pass         Zakhari Franklin from Frank Harris         Illinois           20         Pass         Zakhari Franklin from Frank Harris         Middle Tennessee           20         Pass         Zakhari Franklin from Frank Harris         Lamar           20         Pass <t< td=""><td>31 *</td><td> Pass</td><td> De'Corian Clark from Frank Harris</td><td>UNLV</td></t<>	31 *	Pass	De'Corian Clark from Frank Harris	UNLV
26         Pass         De'Corian Clark from Frank Harris         UNIV           25         Pass         Zakhari Franklin from Frank Harris         Illinois           24         KR         Dadrian Taylor         Middle Tennessee           24         Pass         Oscar Cardenas from Frank Harris         UNIV           24         Pass         Oscar Cardenas from Frank Harris         UNIV           24         Pass         Cade Stoever from Josh Adkins         Lamar           24         Pass         Cade Stoever from Josh Adkins         Lamar           23         Rush         Frank Harris         Middle Tennessee           22         Pass         Zakhari Franklin from Frank Harris         Middle Tennessee           22         Rush         Sincere McCormick         Memphis           22         Rush         Sincere McCormick         Memphis           22         Rush         Sincere McCormick         Memphis           20         Pass         Zakhari Franklin from Frank Harris         Illinois           20         Pass         Zakhari Franklin from Frank Harris         Middle Tennessee           20         Pass         Zakhari Franklin from Frank Harris         Lamar           20         Pass <t< td=""><td>27</td><td> Pass</td><td> Joshua Cephus from Frank Harris</td><td>Lamar</td></t<>	27	Pass	Joshua Cephus from Frank Harris	Lamar
25         Pass         Zakhari Franklin from Frank Harris         Illinois           24         KR         Dadrian Taylor         Middle Tennessee           24         Pass         Cade Stoever from Josh Adkins         Lamar           24         Pass         Oscar Cardenas from Frank Harris         UNLV           24         KR         Dadrian Taylor         Middle Tennessee           24         Pass         Cade Stoever from Josh Adkins         Lamar           23         Rush         Frank Harris         Middle Tennessee           22         Pass         Zakhari Franklin from Frank Harris         Middle Tennessee           22         Rush         Sincere McCormick         Memphis           22         PR         Sheldon Jones         Middle Tennessee           22         Rush         Sincere McCormick         Memphis           20         Pass         Zakhari Franklin from Frank Harris         Illinois           20         Pass         Zakhari Franklin from Frank Harris         Middle Tennessee           20         Pass         Zakhari Franklin from Frank Harris         Lamar           20         Pass         Tykee Ogle-Kellogg from Frank Harris         Lamar           20         Pass <td< td=""><td></td><td></td><td></td><td></td></td<>				
24         Pass         Cade Stoever from Josh Adkins         Lamar           24         Pass         Oscar Cardenas from Frank Harris         UNIV           24         KR         Dadrian Taylor         Middle Tennessee           24         Pass         Cade Stoever from Josh Adkins         Lamar           23         Rush         Frank Harris         Middle Tennessee           22         Pass         Zakhari Franklin from Frank Harris         Middle Tennessee           22         Rush         Sincere McCormick         Memphis           22         Rush         Sincere McCormick         Memphis           20         Pass         Zakhari Franklin from Frank Harris         Illinois           20         Pass         Zakhari Franklin from Frank Harris         Middle Tennessee           20         Pass         Zakhari Franklin from Frank Harris         Lamar           20         Pass         Zakhari Franklin from Frank Harris         Lamar           20         Pass         Zakhari Franklin from Frank Harris         Lamar           20         Pass         Jashari Franklin from Frank Harris         Lamar           20         Pass         Jashari Franklin from Frank Harris         Lamar           20         Pas				
24         Pass         Cade Stoever from Josh Adkins         Lamar           24         Pass         Oscar Cardenas from Frank Harris         UNIV           24         KR         Dadrian Taylor         Middle Tennessee           24         Pass         Cade Stoever from Josh Adkins         Lamar           23         Rush         Frank Harris         Middle Tennessee           22         Pass         Zakhari Franklin from Frank Harris         Middle Tennessee           22         Rush         Sincere McCormick         Memphis           22         Rush         Sincere McCormick         Memphis           20         Pass         Zakhari Franklin from Frank Harris         Illinois           20         Pass         Zakhari Franklin from Frank Harris         Middle Tennessee           20         Pass         Zakhari Franklin from Frank Harris         Lamar           20         Pass         Zakhari Franklin from Frank Harris         Lamar           20         Pass         Zakhari Franklin from Frank Harris         Lamar           20         Pass         Jashari Franklin from Frank Harris         Lamar           20         Pass         Jashari Franklin from Frank Harris         Lamar           20         Pas	24	KR	Dadrian Taylor	Middle Tennessee
24     KR     Dadrian Taylor     Middle Tennessee       24     Pass     Cade Stoever from Josh Adkins     Lamar       23     Rush     Frank Harris     Middle Tennessee       22     Pass     Zakhari Franklin from Frank Harris     Middle Tennessee       22     Rush     Sincere McCormick     Memphis       22     PR     Sheldon Jones     Middle Tennessee       22     Rush     Sincere McCormick     Memphis       20     Pass     Zakhari Franklin from Frank Harris     Illinois       20     Pass     Zakhari Franklin from Frank Harris     Middle Tennessee       20     Pass     Tykee Ogle-Kellogg from Frank Harris     Lamar       20     Pass     Tykee Ogle-Kellogg from Frank Harris     Lamar       20     Pass     Joshua Cephus from Frank Harris     Middle Tennessee				
24         Pass         Cade Stoever from Josh Adkins         Lamar           23         Rush         Frank Harris         Middle Tennessee           22         Pass         Zakhari Franklin from Frank Harris         Middle Tennessee           22         Rush         Sincere McCormick         Memphis           22         PR         Sheldon Jones         Middle Tennessee           22         Rush         Sincere McCormick         Memphis           20         Pass         Zakhari Franklin from Frank Harris         Illinois           20         Pass         Zakhari Franklin from Frank Harris         Middle Tennessee           20         Pass         Tykee Ogle-Kellogg from Frank Harris         Lamar           20         Pass         Tykee Ogle-Kellogg from Frank Harris         Lamar           20         Pass         Tykee Ogle-Kellogg from Frank Harris         Lamar           20         Pass         Joshua Cephus from Frank Harris         Middle Tennessee	24	Pass	Oscar Cardenas from Frank Harris	UNLV
23         Rush         Frank Harris         Middle Tennessee           22         Pass         Zakhari Franklin from Frank Harris         Middle Tennessee           22         Rush         Sincere McCormick         Memphis           22         PR         Sheldon Jones         Middle Tennessee           22         Rush         Sincere McCormick         Memphis           20         Pass         Zakhari Franklin from Frank Harris         Illinois           20         Pass         Zakhari Franklin from Frank Harris         Middle Tennessee           20         Pass         Tykee Ogle-Kellogg from Frank Harris         Illinois           20         Pass         Zakhari Franklin from Frank Harris         Lamar           20         Pass         Joshua Cephus from Frank Harris         Middle Tennessee	24	KR	Dadrian Taylor	Middle Tennessee
23         Rush         Frank Harris         Middle Tennessee           22         Pass         Zakhari Franklin from Frank Harris         Middle Tennessee           22         Rush         Sincere McCormick         Memphis           22         PR         Sheldon Jones         Middle Tennessee           22         Rush         Sincere McCormick         Memphis           20         Pass         Zakhari Franklin from Frank Harris         Illinois           20         Pass         Zakhari Franklin from Frank Harris         Middle Tennessee           20         Pass         Tykee Ogle-Kellogg from Frank Harris         Illinois           20         Pass         Zakhari Franklin from Frank Harris         Lamar           20         Pass         Joshua Cephus from Frank Harris         Middle Tennessee	24	Pass	Cade Stoever from Josh Adkins	Lamar
22         Pass         Zakhari Franklin from Frank Harris         Middle Tennessee           22         Rush         Sincere McCormick         Memphis           22         PR         Sheldon Jones         Middle Tennessee           22         Rush         Sincere McCormick         Memphis           20         Pass         Zakhari Franklin from Frank Harris         Illinois           20         Pass         Zakhari Franklin from Frank Harris         Middle Tennessee           20         Pass         Zakhari Franklin from Frank Harris         Illinois           20         Pass         Zakhari Franklin from Frank Harris         Lamar           20         Pass         Joshua Cephus from Frank Harris         Middle Tennessee	23	Rush	Frank Harris	Middle Tennessee
22         Rush         Sincere McCormick         Memphis           22         PR         Sheldon Jones         Middle Tennessee           22         Rush         Sincere McCormick         Memphis           20         Pass         Zakhari Franklin from Frank Harris         Illinois           20         Pass         Zakhari Franklin from Frank Harris         Middle Tennessee           20         Pass         Zakhari Franklin from Frank Harris         Lamar           20         Pass         Zakhari Franklin from Frank Harris         Illinois           20         Pass         Jykee Ogle-Kellogg from Frank Harris         Lamar           20         Pass         Joshua Cephus from Frank Harris         Middle Tennessee	22	Pass	Zakhari Franklin from Frank Harris	Middle Tennessee
22         PR         Sheldon Jones         Middle Tennessee           22         Rush         Sincere McCormick         Memphis           20         Pass         Zakhari Franklin from Frank Harris         Illinois           20         Pass         Zakhari Franklin from Frank Harris         Middle Tennessee           20         Pass         Tykee Ogle-Kellogg from Frank Harris         Lamar           20         Pass         Zakhari Franklin from Frank Harris         Illinois           20         Pass         Tykee Ogle-Kellogg from Frank Harris         Lamar           20         Pass         Joshua Cephus from Frank Harris         Middle Tennessee	22	Rush	Sincere McCormick	Memphis
20         Pass         Zakhari Franklin from Frank Harris         Illinois           20         Pass         Zakhari Franklin from Frank Harris         Middle Tennessee           20         Pass         Tykee Ogle-Kellogg from Frank Harris         Lamar           20         Pass         Zakhari Franklin from Frank Harris         Illinois           20         Pass         Tykee Ogle-Kellogg from Frank Harris         Lamar           20         Pass         Joshua Cephus from Frank Harris         Middle Tennessee				
20         Pass         Zakhari Franklin from Frank Harris         Illinois           20         Pass         Zakhari Franklin from Frank Harris         Middle Tennessee           20         Pass         Tykee Ogle-Kellogg from Frank Harris         Lamar           20         Pass         Zakhari Franklin from Frank Harris         Illinois           20         Pass         Tykee Ogle-Kellogg from Frank Harris         Lamar           20         Pass         Joshua Cephus from Frank Harris         Middle Tennessee	22	Rush	Sincere McCormick	Memphis
20     Pass     Zakhari Franklin from Frank Harris     Middle Tennessee       20     Pass     Tykee Ogle-Kellogg from Frank Harris     Lamar       20     Pass     Zakhari Franklin from Frank Harris     Illinois       20     Pass     Tykee Ogle-Kellogg from Frank Harris     Lamar       20     Pass     Joshua Cephus from Frank Harris     Middle Tennessee				
20     Pass     Tykee Ogle-Kellogg from Frank Harris     Lamar       20     Pass     Zakhari Franklin from Frank Harris     Illinois       20     Pass     Tykee Ogle-Kellogg from Frank Harris     Lamar       20     Pass     Joshua Cephus from Frank Harris     Middle Tennessee	20	Pass	Zakhari Franklin from Frank Harris	Middle Tennessee
20     Pass     Zakhari Franklin from Frank Harris     Illinois       20     Pass     Tykee Ogle-Kellogg from Frank Harris     Lamar       20     Pass     Joshua Cephus from Frank Harris     Middle Tennessee				
20     Pass     Tykee Ogle-Kellogg from Frank Harris     Lamar       20     Pass     Joshua Cephus from Frank Harris     Middle Tennessee	20	Pass	Zakhari Franklin from Frank Harris	Illinois
20     Pass     Joshua Cephus from Frank Harris     Middle Tennessee       20     Pass     Zakhari Franklin from Frank Harris     Middle Tennessee				
20 Pass Zakhari Franklin from Frank Harris Middle Tennessee	20	Pass	Joshua Cephus from Frank Harris	Middle Tennessee
	20	Pass	Zakhari Franklin from Frank Harris	Middle Tennessee

<sup>\*</sup> touchdown scored on play

#### LONG PLAYS BY THE NUMBERS

Long Plays By Yards	No.	TD
100+	0	0
90-99	0	0
80-89	0	0
70-79	1	1
60-69	1	0
50-59	0	0
40-49	5	1
30-39	8	4
20-29	12	0
Long Plays By Type	No.	TD
Rushing	3	1
Passing	19	3
Punt returns	3	1
Kick returns	3	0
Interceptions	0	0
Fumble returns	1	1
TOTAL	29	6

#### LONG PLAYS BY PLAYER

Player	No.	TD	R	Р	KR	PR	IR	FR
Zakhari Franklin	7	2	0	7	0	0	0	0
Joshua Cephus	5	0	0	5	0	0	0	0
De'Corian Clark	3	1	0	3	0	0	0	0
Sheldon Jones	3	1	0	0	0	3	0	0
Cade Stoever	2	0	0	2	0	0	0	0
Dadrian Taylor	3	0	0	0	3	0	0	0
Charles Wiley	1	1	0	0	0	0	0	1
Brenden Brady	1	1	1	0	0	0	0	0
Sincere McCormick	1	0	1	0	0	0	0	0
Tykee Ogle-Kellogg	1	0	0	1	0	0	0	0
Frank Harris	1	0	1	0	0	0	0	0
Oscar Cardenas	1	0	0	1	0	0	0	0
TOTAL	29	6	3	19	3	3	0	1

## LONGEST PLAYS

## Rushing

33 Brenden Brady vs. Illinois (9/4/21)

#### **Rushing Touchdown**

33 Brenden Brady vs. Illinois (9/4/21)

#### **Passing**

60 Cade Stoever from Eddie Lee Marburger vs. Lamar (9/11/21)

#### Passing Touchdown

33 Zakhari Franklin from Frank Harris vs. Middle Tennessee (9/18/21)

#### Punt Return

76 Sheldon Jones vs. Lamar (9/11/21)

## Kick Return

43 Dadrian Taylor vs. UNLV (10/2/21)

# Interception Return

6 Jahmal Sam vs. UNLV (10/2/21)

## <u>Fumble Return</u>

Charles Wiley vs. Lamar (9/11/21)


#### <u>Punt</u>

63 Lucas Dean vs. Memphis (9/25/21)

#### Field Goal

46 Hunter Duplessis, twice vs. Lamar (9/11/21)

# « 2021 UTSA GAME RECAPS »



# SATURDAY, SEPT. 4 UTSA 37, ILLINOIS 30 CHAMPAIGN, ILL. (MEMORIAL STADIUM)

CHAMPAIGN, III. - Frank Harris passed for 280 yards and Zakhari Franklin had a career-best 155 receiving yards to help lead UTSA to a 37-30 victory over Illinois on Saturday night at Memorial

The Roadrunners led throughout in logging the program's second victory against a team from a Power Five conference, improving to 9-2 all-time in season openers in the process. UTSA's other triumph

over a P5 program was a 17-10 decision over Baylor in the 2017 lid-lifter.

Harris and Franklin led an offense that piled up 497 yards in the Roadrunners' first meeting with a Big Ten Conference school, as Sincere McCormick registered his fourth straight 100-yard game on the ground with 117 yards on 31 carries. Brenden Brady added 67 yards and a pair of scores on 11 totes. Harris completed 20 of 32 passes and tossed one touchdown pass to Franklin, who had a game-high 10 receptions. Joshua Cephus pitched in with six catches for 73 yards.

Defensively, Trevor Harmanson and Tariq Woolen posted nine tackles apiece, while Jamal Ligon and Dadrian Taylor each made six stops.

Attendance: 33,906	1	2	3	4	Final
UTSA (1-0)	7	13	3	14	37
Illinois (1-1)	0	14	3	13	30

14 plays, 60 yards, TOP: 2:56

	RING SU			
1 st	1:32	UTSA	Frank Harris 9 yd run (Hunter Duplessis kick)	
			13 plays, 94 yards, TOP: 4:40	7-0
2nd	11:31	UTSA	Brenden Brady 7 yd run (Hunter Duplessis kick)	
			9 plays, 61 yards, TOP: 3:43	14-0
	9:21	ILL	Deuce Spann 31 yd pass from (James McCort kick)	
			5 plays, 65 yards, TOP: 2:10	14-7
	6:24	UTSA	Hunter Duplessis 32 yd field goal	
			9 plays, 60 yards, TOP: 2:57	17-7
	2:46	ILL	Daniel Barker 14 yd pass from (James McCort kick)	
			8 plays, 75 yards, TOP: 3:38	17-14
	0:47	UTSA	Hunter Duplessis 28 yd field goal	
			5 plays, 15 yards, TOP: 1:01	20-14
3rd	9:22	ILL	James McCort 52 yd field goal	
			4 plays, -2 yards, TOP: 1:26	20-17
	3:19	UTSA		
			10 plays, 75 yards, TOP: 3:39	23-17
4th	14:15	ILL	McCourt,James 53 yd field goal	
			8 plays, 30 yards, TOP: 4:04	23-20
	12:37	UTSA	Zakhari Franklin 19 yd pass from (Hunter Duplessis kick)	
			5 plays, 75 yards, TOP: 1:38	30-20
	9:56	ILL	Daniel Barker 15 yd pass from (James McCort kick)	
			6 plays, 75 yards, TOP: 2:41	30-27
	4:57	UTSA	Brenden Brady 33 yd run (Hunter Duplessis kick)	
			10 plays, 75 yards, TOP: 4:59	37-27
	1:55	ILL	James McCort 32 yd field goal	

	UTSA	Illinois
FIRST DOWNS	26	24
RUSHES-YARDS (NET)	50-217	35-146
PASSING YDS (NET)	280	266
PASSES ATT-COMP-INT	32-20-0	43-22-0
TOTAL OFFENSE PLAYS-YARDS	82-497	78-412
FUMBLE RETURNS-YARDS	0-0	0-0
PUNT RETURNS-YARDS	0-16	0-12
KICKOFF RETURNS-YARDS	0-0	1-18
INTERCEPTION RETURNS-YARDS	0-0	0-0
PUNTS (NUMBER-AVG)	5-44.2	5-49.0
FUMBLES-LOST	1-1	3-1
PENALTIES-YARDS	3-43	7-61
POSSESSION TIME	30:42	29:18
THIRD-DOWN CONVERSIONS	9 OF 17	8 OF 18
FOURTH-DOWN CONVERSIONS	0 OF 0	1 OF 2
RED-ZONE SCORES-CHANCES	6-6	3-4
SACKS BY: NUMBER-YARDS	0-0	1-0

RUSHING: UTSA-Sincere McCormick 31-117; Brenden Brady 11-67; Frank Harris 8-33. Illinois-Reggie Love III 11-39; Artur Sitkowski 6-33; Mike Epstein 9-32; Jakari Norwood 4-26; Josh McCray 5-16.

PASSING: UTSA-Frank Harris 20-32-0-280. Illinois-Artur Sitkowski 22-42-0-266: TEAM 0-1-0-0.

RECEIVING: UTSA-Zakhari Franklin 10-155: Joshua Cephus 6-73: Bradley.Tre'Von 2-10: De'Corian Clark -43; Sincere McCormick 1-minus 1. Illinois-Isaiah Williams 8-101; Daniel Barker 5-74; Donny Navarro 3-24; Case Washington 2-20; Deuce Spann 1-31; Reggie Love III 1-7; Luke Ford 1-5; Mike Epstein 1-4.



# SATURDAY, SEPT. 11 UTSA 54, LAMAR O SAN ANTONIO (ALAMODOME)

SAN ANTONIO - Sheldon Jones returned a punt for a touchdown, Charles Wiley had a score on a fumble return and UTSA posted the first shutout and largest margin of victory in program history in a 54-0 rout of Lamar on Saturday night at the Alamodome

The Roadrunners racked up 427 yards of offense and held the Cardinals (1-1) to 122 yards — the fewest yards allowed in school

history — in racing out to their second straight 2-0 start to a season. UTSA's 54-point margin of victory bettered the previous standard of 53 set in the 56-3 triumph over Northwestern Oklahoma State in 2012

Jones registered the second punt return TD in school annals when he fielded the ball off one bounce and dashed 76 yards to paydirt to put UTSA on top just three minutes into the game. The New Orleans native now joins Kenny Harrison, who had a 79-yard punt return in the 2012 win over Texas State, as the only two Roadrunners to return a punt for a score.

Meanwhile, Wiley scooped up a loose ball in the second quarter and rambled 44 yards to the end zone to help push the home team's lead to 27-0. The Stockbridge, Ga., native now owns the third longest fumble return in school history and the second longest that resulted in a score.

Attendance: 16,229	1	2	3	4	Final
Lamar (1-1)	0	0	0	0	0
UTSA (2-0)	13	21	10	10	54

sco	RING SU	JMMAR	Υ	
1 st	12:04	UTSA	Sheldon Jones 76 yd punt return (Hunter Duplessis kick)	0-7
	8:18	UTSA	Hunter Duplessis 46 yd field goal	
			5 plays, 29 yards TOP: 1:12	0-10
	3:11	UTSA	Hunter Duplessis 46 yd field goal	
			7 plays, 22 yards, TOP: 1:54	0-13
2nd	14:04	UTSA	Sincere McCormick 18 yd run (Hunter Duplessis kick)	
			6 plays, 74 yards, TOP: 2:09	0-20
	9:14	UTSA		0-27
	0:55	UTSA	the state of the s	
			11-65 5:08	0-34
3rd	13:42	UTSA	the second of th	
			1 play, 32 yards, TOP: 0:00	0-41
	7:29	UTSA	7	
			8 plays, 36 yards, TOP: 4:32	0-44
4th	14:06	UTSA		
			10 plays, 59 yards, TOP: 5:32	0-51
	4:58	UTSA		
			9 plays, 79 yards, TOP: 4:45	0-54

	Lamar	UTSA
FIRST DOWNS	10	20
RUSHES-YARDS (NET)	36-89	29-106
PASSING YDS (NET)	30	321
PASSES ATT-COMP-INT	16-8-0	32-26-0
TOTAL OFFENSE PLAYS-YARDS	52-119	61-427
FUMBLE RETURNS-YARDS	0-0	1-44
PUNT RETURNS-YARDS	0-0	2-80
KICKOFF RETURNS-YARDS	5-98	1-41
INTERCEPTION RETURNS-YARDS	0-0	0-0
PUNTS (NUMBER-AVG)	8-37.4	0-0.0
FUMBLES-LOST	3-2	1-0
PENALTIES-YARDS	6-45	2-15
POSSESSION TIME	30:27	29:33
THIRD-DOWN CONVERSIONS	3 OF 13	10 OF 15
FOURTH-DOWN CONVERSIONS	0 OF 1	1 OF 1
RED-ZONE SCORES-CHANCES	0-0	5-5
SACKS BY: NUMBER-YARDS	1-4	0-0

RUSHING: Lamar University-James Jones 13-50; Jalen Dummett 8-17; Chaz Ward 6-15; ,Dawud Shorts 2-5; Hunter Batten 1-5; Kirkland Banks 1-5; Jaylon Jackson 2-3; Michael Chandler 1-minus 1; TEAM 2-minus 10. UTSA-Sincere McCormick 7-46; Kaedric Cobbs 3-19; BJ. Daniels 5-16; Jaylon Lott 4-12; Brenden Brady 3-12; Joshua Cephus 1-6; Justin Rodriguez 2-4; Frank Harris 1-3; Josh Adkins 1-minus 4; TEAM 2-minus 8.

PASSING: Lamar University-Jalen Dummett 6-11-0-33; Michael Chandler 0-2-0-0. UTSA-Frank Harris 13-15-0-118; Josh Adkins 11-13-0-134; Eddie Lee Marburger 2-4-0-69.

RECEIVING: Lamar University-Jeremy Davis 2-19; Marcell Johnson 2-minus 3; Dawud Shorts 1-14; Jaylon Jackson 1-3. UTSA-Joshua Cephus 6-51; Zakhari Franklin 4-77; De'Corian Clark 4-38; Cade Stoever 2-84; Tykee Ogle-Kellogg 2-24; Oscar Cardenas 1-19; Leroy Watson 1 - 13; Justin Rodriguez 1-9; Sheldon Jones 1-7: Brenden Brady 1-5: Julon Williams 1-0: Kaedric Cobbs 1-minus 2: B.J. Daniels 1-minus 4

37-30

# « 2021 UTSA GAME RECAPS »



# SATURDAY, SEPT. 18 UTSA 27, MIDDLE TENNESSEE 13 SAN ANTONIO (ALAMODOME)

**SAN ANTONIO** — UTSA held Middle Tennessee to fewer than 200 yards of offense and off the scoreboard until the final three and a half minutes in a 27-13 victory in the Conference USA opener for both teams on Saturday at the Alamodome.

The Roadrunners limited the Blue Raiders (1-2) to only eight rushing yards in registering their second straight and fourth overall 3-0 start to a season. UTSA posted nine tackles for loss, including five sacks,

and now has allowed just 321 total yards in the last two games combined followed last week's

Rashad Wisdom paced the defense with six tackles, while Charles Wiley tallied five stops, including 1.5 sacks, and a pair of quarterback hurries. Trumane Bell II led all players with two sacks and 2.5 tackles for loss in a four-tackle performance, and Lorenzo Dantzler had three QB pressures and his second career fumble return for a touchdown.

Offensively, Frank Harris completed 24 of 39 passes for 264 yards and two TDs. Zakhari Franklin hauled in eight passes for 114 yards — his second 100-yard receiving game of the year and seventh of his career — and a touchdown, while Joshua Cephus also caught eight balls for 84 yards and a score. Sincere McCormick topped the 100-yard mark on the ground for the second time this season and 12th of his career with 105 yards on 23 rushes, as he became the program's all-time leader in rushing attempts with 487.

Attendance: 16,202	1	2	3	4	Final
Middle Tennessee (1-2, 0-1)	0	0	0	13	13
UTSA (3-0, 1-0)	7	3	7	10	27

#### SCORING SUMMARY

1 st	3:01	UTSA	Zakhari Franklin 33 yd pass from Frank Harris (Hunter Duplessis kick)	
			7 plays, 86 yards, TOP: 2:48	7-0
2nd	2:22	UTSA	Hunter Duplessis 30 yd field goal	
			16 plays, 72 yards, TOP: 6:30	10-0
3rd	10:08	UTSA	Joshua Cephus 12 yd pass from Frank Harris (Hunter Duplessis kick)	
			15 plays, 76 yards, TOP: 4:45	
4th	12:56	UTSA	Lorenzo Dantzler 3 yd fumble return (Hunter Duplessis kick)	24-0
	8:01	UTSA	Hunter Duplessis 38 yd field goal	
			7 plays, 21 yards, TOP: 3:21	27-0
	3:28	MT	Jimmy Marshall 23 yd pass from Chase Cunningham (2 pt failed)	
			4 plays, 54 yards, TOP: 1:50	27-6
	00:57	MT	Jarrin Pierece 16 yd pass from Chase Cunningham (Zeke Rankin kick)	27-13
			4 plays, 69 yards, TOP: 1:23	

	MT	UTSA
FIRST DOWNS	11	23
RUSHES-YARDS (NET)	25-8	44-175
PASSING YDS (NET)	191	277
PASSES ATT-COMP-INT	30-14-1	45-26-2
TOTAL OFFENSE PLAYS-YARDS	199	452
FUMBLE RETURNS-YARDS	0-0	1-3
PUNT RETURNS-YARDS	1-5	5-68
KICKOFF RETURNS-YARDS	0-0	1-24
INTERCEPTION RETURNS-YARDS	2-56	1-0
PUNTS (NUMBER-AVG)	10-441	4-166
FUMBLES-LOST	1-1	1-1
PENALTIES-YARDS	5-47	7-60
POSSESSION TIME	23:03	36:59
THIRD-DOWN CONVERSIONS	2 OF 14	10 OF 20
FOURTH-DOWN CONVERSIONS	0 OF 1	1 OF 1
RED-ZONE SCORES-CHANCES	1 OF 2	2 OF 4
SACKS BY: NUMBER-YARDS	2-5	5-46

RUSHING: MT-Amir Rasul 8-23; Martell Pettaway 6-23; Frank Peasant 2-1; Mike Diliello 1-0; Micaleus Elder 1-minus 2; Chase Cunningham 4-minus 12; Bailey Hockman 3-minus 25. UTSA-Sincere McCormick 23-105; Frank Harris 10-56; Brenden Brady 8-18; B.J. Daniels 2-minus 2. Team-1-minus 2.

**PASSING: MT-**Chase Cunningham 9-18-0-150; Bailey Hockman 5-12-1-41. **UTSA-**Frank Harris 24-39-2-264; Josh Adkins 2-5-0-13: Brenden Brady 0-1-0-0.

RECEIVING: MT-Izaiah Gathings 3-65; Jimmy Marshall 2-51; Yusel Ali 2-25; JaMichael Thompson 2-20; Jarrin Pierce 2-15; DI England-Chisolm 2-10; Martell Pettowa 1-5. UTSA-Zakhari Franklin 8-114; Joshus Cephus 8-84; De'Corian Clark 5-46; Oscar Cardenas 2-15; Sincere McCarmick 2-6; TerVon Bradley 1-6.

## SATURDAY, SEPT. 25 UTSA 31, MEMPHIS 28 MEMPHIS (LIBERTY BOWL)

**MEMPHIS** — Sincere McCormick piled up 217 all-purpose yards, Clarence Hicks posted a pair of sacks and Hunter Duplessis kicked a 42-yard field goal as time expired to help UTSA rally from a 21-point deficit for a 31-28 victory over Memphis on Saturday, snapping the Tigers' 17-game winning streak at Liberty Bowl Memorial Stadium.

The Roadrunners, who improved to 4-0 for the first time since 2012, found themselves down 21-0 a little more than nine minutes into their first meeting with the Tigers (3-1). UTSA stormed back to tie the score at 28-all with 10 and a half minutes left to play before completing the rally with Duplessis' game winner, sending Memphis to its first home non-conference loss in 23 games.

McCormick broke his own school record by rushing 42 times for 184 yards and three touchdowns, and the Converse Judson High School product added 33 receiving yards on three catches to lead the offense. It marked his third 100-yard rushing performance of the season and program-best 13th of his career.

Frank Harris completed 18 of 28 passes for 186 yards and a score. Zakhari Franklin had a teamhigh seven receptions for 51 yards and a TD and Joshua Cephus caught six passes for 82 yards.

UTSA finished the first quarter with zero total yards, but outgained the Tigers 399-230 over the final 45 minutes in the school-record comeback. The Roadrunners also finished the game with a 35:42-24:18 advantage in time of possession.

Meanwhile, Hicks tallied a team-high six tackles, including three tackles for loss and his pair of sacks. The super senior's strip sack of Memphis quarterback Seth Henigan with a little more than 10 minutes left resulted in a Lorenzo Dantzler fumble recovery and 12-yard return to the Tigers 7-yard line. Four plays later on fourth-down-and-goal from the 1, McCormick found the end zone for the third time to help the Roadrunners knot the score.

UTSA's defense forced a punt and with 2:46 remaining the Roadrunners began their gamewinning drive. McCormick carried seven times on the possession, including a 22-yard dash to the Memphis 24 for a first down. From there, UTSA used McCormick to run the clock down to two seconds for Duplessis' game winner from 42 yards.

Attendance: 29,264	1	2	3	4	Final
UTSA (4-0)	0	7	7	17	31
Memphis (3-1)	21	0	7	0	28

#### SCORING SUMMARY

1 st	13:24	MEM	Ward Ducksworth 0 yd fumble recovery (Joe Doyle kick)	0-7
1	09:23	MEM	Rodrigues Clark 7 yd run (Joe Doyle kick)	0,
	07.20	,,,,	8 plays, 62 yards, TOP: 3:20	0-14
	06:22	MEM	Calvin Austin III 60 yd pass from Seth Henigan (Joe Doyle kick)	
			5 plays, 81 yards, TOP: 1:32	0-21
2nd	09:54	UTSA	Sincere McCormick 12 yd run (Hunter Duplessis kick)	
			12 plays, 87 yards, TOP: 4:56	7-21
3rd	05:25	UTSA	Sincere McCormick 8 yd run (Hunter Duplessis kick)	
			11 plays, 66 yards, TOP: 3:19	14-21
	02:44	MEM	Brandon Thomas 1 yd run (Joe Doyle kick)	
			7 plays, 73 yards, TOP: 2:36	14-28
4th	13:35	UTSA	Zakhari Franklin 7 yd pass from Frank Harris (Hunter Duplessis kick)	
			9 plays, 75 yards, TOP: 4:09	21-28
	10:30	UTSA	Sincere McCormick 1 yd run (Hunter Duplessis kick)	
			4 plays, 19 yards, TOP: 1:32	28-28
	00:00	UTSA	Hunter Duplessis 42 yd field goal	
1			9 plays, 47 yards, TOP: 2:46	31-28

	UTSA	Memphis
FIRST DOWNS	25	16
RUSHES-YARDS (NET)	62-205	32-78
PASSING YDS (NET)	194	329
PASSES ATT-COMP-INT	30-19-0	25-15-0
TOTAL OFFENSE PLAYS-YARDS	92-399	57-398
FUMBLE RETURNS-YARDS	1-12	1-0
PUNT RETURNS-YARDS	1-7	1-23
KICKOFF RETURNS-YARDS	0-0	2-52
INTERCEPTION RETURNS-YARDS	0-0	0-0
PUNTS (NUMBER-AVG)	5-50.8	6-40.0
FUMBLES-LOST	2-1	3-2
PENALTIES-YARDS	4-46	8-73
POSSESSION TIME	35:42	24:18
THIRD-DOWN CONVERSIONS	9 OF 20	4 OF 12
FOURTH-DOWN CONVERSIONS	2 OF 4	1 OF 1
RED-ZONE SCORES-CHANCES	4-4	2-2
SACKS BY: NUMBER-YARDS	2-15	2-16

RUSHING: UTSA-Sincere McCormick 41-184; Brenden Brady 13-36; Frank Harris 7-minus 1; TEAM 1-minus 14. Memphis-Brandon Thomas 20-73; Rodrigues Clark 2-11; Gabriel Rogers 1-4; Marquavi Weaver 1-0; TEAM 1-minus 9; Seth Henigan 7-minus 10.

**PASSING: UTSA-**Frank Harris 18-28-0-186; Brenden Brady 1-1-0-8; TEAM 0-1-0-0. **Memphis-**Seth Henigan 15-25-0-329.

RECEIVING: UTSA-Zakhari Franklin 7-51; Joshua Cephus 6-82; Sincere McCormick 3-33; Dan Dishman 2-20; Tykee Ogle-Kellogg 1-8. Memphis-Sean Dykes 6-167; Calvin Austin III 6-142; Brandon Thomas 3-20.

FUMBLES: UTSA-TEAM 2-1. Memphis-Seth Henigan 1-1; Brandon Thomas 1-1; TEAM 1-0.

0-7



Attendance: 20,154

# SATURDAY, OCT. 2 UTSA 24, UNLV 17 SAN ANTONIO (ALAMODOME)

**SAN ANTONIO** — Frank Harris passed for 278 yards and two touchdowns and Dadrian Taylor registered a pair of sacks, as UTSA held off UNLY 24-17 to equal the best start in program history on Saturday at the Alamodome.

The Roadrunners built a 24-10 second-half lead but had to hold off the Rebels (0-5) in the final minute, using a sack from DeQuarius

Henry and Clarence Hicks on fourth down to seal the win and match the 2012 team's 5-0 start as the best in school history. UTSA's eighth win in the last nine games also improved second-year head coach Jeff Traylor to 12-5.

Harris completed 24 of 30 passes in logging his third 200-yard passing game of the year. Joshua Cephus was his favorite target, catching eight passes for 84 yards and a TD, while De'Corian Clark recorded his first 100-yard receiving game with 109 yards and a score on seven receptions. Sincere McCormick added 89 rushing yards and a touchdown on 29 carries.

Meanwhile, Taylor's two sacks led a six-sack night for the UTSA defense, which posted nine total tackles behind the line of scrimmage. The Shiner native had seven total stops, five solo.

Rashad Wisdom led all Roadrunners with eight tackles, while Antonio Parks and Jamal Ligon turned in six tackles apiece to help the defense hold UNIV to 35 rushing yards, the fourth straight game holding an opponent to fewer than 100 yards on the ground.

ı	UNLV	(0-5)		/	3	0	/	17	
l	UTSA	(5-0)		7	10	7	0	24	
l									
ı	SCO	RING SU	<b>JMMAR</b>	Y					
l	1 st	04:48	UTSA	Joshua Cephus 9	yd pass fro	m Frank Ho	ırris (Hunter	Duplessis kick)	
l				14 plays, 92 yard	ds, TOP: 5:1	3			
l		04:31	UNLV	Steve Jenkins 63	yd pass fror	n Cameron	Friel (Dani	Gutierrez kick)	
l				1 play, 63 yards,	TOP: 0:17				
l	2nd	09:00	UNLV	Dani Gutierrez 3	4 yd field go	oal			
l				14 plays, 76 yard	ls, TOP: 8:0	6			
l		06:32	UTSA	Hunter Duplessis	25 yd field	goal			
l				7 plays, 68 yards	s, TOP: 2:28				
l		00:21	UTSA	Sincere McCorm	ick 1 yd run	(Hunter Du	plessis kick		

			I play, 63 yards, IOP: 0:1/	/-/
2nd	09:00	UNLV	Dani Gutierrez 34 yd field goal	
			14 plays, 76 yards, TOP: 8:06	10-7
	06:32	UTSA	Hunter Duplessis 25 yd field goal	
			7 plays, 68 yards, TOP: 2:28	10-10
	00:21	UTSA	Sincere McCormick 1 yd run (Hunter Duplessis kick)	
			12 plays, 49 yards, TOP: 4:01	10-17
3rd	02:55	UTSA	De'Corian Clark 31 yd pass from Frank Harris (Hunter Duplessis kick)	
			4 plays, 53 yards, TOP: 1:23	10-24
4th	06:46	UNLV	Zyell Griffin 9 yd pass from Justin Rogers (Dani Gutierrez kick)	
			15 plays, 80 yards, TOP: 6:43	17-24

	MT	UTSA
FIRST DOWNS	20	23
RUSHES-YARDS (NET)	29-35	41-104
PASSING YDS (NET)	316	278
PASSES ATT-COMP-INT	38-26-2	30-24-0
TOTAL OFFENSE PLAYS-YARDS	67-351	71-382
FUMBLE RETURNS-YARDS	0-0	0-0
PUNT RETURNS-YARDS	1-6	1-2
KICKOFF RETURNS-YARDS	1-22	2-62
INTERCEPTION RETURNS-YARDS	0-0	2-6
PUNTS (NUMBER-AVG)	2-44.5	3-40.3
FUMBLES-LOST	1-1	1-0
PENALTIES-YARDS	7-36	3-25
POSSESSION TIME	30:41	29:19
THIRD-DOWN CONVERSIONS	5 OF 13	6 OF 15
FOURTH-DOWN CONVERSIONS	1 OF 3	1 OF 2
RED-ZONE SCORES-CHANCES	2-3	3-4
SACKS BY: NUMBER-YARDS	0-0	6-33

RUSHING: UNLY-Charlie Williams 15-48; had Magyar 4-12; Courtney Reese 1-2; Williams, Kyle 1-1; Cameron Friel 8-minus 28. UTSA-Sincere McCormick 29-89; Frank Harris 7-22; Brenden Brady 3-7; TEAM 2-minus 14.

PASSING: UNLV-Cameron Friel 25-37-2-307; Justin Rogers 1-1-0-9. UTSA-Frank Harris 24-30-0-278.

RECEIVING: UNILY-Giovanni Fauolo 6-40; Steve Jenkins 5-114; Kilinahe Mendiola-Jensen 5-62; Kyle Williams 5-42; Zyell Griffin 3-46; Charlie Williams 1-4; Courtney Reese 0-6. UTSA-Joshua Cephus 8-84; De'Corian Clark 7-109; Tykee Ogle-Kellogg 3-19; Oscar Cardenas 2-25; Sincere McCormick 1-19; Brenden Brady 1-13; Tie'Von Bradley 1-6; Frank Harris 1-3.

INTERCEPTIONS: UNLV-None. UTSA-Jahmal Sam 1-6; Tariq Woolen 1-0.

FUMBLES: UNLV-Cameron Friel 1-1. UTSA-TEAM 1-0.



# 8

# JOSH **ADKINS**

QUARTERBACK

# 6-2 • 220 • Senior - 1L Bulverde, Texas

GA	REER	STA	1181	IU	5 LZU1	8-1	y @	NIMS	TI		
Year	G-GS	Rush	Yds	TD	Comp.	Att.	Int.	Pct.	Yds.	TD	Long
2018	10-8	86	117	0	222	393	9	56.5	2,563	13	60
2019	12-12	106	41	4	275	437	15	62.9	2,588	14	53
2020	5-1	2	9	0	18	33	0	54.5	270	1	48
2021	2-0	0	0	0	13	18	0	73.5	147	2	32
Totals	29-21	194	67	4	528	881	24	59.9	5568	30	60

2021 GAME	2021 GAME-BY-GAME											
Opponent	Comp AttInt.	Yds.	TD	Long	Rush	Yds.	TD	Long				
at Illnois		DNP										
vs. Lamar	11-13-0	134	2	32	0	0	0	0				
vs. Middle Tenn.	2-5-0	13	0	7	0	0	0	0				
at Memphis		DNP										
vs. UNLV		DNP										
Totals	13-18-0	147	2	32	0	0	0	0				

2020 GAME	-BY-GAN	1E						
Opponent	Comp AttInt.	Yds.	TD	Long	Rush	Yds.	TD	Long
at Texas State		DNP						
vs. SFA		DNP						
vs. Middle Tennesse	16-28-0	233	1	48	1	1	0	1
at UAB	0-1-0	0	0	0	0	0	0	0
at #15 BYU		DNP						
vs. Army		DNP						
vs. LA Tech		DNP						
at FAU		DNP						
vs. UTEP	0-2-0	0	0	0	1	8	0	8
at Southern Miss		DNP						
vs. North Texas	2-2-0	37	0	33	0	0	0	0
vs. #16 Louisiana								
Totals	18-33-0	270	1	48	2	9	0	8

2019 GAME-BY-GAME (@ NMST)												
Opponent	Comp AttInt.	Yds.	TD	Long	Rush	Yds.	TD	Long				
at #23 Washington St.	28-42-2	221	0	22	6	-8	1	10				
at #2 Alabama	19-30-1	145	1	44	6	-12	0	6				
vs. San Diego St.	26-41-2	299	1	35	13	-26	0	7				
at New Mexico	30-47-1	335	3	53	15	32	3	7				
vs. Fresno State	26-46-3	210	1	21	6	9	0	10				
vs. Liberty	20-30-2	265	0	41	13	24	0	12				
at Central Michigan	24-40-1	263	3	36	8	14	0	8				
at Georgia Southern	13-23-2	59	0	10	6	-11	0	3				
at Ole Miss	25-35-0	127	0	14	14	9	0	9				
vs. UIW	28-38-0	316	2	42	7	2	0	7				
vs. UTEP	18-30-0	175	0	33	4	7	0	5				
at Liberty	18-35-1	173	3	35	8	1	0	21				
Totals	275-437-15	2,588	14	53	106	41	4	21				

2018 GAME-	BY-GAM	E (@	NIM	ST)				
Opponent	Comp AttInt.	Yds.	TD	Long	Rush	Yds.	TD	Long
vs. Wyoming		DNP						
at Minnesota		DNP						
at Utah State	2-3-0	10	0	9	1	1	0	1
vs. New Mexico	12-21-2	168	1	58	9	20	0	6
at UTEP	9-18-0	156	1	53	12	16	0	9
vs. Liberty	34-51-0	402	4	41	6	21	0	21
at Louisiana-Lafayette	25-44-1	284	1	51	6	-17	0	8
vs. Georgia Southern	25-38-1	295	0	26	9	5	0	21
at Texas State	29-59-2	275	0	35	13	40	0	17
vs. Alcorn State	32-44-0	396	4	60	5	11	0	12
at BYU	25-61-2	264	1	25	14	5	0	8
at Liberty	29-54-1	313	1	24	11	15	0	14
Totals	222-393-9	2,563	13	60	86	117	0	21



CAREER STATISTICS



WALKER **BATY** 

**DEFENSIVE LINE** 

# 6-3 • 290 • Sophomore - 1L Liberty Hill, Texas

Year	Pos.	G-GS	Tackles	Sacks-Yds.	TFL-Yds.	FF	FR	PBU	QBH
2020	DL	7-0	1	0-0	0-0	0	0	0	0
2021	DL	3-0	1	0-0	0-0	0	0	0	0
Totals		10-0	2	0-0	0-0	0	0	0	0
20	21 G	AME-	BY-GA	ME					
Onno	nont		Tacklo	e Saeke	TELV EC	DDI		nt	<b>OPL</b>

2021 GAME	·BY-GAM	E							
Opponent	Tackles	Sacks	TFL-Y	FC	PBU	Int.	QBH		
at Illinois	1	0-0	0-0	0	0	0	0		
vs. Lamar	0	0-0	0-0	0	0	0	0		
vs. Middle Tenn.	0	0-0	0-0	0	0	0	0		
at Memphis		DNP							
vs. UNLV		DNP							
Totals	1	0-0	0-0	0	0	0	0		
2020 CAME DV CAME									

ZUZU GAME-	BY-GAN	II.					
Opponent	Tackles	Sacks	TFL-Y	FC	PBU	Int.	QBH
at Texas State		DNP					
vs. SFA	0	0-0	0-0	0	0	0	0
vs. MT		DNP					
at UAB	0	0-0	0-0	0	0	0	0
at #15 BYU		DNP					
vs. Army		DNP					
vs. LA Tech	0	0-0	0-0	0	0	0	0
at FAU	1	0-0	0-0	0	0	0	0
vs. UTEP	0	0-0	0-0	0	0	0	0
at Southern Miss	0	0-0	0-0	0	0	0	0
vs. North Texas	0	0-0	0-0	0	0	0	0
vs. #16 Louisiana		DNP					
Totals	1	0-0	0-0	0	0	0	0



49

TRUMANE BELL II

**DEFENSIVE LINE** 

# 6-2 • 255 • Junior - 2L Dallas, Texas

CA	REEF	R STA	TISTIC	S					
Year	Pos.	G-GS	Tackles	Sacks-Yds.	TFL-Yds.	FF	FR	PBU	QBH
2019	DT	12-0	2	0-0	1.0-4	0	0	0	2
2020	DL	12-0	15	4.5-26	6.5-34	0	0	0	1
2021	DL	5-0	8	3.0-31	4.5-42	1	0	0	3
Totals		29-0	25	7.5-57	12.0-80	1	0	0	6

2021 GAME-BY-GAME											
Opponent	Tackles	Sacks	TFL-Y	FC	PBU	Int.	QBH				
at Illinois	1	0-0	0-0	0	0	0	0				
vs. Lamar	2	0-0	1.0-9	0	0	0	0				
vs. Middle Tenn.	4	2.0-25	2.5-27	1	0	0	2				
at Memphis	0	0-0	0-0	0	0	0	0				
vs. UNLV	1	1.0-3	1.0-3	0	0	0	1				
Totals	8	3.0-31	4.5-42	1	0	0	3				

2020 GAME-BY-GAME												
Opponent	Tackles	Sacks	TFL-Y	FC	PBU	Int.	QBH					
at Texas State	2	1.0-7	1.0-7	0	0	0	0					
vs. SFA	0	0-0	0-0	0	0	0	0					
vs. MT	3	0.5-4	1.5-9	0	0	0	0					
at UAB	0	0-0	0-0	0	0	0	1					
at #15 BYU	1	0-0	0-0	0	0	0	0					
vs. Army	1	0-0	0-0	0	0	0	0					
vs. LA Tech	1	0-0	0.5-2	0	0	0	0					
at FAU	3	1.0-2	1.5-3	0	0	0	0					
vs. UTEP	1	1.0-12	1.0-12	0	0	0	0					
at Southern Miss	1	1.0-1	1.0-1	0	0	0	0					
vs. North Texas	1	0-0	0-0	0	0	0	0					
vs. #16 Louisiana	0	0-0	0-0	0	0	0	0					
Totals	15	4.5-26	6.5-34	0	0	0	1					

2019 GAME-	BY-GAM	E					
Opponent	Tackles	Sacks	TFL-Y	FC	PBU	Int.	QBH
vs. UIW	1	0-0	1.0-4	0	0	0	2
at Baylor	0	0-0	0-0	0	0	0	0
vs. Army	0	0-0	0-0	0	0	0	0
at UNT	1	0-0	0-0	0	0	0	0
at UTEP	0	0-0	0-0	0	0	0	0
vs. UAB	0	0-0	0-0	0	0	0	0
vs. Rice	0	0-0	0-0	0	0	0	0
vs. Texas A&M	0	0-0	0-0	0	0	0	0
at ODU	0	0-0	0-0	0	0	0	0
vs. USM	0	0-0	0-0	0	0	0	0
vs. FAU	0	0-0	0-0	0	0	0	0
at LA Tech	0	0-0	0-0	0	0	0	0
Totals	2	0-0	1.0-4	0	0	0	2



# 81

# TRE'VON BRADLEY

**WIDE RECEIVER** 

# 6-1 • 185 • Junior - TR Cleburne, Texas

CAREER STATISTICS (2018-20 AT HOUSTON)												
G-GS	Att.	Yds.	Avg.	TD	LG	Rec.	Yds.	Avg.	TD	LG		
12-0	0	0	0	0	0	3	59	19.7	0	26		
12-7	0	0	0	0	0	16	326	20.4	1	67		
6-4	0	0	0	0	0	18	228	12.7	0	39		
5-0	0	0	0	0	0	4	22	5.5	0	8		
35-11	0	0	0	0	0	41	635	15.5	1	67		
	G-GS 12-0 12-7 6-4 5-0	G-GS Att.  12-0 0  12-7 0  6-4 0  5-0 0	G-GS         Att.         Yds.           12-0         0         0           12-7         0         0           6-4         0         0           5-0         0         0	G-GS         Att.         Vds.         Avg.           12-0         0         0         0           12-7         0         0         0           6-4         0         0         0           5-0         0         0         0	G-GS         Att.         Yds.         Avg.         TD           12-0         0         0         0         0           12-7         0         0         0         0           6-4         0         0         0         0           5-0         0         0         0         0	G-GS         Att.         Yds.         Avg.         TD         LG           12-0         0         0         0         0         0           12-7         0         0         0         0         0         0           6-4         0         0         0         0         0         0         0           5-0         0         0         0         0         0         0         0	G-GS         Att.         Vds.         Avg.         TD         LG         Rec.           12-0         0         0         0         0         3           12-7         0         0         0         0         16           6-4         0         0         0         0         18           5-0         0         0         0         0         4	G-GS         Att.         Yds.         Avg.         TD         LG         Rec.         Yds.           12-0         0         0         0         0         0         3         59           12-7         0         0         0         0         0         16         326           6-4         0         0         0         0         0         18         228           5-0         0         0         0         0         4         22	G-GS         Att.         Vds.         Avg.         TD         LG         Rec.         Vds.         Avg.           12-0         0         0         0         0         3         59         19.7           12-7         0         0         0         0         0         16         326         20.4           6-4         0         0         0         0         0         18         228         12.7           5-0         0         0         0         0         0         4         22         5.5	G-GS         Att.         Vds.         Avg.         TD         LG         Rec.         Yds.         Avg.         TD           12-0         0         0         0         0         3         59         19.7         0           12-7         0         0         0         0         16         326         20.4         1           6-4         0         0         0         0         18         228         12.7         0           5-0         0         0         0         0         4         22         5.5         0		

2021 G	2021 GAME-BY-GAME												
Opponent	Att.	Yds.	TD	Long	Rec.	Yds.	TD	Long					
at Illinois	0	0	0	0	2	10	0	8					
vs. Lamar	0	0	0	0	0	0	0	0					
vs. MT	0	0	0	0	1	6	0	6					
at Memphis	0	0	0	0	0	0	0	0					
vs. UNLV	0	0	0	0	1	6	0	6					
Totals	0	0	0	0	4	22	0	8					



**5** 

BRADY

**RUNNING BACK** 

# 5-11 • 215 • Senior - 3L Cibolo, Texas

11331	OIL	TIST	169							
G-GS	Att.	Yds.	Avg.	TD	LG	Rec.	Yds.	Avg.	TD	LG
12-1	49	221	4.5	1	27	8	44	5.5	0	15
12-0	67	284	4.2	2	24	14	115	8.2	0	23
6-1	50	239	4.8	1	36	7	48	6.9	0	18
5-0	38	140	3.7	2	33	2	18	9.0	0	13
35-2	204	884	4.3	6	36	31	225	7.3	0	23
	G-GS 12-1 12-0 6-1 5-0	G-GS Att.  12-1 49  12-0 67  6-1 50  5-0 38	G-GS         Att.         Yds.           12-1         49         221           12-0         67         284           6-1         50         239           5-0         38         140	G-GS         Att.         Yds.         Avg.           12-1         49         221         45           12-0         67         284         42           6-1         50         239         48           5-0         38         140         37	G-GS         Att.         Yds.         Avg.         TD           12-1         49         221         4.5         1           12-0         67         284         4.2         2           6-1         50         239         4.8         1           5-0         38         140         3.7         2	G-GS         Att.         Yds.         Avg.         TD         LG           12-1         49         221         4.5         1         27           12-0         67         284         4.2         2         2         24           6-1         50         239         4.8         1         36           5-0         38         140         3.7         2         33	G-GS         Att.         Yds.         Avg.         TD         LG         Rec.           12-1         49         221         4.5         1         27         8           12-0         67         284         4.2         2         24         14           6-1         50         239         4.8         1         36         7           5-0         38         140         3.7         2         33         2	G-GS         Att.         Yds.         Avg.         TD         LG         Rec.         Yds.           12-1         49         221         4.5         1         27         8         44           12-0         67         284         4.2         2         24         14         115           6-1         50         239         4.8         1         36         7         48           5-0         38         140         3.7         2         33         2         18	G-GS         Att.         Yds.         Avg.         TD         LG         Rec.         Yds.         Avg.           12-1         49         221         4.5         1         27         8         44         5.5           12-0         67         284         4.2         2         24         14         115         8.2           6-1         50         239         4.8         1         36         7         48         6.9           5-0         38         140         3.7         2         33         2         18         90	G-GS         Att.         Yds.         Avg.         TD         LG         Rec.         Yds.         Avg.         TD           12-1         49         221         4.5         1         27         8         44         5.5         0           12-0         67         284         4.2         2         24         14         115         8.2         0           6-1         50         239         4.8         1         36         7         48         6.9         0           5-0         38         140         3.7         2         33         2         18         9.0         0

2021 G	AIMIE-	BY-G	AME					
Opponent	Att.	Yds.	TD	Long	Rec.	Yds.	TD	Long
at Illinois	11	67	2	33	0	0	0	0
vs. Lamar	3	12	0	11	1	5	0	5
vs. MT	8	18	0	8	0	0	0	0
at Memphis	12	36	0	10	0	0	0	0
vs. UNLV	3	7	0	3	1	13	0	13
Totals	38	140	2	33	2	18	0	13

Opponent	Att.	Yds.	TD	Long	Rec.	Yds.	TD	Long
at Texas St.	8	47	0	13	2	6	0	9
vs. SFA	2	4	0	5	1	8	0	8
vs. MT		DNP						
at UAB		DNP						
at #15 BYU		DNP						
vs. Army		DNP						
vs. LA Tech		DNP						
at FAU	1	1	0	1	0	0	0	0
vs. UTEP	26	124	0	36	2	26	0	18
at S. Miss	7	35	0	11	0	0	0	0
vs. UNT	6	28	1	11	2	8	0	9
vs. #16 LA		DNP						
Totals	50	239	1	36	7	48	0	18

2019 G	AME-	BY-G	AME					
Opponent	Att.	Yds.	TD	Long	Rec.	Yds.	TD	Long
vs. UIW	7	28	1	10	5	47	0	22
at Baylor	5	26	0	13	0	0	0	0
vs. Army	2	4	0	4	1	7	0	7
at UNT	5	11	0	6	1	12	0	12
at UTEP	2	4	0	5	0	0	0	0
vs. UAB	0	0	0	0	0	0	0	0
vs. Rice	7	34	0	13	1	3	0	3
at TAMU	4	18	0	8	1	2	0	2
at ODU	7	26	0	11	3	42	0	23
vs. USM	3	22	0	11	0	0	0	0
vs. FAU	15	86	0	24	1	3	0	3
at LA Tech	8	22	1	8	1	-1	0	0
Totals	67	284	2	24	14	115	0	23

2018 G	AME-	BY-G	AME					
Opponent	Att.	Yds.	TD	Long	Rec.	Yds.	TD	Long
at Ariz. St.	2	6	0	3	1	7	0	7
vs. Baylor	0	0	0	0	0	0	0	0
at Kansas St.	1	2	0	2	0	0	0	0
vs. TXST	0	0	0	0	0	0	0	0
vs. UTEP	0	0	0	0	0	0	0	0
at Rice	0	0	0	0	0	0	0	0
vs. LA Tech	0	0	0	0	0	0	0	0
at USM	8	36	0	17	1	11	0	11
at UAB	8	42	0	21	1	1	0	1
vs. FIU	9	42	0	17	3	2	0	4
at Marshall	10	4	0	4	1	15	0	15
vs. UNT	11	89	1	27	1	8	0	8
Totals	49	221	1	27	8	44	0	15



90

BRANDON BROWN

**DEFENSIVE LINE** 

# 6-2 • 305 • Freshman - TR Katy, Texas

CA	REEF	STA	TISTIC	S (2020	AT TUL	ANE	)		
Year	Pos.	G-GS	Tackles	Sacks-Yds.	TFL-Yds.	FF	FR	PBU	QBH
2020	DL	1-0	1	0-0	0-0	0	0	0	0
2021	DL	5-0	3	0-0	0-0	0	0	0	0
Totals		6-0	4	0-0	0-0	0	0	0	0

2021 GAME-E	BY-GAM	E					
Opponent	Tackles	Sacks	TFL-Y	FC	PBU	Int.	QBH
at Illinois	0	0-0	0-0	0	0	0	0
vs. Lamar	0	0-0	0-0	0	0	0	0
vs. Middle Tenn.	1	0-0	0-0	0	0	0	0
at Memphis	0	0-0	0-0	0	0	0	0
vs. UNLV	2	0-0	0-0	0	0	0	0
Totals	3	0-0	0-0	0	0	0	0



84

OSCAR CARDENAS

**TIGHT END** 

# 6-4 • 275 • Sophomore - 1L San Antonio, Texas

CA	REER	STA	TIST	ICS							
Year	G-GS	Att.	Yds.	Avg.	TD	LG	Rec.	Yds.	Avg.	TD	LG
2020	12-1	0	0	0	0	0	3	46	15.3	0	21
2021	5-2	0	0	0	0	0	5	59	11.8	0	24
Totals	17-3	0	0	0	0	0	8	105	13.1	0	24

2021 G	AME-	BY-G	AME					
Opponent	Att.	Yds.	TD	Long	Rec.	Yds.	TD	Long
at Illinois	0	0	0	0	0	0	0	0
vs. Lamar	0	0	0	0	1	19	0	19
vs. MT	0	0	0	0	2	15	0	8
at Memphis	0	0	0	0	0	0	0	0
vs. UNLV	0	0	0	0	2	25	0	24
Totals	0	0	0	0	5	59	0	24

2020 G	AME-	BY-G	AME					
Opponent	Att.	Yds.	TD	Long	Rec.	Yds.	TD	Long
at Texas St.	0	0	0	0	0	0	0	0
vs. SFA	0	0	0	0	0	0	0	0
vs. MT	0	0	0	0	0	0	0	0
at UAB	0	0	0	0	0	0	0	0
at #15 BYU	0	0	0	0	0	0	0	0
vs. Army	0	0	0	0	0	0	0	0
vs. LA Tech	0	0	0	0	0	0	0	0
at FAU	0	0	0	0	0	0	0	0
vs. UTEP	0	0	0	0	1	18	0	18
at S. Miss	0	0	0	0	0	0	0	0
vs. UNT	0	0	0	0	1	7	0	7
vs. #16 LA	0	0	0	0	1	21	0	21
Totals	0	0	0	0	3	46	0	21



JOSHUA PEDUIG

**CEPHUS** 

WIDE RECEIVER

# 6-3 • 190 • Junior - 2L Houston, Texas

CA	CAREER STATISTICS												
Year	G-GS	Att.	Yds.	Avg.	TD	LG	Rec.	Yds.	Avg.	TD	LG		
2019	12-7	0	0	0	0	0	8	153	19.1	1	75		
2020	12-12	2	-13	0	0	0	58	547	9.4	5	35		
2021	5-5	1	6	6.0	0	6	34	374	11.0	2	47		
Totals	29-24	3	-7	0	0	6	100	1,074	10.7	8	75		

ZUZIU	ZUZI GAME-DT-GAME													
Opponent	Att.	Yds.	TD	Long	Rec.	Yds.	TD	Long						
at Illinois	0	0	0	0	6	73	0	37						
vs. Lamar	1	6	0	6	6	51	0	27						
vs. MT	0	0	0	0	8	84	1	20						
at Memphis	0	0	0	0	6	82	0	47						
vs. UNLV	0	0	0	0	8	84	1	32						
Totals	1	6	0	6	34	374	2	47						

2020 GAME-BY-GAME												
Opponent	Att.	Yds.	TD	Long	Rec.	Yds.	TD	Long				
at Texas St.	1	-2	0	0	6	44	1	25				
vs. SFA	0	0	0	0	8	89	1	35				
vs. MT	0	0	0	0	5	30	1	14				
at UAB	0	0	0	0	3	42	0	23				
at #15 BYU	0	0	0	0	4	58	0	32				
vs. Army	0	0	0	0	5	46	0	11				
vs. LA Tech	0	0	0	0	4	14	0	7				
at FAU	1	-11	0	0	5	63	0	18				
vs. UTEP	0	0	0	0	5	58	0	19				
at S. Miss	0	0	0	0	5	44	0	18				
vs. UNT	0	0	0	0	5	33	1	8				
vs.#16 LA	0	0	0	0	3	26	1	11				
Totals	2	-13	0	0	58	547	5	35				

2019 G	AME-	BY-G	AME					
Opponent	Att.	Yds.	TD	Long	Rec.	Yds.	TD	Long
vs. UIW	0	0	0	0	0	0	0	0
at Baylor	0	0	0	0	2	23	0	17
vs. Army	0	0	0	0	2	16	0	11
at UNT	0	0	0	0	0	0	0	0
at UTEP	0	0	0	0	0	0	0	0
vs. UAB	0	0	0	0	0	0	0	0
vs. Rice	0	0	0	0	0	0	0	0
at TAMU	0	0	0	0	0	0	0	0
at ODU	0	0	0	0	1	19	0	19
vs. USM	0	0	0	0	3	95	1	75
vs. FAU	0	0	0	0	0	0	0	0
at LA Tech	0	0	0	0	0	0	0	0
Totals	0	0	0	0	8	153	0	75



10

CLIFFORD CHATTMAN

**SAFETY** 

# 6-5 • 190 • Senior - TR New Orleans, La.

CAREER STATISTICS (2016-20 AT TEXAS A&M)												
Year	Pos.	G-GS	Tackles	Sacks-Yds.	TFL-Yds.	FF	FR	PBU	QBH			
2016	S	12-0	7	0-0	0-0	0	1	1	0			
2019	S	13-3	28	0-0	0-0	0	0	4	0			
2021	S	4-0	18	0.5-4	0.5-4	1	0	2	0			
Totals		29-3	53	0.5-4	0.5-4	1	1	7	0			

2021 GAME-	2021 GAME-BY-GAME												
Opponent	Tackles	Sacks	TFL-Y	FC	PBU	Int.	QBH						
at Illinois	5	0-0	0-0	0	2	0	0						
vs. Lamar	6	0-0	0-0	1	0	0	0						
vs. Middle Tenn.	4	0.5-4	0.5-4	0	0	0	0						
at Memphis	3	0-0	0-0	0	0	0	0						
vs. UNLV		DNP											
Totals	18	0.5-4	0.5-4	1	2	0	0						



88

DE'CORIAN CLARK

**WIDE RECEIVER** 

# 6-2 • 210 • Junior - 2L Fort Worth, Texas

UA	KEEK	SIA	11121	162							
Year	G-GS	Att.	Yds.	Avg.	TD	LG	Rec.	Yds.	Avg.	TD	LG
2019	8-0	0	0	0	0	0	1	5	5.0	0	5
2020	11-0	1	12	12.0	0	12	8	58	7.2	1	15
2021	5-3	0	0	0	0	0	17	236	13.9	2	43
Totals	24-3	1	12	12.0	0	12	26	299	11.5	3	43

2021 G	AME-	BY-G	AME					
Opponent	Att.	Yds.	TD	Long	Rec.	Yds.	TD	Long
at Illinois	0	0	0	0	1	43	0	43
vs. Lamar	0	0	0	0	4	38	1	16
vs. MT	0	0	0	0	5	46	0	16
at Memphis	0	0	0	0	0	0	0	0
vs. UNLV	0	0	0	0	7	109	1	31
Totals	0	0	0	0	17	236	2	43
0000		DW 6						

2020 G	AME:	-BY-G	AME					
Opponent	Att.	Yds.	TD	Long	Rec.	Yds.	TD	Long
at Texas St.	0	0	0	0	6	41	0	13
vs. SFA	0	0	0	0	1	2	0	2
vs. MT	0	0	0	0	0	0	0	0
at UAB	0	0	0	0	0	0	0	0
at #15 BYU	0	0	0	0	0	0	0	0
vs. Army	0	0	0	0	0	0	0	0
vs. LA Tech	0	0	0	0	0	0	0	0
at FAU	0	0	0	0	0	0	0	0
vs. UTEP	1	12	0	12	0	0	0	0
at S. Miss	0	0	0	0	0	0	0	0
vs. UNT	0	0	0	0	1	15	1	15
vs. #16 LA		DNP						
Totals	1	12	0	12	8	48	1	15

2019 G	AME-	BY-G	AME					
Opponent	Att.	Yds.	TD	Long	Rec.	Yds.	TD	Long
vs. UIW		DNP						
at Baylor	0	0	0	0	0	0	0	0
vs. Army	0	0	0	0	0	0	0	0
at UNT	0	0	0	0	0	0	0	0
at UTEP		DNP						
vs. UAB		DNP						
vs. Rice	0	0	0	0	0	0	0	0
at TAMU	0	0	0	0	0	0	0	0
at ODU	0	0	0	0	0	0	0	0
vs. USM	0	0	0	0	0	0	0	0
vs. FAU		DNP						
at LA Tech	0	0	0	0	1	5	0	5
Totals	0	0	0	0	1	5	0	5



**95** 

CHRISTIAN CLAYTON

**DEFENSIVE LINE** 

# 6-2 • 275 • Sophomore - 1L Fort Worth, Texas

CAREER STATISTICS												
Year	Pos.	G-GS	Tackles	Sacks-Yds.	TFL-Yds.	FF	FR	PBU	QBH			
2019	DT	3-0	0	0-0	0-0	0	0	0	0			
2020	DL	12-0	21	2.0-11	7.5-25	1	2	0	0			
2021	DL	5-0	6	0-0	0-0	0	0	0	0			
Totals		20-0	27	2.0-11	7.5-25	1	2	0	0			

2021 GAME-BY-GAME											
Opponent	Tackles	Sacks	TFL-Y	FC	PBU	Int.	QBH				
at Illinois	2	0-0	0-0	0	0	0	0				
vs. Lamar	0	0-0	0-0	0	0	0	0				
vs. Middle Tenn.	0	0-0	0-0	0	0	0	0				
at Memphis	3	0-0	0-0	0	0	0	0				
vs. UNLV	1	0-0	0-0	0	0	0	0				
Totals	5	0-0	0-0	0	0	0	0				

2020 GAME-	BY-GAN	IE .					
Opponent	Tackles	Sacks	TFL-Y	FC	PBU	Int.	QBH
at Texas State	1	0-0	0-0	0	0	0	0
vs. SFA	2	0-0	1.0-1	1	0	0	0
vs. MT	1	0-0	1.0-3	0	0	0	0
at UAB	4	0-0	2.0-6	0	0	0	0
at #15 BYU	0	0-0	0-0	0	0	0	0
vs. Army	2	1.0-3	2.0-6	0	0	0	0
vs. LA Tech	2	0-0	0-0	0	0	0	0
at FAU	3	0-0	0.5-1	0	0	0	0
vs. UTEP	1	0-0	0-0	0	0	0	0
at Southern Miss	0	0-0	0-0	0	0	0	0
vs. North Texas	4	1.0-8	1.0-8	0	0	0	0
vs. #16 Louisiana	1	0-0	0-0	0	0	0	0
Totals	21	2.0-11	7.5-25	1	0	0	0

2019 GAME-I	BY-GAM	E					
Opponent	Tackles	Sacks	TFL-Y	FC	PBU	Int.	QBH
vs. UIW		DNP					
at Baylor		DNP					
vs. Army		DNP					
at UNT		DNP					
at UTEP		DNP					
vs. UAB		DNP					
vs. Rice	0	0-0	0-0	0	0	0	0
at Texas A&M	0	0-0	0-0	0	0	0	0
at ODU	0	0-0	0-0	0	0	0	0
vs. USM		DNP					
vs. FAU		DNP					
at LA Tech		DNP					
Totals	0	0-0	0-0	0	0	0	0



**17** 

KAEDRIC COBBS

**RUNNING BACK** 

# 5-10 • 210 • Sophomore - 1L Denton, Texas

CA	REER	STA	TIST	ICS							
Year	G-GS	Att.	Yds.	Avg.	TD	LG	Rec.	Yds.	Avg.	TD	LG
2020	11-0	11	56	5.1	1	24	0	0	0	0	0
2021	3-0	3	19	6.3	0	9	1	-2	0	0	0
Totals	14-0	14	75	5.8	1	24	1	-2	0	0	0

2021 G	AME-	BY-G	AME					
Opponent	Att.	Yds.	TD	Long	Rec.	Yds.	TD	Long
at Illinois	0	0	0	0	0	0	0	0
vs. Lamar	3	19	0	9	1	-2	0	0
vs. MT	0	0	0	0	0	0	0	0
at Memphis			DNP					
vs. UNLV			DNP					
Totals	3	19	0	9	1	-2	0	0

2020 G	AME	-BY-G	AME					
Opponent	Att.	Yds.	TD	Long	Rec.	Yds.	TD	Long
at Texas St.	0	0	0	0	0	0	0	0
vs. SFA	0	0	0	0	0	0	0	0
vs. MT	0	0	0	0	0	0	0	0
at UAB		DNP						
at #15 BYU	0	0	0	0	0	0	0	0
vs. Army	0	0	0	0	0	0	0	0
vs. LA Tech	0	0	0	0	0	0	0	0
at FAU	1	2	0	2	0	0	0	0
vs. UTEP	4	34	1	24	0	0	0	0
at S. Miss	1	4	0	4	0	0	0	0
vs. UNT	2	6	0	5	0	0	0	0
vs. #16 LA	3	10	0	4	0	0	0	0
Totals	11	56	1	24	0	0	0	0



**28** 

JE'VAUN DABON

**SAFETY** 

# 6-1 • 180 • Sophomore - 1L Houston, Texas

GA	KEEL	i STA	HISTIC	5					
Year	Pos.	G-GS	Tackles	Sacks-Yds.	TFL-Yds.	FF	FR	PBU	QBH
2020	S	6-0	1	0-0	0-0	0	0	0	0
2021	S	0-0	0	0-0	0-0	0	0	0	0
Totals		6-0	1	0-0	0-0	0	0	0	0

2021 GAME-B	BY-GAM	E					
Opponent	Tackles	Sacks	TFL-Y	FC	PBU	Int.	QBH
at Illinois		DNP					
vs. Lamar		DNP					
vs. MT		DNP					
at Memphis		DNP					
vs. UNLV		DNP					
Totals	0	0-0	0-0	0	0	0	0

2020 GAME-I	BY-GAN	E					
Opponent	Tackles	Sacks	TFL-Y	FC	PBU	Int.	QBH
at Texas State		DNP					
vs. SFA		DNP					
vs. MT	0	0-0	0-0	0	0	0	0
at UAB	0	0-0	0-0	0	0	0	0
at #15 BYU	0	0-0	0-0	0	0	0	0
vs. Army		DNP					
vs. LA Tech		DNP					
at FAU		DNP					
vs. UTEP	0	0-0	0-0	0	0	0	0
at Southern Miss	0	0-0	0-0	0	0	0	0
vs. North Texas	1	0-0	0-0	0	0	0	0
vs. #16 Louisiana		DNP					
Totals	1	0-0	0-0	0	0	0	0



*33* 

B.J. **DANIELS** 

**RUNNING BACK** 

# 6-1 • 210 • Senior - 4L Melbourne, Fla.

CA	REER	STA	TIST	ICS							
Year	G-GS	Att.	Yds.	Avg.	TD	LG	Rec.	Yds.	Avg.	TD	LG
2017	9-0	13	55	4.2	0	9	1	1	1.0	0	1
2018	12-1	87	322	3.7	3	36	4	27	6.8	0	9
2019	12-0	11	60	5.5	0	18	0	0	0	0	0
2020	12-0	23	129	5.6	2	52	1	0	0	0	0
2021	5-0	7	14	2.0	0	6	1	-4	0	0	0
Totals	50-1	141	580	4.1	5	52	7	24	3.4	0	9

2021 G	AME-	BY-G	AME					
Opponent	Att.	Yds.	TD	Long	Rec.	Yds.	TD	Long
at Illinois	0	0	0	0	0	0	0	0
vs. Lamar	5	16	0	6	1	-4	0	0
vs. MT	2	-2	0	4	0	0	0	0
at Memphis	0	0	0	0	0	0	0	0
vs. UNLV	0	0	0	0	0	0	0	0
Totals	7	14	0	6	1	-4	0	0

2020 G	AME:	-BY-G	AME					
Opponent	Att.	Yds.	TD	Long	Rec.	Yds.	TD	Long
at Texas St.	0	0	0	0	0	0	0	0
vs. SFA	1	1	0	1	0	0	0	0
vs. MT	1	3	0	3	0	0	0	0
at UAB	2	3	0	3	0	0	0	0
at #15 BYU	4	7	0	3	1	0	0	0
vs. Army	0	0	0	0	0	0	0	0
vs. LA Tech	3	9	0	4	0	0	0	0
at FAU	1	6	0	6	0	0	0	0
vs. UTEP	8	81	1	52	0	0	0	0
at S. Miss	0	0	0	0	0	0	0	0
vs. UNT	3	19	1	9	0	0	0	0
vs. #16 LA	0	0	0	0	0	0	0	0
Totals	23	129	2	52	1	0	0	0

2019 G	A.III.E	<u> </u>	A 1111 L					
Opponent	Att.	Yds.	TD	Long	Rec.	Yds.	TD	Long
vs. UIW	6	42	0	18	0	0	0	0
at Baylor	1	3	0	3	0	0	0	0
vs. Army	0	0	0	0	0	0	0	0
at UNT	0	0	0	0	0	0	0	0
at UTEP	4	15	0	6	0	0	0	0
vs. UAB	0	0	0	0	0	0	0	0
vs. Rice	0	0	0	0	0	0	0	0
at TAMU	0	0	0	0	0	0	0	0
at ODU	0	0	0	0	0	0	0	0
vs. USM	0	0	0	0	0	0	0	0
vs. FAU	0	0	0	0	0	0	0	0
at LA Tech	0	0	0	0	0	0	0	0
Totals	11	60	0	18	0	0	0	0

2018 G	AME-	BY-G	AME					
Opponent	Att.	Yds.	TD	Long	Rec.	Yds.	TD	Long
vs. Ariz. St.	9	24	1	5	0	0	0	0
vs. Baylor	16	90	1	36	1	9	0	9
at Kansas St.	16	47	0	8	1	6	0	6
vs. TXST	12	38	0	10	0	0	0	0
vs. UTEP	3	9	0	5	0	0	0	0
at Rice	13	61	1	18	0	0	0	0
vs. LA Tech	7	18	0	6	0	0	0	0
at USM	2	7	0	4	1	8	0	8
at UAB	3	2	0	3	0	0	0	0
vs. FIU	2	16	0	11	1	4	0	4
at Marshall	4	10	0	5	0	0	0	0
vs. UNT	0	0	0	0	0	0	0	0
Totals	71	442	5	75	8	82	1	31

2017 GA	IMIE-	BY-G	AME					
Opponent	Att.	Yds.	TD	Long	Rec.	Yds.	TD	Long
vs. Southern	11	48	0	9	1	1	0	1
at TXST	2	7	0	5	0	0	0	0
at UNT	0	0	0	0	0	0	0	0
vs. Rice	0	0	0	0	0	0	0	0
at UTEP	0	0	0	0	0	0	0	0
at FIU	0	0	0	0	0	0	0	0
vs. UAB	0	0	0	0	0	0	0	0
vs. Marshall	0	0	0	0	0	0	0	0
at LA Tech	0	0	0	0	0	0	0	0
Totals	13	55	0	9	1	1	0	1





# LORENZO DANTZLER

**DEFENSIVE LINE** 

6-1 • 260 • Senior - 3L Starkville, Miss.

CAREER STATISTICS											
Year	Pos.	G-GS	Tackles	Sacks-Yds.	TFL-Yds.	FF	FR	PBU	QBH		
2018	DE	12-9	27	3.5-19	8.5-29	2	1	0	2		
2019	DE	12-0	22	4.5-34	6.5-37	0	0	1	5		
2020	DL	12-9	31	1.0-2	5.5-36	1	0	1	7		
2021	DL	5-5	2	1.0-1	1.0-1	0	3	0	6		
Totals		41-23	82	10.0-56	21.5-103	3	4	2	20		

2021 GAME-BY-GAME										
Opponent	Tackles	Sacks	TFL-Y	FC	PBU	Int.	QBH			
at Illinois	0	0-0	0-0	0	0	0	1			
vs. Lamar	0	0-0	0-0	0	0	0	0			
vs. Middle Tenn.	0	0-0	0-0	0	0	0	3			
at Memphis	1	0-0	0-0	0	0	0	1			
vs. UNLV	1	1.0-1	1.0-1	0	0	0	1			
Totals	2	1.0-1	1.0-1	0	0	0	6			

2020 GAME-	BY-GAN	E					
Opponent	Tackles	Sacks	TFL-Y	FC	PBU	Int.	QBH
at Texas State	0	0-0	0-0	0	0	0	0
vs. SFA	1	0-0	0-0	0	0	0	0
vs. MT	5	0-0	0.5-1	0	0	0	2
at UAB	4	0-0	2.0-11	0	0	0	2
at #15 BYU	0	0-0	0-0	0	0	0	0
vs. Army	2	0-0	0-0	0	0	0	0
vs. LA Tech	4	0-0	0-0	0	0	0	2
at FAU	2	0-0	0.5-2	0	0	0	0
vs. UTEP	4	1.0-2	1.5-3	1	0	0	0
at Southern Miss	3	0-0	1.0-19	0	0	0	0
vs. North Texas	4	0-0	0-0	0	0	0	0
vs. #16 Louisiana	2	0-0	0-0	0	1	0	1
Totals	31	1.0-2	5.5-36	1	1	0	7

2019 GAME-	BY-GAM	I.					
Opponent	Tackles	Sacks	TFL-Y	FC	PBU	Int.	QBH
vs. UIW	4	2.0-14	2.0-14	0	0	0	0
at Baylor	0	0-0	1.0-2	0	0	0	1
vs. Army	1	0-0	0-0	0	0	0	0
at UNT	3	0-0	1.0-1	0	0	0	1
at UTEP	1	0-0	0-0	0	0	0	0
vs. UAB	1	0-0	0-0	0	0	0	1
vs. Rice	0	0-0	0-0	0	0	0	0
at Texas A&M	2	0-0	0-0	0	0	0	0
at ODU	2	0-0	0-0	0	0	0	1
vs. USM	1	0.5-6	0.5-6	0	0	0	0
vs. FAU	1	0.5-6	0.5-6	0	0	0	0
at LA Tech	4	1.0-5	1.0-5	0	1	0	1
Totals	22	6.5-37	4.5-34	0	0	0	5

2018 GAME-B	Y-GAM	E					
Opponent	Tackles	Sacks	TFL-Y	FC	PBU	Int.	QBH
at Arizona State	1	0-0	0-0	0	0	0	0
vs. Baylor	3	1.0-4	2.0-7	1	0	0	0
at Kansas State	0	0-0	0-0	0	0	0	0
vs. Texas State	1	0-0	0-0	0	0	0	1
vs. UTEP	3	0-0	2.0-2	0	0	0	0
at Rice	2	1.0-5	1.0-5	1	0	0	0
vs. LA Tech	3	1.0-7	1.5-9	0	0	0	1
at Southern Miss	0	0-0	0-0	0	0	0	0
at UAB	1	0-0	0-0	0	0	0	0
vs. FIU	4	0-0	0.5-1	0	0	0	0
at Marshall	6	0.5-3	1.0-4	0	0	0	0
vs. North Texas	3	0-0	0.5-1	0	0	0	0
Totals	27	3.5-19	8.5-29	2	0	0	2



**35** 

LUCAS **DEAN** 

**PUNTER** 

# 6-2 • 205 • Junior - 2L Dunsborough, Australia

CA	REER	STAT	ISTICS				
Year	G	P	Yds	Long	Avg	120	50+
2019	12	65	2,651	56	40.8	16	12
2020	12	57	2,621	67	46.0	27	19
2021	5	17	762	63	44.8	6	4
Totals	29	139	6,034	67	43.4	49	35

2021 GAME-BY-GAME										
Opponent	Punts	Avg.	Long	Inside 20						
at Illinois	5	44.2	55	1						
vs. Lamar	0	0.0	0	0						
vs. MT	4	41.5	48	1						
at Memphis	5	50.8	63	3						
vs. UNLV	3	40.3	42	1						
Totals	17	44.8	63	6						

2020 GAME-	BY-GAME			
Opponent	Punts	Avg.	Long	Inside 20
at Texas State	8	47.8	57	3
vs. SFA	4	42.0	57	3
vs. MT	6	49.2	57	3
at UAB	6	45.0	55	5
at #15 BYU	5	45.2	59	2
vs. Army	4	43.0	50	1
vs. LA Tech	4	46.5	53	1
at FAU	8	47.9	67	2
vs. UTEP	1	39.0	39	0
at Southern Miss	6	47.7	55	5
vs. North Texas	3	46.7	52	2
vs. #16 Louisiana	2	37.0	38	0
Totals	57	46.0	67	27



# 80

# DAN **DISHMAN**

**TIGHT END** 

6-5 • 235 • Freshman - SQ Seabrook, Texas

CA	REER	STA	TIST	ICS							
Year	G-GS	Att.	Yds.	Avg.	TD	LG	Rec.	Yds.	Avg.	TD	LG
2021	5-0	0	0	0	0	0	2	20	10.0	0	13
Totals	5-0	0	0	0	0	0	2	20	10.0	0	13

2021 G	AME-	BY-G	AME					
Opponent	Att.	Yds.	TD	Long	Rec.	Yds.	TD	Long
at Illinois	0	0	0	0	0	0	0	0
vs. Lamar	0	0	0	0	0	0	0	0
vs. MT	0	0	0	0	0	0	0	0
at Memphis	0	0	0	0	2	20	0	13
vs. UNLV	0	0	0	0	0	0	0	0
Totals	0	0	0	0	2	20	0	13



5

# HUNTER **DUPLESSIS**

PLACE-KICKER/ PUNTER

# 5-9 • 190 • Senior - 3L San Antonio, Texas

CA	REER	STATI	STICS				
Year	G	FGM	FGA	Long	%	PAT	Points
2017	1	0	0	0	0	0	0
2018	9	0	0	0	0	0	0
2019	12	9	11	43	81.8	25-25	52
2020	12	17	20	50	85.0	40-41	91
2021	5	10	14	46	71.4	20-20	50
Totals	39	36	45	50	80.0	85-86	193

2021 GAME-BY-GAME										
Opponent	FG	FGA	Long	PAT						
at Illinois	3	3	32	4-4						
vs. Lamar	3	3	46	6-6						
vs. Middle Tenn.	2	4	38	3-3						
at Memphis	1	1	42	4-4						
vs. UNLV	1	3	25	3-3						
Totals	10	14	46	20-20						

2020 GAME-E	BY-GAME			
Opponent	FG	FGA	Long	PAT
at Texas State	3	3	42	6-6
vs. SFA	1	1	28	3-3
vs. MT	3	3	35	4-4
at UAB	2	2	48	1-1
at #15 BYU	2	2	39	2-2
vs. Army	1	1	50	1-2
vs. LA Tech	2	3	37	3-3
at FAU	1	1	49	0-0
vs. UTEP	1	1	49	7-7
at Southern Miss	0	0	-	3-3
vs. North Texas	0	1	-	7-7
vs. #16 Louisiana	1	2	20	3-3
Totals	17	20	50	40-41

2019 GAME-I	2019 GAME-BY-GAME											
Opponent	FG	FGA	Long	PAT								
UIW	0	0	0	5-5								
at Baylor	0	0	0	2-2								
Army	0	1	0	1-1								
at UNT	1	2	25	0-0								
at UTEP	2	2	43	2-2								
vs. UAB	0	0	0	2-2								
vs. Rice	1	1	34	2-2								
at Texas A&M	0	0	0	2-2								
at ODU	1	1	22	3-3								
vs. USM	1	1	25	2-2								
vs. FAU	1	1	41	1-1								
at LA Tech	2	2	28	3-3								
Totals	9	11	43	25-25								



20

DENZEL FEASTER

INSIDE LINEBACKER

# 6-3 • 225 • Senior - TR Austin, Texas

Year Pos. G-GS Tackles Sacks-Yds. TFL-Yds. FF FR PBU OBH

# CAREER STATISTICS (2015-20 AT KANSAS)

									-
2015	LB	6-0	0	0-0	0-0	0	0	0	0
2016	LB	7-0	8	0-0	0-0	1	1	0	0
2018	LB	12-1	8	0-0	1.0-5	0	1	0	0
2020	LB	5-5	20	0-0	1.5-1	1	0	0	0
2021	LB	5-0	15	0-0	0.5-2	0	0	0	0
Totals		35-6	51	0-0	3.0-8	2	2	0	0
20	91 G	ΔMF-	RV-GAI	A F					

ZUZI GAME-BY-GAME										
Opponent	Tackles	Sacks	TFL-Y	FC	PBU	Int.	QBH			
at Illinois	4	0-0	0-0	0	0	0	0			
vs. Lamar	3	0-0	0-0	0	0	0	0			
vs. Middle Tenn.	2	0-0	0-0	0	0	0	0			
at Memphis	2	0-0	0-0	0	0	0	0			
vs. UNLV	4	0-0	0.5-2	0	0	0	0			
Totals	15	0-0	0.5-2	0	0	0	0			



4

# ZAKHARI **FRANKLIN**

**WIDE RECEIVER** 

# 6-1 • 185 • Junior - 2L Cedar Hill, Texas

CA	CAREER STATISTICS											
Year	G-GS	Att.	Yds.	Avg.	TD	LG	Rec.	Yds.	Avg.	TD	LG	
2019	9-4	0	0	0	0	0	38	491	12.9	3	65	
2020	10-9	1	8	8.0	0	8	49	694	14.2	7	52	
2021	4-4	0	0	0	0	0	29	397	13.7	4	33	
Totals	23-17	1	8	8.0	0	8	116	1,582	13.6	14	65	

2021 G	AME-	BY-G	AME					
Opponent	Att.	Yds.	TD	Long	Rec.	Yds.	TD	Long
at Illinois	0	0	0	0	10	155	1	25
vs. Lamar	0	0	0	0	4	77	1	32
vs. MT	0	0	0	0	8	114	1	33
at Memphis	0	0	0	0	7	51	1	12
vs. UNLV			DNP					
Totals	0	0	0	0	29	397	4	33
2020.0	AME	DV C	AME					

2020 6	AME	-BY-C	AME					
Opponent	Att.	Yds.	TD	Long	Rec.	Yds.	TD	Long
at Texas St.		DNP						
vs. SFA		DNP						
vs. MT	0	0	0	0	6	119	1	48
at UAB	0	0	0	0	2	10	0	11
at #15 BYU	1	8	0	8	7	79	1	32
vs. Army	0	0	0	0	12	138	2	24
vs. LA Tech	0	0	0	0	2	24	0	21
at FAU	0	0	0	0	3	20	0	13
vs. UTEP	0	0	0	0	6	118	1	45
at S. Miss	0	0	0	0	3	22	1	9
vs. UNT	0	0	0	0	3	49	0	23
vs. #16 LA	0	0	0	0	5	115	1	52
Totals	1	8	0	8	49	694	7	52

2019 G	AME-	BY-G	AME					
Opponent	Att.	Yds.	TD	Long	Rec.	Yds.	TD	Long
vs. UIW	0	0	0	0	1	7	0	7
at Baylor	0	0	0	0	1	6	0	6
vs. Army		DNP						
at UNT	0	0	0	0	3	17	0	8
at UTEP		DNP						
vs. UAB		DNP						
vs. Rice	0	0	0	0	4	26	2	10
at TAMU	0	0	0	0	4	46	0	20
at ODU	0	0	0	0	6	134	0	65
vs. USM	0	0	0	0	7	97	0	35
vs. FAU	0	0	0	0	7	98	1	40
at LA Tech	0	0	0	0	5	60	0	24
Totals	0	0	0	0	38	491	3	65



# 86

PETER GRAY

**TIGHT END** 

# 6-4 • 250 • Junior - 1L Tupelo, Miss.

CAREER STATISTICS										
Year	Pos.	G-GS	Tackles	Sacks-Yds.	TFL-Yds.	FF	FR	PBU	QBH	
2018	DL	3-0	3	0-0	0-0	0	0	0	0	
2019	DL	0-0	0	0-0	0-0	0	0	0	0	
2020	DL	9-1	3	0-0	0.5-2	0	0	0	0	
Totals		12-1	6	0-0	0.5-2	0	0	0	0	

2021 G	AME-	BY-G	AME					
Opponent	Att.	Yds.	TD	Long	Rec.	Yds.	TD	Long
at Illinois			DNP					
vs. Lamar			DNP					
vs. MT			DNP					
at Memphis			DNP					
vs. UNLV			DNP					
Totals	0	0	0	0	0	0	0	0

2020 GAME-BY-GAME										
Opponent	Tackles	Sacks	TFL-Y	FC	PBU	Int.	QBH			
at Texas State	1	0-0	0.5-2	0	0	0	0			
vs. SFA	0	0-0	0-0	0	0	0	0			
vs. MT	1	0-0	0-0	0	0	0	0			
at UAB	0	0-0	0-0	0	0	0	0			
at #15 BYU		DNP								
vs. Army		DNP								
vs. LA Tech		DNP								
at FAU	0	0-0	0-0	0	0	0	0			
vs. UTEP	0	0-0	0-0	0	0	0	0			
at Southern Miss	0	0-0	0-0	0	0	0	0			
vs. North Texas	1	0-0	0-0	0	0	0	0			
vs. #16 Louisiana	0	0-0	0-0	0	0	0	0			
Totals	3	0-0	0.5-2	0	0	0	0			



14

DYWAN GRIFFIN

CORNERBACK

# 5-11 • 180 • Junior - 2L New Orleans, La.

CA	REER	STA	TIST	ICS							
Year	G-GS	Att.	Yds.	Avg.	TD	LG	Rec.	Yds.	Avg.	TD	LG
2019	11-1	2	9	4.5	0	7	7	26	3.7	0	10
2020	1-0	0	0	0	0	0	0	0	0	0	0
2021	1-0	0	0	0	0	0	0	0	0	0	0
Totals	13-1	2	9	4.5	0	7	7	26	3.7	0	10

2021 GAME-BY-GAME									
Opponent	Tackles	Sacks	TFL-Y	FC	PBU	Int.	QBH		
at Illinois		DNP							
vs. Lamar	0	0-0	0-0	0	1	0	0		
vs. Middle Tenn.		DNP							
at Memphis		DNP							
vs. UNLV		DNP							
Totals	0	0-0	0-0	0	1	0	0		

2020 GAME-	2020 GAME-BY-GAME											
Opponent	Tackles	Sacks	TFL-Y	FC	PBU	Int.	QBH					
at Texas State		DNP										
vs. SFA		DNP										
vs. MT		DNP										
at UAB		DNP										
at #15 BYU		DNP										
vs. Army		DNP										
vs. LA Tech		DNP										
at FAU		DNP										
vs. UTEP	0	0-0	0-0	0	0	0	0					
at Southern Miss		DNP										
vs. North Texas		DNP										
vs. #16 Louisiana		DNP										
Totals	0	0-0	0-0	0	0	0	0					

0 0	<b>Yds.</b> 0 0	<b>TD</b>	<b>Long</b>	Rec.	Yds.	TD	Long
		0	٥				119
0	0		J	0	0	0	0
	,	0	0	1	3	0	3
	DNP						
0	0	0	0	1	6	0	6
0	0	0	0	1	2	0	2
1	7	0	7	0	0	0	0
0	0	0	0	1	1	0	1
0	0	0	0	1	10	0	10
0	0	0	0	0	0	0	0
0	0	0	0	1	4	0	4
1	2	0	2	1	0	0	0
0	0	0	0	0	0	0	0
2	9	0	7	7	26	0	10
	0 1 0 0 0 0 1	0 0 1 7 0 0 0 0 0 0 0 0 0 1 2 0 0 0	0 0 0 1 7 0 0 0 0 0 0 0 0 0 0 0 0 0 1 2 0 0 0 0	0 0 0 0 0 1 7 0 7 0 0 0 0 0 0 0 0 0 0 0	0 0 0 0 0 1 1 7 0 7 0 0 0 0 0 1 0 0 0 0 1 0 0 0 0 1 0 0 0 0	0     0     0     0     1     2       1     7     0     7     0     0       0     0     0     0     1     1       0     0     0     0     1     10       0     0     0     0     0     0       0     0     0     0     0     0       0     0     0     0     1     4       1     2     0     2     1     0       0     0     0     0     0     0	0     0     0     0     1     2     0       1     7     0     7     0     0     0       0     0     0     0     1     1     0       0     0     0     0     1     10     0       0     0     0     0     0     0     0       0     0     0     0     1     4     0       1     2     0     2     1     0     0       0     0     0     0     0     0     0



41

DE'MARCO GUIDRY

**INSIDE LINEBACKER** 

# 6-0 • 220 • Senior - 3L La Marque, Texas

UA	MAA	1 9 I A	119110	9					
Year	Pos.	G-GS	Tackles	Sacks-Yds.	TFL-Yds.	FF	FR	PBU	QBH
2018	LB	8-0	8	0-0	1.0-4	0	0	0	0
2019	LB	3-0	6	0-0	0-0	0	1	0	1
2020	LB	10-0	27	1.0-7	2.0-9	1	0	0	0
2021	LB	0-0	0	0	0	0	0	0	0
Totals		21-0	41	1.0-7	3.0-13	1	1	0	1

2021 GAME-	2021 GAME-BY-GAME										
Opponent	Tackles	Sacks	TFL-Y	FC	PBU	Int.	QBH				
at Illinois		DNP									
vs. Lamar		DNP									
vs. Middle Tenn.		DNP									
at Memphis		DNP									
vs. UNLV		DNP									
Totals	0	0-0	0-0	0	0	0	0				

2020 GAME-	BY-GAN	IE .					
Opponent	Tackles	Sacks	TFL-Y	FC	PBU	Int.	QBH
at Texas State	4	0-0	0.5-0	0	0	0	0
vs. SFA	0	0-0	0-0	0	0	0	0
vs. MT	2	1.0-7	1.0-7	0	0	0	0
at UAB	1	0-0	0-0	0	0	0	0
at #15 BYU	2	0-0	0-0	0	0	0	0
vs. Army	2	0-0	0-0	0	0	0	0
vs. LA Tech	3	0-0	0-0	0	0	0	0
at FAU	5	0-0	0.5-2	0	0	0	0
vs. UTEP		DNP					
at Southern Miss		DNP					
vs. North Texas	3	0-0	0-0	0	0	0	0
#16 Louisiana	5	0-0	0-0	1	0	0	0
Totals	27	1.0-7	2.0-9	1	0	0	0

2019 GAME	-BY-GAN	ΙE					
Opponent	Tackles	Sacks	TFL-Y	FC	PBU	Int.	QBH
vs. UIW	2	0-0	0-0	0	0	0	0
at Baylor		DNP					
vs. Army	1	0-0	0-0	0	0	0	0
at UNT	3	0-0	0-0	0	0	0	1
at UTEP		DNP					
vs. UAB		DNP					
vs. Rice		DNP					
at Texas A&M		DNP					
at ODU		DNP					
vs. USM		DNP					
vs. FAU		DNP					
at LATech		DNP					
Totals	6	0-0	0-0	0	0	0	1

2018 GAME-BY-GAME										
Opponent	Tackles	Sacks	TFL-Y	FC	PBU	Int.	QBH			
vs. UTEP	2	0-0	0-0	0	0	0	0			
at Rice	1	0-0	0-0	0	0	0	0			
vs. LA Tech	3	0-0	0-0	0	0	0	0			
at Southern Miss	0	0-0	0-0	0	0	0	0			
at UAB	2	0-0	1.0-4	0	0	0	0			
vs. FIU	0	0-0	0-0	0	0	0	0			
at Marshall	0	0-0	0-0	0	0	0	0			
vs. North Texas	0	0-0	0-0	0	0	0	0			
Totals	8	0-0	1.0-4	0	0	0	0			



# TREVOR **HARMANSON**

**INSIDE LINEBACKER** 

# 6-3 • 225 • Senior - 2L Dickinson, Texas

CA	REE	R STA	TISTIC	S					
Year	Pos.	G-GS	Tackles	Sacks-Yds.	TFL-Yds.	FF	FR	PBU	QBH
2019	LB	12-8	48	0-0	8.5-19	0	1	1	0
2020	LB	12-12	73	1.0-4	9.0-31	1	1	3	7
2021	LB	5-5	22	0-0	1.0-2	0	0	0	0
Totals		29-25	143	1.0-4	18.5-52	1	2	4	7

2021 GAME-BY-GAME											
Opponent	Tackles	Sacks	TFL-Y	FC	PBU	Int.	QBH				
at Illinois	9	0-0	0-0	0	0	0	0				
vs. Lamar	3	0-0	0-0	0	0	0	0				
vs. MT	2	0-0	0-0	0	0	0	0				
at Memphis	4	0-0	0-0	0	0	0	0				
vs. UNLV	4	0-0	1.0-2	0	0	0	0				
Totals	22	0-0	1.0-2	0	0	0	0				

ZUZU GAME-	BY-GAM	E					
Opponent	Tackles	Sacks	TFL-Y	FC	PBU	Int.	QBH
at Texas State	5	0-0	0.5-0	0	0	0	0
vs. SFA	7	0.5-2	1.5-3	0	0	0	2
vs. MT	8	0-0	1.5-13	0	0	0	1
at UAB	4	0-0	1.0-3	0	0	1	0
at #15 BYU	5	0-0	1.0-1	0	0	0	0
vs. Army	5	0-0	0-0	0	0	0	0
vs. LA Tech	8	0.5-2	0.5-2	0	0	0	1
at FAU	7	0-0	2.0-4	0	0	0	1
vs. UTEP	2	0-0	0-0	0	0	0	0
at Southern Miss	8	0-0	0-0	0	1	0	0
vs. North Texas	9	0-0	0-0	1	1	0	2
vs. #16 Louisiana	5	0-0	0-0	0	1	0	0
Totals	73	1.0-4	9.0-31	1	3	1	7

2019 GAME-I	BY-GAM	E					
Opponent	Tackles	Sacks	TFL-Y	FC	PBU	Int.	QBH
vs. UIW	2	0-0	0-0	0	0	0	0
at Baylor	1	0-0	1.0-1	0	0	0	0
vs. Army	0	0-0	0-0	0	0	0	0
at UNT	1	0-0	0-0	0	0	0	0
at UTEP	7	0-0	3.0-6	0	0	0	0
vs. UAB	8	0-0	1.0-6	0	0	0	0
vs. Rice	4	0-0	0-0	0	0	0	0
at Texas A&M	1	0-0	0-0	0	0	0	0
at ODU	3	0-0	1.0-3	0	0	0	0
vs. USM	10	0-0	0-0	0	1	0	0
vs. FAU	7	0-0	1.0-1	0	0	0	0
at LA Tech	4	0-0	1.5-2	0	0	0	0
Totals	48	0-0	8.5-19	0	1	0	0



0

# FRANK HARRIS

**QUARTERBACK** 

# 6-0 • 200 • Senior - 2L Schertz, Texas

CA	CAREER STATISTICS										
Year	G-GS	Rush	Yds	TD	Comp.	Att.	Int.	Pct.	Yds.	TD	Long
2019	4-4	39	126	0	66	91	2	72.5	486	3	37
2020	11-10	95	528	9	159	250	6	63.6	1,630	12	54
2021	5-5	33	113	1	99	144	2	68.8	1,126	6	47
Totals	20-19	167	767	10	324	485	10	66.8	3,242	21	54

2021 GAM	E-BY-GAM	IE .						
Opponent	Comp AttInt.	Yds.	TD	Long	Rush	Yds.	TD	Long
at Illinois	20-32-0	280	1	43	8	33	1	17
vs. Lamar	13-15-0	118	0	31	1	3	0	3
vs. Middle Tenn.	24-39-2	264	2	33	10	56	0	23
at Memphis	18-28-0	186	1	47	7	-1	0	9
vs. UNLV	24-30-0	278	2	32	7	22	0	7
Totals	99-144-2	1,126	6	47	33	113	1	23

2020 GAM	E-BY-GAN	IE .						
Opponent	Comp AttInt.	Yds.	TD	Long	Rush	Yds.	TD	Long
at Texas State	23-31-0	169	1	44	11	51	3	23
vs. SFA	23-36-1	269	1	35	17	104	2	23
vs. MT	7-13-0	70	1	25	4	7	0	20
at UAB		DNP						
at #15 BYU	7-13-1	58	0	21	2	4	0	3
vs. Army	3-8-0	31	1	20	3	21	0	8
vs. LA Tech	18-33-2	189	0	54	10	5	0	10
at FAU	12-26-0	109	0	18	14	66	0	50
vs. UTEP	22-26-0	312	3	45	5	43	2	35
at Southern Miss	12-19-1	71	1	18	5	23	0	9
vs. North Texas	19-24-0	144	2	23	6	113	1	71
vs. #16 Louisiana	13-21-1	208	2	54	18	91	1	15
Totals	159-250-6	1,630	12	54	95	528	9	71

	ME-BY-GAN							
Opponent	Comp AttInt.	Yds.	TD	Long	Rush	Yds.	TD	Long
vs. UIW	28-36-1	206	3	36	15	123	0	24
at Baylor	15-24-0	93	0	17	9	3	0	8
vs. Army	23-31-1	187	0	37	14	1	0	7
at UNT	0-0-0	0	0	0	1	-1	0	-1
at UTEP		DNP						
vs. UAB		DNP						
vs. Rice		DNP						
at TAMU		DNP						
at ODU		DNP						
vs. USM		DNP						
vs. FAU		DNP						
at LA Tech		DNP						
Totals	66-91-2	486	3	37	39	126	0	24



1

JAYLON HAYNES

**DEFENSIVE LINEMAN** 

# 6-2 • 300 • Senior - 4L Wharton, Texas

CAREER STATISTICS											
Year	Pos.	G-GS	Tackles	Sacks-Yds.	TFL-Yds.	FF	FR	PBU	QBH		
2017	DT	4-0	4	0-0	1.0-7	0	0	0	0		
2018	DT	12-1	18	1.0-7	2.0-9	1	0	0	0		
2019	DT	12-10	40	2.0-9	12.5-35	1	1	2	6		
2020	DL	9-8	20	4.0-12	6.0-15	0	0	0	3		
2021	DL	5-5	12	0-0	1.0-2	0	0	0	3		
Totals		42-24	94	7.0-28	22.5-62	2	1	2	12		

2021 GAME-BY-GAME											
Opponent	Tackles	Sacks	TFL-Y	FC	PBU	Int.	QBH				
at Illinois	4	0-0	1-2	0	0	0	0				
vs. Lamar	1	0-0	0-0	0	0	0	0				
vs. Middle Tenn.	1	0-0	0-0	0	0	0	2				
at Memphis	1	0-0	0-0	0	0	0	0				
vs. UNLV	5	0-0	0-0	0	0	0	1				
Totals	12	0-0	1.0-2	0	0	0	3				

2020 GAME-	BY-GAN	IE .					
Opponent	Tackles	Sacks	TFL-Y	FC	PBU	Int.	QBH
at Texas State	4	1.0-2	2.0-4	0	0	0	0
vs. SFA	6	2.0-4	3.0-5	0	0	0	0
vs. MT	0	0-0	0-0	0	0	0	1
at UAB		DNP					
at #15 BYU		DNP					
vs. Army	3	0-0	0-0	0	0	0	0
vs. LA Tech	1	0-0	0-0	0	0	0	1
at FAU		DNP					
vs. UTEP	1	0-0	0-0	0	0	0	0
at Southern Miss	1	0-0	0-0	0	0	0	0
vs. North Texas	3	1.0-6	1.0-6	0	0	0	1
vs. #16 Louisiana	1	0-0	0-0	0	0	0	0
Totals	20	4.0-12	6.0-15	0	0	0	3

2019 GAME-E	BY-GAM	IE .					
Opponent	Tackles	Sacks	TFL-Y	FC	PBU	Int.	QBH
vs. UIW	3	1.0-7	1.0-7	0	0	0	2
at Baylor	0	0-0	0-0	0	0	0	0
vs. Army	7	0-0	0-0	0	0	0	0
at UNT	2	0-0	1.0-1	0	0	0	0
at UTEP	2	0-0	0-0	0	0	0	1
vs. UAB	2	0-0	0.5-2	0	0	0	0
vs. Rice	5	0-0	3.0-5	0	1	0	0
at Texas A&M	5	0-0	0.5-1	0	0	0	0
at ODU	4	1.0-2	2.5-4	0	0	0	0
vs. USM	3	0-0	3.0-9	1	0	0	0
vs. FAU	4	0-0	1.0-6	0	1	0	3
at LA Tech	3	0-0	00	0	0	0	0
Totals	40	3.0-16	12.5-35	1	2	0	6

2018 GAME-	BY-GAM	E					
Opponent	Tackles	Sacks	TFL-Y	FC	PBU	Int.	QBH
at Arizona State	3	0-0	0-0	0	0	0	0
vs. Baylor	2	1.0-7	1.0-7	0	0	0	0
at Kansas State	2	0-0	1.0-2	1	0	0	0
vs. Texas State	0	0-0	0-0	0	0	0	0
vs. UTEP	3	0-0	0-0	0	0	0	0
at Rice	2	0-0	0-0	0	0	0	0
vs. LA Tech	0	0-0	0-0	0	0	0	0
at Southern Miss	1	0-0	0-0	0	0	0	0
at UAB	3	0-0	0-0	0	0	0	0
vs. FIU	0	0-0	0-0	0	0	0	0
at Marshall	2	0-0	0-0	0	0	0	0
vs. North Texas	0	0-0	0-0	0	0	0	0
Totals	18	1.0-7	2.0-9	1	0	0	0

2017 GAME-I	BY-GAM	E					
Opponent	Tackles	Sacks	TFL-Y	FC	PBU	Int.	QBH
vs. Houston		DNP					
at Baylor		DNP					
vs. Southern	1	0-0	1.0-1	0	0	0	0
at Texas State	1	0-0	0-0	0	0	0	0
vs. Southern Miss		DNP					
at North Texas		DNP					
vs. Rice		DNP					
at UTEP	1	0-0	0-0	0	0	0	0
at FIU		DNP					
vs. UAB		DNP					
vs. Marshall	1	0-0	0-0	0	0	0	0
at LA Tech		DNP					
Totals	4	0-0	1.0-1	0	0	0	0





DEQUARIUS **HENRY** 

**OUTSIDE LINEBACKER** 

## 6-3 • 240 • Senior - 4L Houston, Texas

CA	REE	r sta	TISTIC	S					
Year	Pos.	G-GS	Tackles	Sacks-Yds.	TFL-Yds.	FF	FR	PBU	QBH
2017	DE	3-0	2	0-0	0.5-1	0	0	0	0
2018	DE	12-0	24	4.0-28	5.0-30	2	1	0	2
2019	DE	12-0	29	5.0-34	9.0-50	1	0	0	3
2020	LB	12-1	22	1.0-6	2.0-7	1	0	0	1
2021	LB	5-0	8	0.5-4	2.5-12	0	0	0	1
Totals		44-1	85	10.5-72	19.0-100	4	1	0	7

2021 GAME-	BY-GAM	E					
Opponent	Tackles	Sacks	TFL-Y	FC	PBU	Int.	QBH
at Illinois	0	0-0	0-0	0	0	0	1
vs. Lamar	2	0-0	0-0	0	0	0	0
vs. Middle Tenn.	0	0-0	0-0	0	0	0	0
at Memphis	3	0-0	1.0-4	0	0	0	0
vs. UNLV	3	0.5-4	1.5-8	0	0	0	0
Totals	8	0.5-4	2.5-12	0	0	0	1

2020 GAME	-BY-GAN	IE .					
Opponent	Tackles	Sacks	TFL-Y	FC	PBU	Int.	QBH
at Texas State	4	0-0	0-0	0	0	0	1
vs. SFA	2	0-0	1.0-1	0	0	0	0
vs. MT	3	0-0	0-0	0	0	0	0
at UAB	3	0-0	0-0	0	0	0	0
at #15 BYU	1	0-0	0-0	0	0	0	0
vs. Army	1	0-0	0-0	0	0	0	0
vs. LA Tech	0	0-0	0-0	0	0	0	0
at FAU	1	0-0	0-0	0	0	0	0
vs. UTEP	1	1.0-6	1.0-6	1	0	0	0
at Southern Miss	0	0-0	0-0	0	0	0	0
vs. North Texas	4	0-0	0-0	0	0	0	0
vs. #16 Louisiana	2	0-0	0-0	0	0	0	0
Totals	22	1.0-6	2.0-7	1	0	0	1

2019 GAME-I	BY-GAM	E					
Opponent	Tackles	Sacks	TFL-Y	FC	PBU	Int.	QBH
vs. UIW	2	1.0-1	1.0-1	0	0	0	0
at Baylor	1	0-0	0-0	0	0	0	0
vs. Army	2	0-0	0-0	0	0	0	0
at UNT	0	0-0	0-0	0	0	0	0
at UTEP	3	1.0-8	2.0-13	0	0	0	0
vs. UAB	4	0-0	0-0	0	0	0	0
vs. Rice	6	1.5-17	3.5-24	1	0	0	0
at Texas A&M	3	0-0	0-0	0	0	0	1
at ODU	1	0-0	0-0	0	0	0	0
vs. USM	2	0.5-5	0.5-5	0	0	0	0
vs. FAU	1	0-0	0-0	0	0	0	2
at LA Tech	4	1.0-3	2.0-7	0	0	0	0
Totals	29	5.0-34	9.0-50	1	0	0	3

2018 GAME-	BY-GAN	IE .					
Opponent	Tackles	Sacks	TFL-Y	FC	PBU	Int.	QBH
at Arizona State	0	0-0	0-0	0	0	0	0
vs. Baylor	1	0-0	0-0	0	0	0	0
at Kansas State	2	0-0	0-0	0	0	0	0
vs. Texas State	1	1.0-8	1.0-8	0	0	0	0
vs. UTEP	6	1.0-3	2.0-5	1	0	0	0
at Rice	3	0-0	0-0	0	0	0	0
vs. LA Tech	3	1.0-8	1.0-8	1	0	0	0
at Southern Miss	2	0-0	0-0	0	0	0	0
at UAB	1	0-0	0-0	0	0	0	0
vs. FIU	3	1.0-9	1.0-9	0	0	0	1
at Marshall	1	0-0	0-0	0	0	0	1
vs. North Texas	1	0-0	0-0	0	0	0	0
Totals	24	4.0-28	5.0-30	2	0	0	2

2017 GAME-I	BY-GAM	E					
Opponent	Tackles	Sacks	TFL-Y	FC	PBU	Int.	QBH
vs. Houston		DNP					
at Baylor	1	0-0	0-0	0	0	0	0
vs. Southern	0	0-0	0-0	0	0	0	0
at Texas State	1	0-0	0.5-1	0	0	0	0
vs. Southern Miss		DNP					
at North Texas		DNP					
vs. Rice		DNP					
at UTEP							
at FIU		DNP					
vs. UAB		DNP					
vs. Marshall							
at LA Tech		DNP					
Totals	4	0-0	1.0-1	0	0	0	0





CLARENCE **HICKS** 

**OUTSIDE LINEBACKER** 

## 6-2 • 225 • Senior - 2L Pensacola, Fla.

CA	REEF	r sta	TISTIC	S					
Year	Pos.	G-GS	Tackles	Sacks-Yds.	TFL-Yds.	FF	FR	PBU	QBH
2019	DE	12-0	25	2.0-3	10.0-18	1	0	1	3
2020	LB	12-8	46	0.0-0	4.5-11	1	0	2	7
2021	LB	5-4	14	3.5-25	5.5-30	1	0	0	1
Totals		29-12	85	5.5-28	20.0-59	3	0	3	11

ZUZI GAME-	BY-GAM	l:					
Opponent	Tackles	Sacks	TFL-Y	FC	PBU	Int.	QBH
at Illinois	3	0-0	1.0-1	0	0	0	0
vs. Lamar	0	0-0	0-0	0	0	0	0
vs. Middle Tenn.	4	1.0-5	1.0-5	0	0	0	0
at Memphis	6	2.0-15	3.0-19	1	0	0	0
vs. UNLV	1	0.5-5	0.5-5	0	0	0	1
Totals	14	3.5-25	5.5-30	1	0	0	1

2020 GAME-	BY-GAN	IE .					
Opponent	Tackles	Sacks	TFL-Y	FC	PBU	Int.	QBH
at Texas State	4	0-0	1.5-4	0	1	0	0
vs. SFA	5	0-0	0.5-0	1	0	0	0
vs. MT	6	0-0	0-0	0	0	0	1
at UAB	2	0-0	0-0	0	0	0	0
at #15 BYU	2	0-0	0-0	0	0	0	0
vs. Army	4	0-0	0-0	0	0	0	0
vs. LA Tech	4	0-0	0.5-2	0	0	0	1
at FAU	5	0-0	0.5-2	0	0	0	0
vs. UTEP	1	0-0	0-0	0	0	0	2
at Southern Miss	3	0-0	1.0-1	0	1	0	2
vs. North Texas	4	0-0	0-0	0	0	1	1
vs. #16 Louisiana	6	0-0	1.0-2	0	0	0	0
Totals	46	0-0	4.5-11	1	2	1	7

2019 GAME-I	BY-GAM	E					
Opponent	Tackles	Sacks	TFL-Y	FC	PBU	Int.	QBH
vs. UIW	1	0-0	0-0	0	0	0	1
at Baylor	0	0-0	0-0	0	0	0	0
vs. Army	0	0-0	0-0	0	0	0	0
at UNT	2	0-0	1.0-2	0	0	0	0
at UTEP	1	0-0	1.0-2	0	0	0	0
vs. UAB	0	0-0	0-0	0	0	0	1
vs. Rice	0	0-0	0-0	0	0	0	0
at Texas A&M	3	0-0	1.0-1	0	0	0	0
at ODU	5	1.0-0	1.0-2	0	0	0	0
vs. USM	3	0-0	3.0-4	0	1	0	1
vs. FAU	4	0-0	2.0-4	0	0	0	0
at LA Tech	6	1.0-3	1.0-3	0	0	0	0
Totals	25	2.0-3	10.0-18	1	1	0	3



MALIK JONES

OUTSIDE LINEBACKER

## 6-2 • 190 • Sophomore - TR Grenada, Miss.

GA	CAREER STATISTICS												
Year	Pos.	G-GS	Tackles	Sacks-Yds.	TFL-Yds.	FF	FR	PBU	QBH				
2021	LB	5-0	2	0-0	0-0	0	0	0	0				
Totals		5-0	2	0-0	0-0	0	0	0	0				

ZUZI GAME-	BY-GAM	it.					
Opponent	Tackles	Sacks	TFL-Y	FC	PBU	Int.	QBH
at Illinois	0	0-0	0-0	0	0	0	0
vs. Lamar	2	0-0	0-0	0	0	0	0
vs. Middle Tenn.	0	0-0	0-0	0	0	0	0
at Memphis	0	0-0	0-0	0	0	0	0
vs. UNLV	0	0-0	0-0	0	0	0	0
Totals	2	0-0	0-0	0	0	0	0



13
SHELDON

**JONES** 

**WIDE RECEIVER** 

## 5-9 • 160 • Senior - 3L New Orleans, La.

CA	REER	STA	TIST	ICS							
Year	G-GS	Att.	Yds.	Avg.	TD	LG	Rec.	Yds.	Avg.	TD	LG
2018	10-2	1	3	3.0	0	3	10	74	7.4	0	18
2019	12-10	1	-4	-4.0	0	-4	31	259	8.4	0	36
2020	12-6	0	0	0.0	0	0	11	134	12.2	0	27
2021	5-0	0	0	0.0	0	0	1	7	7.0	0	7
Totals	39-18	2	-1	-0.5	0	3	53	474	8.9	0	36

2021 G	AME-	BY-G	AME					
Opponent	Att.	Yds.	TD	Long	Rec.	Yds.	TD	Long
at Illinois	0	0	0	0	0	0	0	0
vs. Lamar	0	0	0	0	1	7	0	7
vs. MT	0	0	0	0	0	0	0	0
at Memphis	0	0	0	0	0	0	0	0
vs. UNLV	0	0	0	0	0	0	0	0
Totals	0	0	0	0	1	7	0	7

2020 G	AME-	BY-G	AME					
Opponent	Att.	Yds.	TD	Long	Rec.	Yds.	TD	Long
at Texas St.	0	0	0	0	2	14	0	9
vs. SFA	0	0	0	0	4	54	0	27
vs. MT	0	0	0	0	1	16	0	16
at UAB	0	0	0	0	1	16	0	16
at #15 BYU	0	0	0	0	1	21	0	21
vs. Army	0	0	0	0	0	0	0	0
vs. LA Tech	0	0	0	0	1	10	0	10
at FAU	0	0	0	0	0	0	0	0
vs. UTEP	0	0	0	0	0	0	0	0
at S. Miss	0	0	0	0	0	0	0	0
vs. UNT	0	0	0	0	1	3	0	3
vs. #16 LA	0	0	0	0	0	0	0	0
Totals	0	0	0	0	11	134	0	27

2019 G	AME-	BY-G	AME					
	Att.	Yds.	TD	Long	Rec.	Yds.	TD	Long
vs. UIW	0	0	0	0	2	8	0	5
at Baylor	0	0	0	0	2	10	0	5
vs. Army	0	0	0	0	3	13	0	14
at UNT	0	0	0	0	6	41	0	12
at UTEP	0	0	0	0	0	0	0	0
vs. UAB	0	0	0	0	0	0	0	0
vs. Rice	0	0	0	0	2	15	0	13
at TAMU	0	0	0	0	0	0	0	0
at ODU	0	0	0	0	3	8	0	4
vs. USM	0	0	0	0	2	31	0	18
vs. FAU	0	0	0	0	2	13	0	10
at LA Tech	0	0	0	0	8	115	0	36
Totals	0	0	0	0	31	259	0	36

2018 G <i>i</i>	AME-	BY-G	AME					
	Att.	Yds.	TD	Long	Rec.	Yds.	TD	Long
at Ariz. St.	0	0	0	0	1	8	0	8
at Kansas St.	0	0	0	0	0	0	0	0
vs. TXST	1	3	0	3	0	0	0	0
vs. UTEP	0	0	0	0	1	8	0	8
at Rice	0	0	0	0	0	0	0	0
vs. LA Tech	0	0	0	0	2	10	0	6
at UAB	0	0	0	0	0	0	0	0
vs. FIU	0	0	0	0	0	0	0	0
at Marshall	0	0	0	0	3	18	0	11
vs. UNT	0	0	0	0	3	30	0	18
Totals	1	3	0	3	10	74	0	18



**85** 

KENNEDY **LEWIS** 

WIDE RECEIVER

## 6-3 • 190 • Freshman - TR Melissa, Texas

CA	REER	STA	TIST	ics (	20	20	AT TI	EXAS	]		
Year	G-GS	Att.	Yds.	Avg.	TD	LG	Rec.	Yds.	Avg.	TD	LG
2020	2-0	0	0	0	0	0	1	37	37.0	0	37
2021	1-0	0	0	0	0	0	0	0	0	0	0
Totals	3-0	0	0	0	0	0	1	37	37.0	0	37

2021 G	AME-	BY-G	AME					
Opponent	Att.	Yds.	TD	Long	Rec.	Yds.	TD	Long
at Illinois			DNP					
vs. Lamar	0	0	0	0	0	0	0	0
vs. MT			DNP					
at Memphis			DNP					
vs. UNLV			DNP					
Totals	0	0	0	0	0	0	0	0



8

JAMAL **LIGON** 

**INSIDE LINEBACKER** 

# 6-2 • 220 • Sophomore - 1L Tyler, Texas

GA	1144	HIGI	חוופווע	•					
Year	Pos.	G-GS	Tackles	Sacks-Yds.	TFL-Yds.	FF	FR	PBU	QBH
2020	LB	11-9	72	4.0-26	7.5-42	2	2	1	4
2021	LB	5-5	21	0-0	0-0	0	0	1	1
Totals		16-14	93	4.0-26	7.5-42	2	2	2	5

2021 GAME	-BY-GAM	IE .					
Opponent	Tackles	Sacks	TFL-Y	FC	PBU	Int.	QBH
at Illinois	6	0-0	0-0	0	0	0	0
vs. Lamar	5	0-0	0-0	0	0	0	0
vs. Middle Tenn.	4	0-0	0-0	0	0	0	0
at Memphis	1	0-0	0-0	0	1	0	0
vs. UNLV	6	0-0	0-0	0	0	0	1
Totals	21	0-0	0-0	0	1	0	1

2020 GAME	-BY-GAN	IE .					
Opponent	Tackles	Sacks	TFL-Y	FC	PBU	Int.	QBH
at Texas State	4	1.0-2	1.0-2	0	0	0	0
vs. SFA	2	0-0	1.0-13	0	0	0	0
vs. MT	19	1.5-10	1.5-10	0	0	0	2
at UAB	5	0-0	0-0	1	0	0	0
at #15 BYU	3	0-0	0-0	0	0	0	0
vs. Army	9	0-0	0-0	0	0	0	0
vs. LA Tech	7	0.5-2	1.5-4	0	1	0	0
at FAU	3	0-0	0.5-0	0	0	0	0
vs. UTEP	7	0-0	0.5-1	0	0	0	1
at Southern Miss	9	1.0-12	1.0-12	1	0	0	0
vs. North Texas	4	0-0	0-0	0	1	0	0
vs. #16 Louisana		DNP					
Totals	72	4.0-26	7.5-42	2	2	0	3



TYLER **MAHNKE** 

**INSIDE LINEBACKER** 

## 6-3 • 235 • Senior - 3L San Jose, Calif.

CA	RHH	R STA	TISTIC	S					
Year	Pos.	G-GS	Tackles	Sacks-Yds.	TFL-Yds.	FF	FR	PBU	QBH
2018	LB	12-0	6	0-0	0-0	0	0	0	0
2019	LB	12-0	5	0-0	0-0	0	0	0	0
2020	LB	10-3	34	0-0	2.0-3	1	0	2	0
2021	LB	5-0	2	0-0	0.5-0	0	0	0	1
Totals		38-3	47	0-0	2.5-3	1	0	2	1

2021 GAME-	BY-GAM	E					
Opponent	Tackles	Sacks	TFL-Y	FC	PBU	Int.	QBH
at Illinois	1	0-0	0-0	0	0	0	0
vs. Lamar	1	0-0	0.5-0	0	0	0	0
vs. Middle Tenn.	0	0-0	0-0	0	0	0	1
at Memphis	0	0-0	0-0	0	0	0	0
vs. UNLV	0	0-0	0-0	0	0	0	0
Totals	2	0-0	0.5-0	0	0	0	1

2020 GAME-	BY-GAN	IE.					
Opponent	Tackles	Sacks	TFL-Y	FC	PBU	Int.	QBH
at Texas State	7	0-0	0.5-1	0	0	0	0
vs. SFA		DNP					
vs. MT		DNP					
at UAB	1	0-0	0-0	0	0	0	0
at #15 BYU	1	0-0	0-0	0	1	0	0
vs. Army	3	0-0	0-0	0	0	0	0
vs. LA Tech	1	0-0	0-0	1	0	0	0
at FAU	4	0-0	0.5-1	0	1	0	0
vs. UTEP	2	0-0	0-0	0	0	0	0
at Southern Miss	2	0-0	0-0	0	0	0	0
vs. North Texas	5	0-0	1.0-1	0	0	0	0
vs. #16 Louisiana	8	0-0	0-0	0	0	0	0
Totals	34	0-0	2.0-3	1	2	0	0

Opponent	Tackles	Sacks	TFL-Y	FC	PBU	Int.	QBH
vs. UIW	1	0-0	0-0	0	0	0	0
at Baylor	3	0-0	0-0	0	0	0	0
vs. Army	0	0-0	0-0	0	0	0	0
at UNT	0	0-0	0-0	0	0	0	0
at UTEP	0	0-0	0-0	0	0	0	0
vs. UAB	0	0-0	0-0	0	0	0	0
vs. Rice	0	0-0	0-0	0	0	0	0
at Texas A&M	0	0-0	0-0	0	0	0	0
at ODU	0	0-0	0-0	0	0	0	0
vs. USM	0	0-0	0-0	0	0	0	0
vs. FAU	0	0-0	0-0	0	0	0	0
at LA Tech	1	0-0	0-0	0	0	0	0
Totals	5	0-0	0-0	0	0	0	0

2018 GAME-	BY-GAM	E					
Opponent	Tackles	Sacks	TFL-Y	FC	PBU	Int.	QBH
at Arizona State	0	0-0	0-0	0	0	0	0
vs. Baylor	0	0-0	0-0	0	0	0	0
at Kansas State	1	0-0	0-0	0	0	0	0
vs. Texas State	0	0-0	0-0	0	0	0	0
vs. UTEP	2	0-0	0-0	0	0	0	0
at Rice	1	0-0	0-0	0	0	0	0
vs. LA Tech	0	0-0	0-0	0	0	0	0
at Southern Miss	0	0-0	0-0	0	0	0	0
at UAB	0	0-0	0-0	0	0	0	0
vs. FIU	2	0-0	0-0	0	0	0	0
at Marshall	0	0-0	0-0	0	0	0	0
vs. North Texas	0	0-0	0-0	0	0	0	0
Totals	6	0-0	0-0	0	0	0	0



99

BRANDON MATTERSON

**DEFENSIVE LINE** 

## 6-2 • 290 • Senior - 3L San Antonio, Texas

CA	REE	R STA	TISTIC	S					
Year	Pos.	G-GS	Tackles	Sacks-Yds.	TFL-Yds.	FF	FR	PBU	QBH
2018	DT	10-0	10	0-0	1.5-5	0	0	0	0
2019	DT	9-0	13	0-0	2.0-6	1	1	0	0
2020	DL	10-10	30	2.0-19	4.5-23	0	0	0	4
2021	DL	5-5	12	0-0	0.5-1	0	0	0	0
Totals		34-15	65	2.0-19	8.5-35	1	1	0	4
20	21 G	AME-	BY-GA	ME					

2021 GAME-	BY-GAM	E					
Opponent	Tackles	Sacks	TFL-Y	FC	PBU	Int.	QBH
at Illinois	2	0-0	0-0	0	0	0	0
vs. Lamar	3	0-0	0-0	0	0	0	0
vs. Middle Tenn.	4	0-0	0.5-1	0	0	0	0
at Memphis	3	0-0	0-0	0	0	0	0
vs. UNLV	0	0-0	0-0	0	0	0	0
Totals	12	0-0	0.5-1	0	0	0	0

2020 GAME-	BY-GAN	IE.					
Opponent	Tackles	Sacks	TFL-Y	FC	PBU	Int.	QBH
at Texas State	1	0-0	0-0	0	0	0	0
vs. SFA	4	0-0	0.5-1	0	0	0	1
vs. MT	0	0-0	0-0	0	0	0	0
at UAB	3	0-0	0-0	0	0	0	0
at #15 BYU	4	0-0	1.0-2	0	0	0	0
vs. Army	4	0-0	0-0	0	0	0	0
vs. LA Tech	3	1.0-13	1.0-13	0	0	0	1
at FAU	5	1.0-6	2.0-7	0	0	0	1
vs. UTEP		DNP					
at Southern Miss		DNP					
vs. North Texas	2	0-0	0-0	0	0	0	1
vs. #16 Louisiana	4	0-0	0-0	0	0	0	0
Totals	30	2.0-19	4.5-23	0	0	0	4

2019 GAME-I	BY-GAM	E					
Opponent	Tackles	Sacks	TFL-Y	FC	PBU	Int.	QBH
vs. UIW	0	0-0	0-0	0	0	0	0
at Baylor	1	0-0	0-0	0	0	0	0
vs. Army	2	0-0	1-4	1	0	0	0
at UNT	3	0-0	0-0	0	0	0	0
at UTEP		DNP					
vs. UAB	2	0-0	1.0-2	0	0	0	0
vs. Rice		DNP					
at Texas A&M		DNP					
at ODU	2	0-0	0-0	0	0	0	0
vs. USM	2	0-0	0-0	0	0	0	0
vs. FAU	0	0-0	0-0	0	0	0	0
at LA Tech	1	0-0	0-0	0	0	0	0
Totals	12	0-0	2.0-6	1	0	0	0



**12** 

EDDIE LEE MARBURGER

QUARTERBACK

## 6-1 • 205 • Freshman - HS McAllen, Texas

CAREER STATISTICS										
G-GS	Rush	Yds	TD	Comp.	Att.	Int.	Pct.	Yds.	TD	Long
1-0	0	0	0	2	4	0	50.0	69	0	60
1-0	0	0	0	2	4	0	50.0	69	0	60
	<b>G-GS</b>	<b>G-GS Rush</b> 1-0 0	<b>G-GS Rush Yds</b> 1-0 0 0	G-GS         Rush         Yds         TD           1-0         0         0         0	G-GS         Rush         Yds         TD         Comp.           1-0         0         0         0         2	G-GS         Rush         Yds         TD         Comp.         Att.           1-0         0         0         0         2         4	G-GS         Rush         Yds         TD         Comp.         Att.         Int.           1-0         0         0         0         2         4         0	G-GS         Rush         Yds         TD         Comp.         Att.         Int.         Pct.           1-0         0         0         2         4         0         50.0	G-GS         Rush         Yds         TD         Comp.         Att.         Int.         Pct.         Yds.           1-0         0         0         2         4         0         50.0         69	G-GS         Rush         Vds         TD         Comp.         Att.         Int.         Pct.         Yds.         TD           1-0         0         0         2         4         0         50.0         69         0

2021 GAM	E-BY-GAM	E						
Opponent	Comp AttInt.	Yds.	TD	Long	Rush	Yds.	TD	Long
at Illnois		DNP						
vs. Lamar	2-4-0	69	0	60	0	0	0	0
vs. Middle Tenn.		DNP						
at Memphis		DNP						
vs. UNLV		DNP						
Totals	2-4-0	69	0	60	0	0	0	0



# COREY MAYFIELD JR.

**CORNERBACK** 

# 5-11 • 190 • Senior - 3L Forney, Texas

CAREER STATISTICS										
Year	Pos.	G-GS	Tackles	Sacks-Yds.	TFL-Yds.	FF	FR	PBU	QBH	
2018	СВ	10-2	10	0-0	0-0	0	0	0	0	
2019	СВ	11-8	19	0-0	1.0-2	0	0	4	0	
2020	СВ	12-12	37	1.0-9	3.0-11	1	0	6	1	
2021	СВ	5-4	9	0-0	0-0	0	0	0	0	
Totals		38-25	75	1.0-9	4.0-13	1	0	10	1	

2021 GAME-BY-GAME											
Opponent	Tackles	Sacks	TFL-Y	FC	PBU	Int.	QBH				
at Illinois	2	0-0	0-0	0	0	0	0				
vs. Lamar	1	0-0	0-0	0	0	0	0				
vs. Middle Tenn.	2	0-0	0-0	0	0	1	0				
at Memphis	3	0-0	0-0	0	0	0	0				
vs. UNLV	1	0-0	0-0	0	0	0	0				
Totals	9	0-0	0-0	0	0	1	0				

2020 GAME-BY-GAME										
Opponent	Tackles	Sacks	TFL-Y	FC	PBU	Int.	QBH			
at Texas State	4	0-0	1.0-1	0	0	1	0			
vs. SFA	2	0-0	0-0	0	0	0	0			
vs. MT	5	0-0	0-0	0	1	0	0			
at UAB	2	0-0	0	0	0	1	0			
at #15 BYU	6	0-0	0-0	1	1	0	0			
vs. Army	2	1.0-9	1.0-9	0	1	0	0			
vs. LA Tech	4	0-0	0-0	0	2	0	1			
at FAU	4	0-0	1.0-1	0	1	0	0			
vs. UTEP	3	0-0	0-0	0	0	0	0			
at Southern Miss	2	0-0	0-0	0	0	0	0			
vs. North Texas	1	0-0	0-0	0	0	0	0			
vs. #16 Louisiana	2	0-0	0-0	0	0	0	0			
Totals	37	0-0	3.0-11	1	5	2	1			

2019 GAME-BY-GAME											
Opponent	Tackles	Sacks	TFL-Y	FC	PBU	Int.	QBH				
vs. UIW	1	0-0	0-0	0	0	0	0				
at Baylor	4	0-0	1.0-2	0	2	0	0				
vs. Army	0	0-0	0-0	0	0	0	0				
at UNT	2	0-0	0-0	0	0	0	0				
at UTEP	3	0-0	0-0	0	1	0	0				
vs. UAB	4	0-0	0-0	0	1	0	0				
vs. Rice	0	0-0	0-0	0	0	0	0				
at Texas A&M	2	0-0	0-0	0	0	0	0				
at ODU	2	0-0	0-0	0	0	0	0				
vs. USM	0	0-0	0-0	0	0	0	0				
vs. FAU	1	0-0	0-0	0	0	0	0				
at LA Tech		DNP									
Totals	19	0-0	1.0-2	0	4	0	0				

2018 GAME-BY-GAME										
Opponent	Tackles	Sacks	TFL-Y	FC	PBU	Int.	QBH			
at Kansas State	0	0-0	0-0	0	0	0	0			
vs. Texas State	2	0-0	0-0	0	0	0	0			
vs. UTEP	0	0-0	0-0	0	0	0	0			
at Rice	0	0-0	0-0	0	0	0	0			
vs. LA Tech	1	0-0	0-0	0	0	0	0			
at Southern Miss	0	0-0	0-0	0	1	0	0			
at UAB	1	0-0	0-0	0	0	0	0			
vs. FIU	2	0-0	0-0	0	0	0	0			
at Marshall	3	0-0	0-0	0	0	0	0			
vs. North Texas	1	0-0	0-0	0	0	0	0			
Totals	10	0-0	00	0	1	0	0			



3

# SINCERE McCORMICK

**RUNNING BACK** 

## 5-9 • 205 • Junior - 2L Converse, Texas

CA	REER	STA	TIST	ICS							
ear (	G-GS	Att.	Yds.	Avg.	TD	LG	Rec.	Yds.	Avg.	TD	LG
019	12-11	177	983	5.6	8	54	24	194	8.1	1	44
020	11-11	249	1,467	5.9	11	69	20	131	6.6	0	30
021	5-5	131	541	4.1	6	22	7	63	9.0	0	19
otals	28-27	557	2,991	5.4	25	69	51	388	7.6	1	44
20	21 G/	AME-	BY-G	AME							
Oppoi	nent	Att.	Yds.	TD	Lo	ong	Re	c.	Yds.	TD	Long
t Illino	ois	31	117	0		13	1		-1	0	0
s. Lan	nar	7	46	2		18	C	)	0	0	0
s. MT		23	105	0		13	2	2	12	0	9
t Men	nphis	42	184	3	:	22	3	3	33	0	12
rs. UNI	LV	29	89	1		12	1		19	0	19
Totals		131	541	6	:	22	7	,	63	0	19
20	20 G	AME	-BY-6	AMI							
Oppor	nent	Att.	Yds.	TD	Lo	ong	Re	c.	Yds.	TD	Long
t Texa	s St.	29	197	1		58	2	2	8	0	6
rs. SFA		19	98	0		37	4	1	47	0	30
rs. MT		19	82	2		16	2	2	25	0	24
t UAB	,	22	150	1	:	27	C	)	0	0	0
					_					_	

Opponent	Att.	Yds.	TD	Long	Rec.	Yds.	TD	Long
at Texas St.	29	197	1	58	2	8	0	6
vs. SFA	19	98	0	37	4	47	0	30
vs. MT	19	82	2	16	2	25	0	24
at UAB	22	150	1	27	0	0	0	0
at #15 BYU	11	42	0	23	2	0	0	23
vs. Army	18	133	0	26	1	0	0	0
vs. LA Tech	37	165	3	45	2	12	0	11
at FAU	16	54	0	8	2	17	0	9
vs. UTEP			DNP					
at S. Miss	32	173	2	69	2	10	0	7
vs. UNT	23	251	2	65	1	3	0	3
vs. Louisiana	23	122	0	29	0	0	0	0
Totals	249	1,467	11	69	18	122	0	30

2019 G	AME-	BY-G	AME					
Opponent	Att.	Yds.	TD	Long	Rec.	Yds.	TD	Long
vs. UIW	12	74	0	47	5	18	0	8
at Baylor	12	87	2	54	0	0	0	0
vs. Army	5	28	1	11	3	26	0	10
at UNT	16	62	0	20	1	1	0	1
at UTEP	22	189	1	51	1	7	0	7
vs. UAB	16	34	1	12	1	15	0	15
vs. Rice	14	94	1	32	2	39	0	33
at TAMU	12	43	0	18	2	43	0	44
at ODU	23	137	2	46	3	11	0	6
vs. USM	16	44	0	13	1	14	0	14
vs. FAU	12	76	0	28	1	8	0	8
at LA Tech	17	119	0	51	4	12	1	6
Totals	177	983	8	54	24	194	1	44



*33* 

LAMONTE **McDOUGLE** 

**DEFENSIVE LINE** 

# 6-0 • 290 • Junior - TR Pompano Beach, Fla.

CA	CAREER STATISTICS (2017 AT WVU, 2019 AT WSU)										
Year	Pos.	G-GS	Tackles	Sacks-Yds.	TFL-Yds.	FF	FR	PBU	QBH		
2017	DL	13-9	23	2.0-15	4.0-18	1	1	0	0		
2019	DL	13-1	14	0-0	2.5-4	0	1	0	0		
2021	DL	5-0	2	0-0	0.5-1	0	0	0	0		
Totals		30-10	39	2.0-15	7.0-23	1	2	0	0		

ZUZI GAME-E	r-GAM	l i					
Opponent	Tackles	Sacks	TFL-Y	FC	PBU	Int.	QBH
at Illinois	0	0-0	0-0	0	0	0	0
vs. Lamar	1	0-0	0.5-1	0	0	0	0
vs. Middle Tenn.	0	0-0	0-0	0	0	0	0
at Memphis	0	0-0	0-0	0	0	0	0
vs. UNLV	1	0-0	0-0	0	0	0	0
Totals	2	0-0	0.5-1	0	0	0	0



**25** 

AVERY MORRIS

INSIDE LINEBACKER

# 6-2 • 225 • Sophomore - 1L Humble, Texas

CA	REE	R STA	TISTIC	S					
Year	Pos.	G-GS	Tackles	Sacks-Yds.	TFL-Yds.	FF	FR	PBU	QBH
2020	LB	5-0	1	0-0	0-0	0	0	0	0
2021	LB	5-0	8	0-0	1.0-2	0	0	0	1
Totals		10-0	9	0-0	1.0-2	0	0	0	1

2021 GAME-BY-GAME										
Opponent	Tackles	Sacks	TFL-Y	FC	PBU	Int.	QBH			
at Illinois	0	0-0	0-0	0	0	0	0			
vs. Lamar	5	0-0	0-0	0	0	0	1			
vs. Middle Tenn.	2	0-0	1.0-2	0	0	0	0			
at Memphis	0	0-0	0-0	0	0	0	0			
vs. UNLV	0	0-0	0-0	0	0	0	0			
Totals	7	0-0	1.0-2	0	0	0	1			

2020 GAME-	BY-GAN	1E					
Opponent	Tackles	Sacks	TFL-Y	FC	PBU	Int.	QBH
at Texas State		DNP					
vs. SFA	1	0-0	0-0	0	0	0	0
vs. MT	0	0-0	0-0	0	0	0	0
at UAB		DNP					
at #15 BYU		DNP					
vs. Army		DNP					
vs. LA Tech		DNP					
at FAU		DNP					
vs. UTEP	0	0-0	0-0	0	0	0	0
at Southern Miss	0	0-0	0-0	0	0	0	0
vs. North Texas	0	0-0	0-0	0	0	0	0
#16 Louisiana		DNP					
Totals	1	0-0	0-0	0	0	0	0



LOWELL NARCISSE

**QUARTERBACK** 

6-2 • 255 • Senior - 2L Vacherie, La.

CA	CAREER STATISTICS													
Year	G-GS	Rush	Yds	TD	Comp.	Att.	Int.	Pct.	Yds.	TD	Long			
2019	11-7	118	492	4	107	201	5	53.2	1,226	8	65			
2020	4-1	32	126	0	35	56	0	62.5	417	3	34			
2021	0-0	0	0	0	0	0	0	0.0	0	0	0			
Totals	16-8	150	618	4	142	257	5	55.3	1,643	11	65			

2021 GAME-BY-GAME												
Opponent	Comp AttInt.	Yds.	TD	Long	Rush	Yds.	TD	Long				
at Illinois		DNP										
vs. Lamar		DNP										
vs. Middle Tenn.		DNP										
at Memphis		DNP										
vs. UNLV		DNP										
Totals	0-0-0	0	0	0	0	0	0	0				

Opponent	Comp AttInt.	Yds.	TD	Long	Rush	Yds.	TD	Long
at Texas State	DNP							
vs. SFA	0-0-0	0	0	0	6	24	0	7
vs. MT	DNP							
at UAB	2-5-0	33	0	23	7	42	0	25
at #15 BYU	17-20-0	229	2	34	9	13	0	14
vs. Army	16-31-0	155	1	24	10	47	0	20
vs. LA Tech	DNP							
at FAU	DNP							
vs. UTEP	DNP							
at S. Miss	DNP							
vs. UNT	DNP							
vs. #16 LA	DNP							
Totals	35-56-0	417	3	34	32	126	0	25

2019 GAME-BY-GAME											
Opponent	Comp AttInt.	Yds.	TD	Long	Rush	Yds.	TD	Long			
vs. UIW	0-0-0	0	0	0	2	8	0	4			
at Baylor	2-6-0	9	0	6	3	12	0	5			
vs. Army	0-1-0	0	0	0	2	7	1	5			
at UNT	16-36-2	124	0	25	15	98	0	42			
at UTEP	6-14-0	46	1	18	19	115	1	21			
vs. UAB	8-19-0	94	0	35	17	89	1	25			
vs. Rice	19-29-1	212	2	33	7	32	0	14			
at Texas A&M	7-14-0	90	0	44	15	54	1	13			
at ODU	18-23-0	240	1	65	12	29	0	8			
vs. USM	21-40-1	325	2	75	18	31	0	13			
vs. FAU	10-19-1	86	2	26	7	20	0	13			
at LA Tech		DNP									
Totals	107-201-5	1,226	8	75	118	492	4	42			



11

KELECHI NWACHUKU

**SAFETY** 

## 6-0 • 210 • Junior - 2L McAllen, Texas

CA	CAREER STATISTICS													
Year	Pos.	G-GS	Tackles	Sacks-Yds.	TFL-Yds.	FF	FR	PBU	QBH					
2018	S	3-0	0	0-0	0-0	0	0	0	0					
2019	S	12-6	36	0-0	1.0-4	0	0	3	0					
2020	S	12-2	56	0-0	0-0	0	0	3	0					
2021	S	5-0	9	0-0	0-0	1	0	0	0					
Totals		33-8	101	0-0	1.0-4	1	0	6	0					

2021 GAME-BY-GAME												
Tackles	Sacks	TFL-Y	FC	PBU	Int.	QBH						
1	0-0	0-0	0	0	0	0						
2	0-0	0-0	0	0	0	0						
2	0-0	0-0	0	0	0	0						
4	0-0	0-0	1	0	0	0						
0	0-0	0-0	0	0	0	0						
9	0-0	0-0	1	0	0	0						
	1 2 2 4 0	Tackles         Sacks           1         0-0           2         0-0           2         0-0           4         0-0           0         0-0	Tackles         Sacks         TFL-Y           1         0-0         0-0           2         0-0         0-0           2         0-0         0-0           4         0-0         0-0           0         0-0         0-0	Tackles         Sacks         TFL-Y         FC           1         0-0         0-0         0           2         0-0         0-0         0           2         0-0         0-0         0           4         0-0         0-0         1           0         0-0         0-0         0	Tackles         Sacks         TFL-Y         FC         PBU           1         0-0         0-0         0         0           2         0-0         0-0         0         0           2         0-0         0-0         0         0           4         0-0         0-0         1         0           0         0-0         0-0         0         0	Tackles         Sacks         TFL-Y         FC         PBU         Int.           1         0-0         0-0         0         0         0           2         0-0         0-0         0         0         0           2         0-0         0-0         0         0         0           4         0-0         0-0         1         0         0           0         0         0         0         0         0						



2019 GAME-I	BY-GAM	E					
Opponent	Tackles	Sacks	TFL-Y	FC	PBU	Int.	QBH
vs. UIW	1	0-0	0-0	0	0	0	0
at Baylor	2	0-0	0-0	0	0	0	0
vs. Army	1	0-0	0-0	0	0	0	0
at UNT	0	0-0	0-0	0	1	0	0
at UTEP	1	0-0	0-0	0	0	0	0
vs. UAB	2	0-0	0-0	0	2	0	0
vs. Rice	3	0-0	0-0	0	0	0	0
at Texas A&M	6	0-0	0-0	0	0	0	0
at ODU	3	0-0	0-0	0	0	0	0
vs. USM	2	0-0	0-0	0	0	0	0
vs. FAU	6	0-0	1.0-4	0	0	0	0
at LA Tech	9	0-0	0-0	0	0	0	0
Totals	36	0-0	1.0-4	0	3	0	0



11

TYKEE OGLE-KELLOGG

**WIDE RECEIVER** 

## 6-5 • 200 • Junior - 2L Alcoa, Tenn.

CA	CAREER STATISTICS												
Year	G-GS	Att.	Yds.	Avg.	TD	LG	Rec.	Yds.	Avg.	TD	LG		
2018	11-6	0	0	0	0	0	14	179	12.8	3	36		
2019	3-0	0	0	0	0	0	6	57	9.5	1	36		
2020	6-0	0	0	0	0	0	11	169	15.4	1	54		
2021	5-0	0	0	0	0	0	6	51	8.5	0	20		
Totals	25-6	0	0	0	0	0	37	456	12.3	5	54		

2021 G	2021 GAME-BY-GAME													
Opponent	Att.	Yds.	TD	Long	Rec.	Yds.	TD	Long						
at Illinois	0	0	0	0	0	0	0	0						
vs. Lamar	0	0	0	0	2	24	0	20						
vs. MT	0	0	0	0	0	0	0	0						
at Memphis	0	0	0	0	1	8	0	8						
vs. UNLV	0	0	0	0	3	19	0	7						
Totals	0	0	0	0	6	51	0	20						

2020 GAME-BY-GAME											
Opponent	Att.	Yds.	TD	Long	Rec.	Yds.	TD	Long			
at Texas St.		DNP									
vs. SFA		DNP									
vs. MT		DNP									
at UAB		DNP									
at #15 BYU		DNP									
vs. Army	0	0	0	0	0	0	0	0			
vs. LA Tech	0	0	0	0	4	96	0	54			
at FAU	0	0	0	0	3	23	0	11			
vs. UTEP	0	0	0	0	2	32	1	17			
at S. Miss	0	0	0	0	0	0	0	0			
vs. UNT	0	0	0	0	2	18	0	10			
vs. #16 LA		DNP									
Totals	0	0	0	0	11	169	1	54			

2019 GAME-BY-GAME												
	Att.	Yds.	TD	Long	Rec.	Yds.	TD	Long				
vs. UIW	0	0	0	0	1	36	1	36				
at Baylor	0	0	0	0	4	15	0	5				
vs. Army	0	0	0	0	1	6	0	6				
at UNT		DNP										
at UTEP		DNP										
vs. UAB		DNP										
vs. Rice		DNP										
at TAMU		DNP										
at ODU		DNP										
vs. USM		DNP										
vs. FAU		DNP										
at LA Tech		DNP										
Totals	0	0	0	0	6	56	1	36				

2018 GAME-BY-GAME												
Opponent	Att.	Yds.	TD	Long	Rec.	Yds.	TD	Long				
at Ariz. St.	0	0	0	0	2	18	0	9				
vs. Baylor	0	0	0	0	2	18	0	11				
at Kansas St.	0	0	0	0	3	38	0	24				
vs. TXST	0	0	0	0	1	7	1	7				
vs. UTEP	0	0	0	0	2	41	1	26				
at Rice	0	0	0	0	0	0	0	0				
vs. LA Tech	0	0	0	0	0	0	0	0				
at USM	0	0	0	0	1	11	0	11				
at UAB	0	0	0	0	0	0	0	0				
vs. FIU	0	0	0	0	1	36	1	36				
at Marshall	0	0	0	0	2	10	0	5				
Totals	0	0	0	0	14	179	3	36				



# EVERETT ORNSTEIN

**PLACE-KICKER** 

# 6-0 • 175 • Sophomore - 1L Houston, Texas

CAREER STATISTICS										
Year	G	ко	YDS	AVG	ТВ	ОВ				
2020	5	20	1,190	59.5	9	0				
2021	3	10	637	63.7	5	2				
Totals	8	30	1,827	60.9	14	2				

2021 GAME-BY-GAME											
Opponent	FG	FGA	Long	PAT							
at Illinois	0	0	0	0-0							
vs. Lamar	1	1	23	0-0							
vs. Middle Tenn.		DNP									
at Memphis	0	0	0	0							
vs. UNLV		DNP									
Totals	1	1	23	0-0							



4

ANTONIO PARKS

**SAFETY** 

## 5-8 • 190 • Senior - 2L Reserve, La.

# CAREER STATISTICS (2017-18 AT ARIZONA)

rear	POS.	u-u3	lackies	Sacks-rus.	IFL-IUS.	rr	FN	PBU	ДВП
2017	S	13-0	7	0-0	0-0	0	0	1	0
2018	S	11-0	2	0-0	0-0	0	0	0	0
2019	S	11-0	10	0-0	0-0	1	0	0	0
2020	S	12-10	50	0-0	4.0-9	1	1	2	2
2021	S	5-5	14	0-0	1.0-1	0	0	1	0
Totals		52-15	83	0-0	1.0-1	2	1	4	2

2021 GAME-BY-GAME										
Opponent	Tackles	Sacks	TFL-Y	FC	PBU	Int.	QBH			
at Illinois	5	0-0	0-0	0	0	0	0			
vs. Lamar	0	0-0	0-0	0	0	0	0			
vs. Middle Tenn.	2	0-0	1.0-1	0	0	0	0			
at Memphis	1	0-0	0-0	0	1	0	0			
vs. UNLV	6	0-0	0-0	0	0	0	0			
Totals	14	0-0	1.0-1	0	1	0	0			

2020 GAME-	2020 GAME-BY-GAME										
Opponent	Tackles	Sacks	TFL-Y	FC	PBU	Int.	QBH				
at Texas State	3	0-0	0-0	0	0	0	0				
vs. SFA	3	0-0	0-0	0	0	0	0				
vs. MT	5	0-0	1.0-2	0	0	0	0				
at UAB	5	0-0	1.0-2	0	0	0	1				
at #15 BYU	7	0-0	1.0-2	0	0	0	0				
vs. Army	2	0-0	1.0-3	0	1	0	0				
vs. LA Tech	6	0-0	0-0	1	0	1	0				
at FAU	2	0-0	0-0	0	0	0	0				
vs. UTEP	2	0-0	0-0	0	0	0	0				
at Southern Miss	3	0-0	0-0	0	0	0	0				
vs. North Texas	4	0-0	0-0	0	1	0	0				
#16 Louisiana	8	0-0	0-0	0	0	0	1				
Totals	50	0-0	4.0-9	1	2	1	2				

2019 GAME-BY-GAME										
Opponent	Tackles	Sacks	TFL-Y	FC	PBU	Int.	QBH			
vs. UIW	DNP									
at Baylor	0	0-0	0-0	0	0	0	0			
vs. Army	0	0-0	0-0	0	0	0	0			
at UNT	0	0-0	0-0	0	0	0	0			
at UTEP	0	0-0	0-0	0	0	0	0			
vs. UAB	2	0-0	0-0	1	0	0	0			
vs. Rice	2	0-0	0-0	0	0	0	0			
at Texas A&M	0	0-0	0-0	0	0	0	0			
at ODU	0	0-0	0-0	0	0	0	0			
vs. USM	0	0-0	0-0	0	0	0	0			
vs. FAU	0	0-0	0-0	0	0	0	0			
at LA Tech	1	0-0	0-0	0	0	0	0			
Totals	10	0-0	0-0	1	0	0	0			



27

JARRETT PRESTON

SAFETY

## 6-0 • 190 • Junior - 2L Missouri City, Texas

CA	REE	R STA	TISTIC	S					
Year	Pos.	G-GS	Tackles	Sacks-Yds.	TFL-Yds.	FF	FR	PBU	QBH
2018	LB	4-0	0	0-0	0-0	0	0	0	0
2019	LB	12-0	7	0-0	0-0	0	0	0	0
2020	S	8-0	3	0-0	0-0	0	0	0	0
2021	S	3-0	2	0-0	1.0-4	0	0	0	0
Totals		26-0	12	0-0	1.0-4	0	0	0	0

2021 GAME-BY-GAME										
Opponent	Tackles	Sacks	TFL-Y	FC	PBU	Int.	QBH			
at Illinois	0	0-0	0-0	0	0	0	0			
vs. Lamar	2	0-0	1.0-4	0	0	0	0			
vs. Middle Tenn.	0	0-0	0-0	0	0	0	0			
at Memphis			DNP							
vs. UNLV			DNP							
Totals	2	0-0	1.0-4	0	0	0	0			

2020 GAME-BY-GAME										
Opponent	Tackles	Sacks	TFL-Y	FC	PBU	Int.	QBH			
at Texas State	2	0-0	0-0	0	0	0	0			
vs. SFA	0	0-0	0-0	0	0	0	0			
vs. MT	0	0-0	0-0	0	0	0	0			
at UAB	0	0-0	0-0	0	0	0	0			
at #15 BYU	0	0-0	0-0	0	0	0	0			
vs. Army	0	0-0	0-0	0	0	0	0			
vs. LA Tech	1	0-0	0-0	0	0	0	0			
at FAU		DNP								
vs. UTEP		DNP								
at Southern Miss		DNP								
vs. North Texas		DNP								
vs. #16 Louisiana	0	0-0	0-0	0	0	0	0			
Totals	3	0-0	0-0	0	0	0	0			

2019 GAME-BY-GAME										
Opponent	Tackles	Sacks	TFL-Y	FC	PBU	Int.	QBH			
vs. UIW	0	0-0	0-0	0	0	0	0			
at Baylor	1	0-0	0-0	0	0	0	0			
vs. Army	0	0-0	0-0	0	0	0	0			
at UNT	1	0-0	0-0	0	0	0	0			
at UTEP	1	0-0	0-0	0	0	0	0			
vs. UAB	0	0-0	0-0	0	0	0	0			
vs. Rice	0	0-0	0-0	0	0	0	0			
at Texas A&M	1	0-0	0-0	0	0	0	0			
at ODU	0	0-0	0-0	0	0	0	0			
vs. USM	0	0-0	0-0	0	0	0	0			
vs. FAU	1	0-0	0-0	0	0	0	0			
at LA Tech	0	0-0	0-0	0	0	0	0			
Totals	7	0-0	0-0	0	0	0	0			



DRU **Prox** 

INSIDE LINEBACKER

#### 6-2 • 225 • Senior - TR Kaufman, Texas

GA	CAREER STATISTICS (2011-50 AT KANSAS)										
Year	Pos.	G-GS	Tackles	Sacks-Yds.	TFL-Yds.	FF	FR	PBU	QBH		
2017	LB	7-0	12	0-0	0.5-1	0	0	0	0		
2018	LB	12-0	4	0-0	0-0	0	0	0	0		
2019	LB	4-4	39	2.0-22	2.5-22	1	0	1	0		
2020	LB	3-3	23	0-0	3.5-17	0	0	0	0		
2021	LB	4-0	8	1.0-10	1.5-11	1	0	0	0		
Totals		30-7	85	3.0-32	8.0-51	2	0	1	0		

2021 GAME-BY-GAME										
Opponent	Tackles	Sacks	TFL-Y	FC	PBU	Int.	QBH			
at Illinois	3	0-0	0.5-1	0	0	0	0			
vs. Lamar	1	0-0	0-0	0	0	0	0			
vs. Middle Tenn.		DNP								
at Memphis	3	0-0	0-0	0	0	0	0			
vs. UNLV	1	1.0-10	1.0-10	1	0	0	0			
Totals	5	1.0-10	1.5-11	1	0	0	0			



40

JIMMORI ROBINSON

**OUTSIDE LINEBACKER** 

# 6-6 • 235 • Sophomore - TR Alexandria, Va.

CA	REE	R STA	TISTIC	S					
Year	Pos.	G-GS	Tackles	Sacks-Yds.	TFL-Yds.	FF	FR	PBU	QBH
2021	LB	2-0	1	0-0	0-0	0	0	0	0
Totals		2-0	1	0-0	0-0	0	0	0	0

2021 GAME-BY-GAME											
Opponent	Tackles	Sacks	TFL-Y	FC	PBU	Int.	QBH				
at Illinois		DNP									
vs. Lamar	1	0-0	0-0	0	0	0	0				
vs. Middle Tenn.	0	0-0	0-0	0	0	0	0				
at Memphis		DNP									
vs. UNLV		DNP									
Totals	1	0-0	0-0	0	0	0	0				



CAREER STATISTICS

**21** 

KEN Robinson

CORNERBACK

## 5-11 • 175 • Sophomore - 1L Grand Prairie, Texas

Year	Pos.	G-GS	Tackles	Sacks-Yds.	TFL-Yds.	FF	FR	PBU	QBH
2019	СВ	4-0	1	0-0	0-0	0	0	0	0
2020	СВ	9-5	28	0-0	1.0-2	1	0	3	0
2021	СВ	5-1	4	0-0	1.0-1	0	0	1	0
Totals		18-6	33	0-0	1.0-2	1	0	4	0

2021 GAME-	BY-GAM	E					
Opponent	Tackles	Sacks	TFL-Y	FC	PBU	Int.	QBH
at Illinois	0	0-0	0-0	0	1	0	0
vs. Lamar	3	0-0	1.0-1	0	0	0	0
vs. Middle Tenn.	0	0-0	0-0	0	0	0	0
at Memphis	0	0-0	0-0	0	0	0	0
vs. UNLV	1	0-0	0-0	0	0	0	0
Totals	4	0-0	1.0-1	0	1	0	0

2020 GAME	-BY-GAN	IE .					
Opponent	Tackles	Sacks	TFL-Y	FC	PBU	Int.	QBH
at Texas State		DNP					
vs. SFA		DNP					
vs. MT		DNP					
at UAB	0	0-0	0-0	0	0	0	0
at #15 BYU	3	0-0	0-0	0	0	0	0
vs. Army	10	0-0	0-0	1	0	0	0
vs. LA Tech	2	0-0	1.0-2	0	0	0	0
at FAU	2	0-0	0-0	0	0	0	0
vs. UTEP	5	0-0	0-0	0	1	0	0
at Southern Miss	4	0-0	0-0	0	0	0	0
vs. North Texas	1	0-0	0-0	0	1	0	0
vs. #16 Louisiana	1	0-0	0-0	0	1	0	0
Totals	28	0-0	1.0-2	1	3	0	0

2019 GAME-E	Y-GAM	E					
Opponent	Tackles	Sacks	TFL-Y	FC	PBU	Int.	QBH
vs. UIW	0	0-0	0-0	0	0	0	0
at Baylor	1	0-0	0-0	0	0	0	0
vs. Army		DNP					
at UNT	0	0-0	0-0	0	0	0	0
at UTEP		DNP					
vs. UAB		DNP					
vs. Rice		DNP					
at Texas A&M		DNP					
at ODU		DNP					
vs. USM		DNP					
vs. FAU		DNP					
at LA Tech	0	0-0	0-0	0	0	0	0
Totals	1	0-0	0-0	0	0	0	0



*13* 

JAMAL **SAM** 

SAFETY

#### 5-9 • 185 • Sophomore - 1L New Orleans, La.

CA	CAREER STATISTICS												
Year	Pos.	G-GS	Tackles	Sacks-Yds.	TFL-Yds.	FF	FR	PBU	QBH				
2019	S	12-2	24	0-0	0.5-1	2	0	0	0				
2020	S	0-0	0	0-0	0-0	0	0	0	0				
2021	S	2-0	2	0-0	0-0	0	0	0	0				
Totals		14-2	26	0-0	0.5-1	2	0	0	0				

2021 GAME-	BY-GAN	IE .					
Opponent	Tackles	Sacks	TFL-Y	FC	PBU	Int.	QBH
at Illinois		DNP					
vs. Lamar		DNP					
vs. Middle Tenn.		DNP					
at Memphis	0	0-0	0-0	0	0	0	0
vs. UNLV	2	0-0	0-0	0	0	1	0
Totals	2	0-0	0-0	0	0	1	0

2019 GAM	E-BY-GAM	E					
Opponent	Tackles	Sacks	TFL-Y	FC	PBU	Int.	QBH
vs. UIW	0	0-0	0-0	0	0	0	0
at Baylor	5	0-0	0-0	1	0	0	0
vs. Army	1	0-0	0-0	0	0	0	0
at UNT	1	0-0	0-0	0	0	0	0
at UTEP	1	0-0	0-0	0	0	0	0
vs. UAB	0	0-0	0-0	0	0	0	0
vs. Rice	2	0-0	0-0	0	0	0	0
at Texas A&M	1	0-0	0-0	0	0	0	0
at ODU	0	0-0	0-0	0	0	0	0
vs. USM	5	0-0	0-0	1	0	0	0
vs. FAU	5	0-0	0.5-1	0	0	0	0
at LA Tech	3	0-0	0-0	0	0	0	0
Totals	24	0-0	0.5-1	2	0	0	0



GAVIN SHARP

**TIGHT END** 

## 6-5 • 235 • Senior - 3L Leander, Texas

CA	CAREER STATISTICS												
Year	G-GS	Att.	Yds.	Avg.	TD	LG	Rec.	Yds.	Avg.	TD	LG		
2018	12-8	0	0	0	0	0	16	114	7.1	0	36		
2019	11-4	0	0	0	0	0	11	74	6.7	1	15		
2020	9-2	0	0	0	0	0	6	67	11.2	0	21		
2021	3-0	0	0	0	0	0	0	0	0	0	0		
Totals	35-14	0	0	0	0	0	33	255	7.7	1	36		

2021 G	2021 GAME-BY-GAME												
Opponent	Att.	Yds.	TD	Long	Rec.	Yds.	TD	Long					
at Illinois			DNP										
vs. Lamar	0	0	0	0	0	0	0	0					
vs. MT			DNP										
at Memphis	0	0	0	0	0	0	0	0					
vs. UNLV	0	0	0	0	0	0	0	0					
Totals	0	0	0	0	0	0	0	0					

2020 G	2020 GAME-BY-GAME											
Opponent	Att.	Yds.	TD	Long	Rec.	Yds.	TD	Long				
at Texas St.	0	0	0	0	1	2	0	2				
vs. SFA	0	0	0	0	1	8	0	8				
vs. MT	0	0	0	0	1	17	0	17				
at UAB	0	0	0	0	0	0	0	0				
at #15 BYU	0	0	0	0	1	21	0	21				
vs. Army		DNP										
vs. LA Tech	0	0	0	0	2	19	0	10				
at FAU	0	0	0	0	0	0	0	0				
vs. UTEP		DNP										
at S. Miss		DNP										
vs. UNT	0	0	0	0	0	0	0	0				
vs. #16 LA	0	0	0	0	0	0	0	0				
Totals	0	0	0	0	6	67	0	21				

2019 G	2019 GAME-BY-GAME											
	Att.	Yds.	TD	Long	Rec.	Yds.	TD	Long				
vs. UIW	0	0	0	0	3	18	1	10				
at Baylor	0	0	0	0	0	0	0	0				
vs. Army	0	0	0	0	3	23	0	12				
at UNT	0	0	0	0	0	0	0	0				
at UTEP	0	0	0	0	0	0	0	0				
vs. UAB	0	0	0	0	0	0	0	0				
vs. Rice	0	0	0	0	1	9	0	9				
at TAMU	0	0	0	0	2	20	0	15				
at ODU		DNP										
vs. USM	0	0	0	0	1	0	0	0				
vs. FAU	0	0	0	0	0	0	0	0				
at LA Tech	0	0	0	0	1	4	0	4				
Totals	0	0	0	0	11	74	1	15				

2018 G	AME-	BY-G	AME					
Opponent	Att.	Yds.	TD	Long	Rec.	Yds.	TD	Long
at Ariz. St.	0	0	0	0	1	4	0	4
vs. Baylor	0	0	0	0	1	5	0	5
at Kansas St.	0	0	0	0	0	0	0	0
vs. TXST	0	0	0	0	5	26	0	10
vs. UTEP	0	0	0	0	1	4	0	4
at Rice	0	0	0	0	1	0	0	0
vs. LA Tech	0	0	0	0	1	0	0	0
at USM	0	0	0	0	1	9	0	9
at UAB	0	0	0	0	2	42	0	36
vs. FIU	0	0	0	0	2	26	0	18
at Marshall	0	0	0	0	1	-2	0	0
vs. UNT	0	0	0	0	0	0	0	0
Totals	0	0	0	0	16	114	0	36



22

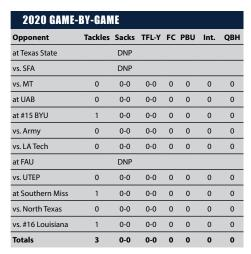
RYAN SHOCKENCY

**SAFETY** 

## 6-0 • 185 • Junior - 1L Rosenberg, Texas

CA	CAREER STATISTICS												
Year	Pos.	G-GS	Tackles	Sacks-Yds.	TFL-Yds.	FF	FR	PBU	QBH				
2020	S	9-0	3	0-0	0-0	0	0	0	0				
2021	S	5-0	4	0-0	0-0	0	0	0	0				
Totals		14-0	7	0-0	0-0	0	0	0	0				

2021 GAME-BY-GAME									
Opponent	Tackles	Sacks	TFL-Y	FC	PBU	Int.	QBH		
at Illinois	0	0-0	0-0	0	0	0	0		
vs. Lamar	3	0-0	0-0	0	0	0	0		
vs. Middle Tenn.	0	0-0	0-0	0	0	0	0		
at Memphis	1	0-0	0-0	0	0	0	0		
vs. UNLV	0	0-0	0-0	0	0	0	0		
Totals	4	0-0	0-0	0	0	0	0		





*17* 

ASYRUS **SIMON** 

**DEFENSIVE LINE** 

## 6-4 • 265 • Sophomore - 1L Humble, Texas

CA	CAREER STATISTICS											
Year	Pos.	G-GS	Tackles	Sacks-Yds.	TFL-Yds.	FF	FR	PBU	QBH			
2020	DL	2-0	3	0-0	0-0	0	0	0	0			
2021	DL	5-0	9	0-0	0-0	0	0	0	0			
Totals		7-0	9	0-0	0-0	0	0	0	0			

2021 GAME-BY-GAME										
Opponent	Tackles	Sacks	TFL-Y	FC	PBU	Int.	QBH			
at Illinois	1	0-0	0-0	0	0	0	0			
vs. Lamar	4	0-0	0-0	0	0	0	0			
vs. Middle Tenn.	1	0-0	0-0	0	0	0	0			
at Memphis	3	0-0	0-0	0	0	0	0			
vs. UNLV	0	0-0	0-0	0	0	0	0			
Totals		0-0	0-0	_						

2020 GAME-	BY-GAN	IE .					
Opponent	Tackles	Sacks	TFL-Y	FC	PBU	Int.	QBH
at Texas State		DNP					
vs. SFA		DNP					
vs. MT		DNP					
at UAB		DNP					
at #15 BYU	2	0-0	0-0	0	0	0	0
vs. Army	1	0-0	0-0	0	0	0	0
vs. LA Tech		DNP					
at FAU		DNP					
vs. UTEP		DNP					
at Southern Miss		DNP					
vs. North Texas		DNP					
vs. #16 Louisiana		DNP					
Totals	3	0-0	0-0	0	0	0	0



# XAVIER SPENCER

**CORNERBACK** 

#### 6-1 • 185 • Sophomore - 1L Converse, Texas

CA	CAREER STATISTICS											
Year	Pos.	G-GS	Tackles	Sacks-Yds.	TFL-Yds.	FF	FR	PBU	QBH			
2020	СВ	10-0	7	0-0	0-0	0	0	0	0			
2021	СВ	4-0	0	0-0	0-0	0	0	0	0			
Totals		14-0	7	0-0	0-0	0	0	0	0			

2021 GAME-BY-GAME									
Opponent	Tackles	Sacks	TFL-Y	FC	PBU	Int.	QBH		
at Illinois	0	0-0	0-0	0	0	0	0		
vs. Lamar	0	0-0	0-0	0	0	0	0		
vs. Middle Tenn.	0	0-0	0-0	0	0	0	0		
at Memphis			DNP						
vs. UNLV	0	0-0	0-0	0	0	0	0		
Totals	0	0-0	0-0	0	0	0	0		

2020 GAME-BY-GAME										
Opponent	Tackles	Sacks	TFL-Y	FC	PBU	Int.	QBH			
at Texas State	1	0-0	0-0	0	0	0	0			
vs. SFA	1	0-0	0-0	0	0	0	0			
vs. MT	2	0-0	0-0	0	0	0	0			
at UAB	1	0-0	0-0	0	0	0	0			
at #15 BYU	0	0-0	0-0	0	0	0	0			
vs. Army	0	0-0	0-0	0	0	0	0			
vs. LA Tech	2	0-0	0-0	0	0	0	0			
at FAU		DNP								
vs. UTEP		DNP								
at Southern Miss	0	0-0	0-0	0	0	0	0			
vs. North Texas	0	0-0	0-0	0	0	0	0			
vs. #16 Louisiana	0	0-0	0-0	0	0	0	0			
Totals	7	0-0	0-0	0	0	0	0			



CAREER STATISTICS

*15* 

CADE **STOEVER** 

WIDE RECEIVER

## 5-10 • 190 • Junior - 1L <u>Wimb</u>erley, Texas

GA	11144	914	11191	109							
Year	G-GS	Att.	Yds.	Avg.	TD	LG	Rec.	Yds.	Avg.	TD	LG
2020	1-0	0	0	0.0	0	0	0	0	0.0	0	0
2021	2-0	0	0	0.0	0	0	2	84	42.0	0	60
Totals	3-0	0	0	0.0	0	0	2	84	42.0	0	60

2021 G	2021 GAME-BY-GAME										
Opponent	Att.	Yds.	TD	Long	Rec.	Yds.	TD	Long			
at Illinois			DNP								
vs. Lamar	0	0	0	0	2	84	0	60			
vs. MT	0	0	0	0	0	0	0	0			
at Memphis			DNP								
vs. UNLV	0	0	0	0	0	0	0	0			
Totals	0	0	0	0	2	84	0	60			



7

DADRIAN TAYLOR

**OUTSIDE LINEBACKER** 

# 5-11 • 175 • Senior - 3L Shiner, Texas

CA	CAREER STATISTICS												
Year	Pos.	G-GS	Tackles	Sacks-Yds.	TFL-Yds.	FF	FR	PBU	QBH				
2018	S	12-0	12	0-0	0-0	0	0	2	0				
2019	S	10-2	9	0-0	0-0	0	0	0	0				
2020	OLB	10-4	17	0-0	3.0-3	0	1	2	1				
2021	OLB	5-1	17	2.0-10	3.0-11	0	0	0	0				
Totals		37-7	55	2.0-10	6.0-14	0	0	4	1				

2021 GAME-BY-GAME											
Tackles	Sacks	TFL-Y	FC	PBU	Int.	QBH					
6	0-0	0-0	0	0	0	0					
2	0-0	0-0	0	0	0	0					
0	0-0	0-0	0	0	0	0					
2	0-0	1.0-1	0	0	0	0					
7	2.0-10	2.0-10	0	0	0	0					
17	2.0-10	3.0-11	0	0	0	0					
	6 2 0 2 7	Tackles         Sacks           6         0-0           2         0-0           0         0-0           2         0-0           7         2.0-10	Tackles         Sacks         TFL-Y           6         0-0         0-0           2         0-0         0-0           0         0-0         0-0           2         0-0         1.0-1           3         0-0         2.0-10	Tackles         Sacks         TFL-Y         FC           6         0-0         0-0         0           2         0-0         0-0         0           0         0-0         0-0         0           2         0-0         1.0-1         0           3         0-0         1.0-1         0           4         0-0         2.0-1         0	Tackles         Sacks         TFL-Y         FC         PBU           6         0-0         0-0         0         0           2         0-0         0-0         0         0           0         0-0         0-0         0         0           2         0-0         1.0-1         0         0           2         0-0         2.0-10         2.0-10         0         0	Tackles         Sacks         TFL-Y         FC         PBU         Int.           6         0-0         0-0         0         0         0           2         0-0         0-0         0         0         0           0         0-0         0-0         0         0         0           2         0-0         1.0-1         0         0         0           2         0-0         1.0-1         0         0         0					

2020 GAME							
Opponent	Tackles	Sacks	TFL-Y	FC	PBU	Int.	QBH
at Texas State	1	0-0	0-0	0	0	0	0
vs. SFA	1	0-0	0-0	0	0	0	0
vs. MT		DNP					
at UAB	3	0-0	1.0-1	0	1	0	0
at #15 BYU	1	0-0	0-0	0	0	0	1
vs. Army	0	0-0	0-0	0	0	0	0
vs. LA Tech	4	0-0	0-0	0	1	0	0
at FAU	2	0-0	0-0	0	0	0	0
vs. UTEP	2	0-0	0-0	0	0	0	0
at Southern Miss	3	0-0	2.0-2	0	0	0	0
vs. North Texas		DNP					
vs. #16 Louisiana	0	0-0	0-0	0	0	0	0
Totals	17	0-0	3.0-3	0	2	0	1

2019 GAME-I	BY-GAM	E					
Opponent	Tackles	Sacks	TFL-Y	FC	PBU	Int.	QBH
vs. UIW	4	0-0	0-0	0	0	0	0
at Baylor	0	1.0-2	0-0	0	0	0	0
vs. Army		DNP					
at UNT	0	0-0	0-0	0	0	0	0
at UTEP	1	0-0	0-0	0	0	0	0
vs. UAB	0	0-0	0-0	0	0	0	0
vs. Rice	0	0-0	0-0	0	0	0	0
at Texas A&M	2	0-0	0-0	0	0	1	0
at ODU	0	0-0	0-0	0	0	0	0
vs. USM	2	0-0	0-0	0	0	0	0
vs. FAU	0	0-0	0-0	0	0	0	0
at LA Tech		DNP					
Totals	9	0-0	0-0	0	0	1	0

2018 GAME-	BY-GAM	E					
Opponent	Tackles	Sacks	TFL-Y	FC	PBU	Int.	QBH
at Arizona State	0	0-0	0-0	0	0	0	0
vs. Baylor	0	0-0	0-0	0	0	0	0
at Kansas State	0	0-0	0-0	0	0	0	0
vs. Texas State	0	0-0	0-0	0	0	0	0
vs. UTEP	1	0-0	0-0	0	0	0	0
at Rice	0	0-0	0-0	0	0	0	0
vs. LA Tech	1	0-0	0-0	0	0	0	0
at Southern Miss	2	0-0	0-0	0	1	0	0
at UAB	2	0-0	0-0	0	0	0	0
vs. FIU	3	0-0	0-0	0	1	0	0
at Marshall	1	0-0	0-0	0	1	0	0
vs. North Texas	2	0-0	0-0	0	0	0	0
Totals	12	0-0	00	0	2	0	0



**12** 

**TAYLOR** 

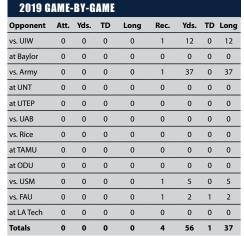
**OUTSIDE LINEBACKER** 

## 6-1 • 205 • Sophomore - 1L Shiner, Texas

CA	CAREER STATISTICS												
Year	Pos.	G-GS	Tackles	Sacks-Yds.	TFL-Yds.	FF	FR	PBU	QBH				
2020	S	12-0	10	0-0	0-0	0	0	0	0				
2021	OLB	5-0	4	0-0	0-0	0	0	0	0				
Totals		18-0	14	0-0	0-0	0	0	0	0				
20	2021 GAME-BY-GAME												

2021 GAME	2021 GAME-BY-GAME											
Opponent	Tackles	Sacks	TFL-Y	FC	PBU	Int.	QBH					
at Illinois	0	0-0	0-0	0	0	0	0					
vs. Lamar	2	0-0	0-0	0	0	0	0					
vs. Middle Tenn.	1	0-0	0-0	0	0	0	0					
at Memphis	1	0-0	0-0	0	0	0	0					
vs. UNLV	0	0-0	0-0	0	0	0	0					
Totals	4	0-0	0-0	0	0	0	0					

2020 GAME-	BY-GAN	E					
Opponent	Tackles	Sacks	TFL-Y	FC	PBU	Int.	QBH
at Texas State	1	0-0	0-0	0	0	0	0
vs. SFA	0	0-0	0-0	0	0	0	0
vs. MT	1	0-0	0-0	0	0	1	0
at UAB	0	0-0	0-0	0	0	0	0
at #15 BYU	0	0-0	0-0	0	0	0	0
vs. Army	1	0-0	0-0	0	0	0	0
vs. LA Tech	1	0-0	0-0	0	0	0	0
at FAU	0	0-0	0-0	0	0	0	0
vs. UTEP	2	0-0	0-0	0	0	0	0
at Southern Miss	1	0-0	0-0	0	0	0	0
vs. North Texas	2	0-0	0-0	0	0	0	0
vs. #16 Louisiana	1	0-0	0-0	0	0	0	0
Totals	10	0-0	0-0	0	0	1	0







LEROY WATSON

**TIGHT END** 

6-5 • 275 • Senior - 2L Snellville, Ga.

CA	CAREER STATISTICS												
Year	G-GS	Att.	Yds.	Avg.	TD	LG	Rec.	Yds.	Avg.	TD	LG		
2019	12-10	0	0	0	0	0	4	56	14.0	1	37		
2020	12-11	0	0	0	0	0	14	176	12.6	0	26		
2021	5-5	0	0	0	0	0	1	13	13.0	0	13		
Totals	28-25	0	0	0	0	0	19	245	12.9	1	37		

AMIE-	BY-G	AME					
Att.	Yds.	TD	Long	Rec.	Yds.	TD	Long
0	0	0	0	0	0	0	0
0	0	0	0	1	13	0	13
0	0	0	0	0	0	0	0
0	0	0	0	0	0	0	0
0	0	0	0	0	0	0	0
0	0	0	0	1	13	0	13
	0 0 0 0 0	Att.         Yds.           0         0           0         0           0         0           0         0           0         0           0         0	0 0 0 0 0 0 0 0 0 0 0 0	Att.         Yds.         TD         Long           0         0         0         0           0         0         0         0           0         0         0         0           0         0         0         0           0         0         0         0	Att.         Yds.         TD         Long         Rec.           0         0         0         0         0           0         0         0         1         1           0         0         0         0         0         0           0         0         0         0         0         0           0         0         0         0         0         0	Att.         Yds.         TD         Long         Rec.         Yds.           0         0         0         0         0         0           0         0         0         1         13           0         0         0         0         0         0           0         0         0         0         0         0           0         0         0         0         0         0	Att.         Yds.         TD         Long         Rec.         Yds.         TD           0         0         0         0         0         0           0         0         0         1         13         0           0         0         0         0         0         0         0           0         0         0         0         0         0         0           0         0         0         0         0         0         0

2020 G	AME	-BY-G	AME					
Opponent	Att.	Yds.	TD	Long	Rec.	Yds.	TD	Long
at Texas St.	0	0	0	0	0	0	0	0
vs. SFA	0	0	0	0	1	19	0	19
vs. MT	0	0	0	0	2	23	0	15
at UAB	0	0	0	0	1	-1	0	0
at #15 BYU	0	0	0	0	3	49	0	24
vs. Army	0	0	0	0	0	0	0	0
vs. LA Tech	0	0	0	0	0	0	0	0
at FAU		DNP						
vs. UTEP	0	0	0	0	4	46	0	26
at S. Miss	0	0	0	0	0	0	0	0
vs. UNT	0	0	0	0	1	3	0	3
vs. #16 LA	0	0	0	0	2	37	0	23
Totals	0	0	0	0	14	176	0	26



19

# JULON

WIDE RECEIVER

5-9 • 190 • Junior - 1L Converse, Texas

CA	CAREER STATISTICS (2018 AT HOUSTON)											
Year	G-GS	Att.	Yds.	Avg.	TD	LG	Rec.	Yds.	Avg.	TD	LG	
2018	2	0	0	0	0	0	3	61	20.3	0	48	
2020	9-0	0	0	0	0	0	5	22	4.4	0	11	
2021	3-0	0	0	0	0	0	0	0	0	0	0	
Totals	12-0			0		_		22	4.4	_	11	

2021 G	2021 GAME-BY-GAME												
Opponent	Att.	Yds.	TD	Long	Rec.	Yds.	TD	Long					
at Illinois	0	0	0	0	0	0	0	0					
vs. Lamar	0	0	0	0	0	0	0	0					
vs. MT			DNP										
at Memphis	0	0	0	0	0	0	0	0					
vs. UNLV			DNP										
Totals	0	0	0	0	0	0	0	0					

2020 G	AME	-BY-G	AME					
Opponent	Att.	Yds.	TD	Long	Rec.	Yds.	TD	Long
at Texas St.	0	0	0	0	0	0	0	0
vs. SFA	0	0	0	0	0	0	0	0
vs. MT	0	0	0	0	1	1	0	1
at UAB		DNP						
at #15 BYU	0	0	0	0	1	-1	0	0
vs. Army		DNP						
vs. LA Tech	0	0	0	0	1	10	0	10
at FAU	0	0	0	0	0	0	0	0
vs. UTEP	0	0	0	0	1	11	0	11
at S. Miss		DNP						
vs. UNT	0	0	0	0	1	1	0	1
vs. #16 LA	0	0	0	0	0	0	0	0
Totals	0	0	0	0	5	22	0	11



2 CHARLES

**OUTSIDE LINEBACKER** 

WILEY

#### 6-3 • 255 • Senior - 1L Strockbridge, Ga.

GA	REE	ł STA	TISTIC	S (2017-	19 AT U	ш	MIS	SJ	
Year	Pos.	G-GS	Tackles	Sacks-Yds.	TFL-Yds.	FF	FR	PBU	QBH
2017	LB	9-0	6	0-0	1.0-2	0	0	0	0
2018	LB	12-3	24	2.5-10	6.0-19	0	0	0	0
2019	LB	12-0	27	3.0-21	5.0-25	0	0	0	0
2020	LB	12-11	43	2.0-19	10.0-46	0	1	1	4
2021	LB	5-5	14	1.5-12	4.5-19	0	1	0	3
Totals		50-19	114	9.0-62	26.5-111	0	2	1	7

2021 GAME-	·BY-GAM	E					
Opponent	Tackles	Sacks	TFL-Y	FC	PBU	Int.	QBH
at Illinois	2	0-0	1.5-4	0	0	0	0
vs. Lamar	3	0-0	0-0	0	0	0	0
vs. Middle Tenn.	5	1.5-12	1.5-12	0	0	0	2
at Memphis	1	0-0	1.0-1	0	0	0	0
vs. UNLV	3	0-0	0.5-2	0	0	0	1
Totals	14	1.5-12	4.5-19	0	0	0	3

2020 GAME-	2020 GAME-BY-GAME											
Opponent	Tackles	Sacks	TFL-Y	FC	PBU	Int.	QBH					
at Texas State	3	1.0-9	2.5-11	0	0	0	1					
vs. SFA	1	0-0	1.0-3	0	0	0	0					
vs. MT	5	0-0	0-0	0	0	0	1					
at UAB	0	0-0	0-0	0	0	0	0					
at #15 BYU	6	0-0	1.0-5	0	0	0	1					
vs. Army	6	0-0	0-0	0	0	0	0					
vs. LA Tech	3	0-0	0-0	0	0	0	0					
at FAU	8	0-0	3.5-16	0	0	0	0					
vs. UTEP	1	0-0	0-0	0	0	0	0					
at Southern Miss	1	0-0	0-0	0	1	0	0					
vs. North Texas	5	1.0-10	1.0-10	0	0	0	1					
vs. #16 Louisiana	4	0-0	1.0-1	0	0	0	0					
Totals	43	2.0-19	10.0-46	0	1	0	4					



# RASHAD WISDOM

SAFETY

# 5-9 • 205 • Junior - 2L Converse, Texas

CA	REE	R STA	TISTIC	S					
Year	Pos.	G-GS	Tackles	Sacks-Yds.	TFL-Yds.	FF	FR	PBU	QBH
2019	S	12-12	44	2.0-8	5.5-33	1	1	1	1
2020	S	12-10	95	0-0	2.5-5	2	0	1	0
2021	S	5-5	26	0-0	2.0-4	1	0	2	0
Totals		29-27	165	2.0-8	10.0-42	4	1	4	1

2021 GAME-BY-GAME											
Opponent	Tackles	Sacks	TFL-Y	FC	PBU	Int.	QBH				
at Illinois	3	0-0	1.0-3	1	1	0	0				
vs. Lamar	3	0-0	0-0	0	0	0	0				
vs. Middle Tenn.	6	0-0	0-0	0	0	0	0				
at Memphis	5	0-0	1.0-1	0	1	0	0				
vs. UNLV	8	0-0	0-0	0	0	0	0				
Totals	26	0-0	2.0-4	1	2	0	0				

2020 GAME-	BY-GAN	IE .					
Opponent	Tackles	Sacks	TFL-Y	FC	PBU	Int.	QBH
at Texas State	10	0-0	1.5-3	0	0	1	0
vs. SFA	9	0-0	0-0	0	0	0	0
vs. MT	9	0-0	0-0	0	0	0	0
at UAB	5	0-0	0-0	0	0	1	0
at #15 BYU	3	0-0	0-0	0	0	0	0
vs. Army	4	0-0	0-0	0	0	0	0
vs. LA Tech	10	0-0	0-0	0	1	0	0
at FAU	13	0-0	1.0-2	0	0	0	0
vs. UTEP	9	0-0	0-0	2	0	0	0
at Southern Miss	7	0-0	0-0	0	0	1	0
vs. North Texas	3	0-0	0-0	0	0	1	0
vs. #16 Louisiana	13	0-0	0-0	0	0	0	0
Totals	95	0-0	2.5-5	2	1	4	0

2019 GAME-I	3Y-GAM	IE .					
Opponent	Tackles	Sacks	TFL-Y	FC	PBU	Int.	QBH
vs. UIW	2	0-0	1.0-4	0	0	0	0
at Baylor	3	1.0-2	1.0-2	0	0	0	1
vs. Army	6	1.0-6	1.0-6	0	0	0	0
at UNT	4	0-0	1.0-16	0	0	0	0
at UTEP	4	0-0	0-0	0	1	0	0
vs. UAB	4	0-0	0-0	0	0	0	0
vs. Rice	3	0-0	0.5-4	0	0	1	0
at Texas A&M	1	0-0	0-0	0	0	0	0
at ODU	2	0-0	0-0	0	0	0	0
vs. USM	2	0-0	0-0	0	0	0	0
vs. FAU	10	0-0	1.0-1	1	0	0	0
at LA Tech	3	0-0	0-0	0	0	0	0
Totals	44	2.0-8	5.5-33	1	1	1	1



# 3

# TARIQ WOOLEN

**CORNER BACK** 

# 6-4 • 205 • Senior - 3L Fort Worth, Texas

CAREER OFFENSIVE STATISTICS											
Year	G-GS	Att.	Yds.	Avg.	TD	LG	Rec.	Yds.	Avg.	TD	LG
2018	12-3	0	0	0	0	0	15	158	10.5	1	33
2019	9-3	0	0	0	0	0	9	105	11.7	0	25
2020	11-7	0	0	0	0	0	0	0	0	0	0
2021	5-5	0	0	0	0	0	0	0	0	0	0
Totals	37-18	0	0	0	0	0	24	263	11.0	1	33

CA	CAREER DEFENSIVE STATISTICS										
Year	Pos.	G-GS	Tackles	Sacks-Yds.	TFL-Yds.	FF	FR	PBU	QBH		
2018	WR	12-3	0	0-0	0-0	0	0	0	0		
2019	WR/CB	9-3	2	0-0	0-0	0	0	0	0		
2020	СВ	11-7	35	1.5-11	2.5-12	0	0	4	2		
2021	СВ	5-5	15	0-0	2.0-2	0	0	3	0		
Totals		37-18	52	1.5-11	4.5-14	0	0	7	2		

2021 GAME-B	2U21 GAME-BY-GAME											
Opponent	Tackles	Sacks	TFL-Y	FC	PBU	Int.	QBH					
at Illinois	9	0-0	1.0-1	0	1	0	0					
vs. Lamar	0	0-0	0-0	0	1	0	0					
vs. Middle Tenn.	1	0-0	1.0-1	0	1	0	0					
at Memphis	2	0-0	0-0	0	0	0	0					
vs. UNLV	3	0-0	0-0	0	0	1	1					
Totals	15	0-0	2.0-2	0	3	1	0					

Opponent	Tackles	Sacks	TFL-Y	FC	PBU	Int.	QBH
at Texas State	5	1.0-10	1.0-10	0	0	0	1
vs. SFA	5	0.5-1	0.5-1	0	4	0	0
vs. MT	5	0-0	0-0	0	0	1	0
at UAB	0	0-0	0-0	0	0	0	0
at #15 BYU	4	0-0	0-0	0	0	0	0
vs. Army		DNP					
vs. LA Tech	1	0-0	0-0	0	0	0	0
at FAU	1	0-0	0-0	0	0	0	0
vs. UTEP	0	0-0	0-0	0	0	0	0
at Southern Miss	3	0-0	1.0-1	0	0	0	0
vs. North Texas	5	0-0	0-0	0	0	0	1
vs. #16 Louisiana	6	0-0	0-0	0	0	0	0
Totals	35	1.5-11	2.5-12	0	4	1	2

2019 G	AME-	BY-G	AME					
	Att.	Yds.	TD	Long	Rec.	Yds.	TD	Long
vs. UIW	0	0	0	0	1	10	0	10
at Baylor	0	0	0	0	1	7	0	7
vs. Army	0	0	0	0	0	0	0	0
at UNT	0	0	0	0	1	25	0	25
at UTEP	0	0	0	0	2	16	0	8
vs. UAB	0	0	0	0	2	14	0	9
vs. Rice	0	0	0	0	2	33	0	19
at TAMU		DNP						
at ODU		DNP						
vs. USM		DNP						
vs. FAU	0	0	0	0	0	0	0	0
at LA Tech	0	0	0	0	0	0	0	0
Totals	0	0	0	0	9	105	0	25

2019 GAME-BY-GAME										
Opponent	Tackles	Sacks	TFL-Y	FC	PBU	Int.	QBH			
vs. UIW	0	0-0	0-0	0	0	0	0			
at Baylor	0	0-0	0-0	0	0	0	0			
vs. Army	0	0-0	0-0	0	0	0	0			
at UNT	0	0-0	0-0	0	0	0	0			
at UTEP	0	0-0	0-0	0	0	0	0			
vs. UAB	0	0-0	0-0	0	0	0	0			
vs. Rice	0	0-0	0-0	0	0	0	0			
at Texas A&M		DNP								
at ODU		DNP								
vs. USM		DNP								
vs. FAU	0	0-0	0-0	0	0	0	0			
at LA Tech	2	0-0	0-0	0	0	0	0			
Totals	2	0-0	0-0	0	0	0	0			

2018 G	AMIE-	BY-G	AME					
Opponent	Att.	Yds.	TD	Long	Rec.	Yds.	TD	Long
at Ariz. St.	0	0	0	0	3	51	0	33
vs. Baylor	0	0	0	0	1	7	0	7
at Kansas St.	0	0	0	0	1	6	0	6
vs. TXST	0	0	0	0	2	8	0	4
vs. UTEP	0	0	0	0	0	0	0	0
at Rice	0	0	0	0	1	23	0	23
vs. LA Tech	0	0	0	0	2	20	0	15
at USM	0	0	0	0	0	0	0	0
at UAB	0	0	0	0	0	0	0	0
vs. FIU	0	0	0	0	2	10	0	7
at Marshall	0	0	0	0	0	0	0	0
vs. UNT	0	0	0	0	3	33	1	15
Totals	0	0	0	0	15	158	1	33

# « CAREER RECORD WATCH »

Rushes  1. Sincere McCormick 2. Jarveon Williams 3. Jalen Rhodes  Rushing Yards 1. Sincere McCormick 2. Jarveon Williams 3. Jalen Rhodes	474	<b>2019-pres.</b> 2013-16	1 Kerry Thomas Jr	<b>1,582</b> 1,478	2014-17 <b>2019-pres.</b> 2011-14	1 Sincere McCormick David Glasco II 3 Jarveon Williams	22 20	2011-14
1. Sincere McCormick 2. Jarveon Williams 3. Jalen Rhodes  Rushing Yards 1. Sincere McCormick 2. Jarveon Williams	474		3 Kam Jones	1,478	2011-14	3 Jarveon Williams	20	
Jarveon Williams     Jalen Rhodes  Rushing Yards     Sincere McCormick     Jarveon Williams	474							2013-16
3 Jalen Rhodes		2013-16	4 Iosh Stewart					
Rushing Yards 1 Sincere McCormick 2 Jarveon Williams	421				2016-17	Jalen Rhodes		
1 Sincere McCormick 2 Jarveon Williams		2015-18	Joshua Cephus	1,0/2	2019-pres.	5 Evans Okotcha	19	2011-13
1 Sincere McCormick 2 Jarveon Williams			Yards Per Reception (min. 40 rece	ptions)		Touchdowns Responsible For		
2 Jarveon Williams	2,991	2019-pres.	1 Kenny Bias		2011-15	1 Eric Soza	62	2011-13
		2013-16	2 Cole Hubble		2011-14	2 Dalton Sturm		2014-17
		2015-18	3 Josh Stewart		2016-17	3 Frank Harris		2019-pres.
			4 Evans Okotcha		2011-13	4 Sincere McCormick	26	2019-pres.
Rushing Yards Per Attempt (min. 1			5 Zakhari Franklin	13.63	2019-pres.	Extra Points		
1 Sincere McCormick 2 Jarveon Williams	5.40	2019-pres.	Receiving Yards Per Game				109	2011-14
Jalen Rhodes	5.05	2015-16	1 Zakhari Franklin	68.8	2019-pres.	2. Hunter Duplessis		
Juleii Kilodes	4./4	2013-10	2 Josh Stewart		2016-17	3 Victor Falcon		
Rushing Yards Per Game (min. 10	games)		3 Joshua Cephus		2019-pres.	4 Jared Sackett		2017-18
1 Sincere McCormick	106.8		4 Kerry Thomas Jr		2014-17			
2 Jarveon Williams		2013-16	5 Greg Campbell Jr	34.3	2015-18	Field Goals	10	0011 14
3 Frank Harris	43.6	2019-20	Bassisina Taushdaum			1 Sean lanno	49	2011-14
n 1:			Receiving Touchdowns  1. Kerry Thomas Jr.	17	2014-17	3 Jared Sackett		
Rushing Touchdowns 1 Sincere McCormick	0.5	2019-pres.	2 Zakhari Franklin		2014-17 2019-pres.	4 Victor Falcon		2015-17
	20		3 David Morgan II	8		4 Yidioi Yaleoni		2010 17
3 Jarveon Williams			Josh Stewart	8	2016-17	SPECIAL TEAMS		
4 Jalen Rhodes			Joshua Cephus		2019-pres.			
						Kickoffs		
PASSING			MISCELLANEOUS			1 Daniel Portillo		
							157	
Passing Attempts	0//	0033 10	Total Offense Yards  1. Eric Soza	7,970	2011-13	3 Hunter Duplessis 4 Matthew Cluck	101	2017-pres.
	966			7,970 6,995	2014-17	4 Mairnew Cluck	31	2019
2 Dalton Sturm  3 Frank Harris	485	2014-17 2019-pres.	3. Frank Harris		2019-pres.	Touchbacks		
4 Lowell Narcisse	<b>465</b> 257		4 Sincere McCormick		2019-pres.	1 Daniel Portillo	62	2014-17
4 E0Well 1 (arcisse	20/	2017 20	5 Jarveon Williams		2013-16	2. Sean lanno	49	2011-14
Passing Completions						3 Hunter Duplessis	35	2017-pres.
1 Eric Soza	574	2011-13	Total Offense Yards Per Game (mi			4 Josh Ward	29	
2 Dalton Sturm		2014-17		249.1		5 Matthew Cluck	20	2019
3 Frank Harris	324	2019-pres.	2 Frank Harris		<b>2019-pres.</b> 2014-17			
4 Lowell Narcisse	142	2019-20	3 Dalton Sturm  4 Lowell Narcisse	199.9 150.7	2014-17 2019-pres.	Punts 1 Yannis Routsas	254	2015-18
Passing Yards			5. Sincere McCormick			2. Kristian Stern		
1 Eric Soza	6 952	2011-13	J JINCOLO MCCOLINICK	00.0		3. Lucas Dean		
2 Dalton Sturm		2014-17	All-Purpose Yards			4 Josh Ward		2011-14
3. Frank Harris		2019-pres.	1 Jarveon Williams	3,463	2013-16	5 Daniel Portillo	4	2014-17
4 Lowell Narcisse		2019-pres.	2 Sincere McCormick		2019-pres.			
			3 Kam Jones	3,144	2011-14	Punting Average (min 40 attemp		
Passing Yards Per Game			4 Jalen Rhodes	2,469	2015-18	1 Lucas Dean		
1 Eric Soza	217.2		All-Purpose Yards Per Game			Z Yannis Routsas     Kristian Stern	41.48 40.77	
2 Dalton Sturm  3 Frank Harris			1. Sincere McCormick	120.7	2019-pres.	5 Krislidii Sierii	40.//	2011-14
4 Blake Bogenschutz			2 Jarveon Williams			Punt Returns		
5 Ryan Polite			3. Kam Jones	69.9	2011-14	1 Sheldon Jones	54	2018-pres.
o,	20.0					2 Kenny Harrison	43	2011-14
Completion Percentage (min. 100	attempts)		Games Played			3 JaBryce Taylor	21	2015-16
1 Frank Harris	66.8	2019-pres.	1 B.J. Daniels	50	_ 2016-pres.	DEFENCE		
2 Tucker Carter	59.5	2012-14	2 Eric Banks	48	2016-19	DEFENSE		
3 Eric Soza	59.4	2011-13	3 Carl Austin III	47 47	2015-19	Todder Front		
Dalton Sturm	59.4	2014-17	Jarrod Carter-McLin Reed Darragh		2016-19 2013-17	Tackles For Loss  1 Marcus Davenport	38.0	2014-17
5 Blake Bogenschutz	58.5	2014-15	CJ. Levine	47	2015-17	2 Kevin Strong Jr		2015-18
Passing Efficiency (min. 100 attem	nts)		Andrew Martel	47	2016-19	3. Jason Neill	23.5	2011-15
Dalton Sturm		2014-17		47	2015-18	4 Josiah Tauaefa	22.5	2016-18
2 Eric Soza	130.8	2011-13	9 Dominic Pastucci	46	2017-pres.	Jaylon Haynes		2017-pres.
3 Frank Harris	133.1	2019-pres.	DeQuarius Henry	44	2017-pres.	Lorenzo Dantzler		2018-pres.
4 Lowell Narcisse	119.2	2019-pres.	Jaylon Haynes	42	_ 2016-pres.	Clarence Hicks	20.0	2019-pres.
5 Blake Bogenschutz	115.5	2014-15	Lorenzo Dantzler	41	2018-pres.			
			SCORING			Sacks 1 Marcus Davenport	22.0	2014-17
Passing Touchdowns	49	2014-17	SCORIITO			2 Jason Neill	14.0	2011-15
1 Dalton Sturm 2 Eric Soza	49 46	2014-17	Points Points			3. Josiah Tauaefa	11.5	2016-18
	<sup>40</sup>	2019-pres.		156	2019-pres.	4 DeQuarius Henry		
4. Lowell Narcisse	1i	2019-pres.	2 David Glasco II	134	2011-14	5 Cody Rogers		2011-14
			2 Jarveon Williams	120	2013-16	Lorenzo Dantzler	10.0	2018-pres.
RECEIVING			Jalen Rhodes	120	2015-18			
			5 Evans Okotcha	114	2011-13	Quarterback Hurries	01	0014.1=
Receptions	100		Daints by a Viels			1 Marcus Davenport	21 <b>20</b>	2014-17
1 Kam Jones	130	2011-14	Points by a Kicker  1 Sean lanno	256	2011-14	2 Lorenzo Dantzler 3 Jason Neill	20 17	<b>2018-pres.</b> 2011-15
	127	2014-17	2. Hunter Duplessis		2017-14	3 Jason Neili 4 Cody Rogers	1/ 14	2011-13
,		2019-pres. 2019-pres.	3 Jared Sackett		2017-pres.	5 Josiah Tauaefa		
3 Zakhari Franklin	11111							
3 Zakhari Franklin 4 Joshua Cephus			4 Victor Falcon	86	2015-17			
3 Zakhari Franklin	94	2012-15	4 Victor Falcon	86	2015-17			

# «LONGEST PLAYS»

#### **LONGEST PLAYS**

Yards Player	Play	TD	Opponent	Date
92Jarveon Williams	Rush	_ N _		
87Kam Jones	Kickoff Return	_ N _	at Florida Atlantic	9/27/14
85Jarveon Williams	Rush	Y	vs. Colorado State	9/26/15
84Kenny Harrison	Kickoff Return	_ N _	at Georgia State	9/15/12
84Kam Jones	Rush	Y	at Tulsa	11/2/13
82Kenny Bias	Reception	Y	at New Mexico State	9/29/12
82Triston Wade	Interception Return	Y	at Tulsa	11/2/13
82Michael Egwuagu	Blocked FG Return .	Y	at Louisiana Tech	11/12/16
81Rashad Wisdom	Interception Return	Y	at Texas State	9/12/20
80 Jalen Rhodes	Rush	Υ	vs. Southern Miss	10/8/16

#### **LONGEST RUSHES**

Yards Player	TD	Opponent	<u>Date</u>
92Jarveon Williams	N		
85Jarveon Williams	Y	vs. Colorado State	9/26/15
84Kam Jones	Y	at Tulsa	11/2/13
80Jalen Rhodes	Y	vs. Southern Miss	10/8/16
78Jarveon Williams	Y	vs. Rice	11/21/15
77Evans Okotcha	Y	vs. Minot State	11/17/11
73Tyrell Clay	N	vs. Rice	10/21/17
71Brett Winnegan	Y	at Texas State	9/23/17
71Frank Harris	N	vs. North Texas	11/28/20
70 David Glasco II	N	vs. Southern Miss	11/13/14

#### **LONGEST PASSES**

Yards Player	TD	Opponent	Date
82Eric Soza (to Kenny Bias)	Y	at New Mexico State	9/29/12
77Dalton Sturm (to Josh Stewart)	_ N _	vs. Southern Miss	10/8/16
75Dalton Sturm (to Josh Stewart)	Y	at Rice	10/15/16
75Lowell Narcisse (to Joshua Cephus)	Y	vs. Southern Miss	11/16/19
73Dalton Sturm (to Kerry Thomas Jr.)	Y	vs. Charlotte	11/26/16
71Dalton Sturm (to Kerry Thomas Jr.)	Y	vs. Southern Miss	10/8/16
69Ryan Polite (to Evans Okotcha)	Y	vs. San Jose State	10/20/12
67Eric Soza (to Kenny Bias)	Y	vs. Oklahoma State	9/7/13
65Lowell Narcisse (to Zakhari Franklin)	_ N _	at Old Dominion	11/9/19
63Eric Soza (to David Morgan II)	_ N _	vs. Northeastern State	9/3/11
63Eric Soza (to Brandon Freeman)	Y	vs. Bacone	9/24/11

#### **LONGEST KICKOFF RETURNS**

Yards Player	TD_	Opponent	Date
87Kam Jones	_ N	at Florida Atlantic	9/27/14
84Kenny Harrison	_ N	at Georgia State	9/15/12
65Brett Winnegan	_ N	vs. Army	9/14/19
57Matt Guidry	_ N	at Middle Tennessee	11/5/16
51Brett Winnegan	_ N	at North Texas	10/14/17
48Matt Guidry	_ N	vs. Charlotte	11/26/16
44Matt Guidry	_ N	at Louisiana Tech	11/25/17
44B.J. Daniels	_ N	at Louisiana Tech	11/30/19
43Brennon Dingle	_ N	vs. Middle Tennessee	9/25/20
43Dadrian Taylor	_ N	vs. UNLV	10/2/21
41Kenny Harrison	_ N	vs. Bacone	9/24/11
41Dadrian Taylor	_ N _	vs. Lamar	9/11/21

## **LONGEST PUNT RETURNS**

<b>Yards</b>	_Player	TD_	Opponent	Date
	_Kenny Harrison			
76	_Sheldon Jones	_Y	vs. Lamar	_ 9/11/21
62	_Kenny Harrison	N_	vs. Oklahoma State	9/7/13
54	_Kenny Harrison	N_	vs. Northwestern Oklahoma State	9/22/12
54	_Aaron Grubb	N_	vs. Northwestern Oklahoma State	9/22/12
36	_Matt Guidry	N_	at Louisiana Tech	11/12/16
34	_Kenny Harrison	N_	vs. Arizona	9/4/14
33	Sheldon Jones	N_	vs. Middle Tennessee	_9/18/21
31	_Kenny Harrison	N_	at Oklahoma State	_9/13/14

#### **LONGEST INTERCEPTION RETURNS**

<b>Yards</b>	Player	TD	Opponent	<u>Date</u>
	Triston Wade			
81	_Rashad Wisdom	_Y	_at Texas State	_9/12/20
67	_Jason Neill	_Y	vs. Minot State	11/17/11
58	_Dadrian Taylor	_Y	_at Texas A&M	_ 11/2/19
40	_Michael Egwuagu	_Y	_ at UTEP	_10/3/15
38	Triston Wade	_Y	vs. Northwestern Oklahoma State	9/22/12
36	_Mauricio Sanchez	N	_ at Houston	_8/29/14
35	_Nate Gaines	N	_at Louisiana Tech	11/25/17
34	_Rashad Wisdom	_Y	_vs. Rice	10/19/19
32	Trevor Baker	Ν	at UTEP	10/3/15

#### **LONGEST FUMBLE RETURNS**

Yards Player	TD	Opponent	Date
59Michael Egwuagu	N	vs. North Texas	10/29/16
50Steven Kurfehs	Y	vs. San Jose State	10/20/12
44Charles Wiley	Y	vs. Lamar	9/11/21
34Marcus Davenport	Y	vs. Rice	10/21/17
27Lorenzo Dantzler	Y	vs. Texas State	9/22/18
22Josiah Tauaefa	Y	at Texas State	9/23/17
16Crosby Adams III	Y	vs. UAB	10/26/13
16Crosby Adams III	N _	vs. Tulane	11/9/13

#### **LONGEST FIELD GOALS**

Yards Player	Opponent	Date
53Sean lanno	at Florida Atlantic	9/27/14
51Jared Sackett	vs. UTEP	9/29/18
51Sean lanno	at South Alabama	9/1/12
51Daniel Portillo	vs. Kansas State	9/12/15
50Hunter Duplessis	vs. Army	10/17/20
49Hunter Duplessis	at Florida Atlantic	10/31/20
49Hunter Duplessis	vs. UTEP	11/14/20
48Sean lanno	vs. South Alabama	10/8/11
48Hunter Duplessis	at UAB	10/3/20
47Sean lanno	at South Alabama	9/1/12
47Jared Sackett	vs. Baylor	9/8/18

#### **LONGEST PUNTS**

Yards Player	Opponent	Date
69Kristian Stern	at Oklahoma State	9/13/14
67Lucas Dean	at Florida Atlantic	10/31/20
63Yannis Routsas	vs. Baylor	9/8/18
62Yannis Routsas	at UTEP	10/3/15
61Yannis Routsas	at North Texas	10/14/17
60Kristian Stern	at Tulsa	11/2/13
60Yannis Routsas	at Old Dominion	9/24/16

#### **LONGEST PLAYS AGAINST**

\* longest of each type of play

<u>Yards</u>	_Player	Play	_TD	Team	Date
100	_Autrey Golden	Kickoff Return	Y	UTEP	9/21/13
96	William Jackson	Interception Return	Y	Houston	9/28/13
91	_Jeremiah Haydel	Punt Return	Y	Texas State	9/12/20
85	_Cayleb Jones	Pass (Anu Solomon) _	Y	Arizona	9/4/14
89	_Ito Smith	Rush	Y	Southern Miss	10/7/17
78	_Brandon Wilson	Blocked FG Return	Y	Houston	9/28/13
74	Marcus Ripley	Punt		Texas State	9/23/17
54	_Zane Gonzalez	Field Goal		Arizona State	9/16/16
45	_SaQwan Edwards	Fumble Return	Y	New Mexico	8/31/13
45	_Kishawn McClain	Fumble Return	Y	North Texas	10/31/15

# « GAME SUPERLATIVES »

#### 100-PLUS RUSHING YARDS (37)

	Player		Opponent	
251	Sincere McCormick	23	vs. North Texas	11/28/20
197	Sincere McCormick	29	at Texas State	9/12/20
189	Sincere McCormick	22	at UTEP	10/5/19
186	Jarveon Williams	19	at Charlotte	11/14/15
184	Sincere McCormick	42	at Memphis	9/25/21
174	Jalen Rhodes	15	at Texas State	9/23/17
173	Sincere McCormick	32	at Southern Miss	11/21/20
170	Jarveon Williams	13	vs. Colorado State	9/26/15
165	Jalen Rhodes	14	vs. Southern Miss	10/8/16
165	Sincere McCormick	37	vs. Louisiana Tech	10/24/20
163	Jarveon Williams	22	vs. Rice	11/21/15
153	Tyrell Clay	11	vs. Rice	10/21/17
			at UAB	
35	David Glasco II	21	at Tulsa	11/2/13
34	Sincere McCormick	23	at Old Dominion	11/9/19
33	Jarveon Williams	28	at UTEP	10/3/15
33	Sincere McCormick	18	vs. Army	10/17/20
25	Jarveon Williams	16	at New Mexico	12/17/16
			vs. UTEP	
			vs. UIW	
			vs. Southern Miss	
22	Sincere McCormick	23	vs. Louisiana	12/26/20
19	Sincere McCormick	17	at Louisiana Tech	11/30/19
17	Sincere McCormick	31	at Illinois	9/4/21
115	Lowell Narcisse*	19	at UTEP	10/5/19
13	Frank Harris*	6	vs. North Texas	11/28/20
109	Jarveon Williams	21	at Middle Tennessee	11/5/16
108	David Glasco II	16	vs. Southern Miss	11/13/14
106	Evans Okotcha	8	vs. Bacone	9/24/11
105	Brandon Armstrong	10	vs. Minot State	11/19/11
05	Evans Okotcha	26	vs. Louisiana Tech	11/30/13
			vs. Middle Tennessee	
			at North Texas	
04	Jarveon Williams	21	vs. UTEP	10/22/16
			vs. Stephen F. Austin	
			at Baylor	
			vs. Northeastern State	

## \* denotes quarterback

#### **300-PLUS PASSING YARDS (8)**

Yards	Player	Comp-Att-Int	Opponent	Date
367	_ Dalton Sturm	27-43-1	vs. Southern Miss	10/7/17
332	_ Blake Bogenschutz	25-43-1	at Arizona	9/3/15
325	Lowell Narcisse	21-40-1	vs. Southern Miss	11/16/19
316	_ Eric Soza	29-40-3	vs. Houston	9/28/13
314	_ Eric Soza	23-41-0	at Louisiana Tech	11/3/12
312	Frank Harris	22-26-0	vs. UTEP	11/14/20
308	_ Eric Soza	24-41-2	vs. Oklahoma State	9/7/13
302	_ Ryan Polite	20-32-1	vs. San Jose State	10/20/12

#### 100-PLUS RECEIVING YARDS (21)

Yards	Player		Opponent	Date
186			vs. UNT	11/24/18
155	Zakhari Franklin	10	at Illinois	9/4/21
145	Kerry Thomas Jr	5	vs. Charlotte	11/26/16
138	Zakhari Franklin	12	vs. Army	10/17/20
134	Zakhari Franklin	6	at Old Dominion	11/9/19
120	Kam Jones	8	at McNeese State	11/12/11
119	Zakhari Franklin	6	vs. Middle Tennessee	9/25/20
118	Zakhari Franklin	6	vs. UTEP	11/14/20
115	Zakhari Franklin	5	vs. Louisiana	12/26/20
114	Zakhari Franklin	8	vs. Middle Tennessee	9/18/21
113	Josh Stewart	7	at Louisiana Tech	11/12/16
109	David Morgan II	9	at Arizona	9/3/15
109	De'Corian Clark	7	vs. UNLV	10/2/21
108	Brandon Freeman	5	at UC Davis	10/15/11
108	Greg Campbell Jr	10	vs. Southern Miss	10/7/17
106	Kerry Thomas Jr	10	vs. Marshall	11/18/17
103	Kam Jones	7	at Sam Houston State	10/1/11
103	Kam Jones	5	vs. South Alabama	10/8/11
103	Josh Stewart	2	at Rice	10/15/16
101	Cole Hubble	3	at Louisiana Tech	11/3/12
101	Josh Stewart	5	vs. Southern Miss	10/7/17

## | 12-PLUS TACKLES (39)

No.	Player	UA-A	Opponent	Date
19	Jamal Ligon	8-11	vs. Middle Tennessee	9/25/20
16	Cody Rogers	7-9	at McNeese State	11/12/11
16	Kelechi Nwachuku	9-7	vs. Army	10/17/20
15	Duke Wheeler	10-5	vs. Louisiana Tech	10/10/15
15	Josiah Tauaefa	2-13	at Old Dominion	9/24/16
14	Duke Wheeler	11-3	at Charlotte	11/14/15
14	Andrew Martel	10-4	at Southern Miss	10/20/18
14	C.J. Levine	4-10	at Marshall	11/17/18
14	Josiah Tauaefa	8-6	vs. North Texas	11/24/18
	Steven Kurfehs			
13	Steven Kurfehs	9-4	at Sam Houston State	10/1/11
13	Brandon Reeves	4-9	vs. McNeese State	11/10/12
13	Duke Wheeler	6-7	vs. Old Dominion	11/7/15
13	Duke Wheeler	8-5	vs. Middle Tennessee	11/28/15
13	Josiah Tauaefa	9-4	vs. Alabama State	9/3/16
13	Josiah Tauaefa	7-6	vs. Louisiana Tech	10/13/18
	Josiah Tauaefa			
13	Darryl Godfrey	5-8	vs. FIU	11/10/18
13	Rashad Wisdom	9-4	at Florida Atlantic	10/31/20
13	Rashad Wisdom	6-7	vs. Louisiana	12/26/20
12	Mauricio Sanchez	6-6	at Sam Houston State	10/1/11
12	Steven Kurfehs	9-3	vs. South Alabama	10/8/11
12	Mark Waters	4-8	vs. Minot State	11/19/12
12	Brandon Reeves	4-8	at South Alabama	9/1/12
12	Brandon Reeves	3-9	at New Mexico State	9/29/12
	Brandon Reeves			
12	Nic Johnston	6-6	at Louisiana Tech	11/3/12
12	Triston Wade	9-3	at Arizona	9/14/13
12	Triston Wade	7-5	vs. Houston	9/28/13
	Jens Jeters			
12	Nate Gaines	9-3	vs. Louisiana Tech	10/10/15
12	Michael Egwuagu	5-7	at Colorado State	9/10/16
12	Josiah Tauaefa	5-7	vs. Southern Miss	10/8/16
12	La'Kel Bass	2-10	at Rice	10/15/16
12	C.J. Levine	7-5	at Southern Miss	10/20/18
12	Les Maruo	8-4	at Southern Miss	10/20/18
12	C.J. Levine	10-2	at UAB	11/3/18
12	Les Maruo	1-11	vs. FIU	11/10/18
12	Josiah Tauaefa	1-11	at Marshall	11/17/18

#### 2-PLUS SACKS (26)

No.	Player	Yds	Opponent	Date
	Marlon Smith	27	vs. McMurry	9/10/11
	Robert Singletary			
2.5	Marcos Curry	12	vs. Southern	9/16/17
2.5	Marcus Davenport	24	at North Texas	10/14/17
2.5	Josiah Tauaefa	20	vs. Texas State	9/22/18
2.0	Marlon Smith	16	at UC Davis	10/15/11
2.0	Codie Brooks	10	vs. Oklahoma State	9/7/13
2.0	Codie Brooks	99	at Marshall	10/5/13
2.0	Robert Singletary	16	at Marshall	10/5/13
2.0	Cody Rogers	8	vs. UTEP	10/25/14
2.0	Jason Neill	15	vs. North Texas	10/31/15
2.0	Jason Neill	99	at Charlotte	11/14/15
2.0	Marcus Davenport	6	vs. Rice	11/21/15
2.0	Jason Neill	8	vs. Rice	11/21/15
2.0	Marcus Davenport	2	vs. Alabama State	9/3/16
2.0	Josiah Tauaefa	14	vs. Alabama State	9/3/16
2.0	La'Kel Bass	12	at Middle Tennessee	11/5/16
2.0	Marcus Davenport	10	at Louisiana Tech	11/12/16
2.0	Marcus Davenport	8	vs. Rice	10/21/17
2.0	Lorenzo Dantzler	14	vs. UIW	8/31/19
2.0	Jarrod Carter-McLin	13	at UTEP	10/5/19
2.0	Jaylon Haynes	4	vs. Stephen F. Austin	9/19/20
	Trumane Bell II			
2.0	Clarence Hicks	15	at Memphis	9/25/21
2.0	Dadrian Taylor	10	vs. UNLV	10/2/21

#### 2-PLUS INTERCEPTIONS (4)

No	Player	Yds	Opponent	Date
2	Triston Wade	93	at Tulsa	11/2/13
2	Nate Gaines	11	at UTEP	10/3/15
2	Bennett Okotcha	14	at Southern Miss	10/17/15
2	Clayton Johnson	10	Rice	10/21/17

## « OPPONENT SINGLE-GAME RECORDS »

#### **TEAM**

Points: 69, Oklahoma State, 9/19/15

Touchdowns: 9, Oklahoma State, 9/19/15; Louisiana Tech, 11/12/16; Baylor, 9/7/19

**First Downs:** 33, Louisiana Tech, 11/3/12 **Rushing Attempts:** 60, Army, 10/17/20 **Rushing Yards:** 419, UAB, 11/3/18

**Rushing Touchdowns:** 5, Baylor, 9/7/19; Texas A&M, 11/2/19

Passing Completions: 35, Oklahoma State, 9/7/13

Passing Attempts: 50, UTEP, 10/3/15; Southern Miss, 10/8/16

Passing Yards: 518, Oklahoma State, 9/7/13 Passing Touchdowns: 6, Oklahoma State, 9/7/13

Total Plays: 89, Southern Miss, 10/8/16; Middle Tennessee, 9/25/20

**Total Offense:** 668, UAB, 11/3/18

Third-Down Conversions: 12 (of 20), Rice, 11/8/14 Fourth-Down Conversions: 4 (of 5), Charlotte, 11/14/15

**Turnovers:** 6, Houston, 8/29/14 **Tackles For Loss:** 15, Arizona State, 9/1/18

**Sacks:** 9, Arizona State, 9/1/18

Forced Fumbles: 4, San Jose State, 10/20/12; Oklahoma State, 9/19/15 Fumble Recoveries: 5, San Jose State, 10/20/12; Oklahoma State, 9/19/15

Interceptions: 4, Houston, 9/28/13; FIU, 11/10/18

Passes Defended: 10, Marshall, 10/5/13

Safeties: 1, Sam Houston State, 10/1/11; Colorado State, 9/26/15

Extra Points: 9 (of 9), Oklahoma State, 9/19/15; 9 (of 9), Louisiana Tech, 11/12/16; 9 (of 9), Baylor, 9/7/19

Field Goals: 4, Arizona, 9/4/14; North Texas, 11/29/14; Southern Miss, 10/17/15; Arizona State, 9/16/16; UAB, 10/12/19; Louisiana Tech, 10/24/20

**Kickoffs:** 12, Oklahoma State, 9/19/15

**Touchbacks:** 8, Baylor, 9/7/19 **Kickoff Returns:** 8 (4x), last, Southe

Kickoff Returns: 8 (4x), last, Southern Miss, 10/8/16 Kickoff Return Yards: 185, UTEP, 11/14/20

Punts: 10 (2x), last, Northwestern Oklahoma State, 9/22/12

Punt Returns: 6, Sam Houston State, 10/1/11 Punt Return Yards: 149, Texas State, 9/12/20 Blocked Kicks: 2, McMurry, 9/10/11 Penalties: 15 (for 157), Louisiana Tech, 11/3/12

#### **INDIVIDUAL**

**Points:** 18, (5x), last, Isaiah Spiller, Texas A&M, 11/2/19 **Touchdowns:** 3, (5x), last, Isaiah Spiller, Texas A&M, 11/2/19

Rushing Attempts: 30, Nick Wilson, Arizona, 9/4/14; Jasen Oden, Colorado State, 9/26/15

**Rushing Yards:** 217, Isaiah Spiller, Texas A&M, 11/2/19 **Longest Rush:** 89 (TD), Ito Smith, Southern Miss, 10/7/17

Rushing Touchdowns: 3, Kenneth Dixon, Louisiana Tech, 11/3/12; Isaiah Spiller, Texas A&M, 11/2/19

Passing Completions: 34, Cody Stroud, McNeese State, 11/10/12

Passing Attempts: 49, Ryan Metz, UTEP, 10/3/15 Passing Yards: 387, Isiah Brady, Charlotte, 11/17/18

Longest Passing Completion: 85 (TD), Anu Solomon to Cayleb Jones, Arizona, 9/4/14

Passing Touchdowns: 5, Brandon Doughty, WKU, 11/22/14 Total Offense: 447, David Washington, Old Dominion, 11/7/15

Receptions: 13, Darnell Smith, North Texas, 11/23/13; Trent Tayor, Louisiana Tech, 10/10/15

Receiving Yards: 182, Jaylon Guyton, North Texas, 10/14/17); Harrison Bryant, Florida Atlantic, 11/23/19

Receiving Touchdowns: 2, Denzel Mims, Baylor, 9/7/19; Marcell Barbee, Texas State, 9/12/20; Gerrit Prince, UAB, 10/3/20

Tackles: 18, Trey Baldwin, Louisiana Tech, 10/24/20

Tackles For Loss: 4.5, Larry Ogunjobi, Charlotte, 11/14/15; Myles Garrett, Texas A&M, 11/19/16

**Sacks:** 4.5, Myles Garrett, Texas A&M, 11/19/16

Forced Fumbles: 2, (3x), last Nick Gathrite, UTEP, 10/25/14

Fumble Recoveries: 2, Bene Benwikere, San Jose State, 10/20/12; Deric Robertson, Oklahoma State, 9/19/15 Interceptions: 2, Kenneth Jenkins, Sam Houston State, 10/1/11; Terrell Pinson, Louisiana Tech, 10/18/14

Longest Interception Return: 96 (TD), William Jackson, Houston, 9/28/13 Interception Touchdowns: 1, (11x), last, Ezekiel Barnett, Louisiana Tech, 10/24/20

Extra Points: 8 (of 8), Ben Grogan, Oklahoma State, 9/7/13 & 9/19/15; Jonathan Barnes, Louisiana Tech, 11/12/16

Field Goals: 4, (6x), last, Jacob Barnes, Louisiana Tech, 10/24/20 Longest Field Goal: 54, Zane Gonzalez, Arizona State, 9/16/16

Kickoffs: 10, Ben Grogan, Oklahoma State, 9/19/15; Jonathan Barnes, Louisiana Tech, 11/12/16

Touchbacks: 9, Nick Vogel, UAB, 11/3/18

Kickoff Returns: 7, Stanley Johnson, Bacone, 9/24/11 Kickoff Return Yards: 167, Walter Dawn, UTEP, 11/14/20 Longest Kickoff Return: 100 (TD), Autrey Golden, UTEP, 9/21/13

Punts: 10, Kyle Ulbrich, Middle Tennessee, 9/18/21
Longest Punt: 74, Marcus Ripley, Texas State, 9/23/17
Punt Returns: 5, Brandon Closner, Sam Houston State, 10/1/11
Punt Return Yards: 149, Jeremiah Haydel, Texas State, 9/12/20
Longest Punt Return: 91, Jeremiah Haydel, Texas State, 9/12/20
Blocked Kicks: 1, (12x) last Zaylin Wood, Middle Tennessee, 9/18/21

«THE LAST TIME» **SURPASSED 500-YARDS TOTAL OFFENSE** 100 YARDS RUSHING AND 250 YARDS PASSING Frank Harris (262 passing, 104 rushing), vs. SFA (9/19/20) 569 at Texas State (9/23/17) By UTSA 563, Middle Tennessee (9/25/20 **10 OR MORE RECEPTIONS** By Opp **SURPASSED 600-YARDS TOTAL OFFENSE** 10, Zakhari Franklin, at Illinois (9/4/21) By UTSA By UTSA 624, vs. North Texas (11/28/20) Ву Орр. 10, Harrison Bryant, FAU (11/23/19) 668, UAB (11/03/18) By Opp. THREE OR MORE TD RECEPTIONS **SCORED 50+ MORE POINTS** By UTSA 54, vs. Lamar (9/11/21) By UTSA 3, Denzel Mims, Baylor (9/07/19) By Opp. Ву Орр. 63, Baylor (9/07/19) THREE FIELD GOALS **TEAM RUSHED FOR 300 YARDS** By UTSA 3, Hunter Duplessis, vs. Lamar (9/11/21) By Opp. 3, James McCort, Illinois (9/4/21) 443, vs. North Texas (11/28/20) By UTSA 305, Army (10/17/20) Ву Орр **FOUR FIELD GOALS 50+ RUSHES** By UTSA 4, Sean lanno vs. Southern Miss (11/13/14) 62, at Memphis (9/25/21) 4, Jacob Barnes, Louisiana Tech (10/24/20) By UTSA By Opp. 50, FAU (10/31/20) Ву Орр 50+ YARD FIELD GOAL 5+ RUSHING TDS By UTSA 50, Hunter Duplessis, vs. Army (10/17/20) By UTSA 5, vs. North Texas (11/28/20) By Opp. 53, James McCort, Illinois (9/4/21) Ву Орр. 5, at Baylor (9/07/19) **MADE 15+ TACKLES TEAM PASSED FOR 500 YARDS** 16, Kelechi Nwachuku, vs. Army (10/17/20) By UTSA 18, JJ Russell, Memphis (9/25/21) By UTSA N/A By Opp. By Opp. 518, Oklahoma State (9/07/13) **TEAM INTERCEPTED THREE PASSES** By UTSA **100-YARD RUSHER** 3, at UAB (10/3/20) 4, vs. FIU (11/10/18) By UTSA 184, Sincere McCormick at Memphis (9/25/21) By Opp. Ву Орр 127, Elijah Mitchell, Louisiana (12/26/20) BLOCKED KICK (PUNT/FG/PAT) RETURNED FOR SCORE **TWO 100-YARD RUSHERS** By UTSA [FG] Michael Egwaugu [82-yard return] By UTSA Sincere McCormick (189) & Lowell Narcisse (115), at UTEP (10/5/19) (blocked by Kevin Strong Jr.), at Louisiana Tech (11/12/16) [PUNT] Markell Rice [8-yard return] Damarcus Smith (137) & Jeffrey Wilson (127), North Texas (10/31/15) Ву Орр. Ву Орр (blocked by Chris Williams), McMurry (9/10/11) **THREE 100-YARD RUSHERS** By UTSA **BLOCKED FIELD GOAL** N/A By UTSA Tariq Woolen, at Marshall (11/17/18) Ву Орр. Zaylin Wood, Middle Tennessee (9/18/21) By Opp. **200-YARD RUSHER BLOCKED POINT AFTER TOUCHDOWN** By UTSA 217, Isaiah Spiller, Texas A&M (11/2/19) By Opp. By UTSA Peter Gray, vs. Middle Tennessee (9/25/20) By Opp. Ryan Duran, Army (10/17/20) **50-YARD RUSH PLAY** 52, B.J. Daniels, vs. UTEP (11/14/20) **SCORED A SAFETY** By UTSA Ву Орр 54, Israel Tucker, LA Tech (11/30/19) By UTSA vs. Texas State (9/22/18) Colorado State (9/26/15) Ву Орр. **60-YARD RUSH PLAY PUNT RETURNED FOR TD** By UTSA 65, Sincere McComrick, vs. North Texas (11/28/20) Ву Орр. 66, Anthony Adkins, Army (10/17/20) By UTSA Sheldon Jones (76 yards), vs. Lamar (9/11/21) By Opp. Grayland Arnold (73 yards) at Baylor (9/07/19) **70-YARD RUSH PLAY** By UTSA 73, Tyrell Clay vs. Rice (10/21/17) INTERCEPTION RETURNED FOR TD By UTSA 73, Spencer Brown, UAB (10/3/20) Rashad Wisdom (81 yards), at Texas State (9/12/20) By Opp. Ezekial Barnett (60 yards), Louisiana Tech (10/24/20) By Opp. **80-YARD RUSH PLAY** By UTSA 92, Jarveon Williams vs. Southern Miss (10/08/16) **FUMBLE RETURNED FOR TD** 89, Ito Smith, Southern Miss (10/07/17) By UTSA Charles Wiley (44 yards), vs. Lamar (9/11/21) Ву Орр Juwan Foggle (3 yards), Charlotte (11/26/16) By Opp. 90-YARD RUSH PLAY 60+ YARD PUNT By UTSA 92 yards, Jarveon Williams vs. Southern Miss (10/08/16) By Opp. By UTSA 63, Lucas Dean, at Memphis (9/25/21) 63, Joshua Sloan, UTEP (11/14/20) By Opp. **THREE RUSHING TDS** 3, Sincere McCormick, at Memphis (9/25/21) 70+ YARD PUNT By UTSA By Opp. 3, Isaiah Spiller, Texas A&M (11/2/19) By UTSA 74, Marcus Ripley, Texas State (9/23/17) By Opp. **300-YARD PASSER** 312, Frank Harris, vs. UTEP (11/14/20) By UTSA **RECORDED 20 OR MORE FIRST DOWNS** 307, Cameron Friel, UNLV (10/2/21) Ву Орр By UTSA 23, vs. UNLV (10/2/21) By Opp. 20, UNLV (10/2/21) **400-YARD PASSER RECORDED 30 OR MORE FIRST DOWNS** By UTSA 31, at North Texas (10/31/15) By UTSA N/A Ву Орр By Opp. 31, Southern Miss (11/08/16) SCORED ON OVER A 70-YARD PASS PLAY By UTSA 73 yards, Dalton Sturm to Kerry Thomas Jr. vs. Charlotte (11/26/16) LIMITED OPPONENT TO LESS THAN 100 YARDS RUSHING Ву Орр. 75, Jason Bean to Jaelon Darden, North Texas (11/28/20) By UTSA 35, UNLV (10/2/21) By Opp. 78, Louisiana Tech (10/24/20) THREE OR MORE TD PASSES By UTSA 3, Frank Harris vs. UTEP (11/14/20) LIMITED OPPONENT TO LESS THAN 100 YARDS PASSING 3, J'MarSmith, LA Tech (11/30/19) BY Opp. By UTSA 33, vs. Lamar (9/11/21) By Opp. 53, Army (10/17/20) **FOUR OR MORE TD PASSES** 4, Dalton Sturm vs. Southern U (9/16/17) PLAYED AN OVERTIME GAME By UTSA Ву Орр 4, Tyler Vitt, Texas State (9/12/20) 2 OT, at Texas State (9/12/20)

By UTSA

**200-YARD RECEIVER** N/A N/A Ву Орр.

**100-YARD RECEIVER** 

By UTSA

Ву Орр.

**100 YARDS RECEIVING BY TWO OR MORE PLAYERS** 

109, De'Corian Clark vs. UNLV (10/2/21)

114, Steve Jenkins, UNLV (10/2/21)

By UTSA Greg Campbell Jr. (108) & Josh Stewart (101) vs. Southern Miss (10/7/17) Ву Орр Sean Dykes (167) & Calvin Austin III (142), Memphis (9/25/21)