ROADRUN NERS 'SA

ATHLETICS COMMUNICATIONS CONTACTS: Brent Ingram (brent.ing 651 or Brady Meister brady.meister@utsa.edu; C: 712- 870-3423)

UTSA ROADRUNNERS

NC	OVEMBER (5-3)	
09	TRINITY [Texas]	W, 97-66
12	at Oklahoma	L, 96-44
15	TEXAS A&M-COMMERCE	L, 65-62
16	DENVER ^	W, 78-64
17	IUPUI ^	W, 60-57
21	TEXAS A&M-COPRUS CHRISTI	^ L, 77-58
24	LAMAR	W, 79-73
29	ST. MARY'S	W, 75-65
DE	CEMBER (1-3)	
02		L, 74-71
11	vs. Sam Houston #	W, 78-73
17	UTRGV	L, 68-50
21	at Illinois State	L, 81-64
	OUR LADY OF THE LAKE PPD	,
		PD (MT COVID)
1.0		
_	NUARY (0-0) at UAB *) w
		2 p.m.
06		7 p.m.
UO 13	LOUISIANA TECH * at Old Dominion *	3 p.m.
15	at Charlotte *	6 p.m.
15 20		3 p.m.
	UTEP *	3 p.m.
	FIU*	3 p.m.
	FIU * FLORIDA ATLANTIC *	7 p.m.
29	FLUKIDA AILANTIC "	1 p.m.
FE	BRUARY (0-0)	
03	at Rice *	7 p.m.
		5 p.m.
13	WESTERN KENTUCKY *	12 p.m.
17	at Southern Miss *	7 p.m.
19	at Louisiana Tech *	4 p.m.
24	UAB *	7 p.m.
M	ARCH (0-0)	
	NORTH TEXAS *	7 p.m.
05	RICE *	2 p.m.
09	C-USA First Round !	TBD
10	C-USA Quarterfinals !	TBD
11	C-USA Semifinals !	TBD
12	C-USA Championship!	TBD
Hor	ne Game at the Convocation C	enter
Λ-	UTSA Multi-Team Event (San Anto	nio, Texas)
* - (Conference USA Game	
!-(onference USA Championship (Fri	sco, Texas)
All t	imes CENTRAL	
Date	es and times subject to change	

THE UTSA BASKETBALL SHOW

SELECTED DATES

Hosted by Andy Everett, The UTSA Basketball Show Show airs on select days during the Conference USA season. Fans can join the show live at the SandBox, at the corner of Babcock and UTSA Blvd. via a live stream on the UTSA Athletics Facebook page, or tune in to The Ticket 760 and Ticket 760.com and everywhere fans want to listen via the free all-in-one iHeartRadio app.

Jan. 3	Jan. 17	Jan. 31	Feb. 14	Feb. 28
Jan. 11	Jan. 24	Feb. 7	Feb. 21	March 7

(6-6, 0-0 C-USA)
\sim
UAB BLAZERS (10-3, 0-0 C-USA) 2 p.m. • Jan. 1 Bartow Arena • Birmingham, Ala.
HEADLINES AND STORYLINES
UTSA returns five players who earned starts last year, including junior center Jacob Germany, senior forward Cedrick Alley Jr., sophomore guard Jordan Ivy- Curry junior guard Erik Czumbel and senior forward Phoenix Ford.
 Ivy-Curry earned C-USA All-Freshman Team honors in his collegiate debut season last year, while Germany returns after starting 24 games and averaging 10.3 points and 6.0 rebounds per game.
• The Roadrunners welcome the addition of senior guard Darius McNeill for the 2021-22 season. McNeill, a former four-star recruit out of Houston, started his career with 58 starts over two years at Cal, where he broke the record for freshman 3-pointers made, before playing last year at SMU.
• UTSA is in the midst of an exciting time on campus as the move to The American Conference was announced in the fall of 2021. UTSA has been a member of Conference USA since 2014 after a season in the Western Athletic Conference following a long history in the Southland.
 The Roadrunners must replace the two top scorers in program history in 2021- 22, in guards Jhivvan Jackson and Keaton Wallace. The pair rank 1-2 in the UTSA record books in career scoring, with Jackson totaling the 52nd most points in college basketball history and Wallace chipping in 2,080 points, the 458th most in NCAA annals.
 UTSA finished the 2020-21 season winners of 10 of its final 13 games. UTSA is under the direction of sixth-year head coach Steve Henson, a member

mber of the Kansas State Athletics Hall of Fame and the 2017-18 C-USA Coach of the Year. Henson played seven seasons in the NBA and is one of 24 current head coaches in the NCAA who played in the NBA.

SETTING	THE SCENE			
Live video	CUSA TV			
Radio	Ticket 760 AM			
Andy	/ Everett (play-by-play)			
Pregame show st	arts 30 minutes before tipoff			
Series vs. UAB:	UAB leads, 5-7			
Last Meeting:	UTSA 96, UAB 79			
Feb.	27, 2021 (San Antonio)			
	AD COACH HENSON			
51272	(Kansas State, 1990)			
Career Re	cord: 85-85 (6th year)			
	UTSA Record: same			
	vs. UAB: 5-6			
	UAB HEAD COACH ANDY KENNEDY			
	(UAB, 1991)			
Career Recor	d: 298-179 (15th year)			
	cord: 22, 10 (2nd year)			

UAB Record: 32-10 (2nd year) vs. UTSA: 1-1

WE ARE UTSA

When referencing University of Texas at San Antonio Athletics, PLEASE USE THE ACRONYM UTSA AND THE NICKNAME **ROADRUNNERS**. Please refrain from using UT-San Antonio, Texas-San Antonio, UT-SA, or any other variation.



UTSA ROADRUNNERS AT A GLANCE									
Probable Starters	Pos.	Ht.	Wt.	ClExp.	Hometown	G-GS	PPG	RPG	Other
0 Cedrick Alley Jr.	F	6-6	230	R-Sr1L	Houston, Texas	12-11	10.0	7.6	4 10+ reb games
3 Dhieu Deing	G	6-5	175	JrTR	High Point, N.C.	12-12	16.4	5.9	11 games with 10+
20 Lamin Sabally	G	6-7	195	FrHS	Berlin, Germany	9-6	1.7	2.6	6 straight starts
21 Jordan Ivy-Curry	G	6-2	175	So1L	La Marque, Texas	10-10	14.1	2.8	20 made 3's
24 Jacob Germany	(6-11	235	Jr2L	Kingston, Okla.	12-12	14.0	5.5	2 double-doubles
Key Reserves	Pos.	Ht.	Wt.	ClExp.	Hometown	G-GS	PPG	RPG	Other
1 Dawley Mahlatil									
1 Darius McNeill	G	6-3	185	SrTR	Houston, Texas	9-6	3.3	1.1	20.1 mpg
4 Josh Farmer	G F	6-3 6-9	185 195	SrTR FrHS	Houston, Texas Houston, Texas	9-6 9-0	3.3 2.3	1.1 2.7	20.1 mpg 9.2 mpg
					, , , , , ,				
4 Josh Farmer	F	6-9	195	FrHS	Houston, Texas	9-0	2.3	2.7	9.2 mpg





Isaiah Addo-Ankrah G, 6-6, 200, So. Houston, Texas



Dhieu Deing G, 6-5, 175, Jr. High Point, N.C.



Artan Jabbar G, 5-11, 185, Jr. Fort Worth, Texas



Christian Tucker G, 6-3, 170, Fr. Chandler, Ariz.




Jeff Luster **Director of Operations** Seventh Year



Aleu Aleu G/F, 6-8, 180, Jr. Austin, Texas



Josh Farmer F, 6-9, 195, Fr. Houston, Texas



Azavier Johnson G, 6-5, 205, Fr. Las Vegas, Nev.




Steve Henson Head Coach Sixth Year



Joseph Klein **Graduate Assistant Manager** First Year



Cedrick Alley Jr. F, 6-6, 230, Sr. Houston, Texas



Phoenix Ford F, 6-8, 225, R-Sr. St. Petersburg, Fla.



Darius McNeill G, 6-3, 185, Sr. Houston, Texas



Mike Peck Associate Head Coach Sixth Year



Christian Wood Director of Basketball Performance Third Year



Lachlan Bofinger F, 6-6, 220, So. Sydney, Australia



Jacob Germany C, 6-11, 235, Jr. Kingston, Okla.



Adrian Rodriguez F, 6-7, 245, R-Sr. Tulsa, Okla.



Scott Thompson Assistant Coach Sixth Year



Josh Modica **Athletics Trainer Ninth Year**



Erik Czumbel G, 6-3, 200, Jr. Verona, Italy



Jordan Ivy-Curry G, 6-2, 175, So. La Marque, Texas



Lamin Sabally G, 6-7, 195, Fr. Berlin, Germany



Adam Hood Assistant Coach Sixth Year



Weston Kartes Video Coordinator **First Year**







	F	U.	5A	
		(AS OF 12/29)		
Wes	tern Division			
Rk.	Institution	C-USA	Overall	
1.	UAB	0-0	10-3	
2.	Louisiana Tech	0-0	9-3	
3	North Texas	0-0	7-3	
4.	Rice	0-0	7-4	
5.	UTEP	0-0	7-5	
4.	UTSA	0-0	6-6	
7.	Southern Miss	0-0	4-8	
East	ern Division			
<u>Rk.</u>	Institution	C-USA	Overall	
1.	FIU	0-0	8-3	
2.	Middle Tenn.	0-0	9-4	
3.	WKU	0-0	8-5	
4.	Charlotte	0-0	7-5	
5.	Marshall	0-0	7-6	
6.	Florida Atlantic	0-0	7-6	
7.	Old Dominion	0-0	5-8	



UTSA QUICK FACTS

Starters Returning/Lost: 2/3 Newcomers: 7 HISTOR

First Year of Basketball: 1981-82 All-Time Record: 598-593

All-Time Conference USA Record -- since 2013-14: 50-72 All-Time Conference USA Tournament Record -- since 2013-14: 3-8 **Conference Regular Season Championships:** 3 1990-91 (Trans America Athletic Conference) • 1991-92 (Southland Conference) • 2003-04 (Southland) **Conference Tournament Championships**: 4 1988 (Trans America Athletic Conference) • 1999 (Southland Conference) • 2004 (Southland) • 2011 (Southland) NCAA Tournament Appearances/Record: 4/1-4 (.200) 1988 • 1999 • 2004 • 2011 Last NCAA Postseason Opponent/Result: 2011

Lost to No. 1 seed Ohio State, 75-46 (March 18, 2011)

2021-22 UTSA ROADRUNNERS						
No.	Name	Pos.	Ht.	Wt.	YrExp.	Hometown/Previous School
0	Cedrick Alley Jr.	F	6-6	230	R-Sr1L	Houston, Texas/Klein Forest HS/Houston
1	Darius McNeill	G	6-3	185	SrTR	Houston, Texas/Westfield HS/Cal/SMU
2	Aleu Aleu	G/F	6-8	180	JrTR	Austin, Texas/Austin HS/Temple CC
3	Dhieu Deing	G	6-5	175	JrTR	High Point, N.C./High Point Central HS/USC Aiken/Dodge City [Kan.] CC
4	Josh Farmer	F	6-9	195	FrHS	Houston, Texas/Sharpstown HS
5	Azavier Johnson	G	6-5	205	FrHS	Las Vegas, Nev./Faith Lutheran HS
10	Erik Czumbel	G	6-3	200	Jr2L	Verona, Italy/Liceo Leonardo da Vinci
11	Lachlan Bofinger	F	6-6	220	So1L	Sydney, Australia/Montverde Academy (Fla.)
12	Phoenix Ford	F	6-8	225	R-Sr2L	St. Petersburg, Fla./St. Petersburg HS/Richmond/Mississippi Gulf Coast
13	Artan Jabbar	G	5-11	185	Jr1L	Fort Worth, Texas/Southwest Christian School/Dallas Baptist
20	Lamin Sabally	G	6-7	195	FrHS	Berlin, Germany/Bella Vista [Ariz.] Prep
21	Jordan Ivy-Curry	G	6-2	175	So1L	La Marque, Texas/La Marque HS
22	Christian Tucker	G	6-3	170	FrHS	Chandler, Ariz./Gilbert Perry HS
24	Jacob Germany	C	6-11	235	Jr2L	Kingston, Okla./Kingston HS
25	Adrian Rodriguez	F	6-7	245	R-Sr3L	Tulsa, Okla./Union HS
32	Isaiah Addo-Ankrah	G	6-6	200	So1L	Houston, Texas/Second Baptist HS
	Coach: Steve Henson (Six				, ,	PRONUNCIATION GUIDE
	iate Head Coach: Mike P					3) 2 Aleu (AHH-ley-you) Aleu (AHH-ley-you)
	ant Coach: Scott Thomps					3 Dhieu (DILL) Deing (DING)
	a nt Coach: Adam Hood (4 Artan (ARR-tin) Jabbar (JAH-bar)
	tor of Operations: Jeff Lu					
Athletic Trainer: Josh Modica (Ninth season • Missouri State, 2010)						10 Erik Czumbel (ZUM-bel)

Athletic Trainer: Josh Modica (Ninth season • Missouri State, 2010) Director of Basketball Performance: Christian Wood (Third season • Our Lady of the Lake University, 2017)

Video Coordinator: Weston Kartes (First season • Alma College, 2016) Graduate Assistant Manager: Joseph Klein (First season • Arizona, 2021)

Student Managers: Ethan Gager, Jordan Litofksy, Todd Torres

11

20

32

Lachlan (LATCH-Ian) Bofinger (BOFF-in-JER)

Lamin (LAY-men) Sabally (SAH-buh-lee)

Isaiah Addo-Ankra (AHH-do AN-krah)

SETTING THE STAGE

- UTSA men's basketball will return to action on Saturday, traveling to face league front-runner UAB at 3 p.m. at Bartow Arena. The game will be broadcast live on CUSA TV and Ticket 760 AM.
- UTSA (6-6) will now open its conference schedule at UAB (10-3) after the first of the two-game road swing, at Middle Tennessee on Thursday, was postponed due to COVID-19 concerns in the Blue Raiders program. The Roadrunners will face off with the Blazers, a team picked to win the conference in the preseason and ranked No. 5 in the Mid-Major Top-25 poll this week.
- The Roadrunners have had two of their last three games postponed, also missing a Dec. 22 outing vs. Our Lady of the Lake, meant to conclude the non-conference schedule. UTSA last competed at Illinois State on Dec. 21, falling 81-64 in Normal, III.

LEADING THE RUNNERS

- UTSA has averaged 68 points, 39.7 rebounds, 11.2 assists, 6.5 steals and 2.8 blocks per game as a team in 2021-22. The Roadrunners are shooting 37.7 percent from the field and 26.8 percent from range, holding foes to 45.2 percent from the field and 33.6 percent from distance.
- Junior guard Dhieu Deing leads the team with 16.4 points per game, ranking in the top five in the circuit. He adds 5.9 rebounds per game, with double figures in 11 of 12 games in his UTSA debut season. Sophomore guard Jordan Ivy-Curry adds 14.1 points and 2.8 rebounds per game, while junior center Jacob Germany chips in 14 points and 5.5 rebounds per game. Senior Cedrick Alley Jr. averages 10 points and a team-leading 7.6 rebounds per game.

SCOUTING THE BLAZERS

- UAB (10-3) is coming off a 100-58 win over Mississippi Valley State on Dec. 22, improving to 8-0 at Bartow Arena in 2021-22. The Blazers are averaging 82.2 points, 39.5 rebounds, 14.4 assists, 12.4 steals and 4.7 blocks per game as a team. UAB is shooting 46.3 percent from the field and 36 percent from range as a team with foes shooting 38.2 percent and 33.33 percent from 3-point range.
- The Blazers are lead in scoring by Jordan Walker, who averages 15.9 points and 2.6 rebounds per game. Quan Jackson averages 10.8 points and 4.5 rebounds per game. Michael Ertel averages 9.8 points with KJ Buffen sporting 9.7 points and 6.8 rebounds per game. Trey Jemison leads the team with 8.2 rebounds per game, sporting 7.7 points per outing.

2021-22 UTSA BASKETBALL





LAST TIME OUT

ILLINOIS STATE 81, UTSA 64 // DEC. 21, 2021 // NORMAL, ILL. // REDBIRD ARENA

Score by Periods	1st	2nd	Total	GAME LEADERS	UTSA Germany - 17	ISU Reeves - 21
UTSA	28	36	64	Rebounds	Sabally - 7	Reeves - 10
Illinois State	39	42	81	Assists	3 with 2	Freeman - 8

NORMAL, III. -- Illinois State shot 55 percent from the field to lead the Redbirds to an 81-64 win over UTSA men's basketball, on Tuesday afternoon at Redbird Arena.

UTSA (6-6) fell victim to the hot-shooting outing from Illinois State (8-5), as the Redbirds got 21 points and 10 rebounds from leading scorer Antonio Reeves in the win. ISU held an 11-point margin at halftime and outscored UTSA 42-36 in the final period, shooting 59.3 percent in the second half.

Dhieu Deing, a junior guard out of High Point, N.C., had 14 points and five rebounds. Jacob Germany, a 6-foot-11 center, had a teamleading 17 points and five rebounds. Cedrick Alley Jr. finished with nine points and six boards.

The Roadrunners were held to 37.9 percent in the game, including a 3 of 20 mark from 3-point range. UTSA lost the battle of the boards, 40-36 but held a 17-11 margin on the offensive glass. ISU held a 21-9 margin in assists and a 36-32 margin in points in the paint.

BEST START TO A SEASON IN 12 TRIES

• UTSA's 6-4 start to the 2021-22 season was its best in 12 seasons, dating back to a 6-4 record to open the 2008-09 campaign. UTSA has won six of its first 10 games to open a season only nine times in its 41 year history. With a win over UTRGV, UTSA would equal the 2008-09 start to the season at 7-4. The best start to a season came in 1988-89, a 9-1 start and a 10-1 opening through 11 games.

1.	1988-89: 9-1; 10-1
2.	1989-90: 8-2; 8-3
	2009-10: 8-2; 8-3
4.	1984-85: 7-3; 7-4
	1987-88: 7-3; 7-4
	1990-91: 7-3; 8-3
	2001-02: 7-3; 8-3
8.	2008-09: 6-4; 7-4
	2021-22: 6-4; 6-5

SERIES HISTORY, LAST MEETING

 UAB leads the all-time series, 7-5, including a 3-1 margin in games played in Birmingham. UTSA will be looking for its first win in Birmingham since 2018. The teams split the two-game series in San Antonio last year, with UAB posting a 64-57 win in the opener before UTSA bounced back with a 97-79 win in the finale, which served as senior day for the top two scorers in program history, Jhivvan Jackson and Keaton Wallace. In the last meeting, UTSA got 32 points from Jackson and 22 points from Wallace, with Jordan Ivy-Curry chipping in 13 points and Eric Parrish adding 10 points. UTSA shot 57.6 percent from the field and were 13 of 22 from deep. UAB was held to 43.1 percent and was 8 of 20 from distance. Jalen Benjamin had a team-leading 21 points for UAB, which saw UTSA outscore the Blazers 42-33 in the first half and 54-46 in the final stanza.

PLAYING FAST IN SEASON OPENER

- UTSA opened the season with a 97-66 win over Trinity [Texas] on Tuesday night at the Convocation Center.
- UTSA was led by four players in double figures, including junior center Jacob Germany who had 24 points and three rebounds. Jordan Ivy-Curry (19), Darius McNeill (11), Dhieu Deing (13) each scored in double figures as UTSA shot 47.4 percent from the field, owning margins in fast-break points (32-11), points off turnovers (29-8), points in the paint (52-38) and second-chance points (18-6).

RETURNING FROM THE 2020-21 ROSTER

• UTSA returns several key contributors from a 2020-21 team that went 15-11 and 9-7 in league play to finish seventh overall in the standings. The Roadrunners must replace the top two scorers in program history, guards Jhivvan Jackson and Keaton Wallace, but return four players who earned starts last year. Among the returnees, including junior center Jacob Germany, who averaged 10.3 points and 6.0 rebounds per game, starting 24 of 26 games. Senior forward Cedrick Alley Jr., a former Texas Mr. Basketball and transfer from Houston, started 16 of 24 games, averaging 6.3 points and 4.4 rebounds per game. Sophomore guard Jordan Ivy-Curry, a 2020-21 C-USA All-Freshman Team selection, averaged 7.2 points and 2.8 rebounds per game, while making starts in the final 11 games of the year, eight UTSA wins. Junior point guard Erik Czumbel made seven starts as a sophomore, with senior forward Phoenix Ford making a pair of starts in the post.

• The Roadrunners averaged 78.8 points per game in 2020-21, allowing 73.3 points. UTSA shot 44.7 percent and 33.4 percent from



UTSA'S RECORD ...

UISASKE	LUKD	
		HENSON
	2021-22	ERA
Overall	6-6	85-85
at home	5-3	61-21
on the road	0-3	18-50
neutral site	1-0	5-14
overtime games	0-0	4-4
decided by 10 pts. or less	4-2	41-39
decided by 5 pts. or less	2-1	17-16
following a win	2-4	41-46
following a loss	3-1	43-37
in November	5-3	16-22
in December	1-3	19-16
in January	0-0	21-22
in February	0-0	19-14
in March	0-0	10-11
Sunday	0-1	7-4
Monday	0-1 1-1	7-4 3-5
•	1-1 2-1	3-5 4-5
Tuesday Wednesday	2-1 2-0	4-5 10-10
Wednesday Thursday	2-0 0-1	10-10 19-25
Thursday Friday	0-1 0-2	19-25 8-9
Saturday	1-0	34-27
leads at half	5-1	67-19
trails at half	1-5	14-62
tied at half	0-0	4-3
scores less than 60	0-3	0-7
scores 60-69	1-2	14-34
scores 70-79	4-1	27-23
scores 80-89	0-0	19-10
scores 90+	1-0	21-2
opp. scores less than 60	0-0	18-2
opp. scores 60-69	4-2	30-9
opp. scores 70-79	2-2	28-28
opp. scores 80-89	0-1	7-27
opp. scores 90+	0-1	1-16
outrebounds opponent	4-1	63-21
opponent outrebounds	3-4	21-55
rebounds are equal	0-0	2-7
shooting 50%+ FG	0-0	27-1
shooting less than 50% FG	6-6	58-83
opp. shooting 50%+ FG	0-3	3-28
opp. shooting less than 50% FG	6-3	80-57
shooting 40%+ FG	5-1	65-33
opp. shooting 40%+ FG	4-6	40-74
shooting less than 40% FG	1-5	15-52
opp. shooting less than 40% FG		42-6
more FTA than opponent	6-1	36-11
fewer FTA than opponent	0-5	36-69
equal FTA	0-0	4-4
	1-2	31-39
more TO than opponent fewer TO than opponent	1-2 5-4	31-39 48-38
equal TO	5-4 0-0	48-38 6-7
games decided by 1-3 pts.	1-2	11-13
games decided by 4-6 pts.	2-0	17-9
games decided by 7-10 pts.	1-0	14-21
games decided by 11+ pts.	2-4	42-41



3-point range, with a 76.1 percent clip from the free-throw line. Opponents shot 42.3 percent as a team and 33.8 percent from range. UTSA owned a 38.5 average in rebounds per game, with 6.2 steals and 3.2 blocks.

REPLACING HISTORY

• The major storyline for the Roadrunners in 2021-22 is how will UTSA replace the top two scorers in program history? Four-year starting guards Jhivvan Jackson and Keaton Wallace lit up scoreboards throughout their careers as explosive scoring dynamos. Jackson finished his career tops in program history and 52nd in college basketball history with 2,551 career points. Wallace checked in second in program history and 458th in NCAA history with 2,080 career points. The pair combined as the second-highest scoring duo from the same recruiting class in NCAA history, behind only Duke's Johnny Dawkins and Mark Alaire. For four seasons, UTSA's offense revolved around getting quality looks for the two best scorers in program history and with the pair off to professional basketball, UTSA will have a different look in 2021-22. The Roadrunners will utilize junior center Jacob Germany, an athletic two-year starter, 6-foot-2 scoring guard Jordan lvy-Curry and senior Cedrick Alley Jr. as key elements in the offense. In addition, UTSA welcomes the addition of senior Darius McNeill, a former four-star recruit who set the Cal program record for freshman 3-pointers, before transferring to SMU last year.

THE GERM READY TO LEAD

UTSA's returning leader is junior center Jacob Germany, a 6-foot-11 native of Kingston, Okla. A
former four-star recruit, who at the time as the top recruit in program history, Germany has
started 34 of 57 games in his two-year career. A remarkable athlete with the ability to jump
out of the gym and who is also considered UTSA's fastest player from line-to-line, Germany has
developed into a major post threat to score and has worked diligently at expanding his game
as a shooter. After arriving to San Antonio with a projectable frame, Germany has solidified
his 235-pound body to more adequately handle the rigors of post play in Conference USA. He
averaged 10.3 points and 6.0 rebounds per game last year while playing 21.2 minutes per
game. He finished with a 49.1 percent clip from the field overall with five double-doubles. He
had a season-best 26 points and 12 rebounds against Florida Atlantic as a sophomore and went
for 15 rebounds in a win at Old Dominion as a freshman.

HENSON IN SIXTH YEAR LEADING ROADRUNNERS

- The Roadrunners are led by sixth-year head coach Steve Henson, the 2017-18 Conference USA Coach of the Year.
- Henson, a former star player at Kansas State (1986-90), took over at UTSA for the 2015-16 season and has quickly transitioned the Roadrunners in an up-tempo, high-scoring offensive unit.
- The native of Kansas took over at UTSA after five years as an assistant at Oklahoma for Lon Kruger. Henson was also on the staff with Kruger for seven seasons at UNLV after a season at South Florida and with the Atlanta Hawks.
- A member of the Kansas State Athletics Hall of Fame who led K-State to four straight NCAA Tournaments, Henson owns program records for assists, assists per game, free-throw percentage, minutes played, minutes per game, starts, consecutive games played and consecutive starts. He ranks among the program best in nine categories, including 3-point field goals and percentage, steals, free throws, scoring and assist to turnover ratio.
- A two-sport standout at K-State, he was a decathlete and placed third as a sophomore and junior at the Big Eight Championships.
- He was a second-round pick of the Milwaukee Bucks in the 1990 NBA Draft going 44th overall
 – and played seven years in the NBA and two seasons in Italy and Greece.
- Henson is one of 21 coaches in the NCAA who played in the NBA.
- Henson earned Mr. Basketball honors while playing for his legendary father at McPherson High School.
- Henson has a knack for coaching elite scoring guards, including former Oklahoma standout Buddy Hield.

JUICE BACK FOR ENCORE

 A key returnee for the Roadrunners in 2021-22 is sophomore guard Jordan Ivy-Curry, who dons the nickname "Juice". A 2020-21 C-USA All-Freshman Team selection, Juice averaged 7.2 points and 2.8 rebounds per game last year, while shooting 47.8 percent from 3-point range in league games. After UTSA put Juice in the starting lineup for the final 11 games of the year, UTSA ripped off an 8-3 record. The 6-foot-2, 170 pound scoring dynamo, said he earned the nickname playing pickup basketball with older hoopers when he was young. His spark and energy, and ability to bring it against the older foes, earned him the nickname "Juice" by his opponents on the pickup court. Since gaining that nickname, Juice has lived up to it, scoring over 2,000 points at La Marque High School before coming to the Roadrunners. Despite playing in a backcourt with two of the top seven active scorers in college basketball and two of the top 15 in C-USA history, lvy-Curry has shined.

RECRUITING SUCCESS

 UTSA has transformed the way the Roadrunners recruit under sixth-year head coach Steve Henson. Henson, along with assistant coaches Mike Peck, Adam Hood and Scott Thompson, have brought in four of the top five recruits in program history. The Roadrunners have three former four-star recruits on the roster in 2021-22, including junior center Jacob Germany, freshman 6-foot-9 forward Josh Farmer and former Cal/SMU transfer Darius McNeill.

WELCOME TO SAN ANTONIO, DARIUS

• UTSA's roster is buoyed by the addition of former four-star recruit, point guard Darius McNeill in 2021-22. McNeill, a former standout at Houston's Westfield High School, opened his career at Cal after receiving tons of recruiting interest. He set the Bears standard for freshman 3-pointers made, sinking 67 on 35.3 percent shooting. He averaged 11.3 points and 2.9 rebounds per game, with 2.2 assists per outing. McNeill started 30 of 32 games for the Bears as a freshman and had several breakout moments, including splashing a career-high 30 points with six assists vs. Cal State Fullerton in 2017-18. As a sophomore for the Bears, McNeill averaged 11.0 points and 1.4 rebounds per game, starting 28 of 31 outings, shooting 34.9 percent from range. After sitting out the 2019-20 season, McNeill went to SMU during the COVID-impacted 2020-21 campaign, making one start in 12 games, with 7.3 points and 2.6 rebounds per game. He had a 17 point outing at Temple on Dec. 30, and ent for 13 vs. Texas A&M-Corpus Christi and at Dayton.

DEING PLAYS FOR SOUTH SUDAN IN AFROBASKET

- UTSA junior guard Dhieu Deing played for South Sudan in the 2021 FIBA African National Basketball Championship Aug. 24-Sept. 5 in Rwanda.
- Deing will suit up for his home nation in the 30th edition of the continental competition. The South Sudan team, coached by former 10-year NBA veteran Royal lvey, has opened training camp in advance of the competition.
- This is South Sudan's first qualification to an international basketball tournament after gaining independence in 2011 as Africa's youngest country.
- Sudan is slated in Group D with Senegal, Cameroon and Uganda, part of a 16-team field.
- Deing, a 6-foot-5, 175-pound guard, transferred to UTSA after spending the 2020-21 season at Dodge City Community College in Kansas. He spent his freshman year at NCAA Division II USC Aiken in 2019-20 after completing his high school career as a two-time all-state honoree at High Point Central in High Point, N.C.
- Last year at Dodge City, Deing averaged 19.1 points and 4.7 rebounds per game, going for 20 or more points in 10 games. He had 30 or more in three games, including a season-high 34 points in early April. He shot 33.8 percent from 3-point range, 75.3 percent from the free-throw line and 39.1 percent from the field.

WALLACE PLAYS IN SUMMER LEAGUE, DRAFTED INTO G LEAGUE

- UTSA basketball great Keaton Wallace was picked in the second round with the ninth overall selection in the 2021 NBA G League Draft by the Wisconsin Herd and traded to the Los Angeles Clippers affiliate.
- Wallace, a native of Dallas, Texas, played the 2021 NBA Summer League with the Memphis Grizzlies, where had had several breakout moments, including exploding for a team-high 20 points in his summer league debut against the Utah Jazz summer league roster.
- A 6-foot-3 guard who prepped at Richardson High School, Wallace exited his career at UTSA as the second all-time leading scorer in program history, netting 2,080 points in his career. He totaled the sixth-most points in Conference USA history and his total ranked 428th in NCAA basketball history. A four-time All-Conference USA selection, Wallace averaged 11.4 points and 3.1 rebounds per game during an all-freshman team campaign in 2017-18, before going for 20.2 points and 5.0 rebounds per game as a sophomore. He went for 18.8 points and 4.5 rebounds per game as a junior before averaging 16.8 points and 5.5 rebounds, with a careerbest 3.4 assists per game in 2020-21.
- He ranks among the UTSA all-time leaders in points, ranking seventh in scoring average (16.8), third in games played (125), four in starts (109), third in free-throw percentage (80.6), seventh in free-throws made (304), second in field goal (715), ninth in rebounds (554) and sixth in assists (355).
- Combining with backcourt mate Jhivvan Jackson, the pair formed the second-highest scoring





duo of any single recruiting class in NCAA history, behind only Duke's Johnny Dawkins and Mark Alarie in 1982-83. He was a two-time NABC All-District selection and a five-time C-USA Player of the Week, including when he poured in a career-best 45 points in a win at Marshall as a sophomore.

CEDRICK ALLEY A DEFENSIVE STOPPER

Senior forward Cedrick Alley Jr. has developed a reputation throughout his career as a defensive stopper. A solidly built 6-foot-6, Alley opened his first three years as a former Texas Mr. Basketball at Houston. He was a weapon for the Cougs in 2018-19, starting 16 of 37 games played, averaging 4.6 points and 2.9 rebounds per game, connecting on 31 3-points. After playing in 23 games off the bench in 2019-20, Alley transferred to UTSA for the 2020-21 season. He started 16 games and played in 24, with 6.3 points and 4.4 rebounds per game, shooting 34 percent from range and 41.7 percent from the field. He took on prime defensive assignments throughout the year on the best opposing post players, locking up standout players including UTEP's Bryson Williams and WKU's Charles Bassey. As a senior in 2021-22, Alley has been rewarded with a "black shirt" during practice, signifying a player who is displaying the proper attention and intensity on the defensive end. He has stated throughout preseason that his top goal is to win C-USA Defensive Player of the Year honors and matchup nightly against the best player on the opposition.

ITALIAN CONNECTION

For each year of the Coach Steve Henson era, UTSA has had an Italian point guard in the mix. For three years, 6-foot-3 guard Giovanni de Nicolao led the team, nightly setting up scoring guards Jhivvan Jackson and Keaton Wallace, and helping pace the defensive sets for an offensively inclined team. After graduating and moving on to professional basketball in Italy, UTSA turned to Verona, Italy, native Erik Czumbel to run the point for much of his first two years on campus. A 6-3 point guard, Czumbel has started 31 games over two seasons. A defensively focused guard, Czumbel has found his 3-point stroke throughout his career, hitting on 37.3 percent of his 3-point attempts, including a 38.5 percent clip in 2020-21.

THE AMERICAN COMES CALLING

- UTSA is in the midst of the most exciting time in its athletic history during the fall of 2021. The Roadrunners football team has broke into the top-25 for the first time in their 11-year history, sporting an 8-0 record heading into a matchup at UTEP on Nov. 6. UTSA has also announced that it will officially transition into The American Conference in the coming years after functioning as a member of Conference USA since 2014.
- "We are thrilled to be joining The American Conference. Our growth as a university and athletics program has been exciting to be involved in and this is one of the most important days in UTSA history," UTSA head coach Steve Henson said on the day of the announcement. "The American is one of the top basketball conferences in the nation, consistently putting multiple teams into the NCAA Tournament, and we will be honored to have the opportunity to compete in such a basketball-rich league. This is a tremendous opportunity to elevate our brand as a university and provide great opportunities for our student-athletes. We want to thank Dr. Campos and Commissioner Aresco for their vision for the future of our conference and university."

NEW RACE BUILDING

The Roadrunners moved into a \$45.4 million facility in the fall of 2021, which includes among
others, an academic center, practice fields, sports medicine and strength and conditioning
centers, meeting rooms, student-athlete lounges and coaching and staff offices. The basketball
staff has taken over the former football building and construction is underway on a new practice
court for the facility and a renovated office space for Coach Steve Henson and the staff. It marks
a big moment for UTSA athletics, which has been around just since 1981 and has only been
playing football since 2011, with the university celebrating a 50th anniversary in 2019-20.

AUSTRALIAN BRUISER

 The Roadrunners return a sophomore bruiser in the post in 6-foot-6, 220-pound Lachlan Bofinger. A native of Sydney, Australia, who prepped at Montverde Academy in Florida, Bofinger adapted well to collegiate basketball in 2020-21 and has taken steps to improve his skill level entering an encore season. A dedicated force in the weight room, Bofinger has the ability to jump out of the gym and has developed a soft shooting touch in the offeseason.

SCHEDULE FEATURES 18 GAMES AT THE CONVO

- UTSA will play an 18-game home schedule, featuring nine conference games and nine non-conference matchups at the Convocation Center. UTSA's complete schedule is a 31-game slate, with 18 games in league play.
- "Our nonconference schedule, which includes competitive programs from the Big 12, Horizon League, Missouri Valley and WAC, will give us a good opportunity to prepare for the rigors of the C-USA season," Henson said. "One of our goals this year was to create more opportunities to play games in front of our fans in San Antonio and this will mark the most non-conference home games we've had in our time here. We are grateful to our stakeholders for their hard work, creativity and generosity in allowing us the opportunity to play more at the Convocation Center as we gear up for league play. We're excited to get this team out on the court and continue to progress towards our goals."

UP-TEMPO STYLE

 A hallmark of Coach Steve Henson's philosophy in building a program is the ability to play a fast-tempo style. The Roadrunners have ranked among the NCAA's top teams for the last four years in pace of play, including checking in 37th in adjusted tempo in 2020-21 according to KenPom rankings. UTSA ranked among the top in college basketball and consistently second or third in Conference USA in pace of play, allowing its student-athletes to play with a free style and showcase their talents to run the floor and shoot 3-pointers.

CHRISTIAN WOOD MAKING AN IMPACT

 A major impact on the UTSA basketball program has been third-year strength and conditioning coach Christian Wood. Wood, a former basketball standout at Our Lady of the Lake and one-time football athlete at UTSA has been named UTSA's Director of Basketball Performance before the 2021-22 season, focusing specifically on the Roadrunners basketball program. He has helped several athletes transform their frames, including center Jacob Germany, who has been a 235-pound force in the post, sophomore Lachlan Bofinger, a 220-pound Australian bruiser, senior forward Phoenix Ford, a 225 pound post weapon and Cedrick Alley Jr.

UTSA TO HOST NCAA REGIONAL IN 2021-22

 UTSA will host an NCAA South Regional March 24-26 at the AT&T Center in San Antonio. This comes a year after the Roadrunners served as the host institution for all 64 teams in the women's championship in San Antonio, with the entirety of the tournament moved to the Alamo City for COVID precautions.

STEVE HENSON VS. OPPONENTS

OPPONENT	HENSON
Arkansas	0-1
Bethany, KS	2-0
Bradley	0-1
Charlotte	3-1
Coastal Carolina	0-1
Denver	1-0
East Central	1-0
FIU	5-4
Florida Atlantic	4-7
FGCU	1-0
Fresno State	0-1
Grand Canyon	0-1
Houston Baptist	2-0
Illinois-Chicago	0-1
Illinois State	1-1
IUPUI	1-0
James Madison	1-0
Lamar	3-1
Louisiana Tech	3-7
Marshall	3-4
Middle Tennessee	1-5
Nebraska	0-1
North Texas	2-6
Oklahoma	0-5
Oklahoma State	0-1
Old Dominion	3-4
Oregon State	0-3
Ottawa, AZ	1-0
Our Lady of the Lake	2-0
Prairie View A&M	1-1
Rice	5-3
Sam Houston State	1-1
Southeastern Oklahoma State	1-0
Southwestern Adventist	1-0
Southern Miss	6-5
St. Edward's	0-1
St. Mary's	1-0
South Dakota State	0-1
Sul Ross State	1-0
Texas A&M-Commerce	0-1
Texas A&M Corpus Christi	3-2
Texas State	3-1
Texas Tech	0-1
Tulsa	0-1
Trinity	1-0
UAB	5-6
UC Irvine	0-1
Utah State	0-1 0-1
	0-1 1-2
Utah valley	
UT Permian Basin	<u>1-0</u>
UTEP	9-4 0.2
UTRGV Wastern Kantusky	0-2
Western Kentucky	3-5





LONE-STAR IMPACT

UTSA is proud of its Texas roots and that shows in the makeup of the roster. The Roadrunners boast seven members of the 2021-22 roster who hail from Texas, including Isaiah Addo-Ankrah (Houston), Aleu Aleu (Austin), Josh Farmer (Houston), Cedrick Alley Jr. (Houston), Jordan Ivy-Curry (La Marque), Artan Jabbar (Fort Worth) and Darius McNeill (Houston) each count Texas as their home state.

RODRIGUEZ TO RETIRE FROM BASKETBALL

- UTSA men's basketball fifth-year senior forward Adrian Rodriguez has elected to retire from basketball for medical reasons.
- "Today is a hard day as I'm announcing that I am completing my career as a Roadrunner due to medical reasons," Rodriguez said. "I want to thank God for giving me the opportunity to play the game that I love for as long as I have. Without Him none of this would have been possible. I want to give a huge thank you to the Roadrunner Nation for the constant support throughout the years and hope you all have enjoyed it as much as I have. I have made so many life-long friendships throughout my time in a UTSA jersey. I have created amazing relationships with the coaches and staff. It gives me great comfort that I can call on them for anything. All the relationships I have created have only grown stronger through the good times and the bad. These past few years have taught me a lot about myself. During my time with Coach Henson, I have grown not only as a basketball player, but as a man and for that I am eternally grateful. Birds Up!"
- Rodriguez, a native of Tulsa, Okla., has battled injuries throughout his career as a Roadrunner. He suffered a season-ending injury in the season opener of his true freshman season on Nov. 12, 2017, a game that saw him opened his career with 10 points and eight rebounds in 14 minutes. He battled back to return to the court for the 2018-19 season, playing in 29 of UTSA's 32 games.
- "Adrian means so much to this program," UTSA head coach Steve Henson said. "He has been
 so vital to this program and the campus community since arriving here from Tulsa. His work
 ethic, positive attitude and passion for his school and teammates has been inspirational. After
 suffering an injury in his first collegiate game, Adrian worked daily at rehab in an effort to be
 the best teammate he can be and only through his hard work he was able to come back and
 become a key part of our roster for the last three years. His energy and positivity has been
 infectious and he has always been there for his teammates. It was a joy to coach him and I will
 always be in his corner. We know that Adrian is going to be successful in his next stage of life
 and that he will always be a Roadrunner."

HENSON ONE OF 24 FORMER NBA PLAYERS COACHING IN NCAA

- UTSA fifth-year head coach Steve Henson is one of 24 former NBA players to ascend to head coaching jobs during the 2021-22 season and is the only coach in Conference USA with NBA playing experience.
- Henson played nine years professionally, including time with the Milwaukee Bucks (1990-92), Atlanta Hawks (1992-93), Charlotte Hornets (1993), Portland Trailblazers (1994-95) and Detroit Pistons (1998-99).
- A Kansas State Athletics Hall of Famer as a two-sport athlete with the Wildcats, Henson was the 44th overall selection in the 1990 NBA Draft by the Bucks.
- Henson was a four-year starting point guard at Kansas State from 1986-90. He earned All-Big Eight Conference honors as a junior and senior and also was named an honorable mention All-American and team captain during each of his final two seasons. He was the first player in school history to play in four consecutive NCAA Tournaments and as a sophomore in 1987-88, he helped guide the Wildcats to a 25-9 record and a spot in the Elite Eight.
- Henson led Kansas State in scoring his final two years by averaging 18.5 points per game as a junior and 17.4 points per game as a senior. He holds three of the top four single-season free throw percentages in school history, including an NCAA-leading .925 mark as a sophomore, while he finished second in the country as a junior (.920).
- He still holds all-time program records for assists (582), assists per game (4.58), free-throw percentage (.900), minutes played (4,474), minutes per game (35.2), starts (118), consecutive games played (127) and consecutive starts (118). Henson ranks among the best in school annals in nine other categories, including 3-point field goals (240/2nd), 3-point field goal percentage (.447/2nd), steals (190/2nd), 3-point field goal attempts (537/3rd), free throws (361/4th), assist-to-turnover ratio (1.98/4th), scoring (1,655/6th), games played (127/7th) and field goals (527/7th).

Former NBA Players as Head Coaches in NCAA Steve Alford, Nevada Speedy Claxton, Hofstra

Hubert Davis, North Carolina Johnny Dawkins, Central Florida Juan Dixon, Coppin State Bryce Drew, Grand Canyon Kim English, George Mason Patrick Ewing, Georgetown Penny Hardaway, Memphis Steve Henson, Texas-San Antonio Fred Hoiberg, Nebraska Juwan Howard, Michigan Lindsey Hunter, Mississippi Valley State Bobby Hurley, Arizona State Mark Madsen, Utah Valley State Cuonzo Martin, Missouri Aaron McKie, Temple Fran O'Hanlon, Lafayette (ABA) Lorenzo Romar, Pepperdine Jerry Stackhouse, Vanderbilt Reggie Theus, Bethune-Cookman Darrell Walker, Little Rock Mo Williams, Alabama State Mike Woodson, Indiana

HENSON ERA NON-CONFERENCE BREAKDOWN

ILLIJON LIKA NO					
	2016-17	2017-18	2018-19	2019-20	2020-21
W-L	^5-8	@7-6	\$6-7	~6-7	*4-3
Scoring	66.8	87.2	74.8	77.7	81.3
FG%	39.2	44.8	42.1	42.2	43.5
3-point FG%	29.8	37.5	31.9	34.4	27.7
Opp. FG%	41.2	41.5	42.8	44.1	39.9
Opp. 3-point FG%	31.9	36.0	34.0	32.3	34.3
Rebounds	41.2	40.5	38.7	40.3	44.3
Assists	11.3	16.4	11.2	13.8	15.0
Turnovers	15.0	12.6	14.3	13.5	14.1
Steals	5.8	7.3	7.7	6.8	6.6
Blocks	2.1	3.5	2.2	3.4	4.3
Loading Coror	Dovorty (15	2) Jackson (17	0) lackson (20	0) Jackson (26	2) lad(con (17.0))

Leading Scorer Beverly (15.2) Jackson (17.0) Jackson (20.9) Jackson (26.2) Jackson (17.0)

∧: losses at Fresno State, Oregon State, Texas Tech

@: losses at Tulsa, Oklahoma, Nebraska

\$: losses vs. Oklahoma, at Oklahoma State, vs. Arkansas

~: losses at #17/19 Utah State, Oklahoma, vs. Oregon State

*: losses at Oregon State, Oklahoma

WIN THE BOARDS, WIN THE GAME

 A hallmark of UTSA head coach Steve Henson's system is the ability to win the battle of the boards. Over his career, UTSA is 63-21 - and went 12-2 in 2020-21 - when winning the rebounding battle.Last year, UTSA ranked No. 38 in the NCAA in rebounds per game and second in the league.

DEFENDING HOME COURT

- Under head coach Steve Henson, UTSA has posted a 61-21 record at the Convocation Center. The Roadrunners went 11-3 at home in 2016-17, 12-4 in 2017-18, 11-4 in 2018-19, 10-5 in 2019-20 and 12-2 in 2020-21.
- Prior to the Henson era, UTSA last posted consecutive 11-win home campaigns when the program went 11-3 in 2008-09, 2009-10 and 2010-11 as members of the Southland Conference.
- The 1991-92 team was the last Roadrunners squad to win more than 12 games at home, finishing 14-1.

2021-22 UTSA BASKETBALL





PECK TO PARTICIPATE IN NEXT UP HEAD COACHES TRAINING INITIATIVE

- UTSA men's basketball associate head coach Mike Peck has been selected as one of 12 participants around collegiate men's and women's basketball for the "Next Up" Head Coaches Training Initiative, announced by The Rising Coaches Diversity, Equity and Inclusion (DEI) Alliance.
- Peck, in his sixth year as UTSA's associate head coach, is a member of the Asian Coaches Association, which is one of 12 organizations that make up the DEI Alliance. The member organizations each nominated two coaches – who are each poised to become head coaches – to represent their groups in the Next Up Initiative. Of the nominees, 12 coaches were selected by a DEI committee to participate in the Next Up Training Initiative in late October.
- Peck, who is charged with assisting in all aspects of the management of the Roadrunner program, works directly as UTSA's guard player development coach, a role that helped in the careers of standouts Jhivvan Jackson and Keaton Wallace. The guard duo became the top two scorers in program history, also ranking as the second-highest scoring pair from any single recruiting class in NCAA history.
- Peck joined the Roadrunners alongside sixth-year head coach Steve Henson in 2016-17 after a diverse coaching resume accrued at all levels of basketball. He spent five years as the head coach at prep powerhouse Findlay Prep in Henderson, Nev., posting a combined 157-8 (.950) record as the winningest head coach in program history, including a perfect 33-0 season in 2009 and three ESPN National High School Championships (2009, 2010, 2012) and a national runner-up finish (2008). He then served as the head coach of the NBA D-League's Idaho Stampede, an affiliate of the Portland Trail Blazers, from 2012-14. He also served as an assistant coach at Santa Clara (2015-16), UNLV (2003-06), Saginaw Valley State (1998-03) and Northwood University (1997-98).
- The workshop will be led by founder and CEO of Renaissance Search and Consulting, Herb Courtney, who has led a number of national collegiate head coaching searches. The inaugural Next Up Initiative in 2020 was led by Katy Young Staudt of Turnkey Search.
- The mission of the DEI Alliance is to use its platform as leaders in sports to impact change in the
 profession and their communities.

UTSA MILESTONE WATCH

UISAM	ILESIONE WAICH			
UTSA CAF	REER REBOUNDING LIST			
RK	PLAYER	REB.	GAMES	YEARS
1.	Byron Frohnen	912	132	2016-19
2.	Jeromie Hill	842	122	2010-15
3.	Leon Watson	794	108	1996-00
4.	McEverett Powers	760	115	1998-02
5.	Devin Brown	751	105	1998-02
б.	Derrick Gervin	684	80	1982-85
7.	Bruce Wheatley	668	83	1987-90
8.	Keaton Wallace	554	125	2018-21
9.	Nick Allen	563	129	2018-19
10.	Devin Gibson	530	85	2007-11
11.	Reggie Minnieweather	517	113	1998-02
12.	Jhivvan Jackson	497	115	2018-21
13.	Calvin Haynes	467	108	1983-87
14.	Taju Olajuwon	461	83	1989-92
15.	Frank Hampton	452	59	1986-88
16.	Tim Faulkner	442	101	1985-90
17.	LeRoy Hurd	440	55	2002-04
18.	Darren Webber	410	101	1993-97
19.	Rodney Smith	390	56	1992-94
20.	Ryan Bowie	386	62	2014-16
21.	Keith Horne	373	105	1988-92
22.	Tom Oswald	370	107	1992-96
	Keith Spencer	370	57	2006-08
24.	Marlon Anderson	365	56	1994-96
25.	Jacob Germany	362	69	2019-Pres.
26.	David President	359	109	2001-05
27.	Cody Johnson	350	56	1994-96
28.	Giovanni De Nicolao	346	100	2016-19
	Lennell Moore	346	54	1986-88
30.	Lloyd Williams	343	110	1996-00

UTSA CAREER BLOCKS LIST

RK	PLAYER	BLOCKS	YEARS
1	Leon Watson	192	1996-00
2.	Tim Faulkner	112	1985-90
3.	McEverett Powers	105	1998-02
4.	Anthony Fuqua	93	2003-05
5.	Tom Oswald	85	1992-96
6.	Jeromie Hill	69	2010-15
7.	Jacob Germany	68	2019-Pres.
8.	Taju Olajuwon	66	1989-92
9.	Derrick Gervin	65	1982-85
10.	Rick Doyle	60	1982-84



LAST TIME OUT

BOX SCORE @ ILLINOIS STATE (12/21/21)

U	TSA 64 · 6-6,0-0 C-USA														
			Total	3-Ptr		Re	boun	ds							
##	Player		FG-FGA	FG-FGA	FT-FTA	Off	Def	Tot	PF	TP	Α	то	Blk	Stl	Min
00	Cedrick Alley Jr.	f	4-12	1-3	0-0	2	4	6	2	9	1	1	0	0	26
24	Jacob Germany	с	7-14	0-1	3-6	4	1	5	4	17	0	2	1	1	30
03	Dhieu Deing	g	5-16	2-8	2-2	1	4	5	0	14	2	2	0	1	34
10	Erik Czumbel	g	2-5	0-2	0-0	0	2	2	3	4	2	1	0	1	23
20	Lamin Sabally	g	0-4	0-2	0-0	4	3	7	1	0	1	0	0	0	20
01	Darius McNeill		1-1	0-0	0-0	0	0	0	0	2	0	0	0	0	9
04	Josh Farmer		2-8	0-3	0-0	3	0	3	2	4	0	0	0	0	16
11	Lachlan Bofinger		1-1	0-0	0-1	2	0	2	2	2	1	0	0	2	10
13	Artan Jabbar		0-1	0-1	0-0	0	0	0	0	0	0	0	0	0	1
22	Christian Tucker		3-4	0-0	6-10	0	4	4	4	12	2	4	0	2	29
32	Isaiah Addo-Ankrah		0-0	0-0	0-0	0	0	0	0	0	0	0	0	0	2
	Team					1	1	2							
	Totals		25-66	3-20	11-19	17	19	36	18	64	9	10	1	7	200
:	FG % 1st Half: 12-31 38.74 3FG % 1st Half: 1-10 10.04 FT % 1st Half: 3-6 50.04	% 2r	nd half: 2	3-35 37. -10 20. -13 61.3	0% Ga	me:	25-66 3-20 11-19	1	7.9% 5.0% 7.9%						Deadball Rebounds 3,1

Illinois St. 81 · 8-5.1-0 MVC

##	Player		FG-FGA	FG-FGA	FT-FTA	Off	Def	Tot	PF	TP	Α	то	Blk	Stl	Min
01	Sy Chatman	f	8-11	0-0	1-4	2	1	3	4	17	1	3	0	0	20
22	Kendall Lewis	f	1-1	0-0	0-0	1	2	3	3	2	1	5	0	1	20
00	Mark Freeman	g	4-10	0-2	2-2	0	2	2	3	10	8	4	0	2	29
03	Howard Fleming Jr.	g	3-5	2-4	0-0	2	6	8	5	8	4	1	0	2	29
12	Antonio Reeves	g	9-14	3-7	0-0	1	9	10	2	21	4	1	0	0	34
02	Josiah Strong		4-8	3-5	1-2	0	2	2	0	12	1	1	0	1	24
04	Abdou Ndiaye		0-0	0-0	1-2	1	0	1	0	1	0	0	0	0	5
10	Emon Washington		0-0	0-0	0-0	0	0	0	0	0	0	0	0	0	2
13	Liam McChesney		2-6	1-4	0-0	1	2	3	0	5	0	0	1	0	16
23	Harouna Sissoko		0-0	0-0	1-2	0	1	1	0	1	0	0	0	0	2
24	Jayden Johnson		0-0	0-0	0-0	0	0	0	0	0	0	0	0	0	1
34	Malcolm Miller		0-1	0-1	0-0	1	0	1	1	0	0	0	0	0	4
50	Ryan Schmitt		2-4	0-0	0-0	2	4	6	5	4	2	0	1	1	14
	Team					0	0	0							
	Totals		33-60	9-23	6-12	11	29	40	23	81	21	15	2	7	200
	FG % 1st Half: 17-33 51.5 FG % 1st Half: 5-13 38.5			-27 59.0			33-60 9-23		5.0% 9.1%						Deadball Rebound:
0	FT % 1st Half: 0-0 0.0			12 50.0			6-12		0.0%						2

Rebounds

Total 3-Ptr

Officials: Jeff Campbell, Steve Honacki, Jeb Hartness Technical fouls: UTSA-Erik Czumbel; Cedrick Alley Jr.. Illinois St.-Sy Chatman; Antonio Reeves.

Attendance: 2345 2021-22 Men's Basketball. Round: 0. Illinois St. vs UTSA. Plaved at Redbird Ar

RECAP

ILLINOIS STATE 81, UTSA 64 // DEC. 21, 2021 // NORMAL, ILL. // REDBIRD ARENA

NORMAL, III. -- Illinois State shot 55 percent from the field to lead the Redbirds to an 81-64 win over UTSA men's basketball, on Tuesday afternoon at Redbird Arena.

UTSA (6-6) fell victim to the hot-shooting outing from Illinois State (8-5), as the Redbirds got 21 points and 10 rebounds from leading scorer Antonio Reeves in the win. ISU held an 11-point margin at halftime and outscored UTSA 42-36 in the final period, shooting 59.3 percent in the second half.

Dhieu Deing, a junior guard out of High Point, N.C., had 14 points and five rebounds. Jacob Germany, a 6-foot-11 center, had a team-leading 17 points and five rebounds. Cedrick Alley Jr. finished with nine points and six boards.

The Roadrunners were held to 37.9 percent in the game, including a 3 of 20 mark from 3-point range. UTSA lost the battle of the boards, 40-36 but held a 17-11 margin on the offensive glass. ISU held a 21-9 margin in assists and a 36-32 margin in points in the paint.

LAST TIME VS. UAB

BOX SCORE VS. UAB (2/27/21)

we	744						21 Coi	UA	B at	tUT	ian Anti		Xas		Offic	sials: I	Kerry S	litton, A	lexander	Game Du Atte	me: 3:02 P iration: 1: indance: 3!
IAB	- 79		Re	cord: 19	9-6 (11-8	5)															
				FG	3P	FT		bour		Fou		A 4	то	ST	Blo		+/-			ng By P	
NO.	Name		Min	M-A	M-A	M-A			тот		•D	~		0.	BS	BA		1 st	FG%	12-32	37.5%
11	Kassim Nicholso		24:56	2-5	0-0	0-0	3	2	5		0 4	0	2	1	0	0	-18		3PT%	5-12	41.7%
55	Trey Jemison	C	20:53	4-8	0-0	3-6	3	2	5	3	6 11	0	1	1	1	1	-14		FT%	4-5	80%
0	Tyreek Scott-Gra		22:25	5-11	1-4	2-2	0	1	1		1 13		1	0	0	0	-7	2 nd	FG%	16-33	48.5%
3	Tavin Lovan	G	18:40	2-5	1-1	2-3	1	0	1		2 7	1	3	0	0	0	-12		3PT%	3-8	37.5%
13	Quan Jackson	G	27:21	4-8	0-0	1-3	1	3	4		2 9	1	1	2	0	1	-11		FT%	11-17	64.7%
25	Rongie Gordon		19:19	0-0	0-0	0-0	0	4	4		0 0	0	1	0	2	0	-6	GM	FG%	28-65	43.1%
2	Michael Ertel		20:35	3-10	2-7	2-2	0	1	1		1 10	1	0	0	0	1	-19		3PT%	8-20	40.0%
5	Jalen Benjamin		23:26	7-15	4-8	3-4	1	1	2		3 21	1	1	1	0	0	-5		FT%	15-22	68.2%
10	Simeon Kirkland		08:59	1-2	0-0	0-0	0	0	0	1	0 2	0	0	0	0	0	4	_	Dead	Ball Reb	unds: 4.3
12	Tony Toney		08:34	0-1	0-0	2-2	1	2	3	0	1 2	1	0	0	0	0	-3				
4	Koby Jeffries		02:26	0-0	0-0	0-0	0	1	1	0	0 0	0	0	0	0	0	3				
33	Tobias Rotegaard	d	02:26	0-0	0-0	0-0	0	0	0	0	0 0	0	0	0	0	0	3				
Tear							2	2	4		0		0			-					
Tota				28-65	8-20	15-22	12	19	31	17 1	16 79	6	10	5	3	3	-17				
TS/	- 96		Re	cord: 13							echn	carr	ouis	INICI			5.35	_			
	Name		Re	FG M-A	3-10 (9-7 3P M-A	FT M-A		bou	nds TOT	Fou			1	ST		icks BA	*/-		Shooti	ng By Pi 17-34	50.0%
		F		FG	3P	FT				Fou PF	IS T		1		Blo	ocks	+/- 20				
NO.	. Name Cedrick Alley Jr.	F	Min	FG M-A	3P M-A	FT M-A	OR	DR	тот	Fou PF	IIS FD TI	• A5	то	ST	Blo	BA	*/-		FG%	17-34	50.0%
NO. 0	Name Cedrick Alley Jr. Phoenix Ford	F	Min 19:06 13:51	FG M-A 4-4 1-3	3P M-A 1-1	FT M-A 0-0	OR 1 0	DR 3	тот 4	Fou PF 2 4	1 IS FD 0 9 3 2	0 1	6 TO	ST 0	Blc BS	BA 0	*/- 20 7	1 st	FG% 3PT% FT%	17-34 5-9	50.0% 55.6% 50%
NO. 0 12 2	Name Cedrick Alley Jr. Phoenix Ford Jhivvan Jackson	F	Min 19:06 13:51 36:10	FG M-A 4-4 1-3 13-21	3P M-A 1-1 0-0 6-10	FT M-A 0-0 0-1 0-0	0R 1 0 0	DR 3 2	тот 4 2	Fou PF 2 4 3	11s FD TI 0 9 3 2 2 3	0 1 2 5	6 TO 2 1 1	ST 0 0 1	BIC BS 1 0 0	BA 0	*/- 20 7 24	1 st	FG% 3PT% FT% FG%	17-34 5-9 3-6 21-32	50.0% 55.6% 50% 65.6%
NO. 0 12 2 3	Name Cedrick Alley Jr. Phoenix Ford Jhivvan Jackson Jordan Ivy-Curry	F	Min 19:06 13:51 36:10 23:08	FG M-A 4-4 1-3	3P M-A 1-1 0-0	FT M-A 0-0 0-1	OR 1 0 1	DR 3 2 3	4 2 3	Fou PF 2 4 3	IIS FD 0 9 3 2 2 3 3 1	0 1 2 5 3 2	2 1	ST 0 1 0	Blc BS 1 0	BA 0 0 0	*/- 20 7 24 19	1 st	FG% 3PT% FT%	17-34 5-9 3-6	50.0% 55.6% 50% 65.6% 61.5%
NO. 0 12 2	Name Cedrick Alley Jr. Phoenix Ford Jhivvan Jackson	F G G	Min 19:06 13:51 36:10	FG M-A 4-4 1-3 13-21 4-7	3P M-A 1-1 0-0 6-10 3-5	FT M-A 0-0 0-1 0-0 2-2	0R 1 0 0	DR 3 2 3 2	4 2 3 3	Fou PF 1 2 4 3 1 1	IIS FD TI 0 9 3 2 2 3 3 1	0 1 2 5 3 2	5 TO	ST 0 0 1	BIC BS 1 0 0 0	0 0 0 0 0	*/- 20 7 24	1 st 2 nd	FG% 3PT% FT% FG% 3PT%	17-34 5-9 3-6 21-32 8-13	50.0% 55.6% 50% 65.6% 61.5% 80%
0 12 2 3 22	Name Cedrick Alley Jr. Phoenix Ford Jhivvan Jackson Jordan Ivy-Curry Keaton Wallace	F G G	Min 19:06 13:51 36:10 23:08 37:34	FG M-A 4-4 1-3 13-21 4-7 8-13	3P M-A 1-1 0-0 6-10 3-5 3-4	FT M-A 0-0 0-1 0-0 2-2 3-4	0R 1 0 1 1 0	DR 3 2 3 2 7	4 2 3 3 7	Fou PF 1 2 4 3 1 1 2	IIS FD TI 0 9 3 2 2 3 3 1 4 2	AS	6 TO	0 0 1 0 2	Blc BS 1 0 0 0 0	0 0 0 0 0 1	*/- 20 7 24 19 20	1 st 2 nd	FG% 3PT% FT% FG% 3PT% FT%	17-34 5-9 3-6 21-32 8-13 4-5	50.0% 55.6% 50% 65.6% 61.5%
NO. 12 2 3 22 24	Name Cedrick Alley Jr. Phoenix Ford Jhivvan Jackson Jordan Ivy-Curry Keaton Wallace Jacob Germany	F G G	Min 19:06 13:51 36:10 23:08 37:34 22:38	FG M-A 4-4 1-3 13-21 4-7 8-13 3-8	3P M-A 1-1 0-0 6-10 3-5 3-4 0-0	FT M-A 0-0 0-1 0-0 2-2 3-4 2-4	OR 1 0 1 0 1 0 3	DR 3 2 3 2 7 5	4 2 3 3 7 8	Fou PF 1 2 4 3 1 1 2	IIS FD TI 0 9 3 2 2 3 3 1 4 2 4 8	AS	5 TO 2 1 1 2 1 0	0 0 1 2 0	Blc BS 1 0 0 0 0 1	0 0 0 0 0 1	+/- 20 7 24 19 20 15	1 st 2 nd	FG% 3PT% FT% FG% 3PT% FT% FG%	17-34 5-9 3-6 21-32 8-13 4-5 38-66	50.0% 55.6% 50% 65.6% 61.5% 80% 57.6%
NO 12 2 3 22 24 10	Name Cedrick Alley Jr. Phoenix Ford Jhivvan Jackson Jordan Ivy-Curry Keaton Wallace Jacob Germany Erik Czumbel	F G G	Min 19:06 13:51 36:10 23:08 37:34 22:38 12:41	FG M-A 1-3 13-21 4-7 8-13 3-8 0-1	3P M-A 1-1 0-0 6-10 3-5 3-4 0-0 0-1	FT M-A 0-0 0-1 0-0 2-2 3-4 2-4 0-0	OR 1 0 1 0 3 0	DR 3 2 3 2 7 5 4	4 2 3 3 7 8 4	Fou PF 2 4 3 1 1 2 1 3	IIS FD TI 0 9 3 2 2 3 3 1 4 2 4 8 0 0	As 0 1 2 5 3 2 7 1 1 0 3	6 TO 2 1 1 2 1 0 0	ST 0 1 0 2 0 0	Bic BS 1 0 0 0 0 1 0	0 0 0 0 0 1 1 0	*/- 20 7 24 19 20 15 -3	1 st 2 nd	FG% 3PT% FG% 3PT% FG% 3PT% FG% 3PT%	17-34 5-9 3-6 21-32 8-13 4-5 38-66 13-22 7-11	50.0% 55.6% 50% 65.6% 61.5% 80% 57.6% 59.1% 63.6%
NO. 0 12 2 3 22 24 10 20	Name Cedrick Alley Jr. Phoenix Ford Jhivvan Jackson Jordan Ivy-Curry Keaton Wallace Jacob Germany Erik Czumbel Eric Parrish	F G G	Min 19:06 13:51 36:10 23:08 37:34 22:38 12:41 22:06	FG M-A 4-4 1-3 13-21 4-7 8-13 3-8 0-1 5-7	3P MA 1-1 0-0 6-10 3-5 3-4 0-0 0-1 0-0	FT M-A 0-0 0-1 0-0 2-2 3-4 2-4 0-0 0-0	OR 1 0 1 0 3 0 1	DR 3 2 3 2 7 5 4 0	TOT 4 2 3 3 7 8 4 1	Fou PF 2 4 3 1 1 2 1 3 0	IIS FD 71 0 9 3 2 2 3 3 1 3 1 4 2 4 8 0 0 0 11	As 0 1 2 5 3 2 7 1 1 0 3	6 TO 2 1 1 2 1 0 0 0	ST 0 1 0 2 0 0 0	Blc BS 1 0 0 0 0 1 0 1 0	0 0 0 0 1 1 0 1	*/- 20 7 24 19 20 15 -3 -3	1 st 2 nd	FG% 3PT% FG% 3PT% FG% 3PT% FG% 3PT%	17-34 5-9 3-6 21-32 8-13 4-5 38-66 13-22 7-11	50.0% 55.6% 50% 65.6% 61.5% 80% 57.6% 59.1% 63.6%
NO. 12 2 22 24 10 25	Name Cedrick Alley Jr. Phoenix Ford Jhivvan Jackson Jordan Ivy-Curry Keaton Wallace Jacob Germany Erik Czumbel Eric Parrish Adrian Rodriguez	F G G	Min 19:06 13:51 36:10 23:08 37:34 22:38 12:41 22:06 01:57	FG M-A 4-4 1-3 13-21 4-7 8-13 3-8 0-1 5-7 0-0	3P M-A 1-1 0-0 6-10 3-5 3-4 0-0 0-1 0-0 0-0	FT M-A 0-0 0-1 0-0 2-2 3-4 2-4 0-0 0-0 0-0 0-0	OR 1 0 1 0 1 0 3 0 1 1 1 1	DR 3 2 3 2 7 5 4 0 1	TOT 4 2 3 3 7 8 4 1 2	Fou PF 2 4 3 1 1 2 1 3 0 0 0	IIS FD TI 0 9 3 2 2 3 3 1 4 2 4 8 0 0 0 11 0 0	As 0 1 2 5 2 7 1 1 1 3 0 1 1 1 1 1 1 1 1 1 1 1 1 1	TO 2 1 1 2 1 0 0 0 1	ST 0 1 0 2 0 0 0 0 0	Blc BS 1 0 0 0 0 1 0 1 0 1 0	0 0 0 0 1 1 0 1 0 1 0	+/- 20 7 24 19 20 15 -3 -3 0	1 st 2 nd	FG% 3PT% FG% 3PT% FG% 3PT% FG% 3PT%	17-34 5-9 3-6 21-32 8-13 4-5 38-66 13-22 7-11	50.0% 55.6% 50% 65.6% 61.5% 80% 57.6% 59.1% 63.6%
NO. 12 2 2 24 10 20 25 11	Name Cedrick Alley Jr. Phoenik Ford Jhivvan Jackson Jordan Ivy-Curry Keaton Wallace Jacob Germany Erik Czumbel Eric Parrish Adrian Rodriguez Lachlan Bofinger	F G G	Min 19:06 13:51 36:10 23:08 37:34 22:38 12:41 22:06 01:57 03:50	FG M-A 4-4 1-3 13-21 4-7 8-13 3-8 0-1 5-7 0-0 0-1	3P M-A 1-1 0-0 6-10 3-5 3-4 0-0 0-1 0-0 0-0 0-0 0-0	FT M-A 0-0 0-1 0-0 2-2 3-4 2-4 0-0 0-0 0-0 0-0 0-0 0-0	OR 1 0 1 0 1 0 3 0 1 1 0 1 0 1 0 1 0 1 0 1 0 1 0 1 0 1 0 1 0 1 0 0 1 0 0 1 0 0 1 0 0 1 0 0 1 0 0 0 0 0 1 0 0 0 0 0 0 0 0 0 0 0 0 0	DR 3 2 3 2 7 5 4 0 1 1	TOT 4 2 3 3 7 8 4 1 2 1	Fou PF 2 4 3 1 1 2 1 3 0 0 0 0	IIS TI FD 9 3 2 2 3 3 1 4 2 4 8 0 0 0 1 0 0 0 0 0 0	As 0 1 2 5 2 7 1 1 1 3 0 1 1 1 1 1 1 1 1 1 1 1 1 1	5 TO 2 1 1 2 1 0 0 0 1 0	ST 0 1 0 2 0 0 0 0 0 1	Blc BS 1 0 0 0 1 0 1 0 1 0 0	BA 0 0 0 1 1 1 0 1 0 0 0	*/- 20 7 24 19 20 15 -3 -3 0 -5	1 st 2 nd	FG% 3PT% FG% 3PT% FG% 3PT% FG% 3PT%	17-34 5-9 3-6 21-32 8-13 4-5 38-66 13-22 7-11	50.0% 55.6% 50% 65.6% 61.5% 80% 57.6% 59.1% 63.6%
NO. 12 2 2 24 10 20 25 11 1	Name Cedrick Alley Jr. Phoenix Ford Jhivvan Jackson Jordan Ivy-Curry Keaton Wallace Jacob Germany Erik Czumbel Eric Parrish Adrian Rodriguez Lachlan Bolinger Jaja Sanni	F G G	Min 19:06 13:51 36:10 23:08 37:34 22:38 12:41 22:06 01:57 03:50 02:26	FG M-A 4-4 1-3 13-21 4-7 8-13 3-8 0-1 5-7 0-0 0-1 0-1 0-1	3P M-A 1-1 0-0 6-10 3-5 3-4 0-0 0-1 0-0 0-0 0-0 0-0 0-0 0-1	FT M-A 0-0 0-1 0-0 2-2 3-4 2-4 0-0 0-0 0-0 0-0 0-0 0-0 0-0	OR 1 0 1 0 1 0 3 0 1 1 0 0 1 0 0 1 0 0 1 0 0 1 0 0 0 1 0 0 0 0 0 0 0 0 0 0 0 0 0	DR 3 2 3 2 7 5 4 0 1 1 0	TOT 4 2 3 3 7 8 4 1 2 1 0	Fou PF 2 4 3 1 1 2 1 3 0 0 0 0 0	IIs TI 0 9 3 2 3 1 4 2 4 8 0 0 0 1 0 0 0 0 0 0 0 0 0 0	As 0 1 2 5 3 2 7 1 1 1 3 0 1 1 1 0 3 0 1 1 1 1 1 1 1 1 1 1 1 1 1	6 TO 2 1 1 2 1 0 0 0 1 0 0 0 1 0 0	ST 0 1 0 2 0 0 0 0 0 1 0	Blc BS 1 0 0 0 0 1 0 1 0 0 0 0 0	BA 0 0 0 1 1 0 1 0 0 0 0 0 0 0 0	+/- 20 7 24 19 20 15 -3 -3 0 -5 -3	1 st 2 nd	FG% 3PT% FG% 3PT% FG% 3PT% FG% 3PT%	17-34 5-9 3-6 21-32 8-13 4-5 38-66 13-22 7-11	50.0% 55.6% 50% 65.6% 61.5% 80% 57.6% 59.1% 63.6%
NO. 12 2 2 24 10 20 25 11 1 32	Name Cedrick Alley Jr. Phoenix Ford Jhivvan Jackson Jordan Ivy-Curry Keaton Wallace Jacob Germary Erik Czumbel Eric Parrish Adrian Rodriguez Lachlan Bofinger Jaja Sanni Isalah Addo-Ankr Artan Jabbar	F G G	Min 19:06 13:51 36:10 23:08 37:34 22:38 12:41 22:06 01:57 03:50 02:26 02:26	FG M-A 1-3 13-21 4-7 8-13 3-8 0-1 5-7 0-0 0-1 0-1 0-1 0-0	3P M-A 1-1 0-0 6-10 3-5 3-4 0-0 0-1 0-0 0-0 0-0 0-0 0-1 0-0	FT M-A 0-0 0-1 0-0 2-2 3-4 2-4 0-0 0-0 0-0 0-0 0-0 0-0 0-0 0-0 0-0	OR 1 0 1 0 1 0 3 0 1 1 0 0 1 0 0 0 1 0 0 0 1 0 0 0 1 0 0 0 1 0 0 0 0 0 0 0 0 0 0 0 0 0	DR 3 2 3 2 7 5 4 0 1 1 0 0 0	TOT 4 2 3 3 7 8 4 1 2 1 0 0	Fou PF 2 4 3 1 1 2 1 3 0 0 0 0 0 0	IIs TI 0 9 3 2 3 13 4 2 4 8 0 0 0 11 0 0 0 0 0 0 0 0 0 0 0 0 0 0 0 0 0 0	As 0 1 2 5 2 2 7 1 1 0 0 1 0 0 0 1 1 1 0 0 0 1 1 2 5 2 2 7 1 1 1 1 1 1 2 5 2 2 7 1 1 1 1 1 2 5 2 2 7 1 1 1 1 1 1 1 1 1 1 1 1 1	6 TO 2 1 1 2 1 0 0 0 1 0 0 0 0 0 0 0 0 0 0 0 0 0	ST 0 1 0 2 0 0 0 0 0 0 1 0 0 0	Blc BS 0 0 0 1 0 1 0 0 0 0 0 0 0 0	BA 0 0 0 1 1 1 0 1 0 0 0 0 0 0 0	*/- 20 7 24 19 20 15 -3 -3 -3 0 -5 -3 -3 -3	1 st 2 nd	FG% 3PT% FG% 3PT% FG% 3PT% FG% 3PT%	17-34 5-9 3-6 21-32 8-13 4-5 38-66 13-22 7-11	50.0% 55.6% 50% 65.6% 61.5% 80% 57.6% 59.1% 63.6%
NO. 0 12 2 3 22 24 10 20 25 11 1 32 13 Teal	Name Cedrick Alley Jr. Phoenik Ford Jhivvan Jackson Jardan Ivy-Curry Keaton Walace Jacob Germany Erik Czumbel Eric Parrish Adrian Rodriguez Lachlan Bolinger Lachlan Bolinger Jaja Sanni Isaiah Addo-Ankr Artan Jabbar m	F G G	Min 19:06 13:51 36:10 23:08 37:34 22:38 12:41 22:06 01:57 03:50 02:26 02:26	FG M-A 4-4 1-3 13-21 4-7 8-13 3-8 0-1 5-7 0-0 0-1 0-1 0-1 0-0 0-0	3P M-A 1-1 0-0 6-10 3-5 3-4 0-0 0-1 0-0 0-0 0-0 0-0 0-1 0-0 0-0 0-0	FT M-A 0-0 0-1 0-0 2-2 3-4 2-4 0-0 0-0 0-0 0-0 0-0 0-0 0-0 0-0 0-0 0	OR 0 1 0 1 0 1 0 1 0 1 1 0 0 1 1 0 0 1 1 0 0 0 0 0 0 0 0 0 0 0 0 0	DR 3 2 3 2 7 5 4 0 1 1 0 0 0 0 0	TOT 4 2 3 3 7 8 4 1 2 1 0 0 0 1	Fou PF 2 4 3 1 1 2 1 3 0 0 0 0 0 0 0 0 0 0 0 0 0 0 0 0 0 0	Is TI 0 9 3 2 3 1 4 22 3 1 4 2 4 8 0 0 0 0 0 0 0 0 0 0 0 0 0 0 0 0 0 0 0 0 0 0	As 0 1 2 5 3 2 7 1 1 0 3 0 1 0 0 0 0 0 0 0 0 0 0 0 0 0	5 TO 2 1 1 2 1 1 2 1 0 0 0 0 0 0 0 0 1 1	ST 0 1 0 2 0 0 0 0 0 1 0 0 0 0 0	Bic BS 1 0 0 0 1 0 1 0 0 0 0 0 0 0 0 0 0 0 0 0	BA 0 0 0 1 1 0 1 0 0 0 0 0 0 0 0	+/- 20 7 24 19 20 15 -3 -3 -3 -3 -3 -3 -3	1 st 2 nd	FG% 3PT% FG% 3PT% FG% 3PT% FG% 3PT%	17-34 5-9 3-6 21-32 8-13 4-5 38-66 13-22 7-11	50.0% 55.6% 50% 65.6% 61.5% 80% 57.6% 59.1% 63.6%
NO. 0 12 2 3 22 24 10 20 25 11 1 32 13	Name Cedrick Alley Jr. Phoenik Ford Jhivvan Jackson Jardan Ivy-Curry Keaton Walace Jacob Germany Erik Czumbel Eric Parrish Adrian Rodriguez Lachlan Bolinger Lachlan Bolinger Jaja Sanni Isaiah Addo-Ankr Artan Jabbar m	F G G	Min 19:06 13:51 36:10 23:08 37:34 22:38 12:41 22:06 01:57 03:50 02:26 02:26	FG M-A 1-3 13-21 4-7 8-13 3-8 0-1 5-7 0-0 0-1 0-1 0-1 0-0	3P M-A 1-1 0-0 6-10 3-5 3-4 0-0 0-1 0-0 0-0 0-0 0-0 0-1 0-0	FT M-A 0-0 0-1 0-0 2-2 3-4 2-4 0-0 0-0 0-0 0-0 0-0 0-0 0-0 0-0 0-0 0	OR 1 0 1 0 1 0 1 0 1 1 0 0 1 1 0 0 1 0 0 0 1 0 0 0 1 0 0 0 1 0 0 0 0 0 0 0 0 0 0 0 0 0	DR 3 2 3 2 7 5 4 0 1 1 0 0 0 0	TOT 4 2 3 3 7 8 4 1 2 1 0 0 0 0	Fou PF 2 4 3 1 1 2 1 3 0 0 0 0 0 0 0 0 0 0 0 0 0 0 0 0 0 0	Is T FD 9 3 2 3 1 4 2 4 2 0 0 0 11 0 0 0 0 0 0 0 0 0 0 0 0 0 0 0 0 0 0 0 0 0 0	AS 0 1 2 5 3 2 7 1 1 1 0 0 0 0 0 0 0 0 0 0 0 0 0	TO 2 1 1 2 1 1 2 1 0 0 0 0 1 0 0 0 1 9	ST 0 1 0 2 0 0 0 0 0 1 0 0 0 0 1 0 0 0 4	Bic BS 1 0 0 0 1 0 0 0 0 0 0 0 0 0 3	BA 0 0 0 1 1 1 0 0 0 0 0 0 0 0 3	+/- 20 7 24 19 20 15 -3 -3 -3 -3 -3 -3 -3 17	1 st 2 nd	FG% 3PT% FG% 3PT% FG% 3PT% FG% 3PT%	17-34 5-9 3-6 21-32 8-13 4-5 38-66 13-22 7-11	50.0% 55.6% 50% 65.6% 61.5% 80% 57.6% 59.1%
NO. 0 12 2 24 10 20 25 11 1 32 13 Tea	Name Cedrick Alley Jr. Phoenik Ford Jhivvan Jackson Jardan Ivy-Curry Keaton Walace Jacob Germany Erik Czumbel Eric Parrish Adrian Rodriguez Lachlan Bolinger Lachlan Bolinger Jaja Sanni Isaiah Addo-Ankr Artan Jabbar m	F G G	Min 19:06 13:51 36:10 23:08 37:34 22:38 12:41 22:06 01:57 03:50 02:26 02:26	FG M-A 4-4 1-3 13-21 4-7 8-13 3-8 0-1 5-7 0-0 0-1 0-1 0-1 0-1 0-0 0-0 38-66	3P M-A 1-1 0-0 6-10 3-5 3-4 0-0 0-1 0-0 0-0 0-0 0-1 0-0 0-1 0-0 13-22	FT MA 0-0 0-1 0-0 2-2 3-4 2-4 0-0 0-0 0-0 0-0 0-0 0-0 0-0 0-0 0-0 0	OR 0 1 0 1 0 1 0 1 0 1 1 0 0 1 1 0 0 1 1 0 0 0 0 0 0 0 0 0 0 0 0 0	DR 3 2 3 2 7 5 4 0 1 1 0 0 0 28	TOT 4 2 3 3 7 8 4 1 2 1 0 0 0 1 36	Fou PF 2 4 3 1 1 2 1 3 0 0 0 0 0 0 17	Is TI 0 9 3 2 3 12 2 3 3 12 4 2 4 2 4 8 0 0 0 0 <	AS 0 1 2 5 2 7 1 1 0 3 0 1 0 0 0 0 0 0 0 0 0 0 0 0 0	5 TO 2 1 1 2 1 0 0 0 1 0 0 0 1 9 1 Foul	ST 0 0 1 0 0 0 0 0 0 1 0 0 0 0 1 0 0 0 4 s:Al	Bic BS 1 0 0 0 1 0 1 0 1 0 0 0 0 0 0 0 0 1 0 1 0 1 0 0 0 1 0 0 0 0 1 0 0 0 0 0 0 0 1 0 0 0 0 0 0 0 0 0 0 0 0 0	0 0 0 0 0 0 1 1 0 0 0 0 0 0 0 0 0 0 0 0 0	+/- 20 7 24 19 20 15 -3 -3 -3 -3 -3 -3 -3 17	1 st 2 nd	FG% 3PT% FG% 3PT% FG% 3PT% FG% 3PT%	17-34 5-9 3-6 21-32 8-13 4-5 38-66 13-22 7-11	50.0% 55.6% 50% 65.6% 61.5% 80% 57.6% 59.1% 63.6%
NO. 12 2 2 2 2 2 2 2 2 2 2 2 2 2	Name Cedrick Alley Jr. Phoenik Ford Jordan Ivy-Curry Keaton Walace Jacob Germany Erik Czumbel Eric Parrish Adrian Rodriguez Lachlan Rodriguez Lachlan Rodriguez Jaja Sami Isaiah Addo-Ankr Artan Jabbar m	rah	Min 19:06 13:51 36:10 23:08 37:34 22:38 12:41 22:06 01:57 03:50 02:26 02:26 02:26 02:07	FG M-A 4-4 1-3 13-21 4-7 8-13 3-8 0-1 5-7 0-0 0-1 0-1 0-1 0-0 0-0 38-66 A	3P MA 1-1 0-0 6-10 3-5 3-4 0-0 0-1 0-0 0-0 0-0 0-0 0-0 0-1 13-22 Points	FT MA 0-0 0-1 0-0 2-2 3-4 2-4 0-0 0-0 0-0 0-0 0-0 0-0 0-0 0-0 0-0 1-1 1 7-11	OR 0 1 0 1 0 1 0 1 0 1 1 0 0 1 1 0 0 1 1 0 0 0 0 0 0 0 0 0 0 0 0 0	DR 3 2 3 2 7 5 4 0 1 1 0 0 0 0 28 UAE	4 2 3 7 8 4 1 2 1 0 0 0 1 36	Fou PF 2 4 3 1 1 2 1 1 2 1 3 0 0 0 0 0 0 0 0 17 5 8	Is TI 0 9 3 2 3 12 2 3 3 12 4 2 4 2 4 8 0 0 0 0 <	As 0 1 2 5 2 2 7 1 1 0 3 0 0 1 1 0 0 0 0 0 0 0 0 0 0 0 0 0	TO 2 1 1 2 1 0 0 0 0 1 0 0 0 0 1 0 0 0 0 1 9 9 Foul ************************************	ST 0 0 1 0 0 0 0 0 0 1 0 0 0 0 1 0 0 0 1 0 0 0 1 0 0 0 1 0 0 0 1 0 0 0 0 1 0 0 0 0 1 0 0 0 0 1 0 0 0 0 1 0	Bic BS 1 0 0 0 1 0 1 0 1 0 0 0 0 0 0 0 0 1 0 0 1 0 0 0 0 1 0 0 0 0 0 0 0 0 0 0 0 0 0	0 0 0 0 0 1 1 0 1 0 0 0 0 0 0 0 0 0 0 0	+/- 20 7 24 19 20 15 -3 -3 -3 -3 -3 -3 -3 17	1 st 2 nd	FG% 3PT% FG% 3PT% FG% 3PT% FG% 3PT%	17-34 5-9 3-6 21-32 8-13 4-5 38-66 13-22 7-11	50.0% 55.6% 50% 65.6% 61.5% 80% 57.6% 59.1% 63.6%
NO. 0 12 2 22 24 10 20 25 11 1 32 13 Tean Bigg	Name Cedrick Alley Jr. Phoenik Ford Jhivvan Jackson Jordan Ivy-Curry Keaton Wallace Jacob Germany Erik Czumbel Erik Parrish Adrian Rodriguez Lachian Bodinger Jaja Sanni Isaiah Addo-Ankr Artan Jabbar m Isaiah Pado-Ankr Artan Jabbar M	rah	Min 19:06 13:51 36:10 23:08 37:34 22:38 12:41 22:06 01:57 03:50 02:26 02:26 02:07 UTS. 22:07	FG M-A 4-4 1-3 13-21 4-7 8-13 3-8 0-1 5-7 0-0 0-1 0-1 0-1 0-0 0-0 38-66 A 4:05)	3P MA 1-1 0-0 6-10 3-5 3-4 0-0 0-0 0-0 0-0 0-0 0-0 0-0 0-1 10-0 0-0	FT MA 0-0 0-1 0-0 2-2 3-4 2-4 0-0 0-0 0-0 0-0 0-0 0-0 0-0 0-0 0-0 1-1 1 7-11	OR 0 1 0 1 0 1 0 1 0 1 1 0 0 1 1 0 0 1 1 0 0 0 0 0 0 0 0 0 0 0 0 0	DR 3 2 3 2 7 5 4 0 1 1 0 0 0 0 28 UAE 7	4 2 3 3 7 8 4 1 2 1 0 0 0 1 36	Fou PF 2 4 3 1 1 2 1 1 3 0 0 0 0 1 7 SA 2	Is TI 0 9 3 2 3 12 2 3 3 12 4 2 4 2 4 8 0 0 0 0 <	As 0 1 2 5 2 2 7 1 1 0 3 0 0 1 1 0 0 0 0 0 0 0 0 0 0 0 0 0	TO 2 1 1 2 1 0 0 0 0 1 0 0 0 0 1 0 0 0 0 1 9 9 Foul ************************************	ST 0 0 1 0 0 0 0 0 0 1 0 0 0 0 1 0 0 0 4 s:Al	Bic BS 1 0 0 0 1 0 1 0 1 0 0 0 0 0 0 0 0 1 0 1 0 1 0 0 0 1 0 0 0 0 1 0 0 0 0 0 0 0 1 0 0 0 0 0 0 0 0 0 0 0 0 0	0 0 0 0 0 1 1 0 1 0 0 0 0 0 0 0 0 0 0 0	+/- 20 7 24 19 20 15 -3 -3 -3 -3 -3 -3 -3 17	1 st 2 nd	FG% 3PT% FG% 3PT% FG% 3PT% FG% 3PT%	17-34 5-9 3-6 21-32 8-13 4-5 38-66 13-22 7-11	50.0% 55.6% 50% 65.6% 61.5% 80% 57.6% 59.1% 63.6%
NO. 0 12 2 2 2 2 4 10 20 25 11 1 32 13 13 Teal Bigg Bes	Name Cedrick Alley Jr. Phoenix Ford Jhivan Jackson Jordan Hy-Gury Keaton Wallace Jacob Germany Erik Czumbel Eric Parrish Adrian Rodriguez Lachlan Bofinger Jaja Sami Isaiah Addo-Ankr Artan Jabbar m Isaiah Addo-Ankr Artan Jabbar m Isacong Rum 7(2)	rah	Min 19:06 13:51 36:10 23:08 37:34 22:38 12:41 22:06 01:57 03:50 02:26 02:26 02:26 02:27	FG M-A 4-4 1-3 13-21 13-21 4-7 8-13 3-8 0-1 5-7 0-0 0-1 0-1 0-1 0-1 0-0 0-0 38-66 A 4:055	3P MA 1-1 0-0 6-10 3-5 3-4 0-0 0-1 0-0 0-0 0-0 0-1 0-0 0-0 13-22 Points Turno ^o Paint	FT M.A 0-0 0-1 0-0 2-2 3-4 2-4 0-0 0-0 0-0 0-0 0-0 0-0 0-0 0-0 0-0 1-1 1 7-11	OR 1 0 1 0 1 0 1 0 0 0 0 0 0 1 1 8	DR 3 2 3 2 7 5 4 0 1 1 0 0 0 0 28 UAR 7 36	4 2 3 3 7 8 4 1 2 1 0 0 0 1 36 1 4 4 1 2 1 0 0 0 1 36	Fou PF 2 4 3 1 1 2 1 1 2 1 1 2 1 3 0 0 0 0 0 0 0 0 0 0 0 0 0	Is TI 0 9 3 2 3 12 2 3 3 12 4 2 4 2 4 8 0 0 0 0 <	As 0 1 2 5 3 2 7 1 1 0 3 0 0 1 1 0 0 0 0 0 1 1 1 1 0 0 0 0 0 0 1 1 1 1 0 0 0 0 1 1 1 1 0 0 0 0 0 0 0 0 0 0 0 0 0	TO 2 1 1 2 1 0 0 0 0 1 0 0 0 0 1 0 0 0 0 1 9 9 Foul ************************************	ST 0 0 1 0 0 0 0 0 0 1 0 0 0 0 1 0 0 0 1 0 0 0 1 0 0 0 1 0 0 0 1 0 0 0 0 1 0 0 0 0 1 0 0 0 0 1 0 0 0 0 1 0	Bic BS 1 0 0 0 1 0 1 0 1 0 0 0 0 0 0 0 0 1 0 0 1 0 0 0 0 1 0 0 0 0 0 0 0 0 0 0 0 0 0	0 0 0 0 0 1 1 0 0 0 0 0 0 0 0 0 0 0 0 0	+/- 20 7 24 19 20 15 -3 -3 -3 -3 -3 -3 -3 17	1 st 2 nd	FG% 3PT% FG% 3PT% FG% 3PT% FG% 3PT%	17-34 5-9 3-6 21-32 8-13 4-5 38-66 13-22 7-11	50.0% 55.6% 50% 65.6% 61.5% 80% 57.6% 59.1% 63.6%
NO. 0 12 2 2 2 2 2 2 2 2 2 2 2 2 2	Name Cedrick Alley Jr. Phoenik Ford Jhivvan Jackson Jordan Ivy-Curry Keaton Wallace Jacob Germany Erik Czumbel Erik Parrish Adrian Rodriguez Lachian Bodinger Jaja Sanni Isaiah Addo-Ankr Artan Jabbar m Isaiah Pado-Ankr Artan Jabbar M	rah	Min 19:06 13:51 36:10 23:08 37:34 22:38 12:41 22:06 01:57 03:50 02:26 02:26 02:07 UTS. 22:07	FG M-A 4-4 1-3 13-21 13-21 4-7 8-13 3-8 0-1 5-7 0-0 0-1 0-1 0-1 0-1 0-0 0-0 38-66 A 4:055	3P MA 1-1 0-0 6-10 3-5 3-4 0-0 0-0 0-0 0-0 0-0 0-0 0-0 0-1 10-0 0-0	FT M.A 0-0 0-1 0-0 2-2 3-4 2-4 2-4 2-4 0-0 0-0 0-0 0-0 0-0 0-0 0-0 0-0 0-0 1-1 1 7-11 strong vers	OR 1 0 1 0 1 0 1 0 0 0 0 0 0 1 1 8	DR 3 2 3 2 7 5 4 0 1 1 0 0 0 0 28 UAE 7	4 2 3 3 7 8 4 1 2 1 0 0 0 1 36 UT 4 4 1 2 1 0 0 0 1 36 1 4 4 1 2 1 1 1 1 1 1 1 1 1 1 1 1 1	Fou PF 2 4 3 1 1 2 1 1 3 0 0 0 0 1 7 SA 2	IIs TI 0 9 3 2 3 12 3 11 4 22 3 11 4 23 3 11 4 24 8 0 0 0	As 0 1 2 5 3 2 7 1 1 0 3 0 0 1 1 0 0 0 0 0 1 1 1 1 0 0 0 0 0 0 1 1 1 1 0 0 0 0 1 1 1 1 0 0 0 0 0 0 0 0 0 0 0 0 0	i TO 2 1 1 2 1 1 2 1 1 2 1 1 0 0 0 0 0 0 0 0 0 0 1 9 I Foul 7 Y Peri 1	ST 0 0 0 0 0 0 0 0 0 0 0 0 0 0 0 0 0 0 0	BIC BS 1 0 0 0 1 0 1 0 0 0 0 0 0 0 0 0 0 0 0	0 0 0 0 0 1 1 0 0 0 0 0 0 0 0 0 0 0 0 0	+/- 20 7 24 19 20 15 -3 -3 -3 -3 -3 -3 -3 17	1 st 2 nd	FG% 3PT% FG% 3PT% FG% 3PT% FG% 3PT%	17-34 5-9 3-6 21-32 8-13 4-5 38-66 13-22 7-11	50.0% 55.6% 50% 65.6% 61.5% 80% 57.6% 59.1% 63.6%

RECAP

UTSA 96, UAB 79 // SAN ANTONIO, TEXAS // FEB. 27, 2021 // CONVOCATION CENTER

SAN ANTONIO -- Senior guards Jhivvan Jackson poured in 32 points and Keaton Wallace added 22, leading UTSA men's basketball to a 96-79 rout of UAB on Senior Day Saturday at the Convocation Center.

UTSA (13-10, 9-7 Conference USA) routed a strong UAB (19-6, 11-5 C-USA) club with a hotshooting night and a stifling defensive effort. UTSA shot 58 percent in the win, including a 13 of 22 mark from distance.

The Roadrunners built a 42-33 halftime lead, using a 27-7 run – that featured 16 straight from UTSA and 10 from Jackson - to rally from behind 15-7. UTSA then outscored UAB 54-46 over the final period.

UTSA honored a trio of seniors in the win, including Jackson, Wallace and forward Phoenix Ford, with each player gracing the starting lineup. It was a historic evening for the Roadrunners, as Jackson and Wallace have etched their names throughout the school, league and NCAA record books over their four-year careers.

Jackson finished the win with 32 points on 13 of 21 shooting and 6 of 10 from distance, adding five assists, three boards and one steal. It marked the 24th career game - and fourth in 2020-21 with 30 or more points for Jackson and his 78th career game with 20+ points.

A native of Bayamon, Puerto Rico, Jackson has now scored 2,505 career points, becoming the 74th player in NCAA history to reach the 2,500 milestone. He ranks 70th in the NCAA in career scoring and on Saturday passed historic names including Elgin Baylor, Bonzi Wells, Bimbo Coles and Bill Bradley. He ranks tops in UTSA history and second in C-USA annals in scoring.





UTSA	IN	NCAA	RANK	INGS
		final 202	0_21	

final 2020-21			
	NCAA	C-USA	
<u>Category</u>	Rank	Rank	Value
3-pt Field Goal Attempts	62	4	625
Assist Turnover Ratio	41	2	1.27
Assists Per Game	73	4	14.7
Blocked Shots Per Game	161	6	3.2
Defensive Rebounds per Game	65	6	29.9
Fewest Fouls	276	13	475
Fewest Turnovers	134	4	302
Field-Goal Percentage	124	7	44.7
Field-Goal Percentage Defense	121	7	42.3
Free Throw Attempts	212	10	401
Free Throws Made	167	8	305
Free-Throw Percentage	34	2	76.1
Offensive Rebounds Per Game	57	2	11.58
Personal Fouls Per Game	248	14	18.3
Rebound Margin	123	7	1.9
Scoring Defense	254	12	73.3
Scoring Margin	85	6	5.5
Scoring Offense	32	2	78.8
Steals Per Game	197	11	6.2
Three Pt FG Defense	184	7	33.8
Three-Point Field Goals Per Game	103	5	8.0
Three-Point Field-Goal Percentage	181	8	33.4
Total 3-point FGM	80	6	209
Total Assists	69	5	383
Total Blocks	124	7	83
Total Rebounds	64	4	1,001
Total Rebounds Per Game	38	2	38.5
Total Steals	140	10	161
Turnover Margin	57	3	2.3
Turnovers Forced	116	6	13.88
Turnovers Per Game	65	3	11.6
Won-Lost Percentage	127	7	57.7

UTSA INDIVIDUAL MISCELLANEOUS STATISTICS

DOUBLE FIG Player			GAMES 20-21	21-22	Total
Addo-Ankrah	x	x	-	0	0
Aleu	X	X	х	Ō	Ō
Alley Jr.	х	х	4	4	8
Bofinger	х	х	1	0	1
Czumbel	х	4	2	0	6
Deing	х	х	х	11	11
Farmer	х	х	х	0	0
Ford	Х	0	0	0	0
Germany	Х	6	12	9	27
lvy-Curry	Х	х	6	6	12
Jabbar	Х	х	х	0	0
Johnson	Х	х	х	-	0
McNeill	Х	х	х	1	1
Sabally	Х	Х	Х	0	0
Tucker	х			1	1
Tucker	X	х	х	I	I
				I	I
10cker 20-POINT + Player	SCORIN	IG GAM		·	·
20-P0INT +	SCORIN	IG GAM	ES	·	·
20-POINT + Player Addo-Ankrah Aleu	SCORIN 18-19	IG GAM 19-20	ES 20-21	21-22 0 0	Total 0 0
20-POINT + Player Addo-Ankrah Aleu Alley Jr.	SCORIN 18-19 x	IG GAM 19-20 x	ES 20-21 0 x 0	21-22 0 0 1	Total 0 0 1
20-POINT + Player Addo-Ankrah Aleu Alley Jr. Bofinger	SCORIN 18-19 x x	NG GAM 19-20 X X X X X X	ES 20-21 0 x 0 0	21-22 0 0 1 0	Total 0 0 1 0
20-POINT + Player Addo-Ankrah Aleu Alley Jr. Bofinger Czumbel	SCORIN 18-19 X X X X	NG GAM 19-20 X X X X	ES 20-21 0 x 0	21-22 0 0 1 0 0	Total 0 0 1 0 0
20-POINT + Player Addo-Ankrah Aleu Alley Jr. Bofinger Czumbel Deing	SCORIN 18-19 X X X X X X	NG GAM 19-20 X X X X X X	ES 20-21 0 x 0 0	21-22 0 0 1 0 0 4	Total 0 0 1 0 0 4
20-POINT + Player Addo-Ankrah Aleu Alley Jr. Bofinger Czumbel Deing Farmer	SCORIN 18-19 X X X X X X X	IG GAM 19-20 X X X X X 0	ES 20-21 0 x 0 0 0 x x x x	21-22 0 0 1 0 0 4 0	Total 0 0 1 0 0 4 0
20-POINT + Player Addo-Ankrah Aleu Alley Jr. Bofinger Czumbel Deing	SCORIN 18-19 X X X X X X X X X X	IG GAM 19-20 X X X X X 0 X X X 	ES 20-21 0 x 0 0 0 0 x x x 0	21-22 0 0 1 0 0 4 0 0	Total 0 0 1 0 0 4 0
20-POINT + Player Addo-Ankrah Aleu Alley Jr. Bofinger Czumbel Deing Farmer Ford Germany	SCORIN 18-19 X X X X X X X X X X X X	IG GAM 19-20 X X X X X 0 X X X	ES 20-21 0 x 0 0 0 x x x 0 1	21-22 0 0 1 0 0 4 0 0 1	Total 0 0 1 0 0 4 0
20-POINT + Player Addo-Ankrah Aleu Alley Jr. Bofinger Czumbel Deing Farmer Ford Germany Ivy-Curry	SCORIN 18-19 X X X X X X X X X X X X X X X X	IG GAM 19-20 X X X X X 0 X X X 	ES 20-21 0 x 0 0 0 x x x 0 0 x x x 0 0 0 x	21-22 0 0 1 0 0 4 0 0 1 2	Total 0 0 1 0 4 0 0 2 2
20-POINT + Player Addo-Ankrah Aleu Alley Jr. Bofinger Czumbel Deing Farmer Ford Germany Ivy-Curry Jabbar	SCORIN 18-19 X X X X X X X X X X X X X X X X X X X	IG GAM 19-20 X X X X X 0 X X X 0	ES 20-21 0 x 0 0 0 x x x 0 1	21-22 0 0 1 0 0 4 0 0 1	Total 0 0 1 0 4 0 0 2 2 0 0
20-POINT + Player Addo-Ankrah Aleu Alley Jr. Bofinger Czumbel Deing Farmer Ford Germany Ivy-Curry	SCORIN 18-19 X X X X X X X X X X X X X X X X X X X	IG GAM 19-20 X X X X X X 0 X X X 0 X	ES 20-21 0 x 0 0 0 x x x 0 0 x x x 0 0 0 x	21-22 0 0 1 0 0 4 0 0 1 2	Total 0 0 1 0 4 0 0 2 2

DOUBLE FIGURE REBOUNDING GAMES Player 18-19 19-20 20-21 21-22 Total

Х

Х

Х

Sabally

Tucker

0 0

0

0

9

Player	18-19	19-20	20-21	21-22	
Addo-Ankrah	х	х	0	0	0
Aleu	х	х	х	0	0
Alley Jr.	Х	х	0	4	4
Bofinger	х	х	1	1	2
Czumbel	х	0	0	0	0
Deing	Х	х	х	1	1
Farmer	Х	х	х	0	0
Ford	Х	0	0	0	0
Germany	Х	2	5	1	7
lvy-Curry	Х	х	0	0	0
Jabbar	Х	х	0	0	0
Johnson	Х	х	Х	-	0
McNeill	Х	х	х	0	0
Sabally	Х	х	х	0	0
Tucker	х	х	х	0	0
DOUBLE-DO	UBLES	19-20	20-21	21-22	Total
DOUBLE-DO Player	UBLES 18-19				
DOUBLE-DO Player Addo-Ankrah	UBLES 18-19 x	X	0	0	0
DOUBLE-DO Player Addo-Ankrah Aleu	UBLES 18-19 x x	X X	0 x	0	0
DOUBLE-DO Player Addo-Ankrah Aleu Alley Jr.	UBLES 18-19 x x x x	X X X	0 x 0	0 0 2	0
DOUBLE-DO Player Addo-Ankrah Aleu Alley Jr. Bofinger	UBLES 18-19 x x x x x x	X X X X X	0 x 0 1	0 0 2 0	0 0 2 1
DOUBLE-DO Player Addo-Ankrah Aleu Alley Jr. Bofinger Czumbel	UBLES 18-19 x x x x x x x x x x	X X X X 0	0 x 0 1 0	0 0 2 0 0	0 0 2 1 0
DOUBLE-DO Player Addo-Ankrah Aleu Jr. Bofinger Czumbel Deing	UBLES 18-19 X X X X X X X X X	X X X X O X	0 x 0 1 0 x	0 0 2 0 0 1	0 0 2 1 0 1
DOUBLE-DO Player Addo-Ankrah Aleu Alley Jr. Bofinger Czumbel	UBLES 18-19 x x x x x x x x x x	X X X X 0	0 x 0 1 0	0 0 2 0 0 1 0	0 0 2 1 0 1 0
DOUBLE-DO Player Addo-Ankrah Aleu Alley Jr. Bofinger Czumbel Deing Farmer Ford	UBLES 18-19 X X X X X X X X X X X X X	X X X X O X X X	0 x 0 1 0 x x x 0	0 0 2 0 0 1	0 0 2 1 0 1 0 0
DOUBLE-DO Player Addo-Ankrah Aleu Alley Jr. Bofinger Czumbel Deing Farmer Ford Germany	UBLES 18-19 X X X X X X X X X X X X X X X X	X X X X 0 X X 0 X 0	0 x 0 1 0 x x x	0 0 2 0 0 1 0 0	0 0 2 1 0 1 0
DOUBLE-DO Player Addo-Ankrah Aleu Alley Jr. Bofinger Czumbel Deing Farmer Ford	UBLES 18-19 X X X X X X X X X X X X X X X X X X X	x x x x 0 x x 0 1	0 x 0 1 0 x x 0 5	0 0 2 0 1 0 0 1 0 1	0 0 2 1 0 1 0 0 7
DOUBLE-DO Player Addo-Ankrah Aleu Alley Jr. Bofinger Czumbel Deing Farmer Ford Germany Ivy-Curry	UBLES 18-19 X X X X X X X X X X X X X X X X X X X	x x x x 0 x x 0 x x 0 1 x	0 x 0 1 0 x x 0 5 0	0 0 2 0 0 1 0 0 1 0 0 1 0 0	0 0 2 1 0 1 0 0 7 0
DOUBLE-DO Player Addo-Ankrah Aleu Alley Jr. Bofinger Czumbel Deing Farmer Ford Germany Ivy-Curry Jabbar	UBLES 18-19 X X X X X X X X X X X X X X X X X X X	x x x 0 x x 0 x x x 0 1 x x x	0 x 0 1 0 x x 0 5 0 0	0 0 2 0 1 0 0 1 0 0 1 0	0 0 2 1 0 1 0 0 7 0 0 0 0 0 0
DOUBLE-DO Player Addo-Ankrah Aleu Alley Jr. Bofinger Czumbel Deing Farmer Ford Germany Ivy-Curry Jabbar Johnson	UBLES 18-19 X X X X X X X X X X X X X X X X X X X	x x x 0 x x 0 x x x 0 1 x x x x x x	0 x 0 1 0 x x 0 5 0 0 x	0 0 2 0 0 1 0 0 1 0 0 1 0 0	0 0 2 1 0 1 0 0 7 0 0 0 0

UTSA SINGLE-GAME RECORDS

POINTS

52 by Roderic Hall vs. Maine (12/6/97)

FIELD GOALS MADE

22 by Derrick Gervin vs. Baylor (1/2/85)

FIELD GOALS ATTEMPTED

33 by Jhivvan Jackson at ODU (2/6/20)

HIGHEST FIELD GOAL PERCENTAGE (min. 10 att.)

92.0% (12-13) by Leon Watson vs. Texas College (11/22/98)

FREE THROWS MADE

20 by McEverett Powers vs. Texas-Arlington (1/24/02)

FREE THROWS ATTEMPTED

26 by McEverett Powers vs. Texas-Arlington (1/24/02)

FREE THROW PERCENTAGE (min. 10 att.)

100% (15-15) by Keaton Wallace vs. TAMU-CC (12/3/19) 100% (14-14) by Afis Olajuwon vs. Sam Houston St. (1/9/93) 100% (13-13) by Keon Lewis vs. Texas A&M-Corpus Christi (11/23/13) 100% (12-12) by Keon Lewis vs. UTPA (12/7/13) 100% (12-12) by Jhivvan Jackson vs. Illinois State (12/21/19) 100% (12-12) by Jhivvan Jackson vs. UTEP (1/18/20) 100% (11-11) by Devin Gibson vs. Samford (12/20/10) 100% (10-10) by Jeff Beverly vs. Texas State (11/25/16) 100% (10-10) by Steve Meyer vs. UTPA (12/9/97) 100% (10-10) by Travis Gabbidon vs. Colgate (1/2/09) 100% (10-10) by Omar Johnson vs. Central Arkansas (2/11/09)

REBOUNDS

25 by Lennell Moore vs. Centenary (1/5/87)

3-POINT FGS MADE

10 by J.R. Harris at UAB (1/7/16)

3-POINT FGS ATTEMPTED

17 by Marlon Anderson vs. Colorado (12/22/95)

ASSISTS

14 by Issy Washington vs. Jarvis Christian (11/29/86)

STEALS

8 by Taju Olajuwon vs. Samford (1/19/91) 8 by Kurt Attaway vs. Southeastern Louisiana (3/5/04)

BLOCKED SHOTS

6 by Tom Oswald vs. UL Monroe (1/20/96)

TURNOVERS

12 by Andrew Francis vs. Northwestern St. (1/13/07) 12 by Devin Gibson vs. Arkansas (12/12/07)

💫 #RunWithUs



MISCELLANEOUS STATISTICS

Current StreakLost 2
Current Home StreakLost 1
Current Road/Neutral StreakLost 1
Last Win Dec. 11, 2021 vs. Sam Houston (78-73)
Last Home Win Nov. 29, 2021 vs. St. Mary's (75-65)
Last Road Win Feb. 6, 2021 at FIU (90-47)
Last Neutral Win Dec. 11, 2021 vs. Sam Houston (78-73)
Last LossDec. 21, 2021 at Illinois State (81-64)
Last Home Loss Dec. 17, 2021 vs. UTRGV (68-50)
Last Road LossDec. 21, 2021 at Illinois State (81-64)
Last Neutral Loss March 11, 2021 vs. WKU (80-67)

2021-22 RECORD BY STARTING LINEUP

3-3
3-1
0-1
0-1

UTSA SPECIALTY STATISTICS

		_	PUINTS	/IA ———					
OPPONENT	T/0	2ND CH	PAINT	FASTB	BENCH	TIES	LEADS	W-L, SCORE	LEADS OVERCOME
Trinity	8	18	52	32	24	2	5	W, 97-66	trailed 7 - 1st - 13:55
at Oklahoma	6	8	10	4	10	1	1	L, 44-96	lost 2 - 1st - 17:02
Texas A&M-Commerece	16	11	34	12	9	6	6	L, 62-65	lost - 7 - 2nd- 14:27
Denver	9	8	36	12	8	1	1	W, 78-64	trailed 7 - 1st - 11:48
IUPUI	13	14	24	10	5	1	2	W, 60-57	trailed 10 - 2nd - 6:44
Texas A&M-Corpus Chris	ti 16	14	26	17	12	0	0	L, 58-77	wire-to-wire loss
Lamar	12	11	32	14	21	0	1	W, 79-73	trailed by 2 - 1st- 19:44
St. Mary's	9	13	36	32	20	1	2	W, 75-65	trailed by 5 - 1st - 15:16
at Grand Canyon	5	20	28	3	6	2	4	L, 71-74	lost - 12 - 1st - 9:50
Sam Houston	11	0	30	4	5	3	0	W, 78-73	
UTRGV	18	17	30	9	25	0	1	L, 50-68	lost - 6 - 2nd - 17:44
at Illinois State	13	12	32	9	20	0	1	L, 64-81	lost - 3 - 1st - 18:55

LEADING THE TEAM

• Following is the number of times a player led UTSA in scoring, rebounding, assists and steals.

• If two or more players tied for the team lead, all were credited for that game:

Player	Pts.	Reb.	Ast.	Stl.
Isiah Addo-Ankrah	0	0	0	1
Aleu Aleu	0	1	0	0
Cedrick Alley Jr.	1	4	0	4
Lachlan Bofinger	0	2	0	1
Erik Czumbel	0	0	6	1
Dhieu Deing	6	1	2	4
Josh Farmer	0	1	0	1
Phoenix Ford	0	0	0	0
Jacob Germany	3	2	1	2
Jordan Ivy-Curry	2	0	6	3
Artan Jabbar	0	0	0	0
Azavier Johnson	0	0	0	0
Darius McNeill	0	0	1	1
Lamin Sabally	0	1	0	0
Christian Tucker	0	0	2	1

GAME MAR	GINS															
	1	2	3	4	5	6	7	8	9	10	11	12	13	14	15+	
Wins by	-	-	1	-	1	1	-	-	-	1	-	-	-	1	1	
Losses by	-	-	2	-	-	-	-	-	-	-	-	-	-	-	4	
UTSA IN GAMES	5 DECID	ED B\	1													
1-5 points	2-2		11-	-19 po	ints		1-3									
6-10 points	2-0		20	or mo	re		1-1									

UTSA TOP INDIVIDUAL PERFORMANCES

POINTS	27, twice, last Dheiu Deing vs. St. Mary's (11/29/21)	REBOUNDS	14, Cedrick Alley Jr.	ASSISTS	6, Darius McNeill
STEALS	4, Cedrick Alley		vs. IUPUI (11/17/21)		vs. Trinity (11/9/21)
	vs. Sam Houston (12/11/21)	BLOCKS	3, Jacob Germany		
			vs. Sam Houston (12/11/21)		

2021-22 UTSA BASKETBALL





2021-22



STEVE HENSON

Kansas State, 1990 | Sixth Season @ UTSA & Overall 85-85 career record | 61-21 Home

PERSONAL DATA Birthplace: Junction City, Kan. Wife: Cindy Sons: Quinton, Pearson

- Led UTSA to a 15-11 record and a 9-7 mark in Conference USA.
- Opened the year 5-8 but finished with a fury 10-3 record.
- After inserting Jordan Ivy-Curry into the starting lineup, UTSA went 8-2.
- Jhivvan Jackson and Keaton Wallace finished their careers as two of the top scorers in college basketball history, ranking 1-2 in UTSA history. The pair finished their careers as the second-highest scoring duo among a single recruiting class in NCAA history.
- Jackson finished his career as the 52nd highest scorer in NCAA history, winning three straight C-USA scoring crowns.
 Wallace ranked among the NCAA's top 475 all-time scorers.
- Ivy-Curry finished his season as a selection for the C-USA All-Freshman Team.

2019-20

- Roadrunners finished the year 13-19 and 7-11 in Conference USA, earning a berth in the league tournament.
- Team was paced by the nation's No. 2 leading scorer, Jackson, who shattered UTSA and C-USA single-season scoring average records with 26.8 points per game.
- Jackson broke the UTSA career and season scoring, and career and season field goals and 3-pointers made records during his junior season.
- Wallace combined with Jackson to average 45.6 points per game, the third-highest scoring duo in the nation and the tops among NCAA backcourts for the second consecutive year. The pair earned All-Conference USA honors.
- Senior forward Byron Frohnen Henson's first signee after taking the job in 2016 broke the UTSA career rebounding, games started and games played record, while starting 132 consecutive games over his four-year career.

2018-19

- Led UTSA to a second-place finish in Conference USA.
- Jackson and Wallace combined to lead the nation's backcourts in scoring average (43.1 points per game).
- Jackson won the C-USA scoring crown, with the duo named all-district by the NABC.
- Helped the Roadrunners move into the top pod of C-USA's inaugural bonus play.

2017-18 2017-18 CONFERENCE USA COACH OF THE YEAR

- Guided UTSA to an 20-15 overall record -- the program's most wins since 2010-11.
- Led UTSA to the CollegeInsider.com Postseason Tournament (CIT), which was UTSA's first postseason appearance since the 2011 NCAA Tournament.
- CIT first round win was the second postseason victory in program and UTSA athletics history.
- Won an opening round C-USA tournament game for second consecutive season -- UTSA's only two C-USA tourney wins
 since joining the conference.
- 11 Conference USA wins was the most by the Roadrunners since joining C-USA.
- Plus-six win improvement over last season after a plus-nine win improvement in year one.
- Developed Conference USA Freshman of the Year Jhivvan Jackson and Conference USA Sixth Player of the Year Deon Lyle. Jackson was also a second team All-Conference USA and All-Freshman Team selection. Keaton Wallace was an All-Freshman Team honoree.
- Led the Roadrunners to the No. 5 seed in the Conference USA Championship after being selected ninth in the preseason poll.
- Posted an 11-3 home record and won five C-USA road games.
- UTSA broke school record for 3-pointers in a season with 353.
- Led UTSA to a top-200 RPI ranking.
- Has recruited and coached four of UTSA's top 10 freshman scorers, including Jackson (record holder) and Wallace (fourth).

COACHING EXPERIENCE

2016-Present: Head Coach, UTSA 2011-16: Assistant Coach, Oklahoma 2004-11: Assistant Coach, UNLV 2003-04: Assistant Coach, South Florida 2002-03: Assistant Coach, Atlanta Hawks 2001-02: Advance Scout, Atlanta Hawks 1999-2000: Assistant Coach, Illinois

PLAYING EXPERIENCE

Professional 1999: Scavolini Pesaro (Italy) 1999: Detroit Pistons 1998-99: Panionios (Greece) 1998: Detroit Pistons 1997-98: Grand Rapids Hoops (CBA) 1995-97: Virtus Roma (Italy) 1994-95: Portland Trail Blazers 1994: Mexico City Aztecas (CBA) 1994: Fargo-Moorhead Fever (CBA) 1993-94: Rapid City Thrillers (CBA) 1993: Charlotte Hornets 1992-93: Atlanta Hawks 1992: La Crosse Catbirds (CBA) 1990-92: Milwaukee Bucks Collegiate 1986-90: Kansas State **High School** 1982-86: McPherson [Kan.] High School



#RunWithUs

UTSA

GAME 13 @ UAB // JAN. 1

TEAM

Played a ranked team vs. #25 Middle Tennessee (L, 86-70) (03/09/17)

Beat a ranked team

at #13 Arizona State (W, 87-85) (12/18/94)

Lost to a ranked team at home vs. #18 Arkansas (L, 42-71) (11/30/81)

Lost to a ranked team on road at #17 Utah State (L, 50-82) (11/19/19)

Lost to a ranked team at neutral site vs. #25 Middle Tennessee (L, 86-70) (03/09/17)

Played an overtime game vs. WKU (L, 73-77) (2/15/20)

Played a double-overtime game at Charlotte (L, 108-114) (02/25/16)

Scored 130+ points UTSA: 136 vs. East Central (W, 136-68) (11/22/08) Opp: N/A

Scored 120+ points UTSA: 123 vs. SW Adventist (W, 123-43) (3/4/21) Opp: 121 vs. Centenary (L, 116-121) (1/4/90)

Scored 110+ points UTSA: 116 at Marshall (W, 116-106) (2/2/19) Opp: 114 at Charlotte (L, 108-114) (02/25/16)

Scored 100+ points UTSA: 102 vs. Our Lady of the Lake (W, 102-70) (12/20/20) Opp: 105, Oklahoma (L, 105-66) (12/3/20)

Scored 90+ points UTSA: 97, vs. Trinity (W, 97-66) (11/9/21) Opp: 96, Oklahoma (L, 96-44) (11/12/21)

Scored less than 50 points UTSA: 44, at Oklahoma (11/12/21) Opp: 47, FIU (2/6/21)

Shot 70+ percent from field UTSA: N/A

Opp: 70.0% (42-60), UAB (1/07/16)

Shot 60+ percent from field UTSA: 64.6% (51-79), vs. SW Adventist (3/4/21) Opp: 60.0 (36-60), S. Dakota State (11/20/18)

Shot 50+ percent from field UTSA: 57.6% (38-66), vs. UAB (1/27/21) Opp: 55.0% (33-60), Illinois State (12/21/21)

Shot less than 40 percent from field UTSA: 37.9% (25-66), at Illinois State (12/21/21) Opp: 34.7% (25-72), St. Mary's (11/29/21)

Shot less than 30 percent from field UTSA: 29.5% (18-61), at UTEP (1/30/21) Opp: 28.8% (23-80), OLLU (12/28/19)

Shot less than 25 percent from field UTSA: 25.7% (19-74), UTRGV (12/17/21) Opp: 23.8% (15-63), Jarvis Christian (1/25/12)

Did not make a 3-pointer UTSA: vs. Texas (1/05/94) Opp: at Nicholls (1/14/09)

Won by 20+ points UTSA: (31) (97-66), vs. Trinity (11/9/21) Opp: (25) (84-59), ODU (3/4/20)

THE LAST TIME ...

Won by 30+ points UTSA: (43) (90-47), at FIU (2/6/21) Opp: (39) 105-66, Oklahoma (12/3/20)

Won by 40+ points UTSA: (43) (90-47), at FIU (2/6/21) Opp: (66) 50-116 at Texas (12/08/15)

Won by 50+ points UTSA: (61) 125-64 vs. Ottawa (11/30/17) Opp: (52) 96-44, Oklahoma (11/12/21)

Won by 60+ points UTSA: (80) 123-43 vs. SW Adventist (3/4/21) Opp: (66) 50-116 at Texas (12/08/15)

Scored 50+ points in a half UTSA: 54 (2nd), W, 96-79 vs. UAB (2/27/21) Opp: 63 (2nd), L, 96-44 at Oklahoma (11/12/21)

Scored 50 points in both halves UTSA: 62 (1st), 63 (2nd) 125-64 vs. Ottawa (11/30/17) Opp: 51 (1st), 54 (2nd) 105-66, Oklahoma (12/3/20)

Had 5+ players score in double digits UTSA: Cedrick Alley Jr. (10), Erik Czumebl (11), Eric Parrish (15), Jhivvan Jackson (20), Keaton Wallace (14) Opp: Mikel Beyers (20), West (15), Taylor (12), Kinsey (10), Williams (10), Marshall (3/7/20)

Had 2+ 20-point scorers UTSA: Jhivvan Jackson (23), Keaton Wallace (23), vs. SW Adventist (3/4/21)

Opp: Bryson Williams (24), Souley Boum (24), UTEP (1/28/21) Had 3+ 20-point scorers

UTSA: Jhivvan Jackson (20), Byron Frohnen (21), Keaton Wallace (21), at HBU (11/26/18) Opp: Donovan Sims (24), Antonio Green (21), James Hawthorne (20), MT (1/17/19)

PLAYER

Scored 50+ points UTSA: 52, Roderic Hall, vs. Maine (12/6/97) Opp: 61, Wayman Tisdale, Oklahoma (12/28/83)

Scored 40+ points UTSA: 45, Jhivvan Jackson, at ODU (2/6/20) Opp: 41,Mike Daum, South Dakota State (11/20/18)

Scored 30+ points UTSA: 30, Keaton Wallace, vs. WKU (3/11/21) Opp: 36, Travis Evee, Rice (1/1/21)

Recorded a triple-double UTSA: Devin Gibson, (28 pts, 10 reb, 10 ast) vs. Samford (3/9/11)

Opp: Maurice Baker, Oklahoma State (19 pts, 14 reb, 10 ast) (1/3/01) Recorded a double-double

UTSA: Cedrick Alley (24 pts, 11 reb), Jacob Germany (18 pts, 10 reb), at Grand Canyon (12/2/21) Opp: Antonio Reeves (21 pts, 10 reb), Illinois State (12/21/21)

Two players recorded a double-double UTSA: Cedrick Alley (24 pts, 11 reb), Jacob Germany (18 pts, 10 reb), at Grand Canyon (12/2/21) Opp: Jamal Bieniemy (16 pts, 10 reb), Keonte Kennedy (10 pts, 14 reb), UTEP (1/30/21)

End

#RunWithUs

Recorded 20+ rebounds

UTSA: 20, Clarence McGee, vs Hardin-Simmons (2/27/88) Opp: 22, Wayman Tisdale, Oklahoma (12/28/83)

Recorded 15+ rebounds UTSA: 15, Jacob Germany, at ODU (2/6/20) Opp: 16, Jared Savage, WKU (2/15/20)

Recorded 20+pts/20+reb UTSA: Clarence McGee (20 pts, 20 reb), vs. Hardin-Simmons (2/27/88) Opp: Wayman Tisdale (61 pts, 22 reb), Oklahoma, (12/28/83)

Recorded 10+ assists UTSA: 10, Giovanni De Nicolao, vs. FAU (2/9/19) Opp: 11, Tyree Griffin, Southern Miss (3/9/19)

Made 8+ 3-pointers UTSA: 8, Keaton Wallace, vs. UAB (3/11/20) Opp: 8, Travis Evee, Rice (1/1/21)

Made 15+ free throws UTSA: 15, Keaton Wallace, vs. Texas A&M-Corpus Christi (12/3/19) Opp: 15, Akeem Richmond, East Carolina (2/8/14)

Made 10+ free throws UTSA: 12, Jhivvan Jackson, at North Texas (1/23/20) Opp: 11, Jacolby Pemberton, Lousiana Tech (1/16/21)

Recorded 10+ blocks UTSA: N/A

Opp: 13, Wojciech Myrda, Louisiana-Monroe (1/17/02)

Recorded 5 + blocks UTSA: 5, Jacob Germany, vs. Southern Miss (1/22/21) Opp: 5, Osasumwen Osaqhae, FIU (01/11/18)

Recorded 5+ steals UTSA: 5, Keaton Wallace, vs. Wiley (11/22/19) Opp: 6, Dorian Lopez, St. Edwards (11/7/18)

Played every minute (regulation) UTSA:Jhivvan Jackson vs. Charlotte (3/10/21) Opp: Taylan Grogan, Wiley College (11/22/19)

Two players played every minute (regulation) UTSA: J.R. Harris, Ryan Bowie vs. Florida Atlantic (03/08/16) Opp: Taevion Kinsey, Marshall (2/13/20)

Played every minute (+OT) UTSA: Jordan Sims, at Tulsa (3/2/14) Opp: Jared Savage, WKU (2/15/20)

Played every minute (+20T) UTSA: N/A Opp: Jon Davis, Charlotte (2/25/16)

Fouled out UTSA: Phoenix Ford, vs. St. Mary's (11/29/21) Opp: Eric Lovett, FIU (2/5/21)

Two or more players fouled out UTSA: Keaton Wallace, Erik Czumbel, at Oregon St. (12/16/20) Opp: Jame Harrison, Josh Nzeakor, vs. Lamar (3/14/18)


2021-22 UTSA BASKETBALL



GAME-BY-GAME STARTING LINEUPS

OPPONENT	G	G	G/F	G/F	F/C	RECORD BY LINEUP
Trinity	Deing	McNeill	lvy-Curry	Alley Jr.	Germany	
at Oklahoma	Deing	McNeill	lvy-Curry	Alley Jr.	Germany	
Texas A&M-Commerece	Deing	McNeill	lvy-Curry	Alley Jr.	Germany	
Denver	Deing	McNeill	lvy-Curry	Alley Jr.	Germany	
IUPUI	Deing	McNeill	lvy-Curry	Alley Jr.	Germany	
Texas A&M-Corpus Christi	Deing	McNeill	lvy-Curry	Alley Jr.	Germany	3-3
Lamar	Deing	Sabally	lvy-Curry	Alley Jr.	Germany	
St. Mary's	Deing	Sabally	lvy-Curry	Alley Jr.	Germany	
at Grand Canyon	Deing	Sabally	lvy-Curry	Alley Jr.	Germany	
vs. Sam Houston	Deing	Sabally	lvy-Curry	Alley Jr.	Germany	3-1
UTRGV	Deing	Sabally	Czumbel	Bofinger	Germany	0-1
at Ilinois State	Deing	Sabally	Czumbel	Alley Jr.	Germany	0-1

CONVOCATION CENTER (OPENED: 1975; CAPACITY: 2,650)





COMBINED STATISTICS

RECORD:	OVERALL	HOME	AWAY	NEUTRAL
ALL GAMES	6-6	5-3	0-3	1-0
CONFERENCE	0-0	0-0	0-0	0-0
NON-CONFERENCE	6-6	5-3	0-3	1-0

					Total		3-Poi	nt	F-Thro	w		Rebou	inds									
<u>##</u>	Player	gp-gs	min	avg	fg-fga	fg%	3fg-fga	3fg%	ft-fta	ft%	off	def	tot	avg	pf	dq	а	to	blk	stl	pts	avg
03	Dhieu Deing	12-12	345	28.8	68-181	.376	28-96	.292	33-44	.750	19	52	71	5.9	17	0	18	25	2	16	197	16.4
21	Jordan Ivy-Curry	10-10	299	29.9	50-134	.373	21-53	.396	20-23	.870	9	19	28	2.8	12	0	26	26	1	13	141	14.1
24	Jacob Germany	12-12	295	24.6	62-130	.477	1-8	.125	43-55	.782	28	38	66	5.5	24	0	9	22	13	7	168	14.0
0	Cedrick Alley Jr.	12-11	343	28.6	44-121	.364	12-42	.286	20-28	.714	29	62	91	7.6	22	0	19	18	5	15	120	10.0
22	Christian Tucker	10-0	127	12.7	10-24	.417	2-6	.333	19-26	.731	1	9	10	1.0	18	0	4	12	2	5	41	4.1
01	Darius McNeill	9-6	181	20.1	11-32	.344	2-11	.182	6-7	.857	1	9	10	1.1	17	0	11	7	1	5	30	3.3
11	Lachlan Bofinger	12-1	124	10.3	15-35	.429	0-5	.000	1-3	.333	17	22	39	3.3	11	0	9	8	5	5	31	2.6
04	Josh Farmer	9-0	83	9.2	7-27	.259	1-8	.125	6-9	.667	11	13	24	2.7	7	0	2	6	0	1	21	2.3
12	Phoenix Ford	11-0	158	14.4	9-22	.409	1-2	.500	3-14	.214	18	16	34	3.1	27	2	6	7	2	4	22	2.0
10	Erik Czumbel	12-2	275	22.9	8-32	.250	0-10	.000	6-11	.545	4	23	27	2.3	24	0	24	9	2	4	22	1.8
02	Aleu Aleu	4-0	41	10.3	2-12	.167	1-6	.167	2-2	1.000	3	4	7	1.8	5	0	2	2	0	2	7	1.8
20	Lamin Sabally	9-6	107	11.9	7-22	.318	0-5	.000	1-1	1.000	11	12	23	2.6	3	0	2	5	0	1	15	1.7
32	Isaiah Addo-Ankrah	4-0	13	3.3	0-2	.000	0-2	.000	1-1	1.000	0	1	1	0.3	1	0	0	0	0	0	1	0.3
13	Artan Jabbar	3-0	9	3.0	0-3	.000	0-3	.000	0-2	.000	0	0	0	0.0	0	0	2	0	0	0	0	0.0
	Team										25	20	45					4				
	Total	12	2400		293-777	.377	69-257	.268	161-226	.712	176	300	476	39.7	188	2	134	151	33	78	816	68.0
	Opponents	12	2400		325-719	.452	94-280	.336	115-200	.575	133	348	481	40.1	206	4	176	173	37	78	859	71.6

TEAM STATISTICS	UTSA	OPP		Date	Opponent		Score	Att.
SCORING	816	859	-	11/09/21	TRINITY (TX)	W	97-66	1302
Points per game	68.0	71.6		11/12/21	at Oklahoma	L	44-96	6320
Scoring margin	-3.6	-		11/15/21	TEX. A&M-COMMERCE	L	62-65	914
FIELD GOALS-ATT	293-777	325-719	;	# 11/16/21	DENVER	W	78-64	848
Field goal pct	.377	.452	;	# 11/17/21	IUPUI	W	60-57	678
3 POINT FG-ATT	69-257	94-280	;	# 11/21/21	A&M-CORPUS CHRISTI	L	58-77	1065
3-point FG pct	.268	.336		11/24/21	LAMAR UNIVERSITY	W	79-73	758
3-pt FG made per game	5.8	7.8		11/29/21	ST. MARY'S (TX)	W	75-65	970
FREE THROWS-ATT	161-226	115-200		12/02/21	at Grand Canyon	L	71-74	6844
Free throw pct	.712	.575		12/11/21	vs Sam Houston State	W	78-73	3100
F-Throws made per game	13.4	9.6		12/17/21	UTRGV	L	50-68	748
REBOUNDS	476	481		12/21/21	at Illinois St.	L	64-81	2345
Rebounds per game	39.7	40.1						
Rebounding margin	-0.4	-		* = Conference	e game			
ASSISTS	134	176			ntonio Shootout (San Antonio)			
Assists per game	11.2	14.7		^ = Houston's	Toyota Center			
TURNOVERS	151	173						
Turnovers per game	12.6	14.4						
Turnover margin	+1.8	-						
Assist/turnover ratio	0.9	1.0						
STEALS	78	78						
Steals per game	6.5	6.5						
BLOCKS	33	37						
Blocks per game	2.8	3.1						
ATTENDANČE	7283	18609						
11	0.040	0 5470						

Score by Periods	1st	2nd	Totals
UTSA	386	430	816
Opponents	377	482	859

8-910

-

3-5170 1-3100

Home games-Avg/Game Neutral site-Avg/Game





GAME HIGHS

Opponent	Date	Score	Points	Rebounds	Assists	Steals	Blocked shots
TRINITY (TX)	11/09/21	97-66	24-Jacob Germany	7-Cedrick Alley Jr.	6-Darius McNeill	3-Dhieu Deing Erik Czumbel	2-Jacob Germany Cedrick Alley Jr.
at Oklahoma	11/12/21	44-96	15-Dhieu Deing	5-Josh Farmer Phoenix Ford	3-Erik Czumbel	1-Cedrick Alley Jr. Jordan Ivy-Curry Josh Farmer Darius McNeill	1-Jacob Germany
TEX. A&M-COMMERCE	11/15/21	62-65	16-Dhieu Deing	12-Cedrick Alley Jr.	4-Jordan Ivy-Curry	2-Dhieu Deing Cedrick Alley Jr.	1-Lachlan Bofinger Jacob Germany Jordan Ivy-Curry
DENVER	11/16/21	78-64	27-Jordan Ivy-Curry	11-Lachlan Bofinger	3-Jacob Germany Erik Czumbel	3-Jordan Ivy-Curry	1-Cedrick Alley Jr. Lachlan Bofinger
IUPUI	11/17/21	60-57	20-Dhieu Deing	14-Cedrick Alley Jr.	4-Jordan Ivy-Curry	3-Dhieu Deing	1-Jacob Germany
A&M-CORPUS CHRISTI	11/21/21	58-77	21-Jordan Ivy-Curry	7-Dhieu Deing	3-Jordan Ivy-Curry Erik Czumbel	3-Jordan Ivy-Curry	1-Jacob Germany Erik Czumbel Cedrick Alley Jr. Dhieu Deing
LAMAR UNIVERSITY	11/24/21	79-73	26-Dhieu Deing	5-Lachlan Bofinger	4-Jordan Ivy-Curry	2-Jacob Germany	2-Lachlan Bofinger Christian Tucker
ST. MARY'S (TX)	11/29/21	75-65	27-Dhieu Deing	12-Cedrick Alley Jr.	4-Dhieu Deing	2-Dhieu Deing Jacob Germany	1-Jacob Germany Lachlan Bofinger Erik Czumbel
at Grand Canyon	12/02/21	71-74	24-Cedrick Alley Jr.	11-Cedrick Alley Jr.	2-Jordan Ivy-Curry Christian Tucker Erik Czumbel	2-Cedrick Alley Jr.	1-Cedrick Alley Jr.
vs Sam Houston State	12/11/21	78-73	26-Deing,Dhieu	8-Jacob Germany	3-Jordan Ivy-Curry	4-Cedrick Alley Jr.	3-Jacob Germany
UTRGV	12/17/21	50-68	16-Jacob Germany	9-Jacob Germany	4-Erik Czumbel	2-Dhieu Deing Cedrick Alley Jr.	2-Jacob Germany
at Illinois St.	12/21/21	64-81	17-Jacob Germany	7-Lamin Sabally	2-Christian Tucker Dhieu Deing Erik Czumbel	2-Lachlan Bofinger Christian Tucker	1-Jacob Germany





PER 40-MINUTE AVERAGES

##	Player	min	fgm	fga	pct	3fgm	3fga	pct	ftm	fta	pct	oreb	dreb	treb	pf	а	to	blk	stl	pts
0	Cedrick Alley Jr.	40	5.1	14.1	.364	1.4	4.9	.286	2.3	3.3	.714	3.4	7.2	10.6	2.6	2.2	2.1	0.6	1.7	14.0
32	Isaiah Addo-Ankrah	40	0.0	6.2	.000	0.0	6.2	.000	3.1	3.1	1.000	0.0	3.1	3.1	3.1	0.0	0.0	0.0	0.0	3.1
02	Aleu Aleu	40	2.0	11.7	.167	1.0	5.9	.167	2.0	2.0	1.000	2.9	3.9	6.8	4.9	2.0	2.0	0.0	2.0	6.8
11	Lachlan Bofinger	40	4.8	11.3	.429	0.0	1.6	.000	0.3	1.0	.333	5.5	7.1	12.6	3.5	2.9	2.6	1.6	1.6	10.0
10	Erik Czumbel	40	1.2	4.7	.250	0.0	1.5	.000	0.9	1.6	.545	0.6	3.3	3.9	3.5	3.5	1.3	0.3	0.6	3.2
03	Dhieu Deing	40	7.9	21.0	.376	3.2	11.1	.292	3.8	5.1	.750	2.2	6.0	8.2	2.0	2.1	2.9	0.2	1.9	22.8
04	Josh Farmer	40	3.4	13.0	.259	0.5	3.9	.125	2.9	4.3	.667	5.3	6.3	11.6	3.4	1.0	2.9	0.0	0.5	10.1
12	Phoenix Ford	40	2.3	5.6	.409	0.3	0.5	.500	0.8	3.5	.214	4.6	4.1	8.6	6.8	1.5	1.8	0.5	1.0	5.6
24	Jacob Germany	40	8.4	17.6	.477	0.1	1.1	.125	5.8	7.5	.782	3.8	5.2	8.9	3.3	1.2	3.0	1.8	0.9	22.8
21	Jordan Ivy-Curry	40	6.7	17.9	.373	2.8	7.1	.396	2.7	3.1	.870	1.2	2.5	3.7	1.6	3.5	3.5	0.1	1.7	18.9
13	Artan Jabbar	40	0.0	13.3	.000	0.0	13.3	.000	0.0	8.9	.000	0.0	0.0	0.0	0.0	8.9	0.0	0.0	0.0	0.0
01	Darius McNeill	40	2.4	7.1	.344	0.4	2.4	.182	1.3	1.5	.857	0.2	2.0	2.2	3.8	2.4	1.5	0.2	1.1	6.6
20	Lamin Sabally	40	2.6	8.2	.318	0.0	1.9	.000	0.4	0.4	1.000	4.1	4.5	8.6	1.1	0.7	1.9	0.0	0.4	5.6
22	Christian Tucker	40	3.1	7.6	.417	0.6	1.9	.333	6.0	8.2	.731	0.3	2.8	3.1	5.7	1.3	3.8	0.6	1.6	12.9

GAME-BY-GAME COMPARISON

Opponent	1st	2nd	Score	Mar	Total FG	FG Pct	3-Pointers	3FG Pct	Free Throws	FT Pct	Rebo	unds	Assist	T/Over	Block	Steal	Fouls
TRINITY (TX)	49/30	48/36	97-66	+31	36-76/28-63	.474/.444	7-23/6-26	.304/.231	18-25/4-8	.720/.500	44/37	+7	24/17	8/20	5/1	12/1	13/18
Oklahoma	10/33	34/63	44-96	(52)	15-66/39-67	.227/.582	8-31/11-26	.258/.423	6-10/7-12	.600/.583	32/52	(20)	5/22	15/10	1/4	4/8	12/13
TEX. A&M-COMMERCE	31/29	31/36	62-65	(3)	25-62/21-47	.403/.447	3-17/5-19	.176/.263	9-19/18-31	.474/.581	41/35	+6	9/14	17/18	3/4	7/10	18/19
DENVER	42/35	36/29	78-64	+14	29-63/22-59	.460/.373	8-20/10-30	.400/.333	12-17/10-15	.706/.667	44/32	+12	10/14	9/11	2/4	4/3	14/13
IUPUI	28/33	32/24	60-57	+3	21-63/23-47	.333/.489	7-19/7-18	.368/.389	11-16/4-8	.688/.500	33/37	(4)	11/13	10/15	1/6	7/4	11/14
A&M-CORPUS CHRISTI	29/40	29/37	58-77	(19)	22-69/29-58	.319/.500	5-26/2-11	.192/.182	9-14/17-25	.643/.680	34/52	(18)	11/11	11/19	4/3	9/8	21/18
LAMAR UNIVERSITY	35/28	44/45	79-73	+6	25-53/26-62	.472/.419	6-20/6-21	.300/.286	23-28/15-24	.821/.625	31/40	(9)	14/12	12/13	5/2	5/6	18/21
ST. MARY'S (TX)	37/25	38/40	75-65	+10	24-59/25-72	.407/.347	4-14/5-26	.286/.192	23-34/10-18	.676/.556	52/38	+14	13/13	18/10	3/5	5/12	13/23
Grand Canyon	29/34	42/40	71-74	(3)	25-69/27-59	.362/.458	6-23/11-28	.261/.393	15-17/9-20	.882/.450	51/32	+19	8/15	13/8	1/3	3/8	22/16
Sam Houston State	42/24	36/49	78-73	+5	27-57/27-67	.474/.403	10-23/15-35	.435/.429	14-14/4-9	1000/.444	36/37	(1)	11/12	14/15	4/0	10/5	11/12
UTRGV	26/27	24/41	50-68	(18)	19-74/25-58	.257/.431	2-21/7-17	.095/.412	10-13/11-18	.769/.611	42/49	(7)	9/12	14/19	3/3	5/6	17/16
Illinois St.	28/39	36/42	64-81	(17)	25-66/33-60	.379/.550	3-20/9-23	.150/.391	11-19/6-12	.579/.500	36/40	(4)	9/21	10/15	1/2	7/7	18/23

Note: Game totals are displayed in the format TEAM/OPPONENT for each category

C-USA 2020-21 RECAP 2020-21 C-USA PRESEASON POLL PRESEASON ALL-CONFERENCE TEAM Player of the Week (School) Fresh of the Week 1. UAB (8 first-place votes) – 190 points Jahmir Young, Charlotte, JR, G Week 1 Dyvion McKnight (WKU) Tevin Brewer (FIU) 2. Louisiana Tech (6) – 184 points Taevion Kinsey, Marshall, SR, G 3. WKU – 162 points Week 2 Aly Khalifa (Charlotte) Taefale Lenard Jr. (MT) Kenneth Lofton, Jr. LA Tech, FR, F Week 3 Kenneth Lofton, Jr. (LAT) Rashad Bolden (USM) 4. Marshall - 147 points Josh Anderson, WKU, SR, G Kenneth Lofton, Jr. (LAT) Aly Khalifa (Charlotte) Quincy Olivari, Rice, SO, G Week 4 5. Old Dominion - 130 points Denver Jones (FIU) Tyler Stevenson, Southern Miss, JR, F Week 5 Taevion Kinsey (Marshall) 6. North Texas - 124 points Week 6 Cameron Justice, WKU) Kevin Kalu (UTEP) 7. Charlotte – 110 points Tavin Lovan, UAB, JR, G Week 7 Jahmir Young (Charlotte) Rashad Bolden (USM) 8. Rice - 104 points Souley Boum, UTEP, R-JR, G 9. Florida Atlantic – 84 points Thomas Bell, North Texas, SR, F 10. UTEP - 82 points Kalu Ezikpe, Old Dominion, JR, F 11. UTSA – 48 points Isaiah Crawford, LA Tech, SO, F 12. Southern Miss – 42 points 13. FIU - 36 points 14. Middle Tennessee – 28 points XUSA





Points 1 4 1 24 at Grand Canyon (12/2/21) <u>Rebounds</u> 14 vs. IUPUI (11/17/21) Field Goals Made 7, twice, last vs. Sam Houston (12/11/21)**Field Goal Attempts** 19 vs. UTRGV (12/17/21) 3-Pt Field Goals Made 3 vs. Sam Houston (12/11/21) **3-Pt Field Goal Attempts** 5, 3x, last vs. UTRGV (12/17/21) Free Throws Made 8 at Grand Canyon (12/2/21) Free Throw Attempts 10 at Grand Canyon (12/2/21) Assists 3, 3x, last vs. UTRGV (12/17/21) <u>Steals</u> 4 vs. Sam Houston (12/11/21) **Blocked Shots** 2 vs. Trinity (11/9/21) <u>Minutes</u> 35 vs. Sam Houston (12/11/21)

Career Highs

<u>Points</u> 24 at Grand Canyon (12/2/21) **Rebounds** 14 vs. IUPUI (11/17/21) Field Goals Made 7, 2x, last at Grand Canyon (12/2/21) **Field Goal Attempts** 9 vs. UTRGV (12/17/21) **3-Pt Field Goals Made** 5 at BYU (11/24/18) **3-Pt Field Goal Attempts** 8, twice, last at Rice (1/2/21)**Free Throws Made** 10 vs. LSU (12/12/18) Free Throw Attempts 12 vs. LSU (12/12/18) Assists 6 at BYU (11/24/18) <u>Steals</u> 3 vs. LSU (12/12/18) **Blocked Shots** 4 vs. Sam Houston (12/11/21) <u>Minutes</u> 35 vs. Sam Houston (12/11/21)

0 • CEDRICK ALLEY JR.

6-6 • 230 • R-SENIOR - TR • FORWARD

HOUSTON, TEXAS / KLEIN FOREST HS / HOUSTON

As a Senior (2021-22)

• Led the team with seven rebounds in 20 minutes in a season-opening win over Trinity, adding six points and two blocks

- Scored three points in 22 minutes at Oklahoma
- Had 13 points and 12 rebounds for his first double-double of the year vs. Texas A&M-Commerece
- Grabbed a career-high 14 rebounds including eight offensive rebounds with eight points in a
- comeback win over IUPUI
- Had seven points and five boards vs. Texas A&M-Corpus Christi
- Logged 31 minutes with six points and four boards in a win over Lamar
- Snagged a game-high 12 rebounds in 29 minutes in a win over St. Mary's
- Had a career game at Grand Canyon, setting a career high with 24 points, adding 11 rebounds, going 7 of 15 from the field, 2 of 5 from deep and 8 of 10 from the 3-point line
- Finished with 17 points, six rebounds and a career-best four steals in 35 minutes in a return to his hometown to best Sam Houston in Houston's Toyota Center
- Had 15 points and seven rebounds vs. UTRGV
- Snapped streak of three straight in double figures with nine points and six boards at ISU

Alley's 2021-22 Game-by-Game

				Tota	·	3-Point	ers	Free th	rows		Rebou	nds								
Opponent	Date	gs	min	fg-fga	pct	3fg-fga	pct	ft-fta	pct	off	def	tot	avg	pf	а	t/o	blk	stl	pts	av
TRINITY (TX)	11/09/21	*	20	2-8	.250	0-4	.000	2-2	1.000	0	7	7	7.0	1	3	1	2	0	6	6.0
at Oklahoma	11/12/21	14	22	1-8	.125	1-5	.200	0-0	.000	0	2	2	4.5	3	0	2	0.	1	3	4.
TEX. A&M-COMMERCE	11/15/21	*	32	6-12	.500	0-3	.000	1-4	.250	4	8	12	7.0	2	2	2	0	2	13	- 7.3
DENVER	11/16/21		26	4-7	.571	1-2	500	0-0	.000	1	4	5	6.5	1	1	1	1	1	9	7.
IUPUI	11/17/21	*	29	2-8	.250	2-4	.500	2-2	1.000	8	6	14	8.0	2	2	0	0	1	8	7.8
A&M-CORPUS CHRISTI	11/21/21	1.0	31	3-11	.273	1-4	.250	0-0	.000	3	2	5	7.5	2	2	0	1	1	7	7.1
LAMAR UNIVERSITY	11/24/21	*	31	2-6	.333	0-2	.000	2-4	.500	3	1	4	7.0	1	2	2	0	1	6	7.4
ST. MARY'S (TX)	11/29/21		29	0-5	.000	0-1	.000	3-4	.750	2	10	12	7.6	3	3	3	0	0	3	6.
at Grand Canyon	12/02/21	*	34	7-15	.467	2-5	.400	8-10	.800	3	8	11	8.0	1	0	2	1	2	24	8.8
vs Sam Houston State	12/11/21		35	7-10	.700	3-4	.750	0-0	.000	1	5	6	7.8	2	0	3	0	4	17	9.6
UTRGV	12/17/21		28	6-19	.316	1-5	.200	2-2	1.000	2	5	7	7.7	2	3	1	0	2	15	10.1
at Illinois St	12/21/21	1.	26	4-12	.333	1-3	.333	0-0	.000	2	4	6	7.6	2	1	1	0	0	9	10.0
Totals		11	343	44-121	.364	12-42	.286	20-28	.714	29	62	91	7.6	22	19	18	5	15	120	10.0
Games played: 12 Minutes/game: 28.6								bounds/ sists/gar	game: 7.6 ne: 1.6	6										
Points/game: 10.0							Tu	rnovers/	game: 1.8	5										
FG Pct: 36.4							As	sist/turn	over ratio	:11										
3FG Pct: 28.6							St	eals/gam	e: 1.3											
FT Pct: 71.4							Blo	ocks/gan	ne: 0.4											

Alley's	Career	Stats
---------	--------	-------

			Total		3-Point		F-Throw	s		Rebo	unds								Scori	ng
Season	gp-gs	min/avg	fg-fga	pct	fg-fga	pct	ft-fta	pct	off	def	tot	avg	pf	fo	ast	to	blk	sti	pts	avg
2018-19*	37-16	664/17.9	56-161	.348	31-116	.267	29-38	.763	36	73	109	2.9	43	0	26	26	9	17	172	4.6
2019-20*	23-0	206/9.0	11-33	.333	4-19	.211	4-12	.333	10	15	25	1.1	21	0	6	4	3	5	30	1.3
2020-21	24-16	496/20.7	55-132	.417	18-53	.340	22-27	.815	32	73	105	4.4	36	0	23	23	9	16	150	6.3
2021-22	12-11	343/28.6	44-121	.364	12-42	.286	20-28	.714	29	62	91	7.6	22	0	19	18	5	15	120	10.0
TOTAL	36-27	839/23.3	99-253	.391	30-95	.316	42-55	.764	61	135	196	5.4	58	0	42	41	14	31	270	7.5
All*	96-43	1709/17.8	166-447	.371	65-230	283	75-105	.714	107	223	330	3.4	122	0	74	71	26	53	472	4.9



<u>Points</u>

Rebounds 4 vs. Trinity (11/6/21) **Field Goals Made** 4 vs. Trinity (11/6/21) **Field Goal Attempts** vs. Denver (11/16/21) **3-Pt Field Goals Made** 1, twice, last vs. IUPUI (11/17/21) **3-Pt Field Goal Attempts** 3 vs. TAMU-CC (11/21/21) **Free Throws Made**

11 vs. Trinity (11/6/21)

DARIUS McNEILL 1

6-3 • 185 • SENIOR - TR • GUARD HOUSTON, TEXAS / WESTFIELD HS / CAL / SMU

As a Senior (2021-22)

 Made UTSA debut with 11 points and four rebounds, adding six assists and a steal in 29 minutes of the season opener vs. Trinity

- Played 30 minutes at Oklahoma with a steal and an assist
- Had consecutive six-point games in UTSA games vs. Texas A&M-Commerce and Denver
- Played five minutes in the first half in a win over Lamar before suffering an injury
- Bounced back after missing nearly a month due to injury, playing 14 minutes vs. UTRGV

 Logged nine minutes at Illinois State, banking in a free-throw line jumper, his first points in a month due to injury

McNeill's 2021-22 Game-by-Game

				Tota	al	3-Poin	ters	Free ti	nrows		Rebou	nds							
Opponent	Date	gs	min	fg-fga	pct	3fg-fga	pct	ft-fta	pct	off	def	tot	avg	pf		t/o		stl	
TRINITY (TX)	11/09/21		29	4-6	.667	1-2	.500	2-3	.667	1	3	4	4.0	4	6	2	0	1	
at Oklahoma	11/12/21		30	0-3	.000	0-1	.000	0-0	.000	0	2	2	3.0	0	1	2	0	1	
TEX. A&M-COMMERC			21	2-3	.667	0-0	.000	2-2	1.000	0	0	0	2.0	1	1	0	0	0	
DENVER	11/16/21		28	2.7	,286	0-1	.000	2.2	1,000	0	2	2	2.0	1	2	0	0	0	
IUPUI	11/17/21		20	1-4	.250	1-2	.500	0-0	.000	0	1	1	1.8	1	0	0	0	0	
A&M-CORPUS CHRIST			25	1-5	.200	0-3	.000	0-0	.000	0	0	0	1.5	4	1	2	0	2	
LAMAR UNIVERSITY	11/24/21		5	0-1	.000	0-1	.000	0-0	.000	0	1	1	1.4	2	0	0	0	0	
UTRGV	12/17/21		14	0-2	.000	0-1	.000	0-0	.000	0	0	0	1.3	4	0	1	1	1	
at Illinois St.	12/21/21		9	1-1	1.000	0-0	.000	0-0	.000	0	0	0	1.1	0	0	0	0	0	
Totals		6	181	11-32	.344	2-11	.182	6-7	.857	1	9	10	1,1	17	11	7	1	5	
3FG Pct: 18.2 FT Pct: 85.7								teals/gar ocks/ga											
				Λ	ΛcN	eill's	Cai	reer	Stat	ts									
		Tot	21	-	AcN ¹ Point		Cai	reer	Stat										
Season gp-gs	min/avg	fg-fg	a po	3-P t fg-1	Point fga p	F-	Throws ft-fta	pct o	Rebo ff def		avg	pf	fo	as	t t		olk	stl	
2017-18* 32-30 10	051/32.8 1	fg-fg 28-33	a pc 6 .38	3-P t fg-1	Point fga p 90 .35	F- 6t 53 4	Throws ft-fta 0-54	pct o	Rebo ff def 0 84	unds tot 94	2.9	76	2	70) 7	0	6	39	
2017-18* 32-30 10 2018-19* 31-28 10	051/32.8 1	fg-fg	a pc 6 .38 2 .39	3-P t fg-1 1 67-1 1 66-1	Point fga p 90 .35	F- 53 4 19 3	Throws ft-fta 0-54 2-46	pct o 741 1 696	Rebo ff def	unds tot) 7 3 3				

18 130 148

78-107 729 9 90

735 10.2

2 109 111

2.1 162

Career Highs

2, 3x, last vs. Denver (11/16/21) Free Throw Attempts

3 vs. Trinity (11/6/21)

6 vs. Trinity (11/6/21) <u>Steals</u> 2 vs. TAMU-CC (11/21/21)

30 at Oklahoma (11/12/21)

Blocked Shots 1 vs. UTRGV (12/17/21)

Assists

Minutes

Points 30 vs. Cal State Fullerton (12/1 **Rebounds** 6, five times Field Goals Made 1 vs. Cal State Fullerton (12/16 Field Goal Attempts 17 twice, last vs. Stanford (3/7/ 3-Pt Field Goals Made 6 vs. CSUN (11/28/17) **3-Pt Field Goal Attempts** 13 vs. San Jose State (12/21/ Free Throws Made 6, 3x, last vs. Arizona State (1/ Free Throws Attempt 8 vs. Portland State (12/21/17 <u>Assists</u> 6, twice, last vs. Trinity (11/9/2 Steals 7 at UCLA (1/5/19) **Blocked Shots** 2, twice, last vs. Arizona State (1/20/18)

All*

72-64 2245/31.2

.384

261-680

135-390

.346



Points 4 at Grand Canyon (12/2/21) **Rebounds** 3, twice, last vs. Sam Houston (12/11/21)**Field Goals Made** , twice, last vs. Sam Houston (12/11/21)**Field Goal Attempts** 5 vs. Sam Houston (12/11/21) 3-Pt Field Goals Made 1 vs. Sam Houston (12/11/21) 3-Pt Field Goal Attempts 3 vs. Sam Houston (12/11/21) Free Throws Made 2 at Grand Canyon (12/2/21) Free Throw Attempts 2 at Grand Canyon (12/2/21) <u>Assists</u>

2 vs. Sam Houston (12/11/21) <u>Steals</u> 2 vs. Sam Houston (12/11/21) <u>Blocked Shots</u>

<u>Minutes</u> 22 vs. Sam Houston (12/11/21)

Career Highs
Points
4 at Grand Canyon (12/2/21)
Rebounds
3, twice, last vs. Sam Houston
(12/11/21)
Field Goals Made
1, twice, last vs. Sam Houston
(12/11/21)
Field Goal Attempts
5 vs. Sam Houston (12/11/21)
3-Pt Field Goals Made
1 vs. Sam Houston (12/11/21)
3-Pt Field Goal Attempts
3 vs. Sam Houston (12/11/21)
Free Throws Made
2 at Grand Canyon (12/2/21)
Free Throw Attempts
2 at Grand Canyon (12/2/21)
Assists
2 vs. Sam Houston (12/11/21)
Steals
2 vs. Sam Houston (12/11/21)
Blocked Shots
-
Minutes

<u>Minutes</u> 22 vs. Sam Houston (12/11/21)

2 • ALEU ALEU 6-8 • 180 • JUNIOR - TR • GUARD / FORWARD AUSTIN, TEXAS / AUSTIN HS / TEMPLE CC

<u>As a Junior (2021-22)</u>

- Made NCAA debut with five minutes off the bench vs. Lamar, grabbing a rebound
- Logged three minutes as he returns from injury in a win over St. Mary's
- Went for his first four career points in a game at Grand Canyon, playing a career-long 11 minutes with three rebounds
- Had the best game of his youthful career in a win over Sam Houston at Houston's Toyota Center,
- playing 22 minutes, sinking a key corner 3-pointer, with three boards, two steals and two assists • Missed the UTRGV and ISU games due to UTSA COVID-19 Health and Safety Protocols

Aleu's 2021-22 Game-by-Game

				Total		3-Point	ers	Free th	rows		Rebou	nds								
Opponent	Date	gs	min	fg-fga	pct	3fg-fga	pct	ft-fta	pct	off	def	tot	avg	pf	а	t/o	blk	stl	pts	av
LAMAR UNIVERSITY	11/24/21		5	0-3	.000	0-2	.000	0-0	.000	0	1	1	1.0	0	0	1	0	0	0	0
ST. MARY'S (TX)	11/29/21		3	0-1	.000	0-1	.000	0-0	.000	0	0	0	0.5	0	0	1	0	0	0	0
at Grand Canyon	12/02/21		11	1-3	.333	0-0	.000	2-2	1.000	2	1	3	1.3	2	0	0	0	0	4	1
vs Sam Houston State	12/11/21		22	1-5	.200	1-3	.333	0-0	.000	1	2	3	1.8	3	2	Ø	0	2	3	1
Totals		0	41	2-12	.167	1-6	.167	2-2	1.000	3	4	7	1.8	5	2	2	0	2	7	1
Games played: 4 Minutes/game: 10.3 Points/game: 1.8 FG Pct: 16.7 3FG Pct: 16.7 FT Pct: 100.0							As Tu As Sti	sists/ga rnovers, sist/turn eals/gan	game: 0.5 over ratio: ne: 0.5	5										
					Ale	u's C	are	er S	tats											
		Tota	al	3-Po	int	F-T	hrows		Rebour	ıds									Scori	ng

			Total		3-Point		F-Throw	s		Rebo	unds								Scori	ng
Season	gp-gs	min/avg	fg-fga	pct	fg-fga	pct	ft-fta	pct	off	def	tot	avg	pf	fo	ast	to	blk	stl	pts	avg
2021-22	4-0	41/10.3	2-12	.167	1-6	.167	2-2	1.000	3	4	7	1.8	5	0	2	2	0	2	7	1.8
TOTAL	4-0	41/10.3	2-12	.167	1-6	.167	2-2	1.000	3	4	7	1.8	5	0	2	2	0	2	7	1.8



Points 27 vs. St. Mary's (11/29/21) **Rebounds** 11 vs. St. Mary's (11/29/21) Field Goals Made vs. St. Mary's (11/29/21) **Field Goal Attempts** 19 vs. TAMUC (11/15/21) 3-Pt Field Goals Made 5 at Oklahoma (11/12/21) **3-Pt Field Goal Attempts** 12 at Oklahoma (11/12/21) **Free Throws Made** vs. Lamar (11/24/21) Free Throw Attempts 9 vs. St. Mary's (11/29/21) Assists 4, twice, last vs. St. Mary's (11/29/21) <u>Steals</u> 3, twice, last vs. IUPUI (11/17/21) **Blocked Shots** 1, twice, last vs. TAMU-CC (11/21/21) <u>Minutes</u> 35 vs. St. Mary's (11/29/21)

<u>Points</u> vs. St. Mary's (11/29/21) **Rebounds** 11 vs. St. Mary's (11/29/21) **Field Goals Made** vs. St. Mary's (11/29/21) Field Goal Attempts 19 vs. TAMUC (11/15/21) **3-Pt Field Goals Made** at Oklahoma (11/12/21) **3-Pt Field Goal Attempts** 12 at Oklahoma (11/12/21) Free Throws Made 7 vs. Lamar (11/24/21) Free Throw Attempts 9 vs. St. Mary's (11/29/21) Assists 4, twice, last vs. St. Mary's (11/29/21) <u>Steals</u> 3, twice, last vs. IUPUI (11/17/21) **Blocked Shots** 1, twice, last vs. TAMU-CC (11/21/21) **Minutes** 35 vs. St. Mary's (11/29/21)

Career Highs

3 • DHIEU DEING

6-5 • 175 • JUNIOR - TR • GUARD

HIGH POINT, N.C. / HIGH POINT CENTRAL HS / USC AIKEN / DODGE CITY [KAN.] CC

As a Junior (2021-22)

• Made UTSA debut with 13 points, five rebounds, four assists and three steals in 23 minutes of the season opener vs. Trinity, splashing three 3-pointers

- Led the team with 15 points at Oklahoma, splashing five 3-pointers in 12 attempts
- Had 16 points and nine boards vs. Texas A&M-Commerce
- Went for 11 points and eight rebounds vs. Denver

• Had a career-high and game-best 20 points with five rebounds in a win over IUPUI, scoring seven straight points during a 9-0 run to close the game and 11 of UTSA's 16-3 run to finish off a comeback win, including the go-ahead free throws

- Went for 11 points and seven rebounds vs. Texas A&M-Corpus Christi
- Had a career-high 26 points, three assists and three rebounds in a win over Lamar, going 7 of 7 from the free-throw line
- Splashed 27 points with 11 rebounds for his first career double-double in a win over St. Mary's
- Had 11 points, four rebounds and an assist at Grand Canyon, going 5 of 13 from the field and 1 of 6 at Grand Canyon

• Poured in a game-high 26 points on 8 of 18 shooting and 4 of 10 from deep, adding a 6 of 6 mark from the line in a win over Sam Houston in Houston's Toyota Center, adding three boards, two steals and one assist in 32 minutes

- Had seven points and eight boards in a loss to UTRGV
- Collected 14 points, five rebounds and two assists in 34 minutes at Illinois State

Deing's 2021-22 Game-by-Game

				Total		3-Point	ers	Free th	rows		Rebou	nds								
Opponent	Date	gs	min	fg-fga	pct	3fg-fga	pct	ft-fta	pct	off	def	tot	avg	pf	а	t/o	bik	stl	pts	avg
TRINITY (TX)	11/09/21	*	23	4-7	.571	3-6	.500	2-3	.667	0	5	5	5.0	2	4	1	1	3	13	13.0
at Oklahoma	11/12/21	121	26	5-15	.333	5-12	417	0-0	.000	1	2	3	4.0	1	0	2	0	0	15	14.0
TEX. A&M-COMMERCE	11/15/21	*	32	6-19	.316	2-10	.200	2-2	1.000	3	6	9	5.7	2	0	2	0	2	16	14.7
DENVER	11/16/21		23	4-9	.444	2.4	.500	1-3	.333	2	6	8	6.3	2	0	2	0	0	11	13.8
IUPUI	11/17/21	*	27	7-17	.412	2-6	.333	4-6	.667	3	2	5	6.0	0	1	0	0	3	20	15.0
A&M-CORPUS CHRISTI	11/21/21	10	26	4-17	.235	1-10	100	2-4	.500	3	4	7	6.2	0	11	2	1	1	11	14.3
LAMAR UNIVERSITY	11/24/21	*	34	8-14	.571	3-7	.429	7-7	1.000	1	2	3	5.7	1	3	1	0	0	26	16.0
ST. MARY'S (TX)	11/29/21	121	35	9-18	,500	3-9	333	6-9	.667	2	9	11	6.4	1	4	3	0	2	27	17.4
at Grand Canyon	12/02/21	*	26	5-13	.385	1-6	.167	0-0	.000	0	4	4	6.1	4	1	3	0	0	11	16.7
vs Sam Houston State	12/11/21	140	32	8-18	.444	4-10	.400	6-6	1.000	0	3	3	5.8	2	1	3	0	2	26	17.6
UTRGV	12/17/21	*	27	3-18	.167	0-8	.000	1-2	.500	3	5	8	6.0	2	1	4	0	2	7	16.6
at Illinois St.	12/21/21	14.1	34	5-16	.313	2-8	250	2-2	1.000	1	4	5	5.9	0	2	2	0	1	14	16.4
Totals		12	345	68-181	.376	28-96	.292	33-44	.750	19	52	71	5.9	17	18	25	2	16	197	16.4
Games played: 12 Minutes/game: 28.8 Points/game: 16.4 FG Pct: 37.6 3FG Pct: 29.2 FT Pct: 75.0							As Tu As Ste	sists/gar movers/	game: 2.′ over ratio ie: 1.3	1										

Deing's Career Stats

			Total		3-Point		F-Throw	s		Rebo	unds								Scori	ng
Season	gp-gs	min/avg	fg-fga	pct	fg-fga	pct	ft-fta	pct	off	def	tot	avg	pf	fo	ast	to	blk	stl	pts	avg
2021-22 TOTAL	12-12 12-12	345/28.8 345/28.8	68-181 68-181	.376 .376	28-96 28-96	.292 .292	33-44 33-44	.750 .750		52 52	71 71	5.9 5.9	17 17	0 0	18 18	25 25	2 2	16 16		16.4 16.4



• Had five points and a team-leading five rebounds in 16 minutes at Oklahoma, making his first career 3-pointer

Trinity

• Played three minutes in a comeback win over IUPUI

<u>As a Freshman (2021-22)</u>

- Played nine minutes with four points vs. Texas A&M-Corpus Christi
- Logged five minutes for a short-handed squad vs. UTRGV

• Played a career-high tying 16 minutes at Illinois State with four points, three rebounds and eight shots attempted

4 • JOSH FARMER

6-9 • 195 • Freshman - HS • Foward

HOUSTON, TEXAS / SHARPSTOWN HS

• Made collegiate debut with six points, five rebounds and three buckets made in 16 minutes vs.

Season Highs Points 6 vs. Trinity (11/6/21) <u>Rebounds</u> 5, twice, last at Oklahoma (11/12/21) **Field Goals Made** 3 vs. Trinity (11/6/21) Field Goal Attempts 8 at ISU (12/21/21) 3-Pt Field Goals Made 1 at Oklahoma (11/12/21) **3-Pt Field Goal Attempts** 3 at ISU (12/21/21 Free Throws Made 2, 3x, last vs. St. Mary's (11/29/21) Free Throw Attempts 4 vs. TAMU-CC (11/21/21) <u>Assists</u> 1, twice, last vs. St. Mary's (11/29/21) <u>Steals</u> 1 at Oklahoma (11/12/21)

Blocked Shots

<u>Minutes</u> 16, 3x, last at ISU (12/21/21)

Farmer's 2021-22 Game-by-Game

Opponent Date gs min fg-fga pct 3fg-fga pct ft-fta pct off def tot avgl pf a to blk stl j TRINITY (TX) 11/09/21 16 3-6 .500 0-1 .000 0-0 .000 3 2 5 5.0 1 0 <td< th=""><th></th><th></th><th></th><th></th><th>Tota</th><th></th><th>3-Point</th><th></th><th>Free th</th><th>rows</th><th></th><th>Rebou</th><th></th><th></th><th></th><th></th><th></th><th></th></td<>					Tota		3-Point		Free th	rows		Rebou						
at Oklahova 11/12/21 16 1-5 .200 1-2 .500 2-2 1.000 2 3 5 5.0 1 0 4 0 1 IUPUI 11/17/21 3 0-0 .000 0-0 .000 0-0 .000 0 1 1 3.7 0	Opponent	Date	gs	min			3fg-fga		ft-fta		off			pf				р
IUPUI 11/17/21 3 0-0 .000 0-0 .000 0 1 1 3.7 0 0 0 0 0 A&M-CORPUS CHRISTI 11/21/21 9 1-2 .500 0-1 .000 0 0 2 2 3.3 0 <td< td=""><td></td><td></td><td></td><td></td><td></td><td></td><td></td><td></td><td></td><td></td><td></td><td></td><td></td><td>1</td><td></td><td></td><td></td><td></td></td<>														1				
A8M-CORPUS CHRISTI 11/21/21 9 1-2 .500 0-1 .000 2-4 .500 0 2 2 3.3 0<												3	5	1	0			
LAMAR UNIVERSITY 11/24/21 8 0-1 .000 0-0 .000 0 2 2 3.0 0 1 0 0 0 ST. MARY'S (TX) 11/29/21 6 0-0 .000 0-0 .000 2 2 2.8 0 1 0 0 0 at Grand Canyon 12/02/21 4 0-3 .000 0-1 .000 0-0 .000 2 2 2.8 0 1 0 0 0 at Grand Canyon 12/02/21 4 0-3 .000 0-1 .000 0-0 .000 2 2 2.7 2 0 1 0												1	1	0	0			
ST. MARY'S (TX) 11/29/21 6 0-0 000 0-0 000 2-3 667 0 2 2 2.8 0 1 0 0 0 at Grand Canyon 12/02/21 4 0-3 .000 0-1 .000 0-0 .000 2 0 2 2 2.8 0 1 0 0 0 utgest 12/02/21 4 0-3 .000 0-0 .000 0-0 .000 2 0 2 2 2.8 0 1 0 0 0 utgest 12/07/21 5 0-2 .000 0-0 .000 0-0 .000 1 1 2 2.6 1 0														 0	0		-	
at Grand Canyon 12/02/21 4 0-3 .000 0-1 .000 2 0 2 2.7 2 0 1 0 0 UTRGV 12/17/21 5 0-2 .000 0-0 .000 0-0 .000 1 1 2 2.6 1 0 0 at Illinois St. 12/21/21 16 2-8 .250 0-3 .000 0-0 .000 3 0 3 2.7 2 0 0 0 0 Totals 0 83 7-27 259 1-8 .125 6-9 .667 11 13 24 2.7 7 2 6 0 1 Games played: 9 Rebounds/game: 2.7 Assists/game: 0.2 Tumovers/game: 0.7 Tumovers/game: 0.7 FG Pct: 25.9 Assist/tumover ratio: 0.3 Steals/game: 0.1 Steals/game: 0.1 Steals/game: 0.1												-		 0	1			
UTRGV 12/17/21 5 0-2 000 0-0 000 1 1 2 2.6 1 0 0 at Illinois St. 12/21/21 16 2-8 .250 0-3 .000 0-0 .000 3 0 3 2.7 2 0 0 0 Totals 0 83 7-27 259 1-8 .125 6-9 .667 11 13 24 2.7 7 2 6 0 1 Games played: 9 Minutes/game: 9.2 Assists/game: 0.2 Tumovers/game: 0.7 Assists/game: 0.7 FG Pct: 25.9 Assist/mover ratio: 0.3 Steals/game: 0.1														0	1	0		
at Illinois St. 12/21/21 16 2-8 .250 0-3 .000 0-0 .000 3 0 3 2.7 2 0 0 0 0 Totals 0 83 7-27 259 1-8 .125 6-9 .667 11 13 24 2.7 7 2 6 0 1 Games played: 9 Minutes/game: 9.2 Assists/game: 0.2 Tumovers/game: 0.2 Tumovers/game: 0.7 Assists/game: 0.7 Assist/game: 0.3 Steals/game: 0.1 Steals/game: 0.1												0		 2	0	1	• •	
Totals 0 83 7-27 259 1-8 .125 6-9 .667 11 13 24 2.7 7 2 6 0 1 Games played: 9 Rebounds/game: 2.7 Assists/game: 0.2 Assists/game: 0.2 Points/game: 0.2 Points/game: 0.7 FG Pct: 25.9 Assists/game: 0.7 FG Pct: 25.9 Assist/game: 0.3 Steals/game: 0.1 Steals/game: 0.1 Feasible provided for the state of t	Carl and Table 1 and 1						2.2					1		1	0	1		
Games played: 9 Rebounds/game: 2.7 Minutes/game: 9.2 Assist/game: 0.2 Points/game: 2.3 Turnovers/game: 0.7 FG Pct: 25.9 Assist/furnover ratio: 0.3 3FG Pct: 12.5 Steals/game: 0.1		12/21/21									-	-	<u> </u>	 2	0	0		_
	Points/game: 2.3 FG Pct: 25.9 3FG Pct: 12.5							Tu As	rnovers sist/turn	'game: 0.1 over ratio								
						arn	ner's	Car	00r	Stat	<i>c</i>							

			Total		3-Point		F-Throw	s		Rebo	unds								Scori	ng
Season	gp-gs	min/avg	fg-fga	pct	fg-fga	pct	ft-fta	pct	off	def	tot	avg	pf	fo	ast	to	blk	stl	pts	avg
2021-22	9-0	83/9.2	7-27	.259	1-8	.125	6-9	.667	11	13	24	2.7	7	0	2	6	0	1	21	2.3
TOTAL	9-0	83/9.2	7-27	.259	1-8	125	6-9	.667	11	13	24	2.7	7	0	2	6	0	1	21	2.3

UTSA PLAYER BIOS

Career Highs

autoci iligiis
Points
6 vs. Trinity (11/6/21)
Rebounds
5, twice, last at Oklahoma (11/12/21)
Field Goals Made
3 vs. Trinity (11/6/21)
Field Goal Attempts
8 at ISU (12/21/21)
3-Pt Field Goals Made
1 at Oklahoma (11/12/21)
3-Pt Field Goal Attempts
3 at ISU (12/21/21)
Free Throws Made
2, 3x, last vs. St. Mary's (11/29/21)
Free Throw Attempts
4 vs. TAMU-CC (11/21/21)
Assists
1, twice, last vs. St. Mary's (11/29/21)
Steals
1 at Oklahoma (11/12/21)
Blocked Shots

<u>Minutes</u> 16, 3x, last at ISU (12/21/21)

10 • ERIK CZUMBEL



Season Highs

Points 4 vs. Denver (11/16/21) **Rebounds** 5, 2x, last at Grand Canyon (12/2/21) Field Goals Made 2 at ISU (12/21/21) Field Goal Attempts 5, twice, last at ISU (12/21/21) **3-Pt Field Goals Made**

3-Pt Field Goal Attempts

2, twice, last vs. Denver (11/16/21) Free Throws Made 2, twice, last vs. St. Mary's (11/29/21) Free Throw Attempts 3 vs. Lamar (11/24/21) Assists 4 vs. UTRGV (12/17/21) <u>Steals</u> 3 vs. Trinity (11/9/21) Blocked Shots 1, twice, last vs. St. Mary's (11/29/21) **Minutes** 31 vs. UTRGV (12/17/21)

Career Highs 12 at Utah State (11/18/19)

Points

Rebounds 6, twice, last at Charlotte (2/8/20) Field Goals Made 4. 5x **Field Goal Attempts** 9, twice, last vs. FAU (2/13/21) 3-Pt Field Goals Made **3-Pt Field Goal Attempts** vs. FAU (2/13/21) Free Throws Made 7 vs. Lamar (12/22/20) Free Throw Attempts 9 vs. Lamar (12/22/20) <u>Assists</u> 5, 3x, last vs. SW Adventist (3/4/21) Steals 4 at FIU (2/6/21) **Blocked Shots** 1, 6x, last vs. St. Mary's (11/29/21)

6-3 • 200 • JUNIOR-2L • GUARD

VERONA, ITALY / LICEO LEONARDO DA VINCI

As a Junior (2021-22)

• Played 17 minutes off the bench in a season-opening win over Trinity, with three points, three steals and three assists

- Logged 27 minutes off the bench at Oklahoma
- Played a season-high 30 minutes in a win over Denver, with four points, three assists and three rebounds
- Had his fourth three-assist game in 21 minutes vs. Texas A&M-Corpus Christi
- Played 29 minutes with two points and three boards in a win over St. Mary's
- Grabbed five rebounds at Grand Canyon
- Played 11 minutes in a win over Sam Houston as he returned to action after missing practice
- during the week with non-COVID illness
- Went a season-high 31 minutes in his first start of the year vs. UTRGV
- Made second straight start with 23 minutes at ISU

Czumbel's 2020-21 Game-by-Game

				Tota		3-Point	ers	Free th	nrows		Rebou	nds								
Opponent	Date	gs	min	fg-fga	pct	3fg-fga	pct	ft-fta	pct	off	def	tot	avg	pf	а	t/o	blk	stl	pts	av
TRINITY (TX)	11/09/21	-	17	1-3	.333	0-0	.000	1-2	.500	0	1	1	1.0	2	3	0	0	3	3	3.1
at Oklahoma	11/12/21		27	1-4	.250	0-2	.000	0-1	.000	1	1	2	1.5	2	3	1	0	0	2	2.
TEX. A&M-COMMERCE	11/15/21		23	1-3	.333	0-0	.000	0-1	.000	1	4	5	2.7	2	2	2	0	0	2	2.3
DENVER	11/16/21		30	1-4	.250	0-2	.000	2-2	1.000	0	3	3	2.8	1	3	0	0	0	4	2.8
IUPUI	11/17/21		27	0-1	.000	0-0	.000	0-0	.000	0	1	1	2.4	2	0	1	0	0	0	2.2
A&M-CORPUS CHRISTI	11/21/21		21	0-2	.000	0-2	.000	0-0	.000	0	3	3	2.5	2	3	0	1	0	0	1.8
LAMAR UNIVERSITY	11/24/21		12	1-1	1.000	0-0	.000	1-3	.333	0	0	0	2.1	4	0	2	0	0	3	2.0
ST. MARY'S (TX)	11/29/21		29	0-3	.000	0-1	.000	2-2	1.000	2	1	3	2.3	0	1	2	1	0	2	2.0
at Grand Canyon	12/02/21		24	0-1	.000	0-0	.000	0-0	.000	0	5	5	2.6	4	2	0	0	0	0	1.8
vs Sam Houston State	12/11/21		11	0-0	.000	0-0	.000	0-0	.000	0	1	1	24	1	1	0	0	0	0	1.6
UTRGV	12/17/21	*	31	1-5	.200	0-1	.000	0-0	.000	0	1	1	2.3	1	4	0	0	0	2	1.6
at Illinois St.	12/21/21	12	23	2.5	.400	0-2	.000	0-0	.000	0	2	2	2.3	3	2	1	0	1	4	1.8
Totals		2	275	8-32	.250	0-10	.000	6-11	.545	4	23	27	2.3	24	24	9	2	4	22	1.8
FT Pct: 54.5								eals/gar ocks/gar												
				Cz	um	bel's	Ca	reei	· Sta	ts										

			Total		3-Point		F-Throw	s		Rebo	unds								Scori	ng
Season	gp-gs	min/avg	fg-fga	pct	fg-fga	pct	ft-fta	pct	off	def	tot	avg	pf	fo	ast	to	blk	stl	pts	avg
2019-20	32-24	708/22.1	44-116	.379	30-82	.366	15-17	.882	4	54	58	1.8	78	2	47	40	3	15	133	4.2
2020-21	25-7	566/22.6	30-77	.390	20-52	.385	23-29	.793	4	45	49	2.0	55	2	44	19	1	14	103	4.1
2021-22	12-2	275/22.9	8-32	.250	0-10	.000	6-11	.545	4	23	27	2.3	24	0	24	9	2	4	22	1.8
TOTAL	69-33	1549/22.4	82-225	.364	50-144	.347	44-57	.772	12	122	134	1.9	157	4	115	68	6	33	258	3.7



 Points

 8 vs. St. Mary's (11/29/21)

 Rebounds

 11 vs. Denver (11/16/21)

 Field Goals Made

 4 vs. St. Mary's (11/29/21)

 Field Goal Attempts

 8 vs. Trinity (11/9/21)

 3-Pt Field Goals Made

3-Pt Field Goal Attempts 2 vs. Trinity (11/9/21) Free Throws Made 1 vs. IUPUI (11/17/21) Free Throw Attempts 2 vs. IUPUI (11/17/21) Assists 3 vs. Trinity (11/9/21) Steals 2, twice, last at ISU (12/21/21) Blocked Shots 2 vs. Lamar (11/24/21) Minutes 16 vs. UTRGV (12/17/21)

UTSA Career Highs

14 vs. SW Adventist (3/4/21)

 14 vs. SW Adventist (3/4/21)

 Field Goals Made

 7 vs. SW Adventist (3/4/21)

 Field Goal Attempts

 11 vs. SW Adventist (3/4/21)

 3-Pt Field Goals Made

 2 vs. Trinity (11/9/21)

 Free Throws Made

 2 at Rice (1/2/21)

Free Throw Attempts 2, 3x, last vs. IUPUI (11/17/21)

3, twice, last vs. Trinity (11/9/21) **Steals** 3 vs. SW Adventist (3/4/21)

2, 3x, last vs. Lamar (11/24/21)

Points

Assists

Blocked Shots

Rebounds

11 • LACHLAN BOFINGER

6-6 • 220 • SOPHOMORE - 1L • FORWARD SYDNEY, AUSTRALIA / MONTEVERDE ACADEMY [FLA.]

As a Sophomore (2021-22)

- Had six points, six rebounds and three assists in the season opener vs. Trinity
- Logged eight minutes at Oklahoma
- Grabbed 11 rebounds in 14 minutes vs. Denver, including a key chase-down block late in the game that was highlighted by Coach Steve Henson as a game-changing play
- Swatted two shots in a win over Lamar with four points and five rebounds in 13 minutes
- Had a strong second-half stretch before rolling his ankle in a win over St. Mary's, scoring eight points with three rebounds
- Made first career start vs. UTRGV, logging 16 minutes with three boards

Bofinger's 2021-22 Game-by-Game

Opponent Date TRINITY (TX) 11/109/2 at Oklahoma 11/12/2 TEX A&M-COMMERCE 11/15/2 DENVER 11/15/2 UPUI 11/17/2 A&M-CORPUS CHRISTI 11/2/2 ST MARY'S (TX) 11/29/2 at Grand Canyon 12/02/2 vs Sam Houston State 12/11/2 UTRGV 12/12/2 Totals 12/21/2 Totals SG PG Pct: 42.9 SFG Pct: 0.0 FT Pct: 33.3	1 1 1 1 1 1 1 1 1 1 1 1	gs *	min 15 8 8 14 14 6 13 13 2 5 16 10 124	To fg-fga 3 8 1-4 1-2 1-1 1-4 1-3 2-4 4-6 0-0 0-0 0-0 0-0 0-0 0-2 1-1 15-35	pct 375 250 500 1,000 250 333 500 667 000 000 000 429	3-Poin 3fg-fga 0-2 0-1 0-0 0-0 0-0 0-0 0-0 0-1 0-0 0-1 0-0 0-5	pct .000 .000 .000 .000 .000 .000 .000 .0	Free thr ft-fta 0-0 0-0 0-0 0-0 0-0 0-0 0-0 0-0 0-0 0-0 0-0 0-0 0-0 0-0 0-0 0-0 0-1 1-3 abounds/g ssist/game pocks/game pocks/game	pct .000 .000 .000 .500 .000 .000 .000 .00	7	Rebou def 3 2 0 0 10 0 1 3 0 0 2 1 0 22	tot 6 3 0 11 1 3 5 3 0 2 3 3 9 39	avg 6.0 4.5 3.0 5.0 4.2 4.0 4.1 4.0 3.6 3.4 3.3 3.3	pf 0 1 1 4 0 0 0 0 2 2 2 11	a 3 0 0 1 1 0 1 1 1 1 9	t/o 1 1 1 1 1 1 1 1 2 0 1 1 0 0 0 8	blk 0 1 1 0 2 1 0 0 0 0 0 0 5	stl 1 0 0 0 0 0 0 0 0 0 0 0 0 0	pts 6 2 2 3 3 2 4 8 0 0 0 2 31	3.0 2.1 3.0 3.1 2.1 2.0 2.0 2.0
at Okiahoma 11/12/2 TEX. A&M-COMMERCE 11/15/2 DENVER 11/16/2 UPUI A&M-CORPUS CHRISTI 11/17/2 A&M-CORPUS CHRISTI 11/21/2 LAMAR UNIVERSITY 11/24/2 ST. MARY'S (TX) 11/29/2 at Grand Canyon 12/02/2 vs Sam Houston State 12/11/2 UTRGV 12/11/2 at Illinois St 12/21/2 Totals Games played: 12 Minutes/game: 10.3 Points/game: 2.6 FG Pct: 42.9 3FG Pct: 0.0	1 1 1 1 1 1 1 1 1 1		8 8 14 14 6 13 13 2 5 16 10	3-8 1-4 1-2 1-1 1-4 1-3 2-4 4-6 0-0 0-0 0-2 1-1	.375 .250 .500 1,000 .250 .333 .500 .667 .000 .000 .000 .000 1,000	0-2 0-1 0-0 0-0 0-0 0-0 0-0 0-0 0-0 0-0 0-1 0-0	.000 .000 .000 .000 .000 .000 .000 .00	0-0 0-0 1-2 0-0 0-0 0-0 0-0 0-0 0-0 0-0 0-1 1-3 sists/gam imovers/g sist/turno eals/game	.000 .000 .500 .000 .000 .000 .000 .000	1 0 1 2 2 3 0 0 2 2 7 7	2 0 10 0 1 3 0 0 2 1 0	6 3 0 11 3 5 3 0 2 3 2	6.0 4.5 3.0 5.0 4.2 4.0 4.1 4.0 3.6 3.4 3.4 3.3	1 0 1 1 4 0 0 0 0 2 2	0 0 1 0 1 1 0 1 1 1 1	1 1 1 2 0 1 0 0 0 0	0 1 1 0 2 1 0 0 0 0 0 0	0 0 2 0 0 0 0 0 0 0 0 0 0 0 0 0 0 0	2 2 2 3 2 4 8 0 0 0 2	6.0 4.1 3.1 3.1 3.1 3.1 3.1 3.1 3.1 3.1 3.1 3
TEX. A&M-COMMERCE 11/15/2 DENVER 11/16/2 UIPUI 11/17/2 A&M-CORPUS CHRISTI 11/21/2 A&M-CORPUS CHRISTI 11/21/2 A&M-CORPUS CHRISTI 11/21/2 A&M-CORPUS CHRISTI 11/21/2 at Grand Canyon 12/02/2 vs Sam Houston State 12/11/2 UTRGV 12/17/2 at Illinois SL 12/21/2 Totals Games played: 12 Minutes/game: 10.3 Points/game: 2.6 FG Pct: 42.9 35G Pct: 0.0	1 1 1 1 1 1 1 1 1		8 14 14 6 13 13 2 5 16 10	1-2 1-1 1-4 1-3 2-4 4-6 0-0 0-0 0-0 0-2 1-1	500 1,000 250 333 500 667 .000 .000 .000 .000 1,000	0-0 0-0 0-0 0-1 0-0 0-0 0-0 0-1 0-0	.000 .000 .000 .000 .000 .000 .000 .00	0-0 1-2 0-0 0-0 0-0 0-0 0-0 0-0 0-0 0	.000 .000 .500 .000 .000 .000 .000 .000	0 1 2 2 3 0 0 2 2 7	0 10 0 1 3 0 0 0 2 1 0	0 11 3 5 3 0 2 3 2	3.0 5.0 4.2 4.0 4.1 4.0 3.6 3.4 3.4 3.3	1 4 0 0 0 2 2	0 0 1 0 1 1 0 1 1 1 1	1 1 1 2 0 1 0 0 0 0	1 1 0 2 1 0 0 0 0 0	0 2 0 0 0 0 0 0 0 0 0 2	2 2 3 2 4 8 0 0 0 2	3.3 3.0 2.8 3.0 3.0 3.0 3.0 2.9 2.0 2.0 2.0
DENVER 11/16/2 IUPUI 11/17/2 A&M-CORPUS CHRISTI 11/21/2 LAMAR UNIVERSITY 11/21/2 LAMAR UNIVERSITY 11/24/2 st and Canyon 12/02/2 vs Sam Houston State 12/11/2 UTRGV 12/12/2 at Illinois SL 12/21/2' Totals 2 Games played: 12 Minutes/game: 2.6 FG Pct: 42.9 3 3FG Pct: 0.0 4	1 1 1 1 1 1 1 1		14 14 6 13 13 2 5 16 10	1-1 1-4 1-3 2-4 4-6 0-0 0-0 0-2 1-1	1,000 .250 .333 .500 .667 .000 .000 .000 .000 1,000	0-0 0-0 0-1 0-0 0-0 0-0 0-0 0-1 0-0	.000 .000 .000 .000 .000 .000 .000 .00	0-0 1-2 0-0 0-0 0-0 0-0 0-0 0-0 0-0 0	000 .500 .000 .000 .000 .000 .000 .000	1 2 2 3 0 0 2 2 17 3 7	10 0 1 3 0 0 2 1 0	11 1 3 5 3 0 2 3 2	5.0 4.2 4.0 4.1 4.0 3.6 3.4 3.4 3.3	1 4 0 0 0 2 2	0 1 0 1 1 0 1 1 1 1	0 1 0 0	0 2 1 0 0 0 0	0 2 0 0 0 0 0 0 0 2	2 3 2 4 8 0 0 0 2	3.1 3.1 3.1 3.1 3.1 3.1 3.1 2.1 2.1 2.1
IUPUI 11/17/2 A&M-CORPUS CHRISTI 11/12/12 LAMAR UNIVERSITY 11/24/2 ST, MARY'S (TX) 11/29/2 at Grand Canyon 12/02/2 vs Sam Houston State 12/11/2 UTRGV 12/11/2 UTRGV 12/12/2 at Illinois St. 12/21/2 Totals 2 Games played: 12 12/13/2 Minutes/game: 10.3 Points/game: 2.6 FG Pct: 42.9 3 FG Pct: 0.0 5	1 1 1 1 1 1 1		14 6 13 13 2 5 16 10	1-4 1-3 2-4 4-6 0-0 0-0 0-2 1-1	.250 .333 .500 .667 .000 .000 .000 .000 1.000	0-0 0-0 0-1 0-0 0-0 0-0 0-1 0-0	.000 .000 .000 .000 .000 .000 .000 .00	1-2 0-0 0-0 0-0 0-0 0-0 0-0 0-0 1-3 ebounds/g sists/gam imovers/g sist/turno eals/gam	.500 .000 .000 .000 .000 .000 .000 .000	2 3 0 2 2 2 17 3	0 1 3 0 0 2 1 0	1 3 5 3 0 2 3 2	4.2 4.0 4.1 3.6 3.4 3.4 3.3	0 0 0 2 2	1 0 1 1 0 1 1 1	0 1 0 0	0 2 1 0 0 0 0	2 0 0 0 0 0 0 0 0 2	3 2 4 8 0 0 0 2	3.0 3.0 3.2 2.6 2.6 2.6
A&M-CORPUS CHRISTI 11/21/2 LAMAR UNIVERSITY 11/24/2 ST. MARY'S (TX) 11/29/2 at Grand Canyon 12/02/2 vs Sam Houston State 12/11/2 UTRGV 12/11/2 at Illinois SL 12/21/2 Totals 3 Games played: 12 Minutes/game: 10.3 Points/game: 2.6 FG Pct: 42.9 3FG Pct: 0.0	1 1 1 1 1 1		6 13 13 2 5 16 10	1-3 2-4 4-6 0-0 0-0 0-2 1-1	.333 .500 .667 .000 .000 .000 .000	0-0 0-1 0-0 0-0 0-0 0-1 0-0	.000 .000 .000 .000 .000 .000 .000 .00	0-0 0-0 0-0 0-0 0-0 0-0 0-0 1-3 2bounds/g ssists/gam ssists/gam ssist/turno eals/gam	000 .000 .000 .000 .000 .000 .000 .000	2 3 0 2 2 2 17 3	1 3 0 2 1 0	5 3 0 2 3 2	4.0 4.1 4.0 3.6 3.4 3.4 3.3	0 0 0 2 2	1 0 1 1 1	0 1 0 0	0 2 1 0 0 0 0	0 0 0 0 0 0 2	2 4 8 0 0 0 2	21 3.0 3.1 2.1 2.0 2.0
LAMAR UNIVERSITY 11/24/2 ST. MARY'S (TX) 11/29/2 at Grand Canyon 12/02/2 vs Sam Houston State 12/11/2 UTRGV 12/17/2 at Illinois St. 12/21/2 Totals Games played: 12 Minutes/game: 10.3 Points/game: 2.6 FG Pct: 42.9 3FG Pct: 0.0	1 1 1 1		13 13 2 5 16 10	2-4 4-6 0-0 0-0 0-2 1-1	.500 .667 .000 .000 .000 1.000	0-1 0-0 0-0 0-1 0-1	.000 .000 .000 .000 .000 .000 .000 .00	0-0 0-0 0-0 0-0 0-0 0-1 1-3 ebounds/g ssists/gam imovers/g ssist/turno eals/game	.000 .000 .000 .000 .000 .000 .333 game: 3.3 game: 0.7 over ratio: e: 0.4	2 3 0 2 2 2 17 3	3 0 0 2 1 0	5 3 0 2 3 2	4.1 4.0 3.6 3.4 3.4 3.3	0 0 0 2 2	1 0 1 1 1	0 1 0 0	2 1 0 0 0 0	0 0 0 0 2	4 0 0 0 2	3.0 3.0 3.2 2.6 2.6 2.6
ST. MARY'S (TX) 11/29/2' at Grand Canyon 12/02/2 vs Sam Houston State 12/11/2' UTRGV 12/11/2' utrike 12/21/2' Totals 12/21/2' Games played: 12 Minutes/game: 10.3 Points/game: 2.6 FG Pct: 42.9 3FG Pct: 0.0	1 1 1 1		13 2 5 16 10	4-6 0-0 0-0 0-2 1-1	.667 .000 .000 .000 1.000	0-0 0-0 0-1 0-0	.000 .000 .000 .000 .000 .000 .000 .00	0-0 0-0 0-0 0-0 1-3 ebounds/g ssists/gam imovers/g ssist/turno eals/game	000 .000 .000 .000 .333 game: 3.3 game: 3.3 game: 0.7 over ratio: e: 0.4	3 0 2 2 17 3	0 0 2 1 0	3 0 2 3 2	4.0 3.6 3.4 3.4 3.3	0 0 2 2	1 1	0 1 0 0	1 0 0 0	0 0 0 0 2	8 0 0 0 2	3.0 3.2 2.6 2.6 2.6
at Grand Canyon 12/02/2 vs Sam Houston State 12/11/2 UTRGV 12/17/2 at Illinois St 12/21/2 Totals Games played: 12 Minutes/game: 10.3 Points/game: 2.6 FG Pct: 42.9 3FG Pct: 0.0	1 1 1		2 5 16 10	0-0 0-0 0-2 1-1	.000 .000 .000 1.000	0-0 0-0 0-1 0-0	.000 .000 .000 .000 .000 Re As Tu As St	0-0 0-0 0-1 1-3 ebounds/g ssists/gam imovers/g ssist/turno eals/gam	.000 .000 .000 .333 game: 3,3 he: 0.8 game: 0.7 over ratio: e: 0.4	0 2 2 17 3	0 2 1 0	0 2 3 2	3.6 3.4 3.4 3.3	0 0 2 2	1 1	1 0 0 0	0 0	0 0 0 2	0002	3.0 3.2 2.0 2.0 2.0
vs Sam Houston State 12/11/2 UTRGV 12/17/2 at Illinois St. 12/21/2 Totals Games played: 12 Minutes/game: 10.3 Points/game: 2.6 FG Pct: 42.9 3FG Pct: 0.0	1 1 1		5 16 10	0-0 0-2 1-1	.000 .000 1.000	0-0 0-1 0-0	.000 .000 .000 .000 Re As Tu As St	0-0 0-0 0-1 1-3 ebounds/g sisists/gam imovers/g sisit/turno eals/gam	.000 .000 .000 .333 game: 3.3 ne: 0.8 game: 0.7 over ratio: e: 0.4	0 2 2 17 3	2 1 0	2 3 2	3.4 3.4 3.3	0 2 2	1 1	0	0 0	0 0 2	0 0 2	2.9 2.6 2.6
UTRGV 12/17/2 at Illinois SL 12/21/2 Totals Games played: 12 Minutes/game: 10.3 Points/game: 2.6 FG Pct: 42.9 3FG Pct: 0.0	1		16 10	0-2 1-1	000	0-1 0-0	.000 .000 .000 Re As Tu As	0-0 0-1 1-3 ebounds/g ssists/gam imovers/g ssist/turno eals/gam	.000 .000 .333 game: 3.3 ne: 0.8 game: 0.7 over ratio: e: 0.4	2 2 17 3 7	1	3 2	3.4 3.3	2		0	0	0	0	2.6
at Illinois St. 12/21/2 Totals Games played: 12 Minutes/game: 10.3 Points/game: 2.6 FG Pct: 42.9 3FG Pct: 0.0	1		10	1-1	1.000	0-0	.000 .000 Re As Tu As St	0-1 1-3 abounds/g ssists/gam irnovers/g ssist/turno eals/gam	.000 .333 game: 3.3 ne: 0.8 game: 0.7 over ratio: e: 0.4	2 17 3 7	0	2	3.3	2		0	0	2	2	2.6
Totals Games played: 12 Minutes/game: 10.3 Points/game: 2.6 FG Pct: 42.9 3FG Pct: 0.0		1					.000 Re As Tu As St	1-3 bounds/g sists/gam irnovers/g sist/turno eals/game	.333 game: 3.3 ne: 0.8 game: 0.7 over ratio: e: 0.4	17 3 7										
Games played: 12 Minutes/game: 10.3 Points/game: 2.6 FG Pct: 42.9 3FG Pct: 0.0		1	124	15-35	.429	0-5	Re As Tu As	ebounds/g ssists/gam irnovers/g ssist/turno eals/game	game: 3.3 ne: 0.8 game: 0.7 over ratio: e: 0.4	3	22	39	3.3	11	9	8	5	5	31	2.6
Minutes/game: 10.3 Points/game: 2.6 FG Pct: 42.9 3FG Pct: 0.0							As Tu As St	sists/gam irnovers/g sist/turno eals/game	ne: 0.8 game: 0.7 over ratio: e: 0.4	7										
					ofin		-		-											

off pct def fo Season gp-gs min/avg fg-fga pct fg-fga ft-fta pct tot avg pf ast to blk stl pts avg 11 5 16 2020-21 17-0 168/9.9 26-50 .520 0-3 .000 2-4 .500 19 35 54 3.2 20 1 10 11 7 54 3.2 3.3 3.2 .429 39 9 31 2.6 2021-22 12-1 124/10.3 15-35 0-5 000 1-3 333 17 22 11 0 8 5 000 TOTAL 29-1 292/10.1 41-85 482 0-8 3-7 .429 36 57 93 -31 1 19 19 12 85 29

12 • PHOENIX FORD



Season Highs **Points** vs. Lamar (11/24/21) **Rebounds** 6 vs. St. Mary's (11/29/21) Field Goals Made 2 vs. Lamar (11/24/21) **Field Goal Attempts** 3, twice, last vs. St. Mary's (11/29/21) **3-Pt Field Goals Made** 1 vs. Lamar (11/24/21) **3-Pt Field Goal Attempts** 1, 2x, last at Grand Canyon (12/2/21) **Free Throws Made** 2 vs. Trinity (11/9/21) Free Throw Attempts 4, twice, last vs. St. Mary's (11/29/21) Assists 2 vs. Lamar (11/24/21) <u>Steals</u> 1, 3x, last vs. Lamar (11/24/21) **Blocked Shots** 1, twice, last vs. Sam Houston (12/11/21)<u>Minutes</u> 21 vs. St. Mary's (11/29/21)

UTSA Career Highs

4 vs. Our Lady of the Lake (12/20/20) **3-Pt Field Goals Made** 1 vs. Lamar (11/24/21) **3-Pt Field Goal Attempts** 1, 2x, last at Grand Canyon (12/2/21)

2, 3x, last vs. Lamar (11/24/21)

2 vs. Our Lady of the Lake (12/20/20)

1, 4x, last vs. Sam Houston (12/11/21)

6 vs. SW Adventist (3/4/21)

6 vs. SW Adventist (3/4/21) Field Goals Made 2, 3x, last vs. Lamar (11/24/21) Field Goal Attempts

Free Throws Made 4 vs. SW Adventist (3/4/21) Free Throw Attempts 4, 3x, last vs. St. Mary's (11/29/21)

Assists

<u>Steals</u>

Blocked Shots

<u>Points</u>

Rebounds

6-8 • 225 • R-SENIOR - 2L • FORWARD

ST. PETERSBURG, FLA. / ST. PETERSBURG HS / RICHMOND / MISS. GULF COAST

As a Senior (2021-22)

- Grabbed three rebounds and had four points in a win over Trinity in the season opener
- Had five rebounds at Oklahoma in 11 minutes
- Played 14 minutes in outings vs. Texas A&M-Commerece and IUPUI
- Logged 20 minutes with three boards and two points vs. Texas A&M-Corpus Christi
- Sank his first career 3-point attempt in a win over Lamar, going for five points and three rebounds in 18 minutes
- Played 21 minutes with three points and six boards in a win over St. Mary's
- Missed UTSA's game at Illinois State due to the birth of his first child

Ford's 2021-22 Game-by-Game

				Tota	al	3-Poin	ters	Free th	rows		Rebou	nds								
Opponent	Date	gs	min	fg-fga	pct	3fg-fga	pct	ft-fta	pct	off	def	tot	avg	pf	а	t/o	blk	stl	pts	avg
TRINITY (TX)	11/09/21		14	1-2	.500	0-0	.000	2-4	.500	3	0	3	3.0	0	1	0	0	1	4	4.0
at Oklahoma	11/12/21		11	0-1	.000	0-0	.000	0-2	000	3	2	5	4.0	3	1	1	0	0	0	2.0
TEX. A&M-COMMERCE	11/15/21		14	1-2	.500	0-0	.000	0-2	.000	1	1	2	3.3	2	0	1	0	1	2	2.0
DENVER	11/16/21		10	0-1	.000	0-0	.000	0-0	000	1	0	1	2.8	3	0	1	0	0	0	1.5
IUPUI	11/17/21		14	1-2	.500	0-0	.000	0-0	.000	2	0	2	2.6	3	1	1	0	1	2	1.6
A&M-CORPUS CHRISTI	11/21/21		20	1-2	.500	0-0	.000	0-0	.000	1	2	3	2.7	2	1	0	0	0	2	1.7
LAMAR UNIVERSITY	11/24/21		18	2-3	.667	1-1	1.000	0-0	.000	0	3	3	2.7	5	2	0	1	1	5	2.1
ST_MARY'S (TX)	11/29/21		21	1-3	333	0-0	000	1-4	.250	3	3	6	3,1	5	0	1	0	0	3	2.3
at Grand Canyon	12/02/21		11	0-2	.000	0-1	.000	0-0	.000	0	3	3	3.1	1	0	0	0	0	0	2.0
vs Sam Houston State	12/11/21		10	1-1	1,000	0-0	.000	0-0	,000	0	1	1	2.9	1	0	0	1	0	2	2.0
UTRGV Totals	12/17/21	0	15 158	1-3 9-22	.333	0-0	.000	0-2 3-14	.000	4	16	5 34	3.1	2	0	2	0	0	2	2.0
Games played: 11 Minutes/game: 14.4									game: 3.1											
Points/game: 2.0									game: 0.6	3										
FG Pct: 40.9									over ratio											
3FG Pct: 50.0								eals/gam		. 0.0										
FT Pct: 21.4								ocks/gan												
								5												
					For	d′s (are	er S	tats											

Total 3-Point F-Throws Rebounds Scoring Season min/avg fg-fga fg-fga ft-fta def tot fo ast to blk pts avg pct gp-gs pct pct avg pf stl 2019-20 9-0 23/2.6 3-10 .300 0-0 .000 6-10 600 4 11 1.2 2.6 4 0 0 2 0 6 12 1.3 1 229/10.0 500 7-9 778 23 9 35 1.5 2020-21 23-2 14-28 0-0 .000 37 60 48 9 1 4 11-0 158/14.4 409 500 3-14 .214 18 34 27 22 2.0 2021-22 9-22 1-2 16 3.1 2 6 2 TOTAL 43-2 410/9.5 26-60 433 1-2 500 16-33 .485 48 57 105 2.4 79 3 15 18 4 10 69 1.6

13 • ARTAN JABBAR

5-11 • 185 • JUNIOR - 1L • GUARD

FORT WORTH, TEXAS / SOUTHWEST CHRISTIAN SCHOOL / DALLAS BAPTIST

As a Junior (2021-22)

- Played five minutes off the bench in the season opener
- Saw action at Oklahoma, playing three minutes
- Played a minute at Illinois State, lofting a 3-pointer

Season Highs **Points**

<u>Rebounds</u>

Field Goals Made

Field Goal Attempts 2 vs. Trinity (11/9/21) 3-Pt Field Goals Made

3-Pt Field Goal Attempts 2 vs. Trinity (11/9/21) Free Throws Made

Free Throw Attempts 2 vs. Trinity (11/9/21) <u>Assists</u> 2 vs. Trinity (11/9/21) **Steals**

Blocked Shots


(1/2/20)

Blocked Shots

<u>Minutes</u> 5 vs. Trinity (11/9/21)			J	abbar	′s 2	021-	22	Gan	ne-b	y-0	Gar	ne							
						#13	Artan	Jabbar	r										
				Tot	al	3-Poin	ters	Free th	irows		Rebou	nds							
	Opponent	Date	gs m	in fg-fga	pct	3fg-fga	pct	ft-fta	pct	off	def	tot	avg	pf	a t	t/o bli	< stl	pts	avg
	TRINITY (TX)	11/09/21	ļ	5 0-2	.000	0-2	.000	0-2	.000	0	0	0	0.0	0	2	0 () ()	0	0.0
Career Highs	at Oklahoma	11/12/21	3	3 0-0	.000	0-0	.000	0-0	.000	0	0	D	0.0	0	0	0 0	0 (0	0.0
Points	at Illinois St.	12/21/21		1 0-1	.000	0-1	.000	0-0	.000	0	0	0	0.0	0	0	0 () ()	0	0.0
14 vs. Dallas Christian (12/10/19)	Totals		0 9		000	0-3	.000	0.2	.000	0	0	0	0.0	0	2	0 0	0 (0	0.0
Rebounds	101010		0 1	00	000	0.0	,000	0.6	.000	W	V	V	0.0	V	6		, v	U	V+U
3 vs. SW Adventist (3/4/21) Field Goals Made	Componie playad: 2						٨	ninta/an	mo: 0 7										
5 vs. Dallas Christian (12/10/19)	Games played: 3							sists/gar											
Field Goal Attempts	Minutes/game: 3.0						As	sist/turn	over ratio	: 99.9									
10 vs. Dallas Christian (12/10/19)	FG Pct: 0.0																		
3-Pt Field Goals Made	3FG Pct: 0.0																		
4 vs. Dallas Christian (12/10/19) 3-Pt Field Goal Attempts	FT Pct: 0.0																		
9 vs. Dallas Christian (12/10/19)																			
Free Throws Made																			
1, twice, last vs. St. Edwards (2/20/20)																			
Free Throw Attempts 2, 3x, last vs. Trinity (11/9/21)																			
Assists																			
2 vs. Trinity (11/19/21)																			
Steals																			
1, twice, last vs. Texas A&M-International					labł	oar's	Ca	reer	Stat	ts									

Jabbar's Career Stats

			Total		3-Point		F-Throws	s		Rebo	unds								Scori	ng
Season	gp-gs	min/avg	fg-fga	pct	fg-fga	pct	ft-fta	pct	off	def	tot	avg	pf	fo	ast	to	blk	stl	pts	avg
2020-21	6-0	22/3.7	2-10	.200	2-9	.222	0-0	.000	0	4	4	0.7	0	0	0	1	0	0	6	1.0
2021-22	3-0	9/3.0	0-3	.000	0-3	.000	0-2	.000	0	0	0	0.0	0	0	2	0	0	0	0	0.0
TOTAL	9-0	31/3.4	2-13	.154	2-12	.167	0-2	.000	0	4	4	0.4	0	0	2	1	0	0	6	0.7



Points 5 vs. Trinity (11/9/21) Rebounds 7 at ISU (12/21/21) Field Goals Made 2, 3x, last at Grand Canyon (12/2/21) Field Goal Attempts 7 vs. Trinity (11/9/21) 3-Pt Field Goals Made

3-Pt Field Goal Attempts 2 at ISU (12/21/21)

Free Throws Made 1 vs. Trinity (11/9/21) Free Throw Attempts 1 vs. Trinity (11/9/21) Assists 1, twice, last at ISU (12/21/21) Steals 1 vs. Trinity (11/9/21) Blocked Shots

Minutes 20 at ISU (12/21/21)

20 • LAMIN SABALLY 6-7 • 195 • Freshman - HS • Guard

BERLIN, GERMANY / BELLA VISTA [ARIZ.] PREP

<u>As a Freshman</u>

- Had five points, four rebounds and one steal in his collegiate debut in the season opener vs. Trinity
- Made road collegiate debut with six minutes at Oklahoma
- Played 11 minutes with four points vs. Texas A&M-Corpus Christi
- Made first career start in a win over Lamar

• Played eight minutes with two points and three rebounds in his second career start, a win over St. Mary's

- Made the start at his hometown Grand Canyon (played HS in Phoneix area), logging a career-high 15 minutes with four points and three boards
- Logged a career-high 17 minutes in his fourth straight start, a win over Sam Houston
- Played career-best 20 minutes at Illinois State, grabbing a career-high seven boards

Sabally's 2021-22 Game-by-Game

				Tot	al	3-Point	ers	Free th	rows		Rebou	nds								
Opponent	Date	gs	min	fg-fga	pct	3fg-fga	pct	ft-fta	pct	off	def	tot	avg	pf	а		blk	sti	pts	а
TRINITY (TX)	11/09/21		12	2-7	.286	0-1	.000	1-1	1.000	1	3	4	4.0	1	0	2	0	1	5	5
at Oklahoma	11/12/21		6	0-0	.000	0-0	.000	0-0	.000	0	1	1	2,5	0	0	0	0	0	0	2
A&M-CORPUS CHRISTI	11/21/21		11	2-2	1.000	0-0	.000	0-0	.000	0	0	0	1.7	0	0	0	0	0	4	3
LAMAR UNIVERSITY	11/24/21	1	7	0-2	,000	0-1	.000	0-0	.000	2	0	2	1.8	0	0	1	0	0	0	2
ST. MARY'S (TX)	11/29/21	*	8	1-2	.500	0-0	.000	0-0	.000	2	1	3	2.0	0	0	0	0	0	2	2
al Grand Canyon	12/02/21		15	2-2	1.000	0-0	.000	0-0	.000	1	2	3	22	0	0	0	0	0	4	2
vs Sam Houston State	12/11/21	*	17	0-1	.000	0-0	.000	0-0	.000	0	1	1	2.0	0	1	0	0	0	0	2
UTRGV	12/17/21	1	11	0-2	.000	0-1	.000	0-0	.000	-1	1	2	2.0	1	0	2	0	0	0	1
at Illinois St.	12/21/21	*	20	0-4	.000	0-2	.000	0-0	.000	4	3	7	2.6	1	1	0	0	0	0	1
Totals	1000	6	107	7-22	.318	0-5	.000	1-1	1.000	11	12	23	2.6	3	2	5	0	1	15	1
3FG Pct: 0.0 FT Pct: 100.0							Olt	eals/gan	10. 0.1											
				5	aba	ılly's	Car	eer	Stat	<u>د</u>										

off def Season gp-gs min/avg fg-fga pct fg-fga pct ft-fta pct tot avg pf fo ast to blk stl pts avg 2021-22 9-6 107/11.9 7-22 .318 0-5 .000 1-1 1.000 11 12 23 2.6 3 0 2 5 0 1 15 1.7 7-22 .318 0-5 .000 1-1 1.000 23 2.6 2 5 TOTAL 9-6 107/11.9 11 12 3 0 0 15 1.7

Career Highs

Points 5 vs. Trinity (11/9/21) Rebounds 7 at ISU (12/21/21) Field Goals Made 2, 3x, last at Grand Canyon (12/2/21) Field Goal Attempts 7 vs. Trinity (11/9/21) 3-Pt Field Goals Made

3-Pt Field Goal Attempts 2 at ISU (12/21/21) Free Throws Made 1 vs. Trinity (11/9/21) Free Throw Attempts 1 vs. Trinity (11/9/21) Assists 1, twice, last at ISU (12/21/21) Steals 1 vs. Trinity (11/9/21) Blocked Shots

Minutes 20 at ISU (12/21/21)



Points 27 vs. Denver (11/16/21) **Rebounds** 4 vs. Denver (11/16/21) **Field Goals Made** 10 vs. Denver (11/16/21) **Field Goal Attempts** 19 vs. Denver (11/16/21) **3-Pt Field Goals Made** 5 vs. Denver (11/16/21) **3-Pt Field Goal Attempts** 9 vs. Denver (11/16/21) Free Throws Made 4, 3x, last vs. Lamar (11/24/21) Free Throw Attempts 4, 4x, last vs. Lamar (11/24/21) Assists 4, 3x, last vs. Lamar (11/24/21) <u>Steals</u> 3, twice, last vs. TAMU-CC (11/21/21) **Blocked Shots** 1 vs. TAMUC (11/15/21) **Minutes** 35 vs. IUPUI (11/17/21)

21 • JORDAN IVY-CURRY

6-2 • 175 • SOPHOMORE - 1L • GUARD

LA MARQUE, TEXAS / LA MARQUE HS

As a Sophomore

- Had a new career high with 19 points over 25 minutes, adding two assists and two steals in a season-opening win over Trinity
- Reached double figures for the second straight game to open the year, going for 10 points on 3 of 15 shooting at Oklahoma
- Had 14 points and four assists in 32 minutes vs. Texas A&M-Commerce
- Splashed a career-high 27 points on 10 of 19 shooting and 5 of 9 from deep in a win over Denver, adding four rebounds and three steals
- Had nine points and four assists in 35 minutes of a comeback win over IUPUI
- Went for 21 points, four rebounds, three assists and three steals vs. Texas A&M-Corpus Christi
- Had 13 points and four assists in 33 minutes in a win over Lamar
- Had five points and three rebounds in 19 minutes in a win over St. Mary's
- Went for 16 points, with four rebounds, three assists and one steal in 34 minutes of a win over Sam Houston in a return to the Greater Houston area at the Toyota Center
- Missed UTSA's game vs. UTRGV at at Illinois State due to UTSA COVID-19 Health and Safety Protocols

Ivy-Curry's 2021-22 Game-by-Game

				Total		3-Poin	ters	Free th	rows		Rebou	nds								
Opponent	Date	gs	min	fg-fga	pct	3fg-fga	pct	ft-fta	pct	off	def	tot	avg	pf	а	t/o	blk	stl	pts	avg
TRINITY (TX)	11/09/21	*	25	6-12	.500	3-5	.600	4-4	1.000	1	0	1	1.0	1	2	0	0	2	19	19.0
at Oklahoma	11/12/21		25	3-15	200	1-4	.250	3-4	.750	0	3	3	2.0	Û	0	1	0	1	10	14.5
TEX. A&M-COMMERCE	11/15/21	*	32	6-16	.375	1-4	.250	0-0	.000	1	1	2	2.0	2	4	6	1	1	13	14.0
DENVER	11/16/21	1	34	10-19	,526	5-9	,556	2-3	667	1	3	4	2.5	1	1	1	0	3	27	17.3
IUPUI	11/17/21	*	35	3-14	.214	2-7	.286	1-2	.500	1	0	1	2.2	0	4	1	0	0	9	15.6
A&M-CORPUS CHRISTI	11/21/21	10	32	7-16	.438	3-6	.500	4-4	1.000	1	3	4	2.5	3	3	4	0	3	21	16.5
LAMAR UNIVERSITY	11/24/21	*	33	4-8	.500	1-3	.333	4-4	1.000	0	3	3	2.6	0	4	2	0	1	13	16.0
ST. MARY'S (TX)	11/29/21		19	2-7	286	1-1	1.000	0-0	.000	0	3	3	2,6	0	3	4	0	0	5	14.6
at Grand Canyon	12/02/21	*	30	3-13	.231	2-8	.250	0-0	.000	3	0	3	2.7	3	2	3	0	1	8	13.9
vs Sam Houston State	12/11/21		34	6-14	.429	2-6	.333	2-2	1.000	1	3	4	2.8	2	3	4	0	1	16	14.1
Totals		10	299	50-134	.373	21-53	.396	20-23	.870	9	19	28	2.8	12	26	26	1	13	141	14.1
Games played: 10							Re	bounds/	game: 2.8	3										
Minutes/game: 29.9							As	sists/gar	me: 2.6											
Points/game: 14.1							Tu	movers/	game: 2.6	6										
FG Pct: 37.3							As	sist/turn	over ratio	1.0										
3FG Pct: 39.6							St	eals/garr	ne: 1.3											
FT Pct: 87.0							Bl	ocks/gan	ne: 0.1											

Ivy-Curry's Career Stats

			Total		3-Point		F-Throws	6		Rebo	unds								Scori	ng
Season	gp-gs	min/avg	fg-fga	pct	fg-fga	pct	ft-fta	pct	off	def	tot	avg	pf	fo	ast	to	blk	stl	pts	avg
2020-21	26-11	520/20.0	67-167	.401	24-64	.375	28-41	683	38	34	72	2.8	44	1	40	21	3	19	186	7.2
2021-22	10-10	299/29.9	50-134	.373	21-53	.396	20-23	.870	9	19	28	2.8	12	0	26	26	1	13	141	14.1
TOTAL	36-21	819/22.8	117-301	.389	45-117	.385	48-64	.750	47	53	100	2.8	56	1	66	47	4	32	327	9.1

Career Highs

<u>Points</u> 27 vs. Denver (11/16/21) **Rebounds** 6, 3x, last at FIU (2/6/21) Field Goals Made 10 vs. Denver (11/16/21) **Field Goal Attempts** 19 vs. Denver (11/16/21) **3-Pt Field Goals Made** 5 vs. Denver (11/16/21) **3-Pt Field Goal Attempts** vs. Denver (11/16/21) Free Throws Made 5 vs. Southern Miss (1/23/21) Free Throw Attempts 6, twice, last vs. Southern Miss (1/23/21) Assists 6 vs. SW Adventist (3/4/21) <u>Steals</u> 4 vs. SW Adventist (3/4/21) **Blocked Shots** 1, 4x, last vs. TAMUC (11/15/21)



Season Highs **Points** 12 at ISU (12/21/21) Rebounds 4, twice, last at ISU (12/21/21) Field Goals Made 3, twice, last at ISU (12/21/21) Field Goal Attempts 6 vs. UTRGV (12/17/21) 3-Pt Field Goals Made

1, twice, last vs. UTRGV (12/17/21) **3-Pt Field Goal Attempts** 3 vs. UTRGV (12/17/21) **Free Throws Made** 6, twice, last at ISU (12/21/21) Free Throw Attempts 10 at ISU (12/21/21) <u>Assists</u> 2, twice, last at ISU (12/21/21) Steals 2 at ISU (12/21/21) Blocked Shots 2 vs. Lamar (11/24/21) <u>Minutes</u> 29 at ISU (12/21/21)

Points

22 • CHRISTIAN TUCKER

6-3 • 170 • Freshman - HS • Guard

CHANDLER, ARIZ. / GILBERT PERRY HS

As a Freshman (2021-22)

• Made collegiate debut with 12 minutes - including nine first-half minnutes - in an outing vs. Texas A&M-Commerce, with a steal and three points

- Played five minutes with two points in a win over Denver and six minutes vs. IUPUI
- Turned in the best game of his youthful career, going for nine points and two blocks in 12 minutes, including a 6 of 7 stretch from the free-throw line
- Played a career-high 18 minutes off the bench in a win over St. Mary's, scoring five points with a rebound and a steal
- Played 14 minutes at Grand Canyon, a school he grew up near and where his father played, sinking a pair at the line and dishing out two assists
- Logged a career-high 25 minutes with eight points and a career-high four rebounds vs. UTRGV
- Had the best game of his youthful career, collecting 12 points, four rebounds, two steals and two

assists in a career-high 29 minutes at Illinois State

Tucker's 2021-22 Game-by-Game

0 at ISU (12/21/21)				100	:ker's	5 20	21-2		am	е-ру	-0	am	e							
ssists					Tota	I	3-Point	ters	Free th	rows		Reboui	nds							
twice, last at ISU (12/21/21)	Opponent	Date	gs	min	fg-fga	pct	3fg-fga	pct	ft-fta	pct	off	def	tot	avg	pf	а	t/o I	blk s	tl pi	ts avç
eals	TEX. A&M-COMMERCE	11/15/21		12	1-2	.500	0-0	.000	1-2	.500	0	1	1	1.0	4	0	1	0	1	3 3.0
ISU (12/21/21)	DENVER	11/16/21		5	1-2	,500	0-1	,000	0-0	000	0	0	0	0.5	2	0	1	0	0	2 25
cked Shots	IUPUI	11/17/21		6	0-2	.000	0-0	.000	0-0	.000	0	0	0	0.3	1	0	2	0	0	0 1.7
s. Lamar (11/24/21)	A&M-CORPUS CHRISTI	11/21/21		2	0-2	.000	0-0	.000	0-0	.000	0	0	0	0.3	1	0	0	0	0	0 13
nutes	LAMAR UNIVERSITY	11/24/21		12	1-2	.500	1-1	1.000	6-7	.857	0	0	0	0.2	2	0	0	2	0	9 2.8
at ISU (12/21/21)	ST. MARY'S (TX)	11/29/21		18	1-3	.333	0-1	.000	3-4	.750	0	1	1	0.3	0	0	2	0	1	5 3.
	at Grand Canyon	12/02/21		14	0-1	.000	0-0	.000	2-2	1.000	0	0	0	0.3	3	2	0	0	0	2 3.0
	vs Sam Houston State	12/11/21		4	0-0	.000	0-0	.000	0-0	.000	0	0	0	03	0	0	1	0	1	0 2.0
	UTRGV	12/17/21		25	3-6	.500	1-3	.333	1-1	1.000	1	3	4	0.7	1	0	1	0	0	8 3.2
	at Illinois St.	12/21/21		29	3-4	750	0-0		6-10	.600	0	4	4	10	4	2	4	0		2 4
	Totals	ID L OL	0	127	10-24	.417	2-6	.333	19-26	.731	1	9	10	1.0	18		12			1 4.1
Career Highs ints at ISU (12/21/21) bounds wice, last at ISU (12/21/21) id Goals Made wice, last at ISU (12/21/21) id Goal Attempts s. UTRGV (12/17/21) Pt Field Goals Made wice, last vs. UTRGV (12/17/21) Pt Field Goal Attempts s. UTRGV (12/17/21) the Throws Made wice, last at ISU (12/21/21) the Throw Attempts at ISU (12/21/21) sists	Games played: 10 Minutes/game: 12.7 Points/game: 4.1 FG Pct: 41.7 3FG Pct: 33.3 FT Pct: 73.1							As Tu As St	sists/gar irnovers/	game: 1.2 over ratio: ie: 0.5	2									
wice, last at ISU (12/21/21) als ISU (12/21/21) cked Shots s. Lamar (11/24/21) Jutes								<u> </u>		<u> </u>										
Ainutes 9 at ISU (12/21/21)					Т	uck	er's	Car	eer 3	Stats	5									

F-Throws Total 3-Point Scoring Rebounds Season min/avg fg-fga fg-fga ft-fta off def tot fo ast to blk stl pts avg gp-gs pct pct pct avg pt .333 2021-22 127/12.7 10-24 .417 19-26 .731 .731 1.0 1.0 41 41 4.1 4.1 10-0 2-6 9 10 18 18 0 0 4 4 12 12 5 ΤΟΤΑΙ 10-0 127/12. 10-24 2-6 19-26 9 10



Points 24 vs. Trinity (11/9/21) Rebounds 10 at Grand Canyon (12/2/21) **Field Goals Made** 10 vs. Trinity (11/9/21) **Field Goal Attempts** 16 at Grand Canyon (12/2/21) **3-Pt Field Goals Made** 1 at Grand Canyon (12/2/21) **3-Pt Field Goal Attempts** 3 at Oklahoma (11/12/21) **Free Throws Made** 6, twice, last vs. Sam Houston (12/11/21)Free Throw Attempts 8 vs. St. Mary's (11/29/21) <u>Assists</u> 3 vs. Denver (11/16/21) <u>Steals</u> 2, 3x, last vs. St. Mary's (11/29/21) **Blocked Shots** 3 vs. Sam Houston (12/11/21) <u>Minutes</u> 30, 3x, last at ISU (12/21/21)

Career Highs

<u>Points</u> 26 vs. FAU (2/12/21) **Rebounds** 15 at ODU (2/6/20) **Field Goals Made** 13 vs. FAU (2/12/21) **Field Goal Attempts** 21 vs. FAU (2/12/21) 3-Pt Field Goals Made 1 at Grand Canyon (12/2/21) **3-Pt Field Goal Attempts** 3 at Oklahoma (11/12/21) **Free Throws Made** 6, twice, last vs. Sam Houston (12/11/21)Free Throw Attempts 8 vs. St. Mary's (11/29/21) <u>Assists</u> 3, twice, last vs. Denver (11/16/21) <u>Steals</u> 2, 5x, last vs. St. Mary's (11/29/21) **Blocked Shots** 5 vs. Southern Miss (1/22/21)

24 • JACOB GERMANY

6-11 • 235 • JUNIOR - 2L • CENTER

KINGSTON, OKLA. / KINGSTON HS

As a Junior (2021-22)

• Went for his second career 20+ point game in the season opener vs. Trinity, collecting 24 points with three rebounds, 10 made buckets and two blocks

- Had six points and two rebounds at Oklahoma
- Chipped in five points and six rebounds vs. Texas A&M-Commerce
- Played 30 minutes with 17 points and eight rebounds vs. Denver, dishing out three assists from the post
- Grabbed four rebounds with 15 points in 25 minutes vs. IUPUI
- Had a pair of steals vs. Texas A&M-Corpus Christi, owning five points and three boards

• Played 22 minutes with 13 points and four rebounds in a win over Lamar, including 10 points in the second half

• Despite battling foul trouble, played 19 minutes with 18 points and four rebounds in a win over St. Mary's

• Went for 18 points and 10 rebounds in 29 minutes at Grand Canyon, connecting on his first career 3-pointer and going 7 of 16 from the field

• Had 14 points, and a team-leading eight rebounds, adding three blocks and two assists in 30 minutes in a win over Sam Houston, going 6 of 6 from the line

• Battled cramps in UTSA's loss to UTRGV but went for 16 points, nine rebounds and two blocks in 25 minutes

• Had 17 points, five rebounds and a block in 30 minutes at Illinois State

Germany's 2021-22 Game-by-Game

				Tota		3-Point	ers	Free th	rows		Rebou	nds	1							
Opponent	Date	gs	min	fg-fga	pct	3fg-fga	pct	ft-fta	pct	off	def	tot	avg	pf	а	t/o	blk	sti	pts	avg
TRINITY (TX)	11/09/21	*	19	10-15	.667	0-0	.000	4-4	1.000	2	1	3	3.0	1	0	0	2	0	24	24.0
at Oklahoma	11/12/21		23	3-10	.300	0-3	.000	0-0	.000	1	1	2	2.5	1	0	2	1	0		15.0
TEX. A&M-COMMERCE	11/15/21	*	26	1-3	.333	0-0	.000	3-6	.500	2	4	6	3.7	3	0	1	1	0	5	11.7
DENVER	11/16/21	1.1	30	6-13	.462	0-1	.000	5-7	714	3	5	8	4.8	2	3	2	0	0		13.0
UPUI	11/17/21	*	25	6-11	.545	0-0	.000	3-4	.750	1	3	4	4.6	1	2	2	1	0	15	13.4
A&M-CORPUS CHRISTI	11/21/21		17	2.7	286	0-0	000	1-2	.500	1.	2	3		3	0	2		2		12.0
AMAR UNIVERSITY	11/24/21	*	22	5-8	.625	0-1	.000	3-3	1.000	1	3	4	4.3	3	1	1	0	2		12.1
ST MARY'S (TX)	11/29/21		19	6-11	.545	0-0	.000	6-8	.750	2	2	4	4.3	4	0	2	1	2		12.9
at Grand Canyon	12/02/21	*	29	7-16	.438	1-2	.500	3-3	1.000	6	4	10	4.9	2	1	3	0	0		13.4
s Sam Houston State	12/11/21		30	4-8	.500	0-0	.000	6-6	1.000	0	8	8	5.2	0	2	3	3	0		13.5
JTRGV	12/17/21		25	5-14	.357	0-0	.000	6-6	1.000	5	4	9	5.5	0	0	2	2	Ö		13.7
			30		.500	0-0		3-6		4	4	5	5.5				1	1		
t Illinois St. otals	12/21/21	12	295	7-14 62-130	.477	1-8	.000	43-55	.500	28	38	66	5.5	4	0	22		7	168	14.0
		12	200	02-100	.417	1-0					50	00	0.0	24	0	22	10	1	100	14.0
Games played: 12									game: 5.	5										
Minutes/game: 24.6								sists/gar		~										
Points/game: 14.0									game: 1.											
G Pct: 47.7									over ratio	: 0.4										
BFG Pct: 12.5								eals/garr												
T Pct: 78.2							BI	ocks/gan	ne: 1.1											
				Ge	erm	any	's Co	aree	er St	ats	i									
		Total		3-Po	int	F-T	hrows		Rebo	ounds									5	Scorin

Season min/avg fg-fga pct fg-fga pct ft-fta pct off def tot avg ast to blk stl pts avg gp-gs p 2019-20 31-10 493/15.9 74-133 .556 .000 21-40 525 40 100 140 4.5 50 9 23 25 15 169 5.5 0-1 3 2020-21 26-24 550/21.2 112-228 .49 0-0 .000 45-61 738 59 97 156 6.0 45 0 11 21 30 5 269 10.3 2021-22 12-12 295/24.6 62-130 .47 1-8 125 43-55 782 28 38 66 5.5 24 0 9 22 13 168 14.0 248-491 111 5.2 119 29 68 27 TOTAL 69-46 1338/19.4 50 1-9 109-156 .699 127 235 362 3 66 606 8.8



Season Highs <u>Points</u> 1 at Oklahoma (11/12/21) <u>Rebounds</u> 1 vs. Trinity (11/9/21) <u>Field Goals Made</u>

Field Goal Attempts 1, twice, last vs. UTRGV (12/17/21) 3-Pt Field Goals Made

3-Pt Field Goal Attempts 1, twice, last vs. UTRGV (12/17/21) Free Throws Made 1 at Oklahoma (11/12/21) Free Throw Attempts 1 at Oklahoma (11/12/21)

Assists .

<u>Steals</u>

Blocked Shots

<u>Minutes</u> 5 vs. Trinity (11/9/21)



32 • ISAIH ADDO-ANKRAH

6-6 • 200 • SOPHOMORE - 1L • GUARD

HOUSTON, TEXAS / SECOND BAPTIST HS

As a Sophomore (2021-22)

- Played the final five minutes in UTSA's season-opening win over Trinity, grabbing a rebound
- Played in his first career road game at Oklahoma, logging three minutes and sinking a free throw
- With UTSA shorthanded vs. UTRGV, played three minutes off the bench
 - Played two minutes at Illinois State

Addo-Ankrah's 2021-22 Game-by-Game

					i	#32 Isai	ah Ado	do-Anl	krah											
				Total		3-Point	ers	Free th	nrows		Rebou	nds								
Opponent	Date	gs	min	fg-fga	pct	3fg-fga	pct	ft-fta	pct	off	def	tot	avg	pf	а		blk	stl	pts	avg
TRINITY (TX)	11/09/21		5	0-0	.000	0-0	.000	0-0	.000	0	1	1	1.0	0	0	0	0	0	0	0.0
at Oklahoma	11/12/21		3	0-1	.000	0-1	.000	1-1	1.000	0	0	0	0.5	0	0	0	0	0	1	0.5
UTRGV	12/17/21		3	0-1	.000	0-1	.000	0-0	.000	0	0	0	0.3	1	0	0	0	0	0	0.3
at Illinois St.	12/21/21		2	0-0	.000	0-0	.000	0-0	.000	0	0	0	0.3	0	0	0	0	0	0	0.3
Totals		0	13	0-2	.000	0-2	.000	1-1	1.000	0	1	1	0.3	1	0	0	0	0	1	0.3
Games played: 4 Minutes/game: 3.3 Points/game: 0.3							Re	bounds	/game: 0.3	3										
FG Pct: 0.0 3FG Pct: 0.0																				
FT Pct: 100.0																				
				Addo	- A	nkra	ıh′s	Car	eer S	Stat	ts									

			Total		3-Point		F-Throws		Rebounds										Scori	ng
Season	gp-gs	min/avg	fg-fga	pct	fg-fga	pct	ft-fta	pct	off	def	tot	avg	pf	fo	ast	to	blk	stl	pts	avg
2020-21	6-0	17/2.8	4-7	.571	1-3	.333	2-2 1.0	000	0	2	2	0.3	0	0	0	1	0	1	11	1.8
2021-22	4-0	13/3.3	0-2	.000	0-2	.000	1-1 1.0	000	0	1	1	0.3	1	0	0	0	0	0	1	0.3
TOTAL	10-0	30/3.0	4-9	.444	1-5	.200	3-3 1.0	000	0	3	3	0.3	1	0	0	1	0	1	12	1.2



SEASON STATISTICS

 \mathbb{T}

CAREER STATISTICS

SUMMARY	gp-gs m		% 3fg%		r/g		l blk	pts/g	gp-gs	min/g	fg%		ft%	r/g	a/g	stl	blk	pts/g
Dhieu Deing	12-12 2	8.8 .3	76 .292	.750	5.9	1.5 16		16.4	12-12	28.8	.376		.750	5.9	1.5	16	2	16.4
Jordan Ivy-Curry	10-10 2	9.9 .3	73 .396	.870	2.8	2.6 13	31	14.1	36-21	22.8	.389		.750	2.8	1.8	32	4	9.1
Jacob Germany	12-12 2	4.6 .4	77 .125	.782	5.5	0.8	7 13	14.0	69-46	19.4	.505	5.111	.699	5.2	0.4	27	68	8.8
Cedrick Alley Jr.	12-11 2	8.6 .36	.286 .286	.714	7.6	1.6 15	55	10.0	36-27	23.3	.39′	.316 .	.764	5.4	1.2	31	14	7.5
Christian Tucker	10-0 1	2.7 .4 ⁻	17 .333	.731	1.0	0.4 5	52	4.1	10-0	12.7	.417	7.333	.731	1.0	0.4	5	2	4.1
Darius McNeill		0.1 .34		.857	1.1		51	3.3	9-6	20.1	.344		.857	1.1	1.2	5	1	3.3
Lachlan Bofinger		0.3 .42			3.3		55	2.6	29-1	10.1	.482		.429	3.2	0.7	16	12	2.9
Josh Farmer	9-0	9.2 .2		.667	2.7	0.2	10	2.3	9-0	9.2	.259		.667	2.7	0.2	1	0	2.3
Phoenix Ford	11-0 1	4.4 .40	.500 .500	.214	3.1	0.5 4	• -	2.0	43-2	9.5	.433	3.500	.485	2.4	0.3	10	4	1.6
Erik Czumbel	12-2 2	2.9 .2			2.3		12	1.8	69-33	22.4	.364	4 .347	.772	1.9	1.7	33	6	3.7
Aleu Aleu	4-0 1	0.3 .16			1.8		20	1.8	4-0	10.3	.167		1.000	1.8	0.5	2	0	1.8
Lamin Sabally		1.9 .3 ⁻			2.6	•	10	1.7	9-6	11.9	.318		1.000	2.6	0.2	1	0	1.7
Isaiah Addo-Ankrah		3.3 .00	000. 00	1.000	0.3	0.0 () ()	0.3	10-0	3.0	.444	4 .200	1.000	0.3	0.0	1	0	1.2
Artan Jabbar	3-0	3.0 .00	000. 00	.000	0.0	0.7 () ()	0.0	9-0	3.4	.154	4 .167	.000	0.4	0.2	0	0	0.7
SCORING	fg-fga	fg%	3fg-fga	3fg%	ft-fta	ft%	pts	pts/q	fg-fga	fo	g% :	3fg-fga	3fg%	ft-fta	f	ft%	pts	pts/g
Dhieu Deing	68-181	.376	28-96	.292	33-44	.750	197	16.4	68-181			28-96	.292	33-44		50	197	16.4
Jordan Ivy-Curry	50-134	.373	21-53	.396	20-23	.870	141	14.1	117-30			45-117	.385	48-64		50	327	9.1
Jacob Germany	62-130	.477	1-8	.125	43-55	.782	168	14.0	248-49		05	1-9	.111	109-156		99	606	8.8
Cedrick Alley Jr.	44-121	.364	12-42	.286	20-28	.714	120	10.0	99-253			30-95	.316	42-55		64	270	7.5
Christian Tucker	10-24	.417	2-6	.333	19-26	.731	41	4.1	10-24		17	2-6	.333	19-26		31	41	4.1
Darius McNeill	11-32	.344	2-11	.182	6-7	.857	30	3.3	11-32	.3	44	2-11	.182	6-7		57	30	3.3
Lachlan Bofinger	15-35	.429	0-5	.000	1-3	.333	31	2.6	41-85		82	0-8	.000	3-7		29	85	2.9
Josh Farmer	7-27	.259	1-8	.125	6-9	.667	21	2.3	7-27		59	1-8	.125	6-9		67	21	2.3
Phoenix Ford	9-22	.409	1-2	.500	3-14	.214	22	2.0	26-60	.4	33	1-2	.500	16-33	.4	85	69	1.6
Erik Czumbel	8-32	.250	0-10	.000	6-11	.545	22	1.8	82-225	5.3	64 5	50-144	.347	44-57	.7	72	258	3.7
Aleu Aleu	2-12	.167	1-6	.167	2-2	1.000	7	1.8	2-12	.1	67	1-6	.167	2-2	1.0	00	7	1.8
Lamin Sabally	7-22	.318	0-5	.000	1-1	1.000	15	1.7	7-22	.3	18	0-5	.000	1-1	1.0	00	15	1.7
Isaiah Addo-Ánkrah	0-2	.000	0-2	.000	1-1	1.000	1	0.3	4-9	.4	44	1-5	.200	3-3	1.0	00	12	1.2
Artan Jabbar	0-3	.000	0-3	.000	0-2	.000	0	0.0	2-13	.1	54	2-12	.167	0-2		00	6	0.7
TOTALS	o-reb	d-reb	t-reb	pf	fo	ast	to	a/to	o-re	h d	-reb	t-reb) p	f fo	as		to	a/to
Dhieu Deing	19	52	71	17	0	18	25	0.7	1		52	71			a		25	0.7
Jordan Ivy-Curry	9	19	28	12	0	26	26	1.0	4		53	100			6		47	1.4
Jacob Germany	28	38	66	24	0	9	22	0.4	12		235	362			2		66	0.4
Cedrick Alley Jr.	29	62	91	22	0	19	18	1.1	6		135	196			4		41	1.0
Christian Tucker	1	9	10	18	0	4	12	0.3	-	1	9	10				4	12	0.3
Darius McNeill	1	9	10	17	0	11	7	1.6		1	9	10			1		7	1.6
Lachlan Bofinger	17	22	39	11	0	9	8	1.1		6	57	93		-	1		19	1.0
Josh Farmer	11	13	24	7	0	2	6	0.3	1		13	24				2	6	0.3
Phoenix Ford	18	16	34	27	2	6	7	0.9		8	57	105		-	1		18	0.5
Erik Czumbel	4	23	27	24	0	24	9	2.7		2	122	134			11		68	1.7
Aleu Aleu	3	4	7	24 5	0	24	2	1.0		2 3	4	7		5 0		2	2	1.0
Lamin Sabally	11	12	23	3	0	2	5	0.4	1		12	23		3 0		2	5	0.4
Isaiah Addo-Ankrah	0	1	1	1	0	0	0	0.0		0	3	20				2 0	1	0.4
Artan Jabbar	0	0	0	0	0	2	0	0.0		0	4	4				2	1	2.0
	0	0	0	0	U	4	0	0.0		•				, 0		-		2.0

