UTSA ROADRUNNERS ΔSK F

ATHLETICS COMMUNICATIONS CONTACTS: Brent Ingram dy.meister@utsa.edu; C: 712- 870-3423)

NC	OVEMBER (5-3)	
09	TRINITY [Texas]	W, 97-66
12	at Oklahoma	L, 96-44
15	TEXAS A&M-COMMERCE	L, 65-62
16	DENVER ^	W, 78-64
17	IUPUI ^	W, 60-57
21	TEXAS A&M-COPRUS CHE	
24	LAMAR	W, 79-73
29	ST. MARY'S	W, 75-65
DE	CEMBER (1-3)	
02	at Grand Canyon	L, 74-71
11	vs. Sam Houston #	W, 78-73
17	UTRGV	L, 68-50
21	at Illinois State	L, 81-64
22	OUR LADY OF THE LAKE	PPD (OLLU COVID)
30	at Middle Tennessee *	PPD (MT COVID)
	····· · ·	
	NUARY (1-7)	
	at UAB *	L, 87-59
	DALLAS CHRISTIAN	W, 101-48
	SOUTHERN MISS *	L, 74-73
08	LOUISIANA TECH *	L, 79-63
13	at Old Dominion *	L, 83-51
15	at Charlotte *	L, 62-53
20	at UTEP *	L, 69-64
23	UTEP *	L, 59-54
27	FIU *	7 p.m.
29	FLORIDA ATLANTIC*	1 p.m.
	BRUARY (0-0)	
	at Rice *	7 n m
		7 p.m.
05	at North Texas * at Middle Tennessee *	5 p.m.
		TBD
	WESTERN KENTUCKY *	12 p.m.
	at Southern Miss *	7 p.m.
19		4 p.m.
24	UAB *	7 p.m.
м	ARCH (0-0)	
	NORTH TEXAS *	7 p.m.
	RICE *	2 p.m.
	C-USA First Round !	z p.m. TBD
	C-USA Quarterfinals !	TBD
	C-USA Semifinals !	TBD
		TBD
	C-USA Championship ! ne Game at the Convocat	
	UTSA Multi-Team Event (San	Antonio, lexas)
	Conference USA Game	- (Friese Terres)
	onference USA Championshi	p (Frisco, lexas)
	imes CENTRAL	
Date	es and times subject to chan	ge
		VETDALL CHA

THE UTSA BASKETBALL SHOW

SELECTED DATES

Hosted by Andy Everett, The UTSA Basketball Show Show airs on select days during the Conference USA season. Fans can join the show live at the SandBox, at the corner of Babcock and UTSA Blvd. via a live stream on the UTSA Athletics Facebook page, or tune in to The Ticket 760 and Ticket 760.com and everywhere fans want to listen via the free all-in-one iHeartRadio app.

Jan. 31	Feb. 14	Feb. 28
Feb. 8	Feb. 21	March 7

ent Ingram (brent.ingram@utsa.edu; C: 210-845-8651 or Brady Mei	ister brac						
UTSA ROADRUNNERS (7-13, 0-7 C-USA)							
FIU PANTHERS (12-7, 2-4 C-USA) 7 p.m. • Jan. 27 Convocation Center • San Antonio							
HEADLINES AND STORYLINES							
 The Roadrunners are in the midst of a three-game homestand. UTSA swept the series at FIU last year, including a 90-47 win in the final UTSA is led in scoring by sophomore Jordan lvy-Curry, a 2020-21 C-US Freshman Team selection, and junior center Jacob Germany. Germany ranks among the program leaders in career points, rebound blocks. The Roadrunners welcome the addition of senior guard Darius McNeill 1 2021-22 season. McNeill, a former four-star recruit out of Houston, s his career with 58 starts over two years at Cal, where he broke the reco freshman 3-pointers made, before playing last year at SMU. UTSA is in the midst of an exciting time on campus as the move American Conference USA since 2014 after a season in the Western A Conference following a long history in the Southland. The Roadrunners must replace the two top scorers in program history in 22, in guards Jhivvan Jackson and Keaton Wallace. The pair rank 1-2 UTSA record books in career scoring, with Jackson totaling the 52nc points in college basketball history and Wallace chipping in 2,080 point 	SA All- ds and for the started ord for to The been a thletic 2021- in the I most						

- UTSA finished the 2020-21 season winners of 10 of its final 13 games.
- UTSA is under the direction of sixth-year head coach Steve Henson, a member of the Kansas State Athletics Hall of Fame and the 2017-18 C-USA Coach of the Year. Henson played seven seasons in the NBA and is one of 24 current head coaches in the NCAA who played in the NBA.

SETT	ING THE SCENE
Live video	ESPN+
	Lincoln Rose (play-by-play)
	LaDarrin McLane (analyst)
Radio	Ticket 760 AM
	Andy Everett (play-by-play)
	Tim Carter (analyst)
Pregame s	how starts 30 minutes before tipoff
Series vs. FIU:	UTSA leads, 7-6
Last Meeting:	UTSA 90, FIU 47
	Feb. 6, 2021 (Miami)
	A HEAD COACH EVE HENSON
	(Kansas State, 1990)
Caree	er Record: 86-92 (6th year)
	UTSA Record: same
	vs. FIU: 5-4
FIU	HEAD COACH
JERI	EMY BALLARD
	(Colgate, 2003)
Caree	er Record: 60-51 (4th year)
	FILL Record · same

ar) FIU Record: same vs. UTSA: 2-3

WE ARE UTSA

When referencing University of Texas at San Antonio Athletics, PLEASE USE THE ACRONYM UTSA AND THE NICKNAME **ROADRUNNERS**. Please refrain from using UT-San Antonio, Texas-San Antonio, UT-SA, or any other variation.



UTSA ROADRUNNERS AT A GLANCE									
Last Game Starters	Pos.	Ht.	Wt.	ClExp.	Hometown	G-GS	PPG	RPG	Other
1 Darius McNeill	G	6-3	185	SrTR	Houston, Texas	17-10	6.6	2.3	19.5 ppg last week
10 Erik Czumbel	G	6-3	200	Jr2L	Verona, Italy	20-4	2.8	2.3	8 assists Thurs.
12 Phoenix Ford	F	6-8	225	R-Sr2L	St. Petersburg, Fla.	17-1	2.8	3.2	6 reb. Sun.
20 Lamin Sabally	G	6-7	195	FrHS	Berlin, Germany	16-10	3.0	3.1	14.5 mpg
24 Jacob Germany	C	6-11	235	Jr2L	Kingston, Okla.	20-20	13.7	6.6	4 double-doubles
Key Reserves	Pos.	Ht.	Wt.	ClExp.	Hometown	G-GS	PPG	RPG	Other
							-		•
4 Josh Farmer	F	6-9	195	FrHS	Houston, Texas	14-0	2.8	2.8	11.1 mpg
4Josh Farmer11Lachlan Bofinger	F F	6-9 6-6	195 220	FrHS So1L	Houston, Texas Sydney, Australia	14-0 20-5	2.8 3.0	2.8 4.1	
		• •			· · · · · · · · · · · · · · · · · · ·				11.1 mpg
11 Lachlan Bofinger	F	6-6	220	So1L	Sydney, Australia	20-5	3.0	4.1	11.1 mpg 35 off. boards





Isaiah Addo-Ankrah G, 6-6, 200, So. Houston, Texas



Dhieu Deing G, 6-5, 175, Jr. High Point, N.C.



Artan Jabbar G, 5-11, 185, Jr. Fort Worth, Texas



Christian Tucker G, 6-3, 170, Fr. Chandler, Ariz.



Jeff Luster **Director of Operations Seventh Year**



Aleu Aleu G/F, 6-8, 180, Jr. Austin, Texas



Josh Farmer F, 6-9, 195, Fr. Houston, Texas




Azavier Johnson G, 6-5, 205, Fr. Las Vegas, Nev.



Steve Henson Head Coach Sixth Year



Joseph Klein **Graduate Assistant Manager First Year**



Cedrick Alley Jr. F, 6-6, 230, Sr. Houston, Texas



Phoenix Ford F, 6-8, 225, R-Sr. St. Petersburg, Fla.



Darius McNeill G, 6-3, 185, Sr. Houston, Texas



Mike Peck Associate Head Coach Sixth Year



Christian Wood Director of Basketball Performance Third Year



Lachlan Bofinger F, 6-6, 220, So. Sydney, Australia



Jacob Germany C, 6-11, 235, Jr. Kingston, Okla.



Adrian Rodriguez F, 6-7, 245, R-Sr. Tulsa, Okla.



Scott Thompson Assistant Coach Sixth Year



Josh Modica **Athletics Trainer** Ninth Year



Erik Czumbel G, 6-3, 200, Jr. Verona, Italy



Jordan Ivy-Curry G, 6-2, 175, So. La Marque, Texas



Lamin Sabally G, 6-7, 195, Fr. Berlin, Germany



Adam Hood **Assistant Coach** Sixth Year



Weston Kartes Video Coordinator **First Year**







/		IJ	5
		(AS OF JAN	. 25)
Nes	stern Division		
<u>≀k.</u>	Institution	C-USA	Overall
	UAB	6-1	16-4
	Louisiana Tech	6-1	15-4
	North Texas	6-1	13-4
ŀ.	Rice	4-3	11-7
i.	UTEP	4-3	11-8
j.	Southern Miss	1-4	6-12
	UTSA	0-7	7-13
as	tern Division		
₹k.	Institution	C-USA	Overall
	Florida Atlantic	4-2	11-8
2.	Middle Tenn.	3-2	12-6
	Charlotte	3-2	10-7
ŀ.	Old Dominion	2-3	7-11
j.	FIU	2-4	12-7
	WKU	2-4	10-9
	Marshall	0-6	7-12



UTSA QUICK FACTS

GENERAL INFORMATION
Name of Institution: The University of Texas at San Antonio
Location: San Antonio, Texas
Founded: 1969
Enrollment: 34,742
Nickname: Roadrunners
School Colors : Navy Blue (PMS 289), Orange (PMS 1665) & White
Arena (Capacity): Convocation Center (2,650)
Year Opened: 1975
Conference: Conference USA
President: Dr. Taylor Eighmy (Tufts, 1980)
Director of Athletics: Dr. Lisa Campos (Colorado State)
Athletic Department Phone: 210.458.4161
Ticket Office Phone: 210.458.UTSA (8872)
TEAM INFORMATION
2020-21 Overall Record: 15-11
Home: 12-2
Away: 2-8
Neutral: 1-1
Conference Record/Finish: 9-7/7th
Lettermen Returning/Lost: 9/5
Starters Returning/Lost: 2/3
Newcomers: 7
HISTORY
First Year of Basketball: 1981-82
All-Time Record: 599-600
All-Time Conference USA Record since 2013-14: 50-79
All-Time Conference USA Tournament Record since 2013-14: 3-8
Conference Regular Season Championships: 3
1990-91 (Trans America Athletic Conference) • 1991-92
(Southland Conference) • 2003-04 (Southland)
Conference Tournament Championships: 4
1988 (Trans America Athletic Conference) • 1999 (Southland

Conference) • 2004 (Southland) • 2011 (Southland) NCAA Tournament Appearances/Record: 4/1-4 (.200) 1988 • 1999 • 2004 • 2011 Last NCAA Postseason Opponent/Result: 2011

Lost to No. 1 seed Ohio State, 75-46 (March 18, 2011)

2021-22 UTSA ROADRUNNERS

No.	Name	Pos.	Ht.	Wt.	YrExp.	Hometown/Previous School
0	Cedrick Alley Jr.	F	6-6	230	R-Sr1L	Houston, Texas/Klein Forest HS/Houston
1	Darius McNeill	G	6-3	185	SrTR	Houston, Texas/Westfield HS/Cal/SMU
2	Aleu Aleu	G/F	6-8	180	JrTR	Austin, Texas/Austin HS/Temple CC
3	Dhieu Deing	G	6-5	175	JrTR	High Point, N.C./High Point Central HS/USC Aiken/Dodge City
4	Josh Farmer	F	6-9	195	FrHS	Houston, Texas/Sharpstown HS
5	Azavier Johnson	G	6-5	205	FrHS	Las Vegas, Nev./Faith Lutheran HS
10	Erik Czumbel	G	6-3	200	Jr2L	Verona, Italy/Liceo Leonardo da Vinci
11	Lachlan Bofinger	F	6-6	220	So1L	Sydney, Australia/Montverde Academy (Fla.)
12	Phoenix Ford	F	6-8	225	R-Sr2L	St. Petersburg, Fla./St. Petersburg HS/Richmond/Mississippi Gulf Coast
13	Artan Jabbar	G	5-11	185	Jr1L	Fort Worth, Texas/Southwest Christian School/Dallas Baptist
20	Lamin Sabally	G	6-7	195	FrHS	Berlin, Germany/Bella Vista [Ariz.] Prep
21	Jordan Ivy-Curry	G	6-2	175	So1L	La Marque, Texas/La Marque HS
22	Christian Tucker	G	6-3	170	FrHS	Chandler, Ariz./Gilbert Perry HS
24	Jacob Germany	C	6-11	235	Jr2L	Kingston, Okla./Kingston HS
25	Adrian Rodriguez	F	6-7	245	R-Sr3L	Tulsa, Okla./Union HS
32	Isaiah Addo-Ankrah	G	6-6	200	So1L	Houston, Texas/Second Baptist HS
						PRONUNCIATION GUIDE

Head Coach: Steve Henson (Sixth season • Kansas State, 1990) Associate Head Coach: Mike Peck (Sixth season • Northwood, 1993) Assistant Coach: Scott Thompson (Sixth season • Mississippi, 2002) Assistant Coach: Adam Hood (Sixth season • Air Force, 2008) **Director of Operations:** Jeff Luster (Seventh season • Tabor College, 1996) Athletic Trainer: Josh Modica (Ninth season • Missouri State, 2010) Director of Basketball Performance: Christian Wood (Third season • Our Lady of the Lake University, 2017)

Video Coordinator: Weston Kartes (First season • Alma College, 2016) Graduate Assistant Manager: Joseph Klein (First season • Arizona, 2021)

- Aleu (AHH-ley-you) Aleu (AHH-ley-you) 2
- 3 Dhieu (Dill) Deing (DING)
- 4 Artan (ARR-tin) Jabbar (JAH-bar)
- Azavier (like A-Xavier) Johnson 5
- Erik Czumbel (ZUM-bel) 10 11
- Lachlan (LATCH-Ian) Bofinger (BOFF-in-JER) Lamin (LAY-men) Sabally (SAH-buh-lee) 20
- 32 Isaiah Addo-Ankra (AHH-do AN-krah)

SETTING THE STAGE

- The UTSA men's basketball team will return to action on Thursday, playing host to FIU at 7 p.m. at the Convocation Center. The game will be broadcast live on ESPN+, with Lincoln Rose (play-by-play) and LaDarrin McLane (analyst) voicing the game, and on Ticket 760 AM, with the Voice of the Roadrunners, Andy Everett calling the action.
- UTSA (7-13, 0-7 Conference USA) comes into the matchup having just played its home-and-home series with travel partner UTEP last weekend, falling by five points in each contest. UTSA fell 69-64 in El Paso in a game that saw UTSA with six scholarship players, before falling on Sunday 59-54 in a game that saw UTSA play seven scholarship athletes.
- The Roadrunners played their best half of the year on Thursday in the first stanza at UTEP, shooting 63 percent and owning an 11-point lead at the break before the Miners rallied to find their range from distance and outlast UTSA in the second half. On Sunday, UTSA trailed by 10 at halftime before roaring back to cut the lead to two with less than a minute left but the Miners were able to secure the win.

LEADING THE RUNNERS

- UTSA has averaged 66.7 points, 40.3 rebounds, 10.7 assists, 5.6 steals and 2.8 rebounds per game as a team in 2021-22, shooting 38.2 percent from the field and 27.5 percent from range. Opponents are scoring 71 points per game, shooting 44.5 percent and 35.6 percent from 3-point distance.
- The Roadrunners are led in scoring by sophomore guard Jordan lvy-Curry, who has missed four straight games due to COVID-19 protocols. Ivy-Curry owns 15.1 points and 2.6 rebounds per game. Junior center Jacob Germany averages 13.7 points and 6.6 rebounds per game. Senior guard Darius McNeill, who had 19 points at UTEP and 20 points in the return game on Sunday, averages 6.6 points and 2.3 rebounds per game, shooting 83.3 percent from the line. Freshman guard Christian Tucker averages 4.2 points, while freshman guard Lamin Sabally chips in 3.3 points and 3.1 rebounds per game.

SUITS & SNEAKERS FOR COACHES VS. CANCER

• The game will mark the first of two contests that will serve as UTSA's participation in the Coaches vs. Cancer Suits & Sneakers Week, benefiting the American Cancer Society. Coach Steve Henson and staff will be wearing the Suits & Sneakers polo to raise awareness for the American Cancer Society's fight against cancer. The sneakers have been painted by the families of UTSA's coaching staff, including Coach Mike Peck's son Gavin, Coach Scott Thompson's daughter Brett, Coach Adam Hood's son Dallas, and Henson's grandson West. Visit www.SuitsandSneakers.org for more information.

2021-22 UTSA BASKETBALL





LAST TIME OUT

UTEP 59, UTSA 54 // JAN. 23, 2022 // SAN ANTONIO // CONVOCATION CENTER

Score by Periods	1st	2nd	Total	GAME LEADERS	UTSA	UTEP
UTEP	30	29	59	Points Rebounds	McNeill - 20 Ford - 6	Bieniemy - 18 Bieniemy - 11
UTSA	20	34	54	Assists	McNeill - 3	Bienemy - 6

SAN ANTONIO -- Darius McNeill had a season-best 20 points but an early 13-0 run fueled UTEP to a 59-54 win over UTSA men's basketball on Sunday at the Convocation Center.

UTSA (7-13, 0-7 Conference USA) couldn't overcome a 13-0 run by UTEP (11-8, 4-3 C-USA) in the opening minutes as the Miners were able to extend to a 13-point lead with 11 minutes left in the first. The Roadrunners rallied midway through the second half, using a 13-2 run to cut the lead to one possession but the Miners spurted back to regain a double-digit advantage with four minutes left.

The Roadrunners, who outscored UTEP 34-29 in the second half after facing a 10-point halftime hole, narrowed the lead to four with 24 seconds left but the Miners were able to hold off the charge to secure the win.

The win for the Miners came three days removed from a thriller that saw UTSA narrowly miss a chance at the upset despite playing with six scholarship student-athletes in El Paso. The Roadrunners returned two players and one scholarship athlete from the COVID-19 Health & Safety Protocols and played the contest with seven scholarship student-athletes and nine total seeing action.

The Roadrunners were led by McNeill, a native of Houston, who followed up his season-high 19-point outburst on Thursday with 20 points, four rebounds and three assists in 36 minutes. Jacob Germany, a junior center out of Kingston, Okla., had six. Phoenix Ford and Lachlan Bofinger each chipped in six points.

The Roadrunners shot 34.5 percent, while UTEP finished shooting 40.4. The rebounding battle was won by the Roadrunners, 38-35. UTSA owned a margin in total rebounds, 41-28, finished shooting 49.1 percent while holding UTEP (10-8, 3-3 C-USA) to 42 percent. Boum led the Miners with 22 points with Jorell Saterfield pouring in six 3-pointers for a 20-point game.

SERIES HISTORY, LAST MEETING

The Roadrunners lead the all-time series with FIU, 7-6 but the Panthers lead in games played in San Antonio, 3-2. UTSA won both meetings last year in Miami, an 84-80 win on Feb. 12 before posting a 90-47 win in the finale the next day. In the finale, Jhivvan Jackson broke the C-USA record for career field goals made, going for 22 points that featured 20 in the first half and a stretch of 16 of UTSA's 18 points scored to finish the half. Keaton Wallace chipped in a season-best 33 points in the win on Friday night and had 16 points, five assists and four rebounds in the Saturday finale. The Roadrunners, who led 49-25 at halftime after closing on an 18-2 run – grew the lead to 39 points before emptying the bench, and shot 52 percent in the win. UTSA's 47 points allowed marked the fewest allowed by the Roadrunners since 2011 and UTSA's 19 steals marked its most since 2008.

SCOUTING THE PANTHERS

- FIU (12-7, 2-4 C-USA) is coming off a pair of thrilling wins in Miami last week, posting a win over Marshall on Thursday, 70-66, before securing a win over Western Kentucky 86-83 on a last-second 3-pointer from Eric Lovett on Saturday. FIU is under the direction of fourth-year head coach Jeremy Ballard, known for an up-tempo style of play that helped lead the Panthers to 20 and 19 wins in his first two seasons. Ballard took over the helm in Miami after a three-year run at VCU.
- The Panthers opened the year with an 8-1 record that featured wins over Trinity (Fla.), Ball State, Green Bay, UNV Greensboro, North Dakota, North Florida, FGCU and Stetson, before falling in four overtimes at Eastern Michigan, which started a threeOgame losing streak. The Panthers entered last week having dropped each of their first four league games before springing wins over the Herd and Toppers.
- FIU averages 72.6 points, 37 rebounds, 14.7 assists, 6.7 steals and 4.5 blocks per game as a team in 2021-22, shooting 42.7 percent from the field and 34.6 percent from range. Opponents are scoring 68 points per game, shooting 40.4 percent from the field and 30.2 percent from 3-point distance.
- The Panthers are led in scoring by Tevin Brewer, a 5-foot-8 junior college transfer guard, who averages 15.6 points, 4.0 rebounds and 5.8 assists per game. Denver Jones, a 6-4 juco guard averages 12.4 points and 3.8 rebounds per game. A 6-8 transfer from Vanderbilt who prepped at San Antonio's Churchill High School, Clevon Brown has started 18 of 19 games with 7.9 points and a team-leading six rebounds per game. Senior juco guard Eric Lovett owns 7.3 points and 3.3 rebounds per game, while Isaiah Banks chips in 5.6 points and 3.9 rebounds per game. Quinnipiac transfer Seth Pinkney a 7-1 sophomore has started all 19 games with 4.5 points and 4.1 rebounds per game.

STARTING LINEUP IN FLUX

UTSA has used 10 different starting lineups through 20 games in 2021-22 and own nine different starting lineups over the last 11 contests.

UTSA'S RECORD ...

UTSA'S RECORD								
		HENSON						
SITUATION	2021-22	ERA						
Overall	7-13	86-92						
at home	6-6	62-24						
on the road	0-7	18-54						
neutral site	1-0	5-14						
overtime games	0-0	4-4						
decided by 10 pts. or less	4-6	41-43						
decided by 5 pts. or less	2-2	17-17						
following a win	2-5	41-47						
following a loss	4-7	44-43						
in November	5-3	16-22						
in December	1-3	19-16						
in January	1-7	22-29						
in February	0-0	19-14						
in March	0-0	10-11						
Sunday	0-2	7-5						
Monday	2-1	4-5						
Tuesday	2-1	4-5						
Wednesday	2-0	10-10						
Thursday	0-4	19-28						
Friday	0-2	8-9						
Saturday	1-3	34-30						
leads at half	6-2	68-20						
trails at half	1-10	14-67						
tied at half	0-1	4-4						
scores less than 60	0-7	0-11						
scores 60-69	1-4	14-36						
scores 70-79	4-2	27-24						
scores 80-89	0-0	19-10						
scores 90+	2-0	22-2						
opp. scores less than 60	1-1	19-3						
opp. scores 60-69	4-4	30-11						
opp. scores 70-79	2-4	28-30						
opp. scores 80-89	0-3	7-29						
opp. scores 90+	0-1	1-16						
outrebounds opponent	5-6	64-26						
opponent outrebounds	3-6	21-57						
rebounds are equal	0-0	2-7						
shooting 50%+ FG	0-0	27-1						
shooting less than 50% FG	7-13	59-90						
opp. shooting 50%+ FG	0-4	3-29						
opp. shooting less than 50% FG	5 7-9	81-63						
shooting 40%+ FG	6-3	66-35						
opp. shooting 40%+ FG	4-11	40-79						
shooting less than 40% FG	1-10	15-57						
opp. shooting less than 40% F	<u>5</u> 3-2	43-8						
more FTA than opponent	7-7	37-17						
fewer FTA than opponent	0-5	36-69						
equal FTA	0-0	4-4						
more TO than opponent	2-6	32-43						
fewer TO than opponent	5-7	48-41						
equal TO	0-0	6-7						
games decided by 1-3 pts.	1-3	11-14						
games decided by 4-6 pts.	2-2	17-11						
games decided by 7-10 pts.	1-1	14-22						
games decided by 11+ pts.	3-7	43-44						
J								





GAME 21 vs. FIU // JAN. 27 REBOUNDING AMONG THE ELITE

 As of Jan. 25, UTSA ranks among the NCAA leaders in rebounds, offensive rebounds and rebounds per game. UTSA checks in No. 3 in the nation in offensive rebounds per game and No. 6 in total rebounds, also ranking 22nd in rebounds per game. The Roadrunners lead the conference in total rebounds per game and offensive boards.

TUCKER FORCES WAY INTO THE LINEUP

 UTSA freshman guard Christian Tucker has forced his way into the starting lineup. A walk-on from Chandler, Ariz., Tucker has started five straight games as the lead point guard for the Roadrunners. He has averaged five poitns and four rebounds per game, owning a 16-10 assistturnover ratio. Tucker is not a wide-eyed freshman and plays with a toughness, showcasing an ability to get to the line with hard-nosed drives. He comes from a basketball family as his father has served as the Director of Security for NBA teams including the Phoenix Suns and the Portland Trailblazers.

DOWN TO EIGHT SCHOLARSHIP PLAYERS

 UTSA has suffered some bad luck throughout the year and enters the week with UTEP down to eight scholarship players. Aleu Aleu (injury), Cedrick Alley Jr. (academicaly ineligble), Dhieu Deing (professional basketball opportunities), Adrian Rodriguez (medically retired in preseason) are believed to be out for the remainder of the season.

SABALLY A BASKETBALL FAMILY

• UTSA freshman guard Lamin Sabally has become a key contributor for the Roadrunners in 2021-22. The 6-foot-7 native of Berlin, Germany has started eight of the 14 games he has played. Sabally comes from a deep basketball family, as his olders sister, Satou was the No. 2 overall pick in the 2020 WNBA Draft out of Oregon, currently playing for the Dallas Wings. His younger sister, Nyara, is a 6-5 forward at Oregon. Sabally moved to the Phoenix area in 2019 from Berlin, Germany, where he was rated as the 12th best prospect in Arizona and the 45th best small forwrad prospect in the nation as a high school senior by 247sports.

RETURNING FROM THE 2020-21 ROSTER

- UTSA returns several key contributors from a 2020-21 team that went 15-11 and 9-7 in league play to finish seventh overall in the standings. The Roadrunners must replace the top two scorers in program history, guards Jhivvan Jackson and Keaton Wallace, but return four players who earned starts last year. Among the returnees, including junior center Jacob Germany, who averaged 10.3 points and 6.0 rebounds per game, starting 24 of 26 games. Senior forward Cedrick Alley Jr., a former Texas Mr. Basketball and transfer from Houston, started 16 of 24 games, averaging 6.3 points and 4.4 rebounds per game. Sophomore guard Jordan Ivy-Curry, a 2020-21 C-USA All-Freshman Team selection, averaged 7.2 points and 2.8 rebounds per game, while making starts in the final 11 games of the year, eight UTSA wins. Junior point guard Erik Czumbel made seven starts as a sophomore, with senior forward Phoenix Ford making a pair of starts in the post.
- The Roadrunners averaged 78.8 points per game in 2020-21, allowing 73.3 points. UTSA shot 44.7 percent and 33.4 percent from 3-point range, with a 76.1 percent clip from the free-throw line. Opponents shot 42.3 percent as a team and 33.8 percent from range. UTSA owned a 38.5 average in rebounds per game, with 6.2 steals and 3.2 blocks.

REPLACING HISTORY

• The major storyline for the Roadrunners in 2021-22 is how will UTSA replace the top two scorers in program history? Four-year starting guards Jhivvan Jackson and Keaton Wallace lit up scoreboards throughout their careers as explosive scoring dynamos. Jackson finished his career tops in program history and 52nd in college basketball history with 2,551 career points. Wallace checked in second in program history and 458th in NCAA history with 2,080 career points. The pair combined as the second-highest scoring duo from the same recruiting class in NCAA history, behind only Duke's Johnny Dawkins and Mark Alaire. For four seasons, UTSA's offense revolved around getting quality looks for the two best scorers in program history and with the pair off to professional basketball, UTSA will have a different look in 2021-22. The Roadrunners will utilize junior center Jacob Germany, an athletic two-year starter, 6-foot-2 scoring guard Jordan lvy-Curry and senior Cedrick Alley Jr. as key elements in the offense. In addition, UTSA welcomes the addition of senior Darius McNeill, a former four-star recruit who set the Cal program record for freshman 3-pointers, before transferring to SMU last year.

THE GERM READY TO LEAD

• UTSA's returning leader is junior center Jacob Germany, a 6-foot-11 native of Kingston, Okla. A former four-star recruit, who at the time as the top recruit in program history, Germany has started 34 of 57 games in his two-year career. A remarkable athlete with the ability to jump out of the gym and who is also considered UTSA's fastest player from line-to-line, Germany has developed into a major post threat to score and has worked diligently at expanding his game as a shooter. After arriving to San Antonio with a projectable frame, Germany has solidified his 235-pound body to more adequately handle the rigors of post play in Conference USA. He averaged 10.3 points and 6.0 rebounds per game last year while playing 21.2 minutes per game. He finished with a 49.1 percent clip from the field overall with five double-doubles. He had a season-best 26 points and 12 rebounds against Florida Atlantic as a sophomore and went for 15 rebounds in a win at Old Dominion as a freshman.

HENSON IN SIXTH YEAR LEADING ROADRUNNERS

- The Roadrunners are led by sixth-year head coach Steve Henson, the 2017-18 Conference USA Coach of the Year.
- Henson, a former star player at Kansas State (1986-90), took over at UTSA for the 2015-16 season and has quickly transitioned the Roadrunners in an up-tempo, high-scoring offensive unit.
- The native of Kansas took over at UTSA after five years as an assistant at Oklahoma for Lon Kruger. Henson was also on the staff with Kruger for seven seasons at UNLV after a season at South Florida and with the Atlanta Hawks.
- A member of the Kansas State Athletics Hall of Fame who led K-State to four straight NCAA Tournaments, Henson owns program records for assists, assists per game, free-throw percentage, minutes played, minutes per game, starts, consecutive games played and consecutive starts. He ranks among the program best in nine categories, including 3-point field goals and percentage, steals, free throws, scoring and assist to turnover ratio.
- A two-sport standout at K-State, he was a decathlete and placed third as a sophomore and junior at the Big Eight Championships.
- He was a second-round pick of the Milwaukee Bucks in the 1990 NBA Draft going 44th overall
 and played seven years in the NBA and two seasons in Italy and Greece.
- Henson is one of 21 coaches in the NCAA who played in the NBA.
- Henson earned Mr. Basketball honors while playing for his legendary father at McPherson High School.
- Henson has a knack for coaching elite scoring guards, including former Oklahoma standout Buddy Hield.

JUICE BACK FOR ENCORE

• A key returnee for the Roadrunners in 2021-22 is sophomore guard Jordan Ivy-Curry, who dons the nickname "Juice". A 2020-21 C-USA All-Freshman Team selection, Juice averaged 7.2 points and 2.8 rebounds per game last year, while shooting 47.8 percent from 3-point range in league games. After UTSA put Juice in the starting lineup for the final 11 games of the year, UTSA ripped off an 8-3 record. The 6-foot-2, 170 pound scoring dynamo, said he earned the nickname playing pickup basketball with older hoopers when he was young. His spark and energy, and ability to bring it against the older foes, earned him the nickname "Juice" by his opponents on the pickup court. Since gaining that nickname, Juice has lived up to it, scoring over 2,000 points at La Marque High School before coming to the Roadrunners. Despite playing in a backcourt with two of the top seven active scorers in college basketball and two of the top 15 in C-USA history, Ivy-Curry has shined.

RECRUITING SUCCESS

 UTSA has transformed the way the Roadrunners recruit under sixth-year head coach Steve Henson. Henson, along with assistant coaches Mike Peck, Adam Hood and Scott Thompson, have brought in four of the top five recruits in program history. The Roadrunners have three former four-star recruits on the roster in 2021-22, including junior center Jacob Germany, freshman 6-foot-9 forward Josh Farmer and former Cal/SMU transfer Darius McNeill.

WELCOME TO SAN ANTONIO, DARIUS

 UTSA's roster is buoyed by the addition of former four-star recruit, point guard Darius McNeill in 2021-22. McNeill, a former standout at Houston's Westfield High School, opened his career at Cal after receiving tons of recruiting interest. He set the Bears standard for freshman 3-pointers made, sinking 67 on 35.3 percent shooting. He averaged 11.3 points and 2.9 rebounds per game, with 2.2 assists per outing. McNeill started 30 of 32 games for the Bears as a freshman and had several breakout moments, including splashing a career-high 30 points with six assists vs. Cal







State Fullerton in 2017-18. As a sophomore for the Bears, McNeill averaged 11.0 points and 1.4 rebounds per game, starting 28 of 31 outings, shooting 34.9 percent from range. After sitting out the 2019-20 season, McNeill went to SMU during the COVID-impacted 2020-21 campaign, making one start in 12 games, with 7.3 points and 2.6 rebounds per game. He had a 17 point outing at Temple on Dec. 30, and ent for 13 vs. Texas A&M-Corpus Christi and at Dayton.

WALLACE PLAYS IN SUMMER LEAGUE, DRAFTED INTO G LEAGUE

- UTSA basketball great Keaton Wallace was picked in the second round with the ninth overall selection in the 2021 NBA G League Draft by the Wisconsin Herd and traded to the Los Angeles Clippers affiliate.
- Wallace, a native of Dallas, Texas, played the 2021 NBA Summer League with the Memphis Grizzlies, where had had several breakout moments, including exploding for a team-high 20 points in his summer league debut against the Utah Jazz summer league roster.
- A 6-foot-3 guard who prepped at Richardson High School, Wallace exited his career at UTSA as the second all-time leading scorer in program history, netting 2,080 points in his career. He totaled the sixth-most points in Conference USA history and his total ranked 428th in NCAA basketball history. A four-time All-Conference USA selection, Wallace averaged 11.4 points and 3.1 rebounds per game during an all-freshman team campaign in 2017-18, before going for 20.2 points and 5.0 rebounds per game as a sophomore. He went for 18.8 points and 4.5 rebounds per game as a junior before averaging 16.8 points and 5.5 rebounds, with a career-best 3.4 assists per game in 2020-21.
- He ranks among the UTSA all-time leaders in points, ranking seventh in scoring average (16.8), third in games played (125), four in starts (109), third in free-throw percentage (80.6), seventh in free-throws made (304), second in field goal (715), ninth in rebounds (554) and sixth in assists (355).
- Combining with backcourt mate Jhivvan Jackson, the pair formed the second-highest scoring duo of any single recruiting class in NCAA history, behind only Duke's Johnny Dawkins and Mark Alarie in 1982-83. He was a two-time NABC All-District selection and a five-time C-USA Player of the Week, including when he poured in a career-best 45 points in a win at Marshall as a sophomore.

CEDRICK ALLEY A DEFENSIVE STOPPER

 Senior forward Cedrick Alley Jr. has developed a reputation throughout his career as a defensive stopper. A solidly built 6-foot-6, Alley opened his first three years as a former Texas Mr. Basketball at Houston. He was a weapon for the Cougs in 2018-19, starting 16 of 37 games played, averaging 4.6 points and 2.9 rebounds per game, connecting on 31 3-points. After playing in 23 games off the bench in 2019-20, Alley transferred to UTSA for the 2020-21 season. He started 16 games and played in 24, with 6.3 points and 4.4 rebounds per game, shooting 34 percent from range and 41.7 percent from the field. He took on prime defensive assignments throughout the year on the best opposing post players, locking up standout players including UTEP's Bryson Williams and WKU's Charles Bassey. As a senior in 2021-22, Alley has been rewarded with a "black shirt" during practice, signifying a player who is displaying the proper attention and intensity on the defensive end. He has stated throughout preseason that his top goal is to win C-USA Defensive Player of the Year honors and matchup nightly against the best player on the opposition.

ITALIAN CONNECTION

 For each year of the Coach Steve Henson era, UTSA has had an Italian point guard in the mix. For three years, 6-foot-3 guard Giovanni de Nicolao led the team, nightly setting up scoring guards Jhivvan Jackson and Keaton Wallace, and helping pace the defensive sets for an offensively inclined team. After graduating and moving on to professional basketball in Italy, UTSA turned to Verona, Italy, native Erik Czumbel to run the point for much of his first two years on campus. A 6-3 point guard, Czumbel has started 31 games over two seasons. A defensively focused guard, Czumbel has found his 3-point stroke throughout his career, hitting on 37.3 percent of his 3-point attempts, including a 38.5 percent clip in 2020-21.

THE AMERICAN COMES CALLING

- UTSA is in the midst of the most exciting time in its athletic history during the fall of 2021. The Roadrunners football team has broke into the top-25 for the first time in their 11-year history, sporting an 8-0 record heading into a matchup at UTEP on Nov. 6. UTSA has also announced that it will officially transition into The American Conference in the coming years after functioning as a member of Conference USA since 2014.
- "We are thrilled to be joining The American Conference. Our growth as a university and athletics

program has been exciting to be involved in and this is one of the most important days in UTSA history," UTSA head coach Steve Henson said on the day of the announcement. "The American is one of the top basketball conferences in the nation, consistently putting multiple teams into the NCAA Tournament, and we will be honored to have the opportunity to compete in such a basketball-rich league. This is a tremendous opportunity to elevate our brand as a university and provide great opportunities for our student-athletes. We want to thank Dr. Campos and Commissioner Aresco for their vision for the future of our conference and university."

NEW RACE BUILDING

 The Roadrunners moved into a \$45.4 million facility in the fall of 2021, which includes among others, an academic center, practice fields, sports medicine and strength and conditioning centers, meeting rooms, student-athlete lounges and coaching and staff offices. The basketball staff has taken over the former football building and construction is underway on a new practice court for the facility and a renovated office space for Coach Steve Henson and the staff. It marks a big moment for UTSA athletics, which has been around just since 1981 and has only been playing football since 2011, with the university celebrating a 50th anniversary in 2019-20.

AUSTRALIAN BRUISER

 The Roadrunners return a sophomore bruiser in the post in 6-foot-6, 220-pound Lachlan Bofinger. A native of Sydney, Australia, who prepped at Montverde Academy in Florida, Bofinger adapted well to collegiate basketball in 2020-21 and has taken steps to improve his skill level entering an encore season. A dedicated force in the weight room, Bofinger has the ability to jump out of the gym and has developed a soft shooting touch in the offeseason.

SCHEDULE FEATURES 18 GAMES AT THE CONVO

- UTSA will play an 18-game home schedule, featuring nine conference games and nine non-conference matchups at the Convocation Center. UTSA's complete schedule is a 31-game slate, with 18 games in league play.
- "Our nonconference schedule, which includes competitive programs from the Big 12, Horizon League, Missouri Valley and WAC, will give us a good opportunity to prepare for the rigors of the C-USA season," Henson said. "One of our goals this year was to create more opportunities to play games in front of our fans in San Antonio and this will mark the most non-conference home games we've had in our time here. We are grateful to our stakeholders for their hard work, creativity and generosity in allowing us the opportunity to play more at the Convocation

STEVE HENSON VS. OPPONENTS

OPPONENT	HENSON
Arkansas	0-1
Bethany, KS	2-0
Bradley	0-1
Charlotte	3-3
Coastal Carolina	<u>0-1</u>
Dallas Christian	<u>1-0</u>
Denver	1-0
	1-0 1-0
East Central	
FIU Flouida Atlantic	5-4
Florida Atlantic	4-7
FGCU Fucure State	1-0
Fresno State	0-1
Grand Canyon	0-1
Houston Baptist	2-0
Illinois-Chicago	0-1
Illinois State	1-1
IUPUI	1-0
James Madison	1-0
Lamar	3-1
Louisiana Tech	3-8
Marshall	3-4
Middle Tennessee	1-5
Nebraska	0-1
North Texas	2-6
Oklahoma	0-5
Oklahoma State	0-1
Old Dominion	3-5
Oregon State	0-3
Ottawa, AZ	1-0
Our Lady of the Lake	2-0
Prairie View A&M	1-1
Rice	5-3
Sam Houston State	1-1
Southeastern Oklahoma State	1-0
Southwestern Adventist	1-0
Southern Miss	6-6
St. Edward's	0-1
St. Mary's	1-0
South Dakota State	0-1
Sul Ross State	1-0
Texas A&M-Commerce	0-1
Texas A&M Corpus Christi	3-2
Texas State	3-1
Texas Tech	0-1
Tulsa	0-1
Trinity	1-0
UAB	5-7
UC Irvine	0-1
Utah State	0-1
Utah Valley	<u>1-2</u>
UT Permian Basin	<u>1-2</u> 1-0
UTEP	1-0 9-6
UTRGV	9-6 0-2
	0-2 3-5
Western Kentucky	2-2





Center as we gear up for league play. We're excited to get this team out on the court and continue to progress towards our goals."

UP-TEMPO STYLE

 A hallmark of Coach Steve Henson's philosophy in building a program is the ability to play a fasttempo style. The Roadrunners have ranked among the NCAA's top teams for the last four years in pace of play, including checking in 37th in adjusted tempo in 2020-21 according to KenPom rankings. UTSA ranked among the top in college basketball and consistently second or third in Conference USA in pace of play, allowing its student-athletes to play with a free style and showcase their talents to run the floor and shoot 3-pointers.

CHRISTIAN WOOD MAKING AN IMPACT

 A major impact on the UTSA basketball program has been third-year strength and conditioning coach Christian Wood. Wood, a former basketball standout at Our Lady of the Lake and onetime football athlete at UTSA has been named UTSA's Director of Basketball Performance before the 2021-22 season, focusing specifically on the Roadrunners basketball program. He has helped several athletes transform their frames, including center Jacob Germany, who has been a 235-pound force in the post, sophomore Lachlan Bofinger, a 220-pound Australian bruiser, senior forward Phoenix Ford, a 225 pound post weapon and Cedrick Alley Jr.

UTSA TO HOST NCAA REGIONAL IN 2021-22

UTSA will host an NCAA South Regional March 24-26 at the AT&T Center in San Antonio. This
comes a year after the Roadrunners served as the host institution for all 64 teams in the
women's championship in San Antonio, with the entirety of the tournament moved to the
Alamo City for COVID precautions.

LONE-STAR IMPACT

 UTSA is proud of its Texas roots and that shows in the makeup of the roster. The Roadrunners boast seven members of the 2021-22 roster who hail from Texas, including Isaiah Addo-Ankrah (Houston), Aleu Aleu (Austin), Josh Farmer (Houston), Cedrick Alley Jr. (Houston), Jordan Ivy-Curry (La Marque), Artan Jabbar (Fort Worth) and Darius McNeill (Houston) each count Texas as their home state.

RODRIGUEZ TO RETIRE FROM BASKETBALL

- UTSA men's basketball fifth-year senior forward Adrian Rodriguez has elected to retire from basketball for medical reasons.
- "Today is a hard day as I'm announcing that I am completing my career as a Roadrunner due to medical reasons," Rodriguez said. "I want to thank God for giving me the opportunity to play the game that I love for as long as I have. Without Him none of this would have been possible. I want to give a huge thank you to the Roadrunner Nation for the constant support throughout the years and hope you all have enjoyed it as much as I have. I have made so many life-long friendships throughout my time in a UTSA jersey. I have created amazing relationships with the coaches and staff. It gives me great comfort that I can call on them for anything. All the relationships I have created have only grown stronger through the good times and the bad. These past few years have taught me a lot about myself. During my time with Coach Henson, I have grown not only as a basketball player, but as a man and for that I am eternally grateful. Birds Up!"
- Rodriguez, a native of Tulsa, Okla., has battled injuries throughout his career as a Roadrunner. He suffered a season-ending injury in the season opener of his true freshman season on Nov. 12, 2017, a game that saw him opened his career with 10 points and eight rebounds in 14 minutes. He battled back to return to the court for the 2018-19 season, playing in 29 of UTSA's 32 games.
- "Adrian means so much to this program," UTSA head coach Steve Henson said. "He has been
 so vital to this program and the campus community since arriving here from Tulsa. His work
 ethic, positive attitude and passion for his school and teammates has been inspirational. After
 suffering an injury in his first collegiate game, Adrian worked daily at rehab in an effort to be
 the best teammate he can be and only through his hard work he was able to come back and
 become a key part of our roster for the last three years. His energy and positivity has been
 infectious and he has always been there for his teammates. It was a joy to coach him and I will
 always be in his corner. We know that Adrian is going to be successful in his next stage of life
 and that he will always be a Roadrunner."

HENSON ONE OF 24 FORMER NBA PLAYERS COACHING IN NCAA

- UTSA fifth-year head coach Steve Henson is one of 24 former NBA players to ascend to head coaching jobs during the 2021-22 season and is the only coach in Conference USA with NBA playing experience.
- Henson played nine years professionally, including time with the Milwaukee Bucks (1990-92), Atlanta Hawks (1992-93), Charlotte Hornets (1993), Portland Trailblazers (1994-95) and Detroit Pistons (1998-99).
- A Kansas State Athletics Hall of Famer as a two-sport athlete with the Wildcats, Henson was the 44th overall selection in the 1990 NBA Draft by the Bucks.
- Henson was a four-year starting point guard at Kansas State from 1986-90. He earned All-Big Eight Conference honors as a junior and senior and also was named an honorable mention All-American and team captain during each of his final two seasons. He was the first player in school history to play in four consecutive NCAA Tournaments and as a sophomore in 1987-88, he helped guide the Wildcats to a 25-9 record and a spot in the Elite Eight.
- Henson led Kansas State in scoring his final two years by averaging 18.5 points per game as a
 junior and 17.4 points per game as a senior. He holds three of the top four single-season free
 throw percentages in school history, including an NCAA-leading .925 mark as a sophomore,
 while he finished second in the country as a junior (.920).
- He still holds all-time program records for assists (582), assists per game (4.58), free-throw percentage (.900), minutes played (4,474), minutes per game (35.2), starts (118), consecutive games played (127) and consecutive starts (118). Henson ranks among the best in school annals in nine other categories, including 3-point field goals (240/2nd), 3-point field goal percentage (.447/2nd), steals (190/2nd), 3-point field goal attempts (537/3rd), free throws (361/4th), assist-to-turnover ratio (1.98/4th), scoring (1,655/6th), games played (127/7th) and field goals (527/7th).

Former NBA Players as Head Coaches in NCAA

Steve Alford, Nevada Speedy Claxton, Hofstra Hubert Davis, North Carolina Johnny Dawkins, Central Florida Juan Dixon, Coppin State Bryce Drew, Grand Canyon Kim English, George Mason Patrick Ewing, Georgetown Penny Hardaway, Memphis Steve Henson, Texas-San Antonio Fred Hoiberg, Nebraska Juwan Howard, Michigan Lindsey Hunter, Mississippi Valley State Bobby Hurley, Arizona State Mark Madsen, Utah Valley State Cuonzo Martin, Missouri Aaron McKie, Temple Fran O'Hanlon, Lafayette (ABA) Lorenzo Romar, Pepperdine Jerry Stackhouse, Vanderbilt **Reggie Theus, Bethune-Cookman** Darrell Walker, Little Rock Mo Williams, Alabama State Mike Woodson, Indiana

WIN THE BOARDS, WIN THE GAME

 A hallmark of UTSA head coach Steve Henson's system is the ability to win the battle of the boards. Over his career, UTSA is 64-26 - and went 12-2 in 2020-21 - when winning the rebounding battle. Last year, UTSA ranked No. 38 in the NCAA in rebounds per game and second in the league.

DEFENDING HOME COURT

- Under head coach Steve Henson, UTSA has posted a 62-24 record at the Convocation Center. The Roadrunners went 11-3 at home in 2016-17, 12-4 in 2017-18, 11-4 in 2018-19, 10-5 in 2019-20 and 12-2 in 2020-21.
- Prior to the Henson era, UTSA last posted consecutive 11-win home campaigns when the program went 11-3 in 2008-09, 2009-10 and 2010-11 as members of the Southland Conference.
 The 1991-92 team was the last Roadrunners squad to win more than 12 games at home, finishing 14-1.





PECK TO PARTICIPATE IN NEXT UP HEAD COACHES TRAINING INITIATIVE UTSA CAREER BLOCKS

- UTSA men's basketball associate head coach Mike Peck has been selected as one of 12 participants around collegiate men's and women's basketball for the "Next Up" Head Coaches Training Initiative, announced by The Rising Coaches Diversity, Equity and Inclusion (DEI) Alliance.
- Peck, in his sixth year as UTSA's associate head coach, is a member of the Asian Coaches Association, which is one of 12 organizations that make up the DEI Alliance. The member organizations each nominated two coaches – who are each poised to become head coaches – to represent their groups in the Next Up Initiative. Of the nominees, 12 coaches were selected by a DEI committee to participate in the Next Up Training Initiative in late October.
- Peck, who is charged with assisting in all aspects of the management of the Roadrunner program, works directly as UTSA's guard player development coach, a role that helped in the careers of standouts Jhivvan Jackson and Keaton Wallace. The guard duo became the top two scorers in program history, also ranking as the second-highest scoring pair from any single recruiting class in NCAA history.
- Peck joined the Roadrunners alongside sixth-year head coach Steve Henson in 2016-17 after a diverse coaching resume accrued at all levels of basketball. He spent five years as the head coach at prep powerhouse Findlay Prep in Henderson, Nev., posting a combined 157-8 (.950) record as the winningest head coach in program history, including a perfect 33-0 season in 2009 and three ESPN National High School Championships (2009, 2010, 2012) and a national runner-up finish (2008). He then served as the head coach of the NBA D-League's Idaho Stampede, an affiliate of the Portland Trail Blazers, from 2012-14. He also served as an assistant coach at Santa Clara (2015-16), UNLV (2003-06), Saginaw Valley State (1998-03) and Northwood University (1997-98).
- The workshop will be led by founder and CEO of Renaissance Search and Consulting, Herb Courtney, who has led a number of national collegiate head coaching searches. The inaugural Next Up Initiative in 2020 was led by Katy Young Staudt of Turnkey Search.
- The mission of the DEI Alliance is to use its platform as leaders in sports to impact change in the profession and their communities.

UTSA MILESTONE WATCH

UISA MILESIUNE WAICH							
UTSA CAR	REER REBOUNDING LIST						
RK	PLAYER	REB.	GAMES	YEARS			
1.	Byron Frohnen	912	132	2016-19			
2.	Jeromie Hill	842	122	2010-15			
3.	Leon Watson	794	108	1996-00			
4.	McEverett Powers	760	115	1998-02			
5.	Devin Brown	751	105	1998-02			
6.	Derrick Gervin	684	80	1982-85			
7.	Bruce Wheatley	668	83	1987-90			
8.	Keaton Wallace	554	125	2018-21			
9.	Nick Allen	563	129	2018-19			
10.	Devin Gibson	530	85	2007-11			
11.	Reggie Minnieweather	517	113	1998-02			
12.	Jhivvan Jackson	497	115	2018-21			
13.	Calvin Haynes	467	108	1983-87			
14.	Taju Olajuwon	461	83	1989-92			
15.	Frank Hampton	452	59	1986-88			
16.	Tim Faulkner	442	101	1985-90			
17.	LeRoy Hurd	440	55	2002-04			
18.	JACOB GERMANY	427	77	2019-PRES.			
19.	Darren Webber	410	101	1993-97			
20.	Rodney Smith	390	56	1992-94			
21.	Ryan Bowie	386	62	2014-16			
22.	Keith Horne	373	105	1988-92			
23.	Tom Oswald	370	107	1992-96			
	Keith Spencer	370	57	2006-08			
25.	Marlon Anderson	365	56	1994-96			
26.	David President	359	109	2001-05			
27.	Cody Johnson	350	56	1994-96			
28.	Giovanni De Nicolao	346	100	2016-19			
	Lennell Moore	346	54	1986-88			
30.	Lloyd Williams	343	110	1996-00			

UTSA CAR	EER BLOCKS LIST			
RK	PLAYER	BLOCKS	YEARS	
1	Leon Watson	192	1996-00	
2.	Tim Faulkner	112	1985-90	
3.	McEverett Powers	105	1998-02	
4.	Anthony Fugua	93	2003-05	
5.	Tom Oswald	85	1992-96	
6.	JACOB GERMANY	72	2019-PRE	S.
7.	Jeromie Hill	69	2010-15	
8.	Taju Olajuwon	66	1989-92	
9.	Derrick Gervin	65	1982-85	
10.	Rick Doyle	60	1982-84	
	EER SCORING LIST			
RK	PLAYER	POINTS	GAMES	YEARS
1.	Jhivvan Jackson	2,551	115	2017-21
2.	Keaton Wallace	2,080	125	2017-21
3.	Devin Brown	1,922	105	1998-02
4.	Derrick Gervin	1,691	80	1982-85
5.	Devin Gibson	1,681	119	2007-11
6.	Jeromie Hill	1,674	122	2010-15
7.	Keith Horne	1,459	105	1988-92
8.	McEverett Powers	1,307	115	1998-02
9.	Ronnie Ellison	1,284	81	1989-92
10.	Leon Watson	1,221	108	1996-00
11.	Marlon Anderson	1,150	56	1994-96
12.	Calvin Haynes	1,143	108	1983-87
13.	Melvin Johnson III	1,113	92	2009-12
14.	Frank Hampton	1,067	59	1986-88
15.	Ike Thornton	1,064	108	1981-85
16.	LeRoy Hurd	1,027	55	2002-04
17.	Steve Meyer	1,001	67	1996-99
18.	Kannon Burrage	984	64	2011-13
19.	Ryan Bowie	965	62	2014-16
20.	Lloyd Williams	957	110	1996-00
21.	Reggie Minnieweather	950	113	1998-02
22.	Nick Allen	899	129	2015-19
23.	Dion Pettus	883	114	1985-89
23.	Eric Cooper	883	54	1987-89
25.	Byron Frohnen	863	132	2016-20
26.	Thad Wordlaw	851	104	1992-96
27.	Roderic Hall	835	53	1996-98
27.	Giovanni De Nicolao	823	100	2016-19
20.	Bruce Wheatley	815	83	1987-90
30.	Rodney Smith	809	56	1992-94
30. 31.	Darryl Eaton	805	55	1992-94
31.	Keon Lewis	803	55	
				2013-15
33.	Andre Owens	793	56	2004-06
34.	Michael Hale III	774	61	2012-13
35.	Afis Olajuwon	763	76	1991-94
36.	Darren Webber	756	101	1993-97
37.	Omar Johnson	729	61	2008-10
20	Preston Ivory	729	86	1988-91
38.	Rapheal Posey	713	60	2003-05
30.	JACOB GERMANY	712	77	2019-PRES.
40.	Tim Faulkner	710	101	1985-90



Taju Olajuwon

Morris Smith IV

Kurt Attaway

lke Akotaobi

Jon Havens

676

673

670

665

661

83

81

111

62

107

1989-92

1999-03

1999-03

2008-10

2003-07

41.

42.

43.

44.

45.



LAST TIME OUT

BOX SCORE

@ UTEP (1/23/22)

Official Basketball Box Score Game Totals Final Statis	tics
UTEP vs UTSA	
01/23/22 3:00 pm at San Antonio, TX	

UT	UTEP 59 • 11-8,4-3 C-USA														
			Total	3-Ptr		Reb	ound	ds							
**	Player		FG-FGA	FG-FGA	FT-FTA	Off [Def	Tot	PF	TP	А	то	Blk	Stl	Min
01	Tydus Verhoeven	f	3-5	0-0	0-0	1	3	4	4	6	2	2	4	0	28
12	Jamari Sibley	f	2-7	0-1	0-0	1	1	2	1	4	2	1	5	0	24
00	Souley Boum	9	3-7	2-3	3-4	0	4	4	2	11	4	2	0	0	39
23	Jorell Saterfield	g	5-8	5-8	0-0	0	6	6	2	15	0	1	0	0	35
24	Jamal Bieniemy	9	6-17	1-5	5-5	2	9	11	1	18	6	4	1	3	35
02	Christian Agnew		0-1	0-0	0-0	0	1	1	1	0	0	0	0	0	2
05	Emmanuel White		0-1	0-1	0-0	0	1	1	1	0	0	1	0	0	4
11	Bonke Maring		0-0	0-0	0-1	0	0	0	0	0	0	0	1	0	4
13	Cam Clardy		0-0	0-0	0-0	1	0	1	0	0	0	1	0	0	6
15	Alfred Hollins		0-2	0-2	1-2	0	1	1	3	1	0	0	0	3	15
21	Ze'rik Onyema		2-4	0-0	0-0	0	2	2	0	4	0	1	0	0	8
	Team					2	0	2				1			
	Totals		21-52	8-20	9-12	7	28	35	15	59	14	14	11	6	200
	FG % 1st Half: 11-28 3	9.3% 2	nd half 10	-24 41	7% Ga	me [.] 2.	1-52	40) 4%						Deadhall
з			nd half: 3	-8 37.			3-20		0.0%					F	lebounds
	FT % 1st Half: 3-4 7	5.0% 2	nd half: 6	-8 75.	0% Ga	me: 9	9-12	75	5.0%						1
	SA 54 · 7-13.0-7 C-US														
01	SA 54 - 7-13,0-7 C-03	А	T	0.01		D.L									
			Total	3-Ptr		Reb			PF	-					
##	Player			FG-FGA		Off [TP	A	TO	Blk	Stl	Min
12	Phoenix Ford	f	3-6	0-1	0-0	2	4	6	1	6	0	0	0	0	21
24	Jacob Germany	c	3-12	0-0	0-0	3	1	4	3	6	0	3	1	0	30
01	Darius McNeill	g	7-15	0-3	6-7	2	2	4	2	20	3	3	0	1	36
10	Erik Czumbel	g	1-3	0-1	1-2	0	2	2	4	3	1	2	0	1	26
20	Lamin Sabally	g	1-3	1-1	0-0	1	2	3	1	3	0	1	0	0	16
04	Josh Farmer		2-3	0-0	0-0	0	1	1	1	4	0	1	0	1	10
11	Lachlan Bofinger		2-6	0-0	2-4	1	3	4	1	6	0	1	0	0	13
22	Christian Tucker		0-6	0-2	3-6	0	2	2	1	3	2	1	0	1	24

FG % 1st Half: 10-31 3FG % 1st Half: 0-5 FT % 1st Half: 0-0 32.3% 0.0% 0.0% 2nd half: 10-27 37.0% 28.6% 63.2% 2nd half: 2nd half: 2-7 12-19

Officials: Amy Bonner, Antinio Petty, Ray Natili Technical fouls: UTEP-None. UTSA-Jacob Germany Attendance: 924

Isaiah Addo-Ankrah

l eam Totals

Attendance: 924 2021-22 Men's Basketball. Round: 0. UTEP vs UTSA. Played at Convocation Center

1-4 1-4 0-0

20-58

Score by periods	1st	2nd	Total
UTEP	30	29	59
UTSA	20	34	54

RECAP

UTEP 59, UTSA 54 // JAN. 23, 2022 // SAN ANTONIO // CONVOCATION CENTER

SAN ANTONIO -- Darius McNeill had a season-best 20 points but an early 13-0 run fueled UTEP to a 59-54 win over UTSA men's basketball on Sunday at the Convocation Center.

UTSA (7-13, 0-7 Conference USA) couldn't overcome a 13-0 run by UTEP (11-8, 4-3 C-USA) in the opening minutes as the Miners were able to extend to a 13-point lead with 11 minutes left in the first. The Roadrunners rallied midway through the second half, using a 13-2 run to cut the lead to one possession but the Miners spurted back to regain a double-digit advantage with four minutes left.

The Roadrunners, who outscored UTEP 34-29 in the second half after facing a 10-point halftime hole, narrowed the lead to four with 24 seconds left but the Miners were able to hold off the charge to secure the win.

The win for the Miners came three days removed from a thriller that saw UTSA narrowly miss a chance at the upset despite playing with six scholarship student-athletes in El Paso.

The Roadrunners returned two players and one scholarship athlete from the COVID-19 Health & Safety Protocols and played the contest with seven scholarship student-athletes and nine total seeing action.

The Roadrunners were led by McNeill, a native of Houston, who followed up his season-high 19-point outburst on Thursday with 20 points, four rebounds and three assists in 36 minutes. Jacob Germany, a junior center out of Kingston, Okla., had six. Phoenix Ford and Lachlan Bofinger each chipped in six points.

The Roadrunners shot 34.5 percent, while UTEP finished shooting 40.4. The rebounding battle was won by the Roadrunners, 38-35.

LAST TIME VS. FIU

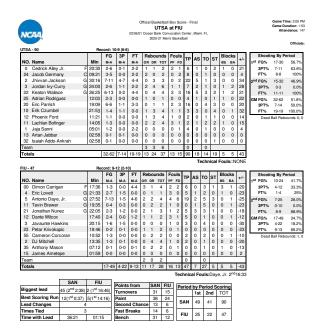
BOX SCORE @ FIU (2/6/21)

2

Game: Game: Game: 20-58 0

1 1

24



RECAP

UTSA 90, FIU 47 /// FEB. 6, 2021 // MIAMI // OCEAN BANK CONVOCATION CENTER

MIAMI -- Jhivvan Jackson broke the Conference USA record for made field goals as part of a 22-point outing, leading UTSA men's basketball to a two-game sweep at FIU 90-47, on Saturday afternoon at the Ocean Bank Convocation Center.

UTSA (10-9, 6-6 C-USA) completed the two-game sweep over FIU (9-12, 2-10 C-USA) behind the elite scoring of Jackson. A native of Bayamon, Puerto Rico, Jackson scored 20 first half points and scored 16 of UTSA's 18 points to conclude the first as the Roadrunners ripped off a run from which FIU couldn't recover.

Over the course of his hot-shooting run in the first, Jackson passed UTEP's Stefon Jackson as the all-time C-USA leader in career field goals made (813).

The 6-foot senior guard who averaged a league-record 26.8 points per game last year, also ranks third in league history in career scoring (2,411 career points), third in career scoring average and third in career 3-pointers made. He owns UTSA records for career and single-season scoring, also owning career and season 3-point marks and field goal marks.

Jackson finished with 22 points on 7 of 11 shooting, including four 3-pointers, adding three rebounds and five assists.

The Roadrunners were led in scoring by Jackson's elite performance, with Keaton Wallace also adding a double-figure outing, a game after going for a season-high 33 points – his fifth career 30+ point game - on Friday night in the win. Wallace added 16 points, with five assists and four rebounds.

In addition to its dynamic senior guard combo, UTSA had 11 players score in the game, with seven making at least two buckets.





UTSA IN NCAA RAN	IKINGS		
as of 1/25/22			
	NCAA	C-USA	
Category	Rank	Rank	Value
3-pt Field Goal Attempts	188	10	400
Assist Turnover Ratio	297	14	0.84
Assists Per Game	328	14	10.7
Blocked Shots Per Game	225	9	2.8
Defensive Rebounds per Game	150	8	25.85
Fewest Fouls	161	8	296
Fewest Turnovers	238	11	253
Field-Goal Percentage	343	14	38.2
Field-Goal Percentage Defense	261	12	44.5
Free Throw Attempts	62	1	370
Free Throws Made	95	2	252
Free-Throw Percentage	259	12	68.1
Offensive Rebounds Per Game	3	1	14.5
Personal Fouls Per Game	52	4	14.8
Rebound Margin	136	4	2.5
Scoring Defense	230	10	71.0
Scoring Margin	288	13	-4.3
Scoring Offense	292	12	66.7
Steals Per Game	280	11	5.6
Three Pt FG Defense	293	11	35.6
Three-Point Field Goals Per Game	322	12	5.5
Three-Point Field-Goal Percentage	340	13	27.5
Total 3-point FGM	281	12	110
Total Assists	260	13	213
Total Blocks	186	8	56
Total Rebounds	6	1	807
Total Rebounds Per Game	22	1	40.35
Total Steals	221	11	112
Turnover Margin	184	9	0.2
Turnovers Forced	207	9	12.85
Turnovers Per Game	149	8	12.7
Won-Lost Percentage	288	13	35.0

UTSA INDIVIDUAL MISCELLANEOUS STATISTICS

DOUBLE FIG Player			GAMES 20-21	21-22	Total
Addo-Ankrah	х	Х	-	0	0
Aleu	Х	Х	Х	2	2 9
Alley Jr.	Х	Х	4	5	9
Bofinger	х	Х	1	0	1
Czumbel	Х	4	2	1	7
Deing	х	Х	Х	11	11
Farmer	х	Х	Х	0	0
Ford	х	0	0	1	1
Germany	Х	6	12	15	33
lvy-Curry	х	Х	6	9	15
Jabbar	х	Х	Х	0	0
Johnson	Х	Х	Х	-	0
McNeill	х	Х	Х	4	4
Sabally	х	Х	Х	1	1
Tucker	Х	Х	Х	2	2
20-POINT + Player			ES 20-21	21-22	Total
Addo-Ankrah	Х	х	0	0	0

Aleu Х х 0 0 0 Х Alley Jr. Х 1 Х 1 Ō Ó Ó Bofinger х 0 Х Czumbel Х 0 0 0 Deing 4 4 Х Х Х 0 0 Farmer Х ---Х Х 0 0 0 Ford Х 5 4 0 Germany Х 1 4 lvy-Curry Х 0 4 Х Jabbar Х 0 0 0 Х 0 Johnson Х Х Х McNeill 1 Х Х Х 1 0 Sabally Х Х 0 Х Tucker 0 9 х х **DOUBLE FIGURE REBOUNDING GAMES** 21-22 Total 18-19 19-20 Player 20-21 Addo-Ankrah Х Х 0 0 0 Aleu 0 0 Х Х Х Alley Jr. 0 4 4 Х Х 3 Bofinger Х Х 1 2 Czumbel Х 0 0 0 0 1 Deing Х 1 Х Х Farmer 0 0 Х х х 0 2 0 0 0 Ford Х Germany Х 5 4 11 lvy-Curry 0 0 0 Х Х 0 0 Jabbar 0 Х Х Johnson 0 Х Х Х 0 McNeill 0 Х Х Х Sabally 0 0 х Х Х Tucker ٥ 0 х х **DOUBLE-DOUBLES** 18-19 19-20 20-21 21-22 Total Player Addo-Ankrah ٥ C 0 х Х Aleu Ō 0 Х Х Х Alley Jr. 0 2 Х Х 2 Bofinger Х Х 1 0 1 Czumbel 0 0 0 0 Х Deing 1 Х Х 1 х 0 0 Farmer Х х 0 х 0 0 0 Ford Х Germany 1 5 4 10 Х lvy-Curry Jabbar 0 0 0 Х Х Ō 0 0 Х Х Ō Johnson Х Х Х -0 0 McNeill Х Х 0 х Sabally 0 Х Х Х 0 Tucker 0 Х х х

UTSA SINGLE-GAME RECORDS

POINTS

52 by Roderic Hall vs. Maine (12/6/97)

FIELD GOALS MADE

22 by Derrick Gervin vs. Baylor (1/2/85)

FIELD GOALS ATTEMPTED

33 by Jhivvan Jackson at ODU (2/6/20)

HIGHEST FIELD GOAL PERCENTAGE (min. 10 att.)

92.0% (12-13) by Leon Watson vs. Texas College (11/22/98)

FREE THROWS MADE

20 by McEverett Powers vs. Texas-Arlington (1/24/02)

FREE THROWS ATTEMPTED

26 by McEverett Powers vs. Texas-Arlington (1/24/02)

FREE THROW PERCENTAGE (min. 10 att.)

100% (15-15) by Keaton Wallace vs. TAMU-CC (12/3/19)
100% (14-14) by Afis Olajuwon vs. Sam Houston St. (1/9/93)
100% (13-13) by Keon Lewis vs. Texas A&M-Corpus Christi (11/23/13)
100% (12-12) by Keon Lewis vs. UTPA (12/7/13)
100% (12-12) by Jhivvan Jackson vs. Illinois State (12/21/19)
100% (12-12) by Jhivvan Jackson vs. UTEP (1/18/20)
100% (12-12) by Jhivvan Jackson vs. UTEP (1/18/20)
100% (10-10) by Jeff Beverly vs. Texas State (11/25/16)
100% (10-10) by Steve Meyer vs. UTPA (12/9/97)
100% (10-10) by Travis Gabbidon vs. Colgate (12/209)
100% (10-10) by Omar Johnson vs. Central Arkansas (2/11/09)

REBOUNDS

25 by Lennell Moore vs. Centenary (1/5/87)

3-POINT FGS MADE

10 by J.R. Harris at UAB (1/7/16)

3-POINT FGS ATTEMPTED

17 by Marlon Anderson vs. Colorado (12/22/95)

ASSISTS

14 by Issy Washington vs. Jarvis Christian (11/29/86)

STEALS

8 by Taju Olajuwon vs. Samford (1/19/91) 8 by Kurt Attaway vs. Southeastern Louisiana (3/5/04)

BLOCKED SHOTS

6 by Tom Oswald vs. UL Monroe (1/20/96)

TURNOVERS

12 by Andrew Francis vs. Northwestern St. (1/13/07) 12 by Devin Gibson vs. Arkansas (12/12/07)

UTSA

GAME 21 vs. FIU // JAN. 27

MISCELLANEOUS STATISTICS

Current StreakLost 6
Current Home StreakLost 3
Current Road/Neutral StreakLost 5
Last Win Jan. 3, 2022 vs. Dallas Christian (101-48)
Last Home WinJan. 3, 2022 vs. Dallas Christian (101-48)
Last Road Win Feb. 6, 2021 at FIU (90-47)
Last Neutral Win Dec. 11, 2021 vs. Sam Houston (78-73)
Last Loss Jan. 23, 2022 vs. UTEP (59-54)
Last Home Loss Jan. 23, 2022 vs. UTEP (59-54)
Last Road LossJan. 20, 2022 at UTEP (69-64)
Last Neutral Loss March 11, 2021 vs. WKU (80-67)

2021-22 RECORD BY STARTING LINEUP

Alley, Deing, Germany, Ivy-Curry, McNeill	3-3
Alley, Deing, Germany, Ivy-Curry, Sabally	3-1
Bofinger, Czumbel, Deing, Germany, Sabally	0-1
Alley, Czumbel, Deing, Germany, Sabally	0-1
Aleu, Alley, Deing, Ivy-Curry, Germany	0-1
Aleu, Bofinger, Ivy-Curry, Germany, Tucker	1-0
Aleu, Alley, Ivy-Curry, Germany, Tucker	0-2
Bofinger, Germany, McNeill, Sabally, Tucker	0-2
Bofinger, Czumbel, Germany, McNeill, Sabally	0-1
Czumbel, Ford, Germany, McNeill, Sabally	0-1

LEADING THE TEAM

• Following is the number of times a player led UTSA in scoring, rebounding, assists and steals.

• If two or more players tied for the team lead, all were credited for that game:

Player	Pts.	Reb.	Ast.	Stl.
Isiah Addo-Ankrah	0	0	0	3
Aleu Aleu	0	1	1	1
Cedrick Alley Jr.	1	4	1	5
Lachlan Bofinger	0	3	1	2
Erik Czumbel	1	0	8	2
Josh Farmer	0	1	0	2
Phoenix Ford	0	1	0	0
Jacob Germany	5	7	1	5
Jordan Ivy-Curry	5	0	6	4
Artan Jabbar	0	0	0	0
Azavier Johnson	0	0	0	0
Darius McNeill	1	0	3	4
Lamin Sabally	0	2	0	0
Christian Tucker	1	0	5	2

UTSA SPECIALTY STATISTICS

	POINTS VIA												
OPPONENT	T/0	2ND CH	PAINT	FASTB	BENCH	TIES	LEADS	W-L, SCORE	LEADS OVERCOME				
Trinity	8	18	52	32	24	2	5	W, 97-66	trailed 7 - 1st - 13:55				
at Oklahoma	б	8	10	4	10	1	1	L, 44-96	lost 2 - 1st - 17:02				
Texas A&M-Commerece	16	11	34	12	9	6	6	L, 62-65	lost - 7 - 2nd- 14:27				
Denver	9	8	36	12	8	1	1	W, 78-64	trailed 7 - 1st - 11:48				
IUPUI	13	14	24	10	5	1	2	W, 60-57	trailed 10 - 2nd - 6:44				
Texas A&M-Corpus Chris	ti 16	14	26	17	12	0	0	L, 58-77	wire-to-wire loss				
Lamar	12	11	32	14	21	0	1	W, 79-73	trailed by 2 - 1st- 19:44				
St. Mary's	9	13	36	32	20	1	2	W, 75-65	trailed by 5 - 1st - 15:16				
at Grand Canyon	5	20	28	3	б	2	4	L, 71-74	lost - 12 - 1st - 9:50				
Sam Houston	11	0	30	4	5	3	0	W, 78-73	wire-to-wire win				
UTRGV	18	17	30	9	25	0	1	L, 50-68	lost - 6 - 2nd - 17:44				
at Illinois State	13	12	32	9	20	0	1	L, 64-81	lost - 3 - 1st - 18:55				
at UAB	14	7	34	4	14	0	0	L, 59-87	lost - 3 - 1st - 19:37				
Dallas Christian	25	27	36	27	52	0	0	W, 101-48	wire-to-wire win				
Southern Miss	17	10	24	9	10	3	2	L, 73-74	lost - 5 - 2nd - 19:28				
LA Tech	4	11	24	10	19	1	1	L, 63-79	lost - 1 - 1st-10:48				
at ODU	11	2	22	6	25	0	0	L, 83-51	wire-to-wire loss				
at Charlotte	16	13	32	19	21	0	0	L, 63-62	wire-to-wire loss				
at UTEP	7	14	38	0	20	0	1	L, 64-69	lost - 13 - 1st - 0:39				
UTEP	9	9	32	13	16	1	1	L, 54-59	lost 1 - 1st - 18:36				

GAME MARGINS																
	1	2	3	4	5	6	7	8	9	10	11	12	13	14	15+	
Wins by	-	-	1	-	1	1	-	-	-	1	-	-	-	1	2	
Losses by	1	-	2	-	2	-	-	-	1	-	-	-	-	-	7	
UTSA IN GAME	S DECID	ED B\	1													
1-5 points	2-5		11-	-19 po	ints		2-4									
6-10 points	2-1		20	or mo	re		1-3									

UTSA TOP INDIVIDUAL PERFORMANCES

POINTS	27, twice, last Dheiu Deing	REBOUNDS	14, Cedrick Alley Jr.	ASSISTS	8, Erik Czumbel
	vs. St. Mary's (11/29/21)		vs. IUPUI (11/17/21)		at UTEP (1/20/22)
STEALS	4, Cedrick Alley	BLOCKS	3, Jacob Germany		
	vs. Sam Houston (12/11/21)		vs. Sam Houston (12/11/21)		





2021-22



STEVE HENSON

Kansas State, 1990 | Sixth Season @ UTSA & Overall 86-92 career record | 62-24 Home

PERSONAL DATA Birthplace: Junction City, Kan. Wife: Cindy Sons: Quinton, Pearson

- Led UTSA to a 15-11 record and a 9-7 mark in Conference USA.
- Opened the year 5-8 but finished with a fury 10-3 record.
- After inserting Jordan Ivy-Curry into the starting lineup, UTSA went 8-2.
- Jhivvan Jackson and Keaton Wallace finished their careers as two of the top scorers in college basketball history, ranking 1-2 in UTSA history. The pair finished their careers as the second-highest scoring duo among a single recruiting class in NCAA history.
- Jackson finished his career as the 52nd highest scorer in NCAA history, winning three straight C-USA scoring crowns.
 Wallace ranked among the NCAA's top 475 all-time scorers.
- Ivy-Curry finished his season as a selection for the C-USA All-Freshman Team.

2019-20

- Roadrunners finished the year 13-19 and 7-11 in Conference USA, earning a berth in the league tournament.
- Team was paced by the nation's No. 2 leading scorer, Jackson, who shattered UTSA and C-USA single-season scoring average records with 26.8 points per game.
- Jackson broke the UTSA career and season scoring, and career and season field goals and 3-pointers made records during his junior season.
- Wallace combined with Jackson to average 45.6 points per game, the third-highest scoring duo in the nation and the tops among NCAA backcourts for the second consecutive year. The pair earned All-Conference USA honors.
- Senior forward Byron Frohnen Henson's first signee after taking the job in 2016 broke the UTSA career rebounding, games started and games played record, while starting 132 consecutive games over his four-year career.

2018-19

- Led UTSA to a second-place finish in Conference USA.
- Jackson and Wallace combined to lead the nation's backcourts in scoring average (43.1 points per game).
- Jackson won the C-USA scoring crown, with the duo named all-district by the NABC.
- Helped the Roadrunners move into the top pod of C-USA's inaugural bonus play.

2017-18 2017-18 CONFERENCE USA COACH OF THE YEAR

- Guided UTSA to an 20-15 overall record -- the program's most wins since 2010-11.
- Led UTSA to the CollegeInsider.com Postseason Tournament (CIT), which was UTSA's first postseason appearance since the 2011 NCAA Tournament.
- CIT first round win was the second postseason victory in program and UTSA athletics history.
- Won an opening round C-USA tournament game for second consecutive season -- UTSA's only two C-USA tourney wins
 since joining the conference.
- 11 Conference USA wins was the most by the Roadrunners since joining C-USA.
- Plus-six win improvement over last season after a plus-nine win improvement in year one.
- Developed Conference USA Freshman of the Year Jhivvan Jackson and Conference USA Sixth Player of the Year Deon Lyle. Jackson was also a second team All-Conference USA and All-Freshman Team selection. Keaton Wallace was an All-Freshman Team honoree.
- Led the Roadrunners to the No. 5 seed in the Conference USA Championship after being selected ninth in the preseason poll.
- Posted an 11-3 home record and won five C-USA road games.
- UTSA broke school record for 3-pointers in a season with 353.
- Led UTSA to a top-200 RPI ranking.
- Has recruited and coached four of UTSA's top 10 freshman scorers, including Jackson (record holder) and Wallace (fourth).

COACHING EXPERIENCE

2016-Present: Head Coach, UTSA 2011-16: Assistant Coach, Oklahoma 2004-11: Assistant Coach, UNLV 2003-04: Assistant Coach, South Florida 2002-03: Assistant Coach, Atlanta Hawks 2001-02: Advance Scout, Atlanta Hawks 1999-2000: Assistant Coach, Illinois

PLAYING EXPERIENCE

Professional 1999: Scavolini Pesaro (Italy) 1999: Detroit Pistons 1998-99: Panionios (Greece) 1998: Detroit Pistons 1997-98: Grand Rapids Hoops (CBA) 1995-97: Virtus Roma (Italy) 1994-95: Portland Trail Blazers 1994: Mexico City Aztecas (CBA) 1994: Fargo-Moorhead Fever (CBA) 1993-94: Rapid City Thrillers (CBA) 1993: Charlotte Hornets 1992-93: Atlanta Hawks 1992: La Crosse Catbirds (CBA) 1990-92: Milwaukee Bucks Collegiate 1986-90: Kansas State **High School** 1982-86: McPherson [Kan.] High School



#RunWithUs

TEAM

Played a ranked team vs. #25 Middle Tennessee (L, 86-70) (03/09/17)

Beat a ranked team

at #13 Arizona State (W, 87-85) (12/18/94) Lost to a ranked team at home

vs. #18 Arkansas (L, 42-71) (11/30/81)

Lost to a ranked team on road at #17 Utah State (L, 50-82) (11/19/19)

Lost to a ranked team at neutral site vs. #25 Middle Tennessee (L, 86-70) (03/09/17)

Played an overtime game vs. WKU (L, 73-77) (2/15/20)

Played a double-overtime game at Charlotte (L, 108-114) (02/25/16)

Scored 130+ points UTSA: 136 vs. East Central (W, 136-68) (11/22/08) Opp: N/A

Scored 120+ points UTSA: 123 vs. SW Adventist (W, 123-43) (3/4/21) Opp: 121 vs. Centenary (L, 116-121) (1/4/90)

Scored 110+ points UTSA: 116 at Marshall (W, 116-106) (2/2/19) Opp: 114 at Charlotte (L, 108-114) (02/25/16)

Scored 100+ points UTSA: 101 vs. Dallas Christian (W, 101-48) (1/3/22) Opp: 105, Oklahoma (L, 105-66) (12/3/20)

Scored 90+ points UTSA: 97, vs. Trinity (W, 97-66) (11/9/21) Opp: 96, Oklahoma (L, 96-44) (11/12/21)

Scored less than 50 points UTSA: 44, at Oklahoma (11/12/21) Opp: 47, FIU (2/6/21)

Shot 70+ percent from field UTSA: N/A

Opp: 70.0% (42-60), UAB (1/07/16)

Shot 60+ percent from field UTSA: 64.6% (51-79), vs. SW Adventist (3/4/21) Opp: 61.8% (34-55), Old Dominion (1/13/22)

Shot 50+ percent from field UTSA: 57.6% (38-66), vs. UAB (1/27/21) Opp: 55.0% (33-60), Illinois State (12/21/21)

Shot less than 40 percent from field UTSA: 38.1% (28-57), vs. Southern Miss (1/6/22) Opp: 34.5% (20-58), vs. UTEP (1/23/22)

Shot less than 30 percent from field UTSA: 29.4% (20-68), at Charlotte (1/15/22) Opp: 26.1% (18-69), Dallas Christian (1/3/22)

Shot less than 25 percent from field UTSA: 25.7% (19-74), UTRGV (12/17/21) Opp: 23.8% (15-63), Jarvis Christian (1/25/12)

Did not make a 3-pointer UTSA: vs. Texas (1/05/94) Opp: at Nicholls (1/14/09)

Won by 20+ points UTSA: (31) (97-66), vs. Trinity (11/9/21) Opp: (28) (87-59), at UAB (1/2/22)

THE LAST TIME ...

Won by 30+ points UTSA: (43) (90-47), at FIU (2/6/21) Opp: (32), (83-51), Old Dominion (1/13/22)

Won by 40+ points UTSA: (43) (90-47), at FIU (2/6/21) Opp: (66) 50-116 at Texas (12/08/15)

Won by 50+ points UTSA: (53) 101-48, vs. Dallas Christian (1/3/22) Opp: (52) 96-44, Oklahoma (11/12/21)

Won by 60+ points UTSA: (80) 123-43 vs. SW Adventist (3/4/21) Opp: (66) 50-116 at Texas (12/08/15)

Scored 50+ points in a half UTSA: 55 (1st), W, 101-48, vs. Dallas Christian (1/3/22) Opp: 50 (2nd), L 83-51, at Old Dominion

Scored 50 points in both halves UTSA: 62 (1st), 63 (2nd) 125-64 vs. Ottawa (11/30/17) Opp: 51 (1st), 54 (2nd) 105-66, Oklahoma (12/3/20)

Had 5+ players score in double digits UTSA: Aleu Aleu (13), Jordan Ivy-Curry (17), Darius McNeill (13), Jacob Germany (10), Lamin Sabally (15), vs. Dallas Christian (1/3/22) Opp: Mikel Beyers (20), West (15), Taylor (12), Kinsey (10), Williams (10), Marshall (3/7/20)

Had 2+ 20-point scorers UTSA: Jhivvan Jackson (23), Keaton Wallace (23), vs. SW Adventist (3/4/21) Opp: Bryson Williams (24), Souley Boum (24), UTEP (1/28/21)

Had 3+ 20-point scorers UTSA: Jhivvan Jackson (20), Byron Frohnen (21), Keaton Wallace (21), at HBU (11/26/18) Opp: Donovan Sims (24), Antonio Green (21), James Hawthorne (20), MT (1/17/19)

PLAYER

Scored 50+ points UTSA: 52, Roderic Hall, vs. Maine (12/6/97) Opp: 61, Wayman Tisdale, Oklahoma (12/28/83)

Scored 40+ points UTSA: 45, Jhivvan Jackson, at ODU (2/6/20) Opp: 41,Mike Daum, South Dakota State (11/20/18)

Scored 30+ points UTSA: 30, Keaton Wallace, vs. WKU (3/11/21) Opp: 36, Travis Evee, Rice (1/1/21)

Recorded a triple-double UTSA: Devin Gibson, (28 pts, 10 reb, 10 ast) vs. Samford (3/9/11) Opp: Maurice Baker, Oklahoma State (19 pts, 14 reb, 10 ast) (1/3/01)

Recorded a double-double UTSA: Jacob Germany (20 pts, 10 reb) at UTEP (1/20/22) Opp: Kenneth Lofton Jr. (12 pts, 16 reb), LA Tech (1/8/22)

Two players recorded a double-double UTSA: Cedrick Alley (24 pts, 11 reb), Jacob Germany (18 pts, 10 reb), at Grand Canyon (12/2/21) Opp: Jamal Bieniemy (16 pts, 10 reb), Keonte Kennedy (10 pts, 14 reb), UTEP (1/30/21)

Recorded 20+ rebounds

UTSA: 20, Clarence McGee, vs Hardin-Simmons (2/27/88) Opp: 22, Wayman Tisdale, Oklahoma (12/28/83)

Recorded 15+ rebounds UTSA: 15, Jacob Germany, at ODU (2/6/20) Opp: 16, Jared Savage, WKU (2/15/20)

Recorded 20+pts/20+reb UTSA: Clarence McGee (20 pts, 20 reb), vs. Hardin-Simmons (2/27/88) Opp: Wayman Tisdale (61 pts, 22 reb), Oklahoma, (12/28/83)

Recorded 10+ assists UTSA: 10, Giovanni De Nicolao, vs. FAU (2/9/19) Opp: 11, Tyree Griffin, Southern Miss (3/9/19)

Made 8+ 3-pointers UTSA: 8, Keaton Wallace, vs. UAB (3/11/20) Opp: 8, Travis Evee, Rice (1/1/21)

Made 15+ free throws UTSA: 15, Keaton Wallace, vs. Texas A&M-Corpus Christi (12/3/19) Opp: 15, Akeem Richmond, East Carolina (2/8/14)

Made 10+ free throws UTSA: 12, Jhivvan Jackson, at North Texas (1/23/20) Opp: 11, Jacolby Pemberton, Lousiana Tech (1/16/21)

Recorded 10+ blocks

Opp: 13, Wojciech Myrda, Louisiana-Monroe (1/17/02)

Recorded 5+ blocks UTSA: 5, Jacob Germany, vs. Southern Miss (1/22/21) Opp: 5, Osasumwen Osaghae, FIU (01/11/18)

Recorded 5+ steals UTSA: 5, Keaton Wallace, vs. Wiley (11/22/19) Opp: 6, Dorian Lopez, St. Edwards (11/7/18)

Played every minute (regulation) UTSA: Erik Czumbel, Darius McNeill, at UTEP (1/20/22) Opp: Taylan Grogan, Wiley College (11/22/19)

Two players played every minute (regulation) UTSA: Erik Czumbel, Darius McNeill, at UTEP (1/20/22) Opp: Taevion Kinsey, Marshall (2/13/20)

Played every minute (+OT) UTSA: Jordan Sims, at Tulsa (3/2/14) Opp: Jared Savage, WKU (2/15/20)

Played every minute (+20T) UTSA: N/A Opp: Jon Davis, Charlotte (2/25/16)

Fouled out UTSA: Josh Farmer at Charlotte (1/15/22) Opp: Eric Lovett, FIU (2/5/21)

Two or more players fouled out UTSA: Keaton Wallace, Erik Czumbel, at Oregon St. (12/16/20) Opp: Jame Harrison, Josh Nzeakor, vs. Lamar (3/14/18)






GAME-BY-GAME STARTING LINEUPS

OPPONENT	G	G	G/F	G/F	F/C	RECORD BY LINEUP
Trinity	Deing	McNeill	lvy-Curry	Alley Jr.	Germany	
at Oklahoma	Deing	McNeill	lvy-Curry	Alley Jr.	Germany	
Texas A&M-Commerece	Deing	McNeill	lvy-Curry	Alley Jr.	Germany	
Denver	Deing	McNeill	lvy-Curry	Alley Jr.	Germany	
IUPUI	Deing	McNeill	lvy-Curry	Alley Jr.	Germany	
Texas A&M-Corpus Christi	Deing	McNeill	lvy-Curry	Alley Jr.	Germany	3-3
Lamar	Deing	Sabally	lvy-Curry	Alley Jr.	Germany	
St. Mary's	Deing	Sabally	lvy-Curry	Alley Jr.	Germany	
at Grand Canyon	Deing	Sabally	lvy-Curry	Alley Jr.	Germany	
vs. Sam Houston	Deing	Sabally	lvy-Curry	Alley Jr.	Germany	3-1
UTRGV	Deing	Sabally	Czumbel	Bofinger	Germany	0-1
at Ilinois State	Deing	Sabally	Czumbel	Alley Jr.	Germany	0-1
at UAB	Deing	lvy-Curry	Aleu	Alley Jr.	Germany	0-1
Dallas Christian	Tucker	lvy-Curry	Aleu	Bofinger	Germany	1-0
Southern Miss	Tucker	lvy-Curry	Aleu	Alley Jr.	Germany	
LA Tech	Tucker	lvy-Curry	Aleu	Alley Jr.	Germany	0-2
at Old Dominion	Tucker	McNeill	Sabally	Bofinger	Germany	
at Charlotte	Tucker	McNeill	Sabally	Bofinger	Germany	0-2
at UTEP	Czumbel	McNeill	Sabally	Bofinger	Germany	0-1
UTEP	Czumbel	McNeill	Sabally	Ford	Germany	0-1

CONVOCATION CENTER (OPENED: 1975; CAPACITY: 2,650)



2021-22 UTSA BASKETBALL

#RunWithUs



COMBINED STATISTICS

RECORD:	OVERALL	HOME	AWAY	NEUTRAL
ALL GAMES	7-13	6-6	0-7	1-0
CONFERENCE	0-7	0-3	0-4	0-0
NON-CONFERENCE	7-6	6-3	0-3	1-0

					Total		3-Point F-Throw		Rebou	Inds												
##	Player	gp-gs	min	avg	fg-fga	fg%	3fg-fga	3fg%	ft-fta	ft%	off	def	tot	avg	pf	dq	а	to	blk	stl	pts	avg
03	Dhieu Deing	13-13	366	28.2	68-192	.354	28-100	.280	35-46	.761	20	54	74	5.7	17	0	18	27	2	18	199	15.3
21	Jordan Ivy-Curry	14-14	397	28.4	74-192	.385	33-84	.393	31-41	.756	10	27	37	2.6	17	0	29	33	2	16	212	15.1
24	Jacob Germany	20-20	518	25.9	108-236	.458	1-9	.111	57-79	.722	53	78	131	6.6	36	0	11	41	17	13	274	13.7
0	Cedrick Alley Jr.	15-14	413	27.5	50-146	.342	16-55	.291	24-35	.686	33	69	102	6.8	25	0	25	21	5	18	140	9.3
01	Darius McNeill	17-10	374	22.0	44-99	.444	5-25	.200	20-24	.833	7	32	39	2.3	25	0	25	19	3	12	113	6.6
02	Aleu Aleu	10-4	151	15.1	12-36	.333	5-17	.294	13-16	.813	10	14	24	2.4	15	0	8	14	0	3	42	4.2
22	Christian Tucker	17-5	291	17.1	19-66	.288	3-22	.136	30-40	.750	4	28	32	1.9	26	0	23	24	5	8	71	4.2
20	Lamin Sabally	16-10	232	14.5	20-62	.323	7-21	.333	6-9	.667	22	28	50	3.1	8	0	4	14	4	2	53	3.3
11	Lachlan Bofinger	20-5	275	13.8	27-63	.429	0-6	.000	6-22	.273	35	46	81	4.1	20	0	16	12	6	8	60	3.0
12	Phoenix Ford	17-1	266	15.6	21-46	.457	1-5	.200	5-18	.278	25	29	54	3.2	42	2	7	10	3	4	48	2.8
04	Josh Farmer	14-0	156	11.1	15-46	.326	2-12	.167	7-11	.636	15	24	39	2.8	19	1	2	15	3	2	39	2.8
10	Erik Czumbel	20-4	466	23.3	19-59	.322	2-21	.095	15-24	.625	4	42	46	2.3	41	0	41	13	5	6	55	2.8
32	Isaiah Addo-Ankrah	10-0	72	7.2	6-19	.316	6-16	.375	3-3	1.000	2	6	8	0.8	3	0	1	3	1	2	21	2.1
13	Artan Jabbar	4-0	23	5.8	3-10	.300	1-7	.143	0-2	.000	0	2	2	0.5	2	0	3	1	0	0	7	1.8
	Team										50	38	88					6				
	Total	20	4000		486-1272	.382	110-400	.275	252-370	.681	290	517	807	40.3	296	3	213	253	56	112	1334	66.7
	Opponents	20	4000		528-1186	.445	165-464	.356	199-319	.624	194	564	758	37.9	332	5	301	257	78	136	1420	71.0

UTSA	OPP		Date	Opponent		Score	Att.
1334	1420	_	11/09/21	TRINITY (TX)	W	97-66	1302
66.7	71.0		11/12/21	at Oklahoma	L	44-96	6320
-4.3	-		11/15/21	TEX. A&M-COMMERCE	L	62-65	914
486-1272	528-1186	#	11/16/21	DENVER	W	78-64	848
.382	.445	#	11/17/21	IUPUI	W	60-57	678
110-400	165-464	#	11/21/21	A&M-CORPUS CHRISTI	L	58-77	1065
.275	.356		11/24/21	LAMAR UNIVERSITY	W	79-73	758
5.5	8.3		11/29/21	ST. MARY'S (TX)	W	75-65	970
252-370	199-319		12/02/21	at Grand Canyon	L	71-74	6844
.681	.624	٨	12/11/21	vs Sam Houston State	W	78-73	3100
12.6	10.0		12/17/21	UTRGV	L	50-68	748
807	758		12/21/21	at Illinois St.	L	64-81	2345
40.3	37.9	*	01/01/22	at UAB	L	59-87	2730
+2.5	-		01/03/22	DALLAS CHRISTIAN	W	101-48	278
		*	01/06/22	SOUTHERN MISS.	L	73-74	718
		*	01/08/22	LOUISIANA TECH	L	63-79	773
		*	01/13/22	at Old Dominion	L	51-83	4657
12.7	12.9	*	01/15/22	at Charlotte	L	53-62	26
+0.2	-	*	01/20/22	at UTEP	L	64-69	5021
0.8		*	01/23/22	UTEP	L	54-59	924
5.6	6.8	*	= Conference	game			
56	78						
2.8	3.9						
9976	31043			,			
12-831	7-3992						
-	1-3100						
	1334 66.7 -4.3 486-1272 .382 110-400 .275 5.5 252-370 .681 12.6 807 40.3 +2.5 213 10.7 253 12.7 +0.2 0.8 112 5.6 56 2.8 9976	$\begin{array}{c ccccccccccccccccccccccccccccccccccc$	$\begin{array}{c ccccccccccccccccccccccccccccccccccc$	$\begin{array}{c ccccccccccccccccccccccccccccccccccc$	13341420 66.7 71.0 4.3 - $486-1272$ $528-1186$ $.382$.445 $.382$.445 $.382$.445 $.11/15/21$ TEX. A&M-COMMERCE $11/12/21$ $11/16/21$ $DENVER$ $.382$.445 $.382$.445 $.382$.445 $.382$.445 $.382$.445 $.382$.445 $.11/12/21$ $DENVER$ $.382$.445 $.11/12/21$ $DENVER$ $.382$.445 $.11/12/21$ $LAMAR UNIVERSITI$ $.275$.356 $.11/22/21$ $TEMARY'S (TX)$ $252-370$ 199-319 $12/02/21$ $at Grand Canyon$ $.681$.624 $^{+}12/11/21$ VS Sam Houston State $12/6$ 10.0 $12/21/21$ $at Illinois St.$ 40.3 37.9 $+2.5$ - $01/03/22$ $DALLAS CHRISTIAN$ 213 301 $+01/08/22$ $LOUISIANA TECH$ 253 257 $01/13/22$ $at Old Dominion$ 12.7 12.9 $+0.2$ - $+0.2$ - $+0.2$ - $+0.2$ - $+0.2$ - $+0.2$ - $+0.2$ - $+0.2$ - $+0.3$ 12.2 $+0.2$ - $+0.2$ - $+0.2$ - $+0.3$ 12.2 $+0.2$	$\begin{array}{cccccccccccccccccccccccccccccccccccc$	$\begin{array}{cccccccccccccccccccccccccccccccccccc$

Score by Periods	1st	2nd	Totals
UTSA	631	703	1334
Opponents	634	786	1420





GAME HIGHS

Opponent	Date	Score	Points	Rebounds	Assists	Steals	Blocked shots
TRINITY (TX)	11/09/21	97-66	24-Jacob Germany	7-Cedrick Alley Jr.	6-Darius McNeill	3-Dhieu Deing Erik Czumbel	2-Jacob Germany Cedrick Alley Jr.
at Oklahoma	11/12/21	44-96	15-Dhieu Deing	5-Josh Farmer Phoenix Ford	3-Erik Czumbel	1-Cedrick Alley Jr. Jordan Ivy-Curry Josh Farmer Darius McNeill	1-Jacob Germany
TEX. A&M-COMMERCE	11/15/21	62-65	16-Dhieu Deing	12-Cedrick Alley Jr.	4-Jordan Ivy-Curry	2-Dhieu Deing Cedrick Alley Jr.	1-Lachlan Bofinger Jacob Germany Jordan Ivy-Curry
DENVER	11/16/21	78-64	27-Jordan Ivy-Curry	11-Lachlan Bofinger	3-Jacob Germany Erik Czumbel	3-Jordan Ivy-Curry	1-Cedrick Alley Jr. Lachlan Bofinger
IUPUI	11/17/21	60-57	20-Dhieu Deing	14-Cedrick Alley Jr.	4-Jordan Ivy-Curry	3-Dhieu Deing	1-Jacob Germany
A&M-CORPUS CHRISTI	11/21/21	58-77	21-Jordan Ivy-Curry	7-Dhieu Deing	3-Jordan Ivy-Curry Erik Czumbel	3-Jordan Ivy-Curry	1-Jacob Germany Erik Czumbel Cedrick Alley Jr. Dhieu Deing
LAMAR UNIVERSITY	11/24/21	79-73	26-Dhieu Deing	5-Lachlan Bofinger	4-Jordan Ivy-Curry	2-Jacob Germany	2-Lachlan Bofinger Christian Tucker
ST. MARY'S (TX)	11/29/21	75-65	27-Dhieu Deing	12-Cedrick Alley Jr.	4-Dhieu Deing	2-Dhieu Deing Jacob Germany	1-Jacob Germany Lachlan Bofinger Erik Czumbel
at Grand Canyon	12/02/21	71-74	24-Cedrick Alley Jr.	11-Cedrick Alley Jr.	2-Jordan Ivy-Curry Christian Tucker Erik Czumbel	2-Cedrick Alley Jr.	1-Cedrick Alley Jr.
vs Sam Houston State UTRGV	12/11/21 12/17/21	78-73 50-68	26-Deing,Dhieu 16-Jacob Germany	8-Jacob Germany 9-Jacob Germany	3-Jordan Ivy-Curry 4-Erik Czumbel	4-Cedrick Alley Jr. 2-Dhieu Deing Cedrick Alley Jr.	3-Jacob Germany 2-Jacob Germany
at Illinois St.	12/21/21	64-81	17-Jacob Germany	7-Lamin Sabally	2-Christian Tucker Dhieu Deing Erik Czumbel	2-Lachlan Bofinger Christian Tucker	1-Jacob Germany
at UAB	01/01/22	59-87	26-Jacob Germany	10-Jacob Germany	2-Erik Czumbel Aleu Aleu	2-Dhieu Deing	1-Christian Tucker Jacob Germany Josh Farmer
DALLAS CHRISTIAN	01/03/22	101-48	17-Jordan Ivy-Curry	10-Lachlan Bofinger	6-Christian Tucker	2-Jordan Ivy-Curry Jacob Germany	2-Lamin Sabally Darius McNeill
SOUTHERN MISS.	01/06/22	73-74	23-Jordan Ivy-Curry	9-Jacob Germany	3-Cedrick Alley Jr.	3-Jacob Germany Cedrick Alley Jr.	None
LOUISIANA TECH	01/08/22		22-Jordan Ivy-Curry	13-Jacob Germany	3-Christian Tucker	2-Darius McNeill	1-Phoenix Ford
at Old Dominion	01/13/22	51-83	16-Erik Czumbel	7-Jacob Germany	4-Darius McNeill	1-Aleu Aleu Darius McNeill	1-Josh Farmer Lamin Sabally
at Charlotte	01/15/22	53-62	10-Christian Tucker	12-Lamin Sabally	2-Lachlan Bofinger Christian Tucker	2-Lachlan Bofinger	1-Christian Tucker Lamin Sabally Jacob Germany
at UTEP	01/20/22	64-69	21-Jacob Germany	10-Jacob Germany	8-Erik Czumbel	1-Isaiah Addo-Ankrah Jacob Germany	2-Erik Czumbel
UTEP	01/23/22	54-59	20-Darius McNeill	6-Phoenix Ford	3-Darius McNeill	1-Darius McNeill Isaiah Addo-Ankrah Josh Farmer	1-Jacob Germany

2021-22 UTSA BASKETBALL



Christian Tucker Erik Czumbel



PER 40-MINUTE AVERAGES

			-			V 1														
##	Player	min	fgm	fga	pct	3fgm	3fga	pct	ftm	fta	pct	oreb	dreb	treb	pf	а	to	blk	stl	pts
0	Cedrick Alley Jr.	40	4.8	14.1	.342	1.5	5.3	.291	2.3	3.4	.686	3.2	6.7	9.9	2.4	2.4	2.0	0.5	1.7	13.6
32	Isaiah Addo-Ankrah	40	3.3	10.6	.316	3.3	8.9	.375	1.7	1.7	1.000	1.1	3.3	4.4	1.7	0.6	1.7	0.6	1.1	11.7
02	Aleu Aleu	40	3.2	9.5	.333	1.3	4.5	.294	3.4	4.2	.813	2.6	3.7	6.4	4.0	2.1	3.7	0.0	0.8	11.1
11	Lachlan Bofinger	40	3.9	9.2	.429	0.0	0.9	.000	0.9	3.2	.273	5.1	6.7	11.8	2.9	2.3	1.7	0.9	1.2	8.7
10	Erik Czumbel	40	1.6	5.1	.322	0.2	1.8	.095	1.3	2.1	.625	0.3	3.6	3.9	3.5	3.5	1.1	0.4	0.5	4.7
03	Dhieu Deing	40	7.4	21.0	.354	3.1	10.9	.280	3.8	5.0	.761	2.2	5.9	8.1	1.9	2.0	3.0	0.2	2.0	21.7
04	Josh Farmer	40	3.8	11.8	.326	0.5	3.1	.167	1.8	2.8	.636	3.8	6.2	10.0	4.9	0.5	3.8	0.8	0.5	10.0
12	Phoenix Ford	40	3.2	6.9	.457	0.2	0.8	.200	0.8	2.7	.278	3.8	4.4	8.1	6.3	1.1	1.5	0.5	0.6	7.2
24	Jacob Germany	40	8.3	18.2	.458	0.1	0.7	.111	4.4	6.1	.722	4.1	6.0	10.1	2.8	0.8	3.2	1.3	1.0	21.2
21	Jordan Ivy-Curry	40	7.5	19.3	.385	3.3	8.5	.393	3.1	4.1	.756	1.0	2.7	3.7	1.7	2.9	3.3	0.2	1.6	21.4
13	Artan Jabbar	40	5.2	17.4	.300	1.7	12.2	.143	0.0	3.5	.000	0.0	3.5	3.5	3.5	5.2	1.7	0.0	0.0	12.2
01	Darius McNeill	40	4.7	10.6	.444	0.5	2.7	.200	2.1	2.6	.833	0.7	3.4	4.2	2.7	2.7	2.0	0.3	1.3	12.1
20	Lamin Sabally	40	3.4	10.7	.323	1.2	3.6	.333	1.0	1.6	.667	3.8	4.8	8.6	1.4	0.7	2.4	0.7	0.3	9.1
22	Christian Tucker	40	2.6	9.1	.288	0.4	3.0	.136	4.1	5.5	.750	0.5	3.8	4.4	3.6	3.2	3.3	0.7	1.1	9.8

GAME-BY-GAME COMPARISON

Opponent	1st	2nd	Score	Mar	Total FG	FG Pct	3-Pointers	3FG Pct	Free Throws	FT Pct	Rebo	unds	Assist	T/Over	Block	Steal	Fouls
TRINITY (TX)	49/30	48/36	97-66	+31	36-76/28-63	.474/.444	7-23/6-26	.304/.231	18-25/4-8	.720/.500	44/37	+7	24/17	8/20	5/1	12/1	13/18
Oklahoma	10/33	34/63	44-96	(52)	15-66/39-67	.227/.582	8-31/11-26	.258/.423	6-10/7-12	.600/.583	32/52	(20)	5/22	15/10	1/4	4/8	12/13
TEX. A&M-COMMERCE	31/29	31/36	62-65	(3)	25-62/21-47	.403/.447	3-17/5-19	.176/.263	9-19/18-31	.474/.581	41/35	+6	9/14	17/18	3/4	7/10	18/19
DENVER	42/35	36/29	78-64	+14	29-63/22-59	.460/.373	8-20/10-30	.400/.333	12-17/10-15	.706/.667	44/32	+12	10/14	9/11	2/4	4/3	14/13
IUPUI	28/33	32/24	60-57	+3	21-63/23-47	.333/.489	7-19/7-18	.368/.389	11-16/4-8	.688/.500	33/37	(4)	11/13	10/15	1/6	7/4	11/14
A&M-CORPUS CHRISTI	29/40	29/37	58-77	(19)	22-69/29-58	.319/.500	5-26/2-11	.192/.182	9-14/17-25	.643/.680	34/52	(18)	11/11	11/19	4/3	9/8	21/18
LAMAR UNIVERSITY	35/28	44/45	79-73	+6	25-53/26-62	.472/.419	6-20/6-21	.300/.286	23-28/15-24	.821/.625	31/40	(9)	14/12	12/13	5/2	5/6	18/21
ST. MARY'S (TX)	37/25	38/40	75-65	+10	24-59/25-72	.407/.347	4-14/5-26	.286/.192	23-34/10-18	.676/.556	52/38	+14	13/13	18/10	3/5	5/12	13/23
Grand Canyon	29/34	42/40	71-74	(3)	25-69/27-59	.362/.458	6-23/11-28	.261/.393	15-17/9-20	.882/.450	51/32	+19	8/15	13/8	1/3	3/8	22/16
Sam Houston State	42/24	36/49	78-73	+5	27-57/27-67	.474/.403	10-23/15-35	.435/.429	14-14/4-9	1000/.444	36/37	(1)	11/12	14/15	4/0	10/5	11/12
UTRGV	26/27	24/41	50-68	(18)	19-74/25-58	.257/.431	2-21/7-17	.095/.412	10-13/11-18	.769/.611	42/49	(7)	9/12	14/19	3/3	5/6	17/16
Illinois St.	28/39	36/42	64-81	(17)	25-66/33-60	.379/.550	3-20/9-23	.150/.391	11-19/6-12	.579/.500	36/40	(4)	9/21	10/15	1/2	7/7	18/23
UAB	31/49	28/38	59-87	(28)	22-63/32-65	.349/.492	2-15/10-21	.133/.476	13-19/13-17	.684/.765	33/45	(12)	8/16	12/9	3/2	4/9	14/16
DALLAS CHRISTIAN	55/12	46/36	101-48	+53	37-76/18-69	.487/.261	17-37/8-26	.459/.308	10-12/4-6	.833/.667	63/28	+35	21/14	21/19	9/2	7/11	10/16
SOUTHERN MISS.	32/32	41/42	73-74	(1)	24-63/28-57	.381/.491	8-20/6-20	.400/.300	17-25/12-18	.680/.667	40/36	+4	8/12	10/13	0/7	8/8	14/17
LOUISIANA TECH	26/40	37/39	63-79	(16)	25-59/30-62	.424/.484	5-17/14-28	.294/.500	8-15/5-12	.533/.417	41/32	+9	10/19	14/7	1/3	2/6	11/13
Old Dominion	21/33	30/50	51-83	(32)	19-49/34-55	.388/.618	1-13/7-16	.077/.438	12-21/8-15	.571/.533	27/33	(6)	8/19	11/6	2/1	2/8	14/17
Charlotte	22/34	31/28	53-62	(9)	20-68/17-49	.294/.347	2-16/8-25	.125/.320	11-17/20-24	.647/.833	48/36	+12	7/14	13/12	3/8	4/5	18/19
UTEP	38/27	26/42	64-69	(5)	26-59/23-58	.441/.397	4-13/10-28	.308/.357	8-16/13-15	.500/.867	41/32	+9	10/17	8/4	4/7	2/5	12/13
UTEP	20/30	34/29	54-59	(5)	20-58/21-52	.345/.404	2-12/8-20	.167/.400	12-19/9-12	.632/.750	38/35	+3	7/14	13/14	1/11	5/6	15/15

Note: Game totals are displayed in the format TEAM/OPPONENT for each category

	C-USA 2020-21 RE	CAP	2020-21 C-USA PRESEASON POLL	PRESEASON ALL-CONFERENCE TEAM
	Player of the Week (School)	Fresh of the Week	1. UAB (8 first-place votes) – 190 points	Jahmir Young, Charlotte, JR, G
Week 1	Dyvion McKnight (WKU)	Tevin Brewer (FIU)	2. Louisiana Tech (6) – 184 points	Taevion Kinsey, Marshall, SR, G
Week 2	Aly Khalifa (Charlotte)	Taefale Lenard Jr. (MT)	3. WKU – 162 points	Kenneth Lofton, Jr. LA Tech, FR, F
Week 3	Kenneth Lofton, Jr. (LAT)	Rashad Bolden (USM)	4. Marshall — 147 points	Josh Anderson, WKU, SR, G
Week 4	Kenneth Lofton, Jr. (LAT)	Aly Khalifa (Charlotte)	5. Old Dominion – 130 points	Quincy Olivari, Rice, SO, G
Week 5	Taevion Kinsey (Marshall)	Denver Jones (FIU)	6. North Texas — 124 points	Tyler Stevenson, Southern Miss, JR, F
Week 6	Cameron Justice, WKU)	Kevin Kalu (UTEP)	7. Charlotte – 110 points	Tavin Lovan, UAB, JR, G
Week 7	Jahmir Young (Charlotte)	Rashad Bolden (USM)	8. Rice – 104 points	Souley Boum, UTEP, R-JR, G
Week 8	Cobe Williams (LAT)	Aaron Scott (UNT)	9. Florida Atlantic — 84 points	Thomas Bell, North Texas, SR, F
Week 9	Carl Pierre (Rice)	Aaron Scott (UNT)	10. UTEP – 82 points	Kalu Ezikpe, Old Dominion, JR, F
Week 10	Jordan Walker (UAB)	Teafale Lenard Jr. (MT)	11. UTSA – 48 points	Isaiah Crawford, LA Tech, SO, F
Week 11	Jordan Walker (UAB)	Aaron Scott (UNT)	12. Southern Miss – 42 points	
			13. FIU – 36 points	
			14. Middle Tennessee – 28 points	
				XUSA

RunWithUs

2021-22 UTSA BASKETBALL



Points 20 vs. UTEP (1/23/22) **Rebounds** 9 vs. Dallas Christian (1/3/22) Field Goals Made 7, twice, last vs. UTEP (1/23/22) **Field Goal Attempts** 15 vs. UTEP (1/23/22) **3-Pt Field Goals Made** 1, 4x, last at UTEP (1/20/22) **3-Pt Field Goal Attempts** 3, 3x, last vs. UTEP (1/23/22) Free Throws Made 6 vs. UTEP (1/23/22) Free Throw Attempts 7 vs. UTEP (1/23/22) <u>Assists</u> 6 vs. Trinity (11/6/21) <u>Steals</u> 2 vs. TAMU-CC (11/21/21) **Blocked Shots** 2 vs. Dallas Christian (1/3/22) Minutes 40 at UTEP (1/20/22))

Career Highs

Points 30 vs. Cal State Fullerton (12/16/17) **Rebounds** vs. Dallas Christian (1/3/22) Field Goals Made 1 vs. Cal State Fullerton (12/16/17) **Field Goal Attempts** 17 twice, last vs. Stanford (3/7/18) 3-Pt Field Goals Made 6 vs. CSUN (11/28/17) **3-Pt Field Goal Attempts** 13 vs. San Jose State (12/21/18) Free Throws Made 6, 4x, last vs. UTEP (1/23/22) Free Throws Attempt 8 vs. Portland State (12/21/17) <u>Assists</u> 6, twice, last vs. Trinity (11/9/21) Steals 7 at UCLA (1/5/19) **Blocked Shots** 2, twice, last vs. Arizona State (1/20/18)

1 • DARIUS McNEILL

6-3 • 185 • SENIOR - TR • GUARD

HOUSTON, TEXAS / WESTFIELD HS / CAL / SMU

As a Senior (2021-22)

• Made UTSA debut with 11 points and four rebounds, adding six assists and a steal in 29 minutes of the season opener vs. Trinity

- Played 30 minutes at Oklahoma with a steal and an assist
- Had consecutive six-point games in UTSA games vs. Texas A&M-Commerece and Denver
- Played five minutes in the first half in a win over Lamar before suffering an injury
- Bounced back after missing nearly a month due to injury, playing 14 minutes vs. UTRGV
- Logged nine minutes at Illinois State, banking in a free-throw line jumper, his first points in a month due to injury
- Had nine points in 18 minutes at UAB
- Had 13 points and nine rebounds in 17 minutes in a win over Dallas Christian
- Chiped in seven points in 17 minutes vs. Southern Miss
- Made first start since Nov. 21 on Jan. 13 at ODU
- Had the best game of his youthful UTSA career with 19 points playing the full 40 minutes at UTEP, connecting on 7 of 12 shots from the field

• Turned in 20 points on 7 of 15 shooting in the finale vs. UTEP, adding four reboudns and three assists

McNeill's 2021-22 Game-by-Game

Opponent				Tota	al	3-Point	ers	Free th	rows		Rebou	nds								
	Date	gs	min	fg-fga	pct	3fg-fga	pct	ft-fta	pct	off	def	tot	avg	pf	а	t/o	blk	stl	pts	avç
TRINITY (TX)	11/09/21	*	29	4-6	.667	1-2	.500	2-3	.667	1	3	4	4.0	4	6	2	0	1	11	11.0
at Oklahoma	11/12/21	*	30	0-3	.000	0-1	.000	0-0	.000	0	2	2	3.0	0	1	2	0	1	0	5.5
TEX. A&M-COMMERCE	11/15/21	*	21	2-3	.667	0-0	.000	2-2	1.000	0	0	0	2.0	1	1	0	0	0	6	5.7
DENVER	11/16/21	*	28	2-7	.286	0-1	.000	2-2	1.000	0	2	2	2.0	1	2	0	0	0	6	5.8
IUPUI	11/17/21	*	20	1-4	.250	1-2	.500	0-0	.000	0	1	1	1.8	1	0	0	0	0	3	5.2
A&M-CORPUS CHRISTI	11/21/21	*	25	1-5	.200	0-3	.000	0-0	.000	0	0	0	1.5	4	1	2	0	2	2	4.7
LAMAR UNIVERSITY	11/24/21		5	0-1	.000	0-1	.000	0-0	.000	0	1	1	1.4	2	0	0	0	0	0	4.0
UTRGV	12/17/21		14	0-2	.000	0-1	.000	0-0	.000	0	0	0	1.3	4	0	1	1	1	0	3.5
at Illinois St.	12/21/21		9	1-1	1.000	0-0	.000	0-0	.000	0	0	0	1.1	0	0	0	0	0	2	3.3
at UAB	01/01/22		18	4-5	.800	0-1	.000	1-2	.500	0	1	1	1.1	0	1	1	0	1	9	3.9
DALLAS CHRISTIAN	01/03/22		17	5-8	.625	1-3	.333	2-2	1.000	2	7	9	1.8	2	3	1	2	1	13	4.7
SOUTHERN MISS.	01/06/22		17	3-7	.429	1-2	.500	0-0	.000	0	1	1	1.8	2	0	0	0	0	7	4.9
LOUISIANA TECH	01/08/22		21	3-7	.429	0-1	.000	1-2	.500	0	4	4	1.9	1	1	2	0	2	7	5.1
at Old Dominion	01/13/22	*	19	1-4	.250	0-0	.000	0-0	.000	0	0	0	1.8	0	4	2	0	1	2	4.9
at Charlotte	01/15/22	*	25	3-9	.333	0-2	.000	0-0	.000	1	4	5	2.0	0	1	2	0	1	6	4.9
at UTEP	01/20/22	*	40	7-12	.583	1-2	.500	4-4	1.000	1	4	5	2.2	1	1	1	0	0	19	5.8
UTEP	01/23/22	*	36	7-15	.467	0-3	.000	6-7	.857	2	2	4	2.3	2	3	3	0	1	20	6.6
Totals		10	374	44-99	.444	5-25	.200	20-24	.833	7	32	39	2.3	25	25	19	3	12	113	6.6
Games played: 17 Minutes/game: 22.0 Points/game: 6.6 FG Pct: 44.4 3FG Pct: 20.0 FT Pct: 83.3							As Tu As St	sists/gar imovers/	game: 1. over ratio ne: 0.7	1										

McNeill's Career Stats

			Total		3-Point		F-Throw	s		Rebo	unds								Scori	ng
Season	gp-gs	min/avg	fg-fga	pct	fg-fga	pct	ft-fta	pct	off	def	tot	avg	pf	fo	ast	to	blk	stl	pts	avg
2017-18*	32-30	1051/32.8	128-336	.381	67-190	.353	40-54	.741	10	84	94	2.9	76	2	70	70	6	39	363	11.3
2018-19*	31-28	1013/32.7	122-312	.391	66-189	.349	32-46	.696	7	37	44	1.4	69	0	28	34	2	46	342	11.0
2021-22	17-10	374/22.0	44-99	.444	5-25	.200	20-24	.833	7	32	39	2.3	25	0	25	19	3	12	113	6.6
TOTAL	17-10	374/22.0	44-99	.444	5-25	.200	20-24	.833	7	32	39	2.3	25	0	25	19	3	12	113	6.6
All*	80-68	2438/30.5	294-747	.394	138-404	.342	92-124	.742	24	153	177	2.2	170	2	123	123	11	97	818	10.2



Points 13 vs. Dallas Christian (1/3/22) **Rebounds** 7 vs. USM (1/6/22) **Field Goals Made** 5 vs. Dallas Christian (1/3/22) Field Goal Attempts vs. Dallas Christian (1/3/22) 3-Pt Field Goals Made 2 vs. Dallas Christian (1/3/22) **3-Pt Field Goal Attempts** 4 vs. Dallas Christian (1/3/22) Free Throws Made 6 at UAB (1/1/22) Free Throw Attempts 6 at UAB (1/1/22) Assists 2 , 3x, last vs. Dallas Christian (1/3/22) Steals 2 vs. Sam Houston (12/11/21) **Blocked Shots**

Minutes 26 at UAB (1/1/22)

Career Highs

Points
13 vs. Dallas Christian (1/3/22)
Rebounds
7 vs. USM (1/6/22)
Field Goals Made
5 vs. Dallas Christian (1/3/22)
Field Goal Attempts
7 vs. Dallas Christian (1/3/22)
3-Pt Field Goals Made
2 vs. Dallas Christian (1/3/22)
3-Pt Field Goal Attempts
4 vs. Dallas Christian (1/3/22)
Free Throws Made
6 at UAB (1/1/22)
Free Throw Attempts
6 at UAB (1/1/22)
Assists
2, 3x, last vs. Dallas Christian (1/3/22)
Steals
2 vs. Sam Houston (12/11/21)
Blocked Shots

Minutes 26 at UAB (1/1/22)

6-8 • 180 • JUNIOR - TR • GUARD / FORWARD AUSTIN, TEXAS / AUSTIN HS / TEMPLE CC

2 • ALEU ALEU

As a Junior (2021-22)

- Made NCAA debut with five minutes off the bench vs. Lamar, grabbing a rebound
- Logged three minutes as he returns from injury in a win over St. Mary's
- Went for his first four career points in a game at Grand Canyon, playing a career-long 11 minutes with three rebounds
- Had the best game of his youthful career in a win over Sam Houston at Houston's Toyota Center, playing 22 minutes, sinking a key corner 3-pointer, with three boards, two steals and two assists
- Missed the UTRGV and ISU games due to UTSA COVID-19 Health and Safety Protocols
- Made first career start at UAB, playing 26 minutes with six points, four rebounds and two assists
- Poured in 13 games on 5 of 7 shooting with five rebounds and two assists in 19 minutes in a win over Dallas Christian
- Had 11 points, seven rebounds and an assist in 23 minutes vs. Southern Miss
- Suffered a season-ending injury at Charlotte after hitting a 3-pointer

Aleu's 2021-22 (Game-by-Game
------------------	--------------

				Tota	al	3-Poin	ters	Free th	rows		Rebou	nds								
Opponent	Date	gs	min	fg-fga	pct	3fg-fga	pct	ft-fta	pct	off	def	tot	avg	pf	а	t/o	blk	stl	pts	avg
LAMAR UNIVERSITY	11/24/21		5	0-3	.000	0-2	.000	0-0	.000	0	1	1	1.0	0	0	1	0	0	0	0.0
ST. MARY'S (TX)	11/29/21		3	0-1	.000	0-1	.000	0-0	.000	0	0	0	0.5	0	0	1	0	0	0	0.0
at Grand Canyon	12/02/21		11	1-3	.333	0-0	.000	2-2	1.000	2	1	3	1.3	2	0	0	0	0	4	1.3
vs Sam Houston State	12/11/21		22	1-5	.200	1-3	.333	0-0	.000	1	2	3	1.8	3	2	0	0	2	3	1.8
at UAB	01/01/22	*	26	0-5	.000	0-1	.000	6-6	1.000	2	2	4	2.2	3	2	1	0	0	6	2.6
DALLAS CHRISTIAN	01/03/22	*	19	5-7	.714	2-4	.500	1-2	.500	2	3	5	2.7	2	2	3	0	0	13	4.3
SOUTHERN MISS.	01/06/22	*	23	4-9	.444	1-3	.333	2-2	1.000	2	5	7	3.3	1	1	4	0	0	11	5.3
LOUISIANA TECH	01/08/22	*	19	0-1	.000	0-1	.000	0-0	.000	0	0	0	2.9	2	1	1	0	0	0	4.6
at Old Dominion	01/13/22		20	0-1	.000	0-1	.000	2-4	.500	1	0	1	2.7	2	0	2	0	1	2	4.3
at Charlotte	01/15/22		3	1-1	1.000	1-1	1.000	0-0	.000	0	0	0	2.4	0	0	1	0	0	3	4.2
Totals		4	151	12-36	.333	5-17	.294	13-16	.813	10	14	24	2.4	15	8	14	0	3	42	4.2
Games played: 10							Re	bounds/	game: 2.4	4										
Minutes/game: 15.1								sists/gar	•											
Points/game: 4.2									game: 1.4	1										
FG Pct: 33.3									over ratio											
3FG Pct: 29.4								eals/gam												
FT Pct: 81.3								J												

Aleu's Career Stats

			Total		3-Point		F-Throw	s		Rebo	unds								Scori	ng
Season	gp-gs	min/avg	fg-fga	pct	fg-fga	pct	ft-fta	pct	off	def	tot	avg	pf	fo	ast	to	blk	stl	pts	avg
2021-22	10-4	151/15.1	12-36	.333	5-17	.294	13-16	.813	10	14	24	2.4	15	0	8	14	0	3	42	4.2
TOTAL	10-4	151/15.1	12-36	.333	5-17	.294	13-16	.813	10	14	24	2.4	15	0	8	14	0	3	42	4.2



Points vs. St. Mary's (11/29/21) **Rebounds** 11 vs. St. Mary's (11/29/21) Field Goals Made vs. St. Mary's (11/29/21) **Field Goal Attempts** 19 vs. TAMU-Commerce (11/15/21) **3-Pt Field Goals Made** 5 at Oklahoma (11/12/21) **3-Pt Field Goal Attempts** 12 at Oklahoma (11/12/21) Free Throws Made vs. Lamar (11/24/21) Free Throw Attempts 9 vs. St. Mary's (11/29/21) Assi<u>sts</u> 4, twice, last vs. St. Mary's (11/29/21) <u>Steals</u> 3, twice, last vs. IUPUI (11/17/21) **Blocked Shots** 1, twice, last vs. TAMU-CC (11/21/21) <u>Minutes</u> 34 at Illinois State (12/21/21)

DHEIU DEING 3 •

6-5 • 175 • JUNIOR - TR • GUARD

HIGH POINT, N.C. / HIGH POINT CENTRAL HS / USK AIKEN / DODGE CITY [KAN.] CC

As a Junior (2021-22)

• Made UTSA debut with 13 points, five rebounds, four assists and three steals in 23 minutes of the season opener vs. Trinity, splashing three 3-pointers

- Led the team with 15 points at Oklahoma, splashing five 3-pointers in 12 attempts
- Had 16 points and nine boards vs. Texas A&M-Commerece
- Went for 11 points and eight rebounds vs. Denver

 Had a career-high and game-best 20 points with five rebounds in a win over IUPUI, scoring seven straight points during a 9-0 run to close the game and 11 of UTSA's 16-3 run to finish off a comeback win, including the go-ahead free throws

• Went for 11 points and seven rebounds vs. Texas A&M-Corpus Christi

• Had a career-high 26 points, three assists and three rebounds in a win over Lamar, going 7 of 7 from the free-throw line

- Splashed 27 points with 11 rebounds for his first career double-double in a win over St. Mary's
- Had 11 points, four rebounds and an assist at Grand Canyon, going 5 of 13 from the field and 1 of 6 at Grand Canyon

• Poured in a game-high 26 points on 8 of 18 shooting and 4 of 10 from deep, adding a 6 of 6 mark from the line in a win over Sam Houston in Houston's Toyota Center, adding three boards, two steals and one assist in 32 minutes

- Had seven points and eight boards in a loss to UTRGV
- Collected 14 points, five rebounds and two assists in 34 minutes at Illinois State

Deing's	2021-22	Game-by-Game

IUPUI 11/17/21 * 27 7-17 .412 2-6 .333 4-6 .667 3 2 5 6.0 0 1 0 0 3 20 A&M-CORPUS CHRISTI 11/12/121 * 26 4.17 .235 1-10 .100 2.4 .500 3 4 7 6.2 0 1 2 1 1 11 LAMAR UNIVERSITY 11/12/121 * 26 4.17 .235 1.40 .100 2.4 .500 3 4 7 6.2 0 1 2 1 1 11 LAMAR UNIVERSITY 11/12/121 * 34 8.14 .571 3.7 .429 7.7 1.000 1 2 3 5.7 1 3 0 2 27 at Grand Canyon 12/02/21 * 32 8.18 .444 4.10 .000 0 3 3 5.8 2 1 3 0 2 26 utrs Sam Houston State 12/17/21 *<	Opponent Date gs min fg-fga pct ft-fta pct off def tot avg pf a to bik stil pts TRINITY (TX) 11/09/21 * 23 4-7 571 3-6 500 2-3 667 0 5 5 0.0 2 4 1 1 3 13 at Oklahoma 11/1/2/1 * 26 5-15 .333 5-12 .417 0-0 0.00 1 2 3 4.0 1 0 0.00 1 2 3 4.0 1 0 0.2 0 0 15 TEX A&M-COMMERCE 11/15/21 * 26 4-17 .235 1-10 100 2.4 500 3 4 7 6.2 0 1 0 2.6 ST. MARY'S (TX) 11/2/121 * 35 9-18 .500 3-9 .333 6-9 <td< th=""><th></th><th></th><th></th><th></th><th></th><th></th><th></th><th></th><th></th><th></th><th></th><th></th><th></th><th></th><th></th><th></th><th></th><th></th><th></th><th></th></td<>																				
TRINITY (TX) 11/09/21 * 23 4-7 .571 3-6 .500 2-3 .667 0 5 5 5.0 2 4 1 1 3 13 at Oklahoma 11/1/2/21 * 26 5-15 .333 5-12 .417 0-0 .000 1 2 3 4.0 1 0 2 0 0 15 TEX. A&M-COMMERCE 11/15/21 * 23 4-9 .444 24 .500 1-3 .333 2 6 8 6.3 2 0 2 1 1 1 0 3 2 0 0 1 0 0 3 2 0 0 1 0 0 3 2 0 0 1 1 0 0 3 2 5 6.0 0 1 0 0 3 2 5 6.0 0 1 0 0 3 2 5 6.0 0 1 0 0 3 3 3<	TRINITY (TX) 11/09/21 * 23 4-7 .571 3-6 .500 2-3 .667 0 5 5 0 2 4 1 1 3 13 at Oklahoma 11/1/2/21 * 26 5-15 .333 5-12 .417 0-0 .000 1 2 3 4.0 1 0 2 0 0 15 TEX. A&M-COMMERCE 11/15/21 * 32 6-19 .316 2-10 .200 2-2 1.000 3 6 9 5.7 2 0 2 16 DENVER 11/16/21 * 23 4-9 .444 2-4 .500 1.3 .333 2 6 8 6.3 2 0 2 0 0 3 20 A 1 1 1 1 1 1 1 1 1 1 1 1 1 0 0 3 2 5 6.0 0 1 0 0 3 2 5 7 <th></th> <th></th> <th></th> <th></th> <th>Total</th> <th> </th> <th>3-Pointe</th> <th>ers</th> <th>Free th</th> <th>rows</th> <th></th> <th>Rebou</th> <th>nds</th> <th></th> <th></th> <th></th> <th></th> <th></th> <th></th> <th></th>					Total		3-Pointe	ers	Free th	rows		Rebou	nds							
at Oklahoma 11/12/21 * 26 5-15 .333 5-12 .417 0-0 .000 1 2 3 4.0 1 0 2 0 0 15 TEX. A&M-COMMERCE 11/15/21 * 32 6-19 .316 2-10 200 2-2 1.000 3 6 9 5.7 2 0 2 16 DENVER 11/16/21 * 23 4-9 .444 2-4 .500 1-3 .333 2 6 8 6.3 2 0 0 11 LIPUI 11/17/21 * 27 7.71 .412 2-6 .333 4-6 .667 2 9 1 0 0 3 2 2 5.7 1 3 1 0 0 2 2 5 6.00 1 2 3 5.7 1 3 1 0 0 2 2 7 1 1 1 1 1 1 1 1 1 3 0	at Oklahoma 11/12/21 * 26 5-15 .333 5-12 .417 0-0 .000 1 2 3 4.0 1 0 2 0 0 15 TEX. A&M-COMMERCE 11/15/21 * 32 6-19 .316 2-10 .200 2-2 1.000 3 6 9 5.7 2 0 2 16 DENVER 11/16/21 * 23 4-9 .444 2-4 .500 1-3 .333 2 6 8 6.3 2 0 0 10 0 3 2 0 2 1 1 10 1 7 7 7 1.412 2-6 .333 4-6 667 2 0 1 0 0 3 1 0 1 0 0 2 7 1.000 1 2 3 5.7 1 3 1 0 0 2 2 7 1 1 1 1 1 1 1 1 1 1	Opponent	Date	gs	min	fg-fga		3fg-fga	pct	ft-fta	pct	off	def	tot		pf	а	t/o	blk	stl	pts
TEX. A&M-COMMERCE 11/15/21 * 32 6-19 .316 2-10 200 2-2 1.000 3 6 9 5.7 2 0 2 0 1 DENVER 11/16/21 * 23 4.9 .444 2.4 .500 1.3 .333 2 6 8 6.3 2 0 0 0 3 20 A&M-CORPUS CHRISTI 11/1/21/21 * 26 .417 .235 1-10 .100 2.4 .500 3 4 7 6.2 0 1 0 2 2 5 6.0 1 1 0 2 2 1 1 1 0 0 3 6 6 7 2 1 1 1<	TEX. A&M-COMMERCE 11/15/21 * 32 6-19 316 2-10 200 2-2 1.000 3 6 9 5.7 2 0 2 0 1 DENVER 11/16/21 * 23 4-9 .444 2-4 .500 1-3 .333 2 6 8 6.3 2 0 0 1 1 IUPUI 11/17/21 * 27 7-17 .412 2-6 .333 4-6 .667 3 2 5 6.0 0 1 0 0 3 20 A&M-CORPUS CHRISTI 11/2/121 * 34 8-14 .571 3-7 .429 7.7 1.000 1 2 3 5.7 1 3 10 0 2.6 ST. MARY'S (TX) 11/29/21 * 35 9-18 .500 3-9 .333 6-9 .667 2 9 11 6.4 1 4 3 0 2 2 7 at Grand Canyon 12/02/21 *	TRINITY (TX)	11/09/21	*	23	4-7	.571	3-6	.500	2-3	.667	0	5	5	5.0	2	4	1	1	3	13
DENVER 11/16/21 * 23 4-9 .444 2-4 .500 1-3 .333 2 6 8 6.3 2 0 2 0 0 11 IUPUI 11/17/21 * 27 7.17 .412 2.6 .333 4.6 .667 3 2 5 6.0 0 1 0 0 3 20 A&M-CORPUS CHRISTI 11/12/121 * 26 4.17 .235 1.10 .100 2.4 .500 3 4 7 6.2 0 1 2 1 1 11 LAMAR UNIVERSITY 11/12/121 * 34 8.14 .571 3.7 4.29 7.7 1.000 1 2 3 5.7 1 1 0 2.6 Strand Canyon 12/02/21 * 26 5.13 .385 1.6 1.67 0.00 0 3 3 5.8 2 1 3 0 2 2 7 at Imos 2.6 1.13 0 2 <td>DENVER 11/16/21 * 23 4-9 .444 2-4 .500 1-3 .333 2 6 8 6.3 2 0 2 0 0 11 IUPUI 11/1/7/21 * 27 7-17 .412 2-6 .333 4-6 .667 3 2 5 6.0 0 1 0 0 3 20 A&M-CORPUS CHRISTI 11/2/1/21 * 26 4-17 .235 1-10 .100 2-4 .500 3 4 7 6.2 0 1 2 1 1 11 LAMAR UNIVERSITY 11/2/2/1 * 34 8-14 .571 3-7 4.29 7-7 1.000 1 2 3 5.7 3 1 0 2.6 ST. MARY'S (TX) 11/29/21 * 35 9-18 .500 3-9 .333 6-9 .667 2 9 11 6.4 1 4 3 0 2 2 7 at 1 1 3 0</td> <td>at Oklahoma</td> <td>11/12/21</td> <td>*</td> <td>26</td> <td>5-15</td> <td>.333</td> <td>5-12</td> <td>.417</td> <td>0-0</td> <td>.000</td> <td>1</td> <td>2</td> <td>3</td> <td>4.0</td> <td>1</td> <td>0</td> <td>2</td> <td>0</td> <td>0</td> <td>15</td>	DENVER 11/16/21 * 23 4-9 .444 2-4 .500 1-3 .333 2 6 8 6.3 2 0 2 0 0 11 IUPUI 11/1/7/21 * 27 7-17 .412 2-6 .333 4-6 .667 3 2 5 6.0 0 1 0 0 3 20 A&M-CORPUS CHRISTI 11/2/1/21 * 26 4-17 .235 1-10 .100 2-4 .500 3 4 7 6.2 0 1 2 1 1 11 LAMAR UNIVERSITY 11/2/2/1 * 34 8-14 .571 3-7 4.29 7-7 1.000 1 2 3 5.7 3 1 0 2.6 ST. MARY'S (TX) 11/29/21 * 35 9-18 .500 3-9 .333 6-9 .667 2 9 11 6.4 1 4 3 0 2 2 7 at 1 1 3 0	at Oklahoma	11/12/21	*	26	5-15	.333	5-12	.417	0-0	.000	1	2	3	4.0	1	0	2	0	0	15
IUPUI 11/17/21 * 27 7-17 .412 2-6 .333 4-6 .667 3 2 5 6.0 0 1 0 0 3 20 A&M-CORPUS CHRISTI 11/12/12/1 * 26 4-17 235 1-10 100 2.4 500 3 4 7 6.2 0 1 2 1 1 11 LAMAR UNIVERSITY 11/24/21 * 34 8-14 .571 3-7 4/29 7-7 1.000 1 2 3 5.7 1 3 1 0 0 2 ST. MARY'S (TX) 11/29/21 * 35 9-18 .500 3-9 .333 6-9 .667 2 9 11 4 3 0 2 2 7 at Grand Canyon 12/02/21 * 26 5-13 .385 1-6 .167 0-00 0 3 3 5.8 2 1 3 0 0 11 VBGW 12/21/21 * <t< td=""><td>IUPUI 11/17/21 * 27 7-17 .412 2-6 .333 4-6 .667 3 2 5 6.0 0 1 0 0 3 20 A&M-CORPUS CHRISTI 11/2/121 * 26 4-17 .235 1-10 .100 2-4 .500 3 4 7 6.2 0 1 2 1 1 11 LAMAR UNIVERSITY 11/2/2/1 * 34 8-14 .571 3-7 4.29 7-7 1.000 1 2 3 5.7 1 3 1 0 0 2 ST.MARY'S (TX) 11/24/21 * 34 8-14 .571 3-7 4.00 1 4 4 3 0 0 2 2 3 5.7 1 3 1 0 0 2 3 5.7 1 3 0 0 2 2 1 4 4 0 2 7 11 ssam Houston State 12/11/21 * 32 8-18 .444</td></t<> <td>TEX. A&M-COMMERCE</td> <td>11/15/21</td> <td>*</td> <td>32</td> <td>6-19</td> <td>.316</td> <td>2-10</td> <td>.200</td> <td>2-2</td> <td>1.000</td> <td>3</td> <td>6</td> <td>9</td> <td>5.7</td> <td>2</td> <td>0</td> <td>2</td> <td>0</td> <td>2</td> <td>16</td>	IUPUI 11/17/21 * 27 7-17 .412 2-6 .333 4-6 .667 3 2 5 6.0 0 1 0 0 3 20 A&M-CORPUS CHRISTI 11/2/121 * 26 4-17 .235 1-10 .100 2-4 .500 3 4 7 6.2 0 1 2 1 1 11 LAMAR UNIVERSITY 11/2/2/1 * 34 8-14 .571 3-7 4.29 7-7 1.000 1 2 3 5.7 1 3 1 0 0 2 ST.MARY'S (TX) 11/24/21 * 34 8-14 .571 3-7 4.00 1 4 4 3 0 0 2 2 3 5.7 1 3 1 0 0 2 3 5.7 1 3 0 0 2 2 1 4 4 0 2 7 11 ssam Houston State 12/11/21 * 32 8-18 .444	TEX. A&M-COMMERCE	11/15/21	*	32	6-19	.316	2-10	.200	2-2	1.000	3	6	9	5.7	2	0	2	0	2	16
A&M-CORPUS CHRISTI 11/21/21 * 26 4-17 .235 1-10 .100 2-4 .500 3 4 7 6.2 0 1 2 1 1 1 LAMAR UNIVERSITY 11/24/21 * 34 8-14 .571 3-7 4.29 7-7 1.000 1 2 3 5.7 1 3 1 0 0 26 ST. MARY'S (TX) 11/29/21 * 35 9-18 .500 3-9 .333 6-9 .667 2 9 11 6.4 1 4 3 0 2 27 at Grand Canyon 12/02/21 * 26 5-13 .385 1-6 .167 0-0 .000 0 3 3 5.8 2 1 3 0 2 2 2 UTRGV 12/17/21 * 27 3-18 .167 0-8 .000 1-2 5.00 3 5 8 6.0 2 1 4 0 2 7 at l	A&M-CORPUS CHRISTI 11/21/21 * 26 4-17 .235 1-10 .100 2-4 .500 3 4 7 6.2 0 1 2 1 1 1 LAMAR UNIVERSITY 11/24/21 * 34 8-14 .571 3.7 .429 7.7 1.000 1 2 3 5.7 1 3 1 0 0 26 ST. MARY'S (TX) 11/29/21 * 35 9-18 .500 3-9 .333 6-9 .667 2 9 11 6.4 1 4 3 0 2 .27 at Grand Canyon 12/02/21 * 26 5-13 .385 1-6 .167 0-0 .000 0 4 6.1 4 1 3 0 2 2 76 ut Grand Canyon 12/21/121 * 34 5-16 .167 0-8 .000 1 4 5.8 2 1 3 0 2 7 at lliniois St. 12/217/21 *	DENVER	11/16/21	*	23	4-9	.444	2-4	.500	1-3	.333	2	6	8	6.3	2	0	2	0	0	11
LAMAR UNIVERSITY 11/24/21 * 34 8-14 .571 3-7 .429 7-7 1.000 1 2 3 5.7 1 3 1 0 0 26 ST. MARY'S (TX) 11/29/21 * 35 9-18 .500 3-9 .333 6-9 .667 2 9 11 6.4 1 4 3 0 2 27 at Grand Canyon 12/21/21 * 26 5-13 .385 1-6 .167 0-0 .000 0 4 4 6.1 4 1 3 0 0 11 vs Sam Houston State 12/17/21 * 22 3.18 .167 0-8 .000 1-2 .500 3 5 8 6.0 2 1 4 0 2 2 0 1 14 3 0 0 2 2 0 1 14 3 0 0 2 2 0 1 14 0 2 2 0 1 14 <t< td=""><td>LAMAR UNIVERSITY 11/24/21 * 34 8-14 .571 3-7 .429 7-7 1.000 1 2 3 5.7 1 3 1 0 0 26 ST. MARY'S (TX) 11/29/21 * 35 9-18 .500 3-9 .333 6-9 .667 2 9 11 6.4 1 4 3 0 2 27 at Grand Canyon 12/21/21 * 26 5-13 .385 1-6 .167 0-0 .000 0 4 4 6.1 4 1 3 0 0 11 vs Sam Houston State 12/17/21 * 22 3.18 .167 0-8 .000 1-2 .500 3 5 8 6.0 2 1 4 0 2 2 0 1 14 3 0 0 2 2 0 1 14 3 0 0 2 2 0 1 14 0 2 2 0 1 14 <t< td=""><td>IUPUI</td><td>11/17/21</td><td>*</td><td>27</td><td>7-17</td><td>.412</td><td>2-6</td><td>.333</td><td>4-6</td><td>.667</td><td>3</td><td>2</td><td>5</td><td>6.0</td><td>0</td><td>1</td><td>0</td><td>0</td><td>3</td><td>20</td></t<></td></t<>	LAMAR UNIVERSITY 11/24/21 * 34 8-14 .571 3-7 .429 7-7 1.000 1 2 3 5.7 1 3 1 0 0 26 ST. MARY'S (TX) 11/29/21 * 35 9-18 .500 3-9 .333 6-9 .667 2 9 11 6.4 1 4 3 0 2 27 at Grand Canyon 12/21/21 * 26 5-13 .385 1-6 .167 0-0 .000 0 4 4 6.1 4 1 3 0 0 11 vs Sam Houston State 12/17/21 * 22 3.18 .167 0-8 .000 1-2 .500 3 5 8 6.0 2 1 4 0 2 2 0 1 14 3 0 0 2 2 0 1 14 3 0 0 2 2 0 1 14 0 2 2 0 1 14 <t< td=""><td>IUPUI</td><td>11/17/21</td><td>*</td><td>27</td><td>7-17</td><td>.412</td><td>2-6</td><td>.333</td><td>4-6</td><td>.667</td><td>3</td><td>2</td><td>5</td><td>6.0</td><td>0</td><td>1</td><td>0</td><td>0</td><td>3</td><td>20</td></t<>	IUPUI	11/17/21	*	27	7-17	.412	2-6	.333	4-6	.667	3	2	5	6.0	0	1	0	0	3	20
ST. MARY'S (TX) 11/29/21 * 35 9-18 .500 3-9 .333 6-9 .667 2 9 11 6.4 1 4 3 0 2 27 at Grand Canyon 12/21/21 * 26 5-13 .385 1-6 .167 0-0 .000 0 4 4 1 4 3 0 2 27 vs Sam Houston State 12/11/21 * 32 8-18 .444 4-10 .400 6-6 1.000 0 3 3 5.8 2 1 3 0 0 2 26 UTRGV 12/17/21 * 32 8-18 .444 4-10 .400 6-6 1.000 0 3 3 5.8 2 1 3 0 2 2 0 1 1 4 3 0 2 2 0 1 1 4 3 0 2 2 2 0 1 1 4 3 0 2 2 2	ST. MARY'S (TX) 11/29/21 * 35 9-18 .500 3-9 .333 6-9 .667 2 9 11 6.4 1 4 3 0 2 27 at Grand Canyon 12/21/21 * 26 5-13 .385 1-6 .167 0-0 .000 0 4 4 1 4 3 0 2 27 vs Sam Houston State 12/11/21 * 32 8-18 .444 4-10 .400 6-6 1.000 0 3 3 5.8 2 1 3 0 0 2 26 UTRGV 12/17/21 * 32 8-18 .444 4-10 .400 6-6 1.000 0 3 3 5.8 2 1 3 0 2 2 0 1 1 4 3 0 2 2 0 1 1 4 3 0 2 2 2 0 1 1 4 3 0 2 2 2	A&M-CORPUS CHRISTI	11/21/21	*	26	4-17	.235	1-10	.100	2-4	.500	3	4	7	6.2	0	1	2	1	1	11
at Grand Canyon 12/02/21 * 26 5-13 .385 1-6 .167 0-0 .000 0 4 4 6.1 4 1 3 0 0 1 vs Sam Houston State 12/11/21 * 32 8-18 .444 4-10 .400 6-6 1.000 0 3 3 5.8 2 1 3 0 0 2 2 UTRGV 12/17/21 * 37 3-18 .167 0-8 .000 1-2 .500 3 5 8 6.0 2 1 4 0 2 7 at Illinois St. 12/21/21 * 34 5-16 .313 2-8 250 2-2 1.000 1 4 5 5.9 0 2 0 1 1 4 0 2 0 1 1 4 0 2 2 1 1 1 1 4 0 2 2 1 1 1 4 0 2 2 1 <td< td=""><td>at Grand Canyon 12/02/21 * 26 5-13 .385 1-6 .167 0-0 .000 0 4 4 6.1 4 1 3 0 0 1 vs Sam Houston State 12/11/21 * 32 8-18 .444 4-10 .400 6-6 1.000 0 3 3 5.8 2 1 3 0 0 2 2 UTRGV 12/17/21 * 37 3-18 .167 0-8 .000 1-2 .500 3 5 8 6.0 2 1 4 0 2 7 at Illinois St. 12/21/21 * 34 5-16 .313 2-8 250 2-2 1.000 1 4 5 5.9 0 2 0 1 1 4 0 2 0 1 1 4 0 2 2 1 1 1 1 4 0 2 2 1 1 1 4 0 2 2 1 <td< td=""><td>LAMAR UNIVERSITY</td><td>11/24/21</td><td>*</td><td>34</td><td>8-14</td><td>.571</td><td>3-7</td><td>.429</td><td>7-7</td><td>1.000</td><td>1</td><td>2</td><td>3</td><td>5.7</td><td>1</td><td>3</td><td>1</td><td>0</td><td>0</td><td>26</td></td<></td></td<>	at Grand Canyon 12/02/21 * 26 5-13 .385 1-6 .167 0-0 .000 0 4 4 6.1 4 1 3 0 0 1 vs Sam Houston State 12/11/21 * 32 8-18 .444 4-10 .400 6-6 1.000 0 3 3 5.8 2 1 3 0 0 2 2 UTRGV 12/17/21 * 37 3-18 .167 0-8 .000 1-2 .500 3 5 8 6.0 2 1 4 0 2 7 at Illinois St. 12/21/21 * 34 5-16 .313 2-8 250 2-2 1.000 1 4 5 5.9 0 2 0 1 1 4 0 2 0 1 1 4 0 2 2 1 1 1 1 4 0 2 2 1 1 1 4 0 2 2 1 <td< td=""><td>LAMAR UNIVERSITY</td><td>11/24/21</td><td>*</td><td>34</td><td>8-14</td><td>.571</td><td>3-7</td><td>.429</td><td>7-7</td><td>1.000</td><td>1</td><td>2</td><td>3</td><td>5.7</td><td>1</td><td>3</td><td>1</td><td>0</td><td>0</td><td>26</td></td<>	LAMAR UNIVERSITY	11/24/21	*	34	8-14	.571	3-7	.429	7-7	1.000	1	2	3	5.7	1	3	1	0	0	26
at Grand Canyon 12/02/21 * 26 5-13 .385 1-6 .167 0-0 .000 0 4 4 6.1 4 1 3 0 0 1 vs Sam Houston State 12/11/21 * 32 8-18 .444 4-10 .400 6-6 1.000 0 3 3 5.8 2 1 3 0 0 2 2 UTRGV 12/17/21 * 32 8-18 .167 0-8 .000 1-2 .500 3 5 8 6.0 2 1 4 0 2 7 at Illinois St. 12/17/21 * 34 5-16 .313 2-8 250 2-2 1.000 1 4 5 5.9 0 2 0 1 1 4 0 1 4 5.7 17 18 27 2 18 199 Games played: 13 3 366 68-192 .354 28-100 .20 35-4 .761 20 54	at Grand Canyon 12/02/21 * 26 5-13 .385 1-6 .167 0-0 .000 0 4 4 6.1 4 1 3 0 0 1 vs Sam Houston State 12/11/21 * 32 8-18 .444 4-10 .400 6-6 1.000 0 3 3 5.8 2 1 3 0 0 2 2 UTRGV 12/17/21 * 32 8-18 .167 0-8 .000 1-2 .500 3 5 8 6.0 2 1 4 0 2 7 at Illinois St. 12/17/21 * 34 5-16 .313 2-8 250 2-2 1.000 1 4 5 5.9 0 2 0 1 1 4 0 1 4 5.7 17 18 27 2 18 199 Games played: 13 3 366 68-192 .354 28-100 .20 35-4 .761 20 54	ST. MARY'S (TX)	11/29/21	*	35	9-18	.500	3-9	.333	6-9	.667	2	9	11	6.4	1	4	3	0	2	27
UTRGV 12/17/21 * 27 3-18 .167 0-8 .000 1-2 .500 3 5 8 6.0 2 1 4 0 2 7 at Illinois St. 12/21/21 * 34 5-16 .313 2-8 250 2-2 1.000 1 4 5 5.9 0 2 2 0 1 14 at UAB 01/01/22 * 21 0-11 .000 0-4 .000 2-2 1.000 1 4 5.7 0 0 2 0 1 14 at UAB 01/01/22 * 21 0-11 .000 0-4 .000 2-2 1.000 1 4 5.7 0 0 2 0 2 2 2 1 14	UTRGV 12/17/21 * 27 3-18 .167 0-8 .000 1-2 .500 3 5 8 6.0 2 1 4 0 2 7 at Illinois St. 12/21/21 * 34 5-16 .313 2-8 250 2-2 1.000 1 4 5 5.9 0 2 2 0 1 14 at UAB 01/01/22 * 21 0-11 .000 0-4 .000 2-2 1.000 1 4 5.7 0 0 2 0 1 14 at UAB 01/01/22 * 21 0-11 .000 0-4 .000 2-2 1.000 1 4 5.7 0 0 2 0 2 2 2 1 14	at Grand Canyon	12/02/21	*	26	5-13	.385	1-6	.167	0-0	.000	0	4	4	6.1	4	1	3	0	0	11
UTRGV 12/17/21 * 27 3-18 .167 0-8 .000 1-2 .500 3 5 8 6.0 2 1 4 0 2 7 at Illinois St. 12/2/1/21 * 34 5-16 .313 2-8 250 2-2 1.000 1 4 5 5.9 0 2 2 0 1 14 at UAB 01/01/22 * 21 0-11 .000 0-4 .000 2-2 1.000 1 4 5 5.9 0 2 2 0 1 14 at UAB 01/01/22 * 21 0-11 .000 0-4 .000 2-2 1.000 1 2 3 5.7 0 0 2 2 2 13 Games played: 13 .13 366 68-192 .354 28-10 .280 35-46 .761 20 54 74 5.7 17 18 27 2 18 19 Games played: 13 .14 <	UTRGV 12/17/21 * 27 3-18 .167 0-8 .000 1-2 .500 3 5 8 6.0 2 1 4 0 2 7 at Illinois St. 12/2/1/21 * 34 5-16 .313 2-8 250 2-2 1.000 1 4 5 5.9 0 2 2 0 1 14 at UAB 01/01/22 * 21 0-11 .000 0-4 .000 2-2 1.000 1 4 5 5.9 0 2 2 0 1 14 at UAB 01/01/22 * 21 0-11 .000 0-4 .000 2-2 1.000 1 2 3 5.7 0 0 2 2 2 13 Games played: 13 .13 366 68-192 .354 28-10 .280 35-46 .761 20 54 74 5.7 17 18 27 2 18 19 Games played: 13 .14 <	vs Sam Houston State	12/11/21	*	32	8-18	.444	4-10	.400	6-6	1.000	0	3	3	5.8	2	1	3	0	2	26
at Illinois St. 12/21/21 * 34 5-16 .313 2-8 .250 2-2 1.000 1 4 5 5.9 0 2 2 0 1 14 at UAB 01/01/22 * 21 0-11 000 0-4 000 2-2 1.000 1 2 3 5.7 0 0 2 0 2 3 5.7 17 18 27 2 18 199 3 366 68-192 .55 .55 .57 .57 .58 17 18 27 2 18 199 18 199 .57 <	at Illinois St. 12/21/21 * 34 5-16 .313 2-8 .250 2-2 1.000 1 4 5 5.9 0 2 2 0 1 14 at UAB 01/01/22 * 21 0-11 000 0-4 000 2-2 1.000 1 2 3 5.7 0 0 2 0 2 3 5.7 17 18 27 2 18 199 3 366 68-192 .55 .55 .57 .57 .58 17 18 27 2 18 199 18 199 .57 <		12/17/21	*	27	3-18	.167	0-8	.000	1-2	.500	3	5	8	6.0	2	1	4	0	2	7
at UAB 01/01/22 * 21 0.11 .000 0.4 .000 2.2 1.000 1 2 3 5.7 0 0 2 0 2 2 2 Totals 13 366 68-192 .354 28-100 .280 35-46 .761 20 54 74 5.7 17 18 27 2 18 199 Games played: 13 Minutes/game: 28.2 Kebounds/game: 5.7 Kebounds/game: 1.4 Kebounds/game: 2.1 Kebounds/game: 2.1 Kebounds/game: 2.1 Kebounds/game: 1.4 K	at UAB 01/01/22 * 21 0.11 .000 0.4 .000 2.2 1.000 1 2 3 5.7 0 0 2 0 2 2 2 Totals 13 366 68-192 .354 28-100 .280 35-46 .761 20 54 74 5.7 17 18 27 2 18 199 Games played: 13 Minutes/game: 28.2 Kebounds/game: 5.7 Kebounds/game: 1.4 Kebounds/game: 2.1 Kebounds/game: 2.1 Kebounds/game: 2.1 Kebounds/game: 1.4 K	at Illinois St.				5-16	.313	2-8	.250	2-2	1.000	1	4	5	5.9		2	2	0		14
Games played: 13 Rebounds/game: 5.7 Minutes/game: 28.2 Assists/game: 1.4 Points/game: 15.3 Turnovers/game: 2.1 FG Pct: 35.4 Assist/furnover ratio: 0.7 3FG Pct: 28.0 Steals/game: 1.4	Games played: 13 Rebounds/game: 5.7 Minutes/game: 28.2 Assists/game: 1.4 Points/game: 15.3 Turnovers/game: 2.1 FG Pct: 35.4 Assist/furnover ratio: 0.7 3FG Pct: 28.0 Steals/game: 1.4	at UAB	01/01/22	*	21	0-11	.000	0-4	.000	2-2	1,000	1	2	3	5.7	0	0	2	0	2	2
Games played: 13 Rebounds/game: 5.7 Minutes/game: 28.2 Assist/game: 1.4 Points/game: 15.3 Tumovers/game: 2.1 FG Pct: 35.4 Assist/furnover ratio: 0.7 3FG Pct: 28.0 Steals/game: 1.4	Games played: 13 Rebounds/game: 5.7 Minutes/game: 28.2 Assist/game: 1.4 Points/game: 15.3 Tumovers/game: 2.1 FG Pct: 35.4 Assist/furnover ratio: 0.7 3FG Pct: 28.0 Steals/game: 1.4	Totals		13	366	68-192	354	28-100	280	35-46	761	20	54	74	57	17	18	27	2	18	199
		FG Pct: 35.4							As	ssist/turn	over ratio										
		FG Pct: 35.4 3FG Pct: 28.0							As St	ssist/turn eals/gam	over ratio ne: 1.4										
		FG Pct: 35.4 3FG Pct: 28.0							As St	ssist/turn eals/gam	over ratio ne: 1.4										
Deing's Career Stats	Deing's Career Stats	FG Pct: 35.4 3FG Pct: 28.0					Deiı	ng′s (As St Bl	ssist/turn æals/garr ocks/gar	over ratio ne: 1.4 ne: 0.2	: 0.7									
		FG Pct: 35.4 3FG Pct: 28.0		Tota	al				As St BI	ssist/turn æals/garr ocks/gar	over ratio ne: 1.4 ne: 0.2	: 0.7									Scori

761 2021-22 13-13 366/28.2 68-192 .354 28-100 .280 35-46 20 54 74 5.7 17 0 18 27 2 18 199 15.3 TOTAL 13-13 366/28.2 68-192 354 28-100 280 35-46 .761 20 54 74 5.7 17 Ω 18 27 2 18 199 15.3

Career Highs

Points

27 vs. St. Mary's (11/29/21)
Rebounds
11 vs. St. Mary's (11/29/21)
Field Goals Made
9 vs. St. Mary's (11/29/21)
Field Goal Attempts
19 vs. TAMU-Commerce (11/15/21)
3-Pt Field Goals Made
5 at Oklahoma (11/12/21)
3-Pt Field Goal Attempts
12 at Oklahoma (11/12/21)
Free Throws Made
7 vs. Lamar (11/24/21)
Free Throw Attempts
9 vs. St. Mary's (11/29/21)
Assists
4, twice, last vs. St. Mary's (11/29/21)
<u>Steals</u>
3, twice, last vs. IUPUI (11/17/21)
Blocked Shots
1, twice, last vs. TAMU-CC (11/21/21)
Minutes
34 at Illinois State (12/21/21)



Season Highs **Points** vs. Dallas Chrsitian (1/3/22) **Rebounds** 9 vs. Dallas Chrsitian (1/3/22) Field Goals Made 3, twice, last vs. Dallas Chrsitian (1/3/22)**Field Goal Attempts** 8 at ISU (12/21/21) 3-Pt Field Goals Made 1, twice, last vs. Dallas Chrsitian (1/3/22)**3-Pt Field Goal Attempts** 3 at ISU (12/21/2 Free Throws Made 2, 3x, last vs. St. Mary's (11/29/21) Free Throw Attempts 4 vs. TAMU-CC (11/21/21) <u>Assists</u> 1, twice, last vs. St. Mary's (11/29/21) <u>Steals</u> 1 at Oklahoma (11/12/21) **Blocked Shots** , 3x, last at ODU (1/13/22) **Minutes** 22 vs. Dallas Chrsitian (1/3/22)

Career Highs Points vs. Dallas Chrsitian (1/3/22) **Rebounds** vs. Dallas Chrsitian (1/3/22) Field Goals Made twice, last vs. Dallas Chrsitian (1/3/22)**Field Goal Attempts** 8 at ISU (12/21/21) 3-Pt Field Goals Made 1, twice, last vs. Dallas Chrsitian (1/3/22)**3-Pt Field Goal Attempts** 3 at ISU (12/21/21) Free Throws Made 2, 3x, last vs. St. Mary's (11/29/21) Free Throw Attempts 4 vs. TAMU-CC (11/21/21) Assists , twice, last vs. St. Mary's (11/29/21) Steals 1 at Oklahoma (11/12/21) Blocked Shots 1, 3x, last at ODU (1/13/22) <u>Minutes</u> 22 vs. Dallas Chrsitian (1/3/22)

4 • JOSH FARMER

6-9 • 195 • Freshman - HS • Foward Houston, Texas / Sharpstown HS

<u>As a Freshman (2021-22)</u>

• Made collegiate debut with six points, five rebounds and three buckets made in 16 minutes vs. Trinity

- Had five points and a team-leading five rebounds in 16 minutes at Oklahoma, making his first career 3-pointer
- Played three minutes in a comeback win over IUPUI
- Played nine minutes with four points vs. Texas A&M-Corpus Christi
- Logged five minutes for a short-handed squad vs. UTRGV
- Played a career-high tying 16 minutes at Illinois State with four points, three rebounds and eight shots attempted
- Had a career high seven points and nine rebounds in 22 minutes vs. Dallas Christian
- Missed UTSA's game at UTEP for UTSA COVID-19 Health & Safety Protocols
- Returned to the court after msissing the road game at UTEP for COVID-19 protocols

Farmer's 2021-22 Game-by-Game

				Tota		3-Poin	ers	Free th	nrows		Rebou	nds								
Opponent	Date	gs	min	fg-fga	pct	3fg-fga	pct	ft-fta	pct	off	def	tot	avg	pf	а	t/o	blk	stl	pts	avg
TRINITY (TX)	11/09/21		16	3-6	.500	0-1	.000	0-0	.000	3	2	5	5.0	1	0	0	0	0	6	6.0
at Oklahoma	11/12/21		16	1-5	.200	1-2	.500	2-2	1.000	2	3	5	5.0	1	0	4	0	1	5	5.5
IUPUI	11/17/21		3	0-0	.000	0-0	.000	0-0	.000	0	1	1	3.7	0	0	0	0	0	0	3.7
A&M-CORPUS CHRISTI	11/21/21		9	1-2	.500	0-1	.000	2-4	.500	0	2	2	3.3	0	0	0	0	0	4	3.8
LAMAR UNIVERSITY	11/24/21		8	0-1	.000	0-0	.000	0-0	.000	0	2	2	3.0	0	1	0	0	0	0	3.0
ST. MARY'S (TX)	11/29/21		6	0-0	.000	0-0	.000	2-3	.667	0	2	2	2.8	0	1	0	0	0	2	2.8
at Grand Canyon	12/02/21		4	0-3	.000	0-1	.000	0-0	.000	2	0	2	2.7	2	0	1	0	0	0	2.4
UTRGV	12/17/21		5	0-2	.000	0-0	.000	0-0	.000	1	1	2	2.6	1	0	1	0	0	0	2.1
at Illinois St.	12/21/21		16	2-8	.250	0-3	.000	0-0	.000	3	0	3	2.7	2	0	0	0	0	4	2.3
at UAB	01/01/22		13	0-2	.000	0-1	.000	0-0	.000	0	1	1	2.5	2	0	1	1	0	0	2.1
DALLAS CHRISTIAN	01/03/22		22	3-6	.500	1-1	1.000	0-0	.000	4	5	9	3.1	2	0	5	1	0	7	2.5
at Old Dominion	01/13/22		11	2-5	.400	0-2	.000	0-0	.000	0	2	2	3.0	2	0	0	1	0	4	2.7
at Charlotte	01/15/22		17	1-3	.333	0-0	.000	1-2	.500	0	2	2	2.9	5	0	2	0	0	3	2.7
UTEP	01/23/22		10	2-3	.667	0-0	.000	0-0	.000	0	1	1	2.8	1	0	1	0	1	4	2.8
Totals		0	156	15-46	.326	2-12	.167	7-11	.636	15	24	39	2.8	19	2	15	3	2	39	2.8
Games played: 14							Re	bounds	/game: 2.	8										
Minutes/game: 11.1								sists/ga												
Points/game: 2.8							Tu	rnovers/	/game: 1.	1										
FG Pct: 32.6							As	sist/turn	over ratio	: 0.1										
3FG Pct: 16.7							St	eals/gan	ne: 0.1											
FT Pct: 63.6							Blo	ocks/gar	ne: 0.2											
				F	arn	ner's	Car	eer	Stat	s										

			Total		3-Point		F-Throw	s		Rebo	unds								Scori	ng
Season	gp-gs	min/avg	fg-fga	pct	fg-fga	pct	ft-fta	pct	off	def	tot	avg	pf	fo	ast	to	blk	stl	pts	avg
2021-22	14-0	156/11.1	15-46	.326	2-12	.167	7-11	.636	15	24	39	2.8	19	1	2	15	3	2	39	2.8
TOTAL	14-0	156/11.1	15-46	.326	2-12	.167	7-11	.636	15	24	39	2.8	19	1	2	15	3	2	39	2.8

5 • AZAVIER JOHNSON

6-5 • 205 • FRESHMAN - HS • GUARD LAS VEGAS, NEV. / FAITH LUTHERAN HS

As a Freshman (2021-22) • Has not seen game action

Season Highs Points Rebounds Field Goals Made **Field Goal Attempts** 3-Pt Field Goals Made **3-Pt Field Goal Attempts** Free Throws Made Free Throw Attempts Johnson's 2021-22 Game-by-Game Assists **Steals Blocked Shots Minutes Career Highs Points Rebounds** Field Goals Made Field Goal Attempts 3-Pt Field Goals Made **3-Pt Field Goal Attempts** Free Throws Made Free Throw Attempts Assists **Steals Blocked Shots Johnson's Career Stats Minutes**



Points 16 at ODU (1/13/22) Rebounds 6 at UTEP (1/20/22) **Field Goals Made** 7 at ODU (1/13/22) **Field Goal Attempts** 11 at ODU (1/13/22) 3-Pt Field Goals Made 1, twice, last at ODU (1/13/22) **3-Pt Field Goal Attempts** 5 at ODU (1/13/22) **Free Throws Made** 6 at Charlotte (1/15/22) Free Throw Attempts 6 at Charlotte (1/15/22) Assists 8 at UTEP (1/20/22) <u>Steals</u> 3 vs. Trinity (11/9/21) Blocked Shots 1, twice, last vs. St. Mary's (11/29/21) **Minutes** 40 at UTEP (1/20/22)

Career Highs

Points 16 at ODU (1/13/22) Rebounds 6, 3x, last at UTEP (1/20/22) Field Goals Made at ODU (1/13/22) Field Goal Attempts 11 at ODU (1/13/22) **3-Pt Field Goals Made 3-Pt Field Goal Attempts** vs. FAU (2/13/21) Free Throws Made 7 vs. Lamar (1<u>2/22/2</u>0) Free Throw Attempts 9 vs. Lamar (12/22/20) Assists 8 at UTEP (1/20/22) Steals 4 at FIU (2/6/21) **Blocked Shots** 1, 6x, last vs. St. Mary's (11/29/21) 6-3 • 200 • JUNIOR-2L • GUARD

10 • ERIK CZUMBEL

VERONA, ITALY / LICEO LEONARDO DA VINCI

As a Junior (2021-22)

• Played 17 minutes off the bench in a season-opening win over Trinity, with three points, three steals and three assists

- Logged 27 minutes off the bench at Oklahoma
- Played a season-high 30 minutes in a win over Denver, with four points, three assists and three rebounds
- Had his fourth three-assist game in 21 minutes vs. Texas A&M-Corpus Christi
- Played 29 minutes with two points and three boards in a win over St. Mary's
- Grabbed five rebounds at Grand Canyon
- Played 11 minutes in a win over Sam Houston as he returned to action after missing practice
- during the week with non-COVID illness
- Went a season-high 31 minutes in his first start of the year vs. UTRGV
- Made second straight start with 23 minutes at ISU
- Sank his first 3-pointer of the year vs. Dallas Christian
- Had the most productive game of his career at ODU, setting career highs in points (16), field goals (seven), field-goals made (11) and minutes (32)

• Played a career-high 40 minutes for a shorthanded UTSA roster at UTEP, dishing out a career high eight assists and grabbing six rebounds

Czumbel's 2020-21 Game-by-Game

				Tota	al	3-Point	ers	Free th	rows		Rebou	nds								
Opponent	Date	gs	min	fg-fga	pct	3fg-fga	pct	ft-fta	pct	off	def	tot	avg	pf	а		blk	stl	pts	avg
TRINITY (TX)	11/09/21		17	1-3	.333	0-0	.000	1-2	.500	0	1	1	1.0	2	3	0	0	3	3	3.0
at Oklahoma	11/12/21		27	1-4	.250	0-2	.000	0-1	.000	1	1	2	1.5	2	3	1	0	0	2	2.5
TEX. A&M-COMMERCE	11/15/21		23	1-3	.333	0-0	.000	0-1	.000	1	4	5	2.7	2	2	2	0	0	2	2.3
DENVER	11/16/21		30	1-4	.250	0-2	.000	2-2	1.000	0	3	3	2.8	1	3	0	0	0	4	2.8
IUPUI	11/17/21		27	0-1	.000	0-0	.000	0-0	.000	0	1	1	2.4	2	0	1	0	0	0	2.2
A&M-CORPUS CHRISTI	11/21/21		21	0-2	.000	0-2	.000	0-0	.000	0	3	3	2.5	2	3	0	1	0	0	1.8
LAMAR UNIVERSITY	11/24/21		12	1-1	1.000	0-0	.000	1-3	.333	0	0	0	2.1	4	0	2	0	0	3	2.0
ST. MARY'S (TX)	11/29/21		29	0-3	.000	0-1	.000	2-2	1.000	2	1	3	2.3	0	1	2	1	0	2	2.0
at Grand Canyon	12/02/21		24	0-1	.000	0-0	.000	0-0	.000	0	5	5	2.6	4	2	0	0	0	0	1.8
vs Sam Houston State	12/11/21		11	0-0	.000	0-0	.000	0-0	.000	0	1	1	2.4	1	1	0	0	0	0	1.6
UTRGV	12/17/21	*	31	1-5	.200	0-1	.000	0-0	.000	0	1	1	2.3	1	4	0	0	0	2	1.6
at Illinois St.	12/21/21	*	23	2-5	.400	0-2	.000	0-0	.000	0	2	2	2.3	3	2	1	0	1	4	1.8
at UAB	01/01/22		11	0-0	.000	0-0	.000	0-0	.000	0	0	0	2.1	0	2	1	0	0	0	1.7
DALLAS CHRISTIAN	01/03/22		13	1-2	.500	1-2	.500	0-0	.000	0	2	2	2.1	1	2	0	1	1	3	1.8
SOUTHERN MISS.	01/06/22		25	1-1	1.000	0-0	.000	1-2	.500	0	2	2	2.1	3	1	0	0	0	3	1.9
LOUISIANA TECH	01/08/22		14	0-1	.000	0-0	.000	0-0	.000	0	2	2	2.1	0	1	0	0	0	0	1.8
at Old Dominion	01/13/22		32	7-11	.636	1-5	.200	1-3	.333	0	2	2	2.1	2	1	0	0	0	16	2.6
at Charlotte	01/15/22		30	0-4	.000	0-2	.000	6-6	1.000	0	3	3	2.1	4	1	0	0	0	6	2.8
at UTEP	01/20/22	*	40	1-5	.200	0-1	.000	0-0	.000	0	6	6	2.3	3	8	1	2	0	2	2.7
UTEP	01/23/22	*	26	1-3	.333	0-1	.000	1-2	.500	0	2	2	2.3	4	1	2	0	1	3	2.8
Totals		4	466	19-59	.322	2-21	.095	15-24	.625	4	42	46	2.3	41	41	13	5	6	55	2.8
Games played: 20 Minutes/game: 23.3 Points/game: 2.8 FG Pct: 32.2 3FG Pct: 9.5 FT Pct: 62.5							As Tu As St	sists/gar movers/	game: 0. over ratio ie: 0.3	7										

Czumbel's Career Stats

			Total		3-Point		F-Throw	s		Rebo	unds								Scori	ng
Season	gp-gs	min/avg	fg-fga	pct	fg-fga	pct	ft-fta	pct	off	def	tot	avg	pf	fo	ast	to	blk	stl	pts	avg
2019-20	32-24	708/22.1	44-116	.379	30-82	.366	15-17	.882	4	54	58	1.8	78	2	47	40	3	15	133	4.2
2020-21	25-7	566/22.6	30-77	.390	20-52	.385	23-29	.793	4	45	49	2.0	55	2	44	19	1	14	103	4.1
2021-22	20-4	466/23.3	19-59	.322	2-21	.095	15-24	.625	4	42	46	2.3	41	0	41	13	5	6	55	2.8
TOTAL	77-35	1740/22.6	93-252	.369	52-155	.335	53-70	.757	12	141	153	2.0	174	4	132	72	9	35	291	3.8



 Points

 8 vs. St. Mary's (11/29/21)

 Rebounds

 11 vs. Denver (11/16/21)

 Field Goals Made

 4 vs. St. Mary's (11/29/21)

 Field Goal Attempts

 8 vs. Trinity (11/9/21)

 3-Pt Field Goals Made

3-Pt Field Goal Attempts 2 vs. Trinity (11/9/21)

 Free Throws Made

 2 at ODU (1/13/22)

 Free Throw Attempts

 6 at ODU (1/13/22)

 Assists

 3 vs. Trinity (11/9/21)

 Steals

 2, 3x, last at Charlotte (1/15/22)

 Blocked Shots

 2 vs. Lamar (11/24/21)

 Minutes

 27 at UTEP (1/20/22)

11 • LACHLAN BOFINGER

6-6 • 220 • SOPHOMORE - 1L • FORWARD SYDNEY, AUSTRALIA / MONTEVERDE ACADEMY [FLA.]

As a Sophomore (2021-22)

۰

- Had six points, six rebounds and three assists in the season opener vs. Trinity
 - Logged eight minutes at Oklahoma
- Grabbed 11 rebounds in 14 minutes vs. Denver, including a key chase-down block late in the game that was highlighted by Coach Steve Henson as a game-changing play
 - Swatted two shots in a win over Lamar with four points and five rebounds in 13 minutes
- Had a strong second-half stretch before rolling his ankle in a win over St. Mary's, scoring eight points with three rebounds
- Made first career start vs. UTRGV, logging 16 minutes with three boards
- Grabbed a team-leading 10 rebounds in a win over Dallas Christian
- Had five rebounds and six points at ODU
- Grabbed nine rebounds in 22 minutes at Charlotte

Bofinger's 2021-22 Game-by-Game

				Tota	. I	3-Point		Free thr			Rebou	ndo	1							
Opponent	Date	as	min	fq-fqa	n pct	3fq-fqa	pct	ft-fta	pct	off	def	tot	avq	pf	а	t/o	blk	stl	pts	avq
TRINITY (TX)	11/09/21	90	15	3-8	.375	0-2	.000	0-0	.000	3	3	6	6.0	0	3	1	0	1	6	6.0
at Oklahoma	11/12/21		8	1-4	.250	0-1	.000	0-0	.000	1	2	3	4.5	1	0	0	0	0	2	4.0
TEX. A&M-COMMERCE	11/15/21		8	1-2	.500	0-0	.000	0-0	.000	0	0	0	3.0	0	0	1	1	Ō	2	3.3
DENVER	11/16/21		14	1-1	1.000	0-0	.000	0-0	.000	1	10	11	5.0	1	0	1	1	0	2	3.0
IUPUI	11/17/21		14	1-4	.250	0-0	.000	1-2	.500	1	0	1	4.2	1	1	1	0	2	3	3.0
A&M-CORPUS CHRISTI	11/21/21		6	1-3	.333	0-0	.000	0-0	.000	2	1	3	4.0	4	0	1	0	0	2	2.8
LAMAR UNIVERSITY	11/24/21		13	2-4	.500	0-1	.000	0-0	.000	2	3	5	4.1	0	1	2	2	0	4	3.0
ST. MARY'S (TX)	11/29/21		13	4-6	.667	0-0	.000	0-0	.000	3	0	3	4.0	0	1	0	1	0	8	3.6
at Grand Canyon	12/02/21		2	0-0	.000	0-0	.000	0-0	.000	0	0	0	3.6	0	0	1	0	0	0	3.2
vs Sam Houston State	12/11/21		5	0-0	.000	0-0	.000	0-0	.000	0	2	2	3.4	0	1	0	0	0	0	2.9
UTRGV	12/17/21	*	16	0-2	.000	0-1	.000	0-0	.000	2	1	3	3.4	2	1	0	0	0	0	2.6
at Illinois St.	12/21/21		10	1-1	1.000	0-0	.000	0-1	.000	2	0	2	3.3	2	1	0	0	2	2	2.6
at UAB	01/01/22		15	1-1	1.000	0-0	.000	1-3	.333	1	3	4	3.3	2	1	0	0	1	3	2.6
DALLAS CHRISTIAN	01/03/22	*	23	3-4	.750	0-0	.000	0-0	.000	6	4	10	3.8	0	2	0	0	0	6	2.9
SOUTHERN MISS.	01/06/22		11	0-0	.000	0-0	.000	0-1	.000	0	3	3	3.7	1	1	0	0	0	0	2.7
LOUISIANA TECH	01/08/22		19	1-1	1.000	0-0	.000	0-0	.000	1	2	3	3.7	1	1	1	0	0	2	2.6
at Old Dominion	01/13/22	*	21	2-4	.500	0-1	.000	2-6	.333	2	3	5	3.8	0	0	1	0	0	6	2.8
at Charlotte	01/15/22	*	22	3-11	.273	0-0	.000	0-3	.000	6	3	9	4.1	0	2	1	0	2	6	3.0
at UTEP	01/20/22	*	27	0-1	.000	0-0	.000	0-2	.000	1	3	4	4.1	4	0	0	1	0	0	2.8
UTEP	01/23/22		13	2-6	.333	0-0	.000	2-4	.500	1	3	4	4.1	1	0	1	0	0	6	3.0
Totals		5	275	27-63	.429	0-6	.000	6-22	.273	35	46	81	4.1	20	16	12	6	8	60	3.0
Games played: 20 Minutes/game: 13.8 Points/game: 3.0 FG Pct: 42.9 3FG Pct: 0.0 FT Pct: 27.3							As Tu As Sti	bounds/g sists/gam movers/g sist/turno eals/gam ocks/gam	he: 0.8 Jame: 0.9 ver ratio e: 0.4	6										
				В	ofin	ger's	Ca	reer	Sta	ts										

					DOI	<u>ing</u>	ersu	ure	ei	510										
			Total		3-Point		F-Throw	s		Rebo	unds								Scori	ng
Season	gp-gs	min/avg	fg-fga	pct	fg-fga	pct	ft-fta	pct	off	def	tot	avg	pf	fo	ast	to	blk	stl	pts	avg
2020-21	17-0	168/9.9	26-50	.520	0-3	.000	2-4	.500	19	35	54	3.2	20	1	10	11	7	11	54	3.2
2021-22	20-5	275/13.8	27-63	.429	0-6	.000	6-22	.273	35	46	81	4.1	20	0	16	12	6	8	60	3.0
TOTAL	37-5	443/12.0	53-113	.469	0-9	.000	8-26	.308	54	81	135	3.6	40	1	26	23	13	19	114	3.1

UTSA Career Highs

Points 14 vs. SW Adventist (3/4/21) Rebounds 14 vs. SW Adventist (3/4/21) Field Goals Made 7 vs. SW Adventist (3/4/21) Field Goal Attempts 11 vs. SW Adventist (3/4/21) 3-Pt Field Goals Made

3-Pt Field Goal Attempts 2 vs. Trinity (11/9/21) Free Throws Made 2, twice, last at ODU (1/13/22) Free Throw Attempts 6 at ODU (1/13/22) Assists 3, twice, last vs. Trinity (11/9/21) Steals 3 vs. SW Adventist (3/4/21) Blocked Shots 2, 3x, last vs. Lamar (11/24/21)

12 • PHOENIX FORD



Season Highs

Points

11 at UTEP (1/20/22) **Rebounds** 6, twice, last vs. UTEP (1/23/22) Field Goals Made 5 at UTEP (1/20/22) **Field Goal Attempts** 8 at UTEP (1/20/22) **3-Pt Field Goals Made** 1 vs. Lamar (11/24/21) **3-Pt Field Goal Attempts** 1, 3x, last at Charlotte (1/15/22) Free Throws Made 2 vs. Trinity (11/9/21) Free Throw Attempts 4, twice, last vs. St. Mary's (11/29/21) Assists 2 vs. Lamar (11/24/21) <u>Steals</u> 1, 3x, last vs. Lamar (11/24/21) **Blocked Shots** 1, twice, last vs. Sam Houston (12/11/21)Minutes 25 at UTEP (1/20/22) **UTSA Career Highs** Points 11 at UTEP (1/20/22) **Rebounds** 6, twice, last vs. UTEP (1/23/22) Field Goals Made 5 at UTEP (1/20/22) **Field Goal Attempts** 8 at UTEP (1/20/22) **3-Pt Field Goals Made** 1 vs. Lamar (11/24/21) **3-Pt Field Goal Attempts** 1, 3x, last at Charlotte (1/15/22) Free Throws Made 4 vs. SW Adventist (3/4/21) Free Throw Attempts 4, 3x, last vs. St. Mary's (11/29/21) Assists 2, 3x, last vs. Lamar (11/24/21) <u>Steals</u> 2 vs. Our Lady of the Lake (12/20/20) **Blocked Shots** 1, 4x, last vs. Sam Houston (12/11/21)

6-8 • 225 • R-SENIOR - 2L • FORWARD

ST. PETERSBURG, FLA. / ST. PETERSBURG HS / RICHMOND / MISS. GULF COAST

As a Senior (2021-22)

- Grabbed three rebounds and had four points in a win over Trinity in the season opener
- Had five rebounds at Oklahoma in 11 minutes
- Played 14 minutes in outings vs. Texas A&M-Commerece and IUPUI
- Logged 20 minutes with three boards and two points vs. Texas A&M-Corpus Christi
- Sank his first career 3-point attempt in a win over Lamar, going for five points and three rebounds in 18 minutes
- Played 21 minutes with three points and six boards in a win over St. Mary's
- Missed UTSA's games at Illinois State due to the birth of his first child and missed games vs. UAB and Dallas Christian due to COVID-19 protocols
- Returned to action with 10 minutes and two baords vs. Southern Miss
- Set new career highs in minutes (25), points (11), field goals (five) and field-goal attempts (eight) at UTEP
- Had six points and six rebounds vs. UTEP in the finale, making his first start of the year

Ford's 2021-22 Game-by-Game

							. 1		1				1							
Opponent	Date	gs	min	Tota fg-fga	al pct	3-Poin 3fg-fga	ters pct	Free th ft-fta	nrows pct	off	Reboui def	nds tot	avg	pf	а	t /a	blk	-	pts	
TRINITY (TX)	11/09/21	ys	14	1-2	.500	0-0	.000	2-4	.500	3	0	3	3.0	0	<u>а</u> 1	0	0	1	4 4	avg 4.0
at Oklahoma	11/12/21		11	0-1	.000	0-0	.000	0-2	.000	3	2	5	4.0	3	1	1	0	0	0	2.0
TEX. A&M-COMMERCE	11/15/21		14	1-2	500	0-0	.000	0-2	.000	1	1	2	3.3	2	0	1	0	1	2	2.0
DENVER	11/16/21		10	0-1	.000	0-0	.000	0-0	.000	1	0	1	2.8	3	0	1	0	0	0	1.5
IUPUI	11/17/21		14	1-2	.500	0-0	.000	0-0	.000	2	0	2	2.6	3	1	1	0	1	2	1.6
A&M-CORPUS CHRISTI	11/21/21		20	1-2	.500	0-0	.000	0-0	.000	1	2	3	2.7	2	1	0	0	0	2	1.7
LAMAR UNIVERSITY	11/24/21		18	2-3	.667	1-1	1.000	0-0	.000	0	3	3	2.7	5	2	0	1	1	5	2.1
ST. MARY'S (TX)	11/29/21		21	1-3	.333	0-0	.000	1-4	.250	3	3	6	3.1	5	0	1	0	0	3	2.3
at Grand Canyon	12/02/21		11	0-2	.000	0-1	.000	0-0	.000	0	3	3	3.1	1	0	0	0	0	0	2.0
vs Sam Houston State	12/11/21		10	1-1	1.000	0-0	.000	0-0	.000	0	1	1	2.9	1	0	0	1	0	2	2.0
UTRGV	12/17/21		15	1-3	.333	0-0	.000	0-2	.000	4	1	5	3.1	2	0	2	0	0	2	2.0
SOUTHERN MISS.	01/06/22		10	0-0	.000	0-0	.000	0-0	.000	2	0	2	3.0	3	0	0	0	0	0	1.8
LOUISIANA TECH	01/08/22		14	0-3	.000	0-0	.000	0-0	.000	2	1	3	3.0	2	0	2	1	0	0	1.7
at Old Dominion	01/13/22		19	1-1	1.000	0-0	.000	1-2	.500	0	4	4	3.1	3	0	1	0	0	3	1.8
at Charlotte	01/15/22		19	3-6	.500	0-1	.000	0-0	.000	1	1	2	3.0	4	0	0	0	0	6	2.1
at UTEP	01/20/22		25	5-8	.625	0-1	.000	1-2	.500	0	3	3	3.0	2	1	0	0	0	11	2.6
UTEP	01/23/22	*	21	3-6	.500	0-1	.000	0-0	.000	2	4	6	3.2	1	0	0	0	0	6	2.8
Totals		1	266	21-46	.457	1-5	.200	5-18	.278	25	29	54	3.2	42	7	10	3	4	48	2.8
Games played: 17 Minutes/game: 15.6 Points/game: 2.8 FG Pct: 45.7 3FG Pct: 20.0 FT Pct: 27.8							As Tu As Ste	sists/gai	/game: 0.6 over ratio: ne: 0.2	6										

Ford's Career Stats

			Total		3-Point		F-Throw	s		Rebo	ounds								Scori	ng
Season	gp-gs	min/avg	fg-fga	pct	fg-fga	pct	ft-fta	pct	off	def	tot	avg	pf	fo	ast	to	blk	stl	pts	avg
2019-20	9-0	23/2.6	3-10	.300	0-0	.000	6-10	.600	7	4	11	1.2	4	0	0	2	1	0	12	1.3
2020-21	23-2	229/10.0	14-28	.500	0-0	.000	7-9	.778	23	37	60	2.6	48	1	9	9	1	6	35	1.5
2021-22	17-1	266/15.6	21-46	.457	1-5	.200	5-18	.278	25	29	54	3.2	42	2	7	10	3	4	48	2.8
TOTAL	49-3	518/10.6	38-84	.452	1-5	.200	18-37	.486	55	70	125	2.6	94	3	16	21	5	10	95	1.9

13 • ARTAN JABBAR



Season Highs

Points vs. Dallas Christian (1/3/22) Rebounds 2 vs. Dallas Christian (1/3/22) Field Goals Made 3 vs. Dallas Christian (1/3/22) Field Goal Attempts 7 vs. Dallas Christian (1/3/22) **<u>3-Pt Field Goals Made</u>** 1 vs. Dallas Christian (1/3/22) **3-Pt Field Goal Attempts** 4 vs. Dallas Christian (1/3/22) Free Throws Made

Free Throw Attempts 2 vs. Trinity (11/9/21) <u>Assists</u> 2 vs. Trinity (11/9/21) **Steals**

Blocked Shots

Minutes 14 vs. Dallas Christian (1/3/22)

5-11 • 185 • JUNIOR - 1L • GUARD

FORT WORTH, TEXAS / SOUTHWEST CHRISTIAN SCHOOL / DALLAS BAPTIST

As a Junior (2021-22)

- Played five minutes off the bench in the season opener
- Saw action at Oklahoma, playing three minutes
- Played a minute at Illinois State, lofting a 3-pointer
- Logged 14 minutes with seven points scored in a win over Dallas Chrsitian
- Missed UTSA's trip to ODU and Charlotte due to non-COVID illness

Jabbar's 2021-22 Game-by-Game

						#13	Artan	Jabbar												
				Tota	1	3-Point	ers	Free th	rows		Rebou	nds								
Opponent	Date	gs	min	fg-fga	pct	3fg-fga	pct	ft-fta	pct	off	def	tot	avg	pf	а	t/o	blk	stl	pts	a١
TRINITY (TX)	11/09/21		5	0-2	.000	0-2	.000	0-2	.000	0	0	0	0.0	0	2	0	0	0	0	0
at Oklahoma	11/12/21		3	0-0	.000	0-0	.000	0-0	.000	0	0	0	0.0	0	0	0	0	0	0	0
at Illinois St.	12/21/21		1	0-1	.000	0-1	.000	0-0	.000	0	0	0	0.0	0	0	0	0	0	0	0
DALLAS CHRISTIAN	01/03/22		14	3-7	.429	1-4	.250	0-0	.000	0	2	2	0.5	2	1	1	0	0	7	1
Totals		0	23	3-10	.300	1-7	.143	0-2	.000	0	2	2	0.5	2	3	1	0	0	7	1
Games played: 4 Minutes/game: 5.8 Points/game: 1.8 FG Pct: 30.0 3FG Pct: 14.3 FT Pct: 0.0							As Tu	sists/gar movers/	game: 0.8 ne: 0.8 game: 0.3 over ratio	}										

Jabbar's Career Stats

			Total		3-Point		F-Throw	s		Rebo	unds								Scori	ng
Season	gp-gs	min/avg	fg-fga	pct	fg-fga	pct	ft-fta	pct	off	def	tot	avg	pf	fo	ast	to	blk	stl	pts	avg
2020-21	6-0	22/3.7	2-10	.200	2-9	.222	0-0	.000	0	4	4	0.7	0	0	0	1	0	0	6	1.0
2021-22	4-0	23/5.8	3-10	.300	1-7	.143	0-2	.000	0	2	2	0.5	2	0	3	1	0	0	7	1.8
TOTAL	10-0	45/4.5	5-20	.250	3-16	.188	0-2	.000	0	6	6	0.6	2	0	3	2	0	0	13	1.3

Career Highs		at Ukland
Points		at Illinois
14 vs. Dallas Christian (12/10/19)		DALLAS
Rebounds		Totals
3 vs. SW Adventist (3/4/21)		
Field Goals Made		<u> </u>
5 vs. Dallas Christian (12/10/19)		Games pl
Field Goal Attempts		Minutes/g
10 vs. Dallas Christian (12/10/19)		Points/gai
3-Pt Field Goals Made		0
4 vs. Dallas Christian (12/10/19)		FG Pct: 3
3-Pt Field Goal Attempts		3FG Pct:
9 vs. Dallas Christian (12/10/19)		FT Pct: 0.
Free Throws Made		11100.0
1, twice, last vs. St. Edwards (2/20/20)		
Free Throw Attempts		
2, 3x, last vs. Trinity (11/9/21)		
Assists		
2 vs. Trinity (11/19/21)		
Steals		
1, twice, last vs. Texas A&M-International		
(1/2/20)		
Blocked Shots		
	ιг	

TARKA A

Season Highs **Points** 15 vs. Dallas Christian (1/3/22) Rebounds 12 at Charlotte (1/15/22) Field Goals Made 5 vs. Dallas Christian (1/3/22) Field Goal Attempts 10 at Charlotte (1/15/22) **<u>3-Pt Field Goals Made</u>** 4 vs. Dallas Christian (1/3/22) **3-Pt Field Goal Attempts** 4 vs. Dallas Christian (1/3/22) Free Throws Made 2, twice, last at Charlotte (1/15/22) Free Throw Attempts 4 at Charlotte (1/15/22) <u>Assists</u> 2 vs. Dallas Christian (1/3/22) <u>Steals</u> 1 vs. Trinity (11/9/21) **Blocked Shots** 1 at ODU (1/13/22) **Minutes** 26 at Charlotte (1/15/22)

Points 15 vs. Dallas Christian (1/3/22) Rebounds

Career Highs

13 vs. Dalias Christian $(1/3/22)$
Rebounds
12 at Charlotte (1/15/22)
Field Goals Made
5 vs. Dallas Christian (1/3/22)
Field Goal Attempts
10 at Charlotte (1/15/22)
3-Pt Field Goals Made
4 vs. Dallas Christian (1/3/22)
3-Pt Field Goal Attempts
4 vs. Dallas Christian (1/3/22)
Free Throws Made
2, twice, last at Charlotte (1/15/22)
Free Throw Attempts
4 at Charlotte (1/15/22)
Assists
2 vs. Dallas Christian (1/3/22)
Steals
1 vs. Trinity (11/9/21)
Blocked Shots
1 at ODU (1/13/22)
Minutes
26 at Charlotte (1/15/22)

20 • LAMIN SABALLY

6-7 • 195 • FRESHMAN - HS • GUARD

BERLIN, GERMANY / BELLA VISTA [ARIZ.] PREP

<u>As a Freshman</u>

- Had five points, four rebounds and one steal in his collegiate debut in the season opener vs. Trinity
- Made road collegiate debut with six minutes at Oklahoma
- Played 11 minutes with four points vs. Texas A&M-Corpus Christi
- Made first career start in a win over Lamar

• Played eight minutes with two points and three rebounds in his second career start, a win over St. Mary's

- Made the start at his hometown Grand Canyon (played HS in Phoneix area), logging a career-high 15 minutes with four points and three boards
- Logged a career-high 17 minutes in his fourth straight start, a win over Sam Houston
- Played career-best 20 minutes at Illinois State, grabbing a career-high seven boards
- Sank his first four 3-pointers and had a career-high 15 points and six rebounds vs. Dallas Christian
- Second straight game in double figures, going for 10 points in 17 minutes vs. LA Tech, spalshing a pair of treys
- Grabbed a career-high 12 rebounds in 26 minutes at Charlotte

Sabally's 2021-22 Game-by-Game

				Tota	al	3-Poin	ters	Free th	rows		Rebou	nds								
Opponent	Date	gs	min	fg-fga	pct	3fg-fga	pct	ft-fta	pct	off	def	tot	avg	pf	а	t/o	blk	stl	pts	av
TRINITY (TX)	11/09/21		12	2-7	.286	0-1	.000	1-1	1.000	1	3	4	4.0	1	0	2	0	1	5	5.
at Oklahoma	11/12/21		6	0-0	.000	0-0	.000	0-0	.000	0	1	1	2.5	0	0	0	0	0	0	2.
A&M-CORPUS CHRISTI	11/21/21		11	2-2	1.000	0-0	.000	0-0	.000	0	0	0	1.7	0	0	0	0	0	4	3.
LAMAR UNIVERSITY	11/24/21	*	7	0-2	.000	0-1	.000	0-0	.000	2	0	2	1.8	0	0	1	0	0	0	2.
ST. MARY'S (TX)	11/29/21	*	8	1-2	.500	0-0	.000	0-0	.000	2	1	3	2.0	0	0	0	0	0	2	2.
at Grand Canyon	12/02/21	*	15	2-2	1.000	0-0	.000	0-0	.000	1	2	3	2.2	0	0	0	0	0	4	2.
vs Sam Houston State	12/11/21	*	17	0-1	.000	0-0	.000	0-0	.000	0	1	1	2.0	0	1	0	0	0	0	2.
UTRGV	12/17/21	*	11	0-2	.000	0-1	.000	0-0	.000	1	1	2	2.0	1	0	2	0	0	0	1.
at Illinois St.	12/21/21	*	20	0-4	.000	0-2	.000	0-0	.000	4	3	7	2.6	1	1	0	0	0	0	1.
at UAB	01/01/22		5	0-0	.000	0-0	.000	0-0	.000	1	0	1	2.4	0	0	1	0	0	0	1.
DALLAS CHRISTIAN	01/03/22		15	5-7	.714	4-4	1.000	1-2	.500	2	4	6	2.7	0	2	2	2	0	15	2.
LOUISIANA TECH	01/08/22		17	3-5	.600	2-3	.667	2-2	1.000	0	0	0	2.5	0	0	0	0	0	10	3.3
at Old Dominion	01/13/22	*	22	1-6	.167	0-3	.000	0-0	.000	1	1	2	2.5	3	0	1	1	0	2	3.2
at Charlotte	01/15/22	*	26	2-10	.200	0-2	.000	2-4	.500	5	7	12	3.1	1	0	1	1	1	6	3.4
at UTEP	01/20/22	*	24	1-9	.111	0-3	.000	0-0	.000	1	2	3	3.1	0	0	3	0	0	2	3.
UTEP	01/23/22	*	16	1-3	.333	1-1	1.000	0-0	.000	1	2	3	3.1	1	0	1	0	0	3	3.3
Totals		10	232	20-62	.323	7-21	.333	6-9	.667	22	28	50	3.1	8	4	14	4	2	53	3.3
Games played: 16 Minutes/game: 14.5 Points/game: 3.3 FG Pct: 32.3							As Tu	sists/gar rnovers/	igame: 3.1 me: 0.3 game: 0.9 over ratio:)										
3FG Pct: 33.3								eals/gam												

Sabally's Career Stats

			Total		3-Point		F-Throw	s		Rebo	unds								Scori	ng
Season	gp-gs	min/avg	fg-fga	pct	fg-fga	pct	ft-fta	pct	off	def	tot	avg	pf	fo	ast	to	blk	stl	pts	avg
2021-22	16-10	232/14.5	20-62	.323	7-21	.333	6-9	.667	22	28	50	3.1	8	0	4	14	4	2	53	3.3
TOTAL	16-10	232/14.5	20-62	.323	7-21	.333	6-9	.667	22	28	50	3.1	8	0	4	14	4	2	53	3.3



Points 27 vs. Denver (11/16/21) **Rebounds** 5 vs. USM (1/6/22) Field Goals Made 10 vs. Denver (11/16/21) **Field Goal Attempts** 19 vs. Denver (11/16/21) **3-Pt Field Goals Made** 5, twice, last vs. Dallas Christian (1/3/22)**3-Pt Field Goal Attempts** 10 vs. Dallas Christian (1/3/22) Free Throws Made 6 vs. USM (1/6/22) Free Throw Attempts vs. USM (1/6/22) <u>Assists</u> 4, 3x, last vs. Lamar (11/24/21) <u>Steals</u> 3, twice, last vs. TAMU-CC (11/21/21) **Blocked Shots** 1 vs. TAMUC (11/15/21) <u>Minutes</u> 35 vs. IUPUI (11/17/21)

Career Highs

<u>Points</u> vs. Denver (11/16/21) Rebounds 6, 3x, last at FIU (2/6/21) Field Goals Made 10 vs. Denver (11/16/21) Field Goal Attempts 19 vs. Denver (11/16/21) **3-Pt Field Goals Made** , twice last vs. Dallas Christian (1/3/22)**3-Pt Field Goal Attempts** 10 vs. Dallas Christian (1/3/22) Free Throws Made 5 vs. Southern Miss (1/23/21) Free Throw Attempts 6, twice, last vs. Southern Miss (1/23/21) Assists 6 vs. SW Adventist (3/4/21) <u>Steals</u> 4 vs. SW Adventist (3/4/21) **Blocked Shots** 1, 4x, last vs. TAMUC (11/15/21)

21 • JORDAN IVY-CURRY

6-2 • 175 • SOPHOMORE - 1L • GUARD

LA MARQUE, TEXAS / LA MARQUE HS

As a Sophomore

- Had a new career high with 19 points over 25 minutes, adding two assists and two steals in a season-opening win over Trinity
- Reached double figures for the second straight game to open the year, going for 10 points on 3 of 15 shooting at Oklahoma
- Had 14 points and four assists in 32 minutes vs. Texas A&M-Commerce
- Splashed a career-high 27 points on 10 of 19 shooting and 5 of 9 from deep in a win over Denver, adding four rebounds and three steals
- Had nine points and four assists in 35 minutes of a comeback win over IUPUI
- Went for 21 points, four rebounds, three assists and three steals vs. Texas A&M-Corpus Christi
- Had 13 points and four assists in 33 minutes in a win over Lamar
- Had five points and three rebounds in 19 minutes in a win over St. Mary's
- Went for 16 points, with four rebounds, three assists and one steal in 34 minutes of a win over Sam Houston in a return to the Greater Houston area at the Toyota Center
- Missed UTSA's game vs. UTRGV at at Illinois State due to UTSA COVID-19 Health and Safety Protocols
- Had a team-leaing 17 points in 18 minutes vs. Dallas Christian, sinking five 3-pointers
- Went for 23 points and five rebounds in 31 minutes vs. Southern Miss
- Splashed 22 points with three assists vs. Louisiana Tech on Jan. 8
- Missed UTSA's games at ODU, at Charlotte and at UTEP due to UTSA COVID-19 Health and Safety Protocols

Ivy-Curry's 2021-22 Game-by-Game

							. 1		1											
Orment	Dete			Total		3-Poin		Free th			Rebou				_	41-	ы.	- 41		
Opponent TRINITY (TX)	Date 11/09/21	gs *	<u>min</u> 25	fg-fga 6-12		3fg-fga 3-5	pct 600	<u>ft-fta</u> 4-4	pct 1.000	<u>off</u>	def 0	tot	avg 1.0	f	<u>а</u> 2	t/o 0	blk 0	stl 2	pts 19	avg 19.0
	11/12/21	×	25			1-4		3-4	.750		-	2	2.0	0		4		4		
at Oklahoma		*		3-15	.200		.250			0	3	3		0	0	1	0	1	10	14.5
TEX. A&M-COMMERCE	11/15/21		32	6-16	.375	1-4	.250	0-0	.000	1	0	2	2.0	2	4	6	1	1	13	14.0
DENVER	11/16/21	2	34	10-19	.526	5-9	.556	2-3	.667	1	3	4	2.5	1	1	1	0	3	27	17.3
IUPUI	11/17/21		35	3-14	.214	2-7	.286	1-2	.500	1	0	1	2.2	0	4	1	0	0	9	15.6
A&M-CORPUS CHRISTI	11/21/21	×	32	7-16	.438	3-6	.500	4-4	1.000	1	3	4	2.5	3	3	4	0	3	21	16.5
LAMAR UNIVERSITY	11/24/21	*	33	4-8	.500	1-3	.333	4-4	1.000	0	3	3	2.6	0	4	2	0	1	13	16.0
ST. MARY'S (TX)	11/29/21	*	19	2-7	.286	1-1	1.000	0-0	.000	0	3	3	2.6	0	3	4	0	0	5	14.6
at Grand Canyon	12/02/21	*	30	3-13	.231	2-8	.250	0-0	.000	3	0	3	2.7	3	2	3	0	1	8	13.9
vs Sam Houston State	12/11/21	*	34	6-14	.429	2-6	.333	2-2	1.000	1	3	4	2.8	2	3	4	0	1	16	14.1
at UAB	01/01/22	*	20	3-10	.300	2-7	.286	1-2	.500	0	0	0	2.5	3	0	2	0	0	9	13.6
DALLAS CHRISTIAN	01/03/22	*	18	5-13	.385	5-10	.500	2-2	1.000	0	1	1	2.4	0	2	2	1	2	17	13.9
SOUTHERN MISS.	01/06/22	*	31	7-18	.389	3-8	.375	6-7	.857	1	4	5	2.6	2	0	2	0	1	23	14.6
LOUISIANA TECH	01/08/22	*	29	9-17	.529	2-6	.333	2-7	.286	0	3	3	2.6	0	1	1	0	0	22	15.1
Totals		14	397	74-192	.385	33-84	.393	31-41	.756	10	27	37	2.6	17	29	33	2	16	212	15.1
Games played: 14 Minutes/game: 28.4 Points/game: 15.1 FG Pct: 38.5 3FG Pct: 39.3							As Tu As	sists/gar Irnovers/	game: 2.4 over ratio:	ļ										
FT Pct: 75.6							Bli	ocks/gan	ne: 0.1											

Ivy-Curry's Career Stats

			Total		3-Point		F-Throw	s		Rebo	unds								Scori	ng
Season	gp-gs	min/avg	fg-fga	pct	fg-fga	pct	ft-fta	pct	off	def	tot	avg	pf	fo	ast	to	blk	stl	pts	avg
2020-21	26-11	520/20.0	67-167	.401	24-64	.375	28-41	.683	38	34	72	2.8	44	1	40	21	3	19	186	7.2
2021-22	14-14	397/28.4	74-192	.385	33-84	.393	31-41	.756	10	27	37	2.6	17	0	29	33	2	16	212	15.1
TOTAL	40-25	917/22.9	141-359	.393	57-148	.385	59-82	.720	48	61	109	2.7	61	1	69	54	5	35	398	10.0



Points 12 at ISU (12/21/21) Rebounds vs. Dallas Christian (1/3/22) Field Goals Made 4 at Charlotte (1/15/22) **Field Goal Attempts** 14 at Charlotte (1/15/22) 3-Pt Field Goals Made 1, 3x, last vs. Dallas Christian (1/3/22) **3-Pt Field Goal Attempts** ⁷ at Charlotte (1/15/22) Free Throws Made 6, twice, last at ISU (12/21/21) Free Throw Attempts 10 at ISU (12/21/21) Assists 6 vs. Dallas Christian (1/3/22) Steals 2 at ISU (12/21/21) **Blocked Shots** 2 vs. Lamar (11/24/21) <u>Minutes</u> 30 at Charlotte (1/15/22)

Career Highs

Points 12 at ISU (12/21/21) <u>Rebounds</u> 9 vs. Dallas Christian (1/3/22) Field Goals Made 4 at Charlotte (1/15/22) Field Goal Attempts 14 at Charlotte (1/15/22) 3-Pt Field Goals Made 3x, last vs. Dallas Christian (1/3/22) 3-Pt Field Goal Attempts 7 at Charletter (1.125 (25) at Charlotte (1/15/22) Free Throws Made 6, twice, last at ISU (12/21/21) Free Throw Attempts 10 at ISU (12/21/21) <u>Assists</u> 6 vs. Dallas Christian (1/3/22) Steals 2 at ISU (12/21/21) **Blocked Shots** 2 vs. Lamar (11/24/21) **Minutes** 30 at Charlotte (1/15/22)

22 • CHRISTIAN TUCKER

6-3 • 170 • Freshman - HS • Guard

CHANDLER, ARIZ. / GILBERT PERRY HS

As a Freshman (2021-22)

• Made collegiate debut with 12 minutes - including nine first-half minnutes - in an outing vs. Texas A&M-Commerce, with a steal and three points

- Played five minutes with two points in a win over Denver and six minutes vs. IUPUI
- Turned in the best game of his youthful career, going for nine points and two blocks in 12 minutes, including a 6 of 7 stretch from the free-throw line
- Played a career-high 18 minutes off the bench in a win over St. Mary's, scoring five points with a rebound and a steal
- Played 14 minutes at Grand Canyon, a school he grew up near and where his father played, sinking a pair at the line and dishing out two assists
- Logged a career-high 25 minutes with eight points and a career-high four rebounds vs. UTRGV
- Had the best game of his youthful career, collecting 12 points, four rebounds, two steals and two assists in a career-high 29 minutes at Illinois State
- Dished out six assists and had a career-high nine rebounds in 24 minutes vs. Dallas Christian
- Made second straight start vs. Southern Miss, collecting four points and four rebounds in 24 minutes
- Reached double figures in scoring for the second time in his career with 10 points at Charlotte
- Returned to the court in the finale vs. UTEP after missing two games due to COVID-19 protocols

Tucker's 2021-22 Game-by-Game

				Total		3-Poin	ters	Free th	rows		Rebou	nds								
Opponent	Date	gs	min	fg-fga	pct	3fg-fga	pct	ft-fta	pct	off	def	tot	avg	pf	а	t/o	blk	stl	pts	av
TEX. A&M-COMMERCE	11/15/21		12	1-2	.500	0-0	.000	1-2	.500	0	1	1	1.0	4	0	1	0	1	3	3.
DENVER	11/16/21		5	1-2	.500	0-1	.000	0-0	.000	0	0	0	0.5	2	0	1	0	0	2	2.
UPUI	11/17/21		6	0-2	.000	0-0	.000	0-0	.000	0	0	0	0.3	1	0	2	0	0	0	1.7
A&M-CORPUS CHRISTI	11/21/21		2	0-2	.000	0-0	.000	0-0	.000	0	0	0	0.3	1	0	0	0	0	0	1.3
AMAR UNIVERSITY	11/24/21		12	1-2	.500	1-1	1.000	6-7	.857	0	0	0	0.2	2	0	0	2	0	9	2.8
ST. MARY'S (TX)	11/29/21		18	1-3	.333	0-1	.000	3-4	.750	0	1	1	0.3	0	0	2	0	1	5	3.2
at Grand Canyon	12/02/21		14	0-1	.000	0-0	.000	2-2	1.000	0	0	0	0.3	3	2	0	0	0	2	3.0
s Sam Houston State	12/11/21		4	0-0	.000	0-0	.000	0-0	.000	0	0	0	0.3	0	0	1	0	1	0	2.6
JTRGV	12/17/21		25	3-6	.500	1-3	.333	1-1	1.000	1	3	4	0.7	1	0	1	0	0	8	3.2
at Illinois St.	12/21/21		29	3-4	.750	0-0	.000	6-10	.600	0	4	4	1.0	4	2	4	0	2	12	4.1
at UAB	01/01/22		15	1-2	.500	0-0	.000	0-0	.000	0	0	0	0.9	1	1	1	1	0	2	3.9
DALLAS CHRISTIAN	01/03/22	*	24	1-7	.143	1-5	.200	2-2	1.000	0	9	9	1.6	1	6	3	1	1	5	4.0
SOUTHERN MISS.	01/06/22	*	24	1-4	.250	0-0	.000	2-2	1.000	2	2	4	1.8	2	2	0	0	1	4	4.(
OUISIANA TECH	01/08/22	*	21	1-3	.333	0-1	.000	0-0	.000	1	2	3	1.9	1	3	2	0	0	2	3.9
at Old Dominion	01/13/22	*	26	1-6	.167	0-1	.000	2-2	1.000	0	2	2	1.9	1	3	3	0	0	4	3.9
at Charlotte	01/15/22	*	30	4-14	.286	0-7	.000	2-2	1.000	0	2	2	1.9	1	2	2	1	0	10	4.3
JTEP	01/23/22		24	0-6	.000	0-2	.000	3-6	.500	Õ	2	2	1.9	1	2	1	0	1	3	4.2
Totals	UNLOILL	5	291	19-66	.288	3-22	.136	30-40	.750	4	28	32	1.9	26	23	24	5	8	71	4.2
Games played: 17 Minutes/game: 17.1 Points/game: 4.2 FG Pct: 28.8 BFG Pct: 13.6 FT Pct: 75.0							As Tu As St	sists/gar irnovers/	game: 1.4 over ratio: e: 0.5	1										
				T	uck	er's	Car	eer :	Stats	;										

F-Throws

ft-fta

30-40 .750 .750

30-40

pct

Rebounds

tot avg fo ast to blk stl

0 0

23 23

24 24 5 8 71 71 4.2

pf

1.9 1.9 26 26

off def

28 32

4 4 28 32 Scoring

pts avg

42

UTSA PLAYER BIOS

рс

.288

3-Point

fg-fga

3-22

3-22

pct

.136

Total

fg-fga

19-66

19-66

min/avg

gp-gs

17-5 291/17.

17-5 291/17.1

Season

TOTAL

2021-22



Points 26 at UAB (1/1/22) Rebounds 13 vs. LA Tech (1/8/22) **Field Goals Made** 12 at UAB (1/1/22) **Field Goal Attempts** 23 at UAB (1/1/22) **3-Pt Field Goals Made** 1 at Grand Canyon (12/2/21) **3-Pt Field Goal Attempts** 3 at Oklahoma (11/12/21) **Free Throws Made** 6, twice, last vs. Sam Houston (12/11/21) Free Throw Attempts 8 vs. St. Mary's (11/29/21) <u>Assists</u> 3 vs. Denver (11/16/21) <u>Steals</u> 3 vs. USM (1/6/22) <u>Blocked Shots</u> 3 vs. Sam Houston (12/11/21) <u>Minutes</u> 34 at UAB (1/1/22)

Career Highs
Points
26, twice, last at UAB (1/1/22)
<u>Rebounds</u>
15 at ODU (2/6/20)
Field Goals Made
13 vs. FAU (2/12/21)
Field Goal Attempts
23 at UAB (1/1/22)
<u>3-Pt Field Goals Made</u>
1 at Grand Canyon (12/2/21)
3-Pt Field Goal Attempts
3 at Oklahoma (11/12/21)
Free Throws Made
6, twice, last vs. Sam Houston (12/11/21)
Free Throw Attempts
8 vs. St. Mary's (11/29/21)
Assists
3, twice, last vs. Denver (11/16/21)
Steals
3 vs. USM (1/6/22)
Blocked Shots
5 vs. Southern Miss (1/22/21)

24 • JACOB GERMANY

6-11 • 235 • JUNIOR - 2L • CENTER

KINGSTON, OKLA. / KINGSTON HS

<u>As a Junior (2021-22)</u>

- Went for his second career 20+ point game in the season opener vs. Trinity, collecting 24 points with three rebounds, 10 made buckets and two blocks
- Had six points and two rebounds at Oklahoma
- Chipped in five points and six rebounds vs. Texas A&M-Commerce
- Played 30 minutes with 17 points and eight rebounds vs. Denver, dishing out three assists from the post
- Grabbed four rebounds with 15 points in 25 minutes vs. IUPUI
- Had a pair of steals vs. Texas A&M-Corpus Christi, owning five points and three boards
 - Played 22 minutes with 13 points and four rebounds in a win over Lamar, including 10 points in the second half
 - Despite battling foul trouble, played 19 minutes with 18 points and four rebounds in a win over St. Mary's
 - Went for 18 points and 10 rebounds in 29 minutes at Grand Canyon, connecting on his first career 3-pointer and going 7 of 16 from the field
 - Had 14 points, and a team-leading eight rebounds, adding three blocks and two assists in 30 minutes in a win over Sam Houston, going 6 of 6 from the line
 - Battled cramps in UTSA's loss to UTRGV but went for 16 points, nine rebounds and two blocks in 25 minutes
 - Had 17 points, five rebounds and a block in 30 minutes at Illinois State
 - Had second double-double of the year at UAB, going for a career-high 26 points with six boards
 - Went for 10 points and seven rebounds in 22 minutes vs. Dallas Christian
 - Had 10 points and nine rebounds vs. Southern Miss
 - Went for his third double-double of the year with 17 points and 13 rebounds vs. Louisiana Tech
 - Had 12 points and seven boards in 29 minutes at ODU
 - Went for his fourth double-double of the year with 21 points and 10 rebounds at UTEP

						Total 3-Pointers					Rebou	nds								
Opponent	Date	gs	min	fg-fga	pct	3fg-fga	pct	ft-fta	pct	off	def	tot	avg	pf	а	t/o	blk	stl	pts	av
TRINITY (TX)	11/09/21	*	19	10-15	.667	0-0	.000	4-4	1.000	2	1	3	3.0	1	0	0	2	0	24	24.
at Oklahoma	11/12/21	*	23	3-10	.300	0-3	.000	0-0	.000	1	1	2	2.5	1	0	2	1	0	6	15.
TEX. A&M-COMMERCE	11/15/21	*	26	1-3	.333	0-0	.000	3-6	.500	2	4	6	3.7	3	0	1	1	0	5	11.
DENVER	11/16/21	*	30	6-13	.462	0-1	.000	5-7	.714	3	5	8	4.8	2	3	2	0	0	17	13.
IUPUI	11/17/21	*	25	6-11	.545	0-0	.000	3-4	.750	1	3	4	4.6	1	2	2	1	0	15	13.
A&M-CORPUS CHRISTI	11/21/21	*	17	2-7	.286	0-0	.000	1-2	.500	1	2	3	4.3	3	0	2	1	2	5	12.
LAMAR UNIVERSITY	11/24/21	*	22	5-8	.625	0-1	.000	3-3	1.000	1	3	4	4.3	3	1	1	0	2	13	12.
ST. MARY'S (TX)	11/29/21	*	19	6-11	.545	0-0	.000	6-8	.750	2	2	4	4.3	4	0	2	1	2	18	12.
at Grand Canyon	12/02/21	*	29	7-16	.438	1-2	.500	3-3	1.000	6	4	10	4.9	2	1	3	0	0	18	13.
vs Sam Houston State	12/11/21	*	30	4-8	.500	0-0	.000	6-6	1.000	0	8	8	5.2	0	2	3	3	0	14	13.
UTRGV	12/17/21	*	25	5-14	.357	0-0	.000	6-6	1.000	5	4	9	5.5	0	0	2	2	0	16	13.
at Illinois St.	12/21/21	*	30	7-14	.500	0-1	.000	3-6	.500	4	1	5	5.5	4	0	2	1	1	17	14.
at UAB	01/01/22	*	34	12-23	.522	0-0	.000	2-4	.500	4	6	10	5.8	2	0	1	1	0	26	14.
DALLAS CHRISTIAN	01/03/22	*	22	5-9	.556	0-0	.000	0-0	.000	4	3	7	5.9	0	1	3	0	2	10	14.
SOUTHERN MISS.	01/06/22	*	30	4-10	.400	0-0	.000	2-4	.500	3	6	9	6.1	0	0	3	0	3	10	14.
LOUISIANA TECH	01/08/22	*	25	7-14	.500	0-0	.000	3-4	.750	5	8	13	6.6	2	0	3	0	0	17	14.
at Old Dominion	01/13/22	*	29	4-11	.364	0-0	.000	4-4	1.000	0	7	7	6.6	1	0	1	0	0	12	14.
at Charlotte	01/15/22	*	26	2-9	.222	0-0	.000	0-0	.000	2	3	5	6.5	3	1	3	1	0	4	13.
at UTEP	01/20/22	*	27	9-18	.500	0-1	.000	3-8	.375	4	6	10	6.7	1	0	2	1	1	21	14.
UTEP	01/23/22	*	30	3-12	.250	0-0	.000	0-0	.000	3	1	4	6.6	3	0	3	1	0	6	13.
Totals		20	518	108-236	.458	1-9	.111	57-79	.722	53	78	131	6.6	36	11	41	17	13	274	13.
Games played: 20 Minutes/game: 25.9 Points/game: 13.7 FG Pct: 45.8 3FG Pct: 11.1 FT Pct: 72.2							As Tu As St	sists/gar movers/	game: 2. over ratio ie: 0.7	1										

	Germany's Career Stats																			
			Total		3-Point		F-Throw	s		Rebo	ounds								Scori	ng
Season	gp-gs	min/avg	fg-fga	pct	fg-fga	pct	ft-fta	pct	off	def	tot	avg	pf	fo	ast	to	blk	stl	pts	avg
2019-20	31-10	493/15.9	74-133	.556	0-1	.000	21-40	.525	40	100	140	4.5	50	3	9	23	25	15	169	5.5
2020-21	26-24	550/21.2	112-228	.491	0-0	.000	45-61	.738	59	97	156	6.0	45	0	11	21	30	5	269	10.3
2021-22	20-20	518/25.9	108-236	.458	1-9	.111	57-79	.722	53	78	131	6.6	36	0	11	41	17	13	274	13.7
TOTAL	77-54	1561/20.3	294-597	.492	1-10	.100	123-180	.683	152	275	427	5.5	131	3	31	85	72	33	712	9.2

Germany's 2021-22 Game-by-Game



Season Highs **Points** 9 at UTEP (1/20/22) Rebounds 2 at UTEP (1/20/22) Field Goals Made 3 at UTEP (1/20/22 **Field Goal Attempts** 6, twice, last at UTEP (1/20/22) 3-Pt Field Goals Made 3 at UTEP (1/20/2 **3-Pt Field Goal Attempts** 5 at UTEP (1/20/22 Free Throws Made 2 vs. Dallas Christian (1/3/22) Free Throw Attempts 2 vs. Dallas Christian (1/3/22) Assists 1 vs. UTEP (1/23/22) <u>Steals</u> 1, twice, last vs. UTEP (1/23/22) Blocked Shots 1 vs. Dallas Christian (1/3/22) <u>Minutes</u> 24 vs. UTEP (1/23/22) **Career Highs** <u>Points</u> 9 at UTEP (1/20/22)

Rebounds 2 at UTEP (1/20/22) Field Goals Made 3, twice, last at UTEP (1/20/22) Field Goal Attempts 6, twice, last at UTEP (1/20/22) 3-Pt Field Goals Made 3 at UTEP (1/20/2) **3-Pt Field Goal Attempts** 5 at UTEP (1/20/22) Free Throws Made 2, twice, last vs. Dallas Christian (1/3/22) Free Throw Attempts 2, twice, last vs. Dallas Christian (1/3/22)Assists 1 vs. UTEP (1/23/22) <u>Steals</u> 1, twice, last at UTEP (1/20/22) Blocked Shots 1 vs. Dallas Christian (1/3/22) <u>Minutes</u> 24 vs. UTEP (1/23/22)

32 • ISIAIH ADDO-ANKRAH

6-6 • 200 • SOPHOMORE - 1L • GUARD

HOUSTON, TEXAS / SECOND BAPTIST HS

As a Sophomore (2021-22)

- Played the final five minutes in UTSA's season-opening win over Trinity, grabbing a rebound
- Played in his first career road game at Oklahoma, logging three minutes and sinking a free throw
- With UTSA shorthanded vs. UTRGV, played three minutes off the bench
- Played two minutes at Illinois State
- Had a career-high five points in 13 minutes vs. Dallas Christian
- Splashed a 3-pointer at Charlotte
- Was a story of UTSA's game at UTEP as he came off the bench for a shorthanded UTSA roster to bang three 3-pointers and play a career-high 17 minutes
- Played a career high 24 minutes and nailed a 3-pointer in the finale vs. UTEP

Addo-Ankrah's 2021-22 Game-by-Game

					ŧ	#32 Isai	iah Ado	do-Anl	krah		-									
				Tota	u	3-Poin	ters	Free th	nrows		Rebou	nds								
Opponent	Date	gs	min	fg-fga	pct	3fg-fga	pct	ft-fta	pct	off	def	tot	avg	pf	а				pts	avg
TRINITY (TX)	11/09/21		5	0-0	.000	0-0	.000	0-0	.000	0	1	1	1.0	0	0	0	0	0	0	0.0
at Oklahoma	11/12/21		3	0-1	.000	0-1	.000	1-1	1.000	0	0	0	0.5	0	0	0	0	0	1	0.5
UTRGV	12/17/21		3	0-1	.000	0-1	.000	0-0	.000	0	0	0	0.3	1	0	0	0	0	0	0.3
at Illinois St.	12/21/21		2	0-0	.000	0-0	.000	0-0	.000	0	0	0	0.3	0	0	0	0	0	0	0.3
at UAB	01/01/22		2	0-0	.000	0-0	.000	0-0	.000	0	0	0	0.2	0	0	0	0	0	0	0.2
DALLAS CHRISTIAN	01/03/22		13	1-6	.167	1-4	.250	2-2	1.000	0	1	1	0.3	0	0	1	1	0	5	1.0
at Old Dominion	01/13/22		1	0-0	.000	0-0	.000	0-0	.000	0	0	0	0.3	0	0	0	0	0	0	0.9
at Charlotte	01/15/22		2	1-1	1.000	1-1	1.000	0-0	.000	0	1	1	0.4	0	0	0	0	0	3	1.1
at UTEP	01/20/22		17	3-6	.500	3-5	.600	0-0	.000	1	1	2	0.6	1	0	1	0	1	9	2.0
UTEP	01/23/22		24	1-4	.250	1-4	.250	0-0	.000	1	2	3	0.8	1	1	1	0	1	3	2.1
Totals		0	72	6-19	.316	6-16	.375	3-3	1.000	2	6	8	0.8	3	1	3	1	2	21	2.1
Games played: 10 Minutes/game: 7.2 Points/game: 2.1 FG Pct: 31.6 3FG Pct: 37.5 FT Pct: 100.0	Rebounds/game: 0.8 Assists/game: 0.1 Turnovers/game: 0.3 Assist/turnover ratio: 0.3 Steals/game: 0.2 Blocks/game: 0.1																			
				Add	o-A	nkro	ah's	Car	eer S	ita	'S									

			Total 3-Point				F-Throw	s	Rebounds							Scoring				
Season	gp-gs	min/avg	fg-fga	pct	fg-fga	pct	ft-fta	pct	off	def	tot	avg	pf	fo	ast	to	blk	stl	pts	avg
2020-21	6-0	17/2.8	4-7	.571	1-3	.333	2-2	1.000	0	2	2	0.3	0	0	0	1	0	1	11	1.8
2021-22	10-0	72/7.2	6-19	.316	6-16	.375	3-3	1.000	2	6	8	0.8	3	0	1	3	1	2	21	2.1
TOTAL	16-0	89/5.6	10-26	.385	7-19	.368	5-5	1.000	2	8	10	0.6	3	0	1	4	1	3	32	2.0

SEASON/CAREER SNAPSHOT

SEASON STATISTICS

111755

GAME 21 vs. FIU // JAN. 27

CAREER STATISTICS

SUMMARY	qp-qs m	in/g fa	% 3fg%	ft%	r/g	a/q s	ti bik	pts/q	gp-gs	min/g	fg%	% 3fg%	ft%	r/g	a/g	stl	blk	pts/g
Dhieu Deing		8.2 .3		.761	5.7	1.4 1		15.3	13-13	28.2	.354		.761	5.7	1.4	18	2	15.3
Jordan Ivy-Curry			35 .393	.756	2.6	2.1 1		15.1	40-25	22.9	.393		.720	2.7	1.7	35	5	10.0
Jacob Germany		5.9 .4		.722	6.6	0.6 1		13.7	77-54	20.3	.492		.683	5.5	0.4	33	72	9.2
Cedrick Alley Jr.			42 .291	.686	6.8	1.7 1		9.3	39-30	23.3	.378		.742	5.3	1.2	34	14	7.4
Darius McNeill		2.0 .44		.833	2.3	1.5 1		6.6	17-10	22.0	.444		.833	2.3	1.5	12	3	6.6
Aleu Aleu		5.1 .3		.813	2.4		3 0	4.2	10-4	15.1	.333		.813	2.4	0.8	3	0	4.2
Christian Tucker		7.1 .28		.750	1.9		8 5	4.2	17-5	17.1	.288		.750	1.9	1.4	8	5	4.2
Lamin Sabally	16-10 1	4.5 .32	23 .333	.667	3.1	0.3	2 4	3.3	16-10	14.5	.323	3.333	.667	3.1	0.3	2	4	3.3
Lachlan Bofinger		3.8 .42		.273	4.1		8 6	3.0	37-5	12.0	.469		.308	3.6	0.7	19	13	3.1
Phoenix Ford		5.6 .4		.278	3.2		4 3	2.8	49-3	10.6	.452		.486	2.6	0.3	10	5	1.9
Josh Farmer		1.1 .3		.636	2.8		2 3	2.8	14-0	11.1	.326		.636	2.8	0.1	2	3	2.8
Erik Czumbel	20-4 2	3.3 .32	22 .095	.625	2.3		6 5	2.8	77-35	22.6	.369	.335	.757	2.0	1.7	35	9	3.8
Isaiah Addo-Ankrah			16 .375	1.000	0.8		2 1	2.1	16-0	5.6	.385		1.000	0.6	0.1	3	1	2.0
Artan Jabbar		5.8 .30		.000	0.5		0 0	1.8	10-0	4.5	.250		.000	0.6	0.3	0	0	1.3
						0.0	•••							0.0	0.0	·	Ū	
SCORING	fg-fga	fg%	3fg-fga	3fg%	ft-fta	ft%	pts	pts/g	fg-fga			3fg-fga	3fg%	ft-fta		t%	pts	pts/g
Dhieu Deing	68-192	.354	28-100	.280	35-46	.761	199	15.3	68-192			28-100	.280	35-46	.7		199	15.3
Jordan Ivy-Curry	74-192	.385	33-84	.393	31-41	.756	212	15.1	141-359			57-148	.385	59-82		20	398	10.0
Jacob Germany	108-236	.458	1-9	.111	57-79	.722	274	13.7	294-597		92	1-10	.100	123-180		83	712	9.2
Cedrick Alley Jr.	50-146	.342	16-55	.291	24-35	.686	140	9.3	105-278			34-108	.315	46-62		42	290	7.4
Darius McNeill	44-99	.444	5-25	.200	20-24	.833	113	6.6	44-99		44	5-25	.200	20-24		33	113	6.6
Aleu Aleu	12-36	.333	5-17	.294	13-16	.813	42	4.2	12-36		333	5-17	.294	13-16	.8	13	42	4.2
Christian Tucker	19-66	.288	3-22	.136	30-40	.750	71	4.2	19-66		288	3-22	.136	30-40		50	71	4.2
Lamin Sabally	20-62	.323	7-21	.333	6-9	.667	53	3.3	20-62		323	7-21	.333	6-9		67	53	3.3
Lachlan Bofinger	27-63	.429	0-6	.000	6-22	.273	60	3.0	53-113		69	0-9	.000	8-26		08	114	3.1
Phoenix Ford	21-46	.457	1-5	.200	5-18	.278	48	2.8	38-84		52	1-5	.200	18-37		86	95	1.9
Josh Farmer	15-46	.326	2-12	.167	7-11	.636	39	2.8	15-46		326	2-12	.167	7-11		36	39	2.8
Erik Czumbel	19-59	.322	2-21	.095	15-24	.625	55	2.8	93-252			52-155	.335	53-70		57	291	3.8
Isaiah Addo-Ankrah	6-19	.316	6-16	.375	3-3	1.000	21	2.1	10-26		885	7-19	.368	5-5	1.0		32	2.0
Artan Jabbar	3-10	.300	1-7	.143	0-2	.000	7	1.8	5-20	.2	250	3-16	.188	0-2	.0	00	13	1.3
TOTALS	o-reb	d-reb	t-reb	pf	fo	ast	to	a/to	o-rel	h d	l-reb	t-reb) p	f fo	as	t	to	a/to
Dhieu Deing	20	54	74	17	0	18	27	0.7	20		54	74			1		27	0.7
Jordan Ivy-Curry	10	27	37	17	Õ	29	33	0.9	48		61	109			6		54	1.3
Jacob Germany	53	78	131	36	Õ	11	41	0.3	15		275	427			3		85	0.4
Cedrick Alley Jr.	33	69	102	25	Õ	25	21	1.2	6		142	207			4		44	1.1
Darius McNeill	7	32	39	25	Õ	25	19	1.3	-		32	39			2		19	1.3
Aleu Aleu	10	14	24	15	0	8	14	0.6	1		14	24				8	14	0.6
Christian Tucker	4	28	32	26	0	23	24	1.0		4	28	32			2		24	1.0
Lamin Sabally	22	28	50	8	Ő	4	14	0.3	2		28	50				4	14	0.3
Lachlan Bofinger	35	46	81	20	Ő	16	12	1.3	54		81	135			2		23	1.1
Phoenix Ford	25	29	54	42	2	7	10	0.7	5		70	125			1		21	0.8
Josh Farmer	15	23	39	19	1	2	15	0.1	1		24	39				2	15	0.0
Erik Czumbel	4	42	46	41	0	41	13	3.2	1		141	153			13		72	1.8
Isaiah Addo-Ankrah	2	-2	8	3	0	1	3	0.3		2	8	100		3 0		<u>-</u> 1	4	0.3
Artan Jabbar	0	2	2	2	0	3	1	3.0)	6	6		2 0		3	2	1.5
	0	2	2	2	0	0		0.0	1		0	L L		- 0			4	1.0

