## NERS ROADRUN **ISA**

ATHLETICS COMMUNICATIONS CONTACTS: Brent Ingram (brent.ingram@utsa.edu 8651 or Brady Meister brady.meister@utsa.edu; C: 712- 870-3423)

NC	OVEMBER (3-3)	
09	TRINITY [Texas]	W, 97-66
12	at Oklahoma	L, 96-44
15	TEXAS A&M-COMMERCE	L, 65-62
16	DENVER ^	W, 78-64
17	IUPUI ^	W, 60-57
21	TEXAS A&M-COPRUS CHRISTI ^	L, 77-58
24	LAMAR	W, 79-73
29	ST. MARY'S	7 p.m.
DE	CEMBER (0-0)	
02	at Grand Canyon	8 p.m.
11	vs. Sam Houston #	3 p.m.
17	UTRGV	7 p.m.
21	at Illinois State	2 p.m.
22		7 p.m.
	at Middle Tennessee *	4 p.m.
		e
	NUARY (0-0)	
01	at UAB *	3 p.m.
06		7 p.m.
	LOUISIANA TECH *	3 p.m.
	at Old Dominion *	6 p.m.
15	at Charlotte *	3 p.m.
20	at UTEP *	3 p.m.
23	UTEP *	3 p.m.
27		7 p.m.
29	FLORIDA ATLANTIC*	1 p.m.
FE	BRUARY (0-0)	
03	at Rice *	7 p.m.
05	at North Texas *	5 p.m.
13	WESTERN KENTUCKY *	12 p.m.
17	at Southern Miss *	7 p.m.
19	at Louisiana Tech *	4 p.m.
24	UAB *	7 p.m.
M	ARCH (0-0)	
-	NORTH TEXAS *	7 p.m.
05	RICE *	2 p.m.
09	C-USA First Round !	TBD
10	C-USA Quarterfinals !	TBD
	C-USA Semifinals !	TBD
11		
11 12	C-USA Championship !	TBD
12	C-USA Championship ! ne Game at the Convocation Cen	
12 Hor		ter
12 <b>Hor</b> ^ _	ne Game at the Convocation Cen	ter
12 Hor ^ - * - (	ne Game at the Convocation Cen UTSA Multi-Team Event (San Antonic Conference USA Game	<b>ter</b> o, Texas)
12 <b>Hor</b> ^ - * - ( ! - C	ne Game at the Convocation Cen UTSA Multi-Team Event (San Antonic	<b>ter</b> o, Texas)
12 <b>Hor</b> ^ _ * _ ( ! - C All t	<b>ne Game at the Convocation Cen</b> UTSA Multi-Team Event (San Antonic Conference USA Game onference USA Championship (Frisco	<b>ter</b> o, Texas)

## THE UTSA BASKETBALL SHOW

## **SELECTED DATES**

Hosted by Andy Everett, The UTSA Basketball Show Show airs on select days during the Conference USA season. Fans can join the show live at the SandBox, at the corner of Babcock and UTSA Blvd. via a live stream on the UTSA Athletics Facebook page, or tune in to The Ticket 760 and Ticket 760.com and everywhere fans want to listen via the free all-in-one iHeartRadio app.

			Feb. 14	Feb. 28
Jan. 11	Jan. 24	Feb. 7	Feb. 21	March 7

	anneet	3						
		$\sim$				Liv		
UTSA ROADRUNNERS (4-3, 0-0 C-USA)								
	S	<u>em</u>	AR AT HEL	<b>YS</b> Trics		Ser Las		
	-1, 0-	0 Lone		ATTLERS Conference v. 29	-	-		
Convoc	ation	Cente	er • Sa	n Antoni	o, Texas	_		
HEADLINES AND ST		-			r, including junior center			
<ul> <li>Curry junior guard Eri</li> <li>Ivy-Curry earned C-U season last year, while 10.3 points and 6.0 re</li> <li>The Roadrunners wel 2021-22 season. Mch his career with 58 staffreshman 3-pointers I</li> <li>UTSA is in the mids American Conference following</li> <li>The Roadrunners mus 22, in guards Jhivvar UTSA record books in points in college bask 458th most in NCAA a</li> <li>UTSA finished the 202</li> <li>UTSA is under the dire of the Kansas State At Year. Henson played staff and the state of the s</li></ul>	k Czum SA All e Germ bound come t leill, a rts ove made, c f ar was a e USA a long t repla a long t repla a long t repla a long t repla s a caree etball nnals. 20-21 s ection hletics even s	hel an -Freshi any ret s per g he add forme er two before her two since 2 history ce the on and er scori history eeason f sixth Hall of season	d senio man Te urns afi ame. ition of r four-s years at playing ng tim ced in 2014 afi y in the two topp I Keatou ng, wit v and W winners: year h f Fame a s in the	r forward P am honors ter starting star recruit t Cal, where t Cal, where a con camp the fall of ter a seasor Southland. Southland. Socorers in a Wallace. th Jackson allace chip s of 10 of it: ead coach s	in his collegiate debut 24 games and averaging and Darius McNeill for the out of Houston, started the broke the record for t SMU. Dus as the move to The 2021. UTSA has been a in the Western Athletic program history in 2021- The pair rank 1-2 in the totaling the 52nd most ping in 2,080 points, the	Whe Athl THE fron		
coaches in the NCAA v	vho pl	ayed in	the NB	A.				
		U	TSA	ROAD	RUNNERS AT A	GLA		
Probable Starters	Pos.		Wt.	ClExp.	Hometown	G-GS		
0 Cedrick Alley Jr.	F	6-6	230	R-Sr1L	Houston, Texas	7-7		
1 Darius McNeill 3 Dhieu Deing	G	6-3	185	SrTR	Houston, Texas	7-7		
3 Dhieu Deing 21 Jordan Ivy-Curry	G	6-5 6-2	175 175	JrTR So1L	High Point, N.C. La Marque, Texas	<u>7-7</u> 7-7		
24 Jacob Germany	<u> </u>	6-11	235	Jr2L	Kingston, Okla.	7-7		
Key Reserves	Pos.		<u></u> Wt.	ClExp.	Hometown	G-GS		
4 Josh Farmer	F	6-9	195	FrHS	Houston, Texas	5-0		
10 Erik Czumbel	G	6-3	200	Jr2L	Verona, Italy	7-0		

Live video	ESPN+
Radio	Ticket 760 AM
An	dy Everett (play-by-play)
Pregame show	starts 30 minutes before tipoff
Series vs. STM:	UTSA leads, 9-3
Last Meeting:	UTSA 81, St. Mary's 67
	Dec. 4, 2002
	IEAD COACH E HENSON
	(Kansas State, 1990)
Career I	Record: 83-82 (6th year)
	UTSA Record: same
	vs. STM: first meeting
	'S HEAD COACH ZELEZNAK
	(St. Mary's, 1979)

SETTING THE SCENE

Career Record: 238-218 (17th year) St. Mary's Record: same vs. UTSA: first meeting

## WE ARE UTSA

hen referencing University of Texas at San Antonio hletics, PLEASE USE THE ACRONYM **UTSA** AND IE NICKNAME **ROADRUNNERS**. Please refrain om using UT-San Antonio, Texas-San Antonio, UT-SA, or any other variation.



		U	<u>TSA</u>	ROADI	RUNNERS AT A	<b>I GLAN</b>	ICE		
<b>Probable Starters</b>	Pos.	Ht.	Wt.	ClExp.	Hometown	G-GS	PPG	RPG	Other
0 Cedrick Alley Jr.	F	6-6	230	R-Sr1L	Houston, Texas	7-7	7.4	7.0	19 offensive reb.
1 Darius McNeill	G	6-3	185	SrTR	Houston, Texas	7-7	4.0	1.4	4-star recruit
3 Dhieu Deing	G	6-5	175	JrTR	High Point, N.C.	7-7	16.0	5.7	26 pts Wed.
21 Jordan Ivy-Curry	G	6-2	175	So1L	La Marque, Texas	7-7	16.0	2.6	18 assists
24 Jacob Germany	C	6-11	235	Jr2L	Kingston, Okla.	7-7	12.1	4.3	73.1% FT
Key Reserves	Pos.	Ht.	Wt.	ClExp.	Hometown	G-GS	PPG	RPG	Other
4 Josh Farmer	F	6-9	195	FrHS	Houston, Texas	5-0	3.0	3.0	10.4 mpg
10 Erik Czumbel	G	6-3	200	Jr2L	Verona, Italy	7-0	2.0	2.1	22.4 mpg
11 Lachlan Bofinger	F	6-6	220	So1L	Sydney, Australia	7-0	3.0	4.1	11.1 mpg
12 Phoenix Ford	F	6-8	225	R-Sr2L	St. Petersburg, Fla.	7-0	2.1	2.7	14.4 mpg
20 Lamin Sabally	G	6-7	195	FrHS	Berlin, Germany	4-0	2.3	1.8	started Wed.





Isaiah Addo-Ankrah G, 6-6, 200, So. Houston, Texas



**Dhieu Deing** G, 6-5, 175, Jr. High Point, N.C.



Artan Jabbar G, 5-11, 185, Jr. Fort Worth, Texas




**Christian Tucker** G, 6-3, 170, Fr. Chandler, Ariz.



Aleu Aleu G/F, 6-8, 180, Jr. Austin, Texas




Josh Farmer F, 6-9, 195, Fr. Houston, Texas




Azavier Johnson G, 6-5, 205, Fr. Las Vegas, Nev.



**Steve Henson** Head Coach Sixth Year



Cedrick Alley Jr. F, 6-6, 230, Sr. Houston, Texas



**Phoenix Ford** F, 6-8, 225, R-Sr. St. Petersburg, Fla.



**Darius McNeill** G, 6-3, 185, Sr. Houston, Texas



**Mike Peck** Associate Head Coach Sixth Year



Lachlan Bofinger F, 6-6, 220, So. Sydney, Australia



Jacob Germany C, 6-11, 235, Jr. Kingston, Okla.



**Adrian Rodriguez** F, 6-7, 245, R-Sr. Tulsa, Okla.




Scott Thompson Assistant Coach Sixth Year



Erik Czumbel G, 6-3, 200, Jr. Verona, Italy



Jordan Ivy-Curry G, 6-2, 175, So. La Marque, Texas



Lamin Sabally G, 6-7, 195, Fr. Berlin, Germany



Adam Hood Assistant Coach Sixth Year



Jeff Luster **Director of Operations Seventh Year** 




Joseph Klein **Graduate Assistant Manager** First Year



**Christian Wood Director of Basketball Performance** Third Year



Josh Modica **Athletics Trainer Ninth Year** 





	GAME 0 VS.	<b>31. MA</b>		. 2
/	T	U	5/	4
		(FINAL IN 202	20-21)	
	tern Division Institution	C-USA	Overall	
1.	Louisiana Tech	12-4	24-8	
2.	UAB	13-5	22-7	
3.	North Texas	9-5	18-10	
4.	UTSA	9-7	15-11	
5.	UTEP	8-8	12-12	
6.	Rice	6-10	15-13	
7.	Southern Miss	4-13	8-17	
East	ern Division			
<u>Rk.</u>	Institution	C-USA	Overall	
1.	WKU	11-3	21-8	
2.	Old Dominion	11-5	15-8	
3.	Marshall	9-5	15-7	
4.	Florida Atlantic	7-5	13-10	
5.	Charlotte	5-11	9-16	
6.	Middle Tennessee	3-13	5-18	
7.	FIU	2-15	9-17	



### ENERAL INFORMATION Name of Institution: The University of Texas at San Antonio Location: San Antonio, Texas

**UTSA QUICK FACTS** 

Founded: 1969 Enrollment: 34,742 Nickname: Roadrunners School Colors : Navy Blue (PMS 289), Orange (PMS 1665) & White Arena (Capacity): Convocation Center (2,650) Year Opened: 1975

## Conference: Conference USA

1988 • 1999 • 2004 • 2011

President: Dr. Taylor Eighmy (Tufts, 1980) Director of Athletics: Dr. Lisa Campos (Colorado State) Athletic Department Phone: 210.458.4161 Ticket Office Phone: 210.458.UTSA (8872)

## TEAM INFORMATION

2020-21 Overall Record: 15-11
Home: 12-2
Away: 2-8
Neutral: 1-1
Conference Record/Finish: 9-7/7th
Lettermen Returning/Lost: 9/5
Starters Returning/Lost: 2/3
Newcomers: 7
HISTORY
First Year of Basketball: 1981-82
All-Time Record: 595-592
All-Time Conference USA Record since 2013-14: 50-72
All-Time Conference USA Tournament Record since 2013-14: 3-8
Conference Regular Season Championships: 3
1990-91 (Trans America Athletic Conference) • 1991-92
(Southland Conference) • 2003-04 (Southland)
Conference Tournament Championships: 4
1988 (Trans America Athletic Conference) • 1999 (Southland
Conference) • 2004 (Southland) • 2011 (Southland)
NCAA Tournament Appearances/Record: 4/1-4 (.200)

Last NCAA Postseason Opponent/Result: 2011 Lost to No. 1 seed Ohio State, 75-46 (March 18, 2011)

## 2021-22 UTSA ROADRUNNERS

No.	Name	Pos.	Ht.	Wt.	YrExp.	Hometown/Previous School
0	Cedrick Alley Jr.	F	6-6	230	R-Sr1L	Houston, Texas/Klein Forest HS/Houston
1	Darius McNeill	G	6-3	185	SrTR	Houston, Texas/Westfield HS/Cal/SMU
2	Aleu Aleu	G/F	6-8	180	JrTR	Austin, Texas/Austin HS/Temple CC
3	Dhieu Deing	G	6-5	175	JrTR	High Point, N.C./High Point Central HS/USC Aiken/Dodge City [Kan.] CC
4	Josh Farmer	F	6-9	195	FrHS	Houston, Texas/Sharpstown HS
5	Azavier Johnson	G	6-5	205	FrHS	Las Vegas, Nev./Faith Lutheran HS
10	Erik Czumbel	G	6-3	200	Jr2L	Verona, Italy/Liceo Leonardo da Vinci
11	Lachlan Bofinger	F	6-6	220	So1L	Sydney, Australia/Montverde Academy (Fla.)
12	Phoenix Ford	F	6-8	225	R-Sr2L	St. Petersburg, Fla./St. Petersburg HS/Richmond/Mississippi Gulf Coast
13	Artan Jabbar	G	5-11	185	Jr1L	Fort Worth, Texas/Southwest Christian School/Dallas Baptist
20	Lamin Sabally	G	6-7	195	FrHS	Berlin, Germany/Bella Vista [Ariz.] Prep
21	Jordan Ivy-Curry	G	6-2	175	So1L	La Marque, Texas/La Marque HS
22	Christian Tucker	G	6-3	170	FrHS	Chandler, Ariz./Gilbert Perry HS
24	Jacob Germany	С	6-11	235	Jr2L	Kingston, Okla./Kingston HS
25	Adrian Rodriguez	F	6-7	245	R-Sr3L	Tulsa, Okla./Union HS
32	Isaiah Addo-Ankrah	G	6-6	200	So1L	Houston, Texas/Second Baptist HS
						DRONUNCIATION CHIDE

Head Coach: Steve Henson (Sixth season • Kansas State, 1990) Associate Head Coach: Mike Peck (Sixth season • Northwood, 1993) Assistant Coach: Scott Thompson (Sixth season • Mississippi, 2002) Assistant Coach: Adam Hood (Sixth season • Air Force, 2008) **Director of Operations:** Jeff Luster (Seventh season • Tabor College, 1996) Athletic Trainer: Josh Modica (Ninth season • Missouri State, 2010) Director of Basketball Performance: Christian Wood (Third season • Our Lady of the Lake University, 2017)

Graduate Assistant Manager: Joseph Klein (First season • Arizona, 2021) Student Managers: Ethan Gager, Jordan Litofksy, Todd Torres

## **PRONUNCIATION GUIDE**

- Aleu (AHH-ley-you) Aleu (AHH-ley-you) 2
- 3 Dhieu (DILL) Deing (DING)
- Artan (ARR-tin) Jabbar (JAH-bar) 4
- Azavier (like A-Xavier) Johnson 5
- Erik Czumbel (ZUM-bel) 10
- Lachlan (LATCH-Ian) Bofinger (BOFF-in-JER) 11
- Lamin (LAY-men) Sabally (SAH-buh-lee) 20
- 32 Isaiah Addo-Ankra (AHH-do AN-krah)

## SETTING THE STAGE

- Winners of three of the last four games, UTSA men's basketball will wrap up a season-long six-game homestand by hosting crosstown foe St. Mary's on Monday at 7 p.m. at the Convocation Center in a game broadcast live on ESPN+ and Ticket 760 AM.
- UTSA (4-3) will face St. Mary's (1-1) in the final of a six-game homestand that has seen UTSA win three of the previous five games. The Roadrunners are coming off a 79-73 win over Lamar in a pre-Thanksgiving matchup, getting a career-high 26 points from guard Dhieu Deing in the nearly wire-to-wire win.
- The Roadrunners also posted wins over Denver and IUPUI during the homestand, falling in the championship game of the 210 San Antonio Shootout vs. Texas A&M-Corpus Christi on Nov. 21.

## SERIES HISTORY, LAST MEETING

• UTSA leads the all-time series with St. Mary's 9-3, including a 1-0 mark in games played in San Antonio. The teams have had 11 of its 12 meetings contested in neutral-site games. UTSA has won three straight in the series. The last meeting game in 2002, an 81-67 UTSA win.

## LEADING THE RUNNERS

- UTSA has been led by guards Jordan Ivy-Curry and Dhieu Deing, with the pair each averaging 16 points per game. Ivy-Curry, a 2020-21 Conference USA All-Freshman Team selection, adds 2.6 rebounds per game and a team-leading 2.6 assists per game. Deing averages 5.7 rebounds per game and has nailed a team-leading 18 3-pointers.
- UTSA has also gotten 12.2 points and 4.3 rebounds per game from junior center Jacob Germany, and 7.4 points and a team-high 7.0 rebounds per game from senior forward Cedrick Alley Jr.
- The Roadrunners are shooting 38.3 percent as a team and holding foes to 46.7 percent from the field. UTSA averages 68.3 points, 37 rebounds, 12 assists, 6.9 steals and three blocks per game as a team.

## **SCOUTING THE RATTLERS**

- St. Mary's has opened the season by splitting a pair on a neutral-site court, earning an 82-59 win over the Colorado School of Mines before falling in overtime a day later vs. Regis [Colo.]. Kobe Magee averages 22 points and 6.5 rebounds per game, with Josh Brewer sports 15 points per game and Caleb Jordan chips in 10.5 points per game.
- The Rattlers are shooting 44.4 percent as a team and holding foes to a 47.6 percent clip from the field.





### LAST TIME OUT

UTSA 79, LAMAR 73 // NOV. 24, 2021 // SAN ANTONIO // CONVOCATION CENTER

Score by Periods	1st	2nd	Total	GAME LEADERS	UTSA Deing - 26	LAMAR Buster - 22
Lamar	28	45	73	Rebounds	Bofinger - 5	Catt - 13
UTSA	35	44	79	Assists	lvy-Curry - 4	Jefferson - 5

SAN ANTONIO -- Dhieu Deing had a career-high 26 points to lead three in double figures and pace UTSA men's basketball to a 79-73 win over Lamar, on Wednesday afternoon at the Convocation Center.

UTSA (4-3) rode a strong defensive effort and the scoring punch of Deing to the win over the Cardinals, marking UTSA's third win in the last four games.

Deing, a product of High Point, N.C., finished with 26 points, three assists and three rebounds in 35 minutes, going 8 of 14 from the field, 3 of 7 from behind the arc and 7 of 7 from the free-throw line.

Jordan Ivy-Curry, a native of La Marque, Texas, had 13 points with four assists, three rebounds and one steal. Junior center Jacob Germany had 13 points, four rebounds, two steals and one assist, with 11 of his points coming in the second half. Freshman Christian Tucker gave UTSA a big lift with a career-high nine points and two blocks off the bench. Cedrick Alley Jr. had six points and four rebounds.

The Roadrunners shot 47.2 percent in the win, leading for all but 16 seconds in the game. UTSA had 14 assists on 25 made baskets.

## PLAYING FAST IN SEASON OPENER

- UTSA opened the season with a 97-66 win over Trinity [Texas] on Tuesday night at the Convocation Center.
- UTSA was led by four players in double figures, including junior center Jacob Germany who had 24 points and three rebounds. Jordan Ivy-Curry (19), Darius McNeill (11), Dhieu Deing (13) each scored in double figures as UTSA shot 47.4 percent from the field, owning margins in fast-break points (32-11), points off turnovers (29-8), points in the paint (52-38) and second-chance points (18-6).

## **RETURNING FROM THE 2020-21 ROSTER**

- UTSA returns several key contributors from a 2020-21 team that went 15-11 and 9-7 in league play to finish seventh overall in the standings. The Roadrunners must replace the top two scorers in program history, guards Jhivvan Jackson and Keaton Wallace, but return four players who earned starts last year. Among the returnees, including junior center Jacob Germany, who averaged 10.3 points and 6.0 rebounds per game, starting 24 of 26 games. Senior forward Cedrick Alley Jr., a former Texas Mr. Basketball and transfer from Houston, started 16 of 24 games, averaging 6.3 points and 4.4 rebounds per game. Sophomore guard Jordan Ivy-Curry, a 2020-21 C-USA All-Freshman Team selection, averaged 7.2 points and 2.8 rebounds per game, while making starts in the final 11 games of the year, eight UTSA wins. Junior point guard Erik Czumbel made seven starts as a sophomore, with senior forward Phoenix Ford making a pair of starts in the post.
- The Roadrunners averaged 78.8 points per game in 2020-21, allowing 73.3 points. UTSA shot 44.7 percent and 33.4 percent from 3-point range, with a 76.1 percent clip from the free-throw line. Opponents shot 42.3 percent as a team and 33.8 percent from range. UTSA owned a 38.5 average in rebounds per game, with 6.2 steals and 3.2 blocks.

## **REPLACING HISTORY**

• The major storyline for the Roadrunners in 2021-22 is how will UTSA replace the top two scorers in program history? Four-year starting guards Jhivvan Jackson and Keaton Wallace lit up scoreboards throughout their careers as explosive scoring dynamos. Jackson finished his career tops in program history and 52nd in college basketball history with 2,551 career points. Wallace checked in second in program history and 458th in NCAA history with 2,080 career points. The pair combined as the second-highest scoring duo from the same recruiting class in NCAA history, behind only Duke's Johnny Dawkins and Mark Alaire. For four seasons, UTSA's offense revolved around getting quality looks for the two best scorers in program history and with the pair off to professional basketball, UTSA will have a different look in 2021-22. The Roadrunners will utilize junior center Jacob Germany, an athletic two-year starter, 6-foot-2 scoring guard Jordan Ivy-Curry and senior Cedrick Alley Jr. as key elements in the offense. In addition, UTSA welcomes the addition of senior Darius McNeill, a former four-star recruit who set the Cal program record for freshman 3-pointers, before transferring to SMU last year.

## THE GERM READY TO LEAD

• UTSA's returning leader is junior center Jacob Germany, a 6-foot-11 native of Kingston, Okla. A former four-star recruit, who at the time as the top recruit in program history, Germany has started 34 of 57 games in his two-year career. A remarkable athlete with the ability to jump out of the gym and who is also considered UTSA's fastest player from line-to-line, Germany has developed into a major post threat to score and has worked diligently at expanding his game as a shooter. After arriving to San Antonio with a projectable frame, Germany has solidified his 235-pound body to more adequately handle the rigors of post play in Conference

UTSA'S RECORD ...

UTSA'S RECORD								
		HENSON						
SITUATION	2021-22	ERA						
Overall	4-3	83-82						
at home	4-2	63-20						
on the road	0-1	18-48						
neutral site	0-0	4-14						
overtime games	0-0	4-4						
decided by 10 pts. or less	2-1	39-38						
decided by 5 pts. or less	1-1	16-16						
following a win	1-2	40-44						
following a loss	2-0	42-36						
in November	4-3	15-22						
in December	0-0	18-13						
in January	0-0	21-22						
in February	0-0	19-14						
in March	0-0	10-11						
Sunday	0-1	7-4						
Monday	0-1	2-5						
Tuesday	2-0	4-4						
Wednesday	2-0	10-10						
Thursday	0-0	19-24						
Friday	0-1	8-8						
Saturday	0-0	33-27						
leads at half	3-1	65-19						
trails at half	1-2	14-59						
tied at half	0-0	4-3						
scores less than 60	0-2	0-6						
scores 60-69	1-1	14-33						
scores 70-79	2-0	25-22						
scores 80-89	0-0	19-10						
scores 90+	1-0	21-2						
opp. scores less than 60	0-0	18-2						
opp. scores 60-69	3-1	29-8						
opp. scores 70-79	1-1	27-27						
opp. scores 80-89	0-0	7-26						
opp. scores 90+	0-1	1-16						
outrebounds opponent	3-0	62-20						
opponent outrebounds	2-2	20-53						
rebounds are equal	0-0	2-7						
shooting 50%+ FG	0-0	27-1						
shooting less than 50% FG	4-3	56-80						
opp. shooting 50%+ FG	0-2	3-27						
opp. shooting less than 50% F	G 4-1	78-55						
shooting 40%+ FG	3-1	63-33						
opp. shooting 40%+ FG	3-3	39-71						
shooting less than 40% FG	1-2	15-49						
opp. shooting less than 40% F	G 1-0	41-6						
more FTA than opponent	4-0	34-10						
fewer FTA than opponent	0-3	36-67						
equal FTA	0-0	4-4						
more TO than opponent	0-1	30-38						
fewer TO than opponent	4-2	47-36						
_equal TO	0-0	6-7						
games decided by 1-3 pts.	1-1	11-12						
games decided by 4-6 pts.	1-0	16-9						
games decided by 7-10 pts.	0-0	13-21						
games decided by 11+ pts.	2-2	42-39						

RunWithUs



USA. He averaged 10.3 points and 6.0 rebounds per game last year while playing 21.2 minutes per game. He finished with a 49.1 percent clip from the field overall with five double-doubles. He had a season-best 26 points and 12 rebounds against Florida Atlantic as a sophomore and went for 15 rebounds in a win at Old Dominion as a freshman.

## HENSON IN SIXTH YEAR LEADING ROADRUNNERS

- The Roadrunners are led by sixth-year head coach Steve Henson, the 2017-18 Conference USA Coach of the Year.
- Henson, a former star player at Kansas State (1986-90), took over at UTSA for the 2015-16 season and has quickly transitioned the Roadrunners in an up-tempo, high-scoring offensive unit.
- The native of Kansas took over at UTSA after five years as an assistant at Oklahoma for Lon Kruger. Henson was also on the staff with Kruger for seven seasons at UNLV after a season at South Florida and with the Atlanta Hawks.
- A member of the Kansas State Athletics Hall of Fame who led K-State to four straight NCAA Tournaments, Henson owns program records for assists, assists per game, free-throw percentage, minutes played, minutes per game, starts, consecutive games played and consecutive starts. He ranks among the program best in nine categories, including 3-point field goals and percentage, steals, free throws, scoring and assist to turnover ratio.
- A two-sport standout at K-State, he was a decathlete and placed third as a sophomore and junior at the Big Eight Championships.
- He was a second-round pick of the Milwaukee Bucks in the 1990 NBA Draft going 44th overall
   – and played seven years in the NBA and two seasons in Italy and Greece.
- Henson is one of 21 coaches in the NCAA who played in the NBA.
- Henson earned Mr. Basketball honors while playing for his legendary father at McPherson High School.
- Henson has a knack for coaching elite scoring guards, including former Oklahoma standout Buddy Hield.

## **JUICE BACK FOR ENCORE**

• A key returnee for the Roadrunners in 2021-22 is sophomore guard Jordan Ivy-Curry, who dons the nickname "Juice". A 2020-21 C-USA All-Freshman Team selection, Juice averaged 7.2 points and 2.8 rebounds per game last year, while shooting 47.8 percent from 3-point range in league games. After UTSA put Juice in the starting lineup for the final 11 games of the year, UTSA ripped off an 8-3 record. The 6-foot-2, 170 pound scoring dynamo, said he earned the nickname playing pickup basketball with older hoopers when he was young. His spark and energy, and ability to bring it against the older foes, earned him the nickname "Juice" by his opponents on the pickup court. Since gaining that nickname, Juice has lived up to it, scoring over 2,000 points at La Marque High School before coming to the Roadrunners. Despite playing in a backcourt with two of the top seven active scorers in college basketball and two of the top 15 in C-USA history, lvy-Curry has shined.

## **RECRUITING SUCCESS**

 UTSA has transformed the way the Roadrunners recruit under sixth-year head coach Steve Henson. Henson, along with assistant coaches Mike Peck, Adam Hood and Scott Thompson, have brought in four of the top five recruits in program history. The Roadrunners have three former four-star recruits on the roster in 2021-22, including junior center Jacob Germany, freshman 6-foot-9 forward Josh Farmer and former Cal/SMU transfer Darius McNeill.

## WELCOME TO SAN ANTONIO, DARIUS

• UTSA's roster is buoyed by the addition of former four-star recruit, point guard Darius McNeill in 2021-22. McNeill, a former standout at Houston's Westfield High School, opened his career at Cal after receiving tons of recruiting interest. He set the Bears standard for freshman 3-pointers made, sinking 67 on 35.3 percent shooting. He averaged 11.3 points and 2.9 rebounds per game, with 2.2 assists per outing. McNeill started 30 of 32 games for the Bears as a freshman and had several breakout moments, including splashing a career-high 30 points with six assists vs. Cal State Fullerton in 2017-18. As a sophomore for the Bears, McNeill averaged 11.0 points and 1.4 rebounds per game, starting 28 of 31 outings, shooting 34.9 percent from range. After sitting out the 2019-20 season, McNeill went to SMU during the COVID-impacted 2020-21 campaign, making one start in 12 games, with 7.3 points and 2.6 rebounds per game. He had a 17 point outing at Temple on Dec. 30, and ent for 13 vs. Texas A&M-Corpus Christi and at Dayton.

## es | DEING PLAYS FOR SOUTH SUDAN IN AFROBASKET

- UTSA junior guard Dhieu Deing played for South Sudan in the 2021 FIBA African National Basketball Championship Aug. 24-Sept. 5 in Rwanda.
- Deing will suit up for his home nation in the 30th edition of the continental competition. The South Sudan team, coached by former 10-year NBA veteran Royal lvey, has opened training camp in advance of the competition.
- This is South Sudan's first qualification to an international basketball tournament after gaining independence in 2011 as Africa's youngest country.
- Sudan is slated in Group D with Senegal, Cameroon and Uganda, part of a 16-team field.
- Deing, a 6-foot-5, 175-pound guard, transferred to UTSA after spending the 2020-21 season at Dodge City Community College in Kansas. He spent his freshman year at NCAA Division II USC Aiken in 2019-20 after completing his high school career as a two-time all-state honoree at High Point Central in High Point, N.C.
- Last year at Dodge City, Deing averaged 19.1 points and 4.7 rebounds per game, going for 20 or more points in 10 games. He had 30 or more in three games, including a season-high 34 points in early April. He shot 33.8 percent from 3-point range, 75.3 percent from the free-throw line and 39.1 percent from the field.

## WALLACE PLAYS IN SUMMER LEAGUE, DRAFTED INTO G LEAGUE

- UTSA basketball great Keaton Wallace was picked in the second round with the ninth overall selection in the 2021 NBA G League Draft by the Wisconsin Herd and traded to the Los Angeles Clippers affiliate.
- Wallace, a native of Dallas, Texas, played the 2021 NBA Summer League with the Memphis Grizzlies, where had had several breakout moments, including exploding for a team-high 20 points in his summer league debut against the Utah Jazz summer league roster.
- A 6-foot-3 guard who prepped at Richardson High School, Wallace exited his career at UTSA as the second all-time leading scorer in program history, netting 2,080 points in his career. He totaled the sixth-most points in Conference USA history and his total ranked 428th in NCAA basketball history. A four-time All-Conference USA selection, Wallace averaged 11.4 points and 3.1 rebounds per game during an all-freshman team campaign in 2017-18, before going for 20.2 points and 5.0 rebounds per game as a sophomore. He went for 18.8 points and 4.5 rebounds per game as a junior before averaging 16.8 points and 5.5 rebounds, with a careerbest 3.4 assists per game in 2020-21.
- He ranks among the UTSA all-time leaders in points, ranking seventh in scoring average (16.8), third in games played (125), four in starts (109), third in free-throw percentage (80.6), seventh in free-throws made (304), second in field goal (715), ninth in rebounds (554) and sixth in assists (355).
- Combining with backcourt mate Jhivvan Jackson, the pair formed the second-highest scoring duo of any single recruiting class in NCAA history, behind only Duke's Johnny Dawkins and Mark Alarie in 1982-83. He was a two-time NABC All-District selection and a five-time C-USA Player of the Week, including when he poured in a career-best 45 points in a win at Marshall as a sophomore.

## **CEDRICK ALLEY A DEFENSIVE STOPPER**

Senior forward Cedrick Alley Jr. has developed a reputation throughout his career as a defensive stopper. A solidly built 6-foot-6, Alley opened his first three years as a former Texas Mr. Basketball at Houston. He was a weapon for the Cougs in 2018-19, starting 16 of 37 games played, averaging 4.6 points and 2.9 rebounds per game, connecting on 31 3-points. After playing in 23 games off the bench in 2019-20, Alley transferred to UTSA for the 2020-21 season. He started 16 games and played in 24, with 6.3 points and 4.4 rebounds per game, shooting 34 percent from range and 41.7 percent from the field. He took on prime defensive assignments throughout the year on the best opposing post players, locking up standout players including UTEP's Bryson Williams and WKU's Charles Bassey. As a senior in 2021-22, Alley has been rewarded with a "black shirt" during practice, signifying a player who is displaying the proper attention and intensity on the defensive end. He has stated throughout preseason that his top goal is to win C-USA Defensive Player of the Year honors and matchup nightly against the best player on the opposition.





### **ITALIAN CONNECTION**

 For each year of the Coach Steve Henson era, UTSA has had an Italian point guard in the mix. For three years, 6-foot-3 guard Giovanni de Nicolao led the team, nightly setting up scoring guards Jhivvan Jackson and Keaton Wallace, and helping pace the defensive sets for an offensively inclined team. After graduating and moving on to professional basketball in Italy, UTSA turned to Verona, Italy, native Erik Czumbel to run the point for much of his first two years on campus. A 6-3 point guard, Czumbel has started 31 games over two seasons. A defensively focused guard, Czumbel has found his 3-point stroke throughout his career, hitting on 37.3 percent of his 3-point attempts, including a 38.5 percent clip in 2020-21.

## THE AMERICAN COMES CALLING

- UTSA is in the midst of the most exciting time in its athletic history during the fall of 2021. The Roadrunners football team has broke into the top-25 for the first time in their 11-year history, sporting an 8-0 record heading into a matchup at UTEP on Nov. 6. UTSA has also announced that it will officially transition into The American Conference in the coming years after functioning as a member of Conference USA since 2014.
- "We are thrilled to be joining The American Conference. Our growth as a university and athletics program has been exciting to be involved in and this is one of the most important days in UTSA history," UTSA head coach Steve Henson said on the day of the announcement. "The American is one of the top basketball conferences in the nation, consistently putting multiple teams into the NCAA Tournament, and we will be honored to have the opportunity to compete in such a basketball-rich league. This is a tremendous opportunity to elevate our brand as a university and provide great opportunities for our student-athletes. We want to thank Dr. Campos and Commissioner Aresco for their vision for the future of our conference and university."

## **NEW RACE BUILDING**

The Roadrunners moved into a \$45.4 million facility in the fall of 2021, which includes among
others, an academic center, practice fields, sports medicine and strength and conditioning
centers, meeting rooms, student-athlete lounges and coaching and staff offices. The basketball
staff has taken over the former football building and construction is underway on a new practice
court for the facility and a renovated office space for Coach Steve Henson and the staff. It marks
a big moment for UTSA athletics, which has been around just since 1981 and has only been
playing football since 2011, with the university celebrating a 50th anniversary in 2019-20.

### **AUSTRALIAN BRUISER**

 The Roadrunners return a sophomore bruiser in the post in 6-foot-6, 220-pound Lachlan Bofinger. A native of Sydney, Australia, who prepped at Montverde Academy in Florida, Bofinger adapted well to collegiate basketball in 2020-21 and has taken steps to improve his skill level entering an encore season. A dedicated force in the weight room, Bofinger has the ability to jump out of the gym and has developed a soft shooting touch in the offeseason.

## **SCHEDULE FEATURES 18 GAMES AT THE CONVO**

- UTSA will play an 18-game home schedule, featuring nine conference games and nine nonconference matchups at the Convocation Center. UTSA's complete schedule is a 31-game slate, with 18 games in league play.
- "Our nonconference schedule, which includes competitive programs from the Big 12, Horizon League, Missouri Valley and WAC, will give us a good opportunity to prepare for the rigors of the C-USA season," Henson said. "One of our goals this year was to create more opportunities to play games in front of our fans in San Antonio and this will mark the most non-conference home games we've had in our time here. We are grateful to our stakeholders for their hard work, creativity and generosity in allowing us the opportunity to play more at the Convocation Center as we gear up for league play. We're excited to get this team out on the court and continue to progress towards our goals."

### **UP-TEMPO STYLE**

 A hallmark of Coach Steve Henson's philosophy in building a program is the ability to play a fasttempo style. The Roadrunners have ranked among the NCAA's top teams for the last four years in pace of play, including checking in 37th in adjusted tempo in 2020-21 according to KenPom rankings. UTSA ranked among the top in college basketball and consistently second or third in Conference USA in pace of play, allowing its student-athletes to play with a free style and showcase their talents to run the floor and shoot 3-pointers.

## CHRISTIAN WOOD MAKING AN IMPACT

 A major impact on the UTSA basketball program has been third-year strength and conditioning coach Christian Wood. Wood, a former basketball standout at Our Lady of the Lake and one-time football athlete at UTSA has been named UTSA's Director of Basketball Performance before the 2021-22 season, focusing specifically on the Roadrunners basketball program. He has helped several athletes transform their frames, including center Jacob Germany, who has been a 235-pound force in the post, sophomore Lachlan Bofinger, a 220-pound Australian bruiser, senior forward Phoenix Ford, a 225 pound post weapon and Cedrick Alley Jr.

## UTSA TO HOST NCAA REGIONAL IN 2021-22

 UTSA will host an NCAA South Regional March 24-26 at the AT&T Center in San Antonio. This comes a year after the Roadrunners served as the host institution for all 64 teams in the women's championship in San Antonio, with the entirety of the tournament moved to the Alamo City for COVID precautions.

## LONE-STAR IMPACT

 UTSA is proud of its Texas roots and that shows in the makeup of the roster. The Roadrunners boast seven members of the 2021-22 roster who hail from Texas, including Isaiah Addo-Ankrah (Houston), Aleu Aleu (Austin), Josh Farmer (Houston), Cedrick Alley Jr. (Houston), Jordan Ivy-Curry (La Marque), Artan Jabbar (Fort Worth) and Darius McNeill (Houston) each count Texas as their home state.

## RODRIGUEZ TO RETIRE FROM BASKETBALL

- UTSA men's basketball fifth-year senior forward Adrian Rodriguez has elected to retire from basketball for medical reasons.
- "Today is a hard day as I'm announcing that I am completing my career as a Roadrunner due to medical reasons," Rodriguez said. "I want to thank God for giving me the opportunity to play the game that I love for as long as I have. Without Him none of this would have been possible. I want to give a huge thank you to the Roadrunner Nation for the constant support throughout the years and hope you all have enjoyed it as much as I have. I have made so many life-long friendships throughout my time in a UTSA jersey. I have created amazing relationships with the coaches and staff. It gives me great comfort that I can call on them for anything. All the relationships I have created have only grown stronger through the good times and the bad. These past few years have taught me a lot about myself. During my time with Coach Henson, I have grown not only as a basketball player, but as a man and for that I am

## STEVE HENSON VS. OPPONENTS

OPPONENT	HENSON
Arkansas	0-1
Bethany, KS	2-0
Bradley	0-1
Charlotte	3-1
Coastal Carolina	0-1
Denver	1-0
East Central	1-0
FIU	5-4
Florida Atlantic	4-7
FGCU	1-0
Fresno State	0-1
Houston Baptist	2-0
Illinois-Chicago	0-1
Illinois State	1-0
IUPUI	1-0
James Madison	1-0
Lamar	3-1
Louisiana Tech	3-7
Marshall	3-4
Middle Tennessee	1-5
Nebraska	0-1
North Texas	2-6
Oklahoma	0-5
Oklahoma State	0-1
Old Dominion	3-4
Oregon State	0-3
Ottawa, AZ	1-0
Our Lady of the Lake	2-0
Prairie View A&M	1-1
Rice	5-3
Sam Houston State	0-1
Southeastern Oklahoma State	1-0
Southwestern Adventist	1-0
Southern Miss	6-5
St. Edward's	0-1
South Dakota State	0-1
Sul Ross State	1-0
Texas A&M-Commerce	0-1
Texas A&M Corpus Christi	3-2
Texas State	3-1
Texas Tech	0-1
Tulsa	0-1
Trinity	1-0
UAB	5-6
UC Irvine	0-1
Utah State	0-1
Utah valley	1-2
UT Permian Basin	1-0
UTEP	9-4
UTRGV	0-1
Western Kentucky	3-5
,	







### eternally grateful. Birds Up!"

- Rodriguez, a native of Tulsa, Okla., has battled injuries throughout his career as a Roadrunner. He suffered a season-ending injury in the season opener of his true freshman season on Nov. 12, 2017, a game that saw him opened his career with 10 points and eight rebounds in 14 minutes. He battled back to return to the court for the 2018-19 season, playing in 29 of UTSA's 32 games.
- "Adrian means so much to this program," UTSA head coach Steve Henson said. "He has been so vital to this program and the campus community since arriving here from Tulsa. His work ethic, positive attitude and passion for his school and teammates has been inspirational. After suffering an injury in his first collegiate game, Adrian worked daily at rehab in an effort to be the best teammate he can be and only through his hard work he was able to come back and become a key part of our roster for the last three years. His energy and positivity has been infectious and he has always been there for his teammates. It was a joy to coach him and I will always be in his corner. We know that Adrian is going to be successful in his next stage of life and that he will always be a Roadrunner."

## WIN THE BOARDS, WIN THE GAME

• A hallmark of UTSA head coach Steve Henson's system is the ability to win the battle of the boards. Over his career, UTSA is 63-20 - and went 12-2 in 2020-21 - when winning the rebounding battle. Last year, UTSA ranked No. 38 in the NCAA in rebounds per game and second in the league.

## **DEFENDING HOME COURT**

- Under head coach Steve Henson, UTSA has posted a 63-21 record at the Convocation Center. The Roadrunners went 11-3 at home in 2016-17, 12-4 in 2017-18, 11-4 in 2018-19, 10-5 in 2019-20 and 12-2 in 2020-21.
- Prior to the Henson era, UTSA last posted consecutive 11-win home campaigns when the program went 11-3 in 2008-09, 2009-10 and 2010-11 as members of the Southland Conference.
- The 1991-92 team was the last Roadrunners squad to win more than 12 games at home, finishing 14-1.

## PECK TO PARTICIPATE IN NEXT UP HEAD COACHES TRAINING INITIATIVE

- UTSA men's basketball associate head coach Mike Peck has been selected as one of 12 participants around collegiate men's and women's basketball for the "Next Up" Head Coaches Training Initiative, announced by The Rising Coaches Diversity, Equity and Inclusion (DEI) Alliance.
- Peck, in his sixth year as UTSA's associate head coach, is a member of the Asian Coaches Association, which is one of 12 organizations that make up the DEI Alliance. The member organizations each nominated two coaches – who are each poised to become head coaches – to represent their groups in the Next Up Initiative. Of the nominees, 12 coaches were selected by a DEI committee to participate in the Next Up Training Initiative in late October.
- Peck, who is charged with assisting in all aspects of the management of the Roadrunner program, works directly as UTSA's guard player development coach, a role that helped in the careers of standouts Jhivvan Jackson and Keaton Wallace. The guard duo became the top two scorers in program history, also ranking as the second-highest scoring pair from any single recruiting class in NCAA history.
- Peck joined the Roadrunners alongside sixth-year head coach Steve Henson in 2016-17 after a diverse coaching resume accrued at all levels of basketball. He spent five years as the head coach at prep powerhouse Findlay Prep in Henderson, Nev., posting a combined 157-8 (.950) record as the winningest head coach in program history, including a perfect 33-0 season in 2009 and three ESPN National High School Championships (2009, 2010, 2012) and a national runner-up finish (2008). He then served as the head coach of the NBA D-League's Idaho Stampede, an affiliate of the Portland Trail Blazers, from 2012-14. He also served as an assistant coach at Santa Clara (2015-16), UNLV (2003-06), Saginaw Valley State (1998-03) and Northwood University (1997-98).
- The workshop will be led by founder and CEO of Renaissance Search and Consulting, Herb Courtney, who has led a number of national collegiate head coaching searches. The inaugural Next Up Initiative in 2020 was led by Katy Young Staudt of Turnkey Search.
- The mission of the DEI Alliance is to use its platform as leaders in sports to impact change in the profession and their communities.

## **HENSON ONE OF 24 FORMER NBA PLAYERS COACHING IN NCAA**

• UTSA fifth-year head coach Steve Henson is one of 24 former NBA players to ascend to head coaching jobs during the 2021-22 season and is the only coach in Conference USA with NBA playing experience.

- Henson played nine years professionally, including time with the Milwaukee Bucks (1990-92), Atlanta Hawks (1992-93), Charlotte Hornets (1993), Portland Trailblazers (1994-95) and Detroit Pistons (1998-99).
- A Kansas State Athletics Hall of Famer as a two-sport athlete with the Wildcats, Henson was the 44th overall selection in the 1990 NBA Draft by the Bucks.
- Henson was a four-year starting point guard at Kansas State from 1986-90. He earned All-Big Eight Conference honors as a junior and senior and also was named an honorable mention All-American and team captain during each of his final two seasons. He was the first player in school history to play in four consecutive NCAA Tournaments and as a sophomore in 1987-88, he helped guide the Wildcats to a 25-9 record and a spot in the Elite Eight.
- Henson led Kansas State in scoring his final two years by averaging 18.5 points per game as a junior and 17.4 points per game as a senior. He holds three of the top four single-season free throw percentages in school history, including an NCAA-leading .925 mark as a sophomore, while he finished second in the country as a junior (.920).
- He still holds all-time program records for assists (582), assists per game (4.58), free-throw percentage (.900), minutes played (4,474), minutes per game (35.2), starts (118), consecutive games played (127) and consecutive starts (118). Henson ranks among the best in school annals in nine other categories, including 3-point field goals (240/2nd), 3-point field goal percentage (.447/2nd), steals (190/2nd), 3-point field goal attempts (537/3rd), free throws (361/4th), assist-to-turnover ratio (1.98/4th), scoring (1,655/6th), games played (127/7th) and field goals (527/7th).

### Former NBA Players as Head Coaches in NCAA

Steve Alford, Nevada Speedy Claxton, Hofstra Hubert Davis, North Carolina Johnny Dawkins, Central Florida Juan Dixon, Coppin State Bryce Drew, Grand Canyon Kim English, George Mason Patrick Ewing, Georgetown Penny Hardaway, Memphis Steve Henson, Texas-San Antonio Fred Hoiberg, Nebraska Juwan Howard, Michigan Lindsey Hunter, Mississippi Valley State Bobby Hurley, Arizona State Mark Madsen, Utah Valley State Cuonzo Martin, Missouri Aaron McKie, Temple Fran O'Hanlon, Lafayette (ABA) Lorenzo Romar, Pepperdine Jerry Stackhouse, Vanderbilt Reggie Theus, Bethune-Cookman Darrell Walker, Little Rock Mo Williams, Alabama State Mike Woodson, Indiana

## **HENSON ERA NON-CONFERENCE BREAKDOWN**

ILLIGON LINA NO									
	2016-17	2017-18	2018-19	2019-20	2020-21				
W-L	^5-8	@7-6	\$6-7	~6-7	*4-3				
Scoring	66.8	87.2	74.8	77.7	81.3				
FG%	39.2	44.8	42.1	42.2	43.5				
3-point FG%	29.8	37.5	31.9	34.4	27.7				
Opp. FG%	41.2	41.5	42.8	44.1	39.9				
Opp. 3-point FG%	31.9	36.0	34.0	32.3	34.3				
Rebounds	41.2	40.5	38.7	40.3	44.3				
Assists	11.3	16.4	11.2	13.8	15.0				
Turnovers	15.0	12.6	14.3	13.5	14.1				
Steals	5.8	7.3	7.7	6.8	6.6				
Blocks	2.1	3.5	2.2	3.4	4.3				
Les d'a a Coonse	D	2) I. J	0) I. J	0) 11 (20	(17.0)				

Leading Scorer Beverly (15.2) Jackson (17.0) Jackson (20.9) Jackson (26.2) Jackson (17.0)

*^*: losses at Fresno State, Oregon State, Texas Tech

@: losses at Tulsa, Oklahoma, Nebraska

\$: losses vs. Oklahoma, at Oklahoma State, vs. Arkansas

~: losses at #17/19 Utah State, Oklahoma, vs. Oregon State

End





## LAST TIME OUT

## **BOX SCORE VS. LAMAR**

Lar	Lamar University 73 • 1-5,0-0 WAC														
			Total	3-Ptr		Re	boun	ds							
##	Player		FG-FGA	FG-FGA	FT-FTA	Off	Def	Tot	PF	TP	Α	то	Blk	Stl	Min
15	15 Deiman Reyes f		0-1	0-0	1-2	0	0	0	0	1	0	0	0	0	9
03	Ellis Jefferson	g	1-5	0-1	3-4	1	4	5	3	5	5	1	0	0	27
13	Davion Buster	9	8-14	5-10	1-2	1	3	4	0	22	0	1	0	2	36
20	C.J. Roberts	g	5-15	0-2	7-9	1	1	2	5	17	4	3	0	2	32
24	Brock McClure	g	0-3	0-2	0-0	0	1	1	3	0	1	3	0	0	19
00	Lincoln Smith	3-6	0-0	2-2	2	3	5	4	8	1	1	0	2	17	
02	02 Avontez Ledet		1-4	0-3	0-0	0	0	0	2	2	0	0	1	0	12
05	Jordyn Adams		3-7	1-3	0-0	0	2	2	1	7	1	2	1	0	13
12	Valentin Catt		5-7	0-0	1-5	8	5	13	2	11	0	0	0	0	24
14	Corey Nickerson		0-0	0-0	0-0	0	0	0	1	0	0	0	0	0	3
23	Mason Senigaur		0-0	0-0	0-0	0	1	1	0	0	0	0	0	0	4
35	Clayton Carpenter		0-0	0-0	0-0	0	0	0	0	0	0	0	0	0	4
	Team				4	3	7				2				
	Totals	26-62	6-21	15-24	17	23	40	21	73	12	13	2	6	200	
FG % 1st Half:         11-30         36.7%         2nd half:         15-32         46.9%         Game:           3FG % 1st Half:         2-10         20.0%         2nd half:         4-11         36.4%         Game:           FT % 1st Half:         4-9         44.4%         2nd half:         11-15         73.3%         Game:							26-62 6-21 15-24	2	1.9% 8.6% 2.5%						Deadball lebounds 6

### UTSA 79 · 4-3,0-0 C-USA

			Total 3-Ptr		Rebounds										
##	Player		FG-FGA	FG-FGA	FT-FTA	Off	Def	Tot	PF	TP	Α	то	Blk	Stl	Min
00	Cedrick Alley Jr.	f	2-6	0-2	2-4	3	1	4	1	6	2	2	0	1	31
24	Jacob Germany	с	5-8	0-1	3-3	1	3	4	3	13	1	1	0	2	22
03	Dhieu Deing	g	8-14	3-7	7-7	1	2	3	1	26	3	1	0	0	34
20	Lamin Sabally	g	0-2	0-1	0-0	2	0	2	0	0	0	1	0	0	7
21	Jordan Ivy-Curry	g	4-8	1-3	4-4	0	3	3	0	13	4	2	0	1	33
01	Darius McNeill		0-1	0-1	0-0	0	1	1	2	0	0	0	0	0	5
02	Aleu Aleu		0-3	0-2	0-0	0	1	1	0	0	0	1	0	0	5
04	Josh Farmer		0-1	0-0	0-0	0	2	2	0	0	1	0	0	0	8
10	Erik Czumbel		1-1	0-0	1-3	0	0	0	4	3	0	2	0	0	12
11	Lachlan Bofinger		2-4	0-1	0-0	2	3	5	0	4	1	2	2	0	13
12	Phoenix Ford		2-3	1-1	0-0	0	3	3	5	5	2	0	1	1	18
22	Christian Tucker		1-2	1-1	6-7	0	0	0	2	9	0	0	2	0	12
	Team					0	3	3							
	Totals		25-53	6-20	23-28	9	22	31	18	79	14	12	5	5	200
3	FG % 1st Half: 12-27 FG % 1st Half: 3-10 FT % 1st Half: 8-10	30.0% 21	nd half: 3	-26 50.0 -10 30.0 i-18 83.3	0% Gai	me:	25-53 6-20 23-28	3	7.2% 0.0% 2.1%						Deadball lebounds 1

Officials: Anthony Eades,Bill Jacobson,Kevin Mathis Technical fouls: Lamar University-None. UTSA-None. Attendance: 758 2021-22 Men's Basketball. Round: 0. Lamar University vs UTSA. Played at Convoc

### RECAP

UTSA 79, LAMAR 73 // NOV. 24, 2021 // SAN ANTONIO // CONVOCATION CENTER

SAN ANTONIO -- Dhieu Deing had a career-high 26 points to lead three in double figures and pace UTSA men's basketball to a 79-73 win over Lamar, on Wednesday afternoon at the Convocation Center.

UTSA (4-3) rode a strong defensive effort and the scoring punch of Deing to the win over the Cardinals, marking UTSA's third win in the last four games.

Deing, a product of High Point, N.C., finished with 26 points, three assists and three rebounds in 35 minutes, going 8 of 14 from the field, 3 of 7 from behind the arc and 7 of 7 from the free-throw line.

Jordan Ivy-Curry, a native of La Marque, Texas, had 13 points with four assists, three rebounds and one steal. Junior center Jacob Germany had 13 points, four rebounds, two steals and one assist, with 11 of his points coming in the second half. Freshman Christian Tucker gave UTSA a big lift with a career-high nine points and two blocks off the bench. Cedrick Alley Jr. had six points and four rebounds.

The Roadrunners shot 47.2 percent in the win, leading for all but 16 seconds in the game. UTSA had 14 assists on 25 made baskets.



UTSA IN NCAA RANKINGS													
final 2020-21													
	NCAA	C-USA											
<u>Category</u>	Rank	Rank	Value										
3-pt Field Goal Attempts	62	4	625										
Assist Turnover Ratio	41	2	1.27										
Assists Per Game	73	4	14.7										
Blocked Shots Per Game	161	6	3.2										
Defensive Rebounds per Game	65	6	29.9										
Fewest Fouls	276	13	475										
Fewest Turnovers	134	4	302										
Field-Goal Percentage	124	7	44.7										
Field-Goal Percentage Defense	121	7	42.3										
Free Throw Attempts	212	10	401										
Free Throws Made	167	8	305										
Free-Throw Percentage	34	2	76.1										
Offensive Rebounds Per Game	57	2	11.58										
Personal Fouls Per Game	248	14	18.3										
Rebound Margin	123	7	1.9										
Scoring Defense	254	12	73.3										
Scoring Margin	85	6	5.5										
Scoring Offense	32	2	78.8										
Steals Per Game	197	11	6.2										
Three Pt FG Defense	184	7	33.8										
Three-Point Field Goals Per Game	103	5	8.0										
Three-Point Field-Goal Percentage	181	8	33.4										
Total 3-point FGM	80	6	209										
Total Assists	69	5	383										
Total Blocks	124	7	83										
Total Rebounds	64	4	1,001										
Total Rebounds Per Game	38	2	38.5										
Total Steals	140	10	161										
Turnover Margin	57	3	2.3										
Turnovers Forced	116	6	13.88										
Turnovers Per Game	65	3	11.6										
Won-Lost Percentage	127	7	57.7										

## **UTSA INDIVIDUAL MISCELLANEOUS STATISTICS**

DOUBLE FIG Player			GAMES 20-21	21-22	Total
Addo-Ankrah	Х	Х	-	0	0
Aleu	Х	Х	Х	-	0
Alley Jr.	Х	Х	4	1	5
Bofinger	х	Х	1	0	1
Czumbel	Х	4	2	0	6
Deing	Х	Х	Х	7	7
Farmer	Х	Х	Х	0	0
Ford	Х	0	0	0	0
Germany	Х	6	12	4	22
lvy-Curry Jabbar	Х	Х	6	6	12
	Х	Х	Х	0	0
Johnson	Х	Х	Х	-	0
McNeill	Х	Х	Х	1	1
Sabally	Х	Х	Х	0	0
Tucker	Х	Х	Х	-	0
20-P0INT +					
Player	18-19	19-20	20-21	21-22	Total
Addo-Ankrah	Х	Х	0	0	0
Aleu	Х	Х	Х	-	0

### Alley Jr. 0 0 0 Х 0 Х Bofinger Ō Ō х 0 Х Õ Czumbel Х 0 0 Deing 200 2 Х Х Х 0 Farmer Х ---Х Х 0 0 0 Ford Х 2 2 2 0 Germany Х 1 1 2 lvy-Curry Х 0 Х Jabbar Х 0 0 0 Х 0 Johnson Х Х Х 0 McNeill 0 Х Х Х 0 0 Sabally Х Х Х Tucker 0 9 х х **DOUBLE FIGURE REBOUNDING GAMES** 20-21 21-22 Total 18-19 19-20 Player Addo-Ankrah Х Х 0 0 0 Aleu 0 Х Х Х Alley Jr. 2 0 2 2 Х Х Bofinger Х Х 1 1 Czumbel Х 0 0 0 0 0 0 Deing Х Х Х Farmer 0 0 Х х х 02 0 7 0 0 Ford Х Germany Х 5 0 lvy-Curry 0 0 0 Х Х 0 0 Jabbar 0 Х Х Johnson 0 Х Х Х 0 McNeill 0 Х Х Х Sabally 0 0 х Х Х Tucker 0 х Х **DOUBLE-DOUBLES** 18-19 19-20 20-21 21-22 Total Player Addo-Ankrah 0 ٥ 0 х Х Aleu 0 Х Х Х Alley Jr. 1 0 Х Х 1 Bofinger Х Х 1 Czumbel 0 0 \_ 0 Х Deing 0 0 Х Х х 0 0 х 0 Farmer Х х 0 0 0 Ford Х Germany 1 5 6 Х lvy-Curry Jabbar 0 0 Х Х 0 0 0 Х Х 0 Johnson Х Х Х -0 0 McNeill Х Х 0 Х Sabally 0 Х Х Х 0 Tucker Х х х

## **UTSA SINGLE-GAME RECORDS**

## POINTS

52 by Roderic Hall vs. Maine (12/6/97)

## FIELD GOALS MADE

22 by Derrick Gervin vs. Baylor (1/2/85)

## **FIELD GOALS ATTEMPTED**

33 by Jhivvan Jackson at ODU (2/6/20)

## HIGHEST FIELD GOAL PERCENTAGE (min. 10 att.)

92.0% (12-13) by Leon Watson vs. Texas College (11/22/98)

## FREE THROWS MADE

20 by McEverett Powers vs. Texas-Arlington (1/24/02)

## FREE THROWS ATTEMPTED

26 by McEverett Powers vs. Texas-Arlington (1/24/02)

### FREE THROW PERCENTAGE (min. 10 att.)

100% (15-15) by Keaton Wallace vs. TAMU-CC (12/3/19) 100% (14-14) by Afis Olajuwon vs. Sam Houston St. (1/9/93) 100% (13-13) by Keon Lewis vs. Texas A&M-Corpus Christi (11/23/13) 100% (12-12) by Keon Lewis vs. UTPA (12/7/13) 100% (12-12) by Jhivvan Jackson vs. Illinois State (12/21/19) 100% (12-12) by Jhivvan Jackson vs. UTEP (1/18/20) 100% (11-11) by Devin Gibson vs. Samford (12/20/10) 100% (10-10) by Jeff Beverly vs. Texas State (11/25/16) 100% (10-10) by Steve Meyer vs. UTPA (12/9/97) 100% (10-10) by Travis Gabbidon vs. Colgate (1/2/09) 100% (10-10) by Omar Johnson vs. Central Arkansas (2/11/09)

### REBOUNDS

25 by Lennell Moore vs. Centenary (1/5/87)

## **3-POINT FGS MADE**

10 by J.R. Harris at UAB (1/7/16)

### **3-POINT FGS ATTEMPTED**

17 by Marlon Anderson vs. Colorado (12/22/95)

### ASSISTS

14 by Issy Washington vs. Jarvis Christian (11/29/86)

## **STEALS**

8 by Taju Olajuwon vs. Samford (1/19/91) 8 by Kurt Attaway vs. Southeastern Louisiana (3/5/04)

## **BLOCKED SHOTS**

6 by Tom Oswald vs. UL Monroe (1/20/96)

## **TURNOVERS**

12 by Andrew Francis vs. Northwestern St. (1/13/07) 12 by Devin Gibson vs. Arkansas (12/12/07)



## MISCELLANEOUS STATISTICS

Current Streak	Won 1
Current Home St	reakWon 1
Current Road/Ne	utral StreakLost 2
Last Win	Nov. 24, 2021 vs. Lamar (79-73)
Last Home Win	Nov. 24, 2021 vs. Lamar (79-73)
Last Road Win	Feb. 6, 2021 at FIU (90-47)
Last Neutral Win	March 10, 2020 vs. CLT (72-62)
Last Loss	.Nov. 21, 2021 vs. TAMU-CC (77-58)
Last Home Loss	.Nov. 21, 2021 vs. TAMU-CC (77-58)
Last Road Loss	Nov. 12, 2021 at Oklahoma (96-44)
Last Neutral Loss	March 11, 2021 vs. WKU (80-67)

## 2021-22 RECORD BY STARTING LINEUP

Alley, Deing, Germany,	lvy-Curry,	McNeill	3-3
Alley, Deing, Germany,	lvy-Curry,	Sabally	1-(

## **LEADING THE TEAM**

• Following is the number of times a player led UTSA in scoring, rebounding, assists and steals.

• If two or more players tied for the team lead, all were credited for that game:

Player	Pts.	Reb.	Ast.	Stl.
Isiah Addo-Ankrah	0	0	0	0
Aleu Aleu	0	1	0	0
Cedrick Alley Jr.	0	2	0	2
Lachlan Bofinger	0	2	0	0
Erik Czumbel	0	0	3	1
Dhieu Deing	4	1	0	2
Josh Farmer	0	1	0	1
Phoenix Ford	0	0	0	0
Jacob Germany	1	0	1	1
Jordan Ivy-Curry	2	0	4	3
Artan Jabbar	0	0	0	0
Azavier Johnson	0	0	0	0
Darius McNeill	0	0	1	1
Lamin Sabally	0	0	0	0
Christian Tucker	0	0	0	0

### POINTS VIA — T/O 2ND CH PAINT FASTB BENCH TIES LEADS W-L, SCORE LEADS OVERCOME OPPONENT Trinity 8 18 52 32 24 2 5 W, 97-66 trailed 7 - 1st - 13:55 at Oklahoma lost 2 - 1st - 17:02 8 10 4 10 1 L, 44-96 6 1 Texas A&M-Commerece 16 11 34 12 9 6 6 L, 62-65 lost - 7 - 2nd- 14:27 Denver 9 8 36 12 8 1 1 W, 78-64 trailed by 7 - 1st - 11:48 IUPUI 13 14 24 10 5 1 2 W, 60-57 trailed by 10 - 2nd - 6:44 Texas A&M-Corpus Christi 16 14 26 17 12 0 0 L, 58-77 wire-to-wire loss 32 21 0 1 W, 79-73 trailed by 2 - 1st-0 19:44 Lamar 12 11 14

GAME MARGINS																
	1	2	3	4	5	6	7	8	9	10	11	12	13	14	15+	
Wins by	-	-	1	-	-	1	-	-	-	-	-	-	-	1	1	
Losses by	-	-	1	-	-	-	-	-	-	-	-	-	-	-	2	
UTSA IN GAMES DECIDED BY																
1-5 points	1-1		11-	11-19 points			1-1									
6-10 points	1-0		20	20 or more												

## UTSA TOP INDIVIDUAL PERFORMANCES

POINTS	27, Jordan Ivy-Curry vs. Denver (11/16/21)	REBOUNDS	14, Cedrick Alley Jr. vs. IUPUI (11/17/21)	ASSISTS	6, Darius McNeill vs. Trinity (11/9/21)
STEALS	3, 5 times	BLOCKS	2 with 2		









# **STEVE HENSON**

## Kansas State, 1990 | Sixth Season @ UTSA & Overall 83-82 career record | 63-20 Home

### PERSONAL DATA Birthplace: Junction City, Kan. Wife: Cindy Sons: Quinton, Pearson

- Led UTSA to a 15-11 record and a 9-7 mark in Conference USA.
- Opened the year 5-8 but finished with a fury 10-3 record.
- After inserting Jordan Ivy-Curry into the starting lineup, UTSA went 8-2.
- Jhivvan Jackson and Keaton Wallace finished their careers as two of the top scorers in college basketball history, ranking 1-2 in UTSA history. The pair finished their careers as the second-highest scoring duo among a single recruiting class in NCAA history.
- Jackson finished his career as the 52nd highest scorer in NCAA history, winning three straight C-USA scoring crowns.
   Wallace ranked among the NCAA's top 475 all-time scorers.
- Ivy-Curry finished his season as a selection for the C-USA All-Freshman Team.

### 2019-20

2021-22

- Roadrunners finished the year 13-19 and 7-11 in Conference USA, earning a berth in the league tournament.
- Team was paced by the nation's No. 2 leading scorer, Jackson, who shattered UTSA and C-USA single-season scoring average records with 26.8 points per game.
- Jackson broke the UTSA career and season scoring, and career and season field goals and 3-pointers made records during his junior season.
- Wallace combined with Jackson to average 45.6 points per game, the third-highest scoring duo in the nation and the tops among NCAA backcourts for the second consecutive year. The pair earned All-Conference USA honors.
- Senior forward Byron Frohnen Henson's first signee after taking the job in 2016 broke the UTSA career rebounding, games started and games played record, while starting 132 consecutive games over his four-year career.

### 2018-19

- Led UTSA to a second-place finish in Conference USA.
- Jackson and Wallace combined to lead the nation's backcourts in scoring average (43.1 points per game).
- Jackson won the C-USA scoring crown, with the duo named all-district by the NABC.
- Helped the Roadrunners move into the top pod of C-USA's inaugural bonus play.

## 2017-18 2017-18 CONFERENCE USA COACH OF THE YEAR

- Guided UTSA to an 20-15 overall record -- the program's most wins since 2010-11.
- Led UTSA to the CollegeInsider.com Postseason Tournament (CIT), which was UTSA's first postseason appearance since the 2011 NCAA Tournament.
- CIT first round win was the second postseason victory in program and UTSA athletics history.
- Won an opening round C-USA tournament game for second consecutive season -- UTSA's only two C-USA tourney wins
  since joining the conference.
- 11 Conference USA wins was the most by the Roadrunners since joining C-USA.
- Plus-six win improvement over last season after a plus-nine win improvement in year one.
- Developed Conference USA Freshman of the Year Jhivvan Jackson and Conference USA Sixth Player of the Year Deon Lyle. Jackson was also a second team All-Conference USA and All-Freshman Team selection. Keaton Wallace was an All-Freshman Team honoree.
- Led the Roadrunners to the No. 5 seed in the Conference USA Championship after being selected ninth in the preseason poll.
- Posted an 11-3 home record and won five C-USA road games.
- UTSA broke school record for 3-pointers in a season with 353.
- Led UTSA to a top-200 RPI ranking.
- Has recruited and coached four of UTSA's top 10 freshman scorers, including Jackson (record holder) and Wallace (fourth).

## **COACHING EXPERIENCE**

2016-Present: Head Coach, UTSA 2011-16: Assistant Coach, Oklahoma 2004-11: Assistant Coach, UNLV 2003-04: Assistant Coach, South Florida 2002-03: Assistant Coach, Atlanta Hawks 2001-02: Advance Scout, Atlanta Hawks 1999-2000: Assistant Coach, Illinois

## PLAYING EXPERIENCE

Professional 1999: Scavolini Pesaro (Italy) 1999: Detroit Pistons 1998-99: Panionios (Greece) 1998: Detroit Pistons 1997-98: Grand Rapids Hoops (CBA) 1995-97: Virtus Roma (Italy) 1994-95: Portland Trail Blazers 1994: Mexico City Aztecas (CBA) 1994: Fargo-Moorhead Fever (CBA) 1993-94: Rapid City Thrillers (CBA) 1993: Charlotte Hornets 1992-93: Atlanta Hawks 1992: La Crosse Catbirds (CBA) 1990-92: Milwaukee Bucks Collegiate 1986-90: Kansas State **High School** 1982-86: McPherson [Kan.] High School





## TEAM

**Played a ranked team** vs. #25 Middle Tennessee (L, 86-70) (03/09/17)

Beat a ranked team

at #13 Arizona State (W, 87-85) (12/18/94) Lost to a ranked team at home

vs. #18 Arkansas (L, 42-71) (11/30/81)

Lost to a ranked team on road at #17 Utah State (L, 50-82) (11/19/19)

Lost to a ranked team at neutral site vs. #25 Middle Tennessee (L, 86-70) (03/09/17)

**Played an overtime game** vs. WKU (L, 73-77) (2/15/20)

**Played a double-overtime game** at Charlotte (L, 108-114) (02/25/16)

Scored 130+ points UTSA: 136 vs. East Central (W, 136-68) (11/22/08) Opp: N/A

**Scored 120+ points** UTSA: 123 vs. SW Adventist (W, 123-43) (3/4/21) Opp: 121 vs. Centenary (L, 116-121) (1/4/90)

Scored 110+ points UTSA: 116 at Marshall (W, 116-106) (2/2/19) Opp: 114 at Charlotte (L, 108-114) (02/25/16)

**Scored 100+ points** UTSA: 102 vs. Our Lady of the Lake (W, 102-70) (12/20/20) Opp: 105, Oklahoma (L, 105-66) (12/3/20)

**Scored 90+ points** UTSA: 97, vs. Trinity (W, 97-66) (11/9/21) Opp: 96, Oklahoma (L, 96-44) (11/12/21)

**Scored less than 50 points** UTSA: 44, at Oklahoma (11/12/21) Opp: 47, FIU (2/6/21)

Shot 70+ percent from field UTSA: N/A

Opp: 70.0% (42-60), UAB (1/07/16)

**Shot 60+ percent from field** UTSA: 64.6% (51-79), vs. SW Adventist (3/4/21) Opp: 60.0 (36-60), S. Dakota State (11/20/18)

**Shot 50+ percent from field** UTSA: 57.6% (38-66), vs. UAB (1/27/21) Opp: 58.2% (39-67), Oklahoma (11/12/21)

**Shot less than 40 percent from field** UTSA: 31.9% (22-69), vs. TAMU-CC (11/21/21) Opp: 37.3% (22-59), Denver (11/16/21)

Shot less than 30 percent from field UTSA: 29.5% (18-61), at UTEP (1/30/21) Opp: 28.8% (23-80), OLLU (12/28/19)

**Shot less than 25 percent from field** UTSA: 22.7% (15-66), at Oklahoma (11/12/21) Opp: 23.8% (15-63), Jarvis Christian (1/25/12)

**Did not make a 3-pointer** UTSA: vs. Texas (1/05/94) Opp: at Nicholls (1/14/09)

Won by 20+ points UTSA: (31) (97-66), vs. Trinity (11/9/21) Opp: (25) (84-59), ODU (3/4/20)

## THE LAST TIME ...

**Won by 30+ points** UTSA: (43) (90-47), at FIU (2/6/21) Opp: (39) 105-66, Oklahoma (12/3/20)

**Won by 40+ points** UTSA: (43) (90-47), at FIU (2/6/21) Opp: (66) 50-116 at Texas (12/08/15)

Won by 50+ points UTSA: (61) 125-64 vs. Ottawa (11/30/17) Opp: (52) 96-44, Oklahoma (11/12/21)

**Won by 60+ points** UTSA: (80) 123-43 vs. SW Adventist (3/4/21) Opp: (66) 50-116 at Texas (12/08/15)

**Scored 50+ points in a half** UTSA: 54 (2nd), W, 96-79 vs. UAB (2/27/21) Opp: 63 (2nd), L, 96-44 at Oklahoma (11/12/21)

Scored 50 points in both halves UTSA: 62 (1st), 63 (2nd) 125-64 vs. Ottawa (11/30/17) Opp: 51 (1st), 54 (2nd) 105-66, Oklahoma (12/3/20)

Had 5+ players score in double digits UTSA: Cedrick Alley Jr. (10), Erik Czumebl (11), Eric Parrish (15), Jhivvan Jackson (20), Keaton Wallace (14) Opp: Mikel Beyers (20), West (15), Taylor (12), Kinsey (10), Williams (10), Marshall (3/7/20)

Had 2+ 20-point scorers UTSA: Jhivvan Jackson (23), Keaton Wallace (23), vs. SW Adventist (3/4/21) Opp: Bryson Williams (24), Souley Boum (24), UTEP (1/28/21)

Had 3+ 20-point scorers UTSA: Jhivvan Jackson (20), Byron Frohnen (21), Keaton Wallace (21), at HBU (11/26/18) Opp: Donovan Sims (24), Antonio Green (21), James Hawthorne (20), MT (1/17/19)

## PLAYER

Scored 50+ points UTSA: 52, Roderic Hall, vs. Maine (12/6/97) Opp: 61, Wayman Tisdale, Oklahoma (12/28/83)

Scored 40+ points UTSA: 45, Jhivvan Jackson, at ODU (2/6/20) Opp: 41,Mike Daum, South Dakota State (11/20/18)

**Scored 30+ points** UTSA: 30, Keaton Wallace, vs. WKU (3/11/21) Opp: 36, Travis Evee, Rice (1/1/21)

**Recorded a triple-double** UTSA: Devin Gibson, (28 pts, 10 reb, 10 ast) vs. Samford (3/9/11) Opp: Maurice Baker, Oklahoma State (19 pts, 14 reb, 10 ast) (1/3/01)

Recorded a double-double UTSA: Cedrick Alley (13 pts, 12 reb), vs. Texas A&M-Commerce (11/15/21)

Opp: Valentin Catt, Lamar (11 pts, 13 reb) (11/24/21)

Two players recorded a double-double UTSA: Nick Allen (17 pts, 14 reb), Byron Frohnen (11 pts, 11 reb) at Fresno State (11/11/16) Opp: Jamal Bieniemy (16 pts, 10 reb), Keonte Kennedy (10 pts, 14 reb), UTEP (1/30/21)

### Recorded 20+ rebounds

UTSA: 20, Clarence McGee, vs Hardin-Simmons (2/27/88) Opp: 22, Wayman Tisdale, Oklahoma (12/28/83)

Recorded 15+ rebounds UTSA: 15, Jacob Germany, at ODU (2/6/20) Opp: 16, Jared Savage, WKU (2/15/20)

Recorded 20+pts/20+reb UTSA: Clarence McGee (20 pts, 20 reb), vs. Hardin-Simmons (2/27/88) Opp: Wayman Tisdale (61 pts, 22 reb), Oklahoma, (12/28/83)

Recorded 10+ assists UTSA: 10, Giovanni De Nicolao, vs. FAU (2/9/19) Opp: 11, Tyree Griffin, Southern Miss (3/9/19)

Made 8+ 3-pointers UTSA: 8, Keaton Wallace, vs. UAB (3/11/20) Opp: 8, Travis Evee, Rice (1/1/21)

Made 15+ free throws UTSA: 15, Keaton Wallace, vs. Texas A&M-Corpus Christi (12/3/19) Opp: 15, Akeem Richmond, East Carolina (2/8/14)

Made 10+ free throws UTSA: 12, Jhivvan Jackson, at North Texas (1/23/20) Opp: 11, Jacolby Pemberton, Lousiana Tech (1/16/21)

Recorded 10+ blocks UTSA: N/A

Opp: 13, Wojciech Myrda, Louisiana-Monroe (1/17/02)

**Recorded 5+ blocks** UTSA: 5, Jacob Germany, vs. Southern Miss (1/22/21) Opp: 5, Osasumwen Osaqhae, FIU (01/11/18)

Recorded 5+ steals UTSA: 5, Keaton Wallace, vs. Wiley (11/22/19) Opp: 6, Dorian Lopez, St. Edwards (11/7/18)

**Played every minute (regulation)** UTSA:Jhivvan Jackson vs. Charlotte (3/10/21) Opp: Taylan Grogan, Wiley College (11/22/19)

**Two players played every minute (regulation)** UTSA: J.R. Harris, Ryan Bowie vs. Florida Atlantic (03/08/16) Opp: Taevion Kinsey, Marshall (2/13/20)

Played every minute (+OT) UTSA: Jordan Sims, at Tulsa (3/2/14) Opp: Jared Savage, WKU (2/15/20)

**Played every minute (+20T)** UTSA: N/A Opp: Jon Davis, Charlotte (2/25/16)

Fouled out UTSA: Jordan Ivy-Curry vs. Charlotte (3/10/21) Opp: Eric Lovett, FIU (2/5/21)

**Two or more players fouled out** UTSA: Keaton Wallace, Erik Czumbel, at Oregon St. (12/16/20) Opp: Jame Harrison, Josh Nzeakor, vs. Lamar (3/14/18)






## **GAME-BY-GAME STARTING LINEUPS**

OPPONENT	G	G	G/F	G/F	F/C	<b>RECORD BY LINEUP</b>
Trinity	Deing	McNeill	lvy-Curry	Alley Jr.	Germany	
at Oklahoma	Deing	McNeill	lvy-Curry	Alley Jr.	Germany	
Texas A&M-Commerece	Deing	McNeill	lvy-Curry	Alley Jr.	Germany	
Denver	Deing	McNeill	lvy-Curry	Alley Jr.	Germany	
IUPUI	Deing	McNeill	lvy-Curry	Alley Jr.	Germany	
Texas A&M-Corpus Christi	Deing	McNeill	lvy-Curry	Alley Jr.	Germany	3-3
Lamar	Deing	Sabally	lvy-Curry	Alley Jr.	Germany	1-0

## **CONVOCATION CENTER (OPENED: 1975; CAPACITY: 2,650)**



2021-22 UTSA BASKETBALL



## **COMBINED STATISTICS**

RECORD:	OVERALL	HOME	AWAY	NEUTRAL
ALL GAMES	4-3	4-2	0-1	0-0
CONFERENCE	0-0	0-0	0-0	0-0
NON-CONFERENCE	4-3	4-2	0-1	0-0

					Total		3-Poi	nt	F-Throw		Rebounds											
##	Player	gp-gs	min	avg	fg-fga	fg%	3fg-fga	3fg%	ft-fta	ft%	off	def	tot	avg	pf	dq	а	to	blk	stl	pts	avg
03	Dhieu Deing	7-7	191	27.3	38-98	.388	18-55	.327	18-25	.720	13	27	40	5.7	8	0	9	10	2	9	112	16.0
21	Jordan Ivy-Curry	7-7	216	30.9	39-100	.390	16-38	.421	18-21	.857	5	13	18	2.6	7	0	18	15	1	11	112	16.0
24	Jacob Germany	7-7	162	23.1	33-67	.493	0-5	.000	19-26	.731	11	19	30	4.3	14	0	6	10	6	4	85	12.1
00	Cedrick Alley Jr.	7-7	191	27.3	20-60	.333	5-24	.208	7-12	.583	19	30	49	7.0	12	0	12	8	4	7	52	7.4
01	Darius McNeill	7-6	158	22.6	10-29	.345	2-10	.200	6-7	.857	1	9	10	1.4	13	0	11	6	0	4	28	4.0
04	Josh Farmer	5-0	52	10.4	5-14	.357	1-4	.250	4-6	.667	5	10	15	3.0	2	0	1	4	0	1	15	3.0
11	Lachlan Bofinger	7-0	78	11.1	10-26	.385	0-4	.000	1-2	.500	10	19	29	4.1	7	0	5	7	4	3	21	3.0
22	Christian Tucker	5-0	37	7.4	3-10	.300	1-2	.500	7-9	.778	0	1	1	0.2	10	0	0	4	2	1	14	2.8
20	Lamin Sabally	4-1	36	9.0	4-11	.364	0-2	.000	1-1	1.000	3	4	7	1.8	1	0	0	3	0	1	9	2.3
12	Phoenix Ford	7-0	101	14.4	6-13	.462	1-1	1.000	2-8	.250	11	8	19	2.7	18	1	6	4	1	4	15	2.1
10	Erik Czumbel	7-0	157	22.4	5-18	.278	0-6	.000	4-9	.444	2	13	15	2.1	15	0	14	6	1	3	14	2.0
32	Isaiah Addo-Ankrah	2-0	8	4.0	0-1	.000	0-1	.000	1-1	1.000	0	1	1	0.5	0	0	0	0	0	0	1	0.5
02	Aleu Aleu	1-0	5	5.0	0-3	.000	0-2	.000	0-0	.000	0	1	1	1.0	0	0	0	1	0	0	0	0.0
13	Artan Jabbar	2-0	8	4.0	0-2	.000	0-2	.000	0-2	.000	0	0	0	0.0	0	0	2	0	0	0	0	0.0
	Team										17	7	24					4				
	Total	7	1400		173-452	.383	44-156	.282	88-129	.682	97	162	259	37.0	107	1	84	82	21	48	478	68.3
	Opponents	7	1400		188-403	.467	47-151	.311	75-123	.610	76	209	285	40.7	116	2	103	106	24	40	498	71.1

TEAM STATISTICS	UTSA	OPP	Date	Opponent		Score	Att.
SCORING	478	498	11/09/21	TRINITY (TX)	W	97-66	1302
Points per game	68.3	71.1	11/12/21	at Oklahoma	L	44-96	6320
Scoring margin	-2.9	-	11/15/21	TEX. A&M-COMMERCE	L	62-65	914
FIELD GOALS-ATT	173-452	188-403	11/16/21	DENVER	W	78-64	848
Field goal pct	.383	.467	11/17/21	IUPUI	W	60-57	678
3 POINT FG-ATT	44-156	47-151	11/21/21	A&M-CORPUS CHRISTI	L	58-77	1065
3-point FG pct	.282	.311	11/24/21	LAMAR UNIVERSITY	W	79-73	758
3-pt FG made per game	6.3	6.7					
FREE THROWS-ATT	88-129	75-123	* = Conference	e game			
Free throw pct	.682	.610		0			
F-Throws made per game	12.6	10.7					
REBOUNDS	259	285					
Rebounds per game	37.0	40.7					
Rebounding margin	-3.7	-					
ASSISTS	84	103					
Assists per game	12.0	14.7					
TURNOVERS	82	106					
Turnovers per game	11.7	15.1					
Turnover margin	+3.4	-					
Assist/turnover ratio	1.0	1.0					
STEALS	48	40					
Steals per game	6.9	5.7					
BLOCKS	21	24					
Blocks per game	3.0	3.4					
ATTENDANCE	5565	6320					
Home games-Avg/Game	6-928	1-6320					
Neutral site-Avg/Game	-	0-0					
Score by Periods 1st							
UTSA 224							
Opponents 228	3 270 498						





## **GAME HIGHS**

Opponent	Date	Score	Points	Rebounds	Assists	Steals	Blocked shots
TRINITY (TX)	11/09/21	97-66	24-Jacob Germany	7-Cedrick Alley Jr.	6-Darius McNeill	3-Dhieu Deing Erik Czumbel	2-Jacob Germany Cedrick Alley Jr.
at Oklahoma	11/12/21	44-96	15-Dhieu Deing	5-Josh Farmer Phoenix Ford	3-Erik Czumbel	1-Cedrick Alley Jr. Jordan Ivy-Curry Josh Farmer Darius McNeill	1-Jacob Germany
TEX. A&M-COMMERCE	11/15/21	62-65	16-Dhieu Deing	12-Cedrick Alley Jr.	4-Jordan Ivy-Curry	2-Dhieu Deing Cedrick Alley Jr.	1-Lachlan Bofinger Jacob Germany Jordan Ivy-Curry
DENVER	11/16/21	78-64	27-Jordan Ivy-Curry	11-Lachlan Bofinger	3-Jacob Germany Erik Czumbel	3-Jordan Ivy-Curry	1-Cedrick Alley Jr. Lachlan Bofinger
IUPUI	11/17/21	60-57	20-Dhieu Deing	14-Cedrick Alley Jr.	4-Jordan Ivy-Curry	3-Dhieu Deing	1-Jacob Germany
A&M-CORPUS CHRISTI	11/21/21	58-77	21-Jordan Ivy-Curry	7-Dhieu Deing	3-Jordan Ivy-Curry Erik Czumbel	3-Jordan Ivy-Curry	1-Jacob Germany Erik Czumbel Cedrick Alley Jr. Dhieu Deing
LAMAR UNIVERSITY	11/24/21	79-73	26-Dhieu Deing	5-Lachlan Bofinger	4-Jordan Ivy-Curry	2-Jacob Germany	2-Lachlan Bofinger Christian Tucker







## **PER 40-MINUTE AVERAGES**

			-			~ ~														
##	Player	min	fgm	fga	pct	3fgm	3fga	pct	ftm	fta	pct	oreb	dreb	treb	pf	а	to	blk	stl	pts
00	Cedrick Alley Jr.	40	4.2	12.6	.333	1.0	5.0	.208	1.5	2.5	.583	4.0	6.3	10.3	2.5	2.5	1.7	0.8	1.5	10.9
32	Isaiah Addo-Ankrah	40	0.0	5.0	.000	0.0	5.0	.000	5.0	5.0	1.000	0.0	5.0	5.0	0.0	0.0	0.0	0.0	0.0	5.0
02	Aleu Aleu	40	0.0	24.0	.000	0.0	16.0	.000	0.0	0.0	.000	0.0	8.0	8.0	0.0	0.0	8.0	0.0	0.0	0.0
11	Lachlan Bofinger	40	5.1	13.3	.385	0.0	2.1	.000	0.5	1.0	.500	5.1	9.7	14.9	3.6	2.6	3.6	2.1	1.5	10.8
10	Erik Czumbel	40	1.3	4.6	.278	0.0	1.5	.000	1.0	2.3	.444	0.5	3.3	3.8	3.8	3.6	1.5	0.3	0.8	3.6
03	Dhieu Deing	40	8.0	20.5	.388	3.8	11.5	.327	3.8	5.2	.720	2.7	5.7	8.4	1.7	1.9	2.1	0.4	1.9	23.5
04	Josh Farmer	40	3.8	10.8	.357	0.8	3.1	.250	3.1	4.6	.667	3.8	7.7	11.5	1.5	0.8	3.1	0.0	0.8	11.5
12	Phoenix Ford	40	2.4	5.1	.462	0.4	0.4	1.000	0.8	3.2	.250	4.4	3.2	7.5	7.1	2.4	1.6	0.4	1.6	5.9
24	Jacob Germany	40	8.1	16.5	.493	0.0	1.2	.000	4.7	6.4	.731	2.7	4.7	7.4	3.5	1.5	2.5	1.5	1.0	21.0
21	Jordan Ivy-Curry	40	7.2	18.5	.390	3.0	7.0	.421	3.3	3.9	.857	0.9	2.4	3.3	1.3	3.3	2.8	0.2	2.0	20.7
13	Artan Jabbar	40	0.0	10.0	.000	0.0	10.0	.000	0.0	10.0	.000	0.0	0.0	0.0	0.0	10.0	0.0	0.0	0.0	0.0
01	Darius McNeill	40	2.5	7.3	.345	0.5	2.5	.200	1.5	1.8	.857	0.3	2.3	2.5	3.3	2.8	1.5	0.0	1.0	7.1
20	Lamin Sabally	40	4.4	12.2	.364	0.0	2.2	.000	1.1	1.1	1.000	3.3	4.4	7.8	1.1	0.0	3.3	0.0	1.1	10.0
22	Christian Tucker	40	3.2	10.8	.300	1.1	2.2	.500	7.6	9.7	.778	0.0	1.1	1.1	10.8	0.0	4.3	2.2	1.1	15.1

## **GAME-BY-GAME COMPARISON**

Opponent	1st	2nd	Score	Mar	Total FG	FG Pct	3-Pointers	3FG Pct	Free Throws	FT Pct	Rebo	unds	Assist	T/Over	Block	Steal	Fouls
TRINITY (TX)	49/30	48/36	97-66	+31	36-76/28-63	.474/.444	7-23/6-26	.304/.231	18-25/4-8	.720/.500	44/37	+7	24/17	8/20	5/1	12/1	13/18
Oklahoma	10/33	34/63	44-96	(52)	15-66/39-67	.227/.582	8-31/11-26	.258/.423	6-10/7-12	.600/.583	32/52	(20)	5/22	15/10	1/4	4/8	12/13
TEX. A&M-COMMERCE	31/29	31/36	62-65	(3)	25-62/21-47	.403/.447	3-17/5-19	.176/.263	9-19/18-31	.474/.581	41/35	+6	9/14	17/18	3/4	7/10	18/19
DENVER	42/35	36/29	78-64	+14	29-63/22-59	.460/.373	8-20/10-30	.400/.333	12-17/10-15	.706/.667	44/32	+12	10/14	9/11	2/4	4/3	14/13
IUPUI	28/33	32/24	60-57	+3	21-63/23-47	.333/.489	7-19/7-18	.368/.389	11-16/4-8	.688/.500	33/37	(4)	11/13	10/15	1/6	7/4	11/14
A&M-CORPUS CHRISTI	29/40	29/37	58-77	(19)	22-69/29-58	.319/.500	5-26/2-11	.192/.182	9-14/17-25	.643/.680	34/52	(18)	11/11	11/19	4/3	9/8	21/18
LAMAR UNIVERSITY	35/28	44/45	79-73	+6	25-53/26-62	.472/.419	6-20/6-21	.300/.286	23-28/15-24	.821/.625	31/40	(9)	14/12	12/13	5/2	5/6	18/21

Note: Game totals are displayed in the format TEAM/OPPONENT for each category

	C-USA 2020-21 RE	CAP	2020-21 C-USA PRESEASON POLL	PRESEASON ALL-CONFERENCE TEAM
Week 1 Week 2	Player of the Week (School) Dyvion McKnight (WKU) Aly Khalifa (Charlotte)		<ol> <li>UAB (8 first-place votes) – 190 points</li> <li>Louisiana Tech (6) – 184 points</li> <li>WKU – 162 points</li> <li>Marshall – 147 points</li> <li>Old Dominion – 130 points</li> <li>North Texas – 124 points</li> <li>Charlotte – 110 points</li> <li>Rice – 104 points</li> <li>Rice – 104 points</li> <li>Florida Atlantic – 84 points</li> <li>UTEP – 82 points</li> <li>Southerm Miss – 42 points</li> <li>FIU – 36 points</li> <li>FIU – 36 points</li> </ol>	Jahmir Young, Charlotte, JR, G Taevion Kinsey, Marshall, SR, G Kenneth Lofton, Jr. LA Tech, FR, F Josh Anderson, WKU, SR, G Quincy Olivari, Rice, SO, G Tyler Stevenson, Southern Miss, JR, F Tavin Lovan, UAB, JR, G Souley Boum, UTEP, R-JR, G Thomas Bell, North Texas, SR, F Kalu Ezikpe, Old Dominion, JR, F Isaiah Crawford, LA Tech, SO, F
		2021	22 UTSA BASKETBALL 🛛 🍂 #Ru	ınWithUs



# 0 • CEDRICK ALLEY JR.

6-6 • 230 • R-SENIOR - TR • FORWARD HOUSTON, TEXAS / KLEIN FOREST HS / HOUSTON

## As a Senior (2021-22)

• Led the team with seven rebounds in 20 minutes in a season-opening win over Trinity, adding six points and two blocks

- Scored three points in 22 minutes at Oklahoma
- Had 13 points and 12 rebounds for his first double-double of the year vs. Texas A&M-Commerece

avg

6.0

4.5

7.3

7.8

7.8

7.7

74

7.4

- Grabbed a career-high 14 rebounds including eight offensive rebounds with eight points in a comeback win over IUPUI
- Had seven points and five boards vs. Texas A&M-Corpus Christi
- Logged 31 minutes with six points and four boards in a win over Lamar

### **Season Highs** Points 1 4 1 13 vs. TAMUC (11/15/21) <u>Rebounds</u> 14 vs. IUPUI (11/17/21) Field Goals Made 6 vs. TAMUC (11/15/21) Field Goal Attempts 12 vs. TAMUC (11/15/21)) **3-Pt Field Goals Made** 2 vs. IUPUI (11/17/21) **3-Pt Field Goal Attempts** 5 at Oklahoma (11/12/21) **Free Throws Made** 2, twice, last vs. IUPUI (11/17/21) Free Throw Attempts 24 vs. TAMUC (11/15/21) Alley's 2021-22 Game-by-Game Assists 3 vs. Trinity (11/9/21) Tota 3-Pointers Free throws Rebounds <u>Steals</u> 2 vs. TAMUC (11/15/21) Opponent TRINITY (TX) fg-fga 3fg-fga ft-fta off def tot avg t/o blk stl Date min pct рс pf pts 11/09/21 20 2-8 250 0-4 000 2-2 1.000 0 7.0 3 1 2 0 6 **Blocked Shots** at Oklahoma 11/12/21 22 1-8 .125 1-5 .200 0-0 .000 0 2 2 4.5 3 0 2 0 3 1 2 vs. Trinity (11/9/21) TEX. A&M-COMMERCE 2 11/15/21 32 6-12 500 0-3 000 1-4 250 8 12 7.0 2 2 0 2 13 **Minutes** DENVER 11/16/21 26 4-7 .571 1-2 500 0-0 .000 4 5 6.5 1 1 1 1 1 9 32 vs. TAMUC (11/15/21) ILIPLI 11/17/21 29 2-8 250 2-4 500 2-2 1.000 8 6 14 8.0 2 2 0 0 8 2 A&M-CORPUS CHRISTI 2 0 11/21/21 31 3-11 .273 1-4 .250 0-0 .000 3 2 5 7.5 1 7 AMAR UNIVERSITY 11/24/21 31 2-6000 500 0 6 Totals 20-60 .333 .583 5-24 208 19 30 49 7.0 12 8 4 Games played: 7 Rebounds/game: 7.0 Minutes/game: 27.3 Assists/game: 1.7 Points/game: 7.4 Turnovers/game: 1.1 **UTSA Career Highs** FG Pct: 33.3 Assist/turnover ratio: 1.5 3FG Pct: 20.8 Steals/game: 1.0 Points 1 1 FT Pct: 58.3 Blocks/game: 0.6 15 at Rice (1/2/21) Rebounds 14 vs. IUPUI (11/17/21) Field Goals Made 6 vs. TAMUC (11/15/21) Field Goal Attempts 12 vs. TAMUC (11/15/21)) **3-Pt Field Goals Made** at Rice (1/2/21) **3-Pt Field Goal Attempts** 8 at Rice (1/2/21) Free Throws Made 5 at Oregon State (12/20/20) Free Throw Attempts 5 at Oregon State (12/20/20) Assists 3, twice, last vs. Trinity (11/9/21) Steals Alley's Career Stats 2, twice, last vs. TAMUC (11/15/21) Blocked Shots Scoring Total 3-Point F-Throws Rebounds 2, twice, last vs. Trinity (11/9/21) fg-fga fg-fga ft-fta def tot pts avg min/avg fo to blk Season ast gp-gs pc avg pc pc Minutes 2018-19 664/17.9 31-116 29-38 73 109 43 0 26 26 9 172 4.6 37-16 56-161 .348 .267 763 36 2.9 17 32, twice, last vs. TAMUC (11/15/21) 5 16 23-0 206/9.0 21 0 4 30 2019-20 11-33 333 4-19 .211 4-12 333 10 15 25 1.1 6 3 1.3 2020-21 496/20.7 55-132 18-53 .340 22-27 .815 73 105 4.4 36 0 23 23 9 150 6.3 24-16 .417 32 2021-22 7-7 191/27.3 20-60 .333 5-24 .208 7-12 .583 19 30 49 7.0 12 0 12 8 52 7.4 Δ . 23 45 TOTAL 48 31-23 687/22.2 75-192 391 23-77 299 29-39 744 51 103 154 5.0 0 35 31 13 202 6.5 .274 368 .697 288 91-39 1557/17.1 58-212 97 3.2 112 0 67 25 404 4.4

## UTSA PLAYER BIOS

62-89

191

61

142-386

All\*

# **1 • DARIUS McNEILL**

6-3 • 185 • SENIOR - TR • GUARD HOUSTON, TEXAS / WESTFIELD HS / CAL / SMU

## <u>As a Senior (2021-22)</u>

Season Highs

• Made UTSA debut with 11 points and four rebounds, adding six assists and a steal in 29 minutes of the season opener vs. Trinity

pts avg

0 5.5

6 5.7

3 5.2

2 4.7

0 40

28 4 0

6 5.8

- Played 30 minutes at Oklahoma with a steal and an assist
- Had consecutive six-point games in UTSA games vs. Texas A&M-Commerece and Denver
- Played five minutes in the first half in a win over Lamar before suffering an injury

### **Points** 11 vs. Trinity (11/6/21) **Rebounds** 4 vs. Trinity (11/6/21) **Field Goals Made** 4 vs. Trinity (11/6/21) **Field Goal Attempts** vs. Denver (11/16/21) **3-Pt Field Goals Made** 1, twice, last vs. IUPUI (11/17/21) **3-Pt Field Goal Attempts** 3 vs. TAMU-CC (11/21/21) Free Throws Made 2, 3x, last vs. Denver (11/16/21) Free Throw Attempts 3 vs. Trinity (11/6/21) McNeill's 2021-22 Game-by-Game Assists 6 vs. Trinity (11/6/21) 3-Pointers Free throws Rebounds Total <u>Steals</u> 2 vs. TAMU-CC (11/21/21) ft-fta Opponent Date gs min fg-fga pct 3fg-fga pct pct off def tot avg pf a t/o blk stl TRINITY (TX) 11/09/21 29 4-6 667 1-2 500 .667 4 4.0 4 6 2 0 1 3 **Blocked Shots** 11/12/21 \* .000 .000 .000 2 3.0 0 1 2 0 1 at Oklahoma 30 0-3 0-1 0-0 0 2 TEX. A&M-COMMERCE 2.0 11/15/21 21 2-3 667 0-0 .000 2-2 1.000 0 0 0 0 0 0 1 1 <u>Minutes</u> 30 at Oklahoma (11/12/21) DENVER 11/16/21 28 2-7 .286 0-1 .000 2-2 1.000 0 2 2 2.0 1 2 0 0 0 ILIPLI 11/17/21 20 1-4 250 1-2 500 0-0 000 1.8 1 0 0 0 0 0 1 A&M-CORPUS CHRISTI 11/21/21 25 1-5 200 0-3 000 0-0 000 0 0 0 1.5 4 1 2 0 2 LAMAR UNIVERSITY 11/24/21 0-1 000 0-1 000 0-0 000 14 0 0 0 0 158 345 2-10 200 6-7 857 Totals 10-29 10 1.4 13 11 0 9 6 4 Games played: 7 Rebounds/game: 1.4 Minutes/game: 22.6 Assists/game: 1.6 Points/game: 4.0 Turnovers/game: 0.9 FG Pct: 34 5 Assist/turnover ratio: 1.8 **Career Highs** 3FG Pct: 20.0 Steals/game: 0.6 **Points** FT Pct: 85.7 30 vs. Cal State Fullerton (12/16/17) **Rebounds** 6, five times Field Goals Made 11 vs. Cal State Fullerton (12/16/17) Field Goal Attempts 17 twice, last vs. Stanford (3/7/18) 3-Pt Field Goals Made 6 vs. CSUN (11/28/17) **3-Pt Field Goal Attempts** 13 vs. San Jose State (12/21/18) Free Throws Made 6, 3x, last vs. Arizona State (1/19/19) Free Throws Attempt 8 vs. Portland State (12/21/17) <u>Assists</u> 6, twice, last vs. Trinity (11/9/21) Steals **McNeill's Career Stats** 7 at UCLA (1/5/19) **Blocked Shots** 2, twice, last vs. Arizona State (1/20/18)

			Total		3-Point		F-Throw	s		Rebo	unds								Scor	ing
Season	gp-gs	min/avg	fg-fga	pct	fg-fga	pct	ft-fta	pct	off	def	tot	avg	pf	fo	ast	to	blk	stl	pts	avç
2017-18*	32-30	1051/32.8	128-336	.381	67-190	.353	40-54	.741	10	84	94	2.9	76	2	70	70	6	39	363	11.3
2018-19*	31-28	1013/32.7	122-312	.391	66-189	.349	32-46	.696	7	37	44	1.4	69	0	28	34	2	46	342	11.0
2021-22	7-6	158/22.6	10-29	.345	2-10	.200	6-7	.857	1	9	10	1.4	13	0	11	6	0	4	28	4.(
TOTAL	7-6	158/22.6	10-29	.345	2-10	.200	6-7	.857	1	9	10	1.4	13	0	11	6	0	4	28	4.0
All*	70-64	2222/31.7	260-677	.384	135-389	.347	78-107	.729	18	130	148	2.1	158	2	109	110	8	89	733	10.5

## UTSA PLAYER BIOS



### **Season Highs Points**

<u>Rebounds</u> 1 vs. Lamar (11/24/21) Field Goals Made

**Field Goal Attempts** 3 vs. Lamar (11/24/21) 3-Pt Field Goals Made

3-Pt Field Goal Attempts 2 vs. Lamar (11/24/21) Free Throws Made

Free Throw Attempts

<u>Assists</u>

<u>Steals</u>

**Blocked Shots** 

## 2 • ALEU ALEU 6-8 • 180 • JUNIOR - TR • GUARD / FORWARD AUSTIN, TEXAS / AUSTIN HS / TEMPLE CC

## As a Junior (2021-22)

• Made NCAA debut with five minutes off the bench vs. Lamar, grabbing a rebound

## Aleu's 2021-22 Game-by-Game

Minutes				<b>A</b>	ieu s	202		2 60	ame	-ру-	Ga	me	;							
5 vs. Lamar (11/24/21)					Tota		3-Point	ers	Free th	rows		Rebou	nds							
	Opponent	Date	gs	min	fg-fga	pct	3fg-fga	pct	ft-fta	pct	off	def	tot	avg	pf	a t	t/o blk	stl	pts	
	LAMAR UNIVERSITY	11/24/21		5	0-3	.000	0-2	.000	0-0	.000	0	1	1	1.0	0	0	1 0	0 1	0	0.0
	Totals		0	5	0-3	.000	0-2	.000	0-0	.000	0	1	1	1.0	0	0	1 0	0	0	0.0
Career Highs Points Rebounds 1 vs. Lamar (11/24/21) Field Goals Made	Games played: 1 Minutes/game: 5.0 FG Pct: 0.0 3FG Pct: 0.0								ebounds/ imovers/											
F <mark>ield Goal Attempts</mark> 3 vs. Lamar (11/24/21) 3 <b>-Pt Field Goals Made</b>																				
<b>3-Pt Field Goal Attempts</b> 2 vs. Lamar (11/24/21) Free Throws Made																				
Free Throw Attempts																				
Assists																				
Steals																				
Blocked Shots																				
- <u>Minutes</u> 5 vs. Lamar (11/24/21)						Ale	u′s C	are	er S	tats										
			Tota		3-Pc			hrows		Rebou									Scori	
	Season gp-gs	min/avg	fg-fga	а ро	t fg-fg	ja po	<u>q</u> 1	t-fta	pct off	def	τοτ	avg	рт	TO	ast	to	blk	Sti	pts	av

## UTSA PLAYER BIOS

.000. .000.

0-0 .000 0 1 1

0-0 .000 0 1 1

0-2

0-2

1.0 1.0

0 0 0 1 0 0

0 0 0 1 0 0 0.0

0 0.0

.000. .000

0-3

0-3

5/5.0 5/5.0

1-0

1-0

2021-22

TOTAL



## **Season Highs**

**Points** 26 vs. Lamar (11/24/21) **Rebounds** 9 vs. TAMUC (11/15/21) **Field Goals Made** 8 vs. Lamar (11/24/21) **Field Goal Attempts** 19 vs. TAMUC (11/15/21) **3-Pt Field Goals Made** 5 at Oklahoma (11/12/21) **3-Pt Field Goal Attempts** 12 at Oklahoma (11/12/21) **Free Throws Made** vs. Lamar (11/24/21) Free Throw Attempts 7 vs. Lamar (11/24/21) <u>Assists</u> 4 vs. Trinity (11/6/21) <u>Steals</u> 3, twice, last vs. IUPUI (11/17/21) Blocked Shots 1, twice, last vs. TAMU-CC (11/21/21) <u>Minutes</u> 34 vs. Lamar (11/24/21)

### Career Highs

**Points** 

26 vs. Lamar (11/24/21) **Rebounds** vs. TAMUC (11/15/21) Field Goals Made 8 vs. Lamar (11/24/21) Field Goal Attempts 19 vs. TAMUC (11/15/21) **3-Pt Field Goals Made** 5 at Oklahoma (11/12/21) **3-Pt Field Goal Attempts** 12 at Oklahoma (11/12/21) Free Throws Made 7 vs. Lamar (11/24/21) Free Throw Attempts vs. Lamar (11/24/21) <u>Assists</u> 4 vs. Trinity (11/6/21) <u>Steals</u> 3, twice, last vs. IUPUI (11/17/21) **Blocked Shots** 1, twice, last vs. TAMU-CC (11/21/21) Minutes 34 vs. Lamar (11/24/21)

# 3 • DHIEU DEING

6-5 • 175 • JUNIOR - TR • GUARD

HIGH POINT, N.C. / HIGH POINT CENTRAL HS / USC AIKEN / DODGE CITY [KAN.] CC

## As a Junior (2021-22)

• Made UTSA debut with 13 points, five rebounds, four assists and three steals in 23 minutes of the season opener vs. Trinity, splashing three 3-pointers

- Led the team with 15 points at Oklahoma, splashing five 3-pointers in 12 attempts
- Had 16 points and nine boards vs. Texas A&M-Commerece
- Went for 11 points and eight rebounds vs. Denver

• Had a career-high and game-best 20 points with five rebounds in a win over IUPUI, scoring seven straight points during a 9-0 run to close the game and 11 of UTSA's 16-3 run to finish off a comeback win, including the go-ahead free throws

• Went for 11 points and seven rebounds vs. Texas A&M-Corpus Christi

• Had a career-high 26 points, three assists and three rebounds in a win over Lamar, going 7 of 7 from the free-throw line

## Deing's 2021-22 Game-by-Game

				Total		3-Point	ers	Free th	rows		Rebou	nds								
Opponent	Date	gs	min	fg-fga	pct	3fg-fga	pct	ft-fta	pct	off	def	tot		pf			blk		pts	
TRINITY (TX)	11/09/21		23	4-7	.571	3-6	.500	2-3	.667	0	5	5	5.0	2	4	1	1	3	13	13
at Oklahoma	11/12/21	*	26	5-15	.333	5-12	.417	0-0	.000	1	2	3	4.0	1	0	2	0	0		
TEX. A&M-COMMERCE	11/15/21	*	32	6-19	.316	2-10	.200	2-2	1.000	3	6	9	5.7	2	0	2	0	2	16	
DENVER	11/16/21		23	4-9	.444	2-4	.500	1-3	.333	2	6	8	6.3	2	0	2	0	0	11	
IUPUI	11/17/21		27	7-17	.412	2-6	.333	4-6	.667	3	2	5	6.0 6.2	0	1	0	0	3	20	
A&M-CORPUS CHRISTI         11/21/21         *         26         4-17         .235         1-10         .100         2-4         .500         3         4           LAMAR UNIVERSITY         11/24/21         *         34         8-14         .571         3-7         .429         7-7         1.000         1         2														0	1	2	1	1	11	14
LAMAR UNIVERSITY	11/24/21	×				3-7		7-7		1		3	5.7	1	3	1	0	0	26	16
Totals		7	191	38-98	.388	18-55	.327	18-25	.720	13	27	40	5.7	8	9	10	2	9	112	16
FT Pct: 72.0							BI	ocks/gan	ne: 0.3											
						ng′s	C		C	_										

			Total		3-Point		F-Throw	s		Rebo	unds								Scori	ng
Season	gp-gs	min/avg	fg-fga	pct	fg-fga	pct	ft-fta	pct	off	def	tot	avg	pf	fo	ast	to	blk	stl	pts	avg
2021-22	7-7	191/27.3	38-98	.388	18-55	.327	18-25	.720	13	27	40	5.7	8	0	9	10	2	9	112	16.0
TOTAL	7-7	191/27.3	38-98	.388	18-55	.327	18-25	.720	13	27	40	5.7	8	0	9	10	2	9	112	16.0



## Season Highs

**Points** 6 vs. Trinity (11/6/21) <u>Rebounds</u> 5, twice, last at Oklahoma (11/12/21) **Field Goals Made** 3 vs. Trinity (11/6/21) **Field Goal Attempts** 6 vs. Trinity (11/6/21) 3-Pt Field Goals Made 1 at Oklahoma (11/12/21) **3-Pt Field Goal Attempts** 2 at Oklahoma (11/12/21) Free Throws Made 2, twice, last vs. TAMU-CC (11/21/21) Free Throw Attempts 4 vs. TAMU-CC (11/21/21) Assists

<u>Steals</u>

1 at Oklahoma (11/12/21) **Blocked Shots** 

### <u>Minutes</u>

16, twice, last at Oklahoma (11/12/21)

# **4 • JOSH FARMER**

6-9 • 195 • Freshman - HS • Foward HOUSTON, TEXAS / SHARPSTOWN HS

## As a Freshman (2021-22)

• Made collegiate debut with six points, five rebounds and three buckets made in 16 minutes vs. Trinity

- Had five points and a team-leading five rebounds in 16 minutes at Oklahoma, making his first career 3-pointer
- Played three minutes in a comeback win over IUPUI
- Played nine minutes with four points vs. Texas A&M-Corpus Christi

				Total	I	3-Point		Free th			Rebou	ndo	I							
Opponent	Date	gs	min	fg-fga	pct	3fg-fga	pct	ft-fta	pct	off	def	tot	avg	pf	а	t/o	blk	stl	pts	avg
TRINITY (TX)	11/09/21		16	3-6	.500	0-1	.000	0-0	.000	3	2	5	5.0	1	0	0	0	0	6	6.0
at Oklahoma	11/12/21		16	1-5	.200	1-2	.500	2-2	1.000	2	3	5	5.0	1	0	4	0	1	5	5.5
IUPUI	11/17/21		3	0-0	.000	0-0	.000	0-0	.000	0	1	1	3.7	0	0	0	0	0	0	3.7
A&M-CORPUS CHRISTI	11/21/21		9	1-2	.500	0-1	.000	2-4	.500	0	2	2	3.3	0	0	0	0	0	4	3.8
LAMAR UNIVERSITY	11/24/21	21       9       1-2       .500       0-1       .000       2-4       .500       0       2       2       3.3       0       0       0       0       4       2         21       8       0-1       .000       0-0       .000       0       2       2       3.0       0       1       0       1       15       3       0       1       1       1       5       3														3.0				
Totals		21       3       0-0       .000       0-0       .000       0-0       1       1       3.7       0       0       0       0       0         21       9       1-2       .500       0-1       .000       2-4       .500       0       2       2       3.3       0       0       0       0       4         21       8       0-1       .000       0-0       .000       0       2       2       3.3       0       1       15       3.0       2       1															3.0			
Games played: 5 Minutes/game: 10.4 Points/game: 3.0 FG Pct: 35.7 3FG Pct: 25.0 FT Pct: 66.7							As Tu As St	sists/ga rnovers, sist/turn eals/gan	me: 0.2 /game: 0.3 over ratio ne: 0.2	3 : 0.3										
				Fo	arn	ner's	Car	eer	Stat	S										

Farmer's 2021-22 Game-by-Game

### Total 3-Point F-Throws Rebounds Scoring ft-fta Season min/avg fg-fga fg-fga off def tot blk pts avg gp-gs pci pct pct avg pf fo ast to stl 2021-22 52/10.4 3.0 3.0 0 0 5-0 5-14 .357 1-4 .250 4-6 .667 5 10 15 2 1 1 4 1 15 3.0 .357 .250 5 4 0 TOTAL 52/10.4 5-14 1-4 .667 0 15 3.0 5-0 4-6 15 10

## UTSA PLAYER BIOS

**Career Highs Points** 6 vs. Trinity (11/6/21) <u>Rebounds</u> 5, twice, last at Oklahoma (11/12/21) Field Goals Made 3 vs. Trinity (11/6/21) **Field Goal Attempts** 6 vs. Trinity (11/6/21) **3-Pt Field Goals Made** 1 at Oklahoma (11/12/21) **3-Pt Field Goal Attempts** 2 at Oklahoma (11/12/21) Free Throws Made 2, twice, last vs. TAMU-CC (11/21/21) Free Throw Attempts 4 vs. TAMU-CC (11/21/21) <u>Assists</u>

## Steals

1 at Oklahoma (11/12/21) **Blocked Shots** 

### <u>Minutes</u>

16, twice, last at Oklahoma (11/12/21)

# **5** • AZAVIER JOHNSON

6-5 • 205 • FRESHMAN - HS • GUARD LAS VEGAS, NEV. / FAITH LUTHERAN HS

## As a Freshman (2021-22) • Has not seen game action

## **Season Highs Points Rebounds** Field Goals Made **Field Goal Attempts** 3-Pt Field Goals Made **3-Pt Field Goal Attempts** Free Throws Made Free Throw Attempts Johnson's 2021-22 Game-by-Game Assists **Steals Blocked Shots Minutes Career Highs Points Rebounds** Field Goals Made Field Goal Attempts 3-Pt Field Goals Made **3-Pt Field Goal Attempts** Free Throws Made Free Throw Attempts Assists **Steals Blocked Shots Johnson's Career Stats Minutes**

# 10 • ERIK CZUMBEL



## Season Highs

**Points** 4 vs. Denver (11/16/21) **Rebounds** 5 vs. TAMUC (11/15/21) Field Goals Made 1, 4x, last vs. Denver (11/16/21) Field Goal Attempts 4, twice, last vs. Denver (11/16/21) 3-Pt Field Goals Made

## 3-Pt Field Goal Attempts 2, twice, last vs. Denver (11/16/21)

Free Throws Made 2 vs. Denver (11/16/21) Free Throw Attempts 3 vs. Lamar (11/24/21) <u>Assists</u> 3, 4x, last vs. TAMU-CC (11/21/21) <u>Steals</u> 3 vs. Trinity (11/9/21) Blocked Shots 1 vs. TAMU-CC (11/21/21) <u>Minutes</u> 30 vs. Denver (11/16/21)

**Career Highs** 

12 at Utah State (11/18/19)

6, twice, last at Charlotte (2/8/20)

**Points** 

4. 5x

Assists

**Blocked Shots** 1, 5x

Rebounds

Field Goals Made

**Field Goal Attempts** 9, twice, last vs. FAU (2/13/21) 3-Pt Field Goals Made

**3-Pt Field Goal Attempts** vs. FAU (2/13/21) Free Throws Made 7 vs. Lamar (12/22/20) Free Throw Attempts 9 vs. Lamar (12/22/20)

5, 3x, last vs. SW Adventist (3/4/21) **Steals** 4 at FIU (2/6/21)

## 6-3 • 200 • JUNIOR-2L • GUARD

## VERONA, ITALY / LICEO LEONARDO DA VINCI

## As a Junior (2021-22)

• Played 17 minutes off the bench in a season-opening win over Trinity, with three points, three steals and three assists

- Logged 27 minutes off the bench at Oklahoma
- Played a season-high 30 minutes in a win over Denver, with four points, three assists and three rebounds
- Had his fourth three-assist game in 21 minutes vs. Texas A&M-Corpus Christi

## Czumbel's 2020-21 Game-by-Game

				Tot		3-Point		Free th			Rebou									
Opponent	Date	gs	min	fg-fga	pct	3fg-fga	pct	ft-fta	pct	off	def		avg	pf			blk		pts	av
TRINITY (TX)	11/09/21		17	1-3	.333	0-0	.000	1-2	.500	0	1	1	1.0	2	3	0	0	3	3	3.
at Oklahoma	11/12/21		27	1-4	.250	0-2	.000	0-1	.000	1	1	2	1.5	2	3	1	0	0	2	2.
TEX. A&M-COMMERCE	11/15/21		23	1-3	.333	0-0	.000	0-1	.000	1	4	5	2.7	2	2	2	0	0	2	2.
DENVER	11/16/21		30	1-4	.250	0-2	.000	2-2	1.000	0	3	3	2.8	1	3	0	0	0	4	2.
IUPUI	11/17/21		27	0-1	.000	0-0	.000	0-0	.000	0	1	1	2.4	2	0	1	0	0	0	2.3
A&M-CORPUS CHRISTI	11/21/21		21	0-2	.000	0-2	.000	0-0	.000	0	3	3	2.5	2	3	0	1	0	0	1.
LAMAR UNIVERSITY	11/24/21		12	1-1	1.000	0-0	.000	1-3	.333	0	0	0	2.1	4	0	2	0	0	3	2.
Totals		0	157	5-18	.278	0-6	.000	4-9	.444	2	13	15	2.1	15	14	6	1	3	14	2.
Minutes/game: 22.4 Points/game: 2.0 FG Pct: 27.8 3FG Pct: 0.0 FT Pct: 44.4							Ti A: St		/game: 0.9 over ratio: ne: 0.4											

			Total		3-Point		F-Throw	s		Rebo	unds								Scori	ng
Season	gp-gs	min/avg	fg-fga	pct	fg-fga	pct	ft-fta	pct	off	def	tot	avg	pf	fo	ast	to	blk	stl	pts	avg
2019-20	32-24	708/22.1	44-116	.379	30-82	.366	15-17	.882	4	54	58	1.8	78	2	47	40	3	15	133	4.3
2020-21	25-7	566/22.6	30-77	.390	20-52	.385	23-29	.793	4	45	49	2.0	55	2	44	19	1	14	103	4.
2021-22	7-0	157/22.4	5-18	.278	0-6	.000	4-9	.444	2	13	15	2.1	15	0	14	6	1	3	14	2.
TOTAL	64-31	1431/22.4	79-211	.374	50-140	.357	42-55	.764	10	112	122	1.9	148	4	105	65	5	32	250	3.

## UTSA PLAYER BIOS



## Season Highs

**Points** 6 vs. Trinity (11/9/21) **Rebounds** 11 vs. Denver (11/16/21) **Field Goals Made** 3 vs. Trinity (11/9/21) **Field Goal Attempts** 8 vs. Trinity (11/9/21) 3-Pt Field Goals Made

**3-Pt Field Goal Attempts** 2 vs. Trinity (11/9/21) Free Throws Made 1 vs. IUPUI (11/17/21) Free Throw Attempts 2 vs. IUPUI (11/17/21) Assists 3 vs. Trinity (11/9/21) <u>Steals</u> 2 vs. IUPUI (11/17/21) **Blocked Shots** 2 vs. Lamar (11/24/21) <u>Minutes</u> 15 vs. Trinity (11/9/21)

# **11 • LACHLAN BOFINGER**

6-6 • 220 • SOPHOMORE - 1L • FORWARD SYDNEY, AUSTRALIA / MONTEVERDE ACADEMY [FLA.]

## As a Sophomore (2021-22)

- Had six points, six rebounds and three assists in the season opener vs. Trinity
- Logged eight minutes at Oklahoma
- Grabbed 11 rebounds in 14 minutes vs. Denver, including a key chase-down block late in the
- game that was highlighted by Coach Steve Henson as a game-changing play
- Swatted two shots in a win over Lamar with four points and five rebounds in 13 minutes

## Rofinger's 2021-22 Game-by-Game

				Tota	ı	3-Point	ers	Free t	hrows		Rebou	nds								
Opponent	Date	gs	min	fg-fga	pct	3fg-fga	pct	ft-fta	pct	off	def	tot	avg	pf	а	t/o	blk	stl	pts	avg
TRINITY (TX)	11/09/21		15	3-8	.375	0-2	.000	0-0	.000	3	3	6	6.0	0	3	1	0	1	6	6.0
at Oklahoma	11/12/21		8	1-4	.250	0-1	.000	0-0	.000	1	2	3	4.5	1	0	0	0	0	2	4.0
TEX. A&M-COMMERCE	11/15/21		8	1-2	.500	0-0	.000	0-0	.000	0	0	0	3.0	0	0	1	1	0	2	3.3
DENVER	11/16/21		14	1-1	1.000	0-0	.000	0-0	.000	1	10	11	5.0	1	0	1	1	0	2	3.0
IUPUI	11/17/21		14	1-4	.250	0-0	.000	1-2	.500	1	0	1	4.2	1	1	1	0	2	3	3.0
A&M-CORPUS CHRISTI	11/21/21		6	1-3	.333	0-0	.000	0-0	.000	2	1	3	4.0	4	0	1	0	0	2	2.8
LAMAR UNIVERSITY	11/24/21		13	2-4	.500	0-1	.000	0-0	.000	2	3	5	4.1	0	1	2	2	0	4	3.0
Totals	11/24/21	0	78	10-26	.385	0-4	.000	1-2	.500	10	19	29	4.1	7	5	7	4	3	21	3.0
Minutes/game: 11.1 Points/game: 3.0 FG Pct: 38.5 3FG Pct: 0.0 FT Pct: 50.0							Tu As St	irnovers sist/turi eals/ga	ame: 0,7 s/game: 1. nover ratio me: 0.4 ime: 0.6											
		Tota		3-P	oint	F-1	hrows		r Sta Rebou	inds							. 11.	- 41	Scori	-
		fg-fga	n pc	3-P fg-f	oint ga p	F-1 ct f	<sup>-</sup> hrows t-fta	pct o	Rebou off def	inds tot	avg	pf	fo	ast	te		olk	stl	pts	avç
2020-21 17-0 16	68/9.9		.520	3-P fg-fg	oint	F-1 ct f	Throws t-fta 2-4 .5	pct o	Rebou	inds	<b>avg</b> 3.2	<b>pf</b> 20	<b>fo</b> 1	<b>ast</b> 10 5	ti 1	1		<b>stl</b> 11 3		-

### **UTSA Career Highs Points**

14 vs. SW Adventist (3/4/21) **Rebounds** 14 vs. SW Adventist (3/4/21) **Field Goals Made** s. SW Adventist (3/4/21) Field Goal Attempts 11 vs. SW Adventist (3/4/21) **3-Pt Field Goals Made** 

## **3-Pt Field Goal Attempts**

2 vs. Trinity (11/9/21) Free Throws Made 2 at Rice (1/2/21) Free Throw Attempts 2, 3x, last vs. IUPUI (11/17/21) Assists 3, twice, last vs. Trinity (11/9/21) Steals 3 vs. SW Adventist (3/4/21) **Blocked Shots** 2, 3x, last vs. Lamar (11/24/21)

# **12** • PHOENIX FORD



## Season Highs

**Points** 5 vs. Lamar (11/24/21) **Rebounds** 5 at Oklahoma (11/12/21) **Field Goals Made** 1, twice, last vs. IUPUI (11/17/21) **Field Goal Attempts** 3 vs. Lamar (11/24/21) **3-Pt Field Goals Made** 1 vs. Lamar (11/24/21) **3-Pt Field Goal Attempts** 1 vs. Lamar (11/24/21) Free Throws Made 2 vs. Trinity (11/9/21) Free Throw Attempts 4 vs. Trinity (11/9/21) Assists 2 vs. Lamar (11/24/21) <u>Steals</u> 1, 3x, last vs. Lamar (11/24/21) Blocked Shots 1 vs. Lamar (11/24/21) **Minutes** 20 vs. TAMU-CC (11/21/21)

## 6-8 • 225 • R-SENIOR - 2L • FORWARD

ST. PETERSBURG, FLA. / ST. PETERSBURG HS / RICHMOND / MISS. GULF COAST

## As a Senior (2021-22)

- Grabbed three rebounds and had four points in a win over Trinity in the season opener
- Had five rebounds at Oklahoma in 11 minutes
- Played 14 minutes in outings vs. Texas A&M-Commerece and IUPUI
- Logged 20 minutes with three boards and two points vs. Texas A&M-Corpus Christi
- Sank his first career 3-point attempt in a win over Lamar, going for five points and three rebounds in 18 minutes

## Ford's 2021-22 Game-by-Game

/9/21)				F	ord's	202	21-2	2 G	ame	e-by-	Ga	Ime	•							
21)	Opponent	Date	gs	min	Total fg-fga	l pct	3-Poin 3fg-fga	ters pct	Free th ft-fta	rows pct	off	Rebou def		avg	pf	а	t/o l	blk stl	pts	avg
	TRINITY (TX)	11/09/21		14	1-2	.500	0-0	.000	2-4	.500	3	0	3	3.0	0	1	0	0 1	4	4.0
	at Oklahoma	11/12/21		11	0-1	.000	0-0	.000	0-2	.000	3	2	5	4.0	3	1	1	0 0	0	2.0
	TEX. A&M-COMMERCE	11/15/21		14	1-2	.500	0-0	.000	0-2	.000	1	1	2	3.3		0	1	0 1	2	2.0
I	DENVER	11/16/21		10	0-1	.000	0-0	.000	0-0	.000	1	0	1	2.8		0	1	0 0	0	1.5
	IUPUI	11/17/21		14	1-2	.500	0-0	.000	0-0	.000	2	0	2	2.6		1	1	0 1	2	1.6
	A&M-CORPUS CHRISTI	11/21/21		20	1-2	.500	0-0	.000	0-0	.000	1	2	3	2.7	2	1	0	0 0	2	1.7
	LAMAR UNIVERSITY	11/24/21		18	2-3	.667	1-1	1.000	0-0	.000	0	3	3	2.7	5	2	0	1 1	5	2.1
	Totals		0	101	6-13	.462	1-1	1.000	2-8	.250	11	8	19	2.7	18	6	4	1 4	15	2.1
	Games played: 7 Minutes/game: 14.4 Points/game: 2.1 FG Pct: 46.2 3FG Pct: 100.0							As Tu As	sists/gar irnovers/	'game: 0.6 over ratio	6									
	FT Pct: 25.0								eais/gan ocks/gan											
									5											
)																				
I																				
I																				
I																				
						For	d's (	Care	er S	tats										
		1			1											—	—		1	
			To		3-P	oint	F-	Throws		Rebo									Sco	ring

			Total		3-Poin	t	F-Throw	s		Rebo	unds								Scori	ng
Season	gp-gs	min/avg	fg-fga	pct	fg-fga	pct	ft-fta	pct	off	def	tot	avg	pf	fo	ast	to	blk	stl	pts	avg
2019-20	9-0	23/2.6	3-10	.300	0-0	.000	6-10	.600	7	4	11	1.2	4	0	0	2	1	0	12	1.3
2020-21	23-2	229/10.0	14-28	.500	0-0	.000	7-9	.778	23	37	60	2.6	48	1	9	9	1	6	35	1.5
2021-22	7-0	101/14.4	6-13	.462	1-1	1.000	2-8	.250	11	8	19	2.7	18	1	6	4	1	4	15	2.1
TOTAL	39-2	353/9.1	23-51	.451	1-1	1.000	15-27	.556	41	49	90	2.3	70	2	15	15	3	10	62	1.6

# **13** • ARTAN JABBAR

5-11 • 185 • JUNIOR - 1L • GUARD

FORT WORTH, TEXAS / SOUTHWEST CHRISTIAN SCHOOL / DALLAS BAPTIST

## As a Junior (2021-22)

- Played five minutes off the bench in the season opener
- Saw action at Oklahoma, playing three minutes



Rebounds

Field Goals Made

Field Goal Attempts 2 vs. Trinity (11/9/21) 3-Pt Field Goals Made

3-Pt Field Goal Attempts 2 vs. Trinity (11/9/21) Free Throws Made

Free Throw Attempts 2 vs. Trinity (11/9/21) Assists 2 vs. Trinity (11/9/21) Steals

### **Blocked Shots**

<u>Minutes</u> 5 vs. Trinity (11/9/21)

### Jabbar's 2021-22 Game-by-Game 3-Pointers Free throws Rebounds Total Opponent TRINITY (TX) Date fg-fga 3fg-fga pct ft-fta off def tot avg pf a t/o blk stl pts min pct gs avg 0 0.0 0 2 0 0 0 0 0.0 0 0.0 0 0 0 0 0 0 0 0.0 000 000 0-2 000 0 0 at Oklahoma 11/12/21 0 0-0 000 0-0 000 0-0 000 0 Totals 0-2 .000 0-2 .000 0-2 .000 0 0 0.0 0 2 0 0 0 0 0 0 8 0 Games played: 2 Assists/game: 1.0 Minutes/game: 4.0 Assist/turnover ratio: 99.9 FG Pct: 0.0 3FG Pct: 0.0 FT Pct: 0.0

## Jabbar's Career Stats

							Artanoa	bbai												
			Total		3-Point		F-Throw	s		Rebo	unds	1							Scori	ng
Season	gp-gs	min/avg	fg-fga	pct	fg-fga	pct	ft-fta	pct	off	def	tot	avg	pf	fo	ast	to	blk	stl	pts	avg
2020-21	6-0	22/3.7	2-10	.200	2-9	.222	0-0	.000	0	4	4	0.7	0	0	0	1	0	0	6	1.0
2021-22	2-0	8/4.0	0-2	.000	0-2	.000	0-2	.000	0	0	0	0.0	0	0	2	0	0	0	0	0.0
	8-0	30/3 8	2-12	167	2-11	182	0-2	000	0	4	4	0.5	0	٥	2	1	0	0	6	0.8

## **Career Highs**

**Points** 14 vs. Dallas Christian (12/10/19) <u>Rebounds</u> 3 vs. SW Adventist (3/4/21) Field Goals Made 5 vs. Dallas Christian (12/10/19) Field Goal Attempts 10 vs. Dallas Christian (12/10/19) 3-Pt Field Goals Made 4 vs. Dallas Christian (12/10/19) **3-Pt Field Goal Attempts** 9 vs. Dallas Christian (12/10/19) Free Throws Made 1, twice, last vs. St. Edwards (2/20/20) Free Throw Attempts 2, 3x, last vs. Trinity (11/9/21) <u>Assists</u> 2 vs. Trinity (11/19/21) <u>Steals</u> 1, twice, last vs. Texas A&M-International (1/2/20)**Blocked Shots** 

## UTSA PLAYER BIOS

# **20 • LAMIN SABALLY**



## Season Highs

 Points

 5 vs. Trinity (11/9/21)

 Rebounds

 4 vs. Trinity (11/9/21)

 Field Goals Made

 2, twice, last vs. TAMU-CC (11/21/21)

 Field Goal Attempts

 7 vs. Trinity (11/9/21)

 3-Pt Field Goals Made

3-Pt Field Goal Attempts 1 vs. Trinity (11/9/21) Free Throws Made 1 vs. Trinity (11/9/21) Free Throw Attempts 1 vs. Trinity (11/9/21) Assists

-<u>Steals</u> 1 vs. Trinity (11/9/21)

Blocked Shots

<u>Minutes</u> 12 vs. Trinity (11/9/21)

# 6-7 • 195 • Freshman - HS • Guard

BERLIN, GERMANY / BELLA VISTA [ARIZ.] PREP

## <u>As a Freshman</u>

- Had five points, four rebounds and one steal in his collegiate debut in the season opener vs. Trinity
- Made road collegiate debut with six minutes at Oklahoma
- Played 11 minutes with four points vs. Texas A&M-Corpus Christi
- Made first career start in a win over Lamar

## Sabally's 2021-22 Game-by-Game

						#20 L	.amm	วสมสท	у										
				Tot	al	3-Point	ers	Free th	nrows		Rebou	nds							
Opponent	Date	gs	min	fg-fga	pct	3fg-fga	pct	ft-fta	pct	off	def	tot	avg	pf	а	t/o	blk	stl	pts
TRINITY (TX)	11/09/21		12	2-7	.286	0-1	.000	1-1	1.000	1	3	4	4.0	1	0	2	0	1	5
at Oklahoma	11/12/21		6	0-0	.000	0-0	.000	0-0	.000	0	1	1	2.5	0	0	0	0	0	0
A&M-CORPUS CHRISTI	11/21/21		11	2-2	1.000	0-0	.000	0-0	.000	0	0	0	1.7	0	0	0	0	0	4
LAMAR UNIVERSITY	11/24/21	*	7	0-2	.000	0-1	.000	0-0	.000	2	0	2	1.8	0	0	1	0	0	0
Totals		1	36	4-11	.364	0-2	.000	1-1	1.000	3	4	7	1.8	1	0	3	0	1	9
Games played: 4 Minutes/game: 9.0 Points/game: 2.3 FG Pct: 36.4 3FG Pct: 0.0 FT Pct: 100.0							Tu		/game: 1. /game: 0.3 ne: 0.3										
				S	iaba	ılly's	Car	eer	Stat	s									
		Tot	al	3-6	Point	F-T	hrows	1	Rebour	nds									Scor

### 3-Point off def pct Season gp-gs min/avg fg-fga pct fg-fga pct ft-fta tot avg pf fo ast to blk stl pts avg 2021-22 4-1 36/9.0 4-11 .364 0-2 .000 1-1 1.000 3 4 7 1.8 1 0 0 3 0 9 2.3 TOTAL 4-1 36/9.0 4-11 .364 0-2 .000 1-1 1.000 3 1.8 0 0 3 0 9 2.3 4 7 1

## UTSA PLAYER BIOS

## **Career Highs**

Points 5 vs. Trinity (11/9/21) Rebounds 4 vs. Trinity (11/9/21) Field Goals Made 2, twice, last vs. TAMU-CC (11/21/21) Field Goal Attempts 7 vs. Trinity (11/9/21) 3-Pt Field Goals Made

3-Pt Field Goal Attempts 1 vs. Trinity (11/9/21) Free Throws Made 1 vs. Trinity (11/9/21) Free Throw Attempts 1 vs. Trinity (11/9/21) Assists

<u>Steals</u> 1 vs. Trinity (11/9/21) <u>Blocked Shots</u>

Minutes 12 vs. Trinity (11/9/21)



## Season Highs

**Points** 27 vs. Denver (11/16/21) **Rebounds** 4 vs. Denver (11/16/21) **Field Goals Made** 10 vs. Denver (11/16/21) **Field Goal Attempts** 19 vs. Denver (11/16/21) **3-Pt Field Goals Made** 5 vs. Denver (11/16/21) **3-Pt Field Goal Attempts** 9 vs. Denver (11/16/21) Free Throws Made 4, 3x, last vs. Lamar (11/24/21) Free Throw Attempts 4, 4x, last vs. Lamar (11/24/21) Assists 4, 3x, last vs. Lamar (11/24/21) <u>Steals</u> 3, twice, last vs. TAMU-CC (11/21/21) **Blocked Shots** 1 vs. TAMUC (11/15/21) **Minutes** 35 vs. IUPUI (11/17/21)

# 21 • JORDAN IVY-CURRY

6-2 • 175 • SOPHOMORE - 1L • GUARD

## LA MARQUE, TEXAS / LA MARQUE HS

## As a Sophomore

• Had a new career high with 19 points over 25 minutes, adding two assists and two steals in a season-opening win over Trinity

- Reached double figures for the second straight game to open the year, going for 10 points on 3 of 15 shooting at Oklahoma
- Had 14 points and four assists in 32 minutes vs. Texas A&M-Commerce
- Splashed a career-high 27 points on 10 of 19 shooting and 5 of 9 from deep in a win over Denver, adding four rebounds and three steals
- Had nine points and four assists in 35 minutes of a comeback win over IUPUI
- Went for 21 points, four rebounds, three assists and three steals vs. Texas A&M-Corpus Christi
- Had 13 points and four assists in 33 minutes in a win over Lamar

## Ivy-Curry's 2021-22 Game-by-Game

Dpponent	Date	gs	min	Total fg-fga	pct	3-Point 3fg-fga	pct	Free th ft-fta	pct	off	Rebou def	tot	avg	pf	а		blk		pts	avg
RINITY (TX)	11/09/21	*	25	6-12	.500	3-5	.600	4-4	1.000	1	0	1	1.0	1	2	0	0	2	19	19.0
at Oklahoma	11/12/21	*	25	3-15	.200	1-4	.250	3-4	.750	0	3	3	2.0	0	0	1	0	1		14.5
EX. A&M-COMMERCE	11/15/21	*	32	6-16	.375	1-4	.250	0-0	.000	1	1	2	2.0	2	4	6	1	1	13	
DENVER	11/16/21	*	34	10-19	.526	5-9	.556	2-3	.667	1	3	4	2.5	1	1	1	0	3	27	17.3
UPUI	11/17/21	×	35	3-14	.214	2-7	.286	1-2	.500	1	0	1	2.2	0	4	1	0	0	9	15.6
&M-CORPUS CHRISTI	11/21/21	*	32	7-16	.438	3-6	.500	4-4	1.000	1	3	4	2.5	3	3	4	0	3	21	16.5
AMAR UNIVERSITY	11/24/21	×	33	4-8	.500	1-3	.333	4-4	1.000	0	3	3	2.6	0	4	2	0	1	13	16.0
otals		7	216	39-100	.390	16-38	.421	18-21	.857	5	13	18	2.6	7	18	15	1	11	112	16.0
T Pct: 85.7								eals/gan ocks/gar												

## **Ivy-Curry's Career Stats**

			Total	- [	3-Point		F-Throw	s		Rebo	unds								Scori	ng
Season	gp-gs	min/avg	fg-fga	pct	fg-fga	pct	ft-fta	pct	off	def	tot	avg	pf	fo	ast	to	blk	stl	pts	avg
2020-21	26-11	520/20.0	67-167	.401	24-64	.375	28-41	.683	38	34	72	2.8	44	1	40	21	3	19	186	7.2
2021-22	7-7	216/30.9	39-100	.390	16-38	.421	18-21	.857	5	13	18	2.6	7	0	18	15	1	11	112	16.0
TOTAL	33-18	736/22.3	106-267	.397	40-102	.392	46-62	.742	43	47	90	2.7	51	1	58	36	4	30	298	9.0

### **Career Highs** <u>Points</u> 27 vs. Denver (11/16/21) **Rebounds** 6, 3x, last at FIU (2/6/21) **Field Goals Made** 10 vs. Denver (11/16/21) Field Goal Attempts 19 vs. Denver (11/16/21) **3-Pt Field Goals Made** 5 vs. Denver (11/16/21) **3-Pt Field Goal Attempts** 9 vs. Denver (11/16/21) Free Throws Made 5 vs. Southern Miss (1/23/21) Free Throw Attempts 6, twice, last vs. Southern Miss (1/23/21) Assists 6 vs. SW Adventist (3/4/21) <u>Steals</u> 4 vs. SW Adventist (3/4/21) Blocked Shots 1, 4x, last vs. TAMUC (11/15/21)

## UTSA PLAYER BIOS



## Season Highs

**Points** vs. Lamar (11/24/21) <u>Rebounds</u> 1 vs. TAMUC (11/15/21) Field Goals Made 1, 3x, last vs. Lamar (11/24/21) Field Goal Attempts 2, 5x, last vs. Lamar (11/24/21) 3-Pt Field Goals Made 1 vs. Lamar (11/24/21) **3-Pt Field Goal Attempts** 1, twice, last vs. Lamar (11/24/21) Free Throws Made 6 vs. Lamar (11/24/21) Free Throw Attempts 7 vs. Lamar (11/24/21) <u>Assists</u>

### <u>Steals</u>

1 vs. TAMUC (11/15/21) **Blocked Shots** 2 vs. Lamar (11/24/21) <u>Minutes</u> 12, twice, last vs. Lamar (11/24/21)

## **Career Highs**

<u>Points</u> 9 vs. Lamar (11/24/21) **<u>Rebounds</u>** 1 vs. TAMUC (11/15/21) Field Goals Made 3x, last vs. Lamar (11/24/21) Field Goal Attempts 2, 5x, last vs. Lamar (11/24/21) 3-Pt Field Goals Made vs. Lamar (11/24/21) 3-Pt Field Goal Attempts 1, twice, last vs. Lamar (11/24/21) Free Throws Made 6 vs. Lamar (11/24/21) Free Throw Attempts vs. Lamar (11/24/21) <u>Assists</u>

### Steals

vs. TAMUC (11/15/21) **Blocked Shots** 2 vs. Lamar (11/24/21) **Minutes** 12, twice, last vs. Lamar (11/24/21)

# **22** • CHRISTIAN TUCKER

## 6-3 • 170 • FRESHMAN - HS • GUARD

## CHANDLER, ARIZ. / GILBERT PERRY HS

## As a Freshman (2021-22)

• Made collegiate debut with 12 minutes - including nine first-half minnutes - in an outing vs. Texas A&M-Commerce, with a steal and three points

- Played five minutes with two points in a win over Denver and six minutes vs. IUPUI
- Turned in the best game of his youthful career, going for nine points and two blocks in 12 minutes,
- including a 6 of 7 stretch from the free-throw line

## Tucker's 2021-22 Game-by-Game

TEX.A&M-COMMERCE       11/15/21       12       1-2       .500       0-0       .000       1-2       .500       0       1       1       1.0       4       0       1       0       1       3       3         DENVER       11/15/21       5       1-2       .500       0-1       .000       1-0       .000       0       0       0       0       1       0       1       0       1       0       0       1       3       3         DENVER       11/16/21       5       1-2       .500       0-1       .000       0-0       .000       0       0       0       1       0       1       0       0       1       0       0       1       0       0       1       0       0       1       3       3         IUPUI       11/17/21       6       0-2       .000       0-0       .000       0       0       0       3       1       0					Total		3-Point	ers	Free thr	ows		Rebour	nds								
DENVER       11/16/21       5       1-2       .500       0-1       .000       0-0       .000       0       0       0.5       2       0       1       0       0       2       2         IUPU       11/17/21       6       0-2       .000       0-0       .000       0-0       .000       0       0       0       0.3       1       0       2       0       0       0       0       0       0       0.3       1       0			gs									def					t/o		stl		a
IUPUI       11/17/21       6       0-2       .000       0-0       .000       0-0       0.00       0       0       0       0       2       0																0	1	0	1		3
A&M-CORPUS CHRISTI       11/21/21       2       0-2       .000       0-0       .000       0       0       0       3.3       1       0		11/16/21		5						.000	0	0	0		2	0	1	0	0	2	2
LAMAR UNIVERSITY       11/24/21       12       1-2       .500       1-1       1.000       6-7       .857       0       0       0.2       2       0       0       2       0       9       2         Totals       0       37       3-10       .300       1-2       .500       7-9       .778       0       1       1       0.2       1       0       4       2       1       14       2         Games played: 5       Rebounds/game: 0.2       Turnovers/game: 0.8       Turnovers/game: 0.8       5       5       6       6       7       6       7											0	0	0		1	0	2	0	-	0	1
Totals         0         37         3-10         .300         1-2         .500         7-9         .778         0         1         0.2         10         0         4         2         1         14         2           Games played: 5         Rebounds/game: 0.2         Rebounds/game: 0.2         Turnovers/game: 0.8         Turnovers/game: 0.8         Steals/game: 0.2         FG Pdt: 30.0         FG Pdt: 30.0         Blocks/game: 0.4         Steals/game: 0.4 </td <td></td> <td>0</td> <td>0</td> <td>0</td> <td>0.3</td> <td>1</td> <td>0</td> <td>0</td> <td>0</td> <td>0</td> <td>0</td> <td>1</td>											0	0	0	0.3	1	0	0	0	0	0	1
Games played: 5Rebounds/game: 0.2Minutes/game: 7.4Turnovers/game: 0.8Points/game: 2.8Steals/game: 0.2FG Pdt: 30.0Blocks/game: 0.43FG Pdt: 50.0Steals/game: 0.4	LAMAR UNIVERSITY	11/24/21									0		0			0	0		0		2
Minutes/game: 7.4         Turnovers/game: 0.8           Points/game: 2.8         Steals/game: 0.2           FG Pct: 30.0         Blocks/game: 0.4           3FG Pct: 50.0         Steals/game: 0.4	Totals		0	37	3-10	.300	1-2	.500	7-9	.778	0	1	1	0.2	10	0	4	2	1	14	2
	Minutes/game: 7.4 Points/game: 2.8 FG Pct: 30.0 3FG Pct: 50.0							Tu St	irnovers/g eals/gam	jame: 0.8 e: 0.2											

7-9 7-9 .778 .778 0 0

0.2 0.2 10 10 0 0 0 0 4 2 2 14 2.8

14 2.8

1-2 1-2 .500

.300

3-10

3-10

5-0

5-0

2021-22

TOTAL

37/7.4



### Season Highs <u>Points</u> 24 vs. Trinity (11/9/21) Rebounds 8 vs. Denver (11/16/21) **Field Goals Made** 10 vs. Trinity (11/9/21) **Field Goal Attempts** 15 vs. Trinity (11/9/21) **3-Pt Field Goals Made 3-Pt Field Goal Attempts** 3 at Oklahoma (11/12/21) Free Throws Made 5 vs. Denver (11/16/21) Free Throw Attempts 7 vs. Denver (11/16/21) **Assists** 3 vs. Denver (11/16/21) <u>Steals</u> 2, twice, last vs. Lamar (11/24/21) Blocked Shots 2 vs. Trinity (11/9/21) <u>Minutes</u> 30 vs. Denver (11/16/21) **Career Highs** Points 26 vs. FAU (2/12/21) Rebounds 15 at ODU (2/6/20) Field Goals Made 13 vs. FAU (2/12/21) Field Goal Attempts 21 vs. FAU (2/12/21) 3-Pt Field Goals Made **3-Pt Field Goal Attempts** 3 at Oklahoma (11/12/21) Free Throws Made 5, 3x, last vs. Denver (11/16/21) Free Throw Attempts vs. Denver (11/16/21) <u>Assists</u> 3, twice, last vs. Denver (11/16/21) <u>Steals</u> 2, 3x, last vs. TAMU-CC (11/21/21) **Blocked Shots** 5 vs. Southern Miss (1/22/21)

# 24 • JACOB GERMANY

6-11 • 235 • JUNIOR - 2L • CENTER

KINGSTON, OKLA. / KINGSTON HS

## As a Junior (2021-22)

• Went for his second career 20+ point game in the season opener vs. Trinity, collecting 24 points with three rebounds, 10 made buckets and two blocks

- Had six points and two rebounds at Oklahoma
- Chipped in five points and six rebounds vs. Texas A&M-Commerce

• Played 30 minutes with 17 points and eight rebounds vs. Denver, dishing out three assists from the post

- Grabbed four rebounds with 15 points in 25 minutes vs. IUPUI
- Had a pair of steals vs. Texas A&M-Corpus Christi, owning five points and three boards

• Played 22 minutes with 13 points and four rebounds in a win over Lamar, including 10 points in the second half

## Germany's 2021-22 Game-by-Game

11/09/21	gs *	min	Total fg-fga		3-Point	ers	Free th	rows		Rebour	nds								
11/09/21	gs *		fq-fqa	not															
	*			pct	3fg-fga	pct	ft-fta	pct	off	def	tot	avg	pf	а	t/o	blk	stl	pts	avg
14/40/04		19	10-15	.667	0-0	.000	4-4	1.000	2	1	3	3.0	1	0	0	2	0	24	24.0
11/12/21	*	23	3-10	.300	0-3	.000	0-0	.000	1	1	2	2.5	1	0	2	1	0	6	15.0
11/15/21	*	26	1-3	.333	0-0	.000	3-6	.500	2	4	6	3.7	3	0	1	1	0	5	11.7
11/16/21	*	30	6-13	.462	0-1	.000	5-7	.714	3	5	8	4.8	2	3	2	0	0	17	13.0
11/17/21	*	25	6-11	.545	0-0	.000	3-4	.750	1	3	4	4.6	1	2	2	1	0	15	13.4
11/21/21	*	17	2-7	.286	0-0	.000	1-2	.500	1	2	3	4.3	3	0	2	1	2	5	12.0
11/24/21	*	22	5-8	.625	0-1	.000	3-3	1.000	1	3	4	4.3	3	1	1	0	2	13	12.1
	7	162	33-67	.493	0-5	.000	19-26	.731	11	19	30	43	14	6	10	6	4	85	12.1
11. 11.	17/21   <b>21/21</b>	17/21 * / <b>21/21</b> *	/17/21 * 25 /21/21 * 17 /24/21 * 22	117/21         *         25         6-11           121/21         *         17         2-7           124/21         *         22         5-8	17/21         *         25         6-11         .545           1/21/21         *         17         2-7         .286           1/24/21         *         22         5-8         .625	17/21         25         6-11         .545         0-0           121/21         17         2-7         .286         0-0           24/21         22         5-8         .625         0-1	1/17/21         25         6-11         545         0-0         000           1/21/21         17         2-7         .286         0-0         .000           2/21/21         22         5-8         .625         0-1         .000	117/21         25         6-11         545         0-0         000         3-4           121/21         17         2-7         .286         0-0         .000         1-2           24/21         22         5-8         .625         0-1         .000         3-3	117/21         *         25         6-11         .545         0-0         .000         3-4         .750           121/21         *         17         2-7         .286         0-0         .000         1-2         .500           124/21         *         22         5-8         .625         0-1         .000         3-3         1.000	1/17/21     *     25     6-11     .545     0-0     .000     3-4     .750     1       1/21/21     *     17     2-7     .286     0-0     .000     1-2     .500     1       1/21/21     *     22     5-8     .625     0-1     .000     3-3     1.000     1	117/21     *     25     6-11     .545     0-0     .000     3-4     .750     1     3       121/21     *     17     2-7     .286     0-0     .000     1-2     .500     1     2       121/21     *     22     5-8     .625     0-1     .000     3-3     1.000     1     3	117/21       *       25       6-11       545       0-0       .000       3-4       .750       1       3       4         121/21       *       17       2-7       .286       0-0       .000       1-2       .500       1       2       3         124/21       *       22       5-8       .625       0-1       .000       3-3       1.000       1       3       4	117/21     *     25     6-11     .545     0-0     000     3-4     .750     1     3     4     4.6       121/21     *     17     2-7     .286     0-0     .000     1-2     .500     1     2     3     4.3       121/21     *     22     5-8     .625     0-1     .000     3-3     1.000     1     3     4     4.3	117/21       *       25       6-11       .545       0-0       .000       3-4       .750       1       3       4       4.6       1         121/21       *       17       2-7       .286       0-0       .000       1-2       .500       1       2       3       4.3       3         121/21       *       22       5-8       .625       0-1       .000       3-3       1.000       1       3       4       4.3       3	117/21       *       25       6-11       .545       0-0       .000       3-4       .750       1       3       4       4.6       1       2         121/21       *       17       2-7       .286       0-0       .000       1-2       .500       1       2       3       4.3       3       0         124/21       *       22       5-8       .625       0-1       .000       3-3       1.000       1       3       4       4.3       3       1	117/21       *       25       6-11       .545       0-0       .000       3-4       .750       1       3       4       4.6       1       2       2         121/21       *       17       2-7       .286       0-0       .000       1-2       .500       1       2       3       4.3       3       0       2         124/21       *       22       5-8       .625       0-1       .000       3-3       1.000       1       3       4       4.3       3       1       1	117/21       *       25       6-11       .545       0-0       000       3-4       .750       1       3       4       4.6       1       2       2       1         121/21       *       17       2-7       .286       0-0       .000       1-2       .500       1       2       3       4.3       3       0       2       1         124/21       *       22       5-8       .625       0-1       .000       3-3       1.000       1       3       4       4.3       3       1       1       0	117/21       *       25       6-11       .545       0-0       .000       3-4       .750       1       3       4       4.6       1       2       2       1       0         121/21       *       17       2-7       .286       0-0       .000       1-2       .500       1       2       3       4.3       3       0       2       1       2         121/21       *       22       5-8       .625       0-1       .000       3-3       1.000       1       3       4       4.3       3       1       1       0       2	117/21       *       25       6-11       .545       0-0       .000       3-4       .750       1       3       4       4.6       1       2       2       1       0       15         121/21       *       17       2-7       .286       0-0       .000       1-2       .500       1       2       3       4.3       3       0       2       1       2       5         124/21       *       22       5-8       .625       0-1       .000       3-3       1.000       1       3       4       4.3       3       1       1       0       2       1       3

Games played: 7 Minutes/game: 23.1 Points/game: 12.1 FG Pct: 49.3 3FG Pct: 0.0 FT Pct: 73.1 Rebounds/game: 4.3 Assists/game: 0.9 Turnovers/game: 1.4 Assist/turnover ratio: 0.6 Steals/game: 0.6 Blocks/game: 0.9

## Germany's Career Stats

			Total		3-Point		F-Throw	s		Rebo	unds								Scori	ng
Season	gp-gs	min/avg	fg-fga	pct	fg-fga	pct	ft-fta	pct	off	def	tot	avg	pf	fo	ast	to	blk	stl	pts	avg
2019-20	31-10	493/15.9	74-133	.556	0-1	.000	21-40	.525	40	100	140	4.5	50	3	9	23	25	15	169	5.5
2020-21	26-24	550/21.2	112-228	.491	0-0	.000	45-61	.738	59	97	156	6.0	45	0	11	21	30	5	269	10.3
2021-22	7-7	162/23.1	33-67	.493	0-5	.000	19-26	.731	11	19	30	4.3	14	0	6	10	6	4	85	12.1
TOTAL	64-41	1205/18.8	219-428	.512	0-6	.000	85-127	.669	110	216	326	5.1	109	3	26	54	61	24	523	8.2

## UTSA PLAYER BIOS



Season Highs <u>Points</u> 1 at Oklahoma (11/12/21) <u>Rebounds</u> 1 vs. Trinity (11/9/21) <u>Field Goals Made</u>

Field Goal Attempts 1 at Oklahoma (11/12/21) 3-Pt Field Goals Made

3-Pt Field Goal Attempts 1 at Oklahoma (11/12/21) Free Throws Made 1 at Oklahoma (11/12/21) Free Throw Attempts 1 at Oklahoma (11/12/21) Assists

**Steals** 

**Blocked Shots** 

<u>Minutes</u> 5 vs. Trinity (11/9/21)

Points 7 vs. SWAU (3/4/21) Rebounds

Assists

Steals 1 at FIU (2/6/21) Blocked Shots

Minutes 7 vs. SWAU (3/4/21)

 1, 3x, last vs. Trinity (11/9/21)

 Field Goals Made

 3 vs. SWAU (3/4/21)

 Field Goal Attempts

 5 vs. SWAU (3/4/21)

 3-Pt Field Goals Made

 1 vs. SWAU (3/4/21)

 3-Pt Field Goal Attempts

 3 vs. SWAU (3/4/21)

 3-Pt Field Goal Attempts

 3 vs. SWAU (3/4/21)

 Free Throws Made

 2 vs. OLLU (12/20/20)

 Free Throw Attempts

 2 vs. OLLU (12/20/20)

**Career Highs** 

# 32 • ISAIH ADDO-ANKRAH

## 6-6 • 200 • SOPHOMORE - 1L • GUARD

## HOUSTON, TEXAS / SECOND BAPTIST HS

## As a Sophomore (2021-22)

- Played the final five minutes in UTSA's season-opening win over Trinity, grabbing a rebound
- Played in his first career road game at Oklahoma, logging three minutes and sinking a free throw

## Addo-Ankrah's 2021-22 Game-by-Game

				Total		3-Point		Free th			Rebour								
Opponent	Date	gs	min	fg-fga	pct	3fg-fga	pct	ft-fta	pct	off	def		avg	pf			blk s		ots
TRINITY (TX)	11/09/21		5	0-0	.000	0-0	.000	0-0	.000	0	1	1	1.0	0	0	0			1
at Oklahoma	11/12/21		3	0-1 0-1	.000	0-1	.000	1-1	1.000	0	0	0	0.5	0	0	0		0	
Totals		0	8	0-1	.000	0-1	.000	1-1	1.000	0	1	1	0.5	0	0	0	0	0	
Games played: 2 Minutes/game: 4.0 Points/game: 0.5 FG Pct: 0.0 3FG Pct: 0.0 FT Pct: 100.0 FT Pct: 100.0							Re	bounds	'game: 0.	5									
				Add	<u>ο-Δ</u>	nkra	ıh′s	Car	oor (	Stat	łc								

			Total		3-Point		F-Throv	/s		Rebo	unds								Scori	ng
Season	gp-gs	min/avg	fg-fga	pct	fg-fga	pct	ft-fta	pct	off	def	tot	avg	pf	fo	ast	to	blk	stl	pts	avg
2020-21	6-0	17/2.8	4-7	.571	1-3	.333	2-2	1.000	0	2	2	0.3	0	0	0	1	0	1	11	1.8
2021-22	2-0	8/4.0	0-1	.000	0-1	.000	1-1	1.000	0	1	1	0.5	0	0	0	0	0	0	1	0.5
TOTAL	8-0	25/3.1	4-8	.500	1-4	.250	3-3	1.000	0	3	3	0.4	0	0	0	1	0	1	12	1.5

## SEASON/CAREER SNAPSHOT

## SEASON STATISTICS

UTSA

GAME 8 vs. ST. MARY'S // NOV. 29

CAREER STATISTICS

Jordan Inv-Curry         7.7         30.9         30.9         A21         85.7         26.2         26         1         1         16.0         31.8         22.3         397         392         742         2.7         1.8         30         4         90         0          Dieu Deing         Germany         7.7         23.1         383         207         70         5.7         13         9         2         16.0         7.7         23.3         388         307         70         1.7         7         4         16.0         7.7         23.3         388         307         7.0         1.7         7         4         1.0         7.4         1.1         23.5         1.1         1.6         1.1         23.1         23.0         24.0         1.0.3         4.7         0.0         30.5         0.0         3.5         0.0         1.1         23.5         1.0         1.1         1.3         1.1         1.3         1.1         1.3         1.1         1.3         1.1         1.3         1.1         1.3         1.3         1.1         1.3         1.1         1.3         1.1         1.3         1.1         1.3         1.1         1.3         1.1 <th1< th=""><th>SUMMARY</th><th>gp-gs</th><th>min/g</th><th>fg%</th><th>3fg%</th><th>ft%</th><th>r/g</th><th>a/g</th><th>stl blk</th><th>pts/g</th><th>gp-gs</th><th>min/g</th><th>fg%</th><th>6 3fg%</th><th>ft%</th><th>r/g</th><th>a/g</th><th>stl</th><th>blk</th><th>pts/g</th></th1<>	SUMMARY	gp-gs	min/g	fg%	3fg%	ft%	r/g	a/g	stl blk	pts/g	gp-gs	min/g	fg%	6 3fg%	ft%	r/g	a/g	stl	blk	pts/g
Jacob Garmiary         7.7         23.1         433         0.00         731         4.3         0.9         4         6         12.1         64-41         18.8         51.2         0.00         669         5.1         0.4         24         61.8         22.3         313         290         657         1.4         1.6         4         0.4         0.7         74         313         22.2         311         290         657         3.4         0.0         22.0         657         3.0         0.5         0.1         0.4         3.5         0.0         5.0         3.5         0.5         1.4         1.6         1         3.1         0.0         3.0         2.0         0.1         2.2         2.5         0         7.4         3.0         2.0         1.2         2.3         1.00         5.00         0.00         1.00         1.2         2.3         1.00         3.64         0.00         0.00         1.0         1.0         1.0         1.0         1.0         1.0         1.0         1.0         1.0         1.0         1.0         1.0         1.0         1.0         1.0         1.0         1.0         1.0         1.0 <th1.0< th="">         1.0         1.0</th1.0<>	Jordan Ivy-Curry		30.9	.390	.421	.857	2.6	2.6	11 1	16.0	33-18	22.3	.397	7.392	.742	2.7	1.8	30	4	9.0
Cedrick Alley úr.         7.7         7.7         7.7         7.7         7.4	Dhieu Deing	7-7	27.3	.388		.720	5.7	1.3	92	16.0	7-7	27.3	.388	3.327		5.7	1.3	9	2	16.0
Danus Meximi         7-6         22.6         345         200         857         1.4         1.6         4         0         4.0           Lachlan Böringer         7-0         11.1         335         000         500         1.0         3.0         24-0         10.3         474         0.00         500         3.5         0.6         1.4         1.6         4         0         3.0           Lachlan Böringer         5-0         7.4         3.00         5.00         7.76         1.00         1.85         0.00         1.00         1.8         0.0         1<0	Jacob Germany	7-7	23.1	.493	.000	.731	4.3	0.9	4 6	12.1	64-41	18.8	.512	2 .000	.669	5.1	0.4	24	61	8.2
Lachlan Bofinger         7-0         11.1         385         000         500         4.1         0.7         3         4         3.0         24-0         10.3         474         000         500         3.5         0.6         14         11         3.1           Lachin Sabally         5-0         7.4         300         5.00         7.4         300         5.00         7.78         0.2         0.0         1         2         2.8         5-0         7.4         300         1.00         1.8         0.0         1         2         2.8         5-0         7.4         3.0         0.4         0.0         1.0         2.3         4-1         9.0         3.64         1.00         1.0         2.0         3         1         2.0         64-31         2.4         1.0         0.0         1.0         2.0         3.1         5.0         6.0         3.1         5.00         0.0         0.0         1.0         1.0         0.0         0.0         0.0         1.0         0.0         0.0         1.0         0.0         0.0         1.0         0.0         0.0         0.0         0.0         0.0         0.0         0.0         0.0         0.0         1.0	Cedrick Alley Jr.	7-7	27.3	.333	.208	.583	7.0	1.7	74	7.4	31-23	22.2	.391	.299	.744	5.0	1.1	23	13	6.5
Josh Farmer         5-0         10.4         357         250         667         3.0         0.2         1         0         3.0         5-0         1/4         300         5.0         7.78         0.2         0.0         1         2         2.8         5-0         7.4         300         5.00         7.78         0.2         0.0         1         2         2.8           Atmin Sabelly         4-1         9.0         344         0.00         1.00         1.2         1.2         1.4         1.00         1.5         2.3         9.4         1.2         1.4         1.00         1.6         2.5         3.9           Stain Addo-Ankrah         2.0         4.0         0.0         0.0         0.0         0.0         0.0         0.0         1.0         0.0<	Darius McNeill		22.6			.857	1.4	1.6									1.6	4	-	
Christian Tucker         5-0         7         300         500         7.78         0.2         0.0         1         2         2.8         5-0         7.4         300         500         7.78         0.2         0.0         1         0         2.3           Drebnix Ford         7-0         14.4         442         1.000         2.50         2.7         0.9         4         1         9.0         3.64         0.00         1.00         3.6         0.0         1         0         2.3           Spaih Addo-Ankrah         2-0         4.0         0.00         0.00         0.00         0.05         8.0         3.1         5.00         0.00         0.00         1.00         0.05         8.0         3.1         5.00         0.00         0.00         1.0         0.0         0.0         8.0         3.8         1.67         1.82         0.00         0.0         0.0         0.0         0.0         8.0	Lachlan Bofinger	7-0	11.1	.385	.000	.500	4.1	0.7	3 4	3.0	24-0	10.3	.474	4 .000	.500	3.5	0.6	14	11	
Lamin Sabally         4-1         9.0         364         000         1.00         1.8         0.0         1         0         2.3         4-1         9.0         364         000         1.00         556         2.3         0.0         1         0         2.3           Phoenix Ford         7-0         12.4         4.27         0.00         3.4         1.2         1.6         1.4         1.4         1.5         2.3         0.4         1.0         1.5           Issain Addo-Ankrah         2-0         4.0         0.00         0.00         1.0         0.0         0.0         0.0         1.0         0.0         0.0         0.0         1.0         0.0         0.0         0.0         1.0         0.0 <th< td=""><td>Josh Farmer</td><td>5-0</td><td>10.4</td><td>.357</td><td>.250</td><td>.667</td><td>3.0</td><td>0.2</td><td>1 0</td><td>3.0</td><td>5-0</td><td>10.4</td><td>.357</td><td>.250</td><td>.667</td><td>3.0</td><td>0.2</td><td>1</td><td>0</td><td>3.0</td></th<>	Josh Farmer	5-0	10.4	.357	.250	.667	3.0	0.2	1 0	3.0	5-0	10.4	.357	.250	.667	3.0	0.2	1	0	3.0
Phoenkir Ford         7-0         14.4         462         1.000         250         2.7         0.9         4         1         2.1         39-2         9         1.451         1.000         556         2.3         0.4         10         3         16           Erik Czumbel         7-0         22.4         2.78         0.00         4.40         0.00         1.00         0.05         0.0         0.05         64-31         22.4         .374         .357         .764         1.9         1.6         32         5         3.9           Saliah Addo-Ankrah         2-0         4.0         0.000         0.00         1.0         0         0         0.0         1.0         1.0         1.0         1.0         0         0         0.0         1.0         0.00         1.0         0.0         0.0         0.00         .00         0.0         0.0         1.0         0.0         0.0         0.0         0.0         0.0         0.0         0.00         0.00         0.00         0.00         0.00         0.00         0.00         0.00         0.00         0.00         0.00         0.00         0.00         0.00         0.00         0.00         0.00         0.00	Christian Tucker	5-0	7.4	.300	.500	.778	0.2	0.0	1 2	2.8	5-0	7.4	.300	.500	.778	0.2	0.0	1	2	2.8
Erick Czumbel       7-0       22.4       27.8       000       444       2.1       2.0       3       1       2.0       64.31       22.4       37.4       3.57       7.64       1.9       1.6       32       5       3.9         siaiah Addo-Ankrah       2.0       4.0       0.00	Lamin Sabally	4-1	9.0	.364	.000	1.000	1.8	0.0	1 0	2.3	4-1	9.0	.364	4 .000	1.000	1.8	0.0	1	0	2.3
Isaiah Addo-Ankrah         2-0         4.0         000         0.00         1.00         0.5         0.0         0.0         0.5         8-0         3.1         5.00         250         1.00         0.4         0.0         1         0         1.5           Aleu Alabar         2-0         4.0         0.00         0.00         0.0         0.0         0.0         0.0         1.0         0.0         1.0         0.0         0.0         1.0         0.0         0.0         1.0         0.0 </td <td>Phoenix Ford</td> <td>7-0</td> <td>14.4</td> <td></td> <td></td> <td>.250</td> <td></td> <td></td> <td>4 1</td> <td></td> <td>39-2</td> <td></td> <td>.451</td> <td></td> <td></td> <td>2.3</td> <td>0.4</td> <td></td> <td>3</td> <td></td>	Phoenix Ford	7-0	14.4			.250			4 1		39-2		.451			2.3	0.4		3	
Aleu Aleu         1-0         5.0         0.00	Erik Czumbel	7-0	22.4	.278	.000	.444	2.1	2.0	3 1	2.0	64-31	22.4	.374	4.357	.764	1.9	1.6	32	5	3.9
Artan Jabbar         2-0         4.0         0.00         0.00         0.0         1.0         0         0         0.0         8-0         3.8         167         182         0.00         0.5         0.3         0         0         0.8           SCORING         fg-fga         fg/%         fg-fga         fg/%         fg-fga         fg/%         fg-fga         fg/%         ff-fta         ff/%         pts         pts/g         fg/%         fg/%         ff-fta         ff/%         pts         pts/g         fg/%         fg/%         ff-fta         ff/%         pts/g         fg/%         fg/%         ff-fta         ff/%         pts/g         fg/%         ff/%         ff-fta         ff/%         pts/g         fg/%         ff-fta         ff/%         pts/g         fg/%         ff-fta         ff/%         pts/g         ff/%         ff/%         ff/%         ff-fta         ff/%         pts/g         ff/%         ff/% <td>Isaiah Addo-Ankrah</td> <td>2-0</td> <td>4.0</td> <td>.000</td> <td>.000</td> <td>1.000</td> <td>0.5</td> <td>0.0</td> <td>0 0</td> <td>0.5</td> <td>8-0</td> <td>3.1</td> <td>.500</td> <td>.250</td> <td>1.000</td> <td>0.4</td> <td>0.0</td> <td>1</td> <td>0</td> <td>1.5</td>	Isaiah Addo-Ankrah	2-0	4.0	.000	.000	1.000	0.5	0.0	0 0	0.5	8-0	3.1	.500	.250	1.000	0.4	0.0	1	0	1.5
SCORING         fg-fga         fg/s         3fg-fga         3fg/s         ft-fta         ft/s         pts/g         fg-fga         fg/s         3fg-fga         3fg/s         ft-fta         ft/s         pts/g           Jordan Ivy-Curry         39-100         390         16-38         .421         18-25         .720         112         16.0         160-267         .397         40-102         .392         46-62         .742         288         9.0           Dhieu Deing         38-98         .388         18-55         .327         18-25         .720         112         16.0         38-98         .388         18-55         .327         18-25         .720         112         16.0         38-98         .388         18-55         .327         18-25         .720         112         16.0         38-98         .388         18-55         .327         18-25         .720         112         16.0         38-98         .388         18-55         .327         18-25         .720         112         16.0         16-26         .391         .23-77         291         .23-77         291         .23-77         18         14         20         16-7         .300         1-2         .500         .79	Aleu Aleu	1-0	5.0	.000	.000	.000	1.0	0.0	0 0	0.0	1-0	5.0	.000	000. (	.000	1.0	0.0	0	0	0.0
Jordan Ivy-Curry         39-100         390         16-38         4/21         18-21         700         112         160         106-267         .397         40-102         .392         46-62         .742         298         9.0           Dhieu Deing         38-98         38367         .493         .05         .000         19-26         .731         18         12.1         219-428         .512         .06         .000         85-127         .669         523         .82           Cedrick Alley Jr.         20-60         .333         5-24         .208         7-12         .583         52         7.4         75-192         .391         23-77         .299         .29-39         .744         .202         .65           Darius McNeiil         10-29         .345         2-10         .200         .67         .57         .28         .40         .000         1.2         .500         .74         .200         .66         .500         .75         .31         .30         .514         .357         1.4         .250         .46         .667         15         .30         .514         .357         .14         .250         .46         .667         .53         .00         .22 <td< td=""><td>Artan Jabbar</td><td>2-0</td><td>4.0</td><td>.000</td><td>.000</td><td>.000</td><td>0.0</td><td>1.0</td><td>0 0</td><td>0.0</td><td>8-0</td><td>3.8</td><td>.167</td><td>7.182</td><td>.000</td><td>0.5</td><td>0.3</td><td>0</td><td>0</td><td>0.8</td></td<>	Artan Jabbar	2-0	4.0	.000	.000	.000	0.0	1.0	0 0	0.0	8-0	3.8	.167	7.182	.000	0.5	0.3	0	0	0.8
Jordan Ivy-Curry         39-100         390         16-38         4/21         18-21         700         112         160         106-267         .397         40-102         .392         46-62         .742         298         9.0           Dhieu Deing         38-98         38367         .493         .05         .000         19-26         .731         18         12.1         219-428         .512         .06         .000         85-127         .669         523         .82           Cedrick Alley Jr.         20-60         .333         5-24         .208         7-12         .583         52         7.4         75-192         .391         23-77         .299         .29-39         .744         .202         .65           Darius McNeiil         10-29         .345         2-10         .200         .67         .57         .28         .40         .000         1.2         .500         .74         .200         .66         .500         .75         .31         .30         .514         .357         1.4         .250         .46         .667         15         .30         .514         .357         .14         .250         .46         .667         .53         .00         .22 <td< th=""><th>0000000</th><th></th><th></th><th></th><th></th><th>05-0/</th><th></th><th></th><th></th><th></th><th></th><th></th><th>F. 0/ /</th><th></th><th>05-04</th><th></th><th></th><th><b>5</b>10/</th><th></th><th></th></td<>	0000000					05-0/							F. 0/ /		05-04			<b>5</b> 10/		
Dhieu Deing         38-98         388         18-55         .327         18-25         .720         112         16.0         38-98         .388         18-55         .327         18-25         .720         112         16.0         38-98         .388         18-55         .327         18-25         .720         112         16.0         38-98         .388         18-55         .327         18-25         .720         112         16.0         38-98         .388         18-55         .327         18-25         .720         112         16.0         38-98         .388         18-55         .327         18-25         .720         112         16.0         23-92         .331         23-77         .299         29-39         .744         202         6.5         23.6         24.0         10-29         .345         2-10         .200         6-7         .857         28         4.0         10-29         .345         2-10         .200         6-7         .857         18         .200         6-7         .857         28         4.0         10-29         .345         2-10         .200         6-7         .357         14         .250         4.6         .600         1.1         .200         1.1																				
Jacob Germany       33-67       .493       0-5       .000       19-26       .731       85       12.1       219-428       512       0-6       .000       85-127       .669       523       8.2         Cedrick Alley Jr.       20-60       .333       5-24       .208       7-12       .583       52       7.4       0.97       .299       29.39       .744       202       6-5       .857       28       4.0       10-29       .345       2-10       .200       6-7       .857       28       4.0       10-29       .345       2-10       .200       6-7       .857       28       4.0       10-29       .345       2-10       .200       6-7       .857       28       4.0       10-29       .345       .10       .300       1-2       .500       7-9       .778       14       2.8       .310       .300       1-2       .500       7-9       .778       14       2.8       .310       .300       1-2       .500       7-9       .776       14       2.8       .311       .364       .22       .000       1-1       1.000       2.3       .411       .364       .22       .000       1-1       1.000       1-2       .556       .62																				
Cedrick Alley Jr.         20-60         333         5-24         208         7-12         583         52         7.4         75-192         .391         23-77         .299         29-39         7.44         202         6.5           Darius McNeill         10-26         .385         0.4         .000         1-2         .500         21         3.0         36-76         .474         0-7         .000         3-6         .500         7.5         3.1           Josh Farmer         5-14         .357         1-4         .250         4-6         .667         15         3.0         5-14         .357         1-4         .250         4-6         .667         15         3.0         5-14         .357         1-4         .260         .78         1.4         2.8         3-10         .300         1-2         .500         7.9         .778         14         2.8         3-10         .300         1-2         .500         7.9         .778         14         2.8         3-10         .300         1-2         .500         7.4         2.6         3.3         1.000         1-2         .556         .662         1.6         .5         .4         .250         .3.3         1.000	0																			
Darius McNeill         10-29         345         2-10         200         6-7         857         28         4.0         10-29         345         2-10         200         6-7         857         28         4.0           Lachlan Bofinger         10-26         385         0-4         000         1-2         500         21         3.0         36-76         .474         0-7         000         3-6         500         75         3.1           Josh Farmer         5-14         .357         1-4         .250         7-9         .778         14         2.8         3.10         .300         1-2         .500         7-9         .778         14         2.8         3.10         .300         1-2         .500         7-9         .778         14         2.8           Lamin Sabally         4-11         .364         0-2         .000         1-1         1.000         9         2.3         4-11         .364         0-2         .000         1-1         1.000         12         1.5           Staiah Addo-Ankrah         0-1         .000         0-1         .000         0         0.0         0.00         0.0         0.0         0.0         0.0         0.0         <	,																			
Lachlan Bofinger       10-26       .385       0-4       .000       1-2       .500       21       3.0       36-76       .474       0-7       .000       3-6       .500       75       3.1         Josh Farmer       5-14       .357       1-4       .250       4-6       .667       15       3.0       5-14       .357       1-4       .250       4-6       .667       15       3.0         Christian Tucker       3-10       .300       1-2       .500       7-9       .778       14       2.8       3-10       .300       1-2       .500       7-9       .778       14       2.8         Lamin Sabally       4-11       .364       0-2       .000       1-1       1.000       9       2.3       4-11       .364       0-2       .000       1-1       1.000       9       2.3       1.451       1-1       1.000       15-27       .556       62       1.6         Erik Czumbel       5-18       .278       0-6       .000       0-4       .00       0.3       .000       0-2       .000       0.0       0.0       0.3       .000       0-2       .000       0.0       0.00       0.00       0.00       0.00	,																			
Josh Farmer       5-14       .357       1-4       .250       4-6       .667       15       3.0       5-14       .357       1-4       .250       4-6       .667       15       3.0         Christian Tucker       3-10       300       1-2       .500       7-9       .778       14       2.8       3-10       .300       1-2       .500       7-9       .778       14       2.8         Lamin Sabally       4-11       .364       0-2       .000       1-1       1.000       9       2.3       4-11       .364       0-2       .000       1-1       1.000       9       2.3       4-11       .364       0-2       .000       1-1       1.000       9       2.3       4-11       .364       0-2       .000       1-2       .500       7-9       .778       14       2.8       2.50       15       2.1       2.51       .151       1.0       15.00       15.2       1.2       2.451       1.41       1.000       15.2       1.3       1.4       .250       3.3       1.000       12       1.5         State Aleu       0       0       0       0       0       0       0       0       0       2.11																				
Christian Tucker       3-10       .300       1-2       .500       7-9       .778       14       2.8       3-10       .300       1-2       .500       7-9       .778       14       2.8         Lamin Sabally       4-11       .364       0-2       .000       1-1       1.000       2.3       4-11       .364       0-2       .000       1-1       1.000       9       2.3         Phoenix Ford       6-13       .462       1-1       1.000       2-8       .250       15       2.1       23-51       .451       1-1       1.000       15-27       .556       62       1.6         Erik Czumbel       5-18       .278       0-6       .000       4-9       .444       14       2.0       79-211       .374       50-140       .357       42-55       .764       250       3.3       1.000       12       1.5         Aleu Aleu       0-3       .000       0-2       .000       0-2       .000       0       0.0       2-11       .182       0-2       .000       0       0.0         Jordan Ivy-Curry       5       13       18       7       0       18       15       1.2       43       47       90 <td></td> <td></td> <td></td> <td></td> <td>• •</td> <td></td>					• •															
Lamin Sabally       4-11       .364       0-2       .000       1-1       1.000       9       2.3       4-11       .364       0-2       .000       1-1       1.000       9       2.3         Phoenix Ford       6-13       .462       1-1       1.000       2-8       .250       15       2.1       .23-51       .451       1-1       1.000       15-27       .556       .62       1.6         Erik Czumbel       5-18       .278       0-6       .000       1-1       1.000       1       0.5       4-8       .500       1-4       .250       3-3       1.000       12       1.5         Isaiah Addo-Ankrah       0-1       .000       0-1       .000       1       0.5       4-8       .500       1-4       .250       3-3       1.000       12       1.5         Aleu Aleu       0-3       .000       0-2       .000       0       0.0       0.3       .000       0-2       .000       0       0.0       0.2       .167       2-11       .182       0-2       .000       0       0.0         Jordan Ivy-Curry       5       13       18       7       0       18       15       1.2       43											-									
Phoenix Ford         6-13         .462         1-1         1.000         2-8         .250         15         2.1         23-51         .451         1-1         1.000         15-27         .556         62         1.6           Erik Czumbel         5-18         .278         0-6         .000         4-9         .444         14         2.0         79-211         .374         50-140         .357         42-55         .764         250         3.9           Isaiah Addo-Ankrah         0-1         .000         0-2         .000         0         0.00         0         0.0         0-3         .000         0-2         .000         0         0.0         A-8         .500         1-4         .250         3-3         1.000         12         1.5           Aleu Aleu         0-3         .000         0-2         .000         0         0.0         0.00         0.00         0.00         0.00         A-8         .000         0-2         .000         0         0.0         2-12         .167         2-11         .182         0.2         .000         0         0.0         0.00         0.00         0.00         0.00         0.00         0.00         Diota Diota Diota Diota Diota DiotaDiot																				
Erik Czumbel       5-18       .278       0-6       .000       4-9       .444       14       2.0       79-211       .374       50-140       .357       42-55       .764       250       3.9         Isaiah Addo-Ankrah       0-1       .000       0-1       .000       1-1       1.000       1       0.5       4-8       .500       1-4       .250       3-3       1.000       12       1.5         Aleu Aleu       0-3       .000       0-2       .000       0-0       .000       0       0.0       0-3       .000       0-2       .000       0       0.0       2-12       .167       2-11       .182       0-2       .000       0       0.0         Artan Jabbar       0-2       .000       0-2       .000       0       0.00       0       0.1       1.82       0-2       .000       0       0.00 <td></td>																				
Isaiah Addo-Ankrah         0-1         .000         0-1         .000         1-1         1.000         1         0.5         4-8         .500         1-4         .250         3-3         1.000         12         1.5           Aleu Aleu         0-3         .000         0-2         .000         0-0         .000         0         0.0         0-3         .000         0-2         .000         0         0.0         2-12         .167         2-11         .182         0-2         .000         0         0.0           Jordan Ivy-Curry         5         13         18         7         0         18         15         1.2         43         47         90         51         1         58         36         1.6           Dhieu Deing         13         27         40         8         9         10         0.9         13         27         40         8         9         10         9.3         26         54         0.5         9         10         9.3         26         54         0.5         103         154         48         0         35         31         1.1           Darius McNeill         1         9         10         13 </td <td></td> <td></td> <td></td> <td></td> <td></td> <td></td> <td></td> <td>-</td> <td></td> <td></td> <td></td> <td></td> <td>-</td> <td></td> <td></td> <td></td> <td></td> <td></td> <td></td> <td></td>								-					-							
Aleu Aleu         0-3         .000         0-2         .000         0-0         .000         0         0.0         2-3         .000         0-2         .000         0         0.0         2-12         .167         2-11         .182         0-2         .000         6         0.8           Iortal Sbar         o-reb         d-reb         treb         pf         fo         ast         to         a/to         o-reb         d-reb         treb         pf         fo         ast         to         a/to         2-12         .167         2-11         .182         0-2         .000         0         0.0           Jordan lvy-Curry         5         13         18         7         0         18         15         1.2         43         47         90         51         1         58         36         1.6           Dhieu Deing         13         27         40         8         0         9         10         0.9         13         27         40         8         0         9         10         0.9         13         26         109         3         26         54         0.5           Dearius McNeill         1         9         10<											-									
Artan Jabbar         0-2         .000         0-2         .000         0-2         .000         0         0.0         2-12         .167         2-11         .182         0-2         .000         6         0.8           TOTALS         o-reb         d-reb         t-reb         pf         fo         ast         to         a/to         o-reb         d-reb         t-reb         pf         fo         ast         to         a/to           Jordan Ivy-Curry         5         13         18         7         0         18         15         1.2         43         47         90         51         1         58         36         1.6           Dhieu Deing         13         27         40         8         0         9         10         0.9         13         27         40         8         0         9         10         0.9           Jacob Germany         11         19         30         49         12         0         12         8         1.5         51         103         154         48         0         35         31         1.1         10         10         10         16         1.8         1         9         1																				
TOTALS         o-reb         d-reb         t-reb         pf         fo         ast         to         alto         o-reb         d-reb         t-reb         pf         fo         ast         to         alto         o-reb         d-reb         t-reb         pf         fo         ast         to         alto																				
Jordan Ivy-Curry         5         13         18         7         0         18         15         1.2         43         47         90         51         1         58         36         1.6           Dhieu Deing         13         27         40         8         0         9         10         0.9         13         27         40         8         0         9         10         0.9         13         27         40         8         0         9         10         0.9         13         27         40         8         0         9         10         0.9         Jacob Germany         11         19         30         49         12         0         12         8         1.5         51         103         154         48         0         35         31         1.1           Darius McNeill         1         9         10         13         0         11         6         1.8         1         9         10         13         0         11         6         1.8         1         9         10         13         0         11         6         1.8         1         9         10         13         0	Artan Jabbar	0-2	.0	00	0-2	.000	0-2	.00	0 0	0.0	2-12		167	2-11	.182	0-2	.0	000	6	0.8
Dhieu Deing         13         27         40         8         0         9         10         0.9         13         27         40         8         0         9         10         0.9         13         27         40         8         0         9         10         0.9         13         27         40         8         0         9         10         0.9         13         27         40         8         0         9         10         0.9         13         27         40         8         0         9         10         0.9         13         27         40         8         0         9         10         0.9         13         27         40         8         0         9         10         0.9         13         26         14         0.5         10         15         10         14         0.5         10         15         11         16         1.8         1         9         10         13         0         11         6         1.8         1         9         10         13         0         11         6         1.8         1         9         10         15         2         0         1 <t< td=""><td>TOTALS</td><td></td><td></td><td></td><td></td><td></td><td>-</td><td></td><td></td><td></td><td></td><td></td><td>d-reb</td><td></td><td></td><td></td><td></td><td></td><td></td><td></td></t<>	TOTALS						-						d-reb							
Jacob Germany       11       19       30       14       0       6       10       0.6       110       216       326       109       3       26       54       0.5         Cedrick Alley Jr.       19       30       49       12       0       12       8       1.5       51       103       154       48       0       35       31       1.1         Darius McNeill       1       9       10       13       0       11       6       1.8       1       9       10       13       0       11       6       1.8       1       9       10       13       0       11       6       1.8       1       9       10       13       0       11       6       1.8       1       9       10       13       0       11       6       1.8       1       9       10       13       0       11       6       1.8       1       9       10       15       2       0       1       4       0.3       5       10       15       2       0       1       4       0.3       5       10       15       2       0       1       4       0.0       0       0 <td>Jordan Ivy-Curry</td> <td></td> <td></td> <td></td> <td>18</td> <td></td> <td></td> <td></td> <td>15</td> <td></td>	Jordan Ivy-Curry				18				15											
Cedrick Alley Jr.       19       30       49       12       0       12       8       1.5       51       103       154       48       0       35       31       1.1         Darius McNeill       1       9       10       13       0       11       6       1.8       1       9       10       13       0       11       6       1.8       1       9       10       13       0       11       6       1.8       1       9       10       13       0       11       6       1.8       1       9       10       13       0       11       6       1.8       1       9       10       13       0       11       6       1.8       1       9       10       13       0       11       6       1.8       1.9       10       15       2       0       1       4       0.3       5       10       15       2       0       1       4       0.3       5       10       15       2       0       1       4       0.3       4       0.0       1.4       0.3       0.0       0       1.0       0       0       0       0.0       0       0       0.	Dhieu Deing	1				-	-		10											
Darius McNeill         1         9         10         13         0         11         6         1.8         1         9         10         13         0         11         6         1.8         1         9         10         13         0         11         6         1.8           Lachlan Bofinger         10         19         29         7         0         5         7         0.7         29         54         83         27         1         15         18         0.8           Josh Farmer         5         10         15         2         0         1         4         0.3         5         10         15         2         0         1         4         0.3           Christian Tucker         0         1         1         10         0         0         4         0.0         0         1         1         0         0         4         0.0           Lamin Sabally         3         4         7         1         0         0         3         0.0         3         0.0         3         0.0         3         0.0         3         0.0         3         0.0         3         0.0         0 </td <td>Jacob Germany</td> <td>1</td> <td>1</td> <td>19</td> <td>30</td> <td>14</td> <td></td> <td></td> <td>10</td> <td>0.6</td> <td>  11</td> <td>0</td> <td>216</td> <td>326</td> <td>5 109</td> <td>3</td> <td>2</td> <td>6</td> <td>54</td> <td>0.5</td>	Jacob Germany	1	1	19	30	14			10	0.6	11	0	216	326	5 109	3	2	6	54	0.5
Lachlan Bofinger       10       19       29       7       0       5       7       0.7       29       54       83       27       1       15       18       0.8         Josh Farmer       5       10       15       2       0       1       4       0.3       5       10       15       2       0       1       4       0.3         Christian Tucker       0       1       1       10       0       0       4       0.0       0       1       1       10       0       4       0.0         Lamin Sabally       3       4       7       1       0       0       3       0.0       3       4       7       1       0       0       3       0.0         Phoenix Ford       11       8       19       18       1       6       4       1.5       41       49       90       70       2       15       1.0         Erik Czumbel       2       13       15       15       0       14       6       2.3       10       112       122       148       4       105       65       1.6         Isaiah Addo-Ankrah       0       1 <t< td=""><td>Cedrick Alley Jr.</td><td>1</td><td>9</td><td></td><td>49</td><td>12</td><td></td><td>12</td><td>8</td><td>1.5</td><td>5</td><td>1</td><td></td><td>154</td><td>4 48</td><td>0</td><td>3</td><td>5</td><td>31</td><td>1.1</td></t<>	Cedrick Alley Jr.	1	9		49	12		12	8	1.5	5	1		154	4 48	0	3	5	31	1.1
Josh Farmer       5       10       15       2       0       1       4       0.3       5       10       15       2       0       1       4       0.3         Christian Tucker       0       1       1       10       0       0       4       0.0       0       1       1       10       0       0       4       0.0         Lamin Sabally       3       4       7       1       0       0       3       0.0       3       4       7       1       0       0       3       0.0         Lamin Sabally       3       4       7       1       0       0       3       0.0       3       4       7       1       0       0       3       0.0         Phoenix Ford       11       8       19       18       1       6       4       1.5       41       49       90       70       2       15       1.0         Erik Czumbel       2       13       15       15       0       14       6       2.3       10       112       122       148       4       105       65       1.6       1.0       1.0       0       0       1	Darius McNeill		-	9		13	0	11	6	1.8		-	9			0	1	1	-	
Christian Tucker         0         1         1         10         0         0         4         0.0         0         1         1         10         0         4         0.0           Lamin Sabally         3         4         7         1         0         0         3         0.0         3         4         7         1         0         0         3         0.0           Phoenix Ford         11         8         19         18         1         6         4         1.5         41         49         90         70         2         15         1.0           Erik Czumbel         2         13         15         15         0         14         6         2.3         10         112         122         148         4         105         65         1.6           Isaiah Addo-Ankrah         0         1         1         0         0         0         0         0         1         0         0         1         0         0         1         0         0         1         0         0         1         0         0         1         0         0         1         0         0         1 <t< td=""><td>Lachlan Bofinger</td><td>1</td><td>0</td><td>19</td><td>29</td><td>7</td><td>0</td><td>5</td><td>7</td><td></td><td>2</td><td>9</td><td>54</td><td></td><td></td><td>' 1</td><td>1</td><td>5</td><td>18</td><td></td></t<>	Lachlan Bofinger	1	0	19	29	7	0	5	7		2	9	54			' 1	1	5	18	
Lamin Sabally34710030.034710030.0Phoenix Ford11819181641.541499070215151.0Erik Czumbel213151501462.3101121221484105651.6Isaiah Addo-Ankrah0110000.00330010.0Aleu Aleu01100010.0010.0010.0	Josh Farmer			10	15	2	-		4				10	15					-	0.3
Phoenix Ford         11         8         19         18         1         6         4         1.5         41         49         90         70         2         15         15         1.0           Erik Czumbel         2         13         15         15         0         14         6         2.3         10         112         122         148         4         105         65         1.6           Isaiah Addo-Ankrah         0         1         1         0         0         0         0         3         3         0         0         1         0.0           Aleu Aleu         0         1         1         0         0         1         0.0         0         1         0.0         0         1         0.0	Christian Tucker		0	1		10		0	4	0.0		0	1			0		0		0.0
Erik Czumbel         2         13         15         15         0         14         6         2.3         10         112         122         148         4         105         65         1.6         18aiah Addo-Ankrah         0         1         1         0         0         0         0         0         3         3         0         0         1         0.0           Aleu Aleu         0         1         1         0         0         1         0         0         1         0         0         1         0.0	Lamin Sabally				7	1	-		3	0.0		3		7	7 1	-			3	0.0
Isaiah Addo-Ankrah 0 1 1 0 0 0 0 0.0 0 3 3 0 0 0 1 0.0 Aleu Aleu 0 1 1 0 0 0 1 0.0 0 1 1 0 0 0 1 0.0	Phoenix Ford	-	-	-	19	18	1	6	4			-				2	1	5	15	1.0
Aleu Aleu 0 1 1 0 0 0 1 0.0 0 1 1 0 0 0 1 0.0	Erik Czumbel		2	13	15	15	0	14	6	2.3	1	0	112	122	2 148	4	10	5	65	1.6
	Isaiah Addo-Ankrah		0	1	1	0	0	0	0	0.0		0	3	3	3 0	0		0	1	
Artan Jabbar 0 0 0 0 0 2 0 0.0 0 4 4 0 0 2 1 2.0	Aleu Aleu		-		-	0			-	0.0					1 0	-			1	0.0
	Artan Jabbar		0	0	0	0	0	2	0	0.0		0	4	4	4 0	0		2	1	2.0