

# UTSA ROADRUNNERS

ATHLETICS COMMUNICATIONS CONTACTS: Brent Ingram (brent.ingram 8651 or Brady Meister brady.meister@utsa.edu; C: 712-870-3423)

| NC | NOVEMBER (5-3)             |          |  |  |  |  |  |  |
|----|----------------------------|----------|--|--|--|--|--|--|
| 09 | TRINITY [Texas]            | W, 97-66 |  |  |  |  |  |  |
| 12 | at Oklahoma                | L, 96-44 |  |  |  |  |  |  |
| 15 | TEXAS A&M-COMMERCE         | L, 65-62 |  |  |  |  |  |  |
| 16 | DENVER ^                   | W, 78-64 |  |  |  |  |  |  |
| 17 | IUPUI ^                    | W, 60-57 |  |  |  |  |  |  |
| 21 | TEXAS A&M-COPRUS CHRISTI ^ | L, 77-58 |  |  |  |  |  |  |
| 24 | LAMAR                      | W, 79-73 |  |  |  |  |  |  |
| 29 | ST. MARY'S                 | W, 75-65 |  |  |  |  |  |  |

#### **DECEMBER (1-3)**

| 02 | at Grand Canyon       | L, 74-71         |
|----|-----------------------|------------------|
| 11 | vs. Sam Houston #     | W, 78-73         |
| 17 | UTRGV                 | L, 68-50         |
| 21 | at Illinois State     | L, 81-64         |
| 22 | OUR LADY OF THE LAKE  | PPD (OLLU COVID) |
| 30 | at Middle Tennessee * | PPD (MT COVID)   |

#### JANUARY (1-1)

| ,,, | 110/1111 (1 1/    |           |
|-----|-------------------|-----------|
| 01  | at UAB *          | L, 87-59  |
| 03  | DALLAS CHRISTIAN  | W, 101-48 |
| 06  | SOUTHERN MISS *   | 7 p.m.    |
| 80  | LOUISIANA TECH *  | 3 p.m.    |
| 13  | at Old Dominion * | 6 p.m.    |
| 15  | at Charlotte *    | 3 p.m.    |
| 20  | at UTEP *         | 3 p.m.    |
| 23  | UTEP *            | 3 p.m.    |
| 27  | FIU*              | 7 p.m.    |
| 29  | FLORIDA ATLANTIC* | 1 p.m.    |
|     |                   |           |

#### FEBRUARY (0-0)

| 03 | at Rice *           | 7 p.m.  |  |
|----|---------------------|---------|--|
| 05 | at North Texas *    | 5 p.m.  |  |
| 13 | WESTERN KENTUCKY *  | 12 p.m. |  |
| 17 | at Southern Miss *  | 7 p.m.  |  |
| 19 | at Louisiana Tech * | 4 p.m.  |  |
| 24 | UAB *               | 7 p.m.  |  |
|    |                     |         |  |

#### **MARCH (0-0)**

| 03 | NORTH TEXAS *        | 7 p.m. |
|----|----------------------|--------|
| 05 | RICE *               | 2 p.m. |
| 09 | C-USA First Round!   | TBD    |
| 10 | C-USA Quarterfinals! | TBD    |
| 11 | C-USA Semifinals!    | TBD    |
| 12 | C-USA Championship!  | TBD    |

#### Home Game at the Convocation Center

- ^ UTSA Multi-Team Event (San Antonio, Texas)
- \* Conference USA Game
- ! Conference USA Championship (Frisco, Texas) All times CENTRAL

Dates and times subject to change

#### THE UTSA BASKETBALL SHOW

#### **SELECTED DATES**

Hosted by Andy Everett, The UTSA Basketball Show Show airs on select days during the Conference USA season. Fans can join the show live at the SandBox, at the corner of Babcock and UTSA Blvd. via a live stream on the UTSA Athletics Facebook page, or tune in to The Ticket 760 and Ticket 760.com and everywhere fans want to listen via the free all-in-one iHeartRadio app.

| Jan. 11 | Jan. 24 | Feb. 7  | Feb. 21 | March 7 |
|---------|---------|---------|---------|---------|
| Jan. 17 | Jan. 31 | Feb. 14 | Feb. 28 |         |





#### **SOUTHERN MISS GOLDEN EAGLES**

(4-8, 0-0 C-USA) 7 p.m. • Jan. 6 Convocation Center • San Antonio

#### **HEADLINES AND STORYLINES**

- UTSA returns five players who earned starts last year, including junior center Jacob Germany, senior forward Cedrick Alley Jr., sophomore guard Jordan Ivy-Curry junior guard Erik Czumbel and senior forward Phoenix Ford.
- Ivy-Curry earned C-USA All-Freshman Team honors in his collegiate debut season last year, while Germany returns after starting 24 games and averaging 10.3 points and 6.0 rebounds per game.
- The Roadrunners welcome the addition of senior guard Darius McNeill for the 2021-22 season. McNeill, a former four-star recruit out of Houston, started his career with 58 starts over two years at Cal, where he broke the record for freshman 3-pointers made, before playing last year at SMU.
- UTSA is in the midst of an exciting time on campus as the move to The American Conference was announced in the fall of 2021, UTSA has been a member of Confernece USA since 2014 after a season in the Western Athletic Conference following a long history in the Southland.
- The Roadrunners must replace the two top scorers in program history in 2021-22, in guards Jhivvan Jackson and Keaton Wallace. The pair rank 1-2 in the UTSA record books in career scoring, with Jackson totaling the 52nd most points in college basketball history and Wallace chipping in 2,080 points, the 458th most in NCAA annals.
- UTSA finished the 2020-21 season winners of 10 of its final 13 games.
- UTSA is under the direction of sixth-year head coach Steve Henson, a member of the Kansas State Athletics Hall of Fame and the 2017-18 C-USA Coach of the Year. Henson played seven seasons in the NBA and is one of 24 current head coaches in the NCAA who played in the NBA.

#### **SETTING THE SCENE**

Live video **CUSATV** 

Radio Ticket 760 AM

Andy Everett (play-by-play)

Pregame show starts 30 minutes before tipoff

Series vs. UAB: tied, 7-7

**Last Meeting:** UTSA 78, Southern Miss 72 Jan. 22, 2021 (San Antonio)

#### **UTSA HEAD COACH** STEVE HENSON

(Kansas State, 1990)

Career Record: 86-86 (6th year)

**UTSA Record:** same vs. USM: 6-5

#### SOUTHERN MISS HEAD COACH **JAY LADNER**

(Southern Miss, 1988)


Career Record: 97-135 (8th year) USM Record: 22-47 (3rd year) vs. UTSA: 2-3

#### **WE ARE UTSA**

When referencing University of Texas at San Antonio Athletics, PLEASE USE THE ACRONYM UTSA AND THE NICKNAME **ROADRUNNERS**. Please refrain from using UT-San Antonio, Texas-San Antonio, UT-SA, or any other variation.




| UTSA ROADRUNNERS AT A GLANCE |          |      |            |                |                                  |               |            |            |                           |
|------------------------------|----------|------|------------|----------------|----------------------------------|---------------|------------|------------|---------------------------|
| <b>Last Game Starters</b>    | Pos.     | Ht.  | Wt.        | ClExp.         | Hometown                         | G-GS          | PPG        | RPG        | <b>Other</b>              |
| 2 Aleu Aleu                  | G/F      | 6-8  | 180        | JrTR           | Austin, Texas                    | 6-2           | 4.3        | 2.7        | 2 straight starts         |
| 11 Lachlan Bofinger          | F        | 6-6  | 220        | So1L           | Sydney, Australia                | 14-2          | 2.9        | 3.8        | 10 reb. on Monday         |
| 21 Jordan Ivy-Curry          | G        | 6-2  | 175        | So1L           | La Marque, Texas                 | 12-12         | 13.9       | 2.4        | 28 made 3's               |
| 22 Christian Tucker          | G        | 6-3  | 170        | FrHS           | Chandler, Ariz.                  | 12-1          | 4.0        | 1.6        | 13.8 mpg                  |
| 24 Jacob Germany             | (        | 6-11 | 235        | Jr2L           | Kingston, Okla.                  | 14-14         | 14.6       | 5.9        | 2 double-doubles          |
| Key Reserves                 | Pos.     | Ht.  | Wt.        | ClExp.         | Hometown                         | G-GS          | PPG        | RPG        | Other                     |
| O Cadwide Allace In          |          |      |            |                |                                  |               |            |            |                           |
| 0 Cedrick Alley Jr.          | F        | 6-6  | 230        | R-Sr1L         | Houston, Texas                   | 13-12         | 9.4        | 7.2        | 71.4% from FT             |
| 1 Darius McNeill             | - F<br>G | 6-6  | 230<br>185 | R-Sr1L<br>SrTR | Houston, Texas<br>Houston, Texas | 13-12<br>11-6 | 9.4<br>4.7 | 7.2<br>1.8 | 71.4% from FT<br>19.6 mpg |
|                              |          |      |            |                |                                  |               |            |            |                           |
| 1 Darius McNeill             | G        | 6-3  | 185        | SrTR           | Houston, Texas                   | 11-6          | 4.7        | 1.8        | 19.6 mpg                  |



Isaiah Addo-Ankrah G, 6-6, 200, So. Houston, Texas



Aleu Aleu G/F, 6-8, 180, Jr. Austin, Texas



Cedrick Alley Jr. F, 6-6, 230, Sr. Houston, Texas



Lachlan Bofinger F, 6-6, 220, So. Sydney, Australia




Erik Czumbel G, 6-3, 200, Jr. Verona, Italy



Dhieu Deing G, 6-5, 175, Jr. High Point, N.C.



Josh Farmer F, 6-9, 195, Fr. Houston, Texas



Phoenix Ford F, 6-8, 225, R-Sr. St. Petersburg, Fla.



Jacob Germany C, 6-11, 235, Jr. Kingston, Okla.



Jordan Ivy-Curry G, 6-2, 175, So. La Marque, Texas




Artan Jabbar G, 5-11, 185, Jr. Fort Worth, Texas




Azavier Johnson G, 6-5, 205, Fr. Las Vegas, Nev.



Darius McNeill G, 6-3, 185, Sr. Houston, Texas



Adrian Rodriguez F, 6-7, 245, R-Sr. Tulsa, Okla.



Lamin Sabally G, 6-7, 195, Fr. Berlin, Germany



Christian Tucker G, 6-3, 170, Fr. Chandler, Ariz.



Steve Henson Head Coach Sixth Year



Mike Peck Associate Head Coach Sixth Year



Scott Thompson Assistant Coach Sixth Year



Adam Hood Assistant Coach Sixth Year



Jeff Luster Director of Operations Seventh Year



Joseph Klein Graduate Assistant Manager First Year



Christian Wood Director of Basketball Performance Third Year



Josh Modica Athletics Trainer Ninth Year



Weston Kartes Video Coordinator First Year



(AS OF JAN. 3)

| Wes                         | tern Division  |                          |                          |
|-----------------------------|--|--------------------------|--------------------------|
| Rk.                         | Institution  | C-USA                    | <b>Overall</b>           |
| 1.                          | UAB  | 2-0                      | 12-3                     |
| 2.                          | Louisiana Tech   | 2-0                      | 11-3                     |
| 3                           | North Texas  | 1-0                      | 8-3                      |
| 4.                          | Southern Miss  | 0-0                      | 4-8                      |
| 5.                          | Rice   | 0-1                      | 7-5                      |
| 6.                          | UTEP   | 0-1                      | 7-6                      |
| 7.                          | UTSA   | 0-1                      | 6-7                      |
|                             |  |                          |                          |
| East                        | tern Division  |                          |                          |
| East<br>Rk.                 |  | C-USA                    | <u>Overall</u>           |
|                             |  | <b>C-USA</b><br>1-0      | Overall<br>6-8           |
| Rk.                         | Institution  |                          |                          |
| <u><b>Rk.</b></u><br>1.     | Institution Old Dominion   | 1-0                      | 6-8                      |
| <b>Rk.</b> 1. 2.            | Old Dominion<br>Middle Tenn.                                     | 1-0<br>0-0               | 6-8<br>9-4               |
| <b>Rk.</b> 1. 2. 3.         | Institution Old Dominion Middle Tenn. Charlotte                  | 1-0<br>0-0<br>0-0        | 6-8<br>9-4<br>7-5        |
| Rk.<br>1.<br>2.<br>3.<br>4. | Institution Old Dominion Middle Tenn. Charlotte Florida Atlantic | 1-0<br>0-0<br>0-0<br>0-0 | 6-8<br>9-4<br>7-5<br>7-6 |



#### **UTSA QUICK FACTS**

| GENERAL INFORMATION |
|---------------------|
|---------------------|

Name of Institution: The University of Texas at San Antonio

**Location**: San Antonio, Texas

Founded: 1969 Enrollment: 34,742

Nickname: Roadrunners

School Colors: Navy Blue (PMS 289), Orange (PMS 1665) & White

Arena (Capacity): Convocation Center (2,650)

Year Opened: 1975

Conference: Conference USA

President: Dr. Taylor Eighmy (Tufts, 1980)

**Director of Athletics**: Dr. Lisa Campos (Colorado State)

Athletic Department Phone: 210.458.4161

Ticket Office Phone: 210.458.UTSA (8872)

#### TEAM INFORMATION

#### 2020-21 Overall Record: 15-11

**Home**: 12-2

Away: 2-8

Neutral: 1-1

Conference Record/Finish: 9-7/7th

Lettermen Returning/Lost: 9/5

Starters Returning/Lost: 2/3

Newcomers: 7

#### HISTORY

#### First Year of Basketball: 1981-82

All-Time Record: 599-594

All-Time Conference USA Record -- since 2013-14: 50-73

All-Time Conference USA Tournament Record -- since 2013-14: 3-8

Conference Regular Season Championships: 3

1990-91 (Trans America Athletic Conference) • 1991-92 (Southland Conference) • 2003-04 (Southland)

#### **Conference Tournament Championships:** 4

1988 (Trans America Athletic Conference) • 1999 (Southland Conference) • 2004 (Southland) • 2011 (Southland)

NCAA Tournament Appearances/Record: 4/1-4 (.200)

1988 • 1999 • 2004 • 2011

Last NCAA Postseason Opponent/Result: 2011

Lost to No. 1 seed Ohio State, 75-46 (March 18, 2011)

#### **2021-22 UTSA ROADRUNNERS**

| No. | Name               | Pos. | Ht.  | Wt. | YrExp. | Hometown/Previous School   |
|-----|--------------------|------|------|-----|--------|--|
| 0   | Cedrick Alley Jr.  | F    | 6-6  | 230 | R-Sr1L | Houston, Texas/Klein Forest HS/Houston                                 |
| 1   | Darius McNeill     | G    | 6-3  | 185 | SrTR   | Houston, Texas/Westfield HS/Cal/SMU                                    |
| 2   | Aleu Aleu          | G/F  | 6-8  | 180 | JrTR   | Austin, Texas/Austin HS/Temple CC                                      |
| 3   | Dhieu Deing        | G    | 6-5  | 175 | JrTR   | High Point, N.C./High Point Central HS/USC Aiken/Dodge City [Kan.] CC  |
| 4   | Josh Farmer        | F    | 6-9  | 195 | FrHS   | Houston, Texas/Sharpstown HS   |
| 5   | Azavier Johnson    | G    | 6-5  | 205 | FrHS   | Las Vegas, Nev./Faith Lutheran HS                                      |
| 10  | Erik Czumbel       | G    | 6-3  | 200 | Jr2L   | Verona, Italy/Liceo Leonardo da Vinci                                  |
| 11  | Lachlan Bofinger   | F    | 6-6  | 220 | So1L   | Sydney, Australia/Montverde Academy (Fla.)                             |
| 12  | Phoenix Ford       | F    | 6-8  | 225 | R-Sr2L | St. Petersburg, Fla./St. Petersburg HS/Richmond/Mississippi Gulf Coast |
| 13  | Artan Jabbar       | G    | 5-11 | 185 | Jr1L   | Fort Worth, Texas/Southwest Christian School/Dallas Baptist            |
| 20  | Lamin Sabally      | G    | 6-7  | 195 | FrHS   | Berlin, Germany/Bella Vista [Ariz.] Prep                               |
| 21  | Jordan Ivy-Curry   | G    | 6-2  | 175 | So1L   | La Marque, Texas/La Marque HS  |
| 22  | Christian Tucker   | G    | 6-3  | 170 | FrHS   | Chandler, Ariz./Gilbert Perry HS                                       |
| 24  | Jacob Germany      | C    | 6-11 | 235 | Jr2L   | Kingston, Okla./Kingston HS  |
| 25  | Adrian Rodriguez   | F    | 6-7  | 245 | R-Sr3L | Tulsa, Okla./Union HS  |
| 32  | Isaiah Addo-Ankrah | G    | 6-6  | 200 | So1L   | Houston, Texas/Second Baptist HS                                       |

**Head Coach:** Steve Henson (Sixth season • Kansas State, 1990)

Associate Head Coach: Mike Peck (Sixth season • Northwood, 1993)

Assistant Coach: Scott Thompson (Sixth season • Mississippi, 2002)

Assistant Coach: Adam Hood (Sixth season • Air Force, 2008)

Director of Operations: Jeff Luster (Seventh season • Tabor College, 1996)
Athletic Trainer: Josh Modica (Ninth season • Missouri State, 2010)

Director of Basketball Performance: Christian Wood

(Third season • Our Lady of the Lake University, 2017)

Video Coordinator: Weston Kartes (First season • Alma College, 2016)
Graduate Assistant Manager: Joseph Klein (First season • Arizona, 2021)

Student Managers: Ethan Gager, Jordan Litofksy, Todd Torres

#### PRONUNCIATION GUIDE

- 2 Aleu (AHH-ley-you) Aleu (AHH-ley-you)
- 3 Dhieu (DILL) Deing (DING)
- 4 Artan (ARR-tin) Jabbar (JAH-bar)
- 5 Azavier (like A-Xavier) Johnson
- 10 Erik Czumbel (ZUM-bel)
- 11 Lachlan (LATCH-lan) Bofinger (BOFF-in-JER)
- 20 Lamin (LAY-men) Sabally (SAH-buh-lee)
- 32 Isaiah Addo-Ankra (AHH-do AN-krah)

#### **SETTING THE STAGE**

- Coming off a win in its non-conference finale on Monday night, UTSA men's basketball will return to action on Thursday, hosting Southern Miss in the middle game of a three-game homestand, with tipoff slated for 7 p.m. at the Convocation Center. The game will be broadcast live on CUSA TV and Ticket 760 AM.
- UTSA (7-7, 0-1 Conference USA) wrapped up its non-conference schedule on Monday with an impromptu game vs. Dallas Christian, which replaced a cancelled contest vs. Our Lady of the Lake from Dec. 22. The Roadrunners flew past DCC, holding the Crusaders to a program low for points in the first half, with a 55-12 margin. UTSA had five players reach double figures in the win, nailed 17 3-pointers and saw all 11 players who saw action score.
- The Roadrunners are coming off a loss in their conference lid-lifter last Saturday at preseason league favorite UAB, as the Blazers posted an 87-59 win, shooting 49.2 percent and holding UTSA to a 34.9 percent clip from the field.

#### **LEADING THE RUNNERS**

- UTSA has averaged 69.7 points, 40.9 rebounds, 11.6 assists, 6.4 steals and 3.2 blocks per game as a team, shooting 38.4 percent from the field and 28.5 percent from range. Opponents are shooting 44 percent from the field and 34.3 percent from 3-point distance.
- The Roadrunners head into the matchup with USM as the No. 3 ranked offensive rebounding per game team in the NCAA and as the tops in C-USA. UTSA also ranks 19th in the NCAA in total rebounds.
- Junior guard Dhieu Deing leads the team with 15.3 points and 5.7 rebounds per game, while junior center Jacob Germany sports 14.6 points and 5.9 rebounds per game. Sophomore guard Jordan Ivy-Curry averages 13.9 points and 2.4 rebounds per game, while senior forward Cedrick Alley Jr. chips in a team-leading 7.2 rebounds and 9.4 points per game. Guard Darius McNeill averages 4.7 points and 1.8 rebounds per game.

#### **SERIES HISTORY, LAST MEETING**

• The all-time series with Southern Miss is even 7-7, with UTSA owning all of its wins in San Antonio and going 0-7 in games played in Hattiesburg, Miss. UTSA and Southern Miss met twice last year in San Antonio, both UTSA wins and the Roadrunners have won three straight meetings in the series. In the last meeting in 2020-21, UTSA held onto a 42-36 halftime lead behind the strength of four players in double figures, including a 24-point game from Jhivvan Jackson. Jordan Ivy-Curry went for 14, while Keaton Wallace added 12 and Jacob Germany had 13 points and eight rebounds. UTSA shot 39.1 percent in the win, but went 13 of 34 from deep, with the Eagles shooting 46.9 percent from the field. LaDavius Draine had a team-leading 19 points for Southern Miss.



#### LAST TIME OUT

UTSA 101, DALLAS CHRISTIAN 48 // JAN. 3 // SAN ANTONIO // CONVOCATION CENTER

| Score by Periods | 1st | 2nd | Total |
|------------------|-----|-----|-------|
| Dallas Christian | 12  | 36  | 48    |
| UTSA             | 55  | 46  | 101   |

| GAME LEADERS | UTSA           | DCC        |
|--------------|----------------|------------|
| Points       | lvy-Curry - 17 | Allen - 8  |
| Rebounds     | Bofinger - 10  | Allen - 5  |
| Assists      | Tucker - 6     | Mendez - 5 |

**SAN ANTONIO** -- Five UTSA men's basketball standouts reached double figures and 11 scored in a balanced 101–48 win over Dallas Christian in the non-conference finale for the Roadrunners, on Monday night at the Convocation Center.

UTSA (7-7) cruised to the win in its non-conference finale, with five players reaching double figures, 11 scoring and eight knocking down 3-pointers. UTSA had a 25-2 run in the first half, held Dallas Christian to a program-record for fewest points in a half and built a 55-12 lead at halftime.

Dallas Christian played their 14th exhibition of the 2021-22 season and their fifth against a Division I foe, also falling in exhibitions at Texas A&M, Tarleton State, Northwestern State and UIW.

Lamin Sabally had a career-high 15 points with six rebounds and two assists. Darius McNeill, a native of Houston, had a UTSA career-high 13 points with nine rebounds and three assists. Jacob Germany, a native of Kingston, Okla., had eight points and seven rebounds. Jordan lvy-Curry, a sophomore guard from La Marque, Texas, finished with 17 points, including five made 3-pointers. Lachlan Bofinger had a team-leading 10 rebounds, adding six points. Christian Tucker finished with five rebounds, and career highs with nine rebounds and six assists. Artan Jabbar had seven points, Isaiah Addo-Ankrah had five points. Josh Farmer finished with nine points and nine rebounds.

#### **SCOUTING THE GOLDEN EAGLES**

- Southern Miss, led by third-year head coach Jay Ladner a 1988 graduate of the Golden Eagles has been idle since Dec. 21, a
  one-point loss at East Carolina. The Golden Eagles have had their two games last week against Western Kentucky and Marshall
   postponed due to COVID-19 concerns in their program. USM enters the matchup with UTSA having lost six straight games,
  including setbacks at Montana, South Alabama, Southern Illinois, Jacksonville, ULM and ECU.
- The Golden Eagles have averaged 61.3 points, 35 rebounds, 12.6 assists, 5.0 steals and 3.0 blocks per game as a team. USM has shot 42.7 percent from the field and 32.5 percent from 3-point range, with opponents shooting 41.8 percent and 34.0 percent from deep.
- Tae Hardy leads the team with 13.7 points per game, playing in seven of 12 games with four starts. Isaih Moore, a 6-foot-1 junior, averages 12.2 points and 6.8 rebounds per game while All-Conference USA contender Tyler Stevenson chips in 12.1 points and 8.4 rebounds per game, third-best in the league. Jaron Pierre Jr. averages 8.6 points and 3.2 rebounds per game. Six-foot guard Walyn Napper who teamed with UTSA's Dhieu Deing on Dodge City last year has averaged 5.7 points per game.

#### **BEST 10-GAME START TO A SEASON IN 12 TRIES**

- UTSA's 6-4 start to the 2021-22 season was its best in 12 seasons, dating back to a 6-4 record to open the 2008-09 campaign. UTSA has won six of its first 10 games to open a season only nine times in its 41 year history. With a win over UTRGV, UTSA would equal the 2008-09 start to the season at 7-4. The best start to a season came in 1988-89, a 9-1 start and a 10-1 opening through 11 games.
  - 1. 1988-89: 9-1; 10-1
  - 2. 1989-90: 8-2; 8-3
    - 2009-10: 8-2; 8-3
  - 4. 1984-85: 7-3; 7-4
    - 1987-88: 7-3; 7-4
      - 1990-91: 7-3; 8-3
    - 2001-02: 7-3; 8-3
  - 8. 2008-09: 6-4; 7-4
    - 2021-22: 6-4; 6-5

#### **RETURNING FROM THE 2020-21 ROSTER**

- UTSA returns several key contributors from a 2020-21 team that went 15-11 and 9-7 in league play to finish seventh overall in the standings. The Roadrunners must replace the top two scorers in program history, guards Jhivvan Jackson and Keaton Wallace, but return four players who earned starts last year. Among the returnees, including junior center Jacob Germany, who averaged 10.3 points and 6.0 rebounds per game, starting 24 of 26 games. Senior forward Cedrick Alley Jr., a former Texas Mr. Basketball and transfer from Houston, started 16 of 24 games, averaging 6.3 points and 4.4 rebounds per game. Sophomore guard Jordan lvy-Curry, a 2020-21 C-USA All-Freshman Team selection, averaged 7.2 points and 2.8 rebounds per game, while making starts in the final 11 games of the year, eight UTSA wins. Junior point guard Erik Czumbel made seven starts as a sophomore, with senior forward Phoenix Ford making a pair of starts in the post.
- The Roadrunners averaged 78.8 points per game in 2020-21, allowing 73.3 points. UTSA shot 44.7 percent and 33.4 percent from 3-point range, with a 76.1 percent clip from the free-throw line. Opponents shot 42.3 percent as a team and 33.8 percent from

| UTSA'S RE                      | CORD       | •             |
|--------------------------------|------------|---------------|
| SITUATION                      | 2021-22    | HENSON<br>Era |
| Overall                        | 7-7        | 86-86         |
| at home                        | 6-3        | 62-21         |
| on the road                    | 0-4        | 18-51         |
| neutral site                   | 1-0        | 5-14          |
| overtime games                 | 0-0        | 4-4           |
| decided by 10 pts. or less     | 4-2        | 41-39         |
| decided by 5 pts. or less      | 2-1        | 17-16         |
| following a win                | 2-4        | 41-46         |
| following a loss               | 4-2        | 44-38         |
| in November                    | 5-3        | 16-22         |
| in December                    | 3-3<br>1-3 | 19-16         |
| in January                     | 1-1        | 22-23         |
| in February                    | 0-0        | 19-14         |
| in March                       | 0-0        | 10-11         |
| Sunday                         | 0-1        | 7-4           |
| Monday                         | 2-1        | 4-5           |
| Tuesday                        | 2-1        | 4-5           |
| Wednesday                      | 2-0        | 10-10         |
| Thursday                       | 0-1        | 19-25         |
| Friday                         | 0-2        | 8-9           |
| Saturday                       | 1-1        | 34-28         |
| leads at half                  | 6-1        | 68-19         |
| trails at half                 | 1-6        | 14-63         |
| tied at half                   | 0-0        | 4-3           |
| scores less than 60            | 0-4        | 0-8           |
| scores 60-69                   | 1-2        | 14-34         |
| scores 70-79                   | 4-1        | 27-23         |
| scores 80-89                   | 0-0        | 19-10         |
| scores 90+                     | 2-0        | 22-2          |
| opp. scores less than 60       | 1-0        | 19-2          |
| opp. scores 60-69              | 4-2        | 30-9          |
| opp. scores 70-79              | 2-2        | 28-28         |
| opp. scores 80-89              | 0-2        | 7-28          |
| opp. scores 90+                | 0-1        | 1-16          |
| outrebounds opponent           | 5-1        | 64-21         |
| opponent outrebounds           | 3-5        | 21-56         |
| rebounds are equal             | 0-0        | 2-7           |
| shooting 50%+ FG               | 0-0        | 27-1          |
| shooting less than 50% FG      | 7-7        | 59-84         |
| opp. shooting 50%+ FG          | 0-3        | 3-28          |
| opp. shooting less than 50% FC |            | 81-58         |
| shooting 40%+ FG               | 6-1        | 66-33         |
| opp. shooting 40%+ FG          | 4-7        | 40-75         |
| shooting less than 40% FG      | 1-6        | 15-53         |
| opp. shooting less than 40% FC |            | 43-6          |
| more FTA than opponent         | 7-2        | 37-12         |
| fewer FTA than opponent        | 0-5        | 36-69         |
| equal FTA                      | 0-0        | 4-4           |
| more TO than opponent          | 2-3        | 32-40         |
| fewer TO than opponent         | 5-4        | 48-38         |
| equal TO                       | 0-0        | 6-7           |
| games decided by 1-3 pts.      | 1-2        | 11-13         |
| games decided by 4-6 pts.      | 2-0        | 17-9          |
| games decided by 7-10 pts.     | 1-0        | 14-21         |
| games decided by 11+ pts.      | 3-5        | 43-42         |



range. UTSA owned a 38.5 average in rebounds per game, with 6.2 steals and 3.2 blocks.

#### REPLACING HISTORY

• The major storyline for the Roadrunners in 2021-22 is how will UTSA replace the top two scorers in program history? Four-year starting guards Jhivvan Jackson and Keaton Wallace lit up scoreboards throughout their careers as explosive scoring dynamos. Jackson finished his career tops in program history and 52nd in college basketball history with 2,551 career points. Wallace checked in second in program history and 458th in NCAA history with 2,080 career points. The pair combined as the second-highest scoring duo from the same recruiting class in NCAA history, behind only Duke's Johnny Dawkins and Mark Alaire. For four seasons, UTSA's offense revolved around getting quality looks for the two best scorers in program history and with the pair off to professional basketball, UTSA will have a different look in 2021-22. The Roadrunners will utilize junior center Jacob Germany, an athletic two-year starter, 6-foot-2 scoring guard Jordan lvy-Curry and senior Cedrick Alley Jr. as key elements in the offense. In addition, UTSA welcomes the addition of senior Darius McNeill, a former four-star recruit who set the Cal program record for freshman 3-pointers, before transferring to SMU last year.

#### THE GERM READY TO LEAD

• UTSA's returning leader is junior center Jacob Germany, a 6-foot-11 native of Kingston, Okla. A former four-star recruit, who at the time as the top recruit in program history, Germany has started 34 of 57 games in his two-year career. A remarkable athlete with the ability to jump out of the gym and who is also considered UTSA's fastest player from line-to-line, Germany has developed into a major post threat to score and has worked diligently at expanding his game as a shooter. After arriving to San Antonio with a projectable frame, Germany has solidified his 235-pound body to more adequately handle the rigors of post play in Conference USA. He averaged 10.3 points and 6.0 rebounds per game last year while playing 21.2 minutes per game. He finished with a 49.1 percent clip from the field overall with five double-doubles. He had a season-best 26 points and 12 rebounds against Florida Atlantic as a sophomore and went for 15 rebounds in a win at Old Dominion as a freshman.

#### HENSON IN SIXTH YEAR LEADING ROADRUNNERS

- The Roadrunners are led by sixth-year head coach Steve Henson, the 2017-18 Conference USA Coach of the Year.
- Henson, a former star player at Kansas State (1986-90), took over at UTSA for the 2015-16 season and has quickly transitioned the Roadrunners in an up-tempo, high-scoring offensive unit.
- The native of Kansas took over at UTSA after five years as an assistant at Oklahoma for Lon Kruger. Henson was also on the staff with Kruger for seven seasons at UNLV after a season at South Florida and with the Atlanta Hawks.
- A member of the Kansas State Athletics Hall of Fame who led K-State to four straight NCAA
  Tournaments, Henson owns program records for assists, assists per game, free-throw percentage,
  minutes played, minutes per game, starts, consecutive games played and consecutive starts. He
  ranks among the program best in nine categories, including 3-point field goals and percentage,
  steals, free throws, scoring and assist to turnover ratio.
- A two-sport standout at K-State, he was a decathlete and placed third as a sophomore and junior at the Big Eight Championships.
- He was a second-round pick of the Milwaukee Bucks in the 1990 NBA Draft going 44th overall

   and played seven years in the NBA and two seasons in Italy and Greece.
- Henson is one of 21 coaches in the NCAA who played in the NBA.
- Henson earned Mr. Basketball honors while playing for his legendary father at McPherson High School
- Henson has a knack for coaching elite scoring guards, including former Oklahoma standout Buddy Hield.

#### **JUICE BACK FOR ENCORE**

• A key returnee for the Roadrunners in 2021-22 is sophomore guard Jordan Ivy-Curry, who dons the nickname "Juice". A 2020-21 C-USA All-Freshman Team selection, Juice averaged 7.2 points and 2.8 rebounds per game last year, while shooting 47.8 percent from 3-point range in league games. After UTSA put Juice in the starting lineup for the final 11 games of the year, UTSA ripped off an 8-3 record. The 6-foot-2, 170 pound scoring dynamo, said he earned the nickname playing pickup basketball with older hoopers when he was young. His spark and energy, and ability to bring it against the older foes, earned him the nickname "Juice" by his opponents on the pickup court. Since gaining that nickname, Juice has lived up to it, scoring over 2,000 points at La Marque High School before coming to the Roadrunners. Despite playing in a backcourt

with two of the top seven active scorers in college basketball and two of the top 15 in C-USA history, Ivy-Curry has shined.

#### **RECRUITING SUCCESS**

 UTSA has transformed the way the Roadrunners recruit under sixth-year head coach Steve Henson. Henson, along with assistant coaches Mike Peck, Adam Hood and Scott Thompson, have brought in four of the top five recruits in program history. The Roadrunners have three former four-star recruits on the roster in 2021-22, including junior center Jacob Germany, freshman 6-foot-9 forward Josh Farmer and former Cal/SMU transfer Darius McNeill.

#### **WELCOME TO SAN ANTONIO, DARIUS**

• UTSA's roster is buoyed by the addition of former four-star recruit, point guard Darius McNeill in 2021-22. McNeill, a former standout at Houston's Westfield High School, opened his career at Cal after receiving tons of recruiting interest. He set the Bears standard for freshman 3-pointers made, sinking 67 on 35.3 percent shooting. He averaged 11.3 points and 2.9 rebounds per game, with 2.2 assists per outing. McNeill started 30 of 32 games for the Bears as a freshman and had several breakout moments, including splashing a career-high 30 points with six assists vs. Cal State Fullerton in 2017-18. As a sophomore for the Bears, McNeill averaged 11.0 points and 1.4 rebounds per game, starting 28 of 31 outings, shooting 34.9 percent from range. After sitting out the 2019-20 season, McNeill went to SMU during the COVID-impacted 2020-21 campaign, making one start in 12 games, with 7.3 points and 2.6 rebounds per game. He had a 17 point outing at Temple on Dec. 30, and ent for 13 vs. Texas A&M-Corpus Christi and at Dayton.

#### **DEING PLAYS FOR SOUTH SUDAN IN AFROBASKET**

- UTSA junior guard Dhieu Deing played for South Sudan in the 2021 FIBA African National Basketball Championship Aug. 24-Sept. 5 in Rwanda.
- Deing will suit up for his home nation in the 30th edition of the continental competition. The South Sudan team, coached by former 10-year NBA veteran Royal Ivey, has opened training camp in advance of the competition.
- This is South Sudan's first qualification to an international basketball tournament after gaining independence in 2011 as Africa's youngest country.
- Sudan is slated in Group D with Senegal, Cameroon and Uganda, part of a 16-team field.
- Deing, a 6-foot-5, 175-pound guard, transferred to UTSA after spending the 2020-21 season at Dodge City Community College in Kansas. He spent his freshman year at NCAA Division II USC Aiken in 2019-20 after completing his high school career as a two-time all-state honoree at High Point Central in High Point, N.C.
- Last year at Dodge City, Deing averaged 19.1 points and 4.7 rebounds per game, going for 20 or more points in 10 games. He had 30 or more in three games, including a season-high 34 points in early April. He shot 33.8 percent from 3-point range, 75.3 percent from the free-throw line and 39.1 percent from the field.

#### WALLACE PLAYS IN SUMMER LEAGUE, DRAFTED INTO G LEAGUE

- UTSA basketball great Keaton Wallace was picked in the second round with the ninth overall selection in the 2021 NBA G League Draft by the Wisconsin Herd and traded to the Los Angeles Clippers affiliate.
- Wallace, a native of Dallas, Texas, played the 2021 NBA Summer League with the Memphis Grizzlies, where had had several breakout moments, including exploding for a team-high 20 points in his summer league debut against the Utah Jazz summer league roster.
- A 6-foot-3 guard who prepped at Richardson High School, Wallace exited his career at UTSA as the second all-time leading scorer in program history, netting 2,080 points in his career. He totaled the sixth-most points in Conference USA history and his total ranked 428th in NCAA basketball history. A four-time All-Conference USA selection, Wallace averaged 11.4 points and 3.1 rebounds per game during an all-freshman team campaign in 2017-18, before going for 20.2 points and 5.0 rebounds per game as a sophomore. He went for 18.8 points and 4.5 rebounds per game as a junior before averaging 16.8 points and 5.5 rebounds, with a career-best 3.4 assists per game in 2020-21.
- He ranks among the UTSA all-time leaders in points, ranking seventh in scoring average (16.8), third in games played (125), four in starts (109), third in free-throw percentage (80.6), seventh in free-throws made (304), second in field goal (715), ninth in rebounds (554) and sixth in assists (355).
- Combining with backcourt mate Jhivvan Jackson, the pair formed the second-highest scoring duo of any single recruiting class in NCAA history, behind only Duke's Johnny Dawkins and Mark Alarie in 1982–83. He was a two-time NABC All-District selection and a five-time C-USA Player





of the Week, including when he poured in a career-best 45 points in a win at Marshall as a sophomore.

#### **CEDRICK ALLEY A DEFENSIVE STOPPER**

• Senior forward Cedrick Alley Jr. has developed a reputation throughout his career as a defensive stopper. A solidly built 6-foot-6, Alley opened his first three years as a former Texas Mr. Basketball at Houston. He was a weapon for the Cougs in 2018-19, starting 16 of 37 games played, averaging 4.6 points and 2.9 rebounds per game, connecting on 31 3-points. After playing in 23 games off the bench in 2019-20, Alley transferred to UTSA for the 2020-21 season. He started 16 games and played in 24, with 6.3 points and 4.4 rebounds per game, shooting 34 percent from range and 41.7 percent from the field. He took on prime defensive assignments throughout the year on the best opposing post players, locking up standout players including UTEP's Bryson Williams and WKU's Charles Bassey. As a senior in 2021-22, Alley has been rewarded with a "black shirt" during practice, signifying a player who is displaying the proper attention and intensity on the defensive end. He has stated throughout preseason that his top goal is to win C-USA Defensive Player of the Year honors and matchup nightly against the best player on the opposition.

#### **ITALIAN CONNECTION**

• For each year of the Coach Steve Henson era, UTSA has had an Italian point guard in the mix. For three years, 6-foot-3 guard Giovanni de Nicolao led the team, nightly setting up scoring guards Jhivvan Jackson and Keaton Wallace, and helping pace the defensive sets for an offensively inclined team. After graduating and moving on to professional basketball in Italy, UTSA turned to Verona, Italy, native Erik Czumbel to run the point for much of his first two years on campus. A 6-3 point guard, Czumbel has started 31 games over two seasons. A defensively focused guard, Czumbel has found his 3-point stroke throughout his career, hitting on 37.3 percent of his 3-point attempts, including a 38.5 percent clip in 2020-21.

#### THE AMERICAN COMES CALLING

- UTSA is in the midst of the most exciting time in its athletic history during the fall of 2021. The
  Roadrunners football team has broke into the top-25 for the first time in their 11-year history,
  sporting an 8-0 record heading into a matchup at UTEP on Nov. 6. UTSA has also announced that
  it will officially transition into The American Conference in the coming years after functioning
  as a member of Conference USA since 2014.
- "We are thrilled to be joining The American Conference. Our growth as a university and athletics program has been exciting to be involved in and this is one of the most important days in UTSA history," UTSA head coach Steve Henson said on the day of the announcement. "The American is one of the top basketball conferences in the nation, consistently putting multiple teams into the NCAA Tournament, and we will be honored to have the opportunity to compete in such a basketball-rich league. This is a tremendous opportunity to elevate our brand as a university and provide great opportunities for our student-athletes. We want to thank Dr. Campos and Commissioner Aresco for their vision for the future of our conference and university."

#### **NEW RACE BUILDING**

• The Roadrunners moved into a \$45.4 million facility in the fall of 2021, which includes among others, an academic center, practice fields, sports medicine and strength and conditioning centers, meeting rooms, student-athlete lounges and coaching and staff offices. The basketball staff has taken over the former football building and construction is underway on a new practice court for the facility and a renovated office space for Coach Steve Henson and the staff. It marks a big moment for UTSA athletics, which has been around just since 1981 and has only been playing football since 2011, with the university celebrating a 50th anniversary in 2019-20.

#### **AUSTRALIAN BRUISER**

 The Roadrunners return a sophomore bruiser in the post in 6-foot-6, 220-pound Lachlan Bofinger. A native of Sydney, Australia, who prepped at Montverde Academy in Florida, Bofinger adapted well to collegiate basketball in 2020-21 and has taken steps to improve his skill level entering an encore season. A dedicated force in the weight room, Bofinger has the ability to jump out of the gym and has developed a soft shooting touch in the offeseason.

#### **SCHEDULE FEATURES 18 GAMES AT THE CONVO**

 UTSA will play an 18-game home schedule, featuring nine conference games and nine nonconference matchups at the Convocation Center. UTSA's complete schedule is a 31-game slate, with 18 games in league play. • "Our nonconference schedule, which includes competitive programs from the Big 12, Horizon League, Missouri Valley and WAC, will give us a good opportunity to prepare for the rigors of the C-USA season," Henson said. "One of our goals this year was to create more opportunities to play games in front of our fans in San Antonio and this will mark the most non-conference home games we've had in our time here. We are grateful to our stakeholders for their hard work, creativity and generosity in allowing us the opportunity to play more at the Convocation Center as we gear up for league play. We're excited to get this team out on the court and continue to progress towards our goals."

#### **UP-TEMPO STYLE**

• A hallmark of Coach Steve Henson's philosophy in building a program is the ability to play a fast-tempo style. The Roadrunners have ranked among the NCAA's top teams for the last four years in pace of play, including checking in 37th in adjusted tempo in 2020-21 according to KenPom rankings. UTSA ranked among the top in college basketball and consistently second or third in Conference USA in pace of play, allowing its student-athletes to play with a free style and showcase their talents to run the floor and shoot 3-pointers.

# CHRISTIAN WOOD MAKING AN IMPACT

• A major impact on the UTSA basketball program has been third-year strength and conditioning coach Christian Wood. Wood, a former basketball standout at Our Lady of the Lake and one-time football athlete at UTSA has been named UTSA's Director of Basketball Performance before the 2021-22 season, focusing specifically on the Roadrunners basketball program. He has helped several athletes transform their frames, including center Jacob Germany, who has been a 235-pound force in the post, sophomore Lachlan Bofinger, a 220-pound Australian bruiser, senior forward Phoenix Ford, a 225 pound post weapon and Cedrick Alley Jr.

# UTSA TO HOST NCAA REGIONAL IN 2021-22

 UTSA will host an NCAA South Regional March 24-26 at the AT&T Center in San Antonio. This comes a year after the Roadrunners served as the host institution for all 64 teams in the women's championship in San Antonio, with the entirety of the tournament moved to the Alamo City for COVID precautions.

#### **LONE-STAR IMPACT**

 UTSA is proud of its Texas roots and that shows in the makeup of the roster. The Roadrunners boast seven members of the 2021-22 roster who hail from Texas, including Isaiah Addo-Ankrah (Houston), Aleu Aleu (Austin), Josh

# STEVE HENSON VS. OPPONENTS

| OPPONENT                              | HENSON            |
|---------------------------------------|-------------------|
| Arkansas                              | 0-1               |
| Bethany, KS                           | 2-0               |
| Bradley                               | 0-1               |
| Charlotte                             | 3-1               |
| Coastal Carolina                      | 0-1               |
| Dallas Christian                      | 1-0               |
| Denver                                | 1-0               |
| East Central                          | 1-0               |
| FIU                                   | 5-4               |
| Florida Atlantic                      | 4-7               |
| FGCU                                  | 1-0               |
| Fresno State                          | 0-1               |
| Grand Canyon                          | 0-1               |
| Houston Baptist                       | 2-0               |
| Illinois-Chicago                      | 0-1               |
| Illinois State                        | 1-1               |
| IUPUI                                 | 1-0               |
| James Madison                         | 1-0               |
| Lamar                                 | 3-1               |
| <u>Louisiana Tech</u>                 | 3-7               |
| Marshall                              | 3-4               |
| Middle Tennessee                      | 1-5               |
| Nebraska                              | 0-1               |
| North Texas                           | 2-6               |
| <u>Oklahoma</u>                       | 0-5               |
| Oklahoma State                        | 0-1               |
| Old Dominion                          | 3-4               |
| Oregon State                          | 0-3               |
| Ottawa, AZ                            | 1-0               |
| Our Lady of the Lake Prairie View A&M | <u>2-0</u><br>1-1 |
| Rice                                  | 1-1<br>5-3        |
| Sam Houston State                     | 3-3<br>1-1        |
| Southeastern Oklahoma State           |                   |
| Southwestern Adventist                | 1-0               |
| Southern Miss                         | 6-5               |
| St. Edward's                          | 0-3               |
| St. Mary's                            | 1-0               |
| South Dakota State                    | 0-1               |
| Sul Ross State                        | 1-0               |
| Texas A&M-Commerce                    | 0-1               |
| Texas A&M Corpus Christi              | 3-2               |
| Texas State                           | 3-1               |
| Texas Tech                            | 0-1               |
| Tulsa                                 | 0-1               |
| Trinity                               | 1-0               |
| UAB                                   | 5-7               |
| UC Irvine                             | 0-1               |
| Utah State                            | 0-1               |
| <u>Utah Valley</u>                    | 1-2               |
| UT Permian Basin                      | 1-0               |
| UTEP                                  | 9-4               |
| UTRGV                                 | 0-2               |
| Western Kentucky                      | 3-5               |
|                                       |                   |



Farmer (Houston), Cedrick Alley Jr. (Houston), Jordan Ivy-Curry (La Marque), Artan Jabbar (Fort Worth) and Darius McNeill (Houston) each count Texas as their home state.

#### RODRIGUEZ TO RETIRE FROM BASKETBALL

- UTSA men's basketball fifth-year senior forward Adrian Rodriguez has elected to retire from basketball for medical reasons.
- "Today is a hard day as I'm announcing that I am completing my career as a Roadrunner due to medical reasons," Rodriguez said. "I want to thank God for giving me the opportunity to play the game that I love for as long as I have. Without Him none of this would have been possible. I want to give a huge thank you to the Roadrunner Nation for the constant support throughout the years and hope you all have enjoyed it as much as I have. I have made so many life-long friendships throughout my time in a UTSA jersey. I have created amazing relationships with the coaches and staff. It gives me great comfort that I can call on them for anything. All the relationships I have created have only grown stronger through the good times and the bad. These past few years have taught me a lot about myself. During my time with Coach Henson, I have grown not only as a basketball player, but as a man and for that I am eternally grateful. Birds Up!"
- Rodriguez, a native of Tulsa, Okla., has battled injuries throughout his career as a Roadrunner. He
  suffered a season-ending injury in the season opener of his true freshman season on Nov. 12,
  2017, a game that saw him opened his career with 10 points and eight rebounds in 14 minutes.
  He battled back to return to the court for the 2018-19 season, playing in 29 of UTSA's 32 games.
- "Adrian means so much to this program," UTSA head coach Steve Henson said. "He has been so vital to this program and the campus community since arriving here from Tulsa. His work ethic, positive attitude and passion for his school and teammates has been inspirational. After suffering an injury in his first collegiate game, Adrian worked daily at rehab in an effort to be the best teammate he can be and only through his hard work he was able to come back and become a key part of our roster for the last three years. His energy and positivity has been infectious and he has always been there for his teammates. It was a joy to coach him and I will always be in his corner. We know that Adrian is going to be successful in his next stage of life and that he will always be a Roadrunner."

#### HENSON ONE OF 24 FORMER NBA PLAYERS COACHING IN NCAA

- UTSA fifth-year head coach Steve Henson is one of 24 former NBA players to ascend to head coaching jobs during the 2021-22 season and is the only coach in Conference USA with NBA playing experience.
- Henson played nine years professionally, including time with the Milwaukee Bucks (1990-92), Atlanta Hawks (1992-93), Charlotte Hornets (1993), Portland Trailblazers (1994-95) and Detroit Pistons (1998-99).
- A Kansas State Athletics Hall of Famer as a two-sport athlete with the Wildcats, Henson was the 44th overall selection in the 1990 NBA Draft by the Bucks.
- Henson was a four-year starting point guard at Kansas State from 1986-90. He earned All-Big Eight Conference honors as a junior and senior and also was named an honorable mention All-American and team captain during each of his final two seasons. He was the first player in school history to play in four consecutive NCAA Tournaments and as a sophomore in 1987-88, he helped guide the Wildcats to a 25-9 record and a spot in the Elite Eight.
- Henson led Kansas State in scoring his final two years by averaging 18.5 points per game as a junior and 17.4 points per game as a senior. He holds three of the top four single-season free throw percentages in school history, including an NCAA-leading .925 mark as a sophomore, while he finished second in the country as a junior (.920).
- He still holds all-time program records for assists (582), assists per game (4.58), free-throw percentage (.900), minutes played (4,474), minutes per game (35.2), starts (118), consecutive games played (127) and consecutive starts (118). Henson ranks among the best in school annals in nine other categories, including 3-point field goals (240/2nd), 3-point field goal percentage (.447/2nd), steals (190/2nd), 3-point field goal attempts (537/3rd), free throws (361/4th), assist-to-turnover ratio (1.98/4th), scoring (1,655/6th), games played (127/7th) and field goals (527/7th).

#### Former NBA Players as Head Coaches in NCAA

Steve Alford, Nevada Speedy Claxton, Hofstra Hubert Davis, North Carolina Johnny Dawkins, Central Florida Juan Dixon, Coppin State Bryce Drew, Grand Canyon

Kim English, George Mason Patrick Ewing, Georgetown Penny Hardaway, Memphis Steve Henson, Texas-San Antonio Fred Hoiberg, Nebraska Juwan Howard, Michigan Lindsey Hunter, Mississippi Valley State Bobby Hurley, Arizona State Mark Madsen, Utah Valley State Cuonzo Martin, Missouri Aaron McKie, Temple Fran O'Hanlon, Lafayette (ABA) Lorenzo Romar, Pepperdine Jerry Stackhouse, Vanderbilt Reggie Theus, Bethune-Cookman Darrell Walker, Little Rock Mo Williams, Alabama State Mike Woodson, Indiana

#### HENSON ERA NON-CONFERENCE BREAKDOWN

|                  | 2016-17 | 2017-18   | 2018-19   | 2019-20   | 2020-21      |
|------------------|---------|-----------|-----------|-----------|--------------|
| W-L              | ^5-8    | @7-6      | \$6-7     | ~6-7      | *4-3         |
| Scoring          | 66.8    | 87.2      | 74.8      | 77.7      | 81.3         |
| FG%              | 39.2    | 44.8      | 42.1      | 42.2      | 43.5         |
| 3-point FG%      | 29.8    | 37.5      | 31.9      | 34.4      | 27.7         |
| Opp. FG%         | 41.2    | 41.5      | 42.8      | 44.1      | 39.9         |
| Opp. 3-point FG% | 31.9    | 36.0      | 34.0      | 32.3      | 34.3         |
| Rebounds         | 41.2    | 40.5      | 38.7      | 40.3      | 44.3         |
| Assists          | 11.3    | 16.4      | 11.2      | 13.8      | 15.0         |
| Turnovers        | 15.0    | 12.6      | 14.3      | 13.5      | 14.1         |
| Steals           | 5.8     | 7.3       | 7.7       | 6.8       | 6.6          |
| Blocks           | 2.1     | 3.5       | 2.2       | 3.4       | 4.3          |
| Laadina Caasas   | D /15   | 2)    /17 | 0)    /20 | 0) 11 (20 | 2)    (17.0) |

Leading Scorer Beverly (15.2) Jackson (17.0) Jackson (20.9) Jackson (26.2) Jackson (17.0)

#### WIN THE BOARDS, WIN THE GAME

 A hallmark of UTSA head coach Steve Henson's system is the ability to win the battle of the boards. Over his career, UTSA is 64-21 - and went 12-2 in 2020-21 - when winning the rebounding battle. Last year, UTSA ranked No. 38 in the NCAA in rebounds per game and second in the league.

#### **DEFENDING HOME COURT**

- Under head coach Steve Henson, UTSA has posted a 62-21 record at the Convocation Center. The Roadrunners went 11-3 at home in 2016-17, 12-4 in 2017-18, 11-4 in 2018-19, 10-5 in 2019-20 and 12-2 in 2020-21.
- Prior to the Henson era, UTSA last posted consecutive 11-win home campaigns when the program went 11-3 in 2008-09, 2009-10 and 2010-11 as members of the Southland Conference.
- The 1991-92 team was the last Roadrunners squad to win more than 12 games at home, finishing 14-1.

#### PECK TO PARTICIPATE IN NEXT UP HEAD COACHES TRAINING INITIATIVE

- UTSA men's basketball associate head coach Mike Peck has been selected as one of 12
  participants around collegiate men's and women's basketball for the "Next Up" Head Coaches
  Training Initiative, announced by The Rising Coaches Diversity, Equity and Inclusion (DEI)
  Alliance.
- Peck, in his sixth year as UTSA's associate head coach, is a member of the Asian Coaches
   Association, which is one of 12 organizations that make up the DEI Alliance. The member
   organizations each nominated two coaches who are each poised to become head coaches —
   to represent their groups in the Next Up Initiative. Of the nominees, 12 coaches were selected
   by a DEI committee to participate in the Next Up Training Initiative in late October.
- Peck, who is charged with assisting in all aspects of the management of the Roadrunner program, works directly as UTSA's guard player development coach, a role that helped in the



<sup>^:</sup> losses at Fresno State, Oregon State, Texas Tech

<sup>@:</sup> losses at Tulsa, Oklahoma, Nebraska

<sup>\$:</sup> losses vs. Oklahoma, at Oklahoma State, vs. Arkansas

<sup>~:</sup> losses at #17/19 Utah State, Oklahoma, vs. Oregon State

<sup>\*:</sup> losses at Oregon State, Oklahoma



careers of standouts Jhivvan Jackson and Keaton Wallace. The guard duo became the top two scorers in program history, also ranking as the second-highest scoring pair from any single recruiting class in NCAA history.

- Peck joined the Roadrunners alongside sixth-year head coach Steve Henson in 2016-17 after a diverse coaching resume accrued at all levels of basketball. He spent five years as the head coach at prep powerhouse Findlay Prep in Henderson, Nev., posting a combined 157-8 (.950) record as the winningest head coach in program history, including a perfect 33-0 season in 2009 and three ESPN National High School Championships (2009, 2010, 2012) and a national runner-up finish (2008). He then served as the head coach of the NBA D-League's Idaho Stampede, an affiliate of the Portland Trail Blazers, from 2012-14. He also served as an assistant coach at Santa Clara (2015-16), UNLV (2003-06), Saginaw Valley State (1998-03) and Northwood University (1997-98).
- The workshop will be led by founder and CEO of Renaissance Search and Consulting, Herb Courtney, who has led a number of national collegiate head coaching searches. The inaugural Next Up Initiative in 2020 was led by Katy Young Staudt of Turnkey Search.
- The mission of the DEI Alliance is to use its platform as leaders in sports to impact change in the
  profession and their communities.

#### **UTSA MILESTONE WATCH**

| UTSA CAR | EER REBOUNDING LIST  |      |       |            |
|----------|----------------------|------|-------|------------|
| RK       | PLAYER               | REB. | GAMES | YEARS      |
| 1.       | Byron Frohnen        | 912  | 132   | 2016-19    |
| 2.       | Jeromie Hill         | 842  | 122   | 2010-15    |
| 3.       | Leon Watson          | 794  | 108   | 1996-00    |
| 4.       | McEverett Powers     | 760  | 115   | 1998-02    |
| 5.       | Devin Brown          | 751  | 105   | 1998-02    |
| 6.       | Derrick Gervin       | 684  | 80    | 1982-85    |
| 7.       | Bruce Wheatley       | 668  | 83    | 1987-90    |
| 8.       | Keaton Wallace       | 554  | 125   | 2018-21    |
| 9.       | Nick Allen           | 563  | 129   | 2018-19    |
| 10.      | Devin Gibson         | 530  | 85    | 2007-11    |
| 11.      | Reggie Minnieweather | 517  | 113   | 1998-02    |
| 12.      | Jhivvan Jackson      | 497  | 115   | 2018-21    |
| 13.      | Calvin Haynes        | 467  | 108   | 1983-87    |
| 14.      | Taju Olajuwon        | 461  | 83    | 1989-92    |
| 15.      | Frank Hampton        | 452  | 59    | 1986-88    |
| 16.      | Tim Faulkner         | 442  | 101   | 1985-90    |
| 17.      | LeRoy Hurd           | 440  | 55    | 2002-04    |
| 18.      | Darren Webber        | 410  | 101   | 1993-97    |
| 19.      | Rodney Smith         | 390  | 56    | 1992-94    |
| 20.      | Ryan Bowie           | 386  | 62    | 2014-16    |
| 21.      | Jacob Germany        | 379  | 71    | 2019-Pres. |
| 22.      | Keith Horne          | 373  | 105   | 1988-92    |
| 23.      | Tom Oswald           | 370  | 107   | 1992-96    |
|          | Keith Spencer        | 370  | 57    | 2006-08    |
| 25.      | Marlon Anderson      | 365  | 56    | 1994-96    |
| 26.      | David President      | 359  | 109   | 2001-05    |
| 27.      | Cody Johnson         | 350  | 56    | 1994-96    |
| 28.      | Giovanni De Nicolao  | 346  | 100   | 2016-19    |
|          | Lennell Moore        | 346  | 54    | 1986-88    |
| 30.      | Lloyd Williams       | 343  | 110   | 1996-00    |
|          |                      |      |       |            |

YEARS

| RK | PLAYER      | BLOCKS |
|----|-------------|--------|
| 1  | Leon Watson | 192    |

**UTSA CAREER BLOCKS LIST** 

| 1   | Leon Watson      | 192 | 1996-00   |
|-----|------------------|-----|-----------|
| 2.  | Tim Faulkner     | 112 | 1985-90   |
| 3.  | McEverett Powers | 105 | 1998-02   |
| 4.  | Anthony Fuqua    | 93  | 2003-05   |
| 5.  | Tom Oswald       | 85  | 1992-96   |
| 6.  | Jeromie Hill     | 69  | 2010-15   |
|     | Jacob Germany    | 69  | 2019-Pres |
| 8.  | Taju Olajuwon    | 66  | 1989-92   |
| 9.  | Derrick Gervin   | 65  | 1982-85   |
| 10. | Rick Doyle       | 60  | 1982-84   |

| UTSA CARI | ER SCORING LIST      |        |       |           |
|-----------|----------------------|--------|-------|-----------|
| RK        | PLAYER               | POINTS | GAMES | YEARS     |
| 1         | Jhivvan Jackson      | 2,551  | 115   | 2017-21   |
| 2         | Keaton Wallace       | 2,080  | 125   | 2017-21   |
| 3         | Devin Brown          | 1,922  | 105   | 1998-02   |
| 4         | Derrick Gervin       | 1,691  | 80    | 1982-85   |
| 5         | Devin Gibson         | 1,681  | 119   | 2007-11   |
| 6         | Jeromie Hill         | 1,674  | 122   | 2010-15   |
| 7         | Keith Horne          | 1,459  | 105   | 1988-92   |
| 8         | McEverett Powers     | 1,307  | 115   | 1998-02   |
| 9         | Ronnie Ellison       | 1,284  | 81    | 1989-92   |
| 10        | Leon Watson          | 1,221  | 108   | 1996-00   |
| 11        | Marlon Anderson      | 1,150  | 56    | 1994-96   |
| 12        | Calvin Haynes        | 1,143  | 108   | 1983-87   |
| 13        | Melvin Johnson III   | 1,113  | 92    | 2009-12   |
| 14        | Frank Hampton        | 1,067  | 59    | 1986-88   |
| 15        | Ike Thornton         | 1,064  | 108   | 1981-85   |
| 16        | LeRoy Hurd           | 1,027  | 55    | 2002-04   |
| 17        | Steve Meyer          | 1,001  | 67    | 1996-99   |
| 18        | Kannon Burrage       | 984    | 64    | 2011-13   |
| 19        | Ryan Bowie           | 965    | 62    | 2014-16   |
| 20        | Lloyd Williams       | 957    | 110   | 1996-00   |
| 21        | Reggie Minnieweather | 950    | 113   | 1998-02   |
| 22        | Nick Allen           | 899    | 129   | 2015-19   |
| 23        | Dion Pettus          | 883    | 114   | 1985-89   |
|           | Eric Cooper          | 883    | 54    | 1987-89   |
| 25        | Byron Frohnen        | 863    | 132   | 2016-20   |
| 26        | Thad Wordlaw         | 851    | 104   | 1992-96   |
| 27        | Roderic Hall         | 835    | 53    | 1996-98   |
| 28        | Giovanni De Nicolao  | 823    | 100   | 2016-19   |
| 29        | Bruce Wheatley       | 815    | 83    | 1987-90   |
| 30        | Rodney Smith         | 809    | 56    | 1992-94   |
| 31        | Darryl Eaton         | 805    | 55    | 1989-91   |
| 32        | Keon Lewis           | 801    | 57    | 2013-15   |
| 33        | Andre Owens          | 793    | 56    | 2004-06   |
| 34        | Michael Hale III     | 774    | 61    | 2012-13   |
| 35        | Afis Olajuwon        | 763    | 76    | 1991-94   |
| 36        | Darren Webber        | 756    | 101   | 1993-97   |
| 37        | Omar Johnson         | 729    | 61    | 2008-10   |
|           | Preston Ivory        | 729    | 86    | 1988-91   |
| 38        | Rapheal Posey        | 713    | 60    | 2003-05   |
| 39        | Tim Faulkner         | 710    | 101   | 1985-90   |
| 40        | Taju Olajuwon        | 676    | 83    | 1989-92   |
| 41        | Ike Akotaobi         | 673    | 81    | 1999-03   |
| 42        | Jon Havens           | 670    | 111   | 1999-03   |
| 43        | Morris Smith IV      | 665    | 62    | 2008-10   |
| 44        | Kurt Attaway         | 661    | 107   | 2003-07   |
| 45        | Rob Wallace          | 655    | 58    | 1991-93   |
| 46        | Justin Harbert       | 643    | 55    | 2003-05   |
| 47        | JACOB GERMANY        | 642    | 71    | 2019-PRES |
| 48        | Nick Allen           | 630    | 99    | 2016-19   |
| 49        | Cody Johnson         | 621    | 56    | 1994-96   |

Jordan Sims

620

118

2010-14

50



### **LAST TIME OUT**

#### BOX SCORE VS. DALLAS CHRISTIAN (1/3/22)

#### 10 Jason Makayabo 12 Tyjuan Battles 15 Tilyr Hobson 0-3 3-9 2-10 23:36 22 Joseph Allen G 27:25 3-7 2-8 1-3 4 5 3 0 0 1 0 1 0-1 2-5 1-1 0-2 2-5 1-2 Jarius Allen Jordan Harris Caleb Willis Micah Tucker 16:22 2-7 2-4 0-5 2-7 2-4 0-0 0-0 0-0 0-0 0-0 Jalen Perez 15:26 32 Kyle-Jared Malarchar 14:27 Royce Mende 18-69 8-26 4-6 9 19 28 16 9 48 14 19 11 2

| Shootin             | ng By Pe  | eriod  |
|---------------------|---|--|
| 1st FG%             | 5-30  | 16.7%  |
| 3PT%                | 1-12  | 8.3%   |
| FT%                 | 1-2   | 50%  |
| 2 <sup>nd</sup> FG% | 13-39   | 33.3%  |
| 3PT%                | 7-14  | 50.0%  |
| FT%                 | 3-4   | 75%  |
| GM FG%              | 18-69   | 26.1%  |
| 3PT%                | 8-26  | 30.8%  |
| FT%                 | 4-6   | 66.7%  |
| Dead                | Ball Rebo   | unds: 2, (   |
|                     |   |  |
|                     | 1st FG%<br>3PT%<br>FT%<br>2nd FG%<br>3PT%<br>FT%<br>GM FG%<br>3PT%<br>FT% | 3PT% 1-12<br>FT% 1-2<br>2 <sup>nd</sup> FG% 13-39<br>3PT% 7-14<br>FT% 3-4<br>GM FG% 18-69<br>3PT% 8-26 |

| Technical | Fouls:Perez | 2 <sup>nd</sup> 13:42 |
|-----------|-------------|-----------------------|
|           |             |                       |

| rs# | · - 101            |   | Re    | cord: 7 | -7    |       |    |     |     |    |     |     |    |    |    |     |     |     |
|-----|--------------------|---|-------|---------|-------|-------|----|-----|-----|----|-----|-----|----|----|----|-----|-----|-----|
|     |                    |   |       | FG      | 3P    | FT    | Re | bou | nds | Fo | uls | TP  | ۸. | то | ст | Blo | cks | +/- |
| 10. | Name               |   | Min   | M-A     | M-A   | M-A   | OR | DR  | TOT | PF | FD  | 11- | AS | 10 | 31 | BS  | BA  | +/- |
| 11  | Lachlan Bofinger   | F | 22:41 | 3-4     | 0-0   | 0-0   | 6  | 4   | 10  | 0  | 0   | 6   | 2  | 0  | 0  | 0   | 0   | 23  |
| 24  | Jacob Germany      | С | 21:18 | 5-9     | 0-0   | 0-0   | 4  | 3   | 7   | 0  | 3   | 10  | 1  | 3  | 2  | 0   | 1   | 30  |
| 2   | Aleu Aleu          | G | 18:36 | 5-7     | 2-4   | 1-2   | 2  | 3   | 5   | 2  | 1   | 13  | 2  | 3  | 0  | 0   | 0   | 27  |
| 21  | Jordan Ivy-Curry   | G | 17:51 | 5-13    | 5-10  | 2-2   | 0  | 1   | 1   | 0  | 2   | 17  | 2  | 2  | 2  | 1   | 0   | 34  |
| 22  | Christian Tucker   | G | 23:32 | 1-7     | 1-5   | 2-2   | 0  | 9   | 9   | 1  | 1   | 5   | 6  | 3  | 1  | 1   | 0   | 30  |
| 1   | Darius McNeill     |   | 17:20 | 5-8     | 1-3   | 2-2   | 2  | 7   | 9   | 2  | 2   | 13  | 3  | 1  | 1  | 2   | 0   | 21  |
| 4   | Josh Farmer        |   | 22:35 | 3-6     | 1-1   | 0-0   | 4  | 5   | 9   | 2  | 2   | 7   | 0  | 5  | 0  | 1   | 1   | 34  |
| 10  | Erik Czumbel       |   | 13:15 | 1-2     | 1-2   | 0-0   | 0  | 2   | 2   | 1  | 2   | 3   | 2  | 0  | 1  | 1   | 0   | 20  |
| 20  | Lamin Sabally      |   | 15:54 | 5-7     | 4-4   | 1-2   | 2  | 4   | 6   | 0  | 1   | 15  | 2  | 2  | 0  | 2   | 0   | 23  |
| 32  | Isaiah Addo-Ankrah |   | 13:26 | 1-6     | 1-4   | 2-2   | 0  | 1   | 1   | 0  | 1   | 5   | 0  | 1  | 0  | 1   | 0   | 19  |
| 13  | Artan Jabbar       |   | 13:32 | 3-7     | 1-4   | 0-0   | 0  | 2   | 2   | 2  | 0   | 7   | 1  | 1  | 0  | 0   | 0   | 4   |
| ear | n                  |   |       |         |       |       | 1  | 1   | 2   |    |     | 0   |    | 0  |    |     |     |     |
| ota | ıls                |   |       | 37-76   | 17-37 | 10-12 | 21 | 42  | 63  | 10 | 15  | 101 | 21 | 21 | 7  | 9   | 2   | 53  |

|   | Shooti              | ng By Pe  | eriod      |
|---|---------------------|-----------|------------|
| - | 1st FG%             | 19-42     | 45.2%      |
| 8 | 3PT%                | 12-24     | 50.0%      |
| ) | FT%                 | 5-6       | 83.3%      |
| 7 | 2 <sup>nd</sup> FG% | 18-34     | 52.9%      |
| 4 | 3PT%                | 5-13      | 38.5%      |
| ) | FT%                 | 5-6       | 83.3%      |
| 1 | GM FG%              | 37-76     | 48.7%      |
| 1 | 3PT%                | 17-37     | 45.9%      |
| ) | FT%                 | 10-12     | 83.3%      |
| 3 | Dead                | Ball Rebo | unds: 1, ( |
|   |                     |           |            |

Technical Fouls: Farmer 2<sup>nd</sup>13:42

|                 | DCC UTSA                    |               |  |  |  |
|-----------------|-----------------------------|---------------|--|--|--|
| iggest lead     | 0 (1st 20:00) 56 (2nd 6:11) |               |  |  |  |
| est Scoring Run | 7(2 <sup>nd</sup> 4:28)     | 14(1st 14:50) |  |  |  |
| ead Changes     | 0                           |               |  |  |  |
| imes Tied       | 0                           |               |  |  |  |
| ime with Lead   | 00:00 39:18                 |               |  |  |  |

| Points from   | DCC | UTSA | Period by Period Scoring |    |     |     |  |  |  |  |
|---------------|-----|------|--------------------------|----|-----|-----|--|--|--|--|
| Turnovers     | 9   | 25   |                          |    | 2nd |     |  |  |  |  |
| Paint         | 12  | 36   | DCC                      |    |     | 40  |  |  |  |  |
| Second Chance | 4   | 27   | DCC                      | 12 | 36  | 48  |  |  |  |  |
| Fast Breaks   | 14  | 27   | UTSA                     | ee | 46  | 101 |  |  |  |  |
| Rench         | 22  | 5    | UISA                     | 55 | 46  | 101 |  |  |  |  |

#### RECAP

UTSA 101, DALLAS CHRISTIAN 48 // JAN. 3 // SAN ANTONIO // CONVOCATION CENTER

**SAN ANTONIO** -- Five UTSA men's basketball standouts reached double figures and 11 scored in a balanced 101-48 win over Dallas Christian in the non-conference finale for the Roadrunners, on Monday night at the Convocation Center.

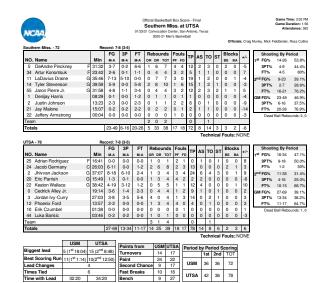
UTSA (7-7) cruised to the win in its non-conference finale, with five players reaching double figures, 11 scoring and eight knocking down 3-pointers. UTSA had a 25-2 run in the first half, held Dallas Christian to a program-record for fewest points in a half and built a 55-12 lead at halftime.

Dallas Christian played their 14th exhibition of the 2021-22 season and their fifth against a Division I foe, also falling in exhibitions at Texas A&M, Tarleton State, Northwestern State and UIW.

Lamin Sabally had a career-high 15 points with six rebounds and two assists. Darius McNeill, a native of Houston, had a UTSA career-high 13 points with nine rebounds and three assists. Jacob Germany, a native of Kingston, Okla., had eight points and seven rebounds. Jordan Ivy-Curry, a sophomore guard from La Marque, Texas, finished with 17 points, including five made 3-pointers. Lachlan Bofinger had a team-leading 10 rebounds, adding six points. Christian Tucker finished with five rebounds, and career highs with nine rebounds and six assists. Artan Jabbar had seven points, Isaiah Addo-Ankrah had five points. Josh Farmer finished with nine points and nine rebounds.

### LAST TIME VS. SOUTHERN MISS

### BOX SCORE VS. SOUTHERN MISS (1/23/21)



#### **RECAP**

UTSA 78, SOUTHERN MISS 72 // JAN. 23, 2021 // SAN ANTONIO // CONVOCATION CENTER

**SAN ANTONIO** -- Jhivvan Jackson's 24 led four in double figures, pacing UTSA men's basketball past Southern Miss 78-72 — sweeping the two-game series — on Saturday afternoon at the Convocation Center.

UTSA (7-8, 3-5 Conference USA) pulled even with Southern Miss (7-8, 3-5 C-USA) in the standings and improved to 7-1 at home in 2020-21. UTSA owns a 51-17 mark at home under head coach Steve Henson. UTSA posted a 70-64 win over the Golden Eagles in the opener on Friday.

A native of Bayamon, Puerto Rico, Jackson went for 24 on 8 of 18 shooting, including six 3-pointers, adding six assists and four rebounds. For UTSA's all-time leading scorer, it marked Jackson's 71st career game with 20 or more points. Last year, Jackson set a new C-USA record with 26.8 points per game.

Wallace, a native of Richardson, Texas, had 12 points, five rebounds and four assists. Jacob Germany – who had his third double-double of the year last night in the win over USM – had 13 points and eight rebounds.

Freshman Jordan Ivy-Curry sank a career-high three 3-pointers, part of a 14-point, four rebounds game in a career-high 27 minutes.

Cedrick Alley Jr. added seven points, four rebounds and one assist.

UTSA shot 39 percent in the win, while Southern Miss finished shooting 47 percent. UTSA was 13 of 34 from 3-point range, winning the rebounding battle 39-38.

The Golden Eagles were led by LaDavius Draine, who had 19, including four 3-pointers in the first half





#### **UTSA IN NCAA RANKINGS**

as of 1/4/22

|                                   | NCAA | C-USA |              |
|-----------------------------------|------|-------|--------------|
| Category                          | Rank | Rank  | <u>Value</u> |
| 3-pt Field Goal Attempts          | 138  | 9     | 309          |
| Assist Turnover Ratio             | 263  | 12    | 0.89         |
| Assists Per Game                  | 283  | 13    | 11.6         |
| Blocked Shots Per Game            | 172  | 7     | 3.2          |
| Defensive Rebounds per Game       | 173  | 8     | 25.79        |
| Fewest Fouls                      | 176  | 7     | 212          |
| Fewest Turnovers                  | 252  | 12    | 184          |
| Field-Goal Percentage             | 339  | 14    | 38.4         |
| Field-Goal Percentage Defense     | 254  | 11    | 44.0         |
| Free Throw Attempts               | 83   | 5     | 257          |
| Free Throws Made                  | 81   | 5     | 184          |
| Free-Throw Percentage             | 146  | 5     | 71.6         |
| Offensive Rebounds Per Game       | 3    | 1     | 15.07        |
| Personal Fouls Per Game           | 71   | 4     | 15.1         |
| Rebound Margin                    | 189  | 7     | 1.3          |
| Scoring Defense                   | 238  | 11    | 71.0         |
| Scoring Margin                    | 257  | 13    | -1.3         |
| Scoring Offense                   | 239  | 19    | 69.7         |
| Steals Per Game                   | 226  | 11    | 6.4          |
| Three Pt FG Defense               | 257  | 10    | 34.3         |
| Three-Point Field Goals Per Game  | 278  | 12    | 6.3          |
| Three-Point Field-Goal Percentage | 325  | 13    | 28.5         |
| Total 3-point FGM                 | 225  | 12    | 88           |
| Total Assists                     | 213  | 11    | 163          |
| Total Blocks                      | 136  | 6     | 45           |
| Total Rebounds                    | 18   | 2     | 572          |
| Total Rebounds Per Game           | 31   | 1     | 40.86        |
| Total Steals                      | 172  | 10    | 89           |
| Turnover Margin                   | 136  | 9     | 1.2          |
| Turnovers Forced                  | 121  | 7     | 14.36        |
| Turnovers Per Game                | 175  | 8     | 13.1         |
| Won-Lost Percentage               | 212  | 11    | 50.0         |

# UTSA INDIVIDUAL MISCELLANEOUS STATISTICS

| DOUBLE | FIGURE SC | ORING | GAMES |       |       |
|--------|-----------|-------|-------|-------|-------|
| Player | 18-19     | 19-20 | 20-21 | 21-22 | Total |

| Addo-Ankrah | Х | Х | -  | 0  | 0  |
|-------------|---|---|----|----|----|
| Aleu        | Χ | X | X  | 1  | 1  |
| Alley Jr.   | Χ | X | 4  | 4  | 8  |
| Bofinger    | Χ | X | 1  | 0  | 1  |
| Czumbel     | Χ | 4 | 2  | 0  | 6  |
| Deing       | Χ | X | Χ  | 11 | 11 |
| Farmer      | Χ | X | X  | 0  | 0  |
| Ford        | Χ | 0 | 0  | 0  | 0  |
| Germany     | Χ | 6 | 12 | 11 | 29 |
| lvy-Curry   | Χ | X | 6  | 7  | 13 |
| Jabbar ´    | Χ | Χ | X  | 0  | 0  |
| Johnson     | Χ | Χ | X  | -  | 0  |
| McNeill     | Χ | X | X  | 2  | 2  |
| Sabally     | Χ | Χ | X  | 1  | 1  |
| Tucker      | Х | X | Χ  | 1  | 1  |

### 20-POINT + SCORING GAMES Player 18-19 19-20 20-21 21-22 Total

| 0 |
|---|
|   |
| 0 |
| 1 |
| 0 |
| 0 |
| 4 |
| 0 |
| 0 |
| 4 |
| 2 |
| 0 |
| 0 |
| 0 |
| 0 |
| 9 |
|   |

### DOUBLE FIGURE REBOUNDING GAMES Player 18-19 19-20 20-21 21-22 Total

| Addo-Ankrah | Х | Х | 0 | 0 | 0 |
|-------------|---|---|---|---|---|
| Aleu        | Χ | X | Х | 0 | 0 |
| Alley Jr.   | Χ | X | 0 | 4 | 4 |
| Bofinger    | Χ | X | 1 | 2 | 3 |
| Czumbel     | Χ | 0 | 0 | 0 | 0 |
| Deing       | Χ | X | Х | 1 | 1 |
| Farmer      | Χ | X | Х | 0 | 0 |
| Ford        | Χ | 0 | 0 | 0 | 0 |
| Germany     | Χ | 2 | 5 | 2 | 9 |
| lvy-Curry   | Χ | X | 0 | 0 | 0 |
| Jabbar      | Χ | Χ | 0 | 0 | 0 |
| Johnson     | Χ | X | Х | - | 0 |
| McNeill     | Χ | X | Х | 0 | 0 |
| Sabally     | Χ | X | Х | 0 | 0 |
| Tucker      | Χ | X | Х | 0 | 0 |
|             |   |   |   |   |   |

### DOUBLE-DOUBLES Player 18-19 19-20 20-21 21-22 Total

| Addo-Ankrah | Х | Х | 0 | 0 | 0 |
|-------------|---|---|---|---|---|
| Aleu        | Х | Χ | X | 0 | 0 |
| Alley Jr.   | Χ | Χ | 0 | 2 | 2 |
| Bofinger    | Χ | X | 1 | 0 | 1 |
| Czumbel     | Χ | 0 | 0 | 0 | 0 |
| Deing       | Χ | X | Х | 1 | 1 |
| Farmer      | Χ | Χ | Х | 0 | 0 |
| Ford        | Χ | 0 | 0 | 0 | 0 |
| Germany     | Χ | 1 | 5 | 2 | 8 |
| lvy-Curry   | Х | Х | 0 | 0 | 0 |
| Jabbar ´    | Χ | Χ | 0 | 0 | 0 |
| Johnson     | Χ | Χ | Х | - | 0 |
| McNeill     | Х | Х | Х | 0 | 0 |
| Sabally     | Χ | Χ | Х | 0 | 0 |
| Tucker      | Х | Х | Х | 0 | 0 |
|             |   |   |   |   |   |

#### **UTSA SINGLE-GAME RECORDS**

#### **POINTS**

52 by Roderic Hall vs. Maine (12/6/97)

#### **FIELD GOALS MADE**

22 by Derrick Gervin vs. Baylor (1/2/85)

#### FIELD GOALS ATTEMPTED

33 by Jhivvan Jackson at ODU (2/6/20)

#### HIGHEST FIELD GOAL PERCENTAGE (min. 10 att.)

92.0% (12-13) by Leon Watson vs. Texas College (11/22/98)

#### **FREE THROWS MADE**

20 by McEverett Powers vs. Texas-Arlington (1/24/02)

#### FREE THROWS ATTEMPTED

26 by McEverett Powers vs. Texas-Arlington (1/24/02)

#### FREE THROW PERCENTAGE (min. 10 att.)

100% (15-15) by Keaton Wallace vs. TAMU-CC (12/3/19) 100% (14-14) by Afis Olajuwon vs. Sam Houston St. (1/9/93)

100% (13-13) by Keon Lewis vs. Texas A&M-Corpus Christi (11/23/13)

100% (12-12) by Keon Lewis vs. UTPA (12/7/13)

100% (12-12) by Jhivvan Jackson vs. Illinois State (12/21/19)

100% (12-12) by Jhivvan Jackson vs. UTEP (1/18/20)

100% (11-11) by Devin Gibson vs. Samford (12/20/10)

100% (10-10) by Jeff Beverly vs. Texas State (11/25/16)

100% (10-10) by Steve Meyer vs. UTPA (12/9/97)

100% (10-10) by Travis Gabbidon vs. Colgate (1/2/09)

100% (10-10) by Omar Johnson vs. Central Arkansas (2/11/09)

#### REBOUNDS

25 by Lennell Moore vs. Centenary (1/5/87)

#### **3-POINT FGS MADE**

10 by J.R. Harris at UAB (1/7/16)

#### **3-POINT FGS ATTEMPTED**

17 by Marlon Anderson vs. Colorado (12/22/95)

#### ASSISTS

14 by Issy Washington vs. Jarvis Christian (11/29/86)

#### **STEALS**

8 by Taju Olajuwon vs. Samford (1/19/91)

8 by Kurt Attaway vs. Southeastern Louisiana (3/5/04)

#### **BLOCKED SHOTS**

6 by Tom Oswald vs. UL Monroe (1/20/96)

#### **TURNOVERS**

12 by Andrew Francis vs. Northwestern St. (1/13/07)

12 by Devin Gibson vs. Arkansas (12/12/07)



# MISCELLANEOUS STATISTICS

| Current StreakWon 1                                      |
|--|
| Current Home StreakWon 1                                 |
| Current Road/Neutral StreakLost 2                        |
| Last Win Jan. 3, 2022 vs. Dallas Christian (101-48)      |
| Last Home Win Jan. 3, 2022 vs. Dallas Christian (101-48) |
| Last Road Win Feb. 6, 2021 at FIU (90-47)                |
| Last Neutral Win Dec. 11, 2021 vs. Sam Houston (78-73)   |
| Last LossJan. 3, 2022 vs. UAB (87-59)                    |
| Last Home Loss Dec. 17, 2021 vs. UTRGV (68-50)           |
| Last Road LossJan. 3, 2022 vs. UAB (87-59)               |
| Last Neutral Loss March 11, 2021 vs. WKU (80-67)         |

#### **2021-22 RECORD BY STARTING LINEUP**

| Alley, Deing, Germany, Ivy-Curry, McNeill  | 3-3 |
|--|-----|
| Alley, Deing, Germany, Ivy-Curry, Sabally  | 3-1 |
| Bofinger, Czumbel, Deing, Germany, Sabally | 0-1 |
| Alley, Czumbel, Deing, Germany, Sabally    | 0-1 |
| Aleu, Alley, Deing, Ivy-Curry, Germany     | 0-1 |
| Aleu, Bofinger, Ivy-Curry, Germany, Tucker | 1-0 |

#### **LEADING THE TEAM**

- Following is the number of times a player led UTSA in scoring, rebounding, assists and steals.
- If two or more players tied for the team lead, all were credited for that game:

| <u>Player</u>     | Pts. | Reb. | Ast. | Stl. |
|-------------------|------|------|------|------|
| Isiah Addo-Ankrah | 0    | 0    | 0    | 1    |
| Aleu Aleu         | 0    | 1    | 1    | 0    |
| Cedrick Alley Jr. | 1    | 4    | 0    | 4    |
| Lachlan Bofinger  | 0    | 3    | 0    | 1    |
| Erik Czumbel      | 0    | 0    | 7    | 1    |
| Dhieu Deing       | 6    | 1    | 2    | 5    |
| Josh Farmer       | 0    | 1    | 0    | 1    |
| Phoenix Ford      | 0    | 0    | 0    | 0    |
| Jacob Germany     | 4    | 3    | 1    | 3    |
| Jordan Ivy-Curry  | 3    | 0    | 6    | 4    |
| Artan Jabbar      | 0    | 0    | 0    | 0    |
| Azavier Johnson   | 0    | 0    | 0    | 0    |
| Darius McNeill    | 0    | 0    | 1    | 1    |
| Lamin Sabally     | 0    | 1    | 0    | 0    |
| Christian Tucker  | 0    | 0    | 3    | 1    |
| ·                 |      |      |      |      |

#### **UTSA SPECIALTY STATISTICS**

| ——— POINTS VIA ———     |        |        |       |       |       |      |       |            |                            |  |
|------------------------|--------|--------|-------|-------|-------|------|-------|------------|----------------------------|--|
| OPPONENT               | T/0    | 2ND CH | PAINT | FASTB | BENCH | TIES | LEADS | W-L, SCORE | LEADS OVERCOME             |  |
| Trinity                | 8      | 18     | 52    | 32    | 24    | 2    | 5     | W, 97-66   | trailed 7 - 1st - 13:55    |  |
| at Oklahoma            | 6      | 8      | 10    | 4     | 10    | 1    | 1     | L, 44-96   | lost 2 - 1st - 17:02       |  |
| Texas A&M-Commerece    | 16     | 11     | 34    | 12    | 9     | 6    | 6     | L, 62-65   | lost - 7 - 2nd- 14:27      |  |
| Denver                 | 9      | 8      | 36    | 12    | 8     | 1    | 1     | W, 78-64   | trailed 7 - 1st - 11:48    |  |
| IUPUI                  | 13     | 14     | 24    | 10    | 5     | 1    | 2     | W, 60-57   | trailed 10 - 2nd - 6:44    |  |
| Texas A&M-Corpus Chris | sti 16 | 14     | 26    | 17    | 12    | 0    | 0     | L, 58-77   | wire-to-wire loss          |  |
| Lamar                  | 12     | 11     | 32    | 14    | 21    | 0    | 1     | W, 79-73   | trailed by 2 - 1st- 19:44  |  |
| St. Mary's             | 9      | 13     | 36    | 32    | 20    | 1    | 2     | W, 75-65   | trailed by 5 - 1st - 15:16 |  |
| at Grand Canyon        | 5      | 20     | 28    | 3     | 6     | 2    | 4     | L, 71-74   | lost - 12 - 1st - 9:50     |  |
| Sam Houston            | 11     | 0      | 30    | 4     | 5     | 3    | 0     | W, 78-73   | wire-to-wire win           |  |
| UTRGV                  | 18     | 17     | 30    | 9     | 25    | 0    | 1     | L, 50-68   | lost - 6 - 2nd - 17:44     |  |
| at Illinois State      | 13     | 12     | 32    | 9     | 20    | 0    | 1     | L, 64-81   | lost - 3 - 1st - 18:55     |  |
| at UAB                 | 14     | 7      | 34    | 4     | 14    | 0    | 0     | L, 59-87   | lost - 3 - 1st - 19:37     |  |
| Dallas Christiasn      | 25     | 27     | 36    | 27    | 52    | 0    | 0     | W, 101-48  | wire-to-wire win           |  |
|                        |        |        |       |       |       |      |       |            |                            |  |

| GAME MARC                | SINS |   |     |              |    |   |     |   |   |    |    |    |    |    |     |  |
|--------------------------|------|---|-----|--------------|----|---|-----|---|---|----|----|----|----|----|-----|--|
|                          | 1    | 2 | 3   | 4            | 5  | 6 | 7   | 8 | 9 | 10 | 11 | 12 | 13 | 14 | 15+ |  |
| Wins by                  | -    | - | 1   | -            | 1  | 1 | -   | - | - | 1  | -  | -  | -  | 1  | 2   |  |
| Losses by                | -    | - | 2   | -            | -  | - | -   | - | - | -  | -  | -  | -  | -  | 5   |  |
| UTSA IN GAMES DECIDED BY |      |   |     |              |    |   |     |   |   |    |    |    |    |    |     |  |
| 1-5 points               | 2-2  |   | 11- | 11-19 points |    |   | 2-3 |   |   |    |    |    |    |    |     |  |
| 6-10 points              | 2-0  |   | 20  | or moi       | re |   | 1-2 |   |   |    |    |    |    |    |     |  |
|                          |      |   |     |              |    |   |     |   |   |    |    |    |    |    |     |  |

### **UTSA TOP INDIVIDUAL PERFORMANCES**

| POINTS | 27, twice, last Dheiu Deing | REBOUNDS | 14, Cedrick Alley Jr.      | ASSISTS | 6, twice, last Christian Tucker |
|--------|-----------------------------|----------|----------------------------|---------|---------------------------------|
|        | vs. St. Mary's (11/29/21)   |          | vs. IUPUI (11/17/21)       |         | vs. Dallas Christian (1/3/22)   |
| STEALS | 4, Cedrick Alley            | BLOCKS   | 3, Jacob Germany           |         |                                 |
|        | vs. Sam Houston (12/11/21)  |          | vs. Sam Houston (12/11/21) |         |                                 |



# PERSONAL DATA Birthplace: Junction City, Kan. Wife: Cindy Sons: Quinton, Pearson

### **STEVE HENSON**

Kansas State, 1990 | Sixth Season @ UTSA & Overall 86-86 career record | 62-21 Home

#### 2021-22

- Led UTSA to a 15-11 record and a 9-7 mark in Conference USA.
- Opened the year 5-8 but finished with a fury 10-3 record.
- After inserting Jordan Ivy-Curry into the starting lineup, UTSA went 8-2.
- Jhivvan Jackson and Keaton Wallace finished their careers as two of the top scorers in college basketball history, ranking
   1-2 in UTSA history. The pair finished their careers as the second-highest scoring duo among a single recruiting class in NCAA history.
- Jackson finished his career as the 52nd highest scorer in NCAA history, winning three straight C-USA scoring crowns.
   Wallace ranked among the NCAA's top 475 all-time scorers.
- Ivy-Curry finished his season as a selection for the C-USA All-Freshman Team.

#### 2019-20

- Roadrunners finished the year 13-19 and 7-11 in Conference USA, earning a berth in the league tournament.
- Team was paced by the nation's No. 2 leading scorer, Jackson, who shattered UTSA and C-USA single-season scoring average records with 26.8 points per game.
- Jackson broke the UTSA career and season scoring, and career and season field goals and 3-pointers made records during his junior season.
- Wallace combined with Jackson to average 45.6 points per game, the third-highest scoring duo in the nation and the tops among NCAA backcourts for the second consecutive year. The pair earned All-Conference USA honors.
- Senior forward Byron Frohnen Henson's first signee after taking the job in 2016 broke the UTSA career rebounding, games started and games played record, while starting 132 consecutive games over his four-year career.

#### 2018-19

- Led UTSA to a second-place finish in Conference USA.
- Jackson and Wallace combined to lead the nation's backcourts in scoring average (43.1 points per game).
- Jackson won the C-USA scoring crown, with the duo named all-district by the NABC.
- Helped the Roadrunners move into the top pod of C-USA's inaugural bonus play.

#### 2017-18

### 2017-18 CONFERENCE USA COACH OF THE YEAR

- Guided UTSA to an 20-15 overall record -- the program's most wins since 2010-11.
- Led UTSA to the CollegeInsider.com Postseason Tournament (CIT), which was UTSA's first postseason appearance since the 2011 NCAA Tournament.
- CIT first round win was the second postseason victory in program and UTSA athletics history.
- Won an opening round C-USA tournament game for second consecutive season -- UTSA's only two C-USA tourney wins since joining the conference.
- 11 Conference USA wins was the most by the Roadrunners since joining C-USA.
- Plus-six win improvement over last season after a plus-nine win improvement in year one.
- Developed Conference USA Freshman of the Year Jhivvan Jackson and Conference USA Sixth Player of the Year Deon Lyle. Jackson was also a second team All-Conference USA and All-Freshman Team selection. Keaton Wallace was an All-Freshman Team honoree.
- Led the Roadrunners to the No. 5 seed in the Conference USA Championship after being selected ninth in the preseason poll.
- Posted an 11-3 home record and won five C-USA road games.
- UTSA broke school record for 3-pointers in a season with 353.
- · Led UTSA to a top-200 RPI ranking.
- Has recruited and coached four of UTSA's top 10 freshman scorers, including Jackson (record holder) and Wallace (fourth).

#### **COACHING EXPERIENCE**

2016-Present: Head Coach, UTSA 2011-16: Assistant Coach, Oklahoma

2004-11: Assistant Coach, UNLV

2003-04: Assistant Coach, South Florida

2002-03: Assistant Coach, Atlanta Hawks

2001-02: Advance Scout, Atlanta Hawks 1999-2000: Assistant Coach, Illinois

#### PLAYING EXPERIENCE

Professional

1999: Scavolini Pesaro (Italy)

1999: Detroit Pistons

1998-99: Panionios (Greece)

1998: Detroit Pistons

1997-98: Grand Rapids Hoops (CBA)

1995-97: Virtus Roma (Italy)

1994-95: Portland Trail Blazers

1994: Mexico City Aztecas (CBA)

1994: Fargo-Moorhead Fever (CBA)

1993-94: Rapid City Thrillers (CBA)

1993: Charlotte Hornets

1992-93: Atlanta Hawks

1992: La Crosse Catbirds (CBA)

1990-92: Milwaukee Bucks

Collegiate

1986-90: Kansas State

High School

1982-86: McPherson [Kan.] High School

#### **TEAM**

### Played a ranked team

vs. #25 Middle Tennessee (L, 86-70) (03/09/17)

#### Beat a ranked team

at #13 Arizona State (W, 87-85) (12/18/94)

#### Lost to a ranked team at home

vs. #18 Arkansas (L, 42-71) (11/30/81)

#### Lost to a ranked team on road

at #17 Utah State (L, 50-82) (11/19/19)

#### Lost to a ranked team at neutral site

vs. #25 Middle Tennessee (L, 86-70) (03/09/17)

#### Played an overtime game

vs. WKU (L, 73-77) (2/15/20)

#### Played a double-overtime game

at Charlotte (L, 108-114) (02/25/16)

#### Scored 130+ points

UTSA: 136 vs. East Central (W, 136-68) (11/22/08) Opp: N/A

#### Scored 120+ points

UTSA: 123 vs. SW Adventist (W, 123-43) (3/4/21) Opp: 121 vs. Centenary (L, 116-121) (1/4/90)

#### Scored 110+ points

UTSA: 116 at Marshall (W, 116-106) (2/2/19) Opp: 114 at Charlotte (L, 108-114) (02/25/16)

#### Scored 100+ points

UTSA: 101 vs. Dallas Christian (W, 101-48) (1/3/22) Opp: 105, Oklahoma (L, 105-66) (12/3/20)

#### Scored 90+ points

UTSA: 97, vs. Trinity (W, 97-66) (11/9/21) Opp: 96, Oklahoma (L, 96-44) (11/12/21)

#### Scored less than 50 points

UTSA: 44, at Oklahoma (11/12/21)

# Opp: 47, FIU (2/6/21) Shot 70+ percent from field

UTSA: N/A

Opp: 70.0% (42-60), UAB (1/07/16)

#### Shot 60+ percent from field

UTSA: 64.6% (51-79), vs. SW Adventist (3/4/21) Opp: 60.0 (36-60), S. Dakota State (11/20/18)

#### Shot 50+ percent from field

UTSA: 57.6% (38-66), vs. UAB (1/27/21)

#### Opp: 55.0% (33-60), Illinois State (12/21/21)

**Shot less than 40 percent from field** UTSA: 34.9% (22-63), at UAB (1/1/22)

Opp: 34.7% (25-72), St. Mary's (11/29/21)

#### Shot less than 30 percent from field

UTSA: 29.5% (18-61), at UTEP (1/30/21)

#### Opp: 26.1% (18-69), Dallas Christian (1/3/22) Shot less than 25 percent from field

UTSA: 25.7% (19-74), UTRGV (12/17/21) Opp: 23.8% (15-63), Jarvis Christian (1/25/12)

#### Did not make a 3-pointer

UTSA: vs. Texas (1/05/94) Opp: at Nicholls (1/14/09)

Won by 20+ points

UTSA: (31) (97-66), vs. Trinity (11/9/21) Opp: (28) (87-59), at UAB (1/2/22)

#### THE LAST TIME ...

#### Won by 30+ points

UTSA: (43) (90-47), at FIU (2/6/21) Opp: (39) 105-66, Oklahoma (12/3/20)

#### Won by 40+ points

UTSA: (43) (90-47), at FIU (2/6/21) Opp: (66) 50-116 at Texas (12/08/15)

#### Won by 50+ points

UTSA: (53) 101-48, vs. Dallas Christian (1/3/22) Opp: (52) 96-44, Oklahoma (11/12/21)

#### Won by 60+ points

UTSA: (80) 123-43 vs. SW Adventist (3/4/21) Opp: (66) 50-116 at Texas (12/08/15)

#### Scored 50+ points in a half

UTSA: 55 (1st), W, 101-48), vs. Dallas Christian (1/3/22) Opp: 63 (2nd), L, 96-44 at Oklahoma (11/12/21)

#### Scored 50 points in both halves

UTSA: 62 (1st), 63 (2nd) 125-64 vs. Ottawa (11/30/17) Opp: 51 (1st), 54 (2nd) 105-66, Oklahoma (12/3/20)

#### Had 5+ players score in double digits

UTSA: Aleu Aleu (13), Jordan Ivy-Curry (17), Darius McNeill (13), Jacob Germany (10), Lamin Sabally (15), vs. Dallas Christian (1/3/22)

Opp: Mikel Beyers (20), West (15), Taylor (12), Kinsey (10), Williams (10), Marshall (3/7/20)

#### Had 2+ 20-point scorers

UTSA: Jhivvan Jackson (23), Keaton Wallace (23), vs. SW Adventist (3/4/21)

Opp: Bryson Williams (24), Souley Boum (24), UTEP (1/28/21)

#### Had 3+ 20-point scorers

UTSA: Jhivvan Jackson (20), Byron Frohnen (21), Keaton Wallace (21), at HBU (11/26/18)

Opp: Donovan Sims (24), Antonio Green (21), James Hawthorne (20), MT (1/17/19)

#### **PLAYER**

#### Scored 50+ points

UTSA: 52, Roderic Hall, vs. Maine (12/6/97) Opp: 61, Wayman Tisdale, Oklahoma (12/28/83)

#### Scored 40+ points

UTSA: 45, Jhivvan Jackson, at ODU (2/6/20)
Opp: 41,Mike Daum, South Dakota State (11/20/18)

#### Scored 30+ points

UTSA: 30, Keaton Wallace, vs. WKU (3/11/21) Opp: 36, Travis Evee, Rice (1/1/21)

#### Recorded a triple-double

UTSA: Devin Gibson, (28 pts, 10 reb, 10 ast) vs. Samford (3/9/11) Opp: Maurice Baker, Oklahoma State (19 pts, 14 reb, 10 ast) (1/3/01)

#### Recorded a double-double

UTSA: Jacob Germany (26 pts, 10 reb), at UAB (1/1/22) Opp: Antonio Reeves (21 pts, 10 reb), Illinois State (12/21/21)

#### Two players recorded a double-double

UTSA: Cedrick Alley (24 pts, 11 reb), Jacob Germany (18 pts, 10 reb), at Grand Canyon (12/2/21)

Opp: Jamal Bieniemy (16 pts, 10 reb), Keonte Kennedy (10 pts, 14 reb), UTEP (1/30/21)

#### Recorded 20+ rebounds

UTSA: 20, Clarence McGee, vs Hardin-Simmons (2/27/88) Opp: 22, Wayman Tisdale, Oklahoma (12/28/83)

#### Recorded 15+ rebounds

UTSA: 15, Jacob Germany, at ODU (2/6/20) Opp: 16, Jared Savage, WKU (2/15/20)

#### Recorded 20+pts/20+reb

UTSA: Clarence McGee (20 pts, 20 reb), vs. Hardin-Simmons (2/27/88) Opp: Wayman Tisdale (61 pts, 22 reb), Oklahoma, (12/28/83)

#### Recorded 10+ assists

UTSA: 10, Giovanni De Nicolao, vs. FAU (2/9/19) Opp: 11, Tyree Griffin, Southern Miss (3/9/19)

#### Made 8+ 3-pointers

UTSA: 8, Keaton Wallace, vs. UAB (3/11/20) Opp: 8, Travis Evee, Rice (1/1/21)

#### Made 15+ free throws

UTSA: 15, Keaton Wallace, vs. Texas A&M-Corpus Christi (12/3/19) Opp: 15, Akeem Richmond, East Carolina (2/8/14)

#### Made 10+ free throws

UTSA: 12, Jhivvan Jackson, at North Texas (1/23/20) Opp: 11, Jacolby Pemberton, Lousiana Tech (1/16/21)

#### Recorded 10+ blocks

UTSA: N/A

Opp: 13, Wojciech Myrda, Louisiana-Monroe (1/17/02)

#### Recorded 5+ blocks

UTSA: 5, Jacob Germany, vs. Southern Miss (1/22/21) Opp: 5, Osasumwen Osaghae, FIU (01/11/18)

#### Recorded 5+ steals

UTSA: 5, Keaton Wallace, vs. Wiley (11/22/19) Opp: 6, Dorian Lopez, St. Edwards (11/7/18)

#### Played every minute (regulation)

UTSA:Jhivvan Jackson vs. Charlotte (3/10/21) Opp: Taylan Grogan, Wiley College (11/22/19)

#### Two players played every minute (regulation)

UTSA: J.R. Harris, Ryan Bowie vs. Florida Atlantic (03/08/16) Opp: Taevion Kinsey, Marshall (2/13/20)

#### Played every minute (+0T)

UTSA: Jordan Sims, at Tulsa (3/2/14) Opp: Jared Savage, WKU (2/15/20)

#### Played every minute (+20T)

UTSA: N/A

Opp: Jon Davis, Charlotte (2/25/16)

#### **Fouled out**

UTSA: Phoenix Ford, vs. St. Mary's (11/29/21) Opp: Eric Lovett, FIU (2/5/21)

#### Two or more players fouled out

UTSA: Keaton Wallace, Erik Czumbel, at Oregon St. (12/16/20) Opp: Jame Harrison, Josh Nzeakor, vs. Lamar (3/14/18)






### **GAME-BY-GAME STARTING LINEUPS**

| OPPONENT                 | G      | G         | G/F       | G/F       | F/C     | RECORD BY LINEUP |
|--------------------------|--------|-----------|-----------|-----------|---------|------------------|
| Trinity                  | Deing  | McNeill   | lvy-Curry | Alley Jr. | Germany |                  |
| at Oklahoma              | Deing  | McNeill   | lvy-Curry | Alley Jr. | Germany |                  |
| Texas A&M-Commerece      | Deing  | McNeill   | lvy-Curry | Alley Jr. | Germany |                  |
| Denver                   | Deing  | McNeill   | lvy-Curry | Alley Jr. | Germany |                  |
| IUPUI                    | Deing  | McNeill   | lvy-Curry | Alley Jr. | Germany |                  |
| Texas A&M-Corpus Christi | Deing  | McNeill   | lvy-Curry | Alley Jr. | Germany | 3-3              |
| Lamar                    | Deing  | Sabally   | lvy-Curry | Alley Jr. | Germany |                  |
| St. Mary's               | Deing  | Sabally   | lvy-Curry | Alley Jr. | Germany |                  |
| at Grand Canyon          | Deing  | Sabally   | lvy-Curry | Alley Jr. | Germany |                  |
| vs. Sam Houston          | Deing  | Sabally   | lvy-Curry | Alley Jr. | Germany | 3-1              |
| UTRGV                    | Deing  | Sabally   | Czumbel   | Bofinger  | Germany | 0-1              |
| at Ilinois State         | Deing  | Sabally   | Czumbel   | Alley Jr. | Germany | 0-1              |
| at UAB                   | Deing  | lvy-Curry | Aleu      | Alley Jr. | Germany | 0-1              |
| Dallas Christian         | Tucker | lvy-Curry | Aleu      | Bofinger  | Germany | 1-0              |

# **CONVOCATION CENTER (OPENED: 1975; CAPACITY: 2,650)**



### **COMBINED STATISTICS**

| RECORD:        | OVERALL | HOME | AWAY | NEUTRAL |
|----------------|---------|------|------|---------|
| ALL GAMES      | 7-7     | 6-3  | 0-4  | 1-0     |
| CONFERENCE     | 0-1     | 0-0  | 0-1  | 0-0     |
| NON-CONFERENCE | 7-6     | 6-3  | 0-3  | 1-0     |

|    |                    |       |      |      | Total   |      | 3-Poir  | nt   | F-Thro  | w     |     | Rebou | ınds |      |     |    |     |     |     |     |     |      |
|----|--------------------|-------|------|------|---------|------|---------|------|---------|-------|-----|-------|------|------|-----|----|-----|-----|-----|-----|-----|------|
| ## | Player             | gp-gs | min  | avg  | fg-fga  | fg%  | 3fg-fga | 3fg% | ft-fta  | ft%   | off | def   | tot  | avg  | pf  | dq | а   | to  | blk | stl | pts | avg  |
| 03 | Dhieu Deing        | 13-13 | 366  | 28.2 | 68-192  | .354 | 28-100  | .280 | 35-46   | .761  | 20  | 54    | 74   | 5.7  | 17  | 0  | 18  | 27  | 2   | 18  | 199 | 15.3 |
| 24 | Jacob Germany      | 14-14 | 351  | 25.1 | 79-162  | .488 | 1-8     | .125 | 45-59   | .763  | 36  | 47    | 83   | 5.9  | 26  | 0  | 10  | 26  | 14  | 9   | 204 | 14.6 |
| 21 | Jordan Ivy-Curry   | 12-12 | 337  | 28.1 | 58-157  | .369 | 28-70   | .400 | 23-27   | .852  | 9   | 20    | 29   | 2.4  | 15  | 0  | 28  | 30  | 2   | 15  | 167 | 13.9 |
| 0  | Cedrick Alley Jr.  | 13-12 | 363  | 27.9 | 45-125  | .360 | 12-43   | .279 | 20-28   | .714  | 30  | 64    | 94   | 7.2  | 23  | 0  | 20  | 18  | 5   | 15  | 122 | 9.4  |
| 01 | Darius McNeill     | 11-6  | 216  | 19.6 | 20-45   | .444 | 3-15    | .200 | 9-11    | .818  | 3   | 17    | 20   | 1.8  | 19  | 0  | 15  | 9   | 3   | 7   | 52  | 4.7  |
| 02 | Aleu Aleu          | 6-2   | 86   | 14.3 | 7-24    | .292 | 3-11    | .273 | 9-10    | .900  | 7   | 9     | 16   | 2.7  | 10  | 0  | 6   | 6   | 0   | 2   | 26  | 4.3  |
| 22 | Christian Tucker   | 12-1  | 166  | 13.8 | 12-33   | .364 | 3-11    | .273 | 21-28   | .750  | 1   | 18    | 19   | 1.6  | 20  | 0  | 11  | 16  | 4   | 6   | 48  | 4.0  |
| 11 | Lachlan Bofinger   | 14-2  | 162  | 11.6 | 19-40   | .475 | 0-5     | .000 | 2-6     | .333  | 24  | 29    | 53   | 3.8  | 13  | 0  | 12  | 8   | 5   | 6   | 40  | 2.9  |
| 20 | Lamin Sabally      | 11-6  | 127  | 11.5 | 12-29   | .414 | 4-9     | .444 | 2-3     | .667  | 14  | 16    | 30   | 2.7  | 3   | 0  | 4   | 8   | 2   | 1   | 30  | 2.7  |
| 04 | Josh Farmer        | 11-0  | 118  | 10.7 | 10-35   | .286 | 2-10    | .200 | 6-9     | .667  | 15  | 19    | 34   | 3.1  | 11  | 0  | 2   | 12  | 2   | 1   | 28  | 2.5  |
| 12 | Phoenix Ford       | 11-0  | 158  | 14.4 | 9-22    | .409 | 1-2     | .500 | 3-14    | .214  | 18  | 16    | 34   | 3.1  | 27  | 2  | 6   | 7   | 2   | 4   | 22  | 2.0  |
| 10 | Erik Czumbel       | 14-2  | 299  | 21.4 | 9-34    | .265 | 1-12    | .083 | 6-11    | .545  | 4   | 25    | 29   | 2.1  | 25  | 0  | 28  | 10  | 3   | 5   | 25  | 1.8  |
| 13 | Artan Jabbar       | 4-0   | 23   | 5.8  | 3-10    | .300 | 1-7     | .143 | 0-2     | .000  | 0   | 2     | 2    | 0.5  | 2   | 0  | 3   | 1   | 0   | 0   | 7   | 1.8  |
| 32 | Isaiah Addo-Ankrah | 6-0   | 28   | 4.7  | 1-8     | .125 | 1-6     | .167 | 3-3     | 1.000 | 0   | 2     | 2    | 0.3  | 1   | 0  | 0   | 1   | 1   | 0   | 6   | 1.0  |
|    | Team               |       |      |      |         |      |         |      |         |       | 30  | 23    | 53   |      |     |    |     | 5   |     |     |     |      |
|    | Total              | 14    | 2800 |      | 352-916 | .384 | 88-309  | .285 | 184-257 | .716  | 211 | 361   | 572  | 40.9 | 212 | 2  | 163 | 184 | 45  | 89  | 976 | 69.7 |
|    | Opponents          | 14    | 2800 |      | 375-853 | .440 | 112-327 | .343 | 132-223 | .592  | 157 | 397   | 554  | 39.6 | 238 | 4  | 206 | 201 | 41  | 98  | 994 | 71.0 |

| TEAM STATISTICS        | UTSA    | OPP     |
|------------------------|---------|---------|
| SCORING                | 976     | 994     |
| Points per game        | 69.7    | 71.0    |
| Scoring margin         | -1.3    | -       |
| FIELD GOALS-ATT        | 352-916 | 375-853 |
| Field goal pct         | .384    | .440    |
| 3 POINT FG-ATT         | 88-309  | 112-327 |
| 3-point FG pct         | .285    | .343    |
| 3-pt FG made per game  | 6.3     | 8.0     |
| FREE THROWS-ATT        | 184-257 | 132-223 |
| Free throw pct         | .716    | .592    |
| F-Throws made per game | 13.1    | 9.4     |
| REBOUNDS               | 572     | 554     |
| Rebounds per game      | 40.9    | 39.6    |
| Rebounding margin      | +1.3    | -       |
| ASSISTS                | 163     | 206     |
| Assists per game       | 11.6    | 14.7    |
| TURNOVERS              | 184     | 201     |
| Turnovers per game     | 13.1    | 14.4    |
| Turnover margin        | +1.2    | -       |
| Assist/turnover ratio  | 0.9     | 1.0     |
| STEALS                 | 89      | 98      |
| Steals per game        | 6.4     | 7.0     |
| BLOCKS                 | 45      | 41      |
| Blocks per game        | 3.2     | 2.9     |
| ATTENDANCE             | 7561    | 21339   |
| Home games-Avg/Game    | 9-840   | 4-4560  |
| Neutral site-Avg/Game  | -       | 1-3100  |

| Score by Periods | 1st | 2nd | Totals |
|------------------|-----|-----|--------|
| UTSA             | 472 | 504 | 976    |
| Opponents        | 438 | 556 | 994    |

|   | Date     | Opponent             |   | Score  | Att. |
|---|----------|----------------------|---|--------|------|
|   | 11/09/21 | TRINITY (TX)         | W | 97-66  | 1302 |
|   | 11/12/21 | at Oklahoma          | L | 44-96  | 6320 |
|   | 11/15/21 | TEX. A&M-COMMERCE    | L | 62-65  | 914  |
| # | 11/16/21 | DENVER               | W | 78-64  | 848  |
| # | 11/17/21 | IUPUI                | W | 60-57  | 678  |
| # | 11/21/21 | A&M-CORPUS CHRISTI   | L | 58-77  | 1065 |
|   | 11/24/21 | LAMAR UNIVERSITY     | W | 79-73  | 758  |
|   | 11/29/21 | ST. MARY'S (TX)      | W | 75-65  | 970  |
|   | 12/02/21 | at Grand Canyon      | L | 71-74  | 6844 |
| ٨ | 12/11/21 | vs Sam Houston State | W | 78-73  | 3100 |
|   | 12/17/21 | UTRGV                | L | 50-68  | 748  |
|   | 12/21/21 | at Illinois St.      | L | 64-81  | 2345 |
| * | 01/01/22 | at UAB               | L | 59-87  | 2730 |
|   | 01/03/22 | DALLAS CHRISTIAN     | W | 101-48 | 278  |

<sup>\* =</sup> Conference game # = 210 San Antonio Shootout (San Antonio) ^ = Houston's Toyota Center

# **GAME HIGHS**

| Opponent             | Date     | Score  | Points               | Rebounds                      | Assists  | Steals   | Blocked shots   |
|----------------------|----------|--------|----------------------|-------------------------------|--|--|---|
| TRINITY (TX)         | 11/09/21 | 97-66  | 24-Jacob Germany     | 7-Cedrick Alley Jr.           | 6-Darius McNeill                                       | 3-Dhieu Deing<br>Erik Czumbel  | 2-Jacob Germany<br>Cedrick Alley Jr.                                |
| at Oklahoma          | 11/12/21 | 44-96  | 15-Dhieu Deing       | 5-Josh Farmer<br>Phoenix Ford | 3-Erik Czumbel   | 1-Cedrick Alley Jr.<br>Jordan Ivy-Curry<br>Josh Farmer<br>Darius McNeill | 1-Jacob Germany   |
| TEX. A&M-COMMERCE    | 11/15/21 | 62-65  | 16-Dhieu Deing       | 12-Cedrick Alley Jr.          | 4-Jordan Ivy-Curry                                     | 2-Dhieu Deing<br>Cedrick Alley Jr.                                       | 1-Lachlan Bofinger<br>Jacob Germany<br>Jordan Ivy-Curry             |
| DENVER               | 11/16/21 | 78-64  | 27-Jordan Ivy-Curry  | 11-Lachlan Bofinger           | 3-Jacob Germany<br>Erik Czumbel                        | 3-Jordan Ivy-Curry   | 1-Cedrick Alley Jr.<br>Lachlan Bofinger                             |
| IUPUI                | 11/17/21 | 60-57  | 20-Dhieu Deing       | 14-Cedrick Alley Jr.          | 4-Jordan Ivy-Curry                                     | 3-Dhieu Deing  | 1-Jacob Germany   |
| A&M-CORPUS CHRISTI   | 11/21/21 | 58-77  | 21-Jordan Ivy-Curry  | 7-Dhieu Deing                 | 3-Jordan Ivy-Curry<br>Erik Czumbel                     | 3-Jordan Ivy-Curry   | 1-Jacob Germany<br>Erik Czumbel<br>Cedrick Alley Jr.<br>Dhieu Deing |
| LAMAR UNIVERSITY     | 11/24/21 | 79-73  | 26-Dhieu Deing       | 5-Lachlan Bofinger            | 4-Jordan Ivy-Curry                                     | 2-Jacob Germany  | 2-Lachlan Bofinger<br>Christian Tucker                              |
| ST. MARY'S (TX)      | 11/29/21 | 75-65  | 27-Dhieu Deing       | 12-Cedrick Alley Jr.          | 4-Dhieu Deing  | 2-Dhieu Deing<br>Jacob Germany   | 1-Jacob Germany<br>Lachlan Bofinger<br>Erik Czumbel                 |
| at Grand Canyon      | 12/02/21 | 71-74  | 24-Cedrick Alley Jr. | 11-Cedrick Alley Jr.          | 2-Jordan Ivy-Curry<br>Christian Tucker<br>Erik Czumbel | 2-Cedrick Alley Jr.  | 1-Cedrick Alley Jr.   |
| vs Sam Houston State | 12/11/21 | 78-73  | 26-Deing, Dhieu      | 8-Jacob Germany               | 3-Jordan Ivy-Curry                                     | 4-Cedrick Alley Jr.  | 3-Jacob Germany   |
| UTRGV                | 12/17/21 | 50-68  | 16-Jacob Germany     | 9-Jacob Germany               | 4-Erik Czumbel   | 2-Dhieu Deing<br>Cedrick Alley Jr.                                       | 2-Jacob Germany   |
| at Illinois St.      | 12/21/21 | 64-81  | 17-Jacob Germany     | 7-Lamin Sabally               | 2-Christian Tucker<br>Dhieu Deing<br>Erik Czumbel      | 2-Lachlan Bofinger<br>Christian Tucker                                   | 1-Jacob Germany   |
| at UAB               | 01/01/22 | 59-87  | 26-Jacob Germany     | 10-Jacob Germany              | 2-Erik Czumbel<br>Aleu Aleu                            | 2-Dhieu Deing  | 1-Christian Tucker<br>Jacob Germany<br>Josh Farmer                  |
| DALLAS CHRISTIAN     | 01/03/22 | 101-48 | 17-Jordan Ivy-Curry  | 10-Lachlan Bofinger           | 6-Christian Tucker                                     | 2-Jordan Ivy-Curry<br>Jacob Germany                                      | 2-Lamin Sabally<br>Darius McNeill                                   |



### PER 40-MINUTE AVERAGES

| ## | Player             | min | fgm | fga  | pct  | 3fgm | 3fga | pct  | ftm | fta | pct   | oreb | dreb | treb | pf  | а   | to  | blk | stl | pts  |
|----|--------------------|-----|-----|------|------|------|------|------|-----|-----|-------|------|------|------|-----|-----|-----|-----|-----|------|
| 0  | Cedrick Alley Jr.  | 40  | 5.0 | 13.8 | .360 | 1.3  | 4.7  | .279 | 2.2 | 3.1 | .714  | 3.3  | 7.1  | 10.4 | 2.5 | 2.2 | 2.0 | 0.6 | 1.7 | 13.4 |
| 32 | Isaiah Addo-Ankrah | 40  | 1.4 | 11.4 | .125 | 1.4  | 8.6  | .167 | 4.3 | 4.3 | 1.000 | 0.0  | 2.9  | 2.9  | 1.4 | 0.0 | 1.4 | 1.4 | 0.0 | 8.6  |
| 02 | Aleu Aleu          | 40  | 3.3 | 11.2 | .292 | 1.4  | 5.1  | .273 | 4.2 | 4.7 | .900  | 3.3  | 4.2  | 7.4  | 4.7 | 2.8 | 2.8 | 0.0 | 0.9 | 12.1 |
| 11 | Lachlan Bofinger   | 40  | 4.7 | 9.9  | .475 | 0.0  | 1.2  | .000 | 0.5 | 1.5 | .333  | 5.9  | 7.2  | 13.1 | 3.2 | 3.0 | 2.0 | 1.2 | 1.5 | 9.9  |
| 10 | Erik Czumbel       | 40  | 1.2 | 4.5  | .265 | 0.1  | 1.6  | .083 | 8.0 | 1.5 | .545  | 0.5  | 3.3  | 3.9  | 3.3 | 3.7 | 1.3 | 0.4 | 0.7 | 3.3  |
| 03 | Dhieu Deing        | 40  | 7.4 | 21.0 | .354 | 3.1  | 10.9 | .280 | 3.8 | 5.0 | .761  | 2.2  | 5.9  | 8.1  | 1.9 | 2.0 | 3.0 | 0.2 | 2.0 | 21.7 |
| 04 | Josh Farmer        | 40  | 3.7 | 12.2 | .306 | 0.7  | 3.4  | .200 | 2.0 | 3.1 | .667  | 5.1  | 6.4  | 11.5 | 3.7 | 0.7 | 4.1 | 0.7 | 0.3 | 10.2 |
| 12 | Phoenix Ford       | 40  | 2.3 | 5.6  | .409 | 0.3  | 0.5  | .500 | 0.8 | 3.5 | .214  | 4.6  | 4.1  | 8.6  | 6.8 | 1.5 | 1.8 | 0.5 | 1.0 | 5.6  |
| 24 | Jacob Germany      | 40  | 8.9 | 18.3 | .484 | 0.1  | 0.9  | .125 | 5.1 | 6.7 | .763  | 4.1  | 5.4  | 9.5  | 3.0 | 1.1 | 3.0 | 1.6 | 1.0 | 23.0 |
| 21 | Jordan Ivy-Curry   | 40  | 6.9 | 18.6 | .369 | 3.3  | 8.3  | .400 | 2.7 | 3.2 | .852  | 1.1  | 2.4  | 3.4  | 1.8 | 3.3 | 3.6 | 0.2 | 1.8 | 19.8 |
| 13 | Artan Jabbar       | 40  | 5.2 | 17.4 | .300 | 1.7  | 12.2 | .143 | 0.0 | 3.5 | .000  | 0.0  | 3.5  | 3.5  | 3.5 | 5.2 | 1.7 | 0.0 | 0.0 | 12.2 |
| 01 | Darius McNeill     | 40  | 3.7 | 8.3  | .444 | 0.6  | 2.8  | .200 | 1.7 | 2.0 | .818  | 0.6  | 3.1  | 3.7  | 3.5 | 2.8 | 1.7 | 0.6 | 1.3 | 9.6  |
| 20 | Lamin Sabally      | 40  | 3.8 | 9.1  | .414 | 1.3  | 2.8  | .444 | 0.6 | 0.9 | .667  | 4.4  | 5.0  | 9.4  | 0.9 | 1.3 | 2.5 | 0.6 | 0.3 | 9.4  |
| 22 | Christian Tucker   | 40  | 2.9 | 8.0  | .364 | 0.7  | 2.7  | .273 | 5.1 | 6.7 | .750  | 0.2  | 4.3  | 4.6  | 4.8 | 2.7 | 3.9 | 1.0 | 1.4 | 11.6 |

### **GAME-BY-GAME COMPARISON**

| Opponent           | 1st   | 2nd   | Score  | Mar  | Total FG    | FG Pct    | 3-Pointers  | 3FG Pct   | Free Throws | FT Pct    | Rebo  | unds | Assist | T/Over | Block | Steal | Fouls |
|--------------------|-------|-------|--------|------|-------------|-----------|-------------|-----------|-------------|-----------|-------|------|--------|--------|-------|-------|-------|
| TRINITY (TX)       | 49/30 | 48/36 | 97-66  | +31  | 36-76/28-63 | .474/.444 | 7-23/6-26   | .304/.231 | 18-25/4-8   | .720/.500 | 44/37 | +7   | 24/17  | 8/20   | 5/1   | 12/1  | 13/18 |
| Oklahoma           | 10/33 | 34/63 | 44-96  | (52) | 15-66/39-67 | .227/.582 | 8-31/11-26  | .258/.423 | 6-10/7-12   | .600/.583 | 32/52 | (20) | 5/22   | 15/10  | 1/4   | 4/8   | 12/13 |
| TEX. A&M-COMMERCE  | 31/29 | 31/36 | 62-65  | (3)  | 25-62/21-47 | .403/.447 | 3-17/5-19   | .176/.263 | 9-19/18-31  | .474/.581 | 41/35 | +6   | 9/14   | 17/18  | 3/4   | 7/10  | 18/19 |
| DENVER             | 42/35 | 36/29 | 78-64  | +14  | 29-63/22-59 | .460/.373 | 8-20/10-30  | .400/.333 | 12-17/10-15 | .706/.667 | 44/32 | +12  | 10/14  | 9/11   | 2/4   | 4/3   | 14/13 |
| IUPUI              | 28/33 | 32/24 | 60-57  | +3   | 21-63/23-47 | .333/.489 | 7-19/7-18   | .368/.389 | 11-16/4-8   | .688/.500 | 33/37 | (4)  | 11/13  | 10/15  | 1/6   | 7/4   | 11/14 |
| A&M-CORPUS CHRISTI | 29/40 | 29/37 | 58-77  | (19) | 22-69/29-58 | .319/.500 | 5-26/2-11   | .192/.182 | 9-14/17-25  | .643/.680 | 34/52 | (18) | 11/11  | 11/19  | 4/3   | 9/8   | 21/18 |
| LAMAR UNIVERSITY   | 35/28 | 44/45 | 79-73  | +6   | 25-53/26-62 | .472/.419 | 6-20/6-21   | .300/.286 | 23-28/15-24 | .821/.625 | 31/40 | (9)  | 14/12  | 12/13  | 5/2   | 5/6   | 18/21 |
| ST. MARY'S (TX)    | 37/25 | 38/40 | 75-65  | +10  | 24-59/25-72 | .407/.347 | 4-14/5-26   | .286/.192 | 23-34/10-18 | .676/.556 | 52/38 | +14  | 13/13  | 18/10  | 3/5   | 5/12  | 13/23 |
| Grand Canyon       | 29/34 | 42/40 | 71-74  | (3)  | 25-69/27-59 | .362/.458 | 6-23/11-28  | .261/.393 | 15-17/9-20  | .882/.450 | 51/32 | +19  | 8/15   | 13/8   | 1/3   | 3/8   | 22/16 |
| Sam Houston State  | 42/24 | 36/49 | 78-73  | +5   | 27-57/27-67 | .474/.403 | 10-23/15-35 | .435/.429 | 14-14/4-9   | 1000/.444 | 36/37 | (1)  | 11/12  | 14/15  | 4/0   | 10/5  | 11/12 |
| UTRGV              | 26/27 | 24/41 | 50-68  | (18) | 19-74/25-58 | .257/.431 | 2-21/7-17   | .095/.412 | 10-13/11-18 | .769/.611 | 42/49 | (7)  | 9/12   | 14/19  | 3/3   | 5/6   | 17/16 |
| Illinois St.       | 28/39 | 36/42 | 64-81  | (17) | 25-66/33-60 | .379/.550 | 3-20/9-23   | .150/.391 | 11-19/6-12  | .579/.500 | 36/40 | (4)  | 9/21   | 10/15  | 1/2   | 7/7   | 18/23 |
| UAB                | 31/49 | 28/38 | 59-87  | (28) | 22-63/32-65 | .349/.492 | 2-15/10-21  | .133/.476 | 13-19/13-17 | .684/.765 | 33/45 | (12) | 8/16   | 12/9   | 3/2   | 4/9   | 14/16 |
| DALLAS CHRISTIAN   | 55/12 | 46/36 | 101-48 | +53  | 37-76/18-69 | .487/.261 | 17-37/8-26  | .459/.308 | 10-12/4-6   | .833/.667 | 63/28 | +35  | 21/14  | 21/19  | 9/2   | 7/11  | 10/16 |

Note: Game totals are displayed in the format TEAM/OPPONENT for each category

#### C-USA 2020-21 RECAP

#### Player of the Week (School) Fresh of the Week

Week 1 Dyvion McKnight (WKU) Tevin Brewer (FIU) Week 2 Aly Khalifa (Charlotte) Taefale Lenard Jr. (MT) Week 3 Kenneth Lofton, Jr. (LAT) Rashad Bolden (USM) Week 4 Kenneth Lofton, Jr. (LAT) Aly Khalifa (Charlotte) Week 5 Taevion Kinsey (Marshall) Denver Jones (FIU) Week 6 Cameron Justice, WKU) Kevin Kalu (UTEP) Jahmir Young (Charlotte) Rashad Bolden (USM) Week 7 Week 8 Cobe Williams (LAT) Aaron Scott (UNT)


#### 2020-21 C-USA PRESEASON POLL

- 1. UAB (8 first-place votes) 190 points
- 2. Louisiana Tech (6) 184 points
- 3. WKU 162 points
- 4. Marshall 147 points
- 5. Old Dominion 130 points
- 6. North Texas 124 points
- 7. Charlotte 110 points
- 8. Rice 104 points
- 9. Florida Atlantic 84 points
- 10. UTEP 82 points
- 11. UTSA 48 points
- 12. Southern Miss 42 points
- 13. FIU 36 points
- 14. Middle Tennessee 28 points

#### PRESEASON ALL-CONFERENCE TEAM

Jahmir Young, Charlotte, JR, G
Taevion Kinsey, Marshall, SR, G
Kenneth Lofton, Jr. LA Tech, FR, F
Josh Anderson, WKU, SR, G
Quincy Olivari, Rice, SO, G
Tyler Stevenson, Southern Miss, JR, F
Tavin Lovan, UAB, JR, G
Souley Boum, UTEP, R-JR, G
Thomas Bell, North Texas, SR, F
Kalu Ezikpe, Old Dominion, JR, F
Isaiah Crawford, LA Tech, SO, F





<u>Points</u> 24 at Grand Canyon (12/2/21)

<u>Rebounds</u> 14 vs. IUPUI (11/17/21) Field Goals Made

7, twice, last vs. Sam Houston

(12/11/21)**Field Goal Attempts** 

19 vs. UTRGV (12/17/21) **3-Pt Field Goals Made** 

3 vs. Sam Houston (12/11/21) **3-Pt Field Goal Attempts** 

5, 3x, last vs. UTRGV (12/17/21)

Free Throws Made 8 at Grand Canyon (12/2/21)

Free Throw Attempts
10 at Grand Canyon (12/2/21) Assists

3, 3x, last vs. UTRGV (12/17/21) <u>Steals</u>

4 vs. Sam Houston (12/11/21) **Blocked Shots** 

2 vs. Trinity (11/9/21) <u>Minutes</u>

35 vs. Sam Houston (12/11/21)

#### **Career Highs**

<u>Points</u> 24 at Grand Canyon (12/2/21) <u>Rebounds</u>

14 vs. IUPUI (11/17/21)

Field Goals Made 7, 2x, last at Grand Canyon (12/2/21)

**Field Goal Attempts** 9 vs. UTRGV (12/17/21)

3-Pt Field Goals Made 5 at BYU (11/24/18)

**3-Pt Field Goal Attempts** 8, twice, last at Rice (1/2/21)

Free Throws Made 10 vs. LSU (12/12/18)

**Free Throw Attempts** 12 vs. LSU (12/12/18)

Assists 6 at BYU (11/24/18)

**Steals** 3 vs. LSU (12/12/18)

**Blocked Shots** 

4 vs. Sam Houston (12/11/21)

<u>Minutes</u>

35 vs. Sam Houston (12/11/21)

### O • CEDRICK ALLEY JR.

6-6 • 230 • R-SENIOR - TR • FORWARD HOUSTON, TEXAS / KLEIN FOREST HS / HOUSTON

#### As a Senior (2021-22)

- Led the team with seven rebounds in 20 minutes in a season-opening win over Trinity, adding six points and two blocks
- Scored three points in 22 minutes at Oklahoma
- Had 13 points and 12 rebounds for his first double-double of the year vs. Texas A&M-Commercee
- Grabbed a career-high 14 rebounds including eight offensive rebounds with eight points in a comeback win over IUPUI
- Had seven points and five boards vs. Texas A&M-Corpus Christi
- Logged 31 minutes with six points and four boards in a win over Lamar
- Snagged a game-high 12 rebounds in 29 minutes in a win over St. Mary's
- Had a career game at Grand Canyon, setting a career high with 24 points, adding 11 rebounds, going 7 of 15 from the field, 2 of 5 from deep and 8 of 10 from the 3-point line
- Finished with 17 points, six rebounds and a career-best four steals in 35 minutes in a return to his hometown to best Sam Houston in Houston's Toyota Center
- Had 15 points and seven rebounds vs. UTRGV
- Snapped streak of three straight in double figures with nine points and six boards at ISU
- After a hard fall in the game at UAB, missed the Dallas Christian game as a precaution

#### Alley's 2021-22 Game-by-Game

|                      |          |      |     | Total  |      | 3-Point | ers  | Free th | rows  |     | Rebou | nds |     |    |    |     |     |     |     |      |
|----------------------|----------|------|-----|--------|------|---------|------|---------|-------|-----|-------|-----|-----|----|----|-----|-----|-----|-----|------|
| Opponent             | Date     | gs   | min | fg-fga | pct  | 3fg-fga | pct  | ft-fta  | pct   | off | def   | tot | avg | pf | а  | t/o | blk | stl | pts | avg  |
| TRINITY (TX)         | 11/09/21 | *    | 20  | 2-8    | .250 | 0-4     | .000 | 2-2     | 1.000 | 0   | 7     | 7   | 7.0 | 1  | 3  | 1   | 2   | 0   | 6   | 6.0  |
| at Oklahoma          | 11/12/21 |      | 22  | 1-8    | 125  | 1-5     | .200 | 0-0     | .000  | 0   | 2     | 2   | 4.5 | 3  | 0  | 2   | 0   | 1   | 3   | 4.5  |
| TEX. A&M-COMMERCE    | 11/15/21 | *    | 32  | 6-12   | .500 | 0-3     | .000 | 1-4     | .250  | 4   | 8     | 12  | 7.0 | 2  | 2  | 2   | 0   | 2   | 13  | 7.3  |
| DENVER               | 11/16/21 | *    | 26  | 4-7    | .571 | 1-2     | .500 | 0-0     | .000  | 1   | 4     | 5   | 6.5 | 1  | 1  | 1   | 1   | 1   | 9   | 7.8  |
| IUPUI                | 11/17/21 | *    | 29  | 2-8    | .250 | 2-4     | .500 | 2-2     | 1.000 | 8   | 6     | 14  | 8.0 | 2  | 2  | 0   | 0   | 1   | 8   | 7.8  |
| A&M-CORPUS CHRISTI   | 11/21/21 |      | 31  | 3-11   | .273 | 1-4     | .250 | 0-0     | .000  | 3   | 2     | 5   | 7.5 | 2  | 2  | 0   | 1   | 1   | 7   | 7.7  |
| LAMAR UNIVERSITY     | 11/24/21 | *    | 31  | 2-6    | .333 | 0-2     | .000 | 2-4     | .500  | 3   | 1     | 4   | 7.0 | 1  | 2  | 2   | 0   | 1   | 6   | 7.4  |
| ST. MARY'S (TX)      | 11/29/21 | 2    | 29  | 0-5    | .000 | 0-1     | .000 | 3-4     | .750  | 2   | 10    | 12  | 7.6 | 3  | 3  | 3   | 0   | 0   | 3   | 6.9  |
| at Grand Canyon      | 12/02/21 | *    | 34  | 7-15   | .467 | 2-5     | .400 | 8-10    | .800  | 3   | 8     | 11  | 8.0 | 1  | 0  | 2   | 1   | 2   | 24  | 8.8  |
| vs Sam Houston State | 12/11/21 | 3    | 35  | 7-10   | .700 | 3-4     | .750 | 0-0     | .000  | 1   | -5    | 6   | 7.8 | 2  | 0  | 3   | 0   | 4   | 17  | 9.6  |
| UTRGV                | 12/17/21 |      | 28  | 6-19   | .316 | 1-5     | .200 | 2-2     | 1.000 | 2   | 5     | 7   | 7.7 | 2  | 3  | 1   | 0   | 2   | 15  | 10.1 |
| at Illinois St.      | 12/21/21 | . 10 | 26  | 4-12   | .333 | 1-3     | .333 | 0-0     | .000  | 2   | 4     | 6   | 7.6 | 2  | 1  | 1   | 0   | 0   | 9   | 10.0 |
| at UAB               | 01/01/22 | *    | 20  | 1-4    | .250 | 0-1     | .000 | 0-0     | .000  | 1   | 2     | 3   | 7.2 | 1  | 1  | 0   | 0   | 0   | 2   | 9.4  |
| Totals               |          | 12   | 363 | 45-125 | .360 | 12-43   | 279  | 20-28   | .714  | 30  | 64    | 94  | 72  | 23 | 20 | 18  | 5   | 15  | 122 | 9.4  |

Games played: 13 Minutes/game: 27.9 Points/game: 9.4 FG Pct: 36.0 3FG Pct: 27.9 FT Pct: 71.4

Rebounds/game: 7.2 Assists/game: 1.5 Turnovers/game: 1.4 Assist/turnover ratio: 1.1 Steals/game: 1.2 Blocks/game: 0.4

#### Alley's Career Stats

|          |       |           | Total   |      | 3-Point |      | F-Throws |      | Rebounds |     |     |     |     |    |     |    |     |     | Scoring |     |  |
|----------|-------|-----------|---------|------|---------|------|----------|------|----------|-----|-----|-----|-----|----|-----|----|-----|-----|---------|-----|--|
| Season   | gp-gs | min/avg   | fg-fga  | pct  | fg-fga  | pct  | ft-fta   | pct  | off      | def | tot | avg | pf  | fo | ast | to | blk | sti | pts     | avg |  |
| 2018-19* | 37-16 | 664/17.9  | 56-161  | .348 | 31-116  | .267 | 29-38    | .763 | 36       | 73  | 109 | 2.9 | 43  | 0  | 26  | 26 | 9   | 17  | 172     | 4.6 |  |
| 2019-20* | 23-0  | 206/9.0   | 11-33   | .333 | 4-19    | .211 | 4-12     | .333 | 10       | 15  | 25  | 1.1 | 21  | 0  | 6   | 4  | 3   | 5   | 30      | 1.3 |  |
| 2020-21  | 24-16 | 496/20.7  | 55-132  | .417 | 18-53   | .340 | 22-27    | .815 | 32       | 73  | 105 | 4.4 | 36  | 0  | 23  | 23 | 9   | 16  | 150     | 6.3 |  |
| 2021-22  | 13-12 | 363/27.9  | 45-125  | .360 | 12-43   | .279 | 20-28    | .714 | 30       | 64  | 94  | 7.2 | 23  | 0  | 20  | 18 | 5   | 15  | 122     | 9.4 |  |
| TOTAL    | 37-28 | 859/23.2  | 100-257 | .389 | 30-96   | .313 | 42-55    | .764 | 62       | 137 | 199 | 5.4 | 59  | 0  | 43  | 41 | 14  | 31  | 272     | 7.4 |  |
| All*     | 97-44 | 1729/17.8 | 167-451 | .370 | 65-231  | .281 | 75-105   | .714 | 108      | 225 | 333 | 3.4 | 123 | 0  | 75  | 71 | 26  | 53  | 474     | 4.9 |  |
|          |       |           |         |      |         |      |          |      |          |     |     |     |     |    |     |    |     |     |         |     |  |



### DARIUS McNEILL

6-3 • 185 • SENIOR - TR • GUARD HOUSTON, TEXAS / WESTFIELD HS / CAL / SMU

#### As a Senior (2021-22)

- Made UTSA debut with 11 points and four rebounds, adding six assists and a steal in 29 minutes of the season opener vs. Trinity
- Played 30 minutes at Oklahoma with a steal and an assist
- Had consecutive six-point games in UTSA games vs. Texas A&M-Commerce and Denver
- Played five minutes in the first half in a win over Lamar before suffering an injury
- Bounced back after missing nearly a month due to injury, playing 14 minutes vs. UTRGV
- Logged nine minutes at Illinois State, banking in a free-throw line jumper, his first points in a month
- Had nine points in 18 minutes at UAB
- Had 13 points and nine rebounds in 17 minutes in a win over Dallas Christian

#### **Season Highs**

#### **Points**

13 vs. Dallas Christian (1/3/22)

#### **Rebounds**

9 vs. Dallas Christian (1/3/22) Field Goals Made

#### 5 vs. Dallas Christian (1/3/22)

**Field Goal Attempts** 8 vs. Dallas Christian (1/3/22)

#### 3-Pt Field Goals Made

1, 3x, last vs. Dallas Christian (1/3/22)

#### **3-Pt Field Goal Attempts**

3, twice, last vs. Dallas Christian (1/3/22)

Free Throws Made
2, 4x, last vs. Dallas Christian (1/3/22)

#### **Free Throw Attempts**

3 vs. Trinity (11/6/21) Assists

6 vs. Trinity (11/6/21)

<u>Steals</u> 2 vs. TAMU-CC (11/21/21) **Blocked Shots** 

2 vs. Dallas Christian (1/3/22)

#### <u>Minutes</u>

30 at Oklahoma (11/12/21)

#### **Career Highs** <u>Points</u>

30 vs. Cal State Fullerton (12/16/17)

#### **Rebounds** 9 vs. Dallas Christian (1/3/22)

Field Goals Made

#### 11 vs. Cal State Fullerton (12/16/17)

**Field Goal Attempts** 

#### 17 twice, last vs. Stanford (3/7/18)

3-Pt Field Goals Made

#### 6 vs. CSUN (11/28/17)

**3-Pt Field Goal Attempts** 13 vs. San Jose State (12/21/18)

#### Free Throws Made

6, 3x, last vs. Arizona State (1/19/19)

#### **Free Throws Attempt**

8 vs. Portland State (12/21/17)Assists

#### 6, twice, last vs. Trinity (11/9/21)

<u>Steals</u> 7 at UCLA (1/5/19)

#### **Blocked Shots**

2, twice, last vs. Arizona State (1/20/18)

#### McNeill's 2021-22 Game-by-Game

|                    |          |    |     | Tota   | al    | 3-Point | ers  | Free th | rows  |     | Rebou | nds |     |    |    |     |     |     |     |      |
|--------------------|----------|----|-----|--------|-------|---------|------|---------|-------|-----|-------|-----|-----|----|----|-----|-----|-----|-----|------|
| Opponent           | Date     | gs | min | fg-fga | pct   | 3fg-fga | pct  | ft-fta  | pct   | off | def   | tot | avg | pf | a  | t/o | blk | stl | pts | avg  |
| TRINITY (TX)       | 11/09/21 | *  | 29  | 4-6    | .667  | 1-2     | .500 | 2-3     | .667  | 1   | 3     | 4   | 4.0 | 4  | 6  | 2   | 0   | 1   | 11  | 11.0 |
| at Oklahoma        | 11/12/21 |    | 30  | 0-3    | .000  | 0-1     | .000 | 0-0     | .000  | 0   | 2     | 2   | 3.0 | 0  | 1  | 2   | 0   | 1   | 0   | 5.5  |
| TEX. A&M-COMMERCE  | 11/15/21 | *  | 21  | 2-3    | .667  | 0-0     | .000 | 2-2     | 1.000 | 0   | 0     | 0   | 2.0 | 1  | 1  | 0   | 0   | 0   | 6   | 5.7  |
| DENVER             | 11/16/21 | 1  | 28  | 2-7    | .286  | 0-1     | .000 | 2-2     | 1.000 | 0   | 2     | 2   | 2.0 | 1  | 2  | 0   | 0   | 0   | 6   | 5.8  |
| IUPUI              | 11/17/21 | *  | 20  | 1-4    | .250  | 1-2     | .500 | 0-0     | .000  | 0   | 1     | 1   | 1.8 | 1  | 0  | 0   | 0   | 0   | 3   | 5.2  |
| A&M-CORPUS CHRISTI | 11/21/21 |    | 25  | 1-5    | .200  | 0-3     | .000 | 0-0     | .000  | 0   | 0     | 0   | 1.5 | 4  | 1  | 2   | 0   | 2   | 2   | 4.7  |
| LAMAR UNIVERSITY   | 11/24/21 |    | 5   | 0-1    | .000  | 0-1     | .000 | 0-0     | .000  | 0   | 1     | 1   | 1.4 | 2  | 0  | 0   | 0   | 0   | 0   | 4.0  |
| UTRGV              | 12/17/21 |    | 14  | 0-2    | .000  | 0-1     | .000 | 0-0     | .000  | .0  | 0     | 0   | 1.3 | 4  | 0  | 1   | 1   | 1   | 0   | 3.5  |
| at Illinois St.    | 12/21/21 |    | 9   | 1-1    | 1.000 | 0-0     | .000 | 0-0     | .000  | 0   | 0     | 0   | 1.1 | 0  | 0  | 0   | 0   | 0   | 2   | 3.3  |
| at UAB             | 01/01/22 |    | 18  | 4-5    | 800   | 0-1     | .000 | 1-2     | .500  | 0   | 1     | 1   | 1.1 | 0  | 1  | 1   | 0   | 1   | 9   | 3.9  |
| DALLAS CHRISTIAN   | 01/03/22 |    | 17  | 5-8    | .625  | 1-3     | .333 | 2-2     | 1.000 | 2   | 7     | 9   | 1.8 | 2  | 3  | 1   | 2   | 1   | 13  | 4.7  |
| Totals             |          | 6  | 216 | 20-45  | 444   | 3-15    | 200  | 9-11    | .818  | 3   | 17    | 20  | 1.8 | 19 | 15 | 9   | 3   | 7   | 52  | 4.7  |

Games played: 11 Minutes/game: 19.6 Points/game: 4.7 FG Pct: 44.4 3FG Pct: 20.0 FT Pct: 81.8

Rebounds/game: 1.8 Assists/game: 1.4 Turnovers/game: 0.8 Assist/turnover ratio: 1.7 Steals/game: 0.6 Blocks/game: 0.3

#### McNeill's Career Stats

|          |       |           | Total   |      | 3-Point |      | F-Throw | s    |     | Rebo | unds |     |     |    |     |     |     |     | Scori | ing  |
|----------|-------|-----------|---------|------|---------|------|---------|------|-----|------|------|-----|-----|----|-----|-----|-----|-----|-------|------|
| Season   | gp-gs | min/avg   | fg-fga  | pct  | fg-fga  | pct  | ft-fta  | pct  | off | def  | tot  | avg | pf  | fo | ast | to  | blk | stl | pts   | avg  |
| 2017-18* | 32-30 | 1051/32.8 | 128-336 | .381 | 67-190  | .353 | 40-54   | .741 | 10  | 84   | 94   | 2.9 | 76  | 2  | 70  | 70  | 6   | 39  | 363   | 11.3 |
| 2018-19* | 31-28 | 1013/32.7 | 122-312 | .391 | 66-189  | .349 | 32-46   | .696 | 7   | 37   | 44   | 1.4 | 69  | 0  | 28  | 34  | 2   | 46  | 342   | 11.0 |
| 2021-22  | 11-6  | 216/19.6  | 20-45   | .444 | 3-15    | .200 | 9-11    | .818 | 3   | 17   | 20   | 1.8 | 19  | 0  | 15  | 9   | 3   | 7   | 52    | 4.7  |
| TOTAL    | 11-6  | 216/19.6  | 20-45   | .444 | 3-15    | .200 | 9-11    | .818 | 3   | 17   | 20   | 1.8 | 19  | 0  | 15  | 9   | 3   | 7   | 52    | 4.7  |
| All*     | 74-64 | 2280/30.8 | 270-693 | .390 | 136-394 | .345 | 81-111  | .730 | 20  | 138  | 158  | 2.1 | 164 | 2  | 113 | 113 | 11  | 92  | 757   | 10.2 |



### 2 • ALEU ALEU

# 6-8 • 180 • JUNIOR - TR • GUARD / FORWARD AUSTIN, TEXAS / AUSTIN HS / TEMPLE CC

#### As a Junior (2021-22)

- Made NCAA debut with five minutes off the bench vs. Lamar, grabbing a rebound
- Logged three minutes as he returns from injury in a win over St. Mary's
- Went for his first four career points in a game at Grand Canyon, playing a career-long 11 minutes with three rebounds
- Had the best game of his youthful career in a win over Sam Houston at Houston's Toyota Center, playing 22 minutes, sinking a key corner 3-pointer, with three boards, two steals and two assists
- Missed the UTRGV and ISU games due to UTSA COVID-19 Health and Safety Protocols
- Made first career start at UAB, playing 26 minutes with six points, four rebounds and two assists
- Poured in 13 games on 5 of 7 shooting with five rebounds and two assists in 19 minutes in a win over Dallas Christian

#### **Season Highs**

#### <u>Points</u>

13 vs. Dallas Christian (1/3/22)

Rebounds

5 vs. Dallas Christian (1/3/22) Field Goals Made

Field Goals Made 5 vs. Dallas Christian (1/3/22)

Field Goal Attempts

7 vs. Dallas Christian (1/3/22) **3-Pt Field Goals Made** 

2 vs. Dallas Christian (1/3/22)

3-Pt Field Goal Attempts

4 vs. Dallas Christian (1/3/22)

4 vs. Dallas Christian (1/3/22)

Free Throws Made 6 at UAB (1/1/22)

**Free Throw Attempts** 

6 at UAB (1/1/22)

Assists

2, 3x, last vs. Dallas Christian (1/3/22) **Steals** 

2 vs. Sam Houston (12/11/21)

#### Blocked Shots

#### <u>Minutes</u>

26 at UAB (1/1/22)

#### **Career Highs**

#### <u>Points</u>

13 vs. Dallas Christian (1/3/22)

#### <u>Rebounds</u>

5 vs. Dallas Christian (1/3/22) Field Goals Made

#### 5 vs. Dallas Christian (1/3/22)

Field Goal Attempts

#### 7 vs. Dallas Christian (1/3/22)

3-Pt Field Goals Made

### 2 vs. Dallas Christian (1/3/22) 3-Pt Field Goal Attempts

4 vs. Dallas Christian (1/3/22)

#### Free Throws Made

6 at UAB (1/1/22)

#### Free Throw Attempts

6 at UAB (1/1/22) Assists

2, 3x, last vs. Dallas Christian (1/3/22)

#### <u>Steals</u>

2 vs. Sam Houston (12/11/21)

#### **Blocked Shots**

#### Minutes

26 at UAB (1/1/22)

#### Aleu's 2021-22 Game-by-Game

|                      |          |    |     | Tota   | 1    | 3-Point | ers  | Free th | rows  |     | Rebou | nds |     |    |   |     |     |     |     |     |
|----------------------|----------|----|-----|--------|------|---------|------|---------|-------|-----|-------|-----|-----|----|---|-----|-----|-----|-----|-----|
| Opponent             | Date     | gs | min | fg-fga | pct  | 3fg-fga | pct  | ft-fta  | pct   | off | def   | tot | avg | pf | а | t/o | blk | stl | pts | avg |
| LAMAR UNIVERSITY     | 11/24/21 |    | 5   | 0-3    | .000 | 0-2     | .000 | 0-0     | .000  | 0   | 1     | 1   | 1.0 | 0  | 0 | 1   | 0   | 0   | 0   | 0.0 |
| ST. MARY'S (TX)      | 11/29/21 |    | 3   | 0-1    | .000 | 0-1     | .000 | 0-0     | .000  | 0   | 0     | 0   | 0.5 | 0  | 0 | 1   | 0   | 0   | 0   | 0.0 |
| at Grand Canyon      | 12/02/21 |    | 11  | 1-3    | .333 | 0-0     | .000 | 2-2     | 1.000 | 2   | 1     | 3   | 1.3 | 2  | 0 | 0   | 0   | 0   | 4   | 1.3 |
| vs Sam Houston State | 12/11/21 |    | 22  | 1-5    | .200 | 1-3     | .333 | 0-0     | .000  | 1   | 2     | 3   | 1.8 | 3  | 2 | 0   | 0   | 2   | 3   | 1.8 |
| at UAB               | 01/01/22 | *  | 26  | 0-5    | .000 | 0-1     | .000 | 6-6     | 1.000 | 2   | 2     | 4   | 2.2 | 3  | 2 | 1   | 0   | 0   | 6   | 2.6 |
| DALLAS CHRISTIAN     | 01/03/22 | *  | 19  | 5-7    | .714 | 2-4     | .500 | 1-2     | .500  | 2   | 3     | 5   | 2.7 | 2  | 2 | 3   | 0   | 0   | 13  | 4.3 |
| Totals               |          | 2  | 86  | 7-24   | .292 | 3-11    | .273 | 9-10    | .900  | 7   | 9     | 16  | 2.7 | 10 | 6 | 6   | 0   | 2   | 26  | 4.3 |

Games played: 6 Minutes/game: 14.3 Points/game: 4.3 FG Pct: 29.2 3FG Pct: 27.3 FT Pct: 90.0 Rebounds/game: 2.7 Assists/game: 1.0 Tumovers/game: 1.0 Assist/turnover ratio: 1.0 Steals/game: 0.3

#### **Aleu's Career Stats**

|         |       |         | Total  |      | 3-Point |      | F-Throws | 6    |     | Rebo | unds |     |    |    |     |    |     |     | Scori | ng  |
|---------|-------|---------|--------|------|---------|------|----------|------|-----|------|------|-----|----|----|-----|----|-----|-----|-------|-----|
| Season  | gp-gs | min/avg | fg-fga | pct  | fg-fga  | pct  | ft-fta   | pct  | off | def  | tot  | avg | pf | fo | ast | to | blk | stl | pts   | avg |
| 2021-22 | 6-2   | 86/14.3 | 7-24   | .292 | 3-11    | .273 | 9-10     | .900 | 7   | 9    | 16   | 2.7 | 10 | 0  | 6   | 6  | 0   | 2   | 26    | 4.3 |
| TOTAL   | 6-2   | 86/14.3 | 7-24   | .292 | 3-11    | .273 | 9-10     | .900 | 7   | 9    | 16   | 2.7 | 10 | 0  | 6   | 6  | 0   | 2   | 26    | 4.3 |



#### Points

27 vs. St. Mary's (11/29/21)

#### <u>Rebounds</u>

11 vs. St. Mary's (11/29/21)

Field Goals Made 9 vs. St. Mary's (11/29/21)

Field Goal Attempts

19 vs. TAMUC (11/15/21)

3-Pt Field Goals Made 5 at Oklahoma (11/12/21)

3-Pt Field Goal Attempts

12 at Oklahoma (11/12/21)

Free Throws Made

7 vs. Lamar (11/24/21)

Free Throw Attempts
9 vs. St. Mary's (11/29/21)

Assists

4, twice, last vs. St. Mary's (11/29/21)

<u>Steals</u>

3, twice, last vs. IUPUI (11/17/21)

Blocked Shots

1, twice, last vs. TAMU-CC (11/21/21)
Minutes

35 vs. St. Mary's (11/29/21)

#### **Career Highs**

#### <u>Points</u>

27 vs. St. Mary's (11/29/21)

#### <u>Rebounds</u>

11 vs. St. Mary's (11/29/21) Field Goals Made

9 vs. St. Mary's (11/29/21)

Field Goal Attempts

19 vs. TAMUC (11/15/21)

3-Pt Field Goals Made

5 at Oklahoma (11/12/21)
3-Pt Field Goal Attempts

12 at Oklahoma (11/12/21)

#### Free Throws Made

7 vs. Lamar (11/24/21)

Free Throw Attempts 9 vs. St. Mary's (11/29/21)

Assists

4, twice, last vs. St. Mary's (11/29/21)

#### <u>Steals</u>

3, twice, last vs. IUPUI (11/17/21)

#### Blocked Shots

1, twice, last vs. TAMU-CC (11/21/21)

#### Minutes

35 vs. St. Mary's (11/29/21)

### 3 • DHIEU DEING

6-5 • 175 • JUNIOR - TR • GUARD

HIGH POINT, N.C. / HIGH POINT CENTRAL HS / USC AIKEN / DODGE CITY [KAN.] CC

#### As a Junior (2021-22)

- Made UTSA debut with 13 points, five rebounds, four assists and three steals in 23 minutes of the season opener vs. Trinity, splashing three 3-pointers
- Led the team with 15 points at Oklahoma, splashing five 3-pointers in 12 attempts
- Had 16 points and nine boards vs. Texas A&M-Commerece
- Went for 11 points and eight rebounds vs. Denver
- Had a career-high and game-best 20 points with five rebounds in a win over IUPUI, scoring seven straight points during a 9-0 run to close the game and 11 of UTSA's 16-3 run to finish off a comeback win, including the go-ahead free throws
- Went for 11 points and seven rebounds vs. Texas A&M-Corpus Christi
- Had a career-high 26 points, three assists and three rebounds in a win over Lamar, going 7 of 7 from the free-throw line
- Splashed 27 points with 11 rebounds for his first career double-double in a win over St. Mary's
- Had 11 points, four rebounds and an assist at Grand Canyon, going 5 of 13 from the field and 1 of 6 at Grand Canyon
- Poured in a game-high 26 points on 8 of 18 shooting and 4 of 10 from deep, adding a 6 of 6 mark from the line in a win over Sam Houston in Houston's Toyota Center, adding three boards, two steals and one assist in 32 minutes
- Had seven points and eight boards in a loss to UTRGV
- Collected 14 points, five rebounds and two assists in 34 minutes at Illinois State

#### Deing's 2021-22 Game-by-Game

|                      |          |      |     | Total  |      | 3-Point | ers  | Free th | rows  |     | Rebou | nds |     |    |    |     |     |     |     |      |
|----------------------|----------|------|-----|--------|------|---------|------|---------|-------|-----|-------|-----|-----|----|----|-----|-----|-----|-----|------|
| Opponent             | Date     | gs   | min | fg-fga | pct  | 3fg-fga | pct  | ft-fta  | pct   | off | def   | tot | avg | pf | a  | t/o | blk | stl | pts | avg  |
| TRINITY (TX)         | 11/09/21 | *    | 23  | 4-7    | .571 | 3-6     | .500 | 2-3     | .667  | 0   | 5     | 5   | 5.0 | 2  | 4  | 1   | 1   | 3   | 13  | 13.0 |
| at Oklahoma          | 11/12/21 | 10   | 26  | 5-15   | 333  | 5-12    | 417  | 0-0     | .000  | 1   | 2     | 3   | 4.0 | 1  | 0  | 2   | 0   | 0   | 15  | 14.0 |
| TEX. A&M-COMMERCE    | 11/15/21 | *    | 32  | 6-19   | .316 | 2-10    | .200 | 2-2     | 1.000 | 3   | 6     | 9   | 5.7 | 2  | 0  | 2   | 0   | 2   | 16  | 14.7 |
| DENVER               | 11/16/21 |      | 23  | 4-9    | .444 | 2-4     | .500 | 1-3     | .333  | 2   | 6     | 8   | 6.3 | 2  | 0  | 2   | .0  | 0   | 11  | 13.8 |
| IUPUI                | 11/17/21 | *    | 27  | 7-17   | .412 | 2-6     | .333 | 4-6     | .667  | 3   | 2     | 5   | 6.0 | 0  | 1  | 0   | 0   | 3   | 20  | 15.0 |
| A&M-CORPUS CHRISTI   | 11/21/21 |      | 26  | 4-17   | 235  | 1-10    | .100 | 2-4     | .500  | 3   | 4     | 7   | 6.2 | 0  | 10 | 2   | 1   | 1   | 110 | 14.3 |
| LAMAR UNIVERSITY     | 11/24/21 | *    | 34  | 8-14   | .571 | 3-7     | .429 | 7-7     | 1.000 | 1   | 2     | 3   | 5.7 | 1  | 3  | 1   | 0   | 0   | 26  | 16.0 |
| ST. MARY'S (TX)      | 11/29/21 | 100  | 35  | 9-18   | 500  | 3-9     | 333  | 6-9     | .667  | 2   | 9     | 11  | 6.4 | 1  | 4  | 3   | .0  | 2   | 27  | 17.4 |
| at Grand Canyon      | 12/02/21 | *    | 26  | 5-13   | .385 | 1-6     | .167 | 0-0     | .000  | 0   | 4     | 4   | 6.1 | 4  | 1  | 3   | 0   | 0   | 11  | 16.7 |
| vs Sam Houston State | 12/11/21 | ( *) | 32  | 8-18   | .444 | 4-10    | :400 | 6-6     | 1.000 | 0   | 3     | 3   | 5.8 | 2  | 1  | 3   | 0   | 2   | 26  | 17.6 |
| UTRGV                | 12/17/21 | *    | 27  | 3-18   | .167 | 0-8     | .000 | 1-2     | .500  | 3   | 5     | 8   | 6.0 | 2  | 1  | 4   | 0   | 2   | 7   | 16.6 |
| at Illinois St.      | 12/21/21 | 2    | 34  | 5-16   | 313  | 2-8     | 250  | 2-2     | 1,000 | 1   | 4     | 5   | 5.9 | 0  | 2  | 2   | 0   | 11  | 14  | 16.4 |
| at UAB               | 01/01/22 | *    | 21  | 0-11   | .000 | 0-4     | .000 | 2-2     | 1.000 | 1   | 2     | 3   | 5.7 | 0  | 0  | 2   | 0   | 2   | 2   | 15.3 |
| Totals               |          | 13   | 366 | 68-192 | :354 | 28-100  | 280  | 35-46   | .761  | 20  | 54    | 74  | 5.7 | 17 | 18 | 27  | 2   | 18  | 199 | 15.3 |

Games played: 13 Minutes/game: 28.2 Points/game: 15.3 FG Pct: 35.4 3FG Pct: 28.0 FT Pct: 76.1 Rebounds/game: 5.7 Assists/game: 1.4 Turnovers/game: 2.1 Assist/turnover ratio: 0.7 Steals/game: 1.4 Blocks/game: 0.2

#### **Deing's Career Stats**

|                  |                |                      | Total  |              | 3-Point |              | F-Throw | s            |     | Rebo | unds     |     |          |    |     |    |     |          | Scori | ng           |
|------------------|----------------|----------------------|--------|--------------|---------|--------------|---------|--------------|-----|------|----------|-----|----------|----|-----|----|-----|----------|-------|--------------|
| Season           | gp-gs          | min/avg              | fg-fga | pct          | fg-fga  | pct          | ft-fta  | pct          | off | def  | tot      | avg | pf       | fo | ast | to | blk | stl      | pts   | avg          |
| 2021-22<br>TOTAL | 13-13<br>13-13 | 366/28.2<br>366/28.2 |        | .354<br>.354 |         | .280<br>.280 |         | .761<br>.761 |     |      | 74<br>74 |     | 17<br>17 |    |     |    | _   | 18<br>18 |       | 15.3<br>15.3 |



### 4 • JOSH FARMER

### 6-9 • 195 • Freshman - HS • Foward HOUSTON, TEXAS / SHARPSTOWN HS

#### As a Freshman (2021-22)

- Made collegiate debut with six points, five rebounds and three buckets made in 16 minutes vs.
- Had five points and a team-leading five rebounds in 16 minutes at Oklahoma, making his first career 3-pointer
- Played three minutes in a comeback win over IUPUI
- Played nine minutes with four points vs. Texas A&M-Corpus Christi
- Logged five minutes for a short-handed squad vs. UTRGV
- Played a career-high tying 16 minutes at Illinois State with four points, three rebounds and eight shots attempted
- Had a career high seven points and nine rebounds in 22 minutes vs. Dallas Christian

#### **Season Highs**

#### **Points**

vs. Dallas Chrsitian (1/3/22)

#### <u>Rebounds</u>

9 vs. Dallas Chrsitian (1/3/22)

#### Field Goals Made

3, twice, last vs. Dallas Chrsitian (1/3/22)

### **Field Goal Attempts**

8 at ISU (12/21/21) 3-Pt Field Goals Made 1, twice, last vs. Dallas Chrsitian (1/3/22)

**3-Pt Field Goal Attempts** 

3 at ISU (12/21/2

#### Free Throws Made

2, 3x, last vs. St. Mary's (11/29/21)

#### Free Throw Attempts

4 vs. TAMU-CC (11/21/21) <u>Assists</u>

#### 1, twice, last vs. St. Mary's (11/29/21)

<u>Steals</u>

#### 1 at Oklahoma (11/12/21) **Blocked Shots**

1, twice, last vs. Dallas Chrsitian (1/3/22)

#### **Minutes**

22 vs. Dallas Chrsitian (1/3/22)

#### Career Highs

#### **Points**

vs. Dallas Chrsitian (1/3/22)

#### Rebounds

9 vs. Dallas Chrsitian (1/3/22)

#### Field Goals Made

3, twice, last vs. Dallas Chrsitian (1/3/22)

#### Field Goal Attempts

### 8 at ISU (12/21/21) **3-Pt Field Goals Made**

1, twice, last vs. Dallas Chrsitian (1/3/22)

#### **3-Pt Field Goal Attempts**

#### 3 at ISU (12/21/2 Free Throws Made

2, 3x, last vs. St. Mary's (11/29/21)

#### Free Throw Attempts 4 vs. TAMU-CC (11/21/21)

#### <u>Assists</u>

, twice, last vs. St. Mary's (11/29/21)

1 at Oklahoma (11/12/21)

#### **Blocked Shots**

l, twice, last vs. Dallas Chrsitian (1/3/22)

#### **Minutes**

22 vs. Dallas Chrsitian (1/3/22)

#### Farmer's 2021-22 Game-by-Game

|                    |          |    |     | Tota   | d    | 3-Poin  | ters  | Free th | rows  |     | Rebou | nds |     |    |   |     |     |     |     |     |
|--------------------|----------|----|-----|--------|------|---------|-------|---------|-------|-----|-------|-----|-----|----|---|-----|-----|-----|-----|-----|
| Opponent           | Date     | gs | min | fg-fga | pct  | 3fg-fga | pct   | ft-fta  | pct   | off | def   | tot | avg | pf | а | t/o | blk | stl | pts | avg |
| TRINITY (TX)       | 11/09/21 |    | 16  | 3-6    | .500 | 0-1     | .000  | 0-0     | .000  | 3   | 2     | 5   | 5.0 | 1  | 0 | 0   | 0   | 0   | 6   | 6.0 |
| at Oklahoma        | 11/12/21 |    | 16  | 1-5    | 200  | 1-2     | .500  | 2-2     | 1.000 | 2   | 3     | 5   | 5.0 | 1  | 0 | 4   | 0   | 1   | 5   | 5.5 |
| IUPUI              | 11/17/21 |    | 3   | 0-0    | .000 | 0-0     | .000  | 0-0     | .000  | 0   | 1     | 1   | 3.7 | 0  | 0 | 0   | 0   | 0   | 0   | 3.7 |
| A&M-CORPUS CHRISTI | 11/21/21 |    | 9   | 1-2    | .500 | 0-1     | .000  | 2-4     | .500  | 0   | 2     | 2   | 3.3 | 0  | 0 | 0   | 0   | 0   | 4   | 3.8 |
| LAMAR UNIVERSITY   | 11/24/21 |    | 8   | 0-1    | .000 | 0-0     | .000  | 0-0     | .000  | 0   | 2     | 2   | 3.0 | 0  | 1 | 0   | 0   | 0   | 0   | 3.0 |
| ST. MARY'S (TX)    | 11/29/21 |    | 6   | 0-0    | .000 | 0-0     | .000  | 2-3     | .667  | 0   | 2     | 2   | 2.8 | 0  | 1 | 0   | 0   | 0   | 2   | 2.8 |
| at Grand Canyon    | 12/02/21 |    | 4   | 0-3    | .000 | 0-1     | .000  | 0-0     | .000  | 2   | 0     | 2   | 2.7 | 2  | 0 | 1   | 0   | 0   | 0   | 2.4 |
| UTRGV              | 12/17/21 |    | 5   | 0-2    | .000 | 0-0     | .000  | 0-0     | .000  | 1   | 1     | 2   | 2.6 | 1  | 0 | 1   | 0   | 0   | 0   | 2.1 |
| at Illinois St.    | 12/21/21 |    | 16  | 2-8    | .250 | 0-3     | .000  | 0-0     | .000  | 3   | 0     | 3   | 2.7 | 2  | 0 | 0   | 0   | 0   | 4   | 2.3 |
| at UAB             | 01/01/22 |    | 13  | 0-2    | .000 | 0-1     | .000  | 0-0     | .000  | 0   | 1     | 1   | 2,5 | 2  | 0 | 1   | 1   | 0.  | 0   | 2.1 |
| DALLAS CHRISTIAN   | 01/03/22 |    | 22  | 3-6    | .500 | 1-1     | 1.000 | 0-0     | .000  | 4   | 5     | 9   | 3.1 | 2  | 0 | 5   | 1   | 0   | 7   | 2.5 |
| Totals             |          | 0  | 118 | 10-35  | .286 | 2-10    | .200  | 6-9     | .667  | 15  | 19    | 34  | 3.1 | 11 | 2 | 112 | 2   | 1   | 28  | 2.5 |

Games played: 11 Minutes/game: 10.7 Points/game: 2.5 FG Pct: 28.6 3FG Pct: 20.0 FT Pct: 66.7

Rebounds/game: 3.1 Assists/game: 0.2 Turnovers/game: 1.1 Assist/turnover ratio: 0.2 Steals/game: 0.1 Blocks/game: 0.2

#### Farmer's Career Stats

|         |       |          | Total  |      | 3-Point |      | F-Throws | s    |     | Rebo | unds |     |    |    |     |    |     |     | Scori | ng  |
|---------|-------|----------|--------|------|---------|------|----------|------|-----|------|------|-----|----|----|-----|----|-----|-----|-------|-----|
| Season  | gp-gs | min/avg  | fg-fga | pct  | fg-fga  | pct  | ft-fta   | pct  | off | def  | tot  | avg | pf | fo | ast | to | blk | stl | pts   | avg |
| 2021-22 | 11-0  | 118/10.7 | 10-35  | .286 | 2-10    | .200 | 6-9      | .667 | 15  | 19   | 34   | 3.1 | 11 | 0  | 2   | 12 | 2   | 1   | 28    | 2.5 |
| TOTAL   | 11-0  | 118/10.7 | 10-35  | .286 | 2-10    | .200 | 6-9      | .667 | 15  | 19   | 34   | 3.1 | 11 | 0  | 2   | 12 | 2   | 1   | 28    | 2.5 |



### 10 • ERIK CZUMBEL

6-3 • 200 • JUNIOR-2L • GUARD VERONA, ITALY / LICEO LEONARDO DA VINCI

#### As a Junior (2021-22)

- Played 17 minutes off the bench in a season-opening win over Trinity, with three points, three steals and three assists
- Logged 27 minutes off the bench at Oklahoma
- Played a season-high 30 minutes in a win over Denver, with four points, three assists and three
- Had his fourth three-assist game in 21 minutes vs. Texas A&M-Corpus Christi
- Played 29 minutes with two points and three boards in a win over St. Mary's
- Grabbed five rebounds at Grand Canyon
- Played 11 minutes in a win over Sam Houston as he returned to action after missing practice during the week with non-COVID illness
- Went a season-high 31 minutes in his first start of the year vs. UTRGV
- Made second straight start with 23 minutes at ISU
- Sank his first 3-pointer of the year vs. Dallas Christian

#### **Season Highs**

**Points** 4 vs. Denver (11/16/21) <u>Rebounds</u>

5, 2x, last at Grand Canyon (12/2/21)

Field Goals Made 2 at ISU (12/21/21)

**Field Goal Attempts** 5, twice, last at ISU (12/21/21)

3-Pt Field Goals Made

1 vs. Dallas Christian (1/3/22)

**3-Pt Field Goal Attempts** 

2, twice, last vs. Denver (11/16/21) Free Throws Made

2, twice, last vs. St. Mary's (11/29/21) Free Throw Attempts

3 vs. Lamar (11/24/21)

**Assists** 

4 vs. UTRGV (12/17/21) <u>Steals</u>

3 vs. Trinity (11/9/21)

Blocked Shots
1, twice, last vs. St. Mary's (11/29/21)

Minutes

31 vs. UTRGV (12/17/21)

#### Czumbel's 2020-21 Game-by-Game

|                      |          |    |     | Tota   | 1     | 3-Point | ers  | Free th | rows  |     | Reboui | nds |     |    |    |     |     |     |     |     |
|----------------------|----------|----|-----|--------|-------|---------|------|---------|-------|-----|--------|-----|-----|----|----|-----|-----|-----|-----|-----|
| Opponent             | Date     | gs | min | fg-fga | pct   | 3fg-fga | pct  | ft-fta  | pct   | off | def    | tot | avg | pf | a  | t/o | blk | stl | pts | avg |
| TRINITY (TX)         | 11/09/21 |    | 17  | 1-3    | .333  | 0-0     | .000 | 1-2     | .500  | 0   | 1      | 1   | 1.0 | 2  | 3  | 0   | 0   | 3   | 3   | 3.0 |
| at Oklahoma          | 11/12/21 |    | 27  | 1-4    | .250  | 0-2     | .000 | 0-1     | .000  | 1   | 1      | 2   | 1.5 | 2  | 3  | 1   | 0   | 0   | 2   | 2.5 |
| TEX. A&M-COMMERCE    | 11/15/21 |    | 23  | 1-3    | .333  | 0-0     | .000 | 0-1     | .000  | 1   | 4      | 5   | 2.7 | 2  | 2  | 2   | 0   | 0   | 2   | 2.3 |
| DENVER               | 11/16/21 |    | 30  | 1-4    | .250  | 0-2     | .000 | 2-2     | 1.000 | 0   | 3      | 3   | 2.8 | 1  | 3  | 0   | 0   | 0   | 4   | 2.8 |
| IUPUI                | 11/17/21 |    | 27  | 0-1    | .000  | 0-0     | .000 | 0-0     | .000  | 0   | 1      | 1   | 2.4 | 2  | 0  | 1   | 0   | 0   | 0   | 2.2 |
| A&M-CORPUS CHRISTI   | 11/21/21 |    | 21  | 0-2    | .000  | 0-2     | .000 | 0-0     | .000  | 0   | 3      | 3   | 2.5 | 2  | 3  | 0   | 1   | 0   | 0   | 1.8 |
| LAMAR UNIVERSITY     | 11/24/21 |    | 12  | 1-1    | 1.000 | 0-0     | .000 | 1-3     | .333  | 0   | 0      | 0   | 2.1 | 4  | 0  | 2   | 0   | 0   | 3   | 2.0 |
| ST. MARY'S (TX)      | 11/29/21 |    | 29  | 0-3    | .000  | 0-1     | .000 | 2-2     | 1.000 | 2   | 1      | 3   | 2.3 | 0  | 1  | 2   | 1   | 0   | 2   | 2.0 |
| at Grand Canyon      | 12/02/21 |    | 24  | 0-1    | .000  | 0-0     | .000 | 0-0     | .000  | 0   | 5      | 5   | 2.6 | 4  | 2  | 0   | 0   | 0   | 0   | 1.8 |
| vs Sam Houston State | 12/11/21 |    | 11  | 0-0    | .000  | 0-0     | .000 | 0-0     | .000  | 0   | 1      | 1   | 2.4 | 1  | 1  | 0   | 0   | 0   | 0   | 1.6 |
| UTRGV                | 12/17/21 | *  | 31  | 1-5    | .200  | 0-1     | .000 | 0-0     | .000  | 0   | 1      | 1   | 2.3 | 1  | 4  | 0   | 0   | 0   | 2   | 1.6 |
| at Illinois St.      | 12/21/21 |    | 23  | 2-5    | 400   | 0-2     | .000 | 0-0     | .000  | 0   | 2      | 2   | 23  | 3  | 2  | 1   | 0   | 1   | 4   | 1.8 |
| at UAB               | 01/01/22 |    | 11  | 0-0    | .000  | 0-0     | .000 | 0-0     | .000  | 0   | 0      | 0   | 2.1 | 0  | 2  | 1   | 0   | 0   | 0   | 1.7 |
| DALLAS CHRISTIAN     | 01/03/22 |    | 13  | 1-2    | .500  | 1-2     | .500 | 0-0     | .000  | 0   | 2      | 2   | 21  | 4  | 2  | 0   | 1   | 1   | 3   | 1.8 |
| Totals               |          | 2  | 299 | 9-34   | .265  | 1-12    | .083 | 6-11    | .545  | 4   | 25     | 29  | 2.1 | 25 | 28 | 10  | 3   | 5   | 25  | 1.8 |

Games played: 14 Minutes/game: 21.4 Points/game: 1.8 FG Pct: 26.5 3FG Pct: 8.3 FT Pct: 54.5

Rebounds/game: 2.1 Assists/game: 2.0 Turnovers/game: 0.7 Assist/turnover ratio: 2.8 Steals/game: 0.4 Blocks/game: 0.2

### Career Highs

**Points** 12 at Utah State (11/18/19) Rebounds

6, twice, last at Charlotte (2/8/20)

Field Goals Made

**Field Goal Attempts** 

9, twice, last vs. FAU (2/13/21)

3-Pt Field Goals Made

**3-Pt Field Goal Attempts** vs. FAU (2/13/21)

Free Throws Made

7 vs. Lamar (12<u>/22/2</u>0)

Free Throw Attempts

9 vs. Lamar (12/22/20)

<u>Assists</u> 5, 3x, last vs. SW Adventist (3/4/21)

<u>Steals</u> 4 at FIU (2/6/21)

**Blocked Shots** 1, 6x, last vs. St. Mary's (11/29/21)

#### Czumbel's Career Stats

|         |       |           | Total  |      | 3-Point |      | F-Throw | s    |     | Rebo | unds |     |     |    |     |    |     |     | Scori | ng  |
|---------|-------|-----------|--------|------|---------|------|---------|------|-----|------|------|-----|-----|----|-----|----|-----|-----|-------|-----|
| Season  | gp-gs | min/avg   | fg-fga | pct  | fg-fga  | pct  | ft-fta  | pct  | off | def  | tot  | avg | pf  | fo | ast | to | blk | stl | pts   | avg |
| 2019-20 | 32-24 | 708/22.1  | 44-116 | .379 | 30-82   | .366 | 15-17   | .882 | 4   | 54   | 58   | 1.8 | 78  | 2  | 47  | 40 | 3   | 15  | 133   | 4.2 |
| 2020-21 | 25-7  | 566/22.6  | 30-77  | .390 | 20-52   | .385 | 23-29   | .793 | 4   | 45   | 49   | 2.0 | 55  | 2  | 44  | 19 | 1   | 14  | 103   | 4.1 |
| 2021-22 | 14-2  | 299/21.4  | 9-34   | .265 | 1-12    | .083 | 6-11    | .545 | 4   | 25   | 29   | 2.1 | 25  | 0  | 28  | 10 | 3   | 5   | 25    | 1.8 |
| TOTAL   | 71-33 | 1573/22.2 | 83-227 | .366 | 51-146  | .349 | 44-57   | .772 | 12  | 124  | 136  | 1.9 | 158 | 4  | 119 | 69 | 7   | 34  | 261   | 3.7 |



### 11 • LACHLAN BOFINGER

6-6 • 220 • SOPHOMORE - 1L • FORWARD SYDNEY, AUSTRALIA / MONTEVERDE ACADEMY [FLA.]

#### As a Sophomore (2021-22)

- Had six points, six rebounds and three assists in the season opener vs. Trinity
- Logged eight minutes at Oklahoma
- Grabbed 11 rebounds in 14 minutes vs. Denver, including a key chase-down block late in the game that was highlighted by Coach Steve Henson as a game-changing play
- Swatted two shots in a win over Lamar with four points and five rebounds in 13 minutes
- Had a strong second-half stretch before rolling his ankle in a win over St. Mary's, scoring eight points with three rebounds
- Made first career start vs. UTRGV, logging 16 minutes with three boards
- Grabbed a team-leading 10 rebounds in a win over Dallas Christian

#### Season Highs

**Points** 8 vs. St. Mary's (11/29/21)

**Rebounds** 11 vs. Denver (11/16/21) Field Goals Made

4 vs. St. Mary's (11/29/21) **Field Goal Attempts** 8 vs. Trinity (11/9/21)

3-Pt Field Goals Made

**3-Pt Field Goal Attempts** 

2 vs. Trinity (11/9/21) Free Throws Made 1 vs. IUPUI (11/17/21)

**Free Throw Attempts** 2 vs. IUPUI (11/17/21)

Assists

3 vs. Trinity (11/9/21) <u>Steals</u>

2, twice, last at ISU (12/21/21)

**Blocked Shots** 

2 vs. Lamar (11/24/21)

<u>Minutes</u>

23 vs. Dallas Christian (1/3/22)

#### Bofinger's 2021-22 Game-by-Game

|                      |          |    |     | Tota   | al    | 3-Point | ers  | Free th | rows |     | Rebou | nds | Ī   |    |    |     |     |     |     |     |
|----------------------|----------|----|-----|--------|-------|---------|------|---------|------|-----|-------|-----|-----|----|----|-----|-----|-----|-----|-----|
| Opponent             | Date     | gs | min | fg-fga | pct   | 3fg-fga | pct  | ft-fta  | pct  | off | def   | tot | avg | pf | a  | t/o | blk | stl | pts | avg |
| TRINITY (TX)         | 11/09/21 |    | 15  | 3-8    | .375  | 0-2     | .000 | 0-0     | .000 | 3   | 3     | 6   | 6.0 | 0  | 3  | 1   | 0   | 1   | 6   | 6.0 |
| at Oklahoma          | 11/12/21 |    | 8   | 1-4    | .250  | 0-1     | .000 | 0-0     | .000 | 1   | 2     | 3   | 4.5 | 1  | 0  | 0   | 0   | 0   | 2   | 4.0 |
| TEX. A&M-COMMERCE    | 11/15/21 |    | 8   | 1-2    | .500  | 0-0     | .000 | 0-0     | .000 | 0   | 0     | 0   | 3.0 | 0  | 0  | 1   | 1   | 0   | 2   | 3.3 |
| DENVER               | 11/16/21 |    | 14  | 1-1    | 1.000 | 0-0     | .000 | 0-0     | .000 | 1   | 10    | 11  | 5.0 | 1  | 0  | 1   | 1   | 0   | 2   | 3.0 |
| IUPUI                | 11/17/21 |    | 14  | 1-4    | .250  | 0-0     | .000 | 1-2     | .500 | 1   | 0     | 1   | 4.2 | 1  | 1  | 1   | 0   | 2   | 3   | 3.0 |
| A&M-CORPUS CHRISTI   | 11/21/21 |    | 6   | 1-3    | .333  | 0-0     | .000 | 0-0     | .000 | 2   | 7     | 3   | 4.0 | 4  | 0  | 1   | 0   | 0   | 2   | 28  |
| LAMAR UNIVERSITY     | 11/24/21 |    | 13  | 2-4    | .500  | 0-1     | .000 | 0-0     | .000 | 2   | 3     | 5   | 4.1 | 0  | 1  | 2   | 2   | 0   | 4   | 3.0 |
| ST, MARY'S (TX)      | 11/29/21 |    | 13  | 4-6    | 667   | 0-0     | .000 | 0-0     | .000 | 3   | .0    | 3   | 4.0 | .0 | 1  | 0   | 1   | 0   | 8   | 3.6 |
| at Grand Canyon      | 12/02/21 |    | 2   | 0-0    | .000  | 0-0     | .000 | 0-0     | .000 | 0   | 0     | 0   | 3.6 | 0  | 0  | 1   | 0   | 0   | 0   | 3.2 |
| vs Sam Houston State | 12/11/21 |    | 5   | 0-0    | 000   | 0-0     | .000 | 0-0     | .000 | 0   | 2     | 2   | 3.4 | 0  | 1  | 0   | 0   | 0   | 0   | 29  |
| UTRGV                | 12/17/21 | *  | 16  | 0-2    | .000  | 0-1     | .000 | 0-0     | .000 | 2   | 1     | 3   | 3.4 | 2  | 1  | 0   | 0   | 0   | 0   | 2.6 |
| at Illinois St       | 12/21/21 |    | 10  | 1-1    | 1.000 | 0-0     | .000 | 0-1     | .000 | 2   | 0     | 2   | 3.3 | 2  | 1  | 0   | 0   | 2   | 2   | 2.6 |
| at UAB               | 01/01/22 |    | 15  | 1-1    | 1.000 | 0-0     | .000 | 1-3     | .333 | 1   | 3     | 4   | 3.3 | 2  | 1  | 0   | 0   | 1   | 3   | 2.6 |
| DALLAS CHRISTIAN     | 01/03/22 | 4  | 23  | 3.4    | .750  | 0-0     | .000 | 0-0     | .000 | 6   | 4     | 10  | 3.8 | 0  | 2  | 0   | 0   | 0   | G   | 2.9 |
| Totals               |          | 2  | 162 | 19-40  | .475  | 0-5     | .000 | 2-6     | .333 | 24  | 29    | 53  | 3.8 | 13 | 12 | 8   | 5   | 6   | 40  | 2.9 |

Games played: 14 Minutes/game: 11.6 Points/game: 2.9 FG Pct: 47.5 3FG Pct: 0.0 FT Pct: 33.3

Rebounds/game: 3.8 Assists/game: 0.9 Turnovers/game: 0.6 Assist/turnover ratio: 1.5 Steals/game: 0.4 Blocks/game: 0.4

### **UTSA Career Highs**

**Points** 14 vs. SW Adventist (3/4/21) **Rebounds** 14 vs. SW Adventist (3/4/21) Field Goals Made vs. SW Adventist (3/4/21) **Field Goal Attempts** 11 vs. SW Adventist (3/4/21)

**3-Pt Field Goal Attempts** 2 vs. Trinity (11/9/21)

3-Pt Field Goals Made

Free Throws Made 2 at Rice (1/2/21)

Free Throw Attempts 2, 3x, last vs. IUPUI (11/17/21)

Assists 3, twice, last vs. Trinity (11/9/21)

Steals 3 vs. SW Adventist (3/4/21)

**Blocked Shots** 2, 3x, last vs. Lamar (11/24/21)

#### **Bofinger's Career Stats**

|         |       |          | Total  |      | 3-Point |      | F-Throw | s    |     | Rebo | unds |     |    |    |     |    |     |     | Scori | ng  |
|---------|-------|----------|--------|------|---------|------|---------|------|-----|------|------|-----|----|----|-----|----|-----|-----|-------|-----|
| Season  | gp-gs | min/avg  | fg-fga | pct  | fg-fga  | pct  | ft-fta  | pct  | off | def  | tot  | avg | pf | fo | ast | to | blk | stl | pts   | avg |
| 2020-21 | 17-0  | 168/9.9  | 26-50  | .520 | 0-3     | .000 | 2-4     | .500 | 19  | 35   | 54   | 3.2 | 20 | 1  | 10  | 11 | 7   | 11  | 54    | 3.2 |
| 2021-22 | 14-2  | 162/11.6 | 19-40  | .475 | 0-5     | .000 | 2-6     | .333 | 24  | 29   | 53   | 3.8 | 13 | 0  | 12  | 8  | 5   | 6   | 40    | 2.9 |
| TOTAL   | 31-2  | 330/10.6 | 45-90  | .500 | 0-8     | .000 | 4-10    | .400 | 43  | 64   | 107  | 3.5 | 33 | 1  | 22  | 19 | 12  | 17  | 94    | 3.0 |



### 12 • PHOENIX FORD

6-8 • 225 • R-SENIOR - 2L • FORWARD

St. Petersburg, Fla. / St. Petersburg HS / Richmond / Miss. Gulf Coast

#### As a Senior (2021-22)

- Grabbed three rebounds and had four points in a win over Trinity in the season opener
- Had five rebounds at Oklahoma in 11 minutes
- Played 14 minutes in outings vs. Texas A&M-Commerece and IUPUI
- Logged 20 minutes with three boards and two points vs. Texas A&M-Corpus Christi
- Sank his first career 3-point attempt in a win over Lamar, going for five points and three rebounds
- Played 21 minutes with three points and six boards in a win over St. Mary's
- Missed UTSA's games at Illinois State due to the birth of his first child and missed games vs. UAB and Dallas Christian due to COVID-19 protocols

#### Season Highs

#### **Points**

5 vs. Lamar (11/24/21)

#### **Rebounds**

6 vs. St. Mary's (11/29/21)

#### Field Goals Made

2 vs. Lamar (11/24/21)

#### **Field Goal Attempts**

3, twice, last vs. St. Mary's (11/29/21)

#### **3-Pt Field Goals Made**

1 vs. Lamar (11/24/21)

### **3-Pt Field Goal Attempts**

1, 2x, last at Grand Canyon (12/2/21) Free Throws Made

#### 2 vs. Trinity (1 1/9/21)

**Free Throw Attempts** 

4, twice, last vs. St. Mary's (11/29/21) Assists

#### 2 vs. Lamar (11/24/21)

<u>Steals</u> 1, 3x, last vs. Lamar (11/24/21)

#### **Blocked Shots**

1, twice, last vs. Sam Houston (12/11/21)

#### <u>Minutes</u>

21 vs. St. Mary's (11/29/21)

## Ford's 2021-22 Game-by-Game

|                      |          |    |     | Tot    | al    | 3-Poin  | ters  | Free thr | ows  |     | Rebou | nds |     |    |   |     |     |     |     |     |
|----------------------|----------|----|-----|--------|-------|---------|-------|----------|------|-----|-------|-----|-----|----|---|-----|-----|-----|-----|-----|
| Opponent             | Date     | gs | min | fg-fga | pct   | 3fg-fga | pct   | ft-fta   | pct  | off | def   | tot | avg | pf | а | t/o | blk | stl | pts | avg |
| TRINITY (TX)         | 11/09/21 |    | 14  | 1-2    | .500  | 0-0     | .000  | 2-4      | .500 | 3   | 0     | 3   | 3.0 | 0  | 1 | 0   | 0   | 1   | 4   | 4.0 |
| at Oklahoma          | 11/12/21 |    | 11  | 0-1    | .000  | 0-0     | .000  | 0-2      | 000  | 3   | 2     | 5   | 4.0 | 3  | 1 | 1   | 0   | 0   | 0   | 2.0 |
| TEX. A&M-COMMERCE    | 11/15/21 |    | 14  | 1-2    | .500  | 0-0     | .000  | 0-2      | .000 | 1   | 1     | 2   | 3.3 | 2  | 0 | 1   | 0   | 1   | 2   | 2.0 |
| DENVER               | 11/16/21 |    | 10  | 0-1    | 000   | 0-0     | .000  | 0-0      | .000 | 1   | 0     | 1   | 2.8 | 3  | 0 | 1   | 0   | 0   | 0   | 1.5 |
| IUPUI                | 11/17/21 |    | 14  | 1-2    | .500  | 0-0     | .000  | 0-0      | .000 | 2   | 0     | 2   | 2.6 | 3  | 1 | 1   | 0   | 1   | 2   | 1.6 |
| A&M-CORPUS CHRISTI   | 11/21/21 |    | 20  | 1-2    | .500  | 0-0     | .000  | 0-0      | .000 | 1   | 2     | 3   | 2.7 | 2  | 1 | 0   | 0   | 0   | 2   | 1.7 |
| LAMAR UNIVERSITY     | 11/24/21 |    | 18  | 2-3    | .667  | 1-1     | 1.000 | 0-0      | .000 | 0   | 3     | 3   | 2.7 | 5  | 2 | 0   | 1   | 1   | 5   | 2.1 |
| ST. MARY'S (TX)      | 11/29/21 |    | 21  | 1-3    | 333   | 0-0     | .000  | 1-4      | 250  | 3   | 3     | 6   | 3.1 | 5  | 0 | 1   | 0   | 0   | 3   | 2.3 |
| at Grand Canyon      | 12/02/21 |    | 11  | 0-2    | .000  | 0-1     | .000  | 0-0      | .000 | 0   | 3     | 3   | 3.1 | 1  | 0 | 0   | 0   | 0   | 0   | 2.0 |
| vs Sam Houston State | 12/11/21 |    | 10  | 1-1    | 1.000 | 0-0     | .000  | 0-0      | .000 | 0   | 1     | 1   | 2.9 | 1  | 0 | 0   | 1   | 0   | 2   | 2.0 |
| UTRGV                | 12/17/21 |    | 15  | 1-3    | .333  | 0-0     | .000  | 0-2      | .000 | 4   | 1     | 5   | 3.1 | 2  | 0 | 2   | 0   | 0   | 2   | 2.0 |
| Totals               |          | 0  | 158 | 9-22   | 409   | 1-2     | .500  | 3-14     | 214  | 18  | 16    | 34  | 3.1 | 27 | 6 | 7   | 2   | 4   | 22  | 2.0 |

Games played: 11 Minutes/game: 14.4 Points/game: 2.0 FG Pct: 40.9 3FG Pct: 50.0 FT Pct: 21.4

Rebounds/game: 3.1 Assists/game: 0.5 Turnovers/game: 0.6 Assist/turnover ratio: 0.9 Steals/game: 0.4 Blocks/game: 0.2

#### **UTSA Career Highs**

**Points** 6 vs. SW Adventist (3/4/21)

**Rebounds** 6 vs. SW Adventist (3/4/21)

Field Goals Made

2, 3x, last vs. Lamar (11/24/21)

**Field Goal Attempts** 

4 vs. Our Lady of the Lake (12/20/20) **3-Pt Field Goals Made** 

1 vs. Lamar (11/24/21)

**3-Pt Field Goal Attempts** 

1, 2x, last at Grand Canyon (12/2/21)

Free Throws Made

4 vs. SW Adventist (3/4/21)

**Free Throw Attempts** 4, 3x, last vs. St. Mary's (11/29/21)

Assists

2, 3x, last vs. Lamar (11/24/21)

<u>Steals</u>

2 vs. Our Lady of the Lake (12/20/20)

**Blocked Shots** 

1, 4x, last vs. Sam Houston (12/11/21)

#### Ford's Career Stats

|         |       |          | Total  |      | 3-Point |      | F-Throws | s    |     | Rebo | unds |     |    |    |     |    |     |     | Scori | ng  |
|---------|-------|----------|--------|------|---------|------|----------|------|-----|------|------|-----|----|----|-----|----|-----|-----|-------|-----|
| Season  | gp-gs | min/avg  | fg-fga | pct  | fg-fga  | pct  | ft-fta   | pct  | off | def  | tot  | avg | pf | fo | ast | to | blk | stl | pts   | avg |
| 2019-20 | 9-0   | 23/2.6   | 3-10   | .300 | 0-0     | .000 | 6-10     | .600 | 7   | 4    | 11   | 1.2 | 4  | 0  | 0   | 2  | 1   | 0   | 12    | 1.3 |
| 2020-21 | 23-2  | 229/10.0 | 14-28  | .500 | 0-0     | .000 | 7-9      | .778 | 23  | 37   | 60   | 2.6 | 48 | 1  | 9   | 9  | 1   | 6   | 35    | 1.5 |
| 2021-22 | 11-0  | 158/14.4 | 9-22   | .409 | 1-2     | .500 | 3-14     | .214 | 18  | 16   | 34   | 3.1 | 27 | 2  | 6   | 7  | 2   | 4   | 22    | 2.0 |
| TOTAL   | 43-2  | 410/9.5  | 26-60  | .433 | 1-2     | .500 | 16-33    | .485 | 48  | 57   | 105  | 2.4 | 79 | 3  | 15  | 18 | 4   | 10  | 69    | 1.6 |



### 13 • ARTAN JABBAR

5-11 • 185 • JUNIOR - 1L • GUARD

FORT WORTH, TEXAS / SOUTHWEST CHRISTIAN SCHOOL / DALLAS BAPTIST

#### As a Junior (2021-22)

- Played five minutes off the bench in the season opener
- Saw action at Oklahoma, playing three minutes
- Played a minute at Illinois State, lofting a 3-pointer
- Logged 14 minutes with seven points scored in a win over Dallas Chrsitian

#### Season Highs

### **Points**

vs. Dallas Christian (1/3/22) Rebounds 2 vs. Dallas Christian (1/3/22)

Field Goals Made

#### 3 vs. Dallas Christian (1/3/22)

Field Goal Attempts

7 vs. Dallas Christian (1/3/22)

3-Pt Field Goals Made
1 vs. Dallas Christian (1/3/22)

**3-Pt Field Goal Attempts** 4 vs. Dallas Christian (1/3/22)

#### Free Throws Made

#### Free Throw Attempts

2 vs. Trinity (11/9/21)

#### <u>Assists</u>

2 vs. Trinity (11/9/21) <u>Steals</u>

#### **Blocked Shots**

#### **Minutes**

14 vs. Dallas Christian (1/3/22)

#### Career Highs

#### **Points**

14 vs. Dallas Christian (12/10/19)

#### <u>Rebounds</u> 3 vs. SW Adventist (3/4/21)

Field Goals Made

#### 5 vs. Dallas Christian (12/10/19)

Field Goal Attempts
10 vs. Dallas Christian (12/10/19)

### 3-Pt Field Goals Made 4 vs. Dallas Christian (12/10/19)

#### **3-Pt Field Goal Attempts**

9 vs. Dallas Christian (12/10/19)

Free Throws Made
1, twice, last vs. St. Edwards (2/20/20)

### Free Throw Attempts 2, 3x, last vs. Trinity (11/9/21)

<u>Assists</u>

#### 2 vs. Trinity (11/19/21)

1, twice, last vs. Texas A&M-International

#### (1/2/20)

**Blocked Shots** 

#### Jabbar's 2021-22 Game-by-Game

|                  |          |    |     |        |      | #13     | Artan | Jabbar  |      |     |       |     |     |    |   |     |     |     |     |     |
|------------------|----------|----|-----|--------|------|---------|-------|---------|------|-----|-------|-----|-----|----|---|-----|-----|-----|-----|-----|
|                  |          |    |     | Tota   | ı    | 3-Point | ers   | Free th | rows |     | Rebou | nds |     |    |   |     |     |     |     |     |
| Opponent         | Date     | gs | min | fg-fga | pct  | 3fg-fga | pct   | ft-fta  | pct  | off | def   | tot | avg | pf | а | t/o | blk | stl | pts | avg |
| TRINITY (TX)     | 11/09/21 |    | 5   | 0-2    | .000 | 0-2     | .000  | 0-2     | .000 | 0   | 0     | 0   | 0.0 | 0  | 2 | 0   | 0   | 0   | 0   | 0.0 |
| at Oklahoma      | 11/12/21 |    | 3   | 0-0    | .000 | 0-0     | .000  | 0-0     | .000 | 0   | 0     | 0   | 0.0 | 0  | 0 | 0   | 0   | 0   | 0   | 0.0 |
| at Illinois St.  | 12/21/21 |    | 1   | 0-1    | .000 | 0-1     | .000  | 0-0     | .000 | 0   | 0     | 0   | 0.0 | 0  | 0 | 0   | 0   | 0   | 0   | 0.0 |
| DALLAS CHRISTIAN | 01/03/22 |    | 14  | 3-7    | .429 | 14      | .250  | 0-0     | .000 | 0   | 2     | 2   | 0.5 | 2  | 1 | 1   | 0   | 0   | 7   | 1.8 |
| Totals           |          | 0  | 23  | 3-10   | .300 | 1-7     | .143  | 0-2     | .000 | 0   | 2     | 2   | 0.5 | 2  | 3 | 1   | 0   | 0   | 7   | 1.8 |

Games played: 4 Minutes/game: 5.8 Points/game: 1.8 FG Pct: 30.0 3FG Pct: 14.3 FT Pct: 0.0

Rebounds/game: 0.5 Assists/game: 0.8 Turnovers/game: 0.3 Assist/turnover ratio: 3.0

#### Jabbar's Career Stats

|         |       |         | Total  |      | 3-Point |      | F-Throw | s    |     | Rebo | unds |     |    |    |     |    |     |     | Scori | ng  |
|---------|-------|---------|--------|------|---------|------|---------|------|-----|------|------|-----|----|----|-----|----|-----|-----|-------|-----|
| Season  | gp-gs | min/avg | fg-fga | pct  | fg-fga  | pct  | ft-fta  | pct  | off | def  | tot  | avg | pf | fo | ast | to | blk | sti | pts   | avg |
| 2020-21 | 6-0   | 22/3.7  | 2-10   | .200 | 2-9     | .222 | 0-0     | .000 | 0   | 4    | 4    | 0.7 | 0  | 0  | 0   | 1  | 0   | 0   | 6     | 1.0 |
| 2021-22 | 4-0   | 23/5.8  | 3-10   | .300 | 1-7     | .143 | 0-2     | .000 | 0   | 2    | 2    | 0.5 | 2  | 0  | 3   | 1  | 0   | 0   | 7     | 1.8 |
| TOTAL   | 10-0  | 45/4.5  | 5-20   | .250 | 3-16    | .188 | 0-2     | .000 | 0   | 6    | 6    | 0.6 | 2  | 0  | 3   | 2  | 0   | 0   | 13    | 1.3 |



### 20 • LAMIN SABALLY

6-7 • 195 • Freshman - HS • Guard Berlin, Germany / Bella Vista [Ariz.] Prep

#### As a Freshman

- Had five points, four rebounds and one steal in his collegiate debut in the season opener vs. Trinity
- Made road collegiate debut with six minutes at Oklahoma
- Played 11 minutes with four points vs. Texas A&M-Corpus Christi
- Made first career start in a win over Lamar
- Played eight minutes with two points and three rebounds in his second career start, a win over St. Mary's
- Made the start at his hometown Grand Canyon (played HS in Phoneix area), logging a career-high 15 minutes with four points and three boards
- Logged a career-high 17 minutes in his fourth straight start, a win over Sam Houston
- Played career-best 20 minutes at Illinois State, grabbing a career-high seven boards
- Sank his first four 3-pointers and had a career-high 15 points and six rebounds vs. Dallas Christian

#### **Season Highs**

Points
15 vs. Dallas Christian (1/3/22)

Rebounds 7 at ISU (12/21/21) Field Goals Made

5 vs. Dallas Christian (1/3/22)

Field Goal Attempts
7, twice, last vs. Dallas Christian
(1/3/22)

3-Pt Field Goals Made
4 vs. Dallas Christian (1/3/22)
3-Pt Field Goal Attempts
4 vs. Dallas Christian (1/3/22)

Free Throws Made

1, twice, last vs. Dallas Christian
(1/3/22)

Free Throw Attempts
2 vs. Dallas Christian (1/3/22)

Assists 2 vs. Dallas Christian (1/3/22)

Steals
1 vs. Trinity (11/9/21)
Blocked Shots

. Minutes

Minutes 20 at ISU (12/21/21)

#### **Career Highs**

Points 15 vs. Dallas Christian (1/3/22) Rebounds

7 at ISU (12/21/21) Field Goals Made

5 vs. Dallas Christian (1/3/22)

Field Goal Attempts
7, twice, last vs. Dallas Christian (1/3/22)

3-Pt Field Goals Made 4 vs. Dallas Christian (1/3/22)

3-Pt Field Goal Attempts 4 vs. Dallas Christian (1/3/22) Free Throws Made

1, twice, last vs. Dallas Christian (1/3/22)
Free Throw Attempts

2 vs. Dallas Christian (1/3/22)

Assists
2 vs. Dallas Christian (1/3/22)

<u>Steals</u> 1 vs. Trinity (11/9/21)

Blocked Shots

<u>Minutes</u>

20 at ISU (12/21/21)

#### Sabally's 2021-22 Game-by-Game

|                      |          |    |     | Tot    | al    | 3-Poir  | iters | Free th | rows  |     | Rebou | nds |     |    |   |     |     |     |     |     |
|----------------------|----------|----|-----|--------|-------|---------|-------|---------|-------|-----|-------|-----|-----|----|---|-----|-----|-----|-----|-----|
| Opponent             | Date     | gs | min | fg-fga | pct   | 3fg-fga | pct   | ft-fta  | pct   | off | def   | tot | avg | pf | а | t/o | blk | stl | pts | avg |
| TRINITY (TX)         | 11/09/21 |    | 12  | 2-7    | .286  | 0-1     | .000  | 1-1     | 1.000 | 1   | 3     | 4   | 4.0 | 1  | 0 | 2   | 0   | 1   | 5   | 5.0 |
| at Oklahoma          | 11/12/21 |    | 6   | 0-0    | .000  | 0-0     | .000  | 0-0     | .000  | 0   | 1.    | 1   | 2.5 | 0  | 0 | 0   | 0   | 0   | 0   | 2.5 |
| A&M-CORPUS CHRISTI   | 11/21/21 |    | 11  | 2-2    | 1.000 | 0-0     | .000  | 0-0     | .000  | 0   | 0     | 0   | 1.7 | 0  | 0 | 0   | 0   | 0   | 4   | 3.0 |
| LAMAR UNIVERSITY     | 11/24/21 | *  | 7   | 0-2    | .000  | 0-1     | .000  | 0-0     | .000  | 2   | 0     | 2   | 1.8 | .0 | 0 | 1   | 0   | 0   | 0   | 2.3 |
| ST. MARY'S (TX)      | 11/29/21 | *  | 8   | 1-2    | .500  | 0-0     | .000  | 0-0     | .000  | 2   | 1     | 3   | 2.0 | 0  | 0 | 0   | 0   | 0   | 2   | 2.2 |
| at Grand Canyon      | 12/02/21 | 3  | 15  | 2-2    | 1.000 | 0-0     | .000  | 0-0     | .000  | 1   | 2     | 3   | 2.2 | 0  | 0 | 0   | 0   | 0   | 4   | 2.5 |
| vs Sam Houston State | 12/11/21 | *  | 17  | 0-1    | .000  | 0-0     | .000  | 0-0     | .000  | 0   | 1     | 1   | 2.0 | 0  | 1 | 0   | 0   | 0   | 0   | 2.1 |
| UTRGV                | 12/17/21 |    | 11  | 0-2    | .000  | 0-1     | .000  | 0-0     | .000  | 1   | 1     | 2   | 2.0 | 1  | 0 | 2   | 0   | 0   | 0   | 1.9 |
| at Illinois St.      | 12/21/21 | ×  | 20  | 0-4    | .000  | 0-2     | .000  | 0-0     | .000  | 4   | 3     | 7   | 2.6 | 1  | 1 | 0   | 0   | 0   | 0   | 1.7 |
| at UAB               | 01/01/22 |    | 5   | 0-0    | .000  | 0-0     | .000  | 0-0     | .000  | - 1 | 0     | 1   | 2.4 | 0  | 0 | 1   | 0   | 0   | 0   | 1.5 |
| DALLAS CHRISTIAN     | 01/03/22 |    | 15  | 5-7    | .714  | 4-4     | 1.000 | 1-2     | .500  | 2   | 4     | 6   | 2.7 | 0  | 2 | 2   | 2   | 0   | 15  | 2.7 |
| Totals               | 767      | 6  | 127 | 12-29  | .414  | 4-9     | 444   | 2-3     | .667  | 14  | 16    | 30  | 2.7 | 3  | 4 | 8   | -2  | 1   | 30  | 2.7 |

Games played: 11 Minutes/game: 11.5 Points/game: 2.7 FG Pct: 41.4 3FG Pct: 44.4 FT Pct: 66.7 Rebounds/game: 2.7 Assists/game: 0.4 Turnovers/game: 0.7 Assist/turnover ratio: 0.5 Steals/game: 0.1 Blocks/game: 0.2

#### Sabally's Career Stats

|         |       |          | Total  |      | 3-Point |      | F-Throw | 5    |     | Rebo | unds |     |    |    |     |    |     |     | Scori | ng  |
|---------|-------|----------|--------|------|---------|------|---------|------|-----|------|------|-----|----|----|-----|----|-----|-----|-------|-----|
| Season  | gp-gs | min/avg  | fg-fga | pct  | fg-fga  | pct  | ft-fta  | pct  | off | def  | tot  | avg | pf | fo | ast | to | blk | stl | pts   | avg |
| 2021-22 | 11-6  | 127/11.5 | 12-29  | .414 | 4-9     | .444 | 2-3     | .667 | 14  | 16   | 30   | 2.7 | 3  | 0  | 4   | 8  | 2   | 1   | 30    | 2.7 |
| TOTAL   | 11-6  | 127/11.5 | 12-29  | .414 | 4-9     | .444 | 2-3     | .667 | 14  | 16   | 30   | 2.7 | 3  | 0  | 4   | 8  | 2   | 1   | 30    | 2.7 |



**Points** 27 vs. Denver (11/16/21)

**Rebounds** 

4 vs. Denver (11/16/21) Field Goals Made

10 vs. Denver (11/16/21)

**Field Goal Attempts** 

19 vs. Denver (11/16/21) 3-Pt Field Goals Made

5, twice, last vs. Dallas Christian (1/3/22)

**3-Pt Field Goal Attempts** 

10 vs. Dallas Christian (1/3/22) Free Throws Made

4, 3x, last vs. Lamar (11/24/21)

**Free Throw Attempts** 

4, 4x, last vs. Lamar (11/24/21)

<u>Assists</u>

4, 3x, last vs. Lamar (11/24/21)

<u>Steals</u>

3, twice, last vs. TAMU-CC (11/21/21) Blocked Shots

1 vs. TAMUC (11/15/21)

Minutes 35 vs. IUPUI (11/17/21)

#### Career Highs

**Points** 

vs. Denver (11/16/21)

**Rebounds** 

6, 3x, last at FIU (2/6/21)

Field Goals Made 10 vs. Denver (11/16/21)

**Field Goal Attempts** 

19 vs. Denver (1 1/16/21)

3-Pt Field Goals Made , twice last vs. Dallas Christian

**3-Pt Field Goal Attempts** 10 vs. Dallas Christian (1/3/22)

Free Throws Made

5 vs. Southern Miss (1/23/21)

Free Throw Attempts

6, twice, last vs. Southern Miss (1/23/21)

Assists 6 vs. SW Adventist (3/4/21)

<u>Steals</u>

4 vs. SW Adventist (3/4/21)

**Blocked Shots** 

1, 4x, last vs. TAMUC (11/15/21)

### 21 • JORDAN IVY-CURRY

6-2 • 175 • SOPHOMORE - 1L • GUARD LA MARQUE, TEXAS / LA MARQUE HS

#### As a Sophomore

- Had a new career high with 19 points over 25 minutes, adding two assists and two steals in a season-opening win over Trinity
- Reached double figures for the second straight game to open the year, going for 10 points on 3 of 15 shooting at Oklahoma
- Had 14 points and four assists in 32 minutes vs. Texas A&M-Commerce
- Splashed a career-high 27 points on 10 of 19 shooting and 5 of 9 from deep in a win over Denver, adding four rebounds and three steals
- Had nine points and four assists in 35 minutes of a comeback win over IUPUI
- Went for 21 points, four rebounds, three assists and three steals vs. Texas A&M-Corpus Christi
- Had 13 points and four assists in 33 minutes in a win over Lamar
- Had five points and three rebounds in 19 minutes in a win over St. Mary's
- Went for 16 points, with four rebounds, three assists and one steal in 34 minutes of a win over Sam Houston in a return to the Greater Houston area at the Toyota Center
- Missed UTSA's game vs. UTRGV at at Illinois State due to UTSA COVID-19 Health and Safety Protocols
- Had a team-leaing 17 points in 18 minutes vs. Dallas Christian, sinking five 3-pointers

#### lvy-Curry's 2021-22 Game-by-Game

|                      |          |    |     | Total  |      | 3-Poir  | nters | Free th | rows  |     | Rebou | nds |     |    |    |     |     |     |     |      |
|----------------------|----------|----|-----|--------|------|---------|-------|---------|-------|-----|-------|-----|-----|----|----|-----|-----|-----|-----|------|
| Opponent             | Date     | gs | min | fg-fga | pct  | 3fg-fga | pct   | ft-fta  | pct   | off | def   | tot | avg | pf | а  | t/o | blk | stl | pts | avg  |
| TRINITY (TX)         | 11/09/21 | *  | 25  | 6-12   | .500 | 3-5     | .600  | 4-4     | 1.000 | 1   | 0     | 1   | 1.0 | 1  | 2  | 0   | 0   | 2   | 19  | 19.0 |
| at Oklahoma          | 11/12/21 |    | 25  | 3-15   | 200  | 1-4     | 250   | 3-4     | .750  | 0   | 3     | 3   | 2.0 | 0  | 0  | 1   | 0   | 1   | 10  | 14.5 |
| TEX. A&M-COMMERCE    | 11/15/21 | *  | 32  | 6-16   | .375 | 1-4     | .250  | 0-0     | .000  | 1   | 1     | 2   | 2.0 | 2  | 4  | 6   | 1   | 1   | 13  | 14.0 |
| DENVER               | 11/16/21 | *  | 34  | 10-19  | .526 | 5-9     | .556  | 2-3     | 667   | 1   | 3     | 4   | 2.5 | 1  | 1  | 1   | 0   | 3   | 27  | 17.3 |
| IUPUI                | 11/17/21 | *  | 35  | 3-14   | .214 | 2-7     | .286  | 1-2     | .500  | 1   | 0     | 1   | 2.2 | 0  | 4  | 1   | 0   | 0   | 9   | 15.6 |
| A&M-CORPUS CHRISTI   | 11/21/21 |    | 32  | 7-16   | .438 | 3-6     | 500   | 4-4     | 1.000 | 1   | 3     | 4   | 2.5 | 3  | 3  | 4   | 0   | 3   | 21  | 16.5 |
| LAMAR UNIVERSITY     | 11/24/21 | *  | 33  | 4-8    | .500 | 1-3     | .333  | 4-4     | 1.000 | 0   | 3     | 3   | 2.6 | 0  | 4  | 2   | 0   | 1   | 13  | 16.0 |
| ST. MARY'S (TX)      | 11/29/21 |    | 19  | 2-7    | 286  | 1-1     | 1.000 | 0-0     | .000  | 0   | 3     | 3   | 2.6 | 0  | 3  | 4   | 0   | 0   | 5   | 14.6 |
| at Grand Canyon      | 12/02/21 | *  | 30  | 3-13   | .231 | 2-8     | .250  | 0-0     | .000  | 3   | 0     | 3   | 2.7 | 3  | 2  | 3   | 0   | 1   | 8   | 13.9 |
| vs Sam Houston State | 12/11/21 |    | 34  | 6-14   | 429  | 2-6     | 333   | 2-2     | 1.000 | 3   | 3     | 4   | 28  | 2  | 3  | 4   | 0   | 4   | 16  | 14.1 |
| at UAB               | 01/01/22 | *  | 20  | 3-10   | .300 | 2-7     | .286  | 1-2     | .500  | 0   | 0     | 0   | 2.5 | 3  | 0  | 2   | 0   | 0   | 9   | 13.6 |
| DALLAS CHRISTIAN     | 01/03/22 |    | 18  | 5-13   | .385 | 5-10    | .500  | 2-2     | 1.000 | 0   | 1     | 1   | 2.4 | .0 | 2  | 2   | 1   | 2   | 17  | 13.9 |
| Totals               |          | 12 | 337 | 58-157 | .369 | 28-70   | .400  | 23-27   | .852  | 9   | 20    | 29  | 2.4 | 15 | 28 | 30  | 2   | 15  | 167 | 13.9 |

Games played: 12 Minutes/game: 28.1 Points/game: 13.9 FG Pct: 36.9 3FG Pct: 40.0 FT Pct: 85.2

Rebounds/game: 2.4 Assists/game: 2.3 Turnovers/game: 2.5 Assist/turnover ratio: 0.9 Steals/game: 1.3 Blocks/game: 0.2

#### **Ivy-Curry's Career Stats**

|         |       |          | Total   |      | 3-Point |      | F-Throw | s    |     | Rebo | unds |     |    |    |     |    |     |     | Scori | ng   |
|---------|-------|----------|---------|------|---------|------|---------|------|-----|------|------|-----|----|----|-----|----|-----|-----|-------|------|
| Season  | gp-gs | min/avg  | fg-fga  | pct  | fg-fga  | pct  | ft-fta  | pct  | off | def  | tot  | avg | pf | fo | ast | to | blk | stl | pts   | avg  |
| 2020-21 | 26-11 | 520/20.0 | 67-167  | .401 | 24-64   | .375 | 28-41   | .683 | 38  | 34   | 72   | 2.8 | 44 | 1  | 40  | 21 | 3   | 19  | 186   | 7.2  |
| 2021-22 | 12-12 | 337/28.1 | 58-157  | .369 | 28-70   | .400 | 23-27   | .852 | 9   | 20   | 29   | 2.4 | 15 | 0  | 28  | 30 | 2   | 15  | 167   | 13.9 |
| TOTAL   | 38-23 | 857/22.6 | 125-324 | .386 | 52-134  | .388 | 51-68   | .750 | 47  | 54   | 101  | 2.7 | 59 | 1  | 68  | 51 | 5   | 34  | 353   | 9.3  |
|         |       |          |         |      |         |      |         |      |     |      |      |     |    |    |     |    |     |     |       |      |



**Points** 12 at ISU (12/21/21)

Rebounds

9 vs. Dallas Christian (1/3/22) Field Goals Made

3, twice, last at ISU (12/21/21)

**Field Goal Attempts** 

vs. Dallas Christian (1/3/22) 3-Pt Field Goals Made

1, 3x, last vs. Dallas Christian (1/3/22)

**3-Pt Field Goal Attempts** 

5 vs. Dallas Christian (1/3/22) Free Throws Made 6, twice, last at ISU (12/21/21)

Free Throw Attempts

10 at ISU (12/21/21)

Assists

6 vs. Dallas Christian (1/3/22)

<u>Steals</u> 2 at ISU (12/21/21)

Blocked Shots

2 vs. Lamar (11/24/21)

<u>Minutes</u>

29 at ISU (12/21/21)

#### **Career Highs**

**Points** 

12 at ISU (12/21/21)

<u>Rebounds</u>

9 vs. Dallas Christian (1/3/22)

Field Goals Made 3, twice, last at ISU (12/21/21)

Field Goal Attempts

vs. Dallas Christian (1/3/22)

3-Pt Field Goals Made 3x, last vs. Dallas Christian (1/3/22)

**3-Pt Field Goal Attempts** vs. Dallas Christian (1/3/22)

Free Throws Made

6, twice, last at ISU (12/21/21)

Free Throw Attempts

10 at ISU (12/21/21) <u>Assists</u>

6 vs. Dallas Christian (1/3/22)

Steals

2 at ISU (12/21/21)

Blocked Shots 2 vs. Lamar (11/24/21)

**Minutes** 

29 at ISU (12/21/21)

### 22 • CHRISTIAN TUCKER

6-3 • 170 • Freshman - HS • Guard CHANDLER, ARIZ. / GILBERT PERRY HS

#### As a Freshman (2021-22)

- Made collegiate debut with 12 minutes including nine first-half minnutes in an outing vs. Texas A&M-Commerce, with a steal and three points
- Played five minutes with two points in a win over Denver and six minutes vs. IUPUI
- Turned in the best game of his youthful career, going for nine points and two blocks in 12 minutes, including a 6 of 7 stretch from the free-throw line
- Played a career-high 18 minutes off the bench in a win over St. Mary's, scoring five points with a rebound and a steal
- Played 14 minutes at Grand Canyon, a school he grew up near and where his father played, sinking a pair at the line and dishing out two assists
- Logged a career-high 25 minutes with eight points and a career-high four rebounds vs. UTRGV
- Had the best game of his youthful career, collecting 12 points, four rebounds, two steals and two assists in a career-high 29 minutes at Illinois State
- Dished out six assists and had a career-high nine rebounds in 24 minutes vs. Dallas Christian

#### Tucker's 2021-22 Game-by-Game

|                      |          |    |     | Tota   |      | 3-Poin  | ters  | Free th | rows  |     | Rebou | nds |     |    |    |     |     |     |     |     |
|----------------------|----------|----|-----|--------|------|---------|-------|---------|-------|-----|-------|-----|-----|----|----|-----|-----|-----|-----|-----|
| Opponent             | Date     | gs | min | fg-fga | pct  | 3fg-fga | pct   | ft-fta  | pct   | off | def   | tot | avg | pf | a  | t/o | blk | stl | pts | avg |
| TEX. A&M-COMMERCE    | 11/15/21 |    | 12  | 1-2    | .500 | 0-0     | .000  | 1-2     | .500  | 0   | 1     | 1   | 1.0 | 4  | 0  | 1   | 0   | 1   | 3   | 3.0 |
| DENVER               | 11/16/21 |    | 5   | 1-2    | 500  | 0-1     | .000  | 0-0     | .000  | 0   | 0     | 0   | 0.5 | 2  | 0  | 1   | 0   | 0   | 2   | 2.5 |
| IUPUI                | 11/17/21 |    | 6   | 0-2    | .000 | 0-0     | .000  | 0-0     | .000  | 0   | 0     | 0   | 0.3 | 1  | 0  | 2   | 0   | 0   | 0   | 1.7 |
| A&M-CORPUS CHRISTI   | 11/21/21 |    | 2   | 0-2    | .000 | 0-0     | .000  | 0-0     | .000  | 0   | 0     | 0   | 0.3 | 1  | 0  | 0   | 0   | 0   | 0   | 1.3 |
| LAMAR UNIVERSITY     | 11/24/21 |    | 12  | 1-2    | .500 | 1-1     | 1.000 | 6-7     | .857  | 0   | 0     | 0   | 0.2 | 2  | 0  | 0   | 2   | 0   | 9   | 2.8 |
| ST. MARY'S (TX)      | 11/29/21 |    | 18  | 1-3    | 333  | 0-1     | .000  | 3-4     | 750   | 0   | 1     | - 1 | 0:3 | 0  | 0  | 2   | 0   | 11  | 5   | 3.2 |
| at Grand Canyon      | 12/02/21 |    | 14  | 0-1    | .000 | 0-0     | .000  | 2-2     | 1.000 | 0   | 0     | 0   | 0.3 | 3  | 2  | 0   | 0   | 0   | 2   | 3.0 |
| vs Sam Houston State | 12/11/21 |    | 4   | 0-0    | .000 | 0-0     | .000  | 0-0     | .000  | 0   | 0     | 0   | 0.3 | 0  | 0  | 1   | 0   | 1   | 0   | 2.6 |
| UTRGV                | 12/17/21 |    | 25  | 3-6    | .500 | 1-3     | .333  | 1-1     | 1.000 | 1   | 3     | 4   | 0.7 | 1  | 0  | 1   | 0   | 0   | 8   | 3.2 |
| at Illinois St.      | 12/21/21 |    | 29  | 3-4    | 750  | 0-0     | .000  | 6-10    | ,600  | 0   | 4     | 4   | 1.0 | 4  | 2  | 4   | 0   | 2   | 12  | 4.1 |
| at UAB               | 01/01/22 |    | 15  | 1-2    | .500 | 0-0     | .000  | 0-0     | .000  | 0   | 0     | 0   | 0.9 | 1  | 1  | 1   | 1   | 0   | 2   | 3.9 |
| DALLAS CHRISTIAN     | 01/03/22 | 00 | 24  | 1-7    | 143  | 1-5     | .200  | 2-2     | 1.000 | 0   | 9     | 9   | 1.6 | 1  | 6  | 3   | 1   | 1   | 5   | 4.0 |
| Totals               |          | 1  | 166 | 12-33  | .364 | 3-11    | .273  | 21-28   | .750  | 1   | 18    | 19  | 1.6 | 20 | 11 | 16  | 4   | 6   | 48  | 4.0 |

Games played: 12 Minutes/game: 13.8 Points/game: 4.0 FG Pct: 36.4 3EG Pct: 27.3 FT Pct: 75.0

Rebounds/game: 1.6 Assists/game: 0.9 Turnovers/game: 1.3 Assist/turnover ratio: 0.7 Steals/game: 0.5 Blocks/game: 0.3

#### **Tucker's Career Stats**

|         |       |          | Total  |      | 3-Point |      | F-Throw | s    |     | Rebo | unds |     |    |    |     |    |     |     | Scori | ng  |
|---------|-------|----------|--------|------|---------|------|---------|------|-----|------|------|-----|----|----|-----|----|-----|-----|-------|-----|
| Season  | gp-gs | min/avg  | fg-fga | pct  | fg-fga  | pct  | ft-fta  | pct  | off | def  | tot  | avg | pf | fo | ast | to | blk | stl | pts   | avg |
| 2021-22 | 12-1  | 166/13.8 | 12-33  | .364 | 3-11    | .273 | 21-28   | .750 | 1   | 18   | 19   | 1.6 | 20 | 0  | 11  | 16 | 4   | 6   | 48    | 4.0 |
| TOTAL   | 12-1  | 166/13.8 | 12-33  | .364 | 3-11    | .273 | 21-28   | .750 | 1   | 18   | 19   | 1.6 | 20 | 0  | 11  | 16 | 4   | 6   | 48    | 4.0 |



**Points** 

26 at UAB (1/1/22)

**Rebounds** 10, twice, last at UAB (1/1/22)

Field Goals Made

12 at UAB (1/1/22)

**Field Goal Attempts** 

23 at UAB (1/1/22)

3-Pt Field Goals Made 1 at Grand Canyon (12/2/21)

**3-Pt Field Goal Attempts** 

3 at Oklahoma (11/12/21) Free Throws Made

6, twice, last vs. Sam Houston

(12/11/21)

Free Throw Attempts 8 vs. St. Mary's (11/29/21)

<u>Assists</u>

3 vs. Denver (11/16/21)

<u>Steals</u>

2, 4x, last vs. Dallas Christian (1/3/22)

**Blocked Shots** 

3 vs. Sam Houston (12/11/21)

<u>Minutes</u>

34 at UAB (1/1/22)

#### **Career Highs**

<u>Points</u> 26, twice, last at UAB (1/1/22)

**Rebounds** 15 at ODU (2/6/20)

Field Goals Made

13 vs. FAU (2/12/21)

Field Goal Attempts

23 at UAB (1/1/22) 3-Pt Field Goals Made

1 at Grand Canyon (12/2/21)

**3-Pt Field Goal Attempts** 

3 at Oklahoma (11/12/21)

Free Throws Made 6, twice, last vs. Sam Houston

(12/11/21)

Free Throw Attempts 8 vs. St. Mary's (11/29/21)

<u>Assists</u>

3, twice, last vs. Denver (11/16/21)

<u>Steals</u>

2, 6x, last vs. Dallas Christian (1/3/22)

Blocked Shots

5 vs. Southern Miss (1/22/21)

### 24 • JACOB GERMANY

6-11 • 235 • JUNIOR - 2L • CENTER KINGSTON, OKLA. / KINGSTON HS

#### As a Junior (2021-22)

- Went for his second career 20+ point game in the season opener vs. Trinity, collecting 24 points with three rebounds, 10 made buckets and two blocks
- Had six points and two rebounds at Oklahoma
- Chipped in five points and six rebounds vs. Texas A&M-Commerce
- Played 30 minutes with 17 points and eight rebounds vs. Denver, dishing out three assists from the
- Grabbed four rebounds with 15 points in 25 minutes vs. IUPUI
- Had a pair of steals vs. Texas A&M-Corpus Christi, owning five points and three boards
- Played 22 minutes with 13 points and four rebounds in a win over Lamar, including 10 points in the second half
- Despite battling foul trouble, played 19 minutes with 18 points and four rebounds in a win over St. Mary's
- Went for 18 points and 10 rebounds in 29 minutes at Grand Canyon, connecting on his first career 3-pointer and going 7 of 16 from the field
- Had 14 points, and a team-leading eight rebounds, adding three blocks and two assists in 30 minutes in a win over Sam Houston, going 6 of 6 from the line
- Battled cramps in UTSA's loss to UTRGV but went for 16 points, nine rebounds and two blocks in
- Had 17 points, five rebounds and a block in 30 minutes at Illinois State
- Had second double-double of the year at UAB, going for a career-high 26 points with six boards
- Went for 10 points and seven rebounds in 22 minutes vs. Dallas Christian

Germany's 2021-22 Game-by-Game

|                      |          |    |     | Tota   |      | 3-Point | ers  | Free th | rows  |     | Rebou | nds |     |    |    |     |     |     |     |      |
|----------------------|----------|----|-----|--------|------|---------|------|---------|-------|-----|-------|-----|-----|----|----|-----|-----|-----|-----|------|
| Opponent             | Date     | gs | min | fg-fga | pct  | 3fg-fga | pct  | ft-fta  | pct   | off | def   | tot | avg | pf | а  | t/o | blk | stl | pts | avg  |
| TRINITY (TX)         | 11/09/21 | *  | 19  | 10-15  | .667 | 0-0     | .000 | 4-4     | 1.000 | 2   | 1     | 3   | 3.0 | 1  | 0  | 0   | 2   | 0   | 24  | 24.0 |
| at Oklahoma          | 11/12/21 |    | 23  | 3-10   | .300 | 0-3     | .000 | 0-0     | .000  | 1   | 1     | 2   | 2.5 | 1  | 0  | 2   | 1   | 0   | 6   | 15.0 |
| TEX. A&M-COMMERCE    | 11/15/21 | *  | 26  | 1-3    | .333 | 0-0     | .000 | 3-6     | .500  | 2   | 4     | 6   | 3.7 | 3  | 0  | 1   | 1   | 0   | 5   | 11.7 |
| DENVER               | 11/16/21 |    | 30  | 6-13   | .462 | 0-1     | .000 | 5-7     | 714   | 3   | 5     | 8   | 4.8 | 2  | 3  | 2   | 0.  | 0   | 17  | 13.0 |
| IUPUI                | 11/17/21 | *  | 25  | 6-11   | .545 | 0-0     | .000 | 3-4     | .750  | 1   | 3     | 4   | 4.6 | 1  | 2  | 2   | 1   | 0   | 15  | 13.4 |
| A&M-CORPUS CHRISTI   | 11/21/21 |    | 17  | 2-7    | .286 | 0-0     | .000 | 1-2     | .500  | 1   | 2     | 3   | 4.3 | 3  | 0  | 2   | 1   | 2   | 5   | 12.0 |
| LAMAR UNIVERSITY     | 11/24/21 | *  | 22  | 5-8    | .625 | 0-1     | .000 | 3-3     | 1.000 | 1   | 3     | 4   | 4.3 | 3  | 1  | 1   | 0   | 2   | 13  | 12.1 |
| ST. MARY'S (TX)      | 11/29/21 |    | 19  | 6-11   | .545 | 0-0     | .000 | 6-8     | .750  | 2   | 2     | 4   | 4.3 | 4  | 0  | 2   | 1   | 2   | 18  | 12.9 |
| at Grand Canyon      | 12/02/21 | *  | 29  | 7-16   | .438 | 1-2     | .500 | 3-3     | 1.000 | 6   | 4     | 10  | 4.9 | 2  | 1  | 3   | 0   | 0   | 18  | 13.4 |
| vs Sam Houston State | 12/11/21 | *  | 30  | 4-8    | .500 | 0-0     | .000 | 6-6     | 1.000 | 0   | 8     | 8   | 5.2 | 0  | 2  | 3   | 3   | 0   | 14  | 13.5 |
| UTRGV                | 12/17/21 | *  | 25  | 5-14   | .357 | 0-0     | .000 | 6-6     | 1.000 | 5   | 4     | 9   | 5.5 | 0  | 0  | 2   | 2   | 0   | 16  | 13.7 |
| at Illinois St.      | 12/21/21 |    | 30  | 7-14   | .500 | 0-1     | .000 | 3-6     | .500  | 4   | 1     | 5   | 5.5 | 4  | 0  | 2   | 1   | 1   | 17  | 14.0 |
| at UAB               | 01/01/22 | *  | 34  | 12-23  | .522 | 0-0     | .000 | 2-4     | .500  | 4   | 6     | 10  | 5.8 | 2  | 0  | 1   | 1   | 0   | 26  | 14.9 |
| DALLAS CHRISTIAN     | 01/03/22 |    | 22  | 5-9    | .556 | 0-0     | .000 | 0-0     | .000  | 4   | 3     | 7   | 5.9 | 0  | 1  | 3   | 0   | 2   | 10  | 14.6 |
| Totals               |          | 14 | 351 | 79-162 | .488 | 1-8     | .125 | 45-59   | .763  | 36  | 47    | 83  | 5.9 | 26 | 10 | 26  | 14  | 9   | 204 | 14.6 |

Games played: 14 Minutes/game: 25.1 Points/game: 14.6 FG Pct: 48.8 3FG Pct: 12.5 FT Pct: 76.3

Rebounds/game: 5.9 Assists/game: 0.7 Turnovers/game: 1.9 Assist/turnover ratio: 0.4 Steals/game: 0.6 Blocks/game: 1.0

#### **Germany's Career Stats**

|         |       |           | Total   |      | 3-Point |      | F-Throws | s    |     | Rebo | ounds |     |     |    |     |    |     |     | Scori | ng   |
|---------|-------|-----------|---------|------|---------|------|----------|------|-----|------|-------|-----|-----|----|-----|----|-----|-----|-------|------|
| Season  | gp-gs | min/avg   | fg-fga  | pct  | fg-fga  | pct  | ft-fta   | pct  | off | def  | tot   | avg | pf  | fo | ast | to | blk | stl | pts   | avg  |
| 2019-20 | 31-10 | 493/15.9  | 74-133  | .556 | 0-1     | .000 | 21-40    | .525 | 40  | 100  | 140   | 4.5 | 50  | 3  | 9   | 23 | 25  | 15  | 169   | 5.5  |
| 2020-21 | 26-24 | 550/21.2  | 112-228 | .491 | 0-0     | .000 | 45-61    | .738 | 59  | 97   | 156   | 6.0 | 45  | 0  | 11  | 21 | 30  | 5   | 269   | 10.3 |
| 2021-22 | 14-14 | 351/25.1  | 79-162  | .488 | 1-8     | .125 | 45-59    | .763 | 36  | 47   | 83    | 5.9 | 26  | 0  | 10  | 26 | 14  | 9   | 204   | 14.6 |
| TOTAL   | 71-48 | 1394/19.6 | 265-523 | .507 | 1-9     | .111 | 111-160  | .694 | 135 | 244  | 379   | 5.3 | 121 | 3  | 30  | 70 | 69  | 29  | 642   | 9.0  |



### 32 • ISAIH ADDO-ANKRAH

6-6 • 200 • SOPHOMORE - 1L • GUARD HOUSTON, TEXAS / SECOND BAPTIST HS

#### <u>As a Sophomore (2021-22)</u>

- Played the final five minutes in UTSA's season-opening win over Trinity, grabbing a rebound
- Played in his first career road game at Oklahoma, logging three minutes and sinking a free throw
- With UTSA shorthanded vs. UTRGV, played three minutes off the bench
- Played two minutes at Illinois State
- Had a career-high five points in 13 minutes vs. Dallas Christian

#### **Season Highs**

**Points** 5 vs. Dallas Christian (1/3/22)

<u>Rebounds</u> 1, twice, last vs. Dallas Christian (1/3/22)

Field Goals Made

1 vs. Dallas Christian (1/3/22)

Field Goal Attempts

6 vs. Dallas Christian (1/3/22) 3-Pt Field Goals Made

1 vs. Dallas Christian (1/3/22)

**3-Pt Field Goal Attempts** 4 vs. Dallas Christian (1/3/22) Free Throws Made

2 vs. Dallas Christian (1/3/22) Free Throw Attempts
2 vs. Dallas Christian (1/3/22)

<u>Assists</u>

Steals

**Blocked Shots** 

1 vs. Dallas Christian (1/3/22) <u>Minutes</u>

13 vs. Dallas Christian (1/3/22)

#### Career Highs

**Points** 

vs. SWAU (3/4/21)

Rebounds

1, 4x, last vs. Dallas Christian (1/3/22)

Field Goals Made 3 vs. SWAU (3/4/21) Field Goal Attempts

6 vs. Dallas Christian (1/3/22)

3-Pt Field Goals Made

1, twice, last vs. Dallas Christian

3-Pt Field Goal Attempts 4 vs. Dallas Christian (1/3/22)

Free Throws Made

2, twice, last vs. Dallas Christian

(1/3/22)Free Throw Attempts

2, twice, last vs. Dallas Christian (1/3/22)

<u>Assists</u>

<u>Steals</u> 1 at FIU (2/6/21) **Blocked Shots** 

1 vs. Dallas Christian (1/3/22)

<u>Minutes</u>

13 vs. Dallas Christian (1/3/22)

Addo-Ankrah's 2021-22 Game-by-Game

| #32 Isaiah Addo-Ankrah |          |    |     |        |      |         |      |         |       |          |     |     |     |    |   |     |     |     |     |     |
|------------------------|----------|----|-----|--------|------|---------|------|---------|-------|----------|-----|-----|-----|----|---|-----|-----|-----|-----|-----|
|                        |          |    |     | Total  |      | 3-Point | ers  | Free th | nrows | Rebounds |     |     |     |    |   |     |     |     |     |     |
| Opponent               | Date     | gs | min | fg-fga | pct  | 3fg-fga | pct  | ft-fta  | pct   | off      | def | tot | avg | pf | а | t/o | blk | stl | pts | avg |
| TRINITY (TX)           | 11/09/21 |    | 5   | 0-0    | .000 | 0-0     | .000 | 0-0     | .000  | 0        | 1   | 1   | 1.0 | 0  | 0 | 0   | 0   | 0   | 0   | 0.0 |
| at Oklahoma            | 11/12/21 |    | 3   | 0-1    | .000 | 0-1     | .000 | 1-1     | 1.000 | 0        | 0   | 0   | 0.5 | 0  | 0 | 0   | 0   | 0   | 1   | 0.5 |
| UTRGV                  | 12/17/21 |    | 3   | 0-1    | .000 | 0-1     | .000 | 0-0     | .000  | 0        | 0   | 0   | 0.3 | 1  | 0 | 0   | 0   | 0   | 0   | 0.3 |
| at Illinois St.        | 12/21/21 |    | 2   | 0-0    | .000 | 0-0     | .000 | 0-0     | .000  | 0        | 0   | 0   | 0.3 | 0  | 0 | 0   | 0   | 0   | 0   | 0.3 |
| at UAB                 | 01/01/22 |    | 2   | 0-0    | .000 | 0-0     | .000 | 0-0     | .000  | 0        | 0   | 0   | 0.2 | 0  | 0 | 0   | 0   | 0   | 0   | 0.2 |
| DALLAS CHRISTIAN       | 01/03/22 |    | 13  | 1-6    | .167 | 1-4     | :250 | 2-2     | 1.000 | 0        | 1   | 1   | 0.3 | 0  | 0 | 1   | 1   | 0   | 5   | 1.0 |
| Totals                 |          | 0  | 28  | 1-8    | .125 | 1-6     | .167 | 3-3     | 1.000 | 0        | 2   | 2   | 0.3 | 1  | 0 | 1   | 1   | 0   | 6   | 1.0 |

Games played: 6 Minutes/game: 4.7 Points/game: 1.0 FG Pct: 12.5 3FG Pct: 16.7 FT Pct: 100.0

Rebounds/game: 0.3 Turnovers/game: 0.2 Blocks/game: 0.2

#### Addo-Ankrah's Career Stats

|         |       |         | Total  |      | 3-Point |      | F-Throws |       | Rebounds |     |     |     |    |    |     |    |     |     |     | Scoring |  |  |
|---------|-------|---------|--------|------|---------|------|----------|-------|----------|-----|-----|-----|----|----|-----|----|-----|-----|-----|---------|--|--|
| Season  | gp-gs | min/avg | fg-fga | pct  | fg-fga  | pct  | ft-fta   | pct   | off      | def | tot | avg | pf | fo | ast | to | blk | stl | pts | avg     |  |  |
| 2020-21 | 6-0   | 17/2.8  | 4-7    | .571 | 1-3     | .333 | 2-2      | 1.000 | 0        | 2   | 2   | 0.3 | 0  | 0  | 0   | 1  | 0   | 1   | 11  | 1.8     |  |  |
| 2021-22 | 6-0   | 28/4.7  | 1-8    | .125 | 1-6     | .167 | 3-3      | 1.000 | 0        | 2   | 2   | 0.3 | 1  | 0  | 0   | 1  | 1   | 0   | 6   | 1.0     |  |  |
| TOTAL   | 12-0  | 45/3.8  | 5-15   | .333 | 2-9     | .222 | 5-5      | 1.000 | 0        | 4   | 4   | 0.3 | 1  | 0  | 0   | 2  | 1   | 1   | 17  | 1.4     |  |  |



### **SEASON/CAREER SNAPSHOT**

#### **SEASON STATISTICS**

#### CAREER STATISTICS

| SUMMARY               | gp-gs  | min/g | fg%  | 6 3fg%  | ft%   | r/g    | a/g s | tl blk | pts/g | gp-gs   | min/g | fg%   | 6 3fg%  | ft%   | r/g     | a/g | stl | blk | pts/g |
|-----------------------|--------|-------|------|---------|-------|--------|-------|--------|-------|---------|-------|-------|---------|-------|---------|-----|-----|-----|-------|
| Dhieu Deing           | 13-13  | 28.2  | .354 |         | .761  | 5.7    | 1.4 1 | 8 2    | 15.3  | 13-13   | 28.2  | .354  | 1 .280  | .761  | 5.7     | 1.4 | 18  | 2   | 15.3  |
| Jacob Germany         | 14-14  | 25.1  | .488 | .125    | .763  | 5.9    | 0.7   | 9 14   | 14.6  | 71-48   | 19.6  | .507  | 7 .111  | .694  | 5.3     | 0.4 | 29  | 69  | 9.0   |
| Jordan Ivy-Curry      | 12-12  | 28.1  | .369 | .400    | .852  | 2.4    | 2.3 1 | 5 2    | 13.9  | 38-23   | 22.6  | .386  | .388    | .750  | 2.7     | 1.8 | 34  | 5   | 9.3   |
| Cedrick Alley Jr.     | 13-12  | 27.9  | .360 | .279    | .714  | 7.2    | 1.5 1 | 5 5    | 9.4   | 37-28   | 23.2  | .389  | .313    | .764  | 5.4     | 1.2 | 31  | 14  | 7.4   |
| Darius McNeill        | 11-6   | 19.6  | .444 | 1 .200  | .818  | 1.8    |       | 7 3    | 4.7   | 11-6    | 19.6  | .444  | .200    | .818  | 1.8     | 1.4 | 7   | 3   | 4.7   |
| Aleu Aleu             | 6-2    | 14.3  | .292 |         | .900  | 2.7    | 1.0   | 2 0    | 4.3   | 6-2     | 14.3  | .292  |         | .900  | 2.7     | 1.0 | 2   | 0   | 4.3   |
| Christian Tucker      | 12-1   | 13.8  | .364 |         | .750  | 1.6    |       | 6 4    | 4.0   | 12-1    | 13.8  | .364  |         | .750  | 1.6     | 0.9 | 6   | 4   | 4.0   |
| Lachlan Bofinger      | 14-2   | 11.6  | .475 | .000    | .333  | 3.8    | 0.9   | 6 5    | 2.9   | 31-2    | 10.6  | .500  | .000    | .400  | 3.5     | 0.7 | 17  | 12  | 3.0   |
| Lamin Sabally         | 11-6   | 11.5  | .414 |         | .667  | 2.7    | 0.4   | 1 2    | 2.7   | 11-6    | 11.5  | .414  |         | .667  | 2.7     | 0.4 | 1   | 2   | 2.7   |
| Josh Farmer           | 11-0   | 10.7  | .286 |         | .667  | 3.1    |       | 1 2    | 2.5   | 11-0    | 10.7  | .286  |         | .667  | 3.1     | 0.2 | 1   | 2   | 2.5   |
| Phoenix Ford          | 11-0   | 14.4  | .409 |         | .214  | 3.1    |       | 4 2    | 2.0   | 43-2    | 9.5   | .433  |         | .485  | 2.4     | 0.3 | 10  | 4   | 1.6   |
| Erik Czumbel          | 14-2   | 21.4  | .265 |         | .545  | 2.1    |       | 5 3    | 1.8   | 71-33   | 22.2  | .366  |         | .772  | 1.9     | 1.7 | 34  | 7   | 3.7   |
| Artan Jabbar          | 4-0    | 5.8   | .300 |         | .000  | 0.5    |       | 0 0    | 1.8   | 10-0    | 4.5   | .250  |         | .000  | 0.6     | 0.3 | 0   | 0   | 1.3   |
| Isaiah Addo-Ankrah    | 6-0    | 4.7   | .125 |         | 1.000 | 0.3    |       | 0 1    | 1.0   | 12-0    | 3.8   | .333  |         | 1.000 | 0.3     | 0.0 | 1   | 1   | 1.4   |
|                       |        |       |      |         |       |        |       |        |       |         |       |       |         |       |         |     |     |     |       |
| SCORING               | fg-fga |       |      | 3fg-fga | 3fg%  | ft-fta | ft%   |        | pts/g | fg-fga  | 1     | g% :  | 3fg-fga | 3fg%  | ft-fta  |     | ft% | pts | pts/g |
| Dhieu Deing           | 68-19  |       |      | 28-100  | .280  | 35-46  | .761  | 199    | 15.3  | 68-192  |       |       | 28-100  | .280  | 35-46   |     | 761 | 199 | 15.3  |
| Jacob Germany         | 79-16  |       | 88   | 1-8     | .125  | 45-59  | .763  |        | 14.6  | 265-523 |       | 507   | 1-9     | .111  | 111-160 |     | 694 | 642 | 9.0   |
| Jordan Ivy-Curry      | 58-15  |       |      | 28-70   | .400  | 23-27  | .852  |        | 13.9  | 125-324 |       |       | 52-134  | .388  | 51-68   |     | 750 | 353 | 9.3   |
| Cedrick Alley Jr.     | 45-12  | 5 .3  | 60   | 12-43   | .279  | 20-28  | .714  |        | 9.4   | 100-257 | 7 .   | 389   | 30-96   | .313  | 42-55   | .7  | 764 | 272 | 7.4   |
| Darius McNeill        | 20-45  |       | 44   | 3-15    | .200  | 9-11   | .818  | 52     | 4.7   | 20-45   | .4    | 144   | 3-15    | .200  | 9-11    | 3.  | 318 | 52  | 4.7   |
| Aleu Aleu             | 7-24   | .2    | 92   | 3-11    | .273  | 9-10   | .900  | 26     | 4.3   | 7-24    |       | 292   | 3-11    | .273  | 9-10    | .0  | 900 | 26  | 4.3   |
| Christian Tucker      | 12-33  | 3 .3  | 64   | 3-11    | .273  | 21-28  | .750  | 48     | 4.0   | 12-33   |       | 364   | 3-11    | .273  | 21-28   | .7  | 750 | 48  | 4.0   |
| Lachlan Bofinger      | 19-40  | .4    | 75   | 0-5     | .000  | 2-6    | .333  | 40     | 2.9   | 45-90   |       | 500   | 0-8     | .000  | 4-10    | .4  | 100 | 94  | 3.0   |
| Lamin Sabally         | 12-29  | 9 .4  | 14   | 4-9     | .444  | 2-3    | .667  | 30     | 2.7   | 12-29   | .4    | 114   | 4-9     | .444  | 2-3     | .6  | 67  | 30  | 2.7   |
| Josh Farmer           | 10-35  |       | 86   | 2-10    | .200  | 6-9    | .667  | 28     | 2.5   | 10-35   |       | 286   | 2-10    | .200  | 6-9     | .6  | 667 | 28  | 2.5   |
| Phoenix Ford          | 9-22   |       | 09   | 1-2     | .500  | 3-14   | .214  | 22     | 2.0   | 26-60   | .4    | 133   | 1-2     | .500  | 16-33   | .4  | 185 | 69  | 1.6   |
| Erik Czumbel          | 9-34   |       | 65   | 1-12    | .083  | 6-11   | .545  | 25     | 1.8   | 83-227  |       |       | 51-146  | .349  | 44-57   |     | 772 | 261 | 3.7   |
| Artan Jabbar          | 3-10   |       | 00   | 1-7     | .143  | 0-2    | .000  | 7      | 1.8   | 5-20    |       | 250   | 3-16    | .188  | 0-2     |     | 000 | 13  | 1.3   |
| Isaiah Addo-Ankrah    | 1-8    |       | 25   | 1-6     | .167  | 3-3    | 1.000 | 6      | 1.0   | 5-15    |       | 333   | 2-9     | .222  | 5-5     |     | 000 | 17  | 1.4   |
|                       |        |       |      |         |       |        |       |        |       |         |       |       |         |       |         |     |     |     |       |
| TOTALS                | o-re   |       | eb   | t-reb   | pf    | fo     | ast   | to     | a/to  | o-re    |       | d-reb | t-rek   |       | f fo    |     | st  | to  | a/to  |
| Dhieu Deing           |        | 10    | 54   | 74      | 17    | 0      | 18    | 27     | 0.7   | 2       |       | 54    | 74      |       |         |     | 8   | 27  | 0.7   |
| Jacob Germany         | _      |       | 47   | 83      | 26    | 0      | 10    | 26     | 0.4   | 13      |       | 244   | 379     |       |         |     | 0   | 70  | 0.4   |
| Jordan Ivy-Curry      |        | 9     | 20   | 29      | 15    | 0      | 28    | 30     | 0.9   | 4       |       | 54    | 101     |       |         |     | 8   | 51  | 1.3   |
| Cedrick Alley Jr.     | 3      | 0     | 64   | 94      | 23    | 0      | 20    | 18     | 1.1   | 6:      | 2     | 137   | 199     |       |         | 4   | 3   | 41  | 1.0   |
| Darius McNeill        |        | 3     | 17   | 20      | 19    | 0      | 15    | 9      | 1.7   | ;       | 3     | 17    | 20      |       |         | 1   | 5   | 9   | 1.7   |
| Aleu Aleu             |        | 7     | 9    | 16      | 10    | 0      | 6     | 6      | 1.0   |         | 7     | 9     | 16      | 6 10  | 0 (     |     | 6   | 6   | 1.0   |
| Christian Tucker      |        | 1     | 18   | 19      | 20    | 0      | 11    | 16     | 0.7   |         | 1     | 18    | 19      | ) 20  | 0 0     | 1   | 1   | 16  | 0.7   |
| Lachlan Bofinger      | 2      | 4     | 29   | 53      | 13    | 0      | 12    | 8      | 1.5   | 4:      | 3     | 64    | 107     | 7 33  | 3 1     | 2   | 2   | 19  | 1.2   |
| Lamin Sabally         | 1      | 4     | 16   | 30      | 3     | 0      | 4     | 8      | 0.5   | 14      |       | 16    | 30      |       |         |     | 4   | 8   | 0.5   |
| Josh Farmer           |        | 5     | 19   | 34      | 11    | 0      | 2     | 12     | 0.2   | 1:      |       | 19    | 34      |       |         |     | 2   | 12  | 0.2   |
| Phoenix Ford          |        | 8     | 16   | 34      | 27    | 2      | 6     | 7      | 0.9   | 4       |       | 57    | 105     |       |         |     | 5   | 18  | 0.8   |
| Erik Czumbel          |        |       | 25   | 29      | 25    | 0      | 28    | 10     | 2.8   | 1:      |       | 124   | 136     |       |         | 11  |     | 69  | 1.7   |
| Artan Jabbar          |        | 0     | 2    | 2       | 2     | 0      | 3     | 1      | 3.0   |         | 0     | 6     | 6       |       |         |     | 3   | 2   | 1.5   |
| Isaiah Addo-Ankrah    |        | 0     | 2    | 2       | 1     | 0      | 0     | 1      | 0.0   |         | 0     | 4     |         | _     |         |     | 0   | 2   | 0.0   |
| iodian / wwo-/wiki an |        | •     | _    | _       |       | J      | U     |        | 0.0   | '       | •     | _     | -       |       | . 0     |     | J   | _   | 0.0   |