

2021-22 SCHEDULE

DATE	OPPONENT	TIME
Nov. 9	Western New Mexico	W, 85-57
Nov. 13	at NM State	L, 71-77
Nov. 16	Northern New Mexico	W, 88-53
Nov. 19	at Pacific	W, 73-64
Nov. 22	UC Riverside\$	L, 40-52
Nov. 24	Florida A&M\$	W, 67-53
Dec. 3	NM State	L, 69-72
Dec. 7	at Kansas	L, 52-78
Dec. 12	at New Mexico	W, 77-69
Dec. 16	McNeese	W, 82-72
Dec. 21 Dec. 22	NC Central#	W, 70-61
	Bradley# at UAB*	L, 66-73
Dec. 30	at UAB* at Middle Tennessee*	L, 62-75
Jan. 1 Ian. 6	LA Tech*	Postponed L. 52-64
lan. 8	Southern Miss*	W, 87-54
Jan. 13	at Charlotte*	L, 53-66
Jan. 15		W, 78-70 (OT)
lan. 20	UTSA*	W, 69-64.
Jan. 23	at UTSA* (CUSATV)	2 p.m.
Jan. 27	Florida Atlantic* (CUSAT)	
Jan. 29	FIU* (CUSATV)	7 p.m.
Feb. 3	at North Texas*	6 p.m.
Feb. 5	at Rice* (CUSATV)	1 p.m.
Feb. 13	Marshall* (CUSATV)	1 p.m.
Feb. 17	at LA Tech* (ESPN+)	5:30 p.m.
Feb. 19	at Southern Miss* (ESPN+)	1 p.m.
Feb. 21	at Middle Tennessee (CUS)	
Feb. 26	UAB* (ESPN+)	7 p.m.
March 3	Rice* (CBSSN)	7 p.m.
March 5	North Texas* (ESPN+)	1 p.m.
March 8-12	C-USA Tournament\$	TBD

Bold denotes home game

- \$ Cerebro Sports Golden Turkey Classic # WestStar Don Haskins Sun Bowl Invitational
- * Conference USA Game
- \$ Conference USA Championships All Times Mountain

UTEP IN THE SERIES

Overall: UTEP is 13-10 | at UTEP: 10-3 | At UTSA: 3-6 Streak: UTEP, W2

First Meeting: at UTEP 65, UTSA 37 (12/3/81) Last Meeting: at UTEP 69, UTSA 64 (1/20/22)

Randy Culpepper nails a school-record nine 3-pointers in a 96-59 win at UCF on Jan. 23, 2010.

DID YOU KNOW?

UTEP's has 33 assists and eight turnovers the past two contests.

PRONUNCIATIONS

Christian AGNEW - AGG-new Jamal BIENIEMY - BE-ENEMY
SOULEY BOUM - SUE-Lay BOOM
Gilles DEKONINCK - Dee-CON-ik
KEZZA GIFFA - KEZ-uh G-fuh
Kevin KALU - CAL-ooh KEONTE Kennedy - KEY-on-tay BONKE Maring - BONK-eee ZE'RIK ONYEMA – ZAIR-eck own-YEMMA JAMARI SIBLEY – JUH-mar-eee SIB-leee Tydus VERHOEVEN - Ver-WHO-ven

ITEPBASKETBAL

<u> 1966 NCAA CHAMPS | 17 NCAA APPEARANCES | 12 LEAGUE TITLES | 26 NBA DRAFT PICKS & 20+ WIN SEASONS</u>

GAME 19 AT UTSA



UTEP MINERS (10-8, 3-3) Golding Vs. UTSA: 1-0

Head Coach: Joe Golding (Abilene Christian, 1999)

Career Record: 168-152 (11th season) Record at UTEP: 10-8 (First season)

Home: 7-4 | Road: 3-4 | Neutral: 0-0 | Streak: W2

UTSA **ROADRUNNERS** (7-12, 0-6) Henson Vs. UTEP: 8-4

Head Coach: Steve Henson (Kansas State, 1982)

Career Record: 86-90 (Sixth year)

Record at UTSA: Same

Home: 6-5 | Road: 0-7 | Neutral: 1-0 | Streak: L5

WHERE TO **WATCH & LISTEN**





IITEP TAI ENT Ion Teicher

OPENING TIP

The UTEP men's basketball team (10-8, 3-3 C-USA) will look to push its winning streak to three when it plays at UTSA (7-12, 0-6) at 2 p.m. MT/3 pm. CT on Sunday (Jan. 23) for the second game of the week against the Roadrunners. The Miners rallied back from season-best 13-point deficit to best UTSA, 69-64, on Jan. 20. UTEP stands 3-4 on the road (1-2 in Conference USA) while UTSA sports a mark of 6-5 in San Antonio (0-2 Conference USA). **Jon Teicher** (41st year) will be on the call, which can be followed on "The Home of UTEP Basketball" 600 ESPN El Paso, the UTEP Miners App and C-USATV. A victory at the Convocation Center would be the Miners' four in the past five games and get them above .500 for the first time in league play after a 1-3 start to C-USA action. Those three losses have come to teams with a current combined record of 13-3 within the league.

SERIES HISTORY: UTEP LEADS. 13-10

UTEP holds a 13-10 advantage in the series with UTSA, including back-to-back wins. UTEP is shooting for its first season sweep of UTSA since the 2014-15 campaign. That year the Miners bested UTSA, 73-55, in San Antonio on Jan. 18, 2015 before knocking them off in El Paso, 69-52, on Feb. 21, 2015. The series is 9-9 since UTSA joined Conference USA.

- Five straight opponents have been held to below 33.0 percent on 3-pointers, the longest stretch in league action since a six-game surge in 2020. Most recently UTSA was 4-13 (30.8)
- UTEP has used the same starting line-up in five straight games for the first time this season. It is tied for second in the nation with 12 different line-up combinations. Stonybrook has the lead at 13 - The Miners are 56-74 at the charity stripe in league play. Foes are 94-138. It was a more balanced last time out against UTSA (Jan. 20) with UTEP finishing 13-15 and the Roadrunners 8-16.
- UTEP is 9-2 on the season when making at least eight 3-point shots. That record includes a school-recording tying 15 makes from distance against Southern Miss in the win on Jan. 8. Last

UTEP'S STAT LEADERS Souley Boum - 19.1 Keonte Kennedy - 5.9 (injured) Jamal Bieniemy - 3.4 Keonte Kennedy - 2.1 (injured) Tydus Verhoeven - 1.1

CATEGORY POINTS PER GAME REBOUNDS PER GAME ASSISTS PER GAME STEALS PER GAME BLOCKS PER GAME

ODU'S STAT LEADERS

Jordan lvy-Curry- 15.1 Jacob Germay- 6.7 Erik Czumbel- 2.1 Jordan Ivy-Curry- 1.1 Jacob Germay- 0.8



R-JR/F 6-3/160

19.1 PPG 3.7 RPG

2.9 APG 34.3 FG% 32.2 PT%

87.7 FT%









12	*2:
	"2"



		"43	
TYDUS Verhoeven	JAMARI SIBLEY	JORELL Saterfield	JAMAL BIENIEMY
R-JR / F	FR/F	SO / G	JR / G
6-9 / 225	6-8/184	6-4 / 191	6-5 / 177
4.7 PPG 4.7 RPG 1.1 BPG 47.5 FG% 00.0 3PT%	5.5 PPG 4.0 RPG 0.8 BPG 53.0 FG% 47.1 3PT%	8.5 PPG 2.2 RPG 0.8 APG 46.0 FG% 47.9 3PT%	14.4 PPG 3.1 RPG 3.4 APG 39.3 FG% 37.5 3PT%
66.7 FT%	62.5 FT%	100.0 FT%	82.1 FT%



MEDIA INFORMATION

PRACTICE COVERAGE

Practices are open to the media. Please contact Mark Brunner with all interview requests for coaches and

COMMUNICATIONS/SOCIAL MEDIA

ASSOCIATE DIRECTOR OF COMMUNICATIONS •

UTEP MBB SID

Mark Brunner mbrunner@utep.edu 915-472-6038 (c) 915-747-5722 (o)

OFFICIAL WEBSITE: UTEPMINERS.com

TWITTER: @UTEPMBB INSTAGRAM: @UTEPMBB

UTEP OUICK FACTS

UNIVERSITY INFURMATION	
Location	El Paso, Texas
Founded	1914
Enrollment	25,151
Nickname	Miners
Colors Dark Blue, Ora	ange, Silver Accent
Conference	Conference USA
ArenaDon Haski	ns Center (11,892)
Procident	or Hoathar Wilcon

Director of Athletics......Jim Senter

BASKETBALL STAFF

Joe Golding
ason)
Jeremy Cox
Butch Pierre
Earl Boykins
Bryen Spriggs
Kevin Kaerwer
Caleb Villareal
Mary Ramos

HISTORY

All-Time Record	
First Year of Program 1913-14	
Season Number 101st	
NCAA Tournament Appearances 17 (last in 2010)	
NCAA Titles 1 (1966)	
NIT Appearances11 (last in 2015)	
Conference championships 12 (last in 2010)	
20-win seasons26 (last in 2015)	
Overtime games111 (66-45)	
Record when scoring 100+ points30-2	

2020-21 REVIEW

2020-21 Overall Record:	12-12
2020-21 C- USA Record 8-8 (Fifth C-US	A West)
2021 Postseason C-USA First	Round

time out UTEP was 10-28 on treys against UTSA on Jan. 20.

The Miners stand at 8-1 when scoring 70+ points (4-0 getting into the 80's).

UTEP sports a mark of 9-3 on the campaign when limiting foes to 72 points or less, including 4-1 when keeping them in the 50's.
 UTEP is 8-2 when making at least 40 percent of its shots.
 The Miners are 9-1 when leading with five minutes to play.
 UTEP has 33 assists to eight turnovers the past two litts.

Eight of UTEP's 10 wins of the year have been the come-from-behind variety, including the season-best 13 points overcome against UTSA last time out on Jan. 20. There have been rallies of at least seven points in consecutive contests and five times total this season.

UTEP has had its top three scorers (Souley Boum-19.1 ppg, Jamal Bieniemy-14.4 and Keonte Kennedy-13.3) on the court in the same game just six times

out of 18 total games this season.

GET TO KNOW UTSA

UTSA got off to a 6-4 start to the season, but it has hit tough times of late. The Roadrunners are 1-7 since to slip to 7-11 overall, including 0-6 in C-USA action. Roadrunners are 1-7 since to slip to 7-11 overall, including 0-6 in C-USA action. They just wrapped up playing three straight on the road with the Miners' 69-64 triumph on Jan. 20. Five of the setbacks, including three in league action, have come in the form of single digits. Due to varying reasons, the Roadrunners are down to eight scholarship players heading into the Sunday's tilt with UTEP. Jordan lvy-Curry (15.1 points per game) and Jacob Germany (14.1 ppg) pace the attack. Germany (6.7 rpg) has also gotten after it on the glass. The Roadrunners are under the direction of sixth-year head coach Steve Henson (87-90). They are the top offensive rehounding team in Conference USA and rate third nationally (14.5 orng) in the rebounding team in Conference USA and rate third nationally (14.5 orpg) in the department. Germany had 21 points and 10 rebounds against the Miners on Jan. 20 while Darius McNeil added 19 points and five boards. Overall UTSA secures 40.5 rebounds per game (first C-USA/25th NCAA). It is also among the league and national leaders for fewest personal fouls per game (14.8-fourth/63rd). Notable university alumni include Michelle Beadle (TV personality), Bruce Bowen (former NBA player for the Spurs) and Kim Spradlin (CBS' Survivor: One World Winner).

GOING BACK IN TIME (AT UTEP 69, UTSA 64, JAN. 20 2022)

After being down by as many as 13 points, UTEP roared back to topple UTSA 69-64, at the Don Haskins Center on Jan. 20. **Jorell Saterfield** poured in a career-best 18 points, all on three pointers, helping spark the second-half comeback. Souley Boum scored a game-high 22 points, playing all 40 minutes. His final two points came at the line to ice the contest.

TIP-INS FROM THE UTSA GAME

UTEP held UTSA to 26 second-half points on 28.1 percent shooting on the way to storming back for the five-point win.

The Miners went 13-15 at the charity stripe.

Jamal Bieniemy flirted with a double-double with 11 points and a season-high eight rebounds. He added four assists.

UTEP notched 17 assists to four turnovers. Four different Miners had at least three helpers.

The Miners won for the second time this season when trailing at the half. They also did so against McNeese State.

UTEP trailed 52-51 with 9:09 to play before a 10-0 run gave them the lead for

Tydus Verhoeven had four points, a season-high four blocked shots, seven rebounds and three assists in 25 minutes of action.

The Miners had a campaign-best seven blocked shots.

THE COMEBACK AT CHARTWAY

UTEP trailed Old Dominion by seven points (63-56), with 77 seconds remaining before tallying the final seven points in regulation to force OT. The Miners went on to claim the 78-70 triumph for one of their most memorable comebacks. Here's the breakdown to force OT before **Souley Boum** tallied 13 of UTEP's 15 points in the extra session for the notable win.

Team Play	Time	UTEP	ODU
UTEP Tydus Verhoeven free throw made	1:08	57	63
ODU C. Smith missed 3-pointer	00:57	57	63
UTEP Tydus Verhoeven defensive rebound	00:57	57	63
UTEP Jamari Sibley 3-pointer (Souley Boum assist)	00:39	60	63
ODU A.J. Oliver two missed free throws	00:32	60	63
UTEP Tydus Verhoeven defensive rebound	00:32	60	63
UTEP J. Bieniemy 3-pointer made (Souley Boum assis	t) 00:13	63	63

GOING BACK IN THE ARCHIVES

After research from local media, members of the athletic department and even the Miners' passionate fan base (via Twitter), the closest comeback that can be found similar to that was in the 1987 NCAA Tournament at Arizona on March 13, 1987. In that tilt, UTEP trailed by five with 50 seconds left (78-53) before forcing OT on the way to the 98-91 OT win.





MEMORABLE WIN VS SOUTHERN MISS

UTEP blasted Southern Miss, 87-54, on Jan. 8. The 33-point victory was UTEP's biggest in league play in seven years when it waxed USM by 34 (74-40) on Jan. 10, 2015. The Miners nailed a school-record tying 15 triples, the most by the Miners at home 12 years when they also had 15 against East Carolina on Feb. 13, 2012. UTEP set season highs for field-goal percentage (56.1 percent), aided by a campaign-best 24 assists on 32 field goals made. The Orange and Blue also established DI opponent season highs for points in the first half (44) and total points (87).

CAN'T CATCH A BREAK

Due to injury or illness, the Miners have lost 27 man games this year (Christian Agnew-six, Keonte Kennedy-six, Souley Boum-four, Cam Clardy-three, Tydus Verhoeven-three, Jamal Bieniemy-two, Alfred Hollins-one, Bonke Maring-one and Ze'Rik Onyema-one). No individual has started in every single contest, and UTEP is tied for second in the country (according to recent NCAA report) with 12 different line-up combinations. At least one starter has missed a game in 10 straight games and 13 contests total this season. Additionally, only freshman **Kevin Kalu** has appeared in every game this year out of the 15 Miners on the roster.

LOCK DOWN ON DEFENSE

UTEP has kept 10 of its past 15 opponents to at least five points below their scoring average entering the contest, including most recently Southern Miss to 54 points (62.3 ppg entering)on Jan. 8. Those 10 foes have been held to a total of 112 points combined under the expected output, which works out to 11.2 fewer points per game by the opposition across the board. The overall affect has been a scoring defense of 65.2 to rank third in C-USA and 82nd nationally.

ON THIS DATE IN UTEP HISTORY

Randy Culpepper nails a school-record nine 3-pointers in a 96-59 win at UCF on Jan. 23, 2010.

ALL ABOUT THE FANS

UTEP is averaging 4,733 fans per home game in 2021-22, which trails only the seasonal home average of 5,157 for ODU among C-USA programs.

SCORING STREAK

Souley Boum (70), Keonte Kennedy (36) and Jamal Bieniemy (18) and Jorell Saterfield (10) all have scoring streaks of at least 10 games Furthermore, Kennedy is at a career-long five for double-digit streaks while Bieniemy stands at five in a row. Bieniemy had his longest stretch (seven in a row) earlier in the year before an injury during the setback at No. 8 Kansas on Dec. 7

MIX AND MAICH

UTEP has used 12 starting line-ups in 18 games, tying for the second-most combinations nationally (Stonybrook leads with 13) according to a report compiled

TEAM COMPARISON





UTEP	CATEGORY	UTSA
10-8, 3-3	Record	7-12, 0-6
68.9	Scoring Offense	67.4
65.2	Scoring Defense	71.6
+3.7	Scoring Margin	-4.3
40.9	Field Goal Pct.	38.4
43.7	Field Goal Pct. Defense	44.7
34.0	3-Pt. Field Goal Pct.	27.8
32.6	3-Pt. Field Goal Pct. Defense	35.4
7.9	3-Pt. Field Goal Made/Game	5.7
75.5	Free Throw Pct.	68.4
13.0	Free Throw Made/Game	12.6
33.2	Rebound Avg.	40.5
-3.4	Rebound Margin	+2.4
12.1	Assists Avg.	10.8
11.8	Turnovers Avg.	12.6
7.9	Steals Avg	5.6
3.5	Blocks Avg.	2.9

2021-22 C-USA STANDINGS

EAST	CONFERENCE	OVERALL
Florida Atlantic	3-2	10-8
Middle Tennessee	2-2	11-6
Charlotte	2-2	9-7
Old Dominion	2-2	7-10
WKU	2-2	10-7
FIU	1-4	11-7
Marshall	0-5	7-11

WEST	CONFERENCE	OVERALL
LA Tech	6-0	15-3
UAB	5-1	15-4
North Texas	5-1	12-4
Rice	4-2	11-6
UTEP	3-3	10-8
Southern Miss	1-3	5-11
UTSA	0-6	7-12

Action Around The League (Jan. 23) **UTFP at UTSA**

2 p.m. All times Mountain; Games thru Jan. 20

UTEP IN THE RANKINGS

TEAM (TOP-100 NCAA TEAM RANKING) VALUE NCAA C-USA Turnover margin 4.1 25 2 Turnovers forced 15.8 43 3 Free-throw percentage 75.5 46 2 Steals per game 7.9 75 4 Turnovers/game 11.8 75 6 Scoring defense 65 2 83 4

INUIVIUUA	AL .		
NAME	CATEGORY	VALUE NO	CAAC-USA
S. Bour	n FTs made	93	61
S. Bour	n FTs attempte	ed 106 2	242
S. Bour	n FT percentag	ge87.74	173
S. Bour	n Points/game	19.1 3	393
S. Bour	m Minuteš/gam	ne 35.3 3	343
I. Bienie	emy Steals/game	1.8 9	986

S. Boum Steals/game 1.7.... 115..........7

UTEP'S RECORD WHEN ...

Overall	
Against DI	8-8
Playing in OT	1-(
Playing at home	7-4
Playing on the road	3-4
Playing on a neutral court	0-(
Playing during the day	1-(
Playing at night	9-8
Playing C-USA foes	3-
Playing C-USA home games	2-
Playing C-USA road games	1-2
Playing C-USA neutral games	0-0
Playing nonconference foes	7-
Playing nonconference home games	5-
Playing nonconference road games	2-2
Playing nonconference neutral games	0-(
Playing on Mondays	0-
Playing on Tuesdays	2-
Playing on Wednesdays	2-
Playing on Thursdays	2-:
Playing on Fridays	1-1
Playing on Saturdays	2-
Playing on Sundays	
Playing in November	4-2
Playing in December	3-3
Playing in January	3-3
Playing in February	0-0
Playing in March	0-0
Playing in the Central time zone	0-2
Playing in the Eastern time zone	1-1
Playing in the Mountain time zone	8-5
Playing in the Pacific time zone	1-(
Shooting 50% or better	3-0
Shooting 40% or better	7-2
Shooting less than 40%	
Opponent shoots 50% or better	2-4
Opponent shoots 40% or better	3-6
Opponent shoots less than 40%	5-0
Shooting better than opponent	5-(
Shooting equal or worse than opponent	
Scoring first	
Opponent scores first	6-6
Outrebounding opponents	3-
Tied or outrebounded	/-6
Ahead at halftime	7-
Behind at halftime	2-
Tied at halftime	
Ahead with 5:00 to play	9-
Behind with 5:00 to play	0
Tied with 5:00 to play	1-(
Committing same or less turnovers	9-5
Committing more turnovers	1-4
Having 10 or more steals	3-
Shooting better than 70% from the line.	6-5
Scoring less than 70 points	2-
Scoring between 70-79 points	4-
Scoring between 80-89 points	4-(
Scoring between 90-99 points	0-0
Scoring 100 points or more	0-0
Allowing less than 70 points	/-:
Allowing between 70-79 points	
Allowing between 80-89 points	0-(
Allowing between 90-99 points	0-(
Games decided by five points or less	[-]
Games decided by 6-10 points	5-2
Games decided by 11-19 points	-4
Games decided by 20+ points	'-کِ
Bench outscores opponent's bench	6-6
Bench is tied or outscored by opponent's	4-2



by the NCAA. Overall, 11 different Miners (out of 15 on the roster) have started. Injuries, illnesses and Covid-19 protocols have played a big factor in the mix and match this season. It's a huge change from a year ago when the Miners utilized two starting lineups with a total of six different players starting on the season. In 2019-20 there were eight, seven in 2018-19, 17 in 2017-18, eight in 2016-17 and 14 in 2015-16.

ALL ABOUT THOSE POINTS

UTEP poured in a DI season-high 87 points in the rout of Southern Miss, its fourth game with at least 80 points this year. That is the most such efforts in a campaign by a UTEP team since 2018-19 when it also had four in the entire season. The Miners also eclipsed 70 points in each of the first four contests for the first time in six years. Guards **Souley Boum** (19.1 ppg), **Jamal Bieniemy** (14.4 ppg) and **Keonte Kennedy** (13.3 ppg) and are all in double figures for scoring average while **Jorell Saterfield** is up to 8.5 ppg after a career-high 18 points in the win vs. UTSA (Jan. 20). The last time UTEP had a player account for at least 20.0 ppg was in 2008-09 (**Stephon Jackson**), something Boum is 0.9 ppg shy of currently doing. **Jamari Sibley** (5.5 ppg) and **Christian Agnew** (5.7 ppg) are also above 5.0 ppg.

THE BENCH BUNCH

UTEP's reserves have outscored the opposition in 11 of the 18 contests on the season.

TURN IT OVER

UTEP is third in Conference USA and 43rd in the country by forcing 15.8 turnovers per game, which is aided by coming up with 7.9 steals per game (fourth C-USA/60th NCAA). **Keonte Kennedy** (2.1 spg), **Jamal Bieniemy** (1.8 spg-sixth C-USA/98th NCAA) and **Souley Boum** (1.7-seventh/115th) have all been key to leading the charge.

THAT'S A GOOD MARGIN

UTEP has caused 16+ turnovers nine times on the year while committing 14 or less on 12 occasions, including back-to-back games with only four. Furthermore, the Miners have made the same or fewer amount of turnovers compared to the opposition in 14 of the 18 games this year. The result is a +4.1 turnover margin (second C-USA/25th NCAA). UTEP is making 11.8 turnovers per game (sixth C-USA/75th NCAA) while forcing 15.8 (third C-USA/43rd NCAA).

THEY ARE CALLED FREE THROWS FOR A REASON

UTEP is taking care of business at the charity stripe, connecting on 75.5 percentage at the line (fourth C-USA/77th NCAA). Four different Miners have hit at least 70 percent from the charity stripe this year, with **Souley Boum** setting the tone at 87.7 percent (third C-USA/47th NCAA) followed by Jamal Bieniemy (82.1 percent). Boum is 93 (first C-USA/sixth NCAA) for 106 (second C-USA/24thNCAA)

KNOCK THINGS DOWN

The Miners have shot better than 40 percent nine times thus far in 2021-22. They head into Sunday's outing at 40.9 percent from the floor. Freshmen **Jamari Sibley** (53.0 percent) and **Kevin Kalu** (52.4 percent) and are both above 50.0 percent (min. 15 FGA).

WIN BIG

The first nine victories on the season were all by at least eight points, including six by double figures. The Miners even managed that feat at Old Dominion despite only having five minutes in OT (W, 78-70 on Jan. 15). The lone win by eight points or less came against UTSA last time out on Jan. 20 by five (69-64).

NOTHING STOPS SOULEY

Souley Boum has dealt with both a broken finger on his non-shooting hand (missed one game), Covid-19 protocols (missed two games) and illness (missed one game) but he continues to produce. He is pouring in 19.1 ppg (third C-USA/39th NCAA), aided by consecutive 20+ point games for the second time this season. He has 13 double-digit scoring efforts (in 14 appearances), with seven efforts of at least 20 points. He also has produced three other contests with 17+ points. Boum has also come up with 1.7 steals per game (seventh C-USA/115th NCAA).

JB'S WORLD

Jamal Bieniemy has played big across the board this season, putting up double figures in scoring in the first seven games (prior long four) before sustaining an injury at No. 8 Kansas that caused him to miss the ensuing two tilts before getting back into the line-up for the WestStar Don Haskins Sun Bowl Invitational. He has since regained his early season form, reaching double figures in scoring in five consecutive contests. His 14.4 points per game are second on the team (12th C-USA), aided by a team-leading 39 treys on 104 attempts (37.5 percent). He has hit 22 in C-USA play (tied for first in the league) He has paced UTEP in scoring in seven games (three times in '20-21). He also tops the team in assists per game (3.4-11th C-USA). Defensively Bieniemy has corralled 1.8 steals per game (sixth C-USA/77th NCAA).

KEONTE DOES IT ALL

Keonte Kennedy was having a career year before sustaining an injury against Bradley that has forced him to miss six consecutive contests. He leads the team in rebounding (5.9 rebounds per game) and steals (2.1 steals per game-while rating third on the squad in scoring (13.3 points per game). He has started all but one game he has appeared in (11 of 12), and is playing 34.0 mpg (second on team).

SATERFIELD FROM DOWNTOWN

Jorell Saterfield is proving to be a big-time threat whether he's starting or is coming off the bench. That is especially true from 3-point range. The Ranger College transfer is leading the team in 3-point percentage (min. 30 3FGA), nailing 47.9 percent and is second for overall treys (35). Most recently he hit a career-high six treys on eight attempts in the come-from-behind win against UTSA. Overall, he is putting up 8.5 points per game (fourth on team) in only 21.0 minutes per contest. He has come on strong of late with six double-digit scoring efforts in the past nine games. The past 10 tilts he is 26-50 on treys.

KALU NETS FRESHMAN OF THE WEEK

UTEP forward **Kevin Kalu** was named the Conference USA Freshman of the Week, the league office announced Dec. 20. He became the first Miner to claim the honor since **Jordan Lathon** did during the 2018-19 season (Feb. 25, 2019). The Baltimore, Md., product came alive with career highs in points (eight) and assists (two) while adding four rebounds to help hold off upset-minded McNeese, 82-72, on Dec. 16. Kalu played 25 minutes and didn't miss a shot from the field (2-2) or at the charity stripe (4-4).







TALKING 20+ POINT GAMES

Souley Boum has seven 20+ point games this season and 33 in his career between San Francisco (seven-2017-18) and UTEP (26). **Jamal Bieniemy** has surpassed 20 points four times in 2021-22, doubling his total (two) from 23 contests played a year ago.

MILESTONE TRACKER

Souley Boum (started at San Francisco) has surpassed 1,000 points in a UTEP uniform, the first Miner to join the club in five years and fifth overall. He is now up to 1,130 points (25th all time at UTEP). For his career he boasts a total of 1,524 points while appearing in 106 games (70 at UTEP). He has also made 186 3-pointers, with 139 at UTEP (fifth all time at school). He needs two treys to move past Mark Ingles (140, 1994-96) and into fifth place on the Miner career charts. **Christian Agnew** (started at North Alabama) is on the verge of 900 points for his collegiate career (895). **Jamal Bieniemy** (started at Oklahoma) has moved past 750 career points (757) for his college career, including 428 at UTEP. He's also eclipsed 350 assists (353) for his college career, including 147 helpers at UTEP. He has appeared in more than 100 collegiate games (104), including 39 (all starts) at UTEP. **Alfred Hollins** (started at Oregon State) has moved beyond 500 career points (573) and surpassed 100 career games played (113). **Tydus Verhoeven** (started at Duquesne) has more than 340 rebounds (350) for his collegiate career, with the majority at UTEP (244). He has also topped 100 career blocks (124) and is past 100 games played (101), with 75 at UTEP

THE BASIC FACTS ON UTEP

- This is the 101st season of UTEP men's basketball. The Miners made history by starting five African-Americans to defeat Kentucky, 72-65, and win the 1966 NCAA Championship on the way to inspiring the Disney hit movie Glory Road. Overall, UTEP has 17 NCAA Tournament appearances (last in 2010), 11 NIT bids (last in 2015), 12 conference championships (last in 2010) and 26 seasons with at least 20+ victories (last in 2015).
- UTEP is 10-8 in 2021-22. There are 17 home games (7-4 thus far) and 13 road contests (3-4 thus far) prior to the C-USA Championships (March 8-12, 2022).
- The Miners returned four starters (Jamal Bieniemy, Souley Boum, Keonte Kennedy and Tydus Verhoeven) and eight lettermen overall. Other returning lettermen are Christian Agnew, Cam Clardy, Gilles Dekoninck and Ze'Rik Onyema. Emmanuel White, who redshirted, also came back.
- UTEP has six newcomers: Kezza Giffa, Alfred Hollins, Kevin Kalu, Bonke Maring, Jorell Saterfield and Jamari Sibley
- The Miners brought back four of their five leading scorers from 2020-21 in the form of **Souley Boum** (18.8 ppg), **Keonte Kennedy** (8.6 ppg), **Jamal Bieniemy** (8.6 ppg) and **Christian Agnew** (6.1 ppg).

COMING SOON TO EL PASO

JUCO standout **Jon Dos Anjos** (nationally-ranked Florida SouthWestern State) has signed a national letter of intent to enroll at UTEP and play for the men's basketball team beginning in 2022-23. Dos Anjos will have two years of eligibility for the Miners. He was a first-team all-league performer for the Bucs in 2020-21, helping them go 18-5 and advance to the semifinals of the FCSAA State Tournament. He averaged 10.3 points and 5.7 rebounds while playing in all 23 games, including 20 starts.

GOLDING ERA UNDERWAY

Joe Golding has embarked on his first season with UTEP, and as the 20th head coach in program history. He is the eighth head coach for the Miners since legendary Hall of Fame Coach **Don Haskins** retired following the 1998-99 season. Golding is 168-152 in his 11th season as a collegiate head coach, including 10-8 at UTEP. He spent 10 years at ACU (158-144), helping it transition from a Division II to a Division I program. Golding led the Wildcats to the past two NCAA Tournaments played, including a stunning upset as a 14-seed of third-seeded Texas in the first round of the 2021 Big Dance.

LOOKING TO JOIN AN EXCLUSIVE GROUP

First-year head coach **Joe Golding** (10-8 thus far) is hoping to be part of an exclusive group at UTEP. Of the previous 19 head coaches at UTEP, only three have put together a winning season in their first year on the sidelines in the Sun City. **Don Haskins** became the first when he directed the Miners to a mark of 18-6 in 1961-62. **Doc Sadler** (27-8, 2004-05) and **Tim Floyd** (25-10, 2010-11) also achieved the feat. Overall, the prior 19 head coaches have combined to forge an average record of 9-13 in their first year with UTEP.

EXPERIENCED STAFF

The Miners have an experienced staff on the sidelines for the 2021-22 season, each of whom are in their first year in the Sun City. Between head coach **Joe Golding** (22 years), associate head coach **Jeremy Cox** (30 years) and assistant coaches **Butch Pierre** (37 years) and **Earl Boykins** (eight years), the Miner coaching staff has a combined 97 years of coaching experience at 26 different stops along the way at varying levels of competition. Boykins is the least experienced in terms of coaching, but he's the most accomplished on the court after playing 12 seasons in the NBA.

PRESEASON HONORS

Souley Boum was tabbed a Preseason All-Conference honoree, it was announced before the season by the Conference USA office. A 2021 All C-USA third team member, Boum ranked third in C-USA in scoring (18.8 ppg) and fifth in the league in total points (450). He also paced the conference and was 15th in the country with 130 made free throws. Boum knocked down his free throws at a rate of 81.2 percent, which was good enough for eighth in C-USA. He also led UTEP in steals (34) and dished out 60 assists.

PRESEASON PREMONITIONS

UTEP was predicted to finish 10th in Conference USA, according to the preseason poll that was announced prior to the season by the league office. UAB (190 points) was slated first, followed by LA Tech (second-184 points), WKU (third-162 points), Marshall (fourth-147 points), Old Dominion (fifth-130 points), North Texas (sixth-124 points), Charlotte (seventh-110 points), Rice (eighth-104 points), Florida Atlantic (ninth-84 points), UTEP (10th-82 points), UTSA (11th-48 points), Southern Miss (12th-42 points), FIU (13th-36 points) and Middle Tennessee (14th-28 points).

LOOKING TO REGAIN WINNING WAYS IN C-USA

UTEP (3-3) thus far in C-USA play) entered the 2022 league slate in search of its first winning record in Conference USA play since 2017 when the Miners went 12-6 in the league to finish tied for third. That year capped a run of five straight seasons with winning marks in conference action, the longest since 11 straight such efforts under **Don Haskins** from 1980-90.

IIP NFX

UTEP returns home to play host to Florida Atlantic on Jan. 27 at 7 p.m. **Jon Teicher** (41st year) and **Steve Yellen** (19th year) will also be on the call for, which can be followed on the "Home of UTEP Basketball" 600 ESPN El Paso, the UTEP Miners App and C-USATV. For tickets, fans may call the Eisenberg Family Ticket Office at (915) 747-UTEP, email tickets@utep.edu, visit www.UTEP-Miners.com/tickets or in person (Brumbelow Building on UTEP campus, 201 Glory Road).





2021-22 ROSTERS

NUMERICAL

NO.	NAME	POS	HT	WT	CL	EXP	HOMETOWN (PREVIOUS SCHOOL)
0	Souley Boum	G	6-3	160	r-JR	2L	Oakland, Calif. (Oakland Tech HS/San Francisco)
1	Tydus Verhoeven	F	6-9	235	r-JR	2L	Manteca, Calif. (Manteca HS/Duquesne)
2	Christian Agnew	G	6-2	182	JR	1L	Detroit, Mich. (Glenn HS/North Alabama)
3	Keonte Kennedy	G	6-5	180	r-SO	1L	Austin, Texas (Westlake HS/Xavier)
4	Kezza Giffa	G	6-2	160	FR	HS	Paris, France (Levallois Metropolitans 92)
5	Emmanuel White	G	6-5	180	JR	RS	Katy, Texas (Tompkins HS/Coastal Bend College)
11	Bonke Maring	F	6-10	240	So.	TR	Cypress, Texas (Blinn College)
12	Jamari Sibley	F	6-8	184	FR	TR	Milwaukee, Wis. (Georgetown)
13	Cam Clardy	G	6-1	192	FR	1L	Cypress, Texas (Bridgeland HS)
15	Alfred Hollins	F	6-6	215	SR	TR	San Francisco, Calif. (Oregon State)
20	Kevin Kalu	F	6-9	235	FR	HS	Baltimore, Md. (Our Lady of Mount Carmel School)
21	Ze'Rik Onyema	F	6-8	220	FR	1L	San Antonio, Texas (John Jay HS)
23	Jorell Saterfield	G/F	6-4	191	SO	TR	Chicago, Ill. (Ranger College)
24	Jamal Bieniemy	G	6-5	177	JR	1L	New Orleans, La. (Oklahoma)
33	Gilles Dekoninck	F	6-6	220	r-JR	2L	Diest, Belgium (Fresno State)

AIPHABETICAL

NO.	NAME	POS	HT	WT	CL	EXP	HOMETOWN (HS/PREVIOUS SCHOOL)
2	Christian Agnew	G	6-2	182	JR	1L	Detroit, Mich. (Glenn HS/North Alabama)
24	Jamal Bieniemy	G	6-5	177	JR	1L	New Orleans, La. (Oklahoma)
0	Souley Boum	G	6-3	160	r-JR	2L	Oakland, Calif. (Oakland Tech HS/San Francisco)
13	Cam Clardy	G	6-1	192	FR	1L	Cypress, Texas (Bridgeland HS)
33	Gilles Dekoninck	F	6-6	220	r-JR	2L	Diest, Belgium (Fresno State)
4	Kezza Giffa	G	6-2	160	FR	HS	Paris, France (Levallois Metropolitans 92)
15	Alfred Hollins	F	6-6	215	SR	TR	San Francisco, Calif. (Oregon State)
20	Kevin Kalu	F	6-9	235	FR	HS	Baltimore, Md. (Our Lady of Mount Carmel School)
3	Keonte Kennedy	G	6-5	180	r-SO	1L	Austin, Texas (Westlake HS/Xavier)
11	Bonke Maring	F	6-10	240	So.	TR	Cypress, Texas (Blinn College)
21	Ze'Rik Onyema	F	6-8	220	FR	1L	San Antonio, Texas (John Jay HS)
23	Jorell Saterfield	G/F	6-4	191	SO	TR	Chicago, Ill. (Ranger College)
12	Jamari Sibley	F	6-8	184	FR	TR	Milwaukee, Wis. (Georgetown)
1	Tydus Verhoeven	F	6-9	235	r-JR	2L	Manteca, Calif. (Manteca HS/Duquesne)
5	Emmanuel White	G	6-5	180	JR	RS	Katy, Texas (Tompkins HS/Coastal Bend College)

HEAD COACH: Joe Golding (Abilene Christian '99)

ASSOCIATE HEAD COACH: Jeremy Cox (Mesa State College '91) ASSISTANT COACHES: Butch Pierre (Mississippi State '84), Earl Boykins (Eastern Michigan '98) CHIEF OF STAFF: Bryen Spriggs (Slippery Rock University '10) DIRECTOR OF PLAYER DEVELOPMENT: Kevin Kaerwer (Central College '14)

DIRECTOR OF BASKETBALL OPERATIONS: Caleb Villarreal (Texas Tech '14)

#	NAME	POS.	CL.
0	Souley Boum	G	r-Jr.
1	Tydus Verhoeven	F	r-Jr.
3	Keonte Kennedy	G	r-So.
24	Jamal Bieniemy	G	Jr.
STA	RTERS LOST (1)		
#	NAME	POS.	CL.
11	Bryson Williams	F	r-Sr.
LET	TER WINNERS RETURN	ING (B)
#	NAME	POS.	CL.
0	Souley Boum	G	r-Jr.
1	Tydus Verhoeven	F	r-Jr.
2	Christian Agnew	G	lr.

STARTERS RETURNING (4)

3	Keonte Kennedy	G	r-So.
13	Cam Clardy	G	Fr.
21	Ze'Rik Onyema	F	Fr.
24	Jamal Bieniemy	G	Jr.
33	Gilles Dekoninck	F	r-Jr.
REC	SHIRTS RETURNING (1)	
#	NAME	POS.	CL.
5	Emmanuel White	G	Jr.
			-
LET	TER WINNERS LOST (6))	,
LET #	TER WINNERS LOST (6) Name) Pos.	CL.
		•	CL. r-Sr.
# 4 11	NAME Eric Vila Bryson Williams	POS.	
# 4 11 12	NAME Eric Vila Bryson Williams Kristian Sjolund	POS. F	r-Sr. r-Sr. So.
# 4 11 12 20	NAME Eric Vila Bryson Williams Kristian Sjolund Vuk Vulikic	POS. F F F G	r-Sr. r-Sr. So. Fr.
# 4 11 12 20	NAME Eric Vila Bryson Williams Kristian Sjolund	POS. F F F	r-Sr. r-Sr. So.

NE\	NCOMERS (6)		
#	NAME	POS.	CL.
4	Kezza Giffa	G	Fr.
11	Bonke Maring	F	So.
12	Jamari Sibley	F	Fr.
15	Alfred Hollins	F	Sr.
20	Kevin Kalu	F	Fr.
23	Jorell Saterfield	G/F	So.
DET	TUDNING OTAT LEADED	0	
KH	HIKNINI STALLFAHFR	2	

POINTS: Souley Boum (18.1 ppg) **REBOUNDS:** Keonte Kennedy (5.9 rpg) **ASSISTS:** Jamal Bieniemy (4.0 apg) **BLOCKS:** Tydus Verhoeven (0.9 bpg) **FG%:** Tydus Verhoeven (62.7%) **3FG%:** Souley Boum (38.7%) **FT%:** Souley Boum (81.3%)

PRONUNCIATIONS

Christian AGNEW - AGG-new Jamal BIENIEMY - BE-ENEMY **SOULEY BOUM - SUE-Lay BOOM** Gilles **DEKONINCK - Dee-CON-ik KEZZA GIFFA - KEZ-uh G-fuh** Kevin KALU - CAL-ooh **KEONTE** Kennedy - **KEY-on-tay BONKE** Maring - **BONK-eee** ZE'RIK ONYEMA - ZAIR-eck own-YEMMA JAMARI SIBLEY - JUH-mar-eee SIB-lee Tydus VERHOEVEN - Ver-WHO-ven





OFF THE COURT WITH UTEP



SOULEY

- Is an only child
- Loves music, especially Bay
- Nickname is "Sou."
- Multidisciplinary Studies major



EMMANUEL


- Best friends since first grade with teammate Jamal Bieniemy

- Enjoys yoga
 Nickname is "Eblanco"
 Favorite TV show is Power
- Kinesiology major



KEVIN

- Scarface is his favorite movie
- Is a sneaker head"Greek Freak" is favorite player
- Nickname is "Big Kev"
 Pasta is his favorite meal
- Undeclared major



TYDUS

- Huge history nerd
- Listens to music in English, Dutch, French, Korean & Japanese
- Enjoys anime & strategy games
- Nickname is "Ty dye"
 Master major is Sociology



BONKE MARING

- The first time he dunked basketball was at 15 Favorite food is pizza
- Is a self-described chill guy
- Likes shoes
- Undeclared major



ZE'PIK ONYEMA

- Loves Star Wars franchise
- Starting hooping in 7th grade Only played AAU for one year
- Military child who has lived in El Paso for 10 years Health Sciences major



Considering becoming a veterinarian after basketball - Nickname is "Saucey" be-

cause of his dance moves - Multidisciplinary Studies



JAMARI

- Broke his arm trying to dunk on someone in the past year Likes to paint and freestyle
- on a canvases Nickname is "Mari."
- Multidisciplinary Studies major



JOPELL

- Favorite show is Dragon Ball Z - From Chicago but has lived in Seattle, Kentucky and N.M.
- Likes Call of Duty video game Nickname is "Rell" or "|"
- Multidisciplinary Studies



KEONTE

- Favorite food is sea food
- Wants to be a sports agent
- Favorite animal is a lion Nickname is "Ke Glock3y."
- Loves candy and sweets
- Finance major



KEZZA

- His dad played in Euroleague Goes by "Frenchy" in the USA From Paris but never been to
- the top of Eiffel Tower
- Also lived in Spain & Greece
- Undeclared major



CAM CLARDY

- Favorite artist is Drake
- Drives a Mustang GTParents went to Purdue
- Pursuit of Happyness is his favorite movie
- General Business major



- Dad inspired him to play
 Loves shopping for sneakers
 Has a pet dog that's a husky
- Loves crab and shrimp
 Godfather is favorite movie
- Multidisciplinary Studies major



JAMAL GILLES EKONINCK

- Favorite food is brownies
- Uncle is O.C. for KC Chiefs- Compound Effect is favorite book
- Nickname is "JB
- Wants to invest in real estate
- Communications major
- Speaks four languages: Dutch, English, French and German Earth, Wind & Fire is favorite artist
 - Belgium waffles is favorite food
 - Breaking Bad is favorite showMarketing major

By State/Country Breakdown:

Texas (5): Cam Clardy, Keonte Kennedy, Bonke Maring, Ze'rik Onyema, Emmanuel White

California (3): Souley Boum, Alfred Hollins, Tydus Verhoeven

Belgium (1): Gilles Dekoninck

France (1): Kezza Giffa

Illinois (1): Jorell Saterfield Louisiana (1): Jamal Bieniemy Maryland (1): Kevin Kalu Michigan (1): Christian Agnew Wisconsin (1): Jamari Sibley





UTEP Head Coach

JOE GOLDING

Abilene Christian '99

First Season at UTEP 23rd Season as a Coach

Joe Golding, who led Abilene Christian to the NCAA Tournament in two of the past three seasons and an upset win over third-seed Texas in this year's March Madness, was appointed the 20th head coach in UTEP men's basketball history on April 13, 2021.

Golding, 46, performed a remarkable turnaround at ACU after shepherding the Wildcats' transition from Division II to Division I. He guided the Wildcats to a record of 158-144 in 10 seasons at the helm of the program (2011-2021), including a 71-23 mark over the last three years. ACU chalked up three consecutive 20-win seasons, finishing with a 27-7 mark in 2018-19, the most wins in program history. ACU finished 20-11 overall and 15-5 in league play during the 2019-20 season before the postseason was cancelled due to the emergence of the COVID-19 pandemic. It marked just the second time in program history that the team put together back-to-back 20-win seasons including the postseason; the first came during coach Golding's playing days.

Golding directed ACU to a 24-5 overall record and a 13-2 Southland Conference mark during the 2020-21 campaign. The Wildcats claimed the Southland Conference tournament title, and the first NCAA Tournament win in program history when #14 seed ACU shocked the heavily favored Longhorns, 53-52, in the first round on March 20. Golding was named the NABC District 22 co-Coach of the Year, while Kolton Kohl was selected to the All-District 22 first team. Kohl was also named to the 2020-21 All-Southland Conference first team, while Joe Pleasant earned second team All-League honors and Coryon Mason garnered third team recognition. Damien Daniels, Reggie Miller and Mason were also tabbed to the league All-Defensive team.

Golding, who played point guard at ACU from 1994-98, took over as the head coach at his alma mater in 2011. In his first season, the Wildcats were 12-16 overall and 4-14 in the Lone Star Conference. ACU began competing at the Division I level during the 2013-14 season. Four years later, they reached the postseason (College Insider Tournament) and, the year after that, they were in the Big Dance.

Golding's teams have also excelled in the classroom with a perfect 1,000 Academic Progress Rate (APR) in each of the last four years, and a 3.2 grade point average this season. Every one of his players who exhausted their eligibility graduated from ACU.

Golding's first coaching job was as a varsity assistant at South Garland High School, where he helped the team to back-to-back Class 5A playoff appearances. He spent the 2001-02 season as an assistant coach at Seminole Junior College before taking the head coaching job at Sachse High School. During the program's first years at the 5A level, Golding led the team to a 15-14 record in 2002-03 and an 18-10 mark in 2003-04. Golding spent the 2004-05 season as an assistant coach at Collin County Community College, and the next three seasons (2005-08) as the top assistant to head coach Jason Copeland at ACU before joining head coach Steve Shields' staff at Arkansas Little Rock. His three years at UALR (2008-11) produced a Sun Belt Conference title and an appearance in the NCAA Tournament.

Golding was a four-year letterwinner at ACU from 1994-98, playing in all 108 games, and was given the Teague Point Guard Award as a senior. He shot 46 percent from the floor over his four-year career, and averaged 4.2 assists per game. He graduated from ACU with a bachelor's degree in exercise and sport science in May of 1999.

Golding and his wife, Amanda, have two sons, Cason and Chase.

Golding File

Personal

Hometown: Wichita Falls, Texas

Education

College: Abilene Christian

Playing Experience

1994-98: Abilene Christian

Coaching Experience

2021-Present: UTEP

Head Coach

2011-21: Abilene Christian

Head Coach

2008-11: Arkansas-Little Rock

Assistant Coach

2005-08: Abilene Christian

Assistant Coach

2004-05: Collin County CC

Assistant Coach

2002-04: Sachse HS

Head Coach

2001-02: Seminole JC

Assistant Coach

1999-01: South Garland HS

Assistant Coach

Career Record:

Overall: 168-152 (11th year) At UTEP: 10-8 (First year)

	1 (
Air Force	1-0 3-1
Arkansas Bina Bluff	0-1
Arkansas State	1-(1-1
Arlington Baptist	6-0
Austri Feay Bacone Boise State Bowling Green Bradley Campbell Cameron	1-0
Boise State	0-1 1-0
Bradley	ή-1
Campbell Cameron Central Arkansas Champion Christian Charleston Southern Charlotte Colorado State	2-0 0-4
Central Arkansas	0
Charleston Southern	1-(
Charlotte	0 -1
Dallas Baptist	0- 2-2
Dallas Christian	3-(
Denver Drake	0-2
Drexel	0-1
East Central	1-0
Eastern New Mexico	1-3
Elon ETSŲ	1-0
ETSUFlorida A&M	2-(
Grand Canyon Hardin-Simmons	1-0 0-1
Hardin-Simmons	1-(
Houston Baptist Hillsdale Baptist	3-0
Howard Payne	6-0
Hillsdale Baptist Houston Howard Payne Incarnate Word lowa Jarvis Christian Kansas Kentucky Lamar Lama	1-10 0-1 1-0
larvis Christian	0- 1-(
Kansas	0-1
Lamar	0-3
Lipscomb	0-2
LA Tech	0-1
Maryland	0-1
McNeese State	4-3
Midwestern State	0-4
New Hampshire	1-1
New Mexico	1-1
New Orleans	5-2
Lamar	4-4
Northern New Mexico	4-0
Oakland	0-1
Oklahoma	0-1
Olu Polililloli	
Omana	1-(
Open Bible College	1-(
Omana Open Bible College Oral Roberts Pacific	1-(2-(0-1
Omana. Open Bible College Oral Roberts Pacific Paul Quinn College	1-0 2-0 0-1
Omana Open Bible College Oral Roberts Pacific Paul Quinn College Pepperdine Portland	1-(2-(0-1 2-(1-(0-2
Oral Dominion Omaha Open Bible College Oral Roberts Pacific Paul Quinn College Pepperdine Portland Randall Rollins (Ela.)	1-(2-(0-1 2-(1-(0-2
Omana Open Bible College Oral Roberts Pacific Paul Quinn College Pepperdine Portland Randall Randall Salinis (Fla.) Saramento State	1-(2-(0-1 2-(1-(0-2
Sacramento State	1-(2-(0-2-(1-(0-2-(0-2-(1-1-(

2021-22 opponents are in ${f BOLD}$



CAREER HIGHS

#2	CHE	TPI	I۸N	٨GN	IFW
	UHIN	ווטוו	IAN	AUI	VLVV

PTS:	26*, at Jacksonville (1/16/19)
REB:	9*, at UAB (12/17/19)
AST:	4, twice, last at UNM (12/12/21)
STL:	5*, Jacksonville (1/2/20)
BLK:	2, twice, last at UNM (12/12/21)
FGM:	11*, at Jacksonville (1/16/19)
FGA:	17*, four, last at North Florida (3/4/19)
3PM:	4*, twice, last at Jacksonville (2/1/20)
3PA:	8*, twice, last at Lipscomb (1/11/20)
FTM:	9*, twice, last at Lipscomb (1/11/20)
FTA:	12*, North Florida (1/4/20)
MIN:	43*, NJIT (1/27/19)
*With N	lorth Alabama (2018-20)

#724 IAMAI RIFNIFMV

	T JAINAL DILITILINI I
PTS:	28, LA Tech (1/6/22)
REB:	11*, UTSA (11/5/19)
AST:	9, UTPB (11/25/20)
STL:	5*, at UTSA (11/12/18)
BLK:	2, five times, last at UAB (12/30/21)
FGM:	10, LA Tech (1/6/22)
FGA:	21, LA Tech (1/6/22)
3PM:	6, LA Tech (1/6/22)
3PA:_	13, at ODU (1/15/22)
FTM:	8*, West Virginia (3/2/19)
FTA:	10*, West Virginia (3/2/19)
MIN:	43, at Southern Miss (1/1/21)
*With	Oklahoma (2018-20)

#O SOUL FY ROUM

	DOOLL I DOOM
PTS:	34, Sul Ross State (12/5/20)
REB:	12, LA Tech (1/22/21)
AST:	11, Sul Ross State (12/5/20)
STL:	6, at ODU (1/15/22)
BLK:_	2*, Loyola Marymount (2/17/18)
FGM:	9, twice, last at Pacific (11/19/21)
FGA:	21, twice, last, NM State (12/3/21)
3PM:	6, Charlotte (2/28/21)
3PA:_	10, three times, last McNeese (12/16/21)
FTM:	15, FIU (2/13/21)
FTA:	17, FIU (2/13/21)
MIN:	45, at Southern Miss (1/1/21)
*\\/ith	San Francisco (2017-28)

# 3	CAM CLARDY
PTS:	5, Southern Miss (1/8/22)
REB:	1, three times , last at ODU (1/15/22)
AST:	3, Southern Miss (1/8/22)
STL:	1, three times, last at ODU (1/22/22)
BLK:	NA
FGM:_	2, Southern Miss (1/8/22)
FGA: _	3, Southern Miss (1/8/22)
3PM: _	1, Southern Miss (1/8/22)
3PA:	1, three times, Southern Miss (1/8/22)
FTM:	NA
FTA:	NA
MIN:	16, Southern Miss (1/8/22)

T CILLES DEKUNINGK

	OILLEO DEVOIMINON
PTS:	14, UTPB (11/6/18)
REB:	7, at Southern Miss (2/16/19)
AST:	3, UTPB (11/6/18)
STL:	2, at Charlotte (3/3/19)
BLK:	1, twice, last Sul Ross State (12/5/20)
FGM:	5, at Southern Miss (2/16/19)
FGA:	9, UTPB (11/6/18)
3PM:	2, UTPB (11/6/18)
3PA:	4, UTPB (11/6/18)
FTM:	4, UTPB (11/6/18)
FTA:	6, UTPB (11/6/18)
MIN:	29, UTPB (11/6/18)
With Fr	esno State (2017-18)

#4 KEZZA GIFFA

PTS:	4, WNMU (11/9/21)
REB:	4, WNMU (11/9/21)
AST:	3, WNMU (11/9/21)
STL:	
BLK:	NA
FGM:	2, WNMU (11/9/21)
FGA:	3, twice, last NNMC (11/16/21)
3PM:	
3PA:_	1, four times, last UTSA (1/20/22)
FTM:	NA
FTA:	1, WNMU (11/9/21)
MIN:	19, WNMU (11/9/21)

S ALFRED HOLLINS

	ALI HED HOLLING
PTS:	24*, at UCLA (2/15/18)
REB:	10*, Texas A&M (12/15/18)
AST:	7*, Missouri State (12/1/18)
STL: _	6*, Arizona State (2/24/18)
BLK:_	2*, twice, last at Utah (2/2/19)
	_7*, three times, last San Jose St. (11/27/19)
FGA: _	12*, Grambling (11/23/19)
3PM: _	3*, twice, last at Colorado (1/31/19)
3PA:_	6*, Missouri (11/18/18)
FTM:	8*, at California (2/1/20)
FTA:_	10*, at UCLA (2/15/18)
MIN:	35*, three times, last at UA (1/19/19)
*With	Oregon State (2017-21)

#20 KEVIN KALII

INLY III INALU	
PTS:	8, McNeese (12/16/21)
REB:	5, WNMÚ (11/9/21)
AST:	_ 2, McNeese (12/16/21)
STL: 1, three times, las	t Southern Miss (1/8/22)
BLK:	1, WNMU (11/9/21)
FGM: 2, four time	nes, McNeese (12/16/21)
FGA:	3, at UNM (12/16/21)
3PM:	NA
3PA:	NA
FTM:	4, McNeese (12/16/21)
FTA: 4, twice,	Tast McNeese (12/16/21)
MIN:	27, NCCU (12/21/21)

**** KEONTE KENNEDY**

PTS:	27, NCCU (12/21/21)
REB:	14, UTSÀ (1/30/21)
AST:	6, LA Tech (1/22/21)
STL:	4, twice, last UCR (11/22/21)
BLK:_	1, six times, last Bradley (12/22/21)
FGM:	9, Říce (1/8/21)
FGA:	17, UTPB (11/25/20)
3PM:	3, NCCU (12/21/21)
3PA:_	7, UCR (11/22/21)
FTM:	8, NCCU (12/21/21)
FTA:	9, NCCU (12/21/21)
MIN:	40, at St. Mary's (12/8/20)
With	Xavier (2018-19)

#11 RONKF MARING

	DOMNE MAINING
PTS:	9, NNMC (11/16/21)
REB:	3, five times, last Bradley (12/22/21)
AST:_	3, at UAB (12/30/21)
STL:	4, last NNMC (11/16/21)
BLK:	1, three times, last NCCU (12/21/21)
FGM:	4, last NNMC (11/16/21)
FGA:	6, NNMC (11/16/21)
3PM:	1, twice, last NNMC (11/16/21)
3PA:_	3, twice, last UCR (11/22/21)
FTM:	4, FAMU (11/24/21)
FTA:	4, FAMU (11/24/21)
MINI.	10 NNMC (11/16/21)

Ze'RIK ONYEMA

PTS:_	6, at Charlotte (1/13/22)
REB:	4, LA Tech (1/6/22)
AST:	1, four times, last UTSA (1/20/22)
STL: 1	, three times, last Southern Miss (1/8/22)
BLK:	3, Southern Miss (1/8/22)
FGM:	3, at Charlotte (1/13/22)
FGA:	4, at Charlotte (1/13/22)
3PM:	NA
3PA:_	1, twice, last LA Tech (1/6/22)
FTM:	NA
FTA:	1, at Charlotte (1/13/22)
MIN:	13, LA Tech (1/6/22)

***Z** JORELL SATERFIELD

PTS:_ REB:_ AST:_ STL:_	18, UTSA (1/20/22) 7, at ODU (1/15/22) 2, four times last UTSA (1/22/22) 3, twice, last LA Tech (1/6/22)
BLK:_	1, twice, last at ODU (1/15/22)
FGM:	6, twice last, UTSA (1/20/22)
FGA:	12, FAMU (11/24/21)
3PM:	6, UTSA (1/20/22)
3PA:_	9, FAMU (11/24/21)
FTM:	4, NCCU (12/21/21)
FTA:_	4, NCCU (12/21/21)
MIN:	31, FAMU (11/24/21)

	JAMAIN CIDLL I
PTS:	18, NM State (12/3/21)
REB:	7, three times, at Charlotte (1/13/22)
AST:	3, twice, last UTSA (1/20/22)
STL: _	2 WNMU (11/9/21)
BLK:_	_2, four times, last at Charlotte (1/13/23)
FGM:	7, NM State (12/3/21)
FGA:	9, NM State (12/3/21)
3PM:	2, twice, NM State (12/3/21)
3PA:	4, NM State (12/3/21)
FTM:	5, FAMU (11/24/21)
FTA:	6, FAMU (11/24/21)
MIN:	30, twice, last at KU (12/7/21)
Playe	d with Georgetown in 2020-21

TYDIIS VERHOEVEN

	DOG TEINIGETEIT
PTS:_	21* St. Louis (2/28/18)
REB:	10, Benedictine Mesa (12/20/20)
AST:	5*, George Mason (1/20/18)
STL: _	_4, three times, last Sul Ross St. (2/15/20)
BLK:_	9*, George Mason (1/20/18)
FGM:	7* St. Louis (2/28/18)
FGA:	8, twice, last NNMC (11/16/21)
3PM:	NA
3PA:_	2, UCR (11/22/21)
FTM:	7* St. Louis (2/28/18)
FTA:	8* St. Louis (2/28/18)
MIN:	34* St. Louis (2/28/18)

^{*}With Duquesne (2017-18)

**** EMMANUEL WHITE**

PTS:	7, twice, last McNeese (12/16/21)
REB:	4, McNeese (12/16/21
AST:	2, WNMÙ (11/9/21)
STL:	1, twice, last FAMU (11/24/21)
BLK:	NA NA
FGM:	_3, three times, last McNeese (11/16/21)
FGA:	6, NNMC (11/16/21)
3PM:	2, Southern Miss (1/8/22)
3PA:_	_3, three times, last Southern Miss (1/8/22)
FTM:	NA NA
FTA:	1, McNeese (12/16/21)
MINI	33 LICP (11/22/21)







2021-22 RESULTS & GAME LEADERS

November 4-2 November 4-2 November 4-2 November 4-2 November 4-2 November 1/19/21 November 4-2 November 1/19/21 November 1	OPPONENT	DATE	SCORE	ATT	POINTS	REBOUNDS	ASSISTS	STEALS	BLOCKED SHOTS
at NM State 11/13/21 L, 71-77 8,089 Boum (23) Kennedy (7) Three players (2) Kennedy (3) Verhoever (2) Northern New Mexico 11/16/21 W. 75-64 1.51/18 Boum (19) Kennedy (8) Boum (1) Maring (4) Two players (1) at Pacific 11/12/21 V. 73-64 1.51/18 Boum (6) Kennedy (4) Two players (1) Two players (1) UC Riversides 11/22/21 V. 40-52 4,037 Bieniemy (11) Two players (6) Bleniemy (4) Kennedy (4) Two players (1) Horda AkM\$ 11/24/21 V. 67-53 4,196 Bieniemy (21) Kennedy (9) Bleniemy (4) Kennedy (4) Two players (1) Roman 11/24/21 V. 67-53 4,196 Bieniemy (21) Kennedy (9) Bleniemy (4) Kennedy (4) Two players (1) Roman 12/12/21 V. 67-53 4,519 Boum (19) Sibley (7) Boum (3) Boum (3) Two players (2) Agnew (1) At New Maxico 12/12/21 V. 77-69 9,044 Boum (2) Kenne	(November 4-2)								
Northern New Mexico 11/16/21 W, 88-53 3,808 Bieniemy (15) Kennedy (8) Boum (4) Maring (4) Two players (1) at Pacific 11/19/21 W, 73-64 1,514 Bourn (29) Boum (6) Kennedy (4) Two players (3) Two players (1) Florida ABM\$ 11/24/21 W, 67-53 4,196 Bieniemy (11) Two players (6) Bieniemy (4) Kennedy (4) Two players (1) Florida ABM\$ 11/24/21 W, 67-53 4,196 Bieniemy (21) Kennedy (9) Bieniemy (5) Hollins (3) Two players (2) Plorida ABM\$ 11/24/21 U, 67-53 4,196 Bieniemy (21) Kennedy (9) Bieniemy (5) Hollins (3) Two players (2) Plocember 3-4) NM State 12/3/21 L, 69-72 6,392 Bourn (19) Sibley (7) Bourn (3) Bourn (3) Two players (1) at No. B/Y Kansas 12/7/21 U, 52-78 15,500 Bourn (18) Agnew (7) Bourn (3) Three players (2) Agnew (1) at New Mexico 12/12/21 W, 77-69 9,044 Bourn (25) Kennedy (8) Agnew (4) Kennedy (8) Agnew (4) Kennedy (8) Bourn (5) Bourn (6) Bourn (5) Bourn (6) Bourn (7) Two players (1) Bieniemy (2) Two players (2) Two players (2) Two players (2) Two players (3) Two players (2) Two players (2) Two players (3) Bieniemy (8) Bieniemy (7) Five players (1) Groyera (3) Bieniemy (8) Bieniemy (8) Bieniemy (8) Bieniemy (7) Five players (1) Groyera (3) Bieniemy (8) Bien	Western New Mexico		W, 85-57	6,751	Bieniemy (23)	Kennedy (6)	Bieniemy (4)	Bieniemy (4)	Verhoeven (3)
Reactific 11/19/21 11/19/22 12/45/22 13/45 15/45 15/45 11/22/21 13/45/25 13/45 11/22/21 13/45/25 13/45 11/22/21 13/45/25 13/45 11/22/21 13/45/25 13/45 11/22/21 13/45/25 13/45 13/45/25	at NM State	11/13/21	L, 71-77	8,089	Boum (23)	Kennedy (7)	Three players (2)	Kennedy (3)	. ,
CRIVERSIDES 11/22/21	Northern New Mexico	o 11/16/21	W, 88-53	3,808	Bieniemy (15)	Kennedy (8)	Boum (4)	Maring (4)	Two players (1)
Florida A&Ms	at Pacific	11/19/21	W, 73-64	1,514	Boum (29)	Boum (6)	Kennedy (4)	Two players (3)	Two players (1)
Concember 3-4 Conc	UC Riverside\$	11/22/21	L, 40-52	4,037	Bieniemy (11)	Two players (6)	Bieniemy (4)	Kennedy (4)	Two players (1)
NM State	Florida A&M\$	11/24/21	W, 67-53	4,196	Bieniemy (21)	Kennedy (9)	Bieniemy (5)	Hollins (3)	Two players (2)
at No. 8/7 Kansas 12/7/21 L, 52-78 15,500 Boum (18) Agnew (7) Boum (3) Three players (2) Agnew (1) at New Mexico 12/16/21 W, 77-69 9,044 Bourn (26) Kennedy (8) Agnew (4) Kennedy (3) Agnew (2) MC Central# 12/21/21 W, 82-72 5,522 Bourn (23) Kennedy (6) Boum (5) Boum (4) Two players (1) Sibley (2) Bradley# 12/21/21 W, 70-61 4,047 Kennedy (27) Two players (5) Bleniemy (4) Four players (1) Sibley (2) Bradley# 12/22/21 L, 66-73 4,082 Kennedy (27) Two players (7) Bieniemy (4) Four players (1) Sibley (2) Bradley# 12/22/21 L, 52-75 2,795 Boum (20) Two players (2) Two players (3) Two players (3) Two players (1) At Middle Tennessee* 1/17/22 L, 52-64 3,701 Bleniemy (20) Boum (6) Boum (5) Saterfield (3) Bieniemy (2) LA Tech* 1/62/22 1,52-64 3,701	(December 3-4)								
at New Mexico 12/12/21 W, 77-69 9,044 Boum (26) Kennedy (8) Agnew (4) Kennedy (3) Agnew (2) McNese 12/16/21 W, 82-72 5,522 Boum (23) Kennedy (6) Boum (5) Boum (4) Two players (1) NC Central# 12/21/21 U, 66-73 4,082 Kennedy (16) Bieniemy (8) Four players (3) Two players (1) Bradley# 12/22/21 L, 66-73 4,082 Kennedy (16) Bieniemy (8) Bieniemy (3) Two players (1) at UAB* 12/30/21 L, 52-75 2,795 Boum (2) Two players (7) Bieniemy (8) Bieniemy (3) Two players (1) dat UAB* 12/30/21 L, 52-75 2,795 Boum (2) Two players (7) Bieniemy (8) Bieniemy (9) Five players (1) Onyema (3) Bieniemy (1) Five players (1) Onyema (3) Bi	NM State	12/3/21	L, 69-72	6,392	Boum (19)	Sibley (7)	Boum (3)	Boum (3)	Two players (1)
McNeese 12/16/21 W, 82-72 5,522 Boum (2) Kennedy (6) Boum (5) Boum (4) Two players (1) NC Central# 12/21/21 W, 70-61 4,047 Kennedy (27) Two players (5) Bieniemy (4) Four players (1) Sibley (2) Bradley# 12/20/21 L, 66-73 4,082 Kennedy (16) Bieniemy (6) Two players (2) Two players (3) Two players (1) dt UAB* 12/30/21 L, 52-75 2,795 Boum (20) Two players (7) Bieniemy (8) Bieniemy (3) Two players (1) di UAB* 1/6/22 L, 52-64 3,701 Bieniemy (28) Boum (6) Boum (5) Saterfield (3) Bieniemy (2) LA Tech* 1/6/22 U, 52-64 3,841 Bieniemy (28) Boum (6) Boum (5) Saterfield (3) Bieniemy (2) Southern Miss* 1/8/22 U, 87-54 3,841 Bieniemy (29) Bieniemy (6) Bieniemy (7) Sibley (3) Bieniemy (4) Two players (1) Onyears (3) Two players (1) Two players (1) Two players (1)<	at No. 8/7 Kansas	12/7/21	L, 52-78	15,500	Boum (18)	Agnew (7)	Boum (3)	Three players (2)	Agnew (1)
NC Central# 12/21/21 W, 70-61 4,047 Kennedy (27) Two players (5) Bieniemy (4) Four players (1) Sibley (2) Bradley# 12/22/21 L, 66-73 4,082 Kennedy (16) Bieniemy (6) Two players (2) Two players (3) Two players (1) at UAB* 12/30/21 L, 52-75 2,795 Boum (20) Two players (7) Bieniemy (8) Bieniemy (3) Two players (2)	at New Mexico	12/12/21	W, 77-69	9,044	Boum (26)	Kennedy (8)	Agnew (4)	Kennedy (3)	Agnew (2)
Readley# 12/22/21 L, 66-73 4,082 Kennedy (16) Bieniemy (6) Two players (2) Two players (3) Two players (2) Bieniemy (3) Two players (2)	McNeese	12/16/21	W, 82-72	5,522	Boum (23)	Kennedy (6)	Boum (5)	Boum (4)	Two players (1)
Company 1-2 Comp	NC Central#	12/21/21	W, 70-61	4,047	Kennedy (27)	Two players (5)	Bieniemy (4)	Four players (1)	Sibley (2)
Clanuary 1-2) Interpretate Control of Marcha 1998 Control of Ma	Bradley#	12/22/21	L, 66-73	4,082	Kennedy (16)	Bieniemy (6)	Two players (2)	Two players (3)	Two players (1)
Middle Tennessee* 1/1/22	at UAB*	12/30/21	L, 52-75	2,795	Boum (20)	Two players (7)		Bieniemy (3)	Two players (2)
Middle Tennessee* 1/1/22	(January 1-2)								
Southern Miss* 1/8/22 W, 87-54 3,841 Bieniemy (19) Two players (6) Bieniemy (7) Five players (1) Onyema (3) at Charlotte* 1/13/22 L, 53-66 NA Bieniemy (21) Sibley (7) Sibley (3) Bieniemy (4) Two players (2) at ODU* 1/15/22 W, 78-70 4,528 Boum (28) Saterfield (7) Boum (5) Boum (6) Two players (1) UTSA* 1/20/22 W, 69-64 5,021 Boum (22) Bieniemy (8) Bieniemy (4) Five players (1) Verhoeven (4) at UTSA* 1/23/22 - <t< td=""><td></td><td>* 1/1/22</td><td></td><td></td><td></td><td>POSTPONED</td><td></td><td></td><td></td></t<>		* 1/1/22				POSTPONED			
Southern Miss* 1/8/22 W, 87-54 3,841 Bieniemy (19) Two players (6) Bieniemy (7) Five players (1) Onyema (3) at Charlotte* 1/13/22 L, 53-66 NA Bieniemy (21) Sibley (7) Sibley (3) Bieniemy (4) Two players (2) at ODU* 1/15/22 W, 78-70 4,528 Boum (28) Saterfield (7) Boum (5) Boum (6) Two players (1) UTSA* 1/20/22 W, 69-64 5,021 Boum (22) Bieniemy (8) Bieniemy (4) Five players (1) Verhoeven (4) at UTSA* 1/23/22 - <t< td=""><td>LA Tech*</td><td>1/6/22</td><td>L, 52-64</td><td>3,701</td><td>Bieniemy (28)</td><td>Boum (6)</td><td>Boum (5)</td><td>Saterfield (3)</td><td>Bieniemy (2)</td></t<>	LA Tech*	1/6/22	L, 52-64	3,701	Bieniemy (28)	Boum (6)	Boum (5)	Saterfield (3)	Bieniemy (2)
at Charlotte* 1/13/22 L, 53-66 NA Bieniemy (21) Sibley (7) Sibley (3) Bieniemy (4) Two players (1) at ODU* 1/15/22 W, 78-70 4,528 Boum (28) Saterfield (7) Boum (5) Boum (6) Two players (1) UTSA* 1/20/22 W, 69-64 5,021 Boum (22) Bieniemy (8) Bieniemy (4) Five players (1) Verhoeven (4) at UTSA* 1/23/22 -	Southern Miss*	1/8/22	W, 87-54	3,841	Bieniemy (19)	Two players (6)	Bieniemy (7)	Five players (1)	=
at ODU* 1/15/22 W, 78-70 4,528 Boum (28) Saterfield (7) Boum (5) Boum (6) Two players (1) UTSA* 1/20/22 W, 69-64 5,021 Boum (22) Bieniemy (8) Bieniemy (4) Five players (1) Verhoeven (4) ID TSA* 1/23/22 -	at Charlotte*		L, 53-66	NA	=	• •		Bieniemy (4)	Two players (2)
UTSA* 1/20/22 W, 69-64 5,021 Boum (22) Bieniemy (8) Bieniemy (4) Five players (1) Verhoeven (4) at UTSA* 1/23/22 - - - - - - - Florida Atlantic* 1/29/22 -	at ODU*			4,528	=	=	=		· ·
at UTSA* 1/23/22	UTSA*	1/20/22	W, 69-64			Bieniemy (8)	Bieniemy (4)	Five players (1)	• •
FIU* 1/29/22 -	at UTSA*	1/23/22	-	-	-	-	-	-	-
(February 0-0) at North Texas* 2/3/22 - </td <td>Florida Atlantic*</td> <td>1/27/22</td> <td>-</td> <td>-</td> <td>-</td> <td>-</td> <td>-</td> <td>-</td> <td>-</td>	Florida Atlantic*	1/27/22	-	-	-	-	-	-	-
at North Texas* 2/3/22 -	FIU*	1/29/22	-	-	-	-	-	-	-
at North Texas* 2/3/22 -	(February 0-0)								
Marshall* 2/13/22 -	=	2/3/22	-	-	-	-	-	-	-
Marshall* 2/13/22 -	at Rice*	2/5/22	-	-	-	-	-	-	-
at Southern Miss* 2/19/22 - <td>Marshall*</td> <td></td> <td>-</td> <td>-</td> <td>-</td> <td>-</td> <td>-</td> <td>-</td> <td>-</td>	Marshall*		-	-	-	-	-	-	-
UAB* 2/26/22 -	at LA Tech*	2/17/22	-	-	-	-	-	-	-
UAB* 2/26/22 -	at Southern Miss*	2/19/22	-	-	-	-	-	-	-
Rice* 3/3/22			-	-	-	-	-	-	-
Rice* 3/3/22	(March 0-0)								
		3/3/22	-	-	-	-	-	-	-
	North Texas*	3/5/22	-	-	-	-	-	-	-

^{*} Conference USA game



2021-22 GAME-BY-GAME STATISTICS

	TO BLK STL
@UTEP W 85 36/49 34 31-62 50.0 12-28 42.9 11-19 57.9 10 29 39 23 19	18 6 12
Western New Mexico 57 26/31 27 19-56 33.9 8-22 36.4 11-21 52.4 14 26 40 23 8	26 0 6
UTEP L 71 30/35 31 26-61 42.6 5-19 26.3 14-22 63.6 10 19 29 24 7	9 2 9
at NM State 77 35/42 28 26-50 52.0 8-20 40.0 8-16 50.0 11 28 39 21 10	16 2 4
@UTEP W 88 51/37 41 33-67 49.3 8-25 32.0 14-16 87.5 17 24 41 20 14	14 2 13
NNMC 53 26/27 18 17-38 44.7 7-18 38.9 12-23 52.2 4 19 23 14 10	25 1 7
@UTEP W 73 43/30 20 24-53 45.3 10-23 43.5 15-19 78.9 9 24 33 28 12	18 2 9
at Pacific 64 35/29 11 18-44 40.9 6-13 46.2 22-32 68.8 5 19 24 20 11	15 0 5
@UTEP\$ L 40 19/21 13 15-57 26.3 1-24 04.2 9-14 64.3 10 25 35 16 8	11 2 8
<u>UCR 52 23/29 7 19-44 43.1 6-20 30.0 8-17 47.1 4 35 39 15 8</u>	18 1 8
@UTEP W 67 30/37 20 21-59 35.6 8-23 34.8 17-21 81.0 16 23 39 17 12	26 5 8
FAMU 53 25/28 2 18-48 37.5 3-10 30.0 14-20 70.0 9 23 32 20 11	<u>19 0 9</u>
@UTEP L 69 30/39 10 25-60 41.7 7-19 36.7 12-15 80.0 12 20 32 12 7	10 5 2
NM State 72 32/40 5 39-53 56.5 4-10 40.0 8-13 61.5 6 21 27 11 14	9 6 <u>2</u> 14 1 12
UTEP L 52 21/31 12 19-61 31.1 3-23 13.0 11-12 91.7 11 18 29 17 6	14 1 12
<u>@No. 8 Kansas 78 42/36 27 30-56 53.6 6-20 30.0 12-16 75.0 9 31 40 14 19</u>	16 7 12 9 6 5
UTEP W 77 33/44 19 25-58 43.1 5-13 38.5 22-29 75.9 8 26 34 23 8	9 6 5
<u>@New Mexico</u> 69 30/39 27 23-58 39.7 4-18 22.2 19-26 73.1 13 28 41 22 14	<u>16 6 5</u>
@UTEP W 82 34/48 22 27-57 47.4 12-29 41.4 16-21 76.2 8 21 29 12 15	12 2 10
McNeese 72 38/34 27 28-56 50.0 7-20 35.0 9-17 52.9 10 24 34 18 13	<u>17 3 8</u>
@UTEP W 70 33/37 17 21-47 44.7 9-21 42.9 19-25 76.0 5 21 26 19 9	7 4 4
NC Central# 61 26/35 6 26-52 50.0 5-9 55.6 4-9 44.4 8 25 33 20 12	<u>13 0 5</u>
@UTEP L 66 33/33 27 21-57 36.8 6-19 31.6 18-23 78.3 11 27 38 21 7	10 2 8
Bradley# 73 30/43 25 23-55 41.8 12-29 41.4 15-25 60.0 10 28 38 20 7	11 5 3 13 4 5
UTEP L 62 28/34 30 23-62 38.3 9-22 40.9 7-7 100.0 8 24 32 13 16	
<u>@UAB* 75 42/33 24 30-60 50.0 8-25 32.0 7-12 58.3 7 29 36 8 11</u>	11 4 5
UTEP POSTPONED	
@MT*	
@UTEP L 52 25/27 6 20-60 33.3 9-27 33.3 3-5 60.0 8 23 31 17 11	17 4 10
<u>LA Tech*</u> 64 41/23 22 22-53 41.5 6-23 26.1 14-18 77.8 9 33 42 7 17 @UTEP W 87 44/43 22 32-57 56.1 15-27 55.6 8-8 100.0 3 29 32 18 24	64 1 4 10 5 5
Southern Miss* 54 23/31 18 19-55 34.5 3-11 27.3 13-22 59.1 13 22 35 12 8	<u>14 1 3</u>
UTEP L 53 29/24 9 19-55 34.5 6-21 28.6 9-12 75.0 7 23 30 19 9	16 5 6
@Charlotte* 66 32/34 10 22-55 40.0 5-20 25.0 17-22 77.3 12 31 45 15 14	<u>17 0 8</u>
UTEP W 78 26/37/15 8 27-66 40.9 8-29 27.6 16-27 59.3 7 29 36 27 16	4 2 2
<u>@ODU* 70 26/37/7 23 17-54 31.5 1-15 6.7 35-47 74.5 14 38 52 20 11</u>	<u>15 2 0</u>
@UTEP W 69 27/42 10 23-58 39.7 10-28 35.7 13-15 86.7 8 24 32 13 17	4 7 4
<u>UTSA* 64 38/26 20 26-59 44.1 4-13 30.8 8-16 50.0 13 28 41 12 10</u>	8 4 2

^{\$} Cerebro Sports Golden Turkey Classic

2021-22 GAME-BY-GAME STARTERS

OPPONENT	W/L	G	G	G	F	F
Western New Mexico (11/9)	W,85-57	Bieniemy	Agnew	Kennedy	Maring	Verhoeven
at NM State (11/13)	L, 71-77	Bieniemy	Agnew	Kennedy	Hollins	Verhoeven
Northern New Mexico College (11/16)	W, 88-53	Bieniemy	Boum	Agnew	Kalu	Verhoeven
at Pacific (11/19)	W, 73-64	Bieniemy	Boum	Kennedy	Kalu	Verhoeven
UCR (11/22)	L, 40-52	Bieniemy	White	Kennedy	Sibley	Verhoeven
FAMU (11/24)	W,67-53	Bieniemy	White	Kennedy	Sibley	Verhoeven
NM State (12/3)	L, 69-72	Bieniemy	Boum	Kennedy	Sibley	Verhoeven
at No. 8 Kansas (12/7)	L, 52-78	Bieniemy	Boum	Kennedy	Sibley	Kalu
at New Mexico (12/12)	W, 77-69	Kennedy	Boum	Agnew	Hollins	Kalu
McNeese (12/16)	W, 82-72	Kennedy	Boum	Agnew	Hollins	Kalu
NC Central (12/21)	W, 70-61	Bieniemy	White	Kennedy	Saterfield	Kalu
Bradley (12/22)	L, 66-73	Bieniemy	Agnew	Kennedy	Saterfield	Kalu
at UAB (1/1)	L, 62-75	Bieniemy	Boum	Agnew	Sibley	Kalu
LA Tech (1/6)	L, 52-64	Bieniemy	Boum	Saterfield	Sibley	Verhoeven
Southern Miss (1/8)	W, 87-54	Bieniemy	Boum	Saterfield	Sibley	Verhoeven
at Charlotte (1/13)	L, 53-66	Bieniemy	Boum	Saterfield	Sibley	Verhoeven
at ODU (1/15)	W, 78-70 (ot)	Bieniemy	Boum	Saterfield	Sibley	Verhoeven
UTSA (1/2)	W, 69-64	Bieniemy	Boum	Saterfield	Sibley	Verhoeven

Record by Starting Line-up
3-2: Bieniemy, Boum, Saterfield, Sibley, Verhoeven
2-0: Kennedy, Agnew, Boum, Hollins, Kalu
1-0: Bieniemy, White, Kennedy, Saterfield, Kalu
1-0: Bieniemy, Agnew, Kennedy, Maring, Verhoeven
1-0: Bieniemy, Boum, Agnew, Kalu, Verhoeven
1-0: Bieniemy, Boum, Kennedy, Kalu, Verhoeven
1-1: Bieniemy, White, Kennedy, Sibley, Verhoeven
0-1: Bieniemy, Boum, Agnew, Sibley, Kalu
0-1: Bieniemy, Boum, Kennedy, Sibley, Kalu
0-1: Bieniemy, Agnew, Kennedy, Hollins, Verhoeven
0-1: Bieniemy, Agnew, Kennedy, Kalu, Saterfield
0-1: Bieniemy, Boum, Kennedy, Sibley, Verhoeven

0-1: Bieniemy, Boum, Kennedy, Sibley, Verhoeven





^{# 60}th anniversary edition WestStar Don Haskins Sun Bowl Invitational

^{*} Conference USA

[^] Conference USA Championships (Frisco, Texas)



LARGEST LEAD & LARGEST DEFICIT

DATE	OPPONENT	RESULT	LARGEST LEAD	LARGEST DEFICIT	TIMES TIED	LEAD CHANGES
Nov. 9	WNMU	W, 85-57	29 (2H, 1:57)	1 (1H, 17:51)	1	2
Nov. 13	at NM State	L, 71-77	1 (1H, 14:36)	19 (2H, 7:38)	3	2
Nov. 16	Northern New Mexico	W, 88-53	38 (2H, 9:35)	None	0	0
Nov. 19	at Pacific	W, 73-64	16 (2H, 9:29)	8 (1H, 15:05)	2	3
Nov. 22	UC Riverside\$	L, 40-52	8 (1H, 12:11)	13 (2H, 1:39)	1	2
Nov. 24	Florida A&M\$	W, 67-53	14 (2H, final)	None	0	0
Dec. 3	NM State	L, 69-72	5 (2H, 14:32)	10 (1H, 12:56)	7	10
Dec. 7	at Kansas	L, 52-78	None	27 (1H, 4:32)	0	0
Dec. 12	at New Mexico	Ŵ, 77-69	18 (2H, 13:46)	2 (1H, 18:51)	3	1
Dec. 16	McNeese State	W, 82-72	10 (2H, final)	12 (1H, 4:00)	3	1
Dec. 21	NC Central#	W, 70-61	12 (2H, 15:18)	7 (1H, 13:10)	0	5
Dec. 22	Bradley#	L, 66-73	14 (2H, 14:04)	7 (2H, 00:05)	6	7
Dec. 30	at UAB*	L, 62-75	3 (1H, 15:27)	22 (2H, 1:23)	2	2
Jan. 1	at Middle Tennessee*	_, 0 0	POSTPONED	(,)	_	_
Jan. 6	LA Tech*	L, 52-64	1 (12:33, 1H)	20 (00:54, 1H)	0	2
Jan. 8	Southern Miss*	W, 87-54	35 (2H, 00:39 2H)	1 (19:03 1H)	ĭ	1
Jan. 13	at Charlotte*	L, 53-66	2 (19:39, 1H)	14 (2:57 2H)	2	3
Jan. 15	at Old Dominion*	W, 78-70	9 (OT)	7 (2H, 1:17)	<u>1</u> 1	8
Jan. 20	UTSA*	W, 69-64	10 (6:56, 2H)	13 (1H, 00:39	2	3
Jan. 23	at UTSA*	-	-	-	-	-
Jan. 27	FAU*	_	_	_	_	_
Jan. 29	FIU*	_	_	_	_	_
Feb. 3	at North Texas*	_	_	_	_	_
Feb. 5	at Rice*	_		_	_	_
Feb. 13	Marshall*	_	_	_	=	=
Feb. 13	at LA Tech*	-	-	-	-	-
Feb. 17		-	-	-	-	-
	at Southern Miss* UAB*	-	-	-	-	-
Feb. 26	Rice*	-	-	-	-	-
March 3		-	-	-	-	-
March 5	North Texas*	-	-	-	-	-

^{\$} Cerebro Sports Golden Turkey Classic

POINTS, REBOUNDS, ASSISTS

Opponent	Boum	Verhoeven	Agnew	Kennedy	Giffa	White	Maring	Sibley	Clardy	Hollins	Kalu	Onyema	Saterfield	Bieniemy	Dekoninc
WNMU	DNP	3-5-1	6-2-0	11 -6-3	4-4-3	7-1-2	8-3-1	6-5-1	0-0-0	2-5-3	6-5-1	0-2-0	9-0-0	23 -4-4	0-0-0
at NM State	23 -2-0	8-5-2	2-3-0	13 -7-1	DNP	0-0-0	0-0-0	6-2-2	DNP	4-2-0	2-4-0	DNP	DNP	13 -3-2	DNP
NNMC	10 -1-4	12 -7-1	4-2-1	9-8-2	0-2-1	6-0-0	9-3-2	DNP	0-0-0	11 -4-1	6-4-0	0-2-0	6-0-1	15 -2-1	0-2-0
at Pacific \$	29 -6-3	0-4-0	5-1-1	6-5-4	DNP	0-0-0	0-1-0	3-2-0	DNP	12 -5-1	0-2-0	DNP	0-0-0	18 -1-3	DNP
UCR\$	DNP	6-6-0	DNP	6-6-3	0-1-0	0-3-0	3-3-0	4-3-0	DNP	4-1-0	2-2-0	DNP	4-2-1	11 -5-4	DNP
FAMU	DNP	1-6-0	DNP	12 -9-3	0-0-0	0-1-0	6-1-0	13 -7-0	DNP	0-2-2	0-0-0	0-0-0	14 -5-2	21 -5-5	DNP
NM State	19 -2-3	2-2-1	5-1-0	9-6-1	DNP	DNP	2-1-0	18 -7-0	DNP	3-2-0	0-4-0	DNP	0-0-0	11 -2-2	DNP
at #8 Kansas	18 -3-3	2-2-0	8-7-1	11 -2-1	DNP	0-0-0	2-1-0	6-2-0	DNP	0-2-0	1-4-0	DNP	0-0-0	4-0-1	DNP
at UNM	26 -2-2	6-4-0	3-5-4	22 -8-2	DNP	0-0-0	5-0-0	0-0-0	DNP	3-6-0	4-4-0	DNP	8-4-0	DNP	DNP
McNeese St.	23 -5-5	DNP	9-4-0	17 -6-4	0-1-0	7-4-0	0-1-1	0-0-0	DNP	3-2-0	8-4-2	2-1-1	13 -1-2	DNP	DNP
NC Central#	DNP	DNP	16 -5-1	27 -3-1	0-0-0	3-2-1	0-3-0	1-5-1	DNP	DNP	2-3-1	DNP	13 -3-0	8-1-4	0-0-0
Bradley	11 -1-0	DNP	5-4-1	16 -5-1	0-0-0	0-0-0	6-3-2	6-5-0	DNP	4-4-0	2-4-0	DNP	11- 3-1	5-6-2	DNP
at UAB*	20 -7-2	6-7-0	0-0-0	DNP	DNP	3-1-1	4-1-3	4-4-1	DNP	2-1-0	0-2-0	DNP	15 -2-1	8-2-8	DNP
at MT*						POST	PONED								
LA Tech*	8-6-5	5-4-0	DNP	DNP	0-0-0	0-0-0	0-1-0	0-2-0	0-1-1	4-4-0	0-1-0	2-4-0	5-3-1	28 -4-4	DNP
USM*	17 -6-5	2-3-0	DNP	DNP	0-1-0	6-1-2	DNP	11 -6-1	5-0-3	5-1-3	2-4-0	4-1-1	16 -2-2	19 -3-7	DNP
at Charlotte*	14 -5-1	4-3-1	DNP	DNP	0-0-0	0-0-0	0-0-0	0-7-3	0-0-0	3-6-2	0-0-0	6-2-1	5-2-0	21 -3-1	DNP
at ODU*	28 -5-5	9-5-4	DNP	DNP	DNP	0-1-0	DNP	11 -5-1	0-1-1	8-3-1	0-2-0	0-1-0	8-7-1	14- 3-3	DNP
UTSA*	22 -1-3	4-7-3	0-0-0	DNP	0-0-0	0-1-0	DNP	4-6-3	0-0-0	6-4-1	0-1-0	4-1-1	18 -2-2	11 -8-4	DNP

at UTSA* FAU* FIU*

at UNT*

at Rice* Marshall*

at LA Tech*

at USM*

UAB* Rice* UNT*

\$ Cerebro Sports Golden Turkey Classic

WestStar Don Haskins Sun Bowl Invitational

* Conference USA game

^ Conference USA Championships (Frisco, Texas)

Bold denotes double figures



^{*} WestStar Don Haskins Sun Bowl Invitational
* Conference USA game
^ Conference USA Championships (Frisco, Texas)

HIGHS & LOWS

- 2021-22 UTEP HIGHS -

1st Half Points	51, NNMC (11/16/21)
2nd Half Points	49, WNMU (11/9/21)
Total Points	88, NNMC (11/16/21)
Field Goals	33, NNMC (11/16/21))
Field Goals Att.	67, NNMC (11/16/21)
Field Goal Pct.	56.1, Southern Miss (1/8/22)
3pt Field Goals	15+, Southern Miss (1/8/22)
3pt Field Goals Att	29, twice, last at ODU (1/15/22)
3pt Field Goal Pct.	42.9, WNMU (11/9/21)
Free Throws Made	22, at UNM (12/12/21)
Free Throws Att.	29, at UNM (12/12/21)
FT Pct. (min. 10)	91.7, at No. 8 Kansas (12/7/21)
Off. Rebounds	17, NNMC (11/16/21)
Def. Rebounds	29, twice, last USM (1/8/22)
Total Rebounds	41, NNMC (11/16/21)
Assists	24, Southern Miss (1/8/22)
Steals	13, NNMC (11/16/21)
Blocked Shots	7, UTSA (1/20/22)
Turnovers	18, twice, last at Pacific (11/19/21)
Fouls	28, at Pacific (11/19/21)

⁺Tied school record

- 2021-22 UTEP LOWS -

_	OLI LL GILI LONG
1st Half Points	19, UCR (11/22/21)
2nd Half Points	21, UCR (11/22/21)
Total Points	40, UCR (11/22/21)
Field Goals	15, UCR (11/22/21)
Field Goals Att.	47, NC Central (12/21)
Field Goal Pct.	26.3, UCR (11/22/21)
3pt Field Goals	1, UCR (11/22/21)
3pt Field Goals Att	13, at UNM (12/12/21)
3pt Field Goal Pct.	.042, UCR (11/22/21)
Free Throws Made	3, LA Tech (1/6/22)
Free Throws Att.	5, LA Tech (1/6/22)
FT Pct.	57.9 WNMU (11/9/21)
Off. Rebounds	3, Southern Miss (1/8/22)
Def. Rebounds	19, at NM State (11/13/21)
Total Rebounds	26, NC Central (12/21)
Assists	6, at No. 8 Kansas (12/7/21)
Steals	4, NC Central (12/21)
Blocked Shots	1, at No. 8 Kansas (12/7/21)
Turnovers	4, twice, last UTSA (1/20/22)
Fouls	12, twice, last McNeese (12/16/21)

- 2021-22 OPPONENT HIGHS -

1st Half Points	42, twice, last at UAB (1/1/22)
2nd Half Points	42, at NM State (11/13/21)
Total Points	78, at No. 8 Kansas (12/7/21)
Field Goals 30, th	ree times, last at UAB (12/30/21)
Field Goals Att.	60, at UAB (12/30/21)
Field Goal Pct.	56.6 NM State (12/3/21)
3pt Field Goals	12, Bradley (12/22/21)
3pt Field Goals Att.	29, Bradley (12/22/21)
3pt Field Goal Pct.	55.6, NC Central (12/21)
Free Throws Made	35, at ODU (1/15/22)
Free Throws Att.	47, at ODU (1/15/22)
FT Pct.	77.3, at Charlotte (1/13/22)
Off. Rebounds	14, twice, last at ODU (1/15/22)
Def. Rebounds	35, UCR (11/22/21)
Total Rebounds	52, at ODU (1/15/22)
Assists	19, at No. 8 Kansas (12/7/21)
Steals	12, at No. 8 Kansas (12/7/21)
Blocked Shots	7, at No. 8 Kansas (12/7/21)
Turnovers	26, WNMU (11/9/21)
Fouls	23, WNMU (11/9/21)

- 2021-22 OPPONENT LOWS -

1st Half Points 2	23, twice, last Southern Miss (1/8/22)
2nd Half Points	23, LA Tech (1/6/22)
Total Points	52, UCR (11/22/21)
Field Goals	17, at ODU (1/15/22)
Field Goals Att.	38, NNMC (11/16/21)
Field Goal Pct.	33.9, WNMU (11/9/21)
3pt Field Goals	1, at ODU (1/15/22)
3pt Field Goals At	tt. 9, NC Central (12/21)
3pt Field Goal Pct	t067, at ODU (1/15/22)
Free Throws Mad	le 4, NC Central (12/21)
Free Throws Att.	9, NC Central (12/21)
FT Pct.	44.4 NC Central (12/21)
Off. Rebounds	4, twice, last UCR (11/22/21)
Def. Rebounds	19, twice, last at Pacific (11/19/21)
Total Rebounds	23, NNMC (11/16/21)
Assists	7, twice, last LA Tech (1/6/22)
Steals	0, at ODU (1/15/22)
Blocked Shots	0, five times, last at Charlotte (1/13/22)
Turnovers	8, UTSA (1/20/22)
Fouls	7, LA Tech (1/6/22)

2021-22 MARGIN OF VICTORY/DEFEAT

MARGIN	WON BY	LOST BY	RECORD
1	-	-	-
2	-	-	-
3	0	1	0-1
4	-	-	-
5	1	0	1-0
6	0	1	0-1
7	0	1	0-1
8	2	0	2-0
9	2	0	2-0
10	1	0	1-0
12	0	2	0-2
13	0	2	0-2
14	1	0	1-0
26	0	1	0-1
28	1	0	1-0
33	1	0	1-0
35	1	0	1-0
TOTAL	10	8	10-8

Largest Home Win Largest Road Loss Largest Neutral Win Largest Neutral Loss

35 (88-53, NNMC, 11/16/21) Largest Home Win 35 (88-53, NNMC, 11/16/21)
Largest Home Loss 12 twice, last LA Tech (1/6/22)
Largest Road Win 9 (73-64, at Pacific, 11/19/21) 26 (52-78, at #8 KU, 12/7/21)

UTEP SCORING

	191	ZNU			
	HALF	HALF	OT	20T	TOTAL
UTEP	572	654	15	-	1241
Opponents	570	597	7	-	1174





THE LAST TIME IT HAPPENED ...

TEAM

65 PERCENT SHOOTING BY A TEAM

UTEP: at FIU (.673, 35-52), 2-25-17 Opponent: at UCF (.702, 40-57), 1-23-08

60 PERCENT SHOOTING BY A TEAM

UTEP: at FIU (.673, 35-52), 2-25-17 Opponent: Southern Miss (.603, 35-58), 1-4-18

LESS THAN 30 PERCENT SHOOTING BY A TEAM **UTEP: UCR (.263, 15-57), 11-21-21**Opponent: UTSA (.295, 18-61), 1-30-21

60 PERCENT THREE-POINT SHOOTING BY A TEAM (minimum 10 attempts)

UTEP: at LA Tech (.636, 14-22), 1-6-18 Opponent: Wake Forest (.619, 13-21), 11-17-16

100 PERCENT FREE THROW SHOOTING BY A TEAM (minimum 10 attempts)

UTEP: vs. Sul Ross State (13-13), 12-5-20 Opponent: Southern Illinois (9-9), 11-27-15

45 MADE FIELD GOALS IN A GAME

UTEP: vs. Illinois Tech (46), 12-22-79

60 REBOUNDS IN A GAME

UTEP: vs. Houston Baptist (61), 11-30-91 Opponent: Colorado State (73), 11-28-15

25 ASSISTS IN A GAME

UTEP: vs. LA College (29), 11-12-16 Opponent: at UCF (25), 1-23-08

10 BLOCKED SHOTS IN A GAME

UTEP: vs. FIU (10), 3-12-15 Opponent: Houston (11), 12-19-19

15 STEALS IN A GAME

UTEP: vs. Norfolk State (18), 12-28-09 *Opponent*: Vanderbilt (15), 11-25-12

25 TURNOVERS IN A GAME

UTEP: at New Mexico State (27), 12-9-06 Opponent: Northern New Mexico College (25), 11-16-21

+20 REBOUND MARGIN

UTEP: vs. ENMU (46-23), 11-15-19 Opponent: North Dakota State (50-30), 12-22-17

SCORED 100 POINTS

UTEP: vs. Rice (101), 1-8-21 Opponent: Wake Forest (101), 11-17-16

SEVEN PLAYERS IN DOUBLE FIGURES

UTEP: vs. Arkansas-Pine Bluff, 12-22-03

SIX PLAYERS IN DOUBLE FIGURES

UTEP: vs. UTPB, 11-25-20 Opponent: UAB, 1-25-18

FIVE STARTERS IN DOUBLE FIGURES

UTEP: at New Mexico, 11-24-18 Opponent: LA Tech, 1-6-18

70 PERCENT SHOOTING IN A HALF

UTEP: vs. Rice (.714, 20-28), second half, 12-30-17 Opponent: Southern Miss (.741, 20-27), 2nd half, 1-4-18

65 PERCENT SHOOTING IN A HALF

UTEP: vs. UTPB (.652, 15-23), second half, 11-6-18 Opponent: LA Tech (.696, 16-23), 2nd half, 1-6-18

70 POINTS IN A HALF

UTEP: vs. New Mexico Highlands (78), 2nd half, 12-30-00

60 POINTS IN A HALF

UTEP: vs. UTPB (61), first half, 11-25-20 Opponent: Wake Forest (63), first half, 11-17-16

INDIVIDUAL

40-POINT SCORER

UTEP: Randy Culpepper vs. E. Carolina (45), 2-13-10 Opponent: Jon Elmore, at Marshall (44), 1-31-19

UTEP: Souley Boum vs. Sul Ross St (34), 12-5-20 Opponent: Gian Clavell, Colorado State (35), 11-28-15

THREE PLAYERS WITH 20 POINTS IN A GAME

UTEP: vs. Rice (Bryson Williams 29, Jamal Bieniemy 24, Keonte Kennedy 22), 1-8-21 Opponent: Marshall (James Kelly 26, Jon Elmore 21, Ryan Taylor 20), 1-4-16

A PLAYER MADE 15 FIELD GOALS

UTEP: Bryson Williams vs. East Central (15), 11-27-19 Opponent: Trey Johnson, Jackson State (15), 12-22-06

A PLAYER MADE FIVE THREE-POINT FIELD GOALS

UTEP: Jorell Saterfield, UTSA (6), 1/22/22 Opponent: Austin Ajukwa, Charlotte (5), 2-15-18

A PLAYER MADE 15 FREE THROWS

UTEP: Souley Boum vs. FIU (15), 2-13-21 Opponent: Jontae Sherrod, E. Carolina (15), 2-23-11

A PLAYER HAD 20 REBOUNDS

UTEP: Efe Odigie at Marshall (20), 1-31-19 Opponent: Austin Trice- ODU (20), 1/15/22

A PLAYER HAD 15 REBOUNDS

UTEP: Jordan Lathon vs. Rice (18), 2-23-19 Opponent: Austin Trice- ODU (20), 1/15/22

TWO PLAYERS HAD DOUBLE-DOUBLES IN A GAME

UTEP: Jamal Bieniemy (16 points-10 rebounds) & Keonte Kennedy (10 points-14 rebounds), UTSA vs. 1-30-21

Opponent: Jahmir Young, at Charlotte 17 points-11 rebounds), 1-13-22 Austin Butler, at Charlotte 12 points-10 rebounds), 1-13-22

A PLAYER HAD A DOUBLE-DOUBLE (POINTS-REBOUNDS)

UTEP: Bryson Williams at Kansas (23 points-13 rebounds), 3-4-21 Opponent: Austin Trice, ODU 19 points-20 rebounds), 1-13-22

A PLAYER HAD A DOUBLE-DOUBLE (POINTS-ASSISTS)

UTEP: Souley Boum vs. Sul Ross State (34 points-11 assists), 12-5-20

Opponent: Cameron Payne, Murray State (14 points-10 assists), 3-17-15

A PLAYER HAD A TRIPLE-DOUBLE (POINTS-REBOUNDS-ASSISTS)

UTEP: Jason Williams vs. Lipscomb (17 points-11 rebounds-10 assists), 3-14-06

A PLAYER HAD 10 ASSISTS IN A GAME

UTEP: Souley Boum vs. Sul Ross State (11), 12-5-20 Opponent: DaQuan Bracey, LA Tech (10), 2-9-17

A PLAYER LED THE TEAM IN SCORING. REBOUNDING & ASSISTS IN THE SAME GAME

UTEP: Keith Frazier vs. North Dakota State (18 points-10 rebounds-three assists), 12-22-17 Opponent: Jahmir Young, at Charlotte
17 points-11 rebounds, five assists), 1-13-22

A PLAYER HAD FIVE STEALS IN A GAME

UTEP: Souley Boum at ODU (6), 1-15-22 Opponent: Jarrod West, Marshall (8), 1-31-19

A PLAYER HAD FIVE BLOCKED SHOTS IN A GAME

UTEP: Tydus Verhoeven at Kansas (5), 3-4-21 Opponent: Jannson Williams, Marshall (8), 1-31-19

2021-22 UTEP ATTENDANCE AVG./GAME SITE GAMES TOTAL Home 51.398 4.673 11 41,470 5,924 Away Neutral

UTEP BY THE NUMBERS						
All-Time Record	1,432-1,102					
Season Number of men's basketball	101st					
Conference championships	12 (last in 2010)					
NCAA Tournament appearances	17 (last in 2010)					
NIT appearances	11 (last in 2015)					
20-win seasons	26 (last in 2015)					
Overtime games	111 (66-45)					
UTEP 100-point games	32 (30-2)					

CHARTING THE MINERS

CONSECUTIVE GAMES SI Souley Boum Keonte Kennedy Jamal Bieniemy Tydus Verhoeven Jorell Saterfield Alfred Hollins Jamari Sibley Z'erik Onyema CONSECUTIVE GAMES SI Keonte Kennedy Jamal Bieniemy Souley Boum	CORING IN DOUBL	5 5 4	30+ POINT GAMES PLAYER Souley Boum 3-POINT PLAYS PLAYER Souley Boum Alfred Hollins Christian Agnew Jamal Bieniemy Keonte Kennedy Bonke Maring Jamari Sibley 4-POINT PLAYS	SEASO I	N	CAREER 1 2 2 1 1 1 1 1	POINTS IN THE PAINT OPPONENT WNMU at NM State NNMC at Pacific UCR FAMU NM State at No. 8 KU at UNM McNeese NCCU Bradley at UAB LA Tech	UTEP 28 32 40 20 10 22 28 26 36 30 14 26 26 12 22	OPP. 14 34 14 20 18 16 52 46 36 40 36 16 36 28	MARGIN +14 -2 +26 +/-0 -8 +6 24 -20 +/-0 -10 -22 +10 -16
PLAYER Souley Boum Keonte Kennedy Jamal Bieniemy Tydus Verhoeven	SEASON O O O	CAREER 3 3 1 1	PLAYER Bench points				Southern Miss at Charlotte at ODU UTSA TOTALS	24 32 20 448	34 22 38 524	-2 -10 +10 -18 -76
DOUBLE FIGURE REBOUN PLAYER Keonte Kennedy Jamal Bieniemy Souley Boum Alfred Hollins Tydus Verhoeven	DING GAMES SEASON O O O	CAREER 3 2 2 1 1	OPPONENT WNMU at NM State NNMC at Pacific UCR FAMU NM State	UTEP 34 31 41 20 13 20	OPP. 27 28 18 11 7 2	HARGIN +7 +3 +23 +9 +6 +18 +5	SECOND CHANCE POINTS OPPONENT WNMU at NM State NNMC at Pacific	8 13 21 8	OPP. 4 12 2 3	MARGIN +4 +1 +19 +5
DOUBLE FIGURE SCORING PLAYER Souley Boum Christian Agnew Jamal Bieniemy Alfred Hollins Keonte Kennedy Tydus Verhoeven Jorell Saterfield Jamari Sibley Gilles Dekoninck	G GAMES SEASON 12 1 11 2 8 1 7 4 0	CAREER 72 46 30 19 16 6 Same Same 2	at No. 8 KU at UNM MCNeese NCCU Bradley at UAB LA Tech Southern Miss at Charlotte at Old Dominion UTSA	12 19 22 17 27 30 6 22 9 8 10	27 27 27 6 25 24 22 18 10 23 20	-15 -8 -5 +11 +2 +6 -16 +4 -1 -15 -10	UCR FAMU NM State at No. 8 Kansas at UNM McNeese NCCU Bradley at UAB LA Tech Southern Miss at Charlotte at Old Dominion	4 15 11 13 17 35 6 8 9	3 2 6 5 6 9 2 8 8 8 14 13 13	+1 +13 +5 +8 -5 -2 +1 +7 -2 -15 -8 -5
TIMES LED UTEP IN SCOP PLAYER Souley Boum Jamal Bieniemy	RING Season 9 7	CAREER 30 10	FAST BREAK POINTS OPPONENT WNMU	UTEP 13	OPP. 2	MARGIN +11	UTSA TOTALS POINTS OFF TURNOVERS	6 167	13 151	-7 +16
Keonte Kennedy Christian Agnew	2	Same 1	at NM State NNMC at Pacific UCR	5 16 5 6	9 5 12 4	-4 +11 -7 +2	OPPONENT WNMU at NM State NNMC	28 15 30	OPP. 13 12 13	MARGIN +15 +3 +17
PLAYER Keonte Kennedy Souley Boum Tydus Verhoeven Christian Agnew Jamari Sibley Jamal Bieniemy Jorell Saterfield	SEASON 6 5 2 2 4 2 1	CAREER 14 8 6 4 Same Same Same	FAMU NM State at No. 8 KU at UNM McNeese NCCU Bradley at UAB LA Tech Southern Miss at Charlotte	6 2 11 13 13 4 3 13 0 4 9	16 2 16 21 17 7 6 10 11 2	-10 +/-0 -5 -8 -4 -3 -3 +3 -11 +2 +1	at Pacific UCR FAMU NM State at No. 8 Kansas at UNM McNeese NCCU Bradley at UAB	8 8 20 4 10 24 28 13 9	13 19 12 7 13 12 15 9 12	+5 -11 +8 -3 -3 +12 +13
TIMES LED UTEP IN ASSI PLAYER Jamal Bieniemy Souley Boum Tydus Verhoeven Keonte Kennedy Christian Agnew Jamari Sibley Bonke Maring	SEASON 9 5 1 1 2	CAREER 29 20 5 4 3 Same Same	at Old Dominion UTEP TOTALS	15 6 144	7 0 155	+8 +6 -11	LA Tech Southern Miss at Charlotte at Old Dominion UTSA TOTALS	17 12 12 18 10 279	14 7 19 6 7 209	+4 -3 -3 -3 +5 -7 +12 +3
20+ POINT GAMES	GEVGUN	CAUEED								
PLAYER Souley Boum Christian Agnew Jamal Bieniemy Alfred Hollins Keonte Kennedy	SEASON 7 0 4 0 3	CAREER 33 7 7 1 4								







Official Basketball Box Score
WNMU at UTEP

NC44 UTEP - 71

NO. Name
1 Tydus Verhoeven
15 Alfred Hollins
2 Christian Agnew
3 Keonte Kennedy
24 Jamal Bieniemy
00 Souley Bourn
11 Bonke Maring
20 Kevin Kalu
12 Jamari Sibley
5 Emmanuel White

Official Basketball Box Score - Fina UTEP at New Mexico St.

Game Time: 7:00 PM Game Duration: 2:11 Attendance: 8.089

11.1% 69.2% 44.4% 40.0% 55.6% 42.6% 26.3% 63.6%

Shooting By P.

1st FG% 10-25
3PT% 1-9
FT% 9-13
2nd FG% 16-36
3PT% 5-9
GM FG% 26-61
3PT% 5-19
FT% 14-22
Dead Ball Rebu

															Otti	cials:	Kerry S	tton, Hob I	oste	r, Alexande	r I hompson
WNM	U - 57	R	ecord: 0	-0																	
			FG	3P	FT	Re	bou	ınds	Fo	ouls F FD TP A		40	40 TO	ОТ.	Blo	Blocks		Sh	ooti	ng By Pe	riod
NO.	Name	Min	M-A	M-A	M-A	OR	DR	TOT	PF	FD	IP	AS	10	51	BS	BA	+/-	1 st FC	1%	10-27	37.0%
23	Olamide Pedersen	F 18:32	1-3	1-3	0-1	3	0	3	1	4	3	0	2	1	0	0	-2	3P	T%	3-10	30.0%
1	Amarion Cash	15:03	3-6	2-2	0-0	0	3	3	2	0	8	2	0	0	0	1	-6	FT	%	3-6	50%
4	Tony Avalos	19:33	6-11	2-2	0-0	1	2	3	2	1	14	0	8	0	0	2	-3	2 nd FC	1%	9-29	31.0%
15	Malik Johnson	10:20	0-2	0-1	0-0	1	2	3	1	1	0	1	1	0	0	0	0	3P	T%	5-12	41.7%
21	Jordan Doss	15:11	2-6	0-2	1-4	0	0	0	3	3	5	1	1	0	0	1	-13	FT	%	8-15	53.3%
2	Marvis Odia	17:36	2-11	2-5	1-2	1	4	5	0	2	7	1	2	1	0	1	-17	GM FC	1%	19-56	33.9%
3	Joshuwan Johnson	17:29	1-2	0-0	2-2	1	2	3	3	1	4	2	4	0	0	0	-26	3P	T%	8-22	36.4%
11	Andrew Leonard	15:19	0-3	0-2	0-0	0	0	0	0	0	0	0	2	1	0	0	-17	FT	%	11-21	52.4%
14	Robert Banks	14:19	0-3	0-1	1-2	2	4	6	0	2	1	0	3	1	0	1	-15		lead	Ball Rebo	unds: 4, 0
30	lan Hohenstein	19:00	0-1	0-0	0-0	1	3	4	4	0	0	0	1	1	0	0	-21				
13	Dylan Arnette	19:51	2-3	0-0	6-10	0	3	3	4	5	10	1	2	1	0	0	-10				
33	Josiah Turner	17:47	2-5	1-4	0-0	0	1	1	3	3	5	0	0	0	0	0	-8				
~							-	-	Т												

,		0		0				
n	23 22	57	8	26	6	0	6	-28

UTER				cord: 1-				Tec	hnica	al F	ouls	:Ava	alos 2	2 nd 8	:05A	valo	s 2 nd	8:05
UIE	' - 85		не		•		-			-								
				FG	3P	FT			ınds			TP	AS	то	ST	-	cks	+/-
NO.	Name		Min	M-A	M-A	M-A	OR	DR		PF	FD				•	BS	BA	
1	Tydus Verhoeven	F	13:08	1-3	0-0	1-2	1	4	5	4	1	3	1	2	1	3	0	13
11	Bonke Maring	F	13:50	3-5	1-1	1-3	2	1	3	1	3	8	1	2	1	0	0	11
2	Christian Agnew	G	19:03	2-6	0-2	2-3	0	2	2	3	6	6	0	1	2	0	0	17
3	Keonte Kennedy	G	26:25	3-11	2-6	3-4	1	5	6	1	3	11	3	1	1	0	0	17
24	Jamal Bieniemy	G	24:33	8-15	5-9	2-2	0	1	1	4	0	23	4	3	4	0	0	17
12	Jamari Sibley		18:52	3-3	0-0	0-0	1	4	5	0	1	6	1	2	2	1	0	6
5	Emmanuel White		16:41	3-5	1-3	0-0	0	1	1	3	0	7	2	2	1	0	0	14
15	Alfred Hollins		17:26	1-3	0-1	0-0	0	5	5	2	1	2	3	1	0	0	0	10
20	Kevin Kalu		12:30	2-2	0-0	2-4	2	3	5	0	2	6	1	0	0	1	0	13
4	Kezza Giffa		18:11	2-3	0-1	0-1	3	1	4	3	3	4	3	2	0	0	0	9
23	Jorell Saterfield		11:47	3-6	3-5	0-0	0	0	0	1	0	9	0	1	0	0	0	10
21	Ze'rik Onyema		04:14	0-0	0-0	0-0	0	2	2	1	0	0	0	1	0	1	0	3
13	Cam Clardy		01:40	0-0	0-0	0-0	0	0	0	0	0	0	0	0	0	0	0	0
33	Gilles Dekoninck		01:40	0-0	0-0	0-0	0	0	0	0	1	0	0	0	0	0	0	0
Tea	n						0	0	0			0		0				
Tota	ıls			31-62	12-28	11-19	10	29	39	23	21	85	19	18	12	6	0	28
	Technical Fouls:Bieniemy 2 nd 8:05																	
											100	IIIIC	aiic	Juio	Diei	moini,	y Z	0.00

	Shooti	ng By Pe	riod
1 st	FG%	15-32	46.9%
	3PT%	5-16	31.3%
	FT%	1-2	50%
2 nd	FG%	16-30	53.3%
	зрт%	7-12	58.3%
	FT%	10-17	58.8%
зм	FG%	31-62	50.0%
	3PT%	12-28	42.9%
	FT%	11-19	57.9%

	WNMU	UTEP
Biggest lead	1 (1 st 17:51)	29 (2 nd 1:57)
Best Scoring Run	8(1 st 5:34)	16(1 st 9:16)
Lead Changes		2
Times Tied		1
Time with Lead	00:00	39:08

Points from WNMU UTEP Period by Period S							
Turnovers	13	28		1st	2nd	TOT	
Paint	14	28	WNMU				
Second Chance	4	8	WNMU	26	31	57	
Fast Breaks	2	13	UTEP	36	49	85	
Bench	27	34	UIEP	36	49	85	

Times Tied	3						
Time with Lead	00:19	37:56	E				
Time With Load	00.10	07.00	ם ע				

Best Scoring Run 7(1st 0:30) 9(1st 5:24)

UTEP NMSU 1 (1st 14:36) 19 (2nd 7:38)

				ecilii	icai i i	Juis
ints from	UTEP	NMSU	Period b	y Per	iod S	coring
rnovers	15	12		1st	2nd	TOT
nt	32	34	UTEP	30		
cond Chance	13	12	UIEP	30	41	71
st Breaks	5	9	NMSU	25	42	77
nch	31	28	NMSU	35	42	//

Min MA M F 30:12 3-5 0 F 15:13 2-4 0 G 15:48 1-2 0 G 31:36 5-11 1-3:551 7-19 3.7 02:28 0-1 0-0 09:21 1-2 0-0 02:246 2-2 1-1 02:23 0-0 0-0 26-61 5-19 14-22 10 19 29 24 21 71 7 9 9 2 2 -6

FG M-A

	WEXICO St //			2-														
				FG	3P	FT	Re	bou	ınds	Fo	uls	TD	AS	то	ст	Blo	cks	+/-
NO.	Name		Min	M-A	M-A	M-A	OR	DR	TOT	PF	FD	11-	AS	10	31	BS	BA	+/-
2	Donnie Tillman	н	24:50	4-7	2-3	2-3	3	5	8	1	4	12	3	1	0	0	0	22
13	Will McNair Jr.	F	18:17	1-2	0-1	1-2	2	3	5	3	1	3	1	1	0	0	0	-3
35	Johnny McCants	F	25:45	2-5	0-2	2-4	1	8	9	1	5	6	2	0	0	1	0	11
0	Teddy Allen	G	38:22	5-13	2-4	1-2	2	5	7	3	3	13	0	3	0	0	1	4
10	Sir'Jabari Rice	G	28:23	6-11	2-6	1-3	1	1	2	4	3	15	1	2	3	0	1	12
4	Mario McKinney Jr.		19:42	0-0	0-0	3-6	0	1	1	3	3	3	1	2	1	0	0	-1
15	Mike Peake		08:28	0-1	0-0	0-0	0	1	1	1	0	0	0	2	0	0	0	-10
42	Yuat Alok		14:41	6-8	1-2	0-0	1	3	4	1	0	13	1	1	0	1	0	-5
1	Marchelus Avery		09:16	2-3	1-2	2-2	1	0	1	3	2	7	1	1	0	0	0	9
12	Virshon Cotton		08:26	0-0	0-0	5-6	0	1	1	1	2	5	0	2	0	0	0	-5
23	Levar Williams		03:50	0-0	0-0	0-2	0	0	0	0	1	0	0	0	0	0	0	-4
Tear	n						0	0	0			0		1				
Tota	ils			26-50	8-20	17-30	11	28	39	21	24	77	10	16	4	2	2	6

1st FG%	11-24	45.8%
3PT%	4-11	36.4%
FT%	9-14	64.3%
2 nd FG%	15-26	57.7%
3PT%	4-9	44.4%
FT%	8-16	50%
GM FG%	26-50	52.0%
3PT%	8-20	40.0%
FT%	17-30	56.7%
Dead	Ball Rebo	unds: 5, 3

6

<u>a Livestats</u>



NO. Name

NO. Name

3 Jamal Harris

4 Marc Howard Jr.

11 Tyrique Weaver

23 Mohammad Jofari

30 Damione Thomas

5 Joe Satrefield Jr.

24 Ricardo Zambrano

0 Alejandro Hernande

25 Jared Perez

33 Bruno Guedes

13 Keyshawn Keys

42 Chano Herrera

21 David Chaloupka

22 Kyle Julian

NNMC at UTEP

			Officials
	Shootii	ng By Pe	eriod
1 st	FG%	9-21	42.9%
	зрт%	4-9	44.4%
	FT%	4-10	40%
2 nd	FG%	8-17	47.1%
	3PT%	3-9	33.3%

1 St F	-G%	9-21	42.9%
3	PT%	4-9	44.4%
F	T%	4-10	40%
2 nd I	G%	8-17	47.1%
	BPT%	3-9	33.3%
	-T%	8-13	61.5%
GM I	-G%	17-38	44.7%
	BPT%	7-18	38.9%
	-T%	12-23	52.2%
	Dead	Ball Rebo	unds: 4, 0

UTEP	- 88	Re	cord: 2-	1													
			FG	3P	FT	Re	bou	ınds	Fo	uls	TP	Λς.	то	ет	Blo	cks	+/-
NO.	Name	Min	M-A	M-A	M-A	OR	DR	TOT	PF	FD		2 2	.0	٥.	BS	BA	₩,-
1	Tydus Verhoeven F	21:29	6-8	0-0	0-0	3	4	7	2	1	12	1	2	0	0	0	33
20	Kevin Kalu F	15:44	2-2	0-0	2-2	1	3	4	2	1	6	0	1	1	0	0	25
00	Souley Boum G	18:47	2-7	0-3	6-6	0	1	1	0	3	10	4	0	1	1	0	28
2	Christian Agnew G	10:36	1-3	0-1	2-2	1	1	2	1	1	4	1	0	0	0	0	5
24	Jamal Bieniemy G	22:30	5-9	3-6	2-2	1	1	2	1	2	15	1	0	3	0	0	38
11	Bonke Maring	18:37	4-6	1-3	0-0	2	1	3	2	1	9	2	2	4	0	0	3
3	Keonte Kennedy	19:55	4-10	1-3	0-0	5	3	8	0	1	9	2	0	3	0	0	22
15	Alfred Hollins	15:31	4-7	1-2	2-3	2	2	4	5	1	11	1	3	1	1	1	4
5	Emmanuel White	13:48	3-6	0-1	0-0	0	0	0	1	1	6	0	4	0	0	0	-1
23	Jorell Saterfield	15:55	2-4	2-4	0-0	0	0	0	2	0	6	1	1	0	0	0	13
4	Kezza Giffa	10:12	0-3	0-1	0-0	1	1	2	1	0	0	1	1	0	0	0	2
21	Ze'rik Onyema	08:39	0-1	0-0	0-0	0	2	2	3	1	0	0	0	0	0	0	5
13	Cam Clardy	05:42	0-0	0-0	0-0	0	0	0	0	0	0	0	0	0	0	0	1
33	Gilles Dekoninck	02:35	0-1	0-1	0-1	0	2	2	0	1	0	0	0	0	0	0	-3
Tean	n					1	3	4			0		0				
Tota	ls		33-67	8-25	14-16	17	24	41	20	14	88	14	14	13	2	1	35

FG M-A 0-2 4-8 5-9 0-3 1-5 1-2 3-4 1-1 1-1 1-2 0-0 0-0 0-0 0-1

0-1 2-5 1-2 0-2 1-3 0-0 2-3 0-0 1-1 0-0 0-0 0-0 0-1

G 14:21 G 30:06 G 30:33 G 18:55 G 27:59 14:28 20:14 13:14 10:26 06:37 03:05 04:28 03:46 01:48

	ш	Shooti	ng By Pe	eriod
•	1	st FG%	18-37	48.6%
3	Ш	3PT%	5-15	33.3%
5	Ш	FT%	10-10	100%
3	2	nd FG%	15-30	50.0%
	Ш	3PT%	3-10	30.0%
3	Ш	FT%	4-6	66.7%
	c	M FG%	33-67	49.3%
2	Ш	3PT%	8-25	32.0%
	L	FT%	14-16	87.5%
ı		Dead	Ball Rebo	unds: 0, 0

_	14	0	14	14	2	4		3
r	echi	nical	Fou	ıls:V	erho	ever	1 1 St 1	5:54

	NNMC	UTEP	Points from	NNMC	IITED	n	_		
Biggest lead	0 (1 st 20:00)	38 (2 nd 9:35)	Turnovers	13	30	Period b	•	2nd	TOT
Best Scoring Run	7(1st 13:44)	11(1 st 1:19)	Paint	14	40				
Lead Changes		0	Second Chance	2	21	NNMC	26	27	53
Times Tied		0	Fast Breaks	5	16	UTEP	E4	37	88
Time with Lead	00:00	39:28	Bench	18	41	UIEP	IJΙ	5	08

<u>a Livestats</u>

Biggest lead



Official Basketball Box Score - Final UTEP at Pacific 11/19/21 Alex G. Spanos Center, Stocktor 2021-22 Men's Basketball

											Oilie	iais.	TOY FE	ulia, Larry 3	pating, cou	auley House				
JTEP	-73	Re	cord: 3-	1																
			FG	3P	FT	Re	bou	nds	Fo	uls	T	AS	τ0	ОТ.	Blo	cks	,	Shoo	ting By P	eriod
NO.	Name	Min	M-A	M-A	M-A	OR	DR	TOT	PF	FD	IP	AS	10	51	BS	BA	+/-	1 st FG%	13-31	41.9%
1	Tydus Verhoeven F	29:15	0-5	0-0	0-0	1	3	4	2	4	0	0	2	2	1	0	12	3PT9	7-13	53.8%
20	Kevin Kalu F	05:03	0-1	0-0	0-0	0	2	2	3	0	0	0	1	0	0	0	0	FT%	10-11	90.9%
00	Souley Boum G	38:26	9-14	4-7	7-7	1	5	6	4	7	29	3	3	3	0	0	8	2 nd FG%	11-22	50.0%
3	Keonte Kennedy G	38:49	3-9	0-3	0-2	0	5	5	2	2	6	4	1	3	0	0	7	3PT9	6 3-10	30.0%
24	Jamal Bieniemy G	30:52	7-12	3-6	1-2	0	1	1	2	1	18	3	4	1	1	0	10	FT%	5-8	62.5%
12	Jamari Sibley	12:06	1-3	1-2	0-0	1	1	2	5	2	3	0	1	0	0	0	3	GM FG%	24-53	45.3%
11	Bonke Maring	07:43	0-1	0-0	0-0	0	1	1	2	1	0	0	1	0	0	0	-7	3PT9	6 10-23	43.5%
2	Christian Agnew	11:32	1-3	1-2	2-2	1	0	1	2	0	5	1	0	0	0	0	-5	FT%	15-19	78.9%
15	Alfred Hollins	23:55	3-5	1-3	5-6	3	2	5	5	2	12	1	4	0	0	0	14	Dea	d Ball Reb	ounds: 3, 3
23	Jorell Saterfield	01:01	0-0	0-0	0-0	0	0	0	0	0	0	0	0	0	0	0	2			
5	Emmanuel White	01:18	0-0	0-0	0-0	0	0	0	1	0	0	0	0	0	0	0	1			
Tear	n		2	4	6			0		1										
Tota	ls		24-53	10-23	15-19	9	24	33	28	19	73	12	18	9	2	0	9			

Pacifi	c - 64		Red	ord: 2-	3																
				FG	3P	FT	Re	bou	nds	Fo	uls	TD		то	СТ	Blo	cks	+/-	Shooti	ng By Pe	eriod
NO.	Name		Min	M-A	M-A	M-A	OR	DR	TOT	PF	FD	11	АЗ	10	31	BS	BA	+/-	1st FG%	9-23	39.1%
10	Alphonso Anderson	F	30:20	4-10	1-3	2-3	0	5	5	1	3	11	4	1	0	0	0	-9	3PT%	4-9	44.49
13	Jeremiah Bailey	F	22:42	5-11	3-4	2-7	1	1	2	4	4	15	0	4	1	0	2	4	FT%	13-17	76.5%
3	Pierre Crockrell II	G	28:15	3-5	0-0	0-0	0	2	2	3	2	6	3	2	2	0	0	-1	2 nd FG%	9-21	42.99
21	Luke Avdalovic	G	37:05	2-6	2-3	8-8	0	1	1	0	4	14	1	1	0	0	0	-1	3PT%	2-4	50.09
24	Greg Outlaw	G	16:17	2-2	0-0	3-4	2	1	3	2	4	7	0	1	1	0	0	3	FT%	9-15	609
15	Sam Freeman		22:19	1-2	0-0	3-4	1	2	3	3	4	5	0	1	1	0	0	-13	GM FG%	18-44	40.99
25	Nick Blake		20:41	1-4	0-1	2-2	0	2	2	2	1	4	1	3	0	0	0	-10	3PT%	6-13	46.29
0	Khaleb Wilson-Rouse		10:44	0-2	0-1	0-0	0	1	1	3	2	0	1	2	0	0	0	-12	FT%	22-32	68.89
1	Jordan Bell		07:41	0-2	0-1	0-0	0	3	3	1	0	0	1	0	0	0	0	-2	Dead	Ball Rebo	ounds: 4
11	Jaden Byers		03:56	0-0	0-0	2-4	0	0	0	0	3	2	0	0	0	0	0	-4			
Tear	n					1	1	2			0		0								
Tota	İs		18-44	6-13	22-32	5	19	24	20	27	64	11	15	5	0	2	-9				

:44		0-1	0-0	0	1	1	3	2	0	1	2	0	0	0	-12	FT%	22-32	
:41	0-2	0-1	0-0	0	3	3	1	0	0	1	0	0	0	0	-2	Dead	Ball Rel	bo
:56	0-0	0-0	2-4	0	0	0	0	3	2	0	0	0	0	0	-4			
				1	1	2			0		0							
	18-44	6-13	22-32	5	19	24	20	27	64	11	15	5	0	2	-9			

						Techr	nical F	Fouls:	Bench 2
	TEP	UOP	Points from	TEP	UOP	Period	hy Dr	ariad S	coring
	16 (2 nd 9:29)	8 (1 st 15:09)	Turnovers	20	16	renou	1st	2nd	TOT
Best Scoring Run	16(1st 7:27)	7(1st 3:41)	Paint	20	20				70
Lead Changes	3	3	Second Chance	8	3	TEP	43	30	73
Times Tied	2	2	Fast Breaks	5	12	UOP	35	29	64
Time with Lead	29:06	09:15	Bench	20	11	UOF	30	23	04

<u>LIVESTATS</u>



Official Basketball Box Score
UCR at UTEP

JCR -	- 52		Rec	ord: 4-2																	
				FG	3P	FT	Re	bou	nds	Fo	uls	тп	AS	то	СТ	Blo	cks	+/-	Shooti	ng By Pe	riod
NO.	Name		Min	M-A	M-A	M-A	OR	DR	TOT	PF	FD	11-	AS	10	31	BS	BA	+/-	1st FG%	8-22	36.49
1	J.P. Moorman II	T	24:58	6-11	1-6	1-1	0	1	1	2	1	14	2	3	0	0	0	1	3PT%	4-15	26.79
25	Callum McRae	C	31:21	1-3	0-0	2-4	1	9	10	2	4	4	0	1	1	0	0	6	FT%	3-4	759
5	Zyon Pullin	G	35:13	3-8	0-0	5-9	0	7	7	0	6	11	2	4	2	0	2	11	2 nd FG%	11-22	50.09
11	Flynn Cameron	G	22:26	2-3	1-2	0-0	0	3	3	4	1	5	1	1	0	1	0	14	3PT%	2-5	40.09
22	Dominick Pickett	G	31:18	4-6	3-4	0-1	0	7	7	2	1	11	2	4	5	0	0	16	FT%	5-13	38.59
14	Wil Tattersall		24:25	2-6	1-4	0-0	1	2	3	1	2	5	1	1	0	0	0	0	GM FG%	19-44	43.29
12	Jhaylon Martinez		09:37	0-2	0-0	0-0	0	3	3	1	0	0	0	0	0	0	0	7	3PT%	6-20	30.09
4	Daniel Mading		03:41	0-2	0-2	0-0	0	0	0	1	0	0	0	0	0	0	0	-1	FT%	8-17	47.19
2	Quinton Ford		08:43	1-2	0-1	0-2	0	1	1	1	1	2	0	2	0	0	0	-1	Dead	Ball Rebo	unds: 5.
0	Dragan Elkaz		07:20	0-1	0-1	0-0	0	0	0	1	0	0	0	0	0	0	0	6			
3	Kobe Jerome		00:58	0-0	0-0	0-0	0	0	0	0	0	0	0	0	0	0	0	1			
Tear	n	2	4			0		2													
Tota	ls		8-17	4	35	39	15	16	52	8	18	8	1	2	12						
_							_						т,	ochn	ical	Foul	ls::N	ONE			

UTER	- 40		Re	ord: 3-2	2																
				FG	3P	FT	Re	bοι	ınds	Fo	uls	TD	40	то	ст	Blo	cks	+/-	Shooti	ng By P	eriod
NO.	Name		Min	M-A	M-A	M-A	OR	DR	TOT	PF	FD	11-	AS	10	31	BS	BA	+/-	1st FG%	7-27	25.9%
1	Tydus Verhoeven	F	19:49	2-6	0-2	2-2	2	4	6	2	3	6	0	1	0	1	0	-4	3PT%	0-9	0.0%
12	Jamari Sibley	F	27:30	2-5	0-1	0-0	2	1	3	2	0	4	0	3	0	0	0	-19	FT%	5-7	71.4%
3	Keonte Kennedy	G	40:00	2-13	0-7	2-4	0	6	6	0	3	6	3	2	4	0	0	-12	2 nd FG%	8-30	26.7%
5	Emmanuel White	G	32:48	0-2	0-1	0-0	1	2	3	0	0	0	0	0	0	0	0	-3	3PT%	1-15	6.7%
24	Jamal Bieniemy	G	39:20	5-15	1-5	0-2	2	3	5	3	3	11	4	2	1	0	1	-14	FT%	4-7	57.1%
20	Kevin Kalu		02:26	0-0	0-0	2-2	0	2	2	0	1	2	0	1	0	0	0	2	GM FG%	15-57	26.3%
11	Bonke Maring		10:29	1-4	0-3	1-2	1	2	3	1	3	3	0	1	0	1	0	4	3PT%	1-24	4.2%
23	Jorell Saterfield		26:35	2-7	0-3	0-0	0	2	2	4	0	4	1	0	3	0	0	-3	FT%	9-14	64.3%
15	Alfred Hollins		14:22	1-4	0-2	2-2	1	0	1	2	2	4	0	0	0	0	0	-6	Dead	Ball Reb	ounds: 2, 0
4	Kezza Giffa		01:21	0-1	0-0	0-0	0	1	1	2	0	0	0	1	0	0	0	-5			
Tea	n						1	2	3			0		0							
Tota	ls			15-57	1-24	9-14	10	25	35	16	15	40	8	11	8	2	1	-12			

							Tech	nical F	ouls::
,	UCR	UTEP	Points from	UCR	UTEP	Period b	w Do	ried C	ooring
Biggest lead	13 (2 nd 1:39)	8 (1 st 12:11)	Turnovers	19	8	Period I	1st	2nd	TOT
Best Scoring Run	9(2 nd 4:03)	11(1 st 12:11)	Paint	18	10				
Lead Changes	- 2	2	Second Chance	3	4	UCR	23	29	52
Times Tied		1	Fast Breaks	4	6	UTEP	19	21	40
Time with Lead	24:59	13:52	Bench	7	13	UIEP	19	21	40



Official Basketball Box Score - Final FAMU at UTEP

											OIII	ciais. r	VOUINCE DIXO	ii, Cii	ilo nasci,	Juli Sildi						
AMU	J - 53		Re	cord: 1-	3																	
				FG	3P	FT	Re	bou	nds	Fo	uls	7	AS	то.	ОТ.	Blo	cks	+/-	She	otir	ng By Pe	eriod
NO.	Name		Min	M-A	M-A	M-A	OR	DR	TOT	PF	FD	IP	AS	10	51	BS	BA	+/-	1 st FG	16	8-25	32.0
25	D.J. Jones	H	34:56	3-5	0-0	1-2	1	5	6	3	3	7	2	3	0	0	0	-7	3P1	%	1-3	33.3
1	Jalen Speer	G	36:20	3-8	0-3	0-0	1	3	4	1	1	6	3	5	0	0	1	-12	FT5	6	8-10	80
2	Kamron Reaves	G	33:00	5-12	3-7	0-0	1	2	3	3	1	13	2	2	4	0	0	-12	2 nd FG	%	10-23	43.5
3	M.J. Randolph	G	28:00	4-11	0-0	9-11	1	2	3	5	6	17	1	4	2	0	1	-11	3P1	1%	2-7	28.6
23	Bryce Moragne	G	31:16	3-8	0-0	2-3	2	3	5	2	2	8	1	2	3	0	2	-7	FT	6	6-10	60°
5	Keith Littles		12:12	0-1	0-0	1-2	1	0	1	2	1	1	0	1	0	0	1	-9	GM FG	%	18-48	37.5
10	Chase Barrs		11:57	0-3	0-0	0-0	0	2	2	3	0	0	1	1	0	0	0	-5	3P1	Γ%	3-10	30.0
44	Legend Stamps		01:51	0-0	0-0	0-0	1	0	1	1	1	0	0	1	0	0	0	-9	FT	6	14-20	70.0°
13	Jamir Williams		10:28	0-0	0-0	1-2	0	2	2	0	2	1	1	0	0	0	0	2	D	ead I	Ball Rebo	ounds: 4
ear	n						1	4	5			0		0								
ota	ils			18-48	3-10	14-20	9	23	32	20	17	53	11	19	9	0	5	-14				
													T	echn	ical	Fou	ls::N	IONE				

															···				
JTEP	- 67		Re	FG	2 3P	FT	Do	hau	nds	Ea	uls	_	_		_	Die	cks	_	
NO.	Name		Min	M-A	M-A	M-A			TOT		FD	TP	AS	то	ST	BS	BA	+/-	1 st
1	Tydus Verhoeven	F	22:38	0-3	0-0	1-4	3	3	6	3	3	1	0	0	0	0	0	14	
12	Jamari Sibley	F	23:21	3-5	2-3	5-6	2	5	7	1	4	13	0	3	0	2	0	15	
3	Keonte Kennedy	G	35:59	6-16	0-3	0-0	3	6	9	1	2	12	3	3	1	0	0	14	2 nd
5	Emmanuel White	G	12:52	0-2	0-1	0-0	0	1	1	1	0	0	0	2	1	0	0	-1	
24	Jamal Bieniemy	G	39:27	6-16	2-6	7-7	2	3	5	2	6	21	5	4	1	2	0	17	
15	Alfred Hollins		16:39	0-3	0-1	0-0	2	0	2	2	0	0	2	2	3	0	0	-1	GM
11	Bonke Maring		11:39	1-2	0-0	4-4	1	0	1	2	3	6	0	1	0	0	0	1	
23	Jorell Saterfield		31:09	5-12	4-9	0-0	2	3	5	5	2	14	2	1	2	1	0	15	
4	Kezza Giffa		00:33	0-0	0-0	0-0	0	0	0	0	0	0	0	0	0	0	0	-3	_
20	Kevin Kalu		02:32	0-0	0-0	0-0	0	0	0	0	0	0	0	0	0	0	0	-3	
21	Ze'rik Onyema		03:11	0-0	0-0	0-0	0	0	0	0	0	0	0	0	0	0	0	2	
Tean	1			•	•		1	2	3			0		0					
Tota	ls			21-59	8-23	17-21	16	23	39	17	20	67	12	16	8	5	0	14	
													Τe	chn	ical	Foul	s::N	ONE	

_			
,]	Shooti	ng By Pe	riod
•	1st FG%	10-29	34.5%
4	3PT%	4-10	40.0%
5	FT%	6-6	100%
1	2 nd FG%	11-30	36.7%
ı	3PT%	4-13	30.8%
7	FT%	11-15	73.3%
ı	GM FG%	21-59	35.6%
П	3PT%	8-23	34.8%
5	FT%	17-21	81.0%
3	Dead	Ball Rebo	unds: 3, 0
3			

						1	echn	ical F	ouls::N
	FAMU	UTEP	Points from	FAMU	UTEP	Period b	v Do	rind S	coring
Biggest lead	0 (1 st 20:00)	14 (2 nd 4:40)	Turnovers	12	20	r enou b	1st	2nd	TOT
Best Scoring Run	8(1st 4:13)	11(1st 12:42)	Paint	16	22				50
Lead Changes		0	Second Chance	2	15	FAMU	25	28	53
Times Tied		0	Fast Breaks	16	6	UTEP	30	37	67
Time with Lead	00:00	34:54	Bench	2	20	UIEF	30	5	67





Official Basketball Box Score - Final **NMSU at UTEP** 12/03/21 Don Haskins Center, El Paso 2021-22 Men's Basketball

Officials:	Antinio	Petty,	Darron	George,	Chance	Moore

				FG	3P	FT	Re	bou	nds	Fo	uls	TD	AS			Blo	cks	+/-	Н
NO.	Name		Min	M-A	M-A	M-A	OR	DR	TOT	PF	FD	IP	AS	10	51	BS	BA	+/-	Н
13	Will McNair Jr.	F	25:29	9-12	0-1	0-0	0	1	1	2	1	18	1	1	0	0	0	10	Н
35	Johnny McCants	F	30:16	5-6	0-1	0-2	1	3	4	1	2	10	3	2	1	3	0	1	Н
0	Teddy Allen	G	37:23	7-13	1-2	0-0	1	6	7	2	1	15	3	2	2	0	0	7	Н
4	Mario McKinney Jr.	G	21:42	1-5	0-0	3-4	1	3	4	0	4	5	2	1	1	0	2	-3	Н
10	Sir'Jabari Rice	G	37:21	6-11	3-5	4-4	1	4	5	0	2	19	3	0	0	2	0	5	Н
15	Mike Peake		13:31	1-2	0-1	0-1	0	3	3	2	1	2	1	0	0	1	0	-6	Н
3	Nate Pryor		18:18	0-0	0-0	0-0	0	1	1	0	0	0	0	1	1	0	0	6	Н
42	Yuat Alok		05:44	1-3	0-0	0-0	1	0	1	1	0	2	0	0	0	0	0	-2	Н
23	Levar Williams		03:08	0-0	0-0	0-0	0	0	0	0	0	0	0	0	0	0	0	0	١.
1	Marchelus Avery		02:37	0-1	0-0	0-0	0	0	0	0	0	0	0	1	0	0	0	-4	l
2	Donnie Tillman		04:31	0-0	0-0	1-2	0	0	0	2	1	1	1	0	0	0	0	1	
Tear	n			•			1	0	1			0		1					l
Tota	ls			30-53	4-10	8-13	6	21	27	11	12	72	14	9	5	6	2	3	l

Shooting By Period

12 FG% 13-28 46.4%

3PT% 2-5 40.0%

FT% 4-7 57.1%

20 FG% 17-25 68.0%

3PT% 2-5 40.0%

FT% 4-6 66.7%

GM FG% 30-3 56.6%

SMFG% 30-3 56.6%

SMFG% 30-3 56.6%

FT% 8-13 61.5%

Dead Ball Rebounds: 1.0

Dead Ball Rebounds: 1.0

								Tech	nic	al Fo	ouls	:Coa	ch 1	st4:0	6Alle	n 2 ⁿ	^d 4:15			
UTEP	- 69	R	ecord: 4	-3																
			FG	3P	FT	Re	bou	nds	Fo	uls	f	•	то		Blo	cks	+/-	Shooti	ng By Pe	eriod
NO.	Name	Min	M-A	M-A	M-A	OR	DR	TOT	PF	FD	IP	AS	10	51	BS	BA	+/-	1st FG%	11-28	39.3%
1	Tydus Verhoeven	F 11:32	1-1	0-0	0-0	1	1	2	5	0	2	1	2	0	1	0	3	3PT%	3-9	33.3%
12	Jamari Sibley	F 29:57	7-9	2-4	2-3	4	3	7	0	3	18	0	0	0	0	0	7	FT%	5-8	62.5%
00	Souley Boum	37:15	6-21	2-5	5-6	1	1	2	1	2	19	3	1	3	0	6	-4	2 nd FG%	14-32	43.8%
3	Keonte Kennedy	35:06	3-6	2-2	1-2	3	3	6	1	1	9	1	2	1	0	0	0	3PT%	4-10	40.0%
24	Jamal Bieniemy	35:20	5-15	1-4	0-0	0	2	2	1	1	11	2	3	1	0	0	3	FT%	7-7	100%
2	Christian Agnew	09:25	1-2	0-1	3-3	0	1	1	0	1	5	0	0	0	0	0	-6	GM FG%	25-60	41.7%
15	Alfred Hollins	10:03	1-3	0-2	1-1	0	2	2	2	1	3	0	0	0	0	0	-10	3PT%	7-19	36.8%
20	Kevin Kalu	18:49	0-0	0-0	0-0	0	4	4	1	0	0	0	1	0	0	0	-5	FT%	12-15	80.0%
11	Bonke Maring	09:39	1-2	0-1	0-0	0	1	1	1	0	2	0	1	0	1	0	-1	Dead	Ball Rebo	unds: 5, 1
23	Jorell Saterfield	02:54	0-1	0-0	0-0	0	0	0	0	0	0	0	0	0	0	0	-2			
Tear	n				•	3	2	5			0		0							
Tota	ils		25-60	7-19	12-15	12	20	32	12	9	69	7	10	5	2	6	-3			

						Te	echni	cal Fo	uls::NC	N
	NMSU	UTEP	Points from	NMCII	UTEP	In	_			
Biggest lead	10 (1 st 12:56)	5 (2 nd 14:32)	Turnovers	7	4	Period b		2nd		ı
Best Scoring Run	11(1st 12:56)	7(2 nd 14:32)	Paint	52	28	-				ı
Lead Changes	1	0	Second Chance	6	11	NMSU	32	40	72	i
Times Tied	-	7	Fast Breaks	2	2	UTEP	30	39	69	i
Time with Lead	26:58	07:45	Bench	5	10	UIEP	30	39	69	i





ial Basketball Box Score - Final UTEP at Kansas 7/21 T-Mobile Center, Kansas City 2021-22 Men's Basketball

UTER	- 52	Re	cord: 4-	4													-	-	
			FG	3P	FT	Re	bou	ınds	Fo	uls	TP	AS	τ0	ОТ.	Blo	cks	+/-	Shooti	ng By P
NO.	Name	Min	M-A	M-A	M-A	OR	DR	TOT	PF	FD	IP	AS	10	51	BS	BA	+/-	1st FG%	9-30
12	Jamari Sibley	29:18	2-5	0-1	2-2	1	1	2	2	2	6	0	1	0	0	0	-22	3PT%	1-14
20	Kevin Kalu	18:08	0-2	0-0	1-2	2	2	4	3	1	1	0	2	1	0	2	-13	FT%	2-2
0	Souley Boum 0	40:00	5-19	2-10	6-6	0	3	3	1	4	18	3	4	1	0	3	-26	2 nd FG%	10-31
3	Keonte Kennedy C	32:22	5-16	1-6	0-0	0	2	2	2	1	11	1	1	1	0	0	-28	3PT%	2-9
24	Jamal Bieniemy 0	11:21	2-3	0-1	0-0	0	0	0	0	0	4	1	2	1	0	0	-17	FT%	9-10
1	Tydus Verhoeven	13:29	1-2	0-0	0-0	1	1	2	0	1	2	0	1	2	0	0	-9	GM FG%	19-61
2	Christian Agnew	24:22	3-8	0-1	2-2	3	4	7	4	3	8	1	2	2	1	2	-7	3PT%	3-23
5	Emmanuel White	10:12	0-0	0-0	0-0	0	0	0	3	0	0	0	1	0	0	0	-6	FT%	11-12
15	Alfred Hollins	05:07	0-0	0-0	0-0	1	1	2	1	0	0	0	0	1	0	0	-2	Dead	Ball Reb
11	Bonke Maring	07:05	1-4	0-2	0-0	0	1	1	0	0	2	0	0	1	0	0	-3		
23	Jorell Saterfield	08:36	0-2	0-2	0-0	0	0	0	1	1	0	0	0	2	0	0	3		
Tear	n					3	3	6			0		0						
Tota	ils		19-61	3-23	11-12	11	18	29	17	13	52	6	14	12	1	7	-26		
												т.	aabn	lool	Eau	lau/M	ONE		

1016	113			15-01	5-25	11-12		10	20	17	13	32	0	14	12		-	-20	
													Te	chn	ical	Foul	s::N	ONE	
Kans	as - 78		Re	cord: 7-	1														
				FG	3P	FT	Re	bou	ınds	Fo	uls	TD	40	то	ст	Blo	cks	+/-	S
NO.	Name		Min	M-A	M-A	M-A	OR	DR	TOT	PF	FD	115	AS	10	31	BS	BA	+/-	1 st F
33	David McCormack	F	16:47	3-6	0-0	2-2	0	3	3	1	3	8	1	1	1	3	0	13	3
2	Christian Braun	G	27:49	9-13	1-3	1-2	2	4	6	1	2	20	0	2	1	1	1	16	F
3	Dajuan Harris	G	30:10	0-1	0-1	0-0	0	1	1	1	1	0	6	3	4	0	0	21	2 nd F
11	Remy Martin	G	22:54	0-4	0-3	0-0	0	3	3	1	1	0	2	1	2	1	0	14	3
30	Ochai Agbaji	G	30:50	9-12	2-3	3-4	1	4	5	1	3	23	3	3	1	1	0	23	F
10	Jalen Wilson		21:30	1-5	1-4	0-0	0	7	7	3	1	3	3	1	2	0	0	12	GM F
44	Mitch Lightfoot		12:50	3-3	0-0	2-2	0	4	4	2	3	8	0	1	0	0	0	9	3
55	Jalen Coleman-Lands		10:16	2-4	1-3	1-2	0	0	0	0	1	6	0	1	1	0	0	9	F
1	Joseph Yesufu		10:11	0-2	0-1	0-0	1	0	1	1	0	0	1	2	0	0	0	3	
21	Zach Clemence		06:43	0-1	0-1	1-2	2	2	4	1	1	1	1	1	0	1	0	2	
24	KJ Adams, Jr.		06:05	1-3	0-0	2-2	2	0	2	0	1	4	1	0	0	0	0	1	
12	Chris Teahan		02:22	1-1	0-0	0-0	0	0	0	1	0	2	1	0	0	0	0	2	
20	Michael Jankovich		01:33	1-1	1-1	0-0	0	1	1	0	0	3	0	0	0	0	0	5	
Tear	n						1	2	3			0		0					
Tota	ıls			30-56	6-20	12-16	9	31	40	14	17	78	19	16	12	7	1	26	

,	Shooti	ng By Pe	eriod
/-	1 st FG%	16-27	59.3%
3	3PT%	2-8	25.0%
6	FT%	8-10	80%
1	2 nd FG%	14-29	48.3%
4	3PT%	4-12	33.3%
3	FT%	4-6	66.7%
2	GM FG%	30-56	53.6%
1	3PT%	6-20	30.0%
	FT%	12-16	75.0%
	Dead	Ball Rebo	unds: 3, 1

Technical Fouls:Coach 2nd9:44

								00.0.0	J04011 L
	UTEP	KU	Points from	UTEP	KU		_		
Biggest lead	0 (1 st 20:00)	27 (1 st 4:32)	Turnovers	10	13	Period b		2nd	TOT
Best Scoring Run	4(1st 3:00)	10(1 st 14:37)	Paint	26	46				
Lead Changes		0	Second Chance	13	5	UTEP	21	31	52
Times Tied		0	Fast Breaks	11	16	ΚU	42	36	78
Time with Lead	00:00	38:40	Bench	12	27	KU	42	30	70



#PicksUp







Official Basketball Box Score - Fir UTEP at New Mexico 12/12/21 The Pit, Albuquerque 2021-22 Men's Basketball

Game Time: 1:00 PM Game Duration: 2:02 Attendance: 9,044

NC44

NO. Name

12 Kellon Taylor

35 Brendan Medley-Bac

0 Trae English

5 Myles Lewis

15 Zach Scott

2 Johnathan Massie

22 Harwin Francois

3 Collin Warren

24 Christian Shumate

Team

cial Basketball Box Score - I McNeese at UTEP 16/21 Don Haskins Center, El F 2021-22 Men's Basketball

Game Time: 7:00 PM Game Duration: 1:51 Attendance: 5,522

Shooting By Period

*If G% 16-31 51.6%

3PT% 5-12 41.7%

FT% 1-2 50%

and FG% 12-25 48.0%

3PT% 2-8 25.0%

FT% 8-15 53.3%

SM FG% 25-56 50.0%

FT% 9-17 52.9%

Dead Ball Rebounds 4.2

Dead Ball Rebounds 4.2

UTEP	- 77		Re	cord: 5-	4																,
				FG	3P	FT	Re	bou	nds	Fo	uls	TP	AS	то.	O T	Blo	cks	,	Shooti	ng By Pe	riod
NO.	Name		Min	M-A	M-A	M-A	OR	DR	TOT	PF	FD	IP	AS	10	51	BS	BA	+/-	1 st FG%	13-32	40.6%
15	Alfred Hollins	F	18:25	1-5	0-0	1-2	1	5	6	5	1	3	0	0	0	1	1	-1	3PT%	4-9	44.4%
20	Kevin Kalu	F	09:56	2-3	0-0	0-0	3	1	4	3	0	4	0	2	0	0	1	-10	FT%	3-4	75%
0	Souley Boum	G	36:32	6-15	1-3	13-15	0	2	2	4	7	26	2	1	0	0	2	15	2 nd FG%	12-26	46.2%
2	Christian Agnew	G	36:18	1-8	0-3	1-2	0	5	5	2	1	3	4	4	0	2	1	11	3PT%	1-4	25.0%
3	Keonte Kennedy	G	40:00	8-13	2-4	4-7	2	6	8	3	6	22	2	1	3	1	0	8	FT%	19-25	76%
1	Tydus Verhoeven		24:08	2-5	0-0	2-2	2	2	4	4	2	6	0	0	0	1	1	19	GM FG%	25-58	43.1%
5	Emmanuel White		07:10	0-1	0-0	0-0	0	0	0	1	0	0	0	0	0	0	0	-10	3PT%	5-13	38.5%
23	Jorell Saterfield		20:09	3-6	2-3	0-0	0	4	4	0	1	8	0	0	2	0	0	15	FT%	22-29	75.9%
11	Bonke Maring		04:00	2-2	0-0	1-1	0	0	0	0	1	5	0	1	0	0	0	0	Dead	Ball Rebo	unds: 4, 0
12	Jamari Sibley		03:22	0-0	0-0	0-0	0	0	0	1	0	0	0	0	0	1	0	-7			
Tear	n						0	1	1			0		0							
Tota	ls			25-58	5-13	22-29	8	26	34	23	19	77	8	9	5	6	6	8			

Technical Fouls:Boum 1st9:08			
	Technical	Fouls:Boum	1 st 9:08

New N	lexico - 69		Re	cord: 6	-		-			_								
NO.	Name		Min	FG M-A	3P M-A	FT M-A			nds TOT	Fou		TP	AS	то	ST	Blo BS	CKS BA	+/-
35	Gethro Musca	adin F	25:51	4-6	0-1	6-8	4	2	6	3	6	14	2	3	0	3	0	-6
5	Jamal Mashb	um, Jr. G	30:22	1-12	0-5	0-1	0	1	1	3	2	2	1	4	0	1	1	-20
10	Jaelen House	G	21:34	2-7	1-2	3-3	0	2	2	4	3	8	4	4	3	0	1	-6
13	Javonté Johns	son G	30:51	6-11	1-2	3-3	3	6	9	1	2	16	0	0	0	0	1	5
24	Taryn Todd	G	16:10	1-3	0-1	0-0	0	1	1	5	0	2	1	1	1	0	0	1
1	Saquan Single	eton	28:28	5-7	0-0	1-4	3	6	9	2	2	11	5	1	0	0	1	-2
21	Jay Allen-Tov	ar	21:14	2-7	0-3	1-2	2	3	5	3	3	5	1	1	0	2	2	-13
0	KJ Jenkins		23:26	2-5	2-4	5-5	0	5	5	1	4	11	0	1	1	0	0	3
3	Sebastian For	sling	02:04	0-0	0-0	0-0	0	0	0	0	0	0	0	0	0	0	0	-2
Team	1		•				1	2	3			0		1				
Total	s			23-58	4-18	19-26	13	28	41	22	22	69	14	16	5	6	6	-8
		Т	echnic	al Foul	s:Jenl	kins 1 st	4:39	Hou	se 2 ^r	^{id} 11:	12	Allen	Tov	ar 2 ⁿ	^d 5:46	Tod	d 2 ⁿ	^d 2:05
		UTEP	UN	4M	Poin	ts fron		ш	EPI	INM	1 п	DI-		. D	iod :			
Bigg	est lead	18 (2 nd 13:46)	2 (1 st	18:51)	_	overs	•		24	12	łŀ	Perio		1st	2nd		oT.	
Best	Scoring Run	11(2 nd 13:46)	8(2 nd	9:56)	Pain				36	36	1 ŀ					_		
Lead	Changes	1		,	Seco	nd Ch	anc	9 1	11	16	11	UTE	P	33	44	7	7	
Time	s Tied	3			Fast	Break:	5	1	13	21	1							
_	with Lead	36:28	nn-	:16	Bend	h		-	9	27	11	UN	M	30	39	6	9	

Ш	Shooti	ng By Pe	riod
Н	st FG%	10-27	37.0%
Ш	3PT%	1-10	10.0%
Ш	FT%	9-13	69.2%
1	nd FG%	13-31	41.9%
Ш	3PT%	3-8	37.5%
Ш	FT%	10-13	76.9%
d	M FG%	23-58	39.7%
Ш	3PT%	4-18	22.2%
Ш	FT%	19-26	73.1%
L	FT% Dead	_	_

									·····	····	. 00		Cuic	,	.0011		۰
UTEP	- 82	Re	cord: 6-	4													
			FG	3P	FT	Re	bou	ınds	Fo	uls	7	•	то	ОТ.	Blo	cks	ī
NO.	Name	Min	M-A	M-A	M-A	OR	DR	TOT	PF	FD	IP	AS	10	51	BS	BA	ľ
15	Alfred Hollins F	15:05	1-3	1-2	0-0	1	1	2	2	0	3	0	2	0	0	1	ī
20	Kevin Kalu F	24:09	2-2	0-0	4-4	1	3	4	2	2	8	2	0	0	0	0	ı
00	Souley Boum G	36:30	5-16	4-10	9-12	2	3	5	2	9	23	5	2	4	0	0	ľ
2	Christian Agnew G	23:20	3-9	1-5	2-3	2	2	4	4	2	9	0	3	2	1	0	ı
3	Keonte Kennedy G	38:13	7-11	2-4	1-1	1	5	6	1	1	17	4	3	1	1	1	ľ
5	Emmanuel White	19:02	3-3	1-1	0-1	1	3	4	1	1	7	0	0	0	0	0	ľ
11	Bonke Maring	11:00	0-1	0-0	0-0	0	1	1	0	0	0	1	1	1	0	1	ī
12	Jamari Sibley	04:53	0-0	0-0	0-0	0	0	0	0	0	0	0	1	0	0	0	ı
23	Jorell Saterfield	21:10	5-10	3-6	0-0	0	1	1	0	0	13	2	0	2	0	0	ī
4	Kezza Giffa	01:47	0-0	0-0	0-0	0	1	1	0	0	0	0	0	0	0	0	ı
21	Ze'rik Onyema	04:51	1-2	0-1	0-0	0	1	1	0	2	2	1	0	0	0	0	ľ
Tear	n					0	0	0			0		0				_

	Shooti	ng By Pe	eriod
-	1 st FG%	11-30	36.7%
8	3PT%	5-15	33.3%
	FT%	7-8	87.5%
3	2 nd FG%	16-27	59.3%
•	3PT%	7-14	50.0%
١	FT%	9-13	69.2%
6	GM FG%	27-57	47.4%
6	3PT%	12-29	41.4%
	FT%	16-21	76.2%
	Dead	Ball Rebo	unds: 1, 1

Totals	27-57	12-29	16-21	l
				Ī

	MCST	UTEP
Biggest lead	12 (1st 4:00)	10 (2 nd 0:02)
Best Scoring Run	7(2 nd 16:39)	11(2 nd 11:24)
Lead Changes		1
Times Tied		3
Time with Lead	27:30	10:45

oints from	MCST	UTEP	Period by Period Scoring									
urnovers	15	28		1st	2nd	TOT						
Paint	40	30	MCST	-00	34	72						
Second Chance	9	7	MCSI	38	34	12						
ast Breaks	17	13	UTEP	34	48	82						
Bench	27	22	UIEP	34	48	82						

<u>a Livestats</u>



Micial Basketball Box Score - Fir N.C. Central at UTEP 12/21/21 Don Haskins Center, El Pas 2021-22 Men's Basketball

N	744

Official Basketball Box Score - Final Bradley at UTEP

				FG	3P	FT	Re	bou	nds	Fo	uls	7	•	то	ОТ.	Blo	cks	,	Shooting By Period		riod
NO.	Name		Min	M-A	M-A	M-A	OR	DR	TOT	PF	FD	IP	AS	10	51	BS	BA	+/-	1st FG%	11-28	39.3%
2	Kris Monroe	F	16:39	5-7	1-1	0-0	1	2	3	5	0	11	1	1	0	0	1	10	3PT%	3-5	60.0%
4	Dontavius King	F	29:07	6-12	0-0	1-2	0	3	3	3	1	13	0	4	1	0	2	-14	FT%	1-2	50%
5	Justin Wright	G	35:54	5-7	0-0	2-5	1	8	9	3	7	12	4	2	1	0	1	-1	2 nd FG%	15-24	62.5%
21	Eric Boone	G	30:14	2-6	0-1	0-0	1	2	3	1	6	4	2	3	3	0	0	-1	3PT%	2-4	50.0%
44	Randy Miller Jr.	G	36:58	6-15	2-5	1-2	1	4	5	1	3	15	2	1	0	0	0	-7	FT%	3-7	42.9%
25	Timmy Adedire		02:26	0-0	0-0	0-0	0	0	0	0	0	0	0	0	0	0	0	-5	GM FG%	26-52	50.0%
24	Nicolas Fennell		22:15	0-1	0-0	0-0	0	1	1	2	1	0	2	0	0	0	0	-1	3PT%	5-9	55.6%
0	Alex Caldwell		04:41	1-1	1-1	0-0	0	0	0	1	0	3	1	0	0	0	0	-2	FT%	4-9	44.4%
23	Cameron Butler		04:28	0-2	0-0	0-0	2	1	3	4	0	0	0	1	0	0	0	-4	Dead	Ball Rebo	unds: 2,
11	Marque Maultsby		05:28	1-1	1-1	0-0	0	0	0	0	0	3	0	1	0	0	0	-8			
3	Asanti Price		06:45	0-0	0-0	0-0	0	1	1	0	0	0	0	0	0	0	0	-6			
1	Ja'Darius Harris		05:05	0-0	0-0	0-0	0	0	0	0	1	0	0	0	0	0	0	-6			
Tean	n						2	3	5			0		0							
Tota	ls			26-52	5-9	4-9	8	25	33	20	19	61	12	13	5	0	4	-9			

10	3PT%	3-5	60.0%	
-14	FT%	1-2	50%	
-1	2 nd FG%	15-24	62.5%	
-1	3PT%	2-4	50.0%	
-7	FT%	3-7	42.9%	
-5	GM FG%	26-52	50.0%	
-1	3PT%	5-9	55.6%	
-2	FT%	4-9	44.4%	
-4	Dead	Ball Reb	ounds: 2, 0	
-8				
-6				
-6				

-8	0	0
-6	0	0
-6	0	0
-9	4	0

rea	m						2 ;	3	5			U		0					1
Tota	nls			26-52	5-9	4-9	8 2	5 3	33 2	0 1	9 (31	12	13	5	0	4	-9	ı
UTEF	- 70		Re	cord: 7-4									Te	echn	ical	Foul	ls::N	ONE	i
NO.	Name		Min	FG M-A	3P M-A	FT M·A		ebou DR	Inds TOT	Fo	uls FD	TP	AS	то	ST	Blo	ocks BA	+/-	l
20	Kevin Kalu	F	26:27	1-2	0-0	0-1	0	3	3	3	1	2	1	1	0	0	0	17	
3	Keonte Kennedy	G	35:57	8-13	3-5	8-9	2	-1	3	3	6	27	1	0	1	1	0	12	ı
5	Emmanuel White	G	22:33	1-2	1-2	0-0	0	2	2	2	2	3	1	2	0	0	0	8	ı
23	Jorell Saterfield	G	28:23	4-8	1-4	4-4	0	3	3	3	3	13	0	2	1	0	0	8	ı
24	Jamal Bieniemy	G	36:20	3-11	2-6	0-0	0	1	1	3	0	8	4	2	1	0	0	6	ı
2	Christian Agnew		32:16	4-7	2-3	6-7	1	4	5	4	6	16	1	0	1	0	0	-2	ı
11	Bonke Maring		02:55	0-2	0-1	0-2	1	2	3	0	1	0	0	0	0	1	0	-8	ı
12	Jamari Sibley		19:20	0-2	0-0	1-2	0	5	5	1	1	1	1	0	0	2	0	6	ı
4	Kezza Giffa		00:43	0-0	0-0	0-0	0	0	0	0	0	0	0	0	0	0	0	-1	
33	Gilles Dekoninck		00:26	0-0	0-0	0-0	0	0	0	0	0	0	0	0	0	0	0	-1	ı
Tea	m						1	0	1			0		0					ĺ
_							-						_						

_			
1	Shooti	ng By Pe	eriod
ı	1st FG%	11-27	40.7%
1	3PT%	4-12	33.3%
ı	FT%	7-10	70%
ı	2 nd FG%	10-20	50.0%
ı	3PT%	5-9	55.6%
ı	FT%	12-15	80%
ı	GM FG%	21-47	44.7%
ı	3PT%	9-21	42.9%
ı	FT%	19-25	76.0%
ı	Dead	Ball Rebo	unds: 2, 0

Shooti	ng By Pe	riod
1st FG%	11-27	40.7%
3PT%	4-12	33.3%
FT%	7-10	70%
2 nd FG%	10-20	50.0%
3PT%	5-9	55.6%
FT%	12-15	80%
GM FG%	21-47	44.7%
3PT%	9-21	42.9%
FT%	19-25	76.0%

	0	6		FT%	19-25	76
1	0	-1	•	Dead	Ball Rebo	und
1	0	-1				

Totals			21-47	9-21	19-25	5	21 2	26	19	20	70	9	7	4	4 0	9]
												T	echr	ical F	ouls::1	IONE	
	NCC	UTE	P	Poin	ts from		NCC	dir	TEP	1 15		J 6.	. D.	4-40	corina	ì	
Biggest lead	7 (1 st 13:10)	12 (2 nd 1			overs		9	-	13	۱۴	erio		1st	2nd	TOT		
Best Scoring Run	8(1 st 13:10)	9(1 st 6		Pain			36	_	14	1							
ead Changes		5		Seco	nd Cha	ınce	2	Г	3	11	NC	2	26	35	61		
Times Tied		0		Fast	Breaks		7	Т	4	16	UTE	п	33	37	70		
Time with Lead	08:02	31:4	2	Bend	ch		6	П	17	11	015	-	33	31	70		



LIVESTATS

NO. Name

14 Malevy Leons
51 Rienk Mast
0 Terry Roberts
10 Connor Hickman
23 Ville Tahvanainen
5 Mikey Howell
1 Ari Boya
3 Zek Montgomery
20 Javesn Kent

20 Jayson Kent Totals

	Re	cord: 7-	6													
		FG	3P	FT	Re	bοι	ınds	Fo	uls	ΤP	ΛC	то	ет	Blo	cks	+/-
	Min	M-A	M-A	M-A	OR	DR	TOT	PF	FD		73		٥.	BS	BA	T/-
F	29:15	4-8	2-5	1-1	2	5	7	4	3	11	1	2	0	1	0	8
F	24:34	3-5	2-4	1-2	1	2	3	3	1	9	0	0	0	1	0	17
G	35:19	8-17	4-8	6-9	2	9	11	2	6	26	3	3	1	3	2	9
G	21:18	1-4	0-2	0-0	0	3	3	1	0	2	2	0	0	0	0	2
G	18:33	0-4	0-3	0-0	0	1	1	1	0	0	0	2	0	0	0	0
	24:38	1-5	1-3	4-6	1	2	3	1	4	7	0	2	0	0	0	-7
	09:55	0-1	0-0	0-2	1	1	2	0	3	0	0	1	0	0	0	-7
	15:36	3-6	1-1	1-3	0	3	3	4	2	8	0	0	0	0	0	6
	21:56	3-5	2-3	2-2	1	2	3	4	2	10	1	1	2	0	0	7
					2	0	2			0		0				

3110011	ing by re	eriou				
1st FG%	10-26	38.5%				
3PT%	5-15	33.3%				
FT%	5-10	50%				
2 nd FG%	13-29	44.8%				
3PT%	7-14	50.0%				
FT%	10-15	66.7%				
GM FG%	23-55	41.8%				
3PT%	12-29	41.4%				
FT%	15-25	60.0%				
Dead	Ball Rebo	unds: 5, 0				

					Ξ	Te	chni	cal I	Fouls::NO	NC

												16	CIIII	ICai	rou	15IV	OIVE
UTEP	- 66	Re	cord: 7-	5													
			FG	3P	FT	Re	bou	ınds	Fo	uls	TP	AS	то	ст	Blo	cks	+/-
NO.	Name	Min	M-A	M-A	M-A	OR	DR	TOT	PF	FD	11-	AS	10	31	BS	BA	+/-
20	Kevin Kalu F	16:03	0-1	0-0	2-2	1	3	4	5	1	2	0	0	0	0	1	-12
2	Christian Agnew G	16:46	1-4	0-2	3-4	1	3	4	5	4	5	1	2	0	0	0	1
3	Keonte Kennedy G	33:53	6-12	1-4	3-7	0	5	5	3	6	16	1	3	3	1	1	1
23	Jorell Saterfield G	26:04	4-9	3-4	0-0	2	1	3	0	0	11	1	0	0	0	1	-1
24	Jamal Bieniemy G	34:05	2-10	0-2	1-1	0	6	6	2	1	5	2	2	3	1	1	-9
00	Souley Boum	27:46	2-8	2-4	5-5	1	0	1	1	5	11	0	1	0	0	1	-14
12	Jamari Sibley	14:34	3-7	0-2	0-0	2	3	5	3	0	6	0	1	1	0	0	-16
15	Alfred Hollins	17:31	1-4	0-1	2-2	0	4	4	1	2	4	0	1	1	0	0	11
5	Emmanuel White	01:02	0-0	0-0	0-0	0	0	0	0	0	0	0	0	0	0	0	2
11	Bonke Maring	11:32	2-2	0-0	2-2	3	0	3	1	1	6	2	0	0	0	0	4
4	Kezza Giffa	00:44	0-0	0-0	0-0	0	0	0	0	0	0	0	0	0	0	0	0
Tear	n					1	2	3			0		0				
Tota	ls		21-57	6-19	18-23	11	27	38	21	20	66	7	10	8	2	5	-7
						_			_			_		_	_		

+/-		Shooti	ng By Pe	eriod
	1 st	FG%	10-28	35.7%
12		3РТ%	3-10	30.0%
1		FT%	10-12	83.3%
1	2 nd	FG%	11-29	37.9%
-1		3РТ%	3-9	33.3%
-9		FT%	8-11	72.7%
14	GM	FG%	21-57	36.8%
16		3РТ%	6-19	31.6%
11		FT%	18-23	78.3%
2		Dead	Ball Rebo	unds: 2, 0
4				

	BRAD	TEP	F
Biggest lead	7 (2 nd 0:05)	14 (2 nd 14:04)	1
Best Scoring Run	7(2 nd 4:14)	10(1st 2:43)	F
Lead Changes		7	5
Times Tied		6	F
Time with Lead	09:51	23:02	E

Points from	BRAD	TEP	Period b	y Pei	riod S	coring
Turnovers	12	9		1st	2nd	TOT
Paint	16	26	BRAD	30	43	70
Second Chance	8	15	BHAD	30	43	73
Fast Breaks	6	3	TEP	33	33	66
Bench	25	27	IEP	33	33	99





Basketball Box Score
UTEP at UAB

Game Time: 6:30 PM Game Duration: 1:38 Attendance: 2,795

43.3% 38.3% 40.9% 100.0% NC44

cial Basketball Box Score - Final LA Tech at UTEP 06/22 Don Haskins Center, El Paso 2021-22 Men's Basketball

																O I III CIII		in mains, Gury	maximum, Orini
- 62		Red	ord: 7-6	(0-1)															
			FG 3P FT Rebounds Fouls - 10 TO		40 TO 0				-	ОТ.	Bloc	ocks	,	Shoot	ing By Per				
Name		Min	M-A	M-A	M-A	OR	DR	TOT	PF	FD	IP	AS	10	51	BS	BA	+/-	1st FG%	10-30
Jamari Sibley	F	24:47	2-4	0-0	0-0	1	3	4	0	0	4	1	0	0	2	1	-12	3PT%	6-13
Kevin Kalu	F	19:40	0-1	0-0	0-0	1	1	2	2	1	0	0	1	0	0	1	-18	FT%	2-2
Souley Boum	G	37:35	6-18	3-7	5-5	0	7	7	1	4	20	2	2	0	0	0	-12	2 nd FG%	13-30
Christian Agnew	G	02:30	0-3	0-0	0-0	0	0	0	0	0	0	0	0	0	0	1	-5	3PT%	3-9
Jamal Bieniemy	G	36:46	3-11	2-6	0-0	0	2	2	2	0	8	8	2	3	2	0	-20	FT%	5-5
Emmanuel White		13:07	1-3	1-3	0-0	0	1	1	0	0	3	1	0	0	0	0	0	GM FG%	23-60
Tydus Verhoeven		17:21	3-6	0-0	0-0	4	3	7	3	1	6	0	2	1	0	0	0	3PT%	9-22
Alfred Hollins		12:35	1-3	0-1	0-0	0	1	1	2	0	2	0	2	1	0	1	0	FT%	7-7
Jorell Saterfield		30:02	5-7	3-4	2-2	0	2	2	1	2	15	1	1	0	0	0	-2	Dead	Ball Rebou
Bonke Maring		05:37	2-4	0-1	0-0	1	0	1	0	0	4	3	0	0	0	0	4		
n						1	4	5			0		3						
ls			23-60	9-22	7-7	8	24	32	13	8	62	16	13	5	4	4	-13		
	Jamari Sibley Kevin Kalu Souley Boum Christian Agnew Jamal Bieniemy Emmanuel White Tydus Verhoeven Alfred Hollins Jorell Saterfield Bonke Maring	Name Jamari Sibley F Kevin Kalu Souley Boum G Christian Agnew G Jamal Bieniemy G Emmanuel White Tydus Verhoeven Alfred Hollins Jorell Saterfield Bonke Maring	Name Min Jamari Sibley F 2447 Kevin Kalu F 1940 Souley Bour G 37:35 Christian Agnew G 22:30 Jamad Blenneny G 38:40 Emimanuel White 71:24 18:30 Tydus Verhoeven 17:21 Alfred Hollins Jorell Statefield 30:02 30:02 Bonke Maring 05:37 71	Name	Name	Name	Name Min Ma Ma Ma Ma Ma Ma Ma M	Name Min GA 3P FT Reboth Jamari Sibley F 24.47 2.4 0.0 0.0 1 3 Kevin Kalu F 19.40 0.0 0.0 1 1 3 Souley Boun G 37.35 6-18 3.7 5 0.7 0.0 0.0 1 1 Christian Agnew G 02:30 3.0 0.0	Name Min Ka 3P FT Rebounds Jamari Sibley F 24.47 2.4 0.0 0.0 1 3 4 Kevin Kalu F 19.40 0.0 0.0 1 3 4 1 2 0.0 0.0 1 3 4 1 2 0.0 0.0 1 2 1 2 0.0 0.0 1 2 0.0 0.0 0.0 1 1 1 1 1	Name Min FG 2447 24 0 0 0 0 1 1 3 4 0 0 R 18 170 7 9 1 1 1 2 0 1 1 1 2 0 1 1 1 2 0 1 1 1 2 0 1 1 1 1	Name Min FG AW AW <th< td=""><td> Name</td><td> Name</td><td>Name Min FC b wh Max Max Max Max Max Max Max Max Max Max</td><td> Name</td><td> Name Feb</td><td> Name Part /td><td> Name February Name Nam</td><td> Name</td></th<>	Name	Name	Name Min FC b wh Max	Name	Name Feb	Name Part Part	Name February Name Nam	Name

-13	4	4	5	13	16	62	8	13	32	24	8	7-7	9-22	23-60			ils	Tota
8:22	ch 1 ^s	Coa	8:22	:h 1 ^{s1}	Coac	uls:	ıl Fo	nica	Tech									
													3 (1-0)	cord: 11	Red		- 75	UAB -
. /	cks	Blo	СТ	то	40	TD	uls	Fo	nds	bou	Re	FT	3P	FG				
+/-	BA	BS	31	10	АЗ	11-	FD	PF	TOT	DR	OR	M-A	M-A	M-A	Min		Name	NO.
15	0	2	1	3	1	4	3	2	3	3	0	0-0	0-0	2-2	28:15	С	Trey Jemison	55
13	3	0	0	2	0	25	1	0	2	2	0	1-3	4-10	10-19	28:48	G	Michael Ertel	2
8	0	1	2	1	2	14	1	3	5	3	2	0-1	0-0	7-9	21:56	G	Tavin Lovan	3
4	0	0	0	0	0	5	3	1	5	3	2	2-2	1-5	1-5	18:17	G	Justin Brown	4
0	0	0	1	1	2	3	1	0	5	5	0	1-2	0-3	1-7	22:45	G	Quan Jackson	13
5	0	0	0	0	0	3	0	0	2	2	0	0-0	1-2	1-2	21:17		Tony Toney	12
-1	0	1	0	0	0	2	0	0	3	2	1	0-0	0-1	1-3	08:41		Rongie Gordon	25
11	0	0	1	1	1	8	0	2	6	6	0	0-0	0-0	4-6	24:07		KJ Buffen	5
9	1	0	0	2	4	11	1	0	2	2	0	3-4	2-4	3-7	17:42		Jordan Walker	10
7	0	0	0	0	1	0	1	0	2	1	1	0-0	0-0	0-0	06:52		Jamal Johnson	11
-3	0	0	0	0	0	0	0	0	0	0	0	0-0	0-0	0-0	00:40		AD Diedhiou	22
-3	0	0	0	0	0	0	0	0	0	0	0	0-0	0-0	0-0	00:40		Elijah Tate	24
				1		0			1	0	1						n	Tean
13	4	4	5	11	11	75	11	8	36	29	7	7-12	8-25	30-60			ls	Tota
ONE	s::N	Foul	ical	echn	Te													
	*/- 15 13 8 4 0 5 -1 11 9 7 -3 -3	CKS #-/- BA #-/- 0 15 3 13 0 8 0 4 0 0 5 0 -1 1 1 9 0 7 0 -3 0 3 4 13	Coach 1 State 22	8-22Coach 1 = 8-22 ST Biocks 8-5 1 2 0 15 1 2 0 15 1 2 0 15 1 2 0 15 1 2 0 15 1 2 0 15 1 0 0 0 1 0 0 0 1 0 0 1 1 0 0 0 1 0 0 1 1 0 0 0 1 0 0 0 1 0 0 0 1 0 0 0 1 0 0 0 1 0 0 0 1 0 0 0 3 5 4 4 13	TO ST Blocks 1º8.22 TO ST BIOCKS 88 BA 4/- 3 1 2 0 15 2 0 0 3 13 1 2 1 0 8 0 0 0 0 0 1 1 0 0 0 0 0 0 0 1 1 0 0 1 1 0 0 1 1 0 0 1 1 0 0 1 1 0 0 1 1 0 0 1 1 0 0 1 1 0 0 1 1 0 0 1 1 0 0 1 1 1 0 0 1 1 1 1 1 1 1 1 1 1	AS TO ST	TP AS TO ST	Total Tota		Technical Fouls: Technical F	Technical Fouls: Coach 1822 Coach 1802	Technical Fouls: Coach 1	Technical Fouls: Coach 1 *8 ≥22 Coach 1 *8 ≥24 ≥24 ≥24 ≥24 ≥24 ≥24 ≥24 ≥24 ≥24 ≥24	Technical Fouls: Coach 1	Technical Fourist Coach 1	Technical Fouls: Coach 1 th 22 22 22 23 24 27 28 29 28 29 29 29 29 29		Name

	1 st FG%	16-30	53.3%						
ı	3PT%	6-15	40.0%						
	FT%	4-8	50%						
ı	2 nd FG%	14-30	46.7%						
ı	3PT%	2-10	20.0%						
	FT%	3-4	75%						
	GM FG%	30-60	50.0%						
	3PT%	8-25	32.0%						
	FT%	7-12	58.3%						
ı	Dead Ball Rebounds: 4, 0								

Shooti	ng By Pe	riod
1 st FG%	16-30	53.3%
3PT%	6-15	40.0%
FT%	4-8	50%
2 nd FG%	14-30	46.7%
3PT%	2-10	20.0%
FT%	3-4	75%
GM FG%	30-60	50.0%
3PT%	8-25	32.0%
FT%	7-12	58.3%

chnical	Fouls::NONE	

	TEP	UAB							
Biggest lead	o (18) is on	22 (2 nd 1:23)	Points from		UAB	Period	by Pe	eriod S	coring
			Turnovers	13	16		1st	2nd	TOT
Best Scoring Run	9(2 nd 0:04)	14(1st 9:08)	Paint	26	36				
Lead Changes		2	Second Chance	6	8	TEP	28	34	62
Times Tied		2	Fast Breaks	13	10	UAB	42	33	75
Time with Lead	02:52	35:02	Bench	30	24	UAB	42	33	75



1 st F	3%	13-27	48.1%
31	РТ%	4-14	28.6%
F	Γ%	11-13	84.6%
2 nd F	3%	9-26	34.6%
31	PT%	2-9	22.2%
F	۲%	3-6	50%
GM F	3%	22-53	41.5%
31	PT%	6-23	26.1%
F	Γ%	14-19	73.7%
	Dead	Ball Reb	ounds: 2, 0

Technical Fouls::NONE

UTEP	- 52		Red	cord: 7-7	(0-2)													
				FG	3P	FT	Re	bou	ınds	Fo	uls	TP	Λς.	то	ет	Blo	cks	+/-
NO.	Name		Min	M-A	M-A	M-A	OR	DR	TOT	PF	FD		Α3		٥.	BS	BA	T/-
1	Tydus Verhoeven	Ŧ	18:49	2-3	0-0	1-1	1	3	4	4	1	5	0	3	1	1	0	-2
12	Jamari Sibley	F	19:58	0-3	0-0	0-0	0	2	2	1	0	0	0	0	1	0	0	1
00	Souley Boum	G	38:51	3-12	2-6	0-2	0	6	6	2	2	8	5	2	2	0	0	-12
23	Jorell Saterfield	G	29:28	2-8	1-5	0-0	3	1	4	2	0	5	1	1	3	0	0	-12
24	Jamal Bieniemy	G	39:19	10-21	6-11	2-2	0	4	4	1	1	28	4	8	2	2	0	-14
15	Alfred Hollins		13:25	2-3	0-0	0-0	1	3	4	2	0	4	0	1	0	0	0	-5
20	Kevin Kalu		03:53	0-1	0-0	0-0	0	1	1	2	0	0	0	0	0	0	1	-6
5	Emmanuel White		05:07	0-2	0-1	0-0	0	0	0	0	0	0	0	0	0	0	0	-11
11	Bonke Maring		05:17	0-3	0-1	0-0	0	1	1	0	0	0	0	0	0	0	0	-2
13	Cam Clardy		10:04	0-1	0-1	0-0	0	1	1	2	0	0	1	1	0	0	0	4
4	Kezza Giffa		03:48	0-1	0-1	0-0	0	0	0	0	0	0	0	0	0	0	0	1
21	Ze'rik Onyema		12:01	1-2	0-1	0-0	2	2	4	1	3	2	0	1	1	1	0	-2
Tear	n						1	0	1			0		0				
Tota	ls			20-60	9-27	3-5	8	24	32	17	7	52	11	17	10	4	1	-12
													_			-		0115

Shooti	ng By Pe	eriod
1st FG%	9-30	30.0%
3PT%	5-14	35.7%
FT%	2-4	50%
2 nd FG%	11-30	36.7%
3PT%	4-13	30.8%
FT%	1-1	100%
GM FG%	20-60	33.3%
3PT%	9-27	33.3%
FT%	3-5	60.0%

	LATECH	UTEP							
Biggest lead		1 (1 st 12:33)		LATECH	UTEP	Period by	Peri	od Sc	oring
	,	,	Turriovers	14	17		1st	2nd	TOT
Best Scoring Run	11(1 st 8:05)	13(2 nd 5:31)	Paint	28	12			23	
Lead Changes		2	Second Chance	18	3	LATECH	41	23	64
Times Tied		0	Fast Breaks	11	0	UTEP	25	27	52
Time with Lead	36:31	00:27	Bench	22	6	UIEF	20	21	32

<u>LIVESTATS</u>



USM at UTEP

MC	ал 🗀
4	•

LIVESTATS

Game Time: 7:00 PM Game Duration: 1:53

NC44
USM - 54
NO. Name
5 DoAndo

	Shooti	ng By Pe	riod
1 st	FG%	8-22	36.4%
	3PT%	1-5	20.0%
	FT%	6-11	54.5%
2 nd	FG%	11-33	33.3%
	3PT%	2-6	33.3%
	FT%	7-11	63.6%
GM	FG%	19-55	34.5%
	3PT%	3-11	27.3%
	FT%	13-22	59.1%

0	1	0	0	0	-14 -11	Dead Ball
0	1	0	0	0	-11	

JOIM	- 34	ne	coru: 5	9 (1-1)														
			FG	3P	FT	Re	bou	ınds	Fo	uls	тр	AS	то	ет	Blo	cks	+/-	łſ
NO.	Name	Min	M-A	M-A	M-A	OR	DR	TOT	PF	FD		73		٥.	BS	BA	T /-	Н
5	DeAndre Pinckney	F 24:31	3-7	0-1	5-6	4	3	7	2	3	11	0	1	0	1	1	-23	Н
14	Tyler Stevenson	F 30:18	4-14	0-1	3-8	4	8	12	2	4	11	1	1	1	0	3	-20	Н
1	Walyn Napper	G 25:28	3-7	0-1	2-3	0	2	2	2	4	8	2	1	2	0	1	-24	H
4	Rashad Bolden	3 22:53	1-6	1-1	0-0	0	1	1	0	2	3	1	1	0	0	0	-22	Н
55	Jaron Pierre Jr.	G 30:01	1-9	1-5	0-0	1	1	2	1	0	3	0	4	0	0	0	-24	Н
11	Isaih Moore	15:30	5-6	0-1	3-5	4	3	7	1	4	13	3	0	0	0	0	-8	H
12	Mo Arnold	15:17	1-3	1-1	0-0	0	0	0	1	0	3	0	3	0	0	0	-8	Н
22	Jeffery Armstrong	11:38	0-0	0-0	0-0	0	0	0	1	1	0	1	1	0	0	0	-6	Н
0	Tyler Morman	08:48	0-0	0-0	0-0	0	1	1	1	0	0	0	1	0	0	0	-14	١.
2	Denijay Harris	09:26	1-2	0-0	0-0	0	1	1	1	0	2	0	1	0	0	0	-11	
44	Mark Jaakson	02:47	0-1	0-0	0-0	0	0	0	0	0	0	0	0	0	0	0	-1	
25	Tate Ryder	01:37	0-0	0-0	0-0	0	0	0	0	0	0	0	0	0	0	0	-2	
3	Blake Roberts	00:53	0-0	0-0	0-0	0	0	0	0	0	0	0	0	0	0	0	-1	
21	Trey Alfonso	00:53	0-0	0-0	0-0	0	0	0	0	0	0	0	0	0	0	0	-1	l
Tear	m					0	2	2			0		0					
Tota	ıls		19-55	3-11	13-22	13	22	35	12	18	54	8	14	3	1	5	-33	
				•		_			_	_			_		_	and	44.55	

10	5	٥	ř	ว		,	ş
T	echr	nical	Fou	ls:M	loore	2 nd	11:55

UTEP	- 87		Re	cord: 8-7	(1-2)														
				FG	3P	FT	Re	bou	nds	Fo	uls	TP	Λς.	то	ет	Blo	cks	+/-	H
NO.	Name		Min	M-A	M-A	M-A	OR	DR	TOT	PF	FD	11-	АЗ	10	31	BS	BA	+/-	H
1	Tydus Verhoeven	F	14:10	1-1	0-0	0-0	0	3	3	3	1	2	0	0	0	1	0	23	Н
12	Jamari Sibley	F	26:34	3-5	1-2	4-4	0	6	6	2	2	11	1	0	0	1	0	20	Н
00	Souley Boum	G	29:43	6-14	1-6	4-4	0	6	6	1	4	17	5	0	1	0	0	32	H
23	Jorell Saterfield	G	25:11	6-8	4-6	0-0	0	2	2	1	0	16	2	1	0	0	0	13	Н
24	Jamal Bieniemy	G	28:53	7-13	5-7	0-0	2	1	3	0	1	19	7	1	1	0	0	27	Н
13	Cam Clardy		16:27	2-3	1-1	0-0	0	0	0	1	1	5	3	0	1	0	0	20	Н
15	Alfred Hollins		13:26	2-3	1-2	0-0	0	1	1	2	0	5	3	0	0	0	0	13	Н
21	Ze'rik Onyema		12:39	2-2	0-0	0-0	0	1	1	5	0	4	1	0	1	3	0	4	Н
20	Kevin Kalu		13:11	1-2	0-0	0-0	0	4	4	1	0	2	0	2	1	0	0	6	١.
5	Emmanuel White		12:30	2-5	2-3	0-0	0	1	1	1	0	6	2	1	0	0	0	8	l
4	Kezza Giffa		07:16	0-1	0-0	0-0	0	1	1	1	2	0	0	5	0	0	1	-1	l
Tean	n						1	3	4			0		0					l
Tota	ls			32-57	15-27	8-8	3	29	32	18	11	87	24	10	5	5	1	33	l

	Shooti	ng By Pe	eriod
1 st	FG%	16-31	51.6%
	3PT%	8-14	57.1%
	FT%	4-4	100%
2 nd	FG%	16-26	61.5%
	3PT%	7-13	53.8%
	FT%	4-4	100%
GM	FG%	32-57	56.1%
	3PT%	15-27	55.6%
	FT%	8-8	100.0%

UTEP	- 53		Re	cord: 8-1	8 (1-3)													
				FG	3P	FT	Re	bou	ınds	Fo	uls	TP	AS			Blo	cks	
NO.	Name		Min	M-A	M-A	M-A	OR	DR	TOT	PF	FD	IP	AS	10	SI	BS	ВА	+/-
1	Tydus Verhoeven	F	18:01	2-2	0-0	0-1	1	2	3	3	1	4	1	2	0	2	0	-12
12	Jamari Sibley	F	25:48	0-1	0-0	0-0	1	6	7	2	1	0	3	3	0	2	0	-10
0	Souley Boum	G	36:01	3-15	2-7	6-6	0	5	5	0	5	14	1	2	1	0	0	-11
23	Jorell Saterfield	G	23:47	2-7	1-4	0-0	0	2	2	3	0	5	0	0	1	0	0	-5
24	Jamal Bieniemy	G	37:59	8-20	3-9	2-2	0	3	3	2	2	21	1	3	4	0	0	-13
13	Cam Clardy		13:25	0-0	0-0	0-0	0	0	0	1	1	0	0	1	0	0	0	-8
15	Alfred Hollins		19:43	1-5	0-1	1-2	2	4	6	4	3	3	2	1	0	0	0	-5
21	Ze'rik Onyema		10:26	3-4	0-0	0-1	2	0	2	3	1	6	1	2	0	1	0	8
20	Kevin Kalu		02:10	0-0	0-0	0-0	0	0	0	0	0	0	0	0	0	0	0	-7
11	Bonke Maring		03:52	0-0	0-0	0-0	0	0	0	0	0	0	0	1	0	0	0	0
5	Emmanuel White		06:47	0-1	0-0	0-0	0	0	0	1	1	0	0	1	0	0	0	-2
4	Kezza Giffa		02:01	0-0	0-0	0-0	0	0	0	0	0	0	0	0	0	0	0	0
Tear	n						1	1	2			0		0				
Tota	ls			19-55	6-21	9-12	7	23	30	19	15	53	9	16	6	5	0	-13
													Т	echr	ical	Fou	ls::N	ON
Charl	otte - 66		Re	cord: 8-	5 (1.0)													
				FG	3P	FT	R	ebo	unds	F	ouls					Blo	cks	Τ.
NO.	Name		Min	M-A	M-A	M-A	OF	DF	тот				AS	TO	ST	BS	BA	+/-
20	Robert Braswell	F	30:08	4-9	0-4	2-3	1	0	1	2	4	10	2	5	0	0	0	12

-2 0					
-13 ONE					
+/-	Ιſ			ng By Pe	
	Н	•		11-27	
12	Н			3-10	
3	Ш		FT%	7-7	100%
17	Н	2 nd	FG%	11-28	39.3%
22	Ш		3PT%	2-10	20.0%
5	Ш		FT%	10-15	66.7%
1	Н	GM	FG%	22-55	40.0%
1	Ш		3PT%	5-20	25.0%
4	ı		ETO/	17.00	77.00/

\$hooting By Period
12 FG% 12 29 41.4%
3PT% 3-12 25.0%
FT% 2-4 50%
2nd FG% 7-26 26.9%
3PT% 3-9 33.3%
FT% 7-8 87.5%
GM FG% 19-55 34.5%
3PT% 6-21 28.6%
FT% 9-12 75.0%

20	Robert Brasw	ell	F 30:08	4-9	0-4	2-3	1	0	1	2	4	10	2	5	0	0	0	12
15	Aly Khalifa		24:24	1-3	0-0	0-0	0	5	5	3	1	2	3	2	1	0	1	3
1	Jahmir Young		35:26	4-10	2-5	7-9	2	9	11	2	8	17	5	1	1	0	1	17
2	Austin Butler		G 31:00	5-11	0-2	2-4	2	8	10	4	1	12	1	2	2	0	2	22
12	Jackson Thre	adgill	G 34:37	6-9	1-3	2-2	1	2	3	2	1	15	2	2	1	0	0	5
21	Musa Jallow		27:11	2-9	2-5	4-4	3	6	9	1	3	10	1	2	0	0	1	1
35	Luka Vasic		05:09	0-0	0-0	0-0	0	0	0	1	1	0	0	0	0	0	0	1
24	Isaiah Folkes		09:17	0-3	0-1	0-0	1	0	1	0	0	0	0	1	3	0	0	4
5	Marvin Canno	n	01:04	0-0	0-0	0-0	0	1	1	0	0	0	0	0	0	0	0	0
10	Perry Francoi	s	01:04	0-1	0-0	0-0	1	0	1	0	0	0	0	0	0	0	0	0
44	Eli Bennett		00:40	0-0	0-0	0-0	0	0	0	0	0	0	0	0	0	0	0	0
Tear	n						1	0	1			0		2				
Tota	ils			22-55	5-20	17-22	12	31	43	15	19	66	14	17	8	0	5	13
													Τe	chr	nical	Foul	s::N	ONE
		UTEP	CL	Г	Points			LITE	PC		_						_	
Biac	est lead	2 (1 st 19:39)	14 (2nd	2.57)							Pe	eriod			od S			
D		,		- /	Turno	vers		12		9	L		1:	st :	2nd	TO	Γ	
	Scoring Run		11(1 st 1:	2:21)	Paint			24		14	L	ITEP	12	a	24	53		
	l Changes		3			nd Cha	nce			3	Ľ		1-	~		3		
	es Tied		2			Breaks		9		В	١,	CLT	3	,	34	66		
Time	with Lead	01:12	36:5	9	Bench	1		9	1	0	Ľ	CLI	J	-	04	00		

		_	32	_		_	_	_	Foul	33	

	USM	UTEP	Points from	HOM	UTEP		_		
Biggest lead	1 (18 10-02)	3E (3nd 0-30)	Turnovers	USW	-	Period b	y Pe		
				7	12		1st	2nd	TOT
Best Scoring Run	5(2 nd 17:29)	15(1 st 15:03)	Paint	24	22				
Lead Changes		1	Second Chance	14	6	USM	23	31	54
Times Tied		1	Fast Breaks	2	4	UTEP	44	43	87
Time with Lead	00:21	38:42	Bench	18	22	UIEP	44	43	87



#PicksUp







Official Basketball Box Score - Fins UTEP at Old Dominion 01/15/22 Chartway Arena, Norfolk 2021-22 Men's Basketball



Official Basketball Box Score - Final UTSA at UTEP 01/20/22 Don Haskins Center, El Paso 2021-22 Men's Basketball

																O.	licials	Juli Gallipoeli, i	Les Julies,	PERCH
UTER	- 78	R	ecord: 9	8 (2-3)																
			FG	3P	FT	Re	ebou	ınds	Fo	uls	TP	AS	τ0	ОТ	Blo	cks	,	Shooti	ng By Pe	riod
NO.	Name	Min	M-A	M-A	M-A	OR	DR	TOT	PF	FD	IP	AS	10	51	BS	BA	+/-	1st FG%	12-33	36
1	Tydus Verhoeven	F 31:57	4-6	0-0	1-2	2	3	5	4	2	9	4	0	0	0	1	8	3PT%	2-17	11
12	Jamari Sibley	F 29:10	5-7	1-1	0-5	0	5	5	2	3	11	1	0	0	0	0	10	FT%	0-0	
00	Souley Boum	G 45:00	7-19	1-7	13-14	1	4	5	3	8	28	5	0	6	0	1	8	2 nd FG%	13-29	44
23	Jorell Saterfield	33:29	3-9	2-6	0-0	1	6	7	4	1	8	1	0	1	1	0	4	3PT%	5-10	50
24	Jamal Bieniemy	G 45:00	5-17	4-13	0-0	0	3	3	2	0	14	3	1	0	1	0	8	FT%	6-15	
15	Alfred Hollins	15:50	3-7	0-2	2-6	1	2	3	2	5	8	1	0	0	0	0	-2	:OT FG%	2-4	50
5	Emmanuel White	03:36	0-0	0-0	0-0	0	1	1	1	0	0	0	0	0	0	0	1	3PT%	1-2	50
21	Ze'rik Onyema	03:54	0-1	0-0	0-0	1	0	1	1	0	0	0	0	0	0	0	-2	FT%	10-12	83
20	Kevin Kalu	09:09	0-0	0-0	0-0	0	2	2	3	1	0	0	2	0	0	0	2	GM FG%	27-66	40
13	Cam Clardy	07:55	0-0	0-0	0-0	0	1	1	5	0	0	1	0	1	0	0	3	3PT%	8-29	27
Tear	m					1	2	3			0		1					FT%	16-27	59
Tota	le		27.66	8.20	16.27	7	20	36	27	20	70	16	4	Ω	2	2	Ω	Dead	Rell Rehr	undi

													- 10	ecnn	ıcaı	rou	IS::I\	ONE			
Old E	lominion - 70		Re	cord: 7-	9 (2-1)																
				FG	3P	FT	Re	bou	nds	Fo	uls	ΤP	•	то	ОТ.	Blo	cks	,	Shooti	ng By P	eriod
NO.	Name		Min	M-A	M-A	M-A	OR	DR	TOT	PF	FD	IP	AS	10	51	BS	BA	+/-	1st FG%	7-23	30.4%
23	Austin Trice	F	38:06	4-10	0-0	11-16	6	14	20	3	10	19	1	6	0	1	0	0	3PT%	0-6	0.0%
0	Mekhi Long	G	32:18	1-4	0-1	3-4	3	8	11	5	2	5	0	1	0	0	1	-2	FT%	12-16	75%
11	A.J. Oliver	G	23:39	0-3	0-3	0-2	0	5	5	0	2	0	2	2	0	0	0	-11	2 nd FG%	8-25	32.0%
12	Jaylin Hunter	G	42:57	3-8	1-5	5-5	0	4	4	4	2	12	5	2	0	1	0	-9	3PT%	1-7	14.3%
25	C.J. Keyser	G	37:35	2-14	0-2	7-8	0	1	1	2	5	11	1	3	0	0	1	-8	FT%	20-28	71.4%
22	Kalu Ezikpe		27:57	6-8	0-0	7-10	3	4	7	5	5	19	1	1	0	0	0	-5	:OT FG%	2-6	33.3%
15	Charles Smith IV		19:56	1-6	0-3	2-2	0	0	0	0	1	4	1	0	0	0	0	-5	3PT%	0-2	0.0%
3	Imo Essien		02:03	0-0	0-0	0-0	0	0	0	0	0	0	0	0	0	0	0	2	FT%	3-3	100%
10	D'Angelo Stines		00:29	0-1	0-1	0-0	0	0	0	1	0	0	0	0	0	0	0	-2	GM FG%	17-54	31.5%
Tear	n						2	2	4			0		0					3PT%	1-15	6.7%
Tota	ls			17-54	1-15	35-47	14	38	52	20	27	70	11	15	0	2	2	-8	FT%	35-47	74.5%
							_							echn	ical	Fou	ls::N	ONE	Dead	Ball Reb	ounds: 6, 0

12 Javlin Hunter	^									2							
12 vayilli Hullel	G	42:57	3-8	1-5	5-5	0	4	4	4	2	12	5	2	0	1	0	-9
25 C.J. Keyser	G	37:35	2-14	0-2	7-8	0	1	1	2	5	11	1	3	0	0	- 1	-8
22 Kalu Ezikpe		27:57	6-8	0-0	7-10	3	4	7	5	5	19	1	1	0	0	0	-5
15 Charles Smith	ı IV	19:56	1-6	0-3	2-2	0	0	0	0	1	4	1	0	0	0	0	-5
3 Imo Essien		02:03	0-0	0-0	0-0	0	0	0	0	0	0	0	0	0	0	0	2
10 D'Angelo Stine	es	00:29	0-1	0-1	0-0	0	0	0	1	0	0	0	0	0	0	0	-2
						2	2	4			0		0				
Team						_											
	UTED			1-15	35-47		38	52	20	27	70		15	0 ical	Fo:	2 uls::N	_
Totals	UTEP	OldD				14						Т	15 echn	ical	Fo	uls::N	NON
Totals	UTEP 9 (1 ^{st OT} 0:33)	OldD	om	Point	s from	14	UTI	EP C	OldD	om		Т	15 echn	ical Per	Foi	uls::N	NON
Totals Biggest lead	9 (1 ^{st OT} 0:33)	OldD 7 (2 nd	om 1:17)	Point	s from	14	UTI	EP C	DIdD 6	om		Т	15 echn	ical Per	Foi	uls::N	ing
Totals	9 (1 ^{st OT} 0:33)	7 (2 nd	om 1:17) 1:17)	Point Turne	s from	14	UTI 18	EP C	OldD	om	P	Т	15 echn	Per	For	uls::N	NON
Totals Biggest lead Best Scoring Run	9 (1 ^{st OT} 0:33) 9(1 ^{st OT} 4:10)	OldD 7 (2 nd 15(2 nd	om 1:17) 1:17)	Point Turne Paint Seco	s from	14	UTI 18	EP (0 IdD 6	om	P	To	15 echn d by	Per st 2:	For iod nd (Scor	non ring

1-15	35-47	14	38	52	20	27	70	11	15	_) :	2 2	ė	3
								Te	echi	nic	al F	ouls:	NON	ΙE
			_											
Poin	ts from		UTI	EΡ	OldE	Oom	P	erio	d by	P	erio	d Sco	ring	Ш
Turn	overs		18	3	6				1	st	2nd	OT1	TOT	1
Paint			32	2	2	2	١.				07		70	1
Seco	nd Cha	nce	9	_	- 13	3	۱ ۱	JTEF	' 2	6	37	15	78	ı
Fast	Breaks		15	5	7	,		dDo		ıc.	27	7	70	1
Benc	h		8		2	3	0	นมิ	1111 2	O.	٥/		70	J

UISA	1 - 64		He	cora: /-	12 (0-6)															
				FG	3P	FT	Re	bou	nds	Fo	uls	TP	AS	то.	ОТ.	Blo	cks	,	Shooti	ng By Pe	eriod
NO.	Name		Min	M-A	M-A	M-A	OR	DR	TOT	PF	FD	IP	AS	10	51	BS	BA	+/-	1st FG%	17-27	63.0%
11	Lachlan Bofinger	т	26:39	0-1	0-0	0-2	1	3	4	4	2	0	0	0	0	1	1	-6	3PT%	2-5	40.0%
24	Jacob Germany	C	27:52	9-18	0-1	3-8	4	6	10	1	5	21	0	2	1	1	1	9	FT%	2-4	50%
1	Darius McNeill	G	40:00	7-12	1-2	4-4	1	4	5	1	3	19	1	1	0	0	2	-5	2 nd FG%	9-32	28.1%
10	Erik Czumbel	G	40:00	1-5	0-1	0-0	0	6	6	3	2	2	8	1	0	2	0	-5	3PT%	2-8	25.0%
20	Lamin Sabally	G	24:07	1-9	0-3	0-0	1	2	3	0	0	2	0	3	0	0	1	-5	FT%	6-12	50%
12	Phoenix Ford		25:05	5-8	0-1	1-2	0	3	3	2	1	11	1	0	0	0	1	-10	GM FG%	26-59	44.1%
32	Isaiah Addo-Ankrah		16:17	3-6	3-5	0-0	1	1	2	1	0	9	0	1	1	0	1	0	3PT%	4-13	30.8%
Tear	n						5	3	8			0		0					FT%	8-16	50.0%
Tota	ls			26-59	4-13	8-16	13	28	41	12	13	64	10	8	2	4	7	-5	Dead	Ball Rebo	ounds: 4, 0
													Т	echr	ical	Fou	ls::N	IONE			

ITE	- 69		Re	cord: 10	0-8 (3-3)																	
				FG	3P	FT	Re	bou	nds	Fo	uls	-				Blo	cks			Shootii	ng By Pe	riod
NO.	Name		Min	M-A	M-A	M-A	OR	DR	тот	PF	FD	IP	AS	10	51	BS	BA	+/-	15	FG%	10-30	33.3
1	Tydus Verhoeven	F	25:56	1-5	0-0	2-2	2	5	7	4	3	4	3	0	1	4	0	7		3PT%	3-14	21.4
12	Jamari Sibley	F	27:37	2-5	0-0	0-0	2	4	6	2	0	4	3	0	0	2	1	0		FT%	4-5	80
00	Souley Boum	G	40:00	6-16	2-8	8-9	0	1	1	1	5	22	3	2	1	0	1	5	2r	d FG%	13-28	46.4
23	Jorell Saterfield	G	36:14	6-9	6-8	0-0	0	2	2	0	0	18	2	0	1	0	0	3		3PT%	7-14	50.0
24	Jamal Bieniemy	G	33:44	3-11	2-8	3-4	2	6	8	2	3	11	4	0	0	1	0	13		FT%	9-10	90
15	Alfred Hollins		12:23	3-4	0-1	0-0	0	4	4	1	1	6	1	0	1	0	0	5	GI	M FG%	23-58	39.7
21	Ze'rik Onyema		08:00	2-2	0-0	0-0	1	0	1	1	0	4	1	1	0	0	0	-2		3PT%	10-28	35.7
5	Emmanuel White		08:00	0-2	0-1	0-0	0	1	1	1	0	0	0	0	1	0	0	2		FT%	13-15	86.7
13	Cam Clardy		00:46	0-1	0-0	0-0	0	0	0	0	0	0	0	0	0	0	1	0		Dead	Ball Rebo	unds: 1
2	Christian Agnew		03:27	0-2	0-1	0-0	0	0	0	1	0	0	0	1	0	0	1	-4				
20	Kevin Kalu		02:03	0-0	0-0	0-0	0	1	1	0	0	0	0	0	0	0	0	-4				
4	Kezza Giffa		01:50	0-1	0-1	0-0	0	0	0	0	0	0	0	0	0	0	0	0				
Tea	m						1	0	1			0		0								
Tota	nls			23-58	10-28	13-15	8	24	32	13	12	69	17	4	5	7	4	5				
													Te	chni	call	Foul	s::N	ONE				

							Tech	nical l	Fouls::	N(
	UTSA	UTEP	Points from	HTCA	UTEP		_			i
Biggest lead	13 (1st 0:39)	9 (2 nd 6:56)	Turnovers	7	10	Period b	1st	2nd	TOT	i
Best Scoring Run	13(1 st 0:39)	10(2 nd 6:56)		38	20		ist		101	i
Lead Changes		3	Second Chance		6	UTSA	38	26	64	ı
Times Tied		2	Fast Breaks	0	6	UTEP	27	42	69	i
Time with Lead	27:11	11:14	Bench	20	10	UIEP	21	42	69	

LIVESTATS



TEAM SINGLE-GAME RECORDS

мо	ST POINTS				14.	UT-Pan American	100-53	1/6/69	47
	OPPONENT		ATE	PTS		Loyola (New Orleans)	96-49	11/14/15	47
1. 2.	vs. New Mexico Highlands vs. Cardinal Stritch		2/30/00 2/20/94	121 113	BIG	GEST HOME WINS	SCORE	DATE	MARGIN
3.	vs. Marshall		/4/16	112	1.	Fort Lewis College	109-47	11/26/88	MANUIN 62
4.	vs. Arkansas-Pine Bluff		/29/00	110	2.	Alcorn State	101-41	12/19/09	60
5.	vs. Tahoe Paradise vs. Fort Lewis College		/2/69 1/26/88	109 109	3.	New Mexico State	107-51	2/24/65	56
	vs. UT-Permian Basin		1/22/03	109	4. 5.	Colorado State Sul Ross State	91-38 84-32	12/18/61 11/29/74	53 52
8.	vs. Arizona State	1/	/17/70	108	J.	Cardinal Stritch	113-61	12/20/94	52
10.	vs. Texas State vs. New Mexico State		2/19/06 /24/65	108 107	7.	Eastern New Mexico	89-38	12/4/65	51
10.	vs. New Mexico State		/31/87	107	8.	New Mexico Highlands Arkansas-Pine Bluff	89-39 110-60	2/10/62 11/29/00	50 50
MO	ST FIRST HALF POIN	NTS				Louisiana College	100-50	11/10/17	50
	OPPONENT		ATE	PTS	BIG	GEST ROAD WINS			
1. 2.	vs. East Carolina vs. UTPB		/13/10 1/25/20	63 61	1.	OPPONENT Texas Southern	SCORE 104-61	DATE 12/29/07	MARGIN
3.	vs. Rice		/5/04	60	1. 2.	UCF	96-59	1/23/10	43 37
4.	vs. Roosevelt		2/11/82	59	3.	West Texas A&M	92-59	1/28/63	33
6.	vs. UT-Permian Basin vs. West Texas A&M		./22/03 /27/61	59 57	4.	Sul Ross State	89-57	1/29/51	32
0.	vs. Jackson State		2/27/00	57	5.	New Mexico Wyoming	72-42 68-38	1/13/48 1/26/74	30 30
8.	vs. UT-Pan American		2/6/99	56	7.	Colorado State	75-46	1/10/81	29
10.	vs. Norfolk State vs. Tennessee Tech		2/28/09 2/19/63	56	8.	Abilene Christian	76-48	12/29/47	28
10.	vs. New Mexico State		/1/66	55 55	9. 10.	Hardin-Simmons Northern Arizona	55-31 92-69	1/15/48 12/18/50	24 23
	vs. UT-Pan American		/6/69	55	10.	San Diego State	77-54	1/23/92	23
MO	ST SECOND HALF PO					Marshall	91-68	1/28/17	23
	OPPONENT vs. New Mexico Highlands		NTE 2/30/00	PTS 78	BIG	GEST LOSSES	00000	DATE	MADOIN
1. 2.	vs. Marshall		/4/16	65	1.	OPPONENT at Fresno State	SCORE 108-56	DATE 1/25/01	MARGIN 52
3	vs. Texas State	12	2/19/06	64	2.	Walz	59-10	1915-16*	49
4.	vs. Pasadena vs. Fort Lewis		/1/61 1/26/88	62 62		at Old Dominion	82-33	2/17/18	49
6.	vs. Arkansas-Pine Bluff		./29/00	62	4. 5.	New Mexico State Cactus Club	71-23 59-12	1935-36* 1915-16*	48 47
7.	vs. Arizona State	1/	/17/70	60	5.	New Mexico State	55-8	1917-18*	47 47
	vs. Cardinal Stritch		2/20/94	60		New Mexico	70-23	1935-36*	47
9.	vs. New Mexico vs. Rice		/7/81 /29/00	59 59	9. 10.	Kansas State New Mexico State	76-31 67-23	12/3/57 1/7/38	45
FE	WEST POINTS (SINC)		23/00	33	11.	Arizona State	67-24	1933-34*	44 43
	OPPONENT	DA	ATE	PTS		New Mexico State	65-22	1935-36*	43
1.	at Wyoming	2,	/17/79	27	1,	Arizona YMCA	93-50	2/25/48	43
2. 3.	at Kansas State at Old Dominion	12	2/3/57 /17/18	31 33	14.	YMCA	54-12 57-15	1914-15* 1914-15*	42 42
J.	at North Texas		/15/21	33		Texas	53-11	1923-24*	42
5.	vs. Stephen F. Austin								
			./26/11	35		Breese	45-3	1931-32*	42
6. 7	at New Mexico State	19	951-52*	36	* No	Johnson Floormen	45-3 66-24	1931-32* 1932-33*	42 42
6. 7. 8.		19 12		35 36 37 38		Johnson Floormen date available			
7.	at New Mexico State at Oklahoma State vs. New Mexico vs. New Mexico State	19 12 3/ 12	951-52* 2/4/58 /10/84 2/30/74	36 37 38 39		Johnson Floormen		1932-33*	
7. 8. 9.	at New Mexico State at Oklahoma State vs. New Mexico vs. New Mexico State at Southern Miss	19 12 3/ 12 2/	951-52* 2/4/58 /10/84 2/30/74 /20/13	36 37 38 39 39		Johnson Floormen date available DST FIELD GOALS OPPONENT vs. New Mexico State		1932-33* DATE 2/1/66	42 FGM 46
7. 8.	at New Mexico State at Oklahoma State vs. New Mexico vs. New Mexico State	19 12 3) 12 2) 12	951-52* 2/4/58 /10/84 2/30/74	36 37 38 39	M C	Johnson Floormen date available DST FIELD GOALS OPPONENT vs. New Mexico State vs. Illinois Tech		1932-33* DATE 2/1/66 12/22/79	42 FGM 46 46
7. 8. 9.	at New Mexico State at Oklahoma State vs. New Mexico vs. New Mexico State at Southern Miss at Oklahoma State at Arizona WEST POINTS ALLOW	19 12 3) 12 2) 12 12 YED	051-52* 2/4/58 /10/84 2/30/74 /20/13 2/5/55 2/2/3/64	36 37 38 39 39 40 40	МС	Johnson Floormen date available DST FIELD GOALS OPPONENT vs. New Mexico State		1932-33* DATE 2/1/66	42 FGM 46
7. 8. 9. 11.	at New Mexico State at Oklahoma State vs. New Mexico vs. New Mexico State at Southern Miss at Oklahoma State at Arizona WEST POINTS ALLOW OPPONENT	19 12 3, 12 2, 12 12 12 12 DA	551-52* 1/4/58 1/0/84 1/30/74 1/20/13 1/5/55 1/2/3/64	36 37 38 39 39 40 40	1. 3. 4. 5.	Johnson Floormen date available DEST FIELD GOALS OPPONENT VS. New Mexico State vs. Illinois Tech at Assumption (n) vs. Roosevelt vs. Rice		1932-33* DATE 2/1/66 12/22/79 12/6/80 12/11/82 2/5/04	FGM 46 46 45 44 43
7. 8. 9. 11. FE	at New Mexico State at Oklahoma State vs. New Mexico vs. New Mexico vs. New Mexico State at Southern Miss at Oklahoma State at Arizona WEST POINTS ALLOW DPPNINT at Wyoming	19 12 3,7 12 2,7 12 12 VED	051-52* 1/4/58 //4/58 //0/84 2/30/74 /20/13 2/23/64 ME /17/79	36 37 38 39 39 40 40	1. 3. 4.	Johnson Floormen date available DST FIELD GOALS OPPONENT vs. New Mexico State vs. Illinois Tech at Assumption (n) vs. Roosevelt vs. Rice vs. St. Michael's College		1932-33* DATE 2/1/66 12/22/79 12/6/80 12/11/82 2/5/04 12/12/61	FGM 46 46 45 44 43 42
7. 8. 9. 11.	at New Mexico State at Oklahoma State vs. New Mexico vs. New Mexico State at Southern Miss at Oklahoma State at Arizona WEST POINTS ALLOW OPPONENT at Wyoming vs. Northwestern Wayland Babtist	19 12 3,/ 12 2,/ 12 12 VED DA 2,/ 12	551-52* 1/4/58 1/0/84 1/30/74 1/30/73 2/5/55 2/2/56 1IIE 1/17/79 2/2/72 2/3/74	36 37 38 39 39 40 40	1. 3. 4. 5.	Johnson Floormen date available DEST FIELD GOALS OPPONENT VS. New Mexico State vs. Illinois Tech at Assumption (n) vs. Roosevelt vs. Rice		1932-33* DATE 2/1/66 12/22/79 12/6/80 12/11/82 2/5/04	FGM 46 46 45 44 43
7. 8. 9. 11. FE	at New Mexico State at Oklahoma State vs. New Mexico vs. New Mexico vs. New Mexico State at Southern Miss at Oklahoma State at Arizona WEST POINTS ALLOW DPPNENI at Wyoming vs. Northwestern Wayland Babtist Texas A&M-Commerce	19 12 3, 3, 12 2, 12 12 12 VED DA 2, 12 12	251-52* 1/4/58 1/0/84 2/30/74 20/13 2/23/64 VIE 1/17/79 2/2/72 2/3/74 2/6/66	36 37 38 39 39 40 40 PTS 28 29 29	1. 3. 4. 5. 6.	Johnson Floormen date available DEST FIELD GOALS OPPONENT VS. New Mexico State vs. Illinois Tech at Assumption (n) vs. Roosevelt vs. Rice vs. Missouri State vs. Missouri State vs. New Mexico State vs. New Mexico State vs. Arkansas-Pine Bluff		1932-33* DATE 2/1/66 12/22/79 12/6/80 12/11/82 2/5/04 12/12/61 1/28/64 2/24/65 11/29/00	FGM 46 46 45 44 43 42 42 42 42
7. 8. 9. 11. FE 1	at New Mexico State at Oklahoma State vs. New Mexico vs. New Mexico vs. New Mexico State at Southern Miss at Oklahoma State at Arizona WEST POINTS ALLOW OPPIDIENT at Wyoming vs. Northwestern Wayland Babtist Texas A&M-Commerce at Colorado State	19 12 3, 12 2, 12 12 2, 12 12 12 2, 2,	551-52* 1/4/58 1/0/84 2/30/74 2/30/74 2/0/33 2/2/3/64 ME /17/79 2/2/72 2/3/74 2/6/66 /11/82	36 37 38 39 39 40 40 PTS 28 29 29	1. 3. 4. 5.	Johnson Floormen date available DST FIELD GOALS OPPONENT vs. New Mexico State vs. Illinois Tech at Assumption (n) vs. Roosevelt vs. Rice vs. St. Michael's College vs. Missouri State vs. New Mexico State vs. Arkansas-Pine Bluff vs. Western New Mexico		1932-33* DATE 2/1/66 12/22/79 12/6/80 12/11/82 2/5/04 12/12/61 1/28/64 2/24/65 11/29/00 1/4/64	FGM 46 46 45 44 43 42 42 42 42 42
7. 8. 9. 11. FE 1 1. 2. 4. 6. 7.	at New Mexico State at Oklahoma State vs. New Mexico vs. New Mexico vs. New Mexico State at Southern Miss at Oklahoma State at Arizona WEST POINTS ALLOW DPPONENT at Wyoming vs. Northwestern Wayland Babtist Texas A&M-Commerce at Colorado State vs. Sul Ross State Quincy College	19 12 3, 12 2/ 12 12 12 12 12 2/ 11	251-52* 2/4/58 //4/58 //4/68 //20/13 2/30/74 /20/13 2/2/5/55 2/23/64 V17/79 2/2/72 2/3/74 2/6/66 /11/82 //29/74	36 37 38 39 39 40 40 PTS 28 29 29	1. 3. 4. 5. 6.	Johnson Floormen date available DEST FIELD GOALS OPPONENT VS. New Mexico State vs. Illinois Tech at Assumption (n) vs. Roosevelt vs. Rice vs. Missouri State vs. Missouri State vs. New Mexico State vs. New Mexico State vs. Arkansas-Pine Bluff		1932-33* DATE 2/1/66 12/22/79 12/6/80 12/11/82 2/5/04 12/12/61 1/28/64 2/24/65 11/29/00	F6M 46 46 45 44 43 42 42 42 42 41 41
7. 8. 9. 11. FEI 1. 2. 4.	at New Mexico State at Oklahoma State vs. New Mexico vs. New Mexico vs. New Mexico state at Southern Miss at Oklahoma State at Arizona WEST POINTS ALLOW UPPONENT at Wyoming vs. Northwestern Wayland Babtist Texas A&M-Commerce at Colorado State vs. Sul Ross State Quincy College Hayward State	19 12 3, 12 2, 12 12 12 12 12 2, 11 12	251-52* 2/4/58 2/4/58 2/30/74 2/30/74 2/30/74 2/25/55 2/23/64 NIE /17/79 21/2/72 2/3/74 2/6/66 2/1/82 2/2/73 2/2/73	36 37 38 39 39 40 40 PTS 28 29 29 29 30 30 30 32 34	1. 3. 4. 5. 6.	Johnson Floormen date available DST FIELD GOALS OPPONENT vs. New Mexico State vs. Illinois Tech at Assumption (n) vs. Roosevelt vs. Rice vs. St. Michael's College vs. Missouri State vs. Arkansas-Pine Bluff vs. Western New Mexico vs. Montana State (n) vs. Tahoe Paradise vs. Fort Hays State		1932-33* DATE 2/1/66 12/22/79 12/6/80 12/11/82 2/5/04 12/12/61 1/28/64 2/24/65 11/29/00 1/4/64 12/28/68 1/2/69 1/7/82	FGM 46 46 45 44 43 42 42 42 42 41 41 41
7. 8. 9. 11. FE 1 1. 2. 4. 6. 7.	at New Mexico State at Oklahoma State vs. New Mexico vs. New Mexico vs. New Mexico State at Southern Miss at Oklahoma State at Arizona WEST POINTS ALLOW OPPONENT vs. Northwestern Wayland Babtist Texas A&M-Commerce at Colorado State vs. Sul Ross State Quincy College Hayward State Air Force	19 12 3, 12 2, 12 12 12 12 12 12 12 12 12 12 12 12 12	251-52* 2/4/58 2/4/58 2/30/74 2/30/74 2/30/74 2/25/55 2/23/64 3/IE 3/17/79 2/3/74 2/3/74 2/6/66 3/1/1/82 2/2/7/4 2/1/73 2/2/1/64 9/82	36 37 38 39 39 40 40 PTS 28 29 29 30 30 30 32 34 35	1. 3. 4. 5. 6.	Johnson Floormen date available DST FIELD GOALS OPPONENT VS. New Mexico State vs. Illinois Tech at Assumption (n) vs. Roosevelt vs. Rice vs. St. Michael's College vs. Missouri State vs. New Mexico State vs. Arkansas-Pine Bluff vs. Western New Mexico vs. Montana State (n) vs. Tahoe Paradise vs. Fort Hays State vs. Fort Lewis		1932-33* DATE 2/1/66 12/22/79 12/6/80 12/11/82 2/5/04 12/12/61 1/28/64 2/24/65 11/29/00 1/4/64 12/28/68 1/2/69 1/7/82 11/26/88	F6M 46 46 45 44 43 42 42 42 42 41 41 41 41
7. 8. 9. 11. 1. 2. 4. 6. 7. 8.	at New Mexico State at Oklahoma State vs. New Mexico vs. New Mexico State at Southern Miss at Oklahoma State at Arizona WEST POINTS ALLOW OPPONENT at Wyoming vs. Northwestern Wayland Babtist Texas A&M-Commerce at Colorado State vs. Sul Ross State Quincy College Hayward State Air Force Texas A&M-Kingsville	19 12 3, 12 2, 12 12 12 12 12 12 12 12 12 14 11	251-52* 2/4/58 2/4/58 2/30/74 2/30/74 2/30/74 2/25/55 2/23/64 NIE /17/79 21/2/72 2/3/74 2/6/66 2/1/82 2/2/73 2/2/73	36 37 38 39 39 40 40 PTS 28 29 29 29 30 30 30 32 34	1. 3. 4. 5. 6.	Johnson Floormen date available DST FIELD GOALS OPPONENT VS. New Mexico State vs. Illinois Tech at Assumption (n) vs. Roosevelt vs. Rice vs. Miscouri State vs. Miscouri State vs. New Mexico State vs. Arkansas-Pine Bluff vs. Western New Mexico vs. Montana State (n) vs. Tahoe Paradise vs. Fort Hays State vs. Fort Lewis vs. Cardinal Stritch	66-24	1932-33* DATE 2/1/66 12/22/79 12/6/80 12/11/82 2/5/04 12/12/61 1/28/64 2/24/65 11/29/00 1/4/64 12/28/68 1/2/69 1/7/82	FGM 46 46 45 44 43 42 42 42 42 41 41 41
7. 8. 9. 11. 1. 2. 4. 6. 7. 8.	at New Mexico State at Oklahoma State vs. New Mexico vs. New Mexico vs. New Mexico vs. New Mexico State at Southern Miss at Oklahoma State at Arizona WEST POINTS ALLOW OPPONENI at Wyoming vs. Northwestern Wayland Babtist Texas A&M-Commerce at Colorado State vs. Sul Ross State Quincy College Hayward State Air Force Texas A&M-Kingsville ST POINTS ALLOWED OPPONENT	19 12 3, 12 2, 12 12 12 12 12 12 12 12 11 12 17 11 10 DA	251-52* 2/4/58 2/4/58 2/30/74 2/30/74 2/30/74 2/25/55 2/23/64 NIE 2/2/72 2/3/74 2/6/66 2/1/82 2/2/73 2/1/73 2/2/7/82 2/2/7/81	36 37 38 39 39 40 40 PTS 28 29 29 30 30 30 32 34 35	1. 3. 4. 5. 6.	Johnson Floormen date available DEST FIELD GOALS OPPONENT vs. New Mexico State vs. Illinois Tech at Assumption (n) vs. Roosevelt vs. Rice vs. St. Michael's College vs. Missouri State vs. New Mexico State vs. Arkansas-Pine Bluff vs. Western New Mexico vs. Montana State (n) vs. Tahoe Paradise vs. Fort Hays State vs. Fort Lewis vs. Cardinal Stritch DEST FIELD GOAL ATTO OPPONENT	66-24	1932-33* DATE 2/1/66 12/22/79 12/6/80 12/11/82 2/5/04 12/12/61 1/28/64 2/24/65 11/29/00 1/4/64 12/28/68 1/2/69 1/7/82 11/26/88 12/20/94 DATE	F6M 46 46 45 44 43 42 42 42 42 41 41 41 41
7. 8. 9. 11. 1. 2. 4. 6. 7. 8.	at New Mexico State at Oklahoma State vs. New Mexico vs. New Mexico vs. New Mexico State at Southern Miss at Oklahoma State at Arizona WEST POINTS ALLOW OPPONENT at Wyoming vs. Northwestern Wayland Babtist Texas A&M-Commerce at Colorado State vs. Sul Ross State Quincy College Hayward State Air Force Texas A&M-Kingsville UST POINTS ALLOWED OPPONENT at Arizona State	19 12 3,/ 12 2/ 12 12 12 12 12 12 12 12 12 11 12 1/ 11 12 1/ 11 12 1/ 11 12 1/	151-52* 1/4/58 1/4/58 1/0/84 2/30/74 1/20/13 2/5/55 2/23/64 1/17/79 2/3/74 1/6/66 1/17/73 2/2/72 2/3/74 2/1/73 2/21/64 1/9/82 1/27/81	36 37 38 39 39 40 40 PTS 28 29 29 30 30 32 34 35 35 35	1. 3. 4. 5. 6.	Johnson Floormen date available DST FIELD GOALS OPPONENT VS. New Mexico State vs. Illinois Tech at Assumption (n) vs. Roosevelt vs. Rice vs. St. Michael's College vs. Missouri State vs. New Mexico State vs. New Mexico State vs. Arkansas-Pine Bluff vs. Western New Mexico vs. Montana State (n) vs. Tahoe Paradise vs. Fort Hays State vs. Fort Lewis vs. Cardinal Stritch DST FIELD GOAL ATTO OPPONENT vs. Pasadena	66-24	1932-33* DATE 2/1/66 12/22/79 12/6/80 12/11/82 2/5/04 12/12/61 1/28/64 2/24/65 11/29/00 1/4/64 12/28/68 1/2/69 1/7/82 11/26/88 12/20/94 DATE 2/1/61	F6M 46 46 45 44 43 42 42 42 41 41 41 41 41 41 41
7. 8. 9. 11. 1. 2. 4. 6. 7. 8.	at New Mexico State at Oklahoma State vs. New Mexico vs. New Mexico vs. New Mexico vs. New Mexico state at Southern Miss at Oklahoma State at Arizona WEST POINTS ALLOW DPPONENI at Wyoming vs. Northwestern Wayland Babtist Texas A&M-Commerce at Colorado State vs. Sul Ross State Quincy College Hayward State Air Force Texas A&M-Kingsville DPPONENI at Arizona State at Texas Tech	19 12 3 3 3 12 2 12 12 12 12 12 12 12 12 14 11 10 11 12 2 14 14 14 14 14 14 14 14 14 14 14 14 14	251-52* 2/4/58 2/4/58 2/30/74 2/30/74 2/20/13 2/5/55 2/23/64 ME /17/79 2/2/74 2/6/66 /11/82 /29/74 2/1/73 2/21/64 9/82 /27/81 ME /19/61 /27/56	36 37 38 39 39 40 40 PTS 28 29 29 30 30 32 34 35 35 35	1. 3. 4. 5. 6.	Johnson Floormen date available OPST FIELD GOALS OPPONENT vs. New Mexico State vs. Illinois Tech at Assumption (n) vs. Roosevelt vs. Rice vs. St. Michael's College vs. Missouri State vs. New Mexico State vs. Arkansas-Pine Bluff vs. Western New Mexico vs. Montana State (n) vs. Tahoe Paradise vs. Fort Hays State vs. Fort Lewis vs. Cardinal Stritch OST FIELD GOAL ATTO OPPONENT vs. Pasadena vs. St. Michael's College	66-24	1932-33* DATE 2/1/66 12/22/79 12/6/80 12/11/82 2/5/04 12/12/61 1/28/64 2/24/65 11/29/00 1/4/64 12/28/68 1/2/69 1/7/82 11/26/88 12/20/94 DATE 2/1/61 12/12/61	FGM 46 46 45 44 43 42 42 42 41 41 41 41 41 112 103
7. 8. 9. 11. 1. 2. 4. 6. 7. 8.	at New Mexico State at Oklahoma State vs. New Mexico vs. New Mexico vs. New Mexico vs. New Mexico State at Southern Miss at Oklahoma State at Arizona WEST POINTS ALLOW OPPONENT at Wyoming vs. Northwestern Wayland Babtist Texas A&M-Commerce at Colorado State vs. Sul Ross State Quincy College Hayward State Air Force Texas A&M-Kingsville ST POINTS ALLOWEL OPPONENT at Arizona State at Texas Tech at UCF at Fresno State	19 12 3, 12 2, 12 12 12 12 12 12 12 12 12 14 11 12 1/ 11 12 1/ 11 2, 1/	151-52* 1/4/58 1/4/58 1/0/84 2/30/74 1/20/13 2/5/55 2/23/64 MIE 1/17/79 1/2/72 2/3/74 1/6/66 1/1/1/82 1/2/1/64 1/9/82 1/2/7/81 MIE 1/27/56 1/27/56 1/27/56 1/27/56 1/27/56 1/27/56 1/27/56 1/27/56 1/27/56 1/27/56 1/27/56	36 37 38 39 39 40 40 PTS 28 29 29 30 30 32 34 35 35 35	1. 3. 4. 5. 6.	Johnson Floormen date available DST FIELD GOALS OPPONENT VS. New Mexico State vs. Illinois Tech at Assumption (n) vs. Roosevelt vs. Rice vs. Michael's College vs. Missouri State vs. New Mexico State vs. Arkansas-Pine Bluff vs. Western New Mexico vs. Montana State (n) vs. Tahoe Paradise vs. Fort Hays State vs. Fort Lewis vs. Cardinal Stritch DST FIELD GOAL ATTO OPPONENT VS. Pasadena vs. St. Michael's College vs. West Texas A&M vs. New Mexico State	66-24	1932-33* DATE 2/1/66 12/22/79 12/6/80 12/11/82 2/5/04 12/12/61 1/28/64 2/24/65 11/29/00 1/4/64 12/28/68 1/2/69 1/7/82 11/26/88 12/20/94 DATE 2/1/61	F6M 46 46 45 44 43 42 42 42 41 41 41 41 41 41 41
7. 8. 9. 11. 1. 2. 4. 6. 7. 8. 1. 2. 3. 4.	at New Mexico State at Oklahoma State vs. New Mexico vs. New Mexico vs. New Mexico vs. New Mexico state at Southern Miss at Oklahoma State at Arizona WEST POINTS ALLOW DPPONENT at Wyoming vs. Northwestern Wayland Babtist Texas A&M-Commerce at Colorado State vs. Sul Ross State Quincy College Hayward State Air Force Texas A&M-Kingsville DEST POINTS ALLOWEL DPPONENT at Arizona State at Texas Tech at UCF at Fresno State Marshall	19 12 3 3 12 2 12 12 12 12 12 12 12 12 12 14 11 12 14 12 14 12 14 14 14 2 14 2 14 2 14 2 14 2 14 2 14 2 14 2 2 14 2 2 2 2	251-52* 274/58 274/58 2730/74 22/30/74 22/33/64 III 177/79 272/74 273/74 276/66 272/29/74 271/64 29/82 272/64 27/56 23/08 277/56 23/08 271/01 27/4/16	36 37 38 39 39 40 40 PTS 28 29 29 30 30 32 34 35 35 35 PTS 119 117 109 108 108	1. 3. 4. 5. 6. 10.	Johnson Floormen date available OPST FIELD GOALS OPPONENT vs. New Mexico State vs. Illinois Tech at Assumption (n) vs. Roosevelt vs. Rice vs. St. Michael's College vs. Missouri State vs. New Mexico State vs. Arkansas-Pine Bluff vs. Western New Mexico vs. Montana State (n) vs. Tahoe Paradise vs. Fort Hays State vs. Fort Lewis vs. Cardinal Stritch OST FIELD GOAL ATTO OPPONENT vs. Pasadena vs. St. Michael's College vs. West Texas A&M vs. New Mexico State at New Mexico State at New Mexico State	66-24	1932-33* DATE 2/1/66 12/22/79 12/6/80 12/11/82 2/5/04 12/12/61 1/28/64 2/24/65 11/29/00 1/4/64 12/28/68 1/2/69 1/7/82 11/26/88 12/20/94 DATE 2/1/61 12/12/61 2/27/61 2/1/66 2/11/61	FGM 46 46 45 44 43 42 42 42 41 41 41 41 41 12 103 99 94 91
7. 8. 9. 11. 1. 2. 4. 6. 7. 8. MO	at New Mexico State at Oklahoma State vs. New Mexico vs. New Mexico vs. New Mexico vs. New Mexico State at Southern Miss at Oklahoma State at Arizona WEST POINTS ALLOW OPPONENT at Wyoming vs. Northwestern Wayland Babtist Texas A&M-Commerce at Colorado State vs. Sul Ross State Ouincy College Hayward State Air Force Texas A&M-Kingsville ST POINTS ALLOWED OPPONENT at Arizona State at Texas Tech at UCF at Fresno State Marshall at New Mexico State	19 12 3, 3, 12 2/ 12 12 12 12 12 12 12 14 11 12 1/ 2/ 2/ 2/ 2/ 2/ 2/ 2/ 2/ 2/ 2/ 2/ 2/ 2/	251-52* 2/4/58 2/4/58 2/30/74 2/30/74 2/30/74 2/20/13 2/5/55 2/23/64 ME 2/17/79 2/2/72 2/3/74 2/6/66 2/11/82 2/29/74 2/1/73 2/1/73 2/1/64 9/82 2/27/56 2/23/08 2/17/01 2/4/16 2/1/61	36 37 38 39 39 40 40 PTS 28 29 29 30 30 32 34 35 35 35 19 117 109 108 108 108	1. 3. 4. 5. 6. 10.	Johnson Floormen date available DST FIELD GOALS OPPONENT vs. New Mexico State vs. Illinois Tech at Assumption (n) vs. Roosevelt vs. Rice vs. St. Michael's College vs. Missouri State vs. New Mexico State vs. Arkansas-Pine Bluff vs. Western New Mexico vs. Montana State (n) vs. Tahoe Paradise vs. Fort Lewis vs. Fort Lewis vs. Cardinal Stritch DST FIELD GOAL ATT OPPONENT vs. Pasadena vs. St. Michael's College vs. West Texas A&M vs. New Mexico State at New Mexico State at New Mexico State vs. Western New Mexico	66-24	1932-33* DATE 2/1/66 12/22/79 12/6/80 12/11/82 2/5/04 12/12/61 1/28/64 2/24/65 11/29/00 1/4/64 12/28/68 1/2/69 1/7/82 11/26/88 12/20/94 DATE 2/1/61 12/12/61 2/1/66 2/11/66 2/11/61	FGM 46 46 45 44 43 42 42 42 41 41 41 41 41 FGA 112 103 99 94 91 91
7. 8. 9. 11. 1. 2. 4. 6. 7. 8. 1. 2. 3. 4.	at New Mexico State at Oklahoma State vs. New Mexico vs. New Mexico vs. New Mexico vs. New Mexico state at Southern Miss at Oklahoma State at Arizona WEST POINTS ALLOW DPPONENT at Wyoming vs. Northwestern Wayland Babtist Texas A&M-Commerce at Colorado State vs. Sul Ross State Quincy College Hayward State Air Force Texas A&M-Kingsville DEST POINTS ALLOWEL DPPONENT at Arizona State at Texas Tech at UCF at Tresno State Marshall at New Mexico State at Hawaii at SMU	19 12 3, 3, 12 2, 12 12 12 12 12 12 12 12 14 11 12 1/ 1/ 2/ 2/ 2/ 2/ 2/ 2/ 1/ 1/ 2/ 2/ 2/ 2/ 1/ 1/ 2/ 2/ 2/ 2/ 2/ 2/ 1/ 1/ 2/ 2/ 2/ 2/ 2/ 1/	251-52* 2/4/58 2/4/58 2/4/58 2/30/74 2/30/74 2/20/13 2/5/555 2/23/64 IIE /17/79 2/2/72 2/3/74 2/6/66 /1/82 2/2/74 2/1/73 2/21/64 2/9/82 2/27/56 2/3/08 /17/01 2/4/16 21/794 2/20/00	36 37 38 39 39 40 40 PTS 28 29 29 30 30 32 34 35 35 35 PTS 119 117 109 108 108	1. 3. 4. 5. 6. 10.	Johnson Floormen date available OPST FIELD GOALS OPPONENT vs. New Mexico State vs. Illinois Tech at Assumption (n) vs. Roosevelt vs. Rice vs. St. Michael's College vs. Missouri State vs. New Mexico State vs. Arkansas-Pine Bluff vs. Western New Mexico vs. Montana State (n) vs. Tahoe Paradise vs. Fort Lewis vs. Cardinal Stritch OST FIELD GOAL ATTO OPPONENT vs. Pasadena vs. St. Michael's College vs. West Texas A&M vs. New Mexico State at New Mexico State at New Mexico State vs. Western New Mexico vs. Sul Ross State vs. New Mexico vs. Sul Ross State vs. New Mexico	66-24	1932-33* DATE 2/1/66 12/22/79 12/6/80 12/11/82 2/5/04 12/12/61 1/28/64 2/24/65 11/29/00 1/4/64 12/28/68 1/2/69 1/7/82 11/26/88 12/20/94 DATE 2/1/61 12/12/61 2/27/61 2/1/66 2/11/61	FGM 46 46 45 44 43 42 42 42 41 41 41 41 41 12 103 99 94 91
7. 8. 9. 11. 1. 2. 4. 6. 7. 8. MO 1. 2. 3. 4. 6. 7. 9.	at New Mexico State at Oklahoma State vs. New Mexico vs. New Mexico vs. New Mexico vs. New Mexico state at Southern Miss at Oklahoma State at Arizona WEST POINTS ALLOW OPPONENT at Wyoming vs. Northwestern Wayland Babtist Texas A&M-Commerce at Colorado State vs. Sul Ross State Quincy College Hayward State Air Force Texas A&M-Kingsville ST POINTS ALLOWED OPPONENT at Arizona State at Texas Tech at UCF at Fresno State Marshall at New Mexico State at Hawaii at SMU Wake Forest	19 12 3, 3, 12 2/ 12 12 12 12 12 12 12 14 11 12 1/ 2/ 2/ 2/ 2/ 2/ 2/ 2/ 2/ 11	251-52* 2/4/58 2/4/58 2/4/58 2/30/74 2/30/74 2/30/74 2/20/13 2/5/55 2/23/64 NIE /17/79 2/2/72 2/3/74 2/6/66 2/11/82 2/29/74 2/1/73 2/21/64 9/82 2/27/81 NIE /17/10 1/4/16 1/17/94 2/2000 2/17/16	36 37 38 39 39 39 40 40 PTS 28 29 29 30 30 32 34 35 35 35 PTS 119 117 109 108 108 107 104 104 103	1. 3. 4. 5. 6. 10.	Johnson Floormen date available DEST FIELD GOALS OPPONENT vs. New Mexico State vs. Illinois Tech at Assumption (n) vs. Roosevelt vs. Rice vs. St. Michael's College vs. Missouri State vs. New Mexico State vs. Arkansas-Pine Bluff vs. Western New Mexico vs. Montana State (n) vs. Tahoe Paradise vs. Fort Lewis vs. Fort Lewis vs. Cardinal Stritch DEST FIELD GOAL ATT OPPONENT vs. Pasadena vs. St. Michael's College vs. West Texas A&M vs. New Mexico State at New Mexico State at New Mexico State vs. Western New Mexico vs. Sul Ross State vs. New Mexico vs. Western New Mexico	66-24	1932-33* DATE 2/1/66 12/22/79 12/6/80 12/11/82 2/5/04 12/12/61 1/28/64 2/24/65 11/29/00 1/4/64 12/28/68 1/2/69 1/7/82 11/26/88 12/20/94 DATE 2/1/61 12/12/61 2/1/66 2/11/61 1/2/62 1/3/59 12/10/60 1/4/64	FGM 46 46 45 44 43 42 42 42 41 41 41 41 FGA 112 103 99 94 91 90 90 90
7. 8. 9. 11. 1. 2. 4. 6. 7. 8. MO	at New Mexico State at Oklahoma State vs. New Mexico tat Southern Miss at Oklahoma State at Arizona WEST POINTS ALLOW OPPONENI at Wyoming vs. Northwestern Wayland Babtist Texas A&M-Commerce at Colorado State vs. Sul Ross State Quincy College Hayward State Air Force Texas A&M-Kingsville ST POINTS ALLOWED OPPONENI at Arizona State at Texas Tech at UCF at Fresno State Marshall at New Mexico State at Hawaii at SMU Wake Forest Arizona	19 12 3, 12 2, 12 12 12 12 12 12 12 14 11 12 2, 1/ 11 2, 2/ 2/ 1/ 1/ 2/ 2/ 2/ 2/ 2/ 1/ 1/ 2/ 2/ 2/ 2/ 2/ 2/ 2/ 1/ 1/ 1/ 2/ 2/ 2/ 2/ 2/ 2/ 2/ 2/ 2/ 2/ 2/ 2/ 2/	151-52* 1/4/58 1/4/58 1/4/58 1/0/84 2/30/74 1/20/13 2/5/55 2/23/64 INTE 1/17/79 1/2/72 1/3/74 2/6/66 2/11/82 1/21/64 1/21/66 1/27/56 1/23/08 1/17/01 1/4/16 1/17/94 1/20/00 1/17/16 1/27/60	36 37 38 39 39 39 40 40 PTS 28 29 29 30 30 32 34 35 35 35 PTS 119 117 109 108 108 108 108 109 104 104 104 103 100	1. 3. 4. 5. 6. 10.	Johnson Floormen date available DST FIELD GOALS OPPONENT vs. New Mexico State vs. Illinois Tech at Assumption (n) vs. Roosevelt vs. Rice vs. Michael's College vs. Missouri State vs. New Mexico State vs. Arkansas-Pine Bluff vs. Western New Mexico vs. Montana State (n) vs. Tahoe Paradise vs. Fort Lewis vs. Fort Lewis vs. Cardinal Stritch DST FIELD GOAL ATT OPPONENT vs. Pasadena vs. St. Michael's College vs. West Texas A&M vs. New Mexico State at New Mexico State at New Mexico State vs. Western New Mexico vs. Sul Ross State vs. New Mexico vs. Western New Mexico vs. West Texas A&M	66-24	1932-33* DATE 2/1/66 12/22/79 12/6/80 12/11/82 2/5/04 12/12/61 1/28/64 2/24/65 11/29/00 1/4/64 12/28/68 1/2/69 1/7/82 11/26/88 12/20/94 DATE 2/1/61 12/12/61 2/1/66 2/11/61 1/2/62 1/3/59 12/10/60 1/4/64 2/24/58	FGM 46 46 45 44 43 42 42 42 41 41 41 41 41 FGA 112 103 99 94 91 90 90 90 88
7. 8. 9. 11. 1. 2. 4. 6. 7. 8. MO 1. 2. 3. 4. 6. 7. 9.	at New Mexico State at Oklahoma State vs. New Mexico vs. New Mexico vs. New Mexico vs. New Mexico state at Southern Miss at Oklahoma State at Arizona WEST POINTS ALLOW OPPONENT at Wyoming vs. Northwestern Wayland Babtist Texas A&M-Commerce at Colorado State vs. Sul Ross State Quincy College Hayward State Air Force Texas A&M-Kingsville ST POINTS ALLOWED OPPONENT at Arizona State at Texas Tech at UCF at Fresno State Marshall at New Mexico State at Hawaii at SMU Wake Forest	19 12 3, 3, 12 2/ 12 12 12 12 12 12 12 14 11 12 1/ 2/ 2/ 2/ 2/ 2/ 2/ 2/ 2/ 2/ 2/ 2/ 2/ 2/	251-52* 274/58 274/58 274/58 2730/74 270/33 275/555 2723/64 IIE 277/79 272/72 273/74 276/66 273/74 279/74 277/56 273/08 2721/64 27/66 23/08 271/01 271/66 27/66 27/66 27/66 27/66 27/66 27/66 27/66 27/66 27/66 27/66 27/66	36 37 38 39 39 39 40 40 PTS 28 29 29 30 30 32 34 35 35 35 PTS 119 117 109 108 108 107 104 104 103	1. 3. 4. 5. 6. 10.	Johnson Floormen date available DST FIELD GOALS OPPONENT VS. New Mexico State vs. Illinois Tech at Assumption (n) vs. Roosevelt vs. Rice vs. Michael's College vs. Missouri State vs. New Mexico State vs. New Mexico State vs. Arkansas-Pine Bluff vs. Western New Mexico vs. Montana State (n) vs. Tahoe Paradise vs. Fort Hays State vs. Fort Lewis vs. Cardinal Stritch DST FIELD GOAL ATTO OPPONENT VS. Pasadena vs. St. Michael's College vs. West Texas A&M vs. New Mexico State at New Mexico State at New Mexico State vs. Western New Mexico vs. Sul Ross State vs. New Mexico vs. West Texas A&M vs. Hunsons State vs. West Texas A&M vs. Stern New Mexico vs. West Texas A&M vs. Illinois Tech	66-24	1932-33* DATE 2/1/66 12/22/79 12/6/80 12/11/82 2/5/04 12/12/61 1/28/64 2/24/65 11/29/00 1/4/64 12/28/68 1/2/69 1/7/82 11/26/88 12/20/94 DATE 2/1/61 12/12/61 2/27/61 2/1/66 2/11/61 1/2/62 1/3/59 12/10/60 1/4/64 2/24/58	FGM 46 46 45 44 43 42 42 42 41 41 41 41 FGA 112 103 99 94 91 90 90 90
7. 8. 9. 11. 1. 2. 4. 6. 7. 8. MO 1. 2. 3. 4. 6. 7. 9. 10.	at New Mexico State at Oklahoma State vs. New Mexico state at Southern Miss at Oklahoma State at Arizona WEST POINTS ALLOW IPPONENT at Wyoming vs. Northwestern Wayland Babtist Texas A&M-Commerce at Colorado State vs. Sul Ross State Quincy College Hayward State Air Force Texas A&M-Kingsville IPPONENT at Arizona State at Texas Tech at UCF at Fresno State Marshall at New Mexico State at Hawaii at SMU Wake Forest Arizona at San Diego State Jackson State UAB	19 12 3, 3, 12 2/ 12 12 12 12 12 12 12 14 11 12 1/ 2/ 2/ 2/ 2/ 2/ 2/ 2/ 2/ 2/ 2/ 2/ 2/ 2/	251-52* 274-58 274-58 274-58 2730/74 220/13 275/555 2723/64 III 273/74 2766 27756 273/88 272/565 272/566 273/88 272/566 273/88 271/61 277/61 27/66 27/66 27/766 27/766 27/766 27/766 27/766	36 37 38 39 39 40 40 PTS 28 29 29 29 30 30 32 34 35 35 35 PTS 119 117 109 108 108 107 104 103 100	1. 3. 4. 5. 6. 10.	Johnson Floormen date available DST FIELD GOALS OPPONENT vs. New Mexico State vs. Illinois Tech at Assumption (n) vs. Roosevelt vs. Rice vs. St. Michael's College vs. Missouri State vs. New Mexico State vs. Arkansas-Pine Bluff vs. Western New Mexico vs. Montana State (n) vs. Tahoe Paradise vs. Fort Lewis vs. Fort Lewis vs. Cardinal Stritch DST FIELD GOAL ATT OPPONENT vs. Pasadena vs. St. Michael's College vs. West Texas A&M vs. New Mexico State at New Mexico State at New Mexico State vs. Western New Mexico vs. Sul Ross State vs. New Mexico vs. Western New Mexico vs. Western New Mexico vs. Western New Mexico vs. West Texas A&M vs. Illinois Tech ST FIELD GOAL PER OPPONENT	66-24 TEMPTS RCENTAG	1932-33* DATE 2/1/66 12/22/79 12/6/80 12/11/82 2/5/04 12/12/61 1/28/64 2/24/65 11/29/00 1/4/64 12/28/68 1/2/69 1/7/82 11/26/88 12/20/94 DATE 2/1/61 12/12/61 2/1/66 2/11/61 12/12/62 1/3/59 12/10/60 1/4/64 2/24/58 12/22/79	FGM 46 46 45 44 43 42 42 42 41 41 41 41 FGA 112 103 99 94 91 90 90 88 88 88 PCT
7. 8. 9. 11. 1. 2. 4. 6. 7. 8. MO 1. 2. 3. 4. 6. 7. 9. 10.	at New Mexico State at Oklahoma State vs. New Mexico State at Southern Miss at Oklahoma State at Arizona WEST POINTS ALLOW OPPOINTS ALLOW I Wayland Babtist Texas A&M-Commerce at Colorado State vs. Sul Ross State Quincy College Hayward State Air Force Texas A&M-Kingsville ST POINTS ALLOWED OPPOINTS ALLOWED OPPOINTS at Arizona State at Texas Tech at UCF at Fresno State Marshall at New Mexico State at Hawaii at SMU Wake Forest Arizona at San Diego State Jackson State UAB GEEST WINS	19 12 3 3 12 2 2 12 12 12 12 12 12 12 12 12 12 12	251-52* 274/58 274/58 274/58 2730/74 220/13 275/5/55 2723/64 11E 271/779 272/72 273/74 276/66 271/82 272/374 271/64 277/61 271/61 271/60 271/60 271/60 271/60 271/60 271/60 271/60 271/60 271/60 271/60 271/60 271/60 271/60 271/60 271/94	36 37 38 39 39 39 40 40 PTS 28 29 29 30 30 32 34 35 35 35 PTS 119 117 109 108 108 107 104 103 100 100 100 100	1. 3. 4. 5. 6. 10. MC 1. 2. 3. 4. 5. 7. 10. BEE:	Johnson Floormen date available DST FIELD GOALS OPPONENT vs. New Mexico State vs. Illinois Tech at Assumption (n) vs. Roosevelt vs. Rice vs. Michael's College vs. Missouri State vs. New Mexico State vs. Arkansas-Pine Bluff vs. Western New Mexico vs. Montana State (n) vs. Tahoe Paradise vs. Fort Lewis vs. Fort Lewis vs. Cardinal Stritch DST FIELD GOAL ATT OPPONENT vs. Pasadena vs. St. Michael's College vs. West Texas A&M vs. New Mexico State at New Mexico State at New Mexico State vs. New Mexico vs. Western New Mexico vs. West Texas A&M vs. Illinois Tech ST FIELD GOAL PER OPPONENT vs. New Mexico	66-24 FEMPTS RCENTAG. DATE 1956-57*	1932-33* DATE 2/1/66 12/22/79 12/6/80 12/11/82 2/5/04 12/12/61 1/28/64 2/24/65 11/29/00 1/4/64 12/28/68 1/2/69 1/7/82 11/26/88 12/20/94 DATE 2/1/61 12/12/61 2/1/66 2/11/61 12/12/62 1/3/59 12/10/60 1/4/64 2/24/58 12/22/79 FG-FGA 25-35	FGM 46 46 46 45 44 43 42 42 42 41 41 41 41 41 FGA 112 103 99 94 91 90 90 90 90 88 88 88 PCT .800
7. 8. 9. 11. 1. 2. 4. 6. 7. 8. MOO 1. 2. 3. 4. 6. 7. 9. 10. BIG	at New Mexico State at Oklahoma State vs. New Mexico State at Southern Miss at Oklahoma State at Arizona WEST POINTS ALLOW DPDNENI at Wyoming vs. Northwestern Wayland Babtist Texas A&M-Commerce at Colorado State vs. Sul Ross State Quincy College Hayward State Air Force Texas A&M-Kingsville DEST POINTS ALLOWEL DPONENI at Arizona State at Texas Tech at UCF at Fresno State Marshall at New Mexico State at Hawaii at SMU Wake Forest Arizona at San Diego State Jackson State UAB SGEST WINS DPONENI SIGEST WINS	19 12 3 3 3 12 2 2 12 12 12 12 12 12 12 12 14 11 12 14 12 14 12 14 12 14 12 14 11 12 14 11 12 14 11 12 14 11 12 14 11 12 14 14 14 15 16 17 18 18 18 18 18 18 18 18 18 18 18 18 18	251-52* 274/58 274/58 2730/74 2730/74 2730/74 27374 272/72 273/74 273/74 273/74 273/74 274 274 274 2756 272/78 272/76 277/56 273/78 272/76 27/60 27/60 27/60 27/94 27/29 20/20	36 37 38 39 39 39 40 40 PTS 28 29 29 30 30 32 34 35 35 35 PTS 119 117 109 108 108 107 104 103 100 100	1. 3. 4. 5. 6. 10. MCC 1. 2. 3. 4. 5. 7. 10. BE:	Johnson Floormen date available OPONENT VS. New Mexico State VS. Illinois Tech at Assumption (n) VS. Roosevelt VS. Rice VS. Missouri State VS. Missouri State VS. Arkanasa-Pine Bluff VS. Western New Mexico VS. Montana State (n) VS. Tahoe Paradise VS. Fort Lewis VS. Cardinal Stritch OST FIELD GOAL ATT OPONENT VS. New Mexico State AND Western New Mexico VS. Montana State (n) VS. Tahoe Paradise VS. Fort Lewis VS. Cardinal Stritch OST FIELD GOAL ATT OPONENT VS. New Mexico State AND Western New Mexico VS. Sul Ross State VS. Western New Mexico VS. West Texas A&M VS. Western New Mexico VS. West Texas A&M VS. Illinois Tech ST FIELD GOAL PER OPPONENT VS. New Mexico VS. New Mexico VS. Hardin-Simmons	66-24 RCENTAG. BATE 1956-57* 1/5/87	1932-33* DATE 2/1/66 12/22/79 12/6/80 12/11/82 2/5/04 12/12/61 1/28/64 2/24/65 11/29/00 1/4/64 12/28/68 11/269 1/7/82 11/26/88 12/20/94 DATE 2/1/61 12/12/61 2/27/61 2/1/66 2/11/66 2/11/66 2/11/66 1/2/62 1/3/59 12/10/60 1/4/64 2/24/58 12/22/79 FG-FGA 25-35 36-49	FGM 46 46 45 44 43 42 42 42 42 41 41 41 41 41 41 99 99 90 90 88 88 88 PCT .800 :735
7. 8. 9. 11. 1. 2. 4. 6. 7. 8. MO 1. 2. 3. 4. 6. 7. 9. 10. 1. 1. 2. 1. 1. 1. 1. 1. 1. 1. 1. 1. 1. 1. 1. 1.	at New Mexico State at Oklahoma State vs. New Mexico tat Southern Miss at Oklahoma State at Arizona WEST POINTS ALLOW OPPONEN at Wyoming vs. Northwestern Wayland Babtist Texas A&M-Commerce at Colorado State vs. Sul Ross State Quincy College Hayward State Air Force Texas A&M-Kingsville ST POINTS ALLOWED OPPONEN at Arizona State at Texas Tech at UCF at Fresno State Marshall at New Mexico State at Hawaii at SMU Wake Forest Arizona at San Diego State Jackson State UAB GEEST WINS OPPONENT Fort Lewis College Alcorn State	19 12 3, 12 2, 12 12 12 12 12 12 12 12 12 14 11 12 2, 14 11 12 17 12 17 18 18 19 19 19 19 19 19 19 19 19 19 19 19 19	251-52* 2/4/58 2/4/58 2/4/58 2/30/74 220/13 2/5/5/55 2/23/64 IIE 1/17/79 2/2/72 2/3/74 2/6/66 21/82 2/21/64 29/82 2/27/81 IIE 9/82 2/27/56 23/08 27/7/01 2/4/16 27/60 23/08 27/161 27/66 23/08 27/161 27/66 23/08 27/161 27/66 23/08 27/161 27/66 23/08 27/161 27/66 23/08 27/166 23/08 27/166 23/08 27/166 23/08 27/166 23/08 27/166 27/66 28/11 DATE 11/26/88 12/19/09	36 37 38 39 39 39 40 40 PTS 28 29 29 30 30 30 32 34 35 35 35 PTS 119 117 109 108 108 108 107 104 103 100 100 100 100 100 100 100 100 100	1. 3. 4. 5. 6. 10. MC 1. 2. 3. 4. 5. 7. 10. BEE:	Johnson Floormen date available DST FIELD GOALS OPPONENT vs. New Mexico State vs. Illinois Tech at Assumption (n) vs. Roosevelt vs. Rice vs. Michael's College vs. Missouri State vs. New Mexico State vs. Arkansas-Pine Bluff vs. Western New Mexico vs. Montana State (n) vs. Tahoe Paradise vs. Fort Lewis vs. Cardinal Stritch DST FIELD GOAL ATT OPPONENT vs. Pasadena vs. St. Michael's College vs. West Texas A&M vs. New Mexico State at New Mexico State at New Mexico State vs. Western New Mexico vs. West Texas A&M vs. Illinois Tech ST FIELD GOAL PER OPPONENT vs. New Mexico vs. Hardin-Simmons vs. Midwestern State vs. Wabash	66-24 RCENTAG MIE 1956-57* 1/5/57 12/1/86 12/11/73	1932-33* DATE 2/1/66 12/22/79 12/6/80 12/11/82 2/5/04 12/12/61 1/28/64 2/24/65 11/29/00 1/4/64 12/28/68 1/2/69 11/26/88 12/20/94 DATE 2/1/61 12/12/61 2/27/61 2/1/66 2/11/66 2/11/66 2/11/66 2/11/66 1/4/64 2/24/58 12/22/79 FG-FGA 25-35 36-49 30-43 36-52	FGM 46 46 46 45 44 43 42 42 42 41 41 41 41 41 41 99 99 94 91 90 90 90 88 88 PCT .800 .735 .698 .692
7. 8. 9. 11. 1. 2. 4. 6. 7. 8. MO 1. 2. 3. 4. 6. 7. 9. 10. 11. 2. 3. 3. 3. 3. 3. 3. 3. 3. 3. 3. 3. 3. 3.	at New Mexico State at Oklahoma State vs. New Mexico State at Southern Miss at Oklahoma State at Arizona WEST POINTS ALLOW DPDNENI at Wyoming vs. Northwestern Wayland Babtist Texas A&M-Commerce at Colorado State vs. Sul Ross State Quincy College Hayward State Air Force Texas A&M-Kingsville DEST POINTS ALLOWEL DPONENI at Arizona State at Texas Tech at UCF at Fresno State Marshall at New Mexico State at Hawaii at SMU Wake Forest Arizona at San Diego State Jackson State UAB GEST WINS DPPONENI Fort Lewis College Alcorn State New Mexico State	19 12 3 3 3 12 2 2 12 12 12 12 12 12 12 12 14 11 12 14 11 12 14 11 12 14 11 12 14 11 11 11 11 11 11 11 11 11 11 11 11	251-52* 274/58 274/58 274/58 2730/74 22/30/74 22/33/64 III 177/79 272/72 273/74 2/6/66 21/82 2721/64 29/74 27/75 2721/64 29/78 1770 277/56 23/08 277/56 23/08 277/60 27/60 27/60 27/60 27/60 27/60 27/60 27/60 27/60 27/19/94 2/22/06 28/11	36 37 38 39 39 39 40 40 PTS 28 29 29 29 30 30 32 34 35 35 35 9TS 119 117 109 108 108 107 104 103 100 100 100 100 100 100 MARGIN 62 60 56	1. 3. 4. 5. 6. 10. MCC 1. 2. 3. 4. 5. 7. 10. BE: 1. 2. 3. 4. 5.	Johnson Floormen date available OPONENT VS. New Mexico State VS. Illinois Tech at Assumption (n) VS. Roosevelt VS. Rice VS. Missouri State VS. Missouri State VS. Arkanasa-Pine Bluff VS. Western New Mexico VS. Montana State (n) VS. Tahoe Paradise VS. Fort Lewis VS. Cardinal Stritch OFFIELD GOAL ATTOPONENT VS. Pasadena VS. St. Michael's College VS. West Texas A&M VS. New Mexico State at New Mexico State vS. Fort Lewis VS. Cardinal Stritch OFFIELD GOAL ATTOPONENT VS. New Mexico State VS. West Texas A&M VS. Western New Mexico VS. Western New Mexico VS. Western New Mexico VS. West Texas A&M VS. Illinois Tech ST FIELD GOAL PER OPPONENT VS. New Mexico VS. Hardin-Simmons VS. Midwestern State VS. Wabash at FIU	66-24 RCENTAG. BATE 1956-57* 1/5/87 12/1/86 12/11/73 2/25/17	1932-33* DATE 2/1/66 12/22/79 12/6/80 12/11/82 2/5/04 12/12/61 1/28/64 2/24/65 11/29/00 1/4/64 12/28/68 11/269 1/7/82 11/26/88 12/20/94 DATE 2/1/61 12/12/61 2/27/61 12/166 2/11/66 2/11/66 1/4/64 2/24/58 12/22/79 FG-FGA 25-35 36-49 30-43 36-52 35-52	FGM 46 46 46 45 44 43 42 42 42 42 41 41 41 41 41 99 99 94 91 91 90 90 88 88 PCT 88 88 PCT 8692 .673
7. 8. 9. 11. 1. 2. 4. 6. 7. 8. MO 1. 2. 3. 4. 6. 7. 9. 10. BIG	at New Mexico State at Oklahoma State vs. New Mexico state at Southern Miss at Oklahoma State at Arizona WEST POINTS ALLOW IPPONENT Texas A&M-Commerce at Colorado State vs. Sul Ross State Ouincy College Hayward State Air Force Texas A&M-Kingsville INTERIOR ALLOWED IPPONENT ALLOWED INTERIOR AL	19 12 3 3 3 12 2 2 12 12 12 12 12 12 12 12 14 11 12 2 1/ 11 12 2 1/ 11 12 1/ 2 1/	251-52* 274/58 274/58 274/58 2730/74 22/30/74 22/33/64 III 177/79 272/72 27/37 27/37 27/37 27/37 27/37 27/37 27/37 27/37 27/366 23/308 27/7/16 27/766 21/37 27/366 21/37 27/366 21/37 27/366 21/37 27/366 21/37 27/366 21/37 27/366 21/37 27/366 21/37 27/366 21/37 27/366 21/37 27/366 21/37 27/366 21/37 27/366 21/37 27/366 21/37 27/366 21/36/65 21/38/61	36 37 38 39 39 39 40 40 PTS 28 29 29 30 30 32 34 35 35 35 PTS 119 117 109 108 108 107 104 103 100 100 100 100 MARGIN 62 60 56 53	1. 3. 4. 5. 6. 10. MCC 1. 2. 3. 4. 5. 7. 10. BEE: 4. 5. 6.	Johnson Floormen date available DST FIELD GOALS OPPONENT vs. New Mexico State vs. Illinois Tech at Assumption (n) vs. Roosevelt vs. Rice vs. St. Michael's College vs. Missouri State vs. Arkansas-Pine Bluff vs. Western New Mexico vs. Montana State (n) vs. Tahoe Paradise vs. Fort Lewis vs. Fort Lewis vs. Cardinal Stritch DST FIELD GOAL ATT OPPONENT vs. Pasadena vs. St. Michael's College vs. West Texas A&M vs. New Mexico State at New Mexico State at New Mexico State at New Mexico State vs. Western New Mexico vs. Sul Ross State vs. New Mexico vs. Western New Mexico vs. Hardin-Simmons vs. Midwestern State vs. Wabash at FIU vs. Utah	66-24 RCENTAG. DATE 1956-57* 1/5/86 12/11/73 2/25/11/5/89	1932-33* DATE 2/1/66 12/22/79 12/6/80 12/11/82 2/5/04 12/12/61 1/28/64 2/24/65 11/29/00 1/4/64 12/28/68 1/2/69 1/7/82 11/26/88 12/20/94 DATE 2/1/61 12/12/61 2/1/66 2/11/61 12/12/61 2/1/66 2/11/61 1/2/62 1/3/59 12/10/60 1/4/64 2/24/58 12/22/79 E FG-FGA 25-35 36-49 30-43 36-52 35-52 32-48	FGM 46 46 45 44 43 42 42 42 42 41 41 41 41 FGA 112 103 99 94 91 91 90 90 88 88 88 PCT .800 .735 .698 .692 .673 .667
7. 8. 9. 11. 1. 2. 4. 6. 7. 8. MO 1. 2. 3. 4. 6. 7. 9. 10. 12. 3. 4. 5.	at New Mexico State at Oklahoma State vs. New Mexico state at Southern Miss at Oklahoma State at Arizona WEST POINTS ALLOW OPPONENT Texas A&M-Commerce at Colorado State vs. Sul Ross State Quincy College Hayward State Air Force Texas A&M-Kingsville OPPONENT at Arizona State at Texas Tech at UCF at Fresno State Marshall at New Mexico State at Hawaii at SMU Wake Forest Arizona at San Diego State Jackson State UAB OFFONENT FOT Lewis College Alcorn State New Mexico State New Mexico State Sul Ross State Colorado State Sul Ross State Colorado State Sul Ross State Cardinal Stritch	19 12 3 3 3 12 2 2 12 12 12 12 12 12 12 12 14 11 10 11 11 11 11 11 11 11 11 11 11 11	251-52* 274/58 274/58 274/58 2730/74 22/30/74 22/33 274/55 2723/64 III 177/79 272/72 273/74 2/6/66 273/74 2/9/74 2/1/73 2/21/64 29/82 2/27/56 23/08 277/56 23/08 277/56 23/08 27/7/60 27/60 21/9/94 2/22/06 28/11 DATE 11/26/88 12/19/99 2/24/65 12/18/61 11/29/74 11/29/94	36 37 38 39 39 39 40 40 PTS 28 29 29 29 30 30 32 34 35 35 35 9TS 119 117 109 108 108 107 104 103 100 100 100 100 100 100 100 100 MARGIN 62 60 56 53 52 52	1. 3. 4. 5. 6. 10. MCC 1. 2. 3. 4. 5. 7. 10. BE: 1. 2. 3. 4. 5.	Johnson Floormen date available OPONENT VS. New Mexico State VS. Illinois Tech at Assumption (n) VS. Roosevelt VS. Rice VS. Missouri State VS. Missouri State VS. Arkansas-Pine Bluff VS. Western New Mexico VS. Montana State (n) VS. Tahoe Paradise VS. Fort Lewis VS. Fort Lewis VS. Cardinal Stritch OST FIELD GOAL ATTOPPONENT VS. New Mexico VS. West Texas A&M VS. New Mexico State at New Mexico State VS. West Texas A&M VS. New Mexico State VS. Western New Mexico VS. Sul Ross State VS. Western New Mexico VS. West Texas A&M VS. New Mexico VS. West Texas A&M VS. New Mexico VS. West Texas A&M VS. Hardin-Simmons VS. Midwestern State VS. Wabash at FIU VS. Utah VS. Regis VS. Colorado State	66-24 RCENTAG. DATE 1956-57* 1/5/87 12/1/86 12/11/73 2/25/17 1/5/89 12/20/82 1/24/89	1932-33* DATE 2/1/66 12/22/79 12/6/80 12/11/82 2/5/04 12/12/61 1/28/64 2/24/65 11/29/00 1/4/64 12/28/68 11/269 1/7/82 11/2669 1/7/82 11/2661 12/12/61 12/12/61 12/12/61 12/1/66 2/11/66 2/11/66 2/11/66 1/4/64 2/24/58 12/22/79 FOFEA 25-35 36-49 30-43 36-52 35-52 32-48 35-53 31-47	F6M 46 46 45 44 43 42 42 42 41 41 41 41 41 91 90 90 88 88 PCT 800 .735 .698 .692 .673 .667 .660
7. 8. 9. 11. FEI 1. 2. 4. 6. 7. 8. MO 1. 2. 3. 4. 6. 7. 9. 10. BIG 1. 2. 3. 4. 5. 7.	at New Mexico State at Oklahoma State vs. New Mexico state at Southern Miss at Oklahoma State at Arizona WEST POINTS ALLOW IPPONENT IPPONENT IPPONENT ALLOW IPPONENT	19 12 3 3 3 12 2 2 12 12 12 12 12 12 12 12 14 11 12 14 11 12 14 11 12 2 2 2	251-52* 274/58 274/58 274/58 2730/74 270/33 275/5/55 2723/64 III 277/79 272/72 271/4 276/66 277/56 2723/68 2721/64 29/74 27/756 2723/68 2727/56 2723/68 2727/56 2723/68 2727/56 2723/68 277/60 27/40 27/20/60 27/40 27/20/60 27/40	36 37 38 39 39 39 40 40 PTS 28 29 29 30 30 32 34 35 35 35 PTS 119 117 109 108 108 107 104 104 103 100 100 100 100 100 MARGIN 62 60 56 53 52 52 51	1. 3. 4. 5. 6. 10. MCC 1. 2. 3. 4. 5. 7. 10. BE: 6. 7. 9.	Johnson Floormen date available DST FIELD GOALS OPPONENT vs. New Mexico State vs. Illinois Tech at Assumption (n) vs. Roosevelt vs. Rice vs. St. Michael's College vs. Missouri State vs. Arkansas-Pine Bluff vs. Western New Mexico vs. Montana State (n) vs. Tahoe Paradise vs. Fort Lewis vs. Fort Lewis vs. Cardinal Stritch DST FIELD GOAL ATT OPPONENT vs. New Mexico State at New Mexico State vs. Western New Mexico vs. Sul Ross State vs. New Mexico vs. Western New Mexico vs. West Texas A&M vs. Illinois Tech ST FIELD GOAL PER OPPONENT vs. New Mexico vs. Hardin-Simmons vs. Midwestern State vs. Wabash at FIU vs. Utah vs. Regis vs. Colorado State at Oregon State	66-24 RCENTAG. DATE 1956-57* 1/5/57 12/1/86 12/11/73 2/25/17 1/5/89 12/20/82 1/24/89 2/4/86	1932-33* DATE 2/1/66 12/22/79 12/6/80 12/11/82 2/5/04 12/12/61 1/28/64 2/24/65 11/29/00 1/4/64 12/28/68 1/2/69 1/7/82 11/26/88 12/20/94 DATE 2/1/61 12/12/61 2/27/61 2/1/66 2/11/66 2/11/66 1/1/62 1/1/62 1/1/69 1/1/69 1/1/69 1/1/69 1/2/24/58 12/22/79 E FG-FGA 25-35 36-49 30-43 36-52 35-52 32-48 35-53 31-47 26-40	F6M 46 46 45 44 43 42 42 42 42 41 41 41 41 41 91 90 90 88 88 PCT 800 .735 .698 .692 .673 .660 .660
7. 8. 9. 11. 1. 2. 4. 6. 7. 8. MO 1. 2. 3. 4. 6. 7. 9. 10. 12. 3. 4. 5.	at New Mexico State at Oklahoma State vs. New Mexico tat Southern Miss at Oklahoma State at Arizona WEST POINTS ALLOW OPPONENT at Wyoming vs. Northwestern Wayland Babtist Texas A&M-Commerce at Colorado State vs. Sul Ross State Quincy College Hayward State Air Force Texas A&M-Kingsville OFT POINTS ALLOWED OPPONENT at Arizona State at Texas Tech at UCF at Fresno State Marshall at New Mexico State at Hawaii at SMU Wake Forest Arizona at San Diego State Jackson State UAB GEST WINS OPPONENT Fort Lewis College Alcorn State New Mexico State Sul Ross State Cardinal Stritch Eastern New Mexico New Mexico Highlands	19 12 3 3 3 12 2 2 12 12 12 12 12 12 12 12 12 14 11 12 2 1/ 11 12 2 2 2 1/ 11 12 1/ 11 12 1/ 11 12 1/ 11 12 1/ 11 12 1/ 11 12 1/ 11 12 1/ 11 12 1/ 11 12 1/ 11 12 1/ 11 12 1/ 11 12 1/ 11 12 1/ 11 12 12 14 11 107-51 191-38 84-32 113-61 89-38 89-39	251-52* 2/4/58 2/4/58 2/4/58 2/30/74 2/30/74 2/20/13 2/5/5/55 2/23/64 IIE 1/17/79 2/2/72 2/3/74 2/6/66 21/82 2/21/64 29/82 2/27/81 IIE 9/82 2/27/86 23/08 2/17/01 2/4/66 21/09 2/2/66 23/08 21/19/94 22/06 23/08 21/1/61 27/66 23/08 21/1/61 27/66 23/08 21/1/61 27/66 23/08 21/1/61 27/66 23/08 21/1/65 21/18/61 21/20/94 22/24/65 22/18/61 21/29/94 21/4/65 2/10/62	36 37 38 39 39 39 40 40 PTS 28 29 29 30 30 30 32 34 35 35 35 PTS 119 117 109 108 108 108 107 104 103 100 100 100 100 100 100 100 100 100	1. 3. 4. 5. 6. 10. MCC 1. 2. 3. 4. 5. 7. 10. BEE: 6. 7. 9. 10.	Johnson Floormen date available DST FIELD GOALS DPONENT vs. New Mexico State vs. Illinois Tech at Assumption (n) vs. Roosevelt vs. Rice vs. Michael's College vs. Missouri State vs. New Mexico State vs. Arkansas-Pine Bluff vs. Western New Mexico vs. Montana State (n) vs. Tahoe Paradise vs. Fort Lawis vs. Cardinal Stritch DST FIELD GOAL ATT DPONENT vs. Pasadena vs. St. Michael's College vs. West Texas A&M vs. New Mexico State at New Mexico State at New Mexico State vs. Western New Mexico vs. Sul Ross State vs. New Mexico vs. Western New Mexico vs. Hardin-Simmons vs. Midwestern State vs. Wabash at FIU vs. Utah vs. Regis vs. Colorado State at Oregon State at Utah	66-24 RCENTAG DAIE 1956-57* 1/5/57 12/1/86 12/11/73 2/25/17 1/5/89 12/20/82 1/24/89 2/4/86 1/4/82	1932-33* DATE 2/1/66 12/22/79 12/6/80 12/11/82 2/5/04 12/12/61 1/28/64 2/24/65 11/29/00 1/4/64 12/28/68 1/2/69 1/7/82 11/26/88 12/20/94 DATE 2/1/61 12/12/61 2/1/66 2/11/61 12/12/62 1/3/59 12/10/60 1/4/64 2/24/58 12/22/79 E F6-FGA 25-35 36-49 30-43 36-52 35-52 32-48 35-53 31-47 26-40 24-37	F6M 46 46 45 44 43 42 42 42 41 41 41 41 41 91 90 90 88 88 PCT 800 .735 .698 .692 .673 .667 .660
7. 8. 9. 11. FEI 1. 2. 4. 6. 7. 8. MO 1. 2. 3. 4. 6. 7. 9. 10. BIG 1. 2. 3. 4. 5. 7.	at New Mexico State at Oklahoma State vs. New Mexico state at Southern Miss at Oklahoma State at Arizona WEST POINTS ALLOW DPDNENI at Wyoming vs. Northwestern Wayland Babtist Texas A&M-Commerce at Colorado State vs. Sul Ross State Quincy College Hayward State Air Force Texas A&M-Kingsville ST POINTS ALLOWED DPONENI at Arizona State at Texas Tech at UCF at Fresno State Marshall at New Mexico State at Hawaii at SMU Wake Forest Arizona at San Diego State Jackson State UAB GEST WINS DPONENI Fort Lewis College Alcorn State New Mexico State Colorado State Sul Ross State Cardinal Stritch Eastern New Mexico New Mexico Highlands Arkansas-Pine Bluff Louisiana College	19 12 3 3 3 12 2 2 12 12 12 12 12 12 12 12 14 11 12 14 11 12 2 2 14 11 12 14 11 12 14 11 12 14 11 12 14 11 12 14 11 11 12 14 11 11 12 14 11 107-51 191-38 84-32 113-61 89-38 89-39 110-60 100-50	251-52* 274/58 274/58 274/58 2730/74 270/38 2730/74 270/38 275/55 2723/64 IIIE 277/79 272/72 273/74 276/66 277/56 2723/64 277/56 2723/68 2727/56 2723/68 2727/56 2723/68 2727/56 273/68 277/60 277/60 277/60 277/60 277/60 277/60 277/60 277/60 277/60 277/60 277/60 277/60 277/60 27/60 27/60 27/4/65 27/0/62 27/9/9/0 27/4/65 27/0/62 27/9/9/0 27/4/65 27/0/62 27/9/90 27/4/65	36 37 38 39 39 39 40 40 PTS 28 29 29 30 30 32 34 35 35 35 PTS 119 117 109 108 108 107 104 104 103 100 100 100 100 100 MARGIN 62 60 56 53 52 52 51	1. 3. 4. 5. 6. 10. MCC 1. 2. 3. 4. 5. 7. 10. BEE: 6. 7. 9. 10.	Johnson Floormen date available DST FIELD GOALS DPONENT vs. New Mexico State vs. Illinois Tech at Assumption (n) vs. Roosevelt vs. Rice vs. Michael's College vs. Missouri State vs. New Mexico State vs. Arkansas-Pine Bluff vs. Western New Mexico vs. Montana State (n) vs. Tahoe Paradise vs. Fort Lewis vs. Cardinal Stritch DST FIELD GOAL ATT DPONENT vs. Pasadena vs. St. Michael's College vs. West Texas A&M vs. New Mexico State at New Mexico State at New Mexico State vs. Western New Mexico vs. Sul Ross State vs. Western New Mexico vs. Hardin-Simmons vs. Midwestern State vs. Wabash at FIU vs. Utah vs. Regis vs. Colorado State at Oregon State at Utah ST FIELD GOAL PERO ST FIELD GOAL PERO ST FIELD GOAL PERO OFFICENCY VS. Wabash AT FIU VS. Utah VS. Regis VS. Colorado State at Oregon State at Utah ST FIELD GOAL PERO ST FIELD GOAL PERO OFFICENCY VS. TIELD GOAL PERO OFFICENCY OFFICENCY VS. TIELD GOAL PERO OFFICENCY VS. TIELD GOAL PERO	66-24 RCENTAG ONE 1956-57* 1/5/57 12/1/86 12/11/73 2/25/17 1/5/89 12/20/82 1/24/89 2/4/86 1/4/82 EENTAGE	1932-33* DATE 2/1/66 12/22/79 12/6/80 12/11/82 2/5/04 12/12/61 1/28/64 2/24/65 11/29/00 1/4/64 12/28/68 1/2/69 1/7/82 11/26/88 12/20/94 DATE 2/1/61 12/12/61 2/27/61 2/1/66 2/1/61 1/2/62 1/3/59 12/10/60 1/4/64 2/24/58 12/22/79 E FF-FGA 25-35 36-49 30-43 36-52 32-48 35-52 32-48 35-53 31-47 26-40 24-37 IST HALF	FGM 46 46 45 44 43 42 42 42 42 41 41 41 41 41 41 99 99 99 99 99 88 88 PCT 88 88 PCT 660 660 660 660 660 6649
7. 8. 9. 11. 1. 2. 4. 6. 7. 8. MO 1. 2. 3. 4. 6. 7. 9. 10. 1. 2. 3. 4. 4. 5. 7. 8. 11.	at New Mexico State at Oklahoma State vs. New Mexico state at Southern Miss at Oklahoma State at Arizona WEST POINTS ALLOW DPONENI at Wyoming vs. Northwestern Wayland Babtist Texas A&M-Commerce at Colorado State vs. Sul Ross State Quincy College Hayward State Air Force Texas A&M-Kingsville DET POINTS ALLOWED DPONENI at Arizona State at Texas Tech at UCF at Fresno State Marshall at New Mexico State at Hawaii at SMU Wake Forest Arizona at San Diego State Jackson State UAB DEST WINS DPONENI Fort Lewis College Alcorn State VAB UAB SEST WINS DPONENI Fort Lewis College Alcorn State New Mexico State Colorado State Sul Ross State Cardinal Stritch Eastern New Mexico New Mexico Highlands Arkansas-Pine Bluff Louisiana College St. Michael's	19 12 3 3 3 12 2 2 12 12 12 12 12 12 12 12 12 14 11 12 2 1/ 11 12 2 1/ 11 12 1/ 11 12 1/ 11 12 1/ 11 12 1/ 11 12 1/ 11 12 1/ 11 12 1/ 11 12 1/ 11 12 1/ 11 12 1/ 11 12 1/ 11 12 1/ 11 12 1/ 11 12 1/ 11 12 1/ 11 10 11 11 10 11 11 10 11 11 10 11 11	251-52* 274/58 274/58 274/58 2730/74 2730/74 2730/74 272/55 272/66 2774 277/66 277/67 27/27/66 277/67 27/27/66 277/67 27/27/62 27/27/62	36 37 38 39 39 39 40 40 PTS 28 29 29 30 30 30 32 34 35 35 35 PTS 119 117 109 108 108 108 107 104 103 100 100 100 100 100 100 100 100 100	1. 3. 4. 5. 6. 10. MCC 1. 2. 3. 4. 5. 7. 10. BES 1. 1. 1. 1. 2. 3. 4. 5. 6. 7.	Johnson Floormen date available DST FIELD GOALS DPONENT VS. New Mexico State vs. Illinois Tech at Assumption (n) vs. Roosevelt vs. Rice vs. St. Michael's College vs. Missouri State vs. New Mexico State vs. Arkansas-Pine Bluff vs. Western New Mexico vs. Montana State (n) vs. Tahoe Paradise vs. Fort Lewis vs. Cardinal Stritch DST FIELD GOAL ATT DPONENT Vs. Pasadena vs. St. Michael's College vs. West Texas A&M vs. New Mexico State at New Mexico State at New Mexico State vs. Western New Mexico vs. Sul Ross State vs. New Mexico vs. Western New Mexico vs. West Texas A&M vs. Illinois Tech ST FIELD GOAL PER DPONENT Vs. New Mexico vs. Hardin-Simmons vs. Midwestern State vs. Wabash at FIU vs. Utah vs. Regis vs. Colorado State at Oregon State at Utah ST FIELD GOAL PER DPONENT TIELD GOAL PER DPONENT THELD GOAL PER DER THELD GOAL PER DER THELD GOAL PER THELD GOAL PER DER THELD GOAL PER DER THELD GOAL PER THELD GOAL PER DER THELD GOAL PER THELD G	66-24 RCENTAG DATE 1956-57** 1/5/89 12/20/82 1/24/86 1/4/82 PATTAGE 1 DATE 2/27/16	1932-33* DATE 2/1/66 12/22/79 12/6/80 12/11/82 2/5/04 12/12/61 1/28/64 2/24/65 11/29/00 1/4/64 12/28/68 1/2/69 1/7/82 11/26/88 12/20/94 DATE 2/1/61 12/12/61 2/1/66 2/11/66 2/11/66 1/2/62 1/3/59 12/10/60 1/4/64 2/24/58 12/22/79 E FHGA 25-35 36-49 30-43 36-52 35-52 35-52 35-52 35-52 35-52 35-48 35-53 31-47 26-40 24-37 IST HALF FHGA 21-28	F6M 46 46 45 44 43 42 42 42 42 41 41 41 41 41 91 90 90 88 88 PCT 800 .735 .698 .692 .673 .660 .660
7. 8. 9. 11. FEI 1. 2. 4. 6. 7. 8. MOO 1. 2. 3. 4. 6. 7. 9. 10. BIG 1. 2. 3. 4. 5. 7. 8.	at New Mexico State at Oklahoma State vs. New Mexico state at Southern Miss at Oklahoma State at Arizona WEST POINTS ALLOW DPDNENI at Wyoming vs. Northwestern Wayland Babtist Texas A&M-Commerce at Colorado State vs. Sul Ross State Quincy College Hayward State Air Force Texas A&M-Kingsville ST POINTS ALLOWED DPONENI at Arizona State at Texas Tech at UCF at Fresno State Marshall at New Mexico State at Hawaii at SMU Wake Forest Arizona at San Diego State Jackson State UAB GEST WINS DPONENI Fort Lewis College Alcorn State New Mexico State Colorado State Sul Ross State Cardinal Stritch Eastern New Mexico New Mexico Highlands Arkansas-Pine Bluff Louisiana College	19 12 3 3 3 12 2 2 12 12 12 12 12 12 12 12 14 11 12 14 11 12 2 2 14 11 12 14 11 12 14 11 12 14 11 12 14 11 12 14 11 11 12 14 11 11 12 14 11 107-51 191-38 84-32 113-61 89-38 89-39 110-60 100-50	251-52* 274/58 274/58 274/58 2730/74 270/38 2730/74 270/38 275/55 2723/64 IIIE 277/79 272/72 273/74 276/66 277/56 2723/64 277/56 2723/68 2727/56 2723/68 2727/56 2723/68 2727/56 273/68 277/60 277/60 277/60 277/60 277/60 277/60 277/60 277/60 277/60 277/60 277/60 277/60 277/60 27/60 27/60 27/4/65 27/0/62 27/9/9/0 27/4/65 27/0/62 27/9/9/0 27/4/65 27/0/62 27/9/90 27/4/65	36 37 38 39 39 39 40 40 PTS 28 29 29 29 30 30 32 34 35 35 35 35 PTS 119 117 109 108 108 107 104 103 100 100 100 100 100 100 100 MARGIN 62 60 56 53 52 52 51 50 50	1. 3. 4. 5. 6. 10. MCC 1. 2. 3. 4. 5. 7. 10. BES	Johnson Floormen date available OPONENT VS. New Mexico State vs. Illinois Tech at Assumption (n) vs. Roosevelt vs. Rice vs. St. Michael's College vs. Missouri State vs. Arkansas-Pine Bluff vs. Western New Mexico vs. Montana State (n) vs. Tahoe Paradise vs. Fort Lewis vs. Fort Lewis vs. Cardinal Stritch DST FIELD GOAL ATT OPPONENT VS. Western New Mexico vs. West Texas A&M vs. New Mexico State at New Mexico State vs. West Texas A&M vs. New Mexico State vs. Western New Mexico vs. Sul Ross State vs. Western New Mexico vs. West Texas A&M vs. Illinois Tech ST FIELD GOAL PER OPPONENT VS. New Mexico vs. Hardin-Simmons vs. Midwestern State vs. Wabash at FIU vs. Utah vs. Regis vs. Colorado State at Oregon State at Utah ST FIELD GOAL PER OPPONENT	66-24 RCENTAG. DATE 1956-57* 1/5/87 12/1/86 12/11/73 2/25/17 1/5/89 12/20/82 1/4/89 1/4/82 ENTAGE I	1932-33* DATE 2/1/66 12/22/79 12/6/80 12/11/82 2/5/04 12/12/61 1/28/64 2/24/65 11/29/00 1/4/64 12/28/68 12/20/94 DATE 2/1/66 12/12/61 12/12/61 12/12/61 2/1/66 2/11/66 12/12/61 2/1/66 1/4/64 2/24/58 12/20/94 E FG-FGA 25-35 36-49 30-43 36-52 35-52 32-48 35-53 31-47 26-40 24-37 IST HALF FG-FGA	FGM 46 46 45 44 43 42 42 42 42 41 41 41 41 41 41 91 90 90 88 88 PCT .800 .735 .698 .692 .673 .667 .660 .650 .649 PCT







TEAM SINGLE-GAME RECORDS

4.	vs. Colorado State	1/24/89	18-25	.720	MO:	ST FREE THROWS			
6.	vs. Boise State vs. Midwestern State	1/25/03 11/29/75	18-25 23-32	.720 .719	1.	OPPONENT vs. Sul Ross State	DATE	24/03	FTM
7.	vs. Arkansas-Pine Bluff	12/29/11	20-28	.714	2.	vs. Arizona State		7/70	41 40
	vs. East Carolina	1/18/12	15-21	.714	3.	vs. Tulsa (n)	3/1	5/85	39
9. 10.	vs. Rice at Colorado	2/5/04 12/13/75	24-34 18-26	.706 .692	4.	vs. Missouri vs. New Mexico State		23/69 0/02	38 38
10.	at Wyoming	3/8/86	18-26	.692	6.	vs. North Texas		0/02 29/56	37
	vs. Boston College	12/28/87	18-26	.692		vs. New Mexico State	12/	18/04	37
	vs. Sam Houston State vs. Delaware State	12/23/89 11/21/04	18-26 18-26	.692 .692	8.	vs. Kentucky (n) at BYU		9/66 /97	36 36
BES	T FIELD GOAL PER	, , -		.092		vs. Jackson State		797 24/98	36
	OPPONENT	DATE	FG-FGA	PCT	MO:	ST FREE THROW A	TTEMPTS		_
1.	at San Diego State vs. New Mexico	1/27/79	11-13	.846		OPPONENT (a)	DATE		FTA
2. 3.	at Utah	1/22/83 1/4/82		.842 .824	1.	vs. Tulsa (n) vs. Sul Ross State		5/85 24/03	55 55
4.	at Oregon State	2/4/86	14-17	.823	3.	at UNLV	12/	8/80	52
5. 6.	vs. Florida Tech at New Mexico State	12/15/78 11/27/95	18-23	.797	4.	vs. McMurry		9/54	50
7.	vs. Arkansas-Pine Bluff	11/2//95	10-23 17-22	.783 .773		vs. Belhaven vs. East Carolina		27/94 3/08	50 50
8.	vs. Marshall	3/2/11	16-21	.762	7.	vs. New Mexico State	2/2	0/02	49
9. 10.	vs. Tulsa vs. Colorado State	1/8/05 1/15/83	19-25	.760	8.	vs. Arizona State		7/70	48
10.	vs. New Mexico State	1/6/00	15-20	.750 .750	10.	at Southern Miss vs. Loyola (New Orleans)		1/06 14/15	48 47
	VEST FG PERCEN			10		T FREE THROW PI			-11
(SI	NCE 1950)	DATE	FO FOA	207		NIMUM 10 ATTEM	IPTS)		
1.	OPPONENT Eastern New Mexico	DATE 12/4/65	FG-FGA 10-48	PCT .208	1.	OPPONENT at Hardin-Simmons	DATE 3/2/59	FT-FTA	PCT
2.	vs. Hayward State	12/4/05	11-52	.212	1.	vs. Oklahoma Christian	3/2/59 12/3/69	15-15 15-15	1.000 1.000
	William & Mary	12/29/64	14-66	.212		vs. Sul Ross State	12/5/20	13-13	1.000
5.	Sul Ross State vs. Abilene Christian	11/29/74 12/3/66	11-52 17-79	.212 .215		vs. Arizona State at Boise State	1/13/77 1/1/05	11-11 10-10	1.000 1.000
6.	Texas A&M-Commerce	12/6/66	9-41	.220	6.	vs. Fresno State	2/10/05	26-27	.963
7.	Colorado State	12/18/61	17-74	.230	7.	vs. Washington State	12/9/18	21-22	.955
9.	Jacksonville State South Dakota	12/18/95 12/21/65	14-61 15-65	.230 .231	8.	vs. New Mexico State vs. Missouri	1/23/71	20-21 38-40	.952
9. 10.	Quincy	12/1/73	11-47	.234	9. 10.	vs. Missouri vs. Fresno State	12/23/69 2/24/94	38-40 15-16	.950 .938
HIG	HEST FG PERCEN	ITAGE ALLO				vs. Southern	12/17/11	15-16	.938
	OPPONENT	DATE - //O-	FG-FGA	PCT	12.	vs. Southern Cal College vs. New Mexico	11/25/95 2/20/97	14-15 28-30	.933 .933
1. 2.	vs. North Carolina St. (n) at Hawaii	3/17/85 1/21/89	30-41 34-48	.731 .708		at NM State	12/3/19	14-15	.933
3.	at UCF	1/23/08	40-57	.702	MO:	ST REBOUNDS			
4.	at Arizona	2/4/57	39-56	.696		OPPONENT		ATE (2)	REB
5.	Utah at Wyoming	2/9/79 1/17/87	30-45 30-45	.667 .667	1. 2.	vs. Western New Mexico vs. Hardin-Simmons		/4/64 /25/61	79 77
	at Arizona	12/16/95	32-48	.667		vs. West Texas A&M		/18/63	77
8.	New Mexico	1/26/85	27-42	.643	4.	vs. Wayland Baptist		2/3/62	76
	Wyoming (n) Utah	3/12/88 1/30/97	27-42 27-42	.643 .643	5. 6.	vs. Eastern New Mexico vs. St. Michael's College		/15/61 2/12/61	74 72
MO	ST 3-POINT FIELD	, - ,	-1 1-		0.	vs. Missouri State		/28/64	72
	OPPONENT		DATE	3FG	8.	vs. West Texas A&M		/27/61	69
1.	Southern Miss vs. UT-Permian Basin		1/8/22 11/22/03	15		vs. Colorado State vs. New Mexico State		2/18/61 /24/64	69 69
	vs. East Carolina		2/13/10	15 15	MO:	ST ASSISTS	-	/ 14/ 04	33
	at New Mexico		12/7/16	15		OPPONENT	DATE		AST
5.	vs. New Mexico State at BYU		12/6/93 1/26/95	14 14	1.	vs. BYU vs. UT-Permian Basin		/74 21/05	29 29
	vs. Arkansas-Pine Bluff		11/29/00	14		vs. East Carolina		3/10	29 29
	vs. Lipscomb		3/14/06	14		vs. Louisiana College	11/	2/16	29
	vs. Texas State at Texas Southern		12/19/06 12/29/07	14 14	5.	vs. Rider vs. Arkansas-Pine Bluff		21/87	28 28
	vs. James Madison (n)		12/29/08				11 /		
				14		vs. Arkansas-Monticello	11/: 11/:		28
MU	CT C COLLT CICIO			14	8.	vs. Arkansas-Monticello vs. Roosevelt	11/1 12/	.6/01 11/82	28 27
	ST 3-POINT FIELD OPPONENT	ATTEMPTS			8.	vs. Arkansas-Monticello vs. Roosevelt vs. Rice	11/1 12/ 2/5	.6/01 11/82 /04	28 27 27
1.	OPPONENT at Southern Miss	ATTEMPTS	DATE 1/31/07	3FA 37		vs. Arkansas-Monticello vs. Roosevelt vs. Rice vs. Lipscomb	11/1 12/ 2/5	.6/01 11/82	28 27
1. 2.	OPPONENT at Southern Miss at Colorado State	ATTEMPTS	DATE 1/31/07 2/18/95	3FA 37 34		vs. Arkansas-Monticello vs. Roosevelt vs. Rice	11/1 12/ 2/5	.6/01 11/82 /04 4/06	28 27 27
2.	opponent at Southern Miss at Colorado State vs. Samford	ATTEMPTS	DATE 1/31/07 2/18/95 12/14/98	3FA 37 34 34	MO :	vs. Arkansas-Monticello vs. Roosevelt vs. Rice vs. Lipscomb ST BLOCKS OPPONENT vs. Fort Lewis	11/: 12/ 2/5 3/1 DATE 11/:	.6/01 11/82 /04 4/06	28 27 27 27 27 BLK 16
	at Southern Miss at Colorado State vs. Samford vs. James Madison (n) vs. UTSA	ATTEMPTS	DATE 1/31/07 2/18/95 12/14/98 12/29/08 1/15/20	3FA 37 34	1. 2.	vs. Arkansas-Monticello vs. Roosevelt vs. Rice vs. Lipscomb ST BLOCKS OPPONENT vs. Fort Lewis vs. Cleveland State	11/: 12/ 2/5 3/1 DATE 11/:	.6/01 11/82 /04 4/06 26/88 29/88	28 27 27 27 27 BLK 16 15
2.	at Southern Miss at Colorado State vs. Samford vs. James Madison (n) vs. UTSA vs. New Mexico	ATTEMPTS	DATE 1/31/07 2/18/95 12/14/98 12/29/08 1/15/20 1/2/08	3FA 37 34 34 33 33 33	MO :	vs. Arkansas-Monticello vs. Roosevelt vs. Rice vs. Lipscomb ST BLOCKS OPPONENT vs. Fort Lewis vs. Cleveland State vs. Memphis (n) vs. Sam Houston State	11/: 12/ 2/5 3/1 DATE 11/: 12/ 12/ 12/	.6/01 11/82 /04 4/06 26/88 29/88 16/77 23/89	28 27 27 27 27 BLK 16
2. 4.	at Southern Miss at Colorado State vs. Samford vs. James Madison (n) vs. UTSA vs. New Mexico at UTSA	ATTEMPTS	DATE 1/31/07 2/18/95 12/14/98 12/29/08 1/15/20 1/2/08 1/18/20	3FA 37 34 34 33 33 32 32	1. 2.	vs. Arkansas-Monticello vs. Roosevelt vs. Rice vs. Lipscomb ST BLOCKS OPPONENT vs. Fort Lewis vs. Cleveland State vs. Memphis (n) vs. Sam Houston State vs. Utah	11/: 12/ 2/s 3/1 DATE 11/: 12/ 12/ 2/1	6/01 11/82 /04 4/06 26/88 29/88 16/77 23/89 5/90	28 27 27 27 27 BIK 16 15 13 13
2. 4.	at Southern Miss at Colorado State vs. Samford vs. James Madison (n) vs. UTSA vs. New Mexico	ATTEMPTS	DATE 1/31/07 2/18/95 12/14/98 12/29/08 1/15/20 1/2/08	3FA 37 34 34 33 33 33	1. 2. 3.	vs. Arkansas-Monticello vs. Roosevelt vs. Rice vs. Lipscomb ST BLOCKS OPPOMENT vs. Fort Lewis vs. Cleveland State vs. Memphis (n) vs. Sam Houston State vs. Utah vs. Abilene Christian	11/: 12/ 2/: 3/1 DATE 11/: 12/ 12/ 12/ 2/11	6/01 11/82 /04 4/06 26/88 29/88 16/77 23/89 5/90	28 27 27 27 27 BLK 16 15 13 13 12 12
2. 4.	at Southern Miss at Colorado State vs. Samford vs. James Madison (n) vs. UTSA vs. New Mexico at UTSA vs. Southern Miss vs. Benedictine Mesa vs. Arkansas-Pine Bluff	ATTEMPTS	DATE 1/31/07 2/18/95 12/14/98 12/29/08 1/15/20 1/2/08 1/18/20 3/1/20 12/20/20 11/29/00	3FA 37 34 34 33 33 32 32 32 32 32	1. 2. 3.	vs. Arkansas-Monticello vs. Roosevelt vs. Rice vs. Lipscomb ST BLOCKS OPPONENT vs. Fort Lewis vs. Cleveland State vs. Memphis (n) vs. Sam Houston State vs. Utah	11/: 12/ 2/s 3/1 DATE 11/: 12/ 12/ 12/ 12/ 1/1 11/:	6/01 11/82 /04 4/06 26/88 29/88 16/77 23/89 5/90 18/93 5/14	28 27 27 27 28 81K 16 15 13 13
2.4.6.10.	at Southern Miss at Colorado State vs. Samford vs. James Madison (n) vs. UTSA vs. New Mexico at UTSA vs. Southern Miss vs. Benedictine Mesa vs. Arkansas-Pine Bluff vs. Northern Arizona	ATTEMPTS	DATE 1/31/07 2/18/95 12/14/98 12/29/08 1/15/20 1/2/08 1/18/20 3/1/20 12/20/20 11/29/00 12/17/16	3FA 37 34 34 33 33 32 32 32 32 32 31	1. 2. 3. 5.	vs. Arkansas-Monticello vs. Roosevelt vs. Rice vs. Lipscomb ST BLOCKS OPPOMEN vs. Fort Lewis vs. Cleveland State vs. Memphis (n) vs. Sam Houston State vs. Utah vs. Abilene Christian at Middle Tennessee vs. New Mexico State at Wyoming	11/: 12/ 2/g 3/1 DATE 11/: 12/ 12/ 12/ 12/ 1/1 11/: 2/2	6/01 11/82 /04 4/06 26/88 29/88 16/77 23/89 5/19 18/93 5/14 27/89	28 27 27 27 27 8LK 16 15 13 13 12 12 12 12
4.6.	at Southern Miss at Colorado State vs. Samford vs. James Madison (n) vs. UTSA vs. New Mexico at UTSA vs. Southern Miss vs. Benedictine Mesa vs. Arkansas-Pine Bluff vs. Northern Arizona vs. New Mexico State at New Mexico State	ATTEMPTS	DATE 1/31/07 2/18/95 12/14/98 12/29/08 1/15/20 1/2/08 1/18/20 3/1/20 12/20/20 11/29/00 12/17/16 12/7/92 11/30/96	3FA 37 34 34 33 33 32 32 32 32 32 31 31 31 30	1. 2. 3. 5.	vs. Arkansas-Monticello vs. Roosevelt vs. Rice vs. Lipscomb ST BLOCKS OPPONENT vs. Fort Lewis vs. Cleveland State vs. Memphis (n) vs. Sam Houston State vs. Utah vs. Abilene Christian at Middle Tennessee vs. New Mexico State at Wyoming vs. Houston Baptist	11/: 12/: 2/: 3/1 DATE 11/: 12/: 12/: 12/: 12/: 11/: 11/: 2/: 2/: 11/: 11	6/01 11/82 /04 4/06 26/88 29/88 66/77 23/89 5/90 18/93 5/14 27/89 8/91 80/91	28 27 27 27 27 8LK 16 15 13 13 12 12 12 12 11 11
 4. 6. 10. 12. 	at Southern Miss at Colorado State vs. Samford vs. James Madison (n) vs. UTSA vs. New Mexico at UTSA vs. Southern Miss vs. Benedictine Mesa vs. Arkansas-Pine Bluff vs. Northern Arizona vs. New Mexico State at New Mexico State at Syracuse	ATTEMPTS	DATE 1/31/07 2/18/95 12/14/98 12/29/08 1/15/20 1/2/08 1/18/20 3/1/20 11/29/00 12/17/16 12/7/92 11/30/96 11/12/06	3FA 37 34 34 33 33 32 32 32 32 32 31 31	1. 2. 3. 5.	vs. Arkansas-Monticello vs. Roosevelt vs. Rice vs. Lipscomb ST BLOCKS OPPONENT vs. Fort Lewis vs. Cleveland State vs. Memphis (n) vs. Sam Houston State vs. Utah vs. Abilene Christian at Middle Tennessee vs. New Mexico State at Wyoming vs. Houston Baptist vs. New Mexico State vs. Rice	11/: 12/ 2/5 3/1 DATE 11/: 12/ 12/ 12/ 1/1 11/: 12/ 2/2 11/: 12/ 2/2	6/01 11/82 /04 4/06 26/88 29/88 16/77 23/89 5/90 18/93 5/14 27/89 8/91 8/91 7/91	28 27 27 27 27 8LK 16 15 13 12 12 12 12 11 11 11
 4. 6. 10. 12. 	at Southern Miss at Colorado State vs. Samford vs. James Madison (n) vs. UTSA vs. New Mexico at UTSA vs. Southern Miss vs. Benedictine Mesa vs. Arkansas-Pine Bluff vs. Northern Arizona vs. New Mexico State at New Mexico State at Syracuse	ATTEMPTS	DATE 1/31/07 2/18/95 12/14/98 12/29/08 1/15/20 1/2/08 1/18/20 3/1/20 11/29/00 12/17/16 12/7/92 11/30/96 11/12/06	3FA 37 34 34 33 33 32 32 32 32 32 31 31 31 30	1. 2. 3. 5. 8.	vs. Arkansas-Monticello vs. Roosevelt vs. Rice vs. Lipscomb ST BLOCKS OPPONENT vs. Fort Lewis vs. Cleveland State vs. Memphis (n) vs. Sam Houston State vs. Utah vs. Abilene Christian at Middle Tennessee vs. New Mexico State at Wyoming vs. Houston Baptist vs. New Mexico State vs. New Mexico State vs. New Mexico State vs. Rice vs. Texas Southern	11/: 12/ 2/5 3/1 DATE 11/: 12/ 12/ 12/ 1/1 11/: 12/ 2/2 11/: 12/ 2/2	6/01 11/82 /04 4/06 26/88 29/88 16/77 33/89 5/90 18/93 5/14 27/89 8/91 30/91	28 27 27 27 28 8LK 16 15 13 13 12 12 12 11 11 11
 4. 6. 10. 12. 	at Southern Miss at Colorado State vs. Samford vs. James Madison (n) vs. UTSA vs. New Mexico at UTSA vs. Southern Miss vs. Benedictine Mesa vs. Arkansas-Pine Bluff vs. Northern Arizona vs. New Mexico State at New Mexico State at Syracuse	ATTEMPTS	DATE 1/31/07 2/18/95 12/14/98 12/29/08 1/15/20 1/2/08 1/18/20 3/1/20 11/29/00 12/17/16 12/7/92 11/30/96 11/12/06	3FA 37 34 34 33 33 32 32 32 32 32 31 31 31 30	1. 2. 3. 5. 8.	vs. Arkansas-Monticello vs. Roosevelt vs. Rice vs. Lipscomb ST BLOCKS OPPOMENT vs. Fort Lewis vs. Cleveland State vs. Memphis (n) vs. Sam Houston State vs. Utah vs. Abilene Christian at Middle Tennessee vs. New Mexico State at Wyoming vs. Houston Baptist vs. New Mexico State vs. Rice vs. Rice vs. Texas Southern	11/: 12/: 2/s 3/1 DATE 11/: 12/ 12/ 12/ 12/ 11/: 12/ 2/1 11/: 12/ 2/7 11/:	6/01 11/82 /04 4/06 26/88 29/88 16/77 23/89 5/90 18/93 5/14 27/89 8/91 8/91 7/91	28 27 27 27 28 81K 16 15 13 12 12 12 12 11 11 11 11
2. 4. 6. 10. 12. BE≤ (MINIM 1.	at Southern Miss at Colorado State vs. Samford vs. James Madison (n) vs. UTSA vs. New Mexico at UTSA vs. Southern Miss vs. Benedictine Mesa vs. Arkansas-Pine Bluff vs. Northern Arizona vs. New Mexico State at New Mexico State at Syracuse T. 3-POINT FIELD IUM 10 ATTEMPTS) OPPONENT vs. Middle Tennessee	GOAL PERCA	DATE 1/31/07 2/18/95 12/14/98 12/29/08 1/15/20 1/2/08 1/18/20 3/1/20 12/20/20 11/29/00 12/17/16 12/77/92 11/30/96 11/12/06 ENTAGE 3G-FGA 12-16	37A 37 34 34 33 33 32 32 32 32 31 31 30 30 30 7550	1. 2. 3. 5. 8.	vs. Arkansas-Monticello vs. Roosevelt vs. Rice vs. Lipscomb ST BLOCKS OPPONENT vs. Fort Lewis vs. Cleveland State vs. Memphis (n) vs. Sam Houston State vs. Utah vs. Abilene Christian at Middle Tennessee vs. New Mexico State at Wyoming vs. Houston Baptist vs. How Mexico State vs. Rice vs. Texas Southern ST TURNOVERS OPPONENT	11/: 12/ 2/s 3/1 DATE 11/: 12/ 12/ 12/ 12/ 11/: 12/ 2/1 11/: 2/2 11/: 11/:	6/01 11/82 /04 4/06 26/88 29/88 66/77 33/89 5/90 18/93 3/14 27/89 8/91 30/91 7/91 /02	28 27 27 27 28 81K 16 15 13 13 12 12 12 12 11 11 11 11 11
2. 4. 6. 10. 12. BES (MINIM 1. 2.	AT SOUTHERN MISS AT COLORADO STATE AT SOUTHERN MISS AT COLORADO STATE VS. Samford VS. JUTSA VS. WEYN VS. WEYN VS. SOUTHERN MISS VS. Senedictine Mesa VS. Arkansas-Pine Bluff VS. Northern Arizona VS. New Mexico State AT SYRCUSE THE STATE OF THE DOUBLE STATE THE STATE OF THE STATE OF THE STATE OF THE STATE THE STATE OF TH	GOAL PERC. DATE 1/31/15 12/25/12	DATE 1/31/07 2/18/95 12/14/98 12/29/08 1/15/20 1/2/08 1/18/20 31/120 12/20/20 11/29/00 12/17/16 12/7/92 11/30/96 11/12/06 ENTAGE 3FG-FBA 12-16 9-13	3FA 37 34 34 33 33 32 32 32 32 31 30 30 30 705 PCT .750 .692	1. 2. 3. 5. 8.	vs. Arkansas-Monticello vs. Roosevelt vs. Rice vs. Lipscomb ST BLOCKS OPPOMENT vs. Fort Lewis vs. Cleveland State vs. Memphis (n) vs. Sam Houston State vs. Utah vs. Abilene Christian at Middle Tennessee vs. New Mexico State at Wyoming vs. Houston Baptist vs. New Mexico State vs. Rice vs. Texas Southern ST TURNOVERS OPPOMENT at Indiana vs. Texas Tech	11/: 12/: 2/s 3/1 DATE 11/: 12/: 12/: 12/: 11/: 12/: 11/: 12/: 11/: 12/: 11/: 12/: 11/: 11	6/01 11/82 /04 4/06 26/88 29/88 29/88 5/90 18/93 5/14 27/89 8/91 8/91 8/91 8/91 8/91 8/94 8/96 8/96 8/96 8/97 8/96 8/97 8/96 8/97 8	28 27 27 27 27 27 8LK 16 15 13 13 12 12 12 12 11 11 11 11 11 11 11 11
2. 4. 6. 10. 12. BE≤ (MINIM 1.	at Southern Miss at Colorado State vs. Samford vs. James Madison (n) vs. UTSA vs. New Mexico at UTSA vs. Southern Miss vs. Benedictine Mesa vs. Arkansas-Pine Bluff vs. Northern Arizona vs. New Mexico State at New Mexico State at Syracuse T. 3-POINT FIELD IUM 10 ATTEMPTS) OPPONENT vs. Middle Tennessee	GOAL PERC. DATE 1/31/15 12/25/12 1/13/90	DATE 1/31/07 2/18/95 12/14/98 12/29/08 1/15/20 1/2/08 1/18/20 3/1/20 12/20/20 11/29/00 12/17/16 12/77/92 11/30/96 11/12/06 ENTAGE 3G-FGA 12-16	37A 37 34 34 33 33 32 32 32 32 31 31 30 30 30 7550	1. 2. 3. 5. 8. MOS	vs. Arkansas-Monticello vs. Roosevelt vs. Rice vs. Lipscomb ST BLOCKS OPPONENT vs. Fort Lewis vs. Cleveland State vs. Memphis (n) vs. Sam Houston State vs. Utah vs. Abilene Christian at Middle Tennessee vs. New Mexico State at Wyoming vs. Houston Baptist vs. How Mexico State vs. Rice vs. Texas Southern ST TURNOVERS OPPONENT at Indiana vs. Texas Tech at New Mexico State	11/: 12/ 2/s 3/1 DATE 11/: 12/ 12/ 12/ 12/ 12/ 11/: 12/ 11/: 12/ 11/: 12/ 12/ 12/ 11/: 12/ 12/ 12/ 11/: 12/ 12/ 11/: 12/ 12/ 11/: 12/ 12/ 11/: 12/ 12/: 11/: 12/: 11/: 12/: 11/: 12/: 11/: 12/: 11/: 12/: 11/: 12/: 11/: 12/: 11/: 12/: 11/: 12/: 11/: 12/: 11/: 12/: 11/: 12/: 11/: 12/: 11/: 12/: 11/:	6/01 11/82 /04 4/06 26/88 29/88 6/77 33/89 5/90 18/93 3/14 27/89 8/91 30/91 7/91 /02 4/08	28 27 27 27 28 81K 16 15 13 12 12 12 12 11 11 11 11 11 11 11 11 11
2. 4. 6. 10. 12. BES (MINIM 1. 2.	at Southern Miss at Colorado State vs. Samford vs. James Madison (n) vs. UTSA vs. New Mexico at UTSA vs. Southern Miss vs. Benedictine Mesa vs. Arkansas-Pine Bluff vs. Northern Arizona vs. New Mexico State at New Mexico State at Syracuse 5T 3-POINT FIELD IUM 10 ATTEMPTS) OPPONENT vs. Middle Tennessee vs. Auburn (n) at Utah vs. FIU (n) at New Mexico	GOAL PERC. DATE 1/31/15 12/25/12 1/13/90 3/12/15 2/19/98	DATE 1/31/07 2/18/95 12/14/98 12/29/08 1/15/20 1/2/08 1/18/20 31/20 12/20/20 11/29/00 12/17/16 12/17/16 12/17/92 11/30/96 11/12/06 ENTAGE 376-F6A 12-16 9-13 8-12 8-12 11-17	3FA 37 34 34 33 33 32 32 32 32 31 31 30 30 30 30 PCT .750 .692 .667 .667	1. 2. 3. 5. 8. MO:	vs. Arkansas-Monticello vs. Roosevelt vs. Rice vs. Lipscomb ST BLOCKS OPPONENT vs. Fort Lewis vs. Cleveland State vs. Memphis (n) vs. Sam Houston State vs. Utah vs. Abilene Christian at Middle Tennessee vs. New Mexico State at Wyoming vs. Houston Baptist vs. New Mexico State vs. Rice vs. Texas Southern ST TURNOVERS OPPONENT at Indiana vs. Texas Tech at New Mexico State vs. Colorado State vs. Colorado State	11/: 12/ 2/5 3/1 DATE 11/: 12/ 12/ 12/ 12/ 1/1 11/: 12/ 11/: 12/ 11/: 12/ 2/7 11/: 12/ 2/7 11/: 2/7 11/: 2/7 2/7 2/7 2/7 2/7 2/7 2/7 2/7 2/7 2/7	6/01 11/82 //04 4/06 26/88 29/88 16/77 23/89 8/91 8/93 8/91 10/02 4/08	28 27 27 27 27 8LK 16 15 13 12 12 12 12 11 11 11 11 11 11 11 11 11
2. 4. 6. 10. 12. BE≤ (MINIM 1. 2. 3. 5.	at Southern Miss at Colorado State vs. Samford vs. James Madison (n) vs. UTSA vs. New Mexico at UTSA vs. Southern Miss vs. Benedictine Mesa vs. Arkansas-Pine Bluff vs. Northern Arizona vs. New Mexico State at New Mexico State at Syracuse SET 3-POINT FIELD IUM 10 ATTEMPTS) DPPONENT vs. Middle Tennessee vs. Auburn (n) at Utah vs. FIU (n) at New Mexico vs. UTSA	GOAL PERC. DATE 1/31/15 12/25/12 1/13/90 3/12/15 2/19/98 3/5/16	DATE 1/31/07 2/18/95 12/14/98 12/29/08 1/15/20 1/2/08 1/18/20 3/1/20 12/20/20 11/29/00 12/17/16 12/7/92 11/30/96 11/12/06 ENTAGE 3FGA 12-16 9-13 8-12 8-12 11-17 11-17	3FA 37 34 34 33 33 32 32 32 32 31 31 30 30 30 4 PCT 750 .692 .667 .647 .647	1. 2. 3. 5. 8. MOS	vs. Arkansas-Monticello vs. Roosevelt vs. Rice vs. Lipscomb ST BLOCKS OPPONENT vs. Fort Lewis vs. Cleveland State vs. Memphis (n) vs. Sam Houston State vs. Utah vs. Abilene Christian at Middle Tennessee vs. New Mexico State at Wyoming vs. Houston Baptist vs. New Mexico State vs. Rice vs. Texas Southern ST TURNOVERS OPPONENT at Indiana vs. Texas Tech at New Mexico State vs. Colorado State vs. Colorado State vs. Texas Southern at San Jose State	11/: 12/ 2/s 3/1 DATE 11/: 12/ 12/ 12/ 12/ 12/ 11/: 12/ 2/7 11/: 12/ 2/7 11/: 2/2/ 11/: 12/ 3/6 3/6	6/01 11/82 //04 4/06 26/88 29/88 66/77 32/89 5/90 88/91 39/91 7/91 7/02 4/08	28 27 27 27 28 81K 16 15 13 12 12 12 12 11 11 11 11 11 11 11 11 11
2. 4. 6. 10. 12. BES (MINIM 1. 2. 3.	at Southern Miss at Colorado State vs. Samford vs. James Madison (n) vs. UTSA vs. New Mexico at UTSA vs. Southern Miss vs. Benedictine Mesa vs. Arkansas-Pine Bluff vs. Northern Arizona vs. New Mexico State at New Mexico State at Syracuse 5T 3-POINT FIELD IUM 10 ATTEMPTS) OPPONENT vs. Middle Tennessee vs. Auburn (n) at Utah vs. FIU (n) at New Mexico	GOAL PERC. DATE 1/31/15 12/25/12 1/13/90 3/12/15 2/19/98	DATE 1/31/07 2/18/95 12/14/98 12/29/08 1/15/20 1/2/08 1/18/20 31/20 12/20/20 11/29/00 12/17/16 12/17/16 12/17/92 11/30/96 11/12/06 ENTAGE 376-F6A 12-16 9-13 8-12 8-12 11-17	3FA 37 34 34 33 33 32 32 32 32 31 31 30 30 30 30 PCT .750 .692 .667 .667	1. 2. 3. 5. 8. MOS	vs. Arkansas-Monticello vs. Roosevelt vs. Rice vs. Lipscomb ST BLOCKS OPPONENT vs. Fort Lewis vs. Cleveland State vs. Memphis (n) vs. Sam Houston State vs. Utah vs. Abilene Christian at Middle Tennessee vs. New Mexico State at Wyoming vs. Houston Baptist vs. New Mexico State vs. Rice vs. Texas Southern ST TURNOVERS OPPONENT at Indiana vs. Texas Tech at New Mexico State vs. Colorado State vs. Colorado State vs. Texas Southern at San Jose State at New Mexico State	11/: 12/ 2/ɛ 3/1 DATE 11/: 12/ 12/ 12/ 12/ 1/1 11/: 12/ 11/: 12/ 11/: 12/ 2/7 11/: 12/ 2/7 11/: 2/2 3/66 12/ɛ 3/66	6/01 11/82 //04 4/06 26/88 29/88 16/77 23/89 8/91 30/91 7/91 /02 4/08	28 27 27 27 27 8IK 16 15 13 12 12 12 11 11 11 11 11 11 11 11 11 11
2. 4. 6. 10. 12. BE≤ (MINIM 1. 2. 3. 5.	at Southern Miss at Colorado State vs. Samford vs. James Madison (n) vs. UTSA vs. New Mexico at UTSA vs. Southern Miss vs. Benedictine Mesa vs. Arkansas-Pine Bluff vs. Northern Arizona vs. New Mexico State at New Mexico State at Syracuse ST 3-POINT FIELD IUM 10 ATTEMPTS) DPPONENT vs. Middle Tennessee vs. Auburn (n) at Utah vs. FIU (n) at New Mexico vs. UTSA vs. Arkansas-Pine Bluff at Rice vs. Morgan State	GOAL PERCA DATE 1/31/15 1/225/12 1/13/90 3/12/15 2/19/98 3/5/16 12/22/12 2/18/17 12/31/86	DATE 1/31/07 2/18/95 12/14/98 12/29/08 1/15/20 1/2/08 1/18/20 3/1/20 12/20/20 11/29/00 12/17/16 12/7/92 11/30/96 11/12/06 ENTAGE 3F6-FGA 12-16 9-13 8-12 8-12 11-17 11-17 9-14 9-14 7-11	3FA 37 34 34 33 33 32 32 32 32 31 31 30 30 30 PCT .750 .692 .667 .647 .647 .643 .643	1. 2. 3. 5. 8. MOS	vs. Arkansas-Monticello vs. Roosevelt vs. Rice vs. Lipscomb ST BLOCKS OPPONENT vs. Fort Lewis vs. Cleveland State vs. Memphis (n) vs. Sam Houston State vs. Utah vs. Abilene Christian at Middle Tennessee vs. New Mexico State at Wyoming vs. Houston Baptist vs. New Mexico State vs. Rice vs. Texas Southern ST TURNOVERS OPPONENT at Indiana vs. Texas Tech at New Mexico State vs. Colorado State vs. Colorado State vs. Texas Southern at San Jose State	11/, 12/, 2/s 3/1 DATE 11/, 12/, 12/, 12/, 11/, 11/, 12/, 2/11/, 12/, 2/11/, 12/, 2/11/, 12/, 2/12/, 11/, 12/, 2/13/, 12/, 12/, 3/6 12/, 2/12/, 2/12/, 2/12/, 3/6	6/01 11/82 //04 4/06 26/88 29/88 89/88 86/77 23/89 5/90 88/91 88/9	28 27 27 27 27 8IK 16 15 13 12 12 12 11 11 11 11 11 11 11 11 11 11
2. 4. 6. 10. 12. BE≤ (MINIM 1. 2. 3. 5. 7.	at Southern Miss at Colorado State vs. Samford vs. James Madison (n) vs. UTSA vs. New Mexico at UTSA vs. Southern Miss vs. Benedictine Mesa vs. Arkansas-Pine Bluff vs. Northern Arizona vs. New Mexico State at New Mexico State at Syracuse 5T 3-POINT FIELD IUM 10 ATTEMPTS) OPPOMENT vs. FIU (n) at Utah vs. FIU (n) at New Mexico vs. UTSA vs. Arkansas-Pine Bluff at Rice	GOAL PERC. DATE 1/31/15 12/25/12 1/13/90 3/12/15 2/19/98 3/5/16 12/22/12 2/18/17	DATE 1/31/07 2/18/95 12/14/98 12/29/08 1/15/20 1/2/08 1/18/20 31/20 12/20/20 11/29/00 12/17/16 12/7/92 11/30/96 11/12/06 ENTAGE 376-F6A 12-16 9-13 8-12 8-12 11-17 11-17 9-14	3FA 37 34 34 33 33 32 32 32 32 31 31 30 30 30 PCT .750 .692 .667 .647 .647 .647	1. 2. 3. 5. 8. MOS	vs. Arkansas-Monticello vs. Roosevelt vs. Rice vs. Lipscomb ST BLOCKS OPPOMENT vs. Fort Lewis vs. Cleveland State vs. Memphis (n) vs. Sam Houston State vs. Washlene Christian at Middle Tennessee vs. New Mexico State at Wyoming vs. Houston Baptist vs. New Mexico State vs. Rice vs. Texas Southern ST TURNOVERS OPPOMENT at Indiana vs. Texas Tech at New Mexico State vs. Colorado State vs. Colorado State vs. Texas Southern at San Jose State at New Mexico State	11/: 12/ 2/ɛ 3/1 DATE 11/: 12/ 12/ 12/ 12/ 1/1 11/: 12/ 11/: 12/ 11/: 12/ 2/7 11/: 12/ 2/7 11/: 2/2 3/66 12/ɛ 3/66	6/01 11/82 //04 4/06 26/88 29/88 66/77 32/89 5/90 18/93 5/14 27/89 8/91 7/91 7/02 4/08	28 27 27 27 27 8IK 16 15 13 12 12 12 11 11 11 11 11 11 11 11 11 11



Bold denotes Joe Golding era



INDIVIDUAL GAME RECOR

POINTS

	NAME	OPPONENT	DATE	PTS
	Jim Barnes (Sr.)	vs. Western New Mexico	1/4/1964	51
2.	Antoine Gillespie (Jr.)	at Hawaii	2/17/1994	45
	Randy Culpepper (Jr.)	vs. East Carolina	2/13/2010	45
4.	Stefon Jackson (Sr.)	at Santa Clara	12/30/2008	44
5.	Jim Barnes (Sr.)	vs. Long Beach State	12/13/1963	42
	Jim Barnes (Sr.)	vs. Texas A&M (n)	3/4/1964	42
7.	Jim Barnes (Sr.)	vs. Missouri State	1/28/1964	41
	Stefon Jackson (Jr.)	vs. East Carolina	2/23/2008	41
9.	Jim Barnes (Sr.)	vs. West Texas State	1/8/1964	40
10.	Randy Culpepper (Jr.)	at UCF	1/23/2010	39

F	IELD GOALS MADE			
	NAME	OPPONENT	DATE	FGM
1.	Jim Barnes (Sr.)	vs. Western New Mexico	1/4/1964	19
2.	Jim Barnes (Sr.)	vs. Long Beach State	12/13/1963	17
3.	Nolan Richardson (So.)	at New Mexico State	2/11/1961	16
	Jim Barnes (Sr.)	vs. San Jose State	12/14/1963	16
	Jim Barnes (Sr.)	vs. Missouri State	1/28/1964	16
	Jim Barnes (Sr.)	vs. Texas A&M (n)	3/4/1964	16
	Nate Archibald (Jr.)	vs. Montana State (n)	12/28/1968	16
8.	Al Tolen (Sr.)	at Arizona State	1/9/1961	15
	Antoine Gillespie (Sr.)	at Hawaii	2/17/1994	15
	Bryson Williams (Jr.)	vs. East Central	11/27/2019	15
11	. Nolan Richardson (So.)	vs. West Texas State	2/27/1961	14
	Jim Barnes (Sr.)	vs. Tennessee Tech	12/19/1963	14
	Jim Barnes (Sr.)	at New Mexico State	2/17/1964	14
	Willie Worsley (Jr.)	at West Texas State	1/10/1967	14
	Antoine Gillespie (Jr.)	vs. Hawaii	1/13/1994	14
	Brandon Wolfram (Jr.)	vs. TCU	2/17/2000	14
	Brandon Wolfram (Sr.)	vs. Alcorn State	12/9/2000	14
	Randy Culpepper (Jr.)	vs. East Carolina	2/13/2010	14

FI	IELD GOALS ATTEM	IPTED		
	NAME	OPPONENT	DATE	FGA
1.	Nolan Richardson (So.)	vs. Pasadena College	2/1/1961	31
2.	Jim Barnes (Sr.)	vs. Western New Mexico	1/4/1964	30
	Randy Culpepper (Sr.)	at UAB	1/8/2011	30
4.	Al Tolen (Jr.)	vs. Arizona	2/27/1960	29
	Nolan Richardson (So.)	at New Mexico State	2/11/1961	29
	Jim Barnes (Sr.)	vs. Long Beach State	12/13/1963	29
7.	Nolan Richardson (So.)	vs. West Texas State	2/27/1961	27
8.	Gerald Rogers (Jr.)	vs. North Texas State	12/29/1951	26
	Al Tolen (Jr.)	at West Texas State	2/13/1960	26
	Al Tolen (Sr.)	at Arizona State	1/9/1961	26
	Al Tolen (Sr.)	vs. Pasadena College	2/1/1961	26
	Antoine Gillespie (Sr.)	at Colorado State	2/18/1995	26
	Stefon Jackson (Sr.)	vs. Houston (n)	3/12/2009	26
	Bryson Williams	at Hawai'i	12/22/2019	26

FIELD GOAL PERCENTAGE (MIN. 6 MADE)

	NAME	UPPUNENI	DAIE	PGI
1.	Marlon Maxey (So.)	vs. BYU	2/17/1990	1.000 (9-9)
	George Banks (Sr.)	vs. UT-Pan American	12/28/1994	1.000 (9-9)
	Cedrick Lang (Fr.)	vs. Arkansas-Pine Bluff	12/29/2011	1.000 (9-9)
4.	Al Tolen (Sr.)	at Oklahoma	12/1/1960	1.000 (8-8)
	Bob Dibler (Sr.)	vs. Air Force	1/16/1965	1.000 (8-8)
	Frank Keton (So.)	vs. Indiana	12/29/1972	1.000 (8-8)
7.	Bobby Joe Hill (So.)	vs. West Texas A&M	2/26/1962	1.000 (7-7)
	Orsten Artis (Sr.)	at West Texas A&M	2/24/1966	1.000 (7-7)
	Kenny John (So.)	vs. Seattle	2/18/1967	1.000 (7-7)
	Mike Richmond (Jr.)	vs. Stephen F. Austin	12/3/1986	1.000 (7-7)
	John Bohannon (So.)	vs. SMÜ	1/14/2012	1.000 (7-7)
	Cedrick Lang (Jr.)	vs. Northwestern State	12/19/2013	1.000 (7-7)
	Terry Winn (Fr.)	vs. LA Tech	2/20/2016	1.000 (7-7)
14	. Luster Goodwin (Fr.)	vs. Texas A&M-Kingsville	11/27/1981	1.000 (6-6)
	Wayne Campbell (Sr.)	at ArkLittle Rock	12/10/1987	1.000 (6-6)
	Antonio Davis (So.)	vs. Lamar	12/17/1987	1.000 (6-6)
	Ralph Davis (Jr.)	at Texas Tech	12/9/1992	1.000 (6-6)
	Jeremy Primozich (So.)	vs. St. Francis	12/9/1995	1.000 (6-6)
	Brandon Wolfram (Fr.)	vs. Penn State	12/27/1997	1.000 (6-6)
	Claude Britten (Jr.)	vs. Tulane	1/27/2010	1.000 (6-6)
	John Bohannon (Fr.)	vs. Memphis	2/26/2011	1.000 (6-6)
	Gabriel McCulley (Sr.)	vs. Rice	2/29/2012	1.000 (6-6)
	John Bohannon (Sr.)	vs. East Carolina	3/12/2013	1.000 (6-6)
	Cedrick Lang (Sr.)	vs. Alcorn State	12/21/2014	1.000 (6-6)

3-POINT FIELD GOALS MADE

_	11 CHT I ILLD GOALD MADE			
	NAME	OPPONENT	DATE	3FGM
1.	Randy Culpepper (Jr.)	at UCF	1/23/2010	9
	Randý Culpepper (Jr.)	vs. East Carolina	2/13/2010	9
3.	Randy Culpepper (So.)	vs. James Madison (n)	12/29/2008	8
	Daryl Edwards (Gr.)	vs. Rice	2/22/2020	8 7
5.		vs. New Mexico State	12/6/1993	7
	Mark Ingles (Sr.)	at Utah	2/1/1996	7
	Mark Ingles (Sr.)	at San Diego State	2/24/1996	7
	Jarvis Mullahon (Jr.)	at New Mexico State	11/28/1998	7
	Jarvis Mullahon (Sr.)	vs. Fresno State	2/12/2000	7
	Omar Duran (lr.)	vs. Fresno State	2/6/2003	7
	Omar Duran (Jr.)	vs. San Jose State (n)	3/11/2003	7
	Miguel Ayala (Sr.)	vs. SMÚ	1/28/2006	7
	Randy Culpepper (Fr.)	vs. SMU (n)	3/12/2008	7
	Randy Culpepper (Jr.)	at Marshall	3/2/2010	7
	Dominic Artis (Jr.)	UTRGV	12/29/2015	7
	Deon Barrett (Fr.)	at New Mexico	12/7/2016	7

3-POINT FIELD GOALS ATTEMPTED

	NAME	OPPONENT	DATE	3FGA
1.	Randy Culpepper (So.)	at New Mexico State	12/14/2008	19
	Randy Culpepper (Jr.)	at UCF	1/23/2010	15
3.	Mark Ingles (Sr.)	at San Diego State	2/24/1996	14
	Randy Culpepper (So.)	vs. James Madison (n)	12/29/2008	14
	Randy Culpepper (So.)	at Ťulane	2/28/2009	14
6.	Antoine Gillespie (Sr.)	at Colorado State	2/18/1995	13
	Randy Culpepper (Fr.)	vs. SMU (n)	3/12/2008	13
	Keith Frazier (Sr.)	vs. North Dakota State	12/22/2017	13
	Isiah Osborne (So.)	at UTSA	1/20/2018	13
8.	Antoine Gillespie (Jr.)	vs. New Mexico State	12/6/1993	12
	Mark Ingles (Jr.)	vs. Colorado State	2/18/1995	12 12
	Carl Davis (Sr.)	at Arizona	12/16/1995	12
	Mark Ingles (Sr.)	at Hawaii	2/22/1996	12
	Kimani Jones-Young (Sr.)	at New Mexico State	11/30/1996	12 12
	Jarvis Mullahon (Sr.)	vs. Fresno State	2/12/2000	12
	Omar Duran (Jr.)	vs. Columbia	12/27/2002	12
	Omar Duran (Jr.)	vs. Fresno State	2/6/2003	12 12
	Omar Duran (Jr.)	vs. San Jose State (n)	3/11/2003	12
	Miguel Ayala (Sr.)	vs. SMU	1/28/2006	12
	Kevin Henderson (Sr.)	at Southern Miss	1/31/2007	12
	Randy Culpepper (Fr.)	vs. Wyoming	12/22/2007	12
	Randy Culpepper (Fr.)	vs. New Mexico	1/2/2008	12
	Randy Culpepper (So.)	at Oregon State	3/30/2009 12/16/2009	12 12
	Randy Culpepper (Jr.)	vs. Mississippi (n)		
	Randy Culpepper (Jr.)	vs. East Carolina	2/13/2010 2/22/2020	12 12
	Daryl Edwards (Gr.)	vs. Rice	212212020	12

3-POINT FG PERCENTAGE (MIN. 5 MADE)

	NAME	OPPONENT	DATE	PCT
1.	Jeff Spillar (Jr.)	vs. Fresno State	2/29/1996	1.000 (5-5)
	Jarvis Mullahon (Sr.)	at Florida International	1/2/2000	1.000 (5-5)
	lacques Streeter (Sr.)	vs. SMU	1/19/2013	1.000 (5-5)

FREE THROWS MADE

-	FREE INNUNS MADE				
	NAME	OPPONENT	DATE	FTM	
1.	Jim Babers (Sr.)	at Arizona State	2/11/1956	21	
	Stefon Jackson (Jr.)	vs. East Carolina	2/23/2008	21	
	Stefon Jackson (Sr.)	vs. Marshall	2/14/2009	20	
4.	Charlie Brown (So.)	at West Texas State	2/15/1957	17	
	Nate Archibald (Sr.)	at Colorado State	1/8/1970	17	
	Stefon Jackson (Jr.)	vs. Wyoming	12/22/2007	17	
	Stefon Jackson (Sr.)	vs. Southern Miss	1/31/2009	17	
8.	Jim Barnes (Sr.)	vs. West Texas A&M	1/8/1964	16	
	Fred Reynolds (Sr.)	at Hawaii	2/11/1984	16	
	John Tofi (Sr.)	at Southern Miss	2/11/2006	16	
	Stefon Jackson (So.)	vs. Jackson State	12/22/2006	16	
12	2. Ed Haller (Jr.)	vs. Abilene Christian	12/6/1954	15	
	Jim Babers (Sr.)	vs. Arizona	1/7/1956	15	
	John Saffle (So.)	vs. Utah	1/5/1974	15	
	Kevin Hamilton (Fr.)	vs. McNeese State	12/18/1982	15	
	Eddie Rivera (Sr.)	vs. Utah (n)	3/12/1993	15	
	Brandon Wolfram (Sr.)	at New Mexico State	12/2/2000	15	
	Souley Boum (Jr.)	vs. FIU	2/13/2021	15	

FREE IHRUWS AI	IEMPIEU		
NAME	OPPONENT	DATE	FTA
 Stefon Jackson (Jr.) 	vs. East Carolina	2/23/2008	27
2. lim Babers (Sr.)	vs. Arizona State	2/11/1956	23
3. Jim Barnes (Sr.)	vs. Western New Mexico	1/4/1964	22
4. Charlie Brown (So.)	at West Texas A&M	2/15/1957	21
Tim Hardaway (Sr.)	vs. Texas Southern	11/28/1988	21
Stefon Jackson (Jr.)	vs. Wyoming	12/22/2007	21
7. Nate Archibald (Sr.)	at Colorado State	1/8/1970	20
Dave Feitl (Jr.)	vs. San Diego State	3/9/1985	20
Antonio Davis (Jr.)	vs. Texas Southern	11/28/1988	20
Stefon Jackson (Sr.)	vs. Marshall	2/14/2009	20
11. Jim Babers (Sr.)	vs. Arizona	1/7/1956	19
Antoine Gillespie (Jr.)	vs. New Mexico State	12/6/1993	19
John Tofi (Sr.)	at Southern Miss	2/11/2006	19
Stefon lackson (lr.)	vs. USC Upstate	12/21/2007	19

FF	FREE THROW PERCENTAGE (MIN. II MADE)				
	NAME	OPPONENT	DATE	PCT	
1.	Stefon Jackson (Sr.)	vs. Marshall	2/14/2009	1.000 (20-20)	
2.	Omar Thomas (Sr.)	vs. Rice (n)	3/11/2005	1.000 (14-14)	
	Omar Thomas (Sr.)	at Rice	2/5/2005	1.000 (14-14)	
	Souley Boum (So.)	vs. Southern Miss	1/9/2020	1.000 (14-14)	
5.	Omar Thomas (Sr.)	vs. New Mexico State	12/18/2004	1.000 (13-13)	
	Omar Thomas (Jr.)	vs. Boise State	1/3/2004	1.000 (13-13)	
	Souley Boum (jr.)	vs. Sul Ross State	12/5/2020	1.000 (13-13)	
8.	Nate Archibald (Jr.)	vs. So. Colorado	12/7/1968	1.000 (12-12)	
	Chris Blocker (Sr.)	vs. UAB	12/29/1987	1.000 (12-12)	
	Antoine Gillespie (Jr.)	at San Diego State	2/19/1994	1.000 (12-12)	
	Omar Thomas (Sr.)	vs. Louisiana Tech	2/22/2005	1.000 (12-12)	
	Stefon Jackson (Sr.)	at New Mexico	1/6/2009	1.000 (12-12)	
	Randy Culpepper (Sr.)	vs. Tulsa	1/5/2011	1.000 (12-12)	
	Randy Culpepper (Sr.)	vs. Houston	2/19/2011	1.000 (12-12)	
	Lee Moore (Jr.)	vs. FIU (n)	3/9/2016	1.000 (12-12)	
16.	. David Lattin (Jr.)	vs. New Mexico	12/16/1966	1.000 (11-11)	
	Dick Gibbs (Sr.)	vs. Western New Mex.	12/4/1970	1.000 (11-11)	
	Brandon Wolfram (Sr.)	vs. Houston	12/28/2000	1.000 (11-11)	
	Giovanni St. Amant (Fr.)		3/11/2003	1.000 (11-11)	
	John Tofi (Sr.)	at SMU	1/11/2006	1.000 (11-11)	
	Stefon Jackson (Sr.)	vs. Arizona State (n)	11/30/2008	1.000 (11-11)	



INDIVIDUAL GAME RECORDS

REBOUNDS

	NAME	OPPONENT	DATE	REB
1.	Jim Barnes (Sr.)	vs. Western New Mexico	1/4/1964	36
2.	Jim Barnes (Sr.)	vs. Missouri State	1/28/1964	28
3.	Jim Barnes (Jr.)	vs. Hardin-Simmons	2/16/1963	27
	Jim Barnes (Sr.)	vs. Centenary	12/16/1963	27
5.	Jim Barnes (Sr.)	vs. Tennessee Tech	12/19/1963	26
	Jim Barnes (Sr.)	vs. West Texas A&M	1/8/1964	26
7.	Jim Barnes (Sr.)	vs. Long Beach State	12/13/1963	25
8.	Al Tolen (Sr.)	vs. Arizona State	2/20/1961	24
	Al Tolen (Sr.)	vs. West Texas A&M	2/27/1961	24
	Jim Barnes (Jr.)	at Wisconsin	12/8/1962	24
	Jim Barnes (Jr.)	vs. Los Angeles State	12/22/1962	24
	Jim Barnes (Sr.)	vs. Tarleton State	12/9/1963	24
	Terry White (Sr.)	vs. Texas Southern	12/12/1981	24 23
14.	Jim Barnes (Jr.)	vs. Arizona State	1/5/1963	
	Al Tolen (Sr.)	at Arizona	1/7/1961	23
47	Al Tolen (Sr.)	vs. Hardin-Simmons	2/25/1961	23
17.	Jim Barnes (Sr.)	vs. Tennessee Tech	12/19/1963	22
	Jim Barnes (Sr.)	vs. Clemson	12/28/1963	22
20	JoJo Garcia (Sr.)	vs. BYU	2/1/1997	22
20.	Jim Barnes (Sr.)	vs. North Texas State	11/30/1963	21 21
22	Tom Pauling (Sr.)	at West Texas A&M	12/9/1976 12/12/1960	
۷۷.	Ted Sterrett (So.) Nolan Richardson (So.)	vs. Wayland vs. Eastern New Mexico	2/15/1961	20 20
	Bobby Joe Hill (Jr.)	vs. Arizona	1/13/1962	20
	Jim Barnes (Sr.)	vs. UT-Pan American	2/22/1964	20
	lim Barnes (lr.)	at Hardin-Simmons	1/26/1963	20
	lim Barnes (lr.)	vs. West Texas A&M	2/18/1963	20
	Jim Barnes (Jr.)	vs. New Mexico State	2/23/1963	20
	Terry White (So.)	vs. Texas A&M-Kingsville	12/1/1979	20
	Terry White (Sr.)	vs. Texas A&M-Kingsville	11/27/1981	20
	Efe Odigie (Fr.)	at Marshall	1/31/2019	20
	2.0 0 0.0.0 (11.)	aca. 5a		_0

ASSISTS

SSISTS			
NAME	OPPONENT	DATE	AST
Filiberto Rivera (Sr.)	vs. Louisiana Tech	2/25/200	18
Joe Griffin (Jr.)	vs. Sam Houston State	12/23/1989	14
Eddie Rivera (Sr.)	vs. Mississippi College	2/3/1993	13
			13
			12
			12
			12
			12
			12
			12
			12
			12
			11
			11
			11
			11
			11
			11 11
			11
			11
			11
			11
			11
	NAME Filiberto Rivera (Sr.) Joe Griffin (Jr.)	NAME Filiberto Rivera (Sr.) Joe Griffin (Jr.) Eddie Rivera (Sr.) Dominic Artis (Sr.) Joe Griffin (Jr.) Filiberto Rivera (Sr.) Julyan Stone (So.) Jacques Streeter (Sr.) Dominic Artis (Sr.) Eddie Rivera (Sr.) Seggie McRae (Jr.) Marvin Kilgore (Sr.) Marvin Kilgore (Sr.) Marvin Kilgore (Sr.) Julyan Stone (So.) Julyan Stone (Jr.) Vs. Louisiana Tech Vs. Sam Houston State Vs. Alabama State Vs. Alabama State Vs. Hexica Vs. New Mexico State Vs. Houston At New Mexico Vs. Mississisippi College Vs. Austin Peay State Vs. Alabama State Vs. Houston At New Mexico Vs. Northern Arizona Vs. Houston Vs. Rice (n) Vs. Rese Vs. Austin Peay State Vs. Fresno State Vs. Houston Vs. Houston Vs. Houston Vs. Houston At New Mexico Vs. Northern Arizona Vs. Houston Vs. Fresno State Vs. Fresno State Vs. Houston Vs. Houston At New Mexico Vs. Houston Vs. Houston At New Mexico Vs. Houston Vs. Houston Vs. Fresno State Vs. Fresno State Vs. Fresno State Vs. Houston Vs. Houston Vs. Houston Vs. Houston Vs. Houston Vs. Rice of Vs. Austin Peay State Vs. Austin Peay State Vs. Austin Peay State Vs. Fresno State Vs. Fresno State Vs. Fresno State Vs. Fresno State Vs. Houston Vs. Houston Vs. Texas State Vs. Fresno State Vs. Austin Peay State Vs. Houston Vs. Houston At New Mexico Vs. Houston At New Mexico Vs. Houston Vs. Fresno State Vs. Houston Vs. Fresno State Vs. Fresno State V	NAME Component Component

	Julyan Stone (So.)	at SMU	1/10/2009	11
	Julyan Stone (So.)	at Houston	1/28/2009	11
	Julyan Stone (Jr.)	vs. East Carolina	2/13/2010	11
	Souley Boum (Jr.)	vs. Sul Ross State	12/5/2020	11
1. 2.	MMIE Edgar Moreno (Sr.) Tim Hardaway (So.) Tim Hardaway (Jr.) Tim Hardaway (Sr.) Tim Hardaway (Sr.) Gym Bice (So.) Sharif Fajardo (Sr.) Filiberto Rivera (Sr.) Kevin Henderson (Jr.) Byron Walker (Sr.) Tim Hardaway (Jr.) Tim Hardaway (Jr.) Tim Hardaway (Sr.) George Banks (Jr.) Eugene Costello (Jr.) Filiberto Rivera (Jr.) Omar Thomas (Sr.) Randy Culpepper (Fr.) Randy Culpepper (Fr.) Randy Culpepper (So.) McKenzie Moore (So.) Earvin Morris (Jr.) Nigel Hawkins (So.) Jordan Lathon (So.)	OPPONENT vs. UT-Permian Basin vs. Colorado State at New Mexico State vs. Fort Lewis vs. South Carolina State vs. Hawaii at Hawaii at San Jose State vs. Pacific at New Mexico vs. St. Mary's (n) vs. Alcorn State vs. San Diego State vs. San Diego State vs. SMU vs. Boise State vs. USC Upstate vs. UAB vs. Marshall at Tulsa at North Texas vs. East Central vs. Southern Miss	DATE 11/21/2005 1/23/1987 12/12/1987 11/26/1988 12/27/1988 1/24/1991 2/4/1999 2/16/2005 12/20/2005 2/19/1988 11/28/1987 12/2/1988 1/15/1994 12/9/2004 3/5/2005 12/21/2007 2/27/2008 2/14/2009 1/16/2013 11/27/2020 3/1/2020	\$11.8777777776666666666666666666666666666

BLOCKS

1.	Wayne Campbell (Sr.)	vs. Northern Illinois	12/4/1987	8
	David Van Dyke (Sr.)	vs. San Diego State	1/18/1992	8
	Brian Stewart (Jr.)	vs. Florida A&M	12/18/2000	8
4.	David Van Dyke (Fr.)	vs. Fort Lewis	11/26/1988	7
	David Van Dyke (Fr.)	vs. Alcorn State	12/2/1988	7
	David Van Dyke (Sr.)	vs. Southern Utah	2/24/1992	7
	David Van Dyke (Sr.)	at Colorado State	3/12/1992	7
	John Bohannon (Sr.)	at Middle Tennessee	1/16/2014	7
9.	David Van Dyke (Fr.) David Van Dyke (So.) David Van Dyke (Ir.) David Van Dyke (Ir.) David Van Dyke (Sr.) David Van Dyke (Sr.) David Van Dyke (Sr.) George Banks (Sr.) George Banks (Sr.) George Banks (Sr.) George Banks (Sr.)	vs. Cleveland State vs. South Carolina at New Mexico State vs. Colorado State vs. Houston Baptist vs. Texas Wesleyan vs. Utah vs. Wyoming vs. Colorado State vs. BYU vs. Utah	12/29/1988 12/28/1989 11/29/1990 1/5/1991 11/30/1991 12/18/1991 1/11/1992 1/12/1995 1/14/1995 2/2/1995 2/4/1995 2/20/2002	66666666666666666666666666666666666666
	Brian Stewart (Sr.) Hooper Vint (Sr.)	vs. New Mexico State at UAB	1/9/2016	6 6

DATE

BLK


OPPONENT



RADIO AND TV ROSTER



BOUM G | 6-3 | 160 | RS JR-2L **OAKLAND, CALIF.** (SAN FRANCISCO)



TYDUS VERHOEVEN F | 6-9 | 235 | RS JR-2L MANTECA, CALIF. (DUQUESNE)



CHRISTIAN *AGNEW* G | 6-2 | 182 | JR-1L DETROIT, MICH. (NORTH ALABAMA)



KEONTE KENNEDY G | 6-5 | 180 | RS SO-1L **AUSTIN, TEXAS** (XAVIER)



KEZZA **GIFFA** PG | 6-2 | 160 | FR-HS PARIS, FRANCE (LEVALLOIS METROPOLITANS 92)



G | 6-5 | 180 | JR-RS KATY, TEXAS (COASTAL BEND COLLEGE)



BONKE MARING F | 6-10 | 240 | SO-TR CYPRESS, TEXAS (BLINN COLLEGE)




SIBLEY F | 6-8 | 184 | FR-TR MILWAUKEE, WIS. (GEORGETOWN)



CAM CLARDY G | 6-1 | 192 | FR-1L CYPRESS, TEXAS (BRIDGELAND HS)



HOLLINS F | 6-6 | 215 | SR SAN FRANCISCO, CALIF. (OREGON STATE)



KEVIN KALU F | 6-9 | 235 | FR-HS BALTIMORE, MD. (OUR LADY OF MOUNT CARMEL SCHOOL)



ZEPIK ONYEMA F | 6-8 | 220 | FR-1L SAN ANTONIO, TEXAS (2H YAL NHOL)



SATERFIELD G | 6-4 | 191 | SO-TR CHICAGO, ILL. (RANGER COLLEGE)



JAMAL BIENIEMY G | 6-5 | 177 | JR-1L **NEW ORLEANS, LA.**

(OKLAHOMA)



GILLES DEKONINCK F | 6-6 | 220 | RS JR-2L **DIEST, BELGIUM**

(FRESNO STATE)



HEAD COACH JOE GOLDING FIRST SEASON AT UTEP 11TH SEASON AS COLLEGIATE HEAD COACH



ASSOCIATE HEAD COACH JEREMY COX



ASSISTANT COACH BUTCH



ASSISTANT COACH EARL





2021-22 UTEP Men's Basketball Combined Team Statistics All games

Page 1/1 as of Jan 22, 2022

Game Records

Record	Overall	Home	Away	Neutral
ALL GAMES	10-8	7-4	3-4	0-0
CONFERENCE	3-3	2-1	1-2	0-0
NON-CONFERENCE	7-5	5-3	2-2	0-0

Score by Periods

Team	1st	2nd	ОТ	тот
UTEP	572	654	15	1241
Opponents	570	597	7	1174

Team Box Score

	D.				Total		3-Poir	nt	F-Thr	ow		Rebo	unds	;								
NO.	Player	GP-GS	MIN	AVG	FG-FGA	FG%	3FG-3FGA	3FG%	FT-FTA	FT%	OFF	DEF	тот	AVG	PF	DQ	Α	то	BLK	STL	PTS	AVG
00	BOUM, Souley	14-12	498:17	35.6	73-213	.343	29-90	.322	93-106	.877	6	46	52	3.7	25	0	41	23	1	24	268	19.1
24	BIENIEMY, Jamal	16-16	529:51	33.1	84-214	.393	39-104	.375	23-28	.821	10	39	49	3.1	30	0	55	40	10	28	230	14.4
3	KENNEDY, Keonte	12-11	408:14	34.0	60-141	.426	15-51	.294	24-38	.632	19	52	71	5.9	19	0	26	18	4	25	159	13.3
23	SATERFIELD, Jorell	17-7	371:52	21.9	52-113	.460	35-73	.479	6-6	1.000	8	29	37	2.2	27	1	14	8	2	18	145	8.5
12	SIBLEY, Jamari	17-10	359:53	21.2	35-66	.530	8-17	.471	15-24	.625	18	50	68	4.0	26	1	13	15	13	5	93	5.5
2	AGNEW, Christian	12-7	205:23	17.1	18-57	.316	4-21	.190	23-29	.793	9	25	34	2.8	30	1	9	14	4	7	63	5.3
1	VERHOEVEN, Tydus	15-12	311:54	20.8	29-61	.475	0-2	.000	12-18	.667	26	44	70	4.7	46	1	13	18	17	9	70	4.7
15	HOLLINS, Alfred	17-3	256:39	15.1	27-66	.409	4-23	.174	16-24	.667	16	38	54	3.2	43	3	14	17	2	9	74	4.4
11	MARING, Bonke	15-1	129:52	8.7	17-39	.436	2-13	.154	9-14	.643	11	11	22	1.5	10	0	9	11	3	7	45	3.0
21	ONYEMA, Ze'rik	9-0	67:55	7.5	9-14	.643	0-2	.000	0-1	.000	6	8	14	1.6	15	1	4	5	6	2	18	2.0
20	KALU, Kevin	18-8	211:13	11.7	11-21	.524	0-0	.000	13-19	.684	13	37	50	2.8	33	1	4	14	1	3	35	1.9
5	WHITE, Emmanuel	17-3	188:56	11.1	13-34	.382	6-17	.353	0-1	.000	2	13	15	0.9	17	0	6	13	0	3	32	1.9
13	CLARDY, Cam	7-0	56:00	8.0	2-5	.400	1-2	.500	0-0	.000	0	2	2	0.3	9	1	5	2	0	2	5	0.7
4	GIFFA, Kezza	11-0	48:26	4.4	2-10	.200	0-4	.000	0-1	.000	4	5	9	0.8	7	0	4	9	0	0	4	0.4
33	DEKONINCK, Gilles	3-0	04:41	1.6	0-1	.000	0-1	.000	0-1	.000	0	2	2	0.7	0	0	0	0	0	0	0	0.0
Tea	am										20	29	49					5				
To	tal	18	3649		432-1055	.409	143-420	.340	234-310	.755	168	430	598	33.2	337	10	217	212	63	142	1241	68.9
Op	ponents	18	3626		413-946	.437	103-316	.326	245-387	.633	171	488	659	36.6	289	6	197	285	43	103	1174	65.2

Team Statistics

	UTEP	OPP
Scoring	1241	1174
Points per game	68.9	65.2
Scoring margin	+3.7	-
Field goals-att	432-1055	413-946
Field goal pct	.409	.437
3 point fg-att	143-420	103-316
3-point FG pct	.340	.326
3-pt FG made per game	7.9	5.7
Free throws-att	234-310	245-387
Free throw pct	.755	.633
F-Throws made per game	13.0	13.6
Rebounds	598	659
Rebounds per game	33.2	36.6
Rebounding margin	-3.4	-
Assists	217	197
Assists per game	12.1	10.9
Turnovers	212	285
Turnovers per game	11.8	15.8
Turnover margin	+4.1	-
Assist/turnover ratio	1.0	0.7
Steals	142	103
Steals per game	7.9	5.7
Blocks	63	43
Blocks per game	3.5	2.4
Winning streak	2	-
Home win streak	2	-
Attendance	51398	41470
Home games-Avg/Game	11-4673	7-5924
Neutral site-Avg/Game	-	0-0

Team Results

Date	Opponent	Score	Att.	
11/09/2021	Western N.M.	W	85-57	6751
11/13/2021	at New Mexico St.	L	71-77	8089
11/16/2021	Northern N.M.	w	88-53	3808
11/19/2021	at Pacific	W	73-64	1514
11/22/2021	UC Riverside	L	40-52	4037
11/24/2021	Florida A&M	W	67-53	4196
12/03/2021	New Mexico St.	L	69-72	6392
12/07/2021	at Kansas	L	52-78	15500
12/12/2021	at New Mexico	w	77-69	9044
12/16/2021	McNeese	W	82-72	5522
12/21/2021	N.C. Central	w	70-61	4047
12/22/2021	Bradley	L	66-73	4082
12/30/2021	at UAB	L	62-75	2795
01/06/2022	Louisiana Tech	L	52-64	3701
01/08/2022	Southern Miss.	w	87-54	3841
01/13/2022	at Charlotte	L	53-66	0
01/15/2022	at Old Dominion	Wot	78-70	4528
01/20/2022	UTSA	W	69-64	5021







2021-22 UTEP Men's Basketball **Combined Team Statistics In Conference games**

Page 1/1 as of Jan 22, 2022

Game Records

Record	Overall	Home	Away	Neutral
ALL GAMES	3-3	2-1	1-2	0-0
CONFERENCE	3-3	2-1	1-2	0-0
NON-CONFERENCE	0-0	0-0	0-0	0-0

Score by Periods				
Team	1st	2nd	ОТ	тот
UTEP	179	207	15	401
Opponents	202	184	7	393

Team Box Score

NI.	Diaman				Tota	ıl	3-Poi	nt	F-Th	row		Reb	ounds	5								
NO.	Player	GP-GS	MIN	AVG	FG-FGA	FG%	3FG-3FGA	3FG%	FT-FTA	FT%	OFF	DEF	TOT	AVG	PF	DQ	Α	то	BLK	STL	PTS	AVG
00	BOUM, Souley	6-6	227:10	37.9	31-94	.330	11-41	.268	36-40	.900	1	29	30	5.0	8	0	21	8	0	11	109	18.2
24	BIENIEMY, Jamal	6-6	221:41	36.9	36-93	.387	22-54	.407	7-8	.875	4	19	23	3.8	9	0	27	15	6	10	101	16.8
23	SATERFIELD, Jorell	6-5	178:10	29.7	24-48	.500	17-33	.515	2-2	1.000	4	15	19	3.2	11	0	7	3	1	6	67	11.2
1	VERHOEVEN, Tydus	6-5	126:14	21.0	13-23	.565	0-0	.000	4-6	.667	10	19	29	4.8	21	0	8	7	8	3	30	5.0
12	SIBLEY, Jamari	6-6	153:54	25.7	12-25	.480	2-3	.667	4-9	.444	4	26	30	5.0	9	0	9	3	7	1	30	5.0
15	HOLLINS, Alfred	6-0	87:22	14.6	12-25	.480	1-7	.143	3-8	.375	4	15	19	3.2	13	0	7	4	0	2	28	4.7
21	ONYEMA, Ze'rik	5-0	47:00	9.4	8-11	.727	0-1	.000	0-1	.000	6	3	9	1.8	11	1	3	4	5	2	16	3.2
5	WHITE, Emmanuel	6-0	49:07	8.2	3-13	.231	3-8	.375	0-0	.000	0	4	4	0.7	4	0	3	2	0	1	9	1.5
11	MARING, Bonke	3-0	14:46	4.9	2-7	.286	0-2	.000	0-0	.000	1	1	2	0.7	0	0	3	1	0	0	4	1.3
13	CLARDY, Cam	5-0	48:38	9.7	2-5	.400	1-2	.500	0-0	.000	0	2	2	0.4	9	1	5	2	0	2	5	1.0
20	KALU, Kevin	6-1	50:06	8.3	1-4	.250	0-0	.000	0-0	.000	1	9	10	1.7	8	0	0	5	0	1	2	0.3
4	GIFFA, Kezza	4-0	14:55	3.7	0-3	.000	0-2	.000	0-0	.000	0	1	1	0.3	1	0	0	5	0	0	0	0.0
2	AGNEW, Christian	2-1	05:57	3.0	0-5	.000	0-1	.000	0-0	.000	0	0	0	0.0	1	0	0	1	0	0	0	0.0
Tea	ım										6	10	16					4				
Tot	al	6	1225		144-356	.404	57-154	.370	56-74	.757	41	153	194	32.3	105	2	93	64	27	39	401	66.8
Op	ponents	6	1225		136-336	.405	27-107	.252	94-138	.681	68	181	249	41.5	74	2	61	84	12	26	393	65.5

Team Statistics

	UTEP	OP
Scoring	401	393
Points per game	66.8	65.5
Scoring margin	+1.3	
Field goals-att	144-356	136-336
Field goal pct	.404	.40!
3 point fg-att	57-154	27-107
3-point FG pct	.370	.252
3-pt FG made per game	9.5	4.5
Free throws-att	56-74	94-138
Free throw pct	.757	.68
F-Throws made per game	9.3	15.7
Rebounds	194	249
Rebounds per game	32.3	41.
Rebounding margin	-9.2	
Assists	93	61
Assists per game	15.5	10.2
Turnovers	64	84
Turnovers per game	10.7	14.0
Turnover margin	+3.3	
Assist/turnover ratio	1.5	0.3
Steals	39	20
Steals per game	6.5	4.3
Blocks	27	12
Blocks per game	4.5	2.0
Winning streak	2	
Home win streak	2	
Attendance	12563	7323
Home games-Avg/Game	3-4188	3-244
Neutral site-Avg/Game	-	0-0

Team Results

Opponent		Score	Att.
at UAB	L	62-75	2795
Louisiana Tech	L	52-64	3701
Southern Miss.	w	87-54	3841
at Charlotte	L	53-66	0
at Old Dominion	Wot	78-70	4528
UTSA	W	69-64	5021
	at UAB Louisiana Tech Southern Miss. at Charlotte at Old Dominion	at UAB L Louisiana Tech L Southern Miss. W at Charlotte L at Old Dominion Wot	at UAB L 62-75 Louisiana Tech L 52-64 Southern Miss. W 87-54 at Charlotte L 53-66 at Old Dominion Wot 78-70



