

SCORE BY QUARTERS

Team	1st	2nd	3rd	4th	Total
East Carolina	17	3	0	7	27
UTSA	14	17	3	7	41

SCORING SUMMARY

Qtr	Time	Scoring Play	V-H
1st	11:22	UTSA - #11 T.Ogle-Kellogg 1 yd pass from #0 F.Harris (#82 C.Allen kick), 7-65, 02:18	0-7
1st	07:56	ECU - #1 J.Johnson 13 yd pass from #15 A.Flinn (#95 A.Conrad kick), 8-75, 03:26	7-7
1st	07:22	UTSA - #20 R.Henry 10 yd rush (#82 C.Allen kick), 2-75, 00:34	7-14
1st	01:22	ECU - #95 A.Conrad 33 yd FG, 11-59, 06:00	10-14
1st	01:11	ECU - #27 D.Nash 36 yd interception return (#95 A.Conrad kick), 00:11	17-14
2nd	14:52	UTSA - #82 C.Allen 27 yd FG, 5-65, 01:19	17-17
2nd	12:42	UTSA - #2 J.Cephus 84 yd pass from #0 F.Harris (#82 C.Allen kick), 2-84, 00:37	17-24
2nd	02:11	UTSA - #9 O.Cardenas 7 yd pass from #0 F.Harris (#82 C.Allen kick), 11-66, 04:45	17-31
2nd	00:20	ECU - #95 A.Conrad 51 yd FG, 9-41, 01:51	20-31
3rd	12:03	UTSA - #82 C.Allen 36 yd FG, 8-44, 02:48	20-34
4th	14:03	UTSA - #11 T.Ogle-Kellogg 43 yd pass from #0 F.Harris (#82 C.Allen kick), 8-80, 03:07	20-41
4th	00:15	ECU - #5 C.Sowell 4 yd pass from #15 A.Flinn (#95 A.Conrad kick), 13-66, 03:28	27-41

TIME DETAILS

Kickoff time: 02:33 PM End of Game: 06:14 PM Total elapsed: 03:40

OFFICIALS

Referee: Nate Black Umpire: Anthony Gibson Linesman: Tracy Lynch Line judge: James Bryant III Back judge: Michael Kennedy Field judge: DJ Hynes Center judge: Patrick Oldham Replay Official: Jonathan Schwanbeck

WEATHER

Indoor 72 F





FULL GAME

EAST CAROLINA

RUSHING	No.	Gain	Loss	Net	TD	Lg	Avg
Alex Flinn	20	84	31	53	0	18	2.6
Gerald Green	3	53	0	53	0	46	17.7
Rahjai Harris	7	23	0	23	0	9	3.3
Marlon Gunn Jr.	3	11	0	11	0	8	3.7
Kamarro Edmonds	1	4	0	4	0	4	4.0
Jhari Patterson	1	0	3	-3	0	0	-3.0
Totals:	35	175	34	141	0	46	4.0

PASSING	C-A-I	Yds	TD	Long	Sack
Alex Flinn	23-43-1	225	2	39	5
Totals:	23-43-1	225	2	39	5

RECEIVING	TAR	No.	Yards	YAC	TD	Long
Jaylen Johnson	11	8	105	69	1	29
Chase Sowell	11	4	54	8	1	39
Jhari Patterson	5	3	22	20	0	12
Jsi Hatfield	5	2	17	3	0	12
Marlon Gunn Jr.	3	2	13	17	0	13
Desirrio Riles	4	2	5	9	0	4
Tyler Savage	1	1	6	7	0	6
Rahjai Harris	1	1	3	7	0	3
Kamarro Edmonds	1	0	0	0	0	0
Totals	42	23	225	140	2	39

PUNTING	No.	Yds	Avg	Lo	ng	In20	тв		
Luke Larsen			6	273	45.5	5	1	2	0
	Tot	als:	6	273	45.5	5	1	2	0
RETURNS	Punt		ł	Kickof		Intercept			
	No	Yds	Lg	No	Yds	Lg	No	Yds	Lg
Marlon Gunn Jr.	0	0	0	1	2	2	0	0	0
Dontavius Nash	0	0	0	0	0	0	1	36	36
Totals:	0	0	0	1	2	2	1	36	36

FIELD GOALS	Qtr	Time	е	Dist	Re	sult	
Andrew Conrad	1st	13:4	0	52	MISSED		
Andrew Conrad	1st	01:2	2	33	GC	DOD	
Andrew Conrad	2nd	00:2	0	51	GC	DOD	
KICKOFFS	No.	Yard	s	Avg	тв	OB	
Laith Marjan	6	358		59.7	2	0	
ALL-PURPOSE	Rush	Rcv	KR	PR	IR	Total	
Jaylen Johnson	0	105	0	0	0	105	
Chase Sowell	0	54	0	0	0	54	
Alex Flinn	53	0	0	0	0	53	
Gerald Green	53	0	0	0	0	53	

FUMBLES

East Carolina - None

UTSA - None

Date: Oct 28, 2023 Site: San Antonio, Texas Stadium: Alamodome Attendance: 22629

UTSA

RUSHING			No.	Ga	ain	Loss	s N	let	TD) L	g	Avg
Rocko Griffin			5	8	80	0	8	30	0	6	9	16.0
Robert Henry			4	1	7	0	1	17	1	1	0	4.2
Brandon High			5	1	1	1	1	0	0	Ę	5	2.0
Kevorian Barnes			7		9	1		8	0	3	3	1.1
Frank Harris			8	З	33	28		5	0	1	7	0.6
Oscar Cardenas			1		2	0		2	0	2	2	2.0
TEAM			2		0	2	-	2	0	()	-1.0
	Tota	ls:	32	1	52	32	1	20	1	6	9	3.8
PASSING			(C-A	-1	Yds	r ،	D	Lo	ong	Ş	Sack
Frank Harris			2	0-32	2-1	395		4	ł	84		4
Owen McCown				0-2-	0	0		0		0		0
	Tot	als	: 2	0-34	-1	395		4	1	84		4
RECEIVING			T	١R	No.	Ya	rds	YA	١C	TD	l	ong
Tykee Ogle-Kellogg			(6	5	8	5	3	0	2		43
Joshua Cephus			-	7	4	18	33	12	24	1		84
Oscar Cardenas			6	6	4	2	1	1	5	1		9
Devin McCuin			4	4	2	3	9	()	0		43
Willie McCoy			4	4	2	2	7	-	1	0		17
Houston Thomas				1	1	2	6	9	9	0		26
Kevorian Barnes				1	1	1	4	1	1	0		14
Rocko Griffin				1	1	(0	Ę	5	0		0
Patrick Overmyer				1	0	()	()	0		0
Jaren Randle				1	0	()	()	0		0
	Tot	als	: 3	2	20	39	95	19	95	4		84
PUNTING			No	o.	Yds	- A\	/g	Lo	ng	In2	20	ТВ
Lucas Dean			4	1	182	45	5	5	1	1		0
2000 0001				r	102		.5	0	Τ	1		
	Tot	als	_		182	-	-	5		1		0
RETURNS	Tot	als Pu	: 4		-	_	.5	-		· ·	rce	0
	Tot No		: 4 nt		-	45 Kick	.5 off	-		1 Inte	rce ds	0
RETURNS Chris Carpenter		Pu	: 4 nt Is I	•	182	45 Kick	.5 off s	5	4	1 Inte		0 ept
RETURNS	No	Pu Yo	: 4 nt is 1	Lg	182 No	45 Kick Yd	.5 coff s	5 Lg	4 No	Inte	ds	0 ept Lg
RETURNS Chris Carpenter	No 2	Pu Yo	nt Is I	Lg 7	182 No	45 Kick Yd	s I	5 -g 0	4 No 0	1 Inte	ds 0	0 ept Lg 0
RETURNS Chris Carpenter Willie McCoy	No 2 0	Pu Yo	: 4 nt is 1 6)	-g 7	182 No 1 2	45 Kick Yd 0 38	s I	5 -g 0 23	4 No 0	1 Inte	ds 0 0	0 ept Lg 0 0
RETURNS Chris Carpenter Willie McCoy Elliott Davison	No 2 0	Pu Yo (0) (0)	: 4 int is 1 5 0	I J 7 0 0	182 No 1 2 0 3	45 Kick Yd 0 38 0	3 1 3 1	5 -g 0 23 0	4 No 0 1	Inte	ds 0 0 0	0 pt Lg 0 0 0 0 0 0 0
RETURNS Chris Carpenter Willie McCoy Elliott Davison Totals: FIELD GOALS Chase Allen	No 2 0	Pu Yo (0) (0)	: 4 int is 1 5 6 7 7 7 7 7 7 7 7 7 7 7 7 7	Lg 7 0 0 7 7 7 2 tr	182 No 1 2 0 3 7 1	45 Kick Yd 0 38 0 38 0 5 5 5 5 5 5 5 5 5 5 5 5 5 5 5 5 5 5	3 1 3 1	5 0 23 0 23	4 No 0 1	1 Inte D Y	ds 0 0 0 0	0 pt Lg 0 0 0 0 0 0 0
RETURNS Chris Carpenter Willie McCoy Elliott Davison Totals: FIELD GOALS	No 2 0	Pu Yo (0) (0)	: 4 int is 1 5 6 7 7 7 7 7 7 7 7 7 7 7 7 7	Lg 7 0 0 7 2 tr	182 No 1 2 0 3 7 1 1 1	45 Kick Yd 0 38 0 38 ime 4:52 2:03	3 1 3 1	50 0 23 0 23 0 23 0 23 23 23 23 23 23 36	4 No 0 1	Inte P Y R G G	ds 0 0 0 0 0 0 0 0 0 0 0 0	
RETURNS Chris Carpenter Willie McCoy Elliott Davison Totals: FIELD GOALS Chase Allen	No 2 0	Pu Yo (0) (0)	: 4 nt is 1 5 6 7 7 7 7 7 7 7 7 7 7 7 7 7	Lg 7 0 0 7 7 7 2 tr	182 No 1 2 0 3 7 1 1 1 0	45 Kick Yd 0 38 0 38 100 100 100 100 100 100 100 10	s l	50 0 23 0 23 0 23 23 23 23 27 36 52	4 0 0 1 1	Inte P Y R G G	ds 0 0 0 0 0 0 0 0 0 0 0 0	0 pt Lg 0 0 0 0 0 10 11 0
RETURNS Chris Carpenter Willie McCoy Elliott Davison Totals: FIELD GOALS Chase Allen Chase Allen Chase Allen KICKOFFS	No 2 0	Pu Yo (0) (0)	: 4 int is 1 is 1 i	Lg 7 0 0 7 0 7 0 7 0 7 0 7 0 1 7 0 1 7 0 0 7 0 1 7 0 0 7 0 0 7 0 0 8 7 0 0 8 7 0 0 8 7 0 0 8 7 7 0 0 8 7 7 0 9 7 7 9 9 7 9 9 9 9 9 9 9 9 9 9 9	182 No 1 2 0 3 7 1 1 1 0	45 Kick Yd 0 38 0 38 ime 4:52 2:03	s l	50 0 23 0 23 0 23 0 23 23 23 27 36	4 0 0 1 1	Inte P Y R G G	ds 0 0 0 0 0 0 0 0 0 0 0 0	
RETURNS Chris Carpenter Willie McCoy Elliott Davison Totals: FIELD GOALS Chase Allen Chase Allen Chase Allen Chase Allen KICKOFFS Tate Sandell	No 2 0	Pu Yo (0) (0)	: 4 nt is 1 5 0 2 3 4 N	1 1 7 0 7 0 7 7 7 7 7 7 7 7	182 No 1 2 0 3 7 1 1 1 0 7 4	45 Kick Yd 0 38 0 38 0 38 0 38 0 38 10 38 10 38 10 38 10 38 10 38 10 38 10 38 10 38 10 38 10 38 10 10 10 10 10 10 10 10 10 10	3.5 .off s 1 	5 0 23 0 23 0 23 0 23 23 27 36 52 52 4vg 60.9	4 No 0 1 1	Inte Y R G G MI TB	ds 0 0 0 0 0 0 0 0 0 0 0 0 0 0 0 0 0 0 0	0 pt Lg 0 0 0 0 0 1 1 1 0 0 0 0 0 0 0 0 0 0 0 0 0
RETURNS Chris Carpenter Willie McCoy Elliott Davison Totals: FIELD GOALS Chase Allen Chase Allen Chase Allen Chase Allen KICKOFFS Tate Sandell ALL-PURPOSE	No 2 0	Pu Yo (0) (0)	: 4 nt is 1 5 0 2 3 4 N	Lg 7 0 0 7 0 7 7 0 7 7 0 7 7 0 7 7 0 7 0	182 No 1 2 0 3 7 1 1 1 0 7 4 R	45 Kick Yd 0 38 0 38 2:03 3:43 ards 487 cv	.5 off s l 3	5 -g 0 23 0 23 0 23 Dist 27 36 52 Avg	4 0 0 1 1	Inte PY R G G MI TB 6 IR	ds 0 0 0 0 0 0 0 0 0 0 0 0 0 0 0 0 0 0 0	0 pt Lg 0 0 0 0 0 1 1 0 0 0 0 0 0 0 0 0 0 0 0 0
RETURNS Chris Carpenter Willie McCoy Elliott Davison Totals: FIELD GOALS Chase Allen Chase Allen Chase Allen Chase Allen KICKOFFS Tate Sandell ALL-PURPOSE Joshua Cephus	No 2 0	Pu Yo (0) (0)	: 4 nt is 1 5 0 2 3 4 N	1 1 1 7 0 0 7 0 7 0 7 7 7 7 7 7 7 7	182 No 1 2 0 3 7 1 1 1 1 0 7 2 8 6 8 18	45 Kick Yd 0 38 0 38 2:03 3:43 ards 487 cv 333	3 : KR 0	5 -g 0 23 0 23 27 36 52 Avg 60.9 Pl 0	4 0 0 1 1 8 R	R G G MI TB 6 IR 0	ds 0 0 0 0 0 0 0 0 0 0 0 0 0 0 0 0 0 0 0	0 Lg 0
RETURNS Chris Carpenter Willie McCoy Elliott Davison Totals: FIELD GOALS Chase Allen Chase Allen Chase Allen Chase Allen KICKOFFS Tate Sandell Joshua Cephus Tykee Ogle-Kellogg	No 2 0	Pu Yo (0) (0)	: 4 int is is is is is is is is is is	Lg 7 0 0 7 7 0 7 7 0 7 7 0 7 7 0 7 0 1 7 0 0 8 7 0 8 7 0 0 0 8 7 0 0 0 0 0 0 0	182 No 1 2 0 3 7 7 1 1 1 0 7 7 2 4 8 6 8 8	45 Kick Yd 0 388 0 388 ime 4:52 2:03 3:43 ards 487 cv 33 5	5.5 5.5 5.5 5.5 5.5 5.5 6.5 7.5 7.5 7.5 7.5 7.5 7.5 7.5 7	5 -g 0 23 0 23 0 23 27 36 52 Avg 60.9 Pl 0 0 0 0 0 0 0 0 0 0 0 0 0	4 0 0 1 1 8 R	1 Inte Y Y R G G MI TB 6 IR 0 0	ds 0 0 0 0 0 0 0 0 0 0 0 0 0 0 0 0 0 0 0	0 Lg 0
RETURNS Chris Carpenter Willie McCoy Elliott Davison Totals: FIELD GOALS Chase Allen Chase Allen Chase Allen Chase Allen KICKOFFS Tate Sandell ALL-PURPOSE Joshua Cephus	No 2 0	Pu Yo (0) (0)	: 4 int is is is is is is is is is is	1 1 1 7 0 0 7 0 7 0 7 7 7 7 7 7 7 7	182 No 1 2 0 3 7 1 1 1 1 0 7 2 R 6 8 6 (45 Kick Yd 0 38 0 38 0 38 10 38 10 38 10 38 10 31 10 10 10 10 11 12 12 13 14 15 15 10	3 : KR 0	5 -g 0 23 0 23 27 36 52 Avg 60.9 Pl 0	4 No 0 1 1 8 R))	R G G MI TB 6 IR 0	ds 0 0 0 0 0 0 0 0 0 0 0 0 0 0 0 0 0 0 0	0 Lg 0





FULL GAME	ECU	UTSA
FIRST DOWNS	21	18
Rushing	8	6
Passing	11	11
Penalty	2	1
NET YARDS RUSHING	141	120
Rushing Attempts	35	32
Average Per Rush	4.0	3.8
Rushing Touchdowns	0	1
Yards Gained Rushing	175	152
Yards Lost Rushing	34	32
NET YARDS PASSING	225	395
Completions-Attempts-Int	23-43-1	20-34-1
Average Per Attempt	5.2	11.6
Average Per Completion	9.8	19.8
Passing Touchdowns	2	4
TOTAL OFFENSE YARDS	366	515
Total offense plays	78	66
Average Gain Per Play	4.7	7.8
Fumbles: Number-Lost	0-0	0-0
Penalties: Number-Yards	5-68	6-80
PUNTS-YARDS	6-273	4-182
Average Yards Per Punt	45.5	45.5
Net Yards Per Punt	44.5	45.5
Inside 20	2	1
50+ Yards	2	1
Touchbacks	0	0
Fair catch	4	3
KICKOFF-YARDS	6-358	8-487
Average Yards Per Kickoff	59.7	60.9
Net Yards Per Kickoff	41.3	38.9
Touchbacks	2	6
Fair Catch Yards	22	24
Punt returns: Number-Yards-TD	0-0-0	2-6-0
Average Per Return	0.0	3.0
Kickoff returns: Number-Yds-TD	1-2-0	3-38-0
Average Per Return	2.0	12.7
	1-36-1	
Interceptions: Number-Yds-TD		1-0-0
Fumble Returns: Number-Yds-TD	0-0-0	0-0-0
Miscellaneous Yards	0	0
Possession Time	33:09	26:51
1st Quarter	10:46	04:14
2nd Quarter	05:43	09:17
3rd Quarter	07:34	07:26
4th Quarter	09:06	05:54
Third-Down Conversions	8-19	9-16
Fourth-Down Conversions	0-1	0-0
Red-Zone Scores-Chances	3-4	5-6
Touchdowns	2-4	3-6
Field goals	1-4	2-6
Sacks By: Number-Yards	4-28	5-31
PAT Kicks	3-3	5-5
2Pts Conversions	0-0	0-0
Field Goals	2-3	2-3
Points off Turnover	7	7





FULL GAME EAST CAROLINA

#	Name		Solo	Ast	Total	Sacks-Yds	TFL-Yds	FF	FR-Yds	Int-Yds	BrUp	Blks	QBH
4	Julius Wood		4	7	11	0.0-0	0.5-1	0	0-0	0-0	0	0	0
27	Dontavius Nash		5	1	6	0.0-0	0.0-0	0	0-0	1-36	0	0	0
25	Kingston McKinstry		3	3	6	0.0-0	0.0-0	0	0-0	0-0	0	0	1
28	Shavon Revel		4	1	5	0.0-0	0.0-0	0	0-0	0-0	2	0	0
11	Jeremy Lewis		3	1	4	1.0-10	1.0-10	0	0-0	0-0	0	0	1
3	Chad Stephens		2	2	4	1.0-6	2.0-10	0	0-0	0-0	0	0	2
26	Isaiah Brown-Murray		3	0	3	0.0-0	0.0-0	0	0-0	0-0	0	0	0
56	D'Anta Johnson		1	2	3	1.0-9	1.5-9	0	0-0	0-0	0	0	1
92	CJ Mims		0	3	3	0.5-1	0.5-1	0	0-0	0-0	0	0	0
14	Antione Jackson		2	0	2	0.0-0	0.0-0	0	0-0	0-0	1	0	0
2	BJ Davis		1	1	2	0.0-0	0.5-0	0	0-0	0-0	0	0	1
99	J.D. Lampley		1	1	2	0.0-0	0.5-1	0	0-0	0-0	0	0	0
5	Jack Powers		1	1	2	0.0-0	0.0-0	0	0-0	0-0	0	0	0
46	Melvin Jacobs		1	1	2	0.0-0	0.0-0	0	0-0	0-0	0	0	0
6	Teylor Jackson		0	2	2	0.0-0	0.0-0	0	0-0	0-0	0	0	0
22	Michael Edwards III		1	0	1	0.0-0	0.0-0	0	0-0	0-0	0	0	0
24	Tymir Brown		1	0	1	0.0-0	0.0-0	0	0-0	0-0	0	0	0
94	Xavier McIver		0	1	1	0.0-0	0.0-0	0	0-0	0-0	0	0	0
53	Suirad Ware		0	1	1	0.0-0	0.0-0	0	0-0	0-0	0	0	1
15	Jonathan Jones		0	1	1	0.0-0	0.0-0	0	0-0	0-0	0	0	0
90	Elijah Morris		0	1	1	0.5-2	0.5-2	0	0-0	0-0	0	0	0
		Totals	33	30	63	4.0-28	7.0-34	0	0-0	1-36	3	0	7

UTSA

#	Name		Solo	Ast	Total	Sacks-Yds	TFL-Yds	FF	FR-Yds	Int-Yds	BrUp	Blks	QBH
8	Jamal Ligon		5	2	7	0.0-0	0.0-0	0	0-0	0-0	0	0	0
21	Ken Robinson		5	2	7	0.0-0	0.0-0	0	0-0	0-0	0	0	1
1	Trey Moore		5	2	7	3.0-20	3.0-20	0	0-0	0-0	0	0	1
0	Rashad Wisdom		3	2	5	0.0-0	0.0-0	0	0-0	0-0	1	0	0
13	Owen Pewee		4	0	4	1.0-6	2.0-9	0	0-0	0-0	1	0	1
25	Avery Morris		1	3	4	0.0-0	0.0-0	0	0-0	0-0	0	0	0
16	Nick Booker-Brown		3	0	3	0.0-0	0.0-0	0	0-0	0-0	0	0	0
10	Martavius French		2	1	3	0.0-0	0.0-0	0	0-0	0-0	0	0	0
7	Donyai Taylor		1	2	3	0.0-0	0.0-0	0	0-0	0-0	1	0	1
4	Nicktroy Fortune		2	0	2	0.0-0	0.0-0	0	0-0	0-0	1	0	1
6	Kelechi Nwachuku		2	0	2	0.0-0	0.0-0	0	0-0	0-0	0	0	0
40	Jimmori Robinson		2	0	2	0.0-0	0.0-0	0	0-0	0-0	0	0	3
39	Kyle Wakefield		2	0	2	0.0-0	0.0-0	0	0-0	0-0	0	0	0
5	Joe Evans		1	1	2	0.0-0	0.0-0	0	0-0	0-0	0	0	0
2	Brandon Brown		0	2	2	0.0-0	0.0-0	0	0-0	0-0	0	0	1
29	Elliott Davison		0	2	2	0.0-0	0.0-0	0	0-0	1-0	0	0	0
99	Tai Leonard		0	2	2	0.0-0	0.0-0	0	0-0	0-0	0	0	0
91	Vic Shaw		0	2	2	0.0-0	0.0-0	0	0-0	0-0	0	0	1
18	Kameryn Alexander		1	0	1	0.0-0	0.0-0	0	0-0	0-0	1	0	0
3	Brandon Matterson		1	0	1	1.0-5	1.0-5	0	0-0	0-0	0	0	3
12	Syrus Dumas		1	0	1	0.0-0	0.0-0	0	0-0	0-0	0	0	0
43	Kaleb Brown		1	0	1	0.0-0	0.0-0	0	0-0	0-0	0	0	0
28	Je'Vaun Dabon		1	0	1	0.0-0	0.0-0	0	0-0	0-0	0	0	0
98	Jameian Buxton		0	1	1	0.0-0	0.0-0	0	0-0	0-0	0	0	0
		Totals	43	24	67	5.0-31	6.0-34	0	0-0	1-0	5	0	13





EAST CADOLINA

EAST C		N Contraction of the second seco	UTSA		
Pos	##	OFFENSE	Pos	##	OFFENSE
WR	1	Johnson, Jaylen	QB	0	Harris, Frank
QB	15	Flinn, Alex	WR	11	Ogle-Kellogg, Tykee
RB	47	Harris, Rahjai	WR	14	McCuin, Devin
WR	5	Sowell, Chase	WR	2	Cephus, Joshua
OL	52	Moorer, Parker	RB	4	Barnes, Kevorian
OL	65	Hall, Dustyn	OL	53	Godinet, Cory
OL	73	Murphy, Owen	OL	58	Haynes, Terrell
OL	74	Ergle, Hampton	OL	64	Almaraz, Ernesto
OL	76	Sacra, Jacob	OL	75	Tatafu, Venly
TE	81	Riles, Desirrio	OL	76	Lapeze, Luke
WR	88	Hatfield, Jsi	TE	9	Cardenas, Oscar
Pos	##	DEFENSE	Pos	##	DEFENSE
LB	11	Lewis, Jeremy	S	0	Wisdom, Rashad
LB	22	Edwards III, Michael	LB	1	Moore, Trey
LB	25	McKinstry, Kingston	LB	10	French, Martavius
DB	26	Brown-Murray, Isaiah	DL	15	Bell II, Trumane
DB	27	Nash, Dontavius	CB	18	Alexander, Kameryn
DB	28	Revel, Shavon	DL	2	Brown, Brandon
DL	3	Stephens, Chad	DB	21	Robinson, Ken
DB	4	Wood, Julius	CB	4	Fortune, Nicktroy
DL	53	Ware, Suirad	DL	5	Evans, Joe
DL	56	Johnson, D'Anta	LB	7	Taylor, Donyai
LB	6	Jackson, Teylor	LB	8	Ligon, Jamal

East Carolina

0-Patterson, Jhari, 10-Garcia, Mason, 11-King, Ryan, 12-Larsen, Luke, 13-Spalding, Brock, 13-Doctor Jr., Eric, 14-Jackson, Antione, 15-Jones, Jonathan, 2-Davis, BJ, 20-Moss, Ty, 21-Huff, Jordan, 21-Gunn Jr., Marlon, 24-Brown, Tymir, 3-Robinson, Kelan, 34-Barker, Jackson, 37-Edmonds, Kamarro, 38-Diston, Daylyn, 40-Shuford, Jason, 43-Garfield, Colby, 46-Jacobs, Melvin, 49-Harper, Alex, 5-Powers, Jack, 54-Wilson, Zion, 60-Poku, Emmanuel, 66-Foote, Isaiah, 7-Dankah, Samuel, 77-Stribling, Walter, 78-Pearce, Richard, 8-Green, Gerald, 82-Garner, Jarett, 9-Savage, Tyler, 90-Morris, Elijah, 92-Mims, CJ, 94-McIver, Xavier, 95-Conrad, Andrew, 96-Trafford, Archer, 99-Marjan, Laith, 99-Lampley, J.D.

UTSA

10-Wilson, Jace, 12-Dumas, Syrus, 13-Pewee, Owen, 13-McCown, Owen, 14-Griffin, Dywan, 15-Carpenter, Chris, 16-Booker-Brown, Nick, 17-Cobbs, Kaedric, 18-Amador II, David, 19-McCoy, Willie, 20-Henry, Robert, 24-Griffin, Rocko, 25-Morris, Avery, 26-Grays, Bryce, 28-High, Brandon, 28-Dabon, Je'Vaun, 29-Davison, Elliott, 3-Matterson, Brandon, 30-Martin, Davin, 33-Cooper, Camron, 35-Khan, Alpha, 39-Wakefield, Kyle, 40-Robinson, Jimmori, 41-Allman, Daron, 43-Brown, Kaleb, 44-Triplette, Ronald, 47-Sandell, Tate, 5-Dean, Lucas, 50-Kruize, Buffalo, 51-Sylvester, Travon, 52-Collenback, Cade, 6-Nwachuku, Kelechi, 61-Huff Jr., Timothy, 65-Scott, Kamron, 67-Baty, Walker, 68-Martinez, Frankie, 70-Marshall, Deandre, 74-He'Bert, Payne, 82-Randle, Jaren, 82-Allen, Chase, 88-Thomas, Houston, 89-Overmyer, Patrick, 91-Shaw, Vic, 95-Clayton, Christian, 98-Buxton, Jameian, 99-Leonard, Tai





ECU22

0-1

ECU25

0-0

ECU24

0-1

EAST CAROLINA

			Drive	e Started			Drive En	Consumed			
Team	Qtr	Spot	Time	Obt	ained	Spot	Time	How lost	PI - Yds	TOP	
ECU	1st	ECU25	15:00	Kic	koff	UTSA35	13:40	Missed FG	5 - 40	01:20	
ECU		ECU25	11:22	Kic	koff	UTSA00	07:56	*TOUCHDOWN	8 - 75	03:26	
ECU		ECU25	07:22	Kickoff		UTSA16	01:22	*FIELD GOAL	11 - 59	06:00	
ECU	2nd	ECU25	14:52	Kic	koff	ECU32	13:19	Punt	3 - 7	01:33	
ECU		ECU25	12:42	Kic	koff	ECU37	11:46	Punt	4 - 12	00:56	
ECU		ECU27	08:19	Р	unt	ECU27	06:56	Punt	3 - 0	01:23	
ECU		ECU25	02:11	Kic	koff	UTSA34	00:20	*FIELD GOAL	9 - 41	01:51	
ECU	3rd	ECU12	11:55	Kic	koff	ECU21	10:38	Punt	3 - 9	01:17	
ECU		ECU17	09:35	Р	unt	ECU25	07:38	Punt	3 - 8	01:57	
ECU		ECU30	06:22	Р	Punt		02:10	Interception	8 - 54	04:12	
ECU	4th	ECU19	14:01	Kic	Kickoff		09:59	Punt	7 - 21	04:02	
ECU		ECU20	08:48	Р	unt	ECU14	07:14	Downs	46	01:34	
ECU		ECU34	03:43	FieldGo	alMissed	UTSA00	00:15	*TOUCHDOWN	13 - 66	03:28	
East Card	East Carolina			Q1	Q2	Q3	Q4	H1	H2	Total	
Time of po	ossession			10:46	05:43	07:34	09:06	16:29	16:40	33:09	
3rd down	3rd down conversions			3-5 0-4		1-4	4-6	3-9	5-10	8-19	

ECU20

0-0

ECU24

0-1

ECU25

0-0

ECU26

0-0

UTSA

Average field position

4th down conversions

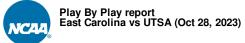
			Drive Star	ted		Drive Er	Cons	Consumed			
Team	Qtr	Spot	Time	Obtained	Spot	Time	How lost	PI - Yds	TOP		
UTSA	1st	UTSA35	13:40	FieldGoalMissed	ECU00	11:22	*TOUCHDOWN	7 - 65	02:18		
UTSA		UTSA25	07:56	Kickoff	ECU00	07:22	*TOUCHDOWN	2 - 75	00:34		
UTSA		UTSA25	01:22	Kickoff	UTSA25	01:11	Interception	1 - 0	00:11		
UTSA		UTSA25	01:11	Kickoff	ECU10	14:52	*FIELD GOAL	5 - 65	01:19		
UTSA	2nd	UTSA16	13:19	Punt	ECU00	12:42	*TOUCHDOWN	2 - 84	00:37		
UTSA		UTSA23	11:46	Punt	UTSA38	08:19	Punt	7 - 15	03:27		
UTSA		UTSA34	06:56	Punt	ECU00	02:11	*TOUCHDOWN	11 - 66	04:45		
UTSA		UTSA16	00:14	Kickoff	UTSA15	00:00	End of half	11	00:14		
UTSA	3rd	UTSA38	14:51	Kickoff	ECU18	12:03	*FIELD GOAL	8 - 44	02:48		
UTSA		UTSA35	10:38	Punt	UTSA36	09:35	Punt	3 - 1	01:03		
UTSA		UTSA25	07:38	Punt	UTSA24	06:22	Punt	31	01:16		
UTSA		UTSA20	02:10	Interception	ECU00	14:03	*TOUCHDOWN	8 - 80	03:07		
UTSA	4th	UTSA18	09:59	Punt	UTSA26	08:48	Punt	3 - 8	01:11		
UTSA		ECU14	07:14	Downs	ECU34	03:43	Missed FG	720	03:31		
UTSA		UTSA28	00:15	Kickoff	UTSA27	00:00	End of half	11	00:15		
UTSA			Q1	Q2	Q3	Q4	H1	H2	Total		
Time of po	ossession		04:14	09:17	07:26	05:54	13:31	13:20	26:51		
3rd down o	conversion	IS	1-2	4-5	3-6 1-3 5-7		4-9	9-16			
Average fi	ield positio	n	UTSA28	UTSA22	UTSA30 UTSA44 UTSA25		UTSA36	UTSA30			
4th down conversions			0-0	0-0	0-0	0-0	0-0	0-0	0-0		





			Drive S	started		Drive E	Consumed		
Team	Qtr	Spot	Time	Obtained	Spot	Time	How lost	PI - Yds	TOP
ECU	1st	ECU25	15:00	Kickoff	UTSA35	13:40	Missed FG	5 - 40	01:20
UTSA		UTSA35	13:40	FieldGoalMissed	ECU00	11:22	*TOUCHDOWN	7 - 65	02:18
ECU		ECU25	11:22	Kickoff	UTSA00	07:56	*TOUCHDOWN	8 - 75	03:26
UTSA		UTSA25	07:56	Kickoff	ECU00	07:22	*TOUCHDOWN	2 - 75	00:34
ECU		ECU25	07:22	Kickoff	UTSA16	01:22	*FIELD GOAL	11 - 59	06:00
UTSA		UTSA25	01:22	Kickoff	UTSA25	01:11	Interception	1 - 0	00:11
UTSA		UTSA25	01:11	Kickoff	ECU10	14:52	*FIELD GOAL	5 - 65	01:19
ECU	2nd	ECU25	14:52	Kickoff	ECU32	13:19	Punt	3 - 7	01:33
UTSA		UTSA16	13:19	Punt	ECU00	12:42	*TOUCHDOWN	2 - 84	00:37
ECU		ECU25	12:42	Kickoff	ECU37	11:46	Punt	4 - 12	00:56
UTSA		UTSA23	11:46	Punt	UTSA38	08:19	Punt	7 - 15	03:27
ECU		ECU27	08:19	Punt	ECU27	06:56	Punt	3 - 0	01:23
UTSA		UTSA34	06:56	Punt	ECU00	02:11	*TOUCHDOWN	11 - 66	04:45
ECU		ECU25	02:11	Kickoff	UTSA34	00:20	*FIELD GOAL	9 - 41	01:51
UTSA		UTSA16	00:14	Kickoff	UTSA15	00:00	End of half	11	00:14
UTSA	3rd	UTSA38	14:51	Kickoff	ECU18	12:03	*FIELD GOAL	8 - 44	02:48
ECU		ECU12	11:55	Kickoff	ECU21	10:38	Punt	3 - 9	01:17
UTSA		UTSA35	10:38	Punt	UTSA36	09:35	Punt	3 - 1	01:03
ECU		ECU17	09:35	Punt	ECU25	07:38	Punt	3 - 8	01:57
UTSA		UTSA25	07:38	Punt	UTSA24	06:22	Punt	31	01:16
ECU		ECU30	06:22	Punt	UTSA16	02:10	Interception	8 - 54	04:12
UTSA		UTSA20	02:10	Interception	ECU00	14:03	*TOUCHDOWN	8 - 80	03:07
ECU	4th	ECU19	14:01	Kickoff	ECU40	09:59	Punt	7 - 21	04:02
UTSA		UTSA18	09:59	Punt	UTSA26	08:48	Punt	3 - 8	01:11
ECU		ECU20	08:48	Punt	ECU14	07:14	Downs	46	01:34
UTSA		ECU14	07:14	Downs	ECU34	03:43	Missed FG	720	03:31
ECU		ECU34	03:43	FieldGoalMissed	UTSA00	00:15	*TOUCHDOWN	13 - 66	03:28
UTSA		UTSA28	00:15	Kickoff	UTSA27	00:00	End of half	11	00:15

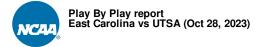




1st Quarter

UTO	A	ist dualitier	
		s and defers; ECU will receive; TSA will defend South end-zone. #47 T.Sandell kickoff 64 yards to the ECU01 fair catch by #88 J.Hatfield at ECU01.	
	ECU25		P1
1-10	UTSA36	DOWN. No Huddle-Shotgun #15 A.Flinn pass incomplete short right to #5 C.Sowell.	
2-10	UTSA36	No Huddle-Shotgun #47 R.Harris rush middle for 1 yard gain to the UTSA35 (#2 B.Brown; #8 J.Ligon). No Huddle-Shotgun #15 A.Flinn pass incomplete short middle to #1 J.Johnson QB hurried by #2 B.Brown.	
3-9 4-9	UTSA35	#95 A.Conrad field goal attempt from 52 yards NO GOOD (H: #96 A.Trafford, LS: #43 C.Garfield), clock 13:40, End Of	
		Play. 5 plays, 40 yards, 01:20	
		a rts at 13:40 Shotgun #0 F.Harris rush left for 9 yards gain to the UTSA44 (#27 D.Nash), out of bounds.	
2-1	UTSA44	No Huddle-Shotgun #0 F.Harris pass complete short right to #9 O.Cardenas for 9 yards to the ECU47 (#4 J.Wood; #25 K.McKinstry), 1ST DOWN.	P1
	ECU47 ECU47	No Huddle-Shotgun #0 F.Harris pass incomplete short right to #9 O.Cardenas QB hurried by #53 S.Ware. No Huddle-Shotgun #4 K.Barnes rush left for 3 yards gain to the ECU44 (#4 J.Wood; #6 T.Jackson).	
	ECU44	No Huddle-Shotgun #0 F.Harris pass complete deep middle to #14 D.McCuin for 43 yards to the ECU01 (#26 I.Brown-	P2
		Murray), 1ST DOWN. The previous play is under review. The ruling on the field has been overturned. The player didn't cross the goalline (OVERTURNED PLAY: No Huddle-Shotgun #0 F.Harris pass complete deep middle to #14 D.McCuin for	
	501104	43 yards to the ECU01 (#26 I.Brown-Murray), 1ST DOWN).	
	ECU01 ECU01	No Huddle-Shotgun #0 F.Harris rush left for 0 yards to the ECU01 (#28 S.Revel), out of bounds. No Huddle-Shotgun #0 F.Harris pass complete short middle to #11 T.Ogle-Kellogg for 1 yard to the ECU00 TOUCHDOWN,	
	ECU03	clock 11:22. #82 C.Allen kick attempt good (H: #5 L.Dean, LS: #52 C.Collenback).	
		East Carolina 0, UTSA 7.	
Feet	O a ma l'im a	<i>7 plays, 65 yards, 02:18</i> #47 T.Sandell kickoff 65 yards to the ECU00, Touchback.	
		drive starts at 11:22 No Huddle-Shotgun #15 A.Flinn rush middle for 3 yards gain to the ECU28 (#0 R.Wisdom).	
	ECU28	No Huddle-Shotgun #15 A.Flinn pass complete short middle to #1 J.Johnson for 29 yards to the UTSA43 (#21	PX3
		K.Robinson), out of bounds, 1ST DOWN, PENALTY UTSA Targeting (#44 R.Triplette) 15 yards from UTSA43 to UTSA28, 1ST DOWN.	
		No Huddle-Shotgun #47 R.Harris rush left for 9 yards gain to the UTSA19 (#1 T.Moore).	
		No Huddle-Shotgun #15 A.Flinn pass incomplete short right to #81 D.Riles. Shotgun #47 R.Harris rush middle for 3 yards gain to the UTSA16 (#0 R.Wisdom; #21 K.Robinson), 1ST DOWN.	R4
1-10	UTSA16	No Huddle-Shotgun #21 M.Gunn Jr. rush middle for 0 yards to the UTSA16 (#5 J.Evans).	
		No Huddle-Shotgun #15 A.Flinn rush middle for 3 yards gain to the UTSA13 (#8 J.Ligon). No Huddle-Shotgun #15 A.Flinn pass complete short left to #1 J.Johnson for 13 yards to the UTSA00 TOUCHDOWN, clock	P5
		07:56, 1ST DOWN. #95 A.Conrad kick attempt good (H: #96 A.Trafford, LS: #43 C.Garfield).	
	013403	East Carolina 7, UTSA 7.	
		<i>8 plays, 75 yards, 03:26</i> #99 L.Marjan kickoff 62 yards to the UTSA03 fair catch by #19 W.McCoy at UTSA03.	
UTSA	A drive sta	arts at $07:56$	
1-10	UTSA25	No Huddle-Shotgun #0 F.Harris pass complete short left to #2 J.Cephus for 65 yards to the ECU10 (#14 A.Jackson), out of bounds, 1ST DOWN.	P3
1-G	ECU10	No Huddle-Shotgun #20 R.Henry rush right for 10 yards gain to the ECU00 TOUCHDOWN, clock 07:22, 1ST DOWN.	R4
	ECU03	#82 C.Allen kick attempt good (H: #5 L.Dean, LS: #52 C.Collenback). East Carolina 7, UTSA 14.	
L		2 plays, 75 yards, 00:34	
East	Carolina	#47 T.Sandell kickoff 65 yards to the ECU00, Touchback. drive starts at 07:22	
1-10	ECU25	No Huddle-Shotgun #15 A.Flinn pass incomplete deep right to #5 C.Sowell broken up by #4 N.Fortune QB hurried by #40 J.Robinson.	
2-10	ECU25	No Huddle-Shotgun #15 A.Flinn pass complete short right to #1 J.Johnson for 29 yards to the UTSA46 (#25 A.Morris), 1ST DOWN.	P6
1-10	UTSA46	No Huddle-Shotgun #15 A.Flinn pass complete short left to #1 J.Johnson for 4 yards to the UTSA42 (#25 A.Morris; #29 E.Davison).	
2-6	UTSA42	No Huddle-Shotgun #15 A.Flinn pass complete short right to #21 M.Gunn Jr. for 0 yards to the UTSA42 (#25 A.Morris; #7 D.Taylor).	
3-6	LITSAAD	(05:16) Timeout by ECU. No Huddle-Shotgun #15 A.Flinn pass complete short right to #0 J.Patterson for 12 yards to the UTSA30 (#21 K.Robinson),	P7
		1ST DOWN.	17
		No Huddle-Shotgun #21 M.Gunn Jr. rush middle for 3 yards gain to the UTSA27 (#8 J.Ligon; #99 T.Leonard). Shotgun #15 A.Flinn pass complete short right to #88 J.Hatfield for 12 yards to the UTSA15, End Of Play, 1ST DOWN.	P8
		No Huddle-Shotgun #15 A.Flinn rush right for 13 yards gain to the UTSA02 (#0 R.Wisdom) PENALTY ECU Holding (#52 P.Moorer) 10 yards from UTSA15 to UTSA25. NO PLAY.	. 0
		Shotgun #15 A.Flinn rush right for 4 yards gain to the UTSA21 (#13 O.Pewee), out of bounds.	
		No Huddle-Shotgun #47 R.Harris rush middle for 5 yards gain to the UTSA16 (#0 R.Wisdom; #1 T.Moore). No Huddle-Shotgun #15 A.Flinn pass incomplete short right to #0 J.Patterson QB hurried by #21 K.Robinson.	
		#95 A.Conrad field goal attempt from 33 yards GOOD (H: #96 A.Trafford, LS: #43 C.Garfield), clock 01:22.	
L		East Carolina 10, UTSA 14.]





R5

11 plays, 59 yards, 06:00

#99 L.Marjan kickoff 65 yards to the UTSA00, Touchback. UTSA drive starts at 01:22

1-10 UTSA25 No Huddle-Shotgun #0 F.Harris pass intercepted by #27 D.Nash at UTSA36 #27 D.Nash return 36 yards to the UTSA00 TOUCHDOWN, clock 01:11.

UTSA03 #95 A.Conrad kick attempt good (H: #96 A.Trafford, LS: #43 C.Garfield). East Carolina 17, UTSA 14.

1 plays, 0 yards, 00:11

#99 L.Marjan kickoff 65 yards to the UTSA00, Touchback.

UTSA drive starts at 01:11

1-10 UTSA25 No Huddle-Shotgun #24 R.Griffin rush middle for 69 yards gain to the ECU06 (#4 J.Wood), 1ST DOWN.

1-G ECU06 No Huddle-Shotgun #24 R.Griffin rush middle for 2 yards gain to the ECU04 (#27 D.Nash).

2-G ECU04 No Huddle-Shotgun #0 F.Harris sacked for loss of 6 yards to the ECU10 (#3 C.Stephens).

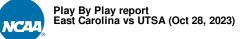
	Time				owns		Conve	ersions			
Summary	Score	Poss	R	Р	Х	Т	3rd	4td	Rushing	Passing	Penalties
East Carolina	17	10:46	1	6	1	8	3-5	0-0	9-31	8-13-0-138	1-10
UTSA	14	04:14	2	3	0	5	1-1	0-0	7-87	4-6-1-118	1-15





FIRST QUARTER							E	ECU				UTS	A	
Score								17				14		
FIRST DOWNS								8				5		
RUSHES-YARDS (NE	Т)						ç	9-31				7-87	,	
PASSING YDS (NET)								138				118		
Passes Cmp-Att-Int							8-	13-0				4-6-1	l	
TOTAL OFFENSE PL	AYS-YA	RDS					22	2-169				13-20	5	
Fumble Returns-Yards								0-0				0-0		
Punt Returns-Yards								0-0				0-0		
Kickoff Returns-Yards								0-0				0-0		
Interception Returns-Y	ards						1	1-36				0-0		
Punts (Number-Avg)							C	-0.0				0-0.0)	
Fumbles-Lost								0-0				0-0		
Penalties-Yards							1	I-10				1-15	;	
Possession Time							1	0:46				04:14	4	
Third-Down Conversior	IS						3	of 5				1 of	1	
Fourth-Down Conversion	ons						0	of 0				0 of (0	
Red-Zone Scores-Char	nces							2-2				3-3		
	EAS	БТ СА	ROLINA						UTS	6A				
Rushing	No.	Gain	Loss	Net	TD Lg	Avg	Rushing	No.	Gain	Loss	Net	TD	Lg	Avg
Rahjai Harris	4	18	0	18	0 9	4.5	Rocko Griffin	2	71	0	71	0	69	35.5
Alex Flinn	3	10	0	10	0 4	3.3	Robert Henry	1	10	0	10	1	10	10.0
Marlon Gunn Jr.	2	3	0	3	0 3	1.5	Frank Harris	3	9	6	3	0	9	1.0
							Kevorian Barnes	1	3	0	3	0	3	3.0
Passing	C-A-	I	Yds	TD I	Long	Sack	Passing	C-A-	I Y	′ds T	D	Long	3	Sack
Alex Flinn	8-13-	0	138	1	39	0	Frank Harris	4-6-1	1	18	1	65		1
Receiving	TAR	No.	Yards	YAC	TD	Long	Receiving	TAR	No.	Yards	YA	C	TD	Long
Jaylen Johnson	5	4	75	50	1	29	Joshua Cephus	1	1	65	5	5	0	65
Chase Sowell	3	1	39	4	0	39	Devin McCuin	1	1	43	0		0	43
Jhari Patterson	2	1	12	8	0	12	Oscar Cardenas	2	1	9	4		0	9
Jsi Hatfield	1	1	12	0	0	12	Tykee Ogle-Kellogg	1	1	1	0		1	1
Punting	No.	Yds	Avg	Long	In20	тв	Punting	No.	Yds	Avg	Lon	g	In20	тв
Punt Returns	No.		Yards	TD)	Long	Punt Returns	No.		Yards	-	ГD	L	ong
Kick Returns	No.		Yards	TD)	Long	Kick Returns	No.		Yards	-	٢D	L	ong
Tackles	UA-/	4	Total	Sa	icks	TFL	Tackles	UA-	A	Total	5	Sacks		TFL
Julius Wood	1-2		3	0).0	0.0	Avery Morris	1-2	2	3		0.0		0.0
Dontavius Nash	2-0		2	0).0	0.0	Jamal Ligon	1-2	2	3		0.0		0.0
Antione Jackson	1-0		1	0).0	0.0	Ken Robinson	2-1		3		0.0		0.0
Chad Stephens	1-0		1	1	.0	1.0	Rashad Wisdom	1-2	2	3		0.0		0.0
Qtr Time Scoring P	Play													V-H
1st 11:22 UTSA - #1	-	-Kello	gg 1 yd pa	ss from #	#0 F.Harr	is (#82 C.Al	len kick), 7-65, 02:18							0-7
1st 07:56 ECU - #1	J.Johnso	n 13 y	d pass from	m #15 A.	.Flinn (#9	5 A.Conrad	kick), 8-75, 03:26							7-7
1st 07:22 UTSA - #2		-	-											7-14
1st 01:22 ECU - #95						,								10-14
				.,										





2nd Quarter

- 3-G ECU10 No Huddle-Shotgun #0 F.Harris pass incomplete short middle to #9 O.Cardenas.
- 4-G ECU10 #82 C.Allen field goal attempt from 27 yards GOOD (H: #5 L.Dean, LS: #52 C.Collenback), clock 14:52.

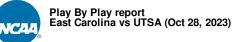
East Carolina 17, UTSA 17. 5 plays, 65 yards, 01:19 #47 T.Sandell kickoff 65 yards to the ECU00, Touchback. East Carolina drive starts at 14:52 1-10 ECU25 No Huddle-Shotgun #15 A.Flinn pass complete short right to #5 C.Sowell for 5 yards to the ECU30 (#18 K.Alexander). No Huddle-Shotgun #47 R.Harris rush middle for 2 yards gain to the ECU32 (#91 V.Shaw; #10 M.French). 2-5 ECU30 No Huddle-Shotaun #15 A.Flinn pass incomplete short left to #1 J.Johnson broken up by #13 O.Pewee. 3-3 ECU32 #12 L.Larsen punt 51 yards to the UTSA17 #15 C.Carpenter return for loss of 1 yard to the UTSA16 (#25 K.McKinstry). ECU32 4-3 3 plays, 7 yards, 01:33 UTSA drive starts at 13:19 1-10 UTSA16 No Huddle-Shotgun #4 K.Barnes rush left for 0 yards to the UTSA16 (#4 J.Wood; #25 K.McKinstry) 2-10 UTSA16 No Huddle-Shotgun #0 F.Harris pass complete short left to #2 J.Cephus for 84 yards to the ECU00 TOUCHDOWN, clock P6 12:42, 1ST DOWN. ECU03 #82 C.Allen kick attempt good (H: #5 L.Dean, LS: #52 C.Collenback) East Carolina 17, UTSA 24. 2 plays, 84 yards, 00:37 #47 T.Sandell kickoff 65 yards to the ECU00, Touchback. East Carolina drive starts at 12:42 1-10 ECU25 No Huddle-Shotgun #0 J.Patterson rush right for 3 yards loss to the ECU22 (#13 O.Pewee) PENALTY UTSA Personal Foul X9 (#14 D.Griffin) 15 yards from ECU22 to ECU37, 1ST DOWN. 1-10 ECU37 No Huddle-Shotgun #15 A.Flinn pass incomplete short left to #5 C.Sowell. No Huddle-Shotgun #15 A.Flinn pass incomplete short right to #5 C.Sowell broken up by #18 K.Alexander QB hurried by 2-10 ECU37 #40 J.Robinson. 3-10 ECU37 No Huddle-Shotgun #15 A.Flinn pass incomplete short right to #37 K.Edmonds QB hurried by #3 B.Matterson. 4-10 ECU37 #12 L.Larsen punt 40 yards to the UTSA23 fair catch by #15 C.Carpenter at UTSA23. 4 plays, 12 yards, 00:56 UTSA drive starts at 11:46 1-10 UTSA23 No Huddle-Shotgun #4 K.Barnes rush middle for 2 yards gain to the UTSA25 (#4 J.Wood; #92 C.Mims). 2-8 UTSA25 No Huddle-Shotgun #0 F.Harris rush middle for 7 yards gain to the UTSA32 (#2 B.Davis). UTSA32 No Huddle #9 O.Cardenas rush middle for 2 yards gain to the UTSA34 (#3 C.Stephens; #94 X.Mclver), 1ST DOWN. R7 3-1 No Huddle #0 F.Harris pass complete short left to #2 J.Cephus for 13 yards to the UTSA47 (#28 S.Revel), out of bounds, 1-10 UTSA34 **P**8 1ST DOWN. The previous play is under review. The ruling on the field stands. No Huddle #4 K.Barnes rush left for 1 yard loss to the UTSA46 (#99 J.Lampley; #2 B.Davis). 1-10 UTSA47 UTSA46 No Huddle #4 K.Barnes rush left for 2 yards gain to the UTSA48 (#53 S.Ware, #56 D.Johnson). 2-11 UTSA48 No Huddle #0 F.Harris sacked for loss of 10 yards to the UTSA38 (#11 J.Lewis). 3-9 4-19 UTSA38 #5 L.Dean punt 35 yards to the ECU27 fair catch by #88 J.Hatfield at ECU27. 7 plays, 15 yards, 03:27 East Carolina drive starts at 08:19 No Huddle-Shotgun #15 A.Flinn sacked for loss of 5 yards to the ECU22 (#3 B.Matterson). 1-10 ECU27 No Huddle-Shotgun #15 A.Flinn rush middle for 5 yards gain to the ECU27 (#16 N.Booker-Brown). 2-15 ECU22 3-10 ECU27 No Huddle-Shotgun #15 A.Flinn pass incomplete short middle to #5 C.Sowell QB hurried by #7 D.Taylor. 4-10 ECU27 #12 L.Larsen punt 39 yards to the UTSA34 fair catch by #15 C.Carpenter at UTSA34. 3 plays, 0 yards, 01:23 UTSA drive starts at 06:56 1-10 UTSA34 No Huddle-Shotgun #0 F.Harris pass incomplete short right QB hurried by #3 C.Stephens. No Huddle-Shotgun #0 F.Harris pass complete short left to #11 T.Ogle-Kellogg for 9 yards to the UTSA43 (#5 J.Powers). 2-10 UTSA34 The previous play is under review. The ruling on the field stands. UTSA43 No Huddle-Shotgun #20 R.Henry rush left for 2 yards gain to the UTSA45 (#4 J.Wood), 1ST DOWN. R9 3-1 1-10 UTSA45 No Huddle-Shotgun #20 R.Henry rush middle for 3 yards gain to the UTSA48 (#14 A.Jackson). UTSA48 No Huddle-Shotgun #0 F.Harris pass complete short middle to #14 D.McCuin for 4 yards loss to the UTSA44 (#3 2-7 C.Stephens). 3-11 UTSA44 No Huddle-Shotgun #0 F.Harris rush right for 17 yards gain to the ECU39 (#27 D.Nash), out of bounds, 1ST DOWN, R10 PENALTY UTSA Personal Foul (#0 F.Harris) 15 yards from ECU39 to UTSA46. 1-10 UTSA46 No Huddle-Shotgun #0 F.Harris pass complete deep left to #2 J.Cephus for 21 yards to the ECU33 (#27 D.Nash), out of P11 bounds, 1ST DOWN. 1-10 ECU33 No Huddle-Shotgun #0 F.Harris pass complete short left to #88 H.Thomas for 26 yards to the ECU07 (#4 J.Wood), 1ST P12 DOWN. ECU07 No Huddle-Shotgun #0 F.Harris pass incomplete short right to #2 J.Cephus broken up by #28 S.Revel. The previous play 1-G is under review. The ruling on the field has been overturned. The pass was incomplete (OVERTURNED PLAY: No Huddle-Shotgun #0 F.Harris pass intercepted by #28 S.Revel at ECU00, Touchback). 2-G ECU07 No Huddle-Shotgun #0 F.Harris pass complete short left to #24 R.Griffin for 0 yards to the ECU07 (#25 K.McKinstry). #6 T.Jackson injured on the play. (02:15) Timeout by ECU. 3-G ECU07 No Huddle-Shotgun #0 F.Harris pass complete short middle to #9 O.Cardenas for 7 yards to the ECU00 TOUCHDOWN, clock 02:11. #82 C.Allen kick attempt good (H: #5 L.Dean, LS: #52 C.Collenback) ECU03 East Carolina 17, UTSA 31 11 plays, 66 yards, 04:45

#47 T.Sandell kickoff 65 yards to the ECU00, Touchback.

East Carolina drive starts at 02:11

1-10 ECU25 No Huddle-Shotgun #15 A.Flinn rush middle for 18 yards gain to the ECU43 (#21 K.Robinson; #29 E.Davison), 1ST R10





		DOWN.	
1-10	ECU43	No Huddle-Shotgun #15 A.Flinn pass complete short right to #1 J.Johnson for 5 yards to the ECU48 (#7 D.Taylor), out of	
		bounds.	
2-5	ECU48	No Huddle-Shotgun #21 M.Gunn Jr. rush right for 8 yards gain to the UTSA44 (#6 K.Nwachuku), 1ST DOWN.	R11
		(01:22) Timeout by TSA.	
1-10	UTSA44	No Huddle-Shotgun #15 A.Flinn rush right for 6 yards gain to the UTSA38 (#7 D.Taylor; #1 T.Moore).	
2-4	UTSA38	No Huddle-Shotgun #15 A.Flinn rush middle for 4 yards gain to the UTSA34 (#16 N.Booker-Brown), 1ST DOWN.	R12
1-10	UTSA34	No Huddle-Shotgun #15 A.Flinn pass incomplete short right to #88 J.Hatfield QB hurried by #1 T.Moore.	
		(00:36) Timeout by ECU.	
2-10	UTSA34	No Huddle-Shotgun #15 A.Flinn pass incomplete short right to #21 M.Gunn Jr. broken up by #7 D.Taylor QB hurried by #3	
		B.Matterson.	
		No Huddle-Shotgun #15 A.Flinn pass incomplete short right to #5 C.Sowell QB hurried by #3 B.Matterson.	
4-10	UTSA34	#95 A.Conrad field goal attempt from 51 yards GOOD (H: #96 A.Trafford, LS: #43 C.Garfield), clock 00:20.	
		East Carolina 20, UTSA 31.	

9 plays, 41 yards, 01:51 #99 L.Marjan kickoff 64 yards to the UTSA01 #19 W.McCoy return 15 yards to the UTSA16 (#46 M.Jacobs).

UTSA drive starts at 00:14

1-10 UTSA16 Kneel down by #0 F.Harris at UTSA15 for loss of 1 yard.

1 plays, -1 yards, 00:14

	Time						Conve	rsions			
Summary	Score	Poss	R	Р	Х	т	3rd	4td	Rushing	Passing	Penalties
East Carolina	3	05:43	3	0	1	4	0-4	0-0	8-35	2-10-0-10	0-0
UTSA	17	09:17	3	4	0	7	4-6	0-0	11-23	8-11-0-156	2-30





SECOND QUARTER									ECU							
Score									3					17		
FIRST DOWNS									4					7		
RUSHES-YARDS (NE	ET)								8-3	5						
PASSING YDS (NET)								10)				156		
Passes Cmp-Att-Int									2-10	0-0				8-11-0		
TOTAL OFFENSE P	LAYS-Y	ARDS							18-	45				22-179		
Fumble Returns-Yard	s								0-	0				0-0		
Punt Returns-Yards									0-	0				11		
Kickoff Returns-Yards	5								0-	0				1-15		
Interception Returns-	Yards								0-	0				0-0		
Punts (Number-Avg)									3-43	3.3				1-35.0		
Fumbles-Lost									0-	0				0-0		
Penalties-Yards									0-	0				2-30		
Possession Time									05:	43				09:17		
Third-Down Conversion	ons								0 of	4				4 of 6		
Fourth-Down Convers	ions								0 of	0				0 of 0		
Red-Zone Scores-Cha	ances								0-	0				1-1		
	EA	ST C	AROLIN	Α							UT	SA				
Rushing	No.	Gain	Loss	Net	TD	Lg	Avg	Rushing		No.	Gain	Loss	Net	TD	Lg	Avg
Alex Flinn	5	33	5	28	0	18	5.6	Frank Harris		3	24	10	14	0	17	4.7
Marlon Gunn Jr.	1	8	0	8	0	8	8.0	Robert Henry		2	5	0	5	0	3	2.5
Rahjai Harris	1	2	0	2	0	2	2.0	Kevorian Bar	nes	4	4	1	3	0	2	0.8
Jhari Patterson	1	0	3	-3	0	0	-3.0	Oscar Carder	nas	1	2	0	2	0	2	2.0
Passing	C-A	A-I	Yds	TD	Long		Sack	Passing		C-/	A-I	Yds	TD	Long		Sack
Alex Flinn	2-10	0-0	10	0	5		1	Frank Harris		8-1	1-0	156	2	84		1

Chase Sowell	5	1	5	0	0	5
Jaylen Johnson	2	1	5	4	0	5
Kamarro Edmonds	1	0	0	0	0	0
Jsi Hatfield	1	0	0	0	0	0
Punting	No.	Yds	Avg	Long	In20	тв
Luke Larsen	3	130	43.3	51	1	0
Punt Returns	No.		Yards	TD	Le	ong
Kick Returns	No.		Yards	TD	Lo	ong
Tackles	UA-	Α	Total	Sack	s	TFL
Julius Wood	2-2	2	4	0.0		0.0
Kingston McKinstry	2-1		3	0.0		0.0
BJ Davis	1-1		2	0.0		0.5
Chad Stephens	1-1		2	0.0		1.0

Rushing	No.	Gain	Loss	Net	TD	Lg	Avg	Rushing	No.	Gain	Loss	Net	TD	Lg	Avç
Alex Flinn	5	33	5	28	0	18	5.6	Frank Harris	3	24	10	14	0	17	4.7
Marlon Gunn Jr.	1	8	0	8	0	8	8.0	Robert Henry	2	5	0	5	0	3	2.5
Rahjai Harris	1	2	0	2	0	2	2.0	Kevorian Barnes	4	4	1	3	0	2	0.8
Jhari Patterson	1	0	3	-3	0	0	-3.0	Oscar Cardenas	1	2	0	2	0	2	2.0
Passing	C-A-	I	Yds	TD	Long	g	Sack	Passing	C-A-	-1	Yds	TD	Long	g	Sack
Alex Flinn	2-10-	0	10	0	5		1	Frank Harris	8-11	-0	156	2	84		1
Receiving	TAR	No.	Yards	S YA	C .	TD	Long	Receiving	TAR	No.	Yards	YA	C .	TD	Long
Chase Sowell	5	1	5	0)	0	5	Joshua Cephus	4	3	118	69	9	1	84
Jaylen Johnson	2	1	5	4		0	5	Houston Thomas	1	1	26	9		0	26
Kamarro Edmonds	1	0	0	0		0	0	Tykee Ogle-Kellogg	1	1	9	4		0	9
Jsi Hatfield	1	0	0	0		0	0	Oscar Cardenas	2	1	7	1		1	7
Punting	No.	Yds	Avg	Lon	g	In20	тв	Punting	No.	Yds	Avg	Lon	g	In20	TE
Luke Larsen	3	130	43.3	51		1	0	Lucas Dean	1	35	35.0	35		0	0
Punt Returns	No.		Yards	٦	ГD	L	.ong	Punt Returns	No.		Yards	٦	D	L	ong
								Chris Carpenter	1		-1		0		0
Kick Returns	No.		Yards	٦	٢D	L	.ong	Kick Returns	No.		Yards	٦	D	L	ong
								Willie McCoy	1		15		0		15
Tackles	UA-A	4	Total	5	Sacks		TFL	Tackles	UA-	Α	Total	S	Sacks		TFL
Julius Wood	2-2		4		0.0		0.0	Donyai Taylor	1-1		2		0.0		0.0
Kingston McKinstry	2-1		3		0.0		0.0	Nick Booker-Brown	2-0)	2		0.0		0.0
BJ Davis	1-1		2		0.0		0.5	Brandon Matterson	1-0)	1		1.0		1.0
Chad Stephens	1-1		2		0.0		1.0	Elliott Davison	0-1		1		0.0		0.0
Qtr Time Scoring F	Play														V-H
2nd 14:52 UTSA - #8	32 C.Aller	1 27 yc	FG, 5-65	5, 01:19											0-3
2nd 12:42 UTSA - #2	2 J.Cephu	ıs 84 y	d pass fr	om #0 F	Harri	s (#82	C.Allen	k), 2-84, 00:37							0-1
2nd 02:11 UTSA - #9	O.Carde	enas 7	yd pass f	rom #0	F.Har	ris (#8	2 C.Aller	ck), 11-66, 04:45							0-1
2nd 00:20 ECU - #95	5 A.Conra	d 51 y	d FG, 9-4	1, 01:5	1										3-1

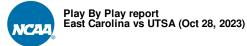


3rd Quarter

LITCA	#99 L.Marjan kickoff 65 yards to the UTSA00 #19 W.McCoy return 23 yards to the UTSA23 (#15 J.Jones; #46 M.Jacobs), out of bounds PENALTY ECU UNR: Unnecessary Roughness (#46 M.Jacobs) 15 yards from UTSA23 to UTSA38. A drive starts at 14:51	
	UTSA38 No Huddle-Shotgun #0 F.Harris pass incomplete deep middle to #2 J.Cephus broken up by #28 S.Revel QB hurried by #6 T.Jackson PENALTY UTSA Ineligible Downfield on Pass 5 yards from UTSA38 to UTSA33. NO PLAY.	
1-15	UTSA33 No Huddle-Shotgun #0 F.Harris pass complete short left to #11 T.Ogle-Kellogg for 5 yards to the UTSA38 (#26 I.Brown- Murray).	
#27 D	D.Nash injured on the play.	
	UTSA38 No Huddle-Shotgun #4 K.Barnes rush left for 0 yards to the UTSA38 (#11 J.Lewis).	
	UTSA38 No Huddle-Shotgun #0 F.Harris pass complete deep left to #11 T.Ogle-Kellogg for 27 yards to the ECU35, out of bounds at ECU35, 1ST DOWN.	P13
	ECU35 No Huddle-Shotgun #0 F.Harris pass incomplete deep middle to #2 J.Cephus broken up by #28 S.Revel.	
	S.Revel injured on the play. ECU35 Shotgun #0 F.Harris pass incomplete deep left to #2 J.Cephus PENALTY ECU Pass Interference (#15 J.Jones) 15 yards from ECU35 to ECU20, 1ST DOWN. NO PLAY.	X14
	ECU20 No Huddle-Shotgun #0 F.Harris pass incomplete short right QB hurried by #25 K.McKinstry.	
	ECU20 No Huddle-Shotgun #4 K.Barnes rush middle for 2 yards gain to the ECU18 (#99 J.Lampley). ECU18 No Huddle-Shotgun #0 F.Harris pass incomplete short left to #19 W.McCoy broken up by #14 A.Jackson QB hurried by	
	#11 J.Lewis. ECU18 #82 C.Allen field goal attempt from 36 yards GOOD (H: #5 L.Dean, LS: #52 C.Collenback), clock 12:03.	
4-0	ECOTO #02 C.Alien heid goar allempt from 30 yards GOOD (H. #5 L.Dean, LS. #52 C.Colienback), clock 12.05. East Carolina 20, UTSA 34.	
	8 plays, 44 yards, 02:48	
	#47 T.Sandell kickoff 62 yards to the ECU03 #88 J.Hatfield return 17 yards to the ECU20 (#29 E.Davison; #33 C.Cooper) PENALTY ECU Illegal Block in Back offsetting UTSA Targeting offsetting. NO PLAY.	
	#47 T.Sandell kickoff 65 yards to the ECU00, Touchback PENALTY ECU Personal Foul (#7 S.Dankah) 13 yards from	
East (ECU25 to ECU12. Carolina drive starts at 11:55	
	ECU12 No Huddle-Shotgun #15 A.Flinn pass complete short right to #1 J.Johnson for 2 yards to the ECU14 (#21 K.Robinson).	
	ECU14 No Huddle-Shotgun #15 A.Flinn pass complete short left to #1 J.Johnson for 7 yards to the ECU21 (#0 R.Wisdom). <i>Johnson injured on the play.</i>	
	ECU21 No Huddle-Shotgun #15 A.Flinn pass incomplete short right to #88 J.Hatfield QB hurried by #13 O.Pewee.	
	ECU21 #12 L.Larsen punt 44 yards to the UTSA35 fair catch by #15 C.Carpenter at UTSA35.	
4-1	<i>3 plays, 9 yards, 01:17</i>	
UTSA	A drive starts at 10:38	
	UTSA35 No Huddle-Shotgun #0 F.Harris pass incomplete short right to #14 D.McCuin QB hurried by #56 D.Johnson.	
	UTSA35 No Huddle-Shotgun #0 F.Harris pass complete short middle to #9 O.Cardenas for 1 yard to the UTSA36 (#5 J.Powers; #6	
	T.Jackson).	
#0 F.H	Harris injured on the play.	
3-9	UTSA36 Shotgun #13 O.McCown pass incomplete deep right to #14 D.McCuin broken up by #28 S.Revel.	
#28 S	S.Revel, #14 D.McCuin injured on the play.	
4-9	UTSA36 #5 L.Dean punt 47 yards to the ECU17 fair catch by #88 J.Hatfield at ECU17.	
_	3 plays, 1 yards, 01:03	
	Carolina drive starts at 09:35	
	ECU17 No Huddle-Shotgun #15 A.Flinn rush right for 5 yards gain to the ECU22 (#10 M.French).	
	ECU22 No Huddle-Shotgun #47 R.Harris rush right for 0 yards to the ECU22 (#40 J.Robinson).	
	ECU22 No Huddle-Shotgun #15 A.Flinn pass complete short left to #0 J.Patterson for 3 yards to the ECU25 (#6 K.Nwachuku).	
4-2		
LITCA	3 plays, 8 yards, 01:57	
	A drive starts at 07:38	
	UTSA25 No Huddle-Shotgun #20 R.Henry rush right for 2 yards gain to the UTSA27 (#4 J.Wood).	
	UTSA27 No Huddle-Shotgun #0 F.Harris pass incomplete short left to #2 J.Cephus QB hurried by #3 C.Stephens.	
	UTSA27 No Huddle-Shotgun #0 F.Harris sacked for loss of 3 yards to the UTSA24 (#90 E.Morris, #92 C.Mims). UTSA24 #5 L.Dean punt 46 yards to the ECU30, out of bounds at ECU30.	
4-11	3 plays, -1 yards, 01:16	
Fast (Carolina drive starts at 06:22	
	ECU30 No Huddle-Shotgun #15 A.Flinn sacked for loss of 6 yards to the ECU24 (#1 T.Moore).	
	ECU24 No Huddle-Shotqun #8 G.Green rush right for 46 yards gain to the UTSA30 (#21 K.Robinson), out of bounds, 1ST DOWN.	B13
	Atterson injured on the play.	
	UTSA30 No Huddle-Shotgun #8 G.Green rush right for 6 yards gain to the UTSA24 (#0 R.Wisdom).	
	UTSA24 No Huddle-Shotgun #8 G.Green rush middle for 1 yard gain to the UTSA23 (#2 B.Brown; #5 J.Evans).	
	UTSA23 No Huddle-Shotgun #37 K.Edmonds rush left for 4 yards gain to the UTSA19 (#8 J.Ligon), 1ST DOWN.	R14
1-10	UTSA19 No Huddle-Shotgun #15 A Flinn pass complete short middle to #81 D.Riles for 1 yard to the UTSA18 (#1 T.Moore).	
	UTSA18 No Huddle-Shotgun #15 A.Flinn rush middle for 2 yards gain to the UTSA16 (#99 T.Leonard; #25 A.Morris).	
3-7	UTSA16 No Huddle-Shotgun #15 A Flinn pass intercepted by #29 E.Davison at UTSA00 QB hurried by #4 N.Fortune, Touchback.	
	8 plays, 54 yards, 04:12	
	A drive starts at 02:10	
	UTSA20 No Huddle-Shotgun #0 F.Harris sacked for loss of 9 yards to the UTSA11 (#56 D.Johnson).	

- 2-19 UTSA11 No Huddle-Shotgun #0 F.Harris pass complete short left to #19 W.McCoy for 17 yards to the UTSA28 (#22 M.Edwards III).
 3-2 UTSA28 No Huddle-Shotgun #0 F.Harris pass complete short left to #4 K.Barnes for 14 yards to the UTSA42 (#28 S.Revel), out of P15 bounds, 1ST DOWN.
- 1-10 UTSA42 No Huddle-Shotgun #0 F.Harris pass incomplete deep left to #11 T.Ogle-Kellogg.
- 2-10 UTSA42 No Huddle-Shotgun #0 F.Harris pass complete short left to #9 O.Cardenas for 4 yards to the UTSA46 (#4 J.Wood; #28 S.Revel).





		Time		1st Downs			Conve	ersions			
Summary	Score	Poss	R	Р	Х	Т	3rd	4td	Rushing	Passing	Penalties
East Carolina	0	07:34	2	0	0	2	1-4	0-0	8-58	4-6-1-13	3-43
UTSA	3	07:26	0	2	1	3	2-5	0-0	58	6-13-0-68	1-5



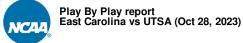


								0				3		
								•				-		
								2				3		
								8-58				58		
								13				68		
								4-6-1				6-13-0)	
YARD	s							14-71				18-60)	
								0-0				0-0		
								0-0				0-0		
								0-0				1-23		
								0-0				1-0		
							2	2-47.0				2-46.5	5	
								0-0				0-0		
								3-43				1-5		
								07:34				07:26	6	
								1 of 4				2 of 5	5	
								0 of 0				0 of C)	
								0-1				1-1		
EAST CAROLIN									UTSA					
). Ga	ain	Loss	Net	TD	Lg	Avg	Rushing	No.	Gain	Loss	Net	TD	Lg	Avg
5	53	0	53	0	46	17.7	Kevorian Barnes	2	2	0	2	0	2	1.0
4	4	0	4	0	4	4.0	Robert Henry	1	2	0	2	0	2	2.0
7	7	6	1	0	5	0.3	Frank Harris	2	0	12	-12	0	0	-6.0
(0	0	0	0	0	0.0								
-A-I	Yd	ls T	D	Long		Sack	Passing	C-A-	·I	Yds	TD	Long	g	Sack
4-6-1 13		3 (0 7			1	Frank Harris	6-12-	0	68	0	27		2
							Owen McCown	0-1-0		0	0 0			0
AR N	No.	Yards	YA	AC 1	D	Long	Receiving	TAR	No.	Yards	YA	C .	TD	Long
3	2	9	1:	3	0	7	Tykee Ogle-Kellogg	3	2	32	C)	0	27
1	1	3	6 0		0	3	Oscar Cardenas	2 2		5	10		0	4
1	1	1	C	0 0		1	Willie McCoy	2 1		17	17 1		0	
1	0	0	0 0		0	0	Kevorian Barnes	mes 1		14	1	1	0	14
о. Y	/ds	Avg	Lor	ng	ln20	ТВ	Punting	No.	Yds	Avg	Lor	g	In20	тв
2 9	94	47.0	50)	0	0	Lucas Dean	2	93	46.5	47	,	1	0
No.	١	Yards	-	TD	L	.ong	Punt Returns	No.		Yards	-	ГD	L	.ong
No.	١	Yards	-	TD	L	.ong	Kick Returns	No.		Yards	-	ΓD	L	.ong
							Willie McCoy	1		23		0		23
UA-A		Total	9	Sacks T		TFL	Tackles	UA-	UA-A		9	Sacks		TFL
1-1		2		0.0		0.0	Ken Robinson	2-0)	2		0.0		0.0
1-1		2		0.0		0.0	Rashad Wisdom	2-0)	2		0.0		0.0
0-1		1		0.5		0.5	Trey Moore	2-0)	2		1.0		1.0
1-0		1		1.0		1.0	Avery Morris	0-1		1		0.0		0.0
														V-H
	C-A-I AR I C-A-I AR I C-A-I I C-A-I NO C C AR I I I I I I I I	Gain Gain 53 4 7 0 C-A-I Yc I-6-1 1 1 1 1 1 1 1 1 1 1 0 0. Yds 2 94 No. VA-A 1-1 1-1 0-1	Gain Loss 53 0 4 0 7 6 0 0 2-A-I Yds T I-6-1 13 0 AR No. Yards 3 2 9 1 1 1 1 0 0 o. Yds Avg 2 94 47.0 No. Yards No. Yards UA-A Total 1-1 2 0-1 1 1-0 1	53 0 53 4 0 4 7 6 1 0 0 0 $2-A-I$ Yds TD $1-6-1$ 13 0 AR No. Yards YA 3 2 9 1 1 1 3 6 1 1 1 0 2 94 47.0 50 No. Yards 7 $1-1$ 2 7 1 $1-1$ 2 7 1 $1-1$ 2 7 1 $1-1$ 2 7 1 $1-1$ 2 7 1 $1-1$ 2 7 1 $1-1$ 1 1 1	D. Gain Loss Net TD 53 0 53 0 4 0 4 0 7 6 1 0 0 0 0 0 1 7 6 1 0 0 0 0 0 0 P-A-I Yds TD Long 1-6-1 13 0 7 AR No. Yards YAC 1 3 2 9 13 1 1 1 1 3 6 1 1 1 1 1 3 6 1 1 1 1 1 0 0 0 0 0 1 0	D. Gain Loss Net TD Lg 53 0 53 0 46 4 0 4 0 4 7 6 1 0 55 0 0 0 0 0 0 CAR No. Yards TD Long 1-6-1 13 0 7 7 AR No. Yards YAC TD 3 2 9 13 0 1 1 3 6 0 1 1 0 0 0 1 1 1 0 0 1 1 1 0 0 1 0 0 0 0 1 1 1 0 0 2 94 47.0 50 0 No. Yards TD L UA-A	D. Gain Loss Net TD Lg Avg 53 0 53 0 46 17.7 4 0 4 0 4 4.0 7 6 1 0 5 0.3 0 0 0 0 0 0.0 CAR Yds TD Long Sack 1-6-1 13 0 7 1 AR No. Yards YAC TD Long 3 2 9 13 0 7 1 1 3 6 0 3 1 1 0 0 0 0 1 1 0 0 0 0 1 1 0 0 0 0 1 1 0 0 0 0 0 Vards TD Long No. Yards	A Constraint Net TD Lg Avg 5 53 0 53 0 46 17.7 4 0 4 0 4 4.0 7 6 1 0 5 0.3 0 0 0 0 0.0 0.0 2-A-I Yds TD Long Sack Frank Harris 0 7 1 Passing Frank Harris 0 7 1 Owen McCown AR No. Yards YAC TD Long 1 1 3 6 0 3 Oscar Cardenas 1 1 0 0 0 O Oscar Cardenas Villie McCoy 1 0 0 O O 2 94 47.0 50 0 O No. Yards TD Long Kick Returns Willie McCoy	No. Yards YAC TD Long Aard 1 1 3 0 7 1 AR No. Yards YAC TD Long Sack 1 1 3 0 7 1 1 1 3 0 7 1 Receiving TAR No. Frank Harris 6-12- Owen McCown 0-14 1 6-12- Owen McCown 0-14- Rashing VAC TD Long Sack Frank Harris 6-12- Owen McCown 0-14- Receiving TAR No. 14 0 0 0 1 1 3 6 0 3 1 10 0 1 1 1 0 0 0 0 1 1 1 1 1 1 1 1 1 1 1 1 1 1 1	No. Yards TD Long Sack Passing C-A-I 1 1 3 0 7 1 2 0 2-247.0 0 0 0 0 0 0 3-43 0	0-0 0-0 0-0 0-0 0-0 0-0 0-1 0-0 2-47.0 0-0 3-43 07:34 1 of 4 0 of 0 0 of 0 0 0 of 0 0 53 0 53 0 46 53 0 53 0 46 7 6 1 0 5 0 0 0 0 0 6 1 0 5 0 7 6 1 0 0 0 0 0 0 0 6 1 0 5 0.3 8 Porticitititititititititititititititititit	No. Yards TD Long Sack 1 1 0	0-0 0-0 0-0 0-0 0-0 1-23 0-0 2477.0 2447.0 2477.0 2447.0 2447.0 0-0 3-43 1-5 0.734 0-0 0-0 3-43 1-5 0.734 200 0.1 201 Exercise of the term of the term of term o	0-0 0-0 1-23 0-0 0-0 2447.0 2445.5 0-0 0-0 0-0 2445.5 0-0 0-0 0-0 0-0 0-0 3-43 15 3-43.3 15 0.0 of 0 0.0 of

3rd 12:03 UTSA - #82 C.Allen 36 yd FG, 8-44, 02:48

0-3

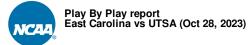




4th Quarter

		4th Quarter	
3-6	UTSA46	No Huddle-Shotgun #0 F.Harris pass complete short right to #19 W.McCoy for 10 yards to the ECU44 (#26 I.Brown- Murray), 1ST DOWN.	P16
1-10 2-9	ECU44 ECU43	No Huddle-Shotgun #24 R.Griffin rush middle for 1 yard gain to the ECU43 (#27 D.Nash). No Huddle-Shotgun #0 F.Harris pass complete short left to #11 T.Ogle-Kellogg for 43 yards to the ECU00 TOUCHDOWN,	P17
U		clock 14:03, 1ST DOWN.	
	ECU03	#82 C.Allen kick attempt good (H: #5 L.Dean, LS: #52 C.Collenback). East Carolina 20, UTSA 41.	
		8 plays, 80 yards, 03:07	
	0	PENALTY ECU Horse Collar Tackle (#27 D.Nash) 15 yards from UTSA35 to UTSA50. NO PLAY. #47 T.Sandell kickoff 33 yards to the ECU17 #21 M.Gunn Jr. return 2 yards to the ECU19, End Of Play.	
	ECU19	drive starts at 14:01 No Huddle-Shotgun #15 A.Flinn rush right for 1 yard gain to the ECU20 (#12 S.Dumas).	
	ECU20	No Huddle-Shotgun #15 A.Flinn pass incomplete short right QB hurried by #40 J.Robinson.	
-9 -10	ECU20 ECU30	No Huddle-Shotgun #15 A.Flinn rush middle for 10 yards gain to the ECU30 (#16 N.Booker-Brown), 1ST DOWN. No Huddle-Shotgun #15 A.Flinn pass complete short middle to #1 J.Johnson for 16 yards to the ECU46 (#21 K.Robinson), 1ST DOWN.	R15 P16
	ECU46	No Huddle-Shotgun #15 A.Flinn sacked for loss of 6 yards to the ECU40 (#13 O.Pewee).	
	ECU40 ECU42	No Huddle-Shotgun #15 A.Flinn rush middle for 2 yards gain to the ECU42 (#40 J.Robinson). No Huddle-Shotgun #15 A.Flinn sacked for loss of 2 yards to the ECU40 (#1 T.Moore). (10:13) Timeout by TSA.	
		#12 L.Larsen punt 49 yards to the UTSA11 #15 C.Carpenter return 7 yards to the UTSA18 (#24 T.Brown). 7 plays, 21 yards, 04:02	
1 S/ -10	A drive sta	arts at 09:59 No Huddle-Shotgun #24 R.Griffin rush middle for 5 yards gain to the UTSA23 (#3 C.Stephens; #4 J.Wood).	
-5	UTSA23 UTSA26	No Huddle-Shotgun #24 R.Griffin rush middle for 3 yards gain to the UTSA26 (#11 J.Lewis; #92 C.Mims). No Huddle-Shotgun #0 F.Harris pass incomplete short left to #89 P.Overmyer QB hurried by #2 B.Davis. #5 L.Dean punt 54 yards to the ECU20 fair catch by #88 J.Hatfield at ECU20.	
-2	013420	<i>3 plays, 8 yards, 01:11</i>	
		drive starts at 08:48 Na Uuddla Shatwur #15 A Elinn naas insemnlate daan viekt te #01 D Biles hveken un hu #0 D Wiedem	
	ECU20 ECU20	No Huddle-Shotgun #15 A.Flinn pass incomplete deep right to #81 D.Riles broken up by #0 R.Wisdom. No Huddle-Shotgun #47 R.Harris rush left for 3 yards gain to the ECU23 (#8 J.Ligon).	
-7	ECU23	No Huddle-Shotgun #15 A.Flinn pass complete short left to #47 R.Harris for 3 yards to the ECU26 (#39 K.Wakefield), out of bounds.	
-4	ECU26	No Huddle-Shotgun #15 A.Flinn sacked for loss of 12 yards to the ECU14 (#1 T.Moore). 4 plays, -6 yards, 01:34	
		arts at 07:14	
	ECU14	No Huddle-Shotgun #28 B.High rush middle for 2 yards gain to the ECU12 (#25 K.McKinstry; #27 D.Nash).	
-8 -5	ECU12 ECU09	No Huddle-Shotgun #28 B.High rush right for 3 yards gain to the ECU09 (#28 S.Revel). No Huddle-Shotgun #28 B.High rush middle for 5 yards gain to the ECU04 (#25 K.McKinstry), 1ST DOWN.	R18
-Ğ	ECU04	No Huddle-Shotgun #28 B.High rush middle for 1 yard gain to the ECU03 (#11 J.Lewis) PENALTY UTSA UNR:	
-G	ECU33	Unnecessary Roughness (#75 V.Tatafu) UTSA Personal Foul (#58 T.Haynes) 30 yards from ECU03 to ECU33. No Huddle-Shotgun #28 B.High rush middle for 1 yard loss to the ECU34 (#4 J.Wood; #56 D.Johnson).	
	ECU34	No Huddle-Shotgun #13 O.McCown pass incomplete deep left to #82 J.Randle.	
G	ECU34	#82 C.Allen field goal attempt from 52 yards NO GOOD (H: #5 L.Dean, LS: #52 C.Collenback), clock 03:43. 7 plays, -20 yards, 03:31 drive starts at 03:43	
		No Huddle-Shotgun #15 A.Flinn pass incomplete short middle to #0 J.Patterson.	
-10	ECU34 ECU40	No Huddle-Shotgun #15 A.Flinn pass complete short right to #9 T.Savage for 6 yards to the ECU40 (#13 O.Pewee).	P17
-10	UTSA47	No Huddle-Shotgun #15 A.Flinn pass complete short left to #5 C.Sowell for 6 yards to the UTSA41 (#4 N.Fortune), out of bounds.	
-4 -4		No Huddle-Shotgun #15 A.Flinn pass incomplete short right to #88 J.Hatfield QB hurried by #91 V.Shaw. No Huddle-Shotgun #15 A.Flinn pass complete short left to #88 J.Hatfield for 5 yards to the UTSA36 (#43 K.Brown), out of bounds, 1ST DOWN.	P18
-10 2-3		No Huddle-Shotgun #15 A.Flinn pass complete short middle to #0 J.Patterson for 7 yards to the UTSA29 (#10 M.French). No Huddle-Shotgun #15 A.Flinn pass complete short left to #81 D.Riles for 4 yards to the UTSA25 (#39 K.Wakefield), 1ST	P19
-10	UTSA25	DOWN. No Huddle-Shotgun #15 A.Flinn rush left for 8 yards gain to the UTSA17 (#28 J.Dabon). (00:51) Timeout by ECU.	
-2		No Huddle-Shotgun #15 A.Flinn rush middle for 7 yards gain to the UTSA10 (#8 J.Ligon), 1ST DOWN.	R20
-G -G		No Huddle-Shotgun #15 A.Flinn pass incomplete short right to #5 C.Sowell. No Huddle-Shotgun #15 A.Flinn rush middle for 6 yards gain to the UTSA04 (#8 J.Ligon). (00:20) Timeout by ECU.	
-G		No Huddle-Shotgun #15 A.Flinn pass complete short left to #5 C.Sowell for 4 yards to the UTSA00 TOUCHDOWN, clock 00:15, 1ST DOWN.	P21
	UTSA03	#95 A.Conrad kick attempt good (H: #96 A.Trafford, LS: #43 C.Garfield).	
		East Carolina 27, UTSA 41. 13 plays, 66 yards, 03:28	
		(00:15) Timeout by TSA.	
JTS4	A drive st	#99 L.Marjan kickoff 37 yards to the UTSA28 #15 C.Carpenter return 0 yards to the UTSA28, End Of Play. arts at 00:15	
		Kneel down by #13 O.McCown at UTSA27 for loss of 1 yard.	

1-10 UTSA28 Kneel down by #13 O.McCown at UTSA27 for loss of 1 yard. 1 plays, -1 yards, 00:15



		Time		1st Downs			Conve	ersions			
Summary	Score	Poss	R	Р	Х	Т	3rd	4td	Rushing	Passing	Penalties
East Carolina	7	09:06	2	5	0	7	4-6	0-1	10-17	9-14-0-64	1-15
UTSA	7	05:54	1	2	0	3	2-4	0-0	9-18	2-4-0-53	2-30





FOURTH QUARTER								ECU				UTS	A	
Score								7				7		
FIRST DOWNS								7				3		
RUSHES-YARDS (NE	T)						1	0-17				9-18	}	
PASSING YDS (NET)								64				53		
Passes Cmp-Att-Int							9	-14-0				2-4-()	
TOTAL OFFENSE PL	AYS-YA	RDS					2	24-81				13-7	1	
Fumble Returns-Yards								0-0				0-0		
Punt Returns-Yards								0-0				1-7		
Kickoff Returns-Yards								1-2				1-0		
Interception Returns-Y	ards							0-0				0-0		
Punts (Number-Avg)							1	-49.0				1-54.	0	
Fumbles-Lost								0-0				0-0		
Penalties-Yards								1-15				2-30)	
Possession Time							(9:06				05:5	4	
Third-Down Conversion	าร							of 6				2 of		
Fourth-Down Conversi	ons						C) of 1				0 of	0	
Red-Zone Scores-Cha								1-1				0-1		
			ROLINA						UTS	SΔ		•		
Rushing	No.	Gain	Loss	Net T	D Lg	Avg	Rushing	No.	Gain	Loss	Net	TD	Lg	Av
Alex Flinn	9	34	20	14 (0 10		Brandon High	5	11	1	10	0	5	2.
Rahjai Harris	1	3	0	3 (0 3	3.0	Rocko Griffin	3	9	0	9	0	5	3.
							TEAM	1	0	1	-1	0	0	-1.
Passing	C-A-		Yds	TD L	ong	Sack	Passing	C-A-I	I Y	′ds 1	D	Long	a	Sack
Alex Flinn	9-14-0 64		64	64 1 16		3	Frank Harris	2-3-0)	53	1	43		0
	• • •	-	•	-		•	Owen McCown	0-1-0			0	0		0
Receiving	TAR	No.	Yards	YAC	TD	Long	Receiving	TAR	No.	Yards	-		TD	Long
Chase Sowell	3	2	10	4	1	6	Tykee Ogle-Kellogg	1	1	43	2	6	1	43
Jaylen Johnson	1	1	16	2	0	16	Willie McCoy	1	1	10	C)	0	10
Marlon Gunn Jr.	1	1	13	11	0	13	Patrick Overmyer	1	0	0	C)	0	0
Jhari Patterson	2	1	7	6	0	7	Jaren Randle	1 0		0	0		0	0
			Avg	Long	In20	тв	Punting	No.	Yds	Avg	Lor	na	In20	TE
Punting	No.		<u> </u>				9			<u> </u>	54.0 54		0	
<u> </u>	NO. 1	49		49	1	0	Lucas Dean	1	54	54.0	54	-		ong
Luke Larsen		49		49 TD		0 Long	Lucas Dean Punt Returns	1 No.	54	54.0 Yards	-	TD	L	
Punting Luke Larsen Punt Returns	1	49	49.0			-		-	54		-		L	7
Luke Larsen	1	49	49.0			-	Punt Returns	No.	54	Yards	-	TD		
Luke Larsen Punt Returns	1 No.	49	49.0 Yards	TD		Long	Punt Returns Chris Carpenter	No.	54	Yards 7		TD 0		7
Luke Larsen Punt Returns Kick Returns Marlon Gunn Jr.	1 No. No.	-	49.0 Yards Yards	TD TD		Long	Punt Returns Chris Carpenter Kick Returns	No. 1 No.		Yards 7 Yards	•	TD 0 TD	L	7 ong
Luke Larsen Punt Returns Kick Returns	1 No. No. 1	A	49.0 Yards Yards 2	TD TD 0	ks	Long 2	Punt ReturnsChris CarpenterKick ReturnsChris Carpenter	No. 1 No. 1	A	Yards 7 Yards 0	•	TD 0 TD 0	L	7 ong 0
Luke Larsen Punt Returns Kick Returns Marlon Gunn Jr. Tackles	1 No. No. 1 UA-	A	49.0 Yards Yards 2 Total	TD TD 0 Sac	- ks 0	Long 2 TFL	Punt ReturnsChris CarpenterKick ReturnsChris CarpenterTackles	No. 1 No. 1 UA-	A	Yards 7 Yards 0 Total	•	TD 0 TD 0 Sacks	L	7 ong 0 TFL
Luke Larsen Punt Returns Kick Returns Marlon Gunn Jr. Tackles Dontavius Nash	1 No. 1 UA-, 1-1	A	49.0 Yards Yards 2 Total 2	TD 0 Sac 0.1	- ks 0 0	Long 2 TFL 0.0	Punt ReturnsChris CarpenterKick ReturnsChris CarpenterTacklesJamal Ligon	No. 1 No. 1 UA 3-0	A	Yards 7 Yards 0 Total 3	•	TD 0 TD 0 Sacks 0.0	L	7 ong 0 TFL 0.0
Luke Larsen Punt Returns Kick Returns Marlon Gunn Jr. Tackles Dontavius Nash Jeremy Lewis	1 No. 1 UA-, 1-1	A	49.0 Yards Yards 2 Total 2 2 2	TD 0 Sac 0.0	: ks 0 0 0	Long 2 TFL 0.0 0.0	Punt ReturnsChris CarpenterKick ReturnsChris CarpenterTacklesJamal LigonKyle Wakefield	No. 1 No. 1 UA- 3-0 2-0	A)	Yards 7 Yards 0 Total 3 2	•	TD 0 TD 0 Sacks 0.0 0.0	L	7 ong 0 TFL 0.0 0.0
Luke Larsen Punt Returns Kick Returns Marlon Gunn Jr. Tackles Dontavius Nash Jeremy Lewis Julius Wood	1 No. 1 UA- 1-1 1-1 0-2 1-1	A	49.0 Yards 2 Total 2 2 2 2 2	TD TD 0 Sac 0.1 0.1 0.1	: ks 0 0 0	Long 2 TFL 0.0 0.0 0.5	Punt ReturnsChris CarpenterKick ReturnsChris CarpenterTacklesJamal LigonKyle WakefieldOwen Pewee	No. 1 No. 1 UA- 3-0 2-0 2-0	A)	Yards 7 Yards 0 Total 3 2 2 2	•	TD 0 TD 0 Sacks 0.0 0.0 1.0	L	7 ong 0 TFL 0.0 0.0 1.0

