• 2023-24 UTSA ROADRUNNERS WOMEN'S BASKETBALL •

| UTSA at Texas A&M-Corpus Christi | November 15, 2023 | Dugan Wellness Center |

#CASHIN • #BIRDSUP • #LETSG0210



2023-24 SCHEDULE AND RESULTS							
NOVE	EMBER		•				
6	at Arizona State	L, 55-70	ł				
10	New Mexico State	W, 58-55	(
at Te	xas A&M-Corpus Christi	7 p.m.	ľ				
18	at UT Arlington	2 p.m.	(
20	at Texas Tech	6 p.m.	١				
25		4 p.m.					
30	Texas State	5 p.m.					
	MBER		i I				
3	UTEP	12 p.m.	•				
	Houston	6 p.m.					
17		2 p.m.					
19		2 p.m. 2 p.m.	F				
30	at Temple *						
30	at remple *	12 p.m.	١				
<u>JANL</u>	JARY						
2	at East Carolina *	5 p.m.	(
6	Wichita State *	2 p.m.	0				
10	at FAU *	6 p.m.					
14	Charlotte *	2 p.m.	e				
16	USF *	6:30 p.m.					
21	at UAB *	1 p.m.					
27	at SMU *	2 p.m.	-				
31	North Texas *	6:30 p.m.	đ				
			f				
4	Tulane *	2 p.m.	- (2 f				
11		1 p.m.	(
14		6:30 p.m.	á				
18	at North Texas *	2 p.m.	f				
22	Temple *	6:30 p.m.					
25	FAU *	1 p.m.					
28	at Memphis *	7 p.m.					
MAR	СН						
5	Rice *	6:30 p.m.					
9-13	AAC Championships	TBD					

All Times Central | Home Games in Bold | AAC Games *

WE ARE UTSA

When referencing University of Texas at San Antonio Athletics, please use the acronym <u>UTSA</u> and the nickname <u>ROADRUNNERS</u>. Please refrain from using UT-San Antonio, Texas-San Antonio, UT-SA, Lady Roadrunners or any other variation.



THE MATCHUP

 On Wednesday, the UTSA women's basketball team will make the trek to Corpus Christi, Texas, with a 7 p.m. matchup against Texas A&M-Corpus Christi on the docket inside the Dugan Wellness Center.

• The Roadrunners (1-1, 0-0 AAC) split last week, first falling to Pac-12 foe Arizona State 70-55, before besting New Mexico State 58-55 in the home opener.

• The Islanders (2-1, 0-0 SLC) participated in a trio of contests, earning wins over St. Thomas (TX) and Schreiner while falling to Texas A&M in College Station. TAMUCC averages 73.7 PPG, converting shots at a 39.4% clip, including 22% from beyond the arc.

• Mireia Aguado has been the Islanders' leading scorer, logging 9.7 PPG, with Alecia Westbrook not far behind at 9.3 PPG. Westbrook also serves as the TAMUCC rebound leader with 7.7 RPG, and Violeta Verano spearheads the offense with a team-high 10 assists.

• Defensively, Aguado, Verano, and Tymberlin Criswell have all have recorded eight steals early in the season, and Torie Sevier tops the team with four blocks.

WHERE TO WATCH: ESPN+

www.goutsa.com/wbblive

Doug Kesterson



HEAD-TO-HEAD

Wednesday, Nov.15 | 7 pm CT Corpus Christi, Texas

UTSA at Texas A&M-Corpus Christi

56.5 POINTS PER GAME 73.7 62.5 **OPP. POINTS PER GAME** 51.3 44.5 **REBOUNDING PER GAME** 45.67 +10.5 **REBOUNDING MARGIN** +6.034.5 FIELD GOAL PCT. 32.9 **3-POINT PCT.** 19.4 22.0 53.5 **FREE THROW PCT.** 63.9 9.5 ASSISTS PER GAME 17.0 18.5 **TURNOVERS PER GAME** 11.0 8.5 **STEALS PER GAME** 13.3 6.0 **BLOCKED SHOTS PER GAME** 4.0 UTSA Roadrunners Overall Record......0-1 American Athletics Conference Record...... 0-0 Home Record0-0 Away Record0-1 Neutral Record .. 0-0 2022-23 Record / C-USA Finish 13-19, 9-11 / 6th

Texas A&M-Corpus Christi

Overall Record	2-1
SLC Record	0-0
Home Record	2-0
Away Record	1-0
Neutral Record	0-0
UTSA All-Time vs TAMUCC	12-6
at UTSA	7-2
at TAMUCC	5-4
Current Streak	W5

GAME COVERAGE Stats: goutsa.com/wbbstats X (Twiter): @UTSAWBB Instagram: @UTSA_WBB


www.goutsa.com/wbbradio Neal Raphael (play-by-play) The iHeartRadio app

WHERE TO LISTEN: THE BULL 93.3

PREVIOUS STARTERS: 58-55 WIN VS. NM STATE STATE











QUICK FACTS

ROADRUNNER NOTES AND NEWS

Institution Name The University of Texas at San Antonio (UTSA)
LocationSan Antonio, Texas
Founded
Enrollment
Nickname Roadrunners
School Colors Navy Blue (PMS 289), Orange (PMS 1665), White
Arena (Capacity) Convocation Center (2,650)
Year Opened 1975
Conference American Athletic Conference
PresidentT. Taylor Eighmy, Ph.D. (Tufts, 1980)
Vice President/Athletics Director Lisa Campos (Colorado State)
Athletic Department Phone
Ticket Office Phone

TEAM INFORMATION

2022-23 Overall Record	13-19
Home / Away / Neutral	8-4/ 3-12 / 2-3
Conference Record/Finish (Conference USA)	9-11/6th
Letterwinners Returning/Lost	
Starters Returning/Lost	
Newcomers	5

HISTORY First Year of Basketball 1981-82 All-Time Record (pct.) 541-621 (.466) All-Time AAC Record (pct.) 0-0 (.000) Conference Regular Season Championships 2 2002-03 (Southland Conference) • 2008-09 (Southland Conference) 2 Conference Tournament Championships 2 2008 (Southland) • 2009 (Southland) 2009 (Southland) NCAA Tournament Appearances/Record 2/0-2 (.000) 2008 - 2009 2008 - 2009

Lost to No. 2 seed Baylor, 87-82 OT (March 22, 2009)

COACHING STAFF

Head CoachKaren Aston (Third season - Little F	lock, 1987)
Record at UTSA (Years) 21-43 (Thi	ird season)
Career Record (Years)	oth season)
Assoc. Head CoachJamie Carey (third season - To	exas, 2004)
Assistant CoachesEmpress Davenport (third season - Te	exas, 2016)
Cameron Miles (third season - San D	iego, 2004)
Dir./WBB OperationsChantel Govan (First season -	JTSA, 2022)
Player DevelopmentSophia Ramos (First Season - San Dieg	go St., 2022)
Graduate Assistant Angel Almaguer (First season - L	JTSA , 2022)

ATHLETICS COMMUNICATIONS

Associate Athletics Director/Communications	Kyle Stephens
Associate Director [MBB Contact]	Michael Stambaugh
Assistant Director [WBB Contact]	
Assistant Director	Alma Solis
Smith's Email Address	ryan.smith2@utsa.edu
Smith's Cell Phone	
Website	goutsa.com
General Athletics X (Twitter)	@UTSAathletics
Women's Basketball X (Twitter)	@UTSAWBB
Women's Basketball Instagram	@UTSA_WBB

LAST TIME OUT

The Roadrunners (1-1, 0-0 AAC) split last week, first falling to Pac-12 foe Arizona State 70-55, before besting New Mexico State 58-55 in the home opener.
A pair of freshmen starred for the 'Runners as Idara Udo and Aysia Procter delivered standout performances in their first week of collegiate competition
Udo currently leads the AAC in rebounds per game after averaging 10 across the con-

tests despite coming off the bench •She first scored 10 points and hauled nine boards in against the Sun Devils before snagging 11 rebounds against the Aggies.

•Additionally, she swiped two steals and swatted four shots, including a last-second block to secure the win over NM State.

 Proctor shot 75% from the field and dropped 21 points with a steal and 12 rebounds.
 Senior Elyssa Coleman successfully opened the season, working five blocks for the most in the American Athletic Conference and the 37th-most in the NCAA.

'RUNNERS IN THE RANKINGS

• UTSA wrapped up the 2022-23 season leading C-USA in several statistics including blocks per game with 4.4 and rebounds per game at 40.34

• The 'Runners also had the league's best rebounding margin at +6.6

 Individually Jordyn Jenkins was a league leader in field goal percentage (49.3), free throw percentage (79.0), free throws (173), points per game (20.6) and points (659) among others
 Her free throw figures ranked eighth nationally, while she was 18th on the NCAA scoring leader board

• Kyra White finished the season second in the league with 143 assists and 4.5 dimes per game, and Elyssa Coleman was the top blocker, swatting 57 shots for 1.78 blocks per game

RUN IT BACK

• 11 Roadrunners are back in Navy and Orange, as the team graduated Queen Ulabo, Kennedy Harrell, and Deborah Nwakamma

• A star-studded cast returns with Jordyn Jenkins, Hailey Atwood, Kyra White, Sidney Love and Elyssa Coleman all slated to be back in action

• Jenkins represents the reigning C-USA Player and Newcomer of the Year, while Love was an All-Freshman team selection and Coleman an All-Defensive pick

 Rounding out the group, Atwood was crowned the C-USA Scholar Athlete of the Year and White an All-Texas Honorable Mention by Dave Campbell Texas Basketball
 Other returnees include sophomores Alexis Parker, Siena Guttadauro, Madison Cockrell,

and Maya Linton, along with seniors Kyleigh McGuire and Nissa Sam-Grant

ALL ABOARD THE ASTON EXPRESS

• Five newcomers inked with UTSA ahead of the 2023-24 season; two entering the Alamo City via the portal and three true freshmen

 Notably, sophomore Cheyenne Rowe transfered in from James Madison where she was crowned Sun Belt Champion after appearing in 16 games for the Dukes.
 Also transferring into UTSA, junior Sarai Estupiñan has spent time with both St. Mary's

• Also transferring into 01SA, junior Sarai Estupinan has spent time with both St. Mary's (TX) and Tallahassee CC

• Guards Emma Lucio and Aysia Proctor joins as well, along with forward Idara Udo

INTO THE AMERICAN

• The Roadrunners are set to embark on their inaugural season as a member of the American Athletic Conference

• UTSA went 44-107 in the C-USA era, and last won a championship as a member of the Southland

• The 'Runners were the 2002-03 SLC Regular Season Champs, and won the league again in 2008-09

2023-24 WOMEN'S BASKETBALL ROSTER

e Stephens	#	Name	Pos	Ht	Yr.	Hometown • High School / Previous School
Stambaugh	0	Elyssa Coleman	F	6-3	R-Jr2L	Houston, Texas/Atascocita HS/Texas
Ryan Smith	1	Hailey Atwood	G	5-8	GS2L	Austin, Texas/Bowie HS/Blinn CC
Alma Solis	2	Alexis Parker	G	5-9	So1L	San Antonio, Texas/Brandeis HS
@utsa.edu	3	Emma Lucio	G	5-9	FrHS	Edinburg, Texas / Robert Vela HS
-	4	Siena Guttadauro	G	5-6	So2L	San Jose, Calif./Archbishop Mitty HS
.442.9600	5	Madison Cockrell	G	5-4	So1L	Dallas, Texas/Bishop Lynch HS
outsa.com	11	Sidney Love	G	5-8	So1L	Cibolo, Texas/Steele HS
SAathletics	12	Aysia Proctor	G	5-8	FrHS	Schertz, Texas / Samuel Clemens HS
UTSAWBB	13	Sarai Estupiñan	G	5-5	JrTR	Cedar Park, Texas / St. Mary's (TX) / Tallahassee CC
JTSA_WBB	20	Maya Linton	F	6-0	So1L	Duncanville, Texas/Duncanville HS
	21	Cheyenne Rowe	F	6-2	SoTR	Ajax, Ontatio / Bill Crothers Secondary School / JMU
	22	Kyra White	G	5-9	Sr1L	Converse, Texas/Judson HS/Southern California
	23	Kyleigh McGuire	F	5-10	Sr1L	Houston, Texas/Atascocita HS
	25	Idara Udo	F	6-1	FrHS	Plano, Texas / Plano East HS
	30	Nissa Sam-Grant	С	6-4	Sr1L	Marietta, Ga./Wheeler HS/Panola CC
	32	Jordyn Jenkins	F	6-0	Sr1L	Kent, Wash./Kentridge HS/Southern California

UTSA RECORD WHEN

FAST FACTS

	COND	VVI		•	
Category Overall	<u>н</u> 1-0	R 0-1	N 0-0	0	
Overall Conference Non-Conference	0-0 1-0	0-0 0-1	0-0 0-0	0-0 1-1	
Top-10 Opponents Top-25 Opponents Receiving Votes	0-0 0-0 0-0	0-0 0-0 0-0	0-0 0-0 0-0	0-0 0-0 0-0	
Wear White Wear Orange Wear Navy	1-0 0-0 0-0	0-0 0-0 0-1	0-0 0-0 0-0	1-0 0-0 0-1	
In November	1-0	0-1	0-0	1-1	
In December In January In February	0-0 0-0 0-0	0-0 0-0	0-0 0-0 0-0	0-0 0-0 0-0	
In March	0-0	0-0	0-0	0-0	
Lead at Half Trail at Half Tied at Half	0-0 1-0 0-0	0-0 0-1 0-0	0-0 0-0 0-0	0-0 1-1 0-0	
Decided by 1-4 Points Decided by 5-9 Points	1-0 0-0	0-0	0-0	1-0 0-0	
Decided by 10+ Points	0-0	0-1	0-0	0-1	
Scoring 80+ Scoring 70-79 Scoring 60-69 Scoring 50-59 Scoring 0-49	0-0	0-0	0-0	0-0	
Scoring 60-69 Scoring 50-59	<u>0-0</u> 1-0	0-0 0-1	0-0	0-0 1-1	
	0-0	0-0	0-0	0-0	
Opp. Scoring 80+ Opp. Scoring 70-79	0-0	0-0	0-0	0-0	
Opp. Scoring 60-69 Opp. Scoring 50-59	0-0 1-0	0-0 0-1	0-0	0-0 1-1	
Upp. Scoring U-49	0-0	0-0	0-0	0-0	
FG 50% or Higher FG 40-49.9%	0-0	0-0	0-0	0-0	
FG 39.9% or Lower	1-0	0-1	0-0	1-1	
0pp. FG 50% or Higher 0pp. FG 40-49.9% 0pp. FG 39.9% or Lower	0-0 0-0 1-0	0-0 0-0 0-1	0-0 0-0 0-0	0-0 0-0 1-1	
Better FG% than Opp. FG% is Equal	1-0	<u>0-0</u> 0-0	0-0	<u>1-0</u> 0-0	
Opp. Better FG%	0-0	0-0	0-0	0-0	
FT 80% or Higher	0-0	0-0	0-0	0-0	
FT 70-79.9% FT 69.9% or Lower	1-1	0-0	0-0	1-1	
<u> </u>	0-0	0-0	0-0	0-0	
	1-0	0-1	0-0	1-1	
Better FT% than Opp. FT% is Equal Opp. Better FT%	0-0 0-0 1-0	0-0 0-0 0-1	0-0 0-0 0-0	0-0 0-0 1-1	
Dutrebounding Opp.	1-0	0-1	0-0	1-1	
Rebounds are Equal Dutrebounded by Opp.	0-0	0-0	0-0	0-0	
More Assists than Opp. Assists are Equal Fewer Assists than Opp.	0-0	0-1	0-0	0-1	
	1-0	0-0	0-0	1-0	
Fewer TO than Opp. Turnovers are Equal	0-0 0-0 1-0	0-0	0-0 0-0 0-0	0-0	
More TO than Opp.	0-0	0-1	0-0	<u>1-1</u> 0-0	
4+ in Double Figures 3 in Double Figures	0-0	0-0	0-0	0-0	
2 in Double Figures 1 in Double Figures	<u>1-0</u> 0-0	0-1 0-0	0-0 0-0	1-1 0-0	
Bench Scores More Bench Points are Equal	0-0	0-1	0-0	0-1	
Opp. Bench Scores More	1-0 0-0	0-0 0-0	0-0 0-0	1-0 0-0	
More Fast Break Points	1-0	0-0	0-0	1-0	
Fast Break Points are Equal Fewer Fast Break Points	0-0 0-0	0-0 0-1	0-0 0-0	0-0 0-1	
More Points in Paint Points in Paint Foual	1-0	0-1	0-0	1-1 0-0	
Points in Paint Equal Fewer Points in Paint	0-0	0-0	0-0	0-0	_
Highest Scoring Quarter IQ 20 3Q	15 / Novem	her 10 2	023 vs New M	evico State	
20	11. 2x / Novem	ber 10. 2	023 vs New M	exico State	2
4U	14 / N	lovembe	<u>r 6, 2023 at Ar</u> r 6, 2023 at Ar	izona State	
Lowest Scoring Quarters IQ 20 30	12 / N	lovembe	r 6, 2023 at Ar	izona State	<u>,</u>
20	11, 2x / Novem	ber 10, 2	023 vs New M 023 vs New M 023 vs New M 023 vs New M	exico State	2
40	13 / Novem	ber 10, 2	023 vs New M	exico State	
Opponent Highest Scoring Quarters 1Q	25 / N	lovembe	r 6, 2023 at Ar	izona State	2
Opponent Highest Scoring Quarters 10 20 30	24/N 10/N	lovembe lovembe	r 6, 2023 at Ar r 6, 2023 at Ar 023 vs New M	izona State izona State	
40	15 / Novem	ber 10, 2	023 vs New M	exico State	2
Opponent Lowest Scoring Quarters 1Q	15 / Novem	<u>ber 10, </u> 2	023 vs New M	exico State	2
10 20 30	16 / Novem 9 / Novem	ber 10, 2 ber 10, 2	023 vs New M 023 vs New M r 6, 2023 at Ar	exico State exico State	
40	11 / N	lovembe	r 6, 2023 at Ar	izona State	2
Largest Halftime & Final Score					
Half	26 / Novem	ber 10, 2	023 vs New M	exico State	2

Half Final 26 / November 10, 2023 vs New Mexico State 58 / November 10, 2023 vs New Mexico State Lowest Halftime & Final Score 23 / November 6, 2023 at Arizona State 55 / November 6, 2023 at Arizona State Opponent Largest Halftime & Final Score Half 49 / November 6, 2023 at Arizona State 70 / November 6, 2023 at Arizona State Final Opponent Lowest Halftime & Final Score 31 / November 10, 2023 vs New Mexico State 55 / November 10, 2023 vs New Mexico State

#0 - ELYSSA COLEMAN

TU - LLT SSA CULEMAN 2022-23 C-USA All-Defensive Team selection...appeared in 32 games with 30 starts...averaged 9.3 ppg at a 44.6% shooting clip..logged 26.8 MPG, collecting 6.6 RPG and 57 blocks 2021-22: Played in 30 games with 18 starts...averaged 7.9 ppg and 4.9 rpg...led the team in field goals made (99) and blocked shots (38) ... named C-USA Freshman of the Week on Nov. 21 * Transferred from the University of Texas ... did not play due to injury ... part of the Elite Eight team of 2021 ... in high school, ranked No. 12 forward in the class of 2020, according to espnW ... played in 132 games and averaged 10.8 points, 8.1 rebounds, 2.1 blocks and 1.1 steals per game ... named to the TABC Class 6A All-State Team and the District 22-6A Most Valuable Player in 2020

Born on Feb. 27, 2002 ... daughter of Lorna and Quintin Coleman ... has one brother, Jacody who played football at Iowa and Lamar...Pursuing a degree in sociology

#1 - HAILEY ATWOOD

2022-23; Was named the 2022-23 C-USA Scholar Athlete of the Year...C-USA All-Academic selection...2022-23 Teammate of the Year by Team IMPACT...appeared in 31 games with 20 starts...averaged 21.9 mpg, 4.1 ppg, 3.2 rpg, and 1.2 apg...shot 40.1% from the field •2021-22: Played in 27 games with 12 starts ... averaged 3.4 points and 4.3 rebounds per game

• Transferred from Blinn College ... played in 24 games as a sophomore, with 18.5 points, 7.0 rebounds and 2.7 assists per game...as a freshman earned NJCAA Academic All-America honors.. ndod Ro Schoo

Born on Dec. 27, 2000 ... daughter of Jennifer Atwood ... has two brother, Trey Thomson and Carter Lewis ... has two sisters, Avery and Aubrey Lewis

#2 - ALEXIS PARKER

22-222-23: Participated in 21 games, averaging 12.7 MPG...posted 43 points at a 38.1% clip...hauled in 27 rebounds, dishing out 14 assists and swiping 10 steals Played four years at Brandeis High School ... helped the Broncos to three playoff runs, including a fifth-round playoff appearance her sophomore season ... three-time first-team all-academic honoree, three-time first-team all-district honoree, first-team all-area member and earned all-state accolades

Born on Sept. 15, 2003 ... daughter of Cedrick and Jessica ... sister of Cedrick Jr. and London....pursuing a degree in kinesiology, with a minor in biology

#3 - EMMA LUCIO

42 - Entrink LOUD Joins the Roadrunners from Robert Vela High School in Edinburg. Texas... named the District Newcomer of the Year, Second Team All-District, and Third Team All-Valley as a freshman... earned first Team All-District and Second Team All-Valley during her sophomore year... named Co-Offensive Player of the Year, First Team All-District, All-Valley Defensive Team, All State Team, and All-City MVP as a junior..two-time district champion • Daughter of Jessica Ann Lucio and Sergio Lucio Sr..six brothers, Stephen, Charles, Edgar, Eric, Jason, and Sergio Jr..two sisters, Korina and Allison...pursuing a degree in kinesiology with the

goal to build her own fitness organization

#4 - SIENA GUTTADAURO

H - Sinch GOT HOMP Charles and 24 appearances in her inaugural season, averaging 12.3 MPG...scored 52 points with 18 assists and 29 rebounds - Olubbed with the San Jose Cagers, a premier organization that dons a 90 percent winning percentage ... helped the Archbishop Mitry Monarchs to three WCAL Championships and two CIF - Championships... 2022 state (numes-yue, part of the 2020 Northern California Championship team...made 2020 State Finals but the game was canceled due to the COVID-19 pandemic Born on Oct. 26, 2003 ... daughter of Joe and Rosella Guttadauro ... has three brothers, Joey, Anthony and Dominic ... father played soccer at Santa Clara and brother played football at Linfield. majoring in communications with the goal of becoming a sports broadcaster

#5 - MADISON COCKRELL

#5 - MADISON COCKRELL 9202-23: Stites appearances with two starts._averaged 11.1 MPG with 3.3 PPG and 1.5 RPG...shot 39.1% from the field, including 33.3% from beyond the arc • Four-year letter winner in high school, three of which at Bishop Lynch HS under coach Andy Zhilman ... received District Defensive Player of the Year during her junior campaign ... named First * Four-year letter winner in high school, three of which at Bishop Lynch HS under coach Andy Zhilman ... received District Defensive Player of the Year during her junior campaign ... named First * Four-year letter winner in high school, three of which at Bishop Lynch HS under coach Andy Zhilman ... received District Defensive Player of the Year during her junior campaign ... named First * Four State 2003 Auguster of Miton and Daphe Cockrell ... has one forther. Dylan ... father played football at OSU and her mother played basketball and ran track at Southwestern Christian College...pursuing a degree in criminology with plans to attend law school

#11-SIDNEY LOVE 2022-23: C-USA All-Freshman Team selection...25 games played and 20 starts with 29.5 MPG...logged a team-high 29 three-pointers...shot 42.8% from the field, including 37.0% from beyond the arc...dished out 58 assists...15 double-digit scoring games • In high school was named named the 2022 Co-District MVP, a McDonald's All-American nominee and the Express-News Player of the Week all in her senior season ... four-time academic

all-district recipient, named District Defensive MVP her junior year, earned TGCA All-Star accolades and first-team all-district ... helped the team become 2020 District Champions and Co-District Champions in 2021

to commission in 2021 and a commission of the co Born on Sent 11 2003 business management

#12 - AYSIA PROCTOR

In 2 - Alocal product from Samuel Clemens High School, Proctor was named to the All District First Team as a freshman in 2020... earned Texas Girls Coaches' Association All-State honors and Texas Association of Basketball Coaches All-Region honors in 2021... named to the 2021-22 UIL Girls All-Region Team... named to the All-District First Team in 2022 Daughter of Tobby and Angela Proctor...father played basketball at the University of Colorado-Colorado Springs pursuing a degree in cyber security

#13 - SARAI ESTUPIÑAN

collegiate career at St. Mary's were she played in 10 games across the 2021-22 season... She averaged 2.6 ppg for the Rattlers, collecting eight steals and eight rebounds in 14.1 Deglan for compare carefy and the way a were sine payed in to games actions and 2021 22 descards and 2021 22 desca

ademic All-District honors along the way

#20 -MAYA LINTON

222-23: Appeared in 27 games with 15.7 MPG_averaged 2.3 PPG, sinking shots at a 40.3% clip_hauled in 3.5 RPG Four-year letter winner at Duncanville High School _ helped the Panthers to a Bi-District and area title _ part of the Drive Nation 17U EYBL club team __ received Defensive Player of the Year nonrs __ avarded Second Team All-District add All-District Academic honors

Daughter of Rose Fiomi...four sisters, Malia and McKenna Linton, Miranda Pohlman and Michaela Martinez...majoring in business

#21 - CHEYENNE ROWE

#21 - CHYTNNE HOW: Transfer from James Madison, Rowe appeared in 16 games as a freshman in the 2022-23 season...As a Duke, she averaged nine minutes and two points per game...She helped lead the team to a successful 26-8 season, winning the Sun Belt Tournament to earn an automatic bid into the NCAA Tournament + Native of Ajax, Ontario, she played for the Canada UIB National Team at the 2022 FIBA Women's Americas where she won a silver medal... high shool career included the 2019 Biosteel Girls Future MVP and Biosteel 2022 Team member..She represented Team Ontario in their UI4 and UI5 teams from 2017-19. Rowe was named First Team All-Star in U17 Canadian National Championships in 2019...She was also selected for Canadian National Assessment Camp. • Rowe is the daughter of Waine Rowe and Hilary Chung-Rowe and has one sister, Ciara.

#22 - KYRA WHITE 2022-23: Named All-Texas Honorable Mention by Dave Campbell's Texas Basketball...started 28 games for the Roadrunners, averaging 33.2 MPG...led the team with 142 assists and 4.5 APG, the second-most in C-USA_third-most steals (24), blocks (27) and rebounds (160) on the team_averaged 7.9 PPG, shooting 33.7% from the field * Transferred from the University of Southern California where she played the last three seasons _ played in 77 games with 22 starts _ scored 138 points, averaging 1.8 per game _ also posted 131 rebounds, 49 steals, 25 blocks and 127 assists _ a Converse Judson HS graduate where she was named the league MVP as a senior _ was a three-time all-state first team honoree,

10) Houding, A second second and the second second registering and the s Supersonics.

#23 - KYLEIGH MCGUIRE

2022-23: Appeared in 21 games averaging 4.4 MPG...scored 15 points with four assists, two blocks and a steal...shot 50% from the field

2021-22: Played in two games. named to the Conference USA Commissioner's Honor Roll.
 Named the 2020 District 22-6A Defensive Player of the Year, 2019 Offensive player of the Year and the 2018 Most Improved Player at Atascocita HS

Born on Nov. 12, 2001 ... daughter of Elisabeth Rasheed and Rashead McGuire ... one four brothers, Rashead Jr., Angel, Christopher and Isaiah ... also has two sisters, Kemanni and Jordyn ... her stepdad ran track at TCU ... biology major.

#23 - IDARA UDO

Factor Mon Volument Control (1) and Control

#23 - NISSA SAM-GRANT

*2022-32: Did not appear • Transferred from Panola College ... previous played at Arkansas-Pine Bluff for two seasons ... with the Golden Lions, Sam-Grant averaged 2.8 points, 4.6 rebounds and 1.6 blocks per game where she led the team in blocks and finished in the top four in the SWAC as a freshman ... with the Ponies, the Toronto, Canada, native averaged 4.0 points, 5.0 rebounds and 1.8 blocks per

Born on Nov. 30, 1999 ... daughter of Nigel Grant and Lisa Sam...three brothers, Tremaine, J'uel, and Kamal, one sister J'nae... majoring in multidisciplinary Studies

#23 - JORDYN JENKINS

#23_JORDYN_LENKINS • 2022-23:Conference USA Player of the Year_C-USA Newcomer of the Year_First-Team All-Conference_Became the third player in C-USA history to win all three awards and the first in 10 years_First Roadrunner to earn C-USA Player of the Year, also the first UTSA student-athlete to win four C-USA Player of the Week honors in a single season_awarded All-Texas First-Team by Dave Campbell's Texas Basketball_led the league with 659 points averaging 20.6 PPG at a 49.3% clip_G59 points sored serves as the UTSA school record_79.0% free throw shooter_.7.5 PRC and 1.3 PSG_posted nine double-doubles_career-high 40 points on Feb. 20 against North Texas, cementing a trilling 68-67 overtime victory on 12-for-20 shooting and a 13-for-16 performance at het charity stripe • Transferred from the University of Southern California where she played for the last two seasons __ played in 41 games with 35 starts after missing eight games during her debut season due to injury__scored 478 points, leading USC in scoring in the 2021-22 season with 344_ also posted 236 rebounds, 36 steals, 31 blocks and 41 assists __ as a sophomore in 2021-22, Jenkins started for the Trojans, earning All Pac-12 honors and was tabbed Pac-12 Co-Most Improved Player after averaging a team-leading 14.8 points, 67 rebounds and 1.5 assists per game • Kentidote Nito School graduate where she was tabbeed Pac-12 Co-Most Improved Player after averaging a team-leading 14.8 points, 67 rebounds and 1.5 assists per game

Kentridge High School graduate where she was a three-time all-state first-team honoree ... helped her team to a 2017 state championship title and was a two-time league MVP ... averaged 21.9 points and 9.2 rebounds in her junior seasor

· Born on Jan. 16, 2002 ... daughter of Alan and Joya Jenkins ... sister of Alan Jenkins III and Taylor...studying multidisciplinary studies

SUPERLATIVES

	DOUBLE-DOUBLE TRA	CKER
Date / Opp.	Who	Sta
2023-	24 DOUBLE-DIGIT POIN	ITS
Date / Opp.	Who	Sta
Nov. 6 at Arizona State	Udo	10 Point
Nov. 6 at Arizona State	Linton	10 Point
Nov. 10 vs NM State	Proctor	19 Point
Nov. 10 vs NM State	White	13 Point
2023-24	DOUBLE-DIGIT REBOU	INDS
Date / Opp.	Who	Sta
Nov. 10 vs NM State	Udo	11 Rebound

Nov. 10 vs NM Sta	te Udo	11 Re
Date / Opp.	2023-24 DOUBLE-DIGIT ASSISTS Who	

	NOV	EMBER	1	2	3	4	5
Stat	6	AT ARIZONA STATE	LOVE	ATWOOD	WHITE	LINTON	COLEMAN
	10	NEW MEXICO STATE	LOVE	ATWOOD	WHITE	LINTON	COLEMAN
	15	AT TAMUCC	LOVE	ATWOOD	WHILE		COLEIVIAN
Stat							
10 Points 10 Points	18	AT UT ARLINGTON					
19 Points	20	AT TEXAS TECH					
13 Points	25	AT SAM HOUSTON STATE					
	30	TEXAS STATE					
Stat ebounds	DEC	EMBER	1	2	3	4	5
enoninas	3	UTEP					
	14	HOUSTON					
Stat	17	AT OREGON					
	19	AT SEATTLE					
	30	AT TEMPLE *					
	JAN	UARY	1	2	3	4	5
	2	AT EAST CAROLINA *					
	6	WICHITA STATE *					
	10	AT FAU *					
	14	CHARLOTTE *					
	16	USF *					
	21	AT UAB *					
	27	AT SMU *					
	31	NORTH TEXAS *					
	51						
	FEBF	RUARY	1	2	3	4	5
	4	TULANE *					
	11	UAB *					
	14	AT TULSA *					
	18	AT NORTH TEXAS *					
	22	TEMPLE *					
	25	FAU *					
	28	AT MEMPHIS *					
	20						
	MAR		1	2	3	4	5
	2	AT WICHITA STATE *					
	BRE	AKDOWN	1	2	3	4	5
	#0 E	lyssa Coleman					2
	#1 H	ailey Atwood		2			
		lexis Parker					
	#3 E	mma Lucio					
	#4 S	iena Guttadauro					
	#5 N	1adison Cockrell					
		Sidney Love	2				
		Aysia Proctor					
		Sarai Estupiñan					
		Maya Linton				2	
		Cheyenne Rowe					
		Kyra White			2		
		Kyleigh McGuire					
		Idara Udo					
		Nissa Sam-Grant					
		Jordyn Jenkins					
	,, 02	oorayn oonano					

GAME-BY-GAME STARTERS

THE LAST TIME...

TEAM

PLAYED A RANKED TEAM vs No. 21 Middle Tennessee (W, 58-53) - 2/4/23

BEAT A RANKED TEAM vs No. 21 Middle Tennessee (W, 58-53) - 2/4/23

LOST TO A RANKED TEAM AT HOME at No. 23 Texas A&M (L, 51-77) - 12/20/21

LOST TO A RANKED TEAM ON THE ROAD at No. 23 Texas A&M (L, 51-77) - 12/20/21

PLAYED AN OVERTIME GAME at North Texas (W, 68-67) - 2/20/23

PLAYED A DOUBLE-OVERTIME GAME vs Nicholls (W, 73-63) - 2/19/11

PLAYED A TRIPLE-OVERTIME GAME vs FIU (L, 103-107) - 2/6/21

SCORED 100+ POINTS UTSA: 103, vs FIU - 2/6/21 Opp: 107, vs FIU - 2/6/21

SCORED 90+ POINTS UTSA: 97 vs Sul Ross State (W, 97-47) - 11/10/17 Opp: 93 at Houston (L, 89-93) - 12/19/22

SCORED LESS THAN 50 POINTS UTSA: 48, at FIU - 1/21/23 Opp: 37, vs Sul Ross State - 11/25/20

SHOT 50+ PERCENT FROM THE FIELD UTSA: 50.9% (29-67), at Louisiana Tech- 1/28/23 Opp: 56.1% (32-57), at Florida Atlantic - 2/13/21

SHOT LESS THAN 40 PERCENT FROM THE FIELD UTSA: 37.9% (22-58), vs NM State - 11/10/23 Opp: 35.2% (19-54), vs NM State - 11/10/23

SHOT LESS THAN 30 PERCENT FROM THE FIELD UTSA: 28.8% (17-59), at FIU - 1/21/23 Opp: 34.7% (17-75), vs. Rice - 2/16/23

WON BY 20+ POINTS UTSA: (21) (80-59), at Charlotte - 3/2/23 Opp: (27) (52-79), at UTEP - 2/11/23

WON BY 35+ POINTS UTSA: (43) (80-37), vs Sul Ross State - 11/25/20 Opp: (39) (41-80), at Middle Tennessee - 1/5/23

HAD 2+ 20-POINT SCORERS UTSA: Jordyn Jenkins (25) & Sidney Love (22), at Charlotte - 3/2/23 Opp: Maya Bokunewicz (26) & Ashlee Austin (21), at Rice -3/5/22

FORCED 30+ TURNOVERS UTSA: 30, vs Concordia Texas - 11/6/19 Opp: 36, at Houston - 12/19/22

PLAYER SCORED 40+ POINTS

UTSA: 40, Jordyn Jenkins, at North Texas - 2/20/237 Opp: 43, Keila Shelton, vs Louisiana Tech -2/7/13

SCORED 30+ POINTS UTSA: 33, Jordyn Jenkins,vs FIU - 2/25/23 Opp: 31, Acacia Hayes, at Western Kentucky - 1/7/23

RECORDED A TRIPLE-DOUBLE UTSA: Monica Gibbs (19 pts, 11 reb, 11 ast), at Texas A&M-Corpus Christi Opp: N/A

ONE PLAYER RECORDED A DOUBLE-DOUBLE UTSA: Elyssa Coleman (10 points & 11 rebounds), vs Rice -3/9/23

TWO PLAYERS RECORDED A DOUBLE-DOUBLE UTSA: Yuilyana Valcheva (25 pts & 15 reb) & Kyleigh McGuire (12 pts & 13 reb), vs FIU - 2/6/21 Opp: Janeta Rozentale (17 pts & 10 reb) & Iggy Allen (23 pts & 16 reb), at Florida Atlantic - 2/12/21

RECORDED 20+ REBOUNDS UTSA: 23, Anika Anderson, vs Sam Houston State - 2/21/09 Opp: 20, Briana Wright, vs FIU - 2/13/16

RECORDED 15+ REBOUNDS UTSA: 15, Yuliyana Valcheva, vs FIU - 2/6/21 Opp: 16, Zakyia Weathersby, UAB - 1/1/22

TWO OR MORE PLAYERS RECORDED DOUBLE-DIGIT REBOUNDS

UTSA: Jordyn Jenkins (16) & Kyra White (13), vs No. 21 Middle Tennessee - 2/4/23 Opp: Iggy Allen (10) & Brianna Jackson (12), Old Dominion -1/13/21

RECORDED 20+ POINTS & 20+ REBOUNDS UTSA: Ashleigh Franklin (22 pts, 22 reb), at Sam Houston

OTSA: Ashleigh Franklin (22 pts, 22 reb), at Sam Housto State - 2/20/10 Opp: Jessica Kuster (21 pts, 21 reb), vs Rice - 12/20/11

RECORDED 10+ ASSISTS UTSA: 10, Karrington Donald, vs Rice - 1/2/21 Opp: 11, Courtney Blakely, at Middle Tennessee - 1/5/23

MADE 8+ 3-POINTERS UTSA: 8, Terrie Davis, vs Lamar - 1/12/08 Opp: N/A

MADE 7+ 3-POINTERS UTSA: 7, Ashley Spatletta, vs UT Arlington - 2/9/13 Opp: 7, Katelyn Crosthwait, at Rice - 1/16/23

MADE 6+ 3-POINTERS UTSA: 6, Carlie Heineman, vs Old Dominion - 1/13/18 Opp: 6, Courtney Whitson, Middle Tennessee - 12/30/21

MADE 15+ FREE THROWS UTSA: 15, Mikayla Woods, vs Sam Houston State - 12/8/19 Opp: 18, Jennie Simms, at Old Dominion - 2/27/16

MADE 10+ FREE THROWS

UTSA: 10, Jordyn Jenkins, vs Rice -3/9/23 Opp: 11, Destiny Thurman, at UTEP - 1/23/22 RECORDED 5+ BLOCKS UTSA: 6, Elyssa Coleman, at FIU - 1/21/23 Opp: 5,Tommissha Lampkin, North Texas - 2/5/22

RECORDED 5+ STEALS UTSA: 5, Kyra White, vs Rice - 3/9/23 Opp: 5, Maria Torres, at FIU - 1/27/22

PLAYED EVERY MINUTE (REGULATIONS) UTSA: Karrington Donald, at Southern Miss - 1/23/21 Opp: Jamaria Williams, at Florida Atlantic - 2/9/19

TWO PLAYERS PLAYED EVERY MINUTE (REGULA-TION)

UTSA: Chrystal Chidomere & Loryn Goodwin, vs Rice - 2/16/16 Opp: Courtney Blakely & Jalynn Gregory, at Middle Tennessee - 1/5/23

PLAYED EVERY MINUTE (+OT) UTSA: Monica Gibbs, vs Baylor - 3/22/09 Opp: Destinee Rogers, at Central Arkansas - 2/11/09

PLAYED EVERY MINUTE (+20T) UTSA: Ashleigh Franklin, vs NIcholls - 2/19/11 Opp: Ricshanda Bickham & KK Babin, vs Nicholls - 2/19/11

FOULED OUT UTSA: Maya Linton, vs NM State- 11/10/23 Opp: India Bellamy, vs Rice - 3/9/23

TWO OR MORE PLAYERS FOULED OUT

UTSA: Maya Linton & Elyssa Coleman, at Arizona State-11/6/23 Opp: Tommisha Lampkin & Aniyah Johnson, at North Texas - 1/26/23

5 OR MORE PLAYERS SCORED IN DOUBLE DIGITS

UTSA: Jordyn Jenkins (14), Elyssa Coleman (13), Hailey Atwood (12), Kyra White (11), Deborah Nwakamma (11), vs WKU - 2/2/23 Opp: Eric Wilson (22), Sabine Lipe (13), Elina Arike (12), Avery Crouse (11), Jazion Jackson (10), at UTEP - 2/11/23

NO ONE SCORED IN DOUBLE DIGITS UTSA: at Florida Atlantic - 1/29/22 Opp: vs Texas A&M-Kingsville -11/16/16

INTRODUCING HEAD COACH KAREN ASTON



Head Coach

Karen Aston Third Season 305-188 (20-42 UTSA)

@CoachKarenA

Karen Aston, former head coach at Texas, North Texas and Charlotte, was named the 10th head coach in program history on March 29, 2021.

Throughout her first two seasons at UTSA, Aston has compiled a 20-42 record, going 7-23 (3-14, C-USA) in her inaugural year before collecting a 58-57 overtime win over UTEP at the league's postseason tournament.

She then lead the 'Runners to a 13-19 (9-1, C-USA) campaign in the 2022-23. Her squad opened up the C-USA tournament with a thrilling 69-68 win over No. 11 seed Florida Atlantic, before besting No. 3 seed Rice 62-54 to advance to the leagues semifinals were they fell to No. 2 seed Western Kentucky.

Jordyn Jenkins had a fantastic season under Aston's tutelage, taking home 2022-23 C-USA Player of the Year, Newcomer of the Year, and First-Team All-C-USA.

Aston has been consistently recognized as one of the top coaches in the nation. She was one of four finalists for the Naismith Women's College Coach of the Year award in 2017 and was one of 10 semifinalists for the honor in 2018. Aston also earned Big 12 Coach of the Year accolades in 2017.

Aston has a career record of 305-188 [.618] which includes head coaching positions at Charlotte, North Texas and Texas. In her 13 seasons as a head coach, Aston's teams have averaged 22 wins per year and have made a combined 10 postseason appearances.

At the University of Texas, Aston led the Longhorns to a 184-83 [.689] record in eight seasons. In her final seven seasons combined at Texas, Aston's teams averaged 24.6 wins per year, making six NCAA Tournament appearances. From 2015-18, her squads made four consecutive NCAA Sweet 16 showings, marking the first time that had been accomplished at Texas since 1990. Aston also directed the 2015-16 Longhorns to the program's first NCAA Elite Eight appearance since 2003.

Aston, who also spent eight years as an assistant and associate head coach at Texas for Naismith Hall of Fame head coach Jody Conradt, stands as Texas' secondwinningest coach all-time behind Conradt's 783 victories.

Three of Aston's Texas players [Nneka Enemkpali, Imani McGee-Stafford and Ariel Atkins] were drafted by WNBA teams with McGee-Stafford [10th] and Atkins [7th] being selected as first-round picks. As a starter, Atkins helped lead the Washington Mystics to the 2019 WNBA Championship and has earned WNBA All-Defensive Team honors in each of her two seasons.

coaching career. Each of her eight teams at Texas ranked in the top-25 nationally in rebounding margin, including three years in the top-five. Her 2017-18 and 2018-19 teams ranked third in the NCAA in rebounding margin. Four of the top-eight single-season team rebounding averages in Texas history came during Aston's tenure, as did five of the topnine best seasons in field-goal percentage defense.

Aston's prowess as one of the nation's best recruiters is also well known. Five of the classes she recruited to Texas were ranked among the top-11 in the nation according to ESPN. com, including three top-five classes. Recruits Charli Collier and Joyner Holmes were both No. 2 prospects according to ESPN and were listed as the nation's top recruits by some services. Aston brought 14 McDonalds All-Americans to Texas during her eight seasons.

In a season shortened due to COVID-19, the 2019-20 Longhorns posted a 19-11 overall record and finished third in the Big 12 Conference. A season that began with offseason injuries to a number of key contributors featured some impressive accomplishments. Texas defeated three Associated Press Top-25 teams, including knocking off No. 1 Stanford, which marked the program's first win against an AP No. 1 squad since 2004. The Longhorns also won at No. 17 and previously undefeated Tennessee, and earned a road victory against No. 25 TCU. Texas led the nation in doubledoubles during the 2019-20 campaign with 31.

Aston mentored Collier, a sophomore center, to First-Team All-Big 12 Conference honors, as she was one of only six players in the league to average a double-double. Collier became the first player in program history to average more than seven defensive rebounds per game in a single season. Freshman guard Celeste Taylor was a Big 12 All-Freshman Team selection and earned three Big 12 Freshman of the Week accolades.

In 2018-19, Aston led Texas to a 23-10 overall record and a third-place showing in the Big 12 Conference with a 12-6 overall mark. The Longhorns advanced to the semifinals of the Big 12 Conference Tournament for the sixth consecutive year. It marked the sixth year in a row that the Longhorns had won 20 or more games.

Under Aston's tutelage, junior point guard Sug Sutton earned First-Team All-Big 12 Conference honors in 2018-19 and was named to the Big 12 All-Tournament Team. She led the Longhorns in scoring [12.7 points per game], assists per game [5.4] and steals per game [1.3]. Sutton scored in double figures 23 times, including four 20-point performances, and her 178 assists on the year marked the seventh-most in a single-season in school history. She was the conference's best all-around point guard as a junior.

In 2017-18, Aston led the Longhorns to a 28-7 overall record and a second-place finish in the Big 12 Conference with a 15-3 overall mark. Texas advanced to the championship game of the Big 12 Conference Tournament for the third time in four years. It marked the fourth year in a row that the Longhorns had won 24 or more games.

For the third time in four seasons, Aston had one of her players selected in the WNBA Draft in 2018. Atkins was chosen with the No. 7 pick by the Washington Mystics, making her the third-highest draft pick in Texas history.

Defense has been a staple of Aston's teams her entire

Under Aston's direction, Atkins and fellow senior Brooke McCarty concluded their decorated Texas careers in 2017-

The Aston File

HEAD COACHING EXPERIENCE

2021- Present: Head Coach, UTSA 2012-2020: Head Coach, Texas 2011-12: Head Coach. North Texas 2007-11: Head Coach, Charlotte 2006-07: Associate Head Coach, Baylor 2000-06: Associate Head Coach, Texas 1998-00: Assistant Coach. Texas 1996-98: Assistant Coach, North Texas 1994-96: Assistant Coach, Baylor 1993-94: Head Coach, Fort Smith Northside (HS) 1988-93: Head Coach, Vilonia High School

COLLEGIATE HEAD COACHING RECORD Overall: 306-189 (.619) UTSA: 21-43 (.323)

18. It marked the end of an impressive four-year span that four NCAA Tournament appearances, four NCAA Sweet 16 Big 12 Conference second-place finishes. Aston was a 27 wins in 2010-11. semifinalist for the Naismith Coach of the Year award.

Aston was named the Big 12 Conference Coach of the Year in 2016-17, as the Longhorns swept the league's annual Brianna Taylor was selected as the Big 12 Defensive Player Aston's squad advanced to the WNIT Final Four. of the Year and Holmes earned Big 12 Freshman of the Year accolades. Aston was one of four finalists nationally for the While on Conradt's Texas staff from 1998-2006, Aston helped Naismith Coach of the Year honor.

Longhorns recorded seven victories against ranked foes. two seasons. Texas won 14 consecutive games to start Big 12 Conference play, which marked the best start to the Big 12 schedule in school history. The Longhorns charted a 15-3 record in Big 12 play to finish second in the conference for the second including seven McDonald's High School All-Americans and consecutive year.

school's most victories since the 1987-88 season, and tied the school record for most Big 12 Conference wins [15] in a single season. Texas hosted the NCAA First and Second Rounds for the first time since 2010 and advanced to the NCAA Elite Eight for the first time since 2003. The Longhorns start in program history.

McGee-Stafford, a senior center, was named an honorable Following Aston's initial stint on the Forty Acres, she was 2015-16, and became the first player in program history to and reached the second round of the NCAA Tournament. reach the combined milestone of 1,000 career points, 1,000 career rebounds and 200 career blocks. McGee-Stafford Before entering the collegiate coaching ranks, Aston was was the fourth player in school history to be drafted in the recognized as one of the top high school coaches in the nation. first round of the WNBA Draft, going to the Chicago Sky with

the 10th overall pick.

The 2014-15 Longhorns began the season on a 13-game winning streak and capped the year with a run to the NCAA Sweet 16. Texas finished with a 24-11 overall record and advanced to the championship game of the Big 12 Tournament for the first time since 2004. The Longhorns won nine of their last 12 games and posted what were then their most wins in more than a decade. Enemkpali was selected by the Seattle Storm in the third round of the 2015 WNBA Draft.

In 2013-14, Texas began a steady incline that included five wins against ranked opponents, a third-place finish in the Big 12 standings, a 10-win improvement from the previous season, and winning a game in the NCAA Tournament for the first time since 2008. UT's tie for third place in the Big 12 was its highest league finish since 2005.

Aston returned to the Forty Acres in 2012 after five years of experience reviving the women's basketball programs at the University of North Carolina at Charlotte and the University of North Texas.

Aston tripled the Mean Green's victory total in one season, as UNT went 15-16 during the 2011-12 season under her saw the Longhorns post a 108-32 [.771] overall record, direction after winning just five games the previous year. At Charlotte, Aston led the program to record-breaking heights, appearances, one NCAA Elite Eight appearance and three with 86 victories in four seasons, including a school-record

Aston led the 49ers to four consecutive postseason appearances and the 2009 Atlantic 10 Tournament Championship en route to the school's second ever NCAA honors. McCarty was named the Big 12 Player of the Year, Tournament appearance. In her final season at Charlotte,

the Longhorns post a 173-83 [.676] record during that span, with seven NCAA Tournament appearances, two trips to the The Longhorns recorded a 25-9 overall record during the Sweet 16 and a march to the 2003 Final Four. The Longhorns 2016-17 campaign. Texas strung together a 19-game also captured the 2003 Big 12 regular-season and tournament winning streak during the course of the season, which titles, and UT shared the 2004 Big 12 regular-season title. ranks tied for the 10th-longest spree in program history. Aston was promoted from assistant coach to associate head With a rigorous slate that featured 14 top-25 opponents, the coach in July of 2000 after serving as an assistant coach for

seven WBCA/Nike All-Americans. Two of those high school All-Americans - Tiffany Jackson and Erika Arriaran - were In 2015-16, Aston led Texas to an historic season. The named National High School Players of the Year. All eight of Longhorns posted a 31-5 overall record, which marked the the recruiting classes Aston attracted were nationally ranked, including the No. 1 class in the nation in 2005-06.

Aston first came to Austin in 1998 from the University of North Texas, where she served as an assistant coach for two opened the year with a 16-0 record, marking the third-best Aston was an assistant coach at Baylor for two seasons seasons [1996-98]. Prior to joining the North Texas staff, [1994-96].

mention All-America selection from both the Associated named associate head coach at Baylor during the 2006-07 Press and the Women's Basketball Coaches Association in season. With Aston on board, the Lady Bears won 26 games

INTRODUCING HEAD COACH KAREN ASTON

She coached five years at Vilonia High School [1988-93] in Vilonia, Ark., and one year at Fort Smith Northside [1993-94] in Fort Smith, Ark. She guided Fort Smith Northside to a 24-10 record and a fifth-place finish in Class 4A. For her efforts, she was named the Arkansas Northwest Region Coach of the Year.

While at Vilonia, Aston was not only the head basketball coach but also the head cross country and track coach. In 1992-93, she was named the Arkansas Basketball Coach of the Year after leading Vilonia to a 36-1 record and a Class 2A State Championship. Aston's cross country teams also claimed back-to-back state titles in 1991 and 1992.

A native of Benton, Ark., Aston was a two-time first-team allstate selection at Bryant High School. She capped her high school career by leading Bryant to the 1982 Arkansas Class 4A State Championship. Aston earned a bachelor of arts degree in physical education from Little Rock in 1987. She played two seasons of basketball at UALR after transferring from Ouachita Baptist.

In 2019, Aston was inducted into the Trojan Athletics Hall of Fame at the University of Arkansas at Little Rock and the Bryant [Ark.] High School Athletic Hall of Honor.



Aston alongside 2022-23 C--USA Player of the Year Jordyn Jenkins



UTSA ROADRUNNER WOMEN'S BASKETBALL NOTES • PAGE 8

2023-24 UTSA WOMEN'S BASKETBALL ROSTER



ELYSSA COLEMAN R-JR • F • 6-3 HOUSTON, TEXAS



HAILEY ATWOOD GS•G•5-8 Austin, texas



ALEXIS PARKER SO •G •5-9 San Antonio, Texas



EMMA LUCIO FR•G•5-9 EDINBURG, TEXAS



SIENA GUTTADAURO SO • G • 5-6 San Jose, California



MADISON COCKRELL SO • G • 5-4 DALLAS, TEXAS



SO • G • 5-8 CIBOLO, TEXAS



AYSIA PROCTOR FR • G • 5-8 Schertz, Texas



SARAI ESTUPIÑAN JR • G • 5-5 Cedar Park, texas



MAYA LINTON SO • F • 5-11 DUNCANVILLE, TEXAS



CHEYENNE ROWE SO • F • 6-2 AJAX, ONTARIO, CANADA



SR • G • 5-9 SAN ANTONIO, TEXAS



KYLEIGH MCGUIRE SR•F•5-11 Houston, Texas



A SAM-GRANT

NISSA SAM-GRANT SR • C • 6-4 TORONTO, ONTARIO,



ROSTER ANALYSIS

	NUMERICAL ROSTER # NAME POS HT YR. EXP HOMETOWN / PREVIOUS SCHOOL												
<u>#</u>	NAME	POS	HT	YR.									
0	Elyssa Coleman	F	6-3	R-Jr.	2L								
1	Hailey Atwood	G	5-8	GS.	2L	Austin, Texas/Bowie HS/Blinn CC							
2	Alexis Parker	G	5-9	So.	1L	San Antonio, Texas/Brandeis HS							
3	Emma Lucio	G	5-9	Fr.	HS	5							
4	Siena Guttadauro	G	5-6	So.	2L	San Jose, Calif./Archbishop Mitty HS							
5	Madison Cockrell	G	5-4	So.	1L	Dallas, Texas/Bishop Lynch HS							
11	Sidney Love	G	5-8	So.	1L	Cibolo, Texas/Steele HS							
12	Aysia Proctor	G	5-8	Fr.	HS								
13	Sarai Estupiñan	G	5-5	Jr.	TR								
20	Maya Linton	F	6-0	So.	1L	Duncanville, Texas/Duncanville HS							
21	Cheyenne Rowe	F	6-2	So.	TR								
22	Kyra White	G	5-9	Sr.	1L	Converse, Texas/Judson HS/Southern California							
23	Kyleigh McGuire	F	5-10	Sr.	3L	Houston, Texas/Atascocita HS							
25	Idara Udo	F	6-1	Fr.	HS								
30	Nissa Sam-Grant	С	6-4	Sr.	1L	Marietta, Ga./Wheeler HS/Panola CC							
32	Jordyn Jenkins	F	6-0	Sr.	1L	Kent, Wash./Kentridge HS/Southern California							
			A	LPHABE	TICA	L ROSTER							
#	NAME	POS	HT	YR.	EXF								
1	Hailey Atwood	G	5-8	GS.	2L	Austin, Texas/Bowie HS/Blinn CC							
5	Madison Cockrell	G	5-4	So.	1L	Dallas, Texas/Bishop Lynch HS							
0	Elyssa Coleman	F	6-3	R-Jr.	2L	Houston, Texas/Atascocita HS/Texas							
13	Sarai Estupiñan	G	5-5	Jr.	TR	, , , , , , , , , , , , , , , , , , ,							
4	Siena Guttadauro	G	5-6	So.	2L								
32	Jordyn Jenkins	F	6-0	Sr.	1L	Kent, Wash./Kentridge HS/Southern California							
20	Maya Linton	F	6-0	So.	1L	Duncanville, Texas/Duncanville HS							
11	Sidney Love	G	5-8	So.	1L	Cibolo, Texas/Steele HS							
3	Emma Lucio	G	5-9	Fr.	HS	Edinburg, Texas / Robert Vela HS							
23	Kyleigh McGuire	F	5-10	Sr.	3L	Houston, Texas/Atascocita HS							
2	Alexis Parker	G	5-9	So.	1L	San Antonio, Texas/Brandeis HS							
12	Aysia Proctor	G	5-8	Fr.	HS	,							
21	Cheyenne Rowe	F	6-2	So.	TR	Ajax, Ontatio / Bill Crothers Secondary School / JMU							
30	Nissa Sam-Grant	С	6-4	Sr.	1L	Marietta, Ga./Wheeler HS/Panola CC							
25	Idara Udo	F	6-1	Fr.	HS	Plano, Texas / Plano East HS							
22	Kyra White	G	5-9	Sr.	1L	Converse, Texas/Judson HS/Southern California							
	ROSTER B	REAKDOWN			-'-P	RONUNCIATION GUIDE FIRST LAST							
BY CLA	ASS				١N	Elyssa Coleman alyssa							
Gradua	ite Student (1) (4)	lonking McGuir	o Som-(Atwoo Grant Whit	d ¦ 4	Siena Guttadauro Goo-tuh-DAR (like far)-roh							
Junior	(2)		Colemar	n. Estupiña	n . ''	2 Aysia Proctor Asia							
Sophor	more (6) Love, Parker	, Guttadauro, Co	ockrell, L	inton, Row	e i li	3 Sarai Estupiñan eh-stew-pin-yawn							
Freshm	nan (3)		Lucio, F	Proctor, Ud	0 ¦ 2	2 Kyra White KEER-uh							
BY POS	SITION				1	0 Nissa Sam-Grant NEE-suh Visit goutsa.com/wbbnames to listen to audio pronunciations							
Guard	(9)Atwood, Parker, Gutta	adauro, Cockrell	, Love, W	/hite, Lucio), !	visit goulsa.com/wbbhames to listen to audio pronunciations							
	d (6) Coleman, J	lanking Lldg Do	. Procto	r, Estupiña	n F -	ead Coach: Karen Aston (Third season • Little Rock, 1987)							
Center	(1)	elikilis, udo, ro	we, Linto	Sam-Grar	nt i 🗥	ssociate Head Coach: Jamie Carey (Third season • Texas, 2004)							
					I AS	ssistant Coach: Empress Davenport (Third season • Texas, 2016)							
BY STA			alust	inter to t		ssistant Coach: Cameron Miles (Third season • San Diego, 2013) irector of Operations: Chantel Govan (First season • UTSA, 2022)							
iexas ((12)Atwood, Estupiñan, McG	Love, White, Co	Ido Par	inton, Luci ker Procto	0 U 0 10	thletic Trainer: Tam-Anh Nguyen (First season • OTSA, 2022)							
Ontario	o, Canada (2)		Rowe,	Sam-Grar	nt ' Di	irector of Basketball Performance: Carl Austin III (Third season • UTSA, 2018)							
Califor	nia (1)			Guttadaur	o'PI	laver Development Coordinator, Sophia Ramos (First season • San Diego State, 2022)							
Washir	igton (1)			Jenkin	IS I GI	raduate Assistant: Angel Almaguer (First Season • UTSA 2022)							
					1								

2023-24 COMBINED STATS

Game Records					Score by Periods						
Record	Overall	Home	Away	Neutral	Team	1st	2nd	3rd	4th	ОТ	тот
ALL GAMES	1-1	1-0	0-1	0-0		27	22	39	25	0	112
CONFERENCE	0-0	0-0	0-0	0-0	UTSA	27	22			0	113
NON-CONFERENCE	1-1	1-0	0-1	0-0	Opponents	40	40	19	26	0	125

Team Box Score

No	Blaver				Tot	al	3-Poi	nt	F-Th	row		Rebo	ound	s								
NO.	Player	GP-GS	MIN	AVG	FG-FGA	FG%	3FG-3FGA	3FG%	FT-FTA	FT%	OFF	DEF	тот	AVG	PF	DQ	Α	то	BLK	STL	PTS	AVG
22	WHITE, Kyra	2-2	69:29	34.7	7-26	.269	3-10	.300	4-8	.500	2	8	10	5.0	3	0	7	5	3	4	21	10.5
12	PROCTOR, Aysia	2-0	36:02	18.0	9-12	.750	2-5	.400	1-2	.500	4	8	12	6.0	1	0	1	4	0	1	21	10.5
20	LINTON, Maya	2-2	41:11	20.6	7-13	.538	0-1	.000	5-5	1.000	6	4	10	5.0	10	2	0	2	0	4	19	9.5
11	LOVE, Sidney	2-2	59:08	29.6	5-17	.294	0-5	.000	4-5	.800	1	4	5	2.5	4	0	4	7	0	3	14	7.0
25	UDO, Idara	2-0	47:33	23.8	5-10	.500	0-0	.000	2-8	.250	8	12	20	10.0	5	0	1	2	4	2	12	6.0
4	GUTTADAURO, Siena	1-0	14:01	14.0	1-6	.167	1-6	.167	1-2	.500	0	0	0	0.0	2	0	3	1	0	0	4	4.0
0	COLEMAN, Elyssa	2-2	36:29	18.2	3-15	.200	0-1	.000	1-1	1.000	3	6	9	4.5	7	1	0	6	5	1	7	3.5
21	ROWE, Cheyenne	2-0	24:38	12.3	2-4	.500	0-0	.000	3-5	.600	6	4	10	5.0	3	0	1	0	0	0	7	3.5
23	MCGUIRE, Kyleigh	1-0	07:25	7.4	1-1	1.000	0-0	.000	0-0	.000	0	1	1	1.0	1	0	1	1	0	0	2	2.0
2	PARKER, Alexis	2-0	14:57	7.5	1-3	.333	0-1	.000	1-6	.167	0	0	0	0.0	0	0	0	1	0	0	3	1.5
5	COCKRELL, Madison	2-0	11:25	5.7	1-5	.200	0-1	.000	1-1	1.000	1	3	4	2.0	1	0	1	2	0	2	3	1.5
30	SAM-GRANT, Nissa	1-0	01:18	1.3	0-0	.000	0-0	.000	0-0	.000	0	0	0	0.0	0	0	0	0	0	0	0	0.0
1	ATWOOD, Hailey	2-2	36:25	18.2	0-4	.000	0-1	.000	0-0	.000	1	1	2	1.0	4	0	0	5	0	0	0	0.0
Теа	im										2	4	6					1				
Tot	al	2	400		42-116	.362	6-31	.194	23-43	.535	34	55	89	44.5	41	3	19	37	12	17	113	56.5
Ор	ponents	2	400		41-112	.366	15-43	.349	28-48	.583	24	44	68	34.0	45	0	19	28	2	19	125	62.5

Team Statistics

	UI	rsa	OPP
Scoring	1	13	125
Points per game	5	6.5	62.5
Scoring margin	-	6.0	-
Field goals-att	42-1	16	41-112
Field goal pct	.3	62	.366
3 point fg-att	6-	31	15-43
3-point FG pct	.1	.94	.349
3-pt FG made per game		3.0	7.5
Free throws-att	23-	43	28-48
Free throw pct	.5	35	.583
F-Throws made per game	1	1.5	14.0
Rebounds		89	68
Rebounds per game	4	4.5	34.0
Rebounding margin	+1	0.5	-
Assists		19	19
Assists per game		9.5	9.5
Turnovers		37	28
Turnovers per game	1	8.5	14.0
Turnover margin		4.5	-
Assist/turnover ratio		0.5	0.7
Steals		17	19
Steals per game		8.5	9.5
Blocks		12	2
Blocks per game		6.0	1.0
Winning streak		1	-
Home win streak		1	-
Attendance	7	12	821
Home games-Avg/Game	1-7	12	1-821
Neutral site-Avg/Game		-	0-0

Team Results

Date	Opponent		Score	Att.
11/06/2023	at Arizona St.	L	55-70	821
11/10/2023	New Mexico St.	W	58-55	712

2023-24 NCAA RANKING SUMMARY

	National (Conference	Malua National Land	Conference Value Londor	
Statistic	Rank	Rank	Value National Leader	Value Leader	value
Assist/Turnover Ratio (348 ranked)	286	14	0.51 Colorado St.	3.30 SMU	1.76
Assists Per Game (348 ranked)	293	13	9.5 Utah	30.5 SMU	22.0
Bench Points Per Game (348 ranked)	95	9	26.0 Jackson St.	64.0 South Fla.	40.7
Blocks Per Game (345 ranked)	23	1	6.0 South Carolina	11.0 UTSA	6.0
Field Goal Percentage (348 ranked)	272	12	36.2 Minnesota	55.8 SMU	54.2
Field Goal Percentage Defense (348 ranked)	118	8	36.6 Jackson St.	15.8 East Carolina	26.9
Fouls Per Game (348 ranked)	264	10	20.5 Syracuse	7.5 SMU	11.5
Free Throw Attempts Per Game (347 ranked)	99	8	21.50 North Texas	38.67 North Texas	38.67
Free Throw Percentage (348 ranked)	330	14	53.5 Stanford	91.4 Tulane	79.5
Free Throws Made Per Game (348 ranked)	192	10	11.50 Ohio St.	27.00 North Texas	26.67
Rebound Margin (348 ranked)	65	2	10.5 Jackson St.	37.0 South Fla.	11.0
Rebounds (Defensive) Per Game (348 ranked)	124	7	27.5 Delaware	40.0 Tulsa	34.0
Rebounds (Offensive) Per Game (348 ranked)	46	4	17.0 App State	26.5 Memphis	20.0
Rebounds Per Game (348 ranked)	61	3	44.50 FIU	63.50 South Fla.	47.00
Scoring Defense (348 ranked)	160	9	62.5 Washington	33.5 East Carolina	36.0
Scoring Margin (348 ranked)	250	14	-6.0 Jackson St.	74.0 East Carolina	50.5
Scoring Offense (346 ranked)	288	14	56.5 Jackson St.	113.0 SMU	87.0
Steals Per Game (348 ranked)	158	10	8.5 East Carolina	26.0 East Carolina	26.0
Three Point Attempts Per Game (347 ranked)	286	13	15.5 Utah	42.5 Tulane	26.0
Three Point Percentage (348 ranked)	320	14	19.4 VCU	53.6 SMU	51.9
Three Point Percentage Defense (347 ranked)	255	13	34.9 Youngstown St.	8.7 East Carolina	19.4
Three Pointers Per Game (348 ranked)	320	14	3.0 Utah	17.0 East Carolina	9.0
Turnover Margin (348 ranked)	279	14	-4.50 East Carolina	23.00 East Carolina	23.00
Turnovers Forced Per Game (348 ranked)	274	14	14.00 East Carolina	38.50 East Carolina	38.50
Turnovers Per Game (348 ranked)	234	12	18.5 Colorado St.	5.0 UAB	9.5
Winning Percentage (278 ranked)	151	9	50.0 109 teams tied	100.0 5 teams tied	100.0

Statistic	Player	National Rank	Conference Rank	Value	National Leader	Value Conference Leader	Value
Assist/Turnover Ratio (242 ranked)					Jaden Owens, TCU	19.00 Devyn Scott, Fla. Atlantic	10.00
Assists (123 ranked)					Caitlin Clark, Iowa Mama Dembele, Missouri Caroline Lau, Northwestern	27 Aerial Wilson, South Fla. 27 27	17
Assists Per Game (238 ranked)					Caroline Lau, Northwestern	13.5 Denim DeShields, UAB	6.5
Blocks (142 ranked)	Elyssa Coleman Idara Udo Kyra White	39 80 142	6	4	Lucy Cochrane, Portland	10 5 players tied	5
Blocks Per Game (227 ranked)	Elyssa Coleman Idara Udo Kyra White	31 54 125	1 4 7	2.50 2.00 1.50		5.00 Amirah Abdur-Rahim, SMU Elyssa Coleman, UTSA Tracey Hueston, Charlotte	2.50 2.50 2.50
Double Doubles (31 ranked)					Sedona Prince, TCU Angel Reese, LSU	3 6 players tied	1
Field Goal Attempts (138 ranked)					Terren Ward, Ga. Southern	62 Temira Poindexter, Tulsa	46
Field Goal Percentage (233 ranked)					Tatum West, Northern Colo.	100.0 Mia Moore, UAB	73.9
Field Goals (143 ranked)					JuJu Watkins, Southern California	32 Temira Poindexter, Tulsa	27
Free Throw Attempts (143 ranked)					Caitlin Clark, Iowa	32 DesiRay Kernal, North Texas	22
Free Throw Percentage (213 ranked)	Maya Linton	1	1	100.0	88 players tied	100.0 6 players tied	100.0
Free Throws (119 ranked)					Caitlin Clark, Iowa Jasmine Gayles, San Francisco	25 Delanie Crawford, Tulsa 25 DesiRay Kernal, North Texas	18 18
Minutes Per Game (150 ranked)	Kyra White	102	2	34.74	Carmen Yanez, UMBC	41.30 Marta Galic, Tulane	35.96
Points (196 ranked)					Caitlin Clark, Iowa	96 Temira Poindexter, Tulsa	70
Points Per Game (237 ranked)					Destiny Leo, Cleveland St.	33.0 Aniya Hubbard, Fla. Atlantic	26.0
Rebounds (144 ranked)	Idara Udo	144	5	20	Sierra McCullough, Eastern Ky.	40 Hadley Periman, Tulsa	29
Rebounds (Defensive) Per Game (30 ranked)				Saylor Poffenbarger, Arkansas	14.5	
Rebounds (Offensive) Per Game (19 ranked)					Raanee Smith, Sam Houston Kacey Spink, Idaho St.	8.0 Amiya Joyner, East Carolina 8.0	5.0
Rebounds Per Game (232 ranked)	Idara Udo	60	1	10.0	Paige Mott, Northwestern Saylor Poffenbarger, Arkansas	16.5 Idara Udo, UTSA 16.5	10.0
Steals (144 ranked)					Hannah Hidalgo, Notre Dame	15 Danae McNeal, East Carolina	. 11
Steals Per Game (241 ranked)					Hannah Hidalgo, Notre Dame	7.50 Danae McNeal, East Carolina	5.50
Three Point Attempts (122 ranked)					Madison Conner, TCU	34 Madison Griggs, Memphis	23
Three Point Percentage (230 ranked)					7 players tied	100.0 Mady Cartwright, Tulsa	58.3
Three Pointers (104 ranked)					Madison Conner, TCU	15 Madison Griggs, Memphis	11
Three Pointers Per Game (214 ranked)					Delaynie Byrne, Northern Colo.	6.00 Madison Griggs, Memphis	3.67
Triple Doubles (1 ranked)					Caitlin Clark, Iowa Katlyn Gilbert, DePaul	1	



0

...........

ELYSSA COLEMAN

Redshirt Junior • Forward • 6-3 • Houston, Texas • Atascocita HS • Texas

Cole	eman's Career and 2023-24 Game	Highs
Career / Last	Category	2023-24 / Last
21/ March 8 2022 vs UTEP	Points	
12, 2x /November 16, 2022 at TCU	Rebounds	
3 / December 19, 2022	Assists	N/A
2, 6x / March 10, 2022 vs Western Kentucky	Steals	
6 / January 21, 2023 at FIU	Blocks	
10 / March 8 2022 vs UTEP	FG Made	
1, 7x / March 10, 2022 vs Western Kentucky	3PT Made	N/A
3 / February 5, 2022 vs North Texas	3PT Attempted	1 / November 10, 2023 vs New Mexico State
10 / March 10, 2022 vs Western Kentucky	FT Attempted	
38 / March 10, 2022 vs Western Kentucky	Minutes	
•••••••••••••••••••••••••••••••••••••••	••••••	

#0 COLEMAN, Elyssa

2023-24 STATISTICS

				Tota	al	3-Point	ers	Free t	hrows	F	Rebo	unds						
Opponent	Date	GS	MIN	FG-FGA	РСТ	3FG-3FGA	РСТ	FT-FTA	РСТ	OFF	DEF	тот	AVG	PF	А ТС	BLK	STL	PTS AVG
at Arizona St.	11/06/2023	*	10:23	0-6	.000	0-0	.000	0-0	.000	1	1	2	2.0	5	0 2	1	0	0 0.0
New Mexico St.	11/10/2023	*	26:06	3-9	.333	0-1	.000	1-1	1.000	2	5	7	4.5	2	0 4	4	1	7 3.5
Totals		2	36:29	3-15	.200	0-1	.000	1-1	1.000	3	6	9	4.5	7	06	5	1	7 3.5

Player Averages

Games Played	Minutes/ game	Points/ game	FG Pct	3FG Pct	FT Pct	Rebounds/ game	Assists/ game	Turnovers/ game	Assist/Turnover ratio	Steals/ game	Blocks/ game
2	18.2	3.5	20.0	0.0	100.0	4.5	0.0	3.0	0.0	0.5	2.5



Graduate Student • Guard • 5-8 • Austin, Texas • James Bowie HS • Blinn College Atwood's NCAA Career and 2023-24 Game Highs Category 2023-24 / Last Career / Last 5 / February 23, 2023 vs Florida AtlanticN/A 3, 2x / February 23, 2023 vs Florida Atlantic......N/A 5 / February 25, 2023 vs FIU...... 1 / November 10, 2023 vs New Mexico State 34 / March 10, 2022 vs Western Kentucky...... Minutes...... 19 / November 10, 2023 vs New Mexico State

HAILEY ATWOOD

#1 ATWOOD, Hailey

3-Pointers Free throws Total Rebounds Opponent Date GS MIN FG-FGA PCT 3FG-3FGA PCT FT-FTA PCT OFF DEF TOT AVG PF A TO BLK STL PTS AVG at Arizona St. 11/06/2023 16:39 0-2 .000 0-0 .000 0-0 .000 1 0 1 1.0 2 0 3 0 0 0.0 * .000 New Mexico St. 11/10/2023 * 19:46 0-2 .000 0-1 .000 0-0 0 2 0 0 0 0.0 1 1 1.0 2 0 Totals 2 36:25 0-4 .000 0-1 .000 0-0 .000 1 1 2 1.0 405 0 0 0.0

2023-24 STATISTICS

Player Averages

Games		Points/	FG	3FG	FT	Rebounds/	Assists/	Turnovers/	Assist/Turnover	Steals/	Blocks/
Played		game	Pct	Pct	Pct	game	game	game	ratio	game	game
	2 18.2	0.0	0.0	0.0	0.0	1.0	0.0	2.5	0.0	0.0	0.0

Parker's Career and 2023-24 Game Highs Category

ALEXIS PARKER

2023-24 / Last

.N/A




#2 PARKER, Alexis

2023-24 STATISTICS

				Tota	al	3-Point	ers	Free th	rows	I	Rebo	ound	5							
Opponent	Date	GS	MIN	FG-FGA	РСТ	3FG-3FGA	РСТ	FT-FTA	РСТ	OFF	DEF	тот	AVG	PF	Α '	TO E	BLK	STL	PTS A	VG
at Arizona St.	11/06/2023		08:26	1-3	.333	0-1	.000	1-4	.250	0	0	0	0.0	0	0	1	0	0	3	3.0
New Mexico St.	11/10/2023		06:30	0-0	.000	0-0	.000	0-2	.000	0	0	0	0.0	0	0	0	0	0	0	1.5
Totals		0	14:57	1-3	.333	0-1	.000	1-6	.167	0	0	0	0.0	0	0	1	0	0	3	1.5

Player Averages

Games Played	Minutes/ game	Points/ game	FG Pct	3FG Pct	FT Pct	Rebounds/ game	Assists/ game	Turnovers/ game	Assist/Turnover ratio	Steals/ game	Blocks/ game
2	7.5	1.5	33.3	0.0	16.7	0.0	0.0	0.5	0.0	0.0	0.0



3


.....

EMMA LUCIO

Freshman • Guard • 5-9 • Edinburg, Texas • Robert Vela HS

Career / Last	Category	2023-24 / Las
N/A	Rebounds	N//
N/A	Assists	N//
N/A	Steals	N//
N/A	Blocks	N//
N/A	FG Made	N//
N/A	FG Attempted	N//
N/A	3PT Made	
N/A	FT Made	
N/A	FT Attempted	N//
N/A	Minutoo	

HAS YET TO APPEAR IN THE 2023-24 SEASON



4

.....

SIENA GUTTADAURO

Sophomore • Guard • 5-6 • San Jose, California • Archbishop Mitty HS

Gutta	dauro's Career and 2023-24 Game Hi	ghs
Career / Last	Category	2023-24 / Last
11 / Novermber 16, 2022 at TCU		
4 / February 11, 2023 vs UTEP	Rebounds	N/A
3, 3x / November 6, 2023 at Arizona State	Assists	
1, 9x / February 23 at Florida Atlantic	Steals	N/A
1 / February 2, 2023 vs Western Kentucky	Blocks	N/A
4 / November 16, 2022 at TCU	FG Made	1 / November 6, 2023 at Arizona State
8 / February 11, 2023 vs UTEP	FG Attempted	6 / November 6, 2023 at Arizona State
3, 2x / December 31, 2022 vs UAB		
6, 3x /February 2, 2023 vs Western Kentucky	3PT Attempted	
2, 3x March 2, 2023 at Charlotte		
3 2x / February 4, 2023 vs. Middle Tennessee	FT Attempted	
24 / December 10, 2022 vs Idaho		
•••••••••••••••••••••••••••••••••••••••		•••••••••••••••••••••••••••••

#4 GUTTADAURO, Siena

2023-24 STATISTICS

				Tota	al	3-Pointers		Free throws		Rebounds			5					
Opponent	Date	GS	MIN	FG-FGA	РСТ	3FG-3FGA	РСТ	FT-FTA	РСТ	OFF	DEF	тот	AVG	PF A	то	BLK	STL F	PTS AVG
at Arizona St.	11/06/2023		14:01	1-6	.167	1-6	.167	1-2	.500	0	0	0	0.0	23	1	0	0	4 4.0
Totals		0	14:01	1-6	.167	1-6	.167	1-2	.500	0	0	0	0.0	23	1	0	0	4 4.0

Player Averages

Games Plaved	Minutes/ game	Points/ game	FG Pct	3FG Pct	FT Pct	Rebounds/ game	Assists/ game	Turnovers/ game	Assist/Turnover ratio	Steals/ game	Blocks/ game
1	14.0	4.0	16.7	16.7	50.0	0.0	3.0	1.0	3.0	0.0	0.0



5

.....

MADISON COCKRELL

Sophomore • Guard • 5-4 • Dallas, Texas • Bishop Lynch HS

	Cockrell's Career and 2023-24 Game Highs	
Career / Last	Category	2023-24 / Last
	Points	
4, 3x / November 6, 2023 at Arizona State	Rebounds	
3, 2x / January 21, 2023 at FIU	Assists	1 / November 6, 2023 at Arizona State
2, 4x / November 6, 2023 at Arizona State	Steals	
N/A	Blocks	N/A
4, 2x / January 19, 2023 at Florida Atlantic	FG Made	1 / November 6, 2023 at Arizona State
8, 2x / January 19, 2023 at Florida Atlantic	FG Attempted	
3 / January 14, 2023 at Charlotte	3PT Made	N/A
	3PT Attempted	
3 / November 30, 2022 at Texas State	FT Made	1 / November 6, 2023 at Arizona State
4 / November 30, 2022 at Texas State	FT Attempted	1 / November 6, 2023 at Arizona State
20, 2x / January 21, 2023 at FIU	Minutes	
-		

#5 COCKRELL, Madison

2023-24 STATISTICS

				Tot	al	3-Pointers		Free throws		Rebounds						
Opponent	Date	GS	MIN	FG-FGA	РСТ	3FG-3FGA	РСТ	FT-FTA	РСТ	OFF	DEF	TOT AVG	PF A T	O BLK	STL	PTS AVG
at Arizona St.	11/06/2023		07:43	1-4	.250	0-1	.000	1-1	1.000	1	3	4 4.0	0 1	1 0	2	3 3.0
New Mexico St.	11/10/2023		03:42	0-1	.000	0-0	.000	0-0	.000	0	0	0 2.0	1 0	1 0	0	0 1.5
Totals		0	11:25	1-5	.200	0-1	.000	1-1	1.000	1	3	4 2.0	1 1	20	2	3 1.5

Player Averages

Games Played	Minutes/ game	Points/ game	FG Pct	3FG Pct	FT Pct	Rebounds/ game	Assists/ game	Turnovers/ game	Assist/Turnover ratio	Steals/ game	Blocks/ game
2	5.7	1.5	20.0	0.0	100.0	2.0	0.5	1.0	0.5	1.0	0.0



11

SIDNEY LOVE Sophomore • Guard • 5-8 • Cibolo, Texas. • Steele HS

.

	Love's Career and 2023-24 Game Highs	
Career / Last	Category	2023-24 / Last
23 /December 31, 2022 vs UAB	Points	7, 2x / November 10, 2023 vs New Mexico State
10 / January 21, 2023 at FIU	Rebounds	3 / November 10, 2023 vs New Mexico State
7 / Match 8, 2023 vs Florida Atlantic	Assists	3 / November 10, 2023 vs New Mexico State
4 / January 16, 2023 at Rice	Steals	2 / November 10, 2023 vs New Mexico State
1, 4x / March 9, 2023 vs Rice	Blocks	N/A
9 / December 31, 2022 vs UAB	FG Made	3 / November 10, 2023 vs New Mexico State
17 / March 10, 2023 vs Western Kentucky	FG Attempted	11 / November 10, 2023 vs New Mexico State
5 / 23 /December 31, 2022 vs UAB	3PT Made	N/A
9 / 23 /December 31, 2022 vs UAB	3PT Attempted	4 / November 10, 2023 vs New Mexico State
7 / December 10, 2022 vs Idaho	FT Made	
7 / December 10, 2022 vs Idaho	FT Attempted	
38 / Match 8, 2023 vs Florida Atlantic	Minutes	36 / November 10, 2023 vs New Mexico State
•••••••••••••••••••••••••••••••••••••••		

#11 LOVE, Sidney

2023-24 STATISTICS

				Tota	al	3-Pointe	ers	Free t	hrows	F	Rebo	unds						
Opponent	Date	GS	MIN	FG-FGA	РСТ	3FG-3FGA	РСТ	FT-FTA	РСТ	OFF	DEF	TOT A	٩VG	PF	А ТО	BLK	STL	PTS AVG
at Arizona St.	11/06/2023	*	22:47	2-6	.333	0-1	.000	3-4	.750	1	1	2	2.0	2	1 4	0	1	7 7.0
New Mexico St.	11/10/2023	*	36:21	3-11	.273	0-4	.000	1-1	1.000	0	3	3	2.5	2	3 3	0	2	7 7.0
Totals		2	59:08	5-17	.294	0-5	.000	4-5	.800	1	4	5	2.5	4	47	0	3	14 7.0

Player Averages

Games Played	Minutes/ game	Points/ game	FG Pct	3FG Pct	FT Pct	Rebounds/ game	Assists/ game	Turnovers/ game	Assist/Turnover ratio	Steals/ game	Blocks/ game
2	29.6	7.0	29.4	0.0	80.0	2.5	2.0	3.5	0.6	1.5	0.0



12

••••

Proc	ctors' Career and 2023-24 Game H	lighs
Career / Last	Category	2023-24 / Last
19 / November 10, 2023 vs New Mexico State		
7 / November 6, 2023 at Arizona State	Rebounds	
1 / November 10, 2023 vs New Mexico State	Assists	
1 / November 10, 2023 vs New Mexico State	Steals	
N/A	Blocks	N/A
8 / November 10, 2023 vs New Mexico State	FG Made	
9 / November 10, 2023 vs New Mexico State	FG Attempted	
2 / November 10, 2023 vs New Mexico State	3PT Made	
3 / November 10, 2023 vs New Mexico State	3PT Attempted	
1 / November 10, 2023 vs New Mexico State	FT Made	
2 / November 10, 2023 vs New Mexico State	FT Attempted	

AYSIA PROCTOR

.....

Freshman • Guard • 5-8 • Schertz, Texas • Samuel Clemens HS

#12 PROCTOR, Aysia

2023-24 STATISTICS

				Tota	al	3-Point	ers	Free th	rows		Rebound	ls						
Opponent	Date	GS	MIN	FG-FGA	РСТ	3FG-3FGA	РСТ	FT-FTA	РСТ	OFF	DEF TO	AVG	PF	Α ΤΟ	BLK	STL P	TS /	AVG
at Arizona St.	11/06/2023		13:43	1-3	.333	0-2	.000	0-0	.000	3	4 7	7.0	0	0 2	0	0	2	2.0
New Mexico St.	11/10/2023		22:19	8-9	.889	2-3	.667	1-2	.500	1	4 5	6.0	1	1 2	0	1	19	10.5
Totals		0	36:02	9-12	.750	2-5	.400	1-2	.500	4	8 12	6.0	1	14	0	1 2	21 1	L0.5

Player Averages

Games Played	Minutes/ game	Points/ game	FG Pct	3FG Pct	FT Pct	Rebounds/ game	Assists/ game	Turnovers/ game	Assist/Turnover ratio	Steals/ game	Blocks/ game
2	18.0	10.5	75.0	40.0	50.0	6.0	0.5	2.0	0.3	0.5	0.0



13

Junior • Guard • 5-5 • Ced	ar Park, Texas • Cedar Park HS • S	St. Mary's (TX) •Tallahassee CC
Estupinan's NC	AA Career and 2023-24 Game Highs (* at St. M	lary's)
Career / Last	Category	2023-24 / Last
11 / November 20, 2021 vs Lander*	Points	N/A
6 / December 13, 2021 at Angelo State*	Rebounds	N/A
9 / January 8, 2022 at Midwestern State*	Assists	N/A
9 / January 8, 2022 at Midwestern State* 3 / February 3, 2022 at Texas A&M-International*	Steals	N/A
N/A	Blocks	N/A
4 /November 20, 2021 vs Lander*	FG Made	N/A
9 / November 20, 2021 vs Lander*	FG Attempted	N/A
9 / November 20, 2021 vs Lander* 3 /November 20, 2021 vs Lander*		N/A
7 / November 20, 2021 vs Lander*	3PT Attempted	N/A
4 / January 8, 2022 at Midwestern State*	FT Made	N/A
6 / January 8, 2022 at Midwestern State*	FT Attempted	N/A
20 /Febaury 21, 2021 vs West Texas A&M*	Minutes	N/A

SARAI ESTUPINAN

HAS YET TO APPEAR IN THE 2023-24 SEASON



.....

MAYA LINTON

Sophomore • Forward • 6-0 • Duncanville, Texas • Duncanville HS

Li	nton's Career and 2023-24 Game Highs	
Career / Last	Category	2023-24 / Last
10 / November 6, 2023 at Arizona State	Points	
7, 2x / February 16, 2023 vs Rice	Rebounds	4 / November 6, 2023 at Arizona State
2 / January 25, 2023 at FIU	Assists	N/A
3 / February 18, 2023 at UAB	Steals	
2 / March 10. 2023 vs Western Kentucky	Blocks	N/A
4, 2x / November 6, 2023 at Arizona State	FG Made	4 / November 6, 2023 at Arizona State
7 / November 6, 2023 at Arizona State	FG Attempted	
N/A		N/A
1, 2x / November 10, 2023 vs New Mexico State		
4 / December 19, 2022	FT Made	2 / November 6, 2023 at Arizona State
4, 3x / November 6, 2023 at Arizona State	FT Attempted	2 / November 6, 2023 at Arizona State
22 /January 5, 2023 at Middle Tennessee	Minutes	. 20 / November 10, 2023 vs New Mexico State
ATO AC CCOC	TICTIOC	

#20 LINTON, Maya

2023-24 STATISTICS

				Tota	al	3-Point	ers	Free t	hrows		Rebou	Ind	5							
Opponent	Date	GS	MIN	FG-FGA	РСТ	3FG-3FGA	РСТ	FT-FTA	РСТ	OFF	DEF 1	ТОТ	AVG	PF	Α	то	BLK	STL	PTS	AVG
at Arizona St.	11/06/2023	*	20:22	4-7	.571	0-0	.000	2-2	1.000	1	3	4	4.0	5	0	0	0	3	10	10.0
New Mexico St.	11/10/2023	*	20:49	3-6	.500	0-1	.000	3-3	1.000	5	1	6	5.0	5	0	2	0	1	9	9.5
Totals		2	41:11	7-13	.538	0-1	.000	5-5	1.000	6	4	10	5.0	10	0	2	0	4	19	9.5

Player Averages

Games Played	Minutes/ game	Points/ game	FG Pct	3FG Pct	FT Pct	Rebounds/ game	Assists/ game	Turnovers/ game	Assist/Turnover ratio	Steals/ game	Blocks/ game
2	20.6	9.5	53.8	0.0	100.0	5.0	0.0	1.0	0.0	2.0	0.0



21

CHEYENNE ROWE

Sophomore • Forward • 6-2 • Ajax, Ontario, Canada • Bill Crothers Secondary School • James Madison

Rowe's Career and	l 2023-24 Game Highs (* at Ja	mes Madison)
Career / Last	Category	2023-24 / Last
11 / December 4, 2022 vs UMES*	Points	
9 / November 6, 2023 at Arizona State	Rebounds	9 / November 6, 2023 at Arizona State
1, 3x / November 6, 2023 at Arizona State	Assists	1 / November 6, 2023 at Arizona State
1, 2x / December 29, 2022 vs Coastal Carolina*	Steals	N/A
2, 2x / December 17, 2022 at Hampton*		
5 / December 4, 2022 vs UMES*	FG Made	2 / November 6, 2023 at Arizona State
5 / December 4, 2022 vs UMES*	FG Attempted	4 / November 6, 2023 at Arizona State
N/A	3PT Made	N/A
N/A	3PT Attempted	N/A
2, 3x / November 6, 2023 at Arizona State	FT Made	2 / November 6, 2023 at Arizona State
4, 2x / November 6, 2023 at Arizona State	FT Attempted	3 / November 6, 2023 at Arizona State
17, 2x / November 6, 2023 at Arizona State	Minutes	17, 2x / November 6, 2023 at Arizona State

#21 ROWE, Cheyenne

2023-24 STATISTICS

				Tota	al	3-Pointe	ers	Free th	rows	I	Rebo	ounds						
Opponent	Date	GS	MIN	FG-FGA	РСТ	3FG-3FGA	РСТ	FT-FTA	РСТ	OFF	DEF	TOT A	٩VG	PF	А ТО	BLK	STL	PTS AVG
at Arizona St.	11/06/2023		17:13	2-4	.500	0-0	.000	2-3	.667	5	4	9	9.0	2	1 0	0	0	6 6.0
New Mexico St.	11/10/2023		07:25	0-0	.000	0-0	.000	1-2	.500	1	0	1	5.0	1	0 0	0	0	1 3.5
Totals		0	24:38	2-4	.500	0-0	.000	3-5	.600	6	4	10	5.0	3	1 0	0	0	7 3.5

Player Averages

Games Played	Minutes/ game	Points/ game	FG Pct	3FG Pct	FT Pct	Rebounds/ game	Assists/ game	Turnovers/ game	Assist/Turnover ratio	Steals/ game	Blocks/ game
2	12.3	3.5	50.0	0.0	60.0	5.0	0.5	0.0	1.0	0.0	0.0



22

Senior • Guard • 5-9 • Converse, Texas • Judson HS • Southern California

KYRA WHITE

	White's Career and 2023-24 Game Highs	
Career / Last		2023-24 / Last
22 / January 25, 2023 at FIU	Points	13 / November 10, 2023 vs New Mexico State
13 / January 4, 2023 at Middle Tennessee	Rebounds	2 / November 6, 2023 at Arizona State
9, 2x / February 2, 2023 at Western Kentucky	Assists	
5 / March 9, 2023 vs Rice	Steals	3 / November 10, 2023 vs New Mexico State
3, 4x / November 6, 2023 at Arizona State	Blocks	
10 / January 25, 2023 at FIU		
16 / January 25, 2023 at FIU	FG Attempted	17 / November 10, 2023 vs New Mexico State
3, 3x / March 2, 2023 at Charlotte	3PT Made	2 / November 10, 2023 vs New Mexico State
8, 3x / November 10, 2023 vs New Mexico State	3PT Attempted	8 / November 10, 2023 vs New Mexico State
3, 6x / November 10, 2023 vs New Mexico State.	FT Made	3 / November 10, 2023 vs New Mexico State
6 / November 10, 2023 vs New Mexico State	FT Attempted	6 / November 10, 2023 vs New Mexico State
42 /February 20, 2023 vs North Texas	Minutes	
•••••••••••••••••••••••••••••••••••••••		

#22 WHITE, Kyra

2023-24 STATISTICS

				Tot	al	3-Point	ers	Free th	nrows	R	ebour	ds						
Opponent	Date	GS	MIN	FG-FGA	РСТ	3FG-3FGA	РСТ	FT-FTA	РСТ	OFF [DEF TO	OT AVO	PF	A TO) BLK S	STL P	TS /	AVG
at Arizona St.	11/06/2023	*	36:41	3-9	.333	1-2	.500	1-2	.500	0	2	2 2.0	2	4 3	3	1	8	8.0
New Mexico St.	11/10/2023	*	32:48	4-17	.235	2-8	.250	3-6	.500	2	6	8 5.0	1	3 2	0	3 3	13	10.5
Totals		2	69:29	7-26	.269	3-10	.300	4-8	.500	2	8 1	0 5.0	3	7 5	3	4 2	21 :	10.5

Player Averages

Games Played	Minutes/ game	Points/ game	FG Pct	3FG Pct	FT Pct	Rebounds/ game	Assists/ game	Turnovers/ game	Assist/Turnover ratio	Steals/ game	Blocks/ game
2	34.7	10.5	26.9	30.0	50.0	5.0	3.5	2.5	1.4	2.0	1.5



23

.....

KYLEIGH MCGUIRE

Senior • Forward • 5-11 • Houston, Texas • Atascocita HS

M	cGuire's Career and 2023-24 Game Hig	hs
Career / Last	Category	2023-24 / Last
12 / February 6, 2021 vs FIU	Points	
13 / February 6, 2021 vs FIU	Rebounds	
1, 7x / March 2, 2023 at Charlotte	Assists	
		N/A
1, 3x / January 19, 2023 vs Florida Atlantic	Blocks	N/A
4 / February 6, 2021 vs FIU	FG Made	1 / November 6, 2023 at Arizona State
8 / February 6, 2021 vs FIU	FG Attempted	1 / November 6, 2023 at Arizona State
N/A		N/A
N/A	3PT Attempted	N/A
5 / November 30, 2020	FT Made	N/A
8 / February 6, 2021 vs FIU	FT Attempted	N/A
45 /February 6, 2021 vs FIU	Minutes	

#23 MCGUIRE, Kyleigh

2023-24 STATISTICS

	1 : :			Tot	al	3-Point	ers	Free th	rows	R	lebo	unds	5							
Opponent	Date	GS	MIN	FG-FGA	РСТ	3FG-3FGA	РСТ	FT-FTA	РСТ	OFF	DEF	тот	AVG	PF /	4 '	TO E	BLK	STL	PTS A\	٧G
at Arizona St.	11/06/2023		07:25	1-1	1.000	0-0	.000	0-0	.000	0	1	1	1.0	1	1	1	0	0	2 2	2.0
Totals		0	07:25	1-1	1.000	0-0	.000	0-0	.000	0	1	1	1.0	1	1	1	0	0	22	.0

Player Averages

Games	Minutes/	Points/	FG Pct	3FG	FT	Rebounds/	Assists/	Turnovers/	Assist/Turnover	Steals/	Blocks/
Played	game	game		Pct	Pct	game	game	game	ratio	game	game
1	7.4	2.0	100.0	0.0	0.0	1.0	1.0	1.0	1.0	0.0	0.0



	Freshman • Forw	vard • 6-1 • Plano, Texas • Plano East HS
U	Ido's Career and 2023-24 Game Hig	ghs
Career / Last	Category	2023-24 / Last
10 / November 6, 2023 at Arizona State	Points	
1 / November 10, 2023 vs New Mexico State	Assists	1 / November 10, 2023 vs New Mexico State
1, 2x / November 10, 2023 vs New Mexico State	Steals	
2, 2x / November 10, 2023 vs New Mexico State	Blocks	
4 / November 6, 2023 at Arizona State	FG Made	4 / November 6, 2023 at Arizona State
7 / November 6, 2023 at Arizona State	FG Attempted	7 / November 6, 2023 at Arizona State
N/A	3PT Made	N/A
N/A	3PT Attempted	N/A
2 / November 6, 2023 at Arizona State	FT Made	2 / November 6, 2023 at Arizona State
6 / November 6, 2023 at Arizona State	FT Attempted	
24 / November 10, 2023 vs New Mexico State	Minutes	

IDARA UDO

#25 UDO, Idara

2023-24 STATISTICS

				Tota	al	3-Point	ers	Free th	rows	Re	bound	s						
Opponent	Date	GS	MIN	FG-FGA	РСТ	3FG-3FGA	РСТ	FT-FTA	РСТ	OFF D	EF TOT	AVG	PF /	а то	BLK	STL P	TS	AVG
at Arizona St.	11/06/2023		23:19	4-7	.571	0-0	.000	2-6	.333	4	59	9.0	4 (02	2	1	10	10.0
New Mexico St.	11/10/2023		24:14	1-3	.333	0-0	.000	0-2	.000	4	7 11	10.0	1	1 0	2	1	2	6.0
Totals		0	47:33	5-10	.500	0-0	.000	2-8	.250	8 1	2 20	10.0	5 :	12	4	2	12	6.0

Player Averages

Games Played	Minutes/ game	Points/ game	FG Pct	3FG Pct	FT Pct	Rebounds/ game	Assists/ game	Turnovers/ game	Assist/Turnover ratio	Steals/ game	Blocks/ game
2	23.8	6.0	50.0	0.0	25.0	10.0	0.5	1.0	0.5	1.0	2.0



30

Senior • Center • 6-4 • Toronto, Or	ntario Canada • Wheeler HS • Arkansa	as-Pine Bluff • Panola College
Sam-Grant's NCAA	Career and 2023-24 Game Highs (* at Arkansas-F	Pine Bluff)
Career / Last	Category	2023-24 / Last
10 / November 21, 2019 at Illinois*	Points	N/A
12 / January 27, 2020 at Texas Southern*	Rebounds	N/A
3 / February 23, 2021 at Prairie View A&M*	Assists	N/A
2 / December 17, 2020 vs New Mexico*	Steals	N/A
8 /January 11, 2021 vs Alabama A&M*	Blocks	N/A
4 / November 21, 2019 at Illinois*	FG Made	N/A
7 / November 29, 2019 at Iowa State*	FG Attempted	N/A
1, 2x / December 21, 202 at Arkansas*		
2 / December 20, 2019 at Texas Tech*		N/A
4 /January 25, 2020 at Prairie View A&M*	FT Made	N/A
5 / December 29, 2020 at Oklahoma*		

NISSA SAM-GRANT

#30 SAM-GRANT, Nissa

2023-24 STATISTICS

	- 1 - 1-1-1-1				al	3-Point	ers	Free th	nrows	R	eboun	ds					
Opponent	Date	GS	MIN	FG-FGA	РСТ	3FG-3FGA	РСТ	FT-FTA	РСТ	OFF [DEF TO	T AVG	PF A	то	BLK	STL F	PTS AVG
at Arizona St.	11/06/2023		01:18	0-0	.000	0-0	.000	0-0	.000	0	0	0.0	0 0	0	0	0	0.0
Totals		0	01:18	0-0	.000	0-0	.000	0-0	.000	0	0	0.0	0 0	0	0	0	0.0

Player Averages

 -											
Games Played	Minutes/ game	Points/ game	FG Pct	3FG Pct	FT Pct	Rebounds/ game	Assists/ game	Turnovers/ game	Assist/Turnover ratio	Steals/ game	Blocks/ game
1	1.3	0.0	0.0	0.0	0.0	0.0	0.0	0.0	0.0	0.0	0.0



32

Senio	or • Forward • 6-0 • Kent, Washington • Kentridge	HS • Southern California
	Jenkins' Career and 2023-24 Game Highs (* at USC)	
Career / Last	Category	2023-24 / Last
40 / February 20, 2023 at North Texas	Points	N/A
16 / January 4, 2023 vs Middle Tennessee	e Bebounds	N/A
5 /January 16. 2022 vs Washington*	Assists	N/A
4 / November 26, 2022 vs St. John's	Steals	N/A
4 / November 30, 2022 at Texas State	Blocks	N/A
15 / January 11, 2023 vs UTEP	FG Made	N/A
22 /January 11, 2023 vs UTEP	FG Attempted	N/A
3, 4x / February 20, 2023 at North Texas		N/A
6 / March 8. 2023 vs Florida Atlantic	3PT Attempted	N/A
13 / February 20, 2023 at North Texas	FT Made	N/A
16 / February 20, 2023 at North Texas	FT Attempted	N/A
39 /February 20, 2023 at North Texas	Minutes	N/A

JORDYN JENKINS

HAS YET TO APPEAR IN THE 2023-24 SEASON

UTSA

JTSA PLAYER SEASON / CAREER STATISTICS

Summary																				
				Seaso	n Stati	stics								Caree	r Stat	istics				
Player	GP-GS	MIN/G	FG%	3FG%	FT%	R/G	A/G	STL	BLK	PTS/G	GP-GS	MIN/G	FG%	3FG%	FT%	R/G	A/G	STL	BLK	PTS/G
ATWOOD, Hailey	2-2	18.2	.000	.000	.000	1.0	0.0	0	0	0.0	60-34	21.8	.323	.160	.591	3.6	0.9	27	10	3.7
COCKRELL, Madison	2-0	5.7	.200	.000	1.000	2.0	0.5	2	0	1.5	19-2	10.7	.351	.304	.647	1.5	0.8	12	0	3.1
COLEMAN, Elyssa	2-2	18.2	.200	.000	1.000	4.5	0.0	1	5	3.5	64-50	23.9	.415	.189	.669	5.7	0.5	30	100	8.5
GUTTADAURO, Siena	1-0	14.0	.167	.167	.500	0.0	3.0	0	0	4.0	29-3	12.1	.264	.267	.583	1.1	0.8	9	1	2.6
LINTON, Maya	2-2	20.6	.538	.000	1.000	5.0	0.0	4	0	9.5	33-3	15.6	.429	.000	.731	3.6	0.4	17	8	2.6
LOVE, Sidney	2-2	29.6	.294	.000	.800	2.5	2.0	3	0	7.0	31-26	28.8	.417	.326	.806	3.6	2.3	40	4	9.8
MCGUIRE, Kyleigh	1-0	7.4	1.000	.000	.000	1.0	1.0	0	0	2.0	43-7	9.6	.379	.000	.558	2.0	0.2	6	3	1.6
PARKER, Alexis	2-0	7.5	.333	.000	.167	0.0	0.0	0	0	1.5	26-1	12.3	.377	.259	.300	1.1	0.7	11	1	2.0
PROCTOR, Aysia	2-0	18.0	.750	.400	.500	6.0	0.5	1	0	10.5	2-0	18.0	.750	.400	.500	6.0	0.5	1	0	10.5
ROWE, Cheyenne	2-0	12.3	.500	.000	.600	5.0	0.5	0	0	3.5	18-0	9.3	.654	.000	.579	2.7	0.2	2	4	2.5
SAM-GRANT, Nissa	1-0	1.3	.000	.000	.000	0.0	0.0	0	0	0.0	1-0	1.3	.000	.000	.000	0.0	0.0	0	0	0.0
UDO, Idara	2-0	23.8	.500	.000	.250	10.0	0.5	2	4	6.0	2-0	23.8	.500	.000	.250	10.0	0.5	2	4	6.0
WHITE, Kyra	2-2	34.7	.269	.300	.500	5.0	3.5	4	3	10.5	111-56	22.4	.356	.270	.658	2.7	2.5	87	55	3.7

Scoring

_			Seas	on Stat	tistics						Care	er Stat	istics			
Player	FG-FGA	FG%	3FG-3FGA	3FG%	FT-FTA	FT%	PTS	PTS/G	FG-FGA	FG%	3FG-3FGA	3FG%	FT-FTA	FT%	PTS	PTS/G
ATWOOD, Hailey	0-4	.000	0-1	.000	0-0	.000	0	0.0	90-279	.323	13-81	.160	26-44	.591	219	3.7
COCKRELL, Madison	1-5	.200	0-1	.000	1-1	1.000	3	1.5	20-57	.351	7-23	.304	11-17	.647	58	3.1
COLEMAN, Elyssa	3-15	.200	0-1	.000	1-1	1.000	7	3.5	223-537	.415	7-37	.189	91-136	.669	544	8.5
GUTTADAURO, Siena	1-6	.167	1-6	.167	1-2	.500	4	4.0	24-91	.264	20-75	.267	7-12	.583	75	2.6
LINTON, Maya	7-13	.538	0-1	.000	5-5	1.000	19	9.5	33-77	.429	0-2	.000	19-26	.731	85	2.6
LOVE, Sidney	5-17	.294	0-5	.000	4-5	.800	14	7.0	113-271	.417	29-89	.326	50-62	.806	305	9.8
MCGUIRE, Kyleigh	1-1	1.000	0-0	.000	0-0	.000	2	2.0	22-58	.379	0-0	.000	24-43	.558	68	1.6
PARKER, Alexis	1-3	.333	0-1	.000	1-6	.167	3	1.5	20-53	.377	7-27	.259	6-20	.300	53	2.0
PROCTOR, Aysia	9-12	.750	2-5	.400	1-2	.500	21	10.5	9-12	.750	2-5	.400	1-2	.500	21	10.5
ROWE, Cheyenne	2-4	.500	0-0	.000	3-5	.600	7	3.5	17-26	.654	0-0	.000	11-19	.579	45	2.5
SAM-GRANT, Nissa	0-0	.000	0-0	.000	0-0	.000	0	0.0	0-0	.000	0-0	.000	0-0	.000	0	0.0
UDO, Idara	5-10	.500	0-0	.000	2-8	.250	12	6.0	5-10	.500	0-0	.000	2-8	.250	12	6.0
WHITE, Kyra	7-26	.269	3-10	.300	4-8	.500	21	10.5	159-447	.356	40-148	.270	50-76	.658	408	3.7

Totals

		Season Statistics						Career Statistics								
Player	O-REB	D-REB	TOTAL	PF	FO	Α	TO	A/TO	O-REB	D-REB	TOTAL	PF	FO	Α	то	A/TO
ATWOOD, Hailey	1	1	2	4	0	0	5	0.0	84	133	217	111	0	55	96	0.6
COCKRELL, Madison	1	3	4	1	0	1	2	0.5	8	21	29	25	1	16	22	0.7
COLEMAN, Elyssa	3	6	9	7	1	0	6	0.0	152	215	367	188	9	31	119	0.3
GUTTADAURO, Siena	0	0	0	2	0	3	1	3.0	9	23	32	13	0	23	20	1.2
LINTON, Maya	6	4	10	10	2	0	2	0.0	56	64	120	95	3	13	39	0.3
LOVE, Sidney	1	4	5	4	0	4	7	0.6	32	79	111	81	0	71	88	0.8
MCGUIRE, Kyleigh	0	1	1	1	0	1	1	1.0	38	48	86	75	3	8	24	0.3
PARKER, Alexis	0	0	0	0	0	0	1	0.0	8	20	28	29	0	18	17	1.1
PROCTOR, Aysia	4	8	12	1	0	1	4	0.3	4	8	12	1	0	1	4	0.3
ROWE, Cheyenne	6	4	10	3	0	1	0	0.0	29	20	49	27	1	3	8	0.4
SAM-GRANT, Nissa	0	0	0	0	0	0	0	0.0	0	0	0	0	0	0	0	0.0
UDO, Idara	8	12	20	5	0	1	2	0.5	8	12	20	5	0	1	2	0.5
WHITE, Kyra	2	8	10	3	0	7	5	1.4	42	259	301	176	3	277	219	1.3

TEAM AND OPPONENTS STATISTICS

UTSA

Team Statistics

UTSA

	UTSA	OPP
Scoring	113	125
Points per game	56.5	62.5
Scoring margin	-6.0	-
Field goals-att	42-116	41-112
Field goal pct	.362	.366
3 point fg-att	6-31	15-43
3-point FG pct	.194	.349
3-pt FG made per game	3.0	7.5
Free throws-att	23-43	28-48
Free throw pct	.535	.583
F-Throws made per game	11.5	14.0
Rebounds	89	68
Rebounds per game	44.5	34.0
Rebounding margin	+10.5	-
Assists	19	19
Assists per game	9.5	9.5
Turnovers	37	28
Turnovers per game	18.5	14.0
Turnover margin	-4.5	-
Assist/turnover ratio	0.5	0.7
Steals	17	19
Steals per game	8.5	9.5
Blocks	12	2
Blocks per game	6.0	1.0
Winning streak	1	-
Home win streak	1	-
Attendance	712	821
Home games-Avg/Game	1-712	1-821
Neutral site-Avg/Game	-	0-0

Score by Periods

Team	1st	2nd	3rd	4th	ОТ	тот
UTSA	27	22	39	25	0	113
Opponents	40	40	19	26	0	125

UTSA

INDIVIDUAL GAME HIGHS



POINTS	19		Aysia Proctor vs New Mexico St. (11/10/2023)
	13		Kyra White vs New Mexico St. (11/10/2023)
	10		Idara Udo at Arizona St. (11/16/2023)
	10		Maya Linton at Arizona St. (11/06/2023)
	9		Maya Linton vs New Mexico St. (11/10/2023)
FIELD GOALS MADE	8		Aysia Proctor vs New Mexico St. (11/10/2023)
	4		Kyra White vs New Mexico St. (11/10/2023)
	4		Idara Udo at Arizona St. (11/16/2023)
	4		Maya Linton at Arizona St. (11/06/2023)
FIELD GOAL ATTEMPTS	17		Kyra White vs New Mexico St. (11/10/2023)
	11		Sidney Love vs New Mexico St. (11/10/2023)
FIELD GOAL PERCENTAGE (min 5 made)	.889	(8-9)	Aysia Proctor vs New Mexico St. (11/10/2023)
3 PT FG MADE	2	(0.5)	Aysia Proctor vs New Mexico St. (11/10/2023)
	2		Kyra White vs New Mexico St. (11/10/2023)
3 PT FG ATTEMPTS	8		Kyra White vs New Mexico St. (11/10/2023)
	6		Siena Guttadauro at Arizona St. (11/06/2023)
3 PT FG PERCENTAGE (min 2 made)	.667	(2-3)	Aysia Proctor vs New Mexico St. (11/10/2023)
	.250	(2-8)	Kyra White vs New Mexico St. (11/10/2023)
FREE THROWS MADE	3	(2 0)	Kyra White vs New Mexico St. (11/10/2023)
	3		Maya Linton vs New Mexico St. (11/10/2023)
	3		Sidney Love at Arizona St. (11/06/2023)
FREE THROW ATTEMPTS	6		Kyra White vs New Mexico St. (11/10/2023)
	6		Idara Udo at Arizona St. (11/06/2023)
FREE THROW PERCENTAGE (min 3 made)	1.000	(3-3)	Maya Linton vs New Mexico St. (11/10/2023)
	.750	(3-4)	Sidney Love at Arizona St. (11/06/2023)
REBOUNDS	11	. ,	Idara Udo vs New Mexico St. (11/10/2023)
	9		Cheyenne Rowe at Arizona St. (11/06/2023)
	9		Idara Udo at Arizona St. (11/06/2023)
ASSISTS	4		Kyra White at Arizona St. (11/06/2023)
	3		Sidney Love vs New Mexico St. (11/10/2023)
	3		Kyra White vs New Mexico St. (11/10/2023)
	3		Siena Guttadauro at Arizona St. (11/06/2023)
STEALS	3		Kyra White vs New Mexico St. (11/10/2023)
	3		Maya Linton at Arizona St. (11/06/2023)
BLOCKED SHOTS	4		Elyssa Coleman vs New Mexico St. (11/10/2023)
	3		Kyra White at Arizona St. (11/06/2023)
TURNOVERS	4		Elyssa Coleman vs New Mexico St. (11/10/2023)
	4		Sidney Love at Arizona St. (11/06/2023)
FOULS	5		Maya Linton vs New Mexico St. (11/10/2023)
	5		Elyssa Coleman at Arizona St. (11/06/2023)
	5		Maya Linton at Arizona St. (11/06/2023)

OPPONENTS INDIVIDUAL GAME HIGHS

UTSA

UTSA

POINTS	17		Tylie Jones vs New Mexico St. (11/10/2023)
FOINTS	17		Jaddan Simmons at Arizona St. (11/10/2023)
	16		Jalyn Brown at Arizona St. (11/06/2023)
	10		Sabou Gueye vs New Mexico St. (11/10/2023)
	13		Molly Kaiser vs New Mexico St. (11/10/2023)
FIELD GOALS MADE	6		Tylie Jones vs New Mexico St. (11/10/2023)
FIELD GOALS MADE	5		Sabou Gueve vs New Mexico St. (11/10/2023)
	5		Jalyn Brown at Arizona St. (11/10/2023)
FIELD GOAL ATTEMPTS	13		Molly Kaiser vs New Mexico St. (11/06/2023)
FIELD GOAL ATTEMPTS	13		Jalyn Brown at Arizona St. (11/06/2023)
FIELD COAL DEDCENTAGE (min E mode)	.545	(6-11)	
FIELD GOAL PERCENTAGE (min 5 made)	:		Tylie Jones vs New Mexico St. (11/10/2023)
	.500	(5-10)	Sabou Gueye vs New Mexico St. (11/10/2023)
3 PT FG MADE	4		Tylie Jones vs New Mexico St. (11/10/2023)
	3		Jalyn Brown at Arizona St. (11/06/2023)
	3		Maggie Besselink at Arizona St. (11/06/2023)
3 PT FG ATTEMPTS	7		Trayanna Crisp at Arizona St. (11/06/2023)
	7		Jalyn Brown at Arizona St. (11/06/2023)
3 PT FG PERCENTAGE (min 2 made)	.800	(4-5)	Tylie Jones vs New Mexico St. (11/10/2023)
	.750	(3-4)	Maggie Besselink at Arizona St. (11/06/2023)
FREE THROWS MADE	10		Jaddan Simmons at Arizona St. (11/06/2023)
	4		Molly Kaiser vs New Mexico St. (11/10/2023)
FREE THROW ATTEMPTS	12		Jaddan Simmons at Arizona St. (11/06/2023)
	6		Molly Kaiser vs New Mexico St. (11/10/2023)
FREE THROW PERCENTAGE (min 3 made)	.833	(10-12)	Jaddan Simmons at Arizona St. (11/06/2023)
	.750	(3-4)	Sabou Gueye vs New Mexico St. (11/10/2023)
	.750	(3-4)	Jalyn Brown at Arizona St. (11/06/2023)
REBOUNDS	9		Ene Adams vs New Mexico St. (11/10/2023)
	7		Sabou Gueye vs New Mexico St. (11/10/2023)
ASSISTS	4		Jaddan Simmons at Arizona St. (11/06/2023)
	3		Molly Kaiser vs New Mexico St. (11/10/2023)
STEALS	4		Sabou Gueye vs New Mexico St. (11/10/2023)
	4		Jaddan Simmons at Arizona St. (11/06/2023)
BLOCKED SHOTS	1		Ene Adams vs New Mexico St. (11/10/2023)
	1		Journey Thompson at Arizona St. (11/06/2023)
TURNOVERS	5		Jalyn Brown at Arizona St. (11/06/2023)
	3		Sylena Peterson vs New Mexico St. (11/10/2023)
	3		Ene Adams vs New Mexico St. (11/10/2023)
FOULS	4		Molly Kaiser vs New Mexico St. (11/10/2023)
	4		Sianny Sanchez-Oliver vs New Mexico St. (11/10/2023)
	4		Jalyn Brown at Arizona St. (11/06/2023)
	4		Maggie Besselink at Arizona St. (11/06/2023)
	4		

UTSA

STATISTICAL LEADERS

UTSA

Poir	Points							
##	Player	G	Pts	Pts/G				
22	White, Kyra	2	21	10.5				
12	Proctor, Aysia	2	21	10.5				
20	Linton, Maya	2	19	9.5				
11	Love, Sidney	2	14	7.0				
25	Udo, Idara	2	12	6.0				
0	Coleman, Elyssa	2	7	3.5				
21	Rowe, Cheyenne	2	7	3.5				
4	Guttadauro, Siena	1	4	4.0				
2	Parker, Alexis	2	3	1.5				
5	Cockrell, Madison	2	3	1.5				
23	McGuire, Kyleigh	1	2	2.0				

Field Goal Percentage

##	Player	FG	Att	Pct
23	McGuire, Kyleigh	1	1	1.000
12	Proctor, Aysia	9	12	.750
20	Linton, Maya	7	13	.538
25	Udo, Idara	5	10	.500
21	Rowe, Cheyenne	2	4	.500
2	Parker, Alexis	1	3	.333
11	Love, Sidney	5	17	.294
22	White, Kyra	7	26	.269
0	Coleman, Elyssa	3	15	.200
5	Cockrell, Madison	1	5	.200
4	Guttadauro, Siena	1	6	.167

3-Point FG Percentage

##	Player	3FG	Att	Pct
12	Proctor, Aysia	2	5	.400
22	White, Kyra	3	10	.300
4	Guttadauro, Siena	1	6	.167

Sco	Scoring Average							
##	Player	G	Pts	Pts/G				
22	White, Kyra	2	21	10.5				
12	Proctor, Aysia	2	21	10.5				
20	Linton, Maya	2	19	9.5				
11	Love, Sidney	2	14	7.0				
25	Udo, Idara	2	12	6.0				
4	Guttadauro, Siena	1	4	4.0				
0	Coleman, Elyssa	2	7	3.5				
21	Rowe, Cheyenne	2	7	3.5				
23	McGuire, Kyleigh	1	2	2.0				
2	Parker, Alexis	2	3	1.5				
5	Cockrell, Madison	2	3	1.5				

Field Goal Attempts

##	Player	G	Att	Att/G
22	White, Kyra	2	26	13.0
11	Love, Sidney	2	17	8.5
0	Coleman, Elyssa	2	15	7.5
20	Linton, Maya	2	13	6.5
12	Proctor, Aysia	2	12	6.0

Field Goals Made

##	Player	G	Made	Made/G
12	Proctor, Aysia	2	9	4.5
22	White, Kyra	2	7	3.5
20	Linton, Maya	2	7	3.5
11	Love, Sidney	2	5	2.5
25	Udo, Idara	2	5	2.5

3-Point FG Attempts

##	Player	G	Att	Att/G
22	White, Kyra	2	10	5.0
4	Guttadauro, Siena	1	6	6.0
12	Proctor, Aysia	2	5	2.5
11	Love, Sidney	2	5	2.5
20	Linton, Maya	2	1	0.5

3-Point FG Made

##	Player	G	Made	Made/G
22	White, Kyra	2	3	1.5
12	Proctor, Aysia	2	2	1.0
4	Guttadauro, Siena	1	1	1.0

UTSA

STATISTICAL LEADERS CONT.

UTSA

Free Throw Percentage

##	Player	Made	Att	Pct
20	Linton, Maya	5	5	1.000
0	Coleman, Elyssa	1	1	1.000
5	Cockrell, Madison	1	1	1.000
11	Love, Sidney	4	5	.800
21	Rowe, Cheyenne	3	5	.600
22	White, Kyra	4	8	.500
12	Proctor, Aysia	1	2	.500
4	Guttadauro, Siena	1	2	.500
25	Udo, Idara	2	8	.250
2	Parker, Alexis	1	6	.167

Free	e Throw Attempts			
##	Player	G	Att	Att/G
22	White, Kyra	2	8	4.0
25	Udo, Idara	2	8	4.0
2	Parker, Alexis	2	6	3.0
20	Linton, Maya	2	5	2.5
11	Love, Sidney	2	5	2.5

Free Throws Made

##	Player	G	Made	Made/G
20	Linton, Maya	2	5	2.5
22	White, Kyra	2	4	2.0
11	Love, Sidney	2	4	2.0
21	Rowe, Cheyenne	2	3	1.5
25	Udo, Idara	2	2	1.0

Rebounds

##	Player	G	Reb	Reb/G
25	Udo, Idara	2	20	10.0
12	Proctor, Aysia	2	12	6.0
22	White, Kyra	2	10	5.0
20	Linton, Maya	2	10	5.0
21	Rowe, Cheyenne	2	10	5.0

Rebounds Average

##	Player	G	Reb	Reb/G
25	Udo, Idara	2	20	10.0
12	Proctor, Aysia	2	12	6.0
22	White, Kyra	2	10	5.0
20	Linton, Maya	2	10	5.0
21	Rowe, Cheyenne	2	10	5.0

Offensive Rebounds

##	Player	G	OReb	OReb/G
25	Udo, Idara	2	8	4.0
20	Linton, Maya	2	6	3.0
21	Rowe, Cheyenne	2	6	3.0
12	Proctor, Aysia	2	4	2.0
0	Coleman, Elyssa	2	3	1.5

Defensive Rebounds

##	Player	G	DReb	DReb/G
25	Udo, Idara	2	12	6.0
22	White, Kyra	2	8	4.0
12	Proctor, Aysia	2	8	4.0
0	Coleman, Elyssa	2	6	3.0
20	Linton, Maya	2	4	2.0

Assists					
##	Player	G	Ast	Ast/G	
22	White, Kyra	2	7	3.5	
11	Love, Sidney	2	4	2.0	
4	Guttadauro, Siena	1	3	3.0	
12	Proctor, Aysia	2	1	0.5	
25	Udo, Idara	2	1	0.5	

Stea	Steals				
##	Player	G	Stl	Stl/G	
22	White, Kyra	2	4	2.0	
20	Linton, Maya	2	4	2.0	
11	Love, Sidney	2	3	1.5	
25	Udo, Idara	2	2	1.0	
5	Cockrell, Madison	2	2	1.0	

Bloc	ked Shots			
##	Player	G	Blk	Blk/G
0	Coleman, Elyssa	2	5	2.5
25	Udo, Idara	2	4	2.0
22	White, Kyra	2	3	1.5

Mi	n	ut	es

##	Player	G	Min	Min/G
22	White, Kyra	2	69	34:45
11	Love, Sidney	2	59	29:34
25	Udo, Idara	2	48	23:46
20	Linton, Maya	2	41	20:35
0	Coleman, Elyssa	2	36	18:15

UTSA

STATISTICAL LEADERS CONT.



Fou	Fouls							
##	Player	G	PF	PF/G				
20	Linton, Maya	2	10	5.0				
0	Coleman, Elyssa	2	7	3.5				
25	Udo, Idara	2	5	2.5				
11	Love, Sidney	2	4	2.0				
1	Atwood, Hailey	2	4	2.0				

Turi	Turnovers						
##	Player	G	то	TO/G			
11	Love, Sidney	2	7	3.5			
0	Coleman, Elyssa	2	6	3.0			
22	White, Kyra	2	5	2.5			
1	Atwood, Hailey	2	5	2.5			
12	Proctor, Aysia	2	4	2.0			

Foul Outs

##	Player	G	FO
20	Linton, Maya	2	2
0	Coleman, Elyssa	2	1

TEAM GAME-BY-GAME



Game Records

UTSA

Record	Overall	Home	Away	Neutral
ALL GAMES	1-1	1-0	0-1	0-0
CONFERENCE	0-0	0-0	0-0	0-0
NON-CONFERENCE	1-1	1-0	0-1	0-0

Team Results

Date Opponent		Score	Att.	High Points	High Rebounds
11/06/2023	at Arizona St. L	55-70	821	(10) LINTON, Maya	(9) ROWE, Cheyenne
				(10) UDO, Idara	(9) UDO, Idara
11/10/2023	New Mexico St. W	58-55	712	(19) PROCTOR, Aysia	(11) UDO, Idara

Attendance Summary

	Games	Attend	Avg/Game
Home	1	712	712
Away	1	821	821
Neutral	0	0	0
Total	2	1533	767

TEAM GAME HIGHS

UTSA



POINTS	58		New Mexico St. (11/10/2023)
	55		at Arizona St. (11/06/2023)
FIELD GOALS MADE	22		New Mexico St. (11/10/2023)
	20		at Arizona St. (11/06/2023)
FIELD GOAL ATTEMPTS	58		New Mexico St. (11/10/2023)
	58		at Arizona St. (11/06/2023)
FIELD GOAL PERCENTAGE	.379	(22-58)	New Mexico St. (11/10/2023)
	.345	(20-58)	at Arizona St. (11/06/2023)
3 PT FG MADE	4		New Mexico St. (11/10/2023)
	2		at Arizona St. (11/06/2023)
3 PT FG ATTEMPTS	18		New Mexico St. (11/10/2023)
	13		at Arizona St. (11/06/2023)
3 PT FG PERCENTAGE	.222	(4-18)	New Mexico St. (11/10/2023)
	.154	(2-13)	at Arizona St. (11/06/2023)
FREE THROWS MADE	13		at Arizona St. (11/06/2023)
	10		New Mexico St. (11/10/2023)
FREE THROW ATTEMPTS	24		at Arizona St. (11/06/2023)
	19		New Mexico St. (11/10/2023)
FREE THROW PERCENTAGE	.542	(13-24)	at Arizona St. (11/06/2023)
	.526	(10-19)	New Mexico St. (11/10/2023)
REBOUNDS	46		at Arizona St. (11/06/2023)
	43		New Mexico St. (11/10/2023)
ASSISTS	11		at Arizona St. (11/06/2023)
	8		New Mexico St. (11/10/2023)
STEALS	9		New Mexico St. (11/10/2023)
	8		at Arizona St. (11/06/2023)
BLOCKED SHOTS	6		New Mexico St. (11/10/2023)
	6		at Arizona St. (11/06/2023)
TURNOVERS	20		at Arizona St. (11/06/2023)
	17		New Mexico St. (11/10/2023)
FOULS	25		at Arizona St. (11/06/2023)
	16		New Mexico St. (11/10/2023)

OPPONENT GAME HIGHS

UTSA



55 New Mexico St. (11/10/2023) FIELD GOALS MADE 22 at Arizona St. (11/06/2023) 19 New Mexico St. (11/10/2023) FIELD GOAL ATTEMPTS 58 at Arizona St. (11/10/2023) FIELD GOAL PERCENTAGE .379 (22-58) at Arizona St. (11/10/2023) FIELD GOAL PERCENTAGE .379 (22-58) at Arizona St. (11/10/2023) B PT FG MADE 9 at Arizona St. (11/10/2023) B PT FG MADE 9 at Arizona St. (11/10/2023) B PT FG MADE 9 at Arizona St. (11/10/2023) B PT FG PERCENTAGE .353 (6-17) B PT FG PERCENTAGE .354 (9-26) B T FG PERCENTAGE .352 (11/10/2023) FREE THROWS MADE 17 ta Arizona St. (11/10/2023) FREE THROW PERCENTAGE .366 .926) at Arizona St. (11/10/2023) FREE THROW PERCENTAGE .607 (17-28) at Arizona St.				
FIELD GOALS MADE 22 at Arizona St. (11/06/2023) New Mexico St. (11/10/2023) FIELD GOAL ATTEMPTS 58 at Arizona St. (11/06/2023) New Mexico St. (11/10/2023) FIELD GOAL PERCENTAGE .379 (22-58) at Arizona St. (11/06/2023) B PT FG MADE 9 at Arizona St. (11/06/2023) at Arizona St. (11/06/2023) B PT FG MADE 9 at Arizona St. (11/06/2023) at Arizona St. (11/06/2023) B PT FG MADE 9 at Arizona St. (11/06/2023) at Arizona St. (11/06/2023) B PT FG MADE 9 at Arizona St. (11/06/2023) at Arizona St. (11/06/2023) B PT FG ATTEMPTS 26 at Arizona St. (11/06/2023) at Arizona St. (11/06/2023) B PT FG PERCENTAGE .353 (6-17) New Mexico St. (11/10/2023) at Arizona St. (11/06/2023) B PT FG PERCENTAGE 17 at Arizona St. (11/06/2023) at Arizona St. (11/06/2023) at Arizona St. (11/06/2023) FREE THROWS MADE 11 New Mexico St. (11/10/2023) at Arizona St. (11/06/2023) at Arizona St. (11/06/2023) FREE THROW PERCENTAGE .607 (17-28) at Arizona St. (11/06/2023) .550 .5	POINTS	70		at Arizona St. (11/06/2023)
19 New Mexico St. (11/10/2023) FIELD GOAL ATTEMPTS 58 at Arizona St. (11/06/2023) 54 New Mexico St. (11/10/2023) FIELD GOAL PERCENTAGE .379 (22-58) at Arizona St. (11/06/2023) 3B PT FG MADE 9 at Arizona St. (11/06/2023) at Arizona St. (11/06/2023) 3B PT FG MADE 9 at Arizona St. (11/06/2023) at Arizona St. (11/06/2023) 3B PT FG ATTEMPTS 26 at Arizona St. (11/06/2023) at Arizona St. (11/06/2023) 3B PT FG PERCENTAGE .353 (6-17) New Mexico St. (11/10/2023) at Arizona St. (11/06/2023) 3B PT FG PERCENTAGE .353 (6-17) New Mexico St. (11/10/2023) at Arizona St. (11/06/2023) 3FREE THROWS MADE 17 at Arizona St. (11/06/2023) at Arizona St. (11/06/2023) at Arizona St. (11/06/2023) FREE THROW ATTEMPTS 28 at Arizona St. (11/06/2023) at Arizona St. (11/06/2023) at Arizona St. (11/06/2023) FREE THROW PERCENTAGE .607 (17-28) at Arizona St. (11/06/2023) at Arizona St. (11/06/2023) FREE THROW PERCENTAGE .607 (17-28) at Arizona St. (1		55		New Mexico St. (11/10/2023)
FIELD GOAL ATTEMPTS 58 at Arizona St. (11/06/2023) FIELD GOAL PERCENTAGE .379 (22-58) at Arizona St. (11/06/2023) FIELD GOAL PERCENTAGE .379 (22-58) at Arizona St. (11/06/2023) 3 PT FG MADE 9 at Arizona St. (11/10/2023) 11/10/2023) 3 PT FG MADE 9 at Arizona St. (11/10/2023) 11/10/2023) 3 PT FG ATTEMPTS 26 at Arizona St. (11/10/2023) 11/10/2023) 3 PT FG PERCENTAGE .353 (6-17) New Mexico St. (11/10/2023) 3 PT FG PERCENTAGE .353 (6-17) New Mexico St. (11/10/2023) 3 PT FG PERCENTAGE .353 (6-17) New Mexico St. (11/10/2023) 3 PT FG PERCENTAGE .353 (6-17) New Mexico St. (11/10/2023) FREE THROWS MADE 17 at Arizona St. (11/06/2023) 11 PERCENTAGE .607 (17-28) at Arizona St. (11/10/2023) FREE THROW ATTEMPTS 28 at Arizona St. (11/10/2023) 11/10/2023) FREE THROW PERCENTAGE .607 (17-28) at Arizona St. (11/10/2023) 11/10/2023)	FIELD GOALS MADE	22		at Arizona St. (11/06/2023)
54 New Mexico St. (11/10/2023) FIELD GOAL PERCENTAGE .379 (22-58) at Arizona St. (11/10/2023) 3 PT FG MADE 9 at Arizona St. (11/10/2023) at Arizona St. (11/10/2023) 3 PT FG MADE 9 at Arizona St. (11/10/2023) at Arizona St. (11/10/2023) 3 PT FG ATTEMPTS 26 at Arizona St. (11/10/2023) at Arizona St. (11/10/2023) 3 PT FG PERCENTAGE .353 (6-17) New Mexico St. (11/10/2023) 3 PT FG PERCENTAGE .353 (6-17) New Mexico St. (11/10/2023) 3 PT FG PERCENTAGE .353 (6-17) New Mexico St. (11/10/2023) 3 PT FG PERCENTAGE .353 (6-17) New Mexico St. (11/10/2023) 3 FREE THROWS MADE 17 at Arizona St. (11/06/2023) at Arizona St. (11/06/2023) FREE THROW ATTEMPTS 28 At Arizona St. (11/10/2023) at Arizona St. (11/10/2023) FREE THROW PERCENTAGE .607 (17-28) at Arizona St. (11/10/2023) FREE THROW PERCENTAGE .607 (17-28) at Arizona St. (11/10/2023) REBOUNDS 36 at Arizona St. (11/10/2023) at A		19		New Mexico St. (11/10/2023)
FIELD GOAL PERCENTAGE .379 (22-58) at Arizona St. (11/06/2023) AB PT FG MADE 9 at Arizona St. (11/06/2023) B PT FG MADE 9 at Arizona St. (11/06/2023) B PT FG ATTEMPTS 26 at Arizona St. (11/06/2023) B PT FG PERCENTAGE .353 (6-17) New Mexico St. (11/10/2023) New Mexico St. (11/10/2023) B PT FG PERCENTAGE .353 (6-17) S AT FG PERCENTAGE .353 (6-17) REE THROWS MADE 17 at Arizona St. (11/10/2023) FREE THROW ATTEMPTS 28 at Arizona St. (11/10/2023) FREE THROW PERCENTAGE .607 (17-28) At Arizona St. (11/10/2023) at Arizona St. (11/10/2023) FREE THROW PERCENTAGE .607 (17-28) At Arizona St. (11/10/2023) at Arizona St. (11/10/2023) REBOUNDS 36 at Arizona St. (11/10/2023) REBOUNDS 36 at Arizona St. (11/10/2023) ASSISTS 10 at Arizona St. (11/06/2023)	FIELD GOAL ATTEMPTS	58		at Arizona St. (11/06/2023)
3.352 (19-54) New Mexico St. (11/10/2023) 3 PT FG MADE 9 at Arizona St. (11/06/2023) 6 New Mexico St. (11/10/2023) 8 PT FG ATTEMPTS 26 at Arizona St. (11/06/2023) 8 PT FG PERCENTAGE .353 (6-17) New Mexico St. (11/10/2023) 8 PT FG PERCENTAGE .353 (6-17) New Mexico St. (11/10/2023) 8 PT FG PERCENTAGE .353 (6-17) New Mexico St. (11/10/2023) 8 PT FG PERCENTAGE .353 (6-17) New Mexico St. (11/10/2023) 8 PT FG PERCENTAGE .353 (6-17) New Mexico St. (11/10/2023) 8 PT FG PERCENTAGE .07 at Arizona St. (11/06/2023) 9 PT G PERCENTAGE .07 at Arizona St. (11/06/2023) 9 PT G PERCENTAGE .07 (17-28) at Arizona St. (11/10/2023) 9 PT FG PERCENTAGE .607 (17-28) at Arizona St. (11/10/2023) 9 PERCENTAGE		54		New Mexico St. (11/10/2023)
B PT FG MADE 9 at Arizona St. (11/06/2023) B PT FG ATTEMPTS 26 at Arizona St. (11/06/2023) B PT FG ATTEMPTS 26 at Arizona St. (11/06/2023) B PT FG PERCENTAGE .353 (6-17) New Mexico St. (11/10/2023) B PT FG PERCENTAGE .353 (6-17) New Mexico St. (11/10/2023) B PT FG PERCENTAGE .353 (6-17) New Mexico St. (11/10/2023) FREE THROWS MADE 17 at Arizona St. (11/06/2023) FREE THROW ATTEMPTS 28 at Arizona St. (11/10/2023) FREE THROW PERCENTAGE .607 (17-28) at Arizona St. (11/10/2023) FREE THROW PERCENTAGE .607 (17-28) at Arizona St. (11/10/2023) REBOUNDS 36 at Arizona St. (11/10/2023) at Arizona St. (11/10/2023) REBOUNDS 36 at Arizona St. (11/10/2023) at Arizona St. (11/10/2023) ASSISTS 10 at Arizona St. (11/06/2023) at Arizona St. (11/10/2023)	FIELD GOAL PERCENTAGE	.379	(22-58)	at Arizona St. (11/06/2023)
6 New Mexico St. (11/10/2023) B PT FG ATTEMPTS 26 at Arizona St. (11/06/2023) 17 New Mexico St. (11/10/2023) 17 3 PT FG PERCENTAGE .353 (6-17) New Mexico St. (11/10/2023) 3 PT FG PERCENTAGE .353 (6-17) New Mexico St. (11/10/2023) FREE THROWS MADE 17 at Arizona St. (11/06/2023) FREE THROW ATTEMPTS 28 at Arizona St. (11/10/2023) FREE THROW PERCENTAGE .607 (17-28) at Arizona St. (11/10/2023) FREE THROW PERCENTAGE .607 (17-28) at Arizona St. (11/10/2023) REBOUNDS 36 at Arizona St. (11/10/2023) 11 REBOUNDS 36 at Arizona St. (11/10/2023) 11 REBOUNDS 36 at Arizona St. (11/10/2023) 11 ASSISTS 10 at Arizona St. (11/10/2023) 11		.352	(19-54)	New Mexico St. (11/10/2023)
B PT FG ATTEMPTS 26 at Arizona St. (11/06/2023) 3 PT FG PERCENTAGE .353 (6-17) New Mexico St. (11/10/2023) 3 PT FG PERCENTAGE .353 (6-17) New Mexico St. (11/10/2023) .346 (9-26) at Arizona St. (11/06/2023) at Arizona St. (11/06/2023) FREE THROWS MADE 17 at Arizona St. (11/06/2023) FREE THROW ATTEMPTS 28 at Arizona St. (11/10/2023) FREE THROW PERCENTAGE .607 (17-28) at Arizona St. (11/06/2023) FREE THROW PERCENTAGE .607 (17-28) at Arizona St. (11/10/2023) REBOUNDS 36 at Arizona St. (11/06/2023) at Arizona St. (11/06/2023) RESOUNDS 36 at Arizona St. (11/06/2023) at Arizona St. (11/10/2023) ASSISTS 10 at Arizona St. (11/06/2023) at Arizona St. (11/06/2023)	3 PT FG MADE	9		at Arizona St. (11/06/2023)
17 New Mexico St. (11/10/2023) B PT FG PERCENTAGE .353 (6-17) New Mexico St. (11/10/2023) .346 (9-26) at Arizona St. (11/06/2023) at Arizona St. (11/06/2023) FREE THROWS MADE 17 at Arizona St. (11/10/2023) FREE THROW ATTEMPTS 28 at Arizona St. (11/06/2023) FREE THROW PERCENTAGE .607 (17-28) .550 (11-20) New Mexico St. (11/10/2023) REBOUNDS 36 at Arizona St. (11/06/2023) .350 .11-20) New Mexico St. (11/10/2023) ASSISTS 10 at Arizona St. (11/06/2023)		6		New Mexico St. (11/10/2023)
B PT FG PERCENTAGE .353 (6-17) New Mexico St. (11/10/2023) .346 (9-26) at Arizona St. (11/06/2023) FREE THROWS MADE 17 at Arizona St. (11/06/2023) FREE THROW ATTEMPTS 28 at Arizona St. (11/10/2023) FREE THROW PERCENTAGE .607 (17-28) at Arizona St. (11/06/2023) FREE THROW PERCENTAGE .607 (17-28) at Arizona St. (11/06/2023) REBOUNDS 36 at Arizona St. (11/06/2023) at Arizona St. (11/06/2023) REBOUNDS 36 at Arizona St. (11/06/2023) at Arizona St. (11/06/2023) ASSISTS 10 at Arizona St. (11/06/2023) at Arizona St. (11/06/2023)	3 PT FG ATTEMPTS	26		at Arizona St. (11/06/2023)
.346 (9-26) at Arizona St. (11/06/2023) FREE THROWS MADE 17 at Arizona St. (11/06/2023) 11 New Mexico St. (11/10/2023) FREE THROW ATTEMPTS 28 at Arizona St. (11/06/2023) 20 New Mexico St. (11/10/2023) 20 New Mexico St. (11/10/2023) FREE THROW PERCENTAGE .607 .550 (11-20) New Mexico St. (11/10/2023) REBOUNDS 36 32 New Mexico St. (11/10/2023) ASSISTS 10 at Arizona St. (11/06/2023)		17		New Mexico St. (11/10/2023)
FREE THROWS MADE 17 at Arizona St. (11/06/2023) 11 New Mexico St. (11/10/2023) FREE THROW ATTEMPTS 28 at Arizona St. (11/06/2023) 20 New Mexico St. (11/10/2023) 20 New Mexico St. (11/10/2023) FREE THROW PERCENTAGE .607 (17-28) 550 (11-20) New Mexico St. (11/10/2023) REBOUNDS 36 at Arizona St. (11/06/2023) 32 New Mexico St. (11/10/2023) ASSISTS 10 at Arizona St. (11/06/2023)	3 PT FG PERCENTAGE	.353	(6-17)	New Mexico St. (11/10/2023)
11 New Mexico St. (11/10/2023) FREE THROW ATTEMPTS 28 at Arizona St. (11/06/2023) 20 New Mexico St. (11/10/2023) FREE THROW PERCENTAGE .607 (17-28) 20 at Arizona St. (11/06/2023) REBOUNDS .550 (11-20) 36 at Arizona St. (11/06/2023) 32 New Mexico St. (11/10/2023) ASSISTS 10 at Arizona St. (11/06/2023)		.346	(9-26)	at Arizona St. (11/06/2023)
FREE THROW ATTEMPTS 28 at Arizona St. (11/06/2023) 20 New Mexico St. (11/10/2023) FREE THROW PERCENTAGE .607 (17-28) .550 (11-20) New Mexico St. (11/10/2023) REBOUNDS 36 at Arizona St. (11/06/2023) 32 New Mexico St. (11/10/2023) ASSISTS 10 at Arizona St. (11/06/2023)	FREE THROWS MADE	17		at Arizona St. (11/06/2023)
20 New Mexico St. (11/10/2023) FREE THROW PERCENTAGE .607 (17-28) at Arizona St. (11/06/2023) .550 (11-20) New Mexico St. (11/10/2023) at Arizona St. (11/06/2023) REBOUNDS 36 at Arizona St. (11/06/2023) at Arizona St. (11/10/2023) ASSISTS 10 at Arizona St. (11/06/2023) at Arizona St. (11/10/2023)		11		New Mexico St. (11/10/2023)
FREE THROW PERCENTAGE .607 (17-28) at Arizona St. (11/06/2023) .550 (11-20) New Mexico St. (11/10/2023) REBOUNDS 36 at Arizona St. (11/06/2023) 32 New Mexico St. (11/10/2023) ASSISTS 10 at Arizona St. (11/06/2023)	FREE THROW ATTEMPTS	28		at Arizona St. (11/06/2023)
.550 (11-20) New Mexico St. (11/10/2023) REBOUNDS 36 at Arizona St. (11/06/2023) 32 New Mexico St. (11/10/2023) ASSISTS 10 at Arizona St. (11/06/2023)		20		New Mexico St. (11/10/2023)
REBOUNDS 36 at Arizona St. (11/06/2023) 32 New Mexico St. (11/10/2023) ASSISTS 10 at Arizona St. (11/06/2023)	FREE THROW PERCENTAGE	.607	(17-28)	at Arizona St. (11/06/2023)
32 New Mexico St. (11/10/2023) ASSISTS 10 at Arizona St. (11/06/2023)		.550	(11-20)	New Mexico St. (11/10/2023)
ASSISTS 10 at Arizona St. (11/06/2023)	REBOUNDS	36		at Arizona St. (11/06/2023)
		32		New Mexico St. (11/10/2023)
0 Now Maying Ch. (11/10/2022)	ASSISTS	10		at Arizona St. (11/06/2023)
9 New Mexico St. (11/10/2023)		9		New Mexico St. (11/10/2023)
STEALS 12 at Arizona St. (11/06/2023)	STEALS	12		at Arizona St. (11/06/2023)
7 New Mexico St. (11/10/2023)		7		New Mexico St. (11/10/2023)
BLOCKED SHOTS 1 New Mexico St. (11/10/2023)	BLOCKED SHOTS	1		New Mexico St. (11/10/2023)
1 at Arizona St. (11/06/2023)		1		at Arizona St. (11/06/2023)
	TURNOVERS	14		
14 at Arizona St. (11/06/2023)		14		at Arizona St. (11/06/2023)
FOULS 25 at Arizona St. (11/06/2023)	FOULS	25		at Arizona St. (11/06/2023)
20 New Mexico St. (11/10/2023)		20		New Mexico St. (11/10/2023)

UTSA

TEAM GAME LOWS



			;
POINTS	55		at Arizona St. (11/06/2023)
	58		New Mexico St. (11/10/2023)
FIELD GOALS MADE	20		at Arizona St. (11/06/2023)
	22		New Mexico St. (11/10/2023)
FIELD GOAL ATTEMPTS	58		New Mexico St. (11/10/2023)
	58		at Arizona St. (11/06/2023)
FIELD GOAL PERCENTAGE	.345	(20-58)	at Arizona St. (11/06/2023)
	.379	(22-58)	New Mexico St. (11/10/2023)
3 PT FG MADE	2		at Arizona St. (11/06/2023)
	4		New Mexico St. (11/10/2023)
3 PT FG ATTEMPTS	13		at Arizona St. (11/06/2023)
	18		New Mexico St. (11/10/2023)
3 PT FG PERCENTAGE	.154	(2-13)	at Arizona St. (11/06/2023)
	.222	(4-18)	New Mexico St. (11/10/2023)
FREE THROWS MADE	10		New Mexico St. (11/10/2023)
	13		at Arizona St. (11/06/2023)
FREE THROW ATTEMPTS	19		New Mexico St. (11/10/2023)
	24		at Arizona St. (11/06/2023)
FREE THROW PERCENTAGE	.526	(10-19)	New Mexico St. (11/10/2023)
	.542	(13-24)	at Arizona St. (11/06/2023)
REBOUNDS	43		New Mexico St. (11/10/2023)
	46		at Arizona St. (11/06/2023)
ASSISTS	8		New Mexico St. (11/10/2023)
	11		at Arizona St. (11/06/2023)
STEALS	8		at Arizona St. (11/06/2023)
	9		New Mexico St. (11/10/2023)
BLOCKED SHOTS	6		New Mexico St. (11/10/2023)
	6		at Arizona St. (11/06/2023)
TURNOVERS	17		New Mexico St. (11/10/2023)
	20		at Arizona St. (11/06/2023)
FOULS	16		New Mexico St. (11/10/2023)
	25		at Arizona St. (11/06/2023)
			•

OPPONENT GAME LOWS

UTSA



POINTS	55		New Mexico St. (11/10/2023)
	70		at Arizona St. (11/06/2023)
FIELD GOALS MADE	19		New Mexico St. (11/10/2023)
	22		at Arizona St. (11/06/2023)
FIELD GOAL ATTEMPTS	54		New Mexico St. (11/10/2023)
	58		at Arizona St. (11/06/2023)
FIELD GOAL PERCENTAGE	.352	(19-54)	New Mexico St. (11/10/2023)
	.379	(22-58)	at Arizona St. (11/06/2023)
3 PT FG MADE	6		New Mexico St. (11/10/2023)
	9		at Arizona St. (11/06/2023)
3 PT FG ATTEMPTS	17		New Mexico St. (11/10/2023)
	26		at Arizona St. (11/06/2023)
3 PT FG PERCENTAGE	.346	(9-26)	at Arizona St. (11/06/2023)
	.353	(6-17)	New Mexico St. (11/10/2023)
FREE THROWS MADE	11		New Mexico St. (11/10/2023)
	17		at Arizona St. (11/06/2023)
FREE THROW ATTEMPTS	20		New Mexico St. (11/10/2023)
	28		at Arizona St. (11/06/2023)
FREE THROW PERCENTAGE	.550	(11-20)	New Mexico St. (11/10/2023)
	.607	(17-28)	at Arizona St. (11/06/2023)
REBOUNDS	32		New Mexico St. (11/10/2023)
	36		at Arizona St. (11/06/2023)
ASSISTS	9		New Mexico St. (11/10/2023)
	10		at Arizona St. (11/06/2023)
STEALS	7		New Mexico St. (11/10/2023)
	12		at Arizona St. (11/06/2023)
BLOCKED SHOTS	1		New Mexico St. (11/10/2023)
	1		at Arizona St. (11/06/2023)
TURNOVERS	14		New Mexico St. (11/10/2023)
	14		at Arizona St. (11/06/2023)
FOULS	20		New Mexico St. (11/10/2023)
	25		at Arizona St. (11/06/2023)



CONFERENCE TEAM RANKINGS



	Offense				Defense			
Team	Scoring	FG Pct	3FG Pct	Rebounds	Scoring	FG Pct	3FG Pct	Rebounds
Charlotte	12	13	11	8	7	4	9	11
East Carolina	1	8	3	7	1	1	1	9
Fla. Atlantic	8	7	5	9	14	11	11	10
Memphis	9	10	7	2	13	12	5	11
North Texas	2	2	10	5	6	2	3	13
Rice	13	14	12	6	3	5	10	2
SMU	3	1	1	10	2	7	6	5
South Fla.	7	4	4	1	5	3	14	6
Temple	5	5	6	10	4	9	12	1
Tulane	10	9	8	14	10	13	7	4
Tulsa	4	3	2	4	11	6	8	6
UAB	6	6	9	12	7	10	4	8
UTSA	14	12	14	3	9	8	13	2
Wichita St.	11	11	13	12	12	14	2	14

Team	FT Pct.	3FGs	Blocks	Steals	Assists	Scoring Margin			
Charlotte	5	11	3	6	9	10	12	5	4
East Carolina	3	1	5	1	4	1	8	1	5
Fla. Atlantic	10	8	13	14	10	12	12	13	10
Memphis	13	7	7	4	11	9	7	8	13
North Texas	6	11	8	3	7	3	11	7	9
Rice	9	10	10	11	12	8	3	9	11
SMU	11	6	6	7	1	2	6	4	2
South Fla.	7	3	2	12	2	5	1	11	8
Temple	8	5	8	2	7	4	5	2	3
Tulane	1	4	10	9	5	10	8	10	6
Tulsa	3	2	12	12	2	7	4	11	7
UAB	2	8	4	8	5	6	10	5	1
UTSA	14	14	1	10	13	14	2	14	14
Wichita St.	12	13	14	5	14	13	14	3	12



CONFERENCE INDIVIDUAL LEADERS



To be ranked, a player must appear in at least 75.0% of their team's games.

Scoring

	Player	G	FG	3FG	FT	Pts	AVG
1.	Hubbard, Aniya - FAU	2	19	3	11	52	26.00
2.	Poindexter, Temira - Tulsa	3	27	6	10	70	23.33
3.	Moore, Mia - UAB	2	17	2	9	45	22.50
4.	Crawford, Delanie - Tulsa	3	20	7	18	65	21.67
5.	Young, Tiara - SMU	3	26	2	7	61	20.33
6.	McNeal, Danae - ECU	2	14	7	4	39	19.50
7.	Moore, Jaaucklyn - UNT	3	18	8	14	58	19.33
8.	Joyner, Amiya - ECU	2	10	0	14	34	17.00
9.	Whittington, Kyren - Tulane	2	11	2	7	31	15.50
10.	Griggs, Madison - Mem	3	15	11	5	46	15.33
11.	Kernal, DesiRay - UNT	3	12	3	18	45	15.00
12.	Jobe, Tre'Zure - WSU	2	13	2	1	29	14.50
13.	Blasigh, Vittoria - USF	3	13	10	6	42	14.00
	Pratt, Hannah - Tulane	2	9	4	6	28	14.00
15.	Bershers, Tracey - UAB	2	8	6	5	27	13.50
	Lawrence, Dazia - CLT	2	10	4	3	27	13.50
	Hueston, Tracey - CLT	2	11	0	5	27	13.50
	Moore, Jada - FAU	2	9	0	9	27	13.50
19.	Galic, Marta - Tulane	2	10	5	1	26	13.00
	McCarty, DJ - WSU	2	7	2	10	26	13.00

Rebounding

Assists

	Player	G	Off	Def	Total	AVG
1.	Udo, Idara - UTSA	2	8	12	20	10.00
2.	Periman, Hadley - Tulsa	3	6	23	29	9.67
3.	Weathersby, Jade - UAB	2	8	10	18	9.00
4.	Piper, Ines - Temple	3	14	11	25	8.33
5.	Pratt, Hannah - Tulane	2	5	11	16	8.00
	Parau, Irina - Tulane	2	2	14	16	8.00
7.	Lampkin, Tommisha - UNT	3	6	17	23	7.67
8.	Joyner, Amiya - ECU	2	10	5	15	7.50
9.	Brito, Carla - USF	3	7	15	22	7.33
	Abdur-Rahim, Amirah - SMU	3	6	16	22	7.33
11.	Moore, Jada - FAU	2	6	8	14	7.00
	Rozentale, Janeta - FAU	2	5	9	14	7.00
	Busick, Jacee - CLT	2	3	11	14	7.00
14.	Lutje Schipholt, Evelien - USF	3	11	9	20	6.67
	Kernal, DesiRay - UNT	3	5	15	20	6.67
	Embry, Chantae - SMU	3	4	16	20	6.67
	Fisher, Malia - Rice	3	5	15	20	6.67
18.	Wyche, Tatyana - ECU	2	6	7	13	6.50
	Hubbard, Aniya - FAU	2	3	10	13	6.50
	Galic, Marta - Tulane	2	3	10	13	6.50

Field Goal Percentage (Minimum 5 FGM/G average)

	Player	G	FGM	FGA	Pct.
1.	Moore, Mia - UAB	2	17	23	.739
2.	Young, Tiara - SMU	3	26	41	.634
3.	Poindexter, Temira - Tulsa	3	27	46	.587
4.	Hueston, Tracey - CLT	2	11	19	.579
5.	Brito, Carla - USF	3	16	28	.571
	Crawford, Delanie - Tulsa	3	20	35	.571
7.	Moore, Jaaucklyn - UNT	3	18	33	.545
8.	Hubbard, Aniya - FAU	2	19	35	.543
9.	Abdur-Rahim, Amirah - SMU	3	15	30	.500
10.	Galic, Marta - Tulane	2	10	21	.476
11.	Carter, Kai - Mem	3	16	36	.444
12.	Joyner, Amiya - ECU	2	10	23	.435
13.	Whittington, Kyren - Tulane	2	11	26	.423
14.	Lawrence, Dazia - CLT	2	10	24	.417
15.	McNeal, Danae - ECU	2	14	36	.389

Player AVG G No. 1. DeShields, Denim - UAB 2 13 6.50 3 2. Jones, Tamia - SMU 19 6.33 3. Wilson, Aerial - USF 3 17 5.67 2 4. Rainey, Kaylah - Tulane 11 5.50 5. Scott, Devyn - FAU 2 10 5.00 3 14 6. Bradley, Reagan - SMU 4.67 7. Hardaway, Ereauna - UNT 3 12 4.00 3 8. Nelson, Aleah - Temple 11 3.67 2 9. White, Kyra - UTSA 7 3.50 2 Busick, Jacee - CLT 7 3.50 11. Gallegos, Katia - Tulsa 3 10 3.33 3 10 Kernal, DesiRay - UNT 3.33 2 13. Dennis, Micah - ECU 6 3.00 2 6 Whittington, Kyren - Tulane 3.00 6 2 Johnson, Synia - ECU 3.00



CONFERENCE INDIVIDUAL LEADERS CONT.



AVG

5.50

4.00

3.67

3.50

3.00

3.00

2.67

2.67

2.67

2.50

2.50

2.50

2.50

2.50

2.33

Fre	e Throw Percentage	Mini	mum 2.5 F	TM/G aver	age)	Ste	eals		
	Player	G	FTM	FTA	Pct.		Player	G	No.
1.	Johnson, Synia - ECU	2	5	5	1.000	1.	McNeal, Danae - ECU	2	11
	Linton, Maya - UTSA	2	5	5	1.000	2.	Whittington, Kyren - Tulane	2	8
	Hueston, Tracey - CLT	2	5	5	1.000	3.	Jones, Tamia - SMU	3	11
	Bershers, Tracey - UAB	2	5	5	1.000	4.	Johnson, Synia - ECU	2	7
	Whittington, Kyren - Tulane	2	7	7	1.000	5.	Taylor, Tristen - Temple	3	9
6.	Parau, Irina - Tulane	2	10	11	.909		Smith, Imani - CLT	2	6
	McCarty, DJ - WSU	2	10	11	.909	7.	East, Tiarra - Temple	3	8
8.	Moore, Mia - UAB	2	9	10	.900		Brown, Shelbee - Mem	3	8
	Crawford, Delanie - Tulsa	3	18	20	.900		Kernal, DesiRay - UNT	3	8
	Moore, Jada - FAU	2	9	10	.900	10.	Jobe, Tre'Zure - WSU	2	5
11.	Pratt, Hannah - Tulane	2	6	7	.857		Wade, Aylesha - CLT	2	5
12.	Klaczek, Emily - Rice	3	10	12	.833		Joyner, Amiya - ECU	2	5
13.	Kernal, DesiRay - UNT	3	18	22	.818		Moseley, Morgan - ECU	2	5
	Wooten, Desiree - UNT	3	9	11	.818		DeShields, Denim - UAB	2	5
15.	Joyner, Amiya - ECU	2	14	18	.778	15.	Smith, Alasia - Mem	3	7



CONFERENCE INDIVIDUAL LEADERS CONT.



3-P	oint FG Percentage (M	1inin	3-Point FG Percentage (Minimum 1 3FG/G average)							
	Player	G	3FG	3FGA	Pct.					
1.	Currence, Kendall - Temple	3	3	4	.750					
2.	Kernal, DesiRay - UNT	3	3	5	.600					
3.	Cartwright, Mady - Tulsa	3	7	12	.583					
4.	Crawford, Delanie - Tulsa	3	7	13	.538					
5.	Jones, Tamia - SMU	3	4	8	.500					
	Busick, Jacee - CLT	2	2	4	.500					
	Moffitt, Molly - UAB	2	2	4	.500					
	McNeal, Danae - ECU	2	7	14	.500					
	Embry, Chantae - SMU	3	5	10	.500					
	Lawrence, Dazia - CLT	2	4	8	.500					
	Blasigh, Vittoria - USF	3	10	20	.500					
12.	Griggs, Madison - Mem	3	11	23	.478					
13.	Moore, Jaaucklyn - UNT	3	8	17	.471					
14.	Bershers, Tracey - UAB	2	6	13	.462					
15.	Poindexter, Temira - Tulsa	3	6	14	.429					
	Hubbard, Aniya - FAU	2	3	7	.429					
17.	Alvarez, Maria - USF	3	6	15	.400					
	Cain, Ki'Ari - Mem	3	4	10	.400					
	Moore, Mia - UAB	2	2	5	.400					
	Blow, Salese - WSU	2	2	5	.400					
	Watkins, Jewel - CLT	2	2	5	.400					
	Proctor, Aysia - UTSA	2	2	5	.400					
23.	Ennis, Dominique - Rice	3	7	19	.368					
24.	Bradley, Reagan - SMU	3	4	11	.364					
25.	Galic, Marta - Tulane	2	5	14	.357					
26.	Miller, Khia - ECU	2	3	9	.333					
	Dennis, Micah - ECU	2	2	6	.333					
	Perry, Mya - FAU	2	5	15	.333					
	Whittington, Kyren - Tulane	2	2	6	.333					
30.	Gary, Tarriyonna - Temple	3	5	16	.313					
31.	White, Kyra - UTSA	2	3	10	.300					
32.	McCarty, DJ - WSU	2	2	7	.286					
33.	Bokunewicz, Maya - Rice	3	4	15	.267					
34.	Gordon, Karina - ECU	2	3	12	.250					
35.	Pratt, Hannah - Tulane	2	4	17	.235					

3-Point FG Made

	Player	G	3FG	Avg
1.	Griggs, Madison - Mem	3	11	3.67
2.	McNeal, Danae - ECU	2	7	3.50
3.	Blasigh, Vittoria - USF	3	10	3.33
4.	Bershers, Tracey - UAB	2	6	3.00
5.	Moore, Jaaucklyn - UNT	3	8	2.67
6.	Perry, Mya - FAU	2	5	2.50
	Galic, Marta - Tulane	2	5	2.50
8.	Crawford, Delanie - Tulsa	3	7	2.33
	Ennis, Dominique - Rice	3	7	2.33
	Cartwright, Mady - Tulsa	3	7	2.33
11.	Poindexter, Temira - Tulsa	3	6	2.00
	Alvarez, Maria - USF	3	6	2.00
	Pratt, Hannah - Tulane	2	4	2.00
	Lawrence, Dazia - CLT	2	4	2.00
15.	Gary, Tarriyonna - Temple	3	5	1.67
	Embry, Chantae - SMU	3	5	1.67



CONFERENCE INDIVIDUAL LEADERS CONT.



	Player	G	No.	AVG
1.	Abdur-Rahim, Amirah - SMU	3	8	2.67
2.	Hueston, Tracey - CLT	2	5	2.50
	Coleman, Elyssa - UTSA	2	5	2.50
4.	Udo, Idara - UTSA	2	4	2.00
5.	Lutje Schipholt, Evelien - USF	3	5	1.67
	Piper, Ines - Temple	3	5	1.67
7.	Weathersby, Jade - UAB	2	3	1.50
	Hanna, Dyllan - FAU	2	3	1.50
	White, Kyra - UTSA	2	3	1.50
	Joyner, Amiya - ECU	2	3	1.50
	Parau, Irina - Tulane	2	3	1.50
12.	Perea, Caranda - Tulsa	3	4	1.33
	Fisher, Malia - Rice	3	4	1.33
	Lampkin, Tommisha - UNT	3	4	1.33
	Johansson, Emma - USF	3	4	1.33
	Tucker, Rayne - Temple	3	4	1.33

Ass	Assist/Turnover Ratio (Minimum 3 AST/G average)						
	Player	G	Ast.	T/O	Ratio		
1.	Scott, Devyn - FAU	2	10	1	10.00		
2.	Dennis, Micah - ECU	2	6	1	6.00		
3.	Jones, Tamia - SMU	3	19	4	4.75		
4.	Whittington, Kyren - Tulane	2	6	2	3.00		
5.	Nelson, Aleah - Temple	3	11	4	2.75		
6.	Busick, Jacee - CLT	2	7	3	2.33		
7.	Rainey, Kaylah - Tulane	2	11	5	2.20		
8.	DeShields, Denim - UAB	2	13	7	1.86		
9.	Bradley, Reagan - SMU	3	14	8	1.75		
10.	Wilson, Aerial - USF	3	17	11	1.55		
11.	Hardaway, Ereauna - UNT	3	12	8	1.50		
12.	White, Kyra - UTSA	2	7	5	1.40		
13.	Gallegos, Katia - Tulsa	3	10	8	1.25		
14.	Johnson, Synia - ECU	2	6	6	1.00		
15.	Kernal, DesiRay - UNT	3	10	14	0.71		

Offensive Rebounds

	Player	G	No.	AVG
1.	Joyner, Amiya - ECU	2	10	5.00
2.	Piper, Ines - Temple	3	14	4.67
3.	Weathersby, Jade - UAB	2	8	4.00
	Udo, Idara - UTSA	2	8	4.00
5.	Lutje Schipholt, Evelien - USF	3	11	3.67
6.	Hueston, Tracey - CLT	2	7	3.50
	Abies, Daniela - WSU	2	7	3.50
8.	Moore, Jada - FAU	2	6	3.00
	Linton, Maya - UTSA	2	6	3.00
	Rowe, Cheyenne - UTSA	2	6	3.00
	Wyche, Tatyana - ECU	2	6	3.00
12.	Smith, Alasia - Mem	3	8	2.67
	Molina, Jaleesa - Temple	3	8	2.67
	Brown, Shelbee - Mem	3	8	2.67
15.	Rozentale, Janeta - FAU	2	5	2.50
	Whittington, Kyren - Tulane	2	5	2.50
	Pratt, Hannah - Tulane	2	5	2.50

Defensive Rebounds

	Player	G	No.	AVG
1.	Periman, Hadley - Tulsa	3	23	7.67
2.	Parau, Irina - Tulane	2	14	7.00
3.	Udo, Idara - UTSA	2	12	6.00
4.	Lampkin, Tommisha - UNT	3	17	5.67
5.	Pratt, Hannah - Tulane	2	11	5.50
	Busick, Jacee - CLT	2	11	5.50
7.	Johansson, Emma - USF	3	16	5.33
	Embry, Chantae - SMU	3	16	5.33
	Abdur-Rahim, Amirah - SMU	3	16	5.33
10.	Fisher, Malia - Rice	3	15	5.00
	Kernal, DesiRay - UNT	3	15	5.00
	Brito, Carla - USF	3	15	5.00
	Weathersby, Jade - UAB	2	10	5.00
	Hubbard, Aniya - FAU	2	10	5.00
	McCarty, DJ - WSU	2	10	5.00
	Galic, Marta - Tulane	2	10	5.00



CONFERENCE INDIVIDUAL LEADERS CONT.



Mir	utes Played			
	Player	G	No.	AVG
1.	Galic, Marta - Tulane	2	72	35.96
2.	White, Kyra - UTSA	2	69	34.74
3.	Parau, Irina - Tulane	2	69	34.31
4.	Pratt, Hannah - Tulane	2	68	34.11
5.	Jobe, Tre'Zure - WSU	2	67	33.26
6.	Whittington, Kyren - Tulane	2	66	33.21
7.	Moore, Mia - UAB	2	66	32.76
8.	DeShields, Denim - UAB	2	64	31.84
9.	Griggs, Madison - Mem	3	95	31.63
10.	Jones, Tamia - SMU	3	93	31.08
11.	Perry, Mya - FAU	2	61	30.47
12.	Young, Tiara - SMU	3	90	30.00
13.	Poindexter, Temira - Tulsa	3	90	29.97
14.	Love, Sidney - UTSA	2	59	29.57
15.	Hubbard, Aniya - FAU	2	58	29.25

Team Identification				
Team	Team ID			
Charlotte	CLT			
East Carolina	ECU			
Fla. Atlantic	FAU			
Memphis	Mem			
North Texas	UNT			
Rice	Rice			
SMU	SMU			
South Fla.	USF			
Temple	Temple			
Tulane	Tulane			
Tulsa	Tulsa			
UAB	UAB			
UTSA	UTSA			
Wichita St.	WSU			





POINTS	117		North Texas vs North Texas-Dallas (11/06/2023)
POINTS	109		Temple vs Delaware St. (11/06/2023)
FIELD GOALS MADE	43		Temple vs Delaware St. (11/06/2023)
	39		North Texas vs North Texas-Dallas (11/06/2023)
FIELD GOAL ATTEMPTS	80		Memphis at Tennessee (11/13/2023)
	80		Temple vs Delaware St. (11/06/2023)
FIELD GOAL PERCENTAGE	.582		North Texas vs North Texas-Dallas (11/06/2023)
	.563	(36-64)	SMU vs Alabama St. (11/11/2023)
3 PT FG MADE	12		Temple vs Delaware St. (11/06/2023)
	11		South Fla. vs Grambling (11/13/2023)
3 PT FG ATTEMPTS	32		East Carolina at Elon (11/06/2023)
	31		Temple vs Delaware St. (11/06/2023)
3 PT FG PERCENTAGE	.636	(7-11)	SMU vs Alabama St. (11/11/2023)
	.529	(9-17)	East Carolina vs USC Upstate (11/09/2023)
FREE THROWS MADE	36		North Texas vs North Texas-Dallas (11/06/2023)
	33		North Texas vs Grambling (11/09/2023)
FREE THROW ATTEMPTS	49		North Texas vs North Texas-Dallas (11/06/2023)
	45		North Texas vs Grambling (11/09/2023)
FREE THROW PERCENTAGE	.842	(16-19)	Tulane vs Nicholls (11/08/2023)
	.833	(5-6)	Temple vs Georgetown (11/09/2023)
REBOUNDS	57		Rice vs Houston Christian (11/06/2023)
	54		North Texas vs North Texas-Dallas (11/06/2023)
ASSISTS	26		Temple vs Delaware St. (11/06/2023)
	24		SMU vs Alabama St. (11/11/2023)
STEALS	32		East Carolina vs USC Upstate (11/09/2023)
	21		North Texas vs North Texas-Dallas (11/06/2023)
BLOCKED SHOTS	9		South Fla. vs UT Arlington (11/06/2023)
	8		UAB vs Western Caro. (11/13/2023)
TURNOVERS	28		South Fla. vs Grambling (11/13/2023)
	23		North Texas at Texas A&M (11/12/2023)
	23		Rice vs Houston Christian (11/06/2023)
FOULS	28		South Fla. vs Grambling (11/13/2023)
	27		Temple vs Bucknell (11/11/2023)
	27		Charlotte at NC State (11/07/2023)