• 2023-24 UTSA ROADRUNNERS WOMEN'S BASKETBALL •

| UTSA at UT Arlington | November 18, 2023 | College Park Center |

#CASHIN • #BIRDSUP • #LETSG0210



2023-24 SCHEDULE AND RESULTS

NOVEMBER

6	at Arizona State	L, 55-70
10	New Mexico State	W, 58-55
15	at A&M-Corpus Christi	W, 66-59 (OT)
18	at UT Arlington	2 p.m.
20	at Texas Tech	6 p.m.
25	at Sam Houston State	4 p.m.
30	Texas State	5 p.m.
		• •
DECE	MBER	
3	UTEP	12 p.m.
14	Houston	6 p.m.
17	at Oregon	2 p.m.
19	at Seattle	2 p.m. 2 p.m.
30	at Temple *	12 p.m.
30	at temple *	12 p.m.
	JARY	
2	at East Carolina *	
6		5 p.m.
-	Wichita State *	2 p.m.
10	at FAU *	6 p.m.
14	Charlotte *	2 p.m.
16		6:30 p.m.
	at UAB *	1 p.m.
27	at SMU *	2 p.m.
31	North Texas *	6:30 p.m.
4	Tulane *	2 p.m.
11	UAB *	1 p.m.
14		6:30 p.m.
18		2 p.m.
22	Temple *	6:30 p.m.
25	FAU *	1 p.m.
28	at Memphis *	7 p.m.
MAR		
5	Rice *	6:30 p.m.
9-13	AAC Championships	TBD

All Times Central | Home Games in Bold | AAC Games *

WE ARE UTSA

When referencing University of Texas at San Antonio Athletics, please use the acronym UTSA and the nickname ROADRUNNERS. Please refrain from using UT-San Antonio, Texas-San Antonio, UT-SA, Lady Roadrunners or any other variation.



THE MATCHUP

 The UTSA Women's Basketball team is headed for Arlington, Texas, with a 2 p.m. nonconference matchup on the docket for Saturday against UT Arlington inside the College Park Center.

• The Roadrunners (2-1, 0-0 AAC) carry momentum into the contest and are looking to win their third straight after besting New Mexico State, 58-55, and Texas A&M-Corpus Christi 66-59.

• The Lady Mavs (0-3, 0-0 WAC) have yet to find the win column early in the season, falling to a trio of tough opponents in USF, Lamar, and a No. 11 ranked Texas squad.

 Most recently, UTA fell 110-64 to the Longhorns despite Gia Adams dropping 20 points and going 9-for-18 from the field.

· Avery Brittingham joined Adams in the double-digit scoring club with 12 points to go with five rebounds.

• On the season, Adams has been given the green light more than anybody in the Western Athletic Conference, shooting 14.3 shots a game.

· Adams and Brittingham have traded places as the Lady Mays leading scorer, with Adams averaging 13.3 PPG and Brittingham 13.0 PPG.


 Not far behind, Adéla Válková logs 9.3 PPG and tops the team, boasting four blocks.

· Additionally, Brittingham is the squad's best rebounder, hauling in 7.3 RPGs, and ties Nya Threatt for the team lead in assists with nine.



HEAD-TO-HEAD

	Saturday, Nov.17 2 pm CT Arlington, Texas UTSA at UT Arlington	
59.7	POINTS PER GAME	60.7
61.3	OPP. POINTS PER GAME	86.7
35.67	REBOUNDING PER GAME	32.3
+12.0	REBOUNDING MARGIN	-16.3
36.7	FIELD GOAL PCT.	36.3
22.4	3-POINT PCT.	31.8
59.0	FREE THROW PCT.	70.4
11.3	ASSISTS PER GAME	12.3
19.0	TURNOVERS PER GAME	16.0
8.7	STEALS PER GAME	6.3
5.7	BLOCKED SHOTS PER GAME	2.7
UTSA Roa Overall Re American Home Rec Away Rec Neutral Re	BLOCKED SHOTS PER GAME drunners cord Athletics Conference Record ord cord ecord decord / C-USA Finish 13-19,	
UTSA Roa Overall Re American Home Rec Away Rec Neutral Re 2022-23 F UT Arlingt Overall Re WAC Reco Home Rec Away Rec Neutral Re UTSA All- at UTS at UTA	drunners cord Athletics Conference Record ord ord cord.	2-1



www.goutsa.com/wbbradio Neal Raphael (play-by-play) The iHeartRadio app

PREVIOUS STARTERS: 66-59 (OT) WIN VS. TAMUCC







UDO



QUICK FACTS

ROADRUNNER NOTES AND NEWS

Institution Name The University of Texas at San Antonio (UTSA)
LocationSan Antonio, Texas
Founded 1969
Enrollment
Nickname Roadrunners
School Colors Navy Blue (PMS 289), Orange (PMS 1665), White
Arena (Capacity) Convocation Center (2,650)
Year Opened 1975
Conference American Athletic Conference
PresidentT. Taylor Eighmy, Ph.D. (Tufts, 1980)
Vice President/Athletics Director Lisa Campos (Colorado State)
Athletic Department Phone 210.458.4161
Ticket Office Phone

TEAM INFORMATION

2022-23 Overall Record	
Home / Away / Neutral	8-4/ 3-12 / 2-3
Conference Record/Finish (Conference USA)	9-11/6th
Letterwinners Returning/Lost	11/3
Starters Returning/Lost	
Newcomers	5

HISTORY

First Year of Basketball 1981-82
All-Time Record (pct.)
All-Time AAC Record (pct.)0-0 (.000)
Conference Regular Season Championships
2002-03 (Southland Conference) • 2008-09 (Southland Conference)
Conference Tournament Championships
2008 (Southland) · 2009 (Southland)
NCAA Tournament Appearances/Record 2/0-2 (.000)
2008 • 2009
Last NCAA Postseason Opponent/Result 2009
Lost to No. 2 seed Baylor. 87-82 OT (March 22, 2009)

COACHING STAFF

Head CoachKaren Aston (Third season - Little Rock, 1987)
Record at UTSA (Years) 22-43 (Third season)
Career Record (Years)
Assoc. Head CoachJamie Carey (third season - Texas, 2004)
Assistant CoachesEmpress Davenport (third season - Texas, 2016)
Cameron Miles (third season - San Diego, 2004)
Dir./WBB OperationsChantel Govan (First season - UTSA, 2022)
Player DevelopmentSophia Ramos (First Season - San Diego St., 2022)
Graduate Assistant Angel Almaguer (First season - UTSA , 2022)

A) LAST TIME OUT

•The Roadrunners (2-1, 0-0 AAC) carry momentum into the contest and are looking to win their third straight after besting New Mexico State, 58-55, and Texas A&M-Corpus Christi 66-59.

•UTSA survived a road thriller on Wednesday, using a handful of stellar performances to complete a come-frombehind overtime victory.

•After scoring the first 11 points in the fourth quarter, the 'Runners erased a 15-point deficit as a freshman Aysia Proctor jumper knotted the contest ahead of a bucket for senior Kyra White that handed UTSA its first lead with 45 seconds remaining in regulation. •The squad remained hot entering the overtime period, with scores by sophomore Sidney Love, senior Elyssa Coleman, and sophomore Cheyenne Rowe putting the Roadrunners in the driver's seat and securing the victory.

•White lit up the scoreboard, dropping a game-high 18 points, while Coleman worked 14 at a 53.8% clip and Love 10.

•Sophomore Maya Linton and Rowe hauled in seven rebounds each, as freshman Idara Udo snagged six and Proctor five.

•Additionally, Love swiped three steals and tied White for the team lead in assists with five.

'RUNNERS IN THE RANKINGS • UTSA currently leads the American Athletic Conference in rebound margin, snagging 12 more than the opposition and ranking 28th nationally in offensive rebounds per game at 17.7. • They also sit 28th on the blocks per game leader board and are second in the AAC with 5.7 BPG. Individually, White has logged more minutes than any other league competitor at 37.4 MPG and ranks third, boasting a 2.0 assist/turnover ratio. • Udo is slotted fourth in the AAC with 8.7 RPG, and Coleman second with 2 BPG. FABULOUS FRESHMAN • In their first week of collegiate competition, freshmen Idara Udo and Aysia Proctor delivered stellar performances · Udo lead the AAC in rebounds per game on the first week of competition after averaging 10 rpg despite coming off the bench. • She first scored 10 points and hauled nine boards in against Arizona State before snagging 11 rebounds in a win against New Mexico State Additionally, she swiped two steals and swatter four shots, including a last-second block to secure a 58-55 victory over the Aggies. • Proctor shot 75% from the field, scoring 21 points across the games against Arizona State and New Mexico State. In addition to her offensive success, she swiped a steal and hauled in 12 rebounds off the bench. RUN IT BACK • 11 Roadrunners are back in Navy and Orange, as the team graduated Queen Ulabo, Kennedy Harrell, and Deborah Nwakamma • A star-studded cast returns with Jordyn Jenkins, Hailey Atwood, Kyra White, Sidney Love and Elyssa Coleman all slated to be back in action • Jenkins represents the reigning C-USA Player and Newcomer of the Year, while Love was an All-Freshman team selection and Coleman an All-Defensive pick • Rounding out the group, Atwood was crowned the C-USA Scholar Athlete of the Year and White an All-Texas Honorable Mention by Dave Campbell Texas Basketball •Other returnees include sophomores Alexis Parker, Siena Guttadauro, Madison Cockrell, and Maya Linton, along with seniors Kyleigh McGuire and Nissa Sam-Grant ALL ABOARD THE ASTON EXPRESS Five newcomers inked with UTSA ahead of the 2023-24 season; two entering the Alamo City via the portal and three true freshmen Notably, sophomore Chevenne Rowe transfered in from James Madison where she was crowned Sun Belt Champion after appearing in 16 games for the Dukes. · Also transferring into UTSA, junior Sarai Estupiñan has spent time with both St. Mary's (TX) and Tallahassee CC · Guards Emma Lucio and Aysia Proctor joins as well, along with forward Idara Udo INTO THE AMERICAN • The Roadrunners are set to embark on their inaugural season as a member of the American Athletic Conference • UTSA went 44-107 in the C-USA era, and last won a championship as a member of the Southland • The 'Runners were the 2002-03 SLC Regular Season Champs, and won the league again in 2008-09 • The program has won two SLC Tournaments in its history, punching its ticket to the NCAA Tournament in 2008 and 2009 2023-24 WOMEN'S BASKETBALL BOSTER

ATHLETICS COMMUNICATIONS

Associate Athletics Director/Communic	cationsKyle Stephens
Associate Director [MBB Contact]	Michael Stambaugh
Assistant Director [WBB Contact]	Ryan Smith
Assistant Director	Alma Solis
Smith's Email Address	ryan.smith2@utsa.edu
Smith's Cell Phone	
Website	goutsa.com
General Athletics X (Twitter)	@UTSAathletics
Women's Basketball X (Twitter)	@UTSAWBB
Women's Basketball Instagram	@UTSA_WBB

	2023-24 WOMEN'S BASKETBALL RUSTER										
phens	#	Name	Pos	Ht	Yr.	Hometown • High School / Previous School					
baugh	0	Elyssa Coleman	F	6-3	R-Jr2L	Houston, Texas/Atascocita HS/Texas					
Smith	1	Hailey Atwood	G	5-8	GS2L	Austin, Texas/Bowie HS/Blinn CC					
a Solis	2	Alexis Parker	G	5-9	So1L	San Antonio, Texas/Brandeis HS					
sa.edu	3	Emma Lucio	G	5-9	FrHS	Edinburg, Texas / Robert Vela HS					
	4	Siena Guttadauro	G	5-6	So2L	San Jose, Calif./Archbishop Mitty HS					
.9600	5	Madison Cockrell	G	5-4	So1L	Dallas, Texas/Bishop Lynch HS					
a.com	11	Sidney Love	G	5-8	So1L	Cibolo, Texas/Steele HS					
nletics	12	Aysia Proctor	G	5-8	FrHS	Schertz, Texas / Samuel Clemens HS					
AWBB	13	Sarai Estupiñan	G	5-5	JrTR	Cedar Park, Texas / St. Mary's (TX) / Tallahassee CC					
WBB	20	Maya Linton	F	6-0	So1L	Duncanville, Texas/Duncanville HS					
	21	Cheyenne Rowe	F	6-2	SoTR	Ajax, Ontatio / Bill Crothers Secondary School / JMU					
	22	Kyra White	G	5-9	Sr1L	Converse, Texas/Judson HS/Southern California					
	23	Kyleigh McGuire	F	5-10	Sr1L	Houston, Texas/Atascocita HS					
	25	Idara Udo	F	6-1	FrHS	Plano, Texas / Plano East HS					
	30	Nissa Sam-Grant	С	6-4	Sr1L	Marietta, Ga./Wheeler HS/Panola CC					
	32	Jordyn Jenkins	F	6-0	Sr1L	Kent, Wash./Kentridge HS/Southern California					

UTSA RECORD WHEN

FAST FACTS

	ECOND			•
Category Overall	<u>н</u> 1-0	R 1-1	N 0-0	0 2-1
Conference Non-Conference	0-0 1-0	<u>0-0</u> 1-1	0-0 0-0	0-0 2-1
Top-10 Opponents Top-25 Opponents Receiving Votes	0-0 0-0 0-0	0-0 0-0 0-0	0-0 0-0 0-0	0-0 0-0 0-0
Wear White Wear Orange Wear Navy	1-0 0-0 0-0	0-0 1-0 0-1	0-0 0-0 0-0	<u>1-0</u> <u>1-0</u> 0-1
n November n December	1-0 0-0	1-1 0-0	0-0	2-1 0-0
In January In February In March	0-0 0-0 0-0	0-0 0-0 0-0	0-0 0-0 0-0	0-0 0-0 0-0
Lead at Half Trail at Half Tied at Half	0-0 1-0	0-0	0-0	0-0
	0-0	0-0	0-0	<u>0-0</u> 1-0
Decided by 1-4 Points Decided by 5-9 Points Decided by 10+ Points	0-0 0-0	<u>1-0</u> 0-1	0-0 0-0	1-0 0-1
Scoring 80+ Scoring 70-79	0-0 0-0 0-0	0-0	0-0	0-0
Scoring 60-69 Scoring 50-59 Scoring 0-49	1-0 0-0	<u>1-0</u> 0-1 0-0	0-0 0-0 0-0	1-0 1-1 0-0
Opp. Scoring 80+	0-0	0-0	0-0	0-0
Opp. Scoring 70-79 Opp. Scoring 60-69 Opp. Scoring 50-59	0-0 0-0 1-0	0-0 0-0 1-1	0-0 0-0 0-0	0-0 0-0 2-1
Upp. Scoring U-49	0-0	0-0	0-0	0-0
FG 50% or Higher FG 40-49.9% FG 39.9% or Lower	0-0 0-0 1-0	0-0 0-0 1-1	0-0 0-0 0-0	0-0 0-0 2-1
Opp. FG 50% or Higher Opp. FG 40-49.9% Opp. FG 39.9% or Lower	0-0 0-0	0-0	0-0 0-0	0-0
	1-0	1-1	0-0	0-0 2-1
Better FG% than Opp. FG% is Equal Opp. Better FG%	1-0 0-0 0-0	0-0 0-0 1-1	0-0 0-0 0-0	<u>1-0</u> 0-0 1-1
FT 80% or Higher	0-0	0-0	0-0	0-0
FT 70-79.9% FT 69.9% or Lower	0-0 1-0	1-0 0-1	0-0 0-0	1-0 1-1
<u>Opp. FT 80% or Higher</u> <u>Opp. FT 70-79.9%</u> Opp. FT 69.9% or Lower	0-0 0-0 1-0	0-0 0-0 1-1	0-0 0-0 0-0	0-0 0-0 2-1
Better FT% than Opp. FT% is Equal Opp. Better FT%	0-0 0-0 1-0	1-0 0-0 0-1	0-0 0-0 0-0	1-0 0-0 1-1
Dutrebounding Opp. Rebounds are Equal Outrebounded by Opp.	1-0 0-0 0-0	1-1 0-0 0-0	0-0	2-1 0-0 0-0
More Assists than Opp. Assists are Equal Fewer Assists than Opp.	0-0 0-0 1-0	1-1 0-0 0-0	0-0 0-0 0-0	1-1 0-0 1-0
Fewer TO than Opp. Turnovers are Equal	<u>0-0</u> 0-0	0-0	0-0	0-0 0-0
More TO than Opp.	1-0	1-1 0-0	0-0	2-1 0-0
4+ in Double Figures 3 in Double Figures 2 in Double Figures 1 in Double Figures	0-0 0-0 1-0 0-0	1-0 0-1 0-0	0-0 0-0 0-0	1-0 1-1 0-0
Bench Scores More Bench Points are Equal	0-0	1-1 0-0	0-0	<u>1-1</u> 1-0
Opp. Bench Scores More More Fast Break Points Fast Break Points are Equal	0-0 1-0 0-0	0-0 1-0 0-0	0-0 0-0 0-0	0-0 2-0 0-0
Fewer Fast Break Points	0-0	0-1	0-0	0-1
More Points in Paint Points in Paint Equal Fewer Points in Paint	1-0 0-0 0-0	0-1 1-0 0-0	0-0 0-0 0-0	1-1 1-0 0-0
Highest Scoring Quarter 10	15 / Novem	ber 10, 20	23 vs New M	exico State
10 20 30	11, 2x / Novem 20 / N 21 / November 17, 21	ber 10, 20 ovember	23 vs New M 6, 2023 at Ar	exico State izona State
40 Lowest Scoring Quarters	21 / November 17, 2	023 dl 10	ds AQIVI-CUI	pus criristi
Lowest Scoring Quarters 10 20 30	10 / November 17, 2 10 / November 17, 2	023 at Tex 023 at Tex	as A&M-Col as A&M-Col	r <u>pus Christi</u> rpu <u>s Christi</u>
40	10 / November 17, 2 19 / Novem 13 / Novem	ber 10, 20. ber 10, 20.	23 vs New M 23 vs New M	exico State
Opponent Highest Scoring Quarters 10 20 30 10 10	24 / N	ovember	<u>6, 2023 at Ar</u> 6, 2023 at Ar	izona State
30 <u>1</u> 0 40	1, 2x / November 17, 2 15 / Noveml	023 at Tex ber 10, 20:	(as A&M-Co 23 vs New M	r <u>pus Christi</u> exico State
<u>Opponent Lowest Scoring Quarters</u> 1Q 2Q	15 / Noveml 16 / Noveml	<u>ber 10, 20</u> ber 10, 20	23 vs New M 23 vs New M	<u>exico State</u> exico State
3Q 4Q	9 / Novem 10 / November 17, 2	ber 10, 20 023 at Tex	23 vs New M 23 vs New M as A&M-Co	exico State rpus Christi
<u>Largest Halftime & Final Score</u> Half Final	26 / Noveml 66 / November 17, 2	ber 10, 20 023 at Tex	23 vs New M (as A&M-Co	<u>exico State</u> rpus Christi

Lowest Halftime & Final Score 20 / November 17, 2023 at Texas A&M-Corpus Christi 55 / November 6, 2023 at Arizona State Opponent Largest Halftime & Final Score Half 49 / November 6, 2023 at Arizona State 70 / November 6, 2023 at Arizona State Final Opponent Lowest Halftime & Final Score 31 / November 10, 2023 vs New Mexico State 55 / November 10, 2023 vs New Mexico State

#0 - ELYSSA COLEMAN

TU - LLT SSA CULEMAN 2022-23 C-USA All-Defensive Team selection...appeared in 32 games with 30 starts...averaged 9.3 ppg at a 44.6% shooting clip..logged 26.8 MPG, collecting 6.6 RPG and 57 blocks 2021-22: Played in 30 games with 18 starts...averaged 7.9 ppg and 4.9 rpg...led the team in field goals made (99) and blocked shots (38) ... named C-USA Freshman of the Week on Nov. 21 * Transferred from the University of Texas ... did not play due to injury ... part of the Elite Eight team of 2021 ... in high school, ranked No. 12 forward in the class of 2020, according to espnW ... played in 132 games and averaged 10.8 points, 8.1 rebounds, 2.1 blocks and 1.1 steals per game ... named to the TABC Class 6A All-State Team and the District 22-6A Most Valuable Player in 2020

Born on Feb. 27, 2002 ... daughter of Lorna and Quintin Coleman ... has one brother, Jacody who played football at lowa and Lamar...Pursuing a degree in sociology

#1 - HAILEY ATWOOD

2022-23; Was named the 2022-23 C-USA Scholar Athlete of the Year...C-USA All-Academic selection...2022-23 Teammate of the Year by Team IMPACT...appeared in 31 games with 20 starts...averaged 21.9 mpg, 4.1 ppg, 3.2 rpg, and 1.2 apg...shot 40.1% from the field •2021-22: Played in 27 games with 12 starts ... averaged 3.4 points and 4.3 rebounds per game

• Transferred from Blinn College ... played in 24 games as a sophomore, with 18.5 points, 7.0 rebounds and 2.7 assists per game...as a freshman earned NJCAA Academic All-America honors.. ndad Ro Schoo

Born on Dec. 27, 2000 ... daughter of Jennifer Atwood ... has two brother, Trey Thomson and Carter Lewis ... has two sisters, Avery and Aubrey Lewis

#2 - ALEXIS PARKER

22-222-23: Participated in 21 games, averaging 12.7 MPG...posted 43 points at a 38.1% clip...hauled in 27 rebounds, dishing out 14 assists and swiping 10 steals Played four years at Brandeis High School ... helped the Broncos to three playoff runs, including a fifth-round playoff appearance her sophomore season ... three-time first-team all-academic honoree, three-time first-team all-district honoree, first-team all-area member and earned all-state accolades

Born on Sept. 15, 2003 ... daughter of Cedrick and Jessica ... sister of Cedrick Jr. and London....pursuing a degree in kinesiology, with a minor in biology

#3 - EMMA LUCIO

42 - Entrink LOUD Joins the Roadrunners from Robert Vela High School in Edinburg. Texas... named the District Newcomer of the Year, Second Team All-District, and Third Team All-Valley as a freshman... earned first Team All-District and Second Team All-Valley during her sophomore year... named Co-Offensive Player of the Year, First Team All-District, All-Valley Defensive Team, All State Team, and All-City MVP as a junior..two-time district champion • Daughter of Jessica Ann Lucio and Sergio Lucio Sr..six brothers, Stephen, Charles, Edgar, Eric, Jason, and Sergio Jr..two sisters, Korina and Allison...pursuing a degree in kinesiology with the

goal to build her own fitness organization

#4 - SIENA GUTTADAURO

*** - Sichard GUT HADAND '2022-23: Logged three starts and 24 appearances in her inaugural season, averaging 12.3 MPG...scored 52 points with 18 assists and 29 rebounds 'Clubbed with the San Jose Cagers, a premier organization that dons a 90 percent winning percentage...helped the Archbishop Mity Monarchs to three WCAL Championships and two CIF Championships...2022 state numers-up...pard for the 2020 Northerm California Championship team...made 2020 State Finals but the game was canceled due to the COVID-19 pandemic - Bom on Oct. 26, 2003 ... daughter of Joe and Rosella Guttadauro ... has three brothers, Joey, Anthony and Dominic ... father played soccer at Santa Clara and brother played football at Linfield... majoring in communications with the goal of becoming a sports broadcaster

#5 - MADISON COCKRELL

#5 - MADISON COCKRELL 9202-23: Steven appearances with two starts...averaged 11.1 MPG with 3.3 PPG and 1.5 RPG...shot 39.1% from the field, including 33.3% from beyond the arc • Four-year letter winner in high school, three of which at Bishop Lynch HS under coach Andy Zhilman ... received District Defensive Player of the Year during her junior campaign ... named First * Four-year letter winner in high school, three of which at Bishop Lynch HS under coach Andy Zhilman ... received District Defensive Player of the Year during her junior campaign ... named First * Four-year letter winner in high school, three of which at Bishop Lynch HS under coach Andy Zhilman ... received District Defensive Player of the Year during her junior campaign ... named First * Four Steven 2021 and All Tournament at the 2021 State Tournament where she helped the Friars to a state championship * Born on Sept. 2, 2003 ... daughter of Miton and Daphne Cockrell ... has one brother, Dyla ... father played football at OSU and her mother played basketball and ran track at Southwestern Christian College...pursuing a degree in criminology with plans to attend law school

#11-SIDNEY LOVE 2022-23: C-USA All-Freshman Team selection...25 games played and 20 starts with 29.5 MPG...logged a team-high 29 three-pointers...shot 42.8% from the field, including 37.0% from beyond the arc...dished out 58 assists...15 double-digit scoring games • In high school was named named the 2022 Co-District MVP, a McDonald's All-American nominee and the Express-News Player of the Week all in her senior season ... four-time academic

all-district recipient, named District Defensive MVP her junior year, earned TGCA All-Star accolades and first-team all-district ... helped the team become 2020 District Champions and Co-District Champions in 2021

The Champoint is 221 is 1222 is 1222 in the control of the control business management

#12 - AYSIA PROCTOR

In 2 - Alocal product from Samuel Clemens High School, Proctor was named to the All District First Team as a freshman in 2020... earned Texas Girls Coaches' Association All-State honors and Texas Association of Basketball Coaches All-Region honors in 2021... named to the 2021-22 UIL Girls All-Region Team... named to the All-District First Team in 2022 Daughter of Tobby and Angela Proctor...father played basketball at the University of Colorado-Colorado Springs pursuing a degree in cyber security

#13 - SARAI ESTUPIÑAN

collegiate career at St. Mary's were she played in 10 games across the 2021-22 season... She averaged 2.6 ppg for the Rattlers, collecting eight steals and eight rebounds in 14.1 Deglan for compare carefy and the way a were sine payed in to games actions and 2021 22 descards and 2021 22 desca

ademic All-District honors along the way

#20 -MAYA LINTON

22 - MATA LINUM 222-23: Append in 27 games with 15.7 MPG_averaged 2.3 PPG, sinking shots at a 40.3% clip_hauled in 3.5 RPG Four-year letter winner at Duncanville High School _ helped the Panthers to a Bi-District and area title _ part of the Drive Nation 17U EYBL club team _ received Defensive Player of the Year honors _ avarded Second Yeam All-District Adamenic honors

Daughter of Rose Fiomi...four sisters, Malia and McKenna Linton, Miranda Pohlman and Michaela Martinez...majoring in business

#21 - CHEYENNE ROWE

#21 - CHYENNE HOW: Transfer from James Madison, Rowe appeared in 16 games as a freshman in the 2022-23 season...As a Duke, she averaged nine minutes and two points per game...She helped lead the team to a successful 26-8 season, winning the Sun Belt Tournament to earn an automatic bid into the NCAA Tournament + Native of Ajac, Ontario, she played for the Canada UIB National Team at the 2022 FIBA Women's Americas where she won a silver medal... high shool career included the 2019 Biosteel Girls Future MVP and Biosteel 2022 Team member..She represented Team Ontario in their UI4 and UI5 teams from 2017-19. Rowe was named First Team All-Star in U17 Canadian National Championships in 2019...She was also selected for Canadian National Assessment Camp. • Rowe is the daughter of Waine Rowe and Hilary Chung-Rowe and has one sister, Ciara.

#22 - KYRA WHITE 2022-23: Named All-Texas Honorable Mention by Dave Campbell's Texas Basketball...started 28 games for the Roadrunners, averaging 33.2 MPG...led the team with 142 assists and 4.5 APG, the second-most in C-USA_third-most steals (24), blocks (27) and rebounds (160) on the team_averaged 7.9 PPG, shooting 33.7% from the field * Transferred from the University of Southern California where she played the last three seasons _ played in 77 games with 22 starts _ scored 138 points, averaging 1.8 per game _ also posted 131 rebounds, 49 steals, 25 blocks and 127 assists _ a Converse Judson HS graduate where she was named the league MVP as a senior _ was a three-time all-state first team honoree,

10) Houding, expension of the year and work the generation of plaqueet in the set was name to a set was the set was a set w

Supersonics.

#23 - KYLEIGH MCGUIRE

2022-23: Appeared in 21 games averaging 4.4 MPG...scored 15 points with four assists, two blocks and a steal...shot 50% from the field

2021-22: Played in two games. named to the Conference USA Commissioner's Honor Roll.
Named the 2020 District 22-6A Defensive Player of the Year, 2019 Offensive player of the Year and the 2018 Most Improved Player at Atascocita HS

Born on Nov. 12, 2001 ... daughter of Elisabeth Rasheed and Rashead McGuire ... one four brothers, Rashead Jr., Angel, Christopher and Isaiah ... also has two sisters, Kemanni and Jordyn ... her stepdad ran track at TCU ... biology major.

#23 - IDARA UDO

Factor Mon Volument of the set of the set

#23 - NISSA SAM-GRANT

*2022-32: Did not appear • Transferred from Panola College ... previous played at Arkansas-Pine Bluff for two seasons ... with the Golden Lions, Sam-Grant averaged 2.8 points, 4.6 rebounds and 1.6 blocks per game where she led the team in blocks and finished in the top four in the SWAC as a freshman ... with the Ponies, the Toronto, Canada, native averaged 4.0 points, 5.0 rebounds and 1.8 blocks per game

Born on Nov. 30, 1999 ... daughter of Nigel Grant and Lisa Sam...three brothers, Tremaine, J'uel, and Kamal, one sister J'nae... majoring in multidisciplinary Studies

#23 - JORDYN JENKINS

#23_JORDYN_LENKINS • 2022-23:Conference USA Player of the Year_C-USA Newcomer of the Year_First-Team All-Conference_Became the third player in C-USA history to win all three awards and the first in 10 years_First Roadrunner to earn C-USA Player of the Year, also the first UTSA student-athlete to win four C-USA Player of the Week honors in a single season_awarded All-Texas First-Team by Dave Campbell's Texas Basketball_led the league with 659 points averaging 20.6 PPG at a 49.3% clip_G59 points sored serves as the UTSA school record_79.0% free throw shooter...7.5 PRC and 1.3 PSG_posted nine double-doubles_career-high 40 points on Feb. 20 against North Texas, cementing a trilling 68-67 overtime victory on 12-for-20 shooting and a 13-for-16 performance at het charity stripe • Transferred from the University of Southern California where she played for the last two seasons __ played in 41 games with 35 starts after missing eight games during her debut season due to injury__scored 478 points, lagding USC in scoring in the 2021-22 season with 344_also posted 236 rebounds, 36 steals, 31 blocks and 41 assists __ as a sophomore in 2021-22, Jenkins started for the Trojans, earning All Pac-12 honors and was tabbed Pac-12 Co-Most Improved Player after averaging a team-leading 14.8 points, 67 rebounds and 1.5 assists per game • Kentidone History become where a three-time all leatest for started here to approved Player after averaging a team-leading 14.8 points, 67 rebounds and 1.5 assists per game

Kentridge High School graduate where she was a three-time all-state first-team honoree ... helped her team to a 2017 state championship title and was a two-time league MVP ... averaged 21.9 points and 9.2 rebounds in her junior seasor

· Born on Jan. 16, 2002 ... daughter of Alan and Joya Jenkins ... sister of Alan Jenkins III and Taylor...studying multidisciplinary studies

SUPERLATIVES

Stat

Stat

Stat

Stat

2023-24 DOUBLE-DOUBLE TRACKER Date / Opp. Who ------2023-24 DOUBLE-DIGIT POINTS Date / Opp. Who Nov. 6 at Arizona State Udo 10 Points Nov. 6 at Arizona State Linton 10 Points Nov. 10 vs NM State Proctor 19 Points Nov. 10 vs NM State White 13 Points Nov. 15 at TAMUCC 18 Points White² Nov. 15 at TAMUCC Coleman 14 Points Nov. 15 at TAMUCC 10 Points Love 2023-24 DOUBLE-DIGIT REBOUNDS Date / Opp. Who Nov. 10 vs NM State 11 Rebounds Udo 2023-24 DOUBLE-DIGIT ASSISTS Date / Opp. Who ------

	GAME-BY-GAME STARTERS											
1	NOVEMBER	1	2	3	4	5						
6	5 AT ARIZONA STATE	LOVE	ATWOOD	WHITE	LINTON	COLEMAN						
	10 NEW MEXICO STATE	LOVE	ATWOOD	WHITE	LINTON	COLEMAN						
	15 AT TAMUCC	LOVE	PARKER	WHITE	UDO	COLEMAN						
	18 AT UT ARLINGTON											
	20 AT TEXAS TECH											
	25 AT SAM HOUSTON STAT 30 TEXAS STATE	E										
•	30 TEXAS STATE											
1	DECEMBER	1	2	3	4	5						
3	B UTEP											
	14 HOUSTON											
	17 AT OREGON											
	19 AT SEATTLE											
3	30 AT TEMPLE *											
	JANUARY	1	2	3	4	5						
	2 AT EAST CAROLINA *											
	WICHITA STATE *											
1	IO AT FAU *											
	14 CHARLOTTE *											
	16 USF *											
	21 AT UAB *											
	27 AT SMU *											
3	31 NORTH TEXAS *											
E	EBRUARY	1	2	3	4	5						
4	1 TULANE *											
1	I1 UAB *											
	I4 AT TULSA *											
	18 AT NORTH TEXAS *											
	22 TEMPLE *											
	25 FAU *											
2	28 AT MEMPHIS *											
1	MARCH	1	2	3	4	5						
2	2 AT WICHITA STATE *											
	BREAKDOWN	1	2	3	4	5						
	#0 Elyssa Coleman					3						
	#1 Hailey Atwood		2									
	#2 Alexis Parker		1									
	#3 Emma Lucio											
	#4 Siena Guttadauro											
	#5 Madison Cockrell											
	#11 Sidney Love	3										
	#12 Aysia Proctor											
	#13 Sarai Estupiñan											
	#20 Maya Linton				2							
	#21 Cheyenne Rowe											
	#22 Kyra White			3								
	#23 Kyleigh McGuire											
	#25 Idara Udo				1							
	#30 Nissa Sam-Grant											
*	#32 Jordyn Jenkins											

GAME-BY-GAME STARTERS

THE LAST TIME...

TEAM

PLAYED A RANKED TEAM vs No. 21 Middle Tennessee (W, 58-53) - 2/4/23

BEAT A RANKED TEAM vs No. 21 Middle Tennessee (W, 58-53) - 2/4/23

LOST TO A RANKED TEAM AT HOME at No. 23 Texas A&M (L, 51-77) - 12/20/21

LOST TO A RANKED TEAM ON THE ROAD at No. 23 Texas A&M (L, 51-77) - 12/20/21

PLAYED AN OVERTIME GAME at Texas A&M-Corpus Christi (W, 66-59) - 11/15/23

PLAYED A DOUBLE-OVERTIME GAME vs Nicholls (W, 73-63) - 2/19/11

PLAYED A TRIPLE-OVERTIME GAME vs FIU (L, 103-107) - 2/6/21

SCORED 100+ POINTS UTSA: 103, vs FIU - 2/6/21 Opp: 107, vs FIU - 2/6/21

SCORED 90+ POINTS UTSA: 97 vs Sul Ross State (W, 97-47) - 11/10/17 Opp: 93 at Houston (L, 89-93) - 12/19/22

SCORED LESS THAN 50 POINTS UTSA: 48, at FIU - 1/21/23 Opp: 37, vs Sul Ross State - 11/25/20

SHOT 50+ PERCENT FROM THE FIELD UTSA: 50.9% (29-67), at Louisiana Tech- 1/28/23 Opp: 56.1% (32-57), at Florida Atlantic - 2/13/21

SHOT LESS THAN 40 PERCENT FROM THE FIELD UTSA: 37.5% (24-64), at Texas A&M-Corpus Christi- 11/15/23 Opp: 39.2% (20-51), at Texas A&M-Corpus Christi- 11/15/23

SHOT LESS THAN 30 PERCENT FROM THE FIELD UTSA: 28.8% (17-59), at FIU - 1/21/23 Opp: 34.7% (17-75), vs. Rice - 2/16/23

WON BY 20+ POINTS UTSA: (21) (80-59), at Charlotte - 3/2/23 Opp: (27) (52-79), at UTEP - 2/11/23

WON BY 35+ POINTS UTSA: (43) (80-37), vs Sul Ross State - 11/25/20 Opp: (39) (41-80), at Middle Tennessee - 1/5/23

HAD 2+ 20-POINT SCORERS

UTSA: Jordyn Jenkins (25) & Sidney Love (22), at Charlotte - 3/2/23 Opp: Maya Bokunewicz (26) & Ashlee Austin (21), at Rice -3/5/22

FORCED 30+ TURNOVERS

UTSA: 30, vs Concordia Texas - 11/6/19 Opp: 36, at Houston - 12/19/22

PLAYER SCORED 40+ POINTS

UTSA: 40, Jordyn Jenkins, at North Texas - 2/20/237 Opp: 43, Keila Shelton, vs Louisiana Tech -2/7/13

SCORED 30+ POINTS UTSA: 33, Jordyn Jenkins,vs FIU - 2/25/23 Opp: 31, Acacia Hayes, at Western Kentucky - 1/7/23

RECORDED A TRIPLE-DOUBLE UTSA: Monica Gibbs (19 pts, 11 reb, 11 ast), at Texas A&M-Corpus Christi Opp: N/A

ONE PLAYER RECORDED A DOUBLE-DOUBLE UTSA: Elyssa Coleman (10 points & 11 rebounds), vs Rice -3/9/23

TWO PLAYERS RECORDED A DOUBLE-DOUBLE UTSA: Yuilyana Valcheva (25 pts & 15 reb) & Kyleigh McGuire (12 pts & 13 reb), vs FIU - 2/6/21 Opp: Janeta Rozentale (17 pts & 10 reb) & Iggy Allen (23 pts & 16 reb), at Florida Atlantic - 2/12/21

RECORDED 20+ REBOUNDS UTSA: 23, Anika Anderson, vs Sam Houston State - 2/21/09 Opp: 20, Briana Wright, vs FIU - 2/13/16

RECORDED 15+ REBOUNDS

UTSA: 15, Yuliyana Valcheva, vs FIU - 2/6/21 Opp: 16, Zakyia Weathersby, UAB - 1/1/22

TWO OR MORE PLAYERS RECORDED DOUBLE-DIGIT REBOUNDS

UTSA: Jordyn Jenkins (16) & Kyra White (13), vs No. 21 Middle Tennessee - 2/4/23 Opp: Iggy Allen (10) & Brianna Jackson (12), Old Dominion -1/13/21

RECORDED 20+ POINTS & 20+ REBOUNDS

UTSA: Ashleigh Franklin (22 pts, 22 reb), at Sam Houston State - 2/20/10 Opp: Jessica Kuster (21 pts, 21 reb), vs Rice - 12/20/11

RECORDED 10+ ASSISTS UTSA: 10, Karrington Donald, vs Rice - 1/2/21 Opp: 11, Courtney Blakely, at Middle Tennessee - 1/5/23

MADE 8+ 3-POINTERS UTSA: 8, Terrie Davis, vs Lamar - 1/12/08 Opp: N/A

MADE 7+ 3-POINTERS

UTSA: 7, Ashley Spatletta, vs UT Arlington - 2/9/13 Opp: 7, Katelyn Crosthwait, at Rice - 1/16/23

MADE 6+ 3-POINTERS

UTSA: 6, Carlie Heineman, vs Old Dominion - 1/13/18 Opp: 6, Courtney Whitson, Middle Tennessee - 12/30/21

MADE 15+ FREE THROWS

UTSA: 15, Mikayla Woods, vs Sam Houston State - 12/8/19 Opp: 18, Jennie Simms, at Old Dominion - 2/27/16

MADE 10+ FREE THROWS

UTSA: 10, Jordyn Jenkins, vs Rice -3/9/23 Opp: 11, Destiny Thurman, at UTEP - 1/23/22

RECORDED 5+ BLOCKS UTSA: 6, Elyssa Coleman, at FIU - 1/21/23 Opp: 5,Tommissha Lampkin, North Texas - 2/5/22

RECORDED 5+ STEALS UTSA: 5, Kyra White, vs Rice - 3/9/23 Opp: 5, Maria Torres, at FIU - 1/27/22

PLAYED EVERY MINUTE (REGULATIONS)

UTSA: Karrington Donald, at Southern Miss - 1/23/21 Opp: Jamaria Williams, at Florida Atlantic - 2/9/19

TWO PLAYERS PLAYED EVERY MINUTE (REGULA-TION)

UTSA: Chrystal Chidomere & Loryn Goodwin, vs Rice - 2/16/16 Opp: Courtney Blakely & Jalynn Gregory, at Middle Tennessee - 1/5/23

PLAYED EVERY MINUTE (+OT)

UTSA: Monica Gibbs, vs Baylor - 3/22/09 Opp: Destinee Rogers, at Central Arkansas - 2/11/09

PLAYED EVERY MINUTE (+20T) UTSA: Ashleigh Franklin, vs NIcholls - 2/19/11 Opp: Ricshanda Bickham & KK Babin, vs Nicholls - 2/19/11

FOULED OUT

UTSA: Elyssa Coleman & Idara Udo, at Texas A&M-Corpus Christi - 11/15/23 Opp: UTSA: Nabaweeyah McGill, at Texas A&M-Corpus Christi - 11/15/23

TWO OR MORE PLAYERS FOULED OUT

UTSA: Elyssa Coleman & Idara Udo at Texas A&M-Corpus Christi - 11/15/23 Opp: Tommisha Lampkin & Aniyah Johnson, at North Texas - 1/26/23

5 OR MORE PLAYERS SCORED IN DOUBLE DIGITS

UTSA: Jordyn Jenkins (14), Elyssa Coleman (13), Hailey Atwood (12), Kyra White (11), Deborah Nwakamma (11), vs WKU - 2/2/23 Opp: Eric Wilson (22), Sabine Lipe (13), Elina Arike (12), Avery Crouse (11), Jazion Jackson (10), at UTEP - 2/11/23

NO ONE SCORED IN DOUBLE DIGITS

UTSA: at Florida Atlantic - 1/29/22 Opp: vs Texas A&M-Kingsville –11/16/16

INTRODUCING HEAD COACH KAREN ASTON



Head Coach

Karen Aston Third Season 305-188 (20-42 UTSA)

@CoachKarenA

Karen Aston, former head coach at Texas, North Texas and Charlotte, was named the 10th head coach in program history on March 29, 2021.

Throughout her first two seasons at UTSA, Aston has compiled a 20-42 record, going 7-23 (3-14, C-USA) in her inaugural year before collecting a 58-57 overtime win over UTEP at the league's postseason tournament.

She then lead the 'Runners to a 13-19 (9-1, C-USA) campaign in the 2022-23. Her squad opened up the C-USA tournament with a thrilling 69-68 win over No. 11 seed Florida Atlantic, before besting No. 3 seed Rice 62-54 to advance to the leagues semifinals were they fell to No. 2 seed Western Kentucky.

Jordyn Jenkins had a fantastic season under Aston's tutelage, taking home 2022-23 C-USA Player of the Year, Newcomer of the Year, and First-Team All-C-USA.

Aston has been consistently recognized as one of the top coaches in the nation. She was one of four finalists for the Naismith Women's College Coach of the Year award in 2017 and was one of 10 semifinalists for the honor in 2018. Aston also earned Big 12 Coach of the Year accolades in 2017.

Aston has a career record of 305-188 [.618] which includes head coaching positions at Charlotte, North Texas and Texas. In her 13 seasons as a head coach, Aston's teams have averaged 22 wins per year and have made a combined 10 postseason appearances.

At the University of Texas, Aston led the Longhorns to a 184-83 [.689] record in eight seasons. In her final seven seasons combined at Texas, Aston's teams averaged 24.6 wins per year, making six NCAA Tournament appearances. From 2015-18, her squads made four consecutive NCAA Sweet 16 showings, marking the first time that had been accomplished at Texas since 1990. Aston also directed the 2015-16 Longhorns to the program's first NCAA Elite Eight appearance since 2003.

Aston, who also spent eight years as an assistant and associate head coach at Texas for Naismith Hall of Fame head coach Jody Conradt, stands as Texas' secondwinningest coach all-time behind Conradt's 783 victories.

Three of Aston's Texas players [Nneka Enemkpali, Imani McGee-Stafford and Ariel Atkins] were drafted by WNBA teams with McGee-Stafford [10th] and Atkins [7th] being selected as first-round picks. As a starter, Atkins helped lead the Washington Mystics to the 2019 WNBA Championship and has earned WNBA All-Defensive Team honors in each of her two seasons.

coaching career. Each of her eight teams at Texas ranked in the top-25 nationally in rebounding margin, including three years in the top-five. Her 2017-18 and 2018-19 teams ranked third in the NCAA in rebounding margin. Four of the top-eight single-season team rebounding averages in Texas history came during Aston's tenure, as did five of the topnine best seasons in field-goal percentage defense.

Aston's prowess as one of the nation's best recruiters is also well known. Five of the classes she recruited to Texas were ranked among the top-11 in the nation according to ESPN. com, including three top-five classes. Recruits Charli Collier and Joyner Holmes were both No. 2 prospects according to ESPN and were listed as the nation's top recruits by some services. Aston brought 14 McDonalds All-Americans to Texas during her eight seasons.

In a season shortened due to COVID-19, the 2019-20 Longhorns posted a 19-11 overall record and finished third in the Big 12 Conference. A season that began with offseason injuries to a number of key contributors featured some impressive accomplishments. Texas defeated three Associated Press Top-25 teams, including knocking off No. 1 Stanford, which marked the program's first win against an AP No. 1 squad since 2004. The Longhorns also won at No. 17 and previously undefeated Tennessee, and earned a road victory against No. 25 TCU. Texas led the nation in doubledoubles during the 2019-20 campaign with 31.

Aston mentored Collier, a sophomore center, to First-Team All-Big 12 Conference honors, as she was one of only six players in the league to average a double-double. Collier became the first player in program history to average more than seven defensive rebounds per game in a single season. Freshman guard Celeste Taylor was a Big 12 All-Freshman Team selection and earned three Big 12 Freshman of the Week accolades.

In 2018-19, Aston led Texas to a 23-10 overall record and a third-place showing in the Big 12 Conference with a 12-6 overall mark. The Longhorns advanced to the semifinals of the Big 12 Conference Tournament for the sixth consecutive year. It marked the sixth year in a row that the Longhorns had won 20 or more games.

Under Aston's tutelage, junior point guard Sug Sutton earned First-Team All-Big 12 Conference honors in 2018-19 and was named to the Big 12 All-Tournament Team. She led the Longhorns in scoring [12.7 points per game], assists per game [5.4] and steals per game [1.3]. Sutton scored in double figures 23 times, including four 20-point performances, and her 178 assists on the year marked the seventh-most in a single-season in school history. She was the conference's best all-around point guard as a junior.

In 2017-18, Aston led the Longhorns to a 28-7 overall record and a second-place finish in the Big 12 Conference with a 15-3 overall mark. Texas advanced to the championship game of the Big 12 Conference Tournament for the third time in four years. It marked the fourth year in a row that the Longhorns had won 24 or more games.

For the third time in four seasons, Aston had one of her players selected in the WNBA Draft in 2018. Atkins was chosen with the No. 7 pick by the Washington Mystics, making her the third-highest draft pick in Texas history.

Defense has been a staple of Aston's teams her entire

Under Aston's direction, Atkins and fellow senior Brooke McCarty concluded their decorated Texas careers in 2017-

The Aston File

HEAD COACHING EXPERIENCE

2021- Present: Head Coach, UTSA 2012-2020: Head Coach, Texas 2011-12: Head Coach. North Texas 2007-11: Head Coach, Charlotte 2006-07: Associate Head Coach, Baylor 2000-06: Associate Head Coach, Texas 1998-00: Assistant Coach. Texas 1996-98: Assistant Coach, North Texas 1994-96: Assistant Coach, Baylor 1993-94: Head Coach, Fort Smith Northside (HS) 1988-93: Head Coach, Vilonia High School

COLLEGIATE HEAD COACHING RECORD Overall: 307-189 (.619) UTSA: 22-43 (.323)

18. It marked the end of an impressive four-year span that four NCAA Tournament appearances, four NCAA Sweet 16 Big 12 Conference second-place finishes. Aston was a 27 wins in 2010-11. semifinalist for the Naismith Coach of the Year award.

Aston was named the Big 12 Conference Coach of the Year in 2016-17, as the Longhorns swept the league's annual Brianna Taylor was selected as the Big 12 Defensive Player Aston's squad advanced to the WNIT Final Four. of the Year and Holmes earned Big 12 Freshman of the Year accolades. Aston was one of four finalists nationally for the While on Conradt's Texas staff from 1998-2006, Aston helped Naismith Coach of the Year honor.

Longhorns recorded seven victories against ranked foes. two seasons. Texas won 14 consecutive games to start Big 12 Conference play, which marked the best start to the Big 12 schedule in school history. The Longhorns charted a 15-3 record in Big 12 play to finish second in the conference for the second including seven McDonald's High School All-Americans and consecutive year.

school's most victories since the 1987-88 season, and tied the school record for most Big 12 Conference wins [15] in a single season. Texas hosted the NCAA First and Second Rounds for the first time since 2010 and advanced to the NCAA Elite Eight for the first time since 2003. The Longhorns start in program history.

McGee-Stafford, a senior center, was named an honorable Following Aston's initial stint on the Forty Acres, she was 2015-16, and became the first player in program history to and reached the second round of the NCAA Tournament. reach the combined milestone of 1,000 career points, 1,000 career rebounds and 200 career blocks. McGee-Stafford Before entering the collegiate coaching ranks, Aston was was the fourth player in school history to be drafted in the recognized as one of the top high school coaches in the nation. first round of the WNBA Draft, going to the Chicago Sky with

the 10th overall pick.

The 2014-15 Longhorns began the season on a 13-game winning streak and capped the year with a run to the NCAA Sweet 16. Texas finished with a 24-11 overall record and advanced to the championship game of the Big 12 Tournament for the first time since 2004. The Longhorns won nine of their last 12 games and posted what were then their most wins in more than a decade. Enemkpali was selected by the Seattle Storm in the third round of the 2015 WNBA Draft.

In 2013-14, Texas began a steady incline that included five wins against ranked opponents, a third-place finish in the Big 12 standings, a 10-win improvement from the previous season, and winning a game in the NCAA Tournament for the first time since 2008. UT's tie for third place in the Big 12 was its highest league finish since 2005.

Aston returned to the Forty Acres in 2012 after five years of experience reviving the women's basketball programs at the University of North Carolina at Charlotte and the University of North Texas.

Aston tripled the Mean Green's victory total in one season, as UNT went 15-16 during the 2011-12 season under her saw the Longhorns post a 108-32 [.771] overall record, direction after winning just five games the previous year. At Charlotte, Aston led the program to record-breaking heights, appearances, one NCAA Elite Eight appearance and three with 86 victories in four seasons, including a school-record

Aston led the 49ers to four consecutive postseason appearances and the 2009 Atlantic 10 Tournament Championship en route to the school's second ever NCAA honors. McCarty was named the Big 12 Player of the Year, Tournament appearance. In her final season at Charlotte,

the Longhorns post a 173-83 [.676] record during that span, with seven NCAA Tournament appearances, two trips to the The Longhorns recorded a 25-9 overall record during the Sweet 16 and a march to the 2003 Final Four. The Longhorns 2016-17 campaign. Texas strung together a 19-game also captured the 2003 Big 12 regular-season and tournament winning streak during the course of the season, which titles, and UT shared the 2004 Big 12 regular-season title. ranks tied for the 10th-longest spree in program history. Aston was promoted from assistant coach to associate head With a rigorous slate that featured 14 top-25 opponents, the coach in July of 2000 after serving as an assistant coach for

seven WBCA/Nike All-Americans. Two of those high school All-Americans - Tiffany Jackson and Erika Arriaran - were In 2015-16, Aston led Texas to an historic season. The named National High School Players of the Year. All eight of Longhorns posted a 31-5 overall record, which marked the the recruiting classes Aston attracted were nationally ranked, including the No. 1 class in the nation in 2005-06.

Aston first came to Austin in 1998 from the University of North Texas, where she served as an assistant coach for two opened the year with a 16-0 record, marking the third-best Aston was an assistant coach at Baylor for two seasons seasons [1996-98]. Prior to joining the North Texas staff, [1994-96].

mention All-America selection from both the Associated named associate head coach at Baylor during the 2006-07 Press and the Women's Basketball Coaches Association in season. With Aston on board, the Lady Bears won 26 games

INTRODUCING HEAD COACH KAREN ASTON

She coached five years at Vilonia High School [1988-93] in Vilonia, Ark., and one year at Fort Smith Northside [1993-94] in Fort Smith, Ark. She guided Fort Smith Northside to a 24-10 record and a fifth-place finish in Class 4A. For her efforts, she was named the Arkansas Northwest Region Coach of the Year.

While at Vilonia, Aston was not only the head basketball coach but also the head cross country and track coach. In 1992-93, she was named the Arkansas Basketball Coach of the Year after leading Vilonia to a 36-1 record and a Class 2A State Championship. Aston's cross country teams also claimed back-to-back state titles in 1991 and 1992.

A native of Benton, Ark., Aston was a two-time first-team allstate selection at Bryant High School. She capped her high school career by leading Bryant to the 1982 Arkansas Class 4A State Championship. Aston earned a bachelor of arts degree in physical education from Little Rock in 1987. She played two seasons of basketball at UALR after transferring from Ouachita Baptist.

In 2019, Aston was inducted into the Trojan Athletics Hall of Fame at the University of Arkansas at Little Rock and the Bryant [Ark.] High School Athletic Hall of Honor.



Aston alongside 2022-23 C--USA Player of the Year Jordyn Jenkins



UTSA ROADRUNNER WOMEN'S BASKETBALL NOTES • PAGE 8

2023-24 UTSA WOMEN'S BASKETBALL ROSTER



ELYSSA COLEMAN R-JR • F • 6-3 HOUSTON, TEXAS



HAILEY ATWOOD GS•G•5-8 Austin, texas



ALEXIS PARKER SO •G •5-9 San Antonio, Texas



EMMA LUCIO FR•G•5-9 EDINBURG, TEXAS



SIENA GUTTADAURO SO • G • 5-6 San Jose, California



MADISON COCKRELL SO • G • 5-4 DALLAS, TEXAS



SO • G • 5-8 CIBOLO, TEXAS



AYSIA PROCTOR FR • G • 5-8 Schertz, texas



SARAI ESTUPIÑAN JR • G • 5-5 CEDAR PARK, TEXAS



MAYA LINTON SO • F • 5-11 DUNCANVILLE, TEXAS



CHEYENNE ROWE SO • F • 6-2 AJAX, ONTARIO, CANADA



SR • G • 5-9 SAN ANTONIO, TEXAS



KYLEIGH MCGUIRE SR•F•5-11 Houston, Texas



A SAM-GRANT

NISSA SAM-GRANT SR • C • 6-4 TORONTO, ONTARIO,



ROSTER ANALYSIS

						ROSTER				
<u>#</u>	NAME	POS	HT	YR.	EXF					
0	Elyssa Coleman	F	6-3	R-Jr.	2L					
1	Hailey Atwood	G	5-8	GS.	2L	Austin, Texas/Bowie HS/Blinn CC				
2	Alexis Parker	G	5-9	So.	1L	San Antonio, Texas/Brandeis HS				
3	Emma Lucio	G	5-9	Fr.	HS	5				
4	Siena Guttadauro	G	5-6	So.	2L	San Jose, Calif./Archbishop Mitty HS				
5	Madison Cockrell	G	5-4	So.	1L	Dallas, Texas/Bishop Lynch HS				
11	Sidney Love	G	5-8	So.	1L	Cibolo, Texas/Steele HS				
12										
13	Sarai Estupiñan	G	5-5	Jr.	TR					
20	Maya Linton	F	6-0	So.	1L	Duncanville, Texas/Duncanville HS				
21	Cheyenne Rowe	F	6-2	So.	TR					
22	Kyra White	G	5-9	Sr.	1L	Converse, Texas/Judson HS/Southern California				
23	Kyleigh McGuire	F	5-10	Sr.	3L	Houston, Texas/Atascocita HS				
25	Idara Udo	F	6-1	Fr.	HS					
30	Nissa Sam-Grant	С	6-4	Sr.	1L	Marietta, Ga./Wheeler HS/Panola CC				
32	Jordyn Jenkins	F	6-0	Sr.	1L	Kent, Wash./Kentridge HS/Southern California				
			A	LPHABE	TICA	L ROSTER				
#	NAME	POS	HT	YR.	EXF					
1	Hailey Atwood	G	5-8	GS.	2L	Austin, Texas/Bowie HS/Blinn CC				
5	Madison Cockrell	G	5-4	So.	1L	Dallas, Texas/Bishop Lynch HS				
0 Elyssa Coleman F 6-3 R-Jr. 2L						Houston, Texas/Atascocita HS/Texas				
13 Sarai Estupiñan G 5-5 Jr. TR						Cedar Park, Texas / St. Mary's (TX) / Tallahassee CC				
					2L					
						Kent, Wash./Kentridge HS/Southern California				
20	Maya Linton	F	6-0	So.	1L Duncanville, Texas/Duncanv					
11	Sidney Love	G	5-8	So.	1L Cibolo, Texas/S					
3	Emma Lucio	G	5-9	Fr.	HS	Edinburg, Texas / Robert Vela HS				
23	Kyleigh McGuire	F	5-10	Sr.	3L	Houston, Texas/Atascocita HS				
2	Alexis Parker	G	5-9	So.	1L	San Antonio, Texas/Brandeis HS				
12	Aysia Proctor	G	5-8	Fr.	HS	,				
21	Cheyenne Rowe	F	6-2	So.	TR	Ajax, Ontatio / Bill Crothers Secondary School / JMU				
30	Nissa Sam-Grant	С	6-4	Sr.	1L	Marietta, Ga./Wheeler HS/Panol				
25	Idara Udo	F	6-1	Fr.	HS	Plano, Texas / Plano East HS				
22	Kyra White	G	5-9	Sr.	1L	Converse, Texas/Judson HS/Southern California				
	ROSTER B	REAKDOWN			-'-P	RONUNCIATION GUIDE FIRST LAST				
BY CLA	ASS				١N	Elyssa Coleman alyssa				
Gradua	ite Student (1) (4)	lonking McGuir	o Som-(Atwoo Grant Whit	d ¦ 4	Siena Guttadauro Goo-tuh-DAR (like far)-roh				
Junior	(2)		Colemar	n. Estupiña	n . ''	2 Aysia Proctor Asia				
Sophor	more (6) Love, Parker	, Guttadauro, Co	ockrell, L	inton, Row	e i li	3 Sarai Estupiñan eh-stew-pin-yawn				
Freshm	nan (3)		Lucio, F	Proctor, Ud	0 ¦ 2	2 Kyra White KEER-uh				
BY POS	SITION				1	0 Nissa Sam-Grant NEE-suh Visit goutsa.com/wbbnames to listen to audio pronunciations				
Guard	(9)Atwood, Parker, Gutta	adauro, Cockrell	, Love, W	hite, Lucio), !	visit goulsa.com/wbbhames to listen to audio pronunciations				
	d (6) Coleman, J	lanking Lldg Do	. Procto	r, Estupiña	n F -	ead Coach: Karen Aston (Third season • Little Rock, 1987)				
Center	(1)	elikilis, udo, ro	we, Linto	Sam-Grar	nt i 🗥	Associate Head Coach: Jamie Carey (Third season • Texas, 2004)				
					I AS	Assistant Coach: Empress Davenport (Third season • Texas, 2016)				
BY STA			alust	inter to t		ssistant Coach: Cameron Miles (Third season • San Diego, 2013) irretor of Operations: Chantel Govan (First season • UTSA, 2022)				
iexas ((12)Atwood, Estupiñan, McG	Love, White, Co	Ido Par	inton, Luci ker Procto	0 U 0 10	 I Director of Operations: Chantel Govan (First season • UTSA, 2022) Athletic Trainer: Tam-Anh Nguyen (First season • Texas, 2019) 				
Ontario	o, Canada (2)		Rowe,	Sam-Grar	nt ' Di	¹ Director of Basketball Performance: Carl Austin III (Third season • UTSA, 2018)				
Califor	nia (1)			Guttadaur	o'Pl	Player Development Coordinator: Sophia Ramos (First season • San Diego State, 2022)				
Washir	igton (1)			Jenkin	IS I GI	raduate Assistant: Angel Almaguer (First Season • UTSA 2022)				

2023-24 COMBINED STATS

Game Records	Score by Periods										
Record	Overall	Home	Away	Neutral	Team	1st	2nd	3rd	4th	ОТ	тот
ALL GAMES	2-1	1-0	1-1	0-0	UTSA	27	22	E1	46	12	179
CONFERENCE	0-0	0-0	0-0	0-0	UISA	57	52	51	-	12	-
NON-CONFERENCE	2-1	1-0	1-1	0-0	Opponents	56	57	29	36	6	184

Team Box Score

No	Player				Tot	al	3-Poir	nt	F-Th	row		Reb	ound	5								
NO.	Flayer	GP-GS	MIN	AVG	FG-FGA	FG%	3FG-3FGA	3FG%	FT-FTA	FT%	OFF	DEF	тот	AVG	PF	DQ	Α	то	BLK	STL	PTS	AVG
22	WHITE, Kyra	3-3	112:10	37.4	12-39	.308	6-16	.375	9-14	.643	5	11	16	5.3	4	0	12	6	4	5	39	13.0
12	PROCTOR, Aysia	3-0	62:23	20.8	12-21	.571	2-8	.250	2-4	.500	5	12	17	5.7	3	0	2	7	1	2	28	9.3
11	LOVE, Sidney	3-3	96:14	32.1	8-25	.320	0-7	.000	8-9	.889	2	7	9	3.0	7	0	9	11	0	6	24	8.0
0	COLEMAN, Elyssa	3-3	65:36	21.9	10-28	.357	0-1	.000	1-1	1.000	4	9	13	4.3	12	2	0	9	6	2	21	7.0
20	LINTON, Maya	3-2	59:45	19.9	7-16	.438	0-2	.000	5-5	1.000	9	8	17	5.7	13	2	0	4	0	6	19	6.3
4	GUTTADAURO, Siena	2-0	27:46	13.9	3-10	.300	3-10	.300	1-2	.500	0	0	0	0.0	3	0	3	2	0	0	10	5.0
21	ROWE, Cheyenne	3-0	38:19	12.8	4-7	.571	0-0	.000	6-9	.667	10	7	17	5.7	4	0	1	0	0	0	14	4.7
25	UDO, Idara	3-1	58:33	19.5	6-15	.400	0-0	.000	2-10	.200	10	16	26	8.7	10	1	2	4	5	2	14	4.7
23	MCGUIRE, Kyleigh	1-0	07:25	7.4	1-1	1.000	0-0	.000	0-0	.000	0	1	1	1.0	1	0	1	1	0	0	2	2.0
30	SAM-GRANT, Nissa	2-0	04:27	2.2	1-1	1.000	0-0	.000	0-0	.000	0	1	1	0.5	2	0	0	0	1	0	2	1.0
2	PARKER, Alexis	3-1	34:20	11.4	1-6	.167	0-3	.000	1-6	.167	0	2	2	0.7	1	0	3	3	0	1	3	1.0
5	COCKRELL, Madison	3-0	18:49	6.3	1-6	.167	0-1	.000	1-1	1.000	2	4	6	2.0	2	0	1	3	0	2	3	1.0
1	ATWOOD, Hailey	3-2	39:12	13.1	0-5	.000	0-1	.000	0-0	.000	1	1	2	0.7	7	0	0	6	0	0	0	0.0
Теа	im										5	5	10					1				
Tot	al	3	625		66-180	.367	11-49	.224	36-61	.590	53	84	137	45.7	69	5	34	57	17	26	179	59.7
Op	ponents	3	625		61-163	.374	18-57	.316	44-80	.550	34	67	101	33.7	64	1	31	45	8	27	184	61.3

Team Statistics

	UTSA	OPP
Scoring	179	184
Points per game	59.7	61.3
Scoring margin	-1.7	-
Field goals-att	66-180	61-163
Field goal pct	.367	.374
3 point fg-att	11-49	18-57
3-point FG pct	.224	.316
3-pt FG made per game	3.7	6.0
Free throws-att	36-61	44-80
Free throw pct	.590	.550
F-Throws made per game	12.0	14.7
Rebounds	137	101
Rebounds per game	45.7	33.7
Rebounding margin	+12.0	-
Assists	34	31
Assists per game	11.3	10.3
Turnovers	57	45
Turnovers per game	19.0	15.0
Turnover margin	-4.0	-
Assist/turnover ratio	0.6	0.7
Steals	26	27
Steals per game	8.7	9.0
Blocks	17	8
Blocks per game	5.7	2.7
Winning streak	2	-
Home win streak	1	-
Attendance	712	1600
Home games-Avg/Game	1-712	2-800
Neutral site-Avg/Game	-	0-0

Team Results

Date	Opponent		Score	Att.
11/06/2023	at Arizona St.	L	55-70	821
11/10/2023	New Mexico St.	W	58-55	712
11/15/2023	at A&M-Corpus Christi	Wot	66-59	779

2023-24 NCAA RANKING SUMMARY

Statistic		Conference	Value Natio	onal Leader	Value	Conference Leader	Value
	Rank	Rank				Leader	
Assist/Turnover Ratio (348 ranked)	260	12	0.60 Colora	ado St.	2.63	UAB	1.63
Assists Per Game (347 ranked)	235	11	11.3 South	n Carolina	29.7	SMU	20.0
Bench Points Per Game (348 ranked)	104	7	24.7 Jacks	on St.	66.5	South Fla.	34.5
Blocks Per Game (347 ranked)	28	2	5.7 South	n Carolina	10.3	South Fla.	6.0
Field Goal Percentage (348 ranked)	264	13	36.7 Michię	gan St.	57.4	SMU	50.6
Field Goal Percentage Defense (348 ranked)	129	9	37.4 Nebra	aska	23.5	North Texas	28.4
Fouls Per Game (347 ranked)	323	12	23.0 Syrac	use	8.0	SMU	11.7
Free Throw Attempts Per Game (348 ranked)	116	9	20.33 North	Texas	37.00	North Texas	37.00
Free Throw Percentage (348 ranked)	310	14	59.0 Wyom	ning	91.7	Tulane	78.1
Free Throws Made Per Game (347 ranked)	176	11	12.00 North	Texas	25.75	North Texas	25.75
Rebound Margin (348 ranked)	46	1	12.0 Stanfo Jacks	ord on St.	28.0 28.0	UTSA	12.0
Rebounds (Defensive) Per Game (348 ranked)	103	5	28.0 NC Stanfo		38.0 38.0	North Texas	34.8
Rebounds (Offensive) Per Game (348 ranked)	28	2		tal Carolina outhern	23.0 23.0	Memphis	20.0
Rebounds Per Game (348 ranked)	43	2	45.67 Ga. S	outhern	58.00	North Texas	46.50
Scoring Defense (348 ranked)	136	10	61.3 Missis	ssippi St.	39.8	East Carolina	42.3
Scoring Margin (348 ranked)	222	13	-1.7 Jacks	on St.	66.0	East Carolina	32.0
Scoring Offense (348 ranked)	259	14	59.7 Jacks	on St.	109.0	North Texas	83.2
Steals Per Game (348 ranked)	160	10	8.7 East (Carolina	21.3	East Carolina	21.3
Three Point Attempts Per Game (348 ranked)	267	13	16.3 Utah		36.3	Tulane	25.3
Three Point Percentage (348 ranked)	295	14	22.4 Michig	gan St.	52.2	SMU	42.2
Three Point Percentage Defense (348 ranked)	214	12	31.6 Young	gstown St.	14.7	North Texas	19.4
Three Pointers Per Game (348 ranked)	299	14	3.7 Utah		13.3	Tulane	9.0
Turnover Margin (348 ranked)	281	14	-4.00 East (Carolina	18.00	East Carolina	18.00
Turnovers Forced Per Game (348 ranked)	257	11	15.00 East 0	Carolina	36.00	East Carolina	36.00
Statistic Player	National Conferent Rank Rar	vanie Na	tional Leader	Value	Conference Leader	1	Value

Statistic	Player	Rank	Rank	Value National Leader	Value	Leader	Value
Assist/Turnover Ratio (248 ranked)	Kyra White	161	3	2.00 Nika Muhl, UConn Olivia Mullins, James Madison	16.00 16.00	Devyn Scott, Fla. Atlantic	10.00
Assists (117 ranked)				Raven Johnson, South Carolina Caroline Lau, Northwestern	32 32	Tamia Jones, SMU	19
Assists Per Game (245 ranked)	Kyra White	144	7	4.0 Raven Johnson, South Carolina Caroline Lau, Northwestern	10.7 10.7	Denim DeShields, UAB	6.5
Blocks (141 ranked)	Elyssa Coleman Idara Udo Kyra White	55 88 141	3 8 13	6 Lucy Cochrane, Portland 5 4	14	Amirah Abdur-Rahim, SMU Emma Johansson, South Fla.	. 8 8
Blocks Per Game (234 ranked)	Elyssa Coleman Idara Udo Kyra White	51 80 153	2 5 12	2.00 Brooklyn Meyer, South Dakota St. 1.67 1.33	4.50	Amirah Abdur-Rahim, SMU	2.67
Double Doubles (9 ranked)				8 players tied	3	DesiRay Kernal, North Texas	2
Field Goal Attempts (145 ranked)				Caitlin Clark, Iowa	93	Danae McNeal, East Carolina	a 59
Field Goal Percentage (250 ranked)				Breya Cunningham, Arizona Taylor Thierry, Ohio St.	83.3 83.3	Mia Moore, UAB	73.9
Field Goals (117 ranked)				Caitlin Clark, Iowa	39	Temira Poindexter, Tulsa	27
Free Throw Attempts (134 ranked)				Caitlin Clark, Iowa	37	DesiRay Kernal, North Texas	35
Free Throw Percentage (244 ranked)	Sidney Love	104	6	88.9 42 players tied	100.0	Tracey Bershers, UAB	100.0
Free Throws (150 ranked)				DesiRay Kernal, North Texas	31	DesiRay Kernal, North Texas	31
Minutes Per Game (150 ranked)	Kyra White	22	1	37.39 Carmen Yanez, UMBC	40.45	Kyra White, UTSA	37.39
Points (184 ranked)				Caitlin Clark, Iowa	120	Temira Poindexter, Tulsa	70
Points Per Game (237 ranked)				Destiny Leo, Cleveland St.	33.0	Aniya Hubbard, Fla. Atlantic	26.0
Rebounds (149 ranked)	Idara Udo	149	7	26 Sierra McCullough, Eastern Ky.	47	DesiRay Kernal, North Texas	34
Rebounds (Defensive) Per Game (27 ranked)			Saylor Poffenbarger, Arkansas	12.0	Hadley Periman, Tulsa	7.7
Rebounds (Offensive) Per Game (25 ranked)				Alancia Ramsey, Coastal Carolina	8.0	Amiya Joyner, East Carolina	5.3
Rebounds Per Game (234 ranked)	Idara Udo	111	4	8.7 Lauren Gustin, BYU	14.7	Hadley Periman, Tulsa	9.7
Steals (101 ranked)				Hannah Hidalgo, Notre Dame	21	Danae McNeal, East Carolina	a 14
Steals Per Game (245 ranked)	Maya Linton Sidney Love	245 245	13 13	2.00 Hannah Hidalgo, Notre Dame 2.00	7.00	Danae McNeal, East Carolina	4.67
Three Point Attempts (145 ranked)				Caitlin Clark, Iowa	46	Vittoria Blasigh, South Fla.	29
Three Point Percentage (240 ranked)	Kyra White	208	10	37.5 Kennedy Igo, Northern Ky. Olivia Brown, Valparaiso	100.0 100.0	Mady Cartwright, Tulsa	58.3
Three Pointers (140 ranked)				Madison Conner, TCU	19	Vittoria Blasigh, South Fla.	13
Three Pointers Per Game (191 ranked)	Kyra White	191	11	2.00 Morgan Sieper, Southern Miss.	5.00	Madison Griggs, Memphis	3.67
Triple Doubles (1 ranked)				Caitlin Clark, Iowa Katlyn Gilbert, DePaul	1		



0

..........

ELYSSA COLEMAN

Redshirt Junior • Forward • 6-3 • Houston, Texas • Atascocita HS • Texas

Colem	an's Career and 2023-24 Ga	ime Highs
Career / Last	Category	2023-24 / Last
21/ March 8 2022 vs UTEP	Points	14 / November 15, 2023 at Texas A&M-Corpus Christi
12, 2x /November 16, 2022 at TCU	Rebounds	
3 / December 19, 2022	Assists	N/A
2, 6x / March 10, 2022 vs Western Kentucky	Steals	1, 2x / November 15, 2023 at Texas A&M-Corpus Christi
6 / January 21, 2023 at FIU	Blocks	
10 / March 8 2022 vs UTEP	FG Made	
18 / March 8 2022 vs UTEP	FG Attempted	13 / November 15, 2023 at Texas A&M-Corpus Christi
1, 7x / March 10, 2022 vs Western Kentucky	3PT Made	N/A
3 / February 5, 2022 vs North Texas	3PT Attempted	
7 /March 10, 2022 vs Western Kentucky	FT Made	
10 / March 10, 2022 vs Western Kentucky	FT Attempted	
38 / March 10, 2022 vs Western Kentucky	Minutes	29 / November 15, 2023 at Texas A&M-Corpus Christi
•••••••••••••••••••••••••••••••••••••••	•••••••••••••••••••••••••••••••••••••••	••••••••••••••••••••••••••••••••••••

#0 COLEMAN, Elyssa

2023-24 STATISTICS

				Tota	al	3-Point	ers	Free t	hrows	I	Rebo	und	5							
Opponent	Date	GS	MIN	FG-FGA	РСТ	3FG-3FGA	РСТ	FT-FTA	РСТ	OFF	DEF	тот	AVG	PF	AT	O BI	LK S	TL P	TS A'	/G
at Arizona St.	11/06/2023	*	10:23	0-6	.000	0-0	.000	0-0	.000	1	1	2	2.0	5	0	2	1	0	0 0	.0
New Mexico St.	11/10/2023	*	26:06	3-9	.333	0-1	.000	1-1	1.000	2	5	7	4.5	2	0	4	4	1	7 3	.5
at A&M-Corpus Christi	11/15/2023	*	29:07	7-13	.538	0-0	.000	0-0	.000	1	3	4	4.3	5	0	3	1	1 1	14 7	.0
Totals		3	65:36	10-28	.357	0-1	.000	1-1	1.000	4	9	13	4.3	12	0	9	6	2 2	21 7	.0

Player Averages

Games Played	Minutes/ game	Points/ game	FG Pct	3FG Pct	FT Pct	Rebounds/ game	Assists/ game	Turnovers/ game	Assist/Turnover ratio	Steals/ game	Blocks/ game
3	21.9	7.0	35.7	0.0	100.0	4.3	0.0	3.0	0.0	0.7	2.0



Graduate Student • Guard • 5-8 • Austin, Texas • James Bowie HS • Blinn College Atwood's NCAA Career and 2023-24 Game Highs Career / Last 2023-24 / Last 13 / February 25, 2023 vs FIU Points N/A 8, 2x / February 17, 2022 vs Southern Miss Rebounds 1 / November 10, 2023 vs New Mexico State 5 / February 23, 2023 vs Florida Atlantic Assists N/A 3, 2x / February 23, 2023 vs Florida Atlantic Steals N/A 1, 10x / March 10, 2022 vs Western Kentucky Blocks N/A 1, 2 / February 25, 2023 vs FIU FG Attempted 2 / November 10, 2023 vs New Mexico State 2, 2x / February 25, 2023 vs FIU SPT Made N/A 2, 2x / February 25, 2023 vs FIU 3PT Attempted 1 / November 10, 2023 vs New Mexico State 2, 10x / February 11, 2023 vs UTEP FT Made N/A 3, 2x / February 23, 2023 vs FIU SPT Made N/A 3, 2x / February 25, 2023 vs FIU SPT Attempted 1 / November 10, 2023 vs New Mexico State 2, 10x / February 25, 2023 vs FIU SPT Attempted N/A 3, 2x / February 23, 2023 vs Florida Atlantic FT Attempted N/A</td

HAILEY ATWOOD

2023-24 STATISTICS

				Tota	al	3-Pointe	ers	Free th	rows		Rebo	unds					
Opponent	Date	GS	MIN	FG-FGA	РСТ	3FG-3FGA	РСТ	FT-FTA	РСТ	OFF	DEF	TOT AVO	iPF	ΑΤ	O BLK	STL	PTS AVG
at Arizona St.	11/06/2023	*	16:39	0-2	.000	0-0	.000	0-0	.000	1	0	1 1.0	2	0	3 0	0	0 0.0
New Mexico St.	11/10/2023	*	19:46	0-2	.000	0-1	.000	0-0	.000	0	1	1 1.0	2	0	2 0	0	0 0.0
at A&M-Corpus Christi	11/15/2023		02:47	0-1	.000	0-0	.000	0-0	.000	0	0	0 0.7	3	0	1 0	0	0 0.0
Totals		2	39:12	0-5	.000	0-1	.000	0-0	.000	1	1	2 0.7	7	0	60	0	0.0

Player Averages

Games	Minutes/	Points/	FG	3FG	FT	Rebounds/	Assists/	Turnovers/	Assist/Turnover	Steals/	Blocks/
Played	game	game	Pct	Pct	Pct	game	game	game	ratio	game	game
3	13.1	0.0	0.0	0.0	0.0	0.7	0.0	2.0	0.0	0.0	0.0

Parker's Career and 2023-24 Game Highs Category

ALEXIS PARKER

2023-24 / Last



2

#2 PARKER, Alexis


2023-24 STATISTICS

				Tota	al	3-Pointe	ers	Free th	rows	I	Rebo	unds							
Opponent	Date	GS	MIN	FG-FGA	РСТ	3FG-3FGA	РСТ	FT-FTA	РСТ	OFF	DEF	тот	AVG	PF	ΑΤΟ) BLK	STL	PTS /	AVG
at Arizona St.	11/06/2023		08:26	1-3	.333	0-1	.000	1-4	.250	0	0	0	0.0	0	0 1	. 0	0	3	3.0
New Mexico St.	11/10/2023		06:30	0-0	.000	0-0	.000	0-2	.000	0	0	0	0.0	0	0 0	0 0	0	0	1.5
at A&M-Corpus Christi	11/15/2023	*	19:24	0-3	.000	0-2	.000	0-0	.000	0	2	2	0.7	1	3 2	0	1	0	1.0
Totals		1	34:20	1-6	.167	0-3	.000	1-6	.167	0	2	2	0.7	1	3 3	0	1	3	1.0

Player Averages

Games Played	Minutes/ game	Points/ game	FG Pct	3FG Pct	FT Pct	Rebounds/ game	Assists/ game	Turnovers/ game	Assist/Turnover ratio	Steals/ game	Blocks/ game
3	11.4	1.0	16.7	0.0	16.7	0.7	1.0	1.0	1.0	0.3	0.0

.....



3


.....

EMMA LUCIO

Freshman • Guard • 5-9 • Edinburg, Texas • Robert Vela HS

		Lucio's Career and 2023-24 Game Highs	
C	areer / Last	Category	2023-24 / Last
N	/Α	Points	N/A
N	/Α	Rebounds	N/A
N	/Α	Assists	N/A
N	/Α	Ctople	N/A
N	/Α	Blocks	N/A
N	/Α	FG Made	N/A
N	/Α	FG Attempted	N/A
N N	/Α	3PT Made	N/A
N	/Α		N/A
N	/Α	FT Made	N/A
N	/Α		N/A
N	/Α	Minutes	N/A

HAS YET TO APPEAR IN THE 2023-24 SEASON



4

.....

SIENA GUTTADAURO

Sophomore • Guard • 5-6 • San Jose, California • Archbishop Mitty HS

Guttada	uro's Career and 2023-24 G	ame Highs
Career / Last	Category	2023-24 / Last
11 / Novermber 16, 2022 at TCU	Points	6 / November 15, 2023 at Texas A&M-Corpus Christi
4 / February 11, 2023 vs UTEP	Rebounds	N/A
3, 3x / November 6, 2023 at Arizona State	Assists	
1, 9x / February 23 at Florida Atlantic	Steals	N/A
1 / February 2, 2023 vs Western Kentucky	Blocks	N/A
4 / November 16, 2022 at TCU	FG Made	2 / November 15, 2023 at Texas A&M-Corpus Christi
8 / February 11, 2023 vs UTEP	FG Attempted	
3, 2x / December 31, 2022 vs UAB	3PT Made	2 / November 15, 2023 at Texas A&M-Corpus Christi
6, 3x /February 2, 2023 vs Western Kentucky	3PT Attempted	
		1 / November 6, 2023 at Arizona State
3 2x / February 4, 2023 vs. Middle Tennessee	FT Attempted	2 / November 6, 2023 at Arizona State
24 / December 10, 2022 vs Idaho	Minutes	
•••••••••••••••••••••••••••••••••••••••		

#4 GUTTADAURO, Siena

2023-24 STATISTICS

			Tota	al	3-Point	ers	Free th	rows	F	Rebo	unds							
Opponent	Date	GS	MIN	FG-FGA	РСТ	3FG-3FGA	РСТ	FT-FTA	РСТ	OFF	DEF	ΤΟΤ Ανα	iPF	A	то	BLK S	TL P	TS AVC
at Arizona St.	11/06/2023		14:01	1-6	.167	1-6	.167	1-2	.500	0	0	0 0.0	2	3	1	0	0	4 4.0
at A&M-Corpus Christi	11/15/2023		13:45	2-4	.500	2-4	.500	0-0	.000	0	0	0 0.0	1	0	1	0	0	6 5.0
Totals		0	27:46	3-10	.300	3-10	.300	1-2	.500	0	0	0 0.0	3	3	2	0	0	10 5.0

Player Averages

Games Played	Minutes/ game	Points/ game	FG Pct	3FG Pct	FT Pct	Rebounds/ game	Assists/ game	Turnovers/ game	Assist/Turnover ratio	Steals/ game	Blocks/ game
2	13.9	5.0	30.0	30.0	50.0	0.0	1.5	1.0	1.5	0.0	0.0



5

.....

#5 COCKRELL, Madison

MADISON COCKRELL

Sophomore • Guard • 5-4 • Dallas, Texas • Bishop Lynch HS

(Cockrell's Career and 2023-24 Game Highs	
Career / Last	Category	2023-24 / Last
10 / January 19, 2023 at Florida Atlantic	Points	3 / November 6, 2023 at Arizona State
4, 3x / November 6, 2023 at Arizona State	Rebounds	4 / November 6, 2023 at Arizona State
3, 2x / January 21, 2023 at FIU		
2, 4x / November 6, 2023 at Arizona State	Steals	2 / November 6, 2023 at Arizona State
N/A	Blocks	N/A
4, 2x / January 19, 2023 at Florida Atlantic	FG Made	1 / November 6, 2023 at Arizona State
8, 2x / January 19, 2023 at Florida Atlantic	FG Attempted	4 / November 6, 2023 at Arizona State
3 / January 14, 2023 at Charlotte	3PT Made	N/A
4 /December 10, 2022 vs Idaho		
3 / November 30, 2022 at Texas State	FT Made	1 / November 6, 2023 at Arizona State
4 / November 30, 2022 at Texas State	FT Attempted	1 / November 6, 2023 at Arizona State
20, 2x / January 21, 2023 at FIU	Minutes	7 / November 6, 2023 at Arizona State
•••••		

2023-24 STATISTICS

				Tota	al	3-Point	ers	Free t	hrows	I	Rebo	unds						
Opponent	Date	GS	MIN	FG-FGA	РСТ	3FG-3FGA	РСТ	FT-FTA	РСТ	OFF	DEF	ΤΟΤ Α\	/G P	FA	то	BLK	STL	PTS AVG
at Arizona St.	11/06/2023		07:43	1-4	.250	0-1	.000	1-1	1.000	1	3	4 4	.0 () 1	1	0	2	3 3.0
New Mexico St.	11/10/2023		03:42	0-1	.000	0-0	.000	0-0	.000	0	0	0 2	.0	L 0	1	0	0	0 1.5
at A&M-Corpus Christi	11/15/2023		07:24	0-1	.000	0-0	.000	0-0	.000	1	1	22	.0	L 0	1	0	0	0 1.0
Totals		0	18:49	1-6	.167	0-1	.000	1-1	1.000	2	4	6 2	.0 2	2 1	3	0	2	3 1.0

Player Averages

Games Played	Minutes/ game	Points/ game	FG Pct	3FG Pct	FT Pct	Rebounds/ game	Assists/ game	Turnovers/ game	Assist/Turnover ratio	Steals/ game	Blocks/ game
3	6.3	1.0	16.7	0.0	100.0	2.0	0.3	1.0	0.3	0.7	0.0



11

Sophomore • Guard • 5-8 • Cibolo, Texas. • Steele HS Love's Career and 2023-24 Game Highs Category 2023-24 / Last 7 / Match 8, 2023 vs Florida AtlanticAssists5 / November 15, 2023 at Texas A&M-Corpus Christi

SIDNEY LOVE

7 / December 10, 2022 vs Idaho......FT Attempted4 / November 15, 2023 at Texas A&M-Corpus Christi

#11 LOVE, Sidney

2023-24 STATISTICS

					al	3-Point	ers	Free tl	nrows		Rebo	unds	5							
Opponent	Date	GS	MIN	FG-FGA	РСТ	3FG-3FGA	РСТ	FT-FTA	РСТ	OFF	DEF	тот	AVG	PF	Α .	то	BLK	STL F	PTS /	AVG
at Arizona St.	11/06/2023	*	22:47	2-6	.333	0-1	.000	3-4	.750	1	1	2	2.0	2	1	4	0	1	7	7.0
New Mexico St.	11/10/2023	*	36:21	3-11	.273	0-4	.000	1-1	1.000	0	3	3	2.5	2	3	3	0	2	7	7.0
at A&M-Corpus Christi	11/15/2023	*	37:06	3-8	.375	0-2	.000	4-4	1.000	1	3	4	3.0	3	5	4	0	3	10	8.0
Totals		3	96:14	8-25	.320	0-7	.000	8-9	.889	2	7	9	3.0	7	9	11	0	6	24	8.0

Plaver Averages

Games Played	Minutes/ game	Points/ game	FG Pct	3FG Pct	FT Pct	Rebounds/ game	Assists/ game	Turnovers/ game	Assist/Turnover ratio	Steals/ game	Blocks/ game
3	32.1	8.0	32.0	0.0	88.9	3.0	3.0	3.7	0.8	2.0	0.0



12

AYSIA PROCTOR

Freshman • Guard • 5-8 • Schertz, Texas • Samuel Clemens HS

#12 PROCTOR, Aysia

2023-24 STATISTICS

						3-Pointe	ers	Free th	rows	Re	eboι	unds						
Opponent	Date	GS	MIN	FG-FGA	РСТ	3FG-3FGA	РСТ	FT-FTA	РСТ	OFF D	EF 1	FOT AVG	PF /	ч то	BLK	STL	PTS	AVG
at Arizona St.	11/06/2023		13:43	1-3	.333	0-2	.000	0-0	.000	3	4	7 7.0	0 () 2	0	0	2	2.0
New Mexico St.	11/10/2023		22:19	8-9	.889	2-3	.667	1-2	.500	1	4	5 6.0	1 1	L 2	0	1	19	10.5
at A&M-Corpus Christi	11/15/2023		26:21	3-9	.333	0-3	.000	1-2	.500	1	4	5 5.7	2 1	L 3	1	1	7	9.3
Totals		0	62:23	12-21	.571	2-8	.250	2-4	.500	5 1	12	17 5.7	3 2	2 7	1	2	28	9.3

Player Averages

 mes yed	Minutes/ game	Points/ game	FG Pct	3FG Pct	FT Pct	Rebounds/ game	Assists/ game	Turnovers/ game	Assist/Turnover ratio	Steals/ game	Blocks/ game
3	20.8	9.3	57.1	25.0	50.0	5.7	0.7	2.3	0.3	0.7	0.3



13

Junior • Guard • 5-5 • Ced	ar Park, Texas • Cedar Park HS • S	St. Mary's (TX) •Tallahassee CC
Estupinan's NC	AA Career and 2023-24 Game Highs (* at St. M	lary's)
Career / Last	Category	2023-24 / Last
11 / November 20, 2021 vs Lander*	Points	N/A
6 / December 13, 2021 at Angelo State*	Rebounds	N/A
9 / January 8, 2022 at Midwestern State*	Assists	N/A
9 / January 8, 2022 at Midwestern State* 3 / February 3, 2022 at Texas A&M-International*	Steals	N/A
N/A	Blocks	N/A
4 /November 20, 2021 vs Lander*	FG Made	N/A
9 / November 20, 2021 vs Lander*	FG Attempted	N/A
9 / November 20, 2021 vs Lander* 3 /November 20, 2021 vs Lander*		N/A
7 / November 20, 2021 vs Lander*	3PT Attempted	N/A
4 / January 8, 2022 at Midwestern State*	FT Made	N/A
6 / January 8, 2022 at Midwestern State*	FT Attempted	N/A
20 /Febaury 21, 2021 vs West Texas A&M*	Minutes	N/A

SARAI ESTUPINAN

HAS YET TO APPEAR IN THE 2023-24 SEASON



20

.....

MAYA LINTON

Sophomore • Forward • 6-0 • Duncanville, Texas • Duncanville HS

Linton's C	Career and 2023-24 Ga	ame Highs
Career / Last	Category	2023-24 / Last
10 / November 6, 2023 at Arizona State	Points	
7, 3x / November 15, 2023 at Texas A&M-Corpus Christi	Rebounds	
2 / January 25, 2023 at FIU	Assists	N/A
3 / February 18, 2023 at UAB	Steals	
2 / March 10, 2023 vs Western Kentucky	Blocks	N/A
4, 2x / November 6, 2023 at Arizona State	FG Made	
7 / November 6, 2023 at Arizona State	FG Attempted	
N/A	3PT Made	N/A
1, 3x / November 15, 2023 at Texas A&M-Corpus Christi	3PT Attempted	1, 2x / November 15, 2023 at Texas A&M-Corpus Christi
4 / December 19, 2022	FT Made	
22 /January 5, 2023 at Middle Tennessee	Minutes	

#20 LINTON, Maya

2023-24 STATISTICS

				Tota	al	3-Pointe	ers	Free t	hrows		Rebo	ounds							
Opponent	Date	GS	MIN	FG-FGA	РСТ	3FG-3FGA	РСТ	FT-FTA	РСТ	OFF	DEF	TOT AVO	PF	Α	то	BLK	STL	PTS	AVG
at Arizona St.	11/06/2023	*	20:22	4-7	.571	0-0	.000	2-2	1.000	1	3	4 4.0	5	0	0	0	3	10	10.0
New Mexico St.	11/10/2023	*	20:49	3-6	.500	0-1	.000	3-3	1.000	5	1	6 5.0	5	0	2	0	1	9	9.5
at A&M-Corpus Christi	11/15/2023		18:35	0-3	.000	0-1	.000	0-0	.000	3	4	7 5.7	3	0	2	0	2	0	6.3
Totals		2	59:45	7-16	.438	0-2	.000	5-5	1.000	9	8	17 5.7	13	0	4	0	6	19	6.3

Player Averages

Games Played	Minutes/ game	Points/ game	FG Pct	3FG Pct	FT Pct	Rebounds/ game	Assists/ game	Turnovers/ game	Assist/Turnover ratio	Steals/ game	Blocks/ game
3	19.9	6.3	43.8	0.0	100.0	5.7	0.0	1.3	0.0	2.0	0.0



21

CHEYENNE ROWE

Sophomore • Forward • 6-2 • Ajax, Ontario, Canada • Bill Crothers Secondary School • James Madison

Rowe's Career and 2	023-24 Game Highs (* at James Madison)
Career / Last	Category	2023-24 / Last
11 / December 4, 2022 vs UMES*	Points	
9 / November 6, 2023 at Arizona State	Rebounds	
1, 3x / November 6, 2023 at Arizona State	Assists	1 / November 6, 2023 at Arizona State
1, 2x / December 29, 2022 vs Coastal Carolina*	Steals	N/A
2, 2x / December 17, 2022 at Hampton*	Blocks	N/A
5 / December 4, 2022 vs UMES*		
5 / December 4, 2022 vs UMES*	FG Attempted	
N/A	3PT Made	N/A
N/A	3PT Attempted	N/A
3 / November 15, 2023 at Texas A&M-Corpus Christi	FT Made	
4, 3x / November 15, 2023 at Texas A&M-Corpus Christi	FT Attempted	4, 2x / November 15, 2023 at Texas A&M-Corpus Christi

#21 ROWE, Cheyenne

2023-24 STATISTICS

				Tota	al	3-Pointe	ers	Free th	rows	I	Rebo	unds							
Opponent	Date	GS	MIN	FG-FGA	РСТ	3FG-3FGA	РСТ	FT-FTA	РСТ	OFF	DEF	ΤΟΤ Α	VG	PF	ΑΤ	O BL	K STI	PTS	AVG
at Arizona St.	11/06/2023		17:13	2-4	.500	0-0	.000	2-3	.667	5	4	9 9	9.0	2	1	0	0 0	6	6.0
New Mexico St.	11/10/2023		07:25	0-0	.000	0-0	.000	1-2	.500	1	0	1 5	5.0	1	0	0	0 0	1	3.5
at A&M-Corpus Christi	11/15/2023		13:41	2-3	.667	0-0	.000	3-4	.750	4	3	7 5	5.7	1	0	0	0 0	7	4.7
Totals		0	38:19	4-7	.571	0-0	.000	6-9	.667	10	7	17 5	.7	4	1	0	0 0	14	4.7

Player Averages

Games Played	Minutes/ game	Points/ game	FG Pct	3FG Pct	FT Pct	Rebounds/ game	Assists/ game	Turnovers/ game	Assist/Turnover ratio	Steals/ game	Blocks/ game
3	12.8	4.7	57.1	0.0	66.7	5.7	0.3	0.0	1.0	0.0	0.0



22

Senior • Guard • 5-9 • Converse, Texas • Judson HS • Southern California

KYRA WHITE

White's	Career and 2023-24 Ga	me Highs	
Career / Last	Category		2023-24 / Last
22 / January 25, 2023 at FIU	Points		2023 at Texas A&M-Corpus Christi
13 / January 4, 2023 at Middle Tennessee	Rebounds		November 6, 2023 at Arizona State
9, 2x / February 2, 2023 at Western Kentucky	Assists	5 / November 15,	2023 at Texas A&M-Corpus Christi
5 / March 9, 2023 vs Rice			
3, 4x / November 6, 2023 at Arizona State	Blocks		November 6, 2023 at Arizona State
10 / January 25, 2023 at FIU			
16 / January 25, 2023 at FIU	FG Attempted	17 / Nove	mber 10, 2023 vs New Mexico State
3, 4x / November 15, 2023 at Texas A&M-Corpus Christi	3PT Made	3 / November 15,	2023 at Texas A&M-Corpus Christi
8, 3x / November 10, 2023 vs New Mexico State	3PT Attempted	8 / Nove	mber 10, 2023 vs New Mexico State
5 / November 15, 2023 at Texas A&M-Corpus Christi	FT Made	5 / November 15,	2023 at Texas A&M-Corpus Christi
6, 2x / November 15, 2023 at Texas A&M-Corpus Christi			
42, 2x / November 15, 2023 at Texas A&M-Corpus Christi.	Minutes	42 / November 15,	2023 at Texas A&M-Corpus Christi

#22 WHITE, Kyra

2023-24 STATISTICS

				Tota	al	3-Point	ers	Free th	rows		Rebo	unds	5							
Opponent	Date	GS	MIN	FG-FGA	РСТ	3FG-3FGA	РСТ	FT-FTA	РСТ	OFF	DEF	тот	AVG	PF	Α	то	BLK	STL	PTS	AVG
at Arizona St.	11/06/2023	*	36:41	3-9	.333	1-2	.500	1-2	.500	0	2	2	2.0	2	4	3	3	1	8	8.0
New Mexico St.	11/10/2023	*	32:48	4-17	.235	2-8	.250	3-6	.500	2	6	8	5.0	1	3	2	0	3	13	10.5
at A&M-Corpus Christi	11/15/2023	*	42:41	5-13	.385	3-6	.500	5-6	.833	3	3	6	5.3	1	5	1	1	1	18	13.0
Totals		3	112:10	12-39	.308	6-16	.375	9-14	.643	5	11	16	5.3	4	12	6	4	5	39	13.0

Player Averages

Games Played	Minutes/ game	Points/ game	FG Pct	3FG Pct	FT Pct	Rebounds/ game	Assists/ game	Turnovers/ game	Assist/Turnover ratio	Steals/ game	Blocks/ game
3	37.4	13.0	30.8	37.5	64.3	5.3	4.0	2.0	2.0	1.7	1.3



23

.....

KYLEIGH MCGUIRE

Senior • Forward • 5-11 • Houston, Texas • Atascocita HS

M	cGuire's Career and 2023-24 Game Hig	hs
Career / Last	Category	2023-24 / Last
12 / February 6, 2021 vs FIU	Points	
13 / February 6, 2021 vs FIU	Rebounds	
1, 7x / March 2, 2023 at Charlotte	Assists	
		N/A
1, 3x / January 19, 2023 vs Florida Atlantic	Blocks	N/A
4 / February 6, 2021 vs FIU	FG Made	1 / November 6, 2023 at Arizona State
8 / February 6, 2021 vs FIU	FG Attempted	1 / November 6, 2023 at Arizona State
N/A		N/A
N/A	3PT Attempted	N/A
5 / November 30, 2020	FT Made	N/A
8 / February 6, 2021 vs FIU	FT Attempted	N/A
45 /February 6, 2021 vs FIU	Minutes	

#23 MCGUIRE, Kyleigh

2023-24 STATISTICS

				Tot	al	3-Point	ers	Free th	rows	R	lebo	unds	5							
Opponent	Date	GS	MIN	FG-FGA	РСТ	3FG-3FGA	РСТ	FT-FTA	РСТ	OFF	DEF	тот	AVG	PF /	4	TO E	BLK	STL	PTS A\	٧G
at Arizona St.	11/06/2023		07:25	1-1	1.000	0-0	.000	0-0	.000	0	1	1	1.0	1	1	1	0	0	2 2	2.0
Totals		0	07:25	1-1	1.000	0-0	.000	0-0	.000	0	1	1	1.0	1	1	1	0	0	22	.0

Player Averages

Games	Minutes/	Points/	FG Pct	3FG	FT	Rebounds/	Assists/	Turnovers/	Assist/Turnover	Steals/	Blocks/
Played	game	game		Pct	Pct	game	game	game	ratio	game	game
1	7.4	2.0	100.0	0.0	0.0	1.0	1.0	1.0	1.0	0.0	0.0



	Freshman •	Forward • 6-1 • Plano, Texas • Plano East HS
Udo's Ca	reer and 2023-24 Ga	me Highs
Career / Last	Category	2023-24 / Last
10 / November 6, 2023 at Arizona State	Points	
11 / November 10, 2023 vs New Mexico State	Rebounds	11 / November 10, 2023 vs New Mexico State
1, 2x / November 15, 2023 at Texas A&M-Corpus Christi	Assists	1, 2x / November 15, 2023 at Texas A&M-Corpus Christi
1, 2x / November 10, 2023 vs New Mexico State	Steals	
2, 2x / November 10, 2023 vs New Mexico State	Blocks	
4 / November 6, 2023 at Arizona State	FG Made	4 / November 6, 2023 at Arizona State
7 / November 6, 2023 at Arizona State		
N/A	3PT Made	N/A
N/A	3PT Attempted	N/A
2 / November 6, 2023 at Arizona State	FT Made	2 / November 6, 2023 at Arizona State
6 / November 6, 2023 at Arizona State		
24 / November 10, 2023 vs New Mexico State	Minutes	
	~ ~	•••••••••••••••••••••••••••••••••••••••

IDARA UDO

#25 UDO, Idara

2023-24 STATISTICS

				Tota	al	3-Point	ers	Free th	rows	F	Rebo	unds							
Opponent	Date	GS	MIN	FG-FGA	РСТ	3FG-3FGA	РСТ	FT-FTA	РСТ	OFF I	DEF	тот	AVG	PF	AT	O BL	K S1	TL PT	S AVG
at Arizona St.	11/06/2023		23:19	4-7	.571	0-0	.000	2-6	.333	4	5	9	9.0	4	0	2	2	1 1	0 10.0
New Mexico St.	11/10/2023		24:14	1-3	.333	0-0	.000	0-2	.000	4	7	11	10.0	1	1	0	2	1	2 6.0
at A&M-Corpus Christi	11/15/2023	*	11:00	1-5	.200	0-0	.000	0-2	.000	2	4	6	8.7	5	1	2	1	0	2 4.7
Totals		1	58:33	6-15	.400	0-0	.000	2-10	.200	10	16	26	8.7	10	2	4 !	5	2 14	4.7

Player Averages

Games Played	Minutes/ game	Points/ game	FG Pct	3FG Pct	FT Pct	Rebounds/ game	Assists/ game	Turnovers/ game	Assist/Turnover ratio	Steals/ game	Blocks/ game
3	19.5	4.7	40.0	0.0	20.0	8.7	0.7	1.3	0.5	0.7	1.7



Senior • Center • 6-4 • Toronto, Ontario	Canada • Wheele	r HS • Arkansas-Pine Bluff • Panola College
Sam-Grant's NCAA Career	and 2023-24 Game Higl	ns (* at Arkansas-Pine Bluff)
Career / Last	Category	2023-24 / Last
10 / November 21, 2019 at Illinois*	Points	
12 / January 27, 2020 at Texas Southern*	Rebounds	
3 / February 23, 2021 at Prairie View A&M*	Assists	N/A
2 / December 17, 2020 vs New Mexico*	Steals	N/A
8 /January 11, 2021 vs Alabama A&M*	Blocks	1 / November 15, 2023 at Texas A&M-Corpus Christi
4 / November 21, 2019 at Illinois*	FG Made	
7 / November 29, 2019 at Iowa State*	FG Attempted	
		N/A
2 / December 20, 2019 at Texas Tech*	3PT Attempted	N/A
4 /January 25, 2020 at Prairie View A&M*	FT Made	N/A
5 / December 29, 2020 at Oklahoma*	FT Attempted	N/A
		3 / November 15, 2023 at Texas A&M-Corpus Christi

NISSA SAM-GRANT

#30 SAM-GRANT, Nissa

2023-24 STATISTICS

			Tot	al	3-Pointe	ers	Free th	rows	1	Rebo	unds	5						
Opponent	Date	GS	MIN	FG-FGA	РСТ	3FG-3FGA	РСТ	FT-FTA	РСТ	OFF	DEF	тот	AVG	PF /	ν то	BLK	STL	PTS AVG
at Arizona St.	11/06/2023		01:18	0-0	.000	0-0	.000	0-0	.000	0	0	0	0.0	0 () ()	0	0	0.0
at A&M-Corpus Christi	11/15/2023		03:09	1-1	1.000	0-0	.000	0-0	.000	0	1	1	0.5	2 (0 (1	0	2 1.0
Totals		0	04:27	1-1	1.000	0-0	.000	0-0	.000	0	1	1	0.5	2 (0	1	0	2 1.0

Player Averages

Games Played	Minutes/ game	Points/ game	FG Pct	3FG Pct	FT Pct	Rebounds/ game	Assists/ game	Turnovers/ game	Assist/Turnover ratio	Steals/ game	Blocks/ game
2	2.2	1.0	100.0	0.0	0.0	0.5	0.0	0.0	0.0	0.0	0.5



32

Senio	or • Forward • 6-0 • Kent, Washington • Kentridge	HS • Southern California
	Jenkins' Career and 2023-24 Game Highs (* at USC)	
Career / Last	Category	2023-24 / Last
40 / February 20, 2023 at North Texas	Points	N/A
16 / January 4, 2023 vs Middle Tennessee	e Bebounds	N/A
5 /January 16. 2022 vs Washington*	Assists	N/A
4 / November 26, 2022 vs St. John's	Steals	N/A
4 / November 30, 2022 at Texas State	Blocks	N/A
15 / January 11, 2023 vs UTEP	FG Made	N/A
22 /January 11, 2023 vs UTEP	FG Attempted	N/A
3, 4x / February 20, 2023 at North Texas		N/A
6 / March 8. 2023 vs Florida Atlantic	3PT Attempted	N/A
13 / February 20, 2023 at North Texas	FT Made	N/A
16 / February 20, 2023 at North Texas	FT Attempted	N/A
39 /February 20, 2023 at North Texas	Minutes	N/A

JORDYN JENKINS

HAS YET TO APPEAR IN THE 2023-24 SEASON

UTSA

JTSA PLAYER SEASON / CAREER STATISTICS

Summary	Immary Season Statistics Career Statistics																			
				Seaso	n Statis	stics								Career	Stati	stics				
Player	GP-GS	MIN/G	FG%	3FG%	FT%	R/G	A/G	STL	BLK	PTS/G	GP-GS	MIN/G	FG%	3FG%	FT%	R/G	A/G	STL	BLK	PTS/G
ATWOOD, Hailey	3-2	13.1	.000	.000	.000	0.7	0.0	0	0	0.0	61-34	21.5	.321	.160	.591	3.6	0.9	27	10	3.6
COCKRELL, Madison	3-0	6.3	.167	.000	1.000	2.0	0.3	2	0	1.0	20-2	10.5	.345	.304	.647	1.6	0.8	12	0	2.9
COLEMAN, Elyssa	3-3	21.9	.357	.000	1.000	4.3	0.0	2	6	7.0	65-51	23.9	.418	.189	.669	5.7	0.5	31	101	8.6
GUTTADAURO, Siena	2-0	13.9	.300	.300	.500	0.0	1.5	0	0	5.0	30-3	12.1	.274	.278	.583	1.1	0.8	9	1	2.7
LINTON, Maya	3-2	19.9	.438	.000	1.000	5.7	0.0	6	0	6.3	34-3	15.7	.413	.000	.731	3.7	0.4	19	8	2.5
LOVE, Sidney	3-3	32.1	.320	.000	.889	3.0	3.0	6	0	8.0	32-27	29.1	.416	.319	.818	3.6	2.4	43	4	9.8
MCGUIRE, Kyleigh	1-0	7.4	1.000	.000	.000	1.0	1.0	0	0	2.0	43-7	9.6	.379	.000	.558	2.0	0.2	6	3	1.6
PARKER, Alexis	3-1	11.4	.167	.000	.167	0.7	1.0	1	0	1.0	27-2	12.5	.357	.241	.300	1.1	0.8	12	1	2.0
PROCTOR, Aysia	3-0	20.8	.571	.250	.500	5.7	0.7	2	1	9.3	3-0	20.8	.571	.250	.500	5.7	0.7	2	1	9.3
ROWE, Cheyenne	3-0	12.8	.571	.000	.667	5.7	0.3	0	0	4.7	19-0	9.6	.655	.000	.609	2.9	0.2	2	4	2.7
SAM-GRANT, Nissa	2-0	2.2	1.000	.000	.000	0.5	0.0	0	1	1.0	2-0	2.2	1.000	.000	.000	0.5	0.0	0	1	1.0
UDO, Idara	3-1	19.5	.400	.000	.200	8.7	0.7	2	5	4.7	3-1	19.5	.400	.000	.200	8.7	0.7	2	5	4.7
WHITE, Kyra	3-3	37.4	.308	.375	.643	5.3	4.0	5	4	13.0	112-57	22.6	.357	.279	.671	2.7	2.5	88	56	3.8

Scoring

			Seas	on Stat	istics						Caree	er Stati	stics			
Player	FG-FGA	FG%	3FG-3FGA	3FG%	FT-FTA	FT%	PTS	PTS/G	FG-FGA	FG%	3FG-3FGA	3FG%	FT-FTA	FT%	PTS	PTS/G
ATWOOD, Hailey	0-5	.000	0-1	.000	0-0	.000	0	0.0	90-280	.321	13-81	.160	26-44	.591	219	3.6
COCKRELL, Madison	1-6	.167	0-1	.000	1-1	1.000	3	1.0	20-58	.345	7-23	.304	11-17	.647	58	2.9
COLEMAN, Elyssa	10-28	.357	0-1	.000	1-1	1.000	21	7.0	230-550	.418	7-37	.189	91-136	.669	558	8.6
GUTTADAURO, Siena	3-10	.300	3-10	.300	1-2	.500	10	5.0	26-95	.274	22-79	.278	7-12	.583	81	2.7
LINTON, Maya	7-16	.438	0-2	.000	5-5	1.000	19	6.3	33-80	.413	0-3	.000	19-26	.731	85	2.5
LOVE, Sidney	8-25	.320	0-7	.000	8-9	.889	24	8.0	116-279	.416	29-91	.319	54-66	.818	315	9.8
MCGUIRE, Kyleigh	1-1	1.000	0-0	.000	0-0	.000	2	2.0	22-58	.379	0-0	.000	24-43	.558	68	1.6
PARKER, Alexis	1-6	.167	0-3	.000	1-6	.167	3	1.0	20-56	.357	7-29	.241	6-20	.300	53	2.0
PROCTOR, Aysia	12-21	.571	2-8	.250	2-4	.500	28	9.3	12-21	.571	2-8	.250	2-4	.500	28	9.3
ROWE, Cheyenne	4-7	.571	0-0	.000	6-9	.667	14	4.7	19-29	.655	0-0	.000	14-23	.609	52	2.7
SAM-GRANT, Nissa	1-1	1.000	0-0	.000	0-0	.000	2	1.0	1-1	1.000	0-0	.000	0-0	.000	2	1.0
UDO, Idara	6-15	.400	0-0	.000	2-10	.200	14	4.7	6-15	.400	0-0	.000	2-10	.200	14	4.7
WHITE, Kyra	12-39	.308	6-16	.375	9-14	.643	39	13.0	164-460	.357	43-154	.279	55-82	.671	426	3.8

Totals

		Season Statistics Career Statistics D-REB TOTAL PF FO A TO A/TO O-REB TOTAL PF FO A TO A/TO														
Player	O-REB	D-REB	TOTAL	PF	FO	Α	TO	A/TO	O-REB	D-REB	TOTAL	PF	FO	Α	то	A/TO
ATWOOD, Hailey	1	1	2	7	0	0	6	0.0	84	133	217	114	0	55	97	0.6
COCKRELL, Madison	2	4	6	2	0	1	3	0.3	9	22	31	26	1	16	23	0.7
COLEMAN, Elyssa	4	9	13	12	2	0	9	0.0	153	218	371	193	10	31	122	0.3
GUTTADAURO, Siena	0	0	0	3	0	3	2	1.5	9	23	32	14	0	23	21	1.1
LINTON, Maya	9	8	17	13	2	0	4	0.0	59	68	127	98	3	13	41	0.3
LOVE, Sidney	2	7	9	7	0	9	11	0.8	33	82	115	84	0	76	92	0.8
MCGUIRE, Kyleigh	0	1	1	1	0	1	1	1.0	38	48	86	75	3	8	24	0.3
PARKER, Alexis	0	2	2	1	0	3	3	1.0	8	22	30	30	0	21	19	1.1
PROCTOR, Aysia	5	12	17	3	0	2	7	0.3	5	12	17	3	0	2	7	0.3
ROWE, Cheyenne	10	7	17	4	0	1	0	0.0	33	23	56	28	1	3	8	0.4
SAM-GRANT, Nissa	0	1	1	2	0	0	0	0.0	0	1	1	2	0	0	0	0.0
UDO, Idara	10	16	26	10	1	2	4	0.5	10	16	26	10	1	2	4	0.5
WHITE, Kyra	5	11	16	4	0	12	6	2.0	45	262	307	177	3	282	220	1.3

TEAM AND OPPONENTS STATISTICS

UTSA

Team Statistics

UTSA

	UTSA	OPP
Scoring	179	184
Points per game	59.7	61.3
Scoring margin	-1.7	-
Field goals-att	66-180	61-163
Field goal pct	.367	.374
3 point fg-att	11-49	18-57
3-point FG pct	.224	.316
3-pt FG made per game	3.7	6.0
Free throws-att	36-61	44-80
Free throw pct	.590	.550
F-Throws made per game	12.0	14.7
Rebounds	137	101
Rebounds per game	45.7	33.7
Rebounding margin	+12.0	-
Assists	34	31
Assists per game	11.3	10.3
Turnovers	57	45
Turnovers per game	19.0	15.0
Turnover margin	-4.0	-
Assist/turnover ratio	0.6	0.7
Steals	26	27
Steals per game	8.7	9.0
Blocks	17	8
Blocks per game	5.7	2.7
Winning streak	2	-
Home win streak	1	-
Attendance	712	1600
Home games-Avg/Game	1-712	2-800
Neutral site-Avg/Game	-	0-0

Score by Periods

Team	1st	2nd	3rd	4th	ОТ	тот
UTSA	37	32	51	46	13	179
Opponents	56	57	29	36	6	184

UTSA

INDIVIDUAL GAME HIGHS



POINTS	10		
POINTS	19		Aysia Proctor vs New Mexico St. (11/10/2023)
	18		Kyra White at A&M-Corpus Christi (11/15/2023)
	14		Elyssa Coleman at A&M-Corpus Christi (11/15/2023)
	13		Kyra White vs New Mexico St. (11/10/2023)
	10		Sidney Love at A&M-Corpus Christi (11/15/2023)
	10		Idara Udo at Arizona St. (11/06/2023)
	10		Maya Linton at Arizona St. (11/06/2023)
FIELD GOALS MADE	8		Aysia Proctor vs New Mexico St. (11/10/2023)
	7		Elyssa Coleman at A&M-Corpus Christi (11/15/2023)
FIELD GOAL ATTEMPTS	17		Kyra White vs New Mexico St. (11/10/2023)
	13		Elyssa Coleman at A&M-Corpus Christi (11/15/2023)
	13		Kyra White at A&M-Corpus Christi (11/15/2023)
FIELD GOAL PERCENTAGE (min 5 made)	.889	(8-9)	Aysia Proctor vs New Mexico St. (11/10/2023)
	.538	(7-13)	Elyssa Coleman at A&M-Corpus Christi (11/15/2023)
3 PT FG MADE	3		Kyra White at A&M-Corpus Christi (11/15/2023)
	2		Siena Guttadauro at A&M-Corpus Christi (11/15/2023)
	2		Aysia Proctor vs New Mexico St. (11/10/2023)
	2		Kyra White vs New Mexico St. (11/10/2023)
3 PT FG ATTEMPTS	8		Kyra White vs New Mexico St. (11/10/2023)
	6		Kyra White at A&M-Corpus Christi (11/15/2023)
	6		Siena Guttadauro at Arizona St. (11/06/2023)
3 PT FG PERCENTAGE (min 2 made)	.667	(2-3)	Aysia Proctor vs New Mexico St. (11/10/2023)
	.500	(3-6)	Kyra White at A&M-Corpus Christi (11/15/2023)
	.500	(2-4)	Siena Guttadauro at A&M-Corpus Christi (11/15/2023)
FREE THROWS MADE	5		Kyra White at A&M-Corpus Christi (11/15/2023)
	4		Sidney Love at A&M-Corpus Christi (11/15/2023)
FREE THROW ATTEMPTS	6		Kyra White at A&M-Corpus Christi (11/15/2023)
	6		Kyra White vs New Mexico St. (11/10/2023)
	6		Idara Udo at Arizona St. (11/06/2023)
FREE THROW PERCENTAGE (min 3 made)	1.000	(4-4)	Sidney Love at A&M-Corpus Christi (11/15/2023)
	1.000	(3-3)	Maya Linton vs New Mexico St. (11/10/2023)
REBOUNDS	11		Idara Udo vs New Mexico St. (11/10/2023)
	9		Cheyenne Rowe at Arizona St. (11/06/2023)
	9		Idara Udo at Arizona St. (11/06/2023)
ASSISTS	5		Kyra White at A&M-Corpus Christi (11/15/2023)
	5		Sidney Love at A&M-Corpus Christi (11/15/2023)
STEALS	3		Sidney Love at A&M-Corpus Christi (11/15/2023)
	3		Kyra White vs New Mexico St. (11/10/2023)
	3		Maya Linton at Arizona St. (11/06/2023)
BLOCKED SHOTS	4		Elyssa Coleman vs New Mexico St. (11/10/2023)
	3		Kyra White at Arizona St. (11/06/2023)
TURNOVERS	4		Sidney Love at A&M-Corpus Christi (11/15/2023)
	4		Elyssa Coleman vs New Mexico St. (11/10/2023)
	4		Sidney Love at Arizona St. (11/06/2023)
FOULS	5		Elyssa Coleman at A&M-Corpus Christi (11/15/2023)
	5		Idara Udo at A&M-Corpus Christi (11/15/2023)
	5		Maya Linton vs New Mexico St. (11/10/2023)
	5		Elyssa Coleman at Arizona St. (11/06/2023)
	5		Maya Linton at Arizona St. (11/06/2023)
	1		

OPPONENTS INDIVIDUAL GAME HIGHS

UTSA

UTSA

POINTS	17		Alecia Westbrook at A&M-Corpus Christi (11/15/2023)
	17		Tylie Jones vs New Mexico St. (11/10/2023)
	17		Jaddan Simmons at Arizona St. (11/10/2023)
	:		
	16		Jalyn Brown at Arizona St. (11/06/2023)
	14		Mireia Aguado at A&M-Corpus Christi (11/15/2023)
	14		Paige Allen at A&M-Corpus Christi (11/15/2023)
FIELD GOALS MADE	6		Tylie Jones vs New Mexico St. (11/10/2023)
	5		Alecia Westbrook at A&M-Corpus Christi (11/15/2023)
	5		Mireia Aguado at A&M-Corpus Christi (11/15/2023)
	5		Paige Allen at A&M-Corpus Christi (11/15/2023)
	5		Sabou Gueye vs New Mexico St. (11/10/2023)
	5		Jalyn Brown at Arizona St. (11/06/2023)
FIELD GOAL ATTEMPTS	13		Paige Allen at A&M-Corpus Christi (11/15/2023)
	13		Molly Kaiser vs New Mexico St. (11/10/2023)
FIELD GOAL PERCENTAGE (min 5 made)	.714	(5-7)	Mireia Aguado at A&M-Corpus Christi (11/15/2023)
	.545	(6-11)	Tylie Jones vs New Mexico St. (11/10/2023)
3 PT FG MADE	4		Tylie Jones vs New Mexico St. (11/10/2023)
	3		Jalyn Brown at Arizona St. (11/06/2023)
	3		Maggie Besselink at Arizona St. (11/06/2023)
3 PT FG ATTEMPTS	7		Trayanna Crisp at Arizona St. (11/06/2023)
	7		Jalyn Brown at Arizona St. (11/06/2023)
3 PT FG PERCENTAGE (min 2 made)	.800	(4-5)	Tylie Jones vs New Mexico St. (11/10/2023)
	.750	(3-4)	Maggie Besselink at Arizona St. (11/06/2023)
FREE THROWS MADE	10		Jaddan Simmons at Arizona St. (11/06/2023)
	7		Alecia Westbrook at A&M-Corpus Christi (11/15/2023)
FREE THROW ATTEMPTS	12		Jaddan Simmons at Arizona St. (11/06/2023)
	11		Alecia Westbrook at A&M-Corpus Christi (11/15/2023)
FREE THROW PERCENTAGE (min 3 made)	.833	(10-12)	Jaddan Simmons at Arizona St. (11/06/2023)
	.750	(3-4)	Sabou Gueye vs New Mexico St. (11/10/2023)
	.750	(3-4)	Jalyn Brown at Arizona St. (11/06/2023)
REBOUNDS	9	(31)	Ene Adams vs New Mexico St. (11/10/2023)
	8		Alecia Westbrook at A&M-Corpus Christi (11/15/2023)
	8		Paige Allen at A&M-Corpus Christi (11/15/2023)
ASSISTS	5		Alecia Westbrook at A&M-Corpus Christi (11/15/2023)
	4		Jaddan Simmons at Arizona St. (11/06/2023)
STEALS	4		Sabou Gueye vs New Mexico St. (11/06/2023)
STERES	4		Jaddan Simmons at Arizona St. (11/10/2023)
	4		Nabaweeyah McGill at A&M-Corpus Christi (11/15/2023)
BLOCKED SHOTS			
TURNOVERS	2		Alecia Westbrook at A&M-Corpus Christi (11/15/2023)
TURNOVERS	6		Mireia Aguado at A&M-Corpus Christi (11/15/2023)
	5		Jalyn Brown at Arizona St. (11/06/2023)
FOULS	5		Nabaweeyah McGill at A&M-Corpus Christi (11/15/2023)
	4		Violeta Verano at A&M-Corpus Christi (11/15/2023)
	4		Paige Allen at A&M-Corpus Christi (11/15/2023)
	4		Molly Kaiser vs New Mexico St. (11/10/2023)
	4		Sianny Sanchez-Oliver vs New Mexico St. (11/10/2023)
	4		Jalyn Brown at Arizona St. (11/06/2023)
	4		Maggie Besselink at Arizona St. (11/06/2023)

UTSA

STATISTICAL LEADERS

UTSA

Poir	Points					
##	Player	G	Pts	Pts/G		
22	White, Kyra	3	39	13.0		
12	Proctor, Aysia	3	28	9.3		
11	Love, Sidney	3	24	8.0		
0	Coleman, Elyssa	3	21	7.0		
20	Linton, Maya	3	19	6.3		
21	Rowe, Cheyenne	3	14	4.7		
25	Udo, Idara	3	14	4.7		
4	Guttadauro, Siena	2	10	5.0		
2	Parker, Alexis	3	3	1.0		
5	Cockrell, Madison	3	3	1.0		
23	McGuire, Kyleigh	1	2	2.0		
30	Sam-Grant, Nissa	2	2	1.0		

Field Goal Percentage

##	Player	FG	Att	Pct
23	McGuire, Kyleigh	1	1	1.000
30	Sam-Grant, Nissa	1	1	1.000
12	Proctor, Aysia	12	21	.571
21	Rowe, Cheyenne	4	7	.571
20	Linton, Maya	7	16	.438
25	Udo, Idara	6	15	.400
0	Coleman, Elyssa	10	28	.357
11	Love, Sidney	8	25	.320
22	White, Kyra	12	39	.308
4	Guttadauro, Siena	3	10	.300
2	Parker, Alexis	1	6	.167
5	Cockrell, Madison	1	6	.167

3-Point FG Percentage

##	Player	3FG	Att	Pct
22	White, Kyra	6	16	.375
4	Guttadauro, Siena	3	10	.300
12	Proctor, Aysia	2	8	.250

Scoring Average						
##	Player	G	Pts	Pts/G		
22	White, Kyra	3	39	13.0		
12	Proctor, Aysia	3	28	9.3		
11	Love, Sidney	3	24	8.0		
0	Coleman, Elyssa	3	21	7.0		
20	Linton, Maya	3	19	6.3		
4	Guttadauro, Siena	2	10	5.0		
21	Rowe, Cheyenne	3	14	4.7		
25	Udo, Idara	3	14	4.7		
23	McGuire, Kyleigh	1	2	2.0		
30	Sam-Grant, Nissa	2	2	1.0		
2	Parker, Alexis	3	3	1.0		
5	Cockrell, Madison	3	3	1.0		

Field Goal Attempts

##	Player	G	Att	Att/G
22	White, Kyra	3	39	13.0
0	Coleman, Elyssa	3	28	9.3
11	Love, Sidney	3	25	8.3
12	Proctor, Aysia	3	21	7.0
20	Linton, Maya	3	16	5.3

Field Goals Made

##	Player	G	Made	Made/G
22	White, Kyra	3	12	4.0
12	Proctor, Aysia	3	12	4.0
0	Coleman, Elyssa	3	10	3.3
11	Love, Sidney	3	8	2.7
20	Linton, Maya	3	7	2.3

3-Point FG Attempts

##	Player	G	Att	Att/G
22	White, Kyra	3	16	5.3
4	Guttadauro, Siena	2	10	5.0
12	Proctor, Aysia	3	8	2.7
11	Love, Sidney	3	7	2.3
2	Parker, Alexis	3	3	1.0

3-Point FG Made

##	Player	G	Made	Made/G
22	White, Kyra	3	6	2.0
4	Guttadauro, Siena	2	3	1.5
12	Proctor, Aysia	3	2	0.7

UTSA

STATISTICAL LEADERS CONT.

UTSA

Free	e Throw Percentage			
##	Player	Made	Att	Pct
0	Coleman, Elyssa	1	1	1.000
20	Linton, Maya	5	5	1.000
5	Cockrell, Madison	1	1	1.000
11	Love, Sidney	8	9	.889
21	Rowe, Cheyenne	6	9	.667
22	White, Kyra	9	14	.643
12	Proctor, Aysia	2	4	.500
4	Guttadauro, Siena	1	2	.500
25	Udo, Idara	2	10	.200
2	Parker, Alexis	1	6	.167

Free Throw Attempts

##	Player	G	Att	Att/G
22	White, Kyra	3	14	4.7
25	Udo, Idara	3	10	3.3
11	Love, Sidney	3	9	3.0
21	Rowe, Cheyenne	3	9	3.0
2	Parker, Alexis	3	6	2.0

Free Throws Made

##	Player	G	Made	Made/G
22	White, Kyra	3	9	3.0
11	Love, Sidney	3	8	2.7
21	Rowe, Cheyenne	3	6	2.0
20	Linton, Maya	3	5	1.7
12	Proctor, Aysia	3	2	0.7

Rebounds

##	Player	G	Reb	Reb/G	
25	Udo, Idara	3	26	8.7	
12	Proctor, Aysia	3	17	5.7	
20	Linton, Maya	3	17	5.7	
21	Rowe, Cheyenne	3	17	5.7	
22	White, Kyra	3	16	5.3	

Rebounds Average

##	Player	G	Reb	Reb/G
25	Udo, Idara	3	26	8.7
12	Proctor, Aysia	3	17	5.7
20	Linton, Maya	3	17	5.7
21	Rowe, Cheyenne	3	17	5.7
22	White, Kyra	3	16	5.3

Offensive Rebounds

##	Player	G	OReb	OReb/G
21	Rowe, Cheyenne	3	10	3.3
25	Udo, Idara	3	10	3.3
20	Linton, Maya	3	9	3.0
22	White, Kyra	3	5	1.7
12	Proctor, Aysia	3	5	1.7

Defensive Rebounds

##	Player	G	DReb	DReb/G
25	Udo, Idara	3	16	5.3
12	Proctor, Aysia	3	12	4.0
22	White, Kyra	3	11	3.7
0	Coleman, Elyssa	3	9	3.0
20	Linton, Maya	3	8	2.7

Assi	Assists				
##	Player	G	Ast	Ast/G	
22	White, Kyra	3	12	4.0	
11	Love, Sidney	3	9	3.0	
4	Guttadauro, Siena	2	3	1.5	
2	Parker, Alexis	3	3	1.0	
12	Proctor, Aysia	3	2	0.7	

Stea	Steals				
##	Player	G	Stl	Stl/G	
11	Love, Sidney	3	6	2.0	
20	Linton, Maya	3	6	2.0	
22	White, Kyra	3	5	1.7	
12	Proctor, Aysia	3	2	0.7	
0	Coleman, Elyssa	3	2	0.7	

Blocked Shots

##	Player	G	Blk	Blk/G
0	Coleman, Elyssa	3	6	2.0
25	Udo, Idara	3	5	1.7
22	White, Kyra	3	4	1.3
12	Proctor, Aysia	3	1	0.3
30	Sam-Grant, Nissa	2	1	0.5

Minutes

##	Player	G	Min	Min/G
22	White, Kyra	3	112	37:23
11	Love, Sidney	3	96	32:05
0	Coleman, Elyssa	3	66	21:52
12	Proctor, Aysia	3	62	20:48
20	Linton, Maya	3	60	19:55

UTSA

STATISTICAL LEADERS CONT.



Fou	Fouls				
##	Player	G	PF	PF/G	
20	Linton, Maya	3	13	4.3	
0	Coleman, Elyssa	3	12	4.0	
25	Udo, Idara	3	10	3.3	
11	Love, Sidney	3	7	2.3	
1	Atwood, Hailey	3	7	2.3	

Turi	Turnovers				
##	Player	G	ТО	TO/G	
11	Love, Sidney	3	11	3.7	
0	Coleman, Elyssa	3	9	3.0	
12	Proctor, Aysia	3	7	2.3	
22	White, Kyra	3	6	2.0	
1	Atwood, Hailey	3	6	2.0	

Foul Outs

##	Player	G	FO
0	Coleman, Elyssa	3	2
20	Linton, Maya	3	2
25	Udo, Idara	3	1

UTSA

TEAM GAME-BY-GAME



Game Records

Record	Overall	Home	Away	Neutral
ALL GAMES	2-1	1-0	1-1	0-0
CONFERENCE	0-0	0-0	0-0	0-0
NON-CONFERENCE	2-1	1-0	1-1	0-0

Team Results

Date Opponent		Score	Att.	High Points	High Rebounds	
11/06/2023	023 at Arizona St. L		55-70	821	(10) LINTON, Maya	(9) ROWE, Cheyenne
					(10) UDO, Idara	(9) UDO, Idara
11/10/2023	New Mexico St.	W	58-55	712	(19) PROCTOR, Aysia	(11) UDO, Idara
11/15/2023	at A&M-Corpus Christi	Wot	66-59	779	(18) WHITE, Kyra	(7) LINTON, Maya
		•				(7) ROWE, Cheyenne

Attendance Summary

	Games	Attend	Avg/Game
Home	1	712	712
Away	2	1600	800
Neutral	0	0	0
Total	3	2312	771

TEAM GAME HIGHS

UTSA



POINTS 66 at A&M-Corpus Christ (11/15/2023) at Arizona 5t. (11/06/2023) FIELD GOAL S MADE 24 22 at A&M-Corpus Christ (11/15/2023) New Mexico St. (11/10/2023) at Arizona 5t. (11/10/2023) FIELD GOAL ATTEMPTS 64 64 at A&M-Corpus Christ (11/15/2023) at Arizona 5t. (11/10/2023) FIELD GOAL PERCENTAGE 379 22 (22-58) New Mexico St. (11/10/2023) at Arizona 5t. (11/10/2023) FIELD GOAL PERCENTAGE 375 375 (24-64) at A&M-Corpus Christ (11/15/2023) FIELD GOAL PERCENTAGE 375 24-64) at A&M-Corpus Christ (11/15/2023) 3 PT FG MADE 5 3 at A&M-Corpus Christ (11/15/2023) 3 PT FG ATTEMPTS 18 4 at A&M-Corpus Christ (11/15/2023) 3 PT FG PERCENTAGE 278 2.222 (4-18) at A&M-Corpus Christ (11/15/2023) 3 PT FG PERCENTAGE 13 2.222 at A&M-Corpus Christ (11/15/2023) at A/M-Corpus Christ (11/15/2023) FREE THROW SMADE 13 4 at A/M-Corpus Christ (11/15/2023) at A/M-Corpus Christ (11/15/2023) FREE THROW PERCENTAGE 722 5.22 (13-4) at A/M-Corpus Christ (11/15/2023) FREE THROW PERCENTAGE 722 5.22 (13-4) at A/M-Corpus Christ (11/15/2023) FREE THROW PERC				
55 at Arizona St. (11/06/2023) FIELD GOALS MADE 24 at A&MC-Corpus Christi (11/15/2023) FIELD GOAL ATTEMPTS 64 at A&MC-Corpus Christi (11/15/2023) FIELD GOAL PERCENTAGE 375 (22-58) 7 (24-64) at A&MC-Corpus Christi (11/15/2023) 7 18 at A&MC-Corpus Christi (11/15/2023) 7 18 at A&MC-Corpus Christi (11/15/2023) 7 22 (4-18) at A&MC-Corpus Christi (11/15/2023) 7 18 at A&MC-Corpus Christi (11/15/2023) 12 7 18 at A&MC-Corpus Christi (11/15/2023) 12 7 19 at A&MC-Corpus Christi (11/15/2023) 13 7 11 at A/MC-Corpus Christi (11/15/2023) 14 7 </th <th>POINTS</th> <th>66</th> <th></th> <th>at A&M-Corpus Christi (11/15/2023)</th>	POINTS	66		at A&M-Corpus Christi (11/15/2023)
FIELD GOALS MADE 24 at A&M-Corpus Christi (11/15/2023) FIELD GOAL ATTEMPTS 64 at A&M-Corpus Christi (11/15/2023) FIELD GOAL PERCENTAGE .379 (22-58) New Mexico St. (11/10/2023) FIELD GOAL PERCENTAGE .379 (22-58) New Mexico St. (11/10/2023) at A&M-Corpus Christi (11/15/2023) at A&M-Corpus Christi (11/15/2023) at A&M-Corpus Christi (11/15/2023) 3 PT FG MADE 5 at A&M-Corpus Christi (11/15/2023) at A&M-Corpus Christi (11/15/2023) 3 PT FG ATTEMPTS 18 at A&M-Corpus Christi (11/15/2023) New Mexico St. (11/10/2023) 3 PT FG PERCENTAGE .278 (5-18) at A&M-Corpus Christi (11/15/2023) 3 PT FG PERCENTAGE .222 (4-18) New Mexico St. (11/10/2023) FREE THROWS MADE 13 at A&M-Corpus Christi (11/15/2023) 13 at Arizona St. (11/06/2023) 14 FREE THROW PERCENTAGE .722 (13-18) 14 at Arizona St. (11/10/2023) 14 15 at Arizona St. (11/10/2023) 14 16 .522 11 at Arizona St. (11/10/2023) <tr< th=""><th></th><th></th><th></th><th></th></tr<>				
1 22 New Mexico St. (11/10/2023) FIELD GOAL ATTEMPTS 64 at A&K-Corpus Christi (11/15/2023) 58 New Mexico St. (11/10/2023) at Arizona St. (11/06/2023) FIELD GOAL PERCENTAGE 379 (22-58) New Mexico St. (11/10/2023) 3 PT FG MADE 5 at A&M-Corpus Christi (11/15/2023) 3 PT FG MADE 5 at A&M-Corpus Christi (11/15/2023) 3 PT FG ATTEMPTS 18 New Mexico St. (11/10/2023) 3 PT FG PERCENTAGE .278 (5-18) at A&M-Corpus Christi (11/15/2023) 3 PT FG PERCENTAGE .278 (5-18) at A&M-Corpus Christi (11/15/2023) 3 PT FG PERCENTAGE .278 (5-18) at A&M-Corpus Christi (11/15/2023) 5 FEE THROWS MADE .13 at AAM-Corpus Christi (11/15/2023) at Arizona St. (11/06/2023) FREE THROW PERCENTAGE .722 (13-18) at A&M-Corpus Christi (11/15/2023) FREE THROW PERCENTAGE .722 (13-18) at A&M-Corpus Christi (11/15/2023) FREE THROW PERCENTAGE .722 (13-24) at Arizona St. (11/06/2023) FREE THROW PERCENTAGE .722		55		
FIELD GOAL ATTEMPTS 64 at A&M-Corpus Christi (11/15/2023) at Arizona St. (11/06/2023) at Arizona St. (11/06/2023) FIELD GOAL PERCENTAGE .379 (22-58) New Mexico St. (11/10/2023) at A&M-Corpus Christi (11/15/2023) 3 PT FG MADE .375 (24-64) at A&M-Corpus Christi (11/15/2023) 3 PT FG ATTEMPTS .18 at A&M-Corpus Christi (11/15/2023) 3 PT FG ATTEMPTS .18 at A&M-Corpus Christi (11/15/2023) 3 PT FG PERCENTAGE .278 (5-18) at A&M-Corpus Christi (11/15/2023) 3 PT FG PERCENTAGE .278 (5-18) at A&M-Corpus Christi (11/15/2023) 7 FRE THROWS MADE .13 at AAM-Corpus Christi (11/15/2023) New Mexico St. (11/10/2023) 7 FRE THROW ATTEMPTS .24 at Arizona St. (11/06/2023) New Mexico St. (11/10/2023) 7 FRE THROW PERCENTAGE .722 (13-18) at AAM-Corpus Christi (11/15/2023) 7 FRE THROW PERCENTAGE .722 (13-18) at AAM-Corpus Christi (11/15/2023) 8 BOUNDS .48 at AAM-Corpus Christi (11/15/2023) At AAM-Corpus Christi (11/15/2023) 8 BOUNDS .48 at AAM-Corpus Christi (11/15/2023) At AAM-Corpus Christi (FIELD GOALS MADE	24		at A&M-Corpus Christi (11/15/2023)
58 New Mexico St. (11/10/2023) at Arizona St. (11/06/2023) FIELD GOAL PERCENTAGE .379 (22-58) New Mexico St. (11/10/2023) 3 PT FG MADE .375 (24-64) at A&M-Corpus Christi (11/15/2023) 3 PT FG MADE .4 At A&M-Corpus Christi (11/15/2023) 3 PT FG ATTEMPTS .18 .4t A&M-Corpus Christi (11/15/2023) 3 PT FG PERCENTAGE .278 (5-18) at A&M-Corpus Christi (11/15/2023) 3 PT FG PERCENTAGE .278 (5-18) at A&M-Corpus Christi (11/15/2023) FREE THROWS MADE .278 (5-18) at A&M-Corpus Christi (11/15/2023) FREE THROW ATTEMPTS .24 at Afrizona St. (11/06/2023)		22		New Mexico St. (11/10/2023)
58 at Arizona St. (11/06/2023) FIELD GOAL PERCENTAGE .379 (22-58) New Mexico St. (11/10/2023) 3 PT FG MADE 5 at A&M-Corpus Christi (11/15/2023) 3 PT FG MADE 5 at A&M-Corpus Christi (11/15/2023) 3 PT FG ATTEMPTS 18 at A&M-Corpus Christi (11/15/2023) 3 PT FG PERCENTAGE .278 (5-18) at A&M-Corpus Christi (11/15/2023) 3 PT FG PERCENTAGE .222 (4-18) New Mexico St. (11/10/2023) FREE THROWS MADE 13 at A&M-Corpus Christi (11/15/2023) FREE THROW ATTEMPTS 24 at Arizona St. (11/06/2023) FREE THROW PERCENTAGE .722 (13-18) at A&M-Corpus Christi (11/15/2023) FREE THROW PERCENTAGE .722 (13-18) at A&M-Corpus Christi (11/15/2023) FREE THROW PERCENTAGE .722 (13-18) at A&M-Corpus Christi (11/15/2023) FREE THROW PERCENTAGE .722 (13-18) at A&M-Corpus Christi (11/15/2023) FREBOUNDS 48 at A&M-Corpus Christi (11/15/2023) ABB at A&M-Corpus Christi (11/15/2023) at Arizona St. (11/06/2023)	FIELD GOAL ATTEMPTS	64		at A&M-Corpus Christi (11/15/2023)
FIELD GOAL PERCENTAGE .379 (22-58) New Mexico St. (11/10/2023) 3 PT FG MADE 5 at A&M-Corpus Christi (11/15/2023) 3 PT FG ATTEMPTS 18 at A&M-Corpus Christi (11/15/2023) 3 PT FG ATTEMPTS 18 at A&M-Corpus Christi (11/15/2023) 3 PT FG PERCENTAGE .278 (5-18) at A&M-Corpus Christi (11/15/2023) 3 PT FG PERCENTAGE .278 (5-18) at A&M-Corpus Christi (11/15/2023) FREE THROWS MADE 13 at A&M-Corpus Christi (11/15/2023) FREE THROW ATTEMPTS 24 at Arizona St. (11/06/2023) FREE THROW PERCENTAGE .722 (13-18) at A&M-Corpus Christi (11/15/2023) FREE THROW PERCENTAGE .722 (13-18) at A&M-Corpus Christi (11/15/2023) FREE THROW PERCENTAGE .722 (13-18) at A&M-Corpus Christi (11/15/2023) FREE THROW PERCENTAGE .722 (13-24) at A&M-Corpus Christi (11/15/2023) FREE THROW PERCENTAGE .722 (13-24) at A&M-Corpus Christi (11/15/2023) FREE THROW PERCENTAGE .722 (13-24) at A&M-Corpus Christi (11/15/2023) STEALS <th></th> <th>58</th> <th></th> <th>New Mexico St. (11/10/2023)</th>		58		New Mexico St. (11/10/2023)
3.75 (24-64) at A&M-Corpus Christi (11/15/2023) 3 PT FG MADE 5 at A&M-Corpus Christi (11/15/2023) 3 PT FG ATTEMPTS 18 at A&M-Corpus Christi (11/15/2023) 3 PT FG PERCENTAGE 278 (5-18) at A&M-Corpus Christi (11/15/2023) 3 PT FG PERCENTAGE 278 (5-18) at A&M-Corpus Christi (11/15/2023) 3 PT FG PERCENTAGE 278 (5-18) at A&M-Corpus Christi (11/15/2023) FREE THROWS MADE 13 at A&M-Corpus Christi (11/15/2023) (4-18) FREE THROW ATTEMPTS 24 at Airzona St. (11/06/2023) (11/06/2023) FREE THROW PERCENTAGE .722 (13-18) at A&M-Corpus Christi (11/15/2023) (13-24) FREE THROW PERCENTAGE .722 (13-18) at A&M-Corpus Christi (11/15/2023) (13-24) FREE THROW PERCENTAGE .722 (13-18) at A&M-Corpus Christi (11/15/2023) (13-24) FREE THROW PERCENTAGE .722 (13-18) at A&M-Corpus Christi (11/15/2023) (13-24) FREE THROW PERCENTAGE .722 (13-18) at A&M-Corpus Christi (11/15/2023) (13-24)		58		at Arizona St. (11/06/2023)
3 PT FG MADE 5 at A&M-Corpus Christi (11/15/2023) New Mexico St. (11/10/2023) 3 PT FG ATTEMPTS 18 at A&M-Corpus Christi (11/15/2023) New Mexico St. (11/10/2023) 3 PT FG PERCENTAGE 278 (5-18) New Mexico St. (11/10/2023) 3 PT FG PERCENTAGE 278 (5-18) New Mexico St. (11/10/2023) FREE THROWS MADE 13 at A&M-Corpus Christi (11/15/2023) at Arizona St. (11/06/2023) FREE THROW ATTEMPTS 24 at Arizona St. (11/06/2023) FREE THROW PERCENTAGE 722 (13-18) New Mexico St. (11/10/2023) STEALS 48 at A&M-Corpus Christi (11/15/2023) ASSISTS 15 at A&M-Corpus Christi (11/15/2023) STEALS 9 at A&M-Corpus Christi (11/10/2023) BLOCKED SHOTS 6 New Mexico St. (11/10/2023) 6 New Mexico St. (11/10/2023)	FIELD GOAL PERCENTAGE	.379	(22-58)	New Mexico St. (11/10/2023)
4 New Mexico St. (11/10/2023) 3 PT FG ATTEMPTS 18 at A&M-Corpus Christi (11/15/2023) 3 PT FG PERCENTAGE .278 (5-18) at A&M-Corpus Christi (11/15/2023) 3 PT FG PERCENTAGE .222 (4-18) New Mexico St. (11/10/2023) FREE THROWS MADE 13 at A&M-Corpus Christi (11/15/2023) FREE THROW ATTEMPTS 24 at Arizona St. (11/06/2023) FREE THROW PERCENTAGE .722 (13-18) at A&M-Corpus Christi (11/15/2023) FREE THROW PERCENTAGE .722 (13-18) at A&M-Corpus Christi (11/15/2023) FREE THROW PERCENTAGE .722 (13-24) at Arizona St. (11/06/2023) FREE THROW PERCENTAGE .722 (13-18) at A&M-Corpus Christi (11/15/2023) REBOUNDS 48 at Arizona St. (11/06/2023) at Arizona St. (11/06/2023) STEALS 9 at A&M-Corpus Christi (11/15/2023) at Arizona St. (11/10/2023) BLOCKED SHOTS 6 New Mexico St. (11/10/2023) at Arizona St. (11/06/2023) TURNOVERS 20 at A&M-Corpus Christi (11/15/2023) at Arizona St. (11/06/2023) FULS		.375	(24-64)	at A&M-Corpus Christi (11/15/2023)
3 PT FG ATTEMPTS 18 at A&M-Corpus Christi (11/15/2023) 3 PT FG PERCENTAGE .278 (5-18) at A&M-Corpus Christi (11/15/2023) 3 PT FG PERCENTAGE .278 (5-18) at A&M-Corpus Christi (11/15/2023) FREE THROWS MADE 13 at AAM-Corpus Christi (11/15/2023) FREE THROW ATTEMPTS 24 at Arizona St. (11/06/2023) FREE THROW PERCENTAGE .722 (13-18) at A&M-Corpus Christi (11/15/2023) FREE THROW PERCENTAGE .722 (13-18) at AACO-Corpus Christi (11/15/2023) FREE THROW PERCENTAGE .722 (13-18) at A&M-Corpus Christi (11/15/2023) REBOUNDS 48 at AACorpus Christi (11/15/2023) ASSISTS 15 at AACorpus Christi (11/15/2023) ASSISTS 15 at AACorpus Christi (11/15/2023) STEALS 9 at AACorpus Christi (11/15/2023) BLOCKED SHOTS 6 New Mexico St. (11/10/2023) BLOCKED SHOTS 6 New Mexico St. (11/10/2023) 6 New Mexico St. (11/10/2023) at Arizona St. (11/10/2023) 7 6 New Mexico St. (11/10/2023) 8 6 at Arizona St. (11/10/202	3 PT FG MADE	5		at A&M-Corpus Christi (11/15/2023)
18 New Mexico St. (11/10/2023) 3 PT FG PERCENTAGE .278 (5-18) at A&M-Corpus Christi (11/15/2023) .222 (4-18) New Mexico St. (11/10/2023) FREE THROWS MADE 13 at A&M-Corpus Christi (11/15/2023) .222 (4-18) New Mexico St. (11/06/2023) FREE THROW ATTEMPTS 24 at Arizona St. (11/06/2023) FREE THROW PERCENTAGE .722 (13-18) at A&M-Corpus Christi (11/15/2023) FREE THROW PERCENTAGE .722 (13-18) at A&M-Corpus Christi (11/15/2023) FREE THROW PERCENTAGE .722 (13-24) at Arizona St. (11/06/2023) REBOUNDS 48 at A&M-Corpus Christi (11/15/2023) ASSISTS 15 at A&M-Corpus Christi (11/15/2023) ASSISTS 15 at A&M-Corpus Christi (11/15/2023) STEALS 9 At A&M-Corpus Christi (11/15/2023) BLOCKED SHOTS 6 New Mexico St. (11/00/2023) BLOCKED SHOTS 6 At Arizona St. (11/10/2023) 6 New Mexico St. (11/10/2023) at Arizona St. (11/106/2023) 70 at A&M-Corpus Ch		4		New Mexico St. (11/10/2023)
3 PT FG PERCENTAGE .278 (5-18) at A&M-Corpus Christi (11/15/2023) FREE THROWS MADE 13 at A&M-Corpus Christi (11/15/2023) FREE THROW ATTEMPTS 24 at Arizona St. (11/06/2023) FREE THROW PERCENTAGE .722 (13-18) at A&M-Corpus Christi (11/15/2023) FREE THROW PERCENTAGE .722 (13-18) at Arizona St. (11/06/2023) FREE THROW PERCENTAGE .722 (13-18) at A&M-Corpus Christi (11/15/2023) FREE THROW PERCENTAGE .722 (13-18) at A&M-Corpus Christi (11/15/2023) FREE THROW PERCENTAGE .722 (13-18) at AcM-Corpus Christi (11/15/2023) REBOUNDS 48 at A&M-Corpus Christi (11/15/2023) at Arizona St. (11/06/2023) REBOUNDS 48 at Arizona St. (11/06/2023) at Arizona St. (11/06/2023) STEALS 9 at A&M-Corpus Christi (11/15/2023) at Arizona St. (11/10/2023) BLOCKED SHOTS 6 New Mexico St. (11/10/2023) at Arizona St. (11/06/2023) TURNOVERS 20 at A&M-Corpus Christi (11/15/2023) at Arizona St. (11/06/2023) FOULS 28 at A&	3 PT FG ATTEMPTS	18		at A&M-Corpus Christi (11/15/2023)
.222 (4-18) New Mexico St. (11/10/2023) FREE THROWS MADE 13 at A&M-Corpus Christi (11/15/2023) at Arizona St. (11/06/2023) FREE THROW ATTEMPTS 24 at Arizona St. (11/06/2023) FREE THROW PERCENTAGE .722 (13-18) at A&M-Corpus Christi (11/15/2023) FREE THROW PERCENTAGE .722 (13-18) at A&M-Corpus Christi (11/15/2023) REBOUNDS 48 at A&M-Corpus Christi (11/15/2023) ASSISTS 15 at A&M-Corpus Christi (11/15/2023) STEALS 9 at Arizona St. (11/06/2023) STEALS 9 at AkGM-Corpus Christi (11/15/2023) BLOCKED SHOTS 6 New Mexico St. (11/10/2023) TURNOVERS 20 at AkM-Corpus Christi (11/15/2023) 70 at AkM-Corpus Christi (11/15/2023) at Akm-Corpus Christi (11/15/2023) 8 9 at AkM-Corpus Christi (11/15/2023) at Akm-Corpus Christi (11/15/2023) 8 7 7 7 7 9 New Mexico St. (11/10/2023) 7 7 9 New Mexico St. (11/10/2023) 7 <		18		New Mexico St. (11/10/2023)
FREE THROWS MADE 13 at A&M-Corpus Christi (11/15/2023) FREE THROW ATTEMPTS 24 at Arizona St. (11/06/2023) FREE THROW PERCENTAGE .722 (13-18) at A&M-Corpus Christi (11/15/2023) FREE THROW PERCENTAGE .722 (13-18) at A&M-Corpus Christi (11/15/2023) FREE THROW PERCENTAGE .722 (13-18) at A&M-Corpus Christi (11/15/2023) REBOUNDS 48 at A&M-Corpus Christi (11/15/2023) at Arizona St. (11/06/2023) ASSISTS 15 at A&M-Corpus Christi (11/15/2023) at Arizona St. (11/06/2023) STEALS 9 at A&M-Corpus Christi (11/15/2023) at Arizona St. (11/06/2023) BLOCKED SHOTS 6 New Mexico St. (11/10/2023) at Arizona St. (11/06/2023) TURNOVERS 20 at A&M-Corpus Christi (11/15/2023) at Arizona St. (11/06/2023) FOULS 28 at A&M-Corpus Christi (11/15/2023) at Arizona St. (11/06/2023)	3 PT FG PERCENTAGE	.278	(5-18)	at A&M-Corpus Christi (11/15/2023)
13 at Arizona St. (11/06/2023) FREE THROW ATTEMPTS 24 at Arizona St. (11/06/2023) 19 New Mexico St. (11/10/2023) FREE THROW PERCENTAGE 7.22 (13-18) at A&M-Corpus Christi (11/15/2023) FREE THROW PERCENTAGE 7.22 (13-24) at A&M-Corpus Christi (11/15/2023) REBOUNDS 48 at A&M-Corpus Christi (11/15/2023) ASSISTS 15 at A&M-Corpus Christi (11/15/2023) ASSISTS 15 at A&M-Corpus Christi (11/15/2023) STEALS 9 at A&M-Corpus Christi (11/15/2023) BLOCKED SHOTS 6 New Mexico St. (11/00/2023) TURNOVERS 20 at A&M-Corpus Christi (11/15/2023) 20 at A&M-Corpus Christi (11/15/2023) at Arizona St. (11/06/2023) FOULS 28 at A&M-Corpus Christi (11/15/2023)		.222	(4-18)	New Mexico St. (11/10/2023)
FREE THROW ATTEMPTS 24 at Arizona St. (11/06/2023) FREE THROW PERCENTAGE .722 (13-18) at A&M-Corpus Christi (11/15/2023) FREE THROW PERCENTAGE .722 (13-18) at A&M-Corpus Christi (11/15/2023) REBOUNDS 48 at Axizona St. (11/06/2023) ASSISTS 46 at Arizona St. (11/06/2023) ASSISTS 15 at A&M-Corpus Christi (11/15/2023) STEALS 9 at A&M-Corpus Christi (11/15/2023) BLOCKED SHOTS 6 New Mexico St. (11/06/2023) TURNOVERS 20 at Arizona St. (11/06/2023) TURNOVERS 20 at A&M-Corpus Christi (11/15/2023) 20 at Arizona St. (11/06/2023) at Arizona St. (11/10/2023) 31 31 at Arizona St. (11/10/2023) 32 9 at Axizona St. (11/10/2023) 33 34 34 34 4xizona St. (11/10/2023) 34 4xizona St. (11/10/2023) 34 4xizona St. (11/10/2023) 34 4xizona St. (11/15/2023) 32 at A&M-Corpus Christi (11/15/2023) <th>FREE THROWS MADE</th> <th>13</th> <th></th> <th>at A&M-Corpus Christi (11/15/2023)</th>	FREE THROWS MADE	13		at A&M-Corpus Christi (11/15/2023)
19 New Mexico St. (11/10/2023) FREE THROW PERCENTAGE .722 (13-18) at A&M-Corpus Christi (11/15/2023) .542 (13-24) at Arizona St. (11/06/2023) at Arizona St. (11/06/2023) REBOUNDS 48 at A&M-Corpus Christi (11/15/2023) at Asizona St. (11/06/2023) ASSISTS 15 at A&M-Corpus Christi (11/15/2023) at Arizona St. (11/06/2023) STEALS 9 at A&M-Corpus Christi (11/15/2023) at Asizona St. (11/06/2023) BLOCKED SHOTS 6 New Mexico St. (11/10/2023) at Arizona St. (11/06/2023) TURNOVERS 20 at A&M-Corpus Christi (11/15/2023) at Arizona St. (11/06/2023) FOULS 28 at A&M-Corpus Christi (11/15/2023) at Arizona St. (11/06/2023)		13		at Arizona St. (11/06/2023)
FREE THROW PERCENTAGE .722 (13-18) at A&M-Corpus Christi (11/15/2023) .542 (13-24) at Arizona St. (11/06/2023) at Arizona St. (11/06/2023) REBOUNDS 48 at A&M-Corpus Christi (11/15/2023) at A&M-Corpus Christi (11/15/2023) ASSISTS 15 at A&M-Corpus Christi (11/15/2023) at Arizona St. (11/06/2023) STEALS 9 at A&M-Corpus Christi (11/15/2023) at A&M-Corpus Christi (11/15/2023) BLOCKED SHOTS 6 New Mexico St. (11/10/2023) at Arizona St. (11/06/2023) TURNOVERS 20 at A&M-Corpus Christi (11/15/2023) at Arizona St. (11/06/2023) FOULS 28 at A&M-Corpus Christi (11/15/2023) at Arizona St. (11/06/2023)	FREE THROW ATTEMPTS	24		
.542 (13-24) at Arizona St. (11/06/2023) REBOUNDS 48 at A&M-Corpus Christi (11/15/2023) ASSISTS 46 at Arizona St. (11/06/2023) ASSISTS 15 at A&M-Corpus Christi (11/15/2023) STEALS 9 at A&M-Corpus Christi (11/15/2023) BLOCKED SHOTS 6 New Mexico St. (11/06/2023) TURNOVERS 20 at A&M-Corpus Christi (11/15/2023) 20 at Axizona St. (11/06/2023) FOULS 28 at A&M-Corpus Christi (11/15/2023)		19		New Mexico St. (11/10/2023)
REBOUNDS 48 at A&M-Corpus Christi (11/15/2023) at Arizona St. (11/06/2023) ASSISTS 15 at A&M-Corpus Christi (11/15/2023) at Arizona St. (11/06/2023) STEALS 9 at A&M-Corpus Christi (11/15/2023) at Airizona St. (11/06/2023) BLOCKED SHOTS 6 New Mexico St. (11/10/2023) at Arizona St. (11/06/2023) TURNOVERS 20 at A&M-Corpus Christi (11/15/2023) at Arizona St. (11/06/2023) FOULS 28 at A&M-Corpus Christi (11/15/2023)	FREE THROW PERCENTAGE	.722	(13-18)	at A&M-Corpus Christi (11/15/2023)
46 at Arizona St. (11/06/2023) ASSISTS 15 at A&M-Corpus Christi (11/15/2023) STEALS 9 at A&M-Corpus Christi (11/15/2023) BLOCKED SHOTS 6 New Mexico St. (11/00/2023) TURNOVERS 20 at A&M-Corpus Christi (11/15/2023) FOULS 28 at A&M-Corpus Christi (11/15/2023)		.542	(13-24)	at Arizona St. (11/06/2023)
ASSISTS 15 at A&M-Corpus Christi (11/15/2023) at Arizona St. (11/06/2023) at Arizona St. (11/06/2023) STEALS 9 at A&M-Corpus Christi (11/15/2023) BLOCKED SHOTS 6 New Mexico St. (11/10/2023) at Arizona St. (11/06/2023) 6 at Arizona St. (11/10/2023) TURNOVERS 20 at A&M-Corpus Christi (11/15/2023) FOULS 28 at A&M-Corpus Christi (11/15/2023)	REBOUNDS	48		at A&M-Corpus Christi (11/15/2023)
11 at Arizona St. (11/06/2023) STEALS 9 at A&M-Corpus Christi (11/15/2023) BLOCKED SHOTS 6 New Mexico St. (11/10/2023) TURNOVERS 20 at A&M-Corpus Christi (11/15/2023) FOULS 28 at A&M-Corpus Christi (11/15/2023)		46		at Arizona St. (11/06/2023)
STEALS 9 at A&M-Corpus Christi (11/15/2023) BLOCKED SHOTS 9 New Mexico St. (11/10/2023) BLOCKED SHOTS 6 New Mexico St. (11/10/2023) at Arizona St. (11/06/2023) at Arizona St. (11/06/2023) TURNOVERS 20 at A&M-Corpus Christi (11/15/2023) FOULS 28 at A&M-Corpus Christi (11/15/2023)	ASSISTS	15		
9 New Mexico St. (11/10/2023) BLOCKED SHOTS 6 New Mexico St. (11/10/2023) 6 at Arizona St. (11/06/2023) at Arizona St. (11/06/2023) TURNOVERS 20 at A&M-Corpus Christi (11/15/2023) 20 at Arizona St. (11/06/2023) FOULS 28 at A&M-Corpus Christi (11/15/2023)		11		at Arizona St. (11/06/2023)
BLOCKED SHOTS 6 New Mexico St. (11/10/2023) at Arizona St. (11/06/2023) at Arizona St. (11/06/2023) TURNOVERS 20 at A&M-Corpus Christi (11/15/2023) 20 at Arizona St. (11/06/2023) at Arizona St. (11/06/2023) FOULS 28 at A&M-Corpus Christi (11/15/2023)	STEALS	9		at A&M-Corpus Christi (11/15/2023)
6 at Arizona St. (11/06/2023) TURNOVERS 20 at A&M-Corpus Christi (11/15/2023) 20 at Arizona St. (11/06/2023) at Arizona St. (11/06/2023) FOULS 28 at A&M-Corpus Christi (11/15/2023)		9		New Mexico St. (11/10/2023)
TURNOVERS 20 at A&M-Corpus Christi (11/15/2023) 20 at Arizona St. (11/06/2023) at Arizona St. (11/06/2023) FOULS 28 at A&M-Corpus Christi (11/15/2023)	BLOCKED SHOTS	6		New Mexico St. (11/10/2023)
20 at Arizona St. (11/06/2023) FOULS 28 at A&M-Corpus Christi (11/15/2023)		6		at Arizona St. (11/06/2023)
FOULS 28 at A&M-Corpus Christi (11/15/2023)	TURNOVERS	20		at A&M-Corpus Christi (11/15/2023)
		20		at Arizona St. (11/06/2023)
25 at Arizona St. (11/06/2023)	FOULS	28		at A&M-Corpus Christi (11/15/2023)
		25		at Arizona St. (11/06/2023)

UTSA

OPPONENT GAME HIGHS



POINTS	70		at Arizona St. (11/05/2022)
POINTS			at Arizona St. (11/06/2023)
	59		at A&M-Corpus Christi (11/15/2023)
	55		New Mexico St. (11/10/2023)
FIELD GOALS MADE	22		at Arizona St. (11/06/2023)
	20		at A&M-Corpus Christi (11/15/2023)
FIELD GOAL ATTEMPTS	58		at Arizona St. (11/06/2023)
	54		New Mexico St. (11/10/2023)
FIELD GOAL PERCENTAGE	.392	(20-51)	at A&M-Corpus Christi (11/15/2023)
	.379	(22-58)	at Arizona St. (11/06/2023)
3 PT FG MADE	9		at Arizona St. (11/06/2023)
	6		New Mexico St. (11/10/2023)
3 PT FG ATTEMPTS	26		at Arizona St. (11/06/2023)
	17		New Mexico St. (11/10/2023)
3 PT FG PERCENTAGE	.353	(6-17)	New Mexico St. (11/10/2023)
	.346	(9-26)	at Arizona St. (11/06/2023)
FREE THROWS MADE	17		at Arizona St. (11/06/2023)
	16		at A&M-Corpus Christi (11/15/2023)
FREE THROW ATTEMPTS	32		at A&M-Corpus Christi (11/15/2023)
	28		at Arizona St. (11/06/2023)
FREE THROW PERCENTAGE	.607	(17-28)	at Arizona St. (11/06/2023)
	.550	(11-20)	New Mexico St. (11/10/2023)
REBOUNDS	36		at Arizona St. (11/06/2023)
	33		at A&M-Corpus Christi (11/15/2023)
ASSISTS	12		at A&M-Corpus Christi (11/15/2023)
	10		at Arizona St. (11/06/2023)
STEALS	12		at Arizona St. (11/06/2023)
	8		at A&M-Corpus Christi (11/15/2023)
BLOCKED SHOTS	6		at A&M-Corpus Christi (11/15/2023)
	1		New Mexico St. (11/10/2023)
	1		at Arizona St. (11/06/2023)
TURNOVERS	17		at A&M-Corpus Christi (11/15/2023)
-	14		New Mexico St. (11/10/2023)
	14		at Arizona St. (11/06/2023)
FOULS	25		at Arizona St. (11/06/2023)
	20		New Mexico St. (11/10/2023)
	20		: INCH FICKICO 3C: (11/10/2023)

UTSA

TEAM GAME LOWS



POINTS	55		at Arizona St. (11/06/2023)
	58		New Mexico St. (11/10/2023)
	66		at A&M-Corpus Christi (11/15/2023)
FIELD GOALS MADE	20		at Arizona St. (11/06/2023)
	22		New Mexico St. (11/10/2023)
FIELD GOAL ATTEMPTS	58		New Mexico St. (11/10/2023)
	58		at Arizona St. (11/06/2023)
FIELD GOAL PERCENTAGE	.345	(20-58)	at Arizona St. (11/06/2023)
	.375		
3 PT FG MADE	2	, ,	at Arizona St. (11/06/2023)
	4		New Mexico St. (11/10/2023)
3 PT FG ATTEMPTS	13		at Arizona St. (11/06/2023)
	18		at A&M-Corpus Christi (11/15/2023)
	18		New Mexico St. (11/10/2023)
3 PT FG PERCENTAGE	.154	(2-13)	at Arizona St. (11/06/2023)
	.222	(4-18)	New Mexico St. (11/10/2023)
FREE THROWS MADE	10		New Mexico St. (11/10/2023)
	13		at A&M-Corpus Christi (11/15/2023)
	13		at Arizona St. (11/06/2023)
FREE THROW ATTEMPTS	18		at A&M-Corpus Christi (11/15/2023)
	19		New Mexico St. (11/10/2023)
FREE THROW PERCENTAGE	.526	(10-19)	New Mexico St. (11/10/2023)
	.542	(13-24)	at Arizona St. (11/06/2023)
REBOUNDS	43		New Mexico St. (11/10/2023)
	46		at Arizona St. (11/06/2023)
ASSISTS	8		New Mexico St. (11/10/2023)
	11		at Arizona St. (11/06/2023)
STEALS	8		at Arizona St. (11/06/2023)
	9		at A&M-Corpus Christi (11/15/2023)
	9		New Mexico St. (11/10/2023)
BLOCKED SHOTS	5		at A&M-Corpus Christi (11/15/2023)
	6		New Mexico St. (11/10/2023)
	6		at Arizona St. (11/06/2023)
TURNOVERS	17		New Mexico St. (11/10/2023)
	20		at A&M-Corpus Christi (11/15/2023)
501110	20		at Arizona St. (11/06/2023)
FOULS	16		New Mexico St. (11/10/2023)
	25		at Arizona St. (11/06/2023)

OPPONENT GAME LOWS

UTSA



			:1
DINTS	55		New Mexico St. (11/10/2023)
	59		at A&M-Corpus Christi (11/15/2023)
	70		at Arizona St. (11/06/2023)
ELD GOALS MADE	19		New Mexico St. (11/10/2023)
	20		at A&M-Corpus Christi (11/15/2023)
ELD GOAL ATTEMPTS	51		at A&M-Corpus Christi (11/15/2023)
	54		New Mexico St. (11/10/2023)
ELD GOAL PERCENTAGE	.352	(19-54)	New Mexico St. (11/10/2023)
	.379	(22-58)	at Arizona St. (11/06/2023)
PT FG MADE	3		at A&M-Corpus Christi (11/15/2023)
	6		New Mexico St. (11/10/2023)
PT FG ATTEMPTS	14		at A&M-Corpus Christi (11/15/2023)
	17		New Mexico St. (11/10/2023)
PT FG PERCENTAGE	.214	(3-14)	at A&M-Corpus Christi (11/15/2023)
	.346	(9-26)	at Arizona St. (11/06/2023)
REE THROWS MADE	11		New Mexico St. (11/10/2023)
	16		at A&M-Corpus Christi (11/15/2023)
REE THROW ATTEMPTS	20		New Mexico St. (11/10/2023)
	28		at Arizona St. (11/06/2023)
REE THROW PERCENTAGE	.500	(16-32)	at A&M-Corpus Christi (11/15/2023)
	.550	(11-20)	New Mexico St. (11/10/2023)
EBOUNDS	32		New Mexico St. (11/10/2023)
	33		at A&M-Corpus Christi (11/15/2023)
SSISTS	9		New Mexico St. (11/10/2023)
	10		at Arizona St. (11/06/2023)
TEALS	7		New Mexico St. (11/10/2023)
	8		at A&M-Corpus Christi (11/15/2023)
LOCKED SHOTS	1		New Mexico St. (11/10/2023)
	1		at Arizona St. (11/06/2023)
JRNOVERS	14		New Mexico St. (11/10/2023)
	14		at Arizona St. (11/06/2023)
DULS	19		at A&M-Corpus Christi (11/15/2023)
	20		New Mexico St. (11/10/2023)

2023-24 AAC WEEKLY WBB SCHEDULE ALL TIMES FT

2023-24 AAC WEEKLY AWARDS

ALL TIMES ET		2020 21 77.0 1	
Friday, November 17		November 13	January 15
Charlotte vs Gardner-Webb (ESPN+)	6:30 p.m.	Player of the Week: Delanie Crawford, Jr., G, Tulsa	Player of the Week:
Florida Atlantic vs Chicago State (ESPN+)	8 p.m.	Freshman of the Week: Karina Gordon, Fr., G, East Carolina	Freshman of the Week:
Saturday, November 18	0.00	November 20	January 22
Memphis vs RV/RV Arizona (FloHoops)	2:30 p.m.	Player of the Week: Freshman of the Week:	Player of the Week: Freshman of the Week:
UTSA at UT Arlington (ESPN+)	3 p.m.	riesinian of the week.	
Tulsa at Oral Roberts	8 p.m.	November 27	January 29
SMU vs 5/7 Colorado (ESPN+)	9 p.m.	Player of the Week:	Player of the Week:
UAB vs Eastern Kentucky	9:15 p.m.	Freshman of the Week:	Freshman of the Week:
Cunder Nevember 10			
Sunday, November 19		December 4	February 5
Temple at Villanova (FloHoops)	2 p.m.	Player of the Week:	Player of the Week:
Tulane at Mercer (ESPN+)	2 p.m.	Freshman of the Week:	Freshman of the Week:
South Florida vs North Florida (ESPN+)	2:30 p.m.		
North Texas at Southern Illinois (ESPN+)	3 p.m.	December 11	February 12
Rice vs Saint Mary's (ESPN+)	3 p.m.		Player of the Week:
Memphis vs 23/25 Ole Miss/Howard (FloHoops)	TBD	Freshman of the Week:	Freshman of the Week:
UAB vs Utah/Alaska Anchorage	TBD	December 18	February 19
En ales en en later este de la crésitation en est		Player of the Week:	Player of the Week:
For the complete schedule, visit theameri	can.org	Freshman of the Week:	Freshman of the Week:
ら た		December 25	February 26
		Player of the Week:	Player of the Week:
		Freshman of the Week:	Freshman of the Week:
		January 1	March 4
		Player of the Week:	Player of the Week:
TM TM		Freshman of the Week:	Freshman of the Week:
	NT	January 8	
AMERICA		Player of the Week:	
		Freshman of the Week:	
ATHLETIC CONFEREN	CE		: :

ATHLETIC CONFERENCE

	D2SIDA Poll • Nov. 13, 2023				2023-24 AAC Standings						WBCA Coaches Poll • Nov. 14, 2023				
#	School	W-L	Pts.	Prev.	School	Div.	Pct.	AAC	Pct.	Ovr.	#	School (Record)	Pts.	1st.	Prev.
1	South Carolina (23)	2-0	884	6	SMU	0-0	.000	3-0	1.000	W3	1	South Carolina (2-0)	788	4	23
2	lowa (13)	3-0	869	3	Tulsa	0-0	.000	3-0	1.000	W3		Iowa (3-0)	773	3	9
3	UCLA	3-0	801	4	UAB	0-0	.000	2-0	1.000	W2	3	UCLA (3-0)	668	8	0
4	Utah	2-0	764	5							4	Utah (2-0)	655	7	0
5	Colorado	3-0	681	20	North Texas	0-0	.000	3-1	.750	W1	5	LSU (2-1)	643	1	0
6	Stanford	2-0	673	15	South Florida	0-0	.000	3-1	.750	L1	6	Stanford (2-0)	610	13	0
7	LSU	2-1	670	1	Charlotte	0-0	.000	2-1	.667	W2	7	Colorado (3-0)	592	18	0
8	UConn	1-1	625	2	East Carolina	0-0	.000	2-1	.667	L1	8	Connecticut (1-1)	590	2	0
9	Virginia Tech	1-1	601	8	Tulane	0-0	.000	2-1	.667	W1	9	Virginia Tech (1-1)	542	5	0
10	Southern California	2-0	550	21	UTSA	0-0	.000	2-1	.667	W2	10	Southern California (3-0)	432	21	0
11	Texas	2-0	483	13	Rice	0-0	.000	2-2	.500	L2	10	Ohio State (1-1)	432	6	0
12	Florida State	2-0	475	18		0-0	.000	2-2	.500	L1	12	Texas (2-0)	401	14	0
13	Ohio State	1-1	454	7	Temple						13	Florida State (2-0)	361	22	0
14	NC State	2-0	445	NR	Florida Atlantic	0-0	.000	1-1	.500	W1	14	Notre Dame (1-1)	353	10	0
15	Tennessee	1-1	383	11	Memphis	0-0	.000	1-2	.333	L1		Louisville (2-0)	331	15	0
16	Notre Dame	1-1	375	10	Wichita State	0-0	.000	1-2	.333	L1	16	North Carolina (2-0)	277	17	0
17	North Carolina	2-0	346	16							17	Indiana (1-1)	273	9	0
18	Indiana	1-1	328	9							18	North Carolina State (2-0)	269	NR	0
19	Louisville	2-0	288	17							19	Maryland (1-1)	243	11	0
20	Maryland	1-1	241	14							20	Tennessee (2-1)	242	12	0
21	Baylor	1-0	215	19							21	Oklahoma (3-0)	184	23	0
22	Creighton	2-0	131	22							22	Duke (2-0)	160	19	0
23	Ole Miss	1-1	101	12							23	Baylor (1-0)	145	20	0
24	Washington State	3-0	97	24							24	Creighton (2-0)	124	23	0
25	Oklahoma	3-0	94	NR							25	Mississippi (1-1)	82	16	0
RV (In AAC): N/A							RV	(In AAC): South Florida						

RV (In AAC): N/A



CONFERENCE TEAM RANKINGS



		Offense				Defense			
Team	Scoring	FG Pct	3FG Pct	Rebounds	Scoring	FG Pct	3FG Pct	Rebounds	
Charlotte	12	14	12	6	3	2	8	10	
East Carolina	5	7	4	11	1	3	2	9	
Fla. Atlantic	7	5	5	8	14	11	10	11	
Memphis	8	11	9	3	12	12	5	13	
North Texas	1	2	10	1	5	1	1	12	
Rice	13	12	8	7	7	7	11	5	
SMU	2	1	1	9	2	6	6	4	
South Fla.	10	9	6	4	8	4	14	8	
Temple	6	6	7	12	9	13	13	3	
Tulane	9	8	3	13	4	8	7	1	
Tulsa	3	3	2	5	11	5	9	6	
UAB	4	4	11	10	6	10	4	7	
UTSA	14	13	14	2	10	9	12	1	
Wichita St.	11	10	13	14	13	14	3	14	

Team	FT Pct.	3FGs	Blocks	Steals	Assists	Scoring Margin			
Charlotte	5	13	4	4	9	8	10	6	6
East Carolina	10	5	9	1	6	1	13	1	7
Fla. Atlantic	11	9	13	14	10	12	12	12	11
Memphis	13	7	6	2	13	10	8	7	14
North Texas	6	11	7	6	5	3	4	8	9
Rice	7	7	7	11	12	11	5	9	10
SMU	12	5	4	5	1	2	6	4	2
South Fla.	8	3	1	13	7	9	3	13	8
Temple	4	4	10	3	7	6	7	2	3
Tulane	1	1	11	9	3	7	9	10	4
Tulsa	3	2	11	12	2	5	2	11	5
UAB	2	9	3	8	4	4	11	5	1
UTSA	14	14	2	10	11	13	1	14	12
Wichita St.	9	11	14	7	14	14	14	3	13



CONFERENCE INDIVIDUAL LEADERS



To be ranked, a player must appear in at least 75.0% of their team's games.

Rebounding

Scoring

	Player	G	FG	3FG	FT	Pts	AVG
1.	Hubbard, Aniya - FAU	2	19	3	11	52	26.00
2.	Poindexter, Temira - Tulsa	3	27	6	10	70	23.33
3.	Moore, Mia - UAB	2	17	2	9	45	22.50
4.	Crawford, Delanie - Tulsa	3	20	7	18	65	21.67
5.	Young, Tiara - SMU	3	26	2	7	61	20.33
6.	McNeal, Danae - ECU	3	22	8	5	57	19.00
7.	Lawrence, Dazia - CLT	3	17	4	15	53	17.67
8.	Whittington, Kyren - Tulane	3	17	5	12	51	17.00
9.	Moore, Jaaucklyn - UNT	4	22	9	14	67	16.75
10.	Kernal, DesiRay - UNT	4	14	3	31	62	15.50
11.	Griggs, Madison - Mem	3	15	11	5	46	15.33
12.	Blasigh, Vittoria - USF	4	19	13	9	60	15.00
	Jobe, Tre'Zure - WSU	3	20	4	1	45	15.00
14.	Joyner, Amiya - ECU	3	14	0	14	42	14.00
15.	Bershers, Tracey - UAB	2	8	6	5	27	13.50
	Moore, Jada - FAU	2	9	0	9	27	13.50
17.	McCarty, DJ - WSU	3	12	4	11	39	13.00
	White, Kyra - UTSA	3	12	6	9	39	13.00
19.	Galic, Marta - Tulane	3	13	8	4	38	12.67
20.	Carter, Kai - Mem	3	16	1	4	37	12.33
	Pratt, Hannah - Tulane	3	12	7	6	37	12.33

	Player	G	Off	Def	Total	AVG
1.	Periman, Hadley - Tulsa	3	6	23	29	9.67
2.	Busick, Jacee - CLT	3	7	20	27	9.00
	Weathersby, Jade - UAB	2	8	10	18	9.00
4.	Udo, Idara - UTSA	3	10	16	26	8.67
	Joyner, Amiya - ECU	3	16	10	26	8.67
6.	Kernal, DesiRay - UNT	4	8	26	34	8.50
7.	Brito, Carla - USF	4	9	24	33	8.25
8.	Parau, Irina - Tulane	3	4	18	22	7.33
	Abdur-Rahim, Amirah - SMU	3	6	16	22	7.33
10.	Moore, Jada - FAU	2	6	8	14	7.00
	Rozentale, Janeta - FAU	2	5	9	14	7.00
12.	Lampkin, Tommisha - UNT	4	9	18	27	6.75
	Piper, Ines - Temple	4	15	12	27	6.75
14.	Embry, Chantae - SMU	3	4	16	20	6.67
	Pratt, Hannah - Tulane	3	5	15	20	6.67
16.	Lutje Schipholt, Evelien - USF	4	13	13	26	6.50
	Hubbard, Aniya - FAU	2	3	10	13	6.50
18.	Abies, Daniela - WSU	3	12	7	19	6.33
19.	Johansson, Emma - USF	4	4	19	23	5.75
	Fisher, Malia - Rice	4	5	18	23	5.75

Field Goal Percentage (Minimum 5 FGM/G average)

	Player	G	FGM	FGA	Pct.
1.	Moore, Mia - UAB	2	17	23	.739
2.	Young, Tiara - SMU	3	26	41	.634
3.	Poindexter, Temira - Tulsa	3	27	46	.587
4.	Crawford, Delanie - Tulsa	3	20	35	.571
5.	Moore, Jaaucklyn - UNT	4	22	39	.564
6.	Hubbard, Aniya - FAU	2	19	35	.543
7.	Abdur-Rahim, Amirah - SMU	3	15	30	.500
8.	Whittington, Kyren - Tulane	3	17	36	.472
9.	Carter, Kai - Mem	3	16	36	.444
10.	Lawrence, Dazia - CLT	3	17	39	.436
11.	Jobe, Tre'Zure - WSU	3	20	53	.377
12.	Griggs, Madison - Mem	3	15	40	.375
13.	McNeal, Danae - ECU	3	22	59	.373

Assists

A33	4551515										
	Player	G	No.	AVG							
1.	DeShields, Denim - UAB	2	13	6.50							
2.	Jones, Tamia - SMU	3	19	6.33							
3.	Scott, Devyn - FAU	2	10	5.00							
4.	Bradley, Reagan - SMU	3	14	4.67							
	Rainey, Kaylah - Tulane	3	14	4.67							
6.	Wilson, Aerial - USF	4	18	4.50							
7.	White, Kyra - UTSA	3	12	4.00							
8.	Nelson, Aleah - Temple	4	15	3.75							
9.	Gallegos, Katia - Tulsa	3	10	3.33							
	Porter, Olivia - CLT	3	10	3.33							
	Johnson, Synia - ECU	3	10	3.33							
12.	Hardaway, Ereauna - UNT	4	13	3.25							
	Kernal, DesiRay - UNT	4	13	3.25							
14.	Love, Sidney - UTSA	3	9	3.00							
	Parau, Irina - Tulane	3	9	3.00							



CONFERENCE INDIVIDUAL LEADERS CONT.



Fre	Free Throw Percentage (Minimum 2.5 FTM/G average)						
	Player	G	FTM	FTA	Pct.		
1.	Bershers, Tracey - UAB	2	5	5	1.000		
2.	Whittington, Kyren - Tulane	3	12	13	.923		
3.	Moore, Mia - UAB	2	9	10	.900		
	Moore, Jada - FAU	2	9	10	.900		
	Crawford, Delanie - Tulsa	3	18	20	.900		
6.	Love, Sidney - UTSA	3	8	9	.889		
7.	Kernal, DesiRay - UNT	4	31	35	.886		
8.	McCarty, DJ - WSU	3	11	13	.846		
9.	Mabry, Amira - Tulane	3	10	12	.833		
10.	Lawrence, Dazia - CLT	3	15	19	.789		
11.	East, Tiarra - Temple	4	11	14	.786		
12.	Parau, Irina - Tulane	3	13	17	.765		
13.	Klaczek, Emily - Rice	4	12	16	.750		
14.	Moore, Jaaucklyn - UNT	4	14	19	.737		
15.	Hubbard, Aniya - FAU	2	11	15	.733		

Ste	Steals							
	Player	G	No.	AVG				
1.	McNeal, Danae - ECU	3	14	4.67				
2.	. Joyner, Amiya - ECU		11	3.67				
	Jones, Tamia - SMU	3	11	3.67				
4.	Whittington, Kyren - Tulane	3	10	3.33				
5.	Taylor, Tristen - Temple	4	11	2.75				
6.	Smith, Imani - CLT	3	8	2.67				
	Johnson, Synia - ECU	3	8	2.67				
	Brown, Shelbee - Mem	3	8	2.67				
9.	DeShields, Denim - UAB	2	5	2.50				
10.	Jobe, Tre'Zure - WSU	3	7	2.33				
	Smith, Alasia - Mem	3	7	2.33				
	Porter, Olivia - CLT	3	7	2.33				
13.	East, Tiarra - Temple	4	8	2.00				
	Jackson, Destiny - Rice	4	8	2.00				
	Kernal, DesiRay - UNT	4	8	2.00				
	Linton, Maya - UTSA	3	6	2.00				
	McCarty, DJ - WSU	3	6	2.00				
	Cartwright, Mady - Tulsa	3	6	2.00				
	Love, Sidney - UTSA	3	6	2.00				
	Moseley, Morgan - ECU	3	6	2.00				
	Embry, Chantae - SMU	3	6	2.00				
	Moore, Jada - FAU	2	4	2.00				
	Moore, Mia - UAB	2	4	2.00				



CONFERENCE INDIVIDUAL LEADERS CONT.



3-P	3-Point FG Percentage (Minimum 1 3FG/G average)								
	Player	G	3FG	3FGA	Pct.				
1.	Cartwright, Mady - Tulsa	3	7	12	.583				
2.	Crawford, Delanie - Tulsa		7	13	.538				
3.	Jones, Tamia - SMU	3	4	8	.500				
	Moore, Jaaucklyn - UNT	4	9	18	.500				
	Moffitt, Molly - UAB	2	2	4	.500				
	Embry, Chantae - SMU	3	5	10	.500				
7.	Griggs, Madison - Mem	3	11	23	.478				
8.	Bershers, Tracey - UAB	2	6	13	.462				
9.	Whittington, Kyren - Tulane	3	5	11	.455				
10.	Blasigh, Vittoria - USF	4	13	29	.448				
11.	McNeal, Danae - ECU	3	8	18	.444				
12.	Hubbard, Aniya - FAU	2	3	7	.429				
	Poindexter, Temira - Tulsa	3	6	14	.429				
14.	Alvarez, Maria - USF	4	7	17	.412				
15.	Cain, Ki'Ari - Mem	3	4	10	.400				
	Moore, Mia - UAB	2	2	5	.400				
17.	Galic, Marta - Tulane	3	8	21	.381				
18.	White, Kyra - UTSA	3	6	16	.375				
19.	Bradley, Reagan - SMU	3	4	11	.364				
20.	Perry, Mya - FAU	2	5	15	.333				
21.	Bokunewicz, Maya - Rice	4	5	16	.313				
22.	Lawrence, Dazia - CLT	3	4	13	.308				
	McCarty, DJ - WSU	3	4	13	.308				
24.	Pratt, Hannah - Tulane	3	7	23	.304				
25.	Ennis, Dominique - Rice	4	8	27	.296				

3-Point FG Made

	Player	G	3FG	Avg
1.	Griggs, Madison - Mem	3	11	3.67
2.	Blasigh, Vittoria - USF	4	13	3.25
3.	Bershers, Tracey - UAB	2	6	3.00
4.	McNeal, Danae - ECU	3	8	2.67
	Galic, Marta - Tulane	3	8	2.67
6.	Perry, Mya - FAU	2	5	2.50
7.	Crawford, Delanie - Tulsa	3	7	2.33
	Pratt, Hannah - Tulane	3	7	2.33
	Cartwright, Mady - Tulsa	3	7	2.33
10.	Moore, Jaaucklyn - UNT	4	9	2.25
11.	Ennis, Dominique - Rice	4	8	2.00
	Poindexter, Temira - Tulsa	3	6	2.00
	White, Kyra - UTSA	3	6	2.00
14.	Alvarez, Maria - USF	4	7	1.75
15.	Whittington, Kyren - Tulane	3	5	1.67
	Embry, Chantae - SMU	3	5	1.67

Blocked Shots

DIU								
	Player	G	No.	AVG				
1.	Abdur-Rahim, Amirah - SMU	3	8	2.67				
2.	. Johansson, Emma - USF		8	2.00				
	Hueston, Tracey - CLT	3	6	2.00				
	Coleman, Elyssa - UTSA	3	6	2.00				
5.	Joyner, Amiya - ECU	3	5	1.67				
	Udo, Idara - UTSA	3	5	1.67				
7.	Adams, Hailey - Rice	4	6	1.50				
	Lampkin, Tommisha - UNT	4	6	1.50				
	Tucker, Rayne - Temple	4	6	1.50				
	Weathersby, Jade - UAB	2	3	1.50				
	Hanna, Dyllan - FAU	2	3	1.50				
12.	Perea, Caranda - Tulsa	3	4	1.33				
	White, Kyra - UTSA	3	4	1.33				
	Parau, Irina - Tulane	3	4	1.33				
15.	Lutje Schipholt, Evelien - USF	4	5	1.25				
	Fisher, Malia - Rice	4	5	1.25				
	Piper, Ines - Temple	4	5	1.25				

Assist/Turnover Ratio (Minimum 3 AST/G average)

ASS					
	Player	G	Ast.	T/O	Ratio
1.	Scott, Devyn - FAU	2	10	1	10.00
2.	Jones, Tamia - SMU	3	19	4	4.75
3.	White, Kyra - UTSA	3	12	6	2.00
4.	DeShields, Denim - UAB	2	13	7	1.86
5.	Rainey, Kaylah - Tulane	3	14	8	1.75
	Bradley, Reagan - SMU	3	14	8	1.75
7.	Nelson, Aleah - Temple	4	15	10	1.50
	Wilson, Aerial - USF	4	18	12	1.50
9.	Johnson, Synia - ECU	3	10	7	1.43
	Porter, Olivia - CLT	3	10	7	1.43
11.	Hardaway, Ereauna - UNT	4	13	10	1.30
12.	Gallegos, Katia - Tulsa	3	10	8	1.25
13.	Parau, Irina - Tulane	3	9	8	1.13
14.	Love, Sidney - UTSA	3	9	11	0.82
15.	Kernal, DesiRay - UNT	4	13	20	0.65



CONFERENCE INDIVIDUAL LEADERS CONT.



Offensive Rebounds

	Player	G	No.	AVG
1.	Joyner, Amiya - ECU	3	16	5.33
2.	. Abies, Daniela - WSU		12	4.00
	Weathersby, Jade - UAB	2	8	4.00
4.	Piper, Ines - Temple	4	15	3.75
5.	Rowe, Cheyenne - UTSA	3	10	3.33
	Udo, Idara - UTSA	3	10	3.33
7.	Lutje Schipholt, Evelien - USF	4	13	3.25
8.	Linton, Maya - UTSA	3	9	3.00
	Hueston, Tracey - CLT	3	9	3.00
	Moore, Jada - FAU	2	6	3.00
11.	Smith, Alasia - Mem	3	8	2.67
	Brown, Shelbee - Mem	3	8	2.67
13.	Molina, Jaleesa - Temple	4	10	2.50
	Rozentale, Janeta - FAU	2	5	2.50
15.	Busick, Jacee - CLT	3	7	2.33
	Pitts, TK - SMU	3	7	2.33
	Wyche, Tatyana - ECU	3	7	2.33

Defensive Rebounds

	Player	G	No.	AVG
1.	Periman, Hadley - Tulsa	3	23	7.67
2.	Busick, Jacee - CLT		20	6.67
3.	Kernal, DesiRay - UNT	4	26	6.50
4.	Brito, Carla - USF	4	24	6.00
	Parau, Irina - Tulane	3	18	6.00
6.	Embry, Chantae - SMU	3	16	5.33
	Udo, Idara - UTSA		16	5.33
	Abdur-Rahim, Amirah - SMU	3	16	5.33
9.	Pratt, Hannah - Tulane	3	15	5.00
	Hubbard, Aniya - FAU	2	10	5.00
	Weathersby, Jade - UAB	2	10	5.00
12.	Johansson, Emma - USF	4	19	4.75
13.	Fisher, Malia - Rice	4	18	4.50
	Lampkin, Tommisha - UNT	4	18	4.50
	Rozentale, Janeta - FAU	2	9	4.50
	Moffitt, Molly - UAB	2	9	4.50

Minutes Played

	Player	G	No.	AVG
1.	White, Kyra - UTSA	3	112	37.39
2.	Galic, Marta - Tulane	3	105	35.04
3.	Whittington, Kyren - Tulane	3	100	33.17
4.	Jobe, Tre'Zure - WSU	3	99	33.13
5.	Parau, Irina - Tulane	3	99	32.90
6.	Moore, Mia - UAB	2	66	32.76
7.	Love, Sidney - UTSA	3	96	32.08
8.	DeShields, Denim - UAB	2	64	31.84
9.	Griggs, Madison - Mem	3	95	31.63
10.	Jones, Tamia - SMU	3	93	31.08
11.	Perry, Mya - FAU	2	61	30.47
12.	Young, Tiara - SMU	3	90	30.00
13.	Poindexter, Temira - Tulsa	3	90	29.97
14.	Tucker, Rayne - Temple	4	118	29.54
15.	Hubbard, Aniya - FAU	2	58	29.25

Team Identification

Team	Team ID
Charlotte	CLT
East Carolina	ECU
Fla. Atlantic	FAU
Memphis	Mem
North Texas	UNT
Rice	Rice
SMU	SMU
South Fla.	USF
Temple	Temple
Tulane	Tulane
Tulsa	Tulsa
UAB	UAB
UTSA	UTSA
Wichita St.	WSU



CONFERENCE INDIVIDUAL LEADERS CONT.



POINTS	117		North Texas vs North Texas-Dallas (11/06/2023)
	109		Temple vs Delaware St. (11/06/2023)
FIELD GOALS MADE	43		Temple vs Delaware St. (11/06/2023)
	39		North Texas vs North Texas-Dallas (11/06/2023)
FIELD GOAL ATTEMPTS	80		Memphis at Tennessee (11/13/2023)
	80		Temple vs Delaware St. (11/06/2023)
FIELD GOAL PERCENTAGE	.582	(39-67)	North Texas vs North Texas-Dallas (11/06/2023)
	.563	(36-64)	SMU vs Alabama St. (11/11/2023)
3 PT FG MADE	12		Tulane vs Prairie View (11/14/2023)
	12		Temple vs Delaware St. (11/06/2023)
3 PT FG ATTEMPTS	32		East Carolina at Elon (11/06/2023)
	31		Temple vs Delaware St. (11/06/2023)
3 PT FG PERCENTAGE	.636	(7-11)	SMU vs Alabama St. (11/11/2023)
	.529	(9-17)	East Carolina vs USC Upstate (11/09/2023)
FREE THROWS MADE	36		North Texas vs North Texas-Dallas (11/06/2023)
	33		North Texas vs Grambling (11/09/2023)
FREE THROW ATTEMPTS	49		North Texas vs North Texas-Dallas (11/06/2023)
	45		North Texas vs Grambling (11/09/2023)
FREE THROW PERCENTAGE	.842	(16-19)	Tulane vs Nicholls (11/08/2023)
	.833	(5-6)	Temple vs Georgetown (11/09/2023)
REBOUNDS	57		Rice vs Houston Christian (11/06/2023)
	54		North Texas at SFA (11/16/2023)
	54		North Texas vs North Texas-Dallas (11/06/2023)
ASSISTS	26		Temple vs Delaware St. (11/06/2023)
	24		SMU vs Alabama St. (11/11/2023)
STEALS	32		East Carolina vs USC Upstate (11/09/2023)
	21		North Texas vs North Texas-Dallas (11/06/2023)
BLOCKED SHOTS	9		South Fla. vs UT Arlington (11/06/2023)
	8		UAB vs Western Caro. (11/13/2023)
TURNOVERS	28		South Fla. vs Grambling (11/13/2023)
	23		East Carolina at VCU (11/14/2023)
	23		North Texas at Texas A&M (11/12/2023)
	23		Rice vs Houston Christian (11/06/2023)
FOULS	28		UTSA at A&M-Corpus Christi (11/15/2023)
	28		South Fla. vs Grambling (11/13/2023)



CONFERENCE TEAM HIGHS



Team	Scoring	FG Pct	3FG Pct	Rebounds	Scoring	FG Pct	3FG Pct	Rebounds
Charlotte	12	14	12	6	3	2	8	10
East Carolina	5	7	4	11	1	3	2	9
Fla. Atlantic	7	5	5	8	14	11	10	11
Memphis	8	11	9	3	12	12	5	13
North Texas	1	2	10	1	5	1	1	12
Rice	13	12	8	7	7	7	11	5
SMU	2	1	1	9	2	6	6	4
South Fla.	10	9	6	4	8	4	14	8
Temple	6	6	7	12	9	13	13	3
Tulane	9	8	3	13	4	8	7	1
Tulsa	3	3	2	5	11	5	9	6
UAB	4	4	11	10	6	10	4	7
UTSA	14	13	14	2	10	9	12	1
Wichita St.	11	10	13	14	13	14	3	14

Team	FT Pct.	3FGs	Blocks	Steals	Assists	Scoring Margin			Ast/TO Ratio
Charlotte	5	13	4	4	9	8	10	6	6
East Carolina	10	5	9	1	6	1	13	1	7
Fla. Atlantic	11	9	13	14	10	12	12	12	11
Memphis	13	7	6	2	13	10	8	7	14
North Texas	6	11	7	6	5	3	4	8	9
Rice	7	7	7	11	12	11	5	9	10
SMU	12	5	4	5	1	2	6	4	2
South Fla.	8	3	1	13	7	9	3	13	8
Temple	4	4	10	3	7	6	7	2	3
Tulane	1	1	11	9	3	7	9	10	4
Tulsa	3	2	11	12	2	5	2	11	5
UAB	2	9	3	8	4	4	11	5	1
UTSA	14	14	2	10	11	13	1	14	12
Wichita St.	9	11	14	7	14	14	14	3	13