## 2023-24 GAME NOTES **TEXAS STA**

#### SCHEDULE

Overall: 1-2 | SBC: 0-0 | H: 0-0 | A: 1-2 | N: 0-0

#### NOVEMBER (0-1)

6	at Little Rock	ESPN+	L, 66-71
11	at Miami (OH)	ESPN+	W, 75-65
14	at Oklahoma	ESPN+	L, 54-93
17	UTSA	ESPN+	7:15 p.m.
21	vs. McNeese#		12 p.m.
22	vs. Southern Utah#		12 p.m.
25	at UT Arlington	ESPN+	2 p.m.
30	at Texas	LHN	8 p.m.

#### DECEMBER (0-0)

11	Jarvis Christian	ESPN+	7 p.m.
15	at Sam Houston	ESPN+	6:30 p.m.
18	LeTourneau	ESPN+	7 p.m.
21	at Houston	ESPN+	7 p.m.
30	at James Madison*	ESPN+	1 p.m.

#### JANUARY (0-0)

4	Coastal Carolina*	ESPN+	7 p.m.
6	Marshall*	ESPN+	4 p.m.
11	at Arkansas State*	ESPN+	7:30 p.m.
13	at ULM*	ESPN+	2:30 p.m.
17	Louisiana*	ESPN+	7 p.m.
20	Arkansas State*	ESPN+	4:15 p.m.
24	at Troy*	ESPN+	6 p.m.
27	at Louisiana*	ESPN+	7:30 p.m.

#### FEBRUARY (0-0)

1	South Alabama*	ESPN+	7 p.m.
3	Southern Miss*	ESPN+	4:15 p.m.
7	App State*	ESPN+	7 p.m.
10	MAC Opponent	ESPN+	4 p.m.
15	at South Alabama*	ESPN+	7 p.m.
17	at Southern Miss*	ESPN+	2:30 p.m.
22	at Georgia Southern*	ESPN+	7 p.m.
24	at Georgia State*	ESPN+	2 p.m.
27	ULM*	ESPN+	7 p.m.

#### MARCH (0-0)

1

5-

	Troy*	ESPN+	7:15 p.m.
11	Sun Belt Tournament ^	ESPN+	TBD

#### All times Central and subject to change

Bold denotes home game

- \* Sun Belt Conference Game
- ^ Sun Belt Conference Tournament Game (Pensacola, Fla.)
- # Louisiana Tech MTE (Rustin, La.)

ATE MEN'S B	ASKETBALL
Eg.	
GAMI	E 4 MATCHUP
TEXAS STATE BOBCATS (1-2) Head Coach: Terrence Johnson (Southern, 2001) Record at Texas State: 56-36 (4th Season) Overall Record: Same	
UTSA ROADRUNNERS (1-2) Head Coach: Steve Henson Record at UTSA: 100-125 (8th Season) Overall Record: Same	
GAMEDA	YINFORMATION
Date: Friday, November 17, 2023 Time: 7:15 p.m. Location: San Marcos, Texas Arena: Strahan Arena Series record: UTSA leads 37-25	Radio: Varsity Sports Network , 89.9 FM KTSW         Talent: David Saltzman & Bill Culhane         Stream: ESPN+         Talent: Brant Freeman (PxP) & Suzanne Fox (analyst)         Social: @TXStateMBB   #EatEmUp
QI	UICK HITS
• Texas State suffered a 39-point loss at Oklahoma on Tuesday. A&M-Corpus Christi on Jan. 18, 2007. The Bobcats also lost by	It was the largest margin of defeat since falling by 48 (90-42) at Texas 48 that season at UTEP (108-60) on Dec. 19, 2006.
	Sooners. He has recorded at least two rejections in all three games this most in the country and second in the Sun Belt Conference. Last Bobcat Arkansas State on Feb. 9, 2023.
• Josh O'Garro made his first career start on Tuesday. It was a r during the 2020-21 season. He finished the night with 10 poi	eturn trip for the junior, who played in two games for the Sooners nts, six rebounds and one block.
<ul> <li>Leading TXST offensively was Dylan Dawson with a season-h down three shots from beyond the arc.</li> </ul>	igh 13 points, eight of which came in the first half. He would knock
• Texas State will play nine of its first 12 games on the road be season saw the team play eight of 13 non-conference games	fore beginning conference play and are currently 1-2 on the road. Last on the road and post a 5-3 record in those contests.
• With the 10th win this season, the Bobcats will reach 1,400 Nov. 21, 2018 in Portland, Oregon in a victory over Cal Poly by	wins as a program. They recorded the 1,300th win in team history on a score of 54-42.
	CTARTERS & RENCH

#### **PROBABLE STARTERS & BENCH**

PRO	BABLE STARTERS									
No.	Name	Ht	Wt	Pos	Yr./Exp.	PPG	RPG	APG	SPG	Career Scoring Highs
0	Dylan Dawson	6-3	180	G	Sr./3L	7.7	3.0	2.0	1.0	15, Paul Quinn (12/18/21)
11	Kaden Gumbs	6-2	179	G	Fr./HS	10.0	3.3	3.7	1.3	14, at Miami (OH) (11/11/23)
23	Joshua O'Garro	6-6	175	G	Jr./TR	8.3	4.7	1.0	0.7*	15, at Little Rock (11/6/23)
24	Brandon Love	6-9	208	F	Jr./2L	10.7	6.3	0.7	3.0*	18, South Alabama (2/22/23)
30	Christian Turner	6-7	220	F	Jr./TR	7.7	5.0	0.7	1.0	13, 3x, last Arkansas State (1/7/23)
*- blocks per game										

BENCH

No.	Name	Ht	Wt	Pos	Yr./Exp.	PPG	RPG	APG	SPG	Career Scoring Highs
1	Tyrel Morgan	6-5	185	F	5th/2L	14.0	8.0	1.5	0.5	20, at UTSA (11/17/22)
2	Dontae Horne	6-4	190	G	Jr./TR	5.3	4.0	2.3	1.0	12, at Little Rock (11/6/23)
4	Davion Sykes	6-6	200	F	So./1L	-	-	-	-	12, 2x, last at Lamar (12/1/22)
5	Jordan Mason	6-2	175	G	So./1L	-	-	-	-	19, Louisiana (1/21/23)
15	Elijah Tate	6-4	190	G	Jr./TR	4.7	2.3	1.0	0.0	11, Millsapas (12/12/21)
22	Coleton Benson	6-1	170	G	So./TR	-	-	-	-	24, at Colgate (3/5/23)
25	Chris Nix	6-9	220	F	Sr./TR	1.3	4.0	0.3	0.7	22, Champion Christian (11/12/22)
34	Ryan Botlon	6-10	230	F	Fr./HS	-	-	-	-	-
55	Drue Drinnon	6-1	180	G	Gr./2L	-	-	-	-	17, Marshall (1/19/23)

NUMERICAL ROSTER										
N <b>O</b> .	NAME	HT	WT	POS	YR.	EXP.	HOMETOWN	PREVIOUS SCHOOL		
0	Dylan Dawson	6-3	180	G	Sr.	3L	Humble, Texas	Atascocita HS		
1	Tyrel Morgan	6-5	185	F	5th	2L	Atlanta, Ga.	NOC-Tonkawa		
2	Dontae Horne	6-4	190	G	Jr.	TR	Memphis, Tenn.	Howard College		
4	Davion Sykes	6-6	200	F	So.	1L	Duncanville, Texas	Duncanville HS		
5	Jordan Mason	6-2	175	G	So.	1L	San Antonio, Texas	Tom C. Clark HS		
11	Kaden Gumbs	6-2	179	G	Fr.	HS	San Marcos, Texas	San Marcos HS		
15	Elijah Tate	6-4	190	G	Jr.	TR	Baton Rouge, La.	South Plains College		
22	Coleton Benson	6-1	170	G	So.	TR	Austin, Texas	Army West Point		
23	Josh O'Garro	6-6	175	G	Jr.	TR	Georgetown, Cayman Islands	Colby CC		
24	Brandon Love	6-9	208	F	Jr.	2L	Hosuton, Texas	George Bush HS		
25	Chris Nix	6-9	220	F	5th	TR	Nashville, Tenn.	UT Martin		
30	Christian Turner	6-7	220	F	Jr.	TR	Grand Prairie, Texas	Troy		
34	Ryan Bolton	6-10	230	F	Fr.	HS	Waller, Texas	Legacy School of Sport Sciences		
55	Drue Drinnon	6-1	180	G	Gr.	2L	Smyrna, Ga.	Navarro College		

COACHING STAFF							
TITLE	NAME	EXPERIENCE	ALMA MATER				
Head Coach	Terrence Johnson	4th Year	Southern, '01				
Associate Head Coach	Bennie Seltzer	4th Year	Washington State, '93				
Assistant Coach	Donte Mathis	3rd Year	Texas State, '18				
Assistant Coach	Jay Smith	1st Year	LSU-Alexandria, '17				
Director of Operations	Aaron Proctor	1st Year	Cal State-San Bernardino, '06				
Assistant Dir. of Operations	Ojai Black	4th Year	Texas State, '17				

		PRONUNCIATIONS
NO.	NAME	PRONUNCIATION
2	Dontae <b>Horne</b>	Horn
55	Drue Drinnon	Drew
Asst. DOBO	<b>Ojai</b> Black	O-Jay

#### **STRAHAN ARENA**

Press row for Texas State basketball games is located on the west side concourse level on the baseline. The media entrance to the arena is from the northeast corner of the Arena at Gate 4, and the northeast entrance is also used for Will Call pick up of credentials, also at Gate 4. Parking is located in the lost east of the Arena, across Charles Austin Drive.

#### **MEDIA AND PHOTO CREDENTIALS**

Credentials for Texas State home basketball games are issued for working media only and must be requested through the sports information office, preferably in advance. Only photographers on assignment from an accredited media agency will be issued credentials. Photographers are required to abide by the guidelines set forth by the NCAA on shooting limitations from the sidelines. Those not complying with the guidelines may be removed.

#### **MEDIA SERVICES**

Pregame packets including notes, statistics and gameday programs will be available prior to tip-off. Timeout, halftime, and final statistics, plus a running play-by-play and post game notes will be provided. Final statistics will be distributed via email following the conclusions of the game. To be added to the post game distribution list, contact Phillip Pongratz in the Athletic Communications office at pdp30@ txstate.edu.

#### INTERVIEWS

Following a brief cooling off period, Texas State head coach Terrence Johnson and selected players will be available for interviews in the Strahan Arena media room. Texas State's locker room will remain closed at all times. Requests for selected players must be submitted to the Texas State Athletic Communications staff.

All other interviews with basketball players or staff members must be arranged through the Athletic Communications Office with at least 24 hours notice. Media should never contact a player or coach directly.

#### **TELEPHONES/INTERNET**

Strahan Arena is equipped with wireless Internet services. There will be one courtesy telephone line and Ethernet line available for each team's "official" radio broadcast station, on the concourse level across from the teams' benches.

#### TXST, NOT 'TSU'

In editorial references to Texas State Athletics, media outlets are asked to refrain from the use of the "TSU" acronym. Print and broadcast outlets are asked to use "Texas State" and "Bobcats". For those using acronyms, **please use "TXST"**.

#### QUICK FACTS

#### About Texas State

Location	San Marcos, Texas
Enrollment	
Founded	
Colors	. Maroon & Gold (PMS 504 & 872)
Nickname	Bobcats
Conference	Sun Belt (SBC)
Arena (Capacity)	Strahan Arena (10,000)

#### **Administration**

President	Dr. Kelly Damphousee
Athletic Director	Don Coryell
SWA/Sport Administratior	Tracy Shoemake
Faculty Representative	

#### Sports Information

Assistant Director/MBB Contact	Phillip Pongratz
Email	pdp30@txstate.edu
Office Phone	512-245-4692
Cell Phone	931-446-4001
Twitter	@pdpongratz
Associate A.D.	Chris Kutz
Email	chriskutz@txstate.edu
Athletic Website	TXStateBobcats.com
Texas State Ticket Office	512-245-2272

#### **Coaching Staff**

couching stari	
Head Coach	Terrence Johnson
Alma Mater	Southern, '01
Record at Texas State (Years)	55-34 (4th)
Overall Record (Years)	Same
Basketball Office	512-245-3832
Associate Head Coach	Bennie Seltzer
Assistant Coach	Donte Mathis
Assistant Coach	Jay Smith
Director of Operations/Asst. Coach	Aaron Proctor
Assistant Director of Operations	Ojai Black
Graduate Assistant	
	5

#### Team Capsule

2022-23 Overall Record	
2022-23Sun Belt Record (Finish)	6-12 (11th)
Postseason Sun Belt	Tournament Semfinals
Home Record	4-10
Road Record	7-7
Neutral	5-2
Letterwinners Returning/Lost	6/8
Starters Returning/Lost	

#### **History**

First Year 1920-21
All-Time Record 1,390-1,211-1 (.534)
Regular Season Conference Championships
Sun Belt2 ('21, '22)
Southland2 ('97, '99)
Lone Star
Conference Tournament Championships
Southland2 ('94, '97)
Lone Star 1 ('80)
SBC Record (Years)92-57 (10)
SBC Overall Championships2
SBC Tournament Record (App.)
SBC Tournament Championships0
NCAA Tournament Appearances 2
NCAA Tournament Record0-2
NIT Appearances1
NIT Record0-1
CIT Appearances
CIT Record2-2

#### **All-Time vs. UTSA** • UTSA leads the all-time series 37-25. • Last season saw the Roadrunners claim a 61-56 contest in San Antonio. • Four of the last five games have gone in UTSA's favor with the lone Texas State victory coming by a 69-68 score on the road on Dec. 1,2018 • Bobcats are 12-17 when hosting the Roadrunners. • The last home victory was on Dec. 2, 2015 by a score of 76-53. · Last two contests in San Marcos were decided by six points or less. **Bobcats against The American** • Texas State enters Tuesday 62-120 all-time against current members of the American Athletic Conference. • Only teams that the Bobcats have double-digit victories against are North Texas (29) and UTSA (25). • Most games have been played versus the Mean Green (89). • TXST has a winning record against Florida Atlantic (1-0) and Tulane (2-0). **Rim Protector Love** • Brandon Love has been a menace around the basket for opposing teams. • The junior forward has recorded nine blocks so far this season, tied for the sixth most in the nation. • He had a career-high five rejections at Oklahoma and is the first Bobcat to reach the mark since Nighael Ceaser also had five against Arkansas State on Feb. 9, 2023. **Career Rejections** Brandon Love enters Friday with 47 career blocks. • He needs 11 more to tie Tony Bishop for 10th in program history. • The program's all-time leader in rejections is Jeff Foster with 111. CAREER BLOCKS YEARS # Nighael Ceaser 63 9 2021-23 **Tony Bishop** 2009-11 58 10 **Brandon Love** 2022-Pres. 47 **Sooner State Struggles** • Texas State limited success in the state of Oklahoma continued on Tuesday with a 39-point setback. • Overall, the Bobcats remain at having just one win in the state in program history. • That victory came on Nov. 30, 1976 at Cameron by a score of 82-71. • All-time, the Bobcats are 1-16 in the Sooner State. MAC/SBC Challenge • Texas State was one of five Sun Belt Conference teams to win a game in the MAC/SBC Challenge. • A 10-point victory over Miami (OH) started off the Saturday slate. • It was the Bobcats' first-ever road win over a MAC program and just the second overall. • TXST and the rest of the Sun Belt teams competing in the challenge will host a MAC program on Feb. 10. **Power 5 Victory Drought Snapped** • On Nov. 21, 2022, Texas State ended its victory drought over a Power 5 conference program with a 59-55 win at California. • It had been nearly 24 years to the day of the last P5 win, which came on Nov. 24, 1998 at Baylor by a 70-62 score. Assistant coach Donte Mathis was the point guard on that squad. • The win over the Bears was the 14th for the Bobcats over a P5 opponent with the most being against Texas (5). • Other wins over P5 teams were against Baylor (3), Miami (1), Texas A&M (3) and Texas Tech (1). • This season, TXST has two remaining games agianst P5 program in in Houston (Dec. 21) and Texas (Nov. 30). Boardfest Monday night saw Texas State grab 53 rebounds agianst Little Rock. It was the highest rebound total in a game since also having 53 agianst LeTourneau on Nov. 24, 2021.

• The last time the Bobcats surpassed 50 boards against a Division I opponent was on Feb. 28, 2020 in a triple overtime contest at UT Arlington.

• The rebounding mark agianst the Trojans was the first time TXST had 50 or more agianst a D1 opponent in regulation since retrieving 51 at UTRGV (then UT-Pan American) on Nov. 20, 2010.

#### **TXST Coaching Victories**

• In his fourth season leading the Texas State program, Terrence Johnson has won 56 games.

• His total is the 10th most in program history.

• The Bobcats' win at Miami (OH) broke a tie with Harry Larrabee (1986-91).

• Next on the list is Joe B. Cheaney (1935-40, 43) at 60 victories.

• Only three coaches ahve reached triple-digit wins in Milton Jowers (287; 1946-61), Vernon McDonald (226; 1961-77) and Danny Kaspar (119; 2013-20).

#### **BOBCATS WHEN...**

BOBCATS WHEN				
	23-24	SBC		
Leading at the half	1-0	0-0		
Trailing at the half	0-2	0-0		
Tied at the half	0-0	0-0		
Leading w/5 minutes to play	1-0	0-0		
Trailing w/5 minutes to play	0-2	0-0		
Tied w/5 minutes to play	0-0	0-0		
+5/-5 w/5 minutes to play	0-1	0-0		
Scores 90 or more points 80-89	0-0 0-0	0-0 0-0		
70-79	0-0 1-0	0-0		
60-69	0-1	0-0		
Less than 60	0-1	0-0		
Opp. scores 90 or more pts	0-1	0-0		
80-89	0-0	0-0		
70-79	0-1	0-0		
60-69	1-0	0-0		
Less than 60	0-0	0-0		
Shooting .500 or better	0-0	0-0		
.400499	1-0	0-0		
Less than .400 FG% better than opp.	0-2 1-1	0-0 0-0		
Opponent shoots .500 or better	0-1	0-0		
.400499	1-0	0-0		
.300399	0-1	0-0		
Less than .300	0-0	0-0		
Shooting .500 or better on 3FG	0-0	0-0		
.400499	1-0	0-0		
.300399	0-0	0-0		
Less than .300	0-2	0-0		
Opp. shoots .500 or better on 3FG	0-0	0-0		
.400499	0-0	0-0		
.300399 Less than .300	0-1 1-1	0-0 0-0		
Attempts 30 or more 3FG	0-0	0-0		
20-29	0-2	0-0		
Less than 20	1-0	0-0		
Shooting .900 or better on FT	0-0	0-0		
.750899	0-1	0-0		
.600749	0-0	0-0		
Less than .600	1-1	0-0		
Outrebounding an opponent	1-1	0-0		
Opponent outrebounds TXST	0-1	0-0		
Rebounds are even	<u>0-0</u> 1-1	<u>0-0</u> 0-0		
More Assists than opponent Fewer	0-1	0-0		
Same	0-0	0-0		
More Turnovers than opp.	1-2	0-0		
Fewer	0-0	0-0		
Same	0-0	0-0		
More Bocks than opponent	0-0	0-0		
Fewer	1-1	0-0_		
Same	0-1	0-0		
More Steals than opponent	1-0	0-0		
Fewer	0-2	0-0		
Same Record in November	0-0	<u>0-0</u> 0-0		
December	0-0	0-0		
January	0-0	0-0		
February	0-0	0-0		
March	0-0	0-0		
Record on Sunday	0-0	0-0		
Monday	0-1	0-0		
Tuesday	0-1	0-0		
Wednesday	0-0	0-0		
Thursday	0-0	0-0		
Friday	0-0	0-0		
Saturday	1-0	0-0		

TEXAS STATE HEAD COACHES		Wins
9	Joe B. Cheaney	60
10	Terrence Johnson	56
11	Harry Larrabee	55

#### **Road Warriors**

Texas State will be on the road a lot in non-conference play with nine of the 12 games taking place away from Strahan Arena.
Bobcats are 1-2 in the road games after a loss at Oklahoma.

• Seven of the nine contests are true road games while the other two are neutral site games in Ruston, Louisiana as part of the Louisiana Tech MTE.

• Last season saw the Bobcats play seven of their first games on the road and didn't play their home opener in 2021-22 until the sixth game of the campaign.

#### **Road Dubs**

• The Bobcats won 12 games away from Strahan Arena last season that included three straight in the Sun Belt Tournament.

• Seven of the victories were in true road contests while the other five were at neutral sites.

• The 12 road victories were tied for the most in the Sun Belt Conference with Louisiana.

• It is the third time since joining the Sun Belt that Texas State has won 10 more games away from San Marcos. The other two times were in 2018-19 (13) and 2020-21 (10).

#### 22-23 SBC ROAD WINS #

1	1 Texas State	
	Louisiana	12
3	James Madison	11
4	Southern Miss	10

- 4 Southern Miss 10 5 Marshall 9
- 5 Marshan

#### One of the Oldest

• Drue Drinnon comes into the 2023-24 season as one of the oldest players at the Division I level.

• The fifth-year senior is the seventh oldest player in the nation and the oldest in the nation.

• Among Texas teams, Drinnon is the second oldest player. Only guy older is UT Arlington's Aaron Cash, who was born a day before Drinnon.

OLDEST MBB PLAYERS		Теам	BIRTHDAY
1	Spencer Johnson	BYU	Sept. 3, 1997
2	Jalen Johnson	Middle Tennessee	June 19, 1998
3	Trevin Knell	BYU	Sept. 26, 1998
4	Michael Hueitt, Jr.	Pittsburgh	Oct. 2, 1998
5	Jermaine Couisnard	Oregon	Nov. 25 19998
6	Aaron Cash	UT Arlington	Dec. 6, 1998
7	Drue Drinnon	Texas State	Dec. 7, 1998
8	Brock Cunningham	Texas	Dec. 13, 1998
9	Fardaws Aimaq	California	Jan. 6, 1999
10	. Parker Fox	Minnesota	Feb. 20, 1999

#### **One of the Youngest**

• Ryan Bolton is one of the youngest players at the Division I level for the 2023-24 season.

• The freshman forward is the 17th youngest player in the country

• He is also the third youngest at a Lone Star State program behind Mazar Mahmoud (UTSA) and Kaya Mutambirwa (Tarleton State).

YOUNGEST MBB PLAYERS		Теам	BIRTHDAY
1	JT Rock	lowa State	Mar. 1, 2006
2	Brandon Williams	UCLA	Nov. 1, 2005
3	James Scott	Charleston	Sept. 11, 2005
4	Courtney Anderson	Colorado	Aug. 15, 2005
5	Michael Sulaka	Western Michigan	Agu. 13, 2005
10	Nazar Mahmoud	UTSA	July 16, 2005
16	Kaya Mutambirwa	Tarleton State	June 20, 2005
17	Ryan Bolton	Texas State	June 5, 2005
18	Dai Dai Ames	Kansas State	June 2, 2005

#### **Injury Bug**

• The injury bug has continued to hit Texas State this season with four players missing a game so far this season.

• Last season saw the Bobcats have 10 players miss at least one game because of injuries.

• The number was the second most in the nation being IUPUI's 14 players.

HOW MANY TIM	AES A BOBCAT HA	\S
10+ Points	23-24	Career
Brandon Love	2	4
Joshua O'Garro	2	2
Tyrel Morgan	1	15
Dylan Dawson	1	4
Kaden Gumbs	1	1
Dontae Horne	1	1
Christian Turner	1	1
Drue Drinnon	-	10
Jordan Mason	-	8
Davion Sykes	-	5
20+ Points		
Tyrel Morgan	-	1
10+ Rebounds		
Brandon Love	1	1
Tyrel Morgan	-	3
5+ Assists		
Kaden Gumbs	1	1
Drue Drinnon	-	4
2+ Blocks		
Brandon Love	3	10
Tyrel Morgan	-	3
Davion Sykes	-	1
3+ Steals		
Drue Drinnon	-	2
Davion Sykes	-	2
Brandon Love	-	2
Tyrel Morgan	-	1
3+ 3-Point Field Goals		
Dylan Dawson	1	6
Tyrel Morgan	1	2
Drue Drinnon	-	2
Double-Doubles		
Brandon Love	1	1
Leading Scorer		
Tyrel Morgan	1	3
Dylan Dawson	1	2
Joshua O'Garro	1	1
Drue Drinnon	-	2
Jordan Mason	-	2
Brandon Love	-	1
Leading Rebounder		
Tyrel Morgan	1	16
Brandon Love	1	1
Chris Nix	1	1
Joshua O'Garro	1	1
Davion Sykes	-	3
Jordan Mason	-	2

- Just once last season did the Bobcats have had all available players dressed, that being Dec. 10, 2022 versus UT Arlington.

#### 22-23 PLAYERS OUT #

1	IUPUI	14
2	Texas State	10
3	lona	9
4	Vanderbilt	8
	Wyoming	8

#### **Bobcats Heart February**

• Texas State has been highly successful in the month of February the past five seasons.

• Since 2019, the Bobcats are 31-9 in the month of February for a .775 winning percentage. They are one of 13 teams in the nation to have won at least 30 games in the span.

• Head coach Terrence Johnson, who had won his first 15 games. He is 18-6 in the month while in charge of the program.

• Next best mark by a Sun Belt Conference program in that span is South Alabama at 28-12 (.700) and Old Dominion at 24-13 (.649).

#### **TXST FEBRUARY RECORD**

Year	Record
2019	6-2
2020	7-1
2021	7-0
2022	8-0
2023	3-6
Total	31-9

#### Home Sweet Home

• Texas State is 350-202 (.634) all-time when playing in Strahan Arena at the University Events Center.

• Bobcats went 4-10 this season and are now 24-12 under Terrence Johnson.

• Last season saw the Bobcats go 12-1 at home.

• TXST won its 350th game in Strahan Arena against Arkansas State on Feb. 9, 2023.

#### Legacy Bobcat

• Davion Sykes is in his second year in a Texas State uniform.

• The sophomore is the son of David Sykes, who played in San Marcos from the 1999-00 season to 2002-03 campaign.

• David Sykes is the Bobcats' all-time leader in steals and ranks third in assists and 10th in minutes played (2,609).

• The elder Sykes also has three of the top 10 single-season steal campaigns including the record of 65 set in 2002-03. He was also named to the 2001 All-Southland Conference Third Team.

• As a freshman, Davion averaged 3.5 ppg and 2.4 rpg in 34 contests that included five starts.

#### **Playing Defense**

• A team that prides itselt on defense, Texas State has been among the defensive leaders in the Sun Belt over the past nine seasons.

- In that time, the Bobcats have finished in the top 50 in the nation in scoring defense eight consecutive years until last season.
- The 2022-23 team ended up 73rd in the nation surrendering 66.7 ppg.

#### **SBC Preseason Poll**

• Texas State was picked to finish 10th in the 14-team Sun Belt Conference by the league's head coaches.

- The Bobcats garnered 72 points to finish ahead of Georgia State (69), Coastal Carolina (59), Georgia Southern (42) and ULM (32).
- Coming in just ahead of TXST was Arkansas State (84) and Troy (91).
- Favored to win the league was James Madison, which picked up 176 points and seven first-place votes.
- Also earning at least one first-place selection was App State (2), Louisiana (2), Old Dominion (1) and South Alabama (2).
- No Texas State player was chosen to any of the three preseason all-conference teams for the first time since the 2020-21 season.

STATISTICAL COMPARISON					
тхэт	Stat	UTSA			
65.0	Scoring Offense	78.7			
76.3	Scoring Defense	86.7			
-11.3	Scoring Margin	-8.0			
38.6%	FG Pct.	39.4%			
44.8%	FG Pct. Defense	39.0%			
27.6%	3pt FG Pct.	30.7%			
29.8%	3pt FG Pct. Defense	36.0%			
61.1%	FT Pct.	68.8%			
43.0	Rebounds	41.3			
+9.7	Rebound Margin	-52.0			
12.7	Assists	14.0			
18.3	Turnovers	9.0			
-5.6	TO Margin	+1.3			
0.7	A/TO Ratio	1.6			
6.0	Steals	5.7			
4.7	Blocks	3.7			
<u>S</u>	TATISTICAL LEAD	ERS			
TXST	Stat	UTSA			
Tyrel Morgan, 14.0	Points	Trey Edmonds, 13.5			
Tyrel Morgan, 8.0	Rebounds	Fuller & Linguard, 8.0			
TXST Tyrel Morgan, 14.0	<b>Stat</b> Points	UTSA Trey Edmonds, 13.5			

Assists

FG%

3pt FG%

FT%

Christian Tucker, 6.3

Trey Edmonds, 47.69

Adante Holiman, 50.0%

Christian Tucker, 82.4%

Kaden Gumbs, 3.7

Tyrel Morgan, 73.3%

Tyrel Morgan, 80.0%

Kaden Gumbs, 63.6%



## TERRENCE JOHNSON

HEAD COACH

Fourth Season as Head Coach Ninth Season at Texas State Southern, 2001 Career Record: 56-36



Head coach Terrence Johnson ("TJ") is in his fourth season at Texas State and has taken the program to a level it has not seen in its Division I era in his first two years as the head coach.

Johnson, who has been on the Texas State coaching staff since the 2015-16 season, led the Bobcats to back-to-back Sun Belt regular season conference championships, the program's first ever trip to the NIT, and 39 total wins in his first two seasons as the head coach.

The two-time Sun Belt Coach of the Year and NABC District 23 Coach of the Year is the first coach in program history to lead the Bobcats to back-to-back conference championships. He is also the fastest Texas State coach to 39 career wins in more than 40 years.

In 2021-22, Johnson led the Bobcats to the NIT after winning the second Sun Belt regular season title in as many seasons. Texas State was 12-3 in conference (finished 21-8 overall) and put together two different winning streaks of eight or more games.

Johnson took over the program shortly before the 2020-21 campaign and ascended from interim head coach to head coach after guiding the program to a conference title in his first season. The program's 2021 Sun Belt regular season championship was the first in program history and the team's first conference championship since 1999 when it won the Southland Conference title.

The Bobcats won 18 games his first season, which were the most victories by a first-year Texas State head coach in the program's Division I history and second-most all-time behind Dan Wall's 20 wins in 1977-78. He also became the third coach in Texas State history to win conference coach of the year honors, joining Jim Wooldridge (1994, Southland) and Mike Miller (1997, Southland).

In two seasons, Johnson has seen a pair of Bobcats earn four total All-Sun Belt honors. Caleb Asberry was named first team in 2021-22, a year after earning third team, and Mason Harrell picked up first and second team honors in 2020-21 and 2021-22, respectively.

As an assistant with the Bobcats, Johnson played an instrumental role in the development of guard Nijal Pearson, who left the program as the all-time leading scorer (2,122 points), the first All-American since the Bobcats transitioned to NCAA Division I, and the program's first Sun Belt Conference Player of the Year and the first league MVP for Texas State since 1999 (Donte Mathis, Southland Conference).

Johnson arrived in San Marcos after teaching middle school and serving as an AAU coach as recent as 2015.

Johnson has worked with some standout players during his career, most notably Langston Galloway (Phoenix Suns) who played collegiately at St. Joseph's. He went on to be selected by the New York Knicks and was named to the NBA All-Rookie Second Team for the 2014-15 season.

Johnson was regarded as one of the most notable AAU coaches in the southern region as his relationships and strong ties stretch from Texas to Florida. He founded Hollis Price Elite AAU and was the head coach from 2006 to 2010. During that time, his team won the 2008 Louisiana State Championship.

Most notably, Johnson was the head coach of Texas PRO 17-U where he coached standout players like McDonald's All-American and NBA player Jarret Allen (Texas), Galen "G" Robinson (Houston), Alex Hobbs (Boise State), Jarrey Foster (SMU), and Bobcats Marlin Davis and Pearson.

Johnson's first collegiate coaching experience was at Samford, where he served as an assistant from 2010 to 2013.

Born in New Orleans, La., Johnson grew up in Sebastopol, La., located in St. Bernard Parish. His father was a teacher and basketball coach – the first Black head boy's basketball coach in St. Bernard Parish.

Johnson eventually taught and was an assistant basketball coach at the same school as his father in 2003. Over the course of his career, Johnson has worked as a high school and middle school teacher in Houston and Louisiana.

After graduating from high school, Johnson attended Southern University in Baton Rouge, La., where he earned a Bachelor of Science degree in microbiology. While at Southern, he intended to play basketball for legendary coach Ben Jobe, but Jobe retired before his freshman year and he ended up never playing for the team. He later went on to receive a master's in education administration from Prairie View A&M University in 2011.

JOHNSON'S YEAR-BY-YEAR RECORD								
<b>SEASON</b>	SCHOOL	OVERALL	PCT.	CONFERENCE	PCT.	<b>CONFERENCE FINISH</b>	POSTSEASON FINISH	
2020-21	Texas State	18-7	.720	12-3	.800	1st West / 1st Overall	Sun Belt Tournament	
2021-22	Texas State	21-8	.724	12-3	.800	1st	NIT First Round	
2022-23	Texas State	16-19	.457	6-12	.333	11th	Sun Belt Tournament	
<u>2023-24</u>	Texas State	1-2	.333	0-0	-	TBD	ТВА	
TOTALS	CAREER	56-36	.609	30-18	.625	3 SEASONS		

#### SUN BELT PRESEASON POLL

Rk	Team (First place votes)	<b>Points</b>
1.	James Madison (7)	176
2.	App State (2)	159
3.	Old Dominion (1)	154
4.	Southern Miss	148
5.	Louisiana (2)	136
6.	South Alabama (2)	129
7.	Marshall	119
8.	Troy	91
9.	Arkansas State	84
10.	Texas State	72
11.	Georgia State	69
12.	Coastal Carolina	59
13.	Georgia Southern	42
14.	ULM	32

#### SUN BELT PRESEASON AWARDS

#### **All-SBC First Team**

Austin Crowley (Southern Miss, Sr., G) Terrence Edwards, Jr. (James Madison, R-Jr., G) Donovan Gergory (App State, Gr., F) Chauce Jenkins (Old Dominion, Jr., G) Christyon Eugene (Troy, Sr., G) Themus Fulks (Louisiana, R-Jr., G)

#### All-SBC Second Team

Tyrell Jones (South Alabama, Sr., G) Kamdyn Curfman (Marshall, Sr., G) Tyreke Locure (ULM, Sr., G) Dwon Odom (Georgia State, Jr., G) Obinna Anochili-Killen (Marshall, Sr., F)

#### All-SBC Third Team

Terrance Ford, Jr. (Arkansas State, So., G) Brenden Tucker (Georgia State, Sr., G) CJ Huntley (App State, Sr., F) Freddy Hicks (Arkansas State, Jr., G) Aamer Muhammad (Troy, Sr., G)

#### **Player of the Year**

Austin Crowley (Southern Miss, Sr., G)

#### PLAYERS OF THE WEEK

Nov. 14..... Terrence Edwards, Jr. (James Madison)

SUN BELT CONFERENCE STANDINGS									
	Sun B	Belt Overall							
School	W-L	Pct	W-L	Pct	Home	Away	Neutral	L10	Streak
James Madison	0-0	-	3-0	1.000	1-0	2-0	0-0	3-0	W3
Coastal Carolina	0-0	-	1-0	1.000	1-0	0-0	0-0	1-0	W1
Louisiana	0-0	-	2-1	.667	2-0	0-1	0-0	2-1	W1
Southern Miss	0-0	-	2-1	.667	2-0	0-1	0-0	2-1	W1
Georgia State	0-0	-	1-1	.500	0-0	1-1	0-0	1-1	W1
Marshall	0-0	-	1-1	.500	1-0	0-1	0-0	1-1	L1
ULM	0-0	-	1-1	.500	0-0	1-1	0-0	1-1	W1
Troy	0-0	-	2-2	.500	2-0	0-2	0-0	2-2	W1
App State	0-0	-	1-2	.333	1-0	0-2	0-0	1-2	L2
Arkansas State	0-0	-	1-2	.333	1-0	0-2	0-0	1-2	W1
Old Dominion	0-0	-	1-2	.333	1-0	0-2	0-0	1-2	L2
South Alabama	0-0	-	1-2	.333	0-1	1-1	0-0	1-2	L1
Texas State	0-0	-	1-2	.333	0-0	1-2	0-0	1-2	L1
Georgia Southern	0-0	-	0-3	.000	0-0	0-3	0-0	0-3	L4

#### UPCOMING SCHEDULE

November 16	
Wichita State at Coastal Carolina	3:30 p.m.
Louisiana Tech at ULM	6:30 p.m.
Nicholls at South Alabama	7 p.m.
November 17	
TBA vs. Coastal Carolina	TBD
Northern Illinois at Georgia State	1 p.m.
Denver at South Alabama	3 p.m.
Radford at James Madison	6 p.m.
Arkansas State at Iowa	7 p.m.
UTSA at Texas State	7:15 p.m.
Sunday, November 19	
TBA at Coastal Carolina	TBD
Southern Miss vs. Utah Valley	11 a.m.
SIUE at South Alabama	12 p.m.
Little Rock at Georgia State	1 p.m.
Georgia Southern vs. Kennesaw State	4 p.m.
Marshall vs. Utah State	4 p.m.
Monday, November 20	
Marshall vs. Arkon/FIU	TBA
Southern Miss vs. Cornell/Cal State-Full	lerton TBA
Louisaina vs. Wright State	4 p.m.
Georgia Southern at East Carolina	5 p.m.
Sam Houston at Troy	6 p.m.
Ecclesia at ULM	6:30 p.m.
Tuesday, November 21	
Marshall vs. TBD	TBA
App State vs. UNCW	11 a.m.
Texas State vs. McNeese	12 p.m.
Georgia Southern vs. Northeastern	2 p.m.
James Madison vs. Southern Illinois	5 p.m.
Louisiana vs. TBD	6:30 p.m.
Lynn at South Alabama	7 p.m.

#### RESULTS

#### November 15

Louisiana 107, Louisiana Christian 56 Southern Miss 76, Xavier (La.) 45

#### November 14

#### Jacksonville 85, Georgia Southern 68

**Oklahoma 93, Texas State 54** Arkansas State 100, Alcorn State 86 Alabama 102, South Alabama 46 Troy 111, Reinhardt 46 Oregon State 81, App State 71 (OT)

#### November 13

Arkansas 86, Old Dominion 77

	C	rting Line				I	<i>с</i>	iame Leader	c	
	JIAI 1	RTING LINE 2	:UPS 3	4	5	Points	Rebounds	AME LEADER Assists	S Steals	Blocks
at Little Rock	Gumbs	Dawson	Morgan	Turner	Love	15-Love	10-Love	4-Horne	1-Dawson/Horne	2-Love
at Miami (OH)	Gumbs	Dawson	Morgan	Turner	Love	19-Morgan	8-Morgan	3-3 with	2-Gumbs/Love	2-Love
at Oklahoma	Gumbs	Dawson	O'Garro	Turner	Love	13-Dawson	6-Nix/O'Garro	5-Gumbs	2-Gumbs/Turner	5-Love
UTSA										
vs. McNeese										
vs. Southern Utah										
at UT Arlington at Texas										
Jarvis Christian										
at Sam Houston										
LeTourneau										
at Houston										
at James Madison										
Coastal Carolina										
Marshall										
at Arkansas State										
at ULM										
Louisiana Arkansas State										
at Troy										
at Iroy at Louisiana										
South Alabama										
Southern Miss										
App State										
MACTBA										
at South Alabama										
at Southern Miss										
at Georgia Southern										
at Georgia State										
ULM										
Troy SBC Tournament										
SBC Tournament TXST/Opp.	Paint	ISC. SCORI	2nd Ch.	Fastbreak	Bench	Most Points Scored			Points Scored	
SBC Tournament TXST/Opp. at Little Rock	Paint 36/28	0ff T/0 16/25	<b>2nd Ch.</b> 14/13	12/20	27/12	Texas State: 75, at Miami (O	H) (11/11)	Fewest Texas St	ate: 54, at Oklahoma (11/14)	
SBC Tournament           TXST/Opp.           at Little Rock           at Miami (OH)	Paint 36/28 36/22	0ff T/0 16/25 14/24	<b>2nd Ch.</b> 14/13 13/11	12/20 21/8	27/12 10/21		H) (11/11)	Fewest Texas St		
SBC Tournament TXST/Opp. at Little Rock at Miami (OH) at Oklahoma	Paint 36/28	0ff T/0 16/25	<b>2nd Ch.</b> 14/13	12/20	27/12	Texas State: 75, at Miami (O Opponents: 93, Oklahoma (	H) (11/11)	Fewest Texas St Oppone	tate: 54, at Oklahoma (11/14) ents: 65, Miami (OH) (11/11)	
SBC Tournament           TXST/Opp.           at Little Rock           at Miami (OH)	Paint 36/28 36/22	0ff T/0 16/25 14/24	<b>2nd Ch.</b> 14/13 13/11	12/20 21/8	27/12 10/21	Texas State: 75, at Miami (O Opponents: 93, Oklahoma ( Most 1st Half Points	H) (11/11) 11/14)	Fewest Texas St Oppone Most 2	ate: 54, at Oklahoma (11/14) ents: 65, Miami (OH) (11/11) <b>nd Half Points</b>	
SBC Tournament  TXST/Opp. at Little Rock at Miami (OH) at Oklahoma UTSA vs. McNeese vs. Southern Utah	Paint 36/28 36/22	0ff T/0 16/25 14/24	<b>2nd Ch.</b> 14/13 13/11	12/20 21/8	27/12 10/21	Texas State: 75, at Miami (O Opponents: 93, Oklahoma ( <b>Most 1st Half Points</b> Texas State: 40, at Miami (O	H) (11/11) 11/14) H) (11/11)	Fewest Texas St Oppone Most 2 Texas St	tate: 54, at Oklahoma (11/14) Ints: 65, Miami (OH) (11/11) <b>nd Half Points</b> Tate: 35, at Miami (OH) (11/1 <sup>2</sup>	
SBC Tournament  TXST/Opp. at Little Rock at Miami (OH) at Oklahoma UTSA vs. McNeese vs. Southern Utah at UT Arlington	Paint 36/28 36/22	0ff T/0 16/25 14/24	<b>2nd Ch.</b> 14/13 13/11	12/20 21/8	27/12 10/21	Texas State: 75, at Miami (O Opponents: 93, Oklahoma ( Most 1st Half Points	H) (11/11) 11/14) H) (11/11)	Fewest Texas St Oppone Most 2 Texas St	ate: 54, at Oklahoma (11/14) ents: 65, Miami (OH) (11/11) <b>nd Half Points</b>	
SBC Tournament TXST/Opp. at Little Rock at Miami (OH) at Oklahoma UTSA vs. Southern Utah at UT Arlington at Texas	Paint 36/28 36/22	0ff T/0 16/25 14/24	<b>2nd Ch.</b> 14/13 13/11	12/20 21/8	27/12 10/21	Texas State: 75, at Miami (O Opponents: 93, Oklahoma ( <b>Most 1st Half Points</b> Texas State: 40, at Miami (O	H) (11/11) 11/14) H) (11/11)	Fewesi Texas Si Oppone Most 2 Texas Si Oppone	tate: 54, at Oklahoma (11/14) Ints: 65, Miami (OH) (11/11) <b>nd Half Points</b> Tate: 35, at Miami (OH) (11/1 <sup>2</sup>	
SBC Tournament  TXST/Opp. at Little Rock at Miami (OH) at Oklahoma UTSA vs. McNeese vs. Southern Utah at UI Arlington at UE Arlington at UEAss Jarvis Christian	Paint 36/28 36/22	0ff T/0 16/25 14/24	<b>2nd Ch.</b> 14/13 13/11	12/20 21/8	27/12 10/21	Texas State: 75, at Miami (O Opponents: 93, Oklahoma ( <b>Most 1st Half Points</b> Texas State: 40, at Miami (O Opponents: 38, Little Rock (	H) (11/11) 11/14) H) (11/11) (11/6)	Fewesi Texas Si Oppone Most 2 Texas Si Oppone Fewesi	tate: 54, at Oklahoma (11/14) ents: 65, Miami (OH) (11/11) <b>nd Half Points</b> tate: 35, at Miami (OH) (11/1 <sup>-</sup> ents: 48, Oklahoma (11/14)	1)
SBC Tournament  TXST/Opp. at Little Rock at Miami (OH) at Oklahoma UTSA vs. McNeese vs. Southern Utah at UI Arlington at UE Arlington at UEAss Jarvis Christian	Paint 36/28 36/22	0ff T/0 16/25 14/24	<b>2nd Ch.</b> 14/13 13/11	12/20 21/8	27/12 10/21	Texas State: 75, at Miami (0 Opponents: 93, Oklahoma ( Most 1st Half Points Texas State: 40, at Miami (0 Opponents: 38, Little Rock ( Fewest 1st Half Points	H) (11/11) 11/14) H) (11/11) (11/6) :k (11/6)	Fewesi Texas Si Oppone Most 2 Texas Si Oppone Fewesi Texas Si	tate: 54, at Oklahoma (11/14) ents: 65, Miami (OH) (11/11) <b>nd Half Points</b> tate: 35, at Miami (OH) (11/1 <sup>:</sup> ents: 48, Oklahoma (11/14) <b>: 2nd Half Points</b>	1)
SBC Tournament TXST/Opp. at Little Rock at Miami (OH) at Oklahoma UTSA vs. McWeese vs. Souteern Utah at UT Arlington at Texas Jarvis Christian at Sam Houston	Paint 36/28 36/22	0ff T/0 16/25 14/24	<b>2nd Ch.</b> 14/13 13/11	12/20 21/8	27/12 10/21	Texas State: 75, at Miami (0 Opponents: 93, Oklahoma ( Most 1st Half Points Texas State: 40, at Miami (0 Opponents: 38, Little Rock ( Fewest 1st Half Points Texas State: 34, at Little Roc Opponents: 45, Oklahoma (	H) (11/11) 11/14) H) (11/11) (11/6) :k (11/6)	Fewesi Texas Si Oppone Most 2 Texas Si Oppone Fewesi Texas Si Oppone	tate: 54, at Oklahoma (11/14) ents: 65, Miami (OH) (11/11) <b>nd Half Points</b> tate: 35, at Miami (OH) (11/11 ents: 48, Oklahoma (11/14) <b>t 2nd Half Points</b> tate: 32, 2x, last at Oklahoma ents: 33, Little Rock (11/6)	1)
SBC Tournament TXST/Opp. at Little Rock at Miami (OH) at Oklahoma UTSA vs. McNeese vs. Southern Utah at UT Arlington at Texas Jarvis Christian at Sam Houston LeTourneau at Sam Houston LeTourneau at Houston at James Madison	Paint 36/28 36/22	0ff T/0 16/25 14/24	<b>2nd Ch.</b> 14/13 13/11	12/20 21/8	27/12 10/21	Texas State: 75, at Miami (0 Opponents: 93, Oklahoma ( Most 1st Half Points Texas State: 40, at Miami (0 Opponents: 38, Little Rock ( Fewest 1st Half Points Texas State: 34, at Little Roc Opponents: 45, Oklahoma ( Largest Halftime Lead	H) (11/11) 11/14) H) (11/11) (11/6) tk (11/6) 11/14)	Fewesi Texas Si Oppone Most 2 Texas Si Oppone Texas Si Oppone Larges	tate: 54, at Oklahoma (11/14) ents: 65, Miami (OH) (11/11) <b>nd Half Points</b> tate: 35, at Miami (OH) (11/11 ents: 48, Oklahoma (11/14) <b>: 2nd Half Points</b> tate: 32, 2x, last at Oklahoma ents: 33, Little Rock (11/6) <b>t Margin of Victory</b>	1)
SBC Tournament  TXST/Opp. at Little Rock at Miami (OH) at Oklahoma UTSA vs. McNeese vs. Southern Utah at UT Arlington at Texas Jarvis Christian at Sam Houston LeTourneau at Houston at James Madison Coastal Carolina	Paint 36/28 36/22	0ff T/0 16/25 14/24	<b>2nd Ch.</b> 14/13 13/11	12/20 21/8	27/12 10/21	Texas State: 75, at Miami (O Opponents: 93, Oklahoma ( Most 1st Half Points Texas State: 40, at Miami (O Opponents: 38, Little Rock ( Fewest 1st Half Points Texas State: 34, at Little Roc Opponents: 45, Oklahoma ( Largest Halftime Lead Texas State: 9, at Miami (OH	H) (11/11) 11/14) H) (11/11) (11/6) tk (11/6) 11/14) I) (11/11)	Fewesi Texas Si Oppone Most 2 Texas Si Oppone Texas Si Oppone Larges Texas Si	tate: 54, at Oklahoma (11/14) ents: 65, Miami (OH) (11/11) <b>nd Half Points</b> tate: 35, at Miami (OH) (11/11 ents: 48, Oklahoma (11/14) <b>c 2nd Half Points</b> tate: 32, 2x, last at Oklahoma ents: 33, Little Rock (11/6) <b>t Margin of Victory</b> tate: 10, Miami (OH) (11/11)	1)
SBC Tournament  TXST/Opp. at Little Rock at Miami (OH) at Oklahoma UTSA vs. Southern Utah at UT Arlington at Texas Jarvis Christian at Sam Houston LeTourneau at Houston at James Madison Goastal Carolina Marshall	Paint 36/28 36/22	0ff T/0 16/25 14/24	<b>2nd Ch.</b> 14/13 13/11	12/20 21/8	27/12 10/21	Texas State: 75, at Miami (0 Opponents: 93, Oklahoma ( Most 1st Half Points Texas State: 40, at Miami (0 Opponents: 38, Little Rock ( Fewest 1st Half Points Texas State: 34, at Little Roc Opponents: 45, Oklahoma ( Largest Halftime Lead	H) (11/11) 11/14) H) (11/11) (11/6) tk (11/6) 11/14) I) (11/11)	Fewesi Texas Si Oppone Most 2 Texas Si Oppone Texas Si Oppone Larges Texas Si	tate: 54, at Oklahoma (11/14) ents: 65, Miami (OH) (11/11) <b>nd Half Points</b> tate: 35, at Miami (OH) (11/11 ents: 48, Oklahoma (11/14) <b>: 2nd Half Points</b> tate: 32, 2x, last at Oklahoma ents: 33, Little Rock (11/6) <b>t Margin of Victory</b>	1)
SBC Tournament TXST/Opp. at Little Rock at Miami (OH) at Oklahoma UTSA vs. McNeese vs. Southern Utah at UT Arlington at Texas Jarvis Christian at Sam Houston LeTourneau at James Madison Goastal Carolina Marshall at Arkansas State	Paint 36/28 36/22	0ff T/0 16/25 14/24	<b>2nd Ch.</b> 14/13 13/11	12/20 21/8	27/12 10/21	Texas State: 75, at Miami (0 Opponents: 93, Oklahoma ( Most 1st Half Points Texas State: 40, at Miami (0 Opponents: 38, Little Rock ( Fewest 1st Half Points Texas State: 34, at Little Roc Opponents: 45, Oklahoma ( Largest Halftime Lead Texas State: 9, at Miami (OH Opponents: 23, Oklahoma (	H) (11/11) 11/14) H) (11/11) (11/6) tk (11/6) 11/14) I) (11/11)	Fewesi Texas Si Oppone Texas Si Oppone Texas Si Oppone Larges Texas Si Oppone	tate: 54, at Oklahoma (11/14) ents: 65, Miami (OH) (11/11) <b>nd Half Points</b> tate: 35, at Miami (OH) (11/11) ents: 48, Oklahoma (11/14) ents: 32, 2x, last at Oklahoma ents: 33, Little Rock (11/6) <b>t Margin of Victory</b> tate: 10, Miami (OH) (11/11) ents: 39, Oklahoma (11/14)	1)
SBC Tournament  TXST/Opp. at Little Rock at Miami (OH) at Oklahoma UTSA vs. McNeese vs. Southern Utah at UT Arlington at Texas Jarvis Christian at Sam Houston LeTourneau at Houston at James Madison Coastal Carolina	Paint 36/28 36/22	0ff T/0 16/25 14/24	<b>2nd Ch.</b> 14/13 13/11	12/20 21/8	27/12 10/21	Texas State: 75, at Miami (0 Opponents: 93, Oklahoma ( Most 1st Half Points Texas State: 40, at Miami (0 Opponents: 38, Little Rock ( Fewest 1st Half Points Texas State: 34, at Little Roc Opponents: 45, Oklahoma ( Largest Halftime Lead Texas State: 9, at Miami (OH Opponents: 23, Oklahoma ( Largest Lead	H) (11/11) 11/14) H) (11/11) (11/6) :k (11/6) 11/14) I) (11/11) 11/14)	Fewesi Texas Si Oppone Texas Si Oppone Texas Si Oppone Larges Larges Larges	tate: 54, at Oklahoma (11/14) ents: 65, Miami (OH) (11/11) <b>nd Half Points</b> tate: 35, at Miami (OH) (11/11) ents: 48, Oklahoma (11/14) ents: 32, 2x, last at Oklahoma ents: 33, Little Rock (11/6) <b>t Margin of Victory</b> tate: 10, Miami (OH) (11/11) ents: 39, Oklahoma (11/14) <b>t Deficit Overcome</b>	1)
SBC Tournament  TXST/Opp. at Little Rock at Miami (OH) at Oklahoma UTSA vs. McNeese vs. Southern Utah at UT Arlington at Texas Jarvis Christian at Sam Houston LeTourneau at Houston at James Madison Coastal Carolina Marshall at Arkansas State at ULM Louisiana Arkansas State	Paint 36/28 36/22	0ff T/0 16/25 14/24	<b>2nd Ch.</b> 14/13 13/11	12/20 21/8	27/12 10/21	Texas State: 75, at Miami (0 Opponents: 93, Oklahoma ( Most 1st Half Points Texas State: 40, at Miami (0 Opponents: 38, Little Rock ( Fewest 1st Half Points Texas State: 34, at Little Roc Opponents: 45, Oklahoma ( Largest Halftime Lead Texas State: 9, at Miami (OH Opponents: 23, Oklahoma ( Largest Lead Texas State: 12, Miami (OH)	H) (11/11) 11/14) H) (11/11) (11/6) tk (11/6) 11/14) (11/11) (11/11)	Fewesi Texas Si Oppone Most 2 Texas Si Oppone Larges Texas Si Oppone Larges Texas Si	tate: 54, at Oklahoma (11/14) ents: 65, Miami (OH) (11/11) <b>nd Half Points</b> tate: 35, at Miami (OH) (11/11) et and Half Points tate: 32, 2x, last at Oklahoma ents: 33, Little Rock (11/6) <b>t Margin of Victory</b> tate: 10, Miami (OH) (11/11) ents: 39, Oklahoma (11/14) <b>t Deficit Overcome</b> tate: -	1) (11/14)
SBC Tournament  TXST/Opp. at Little Rock at Miami (OH) at Oklahoma UTSA vs. McNeese vs. Southern Utah at UT Arlington at Texas Jarvis Christian at Sam Houston LeTourneau at Houston d James Madison Coastal Carolina Marshall at Arkansas State at ULM Louisiana Arkansas State at Troy	Paint 36/28 36/22	0ff T/0 16/25 14/24	<b>2nd Ch.</b> 14/13 13/11	12/20 21/8	27/12 10/21	Texas State: 75, at Miami (0 Opponents: 93, Oklahoma ( Most 1st Half Points Texas State: 40, at Miami (0 Opponents: 38, Little Rock ( Fewest 1st Half Points Texas State: 34, at Little Roc Opponents: 45, Oklahoma ( Largest Halftime Lead Texas State: 9, at Miami (OH Opponents: 23, Oklahoma ( Largest Lead	H) (11/11) 11/14) H) (11/11) (11/6) tk (11/6) 11/14) (11/11) (11/11)	Fewesi Texas Si Oppone Most 2 Texas Si Oppone Larges Texas Si Oppone Larges Texas Si	tate: 54, at Oklahoma (11/14) ents: 65, Miami (OH) (11/11) <b>nd Half Points</b> tate: 35, at Miami (OH) (11/11) ents: 48, Oklahoma (11/14) ents: 32, 2x, last at Oklahoma ents: 33, Little Rock (11/6) <b>t Margin of Victory</b> tate: 10, Miami (OH) (11/11) ents: 39, Oklahoma (11/14) <b>t Deficit Overcome</b>	1) (11/14)
SBC Tournament         at Little Rock         at Miami (OH)         at Oklahoma         UTSA         vs. McNeese         vs. Southern Utah         at TExas         Jarvis Christian         at Sam Houston         LeTourneau         at James Madison         Coastal Carolina         Marshall         at Arkansas State         at ULM         Louisiana         Arkansas State         at Troy         at Louisiana	Paint 36/28 36/22	0ff T/0 16/25 14/24	<b>2nd Ch.</b> 14/13 13/11	12/20 21/8	27/12 10/21	Texas State: 75, at Miami (0 Opponents: 93, Oklahoma ( Most 1st Half Points Texas State: 40, at Miami (0 Opponents: 38, Little Rock ( Fewest 1st Half Points Texas State: 34, at Little Roc Opponents: 45, Oklahoma ( Largest Halftime Lead Texas State: 9, at Miami (OH Opponents: 23, Oklahoma ( Largest Lead Texas State: 12, Miami (OH)	H) (11/11) 11/14) H) (11/11) (11/6) tk (11/6) 11/14) (11/11) (11/11)	Fewesi Texas Si Oppone Most 2 Texas Si Oppone Larges Texas Si Oppone Larges Texas Si	tate: 54, at Oklahoma (11/14) ents: 65, Miami (OH) (11/11) <b>nd Half Points</b> tate: 35, at Miami (OH) (11/11) et and Half Points tate: 32, 2x, last at Oklahoma ents: 33, Little Rock (11/6) <b>t Margin of Victory</b> tate: 10, Miami (OH) (11/11) ents: 39, Oklahoma (11/14) <b>t Deficit Overcome</b> tate: -	1) (11/14)
SBC Tournament  TXST/Opp. at Little Rock at Miami (OH) at Oklahoma UTSA vs. McNeese vs. Southern Utah at UT Arlington at Texas Jarvis Christian at Sam Houston LeTourneau at Houston dat James Madison Coastal Carolina Marshall at Arkansas State at ULM Louisiana Arkansas State at Troy at Louisiana South Alabama	Paint 36/28 36/22	0ff T/0 16/25 14/24	<b>2nd Ch.</b> 14/13 13/11	12/20 21/8	27/12 10/21	Texas State: 75, at Miami (0 Opponents: 93, Oklahoma ( Most 1st Half Points Texas State: 40, at Miami (0 Opponents: 38, Little Rock ( Fewest 1st Half Points Texas State: 34, at Little Roc Opponents: 45, Oklahoma ( Largest Halftime Lead Texas State: 9, at Miami (OH Opponents: 23, Oklahoma ( Largest Lead Texas State: 12, Miami (OH)	H) (11/11) 11/14) H) (11/11) (11/6) tk (11/6) 11/14) (11/11) (11/11)	Fewesi Texas Si Oppone Most 2 Texas Si Oppone Larges Texas Si Oppone Larges Texas Si	tate: 54, at Oklahoma (11/14) ents: 65, Miami (OH) (11/11) <b>nd Half Points</b> tate: 35, at Miami (OH) (11/11) et and Half Points tate: 32, 2x, last at Oklahoma ents: 33, Little Rock (11/6) <b>t Margin of Victory</b> tate: 10, Miami (OH) (11/11) ents: 39, Oklahoma (11/14) <b>t Deficit Overcome</b> tate: -	1) (11/14)
SBC Tournament  TXST/Opp. at Little Rock at Miami (OH) at Oklahoma UTSA vs. McNeese vs. Southern Utah at UT Arlington at Texas Jarvis Christian at Sam Houston LeTourneau at Houston LeTourneau at Houston Goastal Carolina Marshall at Arkansas State at ULM Louisiana Arkansas State at Troy at Louisiana South Alabama Southern Miss	Paint 36/28 36/22	0ff T/0 16/25 14/24	<b>2nd Ch.</b> 14/13 13/11	12/20 21/8	27/12 10/21	Texas State: 75, at Miami (0 Opponents: 93, Oklahoma ( Most 1st Half Points Texas State: 40, at Miami (0 Opponents: 38, Little Rock ( Fewest 1st Half Points Texas State: 34, at Little Roc Opponents: 45, Oklahoma ( Largest Halftime Lead Texas State: 9, at Miami (OH Opponents: 23, Oklahoma ( Largest Lead Texas State: 12, Miami (OH)	H) (11/11) 11/14) H) (11/11) (11/6) tk (11/6) 11/14) (11/11) (11/11)	Fewesi Texas Si Oppone Most 2 Texas Si Oppone Larges Texas Si Oppone Larges Texas Si	tate: 54, at Oklahoma (11/14) ents: 65, Miami (OH) (11/11) <b>nd Half Points</b> tate: 35, at Miami (OH) (11/11) et and Half Points tate: 32, 2x, last at Oklahoma ents: 33, Little Rock (11/6) <b>t Margin of Victory</b> tate: 10, Miami (OH) (11/11) ents: 39, Oklahoma (11/14) <b>t Deficit Overcome</b> tate: -	1) (11/14)
SBC Tournament  TXST/Opp. at Little Rock at Miami (OH) at Oklahoma UTSA vs. McNeese vs. Southern Utah at UT Arlington at Texas Jarvis Christian at Sam Houston LeTourneau at Houston dat James Madison Coastal Carolina Marshall at Arkansas State at ULM Louisiana Arkansas State at Troy at Louisiana South Alabama	Paint 36/28 36/22	0ff T/0 16/25 14/24	<b>2nd Ch.</b> 14/13 13/11	12/20 21/8	27/12 10/21	Texas State: 75, at Miami (0 Opponents: 93, Oklahoma ( Most 1st Half Points Texas State: 40, at Miami (0 Opponents: 38, Little Rock ( Fewest 1st Half Points Texas State: 34, at Little Roc Opponents: 45, Oklahoma ( Largest Halftime Lead Texas State: 9, at Miami (OH Opponents: 23, Oklahoma ( Largest Lead Texas State: 12, Miami (OH)	H) (11/11) 11/14) H) (11/11) (11/6) tk (11/6) 11/14) (11/11) (11/11)	Fewesi Texas Si Oppone Most 2 Texas Si Oppone Larges Texas Si Oppone Larges Texas Si	tate: 54, at Oklahoma (11/14) ents: 65, Miami (OH) (11/11) <b>nd Half Points</b> tate: 35, at Miami (OH) (11/11) et and Half Points tate: 32, 2x, last at Oklahoma ents: 33, Little Rock (11/6) <b>t Margin of Victory</b> tate: 10, Miami (OH) (11/11) ents: 39, Oklahoma (11/14) <b>t Deficit Overcome</b> tate: -	1) (11/14)
SBC Tournament SBC Tournament at Little Rock at Miami (OH) at Oklahoma UTSA vs. McNeese vs. Southern Utah at UT Arlington at Jarvis Christian at Sam Houston LeTourneau at Houston at James Madison Coastal Carolina Marshall at Arkansas State at ULM Louisiana Arkansas State at ULM Louisiana South Alabama Souther Miss App State MACTBA at South Alabama	Paint 36/28 36/22	0ff T/0 16/25 14/24	<b>2nd Ch.</b> 14/13 13/11	12/20 21/8	27/12 10/21	Texas State: 75, at Miami (0 Opponents: 93, Oklahoma ( Most 1st Half Points Texas State: 40, at Miami (0 Opponents: 38, Little Rock ( Fewest 1st Half Points Texas State: 34, at Little Roc Opponents: 45, Oklahoma ( Largest Halftime Lead Texas State: 9, at Miami (OH Opponents: 23, Oklahoma ( Largest Lead Texas State: 12, Miami (OH)	H) (11/11) 11/14) H) (11/11) (11/6) tk (11/6) 11/14) (11/11) (11/11)	Fewesi Texas Si Oppone Most 2 Texas Si Oppone Larges Texas Si Oppone Larges Texas Si	tate: 54, at Oklahoma (11/14) ents: 65, Miami (OH) (11/11) <b>nd Half Points</b> tate: 35, at Miami (OH) (11/11) et and Half Points tate: 32, 2x, last at Oklahoma ents: 33, Little Rock (11/6) <b>t Margin of Victory</b> tate: 10, Miami (OH) (11/11) ents: 39, Oklahoma (11/14) <b>t Deficit Overcome</b> tate: -	1) (11/14)
SBC Tournament         at Little Rock         at Miami (OH)         at Oklahoma         UTSA         vs. McNeese         vs. McNeese         vs. Southern Utah         at UT Arlington         at Texas         Jarvis Christian         at Sam Houston         LeTourneau         at Arkansas State         at ULM         Louisiana         Arkansas State         at Troy         at Louisiana         South Alabama         South Alabama         at South Alabama         at South Alabama         at South Alabama	Paint 36/28 36/22	0ff T/0 16/25 14/24	<b>2nd Ch.</b> 14/13 13/11	12/20 21/8	27/12 10/21	Texas State: 75, at Miami (0 Opponents: 93, Oklahoma ( Most 1st Half Points Texas State: 40, at Miami (0 Opponents: 38, Little Rock ( Fewest 1st Half Points Texas State: 34, at Little Roc Opponents: 45, Oklahoma ( Largest Halftime Lead Texas State: 9, at Miami (OH Opponents: 23, Oklahoma ( Largest Lead Texas State: 12, Miami (OH)	H) (11/11) 11/14) H) (11/11) (11/6) tk (11/6) 11/14) (11/11) (11/11)	Fewesi Texas Si Oppone Most 2 Texas Si Oppone Larges Texas Si Oppone Larges Texas Si	tate: 54, at Oklahoma (11/14) ents: 65, Miami (OH) (11/11) <b>nd Half Points</b> tate: 35, at Miami (OH) (11/11) et and Half Points tate: 32, 2x, last at Oklahoma ents: 33, Little Rock (11/6) <b>t Margin of Victory</b> tate: 10, Miami (OH) (11/11) ents: 39, Oklahoma (11/14) <b>t Deficit Overcome</b> tate: -	1) (11/14)
SBC Tournament SBC Tournament at Little Rock at Miami (OH) at Oklahoma UTSA vs. McNeese vs. Southern Utah at UT Arlington at Texas Jarvis Christian at Sam Houston LeTourneau at Houston at James Madison Coastal Carolina Marshall at Arkansas State at ULM Louisiana Arkansas State at ULM Louisiana South Alabama at Southern Miss at Georgia Southern	Paint 36/28 36/22	0ff T/0 16/25 14/24	<b>2nd Ch.</b> 14/13 13/11	12/20 21/8	27/12 10/21	Texas State: 75, at Miami (0 Opponents: 93, Oklahoma ( Most 1st Half Points Texas State: 40, at Miami (0 Opponents: 38, Little Rock ( Fewest 1st Half Points Texas State: 34, at Little Roc Opponents: 45, Oklahoma ( Largest Halftime Lead Texas State: 9, at Miami (OH Opponents: 23, Oklahoma ( Largest Lead Texas State: 12, Miami (OH)	H) (11/11) 11/14) H) (11/11) (11/6) tk (11/6) 11/14) (11/11) (11/11)	Fewesi Texas Si Oppone Most 2 Texas Si Oppone Larges Texas Si Oppone Larges Texas Si	tate: 54, at Oklahoma (11/14) ents: 65, Miami (OH) (11/11) <b>nd Half Points</b> tate: 35, at Miami (OH) (11/11) et and Half Points tate: 32, 2x, last at Oklahoma ents: 33, Little Rock (11/6) <b>t Margin of Victory</b> tate: 10, Miami (OH) (11/11) ents: 39, Oklahoma (11/14) <b>t Deficit Overcome</b> tate: -	1) (11/14)
SBC Tournament  TXST/Opp. at Little Rock at Miami (OH) at Oklahoma UTSA vs. Southern Utah at UT Arlington at Texas Jarvis Christian at Sam Houston LeTourneau at Houston Goastal Carolina Marshall at Arkansas State at ULM Louisiana Arkansas State at ULM Louisiana South Alabama South Alabama at Southern Miss At Georgia Southern at Georgia Southern at Georgia State	Paint 36/28 36/22	0ff T/0 16/25 14/24	<b>2nd Ch.</b> 14/13 13/11	12/20 21/8	27/12 10/21	Texas State: 75, at Miami (0 Opponents: 93, Oklahoma ( Most 1st Half Points Texas State: 40, at Miami (0 Opponents: 38, Little Rock ( Fewest 1st Half Points Texas State: 34, at Little Roc Opponents: 45, Oklahoma ( Largest Halftime Lead Texas State: 9, at Miami (OH Opponents: 23, Oklahoma ( Largest Lead Texas State: 12, Miami (OH)	H) (11/11) 11/14) H) (11/11) (11/6) tk (11/6) 11/14) (11/11) (11/11)	Fewesi Texas Si Oppone Most 2 Texas Si Oppone Larges Texas Si Oppone Larges Texas Si	tate: 54, at Oklahoma (11/14) ents: 65, Miami (OH) (11/11) <b>nd Half Points</b> tate: 35, at Miami (OH) (11/11) et and Half Points tate: 32, 2x, last at Oklahoma ents: 33, Little Rock (11/6) <b>t Margin of Victory</b> tate: 10, Miami (OH) (11/11) ents: 39, Oklahoma (11/14) <b>t Deficit Overcome</b> tate: -	1) (11/14)
SBC Tournament  TXST/Opp. at Little Rock at Miami (OH) at Oklahoma UTSA vs. McNeese vs. Southern Utah at UT Arlington at Texas Jarvis Christian at Sam Houston LeTourneau at Houston LeTourneau at Houston Goastal Carolina Marshall at Arkansas State at ULM Louisiana Arkansas State at Troy at Louisiana South Alabama South Alabama at South Alabama at Georgia Southern at Georgia State ULM	Paint 36/28 36/22	0ff T/0 16/25 14/24	<b>2nd Ch.</b> 14/13 13/11	12/20 21/8	27/12 10/21	Texas State: 75, at Miami (0 Opponents: 93, Oklahoma ( Most 1st Half Points Texas State: 40, at Miami (0 Opponents: 38, Little Rock ( Fewest 1st Half Points Texas State: 34, at Little Roc Opponents: 45, Oklahoma ( Largest Halftime Lead Texas State: 9, at Miami (OH Opponents: 23, Oklahoma ( Largest Lead Texas State: 12, Miami (OH)	H) (11/11) 11/14) H) (11/11) (11/6) tk (11/6) 11/14) (11/11) (11/11)	Fewesi Texas Si Oppone Most 2 Texas Si Oppone Larges Texas Si Oppone Larges Texas Si	tate: 54, at Oklahoma (11/14) ents: 65, Miami (OH) (11/11) <b>nd Half Points</b> tate: 35, at Miami (OH) (11/11) et and Half Points tate: 32, 2x, last at Oklahoma ents: 33, Little Rock (11/6) <b>t Margin of Victory</b> tate: 10, Miami (OH) (11/11) ents: 39, Oklahoma (11/14) <b>t Deficit Overcome</b> tate: -	1) (11/14)
SBC Tournament  TXST/Opp. at Little Rock at Miami (OH) at Oklahoma UTSA vs. Southern Utah at UT Arlington at Texas Jarvis Christian at Sam Houston LeTourneau at Houston da Tames Madison Coastal Carolina Marshall at Arkansas State at ULM Louisiana Arkansas State at Inoy at Louisiana South Alabama Southern Miss At Georgia Southern at Georgia Southern at Georgia Southern at Georgia State	Paint 36/28 36/22	0ff T/0 16/25 14/24	<b>2nd Ch.</b> 14/13 13/11	12/20 21/8	27/12 10/21	Texas State: 75, at Miami (0 Opponents: 93, Oklahoma ( Most 1st Half Points Texas State: 40, at Miami (0 Opponents: 38, Little Rock ( Fewest 1st Half Points Texas State: 34, at Little Roc Opponents: 45, Oklahoma ( Largest Halftime Lead Texas State: 9, at Miami (OH Opponents: 23, Oklahoma ( Largest Lead Texas State: 12, Miami (OH)	H) (11/11) 11/14) H) (11/11) (11/6) tk (11/6) 11/14) (11/11) (11/11)	Fewesi Texas Si Oppone Most 2 Texas Si Oppone Larges Texas Si Oppone Larges Texas Si	tate: 54, at Oklahoma (11/14) ents: 65, Miami (OH) (11/11) <b>nd Half Points</b> tate: 35, at Miami (OH) (11/11) et and Half Points tate: 32, 2x, last at Oklahoma ents: 33, Little Rock (11/6) <b>t Margin of Victory</b> tate: 10, Miami (OH) (11/11) ents: 39, Oklahoma (11/14) <b>t Deficit Overcome</b> tate: -	1) (11/14)

## **DYLAN DAWSON**

**GUARD** 

Total

100

.286

.333

1-10

2-7

4-12

3 84:50 7-29 .241

6-3 // 180 // Jr. // 3L Humble, Texas Atascocita HS

0

Date

at Little Rock 11/06/2023 \* 31:28

at Miami (OH) 11/11/2023 \* 26:56

at Oklahoma 11/14/2023 \* 26:26

Opponent

Totals



Free throws

2-3

GS MIN FG-FGA PCT 3FG-3FGA PCT FT-FTA PCT OFF DEF TOT AVG PF A TO BLK STL PTS AVG

4-8 .500

.000

.667

.667

Rebounds

 1
 5
 6
 6.0
 4
 2
 3
 0
 1
 3
 3.0

 0
 2
 2
 4.0
 4
 3
 2
 0
 1
 7
 5.0

0 1 1 3.0 1 1 4 0 1 13 7.7

1 8 9 3.0 9 6 9 0 3 23 7.7

**GAME-BY-GAME** 

143 0-2

.200 2-3

.375

.250

3-Pointers

1-7

1-5

3-8

5-20

#### **SEASON & CAREER HIGHS**

Points	
Season	13, at Oklahoma (11/14/23)
Career	15, Paul Quinn (12/18/21)

#### <u>Rebounds</u>

Season	6, at Little Rock (11/6/23)
Career	Same

#### Assists

Season	3, at Miami (OH) (11/11/23
<b>Career</b> 4, 2x, las	st at Washington State (11/7/22)

#### <u>Steals</u> 1 3x last at Oklaho

Season	1, 3x, last at Oklahoma (11/14/23)
Career	. 2, 6x, last Science & Arts (12/21/22)

(44/44/22)

#### Blocks

Season	
Career1, at Lamar (12/1/22)	

#### FG Made

Career ......5, Paul Quinn (12/18/21)

#### FG Attempts

Season	12, at Oklahoma (11/14/23)
Career	Same

#### 3FG Made

Season	3, at Oklahoma (11/14/23)
Career	4, Paul Quinn (12/18/21)

#### 3FG Attempts

Season	8, at Oklahoma (11/14/23)
Career9, Mid-	America Christian (11/10/22)

#### FT Made

Season ......2, 2x, last at Oklahoma (11/14/23) Career ......4, Mid-America Christian (11/10/22)

#### FT Attempts

Season	3, 2x, last at Oklahoma (11/14/23)
Career4	4, Mid-America Christian (11/10/22)

#### Minutes

Season	32, at Little Rock (11/6/23)
Career	39, Troy (12/30/21)

CAREER STATISTICS																				
				Field G	oals	3-Poir	nt	F-Thr	ows		Rebo	unds	5						Scor	ring
SEASON	TEAM	GP-GS	MIN/AVG	FG-FGA	FG%	3FG-3FGA	3FG%	FT-FTA	FT%	OFF	DEF	тот	AVG	PF-FO	Α	то	BLK	STL	PTS	AVG
2020-21	TXST	11-1	117/10.7	5-14	.357	5-12	.417	2-4	.500	1	6	7	0.6	9-0	5	11	0	2	17	1.5
2021-22	TXST	26-1	288/11.1	27-65	.415	19-44	.432	3-4	.750	2	11	13	0.5	23-0	8	9	0	8	76	2.9
2022-23	TXST	14-9	327/23.4	22-73	.301	16-55	.291	8-12	.667	1	18	19	1.4	26-0	14	13	1	9	68	4.9
2023-24	TXST	3-3	85/28.3	7-29	.241	5-20	.250	4-8	.500	1	8	9	3.0	9-0	6	9	0	3	23	7.7
тот	AL	54-14	818/15.1	61-181	.337	45-131	.344	17-28	.607	5	43	48	0.9	67-0	33	42	1	22	184	3.4

## TYREL MORGAN

FORWARD

6-5 // 185 // Sr. // 2L Atlanta, Ga. Langston Hughes HS NOC-Tonkawa



#### GAME-BY-GAME

-				Tota	al	3-Point	ers	Free th	nrows	I	Rebo	unds	5							
Opponent	Date	GS	MIN	FG-FGA	РСТ	3FG-3FGA	РСТ	FT-FTA	PCT	OFF	DEF	тот	AVG	PF	Α	то	BLK	STL	PTS	AVG
at Little Rock	11/06/2023	*	26:30	3-4	.750	1-2	.500	2-2	1.000	3	5	8	8.0	2	2	4	0	0	9	9.0
at Miami (OH)	11/11/2023	*	27:09	8-11	.727	3-3	1.000	0-1	.000	3	5	8	8.0	2	1	2	1	1	19	14.0
Totals		2	53:39	11-15	.733	4-5	.800	2-3	.667	6	10	16	8.0	4	3	6	1	1	28	14.0

#### **SEASON & CAREER HIGHS**

Points	
Season	. 19, at Miami (OH) (11/11/23
Career	20, at UTSA (11/17/22)

#### Rebounds

Season8,	2x, last at Miami (OH) (11/11/23
Career	13, at Southern Miss (1/28/23)

#### Assists

Season	
Career	3, 6x, last South Alabama (2/22/23)

#### <u>Steals</u> Season......1, at Miami (OH) (11/11/23

#### Blocks

Season	1, at Miami (OH) (11/11/23
Career 3, 2x, 1	ast South Alabama (2/22/23)

#### FG Made

Season	8, at Miami (OH) (11/11/23
Career	last at Miami (OH) (11/11/23

#### FG Attempts

Season	11, at Miami (OH) (11/11/23
Career	. 14, at South Alabama (1/7/23)

#### 3FG Made

Season	3, at Miami (OH) (11/11/23
<b>Career</b> 3, 2x	, last at Miami (OH) (11/11/23

#### 3FG Attempts

#### FT Made

Season	3, at Miami (OH) (11/11/23
Career	4, 5x, last at Troy (2/4/23)

#### FT Attempts

Season	. 2, at Little Rock (11/6/23)
Career	7, at UTSA (11/17/22)

#### Minutes

Season27, 2	x, last at Miami (OH) (11/11/23
Career	36, 2x, last Louisiana (1/21)

CAREER STATISTICS																				
Field Goals 3-Point F-Throws Rebounds 5							Sco	ring												
SEASON	TEAM	GP-GS	MIN/AVG	FG-FGA	FG%	3FG-3FGA	3FG%	FT-FTA	FT%	OFF	DEF	тот	AVG	PF-FO	Α	то	BLK	STL	PTS	AVG
2021-22	TXST	27-1	388/14.4	43-90	.478	8-17	.471	19-27	.704	36	49	85	3.1	28-1	13	24	7	9	113	4.2
2022-23	TXST	31-30	899/29.0	111-237	.468	11-55	.200	41-65	.631	73	115	188	6.1	84-1	46	43	15	23	274	8.8
2023-24	TXST	2-2	54/26.8	11-15	.733	4-5	.800	2-3	.667	6	10	16	8.0	4-0	3	6	1	1	28	14.0
тоти	AL	60-33	1341/22.3	165-342	.482	23-77	.299	62-95	.653	115	174	289	4.8	116-2	62	73	23	33	415	6.9

# SBC

Opponent

Totals

## DONTE HORNE

GUARD

6-4 // 190 // Jr. // TR Memphis, Tenn. Kirby HS Howard College

16:48

15:38

Total

4-10 .400

0-4 .000

.250

1-4

0 55:18 5-18 .278

2

Date

at Little Rock 11/06/2023 22:52

at Miami (OH) 11/11/2023

at Oklahoma 11/14/2023



Free throws

1-2

0-0

3-5

GS MIN FG-FGA PCT 3FG-3FGA PCT FT-FTA PCT OFF DEF TOT AVG PF A TO BLK STL PTS AVG

.667

.500

.000

.600

Rebounds

 2
 5
 7
 7.0
 3
 4
 3
 0
 1
 12
 12.0

 0
 1
 1
 1.0
 3
 2
 2
 0
 1
 1
 6.5

 2
 2
 4
 4.0
 1
 1
 0
 0
 1
 3
 5.3

4 8 12 4.0 7 7 5 0 3 16 5.3

#### **SEASON & CAREER HIGHS**

Points	
Season	12, at Little Rock (11/6/23)
Career	Same

#### <u>Rebounds</u>

Season	)
Career	ŝ

## Assists Season......4, at Little Rock (11/6/23) Career....Same Steals

## Career ......Same Blocks

Season	
Career	

#### FG Made

Season 4, at Little Rock (11/6/23)	
Career	

#### FG Attempts

Season	. 10, at Little Rock (11/6/23)
Career	Same

#### 3FG Made

Season	. 2, at Little Rock (11/6/23)
Career	Same

#### 3FG Attempts

Season	. 6, at Little Rock (11/6/23)
Career	Same

#### 

Jeason	1/0/23)
Career	Same

#### FT Attempts

Season	. 3, at Little Rock (11/6/23)
Career	Same

Minutes	
Season	
Career	Same

	CAREER STATISTICS																			
	Field Goals 3-Point F-Throws Rebounds Sc									Sco	ring									
SEASON	TEAM	GP-GS	MIN/AVG	FG-FGA	FG%	3FG-3FGA	3FG%	FT-FTA	FT%	OFF	DEF	тот	AVG	PF-FO	<b>A</b> 1	TO E	BLK	STL	PTS	AVG
2023-24	TXST	3-0	55/18.4	5-18	.278	3-9	.333	3-5	.600	4	8	12	4.0	7-0	7	5	0	3	16	5.3
тот	AL	3-0	55/18.4	5-18	.278	3-9	.333	3-5	.600	4	8	12	4.0	7-0	7	5	0	3	16	5.3

## GAME-BY-GAME

.333 2-3

.000

.500

.333

3-Pointers

2-6

0-1

1-2

3-9



#### **DAVION SYKES** 4 FORWARD

6-6 // 200 // Fr. // 1L Duncanville, Texas Duncanville HS



GAME-BY-GAME

SEASON & CAREER HIGHS
Points
Season
Career12, 2x, last at Lamar (12/1/22)
Rebounds
Season
Career8, at Lamar (12/1/22)
Assists
Season
Career
Steals
Season
Career4, vs. Southern Utah (11/25/22)
Blocks
Season
Career2, vs. Southern Utah (11/25/22)
FG Made
Season
Career5, 3x, last Marshall (1/19/23)
FG Attempts
Season
Career9, at Lamar (12/1/22)
3FG Made
Season
Career
3FG Attempts
Season
Career2, at UTSA (11/17/22)
FT Made
Season
Career5, vs. UT Arlington (12/10/22)
FT Attempts
Season
Career
Minutes
Season
Career

	CAREER STATISTICS																		
	Field Goals 3-Point F-Throws Rebounds Se									Sco	ring								
SEASON TEAM	GP-GS	MIN/AVG	FG-FGA	FG%	3FG-3FGA	3FG%	FT-FTA	FT%	OFF	DEF	тот	AVG	PF-FO	Α	то	BLK	STL	PTS	AVG
2022-23 TXST	34-5	456/13.4	50-110	.455	0-12	.000	20-30	.667	21	62	83	2.4	45-1	11	22	8	20	120	3.5
TOTAL	34-5	456/13.4	50-110	.455	0-12	.000	20-30	.667	21	62	83	2.4	45-1	11	22	8	20	120	3.5



## JORDAN MASON

GUARD

6-2 // 175 // Fr. // 1L San Antonio, Texas Tom C. Clark HS

5



GAME-BY-GAME

SEASON & CAREER HIGHS
Points
Season
Career 19, Louisiana (1/21)
Rebounds
Season
Career 7, Louisiana (1/21)
Assists
Season
Career
Steals
Season
Career
Blocks
Season
Career
FG Made
Season
Career
FG Attempts
Season
Career 15, at Southern Miss (1/28/23)
3FG Made
Season
Career2, 3x, last vs. Marshall (3/4/23)
3FG Attempts
Season
Career
FT Made
Season
Career
FT Attempts
Season

Career	8, Louisiana (1/21)
Minutes	
Season	
Career	. 39, at Southern Miss (1/28/23)

	CAREER STATISTICS																		
	Field Goals 3-Point F-Throws Rebounds S									Sco	Scoring								
SEASON TEAM	GP-GS	MIN/AVG	FG-FGA	FG%	3FG-3FGA	3FG%	FT-FTA	FT%	OFF	DEF	тот	AVG	PF-FO	Α	то	BLK	STL	PTS	AVG
2022-23 TXST	32-19	680/21.2	72-163	.442	14-42	.333	43-53	.811	21	55	76	2.4	70-2	33	29	3	26	201	6.3
TOTAL	32-19	680/21.2	72-163	.442	14-42	.333	43-53	.811	21	55	76	2.4	70-2	33	29	3	26	201	6.3



Opponent

Totals

## **KADEN GUMBS**

**GUARD** 

6-2 // 179 // Fr. // HS San Marcos, Texas San Marcos HS

Total

3 97:18 11-33 .333

11

Date at Little Rock 11/06/2023 \* 27:26 2-7 .286 at Miami (OH) 11/11/2023 \* 33:57 6-12 .500

at Oklahoma 11/14/2023 \* 35:55 3-14 .214



Rebounds

 0
 3
 3
 3.0
 5
 3
 5
 1
 0
 7
 7.0

 1
 3
 4
 3.5
 3
 3
 4
 0
 2
 14
 10.5

 2
 1
 3
 3.3
 3
 5
 3
 0
 2
 9
 10.0

3 7 10 3.3 11 11 12 1 4 30 10.0

Free throws

GS MIN FG-FGA PCT 3FG-3FGA PCT FT-FTA PCT OFF DEF TOT AVG PF A TO BLK STL PTS AVG

.600

GAME-BY-GAME

.000 3-5

.333 1-2 .500

.000 3-4 .750

.143 7-11 .636

3-Pointers

0-2

1-3

0-2

1-7

	SEASON & CAREER HIGHS
Points	
Career	Same
<u>Rebound</u>	s
Season	4, at Miami (OH) (11/11/23
Career	Same
Assists	
	5, at Oklahoma (11/14/23)
Career	Same
Steals	
	2, 2x, last at Oklahoma (11/14/23)
Career	Same
Blocks	
Season	1, at Little Rock (11/6/23)
Career	Same
FG Made	
Season	6, at Miami (OH) (11/11/23
Career	Same
FG Attem	pts
Season	14, at Oklahoma (11/14/23)
Career	Same
3FG Mad	e
Season	1, at Miami (OH) (11/11/23
Career	Same
	mpts
Career	Same
FT Made	
Career	Same
	pts
	5, at Little Rock (11/6/23)
Career	Same
Season	

Career .....

..Same

CAREER STATISTICS																			
		Field Goals		3-Point		F-Throws		Rebounds								Scoring			
SEASON TEAM	GP-GS	MIN/AVG	FG-FGA	FG%	3FG-3FG	GA 3FG%	FT-FTA	FT%	OFF	DEF	тот	AVG	PF-FO	Α	то	BLK	STL	PTS	AVG
2023-24 TXST	3-3	97/32.4	11-33	.333	1-7	.143	7-11	.636	3	7	10	3.3	11-1	11	12	1	4	30	10.0
TOTAL	3-3	97/32.4	11-33	.333	1-7	.143	7-11	.636	3	7	10	3.3	11-1	11	12	1	4	30	10.0



Opponent

Totals

15

Date

at Little Rock 11/06/2023

at Miami (OH) 11/11/2023

at Oklahoma 11/14/2023

## **ELIJAH TATE**

**GUARD** 

GS MIN FG-FGA PCT 3FG-3FGA PCT FT-FTA

.000

.333

.300

6-4 // 190 // Jr. // TR Baton Rouge, La. Madison Prep Academy South Plains College

Total

0-3

2-6

3-10

0 47:38 5-19 .263

04:45

19:20

23:33



Free throws

2-2 1.000

2-2

.000

1.000

.000

Rebounds

 0
 0
 0
 1
 0
 1
 0
 1
 0
 0
 0
 0
 0
 0
 0
 0
 0
 0
 0
 0
 0
 0
 0
 0
 0
 0
 0
 0
 0
 0
 0
 0
 0
 0
 0
 0
 0
 0
 0
 0
 0
 0
 0
 0
 0
 0
 0
 0
 0
 0
 0
 0
 0
 0
 0
 0
 0
 0
 0
 0
 0
 0
 0
 0
 0
 0
 0
 0
 0
 0
 0
 0
 0
 0
 0
 0
 0
 0
 0
 0
 0
 0
 0
 0
 0
 0
 0
 0
 0
 0
 0
 0
 0
 0
 0
 0
 0
 0
 0
 0
 0
 0
 0
 0
 0
 0
 0

3 4 7 2.3 10 3 1 0 0 14 4.7

**GAME-BY-GAME** 

.000 0-0

.333

.200 0-0

.182

**3-Pointers** 

0-3

1-3

1-5

2-11

#### **SEASON & CAREER HIGHS**

JLAJ	IN & CARLER HIGHS
Points	
Season	.7, 2x, last at Oklahoma (11/14/23)
Career	11, Millsaps (12/12/21)
Rebounds	
Season	5, at Miami (OH) (11/11/23
Career	Same
Assists	
Season	3, at Miami (OH) (11/11/23
Career	Same
Steals	
Season	

S G A S PCT OFF DEF TOT AVG PF A TO BLK STL PTS AVG

Career	Same
<u>Steals</u>	
Season	
Career	1, Rhodes (11/14/21)

#### Blocks Season.....

Career	. 1, Rhodes (11/14/21)
	, , ,

#### FG Made

Career ......4, Millsaps (12/12/21)

#### FG Attempts

Season	10, at Oklahoma (11/14/23)
Career	Same

#### 3FG Made

<b>Season</b> 1, 2x, last a	nt Oklahoma (11/14/23)
Career	3, Millsaps (12/12/21)

#### 3FG Attempts

Season	5, at Oklahoma (11/14/23)
Career	Same

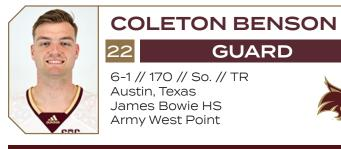
#### FT Made 2 at Miami (0H) (11/11/23 Season

Season	2, at Miami (UH) (11/1	1/23
Career	S	ame

#### FT Attempts

Minutes	
Season	
Career	Same

CAREER STATISTICS																				
				Field G	oals	3-Poir	nt	F-Th	rows		Rebo	ound	5						Sco	ring
SEASON	TEAM	GP-GS	MIN/AVG	FG-FGA	FG%	3FG-3FGA	3FG%	FT-FTA	FT%	OFF	DEF	тот	AVG	PF-FO	<b>A</b> 1	ΓΟ Ι	BLK	STL	PTS	AVG
2021-22	UAB	11-0	29/2.6	7-15	.467	5-11	.455	1-1	1.000	6	2	8	0.7	4-0	3	0	1	1	20	1.8
2023-24	TXST	3-0	48/15.9	5-19	.263	2-11	.182	2-2	1.000	3	4	7	2.3	10-1	3	1	0	0	14	4.7
TOTAL FOR TXST		3-0	48/15.9	5-19	.263	2-11	.182	2-2	1.000	3	4	7	2.3	10-1	3	1	0	0	14	4.7
тоти	AL .	14-0	77/5.5	12-34	.353	7-22	.318	3-3	1.000	9	6	15	1.1	14-1	6	1	1	1	34	2.4



GAME-BY-GAME

#### **SEASON & CAREER HIGHS**

Points
Season
Career 24, at Colage (3/5/23)
Rebounds
Season
Career6, Wagner (12/3/22)
Assists
Season
Career
Steals
Season
Career2, 5x, last at Colgate (2/15/23)
Blocks
Season
Career 1, Lehigh (12/30/22)
FG Made
Season
Career
FG Attempts
Season
Career 15, at Bucknell (2/4/23)
3FG Made
Season
Career6, at Colgate (2/15/23)
3FG Attempts
Season
Career 11, at Colgate (2/15/23)
FT Made
Season
Career8, at Colgate (3/5/23)
FT Attempts
Season
Career
Minutes
Season
Career

CAREER STATISTICS																				
				Field Goals		3-Poir	3-Point		F-Throws		Rebounds								Sco	ring
SEASON	TEAM	GP-GS	MIN/AVG	FG-FGA	FG%	3FG-3FGA	3FG%	FT-FTA	FT%	OFF	DEF	тот	AVG	PF-FO	Α	то	BLK	STL	PTS	AVG
2022-23	ARM	33-31	876/26.5	119-273	.436	72-194	.371	74-91	.813	6	75	81	2.5	58-1	51	58	1	18	384	11.6
TOTAL FOR TXST		0-0	0/0.0	0-0	.000	0-0	.000	0-0	.000	0	0	0	0.0	0-0	0	0	0	0	0	0.0
TOTAL		33-31	876/26.5	119-273	.436	72-194	.371	74-91	.813	6	75	81	2.5	58-1	51	58	1	18	384	11.6

## JOSH O'GARRO



Opponent

Totals

at Miami (OH) 11/11/2023

23

at Little Rock 11/06/2023 19:50 6-7 .857

at Oklahoma 11/14/2023 \* 26:40 4-10 .400

04:33

## GUARD

6-6 // 175 // Jr. // TR Georgetown, Cayman Islands Santa Clarita Christian Colby CC

Total

.000

0-0

1 51:03 10-17 .588



Free throws

2-2 1.000

.000

1.000

Date GS MIN FG-FGA PCT 3FG-3FGA PCT FT-FTA PCT OFF DEF TOT AVG PF A TO BLK STL PTS AVG

0-0

2-2

Rebounds

.250 4-4 1.000 7 7 14 4.7 4 3 3 2 0 25 8.3

 3
 5
 8
 8.0
 2
 2
 1
 1
 0
 15
 15.0

 0
 0
 0
 4.0
 1
 0
 0
 0
 0
 7.5

4 2 6 4.7 1 1 2 1 0 10 8.3

#### **SEASON & CAREER HIGHS**

Points	
Season	. 15, at Little Rock (11/6/23)
Career	Same

#### Rebounds

Season	8, at Little Rock (11/6/23)
Career	Same

## Assists Season 2, at Little Rock (11/6/23) Career 3, at Boise State (2/5/22)

Steals	_
Season	-
Career 1, 5x, last at Boise State (2/5/22	2)

#### <u>Blocks</u>

Season 1, at Little Rock (11/6/23)	ł
Career	)

#### FG Made

Season......6, at Little Rock (11/6/23)
Career.....Same

#### FG Attempts

Season	10, at Oklahoma (11/14/23)
Career	Same

#### 3FG Made

Season	. 1, at Little Rock (11/6/23)
Career	2, Colorado State (1/15/22)

#### 3FG Attempts

Season2, 2x,	last at Oklahoma (11/14/23)
Career	3, Colorado State (1/15/22)

#### FT Made

Season.....2, 2x, last at Oklahoma (11/14/23) Career.....3, at Texas (11/20/21)

#### FT Attempts

Season2, 2x, last at Oklahoma (11/14)	(23)
Career	/22)

#### Minutes

Season	27, at Oklahoma (11/14/23)
Career	Same

CAREER STATISTICS																				
				Field G	ioals	3-Poi	nt	F-Th	rows	I	Rebo	und	5						Sco	ring
SEASON	TEAM	GP-GS	MIN/AVG	FG-FGA	FG%	3FG-3FGA	3FG%	FT-FTA	FT%	OFF	DEF	тот	AVG	PF-FO	Α	то	BLK	STL	PTS	AVG
2020-21	OU	2-0	4/2.1	0-0	.000	0-0	.000	0-0	.000	0	0	0	0.0	0-0	0	1	0	0	0	0.0
2021-22	SJSU	23-0	198/8.6	18-47	.383	5-17	.294	6-11	.545	8	18	26	1.1	14-1	9	13	5	5	47	2.0
2023-24	TXST	3-1	51/17.0	10-17	.588	1-4	.250	4-4	1.000	7	7	14	4.7	4-0	3	3	2	0	25	8.3
TOTAL FO	R TXST	3-1	51/17.0	10-17	.588	1-4	.250	4-4	1.000	7	7	14	4.7	4-0	3	3	2	0	25	8.3
тоти	AL .	28-1	254/9.1	28-64	.438	6-21	.286	10-15	.667	15	25	40	1.4	18-1	12	17	7	5	72	2.6

GAME-BY-GAME

500

.000

.000

**3-Pointers** 

1-2

0-0

0-2

1-4

#### **BRANDON LOVE** 24 FORWARD

6-9 // 208 // Jr. // 2L Houston, Texas George Bush HS

SEC



#### GAME-BY-GAME

				Tota	al	3-Point	ers	Free th	nrows		Rebo	ound	5							
Opponent	Date	GS	MIN	FG-FGA	РСТ	3FG-3FGA	РСТ	FT-FTA	РСТ	OFF	DEF	тот	AVG	PF	A	то	BLK	STL	PTS	AVG
at Little Rock	11/06/2023	*	31:41	5-13	.385	0-0	.000	3-4	.750	6	4	10	10.0	4	0	1	2	0	13	13.0
at Miami (OH)	11/11/2023	*	30:58	5-11	.455	0-0	.000	3-8	.375	4	2	6	8.0	4	2	2	2	2	13	13.0
at Oklahoma	11/14/2023	*	25:49	3-8	.375	0-0	.000	0-0	.000	0	3	3	6.3	3	0	3	5	0	6	10.7
Totals		3	88:28	13-32	.406	0-0	.000	6-12	.500	10	9	19	6.3	11	2	6	9	2	32	10.7

#### **SEASON & CAREER HIGHS**

SEASON & CAREER HIGHS
Points
Season
Career
Rebounds
Season 10, at Little Rock (11/6/23)
Career
Assists
Season
Career
Steals
Season2, at Miami (OH) (11/11/23
Career
Blocks
Season
Career
FG Made
Season 5, 2x, last at Miami (OH) (11/11/23
Career
FG Attempts
Season 13, at Little Rock (11/6/23)
Career
3FG Made
Season
Career
3FG Attempts
Season
Career
FT Made
Season
Career
FT Attempts
Season
Career
Minutes

Season	.31, 2x, last at Miami (OH) (11/11/23
Career	Same

CAREER STATISTICS																				
Field Goals				oals	3-Poir	nt	F-Thr	ows	I	Rebo	und	5						Sco	ring	
SEASON T	ГЕАМ	GP-GS	MIN/AVG	FG-FGA	FG%	3FG-3FGA	3FG%	FT-FTA	FT%	OFF	DEF	тот	AVG	PF-FO	Α	то	BLK	STL	PTS	AVG
2021-22	TXST	17-0	107/6.3	10-21	.476	0-0	.000	3-7	.429	4	10	14	0.8	16-0	2	4	11	8	23	1.4
2022-23	TXST	34-7	404/11.9	58-108	.537	0-0	.000	16-44	.364	21	40	61	1.8	58-1	9	20	27	20	132	3.9
2023-24	TXST	3-3	88/29.5	13-32	.406	0-0	.000	6-12	.500	10	9	19	6.3	11-0	2	6	9	2	32	10.7
ΤΟΤΑ	L	54-10	599/11.1	81-161	.503	0-0	.000	25-63	.397	35	59	94	1.7	85-1	13	30	47	30	187	3.5

Totals

### **CHRIS NIX** 25

FORWARD

6-9 // 220 // 5th // TR Nashville, Tenn. Hillwood HS UT Martin

2-7

.286

0 28:33



#### **GAME-BY-GAME** Total **3-Pointers** Free throws Rebounds GS MIN FG-FGA PCT 3FG-3FGA PCT FT-FTA PCT OFF DEF TOT AVG PF A TO BLK STL PTS AVG Opponent Date 0 0 0 0.0 1 0 1 0 at Little Rock 11/06/2023 06:29 0-1 .000 0-0 .000 0-0 .000 at Miami (OH) 11/11/2023 07:53 1-4 .250 0-0 .000 0-0 .000 3 at Oklahoma 11/14/2023 14:11 1-2 .500 0-0 .000 0-0 .000

.000

0-0

.000

5 7 12 4.0 5 1 3 1 2 4 1.3

0-0

#### **SEASON & CAREER HIGHS**

Points	
Season	2, 2x, last at Oklahoma (11/14/23)
Career	22, Champion Christian (11/12/22)

#### <u>Rebounds</u>

Season	3)
Career	2)

#### Assists

Season	1, at Oklahoma (11/14/23)
Career	4, 2x, last at Tennessee Tech (2/18/23)
Steals	

Season	1, 2x, last at Oklahoma (11/14/23)
Career	

#### Blocks

Season 1, at Miami (OH) (11/1	1/23
Career 4, Tennessee Tech (1/15	5/22)

#### FG Made

Season ......1, 2x, last at Oklahoma (11/14/23) 

#### FG Attempts

Season	3
Career 12 2x, last at Tennessee Tech (2/18/23	3)

#### 3FG Made

FT Made

Season	-
Career	-

#### 3FG Attempts

Season	-
Career	-

Season ..... ..... .....

Career ......6, at Tennessee State (1/6/22)

FT Attempts	
Season	
Career	

Minutes	
Season	14, at Oklahoma (11/14/23)
Career	

	CAREER STATISTICS																			
				Field Goals 3-Point			nt	F-Throws			Rebounds								Sco	ring
SEASON	TEAM	GP-GS	MIN/AVG	FG-FGA	FG%	3FG-3FGA	3FG%	FT-FTA	FT%	OFF	DEF	тот	AVG	PF-FO	Α	то	BLK	STL	PTS	AVG
2021-22	UTM	29-22	557/19.2	89-169	.527	0-0	.000	33-50	.660	57	94	151	5.2	83-3	25	38	30	16	211	7.3
2022-23	UTM	32-31	766/24.0	92-166	.554	0-0	.000	25-49	.510	77	113	190	5.9	107-8	54	36	22	16	209	6.5
2023-24	TXST	3-0	29/9.5	2-7	.286	0-0	.000	0-0	.000	5	7	12	4.0	5-0	1	3	1	2	4	1.3
TOTAL FO	R TXST	3-0	29/9.5	2-7	.286	0-0	.000	0-0	.000	5	7	12	4.0	5-0	1	3	1	2	4	1.3
тоти	AL .	64-53	1352/21.1	183-342	.535	0-0	.000	58-99	.586	139	214	353	5.5	195-11	80	77	53	34	424	6.6



## CHRISTIAN TURNER 30 FORWARD

6-7 // 220 // Jr. // TR Grand Prairie, Texas South Grand Prairie HS Troy



-

## GAME-BY-GAME Total 3-Pointers Free throws Rebounds

				ΙΟΤά	11	3-Point	ers	Free t	nrows		kebo	unas								
Opponent	Date	GS	MIN	FG-FGA	PCT	3FG-3FGA	РСТ	FT-FTA	РСТ	OFF	DEF	TOT A	٩VG	PF	<b>A</b> 1	го в	BLK S	STL I	PTS	AVG
at Little Rock	11/06/2023	*	28:59	3-7	.429	0-1	.000	1-4	.250	2	4	6	6.0	1	1	3	0	0	7	7.0
at Miami (OH)	11/11/2023	*	32:26	5-8	.625	0-0	.000	2-3	.667	2	3	5	5.5	4	0	2	0	1	12	9.5
at Oklahoma	11/14/2023	*	31:48	1-4	.250	0-1	.000	2-2	1.000	0	4	4	5.0	3	1	2	0	2	4	7.7
Totals		3	93:13	9-19	.474	0-2	.000	5-9	.556	4	11	15	5.0	8	2	7	0	3	23	7.7

#### **SEASON & CAREER HIGHS**

Points	
Season	
Career	13, 3x, last Arkansas State (1/7/23)

#### **Rebounds**

Season	6, at Little Rock (11/6/23)
Career	9, Little Rock (2/12/22)

#### Assists

Season	1, 2x, last at Oklahoma (11/14/23)
Career	
Steals	

#### Blocks

#### FG Made

#### FG Attempts

Season	8, at Miami (OH) (11/11/23
Career	Same

#### 3FG Made

#### 3FG Attempts

**Season**.....1, 2x, last at Oklahoma (11/14/23) **Career**.....4, 2x, last at South Alabama (1/28/23)

#### FT Made

**Season**.....2, 2x, last at Oklahoma (11/14/23) **Career**.....5, at South Alabama (1/27/22)

#### FT Attempts

Season 4, at L	ittle Rock (11/6/23)
Career	Louisiana (1/26/23)

#### Minutes

	CAREER STATISTICS																			
				Field Goals		3-Point		F-Throws		Rebounds								Scoring		
SEASON	TEAM	GP-GS	MIN/AVG	FG-FGA	FG%	3FG-3FGA	3FG%	FT-FTA	FT%	OFF	DEF	тот	AVG	PF-FO	Α	то	BLK	STL	PTS	AVG
2020-21	TROY	28-1	382/13.6	27-67	.403	4-15	.267	20-29	.690	27	45	72	2.6	53-2	12	23	7	11	78	2.8
2021-22	TROY	32-1	316/9.9	36-60	.600	1-6	.167	23-39	.590	35	44	79	2.5	41-0	17	22	3	11	96	3.0
2022-23	TROY	33-25	797/24.2	63-136	.463	13-44	.295	39-64	.609	35	77	112	3.4	74-1	36	47	11	31	178	5.4
2023-24	TXST	3-3	93/31.1	9-19	.474	0-2	.000	5-9	.556	4	11	15	5.0	8-0	2	7	0	3	23	7.7
TOTAL FO	R TXST	3-3	93/31.1	9-19	.474	0-2	.000	5-9	.556	4	11	15	5.0	8-0	2	7	0	3	23	7.7
тот	۹L	96-30	1588/16.5	135-282	.479	18-67	.269	87-141	.617	101	177	278	2.9	176-3	67	99	21	56	375	3.9

#### **SEASON & CAREER HIGHS RYAN BOLTON Points** FORWARD 34 Season ..... Career... ..... 6-10 // 230 // Fr. // HS Waller, Texas Rebounds Legacy School of Sports Sciences Season..... an Career..... **GAME-BY-GAME** Assists Season.....-Career ..... Steals Season.....-Career ..... Blocks Season..... Career..... FG Made Season..... Career..... FG Attempts Season ..... Career ..... 3FG Made Season.....-Career ..... 3FG Attempts Season..... Career ..... FT Made Season..... Career ..... FT Attempts Season.....-Career..... Minutes Season ...... Career.....

#### **CAREER STATISTICS**

55

## DRUE DRINNON

GUARD

6-1 // 180 // 5th // 2L Smyrna, Ga. University School of Nova SE Navarro College



GAME-BY-GAME

<b>SEASON &amp; CAREER HIGHS</b>
Points
Season
Career 17, Marshall (1/19/23)
Rebounds
Season
Career
Assists
Season
Career 12, at Southwest (NM) (12/30/18)
Steals
Season
Career
Blocks
Season
Career1, 5x, last at ULM (2/12/22)
FG Made
Season
Career 6, Science & Arts (12/21/22)
FG Attempts
Season
Career 12, Science & Arts (12/21/22)
3FG Made
Season
Career
3FG Attempts
Season
Career
FT Made
Season
Career5, 3x, last Sam Houston (12/17/22)
FT Attempts
Season
Career
Minutes
Season
Career

	CAREER STATISTICS																			
				Field G	oals	3-Poii	nt	F-Thre	ows		Rebo	ounds							Sco	ring
SEASON	TEAM	GP-GS	MIN/AVG	FG-FGA	FG%	3FG-3FGA	3FG%	FT-FTA	FT%	OFF	DEF	тот	AVG	PF-FO	Α	то	BLK	STL	PTS	AVG
2018-19	UNM	27-8	375/13.9	26-65	.400	10-32	.313	17-31	.548	12	19	31	1.1	41-0	62	28	2	11	79	2.9
2021-22	TXST	28-0	450/16.1	36-105	.343	12-38	.316	23-28	.821	5	24	29	1.0	43-0	46	34	3	7	107	3.8
2022-23	TXST	30-19	863/28.8	67-178	.376	30-81	.370	41-57	.719	7	58	65	2.2	66-2	67	54	0	29	205	6.8
TOTAL FO	R TXST	58-19	1313/22.6	103-283	.364	42-119	.353	64-85	.753	12	82	94	1.6	109-2	113	88	3	36	312	5.4
тоти	AL .	85-27	1688/19.9	129-348	.371	52-151	.344	81-116	.698	24	101	125	1.5	150-2	175	116	5	47	391	4.6

TEXAS	STATE TE	AM GAM	IE HIGHS
POINTS	75		at Miami (OH) (11/11/2023)
	66		at Little Rock (11/06/2023)
	54		at Oklahoma (11/14/2023)
FIELD GOALS MADE	29		at Miami (OH) (11/11/2023)
	24		at Little Rock (11/06/2023)
FIELD GOAL ATTEMPTS	64		at Oklahoma (11/14/2023)
	63		at Miami (OH) (11/11/2023)
FIELD GOAL PERCENTAGE	.460	(29-63)	at Miami (OH) (11/11/2023)
	.387	(24-62)	at Little Rock (11/06/2023)
3 PT FG MADE	6		at Miami (OH) (11/11/2023)
	5		at Oklahoma (11/14/2023)
	5		at Little Rock (11/06/2023)
3 PT FG ATTEMPTS	23		at Little Rock (11/06/2023)
	20		at Oklahoma (11/14/2023)
3 PT FG PERCENTAGE	.400	(6-15)	at Miami (OH) (11/11/2023)
	.250	(5-20)	at Oklahoma (11/14/2023)
FREE THROWS MADE	13		at Little Rock (11/06/2023)
	11		at Miami (OH) (11/11/2023)
FREE THROW ATTEMPTS	22	- - - - - - - - - - - - - - - - - - -	at Little Rock (11/06/2023)
	21		at Miami (OH) (11/11/2023)
FREE THROW PERCENTAGE	.818	(9-11)	at Oklahoma (11/14/2023)
	.591	(13-22)	at Little Rock (11/06/2023)
REBOUNDS	53		at Little Rock (11/06/2023)
	44		at Miami (OH) (11/11/2023)
ASSISTS	14		at Miami (OH) (11/11/2023)
	14		at Little Rock (11/06/2023)
STEALS	9		at Miami (OH) (11/11/2023)
	7		at Oklahoma (11/14/2023)
BLOCKED SHOTS	6		at Oklahoma (11/14/2023)
	4		at Miami (OH) (11/11/2023)
	4		at Little Rock (11/06/2023)
TURNOVERS	22		at Little Rock (11/06/2023)
	17		at Miami (OH) (11/11/2023)
FOULS	27		at Miami (OH) (11/11/2023)
	23		at Little Rock (11/06/2023)

TEXA	S STATE TE	AM GAN	<b>NE LOWS</b>
POINTS	54		at Oklahoma (11/14/2023)
	66		at Little Rock (11/06/2023)
	75		at Miami (OH) (11/11/2023)
FIELD GOALS MADE	20		at Oklahoma (11/14/2023)
	24		at Little Rock (11/06/2023)
FIELD GOAL ATTEMPTS	62		at Little Rock (11/06/2023)
	63		at Miami (OH) (11/11/2023)
FIELD GOAL PERCENTAGE	.313	(20-64)	
	.387	(24-62)	at Little Rock (11/06/2023)
3 PT FG MADE	5		at Oklahoma (11/14/2023)
	5		at Little Rock (11/06/2023)
3 PT FG ATTEMPTS	15		at Miami (OH) (11/11/2023)
	20		at Oklahoma (11/14/2023)
3 PT FG PERCENTAGE	.217	(5-23)	at Little Rock (11/06/2023)
	.250	(5-20)	at Oklahoma (11/14/2023)
FREE THROWS MADE	9		at Oklahoma (11/14/2023)
	11		at Miami (OH) (11/11/2023)
FREE THROW ATTEMPTS	11		at Oklahoma (11/14/2023)
	21		at Miami (OH) (11/11/2023)
FREE THROW PERCENTAGE	.524	(11-21)	at Miami (OH) (11/11/2023)
	.591	(13-22)	at Little Rock (11/06/2023)
REBOUNDS	32		at Oklahoma (11/14/2023)
	44		at Miami (OH) (11/11/2023)
ASSISTS	10		at Oklahoma (11/14/2023)
	14		at Miami (OH) (11/11/2023)
	14		at Little Rock (11/06/2023)
STEALS	2		at Little Rock (11/06/2023)
	7		at Oklahoma (11/14/2023)
BLOCKED SHOTS	4		at Miami (OH) (11/11/2023)
	4		at Little Rock (11/06/2023)
TURNOVERS	16		at Oklahoma (11/14/2023)
	17		at Miami (OH) (11/11/2023)
FOULS	19		at Oklahoma (11/14/2023)
	23		at Little Rock (11/06/2023)

TEXAS STATE INDIVIDUAL GAME HIGHS								
POINTS	19		Tyrel Morgan at Miami (OH) (11/11/2023)					
	15		Joshua O'Garro at Little Rock (11/06/2023)					
	14		Kaden Gumbs at Miami (OH) (11/11/2023)					
	13		Dylan Dawson at Oklahoma (11/14/2023)					
	13		Brandon Love at Miami (OH) (11/11/2023)					
	13		Brandon Love at Little Rock (11/06/2023)					
FIELD GOALS MADE	8		Tyrel Morgan at Miami (OH) (11/11/2023)					
	6		Kaden Gumbs at Miami (OH) (11/11/2023)					
	6		Joshua O'Garro at Little Rock (11/06/2023)					
FIELD GOAL ATTEMPTS	14		Kaden Gumbs at Oklahoma (11/14/2023)					
	13		Brandon Love at Little Rock (11/06/2023)					
FIELD GOAL PERCENTAGE (min 5 made)	.857	(6-7)	Joshua O'Garro at Little Rock (11/06/2023)					
	.727	(8-11)	Tyrel Morgan at Miami (OH) (11/11/2023)					
3 PT FG MADE	3		Dylan Dawson at Oklahoma (11/14/2023)					
	3		Tyrel Morgan at Miami (OH) (11/11/2023)					
3 PT FG ATTEMPTS	8		Dylan Dawson at Oklahoma (11/14/2023)					
	7		Dylan Dawson at Little Rock (11/06/2023)					
3 PT FG PERCENTAGE (min 2 made)	1.000	(3-3)	Tyrel Morgan at Miami (OH) (11/11/2023)					
	.375	(3-8)	Dylan Dawson at Oklahoma (11/14/2023)					
FREE THROWS MADE	3		Kaden Gumbs at Oklahoma (11/14/2023)					
	3		Brandon Love at Miami (OH) (11/11/2023)					
	3		Brandon Love at Little Rock (11/06/2023)					
	3		Kaden Gumbs at Little Rock (11/06/2023)					
FREE THROW ATTEMPTS	8		Brandon Love at Miami (OH) (11/11/2023)					
	5		Kaden Gumbs at Little Rock (11/06/2023)					
FREE THROW PERCENTAGE (min 3 made)	.750	(3-4)	Kaden Gumbs at Oklahoma (11/14/2023)					
	.750	(3-4)	Brandon Love at Little Rock (11/06/2023)					
REBOUNDS	10		Brandon Love at Little Rock (11/06/2023)					
	8		Tyrel Morgan at Miami (OH) (11/11/2023)					
	8		Joshua O'Garro at Little Rock (11/06/2023)					
	8		Tyrel Morgan at Little Rock (11/06/2023)					
ASSISTS	5		Kaden Gumbs at Oklahoma (11/14/2023)					
	4		Dontae Horne at Little Rock (11/06/2023)					
STEALS	2		Christian Turner at Oklahoma (11/14/2023)					
	2		Kaden Gumbs at Oklahoma (11/14/2023)					
	2		Kaden Gumbs at Miami (OH) (11/11/2023)					
	2		Brandon Love at Miami (OH) (11/11/2023)					
BLOCKED SHOTS	5		Brandon Love at Oklahoma (11/14/2023)					
	2		Brandon Love at Miami (OH) (11/11/2023)					
	2		Brandon Love at Little Rock (11/06/2023)					
TURNOVERS	5		Kaden Gumbs at Little Rock (11/06/2023)					
	4		Dylan Dawson at Oklahoma (11/14/2023)					
	4		Kaden Gumbs at Miami (OH) (11/11/2023)					
	4		Tyrel Morgan at Little Rock (11/06/2023)					
FOULS	5		Elijah Tate at Miami (OH) (11/11/2023)					
	5		Kaden Gumbs at Little Rock (11/06/2023)					

OPPONENT TEAM GAME HIGHS									
POINTS	93		at Oklahoma (11/14/2023)						
	71		at Little Rock (11/06/2023)						
	65		at Miami (OH) (11/11/2023)						
FIELD GOALS MADE	32		at Oklahoma (11/14/2023)						
	22		at Little Rock (11/06/2023)						
FIELD GOAL ATTEMPTS	59		at Little Rock (11/06/2023)						
	58		at Oklahoma (11/14/2023)						
FIELD GOAL PERCENTAGE	.552	(32-58)	at Oklahoma (11/14/2023)						
	.417	(20-48)	at Miami (OH) (11/11/2023)						
3 PT FG MADE	7		at Oklahoma (11/14/2023)						
	5		at Miami (OH) (11/11/2023)						
	5		at Little Rock (11/06/2023)						
3 PT FG ATTEMPTS	21		at Oklahoma (11/14/2023)						
	18		at Miami (OH) (11/11/2023)						
	18		at Little Rock (11/06/2023)						
3 PT FG PERCENTAGE	.333	(7-21)	at Oklahoma (11/14/2023)						
	.278	(5-18)	at Miami (OH) (11/11/2023)						
	.278	(5-18)	at Little Rock (11/06/2023)						
FREE THROWS MADE	22		at Oklahoma (11/14/2023)						
	22		at Little Rock (11/06/2023)						
FREE THROW ATTEMPTS	29		at Little Rock (11/06/2023)						
	28		at Miami (OH) (11/11/2023)						
FREE THROW PERCENTAGE	.815	(22-27)	at Oklahoma (11/14/2023)						
	.759	(22-29)	at Little Rock (11/06/2023)						
REBOUNDS	43		at Oklahoma (11/14/2023)						
	31		at Little Rock (11/06/2023)						
ASSISTS	14		at Oklahoma (11/14/2023)						
	11		at Little Rock (11/06/2023)						
STEALS	9		at Oklahoma (11/14/2023)						
	8		at Miami (OH) (11/11/2023)						
	8		at Little Rock (11/06/2023)						
BLOCKED SHOTS	7		at Oklahoma (11/14/2023)						
	5		at Miami (OH) (11/11/2023)						
TURNOVERS	14		at Miami (OH) (11/11/2023)						
	12		at Oklahoma (11/14/2023)						
	12		at Little Rock (11/06/2023)						
FOULS	18		at Miami (OH) (11/11/2023)						
	18		at Little Rock (11/06/2023)						

OPPONENT TEAM GAME LOWS									
POINTS	65		at Miami (OH) (11/11/2023)						
	71		at Little Rock (11/06/2023)						
	93		at Oklahoma (11/14/2023)						
FIELD GOALS MADE	20		at Miami (OH) (11/11/2023)						
	22		at Little Rock (11/06/2023)						
FIELD GOAL ATTEMPTS	48		at Miami (OH) (11/11/2023)						
	58		at Oklahoma (11/14/2023)						
FIELD GOAL PERCENTAGE	.373	(22-59)	at Little Rock (11/06/2023)						
	.417	(20-48)	at Miami (OH) (11/11/2023)						
3 PT FG MADE	5		at Miami (OH) (11/11/2023)						
	5		at Little Rock (11/06/2023)						
3 PT FG ATTEMPTS	18		at Miami (OH) (11/11/2023)						
	18		at Little Rock (11/06/2023)						
3 PT FG PERCENTAGE	.278	(5-18)	at Miami (OH) (11/11/2023)						
	.278	(5-18)	at Little Rock (11/06/2023)						
FREE THROWS MADE	20		at Miami (OH) (11/11/2023)						
	22		at Oklahoma (11/14/2023)						
	22		at Little Rock (11/06/2023)						
FREE THROW ATTEMPTS	27		at Oklahoma (11/14/2023)						
	28		at Miami (OH) (11/11/2023)						
FREE THROW PERCENTAGE	.714	(20-28)	at Miami (OH) (11/11/2023)						
	.759	(22-29)	at Little Rock (11/06/2023)						
REBOUNDS	26		at Miami (OH) (11/11/2023)						
	31		at Little Rock (11/06/2023)						
ASSISTS	10		at Miami (OH) (11/11/2023)						
	11		at Little Rock (11/06/2023)						
STEALS	8		at Miami (OH) (11/11/2023)						
	8		at Little Rock (11/06/2023)						
BLOCKED SHOTS	4		at Little Rock (11/06/2023)						
	5		at Miami (OH) (11/11/2023)						
TURNOVERS	12		at Oklahoma (11/14/2023)						
	12		at Little Rock (11/06/2023)						
FOULS	10		at Oklahoma (11/14/2023)						
	18		at Miami (OH) (11/11/2023)						
	18		at Little Rock (11/06/2023)						

## NCAA TEAM RANKINGS

Statistic	National	Conterence	Value	National Leader	Value Conterence Leader		
Statistic	Rank	Rank	value	National Leader	value	Leader	Value
Assist/Turnover Ratio (351 ranked)	322	11	0.69	Massachusetts	3.58	James Madison	1.51
Assists Per Game (351 ranked)	213	8	12.7	'Eastern Ky.	30.5	James Madison	18.7
Bench Points per game (351 ranked)	293	12	16.33	Eastern Ky.	62.50	) Troy	42.2
Blocks Per Game (351 ranked)	87	4	4.7	Western III.	9.3	3 Marshall	7.5
Effective FG pct (351 ranked)	321	12	0.429	Creighton	0.672	2 Arkansas St.	0.556
Fastbreak Points (350 ranked)	144	6	12.33	Eastern Ky.	40.50	Troy	20.75
Field Goal Percentage (351 ranked)	317	12	38.6	UTEP	58.5	5 Arkansas St.	47.6
Field Goal Percentage Defense (351 ranked)	257	9	44.8	Butler	30.6	Southern Miss.	31.6
Fouls Per Game (351 ranked)	342	12	23.0	Creighton	9.0	Southern Miss.	16.3
Free Throw Attempts Per Game (351 ranked)	239	11	18.0	Alabama A&M Coastal Carolina	36.0 36.0	) Coastal Carolina )	36.0
Free Throw Percentage (351 ranked)	307	10	61.1	Wake Forest	89.7	/ Louisiana	74.0
Free Throws Made Per Game (351 ranked)	271	10	11.0	Minnesota	27.5	James Madison	22.3
Rebound Margin (351 ranked)	70	4	9.7	Gonzaga	23.5	Coastal Carolina	16.0
Rebounds (Defensive) Per Game (351 ranked)	244	8	24.67	Kennesaw St.	40.33	3 Southern Miss.	33.00
Rebounds (Offensive) Per Game (351 ranked)	8	2	18.33	Coastal Carolina	23.00	Coastal Carolina	23.00
Rebounds Per Game (351 ranked)	58	5	43.00	Kennesaw St.	57.67	Coastal Carolina	53.00
Scoring Defense (351 ranked)	279	8	76.3	Houston	43.0	Southern Miss.	53.0
Scoring Margin (351 ranked)	313	11	-11.3	Eastern Ky.	47.0	Troy	22.8
Scoring Offense (351 ranked)	304	10	65.0	Eastern Ky.	120.5	James Madison	99.7
Steals Per Game (351 ranked)	242	11	6.0	Bethune-Cookman	19.7	7 Troy	9.8
Three Point Attempts Per Game (351 ranked)	269	11	19.3	Sacramento St.	37.3	Coastal Carolina	30.0
Three Point Percentage (351 ranked)	290	10	27.6	Colorado	51.7	James Madison	42.9
Three Point Percentage Defense (351 ranked)	138	5	29.8	Louisiana	11.9	Louisiana	11.9
Three Pointers Per Game (351 ranked)	294	12	5.3	Liberty	13.5	James Madison	12.0
Turnover Margin (351 ranked)	338	13	-5.7	Purdue Fort Wayne	16.0	Marshall	7.5
Turnovers Forced Per Game (351 ranked)	211	10	12.67	Bethune-Cookman	26.00	) Troy	19.00
Turnovers Per Game (351 ranked)	344	13	18.3	Kentucky	5.7	7 Marshall	9.0
Winning Percentage (323 ranked)	235	9	33.3	100 teams tied	100.0	James Madison Coastal Carolina	100.0 100.0

## NCAA INDIVIDUAL RANKINGS

Statistic	Player	National ( Rank	Conference Rank	Value	National Leader	value	Conference Leader	Value
Assist/Turnover Ratio (350 ranked)					Reece Beekman, Virginia	19.00	Taryn Todd, Arkansas St.	3.67
Assists (341 ranked)	Kaden Gumbs	203	10	11	Savion Lewis, Quinnipiac Isaiah Stevens, Colorado St.	28 28	Themus Fulks, Louisiana	19
Assists Per Game (348 ranked)	Kaden Gumbs	229	13	3.7	Leland Walker, Eastern Ky.	9.5	Themus Fulks, Louisiana	6.3
Blocks (268 ranked)	Brandon Love	6	2	9	Justin Abson, App State	12	Justin Abson, App State	12
Blocks Per Game (291 ranked)	Brandon Love	8	2	3.00	Isaiah Cozart, Eastern Ky.	4.50	Justin Abson, App State	4.00
Double Doubles (45 ranked)	Brandon Love	45	2	1	4 players tied	3	Joe Charles, Louisiana	3
Field Goal Attempts (323 ranked)	Kaden Gumbs	323	14	33	Joe French, ArkPine Bluff	68	Chaunce Jenkins, Old Dominion	47
Field Goal Percentage (350 ranked)					Jonathan Mogbo, San Francisco	91.3	Nate Martin, Marshall	61.9
Field Goals (270 ranked)					Kylen Milton, ArkPine Bluff	33	Chaunce Jenkins, Old Dominion	23
Free Throw Attempts (311 ranked)					Vonterius Woolbright, Western Caro.	36	T.J. Bickerstaff, James Madison	24
Free Throw Percentage (308 ranked)					66 players tied	100.0	Kamdyn Curfman, Marshall Lucas Taylor, Georgia St.	100.0 100.0
Free Throws (276 ranked)					Judah Mintz, Syracuse	28	Terrence Edwards Jr., James Madison	21
Minutes Per Game (348 ranked)	Kaden Gumbs Christian Turner	178 277	4 9	32:26 31:04	Kareem Thompson, Oral Roberts	39:26	Terrence Edwards Jr., James Madison	36:50
Points (324 ranked)					Kylen Milton, ArkPine Bluff	102	Terrence Edwards Jr., James Madison	63
Points Per Game (320 ranked)					Tucker DeVries, Drake	28.5	Terrence Edwards Jr., James Madison	21.0
Rebounds (313 ranked)	Brandon Love	313	13	19	Michael Ajayi, Pepperdine	44	Joe Charles, Louisiana	30
Rebounds (Defensive) Per Game (317 ranked)					Dillon Jones, Weber St.	12.00	Justin Abson, App State	7.33
Rebounds (Offensive) Per Game (285 ranked)	Brandon Love Joshua O'Garro	86 285	6 16		Isaiah Cozart, Eastern Ky.	8.00	Ginika Ojiako, Coastal Carolina	6.00
Rebounds Per Game (341 ranked)	Brandon Love	341	13	6.3	Armando Bacot, North Carolina	16.5	Ginika Ojiako, Coastal Carolina	13.0
Steals (237 ranked)					Damani McEntire, Bethune-Cookman	19	Tayton Conerway, Troy	9
Steals Per Game (279 ranked)					Damani McEntire, Bethune-Cookman	6.33	Kevon Voyles, Marshall	4.00
Three Point Attempts (315 ranked)	Dylan Dawson	112	5	20	Rashad Williams, ArkPine Bluff	37	Thomas Dowd, Troy	26
Three Point Percentage (197 ranked)					Brandon Weatherspoon, Fla. Atlantic	87.5	Michael Green III, James Madison	50.0
Three Pointers Per Game (280 ranked)					Dominique Daniels Jr., California Baptist	5.50	Kylan Blackmon, Coastal Carolina	4.00
Total 3-point FGM (263 ranked)					Rashad Williams, ArkPine Bluff	15	Christopher Mantis, App State	11
Triple Doubles (1 ranked)					Carlton Carrington, Pittsburgh Kevin McCullar Jr., Kansas	1		

### **OVERALL SEASON STATS**



#### 2023-24 Texas St. Men's Basketball **Combined Team Statistics** All games

## Page 1/1 as of Nov 16, 2023

Game Records					Score by Periods				
Record	Overall	Home	Away	Neutral	Team	1st	2nd	ОТ	тот
ALL GAMES	1-2	0-0	1-2	0-0	Tayac St	06	00	0	105
CONFERENCE	0-0	0-0	0-0	0-0	Texas St.	96	99	0	195
NON-CONFERENCE	1-2	0-0	1-2	0-0	Opponents	114	115	0	229

Теа	m Box Score																					
No	Plaver				Tota	al	3-Poi	nt	F-Th	row		Reb	ound	s								
NO.	Flayer	GP-GS	MIN	AVG	FG-FGA	FG%	3FG-3FGA	3FG%	FT-FTA	FT%	OFF	DEF	тот	AVG	PF	DQ	Α	то	BLK	STL	PTS	AVG
1	MORGAN, Tyrel	2-2	53:39	26.8	11-15	.733	4-5	.800	2-3	.667	6	10	16	8.0	4	0	3	6	1	1	28	14.0
24	LOVE, Brandon	3-3	88:28	29.5	13-32	.406	0-0	.000	6-12	.500	10	9	19	6.3	11	0	2	6	9	2	32	10.7
11	GUMBS, Kaden	3-3	97:18	32.4	11-33	.333	1-7	.143	7-11	.636	3	7	10	3.3	11	1	11	12	1	4	30	10.0
23	O'GARRO, Joshua	3-1	51:03	17.0	10-17	.588	1-4	.250	4-4	1.000	7	7	14	4.7	4	0	3	3	2	0	25	8.3
30	TURNER, Christian	3-3	93:13	31.1	9-19	.474	0-2	.000	5-9	.556	4	11	15	5.0	8	0	2	7	0	3	23	7.7
0	DAWSON, Dylan	3-3	84:50	28.3	7-29	.241	5-20	.250	4-8	.500	1	8	9	3.0	9	0	6	9	0	3	23	7.7
2	HORNE, Dontae	3-0	55:18	18.4	5-18	.278	3-9	.333	3-5	.600	4	8	12	4.0	7	0	7	5	0	3	16	5.3
15	TATE, Elijah	3-0	47:38	15.9	5-19	.263	2-11	.182	2-2	1.000	3	4	7	2.3	10	1	3	1	0	0	14	4.7
25	NIX, Chris	3-0	28:33	9.5	2-7	.286	0-0	.000	0-0	.000	5	7	12	4.0	5	0	1	3	1	2	4	1.3
Теа	im										12	3	15					3				
Tot	al	3	600		73-189	.386	16-58	.276	33-54	.611	55	74	129	43.0	69	2	38	55	14	18	195	65.0
Ор	ponents	3	600		74-165	.448	17-57	.298	64-84	.762	29	71	100	33.3	46	1	35	38	16	25	229	76.3

	TXST	OPP
Scoring	195	229
Points per game	65.0	76.3
Scoring margin	-11.3	-
Field goals-att	73-189	74-165
Field goal pct	.386	.448
3 point fg-att	16-58	17-57
3-point FG pct	.276	.298
3-pt FG made per game	5.3	5.7
Free throws-att	33-54	64-84
Free throw pct	.611	.762
F-Throws made per game	11.0	21.3
Rebounds	129	100
Rebounds per game	43.0	33.3
Rebounding margin	+9.7	-
Assists	38	35
Assists per game	12.7	11.7
Turnovers	55	38
Turnovers per game	18.3	12.7
Turnover margin	-5.7	-
Assist/turnover ratio	0.7	0.9
Steals	18	25
Steals per game	6.0	8.3
Blocks	14	16
Blocks per game	4.7	5.3
Winning streak	0	-
Home win streak	0	-
Attendance	0	8641
Home games-Avg/Game	0-0	3-2880
Neutral site-Avg/Game	-	0-0

#### **Team Results**

Date	Opponent	Score	Att.	
11/06/2023	at Little Rock	L	66-71	2146
11/11/2023	at Miami (OH)	W	75-65	1636
11/14/2023	at Oklahoma	L	54-93	4859



## MEN'S BASKETBALL TELEVISION/RADIO CHART



DYLAN DAWSON G • 6-3 • 180 • SR HUMBLE, TEXAS



TYREL MORGAN F•6-5•185•5TH ATLANTA, GA.



DONTAE HORNE G•6-4•190•JR MEMPHIS, TENN.




DAVION SYKES F•6-6•200•S0 DUNCANVILLE, TEXAS



JORDAN MARSON G • 6-2 • 175 • SO SAN ANTONIO, TEXAS




KADEN GUMBS G•6-2•179•FR SAN MARCOS, TEXAS



ELIJAH TATE G•6-4•190•JR BATON ROUGE, LA.



COLETON BENSON G•6-1•170•SO AUSTIN, TEXAS




JOSH O'GARRO G • 6-6 • 175 • JR GEORGETOWN, CAYMAN ISLANDS



BRANDON LOVE F•6-9•208•JR HOUSTON, TEXAS



CHRIS NIX F•6-7•235•SR NASHVILLE, TENN.



CHRISTIAN TURNER F•6-7•220•JR GRAND PRAIRIE, TEXAS



RYAN BOLTON F•6-10•255•FR WALLER, TEXAS



DRUE DRINNON G•6-1•180•GR SMYRNA, GA.



TERRENCE JOHNSON HEAD COACH



BENNIE SELTZER Associate head coach



JAY SMITH ASSISTANT COACH



DONTE MATHIS ASSISTANT COACH



AARON PROCTOR DIRECTOR OF OPERATIONS



OJAI BLACK ASISTANT DIRECTOR OF OPERATIONS