• 2023-24 UTSA ROADRUNNERS WOMEN'S BASKETBALL •

| UTSA vs Oregon | December 17, 2023 | Matthew Knight Arena |

#CASHIN • #BIRDSUP • #LETSG0210



2023-24 SCHEDULE AND RESULTS

NOVEMBER

NON	EMBER	
6	at Arizona State	L, 55-70
10	New Mexico State	W, 58-55
15	at A&M-Corpus Christi	W, 66-59 (OT)
18	at UT Arlington	W, 70-66
20	at Texas Tech	L, 58-63
25	at Sam Houston State	W, 63-56
30	Texas State	L, 57-65 (OT)
DEC	EMBER	
3	UTEP	W, 90-66
14	Houston	L, 64-66
17	at Oregon	2 p.m.
19	at Seattle	2 p.m.
30	at Temple *	12 p.m.
<u>JAN</u>	UARY	
2	at East Carolina *	5 p.m.
6	Wichita State *	2 p.m.
10	at FAU *	6 p.m.
14	Charlotte *	2 p.m.
16	USF *	6:30 p.m.
21	at UAB *	1 p.m.
27	at SMU *	2 p.m.
31	North Texas *	6:30 p.m.
<u>FEBI</u>	RUARY	
4	Tulane *	2 p.m.
11	UAB *	1 p.m.
14	at Tulsa *	6:30 p.m.
18	at North Texas *	2 p.m.
22	Temple *	6:30 p.m.
25	FAU *	1 p.m.
28	at Memphis *	7 p.m.
MAF	CH	
5	Rice *	6:30 p.m.

5	RICE *	6:30 p.m.
9-13	AAC Championships	TBD

All Times Central | Home Games in Bold | AAC Games *

WE ARE UTSA

When referencing University of Texas at San Antonio Athletics, please use the acronym <u>UTSA</u> and the nickname <u>ROADRUNNERS</u>. Please refrain from using UT-San Antonio, Texas-San Antonio, UT-SA, Lady Roadrunners or any other variation.



THE MATCHUP

• On Sunday, the UTSA Women's Basketball team will visit Eugene with a 1 p.m. C.T. matchup against Oregon awaiting inside Matthew Knight Arena.

The Roadrunners (5-4, 0-0 AAC) enter the contest looking to bounce back after narrowly falling to Houston on Thursday
The Ducks (7-3, 0-0 Pac 12) enter riding a three-game winning streak and have dropped only a trio of contests on the sean context for the sean does a context on the sean does a conte

son, falling to Santa Clara, Portland, and a then-ranked No. 13 Baylor squad. • A disciplined team, Oregon commits the

fifth fewest fouls in the nation, averaging 12.4 each time out.

• Like the 'Runners, the Ducks are a solid rebounding team with 32.3 defensive boards per game, slotting them seventh across the NCAA.

• Phillipina Kyei has been one of the most dominant players across all of women's hoops, with eight double-doubles representing the most of any student-athlete.

 Posting 126 rebounds on the year, Kyei ranks fourth nationally, and her 12.6 rpg average sits second only to Lauren Gustin of BYU.

• Three members of the squad average double-digit points as Grace VanSlooten tops the team with 16.2 ppg, while Chance Gray has recorded 13.8 ppg and Kyei 13.1 ppg.

• Grey has been Oregon's top passer with 3.9 apg, and Sofia Bell's 15 steals are the most of any Duck.



HEAD-TO-HEAD

Sunday, Dec. 17 | 1 p.m. CT

Eugene, Oregon UTSA vs Oregon 64.6 POINTS PER GAME 65.9 62.9 **OPP. POINTS PER GAME** 60.4 46.0 **REBOUNDING PER GAME** 44.6 +12.2 **REBOUNDING MARGIN** +6.841.5 FIELD GOAL PCT. 40.7 29.3 **3-POINT PCT.** 27.7 62.9 FREE THROW PCT. 71.6 12.0 ASSISTS PER GAME 14.8 19.9 **TURNOVERS PER GAME** 14.4 5.9 **STEALS PER GAME** 6.7 **BLOCKED SHOTS PER GAME** 6.2 4.2 UTSA Roadrunners Overall Record..... 5-4 American Athletics Conference Record...... 0-0 Home Record 2-2 Away Record3-2 Neutral Record 0-0 2022-23 Record / C-USA Finish 13-19, 9-11 / 6th **Oregon Ducks** Pac-12 Record 0 - 0Home Record5-1 Away Record

Away necolu	
Neutral Record	0-0
UTSA All-Time vs Oregon	0-1
at UTSA	
at Oregon	0-1
at Oregon Current Streak	L1

WHERE TO WATCH: PAC-12+GAME COVERAGEwww.goutsa.com/wbbliveStats: goutsa.com/wbbstatsChris Clayton (play-by-play)X (Twitter): @UTSAWBBBev Smith (analyst)Instagram: @UTSA_WBB

WHERE TO LISTEN: THE BULL 93.3 www.goutsa.com/wbbradio Neal Raphael (play-by-play) The iHeartRadio app

PREVIOUS STARTERS: 66-64 LOSS VS HOUSTON











QUICK FACTS

Institution Name The University of Texas at San Antonio (UTSA)
LocationSan Antonio, Texas
Founded 1969
Enrollment
Nickname Roadrunners
School Colors Navy Blue (PMS 289), Orange (PMS 1665), White
Arena (Capacity) Convocation Center (2,650)
Year Opened 1975
Conference American Athletic Conference
President T. Taylor Eighmy, Ph.D. (Tufts, 1980)
Vice President/Athletics Director Lisa Campos (Colorado State)
Athletic Department Phone 210.458.4161
Ticket Office Phone

TEAM INFORMATION

2022-23 Overall Record	13-19
Home / Away / Neutral	8-4/ 3-12 / 2-3
Conference Record/Finish (Conference USA)	9-11/6th
Letterwinners Returning/Lost	11/3
Starters Returning/Lost	
Newcomers	5

HISTORY			
First Year of Basketball 1981-82			
All-Time Record (pct.)			
All-Time AAC Record (pct.)0-0 (.000)			
Conference Regular Season Championships			
2002-03 (Southland Conference) • 2008-09 (Southland Conference)			
Conference Tournament Championships			
2008 (Southland) • 2009 (Southland)			
NCAA Tournament Appearances/Record 2/0-2 (.000)			
2008 • 2009			
Last NCAA Postseason Opponent/Result 2009			
Lost to No. 2 seed Baylor, 87-82 OT (March 22, 2009)			

COACHING STAFF

Head CoachKaren Aston (Third season - Little Rock, 1987)
Record at UTSA (Years)
Career Record (Years)
Assoc. Head CoachJamie Carey (third season - Texas, 2004)
Assistant CoachesEmpress Davenport (third season - Texas, 2016)
Cameron Miles (third season - San Diego, 2004)
Dir./WBB OperationsChantel Govan (First season - UTSA, 2022)
Player DevelopmentSophia Ramos (First Season - San Diego St., 2022)
Graduate Assistant Angel Almaguer (First season - UTSA , 2022)

LAST TIME OUT

ROADRUNNER NOTES AND NEWS

• UTSA was down by as much as 22 before launching a comeback bid that saw a sophomore Sidney Love triple make it a two-point game with 12 seconds remaining.

• The Cougars, however, managed to hold on working a 66-64 win in what represented the Roadrunners' final nonconference home game.

• Nobody in the Convo logged as many points as freshman Aysia Proctor, who dropped 19, with senior Kyra White managing 17.

• White was the game's leader in assists, dishing out five, and she tied freshman Idara Udo for the most rebounds in the contest with eight.

'RUNNERS IN THE RANKINGS

• As of 12/15, UTSA has used a 12.2 rebound margin to climb into 16th on the NCAA leader board.

• That's just one of their statistics inside the nation's top-25 list, as 46.0 rpg ranks 13th, and 6.2 bpg sits seventh.

 All three figures lead the American Athletic Conference, and redshirt junior Elyssa Coleman tops the AAC individually with 17 blocks and a 1.89 bpg figure. Senior Kyra White, meanwhile, averages 35.17 minutes for the most in the

league and ranks third with 4.3 apg.

 Sophomore Sidney Love's 87.2% free throw percentage is the second-best across The American.

CLOSE BUT NO CIGAR

• The Roadrunners came close to making history on Dec. 14th as they fell to Houston, 66-64

• After trailing by as much as 22 points late in the second quarter a Sidney Love three-pointer put UTSA down two with 12 seconds remaining in the contest · Houston, however, prevailed and the comeback fell short in what would have represented the largest deficit overcome in school history

• A 22 point comeback would also have tied UTSA for the 13th largest deficit overcome in the history of NCAA Division I Women's Hoops

ATHLETICS COMMUNICATIONS Associate Athletics Director/CommunicationsKyle Stephens Associate Director [MBB Contact] Michael Stambaugh Assistant Director [WBB Contact]..... Ryan Smith

	·····
Assistant Director	Alma Solis
Smith's Email Address	
Smith's Cell Phone	
Website	goutsa.com
General Athletics X (Twitter)	@UTSAathletics
Women's Basketball X (Twitter)	@UTSAWBB
Women's Basketball Instagram	@UTSA_WBB

2023-24 WOMEN'S BASKETBALL BOSTER

Z023-24 WOMEN 3 DASKETBALL NOSTEN					
#	Name	Pos	Ht	Yr.	Hometown • High School / Previous School
0	Elyssa Coleman	F	6-3	R-Jr2L	Houston, Texas/Atascocita HS/Texas
1	Hailey Atwood	G	5-8	GS2L	Austin, Texas/Bowie HS/Blinn CC
2	Alexis Parker	G	5-9	So1L	San Antonio, Texas/Brandeis HS
3	Emma Lucio	G	5-9	FrHS	Edinburg, Texas / Robert Vela HS
4	Siena Guttadauro	G	5-6	So2L	San Jose, Calif./Archbishop Mitty HS
5	Madison Cockrell	G	5-4	So1L	Dallas, Texas/Bishop Lynch HS
11	Sidney Love	G	5-8	So1L	Cibolo, Texas/Steele HS
12	Aysia Proctor	G	5-8	FrHS	Schertz, Texas / Samuel Clemens HS
13	Sarai Estupiñan	G	5-5	JrTR	Cedar Park, Texas / St. Mary's (TX) / Tallahassee CC
20	Maya Linton	F	6-0	So1L	Duncanville, Texas/Duncanville HS
21	Cheyenne Rowe	F	6-2	SoTR	Ajax, Ontatio / Bill Crothers Secondary School / JMU
22	Kyra White	G	5-9	Sr1L	Converse, Texas/Judson HS/Southern California
23	Kyleigh McGuire	F	5-10	Sr1L	Houston, Texas/Atascocita HS
25	Idara Udo	F	6-1	FrHS	Plano, Texas / Plano East HS
30	Nissa Sam-Grant	С	6-4	Sr1L	Marietta, Ga./Wheeler HS/Panola CC
32	Jordyn Jenkins	F	6-0	Sr1L	Kent, Wash./Kentridge HS/Southern California

UTSA REC	ORD	WH	EN		NOTES AND NEWS CONT.
Category Overall Conferençe	H 2-2 0-0	R 3-2 0-0	N 0-0 0-0	0 5-4 0-0 5-4	90'S KIDS
Non-Conference Overtime	<u>2-2</u> 0-1	3-2	0-0 0-0	1-1	• The Roadrunners scored 90 points on Dec. 3, 2023 in a victory over UTEP, marking the first time a UTSA squad has reached the benchmark since accomplishing the
Top-10 Opponents Top-25 Opponents Receiving Votes	0-0 0-0 0-0	0-0 0-0 0-0	0-0 0-0 0-0	0-0 0-0 0-0	feat since a 97-47 win against Sul Ross State on Nov. 10, 2017
Wear White Wear Orange Wear Navy	2-2 0-0 0-0	0-0 2-0 1-2	0-0	<u>2-2</u> <u>2-0</u> 1-2	• The 24-point win represents the largest margin of victory in the Karen Aston era at
In November In December	1-1	<u>3-2</u> 0-0	0-0	4-3	UTSA.
In January In February In March	0-0 0-0 0-0	0-0 0-0 0-0	0-0 0-0 0-0	0-0 0-0 0-0	• Senior Elyssa Coleman was an incredibly efficient 11-for-13, scoring a career-high
Lead at Half Trail at Half Tied at Half	<u>1-0</u> <u>1-2</u> 0-0	0-0 2-2 1-0	0-0 0-0 0-0	1-0 3-4 1-0	23 points and helping the team shoot 58% from the field. • The squad also sunk eight three-pointers for their highest total of the season.
Decided by 1-4 Points Decided by 5-9 Points	1-1 0-1	0-0	0-0	1-1 3-2 1-1	•Along with Coleman, sophomore Sidney Love posted 16 points, marking her sixth
Decided by 10+ Points Scoring 80+ Scoring 70-79	1-0	0-1	0-0		straight game achieving the feat, while classmate Siena Guttadauro and senior Kyra
Scoring 50-59 Scoring 50-59 Scoring 0-49	0-0 0-1 1-1 0-0	1-0 2-0 0-2 0-0	0-0 0-0 0-0 0-0	1-0 1-0 2-1 1-3 0-0	White each charted 12.
Opp. Scoring 80+ Opp. Scoring 70-79	0-0	0-0	0-0	0-0 1-0 1-3	
Opp. Scoring 60-69 Opp. Scoring 50-59 Opp. Scoring 0-49	1-2 1-0 0-0	0-1 2-1 0-0	0-0 0-0 0-0	1-3 3-1 0-0	WELCOME TO THE BLOCK PARTY
EG 50% or Higher EG 40-49.9% FG 39.9% or Lower	1-0 0-1 1-1	0-0 2-1 1-1	0-0 0-0 0-0	1-0 2-2 2-2	• The Roadrunners recorded the sixth-most blocks per game in the NCAA through the first month of the season, recording 6.9
<u>Opp. FG 50% or Higher</u> Opp. FG 40-49.9%	0-0	0-0 1-0 3-2	0-0	0-0 1-0 5-4	• Senior Elyssa Coleman heavily aided that figure, with 16 swats leading the Ameri-
Opp. FG 39.9% or Lower Better FG% than Opp.	2-2	2-1	0-0	4-3	can Athletic Conference and ranking 21st across the NCAA
FG% is Equal Opp. Better FG% ET 80% or Higher	0-0 0-0 1-0	0-0	0-0	0-0 1-1 1-0	• Not far behind, freshman Idara Udo ranked third in the American with 12 blocks
FT 70-79.9% FT 69.9% or Lower	0-1 1-1	1-0 2-2	0-0 0-0	1-1 3-3	and senior Kyra White sixth, logging 10.
<u>Opp. FT 80% or Higher</u> <u>Opp. FT 70-79.9%</u> <u>Opp. FT 69.9% or Lower</u>	1-1 0-0 1-1	0-0 0-0 3-2	0-0 0-0 0-0	1-1 0-0 4-3	SHE'S ON A ROLL
Better FT% than Opp. FT% is Equal Opp. Better FT%	0-0	2-0 0-0 1-2	0-0 0-0 0-0	2-0 0-0 3-4	• Senior Kyra White and Sophomore Sidney Love have now each been selected for
Outrebounding Opp. Rebounds are Equal	2-1 0-0	3-2 0-0	0-0	5-3 0-0	the American Athletic Conference's Weekly Honor Roll
Outrebounded by Opp. More Assists than Opp.	<u>0-1</u> 1-1	1-1	0-0	0-1	• White was recognized on 11/20 after delivering a pair of solid performances in road
Assists are Equal Fewer Assists than Opp. Fewer TO than Opp.	0-0 1-1 0-0	0-0 2-1 1-0	0-0 0-0 0-0	2-2 0-0 3-2 1-0	victories against Texas A&M-Corpus Christi and UT Arlington.
Turnovers are Equal More TO than Opp.	0-0 2-2	0-0 2-2	0-0	0-0 4-4	• First, White dropped 18 points to go with six rebounds and five assists while propel- ling the squad to a 15-point come-from-behind victory over the Islanders. • Later in
4+ in Double Figures 3 in Double Figures 2 in Double Figures	1-0 0-2 1-0	0-0 2-1 1-1	0-0 0-0 0-0	1-0 2-3 2-1	the week, she added five more points to her total, hauling in six boards and dishing
1 in Double Figures Bench Scores More Bench Points are Equal	0-0 0-1 1-0	0-0 1-2 0-0	0-0 0-0 0-0	<u>0-0</u> <u>1-3</u> 1-0	off six assists in a 70-66 win against the Lady Mavs.
Opp. Bench Scores More More Fast Break Points	<u>1-1</u> 2-0	2-0	0-0	1-0 3-1 4-0	• On the week, she swatted a shot and swiped a steal, all while averaging the most
Fast Break Points are Equal Fewer Fast Break Points	0-0	0-0	0-0	0-0	assists per game in the league at 5.50.
More Points in Paint Points in Paint Equal Fewer Points in Paint	2-1 0-0 0-1	1-2 1-0 1-0	0-0 0-0 0-0	3-3 1-0 1-1	• Love was chosen on 11/27 after leading the Roadrunners in scoring on the week, first dropping 18 points at a .500 clip against Texas Tech.
Highest Scoring Quarter 10 20 30		26 / Dec 22 / Dec , 2x / Decemi	ember 3, 20 ember 3, 20	123 vs UTEP 123 vs UTEP	
40	20, 30 /	, 2x / Deceml (November 2	<u>ber 14, 2023</u> 5, 2023 at Sa	<u>vs Houston</u> am Houston	15.0 ppg, to go along with 10 rebounds, and two assists.
Lowest Scoring Quarters 10 20 30	8/ 12/	. 2x / Decem November 2 November 2	oer 14, 2023 5, 2023 at Sa	vs Houston am Houston	• Love shot an efficient 47.6% from the field and went 8-for-9 from the charity stripe.
40 Opponent Highest Scoring Quarters	13 / Nove	ember 10, 20	23 vs New M	lexico State	 Defensively, she boasted a block and swiped five steals.
10 20 30	16/	/ November 29 / Decem November 2	5, 2023 at Sa	am Houston	
40 Opponent Lowest Scoring Quarters		/ November		-	
10	13 13 9 10.2x	/ November 3 / November , 2x / Decemi : / November	20, 2023 at 20, 2023 at 20 14, 2023 30, 2023 vs	Texas Tech vs Houston Texas State	contests dating back to 11/15/23
Largest Halftime & Final Score Half			ember 3, 20		• She first scored 10 points in a matchup with Texas A&M-Corpus Christi, before
Final Lowest Halftime & Final Score Half20 / N	lovember 1				working a career-high 26 points against UT Arlington, dropping 18 on Texas Tech
Halt 207 M Final Opponent Largest Halftime & Final Score Half	55	7, 2023 at Tex / November	6, 2023 at Ar	izona State	and 12 on Sam Houston
Final	49 70	/ November / November	<u>6, 2023 at Ar</u> 6, 2023 at Ar	izona State izona State	• Love then added 11 against Texas State and 16 against UTEP increasing her streak
<u>Opponent Lowest Halftime & Final Score</u> Half Final	28, 2x 55 / Nove	: / November ember 10, 20	30, 2023 vs 23 vs New M	<u>Texas State</u> lexico State	to six • Love is the 'Runners leading scorer, with 13.4 ppg through eight games in 2023

NOTES AND NEWS CONT.

OFF TO A HOT START

• UTSA opened the season going 3-1 and using wins over New Mexico State, Texas A&M-Corpus Christi, and UT Arlington to capture a three-game winning streak

• The last time the Roadrunners started the season 3-1 against NCAA Division I opponents was the 2012-13 campaign

• That squad earned wins over UTRGV, Texas A&M-Corpus Christi and Austin Peay, while falling to Wichita State en route to a 16-14 overall record with a 10-8 mark in conference play

ON THE DOUBLE

• Sophomore Maya Linton recorded UTSA's first double-double of the season on Nov. 18, 2023 against UT Arlington

• She scored a career-high 15 points to go along with 10 rebounds in a 70-66 victory over the Lady Mavs

• Teammate Elyssa Coleman represents the last Roadrunner to accomplish the feat, doing so on March 9, 2023 to the tune of 10 points and

11 rebounds against Rice.

FABULOUS FRESHMEN

- In their first week of collegiate competition, freshmen Idara Udo and Aysia Proctor delivered stellar performances
- Udo lead the AAC in rebounds per game on the first week of competition after averaging 10 rpg despite coming off the bench.
- She first scored 10 points and hauled nine boards in against Arizona State before snagging 11 rebounds in a win against New Mexico State.
- Additionally, she swiped two steals and swatter four shots, including a last-second block to secure a 58-55 victory over the Aggies.
- Proctor shot 75% from the field, scoring 21 points across the games against Arizona State and New Mexico State. In addition to her offensive success, she swiped a steal and hauled in 12 rebounds off the bench.

RUN IT BACK

- 11 Roadrunners are back in Navy and Orange, as the team graduated Queen Ulabo, Kennedy Harrell, and Deborah Nwakamma
- A star-studded cast returns with Jordyn Jenkins, Hailey Atwood, Kyra White, Sidney Love and Elyssa Coleman all slated to be back in action
- Jenkins represents the reigning C-USA Player and Newcomer of the Year, while Love was an All-Freshman team selection and Coleman an All-Defensive pick
- Rounding out the group, Atwood was crowned the C-USA Scholar Athlete of the Year and White an All-Texas Honorable Mention by Dave Campbell Texas Basketball
- •Other returnees include sophomores Alexis Parker, Siena Guttadauro, Madison Cockrell, and Maya Linton, along with seniors Kyleigh McGuire and Nissa Sam-Grant

ALL ABOARD THE ASTON EXPRESS

- Five newcomers inked with UTSA ahead of the 2023-24 season; two entering the Alamo City via the portal and three true freshmen
- Notably, sophomore Cheyenne Rowe transfered in from James Madison where she was crowned Sun Belt Champion after appearing in 16 games for the Dukes.
- Also transferring into UTSA, junior Sarai Estupiñan has spent time with both St. Mary's (TX) and Tallahassee CC
- · Guards Emma Lucio and Aysia Proctor joins as well, along with forward Idara Udo

INTO THE AMERICAN

- The Roadrunners are set to embark on their inaugural season as a member of the American Athletic Conference
- UTSA went 44-107 in the C-USA era, and last won a championship as a member of the Southland
- The 'Runners were the 2002-03 SLC Regular Season Champs, and won the league again in 2008-09
- The program has won two SLC Tournaments in its history, punching its ticket to the NCAA Tournament in 2008 and 2009

FAST FACTS

#0 - ELYSSA COLEMAN

+ 2022-23 C-USA All-Defensive Team selection...appeared in 32 games with 30 starts...averaged 9.3 ppg at a 44.6% shooting clip...logged 26.8 MPG, collecting 6.6 RPG and 57 blocks

-2021-22: Played in 30 games with 18 starts...averaged 7.9 ppg and 4.9 rpg... led the team in field goals made (99) and blocked shots (38) ... named C-USA Freshman of the Week on Nov. 21

• Transferred from the University of Texas ... did not play due to injury ... part of the Elite Eight team of 2021 ... in high school, ranked No. 12 forward in the class of 2020, according to espnW ... played in 132 games and averaged 10.8 points, 8.1 rebounds, 2.1 blocks and 1.1 steals per game ... named to the TABC Class 6A All-State Team and the District 22-6A Most Valuable Player in 2020

• Born on Feb. 27, 2002 ... daughter of Lorna and Quintin Coleman ... has one brother, Jacody who played football at Iowa and Lamar...Pursuing a degree in sociology

#1 - HAILEY ATWOOD

• 2022-23: Was named the 2022-23 C-USA Scholar Athlete of the Year...C-USA All-Academic selection...2022-23 Teammate of the Year by Team IMPACT...appeared in 31 games with 20 starts...averaged 21.9 mpg. 4.1 ppg. 3.2 rpg, and 1.2 apg...shot 40.1% from the field • 2021-22: Played in 27 games with 12 starts ... averaged 3.4 points and 4.3 rebounds per game

• Transferred from Blinn College ... played in 24 games as a sophomore, with 18.5 points, 7.0 rebounds and 2.7 assists per game...as a freshman earned NJCAA Academic All-America honors...attended Bowie High School

• Born on Dec. 27, 2000 ... daughter of Jennifer Atwood ... has two brother, Trey Thomson and Carter Lewis ... has two sisters, Avery and Aubrey Lewis

#2 - ALEXIS PARKER

• 2022-23: Participated in 21 games, averaging 12.7 MPG...posted 43 points at a 38.1% clip...hauled in 27 rebounds, dishing out 14 assists and swiping 10 steals

• Played four years at Brandeis High School ... helped the Broncos to three playoff runs, including a fifth-round playoff appearance her sophomore season ... three-time first-team all-academic honoree, three-time first-team all-district honoree, first-team all-area member and earned all-state accolades

• Born on Sept. 15, 2003 ... daughter of Cedrick and Jessica ... sister of Cedrick Jr. and London....pursuing a degree in kinesiology, with a minor in biology

#3 - EMMA LUCIO

• Joins the Roadrunners from Robert Vela High School in Edinburg, Texas... named the District Newcomer of the Year, Second Team All-District, and Third Team All-Valley as a freshman... earned First Team All-District and Second Team All-Valley during her sophomore year... named Co-Offensive Player of the Year, First Team All-District, All-Valley Defensive Team, All State Team, and All-City MVP as a junior...two-time district champion

Daughter of Jessica Ann Lucio and Sergio Lucio Sr...six brothers, Stephen, Charles, Edgar, Eric, Jason, and Sergio Jr..two sisters, Korina and Allison...pursuing a degree in kinesiology with the goal to build her own fitness organization

#4 - SIENA GUTTADAURO

+ 2022-23: Logged three starts and 24 appearances in her inaugural season, averaging 12.3 MPG...scored 52 points with 18 assists and 29 rebounds

-Clubbed with the San Jose Cagers, a premier organization that dons a 90 percent winning percentage ... helped the Archbishop Mity Monarchs to three WCAL Championships and two CIF Championships... 2022 state runners-up... part of the 2020 Northern California Championship team ...made 2020 State Finals but the game was canceled due to the COVID-19 pandemic

• Born on Oct. 26, 2003 ... daughter of Joe and Rosella Guttadauro ... has three brothers, Joey, Anthony and Dominic ... father played soccer at Santa Clara and brother played football at Linfield...majoring in communications with the goal of becoming a sports broadcaster

#5 - MADISON COCKRELL

• 2022-23: Sixteen appearances with two starts...averaged 11.1 MPG with 3.3 PPG and 1.5 RPG...shot 39.1% from the field, including 33.3% from beyond the arc

• Four-year letter winner in high school, three of which at Bishop Lynch HS under coach Andy Zhilman ... received District Defensive Player of the Year during her junior campaign ... named First Team All-State in 2021 and All Tournament at the 2021 State Tournament where she helped the Friars to a state championship

Born on Sept. 8, 2003 ... daughter of Milton and Daphne Cockrell ... has one brother, Dylan ... father played football at OSU and her mother played basketball and ran track at Southwestern Christian College...pursuing a degree in criminology with plans to attend law school

#11 - SIDNEY LOVE

+ 2022-23: C-USA All-Freshman Team selection...25 games played and 20 starts with 29.5 MPG...logged a team-high 29 three-pointers...shot 42.8% from the field, including 37.0% from beyond the arc...dished out 58 assists...15 double-digit scoring games • In high school was named named the 2022 Co-District MVP, a McDonald's All-American nominee and the Express-News Player of the Week all in her senior season ... four-time academic all-district recipient, named District Defensive MVP her junior year, earned TGCA All-Star accolades and

first-team all-district ... helped the team become 2020 District Champions and Co-District Champions in 2021

• Born on Sept. 11, 2003 ... daughter of Kevin and Ondrea Love ... has two brothers, Kijana and Langston, and two sisters, Endaisia and Camille ... her father played football for Texas A&M, her sisters, Endaisia and Camille, played soccer at Trinity and St. Many's, respectively, and her brothers, Kijana and Langston played basketball at New Hampshire and Baylor....pursuing a degree in business management

#12 - AYSIA PROCTOR

• A local product from Samuel Clemens High School, Proctor was named to the All District First Team as a freshman in 2020... earned Texas Girls Coaches' Association All-State honors and Texas Association of Basketball Coaches All-Region honors in 2021... named to the 2021-22 UIL Girls All-Region Team... named to the All-District First Team in 2022

Daughter of Tobby and Angela Proctor...father played basketball at the University of Colorado-Colorado Springs pursuing a degree in cyber security

#13 - SARAI ESTUPIÑAN

• Began her collegiate career at St. Mary's were she played in 10 games across the 2021-22 season...She averaged 2.6 ppg for the Rattlers, collecting eight steals and eight rebounds in 14.1 mpg...Estupiñan then transferred to Tallahassee CC were she was named Second-Team All-Pahnandle Conference for her performance in the 2022-23 campaign...led TCC in scoring with with 13.0 ppg, shooting 33.6% from the field

• Was a two-time First-Team All-District selection and named to the All-State Tournament team for Cedar Park High School... Helped the team win the 5A State Championship also earning Academic All-District honors along the way

#20 -MAYA LINTON

• 2022-23: Appeared in 27 games with 15.7 MPG...averaged 2.3 PPG, sinking shots at a 40.3% clip...hauled in 3.5 RPG

• Four-year letter winner at Duncanville High School ... helped the Panthers to a Bi-District and area title ... part of the Drive Nation 17U EYBL club team ... received Defensive Player of the Year honors ... awarded Second Team All-District and All-District Academic honors • Daughter of Rose Fioni...four sisters, Malia and McKenna Linton, Miranda Pohlman and Michaela Martinez...majoring in business

#21 - CHEYENNE ROWE

•Transfer from James Madison, Rowe appeared in 16 games as a freshman in the 2022-23 season...As a Duke, she averaged nine minutes and two points per game...She helped lead the team to a successful 26-8 season, winning the Sun Belt Tournament to earn an automatic bid into the NCAA Tournament

• A native of Ajax, Ontario, she played for the Canada U18 National Team at the 2022 FIBA Women's Americas where she won a silver medal... high shool career included the 2019 Biosteel Girls Future MVP and Biosteel 2022 Team member...She represented Team Ontario in their U14 and U15 teams from 2017-19. Rowe was named First Team All-Star in U17 Canadian National Championships in 2019...She was also selected for Canadian National Assessment Camp. • Rowe is the daudhter of Waine Rowe and Hildro House Ohuse Oh

#22 - KYRA WHITE

• 2022-23: Named All-Texas Honorable Mention by Dave Campbell's Texas Basketball...started 28 games for the Roadrunners, averaging 33.2 MPG...led the team with 142 assists and 4.5 APG, the second-most in C-USA...third-most steals (24), blocks (27) and rebounds (160) on the team... averaged 7.9 PPG, shooting 33.7% from the field

• Transferred from the University of Southern California where she played the last three seasons ... played in 77 games with 22 starts ... scored 138 points, averaging 1.8 per game ... also posted 131 rebounds, 49 steals, 25 blocks and 127 assists ... a Converse Judson HS graduate where she was named the league MVP as a senior ... was a three-time all-state first team honoree, selected 2016 league newcomer of the year and won the 2019 6A state championship ... at Judson • born on Nov. 30, 2000 ... daughter of Christopher and Jennifer White ... has two borthers, Jarehand Isaac, and one sister, Cierria ... her mother played football at Texas A&M Commerce and in the Arena Football League for Houston in 2001. Also, her

• Born on Nov. 30, 2000 ... daughter of Christopher and Jennifer White ... has two brothers, Jarehn and Isaac, and one sister, Cierria ... her mother played softball at Texas Tech and her father played football at Texas A&M Commerce and in the Arena Football League for Houston in 2001. Also, her grandfather Rudy White played in the NBA for the Houston Rockets and Seattle Supersonics.

#23 - KYLEIGH MCGUIRE

+ 2022-23: Appeared in 21 games averaging 4.4 MPG...scored 15 points with four assists, two blocks and a steal...shot 50% from the field

2021-22: Played in two games.. named to the Conference USA Commissioner's Honor Roll.

• Named the 2020 District 22-6A Defensive Player of the Year, 2019 Offensive player of the Year and the 2018 Most Improved Player at Atascocita HS

• Born on Nov. 12, 2001 ... daughter of Elisabeth Rasheed and Rasheed McGuire ... one four brothers, Rashead Jr., Angel, Christopher and Isaiah ... also has two sisters, Kemanni and Jordyn ... her stepdad ran track at TCU ... biology major

#23 - IDARA UDO

-Joins the UTSA family from Plano East High School... helped lead the Panthers to district championships in her sophomore and junior years... named Second Team All-District as a freshman and earned First Team honors her sophomore, junior, and senior year... named the Defensive Player of the Year as a sophomore and senior

Daughter of Ituru Inim and Efrung Udo, one brother, Emem Udo and one sister Sema Udu...studying nursing

#23 - NISSA SAM-GRANT •2022-23: Did not appear

• Transferred from Panola College _ previous played at Arkansas-Pine Bluff for two seasons _ with the Golden Lions, Sam-Grant averaged 2.8 points, 4.6 rebounds and 1.6 blocks per game where she led the team in blocks and finished in the top four in the SWAC as a freshman ... with the Ponies, the Toronto, Canada, native averaged 4.0 points, 5.0 rebounds and 1.8 blocks per game.

• Born on Nov. 30, 1999 ... daughter of Nigel Grant and Lisa Sam... three brothers, Tremaine, J'uel, and Kamal, one sister J'nae... majoring in multidisciplinary Studies

#23 - JORDYN JENKINS

• 2022-33 Conference USA Player of the Year._C-USA Newcomer of the Year._Frist-Team All-Conference.Lescame the third player in C-USA history to win all three awards and the first in 10 years._First Roadrunner to earn C-USA Player of the Year._Strist-Team All-Conference.Lescame the third player in C-USA history to win all three awards and the first in 10 years._First Roadrunner to earn C-USA Player of the Year._Strist-Team by Dave Campbell's Texas Basketball..led the league with 659 points averaging 20.6 PPG at a 49.3% clip._659 points scored serves as the UTSA school record_79.0% free throw shooter_7.5 RPG and 1.3 SPG... posted nine double-doubles...career-high 40 points on Texa. 20 against North Texas. Cententing at 1:10 years...

• Transferred from the University of Southern California where she played for the last two seasons ... played in 41 games with 35 starts after missing eight games during her debut season due to injury ... scored 478 points, leading USC in scoring in the 2021-22 season with 384 ... also posted 236 rebounds, 36 steals, 31 blocks and 41 assists ... as a sophomore in 2021-22. Jenkins starred for the Trojans, earning All Pac-12 honors and was tabbed Pac-12 Co-Most Improved Player after averaging a team-leading 14.8 points, 6.7 rebounds and 1.5 assists per game • Kentridge High School graduate where she was a three-time all-state first-team honoree ... helped her team to a 2017 state championship title and was a two-time league MVP ... averaged 21.9 points and 9.2 rebounds in her junior season

• Born on Jan. 16, 2002 ... daughter of Alan and Joya Jenkins ... sister of Alan Jenkins III and Taylor...studying multidisciplinary studies

SUPERLATIVES

2023-24 DOUBLE-DOUBLE TRACKER					
Date / Opp.	Who	Stat			
Nov. 18 at UT Arlington	Linton	15 Points / 10 Rebounds			
	4 DOUBLE-DIGIT P				
Date / Opp.	Who	Stat			
Nov. 6 at Arizona State	Udo	10 Points			
Nov. 6 at Arizona State	Linton	10 Points			
Nov. 10 vs NM State	Proctor	19 Points			
Nov. 10 vs NM State	White	13 Points			
Nov. 15 at TAMUCC	White ²	18 Points			
Nov. 15 at TAMUCC	Coleman	14 Points			
Nov. 15 at TAMUCC	Love	10 Points			
Nov. 18 at UT Arlington	Love ²	26 Points			
Nov. 18 at UT Arlington	Linton ²	15 Points			
Nov. 20 at Texas Tech	Love ³	18 Points			
Nov. 20 at Texas Tech	White ³	13 Points			
Nov. 20 at Texas Tech	Proctor ²	10 Points			
Nov. 24 at Sam Houston	Coleman ²	17 Points			
Nov. 24 at Sam Houston	White⁴	14 Points			
Nov. 24 at Sam Houston	Love ⁴	12 Points			
Nov. 30 vs Texas State	Love ⁵	11 Points			
Nov. 30 vs Texas State	Coleman ³	11 Points			
Nov. 30 vs Texas State	Guttadauro	11 Points			
Dec. 3 vs UTEP	Coleman ⁴	23 Points			
Dec. 3 vs UTEP	Love ⁶	16 Points			
Dec. 3 vs UTEP	White⁵	12 Points			
Dec. 3 vs UTEP	Guttadauro ²	12 Points			
Dec. 14 vs Houston	Proctor ³	19 Points			
Dec. 14 vs Houston	White ⁶	17 Points			
Dec. 14 vs Houston	Love ⁷	13 Points			
	20.2				
2023-24 DOUBLE-DIGIT REBOUNDS					

2023		
Date / Opp.	Who	Stat
Nov. 10 vs NM State	Udo	11 Rebounds
Nov. 18 at UT Arlington	Linton	10 Rebounds
202: Date / Opp. 	3-24 DOUBLE-DIGIT ASSISTS Who 	Stat

		SAM					
a	NOV	EMBER	1	2	3	4	5
Stat bounds	6	AT ARIZONA STATE	LOVE	ATWOOD	WHITE	LINTON	COLEMAN
	10	NEW MEXICO STATE	LOVE	ATWOOD	WHITE	LINTON	COLEMAN
	15	AT TAMUCC	LOVE	PARKER	WHITE	UDO	COLEMAN
Stat Points	18	AT UT ARLINGTON	LOVE	PARKER	WHITE	LINTON	COLEMAN
Points	20	AT TEXAS TECH	LOVE	PARKER	WHITE	LINTON	COLEMAN
Points Points	25	AT SAM HOUSTON STATE	LOVE	PROCTOR	WHITE	LINTON	COLEMAN
Points Points	30	TEXAS STATE	LOVE	PROCTOR	WHITE	LINTON	COLEMAN
Points							
Points Points		EMBER	1	2	3	4	5
Points	3	UTEP	LOVE	ATWOOD	WHITE	UDO	COLEMAN
Points Points	14	HOUSTON	LOVE	ATWOOD	WHITE	UDO	COLEMAN
'Points	17	AT OREGON					
Points Points	19 30	AT SEATTLE AT TEMPLE *					
Points	30	AT TEMPLE *					
Points Points	.JANI	JARY	1	2	3	4	5
Points	2	AT EAST CAROLINA *					
Points Points	6	WICHITA STATE *					
Points	10	AT FAU *					
Points Points	14	CHARLOTTE *					
Points	16	USF *					
	21	AT UAB *					
	27	AT SMU *					
Stat bounds	31	NORTH TEXAS *					
bounds			-	0	2		-
	4	RUARY TULANE *	1	2	3	4	5
	4	UAB *					
Stat	14	AT TULSA *					
	18	AT NORTH TEXAS *					
	22	TEMPLE *					
	25	FAU *					
	28	AT MEMPHIS *					
	MAR		1	2	3	4	5
	2	AT WICHITA STATE *					
		AKDOWN	1	2	3	4	5
		lyssa Coleman		<u>∠</u>	J		9
		ailey Atwood		4			
		lexis Parker		3			
		mma Lucio					
	#4 Si	iena Guttadauro					
	#5 M	ladison Cockrell					
		Sidney Love	9				
		Aysia Proctor		2			
		Sarai Estupiñan					
		Maya Linton				6	
		Cheyenne Rowe					
		Kyra White Kylaigh MaGuira			9		
		Kyleigh McGuire Idara Udo				3	
		Nissa Sam-Grant				J 	
		Jordyn Jenkins					

GAME-BY-GAME STARTERS

THE LAST TIME...

TEAM

PLAYED A RANKED TEAM vs No. 21 Middle Tennessee (W, 58-53) - 2/4/23

BEAT A RANKED TEAM vs No. 21 Middle Tennessee (W, 58-53) - 2/4/23

LOST TO A RANKED TEAM AT HOME at No. 23 Texas A&M (L, 51-77) - 12/20/21

LOST TO A RANKED TEAM ON THE ROAD at No. 23 Texas A&M (L, 51-77) - 12/20/21

PLAYED AN OVERTIME GAME vs Texas State (L, 65-57) - 11/30/23

PLAYED A DOUBLE-OVERTIME GAME vs Nicholls (W, 73-63) - 2/19/11

PLAYED A TRIPLE-OVERTIME GAME vs FIU (L, 103-107) - 2/6/21

SCORED 100+ POINTS UTSA: 103, vs FIU - 2/6/21 Opp: 107, vs FIU - 2/6/21

SCORED 90+ POINTS UTSA: 90 vs UTEP (W, 90-66) - 12/3/23 Opp: 93 at Houston (L, 89-93) - 12/19/22

SCORED LESS THAN 50 POINTS UTSA: 48, at FIU - 1/21/23 Opp: 37, vs Sul Ross State - 11/25/20

SHOT 50+ PERCENT FROM THE FIELD

UTSA: 58.3% (35-60), vs UTEP (W, 90-66) - 12/3/23 Opp: 56.1% (32-57), at Florida Atlantic - 2/13/21

SHOT LESS THAN 40 PERCENT FROM THE FIELD

UTSA: 34.3% (23-67), vs Texas State - 11/30/23 Opp: 36.1% (22-61), vs Houston (L, 66-64) - 12/14/23

SHOT LESS THAN 30 PERCENT FROM THE FIELD UTSA: 28.8% (17-59), at FIU - 1/21/23 Opp: 24.6% (17-69), at Sam Houston - 11/25/23

WON BY 20+ POINTS UTSA: (24) (90-66), vs UTEP - 12/3/23 Opp: (27) (52-79), at UTEP - 2/11/23

WON BY 35+ POINTS UTSA: (43) (80-37), vs Sul Ross State - 11/25/20 Opp: (39) (41-80), at Middle Tennessee - 1/5/23

HAD 2+ 20-POINT SCORERS

UTSA: Jordyn Jenkins (25) & Sidney Love (22), at Charlotte - 3/2/23 Opp: Maya Bokunewicz (26) & Ashlee Austin (21), at Rice -3/5/22

FORCED 30+ TURNOVERS

UTSA: 30, vs Concordia Texas - 11/6/19 Opp: 31, at Texas Tech- 11/20/23

PLAYER SCORED 40+ POINTS

UTSA: 40, Jordyn Jenkins, at North Texas - 2/20/237 Opp: 43, Keila Shelton, vs Louisiana Tech -2/7/13

SCORED 30+ POINTS UTSA: 33, Jordyn Jenkins,vs FIU - 2/25/23 Opp: 31, Acacia Hayes, at Western Kentucky - 1/7/23

RECORDED A TRIPLE-DOUBLE UTSA: Monica Gibbs (19 pts, 11 reb, 11 ast), at Texas A&M-Corpus Christi Opp: N/A

ONE PLAYER RECORDED A DOUBLE-DOUBLE

UTSA: Maya Linton (15 points & 10 rebounds), at UT Arlington - 11/18/2023 Opp: Avery Brittingham (13 points & 10 rebounds) at UT Arlington - 11/19/2023

TWO PLAYERS RECORDED A DOUBLE-DOUBLE

UTSA: Yuilyana Valcheva (25 pts & 15 reb) & Kyleigh McGuire (12 pts & 13 reb), vs FIU - 2/6/21 Opp: Janeta Rozentale (17 pts & 10 reb) & Iggy Allen (23 pts & 16 reb), at Florida Atlantic - 2/12/21

RECORDED 20+ REBOUNDS

UTSA: 23, Anika Anderson, vs Sam Houston State - 2/21/09 Opp: 20, Briana Wright, vs FIU - 2/13/16

RECORDED 15+ REBOUNDS UTSA: 15, Yuliyana Valcheva, vs FIU - 2/6/21 Opp: 16, Zakyia Weathersby, UAB - 1/1/22

TWO OR MORE PLAYERS RECORDED DOUBLE-DIGIT REBOUNDS

UTSA: Jordyn Jenkins (16) & Kyra White (13), vs No. 21 Middle Tennessee - 2/4/23 Opp: Iggy Allen (10) & Brianna Jackson (12), Old Dominion -1/13/21

RECORDED 20+ POINTS & 20+ REBOUNDS

UTSA: Ashleigh Franklin (22 pts, 22 reb), at Sam Houston State - 2/20/10 Opp: Jessica Kuster (21 pts, 21 reb), vs Rice - 12/20/11

RECORDED 10+ ASSISTS

UTSA: 10, Karrington Donald, vs Rice - 1/2/21 Opp: 11, Courtney Blakely, at Middle Tennessee - 1/5/23

MADE 8+ 3-POINTERS

UTSA: 8, Terrie Davis, vs Lamar - 1/12/08 Opp: N/A

MADE 7+ 3-POINTERS

UTSA: 7, Ashley Spatletta, vs UT Arlington - 2/9/13 Opp: 7, Katelyn Crosthwait, at Rice - 1/16/23

MADE 6+ 3-POINTERS

UTSA: 6, Carlie Heineman, vs Old Dominion - 1/13/18 Opp: 6, Courtney Whitson, Middle Tennessee - 12/30/21

MADE 15+ FREE THROWS

UTSA: 15, Mikayla Woods, vs Sam Houston State - 12/8/19 Opp: 18, Jennie Simms, at Old Dominion - 2/27/16

MADE 10+ FREE THROWS UTSA: 10, Jordyn Jenkins, vs Rice -3/9/23

Opp: 11, Destiny Thurman, at UTEP - 1/23/22

RECORDED 5+ BLOCKS

UTSA: 6, Elyssa Coleman, at FIU - 1/21/23 Opp: 5,Tommissha Lampkin, North Texas - 2/5/22

RECORDED 5+ STEALS UTSA: 5, Kyra White, vs Rice - 3/9/23 Opp: 5, Maria Torres, at FIU - 1/27/22

PLAYED EVERY MINUTE (REGULATIONS)

UTSA: Karrington Donald, at Southern Miss - 1/23/21 Opp: Jamaria Williams, at Florida Atlantic - 2/9/19

TWO PLAYERS PLAYED EVERY MINUTE (REGULA-TION)

UTSA: Chrystal Chidomere & Loryn Goodwin, vs Rice - 2/16/16 Opp: Courtney Blakely & Jalynn Gregory, at Middle Tennessee - 1/5/23

PLAYED EVERY MINUTE (+OT)

UTSA: Monica Gibbs, vs Baylor - 3/22/09 Opp: Destinee Rogers, at Central Arkansas - 2/11/09

PLAYED EVERY MINUTE (+20T)

UTSA: Ashleigh Franklin, vs NIcholls - 2/19/11 Opp: Ricshanda Bickham & KK Babin, vs Nicholls - 2/19/11

FOULED OUT

UTSA: Aysia Proctor, vs Texas State - 11/30/23 Opp: Tiffany Tullis, vs Texas State - 11/30/23

TWO OR MORE PLAYERS FOULED OUT

UTSA: Sidney Love & Idara Udo, at Texas Tech- 11/20/23 Opp: Tommisha Lampkin & Aniyah Johnson, at North Texas - 1/26/23

5 OR MORE PLAYERS SCORED IN DOUBLE DIGITS

UTSA: Jordyn Jenkins (14), Elyssa Coleman (13), Hailey Atwood (12), Kyra White (11), Deborah Nwakamma (11), vs WKU - 2/2/23 Opp: Eric Wilson (22), Sabine Lipe (13), Elina Arike (12), Avery Crouse (11), Jazion Jackson (10), at UTEP - 2/11/23

NO ONE SCORED IN DOUBLE DIGITS UTSA: at Florida Atlantic - 1/29/22 Opp: vs Texas A&M-Kingsville -11/16/16

INTRODUCING HEAD COACH KAREN ASTON



Head Coach Karen Aston

Third Season 310-192 (25-46 UTSA)

@CoachKarenA

Karen Aston, former head coach at Texas, North Texas and Charlotte, was named the 10th head coach in program history on March 29, 2021.

Throughout her first two seasons at UTSA, Aston has compiled a 20-42 record, going 7-23 (3-14, C-USA) in her inaugural year before collecting a 58-57 overtime win over UTEP at the league's postseason tournament.

She then lead the 'Runners to a 13-19 (9-1, C-USA) campaign in the 2022-23. Her squad opened up the C-USA tournament with a thrilling 69-68 win over No. 11 seed Florida Atlantic, before besting No. 3 seed Rice 62-54 to advance to the leagues semifinals were they fell to No. 2 seed Western Kentucky.

Jordyn Jenkins had a fantastic season under Aston's tutelage, taking home 2022-23 C-USA Player of the Year, Newcomer of the Year, and First-Team All-C-USA.

Aston has been consistently recognized as one of the top coaches in the nation. She was one of four finalists for the Naismith Women's College Coach of the Year award in 2017 and was one of 10 semifinalists for the honor in 2018. Aston also earned Big 12 Coach of the Year accolades in 2017.

Aston has a career record of 305-188 [.618] which includes head coaching positions at Charlotte, North Texas and Texas. In her 13 seasons as a head coach, Aston's teams have averaged 22 wins per year and have made a combined 10 postseason appearances.

At the University of Texas, Aston led the Longhorns to a 184-83 [.689] record in eight seasons. In her final seven seasons combined at Texas, Aston's teams averaged 24.6 wins per year, making six NCAA Tournament appearances. From 2015-18, her squads made four consecutive NCAA Sweet 16 showings, marking the first time that had been accomplished at Texas since 1990. Aston also directed the 2015-16 Longhorns to the program's first NCAA Elite Eight appearance since 2003.

Aston, who also spent eight years as an assistant and associate head coach at Texas for Naismith Hall of Fame head coach Jody Conradt, stands as Texas' secondwinningest coach all-time behind Conradt's 783 victories.

Three of Aston's Texas players [Nneka Enemkpali, Imani McGee-Stafford and Ariel Atkins] were drafted by WNBA teams with McGee-Stafford [10th] and Atkins [7th] being selected as first-round picks. As a starter, Atkins helped lead the Washington Mystics to the 2019 WNBA Championship and has earned WNBA All-Defensive Team honors in each of her two seasons.

Defense has been a staple of Aston's teams her entire coaching career. Each of her eight teams at Texas ranked in the top-25 nationally in rebounding margin, including three years in the top-five. Her 2017-18 and 2018-19 teams ranked third in the NCAA in rebounding margin. Four of the top-eight single-season team rebounding averages in Texas history came during Aston's tenure, as did five of the topnine best seasons in field-goal percentage defense.

Aston's prowess as one of the nation's best recruiters is also well known. Five of the classes she recruited to Texas were ranked among the top-11 in the nation according to ESPN. com, including three top-five classes. Recruits Charli Collier and Joyner Holmes were both No. 2 prospects according to ESPN and were listed as the nation's top recruits by some services. Aston brought 14 McDonalds All-Americans to Texas during her eight seasons.

In a season shortened due to COVID-19, the 2019-20 Longhorns posted a 19-11 overall record and finished third in the Big 12 Conference. A season that began with offseason injuries to a number of key contributors featured some impressive accomplishments. Texas defeated three Associated Press Top-25 teams, including knocking off No. 1 Stanford, which marked the program's first win against an AP No. 1 squad since 2004. The Longhorns also won at No. 17 and previously undefeated Tennessee, and earned a road victory against No. 25 TCU. Texas led the nation in doubledoubles during the 2019-20 campaign with 31.

Aston mentored Collier, a sophomore center, to First-Team All-Big 12 Conference honors, as she was one of only six players in the league to average a double-double. Collier became the first player in program history to average more than seven defensive rebounds per game in a single season. Freshman guard Celeste Taylor was a Big 12 All-Freshman Team selection and earned three Big 12 Freshman of the Week accolades.

In 2018-19, Aston led Texas to a 23-10 overall record and a third-place showing in the Big 12 Conference with a 12-6 overall mark. The Longhorns advanced to the semifinals of the Big 12 Conference Tournament for the sixth consecutive year. It marked the sixth year in a row that the Longhorns had won 20 or more games.

Under Aston's tutelage, junior point guard Sug Sutton earned First-Team All-Big 12 Conference honors in 2018-19 and was named to the Big 12 All-Tournament Team. She led the Longhorns in scoring [12.7 points per game], assists per game [5.4] and steals per game [1.3]. Sutton scored in double figures 23 times, including four 20-point performances, and her 178 assists on the year marked the seventh-most in a single-season in school history. She was the conference's best all-around point guard as a junior.

In 2017-18, Aston led the Longhorns to a 28-7 overall record and a second-place finish in the Big 12 Conference with a 15-3 overall mark. Texas advanced to the championship game of the Big 12 Conference Tournament for the third time in four years. It marked the fourth year in a row that the Longhorns had won 24 or more games.

For the third time in four seasons, Aston had one of her players selected in the WNBA Draft in 2018. Atkins was chosen with the No. 7 pick by the Washington Mystics, making her the third-highest draft pick in Texas history.

INTRODUCING HEAD COACH KAREN ASTON

The Aston File

HEAD COACHING EXPERIENCE

2021- Present: Head Coach, UTSA 2012-2020: Head Coach, Texas 2011-12: Head Coach. North Texas 2007-11: Head Coach, Charlotte 2006-07: Associate Head Coach, Baylor 2000-06: Associate Head Coach, Texas 1998-00: Assistant Coach. Texas 1996-98: Assistant Coach, North Texas 1994-96: Assistant Coach, Baylor 1993-94: Head Coach, Fort Smith Northside (HS) 1988-93: Head Coach, Vilonia High School

COLLEGIATE HEAD COACHING RECORD Overall: 309-191 (.618) UTSA: 24-45 (.348)

Under Aston's direction, Atkins and fellow senior Brooke McCarty concluded their decorated Texas careers in 2017- Aston tripled the Mean Green's victory total in one season, Big 12 Conference second-place finishes. Aston was a 27 wins in 2010-11. semifinalist for the Naismith Coach of the Year award.

Brianna Taylor was selected as the Big 12 Defensive Player Aston's squad advanced to the WNIT Final Four. of the Year and Holmes earned Big 12 Freshman of the Year accolades. Aston was one of four finalists nationally for the While on Conradt's Texas staff from 1998-2006, Aston helped Naismith Coach of the Year honor.

Longhorns recorded seven victories against ranked foes. two seasons. Texas won 14 consecutive games to start Big 12 Conference play, which marked the best start to the Big 12 schedule in During her time as an assistant on the Forty Acres, Aston school history. The Longhorns charted a 15-3 record in Big spearheaded the signing of 25 nationally-recognized recruits,

school's most victories since the 1987-88 season, and tied including the No. 1 class in the nation in 2005-06. the school record for most Big 12 Conference wins [15] in a single season. Texas hosted the NCAA First and Second Aston first came to Austin in 1998 from the University of start in program history.

2015-16, and became the first player in program history to and reached the second round of the NCAA Tournament. reach the combined milestone of 1,000 career points, 1,000 career rebounds and 200 career blocks. McGee-Stafford

was the fourth player in school history to be drafted in the first round of the WNBA Draft, going to the Chicago Sky with the 10th overall pick.

The 2014-15 Longhorns began the season on a 13-game winning streak and capped the year with a run to the NCAA Sweet 16. Texas finished with a 24-11 overall record and advanced to the championship game of the Big 12 Tournament for the first time since 2004. The Longhorns won nine of their last 12 games and posted what were then their most wins in more than a decade. Enemkpali was selected by the Seattle Storm in the third round of the 2015 WNBA Draft.

In 2013-14, Texas began a steady incline that included five wins against ranked opponents, a third-place finish in the Big 12 standings, a 10-win improvement from the previous season, and winning a game in the NCAA Tournament for the first time since 2008. UT's tie for third place in the Big 12 was its highest league finish since 2005.

Aston returned to the Forty Acres in 2012 after five years of experience reviving the women's basketball programs at the University of North Carolina at Charlotte and the University of North Texas.

18. It marked the end of an impressive four-year span that as UNT went 15-16 during the 2011-12 season under her saw the Longhorns post a 108-32 [.771] overall record, direction after winning just five games the previous year. At four NCAA Tournament appearances, four NCAA Sweet 16 Charlotte, Aston led the program to record-breaking heights, appearances, one NCAA Elite Eight appearance and three with 86 victories in four seasons, including a school-record

Aston led the 49ers to four consecutive postseason Aston was named the Big 12 Conference Coach of the Year appearances and the 2009 Atlantic 10 Tournament in 2016-17, as the Longhorns swept the league's annual Championship en route to the school's second ever NCAA honors. McCarty was named the Big 12 Player of the Year, Tournament appearance. In her final season at Charlotte,

the Longhorns post a 173-83 [.676] record during that span, with seven NCAA Tournament appearances, two trips to the The Longhorns recorded a 25-9 overall record during the Sweet 16 and a march to the 2003 Final Four. The Longhorns 2016-17 campaign. Texas strung together a 19-game also captured the 2003 Big 12 regular-season and tournament winning streak during the course of the season, which titles, and UT shared the 2004 Big 12 regular-season title. ranks tied for the 10th-longest spree in program history. Aston was promoted from assistant coach to associate head With a rigorous slate that featured 14 top-25 opponents, the coach in July of 2000 after serving as an assistant coach for

12 play to finish second in the conference for the second including seven McDonald's High School All-Americans and consecutive year. In 2015-16, Aston led Texas to an historic season. The named National High School Players of the Year. All eight of Longhorns posted a 31-5 overall record, which marked the the recruiting classes Aston attracted were nationally ranked,

Rounds for the first time since 2010 and advanced to the North Texas, where she served as an assistant coach for two NCAA Elite Eight for the first time since 2003. The Longhorns seasons [1996-98]. Prior to joining the North Texas staff, opened the year with a 16-0 record, marking the third-best Aston was an assistant coach at Baylor for two seasons [1994-96].

McGee-Stafford, a senior center, was named an honorable Following Aston's initial stint on the Forty Acres, she was mention All-America selection from both the Associated named associate head coach at Baylor during the 2006-07 Press and the Women's Basketball Coaches Association in season. With Aston on board, the Lady Bears won 26 games

INTRODUCING HEAD COACH KAREN ASTON

Before entering the collegiate coaching ranks, Aston was recognized as one of the top high school coaches in the nation. She coached five years at Vilonia High School [1988-93] in Vilonia, Ark., and one year at Fort Smith Northside [1993-94] in Fort Smith, Ark. She guided Fort Smith Northside to a 24-10 record and a fifth-place finish in Class 4A. For her efforts, she was named the Arkansas Northwest Region Coach of the Year.

While at Vilonia, Aston was not only the head basketball coach but also the head cross country and track coach. In 1992-93, she was named the Arkansas Basketball Coach of the Year after leading Vilonia to a 36-1 record and a Class 2A State Championship. Aston's cross country teams also claimed back-to-back state titles in 1991 and 1992.

A native of Benton, Ark., Aston was a two-time first-team allstate selection at Bryant High School. She capped her high school career by leading Bryant to the 1982 Arkansas Class 4A State Championship. Aston earned a bachelor of arts degree in physical education from Little Rock in 1987. She played two seasons of basketball at UALR after transferring from Ouachita Baptist.

In 2019, Aston was inducted into the Trojan Athletics Hall of Fame at the University of Arkansas at Little Rock and the Bryant [Ark.] High School Athletic Hall of Honor.



Aston alongside 2022-23 C--USA Player of the Year Jordyn Jenkins



UTSA ROADRUNNER WOMEN'S BASKETBALL NOTES • PAGE 10

2023-24 UTSA WOMEN'S BASKETBALL ROSTER



ELYSSA COLEMAN R-JR • F • 6-3 HOUSTON, TEXAS



HAILEY ATWOOD GS•G•5-8 AUSTIN, TEXAS



ALEXIS PARKER SO • G • 5-9 SAN ANTONIO, TEXAS



EMMA LUCIO FR•G•5-9 EDINBURG, TEXAS



SIENA GUTTADAURO SO • G • 5-6 SAN JOSE, CALIFORNIA




MADISON COCKRELL SO•G•5-4 DALLAS, TEXAS



SO•G•5-8 CIBOLO, TEXAS



AYSIA PROCTOR FR•G•5-8 SCHERTZ, TEXAS



SARAI ESTUPIÑAN JR•G•5-5 **CEDAR PARK, TEXAS**



MAYA LINTON SO • F • 5-11 **DUNCANVILLE, TEXAS**



CHEYENNE ROWE SO • F • 6-2 AJAX, ONTARIO, CANADA



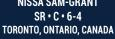
SR•G•5-9 SAN ANTONIO, TEXAS



KYLEIGH MCGUIRE SR • F • 5-11 HOUSTON, TEXAS



NISSA SAM-GRANT





ROSTER ANALYSIS

NAME POS H YR EXP HOMETOWN / PREVIOUS SCHOOL 0 Elyssa Coleman F 6-3 R-Jr. 2.1 Houston, Texas/Atascocita HS/Texas 1 Hailey Atwood 6 5-8 GS. 1.1 Stan Antonio, Texas/Brandeis HS 3 Emma Lucio 6 5-9 Fr. HS Edinburg, Texas/Robert Viel HS 5 Madison Cockrell 6 5-4 So. 1.1 Dallas, Texas/Brande Nitty HS 5 Madison Cockrell 6 5-4 So. 1.1 Dallas, Texas/Brande Nitty HS 12 Aysia Proctor 6 5-8 So. 1.1 Ducarnuitic, Texas/Ducannuitie HS 12 Staria Estupinan 6 5-5 Jr. TR Cedar Park, Texas / Lawar/Jaconuitia HS 12 Aysia Proctor 6 5-8 Sr. 1.1 Ducarnuitic, Texas/Ducannuitic, Hassa 12 Cheynen Rowe F 6-0 So. 1.1 Ducarnuitic, Texas/Ducannuitic, Hassa 23 Iddra J							
0 Elyssa Coleman F 6-3 R-Jr. 21 Houston, Texas/Mascocita HS/PErxas/ Austin, Texas/Bowie HS/Blinn CC 1 Hailey Atwood 6 5-9 So. 11 San Antonio, Texas/Bowie HS/Blinn CC 2 Alexis Parker 6 5-9 So. 11 San Antonio, Texas/Rishop Kinty HS 3 Emma Lucio 6 5-9 So. 11 Dallas, Texas/Rishop Liny HS 5 Madison Cockrell 6 5-4 So. 11 Dallas, Texas/Rishop Liny HS 12 Aysia Proctor 6 5-8 So. 11 Dancanville, Texas/Duncanville HS 21 Cheyenne Rowe F 6-2 So. TR Ajax, Ontatio / Bill Corthers Secondary Schouler California 23 Kyleigh McGuire F 5-10 Sr. 11 Converse, Texas/Lakas/Lakas/Duncanville HS 24 Jordyn Jenkins F 6-0 Sr. 11 Kent Wash /Kentridge HS/Southern California 25 Idara Udo F F F Sr Sc <th></th> <th></th> <th></th> <th></th> <th></th> <th></th> <th></th>							
1 Hailey Atwood 6 5-8 6S. 2L Austin Tears/Bowie HS/Binn CC 2 Alexis Parker 6 5-9 So. 1L San Antonio, Texas/Bowie HS/Binn CC 3 Emma Lucio 6 5-9 Fr. HS Edinburg, Texas / Robert Velats 4 Siena Guttadauro 6 5-6 So. 1L Dallas, Texas/Bioho Jynch HS 5 Madison Cockrell 6 5-8 Fr. HS Schertz, Texas / Stendy Junce Clement HS 11 Stroteor 6 5-8 Fr. HS Schertz, Texas / Stendy Junce Clement HS 12 Avsia Protoor 6 5-9 Sr. TR Cedar Park, Texas / Stendy Junce Clement HS 12 Cheyenne Rowe F 6-10 Sr. L Converse, Texas/Juacoria HS 13 Kajeligh McGuire F 6-10 Sr. 1L Kent Wash/Kentridge HS/Southern California 25 Idara Udo F 6-10 Sr. 1L Kent Wash/Kentridge HS/Southern California							
2 Alexis Parker 6 5-9 So. 1L San Antonio, Texas/Brandeis HS 3 Emma Lucio 6 5-9 Fr. HS Edinburg, Texas / Robert Vela HS 5 Madison Cockrell 6 5-4 So. 1L Dallas, Texas/Bishop Lynch HS 15 Sidney Love 6 5-8 So. 1L Dallas, Texas/Siele HS 12 Aysia Proctor 6 5-8 So. 1L Duncanville, Exas/Duncanville, HS 12 Sarai Estupinan 6 5-5 Jr. TR Cedar Park, Texas/Alassocita HS 21 Cheyenne Rowe F 6-0 So. TL Duncanville, Fixas/Judson HS/Southern California 23 Kyleigh McGuire F 5-10 Sr. 3L Houston, Texas/Alascocita HS/ 24 Jordyn Jenkins F 6-10 Fr. HS Plano, Texas / Plano Texas / Pl	0						
3 Emma Lucio G 5-9 Fr. HS Edinburg, Texas / Robert Vela HS 4 Siena Guttadauro G 5-6 So. 21 San Jose, Calif./Archbishop Mitty HS 5 Madison Cockrell G 5-4 So. 11 Dallas, Texas / Bishop Lynch HS 11 Sidney Love G 5-8 Fr. HS Staniel Clemens HS 21 Aysia Proctor G 5-5 Jr. TR Cedar Park, Texas / Stanuel Clemens HS 21 Cheyenne Rowe F 6-0 So. 11 Duncarville, Texas / Duncarville, Ersas / Duncarville	1	,					
4 Siena Guttadauro G 5-6 So. 21 San Jose, Calif /Archbishop Mitty HS 5 Madison Cockrell G 5-4 So. 11 Dallas, Texas/Sishop Junch HS 12 Aysia Proctor G 5-8 So. 11 Cibiolo, Texas/Stelel HS 12 Aysia Proctor G 5-8 Fr. HS Schetz, Texas / St. Mary's (TX) / Tallahassee CC 20 Maya Linton F 6-0 So. TR Ajax, Ontatio / Bill Crothers Secondary School / JMU 21 Cheyenne Rowe F 6-1 Fr. HS Plano, Texas/Mascocita HS 23 Jordyn Jenkins F 6-0 Sr. 11 Kent Wash./Kentridge HS/Southern California 24 Jordyn Jenkins F 6-0 Sr. 11 Kent Wash./Kentridge HS/Southern California 25 Madison Cockrell G 5-8 S2 Austin, Texas/Rowie HS/Bino CC 26 Matige Attracoutin Sarai Estupiñan G 5-5 Sarai Estupiñan G 5-5 </td <td></td> <td></td> <td></td> <td></td> <td></td> <td></td> <td></td>							
5 Madison Cockrell G 5-4 So. 1L Dallas, Texas/Bisho Jynch HS 11 Sidney Love G 5-8 So. 1L Cibolo, Texas/Statele HS 13 Sarai Estupiñan G 5-5 Jr. TR Cedar Park, Texas / St. Marry's (TX) / Tallahassee CC 20 Maya Linton F 6-0 So. 1L Duncanville, Texas/Duncanville, HS 21 Cheyenne Rowe F 6-2 So. TR Ajax, Ontatio / Bill Crothers Secondary School / JMU 22 Kyleigh McGuire F 6-10 Sr. 3L Houston, Texas/Plancoid School / JMU 23 Kyleigh McGuire F 6-10 Sr. 1L Converse, Texas/Laboratic Asset Panola Sc 24 Jordyn Jenkins F 6-0 Sr. 1L Kent, Wash./Kentridge HS/Southern California 25 Idara Udo G 5-8 GS. 2L Austin, Texas/Bavie HS/Binn CC 26 Madison Cockrell G 5-4 So. 1L Dalaba, Texas/DiscoltB							5
11 Sidney Love G 5-8 Sorai Cibolo, Texas/Steele HS 12 Aysia Protorin G 5-78 Fr. HS Schertz, Texas / Samuel Clemens HS 13 Sarai Estupinan G 5-5 Jr. TR Cedar Park, Texas / St. Mary's (TX) / Tallahassee CC 20 Maya Linton F 6-0 So. TR Duncanville, Texas / Dano Texas/Atascota HS 21 Cheyenne Rowe F 6-2 So. TR Ajax, Ontatio / Sill Crothers Secondary School / JMU 22 Kyra White G 5-9 Sr. 1L Converse, Texas/Judson HS/Southern California 23 Kyleigh McGuire F 5-10 Sr. 3L Hometrown / PREVIOUS SCHOOL 24 Jordyn Jenkins F 6-0 Sr. 1L Marietta, Texas/Bowie HS/Binn CC 55 Madison Cockrell G 5-8 Sc. 2L Austin, Texas/Bowie HS/Binn CC 50 Elysas Coleman F 6-3 R-Jr. 2L Hometrown / PREVIOUS SCHOOL 7 Madison Cockrell G 5-4 Sr.		Siena Guttadauro		5-6	So.		
12 Aysia Proctor G 5-8 Fr. HS Schertz, Texas / Samuel Clemens HS 13 Sarai Estupiñan G 5-5 Jr. TR Cedar Park, Texas / St. Mary's (TX) / Tallahassee CC 20 Maya Linton F 6-0 So. TL Duncanville, Texas/Judson HS/Souther California 21 Cheyenne Rowe F 6-2 So. TR Ajax, Ontatio / Bill Conters. Secondary School / JMU 22 Kyleigh McGuire F 5-10 Sr. TL Converse, Texas/Judson HS/Souther California 23 Kyleigh McGuire F 6-1 Fr. HS Plano, Texas / Plano East HS 23 Jordyn Jenkins F 6-0 Sr. TL Kentridge HS/Southern California 24 Jordyn Jenkins F 6-0 Sr. TL Kentridge HS/Southern California 25 Madison Cockrell G 5-4 Sc. L Austin, Texas/Bishopl Lynch HS 26 Madison Cockrell G 5-4 Sc. L Dallas, Texas/Dishopl Lynch HS 27 Jordyn Jenkins F 6-0	5	Madison Cockrell	G	5-4	So.		
13 Sarai Estupiñan G 5-5 Jr. TR Cedar Park, Texas / St. Mary's (TX) / Tallahassee CC 20 Maya Linton F 6-0 So. TL Cheyenne Rowe F 6-2 So. TR Ajax, Ontatio / Bill Crothers Secondary School / JMU 21 Cheyenne Rowe F 6-2 So. TR Ajax, Ontatio / Bill Crothers Secondary School / JMU 22 Kyleigh McGuire F 6-1 Fr. HS Plano, Texas / Plano East HS 20 Jordyn Jenkins F 6-0 Sr. TL Martinge HS/Southern California 21 Jordyn Jenkins F 6-0 Sr. TL Kent, Wash, /Kentridge HS/Southern California 22 Jordyn Jenkins F 6-0 Sr. TL Austin, Texas/Davie HS/Bilno CC 23 Sarai Estupiñan G 5-4 So. TL Houston, Texas/Atascocita HS 24 Siena Guttadauro G 5-6 So. TL Houston, Texas/Atascocita HS 25 Madison Cockrell G 5-9 So. TL Lousen/HE Sarai Estupiñ	11	Sidney Love	G	5-8	So.	1L	Cibolo, Texas/Steele HS
20 Maya Linton F 6-0 So. 1 Duncanville, Texas/Juncanville, Texas/Juncanville, JJU 21 Cheyenne Rowe F 6-2 So. TR Ajax, Ontatio / Bill Crothers Secondary School / JMU 22 Kyra White G 5-9 Sr. 1L Converse, Texas/Judson HS/Southern California 23 Kyleigh McGuire F 5-10 Sr. 3L Houston, Texas / Plano Texas / Plano East HS 20 Nissa Sam-Grant C 6-4 Sr. 1L Marietta, Ga./Wheeler HS/Panola CC 23 Jordyn Jenkins F 6-0 Sr. 1L Kentridge HS/Southern California 20 Maya Linton F 6-3 St. L Datas, Texas/Bishop Junch HS 31 Sarai Estupinan G 5-5 Jr. TR Cedar Park, Texas / Canon, Texas/Atascocita HS/Texas 32 Jordyn Jenkins F 6-0 Sr. TL Datas, Texas/Bishop Junch HS 33 Sarai Estupinan G 5-5 Jr. TR Cedar Park, Texas / Canon, Texas/Atascocita HS 34 Siena Guttadauro <t< td=""><td></td><td>Aysia Proctor</td><td>G</td><td>5-8</td><td>Fr.</td><td>HS</td><td>Schertz, Texas / Samuel Clemens HS</td></t<>		Aysia Proctor	G	5-8	Fr.	HS	Schertz, Texas / Samuel Clemens HS
21 Cheyenne Rowe F 6-2 So. TR Ajax, Ontatio / Bill Crothers Secondary School / JMU 22 Kyra White G 5-9 Sr. 1L Converse, Texas/Judson HS/Southern California 23 Kyleigh McGuire F 5-10 Sr. 3L Houston, Texas/Natscocitat HS/ 24 Jordyn Jenkins F 6-0 Sr. 1L Kent, Wash./Kentridge HS/Southern California ALPHABETICAL ROSTER # NAME POS HT YR. EXP HOMETOWN / PREVIOUS SCHOOL 5 Madison Cockrell G 5-4 So. 1L Boltas, Texas/Bishop Lynch HS 10 Elyssa Coleman F 6-3 R-Jr. 2L Auston, Texas/Maccoita HS/Texas 13 Sarai Estupinian G 5-5 Jr. TR Cedar Park, Texas / St. Mary's (TX) / Tallahasee CC 24 Siena Guttadauro G 5-6 So. 1L Converse, Texas/Bishop Lynch HS 23 Jordyn Jenkins F 6-0 So. 1L Converse, Texas/Staccoita HS/Texas/ 24 Al	13	Sarai Estupiñan	G	5-5	Jr.	TR	Cedar Park, Texas / St. Mary's (TX) / Tallahassee CC
22 Kyra White G 5-9 Sr. 1L Converse, Texas/Judson HS/Southern California 23 Kyleigh McGuire F 5-10 Sr. 3L Houston, Texas/Atascocita HS 23 Idara Udo F 6-1 Sr. 1L Marietta, Ga./Wheeler HS/Pano East HS 30 Nissa Sam-Grant C 6-4 Sr. 1L Marietta, Ga./Wheeler HS/Panola CC 32 Jordyn Jenkins F 6-0 Sr. 1L Kent, Wash./Kentridge HS/Southern California # NAME POS HT YR. EXP HOMETOWN / PREVIOUS SCHOOL 1 Hailey Atwood G 5-8 GS. 2L Austin, Texas/Abovie HS/Blinn CC 5 Madison Cockrell G 5-4 S. L Dallas, Texas/Biophol Pinch HS 0 Elyssa Coleman F 6-3 R-Jr. 2L Houston, Texas/Atascocita HS/Texas 313 Sarai Estupiñan G 5-5 Jr. TR Cedar Park, Texas/ St. Calif. Archbiophop Mithy HS 32 Jordyn Jenkins F 6-0 Sr.	20	Maya Linton	F	6-0	So.	1L	Duncanville, Texas/Duncanville HS
23 Kyleigh McGuire F 5-10 Sr. 31 Houston, Texas/Atascocita HS 25 Idara Udo F 6-1 Fr. HS Plano, Texas/Atascocita HS 25 Jordyn Jenkins F 6-0 Sr. 1L Marietta, Ga./Wheeler HS/Southern California ALPHABETICAL ROSTER WMME POS HT YR. EXP HOMETOWN / PREVIOUS SCHOOL 1 Hailey Atwood G 5-8 GS. 21 Austin, Texas/Masocita HS/Texas/ 5 Madison Cockrell G 5-4 So. 1L Dallas, Texas/Bishop Lynch HS 0 Elyssa Coleman F 6-3 R-1r. ZL Houston, Texas/Masocita HS/Texas/ 20 Stand Standauro G 5-5 Jr. TR Cedar Park, Texas / St. Mary's (TX) / Tallahassee CC 21 Jordyn Jenkins F 6-0 Sr. 1L Kent, Wash./Kentridge HS/Southern California 22 Jordyn Jaekins F 6-0 Sr. 1L Kentridge HS/Southern California 23 Kyleigh McGuire F 5-10<	21	Cheyenne Rowe	F	6-2	So.	TR	Ajax, Ontatio / Bill Crothers Secondary School / JMU
23 Kyleigh McGuire F 5-10 Sr. 31 Houston, Texas/Atascocita HS 25 Idara Udo F 6-1 Fr. HS Plano, Texas / Plano East HS 30 Nissa Sam-Grant C 6-4 Sr. 1L Marietta, Ga./Wheeler HS/Southern California ALPHABETICAL ROSTER MAME POS HT YR. EXP HOMETOWN / PREVIOUS SCHOOL 1 Hailey Atwood G 5-8 GS. 2L Austin, Texas/Atascocita HS/ 5 Madison Cockrell G 5-4 So. 1L Dallas, Texas/Lasocita HS/ 10 Elysse Coleman F 6-3 R-Jr. 2L Houston, Texas/Atascocita HS/ 20 Stana Estupiñan G 5-5 Jr. TR Cedar Park, Texas / St. Mary's (TX) / Tallahassee CC 21 Jordyn Jenkins F 6-0 Sr. 1L Kent, Wash./Kentridge HS/Southern California 22 Jordyn Jenkins F 6-0 Sr. 1L Kent, Wash./Kentridge HS/Southern California 23 Kyleigh McGuire F <td>22</td> <td>Kyra White</td> <td>G</td> <td>5-9</td> <td>Sr.</td> <td>1L</td> <td>Converse, Texas/Judson HS/Southern California</td>	22	Kyra White	G	5-9	Sr.	1L	Converse, Texas/Judson HS/Southern California
25 Idara ² Udo F 6-1 Fr. HS Plano, Texas / Plano East HS 30 Nissa Sam-Grant C 6-4 Sr. 1L Marietta, Ga./Wheeler HS/Panola CC 32 Jordyn Jenkins F 6-0 Sr. 1L Kent, Wash, /Kentridge HS/Southern California # NAME POS HT YR. EXP HOMETOWN / PREVIOUS SCHOOL 5 Madison Cockrell G 5-8 Sc. 1L Dallas, Texas/Bishop Lynch HS 0 Elyssa Coleman F 6-3 R-Jr. 2L Austin, Texas/Atascocita HS/Texas 31 Sarai Estupiñan G 5-5 Sc. 2L San Jose, Calif, Archbishop Mitty HS 32 Jordyn Jenkins F 6-0 Sr. 1L Keat, Wash, /Kentridge HS/Southern California 30 Maya Linton F 6-0 Sr. 1L Keat, Wash, /Kentridge HS/Southern California 31 Sidney Love G 5-8 So. 1L Cultolor, Texas/Steele HS 32 Alexis Parker G 5-9 So. 1L San	23	Kyleigh McGuire		5-10	Sr.	3L	Houston, Texas/Atascocita HS
30 Nissa Sam-Grant C 6-4 Sr. 1L Marietta, Ga./Wheeler HS/Panola CC 32 Jordyn Jenkins F 6-0 Sr. 1L Kent, Wash./Kentridge HS/Southern California # NAME POS HT YR. EXP HOMETOWN / PREVIOUS SCHOOL 1 Hailey Atwood G 5-8 GS. 2L Austin, Texas/Bowie HS/Painol Kent, Wash./Kentridge HS/Southern California 0 Elyssa Coleman F 6-3 R-Jr. 2L Houston, Texas/Hascocita HS/Texas 13 Sarai Estupiñan G 5-5 Jr. TR Cedar Park, Texas / St. Mary's (TX) / Tallahassee CC 20 Maya Linton F 6-0 So. 1L Duncanville, Texas/Duncanville HS 21 Sidney Love G 5-8 So. 1L Chibol, Texas/Steele HS 23 Kryleigh McGuire F 5-10 Sr. 3L Houston, Texas/Hardeis HS 23 Kyleigh McGuire F 5-10 Sr. 3L Schertz, Texas / Samuel Clemens HS 24 Aisa Proctor G S-8				6-1	Fr.	HS	
32 Jordyn Jenkins F 6-0 Sr. 1L Kent, Wash./Kentridge HS/Southern California # NAME POS HT YR. EXP HOMETOWN / PREVIOUS SCHOOL 1 Hailey Atwood G 5-8 GS. 2L Austin, Texas/Biopic School 5 Madison Cockrell G 5-4 So. 1L Dallas, Texas/Bishop Lynch HS 0 Elyssa Coleman F 6-3 R-Jr. 2L Houston, Texas/Atascocita HS/Texas 13 Sarai Estupiñan G 5-5 Jr. TR Cedar Park, Texas / St. Mary's (TX) / Tallahassee CC 2 Jordyn Jenkins F 6-0 So. 1L Kent, Wash./Kentridge HS/Southern California 20 Maya Linton F 6-0 So. 1L Duncanville, Texas/Duncanville HS 31 Sindey Love G 5-9 Sr. 1L Kent, Wash./Kentridge HS/Southern California 2 Alexis Parker G 5-9 So. 1L Duncanville, Texas/Duncanville HS 31 Sheipelyin McGuire F 5-10 Sr. <t< td=""><td></td><td>Nissa Sam-Grant</td><td></td><td>6-4</td><td>Sr.</td><td>1L</td><td></td></t<>		Nissa Sam-Grant		6-4	Sr.	1L	
ALPHABETICAL ROSTER # NAME POS HT YR. EXP HOMETOWN / PREVIOUS SCHOOL 1 Hailey Atwood G 5-8 GS. 2L Austin, Texas/Boinp Lynch HS 0 Elyssa Coleman F 6-3 R-Jr. 2L Houston, Texas/Atascocita HS/Texas 13 Sarai Estupinian G 5-5 Jr. TR Cedar Park, Texas / St. Mary's (TX) / Tallahassee CC 24 Siena Guttadauro G 5-6 So. 2L San Jose, Calif, Archbishop Mitty HS 32 Jordyn Jenkins F 6-0 Sr. 1L Kent, Wash./Kentridge HS/Southern California 20 Maya Linton F 6-0 So. 1L Duncanville, Texas/Duncanville 31 Sidney Love G 5-8 So. 1L Clibolo, Texas/Steleel HS 32 Alexis Parker G 5-9 So. 1L San Antonion, Texas / Randeis HS 32 Alexis Parker G 5-9 So. 1L Mairetta, G				6-0	Sr.		
# NAME POS HT YR. EXP HOMETOWN / PREVIOUS SCHOOL 1 Hailey Atwood 6 5-8 GS. 2L Austin, Texas/Bowie HS/Blinn CC 5 Madison Cockrell G 5-4 So. 1L Dallas, Texas/Bishop Lynch HS 0 Elyssa Coleman F 6-3 R-Jr. 2L Houston, Texas/Atascocita HS/Texas/ 13 Sarai Estupiñan G 5-5 Jr. TR Cedar Park, Texas / St. Mary's (TX) / Tallahassee CC 4 Siena Guttadauro G 5-6 So. L Kent, Wash, /Kentridge HS/Southern California 20 Maya Linton F 6-0 So. 1L Duncanville, Texas/Duncarville HS 31 Sidney Love G 5-9 So. 1L Cholon, Texas/Atascocita HS 31 Sidney Love G 5-9 So. 1L San Antonio, Texas/Atascocita HS 32 Alexis Parker G 5-9 So. TR Ajax, Ontatio / Bill Corberts Secondary School / JMUI		, in the second s					-
1 Hailey Atwood G 5-8 GS. 2L Austin, Texas/Bowie HS/Blinn CC 5 Madison Cockrell G 5-4 So. 1L Dallas, Texas/Bishop Lynch HS 0 Elyssa Coleman F 6-3 R-Jr. 2L Houston, Texas/Atascocita HS/Texas 13 Sarai Estupiñan G 5-5 Jr. TR Cedar Park, Texas / St. Mary's (TX) / Tallahassee CC 4 Siena Guttadauro G 5-6 So. 2L San Jose, Calif./Archbishop Mitty HS 32 Jordyn Jenkins F 6-0 Sr. 1L Kent, Wash./Kentridge HS/Southern California 20 Maya Linton F 6-0 So. 1L Duncanville, Texas/Steele HS 31 Sidney Love G 5-8 So. 1L Stan Jose, Calif./Archbishop Mitty HS 32 Alexis Parker G 5-9 So. 1L Stan Jose, Calif./Archbishop Mitty HS 33 Emma Lucio G 5-9 So. 1L Stan Jose, Calif./Archbishop Mitty HS 34 Alexis Parker G 5-9 So. <	#	NAME	POS				
5 Madison Cockrell G 5-4 So. 1L Dallas, Texas/Bishop Lynch HS 0 Elyssa Coleman F 6-3 R-Jr. 2L Houston, Texas/Atascocita HS/Texas 13 Sarai Estupiñan G 5-5 Jr. TR Cedar Park, Texas / St. Mary's (TX) / Tallahassee CC 4 Siena Guttadauro G 5-6 So. 2L San Jose, Calif, Archbishop Mitty HS 32 Jordyn Jenkins F 6-0 Sr. 1L Duncanville, Texas/Duncanville HS 32 Jordyn Jenkins F 6-0 Sr. 1L Duncanville, Texas/Duncanville HS 32 Jordyn Jenkins F 6-0 Sr. 1L Duncanville, Texas/Duncanville HS 33 Emma Lucio G 5-9 Fr. HS Edinburg, Texas / Robert Vela HS 34 Skieja Proctor G 5-9 So. 1L San Antonio, Texas/Atascocita HS 34 Alexis Parker G 5-9 So. 1L Maietta, Ga, /Wheeler HS/Panola CC 25 Idara Udo F 6-1 Fr. HS							
0 Elyssa Coleman F 6-3 R-Jr. 2L Houston, Texas/Atascocita HS/Texas 13 Sarai Estupiñan G 5-5 Jr. TR Cedar Park, Texas / St. Mary's (TX) / Tallahassee CC 4 Siena Guttadauro G 5-6 So. 2L San Jose, Calif./Archbishop Mitty HS 20 Maya Linton F 6-0 Sr. 1L Kent, Wash./Kentridge HS/Southern California 20 Maya Linton F 6-0 So. 1L Duncanville, Texas/Duncanville HS 31 Sidney Love G 5-8 So. 1L Cibolo, Texas/Steele HS 31 Emma Lucio G 5-9 Fr. HS Edinburg, Texas / Robert Vela HS 32 Ayleigh McGuire F 5-10 Sr. St. Houston, Texas/Mascocita HS 33 Kyleigh McGuire G 5-9 So. 1L San Antonio, Texas/Brandeis HS 34 Aysia Proctor G 5-8 Fr. HS Schertz, Texas / Samuel Clemens HS 31 Cheyenne Rowe F 6-1 Fr. HS <		-					
13 Sarai Estupiñan G 5-5 Jr. TR Cedar Park, Texas / St. Mary's (TX) / Tallahassee CC 4 Siena Guttadauro G 5-6 So. 2L San Jose, Calif, Archbishop Mitty HS 32 Jordyn Jenkins F 6-0 Sr. 1L Kent, Wash, /Kentridge HS/Southern California 30 Maya Linton F 6-0 So. 1L Duncanville, Texas/Duncanville HS 31 Sidney Love G 5-8 So. 1L Cibolo, Texas/Steele HS 32 Jerkin McGuire F 5-10 Sr. 3L Houston, Texas/Robert Vela HS 32 Alexis Parker G 5-9 So. 1L San Antonio, Texas/Randeis HS 32 Alexis Parker G 5-9 So. TR Ajax, Ontatio / Bill Crothers Secondary School / JMU 30 Nissa Sam-Grant C 6-4 Sr. 1L Converse, Texas/Judson HS/Southern California 32 Kyra White G 5-9 Sr. 1L Converse, Texas/Judson HS/Southern California 32 Kyra White G 5-9							
4 Siena Guttadauro G 5-6 So. 2L San Jose, Calif./Archbishop Mitty HS 32 Jordyn Jenkins F 6-0 Sr. 1L Kent, Wash./Kentridge HS/Southern California 20 Maya Linton F 6-0 So. 1L Duncanville, Texas/Duncanville, Texas/Duncanville, Texas/Duncanville, Texas/Robert Vela HS 3 Emma Lucio G 5-9 Fr. HS Edinburg, Texas / Robert Vela HS 23 Kyleigh McGuire F 5-10 Sr. 3L Houston, Texas/Atascocita HS 23 Alexis Parker G 5-9 So. 1L San Antonio, Texas/Atascocita HS 24 Aysia Proctor G 5-8 Fr. HS Schertz, Texas / Samuel Clemens HS 21 Cheyenne Rowe F 6-2 So. TR Ajax, Ontatio / Bill Crothers Secondary School / JMU 30 Nissa Sam-Grant C 6-4 Sr. 1L Marietta, Ga./Wheeler HS/Panola CC 25 Idara Udo F 6-1 Fr. HS Plano Texas / Plano East HS 30 Nissa Sam-Grant, White G<		-					
32 Jordyn Jenkins F 6-0 Sr. 1L Kent, Wash./Kentridge HS/Southern California 20 Maya Linton F 6-0 So. 1L Duncanville, Texas/Duncanville HS 11 Sidney Love G 5-8 So. 1L Cibolo, Texas/Steele HS 31 Sidney Love G 5-8 So. 1L Cibolo, Texas/Steele HS 32 Kyleigh McGuire F 5-10 Sr. 3L Houston, Texas/Atascocita HS 23 Kyleigh McGuire F 5-10 Sr. 3L Houston, Texas/Atascocita HS 24 Alexis Parker G 5-9 So. 1L San Antonio, Texas/Brandeis HS 21 Aysia Proctor G 5-8 Fr. HS Schertz, Texas / Samuel Clemens HS 21 Cheyenne Rowe F 6-2 So. TR Ajax, Ontatio / Bill Crothers Scondary School / JMU 30 Nissa Sam-Grant C 6-4 Sr. L Marietta, Ga./Wheeler HS/Panola CC 22 Kyra White G 5-9 Sr. L Converse, Texas/Jud		•					
20 Maya Linton F 6-0 So. 1L Duncanville, Texas/Duncanville HS 11 Sidney Love G 5-8 So. 1L Cibolo, Texas/Steele HS 3 Emma Lucio G 5-9 Fr. HS Edinburg, Texas / Robert Vela HS 23 Kyleigh McGuire F 5-10 Sr. 3L Houston, Texas/Atascocita HS 24 Aexis Parker G 5-9 So. 1L San Antonio, Texas/Brandeis HS 21 Aysia Proctor G 5-8 Fr. HS Schertz, Texas / Samuel Clemens HS 21 Cheyenne Rowe F 6-2 So. TR Ajax, Ontatio / Bill Crothers Secondary School / JMU 30 Nissa Sam-Grant C 6-4 Sr. 1L Converse, Texas/Judson HS/Southern California 24 Kyra White G 5-9 Sr. 1L Converse, Texas/Judson HS/Southern California 30 Spinor (4) Jennor (2) Entext Guadauro, Cockrell, Linton, Rove Asia 130 Nissa Sam-Grant LAST 9 POSTION Goan-tuknod, Parker, Guttadauro, Cockrell, Lov							
11 Sidney Love G 5-8 So. 1L Cibolo, Texas/Steele HS 3 Emma Lucio G 5-9 Fr. HS Edinburg, Texas / Robert Vela HS 23 Kyleigh McGuire F 5-10 Sr. 3L Houston, Texas/Atascocita HS 24 Alexis Parker G 5-9 So. 1L San Antonio, Texas/Brandeis HS 21 Aysia Proctor G 5-8 Fr. HS Schertz, Texas / Samuel Clemens HS 21 Cheyenne Rowe F 6-2 So. TR Ajax, Ontatio / Bill Crothers Secondary School / JMU 30 Nissa Sam-Grant C 6-4 Sr. 1L Marietta, Ga./Wheeler HS/Panola CC 25 Idara Udo F 6-1 Fr. HS Plano, Texas/Judson HS/Southern California 80 Schertz, White G 5-9 Sr. 1L Converse, Texas/Judson HS/Southern California 20 Kyra White G 5-9 Sr. 1L Converse, Texas/Judson HS/Southern California 21 Kyra White G 5-9 Sr. 1L		•					
3 Emma Lucio G 5-9 Fr. HS Edinburg, Texas / Robert Vela HS 23 Kyleigh McGuire F 5-10 Sr. 3.L Houston, Texas/Atascocita HS 2 Alexis Parker G 5-9 So. 1L San Antonio, Texas/Atascocita HS 12 Aysia Proctor G 5-8 Fr. HS Schertz, Texas / Samuel Clemens HS 21 Cheyenne Rowe F 6-2 So. TR Ajax, Ontatio / Bill Crothers Secondary School / JMU 30 Nissa Sam-Grant C 6-4 Sr. 1L Marietta, Ga./Wheeler HS/Panola CC 25 Idara Udo F 6-1 Fr. HS Plano, Texas / Plano East HS 22 Kyra White G 5-9 Sr. 1L Converse, Texas/Judson HS/Southern California PROLUNCIATION GUIDE FIRST LAST Graduate Student (1) Jenkins, McGuire, Sam-Grant, White, Visaga Cleman alyssa Sophomore (6) Love, Parker, Guttadauro, Cockrell, Linton, Rowe, 12 Aysia Proctor Asia 30 Nissa Sam-Grant NEE-suh							•
23 Kyleigh McGuire F 5-10 Sr. 3L Houston, Texas/Atascocita HS 2 Alexis Parker G 5-9 So. 1L San Antonio, Texas/Brandeis HS 12 Aysia Proctor G 5-8 Fr. HS Schertz, Texas / Samuel Clemens HS 21 Cheyenne Rowe F 6-2 So. TR Ajax, Ontatio / Bill Crothers Secondary School / JMU 30 Nissa Sam-Grant C 6-4 Sr. 1L Marietta, Ga./Wheeler HS/Panola CC 25 Idara Udo F 6-1 Fr. HS Plano, Texas/Judson HS/Southern California 24 Kyra White G 5-9 Sr. 1L Converse, Texas/Judson HS/Southern California 80 PSCLASS Title Coleman, Estupiñan alyssa 4 siena Guttadauro Goo-tuh-DAR (like far)-roh 12 Aysia Proctor Asia 30 Nissa Sam-Grant NEE-suh 30 Nissa Sam-Grant NEE-suh 90 POSTION Coleman, Jenkins, Udo, Rowe, Linton, McGuire, Sam-Grant Nee Visit goutsa.com/wbbnames to listen to audio pronunciations Forward (6) Col		-					
2 Alexis Parker G 5-9 So. 1L San Antonio, Texas/Brandeis HS 12 Aysia Proctor G 5-8 Fr. HS Schertz, Texas / Samuel Clemens HS 21 Cheyenne Rowe F 6-2 So. TR Ajax, Ontatio / Bill Crothers Secondary School / JMU 30 Nissa Sam-Grant C 6-4 Sr. 1L Marietta, Ga./Wheeler HS/Panola CC 25 Idara Udo F 6-1 Fr. HS Plano, Texas / Plano East HS 22 Kyra White G 5-9 Sr. 1L Converse, Texas/Judson HS/Southern California 24 Senior (4) Jenior (2) Jenior (2) Coleman, Estupiñan alyssa 3 Sophomore (6) Joneir (2) Jenior (2) Cockrell, Linton, Rowe Sam-Grant NEE-suh BY POSITION Scai Estupiñan eh-stew-pin-yawn Sasai Estupiñan eh-stew-pin-yawn Guard (9) Atwood, Parker, Guttadauro, Cockrell, Linton, Lucio, Proctor, Estupiñan Nissa Sam-Grant NEE-suh BY POSITION Same Grant (1) Same Grant (1) Sasai Estupiñan (1) Visit goutsa.com/wbbnames to li							3.
12 Aysia Proctor G 5-8 Fr. HS Schertz, Texas / Samuel Clemens HS 21 Cheyenne Rowe F 6-2 So. TR Ajax, Ontatio / Bill Crothers Secondary School / JMU 30 Nissa Sam-Grant C 6-4 Sr. 1L Marietta, Ga./Wheeler HS/Panola CC 25 Idara Udo F 6-1 Fr. HS Plano, Texas / Plano East HS 22 Kyra White G 5-9 Sr. IL Converse, Texas/Judson HS/Southern California PROSTER BREAKDOWN PRONUNCIATION GUIDE FIRST LAST 6 raduate Student (1) Jenkins, McGuire, Sam-Grant, White, Junior (2) Coleman, Estupiñan eh-stew-pin-yawn 5 reshman (3) Lucio, Proctor, Estupiñan Lucio, Proctor, Estupiñan eh-stew-pin-yawn Forward (6) Coleman, Jenkins, Udo, Rowe, Linton, McGuire (1) Sam-Grant Visit goutsa.com/wbbnames to listen to audio pronunciations Missitant Coach: Karen Aston (Third season + Little Rock, 1987) Associate Head Coach: Jamic Coarty (Third season + Texas, 2004) Assistant Coach: Empress Davenport (Third season + Texas, 2016)							
21 Cheyenne Rowe F 6-2 So. TR Ajax, Ontatio / Bill Crothers Secondary School / JMU 30 Nissa Sam-Grant C 6-4 Sr. 1L Marietta, Ga./Wheeler HS/Panola CC 25 Idara Udo F 6-1 Fr. HS Plano, Texas / Plano East HS 22 Kyra White G 5-9 Sr. 1L Converse, Texas/Judson HS/Southern California PRONUNCIATION GUIDE FIRST LAST Onterse BREAKDOWN PRONUNCIATION GUIDE FIRST LAST Onterse BREAKDOWN PRONUNCIATION GUIDE FIRST LAST Onterse, Standard Student (1) Sara Grant, White Coleman, Estupiñan alyssa Sophomore (6) Goo-tuh-DAR (like far)-roh Javia Proctor Asia Javia Proctor Asia Sophomore (6) Sarai Estupiñan eh-stew-pin-yawn Sophomore (6) Sarai Estupiñan Visit goutsa.com/wbbnames to listen to audio pronunciations Sophomore (6) Sara							
30 Nissa Sam-Grant C 6-4 Sr. 1L Marietta, Ga./Wheeler HS/Panola CC 25 Idara Udo F 6-1 Fr. HS Plano, Texas / Plano East HS 22 Kyra White G 5-9 Sr. 1L Converse, Texas/Judson HS/Southern California PROSTER BREAKDOWN BY CLASS Graduate Student (1) Jenkins, McGuire, Sam-Grant, White Junior (2) Coleman, Estupiñan eh-stew-pin-yawn Sophomore (6) Lucio, Proctor, Kuria 12 Aysia Proctor Asia 13 Sarai Estupiñan eh-stew-pin-yawn 22 Kyra White KEER-uh 30 Nissa Sam-Grant NEE-suh Wist goutsa.com/wbbnames to listen to audio pronunciations BY POSITION Proctor, Estupiñan Visit goutsa.com/wbbnames to listen to audio pronunciations Guard (9) Atwood, Parker, Guttadauro, Cockrell, Love, White, Lucio, McGuire, Coleman, Jenkins, Udo, Rowe, Linton, McGuire Sam-Grant BY STATE Texas (12) McGuire, Coleman, Udo, Parker, Proctor Assistant Coach: Empress Davenport (Third season • UTSA, 2018) Texas (12) McGuire, Coleman, Udo, Parker, Protor Assistant Coach: Empress Davenport (Third season • UTSA, 2		-					
25 Idara Udo F 6-1 Fr. HS Plano, Texas / Plano East HS 22 Kyra White G 5-9 Sr. 1L Converse, Texas/Judson HS/Southern California PRONUNCIATION GUIDE FIRST LAST BY CLASS		-					
22 Kyra White G 5-9 Sr. IL Converse, Texas/Judson HS/Southern California ROSTER BREAKDOWN BY CLASS Graduate Student (1) Atwood Senior (4) Jenkins, McGuire, Sam-Grant, White 0 Elyssa Coleman alyssa Sophomore (6) Jenkins, McGuire, Sam-Grant, White 4 Siena Guttadauro Goo-tuh-DAR (like far)-roh Sophomore (6) Love, Parker, Guttadauro, Cockrell, Linton, Rowe 12 Aysia Proctor Asia BY POSITION Lucio, Proctor, Estupiñan eh-stew-pin-yawn Forward (6) Coleman, Jenkins, Udo, Rowe, Linton, McGuire Proctor, Estupiñan Visit goutsa.com/wbbnames to listen to audio pronunciations Proventr (1) Sam-Grant Head Coach: Karen Aston (Third season • Little Rock, 1987) Associate Head Coach: Lamic Carey (Third season • Texas, 2004) Assistant Coach: Empress Davenport (Third season • Texas, 2016) Assistant Coach: Cameron Miles (Third season • UTSA, 2022) McGuire, Coleman, Udo, Parker, Proctor Athetic Trainer. Tam-Anh Nguyen (First season • UTSA, 2018) Pever Development Coordinator. Sonha Bamos (First season • UTSA, 2018) Director of Basketball Performance: Carl Austin III (Third season • UTSA, 2018)			F				
ROSTER BREAKDOWN PRONUNCIATION GUIDE FIRST LAST BY CLASS Graduate Student (1) Atwood 4 Siena Guttadauro Goo-tuh-DAR (like far)-roh Senior (4) Jenkins, McGuire, Sam-Grant, White 12 Aysia Proctor Asia Sophomore (6) Love, Parker, Guttadauro, Cockrell, Linton, Rowe 13 Sarai Estupiñan eh-stew-pin-yawn Freshman (3) Lucio, Proctor, Udo 30 Nissa Sam-Grant NEE-suh BY POSITION Yisit goutsa.com/wbbnames to listen to audio pronunciations Guard (9) Proctor, Estupiñan Visit goutsa.com/wbbnames to listen to audio pronunciations Forward (6) Coleman, Jenkins, Udo, Rowe, Linton, McGuire Associate Head Coach: Jamie Carey (Third season • Texas, 2004) Assistant Coach: Cameron Miles (Third season • Texas, 2016) Assistant Coach: Cameron Miles (Third season • UTSA, 2022) McGuire, Coleman, Udo, Parker, Proctor Rowe, Sam-Grant Director of Dasktebal Performance: Carl Austin III (Third season • UTSA, 2018) Ontario, Canada (2) Rowe, Sam-Grant Director of Dasktebal Performance: Sonhia Ramos (First season • UTSA, 2018) Player Development Coordinator, Sonhia Ramos (First season • UTSA, 2018) Player Development Coordinator, Sonhia Ramos (First season • UTSA, 2018)			G				,
BY CLASS ¹ O Elyssa Coleman alyssa Graduate Student (1) Jenkins, McGuire, Sam-Grant, White bitesta Guttadauro Goo-tuh-DAR (like far)-roh Sophomore (6) Love, Parker, Guttadauro, Cockrell, Linton, Rowe 12 Aysia Proctor Asia Sophomore (6) Love, Parker, Guttadauro, Cockrell, Linton, Rowe 12 Aysia Proctor Asia BY POSITION Lucio, Proctor, Estupiñan bitsas Sam-Grant NEE-suh Graduate (9) Atwood, Parker, Guttadauro, Cockrell, Love, White, Lucio, Proctor, Estupiñan Visit goutsa.com/wbbnames to listen to audio pronunciations Graduate (1) Sam-Grant Visit goutsa.com/wbbnames to listen to audio pronunciations Massistant Coach: Karen Aston (Third season + Little Rock, 1987) Associate Head Coach: Jamie Carey (Third season + Texas, 2004) Assistant Coach: Cameron Miles (Third season + Texas, 2016) Assistant Coach: Cameron Miles (Third season + Texas, 2016) By STATE McGuire, Coleman, Udo, Parker, Proctor Assistant Coach: Cameron Miles (Third season + Texas, 2019)							
Graduate Student (1) Atwood Senior (4) Jenkins, McGuire, Sam-Grant, White Junior (2) Coleman, Estupiñan Sophomore (6) Love, Parker, Guttadauro, Cockrell, Linton, Rowe Freshman (3) Lucio, Proctor, Udo BY POSITION 22 Kyra White Guard (9) Atwood, Parker, Guttadauro, Cockrell, Love, White, Lucio, Proctor, Estupiñan Visit goutsa.com/wbbnames to listen to audio pronunciations Forward (6) Coleman, Jenkins, Udo, Rowe, Linton, McGuire Center (1) Sam-Grant BY STATE Assistant Coach: Cameron Miles (Third season • Texas, 2004) Assistant Coach: Cameron Miles (Third season • UTSA, 2022) Athletic Trainer: Tam-Anh Nguyen (First season • UTSA, 2018) Ontario, Canada (2) Rowe, Sam-Grant Director of Basketball Performance: Carl Austin III (Third season • San Diego State, 2022)			BREAKDOWN				
Senior (4) Jenkins, McGuire, Sam-Grant, White 12 Aysia Proctor Asia Sophomore (6) Coleman, Estupiñan 13 Sarai Estupiñan eh-stew-pin-yawn Sophomore (6) Lucio, Proctor, Udo 13 Sarai Estupiñan eh-stew-pin-yawn BY POSITION 22 Kyra White KEER-uh Guard (9) Atwood, Parker, Guttadauro, Cockrell, Love, White, Lucio, Proctor, Estupiñan Forward (6) Coleman, Jenkins, Udo, Rowe, Linton, McGuire Head Coach: Karen Aston (Third season • Little Rock, 1987) Associate Head Coach: Jamie Carey (Third season • Texas, 2004) Associate Head Coach: Jamie Carey (Third season • Texas, 2004) Associate To Goperations: Charled Govan (First season • UTSA, 2022) Athletic Trainer: Tam-Anh Nguyen (First season • Texas, 2019) Ontario, Canada (2) McGuire, Coleman, Udo, Parker, Proctor Director of Basketball Performance: Carl Austin III (Third season • UTSA, 2018) Plaver Development Coordinator: Sophia Ramos (First season • UTSA, 2018) Plaver Development Coordinator: Sophia Ramos (First season • San Diego State, 2022)	Gradua	ate Student (1)			Atwoo	∿'bd	
Subinol (2) Sophomore (6) Love, Parker, Guttadauro, Cockrell, Linton, Rowe Sophomore (6) Love, Parker, Guttadauro, Cockrell, Linton, Rowe 13 Sarai Estupiñan eh-stew-pin-yawn Preshman (3) Lucio, Proctor, Udo 22 Kyra White KEER-uh BY POSITION Sourd (9) NEE-suh Visit goutsa.com/wbbnames to listen to audio pronunciations Guard (9) Proctor, Estupiñan Head Coach: Karen Aston (Third season • Little Rock, 1987) Associate Head Coach: Jamie Carey (Third season • Texas, 2004) Associate Head Coach: Jamie Carey (Third season • Texas, 2004) Associate Head Coach: Cameron Miles (Third season • Texas, 2016) Assistant Coach: Cameron Miles (Third season • Texas, 2016) BY STATE McGuire, Coleman, Udo, Parker, Proctor Assistant Coach: Cameron Miles (Third season • UTSA, 2022) Mathetic Trainer. Tam-Anh Nguyen (First season • UTSA, 2018) Director of Basketball Performance: Carl Austin III (Third season • UTSA, 2018) Ontario, Canada (2) Guttadauro Guttadauro Director of Basketball Performance: Carl Austin III (Third season • UTSA, 2018) Player Development Coordinator, Sophia Bamos (First season • San Diego, State, 2022) Player Development Coordinator, Sophia Bamos (First season • San Diego, State, 2022)	Senior	(4)	Jenkins, McGuir	e, Sam-(Grant, Whit	te	
Freshman (3) Lucio, Proctor, Udo BY POSITION J2 Kyra White Guard (9) Nissa Sam-Grant NEE-suh Visit goutsa.com/wbbnames to listen to audio pronunciations Forward (6) Proctor, Estupiñan Forward (6) Coleman, Jenkins, Udo, Rowe, Linton, McGuire Center (1) Sam-Grant BY STATE Assistant Coach: Cameron Miles (Third season • Texas, 2004) Texas (12) Atwood, Estupiñan, Love, White, Cockrell, Linton, Lucio McGuire, Coleman, Udo, Parker, Proctor Director of Operations: Chantel Govan (First season • UTSA, 2022) Athletic Trainer: Tam-Anh Nguyen (First season • UTSA, 2018) Director of Basketball Performance: Carl Austin III (Third season • San Diego State, 2022)	Junior	(2)		Colemar	n, Estupiña		
BY POSITION 30 Nissa Sam-Grant NEE-suh Guard (9)Atwood, Parker, Guttadauro, Cockrell, Love, White, Lucio, Proctor, Estupiñan Visit goutsa.com/wbbnames to listen to audio pronunciations Forward (6)	Freshn	nore (6) Love, Parke	r, Guttadauro, Co		Proctor Ud		
Guard (9)Atwood, Parker, Guttadauro, Cockrell, Love, White, Lucio, Proctor, Estupiñan Forward (6) Coleman, Jenkins, Udo, Rowe, Linton, McGuire Head Coach: Karen Aston (Third season • Little Rock, 1987) Associate Head Coach: Jamie Carey (Third season • Texas, 2004) Associate Head Coach: Jamie Carey (Third season • Texas, 2004) BY STATE Assistant Coach: Cameron Miles (Third season • Texas, 2016) Texas (12)Atwood, Estupiñan, Love, White, Cockrell, Linton, Lucio Assistant Coach: Cameron Miles (Third season • UTSA, 2022) Ontario, Canada (2)McGuire, Coleman, Udo, Parker, Proctor Paver Development Coordinator. Sophia Ramos (First season • San Diego State, 2022)	riconn	iun (0)		. Lucio, i	100101, 00	"¦3	0 Nissa Sam-Grant NEE-suh
Proctor, Estupiñan Forward (6) Coleman, Jenkins, Udo, Rowe, Linton, McGuire Center (1)					<u></u>	_!	Visit goutsa.com/wbbnames to listen to audio pronunciations
Forward (6) Coleman, Jenkins, Udo, Rowe, Linton, McGuire Center (1) Sam-Grant BY STATE Associate Head Coach: Jamie Carey (Third season • Texas, 2004) Texas (12) Associate Head Coach: Cameron Miles (Third season • Texas, 2016) McGuire, Coleman, Udo, Parker, Proctor Associate Texas (12) Ontario, Canada (2) Rowe, Sam-Grant California (1) Guttadauro				Procto	r Estuniña	ın ⊢ .:	
Center (1)Sam-Grant BY STATE Texas (12)Atwood, Estupiñan, Love, White, Cockrell, Linton, Lucio McGuire, Coleman, Udo, Parker, Proctor Ontario, Canada (2)McGuire, Coleman, Udo, Parker, Proctor Ontario, Canada (2)Rowe, Sam-Grant California (1)Guire, Conduct Parker, Conduct Parker, Proctor McGuire, Coleman, Udo, Parker, Proctor California (1)	Forwar	d (6) Coleman, -	Jenkins, Udo, Ro	we, Lint	on, McGuii	ro ' ''	
BY STATE Assistant Coach: Cameron Miles (Third season • San Diego, 2013) Texas (12)Atwood, Estupiñan, Love, White, Cockrell, Linton, Lucio Director of Operations: Chantel Govan (First season • UTSA, 2022) McGuire, Coleman, Udo, Parker, Proctor Athletic Trainer: Tam-Anh Nguyen (First season • Texas, 2019) Ontario, Canada (2)	Center	(1)			.Sam-Grai	nt i 🗥	
Texas (12) Atwood, Estupiñan, Love, White, Cockrell, Linton, Lucio McGuire, Coleman, Udo, Parker, Proctor Ontario, Canada (2)	RV CT/	TE					
Ontario, Canada (2)	Texas	12)Atwood. Estupiñar	n. Love. White. Co	ckrell. I	inton. Luci		
Ontario, Canada (2)		McC	Guire, Coleman, U	Jdo. Par	ker. Procto	oriAt	thletic Trainer. Tam-Anh Nguyen (First season • Texas, 2019)
Washington (1)	Ontario	o, Canada (2)		Rowe,	Sam-Grai	nt ' Di	irector of Basketball Performance: Carl Austin III (Third season • UTSA, 2018)
	Washir	nia (1) noton (1)			Jenkir	IU I PI	layer Development Coordinator. Sophia Ramos (First season • San Diego State, 2022)
							ומשעמוב אישווא אווערו אוווומעובו (רוואן פעמטווי טוא 2022)

2023-24 COMBINED STATS

Game Records					Score by Periods						
Record	Overall	Home	Away	Neutral	Team	1st	2nd	3rd	4th	ОТ	тот
ALL GAMES	5-4	2-2	3-2	0-0	UTSA	124	123	149	167	18	581
CONFERENCE	0-0	0-0	0-0	0-0	UISA						
NON-CONFERENCE	5-4	2-2	3-2	0-0	Opponents	150	164	111	122	19	566

Team Box Score

N	Diawar				Tota	al	3-Poir	nt	F-Thr	ow		Rebo	ounds									
110.	Player	GP-GS	MIN	AVG	FG-FGA	FG%	3FG-3FGA	3FG%	FT-FTA	FT%	OFF	DEF	тот	AVG	PF	DQ	Α	то	BLK	STL	PTS	AVG
11	LOVE, Sidney	9-9	283:50	31.5	40-89	.449	6-22	.273	34-39	.872	4	27	31	3.4	22	1	25	26	2	14	120	13.3
22	WHITE, Kyra	9-9	316:30	35.2	36-110	.327	14-40	.350	21-32	.656	6	41	47	5.2	17	0	39	32	13	8	107	11.9
0	COLEMAN, Elyssa	9-9	238:12	26.5	41-87	.471	1-3	.333	5-11	.455	16	43	59	6.6	29	3	3	21	17	5	88	9.8
12	PROCTOR, Aysia	9-2	192:05	21.3	34-61	.557	2-13	.154	3-6	.500	13	35	48	5.3	15	1	7	21	3	3	73	8.1
25	UDO, Idara	9-3	172:35	19.2	19-47	.404	0-0	.000	12-25	.480	28	30	58	6.4	25	2	4	13	12	4	50	5.6
20	LINTON, Maya	8-6	158:45	19.8	13-35	.371	0-3	.000	14-23	.609	21	25	46	5.8	28	3	3	8	0	11	40	5.0
4	GUTTADAURO, Siena	8-0	100:07	12.5	12-31	.387	10-27	.370	1-2	.500	2	6	8	1.0	4	0	6	11	0	0	35	4.4
23	MCGUIRE, Kyleigh	2-0	15:03	7.5	2-2	1.000	0-0	.000	2-2	1.000	1	4	5	2.5	2	0	2	2	0	0	6	3.0
21	ROWE, Cheyenne	9-0	97:21	10.8	9-19	.474	0-0	.000	7-13	.538	16	15	31	3.4	8	0	4	3	2	1	25	2.8
5	COCKRELL, Madison	6-0	30:54	5.1	4-10	.400	2-3	.667	1-1	1.000	2	5	7	1.2	3	0	2	5	0	3	11	1.8
3	LUCIO, Emma	2-0	17:04	8.5	1-3	.333	1-2	.500	0-0	.000	0	2	2	1.0	1	0	0	2	0	0	3	1.5
2	PARKER, Alexis	9-3	99:35	11.1	4-21	.190	0-8	.000	5-14	.357	5	7	12	1.3	7	0	5	11	1	4	13	1.4
30	SAM-GRANT, Nissa	5-0	25:08	5.0	3-4	.750	0-0	.000	0-0	.000	0	4	4	0.8	3	0	1	1	5	0	6	1.2
1	ATWOOD, Hailey	9-4	102:51	11.4	1-9	.111	0-2	.000	2-2	1.000	3	10	13	1.4	13	0	7	14	1	0	4	0.4
Теа	im										18	25	43					9				
Tot	al	9	1850		219-528	.415	36-123	.293	107-170	.629	135	279	414	46.0	177	10	108	179	56	53	581	64.6
Ор	ponents	9	1850		193-549	.352	49-180	.272	131-204	.642	111	193	304	33.8	169	4	104	114	23	90	566	62.9

	UTSA	OPP
Scoring	581	566
Points per game	64.6	62.9
Scoring margin	+1.7	-
Field goals-att	219-528	193-549
Field goal pct	.415	.352
3 point fg-att	36-123	49-180
3-point FG pct	.293	.272
3-pt FG made per game	4.0	5.4
Free throws-att	107-170	131-204
Free throw pct	.629	.642
F-Throws made per game	11.9	14.6
Rebounds	414	304
Rebounds per game	46.0	33.8
Rebounding margin	+12.2	-
Assists	108	104
Assists per game	12.0	11.6
Turnovers	179	114
Turnovers per game	19.9	12.7
Turnover margin	-7.2	-
Assist/turnover ratio	0.6	0.9
Steals	53	90
Steals per game	5.9	10.0
Blocks	56	23
Blocks per game	6.2	2.6
Winning streak	0	-
Home win streak	0	-
Attendance	4042	6822
Home games-Avg/Game	4-1011	5-1364
Neutral site-Avg/Game	-	0-0

Team Results				
Date	Opponent		Score	Att.
11/06/2023	at Arizona St.	L	55-70	821
11/10/2023	New Mexico St.	w	58-55	712
11/15/2023	at A&M-Corpus Christi	Wot	66-59	779
11/18/2023	at UT Arlington	w	70-66	832
11/20/2023	at Texas Tech	L	58-63	4155
11/25/2023	at Sam Houston	w	63-56	235
11/30/2023	Texas St.	Lot	57-65	1535
12/03/2023	UTEP	w	90-66	926
12/14/2023	Houston	L	64-66	869

2023-24 NCAA RANKING SUMMARY

Chatiatia	National	Conference	Value National Leader	Conference Value Loodor	Value
Statistic	Rank	Rank	value National Leader	Value Conference Leader	value
Assist/Turnover Ratio (348 ranked)	285	13	0.60 Colorado St.	2.16 SMU	1.06
Assists Per Game (348 ranked)	230	10	12.0 Utah	25.0 SMU	15.5
Bench Points Per Game (348 ranked)	141	10	21.1 Murray St.	45.4 South Fla.	30.0
Blocks Per Game (348 ranked)	7	1	6.6 South Carolina	9.6 UTSA	6.6
Field Goal Percentage (348 ranked)	153	5	41.4 Utah	53.9 North Texas	46.6
Field Goal Percentage Defense (348 ranked)	38	3	35.0 South Carolina	30.0 Charlotte	34.6
Fouls Per Game (348 ranked)	322	13	20.6 Dartmouth	9.8 UAB	14.1
Free Throw Attempts Per Game (348 ranked)	66	6	20.00 North Texas	30.20 North Texas	30.20
Free Throw Percentage (348 ranked)	318	14	62.5 Wyoming	84.5 UAB	81.6
Free Throws Made Per Game (348 ranked)	138	10	12.50 LSU	22.00 North Texas	20.20
Rebound Margin (347 ranked)	18	1	12.0 UCLA	22.8 UTSA	12.0
Rebounds (Defensive) Per Game (348 ranked)	16	1	31.2 South Carolina	36.0 UTSA	31.2
Rebounds (Offensive) Per Game (348 ranked)	53	4	14.6 Houston	20.6 Temple	16.8
Rebounds Per Game (348 ranked)	14	1	45.88 Ga. Southern	51.78 UTSA	45.88
Scoring Defense (348 ranked)	150	7	62.5 Old Dominion	46.1 East Carolina	54.6
Scoring Margin (348 ranked)	187	11	2.1 South Carolina	39.6 North Texas	19.9
Scoring Offense (348 ranked)	202	11	64.6 Murray St.	94.4 North Texas	78.5
Steals Per Game (348 ranked)	297	12	6.1 Houston	16.0 East Carolina	14.4
Three Point Attempts Per Game (348 ranked)	329	14	13.6 Marshall	31.2 Tulsa	27.0
Three Point Percentage (348 ranked)	230	11	28.4 Utah	42.3 SMU	39.1
Three Point Percentage Defense (348 ranked)	85	5	27.5 Old Dominion	18.6 Charlotte	23.0
Three Pointers Per Game (347 ranked)	321	13	3.9 Utah	13.0 Tulsa	8.4
Turnover Margin (348 ranked)	344	14	-6.88 Texas	12.50 East Carolina	11.25
Turnovers Forced Per Game (348 ranked)	327	13	13.12 East Carolina	28.38 East Carolina	28.38
Turnovers Per Game (348 ranked)	316	14	20.0 Colorado St.	7.6 Temple	13.6
Winning Percentage (341 ranked)	124	5	62.5 18 teams tied	100.0 North Texas	90.0

Statistic	Player	National C Rank	onference Rank	Value	National Leader	Value Conference Leader	Value
Assist/Turnover Ratio (249 ranked)	Kyra White	218	8	1.31	Rori Harmon, Texas	7.40 Aleah Nelson, Temple	2.37
Assists (143 ranked)					Caitlin Clark, Iowa	81 Denim DeShields, UAB	54
Assists Per Game (250 ranked)	Kyra White	105	3	4.2	McKenna Hofschild, Colorado St.	8.8 Denim DeShields, UAB	6.0
Blocks (132 ranked)	Elyssa Coleman Idara Udo	35 103	1 5		Lucy Cochrane, Portland	48 Elyssa Coleman, UTSA	17
Blocks Per Game (250 ranked)	Elyssa Coleman Idara Udo Kyra White	23 79 138	1 4 8	1.50		4.36 Elyssa Coleman, UTSA	2.12
Double Doubles (28 ranked)					Lauren Gustin, BYU Phillipina Kyei, Oregon	8 DesiRay Kernal, North Texas	5
Field Goal Attempts (146 ranked)					Caitlin Clark, Iowa	237 Temira Poindexter, Tulsa	185
Field Goal Percentage (250 ranked)					Lauren Betts, UCLA	77.4 Tommisha Lampkin, North Texas	60.0
Field Goals (150 ranked)					Caitlin Clark, Iowa	111 Temira Poindexter, Tulsa	81
Free Throw Attempts (140 ranked)					DesiRay Kernal, North Texas	79 DesiRay Kernal, North Texas	79
Free Throw Percentage (250 ranked)	Sidney Love	67	2	86.5	Hannah McKay, Murray St.	100.0 Dazia Lawrence, Charlotte	87.9
Free Throws (132 ranked)	Sidney Love	132	9	32	DesiRay Kernal, North Texas	64 DesiRay Kernal, North Texas	64
Minutes Per Game (150 ranked)	Kyra White	44	1	35.17	Megan McConnell, Duquesne	41.00 Kyra White, UTSA	35.17
Points (188 ranked)					Caitlin Clark, Iowa	324 Temira Poindexter, Tulsa	221
Points Per Game (247 ranked)					Caitlin Clark, Iowa	29.5 Temira Poindexter, Tulsa	22.1
Rebounds (145 ranked)					Lauren Gustin, BYU	155 DesiRay Kernal, North Texas	93
Rebounds (Defensive) Per Game (29 ranked)					Lauren Gustin, BYU	11.3	
Rebounds (Offensive) Per Game (30 ranked)					Christina Dalce, Villanova	6.5 Amiya Joyner, East Carolina	4.2
Rebounds Per Game (249 ranked)					Lauren Gustin, BYU	15.5 Mia Moore, UAB	9.7
Steals (135 ranked)					Hannah Hidalgo, Notre Dame	48 Danae McNeal, East Carolina	35
Steals Per Game (241 ranked)					Hannah Hidalgo, Notre Dame	6.00 Danae McNeal, East Carolina	4.38
Three Point Attempts (140 ranked)					Caitlin Clark, Iowa	125 Madison Griggs, Memphis	87
Three Point Percentage (194 ranked)					Bailey Tabeling, Ohio	60.9 Tracey Bershers, UAB	45.1
Three Pointers (124 ranked)					Madison Conner, TCU	52 Madison Griggs, Memphis	33
Three Pointers Per Game (244 ranked)		1			Madison Conner, TCU	5.20 Madison Griggs, Memphis	3.30
Triple Doubles (3 ranked)					Zaay Green, ArkPine Bluff Bella Earle, Abilene Christian	2 2	

2023-24 ROADRUNNER TRACKER

CAREER TRACKER

UTSA RECORDS

1500 POINTS		100 STEALS			CAREER		SEASON
Jordyn Jenkins∗	1,137 (659 at UTSA)			1. Starlite Williams, 1983-87		1. Jordyn Jenkins 2022-23	659
		Jordyn Jenkins∗		2. Angel Singleton, 1994-98		2. Tammy Rogers, 1990-91	583
1000 POINTS	075 (000 -+ 1170 A)	Sidney Love	51	3. Margaret Martinovich, 1981-85		3. Starlite Williams, 1986-87	
Hailey Atwood*	975 (223 at UTSA)	50 STEALS		4. Monica Gibbs, 2005-09		4. Loryn Goodwin, 2016-17	525
Elyssa Coleman	625	Elyssa Coleman	24	5. Tisha Boldt, 1986-91 6. Kamra King, 2011-15		5. Monica Gibbs, 2008-09	514
500 POINTS		Hailey Atwood*		7. Tammy Rogers, 1987-91		 6. Starlite Williams, 1984-85 7. Vivian Ewalefo, 2006-07 	493 480
Kyra White*	101 (356 at LITSA)	Nissa Sam-Grant*		8. Michelle Martin, 1989-93		8. Margaret Martinovich, 198	
Sidney Love		Maya Linton		9. Sharon Wilson, 1985-89		9. Valerie Wells, 1983-84	452
Sarai Estupiñan*	396 (0 at UTSA)			10. Tesha Smith, 2013-17		10. Margaret Martinovich, 19	
Nissa Sam-Grant*	,	Madison Cockrell	13		1,105	io. margaret martino non, io	01 00 101
Siena Guttadauro		Sarai Estupiñan*	44 (0 at UTSA)	REBOUNDS	CAREER	REBOUNDS	SEASON
Maya Linton		Siena Guttadauro		1. Monica Gibbs, 2005-09		1. Onika Anderson, 2008-09	351
		Kyleigh McGuire	6	2. Tesha Smith, 2013-17		2. Monica Gibbs, 2008-09	309
100 POINTS		Idara Udo	4	3. Margaret Martinovich, 1981-			
Aysia Proctor	73	Aysia Proctor	3	4. Angel Singleton, 1993-98		4. Marie Benson, 2018-19	289
Kyleigh McGuire	72	Cheyenne Rowe*	3 (1 at UTSA)	5. Marie Benson, 2016-19	680	5. Cindy Pavell, 1981-82	271
Madison Cockrell	66			6. Tisha Boldt, 1986-91	675	6. Ashleigh Franklin, 2009-10	0 268
Cheyenne Rowe*	63 (35 at UTSA)			7. Starlite Williams, 83-87		7. Tisha Boldt, 1987-88	262
Alexis Parker		Elyssa Coleman		8. Akunna Elonu, 2012-15		8. Marie Benson, 2017-18	249
Idara Udo		Nissa Sam-Grant*	131 (5 at UTSA)	9. Michelle Martin, 1989-93		9. Margaret Martinovich, 198	
Emma Lucio	3			10. Onika Anderson, 2007-09	579	10. Monica Gibbs, 2007-08	246
		100 BLOCKS					
1000 REBOUNDS	500 (000 ·····TO A)	Jordyn Jenkins*	67 (36 at UTSA)	ASSISTS		ASSISTS	SEASON
Hailey Atwood*	533 (228 at UTSA)	Kyra White*	65 (40 at UTSA)	1. Monica Gibbs, 2005-09		1. Monica Gibbs, 2008-09	221
				2. Tammy Rogers, 1987-91		2. Joyce Howard, 1997-98	201
500 REBOUNDS Jordyn Jenkins*	476 (240 at UTSA)	50 BLOCKS	21 (11 of LITEA)	3. Rhonda Hoffman, 1983-87 4. Sharon Wilson, 1985-89		 Monica Gibbs, 2007-08 Tammy Rogers, 1990-91 	195 188
Elyssa Coleman		ildara Udo		5. Joyce Howard, 1996-98		5. Shelley Seale, 1982-83	100
Nissa Sam-Grant*	396 (4 at UTSA)		12	6. Shelley Seale, 1981-83		6. Kyra White, 2022-23	143
Kyra White*	338 (207 at UTSA)			7. Kim Reed, 2001-05		7. Monica Gibbs, 2006-07	139
Maya Linton	· · /	Maya Linton	8	8. Karen Kroen, 1983-87		8. Monica Gibbs, 2005-06	135
Sidney Love		Sidney Love		9. Kim Maxwell, 1981-84		9. Loryn Goodwin, 2016-17	134
Sidney Love	101	Cheyenne Rowe*		10.Karrington Donald, 2017-21		10.Joyce Howard, 1996-97	132
100 REBOUNDS		Aysia Proctor	3				
Sarai Estupiñan*	99 (0 at UTSA)	Kyleigh McGuire	3	STEALS	CAREER	STEALS	SEASON
Kyleigh McGuire		Alexis Parker	2	1. Starlite Williams, 1983-87		1. Loryn Goodwin, 2016-17	94
Cheyenne Rowe*	70 (31 at UTSA)	Siena Guttadauro	1	2. Kamra King, 2011-15		2. Starlite Williams, 1986-87	92
Idara Udo	58			3. Michelle Martin, 1989-93	227	3. Jadyn Pimentel, 2021-22	83
Aysia Proctor	48	* Includes totals from pr	evious schools	4. Sharon Wilson, 1985-89		4. Joyce Howard, 1997-98	79
Alexis Parker	40	•		5. Rhonda Hoffman, 1983-87	222	5. Michelle Martin, 1991-92	76
Siena Guttadauro	40			6. Monica Gibbs, 2005-09	207		76
Madison Cockrell	32			7. Terrie Davis, 2004-08		7. Tammy Rogers, 1990-91	74
Emma Lucio	2	-		8. Tammy Rogers, 1987-91		8. Sharon Wilson, 1988-89	71
				9. Ashley Spaletta, 2011-15		9. Starlite Williams, 1983-84	
250 ASSISTS	000 (100 -+ 1170 4)	-		10. Crystal Chidomere, 2014-18	150	10. Valerie Wells, 1983-84	69
Kyra White* Hailey Atwood*	309 (182 at UTSA)					Amber Prose, 2000-01	69
Sarai Estupiñan*	220 (62 at UTSA) 137 (0 at UTSA)			BLOCKS	CAREER	BLOCKS	SEASON
Sarai Estupinan*	131 (0 at 013A)			1. Elyssa Coleman, 2021-Pres.		1. Alysse Davis, 2010-11	<u>3EASUN</u> 78
100 ASSISTS				2. Whitney Wright, 2009-13		2. Kim Duncan, 1984-85	57
Sidney Love	92	-		3. Alysse Davis, 2008-11	98		57
Jordyn Jenkins*	90 (49 at UTSA)			4. Marie Benson, 2016-19		4. Ryba Pawlaczy, 2008-09	56
Nissa Sam-Grant*	47 (1 at UTSA)			5. Kim Duncan, 1983-85		5. Mantha Emory, 1994-95	50
				6. Starlite Williams, 1983-87		6. Whitney Wright, 2011-12	48
Elyssa Coleman	34					, <u> </u>	
Elyssa Coleman Madison Cockrell	34 32	•		7. Timea Toth, 2016-20	87	7. Timea Toth, 2019-20	44
				7. Timea Toth, 2016-20 8. Mantha Emory, 1993-95		7. Timea Toth, 2019-20 8. Keelah Wilson, 1999-00	44 41
Madison Cockrell	32				81		
Madison Cockrell Siena Guttadauro	32 26			8. Mantha Emory, 1993-95	81 72	8. Keelah Wilson, 1999-00	41 39
Madison Cockrell Siena Guttadauro Alexis Parker	32 26 23 16 9			8. Mantha Emory, 1993-95 9. Tesha Smith, 2013-17	81 72	 Keelah Wilson, 1999-00 Whitney Wright, 2012-13 	41 39
Madison Cockrell Siena Guttadauro Alexis Parker Maya Linton Kyleigh McGuire Aysia Proctor	32 26 23 16			8. Mantha Emory, 1993-95 9. Tesha Smith, 2013-17	81 72	 Keelah Wilson, 1999-00 Whitney Wright, 2012-13 	41 39
Madison Cockrell Siena Guttadauro Alexis Parker Maya Linton Kyleigh McGuire Aysia Proctor Cheyenne Rowe*	32 26 23 16 9			8. Mantha Emory, 1993-95 9. Tesha Smith, 2013-17	81 72	 Keelah Wilson, 1999-00 Whitney Wright, 2012-13 	41 39
Madison Cockrell Siena Guttadauro Alexis Parker Maya Linton Kyleigh McGuire Aysia Proctor	32 26 23 16 9 7			8. Mantha Emory, 1993-95 9. Tesha Smith, 2013-17	81 72	 Keelah Wilson, 1999-00 Whitney Wright, 2012-13 	41 39
Madison Cockrell Siena Guttadauro Alexis Parker Maya Linton Kyleigh McGuire Aysia Proctor Cheyenne Rowe*	32 26 23 16 9 7			8. Mantha Emory, 1993-95 9. Tesha Smith, 2013-17	81 72	 Keelah Wilson, 1999-00 Whitney Wright, 2012-13 	41 39

ELYSSA COLEMAN

Redshirt Junior • Forward • 6-3 • Houston, Texas • Atascocita HS • Texas

Coleman's Career and 2023-24 Game HighsCareer / LastCategory2023-24 / Last23 / December 3, 2023 vs UTEP.Points.23 / December 3, 2023 vs UTEP12, 2x / November 16, 2022 at TCU.Rebounds.9 / November 30, 2023 vs Texas State3 / December 19, 2022Assists.1, 3x / December 14, 2023 vs Houston2, 7x / November 24, 2023 at Sam HoustonSteals.2/ November 24, 2023 at Sam Houston6 / January 21, 2023 at FIU.Blocks4 / November 10, 2023 vs New Mexico State11 / December 3, 2023 vs UTEP......18 / March 8 2022 vs UTEP......18 / March 8 2023 vs UTEP......19, 8x / December 3, 2023 vs UTEP......10, 8x / December 3, 2023 vs UTEP......11 / December 3, 2023 vs UTEP......12 / February 5, 2022 vs North Texas......3 / February 5, 2022 vs North Texas...3 / February 5, 2022 vs North Texas...



Ω

.....


#0 COLEMAN, Elvssa

#0 COLEMAN, E	,,,,,,,,,,,,,,,,,,,,,,,,,,,,,,,,,,,,,,,																			
				Tota	al	3-Point	ters	Free tl	nrows		Rebo	unds	5							
Opponent	Date	GS	MIN	FG-FGA	РСТ	3FG-3FGA	РСТ	FT-FTA	РСТ	OFF	DEF	тот	AVG	PF	Α	то	BLK	STL	PTS	AVG
at Arizona St.	11/06/2023	*	10:23	0-6	.000	0-0	.000	0-0	.000	1	1	2	2.0	5	0	2	1	0	0	0.0
New Mexico St.	11/10/2023	*	26:06	3-9	.333	0-1	.000	1-1	1.000	2	5	7	4.5	2	0	4	4	1	7	3.5
at A&M-Corpus Christi	11/15/2023	*	29:07	7-13	.538	0-0	.000	0-0	.000	1	3	4	4.3	5	0	3	1	1	14	7.0
at UT Arlington	11/18/2023	*	26:04	2-6	.333	0-1	.000	0-0	.000	2	6	8	5.3	2	1	3	2	0	4	6.3
at Texas Tech	11/20/2023	*	27:45	3-8	.375	0-0	.000	0-2	.000	2	6	8	5.8	2	0	4	3	0	6	6.2
at Sam Houston	11/25/2023	*	31:55	8-13	.615	0-0	.000	1-4	.250	3	3	6	5.8	5	0	1	3	2	17	8.0
Texas St.	11/30/2023	*	33:11	4-13	.308	0-0	.000	3-4	.750	2	7	9	6.3	2	1	1	2	0	11	8.4
UTEP	12/03/2023	*	25:01	11-13	.846	1-1	1.000	0-0	.000	2	6	8	6.5	3	0	3	1	0	23	10.3
Houston	12/14/2023	*	28:40	3-6	.500	0-0	.000	0-0	.000	1	6	7	6.6	3	1	0	0	1	6	9.8
Totals		9	238:12	41-87	.471	1-3	.333	5-11	.455	16	43	59	6.6	29	3	21	17	5	88	9.8

2023-24 STATISTICS

Player Averages

Games Played	Minutes/ game	Points/ game	FG Pct	3FG Pct	FT Pct	Rebounds/ game	Assists/ game	Turnovers/ game	Assist/Turnover ratio	Steals/ game	Blocks/ game
9	26.5	9.8	47.1	33.3	45.5	6.6	0.3	2.3	0.1	0.6	1.9



Graduate Student • Guard • 5-8 • Austin, Texas • James Bowie HS • Blinn College Atwood's NCAA Career and 2023-24 Game Highs Career / Last 2023-24 / Last 13 / February 25, 2023 vs FIU Points 2 / November 24, 2023 at Sam Houston 8, 2x / February 17, 2022 vs Southern Miss Rebounds 3 / November 24, 2023 at Sam Houston 5 / February 23, 2023 vs Florida Atlantic Assists 2 / December 14, 2023 vs Houston 3, 2x / February 23, 2023 vs Florida Atlantic Steals N/A 1, 11x / November 24, 2023 at Sam Houston Blocks 1 / November 24, 2023 at Sam Houston 6 / February 25, 2023 vs FIU FG Made N/A 12 / February 25, 2023 vs FIU SPT Made 2 / November 10, 2023 vs New Mexico State 2, 2x / February 25, 2023 vs FIU 3PT Made N/A 2, 11x / November 24, 2023 at Sam Houston FT Made 1, 2x / December 14, 2023 vs Houston 2, 11x / November 24, 2023 at Sam Houston FT Made 2 / November 24, 2023 at Sam Houston 3, 2x / February 25, 2023 vs FIU SPT Attempted 1, 2x / December 14, 2023 vs Houston 2, 11x / November 24, 2023 at Sam Houston FT Attempted 2 / November 24, 2023 a

HAILEY ATWOOD

#1 ATWOOD, Hailey

2023-24 STATISTICS

				Tota	al	3-Pointe	ers	Free t	hrows	F	lebo	unds	;							
Opponent	Date	GS	MIN	FG-FGA	РСТ	3FG-3FGA	РСТ	FT-FTA	РСТ	OFF	DEF	тот	AVG	PF	Α	то	BLK S	STL	PTS	AVG
at Arizona St.	11/06/2023	*	16:39	0-2	.000	0-0	.000	0-0	.000	1	0	1	1.0	2	0	3	0	0	0	0.0
New Mexico St.	11/10/2023	*	19:46	0-2	.000	0-1	.000	0-0	.000	0	1	1	1.0	2	0	2	0	0	0	0.0
at A&M-Corpus Christi	11/15/2023		02:47	0-1	.000	0-0	.000	0-0	.000	0	0	0	0.7	3	0	1	0	0	0	0.0
at UT Arlington	11/18/2023		10:11	0-0	.000	0-0	.000	0-0	.000	0	2	2	1.0	1	1	0	0	0	0	0.0
at Texas Tech	11/20/2023		03:13	0-0	.000	0-0	.000	0-0	.000	0	2	2	1.2	0	0	2	0	0	0	0.0
at Sam Houston	11/25/2023		10:27	0-1	.000	0-0	.000	2-2	1.000	2	1	3	1.5	3	1	1	1	0	2	0.3
Texas St.	11/30/2023		06:02	0-0	.000	0-0	.000	0-0	.000	0	1	1	1.4	1	1	0	0	0	0	0.3
UTEP	12/03/2023	*	18:22	1-2	.500	0-0	.000	0-0	.000	0	1	1	1.4	1	2	2	0	0	2	0.5
Houston	12/14/2023	*	15:24	0-1	.000	0-1	.000	0-0	.000	0	2	2	1.4	0	2	3	0	0	0	0.4
Totals		4	102:51	1-9	.111	0-2	.000	2-2	1.000	3	10	13	1.4	13	7	14	1	0	4	0.4

Player Averages

Games Played	Minutes/ game	Points/ game	FG Pct	3FG Pct	FT Pct	Rebounds/ game	Assists/ game	Turnovers/ game	Assist/Turnover ratio	Steals/ game	Blocks/ game
9	11.4	0.4	11.1	0.0	100.0	1.4	0.8	1.6	0.5	0.0	0.1



#2 PARKER, Alexis

2023-24 STATISTICS

					_															
				Tota	al	3-Pointe	ers	Free t	hrows	F	Rebo	unds								
Opponent	Date	GS	MIN	FG-FGA	РСТ	3FG-3FGA	РСТ	FT-FTA	РСТ	OFF	DEF	тот /	٩VG	PF	Α	то	BLK	STL	PTS	AVG
at Arizona St.	11/06/2023		08:26	1-3	.333	0-1	.000	1-4	.250	0	0	0	0.0	0	0	1	0	0	3	3.0
New Mexico St.	11/10/2023		06:30	0-0	.000	0-0	.000	0-2	.000	0	0	0	0.0	0	0	0	0	0	0	1.5
at A&M-Corpus Christi	11/15/2023	*	19:24	0-3	.000	0-2	.000	0-0	.000	0	2	2	0.7	1	3	2	0	1	0	1.0
at UT Arlington	11/18/2023	*	19:52	1-6	.167	0-2	.000	2-4	.500	1	1	2	1.0	2	2	3	0	2	4	1.8
at Texas Tech	11/20/2023	*	19:01	2-3	.667	0-1	.000	0-0	.000	0	2	2	1.2	1	0	2	0	1	4	2.2
at Sam Houston	11/25/2023		07:47	0-0	.000	0-0	.000	0-2	.000	1	1	2	1.3	0	0	1	1	0	0	1.8
Texas St.	11/30/2023		12:21	0-3	.000	0-1	.000	0-0	.000	1	0	1	1.3	2	0	1	0	0	0	1.6
UTEP	12/03/2023		03:17	0-2	.000	0-0	.000	0-0	.000	2	0	2	1.4	1	0	1	0	0	0	1.4
Houston	12/14/2023		02:57	0-1	.000	0-1	.000	2-2	1.000	0	1	1	1.3	0	0	0	0	0	2	1.4
Totals		3	99:35	4-21	.190	0-8	.000	5-14	.357	5	7	12	1.3	7	5	11	1	4	13	1.4

Player Averages


Games Played	Minutes/ game	Points/ game	FG Pct	3FG Pct	FT Pct	Rebounds/ game	Assists/ game	Turnovers/ game	Assist/Turnover ratio	Steals/ game	Blocks/ game
9	11.1	1.4	19.0	0.0	35.7	1.3	0.6	1.2	0.5	0.4	0.1

UTSA ROADRUNNER WOMEN'S BASKETBALL NOTES • PAGE 18

ALEXIS PARKER Sophomore • Guard • 5-9 • San Antonio, Texas • Brandeis HS

	-	
Parker's (Career and 2023-24 Gai	me Highs
Career / Last	Category	2023-24 / Last
11 / December 19, 2022 at Houston		
5 / February 4, 2023 vs Middle Tennessee	Rebounds	
3, 4x / November 15, 2023 at Texas A&M-Corpus Christi	Assists	3 / November 15, 2023 at Texas A&M-Corpus Christi
3 / December 19, 2022 at Houston		
1, 2x / November 24, 2023 at Sam Houston	Blocks	
4 / December 19, 2022 at Houston		
7 / December 19, 2022 at Houston	FG Attempted	
1, 7x / February 11, 2023 vs UTEP	3PT Made	N/A
4 / February 11, 2023 vs UTEP	3PT Attempted	
2, 12x / December 14, 2023 vs Houston		
4, 2x / November 18, 2023 at UT Arlington	FT Attempted	
31/ December 10, 2022 vs Idaho		
		-

.....



3

.....

Т

EMMA LUCIO

Freshman • Guard • 5-9 • Edinburg, Texas • Robert Vela HS

Lu	icio's Career and 2023-24 Game High	ıs
Career / Last	Category	2023-24 / Last
3 / December 3, 2023 vs UTEP	Points	3 / December 3, 2023 vs UTEP
2 / November 24, 2023 at Sam Houston	Rebounds	2 / November 24, 2023 at Sam Houston
N/A	Assists	N/A
N/A	Steals	N/A
N/A	Blocks	N/A
1 / December 3, 2023 vs UTEP	FG Made	1 / December 3, 2023 vs UTEP
2 / December 3, 2023 vs UTEP	FG Attempted	
1 / December 3, 2023 vs UTEP	3PT Made	1 / December 3, 2023 vs UTEP
2 / December 3, 2023 vs UTEP	3PT Attempted	
N/A	FT Made	N/A
N/A		
11 / November 24, 2023 at Sam Houston	Minutes	11 / November 24, 2023 at Sam Houston

#3 LUCIO, Emma

2023-24 STATISTICS Total 3-Pointers Free throws Rebounds

				100		- 3-POIN	ers	Free u	nows	n	eno	unus					
Opponent	Date	GS	MIN	FG-FGA	РСТ	3FG-3FGA	РСТ	FT-FTA	РСТ	OFF [DEF	TOT AVG	PF A	ТО	BLK	STL F	ידS AVG
at Sam Houston	11/25/2023		11:22	0-1	.000	0-0	.000	0-0	.000	0	2	2 2.0	1 0	1	0	0	0 0.0
UTEP	12/03/2023		05:42	1-2	.500	1-2	.500	0-0	.000	0	0	0 1.0	0 0	1	0	0	3 1.5
Totals		0	17:04	1-3	.333	1-2	.500	0-0	.000	0	2	2 1.0	10	2	0	0	3 1.5

Player Averages

Games	Minutes/	Points/	FG Pct	3FG	FT	Rebounds/	Assists/	Turnovers/	Assist/Turnover	Steals/	Blocks/
Played	game	game		Pct	Pct	game	game	game	ratio	game	game
2	8.5	1.5	33.3	50.0	0.0	1.0	0.0	1.0	0.0	0.0	0.0



4

.....

SIENA GUTTADAURO

Sophomore • Guard • 5-6 • San Jose, California • Archbishop Mitty HS

Guttad	auro's Career and 2023-24 Game H	lighs
Career / Last	Category	2023-24 / Last
12 / December 3, 2023 vs UTEP	Points	
4 / February 11, 2023 vs UTEP	Rebounds	
3, 3x / November 6, 2023 at Arizona State		
1, 9x / February 23 at Florida Atlantic	Steals	N/A
1 / February 2, 2023 vs Western Kentucky	Blocks	N/A
4, 3x / December 3, 2023 vs UTEP	FG Made	
8 / February 11, 2023 vs UTEP	FG Attempted	
4 / December 3, 2023 vs UTEP	3PT Made	
6, 4x /November 30, 2023 vs Texas State	3PT Attempted	
2, 3x March 2, 2023 at Charlotte		
3 2x / February 4, 2023 vs. Middle Tennessee	FT Attempted	
24 / December 10, 2022 vs Idaho		
•••••••••••••••••••••••••••••••••••••••	•••••••••••••••••••••••••••••••••••••••	•••••••••••••••••••••••••••••••••••••••

#4 GUTTADAURO, Siena

2023-24 STATISTICS

				Tota	al	3-Point	ers	Free th	rows		Rebo	unds								
Opponent	Date	GS	MIN	FG-FGA	РСТ	3FG-3FGA	РСТ	FT-FTA	РСТ	OFF	DEF	тот /	٩VG	PF	Α	то	BLK	STL	PTS	AVG
at Arizona St.	11/06/2023		14:01	1-6	.167	1-6	.167	1-2	.500	0	0	0	0.0	2	3	1	0	0	4	4.0
at A&M-Corpus Christi	11/15/2023		13:45	2-4	.500	2-4	.500	0-0	.000	0	0	0	0.0	1	0	1	0	0	6	5.0
at UT Arlington	11/18/2023		10:26	1-5	.200	0-3	.000	0-0	.000	2	0	2	0.7	1	0	0	0	0	2	4.0
at Texas Tech	11/20/2023		08:37	0-2	.000	0-2	.000	0-0	.000	0	0	0	0.5	0	0	2	0	0	0	3.0
at Sam Houston	11/25/2023		02:25	0-0	.000	0-0	.000	0-0	.000	0	1	1	0.6	0	0	1	0	0	0	2.4
Texas St.	11/30/2023		19:01	4-7	.571	3-6	.500	0-0	.000	0	1	1	0.7	0	1	0	0	0	11	3.8
UTEP	12/03/2023		18:35	4-5	.800	4-5	.800	0-0	.000	0	2	2	0.9	0	1	3	0	0	12	5.0
Houston	12/14/2023		13:17	0-2	.000	0-1	.000	0-0	.000	0	2	2	1.0	0	1	3	0	0	0	4.4
Totals		0	100:07	12-31	.387	10-27	.370	1-2	.500	2	6	8	1.0	4	6	11	0	0	35	4.4

Player Averages

Games Played	Minutes/ game	Points/ game	FG Pct	3FG Pct	FT Pct	Rebounds/ game	Assists/ game	Turnovers/ game	Assist/Turnover ratio	Steals/ game	Blocks/ game
8	12.5	4.4	38.7	37.0	50.0	1.0	0.8	1.4	0.5	0.0	0.0



5

.....

#5 COCKRELL, Madison

MADISON COCKRELL

Sophomore • Guard • 5-4 • Dallas, Texas • Bishop Lynch HS

Coc	krell's Career and 2023-24 Game H	ighs
Career / Last	Category	2023-24 / Last
10 / January 19, 2023 at Florida Atlantic	Points	
4, 3x / November 6, 2023 at Arizona State	Rebounds	
3, 2x / January 21, 2023 at FIU	Assists	
2, 4x / November 6, 2023 at Arizona State	Steals	
N/A	Blocks	N/A
4, 2x / January 19, 2023 at Florida Atlantic	FG Made	
8, 2x / January 19, 2023 at Florida Atlantic	FG Attempted	
3 / January 14, 2023 at Charlotte	3PT Made	
4 /December 10, 2022 vs Idaho	3PT Attempted	
3 / November 30, 2022 at Texas State	FT Made	1 / November 6, 2023 at Arizona State
4 / November 30, 2022 at Texas State	FT Attempted	1 / November 6, 2023 at Arizona State
20, 2x / January 21, 2023 at FIU	Minutes	
-		

2023-24 STATISTICS

				Total		3-Pointers		Free throws		I	Rebour	nds				
Opponent	Date	GS	MIN	FG-FGA	РСТ	3FG-3FGA	РСТ	FT-FTA	РСТ	OFF	DEF TO	ΟΤ Ανο	6 PF	і а тс	BLK ST	PTS AVG
at Arizona St.	11/06/2023		07:43	1-4	.250	0-1	.000	1-1	1.000	1	3	4 4.0	0 0	1 1	0 2	3 3.0
New Mexico St.	11/10/2023		03:42	0-1	.000	0-0	.000	0-0	.000	0	0	0 2.0	1	0 1	0 0	0 1.5
at A&M-Corpus Christi	11/15/2023		07:24	0-1	.000	0-0	.000	0-0	.000	1	1	2 2.0	1	0 1	0 0	0 1.0
at UT Arlington	11/18/2023		07:36	1-2	.500	1-1	1.000	0-0	.000	0	1	1 1.8	1	1 1	0 1	3 1.5
Texas St.	11/30/2023		02:06	1-1	1.000	0-0	.000	0-0	.000	0	0	0 1.4	0	0 0	0 0	2 1.6
UTEP	12/03/2023		02:23	1-1	1.000	1-1	1.000	0-0	.000	0	0	0 1.2	0	0 1	0 0	3 1.8
Totals		0	30:54	4-10	.400	2-3	.667	1-1	1.000	2	5	7 1.2	3	25	0 3	11 1.8

Player Averages

	Games Played	Minutes/ game	Points/ game	FG Pct	3FG Pct	FT Pct	Rebounds/ game	Assists/ game	Turnovers/ game	Assist/Turnover ratio	Steals/ game	Blocks/ game
Γ	6	5.1	1.8	40.0	66.7	100.0	1.2	0.3	0.8	0.4	0.5	0.0

Love's Career and 2023-24 Game Highs

SIDNEY LOVE

Sophomore • Guard • 5-8 • Cibolo, Texas. • Steele HS



#11 LOVE, Sidney

2023-24 STATISTICS

	- ,																			
				Tota	al	3-Point	ers	Free t	hrows		Rebo	und	5							
Opponent	Date	GS	MIN	FG-FGA	РСТ	3FG-3FGA	РСТ	FT-FTA	РСТ	OFF	DEF	тот	AVG	PF	Α	то	BLK	STL	PTS	AVG
at Arizona St.	11/06/2023	*	22:47	2-6	.333	0-1	.000	3-4	.750	1	1	2	2.0	2	1	4	0	1	7	7.0
New Mexico St.	11/10/2023	*	36:21	3-11	.273	0-4	.000	1-1	1.000	0	3	3	2.5	2	3	3	0	2	7	7.0
at A&M-Corpus Christi	11/15/2023	*	37:06	3-8	.375	0-2	.000	4-4	1.000	1	3	4	3.0	3	5	4	0	3	10	8.0
at UT Arlington	11/18/2023	*	33:10	6-10	.600	1-2	.500	13-15	.867	0	2	2	2.8	2	2	2	1	0	26	12.5
at Texas Tech	11/20/2023	*	29:20	7-14	.500	1-3	.333	3-3	1.000	1	2	3	2.8	5	1	2	0	2	18	13.6
at Sam Houston	11/25/2023	*	34:01	3-7	.429	1-1	1.000	5-6	.833	1	6	7	3.5	2	1	4	1	3	12	13.3
Texas St.	11/30/2023	*	35:30	5-10	.500	1-4	.250	0-0	.000	0	2	2	3.3	3	3	4	0	1	11	13.0
UTEP	12/03/2023	*	26:00	6-11	.545	1-3	.333	3-4	.750	0	5	5	3.5	1	7	1	0	0	16	13.4
Houston	12/14/2023	*	29:35	5-12	.417	1-2	.500	2-2	1.000	0	3	3	3.4	2	2	2	0	2	13	13.3
Totals		9	283:50	40-89	.449	6-22	.273	34-39	.872	4	27	31	3.4	22	25	26	2	14	120	13.3

Plaver Averages

Games Played	Minutes/ game	Points/ game	FG Pct	3FG Pct	FT Pct	Rebounds/ game	Assists/ game	Turnovers/ game	Assist/Turnover ratio	Steals/ game	Blocks/ game
9	31.5	13.3	44.9	27.3	87.2	3.4	2.8	2.9	1.0	1.6	0.2

Proctors' Career and 2023-24 Game HighsCareer / LastCategory2023-24 / Last19, 2x / December 14, 2023 vs HoustonPoints19, 2x / December 14, 2023 vs Houston8 / November 24, 2023 at Sam HoustonRebounds8 / November 24, 2023 at Sam Houston3 / November 24, 2023 at Sam HoustonAssists3 / November 24, 2023 at Sam Houston1, 3x / November 20, 2023 at Texas TechSteals1, 3x / November 20, 2023 at Texas Tech1, 3x / December 3, 2023 vs UTEPBlocks1, 3x / December 3, 2023 vs UTEP9 / December 14, 2023 vs HoustonFG Made9 / December 14, 2023 vs Houston11 / December 14, 2023 vs HoustonFG Attempted11 / December 14, 2023 vs Houston2 / November 10, 2023 vs New Mexico State3PT Made2 / November 10, 2023 at Texas A&M-Corpus Christi3, 2x / November 14, 2023 vs HoustonFT Made1, 3x / December 14, 2023 vs Houston2, 3x / December 14, 2023 vs HoustonFT Attempted2, 3x / December 14, 2023 vs Houston2, 3x / December 14, 2023 vs HoustonFT Attempted2, 3x / December 14, 2023 vs Houston2, 3x / December 14, 2023 vs HoustonFT Attempted2, 3x / December 14, 2023 vs Houston2, 3x / December 14, 2023 vs HoustonFT Attempted2, 3x / December 14, 2023 vs Houston2, 3x / December 14, 2023 vs HoustonFT Attempted2, 3x / December 14, 2023 vs Houston2, 3x / December 14, 2023 vs HoustonFT Attempted2, 3x / December 14, 2023 vs Houston2, 3y / December 14, 2023 vs Texas StateMinutes29 / November 30, 2023 vs Texas State</table

....

AYSIA PROCTOR

Freshman • Guard • 5-8 • Schertz, Texas • Samuel Clemens HS



12

#12 PROCTOR, Aysia

2023-24 STATISTICS

				Tot	al	3-Pointe	ers	Free th	rows	F	Rebo	unds	5							
Opponent	Date	GS	MIN	FG-FGA	РСТ	3FG-3FGA	РСТ	FT-FTA	РСТ	OFF	DEF	тот	AVG	PF	Α	то	BLK	STL	PTS	AVG
at Arizona St.	11/06/2023		13:43	1-3	.333	0-2	.000	0-0	.000	3	4	7	7.0	0	0	2	0	0	2	2.0
New Mexico St.	11/10/2023		22:19	8-9	.889	2-3	.667	1-2	.500	1	4	5	6.0	1	1	2	0	1	19	10.5
at A&M-Corpus Christi	11/15/2023		26:21	3-9	.333	0-3	.000	1-2	.500	1	4	5	5.7	2	1	3	1	1	7	9.3
at UT Arlington	11/18/2023		03:57	1-1	1.000	0-0	.000	0-0	.000	0	0	0	4.3	1	0	1	0	0	2	7.5
at Texas Tech	11/20/2023		25:19	5-7	.714	0-0	.000	0-0	.000	2	3	5	4.4	3	0	6	0	1	10	8.0
at Sam Houston	11/25/2023	*	26:38	4-7	.571	0-0	.000	0-0	.000	1	7	8	5.0	1	3	4	0	0	8	8.0
Texas St.	11/30/2023	*	29:42	2-10	.200	0-2	.000	0-0	.000	2	5	7	5.3	5	0	1	1	0	4	7.4
UTEP	12/03/2023		19:11	1-4	.250	0-2	.000	0-0	.000	1	5	6	5.4	2	2	1	1	0	2	6.8
Houston	12/14/2023		24:54	9-11	.818	0-1	.000	1-2	.500	2	3	5	5.3	0	0	1	0	0	19	8.1
Totals		2	192:05	34-61	.557	2-13	.154	3-6	.500	13	35	48	5.3	15	7	21	3	3	73	8.1

Player Averages

Games Played	Minutes/ game	Points/ game	FG Pct	3FG Pct	FT Pct	Rebounds/ game	Assists/ game	Turnovers/ game	Assist/Turnover ratio	Steals/ game	Blocks/ game
9	21.3	8.1	55.7	15.4	50.0	5.3	0.8	2.3	0.3	0.3	0.3



13

Junior • Guard • 5-5 • Cedar P	ark, Texas • Cedar Park H	HS • St. Mary's (TX) •Tallahassee CC
Estupinan's NCAA Ca	areer and 2023-24 Game Highs (*	at St. Mary's)
Career / Last	Category	2023-24 / Last
11 / November 20, 2021 vs Lander*	Dointo	NI/A
6 / December 13, 2021 at Angelo State*	Rebounds	N/A
9 / January 8, 2022 at Midwestern State*	Assists	N/A
3 / February 3, 2022 at Texas A&M-International*	Steals	N/A
3 / February 3, 2022 at Texas A&M-International* N/A	Blocks	N/A
4 /November 20, 2021 vs Lander*	FG Made	N/A
9 / November 20, 2021 vs Lander*		
3 /November 20, 2021 vs Lander*		
7 / November 20, 2021 vs Lander*		N/A
4 / January 8, 2022 at Midwestern State*	FT Made	N/A
6 / January 8, 2022 at Midwestern State*		
20 /Febaury 21, 2021 vs West Texas A&M*		

SARAI ESTUPINAN

HAS YET TO APPEAR IN THE 2023-24 SEASON



MAYA LINTON

Sophomore • Forward • 6-0 • Duncanville, Texas • Duncanville HS

	Linton's Career and 2023-24 Game Highs	
Career / Last	Category	2023-24 / Last
15 / November 18, 2023 at UT Arlington	Points	15 / November 18, 2023 at UT Arlington
10 / November 18, 2023 at UT Arlington	Rebounds	10 / November 18, 2023 at UT Arlington
2 / January 25, 2023 at FIU	Assists	1, 3x / November 30, 2023 vs Texas State
3 / February 18, 2023 at UAB	Steals	
2 / March 10, 2023 vs Western Kentucky	Blocks	N/A
6 / November 18, 2023 at UT Arlington	FG Made	
	FG Attempted	
N/A	3PT Made	N/A
1, 4x / November 30, 2023 vs Texas State	3PT Attempted	1, 3x / November 30, 2023 vs Texas State
	FT Made	
8 / November 24, 2023 at Sam Houston	FT Attempted	
26 /November 18, 2023 at UT Arlington	Minutes	
0002.04		

#20 LINTON, Maya

2023-24 STATISTICS

				Tota	al	3-Point	ers	Free th	nrows	F	Rebo	unds	5							
Opponent	Date	GS	MIN	FG-FGA	РСТ	3FG-3FGA	РСТ	FT-FTA	РСТ	OFF	DEF	тот	AVG	PF	Α	то	BLK	STL	PTS	AVG
at Arizona St.	11/06/2023	*	20:22	4-7	.571	0-0	.000	2-2	1.000	1	3	4	4.0	5	0	0	0	3	10	10.0
New Mexico St.	11/10/2023	*	20:49	3-6	.500	0-1	.000	3-3	1.000	5	1	6	5.0	5	0	2	0	1	9	9.5
at A&M-Corpus Christi	11/15/2023		18:35	0-3	.000	0-1	.000	0-0	.000	3	4	7	5.7	3	0	2	0	2	0	6.3
at UT Arlington	11/18/2023	*	26:41	6-11	.545	0-0	.000	3-6	.500	3	7	10	6.8	5	0	1	0	2	15	8.5
at Texas Tech	11/20/2023	*	23:04	0-1	.000	0-0	.000	2-4	.500	4	0	4	6.2	4	1	2	0	2	2	7.2
at Sam Houston	11/25/2023	*	14:23	0-2	.000	0-0	.000	4-8	.500	2	4	6	6.2	2	1	0	0	0	4	6.7
Texas St.	11/30/2023	*	18:35	0-4	.000	0-1	.000	0-0	.000	1	4	5	6.0	2	1	1	0	0	0	5.7
Houston	12/14/2023		16:16	0-1	.000	0-0	.000	0-0	.000	2	2	4	5.8	2	0	0	0	1	0	5.0
Totals		6	158:45	13-35	.371	0-3	.000	14-23	.609	21	25	46	5.8	28	3	8	0	11	40	5.0

Player Averages

Games Played	Minutes/ game	Points/ game	FG Pct	3FG Pct	FT Pct	Rebounds/ game	Assists/ game	Turnovers/ game	Assist/Turnover ratio	Steals/ game	Blocks/ game
8	19.8	5.0	37.1	0.0	60.9	5.8	0.4	1.0	0.4	1.4	0.0



21

CHEYENNE ROWE

Sophomore • Forward • 6-2 • Ajax, Ontario, Canada • Bill Crothers Secondary School • James Madison

Rowe's Career and	d 2023-24 Game Highs (* :	at James Madison)
Career / Last		2023-24 / Last
11 / December 4, 2022 vs UMES*	Points	7 / November 15, 2023 at Texas A&M-Corpus Christi
9 / November 6, 2023 at Arizona State	Rebounds	
1, 6x / December 3, 2023 vs UTEP	Assists	
2, 2x / December 17, 2022 at Hampton*	Blocks	1 / November 20, 2023 at Texas Tech
5, 3x / December 3, 2023 vs UTEP	FG Attempted	
N/A	3PT Made	N/A
N/A	3PT Attempted	N/A
3 / November 15, 2023 at Texas A&M-Corpus Christi	FT Made	3 / November 15, 2023 at Texas A&M-Corpus Christi
4, 3x / November 15, 2023 at Texas A&M-Corpus Christi	FT Attempted	.4, 2x / November 15, 2023 at Texas A&M-Corpus Christi
17, 3x / December 3, 2023 vs UTEP	Minutes	
•••••••••••••••••••••••••••••••••••••••		


#21 ROWE, Cheyenne

2023-24 STATISTICS

				Tot	al	3-Point	ers	Free th	rows	I	Rebo	unds	5							
Opponent	Date	GS	MIN	FG-FGA	РСТ	3FG-3FGA	РСТ	FT-FTA	РСТ	OFF	DEF	тот	AVG	PF	Α	то	BLK	STL	PTS	AVG
at Arizona St.	11/06/2023		17:13	2-4	.500	0-0	.000	2-3	.667	5	4	9	9.0	2	1	0	0	0	6	6.0
New Mexico St.	11/10/2023		07:25	0-0	.000	0-0	.000	1-2	.500	1	0	1	5.0	1	0	0	0	0	1	3.5
at A&M-Corpus Christi	11/15/2023		13:41	2-3	.667	0-0	.000	3-4	.750	4	3	7	5.7	1	0	0	0	0	7	4.7
at UT Arlington	11/18/2023		06:03	0-1	.000	0-0	.000	0-0	.000	0	1	1	4.5	1	1	1	0	0	0	3.5
at Texas Tech	11/20/2023		09:30	1-1	1.000	0-0	.000	0-2	.000	1	0	1	3.8	1	1	0	1	0	2	3.2
at Sam Houston	11/25/2023		03:44	0-0	.000	0-0	.000	1-2	.500	0	1	1	3.3	1	0	0	0	0	1	2.8
Texas St.	11/30/2023		14:11	2-5	.400	0-0	.000	0-0	.000	4	3	7	3.9	1	0	1	0	1	4	3.0
UTEP	12/03/2023		17:32	2-5	.400	0-0	.000	0-0	.000	1	3	4	3.9	0	1	1	1	0	4	3.1
Houston	12/14/2023		08:02	0-0	.000	0-0	.000	0-0	.000	0	0	0	3.4	0	0	0	0	0	0	2.8
Totals		0	97:21	9-19	.474	0-0	.000	7-13	.538	16	15	31	3.4	8	4	3	2	1	25	2.8

Player Averages

Games Played	Minutes/ game	Points/ game	FG Pct	3FG Pct	FT Pct	Rebounds/ game	Assists/ game	Turnovers/ game	Assist/Turnover ratio	Steals/ game	Blocks/ game
9	10.8	2.8	47.4	0.0	53.8	3.4	0.4	0.3	1.3	0.1	0.2



22

White's Career and 2023-24 Game Highs Category 2023-24 / Last 22 / January 25, 2023 at FIU Points 18 / November 15, 2023 at Texas A&M-Corpus Christinal 13 / January 4, 2023 at Middle Tennessee Rebounds 8, 3x / December 14, 2023 vs Houston 9, 2x / February 2, 2023 at Western Kentucky Assists 7 / December 3, 2023 vs UTEP 5 / March 9, 2023 vs Rice Steals 3 / November 10, 2023 vs New Mexico State 4 / November 30, 2023 vs Texas State Blocks 4 / November 30, 2023 vs Texas State 10 / January 25, 2023 at FIU FG Made 6 / December 14, 2023 vs Houston 19 / December 14, 2023 vs Houston FG Attempted 19 / December 14, 2023 vs Houston

#22 WITHE, KYI	a																			
				Tota	al	3-Point	ers	Free th	nrows		Rebo	und	s							
Opponent	Date	GS	MIN	FG-FGA	РСТ	3FG-3FGA	РСТ	FT-FTA	РСТ	OFF	DEF	тот	AVG	PF	Α	то	BLK	STL	PTS	AVG
at Arizona St.	11/06/2023	*	36:41	3-9	.333	1-2	.500	1-2	.500	0	2	2	2.0	2	4	3	3	1	8	8.0
New Mexico St.	11/10/2023	*	32:48	4-17	.235	2-8	.250	3-6	.500	2	6	8	5.0	1	3	2	0	3	13	10.5
at A&M-Corpus Christi	11/15/2023	*	42:41	5-13	.385	3-6	.500	5-6	.833	3	3	6	5.3	1	5	1	1	1	18	13.0
at UT Arlington	11/18/2023	*	34:57	2-6	.333	0-1	.000	1-2	.500	1	5	6	5.5	2	6	2	0	0	5	11.0
at Texas Tech	11/20/2023	*	34:49	4-11	.364	3-5	.600	2-2	1.000	0	8	8	6.0	3	3	6	1	0	13	11.4
at Sam Houston	11/25/2023	*	36:04	5-16	.313	1-3	.333	3-3	1.000	0	3	3	5.5	2	1	6	1	2	14	11.8
Texas St.	11/30/2023	*	36:53	3-9	.333	0-3	.000	1-4	.250	0	3	3	5.1	3	5	3	4	0	7	11.1
UTEP	12/03/2023	*	26:30	4-10	.400	0-4	.000	4-5	.800	0	3	3	4.9	1	7	3	0	1	12	11.3
Houston	12/14/2023	*	35:07	6-19	.316	4-8	.500	1-2	.500	0	8	8	5.2	2	5	6	3	0	17	11.9
Totals		9	316:30	36-110	.327	14-40	.350	21-32	.656	6	41	47	5.2	17	39	32	13	8	107	11.9

Player Averages

Games Played	Minutes/ game	Points/ game	FG Pct	3FG Pct	FT Pct	Rebounds/ game	Assists/ game	Turnovers/ game	Assist/Turnover ratio	Steals/ game	Blocks/ game
9	35.2	11.9	32.7	35.0	65.6	5.2	4.3	3.6	1.2	0.9	1.4

UTSA ROADRUNNER WOMEN'S BASKETBALL NOTES • PAGE 27

Senior • Guard • 5-9 • Converse, Texas • Judson HS • Southern California

KYRA WHITE

.....



23

......

KYLEIGH MCGUIRE

Senior • Forward • 5-11 • Houston, Texas • Atascocita HS

M	cGuire's Career and 2023-24 Game Highs	;
Career / Last	Category	2023-24 / Last
12 / February 6, 2021 vs FIU	Points	
13 / February 6, 2021 vs FIU	Rebounds	
1. 8x / December 3. 2023 vs UTEP	Assists	
1, 6x / March 2, 2023 at Charlotte	Steals	N/A
🔰 1. 3x / January 19. 2023 vs Florida Atlantic	Blocks	N/A
4 / February 6, 2021 vs FIU	FG Made	
8 / February 6, 2021 vs FIU	FG Attempted	
N/A	3PT Made	N/A
N/A		N/A
5 / November 30, 2020	FT Made	
8 / February 6, 2021 vs FIU	FT Attempted	
45 /February 6, 2021 vs FIU	Minutes	
-		

#23 MCGUIRE, Kyleigh

2023-24 STATISTICS

						3-Point	ers	Free t	hrows		Rebo	ound	5					
Opponent	Date	GS	MIN	FG-FGA	РСТ	3FG-3FGA	РСТ	FT-FTA	РСТ	OFF	DEF	тот	AVG	PF	А ТО	BLK	STL	PTS AVG
at Arizona St.	11/06/2023		07:25	1-1	1.000	0-0	.000	0-0	.000	0	1	1	1.0	1	1 1	0	0	2 2.0
UTEP	12/03/2023		07:38	1-1	1.000	0-0	.000	2-2	1.000	1	3	4	2.5	1	1 1	0	0	4 3.0
Totals		0	15:03	2-2	1.000	0-0	.000	2-2	1.000	1	4	5	2.5	2	22	0	0	6 3.0

Player Averages

Games Played	Minutes/ game	Points/ game	FG Pct	3FG Pct	FT Pct	Rebounds/ game	Assists/ game	Turnovers/ game	Assist/Turnover ratio	Steals/ game	Blocks/ game
2	7.5	3.0	100.0	0.0	100.0	2.5	1.0	1.0	1.0	0.0	0.0



	Freshman • Forward	• 6-1 • Plano, Texas • Plano East HS
	Udo's Career and 2023-24 Game Highs	
Career / Last	Category	2023-24 / Last
10 / November 6, 2023 at Arizona State	Points	
11 / November 10, 2023 vs New Mexico State	Rebounds	11 / November 10, 2023 vs New Mexico State
1, 4x / December 14, 2023 vs Houston	Assists	
1, 4x / November 24, 2023 at Sam Houston	Steals	
4 / November 30, 2023 vs Texas State	Blocks	
4, 2x / November 18, 2023 at UT Arlington		
9, 2x / December 14, 2023 vs Houston		
N/A		
N/A		N/A
3 / November 30, 2023 vs Texas State	FT Made	
6 / November 6, 2023 at Arizona State	FT Attempted	
25 / December 14, 2023 vs Houston		

IDARA UDO

#25 UDO, Idara

2023-24 STATISTICS

					al	3-Point	ers	Free t	hrows		Rebo	und	s							
Opponent	Date	GS	MIN	FG-FGA	РСТ	3FG-3FGA	РСТ	FT-FTA	РСТ	OFF	DEF	тот	AVG	PF	Α	то	BLK	STL	PTS	AVG
at Arizona St.	11/06/2023		23:19	4-7	.571	0-0	.000	2-6	.333	4	5	9	9.0	4	0	2	2	1	10	10.0
New Mexico St.	11/10/2023		24:14	1-3	.333	0-0	.000	0-2	.000	4	7	11	10.0	1	1	0	2	1	2	6.0
at A&M-Corpus Christi	11/15/2023	*	11:00	1-5	.200	0-0	.000	0-2	.000	2	4	6	8.7	5	1	2	1	0	2	4.7
at UT Arlington	11/18/2023		21:03	4-9	.444	0-0	.000	1-2	.500	4	3	7	8.3	2	1	3	0	1	9	5.8
at Texas Tech	11/20/2023		14:45	1-4	.250	0-0	.000	1-1	1.000	2	2	4	7.4	5	0	4	2	0	3	5.2
at Sam Houston	11/25/2023		19:26	2-4	.500	0-0	.000	1-2	.500	3	2	5	7.0	2	0	1	1	1	5	5.2
Texas St.	11/30/2023		17:29	2-5	.400	0-0	.000	3-4	.750	1	5	6	6.9	1	0	0	4	0	7	5.4
UTEP	12/03/2023	*	15:32	1-1	1.000	0-0	.000	3-4	.750	1	1	2	6.3	2	0	0	0	0	5	5.4
Houston	12/14/2023	*	25:48	3-9	.333	0-0	.000	1-2	.500	7	1	8	6.4	3	1	1	0	0	7	5.6
Totals		3	172:35	19-47	.404	0-0	.000	12-25	.480	28	30	58	6.4	25	4	13	12	4	50	5.6

Player Averages

Games Played	Minutes/ game	Points/ game	FG Pct	3FG Pct	FT Pct	Rebounds/ game	Assists/ game	Turnovers/ game	Assist/Turnover ratio	Steals/ game	Blocks/ game
9	19.2	5.6	40.4	0.0	48.0	6.4	0.4	1.4	0.3	0.4	1.3



Senior • Center • 6-4 • Toronto, O	ntario Canada • Wheeler HS • A	rkansas-Pine Bluff • Panola College
Sam-Grant's NCAA	Career and 2023-24 Game Highs (* at Ark	ansas-Pine Bluff)
Career / Last	Category	2023-24 / Last
10 / November 21, 2019 at Illinois*	Points	4 / December 3, 2023 vs UTEP
12 / January 27. 2020 at Texas Southern*	Rebounds	
3 / February 23, 2021 at Prairie View A&M*	Assists	1/ December 3, 2023 vs UTEP
2 / December 17, 2020 vs New Mexico*	Steals	N/A
8 /January 11, 2021 vs Alabama A&M* 4 / November 21, 2019 at Illinois*	Blocks	3 / December 3, 2023 vs UTEP
4 / November 21, 2019 at Illinois*	FG Made	2 / December 3, 2023 vs UTEP
7 / November 29, 2019 at Iowa State*	FG Attempted	3 / December 3, 2023 vs UTEP
1, 2x / December 21, 202 at Arkansas*		N/A
2 / December 20, 2019 at Texas Tech*	3PT Attempted	N/A
4 /January 25, 2020 at Prairie View A&M*	FT Made	N/A
5 / December 29, 2020 at Oklahoma*	FT Attempted	N/A
28 / December 29, 2020 at Oklahoma*		

NISSA SAM-GRANT

#30 SAM-GRANT, Nissa

2023-24 STATISTICS

						3-Pointe	ers	Free th	rows	I	Rebo	unds	5					
Opponent	Date	GS	MIN	FG-FGA	РСТ	3FG-3FGA	РСТ	FT-FTA	РСТ	OFF	DEF	тот	AVG	PF	АТ	TO BL	.K STL	PTS AVG
at Arizona St.	11/06/2023		01:18	0-0	.000	0-0	.000	0-0	.000	0	0	0	0.0	0	0	0	0 0	0.0
at A&M-Corpus Christi	11/15/2023		03:09	1-1	1.000	0-0	.000	0-0	.000	0	1	1	0.5	2	0	0	1 0	2 1.0
at Texas Tech	11/20/2023		04:37	0-0	.000	0-0	.000	0-0	.000	0	0	0	0.3	0	0	0	0 0	0 0.7
at Sam Houston	11/25/2023		01:47	0-0	.000	0-0	.000	0-0	.000	0	0	0	0.3	0	0	1	1 0	0 0.5
UTEP	12/03/2023		14:17	2-3	.667	0-0	.000	0-0	.000	0	3	3	0.8	1	1	0	30	4 1.2
Totals		0	25:08	3-4	.750	0-0	.000	0-0	.000	0	4	4	0.8	3	1	1	50	6 1.2

Player Averages

Games	Minutes/	Points/	FG Pct	3FG	FT	Rebounds/	Assists/	Turnovers/	Assist/Turnover	Steals/	Blocks/
Played	game	game		Pct	Pct	game	game	game	ratio	game	game
5	5.0	1.2	75.0	0.0	0.0	0.8	0.2	0.2	1.0	0.0	1.0



	Senior • Forward • 6-0 • Kent, Washington • Kentridge HS • Southern California										
	Jenkins' Career and 2023-24 Game Highs (* at USC)										
	Career / Last	Category	2023-24 / Last								
	40 / February 20, 2023 at North Texas	Points	N/A								
	16 / January 4, 2023 vs Middle Tennessee	Rebounds	N/A								
	16 / January 4, 2023 vs Middle Tennessee 5 /January 16, 2022 vs Washington*	Assists	N/A								
	4 / November 26, 2022 vs St. John's	Steals	N/A								
	4 / November 30, 2022 at Texas State 15 / January 11, 2023 vs UTEP	Blocks	N/A								
-	15 / January 11, 2023 vs UTEP	FG Made	N/A								
	22 /January 11, 2023 vs UTEP	FG Attempted	N/A								
	3, 4x / February 20, 2023 at North Texas										
	6 / March 8. 2023 vs Florida Atlantic		N/A								
	13 / February 20, 2023 at North Texas	FT Made	N/A								
	16 / February 20, 2023 at North Texas	FT Attempted	N/A								
	39 /February 20, 2023 at North Texas	Minutes	N/A								

JORDYN JENKINS

HAS YET TO APPEAR IN THE 2023-24 SEASON

2023-24 ROADRUNNER WOMEN'S BASKETBALL STATS

UTSA PL

PLAYER SEASON / CAREER STATISTICS



Summary																				
		Season Statistics										Career Statistics								
Player	GP-GS	MIN/G	FG%	3FG%	FT%	R/G	A/G	STL	BLK	PTS/G	GP-GS	MIN/G	FG%	3FG%	FT%	R/G	A/G	STL	BLK	PTS/G
ATWOOD, Hailey	9-4	11.4	.111	.000	1.000	1.4	0.8	0	1	0.4	67-36	20.5	.320	.159	.609	3.4	0.9	27	11	3.3
COCKRELL, Madison	6-0	5.1	.400	.667	1.000	1.2	0.3	3	0	1.8	23-2	9.7	.371	.360	.647	1.4	0.7	13	0	2.9
COLEMAN, Elyssa	9-9	26.5	.471	.333	.455	6.6	0.3	5	17	9.8	71-57	24.3	.429	.205	.651	5.9	0.5	34	112	8.8
GUTTADAURO, Siena	8-0	12.5	.387	.370	.500	1.0	0.8	0	0	4.4	36-3	12.1	.302	.302	.583	1.1	0.7	9	1	2.9
LINTON, Maya	8-6	19.8	.371	.000	.609	5.8	0.4	11	0	5.0	39-7	16.2	.394	.000	.636	4.0	0.4	24	8	2.7
LOVE, Sidney	9-9	31.5	.449	.273	.872	3.4	2.8	14	2	13.3	38-33	29.4	.431	.330	.833	3.6	2.4	51	6	10.8
LUCIO, Emma	2-0	8.5	.333	.500	.000	1.0	0.0	0	0	1.5	2-0	8.5	.333	.500	.000	1.0	0.0	0	0	1.5
MCGUIRE, Kyleigh	2-0	7.5	1.000	.000	1.000	2.5	1.0	0	0	3.0	44-7	9.6	.390	.000	.578	2.0	0.2	6	3	1.6
PARKER, Alexis	9-3	11.1	.190	.000	.357	1.3	0.6	4	1	1.4	33-4	12.2	.324	.206	.357	1.2	0.7	15	2	1.9
PROCTOR, Aysia	9-2	21.3	.557	.154	.500	5.3	0.8	3	3	8.1	9-2	21.3	.557	.154	.500	5.3	0.8	3	3	8.1
ROWE, Cheyenne	9-0	10.8	.474	.000	.538	3.4	0.4	1	2	2.8	25-0	9.6	.585	.000	.556	2.8	0.2	3	6	2.5
SAM-GRANT, Nissa	5-0	5.0	.750	.000	.000	0.8	0.2	0	5	1.2	5-0	5.0	.750	.000	.000	0.8	0.2	0	5	1.2
UDO, Idara	9-3	19.2	.404	.000	.480	6.4	0.4	4	12	5.6	9-3	19.2	.404	.000	.480	6.4	0.4	4	12	5.6
WHITE, Kyra	9-9	35.2	.327	.350	.656	5.2	4.3	8	13	11.9	118-63	23.1	.354	.287	.670	2.9	2.6	91	65	4.2

Scoring

		Season Statistics									Career Statistics							
Player	FG-FGA	FG%	3FG-3FGA	3FG%	FT-FTA	FT%	PTS	PTS/G	FG-FGA	FG%	3FG-3FGA	3FG%	FT-FTA	FT%	PTS	PTS/G		
ATWOOD, Hailey	1-9	.111	0-2	.000	2-2	1.000	4	0.4	91-284	.320	13-82	.159	28-46	.609	223	3.3		
COCKRELL, Madison	4-10	.400	2-3	.667	1-1	1.000	11	1.8	23-62	.371	9-25	.360	11-17	.647	66	2.9		
COLEMAN, Elyssa	41-87	.471	1-3	.333	5-11	.455	88	9.8	261-609	.429	8-39	.205	95-146	.651	625	8.8		
GUTTADAURO, Siena	12-31	.387	10-27	.370	1-2	.500	35	4.4	35-116	.302	29-96	.302	7-12	.583	106	2.9		
LINTON, Maya	13-35	.371	0-3	.000	14-23	.609	40	5.0	39-99	.394	0-4	.000	28-44	.636	106	2.7		
LOVE, Sidney	40-89	.449	6-22	.273	34-39	.872	120	13.3	148-343	.431	35-106	.330	80-96	.833	411	10.8		
LUCIO, Emma	1-3	.333	1-2	.500	0-0	.000	3	1.5	1-3	.333	1-2	.500	0-0	.000	3	1.5		
MCGUIRE, Kyleigh	2-2	1.000	0-0	.000	2-2	1.000	6	3.0	23-59	.390	0-0	.000	26-45	.578	72	1.6		
PARKER, Alexis	4-21	.190	0-8	.000	5-14	.357	13	1.4	23-71	.324	7-34	.206	10-28	.357	63	1.9		
PROCTOR, Aysia	34-61	.557	2-13	.154	3-6	.500	73	8.1	34-61	.557	2-13	.154	3-6	.500	73	8.1		
ROWE, Cheyenne	9-19	.474	0-0	.000	7-13	.538	25	2.8	24-41	.585	0-0	.000	15-27	.556	63	2.5		
SAM-GRANT, Nissa	3-4	.750	0-0	.000	0-0	.000	6	1.2	3-4	.750	0-0	.000	0-0	.000	6	1.2		
UDO, Idara	19-47	.404	0-0	.000	12-25	.480	50	5.6	19-47	.404	0-0	.000	12-25	.480	50	5.6		
WHITE, Kyra	36-110	.327	14-40	.350	21-32	.656	107	11.9	188-531	.354	51-178	.287	67-100	.670	494	4.2		

Totals																
			S	eason S	tatistic	S			Career Statistics							
Player	O-REB	D-REB	TOTAL	PF	FO	Α	то	A/TO	O-REB	D-REB	TOTAL	PF	FO	Α	то	A/TO
ATWOOD, Hailey	3	10	13	13	0	7	14	0.5	86	142	228	120	0	62	105	0.6
COCKRELL, Madison	2	5	7	3	0	2	5	0.4	9	23	32	27	1	17	25	0.7
COLEMAN, Elyssa	16	43	59	29	3	3	21	0.1	165	252	417	210	11	34	134	0.3
GUTTADAURO, Siena	2	6	8	4	0	6	11	0.5	11	29	40	15	0	26	30	0.9
LINTON, Maya	21	25	46	28	3	3	8	0.4	71	85	156	113	4	16	45	0.4
LOVE, Sidney	4	27	31	22	1	25	26	1.0	35	102	137	99	1	92	107	0.9
LUCIO, Emma	0	2	2	1	0	0	2	0.0	0	2	2	1	0	0	2	0.0
MCGUIRE, Kyleigh	1	4	5	2	0	2	2	1.0	39	51	90	76	3	9	25	0.4
PARKER, Alexis	5	7	12	7	0	5	11	0.5	13	27	40	36	0	23	27	0.9
PROCTOR, Aysia	13	35	48	15	1	7	21	0.3	13	35	48	15	1	7	21	0.3
ROWE, Cheyenne	16	15	31	8	0	4	3	1.3	39	31	70	32	1	6	11	0.5
SAM-GRANT, Nissa	0	4	4	3	0	1	1	1.0	0	4	4	3	0	1	1	1.0
UDO, Idara	28	30	58	25	2	4	13	0.3	28	30	58	25	2	4	13	0.3
WHITE, Kyra	6	41	47	17	0	39	32	1.2	46	292	338	190	3	309	246	1.3

UTSA

TEAM AND OPPONENTS STATISTICS

UTSA

	UTSA	OPP
Scoring	581	566
Points per game	64.6	62.9
Scoring margin	+1.7	-
Field goals-att	219-528	193-549
Field goal pct	.415	.352
3 point fg-att	36-123	49-180
3-point FG pct	.293	.272
3-pt FG made per game	4.0	5.4
Free throws-att	107-170	131-204
Free throw pct	.629	.642
F-Throws made per game	11.9	14.6
Rebounds	414	304
Rebounds per game	46.0	33.8
Rebounding margin	+12.2	-
Assists	108	104
Assists per game	12.0	11.6
Turnovers	179	114
Turnovers per game	19.9	12.7
Turnover margin	-7.2	-
Assist/turnover ratio	0.6	0.9
Steals	53	90
Steals per game	5.9	10.0
Blocks	56	23
Blocks per game	6.2	2.6
Winning streak	0	-
Home win streak	0	-
Attendance	4042	6822
Home games-Avg/Game	4-1011	5-1364
Neutral site-Avg/Game	-	0-0

Score by Periods

Team	1st	2nd	3rd	4th	ОТ	тот
UTSA	124	123	149	167	18	581
Opponents	150	164	111	122	19	566

2023-24 ROADRUNNER WOMEN'S BASKETBALL STATS

UTSA

INDIVIDUAL GAME HIGHS



POINTS	26		Sidney Love at UT Arlington (11/18/2023)
	23		Elyssa Coleman vs UTEP (12/03/2023)
	19		Aysia Proctor vs Houston (12/14/2023)
	19		Aysia Proctor vs New Mexico St. (11/10/2023)
	18		Sidney Love at Texas Tech (11/20/2023)
	18		Kyra White at A&M-Corpus Christi (11/15/2023)
FIELD GOALS MADE	11		Elyssa Coleman vs UTEP (12/03/2023)
	9		Aysia Proctor vs Houston (12/14/2023)
FIELD GOAL ATTEMPTS	19		Kyra White vs Houston (12/14/2023)
	17	(2.2)	Kyra White vs New Mexico St. (11/10/2023)
FIELD GOAL PERCENTAGE (min 5 made)	.889	(8-9)	Aysia Proctor vs New Mexico St. (11/10/2023)
	.846	(11-13)	Elyssa Coleman vs UTEP (12/03/2023)
3 PT FG MADE	4		Kyra White vs Houston (12/14/2023)
	4		Siena Guttadauro vs UTEP (12/03/2023)
3 PT FG ATTEMPTS	8		Kyra White vs Houston (12/14/2023)
	8		Kyra White vs New Mexico St. (11/10/2023)
3 PT FG PERCENTAGE (min 2 made)	.800	(4-5)	Siena Guttadauro vs UTEP (12/03/2023)
	.667	(2-3)	Aysia Proctor vs New Mexico St. (11/10/2023)
FREE THROWS MADE	13		Sidney Love at UT Arlington (11/18/2023)
	5		Sidney Love at Sam Houston (11/25/2023)
	5		Kyra White at A&M-Corpus Christi (11/15/2023)
FREE THROW ATTEMPTS	15		Sidney Love at UT Arlington (11/18/2023)
	8		Maya Linton at Sam Houston (11/25/2023)
FREE THROW PERCENTAGE (min 3 made)	1.000	(4-4)	Sidney Love at A&M-Corpus Christi (11/15/2023)
	1.000	(3-3)	Kyra White at Sam Houston (11/25/2023)
	1.000	(3-3)	Sidney Love at Texas Tech (11/20/2023)
	1.000	(3-3)	Maya Linton vs New Mexico St. (11/10/2023)
REBOUNDS	11		Idara Udo vs New Mexico St. (11/10/2023)
	10		Maya Linton at UT Arlington (11/18/2023)
ASSISTS	7		Kyra White vs UTEP (12/03/2023)
	7		Sidney Love vs UTEP (12/03/2023)
STEALS	3		Sidney Love at Sam Houston (11/25/2023)
	3		Sidney Love at A&M-Corpus Christi (11/15/2023)
	3		Kyra White vs New Mexico St. (11/10/2023)
	3		Maya Linton at Arizona St. (11/06/2023)
BLOCKED SHOTS	4		Kyra White vs Texas St. (11/30/2023)
	4		Idara Udo vs Texas St. (11/30/2023)
	4		Elyssa Coleman vs New Mexico St. (11/10/2023)
TURNOVERS	6		Kyra White vs Houston (12/14/2023)
	6		Kyra White at Sam Houston (11/25/2023)
	6		Kyra White at Texas Tech (11/20/2023)
	6		Aysia Proctor at Texas Tech (11/20/2023)
FOULS	5		Aysia Proctor vs Texas St. (11/30/2023)
	5		Elyssa Coleman at Sam Houston (11/25/2023)
	5		Idara Udo at Texas Tech (11/20/2023)
	5		Sidney Love at Texas Tech (11/20/2023)
	5		Maya Linton at UT Arlington (11/18/2023)
	5		Elyssa Coleman at A&M-Corpus Christi (11/15/2023)
	5		Idara Udo at A&M-Corpus Christi (11/15/2023)
	5		Maya Linton vs New Mexico St. (11/10/2023)
	5		Elyssa Coleman at Arizona St. (11/06/2023)
	5		Maya Linton at Arizona St. (11/06/2023)

UTSA

OPPONENTS INDIVIDUAL GAME HIGHS

UTSA

##	Player	G	Pts	Pts/G
11	Love, Sidney	9	120	13.3
22	White, Kyra	9	107	11.9
0	Coleman, Elyssa	9	88	9.8
12	Proctor, Aysia	9	73	8.1
25	Udo, Idara	9	50	5.6
20	Linton, Maya	8	40	5.0
4	Guttadauro, Siena	8	35	4.4
21	Rowe, Cheyenne	9	25	2.8
2	Parker, Alexis	9	13	1.4
5	Cockrell, Madison	6	11	1.8
23	McGuire, Kyleigh	2	6	3.0
30	Sam-Grant, Nissa	5	6	1.2
1	Atwood, Hailey	9	4	0.4
3	Lucio, Emma	2	3	1.5

Field Goal Percentage

##	Player	FG	Att	Pct
23	McGuire, Kyleigh	2	2	1.000
30	Sam-Grant, Nissa	3	4	.750
12	Proctor, Aysia	34	61	.557
21	Rowe, Cheyenne	9	19	.474
0	Coleman, Elyssa	41	87	.471
11	Love, Sidney	40	89	.449
25	Udo, Idara	19	47	.404
5	Cockrell, Madison	4	10	.400
4	Guttadauro, Siena	12	31	.387
20	Linton, Maya	13	35	.371
3	Lucio, Emma	1	3	.333
22	White, Kyra	36	110	.327
2	Parker, Alexis	4	21	.190
1	Atwood, Hailey	1	9	.111

##	Player	G	Pts	Pts/G
11	Love, Sidney	9	120	13.3
22	White, Kyra	9	107	11.9
0	Coleman, Elyssa	9	88	9.8
12	Proctor, Aysia	9	73	8.1
25	Udo, Idara	9	50	5.6
20	Linton, Maya	8	40	5.0
4	Guttadauro, Siena	8	35	4.4
23	McGuire, Kyleigh	2	6	3.0
21	Rowe, Cheyenne	9	25	2.8
5	Cockrell, Madison	6	11	1.8
3	Lucio, Emma	2	3	1.5
2	Parker, Alexis	9	13	1.4
30	Sam-Grant, Nissa	5	6	1.2
1	Atwood, Hailey	9	4	0.4

Field Goal Attempts

##	Player	G	Att	Att/G
22	White, Kyra	9	110	12.2
11	Love, Sidney	9	89	9.9
0	Coleman, Elyssa	9	87	9.7
12	Proctor, Aysia	9	61	6.8
25	Udo, Idara	9	47	5.2

Field Goals Made

##	Player	G	Made	Made/G
0	Coleman, Elyssa	9	41	4.6
11	Love, Sidney	9	40	4.4
22	White, Kyra	9	36	4.0
12	Proctor, Aysia	9	34	3.8
25	Udo, Idara	9	19	2.1

2023-24 ROADRUNNER WOMEN'S BASKETBALL STATS

UTSA

STATISTICAL LEADERS

Pct

.667

.500

UTSA

3-Pc	3-Point FG Percentage								
##	Player	3FG	Att						
5	Cockrell, Madison	2	3						
3	Lucio, Emma	1	2						
4	Guttadauro, Siena	10	27						

4	Guttadauro, Siena	10	27	.370
22	White, Kyra	14	40	.350
0	Coleman, Elyssa	1	3	.333
11	Love, Sidney	6	22	.273
12	Proctor, Aysia	2	13	.154

3-Point FG Attempts

##	Player	G	Att	Att/G
22	White, Kyra	9	40	4.4
4	Guttadauro, Siena	8	27	3.4
11	Love, Sidney	9	22	2.4
12	Proctor, Aysia	9	13	1.4
2	Parker, Alexis	9	8	0.9

3-Point FG Made

##	Player	G	Made	Made/G
22	White, Kyra	9	14	1.6
4	Guttadauro, Siena	8	10	1.3
11	Love, Sidney	9	6	0.7
12	Proctor, Aysia	9	2	0.2
5	Cockrell, Madison	6	2	0.3

Free Throw Percentage

##	Player	Made	Att	Pct
23	McGuire, Kyleigh	2	2	1.000
5	Cockrell, Madison	1	1	1.000
1	Atwood, Hailey	2	2	1.000
11	Love, Sidney	34	39	.872
22	White, Kyra	21	32	.656
20	Linton, Maya	14	23	.609
21	Rowe, Cheyenne	7	13	.538
12	Proctor, Aysia	3	6	.500
4	Guttadauro, Siena	1	2	.500
25	Udo, Idara	12	25	.480
0	Coleman, Elyssa	5	11	.455
2	Parker, Alexis	5	14	.357

Rebounds

##	Player	G	Reb	Reb/G
0	Coleman, Elyssa	9	59	6.6
25	Udo, Idara	9	58	6.4
12	Proctor, Aysia	9	48	5.3
22	White, Kyra	9	47	5.2
20	Linton, Maya	8	46	5.8

Rebounds Average

##	Player	G	Reb	Reb/G
0	Coleman, Elyssa	9	59	6.6
25	Udo, Idara	9	58	6.4
20	Linton, Maya	8	46	5.8
12	Proctor, Aysia	9	48	5.3
22	White, Kyra	9	47	5.2

Free Throw Attempts

##	Player	G	Att	Att/G
11	Love, Sidney	9	39	4.3
22	White, Kyra	9	32	3.6
25	Udo, Idara	9	25	2.8
20	Linton, Maya	8	23	2.9
2	Parker, Alexis	9	14	1.6

Free Throws Made

##	Player	G	Made	Made/G
11	Love, Sidney	9	34	3.8
22	White, Kyra	9	21	2.3
20	Linton, Maya	8	14	1.8
25	Udo, Idara	9	12	1.3
21	Rowe, Cheyenne	9	7	0.8

Assists						
##	Player	G	Ast	Ast/G		
22	White, Kyra	9	39	4.3		
11	Love, Sidney	9	25	2.8		
12	Proctor, Aysia	9	7	0.8		
1	Atwood, Hailey	9	7	0.8		
4	Guttadauro, Siena	8	6	0.8		

Steals						
##	Player	G	Stl	Stl/G		
11	Love, Sidney	9	14	1.6		
20	Linton, Maya	8	11	1.4		
22	White, Kyra	9	8	0.9		
0	Coleman, Elyssa	9	5	0.6		
25	Udo, Idara	9	4	0.4		

UTSA

STATISTICAL LEADERS CONT.

UTSA

Offensive Rebounds

##	Player	G	OReb	OReb/G
25	Udo, Idara	9	28	3.1
20	Linton, Maya	8	21	2.6
0	Coleman, Elyssa	9	16	1.8
21	Rowe, Cheyenne	9	16	1.8
12	Proctor, Aysia	9	13	1.4

Blocked Shots ## Player Blk Blk/G G 0 Coleman, Elyssa 9 17 1.9 22 White, Kyra 9 13 1.4 25 Udo, Idara 9 12 1.3 30 Sam-Grant, Nissa 5 5 1.0 12 | Proctor, Aysia 3 9 0.3

Defensive Rebounds

##	Player	G	DReb	DReb/G
0	Coleman, Elyssa	9	43	4.8
22	White, Kyra	9	41	4.6
12	Proctor, Aysia	9	35	3.9
25	Udo, Idara	9	30	3.3
11	Love, Sidney	9	27	3.0

Fouls

##	Player	G	PF	PF/G
0	Coleman, Elyssa	9	29	3.2
20	Linton, Maya	8	28	3.5
25	Udo, Idara	9	25	2.8
11	Love, Sidney	9	22	2.4
22	White, Kyra	9	17	1.9

Foul Outs

##	Player	G	FO
0	Coleman, Elyssa	9	3
20	Linton, Maya	8	3
25	Udo, Idara	9	2
11	Love, Sidney	9	1
12	Proctor, Aysia	9	1

Minutes

##	Player	G	Min	Min/G
22	White, Kyra	9	316	35:10
11	Love, Sidney	9	284	31:32
0	Coleman, Elyssa	9	238	26:28
12	Proctor, Aysia	9	192	21:21
25	Udo, Idara	9	173	19:11

Turi	Furnovers					
##	Player	G	то	TO/G		
22	White, Kyra	9	32	3.6		
11	Love, Sidney	9	26	2.9		
0	Coleman, Elyssa	9	21	2.3		
12	Proctor, Aysia	9	21	2.3		
1	Atwood, Hailey	9	14	1.6		

STATISTICAL LEADERS CONT.



Game Records

UTSA

Record	Overall	Home	Away	Neutral
ALL GAMES	5-4	2-2	3-2	0-0
CONFERENCE	0-0	0-0	0-0	0-0
NON-CONFERENCE	5-4	2-2	3-2	0-0

Team Results

Date	Opponent		Score	Att.	High Points	High Rebounds
11/06/2023	at Arizona St.	L	55-70	821	(10) LINTON, Maya	(9) ROWE, Cheyenne
					(10) UDO, Idara	(9) UDO, Idara
11/10/2023	New Mexico St.	W	58-55	712	(19) PROCTOR, Aysia	(11) UDO, Idara
11/15/2023	at A&M-Corpus Christi	Wot	66-59	779	(18) WHITE, Kyra	(7) LINTON, Maya
						(7) ROWE, Cheyenne
11/18/2023	at UT Arlington	W	70-66	832	(26) LOVE, Sidney	(10) LINTON, Maya
11/20/2023	at Texas Tech	L	58-63	4155	(18) LOVE, Sidney	(8) WHITE, Kyra
						(8) COLEMAN, Elyssa
11/25/2023	at Sam Houston	W	63-56	235	(17) COLEMAN, Elyssa	(8) PROCTOR, Aysia
11/30/2023	Texas St.	Lot	57-65	1535	(11) COLEMAN, Elyssa	(9) COLEMAN, Elyssa
					(11) GUTTADAURO, Siena	
					(11) LOVE, Sidney	
12/03/2023	UTEP	W	90-66	926	(23) COLEMAN, Elyssa	(8) COLEMAN, Elyssa
12/14/2023	Houston	L	64-66	869	(19) PROCTOR, Aysia	(8) WHITE, Kyra
		•				(8) UDO, Idara

Attendance Summary

	Games	Attend	Avg/Game
Home	4	4042	1011
Away	5	6822	1364
Neutral	0	0	0
Total	9	10864	1207

TEAM GAME-BY-GAME

UTSA



POINTS	90		UTEP (12/03/2023)
	70		at UT Arlington (11/18/2023)
	66		at A&M-Corpus Christi (11/15/2023)
	64		Houston (12/14/2023)
	63		at Sam Houston (11/25/2023)
FIELD GOALS MADE	35		UTEP (12/03/2023)
	26		Houston (12/14/2023)
FIELD GOAL ATTEMPTS	67		Texas St. (11/30/2023)
	64		at A&M-Corpus Christi (11/15/2023)
FIELD GOAL PERCENTAGE	.583	(35-60)	UTEP (12/03/2023)
	.451	(23-51)	at Texas Tech (11/20/2023)
3 PT FG MADE	8		UTEP (12/03/2023)
	5		Houston (12/14/2023)
	5		at A&M-Corpus Christi (11/15/2023)
3 PT FG ATTEMPTS	18		UTEP (12/03/2023)
	18		at A&M-Corpus Christi (11/15/2023)
	18		New Mexico St. (11/10/2023)
3 PT FG PERCENTAGE	.500	(2-4)	at Sam Houston (11/25/2023)
	.444	(8-18)	UTEP (12/03/2023)
FREE THROWS MADE	20		at UT Arlington (11/18/2023)
	17		at Sam Houston (11/25/2023)
FREE THROW ATTEMPTS	29		at Sam Houston (11/25/2023)
	29		at UT Arlington (11/18/2023)
FREE THROW PERCENTAGE	.800		UTEP (12/03/2023)
	.722	(13-18)	· ·
REBOUNDS	53		at Sam Houston (11/25/2023)
	48		at A&M-Corpus Christi (11/15/2023)
ASSISTS	22		UTEP (12/03/2023)
	15		at UT Arlington (11/18/2023)
	15		at A&M-Corpus Christi (11/15/2023)
STEALS	9		at A&M-Corpus Christi (11/15/2023)
	9		New Mexico St. (11/10/2023)
BLOCKED SHOTS	11		Texas St. (11/30/2023)
	9		at Sam Houston (11/25/2023)
TURNOVERS	31		at Texas Tech (11/20/2023)
	23		at Sam Houston (11/25/2023)
FOULS	28		at A&M-Corpus Christi (11/15/2023)
	25		at Arizona St. (11/06/2023)

UTSA

TEAM GAME HIGHS



POINTS	70		at Arizona St. (11/06/2023)
	66		Houston (12/14/2023)
	66		UTEP (12/03/2023)
	66		at UT Arlington (11/18/2023)
	65		Texas St. (11/30/2023)
FIELD GOALS MADE	25		at UT Arlington (11/18/2023)
	24		UTEP (12/03/2023)
FIELD GOAL ATTEMPTS	69		Texas St. (11/30/2023)
	69		at Sam Houston (11/25/2023)
FIELD GOAL PERCENTAGE	.403	(25-62)	at UT Arlington (11/18/2023)
	.392	(20-51)	at A&M-Corpus Christi (11/15/2023)
3 PT FG MADE	9		at Arizona St. (11/06/2023)
	7		at Texas Tech (11/20/2023)
3 PT FG ATTEMPTS	26		at Arizona St. (11/06/2023)
	24		at Sam Houston (11/25/2023)
	24		at Texas Tech (11/20/2023)
3 PT FG PERCENTAGE	.353		New Mexico St. (11/10/2023)
	.346	(9-26)	at Arizona St. (11/06/2023)
FREE THROWS MADE	18		at Sam Houston (11/25/2023)
	17		Houston (12/14/2023)
	17		at Arizona St. (11/06/2023)
FREE THROW ATTEMPTS	32		at A&M-Corpus Christi (11/15/2023)
	28		at Arizona St. (11/06/2023)
FREE THROW PERCENTAGE	.850		Houston (12/14/2023)
	.813	(13-16)	UTEP (12/03/2023)
REBOUNDS	49		Texas St. (11/30/2023)
	37		at Sam Houston (11/25/2023)
ASSISTS	19		at UT Arlington (11/18/2023)
	15		UTEP (12/03/2023)
STEALS	16		at Texas Tech (11/20/2023)
	13		Houston (12/14/2023)
BLOCKED SHOTS	6		at A&M-Corpus Christi (11/15/2023)
TUDNOVERS	5		Houston (12/14/2023)
TURNOVERS	17		at A&M-Corpus Christi (11/15/2023)
	15		at UT Arlington (11/18/2023)
FOULS	25		at Sam Houston (11/25/2023)
	25		at Arizona St. (11/06/2023)

OPPONENT GAME HIGHS

UTSA



POINTS			-+ A-i=
POINTS	55		at Arizona St. (11/06/2023)
	57		Texas St. (11/30/2023)
	58		at Texas Tech (11/20/2023)
	58		New Mexico St. (11/10/2023)
	63		at Sam Houston (11/25/2023)
FIELD GOALS MADE	20		at Arizona St. (11/06/2023)
	22		at Sam Houston (11/25/2023)
	22		New Mexico St. (11/10/2023)
FIELD GOAL ATTEMPTS	51		at Sam Houston (11/25/2023)
	51		at Texas Tech (11/20/2023)
FIELD GOAL PERCENTAGE	.343	(23-67)	Texas St. (11/30/2023)
	.345	(20-58)	at Arizona St. (11/06/2023)
3 PT FG MADE	2		at Sam Houston (11/25/2023)
	2		at UT Arlington (11/18/2023)
	2		at Arizona St. (11/06/2023)
3 PT FG ATTEMPTS	4		at Sam Houston (11/25/2023)
	10		at UT Arlington (11/18/2023)
3 PT FG PERCENTAGE	.154	(2-13)	at Arizona St. (11/06/2023)
	.200	(2-10)	at UT Arlington (11/18/2023)
FREE THROWS MADE	7		Houston (12/14/2023)
	7		Texas St. (11/30/2023)
FREE THROW ATTEMPTS	10		Houston (12/14/2023)
	12		Texas St. (11/30/2023)
FREE THROW PERCENTAGE	.526	(10-19)	New Mexico St. (11/10/2023)
	.542	(13-24)	at Arizona St. (11/06/2023)
REBOUNDS	42		UTEP (12/03/2023)
	43		at Texas Tech (11/20/2023)
	43		New Mexico St. (11/10/2023)
ASSISTS	6		at Texas Tech (11/20/2023)
	7		at Sam Houston (11/25/2023)
STEALS	1		UTEP (12/03/2023)
	2		Texas St. (11/30/2023)
BLOCKED SHOTS	3		Houston (12/14/2023)
	3		at UT Arlington (11/18/2023)
TURNOVERS	12		Texas St. (11/30/2023)
	17		New Mexico St. (11/10/2023)
FOULS	12		Houston (12/14/2023)
	13		UTEP (12/03/2023)
	13		; - · -· (/00/-0-0/

UTSA

TEAM GAME LOWS



DINTS	55		New Mexico St. (11/10/2023)
	56		at Sam Houston (11/25/2023)
	59		at A&M-Corpus Christi (11/15/2023)
	63		at Texas Tech (11/20/2023)
	65		Texas St. (11/30/2023)
ELD GOALS MADE	17		at Sam Houston (11/25/2023)
	19		New Mexico St. (11/10/2023)
ELD GOAL ATTEMPTS	51		at A&M-Corpus Christi (11/15/2023)
	54		New Mexico St. (11/10/2023)
ELD GOAL PERCENTAGE	.246		at Sam Houston (11/25/2023)
	.333	(23-69)	Texas St. (11/30/2023)
PT FG MADE	3		at A&M-Corpus Christi (11/15/2023)
	4		at Sam Houston (11/25/2023)
PT FG ATTEMPTS	14		at A&M-Corpus Christi (11/15/2023)
	16		UTEP (12/03/2023)
PT FG PERCENTAGE	.167	(4-24)	at Sam Houston (11/25/2023)
	.214	(3-14)	at A&M-Corpus Christi (11/15/2023)
REE THROWS MADE	11		at UT Arlington (11/18/2023)
	11		New Mexico St. (11/10/2023)
REE THROW ATTEMPTS	16		UTEP (12/03/2023)
	18		at UT Arlington (11/18/2023)
REE THROW PERCENTAGE	.500	(16-32)	at A&M-Corpus Christi (11/15/2023)
	.550	(11-20)	New Mexico St. (11/10/2023)
BOUNDS	24		UTEP (12/03/2023)
	30		at Texas Tech (11/20/2023)
	30		at UT Arlington (11/18/2023)
SISTS	9		Texas St. (11/30/2023)
	9		New Mexico St. (11/10/2023)
TEALS	6		Texas St. (11/30/2023)
	7		at UT Arlington (11/18/2023)
	7		New Mexico St. (11/10/2023)
OCKED SHOTS	0		at Sam Houston (11/25/2023)
	1		New Mexico St. (11/10/2023)
	1		at Arizona St. (11/06/2023)
JRNOVERS	8		Texas St. (11/30/2023)
	9		Houston (12/14/2023)
DULS	12		UTEP (12/03/2023)
	14		Texas St. (11/30/2023)

UTSA

OPPONENT GAME LOWS

UTSA

uniniai y																				
				Seaso	n Statis	stics								Caree	r Stati	istics				
Player	GP-GS	MIN/G	FG%	3FG%	FT%	R/G	A/G	STL	BLK	PTS/G	GP-GS	MIN/G	FG%	3FG%	FT%	R/G	A/G	STL	BLK	PTS/G
ATWOOD, Hailey	9-4	11.4	.111	.000	1.000	1.4	0.8	0	1	0.4	67-36	20.5	.320	.159	.609	3.4	0.9	27	11	3.3
COCKRELL, Madison	6-0	5.1	.400	.667	1.000	1.2	0.3	3	0	1.8	23-2	9.7	.371	.360	.647	1.4	0.7	13	0	2.9
COLEMAN, Elyssa	9-9	26.5	.471	.333	.455	6.6	0.3	5	17	9.8	71-57	24.3	.429	.205	.651	5.9	0.5	34	112	8.8
GUTTADAURO, Siena	8-0	12.5	.387	.370	.500	1.0	0.8	0	0	4.4	36-3	12.1	.302	.302	.583	1.1	0.7	9	1	2.9
LINTON, Maya	8-6	19.8	.371	.000	.609	5.8	0.4	11	0	5.0	39-7	16.2	.394	.000	.636	4.0	0.4	24	8	2.7
LOVE, Sidney	9-9	31.5	.449	.273	.872	3.4	2.8	14	2	13.3	38-33	29.4	.431	.330	.833	3.6	2.4	51	6	10.8
LUCIO, Emma	2-0	8.5	.333	.500	.000	1.0	0.0	0	0	1.5	2-0	8.5	.333	.500	.000	1.0	0.0	0	0	1.5
MCGUIRE, Kyleigh	2-0	7.5	1.000	.000	1.000	2.5	1.0	0	0	3.0	44-7	9.6	.390	.000	.578	2.0	0.2	6	3	1.6
PARKER, Alexis	9-3	11.1	.190	.000	.357	1.3	0.6	4	1	1.4	33-4	12.2	.324	.206	.357	1.2	0.7	15	2	1.9
PROCTOR, Aysia	9-2	21.3	.557	.154	.500	5.3	0.8	3	3	8.1	9-2	21.3	.557	.154	.500	5.3	0.8	3	3	8.1
ROWE, Cheyenne	9-0	10.8	.474	.000	.538	3.4	0.4	1	2	2.8	25-0	9.6	.585	.000	.556	2.8	0.2	3	6	2.5
SAM-GRANT, Nissa	5-0	5.0	.750	.000	.000	0.8	0.2	0	5	1.2	5-0	5.0	.750	.000	.000	0.8	0.2	0	5	1.2
UDO, Idara	9-3	19.2	.404	.000	.480	6.4	0.4	4	12	5.6	9-3	19.2	.404	.000	.480	6.4	0.4	4	12	5.6
WHITE, Kyra	9-9	35.2	.327	.350	.656	5.2	4.3	8	13	11.9	118-63	23.1	.354	.287	.670	2.9	2.6	91	65	4.2

coring																
			Seas	on Stat	tistics						Care	er Stati	istics			
Player	FG-FGA	FG%	3FG-3FGA	3FG%	FT-FTA	FT%	PTS	PTS/G	FG-FGA	FG%	3FG-3FGA	3FG%	FT-FTA	FT%	PTS	PTS/G
ATWOOD, Hailey	1-9	.111	0-2	.000	2-2	1.000	4	0.4	91-284	.320	13-82	.159	28-46	.609	223	3.3
COCKRELL, Madison	4-10	.400	2-3	.667	1-1	1.000	11	1.8	23-62	.371	9-25	.360	11-17	.647	66	2.9
COLEMAN, Elyssa	41-87	.471	1-3	.333	5-11	.455	88	9.8	261-609	.429	8-39	.205	95-146	.651	625	8.8
GUTTADAURO, Siena	12-31	.387	10-27	.370	1-2	.500	35	4.4	35-116	.302	29-96	.302	7-12	.583	106	2.9
LINTON, Maya	13-35	.371	0-3	.000	14-23	.609	40	5.0	39-99	.394	0-4	.000	28-44	.636	106	2.7
LOVE, Sidney	40-89	.449	6-22	.273	34-39	.872	120	13.3	148-343	.431	35-106	.330	80-96	.833	411	10.8
LUCIO, Emma	1-3	.333	1-2	.500	0-0	.000	3	1.5	1-3	.333	1-2	.500	0-0	.000	3	1.5
MCGUIRE, Kyleigh	2-2	1.000	0-0	.000	2-2	1.000	6	3.0	23-59	.390	0-0	.000	26-45	.578	72	1.6
PARKER, Alexis	4-21	.190	0-8	.000	5-14	.357	13	1.4	23-71	.324	7-34	.206	10-28	.357	63	1.9
PROCTOR, Aysia	34-61	.557	2-13	.154	3-6	.500	73	8.1	34-61	.557	2-13	.154	3-6	.500	73	8.1
ROWE, Cheyenne	9-19	.474	0-0	.000	7-13	.538	25	2.8	24-41	.585	0-0	.000	15-27	.556	63	2.5
SAM-GRANT, Nissa	3-4	.750	0-0	.000	0-0	.000	6	1.2	3-4	.750	0-0	.000	0-0	.000	6	1.2
UDO, Idara	19-47	.404	0-0	.000	12-25	.480	50	5.6	19-47	.404	0-0	.000	12-25	.480	50	5.6
WHITE, Kyra	36-110	.327	14-40	.350	21-32	.656	107	11.9	188-531	.354	51-178	.287	67-100	.670	494	4.2

			Se	eason S	tatistic	S					С	areer S	tatistics	5		
Player	O-REB	D-REB	TOTAL	PF	FO	Α	то	A/TO	O-REB	D-REB	TOTAL	PF	FO	Α	то	A/TO
ATWOOD, Hailey	3	10	13	13	0	7	14	0.5	86	142	228	120	0	62	105	0.6
COCKRELL, Madison	2	5	7	3	0	2	5	0.4	9	23	32	27	1	17	25	0.7
COLEMAN, Elyssa	16	43	59	29	3	3	21	0.1	165	252	417	210	11	34	134	0.3
GUTTADAURO, Siena	2	6	8	4	0	6	11	0.5	11	29	40	15	0	26	30	0.9
LINTON, Maya	21	25	46	28	3	3	8	0.4	71	85	156	113	4	16	45	0.4
LOVE, Sidney	4	27	31	22	1	25	26	1.0	35	102	137	99	1	92	107	0.9
LUCIO, Emma	0	2	2	1	0	0	2	0.0	0	2	2	1	0	0	2	0.0
MCGUIRE, Kyleigh	1	4	5	2	0	2	2	1.0	39	51	90	76	3	9	25	0.4
PARKER, Alexis	5	7	12	7	0	5	11	0.5	13	27	40	36	0	23	27	0.9
PROCTOR, Aysia	13	35	48	15	1	7	21	0.3	13	35	48	15	1	7	21	0.3
ROWE, Cheyenne	16	15	31	8	0	4	3	1.3	39	31	70	32	1	6	11	0.5
SAM-GRANT, Nissa	0	4	4	3	0	1	1	1.0	0	4	4	3	0	1	1	1.0
UDO, Idara	28	30	58	25	2	4	13	0.3	28	30	58	25	2	4	13	0.3
WHITE, Kyra	6	41	47	17	0	39	32	1.2	46	292	338	190	3	309	246	1.3

2023-24 AAC WEEKLY WBB SCHEDULE ALL TIMES ET

2023-24 A	AC WEI	EKLY A	WARDS

Thursday, December 14		November 13	January 15
Florida Atlantic vs FIU (ESPN+)	11 a.m.	Player of the Week: Delanie Crawford, Jr., G, Tulsa	Player of the Week:
UTSA vs Houston (ESPN+)	7 p.m.	Freshman of the Week: Karina Gordon, Fr., G, East Carolina	Freshman of the Week:
SMU at Louisiana Tech (ESPN+)	7 p.m.		
Temple vs Delaware (ESPN+)	7 p.m <u>.</u>	November 20	January 22
		Player of the Week: Tiara Young, Gr., G, SMU	Player of the Week:
Friday, December 15		Freshman of the Week: Vittoria Blasigh, Fr., G, South Florida	Freshman of the Week:
Tulsa vs Texas Southern (ESPN+)	7:30 p.m.		
		November 27	January 29
Saturday, December 16		Player of the Week: Temira Poindexter, Jr., F, Tulsa	Player of the Week:
Wichita State at Missouri State (ESPN+)	2 p.m.	Freshman of the Week: Salese Blow, Fr., G, Wichita State	Freshman of the Week:
Florida Atlantic vs Howard (ESPN+)	2 p.m.	December 4	February 5
Rice vs Prairie View (ESPN+)	2 p.m.	Player of the Week: Danae McNeal, East Carolina	Player of the Week:
South Florida vs 3/4 NC State (ESPN+)	7 p.m.	Freshman of the Week: Jade Weathersby, F, UAB	Freshman of the Week:
Sunday, December 17		December 10	February 12
Temple at La Salle (ESPN+)	1 p.m.	Player of the Week: DesiRay Kernal, Gr., F, North Texas	Player of the Week:
UTSA at Oregon (PAC12+)	3 p.m.	Freshman of the Week: Vittoria Blasigh, Fr., G, South Florida	Freshman of the Week:
Memphis vs RV Mississippi State (ESPN+)	3 p.m.		
North Texas at Louisiana (ESPN+)	5 p.m.	December 18	February 19
		Player of the Week:	Player of the Week:
For the complete schedule, visit theamerica	in.org	Freshman of the Week:	Freshman of the Week:
		December 25	February 26
		Player of the Week:	Player of the Week:
		Freshman of the Week:	Freshman of the Week:
		January 1	March 4
		Player of the Week:	Player of the Week:
		Freshman of the Week:	Freshman of the Week:



January 8
Player of the Week:
Freshman of the Week:

	AP Poll • Dec. 10,		2023-24 AAC Standings						WBCA Coaches Poll • Dec. 12, 2023						
#	School	W-L	Pts.	Prev.	School	Div.	Pct.	AAC	Pct.	Ovr.	#	School (Record)	Pts.	Prev.	1st
1	South Carolina (36)	9-0	900	1	North Texas	0-0	.000	9-1	.900	W7	1	South Carolina (9-0)	800	1	32
2	UCLA	9-0	861	2	UAB	0-0	.000	8-2	.800	W2	2	UCLA (9-0)	766	2	0
3	NC State	10-0	800	3	South Florida	0-0	.000	7-3	.700	W2	3	lowa (10-1)	704	3	0
4	lowa	10-1	754	4	Tulsa	0-0	.000	7-3	.700	W2	4	North Carolina State (10-0)	694	5	0
5	Texas	10-0	732	5							5	Southern California (8-0)	647	6	0
6	Southern Cal	8-0	697	6	East Carolina	0-0	.000	5-3	.625	W3	6	LSU (9-1)	643	4	0
7	LSU	9-1	679	7	UTSA	0-0	.000	5-3	.625	W1	7	Texas (10-0)	589	9	0
8	Colorado	9-1	651	8	Charlotte	0-0	.000	6-4	.600	W1	8	Colorado (9-1)	567	8	0
9	Stanford	8-1	608	9	Florida Atlantic	0-0	.000	4-3	.571	W1	9	Stanford (8-1)	534	10	0
10	Baylor	7-0	572	10	Rice	0-0	.000	5-4	.556	L1	10	Utah (8-2)	522	7	0
11	Utah	8-2	498	11	Tulane	0-0	.000	5-4	.556	W2	11	Ohio State (8-1)	482	11	0
T-12	Kansas State	9-1	488	13	Temple	0-0	.000	4-5	.444	W1	12	Notre Dame (7-1)	439	12	0
T-12		8-1	488	12				4-5 4-6			13	Baylor (7-0)	411	14	0
14	Notre Dame	7-1	459	14	Memphis	0-0	.000		.400	W1	14	Virginia Tech (7-2)	393	13	0
15	Indiana	8-1	396	16	Wichita State	0-0	.000	4-6	.400	L2	15	Indiana (8-1)	352	15	0
16	Virginia Tech	7-2	391	15	SMU	0-0	.000	3-5	.375	L5		Kansas State (9-1)	334	16	0
17	UConn	6-3	343	17							17	Louisville (9-1)	273	18	0
18	Louisville	9-1	314	18							18	Connecticut (6-3)	272	17	0
19	Marquette	9-0	252	19							19	Marquette (9-0)	238	19	0
20	Creighton	7-1	171	22							20	Creighton (7-1)	169	21	0
21	Gonzaga	10-2	165	23							21	Gonzaga (10-2)	140	23	0
22	Florida State	7-3	113	20							22	Florida State (7-3)	108	20	0
23	UNLV	9-0	103	NR							23	Miami (Fla.) (8-0)	98	26	0
24	Miami (FL)	8-0	100	NR							24	UNLV (9-0)	86	28	0
25	North Carolina	6-4	37	24							25	North Carolina (6-4)	45	24	0
RV (In AAC): N/A										RV (In AAC): N/A			

RV (In AAC): N/A



CONFERENCE TEAM RANKINGS



		Offe	nse			De	fense	
Team	Scoring	FG Pct	3FG Pct	Rebounds	Scoring	FG Pct	3FG Pct	Rebounds
Charlotte	13	10	11	11	2	1	1	1
East Carolina	9	11	13	13	1	8	7	5
Fla. Atlantic	12	8	10	4	6	5	12	10
Memphis	6	13	4	7	14	13	8	14
North Texas	1	1	8	3	4	2	3	8
Rice	7	12	5	9	5	7	9	6
SMU	4	2	1	14	12	12	5	7
South Fla.	10	9	7	2	3	4	13	4
Temple	5	6	9	7	9	11	14	11
Tulane	7	7	3	12	10	9	11	2
Tulsa	2	3	6	5	13	6	10	13
UAB	3	4	2	6	8	10	2	9
UTSA	11	5	12	1	7	3	6	3
Wichita St.	14	14	14	10	11	14	4	12

Team	FT Pct.	3FGs	Blocks	Steals	Assists	Scoring Margin			
Charlotte	3	12	10	5	11	7	4	9	11
East Carolina	7	10	6	1	9	2	11	1	9
Fla. Atlantic	14	9	12	11	14	12	7	12	14
Memphis	11	6	2	4	12	13	13	6	12
North Texas	10	11	10	3	6	1	3	4	8
Rice	4	4	12	6	8	6	5	3	6
SMU	6	8	8	7	1	8	14	5	2
South Fla.	5	5	3	14	7	4	2	11	7
Temple	8	7	5	2	3	5	9	2	1
Tulane	2	2	9	8	4	9	6	10	5
Tulsa	9	1	4	12	5	10	10	13	4
UAB	1	3	7	10	2	3	8	8	3
UTSA	13	13	1	13	10	11	1	14	13
Wichita St.	12	14	14	9	13	14	12	7	10



CONFERENCE INDIVIDUAL LEADERS



To be ranked, a player must appear in at least 75.0% of their team's games.

Rebounding

Scorina

500	ning						
	Player	G	FG	3FG	FT	Pts	AVG
1.	Poindexter, Temira - Tulsa	11	87	26	35	235	21.36
2.	McNeal, Danae - ECU	8	63	14	27	167	20.88
3.	Young, Tiara - SMU	9	68	6	41	183	20.33
4.	Moore, Mia - UAB	10	61	10	52	184	18.40
5.	Hubbard, Aniya - FAU	6	38	6	27	109	18.17
6.	Kernal, DesiRay - UNT	10	52	9	64	177	17.70
7.	Crawford, Delanie - Tulsa	11	63	28	36	190	17.27
8.	Whittington, Kyren - Tulane	9	50	9	41	150	16.67
9.	Lawrence, Dazia - CLT	10	52	9	51	164	16.40
10.	Griggs, Madison - Mem	10	57	33	16	163	16.30
11.	Blasigh, Vittoria - USF	10	52	31	15	150	15.00
12.	Lampkin, Tommisha - UNT	10	54	0	32	140	14.00
13.	Galic, Marta - Tulane	9	40	17	25	122	13.56
	Pratt, Hannah - Tulane	9	43	22	14	122	13.56
15.	Love, Sidney - UTSA	9	40	6	34	120	13.33
16.	Carter, Kai - Mem	10	55	8	14	132	13.20
17.	Jobe, Tre'Zure - WSU	10	48	10	23	129	12.90
18.	Ennis, Dominique - Rice	9	44	21	6	115	12.78
19.	White, Kyra - UTSA	9	36	14	21	107	11.89
20.	Moore, Jaaucklyn - UNT	10	41	16	20	118	11.80

Field Goal Percentage (Minimum 5 FGM/G average)

	Player	G	FGM	FGA	Pct.
1.	Lampkin, Tommisha - UNT	10	54	90	.600
2.	Kernal, DesiRay - UNT	10	52	94	.553
3.	Young, Tiara - SMU	9	68	129	.527
4.	Whittington, Kyren - Tulane	9	50	101	.495
5.	Moore, Mia - UAB	10	61	124	.492
6.	Crawford, Delanie - Tulsa	11	63	130	.485
7.	Hubbard, Aniya - FAU	6	38	79	.481
8.	Blasigh, Vittoria - USF	10	52	109	.477
9.	Lawrence, Dazia - CLT	10	52	115	.452
10.	Poindexter, Temira - Tulsa	11	87	197	.442
11.	McNeal, Danae - ECU	8	63	151	.417
12.	Griggs, Madison - Mem	10	57	146	.390
13.	Carter, Kai - Mem	10	55	144	.382

I.C.	Joununig					
	Player	G	Off	Def	Total	AVG
1.	Moore, Mia - UAB	10	34	65	99	9.90
2.	Kernal, DesiRay - UNT	10	26	67	93	9.30
3.	Rozentale, Janeta - FAU	8	25	40	65	8.13
4.	Joyner, Amiya - ECU	8	34	28	62	7.75
5.	Brito, Carla - USF	10	24	53	77	7.70
6.	Periman, Hadley - Tulsa	11	28	54	82	7.45
7.	Smith, Alasia - Mem	10	33	40	73	7.30
8.	Abies, Daniela - WSU	10	40	30	70	7.00
9.	Lampkin, Tommisha - UNT	10	27	40	67	6.70
10.	Coleman, Elyssa - UTSA	9	16	43	59	6.56
	Parau, Irina - Tulane	9	12	47	59	6.56
12.	Piper, Ines - Temple	10	36	29	65	6.50
13.	Udo, Idara - UTSA	9	28	30	58	6.44
14.	Moore, Jada - FAU	7	19	26	45	6.43
15.	Tucker, Rayne - Temple	10	24	39	63	6.30
16.	Weathersby, Jade - UAB	10	18	43	61	6.10
17.	Lutje Schipholt, Evelien - USF	10	28	32	60	6.00
	Fisher, Malia - Rice	8	14	34	48	6.00
19.	Crawford, Delanie - Tulsa	11	8	57	65	5.91
20.	Pratt, Hannah - Tulane	9	13	39	52	5.78

Assists

	Player	G	No.	AVG
1.	DeShields, Denim - UAB	10	62	6.20
2.	Nelson, Aleah - Temple	10	50	5.00
3.	White, Kyra - UTSA	9	39	4.33
4.	Jones, Tamia - SMU	9	37	4.11
5.	Rainey, Kaylah - Tulane	9	35	3.89
6.	Dennis, Micah - ECU	8	30	3.75
7.	Wilson, Aerial - USF	10	37	3.70
8.	Bradley, Reagan - SMU	9	33	3.67
9.	Gallegos, Katia - Tulsa	11	36	3.27
10.	Porter, Olivia - CLT	10	32	3.20
11.	Parau, Irina - Tulane	9	26	2.89
12.	Love, Sidney - UTSA	9	25	2.78
13.	Asensio, Marina - USF	10	26	2.60
	Moore, Mia - UAB	10	26	2.60
	Hardaway, Ereauna - UNT	10	26	2.60
	Smith, Alasia - Mem	10	26	2.60



CONFERENCE INDIVIDUAL LEADERS CONT.



Fre	Free Throw Percentage (Minimum 2.5 FTM/G average)			ige)	
	Player	G	FTM	FTA	Pct.
1.	Lawrence, Dazia - CLT	10	51	58	.879
2.	Love, Sidney - UTSA	9	34	39	.872
3.	Moore, Mia - UAB	10	52	60	.867
4.	Weathersby, Jade - UAB	10	39	46	.848
5.	Whittington, Kyren - Tulane	9	41	49	.837
6.	McNeal, Danae - ECU	8	27	33	.818
7.	Kernal, DesiRay - UNT	10	64	79	.810
8.	Crawford, Delanie - Tulsa	11	36	45	.800
9.	Galic, Marta - Tulane	9	25	32	.781
10.	East, Tiarra - Temple	10	25	33	.758
11.	Poindexter, Temira - Tulsa	11	35	47	.745
12.	Hueston, Tracey - CLT	10	26	36	.722
13.	Hubbard, Aniya - FAU	6	27	38	.711
14.	Blow, Salese - WSU	10	29	41	.707
15.	Lutje Schipholt, Evelien - USF	10	26	38	.684

Ste	Steals					
	Player	G	No.	AVG		
1.	McNeal, Danae - ECU	8	35	4.38		
2.	Whittington, Kyren - Tulane	9	30	3.33		
3.	Jones, Tamia - SMU	9	28	3.11		
4.	Jobe, Tre'Zure - WSU	10	22	2.20		
	Kernal, DesiRay - UNT	10	22	2.20		
6.	Moore, Mia - UAB	10	20	2.00		
	Hubbard, Aniya - FAU	6	12	2.00		
8.	DeShields, Denim - UAB	10	18	1.80		
	Smith, Alasia - Mem	10	18	1.80		
10.	Dennis, Micah - ECU	8	14	1.75		
	Joyner, Amiya - ECU	8	14	1.75		
12.	Taylor, Tristen - Temple	10	16	1.60		
	Nelson, Aleah - Temple	10	16	1.60		
	Smith, Imani - CLT	10	16	1.60		
15.	Love, Sidney - UTSA	9	14	1.56		
	Jackson, Destiny - Rice	9	14	1.56		

3-Point FG Percentage (Minimum 1 3FG/G average)

	Player	G	3FG	3FGA	Pct.
1.	Moore, Mia - UAB	10	10	20	.500
	Taylor, Tristen - Temple	10	10	20	.500
	Embry, Chantae - SMU	8	14	28	.500
	Busick, Jacee - CLT	10	12	24	.500
5.	Cain, Ki'Ari - Mem	10	12	26	.462
6.	Bershers, Tracey - UAB	10	27	60	.450
7.	Blasigh, Vittoria - USF	10	31	69	.449
8.	Cartwright, Mady - Tulsa	11	22	49	.449
9.	Crawford, Delanie - Tulsa	11	28	64	.438
10.	Bokunewicz, Maya - Rice	9	19	45	.422
11.	Perry, Mya - FAU	8	18	45	.400
12.	Griggs, Madison - Mem	10	33	87	.379
13.	Guttadauro, Siena - UTSA	8	10	27	.370
14.	Galic, Marta - Tulane	9	17	46	.370
15.	Moore, Jaaucklyn - UNT	10	16	44	.364
16.	Ennis, Dominique - Rice	9	21	60	.350
	White, Kyra - UTSA	9	14	40	.350
18.	Jones, Tamia - SMU	9	10	29	.345
	Dennis, Micah - ECU	8	10	29	.345
20.	Alvarez, Maria - USF	10	12	36	.333
	Hubbard, Aniya - FAU	6	6	18	.333
22.	McNeal, Danae - ECU	8	14	43	.326
23.	Whittington, Kyren - Tulane	9	9	28	.321
24.	Pratt, Hannah - Tulane	9	22	69	.319
25.	Nelson, Aleah - Temple	10	14	46	.304
26.	Poindexter, Temira - Tulsa	11	26	89	.292

3-Point FG Made

	Player	G	3FG	Avg
1.	Griggs, Madison - Mem	10	33	3.30
2.	Blasigh, Vittoria - USF	10	31	3.10
3.	Bershers, Tracey - UAB	10	27	2.70
4.	Crawford, Delanie - Tulsa	11	28	2.55
5.	Pratt, Hannah - Tulane	9	22	2.44
6.	Poindexter, Temira - Tulsa	11	26	2.36
7.	Ennis, Dominique - Rice	9	21	2.33
8.	Perry, Mya - FAU	8	18	2.25
9.	Bokunewicz, Maya - Rice	9	19	2.11
10.	Cartwright, Mady - Tulsa	11	22	2.00
11.	Galic, Marta - Tulane	9	17	1.89
12.	Embry, Chantae - SMU	8	14	1.75
	McNeal, Danae - ECU	8	14	1.75
14.	Gary, Tarriyonna - Temple	9	15	1.67
15.	Moore, Jaaucklyn - UNT	10	16	1.60



CONFERENCE INDIVIDUAL LEADERS CONT.



Blocked Shots

	Player	G	No.	AVG
1.	Coleman, Elyssa - UTSA	9	17	1.89
2.	Abdur-Rahim, Amirah - SMU	9	14	1.56
3.	Joyner, Amiya - ECU	8	12	1.50
4.	White, Kyra - UTSA	9	13	1.44
5.	Piper, Ines - Temple	10	14	1.40
6.	Hanna, Dyllan - FAU	8	11	1.38
7.	Udo, Idara - UTSA	9	12	1.33
8.	Green, Aliyah - Mem	10	13	1.30
	Tucker, Rayne - Temple	10	13	1.30
10.	Lampkin, Tommisha - UNT	10	12	1.20
	Smith, Alasia - Mem	10	12	1.20
12.	Poindexter, Temira - Tulsa	11	13	1.18
13.	Periman, Hadley - Tulsa	11	12	1.09
14.	Perea, Caranda - Tulsa	11	11	1.00
	Walsh, Maddie - UAB	10	10	1.00
	Weathersby, Jade - UAB	10	10	1.00
	Adams, Hailey - Rice	9	9	1.00

Assist/Turnover Ratio (Minimum 3 AST/G average)

	Player	G	Ast.	T/O	Ratio
1.	Nelson, Aleah - Temple	10	50	22	2.27
2.	Jones, Tamia - SMU	9	37	19	1.95
	Wilson, Aerial - USF	10	37	19	1.95
4.	DeShields, Denim - UAB	10	62	33	1.88
5.	Rainey, Kaylah - Tulane	9	35	21	1.67
6.	Gallegos, Katia - Tulsa	11	36	22	1.64
7.	Dennis, Micah - ECU	8	30	19	1.58
8.	Porter, Olivia - CLT	10	32	26	1.23
9.	Bradley, Reagan - SMU	9	33	27	1.22
10.	White, Kyra - UTSA	9	39	32	1.22

Offensive Rebounds

	Player	G	No.	AVG
1.	Joyner, Amiya - ECU	8	34	4.25
2.	Abies, Daniela - WSU	10	40	4.00
3.	Piper, Ines - Temple	10	36	3.60
4.	Moore, Mia - UAB	10	34	3.40
5.	Smith, Alasia - Mem	10	33	3.30
6.	Rozentale, Janeta - FAU	8	25	3.13
7.	Udo, Idara - UTSA	9	28	3.11
8.	Lutje Schipholt, Evelien - USF	10	28	2.80
9.	Moore, Jada - FAU	7	19	2.71
10.	Lampkin, Tommisha - UNT	10	27	2.70
11.	Linton, Maya - UTSA	8	21	2.63
12.	Kernal, DesiRay - UNT	10	26	2.60
13.	Periman, Hadley - Tulsa	11	28	2.55
14.	Wyche, Tatyana - ECU	8	20	2.50
15.	Brito, Carla - USF	10	24	2.40
	Tucker, Rayne - Temple	10	24	2.40

Defensive Rebounds

	elisive kebuulus			
	Player	G	No.	AVG
1.	Kernal, DesiRay - UNT	10	67	6.70
2.	Moore, Mia - UAB	10	65	6.50
3.	Brito, Carla - USF	10	53	5.30
4.	Parau, Irina - Tulane	9	47	5.22
5.	Crawford, Delanie - Tulsa	11	57	5.18
6.	Rozentale, Janeta - FAU	8	40	5.00
7.	Periman, Hadley - Tulsa	11	54	4.91
8.	Coleman, Elyssa - UTSA	9	43	4.78
9.	Young, Tiara - SMU	9	42	4.67
10.	White, Kyra - UTSA	9	41	4.56
11.	Thompson, Jeniah - WSU	9	40	4.44
12.	Bershers, Tracey - UAB	10	44	4.40
13.	Poindexter, Temira - Tulsa	11	48	4.36
14.	Pratt, Hannah - Tulane	9	39	4.33
15.	Weathersby, Jade - UAB	10	43	4.30



CONFERENCE INDIVIDUAL LEADERS CONT.



Minutes Played

Team Identification

	Player	G	No.	AVG
1.	White, Kyra - UTSA	9	316	35.17
2.	Moore, Mia - UAB	10	348	34.76
3.	Jones, Tamia - SMU	9	306	34.05
4.	Young, Tiara - SMU	9	304	33.77
5.	Griggs, Madison - Mem	10	332	33.23
6.	Bradley, Reagan - SMU	9	297	32.99
7.	McNeal, Danae - ECU	8	257	32.19
8.	DeShields, Denim - UAB	10	322	32.17
9.	Poindexter, Temira - Tulsa	11	353	32.05
10.	Jobe, Tre'Zure - WSU	10	316	31.59
11.	Love, Sidney - UTSA	9	284	31.54
12.	Galic, Marta - Tulane	9	283	31.47
13.	Parau, Irina - Tulane	9	280	31.16
14.	Dennis, Micah - ECU	8	246	30.78
15.	Nelson, Aleah - Temple	10	306	30.63

Team	Team ID
Charlotte	CLT
East Carolina	ECU
Fla. Atlantic	FAU
Memphis	Mem
North Texas	UNT
Rice	Rice
SMU	SMU
South Fla.	USF
Temple	Temple
Tulane	Tulane
Tulsa	Tulsa
UAB	UAB
UTSA	UTSA
Wichita St.	WSU





POINTS	117		North Texas vs North Texas-Dallas (11/06/2023)
	109		Temple vs Delaware St. (11/06/2023)
FIELD GOALS MADE	43		Temple vs Delaware St. (11/06/2023)
	40		South Fla. vs Gardner-Webb (12/10/2023)
FIELD GOAL ATTEMPTS	80		Memphis at Tennessee (11/13/2023)
	80		Temple vs Delaware St. (11/06/2023)
FIELD GOAL PERCENTAGE	.596	(28-47)	UAB vs Valparaiso (11/25/2023)
	.583	(35-60)	UTSA vs UTEP (12/03/2023)
3 PT FG MADE	14		Tulane vs New Orleans (12/06/2023)
	13		UAB at Nicholls (12/09/2023)
	13		Charlotte vs Gardner-Webb (11/17/2023)
3 PT FG ATTEMPTS	32		Tulsa at TCU (12/01/2023)
	32		Tulsa vs Clemson (N) (11/25/2023)
	32		East Carolina at Elon (11/06/2023)
3 PT FG PERCENTAGE	.636	(7-11)	SMU vs Alabama St. (11/11/2023)
	.571	(8-14)	Temple vs Delaware (12/14/2023)
FREE THROWS MADE	36		North Texas vs North Texas-Dallas (11/06/2023)
	33		North Texas vs Grambling (11/09/2023)
FREE THROW ATTEMPTS	49		North Texas vs North Texas-Dallas (11/06/2023)
	45		North Texas vs Grambling (11/09/2023)
FREE THROW PERCENTAGE	.917		UAB vs Mississippi Val. (11/29/2023)
	.917		Charlotte at Wake Forest (12/07/2023)
REBOUNDS	57		Rice vs Houston Christian (11/06/2023)
	56		South Fla. vs Charleston So. (11/30/2023)
ASSISTS	27		Tulane vs New Orleans (12/06/2023)
	26		Temple vs Delaware St. (11/06/2023)
STEALS	32		East Carolina vs USC Upstate (11/09/2023)
	21		North Texas vs North Texas-Dallas (11/06/2023)
BLOCKED SHOTS	11		UTSA vs Texas St. (11/30/2023)
	10		Tulane vs New Orleans (12/06/2023)
TURNOVERS	31		UTSA at Texas Tech (11/20/2023)
	30		Charlotte vs West Virginia (N) (11/24/2023)
FOULS	29		Memphis vs Troy (12/02/2023)
	28		East Carolina vs Hampton (11/29/2023)
	28		Wichita St. vs Omaha (11/20/2023)
	28		Memphis vs Middle Tenn. (N) (11/20/2023) Temple at Villanova (11/19/2023)
	28 28		UTSA at A&M-Corpus Christi (11/15/2023)
	28		South Fla. vs Grambling (11/13/2023)