# • 2023-24 UTSA ROADRUNNERS WOMEN'S BASKETBALL •

# | UTSA at UAB | January 21, 2024 | Bartow Arena |

### #CASHIN • #BIRDSUP • #LETSG0210



## 2023-24 SCHEDULE AND RESULTS

#### **NOVEMBER**

6	at Arizona State	L, 55-70
10	New Mexico State	W, 58-55
15	at A&M-Corpus Christi	W, 66-59 (OT)
18	at UT Arlington	W, 70-66
20	at Texas Tech	L, 58-63
25	at Sam Houston State	W, 63-56
30	Texas State	L, 57-65 (OT)

#### DECEMBER

3	UTEP	W, 90-66
14	Houston	L, 64-66
17	at Oregon	L, 48-61
19	at Seattle U	W, 75-64
30	at Temple *	L, 78-51

#### JANUARY

2	at East Carolina *	L, 54-82
6	Wichita State *	W, 74-60
10	at FAU *	W, 73-60
14	Charlotte *	W, 81-80 (20T)
16	USF *	W, 65-42
21	at UAB *	1 p.m.
27	at SMU *	2 p.m.
31	North Texas *	6:30 p.m.

#### FEBRUARY

4	Tulane *	2 p.m.
11	UAB *	1 p.m.
14	at Tulsa *	6:30 p.m.
18	at North Texas *	2 p.m.
22	Temple *	6:30 p.m.
25	FAU *	1 p.m.
28	at Memphis *	7 p.m.

#### <u>MARCH</u>

5	Rice *	6:30 p.m.
9-13	AAC Championships	TBD

All Times Central | Home Games in Bold | AAC Games \*

#### **WE ARE UTSA**

When referencing University of Texas at San Antonio Athletics, please use the acronym UTSA and the nickname ROADRUNNERS. Please refrain from using UT-San Antonio, Texas-San Antonio, UT-SA, Lady Roadrunners or any other variation.



#### THE MATCHUP

• The UTSA women's basketball team will put its four-game winning streak on the line on Sunday as they visit Birmingham, Alabama, for a 1 p.m. American Athletic Conference showdown against UAB.

 The Roadrunners (10-7, 4-2 The American) have rattled off four-straight wins, leading to a 10-7 record that marks the hottest start to a season since the 2013-14 team went 11-6. • The Blazers (13-4, 4-1 The American) enter the

contest tied for second in the AAC and have lost only to Charlotte since beginning league play. · UAB bounced back after falling to the 49ers,

besting East Carolina 73-64 before topping SMU 84-75.

· They lead the conference in several statistics, committing 14.5 fouls per game for the fewest in The American and converting 78.4% of their free throws, the most in the league and the 15-most in the NCAA.

· The Blazers excel at the perimeter, sinking shots from beyond the arc at a 36.6% rate, the 25th-best percentage in the country, and they hold opponents to a 24.4% three-point percentage, the ninth-best figure nationally.

· Denim DeShields and Mia Moore have been exceptional for UAB, with DeShields 94 assists slotting her just above White for the most in the conference and 23rd on the NCAA's leader board.

· Moore, meanwhile, has recorded nine double-doubles to top the AAC and is an incredibly efficient shooter, converting shots at a 47.8% rate.

· She scored 16.3 points per game for the most on the squad, and her 10.0 rebounds per game rank 26th nationally.

 Joining her in averaging double-digit scoring figures, DeShields logs 11.5 points per game and Tracey Bershers 10.3.

· Defensively, Moore swipes 16 steals to top the team, and Maddie Walsh has recorded a squadhigh 16 blocks.



#### **HEAD-TO-HEAD**

		ILAU-IU-ILAU			
m will put its line on Sun- ama, for a 1		Sunday, Jan. 21   1 p.m. CT Birmingham, Alabama UTSA at UAB	<b>A</b>		
e showdown	65.2	POINTS PER GAME	72.1		
e American) s, leading to	63.9	OPP. POINTS PER GAME	63.4		
st start to a nt 11-6.	46.5	REBOUNDS PER GAME	37.8		
an) enter the Ind have lost	+11.2	REBOUNDING MARGIN	-0.5		
ague play. o the 49ers,	39.8	FIELD GOAL PCT.	42.1		
ore topping	30.5	3-POINT PCT.	36.6		
al statistics, the fewest in	62.0	FREE THROW PCT.	78.4		
of their free the 15-most	13.9	ASSISTS PER GAME	14.3		
eter, sinking	18.6	TURNOVERS PER GAME	15.2		
.6% rate, the ry, and they	6.6	STEALS PER GAME	6.8		
oint percent- /.	5.2	BLOCKED SHOTS PER GAME	3.1		
e have been s 94 assists the most in CAA's leader d nine dou- an incredibly s at a 47.8% for the most ds per game digit scoring s per game	UTSA Roadrunners         Overall Record       9-7         American Athletic Conference Record       3-2         Home Record       5-2         Away Record       0-0         2022-23 Record / C-USA Finish       0-0         2022-23 Record / C-USA Finish       13-19, 9-11 / 6th         UAB Blazers       0verall Record         Overall Record       13-4         American Athletic Conference Record       4-1         Home Record       8-1         Away Record       4-2         Neutral Record       1-1         UTSA All-Time vs UAB       4-9				
als to top the led a squad-	at UTSA				
	COVERAGE	WHERE TO LISTEN: THE E	BULL 93.3		
tats: goutsa					



**AYSIA** 

PROCTOR

FR • G • 5-8

WHERE TO WATCH: ESPN+

SIDNEY

LOVE

SO • G • 5-8



Instagram: @UTSA\_WBB





The iHeartRadio app

# QUICK FACTS

Institution Name The University of Texas at San Antonio (UTSA)
LocationSan Antonio, Texas
Founded 1969
Enrollment
NicknameRoadrunners
School Colors Navy Blue (PMS 289), Orange (PMS 1665), White
Arena (Capacity) Convocation Center (2,650)
Year Opened 1975
Conference American Athletic Conference
President T. Taylor Eighmy, Ph.D. (Tufts, 1980)
Vice President/Athletics Director Lisa Campos (Colorado State)
Athletic Department Phone 210.458.4161
Ticket Office Phone

#### **TEAM INFORMATION**

2022-23 Overall Record	13-19
Home / Away / Neutral	8-4/ 3-12 / 2-3
Conference Record/Finish (Conference USA)	9-11/6th
Letterwinners Returning/Lost	
Starters Returning/Lost	
Newcomers	5

#### HISTORY

First Year of Basketball 1981-82
All-Time Record (pct.)550-627 (.466)
All-Time AAC Record (pct.)
Conference Regular Season Championships
2002-03 (Southland Conference) • 2008-09 (Southland Conference)
Conference Tournament Championships 2
2008 (Southland) • 2009 (Southland)
NCAA Tournament Appearances/Record 2/0-2 (.000)
2008 • 2009
Last NCAA Postseason Opponent/Result 2009
Lost to No. 2 seed Baylor. 87-82 OT (March 22. 2009)

#### **COACHING STAFF**

Head CoachKaren Aston (Third season - Little Rock, 1987)
Record at UTSA (Years) 30-49 (Third season)
Career Record (Years)
Assoc. Head CoachJamie Carey (third season - Texas, 2004)
Assistant CoachesEmpress Davenport (third season - Texas, 2016)
Cameron Miles (third season - San Diego, 2004)
Dir./WBB OperationsChantel Govan (First season - UTSA, 2022)
Player DevelopmentSophia Ramos (First Season - San Diego St., 2022)
Graduate Assistant Angel Almaguer (First season - UTSA , 2022)

ATHLETICS COMMUNICATION

# **ROADRUNNER NOTES AND NEWS**

#### LAST TIME OUT

• The Roadrunners (10-7, 4-2 The American) have rattled off fourstraight wins, leading to a 10-7 record that marks the hottest start to a season since the 2013-14 team went 11-6.

 Most recently, UTSA breezed past South Florida, taking down the defending AAC regular season champions, 65-42.

• Senior Kyra White and freshman Aysia Proctor were phenomenal throughout the contest, as White helped UTSA lead wire-to-wire with a career-high 23 points, while Proctor dropped 19. White scored at a 40% clip and collected a game-high six assists,

while Proctor and White each totaled eight rebounds

## 'RUNNERS IN THE RANKINGS

 As of 1/12 Senior Kyra White's 84 assists on the year sit second in The American, and her 34.8 minutes per game also rank second. Redshirt junior Elyssa Coleman records 29 blocks for the most in the AAC, and sophomore Sidney Love's 81% clip from the charity stripe slots her fourth.

 Nationally, the Roadrunners collect the seventh most rebounds per game at 46.5 and the ninth most offensively, snagging 16.9. They also lead The American and are 13th in the NCAA with a plus-11.2 rebound margin, and are 18th across the country, swatting 5.2 blocks per game.

## GOING STREAKING

 After falling to Temple and East Carolina, UTSA sparked a fourgame winning streak, taking down some of The American's top teams

• UTSA first bested Wichita State, 74-60 for their inaugural AAC victory, with redshirt junior Elyssa Coleman dominating to the tune of 32 points and 19 rebounds.

 They then visited Boca Raton and bested FAU, 73-60, before topping a Charlotte team that sat atop the league standings 81-80 in a double-overtime showdown at the Convo.

• Two days later, UTSA was back in action, hosting the AAC's 2023 Regular Season Champions in South Florida with Senior Kyra White's career-high 23 points leading to a 65-42 win

ATHLETICS COMMUNICATIONS		2023-24 WOMEN'S BASKETBALL ROSTER						
Associate Athletics Director/CommunicationsKyle Stephens	#	Name	Pos	Ht	Yr.	Hometown • High School / Previous School		
Associate Director [MBB Contact] Michael Stambaugh	0	Elyssa Coleman	F	6-3	R-Jr2L	Houston, Texas/Atascocita HS/Texas		
Assistant Director [WBB Contact]Ryan Smith	1	Hailey Atwood	G	5-8	GS2L	Austin, Texas/Bowie HS/Blinn CC		
Assistant Director Alma Solis	2	Alexis Parker	G	5-9	So1L	San Antonio, Texas/Brandeis HS		
Smith's Email Addressryan.smith2@utsa.edu	3	Emma Lucio	G	5-9	FrHS	Edinburg, Texas / Robert Vela HS		
Smith's Cell Phone	4	Siena Guttadauro	G	5-6	So2L	San Jose, Calif./Archbishop Mitty HS		
	5	Madison Cockrell	G	5-4	So1L	Dallas, Texas/Bishop Lynch HS		
Website goutsa.com	11	Sidney Love	G	5-8	So1L	Cibolo, Texas/Steele HS		
General Athletics X (Twitter)	12	Aysia Proctor	G	5-8	FrHS	Schertz, Texas / Samuel Clemens HS		
Women's Basketball X (Twitter)	13	Sarai Estupiñan	G	5-5	JrTR	Cedar Park, Texas / St. Mary's (TX) / Tallahassee CC		
Women's Basketball Instagram@UTSA_WBB	20	Maya Linton	F	6-0	So1L	Duncanville, Texas/Duncanville HS		
	21	Cheyenne Rowe	F	6-2	SoTR	Ajax, Ontatio / Bill Crothers Secondary School / JMU		
	22	Kyra White	G	5-9	Sr1L	Converse, Texas/Judson HS/Southern California		
	23	Kyleigh McGuire	F	5-10	Sr1L	Houston, Texas/Atascocita HS		
	25	Idara Udo	F	6-1	FrHS	Plano, Texas / Plano East HS		
	30	Nissa Sam-Grant	С	6-4	Sr1L	Marietta, Ga./Wheeler HS/Panola CC		
	32	Jordyn Jenkins	F	6-0	Sr1L	Kent, Wash./Kentridge HS/Southern California		

UTSA RECORD WHEN					NOTES AND NEWS CONT.		
Category	Н	R	N	0	SHE'S ON A ROLL		
Overall Conference Non-Conference Overtime Double Overtime	5-2 3-0 2-2 1-1 1-0	5-7 1-2 4-3 1-0 0-0	0-0 0-0 0-0 0-0 0-0 0-0	10-7 <u>4-2</u> <u>6-5</u> <u>2-1</u> 0-0	• Senior Kyra White, sophomore Sidney Love, freshman Aysia Proctor, redshirt junior Elyssa Coleman and freshman Idara Udo have now each		
Top-10 Opponents Top-25 Opponents Receiving Votes	0-0	0-0 0-0	0-0 0-0 0-0	0-0	been selected for the American Athletic Conference's Weekly Honor Roll		
Wear White Wear Orange Wear Navy	<u>4-2</u> 0-0 1-0	0-0 3-2 2-3	0-0 0-0 0-0	4-2 3-2 3-3	• White was recognized on 11/20 after delivering a pair of solid perfor-		
In November In December	1-1	3-2	0-0	<u>4-3</u> 2-3	mances in road victories against TAMUCC and UT Arlington. • First, White dropped 18 points to go with six rebounds and five as-		
In January In February In March	3-0 0-0 0-0	1-1 0-0 0-0	0-0 0-0 0-0	2-3 4-1 0-0 0-0	sists while propelling the squad to a 15-point come-from-behind		
Lead at Half Trail at Half Tied at Half	4-0 1-2 0-0	2-0 2-5 1-0	0-0 0-0 0-0	6-0 3-6 1-0	victory over the Islanders.		
Decided by 1-4 Points Decided by 5-9 Points Decided by 10+ Points	2-1 0-1 3-0	0-0 3-1 2-4	0-0 0-0 0-0	2-1 3-2 5-4	• Later in the week, she added five more points to her total, hauling in six boards and dishing off six assists in a 70-66 win against the Lady		
Scoring 80+ Scoring 70-79 Scoring 60-69	2-0 1-0 1-1	0-0 3-0 2-0	0-0 0-0 0-0	2-0 4-0 3-1	Mavs. • On the week, she swatted a shot and swiped a steal, all while averag-		
Scoring 50-59 Scoring 0-49	1-1 0-0	0-4 0-1	0-0 0-0	1-5 0-1	ing the most assists per game in the league at 5.50.		
Opp. Scoring 80+ Opp. Scoring 70-79 Opp. Scoring 60-69	1-0 0-0 2-2	0-1 1-1 2-2	0-0 0-0 0-0	<u>1-1</u> <u>1-1</u> 4-4	• Love was chosen on 11/27 after leading the Roadrunners in scoring		
Opp. Scoring 50-59 Opp. Scoring 0-49	<u>1-0</u> 1-0	<u>2-1</u> 0-0	0-0 0-0	3-1 1-0	on the week, first dropping 18 points at a .500 clip against Texas Tech.		
FG 50% or Higher FG 40-49.9% FG 39.9% or Lower	1-0 1-1 3-1	0-0 4-1 1-4	0-0 0-0 0-0	<u>1-0</u> 5-2 4-5	• She then scored 12 more in a victory over Sam Houston, allowing her		
Opp. FG 50% or Higher Opp. FG 40-49.9%	0-0	0-0 2-2 3-3	0-0	0-0	to average 15.0 ppg, to go along with 10 rebounds, and two assists. • Love shot an efficient 47.6% and went 8-for-9 from the charity stripe.		
Opp. FG 39.9% or Lower Better FG% than Opp.	5-2	4-1	0-0	9-3	<ul> <li>Defensively, she boasted a block and swiped five steals.</li> </ul>		
FG% is Equal	0-0	0-0	0-0	0-0	•Proctor was selected on 12/18 after averaging 19.5 ppg to go with 8.0 rpg after coming off the bench against Houston and Oregon .		
ET 80% or Higher FT 70-79.9% FT 69.9% or Lower	1-0 0-1 4-1	0-1 2-0 3-4	0-0 0-0 0-0	1-1 2-1 7-5	•She first went 9-for-11 from the field for 19 points and five rebounds		
Opp. FT 80% or Higher Opp. FT 70-79.9% Opp. FT 69.9% or Lower	2-1 2-0 1-1	0-0	0-0 0-0 0-0	2-1 3-3 5-3	against the Cougars before logging a career-high 20 points and 11		
Better FT% than Opp. FT% is Equal Opp. Better FT%	0-0 0-0 5-2	3-1 0-0 2-4	0-0 0-0 0-0	3-1 0-0 7-6	rebounds against the Ducks on the road. • Her double-double in the matchup with Oregon represented the first		
Outrebounding Opp. Rebounds are Equal	<u>5-1</u> 0-0	5-5 0-0	0-0	<u>10-6</u> 0-0	of her collegiate career.		
Outrebounded by Opp. More Assists than Opp.	0-1 4-1	0-0 3-2	0-0	0-1 7-3	•Coleman was awarded on 12/26 after posting 18 points and nine rebounds in a 75-64 victory over Seattle U and against on 1/6 after		
Assists are Equal Fewer Assists than Opp.	0-0 1-1	<u>0-0</u> 2-3	0-0	<u>0-0</u> <u>3-4</u>	averaging 21.5 ppg and 11.5 rpg across contests against East Carolina		
Eewer TO than Opp. Turnovers are Equal More TO than Opp.	0-0 4-2	0-0 2-5	0-0 0-0 0-0	0-0 6-7	and Wichita State		
4+ in Double Figures 3 in Double Figures 2 in Double Figures	1-0 2-2 2-0	2-0 2-2 1-2	0-0 0-0 0-0	3-0 4-4 3-2	• Udo was selected on Jan. 15 after collecting seven rebounds with four assists and four points against Florida Atlantic, and recording a		
1 in Double Figures Bench Scores More	0-0	0-1 3-4	0-0	3-2 0-1 3-5	double-overtime game-winner against Charlotte.		
Bench Points are Equal Opp. Bench Scores More	1-0 4-1	0-0 2-1	0-0 0-0	1-0 6-2	• Following a 49er three-pointer with 13 seconds on the clock, Udo		
More Fast Break Points Fast Break Points are Equal Fewer Fast Break Points	3-0 0-0 2-1	<u>4-0</u> 0-1 1-4	0-0 0-0 0-0	7-0 0-1 3-5	hauled in an offensive rebound and got a second-chance layup to fall, handing UTSA the lead with 1.8 seconds remaining in the period.		
More Points in Paint Points in Paint Equal Eewer Points in Paint	3-1 1-0 1-1	3-4 1-0 1-1	0-0 0-0 0-0	6-5 2-0 2-2	• She scored a career-high 26 points in the win, with nine rebounds,		
Highest Scoring Quarter		26 / Dece			three blocks and a steal.		
20 30 40	30 /	26 / Dece 23 / Decembe 26 / Decembe November 25	er 19, 2023 at er 19, 2023 at , 2023 at Sam	Seattle U Seattle U Houston	• On the week, she averaged 15 ppg at a 55% clip, with eight rpg, five blocks, a steal, and four assists.		
Lowest Scoring Quarters							
20 30 40	8/ 12, 3x	8, 3x / Decem November 25 / January 16, 10 / Decembe	<u>, 2023 at Sarr</u> , <u>2024 vs Sou</u> er 19, 2023 at	<u>Houston</u> h Florida Seattle U	DOWN GOES CHARLOTTE		
Opponent Highest Scoring Quarters 10 20		2x / January 2 29 / Decemb			I. On Jan, 14, UTSA secured their third straight victory with a treshman		
30 40		22 / Decemb 22 / Decembe	ber 30, 2023 at er 19, 2023 at	it Temple Seattle U	allowing UTSA to top Charlotte, 81-80.		
Opponent Lowest Scoring Quarters. 10 20	7	/ January 16 / January 16	<u>, 2024 vs Sou</u> , 2024 vs Sou	<u>h Florida</u> h Florida	• UTSA dealt Charlotte their first AAC loss of the season, knocking the		
30 40	9.	2x / Decemb 7/ January 16	er 14. 2023 vs	Houston	risero on the top of the standings with the flotory		
Largest Halftime & Final Score 48 / December 3, 2023 vs UTEP Half 90/ December 3, 2023 vs UTEP Final 90/ December 3, 2023 vs UTEP		vs UTEP	• Udo dropped a career-high 26 points in the effort, shooting 69% from the field and collecting nine rebounds with three blocks to work her				
Lowest Halftime & Final Score Half 20, 2x / December 17, 2023 at Oregon Final 48 / December 17, 2023 at Oregon		it Oregon	way onto the AAC Weekly Honor Roll.				
	49				• Newcomer Aysia Proctor was also excellent, logging a game-night is		
Half         49 / November 6.2023 at Arizona State           Final         82 / January 2.2024 at East Carolina           Opponent Lowest Halftime & Final Score         16 / January 16.2024 vs. South Florida           Final         42 / January 16.2024 vs. South Florida			of a triple-double.				
Final	42	/ January 16 / January 16	, 2024 vs Sou , 2024 vs Sou	h Florida	• White scored nine points, hauled in 10 boards, and dished out nine		
					assists in 44 minutes of action.		

# NOTES AND NEWS CONT.

## **CROWN HER**

• Redshirt junior Elyssa Coleman was phenomenal against Wichita State on Jan. 6, logging a career-high double-double and earning her a spot on the NCAA Starting Five for the week

• She scored 32 points at a 70% clip while hauling in 19 rebounds

• Coleman became the first member of the squad to record at least 19 rebounds since 2016, tying her for the fifth-best single-game performance in school history.

• Her 32 points are also tied for the 10th-best single-game performance in the program's history.

• As of 1/6, she's been the AAC's leader in blocks with 25, helping UTSA to the 22nd highest blocks per game total in the NCAA (5.1 bpg), and is the Roadrunner's top rebounder, with 7.9 rpg, propelling UTSA to the 11th-best rebounds per game average in the NCAA (46.0 rpg).

• Coleman also serves as UTSA's all-time blocking leader, swatting 120 shots across her career.

## FIRST OF MANY

• On Jan. 6, 2024, UTSA won it's first ever American Athletic Conference contest, routing Wichita State 74-60 inside of the Convocation Center

•Redshirt junior Elyssa Coleman propelled the squad to victory with 32 points and 19 rebounds, while sophomore Sidney Love scored 16 and senior Kyra White 12

•As a team, UTSA recorded 12 more rebounds than the opposition, helping achieve 24 second-chance points and 36 points in the paint.

## ON THE DOUBLE

• Sophomore Maya Linton recorded UTSA's first double-double of the season on Nov. 18, 2023 against UTA, freshman Aysia Proctor the second on Dec. 17

•Redshirt junior Elyssa Colman accomplished the feat on Jan. 6 against Wichita State, before doing it again on Feb. 10 against FAU

Proctor secured her second double-double of the campaign on JAn. 14 in a matchup with Charlotte
 Linton scored a career-high 15 points to go along with 10 rebounds in a 70-66 victory over the Lady Mays

• Proctor charted a career-best 20 points to go with 11 rebounds in a 61-48 loss to Oregon in Eugene

• Coleman was incredible against the Shockers, logging a career-high 32 points and a whopping 19 rebounds

•She then accomplished the feat in her second consecutive contest, scoring 16 point with 10 rebounds against FAU

• Proctor recorded her second double-double of the campaign as she scored 17 points to go with 13 rebounds in a double-overtime win against the 49ers.

## FRESHMAN PHENOM

• The American Athletic Conference recognized Idara Udo on 12/26/23, selecting the Plano, Texas native as their Freshman of the Week after she delivered a solid shift off the bench in a 75-64 victory over Seattle U.

• Udo helped UTSA best the Redhawks to the tune of 15 points, nine rebounds, and two assists while going an incredibly efficient 62.5% from the field.

• The Roadrunners last boasted a Freshman of the Week on Nov. 22, 2021, after Elyssa Coleman claimed the C-USA accolade, dropping 14 points and 12 rebounds across a 66-60 win over UIW.

• Udo's accomplishment marks the first occasion in which a UTSA women's basketball player was honored since joining The American.

## ENTERING LEAGUE PLAY

• The Roadrunners enter their inaugural American Athletic Conference slate after going 6-5 across the teleconference slate

• UTSA will enter league play with a postie record for the first time since the 2013-14 campaign, when the team went 10-5 before kick-starting the C-USA slate

• The 'Runners bested New Mexico State, Texas A&M-Corpus Christi, UT Arlington, Sam Houston State, UTEP, and Seattle U, while falling to Arizona State, Texas Tech, Texas State, Houston and Oregon

• UTSA went 2-2 inside the Convocation Center, and 4-3 on the road

# CLOSE BUT NO CIGAR

• The Roadrunners came close to making history on Dec. 14th as they fell to Houston, 66-64

• After trailing by as much as 22 points late in the second quarter a Sidney Love three-pointer put UTSA down two with 12 seconds remaining in the contest

• Houston, however, prevailed and the comeback fell short in what would have represented the largest deficit overcome in school history

• A 22 point comeback would also have tied UTSA for the 13th largest deficit overcome in the history of NCAA Division I Women's Hoops

## 90'S KIDS

• The Roadrunners scored 90 points on Dec. 3, 2023 in a victory over UTEP, marking the first time a UTSA squad has reached the benchmark since accomplishing the feat since a 97-47 win against Sul Ross State on Nov. 10, 2017

• The 24-point win represents the largest margin of victory in the Karen Aston era at UTSA.

• Redshirt junior Elyssa Coleman was an incredibly efficient 11-for-13, scoring a career-high 23 points and helping the team shoot 58% from the field.

• The squad also sunk eight three-pointers for their highest total of the season.

•Along with Coleman, sophomore Sidney Love posted 16 points, marking her sixth straight game achieving the feat, while classmate Siena Guttadauro and senior Kyra White each charted 12.

# THE QUEEN OF THE COURT

• Redshirt junior Elyssa Coleman became the Roadrunners all-time blocking leader on 11/25/23 after she swatted three shots against Sam Houston

On that day, she recorded her 106th block wearing a UTSA uniform, allowing her to surpass the previous record of 105 that was held by Whitney Wright who played for the Roadrunners from 2009-2013
 Coleman's 57 blocks across the 2022-23 campaign helped propel her towards this award and is currently tied with Kim Duncan for the second-best single season mark

# WELCOME TO THE BLOCK PARTY

• The Roadrunners recorded the sixth-most blocks per game in the NCAA through the first month of the season, swatting 6.9 shots each time out

• Senior Elyssa Čoleman heavily aided that figure, with 16 swats leading the American Athletic Conference and ranking 21st across the NCAA

• Not far behind, freshman Idara Udo ranked third in the American with 12 blocks and senior Kyra White sixth, logging 10.

# IT'S A LOVE STORY

• Sidney Love had recorded double-digit scoring performances in seven consecutive contests dating from 11/15/23-12/14/23

• She first scored 10 points in a matchup with Texas A&M-Corpus Christi, before working a career-high 26 points against UT Arlington, dropping 18 on Texas Tech and 12 on Sam Houston

• Love then added 11 against Texas State and 16 against UTEP increasing her streak to six

• The streak concluded with a 13 point performance against Houston on Dec. 14

# OFF TO A HOT START

• UTSA opened the season going 3-1 and using wins over New Mexico State, Texas A&M-Corpus Christi, and UT Arlington to capture a three-game winning streak

• The last time the Roadrunners started the season 3-1 against NCAA Division I opponents was the 2012-13 campaign

• That squad earned wins over UTRGV, Texas A&M-Corpus Christi and Austin Peay, while falling to Wichita State en route to a 16-14 overall record with a 10-8 mark in conference play

# NOTES AND NEWS CONT.

## FABULOUS FRESHMEN

• In their first week of collegiate competition, freshmen Idara Udo and Aysia Proctor delivered stellar performances

• Udo lead the AAC in rebounds per game on the first week of competition after averaging 10 rpg despite coming off the bench.

• She first scored 10 points and hauled nine boards in against Arizona State before snagging 11 rebounds in a win against New Mexico State.

• Additionally, she swiped two steals and swatter four shots, including a last-second block to secure a 58-55 victory over the Aggies.

• Proctor shot 75% from the field, scoring 21 points across the games against Arizona State and New Mexico State. In addition to her offensive success, she swiped a steal and hauled in 12 rebounds off the bench.

## RUN IT BACK

• 11 Roadrunners are back in Navy and Orange, as the team graduated Queen Ulabo, Kennedy Harrell, and Deborah Nwakamma

• A star-studded cast returns with Jordyn Jenkins, Hailey Atwood, Kyra White, Sidney Love and Elyssa Coleman all slated to be back in action

• Jenkins represents the reigning C-USA Player and Newcomer of the Year, while Love was an All-Freshman team selection and Coleman an All-Defensive pick

• Rounding out the group, Atwood was crowned the C-USA Scholar Athlete of the Year and White an All-Texas Honorable Mention by Dave Campbell Texas Basketball

•Other returnees include sophomores Alexis Parker, Siena Guttadauro, Madison Cockrell, and Maya Linton, along with seniors Kyleigh McGuire and Nissa Sam-Grant

## ALL ABOARD THE ASTON EXPRESS

• Five newcomers inked with UTSA ahead of the 2023-24 season; two entering the Alamo City via the portal and three true freshmen

• Notably, sophomore Cheyenne Rowe transfered in from James Madison where she was crowned Sun Belt Champion after appearing in 16 games for the Dukes.

• Also transferring into UTSA, junior Sarai Estupiñan has spent time with both St. Mary's (TX) and Tallahassee CC

• Guards Emma Lucio and Aysia Proctor joins as well, along with forward Idara Udo

# INTO THE AMERICAN

• The Roadrunners are set to embark on their inaugural season as a member of the American Athletic Conference

• UTSA went 44-107 in the C-USA era, and last won a championship as a member of the Southland

The 'Runners were the 2002-03 SLC Regular Season Champs, and won the league again in 2008-09
 The program has won two SLC Tournaments in its history, punching its ticket to the NCAA Tournament in 2008 and 2009

# **FAST FACTS**

#### #0 - ELYSSA COLEMAN

+ 2022-23 C-USA All-Defensive Team selection...appeared in 32 games with 30 starts...averaged 9.3 ppg at a 44.6% shooting clip...logged 26.8 MPG, collecting 6.6 RPG and 57 blocks

-2021-22: Played in 30 games with 18 starts...averaged 7.9 ppg and 4.9 rpg... led the team in field goals made (99) and blocked shots (38) ... named C-USA Freshman of the Week on Nov. 21

• Transferred from the University of Texas ... did not play due to injury ... part of the Elite Eight team of 2021 ... in high school, ranked No. 12 forward in the class of 2020, according to espnW ... played in 132 games and averaged 10.8 points, 8.1 rebounds, 2.1 blocks and 1.1 steals per game ... named to the TABC Class 6A All-State Team and the District 22-6A Most Valuable Player in 2020

• Born on Feb. 27, 2002 ... daughter of Lorna and Quintin Coleman ... has one brother, Jacody who played football at Iowa and Lamar...Pursuing a degree in sociology

#### #1 - HAILEY ATWOOD

• 2022-23: Was named the 2022-23 C-USA Scholar Athlete of the Year...C-USA All-Academic selection...2022-23 Teammate of the Year by Team IMPACT...appeared in 31 games with 20 starts...averaged 21.9 mpg. 4.1 ppg. 3.2 rpg, and 1.2 apg...shot 40.1% from the field • 2021-22: Played in 27 games with 12 starts ... averaged 3.4 points and 4.3 rebounds per game

• Transferred from Blinn College ... played in 24 games as a sophomore, with 18.5 points, 7.0 rebounds and 2.7 assists per game...as a freshman earned NJCAA Academic All-America honors...attended Bowie High School

• Born on Dec. 27, 2000 ... daughter of Jennifer Atwood ... has two brother, Trey Thomson and Carter Lewis ... has two sisters, Avery and Aubrey Lewis

#### #2 - ALEXIS PARKER

• 2022-23: Participated in 21 games, averaging 12.7 MPG...posted 43 points at a 38.1% clip...hauled in 27 rebounds, dishing out 14 assists and swiping 10 steals

• Played four years at Brandeis High School ... helped the Broncos to three playoff runs, including a fifth-round playoff appearance her sophomore season ... three-time first-team all-academic honoree, three-time first-team all-district honoree, first-team all-area member and earned all-state accolades

• Born on Sept. 15, 2003 ... daughter of Cedrick and Jessica ... sister of Cedrick Jr. and London....pursuing a degree in kinesiology, with a minor in biology

#### #3 - EMMA LUCIO

• Joins the Roadrunners from Robert Vela High School in Edinburg, Texas... named the District Newcomer of the Year, Second Team All-District, and Third Team All-Valley as a freshman... earned First Team All-District and Second Team All-Valley during her sophomore year... named Co-Offensive Player of the Year, First Team All-District, All-Valley Defensive Team, All State Team, and All-City MVP as a junior...two-time district champion

Daughter of Jessica Ann Lucio and Sergio Lucio Sr...six brothers, Stephen, Charles, Edgar, Eric, Jason, and Sergio Jr..two sisters, Korina and Allison...pursuing a degree in kinesiology with the goal to build her own fitness organization

#### #4 - SIENA GUTTADAURO

+ 2022-23: Logged three starts and 24 appearances in her inaugural season, averaging 12.3 MPG...scored 52 points with 18 assists and 29 rebounds

-Clubbed with the San Jose Cagers, a premier organization that dons a 90 percent winning percentage ... helped the Archbishop Mity Monarchs to three WCAL Championships and two CIF Championships... 2022 state runners-up... part of the 2020 Northern California Championship team ...made 2020 State Finals but the game was canceled due to the COVID-19 pandemic

• Born on Oct. 26, 2003 ... daughter of Joe and Rosella Guttadauro ... has three brothers, Joey, Anthony and Dominic ... father played soccer at Santa Clara and brother played football at Linfield...majoring in communications with the goal of becoming a sports broadcaster

#### #5 - MADISON COCKRELL

• 2022-23: Sixteen appearances with two starts...averaged 11.1 MPG with 3.3 PPG and 1.5 RPG...shot 39.1% from the field, including 33.3% from beyond the arc

• Four-year letter winner in high school, three of which at Bishop Lynch HS under coach Andy Zhilman ... received District Defensive Player of the Year during her junior campaign ... named First Team All-State in 2021 and All Tournament at the 2021 State Tournament where she helped the Friars to a state championship

Born on Sept. 8, 2003 ... daughter of Milton and Daphne Cockrell ... has one brother, Dylan ... father played football at OSU and her mother played basketball and ran track at Southwestern Christian College...pursuing a degree in criminology with plans to attend law school

#### #11 - SIDNEY LOVE

+ 2022-23: C-USA All-Freshman Team selection...25 games played and 20 starts with 29.5 MPG...logged a team-high 29 three-pointers...shot 42.8% from the field, including 37.0% from beyond the arc...dished out 58 assists...15 double-digit scoring games • In high school was named named the 2022 Co-District MVP, a McDonald's All-American nominee and the Express-News Player of the Week all in her senior season ... four-time academic all-district recipient, named District Defensive MVP her junior year, earned TGCA All-Star accolades and

first-team all-district ... helped the team become 2020 District Champions and Co-District Champions in 2021

• Born on Sept. 11, 2003 ... daughter of Kevin and Ondrea Love ... has two brothers, Kijana and Langston, and two sisters, Endaisia and Camille ... her father played football for Texas A&M, her sisters, Endaisia and Camille, played soccer at Trinity and St. Many's, respectively, and her brothers, Kijana and Langston played basketball at New Hampshire and Baylor....pursuing a degree in business management

#### #12 - AYSIA PROCTOR

• A local product from Samuel Clemens High School, Proctor was named to the All District First Team as a freshman in 2020... earned Texas Girls Coaches' Association All-State honors and Texas Association of Basketball Coaches All-Region honors in 2021... named to the 2021-22 UIL Girls All-Region Team... named to the All-District First Team in 2022

Daughter of Tobby and Angela Proctor...father played basketball at the University of Colorado-Colorado Springs pursuing a degree in cyber security

#### #13 - SARAI ESTUPIÑAN

• Began her collegiate career at St. Mary's were she played in 10 games across the 2021-22 season...She averaged 2.6 ppg for the Rattlers, collecting eight steals and eight rebounds in 14.1 mpg...Estupiñan then transferred to Tallahassee CC were she was named Second-Team All-Pahnandle Conference for her performance in the 2022-23 campaign...led TCC in scoring with with 13.0 ppg, shooting 33.6% from the field

• Was a two-time First-Team All-District selection and named to the All-State Tournament team for Cedar Park High School... Helped the team win the 5A State Championship also earning Academic All-District honors along the way

#### #20 -MAYA LINTON

• 2022-23: Appeared in 27 games with 15.7 MPG...averaged 2.3 PPG, sinking shots at a 40.3% clip...hauled in 3.5 RPG

• Four-year letter winner at Duncanville High School ... helped the Panthers to a Bi-District and area title ... part of the Drive Nation 17U EYBL club team ... received Defensive Player of the Year honors ... awarded Second Team All-District and All-District Academic honors • Daughter of Rose Fiomi...four sisters, Malia and McKenna Linton, Miranda Pohlman and Michaela Martinez...majoring in business

#### #21 - CHEYENNE ROWE

•Transfer from James Madison, Rowe appeared in 16 games as a freshman in the 2022-23 season...As a Duke, she averaged nine minutes and two points per game...She helped lead the team to a successful 26-8 season, winning the Sun Belt Tournament to earn an automatic bid into the NCAA Tournament

• A native of Ajax, Ontario, she played for the Canada U18 National Team at the 2022 FIBA Women's Americas where she won a silver medal... high shool career included the 2019 Biosteel Girls Future MVP and Biosteel 2022 Team member...She represented Team Ontario in their U14 and U15 teams from 2017-19. Rowe was named First Team All-Star in U17 Canadian National Championships in 2019...She was also selected for Canadian National Assessment Camp. • Rowe is the daudhter of Waine Rowe and Hildro House Ohuse Oh

#### #22 - KYRA WHITE

• 2022-23: Named All-Texas Honorable Mention by Dave Campbell's Texas Basketball...started 28 games for the Roadrunners, averaging 33.2 MPG...led the team with 142 assists and 4.5 APG, the second-most in C-USA...third-most steals (24), blocks (27) and rebounds (160) on the team... averaged 7.9 PPG, shooting 33.7% from the field

• Transferred from the University of Southern California where she played the last three seasons ... played in 77 games with 22 starts ... scored 138 points, averaging 1.8 per game ... also posted 131 rebounds, 49 steals, 25 blocks and 127 assists ... a Converse Judson HS graduate where she was named the league MVP as a senior ... was a three-time all-state first team honoree, selected 2016 league newcomer of the year and won the 2019 6A state championship ... at Judson • born on Nov. 30, 2000 ... daughter of Christopher and Jennifer White ... has two borthers, Jarehand Isaac, and one sister, Cierria ... her mother played football at Texas A&M Commerce and in the Arena Football League for Houston in 2001. Also, her

• Born on Nov. 30, 2000 ... daughter of Christopher and Jennifer White ... has two brothers, Jarehn and Isaac, and one sister, Cierria ... her mother played softball at Texas Tech and her father played football at Texas A&M Commerce and in the Arena Football League for Houston in 2001. Also, her grandfather Rudy White played in the NBA for the Houston Rockets and Seattle Supersonics.

#### #23 - KYLEIGH MCGUIRE

+ 2022-23: Appeared in 21 games averaging 4.4 MPG...scored 15 points with four assists, two blocks and a steal...shot 50% from the field

2021-22: Played in two games.. named to the Conference USA Commissioner's Honor Roll.

• Named the 2020 District 22-6A Defensive Player of the Year, 2019 Offensive player of the Year and the 2018 Most Improved Player at Atascocita HS

• Born on Nov. 12, 2001 ... daughter of Elisabeth Rasheed and Rasheed McGuire ... one four brothers, Rasheed Jr., Angel, Christopher and Isaiah ... also has two sisters, Kemanni and Jordyn ... her stepdad ran track at TCU ... biology major

#### #23 - IDARA UDO

-Joins the UTSA family from Plano East High School... helped lead the Panthers to district championships in her sophomore and junior years... named Second Team All-District as a freshman and earned First Team honors her sophomore, junior, and senior year... named the Defensive Player of the Year as a sophomore and senior

Daughter of Ituru Inim and Efrung Udo, one brother, Emem Udo and one sister Sema Udu...studying nursing

#### #23 - NISSA SAM-GRANT •2022-23: Did not appear

• Transferred from Panola College \_ previous played at Arkansas-Pine Bluff for two seasons \_ with the Golden Lions, Sam-Grant averaged 2.8 points, 4.6 rebounds and 1.6 blocks per game where she led the team in blocks and finished in the top four in the SWAC as a freshman ... with the Ponies, the Toronto, Canada, native averaged 4.0 points, 5.0 rebounds and 1.8 blocks per game.

• Born on Nov. 30, 1999 ... daughter of Nigel Grant and Lisa Sam...three brothers, Tremaine, J'uel, and Kamal, one sister J'nae... majoring in multidisciplinary Studies

#### #23 - JORDYN JENKINS

• 2022-33 Conference USA Player of the Year.\_C-USA Newcomer of the Year.\_Frist-Team All-Conference.Lescame the third player in C-USA history to win all three awards and the first in 10 years.\_First Roadrunner to earn C-USA Player of the Year.\_Strist-Team All-Conference.Lescame the third player in C-USA history to win all three awards and the first in 10 years.\_First Roadrunner to earn C-USA Player of the Year.\_Strist-Team by Dave Campbell's Texas Basketball..led the league with 659 points averaging 20.6 PPG at a 49.3% clip.\_659 points scored serves as the UTSA school record\_79.0% free throw shooter\_7.5 RPG and 1.3 SPG... posted nine double-doubles...career-high 40 points on Texa. 20 against North Texas. Cententing at 1:10 years...

• Transferred from the University of Southern California where she played for the last two seasons ... played in 41 games with 35 starts after missing eight games during her debut season due to injury ... scored 478 points, leading USC in scoring in the 2021-22 season with 384 ... also posted 236 rebounds, 36 steals, 31 blocks and 41 assists ... as a sophomore in 2021-22. Jenkins starred for the Trojans, earning All Pac-12 honors and was tabbed Pac-12 Co-Most Improved Player after averaging a team-leading 14.8 points, 6.7 rebounds and 1.5 assists per game • Kentridge High School graduate where she was a three-time all-state first-team honoree ... helped her team to a 2017 state championship title and was a two-time league MVP ... averaged 21.9 points and 9.2 rebounds in her junior season

• Born on Jan. 16, 2002 ... daughter of Alan and Joya Jenkins ... sister of Alan Jenkins III and Taylor...studying multidisciplinary studies

# SUPERLATIVES

SUF	PERLATI	/ES
	OUBLE-DOUBLE	
Date / Opp.	Who	Stat
Nov. 18 at UT Arlington	Linton	15 Points / 10 Rebounds
Dec. 17 at Oregon Jan. 6 vs Wichita State	Proctor	20 Points / 11 Rebounds 32 Points / 19 Rebounds
Jan. 10 at Florida Atlantic	Coleman Coleman <sup>2</sup>	16 Points / 10 Rebounds
Jan. 14 vs Charlotte	Proctor <sup>2</sup>	17 Points / 13 Rebounds
2023-2 Date / Opp.	4 DOUBLE-DIGIT F Who	POINTS Stat
Nov. 6 at Arizona State	Udo	10 Points
Nov. 6 at Arizona State	Linton	10 Points
Nov. 10 vs NM State	Proctor	19 Points
Nov. 10 vs NM State	White	13 Points
Nov. 15 at TAMUCC	White <sup>2</sup>	18 Points
Nov. 15 at TAMUCC	Coleman	14 Points
Nov. 15 at TAMUCC	Love	10 Points
Nov. 18 at UT Arlington	Love <sup>2</sup>	26 Points
Nov. 18 at UT Arlington	Linton <sup>2</sup>	15 Points
Nov. 20 at Texas Tech	Love <sup>3</sup>	18 Points
Nov. 20 at Texas Tech	White <sup>3</sup>	13 Points
Nov. 20 at Texas Tech	Proctor <sup>2</sup>	10 Points
Nov. 24 at Sam Houston Nov. 24 at Sam Houston	Coleman <sup>2</sup> White <sup>4</sup>	17 Points 14 Points
Nov. 24 at Sam Houston	Love <sup>4</sup>	14 Points
Nov. 30 vs Texas State	Love <sup>5</sup>	11 Points
Nov. 30 vs Texas State	Coleman <sup>3</sup>	11 Points
Nov. 30 vs Texas State	Guttadauro	11 Points
Dec. 3 vs UTEP	Coleman <sup>4</sup>	23 Points
Dec. 3 vs UTEP	Love <sup>6</sup>	16 Points
Dec. 3 vs UTEP	White⁵	12 Points
Dec. 3 vs UTEP	Guttadauro <sup>2</sup>	12 Points
Dec. 14 vs Houston	Proctor <sup>3</sup>	19 Points
Dec. 14 vs Houston	White <sup>6</sup>	17 Points
Dec. 14 vs Houston	Love <sup>7</sup>	13 Points
Dec. 17 at Oregon	Proctor <sup>4</sup>	20 Points
Dec. 19 at Seattle U Dec. 19 at Seattle U	Coleman⁵ Udo²	18 Points 15 Points
Dec. 19 at Seattle U	Proctor <sup>4</sup>	10 Points
Dec. 19 at Seattle U	White <sup>7</sup>	10 Points
Dec. 30 at Temple	White <sup>8</sup>	16 Points
Dec. 30 at Temple	Coleman <sup>6</sup>	11 Points
Dec. 30 at Temple	Udo <sup>3</sup>	10 Points
Jan. 2 at East Carolina	Cockrell	13 Points
Jan. 2 at East Carolina	Coleman <sup>7</sup>	11 Points
Jan. 6 vs Wichita State	Coleman <sup>8</sup>	32 Points
Jan. 6 vs Wichita State	Love <sup>8</sup>	16 Points
Jan. 6 vs Wichita State	White <sup>9</sup>	12 Points
Jan. 10 at Florida Atlantic	Proctor <sup>5</sup>	17 Points
Jan. 10 at Florida Atlantic	Coleman <sup>9</sup>	16 Points
Jan. 10 at Florida Atlantic	White <sup>10</sup>	12 Points
Jan. 10 at Florida Atlantic	Linton <sup>3</sup>	10 Points
Jan. 14 vs Charlotte Jan. 14 vs Charlotte	Udo⁴ Prostor®	26 Points
Jan. 14 vs Charlotte Jan. 14 vs Charlotte	Proctor <sup>6</sup> Coleman <sup>10</sup>	17 Points 12 Points
Jan. 14 vs Charlotte Jan. 16 vs South Florida	WHITE <sup>11</sup>	23 Points
Jan. 16 vs South Florida	Proctor <sup>7</sup>	19 Points
0000 041		DOUNDO
2023-24 Date / Opp.	DOUBLE-DIGIT RE Who	BOUNDS Stat
Nov. 10 vs NM State	Udo	11 Rebounds
Nov. 18 at UT Arlington	Linton	10 Rebounds

NOV. TO VS NIVI State	000	TT Rebounds
Nov. 18 at UT Arlington	Linton	10 Rebounds
Dec. 17 at Oregon	Coleman	13 Rebounds
Dec. 17 at Oregon	Proctor	11 Rebounds
Jan. 6 vs Wichita State	Coleman <sup>2</sup>	19 Rebounds
Jan. 10 at Florida Atlantic	Coleman <sup>3</sup>	10 Rebounds
Jan. 14 vs Charlotte	Proctor <sup>2</sup>	13 Rebounds
Jan. 14 vs Charlotte	White	10 Rebounds
2023-24	DOUBLE-DIGIT ASSIS	STS
Date / Opp.	Who	Stat

	NOV	EMBER	1	2	3	4	5
<b>tat</b> ds	6	AT ARIZONA STATE	LOVE	ATWOOD	WHITE	LINTON	COLEMAN
ias ids	10	NEW MEXICO STATE	LOVE	ATWOOD ATWOOD	WHITE	LINTON	COLEMAN
ıds	15	AT TAMUCC	LOVE	PARKER	WHITE	UDO	COLEMAN
ıds ıds	15	AT UT ARLINGTON	LOVE	PARKER	WHITE	LINTON	COLEMAN
	20	AT UT ARLINGTON AT TEXAS TECH	LOVE	PARKER	WHITE	LINTON	COLEMAN
	20 25		LOVE	PROCTOR	WHITE	LINTON	COLEMAN
<b>tat</b> nts	25 30	TEXAS STATE	LOVE	PROCTOR	WHITE	LINTON	COLEMAN
nts	30	ILAAJ JIAIE	LUVE	FNUCIUM	WHILE		GULEMAN
nts nts	DECE	EMBER	1	2	3	4	5
nts	3	UTEP	LOVE	ATWOOD	WHITE	UDO	COLEMAN
nts nts	14	HOUSTON	LOVE	ATWOOD	WHITE	UDO	COLEMAN
nts	17	AT OREGON	LOVE	ATWOOD	WHITE	UDO	COLEMAN
nts nts	19	AT SEATTLE U	LOVE	ATWOOD	WHITE	UDO	COLEMAN
nts	30	AT TEMPLE *	LOVE	ATWOOD	WHITE	LINTON	COLEMAN
nts nts							
nts		JARY	1	2	3	4	5
nts nts	2	AT EAST CAROLINA *	LOVE	ATWOOD	WHITE	UDO	COLEMAN
nts	6	WICHITA STATE *	LOVE	PROCTOR	WHITE	UDO	COLEMAN
nts nts	10	AT FAU *	LOVE	PROCTOR	WHITE	UDO	COLEMAN
nts	14	CHARLOTTE *	LOVE	PROCTOR	WHITE	UDO	COLEMAN
nts	16	USF *	LOVE	PROCTOR	WHITE	UDO	COLEMAN
nts nts	21	AT UAB *					
nts	27	AT SMU *					
nts nts	31	NORTH TEXAS *					
nts				•	~		_
nts nts			1	2	3	4	5
nts nts	4 11	TULANE * UAB *					
nts	11 14	AT TULSA *					
nts	14 18	AT TULSA * AT NORTH TEXAS *					
nts nts	18 22	TEMPLE *					
nts	22 25	FAU *					
nts nts	<b>25</b> 28	AT MEMPHIS *					
nts	20						
nts nts	MAR	СН	1	2	3	4	5
nts nts		AT WICHITA STATE *					
nts							
nts nts		AKDOWN	1	2	3	4	5
nts		lyssa Coleman					17
		ailey Atwood		7			
tat		lexis Parker		3			
ıds		mma Lucio					
nds nds		iena Guttadauro					
nds		ladison Cockrell					
nds nds		Sidney Love	17				
nas nds		Aysia Proctor		6			
ıds		Sarai Estupiñan					
		Maya Linton				6	
tat		Cheyenne Rowe					
		Kyra White			17		
		Kyleigh McGuire					
		Idara Udo				10	
		Nissa Sam-Grant					
	++')')	LORDVD LODVDO					

# **GAME-BY-GAME STARTERS**

# **UTSA ROADRUNNER WOMEN'S BASKETBALL NOTES • PAGE 8**

---

---

---

---

---

#32 Jordyn Jenkins

# THE LAST TIME...

#### TEAM

PLAYED A RANKED TEAM vs No. 21 Middle Tennessee (W, 58-53) - 2/4/23

BEAT A RANKED TEAM vs No. 21 Middle Tennessee (W, 58-53) - 2/4/23

LOST TO A RANKED TEAM AT HOME at No. 23 Texas A&M (L, 51-77) - 12/20/21

LOST TO A RANKED TEAM ON THE ROAD at No. 23 Texas A&M (L, 51-77) - 12/20/21

PLAYED AN OVERTIME GAME vs Charlotte (W, 81-80) - 1/14/24

PLAYED A DOUBLE-OVERTIME GAME vs Charlotte (W, 81-80) - 1/14/24

PLAYED A TRIPLE-OVERTIME GAME vs FIU (L, 103-107) - 2/6/21

**SCORED 100+ POINTS** UTSA: 103, vs FIU - 2/6/21 Opp: 107, vs FIU - 2/6/21

SCORED 90+ POINTS UTSA: 90 vs UTEP (W, 90-66) - 12/3/23 Opp: 93 at Houston (L, 89-93) - 12/19/22

SCORED LESS THAN 50 POINTS UTSA: 48, at Oregon - 12/17/23 Opp: 42, vs South Florida - 1/16/24

**SHOT 50+ PERCENT FROM THE FIELD** UTSA: 58.3% (35-60), vs UTEP - 12/3/23

Opp: 56.1% (32-57), at Florida Atlantic - 2/13/21

SHOT LESS THAN 40 PERCENT FROM THE FIELD UTSA: 39.3% (24-61), vs South Florida - 1/16/24 Opp: 21.1% (12-57), vs South Florida - 1/16/24

SHOT LESS THAN 30 PERCENT FROM THE FIELD UTSA: 26.0% (20-77), at Oregon - 12/17/23 Opp: 21.1% (12-57), vs South Florida - 1/16/24

WON BY 20+ POINTS UTSA: (24) (90-66), vs UTEP - 12/3/23 Opp: (28) (54-82), at East Carolina - 1/2/24

WON BY 35+ POINTS UTSA: (43) (80-37), vs Sul Ross State - 11/25/20 Opp: (39) (41-80), at Middle Tennessee - 1/5/23

HAD 2+ 20-POINT SCORERS UTSA: Jordyn Jenkins (25) & Sidney Love (22), at Charlotte - 3/2/23 Opp: Karina Gordon (22) & Danae McNea (20), at East Carolina - 1/2/24

**FORCED 30+ TURNOVERS** UTSA: 30, vs Concordia Texas - 11/6/19 Opp: 31, at Texas Tech- 11/20/23

#### PLAYER SCORED 40+ POINTS

UTSA: 40, Jordyn Jenkins, at North Texas - 2/20/237 Opp: 43, Keila Shelton, vs Louisiana Tech -2/7/13

SCORED 30+ POINTS UTSA: 32, Elyssa Coleman ,vs Wichita State - 1/6/24 Opp: 31, Acacia Hayes, at Western Kentucky - 1/7/23

RECORDED A TRIPLE-DOUBLE UTSA: Monica Gibbs (19 pts, 11 reb, 11 ast), at Texas A&M-Corpus Christi Opp: N/A

ONE PLAYER RECORDED A DOUBLE-DOUBLE

UTSA: Aysia Proctor (17 points & 13 rebounds), vs Charlotte - 1/14/24 Opp: Daniela Abies (12 points & 12 rebounds), vs Wichita State - 1/6/24

#### TWO PLAYERS RECORDED A DOUBLE-DOUBLE

UTSA: Yuilyana Valcheva (25 pts & 15 reb) & Kyleigh McGuire (12 pts & 13 reb), vs FIU - 2/6/21 Opp: Janeta Rozentale (17 pts & 10 reb) & Iggy Allen (23 pts & 16 reb), at Florida Atlantic - 2/12/21

**RECORDED 20+ REBOUNDS** 

UTSA: 23, Anika Anderson, vs Sam Houston State - 2/21/09 Opp: 20, Briana Wright, vs FIU - 2/13/16

RECORDED 15+ REBOUNDS UTSA: 19, Elyssa Coleman, vs Wichita State - 1/6/24 Opp: 16, Zakyia Weathersby, UAB - 1/1/22

#### TWO OR MORE PLAYERS RECORDED DOUBLE-DIGIT REBOUNDS

UTSA: Aysia Proctor (13) & Kyra White (10), vs Charlotte -1/14/24 Opp: Iggy Allen (10) & Brianna Jackson (12), Old Dominion -1/13/21

#### **RECORDED 20+ POINTS & 20+ REBOUNDS**

UTSA: Ashleigh Franklin (22 pts, 22 reb), at Sam Houston State - 2/20/10 Opp: Jessica Kuster (21 pts, 21 reb), vs Rice - 12/20/11

RECORDED 10+ ASSISTS

UTSA: 10, Karrington Donald, vs Rice - 1/2/21 Opp: 11, Courtney Blakely, at Middle Tennessee - 1/5/23

MADE 8+ 3-POINTERS UTSA: 8, Terrie Davis, vs Lamar - 1/12/08 Opp: N/A

#### MADE 7+ 3-POINTERS

UTSA: 7, Ashley Spatletta, vs UT Arlington - 2/9/13 Opp: 7, Katelyn Crosthwait, at Rice - 1/16/23

#### MADE 6+ 3-POINTERS

UTSA: 6, Carlie Heineman, vs Old Dominion - 1/13/18 Opp: 6, Karina Gordon, at East Carolina - 1/2/24

#### MADE 15+ FREE THROWS

UTSA: 15, Mikayla Woods, vs Sam Houston State - 12/8/19 Opp: 18, Jennie Simms, at Old Dominion - 2/27/16 MADE 10+ FREE THROWS

UTSA: 10, Jordyn Jenkins, vs Rice -3/9/23 Opp: 11, Destiny Thurman, at UTEP - 1/23/22

RECORDED 5+ BLOCKS

UTSA: 6, Elyssa Coleman, at FIU - 1/21/23 Opp: 5,Tommissha Lampkin, North Texas - 2/5/22

RECORDED 5+ STEALS UTSA: 5, Kyra White, vs Rice - 3/9/23 Opp: 6, Danae McNeal, at East Carolina - 1/2/24

#### PLAYED EVERY MINUTE (REGULATIONS)

UTSA: Karrington Donald, at Southern Miss - 1/23/21 Opp: Maya Perry, at Florida Atlantic - 1/10/24

#### TWO PLAYERS PLAYED EVERY MINUTE (REGULA-TION)

UTSA: Chrystal Chidomere & Loryn Goodwin, vs Rice - 2/16/16 Opp: Courtney Blakely & Jalynn Gregory, at Middle Tennessee - 1/5/23

PLAYED EVERY MINUTE (+OT)

UTSA: Monica Gibbs, vs Baylor - 3/22/09 Opp: Destinee Rogers, at Central Arkansas - 2/11/09

#### PLAYED EVERY MINUTE (+20T)

UTSA: Ashleigh Franklin, vs NIcholls - 2/19/11 Opp: Ricshanda Bickham & KK Babin, vs Nicholls - 2/19/11

FOULED OUT

UTSA: Elyssa Coleman, vs Charlotte - 1/14/24 Opp: Tracey Hueston, vs Charlotte - 1/14/24

#### TWO OR MORE PLAYERS FOULED OUT

UTSA: Sidney Love & Idara Udo, at Texas Tech- 11/20/23 Opp: Tommisha Lampkin & Aniyah Johnson, at North Texas - 1/26/23

#### **5 OR MORE PLAYERS SCORED IN DOUBLE DIGITS**

UTSA: Jordyn Jenkins (14), Elyssa Coleman (13), Hailey Atwood (12), Kyra White (11), Deborah Nwakamma (11), vs WKU - 2/2/23 Opp: Eric Wilson (22), Sabine Lipe (13), Elina Arike (12), Avery Crouse (11), Jazion Jackson (10), at UTEP - 2/11/23

NO ONE SCORED IN DOUBLE DIGITS UTSA: at Florida Atlantic - 1/29/22 Opp: vs Texas A&M-Kingsville -11/16/16

# **INTRODUCING HEAD COACH KAREN ASTON**



Karen Aston Third Season 315-195 (30-49 UTSA)

X @CoachKarenA

Karen Aston, former head coach at Texas, North Texas and Charlotte, was named the 10th head coach in program history on March 29, 2021.

Head Coach

Throughout her first two seasons at UTSA, Aston has compiled a 20-42 record, going 7-23 (3-14, C-USA) in her inaugural year before collecting a 58-57 overtime win over UTEP at the league's postseason tournament.

She then lead the 'Runners to a 13-19 (9-1, C-USA) campaign in the 2022-23. Her squad opened up the C-USA tournament with a thrilling 69-68 win over No. 11 seed Florida Atlantic, before besting No. 3 seed Rice 62-54 to advance to the leagues semifinals were they fell to No. 2 seed Western Kentucky.

Jordyn Jenkins had a fantastic season under Aston's tutelage, taking home 2022-23 C-USA Player of the Year, Newcomer of the Year, and First-Team All-C-USA.

Aston has been consistently recognized as one of the top coaches in the nation. She was one of four finalists for the Naismith Women's College Coach of the Year award in 2017 and was one of 10 semifinalists for the honor in 2018. Aston also earned Big 12 Coach of the Year accolades in 2017.

Aston has a career record of 305-188 [.618] which includes head coaching positions at Charlotte, North Texas and Texas. In her 13 seasons as a head coach, Aston's teams have averaged 22 wins per year and have made a combined 10 postseason appearances.

At the University of Texas, Aston led the Longhorns to a 184-83 [.689] record in eight seasons. In her final seven seasons combined at Texas, Aston's teams averaged 24.6 wins per year, making six NCAA Tournament appearances. From 2015-18, her squads made four consecutive NCAA Sweet 16 showings, marking the first time that had been accomplished at Texas since 1990. Aston also directed the 2015-16 Longhorns to the program's first NCAA Elite Eight appearance since 2003.

Aston, who also spent eight years as an assistant and associate head coach at Texas for Naismith Hall of Fame head coach Jody Conradt, stands as Texas' secondwinningest coach all-time behind Conradt's 783 victories.

Three of Aston's Texas players [Nneka Enemkpali, Imani McGee-Stafford and Ariel Atkins] were drafted by WNBA teams with McGee-Stafford [10th] and Atkins [7th] being selected as first-round picks. As a starter, Atkins helped lead the Washington Mystics to the 2019 WNBA Championship and has earned WNBA All-Defensive Team honors in each of her two seasons.

Defense has been a staple of Aston's teams her entire coaching career. Each of her eight teams at Texas ranked in the top-25 nationally in rebounding margin, including three years in the top-five. Her 2017-18 and 2018-19 teams ranked third in the NCAA in rebounding margin. Four of the top-eight single-season team rebounding averages in Texas history came during Aston's tenure, as did five of the topnine best seasons in field-goal percentage defense.

Aston's prowess as one of the nation's best recruiters is also well known. Five of the classes she recruited to Texas were ranked among the top-11 in the nation according to ESPN. com, including three top-five classes. Recruits Charli Collier and Joyner Holmes were both No. 2 prospects according to ESPN and were listed as the nation's top recruits by some services. Aston brought 14 McDonalds All-Americans to Texas during her eight seasons.

In a season shortened due to COVID-19, the 2019-20 Longhorns posted a 19-11 overall record and finished third in the Big 12 Conference. A season that began with offseason injuries to a number of key contributors featured some impressive accomplishments. Texas defeated three Associated Press Top-25 teams, including knocking off No. 1 Stanford, which marked the program's first win against an AP No. 1 squad since 2004. The Longhorns also won at No. 17 and previously undefeated Tennessee, and earned a road victory against No. 25 TCU. Texas led the nation in doubledoubles during the 2019-20 campaign with 31.

Aston mentored Collier, a sophomore center, to First-Team All-Big 12 Conference honors, as she was one of only six players in the league to average a double-double. Collier became the first player in program history to average more than seven defensive rebounds per game in a single season. Freshman guard Celeste Taylor was a Big 12 All-Freshman Team selection and earned three Big 12 Freshman of the Week accolades.

In 2018-19, Aston led Texas to a 23-10 overall record and a third-place showing in the Big 12 Conference with a 12-6 overall mark. The Longhorns advanced to the semifinals of the Big 12 Conference Tournament for the sixth consecutive year. It marked the sixth year in a row that the Longhorns had won 20 or more games.

Under Aston's tutelage, junior point guard Sug Sutton earned First-Team All-Big 12 Conference honors in 2018-19 and was named to the Big 12 All-Tournament Team. She led the Longhorns in scoring [12.7 points per game], assists per game [5.4] and steals per game [1.3]. Sutton scored in double figures 23 times, including four 20-point performances, and her 178 assists on the year marked the seventh-most in a single-season in school history. She was the conference's best all-around point guard as a junior.

In 2017-18, Aston led the Longhorns to a 28-7 overall record and a second-place finish in the Big 12 Conference with a 15-3 overall mark. Texas advanced to the championship game of the Big 12 Conference Tournament for the third time in four years. It marked the fourth year in a row that the Longhorns had won 24 or more games.

For the third time in four seasons, Aston had one of her players selected in the WNBA Draft in 2018. Atkins was chosen with the No. 7 pick by the Washington Mystics, making her the third-highest draft pick in Texas history.

# **INTRODUCING HEAD COACH KAREN ASTON**

# **The Aston File**

### HEAD COACHING EXPERIENCE

2021- Present: Head Coach, UTSA 2012-2020: Head Coach, Texas 2011-12: Head Coach. North Texas 2007-11: Head Coach, Charlotte 2006-07: Associate Head Coach, Baylor 2000-06: Associate Head Coach, Texas 1998-00: Assistant Coach. Texas 1996-98: Assistant Coach, North Texas 1994-96: Assistant Coach, Baylor 1993-94: Head Coach, Fort Smith Northside (HS) 1988-93: Head Coach, Vilonia High School

COLLEGIATE HEAD COACHING RECORD Overall: 315-195 (.618) UTSA: 30-49 (.379)

Under Aston's direction, Atkins and fellow senior Brooke McCarty concluded their decorated Texas careers in 2017- Aston tripled the Mean Green's victory total in one season, Big 12 Conference second-place finishes. Aston was a 27 wins in 2010-11. semifinalist for the Naismith Coach of the Year award.

Brianna Taylor was selected as the Big 12 Defensive Player Aston's squad advanced to the WNIT Final Four. of the Year and Holmes earned Big 12 Freshman of the Year accolades. Aston was one of four finalists nationally for the While on Conradt's Texas staff from 1998-2006, Aston helped Naismith Coach of the Year honor.

Longhorns recorded seven victories against ranked foes. two seasons. Texas won 14 consecutive games to start Big 12 Conference play, which marked the best start to the Big 12 schedule in During her time as an assistant on the Forty Acres, Aston school history. The Longhorns charted a 15-3 record in Big spearheaded the signing of 25 nationally-recognized recruits,

school's most victories since the 1987-88 season, and tied including the No. 1 class in the nation in 2005-06. the school record for most Big 12 Conference wins [15] in a single season. Texas hosted the NCAA First and Second Aston first came to Austin in 1998 from the University of start in program history.

2015-16, and became the first player in program history to and reached the second round of the NCAA Tournament. reach the combined milestone of 1,000 career points, 1,000 career rebounds and 200 career blocks. McGee-Stafford

was the fourth player in school history to be drafted in the first round of the WNBA Draft, going to the Chicago Sky with the 10th overall pick.

The 2014-15 Longhorns began the season on a 13-game winning streak and capped the year with a run to the NCAA Sweet 16. Texas finished with a 24-11 overall record and advanced to the championship game of the Big 12 Tournament for the first time since 2004. The Longhorns won nine of their last 12 games and posted what were then their most wins in more than a decade. Enemkpali was selected by the Seattle Storm in the third round of the 2015 WNBA Draft.

In 2013-14, Texas began a steady incline that included five wins against ranked opponents, a third-place finish in the Big 12 standings, a 10-win improvement from the previous season, and winning a game in the NCAA Tournament for the first time since 2008. UT's tie for third place in the Big 12 was its highest league finish since 2005.

Aston returned to the Forty Acres in 2012 after five years of experience reviving the women's basketball programs at the University of North Carolina at Charlotte and the University of North Texas.

18. It marked the end of an impressive four-year span that as UNT went 15-16 during the 2011-12 season under her saw the Longhorns post a 108-32 [.771] overall record, direction after winning just five games the previous year. At four NCAA Tournament appearances, four NCAA Sweet 16 Charlotte, Aston led the program to record-breaking heights, appearances, one NCAA Elite Eight appearance and three with 86 victories in four seasons, including a school-record

Aston led the 49ers to four consecutive postseason Aston was named the Big 12 Conference Coach of the Year appearances and the 2009 Atlantic 10 Tournament in 2016-17, as the Longhorns swept the league's annual Championship en route to the school's second ever NCAA honors. McCarty was named the Big 12 Player of the Year, Tournament appearance. In her final season at Charlotte,

the Longhorns post a 173-83 [.676] record during that span, with seven NCAA Tournament appearances, two trips to the The Longhorns recorded a 25-9 overall record during the Sweet 16 and a march to the 2003 Final Four. The Longhorns 2016-17 campaign. Texas strung together a 19-game also captured the 2003 Big 12 regular-season and tournament winning streak during the course of the season, which titles, and UT shared the 2004 Big 12 regular-season title. ranks tied for the 10th-longest spree in program history. Aston was promoted from assistant coach to associate head With a rigorous slate that featured 14 top-25 opponents, the coach in July of 2000 after serving as an assistant coach for

12 play to finish second in the conference for the second including seven McDonald's High School All-Americans and consecutive year. In 2015-16, Aston led Texas to an historic season. The named National High School Players of the Year. All eight of Longhorns posted a 31-5 overall record, which marked the the recruiting classes Aston attracted were nationally ranked,

Rounds for the first time since 2010 and advanced to the North Texas, where she served as an assistant coach for two NCAA Elite Eight for the first time since 2003. The Longhorns seasons [1996-98]. Prior to joining the North Texas staff, opened the year with a 16-0 record, marking the third-best Aston was an assistant coach at Baylor for two seasons [1994-96].

McGee-Stafford, a senior center, was named an honorable Following Aston's initial stint on the Forty Acres, she was mention All-America selection from both the Associated named associate head coach at Baylor during the 2006-07 Press and the Women's Basketball Coaches Association in season. With Aston on board, the Lady Bears won 26 games

# **INTRODUCING HEAD COACH KAREN ASTON**

Before entering the collegiate coaching ranks, Aston was recognized as one of the top high school coaches in the nation. She coached five years at Vilonia High School [1988-93] in Vilonia, Ark., and one year at Fort Smith Northside [1993-94] in Fort Smith, Ark. She guided Fort Smith Northside to a 24-10 record and a fifth-place finish in Class 4A. For her efforts, she was named the Arkansas Northwest Region Coach of the Year.

While at Vilonia, Aston was not only the head basketball coach but also the head cross country and track coach. In 1992-93, she was named the Arkansas Basketball Coach of the Year after leading Vilonia to a 36-1 record and a Class 2A State Championship. Aston's cross country teams also claimed back-to-back state titles in 1991 and 1992.

A native of Benton, Ark., Aston was a two-time first-team allstate selection at Bryant High School. She capped her high school career by leading Bryant to the 1982 Arkansas Class 4A State Championship. Aston earned a bachelor of arts degree in physical education from Little Rock in 1987. She played two seasons of basketball at UALR after transferring from Ouachita Baptist.

In 2019, Aston was inducted into the Trojan Athletics Hall of Fame at the University of Arkansas at Little Rock and the Bryant [Ark.] High School Athletic Hall of Honor.



Aston alongside 2022-23 C--USA Player of the Year Jordyn Jenkins



UTSA ROADRUNNER WOMEN'S BASKETBALL NOTES • PAGE 12

# 2023-24 UTSA WOMEN'S BASKETBALL ROSTER



**ELYSSA COLEMAN** R-JR • F • 6-3 HOUSTON, TEXAS



HAILEY ATWOOD GS•G•5-8 AUSTIN, TEXAS



ALEXIS PARKER SO • G • 5-9 SAN ANTONIO, TEXAS



**EMMA LUCIO** FR•G•5-9 EDINBURG, TEXAS



SIENA GUTTADAURO SO • G • 5-6 SAN JOSE, CALIFORNIA




MADISON COCKRELL SO•G•5-4 DALLAS, TEXAS



SO•G•5-8 CIBOLO, TEXAS



**AYSIA PROCTOR** FR•G•5-8 SCHERTZ, TEXAS



SARAI ESTUPIÑAN JR•G•5-5 **CEDAR PARK, TEXAS** 



MAYA LINTON SO • F • 5-11 **DUNCANVILLE, TEXAS** 



**CHEYENNE ROWE** SO • F • 6-2 AJAX, ONTARIO, CANADA



SR•G•5-9 SAN ANTONIO, TEXAS



**KYLEIGH MCGUIRE** SR • F • 5-11 HOUSTON, TEXAS



**NISSA SAM-GRANT** SR•C•6-4 TORONTO, ONTARIO, CANADA



# **ROSTER ANALYSIS**

NAME         POS         H         YR         EXP         HOMETOWN / PREVIOUS SCHOOL           0         Elyssa Coleman         F         6-3         R-Jr.         2.1         Houston, Texas/Atascocita HS/Texas           1         Hailey Atwood         6         5-8         GS.         1.1         Stan Antonio, Texas/Brandeis HS           3         Emma Lucio         6         5-9         Fr.         HS         Edinburg, Texas/Robert Viel HS           5         Madison Cockrell         6         5-4         So.         1.1         Dallas, Texas/Brande Nitty HS           5         Madison Cockrell         6         5-4         So.         1.1         Dallas, Texas/Brande Nitty HS           12         Aysia Proctor         6         5-8         So.         1.1         Ducarnuitic, Texas/Ducannuitie HS           12         Staria Estupinan         6         5-5         Jr.         TR         Cedar Park, Texas / Lawar/Jaconuitia HS           12         Aysia Proctor         6         5-8         Sr.         1.1         Ducarnuitic, Texas/Ducannuitic, Hassa           12         Cheynen Rowe         F         6-0         So.         1.1         Ducarnuitic, Texas/Ducannuitic, Hassa           23         Iddra J							
0         Elyssa Coleman         F         6-3         R-Jr.         21         Houston, Texas/Mascocita HS/PErxas/ Austin, Texas/Bowie HS/Blinn CC           1         Hailey Atwood         6         5-9         So.         11         San Antonio, Texas/Bowie HS/Blinn CC           2         Alexis Parker         6         5-9         So.         11         San Antonio, Texas/Rishop Kinty HS           3         Emma Lucio         6         5-9         So.         11         Dallas, Texas/Rishop Liny HS           5         Madison Cockrell         6         5-4         So.         11         Dallas, Texas/Rishop Liny HS           12         Aysia Proctor         6         5-8         So.         11         Dancanville, Texas/Duncanville HS           21         Cheyenne Rowe         F         6-2         So.         TR         Ajax, Ontatio / Bill Corthers Secondary Schouler California           23         Kyleigh McGuire         F         5-10         Sr.         11         Converse, Texas/Lakas/Lakas/Duncanville HS           24         Jordyn Jenkins         F         6-0         Sr.         11         Kent Wash /Kentridge HS/Southern California           25         Idara Udo         F         F         F         Sr         Sc <th></th> <th></th> <th></th> <th></th> <th></th> <th></th> <th></th>							
1         Hailey Atwood         6         5-8         6S.         2L         Austin Tears/Bowie HS/Binn CC           2         Alexis Parker         6         5-9         So.         1L         San Antonio, Texas/Bowie HS/Binn CC           3         Emma Lucio         6         5-9         Fr.         HS         Edinburg, Texas / Robert Velats           4         Siena Guttadauro         6         5-6         So.         1L         Dallas, Texas/Bioho Jynch HS           5         Madison Cockrell         6         5-8         Fr.         HS         Schertz, Texas / Stendy Junce Clement HS           11         Stroteor         6         5-8         Fr.         HS         Schertz, Texas / Stendy Junce Clement HS           12         Avsia Protoor         6         5-9         Sr.         TR         Cedar Park, Texas / Stendy Junce Clement HS           12         Cheyenne Rowe         F         6-10         Sr.         L         Converse, Texas/Juacoria HS           13         Kajeligh McGuire         F         6-10         Sr.         1L         Kent Wash/Kentridge HS/Southern California           25         Idara Udo         F         6-10         Sr.         1L         Kent Wash/Kentridge HS/Southern California							
2         Alexis Parker         6         5-9         So.         1L         San Antonio, Texas/Brandeis HS           3         Emma Lucio         6         5-9         Fr.         HS         Edinburg, Texas / Robert Vela HS           5         Madison Cockrell         6         5-4         So.         1L         Dallas, Texas/Bishop Lynch HS           15         Sidney Love         6         5-8         So.         1L         Dallas, Texas/Siele HS           12         Aysia Proctor         6         5-8         So.         1L         Duncanville, Exas/Duncanville, HS           12         Sarai Estupinan         6         5-5         Jr.         TR         Cedar Park, Texas/Alassocita HS           21         Cheyenne Rowe         F         6-0         So.         TL         Duncanville, Fixas/Judson HS/Southern California           23         Kyleigh McGuire         F         5-10         Sr.         3L         Houston, Texas/Alascocita HS/           24         Jordyn Jenkins         F         6-10         Fr.         HS         Plano, Texas / Plano Texas / Pl	0						
3         Emma Lucio         G         5-9         Fr.         HS         Edinburg, Texas / Robert Vela HS           4         Siena Guttadauro         G         5-6         So.         21         San Jose, Calif./Archbishop Mitty HS           5         Madison Cockrell         G         5-4         So.         11         Dallas, Texas / Bishop Lynch HS           11         Sidney Love         G         5-8         Fr.         HS         Staniel Clemens HS           21         Aysia Proctor         G         5-5         Jr.         TR         Cedar Park, Texas / Stanuel Clemens HS           21         Cheyenne Rowe         F         6-0         So.         11         Duncarville, Texas / Duncarville, Ersas / Duncarville	1	,					
4         Siena Guttadauro         G         5-6         So.         21         San Jose, Calif /Archbishop Mitty HS           5         Madison Cockrell         G         5-4         So.         11         Dallas, Texas/Sishop Junch HS           12         Aysia Proctor         G         5-8         So.         11         Cibiolo, Texas/Stelel HS           12         Aysia Proctor         G         5-8         Fr.         HS         Schetz, Texas / St. Mary's (TX) / Tallahassee CC           20         Maya Linton         F         6-0         So.         TR         Ajax, Ontatio / Bill Crothers Secondary School / JMU           21         Cheyenne Rowe         F         6-1         Fr.         HS         Plano, Texas/Mascocita HS           23         Jordyn Jenkins         F         6-0         Sr.         11         Kent Wash./Kentridge HS/Southern California           24         Jordyn Jenkins         F         6-0         Sr.         11         Kent Wash./Kentridge HS/Southern California           25         Madison Cockrell         G         5-8         S2         Austin, Texas/Rowie HS/Bino CC           26         Matige Attracoutin         Sarai Estupiñan         G         5-5         Sarai Estupiñan         G         5-5 </td <td></td> <td></td> <td></td> <td></td> <td></td> <td></td> <td></td>							
5         Madison Cockrell         G         5-4         So.         1L         Dallas, Texas/Bisho Jynch HS           11         Sidney Love         G         5-8         So.         1L         Cibolo, Texas/Statele HS           13         Sarai Estupiñan         G         5-5         Jr.         TR         Cedar Park, Texas / St. Marry's (TX) / Tallahassee CC           20         Maya Linton         F         6-0         So.         1L         Duncanville, Texas/Duncanville, HS           21         Cheyenne Rowe         F         6-2         So.         TR         Ajax, Ontatio / Bill Crothers Secondary School / JMU           22         Kyleigh McGuire         F         6-10         Sr.         3L         Houston, Texas/Plancoid School / JMU           23         Kyleigh McGuire         F         6-10         Sr.         1L         Converse, Texas/Laboratic Asset Panola Sc           24         Jordyn Jenkins         F         6-0         Sr.         1L         Kent, Wash./Kentridge HS/Southern California           25         Idara Udo         G         5-8         GS.         2L         Austin, Texas/Bavie HS/Binn CC           26         Madison Cockrell         G         5-4         So.         1L         Dalaba, Texas/DiscoltB							5
11       Sidney Love       G       5-8       Sorai       Cibolo, Texas/Steele HS         12       Aysia Protorin       G       5-78       Fr.       HS       Schertz, Texas / Samuel Clemens HS         13       Sarai       Estupinan       G       5-5       Jr.       TR       Cedar Park, Texas / St. Mary's (TX) / Tallahassee CC         20       Maya Linton       F       6-0       So.       TR       Duncanville, Texas / Dano Texas/Atascota HS         21       Cheyenne Rowe       F       6-2       So.       TR       Ajax, Ontatio / Sill Crothers Secondary School / JMU         22       Kyra White       G       5-9       Sr.       1L       Converse, Texas/Judson HS/Southern California         23       Kyleigh McGuire       F       5-10       Sr.       3L       Hometrown / PREVIOUS SCHOOL         24       Jordyn Jenkins       F       6-0       Sr.       1L       Marietta, Texas/Bowie HS/Binn CC         55       Madison Cockrell       G       5-8       Sc.       2L       Austin, Texas/Bowie HS/Binn CC         50       Elysas Coleman       F       6-3       R-Jr.       2L       Hometrown / PREVIOUS SCHOOL         7       Madison Cockrell       G       5-4       Sr.		Siena Guttadauro		5-6	So.		
12       Aysia Proctor       G       5-8       Fr.       HS       Schertz, Texas / Samuel Clemens HS         13       Sarai Estupiñan       G       5-5       Jr.       TR       Cedar Park, Texas / St. Mary's (TX) / Tallahassee CC         20       Maya Linton       F       6-0       So.       TL       Duncanville, Texas/Judson HS/Souther California         21       Cheyenne Rowe       F       6-2       So.       TR       Ajax, Ontatio / Bill Conters. Secondary School / JMU         22       Kyleigh McGuire       F       5-10       Sr.       TL       Converse, Texas/Judson HS/Souther California         23       Kyleigh McGuire       F       6-1       Fr.       HS       Plano, Texas / Plano East HS         23       Jordyn Jenkins       F       6-0       Sr.       TL       Kentridge HS/Southern California         24       Jordyn Jenkins       F       6-0       Sr.       TL       Kentridge HS/Southern California         25       Madison Cockrell       G       5-4       Sc.       L       Austin, Texas/Bishopl Lynch HS         26       Madison Cockrell       G       5-4       Sc.       L       Dallas, Texas/Dishopl Lynch HS         27       Jordyn Jenkins       F       6-0	5	Madison Cockrell	G	5-4	So.		
13       Sarai Estupiñan       G       5-5       Jr.       TR       Cedar Park, Texas / St. Mary's (TX) / Tallahassee CC         20       Maya Linton       F       6-0       So.       TL       Cheyenne Rowe       F       6-2       So.       TR       Ajax, Ontatio / Bill Crothers Secondary School / JMU         21       Cheyenne Rowe       F       6-2       So.       TR       Ajax, Ontatio / Bill Crothers Secondary School / JMU         22       Kyleigh McGuire       F       6-1       Fr.       HS       Plano, Texas / Plano East HS         20       Jordyn Jenkins       F       6-0       Sr.       TL       Martinge HS/Southern California         21       Jordyn Jenkins       F       6-0       Sr.       TL       Kent, Wash, /Kentridge HS/Southern California         22       Jordyn Jenkins       F       6-0       Sr.       TL       Austin, Texas/Davie HS/Bilno CC         23       Sarai Estupiñan       G       5-4       So.       TL       Houston, Texas/Atascocita HS         24       Siena Guttadauro       G       5-6       So.       TL       Houston, Texas/Atascocita HS         25       Madison Cockrell       G       5-9       So.       TL       Lousen/HE       Sarai Estupiñ	11	Sidney Love	G	5-8	So.	1L	Cibolo, Texas/Steele HS
20       Maya Linton       F       6-0       So.       1       Duncanville, Texas/Juncanville, Texas/Juncanville, JJU         21       Cheyenne Rowe       F       6-2       So.       TR       Ajax, Ontatio / Bill Crothers Secondary School / JMU         22       Kyra White       G       5-9       Sr.       1L       Converse, Texas/Judson HS/Southern California         23       Kyleigh McGuire       F       5-10       Sr.       3L       Houston, Texas / Plano Texas / Plano East HS         20       Nissa Sam-Grant       C       6-4       Sr.       1L       Marietta, Ga./Wheeler HS/Panola CC         23       Jordyn Jenkins       F       6-0       Sr.       1L       Kentridge HS/Southern California         20       Maya Linton       F       6-3       St.       L       Datas, Texas/Bishop Junch HS         31       Sarai Estupinan       G       5-5       Jr.       TR       Cedar Park, Texas / Canon, Texas/Atascocita HS/Texas         32       Jordyn Jenkins       F       6-0       Sr.       TL       Datas, Texas/Bishop Junch HS         33       Sarai Estupinan       G       5-5       Jr.       TR       Cedar Park, Texas / Canon, Texas/Atascocita HS         34       Siena Guttadauro <t< td=""><td></td><td>Aysia Proctor</td><td>G</td><td>5-8</td><td>Fr.</td><td>HS</td><td>Schertz, Texas / Samuel Clemens HS</td></t<>		Aysia Proctor	G	5-8	Fr.	HS	Schertz, Texas / Samuel Clemens HS
21       Cheyenne Rowe       F       6-2       So.       TR       Ajax, Ontatio / Bill Crothers Secondary School / JMU         22       Kyra White       G       5-9       Sr.       1L       Converse, Texas/Judson HS/Southern California         23       Kyleigh McGuire       F       5-10       Sr.       3L       Houston, Texas/Natscocitat HS/         24       Jordyn Jenkins       F       6-0       Sr.       1L       Kent, Wash./Kentridge HS/Southern California         ALPHABETICAL ROSTER         #       NAME       POS       HT       YR.       EXP       HOMETOWN / PREVIOUS SCHOOL         5       Madison Cockrell       G       5-4       So.       1L       Boltas, Texas/Bishop Lynch HS         10       Elyssa Coleman       F       6-3       R-Jr.       2L       Auston, Texas/Maccoita HS/Texas         13       Sarai Estupinian       G       5-5       Jr.       TR       Cedar Park, Texas / St. Mary's (TX) / Tallahasee CC         24       Siena Guttadauro       G       5-6       So.       1L       Converse, Texas/Bishop Lynch HS         23       Jordyn Jenkins       F       6-0       So.       1L       Converse, Texas/Staccoita HS/Texas/         24       Al	13	Sarai Estupiñan	G	5-5	Jr.	TR	Cedar Park, Texas / St. Mary's (TX) / Tallahassee CC
22       Kyra White       G       5-9       Sr.       1L       Converse, Texas/Judson HS/Southern California         23       Kyleigh McGuire       F       5-10       Sr.       3L       Houston, Texas/Atascocita HS         23       Idara Udo       F       6-1       Sr.       1L       Marietta, Ga./Wheeler HS/Pano East HS         30       Nissa Sam-Grant       C       6-4       Sr.       1L       Marietta, Ga./Wheeler HS/Panola CC         32       Jordyn Jenkins       F       6-0       Sr.       1L       Kent, Wash./Kentridge HS/Southern California         #       NAME       POS       HT       YR.       EXP       HOMETOWN / PREVIOUS SCHOOL         1       Hailey Atwood       G       5-8       GS.       2L       Austin, Texas/Abovie HS/Blinn CC         5       Madison Cockrell       G       5-4       S.       L       Dallas, Texas/Biophol Pinch HS         0       Elyssa Coleman       F       6-3       R-Jr.       2L       Houston, Texas/Atascocita HS/Texas         313       Sarai Estupiñan       G       5-5       Jr.       TR       Cedar Park, Texas/ St.       Calif. Archbiophop Mithy HS         32       Jordyn Jenkins       F       6-0       Sr.	20	Maya Linton	F	6-0	So.	1L	Duncanville, Texas/Duncanville HS
23       Kyleigh McGuire       F       5-10       Sr.       31       Houston, Texas/Atascocita HS         25       Idara Udo       F       6-1       Fr.       HS       Plano, Texas/Atascocita HS         25       Jordyn Jenkins       F       6-0       Sr.       1L       Marietta, Ga./Wheeler HS/Southern California         ALPHABETICAL ROSTER         WMME       POS       HT       YR.       EXP       HOMETOWN / PREVIOUS SCHOOL         1       Hailey Atwood       G       5-8       GS.       21       Austin, Texas/Masocita HS/Texas/         5       Madison Cockrell       G       5-4       So.       1L       Dallas, Texas/Bishop Lynch HS         0       Elyssa Coleman       F       6-3       R-1r.       ZL       Houston, Texas/Masocita HS/Texas/         20       Stand Standauro       G       5-5       Jr.       TR       Cedar Park, Texas / St. Mary's (TX) / Tallahassee CC         21       Jordyn Jenkins       F       6-0       Sr.       1L       Kent, Wash./Kentridge HS/Southern California         22       Jordyn Jaekins       F       6-0       Sr.       1L       Kentridge HS/Southern California         23       Kyleigh McGuire       F       5-10<	21	Cheyenne Rowe	F	6-2	So.	TR	Ajax, Ontatio / Bill Crothers Secondary School / JMU
23       Kyleigh McGuire       F       5-10       Sr.       31       Houston, Texas/Atascocita HS         25       Idara Udo       F       6-1       Fr.       HS       Plano, Texas / Plano East HS         30       Nissa Sam-Grant       C       6-4       Sr.       1L       Marietta, Ga./Wheeler HS/Southern California         ALPHABETICAL ROSTER         MAME       POS       HT       YR.       EXP       HOMETOWN / PREVIOUS SCHOOL         1       Hailey Atwood       G       5-8       GS.       2L       Austin, Texas/Atascocita HS/         5       Madison Cockrell       G       5-4       So.       1L       Dallas, Texas/Lasocita HS/         10       Elysse Coleman       F       6-3       R-Jr.       2L       Houston, Texas/Atascocita HS/         20       Stana Estupiñan       G       5-5       Jr.       TR       Cedar Park, Texas / St. Mary's (TX) / Tallahassee CC         21       Jordyn Jenkins       F       6-0       Sr.       1L       Kent, Wash./Kentridge HS/Southern California         22       Jordyn Jenkins       F       6-0       Sr.       1L       Kent, Wash./Kentridge HS/Southern California         23       Kyleigh McGuire       F <td>22</td> <td>Kyra White</td> <td>G</td> <td>5-9</td> <td>Sr.</td> <td>1L</td> <td>Converse, Texas/Judson HS/Southern California</td>	22	Kyra White	G	5-9	Sr.	1L	Converse, Texas/Judson HS/Southern California
25       Idara <sup>2</sup> Udo       F       6-1       Fr.       HS       Plano, Texas / Plano East HS         30       Nissa Sam-Grant       C       6-4       Sr.       1L       Marietta, Ga./Wheeler HS/Panola CC         32       Jordyn Jenkins       F       6-0       Sr.       1L       Kent, Wash, /Kentridge HS/Southern California         #       NAME       POS       HT       YR.       EXP       HOMETOWN / PREVIOUS SCHOOL         5       Madison Cockrell       G       5-8       Sc.       1L       Dallas, Texas/Bishop Lynch HS         0       Elyssa Coleman       F       6-3       R-Jr.       2L       Austin, Texas/Atascocita HS/Texas         31       Sarai Estupiñan       G       5-5       Sc.       2L       San Jose, Calif, Archbishop Mitty HS         32       Jordyn Jenkins       F       6-0       Sr.       1L       Keat, Wash, /Kentridge HS/Southern California         30       Maya Linton       F       6-0       Sr.       1L       Keat, Wash, /Kentridge HS/Southern California         31       Sidney Love       G       5-8       So.       1L       Cultolor, Texas/Steele HS         32       Alexis Parker       G       5-9       So.       1L       San	23	Kyleigh McGuire		5-10	Sr.	3L	Houston, Texas/Atascocita HS
30       Nissa Sam-Grant       C       6-4       Sr.       1L       Marietta, Ga./Wheeler HS/Panola CC         32       Jordyn Jenkins       F       6-0       Sr.       1L       Kent, Wash./Kentridge HS/Southern California         #       NAME       POS       HT       YR.       EXP       HOMETOWN / PREVIOUS SCHOOL         1       Hailey Atwood       G       5-8       GS.       2L       Austin, Texas/Bowie HS/Painol       Kent, Wash./Kentridge HS/Southern California         0       Elyssa Coleman       F       6-3       R-Jr.       2L       Houston, Texas/Hascocita HS/Texas         13       Sarai Estupiñan       G       5-5       Jr.       TR       Cedar Park, Texas / St. Mary's (TX) / Tallahassee CC         20       Maya Linton       F       6-0       So.       1L       Duncanville, Texas/Duncanville HS         21       Sidney Love       G       5-8       So.       1L       Chibol, Texas/Steele HS         23       Kryleigh McGuire       F       5-10       Sr.       3L       Houston, Texas/Hardeis HS         23       Kyleigh McGuire       F       5-10       Sr.       3L       Schertz, Texas / Samuel Clemens HS         24       Aisa Proctor       G       S-8				6-1	Fr.	HS	
32       Jordyn Jenkins       F       6-0       Sr.       1L       Kent, Wash./Kentridge HS/Southern California         #       NAME       POS       HT       YR.       EXP       HOMETOWN / PREVIOUS SCHOOL         1       Hailey Atwood       G       5-8       GS.       2L       Austin, Texas/Biopic School         5       Madison Cockrell       G       5-4       So.       1L       Dallas, Texas/Bishop Lynch HS         0       Elyssa Coleman       F       6-3       R-Jr.       2L       Houston, Texas/Atascocita HS/Texas         13       Sarai Estupiñan       G       5-5       Jr.       TR       Cedar Park, Texas / St. Mary's (TX) / Tallahassee CC         2       Jordyn Jenkins       F       6-0       So.       1L       Kent, Wash./Kentridge HS/Southern California         20       Maya Linton       F       6-0       So.       1L       Duncanville, Texas/Duncanville HS         31       Sindey Love       G       5-9       Sr.       1L       Kent, Wash./Kentridge HS/Southern California         2       Alexis Parker       G       5-9       So.       1L       Duncanville, Texas/Duncanville HS         31       Sheipelyin McGuire       F       5-10       Sr. <t< td=""><td></td><td>Nissa Sam-Grant</td><td></td><td>6-4</td><td>Sr.</td><td>1L</td><td></td></t<>		Nissa Sam-Grant		6-4	Sr.	1L	
ALPHABETICAL ROSTER           #         NAME         POS         HT         YR.         EXP         HOMETOWN / PREVIOUS SCHOOL           1         Hailey Atwood         G         5-8         GS.         2L         Austin, Texas/Boinp Lynch HS           0         Elyssa Coleman         F         6-3         R-Jr.         2L         Houston, Texas/Atascocita HS/Texas           13         Sarai Estupinian         G         5-5         Jr.         TR         Cedar Park, Texas / St. Mary's (TX) / Tallahassee CC           24         Siena Guttadauro         G         5-6         So.         2L         San Jose, Calif, Archbishop Mitty HS           32         Jordyn Jenkins         F         6-0         Sr.         1L         Kent, Wash./Kentridge HS/Southern California           20         Maya Linton         F         6-0         So.         1L         Duncanville, Texas/Duncanville           31         Sidney Love         G         5-8         So.         1L         Clibolo, Texas/Steleel HS           32         Alexis Parker         G         5-9         So.         1L         San Antonion, Texas / Randeis HS           32         Alexis Parker         G         5-9         So.         1L         Mairetta, G				6-0	Sr.		
#         NAME         POS         HT         YR.         EXP         HOMETOWN / PREVIOUS SCHOOL           1         Hailey Atwood         6         5-8         GS.         2L         Austin, Texas/Bowie HS/Blinn CC           5         Madison Cockrell         G         5-4         So.         1L         Dallas, Texas/Bishop Lynch HS           0         Elyssa Coleman         F         6-3         R-Jr.         2L         Houston, Texas/Atascocita HS/Texas/           13         Sarai Estupiñan         G         5-5         Jr.         TR         Cedar Park, Texas / St. Mary's (TX) / Tallahassee CC           4         Siena Guttadauro         G         5-6         So.         L         Kent, Wash, /Kentridge HS/Southern California           20         Maya Linton         F         6-0         So.         1L         Duncanville, Texas/Duncarville HS           31         Sidney Love         G         5-9         So.         1L         Cholon, Texas/Atascocita HS           31         Sidney Love         G         5-9         So.         1L         San Antonio, Texas/Atascocita HS           32         Alexis Parker         G         5-9         So.         TR         Ajax, Ontatio / Bill Corberts Secondary School / JMUI		, in the second s					-
1       Hailey Atwood       G       5-8       GS.       2L       Austin, Texas/Bowie HS/Blinn CC         5       Madison Cockrell       G       5-4       So.       1L       Dallas, Texas/Bishop Lynch HS         0       Elyssa Coleman       F       6-3       R-Jr.       2L       Houston, Texas/Atascocita HS/Texas         13       Sarai Estupiñan       G       5-5       Jr.       TR       Cedar Park, Texas / St. Mary's (TX) / Tallahassee CC         4       Siena Guttadauro       G       5-6       So.       2L       San Jose, Calif./Archbishop Mitty HS         32       Jordyn Jenkins       F       6-0       Sr.       1L       Kent, Wash./Kentridge HS/Southern California         20       Maya Linton       F       6-0       So.       1L       Duncanville, Texas/Steele HS         31       Sidney Love       G       5-8       So.       1L       Stan Jose, Calif./Archbishop Mitty HS         32       Alexis Parker       G       5-9       So.       1L       Stan Jose, Calif./Archbishop Mitty HS         33       Emma Lucio       G       5-9       So.       1L       Stan Jose, Calif./Archbishop Mitty HS         34       Alexis Parker       G       5-9       So.       <	#	NAME	POS				
5       Madison Cockrell       G       5-4       So.       1L       Dallas, Texas/Bishop Lynch HS         0       Elyssa Coleman       F       6-3       R-Jr.       2L       Houston, Texas/Atascocita HS/Texas         13       Sarai Estupiñan       G       5-5       Jr.       TR       Cedar Park, Texas / St. Mary's (TX) / Tallahassee CC         4       Siena Guttadauro       G       5-6       So.       2L       San Jose, Calif, Archbishop Mitty HS         32       Jordyn Jenkins       F       6-0       Sr.       1L       Duncanville, Texas/Duncanville HS         32       Jordyn Jenkins       F       6-0       Sr.       1L       Duncanville, Texas/Duncanville HS         32       Jordyn Jenkins       F       6-0       Sr.       1L       Duncanville, Texas/Duncanville HS         33       Emma Lucio       G       5-9       Fr.       HS       Edinburg, Texas / Robert Vela HS         34       Skieja Proctor       G       5-9       So.       1L       San Antonio, Texas/Atascocita HS         34       Alexis Parker       G       5-9       So.       1L       Maietta, Ga, /Wheeler HS/Panola CC         25       Idara Udo       F       6-1       Fr.       HS							
0       Elyssa Coleman       F       6-3       R-Jr.       2L       Houston, Texas/Atascocita HS/Texas         13       Sarai Estupiñan       G       5-5       Jr.       TR       Cedar Park, Texas / St. Mary's (TX) / Tallahassee CC         4       Siena Guttadauro       G       5-6       So.       2L       San Jose, Calif./Archbishop Mitty HS         20       Maya Linton       F       6-0       Sr.       1L       Kent, Wash./Kentridge HS/Southern California         20       Maya Linton       F       6-0       So.       1L       Duncanville, Texas/Duncanville HS         31       Sidney Love       G       5-8       So.       1L       Cibolo, Texas/Steele HS         31       Emma Lucio       G       5-9       Fr.       HS       Edinburg, Texas / Robert Vela HS         32       Ayleigh McGuire       F       5-10       Sr.       St.       Houston, Texas/Mascocita HS         33       Kyleigh McGuire       G       5-9       So.       1L       San Antonio, Texas/Brandeis HS         34       Aysia Proctor       G       5-8       Fr.       HS       Schertz, Texas / Samuel Clemens HS         31       Cheyenne Rowe       F       6-1       Fr.       HS       <		-					
13       Sarai Estupiñan       G       5-5       Jr.       TR       Cedar Park, Texas / St. Mary's (TX) / Tallahassee CC         4       Siena Guttadauro       G       5-6       So.       2L       San Jose, Calif, Archbishop Mitty HS         32       Jordyn Jenkins       F       6-0       Sr.       1L       Kent, Wash, /Kentridge HS/Southern California         30       Maya Linton       F       6-0       So.       1L       Duncanville, Texas/Duncanville HS         31       Sidney Love       G       5-8       So.       1L       Cibolo, Texas/Steele HS         32       Jerkin McGuire       F       5-10       Sr.       3L       Houston, Texas/Robert Vela HS         32       Alexis Parker       G       5-9       So.       1L       San Antonio, Texas/Randeis HS         32       Alexis Parker       G       5-9       So.       TR       Ajax, Ontatio / Bill Crothers Secondary School / JMU         30       Nissa Sam-Grant       C       6-4       Sr.       1L       Converse, Texas/Judson HS/Southern California         32       Kyra White       G       5-9       Sr.       1L       Converse, Texas/Judson HS/Southern California         32       Kyra White       G       5-9							
4       Siena Guttadauro       G       5-6       So.       2L       San Jose, Calif./Archbishop Mitty HS         32       Jordyn Jenkins       F       6-0       Sr.       1L       Kent, Wash./Kentridge HS/Southern California         20       Maya Linton       F       6-0       So.       1L       Duncanville, Texas/Duncanville, Texas/Duncanville, Texas/Duncanville, Texas/Robert Vela HS         3       Emma Lucio       G       5-9       Fr.       HS       Edinburg, Texas / Robert Vela HS         23       Kyleigh McGuire       F       5-10       Sr.       3L       Houston, Texas/Atascocita HS         23       Alexis Parker       G       5-9       So.       1L       San Antonio, Texas/Atascocita HS         24       Aysia Proctor       G       5-8       Fr.       HS       Schertz, Texas / Samuel Clemens HS         21       Cheyenne Rowe       F       6-2       So.       TR       Ajax, Ontatio / Bill Crothers Secondary School / JMU         30       Nissa Sam-Grant       C       6-4       Sr.       1L       Marietta, Ga./Wheeler HS/Panola CC         25       Idara Udo       F       6-1       Fr.       HS       Plano Texas / Plano East HS         30       Nissa Sam-Grant, White       G<		-					
32       Jordyn Jenkins       F       6-0       Sr.       1L       Kent, Wash./Kentridge HS/Southern California         20       Maya Linton       F       6-0       So.       1L       Duncanville, Texas/Duncanville HS         11       Sidney Love       G       5-8       So.       1L       Cibolo, Texas/Steele HS         31       Sidney Love       G       5-8       So.       1L       Cibolo, Texas/Steele HS         32       Kyleigh McGuire       F       5-10       Sr.       3L       Houston, Texas/Atascocita HS         23       Kyleigh McGuire       F       5-10       Sr.       3L       Houston, Texas/Atascocita HS         24       Alexis Parker       G       5-9       So.       1L       San Antonio, Texas/Brandeis HS         21       Aysia Proctor       G       5-8       Fr.       HS       Schertz, Texas / Samuel Clemens HS         21       Cheyenne Rowe       F       6-2       So.       TR       Ajax, Ontatio / Bill Crothers Scondary School / JMU         30       Nissa Sam-Grant       C       6-4       Sr.       L       Marietta, Ga./Wheeler HS/Panola CC         22       Kyra White       G       5-9       Sr.       L       Converse, Texas/Jud		•					
20       Maya Linton       F       6-0       So.       1L       Duncanville, Texas/Duncanville HS         11       Sidney Love       G       5-8       So.       1L       Cibolo, Texas/Steele HS         3       Emma Lucio       G       5-9       Fr.       HS       Edinburg, Texas / Robert Vela HS         23       Kyleigh McGuire       F       5-10       Sr.       3L       Houston, Texas/Atascocita HS         24       Aexis Parker       G       5-9       So.       1L       San Antonio, Texas/Brandeis HS         21       Aysia Proctor       G       5-8       Fr.       HS       Schertz, Texas / Samuel Clemens HS         21       Cheyenne Rowe       F       6-2       So.       TR       Ajax, Ontatio / Bill Crothers Secondary School / JMU         30       Nissa Sam-Grant       C       6-4       Sr.       1L       Converse, Texas/Judson HS/Southern California         24       Kyra White       G       5-9       Sr.       1L       Converse, Texas/Judson HS/Southern California         30       Spinor (4)       Jennor (2)       Entext Guadauro, Cockrell, Linton, Rove       Asia       130 Nissa Sam-Grant       LAST         9       POSTION       Goan-tuknod, Parker, Guttadauro, Cockrell, Lov							
11       Sidney Love       G       5-8       So.       1L       Cibolo, Texas/Steele HS         3       Emma Lucio       G       5-9       Fr.       HS       Edinburg, Texas / Robert Vela HS         23       Kyleigh McGuire       F       5-10       Sr.       3L       Houston, Texas/Atascocita HS         24       Alexis Parker       G       5-9       So.       1L       San Antonio, Texas/Brandeis HS         21       Aysia Proctor       G       5-8       Fr.       HS       Schertz, Texas / Samuel Clemens HS         21       Cheyenne Rowe       F       6-2       So.       TR       Ajax, Ontatio / Bill Crothers Secondary School / JMU         30       Nissa Sam-Grant       C       6-4       Sr.       1L       Marietta, Ga./Wheeler HS/Panola CC         25       Idara Udo       F       6-1       Fr.       HS       Plano, Texas/Judson HS/Southern California         80       Schertz, White       G       5-9       Sr.       1L       Converse, Texas/Judson HS/Southern California         20       Kyra White       G       5-9       Sr.       1L       Converse, Texas/Judson HS/Southern California         21       Kyra White       G       5-9       Sr.       1L		•					5
3       Emma Lucio       G       5-9       Fr.       HS       Edinburg, Texas / Robert Vela HS         23       Kyleigh McGuire       F       5-10       Sr.       3.L       Houston, Texas/Atascocita HS         2       Alexis Parker       G       5-9       So.       1L       San Antonio, Texas/Atascocita HS         12       Aysia Proctor       G       5-8       Fr.       HS       Schertz, Texas / Samuel Clemens HS         21       Cheyenne Rowe       F       6-2       So.       TR       Ajax, Ontatio / Bill Crothers Secondary School / JMU         30       Nissa Sam-Grant       C       6-4       Sr.       1L       Marietta, Ga./Wheeler HS/Panola CC         25       Idara Udo       F       6-1       Fr.       HS       Plano, Texas / Plano East HS         22       Kyra White       G       5-9       Sr.       1L       Converse, Texas/Judson HS/Southern California <b>PROLUNCIATION GUIDE</b> FIRST       LAST         Graduate Student (1)       Jenkins, McGuire, Sam-Grant, White,       Visaga Cleman       alyssa         Sophomore (6)       Love, Parker, Guttadauro, Cockrell, Linton, Rowe,       12 Aysia Proctor       Asia         30       Nissa Sam-Grant       NEE-suh							•
23       Kyleigh McGuire       F       5-10       Sr.       3L       Houston, Texas/Atascocita HS         2       Alexis Parker       G       5-9       So.       1L       San Antonio, Texas/Brandeis HS         12       Aysia Proctor       G       5-8       Fr.       HS       Schertz, Texas / Samuel Clemens HS         21       Cheyenne Rowe       F       6-2       So.       TR       Ajax, Ontatio / Bill Crothers Secondary School / JMU         30       Nissa Sam-Grant       C       6-4       Sr.       1L       Marietta, Ga./Wheeler HS/Panola CC         25       Idara Udo       F       6-1       Fr.       HS       Plano, Texas/Judson HS/Southern California         24       Kyra White       G       5-9       Sr.       1L       Converse, Texas/Judson HS/Southern California         80       PSCLASS       Title       Coleman, Estupiñan       alyssa       4 siena Guttadauro       Goo-tuh-DAR (like far)-roh         12       Aysia Proctor       Asia       30 Nissa Sam-Grant       NEE-suh       30 Nissa Sam-Grant       NEE-suh         90       POSTION       Coleman, Jenkins, Udo, Rowe, Linton, McGuire, Sam-Grant       Nee       Visit goutsa.com/wbbnames to listen to audio pronunciations         Forward (6)       Col		-					
2       Alexis Parker       G       5-9       So.       1L       San Antonio, Texas/Brandeis HS         12       Aysia Proctor       G       5-8       Fr.       HS       Schertz, Texas / Samuel Clemens HS         21       Cheyenne Rowe       F       6-2       So.       TR       Ajax, Ontatio / Bill Crothers Secondary School / JMU         30       Nissa Sam-Grant       C       6-4       Sr.       1L       Marietta, Ga./Wheeler HS/Panola CC         25       Idara Udo       F       6-1       Fr.       HS       Plano, Texas / Plano East HS         22       Kyra White       G       5-9       Sr.       1L       Converse, Texas/Judson HS/Southern California         24       Senior (4)       Jenior (2)       Jenior (2)       Coleman, Estupiñan       alyssa         3 Sophomore (6)       Joneir (2)       Jenior (2)       Cockrell, Linton, Rowe       Sam-Grant       NEE-suh         BY POSITION       Scai Estupiñan       eh-stew-pin-yawn       Sasai Estupiñan       eh-stew-pin-yawn         Guard (9)       Atwood, Parker, Guttadauro, Cockrell, Linton, Lucio, Proctor, Estupiñan       Nissa Sam-Grant       NEE-suh         BY POSITION       Same Grant (1)       Same Grant (1)       Sasai Estupiñan (1)       Visit goutsa.com/wbbnames to li							3.
12       Aysia Proctor       G       5-8       Fr.       HS       Schertz, Texas / Samuel Clemens HS         21       Cheyenne Rowe       F       6-2       So.       TR       Ajax, Ontatio / Bill Crothers Secondary School / JMU         30       Nissa Sam-Grant       C       6-4       Sr.       1L       Marietta, Ga./Wheeler HS/Panola CC         25       Idara Udo       F       6-1       Fr.       HS       Plano, Texas / Plano East HS         22       Kyra White       G       5-9       Sr.       IL       Converse, Texas/Judson HS/Southern California         PROSTER BREAKDOWN         PRONUNCIATION GUIDE       FIRST       LAST         6 raduate Student (1)       Jenkins, McGuire, Sam-Grant, White, Junior (2)       Coleman, Estupiñan       eh-stew-pin-yawn         5 reshman (3)       Lucio, Proctor, Estupiñan       Lucio, Proctor, Estupiñan       eh-stew-pin-yawn         Forward (6)       Coleman, Jenkins, Udo, Rowe, Linton, McGuire (1)       Sam-Grant       Visit goutsa.com/wbbnames to listen to audio pronunciations         Missitant Coach: Karen Aston (Third season + Little Rock, 1987)         Associate Head Coach: Jamic Coarty (Third season + Texas, 2004)         Assistant Coach: Empress Davenport (Third season + Texas, 2016)							
21       Cheyenne Rowe       F       6-2       So.       TR       Ajax, Ontatio / Bill Crothers Secondary School / JMU         30       Nissa Sam-Grant       C       6-4       Sr.       1L       Marietta, Ga./Wheeler HS/Panola CC         25       Idara Udo       F       6-1       Fr.       HS       Plano, Texas / Plano East HS         22       Kyra White       G       5-9       Sr.       1L       Converse, Texas/Judson HS/Southern California         PRONUNCIATION GUIDE       FIRST       LAST         Onterse BREAKDOWN         PRONUNCIATION GUIDE       FIRST       LAST         Onterse BREAKDOWN         PRONUNCIATION GUIDE       FIRST       LAST         Onterse, Standard Student (1)       Sara Grant, White         Coleman, Estupiñan       alyssa         Sophomore (6)       Goo-tuh-DAR (like far)-roh         Javia Proctor       Asia         Javia Proctor       Asia         Sophomore (6)       Sarai Estupiñan       eh-stew-pin-yawn         Sophomore (6)       Sarai Estupiñan       Visit goutsa.com/wbbnames to listen to audio pronunciations         Sophomore (6)       Sara							
30       Nissa Sam-Grant       C       6-4       Sr.       1L       Marietta, Ga./Wheeler HS/Panola CC         25       Idara Udo       F       6-1       Fr.       HS       Plano, Texas / Plano East HS         22       Kyra White       G       5-9       Sr.       1L       Converse, Texas/Judson HS/Southern California         PROSTER BREAKDOWN         BY CLASS         Graduate Student (1)       Jenkins, McGuire, Sam-Grant, White         Junior (2)       Coleman, Estupiñan       eh-stew-pin-yawn         Sophomore (6)       Lucio, Proctor, Kuria       12 Aysia Proctor       Asia         13 Sarai Estupiñan       eh-stew-pin-yawn       22 Kyra White       KEER-uh         30 Nissa Sam-Grant       NEE-suh       Wist goutsa.com/wbbnames to listen to audio pronunciations         BY POSITION       Proctor, Estupiñan       Visit goutsa.com/wbbnames to listen to audio pronunciations         Guard (9)       Atwood, Parker, Guttadauro, Cockrell, Love, White, Lucio, McGuire, Coleman, Jenkins, Udo, Rowe, Linton, McGuire       Sam-Grant         BY STATE       Texas (12)       McGuire, Coleman, Udo, Parker, Proctor       Assistant Coach: Empress Davenport (Third season • UTSA, 2018)         Texas (12)       McGuire, Coleman, Udo, Parker, Protor       Assistant Coach: Empress Davenport (Third season • UTSA, 2		-					
25       Idara Udo       F       6-1       Fr.       HS       Plano, Texas / Plano East HS         22       Kyra White       G       5-9       Sr.       1L       Converse, Texas/Judson HS/Southern California         PRONUNCIATION GUIDE       FIRST       LAST         BY CLASS		-					
22       Kyra White       G       5-9       Sr.       IL       Converse, Texas/Judson HS/Southern California         ROSTER BREAKDOWN         BY CLASS         Graduate Student (1)       Atwood         Senior (4)       Jenkins, McGuire, Sam-Grant, White       0 Elyssa Coleman       alyssa         Sophomore (6)       Jenkins, McGuire, Sam-Grant, White       4 Siena Guttadauro       Goo-tuh-DAR (like far)-roh         Sophomore (6)       Love, Parker, Guttadauro, Cockrell, Linton, Rowe       12 Aysia Proctor       Asia         BY POSITION       Lucio, Proctor, Estupiñan       eh-stew-pin-yawn         Forward (6)       Coleman, Jenkins, Udo, Rowe, Linton, McGuire       Proctor, Estupiñan       Visit goutsa.com/wbbnames to listen to audio pronunciations         Proventr (1)       Sam-Grant       Head Coach: Karen Aston (Third season • Little Rock, 1987)       Associate Head Coach: Lamic Carey (Third season • Texas, 2004)         Assistant Coach: Empress Davenport (Third season • Texas, 2016)       Assistant Coach: Cameron Miles (Third season • UTSA, 2022)         McGuire, Coleman, Udo, Parker, Proctor       Athetic Trainer. Tam-Anh Nguyen (First season • UTSA, 2018)         Pever Development Coordinator. Sonha Bamos (First season • UTSA, 2018)       Director of Basketball Performance: Carl Austin III (Third season • UTSA, 2018)			F				
ROSTER BREAKDOWN       PRONUNCIATION GUIDE       FIRST       LAST         BY CLASS       Graduate Student (1)       Atwood       4 Siena Guttadauro       Goo-tuh-DAR (like far)-roh         Senior (4)       Jenkins, McGuire, Sam-Grant, White       12 Aysia Proctor       Asia         Sophomore (6)       Love, Parker, Guttadauro, Cockrell, Linton, Rowe       13 Sarai Estupiñan       eh-stew-pin-yawn         Freshman (3)       Lucio, Proctor, Udo       30 Nissa Sam-Grant       NEE-suh         BY POSITION       Yisit goutsa.com/wbbnames to listen to audio pronunciations         Guard (9)       Proctor, Estupiñan       Visit goutsa.com/wbbnames to listen to audio pronunciations         Forward (6)       Coleman, Jenkins, Udo, Rowe, Linton, McGuire       Associate Head Coach: Jamie Carey (Third season • Texas, 2004)         Assistant Coach: Cameron Miles (Third season • Texas, 2016)       Assistant Coach: Cameron Miles (Third season • UTSA, 2022)         McGuire, Coleman, Udo, Parker, Proctor       Rowe, Sam-Grant       Director of Dasktebal Performance: Carl Austin III (Third season • UTSA, 2018)         Ontario, Canada (2)       Rowe, Sam-Grant       Director of Dasktebal Performance: Sonhia Ramos (First season • UTSA, 2018)         Player Development Coordinator, Sonhia Ramos (First season • UTSA, 2018)       Player Development Coordinator, Sonhia Ramos (First season • UTSA, 2018)			G				,
BY CLASS <sup>1</sup> O Elyssa Coleman           alyssa          Graduate Student (1)          Jenkins, McGuire, Sam-Grant, White           bitesta Guttadauro           Goo-tuh-DAR (like far)-roh          Sophomore (6)          Love, Parker, Guttadauro, Cockrell, Linton, Rowe           12 Aysia Proctor           Asia          Sophomore (6)          Love, Parker, Guttadauro, Cockrell, Linton, Rowe           12 Aysia Proctor           Asia          BY POSITION           Lucio, Proctor, Estupiñan           bitsas Sam-Grant           NEE-suh          Graduate (9)          Atwood, Parker, Guttadauro, Cockrell, Love, White, Lucio,           Proctor, Estupiñan           Visit goutsa.com/wbbnames to listen to audio pronunciations          Graduate (1)          Sam-Grant           Visit goutsa.com/wbbnames to listen to audio pronunciations          Massistant Coach: Karen Aston (Third season + Little Rock, 1987)           Associate Head Coach: Jamie Carey (Third season + Texas, 2004)          Assistant Coach: Cameron Miles (Third season + Texas, 2016)           Assistant Coach: Cameron Miles (Third season + Texas, 2016)          By STATE           McGuire, Coleman, Udo, Parker, Proctor           Assistant Coach: Cameron Miles (Third season + Texas, 2019)							
Graduate Student (1)       Atwood         Senior (4)       Jenkins, McGuire, Sam-Grant, White         Junior (2)       Coleman, Estupiñan         Sophomore (6)       Love, Parker, Guttadauro, Cockrell, Linton, Rowe         Freshman (3)       Lucio, Proctor, Udo         BY POSITION       22 Kyra White         Guard (9)       Atwood, Parker, Guttadauro, Cockrell, Love, White, Lucio,         Proctor, Estupiñan       Visit goutsa.com/wbbnames to listen to audio pronunciations         Forward (6)       Coleman, Jenkins, Udo, Rowe, Linton, McGuire         Center (1)       Sam-Grant         BY STATE       Assistant Coach: Cameron Miles (Third season • Texas, 2004)         Assistant Coach: Cameron Miles (Third season • UTSA, 2022)       Athletic Trainer: Tam-Anh Nguyen (First season • UTSA, 2018)         Ontario, Canada (2)       Rowe, Sam-Grant       Director of Basketball Performance: Carl Austin III (Third season • San Diego State, 2022)			BREAKDOWN				
Senior (4)       Jenkins, McGuire, Sam-Grant, White       12 Aysia Proctor       Asia         Sophomore (6)       Coleman, Estupiñan       13 Sarai Estupiñan       eh-stew-pin-yawn         Sophomore (6)       Lucio, Proctor, Udo       13 Sarai Estupiñan       eh-stew-pin-yawn         BY POSITION       22 Kyra White       KEER-uh         Guard (9)       Atwood, Parker, Guttadauro, Cockrell, Love, White, Lucio,       Proctor, Estupiñan         Forward (6)       Coleman, Jenkins, Udo, Rowe, Linton, McGuire       Head Coach: Karen Aston (Third season • Little Rock, 1987)         Associate Head Coach: Jamie Carey (Third season • Texas, 2004)       Associate Head Coach: Jamie Carey (Third season • Texas, 2004)         Associate To Goperations: Charled Govan (First season • UTSA, 2022)       Athletic Trainer: Tam-Anh Nguyen (First season • Texas, 2019)         Ontario, Canada (2)       McGuire, Coleman, Udo, Parker, Proctor       Director of Basketball Performance: Carl Austin III (Third season • UTSA, 2018)         Plaver Development Coordinator: Sophia Ramos (First season • UTSA, 2018)       Plaver Development Coordinator: Sophia Ramos (First season • San Diego State, 2022)	Gradua	ate Student (1)			Atwoo	∿'bd	
Subinol (2)       Sophomore (6)       Love, Parker, Guttadauro, Cockrell, Linton, Rowe         Sophomore (6)       Love, Parker, Guttadauro, Cockrell, Linton, Rowe       13 Sarai Estupiñan       eh-stew-pin-yawn         Preshman (3)       Lucio, Proctor, Udo       22 Kyra White       KEER-uh         BY POSITION       Sourd (9)       NEE-suh       Visit goutsa.com/wbbnames to listen to audio pronunciations         Guard (9)       Proctor, Estupiñan       Head Coach: Karen Aston (Third season • Little Rock, 1987)         Associate Head Coach: Jamie Carey (Third season • Texas, 2004)       Associate Head Coach: Jamie Carey (Third season • Texas, 2004)         Associate Head Coach: Cameron Miles (Third season • Texas, 2016)       Assistant Coach: Cameron Miles (Third season • Texas, 2016)         BY STATE       McGuire, Coleman, Udo, Parker, Proctor       Assistant Coach: Cameron Miles (Third season • UTSA, 2022)         Mathetic Trainer. Tam-Anh Nguyen (First season • UTSA, 2018)       Director of Basketball Performance: Carl Austin III (Third season • UTSA, 2018)         Ontario, Canada (2)       Guttadauro       Guttadauro       Director of Basketball Performance: Carl Austin III (Third season • UTSA, 2018)         Player Development Coordinator, Sophia Bamos (First season • San Diego, State, 2022)       Player Development Coordinator, Sophia Bamos (First season • San Diego, State, 2022)	Senior	(4)	Jenkins, McGuir	e, Sam-(	Grant, Whit	te	
Freshman (3)       Lucio, Proctor, Udo         BY POSITION       J2 Kyra White         Guard (9)       Nissa Sam-Grant         NEE-suh         Visit goutsa.com/wbbnames to listen to audio pronunciations         Forward (6)       Proctor, Estupiñan         Forward (6)       Coleman, Jenkins, Udo, Rowe, Linton, McGuire         Center (1)       Sam-Grant         BY STATE       Assistant Coach: Cameron Miles (Third season • Texas, 2004)         Texas (12)       Atwood, Estupiñan, Love, White, Cockrell, Linton, Lucio         McGuire, Coleman, Udo, Parker, Proctor       Director of Operations: Chantel Govan (First season • UTSA, 2022)         Athletic Trainer: Tam-Anh Nguyen (First season • UTSA, 2018)       Director of Basketball Performance: Carl Austin III (Third season • San Diego State, 2022)	Junior	(2)		Colemar	n, Estupiña		
BY POSITION       30 Nissa Sam-Grant       NEE-suh         Guard (9)Atwood, Parker, Guttadauro, Cockrell, Love, White, Lucio,       Proctor, Estupiñan       Visit goutsa.com/wbbnames to listen to audio pronunciations         Forward (6)	Freshn	nore (6) Love, Parke	r, Guttadauro, Co		Proctor Ud		
Guard (9)Atwood, Parker, Guttadauro, Cockrell, Love, White, Lucio,       Proctor, Estupiñan         Forward (6) Coleman, Jenkins, Udo, Rowe, Linton, McGuire       Head Coach: Karen Aston (Third season • Little Rock, 1987)         Associate Head Coach: Jamie Carey (Third season • Texas, 2004)       Associate Head Coach: Jamie Carey (Third season • Texas, 2004)         BY STATE       Assistant Coach: Cameron Miles (Third season • Texas, 2016)         Texas (12)Atwood, Estupiñan, Love, White, Cockrell, Linton, Lucio       Assistant Coach: Cameron Miles (Third season • UTSA, 2022)         Ontario, Canada (2)McGuire, Coleman, Udo, Parker, Proctor       Paver Development Coordinator. Sophia Ramos (First season • San Diego State, 2022)	riconn	iun (0)		. Lucio, i	100101, 00	"¦3	0 Nissa Sam-Grant NEE-suh
Proctor, Estupiñan Forward (6) Coleman, Jenkins, Udo, Rowe, Linton, McGuire Center (1)					<u></u>	_!	Visit goutsa.com/wbbnames to listen to audio pronunciations
Forward (6)       Coleman, Jenkins, Udo, Rowe, Linton, McGuire         Center (1)       Sam-Grant         BY STATE       Associate Head Coach: Jamie Carey (Third season • Texas, 2004)         Texas (12)       Associate Head Coach: Cameron Miles (Third season • Texas, 2016)         McGuire, Coleman, Udo, Parker, Proctor       Associate Texas (12)         Ontario, Canada (2)       Rowe, Sam-Grant         California (1)       Guttadauro				Procto	r Estuniña	ın <b>⊢</b> .:	
Center (1)Sam-Grant BY STATE Texas (12)Atwood, Estupiñan, Love, White, Cockrell, Linton, Lucio McGuire, Coleman, Udo, Parker, Proctor Ontario, Canada (2)McGuire, Coleman, Udo, Parker, Proctor Ontario, Canada (2)Rowe, Sam-Grant California (1)Guire, Conduct Parker, Conduct Parker, Proctor McGuire, Coleman, Udo, Parker, Proctor California (1)	Forwar	d (6) Coleman, -	Jenkins, Udo, Ro	we, Lint	on, McGuii	ro ' ''	
BY STATE       Assistant Coach: Cameron Miles (Third season • San Diego, 2013)         Texas (12)Atwood, Estupiñan, Love, White, Cockrell, Linton, Lucio       Director of Operations: Chantel Govan (First season • UTSA, 2022)         McGuire, Coleman, Udo, Parker, Proctor       Athletic Trainer: Tam-Anh Nguyen (First season • Texas, 2019)         Ontario, Canada (2)	Center	(1)			.Sam-Grai	nt i 🗥	
Texas (12) Atwood, Estupiñan, Love, White, Cockrell, Linton, Lucio McGuire, Coleman, Udo, Parker, Proctor Ontario, Canada (2)	RV CT/	TE					
Ontario, Canada (2)	Texas	12)Atwood. Estupiñar	n. Love. White. Co	ckrell. I	inton. Luci		
Ontario, Canada (2)		McC	Guire, Coleman, U	Jdo. Par	ker. Procto	oriAt	thletic Trainer. Tam-Anh Nguyen (First season • Texas, 2019)
Washington (1)	Ontario	o, Canada (2)		Rowe,	Sam-Grai	nt ' Di	irector of Basketball Performance: Carl Austin III (Third season • UTSA, 2018)
	Washir	nia (1) noton (1)			Jenkir	IU I PI	layer Development Coordinator. Sophia Ramos (First season • San Diego State, 2022)
							ומשעמוב אישווא אווערו אוווומעובו (רוואן פעמטווי טוא 2022)

# 2023-24 COMBINED STATS

Game Records					Score by Periods						
Record	Overall	Home	Away	Neutral	Team	1st	2nd	3rd	4th	ОТ	тот
ALL GAMES	10-7	5-2	5-5	0-0	UTSA	-	250	292	287	27	1109
CONFERENCE	4-2	3-0	1-2	0-0	UTSA	243		-	-	57	
NON-CONFERENCE	6-5	2-2	4-3	0-0	Opponents	258	283	260	248	37	1086

#### **Team Box Score**

Na	Diawar				Total		3-Poir	nt	F-Thr	ow		Rebo	ounds	6								
NO.	Player	GP-GS	MIN	AVG	FG-FGA	FG%	3FG-3FGA	3FG%	FT-FTA	FT%	OFF	DEF	тот	AVG	PF	DQ	Α	то	BLK	STL	PTS	AVG
0	COLEMAN, Elyssa	17-17	457:07	26.9	87-185	.470	1-5	.200	22-36	.611	39	89	128	7.5	57	5	10	33	29	10	197	11.6
22	WHITE, Kyra	17-17	591:42	34.8	68-208	.327	27-90	.300	31-47	.660	17	75	92	5.4	33	0	84	53	21	20	194	11.4
11	LOVE, Sidney	17-17	515:15	30.3	61-166	.367	12-45	.267	47-58	.810	13	45	58	3.4	46	1	53	51	2	24	181	10.6
12	PROCTOR, Aysia	16-6	388:22	24.3	71-149	.477	20-44	.455	7-14	.500	24	68	92	5.8	27	1	19	33	6	11	169	10.6
25	UDO, Idara	17-9	350:28	20.6	51-109	.468	0-0	.000	26-49	.531	60	45	105	6.2	48	2	15	29	19	6	128	7.5
20	LINTON, Maya	16-8	288:36	18.0	19-56	.339	3-11	.273	19-33	.576	35	43	78	4.9	47	3	7	14	0	19	60	3.8
4	GUTTADAURO, Siena	13-0	149:09	11.5	13-41	.317	11-34	.324	1-2	.500	5	11	16	1.2	9	0	9	17	0	0	38	2.9
23	MCGUIRE, Kyleigh	8-0	59:37	7.5	9-15	.600	0-0	.000	2-2	1.000	5	7	12	1.5	9	0	4	6	0	1	20	2.5
21	ROWE, Cheyenne	16-0	159:56	10.0	13-33	.394	0-1	.000	8-15	.533	27	21	48	3.0	13	0	5	6	2	2	34	2.1
5	COCKRELL, Madison	12-0	91:43	7.6	8-27	.296	5-13	.385	3-3	1.000	3	12	15	1.3	12	0	5	11	1	10	24	2.0
1	ATWOOD, Hailey	16-8	210:25	13.2	10-23	.435	3-8	.375	3-4	.750	8	19	27	1.7	26	0	14	23	1	5	26	1.6
3	LUCIO, Emma	7-0	75:01	10.7	3-21	.143	1-12	.083	3-8	.375	2	7	9	1.3	6	0	4	10	0	1	10	1.4
30	SAM-GRANT, Nissa	10-0	51:29	5.1	7-10	.700	0-0	.000	0-0	.000	3	8	11	1.1	3	0	1	3	7	0	14	1.4
2	PARKER, Alexis	13-3	111:12	8.6	4-23	.174	0-9	.000	6-16	.375	6	7	13	1.0	10	0	6	12	1	4	14	1.1
Tea	am										40	46	86					16				
Tot	tal	17	3500		424-1066	.398	83-272	.305	178-287	.620	287	503	790	46.5	346	12	236	317	89	113	1109	65.2
Op	ponents	17	3500		363-1013	.358	109-353	.309	251-372	.675	201	398	599	35.2	296	5	211	236	64	155	1086	63.9

#### **Team Statistics**

	UTSA	OPP
Scoring	1109	1086
Points per game	65.2	63.9
Scoring margin	+1.4	-
Field goals-att	424-1066	363-1013
Field goal pct	.398	.358
3 point fg-att	83-272	109-353
3-point FG pct	.305	.309
3-pt FG made per game	4.9	6.4
Free throws-att	178-287	251-372
Free throw pct	.620	.675
F-Throws made per game	10.5	14.8
Rebounds	790	599
Rebounds per game	46.5	35.2
Rebounding margin	+11.2	-
Assists	236	211
Assists per game	13.9	12.4
Turnovers	317	236
Turnovers per game	18.6	13.9
Turnover margin	-4.8	-
Assist/turnover ratio	0.7	0.9
Steals	113	155
Steals per game	6.6	9.1
Blocks	89	64
Blocks per game	5.2	3.8
Winning streak	4	-
Home win streak	3	-
Attendance	6193	15233
Home games-Avg/Game	7-885	10-1523
Neutral site-Avg/Game	-	0-0

#### **Team Results** Date Opponent Score Att. 55-70 11/06/2023 at Arizona St. L 821 11/10/2023 New Mexico St. W 58-55 712 11/15/2023 at A&M-Corpus Christi Wot 66-59 779 11/18/2023 at UT Arlington W 70-66 832 11/20/2023 at Texas Tech 58-63 4155 L 11/25/2023 at Sam Houston W 63-56 235 11/30/2023 57-65 1535 Texas St. Lot 12/03/2023 UTEP W 90-66 926 12/14/2023 Houston 64-66 869 L at Oregon 48-61 5549 12/17/2023 L 12/19/2023 at Seattle U W 75-64 339 12/30/2023 L 58-71 1324 at Temple 01/02/2024 at East Carolina T. 54-82 956 01/06/2024 Wichita St. W 74-60 722 at Fla. Atlantic w 73-60 01/10/2024 243 01/14/2024 Charlotte Wot2 81-80 671 65-42 01/16/2024 South Fla. 758 W

# 2023-24 NCAA RANKING SUMMARY

Statistic	National C	onference	Value National Leader	Value Conference	nference Value	
	Rank	Rank	value National Leader	Value Conference Leader	value	
Assist/Turnover Ratio (348 ranked)	222	9	0.74 Michigan St.	1.84 SMU	1.02	
Assists Per Game (348 ranked)	137	7	13.9 Utah	22.0 Tulane	15.7	
Bench Points Per Game (348 ranked)	172	10	19.2 Murray St.	41.6 Rice	25.9	
Blocks Per Game (348 ranked)	18	1	5.2 South Carolina	9.1 UTSA	5.2	
Field Goal Percentage (348 ranked)	215	7	39.8 UConn	51.8 North Texas	47.3	
Field Goal Percentage Defense (348 ranked)	25	1	35.8 South Carolina	29.3 UTSA	35.8	
Fouls Per Game (348 ranked)	328	13	20.4 Dartmouth	9.8 UAB	14.5	
Free Throw Attempts Per Game (348 ranked)	162	11	16.88 LSU	30.26 North Texas	25.88	
Free Throw Percentage (348 ranked)	338	14	62.0 Creighton	82.6 UAB	78.4	
Free Throws Made Per Game (348 ranked)	242	13	10.47 LSU	22.32 North Texas	17.47	
Rebound Margin (348 ranked)	13	1	11.2 UCLA	18.3 UTSA	11.2	
Rebounds (Defensive) Per Game (348 ranked)	24	2	29.6 South Carolina	34.9 Tulsa	29.6	
Rebounds (Offensive) Per Game (348 ranked)	9	3	16.9 Ga. Southern	18.9 Temple	17.4	
Rebounds Per Game (348 ranked)	7	1	46.47 South Carolina	49.06 UTSA	46.47	
Scoring Defense (348 ranked)	173	9	63.9 VCU	50.2 East Carolina	59.4	
Scoring Margin (348 ranked)	190	11	1.4 South Carolina	38.9 North Texas	15.5	
Scoring Offense (348 ranked)	186	11	65.2 Murray St.	92.3 North Texas	75.6	
Steals Per Game (348 ranked)	272	11	6.6 West Virginia	14.6 East Carolina	12.5	
Three Point Attempts Per Game (348 ranked)	277	11	16.0 FGCU	30.3 Tulsa	26.2	
Three Point Percentage (348 ranked)	194	8	30.5 South Carolina	43.6 UAB	36.6	
Three Point Percentage Defense (348 ranked)	183	10	30.9 Kansas St.	22.0 UAB	24.4	
Three Pointers Per Game (348 ranked)	254	10	4.9 Utah	11.7 UAB	8.2	
Turnover Margin (348 ranked)	326	13	-4.76 West Virginia	9.24 East Carolina	7.13	
Turnovers Forced Per Game (348 ranked)	307	12	13.88 Grambling	25.53 East Carolina	25.06	
Turnovers Per Game (348 ranked)	296	14	18.6 Colorado St.	8.8 Temple	14.2	
Winning Percentage (348 ranked)	140	6	58.8 South Carolina	100.0 North Texas	82.4	

Statistic	Player	National Co Rank	nference Rank	Value	National Leader	Value Conference Leader	Value
Assist/Turnover Ratio (250 ranked)	Kyra White	141	5	1.58	Taryn Sides, Kansas St.	3.80 Aleah Nelson, Temple	2.11
Assists (148 ranked)	Kyra White	55	2	84	Caitlin Clark, Iowa	147 Denim DeShields, UAB	94
Assists Per Game (247 ranked)	Kyra White	51	2	4.9	McKenna Hofschild, Colorado St.	8.4 Denim DeShields, UAB	5.5
Blocks (131 ranked)	Elyssa Coleman Kyra White	48 114	1 7	29 21	Josie Hill, Chicago St.	65 Amirah Abdur-Rahim, SMU Elyssa Coleman, UTSA	29 29
Blocks Per Game (247 ranked)	Elyssa Coleman Kyra White Idara Udo	56 131 167	1 7 9	1.71 1.24 1.12		3.59 Amirah Abdur-Rahim, SMU Elyssa Coleman, UTSA	1.71 1.71
Double Doubles (49 ranked)					Lauren Gustin, BYU	17 Mia Moore, UAB	9
Field Goal Attempts (146 ranked)					Caitlin Clark, Iowa	414 Temira Poindexter, Tulsa	309
Field Goal Percentage (250 ranked)	Elyssa Coleman	124	7	47.0	Lauren Betts, UCLA	71.2 Tommisha Lampkin, North Texas	65.8
Field Goals (143 ranked)					Caitlin Clark, Iowa	199 Temira Poindexter, Tulsa	126
Free Throw Attempts (148 ranked)					Angel Reese, LSU	151 Tiara Young, SMU	118
Free Throw Percentage (250 ranked)	Sidney Love	123	4	81.0	Mara Braun, Minnesota	94.6 Dazia Lawrence, Charlotte	82.2
Free Throws (149 ranked)					Angel Reese, LSU	112 DesiRay Kernal, North Texas	89
Minutes Per Game (150 ranked)	Kyra White	55	2	34.81	Megan McConnell, Duquesne	38.54 Madison Griggs, Memphis	35.91
Points (195 ranked)					Caitlin Clark, Iowa	589 Temira Poindexter, Tulsa	350
Points Per Game (249 ranked)					Caitlin Clark, Iowa	31.0 Temira Poindexter, Tulsa	19.4
Rebounds (148 ranked)	Elyssa Coleman	138	9	128	Lauren Gustin, BYU	289 Mia Moore, UAB	160
Rebounds (Defensive) Per Game (30 ranked)	)				Lauren Gustin, BYU Saylor Poffenbarger, Arkansas	10.3 Mia Moore, UAB 10.3	7.2
Rebounds (Offensive) Per Game (29 ranked)					Angel Reese, LSU	5.7 Amiya Joyner, East Carolina	4.2
Rebounds Per Game (250 ranked)	Elyssa Coleman	151	7	7.5	Lauren Gustin, BYU	15.2 Mia Moore, UAB	10.0
Steals (148 ranked)					Hannah Hidalgo, Notre Dame	91 Danae McNeal, East Carolina	57
Steals Per Game (250 ranked)					Hannah Hidalgo, Notre Dame	5.69 Danae McNeal, East Carolina	3.56
Three Point Attempts (149 ranked)					Caitlin Clark, Iowa	242 Vittoria Blasigh, South Fla.	148
Three Point Percentage (166 ranked)					Te-Hina Paopao, South Carolina	56.8 Mya Perry, Fla. Atlantic	45.2
Three Pointers (146 ranked)					Caitlin Clark, Iowa	97 Vittoria Blasigh, South Fla.	55
Three Pointers Per Game (238 ranked)					Caitlin Clark, Iowa	5.11 Vittoria Blasigh, South Fla.	2.89
Triple Doubles (6 ranked)					Caitlin Clark, Iowa	4	

# 2023-24 ROADRUNNER TRACKER

# CAREER TRACKER

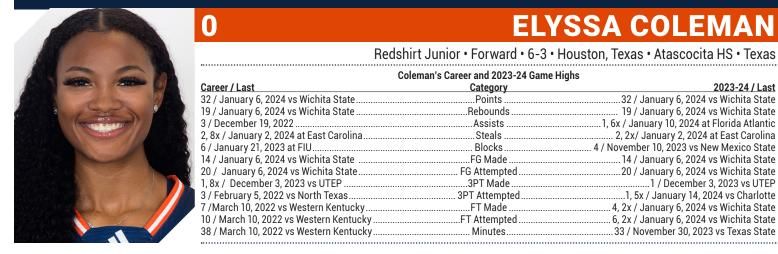
# **UTSA RECORDS**

1500 POINTS		100 STEALS		POINTS		POINTS	SEASON
Jordyn Jenkins∗	1,137 (659 at UTSA)			1. Starlite Williams, 1983-87		1. Jordyn Jenkins 2022-23	659
		Hailey Atwood*		2. Angel Singleton, 1994-98		2. Tammy Rogers, 1990-91	583
1000 POINTS	007 (045 -+ 11704)	Jordyn Jenkins*		3. Margaret Martinovich, 1981-8		3. Starlite Williams, 1986-87	
Hailey Atwood* Elvssa Coleman	997 (245 at UTSA)		61	4. Monica Gibbs, 2005-09		4. Loryn Goodwin, 2016-17	525 514
Kyra White*	734 581 (443 at UTSA)			5. Tisha Boldt, 1986-91 6. Kamra King, 2011-15		<ol> <li>Monica Gibbs, 2008-09</li> <li>Starlite Williams, 1984-85</li> </ol>	
Kyld Wille*	561 (445 dl 015A)	Elyssa Coleman	30	7. Tammy Rogers, 1987-91		7. Vivian Ewalefo, 2006-07	493
500 POINTS		Maya Linton	39	8. Michelle Martin, 1989-93		8. Margaret Martinovich, 198	
Sidney Love	472	Nissa Sam-Grant*		9. Sharon Wilson, 1985-89		9. Valerie Wells, 1983-84	452
Sarai Estupiñan*		Madison Cockrell		10. Tesha Smith, 2013-17		10. Margaret Martinovich, 19	
Nissa Sam-Grant*	266 (14 at UTSA)	Alexis Parker	15		,		
Aysia Proctor		Sarai Estupiñan∗	44 (0 at UTSA)	REBOUNDS	CAREER	REBOUNDS	SEASON
Idara Udo		Aysia Proctor		1. Monica Gibbs, 2005-09		1. Onika Anderson, 2008-09	351
Maya Linton		Siena Guttadauro		2. Tesha Smith, 2013-17		2. Monica Gibbs, 2008-09	309
Siena Guttadauro	109	Kyleigh McGuire		3. Margaret Martinovich, 1981			
		Idara Udo		4. Angel Singleton, 1993-98		4. Marie Benson, 2018-19	289
100 POINTS	70	Cheyenne Rowe*	4 (2 at UTSA)	5. Marie Benson, 2016-19		5. Cindy Pavell, 1981-82	271
Madison Cockrell	86	Emma Lucio	I	6. Tisha Boldt, 1986-91 7. Starlite Williams, 83-87		6. Ashleigh Franklin, 2009-10 7. Tisha Boldt, 1987-88	
Kyleigh McGuire Cheyenne Rowe*	73 (35 at UTSA)			8. Akunna Elonu, 2012-15		8. Marie Benson, 2017-18	262 249
Alexis Parker		Nissa Sam-Grant*	133 (7 at LITSA)	9. Michelle Martin, 1989-93		9. Margaret Martinovich, 198	
Emma Lucio		Elyssa Coleman		10. Onika Anderson, 2007-09		10. Monica Gibbs, 2007-08	246
	10		121		015		210
1000 REBOUNDS		100 BLOCKS		ASSISTS	CAREER	ASSISTS	SEASON
Hailey Atwood∗	547 (242 at UTSA)			1. Monica Gibbs, 2005-09		1. Monica Gibbs, 2008-09	221
		Jordyn Jenkins∗	67 (36 at UTSA)	2. Tammy Rogers, 1987-91		2. Joyce Howard, 1997-98	201
500 REBOUNDS				3. Rhonda Hoffman, 1983-87		3. Monica Gibbs, 2007-08	195
Elyssa Coleman		50 BLOCKS		4. Sharon Wilson, 1985-89		4. Tammy Rogers, 1990-91	188
Jordyn Jenkins* Nissa Sam-Grant*	476 (240 at UTSA) 403 (11 at UTSA)			5. Joyce Howard, 1996-98 6. Shelley Seale, 1981-83		5. Shelley Seale, 1982-83 6. Kyra White, 2022-23	173 <b>143</b>
Kyra White*	383 (252 at UTSA)		19	7. Kim Reed, 2001-05		7. Monica Gibbs, 2006-07	143
Maya Linton		10 BLOCKS		8. Karen Kroen, 1983-87		8. Monica Gibbs, 2005-06	133
Sidney Love		Maya Linton	8	9. Kim Maxwell, 1981-84		9. Loryn Goodwin, 2016-17	134
Idara Udo		Sidney Love		10.Karrington Donald, 2017-21		10. Joyce Howard, 1996-97	132
		Cheyenne Rowe*	6 (2 at UTSA)				
100 REBOUNDS		Aysia Proctor	6			STEALS	SEASON
Sarai Estupiñan∗		Kyleigh McGuire		1. Starlite Williams, 1983-87		1. Loryn Goodwin, 2016-17	94
Kyleigh McGuire		Alexis Parker		2. Kamra King, 2011-15		2. Starlite Williams, 1986-87	
Aysia Proctor		Siena Guttadauro	1	3. Michelle Martin, 1989-93		3. Jadyn Pimentel, 2021-22	83
Cheyenne Rowe* Siena Guttadauro	. ,	Madison Cockrell  Includes totals from p		4. Sharon Wilson, 1985-89 5. Rhonda Hoffman, 1983-87		4. Joyce Howard, 1997-98 5. Michelle Martin, 1991-92	79 76
Alexis Parker	40	· · ·	revious schools	6. Monica Gibbs, 2005-09	207		76
Madison Cockrell	40			7. Terrie Davis, 2004-08		7. Tammy Rogers, 1990-91	74
Emma Lucio	9			8. Tammy Rogers, 1987-91		8. Sharon Wilson, 1988-89	71
				9. Ashley Spaletta, 2011-15		9. Starlite Williams, 1983-84	
500 ASSISTS		_		10. Crystal Chidomere, 2014-1		10. Valerie Wells, 1983-84	69
Kyra White∗	354 (227 at UTSA)					Amber Prose, 2000-01	69
Hailey Atwood*	227 (69 at UTSA)						
Sarai Estupiñan∗	137 (0 at UTSA)	•		BLOCKS		BLOCKS	SEASON
Sidney Love	120			1. Elyssa Coleman, 2021-Pres		1. Alysse Davis, 2010-11	78
				2. Whitney Wright, 2009-13		2. Kim Duncan, 1984-85 Elyssa Coleman, 2022-23	57 57
100 ASSISTS Jordyn Jenkins*	90 (49 at UTSA)			3. Alysse Davis, 2008-11 4. Marie Benson, 2016-19	98 94	4. Ryba Pawlaczy, 2008-09	<b>57</b> 56
Nissa Sam-Grant*	47 (1 at UTSA)			5. Kim Duncan, 1983-85		5. Mantha Emory, 1994-95	50
Elyssa Coleman	41	•		6. Starlite Williams, 1983-87		6. Whitney Wright, 2011-12	48
Siena Guttadauro	29	•		7. Timea Toth, 2016-20		7. Timea Toth, 2019-20	44
Alexis Parker	24			8. Mantha Emory, 1993-95		8. Keelah Wilson, 1999-00	41
Maya Linton	20			9. Tesha Smith, 2013-17		9. Whitney Wright, 2012-13	39
Madison Cockrell	19			10. Lacy Mingee, 2001-06	70	10. Elyssa Coleman, 2021-22	38
Aysia Proctor	19	•					
Idara Udo	15	•					
Kyleigh McGuire	11 7 (5 at UTSA)	•					
Cheyenne Rowe* Emma Lucio	7 (5 at UTSA)						
	4	•		1		1	
		:					

**ELYSSA COLEMAN** 

Redshirt Junior • Forward • 6-3 • Houston, Texas • Atascocita HS • Texas

Coleman's Career and 2023-24 Game Highs



### #0 COLEMAN. Elvssa

### **2023-24 STATISTICS**

	- <b>j</b>																			
				Tota		3-Point		Free tl				ounds								
Opponent	Date	GS	MIN	FG-FGA	РСТ	3FG-3FGA	РСТ	FT-FTA	РСТ	OFF	DEF	тот	AVG	PF	Α	то	BLK	STL	PTS	AVG
at Arizona St.	11/06/2023	*	10:23	0-6	.000	0-0	.000	0-0	.000	1	1	2	2.0	5	0	2	1	0	0	0.0
New Mexico St.	11/10/2023	*	26:06	3-9	.333	0-1	.000	1-1	1.000	2	5	7	4.5	2	0	4	4	1	7	3.5
at A&M-Corpus Christi	11/15/2023	*	29:07	7-13	.538	0-0	.000	0-0	.000	1	3	4	4.3	5	0	3	1	1	14	7.0
at UT Arlington	11/18/2023	*	26:04	2-6	.333	0-1	.000	0-0	.000	2	6	8	5.3	2	1	3	2	0	4	6.3
at Texas Tech	11/20/2023	*	27:45	3-8	.375	0-0	.000	0-2	.000	2	6	8	5.8	2	0	4	3	0	6	6.2
at Sam Houston	11/25/2023	*	31:55	8-13	.615	0-0	.000	1-4	.250	3	3	6	5.8	5	0	1	3	2	17	8.0
Texas St.	11/30/2023	*	33:11	4-13	.308	0-0	.000	3-4	.750	2	7	9	6.3	2	1	1	2	0	11	8.4
UTEP	12/03/2023	*	25:01	11-13	.846	1-1	1.000	0-0	.000	2	6	8	6.5	3	0	3	1	0	23	10.3
Houston	12/14/2023	*	28:40	3-6	.500	0-0	.000	0-0	.000	1	6	7	6.6	3	1	0	0	1	6	9.8
at Oregon	12/17/2023	*	28:39	3-17	.176	0-0	.000	1-2	.500	7	6	13	7.2	2	0	1	0	1	7	9.5
at Seattle U	12/19/2023	*	29:24	7-12	.583	0-0	.000	4-4	1.000	2	7	9	7.4	4	1	2	2	1	18	10.3
at Temple	12/30/2023	*	32:27	5-11	.455	0-0	.000	1-1	1.000	1	6	7	7.3	3	1	0	2	0	11	10.3
at East Carolina	01/02/2024	*	24:48	4-13	.308	0-1	.000	3-6	.500	4	0	4	7.1	5	1	4	1	2	11	10.4
Wichita St.	01/06/2024	*	30:49	14-20	.700	0-0	.000	4-6	.667	6	13	19	7.9	3	1	1	3	1	32	11.9
at Fla. Atlantic	01/10/2024	*	28:34	8-11	.727	0-0	.000	0-0	.000	3	7	10	8.1	2	1	1	2	0	16	12.2
Charlotte	01/14/2024	*	30:00	5-12	.417	0-1	.000	2-2	1.000	0	3	3	7.8	5	2	2	1	0	12	12.2
South Fla.	01/16/2024	*	14:14	0-2	.000	0-0	.000	2-4	.500	0	4	4	7.5	4	0	1	1	0	2	11.6
Totals		17	457:07	87-185	.470	1-5	.200	22-36	.611	39	89	128	7.5	57	10	33	29	10	197	11.6

#### **Player Averages**

Games Played	Minutes/ game	Points/ game	FG Pct	3FG Pct	FT Pct	Rebounds/ game	Assists/ game	Turnovers/ game	Assist/Turnover ratio	Steals/ game	Blocks/ game
17	26.9	11.6	47.0	20.0	61.1	7.5	0.6	1.9	0.3	0.6	1.7



1	HA	AILEY ATWOOD
Graduate Stud	ent • Guard • 5-8 • Austin, Te	xas • James Bowie HS • Blinn College
	d's NCAA Career and 2023-24 Game	
Career / Last	Category	2023-24 / Last
3 / February 25, 2023 vs FIU	Points	
3, 2x / February 17, 2022 vs Southern Miss	Rebounds	2023-24 / Last 
5 / February 23, 2023 vs Florida Atlantic	Assists	
3, 2x / February 23, 2023 vs Florida Atlantic	Steals	2 / January 2, 2024 at East Carolina
, 11x / November 24, 2023 at Sam Houston	Blocks	
5 / February 2, 2023 vs Western Kentucky	FG Made	
2 / February 25, 2023 vs FIU	FG Attempted	7 / December 19. 2023 at Seattle U
2, 2x / February 25, 2023 vs FIU	3PT Made	
5 / February 25, 2023 vs FIU	3PT Attempted	
2, 11x / November 24, 2023 at Sam Houston	FT Made	
3, 2x / February 23, 2023 vs Florida Atlantic	FT Attempted	
34 / March 10, 2022 vs Western Kentucky	Minutes	

### #1 ATWOOD, Hailey

#### 2023-24 STATISTICS

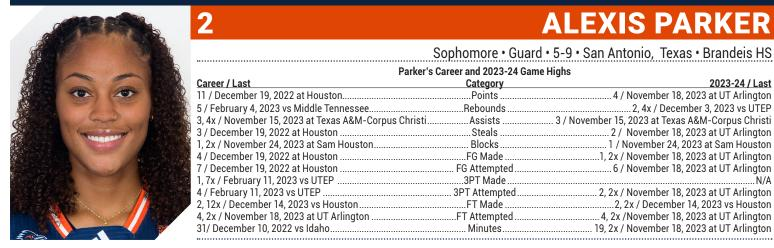
				Tot	al	3-Point	ers	Free t	hrows	F	Rebo	unds								
Opponent	Date	GS	MIN	FG-FGA	РСТ	3FG-3FGA	РСТ	FT-FTA	РСТ	OFF	DEF	тот А	VG	PF	Α	то	BLK S	TL	PTS /	AVG
at Arizona St.	11/06/2023	*	16:39	0-2	.000	0-0	.000	0-0	.000	1	0	1	1.0	2	0	3	0	0	0	0.0
New Mexico St.	11/10/2023	*	19:46	0-2	.000	0-1	.000	0-0	.000	0	1	1	1.0	2	0	2	0	0	0	0.0
at A&M-Corpus Christi	11/15/2023		02:47	0-1	.000	0-0	.000	0-0	.000	0	0	0	0.7	3	0	1	0	0	0	0.0
at UT Arlington	11/18/2023		10:11	0-0	.000	0-0	.000	0-0	.000	0	2	2	1.0	1	1	0	0	0	0	0.0
at Texas Tech	11/20/2023		03:13	0-0	.000	0-0	.000	0-0	.000	0	2	2	1.2	0	0	2	0	0	0	0.0
at Sam Houston	11/25/2023		10:27	0-1	.000	0-0	.000	2-2	1.000	2	1	3	1.5	3	1	1	1	0	2	0.3
Texas St.	11/30/2023		06:02	0-0	.000	0-0	.000	0-0	.000	0	1	1	1.4	1	1	0	0	0	0	0.3
UTEP	12/03/2023	*	18:22	1-2	.500	0-0	.000	0-0	.000	0	1	1	1.4	1	2	2	0	0	2	0.5
Houston	12/14/2023	*	15:24	0-1	.000	0-1	.000	0-0	.000	0	2	2	1.4	0	2	3	0	0	0	0.4
at Oregon	12/17/2023	*	12:08	0-0	.000	0-0	.000	0-0	.000	1	1	2	1.5	1	1	3	0	0	0	0.4
at Seattle U	12/19/2023	*	24:38	4-7	.571	0-1	.000	0-0	.000	0	1	1	1.5	2	1	1	0	1	8	1.1
at Temple	12/30/2023	*	08:28	1-1	1.000	0-0	.000	0-0	.000	1	0	1	1.4	3	0	1	0	1	2	1.2
at East Carolina	01/02/2024	*	14:46	1-1	1.000	1-1	1.000	1-2	.500	1	3	4	1.6	1	3	2	0	2	4	1.4
at Fla. Atlantic	01/10/2024		09:06	1-1	1.000	1-1	1.000	0-0	.000	1	0	1	1.6	1	1	0	0	1	3	1.5
Charlotte	01/14/2024		23:47	2-4	.500	1-3	.333	0-0	.000	1	0	1	1.5	3	1	1	0	0	5	1.7
South Fla.	01/16/2024		14:42	0-0	.000	0-0	.000	0-0	.000	0	4	4	1.7	2	0	1	0	0	0	1.6
Totals		8	210:25	10-23	.435	3-8	.375	3-4	.750	8	19	27	1.7	26	14	23	1	5	26	1.6

#### **Player Averages**

Games Played	Minutes/ game	Points/ game	FG Pct	3FG Pct	FT Pct	Rebounds/ game	Assists/ game	Turnovers/ game	Assist/Turnover ratio	Steals/ game	Blocks/ game
16	13.2	1.6	43.5	37.5	75.0	1.7	0.9	1.4	0.6	0.3	0.1

Parker's Career and 2023-24 Game Highs

**ALEXIS PARKER** 



#### #2 PARKER, Alexis

#### **2023-24 STATISTICS**

				Tota	al	3-Pointe	ers	Free th	nrows	F	Rebo	unds	5							
Opponent	Date	GS	MIN	FG-FGA	РСТ	3FG-3FGA	РСТ	FT-FTA	РСТ	OFF	DEF	тот	AVG	PF	Α '	то	BLK	STL	PTS	AVG
at Arizona St.	11/06/2023		08:26	1-3	.333	0-1	.000	1-4	.250	0	0	0	0.0	0	0	1	0	0	3	3.0
New Mexico St.	11/10/2023		06:30	0-0	.000	0-0	.000	0-2	.000	0	0	0	0.0	0	0	0	0	0	0	1.5
at A&M-Corpus Christi	11/15/2023	*	19:24	0-3	.000	0-2	.000	0-0	.000	0	2	2	0.7	1	3	2	0	1	0	1.0
at UT Arlington	11/18/2023	*	19:52	1-6	.167	0-2	.000	2-4	.500	1	1	2	1.0	2	2	3	0	2	4	1.8
at Texas Tech	11/20/2023	*	19:01	2-3	.667	0-1	.000	0-0	.000	0	2	2	1.2	1	0	2	0	1	4	2.2
at Sam Houston	11/25/2023		07:47	0-0	.000	0-0	.000	0-2	.000	1	1	2	1.3	0	0	1	1	0	0	1.8
Texas St.	11/30/2023		12:21	0-3	.000	0-1	.000	0-0	.000	1	0	1	1.3	2	0	1	0	0	0	1.6
UTEP	12/03/2023		03:17	0-2	.000	0-0	.000	0-0	.000	2	0	2	1.4	1	0	1	0	0	0	1.4
Houston	12/14/2023		02:57	0-1	.000	0-1	.000	2-2	1.000	0	1	1	1.3	0	0	0	0	0	2	1.4
at Seattle U	12/19/2023		00:43	0-0	.000	0-0	.000	0-0	.000	0	0	0	1.2	0	0	0	0	0	0	1.3
at Temple	12/30/2023		04:02	0-1	.000	0-0	.000	0-0	.000	0	0	0	1.1	1	0	0	0	0	0	1.2
at East Carolina	01/02/2024		03:27	0-1	.000	0-1	.000	1-2	.500	1	0	1	1.1	0	1	1	0	0	1	1.2
South Fla.	01/16/2024		03:26	0-0	.000	0-0	.000	0-0	.000	0	0	0	1.0	2	0	0	0	0	0	1.1
Totals		3	111:12	4-23	.174	0-9	.000	6-16	.375	6	7	13	1.0	10	6	12	1	4	14	1.1

#### **Player Averages**

Games Played	Minutes/ game	Points/ game	FG Pct	3FG Pct	FT Pct	Rebounds/ game	Assists/ game	Turnovers/ game	Assist/Turnover ratio	Steals/ game	Blocks/ game
13	8.6	1.1	17.4	0.0	37.5	1.0	0.5	0.9	0.5	0.3	0.1



# **EMMA LUCIO**

Freshman • Guard • 5-9 • Edinburg, Texas • Robert Vela HS

	Lucio's Career and 2023-24 Game Highs	
Career / Last	Category	2023-24 / Last
	Points	
3 / January 2, 2024 at East Carolina	Rebounds	
2, 2x / January 14, 2024 vs Charlotte	Assists	
1 / January 14, 2024 vs Charlotte	Steals	1 / January 14, 2024 vs Charlotte
N/A	Blocks	N/A
1, 3x / January 6, 2024 vs Wichita State	FG Made	1, 3x / January 6, 2024 vs Wichita State
9 / January 2, 2024 at East Carolina	FG Attempted	
1 / December 3, 2023 vs UTEP		1 / December 3, 2023 vs UTEP
6 / January 2, 2024 at East Carolina	3PT Attempted	
2 / January 14, 2024 vs Charlotte	FT Made	
4 / January 2, 2024 at East Carolina	FT Attempted	
21 / January 2, 2024 at East Carolina	Minutes	
•••••••••••••••••••••••••••••••••••••••		•••••••••••••••••••••••••••••••••••••••


## #3 LUCIO, Emma

## 2023-24 STATISTICS

				Tota	al	3-Pointe	ers	Free t	hrows		Rebo	und	5						
Opponent	Date	GS	MIN	FG-FGA	РСТ	3FG-3FGA	РСТ	FT-FTA	РСТ	OFF	DEF	тот	AVG	PF A	то	BLK	STL P	TS A	VG
at Sam Houston	11/25/2023		11:22	0-1	.000	0-0	.000	0-0	.000	0	2	2	2.0	1 0	1	0	0	0	0.0
UTEP	12/03/2023		05:42	1-2	.500	1-2	.500	0-0	.000	0	0	0	1.0	0 0	1	0	0	3	1.5
at East Carolina	01/02/2024		21:05	1-9	.111	0-6	.000	1-4	.250	1	2	3	1.7	2 2	2	0	0	3	2.0
Wichita St.	01/06/2024		10:32	1-4	.250	0-2	.000	0-0	.000	1	0	1	1.5	20	0	0	0	2	2.0
at Fla. Atlantic	01/10/2024		10:08	0-3	.000	0-1	.000	0-0	.000	0	0	0	1.2	0 0	2	0	0	0	1.6
Charlotte	01/14/2024		10:16	0-0	.000	0-0	.000	2-2	1.000	0	1	1	1.2	1 2	1	0	1	2	1.7
South Fla.	01/16/2024		05:56	0-2	.000	0-1	.000	0-2	.000	0	2	2	1.3	0 0	3	0	0	0	1.4
Totals		0	75:01	3-21	.143	1-12	.083	3-8	.375	2	7	9	1.3	64	10	0	1	10 :	1.4

#### **Player Averages**

Games Played	Minutes/ game	Points/ game	FG Pct	3FG Pct	FT Pct	Rebounds/ game	Assists/ game	Turnovers/ game	Assist/Turnover ratio	Steals/ game	Blocks/ game
7	10.7	1.4	14.3	8.3	37.5	1.3	0.6	1.4	0.4	0.1	0.0



4

......

# SIENA GUTTADAURO

Sophomore • Guard • 5-6 • San Jose, California • Archbishop Mitty HS

Guttad	auro's Career and 2023-24 Game H	lighs
Career / Last	Category	2023-24 / Last
12 / December 3, 2023 vs UTEP	Points	
4 / February 11, 2023 vs UTEP	Rebounds	
3, 3x / November 6, 2023 at Arizona State		
1, 9x / February 23 at Florida Atlantic	Steals	N/A
1 / February 2, 2023 vs Western Kentucky	Blocks	N/A
4, 3x / December 3, 2023 vs UTEP	FG Made	
8 / February 11, 2023 vs UTEP	FG Attempted	
4 / December 3, 2023 vs UTEP	3PT Made	
6, 4x /November 30, 2023 vs Texas State	3PT Attempted	
2, 3x March 2, 2023 at Charlotte		
3 2x / February 4, 2023 vs. Middle Tennessee	FT Attempted	
24 / December 10, 2022 vs Idaho		
•••••••••••••••••••••••••••••••••••••••		•••••••••••••••••••••••••••••••••••••••

#### #4 GUTTADAURO, Siena

## 2023-24 STATISTICS

				Tota	al	3-Pointe	ers	Free th	rows		Rebo	unds	5							
Opponent	Date	GS	MIN	FG-FGA	РСТ	3FG-3FGA	РСТ	FT-FTA	РСТ	OFF	DEF	тот	AVG	PF	A 1	ю	BLK	STL	PTS	AVG
at Arizona St.	11/06/2023		14:01	1-6	.167	1-6	.167	1-2	.500	0	0	0	0.0	2	3	1	0	0	4	4.0
at A&M-Corpus Christi	11/15/2023		13:45	2-4	.500	2-4	.500	0-0	.000	0	0	0	0.0	1	0	1	0	0	6	5.0
at UT Arlington	11/18/2023		10:26	1-5	.200	0-3	.000	0-0	.000	2	0	2	0.7	1	0	0	0	0	2	4.0
at Texas Tech	11/20/2023		08:37	0-2	.000	0-2	.000	0-0	.000	0	0	0	0.5	0	0	2	0	0	0	3.0
at Sam Houston	11/25/2023		02:25	0-0	.000	0-0	.000	0-0	.000	0	1	1	0.6	0	0	1	0	0	0	2.4
Texas St.	11/30/2023		19:01	4-7	.571	3-6	.500	0-0	.000	0	1	1	0.7	0	1	0	0	0	11	3.8
UTEP	12/03/2023		18:35	4-5	.800	4-5	.800	0-0	.000	0	2	2	0.9	0	1	3	0	0	12	5.0
Houston	12/14/2023		13:17	0-2	.000	0-1	.000	0-0	.000	0	2	2	1.0	0	1	3	0	0	0	4.4
at Oregon	12/17/2023		20:26	0-4	.000	0-3	.000	0-0	.000	1	3	4	1.3	2	1	0	0	0	0	3.9
at Seattle U	12/19/2023		03:59	0-0	.000	0-0	.000	0-0	.000	0	1	1	1.3	2	0	1	0	0	0	3.5
at Temple	12/30/2023		10:01	0-2	.000	0-1	.000	0-0	.000	0	0	0	1.2	0	0	1	0	0	0	3.2
at East Carolina	01/02/2024		12:04	1-3	.333	1-2	.500	0-0	.000	2	1	3	1.3	1	1	4	0	0	3	3.2
at Fla. Atlantic	01/10/2024		02:32	0-1	.000	0-1	.000	0-0	.000	0	0	0	1.2	0	1	0	0	0	0	2.9
Totals		0	149:09	13-41	.317	11-34	.324	1-2	.500	5	11	16	1.2	9	9 1	L7	0	0	38	2.9

## **Player Averages**

Games Played	Minutes/ game	Points/ game	FG Pct	3FG Pct	FT Pct	Rebounds/ game	Assists/ game	Turnovers/ game	Assist/Turnover ratio	Steals/ game	Blocks/ game
13	11.5	2.9	31.7	32.4	50.0	1.2	0.7	1.3	0.5	0.0	0.0



5

# Sophomore • Guard • 5-4 • Dallas, Texas • Bishop Lynch HSCockrell's Career and 2023-24 Game HighsCategory2023-24 / Last13 / January 2, 2024 at East Carolina4, 4x / January 2, 2024 at East CarolinaPoints4, 4x / January 16, 2024 vs South FloridaRebounds4, 4x / January 16, 2024 vs South FloridaAssists2, 2/January 2, 2024 at East CarolinaSteals3 / January 2, 2024 at East CarolinaSteals3 / January 2, 2024 at East CarolinaSteals1 / January 16, 2024 vs South FloridaBlocks1 / January 2, 2024 at East CarolinaFG Made4, 3x / January 2, 2024 at East CarolinaFG Attempted8, 3x / January 2, 2024 at East CarolinaSPT Made3, 2x / January 2, 2024 at East CarolinaSPT Made3, 2x / January 2, 2024 at East CarolinaSPT Made3, 2x / January 2, 2024 at East CarolinaSPT Made3, 2x / January 2, 2024 at East CarolinaSPT Made3, 2x / January 2, 2024 at East CarolinaSPT Made3, 2x / January 2, 2024 at East CarolinaSPT Made3, 2x / January 2, 2024 at East CarolinaSPT Made3, 2x / January 2, 2024 at East CarolinaSPT Made3, 2x / January 2, 2024 at East CarolinaSPT Made3, 2x / January 2, 2024 at East CarolinaSPT Made3, 2x / January 2, 2024 at East CarolinaSPT Made3, 2x / January 2, 2024 at East CarolinaSPT Made3, 2, 2024 at East CarolinaSPT Made3, 2, 2024 at East Carolina

MADISON COCKRELL

#### #5 COCKRELL, Madison

#5 COCKRELL, №	ladison				2	2023-24 S	IAI15	lics												
				Tot	al	3-Point	ers	Free t	nrows		Rebo	unds	5							
Opponent	Date	GS	MIN	FG-FGA	РСТ	3FG-3FGA	РСТ	FT-FTA	РСТ	OFF	DEF	тот	AVG	PF	Α.	то	BLK S	STL	PTS	AVG
at Arizona St.	11/06/2023		07:43	1-4	.250	0-1	.000	1-1	1.000	1	3	4	4.0	0	1	1	0	2	3	3.0
New Mexico St.	11/10/2023		03:42	0-1	.000	0-0	.000	0-0	.000	0	0	0	2.0	1	0	1	0	0	0	1.5
at A&M-Corpus Christi	11/15/2023		07:24	0-1	.000	0-0	.000	0-0	.000	1	1	2	2.0	1	0	1	0	0	0	1.0
at UT Arlington	11/18/2023		07:36	1-2	.500	1-1	1.000	0-0	.000	0	1	1	1.8	1	1	1	0	1	3	1.5
Texas St.	11/30/2023		02:06	1-1	1.000	0-0	.000	0-0	.000	0	0	0	1.4	0	0	0	0	0	2	1.6
UTEP	12/03/2023		02:23	1-1	1.000	1-1	1.000	0-0	.000	0	0	0	1.2	0	0	1	0	0	3	1.8
at Seattle U	12/19/2023		01:36	0-1	.000	0-0	.000	0-0	.000	0	0	0	1.0	0	0	1	0	0	0	1.6
at East Carolina	01/02/2024		17:01	4-8	.500	3-6	.500	2-2	1.000	0	2	2	1.1	4	0	2	0	3	13	3.0
Wichita St.	01/06/2024		11:42	0-4	.000	0-2	.000	0-0	.000	0	0	0	1.0	0	2	1	0	1	0	2.7
at Fla. Atlantic	01/10/2024		05:48	0-1	.000	0-1	.000	0-0	.000	0	1	1	1.0	1	0	1	0	0	0	2.4
Charlotte	01/14/2024		13:18	0-2	.000	0-1	.000	0-0	.000	0	1	1	1.0	3	1	1	0	2	0	2.2
South Fla.	01/16/2024		11:25	0-1	.000	0-0	.000	0-0	.000	1	3	4	1.3	1	0	0	1	1	0	2.0
Totals		0	91:43	8-27	.296	5-13	.385	3-3	1.000	3	12	15	1.3	12	5	11	1	10	24	2.0

2022 24 CTATICTICS

#### **Player Averages**

Games Played	Minutes/ game	Points/ game	FG Pct	3FG Pct	FT Pct	Rebounds/ game	Assists/ game	Turnovers/ game	Assist/Turnover ratio	Steals/ game	Blocks/ game
12	7.6	2.0	29.6	38.5	100.0	1.3	0.4	0.9	0.5	0.8	0.1

Love's Career and 2023-24 Game Highs

**SIDNEY LOVE** 

Sophomore • Guard • 5-8 • Cibolo, Texas. • Steele HS



## #11 LOVE. Sidnev

#### 2023-24 STATISTICS

#II LOVE, Sluin	~,				-	LUZJ-24 J		1100												
				Tota	al	3-Point	ers	Free ti	nrows	I	Rebo	unds	5							
Opponent	Date	GS	MIN	FG-FGA	РСТ	3FG-3FGA	PCT	FT-FTA	PCT	OFF	DEF	тот	AVG	PF	Α	то	BLK	STL	PTS	AVG
at Arizona St.	11/06/2023	*	22:47	2-6	.333	0-1	.000	3-4	.750	1	1	2	2.0	2	1	4	0	1	7	7.0
New Mexico St.	11/10/2023	*	36:21	3-11	.273	0-4	.000	1-1	1.000	0	3	3	2.5	2	3	3	0	2	7	7.0
at A&M-Corpus Christi	11/15/2023	*	37:06	3-8	.375	0-2	.000	4-4	1.000	1	3	4	3.0	3	5	4	0	3	10	8.0
at UT Arlington	11/18/2023	*	33:10	6-10	.600	1-2	.500	13-15	.867	0	2	2	2.8	2	2	2	1	0	26	12.5
at Texas Tech	11/20/2023	*	29:20	7-14	.500	1-3	.333	3-3	1.000	1	2	3	2.8	5	1	2	0	2	18	13.6
at Sam Houston	11/25/2023	*	34:01	3-7	.429	1-1	1.000	5-6	.833	1	6	7	3.5	2	1	4	1	3	12	13.3
Texas St.	11/30/2023	*	35:30	5-10	.500	1-4	.250	0-0	.000	0	2	2	3.3	3	3	4	0	1	11	13.0
UTEP	12/03/2023	*	26:00	6-11	.545	1-3	.333	3-4	.750	0	5	5	3.5	1	7	1	0	0	16	13.4
Houston	12/14/2023	*	29:35	5-12	.417	1-2	.500	2-2	1.000	0	3	3	3.4	2	2	2	0	2	13	13.3
at Oregon	12/17/2023	*	34:38	2-15	.133	0-3	.000	5-5	1.000	3	3	6	3.7	3	2	6	0	3	9	12.9
at Seattle U	12/19/2023	*	29:46	2-7	.286	0-0	.000	1-2	.500	0	2	2	3.5	4	6	2	0	0	5	12.2
at Temple	12/30/2023	*	34:16	3-8	.375	1-3	.333	1-3	.333	3	4	7	3.8	3	5	7	0	0	8	11.8
at East Carolina	01/02/2024	*	18:43	0-4	.000	0-2	.000	0-0	.000	0	1	1	3.6	2	1	3	0	2	0	10.9
Wichita St.	01/06/2024	*	36:50	7-18	.389	2-7	.286	0-0	.000	2	1	3	3.6	2	6	1	0	2	16	11.3
at Fla. Atlantic	01/10/2024	*	25:20	2-9	.222	0-2	.000	3-4	.750	0	3	3	3.5	3	4	1	0	2	7	11.0
Charlotte	01/14/2024	*	25:04	2-9	.222	1-3	.333	3-4	.750	0	2	2	3.4	4	3	0	0	0	8	10.8
South Fla.	01/16/2024	*	26:48	3-7	.429	2-3	.667	0-1	.000	1	2	3	3.4	3	1	5	0	1	8	10.6
Totals		17	515:15	61-166	.367	12-45	.267	47-58	.810	13	45	58	3.4	46	53	51	2	24	181	10.6

#### **Plaver Averages**

Games Played	Minutes/ game	Points/ game	FG Pct	3FG Pct	FT Pct	Rebounds/ game	Assists/ game	Turnovers/ game	Assist/Turnover ratio	Steals/ game	Blocks/ game
17	30.3	10.6	36.7	26.7	81.0	3.4	3.1	3.0	1.0	1.4	0.1

Proctors' Career and 2023-24 Game HighsCareer / LastCategory2023-24 / Last20 / December 17, 2023 at OregonPoints20 / December 17, 2023 at Oregon13 / January 14, 2024 vs CharlotteRebounds13 / January 14, 2024 vs Charlotte3, 2x / December 19, 2023 at Seattle UAssists3, 2x / December 19, 2023 at Seattle U3 / January 16, 2024 vs South FloridaSteals3 / January 16, 2024 vs South Florida2 / January 6, 2024 vs Wichita StateBlocks2 / January 6, 2024 vs Wichita State9, 2x / December 17, 2023 at OregonFG Made9, 2x / December 17, 2023 at Oregon11 / December 17, 2023 at OregonFG Attempted21 / December 17, 2023 at Oregon12 / January 16, 2024 vs South Florida3PT Made5 / January 16, 2024 vs Charlotte6, 3x / January 16, 2024 vs South FloridaSPT Made3 / January 16, 2024 vs South Florida3 / January 16, 2024 vs South FloridaFT Made3 / January 16, 2024 vs South Florida3 / January 16, 2024 vs South FloridaFT Made3 / January 16, 2024 vs South Florida3 / January 16, 2024 vs South FloridaFT Attempted4 / January 16, 2024 vs Charlotte38 / January 14, 2024 vs CharlotteMinutes38 / January 14, 2024 vs Charlotte

.....

AYSIA PROCTOR

Freshman • Guard • 5-8 • Schertz, Texas • Samuel Clemens HS



12

## #12 PROCTOR, Aysia

## **2023-24 STATISTICS**

				Tot	al	3-Point	ers	Free th	rows		Rebo	unde								
Opponent	Date	GS	MIN	FG-FGA		3FG-3FGA		FT-FTA		OFF				PF	Α	то	BLK	STL	PTS	AVG
at Arizona St.	11/06/2023		13:43	1-3	.333	0-2	.000	0-0	.000	3	4	7	7.0	0	0	2	0	0	2	2.0
New Mexico St.	11/10/2023		22:19	8-9	.889	2-3	.667	1-2	.500	1	4	5	6.0	1	1	2	0	1	19	10.5
at A&M-Corpus Christi	11/15/2023		26:21	3-9	.333	0-3	.000	1-2	.500	1	4	5	5.7	2	1	3	1	1	7	9.3
at UT Arlington	11/18/2023		03:57	1-1	1.000	0-0	.000	0-0	.000	0	0	0	4.3	1	0	1	0	0	2	7.5
at Texas Tech	11/20/2023		25:19	5-7	.714	0-0	.000	0-0	.000	2	3	5	4.4	3	0	6	0	1	10	8.0
at Sam Houston	11/25/2023	*	26:38	4-7	.571	0-0	.000	0-0	.000	1	7	8	5.0	1	3	4	0	0	8	8.0
Texas St.	11/30/2023	*	29:42	2-10	.200	0-2	.000	0-0	.000	2	5	7	5.3	5	0	1	1	0	4	7.4
UTEP	12/03/2023		19:11	1-4	.250	0-2	.000	0-0	.000	1	5	6	5.4	2	2	1	1	0	2	6.8
Houston	12/14/2023		24:54	9-11	.818	0-1	.000	1-2	.500	2	3	5	5.3	0	0	1	0	0	19	8.1
at Oregon	12/17/2023		25:18	9-21	.429	2-6	.333	0-0	.000	5	6	11	5.9	2	0	2	0	1	20	9.3
at Seattle U	12/19/2023		26:41	4-11	.364	1-2	.500	1-2	.500	1	1	2	5.5	1	3	0	0	2	10	9.4
at Temple	12/30/2023		27:24	3-9	.333	1-2	.500	0-0	.000	1	4	5	5.5	2	2	2	0	1	7	9.2
Wichita St.	01/06/2024	*	22:22	2-9	.222	2-5	.400	0-0	.000	0	3	3	5.3	1	2	1	2	0	6	8.9
at Fla. Atlantic	01/10/2024	*	28:53	7-11	.636	3-4	.750	0-0	.000	0	2	2	5.1	3	2	2	0	1	17	9.5
Charlotte	01/14/2024	*	38:52	6-12	.500	5-6	.833	0-2	.000	2	11	13	5.6	1	2	3	0	3	17	10.0
South Fla.	01/16/2024	*	26:47	6-15	.400	4-6	.667	3-4	.750	2	6	8	5.8	2	1	2	1	0	19	10.6
Totals		6	388:22	71-149	.477	20-44	.455	7-14	.500	24	68	92	5.8	27	19	33	6	11	169	10.6

#### **Player Averages**

Games Played	Minutes/ game	Points/ game	FG Pct	3FG Pct	FT Pct	Rebounds/ game	Assists/ game	Turnovers/ game	Assist/Turnover ratio	Steals/ game	Blocks/ game
16	24.3	10.6	47.7	45.5	50.0	5.8	1.2	2.1	0.6	0.7	0.4



13

Junior • Guard • 5-5 • Cedar	Park, Texas • Cedar Park HS • S	t. Mary's (TX) •Tallahassee CC
Estupinan's NCAA	Career and 2023-24 Game Highs (* at St. Ma	ary's)
Career / Last	Category	2023-24 / Last
11 / November 20, 2021 vs Lander*	Points	N/A
11 / November 20, 2021 vs Lander* 6 / December 13, 2021 at Angelo State*	Rebounds	N/A
9 / January 8, 2022 at Midwestern State* 3 / February 3, 2022 at Texas A&M-International*	Assists	N/A
3 / February 3, 2022 at Texas A&M-International*	Steals	N/A
N/A	Blocks	N/A
4 /November 20, 2021 vs Lander*	FG Made	N/A
9 / November 20, 2021 vs Lander*		
3 /November 20, 2021 vs Lander*		
7 / November 20, 2021 vs Lander*	3PT Attempted	N/A
4 / January 8, 2022 at Midwestern State*	FT Made	
6 / January 8, 2022 at Midwestern State*	FT Attempted	N/A
20 /Febaury 21, 2021 vs West Texas A&M*	Minutes	N/A

SARAI ESTUPINAN

HAS YET TO APPEAR IN THE 2023-24 SEASON



	Sophomore • Forward • 6-0 • Du	Incanville, Texas • Duncanville HS
	Linton's Career and 2023-24 Game Highs	
Career / Last	Category	2023-24 / Last
15 / November 18, 2023 at UT Arlington	Points	
10 / November 18, 2023 at UT Arlington	Rebounds	10 / November 18, 2023 at UT Arlington
2 / January 25, 2023 at FIU	Assists	1, 6x / January 10, 2024 at Florida Atlantic
3, 2x / December 19, 2023 at Seattle U	Steals	
2 / March 10, 2023 vs Western Kentucky	Blocks FG Made	N/A
6 / November 18, 2023 at UT Arlington	FG Made	
11 / November 18, 2023 at UT Arlington	FG Attempted	
2 / January 10, 2024 at Florida Atlantic	3PT Made	
	3PT Attempted	
	FT Made	
8 / November 24, 2023 at Sam Houston	FT Attempted	
26 /November 18, 2023 at UT Arlington	Minutes	

**MAYA LINTON** 

#### #20 LINTON, Maya

#### **2023-24 STATISTICS**

	-			Tot	al	3-Point	ers	Free t	nrows		Rebo	unds								
Opponent	Date	GS	MIN	FG-FGA		3FG-3FGA		FT-FTA				тот		PF	A	то	BLK	STL	PTS	AVG
at Arizona St.	11/06/2023	*	20:22	4-7	.571	0-0	.000	2-2	1.000	1	3	4	4.0	5	0	0	0	3	10	10.0
New Mexico St.	11/10/2023	*	20:49	3-6	.500	0-1	.000	3-3	1.000	5	1	6	5.0	5	0	2	0	1	9	9.5
at A&M-Corpus Christi	11/15/2023		18:35	0-3	.000	0-1	.000	0-0	.000	3	4	7	5.7	3	0	2	0	2	0	6.3
at UT Arlington	11/18/2023	*	26:41	6-11	.545	0-0	.000	3-6	.500	3	7	10	6.8	5	0	1	0	2	15	8.5
at Texas Tech	11/20/2023	*	23:04	0-1	.000	0-0	.000	2-4	.500	4	0	4	6.2	4	1	2	0	2	2	7.2
at Sam Houston	11/25/2023	*	14:23	0-2	.000	0-0	.000	4-8	.500	2	4	6	6.2	2	1	0	0	0	4	6.7
Texas St.	11/30/2023	*	18:35	0-4	.000	0-1	.000	0-0	.000	1	4	5	6.0	2	1	1	0	0	0	5.7
Houston	12/14/2023		16:16	0-1	.000	0-0	.000	0-0	.000	2	2	4	5.8	2	0	0	0	1	0	5.0
at Oregon	12/17/2023		13:25	0-0	.000	0-0	.000	0-0	.000	1	0	1	5.2	3	0	0	0	1	0	4.4
at Seattle U	12/19/2023	*	24:44	1-5	.200	0-1	.000	3-4	.750	3	1	4	5.1	3	1	0	0	3	5	4.5
at Temple	12/30/2023	*	19:25	1-1	1.000	1-1	1.000	0-0	.000	2	4	6	5.2	3	1	0	0	1	3	4.4
at East Carolina	01/02/2024		15:54	1-3	.333	0-0	.000	0-0	.000	3	2	5	5.2	3	0	3	0	2	2	4.2
Wichita St.	01/06/2024		15:15	0-3	.000	0-0	.000	0-2	.000	2	4	6	5.2	2	1	2	0	0	0	3.8
at Fla. Atlantic	01/10/2024		18:16	3-6	.500	2-4	.500	2-2	1.000	2	3	5	5.2	2	1	1	0	0	10	4.3
Charlotte	01/14/2024		13:09	0-2	.000	0-1	.000	0-2	.000	0	2	2	5.0	1	0	0	0	1	0	4.0
South Fla.	01/16/2024		09:42	0-1	.000	0-1	.000	0-0	.000	1	2	3	4.9	2	0	0	0	0	0	3.8
Totals		8	288:36	19-56	.339	3-11	.273	19-33	.576	35	43	78	4.9	47	7	14	0	19	60	3.8

#### **Player Averages**

Games Played	Minutes/ game	Points/ game	FG Pct	3FG Pct	FT Pct	Rebounds/ game	Assists/ game	Turnovers/ game	Assist/Turnover ratio	Steals/ game	Blocks/ game
16	18.0	3.8	33.9	27.3	57.6	4.9	0.4	0.9	0.5	1.2	0.0



21

# **CHEYENNE ROWE**

Sophomore • Forward • 6-2 • Ajax, Ontario, Canada • Bill Crothers Secondary School • James Madison

Rowe's Caree	r and 2023-24 Game Highs (* at Ja	ames Madison)
Career / Last	Category	2023-24 / Las
11 / December 4, 2022 vs UMES*	Points	8 / December 17, 2023 at Oregor
9 / November 6, 2023 at Arizona State	Rebounds	
1, 7x / January 16, 2024 vs South Florida	Assists	
1, 5x / December 17, 2023 at Oregon		
2, 2x / December 17, 2022 at Hampton*		
5 / December 4, 2022 vs UMES*	FG Made	
5, 3x / December 3, 2023 vs UTEP	FG Attempted	
N/A	3PT Made	Ñ/A
1 / December 17, 2023 at Oregon	3PT Attempted	1 / December 17, 2023 at Oregor
3 / November 15, 2023 at Texas A&M-Corpus Christ	iFT Made	3 / November 15, 2023 at Texas A&M-Corpus Christ
4, 3x / November 15, 2023 at Texas A&M-Corpus Ch	ristiFT Attempted4, 2	x / November 15, 2023 at Texas A&M-Corpus Christ
17, 3x / December 3, 2023 vs UTEP		


## #21 ROWE, Cheyenne

## 2023-24 STATISTICS

				Tot	al	3-Point	ers	Free th	rows		Rebo	unds	6						
Opponent	Date	GS	MIN	FG-FGA	РСТ	3FG-3FGA	РСТ	FT-FTA	РСТ	OFF	DEF	тот	AVG	PF	Α	то	BLK ST	'L PT	'S AVG
at Arizona St.	11/06/2023		17:13	2-4	.500	0-0	.000	2-3	.667	5	4	9	9.0	2	1	0	0	0	6 6.0
New Mexico St.	11/10/2023		07:25	0-0	.000	0-0	.000	1-2	.500	1	0	1	5.0	1	0	0	0	0	1 3.5
at A&M-Corpus Christi	11/15/2023		13:41	2-3	.667	0-0	.000	3-4	.750	4	3	7	5.7	1	0	0	0	0	7 4.7
at UT Arlington	11/18/2023		06:03	0-1	.000	0-0	.000	0-0	.000	0	1	1	4.5	1	1	1	0	0	0 3.5
at Texas Tech	11/20/2023		09:30	1-1	1.000	0-0	.000	0-2	.000	1	0	1	3.8	1	1	0	1	0	2 3.2
at Sam Houston	11/25/2023		03:44	0-0	.000	0-0	.000	1-2	.500	0	1	1	3.3	1	0	0	0	0	1 2.8
Texas St.	11/30/2023		14:11	2-5	.400	0-0	.000	0-0	.000	4	3	7	3.9	1	0	1	0	1	4 3.0
UTEP	12/03/2023		17:32	2-5	.400	0-0	.000	0-0	.000	1	3	4	3.9	0	1	1	1	0	4 3.1
Houston	12/14/2023		08:02	0-0	.000	0-0	.000	0-0	.000	0	0	0	3.4	0	0	0	0	0	0 2.8
at Oregon	12/17/2023		15:17	4-7	.571	0-1	.000	0-0	.000	2	2	4	3.5	2	0	1	0	1	8 3.3
at Temple	12/30/2023		07:03	0-0	.000	0-0	.000	1-2	.500	0	2	2	3.4	0	0	0	0	0	1 3.1
at East Carolina	01/02/2024		08:21	0-4	.000	0-0	.000	0-0	.000	2	0	2	3.3	1	0	1	0	0	0 2.8
Wichita St.	01/06/2024		04:51	0-0	.000	0-0	.000	0-0	.000	1	0	1	3.1	0	0	0	0	0	0 2.6
at Fla. Atlantic	01/10/2024		05:39	0-0	.000	0-0	.000	0-0	.000	1	0	1	2.9	1	0	0	0	0	0 2.4
Charlotte	01/14/2024		05:02	0-0	.000	0-0	.000	0-0	.000	1	1	2	2.9	0	0	0	0	0	0 2.3
South Fla.	01/16/2024		16:23	0-3	.000	0-0	.000	0-0	.000	4	1	5	3.0	1	1	1	0	0	0 2.1
Totals		0	159:56	13-33	.394	0-1	.000	8-15	.533	27	21	48	3.0	13	5	6	2	2 3	4 2.1

#### **Player Averages**

Games Played	Minutes/ game	Points/ game	FG Pct	3FG Pct	FT Pct	Rebounds/ game	Assists/ game	Turnovers/ game	Assist/Turnover ratio	Steals/ game	Blocks/ game
16	10.0	2.1	39.4	0.0	53.3	3.0	0.3	0.4	0.8	0.1	0.1



22

# White's Career and 2023-24 Game Highs Category 2023-24 / Last 23 / January 16, 2024 vs South Florida Points 23 / January 16, 2024 vs South Florida 13 / January 14, 2023 at Middle Tennessee Rebounds 10 / January 14, 2024 vs Charlotte 9, 3x / January 14, 2023 vs Rice Steals 3 / November 10, 2023 vs New Mexico State 4 / November 30, 2023 vs Texas State Blocks 4 / November 30, 2023 vs Texas State 10 / January 16, 2024 vs South Florida FG Made 9 / January 16, 2024 vs South Florida 19 / December 14, 2023 vs Houston FG Attempted 19 / December 14, 2023 vs Houston 5 / January 16, 2024 vs South Florida 3PT Made 5 / January 16, 2024 vs South Florida 11 / January 16, 2024 vs South Florida 3PT Made 5 / January 16, 2024 vs South Florida 5 / November 15, 2023 at Texas A&M-Corpus Christi FT Made 5 / November 15, 2023 at Texas A&M-Corpus Christi 6, 2x / November 15, 2023 at Texas A&M-Corpus Christi FT Attempted 6, 2x / November 15, 2023 at Texas A&M-Corpus Christi 4 / January 14, 2024 vs Charlotte Minutes 44 / January 14, 2024 vs Charlotte

Senior • Guard • 5-9 • Converse, Texas • Judson HS • Southern California

**KYRA WHITE** 

#### #22 WHITE, Kyra

# 2023-24 STATISTICS

				Tota	al	3-Pointe	ers	Free th	irows	I	Rebo	und	5							
Opponent	Date	GS	MIN	FG-FGA	РСТ	3FG-3FGA	РСТ	FT-FTA	РСТ	OFF	DEF	тот	AVG	PF	Α	то	BLK	STL	PTS	AVG
at Arizona St.	11/06/2023	*	36:41	3-9	.333	1-2	.500	1-2	.500	0	2	2	2.0	2	4	3	3	1	8	8.0
New Mexico St.	11/10/2023	*	32:48	4-17	.235	2-8	.250	3-6	.500	2	6	8	5.0	1	3	2	0	3	13	10.5
at A&M-Corpus Christi	11/15/2023	*	42:41	5-13	.385	3-6	.500	5-6	.833	3	3	6	5.3	1	5	1	1	1	18	13.0
at UT Arlington	11/18/2023	*	34:57	2-6	.333	0-1	.000	1-2	.500	1	5	6	5.5	2	6	2	0	0	5	11.0
at Texas Tech	11/20/2023	*	34:49	4-11	.364	3-5	.600	2-2	1.000	0	8	8	6.0	3	3	6	1	0	13	11.4
at Sam Houston	11/25/2023	*	36:04	5-16	.313	1-3	.333	3-3	1.000	0	3	3	5.5	2	1	6	1	2	14	11.8
Texas St.	11/30/2023	*	36:53	3-9	.333	0-3	.000	1-4	.250	0	3	3	5.1	3	5	3	4	0	7	11.1
UTEP	12/03/2023	*	26:30	4-10	.400	0-4	.000	4-5	.800	0	3	3	4.9	1	7	3	0	1	12	11.3
Houston	12/14/2023	*	35:07	6-19	.316	4-8	.500	1-2	.500	0	8	8	5.2	2	5	6	3	0	17	11.9
at Oregon	12/17/2023	*	33:54	0-8	.000	0-5	.000	0-0	.000	0	5	5	5.2	4	4	3	0	0	0	10.7
at Seattle U	12/19/2023	*	34:22	4-10	.400	1-5	.200	1-2	.500	2	4	6	5.3	2	3	4	2	2	10	10.6
at Temple	12/30/2023	*	37:04	5-17	.294	2-9	.222	4-4	1.000	1	2	3	5.1	1	3	4	1	0	16	11.1
at East Carolina	01/02/2024	*	28:44	2-8	.250	1-6	.167	0-0	.000	0	0	0	4.7	4	7	1	0	3	5	10.6
Wichita St.	01/06/2024	*	34:33	4-15	.267	1-5	.200	3-4	.750	2	7	9	5.0	2	8	3	1	1	12	10.7
at Fla. Atlantic	01/10/2024	*	32:15	4-9	.444	2-5	.400	2-4	.500	0	4	4	4.9	1	5	2	2	4	12	10.8
Charlotte	01/14/2024	*	44:03	4-14	.286	1-4	.250	0-1	.000	3	7	10	5.3	2	9	3	1	1	9	10.7
South Fla.	01/16/2024	*	30:17	9-17	.529	5-11	.455	0-0	.000	3	5	8	5.4	0	6	1	1	1	23	11.4
Totals		17	591:42	68-208	.327	27-90	.300	31-47	.660	17	75	92	5.4	33	84	53	21	20	194	11.4

#### **Player Averages**

Gan Play	mes yed	Minutes/ game	Points/ game	FG Pct	3FG Pct	FT Pct	Rebounds/ game	Assists/ game	Turnovers/ game	Assist/Turnover ratio	Steals/ game	Blocks/ game
	17	34.8	11.4	32.7	30.0	66.0	5.4	4.9	3.1	1.6	1.2	1.2



23

.....

# **KYLEIGH MCGUIRE**

Senior • Forward • 5-11 • Houston, Texas • Atascocita HS

	McGuire's Career and 2023-24 Game Highs	
Career / Last	Category	2023-24 / Last
	Points	
13 / February 6, 2021 vs FIU	Rebounds	
1. 10x / January 16. 2024 vs South Florida	Assists	1. 4x / January 16. 2024 vs South Florida
1, 7x / December 19, 2023 at Seattle U	Steals	1 / December 19, 2023 at Seattle U
1, 3x / January 19, 2023 vs Florida Atlantic	Blocks	N/A
4 / February 6, 2021 vs FIU	FG Made	2, 2x / January 10, 2024 at Florida Atlantic
8 / February 6, 2021 vs FIU	FG Attempted	
N/A		N/A
N/A	3PT Attempted	N/A
5 / November 30, 2020	FT Made	2 / December 3, 2023 vs UTEP
8 / February 6, 2021 vs FIU	FT Attempted	
45 /February 6, 2021 vs FIU	Minutes	9, 2x / January 14, 2024 vs Charlotte
••••••		

#### #23 MCGUIRE, Kyleigh

#### 2023-24 STATISTICS

				Tot	al	3-Point	ers	Free t	hrows	F	Rebo	unds	5						
Opponent	Date	GS	MIN	FG-FGA	РСТ	3FG-3FGA	РСТ	FT-FTA	РСТ	OFF	DEF	тот	AVG	PF A	ТО	BLK	STL I	PTS	AVG
at Arizona St.	11/06/2023		07:25	1-1	1.000	0-0	.000	0-0	.000	0	1	1	1.0	1 1	. 1	0	0	2	2.0
UTEP	12/03/2023		07:38	1-1	1.000	0-0	.000	2-2	1.000	1	3	4	2.5	1 1	. 1	0	0	4	3.0
at Seattle U	12/19/2023		07:50	2-2	1.000	0-0	.000	0-0	.000	1	1	2	2.3	1 C	0	0	1	4	3.3
at East Carolina	01/02/2024		07:02	1-2	.500	0-0	.000	0-0	.000	0	1	1	2.0	1 0	1	0	0	2	3.0
Wichita St.	01/06/2024		03:43	0-0	.000	0-0	.000	0-0	.000	0	1	1	1.8	0 0	0	0	0	0	2.4
at Fla. Atlantic	01/10/2024		09:23	2-4	.500	0-0	.000	0-0	.000	2	0	2	1.8	0 0	1	0	0	4	2.7
Charlotte	01/14/2024		09:25	1-2	.500	0-0	.000	0-0	.000	1	0	1	1.7	3 1	0	0	0	2	2.6
South Fla.	01/16/2024		07:11	1-3	.333	0-0	.000	0-0	.000	0	0	0	1.5	2 1	. 2	0	0	2	2.5
Totals		0	59:37	9-15	.600	0-0	.000	2-2	1.000	5	7	12	1.5	94	6	0	1	20	2.5

#### **Player Averages**

Games Played	Minutes/ game	Points/ game	FG Pct	3FG Pct	FT Pct	Rebounds/ game	Assists/ game	Turnovers/ game	Assist/Turnover ratio	Steals/ game	Blocks/ game
8	7.5	2.5	60.0	0.0	100.0	1.5	0.5	0.8	0.7	0.1	0.0



	Freshman • Forward	• 6-1 • Plano, Texas • Plano East HS
	Udo's Career and 2023-24 Game Highs	
Career / Last	Category	2023-24 / Last
26 / January 14, 2024 vs Charlotte	Points	
11 / November 10, 2023 vs New Mexico State	Rebounds	11 / November 10, 2023 vs New Mexico State
4 / January 10, 2024 at Florida Atlantic	Assists	
1, 6x /January 14, 2024 vs Charlotte	Steals	
4 / November 30, 2023 vs Texas State	Blocks	
9 / January 14, 2024 vs Charlotte	FG Made	
13 / January 14, 2024 vs Charlotte	FG Attempted	
N/A		
N/A		N/A
8 / January 14, 2024 vs Charlotte	FT Made	
10 / January 14, 2024 vs Charlotte	FT Attempted	
36 / January 14, 2024 vs Charlotte		
***************************************		

**IDARA UDO** 

## #25 UDO, Idara

#### 2023-24 STATISTICS

#25 000, iuuiu					_															
				Tot	al	3-Pointe	ers	Free th	nrows		Reb	ounds	5							
Opponent	Date	GS	MIN	FG-FGA	РСТ	3FG-3FGA	РСТ	FT-FTA	PCT	OFF	DEF	тот	AVG	PF	Α	то	BLK	STL	PTS	AVG
at Arizona St.	11/06/2023		23:19	4-7	.571	0-0	.000	2-6	.333	4	5	9	9.0	4	0	2	2	1	10	10.0
New Mexico St.	11/10/2023		24:14	1-3	.333	0-0	.000	0-2	.000	4	7	11	10.0	1	1	0	2	1	2	6.0
at A&M-Corpus Christi	11/15/2023	*	11:00	1-5	.200	0-0	.000	0-2	.000	2	4	6	8.7	5	1	2	1	0	2	4.7
at UT Arlington	11/18/2023		21:03	4-9	.444	0-0	.000	1-2	.500	4	3	7	8.3	2	1	3	0	1	9	5.8
at Texas Tech	11/20/2023		14:45	1-4	.250	0-0	.000	1-1	1.000	2	2	4	7.4	5	0	4	2	0	3	5.2
at Sam Houston	11/25/2023		19:26	2-4	.500	0-0	.000	1-2	.500	3	2	5	7.0	2	0	1	1	1	5	5.2
Texas St.	11/30/2023		17:29	2-5	.400	0-0	.000	3-4	.750	1	5	6	6.9	1	0	0	4	0	7	5.4
UTEP	12/03/2023	*	15:32	1-1	1.000	0-0	.000	3-4	.750	1	1	2	6.3	2	0	0	0	0	5	5.4
Houston	12/14/2023	*	25:48	3-9	.333	0-0	.000	1-2	.500	7	1	8	6.4	3	1	1	0	0	7	5.6
at Oregon	12/17/2023	*	13:49	2-5	.400	0-0	.000	0-0	.000	1	2	3	6.1	4	0	0	0	0	4	5.4
at Seattle U	12/19/2023		16:17	5-8	.625	0-0	.000	5-7	.714	6	3	9	6.4	0	2	1	0	0	15	6.3
at Temple	12/30/2023		19:50	5-9	.556	0-0	.000	0-1	.000	4	1	5	6.3	2	1	5	0	0	10	6.6
at East Carolina	01/02/2024	*	17:54	3-6	.500	0-0	.000	0-0	.000	1	2	3	6.0	4	1	3	1	1	6	6.5
Wichita St.	01/06/2024	*	24:36	3-7	.429	0-0	.000	0-1	.000	5	0	5	5.9	3	2	1	0	0	6	6.5
at Fla. Atlantic	01/10/2024	*	24:07	2-7	.286	0-0	.000	0-3	.000	6	1	7	6.0	2	4	0	2	0	4	6.3
Charlotte	01/14/2024	*	36:27	9-13	.692	0-0	.000	8-10	.800	6	3	9	6.2	4	0	5	3	1	26	7.6
South Fla.	01/16/2024	*	24:53	3-7	.429	0-0	.000	1-2	.500	3	3	6	6.2	4	1	1	1	0	7	7.5
Totals		9	350:28	51-109	.468	0-0	.000	26-49	.531	60	45	105	6.2	48	15	29	19	6	128	7.5

#### **Player Averages**

Games Played	Minutes/ game	Points/ game	FG Pct	3FG Pct	FT Pct	Rebounds/ game	Assists/ game	Turnovers/ game	Assist/Turnover ratio	Steals/ game	Blocks/ game
17	20.6	7.5	46.8	0.0	53.1	6.2	0.9	1.7	0.5	0.4	1.1



· · · · · · · · · · · · · · · · · · ·		
Sam-Grant's NCAA Ca	areer and 2023-24 Game Highs (* at	Arkansas-Pine Bluff)
Career / Last	Category	2023-24 / Last
10 / November 21, 2019 at Illinois*	Points	4, 3x / January 16, 2024 vs South Florida
12 / January 27, 2020 at Texas Southern*	Rebounds	
3 / February 23, 2021 at Prairie View A&M*		
2 / December 17, 2020 vs New Mexico*	Steals	N/A
8 /January 11, 2021 vs Alabama A&M*	Blocks	3 / December 3, 2023 vs UTEP
4 / November 21, 2019 at Illinois*	FG Made	2, 3x / January 16, 2024 vs South Florida
7 / November 29, 2019 at Iowa State*	FG Attempted	
1, 2x / December 21, 202 at Arkansas*		
2 / December 20, 2019 at Texas Tech*	3PT Attempted	N/A
4 /January 25, 2020 at Prairie View A&M*	FT Made	N/A
5 / December 29, 2020 at Oklahoma*	FT Attempted	N/A
28 / December 29, 2020 at Oklahoma*		

Senior • Center • 6-4 • Toronto, Ontario Canada • Wheeler HS • Arkansas-Pine Bluff • Panola College

**NISSA SAM-GRANT** 

#### #30 SAM-GRANT, Nissa

#### 2023-24 STATISTICS

				Tot	al	3-Pointe	ers	Free th	rows	l	Rebo	unds	;							
Opponent	Date	GS	MIN	FG-FGA	РСТ	3FG-3FGA	РСТ	FT-FTA	РСТ	OFF	DEF	тот	AVG	PF	Α ΄	то	BLK	STL	PTS	AVG
at Arizona St.	11/06/2023		01:18	0-0	.000	0-0	.000	0-0	.000	0	0	0	0.0	0	0	0	0	0	0	0.0
at A&M-Corpus Christi	11/15/2023		03:09	1-1	1.000	0-0	.000	0-0	.000	0	1	1	0.5	2	0	0	1	0	2	1.0
at Texas Tech	11/20/2023		04:37	0-0	.000	0-0	.000	0-0	.000	0	0	0	0.3	0	0	0	0	0	0	0.7
at Sam Houston	11/25/2023		01:47	0-0	.000	0-0	.000	0-0	.000	0	0	0	0.3	0	0	1	1	0	0	0.5
UTEP	12/03/2023		14:17	2-3	.667	0-0	.000	0-0	.000	0	3	3	0.8	1	1	0	3	0	4	1.2
at Oregon	12/17/2023		02:26	0-0	.000	0-0	.000	0-0	.000	0	0	0	0.7	0	0	0	0	0	0	1.0
at East Carolina	01/02/2024		10:13	2-2	1.000	0-0	.000	0-0	.000	2	4	6	1.4	0	0	2	1	0	4	1.4
Wichita St.	01/06/2024		04:47	0-1	.000	0-0	.000	0-0	.000	1	0	1	1.4	0	0	0	0	0	0	1.3
Charlotte	01/14/2024		00:38	0-0	.000	0-0	.000	0-0	.000	0	0	0	1.2	0	0	0	0	0	0	1.1
South Fla.	01/16/2024		08:17	2-3	.667	0-0	.000	0-0	.000	0	0	0	1.1	0	0	0	1	0	4	1.4
Totals		0	51:29	7-10	.700	0-0	.000	0-0	.000	3	8	11	1.1	3	1	3	7	0	14	1.4

#### Player Averages

Games Played	Minutes/ game	Points/ game	FG Pct	3FG Pct	FT Pct	Rebounds/ game	Assists/ game	Turnovers/ game	Assist/Turnover ratio	Steals/ game	Blocks/ game
10	5.1	1.4	70.0	0.0	0.0	1.1	0.1	0.3	0.3	0.0	0.7



32

Jenkins' Career and 2023-24 Game Highs (* at USC)									
Career / Last	Category	2023-24 / Las							
40 / February 20, 2023 at North Texas	Points	N/A							
16 / January 4, 2023 vs Middle Tennessee	Rebounds	N/A							
5 /January 16, 2022 vs Washington*	Assists	N/A							
4 / November 26, 2022 vs St. John's	Steals	N/A							
4 / November 30, 2022 at Texas State	Blocks	N/A							
15 / January 11, 2023 vs UTEP	FG Made	N//							
22 /January 11, 2023 vs UTEP	FG Attempted	N//							
3, 4x / February 20, 2023 at North Texas		N/A							
6 / March 8. 2023 vs Florida Atlantic		N//							
13 / February 20, 2023 at North Texas	FT Made	N/A							
16 / February 20, 2023 at North Texas	FT Attempted	N/A							
39 /February 20, 2023 at North Texas	Minutes	N//							

**JORDYN JENKINS** 

HAS YET TO APPEAR IN THE 2023-24 SEASON

# 2023-24 ROADRUNNER WOMEN'S BASKETBALL STATS

UTSA

# UTSA PLAYER SEASON / CAREER STATISTICS

Summary																				
	Season Statistics									Career Statistics										
Player	GP-GS	MIN/G	FG%	3FG%	FT%	R/G	A/G	STL	BLK	PTS/G	GP-GS	MIN/G	FG%	3FG%	FT%	R/G	A/G	STL	BLK	PTS/G
ATWOOD, Hailey	16-8	13.2	.435	.375	.750	1.7	0.9	5	1	1.6	74-40	20.0	.336	.182	.604	3.3	0.9	32	11	3.3
COCKRELL, Madison	12-0	7.6	.296	.385	1.000	1.3	0.4	10	1	2.0	29-2	9.8	.342	.343	.684	1.4	0.7	20	1	2.7
COLEMAN, Elyssa	17-17	26.9	.470	.200	.611	7.5	0.6	10	29	11.6	79-65	24.6	.434	.195	.655	6.2	0.5	39	124	9.3
GUTTADAURO, Siena	13-0	11.5	.317	.324	.500	1.2	0.7	0	0	2.9	41-3	11.8	.286	.291	.583	1.2	0.7	9	1	2.7
LINTON, Maya	16-8	18.0	.339	.273	.576	4.9	0.4	19	0	3.8	47-9	16.2	.375	.250	.611	4.0	0.4	32	8	2.7
LOVE, Sidney	17-17	30.3	.367	.267	.810	3.4	3.1	24	2	10.6	46-41	29.4	.402	.318	.809	3.6	2.6	61	6	10.3
LUCIO, Emma	7-0	10.7	.143	.083	.375	1.3	0.6	1	0	1.4	7-0	10.7	.143	.083	.375	1.3	0.6	1	0	1.4
MCGUIRE, Kyleigh	8-0	7.5	.600	.000	1.000	1.5	0.5	1	0	2.5	50-7	9.3	.417	.000	.578	1.9	0.2	7	3	1.7
PARKER, Alexis	13-3	8.6	.174	.000	.375	1.0	0.5	4	1	1.1	37-4	11.2	.315	.200	.367	1.1	0.6	15	2	1.7
PROCTOR, Aysia	16-6	24.3	.477	.455	.500	5.8	1.2	11	6	10.6	16-6	24.3	.477	.455	.500	5.8	1.2	11	6	10.6
ROWE, Cheyenne	16-0	10.0	.394	.000	.533	3.0	0.3	2	2	2.1	32-0	9.5	.509	.000	.552	2.7	0.2	4	6	2.3
SAM-GRANT, Nissa	10-0	5.1	.700	.000	.000	1.1	0.1	0	7	1.4	10-0	5.1	.700	.000	.000	1.1	0.1	0	7	1.4
UDO, Idara	17-9	20.6	.468	.000	.531	6.2	0.9	6	19	7.5	17-9	20.6	.468	.000	.531	6.2	0.9	6	19	7.5
WHITE, Kyra	17-17	34.8	.327	.300	.660	5.4	4.9	20	21	11.4	126-71	23.9	.350	.281	.670	3.0	2.8	103	73	4.6

Scoring Season Statistics **Career Statistics** FG-FGA FG% 3FG-3FGA 3FG% FT-FTA FG-FGA FG% 3FG-3FGA 3FG% FT-FTA Player FT% PTS PTS/G FT% PTS PTS/G ATWOOD, Hailey 10-23 .435 3-8 .375 3-4 .750 26 1.6 100-298 .336 16-88 .182 .604 245 3.3 29-48 COCKRELL, Madison 8-27 .296 5-13 .385 3-3 1.000 24 2.0 27-79 .342 12-35 .343 13-19 .684 79 2.7 307-707 COLEMAN, Elyssa 87-185 .470 1-5 .200 .434 8-41 22-36 .611 197 11.6 .195 112-171 .655 734 9.3 GUTTADAURO, Siena 13-41 .317 11-34 .324 1-2 .500 38 2.9 36-126 .286 30-103 .291 7-12 .583 109 2.7 LINTON, Maya 19-56 339 3-11 .273 19-33 .576 60 3.8 45-120 .375 3-12 .250 33-54 .611 126 2.7 LOVE, Sidney 61-166 .367 12-45 .267 47-58 .810 181 10.6 169-420 .402 41-129 .318 93-115 .809 472 10.3 LUCIO, Emma 1-12 3-21 143 1-12 .083 3-8 .375 10 1.4 3-21 .143 .083 3-8 .375 10 1.4 MCGUIRE, Kyleigh 9-15 .600 0-0 .000 2-2 1.000 20 2.5 30-72 .417 0-0 .000 26-45 .578 86 1.7 PARKER, Alexis 4-23 .174 0-9 .000 6-16 .375 14 1.1 23-73 .315 7-35 .200 11-30 .367 64 1.7 10.6 PROCTOR, Aysia 71-149 .477 20-44 .455 7-14 .500 169 71-149 .477 20-44 .455 7-14 .500 169 10.6 ROWE, Cheyenne 13-33 .394 0-1 .000 8-15 .533 34 2.1 28-55 .509 0-1 .000 16-29 .552 72 2.3 SAM-GRANT, Nissa 7-10 .700 0-0 .000 0-0 .000 14 1.4 7-10 .700 0-0 .000 0-0 .000 14 1.4 UDO, Idara 51-109 .468 0-0 .000 26-49 .531 128 7.5 51-109 .468 0-0 .000 26-49 .531 128 7.5 68-208 .300 194 .350 WHITE, Kyra .327 27-90 31-47 .660 11.4 220-629 64-228 .281 77-115 .670 581 4.6

Tatala

	Season Statistics									Career Statistics							
Player	O-REB	D-REB	TOTAL	PF	FO	Α	то	A/TO	O-REB	D-REB	TOTAL	PF	FO	Α	то	A/TO	
ATWOOD, Hailey	8	19	27	26	0	14	23	0.6	91	151	242	133	0	69	114	0.6	
COCKRELL, Madison	3	12	15	12	0	5	11	0.5	10	30	40	36	1	20	31	0.6	
COLEMAN, Elyssa	39	89	128	57	5	10	33	0.3	188	298	486	238	13	41	146	0.3	
GUTTADAURO, Siena	5	11	16	9	0	9	17	0.5	14	34	48	20	0	29	36	0.8	
LINTON, Maya	35	43	78	47	3	7	14	0.5	85	103	188	132	4	20	51	0.4	
LOVE, Sidney	13	45	58	46	1	53	51	1.0	44	120	164	123	1	120	132	0.9	
LUCIO, Emma	2	7	9	6	0	4	10	0.4	2	7	9	6	0	4	10	0.4	
MCGUIRE, Kyleigh	5	7	12	9	0	4	6	0.7	43	54	97	83	3	11	29	0.4	
PARKER, Alexis	6	7	13	10	0	6	12	0.5	14	27	41	39	0	24	28	0.9	
PROCTOR, Aysia	24	68	92	27	1	19	33	0.6	24	68	92	27	1	19	33	0.6	
ROWE, Cheyenne	27	21	48	13	0	5	6	0.8	50	37	87	37	1	7	14	0.5	
SAM-GRANT, Nissa	3	8	11	3	0	1	3	0.3	3	8	11	3	0	1	3	0.3	
UDO, Idara	60	45	105	48	2	15	29	0.5	60	45	105	48	2	15	29	0.5	
WHITE, Kyra	17	75	92	33	0	84	53	1.6	57	326	383	206	3	354	267	1.3	

# UTSA

# **TEAM AND OPPONENTS STATISTICS**

UTSA

	UTSA	OPP
Scoring	1109	1086
Points per game	65.2	63.9
Scoring margin	+1.4	-
Field goals-att	424-1066	363-1013
Field goal pct	.398	.358
3 point fg-att	83-272	109-353
3-point FG pct	.305	.309
3-pt FG made per game	4.9	6.4
Free throws-att	178-287	251-372
Free throw pct	.620	.675
F-Throws made per game	10.5	14.8
Rebounds	790	599
Rebounds per game	46.5	35.2
Rebounding margin	+11.2	-
Assists	236	211
Assists per game	13.9	12.4
Turnovers	317	236
Turnovers per game	18.6	13.9
Turnover margin	-4.8	-
Assist/turnover ratio	0.7	0.9
Steals	113	155
Steals per game	6.6	9.1
Blocks	89	64
Blocks per game	5.2	3.8
Winning streak	4	-
Home win streak	3	-
Attendance	6193	15233
Home games-Avg/Game	7-885	10-1523
Neutral site-Avg/Game	_	0-0

## Score by Periods

Team	1st	2nd	3rd	4th	ОТ	тот
UTSA	243	250	292	287	37	1109
Opponents	258	283	260	248	37	1086

# 2023-24 ROADRUNNER WOMEN'S BASKETBALL STATS

# UTSA

# **INDIVIDUAL GAME HIGHS**



<b>.</b>	:		
POINTS	32		Elyssa Coleman vs Wichita St. (01/06/2024)
	26		Idara Udo vs Charlotte (01/14/2024)
	26		Sidney Love at UT Arlington (11/18/2023)
	23		Kyra White vs South Fla. (01/16/2024)
	23		Elyssa Coleman vs UTEP (12/03/2023)
FIELD GOALS MADE	14		Elyssa Coleman vs Wichita St. (01/06/2024)
	11		Elyssa Coleman vs UTEP (12/03/2023)
FIELD GOAL ATTEMPTS	21		Aysia Proctor at Oregon (12/17/2023)
	20		Elyssa Coleman vs Wichita St. (01/06/2024)
FIELD GOAL PERCENTAGE (min 5 made)	.889	(8-9)	Aysia Proctor vs New Mexico St. (11/10/2023)
	.846	(11-13)	Elyssa Coleman vs UTEP (12/03/2023)
3 PT FG MADE	5		Kyra White vs South Fla. (01/16/2024)
	5		Aysia Proctor vs Charlotte (01/14/2024)
3 PT FG ATTEMPTS	11		Kyra White vs South Fla. (01/16/2024)
	9		Kyra White at Temple (12/30/2023)
3 PT FG PERCENTAGE (min 2 made)	.833	(5-6)	Aysia Proctor vs Charlotte (01/14/2024)
	.800	(4-5)	Siena Guttadauro vs UTEP (12/03/2023)
FREE THROWS MADE	13		Sidney Love at UT Arlington (11/18/2023)
	8		Idara Udo vs Charlotte (01/14/2024)
FREE THROW ATTEMPTS	15		Sidney Love at UT Arlington (11/18/2023)
	10		Idara Udo vs Charlotte (01/14/2024)
FREE THROW PERCENTAGE (min 3 made)	1.000	(5-5)	Sidney Love at Oregon (12/17/2023)
	1.000	(4-4)	Kyra White at Temple (12/30/2023)
	1.000	(4-4)	Elyssa Coleman at Seattle U (12/19/2023)
	1.000	(4-4)	Sidney Love at A&M-Corpus Christi (11/15/2023)
	1.000	(3-3)	Kyra White at Sam Houston (11/25/2023)
	1.000	(3-3)	Sidney Love at Texas Tech (11/20/2023)
	1.000	(3-3)	Maya Linton vs New Mexico St. (11/10/2023)
REBOUNDS	19		Elyssa Coleman vs Wichita St. (01/06/2024)
	13		Aysia Proctor vs Charlotte (01/14/2024)
	13		Elyssa Coleman at Oregon (12/17/2023)
ASSISTS	9		Kyra White vs Charlotte (01/14/2024)
	8		Kyra White vs Wichita St. (01/06/2024)
STEALS	4		Kyra White at Fla. Atlantic (01/10/2024)
	3		Aysia Proctor vs Charlotte (01/14/2024)
	3		Kyra White at East Carolina (01/02/2024)
	3		Madison Cockrell at East Carolina (01/02/2024)
	3		Maya Linton at Seattle U (12/19/2023)
	3		Sidney Love at Oregon (12/17/2023)
	3		Sidney Love at Sam Houston (11/25/2023)
	3		Sidney Love at A&M-Corpus Christi (11/15/2023)
	3		Kyra White vs New Mexico St. (11/10/2023)
	3		Maya Linton at Arizona St. (11/06/2023)
BLOCKED SHOTS	4		Kyra White vs Texas St. (11/30/2023)
	4		Idara Udo vs Texas St. (11/30/2023)
	4		Elyssa Coleman vs New Mexico St. (11/10/2023)
TURNOVERS	7		Sidney Love at Temple (12/30/2023)
	6		Sidney Love at Oregon (12/17/2023)
	6		Kyra White vs Houston (12/14/2023)
	6		Kyra White at Sam Houston (11/25/2023)
	6		Kyra White at Texas Tech (11/20/2023)
	6		Aysia Proctor at Texas Tech (11/20/2023)
	<b>J</b>		

## **OPPONENTS INDIVIDUAL GAME HIGHS**

UTSA

UTSA

DOINITS	27		
POINTS	27		Tracey Hueston vs Charlotte (01/14/2024)
	22		Karina Gordon at East Carolina (01/02/2024)
	21		Mya Perry at Fla. Atlantic (01/10/2024)
	20		Danae McNeal at East Carolina (01/02/2024)
	18		Bailey Maupin at Texas Tech (11/20/2023)
FIELD GOALS MADE	10		Tracey Hueston vs Charlotte (01/14/2024)
	7		Mya Perry at Fla. Atlantic (01/10/2024)
	7		Aaliyah Stanton vs UTEP (12/03/2023)
FIELD GOAL ATTEMPTS	17		Dazia Lawrence vs Charlotte (01/14/2024)
	17		Tracey Hueston vs Charlotte (01/14/2024)
	17		Sydnee Kemp at Sam Houston (11/25/2023)
FIELD GOAL PERCENTAGE (min 5 made)	.714	(5-7)	Tatyana Wyche at East Carolina (01/02/2024)
	.714	(5-7)	Mireia Aguado at A&M-Corpus Christi (11/15/2023)
3 PT FG MADE	7		Mya Perry at Fla. Atlantic (01/10/2024)
	6		Karina Gordon at East Carolina (01/02/2024)
3 PT FG ATTEMPTS	12		Mya Perry at Fla. Atlantic (01/10/2024)
	11		Vittoria Blasigh vs South Fla. (01/16/2024)
3 PT FG PERCENTAGE (min 2 made)	1.000	(4-4)	Tracey Hueston vs Charlotte (01/14/2024)
	.800	(4-5)	Tylie Jones vs New Mexico St. (11/10/2023)
FREE THROWS MADE	10		Jaddan Simmons at Arizona St. (11/06/2023)
	8		Imani Smith vs Charlotte (01/14/2024)
	8		Erin Wilson vs UTEP (12/03/2023)
FREE THROW ATTEMPTS	12		Jaddan Simmons at Arizona St. (11/06/2023)
	11		Alecia Westbrook at A&M-Corpus Christi (11/15/2023)
FREE THROW PERCENTAGE (min 3 made)	1.000	(8-8)	Erin Wilson vs UTEP (12/03/2023)
	1.000	(6-6)	Chance Gray at Oregon (12/17/2023)
	1.000	(5-5)	Laila Blair vs Houston (12/14/2023)
	1.000	(4-4)	Karina Gordon at East Carolina (01/02/2024)
	1.000	(4-4)	Rayne Tucker at Temple (12/30/2023)
	1.000	(3-3)	Aniya Bell vs Wichita St. (01/06/2024)
REBOUNDS	13		Tatyana Wyche at East Carolina (01/02/2024)
	12		Daniela Abies vs Wichita St. (01/06/2024)
ASSISTS	9		Peyton Howard at Seattle U (12/19/2023)
	7		Karina Gordon at East Carolina (01/02/2024)
STEALS	6		Danae McNeal at East Carolina (01/02/2024)
	4		Tiarra East at Temple (12/30/2023)
	4		Mya Moore at Seattle U (12/19/2023)
	4		Jane Asinde vs UTEP (12/03/2023)
	4		Jordyn Merritt at Texas Tech (11/20/2023)
	4		Sabou Gueye vs New Mexico St. (11/10/2023)
	4		Jaddan Simmons at Arizona St. (11/06/2023)
BLOCKED SHOTS	4		Grace VanSlooten at Oregon (12/17/2023)
	4		Nabaweeyah McGill at A&M-Corpus Christi (11/15/2023)
TURNOVERS	6		Karina Gordon at East Carolina (01/02/2024)
-	6		Mireia Aguado at A&M-Corpus Christi (11/15/2023)
FOULS	5		Tracey Hueston vs Charlotte (01/14/2024)
	5		Tiffany Tullis vs Texas St. (11/30/2023)
	5		Diana Rosenthal at Sam Houston (11/25/2023)
	5		Gia Adams at UT Arlington (11/18/2023)
	5		Nabaweeyah McGill at A&M-Corpus Christi (11/15/2023)
	J J		

# UTSA

## **STATISTICAL LEADERS**

# UTSA

Poir	Points				
##	Player	G	Pts	Pts/G	
0	Coleman, Elyssa	17	197	11.6	
22	White, Kyra	17	194	11.4	
11	Love, Sidney	17	181	10.6	
12	Proctor, Aysia	16	169	10.6	
25	Udo, Idara	17	128	7.5	
20	Linton, Maya	16	60	3.8	
4	Guttadauro, Siena	13	38	2.9	
21	Rowe, Cheyenne	16	34	2.1	
1	Atwood, Hailey	16	26	1.6	
5	Cockrell, Madison	12	24	2.0	
23	McGuire, Kyleigh	8	20	2.5	
30	Sam-Grant, Nissa	10	14	1.4	
2	Parker, Alexis	13	14	1.1	
3	Lucio, Emma	7	10	1.4	

#### Field Goal Percentage

##	Player	FG	Att	Pct
30	Sam-Grant, Nissa	7	10	.700
23	McGuire, Kyleigh	9	15	.600
12	Proctor, Aysia	71	149	.477
0	Coleman, Elyssa	87	185	.470
25	Udo, Idara	51	109	.468
1	Atwood, Hailey	10	23	.435
21	Rowe, Cheyenne	13	33	.394
11	Love, Sidney	61	166	.367
20	Linton, Maya	19	56	.339
22	White, Kyra	68	208	.327
4	Guttadauro, Siena	13	41	.317
5	Cockrell, Madison	8	27	.296
2	Parker, Alexis	4	23	.174
3	Lucio, Emma	3	21	.143

Sco	Scoring Average				
##	Player	G	Pts	Pts/G	
0	Coleman, Elyssa	17	197	11.6	
22	White, Kyra	17	194	11.4	
11	Love, Sidney	17	181	10.6	
12	Proctor, Aysia	16	169	10.6	
25	Udo, Idara	17	128	7.5	
20	Linton, Maya	16	60	3.8	
4	Guttadauro, Siena	13	38	2.9	
23	McGuire, Kyleigh	8	20	2.5	
21	Rowe, Cheyenne	16	34	2.1	
5	Cockrell, Madison	12	24	2.0	
1	Atwood, Hailey	16	26	1.6	
3	Lucio, Emma	7	10	1.4	
30	Sam-Grant, Nissa	10	14	1.4	
2	Parker, Alexis	13	14	1.1	

#### **Field Goal Attempts**

##	Player	G	Att	Att/G
22	White, Kyra	17	208	12.2
0	Coleman, Elyssa	17	185	10.9
11	Love, Sidney	17	166	9.8
12	Proctor, Aysia	16	149	9.3
25	Udo, Idara	17	109	6.4

### **Field Goals Made**

##	Player	G	Made	Made/G
0	Coleman, Elyssa	17	87	5.1
12	Proctor, Aysia	16	71	4.4
22	White, Kyra	17	68	4.0
11	Love, Sidney	17	61	3.6
25	Udo, Idara	17	51	3.0

# UTSA

## STATISTICAL LEADERS CONT.

# UTSA

### 3-Point FG Percentage

##	Player	3FG	Att	Pct
12	Proctor, Aysia	20	44	.455
5	Cockrell, Madison	5	13	.385
1	Atwood, Hailey	3	8	.375
4	Guttadauro, Siena	11	34	.324
22	White, Kyra	27	90	.300
20	Linton, Maya	3	11	.273
11	Love, Sidney	12	45	.267
0	Coleman, Elyssa	1	5	.200
3	Lucio, Emma	1	12	.083

### **3-Point FG Attempts**

##	Player	G	Att	Att/G
22	White, Kyra	17	90	5.3
11	Love, Sidney	17	45	2.6
12	Proctor, Aysia	16	44	2.8
4	Guttadauro, Siena	13	34	2.6
5	Cockrell, Madison	12	13	1.1

#### **3-Point FG Made**

##	Player	G	Made	Made/G
22	White, Kyra	17	27	1.6
12	Proctor, Aysia	16	20	1.3
11	Love, Sidney	17	12	0.7
4	Guttadauro, Siena	13	11	0.8
5	Cockrell, Madison	12	5	0.4

#### **Free Throw Percentage**

##	Player	Made	Att	Pct
23	McGuire, Kyleigh	2	2	1.000
5	Cockrell, Madison	3	3	1.000
11	Love, Sidney	47	58	.810
1	Atwood, Hailey	3	4	.750
22	White, Kyra	31	47	.660
0	Coleman, Elyssa	22	36	.611
20	Linton, Maya	19	33	.576
21	Rowe, Cheyenne	8	15	.533
25	Udo, Idara	26	49	.531
12	Proctor, Aysia	7	14	.500
4	Guttadauro, Siena	1	2	.500
3	Lucio, Emma	3	8	.375
2	Parker, Alexis	6	16	.375

#### Rebounds

##	Player	G	Reb	Reb/G
0	Coleman, Elyssa	17	128	7.5
25	Udo, Idara	17	105	6.2
22	White, Kyra	17	92	5.4
12	Proctor, Aysia	16	92	5.8
20	Linton, Maya	16	78	4.9

#### **Rebounds Average**

##	Player	G	Reb	Reb/G
0	Coleman, Elyssa	17	128	7.5
25	Udo, Idara	17	105	6.2
12	Proctor, Aysia	16	92	5.8
22	White, Kyra	17	92	5.4
20	Linton, Maya	16	78	4.9

#### **Free Throw Attempts**

##	Player	G	Att	Att/G
11	Love, Sidney	17	58	3.4
25	Udo, Idara	17	49	2.9
22	White, Kyra	17	47	2.8
0	Coleman, Elyssa	17	36	2.1
20	Linton, Maya	16	33	2.1

#### **Free Throws Made**

##	Player	G	Made	Made/G
11	Love, Sidney	17	47	2.8
22	White, Kyra	17	31	1.8
25	Udo, Idara	17	26	1.5
0	Coleman, Elyssa	17	22	1.3
20	Linton, Maya	16	19	1.2

Assists					
##	Player	G	Ast	Ast/G	
22	White, Kyra	17	84	4.9	
11	Love, Sidney	17	53	3.1	
12	Proctor, Aysia	16	19	1.2	
25	Udo, Idara	17	15	0.9	
1	Atwood, Hailey	16	14	0.9	

Stea	Steals					
##	Player	G	Stl	Stl/G		
11	Love, Sidney	17	24	1.4		
22	White, Kyra	17	20	1.2		
20	Linton, Maya	16	19	1.2		
12	Proctor, Aysia	16	11	0.7		
0	Coleman, Elyssa	17	10	0.6		

# UTSA

## **STATISTICAL LEADERS CONT.**

# UTSA

### Offensive Rebounds

##	Player	G	OReb	OReb/G
25	Udo, Idara	17	60	3.5
0	Coleman, Elyssa	17	39	2.3
20	Linton, Maya	16	35	2.2
21	Rowe, Cheyenne	16	27	1.7
12	Proctor, Aysia	16	24	1.5

### **Defensive Rebounds**

##	Player	G	DReb	DReb/G
0	Coleman, Elyssa	17	89	5.2
22	White, Kyra	17	75	4.4
12	Proctor, Aysia	16	68	4.3
11	Love, Sidney	17	45	2.6
25	Udo, Idara	17	45	2.6

#### Fouls

	- Cals					
##	Player	G	PF	PF/G		
0	Coleman, Elyssa	17	57	3.4		
25	Udo, Idara	17	48	2.8		
20	Linton, Maya	16	47	2.9		
11	Love, Sidney	17	46	2.7		
22	White, Kyra	17	33	1.9		

#### **Foul Outs**

##	Player	G	FO
0	Coleman, Elyssa	17	5
20	Linton, Maya	16	3
25	Udo, Idara	17	2
11	Love, Sidney	17	1
12	Proctor, Aysia	16	1

### Blocked Shots

##	Player	G	Blk	Blk/G
0	Coleman, Elyssa	17	29	1.7
22	White, Kyra	17	21	1.2
25	Udo, Idara	17	19	1.1
30	Sam-Grant, Nissa	10	7	0.7
12	Proctor, Aysia	16	6	0.4

#### Minutes

##	Player	G	Min	Min/G
22	White, Kyra	17	592	34:48
11	Love, Sidney	17	515	30:19
0	Coleman, Elyssa	17	457	26:53
12	Proctor, Aysia	16	388	24:16
25	Udo, Idara	17	350	20:37

Turi	Turnovers					
##	Player	G	то	TO/G		
22	White, Kyra	17	53	3.1		
11	Love, Sidney	17	51	3.0		
0	Coleman, Elyssa	17	33	1.9		
12	Proctor, Aysia	16	33	2.1		
25	Udo, Idara	17	29	1.7		

## **TEAM GAME-BY-GAME**

# UTSA

#### **Game Records** Record Overall Home Neutral Away ALL GAMES 10-7 5-2 5-5 0-0 CONFERENCE 4-2 3-0 1-2 0-0 NON-CONFERENCE 6-5 2-2 4-3 0-0

#### **Team Results**

UTSA

Date	Opponent		Score	Att.	High Points	High Rebounds
11/06/2023	at Arizona St.	L	55-70	821	(10) LINTON, Maya	(9) ROWE, Cheyenne
					(10) UDO, Idara	(9) UDO, Idara
11/10/2023	New Mexico St.	W	58-55	712	(19) PROCTOR, Aysia	(11) UDO, Idara
11/15/2023	at A&M-Corpus Christi	Wot	66-59	779	(18) WHITE, Kyra	(7) LINTON, Maya
						(7) ROWE, Cheyenne
11/18/2023	at UT Arlington	W	70-66	832	(26) LOVE, Sidney	(10) LINTON, Maya
11/20/2023	at Texas Tech	L	58-63	4155	(18) LOVE, Sidney	(8) WHITE, Kyra
						(8) COLEMAN, Elyssa
11/25/2023	at Sam Houston	W	63-56	235	(17) COLEMAN, Elyssa	(8) PROCTOR, Aysia
11/30/2023	Texas St.	Lot	57-65	1535	(11) COLEMAN, Elyssa	(9) COLEMAN, Elyssa
					(11) GUTTADAURO, Siena	
					(11) LOVE, Sidney	
12/03/2023	UTEP	w	90-66	926	(23) COLEMAN, Elyssa	(8) COLEMAN, Elyssa
12/14/2023	Houston	L	64-66	869	(19) PROCTOR, Aysia	(8) WHITE, Kyra
						(8) UDO, Idara
12/17/2023	at Oregon	L	48-61	5549	(20) PROCTOR, Aysia	(13) COLEMAN, Elyssa
12/19/2023	at Seattle U	w	75-64	339	(18) COLEMAN, Elyssa	(9) COLEMAN, Elyssa
						(9) UDO, Idara
12/30/2023	at Temple	L	58-71	1324	(16) WHITE, Kyra	(7) COLEMAN, Elyssa
						(7) LOVE, Sidney
01/02/2024	at East Carolina	L	54-82	956	(13) COCKRELL, Madison	(6) SAM-GRANT, Nissa
01/06/2024	Wichita St.	W	74-60	722	(32) COLEMAN, Elyssa	(19) COLEMAN, Elyssa
01/10/2024	at Fla. Atlantic	W	73-60	243	(17) PROCTOR, Aysia	(10) COLEMAN, Elyssa
01/14/2024	Charlotte	Wot2	81-80	671	(26) UDO, Idara	(13) PROCTOR, Aysia
01/16/2024	South Fla.	W	65-42	758	(23) WHITE, Kyra	(8) WHITE, Kyra
						(8) PROCTOR, Aysia

### **Attendance Summary**

	Games	Attend	Avg/Game
Home	7	6193	885
Away	10	15233	1523
Neutral	0	0	0
Total	17	21426	1260

# UTSA

## **TEAM GAME HIGHS**



POINTS	90		UTEP (12/03/2023)
	81		Charlotte (01/14/2024)
	75		at Seattle U (12/19/2023)
	74		Wichita St. (01/06/2024)
	73		at Fla. Atlantic (01/10/2024)
FIELD GOALS MADE	35		UTEP (12/03/2023)
	31		Wichita St. (01/06/2024)
FIELD GOAL ATTEMPTS	81		Wichita St. (01/06/2024)
	77		at Oregon (12/17/2023)
FIELD GOAL PERCENTAGE	.583	(35-60)	UTEP (12/03/2023)
	.460	(29-63)	at Fla. Atlantic (01/10/2024)
	.460	(29-63)	at Seattle U (12/19/2023)
3 PT FG MADE	11		South Fla. (01/16/2024)
	8		Charlotte (01/14/2024)
	8		at Fla. Atlantic (01/10/2024)
	8		UTEP (12/03/2023)
3 PT FG ATTEMPTS	25		at East Carolina (01/02/2024)
	22		South Fla. (01/16/2024)
3 PT FG PERCENTAGE	.500	(11-22)	South Fla. (01/16/2024)
	.500	(2-4)	at Sam Houston (11/25/2023)
FREE THROWS MADE	20		at UT Arlington (11/18/2023)
	17		at Sam Houston (11/25/2023)
FREE THROW ATTEMPTS	29		at Sam Houston (11/25/2023)
	29		at UT Arlington (11/18/2023)
FREE THROW PERCENTAGE	.857	(6-7)	at Oregon (12/17/2023)
	.800	(12-15)	UTEP (12/03/2023)
REBOUNDS	57		at Oregon (12/17/2023)
	55		South Fla. (01/16/2024)
ASSISTS	22		Wichita St. (01/06/2024)
	22		UTEP (12/03/2023)
STEALS	15		at East Carolina (01/02/2024)
	10		at Seattle U (12/19/2023)
BLOCKED SHOTS	11		Texas St. (11/30/2023)
	9		at Sam Houston (11/25/2023)
TURNOVERS	31		at Texas Tech (11/20/2023)
	29		at East Carolina (01/02/2024)
FOULS	28		at East Carolina (01/02/2024)
	28		at A&M-Corpus Christi (11/15/2023)

# UTSA

## **OPPONENT GAME HIGHS**



80         Charlotte (01/14/2024)           71         at Temple (12/30/2023)           70         at Arizona St. (11/06/2023)           66         Houston (12/14/2023)           66         UTEP (12/03/2023)           66         at UT Arlington (11/18/2023)           66         at UT Arlington (11/18/2023)           71         at East Carolina (01/02/2024)           72         at East Carolina (01/02/2024)           73         at East Carolina (01/02/2024)           74         at East Carolina (01/02/2024)           75         at East Carolina (01/02/2024)           76         at Sam Houston (11/18/2023)           78         69         Texas St. (11/30/2023)           79         at East Carolina (01/02/2024)           70         at Fla. Atlantic (01/10/2024)           70         at Fla. Atlantic (01/10/2024)           71         at Fla. Atlantic (01/10/2024)           71         at Fla. Atlantic (01/10/2024)           71         at East Carolina (01/02/2024)           71         at East Carolina (01/02/2024)           71         at Arizona St. (11/06/2023)           71         at Fla. Atlantic (01/14/2024)           72         at East Carolina (01/02/2024)				*
71         at Temple (12/30/2023)           70         at Arizona St. (11/06/2023)           66         Houston (12/14/2023)           66         HOUSTON (12/14/2023)           66         at UT Ariington (11/18/2023)           66         at UT Ariington (11/18/2023)           67         at East Carolina (01/02/2024)           25         at East Carolina (01/02/2024)           25         at UT Ariington (11/18/2023)           FIELD GOAL ATTEMPTS         69           69         at Sam Houston (11/25/2023)           70         c25-33           70         at Fiast Carolina (01/02/2024)           70         at Sam Houston (11/25/2023)           71         c25-53           71         at East Carolina (01/02/2024)           71         charlotte (01/10/2024)           71         charlotte (01/14/2024)           71         charlotte (01/14/2024)           71         charlotte (01/14/2024)           71         at East Carolina (01/02/2024)           71         charlotte (01/14/2024)           72         charlotte (01/14/2024)           73         at East Carolina (01/02/2024)           74         charlotte (01/14/2024)           755	POINTS			at East Carolina (01/02/2024)
70         at Arizona St. (11/06/2023)           66         Houston (12/14/2023)           66         UTEP (12/03/2023)           66         at UT Arlington (11/18/2023)           FIELD GOALS MADE         27           at Temple (12/30/2023)           25         at East Carolina (01/02/2024)           25         at UT Arlington (11/18/2023)           FIELD GOAL ATTEMPTS         69           69         Texas St. (11/30/2023)           70         at Sam Houston (11/25/2023)           71         C25-53           72         (25-53)           73         at East Carolina (01/02/2024)           74         (25-53)           74         (27-62)           75         (27-62)           76         at East Carolina (01/02/2024)           76         (27-62)           76         at Fla. Atlantic (01/10/2024)           76         at Arizona St. (11/06/2023)           77         at East Carolina (01/02/2024)           78         76           79         Charlotte (01/14/2024)           70         at East Carolina (01/02/2024)           70         At Arizona St. (11/06/2023)           78         Charlotte (01/14/2024)		80		Charlotte (01/14/2024)
66         Houston (12/14/2023)           66         UTEP (12/03/2023)           66         at UT Arlington (11/18/2023)           67         at Temple (12/30/2023)           68         at UT Arlington (11/18/2023)           7         at East Carolina (01/02/2024)           25         at East Carolina (01/02/2024)           25         at UT Arlington (11/18/2023)           FIELD GOAL ATTEMPTS         69           7         Texas St. (11/30/2023)           69         Texas St. (11/30/2023)           69         at Sam Houston (11/25/2023)           69         at Sam Houston (11/25/2023)           7         at Flax Atlantic (01/02/2024)           69         at Sam Houston (11/25/2023)           7         at Flax Atlantic (01/10/2024)           7         charlotte (01/14/2024)           3         at Flax Atlantic (01/10/2024)           3         at Flax Atlantic (01/10/2024)           7         at Arizona St. (11/20024)           7         at Arizona St. (11/2024)           8         Charlotte (01/14/2024) <t< th=""><th></th><td>71</td><td></td><td>at Temple (12/30/2023)</td></t<>		71		at Temple (12/30/2023)
66         UTEP (12/03/2023) at UT Arlington (11/18/2023)           FIELD GOALS MADE         27         at Temple (12/30/2023) at East Carolina (01/02/2024) 25         at UT Arlington (11/18/2023)           FIELD GOAL ATTEMPTS         69         Texas St. (11/30/2023)           FIELD GOAL PERCENTAGE         .472         (25-53) at East Carolina (01/02/2024)           7         .435         (27-62) at Temple (12/30/2023)           7         .45         .435         (27-62) at Temple (12/30/2023)           8         .472         (25-53) at East Carolina (01/02/2024)           .435         (27-62)         at Temple (12/30/2023)           3         PT FG MADE         13         at Fla. Atlantic (01/10/2024)           .435         (27-62)         at Temple (12/30/2023)		70		at Arizona St. (11/06/2023)
66at UT Arlington (11/18/2023)FIELD GOALS MADE27at Temple (12/30/2023)25at East Carolina (01/02/2024)2526at UT Arlington (11/18/2023)FIELD GOAL ATTEMPTS69Texas St. (11/30/2023)69at Sam Houston (11/25/2023)FIELD GOAL PERCENTAGE.472(25-53)7125at East Carolina (01/02/2024)71.435(27-62)7111Charlotte (01/14/2024)72741173at Fla. Atlantic (01/10/2024)7411Charlotte (01/14/2024)7526at Arizona St. (11/06/2023)747511Charlotte (01/14/2024)7527at East Carolina (01/02/2024)74.556(10-18)at East Carolina (01/02/2024)7528.556(10-18)76.556(10-18)at East Carolina (01/02/2024)76.556(10-18)at East Carolina (01/02/2024)77.23.23.2478.23.2479.23.2479.23.2479.24.2470.23.2470.2471.23.2472.2473.2474.2374.2475.2474.2475.2475.2476.2377.2478.24		66		,
FIELD GOALS MADE         27         at Temple (12/30/2023) at East Carolina (01/02/2024) at UT Arlington (11/18/2023)           FIELD GOAL ATTEMPTS         69         Texas St. (11/30/2023) at Sam Houston (11/25/2023)           FIELD GOAL PERCENTAGE         .472         (25-53) at Sam Houston (11/25/2023)           FIELD GOAL PERCENTAGE         .472         (25-53) at Sam Houston (11/25/2023)           3 PT FG MADE         13         at Fla. Atlantic (01/10/2024) (25-62) at Temple (12/30/2023)           3 PT FG MADE         13         at Fla. Atlantic (01/10/2024) (25-62) at Temple (12/30/2023)           3 PT FG ATTEMPTS         31         at Fla. Atlantic (01/10/2024) (11-25)           3 PT FG PERCENTAGE         .556         (10-18) at East Carolina (01/02/2024)           440         (11-25)         Charlotte (01/14/2024)           5 FREE THROWS MADE         23         Charlotte (01/14/2024)           7 Charlotte (01/14/2024)         32         at East Carolina (01/02/2024)           5 FREE THROW ATTEMPTS         33         Charlotte (01/14/2024)           32         at A&M-Corpus Christi (11/15/2023)         56           5 FREE THROW PERCENTAGE         .850         (17-20)           6 BOUNDS         49         Texas St. (11/30/2023)           7 Charlotte (01/14/2024)         72         At A&M-Corpus Christi (11/15/2023) </th <th></th> <th>66</th> <th></th> <th>UTEP (12/03/2023)</th>		66		UTEP (12/03/2023)
25         at East Carolina (01/02/2024) at UT Arlington (11/18/2023)           FIELD GOAL ATTEMPTS         69         Texas St. (11/30/2023) at Sam Houston (11/25/2023)           FIELD GOAL PERCENTAGE         .472         (25-53) (27-62)         at East Carolina (01/02/2024)           3 PT FG MADE         .13         at Fla. Atlantic (01/10/2024)           3 PT FG ATTEMPTS         31         at Fla. Atlantic (01/10/2024)           3 PT FG ATTEMPTS         31         at Fla. Atlantic (01/10/2024)           3 PT FG PERCENTAGE         .556         (10-18)         at East Carolina (01/02/2024)           3 PT FG ATTEMPTS         31         at Fla. Atlantic (01/10/2024)           3 PT FG PERCENTAGE         .556         (10-18)         at East Carolina (01/02/2024)           3 PT FG PERCENTAGE         .556         (10-18)         at East Carolina (01/02/2024)           FREE THROWS MADE         23         Charlotte (01/14/2024)           7         33         Charlotte (01/14/2024)           7         33         Charlotte (01/14/2024)           7         33         Charlotte (01/14/2024)           833         (15-18)         South Fla. (01/16/2023)           7         33         Charlotte (01/14/2024)           84         South Fla. (01/16/2024)         At Admic		66		at UT Arlington (11/18/2023)
25         at UT Arlington (11/18/2023)           FIELD GOAL ATTEMPTS         69         Texas St. (11/30/2023)           69         at Sam Houston (11/25/2023)           69         at Sam Houston (11/25/2023)           69         at East Carolina (01/02/2024)           60         at Fla. Atlantic (01/10/2024)           7         7         7           7         7         7           7         7         7           7         7         7           7         7         7           7         7         7           7         7         7           7         7         7           7         7         7           7         7         7           8         7         7           8         7         7           9         7         7         7           8         7         8         8         8           9         7         8         8         8           9         7         8         1         1           9         7         8         1         1           11 <th< th=""><th>FIELD GOALS MADE</th><th>27</th><th></th><th></th></th<>	FIELD GOALS MADE	27		
FIELD GOAL ATTEMPTS         69         Texas St. (11/30/2023) at Sam Houston (11/25/2023)           FIELD GOAL PERCENTAGE         .472         (25-53) 435         at East Carolina (01/02/2024) at Temple (12/30/2023)           3 PT FG MADE         13         at Fla. Atlantic (01/10/2024) (27-62)         at Fla. Atlantic (01/10/2024)           3 PT FG ATTEMPTS         31         at Fla. Atlantic (01/10/2024) (11-12)         charlotte (01/14/2024)           3 PT FG PERCENTAGE         .556         (10-18) (10-18)         at East Carolina (01/02/2024)           FREE THROWS MADE         23         Charlotte (01/14/2024)           FREE THROW ATTEMPTS         33         Charlotte (01/14/2024)           FREE THROW PERCENTAGE         .556         (17-20)           HOW PERCENTAGE         .850         (17-20)           FREE THROW PERCENTAGE         .850         (17-20)           HOW PERCENTAGE         .850         (17-20)           FREE THROW PERCENTAGE         .850         (17-20)           HOUS         .433         .15-18)         South Fla. (01/16/2024)           REBOUNDS         49         Texas St. (11/30/2023)           43         Charlotte (01/14/2024)         .433		25		at East Carolina (01/02/2024)
69         at Sam Houston (11/25/2023)           FIELD GOAL PERCENTAGE         .472         (25-53)         at East Carolina (01/02/2024)           .435         (27-62)         at Temple (12/30/2023)           3 PT FG MADE         13         at Fla. Atlantic (01/10/2024)           .11         Charlotte (01/14/2024)           3 PT FG ATTEMPTS         31         at Fla. Atlantic (01/10/2024)           .26         at Arizona St. (11/06/2023)           3 PT FG PERCENTAGE         .556         (10-18)         at East Carolina (01/02/2024)           .26         at Arizona St. (11/06/2023)         at East Carolina (01/02/2024)           .27         .28         .29         .29         .20           .28         .29         .20         .20         .20         .20           .29         .20         .20         .20         .20         .20         .20           .29         .20         .20         .20         .20         .20         .20         .20           .20         .20         .20         .20         .20         .20         .20         .20           .20         .20         .20         .20         .20         .20         .20         .20         .20		25		at UT Arlington (11/18/2023)
FIELD GOAL PERCENTAGE         .472         (25-53)         at East Carolina (01/02/2024)           3 PT FG MADE         13         at Fla. Atlantic (01/10/2024)           3 PT FG ATTEMPTS         31         at Fla. Atlantic (01/10/2024)           3 PT FG PERCENTAGE         .556         (10-18)         at East Carolina (01/02/2024)           3 PT FG PERCENTAGE         .556         (10-18)         at East Carolina (01/02/2024)           FREE THROWS MADE         23         Charlotte (01/14/2024)           FREE THROW ATTEMPTS         33         Charlotte (01/14/2024)           32         at East Carolina (01/02/2024)         at East Carolina (01/02/2024)           FREE THROWS MADE         23         Charlotte (01/14/2024)           32         at East Carolina (01/02/2024)         at East Carolina (01/02/2024)           FREE THROW ATTEMPTS         33         Charlotte (01/14/2024)           32         at East Carolina (01/02/2024)         at A&M-Corpus Christi (11/15/2023)           FREE THROW PERCENTAGE         .850         (17-20)         Houston (12/14/2023)           883         (15-18)         South Fla. (01/16/2024)         at A&M-Corpus Christi (11/15/2023)           REBOUNDS         49         Texas St. (11/30/2023)         Charlotte (01/14/2024)           43         Charlotte	FIELD GOAL ATTEMPTS	69		,
.435         (27-62)         at Temple (12/30/2023)           3 PT FG MADE         113         at Fla. Atlantic (01/10/2024)           .111         Charlotte (01/14/2024)           3 PT FG ATTEMPTS         311         at Fla. Atlantic (01/10/2024)           .26         at Arizona St. (11/06/2023)           3 PT FG PERCENTAGE         .556         (10-18)           .440         (11-25)         Charlotte (01/14/2024)           FREE THROWS MADE         23         Charlotte (01/14/2024)           FREE THROW ATTEMPTS         33         Charlotte (01/14/2024)           .556         .556         (10-18)         at East Carolina (01/02/2024)           FREE THROW S MADE         23         Charlotte (01/14/2024)           .22         at East Carolina (01/02/2024)         at East Carolina (01/02/2024)           FREE THROW ATTEMPTS         33         Charlotte (01/14/2024)           .32         at A&M-Corpus Christi (11/15/2023)           FREE THROW PERCENTAGE         .850         (17-20)           .833         (15-18)         South Fla. (01/16/2024)           .833         (15-18)         South Fla. (01/16/2024)           .833         .15-18)         South Fla. (01/16/2024)           .833         .11/30/2023)         Charlot		69		
3 PT FG MADE       13       at Fla. Atlantic (01/10/2024)         3 PT FG ATTEMPTS       31       at Fla. Atlantic (01/10/2024)         3 PT FG ATTEMPTS       31       at Fla. Atlantic (01/10/2024)         3 PT FG PERCENTAGE       .556       (10-18)       at East Carolina (01/02/2024)         3 PT FG PERCENTAGE       .556       (10-18)       at East Carolina (01/02/2024)         FREE THROWS MADE       23       Charlotte (01/14/2024)         FREE THROW ATTEMPTS       33       Charlotte (01/14/2024)         FREE THROW PERCENTAGE       .33       Charlotte (01/14/2024)         FREE THROW PERCENTAGE       .33       Charlotte (01/14/2024)         FREE THROW PERCENTAGE       .33       Charlotte (01/14/2024)         REBOUNDS       .43       (17-20)       Houston (12/14/2023)         REBOUNDS       49       Texas St. (11/30/2023)         ASSISTS       19       at East Carolina (01/02/2024)	FIELD GOAL PERCENTAGE	.472	(25-53)	at East Carolina (01/02/2024)
11       Charlotte (01/14/2024)         3 PT FG ATTEMPTS       31         26       at Fla. Atlantic (01/10/2024)         27       at Arizona St. (11/06/2023)         3 PT FG PERCENTAGE       .556         .556       (10-18)         at East Carolina (01/02/2024)         .440       (11-25)         Charlotte (01/14/2024)         FREE THROWS MADE       23         Charlotte (01/14/2024)         22       at East Carolina (01/02/2024)         FREE THROW ATTEMPTS       33         Charlotte (01/14/2024)         32       at A&M-Corpus Christi (11/15/2023)         FREE THROW PERCENTAGE       .850         .850       (17-20)         Houston (12/14/2024)         .833       (15-18)         South Fla. (01/16/2024)         REBOUNDS       49         43       Charlotte (01/14/2024)         43       Charlotte (01/14/2024)		.435	(27-62)	at Temple (12/30/2023)
3 PT FG ATTEMPTS       31       at Fla. Atlantic (01/10/2024)         3 at FG PERCENTAGE       .556       (10-18)       at East Carolina (01/02/2024)         .440       (11-25)       Charlotte (01/14/2024)         FREE THROWS MADE       23       Charlotte (01/14/2024)         FREE THROW ATTEMPTS       33       Charlotte (01/14/2024)         FREE THROW PERCENTAGE       .850       (17-20)         FREE THROW PERCENTAGE       .850       (17-20)         Houston (12/14/2023)       .833       (15-18)         South Fla. (01/16/2024)       .833         REBOUNDS       49       Texas St. (11/30/2023)         ASSISTS       19       at East Carolina (01/02/2024)	3 PT FG MADE	13		at Fla. Atlantic (01/10/2024)
26         at Arizona St. (11/06/2023)           3 PT FG PERCENTAGE         .556         (10-18)         at East Carolina (01/02/2024)           .440         (11-25)         Charlotte (01/14/2024)           FREE THROWS MADE         23         Charlotte (01/14/2024)           at East Carolina (01/02/2024)         at East Carolina (01/02/2024)           FREE THROW ATTEMPTS         33         Charlotte (01/14/2024)           32         Charlotte (01/14/2024)         at A&M-Corpus Christi (11/15/2023)           FREE THROW PERCENTAGE         .850         (17-20)         Houston (12/14/2023)           REBOUNDS         .49         Texas St. (11/30/2023)           ASSISTS         19         at East Carolina (01/02/2024)		11		Charlotte (01/14/2024)
3 PT FG PERCENTAGE         .556         (10-18)         at East Carolina (01/02/2024)           .440         (11-25)         Charlotte (01/14/2024)           FREE THROWS MADE         23         Charlotte (01/14/2024)           7         22         at East Carolina (01/02/2024)           7         22         at East Carolina (01/02/2024)           7         22         at East Carolina (01/02/2024)           7         33         Charlotte (01/14/2024)           7         33         (15-18)           833         (15-18)         South Fla. (01/16/2024)           84         Charlotte (01/14/2023)           84         Charlotte (01/14/2024)           850         (15-18)         South Fla. (01/16/2024)           850         49         Texas St. (11/30/2023)           85155         19         at East Carolina (01/02/2024)	3 PT FG ATTEMPTS	31		at Fla. Atlantic (01/10/2024)
.440         (11-25)         Charlotte (01/14/2024)           FREE THROWS MADE         23         Charlotte (01/14/2024)           22         at East Carolina (01/02/2024)           FREE THROW ATTEMPTS         33         Charlotte (01/14/2024)           32         at A&M-Corpus Christi (11/15/2023)           FREE THROW PERCENTAGE         .850         (17-20)           ABSUNDS         49         Texas St. (11/30/2023)           ASSISTS         19         at East Carolina (01/02/2024)		26		at Arizona St. (11/06/2023)
FREE THROWS MADE         23         Charlotte (01/14/2024) at East Carolina (01/02/2024)           FREE THROW ATTEMPTS         33         Charlotte (01/14/2024) at A&M-Corpus Christi (11/15/2023)           FREE THROW PERCENTAGE         .850         (17-20)           BEBOUNDS         .833         (15-18)           South Fla. (01/16/2024)         Texas St. (11/30/2023)           Charlotte (01/14/2024)         43           ASSISTS         19         at East Carolina (01/02/2024)	3 PT FG PERCENTAGE	.556	(10-18)	at East Carolina (01/02/2024)
22         at East Carolina (01/02/2024)           FREE THROW ATTEMPTS         33         Charlotte (01/14/2024) at A&M-Corpus Christi (11/15/2023)           FREE THROW PERCENTAGE         .850         (17-20)         Houston (12/14/2023)           REBOUNDS         49         Texas St. (11/30/2023)           ASSISTS         19         at East Carolina (01/02/2024)		.440	(11-25)	Charlotte (01/14/2024)
FREE THROW ATTEMPTS         33 32         Charlotte (01/14/2024) at A&M-Corpus Christi (11/15/2023)           FREE THROW PERCENTAGE         .850 .833         (17-20) (15-18)         Houston (12/14/2023) South Fla. (01/16/2024)           REBOUNDS         49 43         Texas St. (11/30/2023) Charlotte (01/14/2024)           ASSISTS         19         at East Carolina (01/02/2024)	FREE THROWS MADE	23		Charlotte (01/14/2024)
32         at A&M-Corpus Christi (11/15/2023)           FREE THROW PERCENTAGE         .850         (17-20)           .830         (15-18)         South Fla. (01/16/2024)           REBOUNDS         49         Texas St. (11/30/2023)           ASSISTS         19         at East Carolina (01/02/2024)		22		at East Carolina (01/02/2024)
FREE THROW PERCENTAGE         .850         (17-20)         Houston (12/14/2023)           .833         (15-18)         South Fla. (01/16/2024)           REBOUNDS         49         Texas St. (11/30/2023)           43         Charlotte (01/14/2024)           ASSISTS         19         at East Carolina (01/02/2024)	FREE THROW ATTEMPTS	33		Charlotte (01/14/2024)
.833         (15-18)         South Fla. (01/16/2024)           REBOUNDS         49         Texas St. (11/30/2023)           43         Charlotte (01/14/2024)           ASSISTS         19         at East Carolina (01/02/2024)		32		at A&M-Corpus Christi (11/15/2023)
REBOUNDS         49         Texas St. (11/30/2023)           43         Charlotte (01/14/2024)           ASSISTS         19         at East Carolina (01/02/2024)	FREE THROW PERCENTAGE	.850	(17-20)	Houston (12/14/2023)
43         Charlotte (01/14/2024)           ASSISTS         19         at East Carolina (01/02/2024)		.833	(15-18)	South Fla. (01/16/2024)
ASSISTS 19 at East Carolina (01/02/2024)	REBOUNDS	49		Texas St. (11/30/2023)
		43		Charlotte (01/14/2024)
19 at UT Arlington (11/18/2023)	ASSISTS	19		at East Carolina (01/02/2024)
		19		at UT Arlington (11/18/2023)
STEALS         16         at Texas Tech (11/20/2023)	STEALS	16		at Texas Tech (11/20/2023)
14 at East Carolina (01/02/2024)		14		at East Carolina (01/02/2024)
BLOCKED SHOTS         13         at Oregon (12/17/2023)	BLOCKED SHOTS	13		at Oregon (12/17/2023)
6 Charlotte (01/14/2024)		6		Charlotte (01/14/2024)
6 at Seattle U (12/19/2023)		6		at Seattle U (12/19/2023)
6 at A&M-Corpus Christi (11/15/2023)		6		at A&M-Corpus Christi (11/15/2023)
TURNOVERS     26     at East Carolina (01/02/2024)	TURNOVERS	26		at East Carolina (01/02/2024)
17 at A&M-Corpus Christi (11/15/2023)		17		at A&M-Corpus Christi (11/15/2023)
FOULS         25         at Sam Houston (11/25/2023)	FOULS	25		at Sam Houston (11/25/2023)
25 at Arizona St. (11/06/2023)		25		at Arizona St. (11/06/2023)

# UTSA

## **TEAM GAME LOWS**



POINTS	48		at Oregon (12/17/2023)
	54		at East Carolina (01/02/2024)
	55		at Arizona St. (11/06/2023)
	57		Texas St. (11/30/2023)
	58		at Temple (12/30/2023)
	58		
			at Texas Tech (11/20/2023)
	58		New Mexico St. (11/10/2023)
FIELD GOALS MADE	20		at East Carolina (01/02/2024)
	20		at Oregon (12/17/2023)
	20		at Arizona St. (11/06/2023)
FIELD GOAL ATTEMPTS	51		at Sam Houston (11/25/2023)
	51		at Texas Tech (11/20/2023)
FIELD GOAL PERCENTAGE	.260		at Oregon (12/17/2023)
	.313	(20-64)	at East Carolina (01/02/2024)
3 PT FG MADE	2		at Seattle U (12/19/2023)
	2		at Oregon (12/17/2023)
	2		at Sam Houston (11/25/2023)
	2		at UT Arlington (11/18/2023)
	2		at Arizona St. (11/06/2023)
3 PT FG ATTEMPTS	4		at Sam Houston (11/25/2023)
	9		at Seattle U (12/19/2023)
3 PT FG PERCENTAGE	.111	(2-18)	at Oregon (12/17/2023)
	.154	(2-13)	at Arizona St. (11/06/2023)
FREE THROWS MADE	6		South Fla. (01/16/2024)
	6		at Oregon (12/17/2023)
FREE THROW ATTEMPTS	7		at Oregon (12/17/2023)
	10		Houston (12/14/2023)
FREE THROW PERCENTAGE	.462	(6-13)	South Fla. (01/16/2024)
	.500	(8-16)	at East Carolina (01/02/2024)
REBOUNDS	39	( <i>i</i> )	at Temple (12/30/2023)
	40		at Seattle U (12/19/2023)
ASSISTS	6		at Texas Tech (11/20/2023)
	7		at Sam Houston (11/25/2023)
STEALS	1		UTEP (12/03/2023)
	2		Texas St. (11/30/2023)
BLOCKED SHOTS	0		at Oregon (12/17/2023)
	3		at East Carolina (01/02/2024)
	1 :		at Temple (12/30/2023)
	3		Houston (12/14/2023)
	3		at UT Arlington (11/18/2023)
			Wichita St. (01/06/2024)
TURNOVERS	10		
	12		at Fla. Atlantic (01/10/2024)
	12		Texas St. (11/30/2023)
FOULS	12		Houston (12/14/2023)
	13		UTEP (12/03/2023)

## **OPPONENT GAME LOWS**

UTSA



POINTS	42		South Fla. (01/16/2024)
	55		New Mexico St. (11/10/2023)
	55		at Sam Houston (11/25/2023)
	50		at A&M-Corpus Christi (11/15/2023)
	60		at Fla. Atlantic (01/10/2024)
	60		Wichita St. (01/06/2024)
FIELD GOALS MADE	12		South Fla. (01/16/2024)
FIELD GOALS MADE	12		at Sam Houston (11/25/2023)
FIELD GOAL ATTEMPTS	51		at Oregon (12/17/2023)
FIELD GOAL AT TEMPTS	51		at A&M-Corpus Christi (11/15/2023)
FIELD GOAL PERCENTAGE		(12 57)	South Fla. (01/16/2024)
FIELD GUAL PERCENTAGE	.211		
3 PT FG MADE	.246	(17-69)	at Sam Houston (11/25/2023)
S PT FG MADE	3		South Fla. (01/16/2024)
			at A&M-Corpus Christi (11/15/2023)
3 PT FG ATTEMPTS	12		at Temple (12/30/2023)
	14	(2.22)	at A&M-Corpus Christi (11/15/2023)
3 PT FG PERCENTAGE	.130	(3-23)	South Fla. (01/16/2024)
	.167	(4-24)	at Sam Houston (11/25/2023)
FREE THROWS MADE	5		at Fla. Atlantic (01/10/2024)
	11		Wichita St. (01/06/2024)
	11		at UT Arlington (11/18/2023)
	11		New Mexico St. (11/10/2023)
FREE THROW ATTEMPTS	11		at Fla. Atlantic (01/10/2024)
	15	(5.3.3.)	Wichita St. (01/06/2024)
FREE THROW PERCENTAGE	.455		at Fla. Atlantic (01/10/2024)
	.500	(16-32)	at A&M-Corpus Christi (11/15/2023)
REBOUNDS	24		UTEP (12/03/2023)
	30		at Seattle U (12/19/2023)
	30		at Texas Tech (11/20/2023)
ASSISTS	30 7		at UT Arlington (11/18/2023)
A551515			South Fla. (01/16/2024)
	9		at Seattle U (12/19/2023)
	9		Texas St. (11/30/2023) New Mexico St. (11/10/2023)
STEALS	9		
STEALS			South Fla. (01/16/2024)
	5		at Fla. Atlantic (01/10/2024)
	5		Wichita St. (01/06/2024)
BLOCKED SHOTS	0		at Sam Houston (11/25/2023)
	1		at Fla. Atlantic (01/10/2024)
	1		New Mexico St. (11/10/2023)
	1		at Arizona St. (11/06/2023)
TURNOVERS	8		Texas St. (11/30/2023)
	9		Houston (12/14/2023)
FOULS	9		at Oregon (12/17/2023)
	12		UTEP (12/03/2023)

2023-24 AAC WEEKLY WBB SCHEI All Times et	DULE	2023-24 AAC W	EEKLY AWARDS
Saturday, January 20 SMU at East Carolina Wichita State at Tulsa Rice at Tulane Florida Atlantic at Memphis North Texas at South Florida Sunday, January 21 Charlotte at Temple	2:00 PM 3:00 PM 3:00 PM 3:00 PM 7:00 PM	November 13 Player of the Week: Delanie Crawford, Jr., G, Tulsa Freshman of the Week: Karina Gordon, Fr., G, East Carolina <u>November 20</u> Player of the Week: Tiara Young, Gr., G, SMU Freshman of the Week: Vittoria Blasigh, Fr., G, South Florida	
UTSA at UAB For the complete schedule, visit theameric	2:00 PM	<u>November 27</u> Player of the Week: Temira Poindexter, Jr., F, Tulsa Freshman of the Week: Salese Blow, Fr., G, Wichita State	January 29 Player of the Week: Freshman of the Week:
	-	December 4 Player of the Week: Danae McNeal, East Carolina Freshman of the Week: Jade Weathersby, F, UAB December 10 Player of the Week: DesiRay Kernal, Gr., F, North Texas Freshman of the Week: Vittoria Blasigh, Fr., G, South Florida	
		December 18 Player of the Week: Mia Moore, R-So., G, UAB Freshman of the Week: Jade Weathersby, Fr., F, UAB December 26 Player of the Week: Amiya Joyner, So., F, East Carolina Freshman of the Week: Idara Udo, Fr., F, UTSA January 1	February 19         Player of the Week:         Freshman of the Week:         February 26         Player of the Week:         Freshman of the Week:         Freshman of the Week:         March 4         Player of the Week
	s bt	Player of the Week: Tre'Zure Jobe, R-Sr., G, Wichita State Freshman of the Week: Vittoria Blasigh, Fr., G, South Florida January 8	Player of the Week: Freshman of the Week:

# **ANERICAN** ATHLETIC CONFERENCE

Freshman of the Week: Karina Gordon, Fr., G, East Carolina

	AP Poll • Jan.	14, 2024			20	23-24 A	AC St	anding	s			WBCA Coaches Poll • Jan. 16, 2024			
#	School (1st)	W-L	Pts.	Prev.	School	AAC	Pct.	Ovr.	Pct.	Chronic	#	School (Record)	Pts.	Prev.	1st
1	South Carolina (36)	14-0	900	1						Streak	1	South Carolina (16-0)	800	1	32
2	lowa	17-1	843	3	Charlotte	5-1	.833	12-6	.667	W1	2	lowa (17-1)	763	3	0
3	Colorado	15-1	814	5	North Texas	4-1	.800	14-3	.824	W4	3	Colorado (15-1)	726	5	0
4	NC State	15-1	777	6	UAB	4-1	.800	13-4	.765	W2	4	Southern California (13-1)	692	6	0
5	UCLA	14-1	750	2	Rice	4-1	.800	10-6	.625	W2	5	North Carolina State (15-1)	656	9	0
6	Southern Cal	13-1	744	9	UTSA	4-2	.667	10-7	.588	W4	5	UCLA (14-1)	656	2	0
7	Kansas State	17-1	692	12	Tulsa	3-2	.600	13-5	.722	W1	7	Kansas State (17-1)	591	12	0
8	Stanford	15-2	608	8	Temple	3-2	.600	9-8	.529	L1	8	Stanford (15-2)	549	8	0
9	UConn	14-3	597	13	South Florida	3-3	.500	11-8	.579	L2	9	LSU (16-2)	516	4	0
10	LSU	16-2	537	7	East Carolina	2-3	.400	9-7	.562	L2 L3	10	Connecticut (14-3)	511	14	0
11	Texas	16-2	515	10							11	Texas (16-2)	449	10	0
12	Baylor	14-2	492	4	SMU	2-4	.333	8-9	.471	L2	12	Louisville (15-2)	444	15	0
13	Louisville	15-2	460	15	Wichita State	2-4	.333	6-12	.333	W1	13	Baylor (14-2)	406	7	0
14	Virginia Tech	13-3	419	11	Tulane	1-4	.200	8-8	.500	L1	14	Virginia Tech (13-3)	368	11	0
15	Florida State	14-4	365	21	Memphis	1-5	.167	5-12	.294	L1	15	Ohio State (13-3)	343	16	0
16	Indiana	14-2	351	14	Florida Atlantic	0-5	.000	5-11	.312	L6	16	Indiana (14-2)	341	13	0
17	Gonzaga	16-2	345	16							17	Gonzaga (16-2)	308	17	0
18	Ohio State	13-3	336	17							18	Florida State (14-4)	272	20	0
19	Notre Dame	11-4	301	18							19	Notre Dame (12-3)	231	19	0
20	Utah	12-5	187	19							20	Utah (12-5)	187	18	0
21	Creighton	13-3	144	22							21	Creighton (13-3)	159	21	0
22	Marquette	15-2	129	23							22	Marquette (15-2)	135	23	0
23	North Carolina	12-5	106	20							23	UNLV (14-1)	83	25	0
24	Iowa State	12-4	80	NR							24	North Carolina (12-5)	57	22	0
25	UNLV	14-1	69	25							25 Syracuse (14-2) 47 NR			NR	0
RV (	In AAC): N/A										RV (	In AAC): N/A			

#### RV (In AAC): N/A



## **CONFERENCE TEAM RANKINGS**



		Offense				Defense			
Team	Scoring	FG Pct	3FG Pct	Rebounds	Scoring	FG Pct	3FG Pct	Rebounds	
Charlotte	9	6	5	8	4	4	7	2	
East Carolina	10	11	13	13	1	6	11	11	
Fla. Atlantic	14	13	4	7	10	9	14	8	
Memphis	7	14	12	5	14	13	8	14	
North Texas	1	1	11	2	2	2	2	3	
Rice	6	9	6	9	6	8	9	6	
SMU	3	2	2	12	12	7	6	7	
South Fla.	12	10	9	4	3	5	12	5	
Temple	4	8	10	3	5	11	5	9	
Tulane	8	5	3	14	8	12	13	1	
Tulsa	5	4	7	6	11	3	4	13	
UAB	2	3	1	10	7	10	1	10	
UTSA	11	7	8	1	9	1	10	4	
Wichita St.	13	12	14	11	13	14	3	12	

Team	FT Pct.	3FGs	Blocks	Steals	Assists	Scoring Margin			
Charlotte	5	9	7	4	11	6	3	7	12
East Carolina	10	12	3	1	10	5	14	1	10
Fla. Atlantic	13	6	13	13	14	13	7	14	14
Memphis	12	8	2	2	12	12	12	4	11
North Texas	9	13	11	7	3	1	2	6	8
Rice	2	4	12	5	9	4	8	3	6
SMU	7	11	8	6	2	8	10	5	1
South Fla.	4	5	4	14	4	7	4	10	4
Temple	6	7	6	3	5	3	6	2	2
Tulane	3	3	10	9	1	9	5	11	3
Tulsa	8	2	5	12	8	10	11	12	7
UAB	1	1	9	10	6	2	9	8	5
UTSA	14	10	1	11	7	11	1	13	9
Wichita St.	11	14	14	8	13	14	13	9	13



## **CONFERENCE INDIVIDUAL LEADERS**



To be ranked, a player must appear in at least 75.0% of their team's games.

### Scoring

Rel	bounding					
	Player	G	∩ff	Dof	Total	AVG

300	coring										
	Player	G	FG	3FG	FT	Pts	AVG				
1.	Poindexter, Temira - Tulsa	18	126	40	58	350	19.44				
2.	Young, Tiara - SMU	17	114	7	85	320	18.82				
3.	Crawford, Delanie - Tulsa	18	108	48	61	325	18.06				
4.	Lawrence, Dazia - CLT	18	110	16	88	324	18.00				
5.	McNeal, Danae - ECU	16	109	20	48	286	17.88				
6.	Griggs, Madison - Mem	17	100	49	38	287	16.88				
7.	Moore, Mia - UAB	16	87	14	73	261	16.31				
8.	Kernal, DesiRay - UNT	17	86	11	89	272	16.00				
	Whittington, Kyren - Tulane	13	73	11	51	208	16.00				
10.	Blasigh, Vittoria - USF	19	100	55	39	294	15.47				
11.	Galic, Marta - Tulane	16	83	40	41	247	15.44				
12.	Lampkin, Tommisha - UNT	17	98	0	47	243	14.29				
13.	Ennis, Dominique - Rice	16	79	38	20	216	13.50				
14.	Hueston, Tracey - CLT	18	92	8	49	241	13.39				
15.	Moore, Jada - FAU	14	67	3	40	177	12.64				
16.	Nelson, Aleah - Temple	17	75	25	39	214	12.59				
17.	Perry, Mya - FAU	15	61	42	21	185	12.33				
18.	Pratt, Hannah - Tulane	16	69	37	20	195	12.19				
19.	Jobe, Tre'Zure - WSU	18	77	21	43	218	12.11				
20.	East, Tiarra - Temple	15	67	11	33	178	11.87				

#### Field Goal Percentage (Minimum 5 FGM/G average)

	Player	G	FGM	FGA	Pct.
1.	Lampkin, Tommisha - UNT	17	98	149	.658
2.	Kernal, DesiRay - UNT	17	86	165	.521
3.	Hueston, Tracey - CLT	18	92	183	.503
4.	Moore, Mia - UAB	16	87	182	.478
5.	Whittington, Kyren - Tulane	13	73	153	.477
6.	Young, Tiara - SMU	17	114	240	.475
7.	Coleman, Elyssa - UTSA	17	87	185	.470
8.	Crawford, Delanie - Tulsa	18	108	232	.466
9.	Galic, Marta - Tulane	16	83	187	.444
10.	Lawrence, Dazia - CLT	18	110	251	.438
11.	Blasigh, Vittoria - USF	19	100	245	.408
12.	Poindexter, Temira - Tulsa	18	126	309	.408
13.	McNeal, Danae - ECU	16	109	271	.402
14.	Griggs, Madison - Mem	17	100	279	.358

	Player	G	Off	Def	Total	AVG
1.	Moore, Mia - UAB	16	45	115	160	10.00
2.	Rozentale, Janeta - FAU	16	43	103	146	9.13
3.	Smith, Alasia - Mem	17	68	87	155	9.12
4.	Joyner, Amiya - ECU	16	67	71	138	8.63
5.	Kernal, DesiRay - UNT	17	33	105	138	8.12
6.	Abies, Daniela - WSU	18	66	80	146	8.11
7.	Tucker, Rayne - Temple	17	57	71	128	7.53
	Coleman, Elyssa - UTSA	17	39	89	128	7.53
9.	Fisher, Malia - Rice	14	28	75	103	7.36
10.	Periman, Hadley - Tulsa	18	40	92	132	7.33
11.	Lutje Schipholt, Evelien - USF	19	64	75	139	7.32
12.	Parau, Irina - Tulane	16	32	76	108	6.75
13.	Lampkin, Tommisha - UNT	17	49	64	113	6.65
14.	Moore, Jada - FAU	14	34	59	93	6.64
15.	Brito, Carla - USF	19	32	93	125	6.58
16.	Abdur-Rahim, Amirah - SMU	17	29	79	108	6.35
17.	Udo, Idara - UTSA	17	60	45	105	6.18
18.	Crawford, Delanie - Tulsa	18	23	86	109	6.06
19.	Young, Tiara - SMU	17	13	86	99	5.82
20.	Proctor, Aysia - UTSA	16	24	68	92	5.75

### Assists

	Player	G	No.	AVG
1.	DeShields, Denim - UAB	17	94	5.53
2.	White, Kyra - UTSA	17	84	4.94
3.	Nelson, Aleah - Temple	17	76	4.47
4.	Wilson, Aerial - USF	19	78	4.11
5.	Rainey, Kaylah - Tulane	14	57	4.07
6.	Jones, Tamia - SMU	17	69	4.06
7.	Bradley, Reagan - SMU	17	64	3.76
8.	Love, Sidney - UTSA	17	53	3.12
9.	Porter, Olivia - CLT	18	56	3.11
10.	Parau, Irina - Tulane	16	48	3.00
11.	Jackson, Destiny - Rice	16	47	2.94
12.	Hardaway, Ereauna - UNT	17	48	2.82
13.	Moore, Mia - UAB	16	44	2.75
14.	Lawrence, Dazia - CLT	18	49	2.72
15.	Jobe, Tre'Zure - WSU	18	47	2.61



## **CONFERENCE INDIVIDUAL LEADERS CONT.**



Free Throw Percentage (Minimum 2.5 FTM/G average)						
	Player	G	FTM	FTA	Pct.	
1.	Lawrence, Dazia - CLT	18	88	107	.822	
2.	Moore, Mia - UAB	16	73	89	.820	
3.	Crawford, Delanie - Tulsa	18	61	75	.813	
4.	Love, Sidney - UTSA	17	47	58	.810	
5.	DeShields, Denim - UAB	17	49	61	.803	
6.	Fisher, Malia - Rice	14	36	45	.800	
7.	Kernal, DesiRay - UNT	17	89	112	.795	
8.	Galic, Marta - Tulane	16	41	52	.788	
9.	Whittington, Kyren - Tulane	13	51	65	.785	
10.	Weathersby, Jade - UAB	17	56	73	.767	
11.	McNeal, Danae - ECU	16	48	64	.750	
12.	Owens-Barnett, Jazzy - Rice	16	45	62	.726	
13.	Young, Tiara - SMU	17	85	118	.720	
14.	Hueston, Tracey - CLT	18	49	70	.700	
15.	Poindexter, Temira - Tulsa	18	58	83	.699	

Steals						
	Player	G	No.	AVG		
1.	McNeal, Danae - ECU	16	57	3.56		
2.	Whittington, Kyren - Tulane	13	38	2.92		
3.	Smith, Alasia - Mem	17	36	2.12		
4.	Jones, Tamia - SMU	17	35	2.06		
5.	Lawrence, Dazia - CLT	18	35	1.94		
6.	Jobe, Tre'Zure - WSU	18	34	1.89		
7.	East, Tiarra - Temple	15	27	1.80		
8.	Griggs, Madison - Mem	17	29	1.71		
9.	Moore, Mia - UAB	16	26	1.63		
10.	Smith, Imani - CLT	18	29	1.61		
11.	Kernal, DesiRay - UNT	17	27	1.59		
12.	Joyner, Amiya - ECU	16	25	1.56		
	Ennis, Dominique - Rice	16	25	1.56		
	Jackson, Destiny - Rice	16	25	1.56		
15.	Pitts, TK - SMU	17	25	1.47		

### **3-Point FG Percentage** (Minimum 2 3FG/G average)

	Player	G	3FG	3FGA	Pct.
1.	Perry, Mya - FAU	15	42	93	.452
2.	Galic, Marta - Tulane	16	40	91	.440
3.	Bershers, Tracey - UAB	17	43	101	.426
4.	Crawford, Delanie - Tulsa	18	48	116	.414
5.	Blasigh, Vittoria - USF	19	55	148	.372
6.	Ennis, Dominique - Rice	16	38	110	.345
7.	Griggs, Madison - Mem	17	49	146	.336
8.	Pratt, Hannah - Tulane	16	37	113	.327
9.	Poindexter, Temira - Tulsa	18	40	142	.282

#### **3-Point FG Made**

	Player	G	3FG	Avg
1.	Blasigh, Vittoria - USF	19	55	2.89
2.	Griggs, Madison - Mem	17	49	2.88
3.	Perry, Mya - FAU	15	42	2.80
4.	Crawford, Delanie - Tulsa	18	48	2.67
5.	Bershers, Tracey - UAB	17	43	2.53
6.	Galic, Marta - Tulane	16	40	2.50
7.	Ennis, Dominique - Rice	16	38	2.38
8.	Pratt, Hannah - Tulane	16	37	2.31
9.	Poindexter, Temira - Tulsa	18	40	2.22
10.	Cartwright, Mady - Tulsa	18	34	1.89
11.	Walsh, Maddie - UAB	17	30	1.76
12.	Gary, Tarriyonna - Temple	16	28	1.75
13.	Bokunewicz, Maya - Rice	16	27	1.69
14.	White, Kyra - UTSA	17	27	1.59
15.	Gordon, Karina - ECU	16	24	1.50



## **CONFERENCE INDIVIDUAL LEADERS CONT.**



### **Blocked Shots**

	Player	G	No.	AVG
1.	Coleman, Elyssa - UTSA	17	29	1.71
	Abdur-Rahim, Amirah - SMU	17	29	1.71
3.	Joyner, Amiya - ECU	16	27	1.69
4.	Poindexter, Temira - Tulsa	18	26	1.44
5.	Piper, Ines - Temple	17	22	1.29
	Smith, Alasia - Mem	17	22	1.29
7.	White, Kyra - UTSA	17	21	1.24
8.	Lampkin, Tommisha - UNT	17	20	1.18
9.	Udo, Idara - UTSA	17	19	1.12
10.	Green, Aliyah - Mem	17	18	1.06
11.	Hueston, Tracey - CLT	18	18	1.00
12.	Periman, Hadley - Tulsa	18	17	0.94
13.	Walsh, Maddie - UAB	17	16	0.94
	Tucker, Rayne - Temple	17	16	0.94
15.	Hanna, Dyllan - FAU	16	15	0.94

#### Assist/Turnover Ratio (Minimum 3 AST/G average)

	Player	G	Ast.	T/O	Ratio
1.	Nelson, Aleah - Temple	17	76	36	2.11
2.	Wilson, Aerial - USF	19	78	39	2.00
3.	Rainey, Kaylah - Tulane	14	57	30	1.90
4.	Jones, Tamia - SMU	17	69	41	1.68
5.	White, Kyra - UTSA	17	84	53	1.58
6.	Bradley, Reagan - SMU	17	64	42	1.52
7.	DeShields, Denim - UAB	17	94	63	1.49
8.	Parau, Irina - Tulane	16	48	33	1.45
9.	Porter, Olivia - CLT	18	56	47	1.19
10.	Love, Sidney - UTSA	17	53	51	1.04

### **Offensive Rebounds**

Offensive Rebounds						rensive Rebounds
	Player	G	No.	AVG		Player
1.	Joyner, Amiya - ECU	16	67	4.19	1.	Moore, Mia - UAB
2.	Smith, Alasia - Mem	17	68	4.00	2.	Rozentale, Janeta - FAU
3.	Abies, Daniela - WSU	18	66	3.67	3.	Kernal, DesiRay - UNT
4.	Udo, Idara - UTSA	17	60	3.53	4.	Fisher, Malia - Rice
5.	Lutje Schipholt, Evelien - USF	19	64	3.37	5.	Coleman, Elyssa - UTSA
6.	Tucker, Rayne - Temple	17	57	3.35	6.	Smith, Alasia - Mem
7.	Piper, Ines - Temple	17	52	3.06	7.	Periman, Hadley - Tulsa
8.	Lampkin, Tommisha - UNT	17	49	2.88	8.	Young, Tiara - SMU
9.	Moore, Mia - UAB	16	45	2.81	9.	Brito, Carla - USF
10.	Rozentale, Janeta - FAU	16	43	2.69	10.	Crawford, Delanie - Tulsa
11.	Hanna, Dyllan - FAU	16	39	2.44	11.	Parau, Irina - Tulane
12.	Moore, Jada - FAU	14	34	2.43	12.	Abdur-Rahim, Amirah - Sl
13.	Coleman, Elyssa - UTSA	17	39	2.29	13.	Abies, Daniela - WSU
14.	Periman, Hadley - Tulsa	18	40	2.22	14.	Joyner, Amiya - ECU
15.	Brown, Shelbee - Mem	15	33	2.20	15.	White, Kyra - UTSA

### **Defensive Rebounds**

	Player	G	No.	AVG
1.	Moore, Mia - UAB	16	115	7.19
2.	Rozentale, Janeta - FAU	16	103	6.44
3.	Kernal, DesiRay - UNT	17	105	6.18
4.	Fisher, Malia - Rice	14	75	5.36
5.	Coleman, Elyssa - UTSA	17	89	5.24
6.	Smith, Alasia - Mem	17	87	5.12
7.	Periman, Hadley - Tulsa	18	92	5.11
8.	Young, Tiara - SMU	17	86	5.06
9.	Brito, Carla - USF	19	93	4.89
10.	Crawford, Delanie - Tulsa	18	86	4.78
11.	Parau, Irina - Tulane	16	76	4.75
12.	Abdur-Rahim, Amirah - SMU	17	79	4.65
13.	Abies, Daniela - WSU	18	80	4.44
14.	Joyner, Amiya - ECU	16	71	4.44
15.	White, Kyra - UTSA	17	75	4.41



## **CONFERENCE INDIVIDUAL LEADERS CONT.**



#### **Minutes Played**

#### **Team Identification**

	Player	G	No.	AVG
1.	Griggs, Madison - Mem	17	610	35.91
2.	White, Kyra - UTSA	17	592	34.81
3.	Jones, Tamia - SMU	17	588	34.60
4.	Moore, Mia - UAB	16	536	33.50
5.	Poindexter, Temira - Tulsa	18	602	33.46
6.	Bradley, Reagan - SMU	17	567	33.38
7.	Young, Tiara - SMU	17	562	33.04
8.	Galic, Marta - Tulane	16	522	32.64
9.	McNeal, Danae - ECU	16	518	32.36
10.	DeShields, Denim - UAB	17	547	32.16
11.	Nelson, Aleah - Temple	17	531	31.22
12.	Rozentale, Janeta - FAU	16	498	31.10
13.	Crawford, Delanie - Tulsa	18	556	30.86
14.	Walsh, Maddie - UAB	17	524	30.83
15.	Jobe, Tre'Zure - WSU	18	554	30.79

Team	Team ID
Charlotte	CLT
East Carolina	ECU
Fla. Atlantic	FAU
Memphis	Mem
North Texas	UNT
Rice	Rice
SMU	SMU
South Fla.	USF
Temple	Temple
Tulane	Tulane
Tulsa	Tulsa
UAB	UAB
UTSA	UTSA
Wichita St.	WSU





POINTS	117		North Texas vs North Texas-Dallas (11/06/2023)
	109		Temple vs Delaware St. (11/06/2023)
FIELD GOALS MADE	43		Temple vs Delaware St. (11/06/2023)
	40		South Fla. vs Gardner-Webb (12/10/2023)
FIELD GOAL ATTEMPTS	86		Memphis at UAB (01/03/2024)
	81		UTSA vs Wichita St. (01/06/2024)
	81		Temple vs Northwestern (12/21/2023)
	81		Temple at La Salle (12/17/2023)
FIELD GOAL PERCENTAGE	.608	(31-51)	SMU vs Air Force (12/21/2023)
	.603	(35-58)	North Texas vs Fla. Atlantic (01/07/2024)
3 PT FG MADE	14		UAB at Charlotte (01/07/2024)
	14		Tulane vs New Orleans (12/06/2023)
3 PT FG ATTEMPTS	32		Tulsa at TCU (12/01/2023)
	32		Tulsa vs Clemson (N) (11/25/2023)
	32		East Carolina at Elon (11/06/2023)
3 PT FG PERCENTAGE	.636	(7-11)	SMU vs Alabama St. (11/11/2023)
	.600	(3-5)	East Carolina at Memphis (01/06/2024)
FREE THROWS MADE	40		SMU at Memphis (01/11/2024)
	36		North Texas vs North Texas-Dallas (11/06/2023)
FREE THROW ATTEMPTS	60		SMU at Memphis (01/11/2024)
	49		North Texas vs North Texas-Dallas (11/06/2023)
FREE THROW PERCENTAGE	.941	· · /	South Fla. vs Baylor (N) (12/21/2023)
	.929	· · · · /	UAB vs SMU (01/14/2024)
	.929	(13-14)	North Texas at SMU (01/17/2024)
REBOUNDS	57		UTSA at Oregon (12/17/2023)
	57		Rice vs Houston Christian (11/06/2023)
ASSISTS	27		Tulane vs New Orleans (12/06/2023)
	26		Temple vs Delaware St. (11/06/2023)
STEALS	32		East Carolina vs USC Upstate (11/09/2023)
	21		North Texas vs North Texas-Dallas (11/06/2023)
BLOCKED SHOTS	11		East Carolina vs George Mason (12/18/2023)
	11		UTSA vs Texas St. (11/30/2023)
TURNOVERS	31		UTSA at Texas Tech (11/20/2023)
	30		Charlotte vs West Virginia (N) (11/24/2023)
FOULS	43		Memphis vs SMU (01/11/2024)
	32		SMU at Memphis (01/11/2024)