

2023-24 NORTH TEXAS WOMEN'S BASKETBALL

UTSA

Feb. 18, 2024 / 2 p.m. CT / The Super Pit

TV: ESPN+ (Kyle Youmans & Brian Burton)

Radio: Varsity Sports Network App (Zac Babb &

Michelle Brooks)

Live Stats: meangreenstats.com

SCHEDULE/RESULTS

Overall: 19-5 • Home: 10-0 • Away: 7-5 • Neutral: 2-0 AAC: 9-3 • Home: 5-0 • Away: 4-3

DATE	OPPONENT	TIME/RESULT
Nov. 2	Oklahoma Christian#	W, 100-63
Nov. 6	UNT-Dallas	W, 117-42
Nov. 9	Grambling State	W, 83-60
Nov. 12	at Texas A&M	L, 74-55
Nov. 16	at SFA	W, 78-55
Nov. 19	at Southern Illinois	W, 79-73
Nov. 24	vs. Samford^	W, 71-59
Nov. 25	vs. North Dakota^	W, 71-50
Dec. 1	Pepperdine	W, 74-57
Dec. 6	Arkansas - Pine Bluff	W, 73-66
Dec. 9	Alcorn State	W, 84-50
Dec. 17	at Louisiana	W, 71-48
Dec. 21	at Montana State	L, 71-58
Dec. 30	at Charlotte*	L, 74-64
Jan. 2	at Temple*	W, 74-63
Jan. 7	FAU*	W, 86-52
Jan. 14	Wichita State*	W, 72-68
Jan. 17	at SMU*	W, 76-61
Jan. 20	at USF*	W, 65-61
Jan. 24	Tulane*	W, 77-70 (OT)
Jan. 28	UAB*	W, 87-72
Jan. 31	at UTSA*	L, 75-67 (OT)
Feb. 4	at Tulsa*	L, 79-74
Feb. 10	SMU*	W, 78-65
Feb. 14	at FAU*	W, 67-57
Feb. 18	UTSA*	2:00 PM
Feb. 21	Charlotte*	6:30 PM
Feb. 24	at UAB*	2:00 PM
Feb. 27	East Carolina*	6:30 PM
March 2	at Rice*	2:00 PM
March 5	Memphis*	6:30 PM

All Times are CT

- # Exhibition
- ^ 36th Annual Lady Eagle Thanksgiving Classic
- * The American Contests



North Texas Mean Green 19-5; 9-3 AAC

Head Coach Jason Burton At UNT: 19-5/First Season Career: 190-95/10th Season



UTSA Roadrunners 12-11; 6-6 AAC

Head Coach Karen Aston At UTSA: 32-53/Third Season Career: 317-199/10th Season

PROBABLE UNT STARTERS

Guard 2 Ereauna Hardaway I 5-8 I So. I Jonesboro, Ark.

			,			,		
Min.	PPG	RPG	APG	SPG	BPG	FG%	3FG%	FT%
20.6	3.8	2.3	2.8	0.7	0.0	.413	.208	.750

*Had seven assists against Charlotte



Guard 4 Jaaucklyn Moore I 5-8 I Sr. I Round Rock, Texas

Min.	PPG	RPG	APG	SPG	BPG	FG%	3FG%	FT%
26.1	9.4	3.1	1.5	0.7	0.4	.422	.311	.735

*Surpassed 1,000 career points against Grambling State



Guard 20 Shamaryah Duncan I 5-11 I Jr. I Waco, Texas

	-							
Min.	PPG	RPG	APG	SPG	BPG	FG%	3FG%	FT%
24.3	5.7	3.0	1.2	0.8	0.1	.354	.338	.700

*Posted a career-high 19 points behind three 3-pointers against Alcorn State



Forward 10 DesiRay Kernal I 6-0 I Gr. I Newton, Kan.

Min.	PPG	RPG	APG	SPG	BPG	FG%	3FG%	FT%
28.9	15.6	7.6	2.0	1.5	0.2	.508	.350	.783

*Collected her 100th career win in the victory over SMU on Feb. 10



Forward 24 Tommisha Lampkin I 6-2 I Sr. I Mansfield, Texas

Min.	PPG	RPG	APG	SPG	BPG	FG%	3FG%	FT%
27.6	15.5	7.8	0.8	1.0	1.3	.645	.000	.550

*Career field goal percentage currently ranks first in program history

	UNT RESERVES								
No.	Name	Pos.	Ht.	CI.	Hometown	PPG	RPG	APG	
3	Desiree Wooten	G	5-8	R-Fr.	Dallas, Texas	5.0	2.8	2.0	
5	Breanna Davis	G	5-9	So.	Red Oak, Texas	0.3	0.3	0.2	
12	Dyani Robinson	G	5-7	Gr.	Cypress, Texas	11.0	2.6	2.5	
14	Maddie Cleary	G	5-10	Sr.	Prosper, Texas	1.1	0.6	0.2	
21	Jaylen Mallard	F	6-2	Sr.	Little Rock, Ark.	3.1	1.8	0.2	
23	Shadasia Brackens	F	5-11	Fr.	Fairfield, Texas	2.8	1.6	0.3	
35	Aniyah Johnson	F	6-2	Jr.	Killeen, Texas	2.6	2.9	0.7	

2023-24 NUMERICAL ROSTER

#	Name	Pos.	Ht.	CI.	Hometown/High School (Previous School)
2	Ereauna Hardaway	G	5-8	So.	Jonesboro, Ark. / Jonesboro HS
3	Desiree Wooten	G	5-8	R-Fr.	Dallas, Texas / Mansfield Timberview HS
4	Jaaucklyn Moore	G	5-8	Sr.	Round Rock, Texas / Round Rock HS (UIW)
5	Breanna Davis	G	5-9	So.	Red Oak, Texas / Red Oak HS
10	DesiRay Kernal	F	6-0	Gr.	Newton, Kan. / Newton HS (Texas A&M-Commerce)
11	Jahcelyn Hartfield	G	5-11	R-Fr.	Grand Prairie, Texas / South Grand Prairie HS
12	Dyani Robinson	G	5-7	Gr.	Cypress, Texas / Langham Creek HS (Texas A&M-Commerce)
14	Maddie Cleary	G	5-10	Sr.	Prosper, Texas / Prosper HS
20	Shamaryah Duncan	G	5-11	Jr.	Waco, Texas / Midway HS (Wichita State)
21	Jaylen Mallard	F	6-2	Sr.	Little Rock, Ark. / eSTEM Public Charter School (South Alabama)
23	Shadasia Brackens	F	5-11	Fr.	Fairfield, Texas / Fairfield HS
24	Tommisha Lampkin	F	6-2	Sr.	Mansfield, Texas / Summit HS
35	Aniyah Johnson	F	6-2	Jr.	Killeen, Texas / Red Oak HS

Head Coach: Jason Burton (Austin College, 2007)

Record at UNT: 19-5 (1st season) **Career Record:** 190-95 (10th Season)

Assoc. Head Coach: Britney Brown (Oklahoma, 2007)

Dir. of Player Engagement/Assistant to the HC: Dr. Leah Foster (St. Edward's, 2006)

Assistant Coach: Durmon Jennings (Indianapolis, 2013) **Assistant Coach:** Princess Davis (A&M-Commerce, 2018)

Director of Recruiting/Player Development: Olivia Hunt (Austin College, 2017)

Director of Basketball Operations: LaDerica Paul (Texas A&M-CC, 2019) **Strength Coach:** Lysette "RC" Rivera-Cortes (Old Dominion, 2019)

Athletic Trainer: Nicole Hergert (Kansas State, 2016)

2023-24 ALPHABETICAL ROSTER

#	Name	Pos.	Ht.	CI.	Hometown/High School (Previous School)
23	Shadasia Brackens	F	5-11	Fr.	Fairfield, Texas / Fairfield HS
14	Maddie Cleary	G	5-10	Sr.	Prosper, Texas / Prosper HS
5	Breanna Davis	G	5-9	So.	Red Oak, Texas / Red Oak HS
20	Shamaryah Duncan	G	5-11	Jr.	Waco, Texas / Midway HS (Wichita State)
2	Ereauna Hardaway	G	5-8	So.	Jonesboro, Ark. / Jonesboro HS
11	Jahcelyn Hartfield	G	5-11	R-Fr.	Grand Prairie, Texas / South Grand Prairie HS
35	Aniyah Johnson	F	6-2	Jr.	Killeen, Texas / Red Oak HS
10	DesiRay Kernal	F	6-0	Gr.	Newton, Kan. / Newton HS (Texas A&M-Commerce)
24	Tommisha Lampkin	F	6-2	Sr.	Mansfield, Texas / Summit HS
21	Jaylen Mallard	F	6-2	Sr.	Little Rock, Ark. / eSTEM Public Charter School (South Alabama)
4	Jaaucklyn Moore	G	5-8	Sr.	Round Rock, Texas / Round Rock HS (UIW)
12	Dyani Robinson	G	5-7	Gr.	Cypress, Texas / Langham Creek HS (Texas A&M-Commerce)
3	Desiree Wooten	G	5-8	R-Fr.	Dallas, Texas / Mansfield Timberview HS

ROSTER BY CLASS

Freshmen (3) - Shadasia Brackens, Jahcelyn Hartfield. Desiree Wooten

Sophomores (2) - Breanna Davis, Ereauna Hardaway

Juniors (2) - Shamaryah Duncan, Aniyah Johnson

Seniors (4) - Maddie Cleary, Tommisha Lampkin, Jaylen Mallard, Jaaucklyn Moore

Grad Students (2) - DesiRay Kernal, Dyani Robinson

PRONUNCIATION GUIDE

#2 Ereauna Hardaway - Air-ee-AWN-uh

#3 **Desiree** Wooten - Dez-er-ray

#4 Jaaucklyn Moore - JAWK-lynn

#5 Breanna Davis - Bre-awn-uh

#10 **DesiRay Kernal** - Dez-er-ray Kerr-nel (Pronounced like "Colonel")

#11 Jahceyln Hartfield - JAW-slynn

#12 **Dyani** Robinson - Dee-YAHN-ee

#20 Shamaryah Duncan - Sha-MAAR-yah

#23 Shadasia Brackens - Sha-DAYS-sha

#24 **Tommisha** Lampkin - Tuh-ME-sha

#35 **Aniyah** Johnson - Uh-NIGH-uh

QUICK FACTS

GENERAL INFORM	ATION
Location:	Denton, Texas
Enrollment:	40,796
Founded	1890
President:	Dr. Neal Smatresk
Faculty Representative	: Dr. Christy Crutsinger
Athletic Director:	Jared Mosley
Sport Administrator:	Connor Smith
Conference:Am	erican Athletic Conference
Nickname:	Mean Green
Colors: G	reen (PMS 356C) and White
Arena (capacity):	The Super Pit (10,500)
Athletic Department: .	940-565-2789
Ticket Office:	940-565-2527

WOMEN'S BASKETBALL HISTORY

First Season:	1976-77
All-Time Record: 580-776 (.42	25) / 48th season
Overall NCAA Tournament Record	d: 0-1
NCAA Tournament Appearances:	1
Last NCAA Appearance:	1986
Postseason WNIT Appearances:	3
Last WNIT Appearance:	2022
Conference Titles (Last):	1 (1986)
Conference Division Titles (Last):	4 (2006)

2022-23 REVIEW

2022-23 Overall Record:	11-20
2022-23 C-USA Record (Finish):	8-12 (7th)
2022-23 Postseason:	N/A

2023-24 PREVIEW

Lettermen Returning/Lost:7	/6
Newcomers:	5

WOMEN'S BASKETBALL STAFF

Head Coach: Jason Burton (Austin College, 2007)
Record at UNT: 19-5 (1st season)
Career Record: 190-95 (10th Season)

Assoc. Head Coach:

Britney Brown (Oklahoma, 2007)

Dir. of Player Engagement/Assist to the HC:

Dr. Leah Foster (St. Edward's, 2006)

Assistant Coach:

Durmon Jennings (Indianapolis, 2013)

Assistant Coach:

Princess Davis (A&M-Commerce, 2018)

Dir. of Recruiting/Player Development:

Olivia Hunt (Austin College, 2017)

Director of Basketball Operations:

LaDerica Paul (Texas A&M-CC, 2019)

Strength Coach:

Lysette "RC" Rivera-Cortes (Old Dominion, 2019)

Athletic Trainer:

Nicole Hergert (Kansas State, 2016)

WHAT 2 WATCH 4

- North Texas hosts UTSA Sunday in the second meeting of the season between the teams.
- The Mean Green stand alone at the top of the AAC standings with a 9-3 mark, but have four teams within one game of them.
- It's last time out, UNT recorded its 19th win of the season, tying the program's most wins in a regular season. The Mean Green will have a chance to break that record Sunday and continue closing in on the the overall single-season wins mark (21).
- The first meeting between the teams in San Antonio came down to the wire with UNT missing two shots at the end of regulation before UTSA pulled away for a 75-67 OT win.

BURTON'S FAST START TO FIRST YEAR

• Jason Burton surpassed UNT Hall of Famer Tina Slinker for most wins by a first-year head coach in UNT's win over UAB on Jan. 28. A look at how Burton's first year compares to the previous UNT head coaches:

Head Coach	Year	Wins
Jason Burton	2023-24	19
Tina Slinker	1989-90	16
Karen Aston	2011-12	15
Cherri Rapp	1976-77	11
Shanice Stephens	2008-09	11
Mike Peterson	2012-13	11
Jalie Mitchell	2015-16	11
Denise Smith	1979-80	4
Judy Nelson	1983-84	2

A WIN WOULD...

- Improve the Mean Green to 20-5 overall and 10-3 in AAC play
- Mark the most regular season wins by a UNT team in program history
- Extend UNT's lead in the series to 24-13.
- Snap a two-game losing streak to UTSA.
- Improve UNT to 11-0 at home this season.

LAMPKIN IN CONFERENCE PLAY

- Tommisha Lampkin has made herself a viable candidate for AAC Player of the Year.
- While being a dominant force in the paint the entire season, Lampkin's play has improved since the start of conference play. Here is how she stacks up individually during American Athletic Conference games:

Statistic	Rank
Points Per Game	6th
Total Rebounds	5th
Rebounds Per Game	4th
Field Goal Percentage	1st
Blocks	8th
Double Doubles	1st

SERIES HISTORY

- North Texas and UTSA will meet for the 37th time in series history Sunday.
- UNT has won 23 of the 36 matchups all-time.
- UTSA is the fifth-most played opponent in UNT's program history.
- North Texas had won seven in-a-row against the Roadrunners prior to last season's overtime loss on Feb. 20.
- UTSA took the first meeting of the season in overtime, 75-67.

NEVER COUNT OUT THE MEAN GREEN

- North Texas overcame deficits of 15+ points in consecutive home games on Jan. 14 and Jan. 24 during its win streak.
- UNT trailed by 18 against Wichita State before outscoring the Shockers 30-15 in the fourth quarter en route to a 72-68 win. It was the program's largest comeback win since Feb. 22, 2018 when the Mean Green rallied from 18 points down against Old Dominion.
- They followed it up with a 15-point comeback in the second half to down Tulane, 77-70, in overtime.

TALE OF THE TAPE

		UTSA
Scoring Offense	75.0	65.4
Scoring Defense	62.6	64.7
Scoring Margin	+12.4	+0.7
FG Pct.	46.6	40.0
FG Pct. Defense	37.3	36.8
3-pt. FG Pct	29.9	28.9
3-pt. FG Pct. Defense	26.3	31.4
FT Pct	68.0	64.7
Rebounds Per Game	40.2	45.9
Opp. Rebounds Per Game	35.3	34.9
Rebound Margin	+4.9	+11.0
Assists Per Game	14.3	13.6
Turnovers Per Game	17.1	18.0
Opp. Turnovers Per Game	17.8	13.7
Turnover Margin	0.7	-4.3
Assist/Turnover Ratio	0.8	0.8
Steals Per Game	7.8	6.7
Blocks Per Game	2.9	4.7

SERIES HISTORY

All Games:	UNT leads, 23-13
All Games at UNT:	UNT leads, 14-5
All Games at UTSA:	UNT leads, 9-8
All Games at Neutral Site:	Never Met

Date	H/A/N	Result
2/5/82	Н	W, 77-67
1/8/83	Α	L, 60-78
1/15/87	Α	L, 62-82
1/11/88	Н	W, 74-59
1/30/89	Н	W, 80-59
3/3/90	Α	L, 81-82
1/8/91	Н	L, 75-84
1/4/92	Н	W, 75-67
3/2/92	Α	L, 62-65
1/30/93	Α	L, 64-65
2/25/93	Н	W, 66-63
1/29/94	Α	W, 74-65
2/24/94	Н	W, 66-53
1/17/95	Α	W, 82-79
3/4/95	Н	W, 76-58
1/22/96	Α	W, 84-77
3/2/96	Н	W, 87-67
11/23/01	Α	W, 64-57
11/22/02	Н	W, 82-66
11/28/08	Α	W, 65-61
1/18/14	Н	L, 56-58
1/4/15	Α	L, 45-53
3/7/15	Н	L, 54-57
1/1/16	Н	W, 68-58
2/18/17	Α	W, 58-55
2/2/18	Α	L, 58-70
1/12/19	Н	L, 54-57
1/23/20	Α	W, 79-55
2/22/20	Н	W, 94-55
1/8/21	Н	W, 85-78
1/9/21	Н	W, 76-52
2/5/22	Α	W, 70-57
3/3/22	Н	W, 53-51
1/26/23	Α	W, 54-51
2/20/23	Н	L, 67-68 OT
4 /24 /24		1 75 67 OT

L. 75-67 OT

1/31/24

PLAYER TO WATCH: TOMMISHA LAMPKIN

Lampkin has been dominant since the start of conference play. The senior center has scored 16 or more points in nine conference games, including a career-high 29 points against Tulsa. On top of her scoring output of 17.4 points per game that ranks sixth among individual players in conference play, Lampkin leads the conference and ranks No. 6 nationally in field goal percentage. She also ranks fourth in rebounding and second in double doubles during AAC play.



THE LADY IN THE MIDDLE

- Senior **Tommisha Lampkin** has been a stalwart in the lineup for the Mean Green throughout her career with 100 career games played with 44 starts, including in 26 consecutive games.
- Out of Mansfield, Texas, Lampkin comes into her senior year after averaging 9.7 points per game a season ago and also leading the Mean Green in rebounding at 6.7 boards per game.
- One of the best in program history at finishing around the rim, Lampkin's single-season FG percentage of 60.7 last season was good for the third-best percentage in program history.
- This season, her field goal percentage sits at 64.5, which has raised her career mark to 59.6. If that stands, it would overtake Freda Deckard's mark of 58.3 set from 1994-98 for the best mark in program history.
- On the defensive end, Lampkin has been a valuable rim protector totaling 90 blocks in her career. She is currently in sixth place on the all-time blocked shots list at UNT.

UTSA AT A GLANCE

- Former UNT and Texas head coach Karen Aston is in her third season leading the Roadrunners
- Aston spent the 2011-12 season in Denton and went 15-16.
- UTSA is 12-11 on the season with a 6-6 mark in AAC play. It comes into Sunday's game following a 74-70 loss to Tulsa Wednesday..
- The Roadrunners are one of the top rebounding teams in the entire country, ranked No. 6 with 45.9 rebounds per game. They also lead the AAC in blocks per game (4.7) and field goal percentage defense (36.8).



RECORDS ARE MEANT TO BE BROKEN

- **Jason Burton**'s first season at UNT has already seen multiple program records fall.
- The Mean Green set a program record for points in a game in a 117-42 victory over UNT Dallas in the season opener.
- Burton posted the best start for a first-year head coach in program history after passing Tina Slinker's 5-1 start in 1989-90. He also became the winningest first-year head coach in program history with 17 wins so far.
- At 9-1, UNT got off to its best start through 10 games in program history.
- North Texas has also matched the longest overall win streak in program history at eight games and the longest conference win streak at seven games.

KERNAL IS COOKING

- **DesiRay Kernal** wasted no time showcasing her talent to the American Athletic Conference in her first season at North Texas.
- The former Division II All-American leads UNT in scoring (15.6) and is second in rebounding (7.6), while posting six double doubles on the year.
- Kernal ranks in the top-10 in seven categories among individual players in the AAC, including scoring, rebounding and field goal percentage, which she ranks fourth in and is No. 68 nationally.
- She has been a consistent producer for the Mean Green throughout the season collecting six total AAC weekly honors, including two AAC Player of the Week awards that is tied for the most in the conference.

1,500 AND COUNTING

- **DesiRay Kernal** and **Dyani Robinson** both reached 1,500 career points Jan. 2 in UNT's win over Temple.
- Best friends off the court, the duo transferred to North Texas from Texas A&M-Commerce with Jason Burton.
- UNT is one of 15 teams in the country with multiple 1,500-point scorers. Others include LSU, Iowa, Indiana, Kansas State, Mississippi State and more.

CAUSE YOU'RE LOOKING AT A WINNER

- Both **Dyani Robinson** and **DesiRay Kernal** are two of the winningest players in the country regardless of the division.
- Kernal has won 101 games she has appeared in over her five seasons of college basketball. In total, she has played in 137 of 138 career games, making her career winning percentage 73.7%.
- Robinson is not far behind her teammate with 93 career wins. Of note, Robinson missed the final 16 games of the 2022-23 season with a torn ACL.

LINE LEADERS

- As of Feb. 16, North Texas ranks No. 8 in the country in free throw attempts per game (23.54) and No. 11 in free throws made per game (16.00).
- UNT's free throws made and free throws attempted in both of its first two games this season are among the top-10 highest single game totals for a team in makes and attempts.
- **DesiRay Kernal** has made it a habit of getting to the free throw line as she ranks among the top individual players in free throw attempts and in free throws made (112-143).
- Kernal has made 13 free throws twice this season, including a perfect 13-of-13 mark against SFA.

THE DIFFERENCE A YEAR MAKES

- North Texas has had one of the largest turnarounds in winning percentage from last year to this year.
- The Mean Green (19-5) boast a .792 winning percentage in the 2023-24 campaign after a .354 percentage last season. The .438 difference in percentage ranks fourth among all DI teams, and first among teams who have a first-year head coach.

<u>Team</u>	2022-23	<u>2023-24%</u>	Diff.
VCU	7-22 (.241)	21-4 (.840)	.599
Fairfield	15-15 (.500)	21-1 (.955)	.458
Oregon St.	13-18 (.419)	20-3 (.870)	.451
UNT*	11-20 (.354)	19-5 (.792)	.438
Detroit Merc	y 5-25 (.167)	15-11 (.577)	.410
Texas A&M	9-20 (.310)	17-6 (.708)	.398
*First-year hea	ad coach		

FRESHMEN FINDING THEIR ROLES

- Two of the three freshmen on the UNT roster have found their roles contributing heavily on the defensive side of the ball.
- Redshirt freshman **Desiree Wooten** has been a statsheet stuffer averaging 2.8 rebounds, 1.2 steals and 0.3 blocks in addition to the 5.0 points and 2.0 assists she provides on offense.
- Coming off of the bench, Wooten is often tasked with guarding one of the opposing team's best guards.
- The lone true freshman on the squad, **Shadasia Brackens** has seen her minutes increase since the start of conference play. Against Florida Atlantic on Jan. 7, she played a season-high 16 minutes and contributed eight points and seven rebounds.

THE MAGIC NUMBER IS 70

- With the UNT offense averaging 75.0 points per game, getting to 70 has proven to be an indicator of success for the Mean Green.
- North Texas is 17-1 this season when scoring 70 or more points.
- The lone loss came on Feb. 4 when North Texas fell to Tulsa 79-74.

DYNAMIC DYANI

- Dyani Robinson has been a different player since the calendar year turned to 2024. Around a year removed from an ACL injury that ended her 2023 season, she looks to be back to full speed once again.
- Through 11 games in 2024, Robinson is averaging 15.6 points per game compared to the 7.0 she was averaging in the first 13 games of the season.
- In the last six games, Robinson has led the Mean Green in scoring twice and surpassed 15 points in five of the games.
- She was named to the AAC Weekly Honor Roll on Feb. 12 following a 22-point outing against SMU.

DII ALL-AMERICANS

- Both **Dyani Robinson** and **DesiRay Kernal** join the Mean Green with strong resumes as they were both named WBCA All-Americans at some point in their careers.
- Robinson, a Cypress, Texas, native was selected as a First Team WBCA All-American in 2021-22 and was tabbed as the TABC Small College Player of the Year with the Lions.
- Last season, Robinson was averaging 18.4 points per contest, including a 23 point performance on the road against Texas, through 17 games before missing the rest of the season due to injury.
- Kernal, meanwhile, started 30 games at Commerce last season and picked up the slack when Robinson went down, averaging 21.3 points per game in the Southland Conference tournament en route to earning a spot on the SLC All-Tournament Team.

MILESTONE MOMENT

- Senior **Jaaucklyn Moore** surpassed the 1,000-point mark for her career in UNT's game against Grambling State earlier this season.
- Coming into the year, Moore has scored 960 career points with 280 coming at UNT and 680 coming in her two seasons at Incarnate Word.
- Moore is the third UNT player to reach 1,000 points in her career (Kernal and Robinson), which is tied with Memphis for the most in the conference.

SUPER PIT 50

- This season, North Texas is celebrating 50 seasons of basketball played inside the Super Pit.
 In 1973-74, the UNT men's basketball team moved from Ken Bahnsen Gym (known at the "Snake Pit") into the UNT Coliseum that was dubbed as a "The Super Pit" for basketball games.
- The women's basketball team would go on to play in the Super Pit for the first time in its inaguaral 1976-77 season.
- North Texas is the lone AAC school yet to lose on it's home court this season. The Mean Green are 10-0 at The Super Pit this season, which is tied for the second-best start to a season at home in program history.

PROTECTING THE PERIMETER

- North Texas has excelled at guarding the 3-point line this season. The Mean Green rank No. 17 nationally in 3-Point Percentage defense holding opponents to 26.3%.
- In addition, UNT holds opposing teams to 37.2% overall, which is third in the AAC and No. 40 nationally.

PLAYING FOR EVAN

- The UNT women's basketball program suffered a tragic loss when practice player Evan Moore passed away in an automobile accident on December 26.
- A freshman at North Texas, Moore was a Kinesiology major and and minored in Psychology.
- Players can be seen honoring Moore on their wrist tape with "LLE" standing for "Long Live Evan" written in sharpie. UNT is 9-3 since Moore's passing.

PREPARE TO PINK OUT

• North Texas will host Charlotte on Feb. 21 in its "Play4Kay Plnk Game". Fans are encouraged to wear pink for the game in support of the Kay Yow Cancer Fund.

FREE THROWS FOR A CAUSE

- Jason Burton has pledged to donate one dollar for every free throw made at home games in the month of February to the Dr. Martin Luther King Jr. Recreation Center in Denton.
- This stems from the UNT staff's support of the center when they donated \$3 for every made free throw during its game against Wichita State on Jan. 14



RECORDS WATCH

Single-Season Field Goal Percentage

	Pct.	Player	Year
1.	.677	Freda Deckard	1994-95
2.	.646	Anisha George	2019-20
3.	.645	Tommisha Lampkin	2023-24
	.645 .607	Tommisha Lampkin Tommisha Lampkin	2023-24 2022-23
4.		•	

Career Points

Total	Player	Years
1. 1,764	Jalie Mitchell	1998-02
14. 1,036	Erika Bobo	2002-06
15.1,032	Clara Campbell	1985-87
16. 895	Nelda Roy	1988-90
17.885	Tommisha Lampkin	2020-Pres.

Career Field Goal Percentage

	Pct.	Player	Years
1.	.596	Tommisha Lampkin	2020-Pres.
2.	.583	Freda Deckard	1994-98
3.	.537	Isalene Jones	1980-84
4.	.536	Acheil Tac	2012-16
5.	.507	Diane Williams	1980-82

Career Blocks

6.	90	Tommisha Lampkin	2020-Pres.
5.	93	Vilma Grismanauskaite	2001-03
4.	94	Corey McKizzie	1995-99
3.	103	Talicia Sanders	2004-07
2.	108	Nikki Jackson	1988-91
1.	136	Clara Campbell	1985-87
	Total	Player	Years

Single-Season Team Scoring Average

	Avg.	Year	Head Coach
1.	75.0	2023-24	Jason Burton
2.	73.4	1985-86	Judy Nelson
3.	73.1	2001-02	Tina Slinker
4	72.6	1988-89	Judy Nelson
5.	72.5	1987-88	Judy Nelson

Single-Season Team FG Percentage

Avg.	Year	Head Coach
1466	2023-24	Jason Burton
2462	1981-82	Denise Smith
3461	1994-95	Tina Slinker
4430	1985-86	Judy Nelson
5429	1986-87	Judy Nelson

Single-Season Wins

	Wins	Year	Head Coach
1.	21	2001-02	Tina Slinker
2.	20	1998-99	Tina Slinker
	20	1985-86	Judy Nelson
4.	19	2023-24	Jason Burton
	19	2005-06	Tina Slinker
	19	2000-01	Tina Slinker
7.	18	2018-19	Jalie Mitchell
8.	17	2021-22	Jalie Mitchell
	17	2017-18	Jalie Mitchell
	17	1999-00	Tina Slinker

UNT WOMEN'S BASKETBALL #GMG

JASON BURTON

Head Coach
First season at North Texas • 19-5
10th season overall • 190-95



Jason Burton is the ninth head women's basketball coach in UNT history as he embarks on his first year with the Mean Green. Burton comes to North Texas following nine seasons as the head women's basketball coach at Texas A&M—Commerce.

The all-time winningest coach in TAMUC program history, Burton's Commerce teams produced five All-Americans, three Lone Star Conference player of the year honorees, one South Central Region Player of the Year along with three all-region players and 25 all-conference picks and five all-defensive selections.

Burton guided the Lions through its first season of NCAA Division I competition in 2022-23 with the program reaching the semifinals of the Southland Conference tournament following a 10-8 record in the Southland Conference regular season.

The Plano, Texas native has won 66 percent of his games as a head coach and holds a 171-90 record overall in nine seasons including wins in nearly 70 percent of his league games for a 110-49 record.

In Commerce's last three seasons in Division II, the Lions were 69-12 (.852) with two NCAA Regional Semifinals appearances.

Burton guided the Lions to a program-best ranking of No. 2 in the WBCA poll and No. 1 in the D2SIDA rankings during the 2021-22 season. The Lions advanced to the NCAA Tournament for the fourth straight season and played in the LSC Championship game for the third year in a row. A&M-Commerce downed the Colorado School of Mines in the NCAA Tournament to advance to the South Central Regional Semifinal. A&M-Commerce finished the season leading the country in free throws made and third in rebounding.

The Lions won 27 games that season, the second most in program history.

During the COVID-impacted 2020-21 season, the Lions posted a 14-4 record and were ranked in the Top 25 all season while winning the LSC North Division crown and earning the program's first NCAA tournament win since 2008. Dyani Robinson and DesiRay Kernal were named honorable mention All-Americans by the WBCA, the program's fourth and fifth All-Americans under Burton's leadership.

Burton led the Lions to their most successful season under his tenure in 2019-20, earning LSC Coach of the Year honors for the first time in his career. The team went 28-3, tying the program's record for most wins in a single season. The team qualified for the NCAA Tournament for the second year in a row, the first time in program history the team had made back-to-back appearances before the tournament was canceled due to the pandemic.

	HEAD COACHING RECORD							
Year	School	Record	Conf. Record	Postseason				
14-15	A&M-Commerce	14-14	7-9 (LSC)					
15-16	A&M-Commerce	16-13	9-7 (LSC)					
16-17	A&M-Commerce	20-9	14-6 (LSC)					
17-18	A&M-Commerce	18-12	13-7 (LSC)					
18-19	A&M Commerce	20-11	14-6 (LSC)	NCAA Tournament				
19-20	A&M-Commerce*	28-3	20-2 (LSC)	NCAA Tournament				
20-21	A&M-Commerce	14-4	11-2 (LSC)	NCAA Tournament				
21-22	A&M-Commerce	27-5	12-3 (LSC)	NCAA Tournament				
22-23	A&M-Commerce	14-19	10-8 (SLC)					
23-24	North Texas	19-5	9-3 (AAC)					
Career		190-95	119-53					

The team set records for wins in a season (28), wins in a regular season (26), conference wins (20), most consecutive victories (25), best scoring margin (+18.4), lowest scoring defense (56.8) and the then highest national ranking (3rd). The team won its first 25 games of the year and finished the season as the No. 1 seed in the LSC with a 20-2 record in conference games. The Lions earned a No. 2 seed in the NCAA tournament before the event was canceled due to the pandemic.

During the 2018-19 season, Burton led the Lions to their first berth in the NCAA Regional Tournament since the 2006-07 season, and just the program's second-ever appearance. The team won 20 games for the second time in three seasons, and for only the third time in program history.

In his first four seasons as head coach from 2014-18, TAMUC showed steady improvement posting win totals of 14, 16, 20 and 18. The 20 victories during the 2016-17 season marked only the second 20-win campaign in Commerce history.

Burton returned to TAMUC in 2014 following a three-year stint away that included two years as a men's basketball assistant coach at Texas State and one year as head boys coach at McKinney Boyd High School.

He previously served as an assistant men's coach and later associate head coach for the Lions men's program from 2007 through 2011. He helped the program compile a 68-43 record during that time while recruiting a trio of All-Americans.

Burton earned a BA in BA in Business Administration and Management from Austin College in 2007 and an MBA from A&M-Commerce in 2009. He is married to the former Alexyndra Guiton. The couple has two children, Braylon and Jalen.



COACHING STAFF



BRITNEY BROWN
ASSOCIATE HEAD COACH • 1ST SEASON
OKLAHOMA, 2007

Britney Brown is in her first season as the Associate Head Coach of the UNT women's basketball program. She comes to UNT with a wealth of experience, with 12 seasons of experience coaching in Division I women's basketball, serving as an assistant coach at TCU, Nebraska and Tulsa.

Brown comes to UNT after seven seasons with the TCU women's basketball program, helping lead the Horned Frogs to three 20+ win seasons and a pair of appearances in the WNIT Semifinal. The former Oklahoma Sooners product named associate coach prior to the 2019-20 campaign while also holding the role of Assistant Coach/Recruiting Coordinator during her time in Fort Worth.

In seven seasons at TCU, Brown helped the Horned Frogs win a total of 105 games, including a three-season stretch from 2017-18 to 2019-20 where they won 22+ games in three straight seasons for the first time in program history. That stretch also included notching a 24-11 mark in 2018-19 - just one win shy of the school's record 25 victories (2000-01, 2003-04).

In addition, TCU also set program records with 17 home victories in 2018-19 and 13 Big 12 Conference wins in 2019-20. The Horned Frogs also managed to register its most road wins since 2003-04, notching nine victories on the road in 2019-20.

TCU collected its first national ranking in 10 years during the 2017-18 campaign, as well, coming in as high as No. 22. The Frogs then made its way back into the WBCA Top-25 rankings during the 2019-20 season, coming in at No. 25, the week of Feb. 25.

Working primarily with TCU's guards, Brown was instrumental in the growth in a number of All-Big 12 caliber guards. Most recently, Brown helped Lauren Heard become a two-time First Team All-Big 12 selection in 2019-20 and 2020-21. Heard was the first TCU player to accomplish the feat since 2015-16.

Brown was also key in the growth of Kianna Ray who was was named All-Big 12 Honorable Mention as a sophomore in 2017-18 after leading the Frogs in assists and steals, while ranking second in blocks. Following the 2018-19 season, both Ray and Heard finished among the top-15 of all Big 12 players in assists, assist/turnover ratio and steals. Heard (first team) and Ray (second team), would go onto earn All-Big 12 honors following the 2019-20 season while Ray also landed on the All-Defensive team.

Brown arrived at TCU after serving one season as an assistant coach and recruiting coordinator at Nebraska, helping lead the Cornhuskers to the WNIT.

Prior to arriving at Nebraska, Brown spent four seasons as an assistant coach at Tulsa. In her first season at Tulsa in 2011-12, Brown helped the Hurricane to an eight-game improvement in the win column and their best Conference USA finish since 2005-06. A year later, Brown played a key role in helping the Hurricane capture the 2013 Conference USA Tournament title and advance to the NCAA Tournament. Tulsa finished with 17 wins, a four-game improvement over the previous year. The Hurricane returned to the postseason in 2013-14 with an 18-14 record.

Brown's spent two seasons as the video coordinator at Oklahoma, while working to complete her master's degree. In her second season on the Oklahoma staff, the Sooners advanced to the 2009 NCAA Women's Final Four and finished with a 32-5 overall record. OU went 22-9 and advanced to the second round of the 2008 NCAA Tournament in Brown's first season on staff.

Brown's coaching career began after a successful playing career in which she

played in 129 games and totaled 59 starts over a four-year span for Oklahoma from 2003-07. Brown was a player on OU teams that won a total of 100 games and captured five Big 12 Conference regular season or tournament championships. Eight of her Oklahoma teammates were either drafted or signed WNBA contracts

As a starter her junior season, Brown earned All-Big 12 honorable mention accolades as the Sooners went 31-5 and advanced to the NCAA Sweet 16. She averaged 7.0 points and 4.3 assists while starting 33 games to help the Sooners to a 16-0 Big 12 mark and three more wins in the Big 12 Tournament.

As a senior in 2006-07, Brown helped the Sooners return to the NCAA Sweet 16. Oklahoma finished with a 28-5 overall record that included a 13-3 Big 12 mark. The Sooners finished 17-13 in Brown's sophomore season (2004-05), after going 24-9 during her freshman campaign (2003-04), when she appeared in 32 games with one start.

A native of Okmulgee, Okla., Brown starred at Norman North High School, where she finished her career as the school's all-time scoring and assists leader.



DR. LEAH FOSTER
DIR OF PLAYER ENGAGEMENT & ASST TO THE HC
1ST SEASON • ST. EDWARD'S, 2006

Dr. Leah Foster is in her first season as the Director of Player Engagement and Assistant to the Head Coach at UNT, joining the Mean Green after spending five seasons as the Player Development Coordinator at TCU.

In her five years with the Horned Frogs, Foster helped the Horned Frogs post a pair of 20+ win seasons as well as an appearance in the WNIT Semifinal in 2018-19.

Before working at TCU, Foster spent three years as an assistant coach and recruiting coordinator at the University of Tulsa. The Hurricane advanced to the Quarterfinal of the American Athletic Conference Tournament in all three years with Foster on staff.

Prior to her stint with the Hurricane, Foster served in the same role at Loyola during the 2014-15 campaign and was an assistant coach at Houston for three seasons (2011-14), where she recruited the 22nd-best class in 2012 according to Dan Olson's Collegiate Girls Basketball Report and the 39th-best class by ESPN HoopGurlz.

Foster also spent three seasons (2008-11) as an assistant coach at Dartmouth College where she helped the Big Green capture the 2009 Ivy League Championship, while posting an 18-11 record and earning a bid to the NCAA Tournament.

She began her coaching career as a graduate assistant with the Texas State women's basketball program for two years (2006-08).

A four-year letterwinner at St. Edward's University (Austin, Texas), an NCAA Division II program, Foster led the Hilltoppers to the 2006 Heartland Conference Championship and was tabbed to the all-conference second team in 2005.

Foster earned her bachelor's degree in English literature from St. Edward's University in 2006 and her master's degree in physical education-sports management from Texas State in 2008. She also earned her Doctorate (Eh.D.) in higher educational leadership from TCU in 2023.

COACHING STAFF



DURMON JENNINGS
ASSISTANT COACH • 4TH SEASON
UNIV. OF INDIANAPOLIS 2013

Durmon Jennings is in his fourth season with the Mean Green, being retained on staff for the 2023-24 season by head coach Jason Burton.

Jennings works with posts and scout team on a regular basis. He assisted with one of the best seasons in North Texas history, with back-to-back 10+ conference wins in consecutive seasons. It is only the second time that has happened in program history. The Mean Green also received a double-bye in the C-USA Tournament and a WNIT berth in 2021-22.

Jennings came to Denton following two seasons as the women's basketball associate head coach at Eastern New Mexico. Spearheaded by his player development and recruiting, Jennings helped guide the Greyhounds to the second most wins in program history with an overall record of 22-9. ENMU advanced to the NCAA Division II South Central Region Championship Tournament for the third time ever and also posted a victory over No. 1 ranked and defending national champions Lubbock Christian during the regular season.

The Hounds compiled a 19-11 record during the 2018-19 season to secure a spot in the South Central Regional. ENMU went 14-6 in Lone Star Conference play to finish tied for third in the league while also setting the best home record in program history with a 12-1 mark inside Greyhound Arena.

Jennings joined ENMU's women's basketball program prior to the start of the 2017-18 campaign as the team compiled a record of 16-12 and a 12-8 mark in the LSC to finish in a tie for fourth in conference play.

Jennings previously served as the graduate assistant coach of the ENMU men's basketball program during the 2015-16 season and the fall semester of the 2016-17 season before becoming the volunteer assistant coach in January 2017

Before coming to Eastern, Jennings served as a boys varsity and junior varsity coach at Durango High School in Las Vegas, Nevada, for two seasons. Jennings also served as a 17U coach for the Elite Youth Basketball League in the summer of 2015 and as a 15U coach for the Under Armour Association during the summer of 2014.

In 2013, Jennings served as an intern for the NBA Summer League as well as served as an intern for the Athletic Administration at the University of Nevada at Las Vegas (UNLV) for one year. Before moving to Las Vegas, the Indianapolis native coached back home as a high school girls basketball and track and field coach at Warren Central High School from 2011 to 2013. Jennings got his start in coaching at Manual High School in Indianapolis where he coached the varsity girls' basketball team during the 2010-11 season.

Jennings earned his bachelor's degree in Sports Management at the University of Indianapolis in 2013 after he transferred from Geneva College where he played on the men's basketball team during the 2007-08 season. Jennings earned his master's degree in Sports Administration from Eastern New Mexico University in 2016.



PRINCESS DAVIS
ASSISTANT COACH, RECRUITING COORINATOR
1ST SEASON • TEXAS A&M-COMMERCE, 2018

Princess Davis, a former Texas A&M-Commerce standout player and coach, is in her first season as an Assistant Coach and Recruiting Coordinator for UNT.

Davis came to UNT after spending the 2022-23 season as an assistant coach on Burton's staff at Commerce. She helped lead the Lions in their transition to Division I and was crucial piece in helping them advance to the semifinal of the Southland Conference Tournament.

In her role for the Lions, she was responsible for coordinating junior college recruiting, working with guards, assisting in scouting opponents, serving as an academic mentor, and had a role in the social media outreach efforts.

Prior to her one season at TAMUC, Davis served as an assistant coach at Trinity Valley Community College in Athens, Texas for two seasons.

In her time with the Lady Cardinals, Davis was on the staff for a pair of NJCAA Tournament runs, including 2020-21 when TVCC finished as the national runner up in the NJCAA Women's Basketball Championship.

In just two seasons, Davis mentored five NJCAA all-region academic players, seven all-conference honorees, eight all-region players, a NJCAA Region XIV Freshman of the Year, and a pair NJCAA All-Americans.

Davis was also a standout on the court TAMUC, playing with the Lions from 2014-19.

No A&M-Commerce women's basketball player has played, started, or won more games than Davis, who was one of Burton's first recruits in Commerce.

The Shreveport, Louisiana, native ended her Lion career second in assists, third in points, and first in minutes played. She averaged 11.3 points and 3.6 assists per game and was named an all-conference player three times as well as the Lone Star Conference Freshman of the Year in 2014-15. She was also honored as an All-American in 2017-18.

Additionally, Davis was part of the Women's Basketball Coaches Association's "So You Want to Be a Coach" training program in 2019, before playing professionally in Europe for ZKK Plamen Pozega in Pozega, Croatia.

After graduating with a degree in Kinesiology & Sport Studies from A&M-Commerce in 2018, Davis also received her master's degree in counseling at A&M-Commerce in 2020.

2023-24 SEASON STATS



2023-24 North Texas Women's Basketball Season Box Score All games

Page 1/1 **as of Feb 15, 2024**

Game Records

Record	Overall	Home	Away	Neutral
ALL GAMES	19-5	10-0	7-5	2-0
CONFERENCE	9-3	5-0	4-3	0-0
NON-CONFERENCE	10-2	5-0	3-2	2-0

Team Box Score

NI.	Diaman				Total	l	3-Poir	nt	F-Thr	ow		Rebo	unds	;								
NO.	Player	GP-GS	MIN	AVG	FG-FGA	FG%	3FG-3FGA	3FG%	FT-FTA	FT%	OFF	DEF	TOT	AVG	PF	DQ	Α	то	BLK	STL	PTS	AVG
10	KERNAL, DesiRay	24-24	693:53	28.9	124-244	.508	14-40	.350	112-143	.783	43	139	182	7.6	63	1	48	88	5	35	374	15.6
24	LAMPKIN, Tommisha	24-24	661:40	27.6	151-234	.645	0-2	.000	71-129	.550	75	112	187	7.8	64	4	20	55	30	24	373	15.5
12	ROBINSON, Dyani	24-4	546:34	22.8	99-224	.442	22-65	.338	44-58	.759	9	54	63	2.6	19	0	60	60	0	20	264	11.0
4	MOORE, Jaaucklyn	24-24	626:34	26.1	84-199	.422	33-106	.311	25-34	.735	19	55	74	3.1	32	0	36	35	9	17	226	9.4
20	DUNCAN, Shamaryah	24-24	582:20	24.3	46-130	.354	23-68	.338	21-30	.700	11	62	73	3.0	43	0	29	32	3	19	136	5.7
3	WOOTEN, Desiree	24-0	446:32	18.6	42-118	.356	9-38	.237	28-39	.718	19	48	67	2.8	41	0	49	29	8	28	121	5.0
2	HARDAWAY, Ereauna	24-20	495:01	20.6	31-75	.413	5-24	.208	24-32	.750	5	50	55	2.3	19	0	67	43	1	16	91	3.8
21	MALLARD, Jaylen	24-0	237:57	9.9	28-51	.549	3-6	.500	15-22	.682	16	27	43	1.8	42	0	5	15	2	1	74	3.1
23	BRACKENS, Shadasia	16-0	93:08	5.8	15-26	.577	0-4	.000	15-28	.536	13	12	25	1.6	12	0	4	12	1	6	45	2.8
35	JOHNSON, Aniyah	24-0	280:23	11.7	23-56	.411	2-3	.667	14-30	.467	19	51	70	2.9	37	1	17	23	10	16	62	2.6
11	HARTFIELD, Jahcelyn	6-0	12:21	2.1	1-3	.333	0-0	.000	5-5	1.000	3	1	4	0.7	2	0	2	0	0	0	7	1.2
14	CLEARY, Maddie	22-0	129:41	5.9	6-27	.222	3-23	.130	10-13	.769	2	11	13	0.6	9	0	5	3	0	5	25	1.1
5	DAVIS, Breanna	12-0	43:57	3.7	1-10	.100	1-5	.200	0-2	.000	1	2	3	0.3	5	0	2	5	0	1	3	0.3
Tea	ım										44	61	105					10				
Tot	al	24	4850		651-1397	.466	115-384	.299	384-565	.680	279	685	964	40.2	388	6	344	410	69	188	1801	75.0
Op	ponents	24	4850		558-1497	.373	142-539	.263	244-387	.630	297	551	848	35.3	519	22	286	426	74	224	1502	62.6

Score by Periods

,						
Team	1st	2nd	3rd	4th	ОТ	тот
North Texas	400	400	476	504	21	1801
Opponents	352	370	321	437	22	1502

THE LAST TIME THE MEAN GREEN...

LAST TIME A MEAN GREEN PLAYER	LAST TIME A MEAN GREEN TEAM
Had 30 or more points30, Quincy Noble vs. Wichita State (11/19/22)	Scored 100 or more points
Had 20 or more boards21, Madi Townley vs. UAB (1/1/21)	Scored 90 or more points
Had 15 or more boards15, Tommisha Lampkin vs. Tulane (1/24/24)	Allowed 100 or more points
Had 10 or more assists10, Brittany Smith vs. FIU (2/8/18)	Scored fewer than 50 points
Had five or more blocks5, Tommisha Lampkin vs. SMU (12/7/22)	Held an opponent under 50 poir
Had five or more steals5, DesiRay Kernal vs. Pepperdine (12/1/23)	Held an opponent under 40 points
Made 10+ FGs 10, Tommisha Lampkin at FAU (2/14/24)	Scored 50 points in a half
Shot 80% or better from the floor (Min 7 made). 80.0 (12-15, DesiRay Kernal vs. UAB (1/28/24)	Won an overtime game
Shot 100% from the FT line (min. 8 made)13-13, DesiRay Kernal	Played in an overtime game
vs. SFA (11/16/23)	Played in a double overtime game
Made eight or more 3-pointers9, Terriell Bradley vs. FIU (2/8/18)	Played in a triple overtime game
Had a double-double20 pts, 12 rebs, Tommisha Lampkin at FAU (2/14/24)	Won six straight games
Had a double-double with 10+ asts Kelsey Criner vs Rice (1/10/16)	Won seven straight games
Had back-to-back double-doubles Tommisha Lampkin (2/4, 2/10 $\&2/14/24)$	Won three consecutive road gan
LAST TIME A MEAN GREEN OPPOSING PLAYER	Won four consecutive road games
Had 30 or more points	Had two players with a double-d
	and 15 pts
Had 30 or more points	
Had 30 or more points	and 15 pt Had two players score 20+ point
Had 30 or more points	and 15 pt: Had two players score 20+ point De
Had 30 or more points	and 15 pt: Had two players score 20+ point De Had at three players score 20+ point
Had 30 or more points	and 15 pts Had two players score 20+ point De Had at three players score 20+ poi Shot 60% or higher from the floor
Had 30 or more points	and 15 pts Had two players score 20+ point De Had at three players score 20+ poi Shot 60% or higher from the floo Shot 50% or higher from the floo
Had 30 or more points	and 15 pt: Had two players score 20+ point De Had at three players score 20+ poi Shot 60% or higher from the floo Shot 50% or higher from the floo Held an opponent to 25% or less from
Had 30 or more points	and 15 pt: Had two players score 20+ point De Had at three players score 20+ poi Shot 60% or higher from the floo Shot 50% or higher from the floo Held an opponent to 25% or less fro Shot 50% or higher from 3-point in
Had 30 or more points	and 15 pt: Had two players score 20+ point De Had at three players score 20+ poi Shot 60% or higher from the floc Shot 50% or higher from the floc Held an opponent to 25% or less fro Shot 50% or higher from 3-point is Shot 90% or higher from the free
Had 30 or more points	and 15 pt: Had two players score 20+ point De Had at three players score 20+ poi Shot 60% or higher from the floo Shot 50% or higher from the floo Held an opponent to 25% or less fro Shot 50% or higher from 3-point i Shot 90% or higher from the free Did not make a 3-pointer
Had 30 or more points	and 15 pt: Had two players score 20+ point De Had at three players score 20+ poi Shot 60% or higher from the floc Shot 50% or higher from the floc Held an opponent to 25% or less fro Shot 50% or higher from 3-point of Shot 90% or higher from the free Did not make a 3-pointer
Had 30 or more points	Had two players score 20+ point De Had at three players score 20+ poi Shot 60% or higher from the floc Shot 50% or higher from 3-point Shot 50% or higher from 3-point Shot 90% or higher from the free Did not make a 3-pointer

LAST TIME A MEAN GREEN TEAM
Scored 100 or more points 117, vs. UNT Dallas (11/6/23)
Scored 90 or more points 117, vs. UNT Dallas (11/6/23)
Allowed 100 or more points106, at Texas (11/29/20)
Scored fewer than 50 points45, vs. Middle Tennessee (3/2/23)
Held an opponent under 50 points48, vs. Louisiana (12/17/23)
Held an opponent under 40 points31, vs. Alcorn State (11/11/19)
Scored 50 points in a half50, vs. Southern Illinois (11/19/23)
Won an overtime game 77-70, vs. Tulane (1/24/24)
Played in an overtime game
Played in a double overtime game84-74 loss, vs. Florida Atlantic (1/11/20)
Played in a triple overtime game100-97 loss, vs. Rice (1/10/16)
Won six straight games
Won seven straight games
Won three consecutive road games at Temple, SMU & USF (1/2/24-1/20/24)
Won four consecutive road gamesat Louisiana, UAB, UAB, UTEP (12/4/20-1/15/21)
Had two players with a double-double13 pts, 10 rebs, Tommisha Lampkin and 15 pts, 10 rebs, DesiRay Kernal at SMU (1/17/24)
Had two players score 20+ points in a gameTommisha Lampkin (28) & DesiRay Kernal (21), vs. Pepperdine (12/1/23)
Had at three players score 20+ points in a gameNever*
Shot 60% or higher from the floor 60.3 (35-58), vs. Florida Atlantic (1/7/24)
Shot 50% or higher from the floor 55.9 (33-59), vs. SMU (2/10/24)
Held an opponent to 25% or less from the floor 24.3 (18-74) vs. Grambling (11/9/23)
Shot 50% or higher from 3-point range 66.7 (6-9) at South Florida (1/20/24)
Shot 90% or higher from the free throw line 92.9 (13-14), at SMU (1/17/24)
Did not make a 3-pointervs. Lousiana Tech (2/16/23)
Had five players in double figures5, vs. Southern Illinois (11/19/23)
Had six players in double figures6, vs. Houston Christian (12/5/18)
Had 55 or more rebounds58, vs. Florida Atlantic (1/11/20)
Had 25 or more assists25, vs. Oklahoma State (12/22/20)
Had 15 or more steals 17, vs. Pepperdine (12/1/23)
Had seven or more blocks
Forced 25 or more turnovers
Forced 30 or more turnovers39, vs. UNT Dallas (11/6/23)
Beat a ranked team61-57 vs. No. 17 Oklahoma (11/16/15)
Longest Conference winning streak7, 3x, 1998-99, 1999-00, 2023-24

NORTH TEXAS' RECORD... Overall_ 19-5 Home ______ 10-0 Away Neutral ______ 2-0 Home ______ 5-0 Away______4-3 Non-Conference ______ 10-2 Home ______ 5-0 Awav 3-2 Neutral ______ 2-0 Overtime______ 1-1 Ranked opponents 0-0 Unranked opponents 19-5 Wearing white uniforms 10-0 Wearing green uniforms _______4-2 Wearing black uniforms ______ 5-3 Wearing pink uniforms_______0-0 Leading at half 13-0 Trailing at half 5-5 Tied at half 1-0 Leading with 5:00 remaining in fourth quarter_______15-2 Trailing with 5:00 remaining in fourth quarter ______ 3-3 Tied with 5:00 remaining in fourth quarter_____ Has more rebounds than opponent ______ 13-1 Has fewer rebounds than opponent _______6-4 Same rebounds as opponent ______ 0-0 Commits more turnovers than opponent ______ 5-4 Causes more turnovers than opponent ______ 10-1 Same turnovers as opponent 4-0 Has more FT attempts than opponent 13-3 Has fewer FT attempts than opponent _______6-1 Same FT attempts as opponent ______ 0-1 Shoots 40% or better from field ______ 17-2 Shoots less than 40% from field ______ 2-3 Opponent shoots 40% or better from field ______ 6-4 Opponent shoots less than 40% from field ______ 13-1 Shoots better FG% than opponent _______ 17-2 Opponent shoots better FG% ______2-3 Same FG%____ Opponent's bench outscores UNT's bench ______ 2-1 Same points off the bench_______1-0 UNT scores 100 or more_______ 1-0 UNT scores between 90-99 _______ 0-0 UNT scores between 80-89 UNT scores between 70-79 _______ 12-1 UNT scores between 60-69 _______ 2-2 UNT scores less than 60 _______ 0-2 Opponent scores 100 or more ______ 0-0 Opponent scores between 90-99 _______ 0-0 Opponent scores between 80-89 0-0 Opponent scores between 70-79 3-5 Opponent scores between 60-69 _______ 7-0 Opponent scores less than 60 ______ 9-0 On Sunday 5-2 On Monday 1-0 On Tuesday _______ 1-0 On Wednesday _______ 4-1 On Thursday _______ 2-1 On Friday_______2-0 On Saturday ______ 4-1 In November______6-1 In December ______ 4-2 In January _______ 7-1 In February ______ 2-1 In March 0-0 Five-plus players score in double-figures 2-0 Four players score in double figures 4-1 Three players score in double figures 10-3

Two players score in double figures _______ 3-1
One player scores in double figures _______ 0-0

MISCELLANEOUS STATISTICS

Largest margin of victory	75 (vs. UNT Dallas - 11/6)
Smallest margin of victory	_4 (twice, last at South Florida - 1/20)
Largest margin of defeat	19 (at Texas A&M - 11/12)
Smallest margin of defeat	5 (at Tulsa - 2/4)
Biggest rebound margin	29 (vs. UNT Dallas - 11/6)
Biggest rebound deficit	19 (vs. Grambling - 11/9)
Average margin of victory/defeat	+12.4
Largest halftime lead	29 (vs. UNT Dallas - 11/6)
Largest halftime lead blown	N/A
Largest halftime deficit	27 (at Texas A&M - 11/12)
Largest halftime deficit overcome to win _	9 (vs. Pepperdine - 12/1)
Largest overall lead	77 (vs. UNT Dallas - 11/6)
Largest overall lead blown	10 (twice, last at Tulsa - 2/4)
Largest overall deficit	30 (at Texas A&M - 11/12)
Largest deficit overcome to win	18 (vs. Wichita State - 1/14)

TEAM EXTREMES

	/ATTACHMENT
Most points scored	117 (vs. UNT Dallas - 11/6)
Fewest points scored	55 (at Texas A&M - 11/12)
Most points allowed	79 (at Tulsa - 2/4)
	42 (vs. UNT Dallas - 11/6)
Most rebounds	54 (twice, last at SFA - 11/16)
Fewest rebounds	25 (at Southern Illinois - 11/19)
Most assists	_ 21 (twice, last at Southern Illinois - 11/19)
Fewest assists	7 (vs. UAPB - 12/6)
	23 (twice, last at Temple - 1/2)
Fewest turnovers	9 (vs. Florida Atlantic - 1/7)
	39 (vs. UNT Dallas - 11/6)
Fewest turnovers forced	11 (4x, last at South Florida - 1/20)
Most steals	21 (vs. UNT Dallas - 11/6)
Fewest steals	1 (at SFA - 11/16)
Most blocks	6 (twice, last vs. Tulane - 1/24)
Fewest blocks	1 (5x, last at Florida Atlantic- 2/14)
Best shooting percentage	60.3 (vs. Florida Atlantic - 1/7)
Worst shooting percentage	28.9 (at UTSA - 1/31)
Best 3-pt. percentage	66.7 (at South Florida - 1/20)
Worst 3-pt. percentage	16.7 (at Temple - 1/2)
Best FT percentage	92.9 (at SMU - 1/17)
Worst FT percentage	33.3 (vs. Samford - 11/24)
Most points (1st half)	46 (vs. UNT Dallas - 11/6)
Fewest points (1st half)	22 (at Texas A&M - 11/12)
Most points (2nd half)	71 (vs. UNT Dallas - 11/6)
Fewest points (2nd half)	32 (twice, last at Florida Atlantic - 2/14)
Most points (OT)	11 (at UTSA - 1/31)
	10 (vs. Tulane - 1/24)
Longest Win Streak	8

UNT STARTING LINEUPS 2 3 4 5 **Date Opponent Outcome** Nov. 6 UNT-Dallas Hardaway Moore Duncan Kernal Lampkin W, 117-42 Nov. 9 **Grambling State** Hardaway Moore Duncan Kernal Lampkin W. 83-60 L, 74-55 Nov. 12 at Texas A&M Hardaway Moore Duncan Kernal Lampkin Nov. 16 at SFA Hardaway Kernal Lampkin W, 78-55 Moore Duncan Nov. 19 at Southern Illinois Robinson Moore Duncan Kernal Lampkin W, 79-73 W, 71-59 Nov. 24 vs. Samford Hardaway Moore Duncan Kernal Lampkin Nov. 25 vs. North Dakota Hardaway Moore Duncan Kernal Lampkin W. 71-50 W, 74-57 Dec. 1 Pepperdine Hardaway Moore Duncan Kernal Lampkin Arkansas Pine Bluff W, 73-66 Dec. 6 Hardaway Moore Duncan Kernal Lampkin Dec. 9 Alcorn State Robinson Kernal Lampkin W, 84-50 Moore Duncan Dec. 17 at Louisiana Robinson Moore Duncan Kernal Lampkin W, 71-48 Dec. 21 at Montana State Robinson Moore Duncan Kernal Lampkin L, 71-58 Lampkin L, 74-64 Dec. 30 at Charlotte Hardaway Moore Duncan Kernal Jan. 2 Kernal W, 74-63 at Temple Hardaway Moore Duncan Lampkin Jan. 7 Florida Atlantic Hardaway Moore Duncan Kernal Lampkin W, 86-52 Jan. 14 Wichita State Hardaway Kernal Lampkin W, 72-68 Moore Duncan Jan. 17 at SMU Hardaway Moore Duncan Kernal Lampkin W, 76-61 Jan. 20 at USF Hardaway Moore Duncan Kernal Lampkin W, 65-61 Jan. 24 Tulane Hardaway Kernal Lampkin W, 77-70 (OT) Moore Duncan Jan. 28 UAB Hardaway Moore Duncan Kernal Lampkin W, 87-72 Jan. 31 at UTSA Hardaway Moore Duncan Kernal Lampkin L, 75-67 (OT) Feb. 4 at Tulsa Hardaway Moore Duncan Kernal Lampkin L, 79-74 Feb. 10 Kernal W, 78-65 SMU Hardaway Moore Duncan Lampkin Feb. 14 at FAU Kernal Lampkin W, 67-57 Hardaway Moore Duncan Feb. 18 **UTSA** Feb. 21 Charlotte Feb. 24 at UAB Feb. 27 East Carolina March 2 at Rice March 5 **Memphis**

LINEUP SCENARIOS	
Record when starting lineup is (This Season):	
Duncan, Hardaway, Kernal, Lampkin, Moore	
Duncan, Kemai, Lampkin, Moore, Kobinson	3-1
Record when starts at North Texas (Career):	
Jaaucklyn Moore	29-18
Tommisha Lampkin	25-18
Ereauna Hardaway	23-15
Jaylen Mallard	15-11
Aniyah Johnson	8-9
Breanna Davis	3-9
Shamaryah Duncan	19-5
DesiRay Kernal	19-5
Dyani Robinson	3-1

UNT INDIVIDUAL GAME HIGHS



2023-24 North Texas Women's Basketball Player Highs Analysis All games

Page 1/4 as of Feb 15, 2024

North Texas - Individual Game Highs			
POINTS	29		Tommisha Lampkin at Tulsa (02/04/2024)
	28		DesiRay Kernal vs UAB (01/28/2024)
	28		DesiRay Kernal vs ArkPine Bluff (12/06/2023)
	28		Tommisha Lampkin vs Pepperdine (12/01/2023)
	24		Jaaucklyn Moore vs Grambling (11/09/2023)
FIELD GOALS MADE	12		Tommisha Lampkin at Tulsa (02/04/2024)
	12		DesiRay Kernal vs UAB (01/28/2024)
FIELD GOAL ATTEMPTS	18		Tommisha Lampkin at Tulsa (02/04/2024)
	16		Tommisha Lampkin at Fla. Atlantic (02/14/2024)
FIELD GOAL PERCENTAGE (min 5 made)	.889	(8-9)	Tommisha Lampkin at Charlotte (12/30/2023)
	.875	(7-8)	Tommisha Lampkin at South Fla. (01/20/2024)
3 PT FG MADE	5		Jaaucklyn Moore vs Grambling (11/09/2023)
	4		Jaaucklyn Moore at UTSA (01/31/2024)
	4		Shamaryah Duncan at South Fla. (01/20/2024)
3 PT FG ATTEMPTS	9		Jaaucklyn Moore at Tulsa (02/04/2024)
	9		Jaaucklyn Moore at UTSA (01/31/2024)
	9		Jaaucklyn Moore vs Grambling (11/09/2023)
3 PT FG PERCENTAGE (min 2 made)	1.000	(4-4)	Shamaryah Duncan at South Fla. (01/20/2024)
- · · · · · · · · · · · · · · · · · · ·	1.000	(3-3)	Shamaryah Duncan vs Alcorn (12/09/2023)
	1.000	(2-2)	Shamaryah Duncan at Louisiana (12/17/2023)
FREE THROWS MADE	13	(2.2)	DesiRay Kernal at SFA (11/16/2023)
	13		DesiRay Kernal vs Grambling (11/09/2023)
FREE THROW ATTEMPTS	18		DesiRay Kernal vs Granibiling (12/05/2023) DesiRay Kernal vs ArkPine Bluff (12/06/2023)
TREE THROW ATTEMPTS	16		DesiRay Kernal vs Grambling (11/09/2023)
FREE THROW PERCENTAGE (min 3 made)	1.000	(13-13)	DesiRay Kernal at SFA (11/16/2023)
FREE THROW PERCENTAGE (IIIII 3 IIIade)	1.000	(6-6)	DesiRay Kernal at Tulsa (02/04/2024)
	1.000	(6-6)	
	1.000	(6-6)	Dyani Robinson vs UAB (01/28/2024) DesiRay Kernal vs Alcorn (12/09/2023)
	1.000	(5-5)	Dyani Robinson at UTSA (01/31/2024)
	1.000	(4-4)	Dyani Robinson at Temple (01/02/2024)
	1.000	(4-4)	DesiRay Kernal at Louisiana (12/17/2023)
	1.000	(4-4)	Jaylen Mallard at Louisiana (12/17/2023)
	1.000	(4-4)	Desiree Wooten vs ArkPine Bluff (12/06/2023)
	1.000	(4-4)	Jaaucklyn Moore vs North Dakota (N) (11/25/2023)
	1.000	(4-4)	Desiree Wooten at Southern III. (11/19/2023)
	1.000	(4-4)	Desiree Wooten vs Grambling (11/09/2023)
	1.000	(4-4)	Dyani Robinson vs North Texas-Dallas (11/06/2023)
	1.000	(4-4)	Desiree Wooten vs North Texas-Dallas (11/06/2023)
	1.000	(3-3)	DesiRay Kernal at SMU (01/17/2024)
	1.000	(3-3)	Dyani Robinson vs Fla. Atlantic (01/07/2024)
	1.000	(3-3)	Maddie Cleary vs Alcorn (12/09/2023)
	1.000	(3-3)	Ereauna Hardaway vs Grambling (11/09/2023)
	1.000	(3-3)	Jahcelyn Hartfield vs North Texas-Dallas (11/06/2023)
REBOUNDS	15		Tommisha Lampkin vs Tulane (01/24/2024)
	15		DesiRay Kernal vs Samford (N) (11/24/2023)
ASSISTS	8		Ereauna Hardaway vs North Texas-Dallas (11/06/2023)
	7		Ereauna Hardaway at Charlotte (12/30/2023)
STEALS _	5		DesiRay Kernal vs Pepperdine (12/01/2023)
BLOCKED SHOTS	3		Tommisha Lampkin vs Tulane (01/24/2024)
	2		Aniyah Johnson vs SMU (02/10/2024)
	2		Tommisha Lampkin at Tulsa (02/04/2024)
	2		Tommisha Lampkin at UTSA (01/31/2024)
	2		Aniyah Johnson vs UAB (01/28/2024)
	2		Aniyah Johnson vs Tulane (01/24/2024)
	2		Tommisha Lampkin at South Fla. (01/20/2024)
	2		Desiree Wooten at SMU (01/17/2024)
	2		Tommisha Lampkin vs Wichita St. (01/14/2024)
	2		Shamaryah Duncan at Temple (01/02/2024)
	2		Jaaucklyn Moore at Temple (01/02/2024)

UNT TEAM GAME HIGHS



2023-24 North Texas Women's Basketball Team High/Low Analysis All games

Page 1/4 as of Feb 15, 2024

POINTS	117		North Texas-Dallas (11/06/2023)
	87		UAB (01/28/2024)
	86		Fla. Atlantic (01/07/2024)
	84		Alcorn (12/09/2023)
	83		Grambling (11/09/2023)
FIELD GOALS MADE	39		North Texas-Dallas (11/06/2023)
	35		Fla. Atlantic (01/07/2024)
FIELD GOAL ATTEMPTS	76		at UTSA (01/31/2024)
	68		at Fla. Atlantic (02/14/2024)
FIELD GOAL PERCENTAGE	.603	(35-58)	Fla. Atlantic (01/07/2024)
	.582	(39-67)	North Texas-Dallas (11/06/2023)
PT FG MADE	10		at UTSA (01/31/2024)
	8		Alcorn (12/09/2023)
PT FG ATTEMPTS	29		at UTSA (01/31/2024)
	22		Grambling (11/09/2023)
PT FG PERCENTAGE	.667	(6-9)	at South Fla. (01/20/2024)
	.533	(8-15)	Alcorn (12/09/2023)
REE THROWS MADE	36		North Texas-Dallas (11/06/2023)
	33		Grambling (11/09/2023)
FREE THROW ATTEMPTS	49		North Texas-Dallas (11/06/2023)
	45		Grambling (11/09/2023)
FREE THROW PERCENTAGE	.929	(13-14)	at SMU (01/17/2024)
	.833	(20-24)	UAB (01/28/2024)
REBOUNDS	54		at SFA (11/16/2023)
	54		North Texas-Dallas (11/06/2023)
ASSISTS	21		at Southern III. (11/19/2023)
	21		North Texas-Dallas (11/06/2023)
STEALS	21		North Texas-Dallas (11/06/2023)
	17		Pepperdine (12/01/2023)
BLOCKED SHOTS	6		Tulane (01/24/2024)
	6		vs Samford (N) (11/24/2023)
TURNOVERS	23		at Temple (01/02/2024)
	23		at Texas A&M (11/12/2023)
FOULS	26		Grambling (11/09/2023)
	22		at Southern III. (11/19/2023)

OPPONENT INDIVIDUAL GAME HIGHS



2023-24 North Texas Women's Basketball Player Highs Analysis All games

Page 3/4 as of Feb 15, 2024

POINTS	31		Delanie Crawford at Tulsa (02/04/2024)
	27		Romi Levy at South Fla. (01/20/2024)
	25		Katelynn Limardo at Montana St. (12/21/2023)
	23		Salese Blow vs Wichita St. (01/14/2024)
	23		Dazia Lawrence at Charlotte (12/30/2023)
FIELD GOALS MADE	11		Delanie Crawford at Tulsa (02/04/2024)
	11		Romi Levy at South Fla. (01/20/2024)
	11		Dazia Lawrence at Charlotte (12/30/2023)
FIELD GOAL ATTEMPTS	26		Delanie Crawford at Tulsa (02/04/2024)
	25		Marta Galic vs Tulane (01/24/2024)
FIELD GOAL PERCENTAGE (min 5 made)	1.000	(8-8)	Laniah Randle at Southern III. (11/19/2023)
	.833	(5-6)	Trinity Moore at SFA (11/16/2023)
3 PT FG MADE	6	(= =)	Alexa Zaph at Fla. Atlantic (02/14/2024)
	5		Katelynn Limardo at Montana St. (12/21/2023)
	5		ZvUnn Cormier vs North Texas-Dallas (11/06/2023)
3 PT FG ATTEMPTS	14		Tracey Bershers vs UAB (01/28/2024)
	11		Marta Galic vs Tulane (01/24/2024)
3 PT FG PERCENTAGE (min 2 made)	1.000	(2-2)	Se'Ouoja Allmond at Southern III. (11/19/2023)
	1.000	(2-2)	Janiah Barker at Texas A&M (11/12/2023)
FREE THROWS MADE	8	(2 2)	Tiara Young at SMU (01/17/2024)
	6		Chantae Embry vs SMU (02/10/2024)
	6		Demi Washington at Temple (01/02/2024)
	6		Aleah Nelson at Temple (01/02/2024)
	6		Imani Smith at Charlotte (12/30/2023)
	6		Katelynn Limardo at Montana St. (12/21/2023)
	6		Sahara Jones at Texas A&M (11/12/2023)
FREE THROW ATTEMPTS	11		Tiara Young at SMU (01/17/2024)
	8		Hadley Periman at Tulsa (02/04/2024)
	8		Salese Blow vs Wichita St. (01/14/2024)
	8		Aleah Nelson at Temple (01/02/2024)
	8		Imani Smith at Charlotte (12/30/2023)
	8		Kennedy Langham vs Samford (N) (11/24/2023)
	8		Seairra Hughes at Southern III. (11/19/2023)
	8		Sahara Jones at Texas A&M (11/12/2023)
FREE THROW PERCENTAGE (min 3 made)	1.000	(4-4)	Mya Perry at Fla. Atlantic (02/14/2024)
	1.000	(4-4)	Romi Levy at South Fla. (01/20/2024)
	1.000	(4-4)	Endyla Rogers at Texas A&M (11/12/2023)
	1.000	(4-4)	Anijah Grant vs Grambling (11/09/2023)
	1.000	(3-3)	Carla Brito at South Fla. (01/20/2024)
	1.000	(3-3)	Tiarra East at Temple (01/02/2024)
REBOUNDS	15		Emily Bowman vs Samford (N) (11/24/2023)
	12		Idara Udo at UTSA (01/31/2024)
	12		Lauren Ware at Texas A&M (11/12/2023)
ASSISTS	7		Delanie Crawford at Tulsa (02/04/2024)
	6		Kyra White at UTSA (01/31/2024)
	6		Kaylah Rainey vs Tulane (01/24/2024)
	6		Imani Smith at Charlotte (12/30/2023)
	6		Lexie Pritchard vs Samford (N) (11/24/2023)
STEALS	5		Amirah Abdur-Rahim vs SMU (02/10/2024)
	5		Denim DeShields vs UAB (01/28/2024)
	5		Kyla Deck at SFA (11/16/2023)
	5		Kay Kay Green at Texas A&M (11/12/2023)
	5		Madison Davis vs North Texas-Dallas (11/06/2023)

OPPONENT TEAM GAME HIGHS



2023-24 North Texas Women's Basketball Team High/Low Analysis All games

Page 2/4 as of Feb 15, 2024

POINTS	79		at Tulsa (02/04/2024)
	75		at UTSA (01/31/2024)
	74		at Charlotte (12/30/2023)
	74		at Texas A&M (11/12/2023)
	73		at Southern III. (11/19/2023)
FIELD GOALS MADE	29		Tulane (01/24/2024)
	29		at Charlotte (12/30/2023)
FIELD GOAL ATTEMPTS	80		at Texas A&M (11/12/2023)
	74		at Temple (01/02/2024)
	74		Grambling (11/09/2023)
FIELD GOAL PERCENTAGE	.528	(28-53)	at Southern III. (11/19/2023)
	.500	(27-54)	SMU (02/10/2024)
3 PT FG MADE	13		at Tulsa (02/04/2024)
	10		at Fla. Atlantic (02/14/2024)
3 PT FG ATTEMPTS	35		at Tulsa (02/04/2024)
	33		Tulane (01/24/2024)
3 PT FG PERCENTAGE	.429	(9-21)	Wichita St. (01/14/2024)
	.421	(8-19)	vs Samford (N) (11/24/2023)
FREE THROWS MADE	21		Grambling (11/09/2023)
	17		at Temple (01/02/2024)
FREE THROW ATTEMPTS	30		Grambling (11/09/2023)
	28		at Southern III. (11/19/2023)
FREE THROW PERCENTAGE	1.000	(4-4)	Pepperdine (12/01/2023)
	.875	(7-8)	at South Fla. (01/20/2024)
REBOUNDS	56		Grambling (11/09/2023)
	54		at UTSA (01/31/2024)
ASSISTS	23		at Southern III. (11/19/2023)
	18		at Tulsa (02/04/2024)
	18		at Texas A&M (11/12/2023)
STEALS	16		at Texas A&M (11/12/2023)
	14		at SFA (11/16/2023)
BLOCKED SHOTS	7		at Charlotte (12/30/2023)
	6		at UTSA (01/31/2024)
TURNOVERS	39		North Texas-Dallas (11/06/2023)
	29		Grambling (11/09/2023)
FOULS	34		Grambling (11/09/2023)
	34		North Texas-Dallas (11/06/2023)

UNT WOMEN'S BASKETBALL #GMG

	AAC STANDINGS (FEB. 16)													
Team Conf. Overall Home Away Neutral St														
North Texas	9-3	.750	19-5	.792	10-0	7-5	2-0	W2						
Rice	9-4	.692	15-9	.625	9-4	6-5	0-0	W3						
Tulsa	8-4	.667	18-7	.720	10-1	4-5	4-1	W1						
Temple	8-4	.667	14-10	.583	8-5	5-4	1-1	W2						
UAB	8-5	.615	17-8	.680	10-3	6-4	1-1	L2						
East Carolina	7-5	.583	14-9	.609	10-3	4-4	0-2	L1						
South Florida	7-6	.538	15-11	.577	10-4	3-4	2-3	W1						
Charlotte	7-6	.538	14-11	.560	9-3	4-6	1-2	W1						
UTSA	6-6	.500	12-11	.522	7-3	5-8	0-0	L1						
SMU	6-7	.462	12-12	.500	9-5	3-5	0-2	W1						
Memphis	4-8	.333	8-15	.348	5-5	2-8	1-2	L1						
Tulane	3-10	.231	10-14	.417	8-6	2-6	0-2	L3						
Florida Atlantic	3-10	.231	8-16	.333	4-8	4-7	0-1	L2						
Wichita State	3-10	.231	7-18	.280	5-8	1-9	1-1	L1						

ACCOLADES

AAC Player of the Week (2) DesiRay Kernal - Dec. 11 DesiRay Kernal - Jan. 29

AAC Honor Roll (9)

Jaaucklyn Moore - Nov. 13 DesiRay Kernal - Nov. 20 Tommisha Lampkin - Nov. 27 Tommisha Lampkin - Dec. 4 DesiRay Kernal - Dec. 18 Tommisha Lampkin - Jan. 8 DesiRay Kernal - Jan. 15 DesiRay Kernal - Jan. 22 Dyani Robinson - Feb. 12

Wieinta	State 5 10 .251 7 1	.200 30		
		AAC PRESE	ASON OUTLOOK	
Rank	School (First Place Votes	5)		Points
1.	South Florida (10)			166
2.	East Carolina (4)			159
3.	Rice			135
4.	SMU			118
5.	Memphis			115
6.	Tulane			110
7.	Tulsa			104
8.	UTSA			75
9.	Temple			72
10.	Charlotte			62
11.	Wichita State			53
12	North Texas			47
13.	UAB			30
14.	Florida Atlantic			28
AAC WE	BB Preseason All-Conference	ce Honorees		
Preseas	on All-Conference First Tea	am		
Name		Yr.	Pos.	School
Amiya J	oyner	So.	F	East Carolina

i rescuson / in connectence i in	ot realli		
Name	Yr.	Pos.	School
Amiya Joyner	So.	F	East Carolina
Danae McNeal	Gr.	G	East Carolina*
Madison Griggs	5th.	G	Memphis
Sammie Puisis	Sr.	G	South Florida

Jr.

Temira Poindexter

Preseason All-Conference Second Team

Yr.	Pos.	School
R-Jr.	G	Charlotte
So.	G	Florida Atlantic
Jr.	F	Rice
5th	G	Temple
Sr.	F	UTSA
	R-Jr. So. Jr. 5th	R-Jr. G So. G Jr. F 5th G

PRESEASON PLAYER OF THE YEAR

Danae McNeal, Gr., G, East Carolina

Tulsa

^{* -} Unanimous Selection

EREAUNA HARDAWAY 5-8 • So. • G Jonesboro, Ark. (Jonesboro HS)



SOPHOMORE (2023-24)

Appeared in all 24 games with 20 starts ... leads the team with 67 assists ... had a career-high eight assists in the season opener vs. UNT Dallas ... Had her best performance of the early season coming off the bench against Southern Illinois with 12 points and five assists ... had seven assists, five rebounds and drew multiple charges against Charlotte in her first start since Dec. 6 ... recorded eight points and six rebounds against Temple ... had 10 points, including two 3-pointes against UTSA ... knocked down three 3-pointers in the two games against UTSA and Tulsa after having only made two through the first 20 games

FRESHMAN (2022-23)

Appeared in 31 games on the year with 18 starts ... led the team with 91 assists on the year ... finished inside the top-10 in C-USA in both total assists and assist-to-turnover ratio ... averaged 3.4 points, 2.9 assists and 2.4 rebounds per game ... was in the 96th percentage of Division I with 5.2 assists per 40 minutes (HerHoopStats) ... scored in double figures three times on the year ... tallied a season-high seven assists at FIU and followed it up with six against WKU ... finished with 12 points, five assists and four rebounds against UT Arlington ... scored a season-best 15 points on the road at UAB

HIGH SCHOOL

Attended Jonesboro HS in Jonesbork, Ark. and played under Jodi Christenberry ... Was the class 5A state Most Valuable Player in 2020-21 ... led the team to the Arkansas 5A state finals her senior year ... selected to play in the NXT All-American Game ... named the Jonesboro Sun's Best Under the Sun Player of the Year and was a member of the Arkansas Sports Media Super Team in both 2021 and 2022 ... scored 25 points and dished out nine assists to lead Jonesboro to a playoff win over defending state champion Greenwood

Single Game Highs		
Statistic	Value	
Points	15	at UAB 02/09/23
Rebounds	6	5 times
Assists	8	vs North Texas-Dallas 11/06/23
Steals	4	vs Fla. Atlantic 01/14/23
Blocks	1	vs Tulane 01/24/24
FG Made	5	at SMU 12/07/22, at UAB 02/09/23, at Southern III. 11/19/23
FG Attempts	10	at UT Arlington 11/29/22, at SMU 12/07/22, at UAB 02/09/23
3FG Made	3	at UT Arlington 11/29/22
3FG Attempts	5	at UT Arlington 11/29/22, at UTSA 01/31/24
FT Made	5	vs Rice 02/04/23
FT Attempts	6	vs Rice 02/04/23, at UAB 02/09/23, at Temple 01/02/24



2023-24 North Texas Women's Basketball Individual Game-by-Game All games

Page 1/13 as of Feb 15, 2024

± 2	HΔR	DAW	ΔY.	Frea	una

							Free throws		Rebounds											
Opponent	Date	GS	MIN	FG-FGA	PCT	3FG-3FGA	PCT	FT-FTA	PCT	OFF	DEF	тот	AVG	PF	Α	то	BLK	STL	PTS	AVG
North Texas-Dallas	11/06/2023	*	21:32	1-3	.333	0-1	.000	1-2	.500	2	4	6	6.0	0	8	0	0	1	3	3.0
Grambling	11/09/2023	*	25:05	1-1	1.000	0-0	.000	3-3	1.000	0	0	0	3.0	1	1	2	0	1	5	4.0
at Texas A&M	11/12/2023	*	24:01	1-2	.500	0-1	.000	0-0	.000	0	2	2	2.7	1	3	6	0	0	2	3.3
at SFA	11/16/2023	*	17:00	0-2	.000	0-1	.000	0-2	.000	1	1	2	2.5	1	1	2	0	0	0	2.5
at Southern III.	11/19/2023		24:38	5-7	.714	0-1	.000	2-4	.500	0	3	3	2.6	3	5	2	0	2	12	4.4
vs Samford	11/24/2023	*	21:20	1-5	.200	0-3	.000	0-0	.000	0	3	3	2.7	1	3	0	0	0	2	4.0
vs North Dakota	11/25/2023	*	16:58	1-5	.200	0-1	.000	0-0	.000	1	4	5	3.0	2	1	2	0	2	2	3.7
Pepperdine	12/01/2023	*	12:41	1-2	.500	0-1	.000	0-0	.000	0	0	0	2.6	0	3	1	0	1	2	3.5
ArkPine Bluff	12/06/2023	*	16:45	1-3	.333	0-0	.000	0-0	.000	0	0	0	2.3	1	0	3	0	1	2	3.3
Alcorn	12/09/2023		13:59	1-1	1.000	1-1	1.000	0-0	.000	0	2	2	2.3	0	1	2	0	1	3	3.3
at Louisiana	12/17/2023		16:32	0-2	.000	0-1	.000	2-2	1.000	0	3	3	2.4	3	2	1	0	0	2	3.2
at Montana St.	12/21/2023		16:22	0-1	.000	0-0	.000	0-0	.000	0	1	1	2.3	0	2	2	0	1	0	2.9
at Charlotte	12/30/2023	*	32:08	1-6	.167	1-2	.500	2-2	1.000	0	5	5	2.5	1	7	5	0	2	5	3.1
at Temple	01/02/2024	*	28:13	2-3	.667	0-0	.000	4-6	.667	0	6	6	2.7	1	2	3	0	3	8	3.4
Fla. Atlantic	01/07/2024	*	17:41	2-3	.667	0-1	.000	0-0	.000	0	3	3	2.7	1	3	1	0	0	4	3.5
Wichita St.	01/14/2024	*	19:21	1-2	.500	0-1	.000	0-0	.000	0	3	3	2.8	1	2	0	0	0	2	3.4
at SMU	01/17/2024	*	21:12	0-1	.000	0-1	.000	2-2	1.000	0	2	2	2.7	0	4	4	0	0	2	3.3
at South Fla.	01/20/2024	*	17:45	0-4	.000	0-0	.000	2-2	1.000	0	3	3	2.7	0	3	0	0	0	2	3.2
Tulane	01/24/2024	*	17:23	2-4	.500	0-1	.000	0-0	.000	0	1	1	2.6	0	3	0	1	0	4	3.3
UAB	01/28/2024	*	24:15	1-3	.333	0-0	.000	2-2	1.000	1	0	1	2.6	0	3	2	0	0	4	3.3
at UTSA	01/31/2024	*	21:10	4-7	.571	2-5	.400	0-0	.000	0	0	0	2.4	0	2	1	0	0	10	3.6
at Tulsa	02/04/2024	*	26:57	2-2	1.000	1-1	1.000	0-0	.000	0	0	0	2.3	0	5	3	0	1	5	3.7
SMU	02/10/2024	*	21:09	2-3	.667	0-1	.000	4-5	.800	0	2	2	2.3	1	0	0	0	0	8	3.9
at Fla. Atlantic	02/14/2024	*	20:53	1-3	.333	0-0	.000	0-0	.000	0	2	2	2.3	1	3	1	0	0	2	3.8
Totals		20	495:01	31-75	.413	5-24	.208	24-32	.750	5	50	55	2.3	19	67	43	1	16	91	3.8

Player I	Averages	
Games	Minutes/	Pointe

Games Played	Minutes/ game	Points/ game	FG Pct	3FG Pct	FT Pct	Rebounds/ game	Assists/ game	Turnovers/ game	Assist/Turnover ratio	Steals/ game	Blocks/ game
24	20.6	3.8	41.3	20.8	75.0	2.3	2.8	1.8	1.6	0.7	0.0



HARDAWAY, Ereauna

				Field G	oals	3-Poi	nt	F-Thr	ows		Rebo	unds							Sco	ring
SEASON	TEAM	GP-GS	MIN/AVG	FG-FGA	FG%	3FG-3FGA	3FG%	FT-FTA	FT%	OFF	DEF	TOT	AVG	PF-FO	Α	TO	BLK	STL	PTS	AVG
2022-23	UNT	31-18	712/23.0	38-117	.325	8-41	.195	21-37	.568	12	62	74	2.4	51-0	91	69	0	39	105	3.4
2023-24	UNT	24-20	495/20.6	31-75	.413	5-24	.208	24-32	.750	5	50	55	2.3	19-0	67	43	1	16	91	3.8
тот	AL	55-38	1207/21.9	69-192	.359	13-65	.200	45-69	.652	17	112	129	2.3	70-0	158	112	1	55	196	3.6

DESIREE WOOTEN
5-8 • R-Fr. • G
Dallas, Texas
(Mansfield Timberview HS)



R-FRESHMAN (2023-24)

Has appeared in all 24 games this season ... Made an impact on both sides of the floor in her debut against UNT Dallas with 11 points, six rebounds, four assists and four steals ... posted a career-high six assists against Samford ... produced a team-high +/- of 26 when her defense sparked the comeback win over Pepperdine ... contributed six points, four rebounds, three steals and two assists against UAPB ... scored a career-high 14 points against Montana State ... played a large role in holding UAB's tandem of Denim DeShields and Mia Moore to 13-of-32 shooting on Jan. 28 ... scored 12 points in the first half against SMU on Feb. 10 ... Added four rebounds and five assists against the Mustangs ... had 10 points, six rebounds and four steals at FAU.

FRESHMAN (2022-23)

Did not see game action due to injury, redshirted

HIGH SCHOOL

Attended Mansfield Timberview High School in Arlington, Texas ... was named the MVP of District 5-5A her sophomore season when she was also the MVP of the Region I 5A Tournament ... helped lead Timberview to the Regional Semifinal her senior season

Statistic	Value	
Points	14	at Montana St. 12/21/23
Rebounds	6	vs North Texas-Dallas 11/06/23, at Fla. Atlantic 02/14/24
Assists	6	vs Samford 11/24/23
Steals	4	vs North Texas-Dallas 11/06/23, at Fla. Atlantic 02/14/24
Blocks	2	vs Samford 11/24/23, at SMU 01/17/24
FG Made	5	at Montana St. 12/21/23, vs SMU 02/10/24
FG Attempts	11	at Montana St. 12/21/23
3FG Made	3	at Montana St. 12/21/23
3FG Attempts	4	at Montana St. 12/21/23
FT Made	4	4 times
FT Attempts	4	6 times



#3 WOOTEN, Desiree

2023-24 North Texas Women's Basketball Individual Game-by-Game All games

Page 2/13 as of Feb 15, 2024

				Tota	al	3-Point	ers	Free th	rows		Rebo	und	5							
Opponent	Date	GS	MIN	FG-FGA	PCT	3FG-3FGA	PCT	FT-FTA	PCT	OFF	DEF	тот	AVG	PF	Α	то	BLK	STL	PTS	AVG
North Texas-Dallas	11/06/2023		15:33	3-7	.429	1-2	.500	4-4	1.000	1	5	6	6.0	2	4	0	1	4	11	11.0
Grambling	11/09/2023		19:17	2-7	.286	0-3	.000	4-4	1.000	3	2	5	5.5	3	4	2	0	0	8	9.5
at Texas A&M	11/12/2023		13:48	2-3	.667	1-1	1.000	1-3	.333	0	2	2	4.3	2	0	0	0	0	6	8.3
at SFA	11/16/2023		20:54	1-5	.200	0-1	.000	0-0	.000	1	2	3	4.0	1	1	2	0	0	2	6.8
at Southern III.	11/19/2023		20:38	3-7	.429	0-2	.000	4-4	1.000	2	1	3	3.8	2	3	1	1	1	10	7.4
vs Samford	11/24/2023		23:47	2-3	.667	0-0	.000	0-0	.000	1	4	5	4.0	3	6	1	2	1	4	6.8
vs North Dakota	11/25/2023		20:07	2-4	.500	1-2	.500	0-0	.000	0	3	3	3.9	3	2	1	0	0	5	6.6
Pepperdine	12/01/2023		26:32	0-2	.000	0-0	.000	1-2	.500	0	0	0	3.4	0	2	2	0	3	1	5.9
ArkPine Bluff	12/06/2023		24:52	1-6	.167	0-3	.000	4-4	1.000	1	3	4	3.4	2	2	4	1	3	6	5.9
Alcorn	12/09/2023		08:29	0-2	.000	0-1	.000	0-0	.000	0	0	0	3.1	0	0	2	0	1	0	5.3
at Louisiana	12/17/2023		20:45	0-5	.000	0-3	.000	0-0	.000	0	3	3	3.1	2	1	1	0	0	0	4.8
at Montana St.	12/21/2023		26:13	5-11	.455	3-4	.750	1-4	.250	0	2	2	3.0	4	3	1	0	2	14	5.6
at Charlotte	12/30/2023		18:34	2-8	.250	0-3	.000	2-4	.500	3	0	3	3.0	1	2	2	0	2	6	5.6
at Temple	01/02/2024		03:31	0-1	.000	0-0	.000	0-0	.000	0	0	0	2.8	3	0	0	0	0	0	5.2
Fla. Atlantic	01/07/2024		15:53	1-2	.500	0-1	.000	0-0	.000	0	3	3	2.8	1	2	1	0	1	2	5.0
Wichita St.	01/14/2024		17:42	1-2	.500	1-2	.500	0-0	.000	0	1	1	2.7	3	2	1	0	0	3	4.9
at SMU	01/17/2024		20:36	3-8	.375	1-3	.333	2-2	1.000	0	3	3	2.7	2	2	0	2	1	9	5.1
at South Fla.	01/20/2024		14:56	0-1	.000	0-0	.000	2-2	1.000	0	2	2	2.7	0	0	0	0	1	2	4.9
Tulane	01/24/2024		19:60	1-2	.500	0-1	.000	0-0	.000	1	2	3	2.7	1	2	3	0	2	2	4.8
UAB	01/28/2024		24:57	3-7	.429	0-1	.000	0-0	.000	1	1	2	2.7	4	1	2	1	1	6	4.9
at UTSA	01/31/2024		12:23	0-4	.000	0-1	.000	0-2	.000	1	2	3	2.7	0	2	0	0	0	0	4.6
at Tulsa	02/04/2024		09:30	1-3	.333	0-1	.000	0-0	.000	1	0	1	2.6	0	1	0	0	0	2	4.5
SMU	02/10/2024		25:22	5-9	.556	1-3	.333	1-1	1.000	1	3	4	2.7	1	5	2	0	1	12	4.8
at Fla. Atlantic	02/14/2024		22:14	4-9	.444	0-0	.000	2-3	.667	2	4	6	2.8	1	2	1	0	4	10	5.0
Totals		0	446:32	42-118	.356	9-38	.237	28-39	.718	19	48	67	2.8	41	49	29	8	28	121	5.0

	rayer r	werayes										
	Games Played	Minutes/ game	Points/ game	FG Pct	3FG Pct	FT Pct	Rebounds/ game	Assists/ game	Turnovers/ game	Assist/Turnover ratio	Steals/ game	Blocks/ game
ſ	24	18.6	5.0	35.6	23.7	71.8	2.8	2.0	1.2	1.7	1.2	0.3



WOOTEN, Desiree

				Field G	oals	3-Poir	nt	F-Thr	ows	Reb	ounds	3						Sco	ring
SEASON	I TEAM	GP-GS	MIN/AVG	FG-FGA	FG%	3FG-3FGA	3FG%	FT-FTA	FT%	OFF DEI	тот	AVG	PF-FO	Α	то	BLK S	STL	PTS	AVG
2023-24	UNT	24-0	447/18.6	42-118	.356	9-38	.237	28-39	.718	19 48	67	2.8	41-0	49	29	8	28	121	5.0
тот	AL	24-0	447/18.6	42-118	.356	9-38	.237	28-39	.718	19 48	67	2.8	41-0	49	29	8	28	121	5.0

JAAUCKLYN MOORE 5-8 • Sr. • G Round Rock, Texas (Incarnate Word)



ACCOLADES

- 2021-22 SOUTHLAND CONFERENCE ALL-TOURNAMENT TEAM*
- 2021-22 FIRST TEAM ALL-SOUTHLAND CONFERENCE*
- *- AT UIW

FRESHMAN (2023-24)

Started all 24 games this season ... fourth on the team with 9.4 points per game ... surpassed 1,000 career points in her 24-point performance against Grambling State ... led the team in scoring in each of the first three games ... named to the AAC WBB Honor roll on Nov. 13 for her performance the first week of the season ... had 13 points on 5-of-8 shooting against Louisiana ... scored a teamhigh 15 points against SMU and had four rebounds and three assists on Jan. 17.

JUNIOR (2022-23)

Appeared in 31 games with 22 starts on the year ... finished third on the team averaging 9.0 points per game ... knocked down 35 3-pointers, the second-most on the team ... scored in double figures in three straight games to start the season ... finished with a season-high 17 points and went 6 for 9 from the floor at Charlotte ... produced at least 10 points 14 times on the year, the second-most on the team ... racked up 39 steals, 29 of which came in C-USA play with five coming in the win at UTSA

SOPHOMORE (2021-22) (AT UIW)

Earned First Team All-Southland Conference honors and landed on the SLC All-Tournament team ... saw action in 29 games with 28 starts on the year ... led the Cardinals in scoring (17.3), assists (49) and steals (42) ... notched two 30-point performances with 30 points against UTRGV and a career-high 35 points against Nicholls ... helped lead UIW to the SLC Title and their first appearance in the NCAA Tournament ... led the Southland in scoring and was named to the SLC All-Academic Team

FRESHMAN (2020-21) (AT UIW)

Started all 15 games on the year averaging 11.8 points per game (15th in the SLC) ... scored in double figures nine times ... dished out a career-best seven assists against Northwestern State ... scored a season-best 20 points against Texas A&M-Corpus Christi ... pulled down a season-best eight rebounds against Lamar

HIGH SCHOOL

Attended Round Rock High School in Round Rock, Texas ... was nominated to play in the McDonald's All-American Game ... First Team All-District after averaging 14 points, six rebounds and four assists per game as a junior ... earned District Newcomer of the Year and First Team All-District as a sophomore ... named an Academic All-District selection in 2018 and 2019

Single Game Hig	hs	
Statistic	Value	
Points	35	at Nicholls 02/10/22
Rebounds	11	at New Mexico St. 11/13/21
Assists	7	at Northwestern St. 02/10/21
Steals	5	vs A&M-Corpus Christi 01/11/22, at Fla. Atlantic 12/29/22, at UTSA 01/26/23
Blocks	2	7 times
FG Made	12	at UTRGV 12/11/21
FG Attempts	31	at Nicholls 02/10/22
3FG Made	8	vs Northwestern St. 02/17/22
3FG Attempts	20	vs Northwestern St. 02/17/22
FT Made	9	at McNeese 02/08/21
FT Attempts	11	at McNeese 02/08/21



2023-24 North Texas Women's Basketball Individual Game-by-Game All games

Page 3/13 as of Feb 15, 2024

				Tota	ıl	3-Point	ers	Free t	rows	-	Rebo	und	5							
Opponent	Date	GS	MIN	FG-FGA	PCT	3FG-3FGA	PCT	FT-FTA	PCT	OFF	DEF	тот	AVG	PF	Α	то	BLK	STL	PTS	AVG
North Texas-Dallas	11/06/2023	*	21:35	6-10	.600	1-2	.500	5-6	.833	1	3	4	4.0	2	0	1	0	3	18	18.0
Grambling	11/09/2023	*	26:47	8-12	.667	5-9	.556	3-4	.750	0	2	2	3.0	3	1	3	0	2	24	21.0
at Texas A&M	11/12/2023	*	32:43	4-11	.364	2-6	.333	6-9	.667	2	5	7	4.3	3	1	1	2	0	16	19.3
at SFA	11/16/2023	*	24:11	4-6	.667	1-1	1.000	0-0	.000	0	3	3	4.0	0	1	5	0	0	9	16.8
at Southern III.	11/19/2023	*	18:26	0-4	.000	0-3	.000	0-0	.000	1	2	3	3.8	1	2	2	0	0	0	13.4
vs Samford	11/24/2023	*	30:25	7-12	.583	3-7	.429	0-0	.000	0	0	0	3.2	0	0	2	1	0	17	14.0
vs North Dakota	11/25/2023	*	29:51	5-12	.417	2-5	.400	4-4	1.000	1	3	4	3.3	1	2	1	0	1	16	14.3
Pepperdine	12/01/2023	*	23:26	2-9	.222	0-5	.000	0-1	.000	1	3	4	3.4	0	2	1	0	1	4	13.0
ArkPine Bluff	12/06/2023	*	18:59	3-7	.429	1-4	.250	1-2	.500	1	1	2	3.2	3	1	0	0	0	8	12.4
Alcorn	12/09/2023	*	20:05	2-4	.500	1-2	.500	1-3	.333	0	3	3	3.2	0	1	3	0	0	6	11.8
at Louisiana	12/17/2023	*	30:01	5-8	.625	2-4	.500	1-1	1.000	0	4	4	3.3	0	4	3	0	0	13	11.9
at Montana St.	12/21/2023	*	25:28	2-6	.333	0-3	.000	0-0	.000	1	3	4	3.3	3	3	0	0	2	4	11.3
at Charlotte	12/30/2023	*	29:31	5-10	.500	1-5	.200	0-0	.000	1	3	4	3.4	3	0	1	0	0	11	11.2
at Temple	01/02/2024	*	30:19	3-8	.375	1-5	.200	0-0	.000	1	3	4	3.4	2	1	1	2	1	7	10.9
Fla. Atlantic	01/07/2024	*	27:13	4-9	.444	1-4	.250	0-0	.000	0	4	4	3.5	0	2	2	1	0	9	10.8
Wichita St.	01/14/2024	*	23:37	4-10	.400	1-5	.200	0-0	.000	2	1	3	3.4	0	2	1	0	2	9	10.7
at SMU	01/17/2024	*	31:16	6-9	.667	1-4	.250	2-2	1.000	1	3	4	3.5	1	3	1	0	1	15	10.9
at South Fla.	01/20/2024	*	30:05	2-7	.286	1-2	.500	0-0	.000	0	2	2	3.4	2	3	2	0	0	5	10.6
Tulane	01/24/2024	*	22:46	2-8	.250	1-6	.167	2-2	1.000	1	1	2	3.3	0	1	1	0	0	7	10.4
UAB	01/28/2024	*	28:39	2-6	.333	1-2	.500	0-0	.000	0	0	0	3.2	1	2	0	1	0	5	10.2
at UTSA	01/31/2024	*	31:12	4-13	.308	4-9	.444	0-0	.000	3	2	5	3.2	3	1	0	1	0	12	10.2
at Tulsa	02/04/2024	*	33:33	3-11	.273	3-9	.333	0-0	.000	2	2	4	3.3	2	1	3	1	1	9	10.2
SMU	02/10/2024	*	14:29	0-1	.000	0-1	.000	0-0	.000	0	1	1	3.2	2	1	0	0	0	0	9.7
at Fla. Atlantic	02/14/2024	*	21:57	1-6	.167	0-3	.000	0-0	.000	0	1	1	3.1	0	1	1	0	3	2	9.4
Totals		24	626:34	84-199	.422	33-106	.311	25-34	.735	19	55	74	3.1	32	36	35	9	17	226	9.4

Games Played	Minutes/ game	Points/ game	FG Pct	3FG Pct	FT Pct	Rebounds/ game	Assists/ game	Turnovers/ game	Assist/Turnover ratio	Steals/ game	Blocks/ game
24	26.1	9.4	42.2	31.1	73.5	3.1	1.5	1.5	1.0	0.7	0.4



MOORE, Jaaucklyn

				Field Go	als	3-Poi	nt	F-Thro	ws		Rebo	unds							Scor	ring
SEASON	TEAM	GP-GS	MIN/AVG	FG-FGA	FG%	3FG-3FGA	3FG%	FT-FTA	FT%	OFF	DEF	TOT	AVG	PF-FO	Α	то	BLK	STL	PTS	AVG
2020-21	UIW	15-15	452/30.1	63-177	.356	23-77	.299	28-35	.800	5	48	53	3.5	21-0	41	32	10	21	177	11.8
2021-22	UIW	29-28	991/34.2	185-486	.381	66-222	.297	67-87	.770	14	88	102	3.5	54-0	49	60	16	42	503	17.3
2022-23	UNT	31-22	820/26.4	106-305	.348	35-120	.292	33-53	.623	33	67	100	3.2	50-0	37	58	5	39	280	9.0
2023-24	UNT	24-24	627/26.1	84-199	.422	33-106	.311	25-34	.735	19	55	74	3.1	32-0	36	35	9	17	226	9.4
TOTAL FO	R UNT	55-46	1446/26.3	190-504	.377	68-226	.301	58-87	.667	52	122	174	3.2	82-0	73	93	14	56	506	9.2
TOTA	AL.	99-89	2889/29.2	438-1167	.375	157-525	.299	153-209	.732	71	258	329	3.3	157-0	163	185	40	119	1186	12.0

BREANNA DAVIS 5-9 • So. • G Red Oak, Texas (Red Oak HS)



SOPHOMORE (2023-24)

Has appeared in 12 games this season ... hit a clutch 3-pointer in the comeback win over Pepperdine

FRESHMAN (2022-23)

Saw action in 31 games on the year with 12 starts ... averaged 3.0 points, 1.3 rebounds and 1.3 assists per game on the year ... was fifth on the team with 39 assists on the season ... made her collegiate debut and her first career start, scoring 10 points in the season opener against Texas A&M-Texarkana ... scored in double figures twice on the year ... finished with a season-high 11 points and four assists in the home win over Charlotte ... had five points and five rebounds in the C-USA Tournament against UAB ... landed in the 80th percentile of Division I with 3.3 assists per 40 minutes (HerHoopStats)

HIGH SCHOOL

- Attended Red Oak High School in Red Oak, Texas
- Was named the 14-5A District MVP as a junior
- Was named the Dallas Morning News Player of the Week after dropping 34 points in a win over Joshua
- Daughter of legendary UNT men's basketball player and 2008 Hall of Fame inductee Chris Davis

Statistic	Value	
Points	11	vs Charlotte 02/23/23
Rebounds	5	vs Middle Tenn. 01/07/23, vs UAB 03/08/23
Assists	4	vs UAB 01/21/23, vs UTSA 02/20/23, vs Charlotte 02/23/23
Steals	2	at Western Ky. 03/04/23
FG Made	4	vs Montana St. 11/27/22
FG Attempts	8	vs Montana St. 11/27/22, vs UTSA 02/20/23
3FG Made	2	vs UTSA 02/20/23, vs Charlotte 02/23/23
3FG Attempts	4	vs UTSA 02/20/23
FT Made	7	vs Tex. A&M-Texarkana 11/10/22
FT Attempts	10	vs Tex. A&M-Texarkana 11/10/22



2023-24 North Texas Women's Basketball Individual Game-by-Game All games

Page 4/13 as of Feb 15, 2024

				Tot	al	3-Point	ers	Free th	rows	- 1	Rebo	unds	5							
Opponent	Date	GS	MIN	FG-FGA	PCT	3FG-3FGA	PCT	FT-FTA	PCT	OFF	DEF	тот	AVG	PF	A	то	BLK	STL	PTS	AVG
North Texas-Dallas	11/06/2023		10:07	0-2	.000	0-2	.000	0-0	.000	0	0	0	0.0	1	0	1	0	1	0	0.0
Grambling	11/09/2023		03:43	0-1	.000	0-1	.000	0-0	.000	0	0	0	0.0	0	0	0	0	0	0	0.0
at Texas A&M	11/12/2023		02:30	0-1	.000	0-0	.000	0-0	.000	0	0	0	0.0	0	0	0	0	0	0	0.0
at SFA	11/16/2023		03:37	0-0	.000	0-0	.000	0-0	.000	0	1	1	0.3	0	0	0	0	0	0	0.0
vs Samford	11/24/2023		02:57	0-1	.000	0-0	.000	0-0	.000	0	0	0	0.2	0	1	0	0	0	0	0.0
vs North Dakota	11/25/2023		03:26	0-1	.000	0-1	.000	0-0	.000	0	0	0	0.2	0	0	1	0	0	0	0.0
Pepperdine	12/01/2023		03:35	1-1	1.000	1-1	1.000	0-0	.000	0	0	0	0.1	2	1	2	0	0	3	0.4
ArkPine Bluff	12/06/2023		00:55	0-0	.000	0-0	.000	0-0	.000	0	0	0	0.1	1	0	1	0	0	0	0.4
Alcorn	12/09/2023		05:42	0-2	.000	0-0	.000	0-2	.000	1	1	2	0.3	0	0	0	0	0	0	0.3
at Louisiana	12/17/2023		01:12	0-0	.000	0-0	.000	0-0	.000	0	0	0	0.3	0	0	0	0	0	0	0.3
Fla. Atlantic	01/07/2024		04:55	0-1	.000	0-0	.000	0-0	.000	0	0	0	0.3	0	0	0	0	0	0	0.3
at SMU	01/17/2024		01:18	0-0	.000	0-0	.000	0-0	.000	0	0	0	0.3	1	0	0	0	0	0	0.3
Totals		0	43:57	1-10	.100	1-5	.200	0-2	.000	1	2	3	0.3	5	2	5	0	1	3	0.3

ы	ayer A	lverages										
	Games Played	Minutes/ game	Points/ game	FG Pct	3FG Pct	FT Pct	Rebounds/ game	Assists/ game	Turnovers/ game	Assist/Turnover ratio	Steals/ game	Blocks/ game
Г	12	3.7	0.3	10.0	20.0	0.0	0.3	0.2	0.4	0.4	0.1	0.0



DAVIS, Breanna

				Field G	ioals	3-Poii	nt	F-Thr	ows	l	Rebo	und	5						Sco	ring
SEASO	N TEAM	GP-GS	MIN/AVG	FG-FGA	FG%	3FG-3FGA	3FG%	FT-FTA	FT%	OFF	DEF	тот	AVG	PF-FO	Α	то	BLK	STL	PTS	AVG
2022-2	3 UNT	31-12	479/15.5	31-85	.365	9-27	.333	23-32	.719	6	34	40	1.3	46-0	39	37	0	9	94	3.0
2023-2	4 UNT	12-0	44/3.7	1-10	.100	1-5	.200	0-2	.000	1	2	3	0.3	5-0	2	5	0	1	3	0.3
TO.	ΓAL	43-12	523/12.2	32-95	.337	10-32	.313	23-34	.676	7	36	43	1.0	51-0	41	42	0	10	97	2.3

DESIRAY KERNAL 6-0 • Gr. • F Newton, Kan. (Texas A&M-Commerce)



ACCOLADES

- 2022-23 SOUTHLAND CONFERENCE ALL-TOURNAMENT TEAM*
- 2021-22 SECOND TEAM ALL-LONE STAR CONFERENCE*
- 2020-21 DII WBCA HONORABLE MENTION ALL-AMERICAN*
- 2020-21 FIRST TEAM ALL-LONE STAR CONFERENCE
- *- AT TAMU-C

COVID YEAR (2023-24)

Started all 24 games this season ... has recorded six double doubles this season ... AAC Player of the Week on Dec. 11 and Jan. 29 ... leads the team in scoring with 15.6 points per game and second in rebounds per game (7.6) ... among the nation's leaders in free throws made and in free throws attempted ... went 13-of-13 from the free throw line against SFA ... posted a season-high 15 rebounds in a double double against Samford ... set a career high with 28 points to go along with 12 rebounds to lead a comeback win over UAPB, then followed it up her next time out with 19 points and 10 rebs against Alcorn State ... Surpassed 1,500 career points in a 14-point performance against Temple ... Had 11 of her 21 points in the fourth quarter to lead UNT to a comeback win over Wichita State ... had a 15-point, 10-rebound double double in the win over SMU ... A four-time selection to the AAC Weekly Honor Roll ... Tied a career high with 28 points against UAB ... Collected the 100th win of her career in UNT's 78-65 victory over SMU.

SENIOR (2022-23) (AT TEXAS A&M-COMMERCE)

Saw action in 32 games with 30 starts on the year ... averaged 12.5 points and 6.7 rebounds per contest ... earned Southland Conference All-Tournament team honors after averaging 21.3 points per game in three contests in the SLC Tournament ... posted five double-doubles on the year, including a dominant 27-point, 15-rebound performance in the first round of the SLC tourney against Northwestern State ... was vital to the Lions' success after Dyani Robinson went down with injury, averaging 14.2 points per game in the 15 contests without Robinson in 22-23 ... scored 27 points and went 11 for 15 from the floor in a contest against New Orleans ... pulled down a season-high 18 rebounds while adding 11 points for a double-double against UT Arlington ... had back-to-back double-doubles in contests against Utah Tech and Miss. State.

JUNIOR (2021-22) (AT TEXAS A&M-COMMERCE)

Second team All-Conference ... appeared in all 32 games, starting 29 ... averaged 11.7 points and 7.7 rebounds per game ... scored 375 points, 245 rebounds, 41 assists, 31 steals, and 10 blocks ... posted eight double-doubles, including in both NCAA Tournament games ... scored 26 points on 9 for 12 shooting against St. Edward's ... grabbed 17 rebounds while scoring 17 points at Angelo State

SOPHOMORE (2020-21) (AT TEXAS A&M-COMMERCE)

WBCA Honorable Mention All-American selection... First Team All-Conference selection... LSC Offensive Player of the Week (2/8)... played in 18 games as a sophomore, starting 16 of those... scored 284 points while grabbing 142 rebounds, 22 assists, 32 steals, and 11 blocks... averaged 15.8 points, 7.9 rebounds, 1.2 assists,

Single Game Highs		
Statistic	Value	
Points	28	vs ArkPine Bluff 12/06/23, vs UAB 01/28/24
Rebounds	18	at UT Arlington 11/12/22
Assists	7	at Nicholls 02/20/23
Steals	6	at Utah Tech 12/03/22
Blocks	2	7 times
FG Made	12	vs UAB 01/28/24
FG Attempts	17	vs Northwestern St. 03/06/23
3FG Made	3	vs Midwestern St. 01/23/22
3FG Attempts	5	at Colo. Christian 11/13/21, at Southeastern La. 01/21/23
FT Made	13	vs Grambling 11/09/23, at SFA 11/16/23
FT Attempts	18	vs ArkPine Bluff 12/06/23

and 1.8 steals while shooting 47.6 percent from the field, 36.6 from three and 80.9 (93-of-115) at the charity stripe... grabbed a career-high in rebounds with 17 against Oklahoma Christian contributing to one of her five double-double efforts on the year... helped lead the team to its third consecutive NCAA Tournament appearance and their first NCAA tournament win for the Lions since 2007

FRESHMAN (2019-20) (AT TEXAS A&M-COMMERCE)

Played in all 31 games as a true freshman... Scored 214 points with 142 rebounds and 28 steals... Averaged 6.9 points and 4.6 rebounds in 15.5 minutes per game... Shot 47.0 percent from the field, 35.5 percent from three and 79.7 percent from the foul line... Scored in double figures in seven games, including a double-double with season-highs 22 points and 12 rebounds against UTPB (1/25)... Had three double-doubles and four games with at least 10 rebounds.

HIGH SCHOOL

Attended Newton HS in Newton, Kansas ... was a 5A Second Team All-State selection ... also was a standout on the volleyball team



2023-24 North Texas Women's Basketball Individual Game-by-Game All games

Page 5/13 as of Feb 15, 2024

10	KERNAL,	DesiRay

				Tota	ı	3-Point	ers	Free th	rows		Rebo	unds	,							
Opponent	Date	GS	MIN	FG-FGA	PCT	3FG-3FGA	PCT	FT-FTA	PCT	OFF	DEF	TOT	AVG	PF	Α	TO	BLK	STL	PTS	AVG
North Texas-Dallas	11/06/2023	*	19:34	5-8	.625	0-1	.000	5-6	.833	2	3	5	5.0	0	5	2	1	3	15	15.0
Grambling	11/09/2023	*	31:23	2-5	.400	1-1	1.000	13-16	.813	1	10	11	8.0	4	4	8	0	4	18	16.5
at Texas A&M	11/12/2023	*	21:40	5-8	.625	2-3	.667	0-0	.000	2	2	4	6.7	0	1	4	0	1	12	15.0
at SFA	11/16/2023	*	32:35	2-6	.333	0-1	.000	13-13	1.000	3	11	14	8.5	2	3	6	1	0	17	15.5
at Southern III.	11/19/2023	*	29:48	4-6	.667	0-0	.000	7-8	.875	0	4	4	7.6	2	4	4	1	2	15	15.4
vs Samford	11/24/2023	*	27:12	7-14	.500	1-2	.500	2-4	.500	4	11	15	8.8	4	0	5	1	2	17	15.7
vs North Dakota	11/25/2023	*	29:05	6-11	.545	2-3	.667	1-2	.500	4	5	9	8.9	2	1	5	0	0	15	15.6
Pepperdine	12/01/2023	*	31:10	8-13	.615	0-1	.000	5-6	.833	6	3	9	8.9	3	1	3	0	5	21	16.3
ArkPine Bluff	12/06/2023	*	37:12	7-12	.583	2-3	.667	12-18	.667	3	9	12	9.2	4	1	3	0	3	28	17.6
Alcorn	12/09/2023	*	27:59	6-11	.545	1-3	.333	6-6	1.000	1	9	10	9.3	1	3	1	0	2	19	17.7
at Louisiana	12/17/2023	*	30:16	7-12	.583	0-2	.000	4-4	1.000	0	6	6	9.0	2	4	5	1	2	18	17.7
at Montana St.	12/21/2023	*	31:06	4-10	.400	0-1	.000	4-8	.500	2	6	8	8.9	5	1	5	0	1	12	17.3
at Charlotte	12/30/2023	*	20:56	3-8	.375	0-1	.000	1-1	1.000	0	2	2	8.4	3	0	2	0	1	7	16.5
at Temple	01/02/2024	*	32:43	5-12	.417	0-1	.000	4-5	.800	3	6	9	8.4	4	1	6	0	0	14	16.3
Fla. Atlantic	01/07/2024	*	20:48	3-4	.750	0-0	.000	2-2	1.000	1	0	1	7.9	0	0	3	0	0	8	15.7
Wichita St.	01/14/2024	*	33:54	7-13	.538	0-1	.000	7-10	.700	0	9	9	8.0	2	2	2	0	1	21	16.1
at SMU	01/17/2024	*	34:02	5-12	.417	2-3	.667	3-3	1.000	1	9	10	8.1	2	3	6	0	0	15	16.0
at South Fla.	01/20/2024	*	30:59	6-10	.600	1-1	1.000	7-9	.778	2	4	6	8.0	2	1	4	0	1	20	16.2
Tulane	01/24/2024	*	30:06	8-15	.533	0-2	.000	3-5	.600	0	5	5	7.8	3	5	3	0	0	19	16.4
UAB	01/28/2024	*	27:39	12-15	.800	0-1	.000	4-5	.800	3	6	9	7.9	4	3	2	0	1	28	17.0
at UTSA	01/31/2024	*	30:03	0-9	.000	0-2	.000	3-4	.750	2	5	7	7.9	4	3	2	0	2	3	16.3
at Tulsa	02/04/2024	*	34:46	4-12	.333	1-3	.333	6-6	1.000	1	8	9	7.9	3	0	2	0	1	15	16.2
SMU	02/10/2024	*	18:50	4-7	.571	1-2	.500	0-2	.000	0	0	0	7.6	3	1	3	0	1	9	15.9
at Fla. Atlantic	02/14/2024	*	30:06	4-11	.364	0-2	.000	0-0	.000	2	6	8	7.6	4	1	2	0	2	8	15.6
Totals		24	693:53	124-244	.508	14-40	.350	112-143	.783	43	139	182	7.6	63	48	88	5	35	374	15.6

Player #	werages										
Games Played	Minutes/ game	Points/ game	FG Pct	3FG Pct	FT Pct	Rebounds/ game	Assists/ game	Turnovers/ game	Assist/Turnover ratio	Steals/ game	Blocks/ game
24	28.9	15.6	50.8	35.0	78.3	7.6	2.0	3.7	0.5	1.5	0.2

KERNAL, Desiray

				Field Go	als	3-Poi	nt	F-Thro	ws		Rebo	unds							Sco	ring
SEASON	TEAM	GP-GS	MIN/AVG	FG-FGA	FG%	3FG-3FGA	3FG%	FT-FTA	FT%	OFF	DEF	TOT	AVG	PF-FO	Α	то	BLK	STL	PTS	AVG
2019-20	TAMC	31-0	481/15.5	70-149	.470	11-31	.355	63-79	.797	50	92	142	4.6	42-0	24	28	8	28	214	6.9
2020-21	TAMC	18-16	470/26.1	88-185	.476	15-41	.366	93-115	.809	60	82	142	7.9	45-2	22	55	11	32	284	15.8
2021-22	TAMC	32-29	781/24.4	125-253	.494	12-38	.316	113-162	.698	86	159	245	7.7	67-3	41	48	10	31	375	11.7
2022-23	TAMC	32-30	910/28.4	128-281	.456	20-66	.303	124-157	.790	65	148	213	6.7	89-3	77	80	9	50	400	12.5
2023-24	UNT	24-24	694/28.9	124-244	.508	14-40	.350	112-143	.783	43	139	182	7.6	63-1	48	88	5	35	374	15.6
TOTAL FO	R UNT	24-24	694/28.9	124-244	.508	14-40	.350	112-143	.783	43	139	182	7.6	63-1	48	88	5	35	374	15.6
TOTA	AL	137-99	3336/24.4	535-1112	.481	72-216	.333	505-656	.770	304	620	924	6.7	306-9	212	299	43	176	1647	12.0

JAHCELYN HARTFIELD 5-11 • R-Fr. • G Grand Prairie, Texas (South Grand Prairie HS)



R-FRESHMAN (2023-24)

Has appeared in six games this season ... made her first career appearance against UNT Dallas, scoring five points and collecting one rebound ... entered late against Louisiana and recorded three rebounds, including two off of missed free throws on the offensive end

FRESHMAN (2022-23)

Did not see game action due to injury, redshirted

HIGH SCHOOL

Attended South Grand Prairie HS in Grand Prairie, Texas ... helped lead the Lady Eagles to the 6A State Championship game in 2022 ... nominated for the VYPE DFW Public School Girls Basketball Player of the Year ... was a 6A Region 1 All-Region selection in 2022 ... two-time All-District selection in 8-6A

Single Game Highs									
Statistic	Value								
Points	5	vs North Texas-Dallas 11/06/23							
Rebounds	3	at Louisiana 12/17/23							
Assists	1	at Louisiana 12/17/23, vs Fla. Atlantic 01/07/24							
FG Made	1	vs North Texas-Dallas 11/06/23							
FG Attempts	2	vs Alcorn 12/09/23							
FT Made	3	vs North Texas-Dallas 11/06/23							
FT Attempts	3	vs North Texas-Dallas 11/06/23							

NCAA.

2023-24 North Texas Women's Basketball Individual Game-by-Game All games

Page 6/13 as of Feb 15, 2024

11	HARTFIELD,	Jahcelyn

				Tot	al	3-Point	ers	Free t	hrows		Rebo	unds	3							
Opponent	Date	GS	MIN	FG-FGA	PCT	3FG-3FGA	PCT	FT-FTA	PCT	OFF	DEF	TOT	AVG	PF	Α	то	BLK	STL	PTS	AVG
North Texas-Dallas	11/06/2023		03:21	1-1	1.000	0-0	.000	3-3	1.000	1	0	1	1.0	0	0	0	0	0	5	5.0
at SFA	11/16/2023		00:30	0-0	.000	0-0	.000	0-0	.000	0	0	0	0.5	0	0	0	0	0	0	2.5
Alcom	12/09/2023		03:32	0-2	.000	0-0	.000	0-0	.000	0	0	0	0.3	2	0	0	0	0	0	1.7
at Louisiana	12/17/2023		01:12	0-0	.000	0-0	.000	0-0	.000	2	1	3	1.0	0	1	0	0	0	0	1.3
Fla. Atlantic	01/07/2024		03:01	0-0	.000	0-0	.000	2-2	1.000	0	0	0	8.0	0	1	0	0	0	2	1.4
at SMU	01/17/2024		00:45	0-0	.000	0-0	.000	0-0	.000	0	0	0	0.7	0	0	0	0	0	0	1.2
Totals		0	12:21	1-3	.333	0-0	.000	5-5	1.000	3	1	4	0.7	2	2	0	0	0	7	1.2

Player A	Averages										
Games Played	Minutes/ game	Points/ game	FG Pct	3FG Pct	FT Pct	Rebounds/ game	Assists/ game	Turnovers/ game	Assist/Turnover ratio	Steals/ game	Blocks/ game
6	2.1	1.2	33.3	0.0	100.0	0.7	0.3	0.0	2.0	0.0	0.0



HARTFIELD, Jahcelyn

				Field G	ioals	3-Poii	nt	F-Th	ows	l	Rebo	und	S					Scoring
SEASON	TEAM	GP-GS	MIN/AVG	FG-FGA	FG%	3FG-3FGA	3FG%	FT-FTA	FT%	OFF	DEF	тот	AVG	PF-FO	A T	O BLK	STL	PTS AV
2023-24	UNT	6-0	12/2.1	1-3	.333	0-0	.000	5-5	1.000	3	1	4	0.7	2-0	2	0 0	0	7 1.2
TOT	AL	6-0	12/2.1	1-3	.333	0-0	.000	5-5	1.000	3	1	4	0.7	2-0	2	0 0	0	7 1.2

DYANI ROBINSON 5-7 • Gr. • G Cypress, Texas (Texas A&M-Commerce)



Single Game Highs		
Statistic	Value	
Points	29	vs Midwestern St. 02/22/21, at McNeese 01/07/23
Rebounds	10	at Cameron 02/08/22
Assists	11	vs ArkFort Smith 12/20/21
Steals	5	at St. Edward's 12/19/20, at McNeese 01/07/23
Blocks	1	9 times
FG Made	13	vs Midwestern St. 02/22/21
FG Attempts	27	vs Southwestern Okla. 03/13/21
3FG Made	4	at Colo. Christian 11/13/21, vs UIW 12/31/22
3FG Attempts	10	vs Idaho 12/07/22
FT Made	11	vs CSU Pueblo 11/12/21
FT Attempts	13	vs CSU Pueblo 11/12/21

ACCOLADES

- 2022-23 DII WBCA/WER FIRST TEAM ALL-AMERICAN*
- 2022-23* TABC SMALL COLLEGE PLAYER OF THE YEAR*
- 2022-23 LSC PLAYER OF THE YEAR*
- 2021-22 DII WBCA HONORABLE MENTION ALL-AMERICAN
- *- AT TAMU-C

COVID YEAR (2023-24)

Appeared in all 24 games with four starts this season ... averaging 11.0 points per game ... scored 14 points in her UNT debut against UNT Dallas ... posted 15 points with six assists and four rebounds against SFA ... made her first start for the Mean Green against Southern Illinois ... produced 10 points and three rebounds off the bench against UAPB ... dished out five first-half assists against Alcorn State in her second start of the season ... surpassed 1,500 career points in a 13-point performance against Temple ... played her best game of the season against FAU with 22 points, five assists and five rebounds, while only turning the ball over once ... scored 11 fourth-quarter points to propel the big rally against Wichita State ... had 17 points and four assists against Tulane, followed by 18 points in the win over UAB ... nearly had a double double at UTSA with 18 points and nine rebounds ... posted 22 points and six assists against SMU, leading the Mean Green in both categories ... AAC Weekly Honor Roll on Feb. 12.

SENIOR (2022-23) (AT TEXAS A&M-COMMERCE)

Played in 17 games before missing the second half of the season due to injury ... averaged 17.4 points and 3.6 rebounds per contest ... scored 20+ points eight times on the year ... two-time Southland Conference Player of the Week honoree ... poured in 26 points in a road contest at UT Arlington ... finished with 23 points against Texas ... had 23 points and a season-high seven rebounds against Idaho ... scored a season-high 29 points and had five steals with three assists vs McNeese

JUNIOR (2021-22) (AT TEXAS A&M-COMMERCE)

WBCA First Team All-America ... WER First Team All-America ... D2CCA Third Team All-America ... TABC Small College Player of the Year ... D2CAA South Central Region Most Outstanding Player ... D2CCA First Team All-South Central Region ... Lone Star Conference Player of the Year ... First Team All-LSC ... LSC All-Tournament Team ... two-time LSC Offensive Player of the Week ... played in all 32 games, starting 31 ... averaged 16.3 points per game, 3.5 assists per game, and 4.4 rebounds per game ... shot 41.5 percent from the field, 35.0 percent from outside-the-arc, and 79.8 percent at the line ... totaled 520 points, 140 rebounds, 112 assists, 33 steals, and four blocks ... scored in double digits in all but two games all season ... averaged 18.5 points and four rebounds in two NCAA Tournament appearances, program's fourth consecutive postseason appearance ... reached the 1,000 point club in regular season finale at UT Permian Basin

SOPHOMORE (2020-21) (AT TEXAS A&M-COMMERCE)

WBCA Honorable Mention All-American selection... First Team All-Conference selection... three-time LSC Offensive Player of the Week (12/14, 2/1, 3/1)... played

in and started all 15 games she played in... scored 253 points with 52 rebounds, 47 assists and 19 steals... averaged 16.9 points, 3.5 rebounds, 3.1 assists, and 1.3 steals per game while shooting 40.3 from the field, 28.6 from three and 77.6 from the free throw line... had a career-day scoring with 29 points against Midwestern State while shooting and converting a season high 10 free throws with a perfect 10 makes at Cameron ... swiped a then career-best five steals at St. Edward's ... helped lead the team to its third consecutive NCAA Tournament appearance

FRESHMAN (2019-20) (AT TEXAS A&M-COMMERCE)

Lonestar Conference Freshman of the Year... Third Team All-Conference selection... played in all 31 games as a true freshman, scoring 329 points and dishing out 52 assists... averaged 10.6 points, 2.6 rebounds, 1.7 assists and 1.2 steals per game while shooting 44.4 percent from the field and 32.4 percent from three... had 16 games with at least 10 points, including a season-high 24 points against UAFS (2/29)... had 16 games with multiple assists.

HIGH SCHOOL

Attended Langham Creek High School in Houston ... was the 2018-19 District 14-6A Most Valuable Player ... scored over 2,000 points in her high school career, the first player in program history to accomplish that feat.



2023-24 North Texas Women's Basketball Individual Game-by-Game All games

Total 3-Pointers Free throws Rehounds

Page 7/13 as of Feb 15, 2024

#12 ROBINSON, Dyani

Diaver Average

				lote	31	3-Point	ers	Free ti	irows		керо	unas	5							
Opponent	Date	GS	MIN	FG-FGA	PCT	3FG-3FGA	PCT	FT-FTA	PCT	OFF	DEF	тот	AVG	PF	Α	то	BLK	STL	PTS	AVG
North Texas-Dallas	11/06/2023		21:15	5-7	.714	0-0	.000	4-4	1.000	0	3	3	3.0	1	0	3	0	2	14	14.0
Grambling	11/09/2023		17:05	1-6	.167	0-2	.000	3-6	.500	0	1	1	2.0	1	2	2	0	2	5	9.5
at Texas A&M	11/12/2023		20:57	1-7	.143	0-3	.000	3-6	.500	0	2	2	2.0	0	2	4	0	0	5	8.0
at SFA	11/16/2023		23:09	6-9	.667	1-3	.333	2-2	1.000	0	4	4	2.5	1	6	2	0	1	15	9.8
at Southern III.	11/19/2023	٠	24:52	3-7	.429	2-3	.667	0-0	.000	0	1	1	2.2	1	1	4	0	0	8	9.4
vs Samford	11/24/2023		23:18	6-11	.545	1-4	.250	0-0	.000	0	0	0	1.8	2	2	1	0	3	13	10.0
vs North Dakota	11/25/2023		24:59	1-9	.111	0-1	.000	1-2	.500	1	2	3	2.0	0	3	1	0	1	3	9.0
Pepperdine	12/01/2023		24:58	5-12	.417	0-2	.000	2-2	1.000	1	0	1	1.9	0	3	4	0	3	12	9.4
ArkPine Bluff	12/06/2023		28:12	3-11	.273	0-2	.000	4-6	.667	1	2	3	2.0	0	1	4	0	0	10	9.4
Alcorn	12/09/2023	*	23:50	1-4	.250	1-2	.500	0-0	.000	0	3	3	2.1	2	5	2	0	1	3	8.8
at Louisiana	12/17/2023	٠	22:33	2-6	.333	0-1	.000	0-0	.000	0	3	3	2.2	0	2	1	0	0	4	8.4
at Montana St.	12/21/2023	*	10:44	0-3	.000	0-0	.000	0-0	.000	0	1	1	2.1	0	0	2	0	1	0	7.7
at Charlotte	12/30/2023		04:39	0-3	.000	0-1	.000	0-0	.000	0	0	0	1.9	0	0	1	0	0	0	7.1
at Temple	01/02/2024		19:52	4-9	.444	1-3	.333	4-4	1.000	1	2	3	2.0	2	2	3	0	0	13	7.5
Fla. Atlantic	01/07/2024		24:39	8-15	.533	3-6	.500	3-3	1.000	1	4	5	2.2	1	5	1	0	2	22	8.5
Wichita St.	01/14/2024		25:59	7-14	.500	1-3	.333	0-0	.000	0	5	5	2.4	1	4	5	0	0	15	8.9
at SMU	01/17/2024		24:22	5-12	.417	2-6	.333	0-0	.000	0	2	2	2.4	0	4	4	0	0	12	9.1
at South Fla.	01/20/2024		22:15	2-5	.400	0-2	.000	1-2	.500	0	1	1	2.3	1	4	2	0	1	5	8.8
Tulane	01/24/2024		30:14	6-11	.545	1-4	.250	4-6	.667	0	1	1	2.2	1	4	2	0	0	17	9.3
UAB	01/28/2024		22:38	5-9	.556	2-3	.667	6-6	1.000	0	3	3	2.3	1	1	4	0	2	18	9.7
at UTSA	01/31/2024		31:01	6-14	.429	1-4	.250	5-5	1.000	3	6	9	2.6	3	2	2	0	1	18	10.1
at Tulsa	02/04/2024		19:49	6-11	.545	0-1	.000	0-0	.000	1	4	5	2.7	1	1	2	0	0	12	10.2
SMU	02/10/2024		28:26	9-14	.643	3-4	.750	1-2	.500	0	3	3	2.7	0	6	1	0	0	22	10.7
at Fla. Atlantic	02/14/2024		26:48	7-15	.467	3-5	.600	1-2	.500	0	1	1	2.6	0	0	3	0	0	18	11.0
Totals		4	546:34	99-224	.442	22-65	.338	44-58	.759	9	54	63	2.6	19	60	60	0	20	264	11.0

	layer F	werayes										
	Games Played	Minutes/ game	Points/ game	FG Pct	3FG Pct	FT Pct	Rebounds/ game	Assists/ game	Turnovers/ game	Assist/Turnover ratio	Steals/ game	Blocks/ game
	24	22.8	11.0	44.2	33.8	75.9	2.6	2.5	2.5	1.0	0.8	0.0
-												

ROBINSON, Dyani

				Field Go	als	3-Poir	nt	F-Thro	ws		Rebo	unds	,						Sco	ring
SEASON	TEAM	GP-GS	MIN/AVG	FG-FGA	FG%	3FG-3FGA	3FG%	FT-FTA	FT%	OFF	DEF	TOT	AVG	PF-FO	Α	то	BLK	STL	PTS	AVG
2019-20	TAMC	31-0	594/19.2	131-295	.444	23-71	.324	44-67	.657	17	63	80	2.6	38-0	52	55	0	38	329	10.6
2020-21	TAMC	15-15	450/30.0	98-243	.403	12-42	.286	45-58	.776	15	37	52	3.5	16-0	47	55	3	19	253	16.9
2021-22	TAMC	32-31	915/28.6	192-463	.415	41-117	.350	95-119	.798	34	106	140	4.4	36-0	112	114	4	33	520	16.3
2022-23	TAMC	17-17	524/30.8	111-310	.358	25-104	.240	49-66	.742	16	46	62	3.6	11-0	33	57	2	22	296	17.4
2023-24	UNT	24-4	547/22.8	99-224	.442	22-65	.338	44-58	.759	9	54	63	2.6	19-0	60	60	0	20	264	11.0
TOTAL FO	OR UNT	24-4	547/22.8	99-224	.442	22-65	.338	44-58	.759	9	54	63	2.6	19-0	60	60	0	20	264	11.0
ТОТ	AL	119-67	3030/25.5	631-1535	.411	123-399	.308	277-368	.753	91	306	397	3.3	120-0	304	341	9	132	1662	14.0

MADDIE CLEARY 5-10 • Sr. • G Prosper, Texas (Prosper HS)



SENIOR (2023-24)

Has played in 22 games this season ... hit her first three-pointer since the season opener against Alcorn State ... also pulled down three rebounds in the win over Alcorn

JUNIOR (2022-23)

Appeared in 19 games on the year, averaging 7.9 minutes per game ... averaged 1.7 points per game ... shot 30.8 percent from 3-point range, the fourth-best mark on the team ... finished with eight points knocking down a pair of threes in a pair of contests against Texas A&M-Texarkana and UT Arlington ... went 3 for 4 from downtown for a season-high nine points at FIU ... had the lowest turnover rate on the team with just .37 turnovers per appearance

SOPHOMORE (2021-22)

Played in 11 games on the year ... scored four points in the season opener against USAO ... had three points and three rebounds versus St. Thomas (MN) ... tallied a season-high five points at home against Florida Atlantic

FRESHMAN (2020-21)

Saw action in 10 contests ... knocked down four 3-pointers on the year ... made her career debut and tallied five points against Tarleton State ... tallied at least three points in three straight contests against UAB and UTSA (twice) ... scored a season-best five points on two occasions.

HIGH SCHOOL

Averaged 15 points, six rebounds and two assists at Prosper High School in Prosper, Texas ... two-time All-District selection ... was the district Offensive MVP in 2019-20 ... was a three-time Academic All-District honoree and 2019-20 Academic All-State selection

Statistic	Value	
Points	11	vs Charlotte 02/23/23
Rebounds	5	vs Middle Tenn. 01/07/23, vs UAB 03/08/23
Assists	4	vs UAB 01/21/23, vs UTSA 02/20/23, vs Charlotte 02/23/23
Steals	2	at Western Ky. 03/04/23
FG Made	4	vs Montana St. 11/27/22
FG Attempts	8	vs Montana St. 11/27/22, vs UTSA 02/20/23
3FG Made	2	vs UTSA 02/20/23, vs Charlotte 02/23/23
3FG Attempts	4	vs UTSA 02/20/23
FT Made	7	vs Tex. A&M-Texarkana 11/10/22
FT Attempts	10	vs Tex. A&M-Texarkana 11/10/22

NC44

2023-24 North Texas Women's Basketball Individual Game-by-Game All games

Page 8/13 as of Feb 15, 2024

				Tot	al	3-Point	ers	Free th			Rebo									
Opponent	Date	GS	MIN	FG-FGA	PCT	3FG-3FGA	PCT	FT-FTA	PCT	OFF	DEF	тот	AVG	PF	Α	то	BLK	STL	PTS	AVC
North Texas-Dallas	11/06/2023		10:41	2-6	.333	1-5	.200	3-4	.750	0	0	0	0.0	2	0	0	0	1	8	8.0
Grambling	11/09/2023		11:45	1-4	.250	0-2	.000	2-2	1.000	0	1	1	0.5	0	0	1	0	2	4	6.0
at Texas A&M	11/12/2023		07:46	0-0	.000	0-0	.000	0-0	.000	0	0	0	0.3	1	0	0	0	0	0	4.0
at SFA	11/16/2023		12:45	1-3	.333	0-2	.000	2-4	.500	0	2	2	0.8	1	1	0	0	0	4	4.0
at Southern III.	11/19/2023		04:60	0-1	.000	0-1	.000	0-0	.000	0	0	0	0.6	0	1	0	0	1	0	3.2
vs Samford	11/24/2023		05:38	0-1	.000	0-1	.000	0-0	.000	0	0	0	0.5	1	0	0	0	0	0	2.7
vs North Dakota	11/25/2023		05:15	0-2	.000	0-2	.000	0-0	.000	0	0	0	0.4	0	0	0	0	0	0	2.3
Pepperdine	12/01/2023		02:23	0-0	.000	0-0	.000	0-0	.000	0	1	1	0.5	0	0	0	0	0	0	2.0
ArkPine Bluff	12/06/2023		02:27	0-0	.000	0-0	.000	0-0	.000	1	0	1	0.6	0	0	0	0	0	0	1.8
Alcorn	12/09/2023		11:00	1-3	.333	1-3	.333	3-3	1.000	0	3	3	0.8	0	1	0	0	0	6	2.2
at Louisiana	12/17/2023		02:37	0-0	.000	0-0	.000	0-0	.000	0	0	0	0.7	0	0	0	0	0	0	2.0
at Montana St.	12/21/2023		08:23	0-1	.000	0-1	.000	0-0	.000	0	0	0	0.7	1	0	0	0	0	0	1.8
at Charlotte	12/30/2023		05:43	0-0	.000	0-0	.000	0-0	.000	0	0	0	0.6	0	0	0	0	0	0	1.7
Fla. Atlantic	01/07/2024		08:47	1-1	1.000	1-1	1.000	0-0	.000	0	0	0	0.6	1	1	0	0	0	3	1.8
Wichita St.	01/14/2024		02:33	0-2	.000	0-2	.000	0-0	.000	0	0	0	0.5	0	1	0	0	0	0	1.7
at SMU	01/17/2024		03:43	0-1	.000	0-1	.000	0-0	.000	1	0	1	0.6	1	0	0	0	0	0	1.6
at South Fla.	01/20/2024		03:26	0-0	.000	0-0	.000	0-0	.000	0	1	1	0.6	0	0	0	0	0	0	1.5
Tulane	01/24/2024		05:12	0-1	.000	0-1	.000	0-0	.000	0	1	1	0.6	0	0	0	0	0	0	1.4
UAB	01/28/2024		03:07	0-0	.000	0-0	.000	0-0	.000	0	0	0	0.6	0	0	0	0	1	0	1.3
at UTSA	01/31/2024		02:55	0-0	.000	0-0	.000	0-0	.000	0	0	0	0.6	0	0	0	0	0	0	1.3
at Tulsa	02/04/2024		03:49	0-0	.000	0-0	.000	0-0	.000	0	0	0	0.5	1	0	0	0	0	0	1.2
at Fla. Atlantic	02/14/2024		04:46	0-1	.000	0-1	.000	0-0	.000	0	2	2	0.6	0	0	2	0	0	0	1.1
Totals		0	129:41	6-27	.222	3-23	.130	10-13	.769	2	11	13	0.6	9	5	3	0	5	25	1.1

Player A	Averages										
Games Played	Minutes/ game	Points/ game	FG Pct	3FG Pct		Rebounds/ game	Assists/ game	Turnovers/ game	Assist/Turnover ratio	Steals/ game	Blocks/ game
22	5.9	1.1	22.2	13.0	76.9	0.6	0.2	0.1	1.7	0.2	0.0



CLEARY, Maddie

	•																			
				Field G	ioals	3-Poir	nt	F-Thr	ows	ı	Rebo	unds	5						Sco	ring
SEASON	TEAM	GP-GS	MIN/AVG	FG-FGA	FG%	3FG-3FGA	3FG%	FT-FTA	FT%	OFF	DEF	TOT	AVG	PF-FO	Α	то	BLK	STL	PTS	AVG
2020-21	UNT	10-0	56/5.6	6-17	.353	4-14	.286	0-0	.000	2	0	2	0.2	5-0	1	3	0	1	16	1.6
2021-22	UNT	11-0	53/4.8	4-19	.211	3-16	.188	2-4	.500	2	5	7	0.6	4-0	0	4	2	0	13	1.2
2022-23	UNT	19-0	153/8.1	10-35	.286	8-26	.308	4-5	.800	0	13	13	0.7	17-0	2	7	3	2	32	1.7
2023-24	UNT	22-0	130/5.9	6-27	.222	3-23	.130	10-13	.769	2	11	13	0.6	9-0	5	3	0	5	25	1.1
тот	AL	62-0	393/6.3	26-98	.265	18-79	.228	16-22	.727	6	29	35	0.6	35-0	8	17	5	8	86	1.4

SHAMARYAH DUNCAN 5-11 • Jr. • G Waco, Texas (Wichita State)



SENIOR (2023-24)

Started all 24 games up to this point ... knocked down two 3-pointers in the win over SFA ... had five points, including a clutch 3-pointer in the final minutes to seal win over UAPB ... produced a career high 19 points with three 3-pointers against Alcorn State ... made five consecutive 3-pointers in wins over Alcorn State and Louisiana ... recorded season-highs in rebounds (7) and assists (5) in the win over Temple ... hit two of her four 3-pointers against South Florida on consecutive possessions in the final 90 seconds to give North Texas the win ... shooting a career-high 33% from behind-the-arc ... played a large role in holding UAB's tandem of Denim DeShields and Mia Moore to 13-of-32 shooting on Jan. 28.

2022-23 (JUNIOR) (AT WICHITA STATE)

Named to the Fall Athletic Director's Honor Roll... turned into one of the top perimeter defenders in the American... assigned the opposing team's top scorer every night... played in 30 games, making 28 starts... averaged a career-high 7.8 points and 2.5 rebounds... Dished out 46 assists, fourth most on the team... posted career highs in field goal percentage (34.5 percent), three-point percentage (30.2 percent) and free throw percentage (81.8 percent)... entered the season with just two career games in double figures, but had nine in 2022-23... scored 13 points and grabbed eight rebounds in the AAC semifinals vs. Houston ... played all 40 minutes in the win vs. Temple (March 6) and finished with 11 points and 7 rebounds ... knocked down three triples to finish with 11 points vs. Temple ... dished out a career-high tying five assists at East Carolina ... Chipped in 10 points, four rebounds, two assists and two steals at Temple ... scored a career-high 18 points on 6-of-9 shooting vs. SMU ... went 5-for-6 at the free throw line, finishing with 12 points vs. Southern ... returned to action after missing three games and finished with 10 points at Saint Louis ... poured in 10 of her career-high tying 17 points in overtime vs. Montana ... scored a then career-high 17 points on 3-of-3 from three-point range at Omaha ... started in the season opener vs. Alcorn State and finished with nine points and four rebounds.

2021-22 (SOPHOMORE) (AT WICHITA STATE)

Named to the Athletic Director's Honor Roll ... appeared in 23 games, making four starts... averaged 2.6 points 1.7 rebounds per game to go with 14 assists and 15 steals on the season... finished with two games in double figures ... tallied her second straight game in double figures with 11 points at Temple, while also adding four rebounds, two steals and two blocks... poured in a career-high 12 points on a career-best four made three-pointers vs. UCF ... made her first start of the season at Tulane ... scored seven points off the bench at Northern lowa ... tied a career high with a pair of three-pointers at Wyoming to finish with six points off the bench.

2020-21 (FRESHMAN) (AT WICHITA STATE)

Played in 12 of the team's 18 games... made four starts... averaged 2.8 points and 2.3 rebounds per game... nearly registered a double-double at Cincinnati with eight points and 10 rebounds... set then career-highs in rebounds (5) and assists (5) at Temple ... made her first career start at No. 18 USF ... swiped a season-high four steals to go with five points at Houston ... played eight

Statistic	Value	
Points	19	vs Alcorn 12/09/23
Rebounds	10	at Cincinnati 01/27/21
Assists	5	4 times
Steals	4	at Houston 12/30/20
Blocks	2	4 times
FG Made	6	at Omaha 11/12/22, vs Montana 11/25/22, vs SMU 01/18/23
FG Attempts	15	at Temple 02/01/23
3FG Made	4	vs UCF 01/29/22, at South Fla. 01/20/24
3FG Attempts	8	at Temple 01/23/21
FT Made	6	vs Alcorn 12/09/23
FT Attempts	8	vs Alcorn 12/09/23

minutes and registered two points and a rebound in her collegiate debut vs. A&M Corpus Christi

HIGH SCHOOL

Played for head coach Ben Holder where she averaged 14.4 points, 4.2 steals and 3.0 assists per game, while also making 42 percent of her three-point attempts as a junior ... a four-year starter and two-time team captain... was named the Offensive Player of the Year and Super Centex Player of the Year in 2018-19 after earning Newcomer of the Year honors in 2017-18... was a two-time all-district selection after helping Midway to the District Championship... also competed on the track team where she was a regional qualifier in the high jump and 4x400 meter relay.

NC44	

2023-24 North Texas Women's Basketball Individual Game-by-Game All games

Total 2 Deinters Free through

Page 9/13 as of Feb 15, 2024

#20 DUNCAN, Shamaryah

				Tot	al	3-Point	ers	Free ti	nrows	1	tebo	unds	5							
Opponent	Date	GS	MIN	FG-FGA	PCT	3FG-3FGA	PCT	FT-FTA	PCT	OFF	DEF	TOT	AVG	PF	Α	TO	BLK S	STL	PTS	AVG
North Texas-Dallas	11/06/2023	*	18:34	1-4	.250	0-1	.000	1-2	.500	0	2	2	2.0	0	0	1	0	2	3	3.0
Grambling	11/09/2023	*	14:44	1-4	.250	0-2	.000	2-2	1.000	0	2	2	2.0	2	1	0	0	0	4	3.5
at Texas A&M	11/12/2023	*	18:15	0-4	.000	0-3	.000	0-0	.000	0	4	4	2.7	3	2	1	0	0	0	2.3
at SFA	11/16/2023	*	17:43	2-5	.400	2-3	.667	0-0	.000	0	2	2	2.5	2	0	1	0	0	6	3.3
at Southern III.	11/19/2023	*	30:05	4-7	.571	1-2	.500	1-2	.500	0	2	2	2.4	4	3	1	0	1	10	4.6
vs Samford	11/24/2023	*	10:13	0-1	.000	0-1	.000	0-0	.000	1	0	1	2.2	3	1	2	0	0	0	3.8
vs North Dakota	11/25/2023	*	14:16	2-4	.500	0-1	.000	2-2	1.000	0	1	1	2.0	0	0	2	0	0	6	4.1
Pepperdine	12/01/2023	*	20:41	1-3	.333	1-1	1.000	0-0	.000	0	1	1	1.9	1	3	0	0	0	3	4.0
ArkPine Bluff	12/06/2023	*	28:08	2-8	.250	1-2	.500	0-0	.000	1	2	3	2.0	1	1	1	0	0	5	4.1
Alcorn	12/09/2023	*	25:54	5-6	.833	3-3	1.000	6-8	.750	0	2	2	2.0	1	0	2	1	0	19	5.6
at Louisiana	12/17/2023	*	26:50	4-4	1.000	2-2	1.000	0-0	.000	0	2	2	2.0	0	2	0	0	0	10	6.0
at Montana St.	12/21/2023	*	30:44	1-7	.143	0-3	.000	2-2	1.000	2	3	5	2.3	2	0	2	0	2	4	5.8
at Charlotte	12/30/2023	*	34:31	3-7	.429	2-6	.333	3-4	.750	0	4	4	2.4	3	1	3	0	1	11	6.2
at Temple	01/02/2024	*	33:24	2-7	.286	0-3	.000	0-0	.000	2	5	7	2.7	3	5	3	2	1	4	6.1
Fla. Atlantic	01/07/2024	*	17:17	3-5	.600	0-2	.000	0-0	.000	0	1	1	2.6	0	0	0	0	3	6	6.1
Wichita St.	01/14/2024	*	21:49	0-3	.000	0-2	.000	0-0	.000	0	2	2	2.6	4	1	0	0	1	0	5.7
at SMU	01/17/2024	*	12:00	1-2	.500	0-1	.000	0-0	.000	1	2	3	2.6	4	1	2	0	0	2	5.5
at South Fla.	01/20/2024	*	30:51	4-9	.444	4-4	1.000	0-2	.000	2	2	4	2.7	1	0	1	0	1	12	5.8
Tulane	01/24/2024	*	38:22	2-7	.286	2-6	.333	2-2	1.000	0	3	3	2.7	1	1	0	0	3	8	5.9
UAB	01/28/2024	*	17:53	1-4	.250	0-2	.000	1-2	.500	0	6	6	2.9	2	0	3	0	1	3	5.8
at UTSA	01/31/2024	*	36:19	3-11	.273	3-7	.429	1-2	.500	0	3	3	2.9	2	1	3	0	0	10	6.0
at Tulsa	02/04/2024	*	29:55	0-6	.000	0-4	.000	0-0	.000	1	4	5	3.0	3	3	1	0	1	0	5.7
SMU	02/10/2024	*	30:34	2-8	.250	1-4	.250	0-0	.000	1	5	6	3.1	1	2	2	0	1	5	5.7
at Fla. Atlantic	02/14/2024	*	23:18	2-4	.500	1-3	.333	0-0	.000	0	2	2	3.0	0	1	1	0	1	5	5.7
Totals		24	582:20	46-130	.354	23-68	.338	21-30	.700	11	62	73	3.0	43	29	32	3	19	136	5.7

Player <i>I</i>	Averages										
Games Played	Minutes/ game	Points/ game	FG Pct	3FG Pct	FT Pct	Rebounds/ game	Assists/ game	Turnovers/ game	Assist/Turnover ratio	Steals/ game	Blocks/ game
24	24.3	5.7	35.4	33.8	70.0	3.0	1.2	1.3	0.9	0.8	0.1

DUNCAN, Shamaryah

DUITCAL	1, 5	a. y	uii																	
				Field G	oals	3-Poi	nt	F-Thr	ows		Rebo	unds							Sco	ring
SEASON	TEAM	GP-GS	MIN/AVG	FG-FGA	FG%	3FG-3FGA	3FG%	FT-FTA	FT%	OFF	DEF	TOT	AVG	PF-FO	Α	то	BLK	STL	PTS	AVG
2020-21	WSU	12-4	240/20.0	13-58	.224	6-31	.194	1-2	.500	4	24	28	2.3	26-0	11	13	1	9	33	2.8
2021-22	WSU	23-4	350/15.2	21-78	.269	11-40	.275	6-9	.667	7	32	39	1.7	25-0	14	22	4	15	59	2.6
2022-23	WSU	30-28	913/30.4	81-235	.345	26-86	.302	45-55	.818	9	67	76	2.5	55-0	46	50	9	16	233	7.8
2023-24	UNT	24-24	582/24.3	46-130	.354	23-68	.338	21-30	.700	11	62	73	3.0	43-0	29	32	3	19	136	5.7
TOTAL FO	R UNT	24-24	582/24.3	46-130	.354	23-68	.338	21-30	.700	11	62	73	3.0	43-0	29	32	3	19	136	5.7
TOTA	AL	89-60	2086/23.4	161-501	.321	66-225	.293	73-96	.760	31	185	216	2.4	149-0	100	117	17	59	461	5.2

JAYLEN MALLARD 6-2 • Sr. • F Little Rock, Ark. (South Alabama)



R-SENIOR (2023-24)

Appeared in all 24 games this season ... produced a season-high 10 points in 19 minutes with Tommisha Lampkin in foul trouble against Louisiana ... tied a career high with two blocks against Grambling State ... played a season-high 22 minutes against UAPB and produced five points and five rebounds

SENIOR (2022-23)

Missed the entire season due to injury, redshirted ... earned a spot on the President's List with a perfect 4.0 GPA served as the team's timekeeper and assisted in analytics reports

JUNIOR (2021-22)

Led the team in shooting percentage at 54.2% ... averaged a fifth-best 7.1 PPG and third-best 4.8 RPG ... saw action in 28 games and started 24 of them ... was one point shy of eclipsing the 200-point mark ... notched a double-double against Charlotte on Jan. 20, 2021 with 13 points and 12 rebounds

SOPHOMORE (2021-22) (AT SOUTH ALABAMA)

Earned 22 starts with averages of 8.8 points and 6.5 rebounds per game for South Alabama ... scored a career-high 18 points versus Appalachian State ... pulled down a career-best 13 rebounds against Troy ... scored in double figures in each of her last four contests

FRESHMAN (2019-20) (AT SOUTH ALABAMA)

Made 28 appearances in her first collegiate season with one start ... finished with averages of 2.2 points and 2.6 rebounds per contest to go along with six blocked shots ... recorded 14 points and seven rebounds in just 15 minutes in win over Mobile ... led all players for the first time with a season-best 10 rebounds, adding seven points and an assist in win over Louisiana

HIGH SCHOOL

Played on the varsity all four seasons at eSTEM Public Charter School in Little Rock, Ark. ... first-team all-state selection as a senior, earning first-team all-conference honors each of her last three years

Statistic	Value	
Points	18	vs App State 02/19/21
Rebounds	13	vs Troy 02/13/21
Assists	3	vs Georgia St. 01/28/21
Steals	2	at Ga. Southern 01/22/21, vs UTEP 03/05/22
Blocks	2	at Coastal Carolina 02/07/21, vs Southern Miss. 01/27/22, vs Grambling 11/09/23
FG Made	7	vs Mobile 11/26/19, at Old Dominion 01/22/22
FG Attempts	13	vs Coastal Carolina 01/08/21
3FG Made	3	vs Georgia St. 01/29/21
3FG Attempts	8	vs Coastal Carolina 01/08/21
FT Made	7	at Charlotte 01/20/22
FT Attempts	10	vs App State 02/19/21, at Charlotte 01/20/22



2023-24 North Texas Women's Basketball Individual Game-by-Game All games

Page 10/13 as of Feb 15, 2024

				Tot	al	3-Point	ers	Free ti	irows		Rebo	unds	;							
Opponent	Date	GS	MIN	FG-FGA	PCT	3FG-3FGA	PCT	FT-FTA	PCT	OFF	DEF	тот	AVG	PF	A	то	BLK	STL	PTS	AVG
North Texas-Dallas	11/06/2023		13:59	3-3	1.000	0-0	.000	1-2	.500	1	1	2	2.0	3	0	1	0	0	7	7.0
Grambling	11/09/2023		17:36	2-2	1.000	0-0	.000	0-0	.000	1	2	3	2.5	3	0	2	2	0	4	5.5
at Texas A&M	11/12/2023		14:15	3-4	.750	1-2	.500	0-0	.000	1	3	4	3.0	2	0	1	0	0	7	6.0
at SFA	11/16/2023		09:13	2-4	.500	1-1	1.000	1-2	.500	0	3	3	3.0	3	0	0	0	0	6	6.0
at Southern III.	11/19/2023		08:51	1-1	1.000	0-0	.000	0-0	.000	0	0	0	2.4	4	1	0	0	0	2	5.2
vs Samford	11/24/2023		12:28	1-2	.500	0-0	.000	1-2	.500	1	1	2	2.3	1	0	1	0	0	3	4.8
vs North Dakota	11/25/2023		11:15	0-2	.000	0-1	.000	3-4	.750	0	3	3	2.4	2	0	1	0	0	3	4.6
Pepperdine	12/01/2023		09:57	0-2	.000	0-0	.000	0-0	.000	0	0	0	2.1	1	0	0	0	0	0	4.0
ArkPine Bluff	12/06/2023		22:06	2-3	.667	0-0	.000	1-2	.500	3	2	5	2.4	3	0	1	0	0	5	4.1
Alcom	12/09/2023		10:00	1-2	.500	0-0	.000	0-0	.000	0	2	2	2.4	3	0	2	0	0	2	3.9
at Louisiana	12/17/2023		18:51	3-5	.600	0-0	.000	4-4	1.000	4	1	5	2.6	1	1	1	0	0	10	4.5
at Montana St.	12/21/2023		09:45	1-2	.500	0-0	.000	3-4	.750	1	3	4	2.8	0	1	0	0	0	5	4.5
at Charlotte	12/30/2023		12:22	1-5	.200	0-1	.000	1-2	.500	0	1	1	2.6	1	0	3	0	0	3	4.4
at Temple	01/02/2024		08:21	2-4	.500	0-0	.000	0-0	.000	2	2	4	2.7	2	0	0	0	0	4	4.4
Fla. Atlantic	01/07/2024		09:48	2-2	1.000	0-0	.000	0-0	.000	0	1	1	2.6	1	0	0	0	0	4	4.3
Wichita St.	01/14/2024		07:13	0-1	.000	0-0	.000	0-0	.000	0	0	0	2.4	2	0	0	0	0	0	4.1
at SMU	01/17/2024		09:07	1-1	1.000	1-1	1.000	0-0	.000	0	1	1	2.4	1	0	0	0	0	3	4.0
at South Fla.	01/20/2024		07:48	0-1	.000	0-0	.000	0-0	.000	0	0	0	2.2	2	0	0	0	0	0	3.8
Tulane	01/24/2024		02:42	0-0	.000	0-0	.000	0-0	.000	0	0	0	2.1	2	1	0	0	0	0	3.6
UAB	01/28/2024		06:06	1-2	.500	0-0	.000	0-0	.000	1	0	1	2.1	1	0	0	0	1	2	3.5
at UTSA	01/31/2024		05:24	0-1	.000	0-0	.000	0-0	.000	1	0	1	2.0	3	1	0	0	0	0	3.3
at Tulsa	02/04/2024		01:54	1-1	1.000	0-0	.000	0-0	.000	0	0	0	1.9	1	0	0	0	0	2	3.3
SMU	02/10/2024		04:30	1-1	1.000	0-0	.000	0-0	.000	0	1	1	1.9	0	0	0	0	0	2	3.2
at Fla. Atlantic	02/14/2024		04:26	0-0	.000	0-0	.000	0-0	.000	0	0	0	1.8	0	0	2	0	0	0	3.1
Totals		0	237:57	28-51	.549	3-6	.500	15-22	.682	16	27	43	1.8	42	5	15	2	1	74	3.1

Player A	werages										
Games Played	Minutes/ game	Points/ game	FG Pct	3FG Pct	FT Pct	Rebounds/ game	Assists/ game	Turnovers/ game	Assist/Turnover ratio	Steals/ game	Blocks/ game
24	9.9	3.1	54.9	50.0	68.2	1.8	0.2	0.6	0.3	0.0	0.1



MALLARD, Jaylen

					Field G	oals	3-Poir	nt	F-Thro	ws		Rebo	unds							Sco	ring
SEAS	ON	TEAM	GP-GS	MIN/AVG	FG-FGA	FG%	3FG-3FGA	3FG%	FT-FTA	FT%	OFF	DEF	TOT	AVG	PF-FO	Α	то	BLK	STL	PTS	AVG
2019-	20	USA	28-1	331/11.8	26-60	.433	1-6	.167	8-26	.308	30	43	73	2.6	35-0	1	13	6	2	61	2.2
2020-	21	USA	22-22	686/31.2	68-165	.412	21-70	.300	37-65	.569	48	94	142	6.5	48-0	16	21	9	16	194	8.8
2021-	22	UNT	28-24	607/21.7	78-144	.542	1-8	.125	42-68	.618	50	85	135	4.8	74-1	8	35	7	12	199	7.1
2023-	24	UNT	24-0	238/9.9	28-51	.549	3-6	.500	15-22	.682	16	27	43	1.8	42-0	5	15	2	1	74	3.1
TOTAL	L FO	R UNT	52-24	845/16.2	106-195	.544	4-14	.286	57-90	.633	66	112	178	3.4	116-1	13	50	9	13	273	5.3
Т	ОТА	۱L	102-47	1862/18.3	200-420	.476	26-90	.289	102-181	.564	144	249	393	3.9	199-1	30	84	24	31	528	5.2

SHADASIA BRACKENS 5-11 • Fr. • G Fairfield, Texas (Fairfield HS)



FRESHMAN (2023-24)

Appeared in 16 games this season ... made her collegiate debut against UNT Dallas where she scored nine points and collected two rebounds ... grabbed four rebounds in five minutes against SFA ... came up with big steals that led to points in limited minutes against UAPB and Alcorn State ... has played increased minutes since the start of conference play ... collected a career-high seven rebounds against Florida Atlantic

HIGH SCHOOL

Was a standout at Fairfield High School in Fairfield, Texas ... Helped lead the Eagles to an to two Texas high school state championships and four consecutive appearances in the 3A State title game ... Two-time All-State selection ... District 20-3A Defensive Player of the Year honors ... earned a spot on the 22-23 all-state tournament team ... ranked #33 on the Premier Basketball Report 2023 Top-100 players in the state of Texas ... was featured with her sister, McKinna, on the cover of Dave Campbell's Texas Basketball magazine prior to the 2021-22 season ... was also a standout in track and field, winning the Class 3A state title in the high jump her junior season

Statistic	Value	
Points	9	vs North Texas-Dallas 11/06/23
Rebounds	7	vs Fla. Atlantic 01/07/24
Assists	1	4 times
Steals	2	vs Alcorn 12/09/23
Blocks	1	at SFA 11/16/23
FG Made	4	vs North Texas-Dallas 11/06/23
FG Attempts	5	vs North Texas-Dallas 11/06/23, vs Fla. Atlantic 01/07/24
3FG Attempts	1	4 times
FT Made	3	vs Alcorn 12/09/23, at Charlotte 12/30/23, at SMU 01/17/24
FT Attempts	7	vs Alcorn 12/09/23



2023-24 North Texas Women's Basketball Individual Game-by-Game All games

Page 11/13 as of Feb 15, 2024

#23 BRACKENS, Shadasia

				lot	aı	3-Point	ers	Free tr	irows		Kebo	unds	5							
Opponent	Date	GS	MIN	FG-FGA	PCT	3FG-3FGA	PCT	FT-FTA	PCT	OFF	DEF	тот	AVG	PF	Α	то	BLK	STL	PTS	AVG
North Texas-Dallas	11/06/2023	П	05:12	4-5	.800	0-0	.000	1-1	1.000	1	1	2	2.0	0	0	2	0	1	9	9.0
Grambling	11/09/2023		06:40	1-2	.500	0-1	.000	0-2	.000	0	0	0	1.0	0	0	0	0	0	2	5.5
at SFA	11/16/2023		05:54	1-2	.500	0-0	.000	0-0	.000	3	1	4	2.0	2	0	1	1	0	2	4.3
Pepperdine	12/01/2023		01:09	0-0	.000	0-0	.000	0-0	.000	0	0	0	1.5	0	1	0	0	0	0	3.3
ArkPine Bluff	12/06/2023		01:40	0-0	.000	0-0	.000	0-0	.000	0	0	0	1.2	0	0	0	0	1	0	2.6
Alcorn	12/09/2023		10:17	1-2	.500	0-0	.000	3-7	.429	3	0	3	1.5	0	1	1	0	2	5	3.0
at Louisiana	12/17/2023		02:18	1-1	1.000	0-0	.000	1-4	.250	1	0	1	1.4	0	0	1	0	0	3	3.0
at Charlotte	12/30/2023		09:19	0-1	.000	0-0	.000	3-4	.750	1	1	2	1.5	4	1	0	0	0	3	3.0
at Temple	01/02/2024		09:35	2-2	1.000	0-0	.000	0-0	.000	1	1	2	1.6	2	0	3	0	1	4	3.1
Fla. Atlantic	01/07/2024		16:24	3-5	.600	0-1	.000	2-4	.500	2	5	7	2.1	3	1	1	0	0	8	3.6
Wichita St.	01/14/2024		12:54	2-4	.500	0-1	.000	2-2	1.000	0	2	2	2.1	0	0	1	0	0	6	3.8
at SMU	01/17/2024		07:38	0-1	.000	0-1	.000	3-4	.750	1	0	1	2.0	0	0	0	0	1	3	3.8
at South Fla.	01/20/2024		01:09	0-0	.000	0-0	.000	0-0	.000	0	0	0	1.8	0	0	1	0	0	0	3.5
Tulane	01/24/2024		02:21	0-1	.000	0-0	.000	0-0	.000	0	0	0	1.7	1	0	1	0	0	0	3.2
UAB	01/28/2024		00:16	0-0	.000	0-0	.000	0-0	.000	0	0	0	1.6	0	0	0	0	0	0	3.0
at Tulsa	02/04/2024		00:22	0-0	.000	0-0	.000	0-0	.000	0	1	1	1.6	0	0	0	0	0	0	2.8
Totals		0	93:08	15-26	.577	0-4	.000	15-28	.536	13	12	25	1.6	12	4	12	1	6	45	2.8

Player Averages

Games Played	Minutes/ game	Points/ game	FG Pct	3FG Pct	FT Pct	Rebounds/ game	Assists/ game	Turnovers/ game	Assist/Turnover ratio	Steals/ game	Blocks/ game
16	5.8	2.8	57.7	0.0	53.6	1.6	0.3	0.8	0.3	0.4	0.1



BRACKENS, Shadasia

				Field G	oals	3-Poi	nt	F-Thr	ows	l	Rebo	unds	5	PF-FO A TO BLK S					Sco	ring
SEASON	TEAM	GP-GS	MIN/AVG	FG-FGA	FG%	3FG-3FGA	3FG%	FT-FTA	FT%	OFF	DEF	тот	AVG	PF-FO	Α	TO	BLK	STL	PTS	AVG
2023-24	UNT	16-0	93/5.8	15-26	.577	0-4	.000	15-28	.536	13	12	25	1.6	12-0	4	12	1	6	45	2.8
TOTA	۱L	16-0	93/5.8	15-26	.577	0-4	.000	15-28	.536	13	12	25	1.6	12-0	4	12	1	6	45	2.8

TOMMISHA LAMPKIN 6-2 • Sr. • F Mansfield, Texas (Summit HS)



SENIOR (2023-24)

Started in all 24 games this season ... recorded back-to-back double doubles for the second time in her career against Samford and North Daktota ... Posted 17 points and nine rebounds against UNT Dallas ... collected eight rebounds against Texas A&M ... led the team with 19 points on 8-11 shooting against Southern Illinois ... Neared a career high with 28 points in a dominant performance against Pepperdine ... posted 20 points and 10 rebounds for her third double double of the season against Temple ... had four consecutive games scoring 16 or more points with a FG% of 72% or higher ... Eight of her 10 rebounds were on the offensive end in a double double against SMU ... Recorded the third game in her career with 15+ points and 15+ rebounds against Tulane ... Leads the American and ranks No. 6 in the country in FG% ... Tied a career high with 29 points and added 13 rebounds for her sixth double double of the season against Tulsa ... Has posted double doubles in last three games... AAC Honor Roll selection on Nov. 27, Dec. 4 and Jan. 8.

JUNIOR (2022-23)

Appeared in 29 games with 15 starts on the year ... led the team in rebounds per game and FG percentage while sitting second in points per game ... posted the third-highest single-season FG percentage in program history at 60.4 percent ... finished third in C-USA with 6.7 rebounds per contest and sixth in the league with 1.2 blocks per game ... ranked in the 97th percentile of Division I with 12.8 rebounds per 40 minutes ... scored in double figures 10 times and averaged 9.3 points per game ... tallied at least 12 points in five of the final six games of the year for UNT ... had a double-double in back-to-back games against Montana State and UT Arlington ... opened the season with a 17-point, 15-rebound double-double versus Texas A&M-Texarkana ... scored 29 points and pulled down 18 rebounds in a home win over UTEP ... rated inside the top-85 players in DI in Player Efficiency Rating (PER) (HerHoopStats)

SOPHOMORE (2021-22)

Started five games and played in 28 compiling over 300 minutes of game action ... averaged 5.4 points and 3.5 rebounds per game on the year ... scored in double figures five times ... had a 12-point, 11-rebound double-double against Southern Miss ... netted the second-best field goal percentage on the team at 54.1% ... blocked a then career-best five shots against UTSA which was tied fifth-most in program history ... made her first career start and scored a season-high 16 points in the season opener against USAO

FRESHMAN (2020-21)

In just over 10 minutes per game, the freshman forward averaged 4.8 points and 3.6 rebounds ... played in 19 games on the year ... began her collegiate career with season-highs of 12 points and seven rebounds against Tarleton ... scored nine points in back-to-back games against UAB and UTSA ... had a nine-point, five rebound performance against Southern Miss ... tallied a season-high 11 rebounds versus Rice

Statistic	Value	
Points	29	vs UTEP 02/18/23, at Tulsa 02/04/24
Rebounds	18	vs UTEP 02/18/23
Assists	4	vs UAB 03/08/23
Steals	3	vs Southern Miss. 02/12/21, at UTSA 01/31/24
Blocks	5	at UTSA 02/05/22, at SMU 12/07/22
FG Made	12	at Tulsa 02/04/24
FG Attempts	18	at Tulsa 02/04/24
3FG Attempts	1	vs Grambling 11/09/23, at Fla. Atlantic 02/14/24
FT Made	9	vs UTEP 02/18/23
FT Attempts	12	vs UTEP 02/18/23, vs North Texas-Dallas 11/06/23

District 7-6A Offensive Player of the Year ... TABC Class 6A All-Region ... TABC 5A All-State ... Star-Telegram All-Area First Team

NC44

2023-24 North Texas Women's Basketball Individual Game-by-Game All games

Page 12/13 as of Feb 15, 2024

#24 LAMPKIN, Tommisha

				Tota	1	3-Pointe	ers	Free th			Rebo									
Opponent	Date	GS	MIN	FG-FGA	PCT	3FG-3FGA	PCT	FT-FTA	PCT	OFF	DEF	TOT	AVG	PF	Α	TO	BLK	STL	PTS	AVG
North Texas-Dallas	11/06/2023	*	21:41	5-7	.714	0-0	.000	7-12	.583	3	6	9	9.0	2	1	3	1	2	17	17.0
Grambling	11/09/2023	*	16:14	3-5	.600	0-1	.000	2-4	.500	1	5	6	7.5	5	0	2	2	1	8	12.5
at Texas A&M	11/12/2023	*	25:38	3-10	.300	0-0	.000	1-4	.250	2	6	8	7.7	3	1	6	1	1	7	10.7
at SFA	11/16/2023	*	18:36	5-7	.714	0-0	.000	3-5	.600	3	1	4	6.8	4	1	1	2	0	13	11.3
at Southern III.	11/19/2023	*	28:40	8-11	.727	0-0	.000	3-7	.429	1	3	4	6.2	5	1	2	2	1	19	12.8
vs Samford	11/24/2023	*	27:28	6-10	.600	0-0	.000	1-6	.167	5	5	10	6.8	2	0	0	2	0	13	12.8
vs North Dakota	11/25/2023	*	25:51	4-9	.444	0-0	.000	3-4	.750	7	3	10	7.3	2	2	3	0	0	11	12.6
Pepperdine	12/01/2023	*	31:15	11-15	.733	0-0	.000	6-9	.667	1	4	5	7.0	0	0	0	1	2	28	14.5
ArkPine Bluff	12/06/2023	*	13:42	3-7	.429	0-0	.000	3-4	.750	2	4	6	6.9	5	1	1	0	1	9	13.9
Alcom	12/09/2023	*	26:28	6-9	.667	0-0	.000	3-5	.600	2	3	5	6.7	0	2	1	1	1	15	14.0
at Louisiana	12/17/2023	*	12:58	3-4	.750	0-0	.000	0-0	.000	1	4	5	6.5	5	1	3	0	0	6	13.3
at Montana St.	12/21/2023	*	33:19	8-11	.727	0-0	.000	2-2	1.000	1	3	4	6.3	1	0	2	2	0	18	13.7
at Charlotte	12/30/2023	*	23:11	8-9	.889	0-0	.000	0-9	.000	4	2	6	6.3	4	0	3	2	1	16	13.8
at Temple	01/02/2024	*	31:39	6-7	.857	0-0	.000	8-10	.800	4	6	10	6.6	1	0	3	1	1	20	14.3
Fla. Atlantic	01/07/2024	*	27:11	8-10	.800	0-0	.000	2-5	.400	2	3	5	6.5	2	0	0	0	1	18	14.5
Wichita St.	01/14/2024	*	26:39	5-7	.714	0-0	.000	2-4	.500	2	4	6	6.4	3	1	4	2	0	12	14.4
at SMU	01/17/2024	*	28:30	6-11	.545	0-0	.000	1-1	1.000	8	2	10	6.6	3	2	2	1	1	13	14.3
at South Fla.	01/20/2024	*	32:12	7-8	.875	0-0	.000	5-6	.833	2	6	8	6.7	1	1	3	2	2	19	14.6
Tulane	01/24/2024	*	41:10	7-9	.778	0-0	.000	4-6	.667	4	11	15	7.2	2	2	2	3	2	18	14.7
UAB	01/28/2024	*	23:52	6-9	.667	0-0	.000	7-9	.778	1	6	7	7.2	3	0	2	0	1	19	15.0
at UTSA	01/31/2024	*	39:36	3-14	.214	0-0	.000	3-4	.750	3	6	9	7.2	2	2	4	2	3	9	14.7
at Tulsa	02/04/2024	*	34:15	12-18	.667	0-0	.000	5-9	.556	5	8	13	7.5	3	1	3	2	1	29	15.3
SMU	02/10/2024	*	37:41	8-11	.727	0-0	.000	0-3	.000	2	8	10	7.6	3	0	2	0	2	16	15.3
at Fla. Atlantic	02/14/2024	*	33:56	10-16	.625	0-1	.000	0-1	.000	9	3	12	7.8	3	1	3	1	0	20	15.5
Totals		24	661:40	151-234	.645	0-2	.000	71-129	.550	75	112	187	7.8	64	20	55	30	24	373	15.5

ı	Player #	verages										
	Games Played	Minutes/ game	Points/ game	FG Pct	3FG Pct	FT Pct	Rebounds/ game	Assists/ game	Turnovers/ game	Assist/Turnover ratio	Steals/ game	Blocks/ game
	24	27.6	15.5	64.5	0.0	55.0	7.8	0.8	2.3	0.4	1.0	1.3

HIGH SCHOOL

LAMPKIN. Tommisha

	<u> </u>					1														
				Field G	oals	3-Poii	nt	F-Thro	ws		Rebo	unds							Sco	ring
SEASON	TEAM	GP-GS	MIN/AVG	FG-FGA	FG%	3FG-3FGA	3FG%	FT-FTA	FT%	OFF	DEF	тот	AVG	PF-FO	Α	то	BLK	STL	PTS	AVG
2020-21	UNT	19-0	199/10.4	36-74	.486	0-0	.000	20-43	.465	29	39	68	3.6	35-0	2	11	10	9	92	4.8
2021-22	UNT	28-5	326/11.6	53-98	.541	0-0	.000	45-78	.577	44	54	98	3.5	38-0	4	18	16	7	151	5.4
2022-23	UNT	29-15	581/20.1	99-163	.607	0-0	.000	71-116	.612	74	120	194	6.7	89-4	10	36	34	18	269	9.3
2023-24	UNT	24-24	662/27.6	151-234	.645	0-2	.000	71-129	.550	75	112	187	7.8	64-4	20	55	30	24	373	15.5
тот	AL	100-44	1768/17.7	339-569	.596	0-2	.000	207-366	.566	222	325	547	5.5	226-8	36	120	90	58	885	8.9

ANIYAH JOHNSON 6-2 • Jr. • F Killeen, Texas (Red Oak HS)



JUNIOR (2023-24)

Appeared in all 24 games this season ... tied a career high with 11 rebounds in the season opener against UNT Dallas ... recorded her first double double of the season and third of her career in a 10 point, 10 rebound performance against North Dakota ... Collected three rebounds and two assists in eight minutes against South Florida ... produced a wave of energy off the bench with three rebounds and two blocks in the comeback win over Tulane

SOPHOMORE (2022-23)

Appeared in all 31 games with 17 starts on the season ... finished the year averaging 6.5 points and 4.6 rebounds per game ... was second on the team in blocks, rebounds and FG percentage ... ranked eighth in C-USA with 1.0 block per game ... finished the season in the 92nd percentile of DI with a 15.2 total rebound rate (HerHoopStats) ... had a career night against WKU with 27 points and 10 rebounds, going 11 for 13 from the floor for her first career double-double ... scored in double figures seven times on the year, all of which came in the 2023 calendar year ... produced her second career double-double with 13 points and 11 rebounds against LA Tech

FRESHMAN (2021-22)

Saw action in nine games ... made her career debut and scored her first career points in the opener against USAO ... set multiple season-bests' with four points, two FTs made, and an assist in the win over SMU ... averaged 1.8 PPG and 1.2 RPG ... scored three points, pulled down three rebounds in a season-high 10 minutes of game action at Middle Tennessee

HIGH SCHOOL

All-Ellis County 2019-2020 Girls Basketball First Team ... 2019-2020 Defensive MVP of District 14-5A ... class of 2021 Premier Basketball Player Ranking #31 ... 2019-2020 UIL 5A Region 2 All-Region Team and 5A All-State Team ... A/B Student & Honor Roll

Statistic	Value	
Points	27	vs Western Ky. 01/05/23
Rebounds	11	vs Louisiana Tech 02/16/23, vs North Texas-Dallas 11/06/23
Assists	3	vs North Texas-Dallas 11/06/23
Steals	2	9 times
Blocks	4	at FIU 12/31/22
FG Made	11	vs Western Ky. 01/05/23
FG Attempts	13	vs Western Ky. 01/05/23, vs UAB 01/21/23
3FG Made	1	at Southern III. 11/19/23, vs North Dakota 11/25/23
3FG Attempts	1	4 times
FT Made	5	vs Western Ky. 01/05/23, vs Louisiana Tech 02/16/23
FT Attempts	6	vs Western Ky. 01/05/23, vs Louisiana Tech 02/16/23



#35 IOHNSON Anivah

2023-24 North Texas Women's Basketball Individual Game-by-Game All games

Page 13/13 as of Feb 15, 2024

				Tot	al	3-Point	ers	Free t	hrows		Rebo	und	s							
Opponent	Date	GS	MIN	FG-FGA	PCT	3FG-3FGA	PCT	FT-FTA	PCT	OFF	DEF	тот	AVG	PF	Α	то	BLK :	STL	PTS	AVG
North Texas-Dallas	11/06/2023		16:56	3-4	.750	0-0	.000	1-3	.333	4	7	11	11.0	2	3	4	0	1	7	7.0
Grambling	11/09/2023		09:41	0-2	.000	0-0	.000	1-2	.500	0	2	2	6.5	4	0	0	0	2	1	4.0
at Texas A&M	11/12/2023		18:27	0-2	.000	0-0	.000	0-0	.000	0	4	4	5.7	3	0	0	1	1	0	2.7
at SFA	11/16/2023		13:53	1-5	.200	0-0	.000	2-4	.500	1	3	4	5.3	3	0	1	0	0	4	3.0
at Southern III.	11/19/2023		09:01	1-2	.500	1-1	1.000	0-0	.000	0	1	1	4.4	0	0	0	0	0	3	3.0
vs Samford	11/24/2023		15:15	1-2	.500	0-0	.000	0-0	.000	1	2	3	4.2	2	1	4	0	1	2	2.8
vs North Dakota	11/25/2023		18:57	4-7	.571	1-1	1.000	1-2	.500	3	7	10	5.0	0	2	0	1	2	10	3.9
Pepperdine	12/01/2023		12:13	0-1	.000	0-0	.000	0-0	.000	1	2	3	4.8	1	1	0	0	2	0	3.4
ArkPine Bluff	12/06/2023		05:02	0-1	.000	0-0	.000	0-2	.000	0	0	0	4.2	1	0	2	0	0	0	3.0
Alcorn	12/09/2023		12:45	2-2	1.000	0-0	.000	2-5	.400	2	2	4	4.2	1	1	0	1	2	6	3.3
at Louisiana	12/17/2023		13:55	2-5	.400	0-0	.000	1-2	.500	0	3	3	4.1	2	0	1	1	1	5	3.5
at Montana St.	12/21/2023		07:56	0-1	.000	0-0	.000	1-2	.500	0	2	2	3.9	0	0	0	0	0	1	3.3
at Charlotte	12/30/2023		09:06	1-1	1.000	0-0	.000	0-0	.000	1	3	4	3.9	0	0	2	0	0	2	3.2
at Temple	01/02/2024		02:23	0-0	.000	0-0	.000	0-0	.000	0	0	0	3.6	1	1	0	0	0	0	2.9
Fla. Atlantic	01/07/2024		06:22	0-1	.000	0-0	.000	0-0	.000	1	0	1	3.5	0	1	0	0	0	0	2.7
Wichita St.	01/14/2024		08:19	1-1	1.000	0-0	.000	2-2	1.000	0	1	1	3.3	1	0	1	0	0	4	2.8
at SMU	01/17/2024		05:31	1-1	1.000	0-0	.000	0-0	.000	0	0	0	3.1	0	1	1	0	0	2	2.8
at South Fla.	01/20/2024		08:34	0-2	.000	0-0	.000	0-0	.000	1	2	3	3.1	2	2	1	0	0	0	2.6
Tulane	01/24/2024		14:45	0-2	.000	0-0	.000	2-4	.500	1	2	3	3.1	0	0	0	2	0	2	2.6
UAB	01/28/2024		20:39	1-2	.500	0-0	.000	0-0	.000	0	1	1	3.0	3	1	3	2	1	2	2.6
at UTSA	01/31/2024		14:57	2-3	.667	0-1	.000	1-2	.500	1	1	2	3.0	2	2	0	0	0	5	2.7
at Tulsa	02/04/2024		05:11	0-1	.000	0-0	.000	0-0	.000	0	1	1	2.9	5	0	0	0	0	0	2.5
SMU	02/10/2024		18:59	2-5	.400	0-0	.000	0-0	.000	1	3	4	2.9	4	1	2	2	2	4	2.6
at Fla. Atlantic	02/14/2024		11:37	1-3	.333	0-0	.000	0-0	.000	1	2	3	2.9	0	0	1	0	1	2	2.6
Totals		0	280:23	23-56	.411	2-3	.667	14-30	.467	19	51	70	2.9	37	17	23	10	16	62	2.6

	.,											
	ames layed	Minutes/ game	Points/ game	FG Pct	3FG Pct	FT Pct	Rebounds/ game	Assists/ game	Turnovers/ game	Assist/Turnover ratio	Steals/ game	Blocks/ game
Г	24	11.7	2.6	41.1	66.7	46.7	2.9	0.7	1.0	0.7	0.7	0.4



JOHNSON, Aniyah

				Field G	oals	3-Poir	nt	F-Thre	ows		Rebo	unds	i						Scor	ring
SEASON	TEAM	GP-GS	MIN/AVG	FG-FGA	FG%	3FG-3FGA	3FG%	FT-FTA	FT%	OFF	DEF	TOT	AVG	PF-FO	Α	TO	BLK	STL	PTS	AVG
2021-22	UNT	9-0	44/4.8	6-13	.462	0-1	.000	4-8	.500	5	6	11	1.2	8-0	1	2	1	3	16	1.8
2022-23	UNT	31-17	535/17.2	77-155	.497	0-0	.000	47-68	.691	49	95	144	4.6	81-2	8	48	30	16	201	6.5
2023-24	UNT	24-0	280/11.7	23-56	.411	2-3	.667	14-30	.467	19	51	70	2.9	37-1	17	23	10	16	62	2.6
тот	AL	64-17	859/13.4	106-224	.473	2-4	.500	65-106	.613	73	152	225	3.5	126-3	26	73	41	35	279	4.4

GAME 1 - UNT DALLAS (11/6/23)

NCAA

Official Basketball Box Score - Final

North Texas-Dallas at North Texas

11/06/23 Super Pit, Denton

2023-24 Women's Basketball

Game Time: 6:30 PN Game Duration: 2:14 Attendance: 1.508

	Texas-Dallas - 42		Re	cord: 0-	1																
				FG	3P	FT	Re	bou	nds	Fo	uls	TD	40	то	СТ	Blo	cks	+/-	Shooti	ng By P	eriod
NO.	Name		Min	M-A	M-A	M-A	OR	DR	TOT	PF	FD	11-	АЗ	10	31	BS	BA	+/-	1st FG%	2-11	18.2%
2	ZyUnn Cormier	G	31:43	5-17	5-10	2-4	0	3	3	1	1	17	0	3	1	0	1	-58	3PT%	0-3	0.0%
3	Morgan Strawder	G	21:19	3-8	1-3	2-2	0	0	0	2	1	9	1	7	1	0	1	-44	FT%	1-2	50%
11	Allysa Pendley	G	16:14	1-1	0-0	0-0	0	6	6	4	0	2	0	4	0	0	0	-38	2 nd FG%	4-13	30.8%
24	Breniya Arnold	G	19:06	0-1	0-0	1-4	0	2	2	5	4	1	1	3	1	0	0	-42	3PT%	3-7	42.9%
44	Kaylyn Minor	G	18:29	1-5	0-0	2-6	1	1	2	1	3	4	2	0	1	0	1	-24	FT%	1-6	16.7%
22	De'Asia Johnson		06:09	0-1	0-1	0-0	0	0	0	2	0	0	0	2	0	0	0	-17	3rd FG%	3-13	23.1%
0	Kayla James		17:05	1-2	0-1	1-2	1	0	1	1	1	3	1	6	0	0	0	-27	3PT%	1-4	25.0%
25	Sydney McHenry		08:03	0-1	0-0	0-0	0	0	0	5	0	0	0	3	1	0	0	-14	FT%	2-4	50%
33	Madison Davis		16:24	1-5	0-3	0-0	0	1	1	2	0	2	0	6	5	0	0	-26	4th FG%	5-14	35.7%
13	Zamiah Lewis		11:41	0-1	0-0	0-0	0	2	2	5	0	0	0	0	1	0	0	-25	3PT%	2-9	22.2%
12	Devon Sherrod		06:41	0-2	0-1	0-0	1	0	1	2	1	0	0	2	0	0	0	-8	FT%	4-8	50%
23	Mya Bills		10:13	0-5	0-4	0-2	0	0	0	2	2	0	1	0	0	0	0	-23	GM FG%	14-51	27.5%
32	Sanaa Murphy-Stowers		07:33	2-2	0-0	0-0	0	2	2	1	1	4	0	1	1	0	0	-9	3PT%	6-23	26.1%
10	Lanice Hill		09:21	0-0	0-0	0-0	0	0	0	1	0	0	0	1	0	0	0	-20	FT%	8-20	40.0%
Гean	1					4	1	5	1 -		0		1					Dead	Ball Reb	ounds: 5.	
Γota	ls			14-51	6-23	8-20	7	18	25	34	14	42	6	39	12	0	3	-75			

North	Texas - 117		Re	cord: 1-	0								_								
				FG	3P	FT	Re	bou	ınds	Fo	uls	TP		то	ОТ.	Blo	cks	,	Shoot	ing By Pe	eriod
NO.	Name		Min	M-A	M-A	M-A	OR	DR	TOT	PF	FD	IP	AS	10	51	BS	ВА	+/-	1st FG%	7-12	58.3%
10	DesiRay Kernal	F	19:34	5-8	0-1	5-6	2	3	5	0	5	15	5	2	3	1	0	39	3PT%	0-2	0.0%
24	Tommisha Lampkin	F	21:41	5-7	0-0	7-12	3	6	9	2	7	17	1	3	2	1	0	51	FT%	10-12	83.3%
2	Ereauna Hardaway	G	21:32	1-3	0-1	1-2	2	4	6	0	2	3	8	0	1	0	0	48	2 nd FG%	6-14	42.9%
4	Jaaucklyn Moore	G	21:35	6-10	1-2	5-6	1	3	4	2	4	18	0	1	3	0	0	49	3PT%	2-5	40.0%
20	Shamaryah Duncan	G	18:34	1-4	0-1	1-2	0	2	2	0	1	3	0	1	2	0	0	40	FT%	8-12	66.7%
3	Desiree Wooten		15:33	3-7	1-2	4-4	1	5	6	2	3	11	4	0	4	1	0	30	3rd FG%	13-19	68.4%
12	Dyani Robinson		21:15	5-7	0-0	4-4	0	3	3	1	3	14	0	3	2	0	0	26	3PT%	0-2	0.0%
35	Aniyah Johnson		16:56	3-4	0-0	1-3	4	7	11	2	3	7	3	4	1	0	0	31	FT%	12-16	75%
21	Jaylen Mallard		13:59	3-3	0-0	1-2	1	1	2	3	1	7	0	1	0	0	0	17	4th FG%	13-22	59.1%
5	Breanna Davis		10:07	0-2	0-2	0-0	0	0	0	1	0	0	0	1	1	0	0	14	3PT%	1-5	20.0%
14	Maddie Cleary		10:41	2-6	1-5	3-4	0	0	0	2	2	8	0	0	1	0	0	15	FT%	6-9	66.7%
23	Shadasia Brackens		05:12	4-5	0-0	1-1	1	1	2	0	1	9	0	2	1	0	0	12	GM FG%	39-67	58 2%
11	Jahcelyn Hartfield		03:21	1-1	0-0	3-3	1	0	1	0	2	5	0	0	0	0	0	3	3PT%	3-14	21.4%
Tear	n						1	2	3			0		0					FT%	36-49	73.5%
Tota	ils			39-67	3-14	36-49	17	37	54	15	34	117	21	18	21	3	0	75	Dead	Ball Rebo	ounds: 6,

						Tecl	hnic	al Fo	ouls	Rob	inson	4 th 0
	NTD	UNT	Points from	NTD	UNT	Peri	ad b	u Do	riod	Car	vina	
Biggest lead	0 (1 st 10:00)	77 (4 th 0:49)	Turnovers	6	49						TOT	
Best Scoring Run	3(2 nd 9:00)	15(3 rd 2:01)	Paint	14	64	_	-	-	-	Ė	_	
Lead Changes		0	Second Chance	4	20	NTD	5	12	9	16	42	
Times Tied			Fast Breaks	12	40	UNT	24	22	20	22	117	
Time with Lead	00:00	39:27	Bench	9	61	ONI	24	22	38	33	117	

GAME 2 - GRAMBLING STATE (11/9/23)

NCAA

Official Basketball Box Score - Final **Grambling State at North Texas** 11/09/23 Super Pit, Denton 2023-24 Women's Basketball

Game Time: 6:30 P Game Duration: 2:3

| Commonstraint | Commonstrain

				FG	3P	FT	Re	bou	nds	Fo	uls	-	AS	τ0	ОТ.	Blo	cks	+/-	Shooti	ng By Pe	riod
NO.	Name		Min	M-A	M-A	M-A	OR	DR	тот	PF	FD	IP	AS	10	51	BS	ВА	+/-	1st FG%	5-11	45.59
10	DesiRay Kernal	F	31:23	2-5	1-1	13-16	1	10	11	4	7	18	4	8	4	0	0	14	3PT%	3-7	42.9
24	Tommisha Lampkin	F	16:14	3-5	0-1	2-4	1	5	6	5	3	8	0	2	1	2	0	20	FT%	8-14	57.1
2	Ereauna Hardaway	G	25:05	1-1	0-0	3-3	0	0	0	1	6	5	1	2	1	0	0	34	2 nd FG%	7-17	41.2
4	Jaaucklyn Moore	G	26:47	8-12	5-9	3-4	0	2	2	3	3	24	1	3	2	0	0	23	3PT%	2-8	25.0
20	Shamaryah Duncan	G	14:44	1-4	0-2	2-2	0	2	2	2	2	4	1	0	0	0	0	15	FT%	8-8	100
12	Dyani Robinson		17:05	1-6	0-2	3-6	0	1	1	1	4	5	2	2	2	0	0	-6	3rd FG%	5-9	55.6
21	Jaylen Mallard		17:36	2-2	0-0	0-0	1	2	3	3	0	4	0	2	0	2	0	20	3PT%	1-2	50.0
3	Desiree Wooten		19:17	2-7	0-3	4-4	3	2	5	3	3	8	4	2	0	0	0	2	FT%	7-8	87.5
35	Aniyah Johnson		09:41	0-2	0-0	1-2	0	2	2	4	2	1	0	0	2	0	0	-12	4th FG%	5-14	35.7
23	Shadasia Brackens		06:40	1-2	0-1	0-2	0	0	0	0	1	2	0	0	0	0	0	4	3PT%	0-5	0.0
14	Maddie Cleary		11:45	1-4	0-2	2-2	0	1	1	0	2	4	0	1	2	0	0	10	FT%	10-15	66.7
5	Breanna Davis		03:43	0-1	0-1	0-0	0	0	0	0	0	0	0	0	0	0	0	-9	GM FG%	22-51	43.1
ean	n						1	3	4			0		0					3PT%	6-22	27.3
ota	ls			22-51	6-22	33-45	7	30	37	26	33	83	13	22	14	4	0	23	FT%	33-45	73.3

	GSU	UNT	l .								
		_	Points from	GSU	UNT	Perio	nd h	v Pe	riod	Sco	ring
Biggest lead	0 (1 st 10:00)	27 (4 th 4:22)	Turnovers	24	20						TOT
Best Scoring Run	7(2 nd 0:01)	16(2 nd 1:37)	Paint	26	26	-		-	-	-	
Lead Changes	(Ď	Second Chance	16	7	GSU	16	13	16	15	60
Times Tied			Fast Breaks	9	19	UNT	21	24	10	20	83
Time with Lead	00:00	39:02	Bench	16	24	OIVI	21	24	10	20	03

Game Notes: Q2 6:18 - Unsportsmanike Technical Foul on Grambling State #10 ◆ Q3 6:42 - Taunting Technical Foul on North Texas #24 ◆

GAME 3 - at TEXAS A&M (11/12/23)



North Texas at Texas A&M 11/12/23 Reed Arena, Bryan-College Station Game Time: 2:00 PM Game Duration: 2:05 Attendance: 3:094

North	Texas - 55		Re	cord: 2-	1																	
				FG	3P	FT	Re	bou	ınds	Fo	uls	TP	AS	τ0	0 T	Blo	cks	,	Sh	ootin	g By Pe	riod
NO.	Name		Min	M-A	M-A	M-A	OR	DR	TOT	PF	FD	IP	AS	10	51	BS	BA	+/-	1 st FG	96	5-13	38.5%
10	DesiRay Kernal	F	21:40	5-8	2-3	0-0	2	2	4	0	0	12	1	4	1	0	0	-13	3P	T%	0-3	0.0%
24	Tommisha Lampkin	F	25:38	3-10	0-0	1-4	2	6	8	3	4	7	1	6	1	1	2	-15	FTS	%	3-5	60%
2	Ereauna Hardaway	G	24:01	1-2	0-1	0-0	0	2	2	1	1	2	3	6	0	0	0	-19	2 nd FG	196	3-11	27.3%
4	Jaaucklyn Moore	G	32:43	4-11	2-6	6-9	2	5	7	3	5	16	1	1	0	2	0	-21	3P	T%	2-5	40.0%
20	Shamaryah Duncan	G	18:15	0-4	0-3	0-0	0	4	4	3	0	0	2	1	0	0	0	-12	FT	%	1-2	50%
3	Desiree Wooten		13:48	2-3	1-1	1-3	0	2	2	2	1	6	0	0	0	0	0	-1	3rd FG	96	7-13	53.8%
35	Aniyah Johnson		18:27	0-2	0-0	0-0	0	4	4	3	0	0	0	0	1	1	0	-6	3P	T%	2-5	40.0%
12	Dyani Robinson		20:57	1-7	0-3	3-6	0	2	2	0	4	5	2	4	0	0	1	-5	FT	%	1-5	20%
21	Jaylen Mallard		14:15	3-4	1-2	0-0	1	3	4	2	2	7	0	1	0	0	0	-4	4th FG	96	4-15	26.7%
14	Maddie Cleary		07:46	0-0	0-0	0-0	0	0	0	1	1	0	0	0	0	0	0	-2	3P		2-6	33.3%
5	Breanna Davis		02:30	0-1	0-0	0-0	0	0	0	0	0	0	0	0	0	0	1	3	FT		6-10	60%
Tean	1				•		1	3	4			0		0					GM FG		19-52	36.5%
Tota	s			19-52	6-19	11-22	8	33	41	19	18	55	10	23	3	4	4	-19	3P		6-19	31.6%
								Tor	hnio	al E	oule	\//	oton	and	:-461	2000	h on	d5:37	FT	%	11-22	50.0%

				FG	3P	FT	Re	bou	ınds	Fo	uls	f	AS	τ0		Blo	cks	,	Shooti	ng By Pe	eriod
NO.	Name		Min	M-A	M-A	M-A	OR	DR	TOT	PF	FD	IP	AS	10	51	BS	BA	+/-	1st FG%	11-22	50.09
2	Janiah Barker	F	23:53	8-14	2-2	0-0	2	6	8	5	3	18	2	2	2	0	0	5	3PT%	5-12	41.79
32	Lauren Ware	F	27:20	3-5	0-0	2-4	3	9	12	3	2	8	4	1	1	3	1	21	FT%	2-2	1009
1	Endyia Rogers	G	26:33	3-12	2-7	4-4	1	2	3	2	0	12	4	1	2	0	0	6	2 nd FG%	5-21	23.89
5	Aicha Coulibaly	G	27:41	5-13	1-4	3-4	4	6	10	0	3	14	2	1	2	0	2	5	3PT%	0-7	0.09
24	Sahara Jones	G	22:55	2-9	0-2	6-8	2	3	5	1	5	10	1	1	1	1	0	15	FT%	10-12	83.39
14	Maliyah Johnson		13:47	0-6	0-0	0-0	3	1	4	0	0	0	2	1	1	0	0	10	3rd FG%	5-21	23.89
00	Sydney Bowles		19:25	2-6	1-4	0-0	1	1	2	1	0	5	1	0	1	0	0	22	3PT%	0-4	0.09
3	Tineya Hylton		16:46	3-7	1-3	0-0	1	2	3	2	1	7	0	2	1	0	0	5	FT%	2-4	509
15	Solè Williams		07:24	0-5	0-2	0-0	1	0	1	2	0	0	1	1	0	0	1	1	4th FG%	5-16	31.39
4	Kay Kay Green		11:20	0-2	0-1	0-0	0	0	0	2	3	0	1	1	5	0	0	8	3PT%	2-3	66.79
22	Kylie Marshall		02:56	0-1	0-1	0-0	0	0	0	0	0	0	0	0	0	0	0	-3	FT%	1-2	509
ean	1						3	2	5			0		0					GM FG%	26-80	32.59
otal	s			26-80	7-26	15-20	21	32	53	18	17	74	18	11	16	4	4	19	3PT%	7-26	26.99
													т.	aha	leel	Foul	a	ONE	FT%	15-20	75.09

	UNT	TAMU	Points from	HINT	TAMU	Perio		. n			
Biggest lead	2 (1 st 8:51)	30 (2 nd 2:56)	Turnovers	6	23						TOT
Best Scoring Run	8(3 rd 8:12)	16(2 nd 5:22)	Paint	22	34						
Lead Changes		1	Second Chance	8	15	UNT	13	9	17	16	55
Times Tied		0	Fast Breaks	13	8	TAMU	20	20	12	12	74
Time with Load	00.21	38-30	Ronch	10	12	IIAMU	29	20	12	13	, ···

GAME 4 - at SFA (11/16/23)



Official Basketball Box Score - Final North Texas at SFA /16/23 William R. Johnson Collseum, Nacoodoch Game Time: 6:30 I Game Duration: 2

Officia

North	Texas - 78	Re	cord: 3-	1																	
			FG	3P	FT	Re	bou	ınds	Fo	uls	ΤD	40	то	СТ	Blo	cks	+/-		Shootin	ng By Pe	riod
NO.	Name	Min	M-A	M-A	M-A	OR	DR	TOT	PF	FD	115	AS	10	31	BS	BA	+/-	1 st	FG%	4-12	33.3%
10	DesiRay Kernal F	32:35	2-6	0-1	13-13	3	11	14	2	9	17	3	6	0	1	2	22		3PT%	1-4	25.0%
24	Tommisha Lampkin F	18:36	5-7	0-0	3-5	3	1	4	4	4	13	1	1	0	2	0	23		FT%	4-5	80%
2	Ereauna Hardaway G	17:00	0-2	0-1	0-2	1	1	2	1	1	0	1	2	0	0	0	1	2 ^{nc}	FG%	7-15	46.7%
4	Jaaucklyn Moore G	24:11	4-6	1-1	0-0	0	3	3	0	0	9	1	5	0	0	0	22		3PT%	1-3	33.3%
20	Shamaryah Duncan G	17:43	2-5	2-3	0-0	0	2	2	2	1	6	0	1	0	0	1	19		FT%	2-2	100%
12	Dyani Robinson	23:09	6-9	1-3	2-2	0	4	4	1	1	15	6	2	1	0	0	21	3rd	FG%	7-14	50.0%
3	Desiree Wooten	20:54	1-5	0-1	0-0	1	2	3	1	1	2	1	2	0	0	0	0	I.	3PT%	2-4	50.0%
21	Jaylen Mallard	09:13	2-4	1-1	1-2	0	3	3	3	2	6	0	0	0	0	1	3		FT%	8-12	66.7%
35	Aniyah Johnson	13:53	1-5	0-0	2-4	1	3	4	3	2	4	0	1	0	0	0	4	₄ th	FG%	7-13	53.8%
23	Shadasia Brackens	05:54	1-2	0-0	0-0	3	1	4	2	0	2	0	1	0	1	0	-7	1	3PT%	1-2	50.0%
14	Maddie Cleary	12:45	1-3	0-2	2-4	0	2	2	1	4	4	1	0	0	0	0	10		FT%	9-13	69.2%
5	Breanna Davis	03:37	0-0	0-0	0-0	0	1	1	0	0	0	0	0	0	0	0	-1	GN	IFG%	25-54	46.3%
11	Jahcelyn Hartfield	00:30	0-0	0-0	0-0	0	0	0	0	0	0	0	0	0	0	0	-2	·	3PT%	5-13	38.5%
Tear	n					3	5	8			0		1						FT%	23-32	71.9%
Tota	ls		25-54	5-13	23-32	15	39	54	20	25	78	14	22	1	4	4	23	_	Dead I	Ball Rebo	unds: 6, 1

79 54 20 25 78 14 22 1 4 4 23 Technical Fouls:Team 3rd7:38Brackens 4th 1:28

SFA -	55		Re	cord: 1-	2																	
				FG	3P	FT	Re	bou	nds	Fo	uls	TP	AS	τ0	ОТ.	Blo	cks	+/-		Shooti	ng By Pe	riod
NO.	Name		Min	M-A	M-A	M-A	OR	DR	тот	PF	FD	IP	AS	10	51	BS	BA	+/-	1 st	FG%	9-17	52.9%
24	Kurstyn Harden	O	21:26	4-11	0-0	2-5	3	6	9	2	5	10	0	2	3	0	2	-32		3PT%	1-4	25.0%
1	Zoe Nelson	G	20:33	2-9	0-1	2-2	3	1	4	4	1	6	1	2	1	3	0	-4		FT%	0-0	0%
2	Tyler McCliment-Call	G	25:18	0-4	0-3	3-6	2	1	3	4	2	3	1	2	1	0	0	-9	2 nd	FG%	2-15	13.3%
4	Destini Lombard	G	30:49	4-10	1-4	0-0	0	0	0	2	0	9	4	0	1	0	0	-21		3PT%	1-7	14.3%
12	Kyla Deck	G	32:11	4-13	2-7	3-4	1	1	2	2	4	13	1	2	5	0	1	-27		FT%	5-10	50%
15	Mimi Gatewood		18:11	1-9	0-5	0-0	1	1	2	1	0	2	2	0	1	0	0	0	3rd	FG%	2-21	9.5%
33	Trinity Moore		16:42	5-6	1-2	0-1	2	2	4	5	4	11	0	1	2	1	0	-7	П	3PT%	0-7	0.0%
3	Avery Vansickle		14:59	0-5	0-5	0-0	0	2	2	1	0	0	2	1	0	0	0	-5		FT%	2-4	50%
14	Jasmyne Boles		08:24	0-0	0-0	0-0	0	0	0	5	0	0	0	1	0	0	0	-9	⊿th	FG%	7-17	41.2%
13	Ituau Tuisaula		02:45	0-0	0-0	0-0	0	1	1	0	1	0	0	0	0	0	0	-2	_	3PT%	2-11	18.2%
11	Lydia Cooke-Wiggins		04:46	0-1	0-1	1-2	0	0	0	0	1	1	0	1	0	0	0	-7		FT%	4-6	66.7%
10	Trinity Slocum		01:58	0-1	0-0	0-0	0	0	0	0	1	0	0	0	0	0	1	4	GM	FG%	20-70	28.6%
42	Atalia Ballesteros		01:58	0-1	0-1	0-0	0	0	0	0	0	0	0	0	0	0	0	4		3PT%	4-29	13.8%
Tean	n						2	2	4			0		0					П	FT%	11-20	55.0%
Tota	ls			20-70	4-29	11-20	14	17	31	26	19	55	11	12	14	4	4	-23	_	Dead	Ball Rebo	unds: 5, 0

Technical Fouls:McCliment-Call 4th1:28

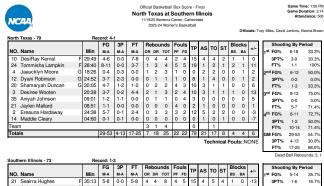
	OITI	JI A	Points from	LINIT	SFA	1=	-	• • •	_		_	_
Biggest lead						- III	eric	od b	y Pe	riod	Sco	oring
55	27 (4 th 2:11)		Turnovers	20	20	Т		1st	2nd	3rd	4th	TOT
Best Scoring Run	10(2 nd 3:50)	8(2 nd 0:29)	Paint	32	30	t	JNT	_	Ė	_		
Lead Changes	9		Second Chance	14	7	ľ	ואנ	13	1/	24	24	78
Times Tied	2		Fast Breaks	11	11		SFA	10	10	6	20	55
Time with Lead	28:23	09:11	Bench	33	14	٦	DFA.	19	10	0	20	33

LINT SEA





GAME 5 - at SOUTHERN ILLINOIS (11/19/23)



outh	nern Illinois - 73		Re	cord: 1-	3															-	
				FG	3P	FT	Re	bou	nds	Fo	uls	ΤD	40	то	ет	Blo	cks	+/-	Shooti	ng By P	erio
NO.	Name		Min	M-A	M-A	M-A	OR	DR	TOT	PF	FD	115	AS	10	31	BS	BA	+/-	1st FG%	5-14	3
21	Seairra Hughes	F	35:13	5-8	0-0	5-8	4	4	8	4	5	15	4	5	4	1	0	-13	3PT%	1-6	1
0	Quierra Love	G	37:42	4-8	2-4	3-5	1	5	6	1	3	13	5	3	2	0	1	2	FT%	0-0	
1	Tyranny Brown	G	31:30	6-13	0-4	1-2	1	2	3	2	1	13	2	1	1	1	2	-12	2 nd FG%	11-16	- 6
3	Sydney Prochaska	G	18:35	1-3	0-1	0-2	0	0	0	1	1	2	0	1	1	1	0	4	3PT%	1-3	
4	Laniah Randle	G	25:06	8-8	0-0	1-3	4	5	9	4	6	17	5	2	3	1	0	6	FT%	1-3	
23	Tkiyah Nelson		19:35	0-5	0-2	0-0	0	1	1	5	0	0	4	1	1	0	1	-14	3rd FG%	4-12	- :
40	Se'Quoia Allmond		13:25	2-4	2-2	3-6	1	1	2	2	5	9	2	2	0	0	0	-9	3PT%	0-3	
25	Angela Samuel		03:28	0-0	0-0	0-0	0	1	1	1	0	0	0	1	1	0	0	2	FT%	2-8	
15	Maddy Saracco		05:02	0-2	0-1	0-0	0	0	0	2	0	0	1	0	0	0	0	9	4th FG%	8-11	
24	Adrianna Katcher		10:24	2-2	0-0	0-2	0	0	0	1	1	4	0	1	0	0	0	-5	3PT%	2-2	10
Tear	n		•	•	•		1	0	1			0		0					FT%	10-17	
Tota	ls			28-53	4-14	13-28	12	19	31	23	22	73	23	17	13	4	4	-6	GM FG%	28-53	-
											_	Taal	halas	I Ea		Dane	اه ما	h3:05	3PT%	4-14	- 2
												reci	IIIICa	II FU	uis.	nan	IIE 4	3.03	FT%	13-28	

	UNT	SIU									
Discount least			Points from	UNT	SIU	Perio	od b	y Pe	riod	Sco	oring
Biggest lead	13 (4 th 2:47)	8 (2 nd 0:33)	Turnovers	19	18		1st	2nd	3rd	4th	TOT
Best Scoring Run	7(3 rd 8:18)	9(2 nd 0:33)	Paint	44	42						
Lead Changes	6		Second Chance	7	14	UNT	16	13	23	27	79
Times Tied	1		Fast Breaks	7	10	SIU		24	10	-00	73
Time with Lead	26:41	12:14	Bench	27	13	510	11	24	10	28	/3

GAME 6 - vs. SAMFORD (11/24/23)

NC	'AA						/24/2	3 Reec	rd at Green 4 Won	Noi Cols	eum,	Fex:	as	9		Offi	iciale:	Arhley	Olsen. Lashon		dance: 1
Samfo	ord - 59		Re	cord: 4	1-1											OIII	iciais.	Porticy	Osen, Lasnon	as Nou, Jes	ssica rui
				FG	3P	FT	Re	bou	nds	Fou	ıls	TP	AS	то	ST	Blo	cks	+/-	Shoot	ing By P	eriod
NO.	Name		Min	M-A	M-A	M-A	OR	DR	тот	PF	FD	115	2	10	31	BS	BA		1 st FG%	7-12	58.3
44	Emily Bowma	n	C 21:52	3-8	0-0	3-7	4	11	15	4	6	ω	1	3	0	4	0	-2	3PT%	3-5	60.0
1	Lexie Pritchan	d	G 35:01	5-11	0-2	0-1	0	3	3	0	3	10	6	3	0	0	0	-13	FT%	0-1	0
	Masyn March	banks	G 21:18	3-8	3-5	2-2	0	3	3	4	1	11	0	3	1	0	2	-3	2 nd FG%	4-14	28.6
	Carly Heidger		G 27:26	3-7	0-1	0-0	1	0	1	2	0	6	2	1	0	0	0	-17	3PT%	0-2	0.0
	Sadie Stetson		G 33:45	4-8	4-7	0-0	0	1	1	2		12	3	2	4	0	1	-5	FT%	1-4	25
	Kiersten Nelso		10:26	1-2	0-0	0-0	0	2	2	4	0	2	0	2	1	0	1	-4	3rd FG%	2-13	15.4
	Kennedy Lang		22:05	1-5	0-2	4-8	0	2	2	3	5	6	0	1	1	0	1	-8	3PT%	2-7	28.6
	Alyssa Tarple		12:35	0-1	0-1	0-0	0	0	0	0	0	0	0	2	0	0	0	-7	FT%	5-8	62.5
	Rylie Stephen		07:51	0-3	0-0	0-0	1	1	2	1	1	0	1	0	0	0	1	-7	4th FG%	8-16	50.0
	Aubrey Blanke	enship	07:41	1-2	1-1	0-0	0	0	0	0	1	3	0	0	0	0	0	6	3PT%	3-5	60.0
Team							3	1	4		_	0		2					FT%	3-5	60
Total	ıls			21-58	5 8-19	9-18	9	24	33	20	19	59	13	19	7	4	6	-12	GM FG%	21-55	38.2
lorth	Toyon 71		D.	oord: E										echn	ical	Fou	ls::N	ONE	3PT% FT% Dead	8-19 9-18 I Ball Reb	50.0
North	Texas - 71		Re	cord: 5	5-1 3P	FT	Re	ebou	nds	For	uls						ls::N		FT% Dead	9-18	50.0 ounds:
	Texas - 71		Min		3P M-A	FT M-A		e bo u DR	nds тот		FD	TP	AS	то	ST			one	FT% Dead	9-18 I Ball Reb	50.0 ounds: 6 eriod
NO .	Name DesiRay Kern		Min F 27:12	FG M-A 7-14	3P M-A		OR 4	DR 11	тот 15	PF 4	FD 3	17	AS 0	TO	ST 2	Blo BS	ocks BA	+/-	Shoot 1st FG% 3PT%	9-18 Ball Reb ing By P 5-16 2-7	50.0 ounds: 6 eriod 31.3 28.6
NO. 10 24	Name DesiRay Kern Tommisha La	mpkin	Min F 27:12 F 27:28	FG M-A 7-14 6-10	3P M-A 1-2 0 0-0	M-A 2-4 1-6	OR 4 5	DR 11 5	15 10	PF 4 2	FD 3 5	17	AS 0 0	TO 5 0	ST 2 0	BIG BS	DCKS BA 1 2	+/-	Shoot 1st FG% 3PT% FT%	9-18 I Ball Reb Ing By P 5-16 2-7 0-0	50.0 ounds: 0 eriod 31.3 28.6
NO. 10 24 2	Name DesiRay Kern Tommisha La Ereauna Hard	mpkin laway	Min F 27:12 F 27:28 G 21:20	FG M-A 7-14 6-10 1-5	3P M-A 1-2 0 0-0 0-3	M-A 2-4 1-6 0-0	OR 4 5 0	DR 11 5 3	15 10 3	PF 4 2 1	3 5 1	17 13 2	0 0 3	TO 5 0	ST 2 0 0	BIC BS 1 2 0	DCKS BA 1 2 0	+/- 10 1	Shoot 1st FG% 3PT% FT% 2nd FG%	9-18 Ball Reb ing By P 5-16 2-7	50.0 ounds: 0 eriod 31.3 28.6
NO. 10 24 2 4	Name DesiRay Kern Tommisha La Ereauna Hard Jaaucklyn Mo	mpkin laway oore	Min F 27:12 F 27:28 G 21:20 G 30:25	FG M-A 7-14 6-10 1-5 7-12	3P M-A 1 1-2 0 0-0 0-3 2 3-7	M-A 2-4 1-6 0-0 0-0	OR 4 5 0 0	DR 11 5 3	15 10 3 0	PF 4 2 1 0	3 5 1 0	17 13 2 17	0 0 3 0	5 0 0 2	ST 2 0 0	Blo BS 1 2 0	1 2 0	+/- 10 1 1 3	Shoot 1st FG% 3PT% FT% 2nd FG% 3PT%	9-18 I Ball Reb Ing By P 5-16 2-7 0-0 9-13 0-3	50.0 ounds: 6 eriod 31.3 28.6 0 69.2 0.0
NO. 10 24 2 4 20	Name DesiRay Kern Tommisha La Ereauna Hard Jaaucklyn Mo Shamaryah D	mpkin laway oore uncan	Min F 27:12 F 27:28 G 21:20 G 30:25 G 10:13	FG M-A 7-14 6-10 1-5 7-12 0-1	3P M-A 1-2 0 0-0 0-3 2 3-7 0-1	M-A 2-4 1-6 0-0 0-0 0-0	OR 4 5 0 0 1	DR 11 5 3 0	15 10 3 0 1	PF 4 2 1 0 3	3 5 1 0 0	17 13 2 17 0	0 0 3 0	5 0 0 2 2	ST 2 0 0 0	Bic BS 1 2 0 1	1 2 0 0 0	+/- 10 1 1 3 -4	Shoot 1st FG% 3PT% FT% 2nd FG% 3PT% FT%	9-18 I Ball Rebi Ing By P 5-16 2-7 0-0 9-13 0-3 1-4	50.0 ounds: 6 eriod 31.3 28.6 0 69.2 0.0
NO. 10 24 2 4 20 3	Name DesiRay Kern Tommisha La Ereauna Hard Jaaucklyn Mo Shamaryah D Desiree Woote	mpkin laway oore uncan en	Min F 27:12 F 27:28 G 21:20 G 30:25 G 10:13 23:47	FG M-A 7-14 6-10 1-5 7-12 0-1 2-3	3P M-A 1-2 0-0 0-3 2-3-7 0-1 0-0	M-A 2-4 1-6 0-0 0-0 0-0 0-0	OR 4 5 0 1 1	DR 11 5 3 0 0 4	15 10 3 0 1 5	PF 4 2 1 0 3 3 3	5 1 0 0 2	17 13 2 17 0 4	0 0 3 0 1 6	5 0 0 2 2	ST 2 0 0 0 0	BIC BS 1 2 0 1 0 2	0 0 0 0	+/- 10 1 1 3 -4 14	Shoot 1st FG% 3PT% FT% 2nd FG% 3PT% FT% 3rd FG%	9-18 Ball Rebi ing By P 5-16 2-7 0-0 9-13 0-3 1-4 7-15	50.0 ounds: 6 eriod 31.3 28.6 0 69.2 0.0 25 46.7
NO. 10 24 2 4 20 3 5	Name DesiRay Kern Tommisha La Ereauna Hard Jaaucklyn Mo Shamaryah D Desiree Wooth Breanna Davis	mpkin laway pore uncan en	Min F 27:12 F 27:28 G 21:20 G 30:25 G 10:13 23:47 02:57	FG M-A 7-14 6-10 1-5 7-12 0-1 2-3 0-1	3P M-A 1 1-2 0 0-0 0-3 2 3-7 0-1 0-0 0-0	M-A 2-4 1-6 0-0 0-0 0-0 0-0 0-0	OR 4 5 0 0 1 1 0	DR 11 5 3 0 0 4 0	15 10 3 0 1 5 0	PF 4 2 1 0 3 3 0	5 1 0 0 2 0	17 13 2 17 0 4 0	0 0 3 0 1 6	5 0 0 2 2 1	ST 2 0 0 0 0 1 0	Blc BS 1 2 0 1 0 2 0	1 2 0 0 0 0 0 0 0	+/- 10 1 1 3 -4 14 1	Shoot 1st FG% 3PT% FT% 2nd FG% 3PT% FT% 3rd FG% 3PT%	9-18 I Ball Rebi ing By P 5-16 2-7 0-0 9-13 0-3 1-4 7-15 1-1	50.0 ounds: 6 31.3 28.6 0 69.2 0.0 25 46.7 100.0
NO. 10 24 2 4 20 3 5	Name DesiRay Kern Tommisha La Ereauna Hard Jaaucklyn Mo Shamaryah D Desiree Woote Breanna Davis Dyani Robinse	mpkin laway oore uncan en s	Min F 27:12 F 27:28 G 21:20 G 30:25 G 10:13 23:47 02:57 23:18	FG M-A 7-14 6-10 1-5 7-12 0-1 2-3 0-1 6-11	3P M-A 1 1-2 0 0-0 0-3 2 3-7 0-1 0-0 0-0 1 1-4	M-A 2-4 1-6 0-0 0-0 0-0 0-0 0-0 0-0	OR 4 5 0 0 1 1 0 0	DR 11 5 3 0 0 4 0	15 10 3 0 1 5 0	PF 4 2 1 0 3 3 0 2	5 1 0 0 2 0 3	17 13 2 17 0 4 0 13	0 0 3 0 1 6 1 2	5 0 0 2 2 1 0	ST 2 0 0 0 0 1 0 3	Bic BS 1 2 0 1 0 2 0 2 0	1 2 0 0 0 0 0 0 0 0	+/- 10 1 1 3 -4 14 1 16	FT% Dead Shool 1st FG% 3PT% FT% 2nd FG% 3PT% FT% 3rd FG% 3PT% FT%	9-18 Ball Rebi ing By P 5-16 2-7 0-0 9-13 0-3 1-4 7-15	50.0 ounds: 6 31.3 28.6 0 69.2 0.0 25 46.7 100.0
NO. 10 24 2 4 20 3 5 12	Name DesiRay Kern Tommisha La Ereauna Hard Jaaucklyn Mc Shamaryah D Desiree Wooth Breanna Davis Dyani Robinso Jaylen Mallard	mpkin laway pore uncan en s on	Min F 27:12 F 27:28 G 21:20 G 30:25 G 10:13 23:47 02:57 23:18 12:28	FG M-A 7-14 6-10 1-5 7-12 0-1 2-3 0-1 6-111	3P M-A 1-2 0 0-0 0-3 2 3-7 0-1 0-0 0-0 1-4 0-0	M-A 2-4 1-6 0-0 0-0 0-0 0-0 0-0 1-2	OR 4 5 0 0 1 1 0 0 1	DR 11 5 3 0 0 4 0 0	15 10 3 0 1 5 0 0	PF 4 2 1 0 3 3 0 2 1	5 1 0 0 2 0 3 5	17 13 2 17 0 4 0 13 3	0 0 3 0 1 6 1 2	TO 5 0 0 2 2 1 0 1 1	ST 2 0 0 0 0 1 0 3 0	Blo BS 1 2 0 1 0 2 0 0 0 0 0 0	0 0 0 0 0 0 0 0 0 0 0 0 0 0 0 0 0 0 0	+/- 10 1 1 3 -4 14 1 16 9	FT% Dead Shoot 1st FG% 3PT% FT% 2nd FG% 3PT% FT% 3rd FG% 3PT% FT% 4th FG%	9-18 I Ball Rebi ing By P 5-16 2-7 0-0 9-13 0-3 1-4 7-15 1-1 1-3 10-18	50.0 ounds: 6 eriod 31.3 28.6 0 69.2 0.0 25 46.7 100.0 33.3 55.6
NO. 10 24 2 4 20 3 5 12 21 35	Name DesiRay Kerm Tommisha La Freauna Hard Jaaucklyn Mo Shamaryah D Desiree Woote Breanna Davis Dyani Robinse Jaylen Mallard Aniyah Johns	mpkin laway sore uuncan een s son d	Min F 27:12 F 27:28 G 21:20 G 30:25 G 10:13 23:47 02:57 23:18 12:28	FG M-A 7-14 6-10 1-5 7-12 0-1 2-3 0-1 6-111 1-2	3P M-A 1-2 0 0-0 0-3 2 3-7 0-1 0-0 0-0 1-4 0-0 0-0	M-A 2-4 1-6 0-0 0-0 0-0 0-0 0-0 1-2 0-0	OR 4 5 0 0 1 1 0 0 1 1	DR 11 5 3 0 0 4 0 0 1 2	15 10 3 0 1 5 0 0 2 3	PF 4 2 1 0 3 3 0 2 1 2	3 5 1 0 0 2 0 3 5 1	17 13 2 17 0 4 0 13 3	0 0 3 0 1 6 1 2 0 1	TO 5 0 0 2 2 1 0 1 1 4	ST 2 0 0 0 0 1 0 3 0 1	Bio BS 1 2 0 1 0 2 0 0 0 0	0 0 0 0 0 0 1	+/- 10 1 1 3 -4 14 1 16 9 8	FT% Deac Shoot 1st FG% 3PT% FT% 2nd FG% 3PT% FT% 3rd FG% 3PT% 4th FG% 3PT%	9-18 I Ball Rebo Ing By P 5-16 2-7 0-0 9-13 0-3 1-4 7-15 1-1 1-3 10-18 2-7	eriod 31.3 28.6 0 69.2 0.0 25 46.7 100.0 33.3 55.6
NO. 10 24 2 4 20 3 5 12 21 35 14	Name DesiRay Kern Tommisha La Ereauna Hard Jaaucklyn Mc Shamaryah D Desiree Woot Breanna Davis Dyani Robinss Jaylen Mallar Aniyah Johnss Maddie Cleany	mpkin laway sore uuncan een s son d	Min F 27:12 F 27:28 G 21:20 G 30:25 G 10:13 23:47 02:57 23:18 12:28	FG M-A 7-14 6-10 1-5 7-12 0-1 2-3 0-1 6-111	3P M-A 1-2 0 0-0 0-3 2 3-7 0-1 0-0 0-0 1-4 0-0	M-A 2-4 1-6 0-0 0-0 0-0 0-0 0-0 1-2	0R 4 5 0 0 1 1 0 0 1 1 0	DR 11 5 3 0 0 4 0 0 1 2	15 10 3 0 1 5 0 0 2 3 0	PF 4 2 1 0 3 3 0 2 1	5 1 0 0 2 0 3 5	17 13 2 17 0 4 0 13 3 2	0 0 3 0 1 6 1 2	5 0 0 2 2 1 0 1 1 4 0	ST 2 0 0 0 0 1 0 3 0	Blo BS 1 2 0 1 0 2 0 0 0 0 0 0	0 0 0 0 0 0 0 0 0 0 0 0 0 0 0 0 0 0 0	+/- 10 1 1 3 -4 14 1 16 9	FT% Dear Shoot 1st FG% 3PT% FT% 2nd FG% 3PT% 5FT% 3rd FG% 3PT% FT% 4th FG% 3PT% FT% 5FT%	9-18 I Ball Rebo ing By P 5-16 2-7 0-0 9-13 0-3 1-4 7-15 1-1 1-3 10-18 2-7 2-5	50.0 ounds: 1 eriod 31.3 28.6 0.0 25 46.7 100.0 33.3 55.6 28.6 40
NO. 10 24 2 4 20 3 5 12 21 35 14 Team	Name DesiRay Kern Tommisha La Ereauna Hard Jaaucklyn Mc Shamaryah D Desiree Woot Breanna Davis Dyani Robinso Jaylen Mallard Aniyah Johnso Maddie Cleary	mpkin laway sore uuncan een s son d	Min F 27:12 F 27:28 G 21:20 G 30:25 G 10:13 23:47 02:57 23:18 12:28	FG M-A 7-146 6-10 1-5 7-12 0-1 2-3 0-1 6-11 1-2 1-2 1-2 1-2 1-2 1-2 1-2 1-2 1-2	3P M-A 1 1-2 0 0-0 0-3 2 3-7 0-1 0-0 0-0 1 1-4 0-0 0-0 0-1	M-A 2-4 1-6 0-0 0-0 0-0 0-0 0-0 1-2 0-0 0-0	0R 4 5 0 0 1 1 0 0 1 1 0 0	DR 11 5 3 0 0 4 0 0 1 2 0	TOT 15 10 3 0 1 5 0 0 2 3 0	PF 4 2 1 0 3 3 3 0 2 1 2 1	3 5 1 0 0 2 0 3 5 1 0	17 13 2 17 0 4 0 13 3 2 0	AS 0 0 3 0 1 6 1 2 0 1 0	TO 5 0 0 2 2 1 0 1 1 4 0 0 1	ST 2 0 0 0 0 1 0 3 0 1 0	Bic 88 1 2 0 1 0 2 0 0 0 0 0 0 0	0 0 0 0 0 0 1 0 0 0 0 0 0 0 0 0 0 0 0 0	+/- 10 1 1 3 -4 14 1 16 9 8 1	FT% Deac Shoot 1st FG% 3PT% FT% 2nd FG% 3PT% 57% 3rd FG% 3PT% FF% 4th FG% 3PT% GM FG% GM FG%	9-18 i Ball Rebi ing By P 5-16 2-7 0-0 9-13 0-3 1-4 7-15 1-1 1-3 10-18 2-7 2-5 31-62	50.0 ounds: 1 eriod 31.3 28.6 0 0 0 0 0 0 0 0 0 0 0 0 0 0 0 0 0 0 0
NO. 10 24 2 4 20 3 5 12 21 35 14	Name DesiRay Kern Tommisha La Ereauna Hard Jaaucklyn Mc Shamaryah D Desiree Woot Breanna Davis Dyani Robinso Jaylen Mallard Aniyah Johnso Maddie Cleary	mpkin laway sore uuncan een s son d	Min F 27:12 F 27:28 G 21:20 G 30:25 G 10:13 23:47 02:57 23:18 12:28	FG M-A 7-14 6-10 1-5 7-12 0-1 2-3 0-1 6-111 1-2	3P M-A 1 1-2 0 0-0 0-3 2 3-7 0-1 0-0 0-0 1-4 0-0 0-0	M-A 2-4 1-6 0-0 0-0 0-0 0-0 0-0 1-2 0-0	0R 4 5 0 0 1 1 0 0 1 1 0	DR 11 5 3 0 0 4 0 0 1 2 0	15 10 3 0 1 5 0 0 2 3 0	PF 4 2 1 0 3 3 0 2 1 2 1	3 5 1 0 0 2 0 3 5 1	17 13 2 17 0 4 0 13 3 2	AS 0 0 3 0 1 6 1 2 0 1 0 1 1	TO 5 0 2 2 1 0 1 1 4 0 1 17	ST 2 0 0 0 0 1 0 3 0 1 0 7	Bic BS 1 2 0 1 0 2 0 0 0 0 0 0	0 0 0 0 0 0 0 1 0 0 0 0 0 0 0 0 0 0 0 0	+/- 10 1 1 3 -4 14 1 16 9 8 1	FT% Dead Shool 1st FG% 3PT% FT% 2nd FG% 3PT% FT% 3rd FG% 3PT% 4th FG% 3PT% FT% GM FG% 3PT%	9-18 I Ball Rebi Ing By P 5-16 2-7 0-0 9-13 0-3 1-4 7-15 1-1 1-3 10-18 2-7 2-5 31-62 5-18	50.0 ounds: 6 eriod 31.3 28.6 0 0 69.2 0.0 25 46.7 100.0 33.3 55.6 28.6 40 50.0 27.8
NO. 10 24 2 4 20 3 5 12 21 35 14 Team	Name DesiRay Kern Tommisha La Ereauna Hard Jaaucklyn Mc Shamaryah D Desiree Woot Breanna Davis Dyani Robinso Jaylen Mallard Aniyah Johnso Maddie Cleary	mpkin laway sore uuncan een s son d	Min F 27:12 F 27:28 G 21:20 G 30:25 G 10:13 23:47 02:57 23:18 12:28	FG M-A 7-146 6-10 1-5 7-12 0-1 2-3 0-1 6-11 1-2 1-2 1-2 1-2 1-2 1-2 1-2 1-2 1-2	3P M-A 1 1-2 0 0-0 0-3 2 3-7 0-1 0-0 0-0 1 1-4 0-0 0-0 0-1	M-A 2-4 1-6 0-0 0-0 0-0 0-0 0-0 1-2 0-0 0-0	0R 4 5 0 0 1 1 0 0 1 1 0 0	DR 11 5 3 0 0 4 0 0 1 2 0	TOT 15 10 3 0 1 5 0 0 2 3 0	PF 4 2 1 0 3 3 0 2 1 2 1	3 5 1 0 0 2 0 3 5 1 0	17 13 2 17 0 4 0 13 3 2 0	AS 0 0 3 0 1 6 1 2 0 1 0 1 1	TO 5 0 2 2 1 0 1 1 4 0 1 17	ST 2 0 0 0 0 1 0 3 0 1 0 7	Bic BS 1 2 0 1 0 2 0 0 0 0 0 0	0 0 0 0 0 0 1 0 0 0 0 0 0 0 0 0 0 0 0 0	+/- 10 1 1 3 -4 14 1 16 9 8 1	FT% Dear Shool 1st FG% 3PT% FT% 2nd FG% 3PT% FT% 3rd FG% 3PT% 4th FG% 3PT% FT% GM FG% 3PT% FT% FT%	9-18 i Ball Rebi ing By P 5-16 2-7 0-0 9-13 0-3 1-4 7-15 1-1 1-3 10-18 2-7 31-62 5-18 4-12	50.0 sounds: 6 s
NO. 10 24 2 4 20 3 5 12 21 35 14 Team	Name DesiRay Kern Tommisha La Ereauna Hard Jaaucklyn Mc Shamaryah D Desiree Woot Breanna Davis Dyani Robinso Jaylen Mallard Aniyah Johnso Maddie Cleary	mpkin laway sore uuncan een s son d	Min F 27:12 F 27:28 G 21:20 G 30:25 G 10:13 23:47 02:57 23:18 12:28	FG M-A 7-144 6-10 1-5 7-12 0-1 2-3 0-1 1-2 1-2 0-1 31-6	3P M-A 1-2 0 0-0 0-3 2 3-7 0-1 0-0 0-0 1-4 0-0 0-0 0-1 2 5-18	M-A 2-4 1-6 0-0 0-0 0-0 0-0 0-0 1-2 0-0 0-0	OR 4 5 0 0 1 1 0 0 1 1 3	DR 11 5 3 0 0 4 0 0 1 2 0 2 28	TOT 15 10 3 0 1 5 0 0 2 3 0 2 41	PF 4 2 1 0 3 3 3 0 2 1 1 2 1 1 1 9	3 5 1 0 2 0 3 5 1 0	17 13 2 17 0 4 0 13 3 2 0 71	0 0 3 0 1 6 1 2 0 1 0 T	5 0 0 2 2 1 0 1 1 4 0 1 17 echr	ST 2 0 0 0 0 1 0 3 0 1 0 7 iical	Blc BS 1 2 0 1 0 0 0 0 0 0 Four	00cks BA 1 2 0 0 0 0 0 1 0 4 Ils::N	+/- 10 1 1 3 -4 14 1 16 9 8 1	FT% Dear Shool 1st FG% 3PT% FT% 2nd FG% 3PT% FT% 3rd FG% 3PT% 4th FG% 3PT% FT% GM FG% 3PT% FT% FT%	9-18 I Ball Rebi Ing By P 5-16 2-7 0-0 9-13 0-3 1-4 7-15 1-1 1-3 10-18 2-7 2-5 31-62 5-18	50.0 sounds: 6 eriod 31.3 sounds: 6 eriod 31.3 sounds: 6 eriod 69.2 soun
NO. 10 24 2 4 20 3 5 12 21 35 14 Team	Name DesiRay Kern Tommisha La Ereauna Hard Jaaucklyn Mc Shamaryah D Desiree Woot Breanna Davis Dyani Robinss Jaylen Mallora Aniyah Johns Maddie Clean	mpkin laway soore runcan een s s oon d oon y	Min F 27:12 F 27:28 G 21:20 G 30:25 G 10:13 23:47 02:57 23:18 12:28 15:15 05:38	FG M-A 7-14 6-10 1-5 7-12 0-1 2-3 0-1 6-11 1-2 1-2 0-1 31-6	3P M-A 1 1-2 0 0-0 0-3 2 3-7 0-1 0-0 0-0 1-4 0-0 0-1 2 5-18	M-A 2-4 1-6 0-0 0-0 0-0 0-0 0-0 0-0 1-2 0-0 0-0 1-2 1-2	OR 4 5 0 0 1 1 0 0 1 1 3	DR 11 5 3 0 0 4 0 0 1 2 0 2 28	TOT 15 10 3 0 1 5 0 0 2 3 0 2 41	PF 4 2 1 0 3 3 3 0 2 1 1 2 1 1 1 9	3 5 1 0 2 0 3 5 1 0	17 13 2 17 0 4 0 13 3 2 0 71	0 0 3 0 1 6 1 2 0 1 0 T	5 0 0 2 2 1 0 1 1 4 0 1 17	ST 2 0 0 0 0 1 0 3 0 1 0 7 iical	Blc 88 1 2 0 1 0 0 0 0 0 0 0 Four fing	00cks BA 1 2 0 0 0 0 0 0 0 1 0 4 4 Is::N	+/- 10 1 1 3 -4 14 1 16 9 8 1	FT% Dear Shool 1st FG% 3PT% FT% 2nd FG% 3PT% FT% 3rd FG% 3PT% 4th FG% 3PT% FT% GM FG% 3PT% FT% FT%	9-18 i Ball Rebi ing By P 5-16 2-7 0-0 9-13 0-3 1-4 7-15 1-1 1-3 10-18 2-7 31-62 5-18 4-12	50.0 sounds: 6 s
NO. 10 24 2 4 20 3 5 12 21 35 14 Team	Name DesiRay Kern Tommisha La Ereauna Hard Jaaucklyn Mc Shamaryah D Desiree Woot Breanna Davis Dyani Robinss Jaylen Mallora Aniyah Johns Maddie Clean	mpkin laway oore ournean en s on d d on y SAM 8 (1st 4:14)	Min F 27:12 F 27:28 G 21:20 G 30:25 G 10:13 23:47 02:57 23:18 12:28 15:15 05:38 UNT 16 (4 th 5:	FG M-A A 7-14 6-10 1-5 7-12 0-1 1-2-3 0-1 1-2 1-2 0-1 31-6:	3P M-A 1 1-2 0 0-0 0-3 2 3-7 0-1 0-0 0-0 1-4 0-0 0-1 2 5-18	M-A 2-4 1-6 0-0 0-0 0-0 0-0 0-0 0-0 1-2 0-0 0-0 1-2 1-2	OR 4 5 0 0 1 1 0 0 1 1 3	DR 11 5 3 0 0 4 0 0 1 2 0 2 28	15 10 3 0 1 5 0 0 2 3 0 2 41	PF 4 2 1 0 3 3 3 0 2 1 1 2 1 1 1 9	3 5 1 0 2 0 3 5 1 0	17 13 2 17 0 4 0 13 3 2 0 71	0 0 3 0 1 6 1 2 0 1 0 T	5 0 0 2 2 1 0 1 1 4 0 1 17	ST 2 0 0 0 0 1 0 3 0 1 0 7 iical	Blc 88 1 2 0 1 0 0 0 0 0 0 0 Four fing	00cks BA 1 2 0 0 0 0 0 0 0 1 0 4 4 Is::N	+/- 10 1 1 3 -4 14 1 16 9 8 1	FT% Dear Shool 1st FG% 3PT% FT% 2nd FG% 3PT% FT% 3rd FG% 3PT% 4th FG% 3PT% FT% GM FG% 3PT% FT% FT%	9-18 i Ball Rebi ing By P 5-16 2-7 0-0 9-13 0-3 1-4 7-15 1-1 1-3 10-18 2-7 31-62 5-18 4-12	50.0 sounds: 6 s
NO. 10 24 2 4 20 3 5 12 21 35 14 Team Total	Name DesiRay Kerr Tommisha La Freauna Hard Jaaucklyn Mc Shamaryah D Desiree Wool Breanna Davit Dyani Robinss Jaylen Mallar Aniyah Johns Maddie Clean n Is	mpkin laway borone uncan en s son d d on y SAM 8 (1st 4:14) 7(1st 6:55)	Min F 27:12 F 27:28 G 21:20 G 30:25 G 10:13 23:47 02:57 23:18 12:28 15:15 05:38 UNT 16 (4 th 5:8(2 nd 4:3	FG M-A 7-14 6-10 1-5 7-12 1-2 1-2 1-2 1-2 1-2 1-2 1-2 1-2 1-2	3P M-A 3 1-2 0 0-0 0-3 2 3-7 0-1 0-0 0-0 1-4 0-0 0-1 2 5-18	M-A 2-4 1-6 0-0 0-0 0-0 0-0 0-0 0-0 0-0 0-0 0-0 0	OR 4 5 0 0 1 1 1 0 0 1 1 3 1 3	DR 11 5 3 0 0 4 0 0 1 2 0 2 28 SAM 10 18	15 10 3 0 1 5 0 0 2 3 0 2 41	9F 4 2 1 0 3 3 0 2 1 2 1 1 19	3 5 1 0 2 0 3 5 1 0	17 13 2 17 0 4 0 13 3 2 0 71	AS 0 0 3 0 1 6 1 2 0 1 0 14 T	5 0 0 2 2 1 0 1 1 4 0 1 17	ST 2 0 0 0 0 1 0 3 0 1 0 7 iical	Blc 88 1 2 0 1 0 0 0 0 0 0 0 Four fing	00cks BA 1 2 0 0 0 0 0 0 0 1 0 4 4 Is::N	+/- 10 1 1 3 -4 14 1 16 9 8 1	FT% Dear Shool 1st FG% 3PT% FT% 2nd FG% 3PT% FT% 3rd FG% 3PT% 4th FG% 3PT% FT% GM FG% 3PT% FT% FT%	9-18 i Ball Rebi ing By P 5-16 2-7 0-0 9-13 0-3 1-4 7-15 1-1 1-3 10-18 2-7 31-62 5-18 4-12	50.0 sounds: 6 s
NO. 10 24 2 4 20 3 5 12 21 35 14 Team Total	Name DesiRay Kerra Tommisha La Ereauna Hard Jaaucklyn Mo Shamaryah D Desiree Wool Breanna Davis Dyani Robinsa Jaylen Mallarr Aniyah Johnss Maddie Clean Is	mpkin laway ocore urncan en s s on d d on y SAM 8 (1st 4:14) 7(1st 6:55)	Min F 27:12 F 27:28 G 21:20 G 30:25 G 10:13 23:47 02:57 23:18 12:28 15:15 05:38 UNT 16 (4 th 5:	FG M-A 7-14 6-10 1-5 7-12 0-1 1-2-3 0-1 1-2 1-2 0-1 31-6 0 5	3P M-A 1 1-2 0 0-0 0-3 2 3-7 0-1 0-0 0-0 1-4 0-0 0-1 2 5-18	M-A 2-4 1-6 0-0 0-0 0-0 0-0 0-0 1-2 0-0 0-0 0-0 0-0 0-0 0-0 0-0 0-0 0-0 0	OR 4 5 0 0 1 1 1 0 0 1 1 3 1 3	DR 11 5 3 0 0 4 0 0 1 2 0 2 28	15 10 3 0 1 5 0 0 2 3 0 2 41	9F 4 2 1 0 3 3 0 2 1 2 1 1 19	3 5 1 0 0 2 0 3 5 1 0 Peri	17 13 2 17 0 4 0 13 3 2 0 71	AS 0 0 3 0 1 6 1 2 0 1 1 T T T T T T T T T T T T T T T T T	TO 5 0 0 2 2 1 0 1 1 4 0 1 1 17 echrical 3rd	ST 2 0 0 0 0 1 0 3 0 1 0 7 iical	Bic BS 1 2 0 0 0 0 0 0 0 0 0 0 0 0 0 0 0 0 0 0	00cks BA 1 2 0 0 0 0 0 0 0 1 0 4 4 Is::N	+/- 10 1 1 3 -4 14 1 16 9 8 1	FT% Dear Shool 1st FG% 3PT% FT% 2nd FG% 3PT% FT% 3rd FG% 3PT% 4th FG% 3PT% FT% GM FG% 3PT% FT% FT%	9-18 i Ball Rebi ing By P 5-16 2-7 0-0 9-13 0-3 1-4 7-15 1-1 1-3 10-18 2-7 31-62 5-18 4-12	50.0 sounds: 6 eriod 31.3 sounds: 6 eriod 31.3 sounds: 6 eriod 69.2 soun

LIVESTATS BY GENTUS SPORTS

GAME 7- vs. NORTH DAKOTA (11/25/23)

NC	244						23 Re	Tex ed Gre 023-24	een Co	diseur	m, Ha	ttiesb				Officia	als: N	atosha	Harris	, Jessica F	Att	uration: 1: endance: sShonda Ki
orth	Texas - 71		Re	cord: 6-	1																	
				FG	3P	FT	Re	ebou	nds	Fo	uls	TP	AS	то	ST	Blo	cks	+/-		Shootin	ng By P	eriod
NO.	Name		Min	M-A	M-A	M-A	OR	DR	TOT	PF	FD	115	AS	10	31	BS	BA	+/-	1 st	FG%	7-16	43.89
10	DesiRay Kerr	nal F	29:05	6-11	2-3	1-2	4	5	9	2	2	15	1	5	0	0	2	13		3PT%	4-4	100.09
24	Tommisha La	ımpkin F	25:51	4-9	0-0	3-4	7	3	10	2	4	11	2	3	0	0	0	5		FT%	7-8	87.59
2	Ereauna Hard			1-5	0-1	0-0	1	4	5	2	1	2	1	2	2	0	0	4	2 ^{no}	d FG%	6-20	30.09
4	Jaaucklyn Mo	ore G	29:51	5-12	2-5	4-4	1	3	4	1	5	16	2	1	1	0	0	31		3PT%	0-8	0.09
20	Shamaryah D	luncan G	14:16	2-4	0-1	2-2	0	1	1	0	1	6	0	2	0	0	0	10		FT%	2-3	66.79
12	Dyani Robinsi	on	24:59	1-9	0-1	1-2	1	2	3	0	3	3	3	1	1	0	0	22	3rd	FG%	4-15	26.79
35	Aniyah Johns	on	18:57	4-7	1-1	1-2	3	7	10	0	2	10	2	0	2	1	0	18	ľ	3PT%	0-4	0.0%
3	Desiree Woot	en	20:07	2-4	1-2	0-0	0	3	3	3	2	5	2	1	0	0	0	1		FT%	1-2	509
21	Jaylen Mallard	d	11:15	0-2	0-1	3-4	0	3	3	2	2	3	0	1	0	0	1	13	_th	FG%	8-15	53.39
14	Maddie Clear	y	05:15	0-2	0-2	0-0	0	0	0	0	0	0	0	0	0	0	0	-6	1	3PT%	2-2	100.0%
5	Breanna Davi	s	03:26	0-1	0-1	0-0	0	0	0	0	0	0	0	1	0	0	0	-6		FT%	5-7	71.49
Tean	n				•		3	2	5			0		0		•			GN	I FG%	25-66	37.99
Tota	ls			25-66	6-18	15-20	20	33	53	12	22	71	13	17	6	1	3	21	ļ	3PT%	6-18	33.39
									_	_					<u> </u>			^h 7:14		FT%	15-20	75.09
lorth	Dakota - 50		Re	cord: 1-	5 3P	FT	Rel	bour	nds	Fou	ıls	70	AC	TO	ст	Blo	cks	.,		Dead I	Ball Reb	
	Name		Min			FT M-A	Rel		nds TOT	PF	ils FD		AS	то	ST	Blo	cks BA	+/-	1 st			eriod
		ıra Horne F	Min	FG	3P							TP	AS 1	TO	ST 1			+/-	1 st	Shootin	ng By P	eriod 16.79
NO. 7 9	Name Nevaeh Ferra Kiera Pember	ton F	Min 17:42 15:32	FG M-A 1-3 3-4	3P M-A 0-1 0-0	M-A 0-0 2-3	OR 0	DR 1	TOT 4	PF 3 3	FD 0 4	2	1 0	0	1 0	0 0	BA 0 0	-18 2	1st	Shootin	ng By P	eriod 16.79 14.39
NO. 7 9 5	Name Nevaeh Ferra Kiera Pember Nakiyah Hurs	ton F	Min 17:42 15:32 20:20	FG M-A 1-3 3-4 3-9	3P M-A 0-1 0-0 1-7	M-A 0-0 2-3 5-7	0 0 0 2	DR 1	4 4 3	3 3 4	0 4 3	2 8 12	1 0 1	0 2 4	1 0 2	0 0 0	0 0 1	-18 2 0	ľ	Shootin FG% 3PT%	2-12 1-7	eriod 16.79 14.39 509
NO. 7 9 5	Name Nevaeh Ferra Kiera Pember Nakiyah Hurs Kacie Borowic	ton F	Min 17:42 15:32 20:20 16:10	FG M-A 1-3 3-4 3-9 3-9	3P M-A 0-1 0-0 1-7 1-2	M-A 0-0 2-3 5-7 0-0	OR 0 0 2	4 4 1 0	4 4 3 1	3 3 4 0	0 4 3	2	1 0 1 0	0 2 4 4	1 0 2 1	0 0 0 0	0 0 1 0	-18 2 0 -17	ľ	Shootin FG% 3PT% FT%	2-12 1-7 1-2 6-13 0-2	
NO. 7 9 5 11 21	Name Nevaeh Ferra Kiera Pember Nakiyah Hurs Kacie Borowid Sammiyah Ho	ton F	Min 17:42 15:32 20:20 16:10 35:51	FG M-A 1-3 3-4 3-9 3-9 2-9	3P M-A 0-1 0-0 1-7 1-2 0-3	M-A 0-0 2-3 5-7 0-0 0-0	0 0 0 2 1	DR 1 4 4 1 0 2	4 4 3 1 3	3 3 4 0	0 4 3 1	2 8 12 7 4	1 0 1 0 3	0 2 4 4	1 0 2 1 1	0 0 0 0 1	0 0 1 0	-18 2 0 -17 -10	ľ	Shootin FG% 3PT% FT%	2-12 1-7 1-2 6-13	eriod 16.79 14.39 509 46.29 0.09
NO. 7 9 5 11 21 22	Name Nevaeh Ferra Kiera Pember Nakiyah Hurs Kacie Borowid Sammiyah Ho Rakiyah Beal	ton F	Min 17:42 15:32 20:20 16:10 35:51 14:23	FG M-A 1-3 3-4 3-9 3-9 2-9 0-5	3P M-A 0-1 0-0 1-7 1-2 0-3 0-2	M-A 0-0 2-3 5-7 0-0 0-0 0-0	0 0 0 2 1 1	DR 1 4 4 1 0 2 1	4 4 3 1 3	9F 3 3 4 0 1	0 4 3 1 0	2 8 12 7 4 0	1 0 1 0 3 0	0 2 4 4 1	1 0 2 1 1	0 0 0 0 1	BA 0 0 1 0 0 0 0 0	-18 2 0 -17 -10 -24	2 ^{nt}	Shootin FG% 3PT% FT% FG% 3PT%	2-12 1-7 1-2 6-13 0-2	eriod 16.79 14.39 509 46.29 0.09 83.39
NO. 7 9 5 11 21 22 0	Name Nevaeh Ferra Kiera Pember Nakiyah Hurs Kacie Borowid Sammiyah Ho Rakiyah Beal Deja Davis	ton F t G cz G oskin G	Min 17:42 15:32 20:20 16:10 35:51 14:23 23:38	FG M-A 1-3 3-4 3-9 3-9 2-9 0-5 2-7	3P M-A 0-1 0-0 1-7 1-2 0-3 0-2 2-6	M-A 0-0 2-3 5-7 0-0 0-0 1-2	OR 0 0 2 1 1 0 1	DR 1 4 4 1 0 2 1 1 1	4 4 3 1 3 1 2	9F 3 3 4 0 1 1 3	0 4 3 1 0 0	2 8 12 7 4 0 7	1 0 1 0 3 0 3	0 2 4 4 1 1	1 0 2 1 1 1 0	0 0 0 0 1 0	BA 0 0 1 1 0 0 0 0 0 0 0	-18 2 0 -17 -10 -24 3	2 ^{nt}	Shootin FG% 3PT% FT% d FG% 3PT% FT%	2-12 1-7 1-2 6-13 0-2 5-6	16.7% 14.3% 50% 46.2%
NO. 7 9 5 11 21 22 0 33	Name Nevaeh Ferra Kiera Pember Nakiyah Hurs Kacie Borowich Sammiyah Ho Rakiyah Beal Deja Davis Miranda Vand	ton F t G cz G oskin G	Min 17:42 15:32 20:20 16:10 35:51 14:23 23:38 12:59	FG M-A 1-3 3-4 3-9 3-9 2-9 0-5 2-7 1-3	3P M-A 0-1 0-0 1-7 1-2 0-3 0-2 2-6 0-0	M-A 0-0 2-3 5-7 0-0 0-0 1-2 0-0	OR 0 0 2 1 1 0 1 2	DR 1 4 4 1 0 2 1 1 0 0	4 4 3 1 3 1 2 2	9F 3 3 4 0 1 1 3 0	0 4 3 1 0 1 0	2 8 12 7 4 0 7	1 0 1 0 3 0 3 0	0 2 4 4 1 1 1	1 0 2 1 1 1 0 0	0 0 0 0 1 0 0 2	BA 0 0 1 0 0 0 0 0 0 0 0	-18 2 0 -17 -10 -24 3 -12	2 ^{nt}	Shootin FG% 3PT% FT% d FG% 3PT% FT%	2-12 1-7 1-2 6-13 0-2 5-6 5-17	16.79 14.39 509 46.29 0.09 83.39 29.49
NO. 7 9 5 11 21 22 0 33 44	Name Nevaeh Ferra Kiera Pember Nakiyah Hurs Kacie Borowic Sammiyah Ho Rakiyah Beal Deja Davis Miranda Vand Jayla Owen	ton F tt G cz G oskin G	Min 17:42 15:32 20:20 16:10 35:51 14:23 23:38 12:59 23:21	FG M-A 1-3 3-4 3-9 3-9 2-9 0-5 2-7 1-3 1-4	3P M-A 0-1 0-0 1-7 1-2 0-3 0-2 2-6 0-0 0-2	M-A 0-0 2-3 5-7 0-0 0-0 1-2 0-0 0-0	OR 0 0 2 1 1 0 1 2 0	DR 1 4 4 1 0 2 1 1 0 6	4 4 3 1 3 1 2 2	3 3 4 0 1 1 3 0	0 4 3 1 0 0 1 0	2 8 12 7 4 0 7 2	1 0 1 0 3 0 3 0 0	0 2 4 4 1 1 1 0	1 0 2 1 1 1 0 0	0 0 0 0 1 0 0 2	BA 0 0 1 0 0 0 0 0 0 0 0 0	-18 2 0 -17 -10 -24 3 -12	2 nd	Shootin FG% 3PT% FT% d FG% 3PT% FT%	1-7 1-2 6-13 0-2 5-6 5-17 1-8	eriod 16.79 14.39 509 46.29 0.09 83.39 29.49 12.59
NO. 7 9 5 11 21 22 0 33 44 10	Name Nevaeh Ferra Kiera Pember Nakiyah Hurs Kacie Borowic Sammiyah Ho Rakiyah Beal Deja Davis Miranda Vand Jayla Owen Fatima Ibrahir	tton F tt G cz G cskin G derwal	Min 17:42 15:32 20:20 16:10 35:51 14:23 23:38 12:59 23:21 07:01	FG M-A 1-3 3-4 3-9 3-9 2-9 0-5 2-7 1-3 1-4 0-0	3P M-A 0-1 0-0 1-7 1-2 0-3 0-2 2-6 0-0 0-2 0-0	M-A 0-0 2-3 5-7 0-0 0-0 1-2 0-0 0-0 0-0	OR 0 0 2 1 1 0 1 2 0 0	DR 1 4 4 1 0 2 1 1 0 6 2	TOT 4 4 3 1 3 1 2 2 6 2	3 3 4 0 1 1 3 0 1 3	0 4 3 1 0 0 1 0 0	2 8 12 7 4 0 7 2 2	1 0 1 0 3 0 3 0 0 0	0 2 4 4 1 1 1 0 1	1 0 2 1 1 1 0 0 1	0 0 0 0 1 0 0 2 0	BA 0 0 1 0 0 0 0 0 0 0 0 0 0	-18 2 0 -17 -10 -24 3 -12 -10	2 nd	Shootin FG% 3PT% FT% 3PT% 5FG% 3PT% FG% 3PT% FFG%	1-7 1-2 6-13 0-2 5-6 5-17 1-8 1-3	eriod 16.79 14.39 509 46.29 0.09 83.39 29.49 12.59 33.39 35.79
NO. 7 9 5 11 21 22 0 33 44 10 13	Name Nevaeh Ferra Kiera Pember Nakiyah Hurs Kacie Borowic Sammiyah Ho Rakiyah Beal Deja Davis Miranda Vand Jayla Owen Fatima Ibrahir Mahogany Co	tton F t G cz G oskin G derwal m	Min 17:42 15:32 20:20 16:10 35:51 14:23 23:38 12:59 23:21 07:01 04:58	FG M-A 1-3 3-4 3-9 3-9 2-9 0-5 2-7 1-3 1-4 0-0 1-1	3P M-A 0-1 0-0 1-7 1-2 0-3 0-2 2-6 0-0 0-2 0-0 1-1	M-A 0-0 2-3 5-7 0-0 0-0 1-2 0-0 0-0 0-0 0-0	OR 0 0 2 1 1 0 1 2 0 0 0 0	DR 1 4 4 1 0 2 1 1 0 6 2 0	1 4 4 3 1 3 1 2 2 6 2 0	9F 3 3 4 0 1 1 3 0 1 3 1	0 4 3 1 0 0 1 0 0 0	2 8 12 7 4 0 7 2 2 0 3	1 0 1 0 3 0 3 0 0 0 0	0 2 4 4 1 1 1 0 1 2	1 0 2 1 1 1 0 0 1 0	0 0 0 0 1 0 0 2 0 0	BA 0 0 1 0 0 0 0 0 0 0 0 0 0 0 0	-18 2 0 -17 -10 -24 3 -12 -10 -10	2 nd	Shootin FG% 3PT% FT% d FG% 3PT% FT% FG% 3PT% FG%	ng By P 2-12 1-7 1-2 6-13 0-2 5-6 5-17 1-8 1-3 5-14	eriod 16.79 14.39 509 46.29 0.09 83.39 29.49 12.59 33.39 35.79 37.59
NO. 7 9 5 11 21 22 0 33 44 10 13 2	Name Nevaeh Ferra Kiera Pember Nakiyah Hurs Kacie Borowic Sammiyah Hel Rakiyah Beal Deja Davis Miranda Vand Jayla Owen Fatima Ibrahir Mahogany Cc Mikayla Aume	tton F t G cz G oskin G derwal m	Min 17:42 15:32 20:20 16:10 35:51 14:23 23:38 12:59 23:21 07:01	FG M-A 1-3 3-4 3-9 3-9 2-9 0-5 2-7 1-3 1-4 0-0	3P M-A 0-1 0-0 1-7 1-2 0-3 0-2 2-6 0-0 0-2 0-0	M-A 0-0 2-3 5-7 0-0 0-0 1-2 0-0 0-0 0-0	0R 0 0 2 1 1 0 1 2 0 0 0 0 0	DR 1 4 4 1 0 2 1 1 0 6 2 0 0	4 4 3 1 3 1 2 2 6 2 0	3 3 4 0 1 1 3 0 1 3	0 4 3 1 0 0 1 0 0	2 8 12 7 4 0 7 2 2 0 3 3	1 0 1 0 3 0 3 0 0 0	0 2 4 4 1 1 1 0 1 2 1	1 0 2 1 1 1 0 0 1	0 0 0 0 1 0 0 2 0	BA 0 0 1 0 0 0 0 0 0 0 0 0 0	-18 2 0 -17 -10 -24 3 -12 -10	2 nd	Shootin FG% 3PT% FT% 3PT% FT% 1 FG% 3PT% 1 FG% 3PT%	ng By P 2-12 1-7 1-2 6-13 0-2 5-6 5-17 1-8 1-3 5-14 3-8	eriod 16.79 14.39 509 46.29 0.09 83.39 29.49 12.59 33.39 35.79 37.59 509
NO. 7 9 5 11 21 22 0 33 44 10 13 2 Tear	Name Nevaeh Ferra Kiera Pember Nakiyah Hurs Kacie Borowich Sammiyah Hc Rakiyah Beal Deja Davis Miranda Vand Jayla Owen Fatima Ibrahir Mahogany Cc Mikayla Aumen	tton F t G cz G oskin G derwal m	Min 17:42 15:32 20:20 16:10 35:51 14:23 23:38 12:59 23:21 07:01 04:58	FG M-A 1-3 3-4 3-9 2-9 0-5 2-7 1-3 1-4 0-0 1-1 1-2	3P M-A 0-1 0-0 1-7 1-2 0-3 0-2 2-6 0-0 0-2 0-0 1-1 0-1	M-A 0-0 2-3 5-7 0-0 0-0 1-2 0-0 0-0 0-0 0-0 1-3	OR 0 0 2 1 1 1 0 1 2 0 0 0 0 0 0 0 0	DR 1 4 4 1 0 2 1 1 0 6 2 0 0 2	4 4 4 3 1 3 1 2 2 6 2 0 0	PF 3 3 4 0 1 1 3 0 1 3 1 2	0 4 3 1 0 0 1 0 0 0 0 2	2 8 12 7 4 0 7 2 2 0 3 3	1 0 1 0 3 0 3 0 0 0 0 0	0 2 4 4 1 1 1 0 1 2 1 1	1 0 2 1 1 1 0 0 1 0 0	0 0 0 0 1 0 0 2 0 0 0	BA 0 0 1 0 0 0 0 0 0 0 0 0 0 0 0 0 0 0 0	-18 2 0 -17 -10 -24 3 -12 -10 -10 -8 -1	2 nd	Shootin FG% 3PT% FT% 3PT% FG% 3PT% FG% 3PT% FG% 3PT% FG%	ng By P 2-12 1-7 1-2 6-13 0-2 5-6 5-17 1-8 1-3 5-14 3-8 2-4	eriod 16.79 14.39 509 46.29 0.09 83.39 29.49 12.59 33.39 35.79 37.59 509 32.19
NO. 7 9 5 11 21 22 0 33 44 10 13 2 Tear	Name Nevaeh Ferra Kiera Pember Nakiyah Hurs Kacie Borowich Sammiyah Hc Rakiyah Beal Deja Davis Miranda Vand Jayla Owen Fatima Ibrahir Mahogany Cc Mikayla Aumen	tton F t G cz G oskin G derwal m	Min 17:42 15:32 20:20 16:10 35:51 14:23 23:38 12:59 23:21 07:01 04:58	FG M-A 1-3 3-4 3-9 3-9 2-9 0-5 2-7 1-3 1-4 0-0 1-1	3P M-A 0-1 0-0 1-7 1-2 0-3 0-2 2-6 0-0 0-2 0-0 1-1	M-A 0-0 2-3 5-7 0-0 0-0 1-2 0-0 0-0 0-0 0-0	OR 0 0 2 1 1 1 0 1 2 0 0 0 0 0 0 0 0	DR 1 4 4 1 0 2 1 1 0 6 2 0 0 2	4 4 3 1 3 1 2 2 6 2 0	PF 3 3 4 0 1 1 3 0 1 3 1 2	0 4 3 1 0 0 1 0 0 0 0 2	2 8 12 7 4 0 7 2 2 0 3 3	1 0 1 0 3 0 3 0 0 0 0	0 2 4 4 1 1 1 0 1 2 1	1 0 2 1 1 1 0 0 1 0	0 0 0 0 1 0 0 2 0 0	BA 0 0 1 0 0 0 0 0 0 0 0 0 0 0 0	-18 2 0 -17 -10 -24 3 -12 -10 -10	2 nd	Shootin FG% 3PT% FT% 3PT% FG% 3PT% FG% 3PT% FG% 3PT% FG% 3PT% FG%	9 By P 2-12 1-7 1-2 6-13 0-2 5-6 5-17 1-8 1-3 5-14 3-8 2-4 18-56	eriod 16.79 14.39 509 46.29 0.09 83.39 29.49 12.59 33.39 35.79 37.59 509 32.19 20.09
NO. 7 9 5 11 21 22 0 33 44 10 13 2	Name Nevaeh Ferra Kiera Pember Nakiyah Hurs Kacie Borowich Sammiyah Hc Rakiyah Beal Deja Davis Miranda Vand Jayla Owen Fatima Ibrahir Mahogany Cc Mikayla Aumen	tton F t G cz G oskin G derwal m	Min 17:42 15:32 20:20 16:10 35:51 14:23 23:38 12:59 23:21 07:01 04:58	FG M-A 1-3 3-4 3-9 2-9 0-5 2-7 1-3 1-4 0-0 1-1 1-2	3P M-A 0-1 0-0 1-7 1-2 0-3 0-2 2-6 0-0 0-2 0-0 1-1 0-1	M-A 0-0 2-3 5-7 0-0 0-0 1-2 0-0 0-0 0-0 0-0 1-3	OR 0 0 2 1 1 1 0 1 2 0 0 0 0 0 0 0 0	DR 1 4 4 1 0 2 1 1 0 6 2 0 0 2	4 4 4 3 1 3 1 2 2 6 2 0 0	PF 3 3 4 0 1 1 3 0 1 3 1 2	0 4 3 1 0 0 1 0 0 0 0 0 2	2 8 12 7 4 0 7 2 2 0 3 3	1 0 1 0 3 0 0 0 0 0 0	0 2 4 4 1 1 1 0 1 2 1 1 0	1 0 2 1 1 1 0 0 1 0 0	0 0 0 0 0 1 0 0 0 2 0 0 0 0 0 0 0 0 0 0	BA 0 0 0 1 1 0 0 0 0 0 0 0 0 0 0 0 0 0 0	-18 2 0 -17 -10 -24 3 -12 -10 -10 -8 -1	2 nd	Shootin FG% 3PT% FT% 3PT% FG% 3PT% FG% 3PT% FG% 3PT% FG% 3PT% FG% 3PT% FF%	2-12 1-7 1-2 6-13 0-2 5-6 5-17 1-8 1-3 5-14 3-8 2-4 18-56 5-25 9-15	eriod 16.79 14.39 509 46.29 0.09 83.39 29.49 12.59 33.39 35.79 37.59 509 32.19 20.09 60.09
NO. 7 9 5 11 21 22 0 33 44 10 13 2 Tear	Name Nevaeh Ferra Kiera Pember Nakiyah Hurs Kacie Borowich Sammiyah Hc Rakiyah Beal Deja Davis Miranda Vand Jayla Owen Fatima Ibrahir Mahogany Cc Mikayla Aumen	tton F t G cz G oskin G derwal m	Min 17:42 15:32 20:20 16:10 35:51 14:23 23:38 12:59 23:21 07:01 04:58	FG M-A 1-3 3-4 3-9 2-9 0-5 2-7 1-3 1-4 0-0 1-1 1-2	3P M-A 0-1 0-0 1-7 1-2 0-3 0-2 2-6 0-0 0-2 0-0 1-1 0-1	M-A 0-0 2-3 5-7 0-0 0-0 1-2 0-0 0-0 0-0 0-0 1-3	OR 0 0 2 1 1 1 0 0 0 0 0 0 7	DR 1 4 4 1 0 2 1 1 0 6 2 0 0 2 23	4 4 4 3 1 3 1 2 2 6 2 0 0 0	9F 3 3 4 0 1 1 3 0 1 3 1 2 22	0 4 3 1 0 0 1 0 0 0 2	2 8 12 7 4 0 7 2 2 0 3 3 0	1 0 1 0 3 0 0 0 0 0 1 Te	0 2 4 4 1 1 1 0 1 2 1 1 0 1 1 1	1 0 2 1 1 1 0 0 1 0 0 0 0 7	0 0 0 0 0 1 0 0 2 0 0 0 0 0 0 7 0 0 0 0 0 0 0 0 0 0	BA 0 0 0 1 0 0 0 0 0 0 0 0 0 0 0 1 1 Is::N	-18 2 0 -17 -10 -24 3 -12 -10 -10 -8 -1	2 nd	Shootin FG% 3PT% FT% 3PT% FG% 3PT% FG% 3PT% FG% 3PT% FG% 3PT% FG% 3PT% FF%	2-12 1-7 1-2 6-13 0-2 5-6 5-17 1-8 1-3 5-14 3-8 2-4 18-56 5-25 9-15	eriod 16.79 14.39 509 46.29 0.09 83.39 29.49 12.59 33.39 35.79 37.59 509 32.19 20.09 60.09
NO. 7 9 5 11 21 22 0 33 44 10 13 2 Tear	Name Nevaeh Ferra Kiera Pember Nakiyah Hurs Kacie Borowich Sammiyah Hc Rakiyah Beal Deja Davis Miranda Vand Jayla Owen Fatima Ibrahir Mahogany Cc Mikayla Aumen	tton F t G cz G cskin G derwal m tttingham er	Min 17:42 15:32 20:20 16:10 35:51 14:23 23:38 12:59 23:21 07:01 04:58 08:05	FG M-A 1-3 3-4 3-9 2-9 0-5 2-7 1-3 1-4 0-0 1-1 1-2	3P M-A 0-1 0-0 1-7 1-2 0-3 0-2 2-6 0-0 0-2 0-0 1-1 0-1	M-A 0-0 2-3 5-7 0-0 0-0 0-0 1-2 0-0 0-0 0-0 0-0 1-3 9-15	OR 0 0 2 1 1 1 0 0 0 0 0 0 7	DR 1 4 4 1 0 2 1 1 0 6 2 0 0 2 23	4 4 3 1 3 1 2 2 6 2 0 0 2	3 3 4 0 1 1 3 0 1 3 1 2 22	0 4 3 1 0 0 1 0 0 0 2	2 8 12 7 4 0 7 2 2 0 3 3 0	1 0 1 0 3 0 3 0 0 0 0 0 1 Te	0 2 4 4 1 1 1 1 0 1 2 1 1 1 0 18 echr	1 0 2 1 1 1 0 0 0 1 0 0 0 0 0 0 0 0 0 0	85 0 0 0 0 0 1 0 0 0 2 0 0 0 0 0 0 0 0 0 0	BA 0 0 0 1 1 0 0 0 0 0 0 0 0 0 0 1 ls::N	-18 2 0 -17 -10 -24 3 -12 -10 -10 -8 -1	2 nd	Shootin FG% 3PT% FT% 3PT% FG% 3PT% FG% 3PT% FG% 3PT% FG% 3PT% FG% 3PT% FF%	2-12 1-7 1-2 6-13 0-2 5-6 5-17 1-8 1-3 5-14 3-8 2-4 18-56 5-25 9-15	eriod 16.79 14.39 509 46.29 0.09 83.39 29.49 12.59 33.39 35.79 37.59 509 32.19 20.09 60.09
NO. 7 9 5 11 21 22 0 33 44 10 13 2 Tear	Name Nevaeh Ferra Kiera Pember Nakiyah Hurs Kacie Borowik Sammiyah Hi Rakiyah Beal Deja Davis Miranda Vand Jayla Owen Fatima Ibrahir Mahogany Cc Mikayla Aumen n Iss	tton F t G cz G csc G sekin G serwal m tttingham er UNT 23 (2 nd 6:31)	Min 17:42 15:32 20:20 16:10 35:51 14:23 23:38 12:59 23:21 07:01 04:58 08:05	FG M-A 1-3 3-4 3-9 3-9 2-9 0-5 2-7 1-3 1-4 0-0 1-1 1-2 18-56	3P M-A 0-1 0-0 1-7 1-2 0-3 0-2 2-6 0-0 0-2 0-0 1-1 0-1 0-1	M-A 0-0 2-3 5-7 0-0 0-0 0-0 1-2 0-0 0-0 0-0 0-0 1-3 9-15	OR 0 0 2 1 1 1 0 0 0 0 0 0 7	DR 1 4 4 1 0 2 1 1 0 6 2 0 0 2 23	4 4 3 1 3 1 2 2 6 2 0 0 2 30	9F 3 3 4 0 1 1 3 0 1 3 1 2 22	0 4 3 1 0 0 1 0 0 0 2	2 8 12 7 4 0 7 2 2 0 3 3 0	1 0 1 0 3 0 0 0 0 0 1 Te	0 2 4 4 1 1 1 1 0 1 2 1 1 1 0 18 echr	1 0 2 1 1 1 0 0 0 1 0 0 0 0 0 0 0 0 0 0	85 0 0 0 0 0 1 0 0 0 2 0 0 0 0 0 0 0 0 0 0	BA 0 0 0 1 1 0 0 0 0 0 0 0 0 0 0 1 ls::N	-18 2 0 -17 -10 -24 3 -12 -10 -10 -8 -1	2 nd	Shootin FG% 3PT% FT% 3PT% FG% 3PT% FG% 3PT% FG% 3PT% FG% 3PT% FG% 3PT% FF%	2-12 1-7 1-2 6-13 0-2 5-6 5-17 1-8 1-3 5-14 3-8 2-4 18-56 5-25 9-15	eriod 16.79 14.39 509 46.29 0.09 83.39 29.49 12.59 33.39 35.79 37.59 509 32.19 20.09 60.09
NO. 7 9 5 11 21 22 0 33 44 10 13 2 Tear Tota	Name Nevaeh Ferra Kiera Pember Nakiyah Hurs Kacie Borowic Sammiyah Hu Rakiyah Beal Deja Davis Miranda Vand Jayla Owen Fatima Ibrahir Mahogany Cc Mikayla Aumen Is	tton F t G C2 G Sskin G Sskin G Interpretation Inte	Min 17:42 15:32 20:20 16:10 35:51 14:23 23:38 12:59 23:21 07:01 04:58 08:05	FG M-A 1-3 3-4 3-9 3-9 2-9 2-9 2-7 1-3 1-4 0-0 1-1 1-2 18-56	3P M-A 0-1 0-0 1-7 1-2 0-3 0-2 2-6 0-0 0-2 0-0 1-1 0-1 0-1	MA 0-0 2-3 5-7 0-0 0-0 0-0 1-2 0-0 0-0 0-0 1-3 9-15	OR 0 0 2 1 1 0 1 2 0 0 0 0 7	DR 1 4 4 1 0 2 1 1 0 6 2 0 0 2 23 UNT 23	4 4 4 3 1 3 1 2 2 6 2 0 0 2 30 1 17 2 2 4 4 10 10 10 10 10 10 10 10 10 10 10 10 10	3 3 4 0 1 1 3 0 1 3 1 2 22	0 4 3 1 0 0 1 0 0 0 2	2 8 12 7 4 0 7 2 2 0 3 3 0 iod l 1s	1 0 1 0 3 0 0 0 0 0 1 1 Te	0 2 4 4 1 1 1 1 0 1 2 1 1 1 0 18 echr	1 0 2 1 1 1 0 0 0 1 0 0 0 0 0 0 0 0 0 0	0 0 0 0 1 0 0 0 0 0 0 0 0 0 0 0 0 0 0 0	BA 0 0 0 1 1 0 0 0 0 0 0 0 0 0 0 1 ls::N	-18 2 0 -17 -10 -24 3 -12 -10 -10 -8 -1	2 nd	Shootin FG% 3PT% FT% 3PT% FG% 3PT% FG% 3PT% FG% 3PT% FG% 3PT% FG% 3PT% FF%	2-12 1-7 1-2 6-13 0-2 5-6 5-17 1-8 1-3 5-14 3-8 2-4 18-56 5-25 9-15	eriod 16.79 14.39 509 46.29 0.09 83.39 29.49 12.59 33.39
NO. 7 9 5 11 21 22 0 33 44 10 13 2 Tear Tota	Name Nevaeh Ferra Kiera Pember Nakiyah Hurs Kacie Borowik Sammiyah Hi Rakiyah Beal Deja Davis Miranda Vand Jayla Owen Fatima Ibrahir Mahogany Cc Mikayla Aumen Is seet lead Scoring Run I Changes	tton F t G cz G pskin G denwal m stitingham er 23 (2 nd 6:31) 18(1 st 0:19)	Min 17:42 15:32 20:20 16:10 35:51 14:23 23:38 12:59 23:21 07:01 04:58 08:05	FG M-A 1-3 3-4 3-9 2-9 0-5 2-7 1-3 1-4 0-0 1-1 1-2 18-56 TF FF 1-2 FF	3P M-A 0-1 0-0 1-7 1-2 0-3 2-6 0-0 0-2 0-0 1-1 0-1 5-25	MA 0-0 2-3 5-7 0-0 0-0 0-0 1-2 0-0 0-0 0-0 0-0 1-3 9-15	OR 0 0 2 1 1 0 1 2 0 0 0 0 7	DR 1 4 4 1 1 0 2 1 1 1 0 6 2 0 0 2 23 UNIT 23 28 13	4 4 4 3 1 3 1 2 2 6 2 0 0 2 3 0 1 17 2 2 5 6 2 0 0 1 1 7 7 7 7 8 7 8 7 8 9 9 9 9 9 9 9 9 9 9 9	3 3 4 0 1 1 3 0 1 3 1 2 22	0 4 3 1 0 0 1 0 0 0 2 11 Per	2 8 12 7 4 0 7 2 2 0 3 3 0 50 iod l 1si	1 0 1 0 3 0 0 0 0 0 1 1 Te	0 2 4 4 1 1 1 1 0 1 2 1 1 0 1 1 0 1 1 0 1 1 0 1 1 0 1 0	1 0 2 1 1 1 0 0 0 0 0 7 nical di Sc	0 0 0 0 1 0 0 0 0 0 0 0 0 0 0 0 0 0 0 0	BA 0 0 0 1 1 0 0 0 0 0 0 0 0 0 0 1 ls::N	-18 2 0 -17 -10 -24 3 -12 -10 -10 -8 -1	2 nd	Shootin FG% 3PT% FT% 3PT% FG% 3PT% FG% 3PT% FG% 3PT% FG% 3PT% FG% 3PT% FF%	2-12 1-7 1-2 6-13 0-2 5-6 5-17 1-8 1-3 5-14 3-8 2-4 18-56 5-25 9-15	eriod 16.79 14.39 509 46.29 0.09 83.39 29.49 12.59 33.39 35.79 37.59 509 32.19 20.09 60.09
NO. 7 9 5 11 21 22 0 33 44 10 13 2 Tearr Tota Bigg Best Lead	Name Nevaeh Ferra Kiera Pember Nakiyah Hurs Kacie Borowic Sammiyah Hu Rakiyah Beal Deja Davis Miranda Vand Jayla Owen Fatima Ibrahir Mahogany Cc Mikayla Aumen Is	tton F t G C2 G Sskin G Sskin G Interpretation Inte	Min 17:42 15:32 20:20 16:10 35:51 14:23 23:38 12:59 23:21 07:01 04:58 08:05	FG M-A 1-3 3-4 3-9 2-9 0-5 2-7 1-3 1-4 0-0 1-1 1-2 18-56	3P M-A 0-1 0-0 1-7 1-2 0-3 0-2 2-6 0-0 0-2 0-0 1-1 0-1 0-1	MA 0-0 2-3 5-7 0-0 0-0 0-0 1-2 0-0 0-0 0-0 0-0 1-3 9-15	OR 0 0 2 1 1 0 1 2 0 0 0 0 7	DR 1 4 4 1 0 2 1 1 0 6 2 0 0 2 23 UNT 23	4 4 4 3 1 3 1 2 2 6 2 0 0 2 30	9F 3 3 4 0 1 1 1 3 0 1 2 22	0 4 3 1 0 0 1 0 0 0 2 11 Per	2 8 12 7 4 0 7 2 2 0 3 3 0 550 iod l 1s	1 0 1 0 3 0 0 0 0 0 1 1 Te	0 2 4 4 1 1 1 1 0 1 2 1 1 0 1 1 0 1 1 0 1 1 0 1 1 0 1 0	1 0 2 1 1 1 0 0 0 1 0 0 0 0 7 nical d Sc	0 0 0 0 1 0 0 0 0 0 0 0 0 0 0 0 0 0 0 0	BA 0 0 0 1 1 0 0 0 0 0 0 0 0 0 0 1 1 Is::N	-18 2 0 -17 -10 -24 3 -12 -10 -10 -8 -1	2 nd	Shootin FG% 3PT% FT% 3PT% FG% 3PT% FG% 3PT% FG% 3PT% FG% 3PT% FG% 3PT% FF% FF%	2-12 1-7 1-2 6-13 0-2 5-6 5-17 1-8 1-3 5-14 3-8 2-4 18-56 5-25 9-15	eriod 16.7 14.3 50 46.2 0.0 83.3 29.4 12.5 33.3 35.7 37.5 50 32.1 20.0 60.0

LIVESTATS

GAME 8 - PEPPERDINE (12/1/23)

NC	'AA						ep	al Bask perdir 12/01/2 2023-24	ne at	Noi Pit, I	th T	exas			official:	s: Jet	frey Sm	ith. N	Meadow Ovi	Game Di Atten	me: 6:30 uration: 1 dance: 1,
eppe?	erdine - 57		Re	cord: 2-	7												,				
				FG	3P	FT	Ret	ound	s F	ouls	TP	AS	то	ST	Blo	cks	+/-	Г	Shooti	ng By P	eriod
NO.	Name		Min	M-A	M-A	M-A	OR	DR TO)T P	F FD		AS	.0	5	BS	BA	T /-	1	st FG%	8-16	50.0
	Jane Nwaba	F		3-7	0-1	0-0	4	7 1			6	3	6	1	0	1	-20		3PT%	1-4	25.0
	Megan Harke			3-5	0-0	0-0	2	2 4			6	0	0	0	2	0	2	L	FT%	0-0	(
	Maggie Vick	F		1-3	1-1	2-2	0	3 3			5	2	3	1	0	0	4	2	nd FG%	7-15	46.7
	Addi Melone	G		5-11	3-7	0-0	0	0 0			13	4	3	1	0	0	-11		3PT%	3-8	37.5
15	Myra Gordon	G	32:49	2-10	0-5	0-0	1	5 6			4	1	4	2	0	0	-14		FT%	2-2	100
13	Emerita Mash	naire	26:18	1-4	0-2	0-0	0	2 2			2	1	2	1	1	0	-21	3	rd FG%	4-12	33.3
24	Jorynn Ross		22:37	4-7	0-0	0-0	1	2 3	1 2	0	8	1	4	0	1	0	-18		3PT%	1-4	25.0
	Ella Brubaker		16:26	4-7	3-4	2-2	2	2 4			13	1	2	3	0	0	1		FT%	2-2	100
33	Kyrah Brodie		01:35	0-0	0-0	0-0	0	0 0		0	0	0	0	0	0	0	-8	a ^t	th FG%	4-11	36.4
Team	n						1	1 2	2		0		3					1	3PT%	2-4	50.0
Total	ls			23-54	7-20	4-4	11	24 3	5 1	9 8	57	13	27	9	4	1	-17		FT%	0-0	
												1	echr	nical	Foul	ls::N	ONE	G	M FG%	23-54	42.6
lorth	Town 74		Po.	oord: 7														۲	FT% Dead	Ball Reb	
Vorth	Texas - 74		Re	cord: 7-	1 3P	FT	R	ebour	nds	Fou	s _	٦.,		07	Blo	ocks		Г	Dead	Ball Reb	ounds:
	Texas - 74 Name		Re			FT M-A			nds TOT	Fou PF F		P AS	то	ST	BIG	ocks BA	+/-	1	Dead		ounds:
NO .	Name DesiRay Kern		Min 31:10	FG M-A 8-13	3P M-A 0-1	M-A 5-6	OF	DR 3	тот	9F F	D T	1 1	3	5	BS 0	BA 2	13	1	Shooti st FG% 3PT%	ng By P 7-17 0-2	eriod 41.2
NO. 10 24	Name DesiRay Kern Tommisha La	mpkin F	Min 31:10 31:15	FG M-A 8-13 11-15	3P M-A 0-1 0-0	M-A 5-6 6-9	6 1	3 4	9 5	3 0	5 2 7 2	1 1	3	5 2	0 1	8A 2 2	13 22	ľ	Shooti st FG% 3PT% FT%	ng By P	eriod 41.2
NO. 10 24 2	Name DesiRay Kern Tommisha La Ereauna Hard	mpkin F laway G	Min 31:10 31:15 12:41	FG M-A 8-13 11-15 1-2	3P M-A 0-1 0-0 0-1	M-A 5-6 6-9 0-0	6 1 0	3 4 0	9 5 0	3 0 0	5 2 7 2 0 2	1 1 3 0	3 0 1	5 2 1	0 1 0	2 2 0	13 22 -4	ľ	Shooti st FG% 3PT% FT% and FG%	ng By P 7-17 0-2	eriod 41.2 0.0 100
NO. 10 24 2 4	Name DesiRay Kern Tommisha La Ereauna Hard Jaaucklyn Mo	mpkin F laway G oore G	Min 31:10 31:15 12:41 23:26	FG M-A 8-13 11-15 1-2 2-9	3P M-A 0-1 0-0 0-1 0-5	M-A 5-6 6-9 0-0 0-1	6 1 0	3 4 0 3	9 5 0 4	3 : 0 : 0 :	5 2 7 2 0 2 1 4	1 1 3 0 3 2	3 0 1	5 2 1	0 1 0 0	2 2 0 0	13 22 -4 3	ľ	Shooti st FG% 3PT% FT%	7-17 0-2 3-3	eriod 41.2 0.0 100 28.6
NO. 10 24 2 4 20	Name DesiRay Kern Tommisha La Ereauna Hard Jaaucklyn Mo Shamaryah D	mpkin F laway G oore G luncan G	Min 31:10 31:15 12:41 23:26 20:41	FG M-A 8-13 11-15 1-2 2-9 1-3	3P M-A 0-1 0-0 0-1 0-5 1-1	M-A 5-6 6-9 0-0 0-1 0-0	6 1 0 1	3 4 0 3	9 5 0 4	3 0 0 0 0 1	5 2 7 2 0 2 1 4	1 1 3 0 3 2 3	3 0 1 1 0	5 2 1 1 0	0 1 0 0 0	2 2 0 0	13 22 -4 3 8	ľ	Shooti st FG% 3PT% FT% and FG%	7-17 0-2 3-3 2-7	eriod 41.2 0.0 100 28.6
NO. 10 24 2 4 20 12	Name DesiRay Kern Tommisha La Ereauna Hard Jaaucklyn Mo Shamaryah D Dyani Robinso	Impkin F Iaway G ore G Juncan G on	Min 31:10 31:15 12:41 23:26 20:41 24:58	FG M-A 8-13 11-15 1-2 2-9 1-3 5-12	3P M-A 0-1 0-0 0-1 0-5 1-1 0-2	M-A 5-6 6-9 0-0 0-1 0-0 2-2	6 1 0 1 0	3 4 0 3 1	9 5 0 4 1	9F F 0 0 0 1 0 1	5 2 7 2 0 2 1 4 0 3 2 1:	1 1 3 0 3 2 3 3 2 3	3 0 1 1 0 4	5 2 1 1 0 3	0 1 0 0 0 0 0	2 2 0 0 0	13 22 -4 3 8 18	2	Shooti st FG% 3PT% FT% and FG% 3PT%	7-17 0-2 3-3 2-7 0-3	eriod 41.2 0.0 100 28.6 0.0 75
NO. 10 24 2 4 20 12 3	Name DesiRay Kern Tommisha La Ereauna Hard Jaaucklyn Mo Shamaryah D Dyani Robinso Desiree Woote	Impkin F Idaway G Joore G Juncan G oon en	Min 31:10 31:15 12:41 23:26 20:41 24:58 26:32	FG M-A 8-13 11-15 1-2 2-9 1-3 5-12 0-2	3P M-A 0-1 0-0 0-1 0-5 1-1 0-2 0-0	M-A 5-6 6-9 0-0 0-1 0-0 2-2 1-2	0F 6 1 0 1 0 1	3 4 0 3 1 0 0	9 5 0 4 1 1	9F F 0 0 0 1 0 0 0 0 0 0 0 0 0 0 0 0 0 0	5 2 7 2 0 2 1 4 0 3 2 1; 3 1	1 1 3 0 3 2 3 2 3 2 2	3 0 1 1 0 4 2	5 2 1 1 0 3 3	0 1 0 0 0 0	2 2 0 0 0 0	13 22 -4 3 8 18 26	2	Shooti st FG% 3PT% FT% and FG% 3PT% FT%	7-17 0-2 3-3 2-7 0-3 6-8	eriod 41.2 0.0 100 28.6 0.0 75
NO. 10 24 2 4 20 12 3 21	Name DesiRay Kern Tommisha La Ereauna Hard Jaaucklyn Mo Shamaryah D Dyani Robinso Desiree Woote Jaylen Mallard	Impkin F Idaway G Joore G Iduncan G Joon en	Min 31:10 31:15 12:41 23:26 20:41 24:58 26:32 09:57	FG M-A 8-13 11-15 1-2 2-9 1-3 5-12 0-2 0-2	3P M-A 0-1 0-0 0-1 0-5 1-1 0-2 0-0 0-0	M-A 5-6 6-9 0-0 0-1 0-0 2-2 1-2 0-0	0F 6 1 0 1 0 1 0	3 4 0 3 1 0 0 0 0	9 5 0 4 1 1 0	9F F 0 0 0 1 0 1 1 1 1 1 1 1 1 1 1 1 1 1	5 2 7 2 0 2 1 4 0 3 2 1; 3 1	1 1 1 3 0 3 2 3 2 3 2 0	3 0 1 1 0 4 2	5 2 1 1 0 3 3	0 1 0 0 0 0 0	2 2 0 0 0 0 0	13 22 -4 3 8 18 26 -4	2	Shooti st FG% 3PT% FT% and FG% 3PT% FT% rd FG%	7-17 0-2 3-3 2-7 0-3 6-8 9-16	eriod 41.2 0.0 100 28.6 0.0 75 56.3
NO. 10 24 2 4 20 12 3 21 35	Name DesiRay Kern Tommisha La Ereauna Hard Jaaucklyn Mo Shamaryah D Dyani Robinso Desiree Wootu Jaylen Mallard Aniyah Johnso	Impkin F laway G oore G luncan G oon en d	Min 31:10 31:15 12:41 23:26 20:41 24:58 26:32 09:57 12:13	FG M-A 8-13 11-15 1-2 2-9 1-3 5-12 0-2 0-2 0-1	3P M-A 0-1 0-0 0-1 0-5 1-1 0-2 0-0 0-0 0-0	M-A 5-6 6-9 0-0 0-1 0-0 2-2 1-2 0-0 0-0	0F 6 1 0 1 0 1 0	3 4 0 3 1 0 0 0 0 2	9 5 0 4 1 1 0 0 3	9F F F 0 0 0 0 1 0 1 1 1 1 1 1 1 1 1 1 1	5 2 7 2 9 2 9 9 9 9 9 9 9 9 9 9 9 9 9 9 9	1 1 1 3 0 3 2 3 2 3 2 0 1	3 0 1 1 0 4 2 0	5 2 1 1 0 3 3 0 2	0 1 0 0 0 0 0 0 0 0 0 0	2 2 0 0 0 0 0 0	13 22 -4 3 8 18 26 -4 -2	2	Shooti st FG% 3PT% FT% FT% 3PT% FT% rd FG% 3PT%	7-17 0-2 3-3 2-7 0-3 6-8 9-16 1-3	eriod 41.2 0.0 100 28.6 0.0 75 56.3 33.3
NO. 10 24 2 4 20 12 3 21 35 14	Name DesiRay Kern Tommisha La Ereauna Hard Jaaucklyn Mo Shamaryah D Dyani Robinso Desiree Woot Jaylen Mallard Aniyah Johnsa Maddie Cleary	Impkin F Ilaway G Jore G Juncan G Juncan G Juncan G Juncan G Juncan G	Min 31:10 31:15 12:41 23:26 20:41 24:58 26:32 09:57 12:13 02:23	FG M-A 8-13 11-15 1-2 2-9 1-3 5-12 0-2 0-2 0-1 0-0	3P M-A 0-1 0-0 0-1 0-5 1-1 0-2 0-0 0-0 0-0 0-0	M-A 5-6 6-9 0-0 0-1 0-0 2-2 1-2 0-0 0-0	0F 6 1 0 1 0 1 0 0	3 4 0 3 1 0 0 0 0 2 1	9 5 0 4 1 1 0 0 3	9F F F F F F F F F F F F F F F F F F F	5 2 7 2i 2 2 1 3 1 1 0 0 0 0 0 0 0	1 1 1 3 0 3 3 2 3 2 3 2 0 1 1 0 0	3 0 1 1 0 4 2 0 0	5 2 1 1 0 3 3 0 2	0 1 0 0 0 0 0 0 0 0 0 0 0 0 0 0 0 0 0 0	2 2 0 0 0 0 0 0	13 22 -4 3 8 18 26 -4 -2 0	2	Shooti st FG% 3PT% FT% and FG% 3PT% FT% rd FG% 3PT% FT% th FG% 3PT%	ng By P 7-17 0-2 3-3 2-7 0-3 6-8 9-16 1-3 1-4 11-20 1-3	eriod 41.2 0.0 100 28.6 0.0 75 56.3 33.3 25 55.0 33.3
NO. 10 24 2 4 20 12 3 21 35 14 5	Name DesiRay Kern Tommisha La Ereauna Hard Jaaucklyn Mo Shamaryah D Dyani Robinso Desiree Woot Jaylen Mallard Aniyah Johnso Maddie Cleary Breanna Davis	Impkin F Idaway G oore G Iuncan G oon en d oon y s	Min 31:10 31:15 12:41 23:26 20:41 24:58 26:32 09:57 12:13 02:23 03:35	FG M-A 8-13 11-15 1-2 2-9 1-3 5-12 0-2 0-2 0-1 0-0 1-1	3P M-A 0-1 0-0 0-1 0-5 1-1 0-2 0-0 0-0 0-0 0-0 1-1	M-A 5-6 6-9 0-0 0-1 0-0 2-2 1-2 0-0 0-0 0-0	6 1 0 1 0 1 0 1 0 0	3 4 0 3 1 0 0 0 0 2 1 0 0	9 5 0 4 1 1 0 0 3 1	PF F F F F F F F F F F F F F F F F F F	5 2 2 2 2 2 1 2 3 1 1 0 0 0 0 0 0 0 0 0 0 0 0 0 0 0 0 0	1 1 1 3 0 3 2 3 2 3 2 2 0 0 1 1 0 0 1	3 0 1 1 0 4 2 0 0 0	5 2 1 1 0 3 3 0 2 0	0 1 0 0 0 0 0 0 0 0 0 0 0 0 0 0 0 0 0 0	2 2 0 0 0 0 0 0 0	13 22 -4 3 8 18 26 -4 -2 0 6	2	Shooti st FG% 3PT% FT% and FG% 3PT% FT% and FG% 3PT% FT% and FG% 3PT% FT% th FG%	7-17 0-2 3-3 2-7 0-3 6-8 9-16 1-3 1-4 11-20	eriod 41.2 0.0 100 28.6 0.0 75 56.3 33.3 25 55.0 33.3
NO. 10 24 2 4 20 12 3 21 35 14 5 23	Name DesiRay Kern Tommisha Lai Ereauna Hard Jaaucklyn Mo Shamaryah D Dyani Robinso Desiree Woot Jaylen Mallard Aniyah Johnsu Maddie Cleary Breanna Davis Shadasia Brad	Impkin F Idaway G oore G Iuncan G oon en d oon y s	Min 31:10 31:15 12:41 23:26 20:41 24:58 26:32 09:57 12:13 02:23	FG M-A 8-13 11-15 1-2 2-9 1-3 5-12 0-2 0-2 0-1 0-0	3P M-A 0-1 0-0 0-1 0-5 1-1 0-2 0-0 0-0 0-0 0-0	M-A 5-6 6-9 0-0 0-1 0-0 2-2 1-2 0-0 0-0	0FF 6 1 1 0 0 1 1 0 0 0 0 0 0 0	3 4 0 3 1 0 0 0 0 2 1 0 0 0 0	9 5 0 4 1 1 0 0 3 1 0	PF F F F F F F F F F F F F F F F F F F	5 2 2 7 2 8 7 2 8 1 1 4 0 0 0 0 0 0 0 0 0 0 0 0 0 0 0 0 0	1 1 1 3 0 3 2 3 2 3 2 2 1 0 1 1 1 1 1	3 0 1 1 0 4 2 0 0 0 2	5 2 1 1 0 3 3 0 2	0 1 0 0 0 0 0 0 0 0 0 0 0 0 0 0 0 0 0 0	2 2 0 0 0 0 0 0	13 22 -4 3 8 18 26 -4 -2 0	3	Shooti st FG% 3PT% FT% and FG% 3PT% FT% rd FG% 3PT% FT% th FG% 3PT%	ng By P 7-17 0-2 3-3 2-7 0-3 6-8 9-16 1-3 1-4 11-20 1-3	eriod 41.2 0.0 100 28.6 0.0 75 56.3 33.3 25 55.0 33.3
NO. 10 24 2 4 20 12 3 21 35 14 5 23 Team	Name DesiRay Kern Tommisha La Ereauna Hard Jaaucklyn Mo Shamaryah D Dyani Robinso Desiree Wooto Jaylen Mallaro Aniyah Johnss Maddie Cleary Breanna Davis Shadasia Brao	Impkin F Idaway G oore G Iuncan G oon en d oon y s	Min 31:10 31:15 12:41 23:26 20:41 24:58 26:32 09:57 12:13 02:23 03:35	FG M-A 8-13 11-15 1-2 2-9 1-3 5-12 0-2 0-2 0-1 0-0 1-1 0-0	3P M-A 0-1 0-0 0-1 0-5 1-1 0-2 0-0 0-0 0-0 0-0 1-1 0-0	M-A 5-6 6-9 0-0 0-1 0-0 2-2 1-2 0-0 0-0 0-0 0-0	0FF 6 1 1 0 0 1 1 0 0 0 1 1 0 0 0 0 0 0 0 2	3 4 0 3 1 0 0 0 0 2 1 0 0 0 3 3	9 5 0 4 1 1 0 0 3 1 0 0 5	3 : 0 : 0 : 0 : 0 : 1 : 1 : 0 : 2 : 0 : 0 : 0 : 0 : 0 : 0 : 0 : 0	TO T	1 1 3 0 3 3 2 3 2 2 0 0 1 1 1 1 1 1 1 1 1 1 1 1 1 1 1 1	3 0 1 1 0 4 2 0 0 0 2 0	5 2 1 1 0 3 3 0 2 0 0 0	BS 0 1 0 0 0 0 0 0 0 0 0 0 0 0 0 0 0 0 0	BA 2 2 0 0 0 0 0 0 0 0 0 0 0 0 0 0 0 0 0	13 22 -4 3 8 18 26 -4 -2 0 6 -1	3	Shooti st FG% 3PT% FT% and FG% 3PT% fF FG% 3PT% fF FG% 3PT% fF FG% 3PT% FT%	ng By P 7-17 0-2 3-3 2-7 0-3 6-8 9-16 1-3 1-4 11-20 1-3 4-5	eriod 41.2 0.0 100 28.6 0.0 75 56.3 33.3 25 55.0 33.3 80 48.3
NO. 10 24 2 4 20 12 3 21 35 14 5 23	Name DesiRay Kern Tommisha La Ereauna Hard Jaaucklyn Mo Shamaryah D Dyani Robinso Desiree Wooto Jaylen Mallaro Aniyah Johnss Maddie Cleary Breanna Davis Shadasia Brao	Impkin F Idaway G oore G Iuncan G oon en d oon y s	Min 31:10 31:15 12:41 23:26 20:41 24:58 26:32 09:57 12:13 02:23 03:35	FG M-A 8-13 11-15 1-2 2-9 1-3 5-12 0-2 0-2 0-1 0-0 1-1	3P M-A 0-1 0-0 0-1 0-5 1-1 0-2 0-0 0-0 0-0 0-0 1-1	M-A 5-6 6-9 0-0 0-1 0-0 2-2 1-2 0-0 0-0 0-0	0FF 6 1 1 0 0 1 1 0 0 0 1 1 0 0 0 0 0 0 0 2	3 4 0 3 1 0 0 0 0 2 1 0 0 0 3 3	9 5 0 4 1 1 0 0 3 1 0	3 : 0 : 0 : 0 : 0 : 1 : 1 : 0 : 2 : 0 : 0 : 0 : 0 : 0 : 0 : 0 : 0	5 2 2 7 2 8 7 2 8 1 1 4 0 0 0 0 0 0 0 0 0 0 0 0 0 0 0 0 0	3 3 3 2 2 3 2 2 0 0 1 1 1 1 1 1 1 1 1 1 1 1 1 1 1 1	3 0 1 1 0 4 2 0 0 0 0 2 0 0	5 2 1 1 0 3 3 3 0 2 0 0 0 0	8S 0 1 0 0 0 0 0 0 0 0 0 0 0 0 0 0 0 0 0	BA 2 2 0 0 0 0 0 0 0 0 0 0 0 0 0 0 0 0 0	13 22 -4 3 8 18 26 -4 -2 0 6 -1	3	Dead Shooti st FG% 3PT% FT% apT% FT% rd FG% 3PT% FT% sth FG% 3PT% FT% stM FG% 3PT% FT% fF%	7-17 0-2 3-3 2-7 0-3 6-8 9-16 1-3 1-4 11-20 1-3 4-5 29-60 2-11 14-20	41.2 0.0 100 28.6 0.0 75 56.3 33.3 25 55.0 48.3 18.2 70.0
NO. 10 24 2 4 20 12 3 21 35 14 5 23 Team	Name DesiRay Kern Tommisha La Ereauna Hard Jaaucklyn Mo Shamaryah D Dyani Robinso Desiree Wooto Jaylen Mallaro Aniyah Johnss Maddie Cleary Breanna Davis Shadasia Brao	mpkin F laway G laway G luncan	Min 31:10 31:15 12:41 23:26 20:41 24:58 26:32 09:57 12:13 02:23 03:35 01:09	FG M-A 8-13 11-15 1-2 2-9 1-3 5-12 0-2 0-2 0-1 0-0 1-1 0-0	3P M-A 0-1 0-0 0-1 0-5 1-1 0-2 0-0 0-0 0-0 0-0 1-1 0-0	M-A 5-6 6-9 0-0 0-1 0-0 2-2 1-2 0-0 0-0 0-0 0-0 14-20	0P 6 1 1 0 1 1 0 0 1 1 0 0 0 0 0 0 0 0 2 2 0 1 1 2	3 4 0 3 1 0 0 0 0 2 1 0 0 0 3 1 1 7	9 5 0 4 1 1 0 0 3 1 0 0 5 29	PF F	TO T	3 3 3 2 2 3 2 2 0 0 1 1 1 1 1 1 1 1 1 1 1 1 1 1 1 1	3 0 1 1 0 4 2 0 0 0 2 0	5 2 1 1 0 3 3 3 0 2 0 0 0 0	8S 0 1 0 0 0 0 0 0 0 0 0 0 0 0 0 0 0 0 0	BA 2 2 0 0 0 0 0 0 0 0 0 0 0 0 0 0 0 0 0	13 22 -4 3 8 18 26 -4 -2 0 6 -1	3	Dead Shooti st FG% 3PT% FT% apT% FT% rd FG% 3PT% FT% sth FG% 3PT% FT% stM FG% 3PT% FT% fF%	7-17 0-2 3-3 2-7 0-3 6-8 9-16 1-3 1-4 11-20 1-3 4-5 29-60 2-11	41.2 0.0 100 28.6 0.0 75 56.3 33.3 25 55.0 48.3 18.2 70.0
NO. 10 24 20 12 3 21 35 14 5 23 Team	Name DesiRay Kern Tommisha La Ereauna Hard Jaaucklyn Mo Shamaryah D Dyani Robinst Desiree Woolt Jaylen Mallar Aniyah Johnsn Maddie Cleary Breanna Davit Shadasia Brad	mpkin F faway G faway	Min 31:10 31:15 12:41 23:26 20:41 24:58 26:32 09:57 12:13 02:23 03:35 01:09	FG M-A 8-13 11-15 1-2 2-9 1-3 5-12 0-2 0-2 0-1 0-0 1-1 0-0	3P M-A 0-1 0-0 0-1 0-5 1-1 0-2 0-0 0-0 0-0 0-0 1-1 0-0	M-A 5-6 6-9 0-0 0-1 0-0 2-2 1-2 0-0 0-0 0-0 14-20	0P 6 1 1 0 1 1 0 0 1 1 0 0 0 0 0 0 0 0 2 2 0 1 1 2	3 4 4 0 3 1 0 0 0 0 0 0 0 0 0 0 0 0 0 0 0 0 0	9 5 0 4 1 1 0 0 3 1 0 0 5 29 UN	PF F F F F F F F F F F F F F F F F F F	TO T	11 1 1 3 3 0 0 3 3 3 2 2 3 2 2 2 3 2 2 1 0 0 1 1 1 1 1 1 1 1 1 1 1 1 1 1 1	3 0 1 1 1 0 0 0 0 0 0 0 0 0 13 13	5 2 1 1 0 3 3 0 2 0 0 0 0 17	8S 0 1 0 0 0 0 0 0 0 0 0 0 0 T Foul	8A 2 2 0 0 0 0 0 0 0 0 0 0 0 0 0 0 0 0 0	13 22 -4 3 8 18 26 -4 -2 0 6 -1	3	Dead Shooti st FG% 3PT% FT% apT% FT% rd FG% 3PT% FT% sth FG% 3PT% FT% stM FG% 3PT% FT% fF%	7-17 0-2 3-3 2-7 0-3 6-8 9-16 1-3 1-4 11-20 1-3 4-5 29-60 2-11 14-20	41.2 0.0 100 28.6 0.0 75 56.3 33.3 25 55.0 48.3 18.2 70.0
NO. 10 24 2 4 20 12 3 21 35 14 5 23 Team	Name DesiRay Kerrn Tommisha La Ereauna Hard Jaaucklyn Mos Shamaryah D Dyani Robinse Dosiree Wooth Jaylen Mallarr Aniyah Johnse Maddie Cleary Breanna Davis Shadasia Brad	mpkin F laway G sore G luncan G on en d on y s ckens	Min 31:10 31:15 12:41 23:26 20:41 24:58 26:32 09:57 12:13 02:23 03:35 01:09 UN' 20 (4 th)	FG M-A 8-13 11-15 1-2 2-9 1-3 5-12 0-2 0-1 0-0 1-1 0-0 29-60	3P M-A 0-1 0-0 0-1 0-5 1-1 0-2 0-0 0-0 0-0 0-0 1-1 0-0 2-11	M-A 5-6 6-9 0-0 0-1 0-0 2-2 1-2 0-0 0-0 0-0 14-20	0P 6 1 1 0 1 1 0 0 1 1 0 0 0 0 0 0 0 0 2 2 0 1 1 2	3 4 0 3 1 0 0 0 0 2 1 1 0 0 3 3 ! 17	9 5 0 4 1 1 0 0 3 1 0 0 5 29 UN	PF F F F F F F F F F F F F F F F F F F	TO T	3 3 2 2 3 2 2 3 2 2 1 0 0 1 1 1 1 1 1 1 1 1 1 1 1 1 1 1	3 0 1 1 1 0 0 0 0 0 0 0 0 0 13 13	5 2 1 1 0 3 3 0 0 2 0 0 0 17 iical	8S 0 1 0 0 0 0 0 0 0 0 0 0 0 0 0 0 0 0 0	BA 2 2 0 0 0 0 0 0 0 0 0 0 0 0 0 1s::N	13 22 -4 3 8 18 26 -4 -2 0 6 -1	3	Dead Shooti st FG% 3PT% FT% apT% FT% rd FG% 3PT% FT% sth FG% 3PT% FT% stM FG% 3PT% FT% fF%	7-17 0-2 3-3 2-7 0-3 6-8 9-16 1-3 1-4 11-20 1-3 4-5 29-60 2-11 14-20	41.2 0.0 100 28.6 0.0 75 56.3 33.3 25 55.0 48.3 18.2 70.0
NO. 10 24 2 4 20 12 3 21 35 14 5 23 Team Total Biggs	Name DesiRay Kern Tommisha La Freauna Hard Jaaucklyn Mo Shamaryah D Dyari Robinso Desiree Woot Jaylen Maller Aniyah Johns Maddie Clean Breanna Davit Shadasia Brad n Is est lead Scoring Run	mpkin F alaway G alaw	Min 31:10 31:15 12:41 23:26 20:41 24:58 26:32 09:57 12:13 02:23 03:35 01:09	FG M-A 8-13 11-15 1-2 2-9 1-3 5-12 0-2 0-1 0-0 1-1 0-0 29-60 T 0:55) 3:50)	3P M-A 0-1 0-0 0-1 0-5 1-1 0-2 0-0 0-0 0-0 0-0 0-0 1-1 0-0 2-11	M-A 5-6 6-9 0-0 0-1 0-0 2-2 0-0 0-0 0-0 0-0 14-20 s from	0FF 6 1 0 0 1 1 0 0 0 1 1 0 0 0 0 1 1 1 2 1 1 1 1	3 4 0 3 1 0 0 0 0 2 1 0 0 0 3 1 1 7 PEP	9 5 0 4 1 1 0 0 3 1 0 0 5 29 UN 24 54	PF F	TO T	1 1 1 3 0 3 3 2 2 3 2 2 3 2 1 0 0 1 1 1 1 1 1 1 1 1 1 1 1 1 1 1 1	3 0 1 1 0 4 2 0 0 0 0 2 0 0 1 13 7 Fechrical Sector (1)	5 2 1 1 0 3 3 0 0 0 0 0 17 iical	8S 0 1 1 0 0 0 0 0 0 0 0 0 0 0 0 0 0 0 0	BA 2 2 2 0 0 0 0 0 0 0 0 0 0 0 0 0 1	13 22 -4 3 8 18 26 -4 -2 0 6 -1	3	Dead Shooti st FG% 3PT% FT% apT% FT% rd FG% 3PT% FT% sth FG% 3PT% FT% stM FG% 3PT% FT% fF%	7-17 0-2 3-3 2-7 0-3 6-8 9-16 1-3 1-4 11-20 1-3 4-5 29-60 2-11 14-20	41.2 0.0 100 28.6 0.0 75 56.3 33.3 25 55.0 48.3 18.2 70.0
NO. 10 24 2 4 20 12 3 21 35 14 5 23 Team Total Biggs	Name DesiRay Kerrn Tommisha La Ereauna Hard Jaaucklyn Mos Shamaryah D Dyani Robinse Dosiree Wooth Jaylen Mallarr Aniyah Johnse Maddie Cleary Breanna Davis Shadasia Brad	mpkin F laway G sore G luncan G on en d on y s ckens	Min 31:15 12:41 23:26 20:41 24:58 26:32 09:57 12:13 03:35 01:09	FG M-A 8-13 11-15 1-2 2-9 1-3 5-12 0-2 0-1 0-0 1-1 0-0 29-60 T 0:55) S:50)	3P M-A 0-1 0-0 0-1 0-5 1-1 0-2 0-0 0-0 0-0 0-0 1-1 0-0 2-11	M-A 5-6 6-9 0-0 0-1 0-0 2-2 1-2 0-0 0-0 0-0 14-20 14-20 d Chi	0F 6 1 0 0 1 1 0 0 0 0 0 0 1 1 2 1 1 1 1 1 1	3 4 0 3 1 0 0 0 0 2 1 0 0 0 3 1 1 7 PEP	9 5 0 4 1 1 0 0 3 1 0 0 5 29 UN	3 3 0 0 0 0 1 1 0 0 1 1 1 0 0 1 1 1 1 0 0 1	The state of the s	1 1 1 3 0 3 3 2 2 3 2 2 3 2 1 0 0 1 1 1 1 1 1 1 1 1 1 1 1 1 1 1 1	3 0 1 1 0 4 2 0 0 0 0 2 0 0 1 13 7 Fechrical Sector (1)	5 2 1 1 0 0 3 3 0 0 0 0 0 177 hical	8S 0 1 1 0 0 0 0 0 0 0 0 0 0 0 0 0 0 0 0	BA 2 2 2 0 0 0 0 0 0 0 0 0 0 0 0 0 1	13 22 -4 3 8 18 26 -4 -2 0 6 -1	3	Dead Shooti st FG% 3PT% FT% apT% FT% rd FG% 3PT% FT% sth FG% 3PT% FT% stM FG% 3PT% FT% fF%	7-17 0-2 3-3 2-7 0-3 6-8 9-16 1-3 1-4 11-20 1-3 4-5 29-60 2-11 14-20	eriod 41.2 0.0 100 28.6 0.0 75 56.3 33.3 25 55.0 33.3 80 48.3 18.2 70.0





GAME 9 - ARKANSAS-PINE BLUFF (12/6/23)

Official Basketball Box Score - Final

Ark.-Pine Bluff at North Texas NC44 | Marcon | M NO. Name

23 Maori Davenport
00 Zaay Green
5 Jelissa Reese
15 Coriah Beck
54 Kalla Walker
54 Maya Peat
4 Kourtney Riltenberry
14 Azaria Robinson
22 Demetria Shephard
Team AS TO ST Blocks eriod
47.1%
0.0%
33.3%
35.3%
0.0%
28.6%
63.6%
57.1%
75%
26.3%
0.0%
57.1%
40.6%
23.5% # FG%
3PT%
FT%
d FG%
3PT%
FT%
d FG%
3PT%
FT%
FT%
M FG%
3PT%
FT% 3-4 5-19 0-2 4-7 26-64 4-17 10-21

North	Texas - 73		Re	cord: 8-	1														Dead	Ball Reb	ounds: 7
				FG	3P	FT			nds			TP	AS	то	ST	Blo	cks	+/-	Shoot	ing By P	eriod
NO.	Name		Min	M-A	M-A	M-A	OR	DR	TOT	PF	FD		~~		٠.	BS	BA	**	1st FG%	5-14	35.7
10	DesiRay Kernal	F	37:12	7-12	2-3	12-18	3	9	12	4	9	28	1	3	3	0	1	4	3PT%	1-3	33.3
24	Tommisha Lampkin	F	13:42	3-7	0-0	3-4	2	4	6	5	2	9	1	1	1	0	1	-1	FT%	6-8	75
2	Ereauna Hardaway	G	16:45	1-3	0-0	0-0	0	0	0	1	2	2	0	3	1	0	0	2	2 nd FG%	1-10	10.0
4	Jaaucklyn Moore	G	18:59	3-7	1-4	1-2	1	1	2	3	2	8	1	0	0	0	0	12	3PT%	0-2	0.0
20	Shamaryah Duncan	G	28:08	2-8	1-2	0-0	1	2	3	1	0	5	1	1	0	0	0	5	FT%	7-10	70
3	Desiree Wooten		24:52	1-6	0-3	4-4	1	3	4	2	2	6	2	4	3	1	0	1	3rd FG%	8-18	44.4
12	Dyani Robinson		28:12	3-11	0-2	4-6	1	2	3	0	5	10	1	4	0	0	2	7	3PT%	1-6	16.7
21	Jaylen Mallard		22:06	2-3	0-0	1-2	3	2	5	3	4	5	0	1	0	0	0	15	FT%	5-6	83.3
35	Aniyah Johnson		05:02	0-1	0-0	0-2	0	0	0	1	1	0	0	2	0	0	1	-16	4th FG%	8-16	50.0
5	Breanna Davis		00:55	0-0	0-0	0-0	0	0	0	1	0	0	0	1	0	0	0	-2	3PT%	2-3	66.7
14	Maddie Cleary		02:27	0-0	0-0	0-0	1	0	1	0	1	0	0	0	0	0	0	2	FT%	7-14	50
23	Shadasia Brackens		01:40	0-0	0-0	0-0	0	0	0	0	0	0	0	0	1	0	0	6	GM FG%	22-58	37.9
Tear	n						4	6	10			0		0					3PT%	4-14	28.6
Tota	ils			22-58	4-14	25-38	17	29	46	21	28	73	7	20	9	1	5	7	FT%	25-38	65.8

	ARPB	UNT									
	AITE	OIT	Points from	ARPB	UNT	Perio	al les	, Das	ind (Caal	wite or
Biggest lead	9 (2 nd 1:52)	0 (4th 0-20)									
				13	21		1st	2nd	3rd	4th	TOT
Best Scoring Run	8(1 st 2:41)	9(1st 5:23)	Paint	40	28						
Lead Changes	4		Second Chance	10	15	ARPB	17	14	21	14	66
Times Tied	9		Fast Breaks	19	12	UNT	17	0	22	OF.	73
Time with Lead	25:59	07:52	Bench	20	21	ONI	17	9	22	23	/3

GAME 10 - ALCORN STATE (12/9/23)

NC	ZAA _e						Al	12/09	1 at N /23 Sup 4 Worn	Nor	th T	nton					Of	ficials:	Lee Mullen			dance: 1
Alcon	n - 50		Re	cord: 2																		
				FG	3P	FT		bou		Fo		TP	AS	то	ST	Blo		+/-	Sh	ootin	ng By P	eriod
NO.	. Name		Min	M-A	M-A	M-A	OR		TOT	PF	FD		?		٠.	BS	BA		1 st FG	%	4-14	28.6
2	Nakia Cheath		F 27:49	2-7	0-1	1-1	0	2	2	3	1	5	1	1	1	0	2	-27	3P		2-4	50.0
25	Tyginae Wrigh	ht	F 25:44	3-9	2-6	0-0	1	1	2	2	0	8	4	3	1	0	0	-18	FT	%	0-0	(
5	Destiny Brown		C 22:30	3-7	0-0	0-2	1	4	5	4	1	6	2	1	2	4	0	-17	2 nd FG	96	6-18	33.3
3	Nia McCalphia		G 18:21	0-3	0-2	0-0	0	1	1	3	0	0	0	1	0	0	0	-18	3P	1 %	1-4	25.0
11	Zy'Nyia White	9	G 28:35	8-16	2-3	1-2	2	2	4	2	2	19	0	4	3	0	0	-18	FT	%	1-3	33.3
4	Kailyn Watkin	IS .	04:52	0-2	0-1	0-0	0	0	0	4	0	0	0	1	1	0	0	3	3rd FG	196	6-16	37.5
21	Akyriale Ford		13:29	0-4	0-0	0-0	1	4	5	3	3	0	0	1	0	0	1	-16	3P	T%	0-4	0.0
24	Kiarra Hender	rson	19:24	1-3	0-0	2-2	3	0	3	4	1	4	0	2	2	0	0	-11	FT	96	3-3	100
1	Ashanti Backı	us	16:47	1-3	0-2	0-0	1	1	2	0	1	2	1	1	1	0	0	-19	4th FG	96	4-12	33.3
32	Milia Gibson		07:50	1-3	0-1	0-0	0	2	2	0	0	2	0	2	0	0	0	-11	3P		1-4	25.0
14	Arene lyekekp	polor	07:24	1-2	0-0	0-0	0	1	1	0	0	2	0	0	0	0	0	-5	FT		2-4	50.0
15	Jeanee Ander	rson	07:15	0-1	0-0	2-3	0	2	2	1	1	2	0	2	0	0	0	-13	GM FG	-	20-60	33.5
Tean	m					_	2	1	3			0		0					GM FG		4-16	25.0
Tota	ile			20-60	4-16	6-10	11	21	32	26	10	50	8	19	11	4	3	-34	FT		6-10	60.0
North	Texas - 84		Re	cord: 9					'				Т	echr	ical		ls::N	-			Ball Reb	
				FG	3P	FT M-A		ebou	ınds		uls	TP	_	TO	ST		ls::N	-	Sh	ootin	ng By P	eriod
NO.	. Name	nal	Min			FT M-A 6-6	OF	DR	тот		FD		AS	то	ST	Blo	ocks BA	ONE		ootin		eriod 50.0
NO .	Name DesiRay Kern		Min F 27:59	FG M-A	3P M-A 1-3	M-A 6-6			тот 10	PF 1		19	AS 3	TO	ST 2	Blo	ocks	+/- 19	Sh 1 st FG	ootin % T%	ng By Po 6-12	50.0 33.1
NO .	Name DesiRay Kem Tommisha La	ımpkin	Min F 27:59 F 26:28	FG M-A 6-11	3P M-A	M-A 6-6 3-5	0F	DR 9	тот	PF	FD 3	19	AS 3	1 1	ST 2 1	BIG BS 0	BA 2	+/- 19 23	Sh 1 st FG 3P	ootin % T% %	6-12 1-3	50.0 33.3 83.3
NO. 10 24 4	. Name DesiRay Kern Tommisha La Jaaucklyn Mo	mpkin oore	Min F 27:59	FG M-A 6-11 6-9	3P M-A 1-3 0-0	M-A 6-6	OF	9 3	тот 10 5	1 0	3 4	19 15 6	3 2 1	1 1 1 3	ST 2	BIG BS 0 1	BA 2	+/- 19	Sh 1 st FG 3P FT 2 nd FG	ootin % T% %	6-12 1-3 5-6 8-12	50.0 33.3 83.3 66.3
NO. 10 24 4 12	Name DesiRay Kern Tommisha La Jaaucklyn Mo Dyani Robinse	mpkin core on	Min F 27:59 F 26:28 G 20:05	FG M-A 6-11 6-9 2-4	3P M-A 1-3 0-0 1-2	M-A 6-6 3-5 1-3	0F 1 2 0	9 3 3	10 5 3	1 0 0	3 4 2	19	AS 3 2	1 1	ST 2 1 0	BIG BS 0	BA 2 1 0	+/- 19 23 29	Sh 1 st FG 3P	ootin % T% % %	6-12 1-3 5-6	50.1 33.3 83.3 66.3
NO. 10 24 4 12	Name DesiRay Kern Tommisha La Jaaucklyn Mo Dyani Robinsi Shamaryah D	mpkin oore on Juncan	Min F 27:59 F 26:28 G 20:05 G 23:50	FG M-A 6-11 6-9 2-4 1-4	3P M-A 1-3 0-0 1-2 1-2	M-A 6-6 3-5 1-3 0-0	0F	9 3 3 3	10 5 3 3	1 0 0 2	3 4 2 0	19 15 6 3	3 2 1 5	1 1 3 2 2	2 1 0	BIG BS 0 1 0	2 1 0	+/- 19 23 29 14	Sh 1st FG 3P' FT' 2 nd FG 3P FT	ootin % T% % % T% T%	6-12 1-3 5-6 8-12 4-6 6-8	50.0 33.3 83.3 66.3 66.7
NO. 10 24 4 12 20	Name DesiRay Kern Tommisha La Jaaucklyn Mo Dyani Robinse	impkin oore on Juncan daway	Min F 27:59 F 26:28 G 20:05 G 23:50 G 25:54	FG M-A 6-11 6-9 2-4 1-4 5-6	3P M-A 1-3 0-0 1-2 1-2 3-3	M-A 6-6 3-5 1-3 0-0 6-8	0F 1 2 0 0	9 3 3 3	10 5 3 3 2	1 0 0 2 1	3 4 2 0 6	19 15 6 3	3 2 1 5	1 1 3 2	2 1 0 1	Blo BS 0 1 0 0	2 1 0 0	+/- 19 23 29 14	Sh 1 st FG 3P' FT' 2 nd FG 3P FT	ootin % T% % 7% T% %	6-12 1-3 5-6 8-12 4-6 6-8 5-10	90.0 33.3 83.3 66.3 66.7 50.0
NO. 10 24 4 12 20 2	DesiRay Kern Tommisha La Jaaucklyn Mc Dyani Robinsi Shamaryah D Ereauna Hard Desiree Woot	empkin core on Juncan daway en	Min F 27:59 F 26:28 G 20:05 G 23:50 G 25:54 13:59 08:29	FG M-A 6-11 6-9 2-4 1-4 5-6 1-1	3P M-A 1-3 0-0 1-2 1-2 3-3 1-1	M-A 6-6 3-5 1-3 0-0 6-8 0-0	0F 1 2 0 0 0 0	9 3 3 3 2 2	10 5 3 3 2 2	1 0 0 2 1 0 0	3 4 2 0 6	19 15 6 3 19 3	3 2 1 5 0 1 0	1 1 3 2 2 2 2	2 1 0 1 0 1	BIG BS 0 1 0 0 1 0 0	2 1 0 0 0	+/- 19 23 29 14 17 15 -6	Sh 1st FG 3P' FT' 2 nd FG 3P FT 3rd FG 3P	ootin % T% % T% T% %	6-12 1-3 5-6 8-12 4-6 6-8 5-10 0-1	90.0 33.3 83.3 66.3 66.7 50.0
NO. 10 24 4 12 20 2 3 21	DesiRay Kern Tommisha La Jaaucklyn Mo Dyani Robins Shamaryah D Ereauna Hard Desiree Woot Jaylen Mallard	empkin core on Juncan daway en	Min F 27:59 F 26:28 G 20:05 G 23:50 G 25:54 13:59	FG M-A 6-11 6-9 2-4 1-4 5-6 1-1 0-2	3P M-A 1-3 0-0 1-2 1-2 3-3 1-1 0-1	M-A 6-6 3-5 1-3 0-0 6-8 0-0 0-0	0 0 0 0 0	9 3 3 3 2 2	10 5 3 3 2 2 0	1 0 0 2 1	3 4 2 0 6 1	19 15 6 3 19 3	3 2 1 5 0 1	1 1 3 2 2 2 2	2 1 0 1 0	BIG BS 0 1 0 0 1	2 1 0 0 0 0	+/- 19 23 29 14 17	Sh 1st FG 3P' FT' 2 nd FG 3P FT 3 rd FG 3P FT	ootin % T% % 7% T% % T%	6-12 1-3 5-6 8-12 4-6 6-8 5-10 0-1 7-11	66. 79 50.0 66. 79 50.0 63.0
NO. 10 24 4 12 20 2 3 21 35	Name DesiRay Kern Tommisha La Jaaucklyn Mo Dyani Robinsı Shamaryah D Ereauna Hard Desiree Woot Jaylen Malları Aniyah Johnsı	ampkin core on duncan daway en d	Min F 27:59 F 26:28 G 20:05 G 23:50 G 25:54 13:59 08:29 10:00 12:45	FG M-A 6-11 6-9 2-4 1-4 5-6 1-1 0-2 1-2 2-2	3P M-A 1-3 0-0 1-2 1-2 3-3 1-1 0-1 0-0 0-0	M-A 6-6 3-5 1-3 0-0 6-8 0-0 0-0 0-0 2-5	0F 1 2 0 0 0 0 0 0	9 3 3 3 2 2 0 2	10 5 3 2 2 0 2 4	1 0 0 2 1 0 0 3 1	3 4 2 0 6 1 0 3	19 15 6 3 19 3 0 2 6	3 2 1 5 0 1 0 0 1	1 1 3 2 2 2 2 2 0	2 1 0 1 0 1 1 0 2	Bio 0 1 0 0 1 0 0 1	2 1 0 0 0 0 0	+/- 19 23 29 14 17 15 -6 7	Sh 1st FG 3P FT 2nd FG 3P FT 3rd FG 3P FT 4th FG	ootin % T% % 7% T% % T% 7%	6-12 1-3 5-6 8-12 4-6 6-8 5-10 0-1 7-11 7-16	97.00 93.3 93.3 96.7 96.7 95.0 96.0
NO. 10 24 4 12 20 2 3 21	DesiRay Kern Tommisha La Jaaucklyn Mo Dyani Robins Shamaryah D Ereauna Hard Desiree Woot Jaylen Mallard	ampkin core con duncan daway een d oon	Min F 27:59 F 26:28 G 20:05 G 23:50 G 25:54 13:59 08:29 10:00	FG M-A 6-11 6-9 2-4 1-4 5-6 1-1 0-2 1-2	3P M-A 1-3 0-0 1-2 1-2 3-3 1-1 0-1	M-A 6-6 3-5 1-3 0-0 6-8 0-0 0-0	0F 1 2 0 0 0 0 0 0	9 3 3 3 2 2 0	10 5 3 3 2 2 0 2	1 0 0 2 1 0 0 3	3 4 2 0 6 1 0	19 15 6 3 19 3 0	3 2 1 5 0 1 0 0	1 1 3 2 2 2 2 2	2 1 0 1 0 1 1 0	Bio BS 0 1 0 0 1 0 0 0	2 1 0 0 0 0 1	+/- 19 23 29 14 17 15 -6 7	Sh 1st FG 3P' FT' 2nd FG 3P FT' 3rd FG 3P FT' 4th FG 3P	ootin % T% % T% % T% 96 T% T%	6-12 1-3 5-6 8-12 4-6 6-8 5-10 0-1 7-11 7-16 3-5	97.00 93.3 93.3 96.7 96.7 95.0 96.0
NO. 10 24 4 12 20 2 3 21 35 14 5	Name DesiRay Kern Tommisha La Jaaucklyn Mc Dyani Robinss Shamaryah D Ereauna Hard Desiree Wool Jaylen Mallar Aniyah Johns Maddie Clean Breanna Davis	ampkin core on duncan daway een d oon y	Min F 27:59 F 26:28 G 20:05 G 23:50 G 25:54 13:59 08:29 10:00 12:45 11:00 05:42	FG M-A 6-11 6-9 2-4 1-4 5-6 1-1 0-2 1-2 2-2 1-3	3P M-A 1-3 0-0 1-2 1-2 3-3 1-1 0-1 0-0 0-0 1-3 0-0	M-A 6-6 3-5 1-3 0-0 6-8 0-0 0-0 2-5 3-3 0-2	0F 1 2 0 0 0 0 0 0 0 0 2 0 1	9 3 3 3 2 2 0 2 3	10 5 3 2 2 0 2 4 3	1 0 0 2 1 0 0 3 1 0	3 4 2 0 6 1 0 3 2	19 15 6 3 19 3 0 2 6 6 0	3 2 1 5 0 1 0 0 1 1 1	1 1 1 3 2 2 2 2 2 2 2 0 0	ST 2 1 0 1 0 1 1 0 2 0 0 0	Bld BS 0 1 0 0 0 1 0 0 0 0 0 0 0 0 0 0 0 0 0	2 1 0 0 0 0 0 1 0	+/- 19 23 29 14 17 15 -6 7 12 20 6	Sh 1st FG 3P' FT' 2nd FG 3P FT 3rd FG 3P FT 4th FG 3P FT	ootin % T% % % T% % T% %	6-12 1-3 5-6 8-12 4-6 6-8 5-10 0-1 7-11 7-16 3-5 6-14	90.0 90.0
NO. 10 24 4 12 20 2 3 21 35 14 5	Name DesiRay Kern Tommisha La Jaaucklyn Mc Dyani Robinsi Shamaryah D Ereauna Hard Desiree Wool Jaylen Mallard Aniyah Johnsi Maddie Clean Breanna Davi Shadasia Brai	ampkin core on duncan daway een d con y	Min F 27:59 F 26:28 G 20:05 G 23:50 G 25:54 13:59 08:29 10:00 12:45 11:00 05:42 10:17	FG M-A 6-11 6-9 2-4 1-4 5-6 1-1 0-2 1-2 2-2 1-3 0-2	3P M-A 1-3 0-0 1-2 1-2 3-3 1-1 0-1 0-0 1-3	M-A 6-6 3-5 1-3 0-0 6-8 0-0 0-0 0-0 2-5 3-3	0F 1 2 0 0 0 0 0 0 0 2	9 3 3 3 2 2 0 2 2 3	10 5 3 3 2 2 0 2 4 3 2	PF 1 0 0 2 1 0 0 3 1 0 0 0 0	3 4 2 0 6 1 0 3 2 1	19 15 6 3 19 3 0 2 6	3 2 1 5 0 1 0 0 1 1 0 0	1 1 3 2 2 2 2 2 0 0	ST 2 1 0 1 0 1 1 0 2 0	Bld BS 0 1 0 0 1 0 0 1 0 0 1 0	0 0 0 0 0 0 0 0 0 0 0 0 0 0 0 0 0 0 0	+/- 19 23 29 14 17 15 -6 7 12 20 6 10	Sh 1st FG 3P' FT' 2nd FG 3P FT 3rd FG 3P FT 4th FG 3P FT GM FG GM	ootin % T% % % % % % % T% % % T% % % % % % %	6-12 1-3 5-6 8-12 4-6 6-8 5-10 0-1 7-11 7-16 3-5 6-14 26-50	66.: 75 50.0 66.: 75 50.0 63.0 43.1 60.0 42.1
NO. 10 24 4 12 20 2 3 21 35 14 5 23 11	DesiRay Kern Tommisha La Jaaucklyn Mc Dyani Robinsi Shamaryah D Ereauna Hard Desiree Wool Jaylen Mallare Aniyah Johnsi Maddie Clean Breanna Davis Shadasia Bra Jahcelyn Hart	ampkin core on duncan daway een d con y	Min F 27:59 F 26:28 G 20:05 G 23:50 G 25:54 13:59 08:29 10:00 12:45 11:00 05:42	FG M-A 6-11 6-9 2-4 1-4 5-6 1-1 0-2 1-2 2-2 1-3 0-2 1-2	3P M-A 1-3 0-0 1-2 1-2 3-3 1-1 0-1 0-0 0-0 1-3 0-0 0-0	M-A 6-6 3-5 1-3 0-0 6-8 0-0 0-0 2-5 3-3 0-2 3-7	0F 1 2 0 0 0 0 0 0 0 0 2 0 1 3 0	9 3 3 3 2 2 0 0 2 2 3 1 0	10 5 3 2 2 0 2 4 3 2 3	1 0 0 2 1 0 0 3 1 0	3 4 2 0 6 1 0 0 3 2 1 4	19 15 6 3 19 3 0 2 6 6 0 5	3 2 1 5 0 1 0 0 1 1 0 0 1 1	1 1 1 3 2 2 2 2 2 0 0 0 1 1	ST 2 1 0 1 1 0 1 1 1 0 2 0 0 0 2	Bid BS 0 1 0 0 0 1 0 0 0 0 0 0 0 0 0 0 0 0 0	0 0 0 0 0 0 0 0 0 0 0 0 0 0 0 0 0 0 0	+/- 19 23 29 14 17 15 -6 7 12 20 6	Sh 1st FG 3P' FT' 2nd FG 3P FT 4th FG 3P FT GM FG 3P	ootin % T% % % % % % T% % % T% T% % % T% T% T	6-12 1-3 5-6 8-12 4-6 6-8 5-10 0-1 7-11 7-16 3-5 6-14 26-50 8-15	50.0 33.3 83.3 66.7 50.0 63.1 43.3 60.0 42.5 53.3
NO. 10 24 4 12 20 2 3 21 35 14 5 23 11 Tean	DesiRay Kern Tommisha La Jaaucklyn Mc Dyani Robinsı Shamaryah D Ereauna Hard Desiree Woolı Jaylen Malları Aniyah Johnsı Maddie Clean Breanna Davi Shadasia Brar Jahcelyn Hart	ampkin core on duncan daway een d con y	Min F 27:59 F 26:28 G 20:05 G 23:50 G 25:54 13:59 08:29 10:00 12:45 11:00 05:42 10:17	FG M-A 6-11 6-9 2-4 1-4 5-6 1-1 0-2 1-2 2-2 1-3 0-2 1-2 0-2	3P M-A 1-3 0-0 1-2 1-2 3-3 1-1 0-1 0-0 0-0 1-3 0-0 0-0 0-0	M-A 6-6 3-5 1-3 0-0 6-8 0-0 0-0 2-5 3-3 0-2 3-7 0-0	0F 1 2 0 0 0 0 0 0 0 0 2 0 1 3 0 0	9 3 3 3 2 2 0 2 2 3 1 0 0 2 2	10 5 3 2 2 0 2 4 3 2 3 2 5 5	PF 1 0 0 2 1 0 0 3 1 0 0 0 2 2	5D 3 4 2 0 6 1 0 0 3 2 1 4 0	19 15 6 3 19 3 0 2 6 6 0 5 0	3 2 1 5 0 0 1 1 0 0 1 1 0 0	1 1 1 3 2 2 2 2 2 0 0 0 0 1 0 0 0	ST 2 1 0 1 0 1 1 1 0 2 0 0 0 2 0 0	Bio BS 0 1 0 0 0 1 0 0 0 0 0 0 0 0 0 0 0 0 0	2 1 0 0 0 0 0 0 0 0 0 0 0 0 0	+/- 19 23 29 14 17 15 -6 7 12 20 6 10 4	Sh 1st FG 3P' FT' 2nd FG 3P FT 3rd FG 3P FT GM FG 3P FT GM FG 3P FT GM FG 3P FT FT GM FFG 3P FT	ootin % 17% % % 7% 7% 7% 7% 7% 7% 7% 7% 7%	6-12 1-3 5-6 8-12 4-6 6-8 5-10 0-1 7-11 7-16 3-5 6-14 26-50 8-15 24-39	50.0 33.3 83.3 66.7 75 50.0 0.0 63.6 43.8 42.5 52.0 61.5
NO. 10 24 4 12 20 2 3 21 35 14 5 23 11	DesiRay Kern Tommisha La Jaaucklyn Mc Dyani Robinsı Shamaryah D Ereauna Hard Desiree Woolı Jaylen Malları Aniyah Johnsı Maddie Clean Breanna Davi Shadasia Brar Jahcelyn Hart	ampkin core on duncan daway een d con y	Min F 27:59 F 26:28 G 20:05 G 23:50 G 25:54 13:59 08:29 10:00 12:45 11:00 05:42 10:17	FG M-A 6-11 6-9 2-4 1-4 5-6 1-1 0-2 1-2 2-2 1-3 0-2 1-2	3P M-A 1-3 0-0 1-2 1-2 3-3 1-1 0-1 0-0 0-0 1-3 0-0 0-0 0-0	M-A 6-6 3-5 1-3 0-0 6-8 0-0 0-0 2-5 3-3 0-2 3-7	0F 1 2 0 0 0 0 0 0 0 0 2 0 1 3 0 0	9 3 3 3 2 2 0 2 2 3 1 0 0	10 5 3 2 2 0 2 4 3 2 3 0	PF 1 0 0 2 1 0 0 3 1 0 0 0 2 2	3 4 2 0 6 1 0 0 3 2 1 4	19 15 6 3 19 3 0 2 6 6 0 5 0	3 2 1 5 0 1 0 0 1 1 0 0 1 1 5 0 1 5 0 1 5 0 1 5 1 5	1 1 1 3 2 2 2 2 2 2 0 0 0 0 1 0	ST 2 1 0 1 0 1 1 1 0 2 0 0 0 2 0 1 1 0	Bld BS 0 1 0 0 0 1 0 0 0 0 0 0 0 0 0 0 0 0 0	0 0 0 0 0 0 0 0 0 0 0 0 0 0 0 0 0 0 0	+/- 19 23 29 14 17 15 -6 7 12 20 6 10 4	Sh 1st FG 3P' FT' 2nd FG 3P FT 3rd FG 3P FT GM FG 3P FT GM FG 3P FT GM FG 3P FT FT GM FFG 3P FT	ootin % 17% % % 7% 7% 7% 7% 7% 7% 7% 7% 7%	6-12 1-3 5-6 8-12 4-6 6-8 5-10 0-1 7-11 7-16 3-5 6-14 26-50 8-15	50.0 33.3 83.3 66.1 66.7 50.0 63.6 63.6 60.0 42.1 52.0 53.3 61.5
NO. 10 24 4 12 20 2 3 21 35 14 5 23 11 Tean	DesiRay Kern Tommisha La Jaaucklyn Mc Dyani Robinsı Shamaryah D Ereauna Hard Desiree Woolı Jaylen Malları Aniyah Johnsı Maddie Clean Breanna Davi Shadasia Brar Jahcelyn Hart	ampkin core on duncan daway een d con y	Min F 27:59 F 26:28 G 20:05 G 23:50 G 25:54 13:59 08:29 10:00 12:45 11:00 05:42 10:17	FG M-A 6-11 6-9 2-4 1-4 5-6 1-1 0-2 1-2 2-2 1-3 0-2 1-2 0-2	3P M-A 1-3 0-0 1-2 1-2 3-3 1-1 0-1 0-0 0-0 1-3 0-0 0-0 0-0	M-A 6-6 3-5 1-3 0-0 6-8 0-0 0-0 2-5 3-3 0-2 3-7 0-0	0F 1 2 0 0 0 0 0 0 0 0 0 1 3 0 0 3 3 12	9 3 3 3 2 2 0 2 2 3 1 0 0 2 2	100 5 3 3 2 2 0 0 2 4 3 3 2 2 3 0 0 5 44	PF 1 0 0 2 1 0 0 0 0 0 2 1 1 0 0 0 2 1 1 0 0 0 2 1 1 0 0 0 2 1 1 0 0 0 1 0 0 0 0	FD 3 4 2 0 6 1 0 0 3 2 1 4 0 0	19 15 6 3 19 3 0 2 6 6 0 5 0 0	AS 3 2 1 5 0 0 1 1 0 0 1 1 0 1 0 1 1 5 T	1 1 1 3 2 2 2 2 2 2 2 2 0 0 0 0 1 1 0 0	ST 2 1 0 1 0 1 1 1 0 0 0 0 0 2 0 0 10 ical	Bld BS 0 1 0 0 0 1 0 0 0 0 0 0 0 0 5 Fou	0 0 0 0 0 0 0 0 0 0 0 0 0 0 0 0 0 0 0	+/- 19 23 29 14 17 15 -6 7 12 20 6 10 4	Sh 1st FG 3P' FT' 2nd FG 3P FT 3rd FG 3P FT GM FG 3P FT GM FG 3P FT GM FG 3P FT FT GM FFG 3P FT	ootin % 17% % % 7% 7% 7% 7% 7% 7% 7% 7% 7%	6-12 1-3 5-6 8-12 4-6 6-8 5-10 0-1 7-11 7-16 3-5 6-14 26-50 8-15 24-39	50.0 33.3 83.3 66.7 75 50.0 0.0 63.6 43.8 42.5 52.0 61.5
NO. 10 24 4 12 20 2 3 21 35 14 5 23 11 Tean	DesiRay Kern Tommisha La Jaaucklyn Mc Dyani Robinsı Shamaryah D Ereauna Hard Desiree Woolı Jaylen Malları Aniyah Johnsı Maddie Clean Breanna Davi Shadasia Brar Jahcelyn Hart	mpkin sore on luncan daway en d d d on y is ckens tfield	Min F 27:59 F 26:28 G 20:05 G 23:50 G 25:54 13:59 08:29 10:00 12:45 11:00 05:42 10:17 03:32	FG M-A 6-11 6-9 2-4 1-4 5-6 1-1 0-2 1-2 2-2 1-3 0-2 1-2 26-50	3P M-A 1-3 0-0 1-2 1-2 3-3 1-1 0-1 0-0 0-0 1-3 0-0 0-0 0-0 0-0 0-0	M-A 6-6 3-5 1-3 0-0 6-8 0-0 0-0 0-0 2-5 3-3 0-2 3-7 0-0	0F 1 2 0 0 0 0 0 0 0 0 0 1 3 0 0 3 3 12	9 3 3 3 2 2 0 2 2 3 1 0 0 2 2 2 2 3	10 5 3 2 2 0 2 4 3 2 3 0 5 4 4 4 4 1 1 1 1 1 1 1 1 1 1 1 1 1 1 1	PF 1 0 0 2 1 0 0 0 0 0 2 1 1 0 0 0 2 1 1 0 0 0 2 1 1 0 0 0 2 1 1 0 0 0 1 0 0 0 0	FD 3 4 2 0 6 1 0 0 3 2 1 4 0 0	19 15 6 3 19 3 0 2 6 6 0 5 0 84	AS 3 2 1 5 0 0 1 0 0 1 1 0 1 0 1 5 T	1 1 3 2 2 2 2 2 0 0 0 1 0 0 16 echr	ST 2 1 0 1 0 1 1 1 0 0 0 0 0 0 1 10 iical	Bld BS 0 1 0 0 0 0 1 0 0 0 0 Four Ing	0 0 0 0 0 0 0 0 0 0 0 0 0 0 0 0 0 0 0	+/- 19 23 29 14 17 15 -6 7 12 20 6 10 4	Sh 1st FG 3P' FT' 2nd FG 3P FT 3rd FG 3P FT GM FG 3P FT GM FG 3P FT GM FG 3P FT FT GM FFG 3P FT	ootin % 17% % % 7% 7% 7% 7% 7% 7% 7% 7% 7%	6-12 1-3 5-6 8-12 4-6 6-8 5-10 0-1 7-11 7-16 3-5 6-14 26-50 8-15 24-39	50.0 33.3 83.3 66.1 66.7 50.0 63.6 63.6 60.0 42.1 52.0 53.3 61.5
NO. 10 24 4 12 20 2 3 21 35 14 5 23 11 Tean Tota	Name DesiRay Kerr Tommisha La Jaaucklyn Mc Dyari Robinson Shamaryah D Ereauna Hard Desiree Woot Jaylen Mallarr Aniyah Johnson Maddie Clean Breanna Davi Shadasia Bran Jahcelyn Hart Ti Is	mpkin sore on uuncan saway en d d on y sis ckens tfield ALC 2 (1st 8:51)	Min F 27:59 F 26:28 G 20:05 G 23:50 G 25:54 13:59 08:29 10:00 12:45 11:00 05:42 10:17 03:32	FG M-A 6-111 6-9 2-4 1-4 5-6 1-1 0-2 1-2 2-2 1-3 0-2 1-2 26-50 PG 1-1 1-2 1-2 1-3 1-2 1-2 1-3 1-2 1-2 1-3 1-2 1-2 1-3 1-2 1-2 1-3 1-2 1-2 1-3 1-2 1-2 1-3 1-2 1-2 1-3 1-2 1-2 1-3 1-2 1-2 1-3 1-2 1-2 1-3 1-2 1-2 1-3 1-2 1-2 1-3 1-2 1-2 1-3 1-3 1-3 1-3 1-3 1-3 1-3 1-3 1-3 1-3	3P M-A 1-3 0-0 1-2 1-2 3-3 1-1 0-1 0-0 0-0 1-3 0-0 0-0 0-0 0-0 0-0 0-0 0-0 0	M-A 6-6 3-5 1-3 0-0 6-8 0-0 0-0 0-0 2-5 3-3 0-2 3-7 0-0	0F 1 2 0 0 0 0 0 0 0 0 0 1 3 0 0 3 3 12	9 3 3 3 2 2 0 2 2 3 1 0 0 2 2 3 3 2 2 3 3 4 4 4 4 4 4 4 4 4 4 4 4	100 5 3 3 2 2 0 0 2 4 3 3 2 2 3 0 0 5 44	1 0 0 2 1 0 0 0 0 0 2 1 1 0 0 0 1 1 0 1 0	3 4 2 0 6 1 0 0 3 2 1 4 0 0 Peri	19 15 6 3 19 3 0 2 6 6 0 5 0 84	AS 3 2 1 5 0 0 1 1 0 0 1 1 0 1 5 T	1 1 3 2 2 2 2 2 2 2 0 0 0 1 0 0 16 echricol	ST 2 1 0 1 1 0 0 1 1 1 0 0 0 0 2 0 0 1 1 1 1	Bld BS 0 1 0 0 0 1 0 0 0 0 0 0 0 0 0 0 0 0 0	0 0 0 0 0 0 0 0 0 0 0 0 0 0 0 0 0 0 0	+/- 19 23 29 14 17 15 -6 7 12 20 6 10 4	Sh 1st FG 3P' FT' 2nd FG 3P FT 3rd FG 3P FT GM FG 3P FT GM FG 3P FT GM FG 3P FT FT GM FFG 3P FT	ootin % 17% % % 7% 7% 7% 7% 7% 7% 7% 7% 7%	6-12 1-3 5-6 8-12 4-6 6-8 5-10 0-1 7-11 7-16 3-5 6-14 26-50 8-15 24-39	50.0 33.3 83.3 66.7 75 50.0 0.0 63.6 43.8 42.5 52.0 61.5
NO. 10 24 4 12 20 2 3 21 35 14 5 23 11 Tean Tota Bigg	Name DesiRay Kerr Tommisha La Jaaucklyn Mc Dyari Robinson Shamaryah D Ereauna Hard Desiree Woot Jaylen Mallarr Aniyah Johnson Maddie Clean Breanna Davi Shadasia Bran Jahcelyn Hart Ti Is	mpkin sore on uuncan taway en d on y is ckens tfield ALC 2 (1st 8:51)	Min F 27:59 F 26:28 G 20:05 G 23:50 G 25:54 13:59 10:00 12:45 11:00 05:42 10:17 03:32 UNT 36 (4 th 1:: 10(3 rd 0:5	FG M-A 6-111 6-9 2-4 1-4 5-6 1-1 0-2 1-2 2-2 1-3 0-2 26-50 26-50 FT F F F F F F F F F F F F F F F F F F	3P M-A 1-3 0-0 1-2 1-2 3-3 1-1 0-0 0-0 0-0 0-0 0-0 0-0 0-0	M-A 6-6 3-5 1-3 0-0 6-8 0-0 0-0 0-0 2-5 3-3 0-2 3-7 0-0	0F 1 2 0 0 0 0 0 0 0 0 2 0 1 3 0 0 3 1 12	9 3 3 3 2 2 0 0 2 2 3 1 0 0 0 2 1 32 ALC	10 5 3 3 2 2 0 2 4 3 2 3 0 5 5 4 4 0 5 5 0 0 0 0 0 0 0 0 0 0 0 0	1 0 0 2 1 0 0 0 0 0 2 1 1 0 0 0 1 1 0 1 0	FD 3 4 2 0 6 1 0 0 3 2 1 4 0 0	19 15 6 3 19 3 0 2 6 6 0 5 0 84	AS 3 2 1 5 0 0 1 1 0 0 1 1 0 1 5 T	1 1 3 2 2 2 2 2 0 0 0 1 0 0 16 echr	ST 2 1 0 1 0 1 1 1 0 0 0 0 0 0 1 10 iical	Bld BS 0 1 0 0 0 0 1 0 0 0 0 Four Ing	0 0 0 0 0 0 0 0 0 0 0 0 0 0 0 0 0 0 0	+/- 19 23 29 14 17 15 -6 7 12 20 6 10 4	Sh 1st FG 3P' FT' 2nd FG 3P FT 3rd FG 3P FT GM FG 3P FT GM FG 3P FT GM FG 3P FT FT GM FFG 3P FT	ootin % 17% % % 7% 7% 7% 7% 7% 7% 7% 7% 7%	6-12 1-3 5-6 8-12 4-6 6-8 5-10 0-1 7-11 7-16 3-5 6-14 26-50 8-15 24-39	50.0 33.3 83.3 66.7 75 50.0 0.0 63.6 43.8 42.5 52.0 61.5
NO. 10 24 4 12 20 2 3 21 35 14 5 23 11 Team Tota Bigg Best Lead	Name DesiRay Kerr Tommisha La Jaaucklyn Me Dyani Robins Shamanyah D Ereauna Hard Desiree Woot Jaylen Maller Aniyah Johns Maddie Clean Breanna Davi Shadasia Brat Jahcelyn Hart Ti Ise	mpkin sore on uuncan taway en d on y is ckens tfield ALC 2 (1st 8:51) 9(3rd 5:43)	Min F 27:59 F 26:28 G 20:05 G 23:50 G 25:54 13:59 08:29 10:00 12:45 11:00 05:42 10:17 03:32 UNT 36 (4 th 1:3 10(3 rd 0:5	FG M-A 6-111 6-9 2-4 1-4 5-6 6-1-1 1-2 2-2 1-3 0-2 1-2 26-50 26-50 FF 1-1 FF 1-	3P M-A 1-3 0-0 1-2 3-3 1-1 0-1 0-0 0-0 0-0 0-0 0-0 0-0 0-0 0-0	M-A 6-6 3-5 1-3 0-0 6-8 0-0 0-0 0-0 2-5 3-3 0-2 3-7 0-0 24-39	0F 1 2 0 0 0 0 0 0 0 0 2 0 1 3 0 0 3 1 12	9 3 3 3 2 2 0 2 2 2 3 1 0 0 0 2 1 3 2 2 1 3 2 2 1 3 2 2 1 3 2 2 1 3 2 2 1 3 2 2 1 3 2 2 1 3 2 2 2 1 3 2 2 2 1 3 2 2 2 1 3 2 2 1 3 2 2 2 2	10 5 3 3 2 2 0 2 4 3 2 3 0 5 4 4 4 4 4 4 4 4 4 4 4 4 4 4 4 4 4 4	1 0 0 2 1 0 0 0 2 1 1 0 0 0 2 1 1 0 0 0 2 1 1 0 0 0 2 1 1 0 0 0 1 0 0 0 0	3 4 2 0 6 1 0 0 3 2 1 4 0 0 Peri	19 15 6 3 19 3 0 2 6 6 0 5 0 84	AS 3 2 1 5 0 1 0 0 1 1 0 1 1 0 T T T T T T T T T T T T T	1 1 3 2 2 2 2 2 2 2 0 0 0 1 0 0 16 echricol	ST 2 1 0 1 1 0 0 1 1 1 0 0 0 0 2 0 0 1 1 1 1	Bld BS 0 1 0 0 0 1 0 0 0 0 0 0 0 0 0 0 0 0 0	0 0 0 0 0 0 0 0 0 0 0 0 0 0 0 0 0 0 0	+/- 19 23 29 14 17 15 -6 7 12 20 6 10 4	Sh 1st FG 3P' FT' 2nd FG 3P FT 3rd FG 3P FT GM FG 3P FT GM FG 3P FT GM FG 3P FT FT GM FFG 3P FT	ootin % 17% % % 7% 7% 7% 7% 7% 7% 7% 7% 7%	6-12 1-3 5-6 8-12 4-6 6-8 5-10 0-1 7-11 7-16 3-5 6-14 26-50 8-15 24-39	50.0 33.3 83.3 66.7 75 50.0 0.0 63.6 43.8 42.5 52.0 61.5

<u>LIVESTATS</u>

GAME 11- at LOUISIANA (12/17/23)

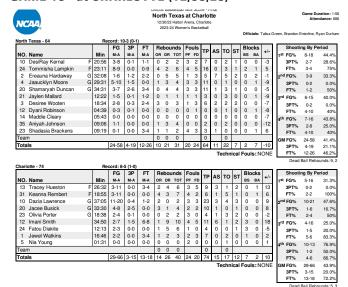
NC	'да						Nor	th T	exas Cajund 24 Won	at I	.OU	isia ette, L	na				Officia	ıls: Mar	ta Gear	hart, Ang	Game Du Atte	me: 4:00 F uration: 1: ndance: 8 arah Flemi
lorth	Texas - 71		Re	cord: 10																		
				FG	3P	FT			unds	Fo		TP	AS	то	ST	Blo		+/-			ng By P	
	Name		Min	M-A	M-A	M-A	OF			PF					-	BS	BA			FG%	3-15	20.0%
10	DesiRay Kernal	F	30:16	7-12	0-2	4-4	0	6	6	2	2	18	4	5	2	1	0	23		3PT%	0-5	0.0%
24	Tommisha Lampkin	F	12:58	3-4	0-0	0-0	1	4	5	5	4	6	1	3	0	0	0	7		FT%	4-4	100%
4	Jaaucklyn Moore	G	30:01	5-8	2-4	1-1	0	4	4	0	2	13	4	3	0	0	0	13	2 nd	FG%	9-12	75.0%
12	Dyani Robinson	G	22:33	2-6	0-1	0-0	0	3	3	0	0	4	2	1	0	0	0	14		3PT%	3-3	100.0%
20	Shamaryah Duncan	G	26:50	4-4	2-2	0-0	0	2	2	0	0	10	2	0	0	0	0	20	- 1	FT%	2-2	100%
21	Jaylen Mallard		18:51	3-5	0-0	4-4	4	1	5	1	3	10	1	1	0	0	0	7	3 rd	FG%	8-10	80.0%
2	Ereauna Hardaway		16:32	0-2	0-1	2-2	0	3	3	3	2	2	2	1	0	0	0	6	1 :	3PT%	1-1	100.0%
3	Desiree Wooten		20:45	0-5	0-3	0-0	0	3	3	2	1	0	1	1	0	0	0	7	1	FT%	3-4	75%
35	Aniyah Johnson		13:55	2-5	0-0	1-2	0	3	3	2	2	5	0	1	1	1	0	12	4th	FG%	7-15	46.7%
14	Maddie Cleary		02:37	0-0	0-0	0-0	0	0	0	0	0	0	0	0	0	0	0	3		3PT%	0-4	0.0%
23	Shadasia Brackens		02:18	1-1	0-0	1-4	1	0	- 1	0	2	3	0	1	0	0	0	-3		FT%	4-7	57.1%
5	Breanna Davis		01:12	0-0	0-0	0-0	0	0	0	0	0	0	0	0	0	0	0	3	GM	FG%	27-52	51.9%
11	Jahcelyn Hartfield		01:12	0-0	0-0	0-0	2	- 1	3	0	0	0	1	0	0	0	0	3		3PT%	4-13	30.8%
Tear	n						1	3	4	1		0	Ė	1	Ť	-						
Tear				27-52		13-17	1		4	15			18 Te	1	3	2	0 s::N	23 ONE		FT%	13-17	76.5%
Tota	is iana - 48			27-52 cord: 3-	4-13 5 3P	13-17	1 9	3 33	4 42 nds	15 Foul	18	71	Te	1 18 echn	3	2 Foul	s::N	ONE		FT% Dead	13-17 Ball Rebo	76.5% ounds: 2,
ouis	isana - 48		Min	27-52 cord: 3- FG M-A	4-13 5 3P M-A	13-17 FT M-A	1 9 Ret	3 33 oour	4 42 1ds 10T	15 Foul	18	0 71 TP	AS	1 18 echn	3 ical	2 Foul Bloc BS	s::N	e-/-	1 st	FT% Dead	13-17 Ball Rebo	76.5% ounds: 2, eriod 31.3%
ouis	ilana - 48 Name Tamera Johnson	F	Min 26:08	27-52 cord: 3- FG M-A 1-5	4-13 5 3P M-A 0-1	13-17 FT M-A	Ret OR	3 33 oour DR	4 42 142 10T 7	Foul PF F	18 Is	0 71 TP 2	AS 0	1 18 echn TO	3 ical ST	Poul Blooms BS	cks BA	+/- -16	1 ^{5t}	FT% Dead	13-17 Ball Rebo ng By Po 5-16 3-6	76.5% ounds: 2, eriod 31.3% 50.0%
NO.	ilana - 48 Name Tamera Johnson Wilnie Joseph	С	Min 26:08 13:42	27-52 cord: 3- FG M-A 1-5 2-2	4-13 5 3P M-A 0-1 0-0	FT M-A 0-0 0-0	Ret OR 2	3 33 00ur 0R 5	4 42 105 107 7	Foul PF F	18 Is D	0 71 TP 2 4	AS 0 0	1 18 echn TO 3 1	3 ical ST	Foul Bloc BS 0 0	cks BA 0	+/- -16 -3	1st	Dead Shootiin	13-17 Ball Rebo ng By Po 5-16 3-6 0-0	76.5% ounds: 2, eriod 31.3% 50.0%
NO.	isana - 48 Name Tamera Johnson Wilnie Joseph Brandi Williams	G	Min 26:08 13:42 33:58	27-52 cord: 3- FG M-A 1-5 2-2 1-6	4-13 5 M-A 0-1 0-0 1-2	FT M-A 0-0 0-0 2-2	1 9 Ret 0 0 0 0	3 33 33 5 1 0	4 42 142 142 142 142 142 142 142 142 142	Foul PF F	18 Is 4 1	0 71 TP 2 4 5	AS 0 0 1	1 18 echn 3 1 0	3 ical ST 1 0	Bloom BS 0 0	cks BA 0 0	+/- -16 -3 -12	1st	FT% Dead	13-17 Ball Rebo ng By Po 5-16 3-6	76.5% ounds: 2, eriod 31.3% 50.0%
NO. 5 35 2 13	isiana - 48 Name Tamera Johnson Wilnie Joseph Brandi Williams Tamiah Robinson	G	Min 26:08 13:42 33:58 22:00	27-52 cord: 3- FG M-A 1-5 2-2 1-6 3-8	4-13 5 3P M-A 0-1 0-0 1-2 3-4	FT M-A 0-0 0-0 2-2 0-0	1 9 Ret 0 0 0 0	3 33 33 5 1 0	4 42 10 10 7 1 0 0	15 Foul PF F 1 1 2 1	18 D 4 1 1	0 71 TP 2 4 5 9	0 0 1 2	1 18 echn 70 3 1 0 5	3 ical ST 1 0 1 1	Bloc BS 0 0 0	cks BA 0 0 0	+/- -16 -3 -12 -21	1 st !	Dead Shootiin	13-17 Ball Rebo ng By Po 5-16 3-6 0-0	76.5% ounds: 2, eriod 31.3% 50.0% 0% 53.8%
NO.	isana - 48 Name Tamera Johnson Wilnie Joseph Brandi Williams	G	Min 26:08 13:42 33:58	27-52 cord: 3- FG M-A 1-5 2-2 1-6	4-13 5 M-A 0-1 0-0 1-2	FT M-A 0-0 0-0 2-2	1 9 Ret 0 0 0 0	3 33 33 5 1 0	4 42 142 142 142 142 142 142 142 142 142	15 Foul PF F 1 1 2 1 1 2 1 2 1 2 1	18 Is 4 1	0 71 TP 2 4 5	AS 0 0 1	1 18 echn 3 1 0	3 ical ST 1 0	Bloom BS 0 0	cks BA 0 0	+/- -16 -3 -12	1 st	Dead Shootin	13-17 Ball Rebo ng By Po 5-16 3-6 0-0 7-13	76.5% bunds: 2, eriod 31.3% 50.0% 0% 53.8% 33.3%
NO. 5 35 2 13 24 00	Islana - 48 Name Tamera Johnson Wilnie Joseph Brandi Williams Tamiah Robinson Destiny Rice Ashlyn Jones	G	Min 26:08 13:42 33:58 22:00 27:05 12:32	27-52 cord: 3- FG M-A 1-5 2-2 1-6 3-8 3-7 0-2	4-13 3P M-A 0-1 0-0 1-2 3-4 1-4 0-0	FT M-A 0-0 0-0 2-2 0-0 1-1 0-0	Ret 0 0 0 0 1	3 33 33 5 1 0 0 3 2	4 42 100 7 1 0 0 3 3	15 Foul PF F 1 1 2 1 2 3	18 s s s s s s s s s s s s s s s s s s s	71 71 2 4 5 9 8 0	AS 0 0 1 2 2 1	1 18 echn 3 1 0 5 3 0	3 ical ST 1 0 1 1 2 0	Bloc BS 0 0 0 0 0	0 0 0 0 1	+/16 -3 -12 -21 -6 -5	1 st	Dead Shootlii FG% 3PT% FG% 3PT%	13-17 Ball Rebs ng By Po 5-16 3-6 0-0 7-13 2-6	76.5% punds: 2, eriod 31.3% 50.0% 0% 53.8% 33.3% 0%
NO. 5 35 2 13 24 00 10	Is Idana - 48 Name Tamera Johnson Wilnie Joseph Brandi Williams Tamiah Robinson Destiny Rice Ashlyn Jones Ashlyn Jones	G	Min 26:08 13:42 33:58 22:00 27:05 12:32 07:47	27-52 FG M-A 1-5 2-2 1-6 3-8 3-7 0-2 1-4	4-13 3P M-A 0-1 0-0 1-2 3-4 1-4 0-0 0-1	FT M-A 0-0 0-0 2-2 0-0 1-1 0-0 0-0	Ret 0 0 0 0 1 0	3 33 33 5 1 0 0 3 2	4 42 10 10 10 0 0 3 0	15 Foul PF F 1 2 1 2 3 1	18 18 19 11 11 13 11 10	0 71 TP 2 4 5 9 8 0 2	0 0 1 2 2 1 0	1 18 echn 3 1 0 5 3 0 0	3 ical ST 1 0 1 1 2 0 0 0	2 Bloc BS 0 0 0 0 0 0	0 0 0 0 0 1	+/16 -3 -12 -21 -6 -5 1	1 st	Dead I Shootii FG% 3PT% FG% 3PT% FG% 3PT% FT%	13-17 Ball Rebs 13-16 3-6 0-0 7-13 2-6 0-0	76.5% bunds: 2, bunds: 2, conds: 2,
NO. 5 35 2 13 24 00 10	Is Iana - 48 Name Tamera Johnson Wilnie Joseph Brand Williams Tamiah Robinson Destiny Rice Ashlyn Jones Assia Sam Mariah Stewart	G	Min 26:08 13:42 33:58 22:00 27:05 12:32 07:47 05:15	27-52 FG M-A 1-5 2-2 1-6 3-8 3-7 0-2 1-4 1-2	4-13 3P M-A 0-1 0-0 1-2 3-4 1-4 0-0 0-1 0-0	13-17 M-A 0-0 0-0 2-2 0-0 1-1 0-0 0-0 0-0	Reb 008 2 0 0 0 0 1 0 0 0	3 33 33 5 1 0 0 3 2 0 1	4 42 142 142 142 142 142 142 142 142 142	Foul 15 1 1 2 1 2 1 2 1 1 1 1 1 1 1 1 1 1 1	18 s s s s s s s s s s s s s s s s s s s	0 71 TP 2 4 5 9 8 0 2 2	0 0 1 2 2 1 0 0	1 18 echn 3 1 0 5 3 0 0 0	3 ical ST 1 0 1 1 2 0 0 0 0	2 Bloc BS 0 0 0 0 0 0 0	0 0 0 0 1 0	+/16 -3 -12 -21 -6 -5 1	1 st	Dead I Dead I Shootii FG% 3PT% FG% 3PT% FT% FF%	13-17 Ball Rebo 9 Pr 5-16 3-6 0-0 7-13 2-6 0-0 2-13	76.5% bunds: 2, bunds: 2, conds: 2,
NO. 5 35 2 13 24 00 10 1 23	Is Islana - 48 Name Tamera Johnson Wilnie Joseph Brandi Williams Tamiah Robinson Destiny Rice Ashlyn Jones Aasia Sam Mariah Stewart Alicia Blanton	G	Min 26:08 13:42 33:58 22:00 27:05 12:32 07:47 05:15 05:22	27-52 FG M-A 1-5 2-2 1-6 3-8 3-7 0-2 1-4 1-2 0-1	4-13 5 3P M-A 0-1 0-0 1-2 3-4 1-4 0-0 0-1 0-0	13-17 M-A 0-0 0-0 2-2 0-0 1-1 0-0 0-0 0-0	Reb 00 0 0 0 0 0 0 0 0 0 0 0 0 0 0 0 0 0 0	3 33 5 1 0 0 3 2 0 1 0	4 42 1 42 1 1 1 1 1 1 1 1 1 1 1 1 1 1 1	15 Foul PF F 1 1 2 3 1 1	18 18 18 18 18 18 18 18	0 71 TP 2 4 5 9 8 0 2 2 0	AS 0 0 1 2 2 1 0 0 0 0	1 18 echn 3 1 0 5 3 0 0 0	3 iical ST 1 0 1 1 2 0 0 0 0 0 0	2 Bloc BS 0 0 0 0 0 0 0	0 0 0 0 0 0 0 0 0 0 0 0 0 0 0 0 0 0 0	+/16 -3 -12 -21 -6 -5 1 -5	1 st 2 nd	FT% Dead Shootli FG% 3PT% FF% FF% FF% FT% FT% FT% FF%	13-17 Ball Rebo 5-16 3-6 0-0 7-13 2-6 0-0 2-13 0-6	76.5% bunds: 2, eriod 31.3% 50.0% 0% 53.8% 0% 15.4% 0.0% 66.7%
NO. 5 35 2 13 24 00 10 1 23 3	Isana - 48 Name Tamera Johnson Wilrie Joseph Srandi Williams Tamiah Robinson Destiny Rice Ashlyn Jones Aasia Sam Mariah Stewart Alicia Blanton Nubia Benedith	G	Min 26:08 13:42 33:58 22:00 27:05 12:32 07:47 05:15 05:22 10:45	27-52 FG M-A 1-5 2-2 1-6 3-8 3-7 0-2 1-4 1-2 0-1 1-3	4-13 5 3P M-A 0-1 0-0 1-2 3-4 1-4 0-0 0-1 0-0	13-17 M-A 0-0 0-0 2-2 0-0 1-1 0-0 0-0 0-0 0-0	Ret 0R 0 0 0 0 0 0 0 0 0	3 33 33 5 1 0 0 3 2 0 1 0 2	4 42 nds rot 7 1 0 0 3 3 0 1 0 2	15 Foul PF F 1 2 1 2 3 1 1 1 2	18 18 18 19 11 11 12 11 13 13 10 10 10 10 10 10 10 10 10 10	0 71 71 2 4 5 9 8 0 2 2 0 2	Te AS 0 0 0 1 2 2 1 0 0 0 0 0 0 0	1 18 echn 3 1 0 5 3 0 0 0 0 0	3 ical ST 1 0 1 1 2 0 0 0 0 0 0 0	2 Blood BS 0 0 0 0 0 0 0 0 0 0	0 0 0 0 0 0 0 0 0 0 0 0 0 0 0 0 0 0 0	+/16 -3 -12 -21 -6 -5 1 -5 -4 -12	1 st 2 nd 3 rd	Dead I Shootii FG% 3PT% FG% 3PT% FT% FG% 3PT% FFT% FFF%	13-17 Ball Rebr 5-16 3-6 0-0 7-13 2-6 0-0 2-13 0-6 2-3	76.5% bunds: 2, eriod 31.3% 50.0% 0% 53.8% 33.3% 0% 15.4% 0.0% 66.7% 28.6%
NO. 5 35 2 13 24 00 10 1 23 3 15	Isna - 48 Name Tamera Johnson Wilnie Joseph Brandi Williams Tamiah Robinson Destiny Rice Ashlyn Jones Assia Sam Mariah Stewart Alicia Blanton Nubia Benedith Unlyah Franklin	G	Min 26:08 13:42 33:58 22:00 27:05 12:32 07:47 05:15 05:22 10:45 06:32	27-52 cord: 3- FG M-A 1-5 2-2 1-6 3-8 3-7 0-2 1-4 1-2 0-1 1-3 0-2	5 3P M-A 0-1 0-0 1-2 3-4 1-4 0-0 0-1 0-0 0-1 0-0	13-17 M-A 0-0 0-0 2-2 0-0 1-1 0-0 0-0 0-0 0-0 1-1	Retor 2 0 0 0 0 0 0 0 0 0 0 0 0 0 0 0 0 0 0	3 33 5 1 0 0 3 2 0 1 0 2 0	4 42 7 7 1 0 0 3 3 0 1 0 2 0	15 Foul PF F 1 1 2 1 1 1 1 1 1 1 1 1 1 1 1 1 1 1	18 4 11 22 11 33 11 00 00 00 11	0 71 2 4 5 9 8 0 2 2 2 0 2	AS 0 0 0 1 2 2 1 0 0 0 0 0 0 0 0	1 18 echn 3 1 0 5 3 0 0 0 0 0 0	3 ical ST 1 0 1 1 2 0 0 0 0 0 0 0 0 0	2 Foul Bloc BS 0 0 0 0 0 0 0 0 0 0 0 0 0 0 0 0 0 0	0 0 0 0 0 0 0 0 0 1 0 0 0 0	+/16 -3 -12 -21 -6 -5 1 -5 -4 -12 -6	1st I	Dead I Shootii FG% 3PT% FG% 3PT% FT% FG% 3PT% FF% FG% 5PT% FG% 5PT% FG%	13-17 Ball Rebr 5-16 3-6 0-0 7-13 2-6 0-0 2-13 0-6 2-3 4-14	76.5% punds: 2, sunds: 2,
NO. 5 35 2 13 24 00 10 1 23 3	Is I	G	Min 26:08 13:42 33:58 22:00 27:05 12:32 07:47 05:15 05:22 10:45 06:32 11:26	27-52 cord: 3- FG M-A 1-5 2-2 1-6 3-8 3-7 0-2 1-4 1-2 0-1 1-3 0-2 4-9	3P M-A 0-1 0-0 1-2 3-4 1-4 0-0 0-1 0-0 0-1 0-0 1-5	13-17 M-A 0-0 0-0 2-2 0-0 1-1 0-0 0-0 0-0 0-0 1-2 1-1	Ret 0 0 0 0 0 0 0 0 0 0 0 0 0 0 0 0 0 0 0	3 33 33 5 1 0 0 3 2 0 1 0 2 0 0	4 42 nds rot 7 1 0 0 3 3 0 1 0 2 0 0 0	Foul PF F 1 1 2 1 1 1 1 1 1 1 1 1 1 1 0 0	18 4 11 12 11 13 10 10 10 11 11	71 TP 2 4 5 9 8 0 2 2 0 2 1 10	AS 0 0 0 1 2 2 1 0 0 0 0 0 0 0 0 0	1 18 echn 3 1 0 5 3 0 0 0 0 0 0 0	3 ical ST 1 0 1 1 2 0 0 0 0 0 0 0 0 0 0 0	2 Foul BIO 0 0 0 0 0 0 0 0 0 0 0 0 0 0 0 0 0 0 0	0 0 0 0 0 0 0 0 0 0 0 0 0 0 0 0 0	+/16 -3 -12 -21 -6 -5 1 -5 -4 -12 -6 -8	1st 1st 2nd 3rd 4th	Shootli FG% 3PT% FG% 3PT% FF% FG% 3PT% FF% FG% 3PT% FG% 3PT%	13-17 Ball Rebs ng By Pr 5-16 3-6 0-0 7-13 2-6 0-0 2-13 0-6 2-3 4-14 1-2	76.5% cunds: 2, 200 31.3% 50.0% 0% 53.8% 33.3% 0% 15.4% 0.0% 66.7% 28.6% 50.0% 80%
NO. 5 35 2 13 24 00 10 1 23 3 15 4 22	Is Isas - 48 Name Tamera Johnson Wilnie Joseph Brandt Williams Tamila Robinson Destiny Rice Ashlyn Jones Ashlyn Jones Aslas Sam Mariah Slowart Mariah Slowart Mariah Slowart Lang Wheaton Jaylyn James	G	Min 26:08 13:42 33:58 22:00 27:05 12:32 07:47 05:15 05:22 10:45 06:32 11:26 12:02	27-52 FG M-A 1-5 2-2 1-6 3-8 3-7 0-2 1-4 1-2 0-1 1-3 0-2 4-9 1-3	3P M-A 0-1 0-0 1-2 3-4 1-4 0-0 0-1 0-1 0-1 0-1 0-1 0-1 0-1 0-1 0-1	13-17 MA 0-0 0-0 2-2 0-0 1-1 0-0 0-0 0-0 0-0 1-2 1-1 1-2	Ret 0 0 0 0 0 0 0 0 0 0 0 0 0 0 0 0 0 0 0	3 33 33 5 1 0 0 3 2 0 1 0 2 0 0 2	4 42 nds rot 7 1 0 0 3 3 0 1 0 2 0 0 0 2	Foul 15 Foul PF F 1	18	0 71 TP 2 4 5 9 8 0 2 2 0 2 1 10 3	AS 0 0 0 1 2 2 1 0 0 0 0 0 0 0 0 0 0 0 0	1 18 echn 3 1 0 5 3 0 0 0 0 0 0 1 1	3 ical ST 1 0 1 1 2 0 0 0 0 0 0 0 0 0 2	2 Blocons 0 0 0 0 0 0 0 0 0 0 0 0 0	0 0 0 0 0 0 0 0 0 0 0 0 0 0 0 0 0 0 0	+/16 -3 -12 -21 -6 -5 1 -5 -4 -12 -6 -8 -9	1st I	Shootli FG% 3PT% FG% 3PT% FF% FG% 3PT% FF% FG% 3PT% FF%	13-17 Ball Rebs 5-16 3-6 0-0 7-13 2-6 0-0 2-13 0-6 2-3 4-14 1-2 4-5	76.5% bunds: 2, 31.3% 50.0% 0% 53.8% 33.3% 0% 15.4% 0.0% 66.7% 28.6% 50.0% 80% 32.1%
NO. 5 35 2 13 24 00 10 1 23 3 15 4 22 11	isana - 48 Name Tamera Johnson Wilnie Joseph Brandi Wilams Tamish Robinson Destiny Rice Ashlyn Jones Asais San Mariah Stewart Alica Blanton Nubia Benedith Uniyah Fanklin Lang Wiheaton Jaylyn James Imani Robinshild	G	Min 26:08 13:42 33:58 22:00 27:05 12:32 07:47 05:15 05:22 10:45 06:32 11:26 12:02 03:02	27-52 FG M-A 1-5 2-2 1-6 3-8 3-7 0-2 1-4 1-2 0-1 1-3 0-2 4-9 1-3 0-0	3P M-A 0-1 0-0 1-2 3-4 1-4 0-0 0-1 0-1 0-1 0-1 0-1 0-0 1-5 0-1	13-17 MA 0-0 0-0 2-2 0-0 1-1 0-0 0-0 0-0 0-0 1-2 1-1 1-2 0-0	Ret 000 0 0 0 0 0 0 0 0 0 0 0 0 0 0 0 0 0	3 33 33 5 1 0 0 3 2 0 1 0 2 0 0 2 0 0 2	4 42 42 7 1 0 0 3 3 0 1 0 0 2 0 0 0 2 0 0	Foul 15 1 1 2 1 1 2 1 1 0 2 0 0 1 1 1 1 1 1 1 1	18 18 18 18 18 18 18 18 19 10 10 10 10 10 10 10 10 10 10	71 TP 2 4 5 9 8 0 2 1 10 3 0	AS 0 0 0 1 2 2 1 0 0 0 0 0 0 0 0 0 0 0 0 0	1 18 echn 3 1 0 5 3 0 0 0 0 0 0 1 1 1 0	3 ical ST 1 0 1 1 2 0 0 0 0 0 0 0 0 0 0 0 0 0 0 0	2 Foul Block BS 0 0 0 0 0 0 0 0 0 0 0 0 0 0 0 0 0 0	0 0 0 0 0 1 0 0 0 0 0 0 0 0 0 0 0 0 0 0	+/16 -3 -12 -21 -6 -5 1 -5 -4 -12 -6 -8 -9 -3	1st I 2nd I 3rd I	FT% Dead I Shootlii FG% 3PT% FG% 3PT% FG% 3PT% FG% 3PT% FF% FF% FG% 3PT% FG% 3PT% FG%	13-17 Ball Rebs 5-16 3-6 0-0 7-13 2-6 0-0 2-13 0-6 2-3 4-14 1-2 4-5 18-56	76.5% bunds: 2, 50.0% 53.8% 53.8% 0% 66.7% 28.6% 50.0% 68.7% 28.6% 32.1% 30.0%
NO. 5 35 2 13 24 00 10 1 23 3 15 4 22	Is Isas - 48 Name Tamera Johnson Wilnie Joseph Brandt Williams Tamila Robinson Destiny Rice Ashlyn Jones Ashlyn Jones Aslas Sam Mariah Slowart Mariah Slowart Mariah Slowart Lang Wheaton Jaylyn James	G	Min 26:08 13:42 33:58 22:00 27:05 12:32 07:47 05:15 05:22 10:45 06:32 11:26 12:02	27-52 FG M-A 1-5 2-2 1-6 3-8 3-7 0-2 1-4 1-2 0-1 1-3 0-2 4-9 1-3	3P M-A 0-1 0-0 1-2 3-4 1-4 0-0 0-1 0-1 0-1 0-1 0-1 0-1 0-1 0-1 0-1	13-17 MA 0-0 0-0 2-2 0-0 1-1 0-0 0-0 0-0 0-0 1-2 1-1 1-2	Ret 000 0 0 0 0 0 0 0 0 0 0 0 0 0 0 0 0 0	3 33 33 5 1 0 0 3 2 0 1 0 2 0 0 2	4 42 nds rot 7 1 0 0 3 3 0 1 0 2 0 0 0 2	Foul 15 1 1 2 1 1 2 1 1 0 2 0 0 1 1 1 1 1 1 1 1	18	0 71 TP 2 4 5 9 8 0 2 2 0 2 1 10 3	AS 0 0 0 1 2 2 1 0 0 0 0 0 0 0 0 0 0 0 0 0	1 18 echn 3 1 0 5 3 0 0 0 0 0 0 1 1	3 ical ST 1 0 1 1 2 0 0 0 0 0 0 0 0 0 2	2 Blocons 0 0 0 0 0 0 0 0 0 0 0 0 0	0 0 0 0 0 0 0 0 0 0 0 0 0 0 0 0 0 0 0	+/16 -3 -12 -21 -6 -5 1 -5 -4 -12 -6 -8 -9 -3 -3	1st I 2nd I 3rd I	Dead I De	13-17 Ball Rebo 5-16 3-6 0-0 7-13 2-6 0-0 2-13 0-6 2-3 4-14 1-2 4-5 18-56 6-20 6-8	76.5% ounds: 2,
NO. 5 35 2 13 24 00 10 1 23 3 15 4 22 11	isana - 48 Name Tamera Johnson Wilnie Joseph Brandi Wilams Tamish Robinson Destiny Rice Ashlyn Jones Asais San Mariah Stewart Alica Blanton Nubia Benedith Uniyah Fanklin Lang Wiheaton Jaylyn James Imani Robinshild	G	Min 26:08 13:42 33:58 22:00 27:05 12:32 07:47 05:15 05:22 10:45 06:32 11:26 12:02 03:02	27-52 FG M-A 1-5 2-2 1-6 3-8 3-7 0-2 1-4 1-2 0-1 1-3 0-2 4-9 1-3 0-0	3P M-A 0-1 0-0 1-2 3-4 1-4 0-0 0-1 0-1 0-1 0-1 0-1 0-0 1-5 0-1	13-17 MA 0-0 0-0 2-2 0-0 1-1 0-0 0-0 0-0 0-0 1-2 1-1 1-2 0-0	1 9 Rek	3 33 33 5 1 0 0 3 2 0 1 0 2 0 0 2 0 0 2	4 42 42 7 1 0 0 3 3 0 1 0 0 2 0 0 0 2 0 0	Foul PF F 1 1 2 1 1 2 1 1 1 1 1 1 1 1 1 1 1 1	18 18 18 18 18 18 18 18 19 10 10 10 10 10 10 10 10 10 10	71 TP 2 4 5 9 8 0 2 1 10 3 0	AS 0 0 0 1 2 2 1 0 0 0 0 0 0 0 0 0 0 0 0 0	1 18 echn 3 1 0 5 3 0 0 0 0 0 0 1 1 1 0	3 ical ST 1 0 1 1 2 0 0 0 0 0 0 0 0 0 0 0 0 0 0 0	2 Foul Block BS 0 0 0 0 0 0 0 0 0 0 0 0 0 0 0 0 0 0	0 0 0 0 0 1 0 0 0 0 0 0 0 0 0 0 0 0 0 0	+/16 -3 -12 -21 -6 -5 1 -5 -4 -12 -6 -8 -9 -3	1st I 2nd I 3rd I	Dead I De	13-17 Ball Rebo 5-16 3-6 0-0 7-13 2-6 0-0 2-13 0-6 2-3 4-14 1-2 4-5 18-56 6-20 6-8	76.5% bunds: 2, 50.0% 50.0% 53.8% 33.3% 0% 15.4% 0.0% 66.7% 28.6% 50.0% 80% 32.1% 30.0% 75.0%



Ale	200						orti	1 Te	ketbal xas a den F	at N	lont	ana	St.	font.						Game Ti Game Du Attend	
							2	023-2	4 Wom	en's	Baske	tball					Of	ficials:	Mark Munoz, E:	sther Hsu,	Charlie
North	Texas - 58		Re	cord: 10																	
				FG	3P	FT		bou			uls	TP	AS	то	ST		cks	+/-		ng By Pe	
_	. Name		Min	M-A	M-A	M-A	OR		TOT		FD			-		BS	BA		1st FG%	4-11	36.
10	DesiRay Kerna			4-10	0-1	4-8	2	6	8	5	5	12	1	5	1	0	0	-7	3PT%	1-2	50.0
24	Tommisha Lan			8-11	0-0	2-2	1	3	4	1	7	18	0	2	0	2	1	-12	FT%	3-4	7
4	Jaaucklyn Moo			2-6	0-3	0-0	1	3	4	3	0	0	3	0	2	0	0	-9 -7	2 nd FG%	6-14	42.
12	Dyani Robinson Shamaryah Du			0-3	0-0	0-0 2-2	2	1	5	2	1	4	0	2	2	0	0	-12	3PT%	0-3	0.0
20	Ereauna Harda		16:22	0-1	0-3	0-0	0	1	1	0	0	0	2	2	1	0	1	-12	FT%	0-2	(
3	Desiree Woote		26:13	5-11	3-4	1-4	0	2	2	4	3	14	3	1	2	0	0	-14	3 rd FG%	5-13	38.5
21	Jaylen Mallard		09:45	1-2	0-0	3-4	1	3	4	0	1	5	1	0	0	0	1	-14	3PT%	0-2	0.0
14	Maddie Cleary		08:23	0-1	0-0	0-0	0	0	0	1	0	0	0	0	0	0	0	1	FT%	6-10	60
35	Aniyah Johnso	un.	07:56	0-1	0-0	1-2	0	2	2	0	1	1	0	0	0	0	0	-6	4th FG%	6-15	40.0
Tea			07.50	0-1	0-0	1-2	1	1	2	U	_	0	U	0	U	U	U	-0	3PT%	2-5	40.0
Tota				21-53	3-12	13-22	8	25	33	40	20	58	10	14	9	2	3	-13	FT%	4-6	66.7
IUli	115			21-00	3-12	13-22	0	23				30	10	144	9	~			GM FG%	21-53	39.6
Mont	ana St 71		Re	cord: 5-	6							Tec	hnic	al Fo	ouls	Kerr	nal 4 ^t	^h 1:36	3PT% FT% Dead	3-12 13-22 Ball Rebo	59.
Mont	ana St 71		Re	cord: 5-	6 3P	FT	Re	ebou	nds	Fo	uls						nal 4 ^t		FT% Dead	13-22	59.1 ounds:
	ana St 71		Min		3P M-A	FT M-A		DR	nds тот	PF		TP	AS	то	ST			+/-	FT% Dead	13-22 Ball Rebo	59. ounds: eriod
NO.	. Name Katelynn Limar		Min 31:49	FG M-A 7-11	3P M-A 5-9	M-A 6-7	OR 1	DR 5	тот	PF 2	uls FD	TP 25	AS 2	TO 3	ST 3	Blo BS	ocks BA	+/-	FT% Dead Shooti 1st FG% 3PT%	13-22 Ball Rebo Ing By Pe 8-15 4-7	59.1 ounds: eriod 53.3 57.1
NO. 11 24	. Name Katelynn Limar Taylor Jansser	n F	Min 31:49 32:04	FG M-A 7-11 4-8	3P M-A 5-9 1-3	M-A 6-7 2-2	0R 1 1	5 4	тот 6 5	PF 2 3	uls FD 4 2	TP 25	AS 2 2	TO 3 1	ST 3 1	Blo BS 0	OCKS BA 0 1	+/- 18 24	FT% Dead Shooti 1st FG% 3PT% FT%	13-22 Ball Rebo ng By Pe 8-15	59.1 ounds: eriod 53.3 57.1
NO. 11 24 32	. Name Katelynn Limar Taylor Jansser Marah Dykstra	n F	Min 31:49 32:04 27:22	FG M-A 7-11 4-8 4-8	3P M-A 5-9 1-3 0-1	M-A 6-7 2-2 1-1	1 1 2	5 4 2	6 5 4	2 3 3	uls FD 4 2	TP 25 11 9	2 2 3	TO 3 1 0	ST 3 1 0	Blo BS 0 0	OCKS BA 0 1	+/- 18 24 13	FT% Dead Shooti 1st FG% 3PT% FT% 2nd FG%	13-22 Ball Rebo Ing By Pe 8-15 4-7 0-0 2-16	59.1 ounds: eriod 53.3 57.1
NO. 11 24 32 0	. Name Katelynn Limar Taylor Jansser Marah Dykstra Madison Hall	n f	Min 31:49 32:04 27:22 30:07	FG M-A 7-11 4-8 4-8 4-14	3P M-A 5-9 1-3 0-1 2-7	M-A 6-7 2-2 1-1 2-4	0R 1 1 2 0	5 4 2 5	6 5 4 5	2 3 3 4	uls FD 4 2 1 4	TP 25 11 9	2 2 3 1	TO 3 1 0 2	ST 3 1 0	BIO BS 0 0 0	0 1 0 0	+/- 18 24 13 14	FT% Dead Shooti 1st FG% 3PT% FT% 2nd FG% 3PT%	13-22 Ball Rebo ng By Pe 8-15 4-7 0-0 2-16 2-11	59.1 ounds: eriod 53.3 57.1 (12.5 18.2
NO. 11 24 32 0 2	. Name Katelynn Limar Taylor Jansser Marah Dykstra Madison Hall Natalie Picton	n F	Min 31:49 32:04 27:22 30:07 23:23	FG M-A 7-11 4-8 4-8 4-14 1-2	3P M-A 5-9 1-3 0-1 2-7 0-1	6-7 2-2 1-1 2-4 1-2	0R 1 1 2 0	5 4 2 5 1	6 5 4 5	2 3 3 4 3	uls FD 4 2 1 4 2	TP 25 11 9 12 3	2 2 3 1 5	TO 3 1 0 2	3 1 0 1	BIO BS 0 0 0 1	0 1 0 0 0	+/- 18 24 13 14 22	FT% Dead Shooti 1st FG% 3PT% FT% 2nd FG% 3PT% FT%	13-22 Ball Rebo 8-15 4-7 0-0 2-16 2-11 2-2	59.1 ounds: eriod 53.3 57.1 (12.5 18.2 100
NO. 11 24 32 0 2 15	. Name Katelynn Limar Taylor Jansser Marah Dykstra Madison Hall Natalie Picton Isobel Bunyan	n f	Min 31:49 32:04 27:22 30:07 23:23 21:08	FG M-A 7-11 4-8 4-8 4-14 1-2 2-8	3P M-A 5-9 1-3 0-1 2-7 0-1 1-3	M-A 6-7 2-2 1-1 2-4 1-2 0-0	0R 1 1 2 0 1	DR 5 4 2 5 1 1	6 5 4 5 2	2 3 3 4 3	uls FD 4 2 1 4 2 2	TP 25 11 9 12 3 5	2 2 3 1 5	TO 3 1 0 2 1	ST 3 1 0 1 1 1 1	BIC BS 0 0 0 1 0	0 1 0 0 0 0 0	+/- 18 24 13 14 22 -11	FT%	13-22 Ball Rebo ng By Pe 8-15 4-7 0-0 2-16 2-11 2-2 7-16	59.1 ounds: eriod 53.3 57.1 (12.5 18.2 100 43.8
NO. 11 24 32 0 2 15 33	. Name Katelynn Limar Taylor Jansser Marah Dykstra Madison Halt Natalie Picton Isobel Bunyan Lindsey Hein	n f	Min 31:49 32:04 27:22 30:07 23:23 21:08 17:55	FG M-A 7-11 4-8 4-8 4-14 1-2 2-8 1-3	3P M-A 5-9 1-3 0-1 2-7 0-1 1-3 0-0	M-A 6-7 2-2 1-1 2-4 1-2 0-0 0-0	0R 1 1 2 0 1 0 0	5 4 2 5 1 1 4	6 5 4 5 2 1 4	PF 2 3 4 3 1 2	uls FD 4 2 1 4 2 2 0	TP 25 11 9 12 3 5 2	2 2 3 1 5 1	TO 3 1 0 2 1 1	ST 3 1 0 1 1 1 1 0	Bio 0 0 0 1 0 0 2	0 1 0 0 0 0 0	+/- 18 24 13 14 22 -11 -7	FT% Dead Shooti 1st FG% 3PT% FT% 2nd FG% 3PT% 5T% 3rd FG% 3PT% 3PT%	13-22 Ball Rebo ng By Pe 8-15 4-7 0-0 2-16 2-11 2-2 7-16 2-4	59.1 ounds: erlod 53.3 57.1 (0 12.5 18.2 100 43.8 50.0
NO. 11 24 32 0 2 15 33 20	. Name Katelynn Limar Taylor Jansser Marah Dykstra Madison Hall Natalie Picton Isobel Bunyan Lindsey Hein Brooke Berry	n f	Min 31:49 32:04 27:22 30:07 23:23 21:08 17:55 13:20	FG M-A 7-11 4-8 4-8 4-14 1-2 2-8 1-3 2-6	3P M-A 5-9 1-3 0-1 2-7 0-1 1-3 0-0 0-0	M-A 6-7 2-2 1-1 2-4 1-2 0-0 0-0 0-0	OR 1 1 2 0 1 0 0	5 4 2 5 1 1 4	6 5 4 5 2 1 4 2	2 3 3 4 3 1 2	uls FD 4 2 1 4 2 2 0 0	TP 25 11 9 12 3 5 2 4	2 2 3 1 5 1 0	TO 3 1 0 2 1 1 1 3	ST 3 1 0 1 1 1 0 1 1	Blo BS 0 0 0 1 0 0 2	0 1 0 0 0 0 0 1	+/- 18 24 13 14 22 -11 -7 -2	FT% Dead Shooti 1st FG% 3PT% FT% 2nd FG% 3PT% FT% 3rd FG% 3PT% FT% 3PT% FT%	13-22 Ball Rebo ng By Pe 8-15 4-7 0-0 2-16 2-11 2-2 7-16 2-4 3-4	59.1 ounds: eriod 53.3 57.1 (12.5 18.2 100 43.8 50.0
NO. 11 24 32 0 2 15 33 20 5	Name Katelynn Limar Taylor Jansser Marah Dykstra Madison Hall Natalie Picton Isobel Bunyan Lindsey Hein Brooke Berry Ella Johnson	n f	Min 31:49 32:04 27:22 3 30:07 3 23:23 21:08 17:55 13:20 02:39	FG M-A 7-11 4-8 4-8 4-14 1-2 2-8 1-3 2-6 0-0	3P M-A 5-9 1-3 0-1 2-7 0-1 1-3 0-0 0-0 0-0	M-A 6-7 2-2 1-1 2-4 1-2 0-0 0-0 0-0 0-0	OR 1 1 2 0 1 0 1 0	5 4 2 5 1 1 4 1 0	6 5 4 5 2 1 4 2	PF 2 3 4 3 1 2 2 0	uls FD 4 2 1 4 2 2 0 0 0	TP 25 11 9 12 3 5 2 4 0	2 2 3 1 5 1 0 1	TO 3 1 0 2 1 1 1 3 0	ST 3 1 0 1 1 1 0 1 0 1 0	Bio 0 0 0 1 0 0 2 0 0	0 1 0 0 0 1 0 0 0 0 0 0 0 0 0 0 0 0 0 0	+/- 18 24 13 14 22 -11 -7 -2 -4	FT% Dead Shooti 1st FG% 3PT% FT% 2nd FG% 3PT% FT% 3rd FG% 3PT% FT% 4th FG%	13-22 Ball Rebo ng By Pe 8-15 4-7 0-0 2-16 2-11 2-2 7-16 2-4 3-4 8-13	59.1 ounds: eriod 53.3 57.1 12.5 18.2 100 43.8 50.0 75 61.5
NO. 11 24 32 0 2 15 33 20 5	Name Katelynn Limar Taylor Jansser Marah Dykstra Madison Hall Natalie Picton Isobel Bunyan Lindsey Hein Brooke Berry Ella Johnson Malea Egan	n f	Min 31:49 32:04 27:22 30:07 23:23 21:08 17:55 13:20	FG M-A 7-11 4-8 4-8 4-14 1-2 2-8 1-3 2-6	3P M-A 5-9 1-3 0-1 2-7 0-1 1-3 0-0 0-0	M-A 6-7 2-2 1-1 2-4 1-2 0-0 0-0 0-0	0R 1 1 2 0 1 0 0 1 0 0	5 4 2 5 1 1 4 1 0	5 4 5 2 1 4 2 0	2 3 3 4 3 1 2	uls FD 4 2 1 4 2 2 0 0	TP 25 11 9 12 3 5 2 4 0 0	2 2 3 1 5 1 0	TO 3 1 0 2 1 1 1 3 0 0	ST 3 1 0 1 1 1 0 1 1	Blo BS 0 0 0 1 0 0 2	0 1 0 0 0 0 0 1	+/- 18 24 13 14 22 -11 -7 -2	FT% Dead Shootil 1st FG% 3PT% FT% 2nd FG% 3PT% FT% 3rd FG% 3PT% FT% 4th FG% 3PT%	13-22 Ball Rebo ng By Pe 8-15 4-7 0-0 2-16 2-11 2-2 7-16 2-4 3-4 8-13 1-2	97.1 53.3 57.1 0 12.5 18.2 100 43.8 50.0 75 61.5
NO. 11 24 32 0 2 15 33 20 5 1	Katelynn Limar Taylor Jansser Marah Dykstra Madison Hall Natalie Picton Isobel Bunyan Lindsey Hein Brooke Berry Ella Johnson Malea Egan	n f	Min 31:49 32:04 27:22 3 30:07 3 23:23 21:08 17:55 13:20 02:39	FG M-A 7-11 4-8 4-8 4-14 1-2 2-8 1-3 2-6 0-0 0-0	3P M-A 5-9 1-3 0-1 2-7 0-1 1-3 0-0 0-0 0-0	M-A 6-7 2-2 1-1 2-4 1-2 0-0 0-0 0-0 0-0	0R 1 1 2 0 1 0 0 1 0 0 1 0 0 3	DR 5 4 2 5 1 1 4 1 0 0 0 2	TOT 6 5 4 5 2 1 4 2 0 0 5	2 3 3 4 3 1 2 2 0	uls FD 4 2 1 4 2 2 0 0 0	TP 25 11 9 12 3 5 2 4 0 0 0	2 2 3 1 5 1 0 1 0	3 1 0 2 1 1 1 3 0 0	ST 3 1 0 1 1 1 0 0 0 0	Bio BS 0 0 1 0 0 2 0 0 0	0 1 0 0 0 0 0 1 0 0 0	+/- 18 24 13 14 22 -11 -7 -2 -4 -2	FT% Dead Shooti 1st FG% 3PT% FT% 2nd FG% 3PT% 3VT 3VT 4VT 4VT 4VT 4VT 3PT% 4VT 4VT 3PT% 4VT 4VT 3PT% 4VT 4VT 3PT% 4VT 3PT% 3PT% 4VT 3PT%	13-22 Ball Rebo ng By Pe 8-15 4-7 0-0 2-16 2-11 2-2 7-16 2-4 3-4 8-13 1-2 7-10	59.1 ounds: eriod 53.3 57.1 (1) 12.5 18.2 100 43.8 50.0 75 50.0 70
NO. 11 24 32 0 2 15 33 20 5	Katelynn Limar Taylor Jansser Marah Dykstra Madison Hall Natalie Picton Isobel Bunyan Lindsey Hein Brooke Berry Ella Johnson Malea Egan	n f	Min 31:49 32:04 27:22 3 30:07 3 23:23 21:08 17:55 13:20 02:39	FG M-A 7-11 4-8 4-8 4-14 1-2 2-8 1-3 2-6 0-0	3P M-A 5-9 1-3 0-1 2-7 0-1 1-3 0-0 0-0 0-0	M-A 6-7 2-2 1-1 2-4 1-2 0-0 0-0 0-0 0-0	0R 1 1 2 0 1 0 0 1 0 0	5 4 2 5 1 1 4 1 0	5 4 5 2 1 4 2 0	2 3 3 4 3 1 2 2 0	uls FD 4 2 1 4 2 2 0 0 0	TP 25 11 9 12 3 5 2 4 0 0	AS 2 2 3 1 5 1 0 1 0 0 0 15	TO 3 1 0 2 1 1 1 3 0 0 1 1 13	ST 3 1 0 1 1 1 0 0 0 0 8	Blo BS 0 0 0 1 0 0 2 0 0 0	0 1 0 0 0 0 1 0 0 0 0 0 0 0 0 0 0 0 0 0	+/- 18 24 13 14 22 -11 -7 -2 -4 -2	FT% Dead Shooti 1st FG% 3PT% FT% 2nd FG% 3PT% FT% 3rd FG% 3PT% FT% 4th FG% 3PT% GM FG% GM FG%	13-22 Ball Rebo 8-15 4-7 0-0 2-16 2-11 2-2 7-16 2-4 3-4 8-13 1-2 7-10 25-60	59.1 ounds: eriod 53.3 57.1 (0.12.5 10.0 43.8 50.0 75 61.5 50.0 70 41.7
NO. 11 24 32 0 2 15 33 20 5 1	Katelynn Limar Taylor Jansser Marah Dykstra Madison Hall Natalie Picton Isobel Bunyan Lindsey Hein Brooke Berry Ella Johnson Malea Egan	n f	Min 31:49 32:04 27:22 3 30:07 3 23:23 21:08 17:55 13:20 02:39	FG M-A 7-11 4-8 4-8 4-14 1-2 2-8 1-3 2-6 0-0 0-0	3P M-A 5-9 1-3 0-1 2-7 0-1 1-3 0-0 0-0 0-0	M-A 6-7 2-2 1-1 2-4 1-2 0-0 0-0 0-0 0-0	0R 1 1 2 0 1 0 0 1 0 0 1 0 0 3	DR 5 4 2 5 1 1 4 1 0 0 0 2	TOT 6 5 4 5 2 1 4 2 0 0 5	2 3 3 4 3 1 2 2 0	uls FD 4 2 1 4 2 2 0 0 0	TP 25 11 9 12 3 5 2 4 0 0 0	AS 2 2 3 1 5 1 0 1 0 0 0 15	TO 3 1 0 2 1 1 1 3 0 0 1 1 13	ST 3 1 0 1 1 1 0 0 0 0 8	Blo BS 0 0 0 1 0 0 2 0 0 0	0 1 0 0 0 0 0 1 0 0 0	+/- 18 24 13 14 22 -11 -7 -2 -4 -2	FT% Dead Shooti 1st FG% 3PT% FT% 2nd FG% 3PT% FT% 3rd FG% 3PT% FT% 4th FG% 3PT% FT% GM FG% 3PT% FT%	13-22 Ball Rebo 8-15 4-7 0-0 2-16 2-11 2-2 7-16 2-4 3-4 8-13 1-2 7-10 25-60 9-24	59.1 ounds: 3 ounds:
NO. 11 24 32 0 2 15 33 20 5 1	Katelynn Limar Taylor Jansser Marah Dykstra Madison Hall Natalie Picton Isobel Bunyan Lindsey Hein Brooke Berry Ella Johnson Malea Egan	n f	Min 31:49 32:04 27:22 3 30:07 3 23:23 21:08 17:55 13:20 02:39	FG M-A 7-11 4-8 4-8 4-14 1-2 2-8 1-3 2-6 0-0 0-0	3P M-A 5-9 1-3 0-1 2-7 0-1 1-3 0-0 0-0 0-0	M-A 6-7 2-2 1-1 2-4 1-2 0-0 0-0 0-0 0-0	0R 1 1 2 0 1 0 0 1 0 0 1 0 0 3	DR 5 4 2 5 1 1 4 1 0 0 0 2	TOT 6 5 4 5 2 1 4 2 0 0 5	2 3 3 4 3 1 2 2 0	uls FD 4 2 1 4 2 2 0 0 0	TP 25 11 9 12 3 5 2 4 0 0 0	AS 2 2 3 1 5 1 0 1 0 0 0 15	TO 3 1 0 2 1 1 1 3 0 0 1 1 13	ST 3 1 0 1 1 1 0 0 0 0 8	Blo BS 0 0 0 1 0 0 2 0 0 0	0 1 0 0 0 0 1 0 0 0 0 0 0 0 0 0 0 0 0 0	+/- 18 24 13 14 22 -11 -7 -2 -4 -2	FT% Dead Shooti 1st FG% 3PT% FT% 2nd FG% 3PT% 5rd FG% 3PT% FT% 4th FG% 3PT% FT% GM FG% 3PT% FT% GM FG% 3PT% FT%	13-22 Ball Rebo 8-15 4-7 0-0 2-16 2-11 2-2 7-16 2-4 3-4 8-13 1-2 7-10 25-60 9-24 12-16	59.1 59.1 59.1 59.1 59.1 59.1 59.1 59.1
NO. 11 24 32 0 2 15 33 20 5 1	Katelynn Limar Taylor Jansser Marah Dykstra Madison Hall Natalie Picton Isobel Bunyan Lindsey Hein Brooke Berry Ella Johnson Malea Egan	n f	Min 31:49 32:04 27:22 3 30:07 3 23:23 21:08 17:55 13:20 02:39	FG M-A 7-11 4-8 4-8 4-14 1-2 2-8 1-3 2-6 0-0 0-0	3P M-A 5-9 1-3 0-1 2-7 0-1 1-3 0-0 0-0 0-0 0-0	M-A 6-7 2-2 1-1 2-4 1-2 0-0 0-0 0-0 0-0 0-0	0R 1 1 2 0 1 0 0 1 0 0 1 0 0 3	DR 5 4 2 5 1 1 4 1 0 0 2 25	TOT 6 5 4 5 2 1 4 2 0 0 5 34	2 3 4 3 1 2 2 0 0	uls FD 4 2 1 4 2 2 0 0 0 0 0	TP 25 11 9 12 3 5 2 4 0 0 0 71	2 2 3 1 5 1 0 0 0 Te	TO 3 1 0 2 1 1 1 3 0 0 1 13 echn	ST 3 1 0 1 1 1 0 0 0 0 8 sical	Blo BS 0 0 0 0 1 0 0 0 0 0 0 0 0 0 0 0 0 0 0	0 0 0 0 0 0 0 0 0 0 0 0 0 0 0 0 0 0 0	+/- 18 24 13 14 22 -11 -7 -2 -4 -2	FT% Dead Shooti 1st FG% 3PT% FT% 2nd FG% 3PT% 5rd FG% 3PT% FT% 4th FG% 3PT% FT% GM FG% 3PT% FT% GM FG% 3PT% FT%	13-22 Ball Rebo 8-15 4-7 0-0 2-16 2-11 2-2 7-16 2-4 3-4 8-13 1-2 7-10 25-60 9-24	59.1 59.1 59.1 59.1 59.1 59.1 59.1 59.1
NO. 11 24 32 0 2 15 33 20 5 1 Tear	Name Katelynn Limar Taylor Jansser Marah Dykstra Madison Hall Madison Hall Natalie Picton Isobel Bunyan Lindsey Hein Brooke Berry Ella Johnson Malea Egan m	n F	Min 31:49 32:04 27:22 3 30:07 3 23:23 21:08 17:55 13:20 02:39 00:13	FG M-A 7-11 4-8 4-8 4-14 1-2 2-8 1-3 2-6 0-0 0-0	3P M-A 5-9 1-3 0-1 2-7 0-1 1-3 0-0 0-0 0-0 0-0	M-A 6-7 2-2 1-1 2-4 1-2 0-0 0-0 0-0 0-0 0-0	0R 1 1 2 0 1 0 0 1 0 0 1 0 0 3	DR 5 4 2 5 1 1 4 1 0 0 2 25	TOT 6 5 4 5 2 1 4 2 0 0 5 34	2 3 3 4 3 1 2 2 0 0	uls FD 4 2 1 4 2 2 0 0 0 0 0	TP 25 11 9 12 3 5 2 4 0 0 0 71	AS 2 2 3 1 5 1 0 0 0 15 Te	TO 3 1 0 2 1 1 3 0 0 1 1 13 echn	ST 3 1 0 1 1 1 0 0 0 0 8 ical	810 88 0 0 0 1 0 0 0 0 0 0 0 0 7 7	0 0 0 0 0 0 0 0 0 0 0 0 0 0 0 0 0 0 0	+/- 18 24 13 14 22 -11 -7 -2 -4 -2	FT% Dead Shooti 1st FG% 3PT% FT% 2nd FG% 3PT% 5rd FG% 3PT% FT% 4th FG% 3PT% FT% GM FG% 3PT% FT% GM FG% 3PT% FT%	13-22 Ball Rebo 8-15 4-7 0-0 2-16 2-11 2-2 7-16 2-4 3-4 8-13 1-2 7-10 25-60 9-24 12-16	59.1.59.00 sounds: 59.1.1 sounds: 59
NO. 11 24 32 0 2 15 33 20 5 1 Tean	Name Katelynn Limar Taylor Jansser Marah Dykstra Madison Hall Natalie Picton Isobel Bunyan Lindsey Hein Brooke Bern Brooke Bern Malea Egan m	UNT 0 (1 st 10:00)	Min 31:49 32:04 27:22 30:07 6 23:23 21:08 17:55 13:20 02:39 00:13	FG M-A 7-11 4-8 4-8 4-14 1-2 2-8 1-3 2-6 0-0 0-0	3P M-A 5-9 1-3 0-1 2-7 0-1 1-3 0-0 0-0 0-0 0-0 9-24	M-A 6-7 2-2 1-1 2-4 1-2 0-0 0-0 0-0 0-0 0-0	0R 1 1 2 0 1 0 0 1 0 0 1 0 0 3	DR 5 4 2 5 1 1 4 1 0 0 2 25 UNT 8	TOT 6 5 4 5 2 1 4 2 0 0 5 34	2 3 3 4 3 1 2 2 0 0	uls FD 4 2 1 4 2 2 0 0 0 0 0	TP 25 11 9 12 3 5 2 4 0 0 0 71	AS 2 2 3 1 5 1 0 0 0 15 Te	TO 3 1 0 2 1 1 1 3 0 0 1 13 echn	ST 3 1 0 1 1 1 0 0 0 0 8 ical	810 88 0 0 0 1 0 0 0 0 0 0 0 0 7 7	0 0 0 0 0 0 0 0 0 0 0 0 0 0 0 0 0 0 0	+/- 18 24 13 14 22 -11 -7 -2 -4 -2	FT% Dead Shooti 1st FG% 3PT% FT% 2nd FG% 3PT% 5rd FG% 3PT% FT% 4th FG% 3PT% FT% GM FG% 3PT% FT% GM FG% 3PT% FT%	13-22 Ball Rebo 8-15 4-7 0-0 2-16 2-11 2-2 7-16 2-4 3-4 8-13 1-2 7-10 25-60 9-24 12-16	59.1 59.1 59.1 59.1 59.1 59.1 59.1 59.1
NO. 11 24 32 0 2 15 33 20 5 1 Tean Tota	Name Katelynn Limar Taylor Jansser Marah Dykstra Madison Hall Natalie Picton Isobel Burnyan Lindsey Hein Brooke Berry Ella Johnson Malea Egan m lais	UNT 0 (1 st 10:00) 8(2 rd 0:54)	Min 31:49 32:04 27:22 30:07 6 23:23 21:08 17:55 13:20 02:39 00:13 MSL 16 (4 th 0 11 (4 th 0	FG M-A 7-11 4-8 4-8 4-14 1-2 2-8 1-3 2-6 0-0 0-0 25-60	3P M-A 5-9 1-3 0-1 2-7 0-1 1-3 0-0 0-0 0-0 0-0 0-0 9-24	M-A 6-7 2-2 1-1 2-4 1-2 0-0 0-0 0-0 0-0 0-0 12-16	0R 1 1 2 0 1 0 0 1 0 0 3 9	DR 5 4 2 5 1 1 4 1 0 0 2 25 UNT 8 32	TOT 6 5 4 5 2 1 4 2 0 0 5 34 8 8 32	2 3 3 4 3 1 2 2 0 0 0 20	uls FD 4 2 1 4 2 2 0 0 0 0 0	TP 25 11 9 12 3 5 2 4 0 0 71	2 2 3 1 5 1 0 1 0 0 15 Te	TO 3 1 0 2 1 1 1 3 0 0 1 13 echn	ST 3 1 0 1 1 1 0 0 0 0 0 0 0 0 0 0 0 0 0 0	810 0 0 0 1 0 0 0 0 0 0 0 0 0 0 0 0 0 0	0 1 0 0 0 0 1 0 0 0 0 0 0 0 0 0 0 0 0 0	+/- 18 24 13 14 22 -11 -7 -2 -4 -2	FT% Dead Shooti 1st FG% 3PT% FT% 2nd FG% 3PT% 5rd FG% 3PT% FT% 4th FG% 3PT% FT% GM FG% 3PT% FT% GM FG% 3PT% FT%	13-22 Ball Rebo 8-15 4-7 0-0 2-16 2-11 2-2 7-16 2-4 3-4 8-13 1-2 7-10 25-60 9-24 12-16	59.1 59.1 59.1 59.1 59.1 59.1 59.1 59.1
NO. 11 24 32 0 2 15 33 20 5 1 Teal Tota	Name Katelynn Limar Taylor Jansser Marán Dykstro Maran Dyk	UNT 0 (1 st 10:00)	Min 31:49 27:22 27:22 3 30:07 23:23 21:08 17:55 13:20 00:13 MSU 16 (4 th 0 11(4 th 0	FG M-A 7-11 4-8 4-8 4-14 1-2 2-8 1-3 2-6 0-0 0-0 25-60	3P M-A 5-9 1-3 0-1 2-7 0-1 1-3 0-0 0-0 0-0 0-0 9-24	MA 6-7 2-2 1-1 2-4 1-2 0-0 0-0 0-0 0-0 12-16 strom	0R 1 1 2 0 1 0 0 1 0 0 3 9	DR 5 4 2 5 1 1 4 1 0 0 2 25 UNT 8 32 5	TOT 6 5 4 5 2 1 4 2 0 0 5 34 8 8 32 10	PF 2 3 3 4 3 1 2 2 0 0 0 20	uls FD 4 2 1 4 2 2 0 0 0 0 15	TP 25 11 9 12 3 5 2 4 0 0 71	2 2 3 1 5 1 0 1 0 0 15 Te	TO 3 1 0 2 1 1 1 3 0 0 1 13 echn	ST 3 1 0 1 1 1 0 0 0 0 0 0 0 0 0 0 0 0 0 0	810 0 0 0 1 0 0 0 0 0 0 0 0 0 0 0 0 0 0	0 1 0 0 0 0 1 0 0 0 0 0 0 0 0 0 0 0 0 0	+/- 18 24 13 14 22 -11 -7 -2 -4 -2	FT% Dead Shooti 1st FG% 3PT% FT% 2nd FG% 3PT% 5rd FG% 3PT% FT% 4th FG% 3PT% FT% GM FG% 3PT% FT% GM FG% 3PT% FT%	13-22 Ball Rebo 8-15 4-7 0-0 2-16 2-11 2-2 7-16 2-4 3-4 8-13 1-2 7-10 25-60 9-24 12-16	59.1.59.00 sounds: 59.1.1 sounds: 59
NO. 11 24 32 0 2 15 33 20 5 1 Tear Tota Bigg	Name Katelynn Limar Taylor Jansser Marah Dykstra Madison Hall Natalie Picton Isobel Burnyan Lindsey Hein Brooke Berry Ella Johnson Malea Egan m lais	UNT 0 (1 st 10:00) 8(2 rd 0:54)	Min 31:49 27:22 27:22 3 30:07 23:23 21:08 17:55 13:20 00:13 MSU 16 (4 th 0 11(4 th 0	FG MA 7-111 4-8 4-14 1-2 2-8 1-3 2-6 0-0 0-0 25-60	3P M-A 5-9 1-3 0-1 2-7 0-1 1-3 0-0 0-0 0-0 0-0 0-0 9-24	M-A 6-7 2-2 1-1 2-4 1-2 0-0 0-0 0-0 0-0 0-0 12-16	0R 1 1 2 0 1 0 0 1 0 0 3 9	DR 5 4 2 5 1 1 4 1 0 0 2 25 UNT 8 32	TOT 6 5 4 5 2 1 4 2 0 0 5 34 8 8 32	PF 2 3 3 4 3 1 2 2 0 0 0 20	uls FD 4 2 1 4 2 2 0 0 0 0 15	TP 25 11 9 12 3 5 2 4 0 0 71 iiod 11 11	2 2 3 1 5 1 0 0 0 15 Te	TO 3 1 0 2 1 1 1 3 0 0 1 1 13 echn	ST 3 1 0 1 1 1 1 0 0 0 0 8 sical d Sc d 4t 6 1 1	Blo BS 0 0 0 1 0 0 0 0 0 0 0 0 0 0 0 0 0	0 1 0 0 0 0 0 0 0 0 0 0 0 0 0 0 0 0 0 0	+/- 18 24 13 14 22 -11 -7 -2 -4 -2	FT% Dead Shooti 1st FG% 3PT% FT% 2nd FG% 3PT% 5rd FG% 3PT% FT% 4th FG% 3PT% FT% GM FG% 3PT% FT% GM FG% 3PT% FT%	13-22 Ball Rebo 8-15 4-7 0-0 2-16 2-11 2-2 7-16 2-4 3-4 8-13 1-2 7-10 25-60 9-24 12-16	59. 59. 51. 52. 53. 57. 61. 61. 61. 61. 61. 61. 61. 61. 61. 61



GAME 13 - at CHARLOTTE (12/30/23)



	UNT	CLT
Biggest lead	10 (1 st 6:37)	12 (4 th 5:54)
Best Scoring Run	9(1 st 7:40)	12(2 nd 2:24)
Lead Changes		
Times Tied		ı
Time with Lead	13:55	24:55

oints from	UNT	CLT	l	Perio	od b	y Pe	riod	Sco	ring
urnovers	7	22	l		1st	2nd	3rd	4th	TOT
aint	30	46		UNT	- 2	1	4	3	
econd Chance	11	12	ĺ	UNI	21	/	16	20	64
ast Breaks	11	12	ĺ	CLT	4	00		5	7
Bench	14	22	ſ	CLI	12	23	14	20	/4

.... LIVESTATS

GAME 15- FLORIDA ATLANTIC (1/7/24)

NC	744						Fla.	01/0	97/24 S -24 Wo	uper	Pit, Di	enton								Atten	uration: 1: dance: 1,3
Fla. A	tlantic - 52		Rec	ord: 5-9	(0-3)												Official	s: Marc	: Merritt, Nicole E	Brannon, 1	revor Inou
				FG	3P	FT	Re	bou	nds	Fo	uls	TP		то	ОТ.	Blo	cks	+/-	Shooti	ng By P	eriod
NO.	Name		Min	M-A	M-A	M-A	OR	DR	TOT	PF	FD	IP	AS	10	51	BS	BA	+/-	1st FG%	3-12	25.0%
30	Janeta Rozentale	F	30:46	2-8	0-2	0-0	4	7	11	1	3	4	2	3	0	0	0	-32	3PT%	0-4	0.0%
22	Dyllan Hanna	C	22:03	3-5	0-0	0-2	3	2	5	3	2	6	0	1	1	0	0	-16	FT%	1-2	50%
11	Mya Perry	G	25:43	2-9	2-6	0-0	0	0	0	2	0	6	1	3	1	0	1	-19	2 nd FG%	6-15	40.0%
23	Jada Moore	G	27:56	10-15	0-0	1-4	3	2	5	2	2	21	1	3	1	0	0	-22	3PT%	0-5	0.0%
24	Rose Caverly	G	25:00	0-5	0-5	0-0	0	4	4	2	1	0	0	0	0	0	0	-24	FT%	0-0	0%
14	Alexa Zaph		13:55	0-4	0-3	0-0	0	1	1	0	0	0	0	1	0	0	0	-15	3rd FG%	8-14	57.1%
12	Allie Tylka		10:40	1-4	0-2	2-2	1	1	2	0	1	4	0	0	1	0	0	-9	3PT%	3-6	50.0%
1	Devyn Scott		15:49	0-0	0-0	0-0	0	1	1	1	0	0	1	4	0	0	0	-18	FT%	0-0	09
33	Carlie Vick		10:11	1-3	1-3	0-0	0	0	0	0	0	3	0	0	0	0	0	-14	4th FG%	5-18	27.8%
21	Maria Myklebust		10:00	2-5	1-2	1-1	1	0	1	1	1	6	0	0	0	0	0	-4	3PT%	1-8	12.5%
4	Kristina Godfrey		04:55	1-1	0-0	0-0	0	0	0	1	0	2	0	0	1	0	0	0	FT%	3-7	42.9%
13	Evie Van Der Woude		03:01	0-0	0-0	0-0	0	0	0	0	0	0	0	0	0	0	0	3	GM FG%	22-59	37.39
Tear	n						1	1	2			0		2					3PT%	4-23	17.4%
Tota	ls			22-59	4-23	4-9	13	19	32	13	10	52	5	17	5	0	1	-34	FT%	4-9	44.4%
North	Texas - 86		Red	ord: 12-	-3 (2-1)	,							1	ech	nical	Fou	ls::N	ONE	Dead	Ball Reb	ounds: 3, (

North	Texas - 86		Re	cord: 12	2-3 (2-1)																
				FG	3P	FT	Re	bou	nds	Fo	uls	Ŧ	AS	τ0		Blo	cks	,	Г	Shooti	ng By Pe	eriod
NO.	Name		Min	M-A	M-A	M-A	OR	DR	TOT	PF	FD	IP	AS	10	51	BS	BA	+/-	12	t FG%	9-18	50.0
10	DesiRay Kernal	F	20:48	3-4	0-0	2-2	1	0	1	0	3	8	0	3	0	0	0	14		3PT%	0-5	0.09
24	Tommisha Lampkin	F	27:11	8-10	0-0	2-5	2	3	5	2	3	18	0	0	1	0	0	17		FT%	2-3	66.7
2	Ereauna Hardaway	G	17:41	2-3	0-1	0-0	0	3	3	1	0	4	3	1	0	0	0	13	2	nd FG%	10-14	71.4
4	Jaaucklyn Moore	G	27:13	4-9	1-4	0-0	0	4	4	0	1	9	2	2	0	1	0	20		3PT%	4-6	66.7
20	Shamaryah Duncan	G	17:17	3-5	0-2	0-0	0	1	1	0	0	6	0	0	3	0	0	14		FT%	1-4	25
3	Desiree Wooten		15:53	1-2	0-1	0-0	0	3	3	1	0	2	2	1	1	0	0	18	31	d FG%	9-13	69.2
12	Dyani Robinson		24:39	8-15	3-6	3-3	1	4	5	1	2	22	5	1	2	0	0	27	П	3PT%	1-3	33.3
21	Jaylen Mallard		09:48	2-2	0-0	0-0	0	1	1	1	0	4	0	0	0	0	0	18		FT%	4-5	80
23	Shadasia Brackens		16:24	3-5	0-1	2-4	2	5	7	3	3	8	1	1	0	0	0	14	A1	h FG%	7-13	53.8
35	Aniyah Johnson		06:22	0-1	0-0	0-0	1	0	1	0	0	0	1	0	0	0	0	5	П	3PT%	0-2	0.0
14	Maddie Cleary		08:47	1-1	1-1	0-0	0	0	0	1	0	3	1	0	0	0	0	11		FT%	4-4	100
5	Breanna Davis		04:55	0-1	0-0	0-0	0	0	0	0	0	0	0	0	0	0	0	0	G	M FG%	35-58	60.3
11	Jahcelyn Hartfield		03:01	0-0	0-0	2-2	0	0	0	0	1	2	1	0	0	0	0	-1	Ш	3PT%	5-16	31.3
Tear	n						0	2	2			0		0						FT%	11-16	68.8
Tota	ls			35-58	5-16	11-16	7	26	33	10	13	86	16	9	7	1	0	34	<u>-</u>	Dead	Ball Rebo	ounds: 2
													Te	chn	ical I	Foul	s::N	ONE				

	FAU	UNT									
Discount load		_		FAU	UNT	Peri	od b	y Pe	riod	Sco	ring
	,	37 (4 th 3:01)	Turnovers	9	22		1st	2nd	3rd	4th	TOT
Best Scoring Run	8(3 rd 5:27)	10(1st 4:43)	Paint	28	46	FAU	1	12	19		52
Lead Changes		1	Second Chance	11	9	FAU	/	12	19	14	52
Times Tied		1	Fast Breaks	4	16	UNT	-	25	23	4	86
Time with Lead	00:14	36:29	Bench	15	41	UNI	20	25	23	18	86

GAME 14 - at TEMPLE (1/2/24)

NC	'AA					01/0	12/24		emple						Offic	ials: F	aulani	Spurio	ck-Welsh	, Came	eron Inouy	e, Ed Sili
Vorth	Texas - 74		Re	cord: 11																		
				FG	3P	FT		bou		Fo		TP	AS	то	ST		cks	+/-			ng By Pe	
	. Name		Min	M-A	M-A	M-A	-	DR	_	PF						BS	BA		1 st F		8-23	34.8
10	DesiRay Kema			5-12	0-1	4-5	3	6	9	4	4	14	1	6	0	0	0	6		PT%	0-7	0.0
24				6-7	0-0	8-10	4	6	10	1	5	20	0	3	1	1	0	7		T%	0-0	C
2	Ereauna Harda			2-3	0-0	4-6	0	6	6	1	4	8	2	3	3	0	0	10	2 nd F	3%	8-13	61.5
4	Jaaucklyn Mod			3-8	1-5	0-0	1	3	4	2	2	7	1	1	1	2	0	18	31	PT%	0-2	0.0
20	Shamaryah Du			2-7	0-3	0-0	1	6	7	3	3	4	5	3	1	2	0	9	F	T%	8-9	88.9
3	Desiree Woote		03:31	0-1	0-0	0-0	0	0	0	3	0	0	0	0	0	0	0	-1	3rd F	G%	7-12	58.3
12	Dyani Robinso		19:52	4-9	1-3	4-4	1	2	3	2	3	13	2	3	0	0	0	-1	31	PT%	2-3	66.7
21	Jaylen Mallard		08:21	2-4	0-0	0-0	2	2	4	2	1	4	0	0	0	0	1	4	F	T%	7-8	87.5
23	Shadasia Brac	kens:	09:35	2-2	0-0	0-0	1	1	2	2	2	4	0	3	1	0	0	0	4th F	G%	3-5	60.0
35	Aniyah Johnso	n	02:23	0-0	0-0	0-0	0	0	0	1	0	0	1	0	0	0	0	3	31	PT%	0-0	0.0
Tear	m						0	4	4			0		1					F	T%	5-8	62.5
Tota	ıls			26-53	2-12	20-25	13	36	49	21	24	74	12	23	7	5	1	11	GM F	G%	26-53	49.1
							_					_	_	-	_						2-12	16.7
													16	chn	ical	Foul	s::N	ONE	-	PT% T%	20-25	
[emn	nie - 63		Re	cord: 7-	·7 (1-1)								16	echn	ical	Foul	s::N	ONE	F	T%		80.0
ſemp	ole - 63		Re	cord: 7-	7 (1-1) 3P	FT	Re	bour	nds	For	ıls					Foul			F	T% Dead I	20-25	80.0 ounds:
	ole - 63 . Name		Re			FT M-A			nds TOT	Fou		TP	AS		ST			+/+	F	T% Dead I	20-25 Ball Rebo	80.0 ounds:
			Min	FG	3P							TP				Blo	cks		Si 1 st F(T% Dead I	20-25 Ball Rebo	80.0 ounds:
NO.	. Name	ļ	Min 16:42	FG M-A	3P M-A	M-A	OR	DR	тот	PF	FD	•••	AS	то	ST	Blo	cks BA	+/-	SI 1 st F0	T% Dead I hootir G%	20-25 Ball Rebo ng By Pe 4-17	80.0 ounds: eriod 23.5 16.7
NO.	. Name Ines Piper		Min 16:42 33:30	FG M-A 0-3	3P M-A 0-1	M-A 0-0	OR 2	DR 0	TOT	PF 5	FD 1 5	0	AS	TO	ST 0	Blo BS	cks BA	+/-	SI 1 st F0	T% Dead I hootir G% PT% T%	20-25 Ball Rebo ng By Pe 4-17 1-6	80.0 bunds: 4 eriod 23.5 16.7 100
NO. 14 21	Name Ines Piper Rayne Tucker	I	Min 16:42 33:30 31:55	FG M-A 0-3 4-10	3P M-A 0-1 0-1	M-A 0-0 2-2	OR 2 4	0 3	TOT 2 7	PF 5 2	FD 1 5	0	AS 0 1	TO 1 0	ST 0 0 3	Blo BS 1	cks BA 0	+/- -8 -7	Si 1st FC 3F 2nd Fc	T% Dead I hootir G% PT% T%	20-25 Ball Rebo ng By Pe 4-17 1-6 3-3	80.0 bunds:4 eriod 23.5 16.7 100 36.8
NO. 14 21 2	Name Ines Piper Rayne Tucker Aleah Nelson	Ī	Min 16:42 33:30 31:55 28:25	FG M-A 0-3 4-10 6-19	3P M-A 0-1 0-1 2-9	M-A 0-0 2-2 6-8	OR 2 4 1	0 3 3	7 4	5 2 1	FD 1 5 5 5	0 10 20	0 1 3	TO 1 0 2	ST 0 0	Blo BS 1 0	Cks BA 0 1	+/- -8 -7	Si 1st FC 3F F1 2nd F6	T% Dead I hootir G% PT% F% G%	20-25 Ball Rebo ng By Pe 4-17 1-6 3-3 7-19	80.0 bunds: 4 eriod 23.5 16.7 100 36.8 0.0
NO. 14 21 2 12	Name Ines Piper Rayne Tucker Aleah Nelson Demi Washing	Iton G	Min 16:42 33:30 31:55 28:25	FG M-A 0-3 4-10 6-19 1-5	3P M-A 0-1 0-1 2-9 0-0	M-A 0-0 2-2 6-8 6-7	OR 2 4 1 1	0 3 3 0	7 4 1	5 2 1 4	FD 1 5 5 5	0 10 20 8	0 1 3	TO 1 0 2 0	ST 0 0 3 2	Blo BS 1 0 0	0 1 1 0	+/- -8 -7 -8 -10	SI 1st F(3F F1 2nd F(3I F	T% Dead I hootir G% FT% G% PT% T%	20-25 Ball Rebo ng By Pe 4-17 1-6 3-3 7-19 0-7	80.0 bunds: - eriod 23.5 16.7 100 36.8 0.0 83.3
NO. 14 21 2 12 55	Ines Piper Rayne Tucker Aleah Nelson Demi Washing Tiarra East Denise Solis	Iton G	Min 16:42 33:30 31:55 28:25 32:33	FG M-A 0-3 4-10 6-19 1-5 9-17	3P M-A 0-1 0-1 2-9 0-0 0-2	0-0 2-2 6-8 6-7 3-3	OR 2 4 1 1 1	0 3 3 0 3	7 4 1 4	5 2 1 4 3	FD 1 5 5 5 3	0 10 20 8 21	0 1 3 0	1 0 2 0 2	0 0 3 2	Blo BS 1 0 0 0	0 1 1 0	+/- -8 -7 -8 -10	SI 1st FC 3F F1 2nd FC 3I F7	T% Dead I hootir G% PT% G% G% PT% G% G% G%	20-25 Ball Rebo ng By Pe 4-17 1-6 3-3 7-19 0-7 5-6 3-19	80.0 bunds: 4 eriod 23.5 16.7 100 36.8 0.0 83.3 15.8
NO. 14 21 2 12 55 25	Name Ines Piper Rayne Tucker Aleah Nelson Demi Washing Tiarra East	iton G	Min 16:42 33:30 31:55 28:25 32:33 08:50	FG M-A 0-3 4-10 6-19 1-5 9-17 0-1	3P M-A 0-1 0-1 2-9 0-0 0-2 0-0	M-A 0-0 2-2 6-8 6-7 3-3 0-0	OR 2 4 1 1 1 1 1	DR 0 3 3 0 3 3 3	7 4 1 4	5 2 1 4 3	1 5 5 5 0	0 10 20 8 21 0	0 1 3 0 0	1 0 2 0 2	ST 0 0 3 2 2 0	Blo BS 1 0 0 0 0	0 1 1 0 1 0	+/- -8 -7 -8 -10 -7	Sil 1st FC 3F FC 3I FC 3rd FC	T% Dead I hootir G% PT% G% PT% T% G% PT% G% PT%	20-25 Ball Rebo ng By Pe 4-17 1-6 3-3 7-19 0-7 5-6 3-19 0-6	80.0 bunds: 4 eriod 23.5 16.7 100 36.8 0.0 83.3 15.8 0.0
NO. 14 21 2 12 55 25 25	Ines Piper Rayne Tucker Aleah Nelson Demi Washing Tiarra East Denise Solis Tarriyonna Gai	iton G	Min 16:42 33:30 31:55 28:25 32:33 08:50 15:07	FG M-A 0-3 4-10 6-19 1-5 9-17 0-1 0-9	3P M-A 0-1 0-1 2-9 0-0 0-2 0-0 0-7	M-A 0-0 2-2 6-8 6-7 3-3 0-0 0-0	OR 2 4 1 1 1 1 1 1	DR 0 3 3 0 3 3 1	7 4 1 4 4 2	PF 5 2 1 4 3 2 1	1 5 5 5 0 0	0 10 20 8 21 0	0 1 3 0 0 0 0	1 0 2 0 2 0	ST 0 0 3 2 2 0 0	Blo BS 1 0 0 0 0 0	0 1 1 0 1 0 1	+/- -8 -7 -8 -10 -7 -4 -5	Sill 1st FC 3F FT 3rd FC 3rd FC 3F F	T% Dead I hootir G% PT% G% PT% G% PT% T% G% PT% T%	20-25 Ball Rebo 4-17 1-6 3-3 7-19 0-7 5-6 3-19 0-6 4-5	80.0 ounds: 4 eriod 23.5 16.7 100 36.8 0.0 83.3 15.8 0.0
NO. 14 21 2 12 55 25 22 8 11	Ines Piper Rayne Tucker Aleah Nelson Demi Washing Tiarra East Denise Solis Tarriyonna Gai Jaleesa Molina Tristen Taylor	iton G	Min 16:42 33:30 31:55 28:25 32:33 08:50 15:07 07:16 19:31	FG M-A 0-3 4-10 6-19 1-5 9-17 0-1 0-9 0-1 2-7	3P M-A 0-1 0-1 2-9 0-0 0-2 0-0 0-7 0-0 0-1	M-A 0-0 2-2 6-8 6-7 3-3 0-0 0-0 0-0	OR 2 4 1 1 1 1 1 1 1 1 1 1	DR 0 3 3 0 3 1 1 0 0	TOT 2 7 4 1 4 4 2 2 1	5 2 1 4 3 2 1 2 4	5 5 5 0 0	0 10 20 8 21 0 0 4	0 1 3 0 0 0 0	TO 1 0 2 0 2 0 0 2 3	ST 0 0 3 2 2 0 0 0 1	Blo BS 1 0 0 0 0 0 0 0 0 0 0 0 0 0 0 0 0 0 0	0 1 1 0 1 0 1 0 1	+/8 -7 -8 -10 -7 -4 -5 -2	SI 1st F(3F F1 2nd F(3I F7 3rd F(3I 4th F(Dead I hootir G% PT% G% PT% G% PT% T% G% PT% G% PT% G%	20-25 Ball Rebo ng By Pe 4-17 1-6 3-3 7-19 0-7 5-6 3-19 0-6 4-5 8-19	80.0 cunds: 42.1 80.0 83.3 15.8 0.0 80.0 80.0 80.0
NO. 14 21 2 12 55 25 25 22 8 11	Name Ines Piper Rayne Tucker Aleah Nelson Demi Washing Tiarra East Denise Solis Tarriyonna Gai Jaleesa Molina Tristen Taylor Kendall Curren	iton G	Min 16:42 33:30 31:55 32:25 32:33 08:50 15:07 07:16	FG M-A 0-3 4-10 6-19 1-5 9-17 0-1 0-9 0-1	3P M-A 0-1 0-1 2-9 0-0 0-2 0-0 0-7 0-0	M-A 0-0 2-2 6-8 6-7 3-3 0-0 0-0 0-0	OR 2 4 1 1 1 1 1 1 1 0	DR 0 3 3 0 3 3 1 1 0 0	TOT 2 7 4 1 4 4 2 2 1 0	PF 5 2 1 4 3 2 1 2	5 5 5 0 0	0 10 20 8 21 0 0 4 0	0 1 3 0 0 0	1 0 2 0 2 0 0 2 3 0	ST 0 0 3 2 2 0 0 0	Blo BS 1 0 0 0 0 0 0	0 1 1 0 1 0 1 1	+/8 -7 -8 -10 -7 -4 -5 -2	Sil 1st FC 3FF 2nd FC 3I	T% Dead I hootir G% PT% G% PT% G% F% G% PT% G% PT% F% G% PT%	20-25 Ball Rebo ng By Pe 4-17 1-6 3-3 7-19 0-7 5-6 3-19 0-6 4-5 8-19 1-4	80.0 cunds: - eriod 23.5 16.7 100 36.8 0.0 83.3 15.8 0.0 42.1 25.0
NO. 14 21 2 12 55 25 22 8 11 1 Tear	Name Ines Piper Rayne Tucker Aleah Nelson Demi Washing Tiarra East Denise Solis Tarriyonna Gat Jaleesa Molina Tikendall Curren	iton G	Min 16:42 33:30 31:55 28:25 32:33 08:50 15:07 07:16 19:31	FG M-A 0-3 4-10 6-19 1-5 9-17 0-1 0-9 0-1 2-7 0-2	3P M-A 0-1 0-1 2-9 0-0 0-2 0-0 0-7 0-0 0-1 0-2	M-A 0-0 2-2 6-8 6-7 3-3 0-0 0-0 0-0 0-0	OR 2 4 1 1 1 1 1 1 1 1 0 4	DR 0 3 3 0 3 1 1 0 0 0 0	7 4 1 4 4 2 2 1 0 4	5 2 1 4 3 2 1 2 4 0	FD 1 5 5 5 3 0 0 0 1 1 1	0 10 20 8 21 0 0 4 0	0 1 3 0 0 0 0 0	TO 1 0 2 0 2 0 0 2 3 0 1	ST 0 0 3 2 2 0 0 0 1 0	Blo BS 1 0 0 0 0 0 0 0 0 0 0 0 0 0 0 0 0 0 0	0 1 1 0 1 0 1 1 0 0	+/8 -7 -8 -10 -7 -4 -5 -2 2 -6	Sil 1st FC 3FF 2nd FC 3il FC 3rd FC 3il FC 3rd FC 3il FC 3rd FC 3	T% Dead I Dead I From the control of the control	20-25 Ball Rebo 4-17 1-6 3-3 7-19 0-7 5-6 3-19 0-6 4-5 8-19 1-4 5-6	80.0 cunds: - eriod 23.5 16.7 100 36.8 0.0 83.3 15.8 0.0 80 42.1 25.0 83.3
NO. 14 21 2 12 55 25 25 22 8 11	Name Ines Piper Rayne Tucker Aleah Nelson Demi Washing Tiarra East Denise Solis Tarriyonna Gat Jaleesa Molina Tikendall Curren	iton G	Min 16:42 33:30 31:55 28:25 32:33 08:50 15:07 07:16 19:31	FG M-A 0-3 4-10 6-19 1-5 9-17 0-1 0-9 0-1 2-7	3P M-A 0-1 0-1 2-9 0-0 0-2 0-0 0-7 0-0 0-1	M-A 0-0 2-2 6-8 6-7 3-3 0-0 0-0 0-0	OR 2 4 1 1 1 1 1 1 1 0	DR 0 3 3 0 3 3 1 1 0 0	TOT 2 7 4 1 4 4 2 2 1 0	5 2 1 4 3 2 1 2 4	FD 1 5 5 5 3 0 0 0 1 1 1	0 10 20 8 21 0 0 4 0	AS 0 1 3 0 0 0 0 0 1 0 5	TO 1 0 2 0 2 0 0 2 3 0 1 11	ST 0 0 3 2 2 0 0 0 1 0	Blo BS 1 0 0 0 0 0 0 0 0 0	0 1 1 0 1 0 1 1 0 0 1 0 5	+/8 -7 -8 -10 -7 -4 -5 -2 2 -6	Sillat FO 3F Sillat FO 3rd FO	T% Dead I booting fine fine	20-25 Ball Rebo 4-17 1-6 3-3 7-19 0-7 5-6 3-19 0-6 4-5 8-19 1-4 5-6 22-74	80.0 80.0 23.5 16.1 100 36.8 83.3 15.8 80 42.1 83.3 29.3
NO. 14 21 2 12 55 25 22 8 11 1 Tear	Name Ines Piper Rayne Tucker Aleah Nelson Demi Washing Tiarra East Denise Solis Tarriyonna Gat Jaleesa Molina Tikendall Curren	iton G	Min 16:42 33:30 31:55 28:25 32:33 08:50 15:07 07:16 19:31	FG M-A 0-3 4-10 6-19 1-5 9-17 0-1 0-9 0-1 2-7 0-2	3P M-A 0-1 0-1 2-9 0-0 0-2 0-0 0-7 0-0 0-1 0-2	M-A 0-0 2-2 6-8 6-7 3-3 0-0 0-0 0-0 0-0	OR 2 4 1 1 1 1 1 1 1 1 0 4	DR 0 3 3 0 3 1 1 0 0 0 0	7 4 1 4 4 2 2 1 0 4	5 2 1 4 3 2 1 2 4 0	FD 1 5 5 5 3 0 0 0 1 1 1	0 10 20 8 21 0 0 4 0	AS 0 1 3 0 0 0 0 0 1 0 5	TO 1 0 2 0 2 0 0 2 3 0 1 11	ST 0 0 3 2 2 0 0 0 1 0	Blo BS 1 0 0 0 0 0 0 0 0 0	0 1 1 0 1 0 1 1 0 0	+/8 -7 -8 -10 -7 -4 -5 -2 2 -6	Sill st FC 3F Sill st FC 3FC Sill st FC 3FC Sill st FC 3FC Sill st FC Sill st	1% Dead I hootir G% PT% G% PT% G% PT% G% PT% G% PT% G% PT% G% FT% G% PT% G% PT% G% PT%	20-25 Ball Rebo ng By Pe 4-17 1-6 3-3 7-19 0-7 5-6 3-19 0-6 4-5 8-19 1-4 5-6 22-74 2-23	80.0 80.0 80.0 80.0 80.0 80.0 80.0 80.0
NO. 14 21 2 12 55 25 22 8 11 1 Tear	Name Ines Piper Rayne Tucker Aleah Nelson Demi Washing Tiarra East Denise Solis Tarriyonna Gat Jaleesa Molina Tikendall Curren	iton G	Min 16:42 33:30 31:55 28:25 32:33 08:50 15:07 07:16 19:31	FG M-A 0-3 4-10 6-19 1-5 9-17 0-1 0-9 0-1 2-7 0-2	3P M-A 0-1 0-1 2-9 0-0 0-2 0-0 0-7 0-0 0-1 0-2	M-A 0-0 2-2 6-8 6-7 3-3 0-0 0-0 0-0 0-0	OR 2 4 1 1 1 1 1 1 1 1 0 4	DR 0 3 3 0 3 1 1 0 0 0 0	7 4 1 4 4 2 2 1 0 4	5 2 1 4 3 2 1 2 4 0	FD 1 5 5 5 3 0 0 0 1 1 1	0 10 20 8 21 0 0 4 0	AS 0 1 3 0 0 0 0 0 1 0 5	TO 1 0 2 0 2 0 0 2 3 0 1 11	ST 0 0 3 2 2 0 0 0 1 0	Blo BS 1 0 0 0 0 0 0 0 0 0	0 1 1 0 1 0 1 1 0 0 1 0 5	+/8 -7 -8 -10 -7 -4 -5 -2 2 -6	Sill st FC 3F Sill st FC 3FC 3FC 3FC 3FC 3FC 3FC 3FC 3FC 3FC	1% Dead I hootir G% PT% T% G% FT% G% FT% G% FT% G% FT% FT% G%	20-25 Ball Rebo 4-17 1-6 3-3 7-19 0-7 5-6 3-19 0-6 4-5 8-19 1-4 5-6 22-74 2-23 17-20	80.00 80.00
NO. 14 21 2 12 55 25 22 8 11 1 Tear	Name Ines Piper Rayne Tucker Aleah Nelson Demi Washing Tiarra East Denise Solis Tarriyonna Gat Jaleesa Molina Tikendall Curren	iton G	Min 16:42 33:30 31:55 28:25 32:33 08:50 15:07 07:16 19:31	FG M-A 0-3 4-10 6-19 1-5 9-17 0-1 0-9 0-1 2-7 0-2	3P M-A 0-1 0-1 2-9 0-0 0-2 0-0 0-7 0-0 0-1 0-2	M-A 0-0 2-2 6-8 6-7 3-3 0-0 0-0 0-0 0-0 17-20	OR 2 4 1 1 1 1 1 1 1 1 0 4 17	DR 0 3 3 0 3 1 1 0 0 0 14	7 4 1 4 4 2 2 1 0 4 31	PF 5 2 1 4 3 2 1 2 4 0 0	5 5 5 3 0 0 0 1 1	0 10 20 8 21 0 0 4 0 0 63	0 1 3 0 0 0 0 0 1 0 5 Te	1 0 2 0 2 0 0 2 3 0 1 11 echn	ST 0 0 3 2 2 0 0 0 1 0 8 ical	Blo BS 1 0 0 0 0 0 0 0 0 0 0 T 1 Foul	0 1 1 0 1 0 1 1 0 0 5 s::No	+/8 -7 -8 -10 -7 -4 -5 -2 2 -6	Sill st FC 3F Sill st FC 3FC 3FC 3FC 3FC 3FC 3FC 3FC 3FC 3FC	1% Dead I hootir G% PT% T% G% FT% G% FT% G% FT% G% FT% FT% G%	20-25 Ball Rebo ng By Pe 4-17 1-6 3-3 7-19 0-7 5-6 3-19 0-6 4-5 8-19 1-4 5-6 22-74 2-23	80.00 80.00
NO. 14 21 2 12 55 25 22 8 11 1 Tear	Name Ines Piper Rayne Tucker Aleah Nelson Demi Washing Tiarra East Denise Solis Tarriyonna Gar Jaleesa Molina Tristen Taylor Kendall Curren m	ry a UNT	Min 16:42 33:30 31:55 32:33 08:50 15:07 07:16 19:31 06:12	FG M-A 0-3 4-10 6-19 1-5 9-17 0-1 0-9 0-1 2-7 0-2	3P M-A 0-1 1 0-1 2-9 0-0 0-2 0-0 0-1 0-2 2-23	M-A 0-0 2-2 6-8 6-7 3-3 0-0 0-0 0-0 0-0 17-20	OR 2 4 1 1 1 1 1 1 1 1 1 0 4 17	DR 0 3 3 3 0 3 3 1 1 0 0 0 14	7 4 1 4 4 2 2 1 0 4 31	PF 5 2 1 4 3 2 1 2 4 0 0	5 5 5 3 0 0 0 1 1	0 10 20 8 21 0 0 0 4 0 0 63	0 1 3 0 0 0 0 1 0 0 5 Te	TO 1 0 2 0 2 0 0 2 3 0 1 111 echn	ST 0 0 3 2 2 0 0 0 1 0 8 ical	Blo BS 1 0 0 0 0 0 0 0 0 0 0 T 1 Fould bring	Cks BA 0 1 1 0 1 0 1 0 0 0 5 s::No	+/8 -7 -8 -10 -7 -4 -5 -2 2 -6	Sill st FC 3F Sill st FC 3FC 3FC 3FC 3FC 3FC 3FC 3FC 3FC 3FC	1% Dead I hootir G% PT% T% G% FT% G% FT% G% FT% G% FT% FT% G%	20-25 Ball Rebo 4-17 1-6 3-3 7-19 0-7 5-6 3-19 0-6 4-5 8-19 1-4 5-6 22-74 2-23 17-20	80.00 80.00
NO. 14 21 2 12 55 25 22 8 11 1 Tear Tota	Name Ines Piper Rayne Tucker Rayne Tucker Aleah Nelson Demi Washing Tiarra East Denise Solis Tarriyonna Gar Jaleesa Molima Tristen Taylor Kendall Curren als	ry a UNT 22 (3 rd 1.58)	Min 16:42 33:30 32:35 32:35 308:50 15:07 07:16 19:31 06:12 TEM 3 (1 st 6:	FG M-A 0-3 4-10 6-19 1-5 9-17 0-1 0-9 0-1 2-7 0-2 22-74	3P M-A 0-1 0-1 2-9 0-0 0-2 0-0 0-7 0-0 0-1 0-2 2-23	M-A 0-0 2-2 6-8 6-7 3-3 0-0 0-0 0-0 0-0 17-20	OR 2 4 1 1 1 1 1 1 1 1 1 1 1 1 1 1 1 1 1 1	0 3 3 0 3 3 1 1 0 0 0 14	7 4 1 4 4 2 2 1 0 4 31 TEM	PF 5 2 1 4 3 2 1 2 4 0 0	5 5 5 3 0 0 0 1 1	0 10 20 8 21 0 0 0 4 0 0 63	0 1 3 0 0 0 0 0 1 0 5 Te	TO 1 0 2 0 2 0 0 2 3 0 1 111 echn	ST 0 0 3 2 2 0 0 0 1 0 8 ical	Blo BS 1 0 0 0 0 0 0 0 0 0 0 T 1 Foul	Cks BA 0 1 1 0 1 0 1 0 0 0 5 s::No	+/8 -7 -8 -10 -7 -4 -5 -2 2 -6	Sill st FC 3F Sill st FC 3FC 3FC 3FC 3FC 3FC 3FC 3FC 3FC 3FC	1% Dead I hootir G% PT% T% G% FT% G% FT% G% FT% G% FT% FT% G%	20-25 Ball Rebo 4-17 1-6 3-3 7-19 0-7 5-6 3-19 0-6 4-5 8-19 1-4 5-6 22-74 2-23 17-20	80.00 80.00
NO. 14 21 2 12 55 25 22 8 11 1 Tear Tota	Name Inse Piper Rayen Tuck Rayen Tuck Aleah Nelson Demi Washing Tiarra East Denise Solis Tarriyonna Ga Taristen Taylor Kendall Curren Tisten Taylor Session Session Session Session Session Session Session Session Session	ry a UNT 22 (3 rd 1.58)	Min 16:42 33:30 31:55 32:33 08:50 15:07 07:16 19:31 06:12	PG M-A 0-3 4-10 6-19 1-5 9-17 0-1 0-9 0-1 2-7 0-2 22-74	3P M-A 0-1 0-1 2-9 0-0 0-2 0-0 0-7 0-0 0-1 0-2 2-23	M-A 0-0 2-2 6-8 6-7 3-3 0-0 0-0 0-0 0-0 17-20	OR 2 4 1 1 1 1 1 1 1 1 0 4 17	DR 0 3 3 3 0 3 3 1 1 0 0 0 14	7 4 1 4 4 2 2 1 0 4 31	PF 5 2 1 4 3 2 1 2 4 0 0	5 5 5 3 0 0 0 1 1	0 10 20 8 21 0 0 0 4 0 0 63	0 1 3 0 0 0 0 1 0 0 5 Te	TO 1 0 2 0 2 0 0 2 3 0 1 111 echn	ST 0 0 3 2 2 0 0 0 1 0 8 ical	Blo BS 1 0 0 0 0 0 0 0 0 0 0 T 1 Fould bring	Cks BA 0 1 1 0 1 0 1 0 0 0 5 s::No	+/8 -7 -8 -10 -7 -4 -5 -2 2 -6	Sill st FC 3F Sill st FC 3FC 3FC 3FC 3FC 3FC 3FC 3FC 3FC 3FC	1% Dead I hootir G% PT% T% G% FT% G% FT% G% FT% G% FT% FT% G%	20-25 Ball Rebo 4-17 1-6 3-3 7-19 0-7 5-6 3-19 0-6 4-5 8-19 1-4 5-6 22-74 2-23 17-20	80.00 80.00
NO. 14 21 2 12 55 25 22 8 11 Tear Tota Bigg	Name Ines Piper Rayne Tucker Rayne Tucker Aleah Nelson Demi Washing Tiarra East Denise Solis Tarriyonna Gar Jaleesa Molima Tristen Taylor Kendall Curren als	ry a ince UNT 22 (3 rd 1:58) 10(3 rd 7:35)	Min 16:42 33:30 32:35 32:35 308:50 15:07 07:16 19:31 06:12 TEM 3 (1 st 6:	FG M-A 0-3 4-10 6-19 1-5 9-17 0-1 0-9 0-1 2-7 0-2 22-74	3P M-A 0-1 0-1 2-9 0-0 0-2 0-0 0-7 0-0 0-1 0-2 2-23	M-A 0-0 2-2 6-8 6-7 3-3 0-0 0-0 0-0 0-0 17-20	OR 2 4 1 1 1 1 1 1 1 1 1 1 1 7 1 1 1 7 1 1 1 1 7 1	DR 0 3 3 3 0 3 3 1 1 0 0 0 14 14 INT 13 40	7 4 1 4 4 2 2 1 0 0 4 31 TEM	PF 5 2 1 4 3 2 1 2 4 0 0	1 5 5 5 3 0 0 0 1 1 1 21	0 10 20 8 21 0 0 4 0 63	0 1 3 0 0 0 0 0 1 0 5 Te	1 0 2 0 2 2 0 0 1 11 echn	ST 0 0 3 2 2 0 0 0 1 0 8 ical	Blo BS 1 0 0 0 0 0 0 0 0 0 0 0 0 0 0 0 0 0 0	Cks BA 0 1 1 0 1 0 1 0 0 0 5 s::No	+/8 -7 -8 -10 -7 -4 -5 -2 2 -6	Sill st FC 3F Sill st FC 3FC 3FC 3FC 3FC 3FC 3FC 3FC 3FC 3FC	1% Dead I hootir G% PT% T% G% FT% G% FT% G% FT% G% FT% FT% G%	20-25 Ball Rebo 4-17 1-6 3-3 7-19 0-7 5-6 3-19 0-6 4-5 8-19 1-4 5-6 22-74 2-23 17-20	80.00 spinds: 42.1.1

<u>LIVESTATS</u>

GAME 16 - WICHITA STATE (1/14/24)

NC	CAA						Vici	hita 01/14	ketbal St. a 24 Sup 4 Worr	t No	orth t, Den	Tex				Off	licials:	: Bryan	Brun	nette, Leah L	Game Tir Game Du Attend	ration lance:
Vichi	ita St 68		Re	cord: 5						_			_	_					_			
				FG	3P	FT		ebou			uls	TP	AS	то	ST		cks	+/-			ng By Pe	
	. Name		Min	M-A	M-A	M-A			TOT	PF.	FD					BS	BA		15	st FG%	5-16	31
4	Jayla Murray	F		5-9	1-1	0-0	2	2	4	1	3	11	1	2	0	0	1	4		3PT%	3-8	37
5	Ornella Nianka Daniela Abies		08:10	0-2	0-1	0-0 5-7	0	1	1	5	0	0	0	2	0	0	0	5	Ш	FT%	1-2	
23		F	31:20	2-6	0-0		6	5	11	1	4	9	1	2	3	0	0	1	2"	nd FG%	7-16	43
	Raissa Nsabu				3-6	0-0	-	_	_		0	23	0				0	5		3PT%	1-5	20
25	Salese Blow	G	34:55	8-17 3-5	2-3	4-8 1-2	0	0	0	1	4	9	4	3	0	0	0	-4 16		FT%	3-6	
2	Aniya Bell Sierra Morrow		20:22	0-4	0-3	0-0	0	2	2	2	0	0	0	1	0	3	0		3 ^r	rd FG%	7-13	53
3	Tre'Zure Johe					0-0		3	3				2	3	2			-13		3PT%	3-5	60
-	Jeniah Thomp		23:38	5-10 0-1	3-5 0-1	0-0	0	0	-	4	2	13	0	0	0	0	0	-18 -6	L	FT%	4-6	66.
45	DJ McCarty	oson	12:25	0-1	0-1	1-2	1	2	1	1	2	1	0	2	1	0	0	-ы -10	41	th FG%	5-15	33
	,		12.23	0-3	0-1	1-2	1	6	7		2	0	U	0	-	U	U	-10		3PT%	2-3	66.
Tear								_	_					-	_	_	_			FT%	3-5	6
Tota	als			24-60	9-21	11-19	10	25	35	18	1/	68	10	17	7	3	2	-4	G	M FG%	24-60	40
Vorth	1 Texas - 72		Re	cord: 13								Tec	chnic	cal F	ouls			^h 6:29	L		9-21 11-19 Ball Rebo	57 unds
				FG	3P	FT		ebou			uls	TP				Blo	cks		L	FT% Dead	11-19 Ball Rebo	57. unds
NO.	. Name		Min	FG M-A	3P M-A	FT M-A	OR	DR	тот	PF	FD	TP	AS	то	ST	Blo	cks BA	+/-	15	PT% Dead Shootii	11-19 Ball Rebo ng By Pe 7-17	57. unds eriod 41.
NO .	. Name DesiRay Kern		Min 33:54	FG M-A 7-13	3P M-A 0-1	FT M-A 7-10	OR 0	DR 9	тот 9	PF 2	FD 7	TP 21	AS 2	TO 2	ST 1	Blo BS	cks BA	+/-	15	PT% Dead Shootii st FG% 3PT%	11-19 Ball Rebo ng By Pe 7-17 0-5	57. eriod 41.
NO. 10 24	. Name DesiRay Kern Tommisha La	mpkin F	Min 33:54 26:39	FG M-A 7-13 5-7	3P M-A 0-1 0-0	FT M-A 7-10 2-4	0R 0 2	DR 9 4	тот 9 6	PF 2 3	7 3	TP 21 12	AS 2 1	TO 2 4	ST 1 0	BIG BS 0 2	BA 2	+/- 5 11	ľ	PT% Dead Shootli st FG% 3PT% FT%	11-19 Ball Rebo ng By Pe 7-17 0-5 0-0	57. eriod 41. 0.
NO. 10 24 2	. Name DesiRay Kern Tommisha La Ereauna Hard	mpkin F laway G	Min 33:54 26:39 19:21	FG M-A 7-13 5-7 1-2	3P M-A 0-1 0-0 0-1	FT M-A 7-10 2-4 0-0	0 2 0	9 4 3	9 6 3	2 3 1	7 3	TP 21 12 2	2 1 2	TO 2 4 0	ST 1 0 0	Blo BS 0 2 0	BA 2 0 0	+/- 5 11 -9	ľ	Shootii st FG% 3PT% FT%	11-19 Ball Rebo ng By Pe 7-17 0-5 0-0 2-9	57. eriod 41. 0.
NO. 10 24 2 4	. Name DesiRay Kern Tommisha La Ereauna Hard Jaaucklyn Mo	mpkin F laway G lore G	Min 33:54 26:39 19:21 23:37	FG M-A 7-13 5-7 1-2 4-10	3P M-A 0-1 0-0 0-1 1-5	FT M-A 7-10 2-4 0-0 0-0	OR 0 2 0 2	9 4 3 1	9 6 3	PF 2 3 1 0	7 3 1	TP 21 12 2 9	2 1 2 2	TO 2 4 0	ST 1 0 0 2	BIO BS 0 2 0	2 0 0	+/- 5 11 -9 -11	ľ	FT% Dead Shootii st FG% 3PT% FT% nd FG% 3PT%	11-19 Ball Rebo ng By Pe 7-17 0-5 0-0 2-9 1-4	57. sunds 41. 0. 22. 25.
NO. 10 24 2 4 20	DesiRay Kern Tommisha La Ereauna Hard Jaaucklyn Mo Shamaryah D	mpkin F laway G lore G uncan G	Min 33:54 26:39 19:21 23:37 21:49	FG M-A 7-13 5-7 1-2 4-10 0-3	3P M-A 0-1 0-0 0-1 1-5 0-2	7-10 2-4 0-0 0-0 0-0	OR 0 2 0 2 0	9 4 3 1 2	9 6 3 3 2	PF 2 3 1 0 4	7 3 1 1 0	TP 21 12 2 9 0	2 1 2 2	TO 2 4 0 1	ST 1 0 0 2	BIO BS 0 2 0 0	2 0 0 0	+/- 5 11 -9 -11 12	2 ^r	Shootii st FG% 3PT% FT% ad FG% 3PT% FT%	11-19 Ball Rebo ng By Pe 7-17 0-5 0-0 2-9 1-4 5-8	57. sunds 41. 0. 22. 25. 62.
NO. 10 24 2 4 20 3	DesiRay Kern Tommisha La Ereauna Hard Jaaucklyn Mo Shamaryah D Desiree Woote	mpkin F laway G lore G uncan G en	Min 33:54 26:39 19:21 23:37 21:49 17:42	FG M-A 7-13 5-7 1-2 4-10 0-3 1-2	3P M-A 0-1 0-0 0-1 1-5 0-2 1-2	7-10 2-4 0-0 0-0 0-0 0-0	OR 0 2 0 0 0 0	9 4 3 1 2	9 6 3 3 2	PF 2 3 1 0 4 3	7 3 1 1 0	TP 21 12 2 9 0 3	2 1 2 2 1 2	TO 2 4 0 1 0	1 0 0 2 1 0	BIO BS 0 2 0 0 0	2 0 0 0 1	+/- 5 11 -9 -11 12	2 ^r	Shootingst FG% 3PT% FT% 3PT% FT% FT% Td FG%	11-19 Ball Rebo ng By Pe 7-17 0-5 0-0 2-9 1-4 5-8 7-14	57. sunds 41. 0. 22. 25. 62.
NO. 10 24 2 4 20 3 12	DesiRay Kern Tommisha La Ereauna Hard Jaaucklyn Mo Shamaryah D Desiree Woote Dyani Robinso	mpkin F laway G lore G uncan G en	Min 33:54 26:39 19:21 23:37 21:49 17:42 25:59	FG M-A 7-13 5-7 1-2 4-10 0-3 1-2 7-14	3P M-A 0-1 0-0 0-1 1-5 0-2 1-2 1-3	FT M-A 7-10 2-4 0-0 0-0 0-0 0-0 0-0	OR 0 2 0 0 0 0	DR 9 4 3 1 2 1 5	9 6 3 3 2 1 5	PF 2 3 1 0 4 3 1	7 3 1 1 0 0	TP 21 12 2 9 0 3 15	2 1 2 2 1 2 4	TO 2 4 0 1 0 1 5	ST 1 0 0 2 1 0 0	Bio BS 0 2 0 0 0	2 0 0 0 1 0	+/- 5 11 -9 -11 12 13 11	2 ^r	Dead Shootiinst FG% Shootiinst FG% SPT% FT% SPT% FT% FT% FT% TG FG% SPT%	11-19 Ball Rebo ng By Pe 7-17 0-5 0-0 2-9 1-4 5-8 7-14 1-4	57. sunds 41. 0. 22. 25. 62. 50. 25.
NO. 10 24 2 4 20 3 12 21	DesiRay Kern Tommisha La Ereauna Hard Jaaucklyn Mo Shamaryah D Desiree Woote Dyani Robinso Jaylen Mallard	mpkin F laway G laway G ore G uncan G en on	Min 33:54 26:39 19:21 23:37 21:49 17:42 25:59 07:13	FG M-A 7-13 5-7 1-2 4-10 0-3 1-2 7-14 0-1	3P M-A 0-1 0-0 0-1 1-5 0-2 1-2 1-3 0-0	FT M-A 7-10 2-4 0-0 0-0 0-0 0-0 0-0 0-0 0-0 0-0 0-0 0	OR 0 2 0 0 0 0 0	DR 9 4 3 1 2 1 5 0	9 6 3 3 2 1 5	PF 2 3 1 0 4 3 1 2	7 3 1 1 0 0 1 2	TP 21 12 2 9 0 3 15 0	2 1 2 2 1 2 4 0	TO 2 4 0 1 0 1 5	ST 1 0 0 2 1 0 0 0 0	Blo BS 0 2 0 0 0 0 0	0 0 0 0 1 0 0	+/- 5 11 -9 -11 12 13 11 -4	2 ^r	FT% Dead Shootli st FG% 3PT% FT% and FG% 3PT% FT% rd FG% 3PT% FT%	11-19 Ball Rebo ng By Pe 7-17 0-5 0-0 2-9 1-4 5-8 7-14 1-4 3-4	57. sunds 41. 0. 22. 25. 62. 50. 25. 7
NO. 10 24 2 4 20 3 12 21 23	DesiRay Kern Tommisha La Ereauna Hard Jaaucklyn Mo Shamaryah D Desiree Woolt Dyani Robinso Jaylen Mallard Shadasia Brac	mpkin F laway G lore G uncan G en on d ckens	Min 33:54 26:39 19:21 23:37 21:49 17:42 25:59 07:13 12:54	FG M-A 7-13 5-7 1-2 4-10 0-3 1-2 7-14 0-1 2-4	3P M-A 0-1 0-0 0-1 1-5 0-2 1-2 1-3 0-0 0-1	7-10 2-4 0-0 0-0 0-0 0-0 0-0 0-0 0-0 2-2	OR 0 2 0 0 0 0 0 0	9 4 3 1 2 1 5 0	9 6 3 2 1 5 0	PF 2 3 1 0 4 3 1 2 0	7 3 1 1 0 0 1 2	TP 21 12 2 9 0 3 15 0 6	2 1 2 2 1 2 4 0	TO 2 4 0 1 0 1 5 0 1	1 0 0 2 1 0 0 0	Bio	0 0 0 0 1 0 0 0	+/- 5 11 -9 -11 12 13 11 -4 -12	2 ^r	FT% Dead Shootling FG% 3PT% FT% and FG% 3PT% FT%	11-19 Ball Rebc ng By Pe 7-17 0-5 0-0 2-9 1-4 5-8 7-14 1-4 3-4 12-19	57. unds 41. 0. 22. 55. 62. 50. 25. 7
NO. 10 24 2 4 20 3 12 21 23 35	DesiRay Kerm Tommisha La Ereauna Hard Jaaucklyn Mo Shamaryah D Desiree Wooth Dyani Robinso Jaylen Mallard Shadasia Brax Aniyah Johnso	mpkin F laway G lore G uncan G en on d ckens on	Min 33:54 26:39 19:21 23:37 21:49 17:42 25:59 07:13 12:54 08:19	FG M-A 7-13 5-7 1-2 4-10 0-3 1-2 7-14 0-1 2-4 1-1	3P M-A 0-1 0-0 0-1 1-5 0-2 1-2 1-3 0-0 0-1 0-0	FT M-A 7-10 2-4 0-0 0-0 0-0 0-0 0-0 0-0 2-2 2-2	0R 0 2 0 2 0 0 0 0 0	9 4 3 1 2 1 5 0 2	9 6 3 2 1 5 0 2	PF 2 3 1 0 4 3 1 2 0 1	7 3 1 1 0 0 1 2 1	TP 21 12 2 9 0 3 15 0 6 4	2 1 2 2 1 2 4 0 0	TO 2 4 0 1 0 1 5 0 1 1 1	ST 1 0 0 2 1 0 0 0 0 0 0 0	BIO 88 0 2 0 0 0 0 0 0 0 0 0 0 0 0 0 0 0 0	2 0 0 0 1 0 0 0 0 0	+/- 5 11 -9 -11 12 13 11 -4 -12 2	2 ^r	FT% Dead Shootin st FG% 3PT% FT% ad FG% 3PT% FT% ad FG% 3PT% FT% ad FG% 3PT% FT% bth FG% 3PT% FT% bth FG% 3PT% control of the following f	11-19 Ball Rebo reg By Pe 7-17 0-5 0-0 2-9 1-4 5-8 7-14 1-4 3-4 12-19 1-4	22 25 62 50 25 7
NO. 10 24 2 4 20 3 12 21 23 35 14	. Name DesiRay Kern Tommisha La Ereauna Hard Jaaucklyn Mo Shamaryah D Desiree Woot Dyani Robinso Jaylen Mallart Shadasia Brac Aniyah Johnst Maddie Cleary	mpkin F laway G lore G uncan G en on d ckens on	Min 33:54 26:39 19:21 23:37 21:49 17:42 25:59 07:13 12:54	FG M-A 7-13 5-7 1-2 4-10 0-3 1-2 7-14 0-1 2-4	3P M-A 0-1 0-0 0-1 1-5 0-2 1-2 1-3 0-0 0-1	7-10 2-4 0-0 0-0 0-0 0-0 0-0 0-0 0-0 2-2	0R 0 2 0 2 0 0 0 0 0 0	9 4 3 1 2 1 5 0 2 1 0	9 6 3 3 2 1 5 0 2 1	PF 2 3 1 0 4 3 1 2 0	7 3 1 1 0 0 1 2	TP 21 12 2 9 0 3 15 0 6 4 0	2 1 2 2 1 2 4 0	TO 2 4 0 1 0 1 5 0 1 1 0 0	1 0 0 2 1 0 0 0	Bio	0 0 0 0 1 0 0 0	+/- 5 11 -9 -11 12 13 11 -4 -12	2 ^r 3 ^r	FT% Dead Shootin st FG%	11-19 Ball Rebo reg By Pe 7-17 0-5 0-0 2-9 1-4 5-8 7-14 1-4 3-4 12-19 1-4 5-6	57. unds 41. 0. 22. 25. 62. 50. 25. 7 63. 25. 83.
NO. 10 24 2 4 20 3 12 21 23 35 14 Tear	DesiRay Kern Tommisha La Ereauna Hard Jaaucklyn Mo Shamaryah D Desiree Woolt Dyani Robinst Jaylen Mallard Shadasia Brat Aniyah Johnst Maddie Cleary	mpkin F laway G lore G uncan G en on d ckens on	Min 33:54 26:39 19:21 23:37 21:49 17:42 25:59 07:13 12:54 08:19	FG M-A 7-13 5-7 1-2 4-10 0-3 1-2 7-14 0-1 2-4 1-1 0-2	3P M-A 0-1 0-0 0-1 1-5 0-2 1-2 1-3 0-0 0-1 0-0	FT M-A 7-10 2-4 0-0 0-0 0-0 0-0 0-0 0-0 2-2 2-2 0-0	OR 0 2 0 2 0 0 0 0 0 0 5	DR 9 4 3 1 2 1 5 0 2 1 0 4	9 6 3 3 2 1 5 0 2 1 0	PF 2 3 1 0 4 3 1 2 0 1 0	7 3 1 1 0 0 1 2 1 1 0	TP 21 12 2 9 0 3 15 0 6 4 0 0	2 1 2 2 1 2 4 0 0 0	TO 2 4 0 1 0 1 5 0 1 1 0 0 2	1 0 0 2 1 0 0 0 0 0	BIO BS 0 2 0 0 0 0 0 0 0 0 0 0 0 0 0 0 0 0 0	2 0 0 0 1 0 0 0 0 0 0	+/- 5 11 -9 -11 12 13 11 -4 -12 2	2 ^r 3 ^r	FT% Dead Shootilist FG% 3PT% FT% 3PT% FT% 4 FG% 3PT% FT% 3PT% FT% 5 FT% MFG% MM FG%	11-19 Ball Rebo reg By Pe 7-17 0-5 0-0 2-9 1-4 5-8 7-14 1-4 3-4 12-19 1-4 5-6 28-59	57. unds 41. 0. 22. 25. 62. 50. 25. 7 63. 47.
NO. 10 24 2 4 20 3 12 21 23 35 14	DesiRay Kern Tommisha La Ereauna Hard Jaaucklyn Mo Shamaryah D Desiree Woolt Dyani Robinst Jaylen Mallard Shadasia Brat Aniyah Johnst Maddie Cleary	mpkin F laway G lore G uncan G en on d ckens on	Min 33:54 26:39 19:21 23:37 21:49 17:42 25:59 07:13 12:54 08:19	FG M-A 7-13 5-7 1-2 4-10 0-3 1-2 7-14 0-1 2-4 1-1	3P M-A 0-1 0-0 0-1 1-5 0-2 1-2 1-3 0-0 0-1 0-0	FT M-A 7-10 2-4 0-0 0-0 0-0 0-0 0-0 0-0 2-2 2-2	0R 0 2 0 2 0 0 0 0 0 0	9 4 3 1 2 1 5 0 2 1 0	9 6 3 3 2 1 5 0 2 1	PF 2 3 1 0 4 3 1 2 0 1 0	7 3 1 1 0 0 1 2 1	TP 21 12 2 9 0 3 15 0 6 4 0	2 1 2 2 1 2 4 0 0 0 1	TO 2 4 0 1 0 1 5 0 1 1 0 2 17	1 0 0 2 1 0 0 0 0 0 0	Blo BS 0 2 0 0 0 0 0 0 0 0 0 0 0 0 0 0 0 0 0	2 0 0 0 1 0 0 0 0 0 0 0 0 0 0 0 0 0 0 0	+/- 5 11 -9 -11 12 13 11 -4 -12 2 2	2 ^r 3 ^r	FT% Dead Shootilist FG% 3PT% FT% d FG% 3PT% FT% 3PT% FT% sprn% FT% ht FG% 3PT% 5PT% MFG% 3PT% 3PT%	11-19 Ball Rebo reg By Pe 7-17 0-5 0-0 2-9 1-4 5-8 7-14 1-4 3-4 12-19 1-4 5-6 28-59 3-17	57. unds eriod 41. 0. 22. 25. 62. 50. 25. 7 63. 25. 83. 47. 17.
NO. 10 24 2 4 20 3 12 21 23 35 14 Tear	DesiRay Kern Tommisha La Ereauna Hard Jaaucklyn Mo Shamaryah D Desiree Woolt Dyani Robinst Jaylen Mallard Shadasia Brat Aniyah Johnst Maddie Cleary	mpkin F laway G lore G uncan G en on d ckens on	Min 33:54 26:39 19:21 23:37 21:49 17:42 25:59 07:13 12:54 08:19	FG M-A 7-13 5-7 1-2 4-10 0-3 1-2 7-14 0-1 2-4 1-1 0-2	3P M-A 0-1 0-0 0-1 1-5 0-2 1-2 1-3 0-0 0-1 0-0	FT M-A 7-10 2-4 0-0 0-0 0-0 0-0 0-0 0-0 2-2 2-2 0-0	OR 0 2 0 2 0 0 0 0 0 0 5	DR 9 4 3 1 2 1 5 0 2 1 0 4	9 6 3 3 2 1 5 0 2 1 0	PF 2 3 1 0 4 3 1 2 0 1 0	7 3 1 1 0 0 1 2 1 1 0	TP 21 12 2 9 0 3 15 0 6 4 0 0	2 1 2 2 1 2 4 0 0 0 1	TO 2 4 0 1 0 1 5 0 1 1 0 2 17	1 0 0 2 1 0 0 0 0 0 0	Blo BS 0 2 0 0 0 0 0 0 0 0 0 0 0 0 0 0 0 0 0	2 0 0 0 1 0 0 0 0 0 0 0 0 0 0 0 0 0 0 0	+/- 5 11 -9 -11 12 13 11 -4 -12 2	2 ^r 3 ^r	FT% Dead Shootlin st FG% 3PT% FT% 3PT% FT% 3PT% FT% 3PT% FT% 3PT% FT% 3PT% 5PT%	11-19 Ball Rebo 7-17 0-5 0-0 2-9 1-4 5-8 7-14 1-4 3-4 12-19 1-4 5-6 28-59 3-17 13-18	57. suunds eriod 41. 0. 22. 25. 62. 50. 25. 7. 63. 25. 83. 47. 17. 72.
NO. 10 24 2 4 20 3 12 21 23 35 14 Tear	DesiRay Kern Tommisha La Ereauna Hard Jaaucklyn Mo Shamaryah D Desiree Woolt Dyani Robinst Jaylen Mallard Shadasia Brat Aniyah Johnst Maddie Cleary	mpkin F laway G laway G cuncan G en on d d ckens on	Min 33:54 26:39 19:21 23:37 21:49 17:42 25:59 07:13 12:54 08:19 02:33	FG M-A 7-13 5-7 1-2 4-10 0-3 1-2 7-14 0-1 2-4 1-1 0-2	3P M-A 0-1 0-0 0-1 1-5 1-2 1-2 1-3 0-0 0-1 0-0 0-2	FT M-A 7-10 2-4 0-0 0-0 0-0 0-0 0-0 0-0 2-2 2-2 0-0	OR 0 2 0 2 0 0 0 0 0 0 5	9 4 3 1 2 1 5 0 2 1 0 4 32	9 6 3 3 2 1 5 0 2 1 0 9 41	PF 2 3 1 0 4 3 1 2 0 1 0 17	7 3 1 1 0 0 1 2 1 1 0 0 17	TP 21 12 2 9 0 3 15 0 6 4 0 72	2 1 2 2 1 2 4 0 0 0 1 1 To	TO 2 4 0 1 0 1 5 0 1 1 0 2 17 echn	ST 1 0 0 2 1 0 0 0 0 0 0 0 0 0 0 0 0 0 0 0	Bio BS 0 2 0 0 0 0 0 0 0 7 7 7	2 0 0 0 1 0 0 0 0 0 0 0 0 0 0 0 0 0 0 0	+/- 5 11 -9 -11 12 13 11 -4 -12 2 2	2 ^r 3 ^r	FT% Dead Shootlin st FG% 3PT% FT% 3PT% FT% 3PT% FT% 3PT% FT% 3PT% FT% 3PT% 5PT%	11-19 Ball Rebo reg By Pe 7-17 0-5 0-0 2-9 1-4 5-8 7-14 1-4 3-4 12-19 1-4 5-6 28-59 3-17	57. suunds eriod 41. 0. 22. 25. 62. 50. 25. 7. 63. 25. 83. 47. 17. 72.
NO. 10 24 2 4 20 3 12 21 23 35 14 Tear	. Name DesiRay Kern Tommisha La Ereauna Hard Jaaucklyn Mo Shamaryah D Desiree Wooth Dyani Robins Jaylen Mallard Shadasia Johnst Maddie Cleary m	mpkin F laway G laway G cuncan G en on on d d ckens on	Min 33:54 26:39 19:21 23:37 21:49 17:42 25:59 07:13 12:54 08:19 02:33	FG M-A 7-13 5-7 1-2 4-10 0-3 1-2 7-14 0-1 2-4 1-1 0-2	3P M-A 0-1 0-0 0-1 1-5 1-2 1-2 1-3 0-0 0-1 0-0 0-2	FT M-A 7-10 2-4 0-0 0-0 0-0 0-0 0-0 0-0 2-2 2-2 0-0 13-18	OR 0 2 0 2 0 0 0 0 0 0 5	9 4 3 1 2 1 5 0 2 1 0 4 32	9 6 3 3 2 1 5 0 2 1 0 9 41	PF 2 3 1 0 4 3 1 2 0 1 0 17	7 3 1 1 0 0 1 2 1 1 0 0 17	TP 21 12 2 9 0 3 15 0 6 4 0 0 72	2 1 2 2 1 2 4 0 0 0 1 15 Te	TO 2 4 0 1 0 1 5 0 1 1 0 2 17 echnological contract of the con	ST 1 0 0 2 1 0 0 0 0 0 0 0 0 0 0 0 0 0 0 0	Blo BS 0 2 0 0 0 0 0 0 0 0 0 0 0 0 0 0 0 0 0	2 0 0 0 1 0 0 0 0 0 0 0 0 0 0 0 0 0 0 0	+/- 5 11 -9 -11 12 13 11 -4 -12 2 2	2 ^r 3 ^r	FT% Dead Shootlin st FG% 3PT% FT% 3PT% FT% 3PT% FT% 3PT% FT% 3PT% FT% 3PT% 5PT%	11-19 Ball Rebo 7-17 0-5 0-0 2-9 1-4 5-8 7-14 1-4 3-4 12-19 1-4 5-6 28-59 3-17 13-18	57. suunds eriod 41. 0. 22. 25. 62. 50. 25. 7. 63. 25. 83. 47. 17. 72.
NO. 10 24 2 4 20 3 12 21 23 35 14 Tear	. Name DesiRay Kerra Tommisha La Ereauna Hard Jaaucklyn Mo Shamaryah D Desiree Wootu Dyari Robins- Jaylen Mallar Shadasia Bra Aniyah Johns Maddie Cleary m als	mpkin F away G sore G uncan G en od ckens on /	Min 33:54 26:39 19:21 23:37 21:49 17:42 25:59 07:13 12:54 08:19 02:33	FG M-A 7-13 5-7 1-2 4-10 0-3 1-2 7-14 0-1 2-4 1-1 0-2 28-59	3P M-A 0-1 0-0 0-1 1-5 0-2 1-2 1-3 0-0 0-1 0-0 0-2	FT M-A 7-10 2-4 0-0 0-0 0-0 0-0 0-0 0-0 2-2 2-2 0-0 13-18	OR 0 2 0 2 0 0 0 0 0 0 5	9 4 3 1 2 1 5 0 2 1 0 4 32	9 6 3 3 2 1 5 0 2 1 0 9 41 UN	PF 2 3 1 0 4 3 1 2 0 1 0 17	7 3 1 1 0 0 1 2 1 1 0 0 17	TP 21 12 2 9 0 3 15 0 6 4 0 72	2 1 2 2 1 2 4 0 0 0 1 15 Te	TO 2 4 0 1 0 1 5 0 1 1 0 2 17 echn	ST 1 0 0 2 1 0 0 0 0 0 0 0 0 0 0 0 0 0 0 0	Blo BS 0 2 0 0 0 0 0 0 0 0 0 0 0 0 0 0 0 0 0	2 0 0 0 1 0 0 0 0 0 0 0 0 0 0 0 0 0 0 0	+/- 5 11 -9 -11 12 13 11 -4 -12 2 2	2 ^r 3 ^r	FT% Dead Shootlin st FG% 3PT% FT% 3PT% FT% 3PT% FT% 3PT% FT% 3PT% FT% 3PT% 5PT%	11-19 Ball Rebo 7-17 0-5 0-0 2-9 1-4 5-8 7-14 1-4 3-4 12-19 1-4 5-6 28-59 3-17 13-18	57. suunds eriod 41. 0. 22. 25. 62. 50. 25. 7. 63. 25. 83. 47. 17. 72.
NO. 10 24 2 4 20 3 12 21 23 35 14 Tear	Name DesiRay Kern Tommisha La Ereauna Hard Jaaucklyn Mo Shamaryah D Desiree Wool Dyani Robins Jaylen Mallar Shadasia Para Aniyah Johns Madie Clean m gest lead t Scoring Run	mpkin F laway G love G	Min 33:54 26:39 19:21 23:37 21:49 17:42 25:59 07:13 12:54 08:19 02:33	FG M-A 7-13 5-7 1-2 4-10 0-3 1-2 1-1 0-1 2-4 1-1 0-2 28-59	3P M-A 0-1 0-0 0-1 1-5 0-2 1-2 1-3 0-0 0-1 0-0 0-1 0-0 0-2	FT M-A 7-10 2-4 0-0 0-0 0-0 0-0 0-0 0-0 2-2 2-2 0-0 13-18	OR 0 2 0 0 0 0 0 0 5 9	9 4 3 1 2 1 5 0 2 1 0 4 32	9 6 3 3 2 1 5 0 2 1 0 9 41 UN 144 38	PF 2 3 1 0 4 3 1 2 0 1 0 17	7 3 1 1 0 0 1 2 1 1 0 0 17	TP 21 12 2 9 0 3 15 0 6 4 0 72	2 1 2 2 1 2 4 0 0 0 1 To by P	TO 2 4 0 1 0 1 5 0 1 1 0 2 17 echnological 3rd	ST 1 0 0 2 1 0 0 0 0 0 0 0 0 0 0 0 0 0 0 0	Blo BS 0 2 0 0 0 0 0 0 0 0 0 0 0 0 0 0 0 0 0	0 Cks BA 2 0 0 0 1 0 0 0 0 0 3 Is::N	+/- 5 11 -9 -11 12 13 11 -4 -12 2 2	2 ^r 3 ^r	FT% Dead Shootlin st FG% 3PT% FT% 3PT% FT% 3PT% FT% 3PT% FT% 3PT% 5PT%	11-19 Ball Rebo 7-17 0-5 0-0 2-9 1-4 5-8 7-14 1-4 3-4 12-19 1-4 5-6 28-59 3-17 13-18	57. suunds eriod 41. 0. 22. 25. 62. 50. 25. 7. 63. 25. 83. 47. 17. 72.
NO. 10 24 2 4 20 3 12 21 23 35 14 Tear Tota	. Name DesiRay Kern Tommisha La Ereauna Hard Jaaucklyn Mn Jasucklyn Mn Desiree Wootu Dyani Robins Jaylen Mallar Shadasia Brara Aniyah Johnsa Maddie Cleary m als gest lead t Scoring Run d Changes	MIC 18 (3 rd 2:02) 10(2 rd 3:32) 1	Min 33:54 26:39 19:21 23:37 21:49 17:42 25:59 07:13 12:54 08:19 02:33	FG M-A 7-13 5-7 1-2 4-10 0-3 1-2 7-14 1-1 0-2 28-59 7 1 1 2 1 1 1 1 1 1 1 1 1 1 1 1 1 1 1 1	3P M-A 0-1 0-0 0-1 1-5 0-2 1-2 1-3 0-0 0-1 0-0 0-2 3-17	FT M-A 7-10 2-4 0-0 0-0 0-0 0-0 0-0 0-0 2-2 2-2 0-0 13-18 from vers	OR 0 2 0 0 0 0 0 0 5 9	9 4 3 1 2 1 5 0 2 1 0 4 32 1 0 4 32 1 0 4 32 1 0 4 8 1 0 1 0 1 0 1 0 1 0 1 0 1 0 1 0 1 0 1	TOT 9 6 3 3 2 1 5 0 2 1 0 9 41 UN 144 38 8	PF 2 3 1 0 4 3 1 2 0 1 0 17	7 3 1 1 0 0 1 2 1 1 0 0 17	TP 21 12 2 9 0 3 15 0 6 4 0 72	2 1 2 2 1 2 4 0 0 0 1 To by P	TO 2 4 0 1 0 1 5 0 1 1 0 2 17 echnological 3rd	ST 1 0 0 2 1 0 0 0 0 0 0 4 ical	810 88 0 2 0 0 0 0 0 0 0 0 0 0 0 0 0 0	0 Cks BA 2 0 0 0 1 0 0 0 0 0 3 Is::N	+/- 5 11 -9 -11 12 13 11 -4 -12 2 2	2 ^r 3 ^r	FT% Dead Shootlin st FG% 3PT% FT% 3PT% FT% 3PT% FT% 3PT% FT% 3PT% 5PT%	11-19 Ball Rebo 7-17 0-5 0-0 2-9 1-4 5-8 7-14 1-4 3-4 12-19 1-4 5-6 28-59 3-17 13-18	57. suunds eriod 41. 0. 22. 25. 62. 50. 25. 7. 63. 25. 83. 47. 17. 72.
NO. 10 24 2 4 20 3 12 21 23 35 14 Tear Tota Bigg	Name DesiRay Kern Tommisha La Ereauna Hard Jaaucklyn Mo Shamaryah D Desiree Wool Dyani Robins Jaylen Mallar Shadasia Para Aniyah Johns Madie Clean m gest lead t Scoring Run	mpkin F laway G love G	Min 33:54 26:39 19:21 23:37 21:49 17:42 25:59 07:13 12:54 08:19 02:33	FG M-A 7-13 5-7 1-2 4-10 0-3 1-2 7-14 0-1 2-4 1-1 0-2 28-59	3P M-A 0-1 0-0 0-1 1-5 0-2 1-2 1-3 0-0 0-1 0-0 0-1 0-0 0-2	FT M-A 7-10 2-4 0-0 0-0 0-0 0-0 0-0 0-0 2-2 2-2 0-0 13-18 from vers	OR 0 2 0 0 0 0 0 0 5 9	9 4 3 1 2 1 5 0 2 1 0 4 32	9 6 3 3 2 1 5 0 2 1 0 9 41 UN 144 38	2 3 1 0 4 3 1 2 0 1 0 T	7 3 1 1 0 0 1 2 1 1 0 0 17	TP 21 12 2 9 0 3 15 0 6 4 0 72 1si	2 1 2 2 1 2 4 0 0 0 1 1 15 Te	TO 2 4 0 1 0 1 5 0 1 1 0 2 17 echnologia 3rc	ST 1 0 0 2 1 0 0 0 0 0 0 4 ical	810 88 0 2 0 0 0 0 0 0 0 0 0 0 0 0 0 0	0 0 0 0 0 0 0 0 0 0 0 0 0 0 0 0 0 0 0	+/- 5 11 -9 -11 12 13 11 -4 -12 2 2	2 ^r 3 ^r	FT% Dead Shootlin st FG% 3PT% FT% 3PT% FT% 3PT% FT% 3PT% FT% 3PT% 5PT%	11-19 Ball Rebo 7-17 0-5 0-0 2-9 1-4 5-8 7-14 1-4 3-4 12-19 1-4 5-6 28-59 3-17 13-18	57 suunds 41 0 22 25 62 50 25 63 25 83 47 77





GAME 17 - at SMU (1/17/24)

Micial Basketball Box Score - Final North Texas at SMU 01/17/24 Moody Coliseum, Dallas 2023-24 Women's Basketball NC44 | Record: 14-3 (4-1) | Record No. Name
10 DesiRay Kernal
24 Tommisha Lampkin
24 Tommisha Lampkin
25 Ereauna Hardway
4 Jaaucklyn Moore
20 Shamaryah Duncan
21 Jaylen Malard
12 Dynai Robinson
3 Desiree Wooten
33 Desiree Wooten
44 Maddie Cleary
55 Aniyah Johnson
5 Breanna Davis
1 Jahcelyn Hartfield Min F 34:02 F 28:30 G 21:12 G 31:16 G 12:00 09:07 24:22 20:36 07:38 03:43 05:31 01:18 11 Jahcelyn Hartfield 28-59 7-21 13-14 16 27 43 15 15 76 20 20 4 3 5 15

ΜU	- 61		Re	cord: 8-	9 (2-4)																
				FG	3P	FT	Re	bou	nds	Fo	uls	TP	•	то	0.7	Blo	cks	,	Shooti	ng By Pe	eriod
NO.	Name		Min	M-A	M-A	M-A	OR	DR	тот	PF	FD	IP	AS	10	51	BS	BA	+/-	1st FG%	6-14	42.99
23	Amirah Abdur-Rahim	F	24:43	4-9	0-0	0-0	2	5	7	0	1	8	2	3	1	3	1	-15	3PT%	1-6	16.79
0	Tamia Jones	G	33:37	3-8	2-6	1-4	0	1	1	2	3	9	5	1	1	0	0	-18	FT%	2-2	1009
1	Tiara Young	G	33:20	4-10	0-1	8-11	3	3	6	3	9	16	1	4	3	0	1	-22	2 nd FG%	6-12	50.0%
10	Maya Chandler	G	10:45	2-5	1-3	0-0	0	1	1	0	1	5	0	1	0	0	0	-12	3PT%	1-3	33.3%
13	Reagan Bradley	G	36:43	6-15	1-5	0-0	0	0	0	2	0	13	3	0	2	1	1	-16	FT%	1-4	25%
2	TK Pitts		09:38	0-3	0-1	0-0	1	0	1	2	0	0	1	1	3	0	0	2	3rd FG%	2-14	14.3%
4	Jiya Perry		25:47	2-6	1-3	0-0	0	0	0	3	0	5	1	0	1	1	0	-6	3PT%	1-4	25.0%
33	Chantae Embry		06:16	0-0	0-0	0-0	0	1	1	2	0	0	0	0	0	0	0	1	FT%	4-6	66.7%
24	Donavia Hall		12:56	2-2	0-0	0-0	1	0	1	0	0	4	1	0	0	0	0	8	4th FG%	9-18	50.0%
3	Aaliyah Henderson		06:05	0-0	0-0	1-2	1	1	2	1	1	1	3	0	1	0	0	3	3PT%	2-6	33.3%
14	Shanel Reid		00:10	0-0	0-0	0-0	0	0	0	0	0	0	0	0	0	0	0	0	FT%	3-5	60%
Геаг	n						0	3	3			0		1					GM FG%	23-58	39.7%
Fota	İs			23-58	5-19	10-17	8	15	23	15	15	61	17	11	12	5	3	-15	3PT%	5-19	26.3%
								Ť	_		Ť	_		_			_	ONE	FT%	10-17	58.8%

	UNT	SMU	Points from	HINT	SMU	Perio	al la	ıı Da	vio d	Car	win a
Biggest lead	22 (4 th 3:19)	0 (1 st 10:00)	Turnovers	18	14						TOT
Best Scoring Run	10(1 st 6:42)	7(4 th 1:44)	Paint	34	28						
Lead Changes)	Second Chance	14	4	UNT	21	16	17	22	76
Times Tied	()	Fast Breaks	13	2	SMU	40		9	23	61
Time with Lead	39:17	00:00	Bench	29	10	SMU	15	14	9	23	ы

LIVESTATS

GAME 19- TULANE (1/24/24)

	'да							ular 01/2	asketb 1e at 24/24 S -24 Wo	No	rth T	Texa	as				Offic	cials: M	aj For:	sberg, Mar	Game Du	me: 6:30 P tration: 2: lance: 1,66 Bruce Morr
	Name		Rec	FG M-A	0 (1-6) 3P M·A	FT			nds	Fo	uls	TP	AS	то	ST	Blo	cks BA	+/-	,st	Shootii	ng By Pe	eriod 50.0%
12	Hannah Pratt	F	43:07	7-15	2-6	0-1	3	4	7	2	3	16	1	2	0	0	1	-3	I.	3PT%	1-6	16.7%
21	Irina Parau	F	22:09	3-5	1-1	1-1	2	5	7	5	4	8	2	2	0	0	1	7		FT%	1-1	100%
23	Amira Mabry	F	38:11	5-9	2-3	2-4	2	2	4	2	3	14	3	3	0	0	1	-16	2 ^{ne}	FG%	7-17	41.2%
3	Marta Galic	G	45:00	10-25	1-11	0-0	1	4	5	2	1	21	1	2	1	0	1	-7		3PT%	3-10	30.09
24	Chiara Grattini	G	30:57	2-6	1-5	0-0	0	3	3	3	0	5	2	3	2	0	1	-6		FT%	1-2	50%
8	Joy Madison-Key		09:31	0-2	0-2	0-0	0	0	0	3	0	0	2	1	0	0	0	0	3rd	FG%	6-13	46.2%
1	Kaylah Rainey		32:23	2-8	2-4	0-0	2	2	4	5	0	6	6	3	2	0	1	-9	Г	3PT%	2-6	33.3%
22	McKenzi Carter		03:40	0-1	0-1	0-0	0	0	0	0	0	0	0	0	0	0	0	-1		FT%	1-3	33.3%
	Lily Ba		00:02	0-0	0-0	0-0	0	0	0	0	0	0	0	0	0	0	0	0	4 th	FG%	7-13	53.8%
Tear	n						5	6	11			0		3						3PT%	2-4	50.0%
Tota	ıls			29-71	9-33	3-6	15	26	41	22	11	70	17	19	5	0	6	-7		FT%	0-0	0%
													Т	echi	nical	Fοι	ls::N	IONE	:0	FFG%	1-12	8.3%
																				3PT%	1-7	14.3%
																				FT%	0-0	0%
																			GN	IFG%	29-71	40.89
																				3PT%	9-33	27.3%
																				FT%	3-6	50.09

				FG	3P	FT	Re	bou	ınds	Fo	uls	ΤP		то		Blo	cks		Г	Shootin	ng By P	eriod
NO.	Name		Min	M-A	M-A	M-A	OR	DR	TOT	PF	FD	IP	AS	10	SI	BS	BA	+/-	1	st FG%	6-15	40.0%
10	DesiRay Kernal	F	30:06	8-15	0-2	3-5	0	5	5	3	4	19	5	3	0	0	0	7	ı	3PT%	1-7	14.3%
24	Tommisha Lampkin	F	41:10	7-9	0-0	4-6	4	11	15	2	6	18	2	2	2	3	0	11	П	FT%	2-4	50%
2	Ereauna Hardaway	G	17:23	2-4	0-1	0-0	0	1	1	0	2	4	3	0	0	1	0	-9	2	nd FG%	7-14	50.0%
4	Jaaucklyn Moore	G	22:47	2-8	1-6	2-2	1	1	2	0	1	7	1	1	0	0	0	11	П	3PT%	0-3	0.0%
20	Shamaryah Duncan	G	38:22	2-7	2-6	2-2	0	3	3	1	1	8	1	0	3	0	0	5	П	FT%	0-3	0%
12	Dyani Robinson		30:14	6-11	1-4	4-6	0	1	1	1	3	17	4	2	0	0	0	12	3	rd FG%	6-17	35.3%
21	Jaylen Mallard		02:42	0-0	0-0	0-0	0	0	0	2	0	0	1	0	0	0	0	-1	Т	3PT%	0-5	0.0%
3	Desiree Wooten		19:60	1-2	0-1	0-0	1	2	3	1	1	2	2	3	2	0	0	16	ı	FT%	5-6	83.3%
23	Shadasia Brackens		02:21	0-1	0-0	0-0	0	0	0	1	0	0	0	1	0	0	0	-2		th FG%	6-11	54.5%
35	Aniyah Johnson		14:45	0-2	0-0	2-4	1	2	3	0	4	2	0	0	0	2	0	-4	Г	3PT%	3-6	50.0%
14	Maddie Cleary		05:12	0-1	0-1	0-0	0	1	1	0	0	0	0	0	0	0	0	-11	П	FT%	6-6	100%
Tear	n						3	2	5			0		0					١,	OTFG%	3-3	100.0%
Tota	ls			28-60	4-21	17-25	10	29	39	11	22	77	19	12	7	6	0	7	ľ	3PT%	0-0	0.0%
													Te	echn	ical	Fou	ls::N	ONE	ı	FT%	4-6	66.7%
																			c	SM FG%	28-60	46.7%
																			П	3PT%	4-21	19.0%
																			П	FT%	17-25	68.0%

	TUL	UNT										
Biggest lead	45 (ord o.co)	7 (1 ^{st OT} 0:21)			UNT	Pe	erio	d by	Peri	od S	Scori	ng
	. (, ,	Turnovers	18	18		1st	2nd	3rd	4th	OT1	TO
Best Scoring Run	8(3 rd 8:24)	12(4 th 9:18)	Paint	22	42						-	
Lead Changes		10	Second Chance	13	8	TUL	18	18	15	16	3	70
Times Tied		5	Fast Breaks	0	15	UNT	15	14	17	21	10	77
Time with Lead	31:53	07:59	Bench	6	21	UNI	13	14	17	21	10	"

GAME 18 - at SOUTH FLORIDA (1/20/24)

NC	744						Nor	th T	exas Yueng 24 Won	s at	Sou enter,	Tam	la.				Offic	ials: H	aren Pre	ato, Ed		uration: 1 dance: 2, Talsa Gr
orth	Texas - 65		Re	ord: 15																		
				FG	3P	FT	1	ebou		Fo	uls	TP	AS	то	ST		ocks	+/-			ng By P	
	Name	F	Min	M-A	M-A	M-A	OR		TOT	٠.	FD		١.	١.		BS	BA	_	1 st F		6-13	46.2
10	DesiRay Kernal		30:59	6-10 7-8	1-1	7-9	2	6	6	2	6	20	1	4	1	0	0	-2	-	PT%	1-2	50.0
24	Tommisha Lampi		32:12		0-0	5-6	2		8	1	6	19	1	3	2	2	1	10		T%	0-0	0
2	Ereauna Hardawa		17:45	0-4	0-0	2-2	0	3	3	0	1	2	3	0	0	0	0	-2	2 nd F		3-12	25.0
4	Jaaucklyn Moore		30:05	2-7	1-2	0-0	0	2	2	2	0	5	3	2	0	0	1	-5		PT%	1-2	50.0
20	Shamaryah Duno	can G	30:51	4-9	4-4	0-2	2	2	4	1	2	12	0	1	1	0	0	3		T%	4-6	66.7
12			22:15	2-5	0-2	1-2	0	1	1	1	2	5	4	2	1	0	0	6	3rd F		8-12	66.7
21	Jaylen Mallard		07:48	0-1	0-0	0-0	0	0	0	2	-	0	0	0	0	0	0	-6		PT%	2-2	100.0
3	Desiree Wooten		14:56	0-1	0-0	2-2	0	2	2	0	1	2	0	0	1	0	0	12		T%	4-5	80
14	Maddie Cleary		03:26	0-0	0-0	0-0	0	1	1	0	0	0	0	0	0	0	0	2	4th F	G%	4-10	40.0
35	Aniyah Johnson		08:34	0-2	0-0	0-0	1	2	3	2	0	0	2	1	0	0	0	4	3	PT%	2-3	66.7
23	Shadasia Bracke	ens	01:09	0-0	0-0	0-0	0	0	0	0	0	0	0	1	0	0	0	-2	F	T%	9-12	75
Tean							2	3	5			0		0					GM F	G%	21-47	44.7
Tota	ls			21-47	6-9	17-23	9	26	35	11	18	65	14	14	6	2	2	4			6-9	66.7
South	ı Fla 61		Rei	ord: 11	-9 (3-4 3P) IFT	Rel	bour	nds	For	uls						ls::N	_	F		17-23 Ball Reb	ounds:
	Fla 61		Red				Rel		nds тот			TP	AS		ical ST		ls::N	_	F	T% Dead hooti	17-23 Ball Reb	ounds: 3
		F		FG	3P	FT				Fou		TP 27				Blo	ls::N	_	S 1 st F	T% Dead hooti	17-23 Ball Reb	eriod 33.3
NO.	Name		Min	FG M-A	3P M-A	FT M-A	OR	DR	тот	Fou	FD	•••	AS	то	ST	Blo	ls::N	ene	S 1 st F	T% Dead hootii G%	17-23 Ball Reb ng By P 6-18	eriod 33.3 16.7
NO.	Name Romi Levy		Min 33:36	FG M-A 11-20	3P M-A 1-3	FT M-A 4-4	OR 1	DR 1	TOT	Fou PF	FD 3	27	AS	TO	ST 0	BIC BS	ls::N cks BA	+/- -8	S 1 st F	T% Dead hootli G% PT% T%	17-23 Ball Reb ng By P 6-18 1-6	eriod 33.3 16.7
NO. 23 24	Name Romi Levy Evelien Lutje Sch	hipholt F	Min 33:36 14:20	FG M-A 11-20 0-2	3P M-A 1-3 0-0	FT M-A 4-4 0-0 3-3	OR 1	DR 1	тот 2 2	Fou PF	FD 3 0	27	AS 2 0	TO 1 1	ST 0 0	BIG BS 0	ls::N	+/- -8 2	S 1 st F 3i F 2 nd F	T% Dead hootli G% PT% T%	17-23 Ball Reb ng By P 6-18 1-6 0-0	eriod 33.3 16.7 0 26.7
NO. 23 24 55	Name Romi Levy Evelien Lutje Sch Carla Brito Vittoria Blasigh	hipholt F	Min 33:36 14:20 32:50	FG M-A 11-20 0-2 3-11	3P M-A 1-3 0-0 0-1	FT M-A 4-4 0-0 3-3	OR 1 1 6	DR 1 1 5	тот 2 2 11	FOL PF 1 3	3 0 5	27 0 9	2 0 5	TO 1 1 2	ST 0 0 4	BIC BS 0 1	Is::N	+/- -8 2 -3	S 1 st F 3i F 2 nd F	T% Dead hootii G% PT% T% G%	17-23 Ball Reb 19 By P 6-18 1-6 0-0 4-15	ounds: 3 eriod 33.3 16.7 0 26.7 20.0
NO. 23 24 55 5	Name Romi Levy Evelien Lutje Sch Carla Brito Vittoria Blasigh	hipholt F F G	Min 33:36 14:20 32:50 22:16	FG M-A 11-20 0-2 3-11 2-13	3P M-A 1-3 0-0 0-1 1-10	FT M-A 4-4 0-0 3-3 0-0	OR 1 1 6 0	DR 1 1 5 2	2 2 11 2	FOL PF 1 3 2 2	3 0 5 0	27 0 9 5	2 0 5	1 1 2 0	ST 0 0 4 1	BIC BS 0 1 0	ocks BA 1 0 1	+/- -8 2 -3 -2	S 1 st F 3i F 2 nd F	T% Dead hootli G% PT% G% PT% T%	17-23 Ball Reb ng By P 6-18 1-6 0-0 4-15 2-10	eriod 33.3 16.7 0 26.7 20.0
NO. 23 24 55 5	Name Romi Levy Evelien Lutje Sch Carla Brito Vittoria Blasigh Aerial Wilson	hipholt F F G	Min 33:36 14:20 32:50 22:16 30:56	FG M-A 11-20 0-2 3-11 2-13 0-3	3P M-A 1-3 0-0 0-1 1-10 0-3	FT M-A 4-4 0-0 3-3 0-0 0-0	OR 1 1 6 0 1	DR 1 1 5 2	2 2 11 2	FOL PF 1 3 2 2 3	3 0 5 0	27 0 9 5	2 0 5 2	TO 1 1 2 0 3	0 0 4 1	BIC BS 0 1 0 0	1 0 1 0 0	+/8 2 -3 -2	S 1st F 3i F 2nd F 3rd F	T% Dead hootli G% PT% G% PT% T%	17-23 Ball Reb ng By P 6-18 1-6 0-0 4-15 2-10 1-1	eriod 33.3 16.7 0 26.7 20.0 100
NO. 23 24 55 5 22 1	Name Romi Levy Evelien Lutje Sch Carla Brito Vittoria Blasigh Aerial Wilson Maria Alvarez	hipholt F F G G	Min 33:36 14:20 32:50 22:16 30:56 15:59	FG M-A 11-20 0-2 3-11 2-13 0-3 3-8	3P M-A 1-3 0-0 0-1 1-10 0-3 2-7	FT M-A 4-4 0-0 3-3 0-0 0-0 0-0	OR 1 1 6 0 1 0	DR 1 1 5 2 1 0 0	2 2 11 2 2 0	For pr 1 3 2 2 3 0 0 2	5 0 0 1	27 0 9 5 0 8	2 0 5 2 5	TO 1 1 2 0 3 1	0 0 4 1 1	BIC BS 0 1 0 0 0	DCKS BA 1 0 1 0 0	+/8 2 -3 -2 -7 -1	S 1 st F 3 ^l 2 nd F 3 rd F 3 rd F	T% Dead hootii G% PT% G% PT% G% PT% G%	17-23 Ball Reb ng By P 6-18 1-6 0-0 4-15 2-10 1-1 9-19	eriod 33.3 16.7 0 26.7 20.0 100 47.4 33.3
NO. 23 24 55 5 22 1	Name Romi Levy Evelien Lutje Sch Carla Brito Vittoria Blasigh Aerial Wilson Maria Alvarez Janette Aarnio	hipholt F F G G	Min 33:36 14:20 32:50 22:16 30:56 15:59 03:21	FG M-A 11-20 0-2 3-11 2-13 0-3 3-8 0-0	3P M-A 1-3 0-0 0-1 1-10 0-3 2-7 0-0	FT M-A 4-4 0-0 3-3 0-0 0-0 0-0 0-0	OR 1 1 6 0 1 0 1	DR 1 1 5 2 1 0	TOT 2 2 11 2 2 0 1	For pr 1 3 2 2 3 0 0 2 3	5 0 0 1 0	27 0 9 5 0 8	2 0 5 2 5 1	1 1 2 0 3 1	0 0 4 1 1 0	BIO BS 0 1 0 0 0	0 0 0 0	+/8 2 -3 -2 -7 -1 0	S 1 st F 3 ^l 2 nd F 3 rd F 3 rd F	Dead hootii G% PT% G% PT% T% G% PT% T% G% PT% T%	17-23 Ball Reb 1-6 0-0 4-15 2-10 1-1 9-19 2-6	eriod 33.3 16.7 0 26.7 20.0 100 47.4 33.3
NO. 23 24 55 5 22 1 10 14 21	Name Romi Levy Evelien Lutje Sch Carla Brito Vittoria Blasigh Aerial Wilson Maria Alvarez Janette Aarnio Emma Johansso L'or Mputu Marina Asensio	hipholt F G G	Min 33:36 14:20 32:50 22:16 30:56 15:59 03:21 10:21 22:29 11:21	FG M-A 11-20 0-2 3-11 2-13 0-3 3-8 0-0 1-1 2-4 2-4	3P M-A 1-3 0-0 0-1 1-10 0-3 2-7 0-0 0-0 0-0 2-4	FT M-A 4-4 0-0 3-3 0-0 0-0 0-0 0-0 0-1 0-0	OR 1 1 6 0 1 0 1 0 3 0	DR 1 1 5 2 1 0 0 1 6	TOT 2 2 11 2 2 0 1 1 1 9 0	FOL PF 1 3 2 2 3 0 0 2 3 2	3 0 5 0 1 0 2 0	27 0 9 5 0 8 0 2 4 6	2 0 5 2 5 1 0 0 0 1	TO 1 1 2 0 3 1 0 0 2 0	ST 0 0 4 1 1 0 0 0 2 0	Bio 88 0 1 0 0 0 0 0 0 0 1 0	DCKS BA 1 0 1 0 0 0 0 0 0 0 0 0 0	+/8 2 -3 -2 -7 -1 0 -1 -6 5	S 1st F 3i F 2nd F 3rd F 3rd F 3rd F	Dead hootii G% PT% G% PT% T% G% PT% T% G% PT% T%	17-23 Ball Reb ng By P 6-18 1-6 0-0 4-15 2-10 1-1 9-19 2-6 4-5	eriod 33.3 16.7 0 26.7 20.0 100 47.4 33.3 80
NO. 23 24 55 5 22 1 10 14 21 12 11	Name Romi Levy Evelien Lutje Sch Carla Brito Vittoria Blasigh Aerial Wilson Maria Alvarez Janette Aarnio Emma Johansso L'or Mputu Marina Asensio Judit Valero Rodr	hipholt F G G	Min 33:36 14:20 32:50 22:16 30:56 15:59 03:21 10:21 22:29	FG M-A 11-20 0-2 3-11 2-13 0-3 3-8 0-0 1-1 2-4	3P M-A 1-3 0-0 0-1 1-10 0-3 2-7 0-0 0-0	FT M-A 4-4 0-0 3-3 0-0 0-0 0-0 0-0 0-0 0-1	OR 1 1 6 0 1 0 1 0 3 0 0	DR 1 1 5 2 1 0 0 1 6 0	2 2 11 2 2 0 1 1 9 0	For pr 1 3 2 2 3 0 0 2 3	3 0 5 0 1 0 2	27 0 9 5 0 8 0 2 4 6	2 0 5 2 5 1 0 0 0	TO 1 1 2 0 3 1 0 0 2 0 0	ST 0 0 4 1 1 0 0 0 2	BIO BS 0 1 0 0 0 0 0	1 0 0 0 0 0 0 0 0	+/8 2 -3 -2 -7 -1 0 -1 -6	S 1st F 3i F 3rd F	Dead hootli G% PT% G% PT% G% PT% T% G% PT% G% PT% G%	17-23 Ball Reb ng By P 6-18 1-6 0-0 4-15 2-10 1-1 9-19 2-6 4-5 5-14	eriod 33.3 16.7 0 26.7 20.0 100 47.4 33.3 80 35.7
NO. 23 24 55 5 22 1 10 14 21 12 11 Tean	Name Romi Levy Evelien Lutje Sch Carla Brito Vittoria Blasigh Aerial Wilson Maria Alvarez Janette Aarnio Emma Johansso L'or Mputu Marina Asensio Judit Valero Rodr	hipholt F G G	Min 33:36 14:20 32:50 22:16 30:56 15:59 03:21 10:21 22:29 11:21	FG M-A 11-20 0-2 3-11 2-13 0-3 3-8 0-0 1-1 2-4 2-4 0-0	3P M-A 1-3 0-0 0-1 1-10 0-3 2-7 0-0 0-0 0-0 2-4 0-0	FT M-A 4-4 0-0 3-3 0-0 0-0 0-0 0-0 0-1 0-0 0-0	OR 1 1 6 0 1 0 1 0 3 0 0 0 3	DR 1 1 5 2 1 0 0 1 6 0 0 3	TOT 2 2 11 2 2 0 1 1 9 0 0 6	Four PF 1 3 2 2 3 0 0 2 3 2 0	3 0 5 0 0 1 0 0 2 0 0	27 0 9 5 0 8 0 2 4 6 0	2 0 5 2 5 1 0 0 0 1	TO 1 1 2 0 3 1 0 0 2 0 0 1	ST 0 0 4 1 1 0 0 0 2 0 0 0	Bio 0 1 0 0 0 0 0 0 0 0	18::N DOCKS BA 1 0 0 0 0 0 0 0 0	+/8 2 -3 -2 -7 -1 0 -1 -6 5 1	S 1st F 3i F 3rd F	T% Dead hootli G% PT% G% PT% G% PT% T% G% PT% T% FM T% T% T% T%	17-23 Ball Reb ng By P 6-18 1-6 0-0 4-15 2-10 1-1 9-19 2-6 4-5 5-14 1-6	eriod 33.3 16.7 0 26.7 20.0 100 47.4 33.3 80 35.7 16.7
NO. 23 24 55 5 22 1 10 14 21 12 11	Name Romi Levy Evelien Lutje Sch Carla Brito Vittoria Blasigh Aerial Wilson Maria Alvarez Janette Aarnio Emma Johansso L'or Mputu Marina Asensio Judit Valero Rodr	hipholt F G G	Min 33:36 14:20 32:50 22:16 30:56 15:59 03:21 10:21 22:29 11:21	FG M-A 11-20 0-2 3-11 2-13 0-3 3-8 0-0 1-1 2-4 2-4	3P M-A 1-3 0-0 0-1 1-10 0-3 2-7 0-0 0-0 0-0 2-4 0-0	FT M-A 4-4 0-0 3-3 0-0 0-0 0-0 0-0 0-1 0-0 0-0	OR 1 1 6 0 1 0 1 0 3 0 0 0 3	DR 1 1 5 2 1 0 0 1 6 0	2 2 11 2 2 0 1 1 9 0	FOL PF 1 3 2 2 3 0 0 2 3 2	3 0 5 0 0 1 0 0 2 0 0	27 0 9 5 0 8 0 2 4 6	2 0 5 2 5 1 0 0 0 1	TO 1 1 2 0 3 1 0 0 2 0 0	ST 0 0 4 1 1 0 0 0 2 0	Bio 88 0 1 0 0 0 0 0 0 0 1 0	DCKS BA 1 0 1 0 0 0 0 0 0 0 0 0 0	+/8 2 -3 -2 -7 -1 0 -1 -6 5	S 1st F 3i F 3rd F 3rd F 3rd F 3rd F 4th F 3 F GM F	T% Dead hootli G% PT% G% PT% G% PT% T% G% PT% T% FM T% T% T% T%	17-23 Ball Reb 1-6 0-0 4-15 2-10 1-1 9-19 2-6 4-5 5-14 1-6 2-2 24-66 6-28	eriod 33.3 16.7 0 26.7 20.0 100 47.4 33.3 80 35.7 16.7 100 36.4
NO. 23 24 55 5 22 1 10 14 21 12 11 Tean	Name Romi Levy Evelien Lutje Sch Carla Brito Vittoria Blasigh Aerial Wilson Maria Alvarez Janette Aarnio Emma Johansso L'or Mputu Marina Asensio Judit Valero Rodr	hipholt F G G	Min 33:36 14:20 32:50 22:16 30:56 15:59 03:21 10:21 22:29 11:21	FG M-A 11-20 0-2 3-11 2-13 0-3 3-8 0-0 1-1 2-4 2-4 0-0	3P M-A 1-3 0-0 0-1 1-10 0-3 2-7 0-0 0-0 0-0 2-4 0-0	FT M-A 4-4 0-0 3-3 0-0 0-0 0-0 0-0 0-1 0-0 0-0	OR 1 1 6 0 1 0 1 0 3 0 0 0 3	DR 1 1 5 2 1 0 0 1 6 0 0 3	TOT 2 2 11 2 2 0 1 1 9 0 0 6	Four PF 1 3 2 2 3 0 0 2 3 2 0	3 0 5 0 0 1 0 0 2 0 0	27 0 9 5 0 8 0 2 4 6 0	2 0 5 2 5 1 0 0 0 1 0 16	TO 1 1 2 0 3 1 0 0 2 0 0 1 11	ST 0 0 4 1 1 0 0 0 2 0 0 0	Bio BS 0 1 0 0 0 0 0 0 1 0 0 0	18::N DOCKS BA 1 0 0 0 0 0 0 0 0	+/8 2 -3 -2 -7 -1 0 -1 -6 5 1	S 1st F 3i F 3rd F	T% Dead hooting% FT% G% FT% T% G% FT% T% FT% FT% FT% FT% FT% FT% FT% FT%	17-23 Ball Reb 19 By P 6-18 1-6 0-0 4-15 2-10 1-1 9-19 2-6 4-5 5-14 1-6 2-2 24-66 6-28 7-8	eriod 33.3' 16.7' 0' 26.7' 20.0' 100' 47.4' 33.3' 80' 35.7' 100' 36.4' 21.4' 87.5'
NO. 23 24 55 5 22 1 10 14 21 12 11 Tean	Name Romi Levy Evelien Lutje Sch Carla Brito Vittoria Blasigh Aerial Wilson Maria Alvarez Janette Aarnio Emma Johansso L'or Mputu Marina Asensio Judit Valero Rodrin Is	hipholt F F G G	Min 33:36 14:20 32:50 22:16 30:56 15:59 03:21 10:21 22:29 11:21 02:31	FG M-A 11-20 0-2 3-11 2-13 0-3 3-8 0-0 1-1 2-4 2-4 0-0	3P M-A 1-3 0-0 0-1 1-10 0-3 2-7 0-0 0-0 0-0 2-4 0-0	FT M-A 4-4 0-0 3-3 0-0 0-0 0-0 0-0 0-1 0-0 0-0	OR 1 1 6 0 1 0 1 0 3 0 0 0 3	DR 1 1 5 2 1 0 0 1 6 0 0 3	TOT 2 2 11 2 2 0 1 1 9 0 0 6	Four PF 1 3 2 2 3 0 0 2 3 2 0	3 0 5 0 0 1 0 0 2 0 0	27 0 9 5 0 8 0 2 4 6 0	2 0 5 2 5 1 0 0 0 1 0 16	TO 1 1 2 0 3 1 0 0 2 0 0 1 11	ST 0 0 4 1 1 0 0 0 2 0 0 0	Bio BS 0 1 0 0 0 0 0 0 1 0 0 0	0 cks BA 1 0 0 0 0 0 0 0 0 0 0 0 0 0 0 0 0 0 0 0	+/8 2 -3 -2 -7 -1 0 -1 -6 5 1	S 1st F 3i F 3rd F	T% Dead hooting% FT% G% FT% T% G% FT% T% FT% FT% FT% FT% FT% FT% FT% FT%	17-23 Ball Reb 1-6 0-0 4-15 2-10 1-1 9-19 2-6 4-5 5-14 1-6 2-2 24-66 6-28	eriod 33.3' 16.7' 0' 26.7' 20.0' 100' 47.4' 33.3' 80' 35.7' 16.7' 100' 36.4' 21.4' 87.5'
NO. 23 24 55 5 22 1 10 14 21 12 11 Team	Name Romi Levy Evelien Lutje Sch Carla Brito Vittoria Blasigh Aerial Wilson Maria Alvarez Janette Aarnio Emma Johansso L'or Mputu Marina Asensio Judit Valero Rodri	inipholt F F G G G On	Min 33:36 14:20 32:50 22:16 30:56 15:59 03:21 10:21 22:29 11:21 02:31	FG M-A 11-20 0-2 3-11 2-13 0-3 3-8 0-0 1-1 2-4 2-4 0-0	3P M-A 1-3 0-0 0-1 1-10 0-3 2-7 0-0 0-0 0-0 2-4 0-0	FT M-A 4-4 0-0 3-3 0-0 0-0 0-0 0-0 0-1 0-0 0-0 0-0	OR 1 1 6 0 1 0 3 0 0 0 3 16	DR 1 1 5 2 1 0 0 0 1 6 0 0 3 20	TOT 2 2 11 2 2 0 1 1 9 0 0 6	Four PF 1 3 2 2 3 0 0 2 3 2 0 0 18	3 0 5 0 0 1 0 0 2 0 0	27 0 9 5 0 8 0 2 4 6 0 0 61	2 0 5 2 5 1 0 0 0 1 0 To	TO 1 1 2 0 3 1 0 0 2 0 0 1 11	ST 0 0 4 1 1 0 0 0 2 0 0 0 8 ical	BIO BS 0 1 0 0 0 0 0 1 0 0 0 0 1 0 0 0 0 7	0 cks BA 1 0 0 0 0 0 0 0 0 0 0 0 0 0 0 0 0 0 0 0	+/8 2 -3 -2 -7 -1 0 -1 -6 5 1	S 1st F 3i F 3rd F	T% Dead hooting% FT% G% FT% T% G% FT% T% FT% FT% FT% FT% FT% FT% FT% FT%	17-23 Ball Reb 19 By P 6-18 1-6 0-0 4-15 2-10 1-1 9-19 2-6 4-5 5-14 1-6 2-2 24-66 6-28 7-8	eriod 33.3 16.7 0 26.7 20.0 100 47.4 33.3 80 35.7 16.7 100 36.4 21.4 87.5
NO. 23 24 55 5 22 1 10 14 21 12 11 Team	Name Romi Levy Evelien Lutje Sch Carla Brito Vittoria Blasigh Aerial Wilson Maria Alvarez Janette Aarnio Emma Johansso L'or Mputu Marina Asensio Judit Valero Rodr m lest lead 4 (:	inipholt F F G G G On Initial State of the s	Min 33:36 14:20 32:50 22:16 30:56 15:59 03:21 10:21 22:29 11:21 02:31 USF	FG M-A 11-20 0-2 3-11 2-13 0-3 3-8 0-0 1-1 2-4 2-4 0-0 24-66	3P M-A 1-3 1-3 0-0 0-1 1-10 0-3 2-7 0-0 0-0 0-0 0-0 0-0 0-0 0-0 0-0 0-0 0	FT M-A 4-4 0-0 3-3 0-0 0-0 0-0 0-0 0-1 0-0 0-0 0-0 0-0 0-0	OR 1 1 6 0 1 0 1 0 3 0 0 3 16	DR 1 1 5 2 1 0 0 0 1 6 0 0 3 20 NT 7	101 2 2 11 2 2 0 1 1 1 9 0 0 6 36 36 USF	Four PF 1 3 2 2 3 0 0 2 3 2 0 0 18	3 0 5 0 0 1 0 0 2 0 0 11	27 0 9 5 0 8 0 2 4 6 0 0	2 0 5 2 5 1 0 0 0 1 0 To	TO 1 1 2 0 3 1 0 0 2 0 1 11 echnolisiod \$	ST 0 0 4 1 1 0 0 0 2 0 0 0 8 iical	BIO BS 0 1 0 0 0 0 0 1 0 0 0 0 1 0 0 0 0 7	0 cks BA 1 0 0 0 0 0 0 0 0 0 0 0 0 0 0 0 0 0 0 0	+/8 2 -3 -2 -7 -1 0 -1 -6 5 1	S 1st F 3i F 3rd F	T% Dead hooting% FT% G% FT% T% G% FT% T% FT% FT% FT% FT% FT% FT% FT% FT%	17-23 Ball Reb 19 By P 6-18 1-6 0-0 4-15 2-10 1-1 9-19 2-6 4-5 5-14 1-6 2-2 24-66 6-28 7-8	eriod 33.3 16.7 0 26.7 20.0 100 47.4 33.3 80 35.7 16.7 100 36.4 21.4 87.5
NO. 23 24 55 5 22 1 10 14 21 11 Team Tota Bigg	Name Romi Levy Evelien Lutje Sch Carla Brito Vittoria Blasigh Vittoria Blasigh Aerial Wilson Maria Alvarez Janette Aarnio Emma Johansso L'or Mputu Marina Asensio Judit Valero Rodrin Is est lead 4 (: Scoring Run 6(2)	inipholt F F G G G G G G G G G G G G G G G G G	Min 33:36 14:20 32:50 22:16 30:56 15:59 03:21 10:21 22:29 11:21 02:31	FG M-A 11-20 0-2 3-11 2-13 0-3 3-8 0-0 1-1 2-4 2-4 0-0 24-66	3P M-A 1-3 1-3 1-3 1-3 1-10 1-10 1-10 1-10 1-1	FT M-A 4-4 4-4 4-4 4-4 4-4 4-4 10-0 10-0 10-0	OR 1 1 6 0 1 0 1 0 3 0 0 3 16	DR 1 1 5 2 1 0 0 0 1 6 0 0 3 20 NT 7 28	111 2 2 0 1 1 1 9 0 0 6 36 USF 15 24	FOL PF 1 3 2 2 3 0 0 2 3 2 0 18	3 0 5 0 0 1 0 0 2 0 0 111	27 0 9 5 0 8 0 2 4 6 0 0 61	2 0 5 2 5 1 0 0 0 1 1 0 To / Per 2nd :	TO 1 1 2 0 3 1 0 0 2 0 1 11 11 echnoisiod \$	ST 0 0 4 1 1 0 0 0 2 0 0 0 8 iical	Bio BS 0 1 0 0 0 0 0 0 Four ing	0 cks BA 1 0 0 0 0 0 0 0 0 0 0 0 0 0 0 0 0 0 0 0	+/8 2 -3 -2 -7 -1 0 -1 -6 5 1	S 1st F 3i F 3rd F	T% Dead hooting% FT% G% FT% T% G% FT% T% FT% FT% FT% FT% FT% FT% FT% FT%	17-23 Ball Reb 19 By P 6-18 1-6 0-0 4-15 2-10 1-1 9-19 2-6 4-5 5-14 1-6 2-2 24-66 6-28 7-8	eriod 33.3 16.7 0 26.7 20.0 100 47.4 33.3 80 35.7 16.7 100 36.4 21.4 87.5
NO. 23 24 55 5 22 1 10 14 21 12 11 Team Tota Bigg	Name Romi Levy Evelien Lutje Sch Carla Brito Vittoria Blasiph Vittoria Blasiph Vittoria Blasiph Vittoria Blasiph Aerial Wilson Maria Alvarez Janette Aarnio Emma Johansso Lor Mputu Marina Assensio Judit Valero Rodr Is jest lead 4 (: Scoring Run 6/2 I Changes	UNT 11st 8:36) 5 (ond 1:15) 9(Min 33:36 14:20 32:50 22:16 30:56 15:59 03:21 10:21 22:29 11:21 02:31 USF	FG M-A 11-20 0-2 3-11 2-13 3-8 0-0 1-1 2-4 2-4 0-0 24-66	3P M-A 1-3 0-0 0-1 1-100 0-3 2-7 0-0 0-0 0-0 2-4 0-0	FT M-A 4-4 0-0 3-3 3-3 0-0 0-0 0-0 0-0 0-1 0-0 0-0 0-0 0-0 0-0	OR 1 1 6 0 1 0 3 0 0 3 16	DR 1 1 5 2 1 0 0 1 6 0 0 3 20 NT 7 28 6	111 2 2 0 1 1 1 9 0 0 6 36 USF 15 24 8	FOL PF 1 3 2 2 3 0 0 2 3 2 0 18	3 0 5 0 0 1 0 0 2 0 0 111	27 0 9 5 0 8 0 2 4 6 0 0	2 0 5 2 5 1 0 0 0 1 1 0 To / Per 2nd :	TO 1 1 2 0 3 1 0 0 2 0 1 11 11 echnoisiod \$	ST 0 0 4 1 1 0 0 0 2 0 0 0 8 iical	Blo 85 0 1 0 0 0 0 0 1 0 0 0 2 Fou	0 cks BA 1 0 0 0 0 0 0 0 0 0 0 0 0 0 0 0 0 0 0 0	+/8 2 -3 -2 -7 -1 0 -1 -6 5 1	S 1st F 3i F 3rd F	T% Dead hooting% FT% G% FT% T% G% FT% T% FT% FT% FT% FT% FT% FT% FT% FT%	17-23 Ball Reb 19 By P 6-18 1-6 0-0 4-15 2-10 1-1 9-19 2-6 4-5 5-14 1-6 2-2 24-66 6-28 7-8	eriod 33.3' 16.7' 0' 26.7' 20.0' 100' 47.4' 33.3' 80' 35.7' 100' 36.4' 21.4' 87.5'
NO. 23 24 55 5 22 1 10 14 21 12 11 Tean Tota Bigg Best Lead Time	Name Romi Levy Evelien Lutje Sch Carla Brito Vittoria Blasigh Vittoria Blasigh Aerial Wilson Maria Alvarez Janette Aarnio Emma Johansso Lor Mputu Marina Asensio Judit Valero Rodri Is Scoring Run 6(2) C Changes Is Tied	inipholt F F G G G G G G G G G G G G G G G G G	Min 33:36 14:20 32:50 22:16 30:56 15:59 03:21 10:21 22:29 11:21 02:31 USF	FG M-A 11-20 0-2 3-11 2-13 3-8 0-0 1-1 2-4 2-4 0-0 24-66	3P M-A 1-3 0-0 0-1 1-10 0-3 2-7 0-0 0-0 2-4 0-0 6-28 nts fron nover nt	FT M-A 4-4 0-0 3-3 3-3 0-0 0-0 0-0 0-0 0-1 0-0 0-0 0-0 0-0 0-0	OR 1 1 6 0 1 0 1 0 3 0 0 3 16	DR 1 1 5 2 1 0 0 0 1 6 0 0 3 20 NT 7 28	111 2 2 0 1 1 1 9 0 0 6 36 USF 15 24	Four PF 1 3 2 2 3 0 0 2 3 2 0 0 18	5 0 0 1 0 0 2 0 0 0 11 11 Perio	27 0 9 5 0 8 0 2 4 6 0 0 61	AS 2 0 5 2 5 1 0 0 0 1 0 To Per 2nd : 11	TO 1 1 2 0 3 1 0 0 2 0 0 1 11 echn 22 22	8 ST 0 0 4 1 1 0 0 0 2 0 0 0 0 8 iical	Bio BS 0 1 0 0 0 0 0 0 Four ing	0 cks BA 1 0 0 0 0 0 0 0 0 0 0 0 0 0 0 0 0 0 0 0	+/8 2 -3 -2 -7 -1 0 -1 -6 5 1	S 1st F 3i F 3rd F	T% Dead hooting% FT% G% FT% T% G% FT% T% FT% FT% FT% FT% FT% FT% FT% FT%	17-23 Ball Reb 19 By P 6-18 1-6 0-0 4-15 2-10 1-1 9-19 2-6 4-5 5-14 1-6 2-2 24-66 6-28 7-8	eriod 33.3' 16.7' 0' 26.7' 20.0' 100' 47.4' 33.3' 80' 35.7' 100' 36.4' 21.4' 87.5'

LIVESTATS

a.a.					(U	01/28	at N 24 Sup 4 Worn	orth per Pi	n Te	xas	inal			Offi	cials:	Kayla	Maxey, Chaney I		uration: 2 dance: 1,
72		Re																		
											TP	AS	то	ST			+/-			
						4														41.2
	F																			42.9
	F																			0
																		-		26.7
																				0.0
	G																			100
																				46.7
																				42.9
Asriton Elley Valentina Monzo		02:48	1-2	0-1		-	0					0	0		-	0				25
					1-1	0	0	0	2	1	3	0	1	1	0	0	-8	4th FG%	8-20	40.0
2 b M/- d																				
Genevive Wedemeyer		03:34	0-0	0-0	0-0	-	-	-	U	-	-	÷	÷	v		-	U	3PT%	2-8	
		03:34		-		6	2	8	Ť		0		1			Ť		FT%	6-7	85.7
Genevive Wedemeyer		03:34	26-67	8-29	12-16	6	-	-	24	19	0 72	11	1	13	4	4	-15	FT% GM FG%	6-7 26-67	85.7° 38.8°
		03:34		-		6	2	8	Ť	19			18	13	4 Foul	4	-15	FT% GM FG% 3PT%	6-7 26-67 8-29	85.7 38.8 27.6
		03:34		-		6	2	8	Ť	19			18	13		4	-15	FT% GM FG% 3PT% FT%	6-7 26-67 8-29 12-16	85.7° 38.8° 27.6° 75.0°
				8-29	12-16	6	2	8	Ť	19			18	13		4	-15	FT% GM FG% 3PT% FT%	6-7 26-67 8-29	85.7° 38.8° 27.6° 75.0°
3			26-67	8-29	12-16	6	2	8 36	24	19	72	Te	18 echn	13	Foul	4	-15 ONE	FT% GM FG% 3PT% FT% Dead	6-7 26-67 8-29 12-16	
3			26-67	8-29	12-16	6 17	2 19	8 36	24 Fo				18	13	Foul	4 ls::N	-15	FT% GM FG% 3PT% FT% Dead	6-7 26-67 8-29 12-16 Ball Rebo	85.7 38.8 27.6 75.0 ounds: 3
S Texas - 87 Name	F	Res	26-67	8-29 7-3 (7-1	12-16	6 17	2 19	8 36	24 Fo	uls	72	Te	18 echn	13	Foul	4 ls::N	-15 ONE	FT% GM FG% 3PT% FT% Dead	6-7 26-67 8-29 12-16 Ball Rebo	85.7 38.8 27.6 75.0 ounds: 3 eriod 41.2
S Texas - 87	F	Re Min 27:39	26-67 cord: 17 FG M-A	8-29 7-3 (7-1 3P M-A	12-16	6 17 Re OR	2 19 bou	8 36 nds	Fo PF	uls FD	72 TP	AS	18 echn	13 ical	Foul Blo BS	4 ls::N	-15 ONE	FT% GM FG% 3PT% FT% Dead Shooti	6-7 26-67 8-29 12-16 Ball Rebo	85.7 38.8 27.6 75.0 ounds: 3 eriod 41.2 0.0
rexas - 87 Name DesiRay Kernal		Re Min 27:39	26-67 cord: 17 FG M-A 12-15	8-29 7-3 (7-1 3P M-A 0-1	12-16 I) FT M-A 4-5	Re or 3	2 19 bou pr 6	8 36 nds тот 9	Fo PF 4	uls FD	72 TP	AS 3	TO 2	13 ical	Blo BS	4 ls::N	-15 ONE	FT% GM FG% 3PT% FT% Dead Shooti 1st FG% 3PT%	6-7 26-67 8-29 12-16 Ball Rebo ng By Po 7-17 0-2	85.7 38.8 27.6 75.0 ounds: 3 eriod 41.2 0.0 0
Fexas - 87 Name DesiRay Kernal Tommisha Lampkin Ereauna Hardaway	F	Min 27:39 23:52 24:15	26-67 cord: 17 FG M-A 12-15 6-9	8-29 7-3 (7-1 3P M-A 0-1 0-0	12-16 FT M-A 4-5 7-9	6 17 Re OR 3 1	2 19 bou pr 6 6	8 36 nds TOT 9 7	24 Fo PF 4 3	uls FD 6 5	72 TP 28 19	AS 3 0	TO 2 2	13 ical ST	Blo BS 0	4 ls::N	-15 ONE +/- 10 13	FT% GM FG% 3PT% FT% Dead Shooti 1st FG% 3PT% FT% 2nd FG%	6-7 26-67 8-29 12-16 Ball Rebo 7-17 0-2 0-0 11-13	85.7 38.8 27.6 75.0 punds: 3 eriod 41.2 0.0 0 84.6
rexas - 87 Name DesiRay Kernal Tommisha Lampkin	F	Min 27:39 23:52 24:15 28:39	26-67 cord: 17 FG M-A 12-15 6-9 1-3	8-29 7-3 (7-1 3P M-A 0-1 0-0 0-0	12-16 FT M-A 4-5 7-9 2-2	6 17 Re OR 3 1 1	2 19 bou pr 6 6 6	8 36 nds TOT 9 7	24 Fo PF 4 3 0	uls FD 6 5 4	72 TP 28 19 4	AS 3 0 3	TO 2 2 2 2	13 ical	Blo BS 0 0	4 Is::N	-15 ONE +/- 10 13 15	FT% GM FG% 3PT% FT% Dead Shooti 1st FG% 3PT% FT%	6-7 26-67 8-29 12-16 Ball Rebo 7-17 0-2 0-0	85.7 38.8 27.6 75.0 bunds: 3 eriod 41.2 0.0 0 84.6 0.0
rexas - 87 Name DesiRay Kernal Tommisha Lampkin Ereauna Hardaway Jaausklyn Moore	F G G	Min 27:39 23:52 24:15 28:39	26-67 FG M-A 12-15 6-9 1-3 2-6	8-29 7-3 (7-1 3P M-A 0-1 0-0 0-0 1-2	12-16 FT M-A 4-5 7-9 2-2 0-0	6 17 Re OR 3 1 1 0	2 19 bou pr 6 6 0	8 36 nds TOT 9 7 1	Fo PF 4 3 0 1	uls FD 6 5 4	72 TP 28 19 4 5	AS 3 0 3 2	18 echn 2 2 2 0	13 ical ST 1 1 0	Blo BS 0 0 1	4 ls::N ecks BA 1 1 0 0	-15 ONE +/- 10 13 15 20	FT% GM FG% 3PT% FT% Dead Shooti 1st FG% 3PT% FT% 2nd FG% 3PT% FT%	6-7 26-67 8-29 12-16 Ball Rebo 7-17 0-2 0-0 11-13 0-1 4-5	85.7 38.8 27.6 75.0 ounds: 3 eriod 41.2 0.0 0 84.6 0.0 80
Fexas - 87 Name DesiFlay Kernal Tommisha Lampkin Ereauna Hardaway Jaaucklyn Moore Shamaryah Duncan	F G G	Min 27:39 23:52 24:15 28:39 17:53	26-67 FG M-A 12-15 6-9 1-3 2-6 1-4	8-29 7-3 (7-1 3P M-A 0-1 0-0 0-0 1-2 0-2	12-16 FT M-A 4-5 7-9 2-2 0-0 1-2	Re OR 3 1 1 0 0	2 19 DR 6 6 0 0 6	8 36 nds rot 9 7 1 0 6	24 Fo PF 4 3 0 1 2	uls FD 6 5 4 1	72 TP 28 19 4 5 3	AS 3 0 3 2 0	TO 2 2 2 0 3	13 ical ST 1 1 0 0 1 1	Blo BS 0 0 0 1	4 ds::N dcks BA 1 1 0 0 0	-15 ONE +/- 10 13 15 20 6	FT% GM FG% 3PT% FT% Dead Shooti 1st FG% 3PT% FT% 2nd FG% 3PT%	6-7 26-67 8-29 12-16 Ball Rebo 7-17 0-2 0-0 11-13 0-1 4-5 8-14	85.7 38.8 27.6 75.0 ounds: 3 eriod 41.2 0.0 0 84.6 0.0 80 57.1
Name DesiRay Kernal Tommisha Lampkin Freauna Hardaway Jaaucklyn Moore Shamrayah Duncan Aniyah Johnson	F G G	Min 27:39 23:52 24:15 28:39 17:53 20:39	26-67 FG M-A 12-15 6-9 1-3 2-6 1-4 1-2	8-29 7-3 (7-1 3P M-A 0-1 0-0 1-2 0-2 0-0	12-16 FT M-A 4-5 7-9 2-2 0-0 1-2 0-0	Re OR 3 1 1 0 0 0 0	2 19 bou DR 6 6 0 0 6 1	8 36 nds TOT 9 7 1 0 6 1	24 F0 PF 4 3 0 1 2 3	uls FD 6 5 4 1 1	72 TP 28 19 4 5 3 2	3 0 3 2 0	TO 2 2 2 0 3 3 3	13 ical ST 1 1 0 0 1 1 1	Blo BS 0 0 0 1 0 2	4 ds::N	-15 ONE +/- 10 13 15 20 6 2	FT% GM FG% 3PT% FT% Dead Shooti 1st FG% 3PT% FT% 2nd FG% 3PT% FT% 3rd FG% 3rd FG% 3rd FG%	6-7 26-67 8-29 12-16 Ball Rebo 7-17 0-2 0-0 11-13 0-1 4-5	85.7 38.8 27.6 75.0 ounds: 3 eriod 41.2 0.0 0 84.6 0.0 80 57.1 75.0
fexas - 87 Name DesiRay Kernal Tommisha Lampkin Ereauna Hardaway Jaaucklyn Moore Shamaryah Duncan Aniyah Johnson	F G G	Min 27:39 23:52 24:15 28:39 17:53 20:39 24:57	26-67 FG M-A 12-15 6-9 1-3 2-6 1-4 1-2 3-7	8-29 7-3 (7-1 3P M-A 0-1 0-0 0-0 1-2 0-2 0-0 0-1	12-16 FT M-A 4-5 7-9 2-2 0-0 1-2 0-0 0-0	6 177 Re OR 3 1 1 0 0 0 1 1	2 19 DR 6 6 0 0 6 1	8 36 36 TOT 9 7 1 0 6 1 2	24 Fo PF 4 3 0 1 2 3 4	6 5 4 1 1 2 2	72 TP 28 19 4 5 3 2 6	AS 3 0 3 2 0 1 1	18 echnology 2 2 2 0 3 3 2 2	13 iical ST 1 1 0 0 1 1 1 1	Blo BS 0 0 0 1 0 2	4 ds::N	-15 ONE +/- 10 13 15 20 6 2 -1	FT% GM FG% 3PT% FT% Dead Shooti 1st FG% 3PT% 4FG% 3PT% 5FT% 2nd FG% 3PT% FT% 3rd FG% 3PT% FT% 3rd FG% 3PT% FT%	6-7 26-67 8-29 12-16 Ball Rebo 7-17 0-2 0-0 11-13 0-1 4-5 8-14 3-4 6-6	85.7' 38.8' 27.6' 75.0' bunds: 3 eriod 41.2' 0.0' 0 84.6' 0.0' 80' 57.1' 75.0' 100'
rexas - 87 Name DesiRay Kernal Tommisha Lampkin Ereauna Hardaway Jaaucklyn Moore Shamaryah Duncan Aniyah Johnson Desiree Wooten Oyani Robinson	F G G	Min 27:39 23:52 24:15 28:39 17:53 20:39 24:57 22:38	26-67 FG M-A 12-15 6-9 1-3 2-6 1-4 1-2 3-7 5-9	8-29 7-3 (7-1 3P M-A 0-1 0-0 1-2 0-2 0-0 0-1 2-3	12-16 FT M-A 4-5 7-9 2-2 0-0 1-2 0-0 0-0 6-6	6 177 Re OR 3 1 1 0 0 0 1 1 0 0	2 19 DR 6 6 0 0 6 1 1 3	8 36 36 TOT 9 7 1 0 6 1 2 3	24 Fo PF 4 3 0 1 2 3 4 1	uls FD 6 5 4 1 1 2 2	72 TP 28 19 4 5 3 2 6 18	AS 3 0 3 2 0 1 1 1 1	TO 2 2 2 0 3 3 2 4	13 iical ST 1 1 0 0 1 1 1 1 2	Blo BS 0 0 0 1 0 2 1 0 0	4 ds::N	-15 ONE 10 13 15 20 6 2 -1 -1	FT% GM FG% 3PT% FT% Dead Shooti 1st FG% 3PT% FT% 2nd FG% 3PT% FT% 3rd FG% 3PT% FT% 4th FG%	6-7 26-67 8-29 12-16 Ball Rebi rong By Po 7-17 0-2 0-0 11-13 0-1 4-5 8-14 3-4 6-6 6-13	85.7' 38.8' 27.6' 75.0' bunds: 3 eriod 41.2' 0.0' 0' 84.6' 0.0' 80' 57.1' 75.0' 100' 46.2'
rexas - 67 Name DesiRay Kernal Tommisha Lampkin Freauna Hardaway Jaaucklyn Moore Shamaryah Duncan Aniyah Johnson Desirea Wooten Dyani Robinson	F G G	Min 27:39 23:52 24:15 28:39 17:53 20:39 24:57 22:38 06:06	26-67 FG M-A 12-15 6-9 1-3 2-6 1-4 1-2 3-7 5-9 1-2	8-29 7-3 (7-1 3P M-A 0-1 0-0 0-0 1-2 0-2 0-0 0-1 2-3 0-0	12-16 FT M-A 4-5 7-9 2-2 0-0 1-2 0-0 0-0 6-6 0-0	Re OR 3 1 1 0 0 0 1 0 1 1	2 19 DR 6 6 0 0 6 1 1 3 0	8 36 36 7 1 0 6 1 2 3 1	24 Fo PF 4 3 0 1 2 3 4 1 1	6 5 4 1 1 2 2 2 1	72 TP 28 19 4 5 3 2 6 18 2	AS 3 0 3 2 0 1 1 1 0 0	TO 2 2 2 0 3 3 2 4 0	13 ical ST 1 1 0 0 1 1 1 2 1	Blo BS 0 0 0 1 0 2 1 0 0 0	4 ds::N	+/- 10 13 15 20 6 2 -1 -1 4	FT% GM FG% 3PT% FT% Dead Shooti 1st FG% 3PT% 2nd FG% 3PT% 5T% 3rd FG% 3PT% FT% 4th FG% 3PT%	6-7 26-67 8-29 12-16 Ball Rebo 7-17 0-2 0-0 11-13 0-1 4-5 8-14 3-4 6-6 6-13 0-2	85.7' 38.8' 27.6' 75.0' bunds: 3 eriod 41.2' 0.0' 0' 84.6' 0.0' 57.1' 75.0' 100' 46.2' 0.0'
Fexas - 87 Name DesiRay Kernal Tommisha Lampkin Tommisha Lampkin Tommisha Lampkin Tommisha Lampkin Tommisha Lampkin Tomaun Hardway Jasaucklyn Moore Namyah Duncan Nanjari Duncan Nanjari Duncan Nanjari Duncan Jayari Robinson Jaylen Mallard Maddie Cleary	F G G	Min 27:39 23:52 24:15 28:39 17:53 20:39 24:57 22:38 06:06 03:07	26-67 FG M-A 12-15 6-9 1-3 2-6 1-4 1-2 3-7 5-9 1-2 0-0	8-29 7-3 (7-1 3P M-A 0-1 0-0 0-0 1-2 0-2 0-0 0-1 2-3 0-0 0-0	12-16 FT M-A 4-5 7-9 2-2 0-0 1-2 0-0 0-0 6-6 0-0 0-0	6 177 Re OR 3 1 1 0 0 0 1 0 1 0 0 1 0 0 1 0 0 1 0 0 0 1 0 0 0 1 0	2 19 0 6 6 6 0 0 6 1 1 3 0 0	8 36 36 7 1 0 6 1 2 3 1 0	FO PF 4 3 0 1 2 3 4 1 1 0 0	uls 6 5 4 1 1 2 2 2 1 0	72 28 19 4 5 3 2 6 18 2 0	AS 3 0 3 2 0 1 1 1 0 0 0	TO 2 2 2 0 3 3 2 4 0 0 0	13 ical ST 1 1 0 0 1 1 1 1 2 1 1	Blo BS 0 0 0 1 0 2 1 0 0 0 0 0	4 ds::N	+/- 10 13 15 20 6 2 -1 -1 4 7	FT% GM FG% 3PT% FT% Dead Shootil 1st FG% 3PT% FT% 2nd FG% 3PT% FT% 3rd FG% 3PT% FT% 4th FG% 3PT% FT% 4th FG% 3PT% FT%	6-7 26-67 8-29 12-16 Ball Rebis ng By Pr 7-17 0-2 0-0 11-13 0-1 4-5 8-14 3-4 6-6 6-13 0-2 10-13	85.7' 38.8' 27.6' 75.0' bunds: 3 eriod 41.2' 0.0' 84.6' 0.0' 57.1' 75.0' 100' 46.2' 0.0' 76.9'
Fexas - 87 Name DesiRay Kernal Tommisha Lampkin Tommisha Lampkin Tommisha Lampkin Tommisha Lampkin Tommisha Lampkin Tomaun Hardway Jasaucklyn Moore Namyah Duncan Nanjari Duncan Nanjari Duncan Nanjari Duncan Jayari Robinson Jaylen Mallard Maddie Cleary	F G G	Min 27:39 23:52 24:15 28:39 17:53 20:39 24:57 22:38 06:06 03:07	26-67 FG M-A 12-15 6-9 1-3 2-6 1-4 1-2 3-7 5-9 1-2 0-0	8-29 7-3 (7-1 3P M-A 0-1 0-0 0-0 1-2 0-2 0-0 0-1 2-3 0-0 0-0 0-0	12-16 FT M-A 4-5 7-9 2-2 0-0 1-2 0-0 0-0 6-6 0-0 0-0	6 177 Re OR 3 1 1 0 0 0 1 0 1 0 0 0	2 19 DR 6 6 0 0 6 1 1 3 0 0 0	8 36 36 77 1 0 6 1 2 3 1 0 0	24 Fo PF 4 3 0 1 2 3 4 1 1 0 0	uls 6 5 4 1 1 2 2 2 1 0	72 28 19 4 5 3 2 6 18 2 0 0	AS 3 0 3 2 0 1 1 1 0 0 0	TO 2 2 2 0 3 3 2 4 0 0 0 0	13 ical ST 1 1 0 0 1 1 1 1 2 1 1	Blo BS 0 0 0 1 0 2 1 0 0 0 0 0	4 ds::N	+/- 10 13 15 20 6 2 -1 -1 4 7	FT% GM FG% 3PT% FT% Dead Shooti 1st FG% 3PT% 2nd FG% 3PT% 5T% 3rd FG% 3PT% FT% 4th FG% 3PT%	6-7 26-67 8-29 12-16 Ball Rebo 7-17 0-2 0-0 11-13 0-1 4-5 8-14 3-4 6-6 6-13 0-2	85.7 38.8 27.6 75.0 ounds: 3
7	lame laddie Walsh racey Bershers tenim DeShields lia Moore liylee Schneringer tolly Moffitt ade Weathersby shton Elley	lame laddie Walsh Fracey Bershers Fereim DeShields G Ila Moore G Vijee Schneringer Golly Moffitt ade Weathersby shton Elley	2	2 Record: 12 Iame Min FG Man Man F0 Man Man Man Inacy Bershers F3,340 3-14 Inacy Bershers F3,340 3-14 Inacy Bershers F3,340 3-14 Inacy Bershers F3,140 3-14 Inacy Bershers F3,140 1-3 Inacy Bersher F3,140 1-3 Inacy Bersher	2 Record: 15-5 (6: Min Min Ma Mathatidad Walsh F 0821 0-0 0-0 (7-16-2) (1-1	2 Record: 15-5 (6-2) Iame Min MA MA MA Idaddie Walsh F 0821 0 0 0.0 0 0.0 Tracey Bershers F 33.40 9.14 9.14 9.2 Islambour G 3700 7.11 0.0 1.2 Islambour G 3700 7.11 0.0 0.2 Islambou	2 Record: 15-5 (6-2) Iame Min MA MA MA MA OR factide Walsh F0 82 0.0 0.0 0.0 racey Bershers F3 33-0 3-14 2.2 fa Moore G3 70.0 6-21 0.7 2.4 2 fla Moore G3 70.0 7-11 0.0 1-2 4 2 fla Moore G3 70.0 7-11 0.0 1-2 4 3 fla Moore G3 70.0 7-11 0.0 1-2 4 3 fla Moore G3 70.0 7-11 0.0 1-2 4 3 fla Moore G3 70.0 7-11 0.0 1-2 4 3 fla Moore G3 70.0 7-11 0.0 1-2 4 3 fla Moore G3 70.0 7-11 0.0 1-2 4 4 fla Moore G3 70.0 7-11 0.0 1-2 4 5 fla Moore G3 70.0 7-11 0.0 0.0 0.0 8 fla Moore G3 70.0 7-11 0.0 0.0 0.0 9 fla Moore G3 70.0 0.0 0.0 0.0 10 fla Molfitt 15:10 1.3 0.0 0.0 10 fla Molfitt 15:10 0.0 10 fla Molfitt 15:10 0.0 10 fla Molfitt 0.0 0.0	22 Record: 15-5 (6-2) Iame Min FG 3P FT Reboul Iame Min FG 3P FT Reboul Iame Min Iam I	2 Record: 15-5 (6-2) Iame Min MA MA MA MA DR DR 170 (15-5 (6-2) Iame September Man Ma	2 Record: 15-5 (6-2) Iame Min FG 3P FT Rebounds Fc 3P Tc 3P Tc	2 Record: 15-5 (6-2) Iame Min FG 3P FT Rebounds Fouls Iame Min FG 3P FT Rebounds Iame FG ST ST ST ST ST ST ST Iame FG ST ST ST ST ST Iame FG ST ST ST ST ST ST Iame FG ST ST ST ST ST ST Iame FG ST ST ST ST ST ST ST S	2 Record: 15-5 (6-2) Iame	2 Record: 15-5 (6-2) Iame Min	2 Record: 15-5 (6-2): Iame Min FG 3P FT Rebounds Fouls TP AS TO Iaddid Walsh F 962 10 0 0 0 0 0 0 0 0	22 Record: 15-5 (6-2) Iame Min FG 3P FT Rebounds Fouls TP AS TO ST Indicated Walsh F 08-21 0 0-0 0-0 0-0 0-0 0-0 0-0 Indicated Walsh F 08-21 0-0 0-0 0-0 0-0 0-0 0-0 0-0 0-0 Indicated Walsh F 08-21 0-0 0-0 0-0 0-0 0-0 0-0 0-0 0-0 Indicated Walsh F 08-21 0-0 0-0 0-0 0-0 0-0 0-0 0-0 0-0 Indicated Walsh F 08-21 0-0 0-0 0-0 0-0 0-0 0-0 0-0 0-0 Indicated Walsh F 08-21 0-0 0-0 0-0 0-0 0-0 0-0 0-0 Indicated Walsh F 08-21 0-0 0-0 0-0 0-0 0-0 0-0 0-0 0-0 Indicated Walsh F 08-21 0-0 0-0 0-0 0-0 0-0 0-0 Indicated Walsh F 08-21 0-0 0-0 0-0 0-0 0-0 0-0 Indicated Walsh F 08-21 0-0 0-0 0-0 0-0 0-0 0-0 Indicated Walsh F 08-21 0-0 0-0 0-0 Indicated Walsh F 08-21 0-0 0-0 Indicated Walsh F 08-21 0-0 Indicated Walsh F	Second 15-6 (6-2) Second Second	Record: 15-5 (8-2) For Record: 15-5 (8-2)	Table 1	Record: 15-5 (6-2) Record: 15-6 (6-2) Record:	Record: 15-5 (6-2) Record:

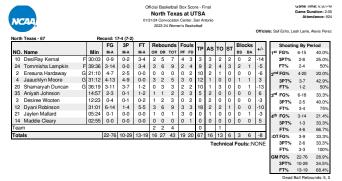


Best Scoring Run	6(1*1:04)	9(3*6:27)	Paint	30	50	
Lead Changes	3	Second Chance	12	10		
Times Tied	1	Fast Breaks	6	14		
Time with Lead	08:54	30:12				
Bench	25	28				



| Lead Changes | 3 | Times Tied | 1 | Time with Lead | 08:54 | 30:12 |

GAME 21 - at UTSA (1/31/24)



UTSA	- 75		Re	cord: 11	-0 (5-4	,													Ξ	Dead	Ball Reb	ounds: 5, 0
0.02	10			FG	3P	FT	Re	bou	nds	Fo	uls	TP	••	то	ОТ	Blo	cks	,	Г	Shooti	ng By P	eriod
NO.	Name		Min	M-A	M-A	M-A	OR	DR	TOT	PF	FD	IP	AS	10	51	BS	BA	+/-	1	st FG%	7-20	35.0%
0	Elyssa Coleman	F	36:47	4-14	0-3	1-2	1	8	9	1	4	9	2	1	2	4	1	0		3PT%	1-5	20.0%
25	Idara Udo	F	28:50	5-9	0-0	4-5	6	6	12	4	4	14	0	3	2	0	0	14		FT%	1-1	100%
11	Sidney Love	G	28:51	5-12	1-4	2-2	2	4	6	3	2	13	2	3	1	0	0	4	2	nd FG%	8-16	50.0%
12	Aysia Proctor	G	20:18	4-7	1-2	2-2	1	3	4	3	1	11	1	2	0	0	0	4		3PT%	1-2	50.0%
22	Kyra White	G	35:14	3-11	1-2	0-0	0	4	4	4	0	7	6	6	2	1	1	-1		FT%	2-3	66.7%
5	Madison Cockrell		15:04	1-1	1-1	0-0	1	1	2	1	0	3	1	0	0	0	0	8	3	rd FG%	4-12	33.3%
23	Kyleigh McGuire		07:23	1-1	0-0	1-2	1	2	3	1	1	3	1	0	0	0	0	3	Г	3PT%	1-2	50.0%
1	Hailey Atwood		15:43	2-4	0-1	1-1	1	1	2	1	1	5	3	1	1	0	0	3		FT%	3-4	75%
2	Alexis Parker		16:60	2-6	0-1	2-3	1	3	4	1	3	6	0	0	0	1	0	7	4	th FG%	4-14	28.6%
21	Cheyenne Rowe		17:00	1-2	0-0	2-2	0	4	4	2	3	4	1	0	0	0	1	-1	П	3PT%	0-4	0.0%
4	Siena Guttadauro		02:50	0-2	0-1	0-0	0	1	1	0	0	0	0	0	0	0	0	-1		FT%	1-2	50%
Tear	n						1	2	3			0		1					-	OT FG%	5-7	71.4%
Tota	ls			28-69	4-15	15-19	15	39	54	21	19	75	17	17	8	6	3	8	1	3PT%	1-2	50.0%
												Fach	nica	I Eo	de-/	two	~I 1\$	11:19		FT%	8-9	88.9%
												ecii	IIICa		110./	T(WO	Ju 1	1.10		M FG%	28-69	40.6%
																				3PT%	4-15	26.7%
																				FT%	15-19	78.9%

	UNT	UTSA	Points from	HINT	UTSA	_						
Biggest lead	4 (ond out to	9 (1st OT1:24)		-	UIJA	Pe	riod	by i	erio	oa S	corin	g
33	,	. ,	Turnovers	20	9		1st	2nd	3rd	4th	OT1	TOT
Best Scoring Run	7(2 nd 8:48)	10(1st OT 1:24)	Paint	20	42							
Lead Changes		10	Second Chance	11	15	UNT	16	12	17	11	11	67
Times Tied		8	Fast Breaks	16	14	UTSA	10	10	10	9	19	75
Time with Lead	11:27	25:41	Bench	23	21	UISA	10	19	12	9	19	75

LIVESTATS

GAME 23- SMU (2/10/24)

	- 65		Re	cord: 11																	
				FG	3P	FT	Re	bou	ınds	Fo	uls	ΤP	Λς.	то	ет	Blo	cks	+/-	Shoo	ting By Pe	riod
NO.	Name		Min	M-A	M-A	M-A	OR	DR	TOT	PF	FD	115	AS	10	31	BS	BA	+/-	1st FG%	5-12	41.7%
23	Amirah Abdur-Rahim	F	37:12	10-13	0-0	1-2	2	7	9	1	1	21	1	4	5	2	0	-15	3PT%	0-2	0.09
33	Chantae Embry	F	30:54	3-8	0-3	6-7	0	3	3	4	6	12	3	2	0	0	0	-5	FT%	4-5	809
1	Tiara Young	G	26:18	7-14	1-3	0-2	0	3	3	4	3	15	1	2	1	0	0	-4	2 nd FG%	6-13	46.29
10	Maya Chandler	G	24:13	2-6	1-3	1-2	0	1	1	0	3	6	1	0	0	0	1	-8	3PT%	1-4	25.09
13	Reagan Bradley	G	36:49	2-6	0-3	1-1	0	4	4	0	1	5	1	1	0	1	1	-14	FT%	1-2	509
2	TK Pitts		14:26	0-0	0-0	0-0	0	2	2	3	0	0	0	2	0	0	0	-16	3rd FG%	7-13	53.89
4	Jiya Perry		14:46	2-5	0-1	0-0	0	2	2	0	0	4	1	0	0	0	0	-1	3PT%	1-3	33.39
24	Donavia Hall		08:00	0-1	0-0	0-0	0	2	2	1	0	0	1	1	0	0	0	-2	FT%	2-2	1009
3	Aaliyah Henderson		07:22	1-1	0-0	0-0	0	0	0	3	1	2	0	1	0	0	0	0	4th FG%	9-16	56.39
ear	n						1	1	2			0		1					3PT%		0.09
Tota	ls			27-54	2-13	9-14	3	25	28	16	15	65	9	14	6	3	2	-13	FT%	2-5	409
													Т	echr	ical	Fou	ls::N	ONE	GM FG%	27-54	50.09
																			3PT%	2-13	15.49
																			FT%	9-14	64.39

Official Basketball Box Score - Final SMU at North Texas

				FG	3P	FT	Re	bou	nds	Fo	uls	1				Blo	cks		Г	Shootii	ng By Pe	eriod
NO.	Name		Min	M-A	M-A	M-A	OR	DR	тот	PF	FD	TP	AS	то	51	BS	BA	+/-	15	t FG%	7-14	50.0%
10	DesiRay Kernal	F	18:50	4-7	1-2	0-2	0	0	0	3	2	9	1	3	1	0	0	-11		3PT%	1-5	20.0%
24	Tommisha Lampkin	F	37:41	8-11	0-0	0-3	2	8	10	3	2	16	0	2	2	0	1	14		FT%	2-3	66.7%
2	Ereauna Hardaway		21:09	2-3	0-1	4-5	0	2	2	1	5	8	0	0	0	0	0	-4	2 ^r	d FG%	9-15	60.0%
4	Jaaucklyn Moore	G	14:29	0-1	0-1	0-0	0	1	1	2	0	0	1	0	0	0	0	4		3PT%	2-6	33.3%
20	Shamaryah Duncan	G	30:34	2-8	1-4	0-0	1	5	6	1	1	5	2	2	1	0	1	10		FT%	0-2	0%
3	Desiree Wooten		25:22	5-9	1-3	1-1	1	3	4	1	3	12	5	2	1	0	0	18	35	d FG%	11-16	68.8%
12	Dyani Robinson		28:26	9-14	3-4	1-2	0	3	3	0	1	22	6	1	0	0	1	11	Г	3PT%	3-3	100.0%
35	Aniyah Johnson		18:59	2-5	0-0	0-0	1	3	4	4	2	4	1	2	2	2	0	21		FT%	1-1	100%
21	Jaylen Mallard		04:30	1-1	0-0	0-0	0	1	1	0	0	2	0	0	0	0	0	2	41	h FG%	6-14	42.9%
Tear	n						1	0	1			0		1					1	3PT%	0-1	0.0%
Tota	ls			33-59	6-15	6-13	6	26	32	15	16	78	16	13	7	2	3	13		FT%	3-7	42.9%
													Т	echr	ical	Fou	ls::N	ONE	G	M FG%	33-59	55.9%
																				3PT%	6-15	40.0%
																				FT%	6-13	46.2%

	-	Points from	SMU	UNT	Perio	od b	v Pe	riod	Sco	rina
			7	18						
7(2 nd 8:03)	10(2 nd 5:11)	Paint	44	42						
	2	Second Chance	5	4	SMU	14	14	1/	20	65
	2	Fast Breaks	5	24	LIMIT	17	20	ac	15	78
00:12	37:32	Bench	6	40	UNI	17	20	20	2	/0
	7(2 nd 8:03)	2 (2 nd 8:03) 18 (3 rd 0:10) 7(2 nd 8:03) 10(2 nd 5:11) 2 2	2 (2 nd 8:03) 18 (3 rd 0:10) 7(2 nd 8:03) 10(2 nd 5:11) 7(2 nd 8:03) 2 2 Second Chance 2 Fast Breaks	2 (2 nd 8:03) 18 (3 rd 0:10) 7(2 nd 8:03) 10(2 nd 5:11) Paint 44 2 2 Fast Breaks 5	2 (2 rd 8:03) 18 (3 rd 0:10) Turnovers 7 18 7(2 rd 8:03) 10(2 rd 5:11) Paint 44 42 2 Past Breaks 5 24	2 (2 ^{md} 8.03) 18 (3 rd 0.10) 7(2 ^{md} 8.03) 10(2 ^{md} 5.11) Points from SMU UNIT Turnovers 7 18 Point 44 42 Second Chance 5 4 2 Fast Breaks 5 24 UNIT Turnovers 7 18 Point 44 42 Second Chance 5 4 Point 45 42 Second Chance 5 4 Point 45 42 Second Chance 5 44 Point 45 42 Second Chance 5 45 45 45 45 45 45 45	2 (2 ^{m8} 8:03) 18 (3 ^{m3} 0:10) Points from SMU UNT 7, 18 17(2 ^{m8} 8:03) 10(2 ^{m3} 5:11) Paint 44 42, 2 Second Chance 5 4 5 4 5 4 5 14 2 Fast Breaks 5 24 UNT 17, 1 1 1 1 1 1 1 1 1 1 1 1 1 1 1 1 1 1	2 (2 rd 8.03) 18 (3 rd 0.01) Points from SMU UNT Period by Pe	2 (2 rd 8.03) 18 (3 rd 0.10) Points from SMU UNT Period by Period 7(2 rd 8.03) 10(2 rd 5.11) Paint 44 42 2 Second Chance 5 4 SMU 14 14 17 2 Fast Breaks 5 24 UNIT 17 20 26	2 (2 rd 8.03) 18 (3 rd 9.10) 7(p rd 8.03) 10 (2 rd 5.11) 7(p rd 8.03) 10 (2 rd 6.13) 10 (2 rd 6

GAME 22 - at TULSA (2/4/24)

NC	'ДД					OI 02/04/2	No 4 Do	I Bask orth nald W 023-24	Texa / Reyn	as a	t Tu	Isa , Tub		ila.			0	fficials	: Carla Fountain		dance: 1
orth	Texas - 74		Re	cord: 1	7-5 (7-3))															
				FG	3P	FT	Re	bour	nds	Fou	ıls .	TΡ	AS	то	ST	Blo	cks	+/-	Shooti	ng By Pe	eriod
NO.	Name		Min	M-A	M-A	M-A	OR	DR	TOT		FD		73		٥,	BS	BA		1st FG%	10-20	50.0
	DesiRay Kern		34:46	4-12	1-3	6-6	1	8	9			15	0	2	1	0	2	-7	3PT%	1-6	16.7
24	Tommisha Lar		34:15	12-18	0-0	5-9	5	8	13			29	1	3	1	2	3	0	FT%	1-2	50
2	Ereauna Harda		26:57	2-2	1-1	0-0	0	0	0			5	5	3	1	0	0	4	2 nd FG%	6-13	46.2
4	Jaaucklyn Mo		33:33	3-11	3-9	0-0	2	2	4	2		9	1	3	1	1	0	-14	3PT%	2-4	50.0
20	Shamaryah Di		29:55	0-6	0-4	0-0	1	4	5	3		0	3	1	1	0	0	5	FT%	1-2	50
	Aniyah Johnso		05:11	0-1	0-0	0-0	0	1	1			0	0	0	0	0	0	-2	3rd FG%	6-16	37.5
3	Desiree Woote	en	09:30	1-3	0-1	0-0	1	0	1			2	1	0	0	0	0	-8	3PT%	0-2	0.0
	Dyani Robinso		19:49	6-11	0-1	0-0	1	4	5	1		12	1	2	0	0	0	-4	FT%	4-4	100
21	Jaylen Mallard		01:54	1-1	0-0	0-0	0	0	0	1		2	0	0	0	0	0	1	4 th FG%	7-16	43.8
14	Maddie Cleary		03:49	0-0	0-0	0-0	0	0	0			0	0	0	0	0	0	0	3PT%	2-7	28.6
23	Shadasia Brad	ckens	00:22	0-0	0-0	0-0	0	1	1	0	0	0	0	0	0	0	0	0	FT%	5-7	71.4
Tean	n						2	2	4			0		1					GM FG%	29-65	44.6
Tota	ls			29-65	5-19	11-15	13	30	43	20	17	74	12	15	5	3	5	-5	3PT%	5-19	26.3
											_			_		_					73.3
ľulsa			Re	cord: 1	7-6 (7-3) 3P	FT	Re	ebou	nds	Fou	امار						h 4 th	10:00		11-15 Ball Rebo	ounds:
NO.	Name		Min	FG M-A	3P M-A	FT M-A	ОЯ	DR	тот	PF	ıls .	TP	AS	то	ST	Blo	cks BA	+/-	Shooti 1st FG%	Ball Rebo	eriod 33.3
NO.	Name Temira Poinde		Min 29:48	FG M-A 7-16	3P M-A 4-10	FT M-A 2-4	0	DR 6	тот	PF 2	IIS .	TP	AS 1	TO	ST 1	Blo BS	ocks BA 0	+/-	Shooti 1 st FG% 3PT%	ng By Pe 7-21 4-12	eriod 33.3
NO. 2 1	Name Temira Poinde Cam Mathews	G G	Min 29:48 14:50	FG M-A 7-16 1-1	3P M-A 4-10 1-1	FT M-A 2-4 0-0	0 0	6 2	тот 6 2	PF 2	IIS FD 3	TP 20 3	AS 1 0	TO 2 1	ST 1 0	BIO BS 0	BA 0 0	+/- 7 -3	Shooti 1 st FG% 3PT% FT%	ng By Pe 7-21 4-12 4-9	eriod 33.3 44.4
NO. 2 1 5	Name Temira Poinde Cam Mathews Delanie Crawfe	G ord G	Min 29:48 14:50 36:49	FG M-A 7-16 1-1 11-26	3P M-A 4-10 1-1 4-10	FT M-A 2-4 0-0 5-6	0 0 4	6 2 2	6 2 6	PF 2 1 2	3 1 6	TP 20 3 31	1 0 7	TO 2 1 2	ST 1 0 0	Blo BS 0 0	0 0 1	+/- 7 -3 12	Shooti 1 st FG% 3PT% FT% 2 nd FG%	ng By Pe 7-21 4-12	eriod 33.3 44.4
NO. 2 1 5 21	Name Temira Poinde Cam Mathews Delanie Crawfi Hadley Perima	ord G an G	Min 29:48 14:50 36:49 25:20	FG M-A 7-16 1-1 11-26 0-3	3P M-A 4-10 1-1 4-10 0-2	FT M-A 2-4 0-0 5-6 5-8	0 0 4 3	6 2 2 3	6 2 6 6	PF 2 1 2 3	3 1 6 4	TP 20 3 31 5	1 0 7 0	2 1 2 0	ST 1 0 0	Blo BS 0 0 0 3	0 0 1	+/- 7 -3 12	Shooti 1st FG% 3PT% FT% 2 nd FG% 3PT%	ng By Pe 7-21 4-12 4-9 9-18 4-10	33.3 33.3 44.4 50.0
NO. 2 1 5 21 22	Name Temira Poinde Cam Mathews Delanie Crawfe Hadley Perima Mady Cartwrig	ord G an G	Min 29:48 14:50 36:49 25:20 36:53	FG M-A 7-16 1-1 11-26 0-3 2-8	3P M-A 4-10 1-1 4-10 0-2 2-6	FT M-A 2-4 0-0 5-6 5-8 0-1	0 0 4 3	6 2 2 3	6 2 6 6 6	PF 2 1 2 3 3 3	3 1 6 4 3	TP 20 3 31 5 6	1 0 7 0 5	2 1 2 0 3	ST 1 0 0 1 2	Bio BS 0 0 0 0 3	0 0 1 1	+/- 7 -3 12 1 5	Shooti 1 st FG% 3PT% FT% 2 nd FG%	ng By Pe 7-21 4-12 4-9 9-18	33.3 33.3 44.4 50.0
NO. 2 1 5 21 22 12	Name Temira Poinde Cam Mathews Delanie Crawfi Hadley Perima Mady Cartwrig Amira Brown	s G ford G an G ght G	Min 29:48 14:50 36:49 25:20 36:53 15:13	FG M-A 7-16 1-1 11-26 0-3 2-8 2-3	3P M-A 4-10 1-1 4-10 0-2 2-6 0-0	FT M-A 2-4 0-0 5-6 5-8 0-1 0-2	0 0 4 3 1	6 2 2 3 1	6 2 6 6 6 2	PF 2 1 2 3 3 0	3 1 6 4 3	TP 20 3 31 5 6 4	1 0 7 0 5 1	TO 2 1 2 0 3	ST 1 0 0 1 2	Blo BS 0 0 0 3 0	0 0 1 1 0	+/- 7 -3 12 1 5	Shooti 1st FG% 3PT% FT% 2 nd FG% 3PT%	ng By Pe 7-21 4-12 4-9 9-18 4-10	eriod 33.3 33.3 44.4 50.0
NO. 2 1 5 21 22 12 13	Name Temira Poinde Cam Mathews Delanie Crawfi Hadley Perima Mady Cartwrig Amira Brown Jessika Evans	s G ford G an G ght G	Min 29:48 14:50 36:49 25:20 36:53 15:13 12:37	FG M-A 7-16 1-1 11-26 0-3 2-8 2-3 0-4	3P M-A 4-10 1-1 4-10 0-2 2-6 0-0 0-3	FT M-A 2-4 0-0 5-6 5-8 0-1 0-2 0-0	0 0 4 3 1 0	6 2 2 3 1 1 2	6 2 6 6 2 1 3	PF 2 1 2 3 3 0 5	3 1 6 4 3 1 0	TP 20 3 31 5 6 4 0	1 0 7 0 5 1	TO 2 1 2 0 3 0 3	ST 1 0 0 1 2 2 1	Blo BS 0 0 0 0 3 0 0	0 0 0 1 1 0 1	+/- 7 -3 12 1 5 3 -16	Shooti 1st FG% 3PT% FT% 2nd FG% 3PT% FT% 3rd FG% 3PT% 3rd FG% 3PT%	ng By Po 7-21 4-12 4-9 9-18 4-10 0-0 3-14 2-9	ounds: eriod 33.3 44.4 50.0 40.0
NO. 2 1 5 21 22 12 13 11	Name Temira Poinde Cam Mathews Delanie Crawfi Hadley Perima Mady Cartwrig Amira Brown Jessika Evans Caranda Peres	s G ford G an G ght G	Min 29:48 14:50 36:49 25:20 36:53 15:13 12:37 13:50	FG M-A 7-16 1-1 11-26 0-3 2-8 2-3 0-4 1-2	3P M-A 4-10 1-1 4-10 0-2 2-6 0-0 0-3 1-2	FT M-A 2-4 0-0 5-6 5-8 0-1 0-2 0-0 0-0	OR 0 4 3 1 0 1	6 2 2 3 1 1 2 1	6 2 6 6 2 1 3	PF 2 1 2 3 3 0 5 1	3 1 6 4 3 1 0 0	TP 20 3 31 5 6 4 0 3	1 0 7 0 5 1 1 1	TO 2 1 2 0 3 0 3 0	ST 1 0 0 1 2 2 1 1	Blo BS 0 0 0 3 0 0 0 2	0 0 0 1 1 0 0 0	+/- 7 -3 12 1 5 3 -16 7	Shooti 1st FG% 3PT% FT% 2nd FG% 3PT% FT% 3rd FG%	ng By Pe 7-21 4-12 4-9 9-18 4-10 0-0 3-14	33.3 33.3 44.4 50.0 40.0 21.4 22.2
NO. 2 1 5 21 22 12 13 11 0	Name Temira Poinde Cam Mathews Delanie Crawfi Hadley Perima Mady Cartwrig Amira Brown Jessika Evans Caranda Perec Katia Gallegos	s G ford G an G ght G	Min 29:48 14:50 36:49 25:20 36:53 15:13 12:37 13:50 13:11	FG M-A 7-16 1-1 11-26 0-3 2-8 2-3 0-4 1-2 2-2	3P M-A 4-10 1-1 4-10 0-2 2-6 0-0 0-3 1-2 1-1	FT M-A 2-4 0-0 5-6 5-8 0-1 0-2 0-0 0-0 2-2	OR 0 0 4 3 1 0 1 0	6 2 2 3 1 1 2 1 1	6 2 6 6 2 1 3 1	PF 2 1 2 3 3 0 5 1 0	3 1 6 4 3 1 0 0 1	TP 20 3 31 5 6 4 0 3 7	1 0 7 0 5 1 1 1	TO 2 1 2 0 3 0 3 0 1	ST 1 0 0 1 2 2 1 1 2	Blo BS 0 0 0 3 0 0 0 2	0 0 0 1 1 0 0 0 0	+/- 7 -3 12 1 5 3 -16 7	Shooti 1st FG% 3PT% FT% 2nd FG% 3PT% FT% 3rd FG% 3PT% 3rd FG% 3PT%	ng By Po 7-21 4-12 4-9 9-18 4-10 0-0 3-14 2-9	933.3 33.3 44.4 50.0 40.0 21.4 22.2
NO. 2 1 5 21 22 12 13 11 0 24	Name Temira Poinde Cam Mathews Delanie Crawh Hadley Perima Mady Cartwrig Amira Brown Jessika Evans Caranda Peres Katia Gallegos Elise Hill	s G ford G an G ght G	Min 29:48 14:50 36:49 25:20 36:53 15:13 12:37 13:50	FG M-A 7-16 1-1 11-26 0-3 2-8 2-3 0-4 1-2	3P M-A 4-10 1-1 4-10 0-2 2-6 0-0 0-3 1-2	FT M-A 2-4 0-0 5-6 5-8 0-1 0-2 0-0 0-0	0 0 0 4 3 1 0 1 0 0 0 0	6 2 2 3 1 1 2 1 1 0	6 2 6 6 2 1 3 1 1	PF 2 1 2 3 3 0 5 1	3 1 6 4 3 1 0 0	TP 20 3 31 5 6 4 0 3 7 0	1 0 7 0 5 1 1 1	TO 2 1 2 0 3 0 3 0 1 0	ST 1 0 0 1 2 2 1 1	Blo BS 0 0 0 3 0 0 0 2	0 0 0 1 1 0 0 0	+/- 7 -3 12 1 5 3 -16 7	Dead Shooti 1st FG% 3PT% FT% 2nd FG% 3PT% FT% 3rd FG% 3PT% FT% 4th FG% 3PT%	ng By Pe 7-21 4-12 4-9 9-18 4-10 0-0 3-14 2-9 0-2	seriod 33.3 33.3 44.4 50.0 40.0 (21.4 22.2 (58.3 75.0
NO. 2 1 5 21 22 12 13 11 0 24 Tean	Name Temira Poinde Cam Mathews Delanie Crawfi Hadley Perima Mady Cartwrig Amira Brown Jessika Evans Caranda Peres Katia Gallegos Elise Hill	s G ford G an G ght G	Min 29:48 14:50 36:49 25:20 36:53 15:13 12:37 13:50 13:11	FG M-A 7-16 1-1 11-26 0-3 2-8 2-3 0-4 1-2 2-2 0-0	3P M-A 4-10 1-1 4-10 0-2 2-6 0-0 0-3 1-2 1-1 0-0	FT M-A 2-4 0-0 5-6 5-8 0-1 0-2 0-0 0-0 2-2 0-0	0 0 0 4 3 1 0 0 0 0 0 2	6 2 2 3 1 1 2 1 1 0 6	6 2 6 6 2 1 3 1 1 0 8	PF 2 1 2 3 3 0 5 1 0 0	3 1 6 4 3 1 0 0	TP 20 3 31 5 6 4 0 3 7 0 0	1 0 7 0 5 1 1 1 1	2 1 2 0 3 0 3 0 1 0	1 0 0 1 2 2 1 1 2 0	BIO BS 0 0 0 3 0 0 0 0 2 0	0 0 1 1 0 0 1 0 0 0	+/- 7 -3 12 1 5 3 -16 7 8	Dead Shooti 1st FG% 3PT% FT% 2pd FG% 3PT% FT% 3rd FG% 3PT% 4th FG% 3PT% FT%	ng By Pe 7-21 4-12 4-9 9-18 4-10 0-0 3-14 2-9 0-2 7-12	eriod 33.3 33.3 44.4 50.0 40.0 21.4 22.2 (58.3 75.0 83.3
NO. 2 1 5 21 22 12 13 11 0 24	Name Temira Poinde Cam Mathews Delanie Crawfi Hadley Perima Mady Cartwrig Amira Brown Jessika Evans Caranda Peres Katia Gallegos Elise Hill	s G ford G an G ght G	Min 29:48 14:50 36:49 25:20 36:53 15:13 12:37 13:50 13:11	FG M-A 7-16 1-1 11-26 0-3 2-8 2-3 0-4 1-2 2-2 0-0	3P M-A 4-10 1-1 4-10 0-2 2-6 0-0 0-3 1-2 1-1	FT M-A 2-4 0-0 5-6 5-8 0-1 0-2 0-0 0-0 2-2	0 0 0 4 3 1 0 1 0 0 0 0	6 2 2 3 1 1 2 1 1 0 6	6 2 6 6 2 1 3 1 1	PF 2 1 2 3 3 0 5 1 0	3 1 6 4 3 1 0 0	TP 20 3 31 5 6 4 0 3 7 0	1 0 7 0 5 1 1 1	TO 2 1 2 0 3 0 3 0 1 0	ST 1 0 0 1 2 2 1 1 2	Blo BS 0 0 0 3 0 0 0 2	0 0 0 1 1 0 0 0 0	+/- 7 -3 12 1 5 3 -16 7	Dead Shooti 1st FG% 3PT% FT% 2nd FG% 3PT% 5rd F6% 3PT% FT% 4th F6% 3PT% FT% GM FG%	Pall Rebo rg By Pe 7-21 4-12 4-9 9-18 4-10 0-0 3-14 2-9 0-2 7-12 3-4 10-12 26-65	eriod 33.3 33.3 44.4 50.0 40.0 21.4 22.2 (58.3 75.0 83.3
NO. 2 1 5 21 22 12 13 11 0 24 Tean	Name Temira Poinde Cam Mathews Delanie Crawfi Hadley Perima Mady Cartwrig Amira Brown Jessika Evans Caranda Peres Katia Gallegos Elise Hill	s G ford G an G ght G	Min 29:48 14:50 36:49 25:20 36:53 15:13 12:37 13:50 13:11	FG M-A 7-16 1-1 11-26 0-3 2-8 2-3 0-4 1-2 2-2 0-0	3P M-A 4-10 1-1 4-10 0-2 2-6 0-0 0-3 1-2 1-1 0-0	FT M-A 2-4 0-0 5-6 5-8 0-1 0-2 0-0 0-0 2-2 0-0	0 0 0 4 3 1 0 0 0 0 0 2	6 2 2 3 1 1 2 1 1 0 6	6 2 6 6 2 1 3 1 1 0 8	PF 2 1 2 3 3 0 5 1 0 0	3 1 6 4 3 1 0 0	TP 20 3 31 5 6 4 0 3 7 0 0	AS 1 0 7 0 5 1 1 1 1 1	TO 2 1 2 0 3 0 3 0 1 0 0	ST 1 0 0 1 2 2 1 1 2 0 10	Blo BS 0 0 0 0 0 0 0 0 0 0 0 0 0 0 0 0 0 0	0 0 0 1 1 1 0 0 0 0 0 1 1 0 0 0 0 0 0 0	+/- 7 -3 12 1 5 3 -16 7 8	Dead Shooti 1st FG% 3PT% FT% 2nd FG% 3PT% FT% 3rd FG% 3PT% FT% 4sh FG% 3PT% FT% GM FG% 3PT%	Rall Rebo ng By Pe 7-21 4-12 4-9 9-18 4-10 0-0 3-14 2-9 0-2 7-12 3-4 10-12 26-65 13-35	eriod 33.3 33.3 44.4 50.0 40.0 21.4 22.2 (58.3 75.0 83.3 40.0 37.1
NO. 2 1 5 21 22 12 13 11 0 24 Tean	Name Temira Poinde Cam Mathews Delanie Crawfi Hadley Perima Mady Cartwrig Amira Brown Jessika Evans Caranda Peres Katia Gallegos Elise Hill	s G ford G an G ght G	Min 29:48 14:50 36:49 25:20 36:53 15:13 12:37 13:50 13:11	FG M-A 7-16 1-1 11-26 0-3 2-8 2-3 0-4 1-2 2-2 0-0	3P M-A 4-10 1-1 4-10 0-2 2-6 0-0 0-3 1-2 1-1 0-0	FT M-A 2-4 0-0 5-6 5-8 0-1 0-2 0-0 0-0 2-2 0-0	0 0 0 4 3 1 0 0 0 0 0 2	6 2 2 3 1 1 2 1 1 0 6	6 2 6 6 2 1 3 1 1 0 8	PF 2 1 2 3 3 0 5 1 0 0	3 1 6 4 3 1 0 0	TP 20 3 31 5 6 4 0 3 7 0 0	AS 1 0 7 0 5 1 1 1 1 1	TO 2 1 2 0 3 0 3 0 1 0 0	ST 1 0 0 1 2 2 1 1 2 0 10	Blo BS 0 0 0 0 0 0 0 0 0 0 0 0 0 0 0 0 0 0	0 0 0 1 1 1 0 0 0 0 0 1 1 0 0 0 0 0 0 0	+/- 7 -3 12 1 5 3 -16 7 8 1	Dead Shooti 1st FG% 3PT% FT% 2nd FG% 3PT% FT% 3rd FG% 3PT% FT% 4th FG% 3PT% FT% GMFG% 3PT% FT% 5PT% 5PT%	Ball Rebo 7-21 4-12 4-9 9-18 4-10 0-0 3-14 2-9 0-2 7-12 3-4 10-12 10-65 13-35 14-23	33.3 33.3 44.4 40.0 6 50.0 6 6 75.0 6 83.3 40.0 37.1 60.9
NO. 2 1 5 21 22 12 13 11 0 24 Tean	Name Temira Poinde Cam Mathews Delanie Crawfi Hadley Perima Mady Cartwrig Amira Brown Jessika Evans Caranda Peres Katia Gallegos Elise Hill	Gord Gan	Min 29:48 14:50 36:49 25:20 36:53 15:13 12:37 13:50 13:11 01:29	FG M-A 7-16 1-1 11-26 0-3 2-8 2-3 0-4 1-2 2-2 0-0	3P M-A 4-10 1-1 4-10 0-2 2-6 0-0 0-3 1-2 1-1 0-0	FT M-A 2-4 0-0 5-6 5-8 0-1 0-2 0-0 0-0 2-2 0-0	0 0 0 4 3 1 0 0 0 0 0 2	6 2 2 3 1 1 2 1 1 0 6	6 2 6 6 2 1 3 1 1 0 8	PF 2 1 2 3 3 0 5 1 0 0	3 1 6 4 3 1 0 0	TP 20 3 31 5 6 4 0 3 7 0 0	AS 1 0 7 0 5 1 1 1 1 1	TO 2 1 2 0 3 0 3 0 1 0 0	ST 1 0 0 1 2 2 1 1 2 0 10	Blo BS 0 0 0 0 0 0 0 0 0 0 0 0 0 0 0 0 0 0	0 0 0 1 1 1 0 0 0 0 0 1 1 0 0 0 0 0 0 0	+/- 7 -3 12 1 5 3 -16 7 8 1	Dead Shooti 1st FG% 3PT% FT% 2nd FG% 3PT% FT% 3rd FG% 3PT% FT% 4th FG% 3PT% FT% GMFG% 3PT% FT% 5PT% 5PT%	Rall Rebo ng By Pe 7-21 4-12 4-9 9-18 4-10 0-0 3-14 2-9 0-2 7-12 3-4 10-12 26-65 13-35	33.3 33.3 44.4 40.0 6 50.0 6 6 75.0 6 83.3 40.0 37.1 60.9
NO. 2 1 5 21 22 12 13 11 0 24 Team	Name Temira Poinde Cam Mathews Delanie Crawfi Hadley Perima Mady Cartwrig Amira Brown Jessika Evans Caranda Peres Katia Gallegos Elise Hill n	Gord Gan	Min 29:48 14:50 36:49 25:20 36:53 15:13 12:37 13:50 13:11 01:29	FG M-A 7-16 1-1 11-26 0-3 2-8 2-3 0-4 1-2 2-2 0-0 26-65	3P M-A 4-10 1-1 4-10 0-2 2-6 0-0 0-3 1-2 1-1 0-0	FT M-A 2-4 0-0 5-6 5-8 0-1 0-2 0-0 0-0 2-2 0-0	0 0 0 4 3 1 0 0 0 0 0 2	6 2 2 3 1 1 2 1 1 0 6	6 2 6 6 2 1 3 1 1 0 8	PF 2 1 2 3 3 0 5 1 0 0 0 17	3 1 6 4 3 1 0 0 1 0 1 9	TP 20 3 31 5 6 4 0 3 7 0 0 79	1 0 7 0 5 1 1 1 1 1 1 1 1 1 1 1 1 1 1 1 1 1 1	2 1 2 0 3 0 3 0 1 0 0 12 echn	1 0 0 1 2 2 1 1 2 0 ical	Blo 0 0 0 0 0 0 2 0 0 5	0 0 0 1 1 0 0 0 0 0 1 1 1 0 0 0 0 1 1 1 1 0 0 0 0 1	+/- 7 -3 12 1 5 3 -16 7 8 1	Dead Shooti 1st FG% 3PT% FT% 2nd FG% 3PT% FT% 3rd FG% 3PT% FT% 4th FG% 3PT% FT% GMFG% 3PT% FT% 5PT% 5PT%	Ball Rebo 7-21 4-12 4-9 9-18 4-10 0-0 3-14 2-9 0-2 7-12 3-4 10-12 10-65 13-35 14-23	33.3 33.3 44.4 40.0 6 50.0 6 6 75.0 6 83.3 40.0 37.1 60.9
NO. 2 1 5 21 22 12 13 11 0 24 Team	Name Temira Poinde Cam Mathews Delanie Crawfi Hadley Perima Mady Cartwrig Amira Brown Jessika Evans Caranda Peres Katia Gallegos Elise Hill n	Gord Gan	Min 29:48 14:50 36:49 25:20 36:53 15:13 12:37 13:50 13:11 01:29	FG M-A 7-16 1-1 11-26 0-3 2-8 2-3 0-4 1-2 2-2 0-0 26-65	3P M-A 4-10 1-1 4-10 0-2 2-6 0-0 0-3 1-2 1-1 0-0	FT M-A 2-4 0-0 5-6 5-8 0-1 0-2 0-0 0-0 2-2 0-0	0 0 0 4 3 1 0 0 0 0 0 2	DR 6 2 2 3 1 1 2 1 1 0 6 25	6 2 6 6 2 1 3 1 1 0 8 36	PF 2 1 2 3 3 0 5 1 0 0 17	3 1 6 4 3 1 0 0 1 0 1 9	TP 20 3 31 5 6 4 0 3 7 0 79	AS 1 0 7 0 5 1 1 1 1 1 1 1 1 1 1 1 1 1 1 1 1 1 1	TO 2 1 2 0 3 0 3 0 1 0 0 12 echn	ST 1 0 0 1 2 2 1 1 2 0 10 ical	Blo BS 0 0 0 0 3 0 0 0 0 0 0 0 0 0 0 0 0 0 0	0 0 0 1 1 0 0 0 0 0 0 1 1 1 0 0 0 0 0 0	+/- 7 -3 12 1 5 3 -16 7 8 1	Dead Shooti 1st FG% 3PT% FT% 2nd FG% 3PT% FT% 3rd FG% 3PT% FT% 4th FG% 3PT% FT% GMFG% 3PT% FT% 5PT% 5PT%	Ball Rebo 7-21 4-12 4-9 9-18 4-10 0-0 3-14 2-9 0-2 7-12 3-4 10-12 10-65 13-35 14-23	33.3 33.3 44.4 40.0 6 50.0 6 6 75.0 6 83.3 40.0 37.1 60.9
NO. 2 1 5 21 22 12 13 11 0 24 Team	Name Temira Poinde Cam Mathews Delanie Crawfi Hadley Perima Mady Cartwrig Amira Brown Jessika Evans Caranda Peres Katia Gallegos Elise Hill n	Gord G Gan G ght G S S S S UNT 10 (4 th 5:03)	Min 29:48 14:50 36:49 25:20 36:53 15:13 12:37 13:50 13:11 01:29	FG M-A 7-16 1-1 11-26 0-3 2-8 2-3 0-4 1-2 2-2 0-0 26-65	3P M-A 4-10 1-1 4-10 0-2 2-6 0-0 0-3 1-2 1-1 0-0 13-35	FT M-A 2-4 0-0 5-6 5-8 0-1 0-2 0-0 0-0 2-2 0-0	0 0 0 4 3 1 0 0 0 0 0 2	DR 6 2 2 3 1 1 2 1 1 0 6 25	TOT 6 2 6 6 6 2 1 3 1 1 0 8 36	2 1 2 3 3 0 5 1 0 0 0	JIS 3 1 6 4 3 1 0 0 1 0 Peri	TP 20 3 31 5 6 4 0 3 7 0 0 79	1 0 7 0 5 1 1 1 1 1 1 1 1 1 1 1 1 1 1 1 1 1 1	2 1 2 0 3 0 3 0 1 0 0 1 2 echni	ST 1 0 0 1 2 2 1 1 2 0 ical	810 88 0 0 0 3 0 0 0 2 0 0 0 5 Fou	0 0 1 1 0 0 0 0 0 1 1 1 0 0 0 0 0 1 1 1 0 0 0 0 0 1	+/- 7 -3 12 1 5 3 -16 7 8 1	Dead Shooti 1st FG% 3PT% FT% 2nd FG% 3PT% FT% 3rd FG% 3PT% FT% 4th FG% 3PT% FT% GMFG% 3PT% FT% 5PT% 5PT%	Ball Rebo 7-21 4-12 4-9 9-18 4-10 0-0 3-14 2-9 0-2 7-12 3-4 10-12 10-65 13-35 14-23	33.3 33.3 44.4 40.0 6 50.0 6 6 75.0 6 83.3 40.0 37.1 60.9
NO. 2 1 5 21 22 12 13 11 0 24 Team Tota	Name Temira Poinde Cam Mathews Delanie Crawfi Haddey Perime Mady Cartwrig Amira Brown Jassika Evana Caranda Peres Kise Hill I I I I I I I I I I I I I I I I I I	Gord G Gan G ght G S S S S UNT 10 (4 th 5:03)	Min 29:48 14:50 36:49 25:20 36:53 15:13 12:37 13:50 13:11 01:29	FG M-A 7-16 1-1 11-26 0-3 2-8 2-3 0-4 1-2 2-2 0-0 26-65	3P M-A 4-10 1-1 4-10 0-2 2-6 0-0 0-3 1-2 1-1 0-0 13-35	FT M-A 2-4 0-0 5-6 5-8 0-1 0-2 0-0 0-0 2-2 0-0	0 0 0 4 3 1 0 0 0 0 2 111	DR 6 2 2 3 1 1 2 1 1 0 6 25 UNT 14	TOT 6 2 6 6 6 2 1 3 1 1 0 8 36	2 1 2 3 3 0 5 1 0 0 0	3 1 6 4 3 1 0 0 1 0 1 9	TP 20 3 31 5 6 4 0 3 7 0 0 79	1 0 7 0 5 1 1 1 1 1 1 1 1 1 1 1 1 1 1 1 1 1 1	2 1 2 0 3 0 3 0 1 0 0 1 2 echni	ST 1 0 0 1 2 2 1 1 2 0 ical	810 88 0 0 0 3 0 0 0 2 0 0 0 5 Fou	0 0 1 1 0 0 0 0 0 1 1 1 0 0 0 0 0 1 1 1 0 0 0 0 0 1	+/- 7 -3 12 1 5 3 -16 7 8 1	Dead Shooti 1st FG% 3PT% FT% 2nd FG% 3PT% FT% 3rd FG% 3PT% FT% 4th FG% 3PT% FT% GMFG% 3PT% FT% 5PT% 5PT%	Ball Rebo 7-21 4-12 4-9 9-18 4-10 0-0 3-14 2-9 0-2 7-12 3-4 10-12 10-65 13-35 14-23	33.3 33.3 44.4 40.0 6 50.0 6 6 75.0 6 83.3 40.0 37.1 60.9
NO. 2 1 5 21 22 12 13 11 0 24 Tean Tota	Name Temira Poinde Cam Mathews Delanie Crawh Hadiey Perime Mady Cartwrig Amira Brown Jossika Evans Ckarana Peret Katla Gallegos Elise Hill n Is Jest lead Scoring Run	G G G G G G G G G G G G G G G G G G G	Min 29:48 14:50 36:49 25:20 36:53 15:13 12:37 13:50 13:11 01:29	FG M-A 7-16 1-1 11-26 0-3 2-8 2-3 0-4 1-2 2-2 0-0 26-65	3P M-A 4-10 1-1 4-10 0-2 2-6 0-0 0-3 1-2 1-1 0-0 13-35	FT M-A 2-4 0-0 5-6 5-8 0-1 0-2 0-0 0-0 2-2 0-0 14-23 from vers	0 0 0 4 3 1 0 0 0 0 2 111	DR 6 2 2 3 1 1 2 1 1 0 6 25 2 3 1 1 1 2 4 4 4 4 4 4 4 4 4 4 4 4 4 4 4 4	6 2 6 6 2 1 3 1 1 0 8 3 3 6	2 1 2 3 3 0 5 1 0 0 0 17	JIS 3 1 6 4 3 1 0 0 1 0 Peri	TP 20 3 31 5 6 4 0 3 7 0 0 79	1 0 7 0 5 1 1 1 1 1 1 1 1 1 1 1 1 1 1 1 1 1 1	TO 2 1 2 0 3 0 3 0 1 0 0 12 echnical discontinuo di 3rc	ST 1 0 0 1 2 2 1 1 2 0 ical	Blo BS 0 0 0 0 0 2 0 0 5 Fou	0 0 1 1 0 0 0 0 0 1 1 1 0 0 0 0 0 1 1 1 1 0 0 0 0 1	+/- 7 -3 12 1 5 3 -16 7 8 1	Dead Shooti 1st FG% 3PT% FT% 2nd FG% 3PT% FT% 3rd FG% 3PT% FT% 4th FG% 3PT% FT% GMFG% 3PT% FT% 5PT% 5PT%	Ball Rebo 7-21 4-12 4-9 9-18 4-10 0-0 3-14 2-9 0-2 7-12 3-4 10-12 10-65 13-35 14-23	33.3 33.3 44.4 40.0 6 50.0 6 6 75.0 6 83.3 40.0 37.1 60.9

LIVESTATS

Game Duration: 1:50

AME 2	4 - at	FL	ORI	D	4	A			_		-	•	•				-			
NCAA						24 EI	th Tex	Baldw	vin A	rena, E	loca F		, FL							uration: 1:50 ndance: 212
							2023-24	Wome	en's l	Basket	ball				Officia	ale: lo	ranh V	szily, Brandon	Enterline 1	Tarara Stock
orth Texas - 67		Re	cord: 19	-5 (9-3)											Jilica	ais. 30	supii v	sziy, brailouii	Enternie, i	eresa oluck
		T	FG	3P	FT	Re	bound	is I	Fou	ıls _					Blo	cks		Shoot	ng By Pe	eriod
NO. Name		Min	M-A	M-A	M-A	OR	DR TO	от в	PF	FD	P	AS	то	ST	BS	BA	+/-	1st FG%	6-11	54.5%
10 DesiRay Ke	rnal F	30:06	4-11	0-2	0-0	2	6	8	4	3	8	1	2	2	0	0	16	3PT%	1-2	50.0%
24 Tommisha L	ampkin F	33:56	10-16	0-1	0-1	9	3 1	2	3	3 2	20	1	3	0	1	2	5	FT%	0-0	0%
2 Ereauna Ha	rdaway G	20:53	1-3	0-0	0-0	0	2 :	2	1	3	2	3	1	0	0	1	-1	2 nd FG%	10-22	45.5%
4 Jaaucklyn N	floore G	21:57	1-6	0-3	0-0	0	1 1	1	0	0	2	1	1	3	0	0	-3	3PT%	1-3	33.3%
20 Shamaryah	Duncan G	23:18	2-4	1-3	0-0	0	2 2	2	0	1	5	1	1	1	0	0	21	FT%	1-3	33.3%
12 Dyani Robin	son	26:48	7-15	3-5	1-2	0	1 1	1	0	3 1	8	0	3	0	0	0	9	3rd FG%	8-20	40.0%
3 Desiree Woo	oten	22:14	4-9	0-0	2-3	2	4 6	6	1	2 1	10	2	1	4	0	0	7	3PT%	0-4	0.0%
35 Aniyah John	ison	11:37	1-3	0-0	0-0	1	2 :	3	0	1	2	0	1	1	0	0	-4	FT%	0-1	0%
21 Jaylen Malla	ard	04:26	0-0	0-0	0-0	0	0 (0	0	1	0	0	2	0	0	0	3	4th FG%	6-15	40.0%
14 Maddie Clea	ary	04:46	0-1	0-1	0-0	0	2 :	2	0	0	0	0	2	0	0	0	-3	3PT%	2-6	33.3%
Team		-		-		2	4 (6			0		0				-	SP 1%	2-0	100%
Totals			30-68	4-15	3-6	16	27 4	13	^		37	9	17		-	-	_	11.00		
			00 00	4 10													10	OH FON		
						_	21 4	3	9	17 ()/			11	1	3	10	GM FG%	30-68	44.1%
							21 4	13	9	1/ [6	57				-	3 Is::N	_	3PT% FT%	4-15 3-6	44.1% 26.7% 50.0% ounds: 0.0
-la. Atlantic - 57		Re	cord: 8-1	16 (3-10 3P) FT	Re	eboun		Fou	ıle		Te	echr	ical	-	ls::N	ONE	3PT% FT% Dead	4-15 3-6	26.7% 50.0% ounds: 0, 0
Fla. Atlantic - 57		Re					eboun	ds	Fou	ıle		Te	echr		Fou	ls::N	_	3PT% FT% Dead	4-15 3-6 Ball Rebo	26.7% 50.0% ounds: 0, 0
	entale F	Min	FG	3P	FT		eboun	ds	Fou	ıls FD	rP /	Te	echr	ical	Fou	ls::N	ONE	3PT% FT% Dead	4-15 3-6 Ball Rebo	26.7% 50.0% ounds: 0, 0
NO. Name		Min 26:19	FG M-A	3P M-A	FT M-A	OR	ebound DR T	ds or	Fou	uls FD	Γ Ρ 1	Te	TO	st	Fou Blo BS	ls::N	+/-	3PT% FT% Dead Shoot 1st FG%	4-15 3-6 Ball Rebo ng By Pe 5-12	26.7% 50.0% ounds: 0, 0 eriod 41.7%
NO. Name 30 Janeta Roze		Min 26:19 21:42	FG M-A 2-7	3P M-A 0-1	FT M-A 1-2	OR 2	DR T	ds от 8 7	For PF	3 1 3	T P 1	Te AS	TO 1	ST 2	Blo BS 2	cks BA	+/- -13	3PT% FT% Dead Shoot 1st FG% 3PT%	4-15 3-6 Ball Rebo ng By Pe 5-12 2-6	26.7% 50.0% ounds: 0, 0 eriod 41.7% 33.3%
NO. Name 30 Janeta Roze 22 Dyllan Hann	a C	Min 26:19 21:42 22:01	FG M-A 2-7 3-3	3P M-A 0-1 0-0	FT M-A 1-2 0-2	OR 2 5	DR T	ds от 8 7	Fou PF 2	3 1 3	5 6	AS 3 0	TO 1 2	ST 2	Blo BS 2	cks BA 0	+/- -13 -2	3PT% FT% Dead Shoot 1st FG% 3PT% FT%	4-15 3-6 Ball Rebo ng By Pe 5-12 2-6 0-0	26.7% 50.0% ounds: 0, 0 eriod 41.7% 33.3% 0%
NO. Name 30 Janeta Roze 22 Dyllan Hann 11 Mya Perry	a C	Min 26:19 21:42 22:01 29:57	FG M-A 2-7 3-3 3-12	3P M-A 0-1 0-0 1-7	FT M-A 1-2 0-2 4-4	OR 2 5 1	DR T	ds oot 8 7 2	Fou PF 2 1	3 1 3 1	5 6 11 3	3 0 2	TO 1 2 5	ST 2 1 1	Blo BS 2 1 0	cks BA 0 0	+/- -13 -2 -14	3PT% FT% Dead Shoot 1st FG% 3PT% FT% 2nd FG%	4-15 3-6 Ball Rebo ng By Pe 5-12 2-6 0-0 4-14	26.7% 50.0% ounds: 0, 0 eriod 41.7% 33.3% 0% 28.6%
NO. Name 30 Janeta Roze 22 Dyllan Hann 11 Mya Perry 12 Allie Tylka	a C G G	Min 26:19 21:42 22:01 29:57	FG M-A 2-7 3-3 3-12 1-6	3P M-A 0-1 0-0 1-7 1-4	FT M-A 1-2 0-2 4-4 0-0	OR 2 5 1	DR T 6 2 1 1 4	ds от 8 7 2	Fot 2 1 2 3	3 1 3 1 0	5 6 11 3	3 0 2 0	TO 1 2 5 3	ST 2 1 1 0	Blo BS 2 1 0	cks BA 0 0 0	+/- -13 -2 -14 -16	3PT% FT% Dead Shoot 1st FG% 3PT% FT% 2 nd FG% 3PT%	4-15 3-6 Ball Rebo ng By Pe 5-12 2-6 0-0 4-14 1-4	26.7% 50.0% ounds: 0, 0 eriod 41.7% 33.3% 0% 28.6% 25.0%
NO. Name 30 Janeta Roze 22 Dyllan Hann 11 Mya Perry 12 Allie Tylka 14 Alexa Zaph	a C G G	Min 26:19 21:42 22:01 29:57 27:28	FG M-A 2-7 3-3 3-12 1-6 6-12	3P M-A 0-1 0-0 1-7 1-4 6-9	FT M-A 1-2 0-2 4-4 0-0 0-0	OR 2 5 1 0 0	6 2 1 1 4 3	ds oot 8 7 2 1	For PF 2 1 2 3 3	3 1 3 1 0 1	5 6 11 3 18 0	3 0 2 0 2	TO 1 2 5 3 2	ST 2 1 1 0 1	Blo BS 2 1 0 0	0 0 0 0	+/13 -2 -14 -16 5 4 -11	3PT% FT% Dead Shooti 1st FG% 3PT% FT% 2nd FG% 3PT% FT%	4-15 3-6 Ball Rebo 5-12 2-6 0-0 4-14 1-4 2-2	26.7% 50.0% ounds: 0, 0 eriod 41.7% 33.3% 0% 28.6% 25.0% 100%
NO. Name 30 Janeta Roze 22 Dyllan Hann 11 Mya Perry 12 Allie Tylka 14 Alexa Zaph 21 Maria Mykle	a C G G G bust	Min 26:19 21:42 22:01 29:57 27:28 23:00	FG M-A 2-7 3-3 3-12 1-6 6-12 0-4	3P M-A 0-1 0-0 1-7 1-4 6-9 0-3	FT M-A 1-2 0-2 4-4 0-0 0-0 0-0	OR 2 5 1 0 0 0	DR T 6 2 1 1 4 3 1	ds 0T 8 7 2 1 4 3	For 2 1 2 3 3 1	3 1 3 1 0 1 0	5 6 11 3 18 0 4	3 0 2 0 2	TO 1 2 5 3 2 2	ST 2 1 1 0 1 0	Blo BS 2 1 0 0 0	0 0 0 0 0	+/13 -2 -14 -16 5 4	3PT% FT% Dead Shooti 1st FG% 3PT% FT% 2nd FG% 3PT% FT% 3PT% 5Td FG%	4-15 3-6 Ball Rebo ng By Pe 5-12 2-6 0-0 4-14 1-4 2-2 2-11	26.7% 50.0% ounds: 0, 0 eriod 41.7% 33.3% 0% 28.6% 25.0% 100% 18.2%
NO. Name 30 Janeta Roze 22 Dyllan Hann 11 Mya Perry 12 Allie Tylka 14 Alexa Zaph 21 Maria Mykle 23 Jada Moore	a C G G G bust	Min 26:19 21:42 22:01 29:57 27:28 23:00 20:07	FG M-A 2-7 3-3 3-12 1-6 6-12 0-4 2-5	3P M-A 0-1 0-0 1-7 1-4 6-9 0-3 0-0	FT M-A 1-2 0-2 4-4 0-0 0-0 0-0	OR 2 5 1 0 0 0 0 0	DR T 6 2 1 1 4 3 1 0	ds or 8 7 2 1 4 3	For PF 2 1 2 3 3 1 2	3 1 3 1 0 1 0 0 0 0 0	5 6 11 3 18 0 4 0 3	3 0 2 0 2 2 1	TO 1 2 5 3 2 2 4	ST 2 1 1 0 1 0 2	Blo BS 2 1 0 0 0 0 0 0 0	Cks BA 0 0 0 0 0	+/13 -2 -14 -16 5 4 -11	3PT% FT% Dead Shoot 1st FG% 3PT% FT% 2nd FG% 3PT% 3rd FG% 3PT%	4-15 3-6 Ball Rebo ng By Pe 5-12 2-6 0-0 4-14 1-4 2-2 2-11 1-6	26.7% 50.0% ounds: 0, 0 eriod 41.7% 33.3% 0% 28.6% 25.0% 100% 18.2% 16.7% 50%
NO. Name 30 Janeta Roze 22 Dyllan Hann 11 Mya Perry 12 Allie Tylka 14 Alexa Zaph 21 Maria Mykle 23 Jada Moore 4 Kristina God	a C G G G G S S S	Min 26:19 21:42 22:01 29:57 27:28 23:00 20:07 08:25	FG M-A 2-7 3-3 3-12 1-6 6-12 0-4 2-5 0-0	3P M-A 0-1 0-0 1-7 1-4 6-9 0-3 0-0 0-0	FT M-A 1-2 0-2 4-4 0-0 0-0 0-0 0-0 0-0	OR 2 5 1 0 0 0 0 0 0 0	DR T 6 2 1 1 4 3 1 0 0	ds rot 8 7 2 1 4 3 1 0	For 2 1 2 3 3 1 2 1	3 1 3 1 0 1 0 0 0 0 0	5 6 11 3 18 0 4 0 3	3 0 2 0 2 1 1 1	TO 1 2 5 3 2 2 4 1	ST 2 1 1 0 1 0 2 0	Blo BS 2 1 0 0 0 0 0 0 0 0	0 0 0 0 0 0 0	+/13 -2 -14 -16 5 4 -11 -7	3PT% FT% Dead Shoot 1st FG% 3PT% FT% 2nd FG% 3PT% 3rd FG% 3PT% FT% 4th FG%	4-15 3-6 Ball Rebo ng By Pe 5-12 2-6 0-0 4-14 1-4 2-2 2-11 1-6 1-2 10-18	26.7% 50.0% ounds: 0, 0 eriod 41.7% 33.3% 0% 28.6% 25.0% 100% 18.2% 16.7% 50% 55.6%
NO. Name 30 Janeta Roze 22 Dyllan Hann 11 Mya Perry 12 Allie Tylka 14 Alexa Zaph 21 Maria Mykle 23 Jada Moore 4 Kristina God 33 Carlie Vick 1 Devyn Scott	a C G G G G S S S	Min 26:19 21:42 22:01 29:57 27:28 23:00 20:07 08:25 08:59	FG M-A 2-7 3-3 3-12 1-6 6-12 0-4 2-5 0-0 1-1	3P M-A 0-1 0-0 1-7 1-4 6-9 0-3 0-0 0-0 1-1	FT M-A 1-2 0-2 4-4 0-0 0-0 0-0 0-0 0-0 0-0	OR 2 5 1 0 0 0 0 0 0 0 0	DR T 6 2 1 1 4 3 1 0 0 2	ds rot 8 7 2 1 4 4 3 3 1 0 0 0	For 2 1 2 3 3 1 2 1 1	3 1 3 1 0 1 0 0 0 0 0 0	5 6 11 3 18 0 4 0 3	3 0 2 0 2 1 1 0	TO 1 2 5 3 2 2 4 1 2	ST 2 1 1 0 1 0 2 0 1	Blo BS 2 1 0 0 0 0 0 0 0 0 0 0	0 0 0 0 0 0 0 0 0 0 0 0 0 0 0 0 0 0 0	+/13 -2 -14 -16 5 4 -11 -7	3PT% FT% Dead Shoot 1st FG% 3PT% FT% 2nd FG% 3PT% FT% 3rd FG% 3PT% FT%	4-15 3-6 Ball Rebo ng By Pe 5-12 2-6 0-0 4-14 1-4 2-2 2-11 1-6 1-2	26.7% 50.0% ounds: 0, 0 eriod 41.7% 33.3% 0% 28.6% 25.0% 100% 18.2% 50% 55.6% 55.6%
NO. Name 30 Janeta Roze 22 Dyllan Hann 11 Mya Perry 12 Allie Tylka 14 Alexa Zaph 21 Maria Mykle 23 Jada Moore 4 Kristina God 33 Carlie Vick	a C G G G G S S S	Min 26:19 21:42 22:01 29:57 27:28 23:00 20:07 08:25 08:59	FG M-A 2-7 3-3 3-12 1-6 6-12 0-4 2-5 0-0 1-1 3-5	3P M-A 0-1 0-0 1-7 1-4 6-9 0-3 0-0 0-0 1-1	FT M-A 1-2 0-2 4-4 0-0 0-0 0-0 0-0 0-0 0-0	OR 2 5 1 0 0 0 0 0 0 0 0 0	DR T 6 2 1 1 4 3 1 0 0 2 5	ds oot 8 7 2 1 4 3 1 0 0 2 6	For 2 1 2 3 3 1 2 1 1	3 1 3 1 0 1 0 0 0 0 0 0	5 6 11 3 18 0 4 0 3 7 0	3 0 2 0 2 1 1 0	TO 1 2 5 3 2 2 4 1 2 1	ST 2 1 1 0 1 0 2 0 1	Blo BS 2 1 0 0 0 0 0 0 0 0 0 0	0 0 0 0 0 0 0 0 0 0 0 0 0 0 0 0 0 0 0	+/13 -2 -14 -16 5 4 -11 -7	3PT% FT% Dead Shoot 1st FG% 3PT% FT% 3PT% 5PT% 3PT% 5PT% 4th FG% 3PT% FT% 4th FG% 3PT% FT%	4-15 3-6 Ball Rebo 5-12 2-6 0-0 4-14 1-4 2-2 2-11 1-6 1-2 10-18 6-11 2-4	26.7% 50.0% ounds: 0, 0 eriod 41.7% 33.3% 0% 28.6% 25.0% 100% 18.2% 16.7% 50% 55.6% 54.5%
NO. Name 30 Janeta Roze 22 Dyllan Hann 11 Mya Perry 12 Allie Tylka 14 Alexa Zaph 21 Maria Mykle 23 Jada Moore 4 Kristina God 33 Carlie Vick 1 Devyn Scott	a C G G G G S S S	Min 26:19 21:42 22:01 29:57 27:28 23:00 20:07 08:25 08:59	FG M-A 2-7 3-3 3-12 1-6 6-12 0-4 2-5 0-0 1-1 3-5	3P M-A 0-1 0-0 1-7 1-4 6-9 0-3 0-0 0-0 1-1 1-2	FT M-A 1-2 0-2 4-4 0-0 0-0 0-0 0-0 0-0 0-0	OR 2 5 1 0 0 0 0 0 0 0 0 1	DR T 6 2 1 1 4 3 1 0 0 2 5	ds oot 8 7 2 1 4 3 1 0 0 2 6	Four pr 2 1 2 3 3 1 2 1 1 1 1	3 1 3 1 0 1 0 0 0 0 0 0	5 6 11 3 18 0 4 0 3 7 0	3 0 2 0 2 1 1 0 1 1 1 1 2	TO 1 2 5 3 2 2 4 1 2 1 0 23	ST 2 1 1 0 1 0 2 0 1 0 8	Blo BS 2 1 0 0 0 0 0 0 0 0 0 3	0 0 0 0 0 0 1 1	+/13 -2 -14 -16 5 4 -11 -7 -9 13	3PT% FT% Dead Shoot 1st FG% 3PT% FT% 2nd FG% 3PT% FT% 3rd FG% 3PT% FT% 4th FG% 3PT%	4-15 3-6 Ball Rebo ng By Pe 5-12 2-6 0-0 4-14 1-4 2-2 2-11 1-6 1-2 10-18 6-11	26.7% 50.0% ounds: 0, 0 eriod 41.7% 33.3% 0% 28.6% 25.0% 100% 18.2% 50% 55.6% 55.6%
NO. Name 30 Janeta Roze 22 Dyllan Hann 11 Mya Perry 12 Allie Tylka 14 Alexa Zaph 21 Maria Mykle 23 Jada Moore 4 Kristina God 33 Carlie Vick 1 Devyn Scott	a C G G G G S S S	Min 26:19 21:42 22:01 29:57 27:28 23:00 20:07 08:25 08:59	FG M-A 2-7 3-3 3-12 1-6 6-12 0-4 2-5 0-0 1-1 3-5	3P M-A 0-1 0-0 1-7 1-4 6-9 0-3 0-0 0-0 1-1 1-2	FT M-A 1-2 0-2 4-4 0-0 0-0 0-0 0-0 0-0 0-0	OR 2 5 1 0 0 0 0 0 0 0 0 1	DR T 6 2 1 1 4 3 1 0 0 2 5	ds oot 8 7 2 1 4 3 1 0 0 2 6	Four pr 2 1 2 3 3 1 2 1 1 1 1	3 1 3 1 0 1 0 0 0 0 0 0	5 6 11 3 18 0 4 0 3 7 0	3 0 2 0 2 1 1 0 1 1 1 1 2	TO 1 2 5 3 2 2 4 1 2 1 0 23	ST 2 1 1 0 1 0 2 0 1 0 8	Blo BS 2 1 0 0 0 0 0 0 0 0 0 0 3	0 0 0 0 0 0 1	+/13 -2 -14 -16 5 4 -11 -7 -9 13	3PT% FT% Dead Shoot 1st FG% 3PT% FT% 2nd FG% 3PT% FT% 3rd FG% 3PT% FT% 4th FG% 3PT% FT% GM FG% GM FG%	4-15 3-6 Ball Rebo ng By Po 5-12 2-6 0-0 4-14 1-4 2-2 2-11 1-6 1-2 10-18 6-11 2-4 21-55	26.7% 50.0% ounds: 0, 0 eriod 41.7% 33.3% 0% 28.6% 25.0% 10.0% 18.2% 16.7% 50% 54.5% 38.2%
30 Janeta Roze 22 Dyllan Hann 11 Mya Perry 12 Allie Tylka 14 Alexa Zaph 21 Maria Mykle 23 Jada Moore 4 Kristina God 33 Carlie Vick 1 Devyn Scott	a C G G G bust	Min 26:19 21:42 22:01 29:57 27:28 23:00 20:07 08:25 08:59 12:02	FG M-A 2-7 3-3 3-12 1-6 6-12 0-4 2-5 0-0 1-1 3-5	3P M-A 0-1 0-0 1-7 1-4 6-9 0-3 0-0 0-0 1-1 1-2	FT M-A 1-2 0-2 4-4 0-0 0-0 0-0 0-0 0-0 0-0 0-0 0-0 0-0	0R 2 5 1 0 0 0 0 0 0 1 9	6 2 1 1 4 3 1 0 0 2 5 5 25 3	ds oot 8 7 2 1 4 3 1 0 0 2 6	Four pr 2 1 2 3 3 1 2 1 1 1 1	3 1 3 1 0 1 0 0 0 0 0 0	5 6 11 3 18 0 4 0 3 7 0	3 0 2 0 2 1 1 0 1 1 1 1 2	TO 1 2 5 3 2 2 4 1 2 1 0 23	ST 2 1 1 0 1 0 2 0 1 0 0 8	Blo BS 2 1 0 0 0 0 0 0 0 0 0 0 3	0 0 0 0 0 0 1 1	+/13 -2 -14 -16 5 4 -11 -7 -9 13	3PT% FT% Dead Shoot 1st FG% 3PT% FT% 2nd FG% 3PT% FT% 3rd FG% 3PT% FT% 4th FG% 3PT% FT% GMFG% 3PT% FT% FT% FT%	4-15 3-6 Ball Rebo ng By P4 5-12 2-6 0-0 4-14 1-4 2-2 2-11 1-6 1-2 10-18 6-11 2-4 21-55 10-27 5-8	26.7% 50.0% ounds: 0, 0 eriod 41.7% 33.3% 05% 28.6% 25.0% 100% 18.2% 16.7% 55.6% 54.5% 50% 38.2% 57.0%
NO. Name 30 Janeta Roze 22 Dyllan Hann 11 Mya Perry 12 Allie Tylka 14 Alexa Zaph 21 Maria Mykle 23 Jada Moore 4 Kristina God 33 Carlie Vick 1 Devyn Scott Team	a CGGGGGGGGGGGGGGGGGGGGGGGGGGGGGGGGGGGG	Min 26:19 21:42 22:01 29:57 27:28 23:00 20:07 08:25 08:59 12:02	FG M-A 2-7 3-3 3-12 1-6 6-12 0-4 2-5 0-0 1-1 3-5	3P M-A 0-1 0-0 1-7 1-4 6-9 0-3 0-0 0-0 1-1 1-2	FT M-A 1-2 0-2 4-4 0-0 0-0 0-0 0-0 0-0 0-0 0-0 0-0 0-0	0R 2 5 1 0 0 0 0 0 0 1 9	6 2 1 1 4 3 1 0 0 2 5 5 5	ds oot 8 7 2 1 4 3 1 0 0 2 6	FOL PF 2 1 2 3 3 1 2 1 1 1 17	3 1 3 1 0 1 0 0 0 0 0 0	5 6 6 11 3 18 0 4 0 0 3 7 0 0	3 0 2 0 2 2 1 1 0 1 12 Te	TO 1 2 5 3 2 2 4 1 2 1 0 23	ST 2 1 1 0 1 0 2 0 1 0 8 mical	Blo BS 2 1 0 0 0 0 0 0 0 0 0 0 0 0 0 0 0 0 0 0	Is::N Cks BA 0 0 0 0 0 0 0 0 1 1	+/13 -2 -14 -16 5 4 -11 -7 -9 13	3PT% FT% Dead Shoot 1st FG% 3PT% FT% 2nd FG% 3PT% FT% 3rd FG% 3PT% FT% 4th FG% 3PT% FT% GMFG% 3PT% FT% FT% FT%	4-15 3-6 Ball Rebo ng By P4 5-12 2-6 0-0 4-14 1-4 2-2 2-11 1-6 1-2 10-18 6-11 2-4 21-55 10-27 5-8	26.7% 50.0% ounds: 0, 0 eriod 41.7% 33.3% 06% 25.0% 100% 18.2% 50% 55.6% 54.5% 50% 38.2% 37.0% 62.5%
NO. Name 30 Janeta Roze 22 Dyllan Hann 11 Mya Perry 12 Allie Tylka 14 Aleva Zaph 21 Maria Mykle 23 Jada Moore 4 Kristina God 33 Carlie Vick Devyn Scott Tearm Totals	a CGGGGGGGGGGGGGGGGGGGGGGGGGGGGGGGGGGGG	Min 26:19 21:42 22:01 27:28 23:00 20:07 08:25 08:59 12:02	FG M-A 2-7 3-3 3-12 1-6 6-12 0-4 2-5 0-0 1-1 3-5 21-55	3P M-A 0-1 0-0 1-7 1-4 6-9 0-3 0-0 0-0 1-1 1-2	FT M-A 1-2 0-2 4-4 0-0 0-0 0-0 0-0 0-0 0-0 0-0 0-0 0-0	0R 2 5 1 0 0 0 0 0 0 1 9	DR T 6 2 1 1 4 3 1 0 0 2 5 25 3	ds or 8 7 2 1 1 4 3 3 1 0 0 2 6 3 3 4	FOL PF 2 1 2 3 3 1 2 1 1 1 17	3 1 3 1 0 0 0 0 0 9 5	5 6 11 3 18 0 4 0 0 3 7 0 0 57	AS 3 0 2 0 2 2 1 1 0 1 12 Te	TO 1 2 5 3 2 2 4 1 2 1 0 23	ST 2 1 1 0 1 0 2 0 1 0 8 sical	Blo BS 2 1 0 0 0 0 0 0 0 0 0 0 0 0 0 0 0 0 0 0	Cks BA 0 0 0 0 0 1 1 Is::N	+/13 -2 -14 -16 5 4 -11 -7 -9 13	3PT% FT% Dead Shoot 1st FG% 3PT% FT% 2nd FG% 3PT% FT% 3rd FG% 3PT% FT% 4th FG% 3PT% FT% GMFG% 3PT% FT% FT% FT%	4-15 3-6 Ball Rebo ng By P4 5-12 2-6 0-0 4-14 1-4 2-2 2-11 1-6 1-2 10-18 6-11 2-4 21-55 10-27 5-8	26.7% 50.0% ounds: 0, 0 eriod 41.7% 33.3% 06% 25.0% 100% 18.2% 50% 55.6% 54.5% 50% 38.2% 37.0% 62.5%
NO. Name 30 Janeta Roze 22 Dyllan Hann 11 Mya Perry 12 Allie Tylka 14 Alexa Zaph 21 Maria Mykle 23 Jada Moore 4 Kristina God 33 Carlie Vick 1 Devyn Scott Team Totals	a CGGGGGGGGGGGGGGGGGGGGGGGGGGGGGGGGGGGG	Min 26:19 21:42 22:01 29:57 27:28 23:00 20:07 08:25 08:59 12:02	FG M-A 2-7 3-3 3-12 1-6 6-12 0-4 2-5 0-0 1-1 3-5 21-55	3P M-A 0-1 0-0 0-0 1-7 1-4 6-9 0-3 0-0 0-0 1-1 1-2 10-27	FT M-A 1-2 0-2 4-4 0-0 0-0 0-0 0-0 0-0 0-0 0-0 0-0 0-0	0R 2 5 1 0 0 0 0 0 0 1 9	Bebound BR T 6 2 1 1 4 3 1 0 0 2 5 25 3	ds or 8 7 2 1 1 4 3 3 1 0 0 2 6 3 34	For pr 2 1 2 3 3 1 2 1 1 1 1 1 1 1 7	3 1 3 1 0 0 0 0 0 9 5	5 6 6 11 3 18 0 4 0 3 7 0 57 1st	AS 3 0 2 0 2 2 1 1 0 1 1 Te	TO 1 2 5 3 2 2 4 1 2 1 0 23 echr	ST 2 1 1 0 0 1 0 0 8 nical	Blo BS 2 1 0 0 0 0 0 0 0 0 0 0	Cks BA 0 0 0 0 0 1 1 Is::N	+/13 -2 -14 -16 5 4 -11 -7 -9 13	3PT% FT% Dead Shoot 1st FG% 3PT% FT% 2nd FG% 3PT% FT% 3rd FG% 3PT% FT% 4th FG% 3PT% FT% GMFG% 3PT% FT% FT% FT%	4-15 3-6 Ball Rebo ng By P4 5-12 2-6 0-0 4-14 1-4 2-2 2-11 1-6 1-2 10-18 6-11 2-4 21-55 10-27 5-8	26.7% 50.0% ounds: 0, 0 eriod 41.7% 33.3% 02.5% 100% 18.2% 16.7% 50% 55.6% 54.5% 50% 38.2% 37.0% 62.5%
NO. Name 30 Janeta Roze 22 Dyllan Hann 11 Mya Perry 12 Allie Tylka 14 Aleva Zaph 21 Maria Mykle 23 Jada Moore 4 Kristina God 33 Carlie Vick Devyn Scott Tearm Totals	a CGGGGGGGGGGGGGGGGGGGGGGGGGGGGGGGGGGGG	Min 26:19 21:42 22:01 27:28 23:00 20:07 08:25 08:59 12:02	FG M-A 2-7 3-3 3-12 1-6 6-12 0-4 2-5 0-0 1-1 3-5 21-55	3P M-A 0-1 0-0 1-7 1-4 6-9 0-3 0-0 0-0 1-1 1-2	FT M-A 1-2 0-2 4-4 0-0 0-0 0-0 0-0 0-0 0-0 0-0 0-0 0-0	OR 2 5 1 0 0 0 0 0 0 0 1 1 9	DR T 6 2 1 1 4 3 1 0 0 2 5 25 3	ds or 8 7 2 1 1 4 3 3 1 0 0 2 6 3 3 4	For pr 2 1 2 3 3 1 2 1 1 1 1 1 1 1 7	3 1 3 1 0 0 0 0 0 9 5	5 6 6 11 3 18 0 4 0 3 7 0 57 1st	AS 3 0 2 0 2 2 1 1 0 1 12 Te	TO 1 2 5 3 2 2 4 1 2 1 0 23 eachr	ST 2 1 1 0 1 0 2 0 1 0 8 sical	Blo BS 2 1 0 0 0 0 0 0 0 0 0 0 0 0 0 0 0 0 0 0	Cks BA 0 0 0 0 0 1 1 Is::N	+/13 -2 -14 -16 5 4 -11 -7 -9 13	3PT% FT% Dead Shoot 1st FG% 3PT% FT% 2nd FG% 3PT% FT% 3rd FG% 3PT% FT% 4th FG% 3PT% FT% GMFG% 3PT% FT% FT% FT%	4-15 3-6 Ball Rebo ng By P4 5-12 2-6 0-0 4-14 1-4 2-2 2-11 1-6 1-2 10-18 6-11 2-4 21-55 10-27 5-8	26.7% 50.0% ounds: 0, 0 eriod 41.7% 33.3% 02.5% 100% 18.2% 16.7% 50% 55.6% 54.5% 50% 38.2% 37.0% 62.5%
NO. Name 30 Janeta Roze 22 Dyllan Hann 11 Mya Perry 12 Allie Tylka 14 Alexa Zaph 21 Maria Mykle 23 Jada More 4 Kristina God 33 Carile Vick 1 Devyn Scott Team Totals	a C G G G G G G G G G G G G G G G G G G	Min 26:19 21:42 22:01 27:28 23:00 20:07 08:25 08:59 12:02	FG M-A 2-7 3-3 3-12 1-6 6-12 0-4 2-5 0-0 1-1 3-5 21-55	3P M-A 0-1 0-0 1-7 1-4 6-9 0-3 0-0 0-0 1-1 1-2 10-27	FT M-A 1-2 0-2 4-4 0-0 0-0 0-0 0-0 0-0 0-0 0-0 0-0 0-0	OR 2 5 1 0 0 0 0 0 0 0 1 1 9	bbound BR T 6 2 1 4 3 1 0 0 2 5 25 32 46	ds or 8 7 2 1 1 4 3 3 1 0 0 2 6 3 34	For PF 2 1 2 3 3 1 2 1 1 1 1 1 7	3 1 3 1 0 0 0 0 0 9 5	5 6 6 11 3 3 18 0 0 4 4 0 0 3 3 7 7 0 0 15t 13	AS 3 0 2 0 2 2 1 1 0 1 1 Te	TO 1 2 5 3 2 4 1 2 1 0 23 echr	ST 2 1 1 0 0 1 0 0 1 0 0 8 nical	Blo BS 2 1 0 0 0 0 0 0 0 0 0 0	Cks BA 0 0 0 0 0 1 1 Is::N	+/13 -2 -14 -16 5 4 -11 -7 -9 13	3PT% FT% Dead Shoot 1st FG% 3PT% FT% 2nd FG% 3PT% FT% 3rd FG% 3PT% FT% 4th FG% 3PT% FT% GMFG% 3PT% FT% FT% FT%	4-15 3-6 Ball Rebo ng By P4 5-12 2-6 0-0 4-14 1-4 2-2 2-11 1-6 1-2 10-18 6-11 2-4 21-55 10-27 5-8	26.7% 50.0% ounds: 0, 0 eriod 41.7% 33.3% 06% 25.0% 100% 18.2% 50% 55.6% 54.5% 50% 38.2% 37.0% 62.5%

DURING CONFERENCE PLAY



2023-24 North Texas Women's Basketball Season Box Score In Conference games

Page 1/1 as of Feb 15, 2024

Game Records

Record	Overall	Home	Away	Neutral
ALL GAMES	9-3	5-0	4-3	0-0
CONFERENCE	9-3	5-0	4-3	0-0
NON-CONFERENCE	0-0	0-0	0-0	0-0

Team Box Score

No.	Diaman				Total		3-Point		F-Throw		Rebounds											
	Player	GP-GS	MIN	AVG	FG-FGA	FG%	3FG-3FGA	3FG%	FT-FTA	FT%	OFF	DEF	TOT	AVG	PF	DQ	Α	то	BLK	STL	PTS	AVG
24	LAMPKIN, Tommisha	12-12	379:51	31.7	86-129	.667	0-1	.000	37-67	.552	46	65	111	9.3	30	0	10	31	16	15	209	17.4
12	ROBINSON, Dyani	12-0	280:43	23.4	65-132	.492	17-42	.405	25-30	.833	6	32	38	3.2	11	0	33	30	0	6	172	14.3
10	KERNAL, DesiRay	12-12	344:52	28.7	61-128	.477	5-19	.263	40-52	.769	15	60	75	6.3	34	0	20	37	0	10	167	13.9
4	MOORE, Jaaucklyn	12-12	324:37	27.1	36-98	.367	15-55	.273	4-4	1.000	11	23	34	2.8	16	0	18	13	6	8	91	7.6
20	DUNCAN, Shamaryah	12-12	326:12	27.2	23-73	.315	13-44	.295	7-12	.583	7	39	46	3.8	24	0	16	19	2	14	66	5.5
2	HARDAWAY, Ereauna	12-12	268:06	22.3	18-41	.439	4-13	.308	16-19	.842	1	27	28	2.3	6	0	37	20	1	6	56	4.7
3	WOOTEN, Desiree	12-0	205:37	17.1	21-56	.375	3-16	.188	9-14	.643	10	21	31	2.6	17	0	21	12	3	13	54	4.5
23	BRACKENS, Shadasia	9-0	59:59	6.7	7-14	.500	0-3	.000	10-14	.714	5	10	15	1.7	10	0	2	7	0	2	24	2.7
35	JOHNSON, Aniyah	12-0	126:22	10.5	9-22	.409	0-1	.000	5-8	.625	7	16	23	1.9	18	1	9	11	6	4	23	1.9
21	MALLARD, Jaylen	12-0	79:41	6.6	9-19	.474	1-2	.500	1-2	.500	4	6	10	0.8	16	0	2	5	0	1	20	1.7
11	HARTFIELD, Jahcelyn	2-0	03:46	1.9	0-0	.000	0-0	.000	2-2	1.000	0	0	0	0.0	0	0	1	0	0	0	2	1.0
14	CLEARY, Maddie	10-0	44:01	4.4	1-6	.167	1-6	.167	0-0	.000	1	4	5	0.5	3	0	2	2	0	1	3	0.3
5	DAVIS, Breanna	2-0	06:13	3.1	0-1	.000	0-0	.000	0-0	.000	0	0	0	0.0	1	0	0	0	0	0	0	0.0
Team											21	28	49					6				
Total		12	2450		336-719	.467	59-202	.292	156-224	.696	134	331	465	38.8	186	1	171	193	34	80	887	73.9
Op	Opponents		2450		301-764	.394	75-281	.267	120-177	.678	149	277	426	35.5	229	8	152	187	39	102	797	66.4

Score by Periods

Team	1st	2nd	3rd	4th	ОТ	TOT
North Texas	202	202	236	226	21	887
Opponents	172	194	173	236	22	797



TV / RADIO ROSTER



2 · EREAUNA HARDAWAY

G · 5-8 · So.

Jonesboro, Ark.



3 - DESIREE WOOTEN
G - 5-8 - R-Fr.
Dallas, Texas



4 - JAAUCKLYN MOORE G · 5-8 · Sr. Round Rock, Texas



5 · BREANNA DAVISG · 5·9 · So.
Red Oak, Texas



10 · DESIRAY KERNAL

F · 6·0 · Gr.

Newton, Kan.



11 · JAHCEYLN HARTFIELD

G · 5·11 · Fr.

Grand Prairie, Texas



12 · DYANI ROBINSON

G · 5·7 · Gr.

Cypress, Texas



14 - MADDIE CLEARY
G · 5-10 · Sr.
Prosper, Texas



20 - SHAMARYAH DUNCAN G · 5·11 · Jr. Waco, Texas



21 · JAYLEN MALLARD

F · 6-2 · Sr.

Little Rock, Ark.



23 · SHADASIA BRACKENS

F · 5-11 · Fr.

Fairfield, Texas



F · 6-2 · Jr.

Mansfield, Texas



F · 6·2 · Jr. Killeen, Texas



JASON BURTON

Head Coach
1st Season



BRITNEY BROWN

Associate Head Coach

1st Season



LEAH FOSTER
Special Asst. to the Head Coach
1st Season



DURMON JENNINGS

Assistant Coach
4th Season



PRINCESS DAVIS

Assistant Coach
1st Season