#### WIGHITA STATE WOMEN'S BASKETBALI

SHUCKERS

П	١П	RI	М	N E	D C
<b>1 1 1</b>	4.1	NL	111		

<b>Overall</b>	AAC		<b>Overall</b>	AAC
8-20	4-12	Record	14-13	8-8
6-9	3-5	Home	8-4	6-2
1-10	1-7	Away	6-9	2-6
1-1	0-0	Neutral	0-0	0-0
L2	L2	Streak	L1	L1
-/-	-	AP / Coaches	-/-	-
225	-	NET	140	-

Terry N	ooner	Head Coach	Karen /	ston
8-20	1 <sup>st</sup>	Current School	34-55	3 <sup>rd</sup>
8-20	1 <sup>st</sup>	Overall	319-201	16 <sup>th</sup>

#### Individual Loador

	Iuiviuuai Leaue	13	
12.6	Points	Jordyn Jenkins	14.2
9.2	Rebounds	Elyssa Coleman	7.8
2.5	Assists	Sidney Love	3.2
1.3	Blocks	Elyssa Coleman	1.6
1.5	Steals	Sidney Love	1.3
	12.6 9.2 2.5 1.3	12.6         Points           9.2         Rebounds           2.5         Assists           1.3         Blocks	9.2         Rebounds         Elyssa Coleman           2.5         Assists         Sidney Love           1.3         Blocks         Elyssa Coleman

Total		Team Stats		Total
64.1		Offense	<b>&gt;&gt;</b>	64.7
70.9		Defense	<b>&gt;&gt;</b>	64.0
-6.8		Scoring Margin	<b>&gt;&gt;</b>	0.7
-2.4		Rebound Margin	<b>&gt;&gt;</b>	10.0
12.0		Assists	<b>&gt;&gt;</b>	13.3
2.0		Blocks	<b>&gt;&gt;</b>	4.7
7.2	"	Steals	<b>&gt;&gt;</b>	6.7
-0.14	"	Turnover Margin		-4.07
0.72		A-TO Ratio	<b>&gt;&gt;</b>	0.74
38.2		FG %	<b>&gt;&gt;</b>	39.6
43.2		FG % Defense	<b>&gt;&gt;</b>	36.3
4.8	"	3-Pointers	<b>&gt;&gt;</b>	4.8
27.8		3-Point %	<b>&gt;&gt;</b>	29.0
66.2	"	FT %	<b>&gt;&gt;</b>	65.0

	STARTERS & RESERVES								
Pre	eviou	is Game Starters	Ht	CI.	Pts	Reb			
G	1	DJ McCarty	5-8	Sr.	6.3	2.6			
G	25	Salese Blow	5-11	Fr.	11.9	1.9			
G	12	Raissa Nsabua	5-10	Jr.	3.7	1.5			
F	23	Daniela Abies	6-0	So.	12.6	9.2			
F	13	Ella Anciaux	6-4	Jr.	0.8	2.1			
Re	serv	25	Ht	CI.	Pts	Reb			
G	0	Aniya Bell	5-9	Jr.	3.5	1.5			
F	2	Sierra Morrow	6-1	Sr.	6.3	3.4			
G	3	Tre'Zure Jobe	5-7	R-Sr.	10.7	3.5			
F	4	Jayla Murray	6-1	R-So.	7.3	3.9			
F	5	Ornella Niankan	6-1	Jr.	4.1	3.2			
F	14	Carla Budane	6-0	R-So.	0.5	0.3			
F	15	Sophia Goncalves	6-4	Fr.	0.0	0.3			
G	22	Ambah Kowcun	5-10	Sr.	2.0	1.2			
G	45	Jeniah Thompson	5-9	Sr.	2.4	3.1			



UTSA (14-13, 8-8 AAC) at WIGHITA STATE (8-20, 4-12 AAC) Saturday, Feb. 28, 2024 • 2 p.m. CT • ESPN+ Wichita, Kan. • Charles Koch Arena (10,506)

STARTING FIVE

**OPENING TIP:** Wichita State hosts UTSA for its final home game of the season, seeking revenge on the Roadrunners Saturday at 2 p.m. The teams meet for the eighth time in program history with Wichita State leading the series 5-2. The Shockers' six seniors will be honored following the game.

**LAST TIME DUT:** Wichita State dropped an overtime heartbreaker, falling 88-84 to SMU despite a career night from Salese Blow. For the second time this season, Blow, the freshman from Murphy, Texas, hit a buzzer beater to send the game to overtime, banking in a three pointer as time expired. Blow finished with a career-high 24 points, shooting 6-for-18 from the field and going a perfect 9-for-9 from the charity stripe. Daniela Abies going a perfect 9-101-9 from the charty stripe. Damela Ables recorded her ninth double-double of the year with 17 points and a game-high 13 rebounds. Jayla Murray and Raissa Nsabua also finished in double figures, with Murray putting up 13 and Nsabua scoring a career-high 12. Ella Anciaux collected a career-high 11 boards, playing her most minutes of the season after getting her first career start. The Shockers recorded their best assist to turnover ratio of the season with a season-high 21 assists and 11 turnovers and out-rebounded the Mustangs 48-43. The Shockers held SMU to just 3-for-15 (.200) from behind the arc, but SMU dominated the paint, scoring 56 points inside.

**3** STATISTICALLY SPEAKING: Wichita State is now 0-2 in overtime contests after Salese Blow hit buzzer beaters at the end of regulation in both games to send the Shockers to OT at home against UAB and SMU. Wichita State ranks in the top 100 nationally in the following categories: No. 52 in free throw attempts per game (19.4), No. 58 in three-point percentage defense (28.6) and No. 78 in offensive rebounds per game (12.9). The Shockers are ranked third in the American Athletic Conference in three-point percentage defense.

**SCOUTING THE ROADRUNNERS:** Led by third-year head coach Karen Astron (16th overall), the Roadrunners are coming off a 60-53 road loss to Memphis. Five Roadrunners are averaging double figures with AAC Preseason All-Conference Second Team selection Jordyn Jenkins leading the way with 14.2 points per game, having played just the last six games. Elyssa Coleman, Kyra White, Aysia Proctor and Sidney Love are also averaging double figures. Coleman is the team's leading rebounder, averaging 7.8 per game and ranking 10th in the conference in rebounds per game. Coleman also ranks second in the conference in blocks per game with 1.6. Kyra White ranks second in the conference in assists with 4.7 per game. The Roadrunners lead the conference in field goal percentage defense (36.3), rebounds per game (45.5) and rebound margin (10.0) and rank second in the conference in blocks per game (4.7). UTSA was picked eighth in the American Athletic Conference preseason poll and currently sits in 10th.

**S LEADING LADIES:** Three Shockers are averaging double figures with Daniela Abies leading the team with 12.6 points per game, Salese Blow averaging 11.9 and Tre'Zure Jobe averaging 10.7. Abies is also the team's leading rebounder, averaging 9.2 rebounds per game with nine double-doubles. Blow has led the team in scoring 11 times and now has four 20-plus point games in the books. DJ McCarty is just 56 points away from 1,000 career points with only two remaining regular-season games before the conference tournament. She scored a career-high 26 points in the win over Tulsa on Feb. 17.

	TUNING IN
🗂 TELECAST	ESPN+
Talent: Streaming:	Pat Strathman and Tracey Anderson ESPN+
Talent: Streaming:	Shocker Radio // GoShockers.com/Listen Steve Strain GoShockers.com/Listen
IVE STATS FACEBOOK FACEBOOK FACEBOOK FACEBOOK FACEBOOK FACEBOOK IVITUE FACEBOOK FACEBO	ShockerStats.com @GoShockersWBB @GoShockersWBB @goshockerswbb wsuathletics

Date		Opponent	TV	Time (C
Nov. 1		MISSOURI SOUTHERN (EXH.)		W 75-
Nov. 6	at	Oklahoma		L 68-
Nov. 8		PRESBYTERIAN		W 60-
Nov. 15	at	Belmont		L 67-
Nov. 20		OMAHA		W 92-
	Da	aytona Beach Classic (Daytona Beach	Ocean Center (	Fla.))
Nov. 24	VS	Akron		W 63-
Nov. 25	VS	Dayton		L 74-
Nov. 28		SOUTHEASTERN LOUISIANA		L 36-
Dec. 1		SAINT LOUIS		W 78-
Dec. 4		HOUSTON CHRISTIAN		L 44-
Dec. 10		KANSAS		L 56-
	at	Missouri State		L 65-
Dec. 20		ORAL ROBERTS		L 74-
Dec. 30		TULANE*		W 63-
Jan. 3	at			L 64-
Jan. 6	at			L 60-
Jan. 9		TEMPLE*		L 49-
Jan. 14	at			L 68-
Jan. 17		MEMPHIS*		W 71-
Jan. 20	at			L 70-
Jan. 25		UAB*		L 81-83
Jan. 27		FLORIDA ATLANTIC*		L 56-
Jan. 31	at			L 65-
Feb. 4		EAST CAROLINA*		L 51-
Feb. 10				W 67-
Feb. 13	at	South Florida		L 57-
Feb. 17		TULSA		W 74-
Feb. 24 Feb. 28	at	Charlotte SMU		L 48- L 84-88
Mar. 2		UTSA	ESPN+	2
Mar. 5	at	UAB	ESPN+	61
	Ar	nerican Championship (Fort Worth, T	exas / Dickies A	rena)
Mar. 9		First Round	TBD	T
Mar. 10		Second Round	TBD	T
Mar. 11		Quarterfinals	TBD	T
Mar. 12		Semifinals	TBD	T
Mar. 13		Championship	TBD	T
' - Ameri	can i	Athletic Conference game		
		COMMUNICAT	IUNS	

Asst. Director of Communications/WBB

swright@goshockers.com

208-691-1471 (preferred) 316-978-5535

GOSHOCKERS.COM #WATCHUS

# OFFICIAL ROSTER

	2023-24 WIGHI	fa state num	IERIGAL	ROSTER	
NO.	NAME	POS.	HT.	CLASS	HOMETOWN/PREVIOUS SCHOOL
0	Aniya Bell	G	5-9	Sr.	Washington, D.C. / Fairleigh Dickinson
1	DJ McCarty	G	5-8	Sr.	DeSoto, Texas / Čedar Hill HS
2	Sierra Morrow	F	6-1	Sr.	Minneapolis, Minn. / Thomas Edison HS / Miami (OH)
3	Tre'Zure Jobe	G	5-7	R-Sr.	Wichita, Kan. / Wichita South HS / Emporia State
4	Jayla Murray	F	6-1	R-So.	St. Louis, Mo. / Florida Southwestern State
5	Ornella Niankan	F	6-1	Jr.	Montreal, Canada / Odessa College
11	Jordan Jackson	F	6-0	So. 5	Sachse, Texas / Dallas Thunder Homeschool / Texas Woman's
12	Raissa Nsabua	G	5-10	Jr.	Ottawa, Canada / Mineral Area College
13	Ella Anciaux	C	6-4	Jr.	Wichita, Kan. / Kapaun Mt. Carmel HS
14	Carla Budane	F	6-0	R-So.	Maputo, Mozambique / Escola Secundaria Vergilio Ferreira
15	Sophia Goncalves	F	6-4	Fr.	Oakland, Calif. / Oakland Tech HS
22	Ambah Kowcun	G	5-10	Sr.	Adelaide, Australia / North Dakota State College of Science
23	Daniela Abies	F	6-0	So.	Málaga, Spain/Salesianos San Bartolomé
<u>23</u> 25	Salese Blow	G	5-11	Fr.	Murphy, Texas / Plano Senior HS
45	Jeniah Thompson	G	5-9	Sr.	Carterville, III. / John A. Logan College

	2023-24 WICHITA STATE ALPHABETICAL ROSTER						
NO.	NAME	POS.	HT.	CLASS	HOMETOWN/PREVIOUS SCHOOL		
23	Daniela Abies	F	6-0	So.	Málaga, Spain/Salesianos San Bartolomé		
13	Ella Anciaux	(	6-4	Jr.	Wichita, Kan. / Kapaun Mt. Carmel HS		
0	Aniya Bell	G	5-9	Sr.	Washington, D.C. / Fairleigh Dickinson		
25	Salese Blow	G	5-11	Fr.	Murphy, Texas / Plano Senior HS		
14	Carla Budane	F	6-0	R-So.	Maputo, Mozambique / Escola Secundaria Vergilio Ferreira		
15	Sophia Goncalves	F	6-4	Fr.	Oakland, Calif. / Oakland Tech HS		
11	Jordan Jackson	F	6-0	So. S	achse, Texas / Dallas Thunder Homeschool / Texas Woman's		
3	Tre'Zure Jobe	G	5-7	R-Sr.	Wichita, Kan. / Wichita South HS / Emporia State		
22	Ambah Kowcun	G	5-10	Sr.	Adelaide, Australia / North Dakota State College of Science		
1	DJ McCarty	G	5-8	Sr.	DeSoto, Texas / Čedar Hill HS		
2	Sierra Morrow	F	6-1	Sr.	Minneapolis, Minn. / Thomas Edison HS / Miami (OH)		
4	Jayla Murray	F	6-1	R-So.	St. Louis, Mo. / Florida Southwestern State		
3	Ornella Niankan	F	6-1	Jr.	Montreal, Canada / Odessa College		
12	Raissa Nsabua	G	5-10	Jr.	Ottawa, Canada / Mineral Area College		
45	Jeniah Thompson	G	5-9	Sr.	Carterville, III. / John A. Logan College		

# **COACHING STAFF**

Head Coach: Terry Nooner (1st Season at WSU and Overall) Assistant Coach: Antwain Scales Assistant Coach: Brooke Costley Assistant Coach: Nick Bradford Director of Operations: Erica Yancey

# PRONUNCIATION GUIDE

Daniela ABIES	Ah-Bee-ACE
Ella ANCIAUX	ANN-See-Oh
ANIYA Bell	Uh-NY-Uh
SALESE BLOW	Suh-LEES Blow
Carla BUDANE	Boo-DAN
Sophia GONCALVES	Gun-SAWL-vays
TRE'ZURE JOBE	Treasure Jobe
AMBAH KOWCUN	AM-buh COW-Ken
Sierra MORROW	like tomorrow
Ornella NIANKAN	Nee-YANK-En
RAISSA NSABUA	RAY-Suh SOB-Wua
ANTWAIN Scales	ANN-Twon (like Antoine)
JENIAH Thompson	Juh-NY-Uh

# 2023-24 WIGHITA STATE ROSTER INFORMATION

By State/Country	
Australia	Ambah Kowcun
<u>California</u>	Sophia Goncalves
<u>Canada</u>	Ornella Niankan
	Raissa Nsabua
Illinois	Jeniah Thompson
Kansas	Ella Anciaux
	Tre'Zure Jobe
Minnesota	Sierra Morrow
Missouri	Jayla Murray
Mozambique	Carla Budane
Texas	Salese Blow
	Jordan Jackson
	DJ McCarty
Spain	Daniela Abies
Washington, D.C.	Aniya Bell

KUŞTEK INFUKMATIUN		
By Class		
Freshmen	Salese Blow	
	Sophia Goncalves	
Sophomores	Daniela Abies	
	Jordan Jackson	
R-Sophomores	Carla Budane	
	Jayla Murray	
Juniors	Ella Anciaux	
	Ornella Niankan	
	Raissa Nsabua	
Seniors	Aniya Bell	
	Ambah Kowcun	
	DJ McCarty	
	Sierra Morrow	
	Jeniah Thompson	
R-Seniors	Tre'Zure Jobe	

By Height	
6-4	Ella Anciaux
	Sophia Goncalves
6-1	Sierra Morrow
	Jayla Murray
	Ornella Niankan
6-0	Daniela Abies
	Carla Budane
	Jordan Jackson
5-11	Salese Blow
5-10	Ambah Kowcun
	Raissa Nsabua
5-9	Aniya Bell
	Jeniah Thompson
5-8	DJ McCarty
5-7	Tre'Zure Jobe

# QUICK FACTS

# **GENERAL INFORMATION**

Institution	Wichita State University
Location	Wichita, Kan.
Founded	1895 (as Fairmount College)
	Shockers
Mascot	WuShock
	Black and Yellow
	NCAA Division I
Conference	American Athletic
President	Dr. Richard Muma
Alma Mater (Year)	Texas Medical Branch
Athletic Director	Kevin Saal
Alma Mater (Year)	TCU ('99)
Athletic Department Pho	ne (316) 978-3251
	www.goshockers.com
	@GoShockersWBB
	goshockerswbb
	/goshockerswbb

# "THE ROUNDHOUSE"

Arena Name	Charles Koch Arena
Court Name	Devlin Court
Capacity	
OpenedDec. 3, 1955 (renov	ated/renamed in Fall, 2003)

# HISTORY

First Year of Basketball	
All-Time Record	.650-741 (50th Season)
Record in Charles Koch Arena	
Conference Titles (Last)	3 (2015)
Conference Tournament Titles	Last) 3 (2015)

# POSTSEASON

NCAA Appearances	3
Last Appearance	
NCAA Tournament Record	0-3
WNIT Appearances (Most Recent)	.5 (2023)
WNIT Record	1-5
WBI Appearances (Most Recent)	.1 (2010)

# **COACHING STAFF**

Head Coach	<b>Terry Nooner</b> (Kansas '00)
Assistant CoachAr	twain Scales (Fort Hays State, '15)
Assistant CoachI	Brooke Costley (Emporia State '17)
Assistant Coach	Nick Bradford (Kansas '01)
Dir. of Operations	Erica Yancey (UTEP '07)
Strength & Conditioning	. <b>D'Anthony Knight</b> (Truman State '19)
Athletic Trainer	Andrea Roth (West Chester '93)

# WICHITA STATE STRATEGIC COMMUNICATIONS

Women's Basketball Contact	Steph Wright
Email	swright@goshockers.com
Office	
Cell	
Mailing	Intercollegiate Athletics
	1845 Fairmount Street
	Wichita, KS 67260-0018

#### TERRY NOONER RADIO SHOW Mondays, 6-7 p.m. // KFH 97.5 FM/1240 AM

G29 | UTSA

Beginning Oct. 30, join host Steve Strain on Monday evenings from 6-7 p.m. for the Terry Nooner Show, live from Deano's Grill and Tapworks. The show will air live on KFH.

**Show dates:** Oct. 30, Nov. 13, Nov. 27, Dec. 11, Dec. 18, Jan. 8, Jan. 22, Jan. 29, Feb. 5, Feb. 19, Feb. 26, Mar. 11.

**No Show:** <del>Nov. 6, Nov. 20, Dec. 4, Dec. 25, Jan. 1, Jan. 15, Feb. 12</del>, March 4.

#### PROMOTIONS SENIOR DAY DOUBLEHEADER

Free admission with purchase of men's basketball ticket

ACTIVE CAREER STAT LEADERS - DI			
Category	Leader	Total	
Games Played	DJ McCarty	116	
Games Started	DJ McCarty	63	
Minutes	DJ McCarty	2,754	
Points	DJ McCarty	944	
Rebounds	DJ McCarty	348	
Assists	DJ McCarty	302	
Blocks	Sierra Morrow	108	
Steals	DJ McCarty	173	
3-PT FG Made	DJ McCarty	68	

WIGHITA STATE HEAD	COACHES		
Larry Thye	1974-78		
Kathryn Bunnell	1978-83		
Karen Harden	1983-89		
Linda Hargrove	1989-98; 2017		
Darryl Smith	1998-03		
Jane Albright	2003-08		
Jody Adams	2008-17		
Keitha Adams	2017-23		
Terry Nooner	2023-Present		
WIGHITA STATE HEAD COACHING RECORDS			
Larry Thye	32-56 (.364)		
Kathryn Bunnell	71-73 (.493)		
Karen Harden	63-98 (.391)		

nadin yn Dannen	7 1 7 5 (1 1 5 5)
Karen Harden	63-98 (.391)
Linda Hargrove	119-143 (.454)
Darryl Smith	74-68 (.521)
Jane Albright	48-95 (.336)
Jody Adams	161-115 (.583)
Kirk Crawford*	2-0 (1.000)
Keitha Adams	80-93 (.461)
Terry Nooner	8-20 (.286)
* Interim head coach in 2016-17	

# DANI DOMINANCE

Daniela Abies has finished with 10-plus rebounds 12 times and has led the team in rebounding in 21 games this season. She has nine career double-doubles, all this season. She scored a career-high 23 points against UAB and recorded a career-high 16 rebounds against Memphis and has led the team in scoring seven times.

# FRESHIE ON FIRE

Salese Blow had finished in double figures in 10-straight games before being held scoreless against Tulsa. She came back to lead the team in scoring at Charlotte with 17 points and score a career-high 24 points at home against SMU. She has now finished in double figures in 17 games. She made her first career start at Belmont in November and then didn't start again until Dec. 30 against Tulane and has started every game since. Blow has led the team in scoring 11 times and now has four 20-plus point games in the books.

# MORE McCARTY

Senior DJ McCarty has come alive in the last four games, scoring a career-high 26 points to lead the Shockers to a home win over Tulsa. She re-entered the starting lineup on Feb. 17 and recorded back-to-back career highs in assists with seven at Charlotte and nine against SMU. She is now just 56 points away from 1,000 career points.

# NATIONAL TRE'ZURE

Tre'Zure Jobe had her best game of the season in the conference opener against Tulane, recording 21 points, 8 assists and 2 steals and being named American Athletic Conference Player of the Week. She recorded her first career double-double with 13 points and 10 rebounds at Rice and has scored in double figures 14 times this season with two 20-plus point games.

# SIERRA SNIPER

Sierra Morrow became the first Shocker since 2004 to shoot 100% from three with a minimum of four attempts, shooting 5-for-5 in her career game against Oral Roberts. She broke the Charles Koch Arena three-point percentage record (min. 5 attempts).

# **WOE-VERTIME**

Wichita State is now 0-2 in overtime contests after Salese Blow hit buzzer beaters at the end of regulation in both games to send the Shockers to 0T at home against UAB and SMU.

# LONG-AWAITED DEBUT

Senior transfer from Miami (OH), Sierra Morrow, made her longawaited Shocker debut against Kansas after her NCAA transfer waiver was finally approved. She tied for a team-high 12 points and grabbed a team-high six rebounds off the bench. In her third game of the season, Morrow scored a career-high 29 points against Oral Roberts to land herself on the AAC Weekly Honor Roll.

# NON-CONFERENCE NOTABLES

Wichita State faced three first-time foes in the non-conference docket, Presbyterian, Belmont and Dayton. The Shockers opened their season against No. 23 Oklahoma. Belmont (MVC) and Southeastern Louisiana (Southland) were picked to win their respective leagues. The Shockers' play two games against teams that finished inside the Top 50 of last year's NCAA NET Rankings (Kansas – 30 and Oklahoma – 38).

# #MOREBOBO

Freshman Salese Blow (@BoboDaShow) claimed the American Athletic Conference Freshman of the Week award on Nov. 27 following her 19 points in the win over Omaha and career-high 20 points against Dayton, leading the team in scoring in both contests.

# **RUNS IN THE FAMILY**

Salese Blow's mom, Stacie (formerly Tave) played at Arizona in 1993 and 94, leading the team in field goals made in 1994 with 27 and free throws made both years with 25 and 27. She is tied for the Wildcats' single-game steals record with 9.

# MEDIA REQUESTS

# Credential Requests

All requests for working press, radio, television, photography or scouting credentials and parking passes should be made by emailing Steph Wright, Assistant Director of Communications, at swright@goshockers.com, at least 24 hours before game time. Press row seating at Charles Koch Arena, Home of Devlin Court is for working media only. All space for the working press, radio and television is allocated by the Wichita State Strategic Communications Office, which reserves the right to deny credentials to any outlet. Spouses, dates, children and non-workers are restricted from press row. Any abuse of a working credential will result in the media agency losing credential privileges. Single-game credentials can be picked up the day of a game at the North Tunnel Entrance of Charles Koch Arena, the home of Wichita State Women's Basketball.

# WICHITA STATE WEBSITE - GOSHOCKERS.COM

Visit the official Wichita State University Athletics website at goshockers.com. The official American Athletic Conference website is theamerican.org.

# **IN-GAME LIVE STATS**

Wichita State University has partnered with StatBroadcast Systems to provide stats technologies, namely its StatMonitr wireless stat monitors and online media stats at Wichita State home games this season. To access live game stats on your personal laptop, visit shockerstats.com or statbroadcast.com.

# WEEKDAY INTERVIEWS

Media wanting to interview players or coaches during the week must make arrangements through the Wichita State Communications Office. Please contact Steph Wright at 208-691-1471 or email swright@ goshockers.com.

# **POSTGAME INTERVIEWS**

Wichita State's Terry Nooner and players will be available in the Charles Koch Arena media room following the conclusion of the game. A member of the Wichita State Communications staff will solicit media requests for players at the final media timeout. After the game, those players will be escorted to the interview area along with their coaches by a member of that school's communications office as well as a representative of Wichita State Communications.



2023-24 WICHITA STATE GAME NOTES

# G29 | UTSA

# DOUBLE TROUBLE

Daniela Abies and Tre'Zure Jobe have recorded the Shockers' 10 double-doubles of the season with Abies' coming against Akron, UTSA, Memphis, Tulsa, UAB, Temple, Florida Atlantic, Tulsa again and SMU, and Jobe's at Rice. Abies has recorded a double-double in each of the last two games she's played in.

# BLOCKS WILL COME OUT TO-MORROW

Sierra Morrow surpassed the 100-block mark against Florida Atlantic, recording a game-high four blocks. She now has 108 career blocks.

# **BELL'S BIG GAME**

Aniya Bell hit three triples, scoring a career-high 16 points off the bench at UTSA, her second game with three three pointers.

Bell has hit two or more three pointers in four games this season.

# **QUEEN OF THE COURT**

After each win, one Shocker is crowned player of the game in the locker room. Ornella Niankan, Daniela Abies, Tre'Zure Jobe and DJ McCarty have all been crowned this season.

# SHOCKERS SIGN THREE GUARDS

Nooner announced the signing of guards, Princess Anderson, Kyleigh Ortiz and Kiyleyah Parr to National Letters of Intent on Nov. 8. Anderson and Ortiz will be junior college transfers, and Parr is the lone high school signee, Nooner's first high school commit as a head coach.

# A SHOCKER WIN WOULD...

... make them 9-20 on the season

... let them remain undefeated at home against UTSA

# A SHOCKER LOSS WOULD...

- ... make them 8-21 on the season
- ... be their first home loss to UTSA

#### **UP NEXT**

Wichita State plays its final regular season game at UAB on Tuesday, March 5 at 6 p.m.

#### **HOMETOWN HEROES**

Wichita native, **Tre'Zure Jobe**, a two-time NCAA Division II All-American who scored over 2,000 points in her career at Emporia State, joins the Shockers for her final year of eligibility, and **Ella Anciaux** returns for her junior season after a summer of much improvement and development.

# **ROSTER RETENTION**

First-year head coach Terry Nooner retained nine of 13 potential returners from 2022-23, including the lone returning starter, **DJ McCarty**, the Shockers' assists and steals leader from 2022-23. He also maintained the commitment of Salese Blow, who signed with the Shockers prior to Nooner's appointment.

Wichita State returns just 34.7 percent of its scoring from a season ago, having lost its top two leading scorers and three other triple-digit point scorers. Trajata Colbert and Curtessia Dean exhausted their eligibility, and three of the top six scorers departed through the transfer portal.

# **AROUND THE WORLD**

The Shockers' roster features international athletes from four different countries, including Canada (Ornella Niankan and Raissa Nsabua), Mozambique (Carla Budane), Australia (Ambah Kowcun) and Spain (Daniela Abies).

Wichita State also represents seven U.S. states with two Wichita natives, Ella Anciaux and Tre'Zure Jobe.

# JUCO PRODUCTS

Redshirt-sophomore forward Jayla Murray joins Ambah Kowcun, Ornella Niankan, Raissa Nsabua and Jeniah Thompson to make five junior college transfers on the Shockers' roster. Murray brings a season and a half of experience from Florida SouthWestern State, where she was the 2022 Southern Conference Player of the Year and earned third team NJCAA All-America recognition.

#### HALL OF FAMER

Shocker legend, Alex Harden, has officially been selected as a member of the 2024 Class of the Wichita State Pizza Hut Shocker Sports Hall of Fame. Harden is Wichita State's all-time leading scorer with 1,708 points, an honorable mention All-American and the 2015 MVC Player of the Year. She will be inducted on Jan. 27.



	ALL-I IM1	E SERIES VS. UISA	
12/2/01	W	69-46	Н
11/30/02	W	63-54	А
11/18/07	L	60-68	Α
11/21/08	W	54-51	Н
12/9/11	W	69-56	А
11/18/12	W	50-36	Н

# MATCHUP NOTES

OVERALL	WSU leads 5-2
Home	3-0
Away	2-2
Neutral Site	0-0
Current Streak	L1
Longest WSU Winning Streak	W3, 2008-2012
Longest SMU Winning Streak	W1, 2x, 2007, 2024
Largest WSU Margin of Victory	23 (69-46) Dec. 2, 2001
Largest SMU Margin of Victory	14 (74-60) Jan. 6, 2024

# **THE SERIES VS. UTSA**

► The teams meet for the eighth time with Wichita State leading the series 5-2.

UTSA came out on top in the last meeting in San Antonio earlier this season.

Prior to the last meeting, the Shockers had won the last three in a row.

► The Shockers have yet to fall to UTSA in Charles Koch Arena.

#### LAST MEETING

 UTSA ran past Wichita State in the fourth quarter as the Shockers dropped their second-straight conference game, 74-60, in the Convocation Center on Jan. 6, 2024.
 UTSA's Elyssa Coleman tallied 32 points and 19 rebounds as the Roadrunners picked up their first conference win.

Aniya Bell scored a career-high 16 points, shooting 3-for-6 from three to lead the Shockers in scoring, and Daniela Abies recorded her second career doubledouble with 12 points and 12 rebounds.

► UTSA out-rebounded the Shockers 52-40 with 23 offensive rebounds, scoring 24 second-chance points.



# 2023-24 WICHITA STATE GAME NOTES

# G28 | SMU

1.000 Point Scorers				
Name	<b>Career Points</b>	Years		
1. Alex Harden	1,708	2011-15		
2. Allison Daniel	1,638	1982-86		
<ol><li>Jennifer Kaczka</li></ol>	1,557	1998-02		
4. Kiki Stephens	1,489	2004-08		
5. Kim Evans	1,488	1992-96		
6. Rangie Bessard	1,467	2015-18		
7. Jessica Diamond	1,432	2009-13		
8. Terry O'Bryon	1,425	1977-81		
9. Lisa Hodgson	1,424	1980-84		
10. LaTeesha Hill	1,385	1996-00		
11. Angela Buckner	1,382	2000-04		
12. Haleigh Lankster	1,366	2008-12		
13. Ann Hollingsworth	1,272	1991-95		
14. Crystal Westfield	1,203	1984-88		
15. Tootie Shaw	1,159	1993-97		
16. Carlesa Dennis	1,121	2001-04		
17. Theresa Dreiling	1,112	1979-83		
18. Antionette Wells	1,100	2003-07		
19. Tonya Lane	1,069	1987-91		
20. Keomi Johnson	1,037	1996-00		

# ACTIVE DOUBLE-DOUBLES

# DANIELA ABIES

18 points, 11 rebounds vs. Akron (Nov. 24, 2023)
12 points, 12 rebounds at UTSA (Jan. 6, 2024)
18 points, 16 rebounds vs. Memphis (Jan. 17, 2024)
17 points, 10 rebounds at Tulsa (Jan. 20, 2024)
23 points, 10 rebounds vs. UAB (Jan. 25, 2024)
19 points, 14 rebounds at Temple (Jan. 31, 2024)
15 points, 15 rebounds at Florida Atlantic (Feb. 10, 2024
19 points, 13 rebounds vs. Tulsa (Feb. 17, 2024)
17 points, 13 rebounds vs. SMU (Feb. 28. 2024)

TRE'ZURE JOBE 13 points, 10 rebounds at Rice (Jan. 3, 2024)

Ī	Y HE IUMBERS
	Career head coaching wins for <b>Terry Nooner</b>

8	Career head coaching wins for <b>Terry Nooner</b>
3	Conference championships in school history - all consecutive (2013, 2014, 2015)
3	Triple-Doubles in school history - the most recent in 2004 by <b>April Banks</b>
10	Shocker double-doubles this season
20	1,000 point scorers in school history, led by <b>Alex Harden's</b> 1,708
<b>S6</b>	Points away for 1,000 career points for <b>DJ McCarty</b>

ROSTER BREAKDOWN				
Category	Returning	Lost		
Starters	1	4		
Letterwinners	9	6		
Minutes	34.7%	65.3%		
Starts	29.3%	70.7%		
Points	34.7%	65.3%		
Rebounds	48.3%	39.9%		
Assists	39.0%	61.0%		
Blocks	67.8%	32.2%		
Steals	47.3%	52.7%		

# Starters Returning (1)

Player	Ht	Cl	Pos	PPG	RPG
DJ McCarty	5-8	Sr.	G	10.5	3.4

# Total Returning Lettermen (9)

Player	Ht	Cl	Pos	PPG	RPG
Daniela Abies	6-0	So.	F	2.8	3.3
Ella Anciaux	6-4	Jr.	С	2.1	1.3
Aniya Bell	5-9	jr.	G	2.6	1.3
Carla Budane	6-0	So.	F	-	-
Ambah Kowcun	5-10	Sr.	G	4.6	1.0
DJ McCarty	5-8	Sr.	G	10.5	3.4
Ornella Niankan	6-1	Jr.	F	2.5	2.5
Raissa Nsabua	5-10	So.	G	0.9	0.8
Jeniah Thompson	5-9	Jr.	G	3.2	1.6

# Newcomers (6)

Player	Ht	Cl	Pos	PPG	RPG
Salese Blow	5-11	Fr.	G	-	-
Sophia Goncalves	6-4	Fr.	F	-	-
Jordan Jackson	6-0	So.	F	4.9^	2.3^
Tre'Zure Jobe	5-7	R-Sr.	G	22.4#	4.1#
Sierra Morrow	6-1	Sr.	F	7.4*	4.1*
Jayla Murray	6-1	R-So.	F	12.3+	6.3+
^ Texas Woman's					
# Emporia State					
* Miami (OH)					
+ Florida Southwestern State					
Starters Lost (4)					
Player	Ht	Cl	Pos	PPG	RPG
Jane Asinde	6-1	Sr.	F	13.1	9.8
Trajata Colbert	6-2	Sr.	F	12.1	7.7
Curtessia Dean	5-9	Gr.	G	9.6	4.8
Shamaryah Duncan	5-11	So.	G	7.8	2.5
Total Lettermen Lost (6)					
Player	Ht	Cl	Pos	PPG	RPG

Player	Ht	U	POS	PPG	KPG
Jane Asinde	6-1	Sr.	F	13.1	9.8
Nhug Bosch Duran	5-7	Jr.	G	3.3	1.1
Trajata Colbert	6-2	Sr.	F	12.1	7.7
Curtessia Dean	5-9	Gr.	G	9.6	4.8
Shamaryah Duncan	5-11	So.	G	7.8	2.5
Tatiana Platonova	5-7	So.	G	-	-

_			
	top 10	HOME ATTENDANCES-	KOGH ARENA
1.	10,307	Northern Colorado	Dec. 7, 2012
2.	10,103	Texas State	Dec. 18, 2007
3.	10,087	Arkansas-Pine Bluff	Dec. 5, 2014
4.	9,831	Savannah State	Dec. 10, 2010
5.	9,534	Arkansas State	Dec. 2, 2016
6.	9,196	SIU-Edwardsville	Dec. 2, 2009
7.	9,194	IPFW	Nov. 8, 2013
8.	8,474	Southeast Missouri	Dec. 4, 2015
9.	8,069	Western Illinois	Dec. 1, 2017
10.	7,356	Grambling State	Dec. 11, 2018

WIGHITA STATE'S RECORD WHEN					
	2023-24	Nooner Er			
scoring <60 points	0-8	0-			
scoring 60-69 points	4-8	4-			
scoring 70-79 points	3-2	3-			
scoring 80-89 points	0-2	0-			
scoring 90-99 points	1-0	1-			
scoring 100 or more points	0-0	0-			
allowing < 60 points	3-1	3-			
allowing 60-69 points	4-3	4-			
allowing 70-79 points	0-12	0-1			
allowing 80-89 points		1-			
allowing 90-99 points	0-2	0-			
allowing 100 or more points	0-0	0-			
shooting <30%	0-4	0-			
shooting 30-39%	4-9	4-			
shooting 40-49%	3-5	3-			
shooting 50% or higher	1-1	1-			
opponents shoot <30%	1-0	1-			
opponents shoot 30-39%	4-5	4-			
opponents shoot 40-49%	3-9	3-			
opponents shoot 50% or higher	0-6	0-			
committing more turnovers	3-9	3-			
committing fewer turnovers	4-9	4-			
teams tie in turnovers	1-2	1-			
outrebounding the opponent	6-8	6-			
outrebounded	1-12	1-1			
teams tie in rebounding	1-0	1-			
leading after 1st half	5-4	5-			
trailing after 1st half	3-13	3-1			
teams are tied at halftime	0-2	-0			
game decided by 10 points or less	5-9	5-			
game decided by 1-5 points	1-1				
	0-1	-1-			
game decided by 6-10 points		-0-			
game decided by 11-15 points	1-3				
game decided by 16+ points	2-8	2-			
overtime games	0-2	0-			
televised games:	8-20	8-2			
ESPN+	7-19	7-1			
on Monday:	1-2	1-			
on Tuesday:	0-3	0-			
on Wednesday:		2-			
on Thursday:	0-1	0-			
on Friday:	2-0	2-			
on Saturday:	3-6	3-			
on Sunday:	0-3	0-			
in November:	3-4	3-			
in December:	2-4	2-			
in January:	1-8	1-			
in February:	2-4	2-			
in March:	0-0	0-			



# 2023-24 WICHITA STATE GAME NOTES THE AMERIGAN & NGAA

# ASSOCIATED PRESS (AP) TOP 25

No.SchoolRecordPointsPrevio1South Carolina (35)27-08752Ohio State24-38373Texas26-3796	2 5 3 4
2 Ohio State 24-3 837	2 5 3 8
2 Ohio State 24-3 837	3 8
3 Texas 26-3 796	3 8
	8
4 Stanford 24-4 734	8
5 Virginia Tech 23-4 721	4
6 Iowa 24-4 697	
7 Southern Cal 21-5 643	7
8 UCLA 21-5 607	12
9 LSU 24-4 592	13
10 UConn 24-5 502	15
11 Oregon State 22-5 488	9
12 NC Štate 23-5 486	6
13 Colorado 20-6 455	11
14 Indiana 22-4 453	14
15 Kansas State 23-5 422	10
16 Gonzaga 28-2 367	16
17 Notre Dame 21-6 340	19
18 Utah 20-8 274	18
19 Syracuse 23-5 215	17
20 Oklahoma 20-7 199	23
21 Baylor 21-6 189	24
22 Louisville 22-7 136	20
23 Creighton 22-4 125	21
	NR
25 West Virginia 22-5 61	22

OTHERS RECEIVING VOTES: Fairfield 49, Duke 33, Princeton 7, North Carolina 5, Florida St. 3, Columbia 2, Mississippi 1.

	USA TODAY/WBC	SA COACH	ES TOP :	25
As c	of Feb. 27 (2023-24 WSU O	pponents)		
No.	School	Record	Points	Previous
1	South Carolina (27-0)	800	1	1
2 3	Ohio State (24-3)	767	2 5	2
3	Texas (26-3)	724	5	3
4	Virginia Tech (23-4)	659	8	4
5	Stanford (24-4)	651	3	2 3 4 5 7
6	lowa (24-4)	636	4	7
7	LSU (24-4)	592	10	10
8	UCLA (22-5)	550	12	13
9	USC (21-5)	549	7	6
10	Connecticut (24-5)	508	13	11
11	NC State (23-5)	462	6	8
12	Indiana (22-4)	431	16	9
13	Gonzaga (28-2)	408	15	14
14	Kansas State (23-5)	392	9	15
15	Colorado (20-7)	385	11	16
16	Oregon State (22-5)	346	14	12
17	Notre Dame (21-6)	288	18	20
18	Utah (20-8)	223	19	17
19	Syracuse (23–5)	212	17	22
20	Creighton (22-4)	200	21	18
21	Baylor (21-6)	174	24	19
22	Oklahoma (20-7)	132	25	23
23	Louisville (22-7)	114	20	24
24	UNLV (24-2)	73	NR	21
25	West Virginia (22-5)	56	22	25

OTHERS RECEIVING VOTES: Princeton (20-4) 22; Fairfield (24-1) 14; Duke (18-9) 14; Saint Joseph's (25-3) 8; Ball State (23-4) 5; Michigan State (20-7) 2; Kansas (16-11) 1; Richmond (24-5) 1; Tennessee (16-10) 1.

# STATISTIC BREAKDOWN



	NCAA	AAC	VALUE
<u>W-L%</u>	300	14	28.6
SCORING	198	13	64.1
SCORING DEFENSE	300	14	70.9
SCORING MARGIN	286	14	-6.8
REBOUNDING	117	7	37.9
REBOUNDING MARGIN	259	13	-2.4
ASSISTS	233	12	12.0
ASSIST-TO RATIO	246	10	0.72
TURNOVER MARGIN	192	8	-0.14
STEALS	209	9	7.2
FG%	280	13	38.2
FG% DEFENSE	308	13	43.2
3FG%	284	13	27.8
3FG% DEFENSE	58	3	28.6
FT%	308	11	66.2

2023-24	AMER	GAN GO	IFEREN	ge sta	NDINGS
Overall	Conf.	Overall	Home	Away	Neutral
North Texas	11-5	21-7	11-2	8-5	2-0
Tulsa	11-5	21-8	12-1	5-6	4-1
Temple	11-5	17-11	9-6	7-4	1-1
UAB	9-7	18-10	11-4	6-5	1-1
Charlotte	9-7	16-12	10-3	5-7	1-2
Rice	9-7	15-12	9-5	6-7	0-0
East Carolina	8-8	15-12	10-5	5-5	0-2
South Florida	8-8	16-13	10-5	4-5	2-3
SMU	8-8	14-13	10-6	4-5	0-2
UTSA	8-8	14-13	8-4	6-9	0-0
Memphis	8-8	12-15	7-5	4-8	1-2
Florida Atlantic	5-11	10-17	5-8	5-8	0-1
Wichita State	4-12	8-20	6-9	1-10	1-1
Tulane	3-13	10-17	8-7	2-8	0-2

\*Through games 2/29/2024

	AMERIGAN PRESEASON POLL	
1.	South Florida (10)	166
2.	East Carolina (4)	159
3.	Rice	135
4.	SMU	118
5.	Memphis	115
6.	Tulane	110
7.	Tulsa	104
8.	UTSA	75
9.	Temple	72
10.	Charlotte	62
11.	Wichita State	<mark>53</mark>
12.	North Texas	47
13.	UAB	30
14.	Florida Atlantic	28

# THE AMERICAN - WEEKLY HONORS

THE AMERICAN WEEKET
American Player of the Week
Nov. 13 - Delanie Crawford (Tulsa)
Nov. 20 - Tiara Young (SMU)
Nov. 27 - Temira Poindexter (Tulsa)
<b>Dec. 4</b> - Danae McNeal (East Carolina)
Dec. 11 - DesRay Kernal (North Texas)
Dec. 18 - Mia Moore (UAB)
<b>Dec. 26</b> - Amiya Joyner (East Carolina)
Jan. 1 - Tre'Zure Jobe (Wichita State)
Jan. 8 - Dazia Lawrence (Charlotte)
Jan. 15 - Tiara Young (SMU)
Jan. 22 - Temira Poindexter (Tulsa)
Jan. 29 - DesiRav Kernal (North Texas)
Feb. 5 - Danae McNeal (East Carolina)
Feb. 12 - Jazzy Owens-Barnett (Rice)
Feb. 19 - Jordyn Jenkins (UTSA)
<b>Feb. 26</b> - Dazia Lawrence (Charlotte)
reb. 20 - Dazia Lawrence (charlotte)
American Freshman of the Week
Nov. 13 - Karina Gordon (East Carolina)
<b>Nov. 20</b> - Vittoria Blasigh (South Florida)
Nov. 27 - Salese Blow (Wichita State)
<b>Dec. 4</b> - Jade Weathersby (UAB)
<b>Dec. 11</b> - Vittoria Blasigh (South Florida)
<b>Dec. 18</b> - Jade Weathersby (UAB)
Dec. 26 - Idara Udo (UTSA)
Jan. 1 - Vittoria Blasigh (South Florida)
Jan. 8 - Karina Gordon (East Carolina)
Jan. 15 - Vittoria Blasigh (South Florida)
Jan. 22 - Aysia Proctor (UTSA)
Jan. 29 - Mady Cartwright (Tulsa)
Feb. 5 - Vittoria Blasigh (South Florida)
Feb. 12 - Aysia Proctor (UTSA)
Feb. 19 - Aysia Proctor (UTSA)
Feb. 26 - Vittoria Blasigh (South Florida)
Annual and Weather University Dall Calendary
American Weekly Honor Roll Selections
Nov. 13 - Mia Moore (UAB), Danae McNeal (East (

Carolina), Aniya Hubbard (Florida Atlantic), Jaaucklyn Moore (North Texas), Carola Brito (South Florida)

Nov. 20 - Aniya Hubbard (Florida Atlantic), DesiRay Kernal (North Texas), Kyra White (UTSA), Kyren Whittington (Tulane), Delanie Crawford (Tulsa)

Nov. 27 - Mia Moore (UAB), Dazia Lawrence (Charlotte), Tommisha Lampkin (North Texas), Sidney Love (UTSA), Daniela Abies (Wichita State)

Dec. 4 - Mia Moore (UAB), Dazia Lawrence (Charlotte), Tommisha Lampkin (North Texas), Dominique Ennis (Rice), Evelien Lutje Schipholt (South Florida)

Dec. 11 - Mia Moore (UAB), Danae McNeal (East Carolina), Ines Piper (Temple), Kyren Whittington (Tulane), Temira Poindexter (Tulsa)

Dec. 18 - Mya Perry (Florida Atlantic), DesRay Kernal (North Texas), Tiara Young (SMU), Aleah Nelson (Temple), Aysia Proctor (UTSA)

Dec. 26 - Amirah Abdur-Rahim (SMU), Elyssa Coleman (UTSA), Marta Galic (Tulane), Delanie Crawford (Tulsa), Sierra Morrow (Wichita State).

Jan. 1 - Denim DeShields (UAB), Dazia Lawrence (Charlotte), Evelien Lutje Schipholt (South Florida), Mady Cartwright (Tulsa), Delanie Crawford (Tulsa)

Jan. 8 - Danae McNeal (East Carolina), Tommisha Lampkin (North Texas), Destiny Jackson (Rice), Romi Levy (South Florida), Elyssa Coleman (UTSA)

Jan. 15 - Denim DeShields (UAB), Tracey Hueston (Charlotte), DesiRay Kernal (North Texas), Idara Udo (UTSA), Hannah Pratt (Tulané)

Jan. 22 - Denim DeShields (UAB), Danae McNeal (East Carolina), DesiRay Kernal (North Texas), Dominique Ennis (Rice), Daniela Abies (Wichita State)

Jan. 29 - Danae McNeal (East Carolina), Alasia Smith (Memphis), Romi Levy (South Florida), Chantae Embry (SMU), Delanie Crawford (Tulsa)

Feb. 5 - Dazia Lawrence (Charlotte), Rommi Levy (South Florida), Chantae Embry (SMU), Amira Mabry (Tulane), Delanie Crawford (Tulsa)

Feb. 12 - Danae McNeal (East Carolina), Madison Griggs (Memphis), Dyani Robinson (North Texas), Temira Poindexter (Tulsa), Daniela **Abies (Wichita State)** 

Feb. 19 - Dazia Lawrence (Charlotte), Malia Fisher (Rice), Romi Levy (South Florida), Reagan Bradley (SMU), Delanie Crawford (Tulsa) Feb. 26 - Danae McNeal (East Carolina), DesiRay Kernal (North Texas), Romi Levy (South Florida), Tiarra East (Temple), Temira Poindexter (Tulsa)



2023-24 WICHITA STATE GAME NOTES

# LAST TIME OUT

# LAST TIME OUT

SMU 88, WIGHITA STATE 84 OT WIGHITA, KAN. / CHARLES KOCH ARENA

# STATISTICAL LEADERS

Points: Blow (124) Rebounds: Abies (13) Assists: McCarty (9) Steals: McCarty (2) Blocks: Abies (2)

# NOTES

> Wichita State dropped an overtime heartbreaker, falling 88-84 to SMU despite a career night from Salese Blow.

> For the second time this season, Blow, the freshman from Murphy, Texas, hit a buzzer beater to send the game to overtime, banking in a three pointer as time expired. Blow finished with a careerhigh 24 points, shooting 6-for-18 from the field and going a perfect 9-for-9 from the charity stripe.

> Daniela Abies recorded her ninth double-double of the year with 17 points and a game-high 13 rebounds.

> Jayla Murray and Raissa Nsabua also finished in double figures, with Murray putting up 13 and Nsabua scoring a career-high 12.

> Ella Anciaux collected a career-high 11 boards, playing her most minutes of the season after getting her first career start.

> The Shockers recorded their best assist to turnover ratio of the season with a season-high 21 assists and 11 turnovers and out-rebounded the Mustangs 48-43.

> The Shockers held SMU to just 3-for-15 (.200) from behind the arc, but SMU dominated the paint, scoring 56 points inside.

Official Basketball Box Score - Final SMU at Wichita St. 02/28/24 Charles Koch Arena, Wichita, Kan. 2023-24 Women's Basketbal																Game D	ime: 6:00 P uration: 2:1 dance: 1,23								
SMU -	- 88		Ber	cord: 14	L-13 (8.	.8)											01	fficials	: Roc	d Creech, T	eresa Stu	ick, Saif Est			
51010 -	- 00		net	FG	3P	FT	Re	ebou	nde	Fo	ule					Blo	ocks		Shooting By Period						
NO.	Name		Min	M-A	M-A	M-A		DR		-	FD	TP	AS	то	ST	BS	BA	+/-	1 <sup>s</sup>	st FG%	12-20	60.0%			
33	Chantae Embry	F	42:01	7-15	2-4	2-2	1	5	6	3	2	18	2	1	0	0	2	3		3PT%	0-1	0.0%			
	Tiara Young	G	31:58	8-15	0-1	9-13	1	4	5	2	7	25	3	3	1	1	2	-8		FT%	2-2	100%			
2	TK Pitts	G	33:29	9-11	0-0	4-7	4	5	9	4	5	22	2	0	2	1	0	11	2 <sup>n</sup>	nd FG%	7-17	41.2%			
10	Maya Chandler	G	31:11	2-9	1-7	2-2	1	5	6	5	3	7	3	0	2	1	0	14	Г	3PT%	1-5	20.0%			
13	Reagan Bradley	G	43:25	3-10	0-2	0-0	0	4	4	1	1	6	6	2	3	0	2	5		FT%	1-3	33.3%			
4	Jiya Perry		27:34	2-6	0-1	0-0	2	4	6	0	1	4	1	0	0	1	0	-9	20	d FG%	6-15	40.0%			
24	Donavia Hall		11:51	2-4	0-0	0-1	1	2	3	4	1	4	2	0	0	0	0	9	ľ	3PT%	0-3	0.0%			
3	Aaliyah Henderson		03:32	1-1	0-0	0-1	0	0	0	0	1	2	0	1	0	0	0	-5		FT%	2-5	40%			
	n						2	2	4			0		0					⊿t	h FG%	6-14	42.9%			
Tean										_	_	_	_							42.07					
Tean Tota	s			34-71	3-15	17-26	12	31	43	19	21	88	19	7	8	4	6	4	1.	201%	26	22 20/			
	ls			34-71	3-15	17-26	12	31	43	19	21	88	19 Te		8 Ical		÷		ſ	3PT% FT%	2-6 10-12				
	ls			34-71	3-15	17-26	12	31	43	19	21	88			-		6 <b>Is:</b> :N			FT%	10-12	33.3% 83.3%			
	ls			34-71	3-15	17-26	12	31	43	19	21	88			-		÷		:0			83.3% 60.0%			
	ls			34-71	3-15	17-26	12	31	43	19	21	88			-		÷		:0	FT% DT FG%	10-12 3-5	83.3%			
	ls			34-71	3-15	17-26	12	31	43	19	21	88			-		÷			FT% DT FG% 3PT% FT%	10-12 3-5 0-0	83.3% 60.0% 0.0% 50%			
	ls			34-71	3-15	17-26	12	31	43	19	21	88			-		÷			FT% DT FG% 3PT%	10-12 3-5 0-0 2-4	83.3% 60.0% 0.0%			
	ls			34-71	3-15	17-26	12	31	43	19	21	88			-		÷			FT% DT FG% 3PT% FT% M FG%	10-12 3-5 0-0 2-4 34-71	83.3% 60.0% 0.0% 50% 47.9% 20.0%			
	ls			34-71	3-15	17-26	12	31	43	19	21	88			-		÷			FT% 577% 5	10-12 3-5 0-0 2-4 34-71 3-15 17-26	83.3% 60.0% 0.0% 50% 47.9% 20.0% 65.4%			
Tota	ls ta St 84		Rec	34-71 cord: 8-		_	12	31	43	19	21	88			-		÷			FT% 577% 5	10-12 3-5 0-0 2-4 34-71 3-15 17-26	83.3% 60.0% 0.0% 50% 47.9% 20.0% 65.4%			
Tota			Rec			_		31		19 Fo			Te	echn	ical		Is::NO	ONE		FT% DT FG% 3PT% FT% M FG% 3PT% FT% Dead	10-12 3-5 0-0 2-4 34-71 3-15 17-26	83.3% 60.0% 0.0% 50% 47.9% 20.0% 65.4% ounds: 3,			
Tota			Rec	cord: 8-	20 (4-1	2)	Re	-	nds	Fo		88 TP	Te	echn	-	Foul	Is::NO		GI	FT% DT FG% 3PT% FT% M FG% 3PT% FT% Dead	10-12 3-5 0-0 2-4 34-71 3-15 17-26 Ball Reb	83.3% 60.0% 0.0% 50% 47.9% 20.0% 65.4% ounds: 3,			
Tota	ta St 84	F		cord: 8- FG	20 (4-1 3P	2) FT	Re	bou	nds	Fo	uls		Te	echn	ical	Foul	Is::NO	ONE	GI	FT% JPT% JPT% FT% MFG% JPT% FT% Dead	10-12 3-5 0-0 2-4 34-71 3-15 17-26 Ball Reb	83.3% 60.0% 0.0% 50% 47.9% 20.0% 65.4% ounds: 3, 'eriod 41.2%			
Vichin NO. 23	ta St 84 Name	F	Min	cord: 8- FG M-A	20 (4-1 3P M-A	2) FT M-A	Re	ebou DR	nds TOT	Fo	uls FD	ТР	AS	chn	ST	Foul BIO BS	IS::NO BA	ONE	GI	FT% DT FG% 3PT% FT% M FG% 3PT% FT% Dead Shooti st FG%	10-12 3-5 0-0 2-4 34-71 3-15 17-26 Ball Reb ng By P 7-17	83.3% 60.0% 0.0% 50% 47.9% 20.0% 65.4% ounds: 3,			
Vichin NO. 23	ta St 84 Name Daniela Abies		<b>Min</b> 30:24	cord: 8- FG M-A 6-17	20 (4-1 ЗР M-А 0-1	2) FT M-A 5-5	Re or 3	bou DR 10	<b>nds</b> тот 13	For PF 3	uls FD 4	<b>TP</b> 17	Te AS 3	r chn TO	st 0	Foul Blo BS 2	IS::NO BA	ONE	GI	FT% FT% SPT% FT% MFG% 3PT% FT% Dead Shooti st FG% 3PT%	10-12 3-5 0-0 2-4 34-71 3-15 17-26 Ball Reb <b>ng By P</b> 7-17 3-9	83.3% 60.0% 0.0% 50% 47.9% 20.0% 65.4% ounds: 3, ereiod 41.2% 33.3%			
Vichii NO. 23 13 1	ta St 84 Name Daniela Abies Ella Anciaux	С	Min 30:24 28:17	<b>FG</b> M-A 6-17 0-3	<b>20 (4-1</b> <b>3P</b> <b>M-A</b> 0-1 0-0	2) FT M-А 5-5 3-4	Re OR 3 4	ebou DR 10 7	<b>nds</b> тот 13 11	For PF 3 1	uls FD 4 3	<b>TP</b> 17 3 8 24	<b>AS</b> 3 1	TO 1	<b>ST</b> 0	Blo BS 2 1	IS::NO BA 1 0	+/- 8 0	GI	FT% FT% 3PT% FT% MFG% 3PT% FT% Dead Shooti at FG% 3PT% FT%	10-12 3-5 0-0 2-4 34-71 3-15 17-26 Ball Reb 7-17 3-9 1-1	83.3% 60.0% 0.0% 50% 47.9% 20.0% 65.4% ounds: 3, erriod 41.2% 33.3% 100%			
Vichii NO. 23 13 1 11	ta St 84 Name Daniela Abies Ella Anciaux DJ McCarty	C G	Min 30:24 28:17 32:27 39:58	согd: 8- FG M-А 6-17 0-3 3-7	20 (4-1 3P M-A 0-1 0-0 2-5	2) FT 5-5 3-4 0-0	Re 0R 3 4 0	<b>bou</b> DR 10 7 3	nds тот 13 11 3	For PF 3 1 4	uls FD 4 3 1	<b>TP</b> 17 3 8	<b>AS</b> 3 1 9	TO 1 3	<b>ST</b> 0 2	Blo BS 2 1	<b>bcks</b> BA 1 0 0	+/- 8 0 -11	GI	FT% FT% DT FG% 3PT% FT% M FG% 3PT% FT% Dead Shooti 3FG% 3PT% FT% Md FG%	10-12 3-5 0-0 2-4 34-71 3-15 17-26 Ball Reb <b>ng By P</b> 7-17 3-9 1-1 6-21	83.3% 60.0% 0.0% 50% 47.9% 20.0% 65.4% ounds: 3, eriod 41.2% 33.3% 100% 28.6%			
Vichii NO. 23 13 1 11	ta St 84 Name Daniela Abies Ella Anciaux D J McCarty Salese Blow	C G G	Min 30:24 28:17 32:27 39:58	<b>FG</b> <b>M-A</b> 6-17 0-3 3-7 6-18	<b>20 (4-1</b> <b>3P</b> <b>M-A</b> 0-1 0-0 2-5 3-11	2) FT 5-5 3-4 0-0 9-9	Re 0R 3 4 0	<b>bou</b> DR 10 7 3 2	<b>nds</b> <b>ToT</b> 13 11 3 2	For PF 3 1 4 2	<b>uls</b> FD 4 3 1 5	<b>TP</b> 17 3 8 24	<b>AS</b> 3 1 9 1	<b>TO</b> 1 1 3 1	<b>ST</b> 0 2 0	ВІо вз 2 1 1 0	<b>cks</b> BA 1 0 1	+/- 8 0 -111 -12	GI 1 <sup>s</sup> 2 <sup>n</sup>	FT% FT% FT% FT% MFG% 3PT% FT% Dead Shooti st FG% 3PT% FT% dd FG% 3PT%	10-12 3-5 0-0 2-4 34-71 3-15 17-26 Ball Reb <b>P</b> 7-17 3-9 1-1 6-21 1-6	83.3% 60.0% 0.0% 50% 47.9% 20.0% 65.4% ounds: 3, etiod 41.2% 33.3% 100% 28.6% 16.7% 60%			
Vichii NO. 23 13 1 11 12 5	ta St 84 Name Daniela Abies Ella Anciaux DJ McCarty Salese Blow Raissa Nsabua	C G G	Min 30:24 28:17 32:27 39:58 33:20	<b>FG</b> <b>M-A</b> 6-17 0-3 3-7 6-18 4-8	<b>20 (4-1</b> <b>3P</b> <b>M-A</b> 0-1 0-0 2-5 3-11 2-3	2) FT M-A 5-5 3-4 0-0 9-9 2-2	Re 0R 3 4 0 0	<b>bou</b> DR 10 7 3 2 3	nds TOT 13 11 3 2 4	For PF 3 1 4 2 5	<b>uls</b> FD 4 3 1 5 2	<b>TP</b> 17 3 8 24 12	<b>AS</b> 3 1 9 1 4	<b>TO</b> 1 1 3 1 1	<b>ST</b> 0 0 2 0 0 0	ВІО ВЗ 2 1 1 0 1	скs ва 1 0 0 1 1	+/- 8 0 -11 -12 6	GI 1 <sup>s</sup> 2 <sup>n</sup>	FT% DT FG% 3PT% FT% M FG% 3PT% FT% Dead Shooti st FG% 3PT% FT% ad FG% dd FG%	10-12 3-5 0-0 2-4 34-71 3-15 17-26 Ball Reb 7-17 3-9 1-1 6-21 1-6 6-10 6-16	83.39 60.09 0.09 509 47.99 20.09 65.49 ounds: 3, eriod 41.29 33.39 1009 28.69 16.79 609 37.59			
Vichii NO. 23 13 1 11 12 5 10	ta St 84 Name Daniela Abies Ella Anciaux DJ McCarty Salese Blow Raissa Nsabua Ornella Niankan	C G G	Min 30:24 28:17 32:27 39:58 33:20 08:49	согd: 8- FG м-а 6-17 0-3 3-7 6-18 4-8 0-1	<b>20 (4-1</b> <b>3P</b> <b>M-A</b> 0-1 0-0 2-5 3-11 2-3 0-1	2) FT M-A 5-5 3-4 0-0 9-9 2-2 0-0	Re or 3 4 0 1 0	<b>bou</b> DR 10 7 3 2 3 0	<b>nds</b> <u>TOT</u> 13 11 3 2 4 0	For PF 3 1 4 2 5 3	<b>uls</b> <b>FD</b> 4 3 1 5 2 0	<b>TP</b> 17 3 8 24 12 0	<b>AS</b> 3 1 9 1 4 1	<b>TO</b> 1 1 1 1 1 1	<b>ST</b> 0 2 0 0 0 0	Бор Вор Ва Ва Ва Ва Ва Ва Ва Ва Ва Ва Ва Ва Ва	скs ва 1 0 0 1 1 0	+/- 8 0 -11 -12 6 -13	GI 1 <sup>s</sup> 2 <sup>n</sup>	FT% DT FG% 3PT% FT% M FG% 3PT% FT% Dead Shooti st FG% 3PT% FT% ad FG% 3PT% FT%	10-12 3-5 0-0 2-4 34-71 3-15 17-26 Ball Reb 7-17 3-9 1-1 6-21 1-6 6-10	83.39 60.09 0.09 509 47.99 20.09 65.49 ounds: 3, eriod 41.29 33.39 1009 28.69 16.79 609 37.59 50.09			
Vichii NO. 23 13 1 11 12 5 10 20	ta St 84 Name Daniela Abies Ella Anciaux DJ McCarty Salese Blow Raissa Nsabua Ornella Niankan Tre'Zure Jobe	C G G	Min 30:24 28:17 32:27 39:58 33:20 08:49 14:21	согd: 8- FG M-A 6-17 0-3 3-7 6-18 4-8 0-1 0-3	20 (4-11 3P M-A 0-1 0-0 2-5 3-11 2-3 0-1 0-1	2) FT M-A 5-5 3-4 0-0 9-9 2-2 0-0 0-0	Re or 3 4 0 1 0 1	<b>bou</b> <b>DR</b> 10 7 3 2 3 0 1	nds TOT 13 11 3 2 4 0 2	For PF 3 1 4 2 5 3 0	<b>UIS</b> FD 4 3 1 5 2 0 0	<b>TP</b> 17 3 8 24 12 0 0	<b>AS</b> 3 1 9 1 4 1 1	<b>TO</b> 1 1 1 1 1 1 1	<b>ST</b> 0 2 0 0 0 0 0 0	ВІо вз 2 1 1 0 1 1 0	скs ва 1 0 0 1 1 1 0 1	+/- 8 0 -11 -12 6 -13 -5	GI 1 <sup>s</sup> 2 <sup>n</sup> 3 <sup>ri</sup>	FT% DT FG% 3PT% FT% Dead Shooti st FG% 3PT% FT% 1d FG% 3PT% FT% d FG% 3PT% 5F7% 1d FG% 3PT% 5F7% 5F7% 1d FG% 3PT% 5F7% 5F7% 3PT% 5F7% 3PT% 5F7% 3PT% 5F7% 3PT% 5F7% 3PT% 5F7% 3PT% 5F7% 3PT% 3	10-12 3-5 0-0 2-4 34-71 3-15 17-26 Ball Reb <b>ng By P</b> 7-17 3-9 1-1 6-21 1-6 6-10 6-16 2-4	83.3% 60.0% 0.0% 50% 47.9% 20.0% 65.4% ounds: 3, etiod 41.2% 33.3% 100% 28.6% 16.7%			

s	то	ST	Blo	cks	. /		Shooti	ng By Pe	eriod
3	10	51	BS	ва	+/-	1 <sup>st</sup>	FG%	7-17	41.2%
3	1	0	2	1	8		3PT%	3-9	33.3%
1	1	0	1	0	0		FT%	1-1	100%
Э	3	2	1	0	-11	2 <sup>nd</sup>	FG%	6-21	28.6%
1	1	0	0	1	-12		3PT%	1-6	16.7%
1	1	0	1	1	6		FT%	6-10	60%
1	1	0	1	0	-13	3 <sup>rd</sup>	FG%	6-16	37.5%
1	1	0	0	1	-5		3PT%	2-4	50.0%
C	1	1	0	0	-8		FT%	2-2	100%
1	0	0	0	0	2	4 <sup>th</sup>	FG%	6-12	50.0%
)	0	1	0	0	13		3PT%	2-5	40.0%
	1						FT%	13-13	100%
1	11	4	6	4	-4	:от	FG%	1-6	16.7%
Te	echn	ical	Fou	Is::N	ONE		3PT%	0-2	0.0%
							FT%	2-2	100%
						GM	FG%	26-72	36.1%
							3PT%	8-26	30.8%
							FT%	24-28	85.7%
							Dead	Ball Rebo	ounds: 2, 0

21 11 4 6

	SMU	WSU	Deinte from	CMU	WSU							
Biggest lead	16 (2 <sup>nd</sup> 4:37)	C (1St 4.0C)				Pe	erioo	iby∣	Perie	od S	corir	ıg
Diggest lead	16 (2 4:37)	6 (1-4:36)	Turnovers	16	9		1st	2nd	3rd	4th	OT1	TOT
Best Scoring Run	12(1 <sup>st</sup> 1:09)	8(4 <sup>th</sup> 2:52)	Paint	56	32			40		24	•	-
Lead Changes	3		Second Chance	16	18	SMU	26	16	14	24	8	88
Times Tied	8		Fast Breaks	8	12	wsu	10	19	16	27	4	84
Time with Lead	35:07	04:33	Bench	10	20	w30	10	19	10	21	4	04

26-72 8-26 24-28 17 31 48 21 19

Team

Totals

7



# 2023-24 WICHITA STATE GAME NOTES



 WIGHITA STATE (2023-PRESENT)

 Season
 W-L
 Conference
 Postseason

 2023-24
 8-20
 4-12
 0-0

 TOTAL
 8-20
 4-12
 0-0

Terry Nooner was named the 10th head women's basketball coach on April 17, 2023.

"To say this is a dream come true is an understatement," Nooner said. "As someone who played in Kansas, met my wife here and have raised my children here, I couldn't be happier to land my first head coaching position in the state I love so much. My family and I are incredibly excited to join Shocker Nation and make Wichita our home for years to come. I can't thank Kevin Saal and Dr. Muma enough for their belief and support, and I'm ready to build something special with our women's basketball program."

Nooner has a decade's worth of coaching experience at the Division I level, most recently as an associate head coach at the University of Kansas. Nooner was an integral part of Kansas' recent run to the 2023 WNIT title.

It's no coincidence that the last two NCAA Tournament appearances for Kansas have come with Nooner on staff.

In addition to his time at Kansas, he has coached at Texas, Maryland, Alabama and Southern Illinois along with one season as a player development coach with the Cleveland Cavaliers.

His third season at Kansas marked his second stint as an assistant at Kansas after spending the 2012-13 campaign with the Jayhawks. In his return to Kansas, Nooner assisted head coach Brandon Schneider – the 2022 Big 12 Coach of the Year – during the Jayhawks breakthrough campaign in 2021-22. The Jayhawks finished the season with a record of 21-10, marking the program's first 20-win season since 2010-11, and the Jayhawks had 20 wins during the regular season for the first time since 1999-2000. Kansas capped off the season with a berth in the 2022 NCAA Tournament, where KU earned the No. 8 seed in the Spokane Regional.

"Terry Nooner is a highly respected leader with a proven track record of success," Saal said. "As a result of his impressive journey, Terry is incredibly well-connected within our region and nationally. We are excited to welcome Terry, his wife Tracy and the Nooner family into the Shocker family."

Nooner was a big reason for the emergence of Kansas post player Taiyanna Jackson over the past two seasons. Jackson burst onto the scene as a junior college transfer, leading the Big 12 and ranking fourth in the Big 12 with a single-season school record 95 blocked shots. For her efforts, Jackson became the first Jayhawk in program history to be selected to the Big 12 All-Defensive Team.

Before returning to Lawrence, Nooner spent the 2019-20 season as an assistant coach at Texas, working heavily with players at the post position. He coached a pair of All-Big 12 selections and one WNBA draft pick while on the Forty Acres and UT earned three wins against Top 25 opponents that season.

Nooner joined the Longhorns from the NBA's Cleveland Cavaliers, where he spent the 2018-19 season as Player Development Coach.

Prior to his time with the Cavaliers, Nooner served three seasons as an assistant coach for the University of Maryland women's basketball team. He helped the Terrapins to a record of 89-14 [.864], including a 43-7 [.860] mark in Big Ten Conference play. During his stint in College Park, Maryland won back-to-back Big Ten regular season and tournament titles and earned three NCAA Tournament berths. While at Maryland, Nooner helped recruit the nation's No. 1 class in 2016 and the fourthranked class in 2018.

Nooner was an assistant coach at the University of Alabama for two seasons from 2013-15. In his first season in Tuscaloosa, the Crimson Tide won 14 games, playing one of the most difficult schedules in the nation. Seven of those victories came in Southeastern Conference play, which were the most league wins for the Tide in more than 12 years.

Nooner spent one season at his alma mater, the University of Kansas, as an assistant coach with the women's basketball team. He helped the Jayhawks to one of their most successful seasons, as Kansas finished with 20 wins in 2012-13. Kansas advanced to the fourth NCAA Sweet 16 in program history.

Nooner began his collegiate coaching career as an

assistant coach at Southern Illinois in 2011-12. During that season, he worked with Cartaesha Macklin, who was named Missouri Valley Conference Freshman of the Year.

Nooner, a Raytown, Mo., native, was a former guard and team captain for the University of Kansas from 1997-2000. He helped the Jayhawks to a Sweet Sixteen, four NCAA Tournament appearances and three Big 12 Championships.

He earned his Bachelor of Arts degree in African-American Studies from the University of Kansas in 2000. In 2002, he earned his Master's degree in Sport Administration from Kansas.

Nooner and his wife Tracy have three children.



# 2023-24 WICHITA STATE GAME NOTES SEASON STATISTICS

# TEAM/INDIVIDUAL -- ALL GAMES

TOTAL: 8-20 HOME: 6-9

# AWAY: I-IO NEUTRAL: I-I

Game Records				Score by Periods								
Record	Overall	Home	Away	Neutral	Team	1st	2nd	3rd	4th	ОТ	тот	
ALL GAMES	8-20	6-9	1-10	1-1	Wichita St.	411	454	433	483	13	1794	
CONFERENCE	4-12	3-5	1-7	0-0			-					
NON-CONFERENCE	4-8	3-4	0-3	1-1	Opponents	489	428	512	536	19	1984	

Team Box Score

No	Player								Tota	l	3-Poir	nt	F-Thre	w		Reb	ounds									
NO.	Flayer	GP-GS	MIN	AVG	FG-FGA	FG%	3FG-3FGA	3FG%	FT-FTA	FT%	OFF	DEF	тот	AVG	PF	DQ	Α	то	BLK	STL	PTS	AVG				
23	ABIES, Daniela	27-26	792:42	29.4	129-266	.485	2-5	.400	79-115	.687	104	144	248	9.2	69	4	39	69	11	33	339	12.6				
25	BLOW, Salese	28-17	806:13	28.8	113-314	.360	33-118	.280	73-103	.709	4	48	52	1.9	32	0	41	40	1	17	332	11.9				
3	JOBE, Tre'Zure	26-23	750:50	28.9	100-292	.342	27-105	.257	52-78	.667	17	73	90	3.5	46	0	66	54	2	38	279	10.7				
4	MURRAY, Jayla	26-18	522:56	20.1	82-162	.506	2-5	.400	23-46	.500	41	60	101	3.9	54	3	23	49	2	17	189	7.3				
1	MCCARTY, DJ	23-13	513:48	22.3	43-144	.299	13-51	.255	46-68	.676	6	53	59	2.6	45	0	52	56	5	27	145	6.3				
2	MORROW, Sierra	18-7	409:47	22.8	37-116	.319	13-49	.265	26-36	.722	15	47	62	3.4	27	0	16	21	24	6	113	6.3				
5	NIANKAN, Ornella	28-14	579:00	20.7	42-103	.408	7-20	.350	24-38	.632	38	51	89	3.2	70	2	33	43	6	14	115	4.1				
12	NSABUA, Raissa	25-17	422:36	16.9	38-88	.432	11-30	.367	5-10	.500	14	23	37	1.5	50	2	25	40	1	17	92	3.7				
0	BELL, Aniya	22-0	250:38	11.4	27-85	.318	14-48	.292	9-13	.692	13	19	32	1.5	22	0	6	18	0	9	77	3.5				
45	THOMPSON, Jeniah	24-3	303:40	12.7	22-69	.319	6-20	.300	8-15	.533	18	57	75	3.1	30	0	25	36	1	12	58	2.4				
22	KOWCUN, Ambah	19-1	137:15	7.2	11-39	.282	6-31	.194	9-11	.818	8	14	22	1.2	23	0	5	6	1	6	37	1.9				
13	ANCIAUX, Ella	19-1	136:07	7.2	5-20	.250	0-0	.000	6-11	.545	15	24	39	2.1	24	1	5	14	2	4	16	0.8				
14	BUDANE, Carla	4-0	14:43	3.7	1-3	.333	0-0	.000	0-0	.000	0	1	1	0.3	0	0	0	2	0	1	2	0.5				
15	GONCALVES, Sophia	3-0	09:45	3.2	0-0	.000	0-0	.000	0-0	.000	0	1	1	0.3	3	0	0	3	1	1	0	0.0				
Tea	im										68	86	154					16								
Tot	al	28	5650		650-1701	.382	134-482	.278	360-544	.662	361	701	1062	37.9	495	12	336	467	57	202	1794	64.1				
Op	ponents	28	5640		746-1726	.432	167-583	.286	325-489	.665	348	781	1129	40.3	521	13	422	463	99	220	1984	70.9				

	WSU	OPP	Date	Opponent	Score	Att	
Scoring	1794	1984	11/06/2023	at Oklahoma	L	68-92	2133
Points per game	64.1	70.9	11/08/2023	Presbyterian	W	60-41	2835
Scoring margin	-6.8	-	11/15/2023	at Belmont	L	67-75	775
Field goals-att	650-1701	746-1726	11/20/2023	Omaha	W	92-86	1052
Field goal pct	.382	.432	11/24/2023	vs Akron	W	63-61	200
3 point fg-att	134-482	167-583	11/25/2023	vs Dayton	L	63-74	200
3-point FG pct	.278	.286	11/28/2023	Southeastern La.	L	36-64	1200
3-pt FG made per game	4.8	6.0	12/01/2023	Saint Louis	W	78-59	1155
Free throws-att	360-544	325-489	12/04/2023	Houston Christian	L	44-49	1023
Free throw pct	.662	.665	12/10/2023	Kansas	L	56-76	1991
F-Throws made per game	12.9	11.6	12/16/2023	at Missouri St.	L	65-72	3001
Rebounds	1062	1129	12/20/2023	Oral Roberts	L	74-76	1435
Rebounds per game	37.9	40.3	12/30/2023	Tulane	W	63-60	1300
Rebounding margin	-2.4	-	01/03/2024	at Rice	L	64-76	424
Assists	336	422	01/06/2024	at UTSA	L	60-74	722
Assists per game	12.0	15.1	01/09/2024	Temple	L	49-72	1060
Turnovers	467	463	01/14/2024	at North Texas	L	68-72	1445
Turnovers per game	16.7	16.5	01/17/2024	Memphis	W	71-66	1133
Turnover margin	-0.1	-	01/20/2024	at Tulsa	L	70-93	1186
Assist/turnover ratio	0.7	0.9	01/25/2024	UAB	Lot	81-83	1092
Steals	202	220	01/27/2024	Fla. Atlantic	L	56-63	1440
Steals per game	7.2	7.9	01/31/2024	at Temple	L	65-66	835
Blocks	57	99	02/04/2024	East Carolina	L	51-72	1500
Blocks per game	2.0	3.5	02/10/2024	at Fla. Atlantic	W	67-56	708
1 5		3.5	02/13/2024	at South Fla.	L	57-79	3063
Winning streak Home win streak	0	-	02/17/2024	Tulsa	W	74-65	1638
	0	-	02/24/2024	at Charlotte	L	48-74	803
Attendance	21085	15095	02/28/2024	SMU	Lot	84-88	1231
Home games-Avg/Game	15-1406	11-1372					
Neutral site-Avg/Game	-	2-200					



# 2023-24 WICHITA STATE GAME NOTES **SEASON STATISTICS**

# **GAME-BY-GAME COMPARISON** (WSU listed first in bold, then opponent)

	1st	2nd	3rd	4th	OT	Tot	+/-	FGM-FGA	Pct.	3PM-3PA	Pct.	FTM-FTA	Pct.	Reb	+/-	A	T0	TO Mar	Blk	Stl	Foul
at Oklahoma	<b>21</b> 18	<b>17</b> 16	<b>11</b> 35	<b>19</b> 23	-	<b>68</b> 92	-24	<b>25-71</b> 35-62	<b>.352</b> .565	<b>7-22</b> 7-20	<b>.318</b> .350	<b>11-15</b> 15-24	<b>.733</b> .625	<b>29</b> 50	-21	<b>7</b> 20	<b>17</b> 26	-9	<b>0</b> 6	<b>12</b> 11	<b>24</b> 15
PRESBYTERIAN	<b>12</b> 9	<b>19</b> 8	<b>13</b> 9	<b>16</b> 15	-	<b>60</b> 41	+19	<b>25-64</b> 17-62	<b>.391</b> .274	<b>1-13</b> 3-27	<b>.077</b> .111	<b>9-17</b> 4-8	<b>.529</b> .500	<b>46</b> 44	+2	<b>9</b> 10	<b>10</b> 17	-7	<b>2</b> 0	<b>11</b> 4	<b>11</b> 18
at Belmont	<b>17</b> 22	<b>19</b> 19	<b>17</b> 16	<b>14</b> 18	-	<b>67</b> 75	-8	<b>27-67</b> 25-54	<b>.403</b> .463	<b>7-29</b> 5-22	<b>.241</b> .227	<b>6-8</b> 20-24	<b>.750</b> .833	<b>31</b> 42	-11	<b>8</b> 13	<b>14</b> 21	-7	<b>0</b> 5	<b>6</b> 8	<b>25</b> 15
OMAHA	<b>26</b> 25	<b>15</b> 19	<b>22</b> 25	<b>29</b> 17	-	<b>92</b> 86	+6	<b>35-62</b> 29-62	<b>.565</b> .468	<b>4-15</b> 3-14	<b>.267</b> .214	<b>18-29</b> 25-41	<b>.621</b> .610	<b>35</b> 35	0	<b>19</b> 13	<b>18</b> 11	+7	<b>4</b> 1	<b>4</b> 9	<b>28</b> 21
vs. Akron	<b>17</b> 11	<b>17</b> 8	<b>11</b> 11	<b>18</b> 31	-	<b>63</b> 61	+2	<b>20-55</b> 23-50	<b>.364</b> .460	<b>3-13</b> 3-14	<b>.231</b> .214	<b>20-34</b> 12-20	<b>.588</b> .600	<b>35</b> 34	+1	<b>12</b> 15	<b>17</b> 25	-8	<b>0</b> 4	<b>15</b> 8	<b>22</b> 25
vs. Dayton	<b>17</b> 18	<b>19</b> 19	<b>12</b> 23	<b>15</b> 14	:	<b>63</b> 74	-11	<b>23-58</b> 31-72	<b>.397</b> .431	<b>4-15</b> 5-11	<b>.267</b> .455	<b>13-21</b> 7-13	<b>.619</b> .538	<b>27</b> 50	-23	<b>10</b> 14	<b>14</b> 16	-2	<b>6</b>	6 7	<b>16</b> 21
SOUTHEASTERN LOUISIANA	<b>7</b> 9	<b>11</b> 17	<b>12</b> 20	<b>6</b> 18	-	<b>36</b> 64	-28	<b>12-55</b> 27-53	.218 .509	<b>1-18</b> 5-10	<b>.056</b> .5000	<b>11-19</b> 5-7	<b>.579</b> .714	<b>33</b> 39	-6	<b>5</b> 14	<b>16</b> 13	+3	1 3	<b>6</b> 8	<b>12</b> 15
SAINT LOUIS	<b>22</b> 9	16 15	13 16	<b>27</b> 19	:	<b>78</b> 59	+19	<b>23-59</b> 24-69	.390 .348	<b>4-8</b> 3-24	.5000 .500	<b>28-39</b> 8-14	.718 .571	53 37	+16	<b>15</b> 13	<b>19</b> 16	+3	1 7	7 6	13 32
HOUSTON CHRISTIAN	<b>7</b> 10	13 14 11	13 16	<b>10</b> 12	-	<b>44</b> 49	-5	<b>17-61</b> 21-53	.279 .396	<b>2-11</b> 5-19	.123 .182	8-16 2-6	.500 .333	57 52 31	+21	<b>8</b> 12	<b>18</b> 14	+4	1 3	5 7	12 13
KANSAS	10 14 17	<b>13</b> 18	10 11 21	12 18 20	-	<b>56</b> 76	-20	<b>19-57</b> 30-51	.333 .588	5-15 5-15 9-19	.203 .333 .474	<b>13-18</b> 7-12	.555 .722 .583	37 37 27	+10	<b>11</b> 16	<b>18</b> 19	-1	1 6	9 9	17 18
at Missouri State	<b>17</b> <b>17</b> 15	<b>22</b> 18	<b>9</b> 22	17 17	-	65 72	-7	<b>25-48</b> 28-52	.588 .521 .538	<b>4-15</b> 4-8	.4/4 .267 .500	<b>11-16</b> 12-20	.585 .688 .600	27 21 32	-12	8	<b>25</b> 23	+2	1 0	11 11	19
ORAL ROBERTS	17	17	22	18		74	-2	26-63	.413	7-17	.412	15-21	.714	47	+4	16 <b>19</b> 10	20	+10	4	5	21 20
TULANE	19 14	16 <b>12</b>	10 15	31 <b>22</b> 21	-	76 63	+3	28-73 <b>21-52</b>	.384 .404	3-18 7-21	.167 .333	17-23 <b>14-20</b>	.739 .700	43 35	-5	13	10 15 15	0	2	10 8	20 16
at Rice	17 16	11 <b>14</b>	11 13	21	-	60 <b>64</b>	-12	26-63 22-53	.413 .415	4-21 5-16	.190 .313	4-9 <b>15-20</b>	.444 <b>.750</b>	40 38	+1	16 11	24	+8	0 4	6 <b>8</b>	17 19
at UTSA	18 <b>8</b>	15 22	20 19	23 11	-	76 60	-14	27-65 21-59	.415 .356	6-24 7-22	.250 .318	16-23 <b>11-15</b>	.696 .733	37 <b>40</b>	-12	11 10	16 16	+6	2 2	16 <b>5</b> 5	21 13
TEMPLE	19 5	14 <b>10</b>	17 13	24 <b>21</b> 17	-	74 <b>49</b> 72	-23	31-81 <b>18-64</b>	.383 .281	5-21 <b>1-19</b>	.238 .053	7-13 12-19	.538 .632	52 33	-13	22 11	10 19 25	-6	6 <b>2</b> 4	12	15 13
at North Texas	15 14	17 18	23 21	17 15 30	-	68	-4	30-59 <b>24-60</b>	.508 .400	7-18 9-21	.389 .429	5-8 <b>11-19</b>	.625 .579	46 35	-6	21 10	17	0	3	8 7	16 <b>18</b>
MEMPHIS	14 17	10 <b>24</b>	18 20	10	-	72 <b>71</b>	+5	28-59 <b>30-62</b>	.475 .484	3-17 <b>2-14</b>	.176 .143	13-18 9-14	.722 .643	41 <b>47</b> 35	+12	15 11	17 <b>25</b> 17	+8	2 <b>2</b> 1	4 5	17 18
at Tulsa	25 15	8 18	19 17	14 <b>20</b> 18	-	66 <b>70</b> 93	-23	24-69 <b>27-68</b>	.348 .397	3-19 5-15	.158 .333	15-20 <b>11-14</b>	.750 .786	31	-15	10 7	13	-1	3	12 5 6	20 23 15
UAB	30 15	26 12	19 <b>24</b>	21	- 9	81	-2	31-62 33-80	.500 .413	14-30 7-17	.467 .412	17-28 8-11	.607 <b>.727</b>	46 <b>55</b> 43	+12	20 <b>19</b> 12	14 <b>14</b> 9	+5	3 4	0 3 4	19
FLORIDA ATLANTIC	12 14	15 <b>16</b>	23 16	22 10	11 - -	83 56	-7	27-73 20-54	.370 .370	10-35 5-23	.286 .217	19-24 <b>11-21</b>	.792 .524	38	+4	14	12	0	4 4 2	6 6	13 20
at Temple	18 13	16 <b>21</b>	13 <b>17</b> 20	16 <b>14</b>	•	63 65	-1	23-52 23-56	.442 .411	6-17 <b>6-13</b> 4-22	.353 .462	11-17 <b>13-18</b>	.647 <b>.722</b>	34 35	-6	12 13	12 17	-2	2 1 2	8	19 20
EAST CAROLINA	15 14	13 14	12	18 <b>11</b>	-	66 <b>51</b>	-21	22-62 17-61	.355 .279	5-19	.182 .263	18-25 <b>12-16</b>	.720 .750	41 <b>44</b>	+2	13 9	19 22	+8	3	10 7	19 <b>14</b>
at Florida Atlantic	23 18	10 12	18 <b>17</b>	21 20	-	72 67	+11	28-68 <b>24-63</b>	.412 .381	9-30 <b>4-18</b>	.300 .222	7-10 15-21	.700 .714	42 <b>40</b>	+1	17 13	14 9	-9	11 <b>2</b>	13 7	21 13
at South Florida	13 6	20 14	12 15	11 22	-	56 <b>57</b>	-22	21-54 23-62	.389 .371	10-31 <b>4-11</b>	.323 .364	4-8 7-12	.500 .583	39 <b>28</b>	-18	15 13	18 15	-2	2	5 8	19 22
TULSA	25 18	20 18	22 14	12 24	-	79 <b>74</b>	+9	26-59 <b>24-59</b>	.441 .407	6-15 6-18	.400 .333	21-25 <b>20-34</b>	.840 .588	46 <b>43</b>	+6	19 16	17 14	-8	4 3	8 <b>8</b>	19 14
at Charlotte	18 <b>12</b>	16 <b>11</b>	19 <b>18</b>	12 7	-	65 <b>48</b>	-26	25-63 20-56	.397 .357	11-35 <b>4-18</b>	.314 .222	4-8 <b>4-9</b>	.500 .444	37 26	-17	13 14	22 18	-2	4	8 4	25 14
SMU	19 <b>18</b>	17 <b>19</b>	20 <b>16</b>	18 <b>27</b>	- 4	74 <b>84</b>	-4	25-53 <b>26-72</b>	.472 <b>.361</b>	11-27 <b>8-26</b>	.407 <b>.308</b>	13-15 <b>24-28</b>	.867 <b>.857</b>	43 <b>48</b>	+5	21 <b>21</b>	20 11	+4	5 6	3 <b>4</b>	12 <b>21</b>
	26	16	14	24	8	88		34-71	.479	3-15	.200	17-26	.654	43		19	7		4	8	19

season best season worst

GOSHOCKERS.COM - #WATCHUS



# 2023-24 WICHITA STATE GAME NOTES SEASON STATISTICS

# SCHEDULE & RESULTS

DATE	AP/CO	OPPONENT	RE	SULT	RECORD	AAC	SCORING LEADER	REBOUNDS LEADER	ASSISTS LEADER	ATTEND.
N. 6	-/23	at Oklahoma	L	68-92	0-1		(19) McCarty	(6) Abies	(2) Blow	2,133
N. 8	-/-	PRESBYTERIAN	W	60-41	1-1		(13) Jobe	(9) Thompson	(4) Thompson	2,835
N. 15	-/-	at Belmont	L	67-75	1-2		(16) Jobe	(8) Abies	(2) Jobe	775
N. 20	-/-	OMAHA	W	92-86	2-2		(19) Blow	(8) Abies, Thompson	(5) Niankan	1,052
N. 24	-/-	vs. Akron	W	63-61	3-2		(18) Abies	(11) Abies	(4) Jobe	200
N. 25	-/-	vs. Dayton	L	63-74	3-3		(20) Blow	(5) Abies, Niankan	(3) McCarty	200
N. 28	-/-	SOUTHEASTERN LOUISIANA	L	36-64	3-4		(10) Jobe	(7) Niankan	(3) Jobe	1,200
D. 1	-/-	SAINT LOUIS	W	78-59	4-4		(24) Jobe	(15) Thompson	(5) Thompson	1,155
D. 4	-/-	HOUSTON CHRISTIAN	L	44-49	4-5		(11) McCarty	(12) Abies	(2) Jobe, Niankan, McCarty	1,023
D. 10	-/-	KANSAS	L	56-76	4-6		(12) Bell, Morrow	(6) Morrow	(3) Jobe	1,991
D. 16	-/-	at Missouri State	L	65-72	4-7		(17) Abies, Blow	(6) Abies	(3) Jobe	3,001
D. 20	-/-	ORAL ROBERTS	L	76-74	4-8		(29) Morrow	(9) Morrow	(7) Jobe	1,435
D. 30	-/-	TULANE	W	63-60	5-8	1-0	(21) Jobe	(9) Abies	(8) Jobe	1,300
J. 3	-/-	at Rice	L	64-76	5-9	1-1	(16) Blow	(10) Jobe	(3) Jobe	424
J. 6	-/-	at UTSA	L	60-74	5-10	1-2	(16) Bell	(12) Abies	(3) Thompson	722
J. 9	-/-	TEMPLE	L	49-72	5-11	1-3	(10) Blow	(9) Murray	(3) Blow	1,060
J. 14	-/-	at North Texas	L	68-72	5-12	1-4	(23) Blow	(11) Abies	(4) Blow	2,001
J. 17	-/-	MEMPHIS	W	71-66	6-12	2-4	(18) Abies	(16) Abies	(3) Abies, Jobe	1,133
J. 20	-/-	at Tulsa	L	70-93	6-13	2-5	(17) Abies	(10) Abies	(6) Jobe	1,186
J. 25	-/-	UAB	L	81-83 OT	6-14	2-6	(23) Abies	(10) Abies	(6) Blow	1,092
J. 27	-/-	FLORIDA ATLANTIC	L	56-63	6-15	2-7	(16) Blow	(11) Abies	(4) Abies, Blow	1,440
J. 31	-/-	at Temple	L	65-66	6-16	2-8	(19) Abies	(14) Abies	(3) McCarty, Morrow	835
F. 4	-/-	EAST CAROLINA	L	51-72	6-17	2-9	(13) Blow	(8) Abies, Murray	(3) McCarty	1,500
F. 10	-/-	at Florida Atlantic	W	67-56	7-17	3-9	(15) Abies, Murray	(15) Abies	(4) Abies, Jobe	708
F. 13	-/-	at South Florida	L	57-79	7-18	3-10	(11) Blow, Morrow, Murray	(8) Abies	(5) McCarty	3,063
F. 17	-/-	TULSA	W	74-65	8-18	4-10	(26) McCarty	(13) Abies	(5) McCarty	1,638
F. 24	-/-	at Charlotte	L	48-74	8-19	4-11	(17) Blow	(4) Anciaux, Niankan	(7) McCarty	803
F. 28	-/-	SMU	L	84-88 OT	8-20	4-12	(24) Blow	(13) Abies	(9) McCarty	1,231
M. 2	-/-	UTSA	-				( )	( · · , · · · · · · · · · · · · · · · ·	.,,	.,=#1
M. 5	-/-	at UAB								
M.9	-/-	TBD at AAC Championship								
M. 10	-/-	TBD at AAC Championship								
M.11	-/-	TBD at AAC Championship								

M.11 -/- TBD at AAC Championship

M. 12-/-TBD at AAC ChampionshipM. 13-/-TBD at AAC Championship

	SCORING MARGINS																										
		1	2	3	4	5	6	7	8	9	10	11	12	13	14	15	16	17	18	19	20-24	25-29	30+	40+	<10	10+	20+
WINS			1	1		1	1			1		1								2					5	3	
LOSSES		1	2		2	1		2	1			1	1		1						6	2			9	11	8

ATTENDANCE FIGURES													
Site	Games	Sellouts	Total	Average									
HOME (Charles Koch Arena)	15	-	21,085	1,406									
AWAY	11	-	14,651	1,332									
NEUTRAL	2	-	400	200									
Daytona Beach Classic	2	-	400	200									
American Championship	-	-	-	-									
TOTALS	28		27,136	969									

# SCHEDULE KEY:

Home Games in CAPS

- \* = American Athletic Conference game
- [] = Opponent's Tournament Seed

% = American Athletic Conference Tournament (Fort Worth, Texas / Dickies Arena)



TEAM HIGHS /	LOWS				
			WICHITA STATE		OPPONENT
Points, 1st Half	High	41	2x, last MEMPHIS (1/17/24)	56	at Tulsa (1/20/24)
	Low	15	TEMPLE (1/9/24)	17	PRESBYTERIAN (11/8/23)
Points, 2nd Half	High	51	OMAHA (11/20/23)	58	at Oklahoma (11/6/23)
	Low	18	SOUTHEASTERN LOUISIANA (11/28/23)	24	PRESBYTERIAN (11/8/23)
Total Points	High	92	OMAHA (11/20/23)	93	at Tulsa (1/20/24)
	Low	36	SOUTHEASTERN LOUISIANA (11/28/23)	41	PRESBYTERIAN (11/8/23)
FG Made	High	35	OMAHA (11/20/23)	35	at Oklahoma (11/6/23)
	Low	12	SOUTHEASTERN LOUISIANA (11/28/23)	17	PRESBYTERIAN (11/8/23)
FG Attempted	High	80	UAB (1/25/24)	73	2x, last UAB (1/25/24)
	Low	48	at Missouri State (12/16/23)	50	vs. Akron (11/24/23
FG Percentage	High	.565	OMAHA (11/20/23)	.588	KANSAS (12/10/23)
	Low	.218	SOUTHEASTERN LOUISIANA (11/28/23)	.273	PRESBYTERIAN (11/8/23)
3-Pt. FG Made	High	9	at North Texas (1/14/24)	14	at Tulsa (1/20/24)
	Low	1	3x, last TEMPLE (1/9/24)	3	8x, last SMU (2/28/24)
3-Pt. FG Attempts	High	29	at Belmont (11/15/23)	35	2x, last TULSA (2/17/24)
	Low	8	SAINT LOUIS (12/1/23)	10	SOUTHEASTERN LOUISIANA (11/28/23)
3-Pt. FG Pct.	High	.500	SAINT LOUIS (12/1/23)	.500	2x, last at Missouri State (12/16/23)
	Low	.056	SOUTHEASTERN LOUISIANA (11/28/23)	.111	PRESBYTERIAN (11/8/23)
FT Made	High	28	SAINT LOUIS (12/1/23)	25	OMAHA (11/20/23)
	Low	4	at Charlotte (2/24/24)	2	HOUSTON CHRISTIAN (12/4/23)
FT Attempted	High	39	SAINT LOUIS (12/1/23)	41	OMAHA (11/20/23)
	Low	8	at Belmont (11/15/23)	6	HOUSTON CHRISTIAN (12/4/23)
FT Percentage	High	.857	SMU (2/28/24)	.867	at Charlotte (2/24/24)
	Low	.444	at Charlotte (2/24/24)	.333	HOUSTON CHRISTIAN (12/4/23)
Off. Rebounds	High	22	HOUSTON CHRISTIAN (12/4/23)	23	at UTSA (1/6/24)
	Low	6	at Missouri State (12/16/23)	4	HOUSTON CHRISTIAN (12/4/23)
Total Rebounds	High	55	UAB (1/25/24)	52	at UTSA (1/6/24)
	Low	21	at Missouri State (12/16/23)	27	KANSAS (12/10/23)
Rebound Margin	High	+21	HOUSTON CHRISTIAN (12/4/23)		
	Low	-23	vs. Dayton (11/25/23)		
Assists	High	21	SMU (2/28/24)	22	at UTSA (1/6/24)
	Low	5	SOUTHEASTERN LOUISIANA (11/28/23)	10	2x, last ORAL ROBERTS (12/20/23)
Blocked Shots	High	6	SMU (2/28/24)	11	EAST CAROLINA (2/4/24)
	Low	0	4x, last vs. Dayton (11/25/23)	0	
Steals	High	15	vs. Akron (11/24/23)	16	at Rice (1/3/24)
	Low	3	UAB (1/25/24)	3	at Charlotte (2/24/24)
Turnovers Forced	High	26	at Oklahoma (11/6/23)	25	2x, last MEMPHIS (11/17/24)
	Low	7	SMU (2/28/24)	9	Florida Atlantic (2/10/24)
Personal Fouls	High	28	OMAHA (11/20/23)	32	
	Low	11	PRESBYTERIAN (11/8/23)	12	at Charlotte (2/24/24)

# INDIVIDUAL HIGHS

# WIGHITA STATE

		WIGHITA STATE		OPPONENT
Points	29	Sierra Morrow ORAL ROBERTS (12/20/23)	32	Elyssa Coleman at UTSA (1/6/24)
FG Made	11	Daniela Abies UAB(1/25/24)	14	Elyssa Coleman at UTSA (1/6/24)
FG Attempted	21	2x, Tre'Zure Jobe last UAB (1/25/24)	20	Elyssa Coleman at UTSA (1/6/24)
FG Percentage	.857	Jayla Murray FLORIDA ATLANTIC (1/27/24)	1.000	(7-7) Amira Brown at Tulsa (1/20/24)
3-Pt. FG Made	5	Sierra Morrow ORAL ROBERTS (12/20/23)	6	Temira Poindexter at Tulsa (1/20/24)
3-Pt. FG Attempted	11	Salese Blow SMU (2/28/24)	15	Karina Gordon EAST CAROLINA (2/4/24)
3-Pt. Percentage	1.000	(5-5) Sierra Morrow ORAL ROBERTS (12/20/23)	1.000	3x, last (2-2) Katie Gallegos TULSA (2/17/24)
FT Made	9	3x, last Salese Blow SMU (2/28/24)	11	Romi Levy at South Florida (2/13/24)
FT Attempted	14	2x, last Daniela Abies TULSA (2/17/24)	13	Tiara Young SMU (2/28/24)
FT Percentage	1.000	10x, last (9-9) Salese Blow SMU (2/28/24)	1.000	(7-7) Tessa Miller at Belmont (11/15/23)
Rebounds	16	Daniela Abies MEMPHIS (1/17/24)	19	2x, last Elyssa Coleman at UTSA (1/6/24)
Assists	9	DJ McCarty SMU (2/28/24)	8	2x, last Dazia Lawrence at Charlotte (2/24/24)
Blocked Shots	4	Sierra Morrow FLORIDA ATLANTIC (1/27/24)	7	Tatyana Wyche EAST CAROLINA (2/4/24)
Steals	6	Tre'Zure Jobe vs. Akron (11/24/23)	4	5x, last Aniya Hubbard FLORIDA ATLANTIC (1/27/24)
Minutes	41	Tre'Zure Jobe UAB (1/25/24)	43	Maddie Walsh, Denim DeShields UAB (1/25/24)



# THE LAST TIME...

	00+ POINTS IN A GAME			MAKE A 3-POINT FG IN A GAI	
WSU	105 (W, 105-38)	vs. SE Louisiana 11/28/2023		0-13	at Creighton, 12/14/2019
Орр.	124 (L, 43-124)	by UConn, 2/10/2018	Opp.	0-2	by UCF, 1/6/2018
A TEAM SCORED 5	O OR FEWER POINTS IN A G	AME	A TEAM SHOT 60	% 3-POINT FG IN A GAME (m	in. 10 attempts)
WSU	48 (L, 48-74)	at Charlotte, 2/24/2024	WSU	63.6% (7-11)	vs. SMU, 1/16/2018
Орр.	49 (W, 49-44)	by Houston Christian, 12/4/2023	Орр.	61.1% (11-18)	by UCF, 3/2/2020
A TFAM SCORFD 9	0+ POINTS IN CHARLES KO	CH ARFNA	Δ ΤΕΔΜ ΜΔDΕ 20	)+ FREE THROWS IN A GAME	
WSU	92 (W, 92-86)	vs. Omaha, 11/20/2023		24-28	vs. SMU 2/28/2024
Орр.	93 (L, 91-93 20T)	by Northern Iowa, 12/6/2020		21-25	by South Florida, 2/13/2024
A TEAM SCORED 9	0 POINTS IN A LOSS		A TEAM MADE 5 (	OR FEWER FREE THROWS IN A	A GAMF
WSU	91 (91-93 20T)	vs. Northern Iowa, 12/6/2020	WSU	4-9	at Charlotte, 2/24/2024
Opp.	95 (99-95)	by New Mexico State, 12/6/2001		4-8	by Tulsa, 2/17/2024
					•
	O OR FEWER POINTS IN A VI			% OR BETTER FREE THROWS	
WSU	57 (W, 57-53)	vs. North Texas, 11/19/2022		.944% (17-18)	vs. Temple, 2/25/2023
Орр.	49 (W, 49-44)	by Houston Christian, 12/4/2023	Орр.	100.0% (6-6)	by SMU, 2/22/2023
A TEAM HAD 5+ P	LAYERS SCORE IN DOUBLE I	FIGURES	A TEAM SHOT 40	% OR WORSE FREE THROWS	
WSU Kowcun (14), T	hompson (14), Asinde (12), McCa	arty (12), Colbert (10) vs. SC State, 12/27/2022	WSU	20.0% (1-5)	at Oral Roberts, 11/11/2019
Opp. Ennis (17), Fisher	r (12), Jackson (12), Adams (12), Ow	vens-Barnett (11) by Rice, 1/3/2024	Орр.	33.3% (2-6)	by Houston Christian, 12/4/2023
A TEAM WON A GA	ME BY 25+ POINTS		A TEAM HAD 20+	+ OFFENSIVE REBOUNDS IN A	GAME
WSU	+67 (W, 105-38)	vs. South Carolina State, 12/27/2022	WSU	22	vs. Houston Christian, 12/4/2023
Орр.	+28 (64-36)	by SE Louisiana, 11/28/2023	Орр.	20	by Dayton, 11/25/2023
A TEAM WON A GA	ME BY 40+ POINTS		A TEAM HAD 5 OF	R FEWER OFFENSIVE REBOUN	IDS IN A GAME
WSU	+67 (W, 105-38)	vs. South Carolina State, 12/27/2022	WSU	3	vs. South Florida, 3/7/2023
Орр.	+45 (95-50)	by UCF, 3/2/2020	Орр.	4	by Houston Christian, 12/4/2023
A TEAM WON AN O	VERTIME GAME (SINGLE-O	VERTIME)	A TEAM HAD 30+	- DEFENSIVE REBOUNDS IN A	GAME
WSU	78-69	vs. Montana, 11/25/2022	WSU	31	vs. SMU 2/28/2024
Орр.	88-84	by SMU, 2/28/2024		31	by SMU, 2/28/2024
A TEAM WON A DO	UBLE-OVERTIME GAME		A TEAM HAD 35+	- DEFENSIVE REBOUNDS IN A	GAME
WSU	73-64	vs. Long Beach State, 12/19/2011	WSU	39	UAB 1/25/2024
Opp.	93-91	Northern Iowa, 12/6/2020	Орр.	36	by Tulsa, 1/20/2024
Λ ΤΕΛΜ WON Λ ΤΡ	IPLE-OVERTIME GAME		Λ ΤΕΛΜ <b>Η</b> Λ <u>D</u> 25 (	OR FEWER TOTAL REBOUNDS	
WSU		Never		21	at Missouri State, 12/16/2023
Орр.		Never		24	by Temple, 2/25/2023
A TEAM SHOT 60%				OUNDED ITS OPPONENT BY	
WSU	60.3 (38-63)	vs. South Carolina State, 12/27/2022		+21 (52-31)	vs. Houston Christian, 12/4/2023
Орр.	71.2% (47-66)	by UConn, 2/10/2018	Орр.	+17 (43-26)	by Charlotte, 2/24/2024
	OR WORSE FG IN A GAME		A TEAM HAD 25+	- ASSISTS IN A GAME	
WSU	27.9% (17-61)	vs. East Carolina 2/4/2024	WSU	28	vs. South Carolina State, 12/27/2022
Орр.	27.4% (17-62)	by Presbyterian, 11/8/2023	Орр.	29	by Tulsa, 3/7/2022
A TEAM MADE 10+	- 3-POINT FG IN A GAME		A TEAM HAD 7 OF	R FEWER ASSISTS IN A GAME	
WSU	15	at Temple, 2/5/2020	WSU	7	at Tulsa, 1/20/2024
Орр.	11	by Charlotte, 2/24/2024	Орр.	3	by South Carolina State, 12/27/2022



# 2023-24 WICHITA STATE GAME NOTES

# THE LAST TIME...

A TEAM COMMITTED 25 TURNOVERS IN A GAMEWSU25Opp.25	vs. MEMPHIS, 1/17/2024 by Temple, 1/9/2024	
A TEAM COMMITTED 7 OR FEWER TURNOVERS IN A GAWSU6Opp.7	ME vs. SIU, 2/22/2015 by SMU, 2/28/2024	
A TEAM HAD 15+ STEALS IN A GAME WSU 15 Opp. 16	at Tulane, 2/26/2020 by Rice, 1/3/2024	A PLAYER SHOT 100% 3-POINT FG (MIN. 4 ATT.)WSU5-5 by Sierra MorrowVs. Oral Roberts 12/20/2023Opp.4-4 by Destiny Jacksonof Rice, 1/3/2024
<b>A TEAM DID NOT HAVE A STEAL IN A GAME</b> WSU Opp.	by UNI, 3/16/2013	A PLAYER SHOT 100% FREE THROWS IN A GAME (MIN. 10 ATT.)WSU12-12 by Seraphine Bastinat Houston, 12/30/2020Opp.10-10 by Shernise Robertsonof Sam Houston State, 12/28/2014
A TEAM HAD 10+ BLOCKED SHOTS IN A GAME WSU 12 Opp. 11	at Tulane, 1/13/2018 by East Carolina, 2/4/2024	A PLAYER MADE 10 FREE THROWS IN A GAMEWSU12 (12-13) by Jane Asindevs. Tulane, 2/9/2023Opp.11 (11-12) by Romi Levyof South Florida, 2/13/2024
<b>A TEAM DID NOT BLOCK A SHOT IN A GAME</b> WSU Opp.	vs. Dayton, 11/25/2023 by Tulane, 12/30/2023	A PLAYER HAD 10+ DEFENSIVE REBOUNDS IN A GAMEWSU10 by Daniela Abiesvs. SMU, 2/28/2024Opp.14 by Janeta Rozentaleof Florida Atlantic, 2/10/2024
A TEAM COMMITTED 25 + FOULS IN A GAME           WSU         28           Opp.         25	vs. Omaha, 11/20/2023 by Tulsa, 2/17/2024	·
A TEAM COMMITTED 10 OR FEWER FOULS IN A GAMEWSU7Opp.10	at SMU, 2/22/2023 by Tulane, 1/11/2023	A PLAYER HAD 15+ TOTAL REBOUNDS IN A GAMEWSU15 by Daniela AbiesOpp.18 by Janeta Rozentaleof Florida Atlantic, 2/10/2024
A TEAM HAD A PLAYER DISQUALIFIED (FOUL OUT)WSURaissa NsabuaOpp.Maya Chandler	vs. SMU, 2/28/2024 of SMU, 2/28/2024	A PLAYER HAD 10+ ASSISTS IN A GAMEWSU10 by Mariah McCullyvs. Tulane, 3/2/2022Opp.10 by Wyvette Mayberryof Tulsa, 3/7/2022
A TEAM HAD TWO OR MORE PLAYERS DISQUALIFIED (FWSUJane Asinde/Nhug Bosch Duran/DJ McCartyOpp.Delanie Crawford, Hadley Perriman		
A TEAM SCORED 50+ POINTS IN A HALFWSU51, 2nd HalfOpp.56, 1st Half	vs. Omaha, 11/20/2023 by Tulsa, 1/20/2024	A PLAYER HAD 5+ BLOCKED SHOTS IN A GAMEWSU5 by Asia HendersonVSD7 by Tatyana WycheOpp.7 by Tatyana Wyche
A TEAM HAD 20 OR FEWER POINTS IN A HALFWSU20, 1st HalfOpp.19, 1st Half	at South Florida, 2/13/2024 by Akron, 11/24/2023	A PLAYER HAD 5+ STEALS IN A GAMEWSU6 by Tre'Zure Jobevs. Akron, 11/24/2023Opp.5 by Tatyana Hillof Houston, 3/1/2023
A PLAYER SCORED 30+ POINTS IN A GAMEWSU38 by Rangie BessardOpp.31 by Temira Poindexter	vs. Temple, 2/14/2018 of Tulsa, 1/20/2024	A PLAYER PLAYED ALL 40 MINUTES IN REGULATIONWSUTre'Zure JobeVs. Tulane, 12/30/2023Opp.Hannah Cooperof Oral Roberts 12/20/2023
A PLAYER SCORED 40+ POINTS IN A GAME WSU 41 by Kareema Williams Opp.	vs. Illinois State, 2/6/1992	TWO PLAYERS HAD A DOUBLE-DOUBLE IN A GAMEWSUJane Asinde (22p, 10r), Curtessia Dean (22p, 10r)vs. Temple, 2/25/2023Opp.Taja Cole (15p, 10a), Trinity Baptiste (14p, 10r) & Lydia Rivers (11p & 12r)of Virginia Tech, 12/21/2019

2023-24 WICHITA STATE GAME NOTI PLAYER PROFILES		<u> </u>								
	SENIO		GUARD	5'5	B	VASHINGTO	ΝΠΓ	FAIRI	FIGH NI	CKINSON
	SEASON STATS					LAST GAME vs.				
	PPG	RPG	FG%	3FG%	FT%	MIN	PTS	REB	AST	STL
	3.5	I.S	31.8%	29.2%	69.2%	7	0	0	0	0

# OVERVIEW 2023-24 (Senior)

Had a career night against Kansas, shooting 3-for-4 from three and scoring a team-high tying 12 points...Led the Shockers in scoring at UTSA with 16 points and three three pointers, playing her most career minutes (31) and recording a career-high two steals...Hit two three pointers against North Texas, finishing with nine points...Had six points and four rebounds in the win over Memphis, including a big rebound in the final minute of regulation to help secure the win...Was one of four Shockers in double figures at Tulsa with 10 points.

# 2022-23 (Junior)

Scored six points to go with six rebounds off the bench at Oral Roberts (Nov. 16)... Made her Wichita State debut vs. Alcorn State on Nov. 9 and finished with six points and two rebounds in 19 minutes off the bench.

# 2021-22 (Sophomore) / Fairleigh Dickinson

Appeared in 27 games, making 19 starts... Averaged 11.4 points and 5.1 rebounds, while shooting 44.5 percent from the field and 41.7 percent from three-point range... Scored a career-high 27 points on Dec. 17, 2021 vs. Western Kentucky... Had 15 games in double figures, including four games with 20 or more... Had a season-best six-game streak of games with 10 or more points... Grabbed a season-high 10 rebounds vs. Saint Francis Brooklyn.

# 2019-20 (Freshman) / Fairleigh Dickinson

Appeared in 29 games and averaged 14.1 minutes per game in her freshman campaign... Bell averaged 5.2 points, 3.0 rebounds, and 0.7 assists per contest... Netted a career-high 16 points against Merrimack (2/10)... Scored in double-digits five times during the season...Grabbed a career-high 10 rebounds against Wagner (3/2)... Named NEC Rookie of the Week (2/5) during the season...Finished second on the team with 35 made free throws... Named to the NEC Winter Academic Honor Roll (Min 3.20 GPA).

# **High School**

Lettered for Bishop McNamara High School and was an all-conference selection as a junior and senior ... Helped Bishop McNamara reach the WCAC championship game as a senior and the semifinals as a junior ... Recipient of her school's Clark Award for character, perseverance and academic performance.

# Personal

Daughter of Robert and Charlotte Bell ... She has one brother, Amari and one sister, Ayana... Her father played college basketball at Morgan State... Intends to major in criminal justice at Wichita State.

WIGH	ITA S	STATE GAREER	HIGHS	MISGELLA	NEOUS	
Opponent		Opponent	Date	Cateogry	23-24	Career
Points	16	at UTSA	1/6/24	Games Played	22	39
Rebounds	6	at Oral Roberts	11/16/22	Games Started	-	-
Field Goals	5	at UTSA	1/6/24	20+ Minutes	3	3
FG Attempts	13	at UTSA	1/6/24			
3-Pointers	3	2x, last at UTSA	1/6/24	10+ Points	3	3
3-Pt Attempts	7	at Belmont	11/15/23	20+ Points	-	-
Free Throws	3	2x, last at UTSA	1/6/24	2+ 3-Pointers	4	6
FT Attempts	4	2x, last KANSAS	12/10/23	5+ Rebounds	-	1
Assists	2	2x, last at North Texa	as 1/14/24			
Steals	2	at UTSA	1/6/24	Leading Scorer	2	2
Blocks	-	-	-	Leading Rebounder	-	-
Minutes	31	at UTSA	1/6/24	Assist Leader	-	-

2023-24 GAME-BY-GAME STATISTICS															
Date	Opponent	gs min	fg	fga	3p	3pa	ft	fta	reb	pf	ast	to	blk	stl	pts
N-6	at Oklahoma	4	0	0	0	0	0	0	0	0	1	0	0	0	0
N-8	PRESBYTERIAN	DNP													
N-15	at Belmont	12	2	8	2	7	0	0	3	1	0	0	0	0	6
N-20	OMAHA	2	0	0	0	0	0	0	1	2	0	0	0	0	0
N-24	vs. Akron	3	0	0	0	0	0	0	0	1	0	0	0	1	0
N-25	vs. Dayton	DNP													
N-28	SOUTHEASTERN LA	5	0	2	0	1	0	0	6	0	0	0	0	0	0
D-1	SAINT LOUIS	7	1	5	0	1	0	0	3	0	1	0	0	0	2
D-4	HOUSTON CHRISTIAN	13	1	3	1	2	0	0	3	1	1	1	0	1	3
D-10	KANSAS	13	3	4	3	4	3	4	3	1	0	2	0	1	12
D-16	at Missouri State	12	1	2	0	1	0	0	2	0	0	1	0	1	2
D-20	ORAL ROBERTS	10	0	4	0	2	0	0	2	1	1	2	0	0	0
D-30	TULANE*	7	0	1	0	1	0	0	0	1	0	0	0	0	0
J-3	at Rice*	DNP													
J-6	at UTSA*	31	5	13	3	6	3	3	2	2	0	1	0	2	16
J-9	TEMPLE*	13	2	10	0	5	0	0	0	2	0	4	0	1	4
J-14	at North Texas*	21	3	5	2	3	1	2	0	1	2	1	0	1	9
J-17	MEMPHIS*	18	3	8	0	5	0	0	4	1	0	0	0	0	6
J-20	at Tulsa*	26	4	7	1	2	1	2	1	1	0	1	0	1	10
J-25	UAB*	DNP													
J-27	FLORIDA ATLANTIC*	9	0	2	0	1	0	0	2	1	0	0	0	0	0
J-31	at Temple*	18	1	6	1	4	1	2	1	2	0	2	0	0	4
F-4	EAST CAROLINA*	5	0	2	0	1	0	0	1	0	0	0	0	0	0
F-10	at Florida Atlantic*	3	0	0	0	0	0	0	0	0	0	2	0	0	0
F-13	at South Florida*	11	1	2	1	1	0	0	2	3	0	0	0	0	3
F-17	TULSA*	7	0	1	0	1	0	0	0	1	0	1	0	0	0
F-24	at Charlotte*	DNP													
F-28	SMU*	DNP													
M-2	UTSA*														
M-5	at UAB*														

	BELL'S CAREER TOTALS																									
Season		GP	GS	Min	Avg	FG	FGA	%	3FG	FGA	%	FT	FTA	%	0ff	Def	Tot	Avg	PF	FO	A	TO	Blk	Stl	Pts	Avg
2019-20	Sophomore (FDU)	29	0	414	14.3	57	148	.385	1	20	.050	35	49	.714	32	54	86	3.0	29	0	20	35	2	14	150	5.2
2021-22	Junior (FDU)	27	19	717	26.6	109	245	.445	35	84	.417	56	74	.757	48	89	137	5.1	52	1	35	48	5	19	309	11.4
2022-23	Junior	17	0	143	8.4	16	53	.302	9	31	.290	4	8	.500	4	18	22	1.3	6	0	7	9	0	1	45	2.6
2023-24	Senior	22	0	254	11.5	27	85	.318	14	48	.292	9	13	.692	13	19	32	1.5	22	0	6	18	0	9	77	3.5
TOTALS		95	19	1525	16.1	209	531	.394	59	183	.322	104	144	.722	97	180	277	2.9	109	1	68	110	7	43	581	6.1



# 2023-24 WICHITA STATE GAME NOTES PLAYER PROFILES

	٥	J	M	60	<b>SA</b>	RT	Y			
	SEN	IOR	GUA	RD	5'8"	DESOTO	I, TEXAS	G	EDAR H	ILLS H
33	SEASON STATS					LAST GAME vs.	SMU (2.28.24)			
	PPG	RPG	FG%	3FG%	FT%	MIN	PTS	REB	AST	STL
	6.3	2.6	29.9%	25.5%	67.6%	32	8	3	9	2

CAREER HIGHS

#### OVERVIEW 2023-24 (Senior)

Led the Shockers in scoring against No. 23 Oklahoma, tying for a game-high 19 points...Recorded a game-high three steals against Presbyterian...Scored six points, all in the fourth quarter, at Temple including a game-tying floater in the final minute...Recorded eight points and led the team in assists with five at South Florida...Led Wichta State to a home win over Tulsa with a career-high 26 points, dishing out five assists...Recorded a game-high seven assists at Charlotte...Scored eight points and dished out a career-high nine assists against SMU.

#### 2022-23 (Junior)

2022-23 (Junior) Did it all in the first round win vs. Temple (March 6), finishing with 18 points, 4 rebounds and 6 assists... Swiped four steals to go with 10 points at SMU (Feb. 22)... Bounced back from a scoreless outing at ECU to finish with 13 points, four assists and four steals vs. Tulsa (Feb. 15)... Did a little of everything vs. Tulane (Feb. 9), finishing with 10 points, five boards, three assists and three steals... Added 10 points in a loss at Temple (Feb. 1)... Knocked down a trio of three-pointers on the way to 11 points vs. ECU (Jan. 21)... All around game vs. SMU (Jan. 18), finishing with 14 points, five boards, five assists and three steals... Swiped a career-high six steals to go with 10 points at UCF (Jan. 15). 14 points, the bottom the state and three steams. Swiped a career high states to go with 16 points at 00C (air. 15)... Swatted a career-high three shots to go with 16 points at Tulane (Jan. 11)... Fourth straight game in double figures with 10 points at Tulsa (Jan. 4)... Tied a career high with four steals to go with 15 points and five assists vs. Cincinnati (Dec. 30)... Perfect from the field, going 4-for-4 to finish with 12 points vs. SC State (Dec. 27)... Game-high 19 points on 8-of-18 shooting vs. Wyoming (Dec. 20)... Fourth consecutive game in double figures with 16 points at Saint Louis (Dec. 8)... Named to AAC Weekly Honor Roll for a second time on Dec. 5.... Third straight game in double figures with 17 vs. New Orleans (Dec. 3)... Scored a game-high 19 points on a perfect 8-of-8 shooting from the field No. 20, when the second second

#### 2021-22 (Sophomore)

Registered six of her 10 points at the free throw line vs. ECU (Jan. 25), and also dished out five assists... Made her second start of the season at Tulane (Jan. 22) and scored a team-high 14 points... Scored seven of her 13 points in the final 3:00 at Cincinnati (Jan. 13) to help Wichita State win its first conference game... Made her first start of the season at North Texas (Dec. 17) and finished with 12 points, six rebounds and four assists, including the go-ahead layup with 24.6 seconds left... Poured in 13 of her season-high 18 points after halftime, while adding three steals vs. Grambling (Dec. 11)... Splashed in a career-high five three-pointers and a team-high 16 points - all in the second half - vs. Northwestern State (Nov. 29)Dropped 13 points off the bench vs. Prairie View A&M (Nov. 23)... Stuffed the stat sheet at Denver (Nov. 15), tallying 11 points, seven rebounds, five assists and three steals... Scored 11 points off the bench in the season opener vs. Chicago State (Nov. 9).

#### 2020-21 (Sophomore)

Claimed a spot on the final American Athletic Conference Weekly Honor Roll (Mar. 5)... Poured in a career-high 20 points in an overtime win at Tulsa (Mar. 2)... Scored 12 points and pulled down a career-high nine rebounds off the bench vs. Houston (Feb. 24)... Grabbed seven rebounds to go with eight points, four assists and three steals at ECU (Feb. 20)... Named to the American Weekly Honor Roll on Feb. 15... Finished one point shy of her career high at Tulane (Feb. 13), scoring 15 of her 17 points after halftime... Swiped three more steals vs. Temple (Feb. 6) to tie a career best... Tied her career high in steals with three to go with nine points at Houston (Dec. 30)... Pulled down a career-high six rebounds in the double overtime game vs. UNI (Dec. 6)... Three straight games setting a new career high in assists after handing out six against Alcorn State (Nov. 30) and Southern (Dec. 4)... Dished out a then career-high five assists to go with nine points in the season opener vs. A&M Corpus Christi (Nov. 27).

#### 2019-20 (Freshman)

Saw action in 24 games, making seven starts... Finished with seven games of 10 or more points... Added 11 points at UCF (March 2) in the regular season finale... Scored 12 points on a perfect shooting day, going 5-for-5 at Tulsa (Feb. 23)... Tied a season high in assists with four vs. SMU (Feb. 19)... Finished with 14 points and four assists in the win at Temple (Feb. 5)... Hit the game-winner vs. ECU on Feb. 1 on a corner three-pointer with 11 seconds left... Tied her season high in steals with three at SMU (Jan. 29)... Recorded her first weekly honor on Dec. 2 after being named the American Athletic Conference Freshman of the Week... Set a career high with 18 points on 7-of-11 shooting at Louisiana Tech on Nov. 20... Made her first career start vs. Southern on Nov. 17, 2019... Scored a team-high 17 points on 7-of-13 shooting and a 3-for-5 mark from long range in 33 minutes off the bench in her first true road game at Oral Roberts on Nov. 11.

#### Personal

She is the daughter of David and Tameka McCarty and has one brother, Davion... She plans on majoring in nursing

at Wichita State.												M-5	at U	AB*												
CAREER H	DNORS																									
American Athletic Co     MEGARTY	nference nference nference	e Wee e Wee e Fresl	klý Ho kly Ho hman	nor Ro nor Ro of the	oll (Ma oll (Feb	ır. 5, 2 ). 15, 2	021) 2021)	9)																		
Season	GP	GS	Min	Avg	FG	FGA	%	3FG	FGA	%	FT	FTA	%	0ff	Def	Tot	Avg	PF	FO	А	A/G	TO	Blk	Stl	Pts	Ava
2019-20 Freshman	24	-		-		-																				
	24	/	431	18.0	60	142	.423	12	38	.316	32	47	.681	9	40	49	2.0	50	3	41	1.7	41	2	30	164	6.8
2020-21 Sophomore	15	/ 8	431 406	18.0 27.0	60 43	142 104	.423 .413	12 5	38 17	.316 .294	32 28	47 51		9 18	40 45	49 63	-	50 38	3 0	41 46	1.7 3.1	41 34	2 6	30 26	164 119	6.8 7.9
	15	7 8 3						12 5 12	38 17 36				.681	9 18 11			2.0	50	3 0 0		1.7 3.1 2.2		2 6 6			
2020-21 Sophomore	15	7 8 3 32	406	27.0	43	104	.413	12 5 12 26	17	.294	28	51	.681 .549	9 18 11 18	45	63	2.0	38	3 0 0 2	46	1.7 3.1 2.2 3.5	34	2 6 6 7	26	119	7.9
2020-21 Sophomore 2021-22 COVID Sophomo	15 re 21	7 8 3 32 13	406 459	27.0 21.9	43 63	104 165	.413 .382	12 5 12 26 13	17 36	.294 .333	28 33	51 42	.681 .549 .786	11	45 55	63 66	2.0 4.2 3.1	38 30	3 0 0 2 0	46 47	2.2	34 35	2 6 7 5	26 27	119 171	7.9 8.1

Opponent		Opponent	Date	Category	23-24	Career
Points	26	TULSA	2/17/24	Games Played	24	117
Rebounds	11	at Omaha	11/12/22	Games Started	14	64
Field Goals	11	at Oral Roberts	11/16/22	20+ Minutes	15	80
FG Attempts	18	2x, last TULSA	2/17/24			
3-Pointers	5	NORTHWESTERN ST	11/29/21	10+ Points	4	43
3-Pt Attempts	6	4x, last at Belmont	11/15/23	20+ Points	1	3
Free Throws	8	at LMU	11/26/22	5+ Assists	4	21
FT Attempts	10	2x, last TULSA	2/17/24	5+ Rebounds	3	25
Assists	9	SMU	2/28/24			
Steals	6	at UCF	1/15/23	Leading Scorer	3	16
Blocks	2	2x, last MEMPHIS	1/16/22	Leading Rebounder	-	2
Minutes	41	at Tulsa	3/2/21	Assist Leader	7	42

MISCELLANEOUS

										_							
Date		onent	gs	min	fg	fga	3p	Зра	ft	fta	reb	pf	ast	to	blk	stl	pts
N-6		klahoma	*	26	5	11	2	5	7	8	3	4	0	4	0	1	19
N-8	PRE	SBYTERIAN	*	24	2	8	0	2	3	3	8	0	2	2	0	3	7
N-15		elmont	*	31	5	16	2	6	1	2	4	2	1	3	0	2	13
N-20	OMA		*	33	4	8	1	4	0	1	0	2	3	1	0	1	9
N-24		kron	*	28	0	7	0	1	3	6	4	0	2	2	0	1	3
N-25		ayton	*	26	2	5	1	3	0	2	2	1	3	4	0	2	5
N-28		THEASTERN LA	*	23	0	3	0	1	0	0	2	2	0	2	0	1	0
D-1		IT LOUIS		DNP													
D-4		STON CHRISTIAN		27	3	8	0	1	5	8	2	0	2	1	1	0	11
D-10	KAN		*	26	1	5	0	2	5	6	2	2	2	3	0	2	7
D-16		issouri State	*	25	2	6	1	4	0	0	1	4	0	1	0	0	5
D-20		L ROBERTS	*	21	0	2	0	0	2	4	6	2	1	5	1	2	2
D-30		ANE*		DNP													
J-3	at Ri			DNP													
J-6		TSA*		DNP													
J-9		PLE*		DNP													
J-14		orth Texas*		11	0	3	0	1	1	2	2	1	0	2	0	1	1
J-17		APHIS*		5	0	0	0	0	0	0	1	1	0	1	0	0	0
J-20	at Tu			10	1	4	0	0	0	0	1	3	0	2	0	0	2
J-25	UAB			9	0	3	0	1	0	0	5	3	1	1	0	0	0
J-27		RIDA ATLANTIC*		11	1	3	0	2	1	2	1	1	1	2	0	0	3
J-31		mple*		15	2	4	0	0	2	2	2	4	3	2	0	1	6
F-4		CAROLINA*		18	0	3	0	1	4	4	2	2	3	6	0	0	4
F-10		orida Atlantic*		16	0	3	0	1	0	0	1	1	2	1	1	2	0
F-13		outh Florida*	*	23	2	7	0	1	4	6	1	1	5	3	0	2	8
F-17	TULS		*	26	8	18	3	5	7	10	3	3	5	2	1	2	26
F-24		narlotte*	*	35	2	10	1	5	1	2	3	2	7	3	0	2	6
F-28 M-2	SMU			32	3	7	2	5	0	0	3	4	9	3	1	2	8
M-2 M-5	at U																
		-	1														
<b>FTA</b> 47	% .681	<b>Off Def</b> 9 40	<b>To</b> 49		<b>/g</b> .0	<b>PF</b> 50	<b>F0</b> 3		<b>A</b> 11	<b>A/G</b>	<b>TC</b> 41		Blk 2	<b>Stl</b> 30	<b>P</b> 1		<b>Avg</b> 6.8
47 51	.549	9 40 18 45	45 63		.0	50 38	3 0		+ 1 16	3.1	34		2 6	30 26	11		0.8 7.9
42	.786	10 45	66			30	0		+0 17	2.2	35		6	20	17		7.9 8.1
42 74	.700	11 55	11		.1	50 74	2		+/ 16	3.5	10		o 7	63	34	-	o. i 10.5
74 68	.676	6 53	59		.4	74 45	0		52	2.3	56		5	27	14		6.3
282	681	67 786	2/		0	727	5		יע 10	2.5	27		26	172	0/		0.5 9.1

2023-24 WICHITA STATE GAME NOT										
							JR			
	SEN	IOR	FORW	ARD	6'I"	MINNE	apolis, mi	NN.	MIAMI	(OH)
	SEASON STATS					LAST GA	<b>ME</b> at Charlotte (2.2	4.24)		
	PPG	RPG	FG%	3FG%	FT%	MI	N PTS	REB	AST	BLK
	6.3	3.4	31.9%	26.5%	72.2%	81		2	0	I

# OVERVIEW

**2023-24 (Senior):** Made her Shocker debut against Kansas with a teamhigh six rebounds and tying for a team-high 12 points...Had a career night against Oral Roberts, scoring a career-high 29 points with a team-high nine rebounds and two blocks, shooting 5-for-5 from three and 9-for-15 from the field...Recorded a game-high three blocks at Rice...Recorded three blocks again versus UAB...Surpassed the 100-block mark with four blocks against Florida Atlantic...Tied for the most points on the team at South Florida with 11...Put up 11 points and nine rebounds in the home win over Tulsa.

**2022-23 (Junior) (at Miami (OH)):** Played in and made 29 starts on the year...Averaged 7.4 points, 4.1 rebounds and 1.5 blocks per game...Ranked fourth in the MAC in blocks per contest...Shot 44.5% from the floor and connected on 18 three pointers...Scored in double-figures 11 times on the year...Recorded multiple blocks in a contest 12 different times...Scored a career-high 18 points and added six rebounds at Akron...Had a career-high six blocks in a win over Kent State...Posted 14 points and a career-high 10 rebounds against Akron

**2021-22 (Sophomore II) (at Bradley):** Led the Braves with 40 blocked shots and ranked 70th nationally with 1.6 rejections per contest in 2021-22... She recorded nine points, 10 rebounds, four assists and four blocked shots at Wisconsin...Secured four blocks versus No. 22 LSU and three rejections at Minnesota...Averaging 12.3 points, 6.5 rebounds and 2.3 blocks in the team's final four home games of the season...Shot 70.4% from the field and 57.1% from three-point range during that same span.

**2020-21 (Sophomore) (at Seward CC):** In her one season at Seward, she averaged 18.1 points, 7.0 rebounds and 3.5 blocks per contest...Earned Conference Player of the Year and Honorable Mention All-America honors.

**2019-20 (Freshman) (at North Iowa CC):** Earned second-team All-America honors as a freshman...Named the conference's Defensive Player of the Year after averaging 15.6 points, 8.0 rebounds and nearly five blocks a game...Helped lead team to a 32-1 record, advancing to the NJCAA Region XI title game.

**Personal:** Daughter of Lindsay Weston and Clifton Anderson...Majoring in Psychology

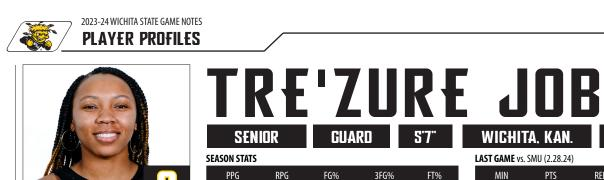
GAREE	RH	IGHS		MISGELLA	NEOUS	- DI
Opponent		Opponent	Date	Category	23-24	Career
Points	29	ORAL ROBERTS	12/20/23	Games Played	18	72
Rebounds	11	INDIANA ST (@Bradley)	2/4/22	Games Started	7	56
Field Goals	9	ORAL ROBERTS	12/20/23	20+ Minutes	11	51
FG Attempts	16	AKRON (@Miami)	1/7/23			
3-Pointers	5	ORAL ROBERTS	12/20/23	10+ Points	4	21
3-Pt Attempts	7	TULSA	2/17/24	20+ Points	2	2
Free Throws	6	2x, last ORAL ROBERTS	12/20/23	5+ Assists		2
FT Attempts	8	2x, last ORAL ROBERTS	12/20/23	5+ Rebounds	3	31
Assists	5	2x, last at Buffalo	2/18/23	At Wichita State:		
Steals	3	INDIANA ST (@Bradley)	2/4/22	Leading Scorer	3	3
Blocks	5	at Akron (@Miami)	2/25/23	Leading Rebounder	2	2
Minutes	38	at Valparaiso (@Bradley)	11/16/22	Assist Leader	1	1

#### 2023-24 GAME-BY-GAME STATISTICS Date Opponent gs min fg fga 3p 3pa ft fta reb pf ast to blk stl pts N-6 at Oklahoma DNP PRESBYTERIAN N-8 DNP N-15 at Belmont DNP OMAHA DNP N-20 N-24 vs. Akron DNP vs. Davton DNP N-25 N-28 SOUTHEASTERN LA DNP SAINT LOUIS D-1 DNP D-4 HOUSTON CHRISTIAN DNP D-10 KANSAS D-16 at Missouri State D-20 ORAL ROBERTS Δ D-30 TULANE\* J-3 at Rice\* at UTSA\* J-6 J-9 TEMPLE\* at North Texas\* I-14 J-17 **MEMPHIS\*** J-20 at Tulsa\* J-25 UAB\* FLORIDA ATLANTIC\* J-27 Δ J-31 at Temple\* EAST CAROLINA\* F-4 at Florida Atlantic\* F-10 F-13 at South Florida\* 1 1 TULSA\* F-17 F-24 at Charlotte\* 0 2 1 0 1 F-28 SMU\* DNP M-2 UTSA\* M-5 at UAB\*

# **CAREER HONORS**

American Athletic Conference Weekly Honor Roll (Dec. 26, 2023)

	MORROW'S DIVIS	SION	I GA	REER	TOTA	<b>LS</b>																				
Season		GP	GS	Min	Avg	FG	FGA	%	3FG	FGA	%	FT	FTA	%	0ff	Def	Tot	Avg	PF	FO	Α	T0	Blk	Stl	Pts	Avg
2021-22	Sophomore (at Bradley)	25	20	630	25.2	64	142	.451	8	28	.286	24	46	.522	40	95	135	5.4	45	1	18	38	40	16	160	6.4
2022-23	Junior (at Miami)	29	29	755	26	77	173	.445	18	57	.316	43	57	.754	25	94	119	4.1	51	1	22	38	44	9	215	7.4
2023-24	Senior	18	7	407	22.6	37	116	.319	13	49	.265	26	36	.722	15	47	62	3.4	27	0	16	21	24	6	113	6.3
TOTALS		72	56	1795	24.9	178	431	.413	39	134	.291	93	139	.669	80	236	316	4.4	123	2	56	97	108	31	488	6.8



10.7

3.5

34.2%

A	RD		<b>S'7</b> "		WIGHITA	, KAN.	E	MPORIA	STA	ΓE
					LAST GAME vs. SM	IU (2.28.24)				
	3F	G%	FT%		MIN	PTS	REB	AST	STL	
)	2S.	7%	66.7%	D	IS	0	2	I	0	
+										
	ip 16 ainst	Categ		КН	IGHS - DIVISIO Opponent	Date	Categor	MISGELL <i>4</i>	23-24	
ag neas	äinst stern	<u>Categ</u> Point	ory	24			Games	y Played	1	Career 27
ag nea: ig 3 wit	ainst stern for- th 21		ory S		Opponent	Date		y Played	23-24	Career
ag neas ig 3 wit he V	ainst stern I-for- th 21 Week	Point Rebo	ory S	24	Opponent 2x, last KANSAS	Date 12/10/23	Games	y Played Started	23-24 27	Career 27
ag neas g 3 wit he V lit t tea	ainst stern for- th 21	Point Rebo Field	ory s unds	24 10	Opponent 2x, last KANSAS at Rice	Date 12/10/23 1/3/2024	Games Games	y Played Started	23-24 27 23	Career 27 23

# OVERVIEW

2023-24 (Redshirt-Senior): Recorded a game-high 4 steals in the season opener at Oklahoma and put up 16 points...Led the team in scoring against Presbyterian with a game-high 13 points...Led the team in scoring against Belmont with 16 points and tied for a team-high 2 steals...Scored a team-high 10 points against Southeastern Louisiana with a team-high 3 assits...Put up a Division 1 career-high 14 points against Satint Louis, shooting 3-for-4 from three and draining 9 free throws...Grabbed eight rebounds against Oral Roberts...Led the Shockers with 21 points, steatists and 2 steals...Recorded her first career double-double with 13 points and a career-high 10 points, all Payer of the Week recognition...Recorded the first career double-double with 13 points in the win over Memphis, leading the team in assists with three and grabbing five rebounds and three steals...Recorded 16 points, seven rebounds and led the team with six assists at Iulsa...Contributed 18 points and 6 rebounds against UAB.

2022-23 at Emporia State (Junior): Earned Honorable Mention All-American recognition from the Women's Basketball Coaches Association...Averaged 22.3 points, 4.1 rebounds, 3.2 steals and 2.8 assists per game...Was named First Team All-MIAA for the third consecutive season...Finished the season first in the MIAA in scoring, steals and minutes played, third in three-point percentage, seventh in field goal percentage, tenth in free throw percentage and 16th in assists.

**2019-20 at Emporia State (Redshirt-Freshman):** Named First-Team All-MIAA and the MIAA Freshman of the Year...Was second in the MIAA in scoring, third in steals, sixth in assist to turnover ratio, seventh in assists, and ninth in free throw percentage and field goal percentage...Had 24 points against Northwest Missouri in the MIAA quarterfinals...Scored a then career high 33 points at Rogers State and became the first Lady Homet freshman with multiple 30 point games...Earned her fourth MIAA Player of the Week award after averaging 19.5 points, 5.0 assists and 5.0 steals in wins over Pitt State and Missouri Southern...Scored 25 points on the 14 shooting against Northwest Missouri against Northwest Missouri against Northwest Missouri Southern...Scored 25 points on the 14 shooting against Northwest Missouri South Pitts State...Scored 15 points with eight steals and eight assists against Missouri Valley...Scored 25 points on the state...Sta

2018-19 at Emporia State (Freshman): Scored six points in three quarters against Southwestern Oklahoma before injuring her knee.

High School: Jobe was a First-Team All-State performer for Wichita South HS and a top 20 pick in all classes. She averaged 12.3 points as the Titans were ranked as high at #25 in the nation her senior season. She was coached by Wichita State assistant coach Antwain Scales.

GAREER	HIGHS	- D2 {	emporia	ST
1			_	

Category		Opponent	Date
Points	36	at NWMSU (@ESU)	2/21/22
Rebounds	8	NEWMAN (@esu)	2/11/23
Field Goals	14	at CMU (@ESU)	2/16/23
FG Attempts	29	NEWMAN (@esu)	2/11/23
3-Pointers	6	2x, last at CMU (@ESU)	2/16/23
3-Pt Attempts	14	Central Mo. (@ESU)	2/9/21
Free Throws	11	2x, last at Lindenwood (@ESU)	11/17/21
FT Attempts	14	at Lindenwood (@ESU)	11/17/21
Assists	8	3x, last LINCOLN (@ESU)	2/12/22
Steals	8	3x, last LINCOLN (@ESU)	1/5/23
Blocks	2	at Washburn (@ESU)	2/27/21
Minutes	47	at Lindenwood (@ESU)	11/17/21

UANLI	.N II			MIGULLLAI	TLOUD	ы
Category		Opponent	Date	Category	23-24	Career
Points	24	2x, last KANSAS	12/10/23	Games Played	27	27
Rebounds	10	at Rice	1/3/2024	Games Started	23	23
Field Goals	8	UAB	1/25/24	20+ Minutes	24	24
FG Attempts	21	2x, last UAB	1/25/24			
3-Pointers	3	2x, last at North Texas	1/14/24	10+ Points	14	14
3-Pt Attempts	9	at Belmont	11/15/23	20+ Points	2	2
Free Throws	9	SAINT LOUIS	12/1/23	5+ Assists	3	3
FT Attempts	13	SAINT LOUIS	12/1/23	5+ Rebounds	6	6
Assists	8	TULANE	12/30/23			
Steals	6	vs. Akron	11/24/23	Leading Scorer	5	5
Blocks	1	2x, last at Rice	1/3/24	Leading Rebounder	1	1
Minutes	41	UAB	1/25/24	Assist Leader	11	11

#### 2023-24 GAME-BY-GAME STATISTICS

Date	Opponent	qs	min	fq	fga	3p	3pa	ft	fta	reb	pf	ast	to	blk	stl	pts
N-6	at Oklahoma	*	36	7	21	2	6	0	0	4	1	1	2	0	4	16
N-8	PRESBYTERIAN	*	30	6	14	0	5	1	4	1	1	0	0	1	1	13
N-15	at Belmont	*	32	7	18	2	9	0	0	1	2	2	0	0	2	16
N-20	OMAHA	*	30	4	12	1	5	6	8	1	3	1	4	0	1	15
N-24	vs. Akron	*	33	2	15	0	5	2	4	3	3	4	0	0	6	6
N-25	vs. Dayton	*	30	6	19	2	8	2	2	2	3	0	0	0	1	16
N-28	SOUTHEASTERN LA	*	31	5	15	0	6	0	2	3	1	3	0	0	2	10
D-1	SAINT LOUIS	*	39	6	15	3	4	9	13	3	2	3	2	0	3	24
D-4	HOUSTON CHRISTIAN	*	25	3	8	0	0	1	1	3	1	2	3	0	0	7
D-10	KANSAS	*	28	2	6	0	2	2	2	4	0	3	4	0	2	6
D-16	at Missouri State	*	30	3	6	1	4	0	0	1	1	3	2	0	0	7
D-20	ORAL ROBERTS	*	32	2	11	1	6	1	2	8	3	7	2	0	2	6
D-30	TULANE*	*	40	6	14	2	5	7	10	5	2	8	2	0	2	21
J-3	at Rice*	*	34	4	12	2	5	3	4	10	2	3	6	1	0	13
J-6	at UTSA*	*	22	2	7	1	3	3	4	4	0	1	3	0	1	8
J-9	TEMPLE*	*	22	1	8	0	2	2	2	2	2	1	2	0	2	4
J-14	at North Texas*		24	5	10	3	5	0	0	3	4	2	3	0	2	13
J-17	MEMPHIS*		33	6	8	1	2	4	5	5	1	3	4	0	3	17
J-20	at Tulsa*	*	32	7	15	1	5	1	2	7	3	6	3	0	0	16
J-25	UAB*	*	41	8	21	2	7	0	0	6	2	4	4	0	0	18
J-27	FLORIDA ATLANTIC*	*	24	1	5	0	2	3	4	2	4	1	1	0	2	5
J-31	at Temple*	*	25	2	7	2	2	0	0	4	2	1	2	0	1	6
F-4	EAST CAROLINA*	*	30	4	10	1	3	3	5	1	1	2	2	0	1	12
F-10	at Florida Atlantic*	*	22	1	6	0	2	2	4	4	2	4	1	0	0	4
F-13	at South Florida*	*	9	0	6	0	1	0	0	1	0	0	1	0	0	0
F-17	TULSA*		DNP													
F-24	at Charlotte*		DNP													
F-28	SMU*		15	0	3	0	1	0	0	2	0	1	1	0	0	0
M-2	UTSA*															
M-5	at UAB*															

#### CAREER HONORS

American Athletic Conference Player of the Week (Jan. 1, 2023)

	JOBE'S CAREER	TOT/	ALS																							
Season		GP	GS	Min	Avg	FG	FGA	%	3FG	FGA	%	FT	FTA	%	0ff	Def	Tot	Avg	PF	FO	Α	TO	Blk	Stl	Pts	Avg
2018-23	at Emporia State	111	111	3816	34.4	759	1772	.428	209	637	.328	360	448	.328	86	296	382	3.4	178	1	374	215	13	297	2087	18.8
2023-24	R-Senior	26	23	750	28.8	100	292	.342	27	105	.257	52	78	.667	17	73	90	3.5	46	0	66	54	2	38	279	10.7
TOTALS		137	134	4567	33.3	859	2064	.416	236	742	.318	412	526	.783	103	369	472	3.5	224	1	440	269	15	335	2366	17.3

2023-24 WICHITA STATE GAME NOT PLAYER PROFILE		<u> </u>								
	Jł	Y		A	M	UR	R	<b>A</b> \		
	<b>R-SOPH</b>	omore	FORW	ARD	6'I"	st. Louis, I	MO.	fla. Sol	JTHWES	STERN ST.
	SEASON STATS					LAST GAME at	Charlotte (2.2	24.24)		
	PPG	RPG	FG%	3FG%	FT%	MIN	PTS	REB	AST	STL
	7.3	3.9	SO.6%	40%	S0%	23	13	8	0	

# OVERVIEW

**2023-24 (Redshirt-Sophomore):** Made her Shocker debut in the season opener against Oklahoma, scoring five points...Put up eight points and eight rebounds in the home opener against Presbyterian...Scored 12 points with six rebounds against Akron in Daytona Beach, Fla...Led the Shockers in rebounding with a career-high nine against Temple...Hit her first career Division I three pointer at North Texas, scoring 11 points...Tied her career high of 12 points in the win over Memphis, shooting 6-for-11...Tallied six points and eight rebounds against UAB...Poured in a career-high 13 points, shooting 6-for-7 with six rebounds against Florida Atlantic...Tied for a team-high 15 points with four rebounds in the win at Florida Atlantic...Tied for a team-high 11 points at South Florida, dishing out four assists and grabbing five rebounds...Scored 13 points and qrabbed eight rebounds against SMU.

**2022-23 (Sophomore at Florida SouthWestern State):** Played in eight games before suffering a season-ending injury...averaged 12.3 points, 6.3 rebounds and 1 block per game.

**2021-22** (Freshman at Florida SouthWestern State): Murray had a monster freshman year for the Bucs, earning Southern Conference Player of the Year and Third Team NJCAA All-American honors in the process. She led the Bucs in both scoring and rebounding, putting up 14.1 points and 7.2 rebounds per game, while starting all 27 contests as a rookie. She scored in double figures 21 times and went over the 20 point mark six times last season. She had seven double-doubles on the year including back to back efforts which earned her FCSAA Player of the Week accolades when she went for a career high 26 points and a career high 15 rebounds in a blowout win over Indian River.

**High School:** Murray earned a pair of letters at Tampa Bay Tech and Winter Haven High School, leading TBT to a State Championship during the 2019-2020 season.

**Personal:** Daughter of Lakwanda and Jerome Murray. She has three brothers, Jacobi, Jordan, and Jerome.

GAKEI	:K H	1042 - DI AI2101		MISGELLA	NEUU2	- UI
Opponent		Opponent	Date	Category	23-24	Career
Points	15	at Florida Atlantic	2/10/24	Games Played	26	26
Rebounds	9	TEMPLE	1/9/24	Games Started	18	18
Field Goals	6	3x, last at FAU	2/10/24	20+ Minutes	12	12
FG Attempts	13	at Florida Atlantic	2/10/24			
3-Pointers	1	2x, last at Tulsa	1/20/24	10+ Points	7	7
3-Pt Attempts	1	4x, last at Tulsa	1/14/24	20+ Points		
Free Throws	3	4x, last at FAU	2/10/24	5+ Assists		
FT Attempts	4	5x, last at FAU	2/10/24	5+ Rebounds	8	8
Assists	4	at South Florida	2/13/24			
Steals	2	5x, last at FAU	2/10/24	Leading Scorer	2	2
Blocks	1	2x, last at Tulsa	1/20/24	Leading Rebounder	2	2
Minutes	35	at South Florida	2/13/24	Assist Leader		

Date N-6	0							TIS									
N-6		nent	gs	min	fg	fga	3p	3pa	ft	fta	reb	pf	ast	to	blk	stl	pts
		lahoma	*	21	1	3	0	0	3	4	2	3	1	4	0	1	5
N-8		BYTERIAN	*	15	4	9	0	0	0	0	8	2	1	2	0	2	8
N-15		lmont	*	17	3	5	0	0	0	0	0	3	1	3	0	0	6
N-20	OMA		*	19	2	4	0	0	0	4	4	1	1	3	0	1	4
N-24	vs. Ak	ron	*	24	6	8	0	0	0	2	6	2	0	3	0	0	12
N-25	vs. Da		*	19	3	8	0	1	0	0	2	4	1	0	0	0	6
N-28	SOUT	HEASTERN LA	*	17	0	3	0	1	1	2	1	1	0	3	0	0	1
D-1		r louis		DNP													
D-4		TON CHRISTIAN		DNP													
D-10	KANS	AS		24	4	12	0	0	1	3	3	5	2	1	0	2	9
D-16	at Mi	ssouri State		12	0	0	0	0	0	0	2	4	1	5	0	2	0
D-20	ORAL	ROBERTS		14	2	3	0	0	1	2	3	1	0	2	0	0	5
D-30	TULA	NE*		9	1	1	0	0	0	0	1	2	0	0	0	0	2
J-3	at Ric	e*		14	2	4	0	0	2	2	3	2	1	1	0	0	6
J-6	at UT	SA*		12	2	2	0	0	0	0	1	1	0	0	0	0	4
J-9	TEMP	'LE*		27	3	6	0	0	1	2	9	1	2	1	0	2	7
J-14	at No	rth Texas*	*	29	5	9	1	1	0	0	4	1	1	2	0	0	11
J-17	MEM	PHIS*	*	23	6	11	0	0	0	1	4	5	0	3	1	1	12
J-20	at Tul	sa*	*	15	2	5	1	1	0	1	1	3	0	1	1	0	5
J-25	UAB*		*	19	3	10	0	0	0	0	8	1	2	2	0	0	6
J-27	FLORI	DA ATLANTIC*	*	26	6	7	0	0	1	3	6	0	1	3	0	1	13
J-31	at Ter	nple*	*	19	1	2	0	0	3	4	4	2	1	1	0	0	5
F-4	EAST	CAROLINA*	*	22	3	6	0	0	3	4	8	1	0	1	0	1	9
F-10	at Flo	rida Atlantic*	*	30	6	13	0	0	3	4	4	1	1	1	0	2	15
F-13	at So	uth Florida*	*	35	5	10	0	0	1	2	5	5	4	2	0	1	11
F-17	TULS	A*	*	21	4	6	0	0	0	0	3	1	1	2	0	0	8
F-24	at Ch	arlotte*	*	16	2	5	0	1	2	2	1	1	1	2	0	0	6
F-28	SMU*	ŀ		23	6	10	0	0	1	4	8	1	0	1	0	1	13
M-2	UTSA	*															
M-5	at UA	B*															
TATE																	
FT F	FTA	% Off	Def	To	t	Avg	PF	F	0	Α	TO	)	Blk	Stl	Pt	s	Avg
54	98.	653 59	135	19	4	7.2	58		1	33	56		14	31	38	2	14.1
9	18.	500 16	34	50	)	6.3	18	(	)	12	12		8	9	9	B	12.3
73 1	106 .	689 75	169	24	4	7	76	1	1	45	68	}	22	40	48	0	13.7

MUR	RAY'S C	AREE	R TO	TALS	- DIV	ISIO	A I A	r wic	SHIT4	STA	TE																
Season		GP	GS	Min	Avg	FG	FGA	%	3FG	FGA	%	FT	FTA	%	0ff	Def	Tot	Avg	PF	FO	A	A/G	TO	Blk	Stl	Pts	Avg
2023-24 R-Soph	omore	26	18	525	20.2	82	162	.506	2	5	.400	23	46	.500	41	60	101	3.9	54	3	23	0.9	49	2	17	189	7.3
TOTALS		26	18	525	20.2	82	162	.506	2	5	.400	23	46	.500	41	60	101	3.9	54	3	23	0.9	49	2	17	189	7.3

AT FLORIDA SOUTHWESTERN S

MURRAY'S CAREER TOTALS - NJCAA

GP GS Min Avg FG FGA % 3FG FGA %

27 27 766 28.4 152 343 .443 14 49 .286

8 8 195 24.4 43 92 .467 3 10 .300

35 35 961 27.5 195 435 .448 17 59 .288

Season

2021-22

2022-23

TOTALS

Freshman

Sophomore

2023-24 WICHITA STATE GAME NOT PLAYER PROFILES										
					<u>A</u>					
	JUNIC	IR	FORWAR	0 6	i" Mon	ITREAL, C	ANADA	<u> </u>	ESSA CO	LLEGE
	SEASON STATS					LAST GAME v	s. SMU (2.28.24	.)		
	PPG	RPG	FG%	3FG%	FT%	MIN	PTS	REB	AST	BLK
	4.1	3.2	40.8%	35%	63.2%	9	0	0	Ι	0
OVERVIEW					CAREER H	IIGHS			MISCELLA	NEOUS

**2023-24 (Junior):** Scored a career-high 16 points with 5 rebounds and a career-high 5 assists against Omaha and shot 6-7 from the free-throw line... Led the team in rebounding against Southeastern Louisiana with seven... Recorded a career-high nine rebounds and scored 12 points against Saint Louis...Was 2-for-2 from three, hitting a game-tying three in the final 10 seconds of overtime against UAB...Finished in double figures at Temple with 11 points and recorded two steals...Scored nine points at Charlotte, leading the team with four rebounds.

**2022-23 (Sophomore):** Stuffed the stat sheet vs. Temple in the AAC Championship with six points, three rebounds, four assists and two blocks... Grabbed seven rebounds, five on the offensive end, in a loss at Temple (Feb. 1)... Tied a season high with eight rebounds vs. South Carolina State (Dec. 27) to go with five points and three assists... Was a perfect 4-for-4, finishing with 11 points vs. New Orleans (Dec. 3)... Tied a season high with eight rebounds vs. Denver (Nov. 30) to go with six points... Scored her first career points at Oral Roberts (Nov. 16) to go with eight rebounds... Dished out four assists to go with four rebounds at Omaha (Nov. 12)... Made her first career start and Wichita State debut vs. Alcorn State on Nov. 9.

**Odessa College:** Named to the WJCAC All-Conference First Team... Played in 25 games, making 23 starts... Averaged 16.2 points and 7.3 rebounds per game... Scored in double figures in all but four games for Odessa... Posted six games of 20 or more points, and two games with 30+... Scored a season-high 35 points vs. New Mexico Junior College on Dec. 1, while going 12-for-13 at the free throw line... Registered six double-doubles... Pulled down a season-high 17 rebounds on Nov. 19 vs. Trinity Valley Community College.

**Personal:** Daughter of Koffi George Niankan and Ablaha Eugenie Kra... Has two sisters: Grace and Ange Niankan and one brother, Franck Niankan... Plans to major in biology at Wichita State.

GARE	R H	IGHS		MISGELLA	NEOUS	
Category		Opponent	Date	Category	23-24	Career
Points	16	OMAHA	11/20/23	Games Played	28	59
Rebounds	9	SAINT LOUIS	12/1/23	Games Started	14	15
Field Goals	5	2x, last at Temple	1/31/24	20+ Minutes	15	19
FG Attempts	8	2x, last at Temple	1/31/24			
3-Pointers	2	UAB	1/25/24	10+ Points	3	4
3-Pt Attempts	2	6x, last at Charlotte	2/24/24	20+ Points	-	-
Free Throws	6	OMAHA	11/20/23	5+ Assists	1	1
FT Attempts	7	2x, last SAINT LOUIS	12/1/23	5+ Rebounds	8	12
Assists	5	OMAHA	11/20/23			
Steals	2	7x, last at Temple	1/31/24	Leading Scorer	-	-
Blocks	2	vs. Temple	3/6/23	Leading Rebounder	3	4
Minutes	39	SAINT LOUIS	12/1/23	Assist Leader	2	3

Date	Opponent	qs	min	fa	fga	3p	3pa	ft	fta	reb	pf	ast	to	blk	stl	pts
N-6	at Oklahoma	*	5	0	0	0	0	0	0	1	5	0	2	0	0	0
N-8	PRESBYTERIAN	*	31	1	6	0	1	0	0	5	1	1	1	0	1	2
N-15	at Belmont		19	2	3	0	0	0	0	3	5	1	2	0	0	4
N-20	OMAHA		22	5	7	0	0	6	7	5	3	5	0	1	0	16
N-24	vs. Akron		16	2	3	0	0	4	4	2	3	0	1	0	2	8
N-25	vs. Dayton		24	1	3	0	0	0	2	5	1	2	3	0	0	2
N-28	SOUTHEASTERN LA		29	2	7	0	1	4	4	7	1	0	4	0	0	8
D-1	SAINT LOUIS	*	39	4	6	0	0	4	7	9	1	2	3	0	0	12
D-4	HOUSTON CHRISTIAN	*	33	0	6	0	1	0	2	5	4	2	3	0	1	0
D-10	KANSAS	*	23	0	2	0	0	0	0	2	2	2	0	0	2	0
D-16	at Missouri State	*	25	2	3	0	0	2	3	0	3	2	4	0	1	6
D-20	ORAL ROBERTS	*	27	1	5	1	1	2	2	4	4	2	0	1	0	5
D-30	TULANE*	*	28	1	3	0	0	2	2	2	3	1	2	0	2	4
J-3	at Rice*	*	27	1	3	0	1	0	0	3	3	2	2	0	2	2
J-6	at UTSA*	*	25	1	4	0	1	0	0	5	2	1	0	0	0	2
J-9	TEMPLE*	*	11	1	3	0	0	0	0	0	2	1	1	1	0	2
J-14	at North Texas*	*	8	0	2	0	1	0	0	1	2	0	2	0	0	0
J-17	MEMPHIS*	*	20	1	3	0	0	0	0	5	1	1	2	0	0	2
J-20	at Tulsa*	*	15	0	2	0	1	0	0	1	4	0	1	0	0	0
J-25	UAB*		18	2	2	2	2	0	0	4	1	1	0	0	0	6
J-27	FLORIDA ATLANTIC*		12	2	6	0	2	0	0	2	3	0	0	0	0	4
J-31	at Temple*		27	5	8	1	2	0	0	2	1	1	2	0	2	11
F-4	EAST CAROLINA*		19	1	4	0	0	0	0	7	2	1	3	1	1	2
F-10	at Florida Atlantic*		12	1	2	0	0	0	0	4	4	1	0	0	0	2
F-13	at South Florida*		20	1	2	1	2	0	0	0	3	0	0	0	0	3
F-17	TULSA*		15	1	1	1	1	0	4	1	2	3	3	1	0	3
F-24	at Charlotte*		17	4	6	1	2	0	1	4	1	0	1	0	0	9
F-28	SMU*		9	0	1	0	1	0	0	0	3	1	1	1	0	0
M-2	UTSA*															
M-5	at UAB*															

NIAN	KAN'S CAI	REE	R TO	TALS																							
Season	0	iΡ	GS	Min	Avg	FG	FGA	%	3FG	FGA	%	FT	FTA	%	0ff	Def	Tot	Avg	PF	FO	Α	A/G	T0	Blk	Stl	Pts	Avg
2022-23 Sophon	nore 3	31	1	422	13.6	30	70	.429	2	10	.200	17	26	.654	37	42	79	2.5	41	0	30	30	20	6	12	79	2.5
2023-24 Junior	2	28	14	579	20.7	42	103	.408	7	20	.350	24	38	.632	38	51	89	3.2	70	2	33	1.2	43	6	14	115	4.1
TOTALS	5	59	15	1000	16.9	72	173	.416	9	30	.300	41	64	.641	75	93	168	2.8	111	2	63	1.1	63	12	26	194	3.3

2023-24 WICHITA STATE GAME NOTE PLAYER PROFILES		<u></u>									
	SOPHON		FORWAR			SACHS				AS WO	
	SEASON STATS					LAST	GAME				
	PPG	RPG	FG%	3FG%	FT%	٨	IIN	PTS	REB	AST	STL
DVERVIEW					GAREE	r highs				MISCELL	ANEOUS

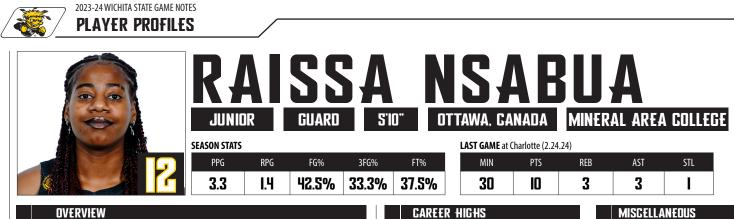
**2023-24 (Sophomore):** Redshirting due to injury.

Jackson, a 6'0 multiple position player from Sachse, Texas, played high school basketball for Dallas Thunder Homeschool. During her time with the Thunder, she led her team to a District Championship. She also earned several individual accolades, including All-Tournament, Most Valuable Player and Player of the Year. She also played basketball for the club team Missouri Phonom , Phenom.

GARE	R H	IGHS		MISCELLA	EOUS	
Category		Opponent	Date	Category	23-24	Career
Points	16	at Western NM (@TWU)	12/19/22	Games Played		24
Rebounds	6	2x, last at Texas A&M-Kingsville (@TWU)	1/12/23	Games Started		
Field Goals	6	2x, last at Texas A&M-Kingsville (@twu)	1/12/23	20+ Minutes		4
FG Attempts	10	at Western NM (@TWU)	12/19/22			
3-Pointers	2	at St.Mary's (@TWU)	2/4/23	10+ Points		4
3-Pt Attempts	4	2x, last ST. EDWARD'S (@TWU)	1/7/23	20+ Points		
Free Throws	4	2x, last at Tex. Permian Basin (@TWU)	2/18/23	5+ Assists		
FT Attempts	4	4x, last at Tex. Permian Basin (@TWU)	2/18/23	5+ Rebounds		2
Assists	3	2x, last ST. MARY'S (@TWU)	1/5/23	At Wichita State:		
Steals	1	7X, last at Angelo St. (@TWU)	2/16/23	Leading Scorer		
Blocks	1	3x, last OKLA. CHRISTIAN (@twu)	1/26/23	Leading Rebounder		
Minutes	27	at Western NM (@TWU)	12/19/22	Assist Leader		

	2023-24 G	AM	E-BY	-GA	ME	ST/	ATIS	TIC	S							
Date	Opponent	gs	min	fg	fga	3p	3pa	ft	fta	reb	pf	ast	to	blk	stl	pts
N-6	at Oklahoma		DNP													
N-8	PRESBYTERIAN		DNP													
N-15	at Belmont		DNP													
N-20	OMAHA		DNP													
N-24	vs. Akron		DNP													
N-25	vs. Dayton		DNP													
N-28	SOUTHEASTERN LA		DNP													
D-1	SAINT LOUIS		DNP													
D-4	HOUSTON CHRISTIAN		DNP													
D-10	KANSAS		DNP													
D-16	at Missouri State		DNP													
D-20	ORAL ROBERTS		DNP													
D-30	TULANE*		DNP													
J-3	at Rice*		DNP													
J-6	at UTSA*		DNP													
J-9	TEMPLE*		DNP													
J-14	at North Texas*		DNP													
J-17	MEMPHIS*		DNP													
J-20	at Tulsa*		DNP													
J-25	UAB*		DNP													
J-27	FLORIDA ATLANTIC*		DNP													
J-31	at Temple*		DNP													
F-4	EAST CAROLINA*		DNP													
F-10	at Florida Atlantic*		DNP													
F-13	at South Florida*		DNP													
F-17	TULSA*		DNP													
F-24	at Charlotte*		DNP													
F-28	SMU*		DNP													
M-2	UTSA*															
M-5	at UAB*															

	JACKSON'S CAR	ER 1	TOTA	LS																						
Season		GP	GS	Min	Avg	FG	FGA	%	3FG	FGA	%	FT	FTA	%	0ff	Def	Tot	Avg	PF	FO	Α	T0	Blk	Stl	Pts	Avg
2022-23	Freshman (at TWU)	24	0	344	14.3	44	104	.423	10	36	.278	20	26	.769	13	41	54	2.3	17	0	22	23	3	7	118	4.9
2023-24	Sophomore	0	0	0	0	0	0		0	0		0	0		0	0	0	0	0	0	0	0	0	0	0	0
	TOTALS	24	0	344	14.3	44	104	.423	10	36	.278	20	26	.769	13	41	54	2.3	17	0	22	23	3	7	118	4.9



**2023-24 (Junior):** Opened her season with seven points in the last three minutes of the game against Oklahoma...Got her first career start against Omaha, scoring four points...Tallied seven points against Saint Louis and recorded a career-high four rebounds...Had a career night against Florida Atlantic with a career-high 10 points, hitting two three pointers with three assists...Tied her career high with 10 points in the win at Florida Atlantic... Scored seven points with four rebounds, three assists and a game-high four steals in the home win over Tulsa...Finished in double figures with 10 points at Charlotte.

# 2022-23 (Sophomore)

Set season highs for minutes (18), points (5), rebounds (3), free throws made (3) and free throw attempts (6) vs. Memphis (Feb. 4)... Scored her first career point at Kansas (Dec. 11)... Made her Wichita State debut at Omaha on Nov. 12.

# **Mineral Area College**

First Team NJCAA All-Region DL... Played in 30 games, making 25 starts... Averaged 8.7 points, 5.8 rebounds and 4.4 assists per game... Tallied 14 games with 10 or more points... Scored a season-high 22 points on Nov. 13 vs. Arkansas State Mid-South... Posted three games with double-digit rebounds... Three games with 10 or more assists... Back-to-back doubledoubles vs. Arkansas State Mid-South and State Fair Community College... Season-best three straight games in double figures in early February.

# Personal

Daughter of Joel Nsabua and Charlotte Nzoigba... Has four brothers: Kevin, Tony, Joel Jr. and David, and one sister, Stephie... Plans to major in computer engineering at Wichita State.

GARE	ER H	IGHS		MISGELLAN	EOUS	
Opponent		Opponent	Date	Category	23-24	Career
Points	12	SMU	2/28/24	Games Played	25	38
Rebounds	4	3x, last TULSA	2/17/24	Games Started	17	17
Field Goals	5	at Charlotte	2/24/24	20+ Minutes	8	8
FG Attempts	10	FLORIDA ATLANTIC	1/27/24			
3-Pointers	2	3x, last SMU	2/28/24	10+ Points	4	4
3-Pt Attempts	5	2x, last at FAU	2/10/24	20+ Points	-	-
Free Throws	3	MEMPHIS	2/4/23	5+ Assists	-	-
FT Attempts	6	MEMPHIS	2/4/23	5+ Rebounds	-	-
Assists	4	SMU	2/28/24			
Steals	4	TULSA	2/17/24	Leading Scorer	-	-
Blocks	1	4x, last SMU	2/28/24	Leading Rebounder	-	-
Minutes	33	3x, last SMU	2/28/24	Assist Leader	-	-

Date	Opponent	qs	min	fa	fga	3p	3pa	ft	fta	reb	pf	ast	to	blk	stl	pts
N-6	at Oklahoma	95	14	3	4	1	1	0	1	2	2	0	0	0	1	7
N-8	PRESBYTERIAN		11	0	2	0	2	0	0	0	2	0	0	0	1	0
N-15	at Belmont		16	0	1	0	0	0	0	1	3	1	1	0	0	0
N-20	OMAHA	*	13	2	3	0	1	0	1	2	4	1	1	0	0	4
N-24	vs. Akron	*	14	0	1	0	0	0	0	0	1	1	1	0	0	0
N-25	vs. Dayton	*	17	1	3	0	0	0	0	2	1	2	2	0	0	2
N-28	SOUTHEASTERN LA	*	20	1	4	1	3	0	0	1	2	0	1	0	1	3
D-1	SAINT LOUIS	*	14	3	3	0	0	1	1	4	1	1	4	0	0	7
D-4	HOUSTON CHRISTIAN	*	11	1	1	1	1	0	0	0	1	0	2	0	0	3
D-10	KANSAS		3	0	1	0	0	0	0	0	0	0	1	0	0	0
D-16	at Missouri State		0	0	0	0	0	0	0	0	1	0	0	0	1	0
D-20	ORAL ROBERTS		1	0	0	0	0	0	0	0	0	0	1	0	0	0
D-30	TULANE*		DNP													
J-3	at Rice*		16	1	1	0	0	0	0	2	2	2	4	0	2	2
J-6	at UTSA*		DNP													
J-9	TEMPLE*		13	0	0	0	0	1	2	1	2	0	3	0	1	1
J-14	at North Texas*	*	12	1	3	0	0	0	0	2	1	0	2	0	0	2
J-17	MEMPHIS*	*	17	2	5	1	2	0	0	1	1	2	3	0	0	5
J-20	at Tulsa*		DNP													
J-25	UAB*	*	28	1	5	0	1	1	1	4	5	0	1	0	1	3
J-27	FLORIDA ATLANTIC*	*	33	4	10	2	5	0	0	2	4	3	1	0	1	10
J-31	at Temple*	*	6	0	2	0	0	0	0	0	1	0	1	0	0	0
F-4	EAST CAROLINA*	*	7	0	1	0	1	0	0	1	1	0	0	0	1	0
F-10	at Florida Atlantic*	*	31	4	9	2	5	0	0	1	2	0	1	0	0	10
F-13	at South Florida*	*	24	2	7	0	2	0	0	0	4	2	2	0	2	4
F-17	TULSA*	*	33	3	5	1	2	0	0	4	2	3	3	0	4	7
F-24	at Charlotte*	*	30	5	9	0	1	0	2	3	2	3	4	0	1	10
F-28	SMU*	*	33	4	8	2	3	2	2	4	5	4	1	1	0	12
M-2	UTSA*															
M-5	at UAB*															

NSABUA'S C	AREEI	R TO	TALS																							
Season	GP	GS	Min	Avg	FG	FGA	%	3FG	FGA	%	FT	FTA	%	0ff	Def	Tot	Avg	PF	FO	Α	A/G	TO	Blk	Stl	Pts	Avg
2022-23 Sophomore	13	0	73	5.6	2	8	.250	0	2	.000	8	17	.471	1	9	10	0.8	5	0	5	0.4	9	2	1	12	0.9
2023-24 Junior	25	17	420	16.8	38	88	.432	11	30	.367	5	10	.500	14	23	37	1.5	50	2	25	1.0	40	1	17	92	3.7
TOTALS	38	17	493	13.0	40	96	.417	11	32	.344	13	27	.481	15	32	47	1.2	55	2	30	0.8	49	3	18	104	2.7

2023-24 WICHITA STATE GAME NOT PLAYER PROFILE											
	El	<u> </u>	A	A	N	<u>514</u>		X			
	JUN	OR	GENT	ER	6'4"	WIGHITA	KAN.	KAPAU	N MT. G	ARMEL	HS
	SEASON STATS					LAST GAME vs.	SMU (2.28.24	)			
	PPG	RPG	FG%	3FG%	FT%	MIN	PTS	REB	AST	BLK	
	0.8	2.1	25%	%	S4.S%	28	3	I	Ι	I	
OVERVIEW					GAREER	HIGHS			MISGELL	ANEOUS	

**2023-24 (Junior):** Recorded a block at UTSA...Played six minutes in the fourth quarter against Temple, scoring three points and tallying three rebounds...Recorded two steals against East Carolina...Played 24 minutes at Charlotte, tying for a team-high four rebounds...Grabbed a career-high 11 rebounds against SMU, getting her first career start.

**2022-23 (Sophomore):** Tallied four points in seven minutes at Kansas State in the first round of the WNIT... Scored all nine of her points off the bench in the first half vs. Alcorn State (Nov. 9).

**2021-22 (Freshman):** Finished 2-of-4 from the field and 3-of-6 at the free throw line, scoring seven points vs. UCF (Jan. 29)... Dished out two assists to go with eight points and three rebounds vs. Houston (Jan. 5)... Came off the bench and scored six points in only 11 minutes vs. Kansas (Dec. 21)... Pulled down a game-high eight rebounds to go with eight points in 23 minutes vs. Grambling State (Dec. 11)... Scored eight points and grabbed four rebounds vs. Alcorn State (Nov. 26)... Made her collegiate debut on Nov. 9 vs. Chicago State and tallied 10 points and eight rebounds in 21 minutes.

**Kapaun Mt. Carmel HS:** Anciaux put together a decorated prep career at Kapaun Mount Carmel... She was a 3-star recruit and rated the No. 3 prospect in the state of Kansas by World Exposure Report... Averaged a double-double of 20.0 points and 10.0 rebounds per game, while also blocking 3.0 shots a game... She was a two-time First Team All-State performer and two-time First Team All-City honoree as well... Lettered all four years in basketball, while being named team captain three times... Before concentrating solely on basketball, played volleyball and softball for the Crusaders... Off the court, she was a member of the National Honor Society, Kapaun Student-Athlete Leadership Program and was on the board for the Crusader Advocacy Program... She was also on the Superior Honor Roll all four years of high school.

# Personal

Anciaux is the daughter of Todd and Kimberly Anciaux... She has five siblings: brothers – Will, Nick and Grady; sisters – Adelyn and Greta... She plans on majoring in health sciences at Wichita State.

GARE	R H	GHS		MISCELLA	NEOUS	
Opponent		Opponent	Date	Category	23-24	Career
Points	10	CHICAGO STATE	11/9/21	Games Played	18	55
Rebounds	11	SMU	2/28/23	Games Started	1	1
Field Goals	4	5x, last ALCORN	11/9/22	20+ Minutes	2	4
FG Attempts	9	CHICAGO STATE	11/9/21			
3-Pointers	-	-	-	10+ Points	-	1
3-Pt Attempts	-	-	-	20+ Points	-	-
Free Throws	3	2, last SMU	2/28/24	2+ Blocks	-	1
FT Attempts	6	UCF	1/29/22	5+ Rebounds	2	5
Assists	2	2x, last at Charlotte	2/24/24			
Steals	2	EAST CAROLINA	2/4/24	Leading Scorer	-	-
Blocks	2	ALCORN STATE	11/9/22	Leading Rebounder	1	2
Minutes	28	SMU	2/28/24	Blocks Leader	1	6

Date	Opponent	qs	min	fq	fga	3p	3pa	ft	fta	reb	pf	ast	to	blk	stl	pts
N-6	at Oklahoma	35	8	0	1	0	0	0	0	2	2	0	0	0	0	0
N-8	PRESBYTERIAN		11	1	1	0	0	1	2	3	3	0	1	0	1	3
N-15	at Belmont		3	0	0	0	0	0	0	1	2	0	0	0	0	0
N-20	OMAHA		6	1	1	0	0	0	0	0	2	1	1	0	0	2
N-24	vs. Akron		6	0	0	0	0	0	0	2	0	1	1	0	0	0
N-25	vs. Dayton		5	1	1	0	0	0	0	1	0	0	0	0	0	2
N-28	SOUTHEASTERN LA		4	0	1	0	0	1	3	0	1	0	1	0	0	1
D-1	SAINT LOUIS		2	0	0	0	0	0	0	0	1	0	0	0	0	0
D-4	HOUSTON CHRISTIAN		16	0	1	0	0	0	0	8	1	0	2	0	1	0
D-10	KANSAS		DNP													
D-16	at Missouri State		DNP													
D-20	ORAL ROBERTS		5	0	0	0	0	0	0	0	1	0	0	0	0	0
D-30	TULANE*		1	0	0	0	0	0	0	1	1	0	1	0	0	0
J-3	at Rice*		DNP													
J-6	at UTSA*		1	0	0	0	0	0	0	0	0	0	0	1	0	0
J-9	TEMPLE*		6	1	1	0	0	1	2	3	1	0	0	0	0	3
J-14	at North Texas*		DNP													
J-17	MEMPHIS*		3	0	0	0	0	0	0	1	0	0	1	0	0	0
J-20	at Tulsa*		1	1	4	0	0	0	0	2	1	0	0	0	0	2
J-25	UAB*		0	0	0	0	0	0	0	0	0	0	0	0	0	0
J-27	FLORIDA ATLANTIC*		DNP													
J-31	at Temple*		DNP													
F-4	EAST CAROLINA*		8	0	2	0	0	0	0	0	2	0	1	0	2	0
F-10	at Florida Atlantic*		DNP													
F-13	at South Florida*		DNP													
F-17	TULSA*		DNP													
F-24	at Charlotte*		24	0	4	0	0	0	0	4	5	2	4	0	0	0
F-28	SMU*	*	28	0	3	0	0	3	4	11	1	1	1	1	0	3
M-2	UTSA*															
M-5	at UAB*															

ANCIAUX	S CAREE	R TI	JTALS																							
Season	GP	GS	Min	Avg	FG	FGA	%	3FG	FGA	%	FT	FTA	%	0ff	Def	Tot	Avg	PF	FO	A	A/G	T0	Blk	Stl	Pts	Avg
2021-22 Freshman	22	0	195	8.9	31	72	.431	0	0	-	13	23	.565	22	29	51	2.3	30	0	3	0.1	18	7	3	75	3.4
2022-23 Sophomore	15	0	89	5.9	13	26	.500	0	0	-	5	8	.625	5	15	20	1.3	16	0	1	0.1	8	3	2	31	2.1
2023-24 Junior	19	1	138	7.3	5	20	.250	0	0	.000	6	11	.545	15	24	39	2.1	24	1	5	0.3	14	2	4	16	0.8
TOTALS	56	1	417	7.4	49	118	.415	0	0	.000	24	42	.571	42	68	110	2.0	70	1	9	0.2	40	12	9	122	2.2



PLAYER PROFILES	7	2023-24 WICHITA	A STATE GAME NOTES
	/	PLAYER	PROFILES

	G, Sophon	MORE	RL. Forwar	0 6'0'	B MAPUT	O. MOZAM		ESCOLA SECU	NDARIA VE	rgilio ferreir
	SEASON STATS					LAST GAME a	t Charlotte (2.2	4.24)		
	PPG	RPG	FG%	3FG%	FT%	MIN	PTS	REB	AST	STL
	0.S	0.3	33.3%	%	%	6	0	Ι	0	0
OVERVIEW					CAREER +	HIGHS			MISCELL	ANEOUS
2023-24 (Redshirt-Sophomore)				Opp	onent	Opponent	Date	Categor	y	23-24 Caree

Played in four games.

2022-23 (Sophomore) Redshirted.

# 2021-22 (Freshman)

Recorded a career-high tying six points on 4-of-4 shooting at the free throw line at Tulane (Jan. 22)... Scored four points in 14 minutes vs. Grambling State (Dec. 11)... Dished a season-high two assists vs. Alcorn State (Nov. 26)... Scored five points and grabbed three rebounds in 14 minutes vs. Prairie View A&M (Nov. 23).

# 2020-21 (Freshman)

Joined Wichita State after Christmas break... Set season highs in the first round of the American Athletic Conference Championship vs. Tulsa (March 8) with six points and four rebounds in 12 minutes off the bench... In an overtime win at Tulsa (Mar. 2), Budane knocked down a jumper late in the game to help Wichita State come out with a win... Scored three points vs. Temple (2/6)... Made her Wichita State debut at Temple (1/23) and finished with four points and a rebound in 11 minutes off the bench.

# Escola Secundária Vergílio Ferreira

Budane continues the run of international players to come to Wichita State since Adams became head coach in 2017... A native of Lisboa, Portugal, Budane is a member of the Mozambique National Team and played in the FIBA U19 World Cup last year... She participated in the Basketball Without Borders Jr. NBA Camp was voted MVP of the All-Star Game played at the opening of the NBA Africa Game in Johannesburg... Budane attended Escola Secundária Vergílio Ferreira.

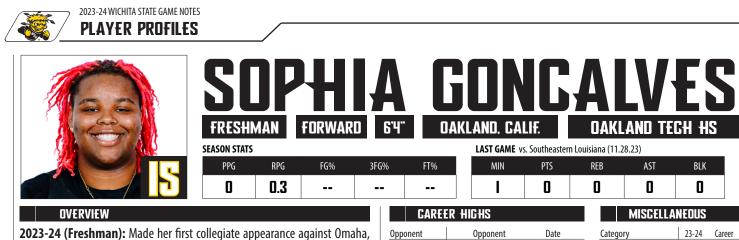
# Personal

She is the daughter of Carlos Budane and Margarida Bicula, and has three brothers (Guterres Budane, Danilo Manhonga and Guilton Manhonga) and one sister, Valerdina Manhonga... Her sister also played for the Mozambique National Team.

LAKE	:K H	10412		MIƏPETTAL	ITUU2	
Opponent		Opponent	Date	Category	23-24	Career
Points	6	2x, last at Tulane	1/22/22	Games Played	4	29
Rebounds	4	vs. Tulsa	3/8/21	Games Started	-	-
Field Goals	3	vs. Tulsa	3/8/21	20+ Minutes	-	-
FG Attempts	5	2x, last GRAMBLING	12/11/21			
3-Pointers	-	-	-	10+ Points	-	-
3-Pt Attempts	1	TEMPLE	2/6/21	20+ Points	-	-
Free Throws	4	at Tulane	1/22/22	5+ Assists	-	-
FT Attempts	4	2x, last at Tulane	1/22/22	5+ Rebounds	-	-
Assists	2	ALCORN STATE	11/26/21			
Steals	1	TEMPLE	1/9/24	Leading Scorer	-	-
Blocks	1	at South Dakota	12/5/21	Leading Rebounder	-	-
Minutes	14	3x, last GRAMBLING	12/11/21	Assist Leader	-	-

V-6       at Oklahoma       DNP		2023-24 G	AME-B\	/-G#	ME	ST/	ATIS	TIC	S							
N-6       at Oklahoma       DNP       Image: Segret Rian in the segret right of the segr	Date	Opponent	gs min	fg	fga	3p	3pa	ft	fta	reb	pf	ast	to	blk	stl	pts
V-15       at Belmont       DNP       Image: Constraint of the second	N-6	at Oklahoma	DNP													
V-20       OMAHA       DNP       Image: Constraint of the second secon	N-8	PRESBYTERIAN	DNP													
N-24       vs. Akron       DNP       Image: Solution of the state of the stat	N-15	at Belmont	DNP													
V-25       vs. Dayton       DNP       Image: Constraint of the second	N-20	OMAHA	DNP													
N-28       SOUTHASTERN LA       1       0	N-24	vs. Akron	DNP													
D-1       SAINT LOUIS       DNP	N-25	vs. Dayton	DNP													
0-4       HOUSTONCHRISTIAN       DNP       Image: Constraint of the second se	N-28	SOUTHEASTERN LA	1	0	0	0	0	0	0	0	0	0	0	0	0	0
D-10       KANSAS       DNP       Image: Sector S	D-1	SAINT LOUIS	DNP													
D-16       at Missouri State       DNP       Image: State       Image: Stat	D-4	HOUSTON CHRISTIAN	DNP													
D-20       ORAL ROBERTS       DNP       Image: Constraint of the second secon	D-10	KANSAS	DNP													
30       1       1       0       0       0       0       0       1       0       0       2         1-3       at Rice*       DNP	D-16	at Missouri State	DNP													
I-3       at Rice*       DNP       Image: Second	D-20	ORAL ROBERTS	DNP													
L-6       at UTSA*       DNP       Image: Constraint of the system of	D-30	TULANE*	3	1	1	0	0	0	0	0	0	0	1	0	0	2
I-9       TEMPLE*       4       0       1       0       0       0       0       0       0       1       1       0       1       0       1       0       1       0       1       0       1       0       1       0       1       0       1       0       1       0       1       0       1       0       1       0       0       0       0	J-3	at Rice*	DNP													
I-14       at North Texas*       DNP       Image: Constraint of the second se	J-6	at UTSA*	DNP													
I-17       MEMPHIS*       DNP       Image: Second	J-9	TEMPLE*	4	0	1	0	0	0	0	0	0	0	1	0	1	0
I-20       at Tulsa*       DNP       Image: Constraint of the second s	J-14	at North Texas*	DNP													
I-25     UAB*     DNP     Image: Second se	J-17	MEMPHIS*	DNP													
I-27       FLORIDA ATLANTIC*       DNP       Image: Constraint of the second	J-20	at Tulsa*	DNP													
I-31     at Temple*     DNP     Image: Constraint of the second	J-25	UAB*	DNP													
E-4         EAST CAROLINA*         DNP         Image: Constraint of the second	J-27	FLORIDA ATLANTIC*	DNP													
F-10         at Florida Atlantic*         DNP         Image: Constraint of the second	J-31	at Temple*	DNP													
E-13         at South Florida*         DNP         Image: Constraint of the second se	F-4	EAST CAROLINA*	DNP													
F-17         TULSA*         DNP         Image: Constraint of the second	F-10	at Florida Atlantic*	DNP													
E-24         at Charlotte*         6         0         1         0         0         0         1         0	F-13	at South Florida*	DNP													
F-28 SMU* DNP M-2 UTSA*	F-17	TULSA*	DNP													
M-2 UTSA*	F-24	at Charlotte*	6	0	1	0	0	0	0	1	0	0	0	0	0	0
	F-28	SMU*	DNP													
M-5 at UAB*	M-2	UTSA*														
	M-5	at UAB*														

	BUDANE'S C	AREEF	5 TO	TALS																							
Season		GP	GS	Min	Avg	FG	FGA	%	3FG	FGA	%	FT	FTA	%	0ff	Def	Tot	Avg	PF	F0	Α	A/G	T0	Blk	Stl	Pts	Avg
2020-21	Freshman	10	0	79	7.9	7	17	.412	0	1	.000	1	2	.500	3	6	9	0.9	8	0	0	0.0	5	0	0	15	1.5
2021-22	COVID Freshman	15	0	112	7.5	8	26	.308	0	1	.000	9	12	.750	7	10	17	1.1	12	0	4	0.3	7	1	0	25	1.7
2022-23	Sophomore																										
2023-24	Junior	4	0	14	3.5	1	3	.333	0	0	.000	0	0	.000	0	1	1	0.3	0	0	0	0.0	2	0	1	2	0.5
TOTALS		29	0	205	7.1	16	46	.348	0	2	.000	10	14	.714	10	17	27	.9	20	0	4	0.1	14	1	1	42	1.4



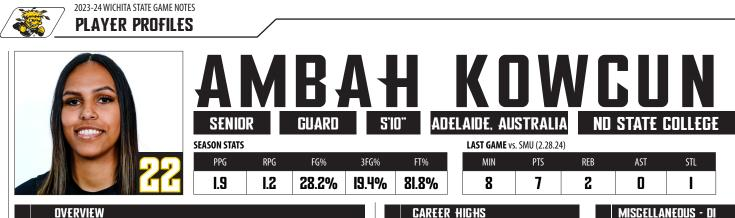
recording one block and one rebound in four minutes.

**High School:** Played for Oakland Tech in Oakland, Calif...Led Oakland Tech to back-to-back California State Championships...Topped the Oakland League in rebounds during her senior campaign with 70 boards in 14 games...The Bulldogs were undefeated in the Oakland League and finished the season 30-5.

GARE	ER H	lighs		MISCELLA	NEOUS	
Opponent		Opponent	Date	Category	23-24	Career
Points				Games Played	3	3
Rebounds	1	OMAHA	11/20/23	Games Started		
Field Goals				20+ Minutes		
FG Attempts						
3-Pointers				10+ Points		
3-Pt Attempts				20+ Points		
Free Throws				5+ Assists		
FT Attempts				5+ Rebounds		
Assists						
Steals	1	vs. Dayton	11/25/23	Leading Scorer		
Blocks	1	OMAHA	11/20/23	Leading Rebounder		
Minutes	4	OMAHA	11/20/23	Assist Leader		

Date	Opponent	gs	min	fg	fga	3p	3pa	ft	fta	reb	pf	ast	to	blk	stl	pts
N-6	at Oklahoma		DNP													
N-8	PRESBYTERIAN		DNP													
N-15	at Belmont		DNP													
N-20	OMAHA		4	0	0	0	0	0	0	1	2	0	1	1	0	0
N-24	vs. Akron		DNP													
N-25	vs. Dayton		4	0	0	0	0	0	0	0	1	0	1	0	1	0
N-28	SOUTHEASTERN LA		1	0	0	0	0	0	0	0	0	0	1	0	0	0
D-1	SAINT LOUIS		DNP													
D-4	HOUSTON CHRISTIAN		DNP													
D-10	KANSAS		DNP													
D-16	at Missouri State		DNP													
D-20	ORAL ROBERTS		DNP													
D-30	TULANE*		DNP													
J-3	at Rice*		DNP													
J-6	at UTSA*		DNP													
J-9	TEMPLE*		DNP													
J-14	at North Texas*		DNP													
J-17	MEMPHIS*		DNP													
J-20	at Tulsa*		DNP													
J-25	UAB*		DNP													
J-27	FLORIDA ATLANTIC*		DNP													
J-31	at Temple*		DNP													
F-4	EAST CAROLINA*		DNP													
F-10	at Florida Atlantic*		DNP													
F-13	at South Florida*		DNP													
F-17	TULSA*		DNP													
F-24	at Charlotte*		DNP													
F-28	SMU*		DNP													
M-2	UTSA*															
M-5	at UAB*															

	GONCALVES'S	radeed	TOT	TAL S																						
	UUNDALVLUU	JANLLN	101	HLU																					1	
Season		GP	GS	Min	Avg	FG	FGA	%	3FG	FGA	%	FT	FTA	%	Off	Def	Tot	Avg	PF	FO	Α	T0	Blk	Stl	Pts	Avg
2023-24	Freshman	3	0	9	3.0	0	0	.000	0	0	.000	0	0	.000	0	1	1	0.3	3	0	0	3	1	1	0	0.0
TOTALS		3	0	9	3.0	0	0	.000	0	0	.000	0	0	.000	0	1	1	0.3	3	0	0	3	1	1	0	0.0



**2023-24 (Senior):** Scored five points at Oklahoma in the season opener... Made her first start of the season against Belmont...Tied for a game-high two three pointers, scoring 8 points in the Shockers' conference opener win over Tulane...Scored seven points in eight minutes against SMU.

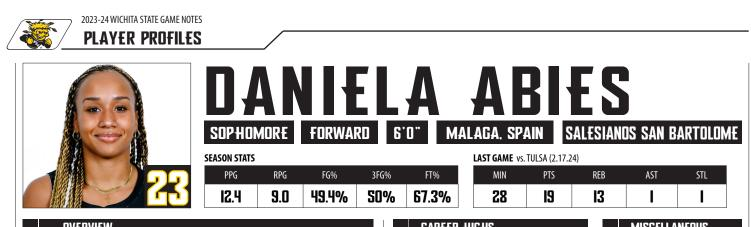
**2022-23 (Junior):** Added 11 points on a trio of three-pointers vs. Temple in the first round of the AAC Championship (March 6)... Came off the bench and scored 10 points in a win vs. Tulsa (Feb. 15)... Scored all 10 of her points vs. Memphis (Feb. 4) in the fourth quarter... Lit up Cincinnati (Jan. 28) to the tune of a season-high 22 points on 5-of-9 from three-point range... Made her first career start at UCF (Jan. 15) and finished with 11 points on 3-of-4 from beyond the arc... Dropped a season-high 14 points, three assists and two steals on South Carolina State (Dec. 27) behind a trio of three-pointers... Scored her first career points vs. New Orleans (Dec. 3), finishing with eight off the bench... Made her Wichita State debut on Nov. 9 vs. Alcorn State.

Junior College: Played in 31 games, marking 30 starts in her final season at North Dakota State College of Science... Averaged 19.0 points, 4.3 rebounds and 3.9 assists per game as a sophomore... Shot 42 percent and 85.7 percent at the charity stripe... Scored in double figures in all but two games, including 26 straight games to finish the season... Reached the 20-point mark 15 times, including a season-high 34 on Feb. 10 vs. Bismarck State College... Posted a decorated freshman season for NDSCS where she averaged 23.2 points and 5.2 rebounds, while shooting 42 percent from the field, 41 percent from threepoint range and 80.8 percent from the free throw line... Recorded six games of 30 or more points and 17 games of 20-plus... Her 23.2 points per game ranked No. 3 nationally in NJCAA DI and her 534 total points ranked No. 2 in the country and were the third-most in school history... Dropped a season-high 37 points behind 10 three-pointers vs. Lake Region State College on March 18, 2021... Her 95 made three-pointers were the most in school history... She was named a Third Team All-American, First Team All-Mon-Dak Conference and First Team All-Region XIII. Additionally, World Exposure Report named Kowcun a Second Team All-American.

GARE	R H	IGHS		MISCELLAN	EOUS -	DI
Opponent		Opponent	Date	Category	23-24	Career
Points	22	at Cincinnati	1/28/23	Games Played	19	41
Rebounds	4	2x, last at Belmont	11/15/23	Games Started	1	5
Field Goals	6	at Cincinnati	1/28/23	20+ Minutes	5	5
FG Attempts	11	at Cincinnati	1/28/23			
3-Pointers	5	at Cincinnati	1/28/23	10+ Points	-	6
3-Pt Attempts	9	at Cincinnati	1/28/23	20+ Points	-	1
Free Throws	5	at Cincinnati	1/28/23	5+ Assists	-	-
FT Attempts	6	at Cincinnati	1/28/23	5+ Rebounds	-	-
Assists	3	SC STATE	12/27/22			
Steals	2	3x, last at Oklahoma	a 11/6/23	Leading Scorer	-	1
Blocks	1	2x, last TEMPLE	1/9/24	Leading Rebounder	-	-
Minutes	36	at Cincinnati	1/28/23	Assist Leader	-	-

Date	Opponent	qs	min	fq	fga	3p	3pa	ft	fta	reb	pf	ast	to	blk	stl	pts
N-6	at Oklahoma		22	2	7	1	6	0	0	0	4	0	1	0	2	5
N-8	PRESBYTERIAN		6	1	2	0	0	0	1	1	0	0	1	0	0	2
N-15	at Belmont	*	14	1	2	0	1	1	1	4	4	1	0	0	0	3
N-20	OMAHA		7	0	1	0	0	0	0	2	1	0	0	0	0	0
N-24	vs. Akron		4	0	1	0	1	0	0	0	0	0	0	0	1	0
N-25	vs. Dayton		4	0	0	0	0	0	0	1	0	0	0	0	0	0
N-28	SOUTHEASTERN LA		3	0	1	0	1	0	0	1	1	0	0	0	0	0
D-1	SAINT LOUIS		2	0	1	0	1	0	0	0	1	0	0	0	0	0
D-4	HOUSTON CHRISTIAN		5	1	4	0	3	0	0	3	1	0	1	0	0	2
D-10	KANSAS		DNP													
D-16	at Missouri State		DNP													
D-20	ORAL ROBERTS		2	0	1	0	1	0	0	0	1	1	0	0	0	0
D-30	TULANE*		15	2	4	2	4	2	3	2	3	0	0	0	0	8
J-3	at Rice*		6	1	1	1	1	0	0	2	0	0	1	0	0	3
J-6	at UTSA*		4	1	4	1	3	0	0	1	2	1	1	0	0	3
J-9	TEMPLE*		12	1	3	0	2	2	2	3	1	2	0	1	1	4
J-14	at North Texas*		DNP													
J-17	MEMPHIS*		6	0	1	0	1	0	0	0	0	0	0	0	0	0
J-20	at Tulsa*		7	0	1	0	1	0	0	0	2	0	0	0	1	0
J-25	UAB*		DNP													
J-27	FLORIDA ATLANTIC*		3	0	1	0	1	0	0	0	0	0	1	0	0	0
J-31	at Temple*		DNP													
F-4	EAST CAROLINA*		DNP													
F-10	at Florida Atlantic*		DNP													
F-13	at South Florida*		DNP													
F-17	TULSA*		DNP													
F-24	at Charlotte*		6	0	1	0	1	0	0	0	1	0	0	0	0	0
F-28	SMU*		8	1	3	1	3	4	4	2	1	0	0	0	1	7
M-2	UTSA*															
M-5	at UAB*															

KO	DWCUN'S C4	<b>AREE</b>	R TO	TALS																							
Season		GP	GS	Min	Avg	FG	FGA	%	3FG	FGA	%	FT	FTA	%	0ff	Def	Tot	Avg	PF	FO	Α	A/G	TO	Blk	Stl	Pts	Avg
2022-23 Junio	ior	22	4	291	13.2	33	80	.413	23	62	.371	12	14	.857	5	17	22	1.0	24	0	15	0.7	18	1	9	101	4.6
2023-24 Seni	ior	19	1	138	7.3	11	39	.282	6	31	.194	9	11	.818	8	14	22	1.2	23	0	5	0.3	6	1	6	37	1.9
TOTALS		41	5	429	10.5	44	119	.370	29	93	.312	21	25	.840	13	31	44	1.1	47	0	20	0.5	24	2	15	138	3.4



# OVERVIEW

2023-24 (Sophomore): Led the team in rebounds with six against Oklahoma in the season opener...Put up 18 points and tied for a game-high 8 rebounds against Omaha... Recorded 12 rebounds against Houston Christian...Tied for a team-high 18 points and led the Shockers in rebounding with six against Missouri State, also tying for a gamehigh four steals...Scored 19 points against Oral Roberts...Led the Shockers in rebounds with nine in the conference opener win over Tulane...Was just shy of a double-double at Rice with 14 points and nine rebounds...Recorded her second career double-double at UTSA with 12 points and a team-high 12 rebounds...Led the team in rebounding at North Texas with 11 and scored nine points before fouling out...Put up a teamhigh 18 points and a career-high 16 rebounds in the win over Memphis...Recorded her fourth career double-double, leading the team with 17 points and 10 rebounds at Tulsa...Snagged her fifth double-double against UAB with a career-high 23 points and 10 rebounds, shooting 11-for-19 from the field...Led the team in rebounding with 11 against Florida Atlantic...Recorded her sixth double-double with a game-high 19 points and 14 rebounds at Temple...Put up her seventh double-double with a teamhigh 15 points and 15 rebounds in the win at Florida Atlantic...Recorded her eighth double-double with 19 points and a game-high 13 rebounds in the home win over Tulsa...Got her ninth double-double against SMU with 17 points and a game-high 13 rebounds and recorded two blocks and three assists.

**2022-23 (Freshman):** Came up huge in the upset of South Florida in the quarterfinals of the AAC Championship with 6 points, 2 rebounds, 3 steals and an assist in 13 minutes... Tied a season high with seven rebounds to go with five points at Temple (Feb. 1)... Third straight game with seven rebounds vs. SMU (Jan. 18)... Grabbed seven rebounds and blocked a season-high two shots at UCF (Jan. 15)... Had a breakout game vs. South Florida (Jan. 7) where she played 26 minutes and finished with 14 points, four rebounds and three steals... Scored eight points to go with seven rebounds and two assists vs. South Carolina State (Dec. 27)... Made her collegiate debut on Nov. 9 vs. Alcorn State...Played for Spain's U19 national team that earned the silver medal at the FIBA World Cup.

#### Salesianos San Bartolomé

Averaged 8.0 points and 6.0 rebounds during her career for Salesianos San Bartolomé... Helped lead her team to a third-place finish at the Spain National Championship... Played for Jesus Lazaro on the Senior Team and Manuel Trujillo on the Junior Team.

#### Personal

Daughter of Greg and Carmen... Has two brothers: Roy and Eric, and one sister, Martina... Major is undecided at Wichita State.

EK H	1049		MIGGELLA	NEUN9	
	Opponent	Date	Category	23-24	Career
23	UAB	1/25/24	Games Played	27	53
16	Memphis	1/17/24	Games Started	26	26
11	UAB	1/25/24	20+ Minutes	26	28
19	UAB	1/25/24			
1	2x, last at Tulsa	1/20/24	10+ Points	17	18
1	8x, last SMU	2/28/24	20+ Points	1	1
9	TULSA	2/17/24	5+ Assists	-	-
14	2x, last TULSA	2/17/24	5+ Rebounds	24	31
4	3x, last at FAU	2/10/24	Double-Doubles	9	9
4	at Missouri State	12/16/23	Leading Scorer	7	7
2	2x, last SMU	2/28/24	Leading Rebounder	21	22
36	at Florida Atlantic	2/10/24	Assist Leader	3	3
	23 16 11 19 1 1 9 14 4 4 2	<ul> <li>23 UAB</li> <li>16 Memphis</li> <li>11 UAB</li> <li>19 UAB</li> <li>1 2x, last at Tulsa</li> <li>1 8x, last SMU</li> <li>9 TULSA</li> <li>14 2x, last TULSA</li> <li>4 3x, last at FAU</li> <li>4 at Missouri State</li> <li>2 2x, last SMU</li> </ul>	Opponent         Date           23         UAB         1/25/24           16         Memphis         1/17/24           11         UAB         1/25/24           19         UAB         1/25/24           19         UAB         1/25/24           1         2x, last at Tulsa         1/20/24           1         8x, last SMU         2/28/24           9         TULSA         2/17/24           14         2x, last TULSA         2/17/24           14         3x, last at FAU         2/10/24           4         at Missouri State         12/16/23           2         2x, last SMU         2/28/24	Opponent         Date         Category           23         UAB         1/25/24         Games Played           16         Memphis         1/17/24         Games Started           11         UAB         1/25/24         20+ Minutes           19         UAB         1/25/24         1           1         ZX, last at Tulsa         1/20/24         10+ Points           1         Xx, last SMU         2/28/24         20+ Points           9         TULSA         2/17/24         5+ Assists           14         2x, last TULSA         2/17/24         5+ Rebounds           4         3x, last at FAU         2/10/24         Double-Doubles           4         at Missouri State         12/16/23         Leading Scorer           2         2x, last SMU         2/28/24         Leading Rebounder	Opponent         Date         Category         23-24           23         UAB         1/25/24         Games Played         27           16         Memphis         1/17/24         Games Started         26           11         UAB         1/25/24         20+ Minutes         26           19         UAB         1/25/24         10+ Points         17           1         2x, last at Tulsa         1/20/24         10+ Points         17           1         8x, last SMU         2/28/24         20+ Points         1           9         TULSA         2/17/24         5+ Assists         -           14         2x, last TULSA         2/17/24         5+ Rebounds         24           4         3x, last at FAU         2/10/24         Double-Doubles         9           4         at Missouri State         12/16/23         Leading Scorer         7           2         2x, last SMU         2/28/24         Leading Rebounder         21

#### 2023-24 GAME-BY-GAME STATISTICS

						1										
Date	Opponent	gs	min	fg	fga	3р	Зра	ft	fta	reb	pf	ast	to	blk	stl	pts
N-6	at Oklahoma	*	28	3	11	0	0	1	2	7	2	1	2	0	1	7
N-8	PRESBYTERIAN	*	26	6	10	0	0	0	0	5	1	1	0	1	1	12
N-15	at Belmont		27	4	5	0	0	3	4	8	3	0	2	0	0	11
N-20	OMAHA	*	20	9	11	0	0	0	1	8	5	2	2	1	0	18
N-24	vs. Akron	*	31	5	7	0	0	8	14	11	5	1	6	0	3	18
N-25	vs. Dayton	*	31	3	6	0	0	4	4	5	2	2	1	0	1	10
N-28	SOUTHEASTERN LA	*	26	2	7	0	0	3	4	5	1	0	1	1	2	7
D-1	SAINT LOUIS	*	34	4	11	0	0	6	8	6	5	3	3	1	1	14
D-4	HOUSTON CHRISTIAN	*	26	4	13	0	0	1	2	12	1	1	1	0	2	9
D-10	KANSAS	*	17	2	6	0	0	0	0	4	4	0	4	0	0	4
D-16	at Missouri State	*	31	8	12	0	0	2	5	6	2	1	5	1	4	18
D-20	ORAL ROBERTS	*	24	8	11	0	0	3	3	6	4	1	2	0	0	19
D-30	TULANE*	*	30	3	7	0	0	1	1	9	1	0	3	0	0	7
J-3	at Rice*	*	32	5	8	0	0	4	4	9	4	1	1	0	3	14
J-6	at UTSA*	*	33	5	8	1	1	1	2	12	2	1	5	0	0	12
J-9	TEMPLE*	*	22	1	5	0	0	4	6	7	0	1	3	0	1	6
J-14	at North Texas*	*	32	2	6	0	0	5	7	11	5	1	1	0	3	9
J-17	MEMPHIS*	*	35	9	11	0	0	0	0	16	3	3	5	1	0	18
J-20	at Tulsa*	*	35	7	14	1	1	2	2	10	1	0	3	0	1	17
J-25	UAB*	*	35	11	19	0	0	1	4	10	2	4	2	1	1	23
J-27	FLORIDA ATLANTIC*	*	25	1	5	0	1	2	4	11	3	4	3	0	1	4
J-31	at Temple*	*	34	6	15	0	1	7	10	14	4	2	4	1	2	19
F-4	EAST CAROLINA*	*	32	3	12	0	0	0	0	8	2	0	5	1	1	6
F-10	at Florida Atlantic*	*	36	5	11	0	0	5	6	15	2	4	1	0	3	15
F-13	at South Florida*	*	30	2	8	0	0	2	3	8	1	1	3	0	1	6
F-17	TULSA*	*	28	5	10	0	0	9	14	13	1	1	0	0	1	19
F-24	at Charlotte*		DNP													
F-28	SMU*	*	30	6	17	0	1	5	5	13	3	3	1	2	0	17
M-2	UTSA*															
M-5	at UAB*															
-						1										1

# **CAREER HONORS**

American Athletic Conference Weekly Honor Roll (Nov. 27, 2023)

American Athletic Conference Weekly Honor Roll (Jan. 22, 2024)

American Athletic Conference Weekly Honor Roll (Feb. 12, 2024)

	ABIES'S CAR	EER T	OTA	LS																							
Season		GP	GS	Min	Avg	FG	FGA	%	3FG	FGA	%	FT	FTA	%	0ff	Def	Tot	Avg	PF	FO	Α	A/G	T0	Blk	Stl	Pts	Avg
2022-23	Freshman	26	0	267	10.3	25	80	.313	0	4	.000	22	41	.537	30	56	86	3.3	27	0	14	0.5	21	5	16	72	2.8
2023-24	Sophomore	27	26	791	29.3	129	266	.485	2	5	.400	79	115	.687	104	144	248	9.2	69	4	39	1.4	69	11	33	339	12.6
TOTALS		53	26	1058	20.0	154	346	.445	2	9	.222	101	156	.647	134	200	334	6.3	96	4	53	1.0	90	16	49	411	7.8

2023-24 WICHITA STATE GAME NOT PLAYER PROFILE		<u> </u>								
	Sł		E	SE	B					
	FRESH	MAN	GUARI	D 5'	IO" MU	RPHY, TE)	(AS	PLAN	d senic	R HS
	SEASON STATS					LAST GAME vs.	SMU (2.28.24)			
	PPG	RPG	FG%	3FG%	FT%	MIN	PTS	REB	AST	STL
	II.9	I.9	36%	28%	70.9%	40	24	2		0
					CADEED				MIGGELL	NEOLIC

# OVERVIEW

**2023-24 (Freshman):** Scored nine points in each of her first two collegiate games...Put up a game-high 19 points against Omaha, shooting 6-for-10 from the field and 6-for-7 from the free-throw line...Scored a game-high 20 points against Dayton, earning AAC Freshman of the Week recognition...Tied for a team-high 18 points against Missouri State, shooting 6-for-9 from the field and 5-for-5 from the charity stripe...Scored a team-high 16 points at Rice...Was the Shockers leading scorer against Temple with 10 points and led the team in assists with three...Recorded a game-high 23 points at North Texas and tied for a game-high four assists...Put up 11 points in the win over Memphis...Was one of four Shockers in double figures at Tulsa with 12 points...Recorded her third 20-plus point game, putting up 21 against UAB with a career-high seven rebounds and six assists...Led the team in scoring against Florida Atlantic with 16 points...Led Wichita State in scoring with 13 points against East Carolina... Scored 12 points in the win at Florida Atlantic...Tied for a team-high 11 points at South Florida...Scored a team-high 17 points at Charlotte...Scored a careerhigh and team-high 24 points against SMU, hitting a buzzer beater three to take the game to overtime.

**High School:** A three-year varsity starter and two-time captain at Plano Senior High School, Salese Blow will make the move from the Lone Star State to the Sunflower State. The dynamic scorer is off to a blazing start in her senior campaign for Plano. She earned Allen Lady Eagle Hoopfest All-Tournament Team honors after averaging 35 points per game and has already dropped a career-high 46 points on Nov. 11 vs. Lake Highlands. A career 1,000 point scorer, Blow is a scoring guard that helped Plano to a Bi-District Championship. Blow was a key member of the team that went 26-10 in 2021-22 in rout to the Bi-District Championship. She was named the 6A-A Offensive Player of the Year and First Team All-District as a junior. She is the daughter of Demetrius and Stacie Blow, who played basketball at the University of Arizona.

**Personal:** Daughter of Stacie and Demetrius...Mom Stacie (formerly Tave) played basketball at Arizona in 1993 and 1994 and remains tied for the single-game steals record.

GAKE	EK H	1042		MISGELLA	NEUU2	
Opponent		Opponent	Date	Category	23-24	Career
Points	24	SMU	2/28/24	Games Played	28	28
Rebounds	7	UAB	1/25/24	Games Started	17	17
Field Goals	8	at North Texas	1/14/24	20+ Minutes	25	25
FG Attempts	18	SMU	2/28/24			
3-Pointers	3	4x, last SMU	2/28/24	10+ Points	17	17
3-Pt Attempts	11	SMU	2/28/24	20+ Points	4	4
Free Throws	9	SMU	2/28/24	5+ Assists	1	1
FT Attempts	11	vs. Dayton	11/25/23	5+ Rebounds	1	1
Assists	6	UAB	1/25/24			
Steals	2	3x, last TULANE	12/30/23	Leading Scorer	11	11
Blocks	1	at UTSA	1/6/24	Leading Rebounder	-	-
Minutes	40	2x, last SMU	2/28/24	Assist Leader	5	5

#### 2023-24 GAME-BY-GAME STATISTICS

Data	Oppopopt	ac	min	fq	fga	3p	3pa	ft	fta	reb	pf	act	to	blk	stl	ntc
Date N-6	Opponent at Oklahoma	gs	min 25	1g 4	1ga 11	3p	3pa 4	0	0	2	0	ast 2	2	0	<u>su</u>	pts 9
N-8	PRESBYTERIAN		25 18	4	6	1	4	2	3	2	0	2	2	0	0	9
N-15	at Belmont	*	24	3	9	1	6	2	1	1	0	1	2	0	2	8
N-15 N-20	OMAHA		24	5 6	9 10	1	0 2	6	7	0	0	2	2	0	2	8 19
N-20	vs. Akron		18	0	7	0	2	3	4	1	3	2	2	0	1	5
N-24			10 30	6	12	1	2	3 7	4	0	5 0	2	2	0	0	20
N-25	vs. Dayton		30 21	-	7		3		0	, v	0	1	1	0	0	20
N-28 D-1	SAINT LOUIS		21 30	0	12	0	3 2	0	10	2	0		1	•	-	17
				4		•	-	8		4	•	0		0	2	
D-4	HOUSTON CHRISTIAN		27	3	13	0	3	1	3	2	2	0	0	0	0	7
D-10	KANSAS		10	0	1	0	0	1	2	0	0	0	0	0	0	1
D-16	at Missouri State		31	6	9	1	2	5	5	1	1	0	2	0	1	18
D-20	ORAL ROBERTS	*	25	4	11	0	2	0	0	4	1	2	1	0	1	8
D-30	TULANE*	*	25	3	9	2	6	0	2	3	1	2	0	0	2	8
J-3	at Rice*	*	35	6	17	2	7	2	4	2	3	0	3	0	0	16
J-6	at UTSA*		32	2	11	1	5	2	2	2	1	2	1	1	0	7
J-9	TEMPLE*	*	31	5	17	0	5	0	1	3	1	3	1	0	1	10
J-14	at North Texas*	*	35	8	17	3	6	4	8	2	1	4	3	0	0	23
J-17	MEMPHIS*	*	30	3	12	0	3	5	8	2	2	1	4	0	1	11
J-20	at Tulsa*	*	31	3	9	1	3	5	5	0	1	1	0	0	1	12
J-25	UAB*	*	40	7	12	3	4	4	4	7	3	6	1	0	0	21
J-27	FLORIDA ATLANTIC*	*	33	5	13	3	7	3	6	0	3	4	1	0	1	16
J-31	at Temple*	*	26	4	10	2	4	0	0	2	1	1	0	0	0	10
F-4	EAST CAROLINA*	*	35	5	16	3	10	0	1	0	2	1	3	0	0	13
F-10	at Florida Atlantic*	*	37	4	14	0	6	4	5	1	1	1	1	0	0	12
F-13	at South Florida*	*	28	5	10	1	2	0	0	4	2	1	3	0	0	11
F-17	TULSA*	*	27	0	5	0	2	0	0	3	1	2	3	0	1	0
F-24	at Charlotte*	*	37	7	16	2	7	1	2	0	0	1	2	0	1	17
F-28	SMU*	*	40	6	18	3	11	9	9	2	2	1	1	0	0	24
M-2	UTSA*															
M-5	at UAB*															

#### GAREER HONORS

American Athletic Conference Freshman of the Week (Nov. 27, 2023)

BLOW'S CA	BLOW'S CAREER TOTALS																									
Season	GP	GS	Min	Avg	FG	FGA	%	3FG	FGA	%	FT	FTA	%	0ff	Def	Tot	Avg	PF	FO	Α	A/G	TO	Blk	Stl	Pts	Avg
2023-24 Freshman	28	17	805	28.8	113	314	.360	33	118	.280	73	103	.709	4	48	52	1.9	32	0	41	1.5	40	1	17	332	11.9
TOTALS	28	17	805	28.8	113	314	.360	33	118	.280	73	103	.709	4	48	52	1.9	32	0	41	1.5	40	1	17	332	11.9

2023-24 WICHITA STATE GAME NOT PLAYER PROFILE														
	SENI		GUARD						PSON					
	SEASON STATS					LAST GAME vs	s. SMU (2.28.24	4)						
	PPG	RPG	FG%	3FG%	FT%	MIN	PTS	REB	AST	STL				
	2.4	3.1	31.9%	30%	53.3%	7	0	I	I	0				
OVERVIEW					<b>CAREER</b>	HIGHS			MISGELL#	ANEOUS				

# 2023-24 (Senior)

Led the team in rebounds against Presbyterian with 9 and tied for a teamhigh eight rebounds against Omaha...Shot 3-for-4 from behind the arc and scored 11 points against Akron in Daytona Beach, Fla...Recorded a careerhigh and game-high 15 rebounds against Saint Louis with a game-high five assists...Scored eight points, hitting the Shockers' only three against Temple.

# 2022-23 (Junior)

Scored eight points and added four rebounds, two assists, a steal and a block at East Carolina (Feb. 12)... Added nine points and six rebounds off the bench at Tulsa (Jan. 4)... Scored a season-high 14 points on 5-of-9 shooting to go with five assists vs. South Carolina State (Dec. 27)... Pulled down seven rebounds to go with four points at Omaha (Nov. 12)... Made her first career start and Wichita State debut on Nov. 9 vs. Alcorn State, finishing with two points and four rebounds.

# John A. Logan College

One of junior college's elite scorers, Thompson put up 23.2 points per game to go with 11.9 rebounds on 47.2 percent shooting... She earned NJCAA Third Team All-American honors in 2021-22... Reached double figures in every game but one, including six 30-point outings... Dropped a season-high 38 points on Mineral Area College on Nov. 23, 2021... A double-double machine, Thompson registered a double-double in all but five games... She even posted a 20-20 game of 22 points and 20 rebounds on Dec. 11 vs. Vincennes University.

# **High School**

A dynamic athlete, Thompson nearly averaged a triple-double in high school, helping the Carterville Lions go 28-4 and win its seventh-straight regional title in 2019... She averaged 15 points, nine rebounds and nine assists during a junior season in which she earned All-State honors and was named The Southern Illinoisan's Girls Basketball Player of the Year... A three-time allconference selection, Thompson scored her 1,000th career point during her junior season.

CARE	R H	IGHS			MISCELLA	VEOUS	
Category		Opponent	Date	Ca	itegory	23-24	Career
Points	14	SC STATE	12/27/22	Ga	ames Played	24	47
Rebounds	15	SAINT LOUIS	12/1/23	Ga	ames Started	3	4
Field Goals	5	SC STATE	12/27/22	20	)+ Minutes	5	7
FG Attempts	9	2x, last SC STATE	12/27/22				
3-Pointers	3	vs. Akron	11/24/23	10	)+ Points	1	2
3-Pt Attempts	4	vs. Akron	11/24/23	20	)+ Points	-	-
Free Throws	4	at East Carolina	2/12/23	5+	+ Assists	1	2
FT Attempts	4	3x, last SELU	11/28/23	5+	+ Rebounds	5	7
Assists	5	2x, last SAINT LOUIS	5 12/1/23				
Steals	2	3x, last at USF	2/13/24	Le	ading Scorer	-	1
Blocks	1	3x, last OMAHA	11/20/23	Le	ading Rebounder	3	3
Minutes	33	SAINT LOUIS	12/1/23	As	ssist Leader	3	5

Date	Opponent	qs	min	fq	fga	3p	3pa	ft	fta	reb	pf	ast	to	blk	stl	pts
N-6	at Oklahoma	95	8	0	2	0	0	0	0	2	1	1	0	0	1	0
N-8	PRESBYTERIAN		22	1	6	0	2	2	4	9	1	4	1	9	1	4
N-15	at Belmont		DNP				-			-						
N-20	OMAHA		19	2	5	1	3	0	0	8	3	3	4	1	0	5
N-24	vs.4		18	4	6	3	4	0	0	2	4	1	0	0	0	11
N-25	vs. Dayton		10	0	1	0	0	0	0	3	3	0	3	0	1	4
N-28	SOUTHEASTERN LA		19	2	5	0	1	2	4	3	2	1	2	0	0	6
D-1	SAINT LOUIS	*	33	1	6	0	0	0	0	15	2	5	5	0	1	2
D-4	HOUSTON CHRISTIAN	*	17	1	4	0	0	0	0	3	0	0	3	0	0	2
D-10	KANSAS	*	27	2	6	1	2	0	0	5	2	2	2	0	0	5
D-16	at Missouri State		10	1	2	0	0	2	3	4	1	0	2	0	0	4
D-20	ORAL ROBERTS		2	0	0	0	0	0	0	2	1	1	1	0	0	0
D-30	TULANE*		17	2	3	0	1	0	0	3	0	1	3	0	2	4
J-3	at Rice*		7	0	0	0	0	0	0	1	1	0	1	0	0	0
J-6	at UTSA*		22	3	7	0	1	1	2	5	1	3	3	0	2	7
J-9	TEMPLE*		21	3	6	1	2	1	2	1	1	1	2	0	1	8
J-14	at North Texas*		7	0	1	0	1	0	0	1	0	0	0	0	0	0
J-17	MEMPHIS*		4	0	1	0	0	0	0	1	1	0	1	0	0	0
J-20	at Tulsa*		8	0	1	0	0	0	0	0	2	0	0	0	0	0
J-25	UAB*		4	0	0	0	0	0	0	2	0	0	1	0	0	0
J-27	FLORIDA ATLANTIC*		2	0	0	0	0	0	0	1	0	0	0	0	0	0
J-31	at Temple*		3	0	0	0	0	0	0	0	1	1	1	0	1	0
F-4	EAST CAROLINA*		DNP													
F-10	at Florida Atlantic*		DNP													
F-13	at South Florida*		7	0	3	0	1	0	0	1	1	0	0	0	2	0
F-17	TULSA*		DNP													
F-24	at Charlotte*		11	0	2	0	1	0	0	2	1	0	1	0	0	0
F-28	SMU*		7	0	2	0	1	0	0	1	1	1	0	0	0	0
M-2	UTSA*															
M-5	at UAB*															

THOMPSON	THOMPSON'S GAREER TOTALS																									
Season	GP	GS	Min	Avg	FG	FGA	%	3FG	FGA	%	FT	FTA	%	0ff	Def	Tot	Avg	PF	FO	А	A/G	TO	Blk	Stl	Pts	Avg
2022-23 Junior	23	1	221	9.6	31	82	.378	3	18	.167	8	13	.615	12	24	36	1.6	20	0	18	0.8	19	2	3	73	3.2
2023-24 Senior	24	3	306	12.8	22	69	.319	6	20	.300	8	15	.533	18	57	75	3.1	30	0	25	1.0	36	1	12	58	2.4
TOTALS	47	4	527	11.2	53	151	.351	9	38	.237	16	28	.571	30	81	111	2.4	50	0	43	0.9	55	3	15	131	2.8



# 2023-24 WICHITA STATE GAME NOTES **PHOTO ROSTER**





Fairleigh Dickinson







SIERRA MORROW Sr. | F | 6-1 Minneapolis, Minn. 6 Miami (OH)



TRE'ZURE JOBE 3 R-Sr. | G | 5-7 Wichita, Kan. Emporia State



JAYLA MURRAY R-So. | F | 6-1 St. Louis, Mo. Florida Southwestern State



**ORNELLA NIANKAN** Jr. | F | 6-1 Montreal, Quebec, Canada Odessa College

5



**JORDAN JACKSON** So. | F | 6-0 Sachse, Texas Texas Woman's



**RAISSA NSABUA** Jr. | G | 5-10 2 Ottawa, Ontario, Canada Mineral Area College



ELLA ANCIAUX Jr. | C | 6-4 3 Wichita, Kan. Kapaun Mt. Carmel



CARLA BUDANE R-So. | F | 6-0 Maputo, Mozambique Escola Secundaria Vergilio Ferreira







22 Sr. | G | 5-10 Adelaide, Australia North Dakota State College of Science



DANIELA ABIES 23 So. | F | 6-0 Malaga, Spain Salesianos San Bartolome







NICK BRADFORD Assistant Coach 1st Season Kansas '01







**TERRY NOONER** Head Coach 1st Season Kansas '00



**ANTWAIN SCALES** Assistant Coach 1st Season Fort Hays State '15



**BROOKE COSTLEY** Assistant Coach 1st Season Emporia State '17





**ERICA YANCEY Director of Operations** 5th Season UTEP '07

30