

GPG 2020 Election Polling Update

September 2020









Justice Ginsburg's passing just raised the stakes of this election.

Polling before

More voters trusted Biden to make the next appointment.

52%

45%

trusted Biden

trusted Pres. Trump.

Biden voters were more motivated by SCOTUS appointments.

59%

51%

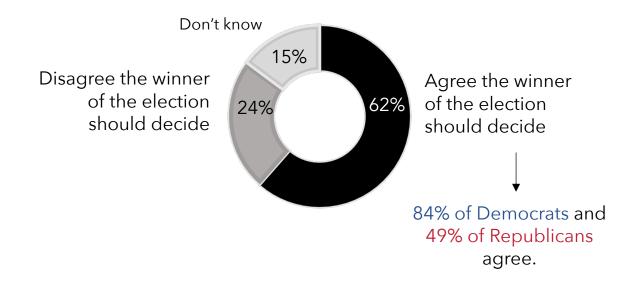
of Biden voters

of Trump voters

say SCOTUS pick was very important to vote choice

Polling <u>after</u>

Voters want the winner in November to choose the nominee.





What does this mean for the presidential election?



President Trump

President Trump needed a shake-up.

Filling this vacancy is expected to energize Trump's base and remind hesitant Republicans why they voted for him in 2016.

This distracts from other issues.

News around the pandemic and law and order had favored Biden. The Trump campaign needed another news event to dominate.



Vice President Biden

Biden donors are energized.

ActBlue raised over \$100m in 38 hours following news of RGB's death.

But he could face criticism from the left.

Democrats in the Senate have threatened to pack the Court with liberal Justices if they take the White House and Senate. Biden has not publicly supported this idea, which could frustrate progressives he can't afford to lose.

Similar to Kavanaugh, this nomination is expected to benefit both camps.

But in this case, Trump needed the boost most.



Republican Senators have fallen in line; some will be more impacted than others.

Analysts expect the Supreme Court fight to help vulnerable Senators in red states but hurt those in more moderate states.

Support filling vacancy now



Mitch **McConnell** (R-KY)



Lindsey **Graham** (R-SC)



David Perdue (R-GA)



Steve **Daines** (R-MT)



Joni **Ernst** (R-IA)



Thom Tillis (R-NC)



Martha McSally (R-AZ)



Cory Gardner (R-CO)

More

vulnerable

less vulnerable

Prefer to wait













Biden maintains a national lead but needs a solid margin to take the Electoral College.

Current National Average

Biden leading by 7 points

Joe Biden President Trump

50%

43%

Biden's chance of an electoral college win

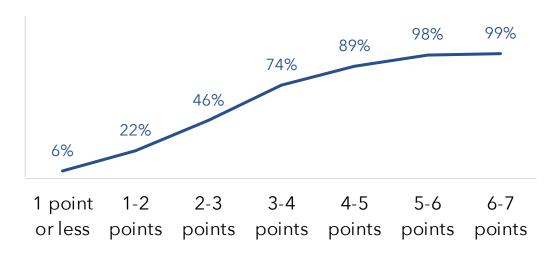
Based on aggregated polling from September 7 - September 22

Across polls, fewer than 10% are undecided.

Chance of Winning the Electoral College

According to statistical modeling, **Biden must win the popular vote by** at least 3 pts.

to have a good chance of winning the Electoral College.



Biden's popular vote advantage



The economy is top of mind for most voters.

Most important issue this election 40% The economy The Coronavirus 24% outbreak Pres. Trump maintains a slight edge on the economy: Health care 24% 37% 32% thinks the thinks the Race relations 19% economy will economy will improve under improve under Trump Biden Crime and 13% violence



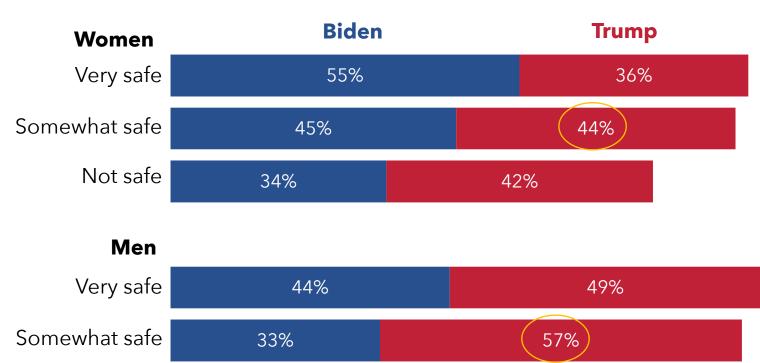
Expect President Trump to hit the safety message hard.

Most polls show his safety message doesn't cut through overall, but **white suburban voters** who don't feel "very safe" lean towards Trump.

White suburban women who only feel "somewhat safe" are divided.

Among White suburban Americans

52%





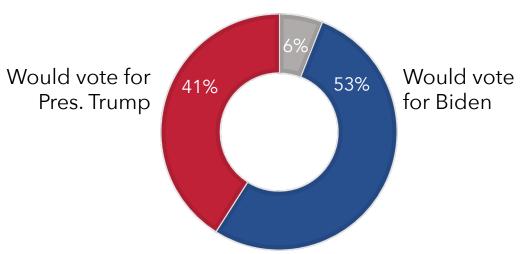
25%

Not safe

The SCOTUS pick could change the dynamic with Catholic voters.

President Trump won Catholics by **12 pts**. in 2016.

Before RBG's death Catholic voters broke for Biden



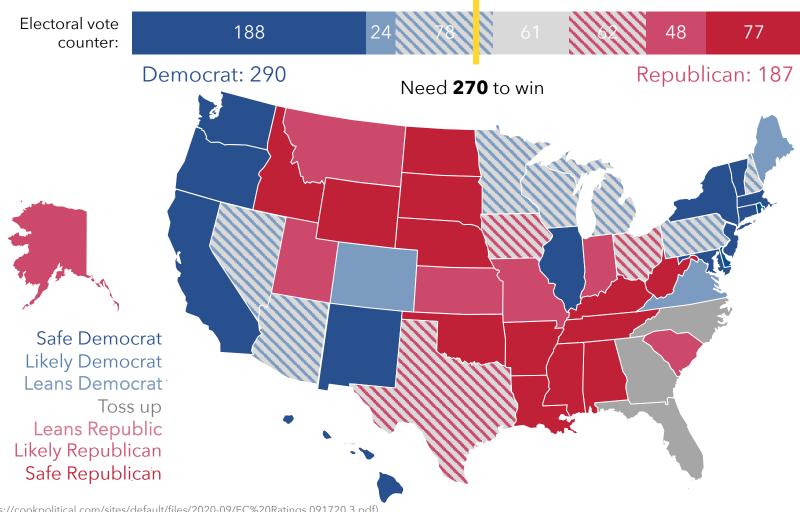
Analysts predict Pres. Trump will have a hard time closing this gap before the election, but **he could make gains among white, active**Catholics in key states like PA and WI.



The latest forecast puts Biden at 290 electoral votes, but it continues to change.



- Arizona leans towards Biden but is still anyone's race
- Georgia remains a swing state, though recent polls show Trump ahead





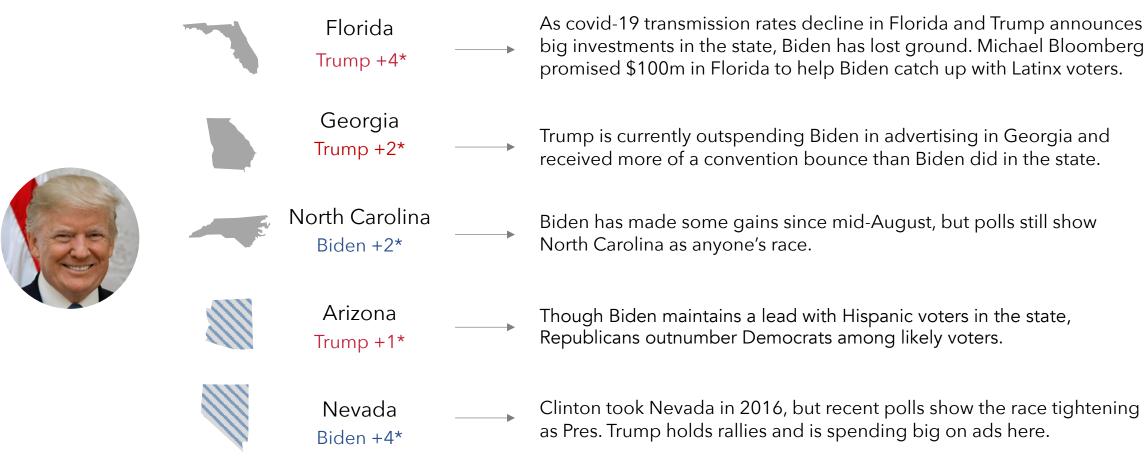
Biden has held a solid lead in key Midwest battlegrounds.



Blue striped shading signifies "lean Democrat" states.



But don't discount Trump in other key states.



Blue striped shading signifies "lean Democrat" states and gray shading signifies "toss up" states.

*denotes polling within the margin of error



Analysts say the election could ultimately come down to Pennsylvania.

What's happening in Pennsylvania?

Electoral votes: 20

Current Cook Political Report Rating: Lean Democrat

Most recent polling: Biden +4

In previous elections: PA went for the Democratic candidate in the six presidential elections prior to 2016. Pres. Trump won the state by only **0.7 points** in 2016.

Population: 55% of PA voters over 25 are white and without college degrees.

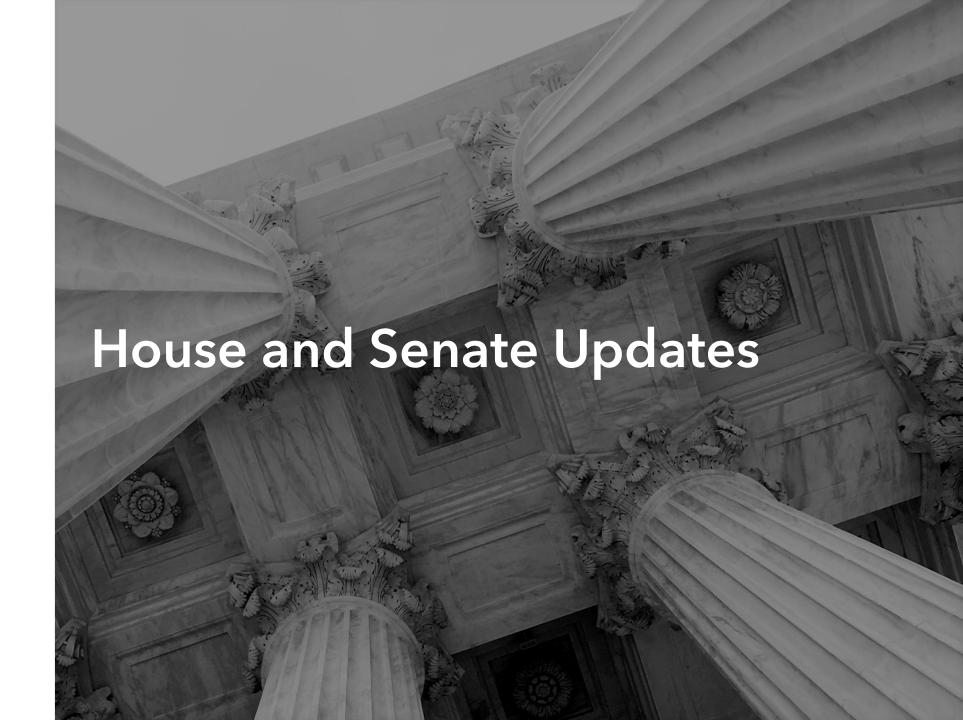
Economic factors: Labor union membership is half of what it was in the 1980s. Many blame the decline of Pennsylvania's manufacturing and mining industries on Democrats' environmental policies.



Blue striped shading signifies "lean Democrat" status.









Democrats maintain their advantage in Senate races.

Solid Dem	Likely/Lean Dem	Toss Up	Likely/Lean Rep	Solid Rep
DE-Coons	MI-Peters	ME-Collins	AL-Jones	AR-Cotton
IL-Durbin	AZ-McSally	NC-Tillis	GA-Loeffler	ID-Risch
MA-Markey	CO-Gardner	MT-Daines	KS-Open	LA-Cassidy
NH-Shaheen		IA-Ernst	KY-McConnell	MS-Hyde-Smith
NJ-Booker		GA-Perdue	SC-Graham	NE-Sasse
OR-Merkley			TX-Cornyn	OK-Inhofe
RI-Reed			AK-Sullivan	SD-Rounds
VA-Warner		/ O O/		TN-Open
MN-Smith		62%		WV-Moore Capito
NM-Open		chance of Democrats taking the Senate		
Bold text indicates races	s that base	d on current forecas	STS	



have recently shifted left.

Maine becoming less competitive; other Senate toss ups remain close.

Georgia



Incumbent: David Perdue (R)
Challenger: Jon Ossoff (D)
Recent polling: Perdue +2^





Incumbent: Susan Collins (R)
Challenger: Sara Gideon (D)
Recent polling: Gideon +5*

Montana



Incumbent: Steve Daines (R)
Challenger: Steve Bullock (D)
Recent polling: Daines +1^



North Carolina

Incumbent: Thom Tillis (R)

Challenger: Cal Cunningham (D)
Recent polling: **Cunningham +6***

lowa



Incumbent: Joni Ernst (R)

Challenger: Theresa Greenfield (D)

Recent polling: **Greenfield +3^**

^denotes polling within the margin of error

*denotes polling conducted after Justice Ginsburg's passing



Sources: UGA, 9/11-20/2020, n = 1150 likely GA voters (https://www.ajc.com/politics/ajc-poll-race-for-president-senate-contests-in-georgia-too-close-to-call/FCIZO2M5ZNH2XAQBRMAXJLFQVE/); Suffolk/Boston University, 9/17-20/2020, n = 500 likely ME voters (https://www.suffolk.edu/-/media/suffolk/documents/academics/research-at-suffolk/suprc/polls/other-states/2020/9_21_2020_marginals_pdftxt.pdf?la=en&hash=39B5DD413EBA980C41ADC86DB59EC6372ED1D155); Civitas/Harper, 9/17-20/2020, n = 612 likely NC voters (https://www.nccivitas.org/polling/cunninghams-lead-tillis-grows-election-nears/); NYT/Siena, 9/14-16/2020, n = 625 likely MT voters (https://int.nyt.com/data/documenttools/mt-crosstabs/4da3e297ace/db561/full.pdf); Des Moines Register, 9/14-17/2020, n = 658 likely IA voters (https://www.desmoinesregister.com/story/news/politics/iowa-poll/2020/09/19/iowa-poll-theresa-greenfield-narrowly-leads-joni-ernst-senate-rose/2484094001/)

Democrats hold more vulnerable House seats than Republicans, but analysts predict they will increase their margins this year.

Lean Dem		Toss Up			Lean Rep	
AZ-01 O'Halleran	NJ-07 Malinowski	CA-21 Cox	OK-05 Horn	NE-02 Bacon	AK-AL Young	NC-08 Hudson
CA-48 Rouda	NV-03 Lee	FL-26 Mucarsel- Powell	SC-01 Cunningham	NJ-02 Van Drew	CO-03 Open	NY-01 Zeldin
GA-06 McBath	NY-19 Delgado	IA-01 Finkenauer	UT-04 McAdams	NY-02 Open	FL-15 Spano	NY-24 Katko
GA-07 Open	PA-07 Wild	IA-02 Open	VA-02 Luria	OH-01 Chabot	IL-13 Davis	PA-01 Fitzpatrick
ME-02 Golden	PA-08 Cartwright	IA-03 Axne	VA-07 Spanberger	PA-10 Perry	MI-03 Open	TX-03 Taylor
MI-08 Slotkin	TX-07 Fletcher	MN-07 Peterson	AZ-06 Schweikert	TX-21 Roy	MI-06 Upton	TX-10 McCaul
MI-11 Stevens	TX-23 Open	NJ-03 Kim	CA-25 Garcia	TX-22 Open	MN-01 Hagedorn	
MN-02 Craig		NM-02 Torres Small	IN-05 Open	TX-24 Open	MT-AL Open	
		NY-11 Rose	MO-02 Wagner	VA-05 Open		
محمد بالألاد		NY-22 Brindisi			Bold denote ratings that have shifted left since early September.	

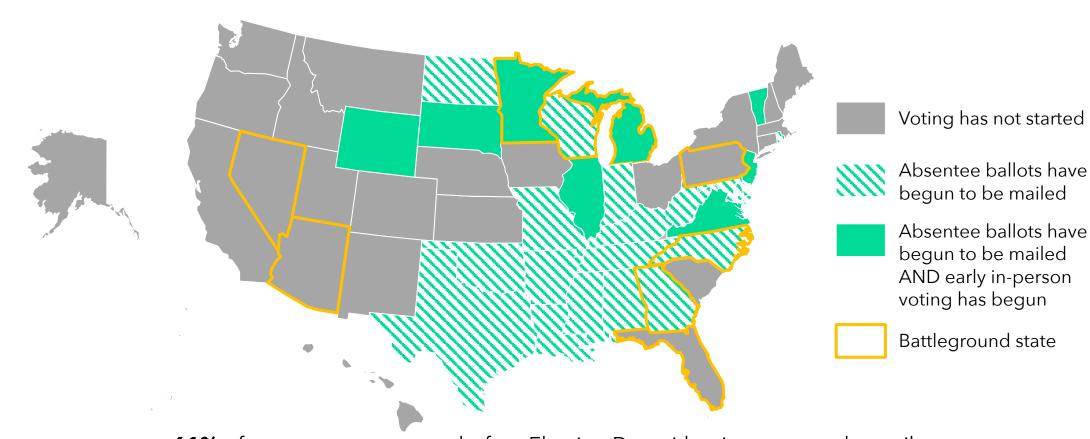








26 states have already begun voting, including most battlegrounds.



61% of voters expect to vote <u>before</u> Election Day, either in person or by mail. This could significantly change campaign spending strategy.



What's Ahead: First Presidential Debate

NEXT KEY EVENT:FIRST PRES. DEBATE

Tuesday, Sept. 29 9:00-10:30 pm ET Cleveland, OH

Format is six 15-minute segments covering:

- Candidates' records
- Supreme Court
- Pandemic
- Economy
- Race and violence in cities
- Election integrity



OCTOBER

DEBATES CONTINUE

- Vice Presidential debate in Salt Lake City (Oct. 7).
- Second presidential debate in Miami (Oct. 15).
- Third presidential debate in Nashville (Oct. 22).

SCOTUS CONFIRMATION

- Confirmation hearing expected week of Oct. 12.
- Vote to confirm appointment expected late-Oct.

NOVEMBER

POSSIBLE VACCINE?

 US Surgeon General has directed states to be prepared to distribute a vaccine by Nov. 1.

ELECTION DAY

• Tuesday, Nov. 3.

STATES TALLY MAIL-IN BALLOTS

Expected to continue into the weeks after Nov. 3.

Key Post-Election Dates

DECEMBER

DEADLINE FOR DISPUTING RESULTS

• Election disputes must be resolved by Dec. 8.

ELECTORAL COLLEGE MEETS

 Electors in each state will meet on Dec. 14 to cast their votes.

DEADLINE FOR SENATE TO RECEIVE ELECTORS' BALLOTS

• The U.S. Senate must receive Electors' ballots by Dec. 23

JANUARY

BALLOTS COUNTED BY CONGRESS

 A joint session of Congress will meet to count Electors' ballots on Jan. 6.

INAUGURATION

The winner will be sworn in on Jan.
 20.



GPG Research & Insight

GPG has a full-service research and insight team offering an innovative suite of qualitative, quantitative, digital and analytics services.

We go beyond the standard Q&A and use research to make strategic recommendations on complex issues and political topics that helps shape our clients' messaging and strategy.

For more information about this presentation or to find out more about GPG's research capabilities, contact:

publicopinion@gpg.com

