

- 2013 COLLEGE WORLD SERIES
- 88 MLB DRAFT PICKS
- 18 ALL-AMERICANS

MOSIERBASEBALL

DUANE BANKS FIELD • IOWA CITY, IOWA



#11 INDIANA HOOSIERS (15-4, 0-0 Big Ten)

HEAD COACH: CHRIS LEMONIS • The Citadel, 1992

Career Record: 116-76-2 (4th season) • IU Record: 163-76-2 (4th season)



HOME

AWAY

STREAK



IOWA HAWKEYES (12-7, 0-0 Big Ten)

HEAD COACH: RICK HELLER • Upper Iowa, 1986

Career Record: 842-661-4 (31st season) • Iowa Record: 152-96 (5th season)

INDIANA AT IOWA

	March 23
First Pitch	Noon
	BTN Plus
	www.IUHoosiers.com
Stats	www.Hawkeyesports.com
	March 23
First Pitch	Following Game One
Watch	BTN Plus
	www.IUHoosiers.com
Stats	www.Hawkeyesports.com
	March 25
First Pitch	2:05 p.m. ET
Watch	BTN Plus
	www.IUHoosiers.com
Stats	www.Hawkeyesports.com

► INDIANA

LEADERS	
Batting Average	Matt Gorski (.375)
Runs	Logan Kaletha (22)
Home Runs	Luke Miller (7)
RBI	Luke Miller (Ì7)
Stolen Bases	Matt Gorski (7)

► IOWA

LEADERS

LLADLING	
Batting Average	Robert Neustrom (.347)
Runs	Robert Neustrom (18)
Home Runs	Robert Neustrom (14)
RBI	Tyler Cropley/Kyle Crowl (15)
Stolen Bases	Lorenzo Elion (3)

SETTING THE SCENE

- Indiana (15-4) opens up Big Ten play this weekend as it travels to take on the lowa Hawkeyes.
 Friday will be the 149th ever meeting between IU and lowa and the first meeting since April 17, 2016, a 6-5 Hawkeyes victory in Bloomington.
- lowa leads the all-time series between the two schools, 76-72.
- Indiana Head Coach **Chris Lemonis** is in his fourth season leading the Hoosier baseball program and his 24th overall year in coaching. He has posted a 116-76-2 record and has led the program to two regional at-large bids in his first three seasons.

 I low a head coach **Rick Heller** is in his fifth season at the helm of the Hawkeyes baseball program.
- Entering this season, he has led the Hawkeyes to the best four-year stretch in program history, winning 140 games and advancing to two NCAA Regionals.

LEADING OFF

- The Hoosiers entered the week ranked in all six polls. IU is ranked 11th by D1Baseball.com, 14th by Collegiate Baseball, 16th in the USA Today Coaches Poll and by the NCBWA, 18th by Perfect Game, and 19th by Baseball America.
- Indiana is coming off a weekend sweep of the Northern Illinois Huskies. After defeating the Huskies 18-0 on Friday, the Hoosiers earned a pair of 4-3 victories on Saturday and Sunday.
- IU carries a six-game winning streak heading into this weekend. Its the second winning streak of six or more games this season, as Indiana carried a seven-game streak from Feb. 17 to March 4.

 • Entering this Tuesday junior **Logan Kaletha** has reached base in 17 straight games and junior
- Matt Lloyd has reached in 15 straight.

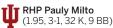
 Offensively, Indiana is first in the Big Ten in home runs (19), second in slugging percentage (.458), third in on base percentage (.380), doubles (42) and total bases (285), fourth in batting average (.286) and hits (178) and fifth in runs (117).
- The IU pitching staff is first in the Big Ten in ERA (2.66, 17th nationally), fewest earned runs allowed (50), fewest runs allowed (62), shutouts (3, T-10th), fewest walks per nine innings (2.82, 16th), and strikeout-to-walk ratio (2.85, 33rd), is tied for third in strikeouts (151), and tied for fifth in opposing batting average (.254)

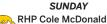
PROBABLE STARTING PITCHERS

FRIDAY LHP Nick Allgeyer (1.76, 2-1, 28 K, 8 BB)



FRIDAY RHP Brady Schanuel (3.27, 3-2, 25 K, 18 BB)





(3.70, 1-1, 16 K, 7 BB)



INDIANA MEDIA RELATIONS

Greg Kincaid, Assistant Director of Media Relations/Baseball Contact Email: grkincai@indiana.edu Cell Phone: 786-972-1299 Office: 812-855-4770

▶ 2018 RECORD **OVERALL RECORD** 15-4 0-0 **BIG TEN** NON-CONFERENCE 15-4 6-2 4-1 **NEUTRAL** 5-1

W6

THE SCHEDULE

Date	Opponent	Time (ET)
2/16	vs. #18 Oklahoma*	L, 3-6
2/17	vs. Kansas State*	W, 5-0
2/18	vs. #17 South Alabama*	W, 8-4
2/19	at Coastal Carolina*	W, 6-5
2/23	vs. Rutgers#	W, 7-6
2/24	vs. Boston College#	W, 4-0
2/25	vs. Chicago State#	W, 7-2
3/2	at #13 San Diego	W, 10-4
3/3	at #13 San Diego	L, 5-6
3/3	at #13 San Diego	W, 6-5
3/4	at #13 San Diego	W, 8-4
3/6	Cincinnati	L, 3-8
3/9	Pacific	L, 1-2
3/10	Pacific	W, 3-1
3/11	Pacific	W, 4-2
3/14	Western Illinois	W, 11-1
3/16	Northern Illinois	W, 18-0
3/17	Northern Illinois	W, 4-3
3/18	Northern Illinois	W, 4-3
3/20	Wright State	4:05 p.m.
3/23	at Iowa	1 p.m.
3/23	at Iowa	After Game 1
3/25	at Iowa	2:05 p.m.
3/27	at Indiana State	6 p.m.
3/29	Butler	6:05 p.m.
3/30	Butler	6:05 p.m.
3/31	Butler	1:05 p.m.
4/3	at Ball State	3 p.m.
4/6	Purdue	6:05 p.m.
4/7	Purdue	2:05 p.m.
4/8	Purdue	3 p.m.
4/10	Indiana State	6:05 p.m.
4/13	Northwestern	6:05 p.m.
4/14	Northwestern	2:05 p.m.
4/15	Northwestern	1:05 p.m.
4/17	vs. Notre Dame^	7 p.m.
4/18	Ball State	6:05 p.m.
4/20	at Ohio State	6:35 p.m.
4/21	at Ohio State	3:05 p.m.
4/22	at Ohio State	1:05 p.m.
4/25	at Purdue	7 p.m.
4/27	#24 Illinois	6:05 p.m.
4/28	#24 Illinois	2:05 p.m.
4/29	#24 Illinois	2 p.m.
5/4	at Minnesota	7:30 p.m.
5/5	at Minnesota	3 p.m.
5/6	at Minnesota	2 p.m.
5/8	#6 Kentucky	6 p.m.
5/11	at Nebraska	7:35 p.m.
5/12	at Nebraska	3:05 p.m.
5/13	at Nebraska	2:05 p.m.
5/15	at #12 Louisville	6 p.m.
5/17	Maryland	6:05 p.m.
5/18	Maryland	6:05 p.m.
5/19	Maryland	2:05 p.m.
5/23-27	Big Ten Tournament%	TBA

* Baseball at the Beach - Myrtle Beach, S.C. # Snowbird Classic - Port Charlotte, Fla.

^ Victory Field in Indianapolis, Ind.

% Omaĥa, Neb

2018 GAME NOTES

ALPHABETICAL ROSTER

	► NUMERICAL	ROST	ER				
#	Name	Pos.	Ht.	Wt.	B/T	Yr.	Hometown/Previous School
1	Jeremy Houston	INF	5-8	177	R/R	So.	Chicago, III./Mount Carmel
2	Cole Barr	INF	5-11	191	R/R	Fr.	Yorktown, Ind./Yorktown
4	Cade Bunnell	INF	6-0	182	L/R	Jr.	Stoughton, Wis./Madison College
6	Kade Kryzsko	RHP	6-2	175	R/R	Sr.	Kent, Wash./Lower Columbia College
7	Matt Gorski	OF	6-4	198	R/R	So.	Fishers, Ind./Hamilton Southeastern
8	Luke Miller	INF	6-3	202	R/R	Jr.	Muncie, Ind./Cowan
9	Tim Herrin	LHP	6-5	234	L/L	Jr.	Terre Haute, Ind./South Vigo
10	Justin Walker	INF	6-0	169	S/R	Fr.	Lafayette, Ind./Lafayette Jefferson
11	Logan Kaletha	OF	6-0	195	R/R	Jr.	Michigan City, Ind./John A. Logan College
12	B.J. Sabol	LHP	6-1	202	L/L	Sr.	Hartland, Wisc./San Joaquin Delta
13	Cal Krueger	RHP	6-0	193	R/R	So.	Jasper, Ind./Jasper
14	Matt Lloyd	UTIL	6-1	205	L/R	Jr.	Okotoks, Alberta, Canada/ Iowa Western C.C.
15	Pauly Milto *	RHP	6-3	245	R/R	Jr.	Greenwood, Ind./Roncalli
16	Austin Long	RHP	6-3	215	R/R	Fr.	Bedford, Ind./Bedford North Lawrence
17	Laren Eustace	OF	5-9	183	L/L	Sr.	Batavia, III./Batavia
19	Tommy Sommer	LHP	6-4	207	L/L	Fr.	Carmel, Ind./Carmel
21	Elijah Dunham	OF	6-0	213	L/L	Fr.	Evansville, Ind./F.J. Reitz
23		LHP	6-3	226	L/L	So.	Hoagland, Ind./Heritage
24		C/INF		170	R/R	Fr.	Chandler, Ind./Evansville Memorial
25	Connor Manous	RHP	6-0	181	R/R	Fr.	Munster, Ind./Miami (Fla.)
26		OF	6-2	206	R/R	Sr.	Poway, Calif./Poway
28		INF	6-1	192	L/R	So.	Vernon Hills, III./Stevenson
29		С	6-0	227	R/R	Jr.	Westlake Village, Calif./Agoura
30		INF	6-2	207	L/R	So.	Pennington, N.J./Hopewell Valley Central
33	Wyatt Cross	С	6-3	201	L/R	Jr.	Legacy, Colo./San Jacinto College
34		RHP	6-1	205	R/R R/R	Jr.	Cedarburg, Wis./Cedarburg
		RHP	6-1	201	R/R	Fr.	Dyer, Ind./Lake Central
	Colby Stratten	INF LHP	6-1 6-2	171 195	L/L	Sr.	Bloomington, Ind./Bloomington North
37 39	Nick Eaton Sam Crail	OF	5-10	195	L/L L/R	Fr. Fr.	McCordsville, Ind./Cathedral
39	Sam Craii	OF	5-10	192	L/K	ГГ.	Sheridan, Ind./Sheridan

No	.Name	Pos.
	Drew Ashley	
41	Caleb Balgaard	
2	Cole Barr	
44	Cameron Beauchamp	I HP
30	Scotty Bradley	INF
4	Cade Bunnell	
39	Sam Crail	
33	Wyatt Cross	
21	Elijah Dunham	
37	Nick Eaton	
17	Laren Eustace	
29	Ryan Fineman	
7	Matt Gorski	
9	Tim Herrin	
40	Brian Hobbie	
1	Jeremy Houston	
11	Logan Kaletha	
13	Cal Krueger	
6	Kade Kryzsko	
35	Matt Litwicki	
14	Matt Lloyd	
28	Pat Loeffler	
16	Austin Long	
26	Chris Lowe	
25	Connor Manous	
8	Luke Miller	
15	Pauly Milto	
23	Andrew Saalfrank	
12	B.J. Sabol	
42	Grant Sloan	
19	Tommy Sommer	
51	Logan Sowers	
34	Jonathan Stiever	RHP
36	Colby Stratten	
10	Justin Walker	

Grant Sloan

40 Brian Hobbie

Caleb Balgaard

Cameron Beauchamp LHP

41

42

44

51

STAFF

Head Coach	
Associate Head Coach/Pitching	3 Kyle Bunn (@BunnRHP)
Assistant Coach	5 Kyle Cheesebrough (@k_cheesebrough)
Volunteer Assistant Coach	45 Zach Lucas (@zachlucas11)
Director of Baseball Operations	Roger Rodeheaver (@IUBaseDOps)
Strength and Conditioning	William Alli
Athletic Trainer	Joel Langermaat
Equipment Manager	Rusty Stillions

RHP

RHP

OF

INF

6-4

6-3

6-4

6-2

6-5

230

194

208

221

230

R/R

R/R

R/R

L/L

R/R

Sr.

Fr.

Fr.

So.

Sr.

PRONUNCIATION GUIDE

Springfield, III./Glenwood

Lafayette, Ind./McCutcheon

Fenton, Mich./Howell

Peru, Ind./Peru

Zionsville, Ind./Virginia


Cameron Beauchamp	BEE-chum
Laren Eustace	Lare-in Use-tiss
Kade Kryzsko	Crisco
Chris Lemonis	Lem - oh - niss
Pat Loeffler	Lef-ler
Connor Manous	MAN-iss
Roger Rodeheaver	Road-eh-haver
Jonathan Stiever	STEE-ver
Logan Sowers	Sours

BART KAUFMAN FIELD

	TOP 20 BART KAUFMAN FIELD CROWDS						
	Attendance	Date	Opponent				
1.	4,312	5/31/14	Stanford				
2.	4,125	5/30/14	Youngstown State				
3.	3,862	5/4/14	Purdue				
4.	3,661	5/3/14	Purdue				
5.	3,524	6/1/14	Stanford				
6.	3,328	4/11/15	Rutgers				
7.	3,248	5/17/14	Minnesota				
8.	3,214	6/2/13	Austin Peay				
9.	3,193	5/15/15	Ohio State				
10.	3,101	4/12/14	Morehead State				
11.	3,077	5/16/17	Louisville				
12.	3,045	5/31/13	Valparaiso				
13.	3,003	5/2/14	Purdue				
14.	2,961	4/19/14	Michigan State				
15.	2,918	5/13/16	Illinois				
16.	2,911	3/15/15	Cal St Fullerton				
17.	2,813	4/12/15	Rutgers				
18.	2,783	5/7/17	Xavier				
19.	2,769	4/9/14	Indiana State				
20.	2,757	4/5/13	Illinois				

INDIANA HOSTS 2017 BIG TEN TOURNAMENT

- The 2017 Big Ten Baseball Tournament was held at Bart Kaufman Field on the campus of Indiana University. The eight-team tournament took place May 24-28, 2017.
- This marked the first time since 2010 (Columbus, Ohio) that a Big Ten school hosted the tournament and was the first time Indiana has hosted the Big Ten Tournament. The tournament will return to TD Ameritrade Park in Omaha, Nebraska, from 2018 to 2022.
- Bart Kaufman Field is no stranger to hosting premier college baseball tournaments, having served as a regional host site for the NCAA Tournament in 2013 and 2014. The Hoosiers have ranked among the top two in the Big Ten and the top 35 in the country in attendance since the stadium opened.



Logan Sowers * - Indicates Captain





0010	0744		100
7/11/9	CIAN	VI D VI A	V/ ELS
2018	JIAN	IVII	านอ

	Big	Ten	Ove	erall
Team	W-L	%	W-L	%
Indiana	0-0	.000	15-4	.789
Illinois	0-0	.000	11-5	.688
Ohio State	0-0	.000	13-6	.684
Iowa	0-0	.000	11-6	.647
Minnesota	0-0	.000	14-8	.636
Rutgers	0-0	.000	11-7	.611
Nebraska	0-0	.000	11-8	.579
Purdue	0-0	.000	9-9	.500
Maryland	0-0	.000	9-10	.474
Northwestern	0-0	.000	7-8	.467
Penn State	0-0	.000	6-9	.400
Michigan	0-0	.000	7-11	.389
Michigan State	0-0	.000	6-12	.333

UPCOMING SCHEDULE

Wednesday, March 21 ((All Times ET)	,
-----------------------	----------------	---

Wednesday, Maron Ez (Mr Times E1)	
Nebraska at Oral Roberts	2:00 PM
Central Mich. at Michigan State	3:05 PM
Rutgers at Rider	3:15 PM
Maryland at Elon	4:00 PM
Western Michigan at Michigan	4:00 PM
Loras at Iowa	5:05 PM
Eastern Mich. at Ohio State	5:05 PM
Cal State Northridge at Illinois	5:30 PM
Pittsburgh at Penn State	6:30 PM

Friday, March 23 (All Times ET)

Penn State at Rutgers	3:00 PM
Stetson at Maryland	4:00 PM
Michigan State at Michigan	4:00 PM
Illinois at Northwestern	4:00 PM
Indiana at Iowa	5:05 PM
Georgetown at Ohio State	5:05 PM
Lipscomb at Purdue	6:00 PM
Minnesota at Nebraska	7:35 PM

Saturday, March 24 (All Times ET)

Michigan at Michigan State	1:00 PM
Penn State at Rutgers	1:00 PM
Stetson at Maryland	2:00 PM
Illinois at Northwestern	3:00 PM
Indiana at Iowa	3:05 PM
Minnesota at Nebraska	3:05 PM
Georgetown at Ohio State	3:05 PM
Lipscomb at Purdue	6:00 PM

Sunday, March 25 (All Times ET)

Juliudy, Mulcii 25 (All Tillies 21)	
Stetson at Maryland	1:00 PM
Michigan State at Michigan	1:00 PM
Lipscomb at Purdue	1:00 PM
Penn State at Rutgers	1:00 PM
Georgetown at Ohio State	1:05 PM
Illinois at Northwestern	2:00 PM
Indiana at Iowa	2:05 PM
Minnesota at Nebraska	3:00 PM

BIG TEN WEEKLY AWARDS

Date	Player	Pitcher	Freshman
2/19	McGowan (PU)	Bloom (MD)	Heatter (RU)
2/26	Verra (Minn.)	Milto (IU)	Hofstra (PU)
3/5	Gorski (IU)	Kauffman (UM)	Dunham (IU)
	Massey (III.)		
3/12	Turchin (III.)	Alvarado (Neb.)	Erla (MSU)
3/19	Spillane (III.)	Stiever (IU)	Nwogu (UM)

TEAM NOTES

- Indiana's 15-4 start is its best 19-game start since the 2013 team also started the year 15-4.
- IU earned series win in which it took three of four games at the 13th-ranked San Diego Toreros (March 2-4). The Hoosiers hit .329 as a team in the four-game series and had 15 extra-base hits, including four home runs, nine doubles, and two triples.
- İndiana's 9-2 start was its best start since 2003, when the Hoosiers opened that season winning 10 of its first 11 games.
- Prior to the San Diego series, IU earned a clean sweep at the Snowbird Classic in Port Charlotte, Fla. The Hoosiers knocked off Rutgers (7-6), Boston College (4-0) and Chicago State (7-2).
- Indiana kicked off the 2018 season by going 3-1 at Baseball at the Beach in Myrtle Beach, S.C. After dropping the opener to No. 18 Oklahoma, the Hoosiers won the next three over Kansas State (5-0), No. 17 South Alabama (8-4) and Coastal Carolina (6-5).
- Two of IÙ's first four opponents in Myrtle Beach were ranked in at least one preseason poll (Oklahoma and South Alabama), while Coastal Carolina was the 2016 National Champion.
- IU was voted the preseason favorite to claim the 2018 Big Ten Baseball Championship as voted on by the conference coaches.
- Entering 2018, Indiana returned 100 percent of its starts, 94 percent of its wins, and 91 percent of its innings pitched and strikeouts. The Hoosiers also brought back 62 percent of its runs and hits, 61 percent of its RBIs, and 59 percent of its extra-base hits.
- Since the start of the 2008 season, Indiana leads the Big Ten in wins (359) and conference wins (147). The Hoosiers have made five NCAA Regionals over that span, the most out of any current Big Ten team.
- For the fourth time in five years, Indiana was selected to the 2017 NCAA Baseball Tournament field. The No. 2-seeded Hoosiers played in the Lexington Regional.
- Last season marked Indiana's seventh NCAA tournament appearance (1949, 1996, 2009, 2013, 2014, 2015, 2017). Head Coach Chris Lemonis became the first coach in program history to make two regionals in his first three seasons as IU's skipper.
- It marked Indiana's second ever at large bid in the NCAA Tournament (1949, 1996, 2009, 2013 and 2014 were automatic bids), with both of those at large bids coming in the Lemonis era.
- The Hoosiers finished the 2017 regular season just one game out of third place in the Big Ten and only two games out of first place in the conference. IU played 18 games this season against Big Ten teams that qualified for the conference tournament, more than any other team partici-

pating in the field.

- The Hoosiers closed the 2017 regular season winning its last six series, dating back to the Minnesota series in April. Those six series included Minnesota, at No. 13 Michigan, No. 15 Maryland, Xavier, Penn State and at Ohio State. Indiana also won six series in a row in 2016, taking series from Purdue, lowa, at Michigan State, Northwestern, at Minnesota and Illinois.
- Lemonis is in his fourth season as Indiana's head coach, posting an overall record of 116-76-2. Lemonis took over an IU program in 2015 that had gone 93-31 the previous two seasons, including its first-ever College World Series appearance in 2013 and the No. 4 overall seed in the 2014 NCAA Baseball Championship. With a new look roster, his program immediately lived up to the expectations, posting a 35-24 overall record and earning a berth into a third-straight NCAA Regional in 2015.
- As an assistant coach, Lemonis' imprint in elevating the Louisville program to new heights was evident. The former Cardinals' recruiting coordinator aided Louisville to three College World Series appearances (2007, 2013, 2014) and a 359-159 (.693) record during the past eight seasons, including back-to-back 50-win seasons in 2013 and 2014.
- Earning his 100th career win as IU skipper against Michigan on May 25, 2017, Lemonis became the seventh Hoosier head coach to hit the 100-win mark in his career. He is the fourth fastest coach in program history to reach that mark.
- After posting a school record fielding percentage of .975 in 2016, Lemonis' squad followed that up with another school record mark of .979 in 2017. In Lemonis' first four seasons as head coach at Indiana, the Hoosiers own three of the top four fielding percentages in program history.
- For the second-straight season in 2017, IU's three freshman team selections were the most in the Big Ten. Indiana has had eight freshman team selections during Lemonis' tenure, the most of any Big Ten team in that time span.

INDIANA WEEK-BY-WEEK IN THE POLLS

	Baseball America	Collegiate Baseball	D1 Baseball	NCBWA	Perfect Game	USA Today/ ESPN
Preseason	20	RV	23	24	17	RV
Week 1 - Feb. 19	20	NR	20	23	17	RV*
Week 2 - Feb. 26	20	22	17	16	15	RV*
Week 3 - March 5	18	12	14	15	15	17
Week 4 - March 12	18	15	14	17	18	18
Week 5 - March 19	19	14	11	15	18	16
Week 6 - March 26						
Week 7 - April 2						
Week 8 - April 9						
Week 9 - April 16						
Week 10 - April 23						
Week 11 - April 30						
Week 12 - May 7						
Week 13 - May 14						
Week 14 - May 21						

Week 15 - May 28



' IIIL IIUUSILKS AKL	
Home Games	6-2
Away Games	4-1
Neutral Site	
Day Games	12-/
Night Games	3-0
vs. Lefty Starter	
VS. Letty Starter	0 2
vs. Righty Starter	0-3
1-Run Games	
2-Run Games	
5+ Run Games	
Extra Innings	
Shutouts	3-0
Scoring 0-2 Runs	0-1
Scoring 3-5 Runs	
Scoring 6-9 Runs	6-0
Scoring 10+ Runs	3-0
Allowing 0-5 Runs	
Allowing 10+ Runs	0-0
Scored in the 1st Inning Opponent Scored in the 1st Inning	6-1
Opponent Scored in the 1st Inning	5-3
Scores First	9-1
Opponent Scores First	6-3
Indiana Starter 5+ Innings	8-2
Indiana Starter < 5 Innings	6-2
Out-Hit OpponentOut-Hit by Opponent	8-0
Out-Hit by Opponent	5-4
Hits are Tied	2-0
Hit 0 Home Runs	4-2
Hit 1+ Home Runs	
Opponent O Home Runs	
Opponent 1+ Home Runs	
Leading After 6 Innings	
Trailing After 6 Innings	2 1
Tied After 6 Innings	2-I
Leading After 7 Innings	12-0
Trailing After 7 Innings Tied After 7 Innings	2-3
Tied After / Innings	I-I
Leading After 8 Innings	12-0
Trailing After 8 Innings	1-3
Tied After 8 Innings	2-1
February	6-1
March	
April	
May	0-0
Monday	
Tuesday	0-1
Wednesday	1-0
Thursday	0-0
Friday	3-2
Saturday	5-1
Sunday	5-0
First Game of Weekend Series	2-1
Second Game of Weekend Series	
Third Game of Weekend Series	
Fourth Game of Weekend Series	1-0
vs. Top-5 Teams	0-0
vs. Top-10 Teams	
vs. Top-25 Teams	
vs. AAC	
vs. The ACC	1-0
vs. The Big Ten	
vs. The Big 12	
vs. The MAC	
vs. Summit League	1-0
vs. The Sun Belt Conference	2-0
vs. The WAC	
vs. The WCC	5-2
Complete de la completa del completa de la completa del completa de la completa del la completa de la completa de la completa	1 1
Gray Pinstripe Script Indiana	
White Script Indiana	4-1
Sunday Red Script Indiana	5-0
Red Candy Stripe Script Indiana	3-1
Red Indiana	1-0
Gray Script Indiana	1-1

OFFENSIVE NOTES

- Indiana is first in the Big Ten in home runs (19), second in slugging percentage (.458), third in on base percentage (.380), doubles (42) and total bases (285), fourth in batting average (.286) and hits (178) and fifth in runs (117).
- · Coming off the fourth most home runs in program history in 2017, Indiana has already carried that same type of production over to 2018.
- The Hoosiers hit six home runs on opening weekend in Myrtle Beach, with three coming from junior **Luke** Miller, two from senior Logan Sowers, and a walk-off grand slam against No. 17 South Alabama from junior Logan Kaletha.
- The Hoosiers stole nine total bases on the weekend in Myrtle Beach to open the season, including eight in the win over South Alabama on Feb. 17. It marked the most in a single game for IU since March 4, 2007 (9 at North Florida)
- Ranking second in the Big Ten with 75 long balls (T-29th nationally), Indiana had 11 different players that recorded at least one home run in 2017. The last time IU had at least 11 different players tally a home run was the 2010 season, when that squad had 13.
- · Last season also marked the first time since the 2010 campaign that the Hoosiers have had four players record double-digit home runs (Craig Dedelow - 19, Logan Sowers - 13, Matt Lloyd - 11, Luke Miller - 10). The 2010 team also had four players hit the double-digit mark (Alex Dickerson - 24, Michael Earley -13, Josh Lyon - 11, Micah Johnson - 11).

- Indiana's 75 home runs during the 2017 campaign stand for fourth all-time in the program's 124-year his-
- · During the 2017 regular season, Indiana had eight different series in which it hit at least four home runs for the weekend. That marks the most for the program since at least 2004.
- The Hoosiers were the only team in the conference to have four players rank in the top 10 in home runs (Dedelow - 17, 2nd; Lloyd - 11, T-5th; Miller - 10, T-7th; Sowers - 9, T-10th).
- Additionally, Indiana led the Big Ten in home runs for conference games only with 36, leading in that category by six. The Hoosiers were the only team in the conference to have four players rank in the top eight for home runs in league games only. (Dedelow - 8, 2nd; Lloyd - 7, T-3rd; Sowers - 6, T-5th; Miller - 5, T-8th).
- The Hoosiers hit eight home runs in the series sweep at Northwestern (March 24-26), as well as the threegame set in the NCAA Lexington Regional (four vs. Ohio, four vs. Kentucky). It marked the most home runs in a three-game series for Indiana since also hitting eight at Iowa April 5-7 in 2014.
- · Indiana got off to a fast start in the long ball department in 2017, as it hit nine home runs through its first seven games. The last time the Hoosiers hit at least nine through the first seven contests was the 2002 season, when IU also hit nine through its first seven.

NATIONAL POLLS

Baseball America	USA Today Coaches	D1Baseball.com	NCBWA	Perfect Game
1. Oregon State	1. Oregon State	1. Oregon State	1. Oregon State	1. Florida
2. Florida	2. Florida	2. Florida	2. Florida	2. Oregon State
3. Stanford	3. Stanford	3. Stanford	3. Stanford	3. Arkansas
4. Arkansas	4. Arkansas	4. Arkansas	4. Arkansas	4. Stanford
5. Florida State	Mississippi	5. Ole Miss	5. Ole Miss	Mississippi
6. Auburn	6. Auburn	6. Kentucky	6. Florida State	6. NC State
7. Mississippi	7. Vanderbilt	7. Florida State	7. Auburn	7. Kentucky
8. Kentucky	8. Florida State	8. Vanderbilt	8. Vanderbilt	8. Texas Tech
9. Vanderbilt	9. Texas Tech	9. Auburn	9. Kentucky	9. Auburn
10. North Carolina St.	10. North Carolina St.	10. Texas Tech	10. Texas Tech	10. Florida State
11. Texas Tech	11. Kentucky	11. Indiana	11. Texas A&M	11. Vanderbilt
12. Clemson	12. Texas A&M	12. Texas A&M	12. UCLA	12. Louisville
13. Texas A&M	13. UCLA	13. NC State	13. N.C. State	13. Texas A&M
14. Duke	14. Louisville	14. Clemson	14. Southern Miss	14. Clemson
Southern Miss	15. Clemson	15. Louisville	15. Indiana	15. TCU
16. UCLA	16. Indiana	16. Southern Miss	16. Clemson	16. LSU
17. Louisville	Southern Miss.	17. UCLA	17. Louisville	17. Southern Miss
18. LSU	18. East Carolina	18. East Carolina	18. East Carolina	18. Indiana
19. Indiana	19. Duke	19. LSU	19. Duke	19. UCLA
20. UCF	20. LSU	20. TCU	20. LSU	20. Duke
21. East Carolina	21. UCF	21. Duke	21. TCU	21. Sam Houston St.
22. Sam Houston St.	22. Texas Christian	22. Virginia	22. UCF	22. UCF
23. TCU	23. UNLV	23. UCF	23. Virginia	23. UNLV
24. Illinois	24. Virginia	24. UNLV	24. UNLV	24. Oklahoma
25. San Diego St.	25. Sam Houston St.	25. Sam Houston St.	25. Sam Houston St.	25. East Carolina
			26. Stetson	
			27. North Carolina	
			28. Wichita State	

Bold Italic indicates Indiana opponent in 2018

29 Alahama 30. Coastal Carolina



CATCHERS

- For the third consecutive season in 2018, catcher **Ryan Fineman** has been named to the Johnny Bench Award Watch List, an award that recognizes the nation's top catcher.
- The junior backstop has played in 124 career games, making 110 starts in three seasons. Of those 110 starts, 103 have come behind the dish.
- The junior has thrown out 12 out of 21 attempted base stealers. Those 12 caught stealing rank first in the Big Ten.
- In the Friday night game at San Diego, Fineman made a strong return to his home state, as he put together a 3-for-4 effort, which included his first home run of the year and four runs driven in.
- An All-Big Ten Freshman selection, a Johnny Bench Award Watch Lister, and Indiana's primary catcher in 2016, Fineman appeared in 54 games, making 50 starts (47 behind the plate).
- During his rookie campaign in 2016, the California native finished tied for third on the team with 51 hits, while also adding eight doubles (T-3rd),

three home runs (T-5th) and 25 RBI (T-3rd).

- Fineman was second in the Big Ten catching 15 runners trying to steal and was third in fewest stolen bases allowed amongst starting catchers.
- Junior **Wyatt Cross** provides a reliable and experienced backup behind the plate to Fineman.In his five starts behind the dish this season, Cross is 2-for-2 throwing out attempted base stealers.
- In the midweek win over Western Illinois on March 16, he reached base four times, was 1-for-1, drove in three runs and scored three times.
- Cross spent 2017 at San Jacinto Junior College prior to spending his freshman campaign at North Carolina.f
- With the Tar Heels in 2016, he appeared in 15 games as a freshman.

INDIANA HONORS

Elijah Dunahm, INF

B1G Freshman of the Week (3/6)

Matt Gorski, OF

- B1G Player of the Week (3/6)
- D1Baseball.com 2019 No. 93 Prospect
- D1Baseball.com No. 85 Outfielder

Matt Lloyd, UTIL

- NCBWA Preseason All-American Second Team
- NCBWA Stopper of the Year Watch List
- B1G Preseason Player to Watch
- D1Baseball.com No. 5 Second Baseman
- D1Baseball.com No. 36 Relief Pitcher

Luke Miller, INF

- B1G Preseason Player to Watch
- D1Baseball.com No. 12 Third Baseman

Pauly Milto, RHP

• B1G Pitcher of the Week (2/26)

Logan Sowers, OF

- · BIG Preseason Player to Watch
- · D1Baseball.com Top Seniors to Watch
- D1Baseball.com No. 64 Outfielder

Jonathan Stiever, RHP

- B1G Pitchewr of the Week (3/19)
- D1Baseball.com No. 45 Starting Pitcher

FIRST BASE

- Sharing time with utility player Matt Lloyd at first base this season is sophomore **Scotty Bradley** and freshman **Elijah Dunham**.
- After receiving a medical redshirt in 2017, Bradley returns for his second season in 2018.
- The New Jersey native has made five starts at first base this season, and hit his second career homer in the win against Chicago State on Feb. 25
- In the 4-3 win over Northern Illinois on March 18, Bradley hit a two-out, walk-off RBI single in the bottom of the ninth.
- An All-Big Ten Freshman Team selection in 2016, Bradley appeared in 43 games, making 29 starts.
- Bradley is the son of Scott Bradley, an MLB catcher from 1984 to 1992 with the New York Yankees, the Chicago White Sox, Seattle and Cincinnati. Bradley was the catcher for Randy Johnson's no-hitter on June 2, 1990. Scott has been the head coach at Princeton since 1998, where he has led the Tigers to seven NCAA Regional appearances.
- Bradley's uncle is Bob Bradley, the former USA Soccer National Team head coach from 2006-11. Bob's son and Scotty's cousin, Michael, has been a midfielder for Team USA since 2006.
- Dunham has also seen time at first base and has made an impact as a rookie.
- Of his 12 starts this season, five have come at first base with the other seven being at the designated hitter spot.
- The Evansville, Ind. native is tied for second on the team in doubles (5), is third in on base percentage (.400), fourth in batting average (.300), and tied for fourth in walks (6).
- Dunham was named Big Ten Freshman of the Week after the San Diego series, as he went 6-for-12 on the weekend, posting a .500 batting average to go along with two doubles, an RBI and eight total bases. He also scored four runs while posting at least one hit in all four games.

THE LAST TIME

TEAM
Had 15+ hits
Had 20+ hits
Had 25+ hits
Scored 10+ runs
Scored 15+ runs
Scored 20+ runs
Scored 25+ runs
Hit 3+ home runs
Hit 4+ home runs
Hit 5+ home runs5 at Northwestern, 3/24/17
Hit back-to-back home runs Dedelow/Sowers vs. Penn State, 5/14/17
Hit back-to-back-to-back home runsSchwarber/Travis/Donley at Iowa, 4/7/14
Did not strike outvs. Valparaiso, 4/8/09
Won after trailing entering the 9th inning 6-5 vs. San Diego, 3/3/18
Had a walk-off victory
Had a walk-off home runLogan Kaletha vs. South Alabama, 2/18/18
Had a walk-off grand slam Logan Kaletha vs. South Alabama, 2/18/18
Had an inside the park HRBrian Wilhite, vs. Northwestern, 4/29/16
Allowed 3 hits or fewer3, vs. Northern Illinois, 3/18/18
Had a no-hitter 6-0 vs. Rose-Hulman, 4/25/84
Posted a shutout
Got shutout
Struck out 10+ batters
Struck out 15+ batters
Swept a Big Ten seriesvs. Northwestern, 3/24-3/26/17
Was swept in a Big Ten series at Nebraska, 5/21/16

INDIVIDUAL

ND TID ONE
Had 4+ hitsLogan Kaletha/Matt Lloyd, 4 vs. Northern Illinois, 3/16/18
Had 5+ hitsLaren Eustace, 5 at Illinois State, 3/4/16
lit 2+ home runsLuke Miller, 2 vs. Coastal Carolina, 2/19/18
lit 3+ home runs
lit 4+ home runs
Had 3+ extra-base hitsLogan Sowers, 3 vs. Pacific, 3/11/18
· · · · · · · · · · · · · · · · · · ·
lit for the cycle
Scored 4+ runsLogan Sowers, 5 vs. Ohio, 6/3/17
Ryan Fineman , 4 vs. Butler, 3/23/16
Brian Wilhite, 4 vs. Butler, 3/23/16
Scored 5+ runsAustin Cangelosi, 5 vs. Butler, 3/23/16
Orove in 4+ runs Matt Lloyd/Justin Walker, 4 vs. Northern Illinois, 3/16/18
Orove in 5+ runsLuke Miller, 5 vs. Coastal Carolina, 2/19/18
Orove in 6+ runsBrian Wilhite, 6 vs. Butler, 3/23/16
Stole 3 basesLaren Eustace, 3 vs. South Alabama, 2/18/18
Stole 4+ bases Micah Johnson, 4 vs. Evansville, 3/27/11
Threw a complete-game shutout Joey DeNato vs. Louisville, 6/15/13
Threw a one-hitter
hrew a no-hitter Mark Gramer, vs Rose-Hulman, 4/25/84
Struck out 10+ hitters Jonathan Stiever, 12 vs. Pacific, 3/9/18
Struck out 12+ hitters Jonathan Stiever, 12 vs. Pacific, 3/9/18
Struck out 15+ hittersBrad Edwards, 16 vs. Quinnipiac, 3/17/00
Caught 3+ runners stealing Ryan Fineman, 4 vs. Northern Illinois, 3/17/18
Had 10+ assistsJeremy Houston, 10 at Indiana State, 4/11/17





OFFENSE BY THE NUMBERS

Multi-Hit Game	es									
2018						Ca	aree	er		
Player	2	3	4	5+	Total	2	3	4	5+	Total
Logan Sowers	4	3	-	-	7	38	18	2	-	58
Luke Miller	7	1	-	-	8	31	6	2	-	39
Ryan Fineman	4	1	-	-	5	20	7	1	-	28
Matt Gorski	6	1	1	-	8	13	5	1	-	19
Matt Lloyd	1	1	2	-	4	8	5	5	-	18
Laren Eustace	-	-	-	-	-	8	-	1	1	10
Jeremy Houston	2	-	-	-	2	10	-	-	-	10
Scotty Bradley	-	-	-	-	-	4	1	-	-	5
Colby Stratten	1	-	-	-	1	4	-	-	-	4
Logan Kaletha	2	1	1	-	4	2	1	1	-	4
Elijah Dunham	2	-	-	-	2	2	-	-	-	2
Chris Lowe	-	-	-	-	-	1	-	-	-	1

Multi-RBI Games	Mu	<u>lti-</u>	<u>RB</u>	l Gan	nes
-----------------	----	-------------	-----------	-------	-----

2018						Ca	are	er		
Player	2	3	4	5+	Total	2	3	4	5+	Total
Logan Sowers	1	1	-	-	2	14	8	2	1	25
Luke Miller	2	-	-	1	3	13	5	-	1	19
Matt Lloyd	2	1	1	-	4	9	6	2	1	18
Ryan Fineman	1	-	1	-	2	7	1	2	-	10
Jeremy Houston	2	-	-	-	2	7	-	-	-	7
Matt Gorski	1	1	-	-	2	4	3	-	-	7
Scotty Bradley	-	-	-	-	-	4	1	-	-	5
Colby Stratten	-	-	-	-	-	3	1	-	-	4
Laren Eustace	-	-	-	-	-	2	-	1	-	3
Logan Kaletha	1	-	-	1	2	1	-	-	1	2
Wyatt Cross	-	1	-	-	1	-	1	-	-	1
Justin Walker	-	-	1	-	1	-	-	1	-	1

Hitting Streaks

Player	Current	'18 Long	Career Long
Luke Miller	6	6	12
Matt Lloyd	4	6	6
Scotty Bradley	3	3	4
Logan Sowers	3	4	8
Justin Walker	3	3	3
Cole Barr	2	2	2
Ryan Fineman	1	3	14
Matt Gorski	1	10	11
Jeremy Houston	1	3	5
Logan Kaletha	1	6	6
Chris Lowe	-	2	4
Colby Stratten	-	2	5
Wyatt Cross	-	1	1
Elijah Dunham	-	4	4
Laren Eustace	-	2	5
Sam Crail	-	2	1
Drew Ashley	-	1	1

Reached Base Streaks

Reached base Streaks						
Player		'18 Long	Career Long			
Logan Kaletha	17	17	17			
Matt Lloyd	15	15	18			
Luke Miller	6	6	23			
Logan Sowers	5	8	14			
Scotty Bradley	3	3	4			
Chris Lowe	3	3	6			
Justin Walker	3	3	3			
Cole Barr	2	2	2			
Drew Ashley	1	2	2			
Sam Crail	1	2	2			
Elijah Dunham	1	5	5			
Ryan Fineman	1	9	22			
Matt Gorski	1	10	11			
Jeremy Houston	1	3	12			
Pat Loeffler	1	1	1			
Colby Stratten	-	2	8			
Laren Eustace	-	6	11			
Wyatt Cross	-	2	2			
Cade Bunnell	-	1	1			

2018 Multi-Run Innings

Runs	Times	Last
2	20	Northern Illinois (3/18)
3	5	Northern Illinois (3/16)
4	4	Western Illinois (3/14)
5	1	at San Diego (3/2)
6	1	Northern Illinois (3/16)
7	1	Northern Illinois (3/16)

THIRD BASE

- Junior third baseman **Luke Miller** was drafted in the 31st round (916th overall) by the Minnesota Twins in the 2017 MLB Draft, but opted to return to Bloomington in 2018 for his junior season.
- His return to IU has meant a lot to the Hoosiers this season, as he is first in the Big Ten in home runs (7, T-14th nationally), fourth in total bases (48), sixth in slugging percentage (.623) and 11th in RBI (17).
- Five of his seven home runs this season have come when Indiana is either trailing or in a tied game, and have resulted in the Hoosiers tying the game or taking the lead.
- In 2017, he was tied for third in the Big Ten in runs (52), tied for eighth in home runs (10), and was 11th in total bases (109).
- In conference games only, the Muncie, Ind. native finished tied for third in doubles (9), tied for 8th in home runs (5), tied for 10th in home runs (22),

- IIRD BASE
 - During the season, he had a reached base streak of 23-straight games snapped on April 14th against Minnesota, IU's longest reached base streak for an individual player in 2017.
 - Miller was named a 2016 Louisville Slugger Freshman All-American. He was Indiana's first Freshman All-American since RHP Scott Effross in 2013. Since the 2008 season, Indiana has had nine Freshman All-Americans.
 - An All-Big Ten Freshman Team selection in 2016, Miller played in 53 games, making 51 starts, and finished second on IU in batting average (.284), hits (54), doubles (11), third in stolen bases (7) and sixth in RBI (23).
 - The Muncie, Ind. native's .333 batting average in Big Ten games only in 2016 ranked 10th in the conference.

SHORTSTOP

- A 2017 Big Ten All-Freshman Team selection, shortstop **Jeremy Houston** started 48 games at shortstop for the Hoosiers last season. He missed the other 12 games in the middle of the season with an injury.
- The sophomore has started 67 career games for the Hoosiers, all at shortstop. He has stolen 12 career bases on 15 attempts, including 4-for-4 this season.
- Known for being sure handed defensively, Houston made eight errors last season, with two of them coming in the first two games of the season and two more coming on a double error. In his last
- 45 games, Houston had just seven errors.
- In the win at Indiana State on March 11 last season, Houston recorded 10 assists in the field without making an error. The 10 assists were the most in a single game for IU since Casey Rodrigue also had 10 on April 4, 2015 against Michigan.
- The Chicago native hit his first career collegiate home run in the win over Maryland on April 30. It marked the first home run hit in any game he has played since he was 14 years old.
- He has hit two career home runs, with the other coming against Minnesota in the 2017 Big Ten Tournament.

Games With A Hit	<u> </u>	Games With An R	BL	2-Out RBI		Pinch Hits		
Player	#	Player	#	Player	#	Player	#	
Logan Kaletha	15	Luke Miller	11	Logan Kaletha	7	Sam Crail	2	
Matt Lloyd	13	Matt Lloyd	8	Ryan Fineman	5	Elijah Dunham	2	
Luke Miller	13	Jeremy Houston	7	Matt Lloyd	5	Chris Lowe	2	
Matt Gorski	12	Logan Kaletha	7	Luke Miller	5	Drew Ashley	1	
Logan Sowers	12	Logan Sowers	6	Justin Walker	5	Cole Barr	1	
Ryan Fineman	10	Ryan Fineman	6	Wyatt Cross	3	Scotty Bradley	1	
Jeremy Houston	9	Matt Gorski	5	Jeremy Houston	3	Laren Eustace	1	
Elijah Dunham	8	Elijah Dunham	5	Logan Sowers	3	Ryan Fineman	1	
Laren Eustace	6	Scotty Bradley	4	Cole Barr	1			
Scotty Bradley	6	Justin Walker	3	Scotty Bradley	1			
Sam Crail	3	Cade Bunnell	2	Matt Gorski	1			
Justin Walker	3	Cole Barr	1	Chris Lowe	1			
Cole Barr	2	Sam Crail	1					
Colby Stratten	2	Wyatt Cross	1					
Wyatt Cross	2	Laren Eustace	1					
Chris Lowe	2	Chris Lowe	1					
Drew Ashley	1							



OUTFIELD

- Senior **Logan Sowers** has played and started in 181 games of his Indiana career.
- The Lafayette, Ind. native is tied for eighth in the Big Ten in walks (12), is ninth in on base percentage (.443), 10th in slugging percentage (.554), and tied for 13th in total bases (36),
- In the 4-3 victory over Northern Illinois on March 17, he hit the game-winning home run in the bottom of the eighth inning with the contest tied.
- A second team All-Big Ten selection in 2017 and Indiana's Team MVP, Sowers led the conference in doubles (17), was tied for 10th in home runs (9). and tied for 12th in total bases (105).
- In conference games only, he finished tied for third in doubles (9), fourth in slugging percentage (.633), tied for fourth in total bases (62), tied for fifth in home runs (6), tied for sixth in hits (35), tied for eighth in RBI (23), and 10th in batting average (.357).
- Named Indiana's 2016 Team MVP, Sowers played and started in 44 games for the Hoosiers in 2016, leading IU in slugging percentage (.466), on base percentage (.377) and home runs (8).
- The Lafayette, Ind. native ranked ninth in the Big Ten in home runs and in conference games only, was tied for fifth in home runs (4), tied for ninth in walks (14) and 11th in RBI (16).
- Sowers was an All-Big Ten Freshman Team selection in 2015 and a four-time Big Ten Freshman of the Week (3/2, 3/9, 4/14, 5/18), the most honors by any Big Ten freshman and tied for the most weekly conference recognitions in the league.
- He was selected by the San Diego Padres in the 31st round of the 2014 MLB amateur draft.
- Sophomore **Matt Gorski** has served as IU's primary left fielder in 2018.
- The sophomore is tied for fifth in the Big Ten in stolen bases (7) and is tied for sixth in batting average (.375, leads team),
- Gorski had a team-best 10-game hitting streak snapped against Northern Illinois on March 17.

- He was named Big Ten Co-Player of the Week after San Diego series, as he hit .529 on the week, going 7-for-19 with a run scored, double, triple, five RBI, a stolen base and 12 total bases in the 3-1 series win.
- An All-Big Ten Freshman team selection, Gorski made an impact in his first season with IU, serving as the primary first baseman.
- He was named IU's Rookie of the Year, appearing in 51 games, making 45 starts, primarily at first base.
- The Fishers, Ind. native finished tied for 10th in the Big Ten in stolen bases (15), which included eight swipes in conference games (T-4th).
- An outfielder in high school, Gorski made the switch to the outfield for the Hoosiers this offseason after playing first base last season.
- In his first season with the Hoosiers, junior **Logan Kaletha**, a transfer from John A. Logan College, has made an immediate impact as IU's lead-off hitter and starting centerfielder.
- Having reached base safely in his last 17 games, the Michigan City, Ind. native is second in the Big Ten in on base percentage (.495) and runs scored (22, 46th nationally), is eighth in slugging percentage (.580), tied for eighth in walks (12), and is 11th in total bases (40).
- Kaletha also has been hit by a pitch 12 times this season, which is second nationally.
- His first career home run as a Hoosier was a memorable one, as he hit a walk-off grand slam in the third game of the season against No. 17 South Alabama in Myrtle Beach, S.C.
- At John A. Logan College, where he was an NJ-CAA All-American selection, Kaletha hit 17 home runs in two seasons with 113 runs, 105 RBI and 43 stolen bases.

PITCHING BY THE NUMBERS

Starting Performances

Date	Pitcher	Opponent	ER	Inn.	Res.	Dec.
2/16	Stiever	vs. Oklahoma	6	5	L, 3-6	L
2/17	Milto	vs. Kansas State	0	6	W, 5-0	W
2/18	Saalfrank	vs. South Alabama	3	3	W, 8-4	ND
2/19	Herrin	at Coastal Carolina	3	3	W, 6-5	ND
2/23	Stiever	vs. Rutgers	3	5.2	W, 7-6	ND
2/24	Milto	vs. Boston College	0	9.0	W, 4-0	W
2/25	Herrin	vs. Chicago State	2	2.0	W, 7-2	ND
3/2	Stiever	at San Diego	3	5.2	W, 10-4	W
3/3	Milto	at San Diego	6	4.2	L, 5-6	L
3/3	Sommer	at San Diego	2	4.0	W, 6-5	W
3/4	Beauchamp	at San Diego	1	4.0	W, 8-4	W
3/6	Saalfrank	Cincinnati	3	2.0	L, 3-8	L
3/9	Stiever	Pacific	1	8.0	L, 1-2	ND
3/10	Milto	Pacific	1	7.0	W, 3-1	W
3/11	Sommer	Pacific	1	4.0	W, 4-2	ND
3/14	Manous	Western Illinois	0	4.0	W, 11-1	W
3/16	Stiever	Northern Illinois	0	6.0	W, 18-0	W
3/17	Milto	Northern Illinois	0	5.2	W, 4-3	ND
3/18	Beauchamp	Northern Illinois	0	6.0	W, 4-3	ND

Weekend Starte	rs		
Opponent	Pitcher	Pitcher	Pitcher
Baseball at the Beac	h Stiever (L)	Milto (W)	Saalfrank (ND)
Snowbird Classic	Stiever (ND)	Milto (W)	Herrin (ND)
at San Diego	Stiever (W)	Milto (L)	Sommer (ND)
Pacific	Stiever (ND)	Milto (W)	Sommer (ND)
Northern Illinois	Stiever (W)	Milto (ND)	Beauchamp (ND)

Quality Starts (6)

		(6 IP, 3 ER or Le	ess)			
Date	Pitcher	Opponent	ÉR	Inn.	Res.	Dec.
2/17	Milto	Kansas State	0	6	W, 5-0	W
2/24		vs. Boston College	0	9.0	W, 4-0	W
3/9	Stiever	Pacific	1	8.0	L, 1-2	ND
3/10	Milto	Pacific	1	7.0	W, 3-1	W
3/16	Stiever	Northern Illinois	0	6.0	W, 18-0	W
3/18	Beauchamp	Northern Illinois	0	6.0	W, 4-3	ND

UTILITY

- An ABCA Rawlings First Team All-Region selection in 2017, junior **Matt Lloyd** returned for his second season in Bloomington in 2018. Lloyd has started nine games at first base, seven games at second base, three games at designated hitter and is IU's primary closer.
- Lloyd racked up preseason laurels from the NCBWA, earning second team Preseason All-American honors and a spot on the Stopper of the Year Watch List, an award recognizing the nation's top relief pitcher.
- The Alberta, Canada native is tied for first in the Big Ten in doubles (9), tied for eighth in total bases (42) and is 14th in slugging percentage (.532),
- In the win over the San Diego on March 4, Lloyd hit a towering home run clearing the 452 sign on the roof of Manchester Apartments. According to San Diego Athletics, Lloyd was the first player since 2005 (USD's Shane Buschini) to land one on the roof of the apartment complex.
- A second team All-Big Ten selection in 2017, Lloyd finished tied for third in the conference in doubles (16), fifth in slugging percentage (.554), tied for seventh in home runs (11), tied for ninth in RBI (46), and tied for 13th in total bases (107). His nine saves were good for a share of fourth in the league.
- In conference games only, Lloyd finished third in slugging percentage (.674) and total bases (64), tied for third in home runs (7) and doubles (9), tied for eighth in RBI (23), ninth in batting average (.358), tied for 10th in hits (34), 12th in on base percentage (.419). His six saves in league games only was tied for second in the Big Ten.

- Lloyd was named National Player of the Week by Perfect Game, National Hitter of the Week by NCBWA, and one of Collegiate Baseball's National Players of the Week following his performance at Northwestern March 24-26, 2017. Lloyd hit .643 on the week with nine hits, four home runs, two doubles, 10 RBI and six runs scored. The Canadanative also made three relief appearances, striking out four while tallying two saves.
- Lloyd collected three home runs in the Friday game against Northwestern, marking the first time a Hoosier has had three home runs in a game since Josh Phegley in 2009.
- He hit a walk-off solo home run in the 11th inning on April 4 last season to give IU a 3-2 victory over Ball State.
- Lloyd was a First Team-All-Region selection as a pitcher and infielder in 2016 at lowa Western Community College. He hit .371 with nine home runs, 59 RBI, 60 runs scored and seven stolen bases.
- As a pitcher, he was 7-0 with a 2.78 ERA, striking out 58 in 55 innings. His team finished fourth in the national tournament and went 52-15 overall.



THE LONG BALL

Home Run Char	t (Care	er #s iı	n Parei	1thesis	s)
Player	Šolo	2R	3R	GS	Total
Logan Sowers	3 (17)	0(7)	0(3)	0(2)	3 (29)
Luke Miller	5 (9)	2 (6)	0(3)	0(0)	7 (18)
Matt Lloyd	2 (9)	0(1)	1(3)	0(1)	3 (14)
Ryan Fineman	0(2)	1(4)	0(0)	0(0)	1(6)
Matt Gorski	0(2)	0(1)	0(1)	0(0)	0 (4)
Laren Eustace	0(1)	0(2)	0(0)	0(0)	0(3)
Jeremy Houston	0(2)	0(0)	0(0)	0(0)	0(2)
Scotty Bradley	1(1)	0(1)	0 (0)	0 (0)	1(2)
Logan Kaletha	2(2)	0(1)	0 (0)	1(1)	3 (3)
Justin Walker	0 (0)	0 (0)	0 (0)	1(1)	0 (0)

_				_	_	
2	വാ	· L	-	D	Trac	

N.L.	DI	Date	0	1	<u> </u>	0.0
NO	.Player	Date	Opponent	ınn.	Out	OR
1	Sowers	2/16	Oklahoma	4	0	0
2	Sowers	2/17	Kansas State	4	0	0
3	Miller	2/18	So. Alabama	8	1	0
4	Kaletha	2/18	So. Alabama	9	1	3
5	Miller	2/19	Coa. Carolina	3	2	1
6	Miller	2/19	Coa, Carolina	5	2	0
7	Lloyd	2/24	Boston College	1	1	0
8	Kaletha	2/25	Chicago State	1	0	0
9	Miller	2/25	Chicago State	3	0	1
10	Bradley	2/25	Chicago State	6	0	0
11	Fineman	3/2	at San Diego	5	2	1
12	Miller	3/3	at San Diego	8	1	0
13	Lloyd	3/3	at San Diego	6	1	0
14	Lloyd	3/4	at San Diego	3	0	2
15	Miller	3/14	Western Illinois	4	1	0
16	Kaletha	3/16	Northern Illinois		Ō	Õ
17	Walker	3/16	Northern Illinois	-	2	3
18	Miller	3/17	Northern Illinois	-	2	0
19		3/17	Northern Illinois	-	2	0
19	Sowers	3/1/	ivor triern illinois	0	2	U

PITCHING NOTES

- A big part of Indiana's success in recent years has been its pitching staff, with eight pitchers over the last three seasons going on to play professionally with MLB organizations.
- Under the tutelage of Associate Head Coach/ Pitching Coach **Kyle Bunn**, the Hoosiers in 2016 ranked second in the country in walks allowed per nine innings (2.31), fifth in WHIP (1.15) and 11th in team ERA (3.09). Indiana led the Big Ten in fewest walks per nine innings, WHIP, strikeout-to-walk ratio (3.17), was second in team ERA and second in hits allowed per nine innings (8.02).
- Bunn has been known nationally for developing his pitchers as 54 of them have gone on to play professional baseball. During his 16-year stint as an assistant at Ole Miss (2002-07), Clemson (2008-09), Alabama (2010), East Tennessee State (2012-14) and Indiana (2015-present), a total of nine of his pitchers have reached the Major Leagues. Bunn's staffs have poured out three first round draft picks and 22 top five round draft picks.
- The IU pitching staff is first in the Big Ten in ERA (2.66, 17th nationally), fewest earned runs allowed (50), fewest runs allowed (62), shutouts (3, T-10th), fewest walks per nine innings (2.82, 16th), and strikeout-to-walk ratio (2.85, 33rd), is tied for third in strikeouts (151), and tied for fifth in opposing batting average (.254).
- A strength early in the season has been Indiana's bullpen. The Hoosier bullpen has logged 74.1 innings allowing just 15 earned runs (1.82 ERA), striking out 62.
- In the series victory over San Diego, Hoosier relievers logged 16.2 innings on the weekend, allowing just three earned runs (1.62 ERA).
- IU's bullpen did not allow a single earned run during its weekend sweep in Port Charlotte, as the Hoosiers logged 10.1 innings of relief allowing just seven hits (vs. Rutgers, Boston College and Chicago State).
- The week prior, the bullpen had a dominating opening weekend in Myrtle Beach, allowing just two earned runs in 18 innings of relief.

STARTING PITCHING

- Junior right hander **Jonathan Stiever** is in his third season with the Hoosiers and his second season as IU's Friday night starter.
- The Cedarburg, Wis. native is first in the Big Ten in strikeouts (38) and fifth in innings (30.1).
- The junior earned Big Ten Pitcher of the Week honors for the first time of his career on March 19, as he threw six scoreless innings in the win over Northern Illinois.
- He allowed only two hits, while striking out six
 Huskies
- Stiever had one of the best starts of his career against Pacific, as he went eight innings, striking out a career-high 12 hitters.
- The 12 strikeouts were the most for a Hoosier pitcher in a single game since Joey DeNato punched out 12 against Michigan on April 27, 2012.
- Additionally, his 12 Ks are tied for the most in a game by a Big Ten pitcher this season (Riley McCauley, Michigan State).
- He finished 2017 second in the Big Ten and 11th nationally in walks allowed per nine innings (1.05), while finishing first in the Big Ten and 14th nationally in strikeout-to-walk ratio (6.33)
- ally in strikeout-to-walk ratio (6.33)

 Junior right hander **Pauly Milto** mans the Saturday slot for the Hoosiers.
- The Greenwood, Ind. native is second in the Big Ten in innings (32.1), tied for second in strikeouts (32), third in ERA (1.95), tied for third in wins (3), and is fourth in opposing batting average (.202).
- He was named Big Ten Pitcher of the Week, as he tossed his first complete game in a 4-0 victory over Boston College at the Snowbird Classic in Port Charlotte, Fla.

- He scattered just four hits in the shutout, striking out eight hitters and walking none
- With the victory, Milto opened the year with a no earned runs in his first 15 innings pitched. He had allowed just five hits over those 15 innings and struck out 13.
- In his first start of the season against Kansas State the week prior, he allowed just one hit in six innings, striking out five and picking up the win. Milto retired 16 of the last 17 batters he faced and had a no-hitter through 5.2 innings.
- In the win over Pacific on March 10, he matched his career-high in strikeouts (9) and allowed just three hits in seven innings.
- three hits in seven innings.

 A Third Team All-Big Ten selection and IU's Pitcher of the Year in 2017, Milto led the team with 78.0 innings and 56 strikeouts.
- In conference games only, he was tied for first in the Big Ten in wins (5), ninth in innings pitched (47.0) and strikeouts (40) and 15th in ERA (3.64).
- Sophomore **Cam Beauchamp** will be making his third start of the season against the Hawkeyes.
- In his start against Northern Illinois, he logged a career-high six innings, allowing just four hits and no runs
- His first start came at San Diego, where he pitched four innings, allowed three hits and a run to pick up the win.



HEAD COACH CHRIS LEMONIS



Personal and Education

Hometown	Myrtle Beach, S.C.
Wife	Jill Lemonis
Children	Marissa Lemonis
	.Mackenzie Lemonis
College	The Citadel, 1992

Coaching Career

1995-02	Assistant Coach,
	The Citadel
2003-06	Associate Head Coach,
	The Citadel
	Assistant Coach,
	Louisville
2015-Present.	Indiana,
	Head Coach

Career Highlights

- Named the 24th head coach of the TOTALS 20 SEASONS 784-455 Hoosier Baseball program on July 2, 2014.
- · Enters his fourth season in 2018 leading the Indiana baseball program and his 24th overall year in coaching.
- · Lemonis and the No. 2-seeded Hoosiers earned a berth into the 2018 Lexington Regional. With the NCAA appearance, Lemonis became the first coach in program history to make two regionals in his first three seasons as IU's skipper.
- Indiana posted a 35-24 overall record in 2015 and earned a spot in the program's third-straight NCAA Regional.
- As an assistant coach and recruiting coordinator at Louisville, helped elevate the program to new heights, aiding Louisville to three College World Series appearances (2008, 2013, 2014) and a 359-159 (.693) record during the past eight seasons, including back-to-back 50-win seasons in 2013 and 2014.
- In 2013, he was named the ABCA/ Baseball America Assistant Coach of
- While working under Louisville head coach Dan McDonnell, he helped the Cardinals produce 15 All-Americans, 54 all-conference selections and a pair of conference Player of the Year winners.
- · Mentored 33 players that signed professional contracts after being selected in the Major League Baseball First-Year Player Draft during his eight years with the Cardinals, including a school-record 10 selections in the 2010 MLB Draft.

YEAR-BY-YEAR COACHING RECORD

AS A HEAD COACH							
YEAR	SCHOOL	OVERALL	NOTES				
2018	Indiana	15-4					
2017	Indiana	34-24-2	NCAA Regional				
2016	Indiana	32-24	T-3rd in Big Ten				
2015	Indiana	35-24	NCAA Regional				
TOTALS	4 SEASONS	116-76-2					

AS AN ASSISTANT COACH

YEAR	SCHOOL	OVERALL	NOTES		
2014	Louisville	50-17	CWS		
2013	Louisville	51-14	CWS		
2012	Louisville	41-22	NCAA Regional		
2011	Louisville	32-29			
2010	Louisville	50-14	NCAA Regional		
2009	Louisville	47-18	NCAA Super Reg.		
2008	Louisville	41-21	NCAA Regional		
2007	Louisville	47-24	CWS		
2006	The Citadel	34-27			
2005	The Citadel	25-34			
2004	The Citadel	39-28	NCAA Regional		
2003	The Citadel	32-25			
2002	The Citadel	31-26			
2001	The Citadel	38-24	NCAA Regional		
2000	The Citadel	39-20			
1999	The Citadel	41-20	NCAA Regional		
1998	The Citadel	37-24	NCAA Regional		
1997	The Citadel	37-21			
1996	The Citadel	33-26			
1995	The Citadel	39-21	NCAA Regional		

WHAT THEY'RE SAYING

"In talking with respected major league scouts, high school and travel ball coaches in our region, Chris Lemonis comes to Indiana with a great reputation as a coach, recruiter leader of young men." - Former MLB All-Star Scott Rolen

"Chris has proven he is one of the top recruiters and hitting coaches in the country. It's well known that both he and Roger Williams have been a huge part of our success at Louisville. Indiana hired not only a great coach, but an even better person and they will love him." - Louisville Baseball Head Coach Dan McDonnell

"Chris has long been an outstanding recruiter and was a big part in helping bring consistent success to Louisville. In addition to being a great recruiter, he's a great coach with a great national reputation." - D1Baseball.com's Kendall

'It's not a home run hire, it's a grand slam. From coaching instruction, recruiting prowess and as good of a person one will find in college baseball, Lemonis has everything desired and needed to keep Indiana at an elite national level."

- B1GBaseball.com's Chris Webb

Chris Lemonis is the perfect man to continue the incredible success Indiana baseball has experienced in the last few years, and to help the program compete for national championships in the years to come. He has long been admired throughout the college baseball world for his incredible recruiting skills and his ability to lead an aggressive, productive offense. His enthusiasm and energy are contagious, and his gregarious personality is a major reason he is such a successful recruiter. He also has had tremendous success mining the states of Indiana, Illinois and Kentucky for talent, making him a great fit for IU. Lemonis and Roger Williams were named our 2013 Assistant Coaches of the Year because their track records speak for themselves, and because we believe in their bright futures as head coaches. Indiana nailed this one." - D1Baseball.com's Aaron Fitt

OUICK FACTS

UNIVERSITY INFORMATION	
School	Indiana University
Location	
Population	82,575
Founded	1820
Enrollment	48,514
Nickname	Hoosiers
Colors	Cream and Crimson
Conference	Big Ten
University President	Michael A. McRobbie
Vice President/Athletics Director	
Faculty Athletics Representative	
·	
BART KAUFMAN FIELD	
Year Built	2013 (Sixth Year)

Regular Season	3,661 (vs. Purdue - 5/3/14)
BASEBALL STAFF	

Head Coach	Chris Lemonis
Alma Mater, Year	The Citadel, 1992
Record at Indiana	116-76-2 (4th year)
Career Record (Years)	
Associate Head Coach/Pitching .	
Assist. Coach/Recruiting Coord	
Volunteer Assistant Coach	Zach Lucas
Director of Baseball Operations	
Director of Baseball Operations Strength and Conditioning	Roger Rodeheaver

Assistant Athletic Trainer	Joel Langemaat
Baseball Office Phone Baseball Fax	(812) 855-9155 (812) 856-7032

2017 IN REVIEW

Overall Record	34-24-2
Home Record	
Away Record	14-11-1
Neutral Record	
Big Ten Record (Regular Season Finish)	14-9-1 (6th)
Big Ten Tournament	
Postseason	

TEAM INFORMATION

Starters Returning/Lost	11/3
Pitchers Returning Lost	12/3
Letterwinners Returning/Lost	20/8
Newcomers	

TEAM HISTORY

First Year of Baseball	1895 (124th season in 2018)
Joined Big Ten	1899
Record	2,269-1,778-25 (.559)
Big Ten Record	775-963-6 (.446)
Big Ten Regular-Season Title	es 6
Big Ten Tournament Titles	4
NCAA Tournament Appearar	nces (Record)7 (11-13)
NCAA Super Regional Appea	arances (Record)1 (2-0)
College World Series Appera	naces (Record)1 (1-2)
Last NCAA Tournament App	earance 2017

MEDIA RELATIONS

Assistant Director of Media Relations	Greg Kincaid
Office Phone	812-855-4770
Cell Phone	786-972-1299
E-mailgrkir	ncai@indiana.edu
Media Relations Mailing Address	Assembly Hal
1001 East 17th St.,	-
Bloomington, IN 47408	
E-mailgrkir Media Relations Mailing Address	iuhoosiers.com
Twitter & Instagram@	HoosierBasebal

Facebook.....Facebook.com/HoosierBaseball



2018 INDIANA GAME-BY-GAME RESULTS

Date	Opponent		Score	Inns	Overall	Big Ten	Pitcher of record	Attend	Time
Feb 16, 2018	vs #18 Oklahoma	L	3-6	9	0-1-0	0-0-0	Stiever (L 0-1)	722	2:40
Feb 17, 2018	vs Kansas State	W	5-0	9	1-1-0	0-0-0	Milto (W 1-0)	617	2:40
Feb 18, 2018	vs #17 South Alabama	W	8-4	9	2-1-0	0-0-0	Krueger (W 1-0)	146	2:30
Feb 19, 2018	at Coastal Carolina	W	6-5	9	3-1-0	0-0-0	Krueger (W 2-0)	1318	3:17
Feb 23, 2018	vs Rutgers	W	7-6	9	4-1-0	0-0-0	Krueger (W 3-0)	517	3:25
Feb 24, 2018	vs Boston College	W	4-0	9	5-1-0	0-0-0	Milto (W 2-0)	326	2:20
Feb 25, 2018	vs Chicago State	W	7-2	9	6-1-0	0-0-0	Beauchamp (W 1-0)	564	2:34
Mar 2, 2018	at #13 San Diego	W	10-4	9	7-1-0	0-0-0	Stiever (W 1-1)	378	2:53
Mar 3, 2018	at #13 San Diego-1	L	5-6	9	7-2-0	0-0-0	Milto (L 2-1)	312	2:50
Mar 3, 2018	at #13 San Diego-2	W	6-5	9	8-2-0	0-0-0	Sabol, B.J. (W 1-0)	412	3:12
Mar 4, 2018	at #13 San Diego	W	8-4	9	9-2-0	0-0-0	Beauchamp (W 2-0)	319	3:19
Mar 06, 2018	CINCINNATI	L	3-8	9	9-3-0	0-0-0	Saalfrank (L 0-1)	1460	3:20
Mar 09, 2018	PACIFIC	L	1-2	9	9-4-0	0-0-0	Krueger (L 3-1)	1363	2:29
Mar 10, 2018	PACIFIC	W	3-1	9	10-4-0	0-0-0	Milto (W 3-1)	1650	2:43
Mar 11, 2018	PACIFIC	W	4-2	9	11-4-0	0-0-0	Krueger (W 4-1)	1398	2:57
Mar 14, 2018	WESTERN ILLINOIS	W	11-1	9	12-4-0	0-0-0	Manous (W 1-0)	1317	2:46
Mar 16, 2018	NORTHERN ILLINOIS	W	18-0	9	13-4-0	0-0-0	Stiever (W 2-1)	1529	2:34
Mar 17, 2018	NORTHERN ILLINOIS	W	4-3	9	14-4-0	0-0-0	Krueger (W 5-1)	1432	2:30
Mar 18, 2018	NORTHERN ILLINOIS	W	4-3	9	15-4-0	0-0-0	Lloyd (W 1-0)	1684	3:07

^{*} = Conference game

⁽⁾ extra inning game



2018 INDIANA STATISTICS

Record: 15-4 Home: 6-2 Away: 4-1 Neutral: 5-1 Big Ten: 0-0

Player	avg	gp-gs	ab	r	h	2b	3b	hr	rbi	tb	slg%	bb	hp	so g	gdp	ob%	sf	sh	sb-att	ро	а	е	fld%
7 Gorski, Matt	.375	19-18	64	8	24	5	1	0	9	31	.484	3	0	10	1	.397	1	3	7-8	24	3	0	1.000
51 Sowers, Logan	.338	19-19	65	13	22	5	0	3	9	36	.554	12	1	18	3	.443	1	0	0-0	34	2	2	.947
11 Kaletha, Logan	.319	19-19	69	22	22	5	2	3	15	40	.580	12	12	15	2	.495	0	0	5-9	39	0	0	1.000
21 Dunham, Elijah	.300	17-12	40	7	12	5	0	0	6	17	.425	6	2	10	1	.400	2	0	1-1	35	5	3	.930
8 Miller, Luke	.286	19-19	77	11	22	5	0	7	17	48	.623	4	1	16	1	.321	2	0	0-0	11	30	8	.837
29 Fineman, Ryan	.281	18-15	57	9	16	2	0	1	10	21	.368	3	5	7	2	.369	0	2	2-2	133	22	1	.994
14 Lloyd, Matt	.278	19-19	79	13	22	9	1	3	15	42	.532	6	1	17	1	.337	0	0	0-1	92	21	3	.974
1 Houston, Jeremy	.196	19-19	56	10	11	2	0	0	7	13	.232	8	1	16	1	.303	1	3	4-4	36	47	5	.943
			•																	•			
2 Barr, Cole	.667	2-1	3	0	2	0	0	0	1	2	.667	0	0	1	0	.667	0	0	0-0	0	0	0	.000
26 Lowe, Christopher	.500	3-0	4	1	2	0	0	0	1	2	.500	0	1	1	0	.600	0	0	0-0	0	0	0	.000
36 Stratten, Colby	.375	15-3	8	1	3	2	0	0	0	5	.625	2	0	1	0	.500	0	0	1-1	8	13	1	.955
30 Bradley, Scotty	.286	10-5	21	3	6	0	0	1	4	9	.429	0	3	10	0	.375	0	0	0-0	43	4	0	1.000
17 Eustace, Laren	.238	15-7	21	5	5	0	0	0	1	5	.238	4	2	4	0	.407	0	3	4-5	3	0	0	1.000
39 Crail, Sam	.214	9-1	14	3	3	0	0	0	1	3	.214	1	0	3	1	.267	0	0	0-0	0	0	0	.000
10 Walker, Justin	.200	10-4	15	3	3	0	0	1	6	6	.400	2	0	3	1	.278	1	1	1-1	10	9	0	1.000
33 Cross, Wyatt	.200	6-5	10	4	2	2	0	0	3	4	.400	4	0	7	0	.429	0	0	0-1	19	5	1	.960
24 Ashley, Drew	.125	5-2	8	4	1	0	0	0	0	1	.125	1	1	2	0	.300	0	1	0-0	2	4	0	1.000
4 Bunnell, Cade	.000	10-3	12	0	0	0	0	0	2	0	.000	2	0	5	0	.143	0	0	0-0	7	10	0	1.000
40 Hobbie, Brian	.000	1-0	0	0	0	0	0	0	0	0	.000	0	0	0	0	.000	0	0	0-0	2	4	0	1.000
Totals	.286	19	623	117	178	42	4	19	107	285	.457	70	30	146	14	.380	8	13	25-33	507	204	24	.967
Opponents	.254	19	639	62	162	26	5	8	56	222	.347	53	10	151	10	.318	5	9	9-23	486	199	21	.970

LOB - Team (141), Opp (149). DPs turned - Team (14), Opp (20). CI - Team (2), Cross 1, Fineman 1. IBB - Team (5), Sowers 2, Lloyd 1, Houston 1, Stratten 1, Opp (1). Picked off - Gorski 2, Fineman 1, Dunham 1, Walker 1.

(All games Sorted by Earned run avg)

Player	era	w-l	арр д	js	сg	sho	sv	ip	h	r	er	bb	so	2b	3b	hr	b/avg	wp	hp	bk s	fa s	sha_
15 Milto, Pauly	1.95	3-1	5	5	1	1/1	0	32.1	23	8	7	9	32	2	0	0	.202	1	1	1	1	2
34 Stiever, Jonathan	3.86	2-1	5	5	0	0/1	0	30.1	29	15	13	8	38	3	1	3	.254	1	1	0	2	0
12 Sabol, B.J.	0.00	1-0	6	0	0	0/0	0	7.0	1	0	0	3	10	0	0	0	.053	0	0	0	1	0
14 Lloyd, Matt	0.00	1-0	4	0	0	0/0	2	6.0	5	0	0	2	7	1	0	0	.208	0	0	0	0	0
37 Eaton, Nick	0.00	0-0	4	0	0	0/0	0	4.1	5	1	0	2	3	0	0	0	.357	0	1	1	1	2
42 Sloan, Grant	0.00	0-0	2	0	0	0/0	0	2.0	2	0	0	0	1	0	0	0	.250	0	0	0	0	0
44 Beauchamp, Cameron	0.63	2-0	4	2	0	0/0	0	14.1	13	2	1	5	9	0	0	0	.236	1	2	0	0	0
13 Krueger, Cal	0.69	5-1	9	0	0	0/0	1	13.0	13	3	1	2	13	1	0	0	.260	0	1	0	0	1
16 Long, Austin	1.29	0-0	5	0	0	0/1	0	7.0	4	1	1	3	3	2	1	0	.167	1	0	0	0	0
25 Manous, Connor	2.16	1-0	4	1	0	0/0	0	8.1	8	2	2	3	5	3	1	1	.286	0	0	0	0	3
19 Sommer, Tommy	2.45	0-0	3	2	0	0/1	1	11.0	10	3	3	3	9	2	1	1	.244	0	1	0	0	1
40 Hobbie, Brian	3.38	0-0	6	0	0	0/0	0	10.2	14	6	4	4	4	4	0	1	.304	1	1	1	0	0
9 Herrin, Tim	6.75	0-0	5	2	0	0/0	0	9.1	17	10	7	3	4	2	0	0	.378	2	2	0	0	0
23 Saalfrank, Andrew	7.36	0-1	4	2	0	0/1	0	7.1	9	6	6	4	8	2	0	2	.300	0	0	0	0	0
6 Kryzsko, Kade	7.50	0-0	4	0	0	0/0	1	6.0	9	5	5	2	5	4	1	0	.333	0	0	0	0	0
Totals	2.66	15-4	19 1	19	1	3/2	5	169.0	162	62	50	53	151	26	5	8	.254	7	10	3	5	9
Opponents	5.44	4-15	19 1	19	0	0/0	4	162.0	178	117	98	70	146	42	4	19	.286	14	30	3	8	13

PB - Team (4), Cross 2, Ashley 1, Fineman 1, Opp (3). Pickoffs - Team (0), Opp (5). SBA/ATT - Fineman (9-21), Milto (2-5), Stiever (2-5), Krueger (2-4), Sabol, B.J. (0-2), Sommer (1-2), Cross (0-2), Manous (0-1), Kryzsko (1-1), Beauchamp (0-1), Herrin (0-1), Lloyd (1-1).



2018 INDIANA OFFENSE GAME-BY-GAME

Date	Opponent	ab	r	h	rbi	2b	3b	hr	tb	bb	ibb	sb	cs	hbp	sac	sf	gdp	k	ро	а	е	lob	avg
Feb 16	vs Oklahoma	34	3	7	3	0	0	1	10	3	0	0	0	0	0	0	0	12	24	11	1	7	.206
Feb 17	vs Kansas State	31	5	9	5	2	0	1	14	1	0	1	0	1	1	1	1	7	27	8	1	6	.246
Feb 18	vs South Alabama	29	8	6	8	2	0	2	14	5	2	8	1	2	1	0	0	7	27	9	0	4	.234
Feb 19	at Coastal Carolina	33	6	8	6	1	1	2	17	0	0	0	1	5	0	1	0	10	27	12	3	6	.236
Feb 23	vs Rutgers	34	7	11	6	3	1	0	16	6	1	0	0	1	2	0	0	7	27	10	3	12	.255
Feb 24	vs Boston College	35	4	12	4	4	0	1	19	0	0	0	1	2	1	1	0	7	27	9	1	8	.270
Feb 25	vs Chicago State	31	7	6	4	2	0	3	17	4	0	1	1	3	0	0	1	6	27	12	0	7	.260
Mar 2	at San Diego	39	10	13	10	3	0	1	19	3	0	0	0	1	1	0	0	8	27	6	1	7	.271
Mar 3	at San Diego	35	5	11	5	2	1	1	18	0	0	0	0	3	0	0	2	11	24	8	0	6	.276
Mar 3	at San Diego	34	6	10	6	1	1	1	16	3	0	0	1	0	1	0	1	14	27	9	0	5	.278
Mar 4	at San Diego	38	8	14	6	3	0	1	20	2	0	3	0	4	0	0	0	7	27	16	5	9	.287
Mar 06	CINCINNATI	31	3	5	3	0	0	0	5	5	0	1	0	1	0	0	2	8	27	9	1	7	.277
Mar 09	PACIFIC	29	1	6	1	4	0	0	10	2	0	0	0	0	0	0	3	5	27	7	1	3	.273
Mar 10	PACIFIC	32	3	6	2	3	0	0	9	4	1	4	0	0	0	1	0	4	27	13	0	10	.267
Mar 11	PACIFIC	24	4	8	4	4	0	0	12	5	0	1	0	2	3	1	3	2	27	13	2	7	.270
Mar 14	WESTERN ILLINOIS	34	11	12	9	4	0	1	19	10	0	0	0	1	1	2	0	9	27	12	0	13	.275
Mar 16	NORTHERN ILLINOIS	37	18	17	17	1	0	2	24	11	0	3	1	2	0	1	1	6	27	15	1	9	.287

2018 GAME NOTES



2018 INDIANA PITCHING GAME-BY-GAME

Date	Opponent	ip	h	r	er	bb	so	2b	3b	hr	wp	bk	hbp	dp	ibb	score	w-l	sv	era
Feb 16	vs Oklahoma	8.0	9	6	6	4	8	2	0	3	0	0	0	1	0	3-6	0-1	0	6.75
Feb 17	vs Kansas State	9.0	2	0	0	3	7	0	0	0	0	0	0	1	0	5-0	1-1	1	3.18
Feb 18	vs South Alabama	9.0	7	4	4	5	5	2	0	1	0	1	0	1	0	8-4	2-1	1	3.46
Feb 19	at Coastal Carolina	9.0	14	5	4	3	4	3	1	0	0	0	0	0	0	6-5	3-1	2	3.60
Feb 23	vs Rutgers	9.0	11	6	3	4	11	1	0	0	0	0	0	0	0	7-6	4-1	2	3.48
Feb 24	vs Boston College	9.0	4	0	0	0	8	0	0	0	0	0	0	3	0	4-0	5-1	2	2.89
Feb 25	vs Chicago State	9.0	6	2	2	3	7	1	0	0	0	0	2	2	0	7-2	6-1	2	2.76
Mar 2	at San Diego	9.0	8	4	3	2	10	2	1	0	1	0	0	1	0	10-4	7-1	3	2.79
Mar 3	at San Diego	8.0	15	6	6	3	6	1	0	0	0	1	0	0	0	5-6	7-2	3	3.19
Mar 3	at San Diego	9.0	13	5	5	3	8	2	1	2	1	0	0	1	0	6-5	8-2	4	3.38
Mar 4	at San Diego	9.0	11	4	1	3	4	0	0	0	1	1	1	0	0	8-4	9-2	4	3.15
Mar 06	CINCINNATI	9.0	15	8	8	4	7	3	0	2	1	0	1	0	0	3-8	9-3	4	3.57
Mar 09	PACIFIC	9.0	8	2	1	3	13	0	0	0	0	0	1	0	0	1-2	9-4	4	3.37
Mar 10	PACIFIC	9.0	5	1	1	4	13	1	0	0	1	0	0	0	0	3-1	10-4	5	3.19
Mar 11	PACIFIC	9.0	9	2	1	2	8	3	0	0	0	0	3	0	1	4-2	11-4	5	3.05
Mar 14	WESTERN ILLINOIS	9.0	6	1	1	2	4	2	1	0	1	0	0	2	0	11-1	12-4	5	2.92
Mar 16	NORTHERN ILLINOIS	9.0	3	0	0	1	10	1	0	0	0	0	0	1	0	18-0	13-4	5	2.74
Mar 17	NORTHERN ILLINOIS	9.0	7	3	1	3	9	0	0	0	0	0	1	0	0	4-3	14-4	5	2.64
Mar 18	NORTHERN ILLINOIS	9.0	9	3	3	1	9	2	1	0	1	0	1	1	0	4-3	15-4	5	2.66
Totals		169.0	162	62	50	53	151	26	5	8	7	3	10	14	1	117-62	15-4	5	2.66



2018 INDIANA SEASON/CAREER STATS

		SEASON																	CAR	EER						
Player	Avg	G-GS	AB	R	Н	2B	3B	HR	RBI	BB F	lbp	SO	Sb-Att	Avg	G-GS	AB	R	Н	2B	3B	HR	RBI	BB F	lbp	SO	Sb-Att
7 Gorski, Matt	.375	19-18	64	8	24	5	1	0	9	3	0	10	7-8	.312	70-63	234	36	73	10	2	4	31	18	1	45	22-26
51 Sowers, Logan	.338	19-19	65	13	22	5	0	3	9	12	1	18	0-0	.280	181-181	681	110	191	44	3	30	112	75	15	195	6-8
11 Kaletha, Logan	.319	19-19	69	22	22	5	2	3	15	12	12	15	5-9	.319	19-19	69	22	22	5	2	3	15	12	12	15	5-9
21 Dunham, Elijah	.300	17-12	40	7	12	5	0	0	6	6	2	10	1-1	.300	17-12	40	7	12	5	0	0	6	6	2	10	1-1
8 Miller, Luke	.286	19-19	77	11	22	5	0	7	17	4	1	16	0-0	.279	129-126	502	84	140	31	1	18	82	38	10	97	9-14
29 Fineman, Ryan	.281	18-15	57	9	16	2	0	1	10	3	5	7	2-2	.258	124-110	423	57	109	17	0	6	52	31	14	68	3-5
14 Lloyd, Matt	.278	19-19	79	13	22	9	1	3	15	6	1	17	0-1	.294	74-70	272	49	80	25	1	14	61	34	3	77	1-5
1 Houston, Jeremy	.196	19-19	56	10	11	2	0	0	7	8	1	16	4-4	.223	67-67	211	34	47	7	2	2	28	27	7	52	12-15
2 Barr, Cole	.667	2-1	3	0	2	0	0	0	1	0	0	1	0-0	.667	2-1	3	0	2	0	0	0	1	0	0	1	0-0
26 Lowe, Christopher	.500	3-0	4	1	2	0	0	0	1	0	1	1	0-0	.327	42-4	49	10	16	5	0	0	6	6	3	12	0-1
36 Stratten, Colby	.375	15-3	8	1	3	2	0	0	0	2	0	1	1-1	.228	81-37	136	15	31	7	1	0	14	12	7	33	3-3
30 Bradley, Scotty	.286	10-5	21	3	6	0	0	1	4	0	3	10	0-0	.246	58-36	134	11	33	6	0	2	23	10	3	38	0-1
17 Eustace, Laren	.238	15-7	21	5	5	0	0	0	1	4	2	4	4-5	.238	133-56	214	46	51	8	2	3	22	32	13	51	19-25
39 Crail, Sam	.214	9-1	14	3	3	0	0	0	1	1	0	3	0-0	.214	9-1	14	3	3	0	0	0	1	1	0	3	0-0
10 Walker, Justin	.200	10-4	15	3	3	0	0	1	6	2	0	3	1-1	.200	10-4	15	3	3	0	0	1	6	2	0	3	1-1
33 Cross, Wyatt	.200	6-5	10	4	2	2	0	0	3	4	0	7	0-1	.200	6-5	10	4	2	2	0	0	3	4	0	7	0-1
24 Ashley, Drew	.125	5-2	8	4	1	0	0	0	0	1	1	2	0-0	.125	5-2	8	4	1	0	0	0	0	1	1	2	0-0
4 Bunnell, Cade	.000	10-3	12	0	0	0	0	0	2	2	0	5	0-0	.000	10-3	12	0	0	0	0	0	2	2	0	5	0-0
40 Hobbie, Brian	.000	1-0	0	0	0	0	0	0	0	0	0	0	0-0	.000	1-0	0	0	0	0	0	0	0	0	0	0	0-0
Totals	.286	19-19	623	117	178	42	4	19	107	70	30	146	25-33													
Opponents	.254	19-19	639	62	162	26	5	8	56	53	10	151	9-23													

									(All gar	nes So	rted by	/ Earne	ed run a	avg)												
							SEAS	ON						"					C	ARE	ER					
Player	ERA	W-L	App	GS	CG	Sho	Sv	IP	Н	R	ER	BB	SO	ERA	W-L	App	GS	CG	Sho	Sv	IP	Н	R	ER	BB	SO
15 Milto, Pauly	1.95	3-1	5	5	1	1	0	32.1	23	8	7	9	32	3.35	13-5	39	17	1	1	0	137.0	127	57	51	41	124
34 Stiever, Jonathan	3.86	2-1	5	5	0	0	0	30.1	29	15	13	8	38	3.72	7-6	37	23	1	0	0	147.2	153	68	61	22	125
12 Sabol, B.J.	0.00	1-0	6	0	0	0	0	7.0	1	0	0	3	10	3.80	7-3	51	0	0	0	0	71.0	54	36	30	20	80
14 Lloyd, Matt	0.00	1-0	4	0	0	0	2	6.0	5	0	0	2	7	1.88	4-2	24	0	0	0	11	38.1	33	10	8	8	27
37 Eaton, Nick	0.00	0-0	4	0	0	0	0	4.1	5	1	0	2	3	0.00	0-0	4	0	0	0	0	4.1	5	1	0	2	3
42 Sloan, Grant	0.00	0-0	2	0	0	0	0	2.0	2	0	0	0	1	0.00	0-0	2	0	0	0	0	2.0	2	0	0	0	1
44 Beauchamp, Cameron	0.63	2-0	4	2	0	0	0	14.1	13	2	1	5	9	3.03	3-2	21	4	0	0	0	35.2	38	15	12	25	22
13 Krueger, Cal	0.69	5-1	9	0	0	0	1	13.0	13	3	1	2	13	2.44	10-3	31	6	0	0	2	73.2	72	26	20	23	50
16 Long, Austin	1.29	0-0	5	0	0	0	0	7.0	4	1	1	3	3	1.29	0-0	5	0	0	0	0	7.0	4	1	1	3	3
25 Manous, Connor	2.16	1-0	4	1	0	0	0	8.1	8	2	2	3	5	2.16	1-0	4	1	0	0	0	8.1	8	2	2	3	5
19 Sommer, Tommy	2.45	0-0	3	2	0	0	1	11.0	10	3	3	3	9	2.45	0-0	3	2	0	0	1	11.0	10	3	3	3	9
40 Hobbie, Brian	3.38	0-0	6	0	0	0	0	10.2	14	6	4	4	4	5.84	5-6	39	15	2	0	0	103.1	125	73	67	29	63
9 Herrin, Tim	6.75	0-0	5	2	0	0	0	9.1	17	10	7	3	4	4.13	3-3	29	10	0	0	3	65.1	80	35	30	26	45
23 Saalfrank, Andrew	7.36	0-1	4	2	0	0	0	7.1	9	6	6	4	8	5.85	2-2	20	10	0	0	0	47.2	58	36	31	21	51
6 Kryzsko, Kade	7.50	0-0	4	0	0	0	1	6.0	9	5	5	2	5	4.60	1-1	22	0	0	0	1	31.1	34	17	16	7	29
Totals	2.66	15-4	19	19	1	3	5	169.0	162	62	50	53	151													
Onnononto	E 11	1 15	10	10	Λ	0	1	162.0	170	117	00	70	116	l												



STARTING LINEUP BY ORDER

Date	Opponent	No. (Time)	1	2	3	4	5	6	7	8	9
2/16	Oklahoma	1(1)	Kaletha	Lloyd	Miller	Sowers	Fineman	Bradley	Gorski	Eustace	Houston
2/17	Kansas State	2(1)	Kaletha	Lloyd	Miller	Sowers	Fineman	Dunham	Gorski	Bunnell	Houston
2/18	South Alabama	3 (1)	Kaletha	Lloyd	Miller	Sowers	Fineman	Dunham	Eustace	Walker	Houston
2/19	Coastal Carolina	4(1)	Kaletha	Lloyd	Miller	Sowers	Bradley	Gorski	Cross	Walker	Houston
2/23	Rutgers	5 (1)	Kaletha	Lloyd	Miller	Sowers	Dunham	Fineman	Gorski	Eustace	Houston
2/24	Boston College	6(1)	Kaletha	Lloyd	Miller	Sowers	Dunham	Fineman	Gorski	Barr	Houston
2/25	Chicago State	7 (1)	Kaletha	Lloyd	Miller	Sowers	Gorski	Bradley	Houston	Cross	Stratten
3/2	San Diego	8(1)	Kaletha	Lloyd	Miller	Sowers	Dunham	Fineman	Bradley	Gorski	Houston
3/3	San Diego	9(1)	Kaletha	Lloyd	Miller	Sowers	Dunham	Fineman	Gorski	Bunnell	Houston
3/3	San Diego	10(1)	Kaletha	Lloyd	Miller	Sowers	Fineman	Gorski	Ashley	Cross	Houston
3/4	San Diego	1(2)	Kaletha	Lloyd	Miller	Sowers	Fineman	Bradley	Gorski	Eustace	Houston
3/6	Cincinnati	11 (1)	Kaletha	Lloyd	Miller	Sowers	Dunham	Fineman	Gorski	Crail	Houston
3/9	Pacific	9 (2)	Kaletha	Lloyd	Miller	Sowers	Dunham	Fineman	Gorski	Bunnell	Houston
3/10	Pacific	12 (1)	Kaletha	Lloyd	Sowers	Fineman	Gorski	Miller	Ashley	Stratten	Houston
3/11	Pacific	13 (1)	Kaletha	Lloyd	Sowers	Fineman	Gorski	Miller	Dunham	Stratten	Houston
3/14	Western Illinois	14 (1)	Kaletha	Lloyd	Miller	Sowers	Gorski	Eustace	Cross	Houston	Walker
3/16	Northern Illinois	15 (1)	Kaletha	Lloyd	Miller	Sowers	Dunham	Gorski	Fineman	Eustace	Houston
3/17	Northern Illinois	15 (2)	Kaletha	Lloyd	Miller	Sowers	Dunham	Gorski	Fineman	Eustace	Houston
3/18	Northern Illinois	16 (1)	Kaletha	Lloyd	Miller	Sowers	Dunham	Gorski	Cross	Houston	Walker

STARTS BY LINEUP ORDER

1st: Kaletha (19)

2nd: Lloyd (19) **3rd:** Miller (17), Sowers (2)



STARTING LINEUP BY POSITION

Date	Opponent	No. (Time)	С	1B	2B	3B	SS	LF	CF	RF	DH
2/16	Oklahoma	1(1)	Fineman	Bradley	Lloyd	Miller	Houston	Gorski	Kaletha	Sowers	Eustace
2/17	Kansas State	2(1)	Fineman	Lloyd	Bunnell	Miller	Houston	Gorski	Kaletha	Sowers	Dunham
2/18	South Alabama	3(1)	Fineman	Lloyd	Walker	Miller	Houston	Eustace	Kaletha	Sowers	Dunham
2/19	Coastal Carolina	4(1)	Cross	Bradley	Walker	Miller	Houston	Gorski	Kaletha	Sowers	Lloyd
2/23	Rutgers	5 (1)	Fineman	Dunham	Lloyd	Miller	Houston	Gorski	Kaletha	Sowers	Eustace
2/24	Boston College	6(1)	Fineman	Lloyd	Barr	Miller	Houston	Gorski	Kaletha	Sowers	Dunham
2/25	Chicago State	7 (1)	Cross	Bradley	Stratten	Miller	Houston	Gorski	Kaletha	Sowers	Lloyd
3/2	San Diego	8(1)	Fineman	Bradley	Lloyd	Miller	Houston	Gorski	Kaletha	Sowers	Dunham
3/3	San Diego	2 (2)	Fineman	Lloyd	Bunnell	Miller	Houston	Gorski	Kaletha	Sowers	Dunham
3/3	San Diego	9(1)	Cross	Lloyd	Ashley	Miller	Houston	Gorski	Kaletha	Sowers	Fineman
3/4	San Diego	1(2)	Fineman	Bradley	Lloyď	Miller	Houston	Gorski	Kaletha	Sowers	Eustace
3/6	Cincinnati	10 (1)	Fineman	Dunham	Lloyd	Miller	Houston	Gorski	Kaletha	Sowers	Crail
3/9	Pacific	11 (1)	Fineman	Dunham	Bunnell	Miller	Houston	Gorski	Kaletha	Sowers	Lloyd
3/10	Pacific	12 (1)	Fineman	Lloyd	Stratten	Miller	Houston	Gorski	Kaletha	Sowers	Ashley
3/11	Pacific	13 (1)	Fineman	Lloyd	Stratten	Miller	Houston	Gorski	Kaletha	Sowers	Dunham
3/14	Western Illinois	14 (1)	Cross	Lloyd	Walker	Miller	Houston	Gorski	Kaletha	Sowers	Eustace
3/16	Northern Illinois	5 (2)	Fineman	Dunham	Lloyd	Miller	Houston	Gorski	Kaletha	Sowers	Eustace
3/17	Northern Illinois	5 (3)	Fineman	Dunham	Lloyd	Miller	Houston	Gorski	Kaletha	Sowers	Eustace
3/18	Northern Illinois	15 (1)	Cross	Lloyd	Walker	Miller	Houston	Gorski	Kaletha	Sowers	Dunham

STARTS BY LINEUP POSITION

C: Fineman (14), Cross (5)

1B: Lloyd (9), Bradley (5), Dunham (5)

2B: Lloyd (7), Walker (4), Bunnell (3), Stratten (3), Ashley (1), Barr (1)

3B: Miller (19)

SS: Houston (19)

LF: Gorski (18), Eustace (1)

CF: Kaletha (19)

RF: Sowers (19)

RF: Sowers (19)

DH: Dunham (7), Eustace (6), Lloyd (3), Ashley (1), Crail (1), Fineman (1)

#24 Ashley, Drew - 5 games (All games)

Date	Opponent	Pos	AB	R	Н	RBI	2B	3B	HR	BB	SB	CS	HBP	SAC	SF	GDP	Κ	PO	Α	Ε	Avg
Mar 3	at San Diego-1	ph	1	1	1	0	0	0	0	0	0	0	0	0	0	0	0	0	0	0	1.00Ŏ
Mar 3	at San Dieğo-2	*2b	2	2	0	0	0	0	0	1	0	0	0	1	0	0	0	0	2	0	.333
Mar 10	PACIFIC	*dh	4	0	0	0	0	0	0	0	0	0	0	0	0	0	1	0	0	0	.143
Mar 14	WESTERN ILLINOIS	С	1	0	0	0	0	0	0	0	0	0	0	0	0	0	1	2	1	0	.125
<u>Mar 16</u>	NORTHERN ILLINOIS	ph/3b	0	_1_	0	0	0	0	0	0	0	0	1_	0	0	0	0	0	1	0	.12 <u>5</u>
Totals		2gs	8	4	1	0	0	0	0	1	0	0	1	1	0	0	2	2	4	0	.125

On base pct. .300 • Slugging pct. .125

#2 Barr, Cole - 2 games (All games)

Date Feb 23	Opponent vs Rutaers	Pos ph/dh	AB 2	R 0	H 1	RBI 1	2B 0	3B 0	HR 0	BB 0	SB 0	CS 0	HBP SAC	SF 0	GDP 0	K 1	PO 0	A O	E O	Avg .500
Feb 24	vs Boston College	*2b	1	ő	1	Ó	ő	ő	ő	ő	Ö	ő	0 0	0	Ö	Ó	Ő	ő	ő	.667
Totals		1as	3	0	2	1	0	0	0	0	0	0	0 0	0	0	1	0	0	0	.667

On base pct. .667 • Slugging pct. .667

#44 Beauchamp, Cameron - 4 appearances (All games)

Date	Opponent	GS	IP	Н	R	ER	BB	SO	2B	3B	HR	WP	ВК	HBP	IBB	Score	W-L	Sv	ERA	NP
Feb 25	vs Chicago State		2.0	3	0	0	3	1	0	0	0	0	0	0	0	7-2	1-0	0	0.00	45
Mar 4	at San Diego	*	4.0	3	1	1	2	2	0	0	0	0	0	0	0	8-4	2-0	0	1.50	68
Mar 11	PACIFIC		2.1	3	1	0	0	3	0	0	0	0	0	1	0	4-2	2-0	0	1.08	40
<u>Mar 18</u>	NORTHERN ILLINOIS	*	6.0	4	0	0	0	3	0	0	0	1	0	1	0	4-3	2-0	0	0.63	70
Totals		2	14.1	13	2	1	5	9	0	0	0	1	0	2	0	23-11	2-0	0	0.63	-

#30 Bradley, Scotty - 10 games (All games)

Date	Opponent	Pos	AB	R	Н	RBI	2B	3B	HR	BB	SB	CS	HBP S	SAC	SF	GDP	Κ	PO	Α	Ε	Avg
Feb 16	vs Oklahoma	*1b	3	0	0	0	0	0	0	0	0	0	0	0	0	0	2	5	0	0	.000
Feb 19	at Coastal Carolina	*1b	3	0	1	0	0	0	0	0	0	0	1	0	0	0	2	7	0	0	.167
Feb 25	vs Chicago State	*1b	2	1	1	1	0	0	1	0	0	0	2	0	0	0	1	11	0	0	.250
Mar 2	at San Diego	*1b	4	1	1	1	0	0	0	0	0	0	0	0	0	0	1	5	1	0	.250
Mar 4	at San Diego	*1b	3	0	0	0	0	0	0	0	0	0	0	0	0	0	2	6	2	0	.200
Mar 10	PACIFIC	1b	0	0	0	0	0	0	0	0	0	0	0	0	0	0	0	1	0	0	.200
Mar 11	PACIFIC	ph	1	0	0	0	0	0	0	0	0	0	0	0	0	0	1	0	0	0	.188
Mar 14	WESTERN ILLINOIS	1b	2	0	1	0	0	0	0	0	0	0	0	0	0	0	1	6	1	0	.222
Mar 16	NORTHERN ILLINOIS	ph/dh	2	1	1	1	0	0	0	0	0	0	0	0	0	0	0	0	0	0	.250
Mar 18	NORTHERN ILLINOIS	1b	1	0	1	1	0	0	0	0	0	0	0	0	0	0	0	2	0	0	.286
Totals		5gs	21	3	6	4	0	0	1	0	0	0	3	0	0	0	10	43	4	0	.286

On base pct. .375 • Slugging pct. .429

#4 Bunnell, Cade - 10 games (All games)

Date Feb 17	Opponent vs Kansas State	Pos *2b	AB	R	Н	RBI 1	2B	3B	HR	BB	SB	CS	HBP S	SAC	SF	GDP	K 1	PO	A	E	Avg .000
Feb 23	vs Rutgers	2b	0	0	0	1	0	0	0	1	0	0	0	0	0	0	Ó	0	0	0	.000
Feb 25	vs Chičago State	ph/2b	2	0	0	0	0	0	0	0	0	0	0	0	0	0	0	0	1	0	.000
Mar 3	at San Diego-1	*2b	2	0	0	0	0	0	0	0	0	0	0	0	0	0	2	2	3	0	.000
Mar 06	CINCINNATI	2b	0	0	0	0	0	0	0	0	0	0	0	0	0	0	0	1	0	0	.000
Mar 09	PACIFIC	*2b	1	0	0	0	0	0	0	1	0	0	0	0	0	0	0	2	2	0	.000
Mar 10	PACIFIC	2b	1	0	0	0	0	0	0	0	0	0	0	0	0	0	0	0	1	0	.000
Mar 11	PACIFIC	2b	1	0	0	0	0	0	0	0	0	0	0	0	0	0	1	0	0	0	.000
Mar 14	WESTERN ILLINOIS	3b	1	0	0	0	0	0	0	0	0	0	0	0	0	0	0	0	0	0	.000
<u>Mar 16</u>	NORTHERN ILLINOIS	ph/2b	1_	0_	0	0	0	<u>0</u>	<u>0</u>	<u>0</u>	0	0	0	<u>0</u>	0	0	_1_	<u>0</u>	0	0	.000
Totals		3gs	12	0	0	2	0	0	0	2	0	0	0	0	0	0	5	7	10	0	.000

On base pct. .143 • Slugging pct. .000

#39 Crail, Sam - 9 games (All games)

Date Feb 17 Feb 18 Feb 23 Mar 3 Mar 3	Opponent vs Kansas State vs South Alabama vs Rutgers at San Diego-1 at San Diego-2	Pos ph ph ph ph ph	AB 1 1 1 1	R 0 0 1 0	H 0 0 1 0	RBI 0 0 0 0	2B 0 0 0 0	3B 0 0 0 0	HR 0 0 0 0	BB 0 0 0 0	SB 0 0 0 0	CS 0 0 0 0	HBP : 0 0 0 0 0 0 0 0 0 0 0 0 0 0 0 0 0 0	SAC 0 0 0 0	SF 0 0 0 0	GDP 0 0 0 0	K 0 1 0 0	PO 0 0 0 0	A 0 0 0 0	E 0 0 0 0	Avg .000 .000 .333 .250 .400
Mar 4 Mar 06	at San Diego CINCINNATI	dh *dh	2 4	0	0	0	0	0	0	0	0	0	0	0	0	1	1	0	0	0	.429 .273
Mar 14	WESTERN ILLINOIS	ph/of	2	Ŏ	Ŏ	Ŏ	Ŏ	Ŏ	Ŏ	Ŏ	Ŏ	Ŏ	Ŏ	Ŏ	Ŏ	Ó	Ó	Ŏ	Ŏ	Ŏ	.231
<u>Mar 16</u>	NORTHERN ILLINOIS	<u>of</u>	1	_1_	0	0	0	0	0	_1_	0	0	0	0	0	0	_1_	0	0	0	.214
Totals		1gs	14	3	3	1	0	0	0	1	0	0	0	0	0	1	3	0	0	0	.214

On base pct. .267 • Slugging pct. .214

#33 Cross, Wyatt - 6 games (All games)

Date Feb 19	Opponent at Coastal Carolina	Pos *C	AB 2	R 0	H 0	RBI 0	2B 0	3B 0	HR 0	BB 0	SB 0	CS 0	HBP :	SAC 0	SF (GDP 0	K 2	PO 1	A 0	E 1	Avg .000
Feb 25	vs Chicago State	*Č	2	Ŏ	Ĭ	Ŏ	1	Ŏ	Ŏ	Ŏ	Ŏ	Ŏ	Ŏ	Ŏ	Ŏ	Ŏ	1	2	2	Ó	.250
Mar 3	at San Diego-2	*C	3	0	0	0	0	0	0	0	0	1	0	0	0	0	3	8	2	0	.143
Mar 14	WESTERNILLINOIS	*C	1	3	1	3	1	0	0	3	0	0	0	0	0	0	0	2	0	0	.250
Mar 16	NORTHERN ILLINOIS	С	0	1	0	0	0	0	0	1	0	0	0	0	0	0	0	3	1	0	.250
<u>Mar 18</u>	NORTHERN ILLINOIS	*C	2	0	0	0	0	0	0	0	0	0	0	0	0	0	1	3	0	0	.200
Totals		5gs	10	4	2	3	2	0	0	4	0	1	0	0	0	0	7	19	5	1	.200

On base pct. .429 • Slugging pct. .400

#21 Dunham, Elijah - 17 games (All games)

Date	Opponent	Pos	AB	R	Н	RBI	2B	3B	HR	BB	SB	CS	HBP :	SAC	SF	GDP	Κ	РО	Α	Ε	Avg
Feb 16	vs Oklahoma	ph/1b	1	0	0	0	0	0	0	0	0	0	0	0	0	0	1	2	0	0	.00ŏ
Feb 17	vs Kansas State	*ˈdh	4	1	2	1	1	0	0	0	0	0	0	0	0	0	2	0	0	0	.400
Feb 18	vs South Alabama	*dh	2	0	0	0	0	0	0	1	1	0	1	0	0	0	0	0	0	0	.286
Feb 19	at Coastal Carolina	ph	0	0	0	0	0	0	0	0	0	0	1	0	0	0	0	0	0	0	.286
Feb 23	vs Rutgers	*1b	3	1	2	0	1	0	0	0	0	0	0	0	0	0	0	5	1	1	.400
Feb 24	vs Boston College	*dh	3	0	0	1	0	0	0	0	0	0	0	0	1	0	1	0	0	0	.308
Mar 2	at San Diego	*dh	5	2	3	0	1	0	0	0	0	0	0	0	0	0	1	0	0	0	.389
Mar 3	at San Dieğo-1	*dḥ	4	1	1	1	0	0	0	0	0	0	0	0	0	0	2	0	0	0	.364
Mar 3	at San Dieğo-2	ph	1	0	1	0	0	0	0	0	0	0	0	0	0	0	0	0	0	0	.391
Mar 4	at San Dieğo	ph/1b	2	1	1	0	1	0	0	0	0	0	0	0	0	0	0	2	0	0	.400
Mar 06	CINCINNATI	*1b	3	0	0	0	0	0	0	1	0	0	0	0	0	0	0	6	1	0	.357
Mar 09	PACIFIC	*1b	3	0	0	0	0	0	0	0	0	0	0	0	0	1	0	6	1	1	.323
Mar 11	PACIFIC	*dh	1	0	0	0	0	0	0	1	0	0	0	0	0	0	0	0	0	0	.312
Mar 14	WESTERN ILLINOIS	ph/dh	2	0	1	0	1	0	0	0	0	0	0	0	0	0	1	0	0	0	.324
Mar 16	NORTHERN ILLINOIS	*1b	1	1	1	1	0	0	0	2	0	0	0	0	1	0	0	<u>/</u>	2	0	.343
Mar 17	NORTHERN ILLINOIS	*1b	3	0	0	2	0	0	0	0	0	0	0	0	0	0	1	7	0	1	.316
<u>Mar 18</u>	NORTHERN ILLINOIS	*dh	2	<u>0</u>	0	<u>0</u>	<u>0</u>	0	0	_1_	0	0	0	0	0	0	_1_	0	<u>0</u>	0	.300
Totals		12gs	40	7	12	6	5	0	0	6	1	0	2	0	2	1	10	35	5	3	.300

On base pct. .400 • Slugging pct. .425

#37 Eaton, Nick - 4 appearances (All games)

Date	Opponent	GS	IP	Н	R	ER	BB	SO	2B	3B	HR	WP	ВК	HBP	IBB	Score	W-L	Sv	ERA	NP
Feb 16	vs Oklahoma		2.0	1	0	0	1	1	0	0	0	0	0	0	0	3-6	0-0	0	0.00	25
Feb 23	vs Rutgers		0.0	0	0	0	1	0	0	0	0	0	0	0	0	7-6	0-0	0	0.00	4
Mar 4	at San Diego		1.1	4	1	0	0	0	0	0	0	0	1	1	0	8-4	0-0	0	0.00	23
Mar 14	WESTERNILLINOIS		1.0	0	0	0	0	2	0	0	0	0	0	0	0	11-1	0-0	0	0.00	10
Totals		0	4.1	5	1	0	2	3	0	0	0	0	1	1	0	29-17	0-0	0	0.00	_

#17 Eustace, Laren - 15 games (All games)

Date Feb 16	Opponent vs Oklahoma	Pos *dh	AB 3	R 0	H 0	RBI 0	2B 0	3B 0	HR 0	BB 1	SB 0	CS 0	HBP :	SAC 0	SF 0	GDP 0	K 1	PO 0	A 0	E 0	Avg .000
Feb 18	vs South Alabama	*of	2	Ĭ	Ĭ	Ŏ	Ŏ	Ŏ	Ŏ	1	3	Ŏ	Ŏ	Ĭ	Ŏ	Ŏ	Ó	2	Ŏ	Ŏ	.200
Feb 23	vs Rutgers	*dh	2	0	1	0	0	0	0	0	0	0	0	0	0	0	0	0	0	0	.286
Feb 24	vs Boston College	ph	0	0	0	0	0	0	0	0	0	0	1	0	0	0	0	0	0	0	.286
Mar 3	at San Diego-1	þh	0	0	0	0	0	0	0	0	0	0	1	0	0	0	0	0	0	0	.286
Mar 3	at San Dieğo-2	ph/of	0	1	0	0	0	0	0	1	0	0	0	0	0	0	0	1	0	0	.286
Mar 4	at San Dieğo	*ˈdh	3	0	0	0	0	0	0	0	0	0	0	0	0	0	1	0	0	0	.200
Mar 06	CINCINNATI	ph	1	0	1	1	0	0	0	0	0	0	0	0	0	0	0	0	0	0	.273
Mar 09	PACIFIC	þh	1	0	0	0	0	0	0	0	0	0	0	0	0	0	1	0	0	0	.250
Mar 10	PACIFIC	pr	0	1	0	0	0	0	0	0	0	0	0	0	0	0	0	0	0	0	.250
Mar 11	PACIFIC	ph/dh	1	0	1	0	0	0	0	0	0	0	0	1	0	0	0	0	0	0	.308
Mar 14	WESTERN ILLINOIS	*dh	1	1	0	0	0	0	0	1	0	0	0	1	0	0	0	0	0	0	.286
Mar 16	NORTHERN ILLINOIS	*dh	3	1	1	0	0	0	0	0	1	0	0	0	0	0	1	0	0	0	.294
Mar 17	NORTHERN ILLINOIS	*dh	3	0	0	0	0	0	0	0	0	0	0	0	0	0	0	0	0	0	.250
<u>Mar 18</u>	NORTHERN ILLINOIS	pr/dh	1_	0	0	0	0	0	0	0	0	1_	0	0	00	0	0	0	0	0_	.238
Totals		7gs	21	5	5	1	0	0	0	4	4	1	2	3	0	0	4	3	0	0	.238

On base pct. .407 • Slugging pct. .238

#29 Fineman, Ryan - 18 games (All games)

5 .		-		_							0.0					000	.,			_	
Date	Opponent	Pos	AB	R	H	RBI	2B	3B	HŖ	BB	SB	CS	HBP S	SAC	SF	GDP	K	PO	A	Ł	Avg
Feb 16	vs Oklahoma	*C	4	0	2	1	0	0	0	0	0	0	0	0	0	0	1	8	1	0	.50Ŏ
Feb 17	vs Kansas State	*C	3	1	2	0	0	0	0	0	0	0	1	0	0	0	0	7	0	0	.571
Feb 18	vs South Alabama	*C	4	0	1	0	0	0	0	0	0	0	0	0	0	0	0	6	0	0	.455
Feb 19	at Coastal Carolina	С	1	0	0	0	0	0	0	0	0	0	1	0	0	0	0	5	1	0	.417
Feb 23	vs Rutgers	*C	3	1	2	ĺ.	Ĭ.	Õ	Õ	Ž	Õ	Õ	Ò	Ž	Õ	Õ	Ž	11	2	Õ	.467
Feb 24	vs Boston College	*C	4	Ò	1	1	Ò	Õ	Õ	Ò	Ŏ	Õ	Ŏ	Ò	Õ	Ŏ	Ò	9	-Ī	Ŏ	.421
Feb 25	vs Chicago State	C	i	ĭ	Ò	Ò	Õ	Ŏ	Ŏ	Ŏ	Ŏ	Õ	ĭ	Õ	Õ	Ŏ	ĭ	4	Ò	Ŏ	.400
Mar 2	at San Diego	*C	4	ż	3	4	Ĭ	Õ	ĭ	Ŏ	Ŏ	Õ	Ò	ĭ	Õ	Ŏ	Ò	10	Õ	Ĭ	.458
Mar 3	at San Diego-1	*C	i	1	ĭ	'n	'n	ň	'n	ň	ň	ň	ň	'n	ň	ĭ	ĭ	1	ž	'n	.429
Mar 2	at San Diego-1	*d b /o	4			0	0	0	0	0	0	0	0	0	0	1	1	7	2	0	
Mar 3	at San Diego-2	*dh/c	4	Ų	Ū	Ū	Ū	Ū	Ū	Ū	Ų	Ū	Ų	Ū	Ū	_ !	Ţ	Ų	Ų	Ū	.375
Mar 4	at San Diego	*C	4	1	2	0	0	0	0	0	1	0	1	0	0	0	0	6	1	0	.389
Mar 06	CINCINNATI	*C	2	0	0	0	0	0	0	1	0	0	1	0	0	0	2	7	1	0	.368
Mar 09	PACIFIC	*c	3	0	0	0	0	0	0	0	0	0	0	0	0	0	0	14	1	0	.341
Mar 10	PACIFIC	*C	4	0	0	0	0	0	0	0	0	0	0	0	0	0	0	11	4	0	.311
Mar 11	PACIFIC	*c	3	0	0	0	0	0	0	1	1	0	0	0	0	0	0	9	2	0	.292
Mar 16	NORTHERN ILLINOIS	*C	4	1	1	2	0	0	0	0	0	0	0	0	0	0	0	6	0	0	.288
Mar 17	NORTHERN ILLINOIS	*C	3	0	0	0	0	0	0	0	0	0	0	0	0	0	0	11	5	0	.273
Mar 18	NORTHERN ILLINOIS	ph/c	2	1	1	1	Ō	Ō	Ō	Ō	Ō	Ō	Ō	Ō	Ō	Ō	Ō	5	1	Ō	.281
Totals		15gs	57	9	16	10	2	0	1	3	2	0	5	2	0	2	7	133	22	1	.281

On base pct. .369 • Slugging pct. .368

#7 Gorski, Matt - 19 games (All games)

Date	Opponent	Pos	AB	Ŗ	H	RBI	2B	3B	HR	BB	SB	CS	HBP S	SAC	SF	GDP	K	PO	Α	Ē	Avg
Feb 16	vs Oklahoma	*of	4	0	0	0	0	0	0	0	0	0	0	0	0	0	1	1	0	0	.000
Feb 17	vs Kansas State	*of	3	1	2	1	1	0	0	0	1	0	0	1	0	1	0	1	0	0	.286
Feb 18	vs South Alabama	pr	0	1	0	0	0	0	0	0	1	0	0	0	0	0	0	0	0	0	.286
Feb 19	at Coastal Carolina	*of	4	0	0	0	0	0	0	0	0	0	0	0	0	0	2	1	1	0	.182
Feb 23	vs Rutgers	*of	5	0	0	0	0	0	0	0	0	0	0	0	0	0	1	2	0	0	.125
Feb 24	vs Boston College	*of	4	1	3	0	1	0	0	0	0	1	0	0	0	0	0	3	0	0	.250
Feb 25	vs Chicago Statě	*of	4	0	0	0	0	0	0	0	0	0	0	0	0	0	1	1	0	0	.208
Mar 2	at San Diego	*of	5	1	2	1	0	0	0	0	0	0	0	0	0	0	0	1	0	0	.241
Mar 3	at San Dieğo-1	*of	4	0	2	1	0	1	0	0	0	0	0	0	0	0	0	2	0	0	.273
Mar 3	at San Diego-2	*of	3	0	1	0	0	0	0	0	0	0	0	0	0	0	1	1	0	0	.278
Mar 4	at San Diego	*of	5	0	4	3	1	0	0	0	1	0	0	0	0	0	1	2	1	0	.341
Mar 06	CINCINNATI	*of	4	0	2	0	0	0	0	0	1	0	0	0	0	0	0	3	0	0	.356
Mar 09	PACIFIC	*of	3	0	1	0	0	0	0	0	0	0	0	0	0	0	1	0	0	0	.354
Mar 10	PACIFIC	*of	4	0	1	0	0	0	0	0	0	0	0	0	0	0	0	1	0	0	.346
Mar 11	PACIFIC	*of	2	0	1	0	0	0	0	1	0	0	0	1	0	0	0	0	0	0	.352
Mar 14	WESTERN ILLINOIS	*of	2	2	2	1	1	0	0	0	0	0	0	0	1	0	0	2	1	0	.375
Mar 16	NORTHERN ILLINOIS	*of	2	1	1	2	0	0	0	2	2	0	0	0	0	0	0	0	0	0	.379
Mar 17	NORTHERN ILLINOIS	*of	2	0	0	0	0	0	0	0	0	0	0	1	0	0	2	1	0	0	.367
Mar 18	NORTHERN ILLINOIS	*of	4	1	2	0	1	0	0	0	1	0	0	0	0	0	0	2	0	0	.375
Totals		18gs	64	8	24	9	5	1	0	3	7	1	0	3	1	1	10	24	3	0	.375

On base pct. .397 • Slugging pct. .484

#9 Herrin, Tim - 5 appearances (All games)

Date	Opponent	GS	IΡ	Н	R	ER	BB	SO	2B	3B	HR	WP	ВК	HBP	IBB	Score	W-L	Sv	ERA	NP
Feb 19	at Coastal Carolina	*	3.0	6	4	3	1	0	1	0	0	0	0	0	0	6-5	0-0	0	9.00	60
Feb 25	vs Chicago State	*	2.0	3	2	2	0	2	1	0	0	0	0	1	0	7-2	0-0	0	9.00	36
Mar 4	at San Diego		1.0	2	2	0	0	0	0	0	0	1	0	0	0	8-4	0-0	0	7.50	25
Mar 06	CINCINNATI		1.1	5	2	2	0	2	0	0	0	1	0	1	0	3-8	0-0	0	8.59	33
<u>Mar 14</u>	WESTERN ILLINOIS		2.0	1	0	0	2	0	0	0	0	0	0	0	0	11-1	0-0	0	6.75	30
Totals		2	9.1	17	10	7	3	4	2	0	0	2	0	2	0	35-20	0-0	0	6.75	-

#40 Hobbie, Brian - 1 game (All games)

Date	Opponent	Pos	AB	R	Н	RBI	2B	3B	HR	BB	SB	CS I	HBP SAC	SF	GDP	Κ	PO	Α	Ε	Avg
Feb 25	vs Chicago State	p/pr	0	0	0	0	0	0	0	0	0	0	0 0	0	0	0	0	0	0	.00Ŏ
Totals		0gs	0	0	0	0	0	0	0	0	0	0	0 0	0	0	0	0	0	0	.000

On base pct. .000 • Slugging pct. .000

#40 Hobbie, Brian - 6 appearances (All games)

Date Feb 18	Opponent vs South Alabama	GS	IP 3.0	H 3	R 1	ER 1	BB 2	so 1	2B 1	3B 0	HR 0	WP 0	BK 1	HBP 0	IBB 0	Score 8-4	W-L 0-0	Sv 0	ERA 3.00	NP 52
Feb 23	vs Rutgers		1.2	3	2	Ó	0	1	0	Ō	Ō	Ō	0	Ō	Ō	7-6	0-0	Ö	1.93	30
Feb 25	vs Chičago State		2.0	0	0	0	0	1	0	0	0	0	0	1	0	7-2	0-0	0	1.35	23
Mar 3	at San Diego-2		1.0	5	3	3	0	1	1	0	1	1	0	0	0	6-5	0-0	0	4.70	26
Mar 06	CINCINNATI		2.0	2	0	0	1	0	1	0	0	0	0	0	0	3-8	0-0	0	3.72	33
<u>Mar 11</u>	PACIFIC		1.0	1_	0	0	1_	0	1_	0	0	0	0	0	1_	4-2	0-0	0	3.38	<u> 15</u>
Totals		0	10.2	14	6	4	4	4	4	0	1	1	1	1	1	35-27	0-0	0	3.38	-

#1 Houston, Jeremy - 19 games (All games)

Date	Opponent	Pos	AB	R	Н	RBI	2B	3B	HR	BB	SB	CS	HBP SA	C S	SF (GDP	K	PO	Α	Ε	Avg
Feb 16	vs Oklahoma	*SS	4	0	0	0	0	0	0	0	0	0	0	0	0	0	3	4	4	0	.00Ŏ
Feb 17	vs Kansas State	*SS	2	0	1	1	0	0	0	0	0	0	0	0	1	0	0	1	0	0	.167
Feb 18	vs South Alabama	*SS	3	2	1	2	1	0	0	1	0	0	0	0	0	0	1	0	2	0	.222
Feb 19	at Coastal Carolina	*SS	4	1	1	0	1	0	0	0	0	0	0	0	0	0	1	1	3	0	.231
Feb 23	vs Rutgers	*SS	3	0	0	1	0	0	0	0	0	0	0	1	0	0	1	2	1	0	.188
Feb 24	vs Boston College	*SS	3	0	0	0	0	0	0	0	0	0	0	1	0	0	0	4	3	1	.158
Feb 25	vs Chicago Statě	*ss	3	0	0	0	0	0	0	0	0	0	0	0	0	0	0	1	2	0	.136
Mar 2	at San Diego	*SS	3	1	0	1	0	0	0	1	0	0	0	0	0	0	1	2	1	0	.120
Mar 3	at San Diego-1	*ss	2	0	0	0	0	0	0	0	0	0	0	0	0	0	1	2	2	0	.111
Mar 3	at San Diego-2	*SS	3	1	1	0	0	0	0	0	0	0	0	0	0	0	2	3	2	0	.133
Mar 4	at San Diego	*SS	4	1	2	0	0	0	0	0	1	0	0	0	0	0	1	3	4	3	.176
Mar 06	CINCINNATI	*SS	3	1	1	0	0	0	0	1	0	0	0	0	0	0	1	3	2	0	.189
Mar 09	PACIFIC	*SS	3	0	0	0	0	0	0	0	0	0	0	0	0	0	0	0	0	0	.175
Mar 10	PACIFIC	*SS	3	1	1	0	0	0	0	1	2	0	0	0	0	0	0	2	2	0	.186
Mar 11	PACIFIC	*SS	2	0	0	0	0	0	0	0	0	0	0	1	0	1	0	0	2	0	.178
Mar 14	WESTERN ILLINOIS	*SS	3	0	1	2	0	0	0	1	0	0	1	0	0	0	1	2	4	0	.188
Mar 16	NORTHERN ILLINOIS	*SS	2	1	0	0	0	0	0	2	0	0	0	0	0	0	0	1	3	1	.180
Mar 17	NORTHERN ILLINOIS	*SS	3	0	0	0	0	0	0	0	0	0	0	0	0	0	2	2	6	0	.170
<u>Mar 18</u>	NORTHERN ILLINOIS	*SS	3	1	2	<u>0</u>	0	0	0	1_	1_	0	0	<u>0</u>	0	0	_1_	3	4	0_	<u>.196</u>
Totals		19gs	56	10	11	7	2	0	0	8	4	0	1	3	1	1	16	36	47	5	.196

On base pct. .303 • Slugging pct. .232

#11 Kaletha, Logan - 19 games (All games)

On base pct. .495 • Slugging pct. .580

#13 Krueger, Cal - 9 appearances (All games)

Date Feb 18	Opponent vs South Alabama	GS	IP 1.0	H 0	R 0	ER 0	BB 0	S0 1	2B 0	3B 0	HR 0	WP 0	BK 0	HBP 0	IBB 0	Score 8-4	W-L 1-0	Sv 0	ERA 0.00	NP 15
Feb 19	at Coastal Carolina		2.0	Ĭ	Ŏ	Ŏ	Ŏ	3	Ŏ	Ŏ	Ŏ	Ŏ	Ŏ	Ŏ	Ŏ	6-5	2-0	Ŏ	0.00	40
Feb 23	vs Rutgers		1.2	1	0	0	0	4	1	0	0	0	0	0	0	7-6	3-0	0	0.00	27
Feb 25	vs Chičago State		1.0	0	0	0	0	1	0	0	0	0	0	0	0	7-2	3-0	0	0.00	10
Mar 3	at San Dĭego-2		1.0	1	0	0	0	0	0	0	0	0	0	0	0	6-5	3-0	1	0.00	10
Mar 4	at San Dieğo		1.2	2	0	0	1	1	0	0	0	0	0	0	0	8-4	3-0	1	0.00	26
Mar 09	PACIFIC		1.0	3	1	0	1	1	0	0	0	0	0	0	0	1-2	3-1	1	0.00	24
Mar 11	PACIFIC		1.2	1	0	0	0	1	0	0	0	0	0	1	0	4-2	4-1	1	0.00	30
<u> Mar 17</u>	NORTHERN ILLINOIS		2.0	4	2	1_	0	1	0	0	0	0	0	0	0	4-3	5-1	1	0.69	30
Totals		0	13.0	13	3	1	2	13	1	0	0	0	0	1	0	51-33	5-1	1	0.69	-

#6 Kryzsko, Kade - 4 appearances (All games)

Date	Opponent	GS	IΡ	Н	R	ER	BB	SO	2B	3B	HR	WP	BK	HBP	IBB	Score	W-L	Sv	ERA	NP
Feb 19	at Coastal Carolina		1.0	2	0	0	0	0	0	0	0	0	0	0	0	6-5	0-0	0	0.00	13
Mar 2	at San Diego		3.1	1	0	0	1	3	1	0	0	0	0	0	0	10-4	0-0	1	0.00	44
Mar 06	CINCINNATI		0.2	2	2	2	1	0	1	0	0	0	0	0	0	3-8	0-0	1	3.60	19
Mar 18	NORTHERN ILLINOIS		1.0	4	3	3	0	2	2	1	0	0	0	0	0	4-3	0-0	1	7.50	25
Totals		0	6.0	9	5	5	2	5	4	1	0	0	0	0	0	23-20	0-0	1	7.50	

#14 Lloyd, Matt - 19 games (All games)

On base pct. .337 • Slugging pct. .532

#14 Lloyd, Matt - 4 appearances (All games)

Date Feb 19	Opponent at Coastal Carolina	GS	IP 2.0	H 2	R 0	ER 0	BB 1	so 0	2B 1	3B 0	HR 0	WP 0	BK 0	HBP 0	IBB 0	Score 6-5	W-L 0-0	Sv 1	ERA 0.00	NP 24
Mar 4	at San Diego		1.0	0	Ō	Ō	0	1	Ó	Ō	Ō	Ō	Ō	Ō	Ō	8-4	0-0	1	0.00	10
Mar 10	PACIFIC		1.0	2	0	0	0	2	0	0	0	0	0	0	0	3-1	0-0	2	0.00	18
Mar 18	NORTHERN ILLINOIS		2.0	1	0	0	1	4	0	0	0	0	0	0	0	4-3	1-0	2	0.00	39
Totals	_	0	6.0	5	0	0	2	7	1	0	0	0	0	0	0	21-13	1-0	2	0.00	

#16 Long, Austin - 5 appearances (All games)

Date	Opponent	GS	IP	Н	R	ER	BB	SO	2B	3B	HR	WP	ВК	HBP	IBB	Score	W-L	Sv	ERA	NP
Feb 16	vs Oklahoma		1.0	0	0	0	1	0	0	0	0	0	0	0	0	3-6	0-0	0	0.00	11
Feb 25	vs Chicago State		1.0	0	0	0	0	0	0	0	0	0	0	0	0	7-2	0-0	0	0.00	8
Mar 3	at San Diego-2		2.0	1	0	0	1	1	1	0	0	0	0	0	0	6-5	0-0	0	0.00	22
Mar 14	WESTERNILLINOIS		1.0	2	1	1	0	0	0	1	0	1	0	0	0	11-1	0-0	0	1.80	17
Mar 16	NORTHERN ILLINOIS		2.0	1	0	0	1	2	1	0	0	0	0	0	0	18-0	0-0	0	1.29	27
Totals		0	7.0	4	1	1	3	3	2	1	0	1	0	0	0	45-14	0-0	0	1.29	-

#26 Lowe, Christopher - 3 games (All games)

Date	Opponent	Pos	AB	R	Н	RBI	2B	3B	HR	BB	SB	CS	HBP	SAC	SF	GDP	Κ	PO	Α	Ε	Avg
Mar 2	at San Diego	ph	1	0	1	0	0	0	0	0	0	0	0	0	0	0	0	0	0	0	1.00Ŏ
Mar 14	WESTERNILLINOIS	ph/of	2	0	1	0	0	0	0	0	0	0	0	0	0	0	0	0	0	0	.667
Mar 16	NORTHERN ILLINOIS	ph/of	1	1	0	1	0	0	0	0	0	0	1	0	0	0	1	0	0	0	.500
Totals		0gs	4	1	2	1	0	0	0	0	0	0	1	0	0	0	1	0	0	0	.500

On base pct. .600 • Slugging pct. .500

#25 Manous, Connor - 4 appearances (All games)

Date	Opponent	GS	ΙP	Н	R	ER	BB	SO	2B	3B	HR	WP	ВК	HBP	IBB	Score	W-L	Sv	ERA	NP
Feb 19	at Coastal Carolina		1.0	3	1	1	1	1	1	1	0	0	0	0	0	6-5	0-0	0	9.00	28
Mar 3	at San Diego-1		2.0	1	0	0	1	1	0	0	0	0	0	0	0	5-6	0-0	0	3.00	29
Mar 06	CINCINNATI		1.1	1	1	1	1	2	0	0	1	0	0	0	0	3-8	0-0	0	4.15	29
Mar 14	WESTERN ILLINOIS	*	4.0	3	0	0	0	1	2	0	0	0	0	0	0	11-1	1-0	0	2.16	48
Totals		1	8 1	8	2	2	3	5	3	1	1	0	0	0	0	25-20	1-0	0	2 16	_

#8 Miller, Luke - 19 games (All games)

Date Feb 16 Feb 17 Feb 18 Feb 19 Feb 23 Feb 24 Feb 25 Mar 2 Mar 3 Mar 3 Mar 4 Mar 06 Mar 09 Mar 10 Mar 11 Mar 11 Mar 14 Mar 14 Mar 15 Totals On base	Opponent vs Oklahoma vs Kansas State vs South Alabama at Coastal Carolina vs Rutgers vs Boston College vs Chicago State at San Diego at San Diego-1 at San Diego-2 at San Diego CINCINNATI PACIFIC PACIFIC PACIFIC PACIFIC WESTERN ILLINOIS NORTHERN ILLINOIS	Pos *3b *3b *3b *3b *3b *3b *3b *3b *3b *3b	AE 2 2 2 2 2 2 2 2 2 2 2 2 2 2 2 2 2 2 2	0 0 1 2 1 1 1 1 1 1 1 1 1 1 1 1 1 1 1 1	H 0 0 0 1 2 0 2 2 2 1 0 0 0 1 1 1 2 2 3 1 2 2 2	RBI 1 0 1 5 2 1 2 0 0 1 0 0 0 1 1 0 0 1 0 1 7 1 7 1 7 1 7	2B 0 0 0 0 0 0 1 1 0 0 0 1 1 0 0 0 1 0 0 1 0 0 1 0 0 1 0 0 1 0 0 1 0 0 1 0 0 1 0	3B 0 0 0 0 0 0 0 0 0 0 0 0 0 0 0 0 0 0 0	HR 0 0 0 1 1 2 0 0 0 0 0 0 0 0 0 1 0 0 7 7	BB 0 1 0 0 0 1 0 0 0 0 0 0 0 0 0 0 0 0 0	SB 0 0 0 0 0 0 0 0 0 0 0 0 0 0 0 0 0 0 0	CS 0 0 0 0 0 0 0 0 0 0 0 0 0 0 0 0 0 0 0	HBP 0 0 0 0 0 0 0 0 0 0 0 0 0 0 0 0 1 1 1	SAC 0 0 0 0 0 0 0 0 0 0 0 0 0 0 0 0 0 0 0	SF 0 0 0 0 0 0 0 0 0 0 0 0 0 0 0 0 0 0 0	GDP 0 0 0 0 0 0 0 0 0 0 0 0 0 0 0 0 0 0 0	K PC 2 (0 0 1 1 0 0 1 1 0 0 1 1 0 1 1 0 1 1 0 1 1 0 1 1 1 0 1	0 0 2 1 1 2 2 2 1 1 2 2 2 2 2 2 2 2 2 2	E 1 1 0 0 0 0 0 0 0 0 0 0 0 0 0 0 0 0 0	Avg .000 .000 .091 .200 .158 .250 .212 .243 .268 .261 .240 .222 .224 .230 .242 .242 .242 .286
				#15 N	lilto,	Pauly	- 5 a	ppea	aranc	es (A	II gar	nes)								
Date Feb 17 Feb 24 Mar 3 Mar 10 Mar 17 Totals	Opponent vs Kansas State vs Boston College at San Diego-1 PACIFIC NORTHERN ILLINOIS	GS * * * * * * * * * * * * * * * * * * *	IP 6.0 9.0 4.2 7.0 5.2 32.1	H 1 4 12 3 3 23	R E 0 0 0 6 1 1 8	0 6	2 0 2 3	0 5 8 3 9 7	2B 0 0 1 1 0	3B 0 0 0 0 0	HR 0 0 0 0 0	WP 0 0 0 1 0	BK 0 0 1 0 0	HBP 0 0 0 0 1	IBB 0 0 0 0 0	Score 5-0 4-0 5-6 3-1 4-3 21-10	W-L 1-0 2-0 2-1 3-1 3-1	Sv 0 0 0 0 0	ERA 0.00 0.00 2.75 2.36 1.95	81 95 87 94 92
			#23	Saal	rank	And	rew -	4 ap	pear	ances	s (All	game	es)							
Date Feb 18 Mar 3 Mar 06 <u>Mar 16</u> Totals	Opponent vs South Alabama at San Diego-1 CINCINNATI NORTHERN ILLINOIS	GS *	3.0 1.1 2.0 1.0 7.1	H 4 2 3 0	R E 3 0 3 0	0	B S 3 0 1 0 4	0 2 2 2 2 2 8	2B 1 0 1 0	3B 0 0 0 0	HR 1 0 1 0	WP 0 0 0 0	BK 0 0 0 0	HBP 0 0 0 0	IBB 0 0 0 0	Score 8-4 5-6 3-8 18-0 34-18	W-L 0-0 0-0 0-1 0-1 0-1	Sv 0 0 0 0	9.00 6.23 8.53 7.36 7.36	55 24 41 12
				#12 5	Sabol	, B.J.	- 6 a	ppea	iranc	es (Al	I gan	nes)								
Date Feb 18 Feb 25 Mar 3 Mar 06 Mar 10 Mar 17 Totals	Opponent vs South Alabama vs Chicago State at San Diego-2 CINCINNATI PACIFIC NORTHERN ILLINOIS	GS 0	IP 2.0 1.0 1.0 0.2 1.0 1.1	H 0 0 1 0 0 0	R E 0 0 0 0 0 0 0 0 0 0 0 0 0 0 0 0 0 0	0 0 0 0	0 0 1 0 1	0 1 2 3 1 2 1	2B 0 0 0 0 0 0	3B 0 0 0 0 0 0	HR 0 0 0 0 0 0	WP 0 0 0 0 0	BK 0 0 0 0 0 0 0 0 0	HBP 0 0 0 0 0 0	1BB 0 0 0 0 0 0	Score 8-4 7-2 6-5 3-8 3-1 4-3 31-23	W-L 0-0 0-0 1-0 1-0 1-0 1-0	Sv 0 0 0 0 0 0	ERA 0.00 0.00 0.00 0.00 0.00 0.00	23 15 23 8 15 15
			;	#42 S	oan,	Gran	t - 2 a	арре	arano	ces (A	All gai	mes)								

Date Mar 06 Mar 14 Totals Opponent CINCINNATI WESTERN ILLINOIS

GS

BK HBP IBB Score 0 0 0 3-8 0 0 0 11-1 0 0 0 14-9 Sv 0 0 ERA 0.00 0.00 0.00

NP 12 8

2B 0 0

BB 0 0

R 0 0 WP 0 0

#19 Sommer, Tommy - 3 appearances (All games)

Date	Opponent	GS	IΡ	Н	R	ER	BB	SO	2B	3B	HR	WP	BK	HBP	IBB	Score	W-L	Sv	ERA	NP
Feb 17	vs Kansas State		3.0	1	0	0	1	2	0	0	0	0	0	0	0	5-0	0-0	1	0.00	51
Mar 3	at San Diego-2	*	4.0	5	2	2	1	3	0	1	1	0	0	0	0	6-5	0-0	1	2.57	63
Mar 11	PACIFIC	*	4.0	4	1	1	1	4	2	0	0	0	0	1	0	4-2	0-0	1	2.45	56
Totals		2	11.0	10	3	3	3	9	2	1	1	0	0	1	0	15-7	0-0	1	2.45	-

#51 Sowers, Logan - 19 games (All games)

Pate Feb 16 Feb 17 Feb 18 Feb 19 Feb 23 Feb 24 Feb 25 Mar 2 Mar 3 Mar 3 Mar 4 Mar 06 Mar 09 Mar 10 Mar 11 Mar 14 Mar 16 Mar 17 Mar 17 Mar 18	Opponent vs Oklahoma vs Kansas State vs South Alabama at Coastal Carolina vs Rutgers vs Boston College vs Chicago State at San Diego at San Diego-1 at San Diego-2 at San Diego CINCINNATI PACIFIC PACIFIC PACIFIC PACIFIC WESTERN ILLINOIS NORTHERN ILLINOIS NORTHERN ILLINOIS NORTHERN ILLINOIS	Pos *of	AB 4 4 4 4 4 3 3 4 3 3 4 3 3 4 3 3 4 3 4	R 1 2 0 0 0 1 0 2 1 0 0 2 0 0 0 0 0 0 0 0	H 3 2 0 2 0 2 1 1 3 0 0 0 0 3 0 1 2 1	RBI 1 0 0 0 0 0 0 0 0 0 0 0 0 0 0 1 0 0 0 1	2B 0 0 0 0 1 0 0 0 1 0 0 0 0 0 0 0 0 0 0	3B 0 0 0 0 0 0 0 0 0 0 0 0 0 0 0 0 0 0 0	HR 1 1 0 0 0 0 0 0 0 0 0 0 0 0 0 0 0 0 0	BB 0 0 0 0 1 1 0 1 1 0 0 1 1 0 0 0 2 1 1 1 1	SB 0 0 0 0 0 0 0 0 0 0 0 0 0 0 0 0 0 0 0	CS 0 0 0 0 0 0 0 0 0 0 0 0 0 0 0 0 0 0 0	HBP 9 0 0 0 0 0 0 0 0 0 0 0 0 0 0 0 0 0 0	6AC 0 0 0 0 0 0 0 0 0 0 0 0 0 0 0 0 0 0 0	SF 0 0 0 0 0 0 0 0 0 0 0 0 0 0 0 0 0 0 0	GDP 0 0 0 0 0 0 0 0 0 0 0 0 0 0 0 0 0 0 0	K 0 0 1 0 2 1 1 1 1 1 1 2 0 0 0 2 1 1 1	PO 0 1 1 3 0 1 2 6 3 4 2 3 0 0 4 1 1 2	A 0 0 0 0 0 0 0 0 0 0 0 0 0 0 0 0 0 0 0	E 0 0 0 0 0 0 0 0 0 0 0 0 0 0 0 1 1	Avg .750 .625 .417 .438 .350 .375 .370 .367 .412 .378 .375 .341 .319 .300 .333 .327 .328 .344
Mar 17 <u>Mar 18</u> Totals	NORTHERN ILLINOIS NORTHERN ILLINOIS	*of *of 19gs	3 4 65	1 0 13	2 1 22	1 0 9	0 0 5	0 0 0	1 0 3	1 1 12	0 0 0	0 0 0	0 0 1	0 0	0 0 1	0 0 3	1 1 18	1 2 34	0 0 2	0 1 2	.344 .338 .338

On base pct. .443 • Slugging pct. .554

#34 Stiever, Jonathan - 5 appearances (All games)

Date	Opponent	GS	IP	Н	R	ER	BB	SO	2B	3B	HR	WP	ВК	HBP	IBB	Score	W-L	Sv	ERA	NP
Feb 16	vs Oklahoma	*	5.0	8	6	6	2	7	2	0	3	0	0	0	0	3-6	0-1	0	10.80	95
Feb 23	vs Rutgers	*	5.2	7	4	3	3	6	0	0	0	0	0	0	0	7-6	0-1	0	7.59	87
Mar 2	at San Diego	*	5.2	7	4	3	1	7	1	1	0	1	0	0	0	10-4	1-1	0	6.61	84
Mar 09	PACIFIC	*	8.0	5	1	1	2	12	0	0	0	0	0	1	0	1-2	1-1	0	4.81	108
<u>Mar 16</u>	NORTHERN ILLINOIS	*	6.0	2	0	0	0	6	0	0	0	0	0	0	0	18-0	2-1	0	3.86	62
Totals		5	30.1	29	15	13	8	38	3	1	3	1	0	1	0	39-18	2-1	0	3.86	_

#36 Stratten, Colby - 15 games (All games)

Date	Opponent	Pos	AB	R	Н	RBI	2B	3B	HR	ВВ	SB	CS	HBP :	SAC	SF	GDP	Κ	РО	Α	Ε	Avg
Feb 17	vs Kansas State	2b	0	0	0	0	0	0	0	0	0	0	0	0	0	0	0	0	1	0	.00Ŏ
Feb 18	vs South Alabama	2b	0	1	0	0	0	0	0	1	1	0	0	0	0	0	0	0	1	0	.000
Feb 19	at Coastal Carolina	pr/2b	1	0	0	0	0	0	0	0	0	0	0	0	0	0	0	1	1	0	.000
Feb 23	vs Rutgers	2b	0	0	0	0	0	0	0	0	0	0	0	0	0	0	0	1	1	0	.000
Feb 24	vs Boston College	2b	0	0	0	0	0	0	0	0	0	0	0	0	0	0	0	0	0	0	.000
Feb 25	vs Chicago State	*2b	2	0	0	0	0	0	0	0	0	0	0	0	0	0	0	2	2	0	.000
Mar 2	at San Diego	2b	0	0	0	0	0	0	0	0	0	0	0	0	0	0	0	0	0	0	.000
Mar 3	at San Diego-1	2b	0	0	0	0	0	0	0	0	0	0	0	0	0	0	0	0	0	0	.000
Mar 3	at San Dieğo-2	2b	0	0	0	0	0	0	0	0	0	0	0	0	0	0	0	0	0	0	.000
Mar 4	at San Diego	2b	0	0	0	0	0	0	0	0	0	0	0	0	0	0	0	0	0	0	.000
Mar 06	CINCINNATI	2b	0	0	0	0	0	0	0	0	0	0	0	0	0	0	0	0	0	0	.000
Mar 09	PACIFIC	2b	0	0	0	0	0	0	0	0	0	0	0	0	0	0	0	0	0	0	.000
Mar 10	PACIFIC	*2b	3	0	2	0	2	0	0	0	0	0	0	0	0	0	0	2	2	0	.333
Mar 11	PACIFIC	*2b	1	0	1	0	0	0	0	1	0	0	0	0	0	0	0	1	5	0	.429
Mar 17	NORTHERN ILLINOIS	2b	1	0	0	0	0	0	0	0	0	0	0	0	0	0	1	1	0	1	.375
Totals		3gs	8	1	3	0	2	0	0	2	1	0	0	0	0	0	1	8	13	1	.375

On base pct. .500 • Slugging pct. .625

#10 Walker, Justin - 10 games (All games)

Date	Opponent	Pos	AB	P	н	RBI	2B	3B	HR	ВВ	SB	CS	HBP	SAC	SF	GDP	K	РО	Δ	F	Avg
Feb 18	vs South Alabama	*2b	2	î	0	0	0	0	0	0	0	0	0	0	0	0	Ô	1	2	Ō	.000
Feb 19	at Coastal Carolina	*2b	2	Ó	Ō	Ō	Ō	Ō	Ō	Ō	Ō	Ō	Ō	Ō	Ō	Ō	Ō	3	1	Ō	.000
Feb 24	vs Boston College	pr/2b	2	0	0	0	0	0	0	0	0	0	0	0	0	0	0	1	2	0	.000
Feb 25	vs Chicago Statě	ph/ss	0	1	0	0	0	0	0	1	1	0	0	0	0	0	0	0	1	0	.000
Mar 3	at San Diego-1	SS	1	0	0	0	0	0	0	0	0	0	0	0	0	0	1	1	0	0	.000
Mar 3	at San Dieğo-2	SS	0	0	0	0	0	0	0	0	0	0	0	0	0	0	0	0	1	0	.000
Mar 09	PACIFIC	pr	0	0	0	0	0	0	0	0	0	0	0	0	0	0	0	0	0	0	.000
Mar 14	WESTERN ILLINOIS	*2b	3	0	1	1	0	0	0	1	0	0	0	0	1	0	1	3	2	0	.100
Mar 16	NORTHERN ILLINOIS	2b/ss	2	1	1	4	0	0	1	0	0	0	0	0	0	1	0	1	0	0	.167
<u>Mar 18</u>	NORTHERN ILLINOIS	*2b	3	<u>0</u>	_1_	1_	0	<u>0</u>	0	<u>0</u>	0	<u>0</u>	0	_1_	0	0	_1_	0	<u>0</u>	0	.200
Totals		4gs	15	3	3	6	0	0	1	2	1	0	0	1	1	1	3	10	9	0	.200

On base pct. .278 • Slugging pct. .400